

2021-22 @CANESHOOPS GAME NOTES

Miami Athletics Communications • 5821 San Amaro Drive • Coral Gables, FL 33146 • MiamiHurricanes.com Director of Communications: Alex Schwartz • Email: alexschwartz@miami.edu • Phone: 609-802-3674/305-284-3249 Twitter: @CanesHoops | Instagram: @CanesHoops | Facebook: /CanesHoops

TAKING (AND NOT GIVING) IT AWAY

Miami is forcing three (3) more turnovers per game than it is committing and has posted a higher total than its foe just once.

Four (4) coaches own at least 150 wins at three-plus DI schools: Jim Larrañaga, John Calipari, Lefty Driesell and Cliff Ellis.

Miami is the lone team from either league with a 7-1 record in the Biq Ten/ACC Challenge over the last eight seasons.

GOT 'EM IN GREENSBORO

Prior to Miami upsetting Clemson on 3/10/21, teams that lost twice to the same opponent in the regular season were just 7-36 all-time against those same foes in the ACC Tournament.

PICKING UP THE PACE

After losing the first five games in the series, Miami is **14**-12 in its last 26 meetings with Clemson, dating back to 11/20/01.

FAMILIAR FOES

Including their 10 matchups as fellow CAA coaches from 2002-06, Jim Larrañaga owns a **14**-10 mark versus Brad Brownell.

STRONG SHOWING

Sam Waardenburg scored a team-high 14 points in the win at Penn State, including 11 in the first seven minutes, marking the first time in his career he paced the Hurricanes in scoring.

FREE-THROW FACTOR

Through eight games, the Hurricanes have made 130 free Through eight games, the number have made to the strong throws, just two fewer than their opponents have attempted.

WINNING WAYS

Sporting a 675-467 career record, Jim Larrañaga is ninth in victories among active DI coaches and tied for No. 34 all-time (min. 10 years at DI school). More on pages 9-10

2021-22 SCHEDULE

DATE OCT. 20 NOV. 9 NOV. 13 Nov. 16 NOV. 21 Nov. 25 Nov. 26 Nov. 28 Dec. 1 DEC. 4 DEC. 8	OPPONENT NOVA SOUTHEASTERN (EXHIB CANISIUS UCF at Florida Atlantic FLORIDA A&M vs. Dayton^ vs. North Texas^ vs. #10/9 Alabama^ at Penn State+ CLEMSON* LIPSCOMB	TIME/SCORE (TV) W, 106-95 (ACCNX) W, 77-67 (ACCNX) L, 95-89 (ACCNX) W, 68-66 (CBSSN) W, 86-59 (ACCN) L, 76-60 (ESPN2) W, 69-63 (ESPN2) L, 96-64 (ESPNU) W, 63-58 (ESPNU) 12 p.m. (ACCN) 7 p.m. (ACCN)
Dec. 12 DEC. 20 DEC. 29 JAN. 1 JAN. 5	vs. Fordham& STETSON NC STATE* WAKE FOREST* SYRACUSE*	11:30 a.m. (FloSports) 7 p.m. (RSN) 9 p.m. (ESPNU) 6 p.m. (ESPNU) 8 p.m. (ACCN)
Jan. 8 Jan. 11 JAN. 18 JAN. 22 Jan. 26	at Duke* at Florida State* NORTH CAROLINA* FLORIDA STATE* at Virginia Tech*	8 p.m. (ACCN) 8 p.m. (ACCN) 7 p.m. (ACCN) 2 p.m. (ESPN/2) 7 p.m. (ACCN)
Jan. 29 FEB. 2 Feb. 5 FEB. 9 Feb. 12	at Georgia Tech* NOTRE DAME* at Virginia* GEORGIA TECH* at Wake Forest*	12 p.m. (RSN) 7 p.m. (RSN) 5 p.m. (ACCN) 7 p.m. (RSN) 3 p.m. (RSN)
Feb. 16 FEB. 19 Feb. 22 FEB. 26 March 2 March 5 March 8-12	at Louisville* VIRGINIA* at Pittsburgh VIRGINIA TECH* at Boston College* at Syracuse* ACC Tournament (Brooklyn, N.Y.)	7 p.m. (RSN) 5 p.m. (ACCN) 8 p.m. (ACCN) 3 p.m. (RSN) 9 p.m. (ACCN) TBD (ESPN2/U/ACCN) TBD (TBD)

BOLD CAPS - home game, played at the Watsco Center in Coral Gables, Fla.

* - ACC game

^ - ESPN Events Invitational (Kissimmee, Fla.)

+ - Big Ten/ACC Challenge Presented by Continental Tire (University Park, Pa.)

- Basketball Hall of Fame Invitational (Brooklyn, N.Y.)

All times Eastern and subject to change

GAME 9 | DEC. 4, 2021 • 12 P.M. ET • CORAL GABLES, FLA.



MIAMI HURRICANES (5-3, 0-0 ACC)

Head Coach: Jim Larrañaga (Providence, 1971)

Record at UM: 205-133 (11th season). Career Record: 675-467 (38th season)



CLEMSON TIGERS (5-3, 0-0 ACC)

Head Coach: Brad Brownell (DePauw, 1991)

Record at CU: 206-153 (12th season), Career Record: 373-238 (20th season)

SERIES HISTORY

All-Time: 14-17 (14-14 since rebirth) | Home: 8-4 | Away: 3-9 | Neutral: 3-4 | Coach L: 8-6 (8-6 at UM) Streak: Won 1 | Last Meeting: 67-64 neutral-site win (March 10, 2021) | First Meeting: 98-96 neutral-site loss (Jan. 5, 1956)

BROADCAST INFORMATION

ACCN • Play-by-Play: Wes Durham • Color: Malcolm Huckaby | es.pn/3EtmvWl

AM 560 WQAM • Joe Zagacki • Danny Rabinowitz | audacy.com/wqam

990 AM WMYM • Lorenzo Berry • Jose Martinez • Broderick Zerpa | unanimodeportes.com

90.5 FM WVUM • Nick Marino • John Reynolds | wvum.org

NEWS & NOTES

CONFERENCE COMPETITION

Miami is 6-11 in ACC openers since joining the league in 2004-05, including 4-6 at home, 4-6 under Jim Larrañaga and 2-5 at home in his tenure. Additionally, the Hurricanes are 11-6 in ACC home openers, including 5-5 under Coach L. Miami opened ACC play against then-No. 25 Clemson in 2008-09, dropping a 91-72 road decision.

The last six Miami/Clemson games—dating back to Feb. 17, 2019—have been decided by 23 total points, good for an average of just 3.83 per contest. Five of the six were decided by five or fewer, including three by one possession, one by a single point and another in overtime. Going back further, each of the past eight meetingssince Feb. 18, 2017-have been decided by single digts by a cumulative total of 38 points, good for 4.75 per game.

GARDEN STATE GUARDS

Both Miami and Clemson feature a third-year guard from the state of New Jersey who has started all eight games for his respective team. The Hurricanes' Isaiah Wong, a Preseason First Team All-ACC honoree averaging 15.1 points per game, is from Piscataway. The Tigers' Al-Amir Dawes, averaging 11.8 points per contest, hails from Newark.

In Jim Larrañaga's first 10 seasons, Miami posted 38-plus free-throw attempts in a game just twice and logged 30plus makes only three times. The Hurricanes met or exceeded those marks in two of their first three outings this year. Miami went 31-of-39 versus UCF (11/13) and 30-of-38 at Florida Atlantic (11/16), good for a 61-of-77 (79.2%) ledger over those contests. Individually, Kameron McGusty shot 26-of-31 (83.9%) in those games, notching 12plus makes and 14-plus attempts in each, after never previously reaching either mark in his first 112 games.

HURRICANE HERO

Jim Larrañaga ranks second at Miami with 205 victories and fourth with a .607 winning percentage. His six 20-win seasons at The U are the most of any coach and a third of the program's total. Coach L has also led Miami to all three of its 25-win campaigns, two of its three Sweet 16 berths and four of its 10 NCAA Tournament trips.

The Tigers, currently 5-3, are paced by sophomore forward/center PJ Hall's 13.9 points per game. Clemson was picked No. 11 in the ACC preseason poll after going 16-8 (10-6) and reaching the NCAA Tournament last year.

PROJECTED STARTERS

ISAIAH WONG 3Yr So. | G | 6-3 | 185 Piscataway, N.J. 2021-22: 15.1 ppg, 3.8 rpg, 1.6 apg

> **CHARLIE MOORE** 6Yr Sr. | G | 5-11 | 180

Chicago, III. 2021-22: 10.9 ppg, 1.8 rpg, 2.8 apg

JORDAN MILLER 4Yr Jr. | G | 6-7 | 195 Middleburg, Va. 2021-22: 5.4 ppg, 5.3 rpg, 0.6 apg

SAM WAARDENBURG 6Yr RSr. | F | 6-10 | 225 Auckland, New Zealand 2021-22: 7.1 ppg, 3.9 rpg, 1.9 apg

KAMERON McGUSTY 6Yr RSr. | G | 6-5 | 190 Katy, Texas 2021-22: 16.9 ppg, 6.5 rpg, 1.8 apg



CAREER HIGHS Pts: 30 Stl: 3 Reb: 12 Blk: 2 Ast: 6 Min: 42

Preseason First Team All-ACC honoree; ACC's second-leading returning scorer

NOTES

NOTES



CAREER HIGHS Pts: 38 Stl: 5 Reb: 8 Blk: 1 Ast: 13 Min: 46

NOTES No. 31 among active DI players in assists; Scored 10+ points 62x, with 20+ 21x



Pts: 30 Stl: 4 Reb: 15 Blk: 2 Ast: 5

CAREER HIGHS

Scored 10+ points in 50 of 69 games at GMU; 2020-21 Third Min: 48 Team All-Atlantic 10 **CAREER HIGHS**



Pts: 16 Stl: 3 Reb: 11 Blk: 3 Ast: 5 Min: 41 **CAREER HIGHS**

Missed 2020-21 due to a foot injury; Team-high five games with 10+ boards in 2019-20



Pts: 28 Stl: 5 Reb: 10 Blk: 2 Ast: 7 Min: 44 NOTES

Averaging 17.9p, 5.8r & 2.3a over his last 12 games; Owns 1,343 collegiate points

ROSTER BREAKDOWN

NUMERICAL ROSTER

NO.	NAME	POS.	HT.	WT.	YR.	CL.	HOMETOWN / LAST SCHOOL
1	Anthony Walker	F	6-9	215	3Yr	So.	Baltimore, Md. / Brewster Academy (N.H.)
2	Isaiah Wong	G	6-3	185	3Yr	So.	Piscataway, N.J. / Monsignor Bonner (Pa.)
3	Charlie Moore	G	5-11	180	6Yr	RSr.	Chicago, III. / DePaul / Kansas / Cal / Morgan Park
4	Bensley Joseph	G	6-1	195	1Yr.	Fr.	Arlington, Mass. / Putnam Science Academy (Conn.)
5	Harlond Beverly	G	6-5	195	3Yr	So.	Detroit, Mich. / Montverde Academy (Fla.)
10	Filippos Gkogkos	G	6-3	195	3Yr	So.	Athens, Greece / International School of Bucharest (Romania)
11	Jordan Miller	G	6-7	195	4Yr	Jr.	Middleburg, Va. / George Mason / Loudoun Valley
13	Jakai Robinson	G	6-4	200	1Yr	Fr.	Ossining, N.Y. / Rock Creek Christian Academy (Md.)
14	Rodney Miller Jr.	С	7-0	235	6Yr	RSr.	Laurelton, N.Y. / Oak Hill Academy (Va.)
21	Sam Waardenburg	F	6-10	225	6Yr	RSr.	Auckland, New Zealand / Rangitoto College
22	Deng Gak	F	6-11	220	5Yr	RJr.	Sydney, Australia / Blair Academy (N.J.)
23	Kameron McGusty	G	6-5	190	6Yr	RSr.	Katy, Texas / Oklahoma / Sunrise Christian Academy (Kan.)
32	Thomas Oosterbroek	F	6-7	235	1Yr	Fr.	Amsterdam, Netherlands / Brentwood School (Calif.)
55	Wooga Poplar	G	6-5	195	1Yr	Fr.	Philadelphia, Pa. / Math, Civics and Sciences Charter School

ALPHABETICAL ROSTER

NO.	NAME	POS.	HT.	WT.	YR.	CL.	HOMETOWN / LAST SCHOOL
5	Harlond Beverly	G	6-5	195	3Yr	So.	Detroit, Mich. / Montverde Academy (Fla.)
22	Deng Gak	F	6-11	220	5Yr	RJr.	Sydney, Australia / Blair Academy (N.J.)
10	Filippos Gkogkos	G	6-3	195	3Yr	So.	Athens, Greece / International School of Bucharest (Romania)
4	Bensley Joseph	G	6-1	195	1Yr.	Fr.	Arlington, Mass. / Putnam Science Academy (Conn.)
23	Kameron McGusty	G	6-5	190	6Yr	RSr.	Katy, Texas / Oklahoma / Sunrise Christian Academy (Kan.)
11	Jordan Miller	G	6-7	195	4Yr	Jr.	Middleburg, Va. / George Mason / Loudoun Valley
14	Rodney Miller Jr.	С	7-0	235	6Yr	RSr.	Laurelton, N.Y. / Oak Hill Academy (Va.)
3	Charlie Moore	G	5-11	180	6Yr	RSr.	Chicago, III. / DePaul / Kansas / Cal / Morgan Park
32	Thomas Oosterbroek	F	6-7	235	1Yr	Fr.	Amsterdam, Netherlands / Brentwood School (Calif.)
55	Wooga Poplar	G	6-5	195	1Yr	Fr.	Philadelphia, Pa. / Math, Civics and Sciences Charter School
13	Jakai Robinson	G	6-4	200	1Yr	Fr.	Ossining, N.Y. / Rock Creek Christian Academy (Md.)
21	Sam Waardenburg	F	6-10	225	6Yr	RSr.	Auckland, New Zealand / Rangitoto College
1	Anthony Walker	F	6-9	215	3Yr	So.	Baltimore, Md. / Brewster Academy (N.H.)
2	Isaiah Wong	G	6-3	185	3Yr	So.	Piscataway, N.J. / Monsignor Bonner (Pa.)

NOTE: "YR." indicates number of years as a college student and "CL." indicates athletic class without the 2020-21 season counting towards eligibility

COACHING STAFF

Head Coach: Jim Larrañaga (Providence '71, 11th season)
Associate Head Coach: Chris Caputo (Westfield State [Mass.] '02, 11th season)
Assistant Coach: Bill Courtney (Bucknell '92, third season)
Assistant Coach: DJ Irving (Boston University '14, first season)

Assistant Coach: Du Irving (Boston University 14, first season)

Director of Basketball Operations: Jeff Dyer (Delaware '14, fifth season, first as DOBO)

Associate Director of Basketball Operations: Joe Gimbel (Temple '18, first season)

Athletic Trainer: Sam Johnson (Grand Valley State [Mich.] '14, first season)

Strength & Conditioning Coach: Phil Baier (Springfield [Mass.] '13, third season)

PRONUNCIATION GUIDE

Jim Larrañaga: Lare-Uh-NAY-Guh Chris Caputo: Kuh-PEW-Toe Joe Gimbel: GIMM-Bull Phil Baier: BUY-er Deng Gak: GACK Filippos Gkogkos: Fill-EEP-Ose GO-Gose Thomas Oosterbroek: OAST-Uhr-Brook Wooga Poplar: WUH-Guh POP-Lurr Jakai Robinson: Juh-KYE Sam Waardenburg: WAR-Din-Berg

RETURNERS (8)

No. 1	Anthony Walker*
No. 2	Isaiah Wong*
No. 5	Harlond Beverly
No. 10	Filippos Gkogkos
No. 14	Rodney Miller, Jr.
No. 21	Sam Waardenburg
No. 22	Deng Gak
No. 23	Kameron McGustv*

^{*} returning starter

FRESHMEN (4)

No. 4	Bensley Joseph (1st year)
No. 13	Jakai Robinson (1st year)
No. 32	Thomas Oosterbroek (1st year)
No. 55	Wooga Poplar (1st year)

SOPHOMORES (4)

No. 1	Anthony Walker (3rd year)
No. 2	Isaiah Wong (3rd year)
No. 5	Harlond Beverly (3rd year)
No. 10	Filippos Gkogkos (3rd year)

JUNIORS (2)

No. 11 Jordan Miller (4th year)
No. 22 Deng Gak (RJr.; 5th year)

NEWCOMERS (6)

No. 3	Charlie Moore
No. 4	Bensley Joseph
No. 11	Jordan Miller
No. 13	Jakai Robinson
No. 32	Thomas Oosterbroek
No. 55	Wooga Poplar

SENIORS (A)

NO. 3	Charlie Moore (RSr.; bill year)
No. 14	Rodney Miller Jr. (RSr.; 6th year)
No. 21	Sam Waardenburg (RSr.; 6th year)
No. 23	Kameron McGusty (RSr : 6th year)

BY LOCATION

NEW Y	ORK (2) Jakai Robinson
No. 13	
No. 14	Rodnev Miller Jr

ILLINOIS (1) No. 3 Charlie Moore

MARYLAND (1) No. 1 Anthony Walker

MASSACHUSETTS (1) No. 4 Bensley Joseph

MICHIGAN (1) No. 5 Harlond Beverly

NEW JERSEY (1) No. 2 Isaiah Wong

PENNSYLVANIA (1) No. 55 Wooga Poplar

TEXAS (1) No. 23 Kameron McGusty

VIRGINIA (1) No. 11 Jordan Miller

AUSTRALIA (1) No. 22 Deng Gak

GREECE (1) No. 10 Filippos Gkogkos

NETHERLANDS (1) No. 32 Thomas Oosterbroek

NEW ZEALAND (1) No. 21 Sam Waardenburg

PLAYER SPOTLIGHTS



#1 ANTHONY WALKER 3Yr So. • F • 6-9 • 215 Baltimore, Md.

	GP-GS	PPG	RPG	APG	MPG
2021-22	8-0	6.5	2.1	0.7	16.6
CAREER	59-16	6.5	3.3	0.6	19.1



3Yr So. • G • 6-3 • 185 Piscataway, N.J.

	GP-GS	PPG	RPG	APG	MPG
2021-22	8-8	15.1	3.8	1.6	33.1
CAREER	66-47	12.5	3.8	1.7	28.5



#3 CHARLIE MOORE 6Yr RSr. • G • 5-11 • 180 Chicago, III.

	GP-GS	PPG	RPG	APG	MPG
2021-22	8-8	10.9	1.8	2.8	29.9
CAREER	125-90	10.6	2.2	3.6	26.6



#4 BENSLEY JOSEPH 1Yr Fr. • G • 6-1 • 195 Arlington, Mass.

	GP-GS	PPG	RPG	APG	MPG
2021-22	7-0	2.1	1.6	0.7	12.3
CAREER	7-0	2.1	1.6	0.7	12.3



#5 HARLOND BEVERLY 3Yr So. • G • 6-5 • 195 Detroit Mich

Detroit, Wich.							
	GP-GS PPG RPG APG						
2021-22	4-0	0.5	1.8	1.3	9.3		
CAREER	54-20	6.6	3.0	2.6	22.2		



#10 FILIPPOS GKOGKOS 3Yr So. • G • 6-3 • 195 Athens, Greece

	GP-GS	PPG	RPG	APG	MPG
2021-22	1-0	0.0	0.0	0.0	2-0
CAREER	12-0	0.0	0.3	0.0	1.8



#11 JORDAN MILLER 4Yr Jr. • G • 6-7 • 195 Middleburg, Va.

	GP-GS	PPG	RPG	APG	MPG
2021-22	8-5	5.4	5.3	0.6	24.2
CAREER	77-71	12.2	5.9	1.3	31.3



#13 JAKAI ROBINSON 1Yr Fr. • G • 6-4 • 200 Ossining, N.Y.

			•		
	GP-GS	PPG	RPG	APG	MPG
2021-22	-	-	-	-	-
CAREER	-	-	-	-	-



#14 RODNEY MILLER JR. 6Yr RSr. • C • 7-0 • 235 Laurelton, N.Y.

	GP-GS	PPG	RPG	APG	MPG
2021-22	8-3	2.9	1.1	0.3	7.9
CAREER	73-31	3.7	2.6	0.2	12.6



#21 SAM WAARDENBURG 6Yr RSr. • F • 6-10 • 225 Auckland, New Zealand

	GP-GS	PPG	RPG	APG	MPG
2021-22	8-8	7.1	3.9	1.9	26.2
CAREER	91-43	5.2	4.2	1.1	23.8



#22 DENG GAK 5Yr RJr. • F • 6-11 • 220 Sydney, Australia

	GP-GS	PPG	RPG	APG	MPG
2021-22	6-0	1.3	0.5	0.0	3.4
CAREER	46-3	2.0	2.8	0.2	12.4



#23 KAMERON McGUSTY 6Yr RSr. • G • 6-5 • 190 Katy, Texas

	GP-GS	PPG	RPG	APG	MPG
2021-22	8-8	16.9	6.5	1.8	31.5
CAREER	119-72	11.3	3.1	1.3	26.1



#32 THOMAS OOSTERBROEK 1Yr Fr. • F • 6-7 • 235 Amsterdam, Netherlands

	GP-GS	PPG	RPG	APG	MPG
2021-22	1-0	0.0	0.0	0.0	1.6
CAREER	1-0	0.0	0.0	0.0	1.6



#55 WOOGA POPLAR 1Yr Fr. • G • 6-5 • 195 Philadelphia, Pa.

	GP-GS	PPG	RPG	APG	MPG
2021-22	8-0	4.1	1.3	0.1	12.3
CAREER	8-0	4.1	1.3	0.1	12.3

HE LAST TIME IT HAPPENED...

Darius Rice (43), vs. Connecticut, 1/20/03 Miami Opponent Sean Singletary (41), vs. Virginia, 3/1/08

Player Scored 35+ Points

Jack McClinton (35), vs. North Carolina, 3/15/09 Opponent Xavier Rathan-Mayes (35), vs. Florida State, 2/25/15

Player Scored 30+ Points

Miami Isaiah Wong (30), vs. Louisville, 1/16/21 Opponent Coby White (33), at North Carolina, 2/9/19

Two Players Scored 20 Points

Kameron McGusty (28), Isaiah Wong (20), vs. UCF, 11/13/21 Opponent Buddy Boeheim (23), Joseph Girard III (23), at Syracuse, 1/19/21

Three Players Scored 20+ Points

Isaiah Wong (27), Chris Lykes (23), Kameron McGusty (21), at Virginia Tech, 2/19/20

Opponent Travis Mays (40), Alvin Heggs (22), Lance Blanks (21), Texas, 2/22/89

Five (not 5+) Players Scored in Double Figures

Miami Ísaiah Wong (20), Kameron McGusty (14), Elijah Olaniyi (14), Anthony Walker (14), Nysier Brooks (12), vs. Pittsburgh in ACC Tournament, 3/9/21

Opponent Justyn Mutts (22), Keve Aluma (16), Hunter Cattoor (14), Joe Bamisile (11),

Nahiem Alleyne (10), vs. Virginia Tech, 2/6/21

Six (not 6+) Players Scored in Double Figures

Miami Chris Lykes (18), Ja'Quan Newton (15), Dewan Huell (14), Lonnie Walker IV (13), Ebuka Izundu (12), DJ Vasiljevic (10), at North Carolina, 2/27/18

James Karnik (15), Makai Ashton-Langford (13), Frederick Scott (11), Kamari Opponent Williams (11), CJ Felder (10), Jay Heath (10), vs. Boston College, 3/5/21

Seven+ Players Scored in Double Figures

Sheldon McClellan (18), Ja'Quan Newton (15), James Palmer (14), Ebuka Miami

Izundu (11) Angel Rodriguez (11), Ivan Cruz Uceda (10), Anthony Lawrence II

(10), vs. Mississippi State, 11/19/15

Player Grabbed 15+ Rebounds

Miami Nysier Brooks (15), vs. FGCU, 12/8/20 Opponent Day'Ron Sharpe (16), vs. North Carolina, 1/5/21

Player Grabbed 20+ Rebounds

Reggie Johnson (20), vs. Florida Atlantic, 3/16/11 Miami Opponent Kelly Wise (21), vs. Memphis, 12/21/00

Two Players Grabbed 10+ Rebounds

Nysier Brooks (11) & Elijah Olaniyi (10), vs. Louisville, 1/16/21 Opponent Landers Nolley II (11) & Tyrece Radford (10), at Virginia Tech, 2/19/20

Three Players Grabbed 10+ Rebounds

Mark Richardson (11), Eric Brown (10), Joe Wylie (10) vs. FIU, 3/6/89 Opponent Matt Harpring (12), Dion Glover (10), Michael Maddox (10), Georgia Tech, 12/27/97

Bruce Brown, Jr. (10), vs. Gardner-Webb, 11/10/17

Opponent JD Davison (10), vs. Alabama in ESPN Events Invitational, 11/28/21

Player Had 10+ Blocks

Anthony King (10), vs. Florida Atlantic, 11/29/04 Opponent Jarvis Varnado (10), Mississippi State, 12/13/07

Player Had a Double-Double

Miami Kameron McGusty (21 pts, 10 reb), vs. Alabama in ESPN Events Inv., 11/28/21

Opponent John Harrar (16 pts, 12 reb), at Penn State, 12/1/21

Player Had a Triple-Double

Miami Bruce Brown, Jr. (10 pts, 11 reb, 11 ast), vs. Gardner-Webb, 11/10/17 Opponent Brendan Haywood (18 pts, 14 reb, 10 blk), North Carolina, 12/4/00

Two Players Had Double-Doubles

Keith Stone (12 pts, 18 reb) & Isaiah Wong (27 pts, 12 reb), at Virginia Tech, Miami

2/19/20

Opponent RaiQuan Gray (10 pts, 11 reb) & Malik Osborne (11 pts, 10 reb), at Florida

State, 1/27/21

Hit Last-Second Shot to Win

Isaiah Wong, driving layup with 0.7 secs remaining at Florida Atlantic to win,

Opponent Donte Ingram, Loyola Chicago, 3-pointer with 0.3 secs remaining to win, 64-62

in NCAA Tournament, 3/15/18

Team Scored 100+ Points

102, at Virginia Tech (3OT), 2/19/20 | In regulation: 105, vs. Mississippi State,

11/19/15

Opponent 103, at Florida State (OT), 1/27/18 | In regulation: 105, at North Carolina,

1/3/07

Team Scored 90-99 Points

91, vs. Coppin State, 12/21/19 Miami

Opponent 96, vs. Alabama in ESPN Events Invitational, 11/28/21

Team Scored 50 Points in a Half

Miami 54, second half, vs. UCF, 11/13/21

Opponent 63, second half, vs. Alabama in ESPN Events Invitational, 11/28/21

Team Shot 50 Percent in Both Halves

Miami 5.00 (10-20) / .571 (16-28), vs. North Texas in ESPN Events Inv., 11/26/21 Opponent .538 (14-26) / .650 (13-20), vs. Dayton in ESPN Events Invitational, 11/25/21

Team Shot 60 Percent in a Half

.607 (17-28), second half, vs. Duke, 2/1/21

Opponent .639 (23-36), second half, vs. Alabama in ESPN Events Invitational, 11/28/21

Team Shot 70 Percent in a Half

.720 (18-25), second half, vs. Middle Tennessee, 12/25/17

Team Shot 60 Percent in a Game

Miami .600 (30-50), vs. Middle Tennessee, 12/25/17 **Opponent** .600 (33-55), at Florida State, 1/27/18

Team Shot Under 30 Percent in a Game

.279 (17-61), at Louisville, 1/7/20 Miami **Opponent** .288 (15-52), vs. La Salle, 11/22/17

Team Won by 50+ Points

50, vs. Nova Southeastern (108-58), 11/16/09 Miami **Opponent** 53, vs. Notre Dame (126-73), 2/22/86

Team won by 40-49 Points

Miami 49, vs. Western Carolina (92-43), 11/11/16 **Opponent** 41, at North Carolina (105-64), 1/31/07

Team Won by 30-39 Points

31, vs. Coppin State (91-60), 12/21/19

Opponent 32, vs. Alabama in ESPN Events Invitational (96-64), 11/28/21

Overtime

Miami won in overtime 69-65 (OT), vs. Syracuse, 3/7/20 Miami lost in overtime 83-79 (OT), vs. Florida State, 1/18/20

Miami defeated a ranked opponent 78-72, vs. No. 16/18 Louisville, 1/16/21

Miami lost to a ranked opponent Miami defeated a top-10 opponent Miami lost to a top-10 opponent

96-64, vs. No. 10/9 Alabama in ESPN Events Inv., 11/28/21 91-88, at No. 9 North Carolina, 2/27/18

96-64, vs. No. 10/9 Alabama in ESPN Events Inv., 11/28/21

Miami defeated a top-five opponent 64-61, vs. No. 3 Virginia, 2/22/16 Miami lost to a top-five opponent 95-62, vs. No. 2 Duke, 1/4/20

Comebacks

Miami won when down 10+ points Miami lost when up 10+ points Miami won when down 15+ points Miami lost when up 15+ points Miami won when down 20+ points Miami won when down at halftime Miami lost when up at halftime

69-63 (down 14), vs. No. Texas in ESPN Events Inv., 11/26/21 67-65 (up 10), vs. North Carolina, 1/5/21

58-54 (down 20), vs. Purdue, 12/8/20 90-73 (up 15), at Louisville, 1/6/19 58-54 (down 20), vs. Purdue, 12/8/20

69-63 (down 14), vs. No. Texas in ESPN Events Inv., 11/26/21 70-66 (up 4), vs. Georgia Tech in ACC Tourn., 3/11/21 Miami won when down 10+ at halftime 69-63 (down 14), vs. No. Texas in ESPN Events Inv., 11/26/21 Miami lost when up 10+ at halftime 77-73 (up 10), vs. Yale at American Airlines Arena, 12/1/18

THE LAST TIME A MIAMI FRESHMAN...

Scored 30 Points: Bruce Brown Jr. (30), vs. North Carolina, 1/28/17 Scored 20+ Points: Isaiah Wong (27), at Virginia Tech, 2/19/20

Perfect from Field (5+ att): Reggie Johnson (RS), 8-of-8, vs. Wake Forest, 3/11/10 Perfect from 3-Pt (3+ att): Anthony Lawrence II, 4-of-4, vs. Notre Dame, 2/3/16

Perfect from FT Line (5+ att): Isaiah Wong, 14-of-14, at Virginia Tech, 2/19/20 10+ Rebounds: Isaiah Wong, 12, at Virginia Tech, 2/19/20 10+ Assists: Bruce Brown, Jr., 10, vs. South Carolina State, 12/6/16

5-9 Assists: Earl Timberlake, 5, vs. North Carolina, 1/5/21 5+ Steals: Earl Timberlake, 5, vs. North Carolina, 1/5/21

4+ Blocks: Raphael Akpejiori, 4, McNeese State, 11/24/10 Double-Double: Isaiah Wong (27 pts, 12 reb), at Virginia Tech, 2/19/20

Triple-Double: Bruce Brown Jr. (11 pts, 11 reb, 10 ast), vs. South Carolina State, 12/6/16

@CANESHOOPS GAME 9

UPCOMING CAREER MILESTONES

Bensley Joseph is 15 minutes away from 100 ... **Deng Gak** is six points away from 100 ... **Kameron McGusty** is four free-throw attempts away from 300 and seven points from 1,350 ... **Jordan Miller** is 10 points away from 950 ... **Rodney Miller Jr.**, is eight rebounds away from 200 ... **Charlie Moore** is one assist away from 450, five free-throw attempts from 350 and 20 points from 1,350 ... **Wooga Poplar** is one minute away from 100 ... **Sam Waardenburg** is four made free throws away from 100 ... **Anthony Walker** is nine rebounds away from 200 and five blocks from 50 ... **Isaiah Wong** is one steal away from 50 and four rebounds from 250.

TEAM STREAKS

Overall	Won 1	Non-Con	Won 1	Making More 3Ps	Won 3*
Home	Won 1	Non-Con Home	Won 1	Making Fewer 3Ps	Lost 1
Away	Won 2	Non-Con Away	Won 4*	Outrebounding Opp.	Won 5*
Neutral	Lost 1	vs. Ranked	Lost 5*	Opp. Outrebounds	Won 1
ACC	Won 1*	Overtime	Lost 1*	Scoring 70-Plus	Won 1
ACC Home	Won 1*	Up at Half	Won 4	Allowing 70-Plus	Lost 3
ACC Away	Lost 7*	Down at Half	Lost 1	4-Plus Score 10-Plus	Won 1

^{*} asterisk indicates streak includes prior season(s)

2021-22 STARTING LINEUPS (2)

- ~ McGusty/J. Miller/Moore/Waardenburg/Wong: 5x, 3-2 record, most recent: 12/1/21
- ~ McGusty/R. Miller Jr./Moore/Waardenburg/Wong: 3x, 2-1 record, most recent: 11/25/21

BEATING THE BLUE BLOODS

During Jim Larrañaga's 11 seasons at Miami, the Hurricanes are 12-17 against Duke (6-7) and North Carolina (6-10), good for the third-most wins-trailing only Duke (13) and Virginia (15)—by any school against those two teams since 2011-12. Miami beat at least one of them in each of Coach L's first seven years, topping both in 2012-13 (four total wins) and 2016-17. Prior to Larrañaga's arrival, Miami was 4-31 all-time against the two. The Hurricanes are the only team with at least six victories over those schools by double digits since 2011-12 (only Duke and Virginia have even five). Miami and Duke are the lone schools with five road wins against the two teams since 2011-12. Miami is also the only team with at least four triumphs by 15-plus—just Louisville and North Carolina have even three—and joins Ohio State as the lone schools with two decisions by 20-plus. Duke's most lopsided loss of the last 10 years is to Miami (90-63 on 1/23/13) and it is the third-largest loss ever for an AP No. 1 team, while North Carolina's third-most lopsided loss of that stretch is to the Hurricanes (87-61 on 2/9/13). In 2012-13, Miami became the first team to top both schools by 20-plus since Maryland did so in 1974-75.

QUITE THE COACH

Jim Larrañaga, who passed John Wooden on the all-time wins list on 1/9/21, is one of 19 active coaches with 650 victories, including one of 11 at the DI level. He is the 64th of 68 NCAA coaches all-time to reach 650, including the 39th of 42 with DI experience and the 38th of 41 with at least 10 years at that level. Coach L is No. 16 all-time in ACC victories (regular season and ACC Tournament) with 102, including fourth among active coaches. He is also No. 17 all-time in total victories while serving as an ACC coach with 205, the fifth-most among active coaches. In addition, Larrañaga, John Calipari, Lefty Driesell and Cliff Ellis are the only four coaches in history with 150-plus wins at three DI schools, while just 21 coaches (six active) have logged even 100-plus victories at three DI schools. Coach L is also among the 16 coaches (seven active) with 200-plus wins at two DI institutions. Larrañaga is tied for No. 20 all-time (co-fifth active) in number of years as a DI head coach, as one of just 27 individuals to reach 38 total seasons. Also among the 26 active DI head coachs to lead a program to the Final Four, Larrañaga's 1,134 games coached entering 2021-22 placed him No. 17 all-time (sixth active).

THE U TO THE LEAGUE

Miami is one of 21 schools—Duke, Florida State, Louisville, North Carolina and Virginia are the others from the ACC—with both four-plus NBA Draft choices over the past five years and a player picked in at least three of those five drafts. In 2017, Davon Reed went No. 32 to Phoenix. In 2018—the third time Miami has had two players selected, along with 1968 and 1970—Lonnie Walker IV went No. 18 to San Antonio and Bruce Brown Jr., went No. 42 to Detroit. In 2019, Dewan Hernandez went No. 59 to Toronto, then the reigning NBA champion.

MIAMI'S RECORD WHEN...

	0004.0	^	. ~	
Record	2021-2 All	ACC	Larrañ At UM	
All games	5-3	-	205-133	
Home	2-1	-	117-44	
Away Neutral	2-0 1-2	_	53-62 35-27	34-56
November	4-3	-	49-17	0-1
December January	1-0	_	45-15 35-42	3-3 33-42
February	_	_	45-35	44-35
March	-	-	31-23 0-1	11-9 0-0
April	_	_	0-1	0-0
vs. Top-10 opponents	0-1	-	8-25 20-57	7-20 14-46
vs. Top-25 (includes top-10) vs. RV opponents	_	_	17-12	9-6
vs. Teams over .500 on gameday	1-2	-	127-114	
vs. Teams under .500 on gameday vs. Teams at .500 on gameday	0-1 4-0	_	49-14 29-5	19-12 6-2
While UM in Top 10	-	-	21-10	9-7
While UM in Top 25 (includes top 10) While UM is RV (only)	_	_	58-25 50-18	29-17 20-9
In Top-25 matchups	-	-	8-10	6-6
In Top-10 matchups Note: above rankings records include t	- teams th	- at were to	0-3 n-25/ton	0-2 -10/RV
in either poll, with precedence given to				10/111
Leading at halftime	4-0	_	155-24	65-18
Trailing at halftime	1-3	_	40-99	22-66
Tied at halftime In overtime games	_	_	10-10 11-12	4-6 8-7
Single overtime	-	-	7-11	5-6
Double overtime Triple overtime	-	-	3-1 1-0	2-1 1-0
Leading w/2:00 left in regulation	5-0	_	188-14	
Trailing w/2:00 left in regulation Tied w/2:00 left in regulation	0-3	_	13-115 4-4	8-77 2-4
		_		
UM shoots 50% or better from field UM shoots 40-49.9% from field	2-0 2-2	_	82-9 99-51	27-4 53-39
UM shoots under 40% from field	1-1	_	24-73	11-47
Opp. shoots 50% or better from field	0-3 4-0	-	16-50 89-61	9-31 44-44
Opp. shoots 40-49.9% from field Opp. shoots under 40% from field	4-0 1-0	_	100-22	37-16
UM shoots 70% or better from line UM shoots under 70% from line	3-3 2-0	_	1 29-74 76-59	59-53 32-37
UM makes more 3-point FGs	2-0	_	115-44	51-35
UM makes fewer 3-point FGs 3-point FGs are even	2-3 1-0	-	66-69 24-20	29-48 11-7
4+ Canes in double figures	2-1	_	107-36	42-27
3 Canes in double figures 2 or fewer Canes in double figures	3-1 0-1	-	75-51 23-46	39-31 10-32
Outrebounding opponent Opponent outrebounds UM	2-0 3-3	_	130-39 67-92	53-26 34-62
Tied in rebounds	-	-	8-2	4-2
UM records 10 or more steals UM records fewer than 10 steals	1-1 4-2	_	27-15 178-118	9-11 82-79
UM records 15 or more assists	2-0	_	73-10	32-9
UM records fewer than 15 assists UM commits fewer than 15 turnovers	3-3 5-3	_	132-123 175-110	
UM commits 15 or more turnovers	_	-	30-23	12-19
UM commits fewer turnovers than opp. UM commits more turnovers than opp.		_	121-56 68-57	50-37 32-40
Tied in turnovers	1-1	-	16-20	9-13
Games decided by 3 points or fewer	1-0	_	30-24	16-16
Games decided by 4-9 points	2-1	-	61-44	35-32
Games decided by 10-19 points Games decided by 20-29 points	1-1 1-0	_	71-45 29-16	29-29 11-10
Games decided by 30-39 points	0-1	-	12-4	0-3
Games decided by 40+ points Playing in morning	_ 1-0	_	2-0 5-1	_
Playing in afternoon (12-4:59 p.m.)	0-2	_	70-51	37-34
Playing in evening (5 p.m. or later) Note: above game times are based off	4-1 local tim	e at aam	130-81 e location	54-56
UM scores 49 points or fewer UM scores 50-59 points	_	_	2-8 12-51	1-6 6-34
UM scores 60-69 points	3-2	-	51-40	28-21
UM scores 70-79 points UM scores 80-89 points	1-0 1-1	_	81-27 43-6	36-24 15-4
UM scores 90-99 points	-	-	14-1	4-1
UM scores 100 or more points Opponent scores 39 points or fewer	_	_	2-0 2-0	1-0 _
Opponent scores 40-49 points	_	-	29-2	14-2
Opponent scores 50-59 points Opponent scores 60-69 points	2-0 3-0	_	64-12 59-36	23-9 31-22
Opponent scores 70-79 points	0-1	-	39-45	17-27
Opponent scores 80-89 points Opponent scores 90-99 points	0-2	_	10-28 2-9	5-23 1-6
Opponent scores 100 or more points	_	-	0-1	0-1

HAPPY AT HOME

The Hurricanes are 117-44 (.727) at the Watsco Center in Jim Larrañaga's 11 seasons at the helm, including 67-24 (.736) over their last 91 outings. A year-by-year breakdown is below. As a whole, Miami is 212-88 (.707) at the Watsco Center, which opened as the Miami Convocation Center Jan. 4, 2003. Prior to Coach L's arrival, the Hurricanes were 95-44 (.683) there.

Year	Overall	Non-Conf	ACC
2011-12	14-4 (.778)	8-2 (.800)	6-2 (.750)
2012-13	14-1 (.933)	6-0 (1.000)	8-1 (.889)
2013-14	8-8 (.500)	5-2 (.714)	3-6 (.333)
2014-15	12-6 (.667)	7-2 (.778)	5-4 (.556)
2015-16	15-1 (.938)	6-1 (.857)	9-0 (1.000)
2016-17	14-2 (.875)	7-0 (1.000)	7-2 (.778)
2017-18	11-3 (.786)	5-0 (1.000)	6-3 (.667)
2018-19	11-5 (.688)	6-1 (.857)	5-4 (.556)
2019-20	9-5 (.643)	4-0 (1.000)	5-5 (.500)
2020-21	7-8 (.467)	4-1 (.800)	3-7 (.300)
2021-22	2-1 (.667)	2-1 (.667)	n/a
Totals	117-44 (.727)	60-10 (.857)	57-34 (.626)

CURRENT PRO CANES (25)

NB₽	\ (2)

NameLetter YearsTeamBruce Brown Jr.*2016-18Brooklyn NetsLonnie Walker IV*2017-18San Antonio Spurs

NFL (1)

NameLetter YearsTeamJimmy Graham2005-09Chicago Bears

NBA G League (2)

Name Letter Years Team

Anthony Lawrence II* 2015-19 Fort Wayne Mad Ants Davon Reed* 2013-17 Grand Rapids Gold

The Basketball League (1)

Name Letter Years Team

Ja'Quan Newton* 2015-18 Albany Patroons

International (19)

Name	Letter Years	Team	Country
Rion Brown*	2010-14	BC Enisey	Russia
Ivan Cruz Uceda*	2014-16	CB Leche Río Breogán	Spain
Guillermo Diaz	2003-06	Cariduros de Fajardo	Puerto Rico
Julian Gamble*	2008-11; 12-13	Hereda San Pablo Burgos	s Spain
Gary Hamilton	2002-06	Ryukyu Golden Kings	Japan
Dewan Hernandez*	2016-18	Hapoel Tel Aviv B.C.	Israel
Ebuka Izundu*	2015-19	KK FMP Belgrade	Serbia
Tonye Jekiri*	2012-16	BC UNICS	Russia
DeQuan Jones*	2008-12	Nishinomiya Storks	Japan
Kenny Kadji*	2011-13	BCM Gravelines-Dunkero	jue France
Anthony King	2003-06; 07-08	Apollon Limassol B.C	Cyprus
Shane Larkin*	2011-13	Anadolu Efes S.K.	Turkey
Sheldon Mac*	2014-16	ESSM Le Portel	France
Trey McKinney Jones*	2011-13	Gunma Crane Thunders	Japan
Kamari Murphy*	2015-17	BC Kalev/Cramo	Estonia
Angel Rodriguez*	2014-16	Vaqueros de Bayamón	Puerto Rico
Durand Scott*	2009-13	Mets de Guaynabo	Puerto Rico
Keith Stone*	2019-20	Obras Basket	Argentina
DJ Vasiljevic*	2016-20	Sydney Kings	Australia

^{*} asterisk indicates the individual played for Jim Larrañaga at Miami

Four former Miami players won league titles in 2020-21, led by Shane Larkin doing so in both Turkey and the prestigous EuroLeague. Trey McKinney Jones claimed playoff MVP in his team's run to a Japanese crown, while Rion Brown (Slovenia) and Julian Gamble (Italy) also earned trophies.

PRIME PROGRAM

Through Jim Larrañaga's first 10 seasons at Miami (2011-21), the Hurricanes had the sixth-most victories (200) of any team in the ACC for that full stretch. In addition, Miami had the fourth-most road wins (52) and the fifth-most victories away from home (86) of any such program. In conference play only, the Hurricanes tallied the fifth-most total triumphs (91) and sixth-most road wins (34) during that 10-year span.

INJURY ISSUES

In 2020-21, Miami's four returning senior starters totaled only 23–of a possible 108–outings in which they were available start to finish. In addition, five other players combined to miss a total of 32 contests due to injuries. Miami was the only high-major (Power Five + BIG EAST) school with 100-plus missed games due to injury (113), the only one with six players missing eight-plus games (no other had even five) and the only one with four players missing 20-plus games (no other had four with even 15-plus). The lone other high-major programs to have nine players miss a game due to injury were Butler and Washington State, while only Kansas State even hit eight.

SHORT BENCH

Prior to going 11 deep on 11/13/21 against UCF, the last time Miami used double-digit scholarship players in the same game–largely due to injury issues for three-plus seasons–was 12/23/17, against New Mexico State in the Diamond Head Classic semifiinals in Honolulu. For the last 24 games of the 2018-19 campaign, as well as in several contests in both 2019-20 and 2020-21, Miami had just seven scholarship players available. The team even entered a game with only six on nine occasions.

WATCH OUT FOR WONG

Isaiah Wong earned Preseason First Team All-ACC accolades, joining Syracuse's Buddy Boeheim, Virginia Tech's Keve Aluma, Duke's Paolo Banchero and North Carolina's Armando Bacot on the team. He also made the cut as one of 20 shooting guards on the Jerry West Award Watch List.

QUALITY COMPANY

Harlond Beverly was one of four high-major (Power Five + BIG EAST) players to average at least 4.5 rebounds, 3.3 assists and 1.5 steals per game in 2020-21, alongside Oklahoma State's Cade Cunningham (Big 12 POY), Kansas' Marcus Garrett (2x All-Big 12) and Alabama's Herb Jones (SEC POY). In the last 15 years, only 13 ACC players—14 occurrences—reached those figures, with Beverly one of just four freshmen or sophomores on the list, joining Florida State's Trent Forrest (2017-18), NC State's Dennis Smith Jr. (2016-17) and NC State's Lorenzo Brown (2011-12).

BALLIN' ABROAD

Former Miami guard Shane Larkin, the 2013 ACC Player of the Year, set the EuroLeague scoring record (49) on 11/29/19 on just 19 shots in Anadolu Efes' 103-75 win over FC Bayern Munich. He also owns the EuroLeague Final Four-era title game scoring record (29), set 5/19/19 in Anadolu Efes' 91-83 loss to CSKA Moscow. In addition, he holds the EuroLeague record for most points in a Final Four (59), as he tallied 30 in a 92-73 semifinal win over Fenerbahçe Basketball two days before posting 29 in the championship, both in Spain. After a 2019-20 season in which he became the first player with two 40-point games in a campaign, Eurobasket.com tabbed Larkin as the EuroLeague MVP. The website then also listed him as the top player in the league entering 2020-21.

NOT MANY LIKE LARRAÑAGA

Jim Larrañaga is among the 14 active Division I head coaches with coach of the year honors at three-plus schools. Of those, he is one of seven with at least five total honors. The full list, noted with total honors, is below.

-	 Dana Altman 	Oregon	7x total
•	 Rick Barnes 	Tennessee	6x total
•	 John Calipari 	Kentucky	10x total
•	 Mick Cronin 	UCLA	3x total
-	 Kermit Davis 	Ole Miss	4x total
-	 Ed DeChellis 	Navy	3x total
•	 Cliff Ellis 	Coastal Carolina	5x total
-	 Chris Hotmann 	Ohio State	3x total
•	 Ben Howland 	Mississippi State	3x total
•	 Bob Huggins 	West Virginia	5x total
•	~ Jim Larrañaga	Miami	5x total
•	 Herb Sendek 	Santa Clara	3x total
•	 Tubby Smith 	High Point	6x total
-	 Bruce Weber 	Kansas State	3x total
-	Those 14 individuals	plus Florida's Miko White	are the only 15 activ

These 14 individuals, plus Florida's Mike White, are the only 15 active Division I head coaches with recognitions in three leagues.

COACHING CONTINUITY

Miami's three assistant coaches are in their 33rd combined season working for Jim Larrañaga. Associate head coach Chris Caputo is in his 20th year (11 at Miami, nine at George Mason), Bill Courtney is in his 12th (three at Miami, eight at George Mason, one at Bowling Green) and DJ Irving is in his first. That is the second-highest total in the ACC, behind only the 38-year tally from Florida State's three assistants, four years of which came at Miami.

FAMILIAR FACES...

Associate head coach Chris Caputo is in his 20th year on Jim Larrañaga's coaching staff, dating back to 2002-03 at George Mason. Only one assistant in the ACC has worked for his current head coach longer; Florida State's Stan Jones is in his 25th year with Leonard Hamilton, four of which were at Miami (1996-2000).

In addition, Caputo and Larrañaga are both New York natives and graduates of Archbishop Molloy High School, where they played for the legendary Jack Curran. Just four other Divion I staffs have two coaches who attended the same high school: Missouri, Rice, Southern Illinois and Wake Forest.

...AND A FRESH FACE

DJ Irving is the fifth-youngest Power Five assistant coach in the country and one of the only five who entered the season under the age of 30.

5.	DJ Irving	Miami	1/27/92
4.	Shane Southwell	Kansas State	2/12/92
3.	John Andrzejek	Washington State	11/8/92
2.	Rod Clark	Tennessee	1/6/93
1.	Brian Steele	South Carolina	11/10/93

COACHING COORDINATORS

Jim Larrañaga's assistant coaching staff is set up in a coordinator system. Associate head coach Chris Captuo, in his 11th year with the Hurricanes, is the defensive coordinator. Bill Courtney, in his third season at Miami, is the offensive coordinator. DJ Irving, in his first year with the Hurricanes, handles the scout for every opponent.

EXCEEDING EXPECTATIONS

Through Jim Larrañaga's first nine years, before an injury-riddled 2020-21, Miami finished higher in the ACC than it was picked preseason poll seven times and never more than one spot lower.

Year	Pre	Final	Mar.	Year	Pre	Final	Mar.
2011-12	5th	t-4th	+1	2016-17	9th	t-7th	+2
2012-13	5th	1st	+4	2017-18	4th	t-3rd	+1
2013-14	12th	10th	+2	2018-19	10th	t-11th	-1
2014-15	10th	t-6th	+4	2019-20	9th	t-10th	-1
2015-16	5th	t-2nd	+3	2020-21	7th	13th	-6

VETERAN VIBES

Miami, with four sixth-year players, is the ninth-oldest Division I team in the nation. It was one of just 10 with an average age over 21 to open the year.

	,		0 0		,
1.	Eastern Kentucky	22.02	6.	Penn State	21.61
2.	Drake	21.85	7.	Cincinnati	21.56
3.	Chattanooga	21.69	8.	Ohio State	21.54
4.	Buffalo	21.67	9.	Miami	21.38
5.	Richmond	21.63	10.	Belmont	21.25

TWO OF A KIND

Miami's Rodney Miller Jr., and Kameron McGusty are among the only 20 Division I players who opened 2021-22 while already at least 24 years and two months of age. Just seven of those 20 are at the Power Five level.

	inoniano oi ago. oaot oo	TOIL OF GIOCO LO GIO GE G		
1.	Josh Ayeni	Chattanooga	3/30/95	26yr, 7mo
2.	Jalen Coleman-Lands	s Kansas	7/15/96	25yr, 3mo
3.	Grant Weatherford	Georgia Southern	8/5/96	25yr, 3mo
4.	Frederick Scott	Boston College	10/7/96	25yr, 1mo
5.	Abdul Mohamed	Montana State	12/3/96	24yr, 11mo
6.	Nysier Brooks	Ole Miss	12/5/96	24yr, 11mo
7.	Bryce Aiken	Seton Hall	12/14/96	24yr, 10mo
8.	Arkel Lamar	UMKC	12/18/96	24yr, 10mo
9.	Rodney Miller Jr.	Miami	12/29/96	24yr, 10mo
10.	Braxton Beverly	Eastern Kentucky	2/18/97	24yr, 8mo
11.	Tremell Murphy	Drake	4/21/97	24yr, 6mo
12.	John Fulkerson	Tennessee	4/29/97	24yr, 6mo
13.	Jordan Bohannon	lowa	6/19/97	24yr, 4mo
14.	Tre Cobbs	Georgia Southern	4/4/97	24yr, 4mo
15.	Iran Bennett	Eastern Kentucky	7/8/97	24yr, 4mo
16.	Jannson Williams	Eastern Kentucky	8/7/97	24yr, 3mo
17.	Jamon Bivens	Buffalo	8/14/97	24yr, 2mo
18.	Roman Penn	Drake	9/1/97	24yr, 2mo
19.	Russhard Cruicksha	Eastern Kentucky	9/2/97	24yr, 2mo
20.	Kameron McGusty	Miami	9/9/97	24yr, 2mo

MIAMI'S FIVE COLLEGE GRADUATES

- ~ **Deng Gak** earned a bachelor's degree from Miami in May 2021 (sociology major, sport administration minor) and is now pursuing a master's degree (liberal arts).
- ~ **Kameron McGusty** earned a bachelor's degree from Miami in May 2021 (sport administration major, sociology minor) and is now pursuing a second bachelor's degree (exploratory arts and sciences).
- ~ **Rodney Miller Jr.**, earned a bachelor's degree from Miami in May 2020 (sport administration major, sociology minor) and is now pursuing a second bachelor's degree (exploratory arts and sciences).
- ~ **Charlie Moore** earned a bachelor's degree from DePaul in May 2021 (communications) and is now pursuing a master's degree (international administration).
- ~ Sam Waardenburg earned a bachelor's degree in May 2020 (geography major, sociology minor), added a master's degree in August 2021 (sport administration) and is now pursuing a second master's degree (liberal studies).

WELCOME BACK

Four Hurricanes honored on 2021 Senior Night–Deng Gak, Kameron McGusty, Rodney Miller Jr., and Sam Waardenburg–elected to return to Miami this season. McGusty entered his name into NBA Draft consideration and then withdrew, as did now-third-year sophomore Isaiah Wong.

NEW AT THE U

Miami has five new scholarship players on its roster. Two are transfers, Jordan Miller (George Mason) and Charlie Moore (DePaul), both of whom averaged over 14 points per game last year. The others are freshmen Jakai Robinson, Bensley Joseph and Wooga Poplar, who placed No. 84, No. 103 and No. 123, respectively, in the 247Sports Composite rankings.

BIG 12 CONNECTION

In 2017-18, Kameron McGusty was a sophomore at Oklahoma and Charlie Moore was a sophmore at Kansas. Their teams met twice, first with McGusty scoring five points in a 85-80 home win on 1/23/18. Later, on 2/19/18, McGusty tallied a then-career-high-tying 22 points on 9-of-15 shooting in a 104-74 road loss. Moore did not play in either game, as he sat out that season in accordance with NCAA transfer rules.

PERFECTION

The Miami men's basketball team posted its first perfect Graduate Success Rate (GSR) in 2018 and then repeated the feat in 2019, 2020 and 2021. The Hurricanes' 100 score was at least 12 points above the national average, regardless of sport, each year. In addition, University of Miami student-athletes as a whole tallied a 91 in 2021, the ninth time in 10 years and sixth in a row the Hurricanes posted a figure of 90-plus.

HURRICANE LEGENDS

After his 2020 UM Sports Hall of Fame induction was delayed due to COVID-19, Johnny Hemsley, a two-time All-BIG EAST designee, will officially receive his golden jacket in the spring of 2022. Jack McClinton, a three-time All-ACC selection who twice earned first-team honors, will join Hemsley in the UMSHoF as a class of 2022 inductee, also at the same spring ceremony.

Additionally, Rick Barry earned a spot on the NBA 75th Anniversary Team. A 12-time NBA All-Star and five-time First Team All-NBA pick, Barry scored a Miami record 2,298 points in just three years. He averaged 37.4 points per game in 1964-95, the 12th-best mark in NCAA history, en route to consensus First Team All-America status.

10 COMMITMENTS OF MIAMI BASKETBALL

Prior to each practice, 10 poster boards are placed on the baseline, each featuring one commitment of Miami basketball. The 10 are as follows:

- ~ We will set our defense every time.
- ~ We will pressure the man with the ball.
- ~ We will pack the lane to prevent penetration.
- ~ We will contest all shots, hands high. Without fouling.
- ~ We will block out, rebound and run.
- ~ We will run for layups and open threes.
- ~ We will share the ball.
- ~ We will penetrate the defense.
- ~ We will create good shots both inside and outside.
- ~ We will attack the offensive boards.

2021-22 DUNK COUNTER (10)

The Hurricanes have totaled 10 dunks so far during the 2021-22 season. A complete list of dunks by each player can be found below.

Name	Total	Single-Game High
Harlond Beverly	1	1 (vs. Dayton in Kissimmee, Fla., 11/25/21)
Deng Gak	1	1 (vs. Florida A&M, 11/21/21)
Filippos Gkogkos	0	n/a
Bensley Joseph	0	n/a
Kameron McGusty	1	1 (vs. UCF, 11/13/21)
Jordan Miller	2	1* (most recent vs. Florida A&M, 11/21/21)
Rodney Miller Jr.	0	n/a
Charlie Moore	0	n/a
Thomas Oosterbroek	0	n/a
Wooga Poplar	0	n/a
Jakai Robinson	0	n/a
Sam Waardenburg	3	2 (vs. Canisius, 11/9/21)
Anthony Walker	1	1 (vs. Florida A&M, 11/21/21)
Isaiah Wong	1	1 (at Florida Atlantic, 11/16/21)

WELCOME TO THE U

The Hurricanes inked four recruits Nov. 9, 2021, the first day of the early signing period. The group, on that day, took the No. 17 spot in the 247Sports Composite rankings, tops in Florida and sixth-best in the ACC.

- ~ Favour Aire 6'10, 212, PF/C Ekpoma, Nigeria Bishop McNamara (Md.)
 - Consensus four-star recruit; Rivals No. 59 & 247Sports No. 98
- ~ AJ Casey 6'8, 205, F Chicago, III. Whitney Young
 - Consensus four-star recruit; Rivals No. 55 & ESPN No. 57
- ~ Danilo Jovanovich 6'8, 200, F Milwaukee, Wis. Whitnall
 - ESPN four-star recruit; 247Sports Composite No. 198
- ~ Christian Watson 6'7, 200, G Lanham, Md. St. John's Coll. HS (D.C.)
 - ESPN & 247Sports four-star recruit; ESPN No. 87 & 247Sports No. 109

SECOND IN SCORING

Just seven of the ACC's top 20 scorers last season are back in the league in 2021-22, with Isaiah Wong placed second among that group.

Rank	Name	School	PPG	Last Year
1.	Buddy Boeheim	Syracuse	17.8	No. 3
2.	Isaiah Wong	Miami	17.1	No. 5
3.	Keve Aluma	Virginia Tech	15.2	No. 9
4.	Michael Devoe	Georgia Tech	15.0	No. 10
5.	Prentiss Hubb	Notre Dame	14.6	No. 11
6.	Nate Laszewski	Notre Dame	13.3	No. 17
7.	Jericole Hellems	NC State	12.9	No. 20

QUITE THE CONTRAST

Miami held its opponents to just a 32.2 3-point percentage (83-of-258) in its 10 wins last season, but its foes shot 41.5 percent (165-of-398) from deep in its 17 defeats. Overall, the Hurricanes' opponents shot 37.8 percent (248-of-656) from deep on the year, the highest mark they have allowed in a season since 2006-07. Meanwhile, on the end of the court, Miami posted a 29.5 percent 3-point clip (150-of-508), its lowest ledger since 1997-98.

UNCOMMONLY UNFORTUNATE

According to the Elias Sports Bureau, the 2020-21 Hurricanes became just the second team in ACC history to lose three straight games by five total points or fewer, joining 1989-90 Georgia Tech. Miami lost by two (80-78) at RV/No. 24 Virginia Tech on 12/29/20, then by one (66-65) to Clemson on 1/2/21 and then by two (67-65) to North Carolina on 1/5/21.

QUICK FACTS

UNIVERSITY INFORMATION	
Location	Coral Gables, Fla.
Enrollment	19,096
Founded	1925
Nickname	Hurricanes
Colors	Orange (PMS 1665), Green (PMS 3435) and White
President	Dr. Julio Frenk
Interim Director of Athletics	Jennifer Strawley
Faculty Athletics Representative	Dr. Marvin Dawkins
Conference	Atlantic Coast Conference (joined in 2004)
Arena / Capacity	Watsco Center / 7,972
Ticket Office Phone	1-800-GO-CANES
Press Row Phone	305 - 284-2111
Website	MiamiHurricanes.com
Mailing Address	5821 San Amaro Drive, Coral Gables, FL 33146
COACHING STAFF	
Head Coach	Jim Larrañaga (Providence, 1971)
Record at Miami	205-133, 91-90 ACC (11th season)
Career Record	675-465 (38th season)
Associate Head Coach	Chris Caputo (Westfield State [Mass.] '02, 11th season)
Assistant Coach	Bill Courtney (Bucknell '92, third season)
Assistant Coach	DJ Irving (Boston University '14, first season)
Director of Basketball Operations	Jeff Dyer (Delaware '14, fifth season, first as DOBO)
Associate Director of Basketball Ope	
Athletic Trainer	Sam Johnson (Grand Valley State [Mich.] '14, second season)
Strength & Conditioning Coach	Phil Baier (Springfield [Mass.] '13, third season)

PROGRAM INFORMATION

First Year of Basketball 1926-27 (no team from 1971-72 to 1984-85) All-Time Record 1,077-803 (.573) All-Time ACC Record 1,34-159 (.457) NCAA Tournament Appearances 10 (1960, '98, '99, 2000, '02, '08, '13, '16, '17, '18 8-10 record) Last NCAA Tournament Opponent Loyola Chicago, 2018 (L, 64-62, First Round) NIT Appearances 12 (1961, '63, '64, '95, '97, 2001, '05, '06, '09, '11, '12, '15 11-12 record) Last NIT Opponent Stanford, 2015 (L, 66-64 [OT], Final)											
2020-21 Overall Record Home / Away / Neutral ACC Record / Finish Letter Winners Returning / Lost Starters Returning / Lost Newcomers				7-8 H / 1	10-17 -8 A / 2-1 N 4-15 / 13th 8 / 6 3 / 2 6						
RETURNING STARTERS	CL	POS	PPG	RPG	APG						
Kameron McGusty	6Yr RSr.	G	13.3	3.8	2.8						
Anthony Walker	3Yr So.	G	9.6	4.7	1.0						
Isaiah Wong	3Yr So.	G	17.1	4.8	2.4						
LOSSES	GP	POS	PPG	RPG	APG						
Nysier Brooks (grad transfer)	27	С	7.4	5.8	8.0						
Matt Cross (transfer)	14	F	6.9	3.5	1.4						
Willie Herenton (graduation)	17	G	1.2	0.5	0.2						
Chris Lykes (grad transfer)	2	G	15.5	4.0	5.5						
Elijah Olaniyi (grad transfer)	21	G	10.5	5.1	0.9						
Earl Timberlake (transfer)	7	F	9.3	5.0	2.4						
RETURNING NUMBERS		AVG/NUM		PCT							
Points		43.0		.647							
Rebounds (excludes team rebounds	s)	18.3		.575							
Assists		7.9		.702							
Blocks		2.1		.548							
Steals		4.2		.631							
Starts		77 of 135		.570							
NEWCOMERS	POS	HT	WT		CL						
Bensley Joseph	G	6-1	195		1Yr Fr.						
Jordan Miller	G	6-7	195		4Yr So.						
Charlie Moore	G	5-11	180		6Yr. RSr.						
Thomas Oosterbroek	F	6-7	235		1Yr Fr.						
Wooga Poplar	G	6-5	195		1Yr Fr.						
Jakai Robinson	G	6-4	200		1Yr Fr.						

ATHLETICS COMMUNICATIONS

Director of Communications (MBB Primary)	Alex Schwartz
Phone	C: 609-802-3674 / O: 305-284-3249
Email	alexschwartz@miami.edu
Twitter	@AlexJSchwartz
Twitter	@CanesHoops @MiamiHurricanes
Instagram	@CanesHoops @Miami Hurricanes
Facebook	/CanesHoops /MiamiHurricanes
Athletics YouTube	/CanesAllAccess
lim Larrañaga Twitter	@CanacCoachl

WINNINGEST COACHES OF ALL-TIME

	101		
		hing seasons in Division I	.,
		areer victories are listed; Coaches in bold are still ac	tive
List in	cludes games pla	yed through Dec. 1	
Rank	Name	Schools	Wins
1.	Mike Krzyewski	Army West Point, Duke	1,177
2.	Jim Boeheim	Syracuse	986
3.	Jim Calhoun	Northeastern, UConn, St. Joseph (CT)	920
4.	Bob Huggins	Walsh (OH), Akron, Cincinnati, Kansas St., West Virginia	906
5.	Roy Williams	Kansas, North Carolina	903
6.	Bob Knight	Army West Point, Indiana, Texas Tech	902
7.	Dean Smith	North Carolina	879
8.	Adolph Rupp	Kentucky (2x)	876
9.	Jim Phelan	Mount St. Mary's	830
10.	Rollie Massimino	Stony Brook, Villanova, UNLV, Cleveland St., Keiser (FL)	816
11.	Eddie Sutton	Creighton, Arkansas, Kentucky, Oklahoma St., San Francisco	
12.	Rick Byrd	Maryville (TN), Lincoln Memorial, Belmont	805
13.	Cliff Ellis	South Alabama, Clemson, Auburn, Coastal Carolina	801
14.	Lefty Driesell	Davidson, Maryland, James Madison, Georgia State	
15.	Lute Olson	Long Beach State, Iowa, Arizona	781
16.	Lou Henson	Hardin-Simmons (TX), New Mexico St. (2x), Illinois	779
17.	Bo Ryan	Wisconsin-Platteville, Milwaukee, Wisconsin	762
18.	Ed Diddle	Western Kentucky	759
19.	Henry Iba	Northwest Missouri State, Colorado, Oklahoma State	
20.	John Beilein	six schools	753
21.	John Calipari	UMass, Memphis, Kentucky	748
22.	Phog Allen	Baker (KS) (2x), Kansas (3x), Haskell (KS), Central Missouri	746
23.	John Chaney	Cheyney (PA), Temple	741
24.	Bill Self	Oral Roberts, Tulsa, Illinois, Kansas	734
25.	Rick Barnes	George Mason, Providence, Clemson, Texas, Tennessee	732
26.	Norm Stewart	Northern Iowa, Missouri	729
	Jerry Tarkanian	Long Beach State, UNLV, Fresno State	729
28.	Ray Meyer	DePaul	724
29.	Jerry Slocum	Nyack (NY), Geneva (PA), Gannon (PA), Youngstown St.	723
30.	Don Haskins	UTEP` ^ ` ` ^	719
31.	Larry Hunter	Wittenberg, Ohio, Western Carolina	702
32.	Dana Altman	Marshall, Kansas State, Creighton, Oregon	695
33.	Mike Montgomery	Montana, Stanford, California	677
34.	Jim Larrañaga	American Int'l (MA), Bowling Green, George Mason, Miami	675
	Denny Crum	Louisville	675
36.	Lon Kruger	UTRGV, Kansas State, Florida, Illinois, UNLV, Oklahoma	674
37.	Kelvin Sampson	Montana Tech, Washington St. Oklahoma, Indiana, Houston	673
38.	Gary Williams	American, Boston College, Ohio State, Maryland	668
39.	Rick Pitino	six schools (currently at Iona)	666
40.	John Wooden	Indiana State, UCLA	664
41.	Ralph Miller	Wichita State, Iowa, Oregon State	657
42.	Tom Izzo	Michigan State	649
	Tom Penders	seven schools	649
44.	Greg Kampe	Oakland	647
	Gene Bartow	six schools	647
46.	Billy Tubbs	Southwestern (TX), Lamar (2x), Oklahoma, TCU	641
47.	Homer Drew	Bethel (IN), Indiana-South Bend, Valparaiso	640
48.	Mark Few	Gonzaga	637
		Pacific Lutheran (WA), Washington St., Washington	
50.	Tubby Smith	seven schools (currently at High Point)	634
51.	Hugh Durham	Florida State, Georgia, Jacksonville	633
52.	Steve Alford	six schools (currently at Nevada)	626
53.	Norm Sloan	Presbyterian, The Citadel, Florida (2x), NC State	624
54.	Stew Morrill	Montana, Colorado State, Utah State	620
55.	Jay Wright	Hofstra, Villanova	617
56.	Ben Braun	Siena Heights (MI), Eastern Michigan, California, Rice	
57.	Bob McKillop	Davidson	612
58.	Bruce Pearl	Southern Indiana, Milwaukee, Tennessee, Auburn	000

TERRIFIC TENURE

In his first 10 seasons, Jim Larrañaga has led Miami to 13 more wins (200) than it had in any prior 10-year stretch (187 from 1958-59 to 1967-68). The six 20-win campaigns in Coach L's tenure are over half of the program's previous total (11) and match the full prior total since the rebirth (1985-86). Miami's four NCAA Tournament trips under Coach L are two shy of its previous total, including just one short of its combined total after the rebirth. The Hurricanes' six postseason trips in their first seven campaigns under Coach L match the program record for any seven-year span.

2011-12: 20-13 (9-7 ACC; T4th); NIT Second Round **2012-13:** 29-7 (15-3 ACC; 1st), NCAA Tournament Sweet 16 2013-14: 17-16 (7-11 ACC; 10th), no postseason **2014-15:** 25-13 (10-8 ACC; T6th), NIT Final **2015-16:** 27-8 (13-5 ACC; T2nd), NCAA Tournament Sweet 16 2015-10: 27-5 (13-5 ACC; 121id), NOAA Tournament First Round 2016-17: 21-12 (10-8; T7th), NCAA Tournament First Round 2017-18: 22-10 (11-7; T3rd), NCAA Tournament First Round 2018-19: 14-18 (5-13 ACC; T11th), no postseason 2019-20: 15-16 (7-13 ACC; T10th), postseason play canceled due to COVID-19

2020-21: 10-17 (4-15 ACC, 13th), no postseason



HEAD COACH JIM LARRAÑAGA

11th Season At Miami | 38th Season Overall

Alma Mater: Providence, 1971 | Hometown: Bronx, N.Y.

LARRAÑAGA'S CAREER

Davidson Assistant Coach 1971-76 Geronemo BC Player/Coach 1976-77 1977-79 American Int'l Head Coach 1979-86 Virginia Assistant Coach 1986-97 **Bowling Green Head Coach** 1997-2011 George Mason Head Coach 2011-pres. Miami Head Coach

EDUCATION

Archbishop Molloy High School, 1967 Providence College, 1971 (B.A. Economics)

NCAA APPEARANCES

1999 - George Mason - First Round 2001 - George Mason - First Round

2006 - George Mason - Final Four 2008 - George Mason - First Round

2011 - George Mason - Second Round

2013 - Miami - Sweet 16

2016 - Miami - Sweet 16 2017 - Miami - First Round

2018 - Miami - First Round

NIT APPEARANCES

1990 - Bowling Green - First Round

1991 - Bowling Green - First Round

1997 - Bowling Green - First Round 2002 - George Mason - Opening Round

2004 - George Mason - Round of 16

2009 - George Mason - First Round 2012 - Miami - Round of 16

2015 - Miami - Final

CIT APPEARANCES

2010 - George Mason - First Round

PLAYING CAREER

Archbishop Molloy High School, 1963-67 Providence College, 1968-71 1971 NBA Draft sixth-round pick (Detroit) Geronemo BC (Belgium), 1976-77

NATIONAL COACHING HONORS

Associated Press - 2013 Naismith - 2013 Rupp - 2013 USBWA Henry Iba - 2013 Clair Bee - 2006

REGION COACHING HONORS

USBWA District IV - 2016, 2013 (2x) NABC All-District II - 2013

CONFERENCE COACHING HONORS

ACC - 2016, 2013 (2x) CAA - 2011, 1999 (2x) MAC - 1997

TEAM SUCCESS

18 postseason appearances (six at Miami) Nine NCAA Tournament beths (four at Miami) Eight NIT appearances (two at Miami) 12 20-win campaigns (six at Miami) 21 10-win conference seasons (six at Miami)

In his 10 seasons at the University of Miami, head coach Jim Larrañaga has led the Hurricanes to four NCAA Tournament appearances, including two trips to the Sweet 16, and won the 2013 ACC regular-season and tournament titles. He has been named the Associated Press, Naismith, USBWA and Henry Iba National Coach of the Year, twice was both the ACC and USBWA District Coach of the Year and was the 2013 NABC District Coach

LARRAÑAGA'S CAREER RECORDS School Years Overall Conf.										
		27-26								
American International			n/a							
Bowling Green	1986-97 (11)	170-144	101-85							
George Mason	1997-2011 (14)	273-164	165-79							
Miami	2011-pres. (11)	205-133	91-90							
Overall	38	675-467	357-254							

Larrañaga has posted three 25-win seasons at UM – the only Miami coach to do so – and five in his career. He also has recorded six 20-win campaigns at Miami and 12 in his career. In conference action, the Canes have won nine or more league games in six of 10 seasons, while prior to Larrañaga's arrival, Miami had never won more than eight ACC games in a season. Larrañaga has helped the Canes to 20 postseason victories, including four in the NCAA Tournament (three appearances), 11 in the ACC Tournament (10) and five in the NIT (two).

Miami's 52 total road wins in the past 10 seasons are fourth-most among ACC teams during Larrañaga's tenure and its 86 total victories away from home place fourth. During that same stretch, the Hurricanes are fifth in overall ACC wins (91), as well as sixth both ACC road (34) and home victories (57). In the six years prior to Larrañaga's arrival, when the ACC had only 12 teams, Miami was tied for ninth in ACC victories (36) and won just 10 total ACC road games.

Miami has seen unprecedented fan interest in the program under Larrañaga. In 2017-18, for the third straight season, Miami sold out its season-ticket allotment at the Watsco Center. The 2015-16 season marked the first time in Miami Hurricanes' history that any team sold out of season tickets.

From 2017-19, Miami was one of two ACC programs, alongside Duke, to have a player selected in each NBA Draft. Four total Hurricanes were picked in that span, including Lonnie Walker IV going No. 18 in 2018.

Miami played in its fourth NCAA Tournament in the past six years in 2017-18, claiming a No. 6 seed in the South Region. The Hurricanes tied for third in the ACC and finished the season with a 22-10 mark, including an 11-7 record in conference play. The Canes were nationally ranked for 15 weeks, reaching as high as No. 6 in the

Freshman Lonnie Walker IV was named Honorable Mention All-ACC, becoming the first freshman allconference honoree in program history. He also was named to the ACC All-Freshman Team. Miami earned road wins over then-No. 12 Minnesota and then-No. 9 North Carolina, the fourth straight year and the sixth time in Larrañaga's seven seasons that the Canes defeated two or more top-15 teams.

The 2015-16 Hurricanes played their way into the NCAA Tournament's Sweet 16 for the second time in four seasons, and just the third time in school history.

In 2012-13, Larrañaga helped Miami to a No. 2 national ranking by both the AP and USA TODAY and a No. 2 seed in the NCAA tournament. At the time, he was the 10th coach in the last 10 years to lead two top-10 programs, as Miami was No. 2 on Feb. 18, 2013, and George Mason was No. 8 in the final Top 25 poll in 2006.

Individually, Shane Larkin earned the ACC Player of the Year and Lute Olson National Player of the Year awards, as well as All-American status and finalist nods for the Bob Cousy, John Wooden and James Naismith player of the year honors before declaring early for the 2013 NBA Draft. Larkin was also the ACC Tournament MVP, on the ACC All-Defensive Team and a Defensive All-American. Durand Scott was the ACC Defensive Player of the Year.

Larrañaga came to Miami after serving as the head coach at George Mason for 14 seasons. He guided the program to five NCAA Tournament appearances (1999, 2001, 2006, 2008, 2011), including an unprecedented run to the 2006 Final Four that captured the nation's attention, as the Patriots defeated Michigan State, North Carolina,

WINNINGEST ACTIVE COACHES AT **DIVISION I SCHOOLS** (600+ VICTORIES)

Rank	Name	School	Wins
1.	Mike Krzyzewski	Duke	1,177
2.	Jim Boeheim	Syracuse	986
3.	Bob Huggins	West Virginia	906
4.	Cliff Ellis	Coastal Carolina	801
5.	John Calipari	Kentucky	748
6.	Bill Self	Kansas	734
7.	Rick Barnes	Tennessee	732
8.	Dana Altman	Oregon	695
9.	Jim Larrañaga	Miami	675
10.	Kelvin Sampson	Houston	673
11.	Rick Pitino	lona	666
12.	Tom Izzo	Michigan State	649
13.	Greg Kampe	Oakland	647
14.	Mark Few	Gonzaga	637
15.	Tubby Smith	High Point	634
16.	Steve Alford	Nevada	626
17.	Jay Wright	Villanova	617
18.	Bob McKillop	Davidson	612
19.	Brue Pearl	Auburn	606
List inclu	ides games played thr	ough Dec. 1, 2021	

Wichita State and UConn along the way. Following that run, Larrañaga was selected the 2006 Clair Bee National Coach of the Year.

Larrañaga built the George Mason program into a perennial contender in the highlyregarded Colonial Athletic Association, winning more games than any other coach in program and conference history (273) en route to three conference titles (1999, 2001, 2008).

In 2006, Larrañaga became the first coach at a mid-major school to take his team to the Final Four in 27 years and earned the CAA's first NCAA tournament at-large berth in 20 years. Along the way, he led Mason to a school record in wins, its first-ever national ranking, its first-ever appearance in the Top 10 and its first wins over Top 10 teams.

Larrañaga served as the head coach at Bowling Green for 11 seasons (1986-1997) and at Division II American International for two seasons (1977-79).

At Bowling Green, he made an immediate impact in his first season. In 1986-87, the Falcons were the nation's most improved team under a first-year head coach that took over a program with a losing record, posting a 15-14 record for an eight-game improvement over the previous season. Larrañaga went on to record a 170-144 mark in 11 years at Bowling Green, earning 1997 Mid-American Conference Coach of the Year honors after leading Bowling Green to a 22-10 record, a conference regular season co-championship and a berth in the NIT. The 22 victories were the most by a Bowling Green team in 47 years and the 13 conference wins were the second- highest total in BGSU history.

Larrañaga's 170 victories at Bowling Green ranked second all-time on the Falcons' coaching list and he was only the second coach to record consecutive postseason appearances. Larrañaga led his squad to NIT berths in 1990 (18-11) and again in 1991 (17-13), the first time the Falcons enjoyed back-to-back postseason appearances since the early '60s. Bowling Green won better than 60 percent of its games in Larrañaga's last four years, recording a 70-44 mark during that stretch. The Falcons finished fourth or better in the MAC in five of Larrañaga's 11 seasons and he is among the winningest coaches in MAC history.

Larrañaga received his first head coaching position in 1977 when he was named to the post at American International, a Division II program in Springfield, Mass. Taking over a team that had suffered through five consecutive losing seasons prior to his arrival, Larrañaga turned AIC into a winning program in his first year and compiled a 28-25 mark in two seasons.

Larrañaga's first coaching opportunity came at Davidson College from 1971-76, serving as an assistant coach to Terry Holland. Davidson captured three Southern Conference regular-season championships and an NIT berth in his five years there, and he compiled a 47-12 record doubling as the freshman team coach. In 1976, he left Davidson and spent one season as player-coach for the Geronemo Basketball Club in Belgium.

After his two-year stint at American International, Larrañaga was reunited with Holland

at the University of Virginia in April 1979. An assistant coach under Holland at UVA for seven seasons from 1979-86, he helped the Cavaliers reach the NCAA Final Four on two occasions

(1981 and 1984), finish in the top five of the AP and UPI polls and average more than 24 victories per season.

The Cavaliers were 169-62, won three regular-season Atlantic Coast Conference championships and made four NCAA Tournament appearances in that span. Virginia also made a pair of NIT appearances, winning the NIT Championship in 1980. Larrañaga was on the staff during the careers of three-time National Player of the Year Ralph Sampson and NBA first-round draft choice Olden

À 1971 graduate of Providence College with a degree in economics, Larrañaga was a four-year letterman for the Friars. As the team captain in his senior season, he led Providence to a 20-8 record and an NIT appearance. He graduated as the school's fifth all-time leading scorer with 1,258 points and was selected in the sixth round of the draft by the Detroit Pistons of the National Basketball Association. He was the team's top scorer as a sophomore and junior and was named New England's Division I Sophomore of the Year in 1969. He was inducted into the Providence College Hall of Fame in 1991.

Larrañaga and his wife, Liz, have two sons and four grandchildren. Their son, Jay, played for his father at Bowling Green, was the head coach of the NBDL's Erie Bayhawks and is now an assistant coach with the Boston Celtics. Jon was a member of his father's George Mason teams from 1999-2003, earning first team Academic All-America honors for NCAA Division I-AAA schools.

STUDENT-ATHLETE HONORS AT MIAMI

One All-American
One USBWA All-District IV selection
One Basketball Times All-District honoree
One ACC Player of the Year
One ACC Defensive Player of the Year
One ACC Skip Prosser Award winner (ACC scholar-athlete of the year)
One ACC Tournament MVP
Two ACC All-Rookie Team members
Four Preseason All-ACC honorees
Five NABC Honors Court designees
Six ACC-All-Defensive Team members
Seven ACC All-Tournament team honorees
Eight ACC Rookie of the Week selections

Eight ACC Player of the Week choices

Eight NBA players (five drafted)

PRIOR TO MIAMI

16 All-ACC honorees

Two All-Americans
Two MAC Freshman of the Year designees
Three Dean Ehlers Award winners (CAA
player who best meets criteria of academic
achievement, leadership and community service)
Four MAC All-Freshman Team selections
Eight CAA All-Rookie Team honorees
Nine CAA All-Defensive Team picks
12 All-MAC honorees
28 All-Colonial Athletic Association selections

		Overall	Conf.		Post-
Year	School	W-L	W-L	Finish	Season
1977-78	American Int'l	14-13			
1978-79	American Int'l	13-13	40.0		
1986-87	Bowling Green	15-14	10-6	3	
1987-88	Bowling Green	12-16	7-9	t-5	
1988-89	Bowling Green	13-15	6-10	t-6	
1989-90	Bowling Green	18-11	9-7	t-3	NIT 0-1
<u>1990-91</u>	Bowling Green	17-13	9-7	t-4	NIT 0-1
1991-92	Bowling Green	14-15	8-8	5	
1992-93	Bowling Green	11-16	8-10	t-6	
1993-94	Bowling Green	18-10	12-6	t-2	
1994-95	Bowling Green	16-11	10-8	t-5	
1995-96	Bowling Green	14-13	9-9	t-6	
1996-97	Bowling Green	22-10	13-5	t-1	NIT 0-1
1997-98	George Mason	9-18	6-10	6	
1998-99	George Mason	19-11	13-3	1	NCAA 0-1
1999-2000	George Mason	19-11	12-4	t-1	
2000-01	George Mason	18-12	11-5	3	NCAA 0-1
2001-02	George Mason	19-10	13-5	2	NIT 0-1
2002-03	George Mason	16-12	11-7	4	
2003-04	George Mason	23-10	12-6	3	NIT 2-1
2004-05	George Mason	16-13	10-8	6	
2005-06	George Mason	27-8	15-3	t-1	NCAA 4-1
2006-07	George Mason	18-15	9-9	5	
2007-08	George Mason	23-11	12-6	2	NCAA 0-1
2008-09	George Mason	22-11	13-5	2	NIT 0-1
2009-10	George Mason	17-15	12-6	4	CIT 0-1
2010-11	George Mason	27-7	16-2	1	NCAA 1-1
2011-12	Miami	20-13	9-7	t-4	NIT 1-1
2012-13	Miami	29-7	15-3	1	NCAA 2-1
2013-14	Miami	17-16	7-11	10	
2014-15	Miami	25-13	10-8	t-6	NIT 4-1
2015-16	Miami	27-8	13-5	t-2	NCAA 2-1
2016-17	Miami	21-12	10-8	t-7	NCAA 0-1
2017-18	Miami	22-10	11-7	t-3	NCAA 0-1
2018-19	Miami	14-18	5-13	t-11	140/1/10-1
2019-20	Miami	15-16	7-13	t-10	n/a (COVID)
2020-21	Miami	10-17	4-15	. 10	184 (00 10)
2020-21	Miami	5-3	4-13		
2021-22	Overall	675-467	357-2	EA	16-18

NBA PLAYERS/DRAFTEES COACHED

NDA PLATERO/DRAFT	EES COACHED
Name	School
Lance Blanks	Virginia
Frank Booker	Bowling Green
Bruce Brown Jr.	Miami
Rick Carlisle	Virginia
Antonio Daniels	Bowling Green
Dewan Hernandez	Miami
DeQuan Jones	Miami
Jeff Jones	Virginia
Andrew Kennedy	Virginia
Jeff Lamp	Virginia
Shane Larkin	Miami
Lewis Latimore	Virginia
Sheldon Mac	Miami
Trey McKinney Jones	Miami
Jason Miskiri	George Mason
Olden Polynice	Virginia
Lee Raker	Virginia
Davon Reed	Miami
Ralph Sampson	Virginia
Tom Sheehey	Virginia
Clinton Venable	Bowling Green
Lonnie Walker IV	Miami
Othell Wilson	Virginia



HARLOND BEVERLY

THIRD-YEAR SOPHOMORE | GUARD | 6-5 | 195

Detroit, Mich. | Montverde Academy (Fla.)

Opposition Canisius UCF

Florida A&M

vs. Alabama

at Penn State

Lipscomb vs. Fordham

Stetson NC State

Wake Forest

Syracuse at Duke at Florida State

Florida State at Virginia Tech at Georgia Tech

Notre Dame

at Virginia Georgia Tech at Wake Forest

at Louisville

Virginia at Pittsburgh

Virginia Tech at Boston College at Syracuse

vs. Dayton vs. North Texas

at Florida Atlantic

- 20-Point Games: One (zero in 2021-22)

- 10-Point Games: 13 (zero in 2021-22)

- Five-Assist Games: Eight (zero in 2021-22)

- Double-Doubles: One (zero in 2021-22)

- Size, skill and versatility give Miami the flexibility to play him at multiple positions on both offense and defense

- Brings experience and a genuine, youthful enthusiam to the team; fun for everyone to be around and play basketball with
- Has the capability to develop into an elite defender and defensive rebounder at the guard spot
- Logged 20 points on 7-of-12 shooting in 40 minutes of action against NC State (2/5/20), becoming the first Miami freshman to tally 20 points in a game since 1/27/18 when Lonnie Walker IV had 23 versus Florida State
- Became the fifth Miami true freshman-
- then-11th total showing-with a 20-point game in the program's ACC era (2004-05 to present), joining Lonnie Walker IV (three), Bruce Brown, Jr., (three), Durand Scott (three) and Dwayne Collins (one)
- Grabbed eight-plus rebounds in four of the first seven games of 2020-21, including each of the first three, after posting a high of seven in 2019-20
- Connected on multiple 3-pointers in consecutive ACC games, at No. 24/RV Virginia Tech (12/29/20) and against Clemson (1/2/21), after making one or zero in each of the first 21 league games of his career
- Totaled a career-high nine assists at Wake Forest (1/30/21), good for the top mark by a Hurricane since Chris Lykes logged the same amount on 3/8/19 at Virginia Tech
- After appearing in the first 50 games of his career, announced on 2/20/21 as out indefinitely due to a lingering back injury and then, on 2/27/21, ruled out for the remainder of the season, missing the final eight games

As a Sophomore (2020-21): Season did not count towards eligibility due to COVID-19 pandemic ... Played in 19 games, starting 15, before missing the final eight contests due to a lingering back injury ... Averaged 6.7 points, 4.5 rebounds, 3.3 assists and 1.5 steals per game ... Paced the Hurricanes in both assists and steals average, as well as ranked fifth in rebounding ... One of four Power Five players in the nation to average 4.5 rebounds, 3.3 assists and 1.5 steals per game, alongside Oklahoma State's Cade Cunningham, Alabama's Herb Jones and Kansas' Marcus Garrett ... Posted the most single-game assists (nine) by a Hurricane since

Opposition 2020-2	l P	R	Α	Opposition 2019-20) P	R	A
North Florida	11	11	2	Louisville	9	1	2
Stetson	5	8	6	Florida Atlantic	14	3	4
Purdue	9	9	6	at UCF	15	1	4
FGCU	9	5	4	Quinnipiac	10	3	3
Pittsburgh	9	4	3	vs. Missouri State	6	1	1
Jacksonville	5	4	3	vs. Florida	2	2	1
at Virginia Tech	14	9	6	vs. UConn	7	3	3
Clemson	10	3	3	at Illinois	2	0	0
North Carolina	9	2	2	Alabama A&M	12	4	3
at NC State	6	4	3	vs. Temple	6	0	1
at Boston College	10	5	2	Coppin State	3	4	6
Louisville	5	4	2	at Clemson	3	3	1
at Syracuse	3	3	3	Duke	6	1	1
Notre Dame	0	1	2	at Louisville	2	0	0
at Florida State	5	3	0	Pittsburgh	6	1	5
at Wake Forest	4	3	9	at NC State	6	0	0
Duke	8	4	2	Florida State	8	3	3
Virginia Tech	4	1	1	at Duke	0	2	3
at Notre Dame	2	3	3	at North Carolina	9	3	2
Georgia Tech	-	-	-	Virginia Tech	13	4	6
Florida State	-	-	-	at Pittsburgh	11	5	2
at Clemson	-	-	-	NC State	20	3	3
at Virginia	-	-	-	at Florida State	14	2	-1
Boston College	-	-	-	Boston College	9	7	6
vs. Pittsburgh	-	-	-	Wake Forest	2	2	3
vs. Clemson	-	-	-	at Virginia Tech	0	1	2
vs. Georgia Tech	-	-	-	at Notre Dame	12	6	3
				at Georgia Tech	6	1	0
				Virginia	6	2	1
				Syracuse	6	2	1

BEVER	LY CAREER / SEASON HIGHS
Points	
Career:	20, vs. NC State, 2/5/20

Season: 2~, vs. Dayton, 11/25/21 ACC: 20, vs. NC State, 2/5/20

Rebounds

Career: 11, vs. North Florida, 11/29/20 Season: 4, vs. Canisius, 11/9/21 9, at Virginia Tech, 12/29/20

Assists

Career: 9, at Wake Forest, 1/30/21 Season: 2*, vs. Florida A&M, 11/21/21 9, at Wake Forest, 1/30/21

Steals

Career: 4, vs. Purdue, 12/8/20 Season: 2, vs. UCF, 11/13/21 3*, vs. Virginia Tech, 1/28/20

Blocked Shots

Career: 2*, at Notre Dame, 2/14/21

Season: N/A

2*, at Notre Dame, 2/14/21 Field Goals Made Career: 7, vs. NC State, 2/5/20

Season: 1~, vs. Dayton, 11/25/21 ACC: 7, vs. NC State, 2/5/20

Field Goal Attempts

Career: 14, vs. North Carolina, 1/5/21 Season: 3~, vs. Dayton, 11/25/21 14, vs. North Carolina, 1/5/21

3-Point Field Goals Made Career: 2*, vs. Clemson, 1/2/21

Season: N/A

ACC: 2*, vs. Clemson, 1/2/21 3-Point Field Goal Attempts

Career: 7, at Pittsburgh, 2/2/20 Season: 1~*, vs. Dayton, 11/25/21 7, at Pittsburgh, 2/2/20

Free Throws Made

Career: 8, at Florida State, 2/8/20 Season: N/A

8, at Florida State, 2/8/20 ACC:

Free Throw Attempts Career: 10, at Florida State, 2/8/20

Season: N/A

ACC: 10, at Florida State, 2/8/20

Minutes

Career: 40, vs. NC State, 2/5/20 Season: 12, vs. Canisius, 11/9/21 40, vs. NC State, 2/5/20

* Recorded more than once with most recent listed ~ Regular season game at neutral site

Chris Lykes on 3/8/19 ... If eligible, would have placed sixth in the ACC in steals per game and No. 12 in assists per game ... Finished No. 15 in ACConly play with 2.93 assists per game ... Tallied double-digit points four times, five-plus rebounds on six occasions, five-plus assists in four outings and multiple steals 10 times, as well as notched one double-double ... Led Miami in assists in a team-best 10 outings, in steals on a co-team-high seven occasions and in both rebounding and blocks thrice ... Recorded Miami's top single-game assist mark (nine) ... Compiled his first double-double with an 11-point, career-high 11-rebound outing in the season opener against North Florida (11/29), adding three steals ... Grabbed eight boards versus Stetson (12/4) ... Entered the starting lineup for the win over Purdue (12/8), notching nine points, nine rebounds, six assists, four steals and two blocks ... Totaled nine points, five rebounds, four assists and two steals against FGCU (12/12) ... Finished with a season-high 14 points, nine rebounds, six assists and two steals, connecting on two 3-pointers, at No. 24/RV Virginia Tech (12/29) ... Scored 10 points and shot 2-of-3 from deep against Clemson (1/2) ... Posted nine points versus North Carolina (1/5) ... Amassed 10 points and five boards at Boston College (1/12) ... Dished out a career-best nine assists at Wake Forest (1/30) ... Scored eight points in the win over Duke (2/1).

As a Freshman (2019-20): One of three Hurricanes to play in all 31 games, earning five starts ... Averaged 7.2 points, 2.3 rebounds and 2.3 assists, second on the team, across 19.9 minutes per game ... Seventh of eight Miami freshmen (six true) with a 20-point game in the ACC era, including the first since Lonnie Walker IV on 1/27/18 ... Tied for the fifth-most minutes (40) in a contest by a Miami freshman in the ACC era ... First Miami

HARLOND BEVERLY



freshman with a five-assist game since Chris Lykes on 1/31/18 ... Amassed three of the team's six, six-assist games and tied for the second-most made free throws (eight) in a contest by a Hurricane ... Logged double-digit points nine times, five-plus rebounds in three appearances and multiple steals on five occasions, while playing 30-plus minutes in four affairs ... Led Miami with four five-assist performances and with 71 total assists ... Paced the Hurricanes twice each in scoring and rebounding ... Scored nine points against fifth-ranked Louisville (11/5) in his college debut ... Notched 14 points and four assists versus Florida Atlantic (11/8), finishing 6-of-9 from the floor and 2-of-3 beyond the arc ... Posted 15 points on 6-of-11 shooting, adding four assists, in his first road game, a win at UCF (11/12) ... Notched 10 points and went 2-of-4 from deep against Quinnipiac (11/16) ... Scored 12 points and went 6-of-8 at the line versus Alabama A&M (12/14) ... Dished out a season-best six assists versus Coppin State (12/21) ... Limited to three minutes at No. 13/11 Louisville (1/7) due to upper back spasms ... Posted five assists and a season-high two blocks against Pittsburgh (1/12) ... Scored nine points in 35 minutes in his first start, a road affair at North Carolina (1/25) ... Tallied 13 points, including six in the final 42 seconds, plus tied season highs in both assists (six) and steals (three), against Virginia Tech (1/28) in his first home start ... Logged 11 points and five boards in 35 minutes at Pittsburgh (2/2) ... Scored a season-high 20 points against NC State (2/5), finishing 7-of-12 from the floor and 5-of-6 at the line while playing all 40 minutes, also setting season bests in made field goals and minutes ... Scored 14 points at eighth-ranked Florida State (2/8), setting season highs in free throws made (eight) and attempted (10) ... Stuffed the stat sheet with nine points, a season-high seven rebounds, a season-high-tying six assists and two steals against Boston College (2/12), while maki

High School: Graduated from Montverde Academy (Fla.) ... Consensus four-star recruit ... Tabbed as the No. 42 prospect nationally by Rivals, including ninth among shooting guards ... Ranked No. 69 in the country by 247Sports and No. 55 by ESPN ... Averaged 14.0 points per game in his lone year at Montverde, aiding the team to a 22-3 record and a No. 4 spot in the USA TODAY Super 25 Expert Rankings ... Scored a teamhigh 23 points in the GEICO Nationals semifinals against national champion IMG Academy ... Led Southfield Christian (Mich.) to the Class D state championship during his junior season, tallying 23 points, seven rebounds, four assists, eight blocks and six steals in the title game ... Earned Associated Press Class D Player of the Year honors after averaging 16 points, six rebounds, six assists and three steals per game ... Helped his team to the Class D semifinals as a sophomore ... Attended University of Detroit Jesuit as a freshman and scored 51 points in a junior varsity game ... Former Montverde basketball players include Precious Achiuwa, RJ Barrett, Joel Embiid, Luc Richard Mbah a Moute, D'Angelo Russell and Ben Simmons ... Roommate of Achiuwa, now with the Toronto Raptors, during their year together at Montverde.

Personal: Full name is Harlond Terrill Beverly ... Goes by "H" ... Born May 31, 2001 ... Parents are Clayton and Rebecca Holmes ... Father works for an energy company and mother works in a senior citizen community ... Has a younger sister, Madison ... First cousin once removed is Jon Berti of the Miami Marlins ... Majoring in sport administration with a minor in sociology ... Favorite athlete is CJ McCollum ... Best sports memory is playing in the 2019 GEICO Nationals ... Committed to Miami over Georgia, Indiana, Kansas and Michigan State.

CAREER	STAT	ISTIC	cs		Total			3-Po	int		Free	Throws	s		Rebo	ounds							Scor	ring	
Year	GP	GS	Min	Avg	FG	FGA	Pct	FG	FGA	Pct	FT	FTA	Pct	Off	Def	Tot	Avg	PF	FO	Ast	TO	Blk	StI	Pts	Avg
2019-20	31	5	617	19.9	85	210	.405	14	64	.219	40	54	.741	11	60	71	2.3	48	0	71	69	6	21	224	7.2
2020-21	19	15	545	28.7	51	154	.331	7	47	.149	19	47	.404	6	80	86	4.5	32	0	62	52	6	29	128	6.7
2021-22	4	0	37	9.3	1	7	.143	0	2	.000	0	0	.000	1	6	7	1.8	5	0	5	2	0	2	2	0.5
TOTAL	54	20	1199	22.2	137	371	.369	21	113	.186	59	101	.584	18	146	164	3.0	85	0	138	123	12	52	354	6.6



DENG GAK

FIFTH-YEAR REDSHIRT JUNIOR | FORWARD | 6-11 | 220

Sydney, Australia | Blair Academy (N.J.)

- Height and length are exaftly what the Hurricanes need to protect the rim when the defense breaks down
- Offensive game is steadily improving and has expanded his shooting range
- Played in just 15 games over his first three years at Miami after redshirting in 2017-18 and then suffering early season-ending injuries in each of the next two campaigns
- Missed the final 24 games of 2018-19 due to a left knee injury
- Missed the last 24 contests of 2019-20 due to a right knee injury sustained in practice
- Grabbed five rebounds, the third-most of his career, against Purdue (12/8/20) and earned credit from Jim Larrañaga as a key cog in Miami's rally to victory after trailing by 20 points
- At Wake Forest (1/30/21), set or tied a career high in minutes for the third straight game, notching a new top mark of 29, while also making his first collegiate 3-pointer

As a Redshirt Junior (2020-21): Season did not count towards eligibility due to COVID-19 pandemic ... Played in 25 of 27 contests, earning two starts ... Averaged 2.2 points and 3.1 rebounds per game ... Logged 14 blocked shots, third-most on the team, and 19 offensive rebounds, good for fifth-most among Hurricanes ... Grabbed five-plus rebounds eight times, including in five of the final eight games ... Paced the team in blocks five times and in steals once ... Pulled down five rebounds to help Miami rally from a 20-point deficit and beat Purdue (12/8) ... Scored a career-high eight points on 4-of-4 shooting, a career best in makes, in his first ACC road game, at No. 24/RV Virginia Tech (12/29) ... Totaled five boards versus North Carolina (1/5) ... Did not play at Boston College (1/12) because of his left knee ... Amassed six points, a co-team-high five rebounds and a career-high three steals in 20 minutes against Notre Dame (1/24) ... Blocked two shots in 25 minutes of action at No. 16 Florida State (1/27) ... Earned the start at Wake Forest (1/30) and played a career-high 29 minutes, scoring seven points on 3-of-4 shooting, including connecting on his first collegiate 3-pointer ... In the victory over Duke (2/1), tallied six points on 3-of-4 shooting, as well as a career-best two assists ... Notched six boards in 27 minutes against Georgia Tech (2/20) ... Pulled down five rebounds versus No. 11/9 Florida State (2/24) ... Started the regular season finale against Boston College (3/5) and grabbed five boards ... Compiled five rebounds in the first round of the ACC Tournament versus Pittsburgh (3/9) ... Grabbed five rebounds against Georgia Tech (3/11) in the ACC Tournament quarterfinals.

As a Redshirt Sophomore (2019-20): Played in the first seven affairs of the season before suffering a season-ending right knee injury in practice ... Averaged 1.7 points and 2.0 rebounds in 12.0 minutes per game ... Returned to action in the season opener against fifth-ranked Louisville (11/5), recording two rebounds, two blocks and two steals ... Scored four points in the victory at UCF (11/12) ... Notched four points, a seasonhigh four rebounds and two blocks against Quinnipiac (11/16) ... Scored four points in a matchup with his brother, Gorjok, of Florida (11/22) at the Charleston Classic ... Played a career-high 20 minutes against UConn (11/24) at the Charleston Classic in his final outing of the season.

As a Redshirt Freshman (2018-19): Played in eight games, including making one start ... Suffered season-ending left knee injury on Dec. 1 against Yale ... Played at least 11 minutes off the bench in each of his eight games ... Recorded six rebounds and three blocks in 14 minutes of action in his Miami debut against Lehigh (11/9) ... Scored first college points in win over Stephen F. Austin (11/13) ... Made first college start against Yale (12/1), scored five points in season-high 19 minutes.

2021-22		
Opposition	Ρ	R
Canisius	-	-
UCF	2	0
at Florida Atlantic	0	0
Florida A&M	2	1
vs. Dayton	2	0
vs. North Texas	0	1
vs. Alabama	2	1
at Penn State	-	-
Clemson	-	-
Lipscomb	-	-
vs. Fordham	-	-
Stetson	-	-
NC State	-	-
Wake Forest	-	-
Syracuse	-	-
at Duke	-	-
at Florida State	-	-
North Carolina	-	-
Florida State	-	-
at Virginia Tech	-	-
at Georgia Tech	-	-
Notre Dame	-	-
at Virginia	-	-
Georgia Tech	-	-
at Wake Forest	-	-
at Louisville	-	-
Virginia	-	-
at Pittsburgh	-	-
Virginia Tech	-	-
at Boston College	-	-
at Syracuse	-	-

Opposition	Ρ	R	A
North Florida	-	-	-
Stetson	2	4	0
Purdue	3	5	1
FGCU	3	4	0
Pittsburgh	0	3	0
Jacksonville	0	2	1
at Virginia Tech	8	3	0
Clemson	0	0	0
North Carolina	0	5	0
at NC State	0	1	0
at Boston College	-	-	-
Louisville	2	0	0
at Syracuse	0	3	1
Notre Dame	6	5	0
at Florida State	2	3	0
at Wake Forest	7	3	0
Duke	6	4	2
Virginia Tech	2	1	0
at Notre Dame	0	0	0
Georgia Tech	2	6	0
Florida State	0	5	0
at Clemson	0	2	0
at Virginia	2	0	0
Boston College	0	5	0
vs. Pittsburgh	2	5	0
vs. Clemson	4	4	0
vs. Georgia Tech	3	5	0

2019-20			
Opposition	Ρ	2 2	<u>A</u>
Louisville	0	2	0
Florida Atlantic	0	0	0
at UCF	4	2	0
Quinnipiac	4	4	0
vs. Missouri State	0	0	0
vs. Florida	4	3	0
vs. UConn	0	3	1
at Illinois	-	-	-
Alabama A&M	-	-	-
vs. Temple	-	-	-
Coppin State	-	-	-
at Clemson	-	-	-
Duke	-	-	-
at Louisville	-	-	-
Pittsburgh	-	-	-
at NC State	-	-	-
Florida State	-	-	-
at Duke	-	-	-
at North Carolina	-	-	-
Virginia Tech	-	-	-
at Pittsburgh	-	-	-
NC State	-	-	-
at Florida State	-	-	-
Boston College	-	-	-
Wake Forest	-	-	-
at Virginia Tech	-	-	-
at Notre Dame	-	-	-
at Georgia Tech	-	-	-
Virginia	-	-	-
Syracuse	-	-	-
vs. Clemson	-	-	-

2018-19			
Opposition	Р	R	_
Lehigh	0	6	
Stephen F. Austin	2	4	
Bethune-Cookman	2	3	
vs. La Salle	4	7	
vs. Fresno State	2	1	
vs. Seton Hall	4	3	
Rutgers	1	6	
vs. Yale	5	3	
at Penn	-	-	
Houston Baptist	-	-	
Florida Atlantic	-	-	
Campbell	-	-	
NC State	-	-	
at Louisville	-	-	
at Florida State	-	-	
Wake Forest	-	-	
North Carolina	-	-	
at Syracuse	-	-	
Florida State	-	-	
Virginia Tech	-	-	
at Virginia	-	-	
Notre Dame	-	-	
at North Carolina	-	-	
Clemson	-	-	
at Boston College	-	-	
Georgia Tech	-	-	
at Wake Forest	-	-	
at Duke	-	-	
Pittsburgh	-	-	
at Virginia Tech	-	-	
vs. Wake Forest	-	-	
vs. Virginia Tech	-	-	

GAK CAREER / SEASON HIGH	НS
Points	

Career: 8, at Virginia Tech, 12/29/20 Season: 2~*, vs. Alabama, 11/28//21 8, at Virginia Tech, 12/29/20

Rebounds

Career: 7~, vs. La Salle, 11/25/18 Season: 1~*, vs. Alabama, 11/28//21 6, vs. Georgia Tech, 2/20/21

Career: 2, vs. Duke, 2/1/21 Season: N/A 2, vs. Duke, 2/1/21

Steals

Career: 3, vs. Notre Dame, 1/24/21 Season: N/A

ACC: 3, vs. Notre Dame, 1/24/21 Blocked Shots

Career: 3, vs. Lehigh, 11/9/18

Season: N/A 2*, at Florida State, 1/27/21

Field Goals Made

Career: 4, at Virginia Tech, 12/29/20 Season: 1~*, vs. Alabama, 11/28//21 ACC: 4, at Virginia Tech, 12/29/20

Field Goal Attempts
Career: 6*, vs. Notre Dame, 1/24/21 Season: 2~, vs. Dayton, 11/25/21 6, vs. Notre Dame, 1/24/21

3-Point Field Goals Made Career: 1, at Wake Forest, 1/30/21

Season: N/A

ACC: 1, at Wake Forest, 1/30/21
3-Point Field Goal Attempts

Career: 1*,at Wake Forest, 1/30/21

Season: N/A

ACC: 1, at Wake Forest, 1/30/21 Free Throws Made

Career: 3~, vs. Yale, 12/1/18 Season: 2,vs. UCF, 11/13/21

N/A

Free Throw Attempts

Career: 4~, vs. Yale, 12/1/18 Season: 2, vs. UCF, 11/13/21

1*, vs. North Carolina, 1/5/21

Career: 29, at Wake Forest, 1/30/21 Season: 6~*, vs. Alabama, 11/28//21 29, at Wake Forest, 1/30/21

* Recorded more than once with most recent listed

~ Regular season game at neutral site

As a Freshman (2017-18): Redshirted and did not compete.

High School: Member of the 2017 Jordan Brand Classic Regional Team ... Ranked No. 91 nationally by ESPN, including No. 16 among power forwards and first in New Jersey ... Joined former Miami teammate Dejan Vasiljevic on the Australian U19 team, averaging 4.0 points, 4.1 rebounds and 0.7 blocks for the Emus at the 2015 FIBA World Championship ... Played high school basketball at Australia's Centre of Excellence before attending Blair Academy in New Jersey ... Other Blair grads include NBA players Luol Deng, Charlie Villanueva and Royal Ivey ... Played on the AAU circuit for the PSA Cardinals ... Pangos All-American Camp Top 30 Cream of the Crop Game ... Committed to Miami over Connecticut, Florida and Kansas.

Personal: Born May 12, 1998, in Cairo ... Moved to Australia at three months old ... Of Dinka descent ... Older brother, Gorjok, plays for ERA Nymburk in the Czech Republic after spending one year at California Baptist and four at Florida ... Younger brother, Akoldah, plays for the Illawarra Hawks of the NBL ... Moved to New Jersey in the fall of 2015 to begin his career at Blair Academy ... Earned a bachelor's degree from Miami in May 2021 after majoring in sociology with a minor in sport administration ... Enrolled in Miami's liberal arts graduate program.

CAREER	STAT	ISTIC	cs		Tota			3-Po	int		Free	Throws	S		Rebo	unds							Sco	ring	
Year	GP	GS	Min	Avg	FG	FGA	Pct	FG	FGA	Pct	FT	FTA	Pct	Off	Def	Tot	Avg	PF	FO	Ast	TO	Blk	StI	Pts	Avg
2017-18	DNF)																							
2018-19	8	1	117	14.6	8	24	.333	0	1	.000	4	10	.400	16	17	33	4.1	15	0	5	3	9	1	20	2.5
2019-20	7	0	84	12.0	5	8	.625	0	0	.000	2	6	.333	4	10	14	2.0	7	0	1	2	4	4	12	1.7
2020-21	25	2	347	13.9	25	54	.463	1	4	.250	3	7	.429	19	59	78	3.1	25	0	5	12	14	8	54	2.2
2021-22	6	0	21	3.5	3	4	.750	0	0	.000	2	3	.667	1	2	3	0.5	3	0	0	0	0	0	8	1.3
TOTAL	46	3	569	12.4	41	90	.456	1	5	.200	11	26	.423	40	88	128	2.8	50	0	11	17	27	13	94	2.0





FILIPPOS GKOGKOS

THIRD-YEAR SOPHOMORE | GUARD | 6-3 | 195

Athens, Greece | International School of Bucharest (Romania)

- A brilliant student who brings an energetic personality to the team
- Solid shooter and ball-handler
- Six of the 11 minutes he played over his first two seasons as a Hurricane came against North Carolina (1/25/20) at the Dean E. Smith Center

As a Sophomore (2020-21): Season did not count towards eligibility due to COVID-19 pandemic ... Played in four games, all against conference foes ... Finished the year with one rebound in seven minutes of action ... Took classes remotely from Romania during the fall and returned to Miami in January, rejoining the team in advance of its win over No. 16/18

2021-22		
Opposition	Р	R
Canisius	-	-
UCF	-	-
at Florida Atlantic	-	-
Florida A&M	-	-
vs. Dayton	-	-
vs. North Texas	-	-
vs. Alabama	0	0
at Penn State	-	-
Clemson	-	-
Lipscomb	-	-
vs. Fordham	-	-
Stetson	-	-
NC State	-	-
Wake Forest	-	-
Syracuse	-	-
at Duke	-	-
at Florida State	-	-
North Carolina	-	-
Florida State	-	-
at Virginia Tech	-	-
at Georgia Tech	-	-
Notre Dame	-	-
at Virginia	-	-
Georgia Tech	-	-
at Wake Forest	-	-
at Louisville	-	-
Virginia	-	-
at Pittsburgh	-	-
Virginia Tech	-	-
at Boston College	-	-
at Syracuse	-	-

2020-21			
Opposition	Р	R	A
North Florida	-	-	-
Stetson	-	-	-
Purdue	-	-	-
FGCU	-	-	-
Pittsburgh	-	-	-
Jacksonville	-	-	-
at Virginia Tech	-	-	-
Clemson	-	-	-
North Carolina	-	-	-
at NC State	-	-	-
at Boston College	-	-	-
Louisville	-	-	-
at Syracuse	-	-	-
Notre Dame	-	-	-
at Florida State	0	0	0
at Wake Forest	-	-	-
Duke	-	-	-
Virginia Tech	-	-	-
at Notre Dame	-	-	-
Georgia Tech	0	0	0
Florida State	0	1	0
at Clemson	-	-	-
at Virginia	0	0	0
Boston College	-	-	-
vs. Pittsburgh	-	-	-
vs. Clemson	-	-	-
vs. Georgia Tech	-	-	-

2019-20			
Opposition	Р	R	Α
Louisville	-	-	-
Florida Atlantic	-	-	-
at UCF	-	-	-
Quinnipiac	0	0	0
vs. Missouri State	-	-	-
vs. Florida	-	-	-
vs. UConn	-	-	-
at Illinois	-	-	-
Alabama A&M	-	-	-
vs. Temple	-	-	-
Coppin State	0	2	0
at Clemson	-	-	-
Duke	-	-	-
at Louisville	-	-	-
Pittsburgh	-	-	-
at NC State	0	0	0
Florida State	-	-	-
at Duke	0	0	0
at North Carolina	0	0	0
Virginia Tech	-	-	-
at Pittsburgh	-	-	-
NC State	-	-	-
at Florida State	0	1	0
Boston College	0	0	0
Wake Forest	-	-	-
at Virginia Tech	-	-	-
at Notre Dame	-	-	-
at Georgia Tech	-	-	-
Virginia	-	-	-
Syracuse	-	-	-
vs. Clemson			

Career: 2, vs. Coppin State, 12/21/19 Season: N/A 1*, vs. Florida State, 2/24/21 Assists Career: N/A Season: N/A ACC: Steals Career: 1, at North Carolina, 1/25/20 Season: N/A 1, at North Carolina, 1/25/20 Blocked Shots Career: N/A Season: N/A N/A Field Goals Made Career: N/A Season: N/A N/A ACC: Field Goal Attempts Career: 2, at North Carolina, 1/25/20

GKOGKOS CAREER / SEASON HIGHS

Points Career: N/A

ACC: N/A Rebounds

Season: N/A

Season: 1~, vs. Alabama, 11/28//21 2, at North Carolina, 1/25/20 3-Point Field Goals Made Career: N/A

Season: N/A N/A

3-Point Field Goal Attempts Career: 1~, vs. Alabama, 11/28//21 Season: 1~, vs. Alabama, 11/28//21 ACC: N/A

Free Throws Made Career: N/A Season: N/A ACC: Free Throw Attempts

Career: N/A Season: N/A ACC: N/A Minutes

Career: 6, at North Carolina, 1/25/20 Season: 2~, vs. Alabama, 11/28//21 6, at North Carolina, 1/25/20

* Recorded more than once with most recent listed ~ Regular season game at neutral site

Louisville (1/6/21) ... Made his season debut at No. 16 Florida State (1/27) ... Also earned playing time versus Georgia Tech (2/20) and No. 11/9

(3/1).

As a Freshman (2019-20): Joined the team as a walk-on ... Appeared in seven games, including five in ACC play ... Totaled three rebounds and one steal in 14 minutes of action ... Made his Miami debut against Quinnipiac (11/16) ... Grabbed two rebounds versus Coppin State (12/21) ... Played a seasonhigh six minutes at North Carolina (1/25) and recorded his first steal ... Pulled down a rebound at eighthranked Florida State (2/8).

Florida State (2/24), as well as on the road against the reigning national champion, No. 21/20 Virginia

High School: Graduated from the International School of Bucharest in Romania ... Played for Ka Sam Basketball Club ... Aided his team to a third-place finish in the Romanian Basketball Federation tournament in 2019 ... Ranked as a top-five player in the league after averaging 23 points, 12 rebounds and four assists per game ... Helped his team finish second in 2018 after tallying 20 points, 11 boards and five assists per contest ... Finished in fourth place in Romania in 2017 and took second in 2016 ... Competed in national and international fencing tournaments, including winning the Romanian U16 title in 2017 and U17 crown in 2018, as well as the Greek U20 championship in 2018 ... High school prefect and high honors receipt for his academic success.

Personal: Full name is Filippos Gkogkos ... Name is pronounced Fill-EEP-Ose GO-Gose ... Goes by Filip ... Born June 16, 2001 ... Parents are Anargyros Gkogkos and Theano Milla ... Father is a business executive and mother owns a company ... Has an older brother, Alexandros ... Double-majoring in business analytics and finance, with a minor in political economy business ... Favorite athlete is LeBron James because of his athletic ability, accomplishments, community involvement and personality ... Best sports memory is winning the Romanian national title in 2015, the year before starting high school ... Chose Miami because of its great business school, receiving an academic scholarship and the opportunities the University provides ... Also considered attending Drexel, Hofstra, North Carolina and San Diego.

CAREER	STAT	ISTIC	cs		Total			3-Po	int		Free	Throws	S		Rebo	ounds							Scor	ring	
Year	GP	GS	Min	Avg	FG	FGA	Pct	FG	FGA	Pct	FT	FTA	Pct	Off	Def	Tot	Avg	PF	FO	Ast	TO	Blk	Stl	Pts	Avg
2019-20	7	0	14	2.0	0	3	.000	0	0	.000	0	0	.000	1	2	3	0.4	1	0	0	0	0	1	0	0.0
2020-21	4	0	6	1.5	0	1	.000	0	0	.000	0	0	.000	1	0	1	0.3	0	0	0	0	0	0	0	0.0
2021-22	1	0	2	2.0	0	1	.000	0	1	.000	0	0	.000	0	0	0	0.0	0	0	0	0	0	0	0	0.0
TOTAL	12	0	22	1.8	0	5	.000	0	1	.000	0	0	.000	2	2	4	0.3	1	0	0	0	0	1	0	0.0







Arlington, Mass. | Putnam Science Academy (Conn.)

- True point guard with strong knowledge of how to quarterback his team on the offensive end
- Relentless defender who is physically prepared to come in as a freshman because of his strength and athletic ability
- After not playing in Miami's season opener, earned 17 minutes of action against UCF (11/13/21) and hit a big 3-pointer with 25 seconds left for his first collegiate points on his first field-goal attempt
- Scored eight points on 3-of-4 shooting, including a 2-of-3 clip from deep, versus Dayton (11/25/21) in the ESPN Events Invitational

High School: Graduated from Putnam Science Academy (Conn.) ... Consensus top-150 recruit, unanimously considered the best prospect in Connecticut ... Considered a four-star recruit by ESPN, 247Sports and the 247Sports Composite ... Ranked No. 80 overall and No. 14 among point guards by ESPN ... Placed No. 126 in the 247 rankings, including No. 19 at his position ... Tabbed as the No. 103 recruit, including No. 16 among

point guards, by the 247Sports Composite ... Also finished No. 148 in the Rivals rankings, good for No. 27 at his position ... Missed his entire senior season with a left ankle injury sustained in a scrimmage ... Attended Cushing Academy (Mass.) as a junior and served as the team captain ... Averaged 15.4 points, 7.2 rebounds and 6.8 assists per game, en route to Class AA All-NEPSAC honors ... Went to his hometown Arlington High School (Mass.) for two years ... Played on the soccer team as a sophomore ... The Detroit Pistons' Hamidou Diallo also graduated from Putnam, while the Milwaukee Bucks' Pat Connaughton also hails from Arlington, Mass.

Personal: Full name is Bensley Ralph Joseph ... Goes by Benz ... Born Feb. 18, 2002, in Miami ... Lived in Miami for the first eight months of his life, before moving to Massachusetts ... Mother is Rachel Lamonge ... Does not have any siblings ... Majoring in entrepreneurship ... Favorite athlete is Damian Lillard because he is a realist on and off the court, as well as a reliable late-game player ... Best sports memory is hitting a buzzer-beating jump-shot

Opposition Canisius UCF at Florida Atlantic Florida A&M vs. Dayton vs. North Texas vs. Alabama at Penn State vs. Fordham Stetson NC State Wake Forest Syracuse at Duke at Florida State North Carolina Florida State at Virginia Tech at Georgia Tech Notre Dame at Louisville Virginia Tech at Boston College

JOSEPH CAREER / SEASON HIGHS Points Career: 8~, vs. Dayton, 11/25/21

ACC: N/A Rebounds

Career: 3~*, vs. Alabama, 11/28//21 Season: 3~*, vs. Alabama, 11/28//21

Season: 8~, vs. Dayton, 11/25/21

N/A Assists

Career: 1*, at Penn State, 12/1/21 Season: 1*, at Penn State, 12/1/21

Steals

Career: 1*, at Penn State, 12/1/21 Season: 1*, at Penn State, 12/1/21

Blocked Shots Career: N/A Season: N/A

Field Goals Made

N/A

Career: 3~, vs. Dayton, 11/25/21 Season: 3~, vs. Dayton, 11/25/21

N/A

Field Goal Attempts Career: 4~, vs. Dayton, 11/25/21 Season: 4~, vs. Dayton, 11/25/21 ACC: N/A

3-Point Field Goals Made Career: 2~, vs. Dayton, 11/25/21 Season: 2~, vs. Dayton, 11/25/21 ACC: N/A

3-Point Field Goal Attempts Career: 3~, vs. Dayton, 11/25/21

Season: 3~, vs. Dayton, 11/25/21 ACC: N/A

Free Throws Made

Career: 4, at Florida Atlantic, 11/16/21 Season: 4, at Florida Atlantic, 11/16/21

N/A

Free Throw Attempts Career: 4, at Florida Atlantic, 11/16/21 Season: 4, at Florida Atlantic, 11/16/21

Career: 17, vs. UCF, 11/13/21

Season: 17, vs. UCF, 11/13/21 N/A

* Recorded more than once with most recent listed

against Canterbury School as a junior and getting mobbed by his teammates ... Committed to Miami over Boston College, Georgetown, Marquette and Providence ... Chose Miami because he felt the staff valued his game and showed the most interest.

CAREER	STAT	ISTI	cs		Tota			3-Po	int		Free	Throws	5		Rebo	ounds							Scor	ring	
Year	GP	GS	Min	Avg	FG	FGA	Pct	FG	FGA	Pct	FT	FTA	Pct	Off	Def	Tot	Avg	PF	FO	Ast	TO	Blk	Stl	Pts	Avg
2021-22	7	0	85	12.1	4	12	.333	3	4	.750	4	5	.800	0	11	11	1.6	8	0	5	5	0	3	15	2.1
TOTAL	7	0	85	12.1	4	12	.333	3	4	.750	4	5	.800	0	11	11	1.6	8	0	5	5	0	3	15	2.1





KAMERON McGusty

2021-22

Opposition Canisius UCF

at Florida Atlantic

Florida A&M vs. Dayton vs. North Texas

vs. Alabama

Lipscomb

Stetson NC State

vs. Fordham

Wake Forest

at Duke at Florida State

North Carolina

Florida State at Virginia Tech

at Georgia Tech

at Virginia Georgia Tech at Wake Forest

Virginia at Pittsburgh

at Syracuse

Virginia Tech at Boston College

Notre Dame

at Penn State

#23

Sixth-Year Redshirt Senior | Guard | 6-5 | 190

Opposition North Florida

Purdue

FGCU

Pittsburgh

at Virginia Tech

Clemson North Carolina at NC State

at Boston College Louisville at Syracuse Notre Dame

at Florida State at Wake Forest Duke

Virginia Tech at Notre Dame Georgia Tech

Florida State

at Clemson

at Virginia Boston College

vs. Pittsburgh

Oppositi

vs. Arkansas

vs Portland

vs. Oregon North Texas

vs. USC at Wichita State Northwestern State

Northwestern

at TCU Oklahoma State

at West Virginia

Texas Tech

TCU

UTSA

vs. Clemson vs. Georgia Tech

2017-18 (at Oklahoma)

Katy, Texas | Oklahoma | Sunrise Christian Academy (Kan.)

- 20-Point Games: 16 (10 at Miami; three in 2021-22)
- 10-Point Games: 70 (42 at Miami; seven in 2021-22)
- 10-Rebound Games: Five (all at Miami; three in 2021-22)
- Five-Assist Games: Three (all at Miami; zero in 2021-22)
- Double-Doubles: Five (all at Miami; three in 2021-22)
- Experienced, multi-dimensional offensive player who will counted upon as a leader on and off the court
- After getting in the best shape of his life, as well as improving his athletic ability, 3-point range and overall game in advance of the 2020-21 season, continued to further that development heading into 2021-22
- Dropped body fat by eight percent (12 to four) between August 2019 and October 2021, while upping his vertical jump by seven inches
- Wore No. 20 both years at Oklahoma
- Recorded the first double-digit rebounding output (10) and first double-double of his career in his first road game at Miami, a victory at UCF (11/12/19)
- Logged three-plus assists in six of his first nine games as a Hurricane, including hitting that figure in four straight games, after doing so twice in two seasons at Oklahoma
- Tallied five-plus rebounds in eight of his first 16 games at Miami after doing so three times in two years as a Sooner
- Earned Co-ACC Player of the Week distinction on 12/23/19 after averaging 20.0 points on 58.3 percent shooting to go along with 7.5 boards in Miami's wins over Temple (12/17/19) and Coppin State (12/23/19)
- Averaged 15.6 points in wins and 8.8 points in losses during the 2019-20 season, plus missed three additional defeats due to back spasms
- Scored 15 points of his 18 points in the second half in the win over Purdue (12/8/20) to help Miami rally back from down by 20, including giving the team the lead on a pair of free throws with 1:36 left, notching a three-point play with 42.3 ticks to go and icing the game with two more free throws with three seconds left
- After missing seven of the prior eight games due to a right hamstring injury, returned to action at Syracuse (1/19/21) and scored nine points to eclipse 1,000 total in his career, reaching quadruple digits in his 97th collegiate outing
- Of his career-high seven assists at Clemson (2/27/21), five came in the first 11 minutes alone, already good for a career best
- Logged 14 points and four assists in the ACC Tournament wins over both Pittsburgh (3/9/21) and Clemson (3/10/21), giving him six outings in a span of seven games with at least four assists after previously reaching that mark only three times as a collegian
- Tallied game highs in points (25) and rebounds (season-high-tying seven) in the ACC Tournament quarterfinals against Georgia Tech (3/11/21), finishing 10-of-16 from the floor to set a career best in makes, as well as tying for the third-most points and second-most made field goals by a Hurricane in ACC Tournament play
- Earned 2021 ACC All-Tournament Second Team honors by averaging 17.7 points (No. 10 overall, third among those who played multiple games) and 36.5 minutes per

 west virginia
 0

 at lowa State
 0

 at Texas Tech
 13

 Texas
 9

 at Kansas
 22

 Kansas State
 4

 at Baylor
 6

 lowa State
 18

 vs. Oklahoma State
 6

Northwestern State vs. Tulane vs. Northern Iowa vs Clemson Abilene Christian Northern Colorado at Wisconsin Oral Roberts Wichita State Memphis vs. Auburn at Kansas State Kansas Texas Tech at West Virginia Iowa State at Texas Florida Oklahoma State 21 10 22 at Texas Tech West Virginia at Iowa State Texas at Oklahoma State 2 1 4 2 1 7 at Baylor Kansas State at Kansas TCU 22 vs. TCU

Opposition Louisville Florida Atlantic

Quinnipiac vs. Missouri State vs. Florida

vs. UConn at Illinois Alabama A&M

vs. Temple

Coppin State at Clemson Duke

at Louisville

Pittsburgh at NC State

at Duke

Florida State

Virginia Tech at Pittsburgh

at Florida State Boston College

Wake Forest at Virginia Tech at Notre Dame at Georgia Tech Virginia

Opposition

NC State

at North Carolina

at UCF

5

12 8 12 3

21 5 11

2016-17 (at Oklahoma)

McGUSTY CAREER / SEASON HIGHS (Includes two years at University of Oklahoma)
Points

Career: 28*, vs. UCF, 11/13/21 Season: 28, vs. UCF, 11/13/21 ACC: 27, vs. Boston College, 3/5/21 Rebounds

Career: 12~, vs. North Texas, 11/26/21 Season: 12~, vs. North Texas, 11/26/21 ACC: 8, at NC State, 1/15/20

Assists
Career: 7, at Clemson, 2/27/21
Season: 4, vs. Canisius, 11/9/21
ACC: 7, at Clemson, 2/27/21

 Steals

 Career:
 5, vs. Texas, 2/14/17

 Season:
 3~, vs. North Texas, 11/26/21

 ACC:
 3*, at Notre Dame, 2/14/21

Blocked Shots

Career: 2, vs. Northern Colorado, 11/29/16 Season: 1, vs. Florida A&M, 11/21/21 ACC: 1*, at Wake Forest, 1/30/21 Field Goals Made

Career: 10^, vs. Georgia Tech, 3/11/21 Season: 8~*, vs. Alabama, 11/28/21 ACC: 9, vs. Boston College, 3/5/21

Field Goal Attempts
Career: 18, at Clemson, 12/31/19
Season: 14*, vs. UCF, 11/13/21
ACC: 18, at Clemson, 12/31/19

3-Point Field Goals Made Career: 5, vs. Coppin State, 12/21/19 Season: 4, vs. Canisius, 11/9/21 ACC: 4, vs. Boston College, 3/5/21 3-Point Field Goal Attempts

3-Point Field Goal Attempts Career: 9^, vs. Clemson, 3/11/20 Season: 7, vs. Canisius, 11/9/21 ACC: 7*, vs. Boston College, 3/5/21 Free Throws Made

Career: 14, vs. UCF, 11/13/21 Season: 14, vs. UCF, 11/13/21 ACC: 6*, vs. Florida State, 2/24/21

Free Throw Attempts
Career: 17, vs. UCF, 11/13/21
Season: 17, vs. UCF, 11/13/21
ACC: 9, at Notre Dame, 2/14/21

Minutes
Career: 44*, at Virginia Tech, 2/19/20
Season: 37, vs. UCF, 11/13/21
ACC: 44, at Virginia Tech, 2/19/20

- * Recorded more than once with most recent listed
- ^ ACC Tournament
- ~ Regular season game at neutral site

game (ninth overall, fourth among those who played multiple games) and tying for the second-most made field goals in a game with 10

- According to KenPom, committed just 1.21 fouls per 40 minutes in 2020-21, good for the 11th-fewest of any Division I player in the nation, trailing only Baylor's MaCio Teague at the Power Five level

vs. Rhode Island

- Opened 2021-22 with the third double-double and first 20-point, 10-rebound performance of his career, connecting on his first four 3-pointers in the win over Canisius (11/9/21)
- Notched his fourth 20-point outing in a six-game span (dating back to 2020-21) when he scored a career-high-tying 28 points versus UCF (11/13/21), setting career bests in free throws made (14) and attempted (17) after drawing 10 fouls, with the 17 attempts tied for the third-most by a Hurricane since the program rebirth (1985-86)
- Shot 12-of-14 at the line at Florida Atlantic (11/16/21), making him 26-of-31 from the stripe over a two-game stretch after never previously surpassing eight FTM or 10 FTA in an outing
- Posted an 18-point, career-high 12-rebound double-double in the ESPN Events Invitational win over North Texas (11/26/21), finishing 10-of-11 from the line, marking his third time in the first six games of 2021-22 he made double-digit free throws
- After logging three double-doubles in 111 games through his first four active collegiate seasons, notched his third in the first seven games of 2021-22, including his second in a row, by recording 21 points and 10 rebounds versus No. 10/9 Alabama (11/28/21) in the ESPN Events Invitational

As a Redshirt Senior (2020-21): ACC All-Tournament Second Team

Season did not count towards eligibility due to COVID-19 pandemic ... Appeared in 20 games, missing seven due to injury, and made 18 starts ... Averaged 13.3 points, 3.8 rebounds, 2.8 assists and 1.3 steals per outing ... Ranked second on the team in points, assists, steals and minutes (33.2) per game ... One of 15 ACC players with multiple 25-point performances ... Tied for the third-most points (25) and second-most made field goals (10) by a Hurricane in an ACC Tournament game ... Scored double-digit points in 14 contests, with 15-plus in six, 20-plus in three and 25-plus in two, both within the last four games ... Grabbed five-plus rebounds eight times ... Dished out four-plus assists on seven occasions, with a high of seven ... Played at

KAMERON McGusty

least 30 minutes 16 times, with 35-plus in his final 13 outings and 39-plus twice ... Led Miami in assists nine times and scoring six times, both second-most on the team, as well as in steals six times and rebounds once ... Totaled 10 points, seven rebounds and four assists in the season opener against North Florida (11/29) ... Helped Miami overcome a 20-point deficit in the win over Purdue (12/8), notching 18 points and five boards ... Suffered a hamstring injury just 4:33 into the game against FGCU (12/12), keeping him out for the remainder of the contest and seven of the eight ensuing affairs ... Scored 20 points on 8-of-15 shooting versus Notre Dame (1/24) ... Totaled 13 points, going 3-of-6 from deep, and notching three steals at No. 16 Florida State (1/27) ... Posted 17 points, finishing 7-of-12 overall and 3-of-4 on 3-pointers, at Wake Forest (1/30), adding five rebounds ... Registered 18 points in a season-high 41 minutes against No. 16 Virginia Tech (2/6) ... Compiled 12 points, five rebounds, three assists and a season-high three steals at Notre Dame (2/14) ... Distributed a career-best seven assists at Clemson (2/27) ... Scored 14 points on 6-of-11 shooting at No. 21/20 Virginia (3/1) ... Poured in 25 points—shooting 9-of-12 overall, 4-of-7 from deep and 5-of-5 at the line—in 39 minutes versus Boston College (3/5) in the final game of the regular season, adding six rebounds, five assists and two steals ... Tallied 14 points in the ACC Tournament opening round against Pittsburgh (3/9) ... Scored 14 points in the ACC Tournament second-round win over Clemson (3/10) ... Scored 25 points on 10-of-16 shooting, a career best in makes, to go along with seven rebounds in the ACC Tournament quarterfinals against Georgia Tech (3/11).

As a Redshirt Junior (2019-20): Co-ACC Player of the Week (12/23)

Played in 28 games, missing three due to injury, and earned 21 starts, including in each of the first 18 affairs before getting hurt ... Averaged 12.5 points, third on the team, 4.0 rebounds and 1.6 assists over 29.4 minutes, also third-best on the roster, per game ... Shot 43.5 percent from the floor, second among Hurricanes ... Tenth Hurricane—13th honor—to win ACC Player of the Week, including the first since Tonye Jekiri on 11/23/15 ... Tied for the most points (28) and assists (six) in a game by a Hurricane, as well as posted the second-highest minute total (44) ... Scored in double figures 21 times, with 15-plus in 10 appearances and 20-plus in four ... Grabbed five-plus rebounds 10 times, including doing so in six of the first 11 games, and notched 10 twice ... Played 30-plus minutes 15 times, 35-plus 10 times and 40-plus thrice ... Paced Miami in scoring on eight occasions and in rebounding twice ... Lone Hurricane with two double-doubles ... Scored 12 points against fifth-ranked Louisville (11/5) in his Miami debut ... Notched a double-double with 17 points and a career-high 10 boards in 35 minutes at UCF (11/12) ... Scored 22 points on 7-of-11 shooting from the floor, including 4-of-6 from deep, and a 4-of-4 mark at the line against Quinnipiac (11/16) ... Totaled 19 points and five boards versus Missouri State (11/21) in the Charleston Classic ... Posted 21 points and six rebounds against Alabama A&M, shooting 9-of-15 from the floor ... Tallied his second double-double in the win over Temple (12/17) at the Barclays Center, posting 12 points and a career-high-tying 10 rebounds ... Poured in 28 points on 9-of-11 shooting from the floor, with a 5-of-7 mark from deep and 5-of-6 fally at the line against Coppin State (12/21), setting career highs in points, made field goals and made 3-pointers, as well as a season high in steals (three) ... Notched 15 points in 41 minutes in the overtime win at Clemson (12/31) ... Compiled 18 points and seven boards at No. 13/11 Louisville (1/7) ... Scored 19 points on 8-o

As a Junior (2018-19): Transferred from the University of Oklahoma ... Sat out season in accordance with NCAA transfer rules.

As a Sophomore at Oklahoma (2017-18): Preseason All-Big 12 Team Honorable Mention

Played in 32 games, making eight starts ... Averaged 8.0 points per game in 18.5 minutes per game ... Shot 42.3 percent from field, 33.3 percent from 3-point range and 75.0 percent from free-throw line ... Averaged 8.1 points and shot 40.0 percent (20-50) from 3-point range in Big 12 play ... Had nine games of double-digit scoring, including two games with 20-plus points ... Shot 4-of-6 from the field to score nine points against Omaha (11/12) ... Sunk a pair of 3-pointers and scored eight points against USC (12/8) ... Led Oklahoma reserves with a then-season-high 13 points at Wichita State (12/16), making 3-of-6 attempts from behind the arc ... Produced a career-high-tying 22 points against TCU (12/30) ... Came off bench to shoot 3-of-3 from deep and score 13 points at Texas Tech (2/13) ... Tied his career high with 22 points at Kansas (2/19) ... Scored 18 points with 4-of-7 3-point shooting against lowa State (3/2) ... Started and scored nine points in the NCAA Tournament Round of 64 against Rhode Island (3/15).

As a Freshman at Oklahoma (2016-17): All Big-12 Team Honorable Mention ... Big 12 All-Newcomer Team ... Big 12 Newcomer of the Week (3/5)

Played in all 31 games with 17 starts ... Averaged 10.9 points and 2.2 rebounds in 24.9 minutes ... Shot 43.0 percent from the field, 35.2 percent from 3-point range and 77.8 percent from the line ... During conference play, led the Sooners with 14.4 points (No. 12 in Big 12), 2.3 rebounds and 1.0 steal in 30.7 minutes per game ... Shot 30-of-79 (38.0 percent) from 3-point range in Big 12 games (No. 11 in Big 12) ... First Oklahoma freshman to earn All-Big 12 honors and All-Newcomer status since Tommy Mason-Griffin in 2009-10 ... Finished third in conference scoring among freshmen ... Had a double-figure scoring streak of 15 consecutive outings (Jan. 3-Feb. 21), the longest streak by a Sooner freshman since Jeff Webster (22) in 1990-91 and longest by any Big 12 freshman on the season ... Shot 4-of-4 from the field to score 11 points in first true road game at Wisconsin (12/3) ... Logged 20 points, shooting 5-of-9 from the field and 2-of-3 from 3-point range while making 8-of-9 foul shots, against Kansas State (1/7) ... Made his starting debut versus Kansas (1/10), scoring a team-best 13 points ... Notched 17 points at seventh-ranked West Virginia (1/18) ... Tallied 21 points at Texas (1/23) ... Posted 19 points against lowa State (1/21) ... Recorded a career-high 22 points against Oklahoma State (1/30) ... Scored 14 points against Kansas (2/27) ... Tied a career best with 22 points versus TCU (3/4).

High School: Graduated from Sunrise Christian Academy (Kan.) ... Consensus four-star, top-55 recruit ... Ranked as the No. 46 prospect, including the No. 10 shooting guard, by ESPN ... Tabbed as the No. 47 overall player, including seventh among shooting guards, by 247Sports, which placed him No. 41 on its composite list ... Listed as the nation's No. 51 recruit by Rivals ... Attended Seven Lakes High School (Texas) the first three years of his prep tenure ... Averaging 22 points, five rebounds and three rebounds as a junior, winning district offensive player of the year honors and helping team reach the third round of the state playoffs ... Became the first player in his district to win MVP as a sophomore after leading Seven Lakes to a perfect 14-0 mark in district play ... NBA standout Buddy Hield and former Miami basketball player Raphael Akpjeiori also attended Sunrise Christian Academy.

Personal: Full name is Kameron Alexander McGusty ... Goes by Kam ... Born Sept. 9, 1997 ... Parents are Kerol McGusty and Julie Winn ... Father played basketball at Stephen F. Austin ... Mother is a talent acquisition manager ... Has a younger half-sister, Kylie, a younger stepsister, Jayden, and a younger stepbrother, Jackson ... Graduated from Miami in May 2021 after majoring in sport administration with a minor in sociology ... Currently pursuing a second bachelor's degree as an exploratory arts and sciences major ... Favorite athlete is LeBron James because of his influence ... Chose Miami because of the opportunity to play and accomplish his goals ... Committed to Miami over Houston and Virginia Tech.

CAREER	STAT	ISTIC	cs		Total			3-Po	int		Free	Throws	5		Rebo	unds							Sco	ring	
Year	GP	GS	Min	Avg	FG	FGA	Pct	FG	FGA	Pct	FT	FTA	Pct	Off	Def	Tot	Avg	PF	FO	Ast	TO	Blk	Stl	Pts	Avg
2016-17*	31	17	771	24.9	125	291	.430	38	108	.352	49	63	.778	12	55	67	2.2	41	0	27	48	8	24	337	10.9
2017-18*	32	8	592	18.5	90	213	.423	34	102	.333	42	56	.750	12	50	62	1.9	34	0	11	26	1	11	256	8.0
2018-19	DNF)																							
2019-20	28	21	824	29.4	130	299	.435	38	116	.328	51	68	.750	13	98	111	4.0	35	0	44	64	5	19	349	12.5
2020-21	20	18	664	33.2	98	220	.445	24	75	.320	46	56	.821	10	65	75	3.8	20	0	56	49	1	25	266	13.3
2021-22	8	8	252	31.5	41	87	.471	9	30	.300	44	53	.830	8	44	52	6.5	16	0	14	15	1	12	135	16.9
OKLA.	63	25	1363	21.6	215	504	.427	72	210	.343	91	119	.765	24	105	129	2.0	75	0	38	74	9	35	593	9.4
MIAMI	56	47	1740	31.1	269	606	.444	71	221	.321	141	177	.797	31	207	238	4.3	71	0	114	128	7	56	750	13.4
TOTAL	119	72	3103	26.1	484	1110	.436	143	431	.332	232	296	.784	55	312	367	3.1	146	0	152	202	16	91	1343	11.3
* - at Univ	/ersit	of C	Oklahor	na																					





JORDAN MILLER

FOURTH-YEAR JUNIOR | GUARD | 6-7 | 195

Middleburg, Va. | George Mason | Loudoun Valley

- 20-Point Games: Six (zero in 2021-22) - 10-Point Games: 50 (zero in 2021-22) - 10-Rebound Games: Nine (zero in 2021-22) - Five-Assist Games: Two (zero in 2021-22) - Double-Doubles: Seven (zero in 2021-22)

- Extremely confident player who can hit open shots and is an outstanding offensive rebounder

- Fun person to play with because of his high basketball IQ, as he makes good decisions on both ends of the court and is an ideal fit for what Miami needs

As a Junior at George Mason (2020-21): Third Team All-Atlantic 10 ... DC Paradise Jam All-Tournament Team

Played in 20 of 22 games, logging 18 starts ... Led the team in points (15.8), rebounds (6.1) and minutes (32.9) per outing, while placing third in both assists (2.0) and steals (1.0) ... Finished sixth in the A-10 in offensive rebounds per game (2.4), as well as No. 10 in scoring and No. 11 in field goal percentage (46.3) ... Scored in double figures 17 times, with 15-plus on 13 occasions and 20-plus thrice ... Grabbed five boards in 13 games, with eight-plus in seven of them, reaching double digits twice ... Played 30-plus minutes 16 times, with 35-plus in nine games and over 40 twice ... Compiled two double-doubles ... Posted 19 points, nine rebounds and a career-high-tying nine steals against Belmont (11/27), shooting 8-of-15 ... Set career highs in points (30) and made 3-pointers, while tying a career best in made field goals, against Howard (11/27), finishing 8-of-10 from deep after making his first six attempts and going 10of-15 overall, as well as logging eight rebounds ... Notched 26 points, eight rebounds and a career-best five assists in a thencareer-high 41 minutes at UMass (12/30), finishing 10-of-15 at the line to set a career high in attempts ... Scored 15 points at Dayton (1/2) ... Logged 10 points and eight boards against La Salle (1/13) ... Recorded 22 points at Rhode Island (1/16), shooting 9-of-17 overall and 4-of-8 on 3-pointers ... Tallied 17 points and six boards in a career-best 48 minutes against St.

2021-22			
Opposition	P	R	_A
Canisius	5	4	1
UCF	4	4	0
at Florida Atlantic	2	7	1
Florida A&M	9	7	1
vs. Dayton	6	5	1
vs. North Texas	6	5	1
vs. Alabama	6	5	0
at Penn State	5	5	1
Clemson	-	-	-
Lipscomb	-	-	-
vs. Fordham	-	-	-
Stetson	-	-	-
NC State	-	-	-
Wake Forest	-	-	-
Syracuse	-	-	-
at Duke	-	-	-
at Florida State	-	-	-
North Carolina	-	-	-
Florida State	-	-	-
at Virginia Tech	-	-	-
at Georgia Tech	-	-	-
Notre Dame	-	-	-
at Virginia	-	-	-
Georgia Tech	-	-	-
at Wake Forest	-	-	-
at Louisville	-	-	-
Virginia	-	-	-
at Pittsburgh	-	-	-
Virginia Tech	_	_	-
at Boston College	_	_	-
at Syracuse	_	_	-

	2020-21 (at George Opposition	Ma	ison)	Α
ı	vs. Queens (NC)	11	4	1
ı	vs. Queens (NC)	19		0
ı	vs. Howard	30		2
ı	VS. HOWARD	JU	0	2
ı		-	-	-
ı	Towson	-	-	-
ı	Norfolk State	6	2	4
ı	at UMass	26		5
ı	at Dayton	15		2
ı	VCU	6	3	0
ı	Richmond	8	4	3
ı	La Salle	10		1
ı	at Rhode Island	22		2
ı	St. Joseph's	17	6	2
ı	at St. Joseph's	18	5	1
ı	at St. Bonaventure	19	5	1
ı	at Dayton	16	3	1
ı	Fordham	16	3	4
ı	at VCU	15	9	2
ı	George Washington	14	15	2
ı	La Salle	13	5	5
ı	vs. George Washington	19	10	2
ı	vs. Davidson	15	4	0
				ĺ
ı				
ı				

119-20 (at George			^	2018-19 (at George	Mas	son
sition	<u>P</u>	2 2	<u>A</u>	Opposition Penn	P	R
	8	3	0	American	-	-
vood	o 25	ა 5	0		-	-
Madison	12	6	3	at Georgia Southern Southern	-	-
				NC Central	-	-
(MD)	23	8	0		-	-
yland	6 7		0	vs. Cincinnati	-	-
Dominion		9		vs. Baylor	-	-
braska	20	8	1	Morgan State	-	-
w Mexico State		3	0	at William & Mary	-	-
onville State	19	5	0	Vermont	-	-
can	8	3	0	James Madison	-	-
;	17	5	0	Navy	-	-
J	15	3	0	at Kansas State	-	-
	11	3	3	at St. Joseph's	-	-
naventure	8	2	2	St. Bonaventure	-	-
Salle	13	3	2	Davidson	-	-
orge Washington		6	1	at Rhode Island	14	1
ond	12	1	2	at UMass	7	3
S	9	7	0	Fordham	9	3
ridson	1	4	1	at Dayton	5	5
Island	11	7	1	George Washington	4	3
Bonaventure	15	8	4	at VCU	14	13
ass	12	4	2	at Richmond	14	8
J	11	4	2	La Salle	8	6
e Washington	11	4	2	UMass	10	6
nmond	11	9	2	at St. Bonaventure	10	5
seph's	10	6	4	Duquesne	9	11
n .	13	10	2	Richmond	13	10
uesne	19	11	1	at Saint Louis	15	9
Louis	13	5	1	VCU	11	10
dham	17	5	4	at George Washington	17	9
Joseph's	19	7	2	vs. George Washington		10
				us St Bonaventure		0

MILLER CAREER (recorded at Geor	/ SEASON HIGHS ge Mason University,
Points	
Career: 30~, vs. H	loward, 11/28/20
Season: 9, vs. Flor	ida A&M, 11/21/21

ACC: N/A

Rebounds

Career: 15, vs. George Washington, 2/24/21 Season: 7*, vs. Florida A&M, 11/21/21 N/A

Assists

Career: 5*, vs. La Salle, 2/27/21 Season: 1*, at Penn State, 12/1/21 ACC:

N/A

Steals Career: 4~*, vs. Belmont, 11/27/20 Season: 2~*, vs. Alabama, 11/28/21 ACC: N/A

Blocked Shots

Career: 2*, vs. LIU, 11/13/19 Season: 1~*, vs. North Texas, 11/26/21

N/A Field Goals Made

Career: 10~*, vs. Howard, 11/28/20 Season: 3~*, vs. North Texas, 11/26/21

N/A Field Goal Attempts

Career: 18*, vs. St. Joseph's, 1/20/21 Season: 9, vs. Florida A&M, 11/21/21

N/A

3-Point Field Goals Made Career: 8~, vs. Howard, 11/28/20 Season: 1*, at Penn State, 12/1/21

N/A

3-Point Field Goal Attempts Career: 10~, vs. Howard, 11/28/20

Season: 5, vs. Florida A&M, 11/21/21 N/A

Free Throws Made

Career: 11, vs. Loyola (MD), 11/19/19 Season: 2*, vs. Florida A&M, 11/21/21 N/A

Free Throw Attempts

Career: 15, at UMass, 12/30/20 Season: 4, at Florida Atlantic, 11/16/21

ACC: N/A

Minutes Career: 48, vs. St. Joseph's, 1/20/21 Season: 32~, vs. North Texas, 11/26/21

ACC:

* Recorded more than once with most recent listed ~ Regular season game at neutral site

Joseph's (1/20) ... Notched 18 points in 38 minutes at St. Joseph's (1/23) ... Scored 19 points in 13 minutes at St. Bonaventure (1/30) ... Put up 16 points at Dayton (2/5) ... Compiled 16 points on 7-of-11 shooting against Fordham (2/10) ... Registered 15 points, nine rebounds and three steals in 36 minutes during an overtime win at VCU (2/20) ... Logged a double-double with 14 points and a career-best 15 rebounds versus George Washington (2/24) ... Notched 13 points, a career-high-tying five assists and three steals against La Salle (2/27) to end the regular season ... Tallied a 19-point, 10-rebounds double-double in an A-10 Tournament first-round matchup with George Washington (3/4) ... Capped the season with a 15-point showing versus Davidson (3/5) in the A-10 Tournament quarterfinals, marking his 11th straight game with 13-plus points.

As a Sophomore at George Mason (2019-20): Cayman Islands Classic All-Tournament Team

Lone player to start all 32 games for the Patriots ... Led the team in minutes (32.4), while placing second in scoring (12.7) and third in both rebounding (5.3) and steals (1.1), as well as fourth in assists (1.4) ... Scored double-digit points in 23 games, with 15-plus in 10 and 20-plus in three ... Pulled down five-plus boards 18 times, with eight-plus in seven appearances and double figures twice ... Played at least 30 minutes

JORDAN MILLER



in 24 games, reaching 35 in 16 of them and 38 in four ... Amassed two double-doubles ... Logged a then-career-best 25 points, shooting 10-of-18 to set a career high in makes, five rebounds and two blocks against LIU (11/13) ... Recorded 23 points and eight rebounds in 35 minutes versus Loyola (MD) (11/19), shooting 11-of-13 from the stripe to set a career best in makes and then-career-best in attempts ... Scored 20 points on 7-of-11 shooting against Nebraska (11/26), adding eight boards ... Tallied 19 points on 8-of-13 shooting, including a 3-of-4 clip from deep, versus Jacksonville State (12/3) ... Put up 17 points on 7-of-11 shooting against UMBC (12/21), adding three steals in 35 minutes ... Scored 15 points at TCU (12/30) ... Posted 13 points at La Salle (1/11) ... Recorded 12 points and six boards in 36 minutes at George Washington (1/15) ... Notched 11 points and seven rebounds against Rhode Island (1/28), the first of 12 straight double-digit showings to end the year ... Registered 15 points, eight rebounds and a season-high four assists in 38 minutes at St. Bonaventure (2/1) ... Compiled 11 points and nine boards in 36 minutes at Richmond (2/18) ... Amassed 10 points, six boards and a co-season-best four assists versus St. Joseph's (2/22) ... Tallied a 13-point, 10-rebound double-double against fourth-ranked Dayton (2/25) ... Followed that with another double-double at Duquesne (2/29), totaling 19 points and a then-career-high 11 rebounds in a then-career-best 39 minutes ... Notched 13 points and five boards against Saint Louis (3/4) ... Scored 17 points on 6-of-10 shooting in a then-career-high-tying 39 minutes at Fordham (3/7) to cap the regular season ... Totaled 19 points and seven rebounds against St. Joseph's (3/11) in the A-10 Tournament opener, shooting 8-of-13 in 38 minutes.

As a Freshman at George Mason (2018-19): Appeared the final 17 games of the season, starting the last 16 ... Did not play in the first 16 contests due to an initial redshirt plan ... Led the team in rebounding (7.1), offensive rebounding (3.8) and field goal percentage (61.2), while placing third in scoring (10.4) ... Tallied double-digit points 10 times, with 15-plus twice ... Grabbed five-plus rebounds on 13 occasions, with eight-plus nine times and double digits five times ... Played 30-plus minutes in nine games, reaching 35 twice ... Amassed three double-doubles ... Debuted with a 14-point showing at Rhode Island (1/13), shooting 6-of-8 ... Earned his first start at UMass (1/16) and scored seven points ... Posted his first double-double with 14 points and a season-high 13 rebounds at VCU (2/2), shooting 6-of-8 ... Tallied 14 points on 7-of-8 shooting at Richmond (2/6), adding eight boards ... Recorded 10 points and six boards in a season-high 36 minutes against UMass (2/13) ... Had 10 points and five rebounds in 35 minutes at St. Bonaventure (2/17) ... Compiled nine points and 11 rebounds against Duquesne (2/23) ... Notched a 13-point, 10-rebound double-double against Richmond (2/27), shooting 6-of-9 ... Posted 15 points and 10 rebounds at Saint Louis (3/2), shooting 7-of-10 at the line to set season highs in both areas ... Registered an 11-point, 10-rebound double-double against VCU (3/5) ... Scored 17 points on 6-of-6 shooting at George Washington (3/9) in the regular season finale, adding nine boards ... Pulled down 10 rebounds in an A-10 Tournament first-round matchup with George Washington (3/14) ... Ended the year with a 13-point, eight-rebound showing against St. Bonaventure (3/15) in the A-10 Tournament quarterfinals.

High School: Graduated from Loudoun Valley High School ... Competed in the prestigious Capital Classic in 2018 ... Set his school's scoring record with over 1,700 career points ... Two-time VHSL all-state honoree ... Selected to The Washington Post First Team All-Met as a senior after helping his team to the state semifinals ... Named the VHSL 4A Player of the Year and a WaPo Second Team All-Met designee as a junior ... Led his team to a 30-1 record and the first state title in school history, notching a game-high 26 points in the championship ... Competed on the track & field team in the high jump and 200m ... Played on the AAU circuit with the D1SA Spartans.

Personal: Full name is Jordan Tyler Miller ... Born Jan. 23, 2000 in Anaheim, Calif., and moved to Virginia at age six ... Parents are Jeffery and Donna ... Has three older brothers: Jeffery Jr., Justyn and Jovon, the latter of whom played basketball at Ferrum College ... Majoring in communications studies with a minor in sport administration ... Favorite athlete is Kobe Bryant ... Best sports memory is winning a high school state title ... Chose Miami because he felt it was his best option and the staff showed him they really cared.

CAREER	STAT	ISTIC	cs		Total			3-Po	int		Free	Throw	6		Rebo	ounds							Sco	ing	
Year	GP	GS	Min	Avg	FG	FGA	Pct	FG	FGA	Pct	FT	FTA	Pct	Off	Def	Tot	Avg	PF	FΟ	Ast	то	Blk	StI	Pts	Avg
2018-19*	17	16	502	29.5	71	116	.612	6	18	.333	29	47	.617	64	56	110	7.1	41	1	11	19	13	14	177	10.4
2019-20*	32	32	1037	32.4	145	324	.448	33	100	.330	82	117	.701	70	98	168	5.3	71	2	46	59	5	34	405	12.7
2020-21*	20	18	660	33.0	118	255	.463	24	72	.333	55	71	.775	48	73	121	6.1	32	0	40	38	7	19	315	15.8
2021-22	8	5	192	24.0	16	38	.421	2	13	.154	9	15	.600	16	26	42	5.3	24	1	5	10	3	9	43	5.4
GMU	69	66	2199	31.9	334	695	.481	63	190	.332	166	235	.706	182	227	409	5.9	144	3	97	116	25	67	897	13.0
TOTAL	77	71	2391	31.1	350	733	.477	65	203	.320	175	250	.700	198	253	451	5.9	168	4	102	126	28	76	940	12.2
* - at Geo	orae I	/laso	n Unive	ersitv																					





RODNEY MILLER JR.

#14

Sixth-Year Redshirt Senior | Center | 7-0 | 235

Laurelton, N.Y. | Oak Hill Academy (Va.)

- 10-Point Games: 10 (zero in 2021-22)- 10-Rebound Games: Two (zero in 2021-22)
- Double-Doubles: One (zero in 2021-22)
- When healthy, his back-to-the-basket game is extremely fundamental, while his left and right jump hooks are both very difficult to guard
- Counted upon to serve as Miami's most reliable inside offensive threat
- Worked hard to rehab his injured knee
 and reduced his body weight to enter 202122 in the best shape of his life
- Dropped over 40 pounds, cut body fat by 13 percent (22 to 9) and improved vertical jump by six inches between August 2019 and October 2021
- Missed the final 21 contests of the 2020-21 season with a right knee injury
- Ninth-oldest DI player in the nation, including fourth at the Power Five level
- Did not start in his first three years at Miami, one of which he redshirted, before starting 28 times in 2019-20, beginning on opening night against fifth-ranked Louisville (11/5/19)
- Placed ninth in field goal percentage at the 2019 Charleston Classic with a 55.0 percent clip (11-of-20)
- After notching double-digit points three previous times in his career, did so five times in a six-game span from 1/15/20 to 2/2/20, including hitting that mark in four consecutive outings
- Averaged 10.7 points and a team-high 6.9 rebounds per game over a 10-outing stretch from 1/15/20 to 2/19/20, while shooting a team-best 63.2 percent (43-of-68) from the floor and 70.0 percent (21-of-30) at the line
- After missing the final 21 games of last season due to injury, returned to action in the 2021-22 season opener and scored eight points on 4-of-5 shooting in 12 minutes against Canisius (11/9/21)
- At Florida Atlantic (11/16/21), earned his first starting nod since the 2019-20 regular season finale against Syracuse on 3/7/20, 619 days prior

	_	_	
			<u>A</u>
			1
			0
			0
Florida A&M			0
vs. Dayton			1
vs. North Texas		0	0
vs. Alabama		0	0
at Penn State	0	2	0
Clemson	-	-	-
Lipscomb	-	-	-
vs. Fordham	-	-	-
Stetson	-	-	-
NC State	-	-	-
Wake Forest	-	-	-
Syracuse	-	-	-
	-	-	-
at Florida State	-	-	-
North Carolina	-	-	-
Florida State	-	-	-
at Virginia Tech	-	-	-
	-	-	-
	-	-	-
	-	-	-
	-	-	-
at Wake Forest	-	-	-
	vs. North Texas vs. Alabama at Penn State Clemson Lipscomb vs. Fordham Stetson NC State Wake Forest Syracuse at Duke at Florida State North Carolina Florida State	Opposition P Canisius 8 UCF 0 at Florida A8M 6 Florida A8M 6 vs. Dayton 5 vs. North Evass 0 vs. Alabama 2 at Penn State 0 Clemson - Lipscomb - vs. Fordham - NC State - Wake Forest - Syracuse - at Florida State - at Virginia Tech - Toda Georgia Tech -	Opposition P R Canisius 8 2 UCF 0 0 1 at Florida Atlantic 2 0 1 Florida AdAM 6 3 3 vs. Judylon 5 2 0 0 0 0 0 vs. Aldbama 2 0 0 0 vs. Alabama 2 0 2 Ctemson - - Lipscomb - - - Lipscomb - - - NC States - - NC States -

at Louisville

Virginia at Pittsburgh

Virginia Tech at Boston College

2020-21			
Opposition	Ρ	R	
North Florida	0	1	
Stetson	2	0	
Purdue	0	0	
FGCU	0	1	
Pittsburgh	-	-	
Jacksonville	0	0	
at Virginia Tech	-	-	
Clemson	-	-	
North Carolina	-	-	
at NC State	-	-	
at Boston College	-	-	
Louisville	-	-	
at Syracuse	-	-	
Notre Dame	-	-	
at Florida State	-	-	
at Wake Forest	-	-	
Duke	-	-	
Virginia Tech	-	-	
at Notre Dame	-	-	
Georgia Tech	-	-	
Florida State	-	-	
at Clemson	-	-	
at Virginia	-	-	
Boston College	-	-	
vs. Pittsburgh	-	-	
vs. Clemson	-	-	
vs. Georgia Tech	-	-	

Louisville	6	9	0
Florida Atlantic	12	5	2
at UCF	8	6	0
Quinnipiac	4	7	0
vs. Missouri State	8	8	0
vs. Florida	4	4	1
vs. UConn	10	1	0
at Illinois	2	2	2
Alabama A&M	6	3	1
vs. Temple	- 11	9	1
Coppin State	0	5	1
at Clemson	0	2	0
Duke	8	3	0
at Louisville	0	6	0
Pittsburgh	7	7	0
at NC State	16	7	0
Florida State	4	8	0
at Duke	13	13	0
at North Carolina	13	4	0
Virginia Tech	11	8	0
at Pittsburgh	16	4	1
NC State	5	3	0
at Florida State	-	-	-
Boston College	11	7	0
Wake Forest	8	10	1
at Virginia Tech	10	5	0
at Notre Dame	5	6	0
at Georgia Tech	8	4	2
Virginia	6	4	1
Syracuse	4	4	1
vs. Clemson	0	1	0

0

0

0

0

2019-20

Opposition

						_
2017-18 oposition	Р	R	Α		2016-17 Opposition	Р
rdner-Webb	0	1	0		Western Carolina	5
VV	4	0	0		at North Florida	4
vy orida A&M	2	1	0		Penn	2
La Salle	0	0	0		vs. Stanford	2
rth Florida	-	U	U		vs. Jowa State	-
Minnesota	-	-	-		vs. Florida	0
Princeton	2	0	0		Rutgers	0
ston University	2	U	U		vs. Wofford	U
	-	-	-		South Carolina State	0
George Washington Hawai'i	-	-	-		Florida Atlantic	0
New Mexico State	0	1	0		George Washington	U
Middle Tennessee	2	0	0		Columbia	-
Pittsburgh	0	0	0		NC State	0
	0	0	0			0
Georgia Tech orida State	U	U	U		at Syracuse Notre Dame	-
Clemson	-	-	-		at Pittsburgh	0
ke	-	-	-		at Pittsburgri at Wake Forest	1
ке NC State	-	-	-		at Wake Forest	- 1
uisville	-	-	-		Boston College	-
uisville Florida State	-	-	-		North Carolina	-
riorida State tsburgh	-	-	-		Florida State	0
Virginia Tech	2	3	0		at NC State	U
virginia recri ake Forest	1	0	0		Virginia Tech	-
Boston College	0	0	0		at Louisville	0
	U	U	U		Georgia Tech	-
ginia racuse	-	-	-		Clemson	-
Notre Dame	0	0	0		at Virginia	-
ston College	-	U	U		at virginia Duke	-
North Carolina	-	-	-		at Virginia Tech	-
ginia Tech	2	0	0		at Virginia Tech at Florida State	-
North Carolina	3	1	0			-
Loyola Chicago	3	1	U		vs. Syracuse vs. North Carolina	2
Luyula Gilicago	-	-	-		vs. North Carolina vs. Michigan State	0
					vs. wichigan state	U
				J		

MILLER JR. CAREER / SEASON HIGHS
Points
Career: 16*, at Pittsburgh, 2/2/20
Season: 8, vs. Canisius, 11/9/21
ACC: 16*, at Pittsburgh, 2/2/20
Rebounds
Career: 13, at Duke, 1/21/20
Season: 3, vs. Florida A&M, 11/21/21
ACC: 13, at Duke, 1/21/20
Assists
Career: 2*, at Georgia Tech, 2/29/20
Season: 1~*, vs. Dayton, 11/25/21
ACC: 2, at Georgia Tech, 2/29/20

 Steals

 Career: 4, at Georgia Tech, 2/29/20

 Season: 1∼*, vs. Alabama, 11/28/21

 ACC: 4, at Georgia Tech, 2/29/20

Blocked Shots
Career: 2*, at Virginia Tech, 2/19/20
Season: 1, vs. Florida A&M, 11/21/21
ACC: 2*, at Virginia Tech, 2/19/20

Field Goals Made
Career: 6*, at Pittsburgh, 2/2/20
Season: 4, vs. Canisius, 11/9/21
ACC: 6*, at Pittsburgh, 2/2/20

Field Goal Attempts
Career: 10, Virginia Tech, 2/19/20
Season: 5, vs. Canisius, 11/9/21
ACC: 10, Virginia Tech, 2/19/20

3-Point Field Goals Made Career: N/A Season: N/A

3-Point Field Goal Attempts
Career: 1, Virginia Tech, 2/19/20
Season: N/A

ACC: 1, Virginia Tech, 2/19/20 Free Throws Made

Career: 5, at Duke, 1/21/20 Season: 2, vs. Florida A&M, 11/21/21 ACC: 5, at Duke, 1/21/20 Free Throw Attempts

Career: 6*, at Duke, 1/21/20 Season: 2~*, vs. Dayton, 11/25/21 ACC: 6, at Duke, 1/21/20 Minutes

Career: 36, vs. Pittsburgh, 1/12/20 Season: 12, vs. Canisius, 11/9/21 ACC: 36, vs. Pittsburgh, 1/12/20

* Recorded more than once with most recent listed

~ Regular season game at neutral site

As a Redshirt Senior (2020-21): Season did not count towards eligibility due to COVID-19 pandemic ... Appeared in five games, missing the other 22 due to injuries ... Grabbed a rebound in the season opener against North Florida (11/29) ... Posted two steals and a block in a season-high 10 minutes versus Stetson (12/4) ... Helped Miami rally from a 20-point deficit to beat Purdue (12/8) in the ACC/Big Ten Challenge ... Injured his left groin early against FGCU (12/12) and missed the final 30-plus minutes, as well as the ensuing contest versus Pittsburgh (12/16) ... Returned to the court against Jacksonville (12/19), but departed after 33 seconds of action due to a season-ending right knee injury.

As a Redshirt Junior (2019-20): All-ACC Academic Team

Played in 30 of 31 games, missing one due to injury, and earned 28 starts ... Averaged 7.2 points and 5.5 rebounds, second on the team, over 24.1 minutes per game, while shooting a team-high 57.5 percent from the floor ... Tied for No. 15 in ACC-only offensive rebounding (2.0) and tied for No. 20 in ACC-only total rebounding (6.0) ... Registered the fifth-best single-season ACC-only field goal percentage (56.9) in program

RODNEY MILLER JR.

history ... Recorded two of the four-best single-game field goal marks (5-of-6) and tied for the second-most steals (four) in a game by a Hurricane ... Scored in double figures 10 times and grabbed seven-plus boards 11 times, including 10-plus twice with a high of 13, the second-most by a Hurricane all season ... Blocked multiple shots five times and played 30-plus minutes in eight outings ... Led Miami in scoring twice and in rebounding eight times ... Grabbed nine boards against fifth-ranked Louisville (11/5) in the season opener in his first collegiate start ... Totaled 12 points, his first double-digit performance, on 5-of-6 shooting in 32 minutes against Florida Atlantic (11/8) ... Notched eight points and eight boards versus Missouri State (11/21) in the Charleston Classic ... Scored 10 points against UConn (11/24), also in the Charleston Classic ... In a return to New York, posted 11 points and nine rebounds versus Temple (12/17) at the Barclays Center ... Scored a career-high 16 points at NC State (1/15), shooting 6-of-8 from the floor and 4-of-5 at the line, while adding seven boards ... Logged his first-career double-double with 13 points and a career-best 13 rebounds at eighth-ranked Duke (1/21) ... Notched 13 points on 6-of-8 shooting at North Carolina (1/25) ... Posted 11 points on 5-of-6 shooting, adding eight rebounds, against Virginia Tech (1/28) ... Recorded a fourth consecutive double-digit scoring total with a career-high-tying 16 points at Pittsburgh (2/2), finishing 6-of-9 from the floor and 4-of-4 at the stripe in 33 minutes ... Did not play at eighth-ranked Florida State (2/8) due to a left ankle injury sustained against NC State (2/5) ... Scored 11 points, made all four of his field goals and grabbed seven boards against Boston College (2/12) ... Compiled eight points and 10 rebounds against Wake Forest (2/15) ... Put up 10 points in a career-high 35 minutes in the triple-overtime win at Virginia Tech (2/19), his seventh double-digit scoring total in a 10-outing stretch during which he a

As a Junior (2018-19): Redshirted and did not compete.

As a Sophomore (2017-18): Played in 15 games off bench, including seven in ACC play ... Averaged 1.1 points and 0.5 rebounds per game ... Scored four points in five minutes of action against Navy (11/12) ... Played season-high six minutes against Middle Tennessee (12/25) ... Scored two points and matched career high with three rebounds at Virginia Tech (2/3) ... Recorded three points in five minutes of action in ACC tournament against North Carolina (3/8).

As a Freshman (2016-17): Played 15 games ... Averaged 0.9 points, 0.6 rebounds, 0.1 blocks in 3.8 minutes per game ... Totaled 14 points, nine rebounds and one block in 57 minutes ... Hit 45.5 percent (5-of-11) from the field, and 44.4 percent (4-of-9) at the line ... Season highs: 5 points vs. Western Carolina (11/11); 3 rebounds at North Florida (11/16); 1 blocked shot vs. NC State (12/31); 11 minutes at North Florida (11/16) ... Played in six ACC games ... In ACC play, totaled one point in 10 minutes.

High School: Graduated from Oak Hill Academy (Va.) ... Consensus four-star recruit, ranked No. 90 overall by Scout and No. 96 by 247Sports ... As a center, tabbed No. 15 by ESPN and No. 17 by Scout ... In 2014 participated in the Nike Elite 100 ... Played AAU ball for the NY Lightning ... Played freshman season at St. Benedict's (N.J.) ... On Oak Hill's Honor Court, a leadership committee where student members are chosen by the administration for their citizenship and sound ethical and moral judgment ... Former Oak Hill standouts include Carmelo Anthony, Dwayne Bacon, Michael Beasley, Steve Blake, Quinn Cook, Kevin Durant, Stephen Jackson, Brandon Jennings, Ty Lawson, Ben McLemore, Ron Mercer, Rajon Rondo, Josh Smith, Nolan Smith, Jerry Stackhouse, Rod Strickland and many others.

Personal: Born Dec. 29, 1996 ... Parents are Rodney Sr., and Maria ... Has a sister, Sasha ... Graduated from Miami in May 2020 after majoring in sport administration with a minor in sociology ... Currently pursuing a second bachelor's degree as an exploratory arts and sciences major ... Started playing basketball at age 11 and first dunk was at age 12, in the Rucker League ... While attending Eaglebrook School (Mass.) in seventh and eighth grade, also competed in middle school baseball and water polo.

CAREER	STAT	ISTIC	cs		Total			3-Po	int		Free	Throw	S		Rebo	ounds							Sco	ing	
Year	GP	GS	Min	Avg	FG	FGA	Pct	FG	FGA	Pct	FT	FTA	Pct	Off	Def	Tot	Avg	PF	FO	Ast	TO	Blk	Stl	Pts	Avg
2016-17	15	0	57	3.8	5	11	.455	0	0	.000	4	9	.444	4	5	9	0.6	6	0	0	1	1	0	14	0.9
2017-18	15	0	52	3.5	8	14	.571	0	0	.000	2	12	.167	3	4	7	0.5	7	0	0	3	1	0	18	1.2
2018-19	DNI	P																							
2019-20	30	28	723	24.1	92	160	.575	0	1	.000	32	53	.604	57	108	165	5.5	68	0	14	21	22	19	216	7.2
2020-21	5	0	23	4.6	0	2	.000	0	0	.000	2	4	.500	2	0	2	0.4	4	0	0	2	1	2	2	0.4
2021-22	8	3	63	7.9	9	15	.600	0	0	.000	5	7	.714	1	8	9	1.1	10	0	2	1	1	2	23	2.9
TOTAL	73	31	918	12.6	114	202	.564	0	1	.000	45	85	.529	67	125	192	2.6	95	0	16	28	26	23	273	3.7



CHARLIE MOORE

#11

SIXTH-YEAR REDSHIRT SENIOR | GUARD | 5-11 | 180

Chicago, III. | DePaul | Kansas | Cal | Morgan Park

- 20-Point Games: 21 (one in 2021-22) - 10-Point Games: 62 (five in 2021-22)
- 10-Assist Games: Five (zero in 2021-22)
- Tu-Assist Games: Five (zero in 2021-22)
 Five-Assist Games: 37 (zero in 2021-22)
- Double-Doubles: Four (zero in 2021-22)
- True point guard and natural leader with very good offensive skills is also expected to serve as a defensive catalyst
- Outstanding passer with excellent shooting ability, possessing range well beyond the 3-point line
- Entered 2021-22 as one of 15 returning DI players with at least 1,200 points and 425 assists, including one of eight in a high-major league (Power Five + BIG EAST)
- Ranks No. 31 among active DI players in assists (through 12/1/21), including No. 11 among players in a high-major league and fourth in the ACC
- Two of his three transfer decisions (Cal to Kansas and DePaul to Miami) followed coaching changes, while the other (Kansas to DePaul) was to be closer to home for family reasons
- Initially committed to DePaul when current Miami assistant coach Bill Courtney was there, but Courtney departed for Miami before Moore enrolled at DePaul
- Turned in his first 20-point performance as a Hurricane versus Florida A&M (11/21/21), shooting 5-of-7 from deep to become the first Miami player with five made 3-pointers since the final game of the 2019-20 season (3/11/20)

As a Redshirt Senior at DePaul (2020-21): Preseason First Team All-BIG EAST ... BIG EAST Player of the Week (2/22)

Appeared in 16 of 19 games, earning 15 starts ... Missed three contests due to injuries ... Paced the Blue Demons in assists (4.2), steals (1.5) and minutes (32.3) per game, while co-leading the team in scoring (14.4) ... Finished seventh in the BIG EAST in assists, No. 10 in scoring, No. 11 in assist-to-turnover ratio (1.26:1), No. 12 in free-throw percentage (76.2), No. 13 in 3-pointers per game (1.8) and No. 14 in minutes ... In league-only competition, placed fourth in assists (4.4), ninth in free-throw percentage (80.0), No. 12 in scoring (13.8), No. 12 in assist-to-turnover ratio (1.26:1) and No. 14 in 3-pointers per game (1.6) ... Logged the most made free throws in a game without a miss (10) by any BIG EAST player all season ... Tied for the most made free throws (10) by a player in any BIG EAST game ... Scored in double figures nine times, eclipsing 15 in seven outings and surpassing 20 in six of them ... Pulled down at least five rebounds on four occasions ... Dished out five-plus assists five times, posting a high of eight ... Played 30-plus minutes 10 times, with 35-plus in seven games and over 40 once ... Tallied 22 points on 8-of-15 shooting, including a 4-of-7 clip from deep, in 35 minutes versus Western Illinois (12/23) to open the season ... Recorded 19 points, five rebounds and a season-best eight assists in a careerhigh 46 minutes at Providence (12/27) ... Notched 14 points and five assists

2021-22		_	
Opposition	13	R 4	_A
Canisius			4
UCF	4	1	3
at Florida Atlantic	8	2	1
Florida A&M	20	1	4
vs. Dayton	2	2	2
vs. North Texas	16	1	3
vs. Alabama	12	1	1
at Penn State	12	2	4
Clemson	-	-	-
Lipscomb	-	-	-
vs. Fordham	-	-	-
Stetson	-	-	-
NC State	-	-	-
Wake Forest	-	-	-
Syracuse	-	-	-
at Duke	-	-	-
at Florida State	-	-	-
North Carolina	-	-	-
Florida State	-	-	-
at Virginia Tech	-	-	-
at Georgia Tech	-	-	-
Notre Dame	-	-	-
at Virginia	-	-	-
Georgia Tech	-	-	-
at Wake Forest	-	-	-
at Louisville	-	-	-
Virginia	-	-	-
at Pittsburgh	-	-	-
Virginia Tech	-	-	-
at Boston College	-	-	-
at Syracuse			

2020-21 (at D			4	2019-20 (at E
Opposition Western Illinois	<u>P</u> 22	<u>R</u>	_ <u>A</u>	Opposition Alcorn State
at Providence	19	5	8	
	8	2	4	Chicago
at UConn	7			Farleigh Dickinson at Iowa
Seton Hall		2	5	
JConn	9		3	Cornell
Valparaiso	14	3	5	at Boston College
Butler	11	2	2	Central Michigan
at Marquette	21	3	3	at Minnesota
St. John's	21	3	4	Texas Tech
Creighton	-	-	-	Buffalo
at Butler	5	3	3	UIC
Providence	-	-	-	at Cleveland State
at Seton Hall	-	-	-	Northwestern
at St. John's	24	6	8	Seton Hall
at Creighton	9	3	3	Providence
Georgetown	22	2	4	at St. John's
Marquette	9	3	6	at Villanova
vs. Providence	21	7	3	Butler
vs. UConn	8	6	2	Creighton
				St. John's
				at Seton Hall
				at Marquette
				Xavier
				at Georgetown
				at Creighton
				Villanova
				Georgetown
				at Xavier
				at Butler

2018-19 (at M Opposition	(ansas	R	Α	2016-17 (at Cal) Opposition P R
vs. Michigan State	<u>P</u>	3	<u>_A</u>	South Dakota State 6 3
vs. Michigan State Vermont	7	1	2	UC Irvine 38 2
Louisiana	0	4	3	vs. San Diego State 17 1
vs. Marquette	0	1	0	Wyoming 18 0
vs. Warquette	9	i	2	Southeastn Louisiana 22 2
Stanford	3	0	3	Lousiana Tech 19 3
Wofford	4	0	0	Alcorn State 7 2
New Mexico State	5	1	1	vs. Princeton 15 3
Villanova	2	1	0	vs. Princeton 15 3 vs. Seton Hall 12 2
Villariova South Dakota	18	0	4	UC Davis 22 1
at Arizona State	3	1	0	
	6	0	1	
Eastern Michigan Oklahoma	2	3	1	Virginia 7 2 Arizona 12 1
	2	3	2	
at Iowa State	0	0	1	
TCU	0			
at Baylor		0	0	
Texas	0	0	0	Washington 8 3
at West Virginia	0	1	0	Washington State 11 1
Iowa State	0	0	0	at Oregon 10 6
at Kentucky	- 1	1	-	at Oregon State 15 2
at Texas	0	0	0	Stanford 4 1
Texas Tech	2	1	6	Utah 17 3
at Kansas State	8	3	2	Colorado 17 2
Oklahoma State	4	0	1	at Arizona State 11 2
at TCU	0	1	1	at Arizona 2 1
West Virginia	2	0	2	at Stanford 6 3
at Texas Tech	9	1	1	Oregon 8 3
Kansas State	3	1	2	Oregon State 11 6
at Oklahoma State	0	1	1	at Utah 5 1
at Oklahoma	3	0	2	at Colorado 0 0
Baylor	0	0	0	vs. Oregon State 10 0
vs. Texas	0	1	0	vs. Utah 21 1
vs. West Virginia	2	1	1	vs. Oregon 15 2
vs. Iowa State	5	1	1	CSU Bakersfield 0 1
vs. Northeastern	2	1	1	
vs Auhum	0	3	3	

vs. Xavier

MOORE CAREER / SEASON HIGHS
(includes one year at Cal, one year at
Kansas and two years at DePaul)
Delate

Points

Career: 38, vs. UC Irvine, 11/16/16 Season: 20, vs. Florida A&M, 11/21/21

Rebounds

Career: 8, at St. John's, 1/11/20 Season: 4, vs. Canisius, 11/9/21 ACC: N/A

Assists

Career: 13, vs. Central Michigan, 11/26/19 Season: 4*, at Penn State, 12/1/21

ACC: N/A Steals

Career: 5*, vs. Texas Tech, 12/4/19 Season: 3~*, vs. Dayton, 11/25/21

ACC: N/A
Blocked Shots

Career: 1=*, vs. Xavier, 3/11/20

Season: N/A ACC: N/A Field Goals Made

Career: 10*, vs. Villanova, 1/4/20 Season: 6~*, vs. North Texas, 11/26/21

ACC: N/A
Field Goal Attempts

Career: 21*, at Minnesota, 11/29/19 Season: 11~*, vs. Alabama, 11/28/21

ACC: N/A

3-Point Field Goals Made Career: 6, vs. South Dakota, 12/18/18 Season: 5, vs. Florida A&M, 11/21/21

ACC: N/A

3-Point Field Goal Attempts
Career: 10, vs. Northwestern, 12/21/19

Season: 7, vs. Florida A&M, 11/21/21 ACC: N/A

Free Throws Made

Career: 15, vs. UC Irvine, 11/16/16 Season: 3*, vs. Florida A&M, 11/21/21

ACC: N/A

Free Throw Attempts
Career: 17, vs. UC Irvine, 11/16/16
Season: 4*, vs. Florida A&M, 11/21/21

ACC: N/A

Minutes
Career: 46, at Providence, 12/27/20
Season: 36, vs. Canisius, 11/9/21

ACC: N/A

* Recorded more than once with most recent listed

= BIG EAST Tournament

~ Regular season game at neutral site

against Valparaiso (1/16) ... Dropped 21 points and shot 10-of-10 at the line in a win at Marquette (1/23) ... Scored 21 points in 35 minutes versus St. John's (1/27) ... Did not play against No. 17/14 Creighton (1/30) due to a right elbow injury ... Missed the games against Providence (2/13) and at Seton Hall (2/17) because of a left knee injury ... Returned to action at St. John's (2/20) with a 24-point, six-rebound, eight-assist performance, finishing 8-of-13 from the floor ... Put up 22 points on 9-of-19 shooting, good for a season best in makes, against Georgetown (2/27) ... Logged 21 points on 8-of-13 shooting, adding a season-high seven rebounds, in a BIG EAST Tournament first-round win over Providence (3/10).

As a Redshirt Junior at DePaul (2019-20): Started all 32 games for the Blue Demons ... Led the team in points (15.5) and assists (6.1) per game, while placing second in steals (1.5) and free-throw percentage (81.1) ... Led the BIG EAST in assist average, while placing third in minutes (35.6), sixth in steals, eighth in scoring, ninth in assist-to-turnover ratio (1.75:1), No. 10 in free-throw percentage and No. 15 in 3-pointers per game (1.7) ... Lone player to place top-10 in points, assists and steals ... In conference-only action, finished second in assists (5.6), fourth in minutes (36.4), eighth in scoring (14.7), No. 12 in assist-to-turnover ratio (1.44:1), No. 13 in free-throw percentage (80.5) and tied for No. 13 in steals (1.2) ... Placed fourth on DePaul's single-season assists list (196) ... Was on pace to be the second Blue Demon, alongside Rod Strickland (1987-88), with 400 points and 200 assists in a season before the cancelation of the BIG EAST Tournament ... Scored at least eight points in all but one game, reaching double figures in 25 of them, with 15-plus 14 times, 20-plus 10 times and 25-plus four times ... Grabbed at least five rebounds in seven appearances ... Logged five-plus assists in 22 outings, with eight-plus in 11 and 10-plus in five,

CHARLIE MOORE



including three straight with double figures ... Totaled at least three steals seven times, twice notching five ... Played 30-plus minutes on 29 occasions, with 35-plus 21 times, 38-plus 14 times and 40-plus five times ... Registered four double-doubles ... Made his DePaul debut against Alcorn State (11/5), totaling 14 points and five assists while making all three of his 3-pointers ... Posted 17 points and six assists, hitting all seven free-throw attempts, versus Chicago (11/6) ... Scored 27 points on 10-of-17 overall shooting, tying a career high in makes, with a 5-of-9 clip from deep against Farleigh Dickinson (11/8) ... Tallied 24 points and eight assists, finishing 7-of-7 at the line, at Boston College (11/23) ... Played all 40 minutes and logged his first double-double with 18 points and a career-best 13 assists against Central Michigan (11/26), also logging four steals ... Recorded a second consecutive double-double with 21 points and 12 assists in 39 minutes during a win at Minnesota (11/29), adding a career-best five steals ... Recorded six points, five rebounds, 10 assists and a career-high-tying five steals in a then-career-high 43 minutes during an overtime win at reigning NCAA runner-up Texas Tech (12/4) ... Scored 26 points and went 9-of-11 at the line against UIC (12/14) ... Registered a 25-point, 10-assist double-double in 39 minutes versus Northwestern (12/21) ... Compiled his foruth double-double with 14 points and 12 assists at St. John's (1/11), also grabbing a career-high eight rebounds in nearly 40 minutes of action ... Dropped a season-high 29 points in 42 minutes at No. 14/15 Villanova (1/14), shooting 10-of-17 from the floor to tie a career high in makes and going 5-of-7 from deep, while adding six assists and three steals ... Totaled nine points, six rebounds and eight assists in a win over fifth-ranked Butler (1/18) ... Posted 13 points and seven assists, while making all seven of his free throws, versus Creighton (1/22) ... Finished with 20 points, seven rebounds and five assists, w

As a Redshirt Sophomore at Kansas (2018-19): Played in 35 of 36 games, earning one start ... Averaged 2.9 points, 1.0 rebound and 1.3 assists per contest ... Scored sevenplus points five times with a high of 18 ... Dished out at least three assists on five occasions with a high of six ... Played 20-plus minutes in six games with a high of 32 ... Debut as a Jayhawk versus No. 10 Michigan State (11/6) in the State Farm Champions Classic at Bankers Life Fieldhouse ... Logged seven points and two assists in 21 minutes against Vermont (11/12) ... Tallied nine points and two assists in a season-high 32 minutes in an overtime win against fifth-ranked Tennessee (11/23) in the NIT Season Tip-Off final at the Barclays Center ... Started and played 24 minutes against New Mexico State (12/8), recording a season-best three steals ... Posted a season-high 18 points, four assists and two steals versus South Dakota (12/18), shooting 6-of-9 from 3-point range, good for a career best in makes, in 21 minutes ... Registered a season-best six assists in a win over No. 16 Texas Tech (2/2) ... Notched eight points, three rebounds, three assists and two steals in 20 minutes at Kansas State (2/5) ... Scored nine points at No. 14 Texas Tech (2/23) ... Made his NCAA Tournament debut with 16 minutes of action in the Round of 64 win against Northeastern (3/21).

As a Sophomore at Kansas (2017-18): Transferred from the University of California, Berkeley ... Sat out season in accordance with NCAA rules ... Jayhawks finished 31-8, swept the Big 12 titles and reached the NCAA Final Four.

As a Freshman at Cal (2016-17): Pac-12 All-Freshman Honorable Mention ... Pac-12 Player of the Week (11/21)

Lone player to start all 34 games ... Led the team in assists (3.1) and steals (1.1) per game, while ranking third in scoring (12.2) and minutes (28.8) ... Set the Cal single-game freshman scoring record with 38 points, the fourth-most by a freshman in Pac-12 history ... Tied for the eighth-most points in a game by a Golden Bear, recording the top total since Jerome Randle on 1/14/10 ... Finished fifth all-time among Cal freshmen in assists (120), as well as sixth in points (414) and seventh in made free throws (99) ... Scored in double figures 22 times, with 15-plus in 13 outings and 20-plus in four ... Reached five assists in nine appearances, notching eight twice ... Played at least 30 minutes on 17 occasions, with 35-plus seven times and 40-plus thrice ... Scored six points against South Dakota State (11/11) in his collegiate debut ... Dropped 38 points, against UC Irvine (11/16), in his secondcareer outing, finishing 10-of-20 from the floor, 3-of-7 on 3-pointers and 15-of-17 at the stripe, while playing all 40 minutes ... Scored 17 points versus San Diego State (11/21) at the Golden 1 Center ... Totaled 18 points, six assists and three steals against Wyoming (11/25) and made all seven of his free throws ... Notched 22 points, four assists and three steals versus Southeastern Louisiana (11/27), finishing 4-of-6 on 3-pointers ... Scored 19 points and played all 40 minutes against Louisiana Tech (11/30) ... Logged 15 points on 6-of-9 shooting versus Princeton (12/6) in Honolulu ... Poured in 22 points, shooting 7-of-9 overall and 4-of-5 from deep, against UC Davis (12/10), adding four assists and a season-best four steals ... Tallied 12 points and five assists versus Cal Poly (12/17) ... Registered 12 points and four assists in 37 minutes versus No. 18 Arizona (12/30) in his Pac-12 debut ... Posted nine points and six assists against Arizona State (1/1) ... Scored 13 points at fourth-ranked UCLA (1/5) ... Recorded 16 points on 6-of-8 shooting, including a 3-of-4 clip from deep, at No. 25 USC (1/8) ... Compiled 10 points, a season-best six rebounds and five assists at No. 11 Oregon (1/19) ... Finished with 15 points, four assists and three steals at Oregon State (1/21) ... Dished out a season-high eight assists against Stanford (1/29) ... Logged 17 points, seven assists and three steals in a season-high 41 minutes versus Utah (2/2) ... Notched 17 points and a season-high-tying eight assists against Colorado (2/5), finishing 5-of-8 from 3-point range ... Amassed 11 points, a co-season-best six rebounds and five assists versus Oregon State (2/24) ... Dropped 21 points on 8-of-14 shooting in a Pac-12 Tournament quarterfinal victory over Utah (3/9) ... Scored 15 points in 35 minutes versus fifth-ranked Oregon (3/10) in the Pac-12 Tournament semifinals.

High School: Graduated from Morgan Park High School where he played for Nick Irvin, now an assistant coach at Western Illinois ... Consensus four-star, top-105 recruit ... Tabbed the top player in Illinois by all three major outlets ... Listed as the No. 55 player nationally, including No. 14 among point guards, by Rivals ... Ranked No. 62 overall, including No. 14 at his position, by ESPN ... Slotted at No. 105 nationally and No. 21 among point guards by 247Sports ... Finished No. 71 in the 247Sports Composite rankings, No. 16 at his position ... Averaged 28.0 points, 7.0 assists and 4.0 per game steals as a senior, guiding his team to a 32-4 record ... Named Illinois Mr. Basketball, Illinois Gatorade Player of the Year and Chicago Sun-Times Player of the Year ... Garnered third team all-state accolades as a junior after tallying 25.0 points per contest ... Two-time 3A state champion, as a freshman and sophomore ... Notable Morgan Park alumni include Ayo Dosunmu, recording artist Jeremih and NASA astronaut Mae Jemison, the first black woman to travel into space.

Personal: Full name is Charles Edward Moore ... Goes by Charlie and nickname is "CMo" ... Born Feb. 3, 1998 ... Parents are Curtis Moore and Tanya Casey ... Has two older brothers, Paris "Moonie" Paramore and Michael Pouncey ... Graduated from DePaul University with a degree in communications ... Enrolled in the international administration master's program at Miami ... Favorite athlete is Kevin Durant because of his combination of size, handles, shooting ability and defensive skill ... Best sports memory is winning the state title as a sophomore ... Chose Miami because of the family-like atmosphere.

CAREER STATISTICS Total								3-Point				Free Throws				Rebounds							Scoring			
Year	GP	GS	Min	Avg	FG	FGA	Pct	FG	FGA	Pct	FT	FTA	Pct	Off	Def	Tot	Avg	PF	FO	Ast	TO	Blk	StI	Pts	Avg	
2016-17*	34	34	980	28.8	135	438	.388	45	128	.352	99	131	.756	12	55	67	2.0	87	0	120	99	0	37	414	12.2	
2017-18^	DNI	P																								
2018-19^	35	1	457	13.1	36	126	.286	20	75	.267	10	14	.714	8	27	35	1.0	37	0	44	31	2	21	102	2.9	
2019-20!	32	32	1136	35.5	164	436	.376	53	167	.317	116	143	.811	15	91	106	3.3	81	3	196	112	2	49	497	15.5	
2020-21!	16	15	515	32.2	85	209	.407	28	81	.346	32	42	.762	12	46	58	3.6	37	0	67	53	0	17	230	14.4	
2021-22	8	8	238	29.8	32	76	.421	12	33	.364	11	15	.733	1	13	14	1.8	20	0	22	19	1	13	87	10.9	
TOTAL	125	90	3326	26.6	452	1195	.378	158	484	.326	268	345	.777	48	232	280	2.2	262	3	449	314	5	137	1330	10.6	
* - at University of California, Berkeley ^ -								Univer:	sity of K	ansas		! - at DePaul University														





THOMAS OOSTERBROEK

#32

FIRST-YEAR FRESHMAN | FORWARD | 6-7 | 235

Amsterdam, Netherlands | Brentwood School (Calif.)

- Walk-on with size, strength and shooting ability is a great addition to the program
- Really helpful in practice and very popular amongst his teammates
- Earned four Division I scholarship offers, but elected to attend Miami and walk on to the basketball team

High School: Graduated from Brentwood School (Calif.) ... Averaged 21.0 points, 13.0 rebounds, 4.0 assists and 1.5 blocks per game as a senior ... Earned First Team All-Gold Coast League and team MVP recognition ... Led his team to the state playoffs ... Posted 9.3 points, 5.5 rebounds and 1.0 assist per game as a junior, helping his team reach the second round of the state playoffs ... Tra Holder, a former First Team All-Pac-12 guard at Arizona State, also attended Brentwood, as did Jonah Hill and Adam Levine ... Honor Roll student as both a junior and senior.

Personal: Full name is Thomas Jan Enoma William Oosterbroek ... Last name is pronounced OAST-Uhr-Brook ... Born Jan. 2, 2003, in Amsterdam and lived there until 2009 ... Lived in New York from 2009-13 and in Miami from 2013-15 before moving to Los Angeles ... Parents are April McDaniel and the late Norman Oosterbroek ... Mother is the founder of an events and corporate parties company ... Has an older brother, Brian, and a younger brother, Knox ... Intends to major within Miami's business school ... Favorite athlete is LeBron James because he is a great role model and a dominant player who makes others better ... Best sports memory is, as a senior, hitting a step-back corner 3-pointer to force overtime in an eventual win against Beverly Hills High School ... Received scholarship offers from UC Santa Barbara, Cal State Fullerton, Eastern Washington and Loyola Chicago, as well as interest from Montana State, Rutgers and Utah ... Chose to attend Miami because he previously lived in the area, he loved the campus and location and he wanted to part of a quality basketball program with excellent coaches.

2021-22		_	
Opposition	Р	R	<u>A</u>
Canisius	-	-	-
UCF	-	-	-
at Florida Atlantic	-	-	-
Florida A&M	-	-	-
vs. Dayton	-	-	-
vs. North Texas	-	-	- 0
vs. Alabama	0	0	0
at Penn State	-	-	-
Clemson	-	-	-
Lipscomb	-	-	-
vs. Fordham	-	-	-
Stetson	-	-	-
NC State	-	-	-
Wake Forest	-	-	-
Syracuse	-	-	-
at Duke	-	-	-
at Florida State	-	-	-
North Carolina	-	-	-
Florida State	-	-	-
at Virginia Tech	-	-	-
at Georgia Tech	-	-	-
Notre Dame	-	-	-
at Virginia	-	-	-
Georgia Tech	-	-	-
at Wake Forest	-	-	-
at Louisville	-	-	-
Virginia	-	-	-
at Pittsburgh	-	-	-
Virginia Tech	_	_	_
at Boston College	_	_	_
at Syracuse	_	_	_
,			

OOSTERBROEK CAREER / SEASON HIGHS
Points
Career: N/A
Season: N/A
ACC: N/A
Rebounds
Career: N/A
Season: N/A
ACC: N/A
Assists
Career: N/A
Season: N/A
ACC: N/A
Steals
Career: N/A
Season: N/A
ACC: N/A
Blocked Shots
Career: N/A
Season: N/A
ACC: N/A
Field Goals Made
Career: N/A
Season: N/A
ACC: N/A
Field Goal Attempts
Career: N/A
Season: N/A
ACC: N/A
3-Point Field Goals Made
Career: N/A
Season: N/A
ACC: N/A
3-Point Field Goal Attempts
Career: N/A
Season: N/A
ACC: N/A
Free Throws Made
Career: N/A
Season: N/A
ACC: N/A
Free Throw Attempts
Career: N/A
Season: N/A
ACC: N/A
Minutes
Career: 2~, vs. Alabama, 11/28/21
Season: 2~, vs. Alabama, 11/28/21
ACC: N/A

* Recorded more than once with most recent listed ~ Regular season game at neutral site

CAREER STATISTICS
 Total
 3-Point
 Free Throws
 Rebounds
 Scoring

 Year
 GP GS Min
 Avg
 FG FGA
 Pct
 FG FGA
 Pct
 FT FTA
 Pct
 Off
 Def
 Tot
 Avg
 PF FO Ast
 TO Blk Stl
 Pts
 Avg

 2021-22
 1 0 2
 2.0 0 0 0.00
 0 0.000
 0 0.000
 0 0.000
 0 0.000
 0 0.000
 0 0.000
 0 0.000
 0 0.000
 0 0.000
 0 0.000
 0 0.000
 0 0.000
 0 0.000
 0 0.000
 0 0.000
 0 0.000
 0 0.000
 0 0.000
 0 0.000
 0 0.000
 0 0.000
 0 0.000
 0 0.000
 0 0.000
 0 0.000
 0 0.000
 0 0.000
 0 0.000
 0 0.000
 0 0.000
 0 0.000
 0 0.000
 0 0.000
 0 0.000
 0 0.000
 0 0.000
 0 0.000
 0 0.000
 0 0.000
 0 0.000
 0 0.000
 0 0.000
 0 0.000
 0 0.000
 0 0.000
 0 0.000
 0 0.000
 0 0.000
 0 0.000
 0 0.000
 0 0.000
 0 0.000
 0 0.000
 0 0.000
 0 0.000<





Wooga Poplar

55

FIRST-YEAR FRESHMAN | GUARD | 6-5 | 195

Philadelphia, Pa. | Math, Civics and Sciences Charter School

- 10-Point Games: One (one in 2021-22)
- Possesses a tremendous offensive arsenal with a variety of ways to score
- Has deep shooting range, as well as a knack for getting to the basket and finishing with acrobatic layups
- Unlimited potential as a player if his defense catches up to his offense
- Legal first name is Nisine, but wishes to be referred to by his nickname, Wooga
- Got his nickname from his aunt when he was a baby
- After playing four total minutes in Miami's first two games, tallied 12 points in 18 minutes at Florida Atlantic (11/16/21), finishing 4-of-5 from the field, 3-of-3 at the line and making his lone 3-pointer

High School: Graduated from Math, Civics and Sciences Charter School (MCSCS) ... Labeled a four-star recruit by 247Sports and Rivals ... Considered the fifth-best recruit in Pennsylvania by Rivals and sixth-best

by 247Sports ... Ranked No. 78 overall, including No. 18 among shooting guards, by Rivals ... Listed as the nation's No. 121 player by 247Sports, while finishing No. 123 the 247Sports Composite rankings ... Three-star prospect according to ESPN ... Three-time all-state pick ... Garnered 3A First Team All-State recognition and led MCSCS to the state semifinals as a senior ... Averaged 22.0 points and 5.0 rebounds per game as a junior, nabbing PIAA 2A Player of the Year and First Team All-Philadelphia Public League accolades ... Helped his team reach the 2A state quarterfinals before the remainder of the season was canceled ... Also led MCSCS to both its first Philadelphia Public League title game appearance and championship, tallying 23 points, six rebounds, three assists and two steals in the league final to earn MVP honors ... Averaged 14.5 points per game as a sophomore, receiving 2A Second Team All-State honors ... Guided his school to the state title, its first crown in eight years ... Started playing high school basketball as a sophomore and scored over 1,000 points before the end of his junior season ... Samir Doughty, a 2020 First Team All-SEC performer at Auburn, also attended MCSCS.

2021-22	Р	_	
Opposition Canisius	0	R n	<u>A</u>
UCF	0	0	0
at Florida Atlantic	12	1	1
Il Florida Atlantic	6	5	0
	8	1	0
vs. Dayton vs. North Texas	8	0	0
vs. North Texas vs. Alahama	3	0	0
vs. Alabama at Penn State	4	3	
	4	3	U
Clemson	-	-	-
Lipscomb	-	-	-
vs. Fordham	-	-	-
Stetson	-	-	-
NC State	-	-	-
Wake Forest	-	-	-
Syracuse	-	-	-
at Duke	-	-	-
at Florida State	-	-	-
North Carolina	-	-	-
Florida State	-	-	-
at Virginia Tech	-	-	-
at Georgia Tech	-	-	-
Notre Dame	-	-	-
at Virginia	-	-	-
Georgia Tech	-	-	-
at Wake Forest	-	-	-
at Louisville	-	-	-
Virginia	-	-	-
at Pittsburgh	-	-	-
Virginia Tech	-	-	-
at Boston College	-	-	-
at Syracuse			

POPLAR CAREER / SEASON HIGHS	
Points	

Career: 12, at Florida Atlantic, 11/16/21 Season: 12, at Florida Atlantic, 11/16/21

ACC: N/A
Rebounds

Career: 5, vs. Florida A&M, 11/21/21 Season: 5, vs. Florida A&M, 11/21/21 ACC: N/A

Assists

Career: 1, at Florida Atlantic, 11/16/21 Season: 1, at Florida Atlantic, 11/16/21

ACC: N/A Steals

Career: 1, vs. Florida A&M, 11/21/21 Season: 1, vs. Florida A&M, 11/21/21

ACC: N/A
Blocked Shots
Career: N/A
Season: N/A
ACC: N/A

Field Goals Made
Career: 4, at Florida Atlantic, 11/16/21

Season: 4, at Florida Atlantic, 11/16/21 ACC: N/A

Field Goal Attempts

Career: 7~, vs. Dayton, 11/25/21 Season: 7~, vs. Dayton, 11/25/21

ACC: N/A

3-Point Field Goals Made

Career: 1, at Florida Atlantic, 11/16/21 Season: 1, at Florida Atlantic, 11/16/21

.CC: N/A

3-Point Field Goal Attempts Career: 3*, at Penn State, 12/1/21 Season: 3*, at Penn State, 12/1/21

ACC: N/A

Free Throws Made Career: 4~*, vs. Dayton, 11/25/21 Season: 4~*, vs. Dayton, 11/25/21

ACC: N/A
Free Throw Attempts

Career: 4~*, vs. Dayton, 11/25/21 Season: 4~*, vs. Dayton, 11/25/21

ACC: N/A
Minutes

Minutes

Career: 20, at Penn State, 12/1/21 Season: 20, at Penn State, 12/1/21 ACC: N/A

* Recorded more than once with most recent listed ~ Regular season game at neutral site

Personal: Full name is Nisine Hamir Poplar, but goes by Wooga ... Nickname is pronounced WUH-Guh, legal name is pronounced NIYE-Seen and last name is pronounced POP-Lurr ... Born Jan. 5, 2003 ... Parents are Hisine Poplar and Monica Solomon ... Has a younger brother, Niare ... Majoring in exploratory arts and sciences ... Enjoys riding dirt bikes ... Favorite athlete is LeBron James because he is a leader on and off the court ... Best sports memory is winning a state championship ... Committed to Miami over offers from schools such as Auburn, Georgetown, Georgia, LSU, Marquette, Maryland, Penn State, Seton Hall, VCU, Virginia Tech and Wichita State, among others.

CAREER STATISTICS					Total				int		Free Throws				Rebounds							Scoring				
Year	GP	GS	Min	Avg	FG	FGA	Pct	FG	FGA	Pct	FT	FTA	Pct	Off	Def	Tot	Avg	PF	FO	Ast	TO	Blk	StI	Pts	Avg	
2021-22	8	0	99	12.4	10	27	.370	1	11	.091	12	13	.923	2	8	10	1.3	6	0	1	5	0	2	33	4.1	
TOTAL	8	0	99	12.4	10	27	.370	1	11	.091	12	13	.923	2	8	10	1.3	6	0	1	5	0	2	33	4.1	





JAKAI ROBINSON

#13

FIRST-YEAR FRESHMAN | GUARD | 6-4 | 200

Ossining, N.Y. | Rock Creek Christian Academy (Md.)

- Warrior on the court is a tough, hard-nosed defender
- True competitor at both ends of the court who gives extreme effort every day in practice
- Owns an oustanding midrange pull-up jump-shot and is working to expand his shooting abilities to 3-point range

High School: Graduated from Rock Creek Christian Academy (Md.) ... Consensus four-star, top-100 prospect ... Labeled the third-best recruit in Maryland by 247Sports and Rivals, as well as fourth-best by ESPN ... Ranked No. 81 nationally, including No. 15 at the small forward spot, by 247Sports ... Tabbed No. 85 overall and No. 20 at his position by ESPN ... Listed as the No. 96 recruit, including No. 19 among small forwards, by Rivals ... Finished No. 84 overall in the 247Sports Composite rankings, good for No. 16 at his position ... Averaged 19.0 points and 8.0 rebounds per game as a senior ... Attended National Christian Academy (Md.), where Kevin Durant opened his high school career, for his first three seasons ...

Capital Beltway League Player of the Year and scoring leader as both a sophomore and junior ... Named to The Washington Post Third Team All-Met as a junior after averaging 20.0 points, 7.0 rebounds and 3.0 assists per game and helping his team to a 24-7 record ... Eclipsed 1,600 career points by his junior year ... Garnered all-tournament accolades at the elite Saint James Invitational Tournament in 2020, alongside players such as Cade Cunningham, Scottie Barnes, Day'Ron Sharpe and Mark Williams ... Played for Team Takeover on the AAU circuit and helped his team reach the 2019 Nike EYBL Peach Jam U16 title game, scoring 28 points in a double-overtime loss ... Graduated as his class salutatorian with a 4.0 GPA.

Personal: Full name is Jakai Nigel Robinson ... First name is pronounced Juh-KYE ... Born April 29, 2002 ... Parents are Sheldon Sealy and Junice Robinson ... Father is originally from St. Lucia ... Has an older sister, Jasmine Mason, a younger sister, Jordyn Robinson, and a younger brother, Michael Sealy ... Majoring in community and applied psychological studies ... Favorite athlete is Kevin Durant because of his demeanor and skill set ... Best sports

2021-22 Opposition Canisius UCF at Florida Atlantic Florida A&M vs. Dayton vs. North Texas vs. Alabama at Penn State Clemson vs. Fordham Wake Forest North Carolina Florida State at Virginia Tech at Georgia Tech Notre Dame at Virginia Georgia Tech at Louisville Virginia at Pittsburgh Virginia Tech at Boston College

Lipscomb

ROBINSON CAREER / SEASON HIGHS Points Career: N/A Season: N/A ACC: Rebounds Career: N/A Season: N/A ACC: N/A Assists Career: N/A Season: N/A ACC: Steals Career: N/A Season: N/A ACC: **Blocked Shots** Career: N/A Season: N/A ACC: N/A Field Goals Made Career: N/A Season: N/A ACC: N/A **Field Goal Attempts** Career: N/A Season: N/A ACC: N/A 3-Point Field Goals Made Career: N/A Season: N/A ACC: N/A 3-Point Field Goal Attempts Career: N/A Season: N/A ACC: N/A Free Throws Made Career: N/A Season: N/A ACC: N/A Free Throw Attempts Career: N/A Season: N/A ACC: N/A Minutes Career: N/A Season: N/A ACC: * Recorded more than once with most recent listed

memory is playing in the Peach Jam championship game ... Committed to Miami over Clemson, UConn, Georgetown, NC State and Seton Hall ... Chose Miami because he felt like a priority.





SAM WAARDENBURG

#21

Sixth-Year Redshirt Senior | Forward | 6-10 | 225

Auckland, New Zealand | Rangitoto College

- 10-Point Games: 15 (three in 2021-22) - 10-Rebound Games: Five (zero in 2021-22) - Double-Doubles: One (zero in 2021-22)
- Miami's most experienced frontcourt player, as well as its best returning frontcourt defender and rebounder
- Quality 3-point shooter who can also drive to the rim and finish strong
- Added 11 pounds while reducing body fat by eight percent (12 to four) between August 2019 and October 2021, as well as improved his max vert by four inches
- Played just three seasons in his first five years at Miami, as he redshirted in 2016-17 as a midyear enrollee and did not take the court in 2020-21 because of a preseason injury
- Started the first 23 contests of the 2019-20 campaign, then missed a game due to injury and came off the bench in all but one game the rest of the year
- One of three New Zealand natives in a high-major league (Power Five and BIG EAST), along with Virginia's Taine Murray and TCU walk-on Harrison Young, both of whom also hail from Auckland
- After missing the entire 2021-22 season with an injury, started against Canisius (11/9/21) to open this season, posting 10 points, six rebounds, four assists, three blocks and two steals
- Scored a career-high 16 points versus UCF (11/13/21), giving him back-to-back double-digit point totals for the second time as a collegian
- After reaching four-plus assists just three times in 83 outings over his first three active collegiate seasons, did so twice in the first four games of 2021-22
- Led Miami in scoring for the first time as a collegian with a 14-point showing in the win at Penn State (12/1/21), as well as set a career high with four made 3-pointers, including hitting three in the first five minutes

2021-22 Opposition	Р	R	Λ	Opposition
Canisius	10	6	<u>A</u>	Louisville
UCF	16	4	1	Florida Atlanti
at Florida Atlantic	0	5	0	at UCF
Florida A&M	3	8	4	Quinnipiac
vs. Dayton	4	1	0	vs. Missouri S
vs. North Texas	8	3	2	vs. Florida
vs. North Texas	2	0	1	vs. UConn
at Penn State	14	4	3	at Illinois
Clemson	14	-	-	Alahama A&N
Lipscomb	-	-	-	vs. Temple
vs. Fordham		-	-	Coppin State
Stetson	-	-	-	at Clemson
NC State	-	-	-	Duke
Wake Forest	-	-	-	at Louisville
Syracuse	-	-	-	Pittsburgh
at Duke	-	-	-	at NC State
at Florida State	-	-	-	Florida State
North Carolina		-	-	at Duke
Florida State	-	-	-	at North Caro
at Virginia Tech			-	Virginia Tech
at Georgia Tech		-	-	
Notre Dame	-	-	-	at Pittsburgh NC State
	-	-	-	at Florida Sta
at Virginia	-	-	-	Boston Collec
Georgia Tech at Wake Forest	-	-	-	Wake Forest
at wake Forest at Louisville	-	-	-	
	-	-	-	at Virginia Ted
Virginia	-	-	-	at Notre Dam
at Pittsburgh	-	-	-	at Georgia Te
Virginia Tech	-	-	-	Virginia
at Boston College	-	-	-	Syracuse
at Syracuse	-	-	-	vs. Clemson

at Louisville	5	10	2
Pittsburgh	7	10	3
at NC State	1	3	0
Florida State	7	11	1 2 2 0 2
at Duke	0	5	2
at North Carolina	2	2	2
Virginia Tech	9	6	0
at Pittsburgh	5	5	2
NC State	5	7	0
at Florida State	15	3	1
Boston College	-	-	0
Wake Forest	9	7	0
at Virginia Tech	3	1	0
at Notre Dame	3	4	0
at Georgia Tech	5	3	0
Virginia	2	5	1
Syracuse	6	9	3
vs. Clemson	0	8	0
2017-18			
Opposition 2011-16	Р	R	<u>A</u>
Gardner-Webb	-	-	-
Navy	-	-	-
Florida A&M	-	-	-
vs. La Salle	7	2	0
North Florida	9	6	1
at Minnesota	0	1	0
vs. Princeton	0	4	0
Boston University	0	2	0
at George Washington	-		

2019-20

0

isville ida Atlantic

2018-19				2017-18			
Opposition	Р	R	<u>A</u>	Opposition	P	R	<u>A</u>
Lehigh	11	5	2	Gardner-Webb	-	-	-
Stephen F. Austin	2	4	5	Navy	-	-	-
Bethune-Cookman	8	4	1	Florida A&M	-	-	-
vs. La Salle	10	4	2	vs. La Salle	7	2	0
vs. Fresno State	6	4	0	North Florida	9	6	1
vs. Seton Hall	5	5	0	at Minnesota	0	1	0
Rutgers	2	3	0	vs. Princeton	0	4	0
vs. Yale	0	0	0	Boston University	0	2	0
at Penn	14	3	0	at George Washington	-	-	-
Houston Baptist	6	3	1	at Hawai'i	-	-	-
Florida Atlantic	4	2	1	vs. New Mexico State	0	0	0
Campbell	2	4	1	vs. Middle Tennessee	-	-	-
NC State	0	0	0	at Pittsburgh	-	-	-
at Louisville	2	8	1	at Georgia Tech	-	-	-
at Florida State	4	0	0	Florida State	-	-	-
Wake Forest	6	9	3	at Clemson	-	-	-
North Carolina	5	3	3	Duke	-	-	-
at Syracuse	0	3	1	at NC State	0	0	0
Florida State	13	2	1	Louisville	0	7	1
Virginia Tech	9	6	3	at Florida State	5	1	0
at Virginia	10	3	0	Pittsburgh	4	4	1
Notre Dame	2	5	0	at Virginia Tech	3	5	0
at North Carolina	8	3	1	Wake Forest	12	3	1
Clemson	6	2	0	at Boston College	6	0	0
at Boston College	10	5	2	Virginia	6	0	0
Georgia Tech	7	2	1	Syracuse	2	4	0
at Wake Forest	4	1	3	at Notre Dame	6	2	0
at Duke	6	3	2	Boston College	4	6	1
Pittsburgh	0	1	2	at North Carolina	3	2	4
at Virginia Tech	0	5	0	Virginia Tech	0	5	1
vs. Wake Forest	6	5	1	vs. North Carolina	2	3	3
vs. Virginia Tech	2	6	1	vs. Loyola Chicago	0	2	4

WAARDENBURG CAREER / SEASON HIGH	S
Points	_

Career: 16, vs. UCF, 11/13/21 Season: 16, vs. UCF, 11/13/21 ACC: 15, at Florida State, 2/8/20

Rebounds

Career: 11*, vs. Florida State, 1/18/20 Season: 8, vs. Florida A&M, 11/21/21 11, vs. Florida State, 1/18/20

Assists

Career: 5, vs. Stephen F. Austin, 11/13/18 Season: 4*, vs. Florida A&M, 11/21/21 4, at North Carolina, 2/27/18

Steals

Career: 3^{^*}, vs. Clemson, 3/11/20 Season: 2, vs. Canisius, 11/9/21 3, at Boston College, 2/10/18

Blocked Shots

Career: 3*, vs. Canisius, 11/9/21 Season: 3, vs. Canisius, 11/9/21 ACC: 3, vs. Syracuse, 3/7/20 Field Goals Made

Career: 6, vs. Coppin State, 12/21/19 Season: 5*, at Penn State, 12/1/21 ACC: 4*, at Florida State, 2/8/20

Field Goal Attempts

Career: 11, at Penn State, 12/1/21 Season: 11, at Penn State, 12/1/21 ACC: 9*, vs. Florida State, 1/18/20
3-Point Field Goals Made

Career: 4, at Penn State, 12/1/21 Season: 4, at Penn State, 12/1/21

ACC: 3, vs. Wake Forest, 2/7/18
3-Point Field Goal Attempts Career: 8, at Penn State, 12/1/21 Season: 8, at Penn State, 12/1/21 ACC: 5, at Clemson, 12/31/19

Free Throws Made

Career: 6, at Florida State, 2/8/20 Season: 4*, vs. UCF, 11/13/21 6, at Florida State, 2/8/20

Free Throw Attempts

Career: 9, vs. Alabama A&M, 12/14/19 Season: 6, vs. Canisius, 11/9/21 6*, at Florida State, 2/8/20

Minutes

Career: 41, vs. Florida State, 1/18/20 Season: 33*, at Penn State, 12/1/21 41, vs. Florida State, 1/18/20

* Recorded more than once with most recent listed ^ ACC Tournament

As a Redshirt Senior (2020-21): Season did not count towards eligibility due to COVID-19 pandemic ... Missed the entire campaign due to a left foot injury sustained in October during preseason practice.

As a Redshirt Junior (2019-20): Played in 30 of 31 games, missing one due to injury, and earned 24 starts, including in each of the first 23 contests ... Averaged 5.9 points, a team-high 6.0 rebounds and a team-best 1.1 blocks in 28.3 minutes per game ... Placed No. 12 in the ACC in blocked shots per game and No. 11 in league-only play, also with 1.1 per contest ... Tied for No. 10 on Miami's ACC-only single-season blocks list (20) ... Moved into the top 10 on the Hurricanes' ACC-only career blocks list (33) ... Scored in double figures five times, registered multiple blocked shots in nine appearances and played at least 30 minutes 10 times, including 40-plus thrice ... Grabbed seven-plus rebounds 11 times, including reaching double figures in five appearances to lead the team ... Paced Miami in rebounding in a team-best 13 outings, including doing so 10 times in the first 17 games ... Put up nine points and a career-high 11 rebounds versus Florida Atlantic (11/8) ... Notched 12 points on 4-of-7 shooting to go along with eight rebounds in 34 minutes in the win at Illinois (12/2) ... Tallied 11 points and nine boards against Alabama A&M (12/14) ... Set a career high with three blocked shots in 35 minutes in the victory

SAM WAARDENBURG

over Temple (12/17) at the Barclays Center ... Registered his first double-double with a 15-point, 11-rebound performance, both career highs, against Coppin State (12/21), finishing 6-of-8 from the floor and 3-of-5 from deep to set a new top mark in made field goals and tie his best total in made 3-pointers ... Scored 11 points versus second-ranked Duke (1/4) ... Grabbed 10 boards at No. 13/11 Louisville (1/7) ... Posted 10 rebounds and three assists, playing all 40 minutes, against Pittsburgh (1/12) ... Tied his career high with 11 boards in a career-best 41 minutes against ninth-ranked Florida State (1/18) ... Tied his career high with 15 points at eighth-ranked Florida State (2/8), finishing 4-of-4 from the floor and 6-of-6 at the line ... Missed the game against Boston College (2/12) due to an injury sustained from getting elbowed in the face in practice the day prior ... Tallied nine rebounds, a season-high-tying three assists and career-high-tying three blocks in an overtime win versus Syracuse (3/7) in the regular season finale ... Grabbed eight boards and tied his career high with three steals against Clemson (3/11) in the ACC Tournament to cap the season.

As a Redshirt Sophomore (2018-19): Played in all 32 games, with 11 starts ... Scored 10 points on perfect shooting (3-3 FG, 2-2 3FG, 2-2 FT) at Boston College (2/17) ... Scored 10 points in 36 minutes at Virginia (2/2) ... Recorded nine points in 30 minutes against Virginia Tech (1/30) ... Scored 13 points on 4-for-4 shooting against Florida State (1/27) ... Grabbed career-high nine rebounds and added six points and three assists in 26 minutes against Wake Forest (1/12) ... Recorded eight rebounds at Louisville (1/6) ... Scored career-high 14 points in 37 minutes at Penn (12/4) ... Averaged 7.0 ppg and 4.3 rpg in three games at Wooden Legacy ... Made first-career start and scored 11 points with career-high five rebounds in career-high 28 minutes in season opener against Lehigh (11/9).

As a Redshirt Freshman (2017-18): Played in 21 games off bench, including each of last 15 contests ... Averaged 3.3 points and 2.8 rebounds per game ... Shot 43.8 percent (14-32) from 3-point range ... Averaged 16.7 minutes per game in conference play ... Did not play in first three games of season (back) ... Made solid Miami debut with seven points and two rebounds in 12 minutes of action vs. La Salle (11/22) ... Scored nine points and added six rebounds against North Florida (11/25) ... Saw first action in ACC play in final minute of first half at NC State (1/21) ... Played 13 minutes off bench against Louisville and recorded career-high seven rebounds (1/24) ... Hit three straight 3-pointers in second half and scored career-high 12 points in win over Wake Forest (2/7) ... Nailed pair of 3-pointers and racked up three steals at Boston College (2/10) ... Played season-high 23 minutes and pulled down six rebounds in comeback win over Boston College (2/24).

As a Freshman (2016-17): Enrolled at Miami at the semester break ... Did not compete and redshirted.

High School: Won tournament MVP honors when he helped Rangitoto College win the SAS Secondary Schools National Championship, tallying 18 points, eight rebounds and four blocks in the final game ... Internationally, represented New Zealand in the FIBA 3x3 U18 World Championship in Kazakhstan ... On the U17 team that won silver at the age-groups FIBA Oceania Championships ... Member of the U16 team that won bronze at the Australian State Championships ... Played in adidas Nations Tournament in Los Angeles, averaging 13.4 points and 6.4 rebounds in five outings, finishing 7-of-11 from long range in the event and to be named one of the top 10 players of the camp ... Participated in the NBPA Top 100 Camp in Charlottesville, Va. ... Named the most outstanding player at both the Nike All Asia Camp in Beijing and the Basketball Without Borders Camp in Australia ... Spent time with the Supercity Rangers and the Breakers Academy, which led him to a role as a development player for the SKYCITY Breakers ... Played games in the United States with Harbour Basketball.

Personal: Born Feb. 21, 1999 ... Spent three seasons (2017-20) as one of of three Hurricanes from the Australasia region of the South Pacific, alongside Dejan Vasiljevic and current teammate Deng Gak, both of Australia ... Earned a bachelor's degree from Miami in May 2020 after majoring in geography with a minor in sociology ... Added a master's degree in sport administration from Miami in August 2021 ... Now enrolled in Miami's graduate liberal studies program, pursuing a second master's degree ... Committed to Miami over offers from Virginia, SMU and Utah.

CAREER STATISTICS Total							3-Po	int		Free Throws				Rebounds								Scoring			
Year	GP	GS	Min	Avg	FG	FGA	Pct	FG	FGA	Pct	FΤ	FTA	Pct	Off	Def	Tot	Avg	PF	FΟ	Ast	TO	Blk	StI	Pts	Avg
2016-17	DNF)																							
2017-18	21	0	310	14.8	24	58	.414	14	32	.438	7	8	.875	26	33	59	2.8	31	0	17	14	9	10	69	3.3
2018-19	32	11	798	24.9	56	134	.418	19	54	.352	39	52	.750	35	78	113	3.5	71	0	38	37	11	16	170	5.3
2019-20	30	24	848	28.3	61	148	.412	13	52	.250	41	60	.683	49	132	181	6.0	53	1	31	34	33	23	176	5.9
2020-21	DNF)																							
2021-22	8	8	209	26.1	21	37	.568	6	15	.400	9	15	.600	11	20	31	3.9	19	0	15	5	7	4	57	7.1
TOTAL	91	43	2165	23.8	162	377	.430	52	153	.340	96	135	.711	121	263	384	4.2	174	1	101	90	60	53	472	5.2



ANTHONY WALKER

THIRD-YEAR SOPHOMORE | FORWARD | 6-9 | 215

Opposition

Baltimore, Md. | Brewster Academy (N.H.)

- 10-Point Games: 17 (two in 2021-22)
- 10-Rebound Games: Five (zero in 2021-22)
- Double-Doubles: Four (zero in 2021-22)
- Shown signs of tremendous long-term potential and improved dramatically from 2019-20 to 2020-21
- Now looking to build on his 2020-21 season and has the potential to be a consistent double-double producer
- Extremely gifted athlete working to use that ability every day in practice and games
- Wore No. 11 as a freshman in 2019-20
- As a freshman, set season highs in points (14), field goals made (four) and attempted (eight), free throws made (five) and attempted (five), 3-point attempts (four) and minutes (25) at North Carolina (1/25/20) in the Dean E. Smith Center

2021-22		
Opposition	Р	R
Canisius	14	4
UCF	12	1
at Florida Atlantic	8	3
Florida A&M	7	4
vs. Dayton	5	4
vs. North Texas	0	0
vs. Alabama	2	0
at Penn State	4	1
Clemson	-	-
Lipscomb	-	-
vs. Fordham	-	-
Stetson	-	-
NC State	-	-
Wake Forest	-	-
Syracuse	-	-
at Duke	-	-
at Florida State	-	-
North Carolina	-	-
Florida State	-	-
at Virginia Tech	-	-
at Georgia Tech	-	-
Notre Dame	-	-
at Virginia	-	-
Georgia Tech	-	-
at Wake Forest	-	-
at Louisville	-	-
Virginia	-	-
at Pittsburgh	_	_
Virginia Tech	-	-
at Boston College	_	_

North Florida	8	3	2
Stetson	6	4	1
Purdue	4	2	0
FGCU	12	4	0
Pittsburgh	12	10	0
Jacksonville	18	10	1
at Virginia Tech	2	0	2
Clemson	1	0	1
North Carolina	9	3	0
at NC State	0	0	0
at Boston College	6	2	0
Louisville	2	0	1
at Syracuse	13	5	0
Notre Dame	-	-	-
at Florida State	13	2	1
at Wake Forest	12	7	1
Duke	16	3	2
Virginia Tech	4	3	1
at Notre Dame	14	10	0
Georgia Tech	16	1	0
Florida State	12	7	1
at Clemson	13	10	1
at Virginia	8	10	1
Boston College	17	7	4
vs. Pittsburgh	14	9	4
vs. Clemson	15	6	2
vs. Georgia Tech	2	4	2

2020-21

	2019-20			
Α	Opposition 2013-20	P	R	<u>A</u>
2 1	Louisville	9	5	0
1	Florida Atlantic	4	2	1
0	at UCF	6	2	1
0	Quinnipiac	4	3	1
0	vs. Missouri State	0	1	0
1	vs. Florida	4	1	0
2	vs. UConn	2	2	0
1	at Illinois	0	0	0
0	Alabama A&M	0	0	0
0	vs. Temple	-	-	-
0	Coppin State	3	2	0
1	at Clemson	-	-	-
0	Duke	0	0	0
-	at Louisville	0	0	0
1	Pittsburgh	-	-	-
1 2 1	at NC State	-	-	-
2	Florida State	2	3	0
	at Duke	4	4	0
0	at North Carolina	14	3	0
0	Virginia Tech	7	4	0
1	at Pittsburgh	0	2	0
1	NC State	6	7	0
1	at Florida State	0	5	2
4	Boston College	9	3	0
4	Wake Forest	2	1	0
2	at Virginia Tech	0	1	0
2	at Notre Dame	4	1	0
	at Georgia Tech	-	-	-
	Virginia	-	-	-
	Syracuse	2	1	0
	vs. Clemson	0	0	0

- Amassed five double-doubles in 2020-21, including one in his first collegiate start and later three in a five-game span, after never eclipsing seven rebounds as a freshman and only logging 10-plus points once
- Served as the primary defender on 2020-21 First Team All-ACC honoree Justin Champagnie in Miami's first-round ACC Tournament win over Pittsburgh (3/9/21) and, while playing 39 minutes, held him to a season-low 25.0 percent mark (5-of-20) from the floor
- Scored in double digits 11 times in a 13-outing stretch from 1/19/21 to 3/10/21, the second-to-last game of 2020-21, after previously doing so on just four occasions

As a Sophomore (2020-21): Season did not count towards eligibility due to COVID-19 pandemic ... Appeared in 26 contests, missing one due to injury, and made 16 starts ... Averaged 9.6 points, 4.7 rebounds and 1.0 assist per game ... Ranked second on the team in blocked shots (22), as well as fourth in both scoring and rebounding ... Tied for ninth in the ACC in 10-rebound games (five) and double doubles (four) ... In ACC-only action, tied for sixth in the league in 10-rebound games (four) for eighth in double-doubles (three) ... Scored double-digit points 14 times, including in 12 of his final 15 appearances, with 15-plus on five occasions ... Pulled down five-plus rebounds 10 times, including in six of the last seven games ... Blocked multiple shots in five outings ... Eclipsed 30 minutes 12 times, including in six of the last seven contests, with 35-plus seven times ... Led Miami in rebounding in a team-best nine outings,

WALKER CAREER / SEASON HIGHS **Points** Career: 18, vs. Jacksonville, 12/19/20 Season 14, vs. Canisius, 11/9/21 ACC:

17, vs. Boston College, 3/5/21

Career: 10*, at Virginia, 3/1/21 Season: 4~*, vs. Dayton, 11/25/21 10*, at Virginia, 3/1/21

Assists

Career: 4^{*}, vs. Pittsburgh, 3/9/21 Season: 2*, vs. Dayton, 11/25/21 4, vs. Boston College, 3/5/21

Steals

Career: 3[^], vs. Clemson, 3/10/21 Season: 2, vs. UCF, 11/13/21 ACC: 2*, vs. Boston College, 3/5/21

Blocked Shots

Career: 3*, vs. Canisius, 11/9/21 Season: 3, vs. Canisius, 11/9/21 ACC: 2*, at Wake Forest, 1/30/21 Field Goals Made

Career: 6^{^*}, vs. Clemson, 3/10/21 Season: 4*, vs. UCF, 11/13/21 ACC: 6*, vs. Georgia Tech, 2/20/21

Field Goal Attempts

Career: 15, at Notre Dame, 2/14/21 Season: 10~, vs. Dayton, 11/25/21 15, at Notre Dame, 2/14/21

3-Point Field Goals Made
Career: 2¹/₄, vs. Clemson, 3/10/21
Season: 1~*, vs. Dayton, 11/25/21

2*, vs. Florida State, 2/24/21 3-Point Field Goal Attempts Career: 6, vs. Pittsburgh, 12/16/20 Season: 4, vs. Dayton, 11/25/21

6, vs. Pittsburgh, 12/16/20 ACC: Free Throws Made

Career: 8, vs. Jacksonville, 12/19/20 Season: 5, vs. Canisius, 11/9/21 6, vs. Boston College, 3/5/21

Free Throw Attempts

Career: 8*, vs. Jacksonville, 12/19/20 Season: 7*, vs. UCF, 11/13/21 8, vs. Pittsburgh, 12/16/20 Minutes

Career: 39[^], vs. Pittsburgh, 3/9/21 Season: 26, vs. UCF, 11/13/21 38, vs. Virginia Tech, 2/6/21

- * Recorded more than once with most recent listed
- ^ ACC Tournament
- ~ Regular season game at neutral site

as well as in blocks nine times to rank second, plus in steals five times and assists once ... Posted the most single-game made free throws without a miss (eight) by a Hurricane ... Logged 12 points and a career-best three blocks versus FGCU (12/12) ... In his first collegiate start, posted a 12-point, career-best 10-rebound double-double against Pittsburgh (12/16), adding two blocks in 35 minutes ... Scored a career-high 18 points, made a career-best eight free throws and tied career bests in rebounds (10), blocks (three) and free-throw attempts (eight) versus Jacksonville (12/19) ... Tallied 13 points and five boards at Syracuse (1/19) ... Did not play against Notre Dame (1/24) due to a right foot injury sustained in practice ... Scored 13 points and went 2-of-3 from deep in 36 minutes at No. 16 Florida State (1/27) ... Amassed 12 points, seven rebounds and two blocks at Wake Forest (1/30) ... Scored 16 points on 6-of-9 shooting in the victory over Duke, setting a career best in made field goals ... Recorded a 14-point, 10-rebound double-double at Notre Dame (2/14) ... Notched 16 points, shooting 6-of-11, against Georgia Tech (2/20) ... Totaled 12 points and seven rebounds versus No. 11/9 Florida State (2/24) ... Registered a 13-point, 10-rebound double-double in 38 minutes of action at Clemson (2/27) ... Posted eight points and 10 boards in 36 minutes at No. 21/20 Virginia (3/1) ... Stuffed the stat sheet with 17 points, seven rebounds, a career-high four assists, two steals and two blocks in 36 minutes in the regular season finale versus Boston College (3/5) ... Logged 14 points, nine rebounds and a career-high-tying four assists, while limiting Justin Champagnie to 5-of-20

ANTHONY WALKER



shooting, in a career-best 39 minutes during the ACC Tournament opening round win over Pittsburgh (3/9) ... Posted 15 points, six rebounds and a career-high three steals in the victory against Clemson (3/10) in the ACC Tournament second round.

As a Freshman (2019-20): Played in 25 contests, averaging 3.3 points and 2.1 rebounds over 12.3 minutes per game ... Scored in double figures once, grabbed five-plus boards in three appearances, blocked multiple shots on three occasions and played 20-plus minutes five times ... Twice paced Miami in rebounding ... Opened his collegiate career by notching nine points and five rebounds against fifth-ranked Louisville (11/5), finishing 3-of-6 from the floor and hitting a 3-pointer ... Registered six points, two blocks and a season-high two steals in the road win at UCF (11/12) ... Set a season best with three blocked shots in 20 minutes of action against UConn (11/24) in the Charleston Classic ... Played 24 minutes at eighth-ranked Duke (1/21), notching four points and four boards ... Set season highs in points (14), field goals made (four) and attempted (eight), free throws made (five) and attempted (five), and minutes played (25) at North Carolina (1/25) ... Posted seven points and two blocks in the win over Virginia Tech (1/28) ... Recorded six points and a season-best seven rebounds in 21 minutes versus NC State (2/5) ... Grabbed five boards and dished out a season-high two assists in 21 minutes at eighth-ranked Florida State (2/8) ... Scored nine points on 4-of-7 shooting in the victory against Boston College (2/12).

High School: Graduated from Brewster Academy (N.H.) ... Listed as a four-star prospect by ESPN, as well as a three-star recruit by 247Sports and Rivals ... Tabbed as the No. 33 power forward in the country by both 247Sports and Rivals ... McDonald's All-American Game nominee ... Helped Brewster win the National Prep Championships and a region championship, as well as reach the NEPSAC AAA title game, during his lone year with the team ... Led Perry Hall (Md.) to 4A state crowns, the first two in school history, as a junior and sophomore ... Attended Hope Academy (Ga.) as a freshman and did not play basketball ... Member of multiple high schools honor rolls ... Numerous NBA players have attended Brewster, including Will Barton, Donovan Mitchell, Thomas Robinson and TJ Warren.

Personal: Full name is Anthony Edward Walker III ... Born Feb. 9, 2001 ... Parents are Anthony Walker Jr., and Towanda Hayes ... Has a younger brother, Darius ... Majoring in criminology with a minor in sociology ... Started playing competitive basketball as a 15-year-old sophomore ... Favorite athlete is Giannis Antetokounmpo ... Best sports memory is making a game-winning shot in the state playoffs as a junior ... Chose Miami because he felt was a great fit both basketball-wise and academically ... Committed to Miami over Kansas, Maryland, Pittsburgh, Seton Hall and VCU.

CAREER	STAT	ISTIC	cs		Total			3-Po	int		Free	Throw	s		Rebo	ounds							Scor	ring	
Year	GP	GS	Min	Avg	FG	FGA	Pct	FG	FGA	Pct	FT	FTA	Pct	Off	Def	Tot	Avg	PF	FΟ	Ast	TO	Blk	StI	Pts	Avg
2019-20	25	0	308	12.3	32	79	.405	3	19	.158	15	23	.652	23	30	53	2.1	31	0	5	15	17	13	82	3.3
2020-21	26	16	686	26.4	91	214	.425	15	64	.234	52	73	.712	29	93	122	4.7	52	0	27	47	22	19	249	9.6
2021-22	8	0	135	16.9	18	50	.360	4	16	.250	12	20	.600	4	13	17	2.1	14	1	5	6	6	5	52	6.5
TOTAL	59	16	1129	19.1	141	343	.411	22	99	.222	79	116	.681	56	136	192	3.3	97	1	37	68	45	37	383	6.5



ISAIAH WONG



THIRD-YEAR SOPHOMORE | GUARD | 6-3 | 185

Piscataway, N.J. | Monsignor Bonner (Pa.)

- 20-Point Games: 16 (two in 2021-22) - 10-Point Games: 40 (seven in 2021-22) - 10-Rebound Games: Two (zero in 2021-22) - Five-Assist Games: Three (zero in 2021-22) - Double-Doubles: Two (zero in 2021-22)

- An aggressive player and high-octane scorer consistently in attack mode, he is a relentless worker and a joy to coach

- Quite capable of impacting the game at both ends of the floor and striving to become a lockdown defender and a toplevel defensive rebounder among ACC guards

- Added 23 pounds between August 2019 and October 2021, while maintaining four percent body fat and increasing his vertical jump by three inches

- Scored in double figures in each of his first nine starts, beginning with a 19-point performance at North Carolina (1/25/20) in place of the injured Kameron McGusty, after not tallying even nine points in any of his first 18 appearances

- Averaged 3.1 points, 1.7 rebounds and 0.6 assists in 12.9 minutes per game through his first 18 outings, shooting 29.7% overall, 30.8% from deep and 60.9% at the line

- In his next 40 outings (rest of 2019-20 and all of 2020-21), averaged 16.2 points, 4.8 rebounds and 2.1 assists in 34.6 minutes per game, shooting 44.2% from the floor, 35.7% on 3-pointers and 83.9% at the stripe

- With 23 points at eighth-ranked Florida State (2/8/20),

became the eighth Miami freshman (sixth true) with a 20-point performance in the ACC era (2004-05) and the third of that group to do so on the road - His 27 points at Virginia Tech (2/19/20) are the 10th-most by a Miami freshman-ninth-most by a true freshman-since the program rebirth (1985-86) and he is the ninth freshman (eighth true) since then to log a 25-point outing, including the fifth freshman (fourth true) to do so on the road

at Louisville

Virginia at Pittsburgh

at Syracuse

Virginia Tech at Boston College

- The lone five DI players from 2010-11 to 2019-20-a full decade-to post 27-plus points, 12-plus rebounds and 14-plus made free throws in a game without a miss were Wong (2/19/20 at Virginia Tech), Coastal Carolina's DeVante' Jones (3/7/20 at UT Arlington), South Dakota State's Mike Daum (1/3/18 at North Dakota State), High Point's John Brown (2/15/14 at Radford) and USC's Nikola Vucevic (12/29/10 vs. Washington)

- Claimed two straight ACC Freshman of the Week accolades-only six prior Miami players won the award even once-in 2019-20, becoming the third Hurricane to win back-to-back weekly conference rookie accolades, joining Lonnie Walker (2017-18) and Tim James (1995-96 in the BIG EAST), as well as just the 14th individual from any school to do so since 2010-11, with eight of the prior 13 going top-10 in the NBA Draft and all making the NBA - Connected on 32 consecutive free throws over the course of two seasons, from his second attempt on 2/12/20 against Boston College through his

second attempt on 12/4/20 versus Stetson

- Tallied career highs in points (30), assists (six) and made field goals (12) in the win over No. 16/18 Louisville (1/16/21), while tying a career best in made 3-pointers (three), grabbing seven rebounds and committing zero turnovers in 39 minutes, becoming the first Miami player in 25 seasons to log at least 30p/5r/5a, per ESPN Stats & Info Group

- One of five Hurricanes to score 30-plus points in a game under Jim Larrañaga, joining Bruce Brown Jr. (30 on 1/28/17 vs. No. 9/6 North Carolina), Sheldon McClellan (31 on 11/25/14 at Charlotte), Durand Scott (32 on 3/16/13 vs. NC State in ACCT) and Kenny Kadji (30 on 1/2/12 vs. UNCG)

- Since Jim Larrañaga got to Miami in 2011, is one of 14 ACC players–19 total instances–to record 30p/5r/5a in a game, with North Carolina's Marcus Paige (1/4/16 at Florida State) the only other to do so with zero turnovers

- One of five players to record 30p/5r/5a/0t against a Division I opponent in 2020-21, alongside Jason Preston of Ohio, Tommy Kuhse of St. Mary's, Tavin Lovan of UAB and Miles McBride of West Virginia

- Fifth ACC player in a decade (2011-12 to 2020-21) to register 30p/7r/6a in a contest, joining Duke's RJ Barrett, Boston College's Ky Bowman, NC

- Among the 13 players to post 30p/7r/6a versus a Division I foe in 2020-21, including one of just three for or against a Power Five team, alongside

Washington State's Noah Williams (2/18/21 vs. Cal) and Nebraska's Teddy Allen (2/23/21 vs. Penn State) - Owns two of the three 19p/7r/6a games by a Hurricane during Jim Larrañaga's tenure-Durand Scott (24p/8r/7a) posted the other on 2/1/12 vs. Maryland-and one of 10 ACC players in that same span

(since 2011-12) with multiple such games in a season, alongside Anthony Barber, RJ Barrett, Ky Bowman, Elijah Hughes, Tre Jones, Lamar Patterson, Dennis Smith Jr., Coby White and Michael Young - Co-led the ACC with 11 20-point performances in 202021 and finished as one of four ACC players-joining Syracuse's Buddy Boeheim (six), Georgia Tech's Jose Alvarado (four) and Georgia Tech's

- Finished as the runner-up for 2020-21 ACC Most Improved Player, logging 13 votes to the 17 earned by Duke's Matthew Hurt, becoming the second Hurricane to place second for the honor, alongside Tonye Jekiri in 2014-15

- Garnered 2021 ACC All-Tournament Second Team status after averaging 17.3 points (No. 11 overall, fourth among those who played multiple games) and 38.6 minutes per game (fourth overall, first among those who played multiple games), as well as notching the second-most made free throws (nine) and tying for the second-most attempts (10) by any player in a game

Armando Bacot and Notre Dame's Prentiss Hubb

Athletic, marking the second year a in a row a Hurricane led the way in that category

- Scored the game-winning basket at Florida Atlantic (11/16/21) on a contested driving layup with 0.7 seconds remaining

State's Dennis Smith and NC State's Anthony Barber, with Wong the only one to tally zero turnovers

Opposition Canisius UCF Opposition North Florida 2 5 4 5 4 2 3 5 12 Torida Atlantic at Florida Atlantic Purdue at UCF Quinnipiac vs. Missouri State vs. Florida Florida A&M FGCU vs. Dayton vs. vs. North Texas vs. Alabama Pittsburgh Jacksonville at Virginia Tech vs. UConn at Penn State 13 Alabama A&M Clemson 24 6 Lipscomb at NC State vs. Temple vs. Fordham at Boston College Louisville Coppin State at Clemson Duke at Syracuse at Louisville Wake Forest Notre Dame at Florida State at Wake Forest Duke Syracuse at Duke at Florida State Pittsburgh at NC State Florida State Virginia Tech at Notre Dame Georgia Tech at Duke at North Carolina North Carolina Florida State at Virginia Tech at Georgia Tech Virginia Tech at Pittsburgh Florida State Notre Dame at Clemson NC State at Virginia Georgia Tech at Wake Forest at Virginia Boston College

vs. Pittsburgh

vs. Clemson vs. Georgia Tech

20

2020-21

Opposition 2 1 2 7 1 5 4 12 3 6 3 9 6 at Florida State Boston College 23 21 13 Wake Forest at Virginia Tech at Notre Dame 27 12 at Georgia Tech Virginia

WONG CAREER / SEASON HIGHS

30, vs. Louisville, 1/16/21 Season: 21~, vs. North Texas, 11/26/21

ACC: 30, vs. Louisville, 1/16/21 Rebounds

Career: 12*, vs. Stetson, 12/4/20 Season: 5*, at Penn State, 12/1/21 12, at Virginia Tech, 2/19/20

Career: 6*, vs. Virginia Tech, 2/6/21 Season: 3~*, vs. Alabama, 11/28/21 6*, vs. Virginia Tech, 2/6/21

Steals

Career: 3*, at Florida State, 1/27/21 Season: 2*, at Penn State, 12/1/21 3*, at Florida State, 1/27/21

Blocked Shots

Career: 2, vs. Duke, 2/1/21 Season: 1*, at Penn State, 12/1/21 2, vs. Duke, 2/1/21

Field Goals Made

Career: 12, vs. Louisville, 1/16/21 Season: 9, vs. North Texas, 11/26/21 ACC: 12, vs. Louisville, 1/16/21

Field Goal Attempts

Career: 20, vs. Louisville, 1/16/21 Season: 17, vs. North Texas, 11/26/21 20, vs. Louisville, 1/16/21

3-Point Field Goals Made

Career: 4*, vs. Florida State, 2/24/21 Season: 3, vs. Florida A&M, 11/21/21 4*, vs. Florida State, 2/24/21

3-Point Field Goal Attempts Career: 12, at Syracuse, 1/19/21 Season: 7~, vs. North Texas, 11/26/21 12, at Syracuse, 1/19/21

Free Throws Made

Career: 14, at Virginia Tech, 2/19/20 Season: 6~, vs. Alabama, 11/28/21 14, at Virginia Tech, 2/19/20

Free Throw Attempts

Career: 14, at Virginia Tech, 2/19/20 Season: 6~, vs. Alabama, 11/28/21 14, at Virginia Tech, 2/19/20

Minutes

Career: 42, at Virginia Tech, 2/19/20 Season: 37~, vs. North Texas, 11/26/21 42, at Virginia Tech, 2/19/20

* Recorded more than once with most recent listed

~ Regular season game at neutral site

Moses Wright (four)-to log four 25-point showings in 2020-21, as well as the first of three-alongside Boeheim and Wright-to reach 28 points three times - Placed No. 12 in the 2020-21 All-ACC balloting with 102 points to earn Third Team All-ACC status and become the first Hurricane to make an all-conference team since Davon Reed in 2016-17

- Second-leading returning scorer in the ACC from 2020-21, behind Syracuse's Buddy Boeheim, and one of four returning all-leauge players, alongside Virginia Tech's Keve Aluma, North Carolina's

- Ranked by CBSSports.com as the No. 55 player in the nation entering the season, as well as tabbed as the hardest player in the ACC to guard by his peers an an anonymous poll conducted by The

As a Third-Year Sophomore (2021-22): Preseason First Team All-ACC ... Jerry West Award Watch List

As a Sophomore (2020-21): Third Team All-ACC ... ACC All-Tournament Second Team

Season did not count towards eligibility due to COVID-19 pandemic ... One of two Hurricanes to appear in all 27 games, leading the team with 26 starts ... Averaged 17.1 points, 4.8 rebounds, 2.4

ISAIAH WONG

assists and 1.1 steals per game ... Paced Miami in scoring and minutes (35.5) averages, while finishing third in rebounds, assists and steals per contest ... Second Hurricane—third occurrence—since the program rebirth (1985-86) to average at least 16.0 points 4.5 rebounds and 2.0 assists per game, alongside Eric Brown (twice) ... Seventh Miami player since the rebirth to average 35-plus minutes per game, tying for fifth place at 35.5 ... Finished top-10 on Miami's single-season ACC-only leaderboards in six categories: tied for second in made free throws (69), third in made field goals (104), third in free-throw attempts (84), tied for fourth in minutes per game (35.1), fifth in scoring (16.1) and tied for ninth in made 3-pointers (40) ... Tallied the most single-season 20-point games by a Hurricane in the Jim Larrañaga era and tied for the most 25-point showings ... Tied for the second-most made field goals by a Hurricane in an ACC game (12), becoming the third—fourth occurrence—to reach that number, including the first since Jack McClinton on 2/7/09 ... Fifth Hurricane to score 30 points in a game under Jim Larrañaga and first since Bruce Brown Jr., on 1/28/17 ... Just the third Hurricane with back-to-back 20-point games in the ACC Tournament, including the second, alongside Shane Larkin, to do so in the same year ... Runner-up in ACC Most Improved Player voting ... One of three ACC players with a trio of 28-point outings and one of four with at least four 25-point games ... Co-led the ACC with 11 20-point performances ... Led the ACC in total points (462; No. 47 in NCAA), made free throws (102; No. 61 in NCAA) and free throws attempted (127; No. 75 in NCAA) ... Placed fourth in the ACC in free-throw percentage (80.3), made field goals (155; No. 86 in NCAA) and total minutes (958; No. 54 in NCAA) ... Ranked fifth in the ACC in points per game (17.1) and minutes per game (35.5), plus ninth in made 3-pointers (50), No. 12 in field goal percentage (43.1) and No. 16 in total steals (30) ... In league-only action, led the ACC in free throws made (69) and attempted (84), as well as placed second in total points (317) and total minutes (666), plus tied for second in 20-point games (six) ... Also finished fourth in made field goals (104), sixth in points per game (16.7), sixth in free-throw percentage (82.1), seventh in made 3-pointers (40), eighth in minutes per game (35.1) and No. 14 in field-goal percentage (41.8) ... Tied for the fourth-most made field goals in a game by an ACC player, notching one of the only six instances of someone reaching 12-plus ... Posted a plus-9.4 scoring increase from 2019-20, the seventh-best improvement of any Power Five player—just eight reached 9.0—and tops in the ACC ... One of four Power Five players to average at least 17.1 points, 4.7 rebounds, 2.3 assists and 1.0 steal per game ... Scored double-figure points 23 times, with 15-plus 18 times, 20-plus 11 times, 25-plus four times and 30 once ... Notched five-plus rebounds 12 times, including in eight of the first 12 games, with eight-plus four times ... Dished out four assists six times, including in three of the last four outings ... Logged multiple steals nine times, including in four of the first five contests ... Tallied one double-double ... Played 30-plus minutes 24 times, 35-plus 20 times and all 40 twice ... Committed three-plus turnovers just seven times, with four only twice ... Led Miami in scoring a team-best 16 times, as well in assists nine times to rank second, plus placed first in steals six times, in blocks six times and in rebounding four times ... Logged the highest single-game totals by a Hurricane in points (30), field goals made (12) and attempted (20), 3-pointers made (four, tied) and attempted (12), free throws made (nine) and attempted (11) ... Posted 20 points, on 9-of-14 shooting, and seven boards against North Florida (11/29) in the season opener ... Recorded a double-double against Stetson (12/4) with 17 points and a career-best 12 rebounds ... Notched 20 points and three steals versus FGCU (12/12), playing all 40 minutes ... Scored 21 points and went 3-of-5 on 3-pointers against Pittsburgh (12/16) ... Poured in 25 points on 9-of-18 shooting, adding nine boards, versus Jacksonville (12/19) ... Registered 24 points, nine rebounds and three steals in the win at NC State (1/9) ... Set career highs in points (30) and assists (six), as well as field goals made (12) and attempted (20), in the victory over No. 16/18 Louisville (1/16), adding seven rebounds, committing no turnovers and shooting 3-of-5 from deep ... Put up 21 points, hitting all six of his free throws, and three steals at No. 16 Florida State (1/24) ... Finished with 19 points, eight rebounds and a career-high-tying six assists against No. 16 Virginia Tech (2/6), posting an 8-of-9 clip at the line ... Suffered a right ankle injury against Georgia Tech (2/20) that kept him out for the entire second half ... Returned against No. 11/9 Florida State (2/24) and dropped 29 points, shooting 9-of-16 overall, 4-of-5 from deep to tie a career best in made 3-pointers and 7-of-8 at the stripe ... Eclipsed 25 points for the second straight game with a 28-point showing at Clemson (2/27), finishing 10-of-18 from the floor, 3-of-6 beyond the arc and 5-of-5 at the line ... Logged 20 points and four assists in the ACC Tournament first-round win over Pittsburgh (3/9), finishing 9-of-10 on free throws ... Amassed 20 points and six boards in the victory over Clemson (3/10) in the second round of the ACC Tournament, shooting 8-of-14 overall.

As a Freshman (2019-20): Two-time ACC Freshman of the Week (2/17, 2/24) ... College Sports Madness ACC Player of the Week (2/17)

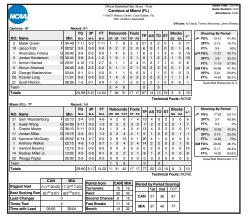
One of three Hurricanes to appear in all 31 games, earning starts in the final 13 ... Averaged 7.7 points, 3.0 rebounds and 1.0 assist in 21.2 minutes per contest ... Shot 82.9 percent from the free-throw line and 37.3 percent from 3-point range, both second-best on the team ... Fourth Hurricane to win multiple ACC Freshman of the Week honors and the second to do so back-to-back, joining Lonnie Walker IV (February 2018) ... Lone player to claim the accolade consecutively in 2019-20 and just the 14th in the nine seasons since Jim Larrañaga got to Miami ... Tied for seventh in ACC-only freethrow percentage with an 80.9 clip ... Tied for the most made free throws in a game (14) without a miss by an ACC player—the second-best mark at Miami since the program rebirth in 1985-96—and tied for the third-most made free throws ... Fourth of five DI players in the last 10 years to record a 27-point, 12-rebound game while hitting 14 free throws without a miss and the first high-major player to do so since USC junior Nikola Vucevic on 12/29/10 ... First DI freshman in the last decade to notch a 25-point, 10-rebound game while making 10 free throws without a miss and one of just three players nationally to do so in 2019-20, joining Washington State sophomore CJ Elleby and Coastal Carolina sophomore DeVante' Jones ... First Miami freshman with a double-double since Bruce Brown Jr., on 12/22/16, first to do so in league play since Dwayne Collins on 2/21/07 and first to do so on the road since Collins on 1/16/07 ... Sixth Miami freshman (fifth true) since the program rebirth to notch backto-back 20-point games, including the second in the ACC era and fourth in league play ... Fifth Miami freshman (fourth true) since the program rebirth with multiple 20-point road games and the second to do so in conference action, joining Darius Rice (2000-01 in the BIG EAST) ... One of 13 Miami freshmen (11 true) since the program rebirth with at least three 20-point showings, including the fourth of the ACC era, alongside Lonnie Walker IV (2017-18), Bruce Brown Jr. (2016-17) and Durand Scott (2009-10) ... Ninth freshman (eighth true) since the program rebirth to tally a 25-point performance, including the fifth (fourth true) to do so on the road ... Logged the second-best single-season free-throw percentage and third-most made free throws (63) by a Miami freshman in the ACC era, as well as played the second-most minutes (42) in a game by a Miami freshman in that time ... Shot 49-of-53 (92.5 percent) from the line in the last 13 games, making his final 28 attempts ... Posted the most (14) and tied for the second-most (eight) made free throws in a game by a Hurricane, as well as tied for the best single-game field goal clip (5-of-6), tallied three of the four perfect 3-point marks on multiple attempts and tied for the third-most points (27) in an outing ... Scored 10-plus points 10 times, all in the final 13 games, notching 15-plus in six outings and 20-plus thrice ... Logged five-plus assists on seven occasions, reaching double figures once, and played 30-plus minutes eight times, all in the last 13 games ... Led the Hurricanes in scoring in seven outings and in rebounding three times ... Made his collegiate debut with 17 minutes in the season opener against fifth-ranked Louisville (11/5) ... Made his first start at North Carolina (1/25) and finished with 19 points and three assists, shooting 6-of-11 from the floor and 5-of-5 at the line in 35 minutes ... Tallied 15 points in 39 minutes at Pittsburgh (2/2), finishing 5-of-6 from the floor, including his first 2-of-2 3-point clip in a four-game span ... Compiled 12 points, seven rebounds and a season-high three steals in 39 minutes against NC State (2/5) ... Put up 23 points on 8-of-12 shooting, both marks season highs, at eighth-ranked Florida State (2/8) ... Notched 21 points on 7-of-10 shooting, adding five rebounds and three assists, versus Boston College (2/12) ... Set season highs in points (27), free throws made (14) and attempted (14), rebounds (12), and minutes played (42) in the triple-overtime win at Virginia Tech (2/19), hitting game-tying jump-shots in the final 20 seconds of the first two extra sessions ... Scored 12 points at Notre Dame (2/23) to conclude a nine-game double-digit scoring streak ... Posted 18 points, nine boards, a season-high four assists and a season-high-tying three steals in 37 minutes in the overtime triumph versus Syracuse (3/7) to cap the regular season.

High School: Graduated from Monsignor Bonner (Pa.) ... Consensus top-90, four-star recruit ... Ranked No. 78 nationally, including No. 12 among point guards, by Rivals ... Tabbed No. 83 in the country and No. 16 among shooting guards by ESPN ... Listed No. 87 overall, including No. 13 among combo guards, by 247Sports, as well as No. 79 nationally in its composite rankings ... McDonald's All-American Game nominee ... Helped Bonner go 22-6 and reach the 4A state finals his senior season, logging 29 points and eight rebounds in the title game ... Averaged 22.0 points and 7.4 rebounds per game, claiming a second straight Philadelphia Catholic League MVP distinction ... Posted 22.3 points and 6.9 boards per game as a junior, winning his first PCL MVP award ... Attended Notre Dame (N.J.) the first two years of his high school tenure ... Won the Mercer County Tournament title as a freshman ... Notable Bonner alums include former NBA general managers John Nash and Ed Stafanski, La Salle head men's basketball coach Ashley Howard, former 42-year Villanova head women's basketball coach Harry Perretta, 1973 Heisman Trophy winner John Cappelletti and 12-year NFL veteran Anthony Becht.

Personal: Full name is Isaiah Robert-Johan Wong ... Nickname is Zay ... Born Jan. 28, 2001 ... Parents are Terrence and Lachelle Wong ... Has two older brothers, Brian and Tyler, and a younger brother, Elijah ... Majoring in criminology with a minor in sociology ... Favorite athlete is Kobe Bryant ... Best sports memory is making a game-winning shot against Roman Catholic in a league game as a senior ... Chose Miami because he felt it was a great opportunity and he could have a big role ... Committed to Miami over Clemson, Connecticut, Pittsburgh and Villanova.

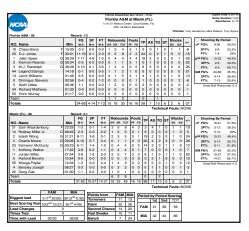
CAREE	R STAT	ISTI	cs		Total			3-Po	int		Free	Throw	s		Rebo	ounds							Sco	ring	
Year	GP	GS	Min	Avg	FG	FGA	Pct	FG	FGA	Pct	FT	FTA	Pct	Off	Def	Tot	Avg	PF	FO	Ast	TO	Blk	Stl	Pts	Avg
2019-20	31	13	657	21.2	79	190	.416	19	51	.373	63	76	.829	33	59	92	3.0	43	0	32	52	11	15	240	7.7
2020-21	27	26	960	35.6	155	360	.431	50	144	.347	102	127	.803	22	107	129	4.8	44	0	64	48	13	30	462	17.1
2102-22	8	8	265	33.1	46	92	.500	7	29	.241	22	27	.815	5	25	30	3.8	10	0	13	12	4	6	121	15.1
TOTAL	66	47	1882	28.5	280	642	.436	76	224	.339	187	230	.813	60	191	251	3.8	97	0	109	112	28	51	823	12.5

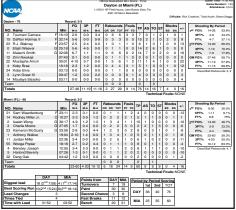
BOX SCORES



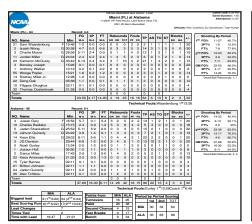
								CF at												Atten	dance: 2.9
W	'44					11/		Attisco C 121-22 M				i, Fla									
							-	141-24 N									fficials	: Ron	Groover,	Red Smit	h, Rart Lec
CF -	- 95		Be	cord: 2-																	
				FG	3P	FT		bound		ouls		AS	то	ST	Blo		+/-			ng By P	
	. Name		Min	M-A	M-A	M-A	OR			FD					23	RA			FG%	16-33	46.5%
	C.J. Walker	F		6-8	1.2	1-2	3	8 1			14	1	1	0	0	0	4		3PT%	6-16	37.5%
				3-4	0.0	1-2	3	3 6			7	3	3	0	1	0	16		FT%	5-6	83.3%
0	Darius Johnso	n G		0.3	1.2	2.2	2	5 5			9	0	2				1		FG%	14-27	51.9%
2	Darius Perry			9.16	5.9	0.0	0	1 2			23	6		1	0	0	18		3PT%	5-11	45.5%
3	Darin Green Ja Isaiah Adams	r. G	32:23	4-11	2.5	2.3	1	4 4		3	12	2	0	0	0	0	5		FT%	19-21	90.5%
	Brandon Maha		28:15	2.7	1.6	10.10		2 3			15	5	4	2	0	0	7		FG% 3PT%	30-60	50.0%
11	Tyem Freema		09:37	3.4	1-6	0.0	2	1 3			15	0	0	0	0	0	-3				
4	Jamille Revno		09:37	0.0	0.0	0.0	0	0 0			0	0	0	0	0	0	-3	┺	FT%	24-27	85.9% number 2
	Dre Fuller Jr.	ices	07:40	0.0	0.1	6.6	1	1 2			6	1	1	0	0	0	-1		Dead	Ball Reb	ounds:2,
1	Tony Johnson	to.	00:52	0.1	0.0	0.0	1	0 1	1.		0	0	0	0	0	0	1				
Tear		JI.	00.52	0-1	0-0	0.0	2	0 2		- 0	0	0	0	٥	0	U	-				
				30-60	11-27	24-27				24		18		_	1	_	_				
				30-60	11-2	24-2	16	2/ 4	3 2	24	æ		16	3		1	6				
												16	cnni	cai	Foul	1::N	ONE				
	ni (FL) - 89		Re	cord: 1-	1 3P	FT	Reh	ounds	Fo	uls		_		_	-		_	_	Shootii	na By P	eriod
tiam			Min			FT M-A	Reb		Fo		TP	_		ST	Bloc		+/-		Shootii FG%	ng By P	
Alam	ni (FL) - 89	bura F	Min	FG	3P		OR I				TP	_		_	Bloc	ks	_	100			28.0%
NO.	ni (FL) - 89 . Name	burg F	Min 25:38	FG M-A	3P M-A	M-A	OR I	OR TO	pp	FD		AS	то	ST	Bloc	ks BA	+/-	144	FG%	7-25	28.0%
NO.	ni (FL) - 89 . Name Sam Waarden		Min 25:38 31:05	FG M-A 5-7	3P M-A 2-4	M-A 4-4	OR I	2 4	ре 4	FD 2	16	AS 1	TO 1 0 2	ST 1 1 0	Bloc es 0	eks BA	+/-	168	FG% 3PT%	7-25 2-15	28.0%
NO.	Name Sam Waarder Isaiah Wong	G	Min 25:38 31:05 26:59	FG M-A 5-7 7-10	3P M-A 2-4 1-3	M-A 4-4 5-5	0R I	2 4 4 5	9F 4 2	FD 2 6	16 20	AS 1 3	TO 1 0	ST 1	Bloc es 0	eks BA O O	+/- -2 0	1 st 2 nd	FG% 3PT% FT%	7-25 2-15 19-23	28.0% 13.3% 82.6% 59.4%
NO. 21 2 3	Name Sem Waarder Isalah Wong Charlie Moore Jordan Miller Kameron McG	G G Susty G	Min 25:38 31:05 26:59 19:14 36:49	FG 8-A 5-7 7-10 1-8 1-7 7-14	3P M-A 2-4 1-3 1-6 0-3 0-5	M-A 4-4 5-5 1-2 2-2 14-17	0R I	2 4 4 5 1 1 1 4 3 3	4 2 3 5 0	2 6 1 1	16 20 4 4 28	AS 1 3 3 0 1	1 0 2 3 0	ST 1 1 0 2 2 2	Bloc es 0 0 0 0	0 0 0 0 1	+/- -2 0 -8 -12 -7	1 ^{at} 2 nd	FG% SPT% FT% FG%	7-25 2-15 19-23 19-32	28.0% 13.3% 82.6% 59.4% 36.4%
NO. 21 2 3 11 23 1	ni (FL) - 89 Name Sam Waarden Isaiah Wong Charlie Moore Jordan Miller Kameron McG Anthony Walk	G G Susty G er	Min 25:38 31:05 26:59 19:14 36:49 25:47	FG M-A 5-7 7-10 1-8 1-7 7-14 4-8	3P M-A 2-4 1-3 1-6 0-3 0-5 1-3	M-A 4-4 5-5 1-2 2-2 14-17 3-7	0R I	2 4 4 5 1 1 1 4 3 3 1 1	4 2 3 5 0 5	2 6 1 1 10 4	16 20 4 4 28 12	AS 1 3 0 1 1	TO 1 0 2 3 0 2	ST 1 1 0 2 2	Bloc BS 0 0 0 0 0	0 0 0 1 0	+/- -2 0 -8 -12 -7 1	1 ^{at} 2 nd	FG% SPT% FT% FG% SPT%	7-25 2-15 19-23 19-32 4-11	28.0% 13.3% 82.6% 59.4% 36.4%
NO. 21 2 3 11 23 1 5	Name Sam Waarden Isaiah Wong Charle Moore Jordan Miller Kameron McG Anthony Walk Harlond Bever	G G Susty G or ty	Min 25:38 31:05 26:59 19:14 36:49 25:47 06:40	FG M-A 5-7 7-10 1-8 1-7 7-14 4-8 0-2	3P M-A 1-3 1-6 0-3 0-5 1-3 0-1	M-A 4-4 5-5 1-2 2-2 14-17 3-7 0-0	OR 1 2 1 0 3 0 0	2 4 4 5 1 1 1 4 3 3 1 1 1 2	4 2 3 5 0 5 0	2 6 1 1 10 4 2	16 20 4 4 28 12 0	AS 1 3 3 0 1 1	TO 1 0 2 3 0 2 1	ST 1 1 0 2 2 2 2 2	Bloc 88 0 0 0 0 0 1	0 0 0 1 0 0 0 0 0	-2 0 -8 -12 -7 1	1 st 2 nd GM	FG% SPT% FG% SPT% FG% FG% SPT%	7-25 2-15 19-23 19-32 4-11 12-16 26-67 6-26	28.0% 13.3% 82.6% 59.4% 36.4% 75% 45.6% 23.1%
NO. 21 2 3 11 23 1 5	Name Sam Waarden Isaiah Wong Charlie Moore Jordan Miller Kameron McG Anthony Walik Harlond Bever Rodney Miller	G G Susty G or ty	Min 25:38 31:05 26:59 19:14 36:49 25:47 06:40 02:38	FG 8-A 5-7 7-10 1-8 1-7 7-14 4-8 0-2 0-0	3P M-A 1-3 1-6 0-3 0-5 1-3 0-1 0-0	M-A 4-4 5-5 1-2 2-2 14-17 3-7 0-0 0-0	OR 1 2 1 0 3 0 0 1	2 4 4 5 1 1 1 4 3 3 1 1 1 2 0 0	4 2 3 5 0 5 0	2 6 1 1 10 4 2 0	16 20 4 4 28 12 0	AS 1 3 3 0 1 1 1	TO 1 0 2 3 0 2 1 0	ST 1 1 0 2 2 2 2 0	Bloc 88 0 0 0 0 0 1 0	0 0 0 1 0 0 0 0 0 0 0 0 0 0 0 0 0 0 0 0	-1- -2 0 -8 -12 -7 1 -9 3	1 st 2 nd GM	FG% SPT% FT% FG% SPT% FT% FG%	7-25 2-15 19-23 19-32 4-11 12-16 26-57	28.0% 13.3% 82.6% 59.4% 36.4% 75% 45.6% 23.1%
NO. 21 2 3 11 23 1 5 14 55	Name Sam Waarder Isalah Wong Charlie Moore Jordan Miller Kameron McG Anthony Walk Harlond Bever Bodney Miller Wooga Poplar	G G G Susty G er ty Jr.	Min 25:38 31:05 26:59 19:14 36:49 25:47 06:40 02:38 01:58	FG 8-A 5-7 7-10 1-8 1-7 7-14 4-8 0-2 0-0 0-0	3P M-A 1-3 1-6 0-3 0-5 1-3 0-1 0-0 0-0	M-A 4-4 5-5 1-2 2-2 14-17 3-7 0-0 0-0 0-0	OR 1 2 1 0 3 0 0 1 0	2 4 4 5 1 1 1 1 1 4 3 3 1 1 1 2 0 0 0 0	4 2 3 5 0 5 0 0	2 6 1 1 10 4 2 0	16 20 4 4 28 12 0 0	AS 1 3 3 0 1 1	TO 1 0 2 3 0 2 1 0 0	ST 1 1 0 2 2 2 2 0 0	Bloc BS 0 0 0 0 0 1 0 0	0 0 0 1 0 0 0 0 0 0 0 0	+/- -2 0 -8 -12 -7 1 -9 3	1 st 2 nd GM	FOX SPTN FOX SPTN FTN FOX SPTN FTN	7-25 2-15 19-23 19-32 4-11 12-16 26-57 6-26 31-39	28.0% 13.3% 82.6% 59.4% 36.4% 75% 45.6% 23.1% 79.5%
NO. 21 2 3 11 23 1 5 14 55 4	Name Sam Waarden Isalah Wong Charle Moore Jordan Miller Kameron McG Anthony Wallik Harlond Bever Rodney Miller Wooga Poplar Bensley Josep	G G G Susty G er ty Jr.	Min 25:38 31:05 26:59 19:14 36:49 25:47 06:40 02:38 01:58 17:01	FG 8-A 5-7 7-10 1-8 1-7 7-14 4-8 0-2 0-0 0-0 1-1	3P M-A 1-3 1-6 0-3 0-5 1-3 0-1 0-0 0-0 1-1	M-A 4-4 5-5 1-2 2-2 14-17 3-7 0-0 0-0 0-0 0-0	OR I	2 4 4 5 1 1 1 1 4 3 3 1 1 1 2 0 0 0 0 1 1 1	4 2 3 5 0 5 0 0 0 2	2 6 1 1 10 4 2 0 0	16 20 4 4 28 12 0 0 3	AS 1 3 0 1 1 1 0 0 1	TO 1 0 2 3 0 2 1 0 0 0 0	ST 1 1 0 2 2 2 2 0 0 1	Bloc BS 0 0 0 0 0 1 0 0 0	0 0 0 1 0 0 0 0 0 0 0 0 0 0 0 0 0 0 0 0	-2 0 -8 -12 -7 1 -9 3 -5 10	1 st 2 nd GM	FG% SPT% FG% SPT% FT% FG% SPT% FT%	7-25 2-15 19-23 19-32 4-11 12-16 26-57 6-26 31-39	28.0% 13.3% 82.6% 59.4% 36.4% 75% 45.6% 23.1% 79.5%
NO. 21 2 3 11 23 1 5 14 55 4 22	Name Sam Waarden Isalah Wong Under Moore Samer Waarden Isalah Wong Under Miller Kameron McC Anthony Walik Harlond Bever Rodney Miller Wooga Poplar Bensiley Josej Deng Gak	G G G Susty G er ty Jr.	Min 25:38 31:05 26:59 19:14 36:49 25:47 06:40 02:38 01:58	FG 8-A 5-7 7-10 1-8 1-7 7-14 4-8 0-2 0-0 0-0	3P M-A 1-3 1-6 0-3 0-5 1-3 0-1 0-0 0-0	M-A 4-4 5-5 1-2 2-2 14-17 3-7 0-0 0-0 0-0	OR I	2 4 5 1 1 1 1 4 3 3 3 1 1 1 2 0 0 0 0 0 1 1 0 0	4 2 3 5 0 5 0 0	2 6 1 1 10 4 2 0	16 20 4 4 28 12 0 0 3 2	AS 1 3 3 0 1 1 1	TO 1 0 2 3 0 2 1 0 0 0 0	ST 1 1 0 2 2 2 2 0 0	Bloc BS 0 0 0 0 0 1 0 0	0 0 0 1 0 0 0 0 0 0 0 0	+/- -2 0 -8 -12 -7 1 -9 3	1 st 2 nd GM	FG% SPT% FG% SPT% FT% FG% SPT% FT%	7-25 2-15 19-23 19-32 4-11 12-16 26-57 6-26 31-39	28.0% 13.3% 82.6% 59.4% 75% 45.6% 23.1% 79.5%
NO. 21 2 3 11 23 1 5 14 55 4 22 Tear	Name Sam Waarden Isalah Wong Charlis Moore Jordan Miller Kameron McC Anthony Walk Harlond Bever Rodney Miller Wooga Poplar Bensiley Josep Deng Gak m	G G G Susty G er ty Jr.	Min 25:38 31:05 26:59 19:14 36:49 25:47 06:40 02:38 01:58 17:01	FG M-A 5-7 7-10 1-8 1-7 7-14 4-8 0-2 0-0 0-0 1-1 0-0	3P M-A 2-4 1-3 1-6 0-3 0-5 1-3 0-1 0-0 0-0 1-1 0-0	M-A 4-4 5-5 1-2 2-2 14-17 3-7 0-0 0-0 0-0 0-0 2-2	OR 1 2 1 0 3 0 0 1 0 0 0 0	2 4 4 5 1 1 1 1 4 3 3 1 1 1 2 0 0 0 0 0 1 1 1 0 0 0 0 0 0 0 0	4 2 3 5 0 5 0 0 2 3	6 1 1 10 4 2 0 0 1 1	16 20 4 4 4 28 12 0 0 3 2	AS 1 3 0 1 1 1 0 0 1 0	TO 1 0 2 3 0 2 1 0 0 0 0 0	ST 1 1 0 2 2 2 2 2 0 0 1 0	Bloc es 0 0 0 0 1 0 0 0 0	0 0 0 1 0 0 0 0 0 0 0 0 0 0	-2 0 -8 -12 -7 1 -9 3 -5 10 -1	1 st 2 nd GM	FG% SPT% FG% SPT% FT% FG% SPT% FT%	7-25 2-15 19-23 19-32 4-11 12-16 26-57 6-26 31-39	28.0% 13.3% 82.6% 59.4% 36.4% 75% 45.6% 23.1%
NO. 21 2 3 11 23 1 5 14 55 4	Name Sam Waarden Isalah Wong Charlis Moore Jordan Miller Kameron McC Anthony Walk Harlond Bever Rodney Miller Wooga Poplar Bensiley Josep Deng Gak m	G G G Susty G er ty Jr.	Min 25:38 31:05 26:59 19:14 36:49 25:47 06:40 02:38 01:58 17:01	FG 8-A 5-7 7-10 1-8 1-7 7-14 4-8 0-2 0-0 0-0 1-1	3P M-A 1-3 1-6 0-3 0-5 1-3 0-1 0-0 0-0 1-1	M-A 4-4 5-5 1-2 2-2 14-17 3-7 0-0 0-0 0-0 0-0	OR 1 2 1 0 3 0 0 1 0 0 0 0	2 4 5 1 1 1 1 4 3 3 3 1 1 1 2 0 0 0 0 0 1 1 0 0	4 2 3 5 0 5 0 0 0 2	2 6 1 1 10 4 2 0 0	16 20 4 4 28 12 0 0 3 2	AS 1 3 3 0 1 1 1 0 0 0 1 0 0 1 1 0	TO 1 0 2 3 0 2 1 0 0 0 0 0 9	ST 1 1 0 2 2 2 2 2 0 0 1 0 1 1 0	Bloc 88 0 0 0 0 0 0 0 0 0 0 0 0	0 0 0 0 0 0 0 0 0 0 0 0 0 0 0 0 0 0 0	+/- -2 0 -8 -12 -7 1 -9 3 -5 10 -1	1 st 2 nd GM	FG% SPT% FG% SPT% FT% FG% SPT% FT%	7-25 2-15 19-23 19-32 4-11 12-16 26-57 6-26 31-39	28.0% 13.3% 82.6% 59.4% 75% 45.6% 23.1% 79.5%
NO. 21 2 3 11 23 1 5 14 55 4 22 Tear	Name Sam Waarden Isalah Wong Charlis Moore Jordan Miller Kameron McC Anthony Walk Harlond Bever Rodney Miller Wooga Poplar Bensiley Josep Deng Gak m	G G G Susty G er ty Jr.	Min 25:38 31:05 26:59 19:14 36:49 25:47 06:40 02:38 17:01 06:11	FG 88-A 5-7 7-10 1-8 1-7 7-14 4-8 0-2 0-0 1-1 0-0 26-57	3P M-A 2-4 1-3 1-6 0-3 0-5 1-3 0-1 0-0 0-0 1-1 0-0	M-A 4-4 5-5 1-2 2-2 14-17 3-7 0-0 0-0 0-0 0-0 2-2	OR 1 2 1 0 3 0 0 1 0 0 0 0	2 4 4 5 1 1 1 1 4 3 3 1 1 1 2 0 0 0 0 0 1 1 1 0 0 0 0 0 0 0 0	4 2 3 5 0 5 0 0 2 3	6 1 1 10 4 2 0 0 1 1	16 20 4 4 4 28 12 0 0 3 2	AS 1 3 3 0 1 1 1 0 0 0 1 0 0 1 1 0	TO 1 0 2 3 0 2 1 0 0 0 0 0 9	ST 1 1 0 2 2 2 2 2 0 0 1 0 1 1 0	Bloc es 0 0 0 0 1 0 0 0 0	0 0 0 0 0 0 0 0 0 0 0 0 0 0 0 0 0 0 0	+/- -2 0 -8 -12 -7 1 -9 3 -5 10 -1	1 st 2 nd GM	FG% SPT% FG% SPT% FT% FG% SPT% FT%	7-25 2-15 19-23 19-32 4-11 12-16 26-57 6-26 31-39	28.0% 13.3% 82.6% 59.4% 75% 45.6% 23.1% 79.5%
NO. 21 2 3 11 23 1 5 14 55 4 22 Tear	Name Sam Waarden laalah Wong Charle Moore Jordan Miller Kameron McC Anthony Walk Harlond Bever Rodney Miller Wooga Poplar Benaley Josep Deng Gak	issusty G er by Jr.	Min 25:38 31:05 26:59 19:14 36:49 25:47 06:40 02:38 01:58 17:01 06:11	FG M-A 5-7 7-10 1-8 1-7 7-14 4-8 0-2 0-0 0-0 1-1 0-0	3P M-A 2-4 1-3 1-6 0-3 0-5 1-3 0-1 0-0 1-1 0-0 6-26	M-A 4-4 5-5 1-2 2-2 14-17 3-7 0-0 0-0 0-0 0-0 2-2	OR 1 2 1 0 3 0 0 1 0 0 0 0 2	2 4 4 5 1 1 1 1 4 3 3 3 1 1 1 2 0 0 0 0 1 1 1 0 0 0 0 2 1 4 2 3	9F 4 2 3 5 0 5 0 0 0 2 3 2 4	2 6 1 1 10 4 2 0 0 1	16 20 4 4 28 12 0 0 0 3 2 0	AS 1 3 3 0 1 1 1 0 0 0 1 1 0 Te	TO 1 0 2 3 0 2 1 0 0 0 0 0 0 9 schni	ST 1 1 0 2 2 2 2 2 0 0 1 0 1 1 0 cal	Bloc es 0 0 0 0 0 0 0 0 0 0 0 0 0 0 0 0 0 0	0 0 0 0 0 0 0 0 0 0 0 0 0 0 0 0 0 0 0	+/- -2 0 -8 -12 -7 1 -9 3 -5 10 -1	1 st 2 nd GM	FG% SPT% FG% SPT% FT% FG% SPT% FT%	7-25 2-15 19-23 19-32 4-11 12-16 26-57 6-26 31-39	28.0% 13.3% 82.6% 59.4% 75% 45.6% 23.1% 79.5%
NO. 21 2 3 11 23 1 5 5 4 22 Team Total	ni (FL) - 89 Name Sarri Waarder Isalah Wong Charlis Moore Jordan Miller Kameron McC Anthony Walk Harlond Bever Wooga Poplar Bensiley Josep Deng Gak m als gest lead	G G G Susty G er ty Jr.	Min 25:38 31:05 26:59 19:14 36:49 25:47 06:40 02:38 01:58 17:01 06:11	FG M-A 5-7 7-10 1-8 1-7 7-14 4-8 0-2 0-0 0-0 1-1 0-0	3P M-A 2-4 1-3 1-6 0-3 0-5 1-3 0-1 0-0 1-1 0-0 6-26	M-A 4-4 5-5 1-2 2-2 14-17 3-7 0-0 0-0 0-0 0-0 2-2 31-39	OR 1 2 1 0 3 0 0 1 0 0 0 0 2	2 4 4 5 1 1 1 1 4 3 3 3 1 1 1 2 0 0 0 0 1 1 1 0 0 0 0 2 1 4 2 3	4 2 3 5 0 5 0 0 2 3	2 6 1 1 10 4 2 0 0 1	16 20 4 4 28 12 0 0 0 3 2 0	AS 1 3 3 0 1 1 1 0 0 1 1 0 Te	TO 1 0 2 3 0 2 1 0 0 0 0 0 0 9 schni	ST 1 1 0 2 2 2 2 2 0 0 1 0 1 1 0 cal	Bloc es 0 0 0 0 0 0 0 0 0 0 0 0 0 0 0 0 0 0	0 0 0 0 0 0 0 0 0 0 0 0 0 0 0 0 0 0 0	+/- -2 0 -8 -12 -7 1 -9 3 -5 10 -1	1 st 2 nd GM	FG% SPT% FG% SPT% FT% FG% SPT% FT%	7-25 2-15 19-23 19-32 4-11 12-16 26-57 6-26 31-39	28.0% 13.3% 82.6% 59.4% 75% 45.6% 23.1% 79.5%
NO. 21 2 3 11 23 1 5 5 4 22 Team Total	Name Sam Waarden laalah Wong Charle Moore Jordan Miller Kameron McC Anthony Walk Harlond Bever Rodney Miller Wooga Poplar Benaley Josep Deng Gak	issusty G er by Jr.	Min 25:38 31:05 26:59 19:14 36:49 25:47 06:40 02:38 01:58 17:01 06:11	FG M-A 5-7 7-10 1-8 1-7 7-14 4-8 0-2 0-0 0-0 1-1 0-0 26-57	3P M-A 2-4 1-3 1-6 0-3 0-5 1-3 0-1 0-0 0-0 1-1 0-0 6-26	M-A 4-4 5-5 1-2 2-2 14-17 3-7 0-0 0-0 0-0 0-0 2-2 31-39	0R 1 2 1 0 3 0 0 1 0 0 0 0 0 0 0 0 0 0	08 T01 2 4 4 5 1 1 1 4 3 3 1 1 1 2 0 0 0 0 0 1 1 0 0 0 0 2 14 23	9F 4 2 3 5 0 0 5 0 0 0 2 3 24 MIA 25 32	FD 2 6 1 1 10 4 2 0 0 0 1 1 27	16 20 4 4 28 12 0 0 0 3 2 0 89	AS 1 3 0 1 1 1 0 0 1 Te	TO 1 0 2 3 0 2 1 0 0 0 0 0 0 9 chni	ST 1 1 0 2 2 2 2 0 0 1 1 0 1 1 1 1 1 1 1 1	Bloc as 0 0 0 0 0 0 0 0 0 0 0 0 0 0 0 0 0 0	0 0 0 0 0 0 0 0 0 0 0 0 0 0 0 0 0 0 0	+/- -2 0 -8 -12 -7 1 -9 3 -5 10 -1	1 st 2 nd GM	FG% SPT% FG% SPT% FT% FG% SPT% FT%	7-25 2-15 19-23 19-32 4-11 12-16 26-57 6-26 31-39	28.0% 13.3% 82.6% 59.4% 36.4% 75% 45.6% 23.1% 79.5%
NO. 21 2 3 11 23 1 5 14 55 4 22 Tear Total	ni (FL) - 99 Name Sam Waarder Sam Waarder Isaaah Wong Charle Moore Jordan Miller Kameron McC Anthony Walks Harbord Bever Moday Poplar Bensley Joege Deng Gak mals Jeset lead t Scoring Run d Changes	G G G G G G G G G G G G G G G G G G G	Min 25:38 31:05 26:59 19:14 36:49 25:47 06:40 02:38 17:01 06:11 Min 2 (1st) 2	FG M-A 5-7 7-10 1-8 1-7 7-14 4-8 0-2 0-0 0-0 1-1 0-0 26-57	3P MA 2:4 1:3 1:6 0:3 0:5 1:3 0:1 0:0 0:0 1:1 0:0 0:0 0:0 0:0 1:1 0:0 0:0	M-A 4-4 5-5 1-2 2-2 2-2 14-17 3-7 0-0 0-0 0-0 0-0 2-2 31-39 ats from sovers	0R 1 2 1 0 3 0 0 0 1 0 0 0 0 0 2 9	2 4 4 5 1 1 1 1 4 3 3 3 3 1 1 1 1 2 0 0 0 0 0 1 1 1 0 0 0 2 1 4 2 3 1 1 1 2 3 1 1 1 1 2 3 1 1 1 1 2 3 1 1 1 1	PF 4 2 3 3 5 0 0 0 0 2 3 3 24 MIA 25 32 12	FD 2 6 1 1 10 4 2 0 0 0 1 1 27	16 20 4 4 28 12 0 0 0 3 2 0	AS 1 3 3 0 1 1 1 0 0 1 1 0 Te	TO 1 0 2 3 0 2 1 0 0 0 0 0 0 9 chni	ST 1 1 0 2 2 2 2 2 0 0 1 0 1 1 0 cal	Bloc es 0 0 0 0 0 0 0 0 0 0 0 0 0 0 0 0 0 0	0 0 0 0 0 0 0 0 0 0 0 0 0 0 0 0 0 0 0	+/- -2 0 -8 -12 -7 1 -9 3 -5 10 -1	1 st 2 nd GM	FG% SPT% FG% SPT% FT% FG% SPT% FT%	7-25 2-15 19-23 19-32 4-11 12-16 26-57 6-26 31-39	28.0% 13.3% 82.6% 59.4% 75% 45.6% 23.1% 79.5%
NO. 21 2 3 11 23 1 5 5 4 22 Tear Tota Bigg Best Lead	ni (PL) - 99 Name Sam Waarder Isalah Wong Charlo Moore Jordan Mille Kameron McC Anthron Wallo Harlond Bever Wooga Poplar Bong Glak m als gest lead t Scoring Run	G G G G G G G G G G G G G G G G G G G	Min 25:38 31:05 26:59 19:14 36:49 25:47 06:40 02:38 17:01 06:11 Min 2 (1st) 2	FG M-A 5-7 7-10 1-8 1-7 7-14 4-8 0-2 0-0 1-1 0-0 26-57	3P MA 2:4 1:3 1:6 0:3 0:5 1:3 0:1 0:0 0:0 1:1 0:0 0:0 0:0 0:0 1:1 0:0 0:0	M-A 4-4 5-5 1-2 2-2 14-17 3-7 0-0 0-0 0-0 0-0 2-2 31-39 ats from overs t bond Ch Breake	0R 1 2 1 0 3 0 0 0 1 0 0 0 0 0 2 9	08 T01 2 4 4 5 1 1 1 4 3 3 1 1 1 2 0 0 0 0 0 1 1 0 0 0 0 2 14 23	9F 4 2 3 5 0 0 5 0 0 0 2 3 24 MIA 25 32	FD 2 6 1 1 10 4 4 2 0 0 0 1 1 27	16 20 4 4 28 12 0 0 0 3 2 0 89	AS 1 3 0 1 1 1 0 0 1 Te	TO 1 0 2 3 0 2 2 1 1 0 0 0 0 0 0 9 9 chni	ST 1 1 0 2 2 2 2 0 0 1 1 0 1 1 1 1 1 1 1 1	Bloc as 0 0 0 0 0 0 0 0 0 0 0 0 0 0 0 0 0 0	0 0 0 0 0 0 0 0 0 0 0 0 T T	+/- -2 0 -8 -12 -7 1 -9 3 -5 10 -1	1 st 2 nd GM	FG% SPT% FG% SPT% FT% FG% SPT% FT%	7-25 2-15 19-23 19-32 4-11 12-16 26-57 6-26 31-39	28.0% 13.3% 82.6% 59.4% 75% 45.6% 23.1% 79.5%

No. Name No.								Bank												Come II	WAK WOO PO
The content of the						N.	dian	ni (F	L) at	Fla	L A	tlan	tic								
	MCAA					11/16/21							loca Ri	tean						Ailmi	AMERICA, 2,772
Money Mone								2021-2	2 Mec	Y's Ru	sket	Sell									
Minimum			_														Otta	1204	Les Jones, Hoge	ir Ayans, ti	any Ogesty
No. Name	MISMI (FL) - 65		Re			ET	ъ.	hou	ode	Eo	uda	_	_	_	_	DI.	oko	_	Shoot	inn By D	eriod
22 Bank Vanderbrung	NO Name		Min									TP	AS	TO	ST			+/-			
15 Robert March														-							
2 Isaam Woog																					
3 Charles Moore 0 2007 3-10 02 2-30 02 2-3 0 0 0 0 0 0 0 0 0 0 0 0 0 0 0 0 0 0 0																					
22 Samenon-McCatay Q 33 of 1-4 02 10 10 0 0 0 0 0 0 0																					
1 Ambrook Walker 2006 3-7 1-2 1-3 2-3 4 8 8 0 0 1 1 0 3 1																					
55 Woodpa Paper 756 4.5 1.1 3.0 0.1 1.1 2 0.2 1.1 0.0 0.0 0.3 1.1 2.1 0.1 0.0 0.1 0.																					
Mode March		f																			
11 Joseph Mark 150 20 20 1 24 2 2 2 2 2 2 2 2															0						
22 Desgriph 100 10		n																			
Totals																			Dead	Ball Reb	ounds: 4, 0
16.0 2.0			00:01	0.0	0.0	0-0				0	0		0		0	0	0	0			
Technology Tec																					
No. Numer	Totals			18-51	2-10	30-38	9	27	36	21	25	68	4	10	2	2	2	2			
Miles							_						Te	chn	ical	Foul	bc:N	ONE			
Miles	Fla. Atlantic - 66		De	cont- 1																	
Mode						FT	R	hou	ehr	Fο	ohn					Rk	nka		Shoot	ing By P	eriod
50 Visidavi Coden F 16-4 1-2 00 1-6 0 1-1 5 0 1 0 1 0 1 0 2 97% 1-7 1-	NO. Name		Min	M-A		M-A						ıР	AS	10	ST			+/-	set PG%	9-21	42.9%
2 Event Weichelm 0 5000 55 00 14 2 2 4 5 7 7 1 1 6 0 0 14 7 1 1 1 1 1 1 1 1 1 1 1 1 1 1 1 1 1	50 Vladislav Goldin	n F	18:48	1-2		1-6	3			5	4	3	0	1	0	1		2		1-7	14.2%
11 McMark Frowert 0 54-07 7-19 4-0 3-0 7-10 4-0 1 0 7-10 5 0 0 0 0 0 0 0 0 0 0 0 0 0 0 0 0 0 0	2 Everett Winche	rater G	25:25	3.5	0.0	1.4		2	4		4			1	0	0	0		ET%	1.6	
15. Alph Marken				7.16	4.9	3.3		4	4		3		0	5					and FOS	16-30	
20 Binches Baust														2							
Marian Navag																0					
## Bypart Clearly ## Depth Cle																					
\$ 80 plan 2 money: 000 00 00 00 00 00 00 00 00 00 00 00 0																					
10 Judy 10 Dec																					
22 Assigned Peaker State 0.0 0		~																			
22 Braden Newatherageon 65 cs 2																			Dead	suan Rebi	ounds: 4, 0
35 Darker Kapet																					
3. Giraccio Finado 86.15 1.0 0 0 0 0 0 0 1 1 2 2 0 1 1 0 1 2 2 2 2 2 2 2 2 2		mi apodri																			
Totals S-51		udo.										0						-9			
			00:15	13	0.0					۲÷	-		,		H.	-	_				
Biggest text				05.54	0.40	10.01				00	04						_	-			
UM	TOTALS			20-51	0-18	10-24	19	46	3/	26											
Biggest tend 16 (110 SS) 011 PR 2003 Period strom UM PAU Period by Period Secring											Te	echi	nical	Fou	ls:G	oldin	2 nd	6:34			
Biggest lead 16 (1*10-50) (1*1*20-00) Best Scoring Paul 10 (1*1*13-20) (2*1*7-00) Best Scoring Paul 10 (1*1*13-20) (2*1*7-00) Best Scoring Paul 10 (1*1*13-20) (2*1*7-00) Best Scoring Charges 10 98 Best Scoring Charges 11 10 18 200 1707 Best Scoring Charges 12 10 18 200 1707 Best Scoring Charges 13 9 10 10 10 10 10 10 10 10 10 10 10 10 10	Ti di	UM	FAI	,	D-1-1		_		150		_						_				
Beat Scoring Run 1011 1332 022 17 0 Pair 2	Biggest lead 1	16 (1410:53)	0/1512	0.000			_				Per	riod									
Lead Changes 0 Second Chance 4 9 UM 34 34 68 Times Tied 1 Fast Breaks 13 9 FAM 00 00						wers	_				╙		1st	2r	d	TOT	4				
Times Tied 1 Fast Breaks 13 9 Fast on 10			9(2" 1	7:08)							lυ	м	34	1 3	4	68	1				
				_			100				Ľ			Ľ			4				
Time with Lead 30:34 00:00 Bench 28 15		1		_							F4	114	20	4	в	66	1				
	Time with Lead	39:34	00:0	10	Bench	h		26	15	5	Ľ		20	Ľ	-	30					
							_		_					_							





							Minr	ni /E	L) a	N.	nth	Tes								Game Da	
220	244								Hous											Attend	fance: 3,85
WL	244					11/20			22 Me												
_																	mda	la: Jam	es Breeding, An	ny Bonner,	Tyler Kurr
Miam	i (FL) - 69		, Re	cord: 4	2																
				FG	æ	FT		bou	nds	Fo	uls	TP	AS	то	ет	Blo		+/-		ng By P	
NO.	Name		Min	M-A	M-A	N-A	OR		TOT	PF				٠	5		DA	40-	1# FG%	10-20	50.0%
21	Sam Waardenl		33:12	4-5	0-1	0-1	1	2	3	1	3	8	2	0	0	2	0	15	3PT%	1-4	25.0%
2	Isaiah Wong	G	37:33	9-17	2-7	1-2	0	2	2	1	2	21	1	0	1	1	1	7	FT%	7-8	87.5%
3	Charlie Moore	G	34:28	6-9	2-3	2-2	0	1	1	3	1	16	3	3	1	1	0	9	2nd FG%	16-28	57.1%
11	Jordan Miller	G	31:48	3-5	0.0	0.0	1	4	5	3	1	6	0	3	1	1	0	18	3PT%	3-8	37.5%
	Kameron McG			4-9	0-1	10-11	0	12	12	3	9	18	1	2	3	0	2	12	FT%	6-8	75%
4	Bensley Josep		08:47	0-1	0.0	0.0	0	0	0	0	1	0	1	1	0	0	0	-4	GM FG%	26-48	54.2%
1	Anthony Walke	21	06:51	0-2	0.0	0.0	0	0	0	0	0	0	0	0	0	0	0	-9	3PT%	4-12	33.39
	Wooga Poplar		07:48	0-0	0.0	0.0	0	0	0	1	0	0	0	0	0	0	0	-13	FT%	13-16	81.39
	Rodney Miller	Jr.	01:22	0-0	0.0	0.0	0	0	0	0	0	0	0	0	0	0	0	1	Dead	Ball Rebo	ounds:4,
	Deng Gak		02:10	0-0	0.0	ó	0	1	1	0	0	0	0	0	0	0	0	-6			
	n						0	0	0			0		0							
rear								22					8	9	6	6	2				
	Totals 26-48 4-12 13-16 2 22 24 12 17 69 8 9 6 5 3 6															Foul	-				
Tota	rTexas - 63		Re	20'40 cord: 2-		13-16	-		24	12	1/			echn		Foul	-				
Tota			Re			FT		bour		Fo			Te	_	ical		-	ONE	Shooti	ng By P	ariod
Tota			Re	cord: 24	3			bour		Fo		TP	Te	TO	ical		s::N		Shooti	ng By Pi	
Tota	Texas - 63	F	Min	FG	3 3P	FT	Re	bour	nds	Fo	uls		Te	_	ical	Blo	s::N	ONE			53.6%
North NO.	Texas - 63		Min 37:52	FG B-A	3 3P M-A	FT M-A	Re	bour	nds TOT	Fo	uls FD	TP	AS	то	ST	Blo	cks	e/e	1 st FG%	15-28	53.6%
North NO.	Name Thomas Bell Abou Ousman Mardrez McBr	ie F	Min 37:52 19:14 38:57	FG M-A 7-13 3-8 2-9	3P M-A 3-8 0-0 2-6	FT M-A 1-1 0-0 0-0	Re on 1 3	bour on 4 3 2	nds TOT 5 6	Fo pr	uls FD 3 0	TP	AS 2 1 7	TO 5 1 0	ST 0 0	Blo ns	cks BA 1 0	#/-	1 st FG% 3PT%	15-28 9-18	53.6% 50.0% 100%
North NO. 4 33	Name Thomas Bell Abou Ousman	e F	Min 37:52 19:14 38:57	FG 8-A 7-13 3-8 2-9 0-4	3P M-A 3-8 0-0	FT M-A 1-1 0-0 0-0	Re on 1	bour 4 3 2	5 6 2	Fo pr 0 3 0 4	3 0 1	TP 18 6	AS 2	TO 5 1	ST 0 0	Blo ns 2	cks BA 1	+/- -7 1	1 st FG% 3PT% FT%	15-28 9-18 1-1	53.6% 50.0% 100% 32.0%
North NO. 4 33 1	Name Thomas Bell Abou Ousman Mardrez McBr JJ Murray Rubin Jones	ie F	Min 37:52 19:14 38:57 34:20 22:59	FG M-A 7-13 3-8 2-9	3P M-A 3-8 0-0 2-6	FT M-A 1-1 0-0 0-0	Re on 1 3	bour on 4 3 2	5 6 2 3	Fo pr 0 3 0 4 5	3 0 1 0 2	TP 18 6 6	AS 2 1 7	TO 5 1 0	ST 0 0	Blo ns 2 1	cks BA 1 0	+/- -7 1 -4	1 st FG% 3PT% FT% 2 nd FG%	15-28 9-18 1-1 8-25	53.6% 50.0% 100% 32.0% 40.0%
North NO. 4 33 1	Name Thomas Bell Abou Ousman Mardrez McBr JJ Murray Rubin Jones Aaron Scott	e Fide G	Min 37:52 19:14 38:57 34:20 22:59 18:56	FG B-A 7-13 3-8 2-9 0-4 4-5 3-6	3P M-A 3-8 0-0 2-6 0-3 3-4 1-1	FT M-A 1-1 0-0 0-0 0-0 0-0 1-2	Re or 1 3 0	bour 4 3 2	5 6 2	Fo pr 0 3 0 4 5 2	0 1 0 2 3	TP 18 6 6	AS 2 1 7 1	TO 5 1 0 0	ST 0 0 1 0 1 0	Blo 85 2 1 0	0 1 0 0 1	+/- -7 1 -4 -6	1 st FG% 3PT% FT% 2 nd FG% 3PT%	15-28 9-18 1-1 8-25 4-10	53.6% 50.0% 100% 32.0% 40.0% 42.9%
North NO. 4 33 1 11 15	Name Thomas Bell Abou Ousman Mardrez McBr JJ Murray Rubin Jones	e Fide G	Min 37:52 19:14 38:57 34:20 22:59	FG N-A 7-13 3-8 2-9 0-4 4-5	3P M-A 3-8 0-0 2-6 0-3 3-4	FT M-A 1-1 0-0 0-0 0-0 0-0 1-2	Re on 1 3 0 0	bour on 4 3 2 3	5 6 2 3	Fo pr 0 3 0 4 5	3 0 1 0 2	TP 18 6 6 11	AS 2 1 7 1 2	TO 5 1 0 0 4	ST 0 0 1 0	Blo ns 2 1 0 0	cks BA 1 0 1 0	-/- -7 1 -4 -6	1 st FG% 3PT% FT% 2 nd FG% 3PT% FT%	15-28 9-18 1-1 8-25 4-10 3-7	53.6% 50.0% 100% 32.0% 40.0% 42.9% 43.4%
North NO. 4 33 1 11 15 2	Name Thomas Bell Abou Ousman Mardrez McBru JJ Murray Rubin Jones Aaron Scott Tylor Perry	e Fide G	Min 37:52 19:14 38:57 34:20 22:59 18:56	FG B-A 7-13 3-8 2-9 0-4 4-5 3-6	3P M-A 3-8 0-0 2-6 0-3 3-4 1-1	FT M-A 1-1 0-0 0-0 0-0 0-0 1-2	Re or 1 3 0 0 0 3	bour 4 3 2 3 2 4	nds 101 5 6 2 3 2 7	Fo pr 0 3 0 4 5 2	0 1 0 2 3	TP 18 6 6 11 8	AS 2 1 7 1 2 0	TO 5 1 0 0 4 0	ST 0 0 1 0 1 0	Blo 85 2 1 0 0 0	0 1 0 0 1	-/- -7 1 -4 -6 -4	1 st FG% 3PT% FT% 2 nd FG% 3PT% FT% GM FG%	15-28 9-18 1-1 8-25 4-10 3-7 23-53	53.6% 50.0% 100% 32.0% 40.0% 42.9% 43.4% 50.0%
North NO. 4 33 1 11 15 2 5	Name Thomas Bell Abou Ousman Mardrez McBr JJ Murray Rubin Jones Aaron Scott Tylor Perry	e Fide G	Min 37:52 19:14 38:57 34:20 22:59 18:56	FG B-A 7-13 3-8 2-9 0-4 4-5 3-6	3P M-A 3-8 0-0 2-6 0-3 3-4 1-1	FT M-A 1-1 0-0 0-0 0-0 1-2 2-5	Re on 1 3 0 0 0 3 0	bour pn 4 3 2 3 2 4 1	5 6 2 3 2 7	Fo PF 0 3 0 4 5 2 3	0 1 0 2 3	TP 18 6 6 0 11 8	AS 2 1 7 1 2 0	TO 5 1 0 0 4 0	ST 0 0 1 0 1 0	Blo 85 2 1 0 0 0	0 1 0 0 1	-/- -7 1 -4 -6 -4	1 st FG% 3PT% FT% 2 nd FG% 3PT% FT% GM FG% 3PT% FT%	15-28 9-18 1-1 8-25 4-10 3-7 23-53 13-28	53.6% 50.0% 100% 32.0% 40.0% 42.9% 43.4% 50.0%
North NO. 4 33 1 11 15 2 5 Tear	Name Thomas Bell Abou Ousman Mardrez McBr JJ Murray Rubin Jones Aaron Scott Tylor Perry	e Fide G	Min 37:52 19:14 38:57 34:20 22:59 18:56	FG M-A 7-13 3-8 2-9 0-4 4-5 3-6 4-8	3P M-A 3-8 0-0 2-6 0-3 3-4 1-1 4-6	FT M-A 1-1 0-0 0-0 0-0 1-2 2-5	Re on 1 3 0 0 0 3 0 0	bour pn 4 3 2 3 2 4 1	5 6 2 3 2 7 1	Fo PF 0 3 0 4 5 2 3	3 0 1 0 2 3 3	TP 18 6 6 0 11 8 14 0	AS 2 1 7 1 2 0 1 1 14	5 1 0 0 4 0 1	ST 0 0 1 0 0 0 2	Blo ns 2 1 0 0 0 0	cks BA 1 0 1 0 0 1 2	+/- -7 1 -4 -6 -4 -6 -4	1 st FG% 3PT% FT% 2 nd FG% 3PT% FT% GM FG% 3PT% FT%	15-28 9-18 1-1 8-25 4-10 3-7 23-53 13-28 4-8	53.6% 50.0% 100% 32.0% 40.0% 42.9% 43.4% 50.0%
North NO. 4 33 1 11 15 2 5 Tear	Name Thomas Bell Abou Ousman Mardrez McBr JJ Murray Rubin Jones Aaron Scott Tylor Perry	ie Fide G	Min 37:52 19:14 38:57 34:20 22:59 18:56 27:42	7-13 3-8 2-9 0-4 4-5 3-6 4-8	3P M-A 3-8 0-0 2-6 0-3 3-4 1-1 4-6	FT M-A 1-1 0-0 0-0 0-0 1-2 2-5	Re on 1 3 0 0 0 3 0 0	500 pr 4 3 2 3 2 4 1 0 19	5 6 2 3 2 7 1 0 26	Fo pr 0 3 0 4 5 2 3	3 0 1 0 2 3 3	TP 18 6 6 0 11 8 14 0	AS 2 1 7 1 2 0 1 1 14	TO 5 1 0 0 4 0 1 1 1 1 1 1 2	ST 0 0 1 0 0 0 2	Blo ns 2 1 0 0 0 0	cks BA 1 0 1 0 0 1 2	+/- -7 1 -4 -6 -4 -6 -4	1 st FG% 3PT% FT% 2 nd FG% 3PT% FT% GM FG% 3PT% FT%	15-28 9-18 1-1 8-25 4-10 3-7 23-53 13-28 4-8	53.6% 50.0% 100% 32.0% 40.0% 42.9% 43.4% 50.0%
NO. 4 33 1 11 15 2 5 Tear Tota	Name Thomas Bell Thomas Bell Abou Gusman Mardrez McBr JJ Murray Rubin Jones Aaron Scott Tylor Perry n	ide G G G	Min 37:52 19:14 38:57 34:20 22:59 18:56 27:42	7-13 3-8 2-9 0-4 4-5 3-6 4-8	3P M-A 3-8 0-0 2-6 0-3 3-4 1-1 4-6	FT M-A 1-1 0-0 0-0 0-0 1-2 2-5 8 4-8	Re on 1 3 0 0 0 3 0 0	bour pn 4 3 2 3 2 4 1	5 6 2 3 2 7 1 0 26	Fo PF 0 3 0 4 5 2 3	3 0 1 0 2 3 3 3	TP 18 6 6 0 11 8 14 0 63	AS 2 1 7 1 2 0 1 1 Te	TO 5 1 0 0 4 0 1 1 1 1 1 1 2	ST 0 0 1 0 0 0 0 0 0 0 0 0 0 0 0 0 0 0 0	Bio 2 1 0 0 0 0 Foul	cks BA 1 0 1 0 1 2	+/- -7 1 -4 -6 -4 -6 -4	1 st FG% 3PT% FT% 2 nd FG% 3PT% FT% GM FG% 3PT% FT%	15-28 9-18 1-1 8-25 4-10 3-7 23-53 13-28 4-8	53.6% 50.0% 100% 32.0% 40.0% 42.9% 43.4% 50.0%
North NO. 4 33 1 11 15 2 5 Tear Tota	Name Thomas Bell Abou Ousman Mardrez McBr JJ Murray Rubin Jones Aaron Scott Tylor Perry n lis	ide G G G MMA 6 (2 rd 0:21)	Min 37:52 19:14 38:57 34:20 22:59 18:56 27:42 UNT	FG BA 7-13 3-8 2-9 0-4 4-5 3-6 4-8	3P M-A 3-8 0-0 2-6 0-3 3-4 1-1 4-6	FT M-A 1-1 0-0 0-0 0-0 1-2 2-5 8 4-8	Re on 1 3 0 0 0 3 0 0	500 pr 4 3 2 3 2 4 1 0 19	5 6 2 3 2 7 1 0 26	Fo PF 0 3 0 4 5 2 3	3 0 1 0 2 3 3 3	TP 18 6 6 0 11 8 14 0 63	AS 2 1 7 1 2 0 1 1 Te	TO 5 1 0 0 4 0 1 1 1 12 echn	ST 0 0 1 0 0 0 1 ical	Bio 2 1 0 0 0 0 Foul	cks BA 1 0 1 0 1 2	+/- -7 1 -4 -6 -4 -6 -4	1 st FG% 3PT% FT% 2 nd FG% 3PT% FT% GM FG% 3PT% FT%	15-28 9-18 1-1 8-25 4-10 3-7 23-53 13-28 4-8	53.6% 50.0% 100% 32.0% 40.0% 42.9% 43.4% 50.0%
North NO. 4 33 1 11 15 2 5 Tear Tota Bigg	Name Thomas Bell Abou Ousman Mardrez MoBr JJ Murray Rubin Jones Aaron Scott Tylor Perry n its sest lead Scoring Run	ide G G G MMA 6 (2 rd 0:21)	Min 37:52 19:14 38:57 34:20 22:59 18:56 27:42 UNT	7-13 3-8 2-9 0-4 4-5 3-6 4-8	3 3P M-A 3-8 0-0 2-6 0-3 3-4 1-1 4-6 13-2	FT M-A 1-1 0-0 0-0 0-0 1-2 2-5 8 4-8 from	Re on 1 3 0 0 3 0 0 7	500 bour 500 4 3 2 3 2 4 1 0 19 MIA	nds TOT 5 6 2 3 2 7 1 0 26	Fo pr 0 3 0 4 5 2 3 17	uls FD 3 0 1 0 2 3 3 3	18 6 6 0 11 8 14 0 63	AS 2 1 7 1 2 0 1 1 Te by P 1st	TO 5 1 0 0 4 0 1 1 1 12 echn	ST 0 0 1 0 0 0 0 ical	810 85 2 1 0 0 0 0 0 Foul	cks BA 1 0 1 0 1 2	+/- -7 1 -4 -6 -4 -6 -4	1 st FG% 3PT% FT% 2 nd FG% 3PT% FT% GM FG% 3PT% FT%	15-28 9-18 1-1 8-25 4-10 3-7 23-53 13-28 4-8	53.6% 50.0% 100% 32.0% 40.0% 42.9% 43.4% 50.0%
North NO. 4 33 1 11 15 2 5 Tear Tota Bigg	Name Thomas Bell Abou Ousman Mardrez McBr JJ Murray Rubin Jones Aaron Scott Tylor Perry n lis	MIA 6 (2 nd 0.21) 10	Min 37:52 19:14 38:57 34:20 22:59 18:56 27:42 UNT 14 (1 st 0 11(1 st 9	7-13 3-8 2-9 0-4 4-5 3-6 4-8	3 3P M-A 3-8 0-0 2-6 0-3 3-4 1-1 4-6 13-2	FT M-A 1-1 0-0 0-0 0-0 1-2 2-5 8 4-8	Re on 1 3 0 0 3 0 0 7	bour 08 4 3 2 3 2 4 1 0 19	nds TOT 5 6 2 3 2 7 1 0 26	Fo pr 0 3 0 4 5 2 3 17	3 0 1 0 2 3 3 3	18 6 6 0 11 8 14 0 63	AS 2 1 7 1 2 0 1 1 14 Te	5 1 0 0 4 0 1 1 1 12 echn	ST 0 0 1 0 0 0 0 ical	Bio ns 2 1 0 0 0 0 0 7	cks BA 1 0 1 0 1 2	+/- -7 1 -4 -6 -4 -6 -4	1 st FG% 3PT% FT% 2 nd FG% 3PT% FT% GM FG% 3PT% FT%	15-28 9-18 1-1 8-25 4-10 3-7 23-53 13-28 4-8	53.6% 50.0% 100% 32.0% 40.0% 42.9% 43.4% 50.0%
No. 4 33 1 11 15 2 5 Tear Tota	Name Thomas Bell Abou Ousman Mardrez MoBr JJ Murray Rubin Jones Aaron Scott Tylor Perry n its sest lead Scoring Run	MIA 6 (2 rd 0:21)	Min 37:52 19:14 38:57 34:20 22:59 18:56 27:42 UNT 14 (1 st 0 11(1 st 9	7-13 3-8 2-9 0-4 4-5 3-6 4-8 23-53	3 3P M-A 3-8 0-0 2-6 0-3 3-4 1-1 4-6 13-2	FT M-A 1-1 0-0 0-0 0-0 1-2 2-5 8 4-8 infrom	Re on 1 3 0 0 3 0 0 7	bour 4 3 2 3 2 4 1 0 19	nds TOT 5 6 2 3 2 7 1 0 26	Fo pr 0 3 0 4 5 2 3 17	uls FD 3 0 1 0 2 3 3 3	TP 18 6 0 11 8 14 0 63	AS 2 1 7 1 2 0 1 1 Te by P 1st	TO 5 1 0 0 4 0 1 1 1 12 echn	ST 0 0 1 0 0 0 2 ical	810 85 2 1 0 0 0 0 0 Foul	cks BA 1 0 1 0 1 2	+/- -7 1 -4 -6 -4 -6 -4	1 st FG% 3PT% FT% 2 nd FG% 3PT% FT% GM FG% 3PT% FT%	15-28 9-18 1-1 8-25 4-10 3-7 23-53 13-28 4-8	53.6% 50.0% 100% 32.0% 40.0% 42.9% 43.4% 50.0%



1201/21 Byon Jordan Center, University Park, Ps. 2021-22 Men's Basketball Officials:																Augus					
Miam	i (FL) - 63		Res	west 52												0	fficials	r: Kally	Pleter, Donnie	Eppley, Ro	b Kuenema
	.,,		_	FG	39	FT	Re	hor	nds	Fo	uls					Blo	cks	П	Shorti	na By P	prind
NO.	Name		Min	N-A	M-A	M-A	OR	DR	TOT		FD	TP	AS	то	ST	85	DA	+/-	1 st FG%	11-32	34.4%
21	Sam Waardenburg	F	33:14	5-11	4-8	0-0	0	4	4	2	4	14	3	1	0	0	0	8	3PT%	4-11	38.4%
	Isaiah Wong	G	33:42	4-12	0-4	4-4	1	4	5	1	3	12	1	3	2	1	2	0	FT%	3-3	100%
3	Charlie Moore	G	29:43	5-10	2-4	0-0	0	2	2	3	0	12	4	0	1	0	0	9	and FG%	14-26	53.8%
11	Jordan Miller	G	28:52	2-2	1-1	0.0	1	4	5	3	1	5	1	0	1	0	0	4	39T%	5-14	35.7%
23	Kameron McGusty	G	25:40	5-10	2-4	0-1	0	2	2	2	2	12	3	1	1	0	0	0	FT%	1-2	50%
55	Wooga Poplar		20:17	2-6	0.3	0.0	1	2	3	1	2	4	0	2	0	0	0	10	GM FG%	25-58	43.1%
14	Rodney Miller Jr.		06:46	0-2	0.0	0-0	0	2	2	0	0	0	0	0	0	0	0	-3	3PT%	9-25	36.0%
1	Anthony Walker		11:08	2-4	0-1	0-0	1	0	1	1	0	4	0	1	0	0	0	1	FT%	4-5	80.0%
4	Bensley Joseph		10:38	0-1	0.0	0-0	0	2	2	2	0	0	1	0	1	0	0	-4	Dead	Ball Rebo	ounds:0.
Tear	n				•		1	0	1			0		0							
Tota	ls			25-58	9-25	4.5	5	22	27	15	12	63	13	8	6	1	2	5			
						•						•	Т	echr	ical	Foul	s:N	ONE			
Penn	St - 58		Rec	cord: 4-3																	
				FG	3P	FT		bou		Fo		TP	ΔS	TO	ST	Blo		+/-		ng By P	
	Name		Min	M-A																	
					M-A	M-A			TOT	ž					-		DA		1 ⁸⁸ FG%	10-26	38.5%
1	Seth Lundy	F	36:11	6-14	2.9	0.0	2	6	8	2	1	14	0	2	0	1	0	-5	3PT%	2-12	16.7%
1 21	Seth Lundy John Harrar	F	36:11 27:44	6-14 6-6	2·9 0·0	0-0 4-5	2	6	12	2	7	16	1	3	1	1	0 0	4	3PT% FT%		16.7%
1 21 2	Seth Lundy John Harrar Myles Dread	F	36:11 27:44 33:25	6-14 6-6 3-9	2-9 0-0 3-8	0-0 4-5 0-0	3	9	8 12 4	3 0	7	16 9	1 2	3	1 2	0	000	4 -5	3PT%	2-12	16.7%
1 21 2 3	Seth Lundy John Harrar Myles Dread Sam Sessoms	F G	36:11 27:44 33:25 33:06	6-14 6-6 3-9 4-12	2·9 0·0 3·8 0·2	0-0 4-5 0-0 0-0	2 3 1	9 3 2	8 12 4 3	3 0	1 7 0 4	16 9 8	1 2 3	3 2	1 2 1	0 0 0	0000	4 -5 1	3PT% FT%	2-12 1-2	16.7%
1 21 2 3 22	Seth Lundy John Harrar Myles Dread Sam Sessoms Jalen Pickett	F	36:11 27:44 33:25 33:06 35:10	6-14 6-6 3-9 4-12 2-8	2·9 0·0 3·8 0·2 0·3	0-0 4-5 0-0 0-0 0-1	2 3 1 1 2	6 9 3 2 6	8 12 4 3 8	2 3 0 0 3	1 7 0 4 1	16 9 8 4	1 2 3 4	3 2 2	1 2 1 0	0 0 0	0 0 0 1	4 -5 1 2	3PT% FT% 2nd FG%	2-12 1-2 13-27	16.7% 50% 48.1%
1 21 2 3 22 11	Seth Lundy John Harrar Myles Dread Sam Sessoms Jalen Pickett Jaheam Comwall	F G	36:11 27:44 33:25 33:06 35:10 16:44	6-14 6-6 3-9 4-12 2-8 1-2	2·9 0·0 3·8 0·2 0·3 1·2	0-0 4-5 0-0 0-0 0-1 2-3	2 3 1 1 2 0	6 9 3 2 6 1	8 12 4 3 8 1	2 3 0 0 3 2	1 7 0 4 1	16 9 8 4 5	1 2 3 4 0	3 2 2 0	1 2 1 0	1 0 0 0 0	0 0 0 0 1 0	4 -5 1 2 -10	3PT% FT% 2nd FQ% 3PT%	2-12 1-2 13-27 4-12	16.7% 50% 48.1% 33.3%
1 21 2 3 22 11	Seth Lundy John Harrar Myles Dread Sam Sessoms Jalen Pickett Jaheam Cornwall Jalanni White	F G	36:11 27:44 33:25 33:06 35:10 16:44 12:20	6-14 6-6 3-9 4-12 2-8 1-2 1-1	2·9 0·0 3·8 0·2 0·3 1·2 0·0	0-0 4-5 0-0 0-0 0-1 2-3 0-0	2 3 1 1 2 0	6 9 3 2 6 1	8 12 4 3 8 1	2 3 0 0 3 2 2	1 7 0 4 1 2 0	16 9 8 4 5 2	1 2 3 4 0 0	3 2 2 0	1 2 1 0 0 0	1 0 0 0 0 0	0 0 0 1 0 0	4 -5 1 2 -10	SPT% FT% 2nd FG% SPT% FT% GM FG% SPT%	2-12 1-2 13-27 4-12 5-7 23-53 6-24	16.7% 50% 48.1% 33.3% 71.4% 43.4% 25.0%
1 21 2 3 22 11	Seth Lundy John Harrar Myles Dread Sam Sessoms Jalen Pickett Jaheam Comwall	F G	36:11 27:44 33:25 33:06 35:10 16:44	6-14 6-6 3-9 4-12 2-8 1-2	2·9 0·0 3·8 0·2 0·3 1·2 0·0	0-0 4-5 0-0 0-0 0-1 2-3	2 3 1 1 2 0	6 9 3 2 6 1 2	8 12 4 3 8 1 2	2 3 0 0 3 2	1 7 0 4 1	16 9 8 4 5 2	1 2 3 4 0	3 2 2 0	1 2 1 0	1 0 0 0 0	0 0 0 0 1 0	4 -5 1 2 -10	3PT% FT% 2nd FG% 3PT% FT% GM FG%	2-12 1-2 13-27 4-12 5-7 23-53	16.7% 50% 48.1% 33.3% 71.4% 43.4%
1 21 2 3 22 11 14 23 Tean	Seth Lundy John Harrar Myles Dread Sam Sessoms Jalen Pickett Jaheam Cornwall Jalanni White Dallion Johnson	F G	36:11 27:44 33:25 33:06 35:10 16:44 12:20	6-14 6-6 3-9 4-12 2-8 1-2 1-1 0-1	2·9 0·0 3·8 0·2 0·3 1·2 0·0 0·0	0-0 4-5 0-0 0-0 0-1 2-3 0-0	2 3 1 1 2 0 0 0	6 9 3 2 6 1 2 0	8 12 4 3 8 1	2 3 0 0 3 2 2 0	1 7 0 4 1 2 0	16 9 8 4 5 2 0	1 2 3 4 0 0	3 2 2 0	1 2 1 0 0 0	1 0 0 0 0 0 0	0 0 0 1 0 0	4 -5 1 2 -10 -9	3PT% FT% 2nd FG% 3PT% FT% GM FG% 3PT% FT%	2-12 1-2 13-27 4-12 5-7 23-53 6-24 6-9	16.7% 50% 48.1% 33.3% 71.4% 43.4% 25.0%
1 21 2 3 22 11 14 23	Seth Lundy John Harrar Myles Dread Sam Sessoms Jalen Pickett Jaheam Cornwall Jalanni White Dallion Johnson	F G	36:11 27:44 33:25 33:06 35:10 16:44 12:20	6-14 6-6 3-9 4-12 2-8 1-2 1-1	2·9 0·0 3·8 0·2 0·3 1·2 0·0 0·0	0-0 4-5 0-0 0-0 0-1 2-3 0-0	2 3 1 1 2 0 0 0	6 9 3 2 6 1 2	8 12 4 3 8 1 2	2 3 0 0 3 2 2	1 7 0 4 1 2 0	16 9 8 4 5 2	1 2 3 4 0 0	3 2 2 0 1	1 2 1 0 0 0	1 0 0 0 0 0	0 0 0 1 0 0	4 -5 1 2 -10	3PT% FT% 2nd FG% 3PT% FT% GM FG% 3PT% FT%	2-12 1-2 13-27 4-12 5-7 23-53 6-24 6-9	16.7% 50% 48.1% 33.3% 71.4% 43.4% 25.0% 66.7%
1 21 2 3 22 11 14 23 Team	Seth Lundy John Harrar Myles Dread Sam Sessoms Jalen Pickett Jaheam Cornwall Jalanni White Dallion Johnson n	F G G	36:11 27:44 33:25 33:06 35:10 16:44 12:20 05:20	6-14 6-6 3-9 4-12 2-8 1-2 1-1 0-1	2·9 0·0 3·8 0·2 0·3 1·2 0·0 0·0	0-0 4-5 0-0 0-0 0-1 2-3 0-0	2 3 1 1 2 0 0 0	6 9 3 2 6 1 2 0	8 12 4 3 8 1 2 0	2 3 0 0 3 2 2 0	1 7 0 4 1 2 0	16 9 8 4 5 2 0	1 2 3 4 0 0 1	3 2 2 0 1 0	1 2 1 0 0 0 0	1 0 0 0 0 0 0	0 0 0 1 0 0 0	4 -5 1 2 -10 -9 -3	3PT% FT% 2nd FG% 3PT% FT% GM FG% 3PT% FT%	2-12 1-2 13-27 4-12 5-7 23-53 6-24 6-9	16.7% 50% 48.1% 33.3% 71.4% 43.4% 25.0% 66.7%
1 21 2 3 22 11 14 23 Team	Seth Lundy John Harrar Myles Dread Sam Sessoms Jalen Pickett Jaheam Comwall Jahanni White Dallion Johnson m	F G G G	36:11 27:44 33:25 33:06 35:10 16:44 12:20 05:20	6-14 6-6 3-9 4-12 2-8 1-2 1-1 0-1	2·9 0·0 3·8 0·2 0·3 1·2 0·0 0·0	0-0 4-5 0-0 0-0 0-1 2-3 0-0 0-0	2 3 1 1 2 0 0 0	6 9 3 2 6 1 2 0 0	8 12 4 3 8 1 2 0	2 3 0 0 3 2 2 0	1 7 0 4 1 2 0 0	16 9 8 4 5 2 0 58	1 2 3 4 0 0 1	3 2 2 0 1 0 1 14	1 2 1 0 0 0 0 0 4 mical	1 0 0 0 0 0 1 0	0 0 0 1 0 0 0	4 -5 1 2 -10 -9 -3	3PT% FT% 2nd FG% 3PT% FT% GM FG% 3PT% FT%	2-12 1-2 13-27 4-12 5-7 23-53 6-24 6-9	16.7% 50% 48.1% 33.3% 71.4% 43.4% 25.0% 66.7%
1 21 2 3 22 11 14 23 Team	Seth Lundy John Harrar Myles Dread Sam Sessoms Jalen Pickett Jaheam Comwall Jahanni White Dallion Johnson m	F G G G	36:11 27:44 33:25 33:06 35:10 16:44 12:20 05:20	6-14 6-6 3-9 4-12 2-8 1-2 1-1 0-1	2·9 0·0 3·8 0·2 0·3 1·2 0·0 0·0	0-0 4-5 0-0 0-1 2-3 0-0 0-0	2 3 1 1 2 0 0 0 9	6 9 3 2 6 1 2 0 0	8 12 4 3 8 1 2 0 0 38	2 3 0 0 3 2 2 0	1 7 0 4 1 2 0 0	16 9 8 4 5 2 0 58	1 2 3 4 0 0 1	3 2 2 0 1 0 1 14 echr	1 2 1 0 0 0 0 0 0 4 4 mical	1 0 0 0 0 0 1 0	0 0 0 0 1 0 0 0	4 -5 1 2 -10 -9 -3	3PT% FT% 2nd FG% 3PT% FT% GM FG% 3PT% FT%	2-12 1-2 13-27 4-12 5-7 23-53 6-24 6-9	16.7% 50% 48.1% 33.3% 71.4% 43.4% 25.0% 66.7%
1 21 2 3 22 11 14 23 Team	Seth Lundy John Harrar Myles Dread Sam Sessoms Jalen Pickett Jaheam Comwall Jahanni White Dallion Johnson m	F G G G	36:11 27:44 33:25 33:06 35:10 16:44 12:20 05:20	6-14 6-6 3-9 4-12 2-8 1-2 1-1 0-1 23-53	2-9 0-0 3-8 0-2 0-3 1-2 0-0 0-0	0-0 4-5 0-0 0-1 2-3 0-0 0-0 6-9	2 3 1 1 2 0 0 0 9	6 9 3 2 6 1 2 0 0	8 12 4 3 8 1 2 0	2 3 0 0 3 2 2 0	1 7 0 4 1 2 0 0	16 9 8 4 5 2 0 0 58	1 2 3 4 0 0 1 1 Triod I	3 2 2 0 1 0 1 14 echr	1 2 1 0 0 0 0 0 4 sical erioc	0 0 0 0 0 1 0 Foul	0 0 0 0 1 0 0 0	4 -5 1 2 -10 -9 -3	3PT% FT% 2nd FG% 3PT% FT% GM FG% 3PT% FT%	2-12 1-2 13-27 4-12 5-7 23-53 6-24 6-9	16.7% 50% 48.1% 33.3% 71.4% 43.4% 25.0% 66.7%
1 21 2 3 22 11 14 23 Team Tota	Seth Lundy John Harrar Myles Dread Sam Sessoms Jalen Pickett Jaheam Cornwall Jahani White Dallion Johnson m lts MIA cest lead 8 (2 nd	F G G G	36:11 27:44 33:25 33:06 35:10 16:44 12:20 05:20 PSI 5 (2 nd 1	6-14 6-6 3-9 4-12 2-8 1-2 1-1 0-1 23-53	2-9 0-0 3-8 0-2 0-3 1-2 0-0 0-0 Foint	0-0 4-5 0-0 0-0 0-1 2-3 0-0 0-0 6-9	2 3 1 1 2 0 0 0 9	6 9 3 2 6 1 2 0 0 29	8 12 4 3 8 1 2 0 0 38	2 3 0 0 3 2 2 0	1 7 0 4 1 2 0 0	16 9 8 4 5 2 0 0 58	1 2 3 4 0 0 1	3 2 2 0 1 0 1 14 echr	1 2 1 0 0 0 0 0 0 4 4 mical	0 0 0 0 0 1 0 Foul	0 0 0 0 1 0 0 0	4 -5 1 2 -10 -9 -3	3PT% FT% 2nd FG% 3PT% FT% GM FG% 3PT% FT%	2-12 1-2 13-27 4-12 5-7 23-53 6-24 6-9	16.7% 50% 48.1% 33.3% 71.4% 43.4% 25.0% 66.7%
1 21 2 3 22 11 14 23 Tean Tota Bigg	Seth Lundy John Harrar Myles Dread Sam Sessoms Jalen Pickett Jaheam Comwall Jalanni White Dallion Johnson n lis MIA jest lead 8 (2 nd Scoring Run 7 (1 st 2	F G G G T 17:19)	96:11 27:44 33:25 33:06 35:10 16:44 12:20 05:20 PSI 5 (2 nd 1	6-14 6-6 3-9 4-12 2-8 1-2 1-1 0-1 23-53	2-9 0-0 3-8 0-2 0-3 1-2 0-0 0-0 Foint Turn Paint	0-0 4-5 0-0 0-0 0-1 2-3 0-0 0-0 6-9	2 3 1 1 2 0 0 0 0 9	6 9 3 2 6 1 2 0 0 29	8 12 4 3 8 1 2 0 0 38 8 1 2 2 0 0 8 8 8 1 2 0 0 0 0 0 0 0 0 0 0 0 0 0 0 0 0 0 0	2 3 0 0 3 2 2 0	1 7 0 4 1 2 0 0 0 15 EU 2 2 7	16 9 8 4 5 2 0 0 58	1 2 3 4 0 0 1 1 Triod I	3 2 2 0 1 0 1 14 echr	1 2 1 0 0 0 0 0 4 sical erioc	0 0 0 0 0 1 0 Foul	0 0 0 0 1 0 0 0	4 -5 1 2 -10 -9 -3	3PT% FT% 2nd FG% 3PT% FT% GM FG% 3PT% FT%	2-12 1-2 13-27 4-12 5-7 23-53 6-24 6-9	16.7% 50% 48.1% 33.3% 71.4% 43.4% 25.0% 66.7%

Game Time: 9:15 PM Game Duration: 1:52 Attendance: 8,221



2021-22 Miami (FL) Men's Basketball Team Game-by-Game All games

Page 1/1 as of Dec 02, 2021

				Tota	I	3-Pointe	ers	Free the	ows		Rebo	ounds	5							
Opponent	Date	Score		FG-FGA	PCT	3FG-3FGA	PCT	FT-FTA	PCT	OFF	DEF	TOT	AVG	PF	Α	то	BLK	STL	PTS	AVG
Canisius	11/09/2021	77-67	W	29-60	.483	5-17	.294	14-22	.636	11	31	42	42.0	17	20	13	6	10	77	77.0
UCF	11/13/2021	89-95	L	26-57	.456	6-26	.231	31-39	.795	9	14	23	32.5	24	11	9	1	11	89	83.0
at Fla. Atlantic	11/16/2021	68-66	W	18-51	.353	2-10	.200	30-38	.789	9	27	36	33.7	21	4	10	2	2	68	78.0
Florida A&M	11/21/2021	86-59	W	31-62	.500	10-27	.370	14-21	.667	16	33	49	37.5	16	17	13	6	6	86	80.0
vs Dayton	11/25/2021	60-76	L	23-60	.383	4-20	.200	10-12	.833	6	18	24	34.8	14	8	9	0	9	60	76.0
vs North Texas	11/26/2021	69-63	W	26-48	.542	4-12	.333	13-16	.813	2	22	24	33.0	12	8	9	5	6	69	74.8
vs Alabama	11/28/2021	64-96	L	23-50	.460	4-17	.235	14-20	.700	4	19	23	31.6	16	6	13	2	8	64	73.3
at Penn St.	12/01/2021	63-58	W	25-58	.431	9-25	.360	4-5	.800	5	22	27	31.0	15	13	8	1	6	63	72.0
Total		576		201-446	.451	44-154	.286	130-173	.751	62	186	248	31.0	135	87	84	23	58	576	72.0
Opponents		580		213-458	.465	72-181	.398	82-132	.621	79	200	279	34.9	141	106	108	20	40	580	72.5

Miami (FL) Averages

Games Played	Points/ game	FG Pct	3FG Pct	FT Pct	Rebounds/ game	Assists/ game	Turnovers/ game	Assist/Turnover ratio	Steals/ game	Blocks/ game
8	72.0	45.1	28.6	75.1	31.0	10.9	10.5	1.0	7.3	2.9

SPECIALTY STATS

Date	Oppon.	W/L	Big	.Lead	Ties	Lead	Lead	.Time	Tied	Off	Turn.	In	Paint	2nd	.Chan.	Fast.	Brk.	Benc	hPts
			UM	OPP		Chng	UM	OPP		UM	OPP	UM	OPP	UM	OPP	UM	OPP	UM	OPP
11/9	Canisius	W	17	N/A	2	0	39:04	0:00	0:56	10	15	42	32	15	8	16	11	22	14
11/13	UCF	L	2	17	0	1	0:35	39:14	0:11	25	8	32	24	12	17	8	7	17	40
11/16	@ FAU	W	16	0	1	0	39:34	0:00	0:26	11	10	26	34	4	9	13	9	26	15
11/21	FAMU	W	30	0	0	0	38:58	0:00	1:02	13	11	36	32	20	14	11	15	24	7
11/25	v. Dayton	L	18	4	4	3	3:52	31:52	4:16	19	7	30	30	8	3	12	11	31	20
11/26	v. UNT	W	6	14	5	10	9:49	24:03	6:08	12	5	34	18	6	8	13	4	0	22
11/28	v. 'Bama	L	9	34	2	7	16:47	21:21	1:52	16	25	28	38	4	15	9	17	9	34
12/1	@ PSU	W	8	5	6	11	26:16	6:54	6:50	8	2	20	32	5	7	7	3	8	7
n/a	TOTALS	5-3	Hi 18	Hi 34	20	32	174:55	123:24	21:41	114	83	248	240	74	81	89	77	137	159



2021-22 Miami (FL) Men's Basketball Team High/Low Analysis All games

Page 1/4 as of Dec 02, 2021

Miami (FL) - Game Highs

Miami (FL) - Game Highs			
POINTS	89		UCF (11/13/2021)
	86		Florida A&M (11/21/2021)
	77		Canisius (11/09/2021)
	69		vs North Texas (N) (11/26/2021)
	68		at Fla. Atlantic (11/16/2021)
FIELD GOALS MADE	31		Florida A&M (11/21/2021)
	29		Canisius (11/09/2021)
FIELD GOAL ATTEMPTS	62		Florida A&M (11/21/2021)
	60		vs Dayton (N) (11/25/2021)
	60		Canisius (11/09/2021)
FIELD GOAL PERCENTAGE	.542	(26-48)	vs North Texas (N) (11/26/2021)
	.500	(31-62)	Florida A&M (11/21/2021)
3 PT FG MADE	10		Florida A&M (11/21/2021)
	9		at Penn St. (12/01/2021)
3 PT FG ATTEMPTS	27		Florida A&M (11/21/2021)
	26		UCF (11/13/2021)
3 PT FG PERCENTAGE	.370	(10-27)	Florida A&M (11/21/2021)
	.360	(9-25)	at Penn St. (12/01/2021)
FREE THROWS MADE	31		UCF (11/13/2021)
	30		at Fla. Atlantic (11/16/2021)
FREE THROW ATTEMPTS	39		UCF (11/13/2021)
	38		at Fla. Atlantic (11/16/2021)
FREE THROW PERCENTAGE	.833		vs Dayton (N) (11/25/2021)
	.813	(13-16)	
REBOUNDS	49		Florida A&M (11/21/2021)
	42		Canisius (11/09/2021)
ASSISTS	20		Canisius (11/09/2021)
	17		Florida A&M (11/21/2021)
STEALS	11		UCF (11/13/2021)
	10		Canisius (11/09/2021)
BLOCKED SHOTS	6		Florida A&M (11/21/2021)
	6		Canisius (11/09/2021)
TURNOVERS	13		vs Alabama (N) (11/28/2021)
	13		Florida A&M (11/21/2021)
	13		Canisius (11/09/2021)
FOULS	24		UCF (11/13/2021)
	21		at Fla. Atlantic (11/16/2021)



2021-22 Miami (FL) Men's Basketball Player Highs Analysis All games

Page 1/3 as of Dec 02, 2021

Miami (FL) - Individual Game Highs

Miami (FL) - Individual Game Highs			
POINTS	28		Kameron McGusty vs UCF (11/13/2021)
	21		Kameron McGusty vs Alabama (N) (11/28/2021)
	21		Isaiah Wong vs North Texas (N) (11/26/2021)
	20		Charlie Moore vs Florida A&M (11/21/2021)
	20		Isaiah Wong vs UCF (11/13/2021)
	20		Kameron McGusty vs Canisius (11/09/2021)
FIELD GOALS MADE	9		Isaiah Wong vs North Texas (N) (11/26/2021)
	8		Kameron McGusty vs Alabama (N) (11/28/2021)
	8		Isaiah Wong vs Florida A&M (11/21/2021)
	8		Kameron McGusty vs Canisius (11/09/2021)
FIELD GOAL ATTEMPTS	17		Isaiah Wong vs North Texas (N) (11/26/2021)
	15		Isaiah Wong at Fla. Atlantic (11/16/2021)
FIELD GOAL PERCENTAGE (min 5 made)	.727	(8-11)	Isaiah Wong vs Florida A&M (11/21/2021)
	.714	(5-7)	Sam Waardenburg vs UCF (11/13/2021)
3 PT FG MADE	5	(5 . /	Charlie Moore vs Florida A&M (11/21/2021)
31113 MADE	4		Sam Waardenburg at Penn St. (12/01/2021)
	4		Kameron McGusty vs Canisius (11/09/2021)
3 PT FG ATTEMPTS	8		Sam Waardenburg at Penn St. (12/01/2021)
3 FTT GATTEMFT3	7		Isaiah Wong vs North Texas (N) (11/26/2021)
	7		Charlie Moore vs Florida A&M (11/21/2021)
	7		Kameron McGusty vs Canisius (11/09/2021)
3 PT FG PERCENTAGE (min 2 made)	.714	(5-7)	Charlie Moore vs Florida A&M (11/21/2021)
3 PT PG PERCENTAGE (IIIIII 2 IIIaue)	.667	(2-3)	Charlie Moore vs North Texas (N) (11/26/2021)
	.667		· ·
FREE THROWS MADE	14	(2-3)	Bensley Joseph vs Dayton (N) (11/25/2021)
FREE THROWS MADE	12		Kameron McGusty vs UCF (11/13/2021)
FREE TUROW ATTEMPTS			Kameron McGusty at Fla. Atlantic (11/16/2021)
FREE THROW ATTEMPTS	17		Kameron McGusty vs UCF (11/13/2021)
	14	(6.6)	Kameron McGusty at Fla. Atlantic (11/16/2021)
FREE THROW PERCENTAGE (min 3 made)	1.000	(6-6)	Isaiah Wong vs Alabama (N) (11/28/2021)
	1.000	(5-5)	Isaiah Wong vs UCF (11/13/2021)
	1.000	(4-4)	Isaiah Wong at Penn St. (12/01/2021)
	1.000	(4-4)	Kameron McGusty vs Dayton (N) (11/25/2021)
	1.000	(4-4)	Wooga Poplar vs Dayton (N) (11/25/2021)
	1.000	(4-4)	Wooga Poplar vs Florida A&M (11/21/2021)
	1.000	(4-4)	Bensley Joseph at Fla. Atlantic (11/16/2021)
	1.000	(4-4)	Sam Waardenburg vs UCF (11/13/2021)
DEDOUNDS	1.000	(3-3)	Wooga Poplar at Fla. Atlantic (11/16/2021)
REBOUNDS	12		Kameron McGusty vs North Texas (N) (11/26/2021)
	10		Kameron McGusty vs Alabama (N) (11/28/2021)
ACCIOTO	10		Kameron McGusty vs Canisius (11/09/2021)
ASSISTS	4		Charlie Moore at Penn St. (12/01/2021)
	4		Charlie Moore vs Florida A&M (11/21/2021)
	4		Sam Waardenburg vs Florida A&M (11/21/2021)
	4		Kameron McGusty vs Canisius (11/09/2021)
	4		Sam Waardenburg vs Canisius (11/09/2021)
OTTAL O	4		Charlie Moore vs Canisius (11/09/2021)
STEALS	3		Kameron McGusty vs North Texas (N) (11/26/2021)
	3		Charlie Moore vs Dayton (N) (11/25/2021)
	3		Charlie Moore vs Florida A&M (11/21/2021)
	3		Charlie Moore vs Canisius (11/09/2021)
BLOCKED SHOTS	3		Anthony Walker vs Canisius (11/09/2021)
	3		Sam Waardenburg vs Canisius (11/09/2021)
TURNOVERS	5		Charlie Moore vs Canisius (11/09/2021)
	4		Kameron McGusty vs Alabama (N) (11/28/2021)







2021-22 Miami (FL) Men's Basketball **Season Schedule/Results & Leaders** All games

Page 1/1 as of Dec 02, 2021

Game Records

Record	Overall	Home	Away	Neutral
ALL GAMES	5-3	2-1	2-0	1-2
CONFERENCE	0-0	0-0	0-0	0-0
NON-CONFERENCE	5-3	2-1	2-0	1-2

Team Results

ANIII IZAMITA											
Date		Score	Att.	High Points	High Rebounds						
11/09/2021	Canisius W		77-67	3234	(20) MCGUSTY, Kameron	(10) MCGUSTY, Kameron					
11/13/2021	UCF L		89-95	2950	(28) MCGUSTY, Kameron	(5) WONG, Isaiah					
11/16/2021	at Fla. Atlantic	W	68-66	2772	(18) WONG, Isaiah	(8) MCGUSTY, Kameron					
11/21/2021	Florida A&M	W	86-59	3175	(20) MOORE, Charlie	(8) WAARDENBURG, Sam					
11/25/2021	vs Dayton	L	60-76	3514	(10) WONG, Isaiah	(5) MILLER, Jordan					
11/26/2021	vs North Texas	W	69-63	3859	(21) WONG, Isaiah	(12) MCGUSTY, Kameron					
11/28/2021	vs Alabama	L	64-96	3127	(21) MCGUSTY, Kameron	(10) MCGUSTY, Kameron					
12/01/2021 at Penn St. W		63-58	8221	(14) WAARDENBURG, Sam	(5) MILLER, Jordan						
		•				(5) WONG, Isaiah					

Attendance Summary

	Games	Attend	Avg/Game
Home	3	9359	3120
Away	2	10993	5497
Neutral	3	10500	3500
Total	8	30852	3857

Miami Individual Double-Doubles (as of Dec 01, 2021) All games

20 pts, 10 reb; CANISIUS, 11/09/21 Kameron McGusty Kameron McGusty 18 pts, 12 reb; vs North Texas, 11/26/21 Kameron McGusty 21 pts, 10 reb; vs Alabama, 11/28/21



2021-22 Miami (FL) Men's Basketball Combined Team Statistics All games

Page 1/1 as of Dec 02, 2021

Game Records Record
ALL GAMES
CONFERENCE Overall Neutral Home Away 2-0 0-0 1-2 2-1 5-3 0-0 0-0 0-0 NON-CONFERENCE 1-2 5-3 2-1 2-0

Score by Periods											
Team	1st	2nd	ОТ	тот							
Miami (FL)	260	316	0	576							
Opponents	247	333	0	580							

Tea	m Box Score																																										
NI.	Diamar																									Tota	ıl	3-Poi	nt	F-Thr	ow		Reb	ounds	5								
NO.	Player	GP-GS	MIN	AVG	FG-FGA	FG%	3FG-3FGA	3FG%	FT-FTA	FT%	OFF	DEF	TOT	AVG	PF	DQ	Α	то	BLK	STL	PTS	AVG																					
23	MCGUSTY, Kameron	8-8	251:42	31.5	41-87	.471	9-30	.300	44-53	.830	8	44	52	6.5	16	0	14	15	1	12	135	16.9																					
2	WONG, Isaiah	8-8	264:31	33.1	46-92	.500	7-29	.241	22-27	.815	5	25	30	3.8	10	0	13	12	4	6	121	15.1																					
3	MOORE, Charlie	8-8	238:56	29.9	32-76	.421	12-33	.364	11-15	.733	1	13	14	1.8	20	0	22	19	1	13	87	10.9																					
21	WAARDENBURG, Sam	8-8	209:33	26.2	21-37	.568	6-15	.400	9-15	.600	11	20	31	3.9	19	0	15	5	7	4	57	7.1																					
1	WALKER, Anthony	8-0	132:55	16.6	18-50	.360	4-16	.250	12-20	.600	4	13	17	2.1	14	1	5	6	6	5	52	6.5																					
11	MILLER, Jordan	8-5	193:28	24.2	16-38	.421	2-13	.154	9-15	.600	16	26	42	5.3	24	1	5	10	3	9	43	5.4																					
55	POPLAR, Wooga	8-0	98:11	12.3	10-27	.370	1-11	.091	12-13	.923	2	8	10	1.3	6	0	1	5	0	2	33	4.1																					
14	MILLER JR., Rodney	8-3	63:11	7.9	9-15	.600	0-0	.000	5-7	.714	1	8	9	1.1	10	0	2	1	1	2	23	2.9																					
4	JOSEPH, Bensley	7-0	86:18	12.3	4-12	.333	3-4	.750	4-5	.800	0	11	11	1.6	8	0	5	5	0	3	15	2.1																					
22	GAK, Deng	6-0	20:12	3.4	3-4	.750	0-0	.000	2-3	.667	1	2	3	0.5	3	0	0	0	0	0	8	1.3																					
5	BEVERLY, Harlond	4-0	37:15	9.3	1-7	.143	0-2	.000	0-0	.000	1	6	7	1.8	5	0	5	2	0	2	2	0.5																					
10	GKOGKOS, Filippos	1-0	02:11	2.2	0-1	.000	0-1	.000	0-0	.000	0	0	0	0.0	0	0	0	0	0	0	0	0.0																					
32	OOSTERBROEK, Thomas	1-0	01:38	1.6	0-0	.000	0-0	.000	0-0	.000	0	0	0	0.0	0	0	0	0	0	0	0	0.0																					
Tea	m										12	10	22					4																									
Tot	al	8	1600		201-446	.451	44-154	.286	130-173	.751	62	186	248	31.0	135	2	87	84	23	58	576	72.0																					
Op	ponents	8	1612		213-458	.465	72-181	.398	82-132	.621	79	200	279	34.9	141	5	106	108	20	40	580	72.5																					

Team Statistics

	MIAMI	OPP
Scoring	576	580
Points per game	72.0	72.5
Scoring margin	-0.5	-
Field goals-att	201-446	213-458
Field goal pct	.451	.465
3 point fg-att	44-154	72-181
3-point FG pct	.286	.398
3-pt FG made per game	5.5	9.0
Free throws-att	130-173	82-132
Free throw pct	.751	.621
F-Throws made per game	16.3	10.3
Rebounds	248	279
Rebounds per game	31.0	34.9
Rebounding margin	-3.9	-
Assists	87	106
Assists per game	10.9	13.3
Turnovers	84	108
Turnovers per game	10.5	13.5
Turnover margin	+3.0	-
Assist/turnover ratio	1.0	1.0
Steals	58	40
Steals per game	7.3	5.0
Blocks	23	20
Blocks per game	2.9	2.5
Winning streak	1	-
Home win streak	1	-
Attendance	9359	10993
Home games-Avg/Game	3-3120	2-5497
Neutral site-Avg/Game	-	3-3500

Team Results

Date	Opponent	Score	Att.	
11/09/2021	Canisius	W	77-67	3234
11/13/2021	UCF	L	89-95	2950
11/16/2021	at Fla. Atlantic	W	68-66	2772
11/21/2021	Florida A&M	W	86-59	3175
11/25/2021	vs Dayton	L	60-76	3514
11/26/2021	vs North Texas	W	69-63	3859
11/28/2021	vs Alabama	L	64-96	3127
12/01/2021	at Penn St.	W	63-58	8221