2021-22 @CANESHOOPS GAME NOTES

Miami Athletics Communications • 5821 San Amaro Drive • Coral Gables, FL 33146 • MiamiHurricanes.com Director of Communications: Alex Schwartz • Email: alexschwartz@miami.edu • Phone: 609-802-3674/305-284-3249 Twitter: @CanesHoops | Instagram: @CanesHoops | Facebook: /CanesHoops

CLOSE CONTESTS (NOTE PER ESPN STATS & INFO)

Miami is the third ACC team in the last 16 years, including the first since North Carolina in January 2015, to play three

RARE AIR

4

Four (4) coaches own at least 150 wins at three-plus DI schools: 4 Jim Larrañaga, John Calipari, Lefty Driesell and Cliff Ellis.

straight games decided by just four (4) total points.

QUALITY QUINTET In the win at Virginia Tech, Miami had five (5) players register double-digit points for the first time since March 9, 2021. 5

DANDY DOZEN

Charlie Moore needs seven points to become the **12**th active Division I player with both 1,500 points and 500 assists. 12

MAGIC NUMBER

The Hurricanes are 15-1 on the season when scoring 65-plus 65 points and have won 14 such games in a row.

SIGNIFICANT STRIDES

- After going 43-69 (.384) in ACC play from 2004-11, Miami is 98-92 (.516) in Jim Larrañaga's 11 seasons, good for the fifth-98
- most ACC wins of any team in the league over that stretch.

TALLYING TAKEAWAYS

Over its last seven games, Miami has logged 75 steals (10-plus in five) and forced **109** total turnovers (17-plus in three). 109

FREE-THROW FACTOR

Through 20 games, the Hurricanes have made 284 free through 20 games, the number have made to a strength of through 20 games, the number opponents have attempted.

WINNING WAYS

Sporting a 685-469 career record, Jim Larrañaga is ninth in victories among active DI coaches and No. 33 all-time (min. 685 victories among active Di Coaches and no. 0 10 years at DI school). More on pages 10-11

2021-22 SCHEDULE

DATE	OPPONENT	TIME/SCORE (TV)
OCT. 20	NOVA SOUTHEASTERN (EXHIB.	
NOV. 9	CANISIUS	W, 77-67 (ACCNX)
NOV. 13	UCF	L, 95-89 (ACCNX)
Nov. 16	at Florida Atlantic	W, 68-66 (CBSSN)
NOV. 21	FLORIDA A&M	W, 86-59 (ACCN)
Nov. 25	vs. Dayton^	L, 76-60 (ÈSPN2)
Nov. 26	vs. North Texas [^]	W, 69-63 (ESPN2)
Nov. 28	vs. #10/9 Alabama^	L, 96-64 (ESPNU)
Dec. 1	at Penn State+	W, 63-58 (ESPNU)
DEC. 4	CLEMSON*	W, 80-75 (ACCN)
DEC.8	LIPSCOMB	W, 76-59 (ACCN)
Dec. 12	vs. Fordham&	W, 72-66 (FloSports)
DEC. 20	STETSON	W, 82-72 (RSN)
DEC. 29	NC STATE*	W, 91-83 (ESPNU)
JAN. 1	RV/RV WAKE FOREST*	W, 92-84 (ESPNU)
JAN. 5	SYRACUSE*	W, 88-87 (ACCN)
Jan. 8	at #2/2 Duke*	W, 76-74 (ACCN)
Jan. 11	[RV/RV] at Florida State*	L, 65-64 (ACCN)
JAN. 18	[RV/RV] RV/RV NORTH CAROLIN	NA* W, 85-57 (ACCN)
JAN. 22	RV/RVI FLORIDA STATE*	L, 61-60 (ESPN)
Jan. 26	RV/RV at Virginia Tech*	W, 78-75 (ACCN)
Jan. 29	[RV/RV] at Georgia Tech*	12 p.m. (RSN)
FEB. 2	NOTRE DAME*	7 p.m. (RSN)
Feb. 5	at Virginia*	5 p.m. (ACCN)
FEB. 9	GEOŘGIA TECH*	7 p.m. (RSN)
Feb. 12	at Wake Forest*	3 p.m. (RSN)
Feb. 16	at Louisville*	7 p.m. (RSN)
FEB. 19	VIRGINIA*	5 p.m. (ACCN)
Feb. 22	at Pittsburgh	8 p.m. (ACCN)
FEB. 26	VIRGINIA TECH*	3 p.m. (RSN)
March 2	at Boston College*	9 p.m. (ACCN)
March 5		TBD (ESPN2/U/ACCN)
March 8-12	ACC Tournament (Brooklyn, N.Y.)	TBD (TBD)
	ome game, played at the Watsco Center in Cora	al Gables, Fla.
* - ACC game	In the first of (Mission and Els.)	
	Invitational (Kissimmee, Fla.) Challenge Presented by Continental Tire (Univer-	ersity Park Pa)
Dig Ton/ACC	onunongo i resenteu by continental The (Onive	siony runk, ru.j

All times Eastern and subject to change

GAME 21 | JAN. 29, 2022 • 12 P.M. ET • ATLANTA, GA.



٦.

RV MIAMI HURRICANES (15-5, 7-2 ACC) Head Coach: Jim Larrañaga (Providence, 1971)

Record at UM: 215-135 (11th season). Career Record: 685-469 (38th season)

GEORGIA TECH YELLOW JACKETS (9-10, 2-6 ACC) Head Coach: Josh Pastner (Arizona, 1997)

Record at GT: 91-86 (sixth season), Career Record: 258-159 (13th season)

SERIES HISTORY

All-Time: 14-12 (13-11 since rebirth) | Home: 7-5 | Away: 6-6 | Neutral: 1-1 | Coach L: 7-7 (7-6 at UM) Streak: Lost 3 | Last Meeting: 70-66 neutral-site loss (March 11, 2021) | First Meeting: 82-60 home win (Jan. 3, 1953)

BROADCAST INFORMATION

RSN • Play-by-Play: Bob Rathbun • Color: Brian Oliver | Bally Sports Florida | es.pn/3AHbfnZ AM 560 WQAM • Joe Zagacki | audacy.com/wqam

NEWS & NOTES

BEAT THE BUZZER

Trailing Virginia Tech by six points with under seven minutes to play and by five points with fewer than two minutes remaining, Miami stormed back for a 78-75 road victory Wednesday night. Charlie Moore completed the late comeback with a game-winning half-court buzzer-beater. He finished with 13 points, six assists and five steals in the game, as well as eclipsed 500 assists as a collegian. Kameron McGusty scored 17 of his 19 points in the final 15 minutes, shooting 6-of-6 during that time after opening the game 1-of-8 from the floor.

FINDING A WAY

The Hurricanes have lost the rebounding battle in all nine of their ACC games, including by a 114-63 (-51) margin on the offensive end. However, Miami has actually gained more possessions than it has lost in ACC play, as it has committed just 76 turnovers and forced 134 (+58). The Hurricanes have 20 more forced turnovers in nine league contests than they have offensive rebounds against, good for a +2.22 per-game average margin.

SCINTILLATING SHOOTING

Miami went 11-of-18 from 3-point range in the win over Virginia Tech, good for a 61.1 percent clip. That is the top mark by the Hurricanes since 2/27/16 (72.7 versus Louisville), the third-best 3-point percentage (min. seven 3PM) in an ACC game in program history and the highest ledger the Hokies have allowed in Mike Young's three years.

TAKING (AND NOT GIVING) IT AWAY

2021-22: 17.9 ppg, 6.2 rpg, 2.4 apg

Miami has forced 280 turnovers and committed just 187, good for a +4.65 margin to lead the ACC. Only twice have the Hurricanes logged more turnovers than their foe and they own a 350-190 edge in points off turnovers, a +8.0 margin. Miami is fifth nationally in offensive turnover percentage (13.7), per KenPom. After logging 14-plus steals twice in its first 296 ACC games as a program, it did so back-to-back against Syracuse (14) and Duke (15).

HURRICANE HERO

Jim Larrañaga ranks second at Miami with 215 victories and fourth with a .614 winning percentage. His six 20-win seasons at The U are the most of any coach and a third of the program's total. Coach L has also led Miami to all three of its 25-win campaigns, two of its three Sweet 16 berths and four of its 10 NCAA Tournament trips.

GEORGIA TECH

The Yellow Jackets, 9-10 (2-6), are led by senior guard Michael Devoe's 19.2 points per game, second-best in the ACC. Georgia Tech, after going 17-9 (11-6) and making the NCAA Tournament, was picked No. 10 in the ACC preseason poll.

PROJ	PROJECTED STARTERS							
ISAIAH WONG 3Yr So. G 6-3 185 Piscataway, N.J. 2021-22: 16.5 ppg, 3.8 rpg, 2.4 apg		CAREER HIGHSPts:30Stl: 3Reb:12Blk: 2Ast:6Min: 42	NOTES Preseason First Team All-ACC honoree; 10+ points 19x in a row (15+ in 12 of them)					
CHARLIE MOORE 3 6Yr Sr. G 5-11 180 Chicago, III. 2021-22: 12.5 ppg, 2.8 rpg, 3.9 apg		CAREER HIGHS Pts: 38 Stl: 7 Reb: 8 Blk: 2 Ast: 13 Min: 46	NOTES No. 30 among active DI players in assists; Scored 10+ points 69x, with 20+ 23x					
JORDAN MILLER 4Yr Jr. G 6-7 195 Middleburg, Va. 2021-22: 8.9 ppg, 5.8 rpg, 0.9 apg		CAREER HIGHS Pts: 30 Stl: 6 Reb: 15 Blk: 3 Ast: 5 Min: 48	NOTES Averaging 11.3p, 6.1r & 1.1a over his last 12 games; 2020-21 Third Team All-Atlantic 10					
21 2011 SAM WAARDENBURG 6Yr RJr. F 6-10 225 Auckland, New Zealand 2021-22: 8.2 ppg, 3.6 rpg, 1.8 apg		CAREER HIGHS Pts: 21 Stl: 3 Reb: 11 Blk: 3 Ast: 5 Min: 41	NOTES Career-high 21 points in victory over UNC; Missed 2020-21 due to a left foot injury					
23 KAMERON McGUSTY 6Yr RSr. G 6-5 190 Katy, Texas		CAREER HIGHS Pts: 29 Stl: 5 Reb: 12 Blk: 3	NOTES Averaging 18.2p, 5.9r & 2.6a in his last 24 outings; Two-time ACC					

Ast: 7

Min: 44 Player of the Week

- Basketball Hall of Fame Invitational (Brooklyn, N.Y.)

8 p.m. (ACCN)	
3 p.m. (RSN)	

ROSTER BREAKDOWN Numerigal roster

NO.	NAME	POS.	HT.	WT.	YR.	CL.	HOMETOWN / LAST SCHOOL
1	Anthony Walker	F	6-9	215	3Yr	So.	Baltimore, Md. / Brewster Academy (N.H.)
2	Isaiah Wong	G	6-3	185	3Yr	So.	Piscataway, N.J. / Monsignor Bonner (Pa.)
3	Charlie Moore	G	5-11	180	6Yr	RSr.	Chicago, III. / DePaul / Kansas / Cal / Morgan Park
4	Bensley Joseph	G	6-1	195	1Yr.	Fr.	Arlington, Mass. / Putnam Science Academy (Conn.)
5	Harlond Beverly	G	6-5	195	3Yr	So.	Detroit, Mich. / Montverde Academy (Fla.)
10	Filippos Gkogkos	G	6-3	195	3Yr	So.	Athens, Greece / International School of Bucharest (Romania)
11	Jordan Miller	G	6-7	195	4Yr	Jr.	Middleburg, Va. / George Mason / Loudoun Valley
13	Jakai Robinson	G	6-4	200	1Yr	Fr.	Ossining, N.Y. / Rock Creek Christian Academy (Md.)
14	Rodney Miller Jr.	С	7-0	235	6Yr	RSr.	Laurelton, N.Y. / Oak Hill Academy (Va.)
21	Sam Waardenburg	F	6-10	225	6Yr	RSr.	Auckland, New Zealand / Rangitoto College
22	Deng Gak	F	6-11	220	5Yr	RJr.	Sydney, Australia / Blair Academy (N.J.)
23	Kameron McGusty	G	6-5	190	6Yr	RSr.	Katy, Texas / Oklahoma / Sunrise Christian Academy (Kan.)
32	Thomas Oosterbroek	F	6-7	235	1Yr	Fr.	Amsterdam, Netherlands / Brentwood School (Calif.)
55	Wooga Poplar	G	6-5	195	1Yr	Fr.	Philadelphia, Pa. / Math, Civics and Sciences Charter School

ALPHABETICAL ROSTER

NO.	NAME	POS.	HT.	WT.	YR.	CL.	HOMETOWN / LAST SCHOOL
5	Harlond Beverly	G	6-5	195	3Yr	So.	Detroit, Mich. / Montverde Academy (Fla.)
22	Deng Gak	F	6-11	220	5Yr	RJr.	Sydney, Australia / Blair Academy (N.J.)
10	Filippos Gkogkos	G	6-3	195	3Yr	So.	Athens, Greece / International School of Bucharest (Romania)
4	Bensley Joseph	G	6-1	195	1Yr.	Fr.	Arlington, Mass. / Putnam Science Academy (Conn.)
23	Kameron McGusty	G	6-5	190	6Yr	RSr.	Katy, Texas / Oklahoma / Sunrise Christian Academy (Kan.)
11	Jordan Miller	G	6-7	195	4Yr	Jr.	Middleburg, Va. / George Mason / Loudoun Valley
14	Rodney Miller Jr.	С	7-0	235	6Yr	RSr.	Laurelton, N.Y. / Oak Hill Academy (Va.)
3	Charlie Moore	G	5-11	180	6Yr	RSr.	Chicago, III. / DePaul / Kansas / Cal / Morgan Park
32	Thomas Oosterbroek	F	6-7	235	1Yr	Fr.	Amsterdam, Netherlands / Brentwood School (Calif.)
55	Wooga Poplar	G	6-5	195	1Yr	Fr.	Philadelphia, Pa. / Math, Civics and Sciences Charter School
13	Jakai Robinson	G	6-4	200	1Yr	Fr.	Ossining, N.Y. / Rock Creek Christian Academy (Md.)
21	Sam Waardenburg	F	6-10	225	6Yr	RSr.	Auckland, New Zealand / Rangitoto College
1	Anthony Walker	F	6-9	215	3Yr	So.	Baltimore, Md. / Brewster Academy (N.H.)
2	Isaiah Wong	G	6-3	185	3Yr	So.	Piscataway, N.J. / Monsignor Bonner (Pa.)

NOTE: "YR." indicates number of years as a college student and "CL." indicates athletic class without the 2020-21 season counting towards eligibility

COACHING STAFF

Head Coach: Jim Larrañaga (Providence '71, 11th season) Associate Head Coach: Chris Caputo (Westfield State [Mass.] '02, 11th season) Assistant Coach: Bill Courtney (Bucknell '92, third season) Assistant Coach: DJ Irving (Boston University '14, first season) Director of Basketball Operations: Jeff Dyer (Delaware '14, fifth season, first as DOBO) Associate Director of Basketball Operations: Joe Gimbel (Temple '18, first season) Athletic Trainer: Sam Johnson (Grand Valley State [Mich.] '14, first season) Strength & Conditioning Coach: Phil Baier (Springfield [Mass.] '13, third season)

RETURNERS (8)

- No. 1 Anthony Walker*
- No. 2 Isaiah Wong*
- No. 5 Harlond Beverly
- No. 10 Filippos Gkogkos
- No. 14 Rodney Miller, Jr.
- No. 21 Sam Waardenburg
- No. 22 Deng Gak
- No. 23 Kameron McGusty*

* returning starter

NEWCOMERS (6)

- No. 3 Charlie Moore
- No. 4 Bensley Joseph
- No. 11 Jordan Miller
- No. 13 Jakai Robinson
- No. 32 Thomas Oosterbroek
- No. 55 Wooga Poplar

FRESHMEN (4)

- No. 4 Bensley Joseph (1st year)
- No. 13 Jakai Robinson (1st year)
- No. 32 Thomas Oosterbroek (1st year)
- No. 55 Wooga Poplar (1st year)

SOPHOMORES (4)

- No. 1 Anthony Walker (3rd year)
- No. 2 Isaiah Wong (3rd year)
- No. 5 Harlond Beverly (3rd year)
- No. 10 Filippos Gkogkos (3rd year)

JUNIORS (2)

- No. 11 Jordan Miller (4th year) No. 22 Deng Gak (*RJr.; 5th year*)
- No. 22 Deng Gak (RJr.; 5th yea

SENIORS (4)

- No. 3 Charlie Moore (RSr.; 6th year)
- No. 14 Rodney Miller Jr. (RSr.; 6th year)
- No. 21 Sam Waardenburg (RSr.; 6th year)
- No. 23 Kameron McGusty (*RSr.; 6th year*)

PRONUNCIATION GUIDE

Jim Larrañaga: Lare-Uh-NAY-Guh Chris Caputo: Kuh-PEW-Toe Joe Gimbel: GIMM-Bull Phil Baier: BUY-er Deng Gak: GACK

Wooga Poplar: WUH-Guh POP-Lurr Jakai Robinson: Juh-KYE Sam Waardenburg: WAR-Din-Berg

Filippos Gkogkos: Fill-EEP-Ose GO-Gose

Thomas Oosterbroek: OAST-Uhr-Brook

BY LOCATION

NEW YORK (2) No. 13 Jakai Robinson No. 14 Rodney Miller Jr.

ILLINOIS (1) No. 3 Charlie Moore

MARYLAND (1) No. 1 Anthony Walker

MASSACHUSETTS (1) No. 4 Bensley Joseph

MICHIGAN (1) No. 5 Harlond Beverly

NEW JERSEY (1) No. 2 Isaiah Wong

PENNSYLVANIA (1) No. 55 Wooga Poplar

TEXAS (1) No. 23 Kameron McGusty

VIRGINIA (1) No. 11 Jordan Miller

AUSTRALIA (1) No. 22 Deng Gak

GREECE (1) No. 10 Filippos Gkogkos

Netherlands (1) No. 32 Thomas Oosterbroek


NEW ZEALAND (1) No. 21 Sam Waardenburg

PLAYER SPOTLIGHTS



#1 ANTHONY WALKER 3Yr So. • F • 6-9 • 215 Baltimore, Md.

	GP-GS	PPG	RPG	APG	MPG		
2021-22	20-0	5.0	2.0	0.6	14.1		
CAREER	71-16	6.1	3.0	0.6	18.0		




4 BENSLEY JOSEPH 1Yr Fr. • G • 6-1 • 195 Arlington, Mass.

	GP-GS	PPG	RPG	APG	MPG
2021-22	19-0	2.5	1.3	0.7	12.3
CAREER	19-0	2.5	1.3	0.7	12.3



#5 HARLOND BEVERLY 3Yr So. • G • 6-5 • 195 Detroit, Mich.

	GP-GS	PPG	RPG	APG	MPG
2021-22	4-0	0.5	1.8	1.3	9.3
CAREER	54-20	6.6	3.0	2.6	22.2



3Yr So. • G • 6-3 • 195 Athens. Greece

Atticito, Orecoc								
	GP-GS	PPG	RPG	APG	MPG			
2021-22	3-0	0.0	0.3	0.0	1.2			
CAREER	14-0	0.0	0.4	0.0	1.7			



#3 CHARLIE MOORE 6Yr RSr. • G • 5-11 • 180 Chicago, III.

	GP-GS	PPG	RPG	APG	MPG	
2021-22	20-20	12.5	2.8	3.9	32.1	
CAREER	137-102	10.9	2.4	3.7	27.2	



#11 JORDAN MILLER 4Yr Jr. • G • 6-7 • 195 Middleburg, Va.

•						
	GP-GS	PPG	RPG	APG	MPG	
2021-22	20-17	8.9	5.8	0.9	29.3	
CAREER	89-83	12.1	5.9	1.3	31.2	



#13 JAKAI ROBINSON 1Yr Fr. • G • 6-4 • 200 Ossining, N.Y.

J,								
	GP-GS	PPG	RPG	APG	MPG			
2021-22	-	-	-	-	-			
CAREER	-	-	-	-	-			



#22 DENG GAK 5Yr RJr. • F • 6-11 • 220 Sydney, Australia

oyuney, Australia							
	GP-GS	PPG	RPG	APG	MPG		
2021-22	17-3	1.1	0.8	0.2	5.7		
CAREER	57-6	1.8	2.4	0.2	11.3		



#2 ISAIAH WONG

3Yr So. • G • 6-3 • 185

Piscataway, N.J.

PPG RPG APG MPG

16.5

13.2 3.8 1.8 29.4

3.8

2.2 33.7

GP-GS

20-20

78-59

2021-22

CAREER

#14 RODNEY MILLER JR. 6Yr RSr. • C • 7-0 • 235 Laurelton, N.Y.

Edurentoni, N. I.						
	GP-GS	PPG	RPG	APG	MPG	
2021-22	12-3	1.9	0.8	0.2	6.0	
CAREER	77-31	3.5	2.5	0.2	12.0	



#23 KAMERON McGUST 6Yr RSr. • G • 6-5 • 190

Katy, Texas							
	GP-GS	PPG	RPG	APG	MPG		
2021-22	20-20	17.9	6.2	2.4	33.5		
CAREER	131-84	11.9	3.3	1.4	26.9		



#32 THOMAS OOSTERBROEK 1Yr Fr. • F • 6-7 • 235 Amsterdam, Netherlands

Amsterdam, Nethendrug						
	GP-GS	PPG	RPG	APG	MPG	
2021-22	3-0	0.3	0.0	0.0	1.0	
CAREER	3-0	0.3	0.0	0.0	1.0	



#21 SAM WAARDENBURG 6Yr RSr. • F • 6-10 • 225 Auckland, New Zealand

		- , -			
	GP-GS	PPG	RPG	APG	MPG
2021-22	18-17	8.2	3.6	1.8	28.4
CAREER	101-52	5.6	4.1	1.2	24.4



#55 WOOGA POPLAR 1Yr Fr. • G • 6-5 • 195 Philadelphia, Pa.

	GP-GS	PPG	RPG	APG	MPG
2021-22	19-0	3.5	1.4	0.4	9.9
CAREER	19-0	3.5	1.4	0.4	9.9

HE LAST TIME IT HAPPENED.... Plaver Scored 40+ Points

Darius Rice (43), vs. Connecticut, 1/20/03 Miami Opponent Sean Singletary (41), vs. Virginia, 3/1/08

Player Scored 35+ Points

Miami Jack McClinton (35), vs. North Carolina, 3/15/09 Opponent Xavier Rathan-Mayes (35), vs. Florida State, 2/25/15

Player Scored 30+ Points

Miami Isaiah Wong (30), vs. Louisville, 1/16/21 *Opponent* Coby White (33), at North Carolina, 2/9/19

Two (not 2+) Players Scored 20 Points Miami Jordan Miller (25), Kameron McGusty (20), vs. NC State, 12/29/21 Opponent Buddy Boeheim (23), Joseph Girard III (23), at Syracuse, 1/19/21

Three Players Scored 20+ Points

Isaiah Wong (25), Sam Waardenburg (21), Kameron McGusty (20), vs. North Carolina, 1/18/22 Miami Opponent Joseph Girard III (26), Jesse Edwards (22), Cole Swider (20), Syracuse, 1/5/22

Five (not 5+) Players Scored in Double Figures Miami Kameron McGusty (19), Jordan Miller (18), Charlie Moore (13), Sam Waardenburg (12), Isaiah Wong (12), at Virginia Tech, 1/26/22 Opponent Jake LaRavia (19), Isaiah Mucius (17), Alondes Williams (15), Dallas Walton (13), Khadim Sy (10), vs. Wake Forest, 1/1/22

Six (not 6+) Players Scored in Double Figures

- Chris Lykes (18), Ja'Quan Newton (15), Dewan Huell (14), Lonnie Walker IV Miami (13), Ebuka Izundu (12), DJ Vasiljevic (10), at North Carolina, 2/27/18 James Karnik (15), Makai Ashton-Langford (13), Frederick Scott (11), Kamari Williams (11), CJ Felder (10), Jay Heath (10), vs. Boston College, 3/5/21 Opponent

Seven+ Players Scored in Double Figures

Sheldon McClellan (18), Ja'Quan Newton (15), James Palmer (14), Ebuka Izundu (11) Angel Rodriguez (11), Ivan Cruz Uceda (10), Anthony Lawrence II Miami (10), vs. Mississippi State, 11/19/15

Player Grabbed 15+ Rebounds

Miami Nysier Brooks (15), vs. FGCU, 12/8/20 Opponent Day'Ron Sharpe (16), vs. North Carolina, 1/5/21

Player Grabbed 20+ Rebounds

Miami Reggie Johnson (20), vs. Florida Atlantic, 3/16/11 Opponent Kelly Wise (21), vs. Memphis, 12/21/00

Two Players Grabbed 10+ Rebounds

Miami Nysier Brooks (11) & Elijah Olaniyi (10), vs. Louisville, 1/16/21 Opponent Landers Nolley II (11) & Tyrece Radford (10), at Virginia Tech, 2/19/20

Three Players Grabbed 10+ Rebounds

Miami Mark Richardson (11), Eric Brown (10), Joe Wylie (10) vs. FIU, 3/6/89 Opponent Matt Harpring (12), Dion Glover (10), Michael Maddox (10), Georgia Tech, 12/27/97

Player Had 10+ Assists Miami Bruce Brown, Jr. (10), vs. Gardner-Webb, 11/10/17

Opponent JD Davison (10), vs. Alabama in ESPN Events Invitational, 11/28/21

Player Had 10+ Blocks Miami Anthony King (10), vs. Florida Atlantic, 11/29/04 Opponent Jarvis Varnado (10), Mississippi State, 12/13/07

Player Had a Double-Double

Miami Kameron McGusty (20 pts, 10 reb), vs. North Caroliina, 1/18/22 *Opponent* Armando Bacot (15 pts, 12 reb), vs. North Carolina, 1/18/22

Player Had a Triple-Double

Bruce Brown, Jr. (10 pts, 11 reb, 11 ast), vs. Gardner-Webb, 11/10/17 Miami Opponent Brendan Haywood (18 pts, 14 reb, 10 blk), North Carolina, 12/4/00

Two Players Had Double-Doubles

Miami	Keith Stone (12 pts, 18 reb) & Isaiah Wong (27 pts, 12 reb), at Virginia Tech, 2/19/20
Opponent	RaiQuan Gray (10 pts, 11 reb) & Malik Osborne (11 pts, 10 reb), at Florida State, 1/27/21

Hit Last-Second Shot to Win

4

- Charlie Moore, half-court bank-shot at the buzzer at Virginia Tech to win, 78-Miami 75 1/26/22
- Opponent RayQuan Evans, at Florida State, two free throws with 0.8 seconds remaining to win, 65-64, 1/11/22

Team Scored 100+ Points

102, at Virginia Tech (3OT), 2/19/20 | In regulation: 105, vs. Mississippi State, Miami 11/19/15 Opponent 103, at Florida State (OT), 1/27/18 | In regulation: 105, at North Carolina, 1/3/07

Team Scored 90-99 Points

Miami 92, vs. Wake Forest, 1/1/22 Opponent 96, vs. Alabama in ESPN Events Invitational, 11/28/21

Team Scored 50 Points in a Half Miami 58, second half, vs. Syracuse, 1/5/22 **Opponent** 63, second half, vs. Alabama in ESPN Events Invitational, 11/28/21

Team Shot 50 Percent in Both Halves
 Miami
 .519 (14-27) / .577 (15-26), at Virginia Tech, 1/26/22

 Opponent
 .545 (18-33) / .548 (17-31), vs. Wake Forest, 1/1/22

Team Shot 60 Percent in a Half Miami .640 (16-25), second half, vs. Wake Forest, 1/1/22 Opponent .600 (15-25), second half, at Virginia Tech, 1/26/22

Team Shot 70 Percent in a Half Miami .720 (18-25), second half, vs. Middle Tennessee in Diamond Head Classic, 12/25/17

Team Shot 60 Percent in a Game *Miami* .615 (32-52), vs. Wake Forest, 1/1/22 *Opponent* .600 (33-55), at Florida State, 1/27/18

Team Shot Under 30 Percent in a Game Miami .279 (17-61), at Louisville, 1/7/20 Opponent .288 (15-52), vs. La Salle in Reading, Pa., 11/22/17

Team Shot 60 Percent on 3-Pointers in a Game *Miami* .611 (11-18), at Virginia Tech, 1/26/22 *Opponent* .600 (12-20), vs. Florida State, 1/27/19

 Team Won by 50+ Points

 Miami
 50, vs. Nova Southeastern (108-58), 11/16/09
 Opponent 53, vs. Notre Dame (126-73), 2/22/86

Team won by 40-49 Points Miami

49, vs. Western Carolina (92-43), 11/11/16 **Opponent** 41, at North Carolina (105-64), 1/31/07

Team Won by 30-39 Points

31, vs. Coppin State (91-60), 12/21/19 Miami Opponent 32, vs. Alabama in ESPN Events Invitational (96-64), 11/28/21

Overtime

Miami won in overtime 69-65 (OT), vs. Syracuse, 3/7/20 Miami lost in overtime 83-79 (OT), vs. Florida State, 1/18/20

Rankings

Miami defeated a ranked opponent 76-74, at No. 2 Duke, 1/8/22 Miami lost to a ranked opponent Miami defeated a top-10 opponent Miami lost to a top-10 opponent Miami defeated a top-five opponent Miami lost to a top-five opponent

Comebacks

96-64, vs. No. 10/9 Alabama in ESPN Events Inv., 11/28/21 76-74, at No. 2 Duke, 1/8/22 96-64, vs. No. 10/9 Alabama in ESPN Events Inv., 11/28/21 76-74, at No. 2 Duke, 1/8/22 95-62, vs. No. 2 Duke, 1/4/20

ComebacksMiami won when down 10+ points88-87 (down 18), vs. Syracuse, 1/5/22Miami lost when up 10+ points67-65 (up 10), vs. North Carolina, 1/5/21Miami won when down 15+ points88-87 (down 18), vs. Syracuse, 1/5/22Miami lost when up 15+ points90-73 (up 15), at Louisville, 1/6/19Miami won when down 20+ points58-54 (down 20), vs. Purdue, 12/8/20Miami lost when up at halftime88-87 (down 14), vs. Syracuse, 1/5/22Miami won when down 10+ at halftime88-87 (down 14), vs. Syracuse, 1/5/22Miami lost when up 10+ at halftime88-87 (down 14), vs. Syracuse, 1/5/22Miami lost when up 10+ at halftime77-73 (up 10), vs. Yale at AmericanAirlines Arena, 12/1/18

THE LAST TIME A MIAMI FRESHMAN...

Scored 30 Points: Bruce Brown Jr. (30), vs. North Carolina, 1/28/17 Scored 20+ Points: Isaiah Wong (27), at Virginia Tech, 2/19/20 Perfect from Field (5+ att): Reggie Johnson (RS), 8-of-8, vs. Wake Forest, 3/11/10 Perfect from 3-Pt (3+ att): Anthony Lawrence II, 4-of-4, vs. Notre Dame, 2/3/16 Perfect from FT Line (5+ att): Isaiah Wong, 14-of-14, at Virginia Tech, 2/19/20 10+ Rebounds: Isaiah Wong, 12, at Virginia Tech, 2/19/20 10+ Assists: Bruce Brown, Jr., 10, vs. South Carolina State, 12/6/16 5-9 Assists: Earl Timberlake, 5, vs. North Carolina, 1/5/21 5+ Steals: Earl Timberlake, 5, vs. North Carolina, 1/5/21 4+ Blocks: Raphael Akpejiori, 4, McNeese State, 11/24/10 Double-Double: Isaiah Wong (27 pts, 12 reb), at Virginia Tech, 2/19/20 Triple-Double: Bruce Brown Jr. (11 pts, 11 reb, 10 ast), vs. South Carolina State, 12/ Triple-Double: Bruce Brown Jr. (11 pts, 11 reb, 10 ast), vs. South Carolina State, 12/6/16

UPCOMING CAREER MILESTONES

Bensley Joseph is two points away from 50 and 17 minutes from 250 ... Kameron McGusty is 12 rebounds away from 450 ... Jordan Miller is three steals away from 100 and 25 points from 1,100 ... Charlie Moore is seven points away from 1,500 and 21 minutes from 3,750 ... Sam Waardenburg is one block away from 75, six made field goals from 200 and 33 minutes from 2,500 ... Anthony Walker is three steals away from 50 ... Isaiah Wong is one made 3-pointer away from 100, three rebounds from 300 and 19 points from 1,050.

TEAM STREAKS

Overall	Won 1	Non-Con
Home	Lost 1	Non-Con Hom
Away	Won 1	Non-Con Awa
Neutral	Won 1	vs. Ranked
ACC	Won 1	Overtime
ACC Home	Lost 1	Up at Half
ACC Away	Won 1	Down at Half
,	* / * / * /	

Con	Won 4
Con Home	Won 3
Con Away	Won 4*
anked	Won 1
ime	Lost 1*
Half	Won 2
at Half	Lost 1

Making More 3Ps Making Fewer 3Ps Outrebounding Opp. Opp. Outrebounds Scoring 70-Plus Allowing 70-Plus	Lost 1 Won 6 Won 8* Won 1 Won 11 Won 7
Allowing 70-Plus	Won 7 Won 7
4-Plus Score 10-Plus	WON /

* asterisk indicates streak includes prior season(s)

2021-22 STARTING LINEUPS (3)

~ McGusty/J. Miller/Moore/Waardenburg/Wong: 14x, 10-4 record, most recent: 1/26/22

~ McGusty/R. Miller Jr./Moore/Waardenburg/Wong: 3x, 2-1 record, most recent: 11/25/21

~ Gak/McGusty/J. Miller/Moore/Wong: 3x, 3-0 record, most recent: 1/5/22

BEATING THE BLUE BLOODS (MORE ON PAGE 6)

During Jim Larrañaga's 11 seasons, the Hurricanes are 14-17 against Duke (7-7) and North Carolina (7-10), good for the second-most wins-Virginia is 15-15-by any school against those two teams since 2011-12. Miami has a win over at least one of them in nine of Coach L's 11 years, including each of the first seven, topping both in 2012-13 (four total), 2016-17 and 2021-22. Before his arrival, Miami was 4-31 all-time (2-20 in its ACC era) against the two. The Hurricanes are the only team with at least seven victories over those schools by double digits since 2011-12 (only Duke and Virginia have even five) and the only team with six road wins against the two since then (only Duke has even five). Miami is also the only team with at least five triumphs by 15-plus (just Louisville and North Carolina have even three), the only team with three decisions by 20-plus (only Ohio State has even two) and the only team with three wins by 25-plus (no one else has two). Duke's most lopsided loss of the last 11 years is to Miami (90-63 on 1/23/13) and it is the third-largest loss ever for an AP No. 1 team. North Carolina's third- and fifth-most lopsided defeats of that stretch are to the Hurricanes (85-57 on 1/18/22 and 87-61 on 2/9/13). In 2012-13, Miami became the first team to beat both schools by 20-plus since Maryland did so in 1974-75.

QUITE THE COACH

Jim Larrañaga, who passed John Wooden on the all-time wins list on 1/9/21, is one of 20 active coaches with 650 victories, including one of 13 at the DI level. He is the 64th of 70 NCAA coaches all-time to reach 650, including the 39th of 44 with DI experience and the 38th of 43 with at least 10 years at that level. Coach L is No. 14 all-time in ACC victories (regular season and ACC Tournament) with 109, including fourth among active coaches. He is also No. 14 all-time in total victories while serving as an ACC coach with 215, fourth-most among active coaches. In addition, Larrañaga, John Calipari, Lefty Driesell and Cliff Ellis are the only four coaches in history with 150-plus wins at three DI schools, while just 21 coaches (six active) have logged even 100-plus victories at three DI schools. Coach L is also among the 16 coaches (seven active) with 200-plus wins at two DI institutions. Larrañaga is tied for No. 20 all-time (co-fifth active) in number of years as a DI head coach, as one of just 27 individuals to reach 38 total seasons. Also among the 26 active DI head coaches to lead a program to the Final Four, Larrañaga's 1,134 games coached entering 2021-22 placed him No. 17 all-time (sixth active).

THE U TO THE LEAGUE

Miami is one of 21 schools-six are in the ACC-with both four-plus NBA Draft choices over the past five years and a player picked in at least three of those five drafts. In 2017, Davon Reed went No. 32 to Phoenix. In 2018-the third time Miami has had two players selected, along with 1968 and 1970-Lonnie Walker IV went No. 18 to San Antonio and Bruce Brown Jr., went No. 42 to Detroit. In 2019, Dewan Hernandez went No. 59 to Toronto, then the reigning NBA champion.

MIAMI'S RECORD WHEN...

Record All games Home Away Neutral November December January February March April	2021-2 All 15-5 9-2 4-1 2-2 4-3 6-0 5-2 - - -	ACC 7-2 5-1 2-1 - 2-0 5-2 - -	Larrañ At UM 215-135 124-45 55-63 36-27 49-17 50-15 40-44 45-35 31-23 0-1	ĂCC 98-92
vs. Top-10 opponents vs. Top-25 (includes top-10) vs. RV opponents vs. Teams over .500 on gameday vs. Teams under .500 on gameday vs. Teams at .500 on gameday While UM in Top 10 While UM in Top 25 (includes top 10) While UM is RV (only) In Top-25 matchups In Top-10 matchups Note: above rankings records include in	1-1 1-1 2-0 10-4 1-1 4-0 - 2-2 - - - teams that	1-0 1-0 2-0 7-2 - - - 2-2 - 2-2 - - - - - - - - - -	9-25 21-58 19-12 136-116 50-14 29-5 21-10 58-25 52-20 8-10 0-3 pp-25/top	19-12 6-2 9-7 29-17 22-11 6-6 0-2

in either poll, with precedence given to the team's higher ranking

Leading at halftime Trailing at halftime In overtime games Single overtime Double overtime Double overtime Leading w/2:00 left in regulation Trailing w/2:00 left in regulation Tied w/2:00 left in regulation	9-1 5-4 1-0 - - 14-1 1-4 -	3-1 3-1 1-0 - - 6-1 1-1 -	160-25 44-100 11-10 11-12 7-11 3-1 1-0 197-15 14-116 4-4	68-19 25-67 5-6 8-7 5-6 2-1 1-0 87-10 9-78 2-4
UM shoots 50% or better from field UM shoots 40-49.9% from field Opp. shoots 50% or better from field Opp. shoots 50% or better from field Opp. shoots 40-49.9% from field UM shoots 70% or better from line UM shoots under 70% from line UM makes more 3-point FGs 3-point FGs are even 4+ Canes in double figures 3 Canes in double figures 2 or fewer Canes in double figures	6-0 8-3 1-2 2-3 9-2 4-0 11-5 3-1 6-2 8-3 1-0 8-1 7-3 0-1	3-0 4-1 0-1 2-0 4-2 1-0 6-2 0-1 3-2 4-0 - 6-0 1-2	86-9 105-52 24-74 18-50 94-63 103-22 137-76 77-60 24-20 113-36 79-53 23-46	30-4 57-40 11-48 11-31 48-46 38-16 65-55 32-38 54-37 33-48 11-7 48-27 40-33 10-32
Outrebounding opponent Opponent outrebounds UM Tied in rebounds UM records 10 or more steals UM records 15 or more assists UM records 15 or more assists UM records fewer than 15 assists UM commits fewer than 15 turnovers UM commits fewer turnovers than opp. UM commits fewer turnovers than opp. Tied in turnovers	5-0 10-5 6-2 9-3 8-1 7-4 15-5 11-4 2-0 2-1	7-2 4-1 3-1 4-1 3-1 7-2 6-2 1-0	133-39 74-94 8-2 32-16 183-118 79-11 136-124 185-112 30-23 129-58 69-57 17-20	36-10 62-82
Games decided by 3 points or fewer Games decided by 4-9 points Games decided by 10-19 points Games decided by 20-29 points Games decided by 30-39 points Games decided by 40+ points Playing in morning Playing in evening (5 p.m.) or later) Note: above game times are based off	4-2 6-1 3-1 2-0 0-1 - 2-0 1-3 12-2 local time	3-2 3-0 - 1-0 - 1-1 6-1 e at game	33-26 65-44 73-45 30-16 12-4 2-0 6-1 71-52 138-82 e location	19-18 38-32 29-29 12-10 0-3
UM scores 49 points or fewer UM scores 50-59 points UM scores 60-69 points UM scores 70-79 points UM scores 80-89 points UM scores 90-99 points UM scores 100 or more points Opponent scores 39 points or fewer Opponent scores 40-49 points Opponent scores 60-69 points Opponent scores 70-79 points Opponent scores 80-89 points Opponent scores 80-89 points	- 3-4 5-0 5-1 2-0 - 4-0 4-2 4-1 3-0	- 0-2 2-0 3-0 2-0 - 1-0 0-2 3-0 3-0 3-0	2-8 12-51 51-42 85-27 47-6 16-1 2-0 2-0 29-2 66-12 60-38 43-45 13-28 2-9	1-6 6-34 28-23 38-24 18-4 6-1 1-0 - 14-2 24-9 31-24 20-27 8-23

@CANESHOOPS GAME 21

0-1

0-1

Opponent scores 100 or more points

DOWN GOES DUKE ... AGAIN

Miami notched a 76-74 road victory at second-ranked Duke on 1/8/22. The win continued the Hurricanes' string of success against the Blue Devils under Jim Larrañaga. During his 11-year tenure at The U, since the start of the 2011-12 campaign, the Hurricanes are 7-7 against Duke, including 4-3 at home and 3-4 on the road. During that stretch, Miami is...

 \sim one of only two teams with seven-plus wins over the Blue Devils, joining North Carolina (10-13)

 \sim one of only two teams with at least three road wins at Cameron Indoor Stadium, alongside North Carolina (four)

 \sim one of only two teams with three double-digit wins over Duke, joining North Carolina

 \sim one of only two teams with multiple 15-point victories over the Blue Devils, alongside North Carolina (four)

 \sim one of only two teams with at least a .500 record in ACC play versus Duke, joining Louisville (.556 at 5-4)

 \sim one of only five teams with at least a .500 overall record against the Blue Devils across multiple meetings, alongside Ohio State (.667 at 2-1), Kansas (.600 at 3-2), Louisville (.500 at 6-6) and Utah (.500 at 1-1)

With the most recent win over the Blue Devils, Larrañaga became just the fifth coach with multiple road wins over an AP top-five Duke team, per ESPN Stats & Info. He joins Dean Smith (five), Gary Williams (three), Roy Williams (three) and Dave Odom (two) on that list. In his third road win at Duke, the Blue Devils were ranked No. 7 in the AP Poll and No. 5 in the Coaches Poll.

Duke's largest loss of the last 13 seasons, since the start of the 2009-10 campaign, was a 27-point setback, 90-63, at Miami on 1/23/13. It is the third-largest loss ever by an AP No. 1 team and marked the Hurricanes' first win over a top-ranked team in program history.

Before Larrañaga got to Miami, the Hurricanes were just 2-15 (.118) versus Duke, including 0-7 at Cameron Indoor Stadium.

TOP-TWO TRIUMPH

With its win over Duke, Miami became the first team in the country this season to defeat a top-two team on the road. It became just the second to do so against a top-three foe, following only then-No. 23 Wisconsin's 74-69 triumph at then-third-ranked Purdue on 1/3/22.

The win tied for the highest-ranked road victory in program history, matching a 73-71 result at second-ranked Connecticut in Storrs, Conn., on 2/20/99 when Miami was ranked No. 16/21.

Miami now has five AP top-three wins, including three under Coach L and three over Duke. Four of those wins are versus top-two foes, including two under Larrañaga and three against Duke.

The decision marked the second time Miami has ever beat a top-three team while unranked, joining a 71-69 win over second-ranked Duke on 12/21/62.

The victory marked the 21st over an AP top-10 foe in Miami history, nine of which–including eight in ACC play–have come under Jim Larrañaga.

Miami now has seven AP top-five wins in program history, including four under Larrañaga and five over Duke. Miami also won, 78-74 in overtime, at No. 7/5 Duke on 2/5/12, giving the Hurricanes eight top-five wins regardless of poll, including five under Coach L and six versus Duke.

The victory was Miami's first over a top-10 team since a 91-88 triumph at ninth-ranked North Carolina on 2/27/18 and its first over a top-five team since a 64-61 home result against third-ranked Virginia on 2/22/16.

SNATCHING STEALS

Miami recorded 15 steals in the 1/8/22 victory at Duke, tied for its most ever in ACC play and its highest such mark since 1/22/05 at sixth-ranked North Carolina. The Hurricanes logged 11 steals in the first half alone, a program record in any half since joining the ACC (2004-05). Miami finished the night with a 17-2 edge in points off turnovers.

Sixth-year redshirt senior guard Charlie Moore totaled a career-best seven steals in the win over the Blue Devils. That figure set a school record in ACC play, as well as equaled the second-highest total by a Hurricane in any game and matched the second-highest tally ever by a visiting player at Cameron Indoor Stadium.

TAKING DOWN THE TAR HEELS ... AGAIN

The Hurricanes tallied an 85-57 win over North Carolina on 1/18/22. They led by as many as 33 points and held an edge of 22-plus the entire second half. The triumph furthered Miami's strong run versus the Tar Heels under Jim Larrañaga. During his 11-year tenure at The U, since the start of the 2011-12 campaign, Miami is 7-10 versus North Carolina. During that stretch, Miami is...

- \sim one of only three teams with seven-plus wins over North Carolina, joining Duke (13-10) and Virginia (11-7)
- \sim one of three teams with at least four double-digit victories against the Tar Heels, alongside Duke (five) and Virginia (five)
- ~ the only team with three 15-point wins over North Carolina (only Louisville and Wake Forest have even two)
- \sim the only team with two victories against the Tar Heels by 25-plus or even by 20-plus
- \sim responsible for two of North Carolina's three ACC regular season defeats by 23-plus points (26 and 28)
- ~ responsible for two of the Tar Heels' five overall losses by over 25 points

Miami's 27-point halftime margin, 49-22, tied North Carolina's largest halftime deficit of the last 25 years, per ESPN's Bryan Ives, matching Duke's 53-26 edge on 3/6/10 at Cameron Indoor Stadium.

The loss was North Carolina's first by 25-plus in ACC play since 2/9/13, also at Miami (87-61). It was the Tar Heels' largest loss in ACC play since 1/14/12 at Florida State (90-57).

The Hurricanes had three 20-point scorers in the win, their first time doing so in a regulation game in over 16 years, since 1/7/06 against No. 14/12 Maryland. Miami had a 30-5 edge in points off turnovers and committed just four giveaways, the latter tied for its third-lowest mark ever in ACC play.

Before Larrañaga arrived in Coral Gables, Miami was just 2-16 (.111) against North Carolina, including 1-8 at the Dean E. Smith Center.

ACC LEADERBOARDS (THROUGH 1/26)

SCORING: 6. Kameron McGusty (17.85) | 7. Isaiah Wong (16.45) FIELD GOAL PCT: 10. Kameron McGusty (.488) | 14. Isaiah Wong (.471) FIELD GOALS MADE: 7. Isaiah Wong (121) | 9. Kameron McGusty (119) ASSISTS: 6. Charlie Moore (3.90) FREE THROW PCT: 6. Kameron McGusty (.824) FREE THROWS MADE: 3. Kameron McGusty (89) STEALS: 2. C. Moore (2.05) | 8. K. McGusty (1.65) | 13. J. Miller (1.50) BLOCKED SHOTS: 8. Sam Waardenburg (1.17) ASSIST/TURNOVER RATIO: 6. Charlie Moore (2.11) DEFENSIVE REBOUNDS: 12. Kameron McGusty (5.25) MINUTES: 13. Isaiah Wong (33.65)

HAPPY AT HOME

The Hurricanes are 124-45 (.734) at the Watsco Center in Jim Larrañaga's 11 seasons at the helm, including 74-25 (.747) over their last 99 outings. A year-by-year breakdown is below. As a whole, Miami is 219-89 (.711) at the Watsco Center, which opened as the Miami Convocation Center Jan. 4, 2003. Prior to Coach L's arrival, the Hurricanes were 95-44 (.683) there.

Year 2011-12 2012-13 2013-14 2014-15 2015-16 2016-17 2017-18 2018-19 2019-20 2020-21 2020-21 2021-22	Overall 14-4 (.778) 14-1 (.933) 8-8 (.500) 12-6 (.667) 15-1 (.938) 14-2 (.875) 11-3 (.786) 11-5 (.688) 9-5 (.643) 7-8 (.467) 9-2 (.818)	Non-Conf 8-2 (.800) 6-0 (1.000) 5-2 (.714) 7-2 (.778) 6-1 (.857) 7-0 (1.000) 5-0 (1.000) 6-1 (.857) 4-0 (1.000) 4-1 (.800)	ACC 6-2 (.750) 8-1 (.889) 3-6 (.333) 5-4 (.556) 9-0 (1.000) 7-2 (.778) 6-3 (.667) 5-4 (.556) 5-5 (.500) 3-7 (.300) 5-1 (.833)
2021-22 Totals	9-2 (.818) 124-45 (.734)	4-1 (.800) 62-10 (.862)	5-1 (.833) 62-35 (.639)

CU	RR	ΕN	ΤF	PR	0	C/

CURRENT PRO CANES (25)					
NBA (3) Name Bruce Brown Jr.* Davon Reed* Lonnie Walker IV*	Letter Years 2016-18 2013-17 2017-18	Team Brooklyn Nets Denver Nuggets San Antonio Spurs			
NFL (1) Name Jimmy Graham	Letter Years 2005-09	Team Chicago Bears			
NBA G League (1) Name Dewan Hernandez* Anthony Lawrence II*	Letter Years 2016-18 2015-19	Team Westchester Knicks Fort Wayne Mad Ants			
The Basketball Leag Name Ja'Quan Newton*	ue (1) Letter Years 2015-18	Team Albany Patroons			
International (18) Name Rion Brown* Ivan Cruz Uceda* Guillermo Diaz Julian Gamble* Gary Hamilton Ebuka Izundu* Tonye Jekiri* DeQuan Jones* Kenny Kadji* Anthony King Shane Larkin* Sheldon Mac* Trey McKinney Jones* Kamari Murphy* Angel Rodriguez* Durand Scott* Keith Stone* DJ Vasiljevic*	2002-06 2015-19 2012-16 2008-12 2011-13 2003-06; 07-08 2011-13 2014-16	Team BC Enisey CB Leche Río Breogán Cariduros de Fajardo Hereda San Pablo Burgos Ryukyu Golden Kings KK FMP Belgrade BC UNICS Nishinomiya Storks BCM Gravelines-Dunkerq Apollon Limassol B.C Anadolu Efes S.K. ESSM Le Portel Gunma Crane Thunders BC Kalev/Cramo Vaqueros de Bayamón Mets de Guaynabo Obras Basket Sydney Kings	Japan Serbia Russia Japan		

* asterisk indicates the individual played for Jim Larrañaga at Miami

Four former Miami players won league titles in 2020-21, led by Shane Larkin doing so in both Turkey and the prestigous EuroLeague. Trey McKinney Jones claimed playoff MVP in his team's run to a Japanese crown, while Rion Brown (Slovenia) and Julian Gamble (Italy) also earned trophies.

PRIME PROGRAM

Through Jim Larrañaga's first 10 seasons at Miami (2011-21), the Hurricanes had the sixth-most victories (200) of any team in the ACC for that full stretch. In addition, Miami had the fourth-most road wins (52) and the fifth-most victories away from home (86) of any such program. In conference play only, the Hurricanes tallied the fifth-most total triumphs (91) and sixthmost road wins (34) during that 10-year span.

SHOTS FROM THE STRIPE

In Jim Larrañaga's first 10 seasons, Miami posted 38-plus free-throw attempts in a game just twice and logged 30-plus makes only three times. The Hurricanes met or exceeded those marks in two of their first three outings this year. Miami went 31-of-39 versus UCF (11/13) and 30-of-38 at Florida Atlantic (11/16), good for a 61-of-77 (79.2 percent) ledger over those contests. Individually, Kameron McGusty shot 26-of-31 (83.9 percent) in those games, notching 12-plus makes and 14-plus attempts in each, after never previously reaching either mark in his first 112 games.

SAM'S STRONG SHOWINGS

Through his first 90 outings, Sam Waardenburg never led Miami in scoring, nor did he ever make four 3-pointers in a game. Then, in consecutive victories at Penn State (12/1/21) and versus Clemson (12/4/21), he did both. Waardenburg tallied 14 points and shot 4-of-8 from deep in the Big Ten/ ACC Challenge triumph over the Nittany Lions. Then, in the ACC-opening win against the Tigers, he scored a career-high 18 points and went 4-of-7 beyond the arc, plus tied a career best in made field goals, finishing 6-of-10.

MILLER'S TIME

In the win over Lipscomb (12/8/21), Jordan Miller became the first player to log at least 12pts/7reb/5stl/3blk/2ast with no turnovers in a game against a Division I foe in nearly a decade, dating back to 12/17/11, when Charleston Southern's Kelvin Martin did so versus the College of Charleston.

INJURY ISSUES

In 2020-21, Miami's four returning senior starters totaled only 23-of a possible 108-outings in which they were available start to finish. In addition, five other players combined to miss a total of 32 contests due to injuries. Miami was the only high-major (Power Five + BIG EAST) school with 100plus missed games due to injury (113), the only one with six players missing eight-plus games (no other had even five) and the only one with four players missing 20-plus games (no other had four with even 15-plus). The lone other high-major programs to have nine players miss a game due to injury were Butler and Washington State, while only Kansas State even hit eight.

BALLIN' ABROAD

Former Miami guard Shane Larkin, the 2013 ACC Player of the Year, set the EuroLeague scoring record (49) on 11/29/19 on just 19 shots in Anadolu Efes' 103-75 win over FC Bayern Munich. He also owns the EuroLeague Final Four-era title game scoring record (29), set 5/19/19 in Anadolu Efes' 91-83 loss to CSKA Moscow. In addition, he holds the EuroLeague record for most points in a Final Four (59), as he tallied 30 in a 92-73 semifinal win over Fenerbahce Basketball two days before posting 29 in the championship, both in Spain. After a 2019-20 season in which he became the first player with two 40-point games in a campaign, Eurobasket.com tabbed Larkin as the EuroLeague MVP. The website then also listed him as the top player in the league entering 2020-21.

NOT MANY LIKE LARRAÑAGA

Jim Larrañaga is among the 14 active Division I head coaches with coach of the year honors at three-plus schools. Of those, he is one of seven with at least five total honors. The full list, noted with total honors, is below.

~	Dana Altman	Oregon	7x total
~	Rick Barnes	Tennessee	6x total
~	John Calipari	Kentucky	10x total
~	Mick Cronin	UCLA	3x total
~	Kermit Davis	Ole Miss	4x total
~	Ed DeChellis	Navy	3x total
~	Cliff Ellis	Coastal Carolina	5x total
~	Chris Hotmann	Ohio State	3x total
~	Ben Howland	Mississippi State	3x total
~	Bob Huggins	West Virginia	5x total
~	Jim Larrañaga	Miami	5x total
~	Herb Sendek	Santa Clara	3x total
~	Tubby Smith	High Point	6x total
~	Bruce Weber	Kansas State	3x total
τL	and 11 individuals	where Elevisian's Miles Miles	and the early of Costine

These 14 individuals, plus Florida's Mike White, are the only 15 active Division I head coaches with recognitions in three leagues.

COACHING CONTINUITY

Miami's three assistant coaches are in their 33rd combined season working for Jim Larrañaga. Associate head coach Chris Caputo is in his 20th year (11 at Miami, nine at George Mason), Bill Courtney is in his 12th (three at Miami, eight at George Mason, one at Bowling Green) and DJ Irving is in his first. That is the second-highest total in the ACC, behind only the 38-year tally from Florida State's three assistants, four years of which came at Miami.

FAMILIAR FACES...

Associate head coach Chris Caputo is in his 20th year on Jim Larrañaga's coaching staff, dating back to 2002-03 at George Mason. Only one assistant in the ACC has worked for his current head coach longer; Florida State's Stan Jones is in his 25th year with Leonard Hamilton, four of which were at Miami (1996-2000).

In addition, Caputo and Larrañaga are both New York natives and graduates of Archbishop Molloy High School, where they played for the legendary Jack Curran. Just four other Division I staffs have two coaches who attended the same high school: Missouri, Rice, Southern Illinois and Wake Forest.

...AND A FRESH FACE

DJ Irving is the fifth-youngest Power Five assistant coach in the country and one of the only five who entered the season under the age of 30.

1.	Brian Steele	South Carolina	11/10/93
2.	Rod Clark	Tennessee	1/6/93
3.	John Andrzejek	Washington State	11/8/92
4.	Shane Southwell	Kansas State	2/12/92
5.	DJ Irving	Miami	1/27/92

COACHING COORDINATORS

Jim Larrañaga's assistant coaching staff is set up in a coordinator system. Associate head coach Chris Captuo, in his 11th year with the Hurricanes, is the defensive coordinator. Bill Courtney, in his third season at Miami, is the offensive coordinator. DJ Irving, in his first year with the Hurricanes, handles the scout for every opponent.

EXCEEDING EXPECTATIONS

Through Jim Larrañaga's first nine years, before an injury-riddled 2020-21, Miami finished higher than its ACC preseason poll ranking seven times and never more than one spot lower.

Year	Pre	Final	Mar.	Year	Pre	Final	Mar.
2011-12	5th	t-4th	+1	2016-17	9th	t-7th	+2
2012-13	5th	1st	+4	2017-18	4th	t-3rd	+1
2013-14	12th	10th	+2	2018-19	10th	t-11th	-1
2014-15	10th	t-6th	+4	2019-20	9th	t-10th	-1
2015-16	5th	t-2nd	+3	2020-21	7th	13th	-6

VETERAN VIBES

Miami, with four sixth-year players, is the ninth-oldest Division I team in the nation. It was one of just 10 with an average age over 21 to open the year.

1.	Eastern Kentucky	22.02	6.	Penn State	21.61
2.	Drake	21.85	7.	Cincinnati	21.56
3.	Chattanooga	21.69	8.	Ohio State	21.54
4.	Buffalo	21.67	9.	Miami	21.38
5.	Richmond	21.63	10.	Belmont	21.25

TWO OF A KIND

Miami's Rodney Miller Jr., and Kameron McGusty are among the only 20 Division I players who opened 2021-22 while already at least 24 years and two months of age. Just seven of those 20 are at the Power Five level.

1.	Josh Ayeni	Chattanooga	3/30/95	26yr, 7mo
2.	Jalen Coleman-Lands	Kansas	7/15/96	25yr, 3mo
3.	Grant Weatherford	Georgia Southern	8/5/96	25yr, 3mo
4.	Frederick Scott	Boston College	10/7/96	25yr, 1mo
5.	Abdul Mohamed	Montana State	12/3/96	24yr, 11mo
6.	Nysier Brooks	Ole Miss	12/5/96	24yr, 11mo
7.	Bryce Aiken	Seton Hall	12/14/96	24yr, 10mo
8.	Arkel Lamar	UMKC	12/18/96	24yr, 10mo
9.	Rodney Miller Jr.	Miami	12/29/96	24yr, 10mo
10.	Braxton Beverly	Eastern Kentucky	2/18/97	24yr, 8mo
11.	Tremell Murphy	Drake	4/21/97	24yr, 6mo
12.	John Fulkerson	Tennessee	4/29/97	24yr, 6mo
13.	Jordan Bohannon	lowa	6/19/97	24yr, 4mo
14.	Tre Cobbs	Georgia Southern	4/4/97	24yr, 4mo
15.	Iran Bennett	Eastern Kentucky	7/8/97	24yr, 4mo
16.	Jannson Williams	Eastern Kentucky	8/7/97	24yr, 3mo
17.	Jamon Bivens	Buffalo	8/14/97	24yr, 2mo
18.	Roman Penn	Drake	9/1/97	24yr, 2mo
19.	Russhard Cruicksha	Eastern Kentucky	9/2/97	24yr, 2mo
20.	Kameron McGusty	Miami	9/9/97	24yr, 2mo

MIAMI'S FIVE COLLEGE GRADUATES

~ **Deng Gak** earned a bachelor's degree from Miami in May 2021 (sociology major, sport administration minor) and is now pursuing a second bachelor's degree (liberal arts).

~ **Kameron McGusty** earned a bachelor's degree from Miami in May 2021 (sport administration major, sociology minor) and is now pursuing a second bachelor's degree (exploratory arts and sciences).

~ **Rodney Miller Jr.**, earned a bachelor's degree from Miami in May 2020 (sport administration major, sociology minor) and is now pursuing a second bachelor's degree (exploratory arts and sciences).

~ Charlie Moore earned a bachelor's degree from DePaul in May 2021 (communications) and is now pursuing a master's degree (international administration).

~ **Sam Waardenburg** earned a bachelor's degree in May 2020 (geography major, sociology minor), added a master's degree in August 2021 (sport administration) and is now pursuing a second master's degree (liberal studies).

2021-22 DUNK COUNTER (43)

Name	Total	Single-Game High
Sam Waardenburg	13	2* (most recent vs. North Carolina, 1/18/22)
Jordan Miller	9	2 (vs. Syracuse, 1/5/22)
Anthony Walker	6	2* (most recent vs. Wake Forest, 1/1/22)
Isaiah Wong	5	1* (most recent at Florida State, 1/11/22)
Kameron McGusty	5	1* (most recent vs. Florida State, 1/22/22)
Deng Gak	2	1* (most recent vs. NC State, 12/29/21)
Wooga Poplar	2	1* (most recent at Duke, 1/8/22)
Harlond Beverly	1	1 (vs. Dayton in Kissimmee, Fla., 11/25/21)

CARDIAC CANES

The Hurricanes are 5-4 when trailing at halftime-they won four such games in a row-and 1-0 when tied at the break. Miami has also rallied back to victory from an eight-point deficit five times and from a 14-point deficit twice

victory nonn c	an eigint point den	on nye times and	nom a 14 point	denon twice.
Date	Opponent	Halftime	Top Deficit	Final
1/8/22	at #2 Duke*	32-32 (n/a)	8 (1H, 14:49)	W, 76-74
1/5/22	Syracuse*	44-30 (-14)	18 (1H, 0:59)	W, 88-87
12/29/21	NC State*	41-40 (-1)	8 (2H, 12:27)	W, 91-83
12/12/21	vs. Fordham	37-35 (-2)	4 (2H, 18:57)	W, 72-66
12/4/21	Clemson*	40-34 (-6)	9 (2H, 5:02)	W, 80-75
11/26/21	vs. North Texas	40-28 (-12)	14 (1H, 0:58)	W, 69-63

In addition, the Hurricanes trailed Florida State (1/22/22) by 24 at halftime and by 26 in the second half before losing by one, 61-60, to finish just shy of breaking the ACC's largest comeback record (23, thrice).

Miami also rallied to win at Virginia Tech (1/26/22) after trailing by a gamehigh six points in the final seven minutes and by five in the last two minutes.

DISHING OUT DIMES

Miami had 20 assists on 29 made field goals in its season-opening win over Canisius (11/29/21) and also logged 20 assists on 28 makes in the victory over Stetson (12/20/21). It has now recorded 20-plus assists on 17 ocasssions in Jim Larrañaga's tenure, owning a 16-1 record in those games.

RARE PAIR

Kameron McGusty scored 27 points on 9-of-12 shooting, with an 8-of-9 clip from deep, versus Stetson. He is the second ACC player in the last five years, alongside Virginia's Kyle Guy (3/14/19), to score 25-plus points while making at least nine shots and six 3-pointers on 75 percent shooting in both areas.

WATCH OUT FOR WONG

Isaiah Wong, the ACC's second-leading returning scorer at 17.1 points per game, earned Preseason First Team All-ACC accolades, joining Syracuse's Buddy Boeheim, Virginia Tech's Keve Aluma, Duke's Paolo Banchero and North Carolina's Armando Bacot. Wong, Aluma, Bacot and Notre Dame's Prentiss Hubb are the lone returning All-ACC honorees. Wong also made the cut as one of 20 shooting guards on the Jerry West Award Watch List.

WELCOME TO THE U

The Hurricanes inked four recruits on 11/9/21, the first day of the early signing period. The group, on that day, took the No. 17 spot in the 247Sports Composite rankings, tops in Florida and sixth-best in the ACC.

- ~ Favour Aire: 6'10, 212, PF/C Ekpoma, Nigeria Bishop McNamara (Md.)
- ~ AJ Casey: 6'8, 205, F Chicago, III. Whitney Young
- ~ Danilo Jovanovich: 6'8, 200, F Milwaukee, Wis. Whitnall
- ~ Christian Watson: 6'7, 200, G Lanham, Md. St. John's Coll. HS (D.C.)

WELCOME BACK

Four Hurricanes honored on 2021 Senior Night–Deng Gak, Kameron McGusty, Rodney Miller Jr., and Sam Waardenburg–elected to return to Miami this season. McGusty entered his name into NBA Draft consideration and then withdrew, as did now-third-year sophomore Isaiah Wong.

NEW AT THE U

Miami has five new scholarship players on its roster. Two are transfers, Jordan Miller (George Mason) and Charlie Moore (DePaul), both of whom averaged over 14 points per game last year. The others are freshmen Jakai Robinson, Bensley Joseph and Wooga Poplar, who placed No. 84, No. 103 and No. 123, respectively, in the 247Sports Composite rankings.

BIG 12 CONNECTION

In 2017-18, Kameron McGusty was a sophomore at Oklahoma and Charlie Moore was a sophmore at Kansas. Their teams met twice, first with McGusty scoring five points in a 85-80 home win on 1/23/18. Later, on 2/19/18, McGusty tallied a then-career-high-tying 22 points on 9-of-15 shooting in a 104-74 road loss. Moore did not play in either game, as he sat out that season in accordance with NCAA transfer rules.

PERFECTION

The Miami men's basketball team posted its first perfect Graduate Success Rate (GSR) in 2018 and then repeated the feat in 2019, 2020 and 2021. The Hurricanes' 100 score was at least 12 points above the national average, regardless of sport, each year. In addition, University of Miami student-athletes as a whole tallied a 91 in 2021, the ninth time in 10 years and sixth in a row the Hurricanes posted a figure of 90-plus.

HURRICANE LEGENDS

After his 2020 UM Sports Hall of Fame induction was delayed due to COVID-19, Johnny Hemsley, a two-time All-BIG EAST designee, will officially receive his golden jacket on April 21, 2022. Jack McClinton, a three-time All-ACC selection who twice earned first-team honors, will join Hemsley in the UMSHoF as a class of 2022 inductee, also at the same spring ceremony.

Additionally, Rick Barry earned a spot on the NBA 75th Anniversary Team. A 12-time NBA All-Star and five-time First Team All-NBA pick, Barry scored a Miami record 2,298 points in just three years. He averaged 37.4 points per game in 1964-95, the 12th-best mark in NCAA history, en route to consensus First Team All-America status.

10 COMMITMENTS OF MIAMI BASKETBALL

Prior to each practice, 10 poster boards are placed on the baseline, each featuring one commitment of Miami basketball. The 10 are as follows:

- \sim We will set our defense every time.
- ~ We will pressure the man with the ball.
- \sim We will pack the lane to prevent penetration.
- \sim We will contest all shots, hands high. Without fouling.
- \sim We will block out, rebound and run.
- ~ We will run for layups and open threes.
- ~ We will share the ball.
- \sim We will penetrate the defense.
- \sim We will create good shots both inside and outside.
- ~ We will attack the offensive boards.

QUICK FACTS

UNIVERSITY INFORMATION	
Location	Coral Gables, Fla.
Enrollment	19,096
Founded	1925
Nickname	Hurricanes
Colors	Orange (PMS 1665), Green (PMS 3435) and White
President	Dr. Julio Frenk
Vice President & Director of Athletics	Dan Radakovich
Faculty Athletics Representative	Dr. Marvin Dawkins
Conference	Atlantic Coast Conference (joined in 2004)
Arena / Capacity	Watsco Center / 7,972
Ticket Office Phone	1-800-GO-CANES
Press Row Phone	305 - 284-2111
Website	MiamiHurricanes.com
Mailing Address	5821 San Amaro Drive, Coral Gables, FL 33146
COACHING STAFF	
Head Coach	Jim Larrañaga (Providence, 1971)
Record at Miami	215-135, 98-92 ACC (11th season)
Career Record	685-469 (38th season)
Associate Head Coach	Chris Caputo (Westfield State [Mass.] '02, 11th season)
Assistant Coach	Bill Courtney (Bucknell '92, third season)
Assistant Coach	DJ Irving (Boston University '14, first season)
Director of Basketball Operations	Jeff Dyer (Delaware '14, fifth season, first as DOBO)
Associate Director of Basketball Operation	
	Johnson (Grand Valley State [Mich.] '14, second season)
Strength & Conditioning Coach	Phil Baier (Springfield [Mass.] '13, third season)

PROGRAM INFORMATION

First Year of Basketball 1926-27 (no team from 1971-72 to 1984-85) All-Time Record 1,087-805 (.575) All-Time ACC Record 141-161 (.467) 92-61 H (.601) 49-100 A (.329) NCAA Tournament Appearances 10 (1960, '98, '99, 2000, '02, '08, '13, '16, '17, '18 8-10 record) Last NCAA Tournament Opponent Loyola Chicago, 2018 (L, 64-62, First Round) NIT Appearances 12 (1961, '63, '64, '95, '97, 2001, '05, '06, '09, '11, '12, '15 11-12 record) Last NIT Opponent Stanford, 2015 (L, 66-64 [OT], Final)						
2020-21 Overall Record 10-17 Home / Away / Neutral 7-8 H / 1-8 A / 2-1 N ACC Record / Finish 4-15 / 13th Letter Winners Returning / Lost 8 / 6 Starters Returning / Lost 3 / 2 Newcomers 6						
RETURNING STARTERS	CL	POS	PPG	RPG	APG	
Kameron McGusty	6Yr RSr.	G	13.3	3.8	2.8	
Anthony Walker	3Yr So.	G	9.6	4.7	1.0	
Isaiah Wong	3Yr So.	G	17.1	4.8	2.4	
LOSSES	GP	POS	PPG	RPG	APG	
Nysier Brooks (grad transfer)	27	С	7.4	5.8	0.8	
Matt Cross (transfer)	14	F	6.9	3.5	1.4	
Willie Herenton (graduation)	17	G	1.2	0.5	0.2	
Chris Lykes (grad transfer)	2	G	15.5	4.0	5.5	
Elijah Olaniyi (grad transfer)	21	G	10.5	5.1	0.9	
Earl Timberlake (transfer)	7	F	9.3	5.0	2.4	
RETURNING NUMBERS		AVG/NUM		PCT		
Points		43.0		.647		
Rebounds (excludes team rebounds)	18.3		.575		
Assists		7.9		.702		
Blocks		2.1		.548		
Steals		4.2		.631		
Starts		77 of 135		.570		
NEWCOMERS	POS	HT	WT		CL	
Bensley Joseph	G	6-1	195		1Yr Fr.	
Jordan Miller	G	6-7	195		4Yr So.	
Charlie Moore	G	5-11	180		6Yr. RSr.	
Thomas Oosterbroek	F	6-7	235		1Yr Fr.	
Wooga Poplar	G	6-5	195		1Yr Fr.	
Jakai Robinson	G	6-4	200		1Yr Fr.	

ATHLETICS COMMUNICATIONS

- Director of Communications (MBB Primary) Phone Email Twitter Twitter Instagram Facebook
- Athletics YouTube Jim Larrañaga Twitter

10

Alex Schwartz C: 609-802-3674 / O: 305-284-3249 alexschwartz@miami.edu @AlexJSchwartz @CanesHoops | @MiamiHurricanes @CanesHoops | @MiamiHurricanes /CanesAloccess /CanesAllAccess @CanesCoachL

WINNINGEST COACHES OF ALL-TIME

Minimum 10 head coaching seasons in Division I All coaches with 600+ career victories are listed: Coaches in bold are still active List includes games played through Jan. 26, 2022 Wins Rank Name Schools Mike Krzyewski Army West Point, Duke 1,186 2. Jim Boeheim Syracuse 991 3. Jim Calhoun Northeastern, UConn, St. Joseph (CT) 920 4. **Bob Huggins** Walsh (OH), Akron, Cincinnati, Kansas St., West Virginia 913 5. Roy Williams Kansas, North Carolina 903 6. Bob Knight Army West Point, Indiana, Texas Tech 902 Dean Smith North Carolina 879 7. 8. Kentucky (2x) Mount St. Mary's Adolph Rupp 876 9. Jim Phelan 830 10 Rollie Massimino Stony Brook, Villanova, UNLV, Cleveland St., Keiser (FL) 816 South Alabama, Clemson, Auburn, Coastal Carolina 809 11. **Cliff Ellis** 12 Eddie Sutton Creighton, Arkansas, Kentucky, Oklahoma St., San Francisco 806 Rick Byrd 13. Maryville (TN), Lincoln Memorial, Belmont 805 14 Lefty Driesell Davidson, Maryland, James Madison, Georgia State 786 15. Lute Olson Long Beach State, Iowa, Arizona 781 Hardin-Simmons (TX), New Mexico St. (2x), Illinois Wisconsin-Platteville, Milwaukee, Wisconsin 16. Lou Henson 779 17. Bo Ryan 762 18 Ed Diddle Western Kentucky 759 19. John Calipari UMass, Memphis, Kentucky 758 20. Henry Iba Northwest Missouri State, Colorado, Oklahoma State 755 21. John Beilein six schools 753 22. Oral Roberts, Tulsa, Illinois, Kansas 746 Bill Self Baker (KS) (2x), Kansas (3x), Haskell (KS), Central Missouri Phog Allen 746 24. **Rick Barnes** George Mason, Providence, Clemson, Texas, Tennessee 741 John Chaney Cheyney (PA), Temple 741 Norm Stewart 26. 729 Northern Iowa, Missouri Long Beach State, UNLV, Fresno State 729 Jerry Tarkanian 28 Ray Meyer DePaul 724 29. Jerry Slocum Nyack (NY), Geneva (PA), Gannon (PA), Youngstown St. 723 30. Don Haskins UTEP 719 31. Larry Hunter 702 Wittenberg, Ohio, Western Carolina 32. Dana Altman Marshall, Kansas State, Creighton, Oregon 702 Jim Larrañaga American Int'l (MA), Bowling Green, George Mason, Miami 685 Kelvin Sampson Montana Tech, Washington St. Oklahoma, Indiana, Houston 684 33. 34. 35. **36**. Mike Montgomery Montana, Stanford, California 677 **Rick Pitino** six schools (currently at lona) 676 37 Denny Crum Louisville 675 38 UTRGV, Kansas State, Florida, Illinois, UNLV, Oklahoma Lon Kruger 674 39. Gary Williams American, Boston College, Ohio State, Maryland 668 664 40. John Wooden Indiana State, UCLA 658 41. Tom Izzo Michigan State 42 Greg Kampe Oakland 657 Ralph Miller Wichita State, Iowa, Oregon State 657 Tom Penders 44 seven schools 649 six schools 45 Gene Bartow 647 46. Mark Few Gonzaga 645 47. **Billy Tubbs** Southwestern (TX), Lamar (2x), Oklahoma, TCU 641 seven schools (currently at High Point) Bethel (IN), Indiana-South Bend, Valparaiso Tubby Smith Homer Drew 48. 640 640 50 Marv Harshman Pacific Lutheran (WA), Washington St., Washington 637 51 Hugh Durham Florida State, Georgia, Jacksonville 633 52. Steve Alford six schools (currently at Nevada) 631 **53**. 54. Hofstra, Villanova 627 Jay Wright Presbyterian, The Citadel, Florida (2x), NC State 624 Norm Sloan 56. **Bob McKillop** Davidson 623 55. Stew Morrill Montana, Colorado State, Utah State 620 57. **Bruce Pearl** Southern Indiana, Milwaukee, Tennessee, Auburn 619 58. Ben Braun Siena Heights (MI), Eastern Michigan, California, Rice 615

TERRIFIC TENURE

In his first 10 seasons, Jim Larrañaga has led Miami to 13 more wins (200) than it had in any prior 10-year stretch (187 from 1958-59 to 1967-68). The six 20-win campaigns in Coach L's tenure are over half of the program's previous total (11) and match the full prior total since the rebirth (1985-86). Miami's four NCAA Tournament trips under Coach L are two shy of its previous total, including just one short of its combined total after the rebirth. The Hurricanes' six postseason trips in their first seven campaigns under Coach L match the program record for any seven-year span.

2011-12: 20-13 (9-7 ACC; T4th); NIT Second Round 2012-13: 29-7 (15-3 ACC; 1st), NCAA Tournament Sweet 16 2013-14: 17-16 (7-11 ACC; 10th), no postseason 2014-15: 25-13 (10-8 ACC; T6th), NIT Final 2015-16: 27-8 (13-5 ACC; T2nd), NCAA Tournament Sweet 16 2016-17: 21-12 (10-8; T7th), NCAA Tournament First Round 2017-18: 22-10 (11-7; T3rd), NCAA Tournament First Round 2018-19: 14-18 (5-13 ACC; T11th), no postseason 2019-20: 15-16 (7-13 ACC; T10th), postseason play canceled due to COVID-19 2020-21: 10-17 (4-15 ACC, 13th), no postseason



HEAD COACH JIM LARRAÑAGA

11TH SEASON AT MIAMI | 38TH SEASON OVERALL

Alma Mater: Providence, 1971 | Hometown: Bronx, N.Y.

LARRAÑAGA'S CAREER

1971-76	Davidson Assistant Coach
1976-77	Geronemo BC Player/Coach
1977-79	American Int'l Head Coach
1979-86	Virginia Assistant Coach
1986-97	Bowling Green Head Coach
1997-2011	George Mason Head Coach
2011-pres.	Miami Head Coach

EDUCATION

Archbishop Molloy High School, 1967 Providence College, 1971 (B.A. Economics)

NCAA APPEARANCES

1999 - George Mason - First Round
2001 - George Mason - First Round
2006 - George Mason - Final Four
2008 - George Mason - First Round
2011 - George Mason - Second Round
2013 - Miami - Sweet 16
2016 - Miami - Sweet 16
2017 - Miami - First Round
2018 - Miami - First Round

NIT APPEARANCES

1990 - Bowling Green - First Round
1991 - Bowling Green - First Round
1997 - Bowling Green - First Round
2002 - George Mason - Opening Round
2004 - George Mason - Round of 16
2009 - George Mason - First Round
2012 - Miami - Round of 16
2015 - Miami - Final

CIT APPEARANCES

2010 - George Mason - First Round

PLAYING CAREER

Archbishop Molloy High School, 1963-67 Providence College, 1968-71 1971 NBA Draft sixth-round pick (Detroit) Geronemo BC (Belgium), 1976-77

NATIONAL COACHING HONORS

Associated Press - 2013 Naismith - 2013 Rupp - 2013 USBWA Henry Iba - 2013 Clair Bee - 2006

REGION COACHING HONORS

USBWA District IV - 2016, 2013 (2x) NABC All-District II - 2013

CONFERENCE COACHING HONORS

ACC - 2016, 2013 (2x) CAA - 2011, 1999 (2x) MAC - 1997

TEAM SUCCESS

18 postseason appearances (six at Miami) Nine NCAA Tournament beths (four at Miami) Eight NIT appearances (two at Miami) 12 20-win campaigns (six at Miami) 21 10-win conference seasons (six at Miami) In his 10 seasons at the University of Miami, head coach Jim Larrañaga has led the Hurricanes to four NCAA Tournament appearances, including two trips to the Sweet 16, and won the 2013 ACC regular-season and tournament titles. He has been named the Associated Press, Naismith, USBWA and Henry Iba National Coach of the Year, twice was both the ACC and USBWA District Coach of the Year and was the 2013 NABC District Coach of the Year.

LARRAÑAGA'S CAREER RECORDS

School	Years	Overall	Conf.
American International	1977-79 (2)	27-26	n/a
Bowling Green	1986-97 (11)	170-144	101-85
George Mason	1997-2011 (14)	273-164	165-79
Miami	2011-pres. (11)	215-135	98-92
Overall	38	685-469	364-256

Larrañaga has posted three 25-win seasons at UM – the only Miami coach to do so – and five in his career. He also has recorded six 20-win campaigns at Miami and 12 in his career. In conference action, the Canes have won nine or more league games in six of 10 seasons, while prior to Larrañaga's arrival, Miami had never won more than eight ACC games in a season. Larrañaga has helped the Canes to 20 postseason victories, including four in the NCAA Tournament (three appearances), 11 in the ACC Tournament (10) and five in the NIT (two).

Miami's 52 total road wins in the past 10 seasons are fourth-most among ACC teams during Larrañaga's tenure and its 86 total victories away from home place fourth. During that same stretch, the Hurricanes are fifth in overall ACC wins (91), as well as sixth both ACC road (34) and home victories (57). In the six years prior to Larrañaga's arrival, when the ACC had only 12 teams, Miami was tied for ninth in ACC victories (36) and won just 10 total ACC road games.

Miami has seen unprecedented fan interest in the program under Larrañaga. In 2017-18, for the third straight season, Miami sold out its season-ticket allotment at the Watsco Center. The 2015-16 season marked the first time in Miami Hurricanes' history that any team sold out of season tickets.

From 2017-19, Miami was one of two ACC programs, alongside Duke, to have a player selected in each NBA Draft. Four total Hurricanes were picked in that span, including Lonnie Walker IV going No. 18 in 2018.

Miami played in its fourth NCAA Tournament in the past six years in 2017-18, claiming a No. 6 seed in the South Region. The Hurricanes tied for third in the ACC and finished the season with a 22-10 mark, including an 11-7 record in conference play. The Canes were nationally ranked for 15 weeks, reaching as high as No. 6 in the polls.

Freshman Lonnie Walker IV was named Honorable Mention All-ACC, becoming the first freshman allconference honoree in program history. He also was named to the ACC All-Freshman Team. Miami earned road wins over then-No. 12 Minnesota and then-No. 9 North Carolina, the fourth straight year and the sixth time in Larrañaga's seven seasons that the Canes defeated two or more top-15 teams.

The 2015-16 Hurricanes played their way into the NCAA Tournament's Sweet 16 for the second time in four

seasons, and just the third time in school history. In 2012-13, Larrañaga helped Miami to a No. 2 national ranking by both the AP and USA TODAY and a No. 2 seed in the NCAA tournament. At the time, he was the 10th coach in the last 10 years to lead two top-10 programs, as Miami was No. 2 on Feb. 18, 2013, and George Mason was No. 8 in the final Top 25 poll in 2006.

Individually, Shane Larkin earned the ACC Player of the Year and Lute Olson National Player of the Year awards, as well as All-American status and finalist nods for the Bob Cousy, John Wooden and James Naismith player of the year honors before declaring early for the 2013 NBA Draft. Larkin was also the ACC Tournament MVP, on the ACC All-Defensive Team and a Defensive All-American. Durand Scott was the ACC Defensive Player of the Year.

Larrañaga came to Miami after serving as the head coach at George Mason for 14 seasons. He guided the program to five NCAA Tournament appearances (1999, 2001, 2006, 2008, 2011), including an unprecedented run to the 2006 Final Four that captured the nation's attention, as the Patriots defeated Michigan State, North Carolina,

WINNINGEST ACTIVE COACHES AT
DIVISION I SCHOOLS (600+ VICTORIES

Ditio		00110			1010101	- 1
Minimum	10 ho	ad coachi	ina caaca	ne in	Division I	

Rank	Name	School	Wins
1.	Mike Krzyzewski	Duke	1,186
2.	Jim Boeheim	Syracuse	991
3.	Bob Huggins	West Virginia	913
4.	Cliff Ellis	Coastal Carolina	809
5.	John Calipari	Kentucky	758
6.	Bill Self	Kansas	746
7.	Rick Barnes	Tennessee	741
8.	Dana Altman	Oregon	702
9.	Jim Larrañaga	Miami	685
10.	Kelvin Sampson	Houston	684
11.	Rick Pitino	lona	676
12.	Tom Izzo	Michigan State	658
13.	Greg Kampe	Oakland	657
14.	Mark Few	Gonzaga	645
15.	Tubby Smith	High Point	640
16.	Steve Alford	Nevada	631
17.	Jay Wright	Villanova	627
18.	Bob McKillop	Davidson	623
19.	Brue Pearl	Auburn	619

Wichita State and UConn along the way. Following that run, Larrañaga was selected the 2006 Clair Bee National Coach of the Year.

Larrañaga built the George Mason program into a perennial contender in the highlyregarded Colonial Athletic Association, winning more games than any other coach in program and conference history (273) en route to three conference titles (1999, 2001, 2008).

In 2006, Larrañaga became the first coach at a mid-major school to take his team to the Final Four in 27 years and earned the CAA's first NCAA tournament at-large berth in 20 years. Along the way, he led Mason to a school record in wins, its first-ever national ranking, its first-ever appearance in the Top 10 and its first wins over Top 10 teams.

Larrañaga served as the head coach at Bowling Green for 11 seasons (1986-1997) and at Division II American International for two seasons (1977-79).

At Bowling Green, he made an immediate impact in his first season. In 1986-87, the Falcons were the nation's most improved team under a first-year head coach that took over a program with a losing record, posting a 15-14 record for an eight-game improvement over the previous season. Larrañaga went on to record a 170-144 mark in 11 years at Bowling Green, earning 1997 Mid-American Conference Coach of the Year honors after leading Bowling Green to a 22-10 record, a conference regular season co-championship and a berth in the NIT. The 22 victories were the most by a Bowling Green team in 47 years and the 13 conference wins were the second- highest total in BGSU history.

Larrañaga's 170 victories at Bowling Green ranked second all-time on the Falcons' coaching list and he was only the second coach to record consecutive postseason appearances. Larrañaga led his squad to NIT berths in 1990 (18-11) and again in 1991 (17-13), the first time the Falcons enjoyed back-to-back postseason appearances since the early '60s. Bowling Green won better than 60 percent of its games in Larrañaga's last four years, recording a 70-44 mark during that stretch. The Falcons finished fourth or better in the MAC in five of Larrañaga's 11 seasons and he is among the winningest coaches in MAC history.

Larrañaga received his first head coaching position in 1977 when he was named to the post at American International, a Division II program in Springfield, Mass. Taking over a team that had suffered through five consecutive losing seasons prior to his arrival, Larrañaga turned AIC into a winning program in his first year and compiled a 28-25 mark in two seasons.

Larrañaga's first coaching opportunity came at Davidson College from 1971-76, serving as an assistant coach to Terry Holland. Davidson captured three Southern Conference regular-season championships and an NIT berth in his five years there, and he compiled a 47-12 record doubling as the freshman team coach. In 1976, he left Davidson and spent one season as player-coach for the Geronemo Basketball Club in Belgium.

After his two-year stint at American International, Larrañaga was reunited with Holland

at the University of Virginia in April 1979. An assistant coach under Holland at UVA for seven seasons from 1979-86, he helped the Cavaliers reach the NCAA Final Four on two occasions

(1981 and 1984), finish in the top five of the AP and UPI polls and average more than 24 victories per season.

The Cavaliers were 169-62, won three regular-season Atlantic Coast Conference championships and made four NCAA Tournament appearances in that span. Virginia also made a pair of NIT appearances, winning the NIT Championship in 1980. Larrañaga was on the staff during the careers of three-time National Player of the Year Ralph Sampson and NBA first-round draft choice Olden Polynice.

A 1971 graduate of Providence College with a degree in economics, Larrañaga was a four-year letterman for the Friars. As the team captain in his senior season, he led Providence to a 20-8 record and an NIT appearance. He graduated as the school's fifth all-time leading scorer with 1,258 points and was selected in the sixth round of the draft by the Detroit Pistons of the National Basketball Association. He was the team's top scorer as a sophomore and junior and was named New England's Division I Sophomore of the Year in 1969. He was inducted into the Providence College Hall of Fame in 1991.

Larrañaga and his wife, Liz, have two sons and four grandchildren. Their son, Jay, played for his father at Bowling Green, was the head coach of the NBDL's Erie Bayhawks and is now an assistant coach with the Boston Celtics. Jon was a member of his father's George Mason teams from 1999-2003, earning first team Academic All-America honors for NCAA Division I-AAA schools.

		Overall	Conf.		Post-
Year	School	W-L	W-L	Finish	Season
1977-78	American Int'l	14-13			
1978-79	American Int'l	13-13			
1986-87	Bowling Green	15-14	10-6	3	
1987-88	Bowling Green	12-16	7-9	t-5	
1988-89	Bowling Green	13-15	6-10	t-6	
1989-90	Bowling Green	18-11	9-7	t-3	NIT 0-1
1990-91	Bowling Green	17-13	9-7	t-4	NIT 0-1
1991-92	Bowling Green	14-15	8-8	5	
1992-93	Bowling Green	11-16	8-10	t-6	
1993-94	Bowling Green	18-10	12-6	t-2	
1994-95	Bowling Green	16-11	10-8	t-5	
1995-96	Bowling Green	14-13	9-9	t-6	
1996-97	Bowling Green	22-10	13-5	t-1	NIT 0-1
1997-98	George Mason	9-18	6-10	6	
1998-99	George Mason	19-11	13-3	1	NCAA 0-1
1999-2000	George Mason	19-11	12-4	t-1	
2000-01	George Mason	18-12	11-5	3	NCAA 0-1
2001-02	George Mason	19-10	13-5	2	NIT 0-1
2002-03	George Mason	16-12	11-7	4	
2003-04	George Mason	23-10	12-6	3	NIT 2-1
2004-05	George Mason	16-13	10-8	6	
2005-06	George Mason	27-8	15-3	t-1	NCAA 4-1
2006-07	George Mason	18-15	9-9	5	
2007-08	George Mason	23-11	12-6	2	NCAA 0-1
2008-09	George Mason	22-11	13-5	2	NIT 0-1
2009-10	George Mason	17-15	12-6	4	CIT 0-1
2010-11	George Mason	27-7	16-2	1	NCAA 1-1
2011-12	Miami	20-13	9-7	t-4	NIT 1-1
2012-13	Miami	29-7	15-3	1	NCAA 2-1
2013-14	Miami	17-16	7-11	10	
2014-15	Miami	25-13	10-8	t-6	NIT 4-1
2015-16	Miami	27-8	13-5	t-2	NCAA 2-1
2016-17	Miami	21-12	10-8	t-7	NCAA 0-1
2017-18	Miami	22-10	11-7	t-3	NCAA 0-1
2018-19	Miami	14-18	5-13	t-11	
2019-20	Miami	15-16	7-13	t-10	n/a (COVID
2020-21	Miami	10-17	4-15		
2021-22	Miami	14-4	6-1		
-	Overall	684-468	363-2	55	16-18

NBA PLAYERS/DRAFTEE	S COACHED
Name	School
Lance Blanks	Virginia
Frank Booker	Bowling Green
Bruce Brown Jr.	Miami
Rick Carlisle	Virginia
Antonio Daniels	Bowling Green
Dewan Hernandez	Miami
DeQuan Jones	Miami
Jeff Jones	Virginia
Andrew Kennedy	Virginia
Jeff Lamp	Virginia
Shane Larkin	Miami
Lewis Latimore	Virginia
Sheldon Mac	Miami
Trey McKinney Jones	Miami
Jason Miskiri	George Mason
Olden Polynice	Virginia
Lee Raker	Virginia
Davon Reed	Miami
Ralph Sampson	Virginia
Tom Sheehey	Virginia
Clinton Venable	Bowling Green
Lonnie Walker IV	Miami
Othell Wilson	Virginia

STUDENT-ATHLETE HONORS AT MIAMI

One All-American

One USBWA All-District IV selection One Basketball Times All-District honoree One ACC Player of the Year One ACC Defensive Player of the Year One ACC Skip Prosser Award winner (ACC scholar-athlete of the year) One ACC Tournament MVP Two ACC All-Rookie Team members Four Preseason All-ACC honorees Five NABC Honors Court designees Six ACC-All-Defensive Team members Seven ACC All-Tournament team honorees Eight ACC Rookie of the Week selections Eight ACC Player of the Week choices Eight NBA players (five drafted) 16 All-ACC honorees

PRIOR TO MIAMI

Two All-Americans

12

Two MAC Freshman of the Year designees Three Dean Ehlers Award winners (CAA player who best meets criteria of academic achievement, leadership and community service) Four MAC All-Freshman Team selections Eight CAA All-Rookie Team honorees Nine CAA All-Defensive Team picks 12 All-MAC honorees 28 All-Colonial Athletic Association selections



HARLOND BEVERLY



BEVERLY CAREER / SEASON HIGHS

20, vs. NC State, 2/5/20

20, vs. NC State, 2/5/20

Career: 11, vs. North Florida, 11/29/20

9, at Virginia Tech, 12/29/20

9, at Wake Forest, 1/30/21

3*, vs. Virginia Tech, 1/28/20

Season: 2~, vs. Dayton, 11/25/21

Season: 4, vs. Canisius, 11/9/21

Career: 9, at Wake Forest, 1/30/21 Season: 2*, vs. Florida A&M, 11/21/21

Career: 2*, at Notre Dame, 2/14/21 Season: N/A ACC: <u>2*, at Notre Dame, 2/14/21</u>

Career: 7, vs. NC State, 2/5/20

Season: 1~, vs. Dayton, 11/25/21 ACC: 7, vs. NC State, 2/5/20

Career: 14, vs. North Carolina, 1/5/21 Season: 3~, vs. Dayton, 11/25/21

14, vs. North Carolina, 1/5/21

Career: 4, vs. Purdue, 12/8/20

Season: 2, vs. UCF, 11/13/21

Points

ACC:

ACC:

ACC

Steals

ACC.

ACC.

ACC:

ACC:

Season: N/A

Free Throws Made

Free Throw Attempts

Season: N/A

Season: N/A ACC: 10, a

Minutes

ACC:

Blocked Shots

Field Goals Made

Field Goal Attempts

3-Point Field Goals Made Career: 2*, vs. Clemson, 1/2/21

ACC: 2*, vs. Clemson, 1/2/21 3-Point Field Goal Attempts

Career: 7, at Pittsburgh, 2/2/20

Season: 1~*, vs. Dayton, 11/25/21

Career: 8, at Florida State, 2/8/20

Career: 10, at Florida State, 2/8/20

Career: 40, vs. NC State, 2/5/20 Season: 12, vs. Canisius, 11/9/21

~ Regular season game at neutral site

7, at Pittsburgh, 2/2/20

8, at Florida State, 2/8/20

10, at Florida State, 2/8/20

40, vs. NC State, 2/5/20

* Recorded more than once with most recent listed

Assists

Rebounds

Career:

THIRD-YEAR SOPHOMORE | GUARD | 6-5 | 195

Detroit, Mich. | Montverde Academy (Fla.)

- 20-Point Games: One (zero in 2021-22)

- 10-Point Games: 13 (zero in 2021-22)
- Five-Assist Games: Eight (zero in 2021-22)
- Double-Doubles: One (zero in 2021-22)

- Size, skill and versatility give Miami the flexibility to play him at multiple positions on both offense and defense

- Brings experience and a genuine, youthful enthusiam to the team; fun for everyone to be around and play basketball with

- Has the capability to develop into an elite defender and defensive rebounder at the guard spot

- Logged 20 points on 7-of-12 shooting in 40 minutes of action against NC State (2/5/20), becoming the first Miami freshman to tally 20 points in a game since 1/27/18 when Lonnie Walker IV had 23 versus Florida State

2021-22				2020-21				2019-20			
Opposition	Р	R	Α	Opposition	Р	R	Α	Opposition	Р	R	4
Canisius	0	4	2	North Florida	11	11	2	Louisville	9	1	2
UCF	0	2	1	Stetson	5	8	6	Florida Atlantic	14	3	4
at Florida Atlantic	-	-	-	Purdue	9	9	6	at UCF	15	1	4
Florida A&M	0	0	2	FGCU	9	5	4	Quinnipiac	10	3	3
vs. Dayton	2	1	0	Pittsburgh	9	4	3	vs. Missouri State	6	1	
vs. North Texas	-	-	-	Jacksonville	5	4	3	vs. Florida	2	2	
vs. Alabama	-	-	-	at Virginia Tech	14	9	6	vs. UConn	7	3	3
at Penn State	-	-	-	Clemson	10	3	3	at Illinois	2	0	(
Clemson	-	-	-	North Carolina	9	2	2	Alabama A&M	12	4	3
Lipscomb	-	-	-	at NC State	6	4	3	vs. Temple	6	0	
vs. Fordham	-	-	-	at Boston College	10	5	2	Coppin State	3	4	6
Stetson	-	-	-	Louisville	5	4	2	at Clemson	3	3	
NC State	-	-	-	at Syracuse	3	3	3	Duke	6	1	
Wake Forest	-	-	-	Notre Dame	0	1	2	at Louisville	2	0	(
Syracuse	-	-	-	at Florida State	5	3	0	Pittsburgh	6	1	Ę
at Duke	-	-	-	at Wake Forest	4	3	9	at NC State	6	0	(
at Florida State	-	-	-	Duke	8	4	2	Florida State	8	3	3
North Carolina	-	-	-	Virginia Tech	4	1	1	at Duke	0	2	3
Florida State	-	-	-	at Notre Dame	2	3	3	at North Carolina	9	3	2
at Virginia Tech	-	-	-	Georgia Tech	-	-	-	Virginia Tech	13	4	6
at Georgia Tech	-	-	-	Florida State	-	-	-	at Pittsburgh	11	5	2
Notre Dame	-	-	-	at Clemson	-	-	-	NC State	20	3	3
at Virginia	-	-	-	at Virginia	-	-	-	at Florida State	14	2	1
Georgia Tech	-	-	-	Boston College	-	-	-	Boston College	9	7	6
at Wake Forest	-	-	-	vs. Pittsburgh	-	-	-	Wake Forest	2	2	3
at Louisville	-	-	-	vs. Clemson	-	-	-	at Virginia Tech	0	1	2
Virginia	-	-	-	vs. Georgia Tech	-	-	-	at Notre Dame	12	6	3
at Pittsburgh	-	-	-					at Georgia Tech	6	1	(
Virginia Tech	-	-	-					Virginia	6	2	1
at Boston College	-	-	-					Syracuse	6	2	
at Syracuse	-	-	-					vs. Clemson	0	1	(

- Became the fifth Miami true freshman-then-11th total showing-with a 20-point game in the program's ACC era (2004-05 to present), joining Lonnie Walker IV (three), Bruce Brown, Jr., (three), Durand Scott (three) and Dwayne Collins (one)

- Grabbed eight-plus rebounds in four of the first seven games of 2020-21, including each of the first three, after posting a high of seven in 2019-20

- Connected on multiple 3-pointers in consecutive ACC games, at No. 24/RV Virginia Tech (12/29/20) and against Clemson (1/2/21), after making one or zero in each of the first 21 league games of his career - Totaled a career-high nine assists at Wake Forest (1/30/21), good for the top mark by a Hurricane since

Chris Lykes logged the same amount on 3/8/19 at Virginia Tech

- After appearing in the first 50 games of his career, announced on 2/20/21 as out indefinitely due to a lingering back injury and then, on 2/27/21, ruled out for the remainder of the season, missing the final eight games

In 2020-21, became the 13th ACC player–14th occurrence–over the last 15 years to average 4.5 points, 3.3 assists and 1.5 steals per game, including the fourth freshman or sophomore, alongside Florida State's Trent Forrest (2017-18), NC State's Dennis Smith Jr. (2016-17) and NC State's Lorenzo Brown (2011-12)
Ruled out for the remainder of the 2021-22 season on 12/27/21 due to back surgery for a lingering injury that prematurely ended his 2020-21 campaign and limited him to just four games this season

As a Sophomore (2020-21): Season did not count towards eligibility due to COVID-19 pandemic ... Played in 19 games, starting 15, before missing the final eight contests due to a lingering back injury ... Averaged 6.7 points, 4.5 rebounds, 3.3 assists and 1.5 steals per game ... Paced the Hurricanes in both assists and steals average, as well as ranked fifth in rebounding ... One of four Power Five players in the nation to average 4.5 rebounds, 3.3 assists and 1.5 steals per game, alongside Oklahoma State's Cade Cunningham, Alabama's Herb Jones and Kansas' Marcus Garrett ... Posted the most single-game assists (nine) by a Hurricane since Chris Lykes on 3/8/19 ... If eligible, would have placed sixth in the ACC in steals per game and No. 12 in assists per game ... Finished No. 15 in ACC-only play with 2.93 assists per game ... Tallied double-digit points four times, five-plus rebounds on six occasions, five-plus assists in four outings and multiple steals 10 times, as well as notched one double-double ... Led Miami in assists in a team-best 10 outings, in steals on a co-team-high seven occasions and in both rebounding and blocks thrice ... Recorded Miami's top single-game assist mark (nine) ... Compiled his first double-double with an 11-point, career-high 11-rebound outing in the season opener against North Florida (11/29), adding three steals ... Grabbed eight boards versus Stetson (12/4) ... Entered the starting lineup for the win over Purdue (12/8), notching nine points, nine rebounds, six assists, four steals and two blocks Totaled nine points, five rebounds, six assists and two steals against FGCU (12/12) ... Finished with a season-high 14 points, nine rebounds, six assists and two steals, connecting

@CANESHOOPS | MIAMIHURRICANES.COM

HARLOND BEVERLY



on two 3-pointers, at No. 24/RV Virginia Tech (12/29) ... Scored 10 points and shot 2-of-3 from deep against Clemson (1/2) ... Posted nine points versus North Carolina (1/5) ... Amassed 10 points and five boards at Boston College (1/12) ... Dished out a career-best nine assists at Wake Forest (1/30) ... Scored eight points in the win over Duke (2/1).

As a Freshman (2019-20): One of three Hurricanes to play in all 31 games, earning five starts ... Averaged 7.2 points, 2.3 rebounds and 2.3 assists, second on the team, across 19.9 minutes per game ... Seventh of eight Miami freshmen (six true) with a 20-point game in the ACC era, including the first since Lonnie Walker IV on 1/27/18 ... Tied for the fifth-most minutes (40) in a contest by a Miami freshman in the ACC era ... First Miami freshman with a five-assist game since Chris Lykes on 1/31/18 ... Amassed three of the team's six, six-assist games and tied for the second-most made free throws (eight) in a contest by a Hurricane ... Logged double-digit points nine times, five-plus rebounds in three appearances and multiple steals on five occasions, while playing 30-plus minutes in four affairs ... Led Miami with four five-assist performances and with 71 total assists ... Paced the Hurricanes twice each in scoring and rebounding ... Scored nine points against fifth-ranked Louisville (11/5) in his college debut ... Notched 14 points and four assists versus Florida Atlantic (11/8), finishing 6-of-9 from the floor and 2-of-3 beyond the arc ... Posted 15 points on 6-of-11 shooting, adding four assists, in his first road game, a win at UCF (11/12) ... Notched 10 points and went 2-of-4 from deep against Quinnipiac (11/16) ... Scored 12 points and went 6-of-8 at the line versus Alabama A&M (12/14) ... Dished out a season-best six assists versus Coppin State (12/21) ... Limited to three minutes at No. 13/11 Louisville (1/7) due to upper back spasms ... Posted five assists and a season-high two blocks against Pittsburgh (1/12) ... Scored nine points in 35 minutes in his first start, a road affair at North Carolina (1/25) ... Tallied 13 points, including six in the final 42 seconds, plus tied season highs in both assists (six) and steals (three), against Virginia Tech (1/28) in his first home start ... Logged 11 points and five boards in 35 minutes at Pittsburgh (2/2) ... Scored a season-high 20 points against NC State (2/5), finishing 7-of-12 from the floor and 5-of-6 at the line while playing all 40 minutes, also setting season bests in made field goals and minutes ... Scored 14 points at eighth-ranked Florida State (2/8), setting season highs in free throws made (eight) and attempted (10) ... Stuffed the stat sheet with nine points, a season-high seven rebounds, a season-high-tying six assists and two steals against Boston College (2/12), while making all of his shots from the field and the line ... Compiled 12 points on 6-of-12 shooting and a co-season-high six steals at Notre Dame (2/23).

High School: Graduated from Montverde Academy (Fla.) ... Consensus four-star recruit ... Tabbed as the No. 42 prospect nationally by Rivals, including ninth among shooting guards ... Ranked No. 69 in the country by 247Sports and No. 55 by ESPN ... Averaged 14.0 points per game in his lone year at Montverde, aiding the team to a 22-3 record and a No. 4 spot in the USA TODAY Super 25 Expert Rankings ... Scored a teamhigh 23 points in the GEICO Nationals semifinals against national champion IMG Academy ... Led Southfield Christian (Mich.) to the Class D state championship during his junior season, tallying 23 points, seven rebounds, four assists, eight blocks and six steals in the title game ... Earned Associated Press Class D Player of the Year honors after averaging 16 points, six rebounds, six assists and three steals per game ... Helped his team to the Class D semifinals as a sophomore ... Attended University of Detroit Jesuit as a freshman and scored 51 points in a junior varsity game ... Former Montverde basketball players include Precious Achiuwa, RJ Barrett, Joel Embild, Luc Richard Mbah a Moute, D'Angelo Russell and Ben Simmons ... Roommate of Achiuwa, now with the Toronto Raptors, during their year together at Montverde.

Personal: Full name is Harlond Terrill Beverly ... Goes by "H" ... Born May 31, 2001 ... Parents are Clayton and Rebecca Holmes ... Father works for an energy company and mother works in a senior citizen community ... Has a younger sister, Madison ... First cousin once removed is Jon Berti of the Miami Marlins ... Majoring in sport administration with a minor in sociology ... Favorite athlete is CJ McCollum ... Best sports memory is playing in the 2019 GEICO Nationals ... Committed to Miami over Georgia, Indiana, Kansas and Michigan State.

CAREER	STAT	ISTI	cs		Tota			3-Po	int		Free	Throw	s		Rebo	ounds							Sco	ring	
Year	GP	GS	Min	Avg	FG	FGA	Pct	FG	FGA	Pct	FT	FTA	Pct	Off	Def	Tot	Avg	PF	FO	Ast	ΤO	Blk	Stl	Pts	Avg
2019-20	31	5	617	19.9	85	210	.405	14	64	.219	40	54	.741	11	60	71	2.3	48	0	71	69	6	21	224	7.2
2020-21	19	15	545	28.7	51	154	.331	7	47	.149	19	47	.404	6	80	86	4.5	32	0	62	52	6	29	128	6.7
2021-22	4	0	37	9.3	1	7	.143	0	2	.000	0	0	.000	1	6	7	1.8	5	0	5	2	0	2	2	0.5
TOTAL	54	20	1199	22.2	137	371	.369	21	113	.186	59	101	.584	18	146	164	3.0	85	0	138	123	12	52	354	6.6



DENG GAK



FIFTH-YEAR REDSHIRT JUNIOR | FORWARD | 6-11 | 220

2021-22

2020-21

Sydney, Australia | Blair Academy (N.J.)

- Height and length are exaftly what the Hurricanes need to protect the rim when the defense breaks down

- Offensive game is steadily improving and has expanded his shooting range

- Played in just 15 games over his first three years at Miami after redshirting in 2017-18 and then suffering early season-ending injuries in each of the next two campaigns

- Missed the final 24 games of 2018-19 due to a left knee injury

- Missed the last 24 contests of 2019-20 due to a right knee injury sustained in practice

- Grabbed five rebounds, the third-most of his career, against Purdue (12/8/20) and earned credit from Jim Larrañaga as a key cog in Miami's rally to victory after trailing by 20 points

- At Wake Forest (1/30/21), set or tied a career high in minutes for the third straight game, notching a new top mark of 29, while also making his first collegiate 3-pointer

- Made his fourth collegiate start, including his first of 2021-22, against NC State (12/29/21) and played a then-season-high 16 minutes in the win

- Earned a second straight start in the victory over Wake Forest (1/1/22) and set new season highs in points (five), minutes (21) and made field goals (two), while matching his top mark in rebounds (four), as well as logging a block and a steal

As a Redshirt Junior (2020-21): Season did not count towards eligibility due to COVID-19 pandemic ... Played in 25 of 27 contests, earning two starts ... Averaged 2.2 points and 3.1 rebounds per game ... Logged 14 blocked shots, third-most on the team, and 19 offensive rebounds, good for fifth-most among Hurricanes ... Grabbed five-plus rebounds eight times, including in five of the final eight games ... Paced the team in blocks five times and in steals once ... Pulled down five rebounds to help Miami rally from a 20-point deficit and beat Purdue (12/8) ... Scored a career-high eight points on 4-of-4 shooting, a career best in makes, in his first ACC road game, at No. 24/RV Virginia Tech (12/29) ... Totaled five boards versus North Carolina (1/5) ... Did not play at Boston College (1/12) because of his left knee ... Amassed six points, a co-team-high five rebounds and a career-high three steals in 20 minutes against Notre Dame (1/24) ... Blocked two shots in 25 minutes of action at No. 16 Florida State (1/27) ... Earned the start at Wake Forest (1/30) and played a career-high 29 minutes, scoring seven points on 3-of-4 shooting, including connecting on his first collegiate 3-pointer ... In the victory over Duke (2/1), tallied six points on 3-of-4 shooting, as well as a career-best two assists ... Notched six boards in 27 minutes against Georgia Tech (2/20) ... Pulled down five rebounds versus No. 11/9 Florida State (2/24) ... Started the regular season finale against Boston College (3/5) and grabbed five boards ... Compiled five rebounds in the first round of the ACC Tournament versus Pittsburgh (3/9) ... Grabbed five rebounds against Georgia Tech (3/11) in the ACC Tournament quarterfinals.

As a Redshirt Sophomore (2019-20): Played in the first seven affairs of the season before suffering a season-ending right knee injury in practice ... Averaged 1.7 points and 2.0 rebounds in 12.0 minutes per game ... Returned to action in the season opener against fifth-ranked Louisville (11/5), recording two rebounds, two blocks and two steals... Scored four points in the victory at UCF (11/12) ... Notched four points, a season-high four rebounds and two blocks against Quinnipiac (11/16) ... Scored four points in a matchup with his brother, Gorjok, of Florida (11/22) at the Charleston Classic ... Played a career-high 20 minutes against UConn (11/24) at the Charleston Classic in his final outing of the season.

As a Redshirt Freshman (2018-19): Played in eight games, including making one start ... Suffered season-ending left knee injury on Dec. 1 against Yale ... Played at least 11 minutes off the bench in each of his eight games ... Recorded six rebounds and three blocks in 14 minutes of action in his Miami debut against Lehigh (11/9) ... Scored first college points in win over Stephen F. Austin (11/13) ... Made first college start against Yale (12/1), scored five points in season-high 19 minutes.

2021-22				2020-2
Opposition	Р	R	Α	<u>Opposition</u>
Canisius	-	-	-	North Florida
UCF	2	0	0	Stetson
at Florida Atlantic	0	0	0	Purdue
Florida A&M	2	1	0	FGCU
vs. Dayton	2	0	0	Pittsburgh
vs. North Texas	0	1	0	Jacksonville
vs. Alabama	2	1	0	at Virginia Tech
at Penn State	-	-	-	Clemson
Clemson	2	0	0	North Carolina
Lipscomb	0	0	0	at NC State
vs. Fordham	2	4	0	at Boston College
Stetson	0	0	1	Louisville
NC State	2	1	1	at Syracuse
Wake Forest	5	4	0	Notre Dame
Syracuse	0	0	0	at Florida State
at Duke	0	0	0	at Wake Forest
at Florida State	0	0	0	Duke
North Carolina	0	1	1	Virginia Tech
Florida State	0	1	0	at Notre Dame
at Virginia Tech	-	-	-	Georgia Tech
at Georgia Tech	-	-	-	Florida State
Notre Dame	-	-	-	at Clemson
at Virginia	-	-	-	at Virginia
Georgia Tech	-	-	-	Boston College
at Wake Forest	-	-	-	vs. Pittsburgh
at Louisville	-	-	-	vs. Clemson
Virginia	-	-	-	vs. Georgia Tech
at Pittsburgh	-	-	-	
Virginia Tech	-	-	-	
at Boston College	-	-	-	
at Syracuse	-	-	-	
·				
				2018.
2019-20 Opposition	P	R	A	2018- Opposition
2019-20	0	R 2	<u>A</u> 0	Opposition Lehigh
2019-20 Opposition Louisville Florida Atlantic	0 0	2 0	0 0	Opposition
2019-20 Opposition Louisville	0 0 4	2 0 2	0	Opposition Lehigh Stephen F. Austin Bethune-Cookman
2019-20 Opposition Louisville Florida Atlantic	0 0	2 0	0 0	Opposition Lehigh Stephen F. Austin
2019-20 Opposition Louisville Florida Atlantic at UCF	0 0 4 4 0	2 0 2	0 0 0	Opposition Lehigh Stephen F. Austin Bethune-Cookman
2019-20 Opposition Louisville Florida Atlantic at UCF Quinnipiac	0 4 4 0 4	2 0 2 4 0 3	0 0 0 0	Opposition Lehigh Stephen F. Austin Bethune-Cookman vs. La Salle vs. Fresno State vs. Seton Hall
2019-20 Opposition Louisville Florida Atlantic at UCF Quinnipiac vs. Missouri State	0 0 4 4 0	2 0 2 4 0	0 0 0 0	Opposition Lehigh Stephen F. Austin Bethune-Cookman vs. La Salle vs. Fresno State
2019-20 Opposition Louisville Florida Atlantic at UCF Quinnipiac vs. Missouri State vs. Florida	0 4 4 0 4	2 0 2 4 0 3	0 0 0 0 0	Opposition Lehigh Stephen F. Austin Bethune-Cookman vs. La Salle vs. Fresno State vs. Seton Hall
2019-20 Opposition Louisville Florida Atlantic at UCF Quinnipiac vs. Missouri State vs. Florida vs. UConn	0 4 4 0 4	2 0 2 4 0 3	0 0 0 0 0	Opposition Lehigh Stephen F. Austin Bethune-Cookman vs. La Salle vs. Fresno State vs. Seton Hall Rutgers
2019-20 Opposition Louisville Florida Atlantic at UCF Quinnipiac vs. Missouri State vs. Florida vs. UConn at Illinois	0 4 4 0 4	2 0 2 4 0 3	0 0 0 0 0 1 -	Opposition Lehigh Stephen F. Austin Bethune-Cookman vs. La Salle vs. Fresno State vs. Seton Hall Rutgers vs. Yale
2019-20 <u>Opposition</u> Louisville Florida Atlantic at UCF Quinnipiac vs. Missoun State vs. Florida vs. UConn at Illinois Alabama A&M	0 4 4 0 4 0 -	2 0 2 4 0 3 3 -	0 0 0 0 1 -	Opposition Lehigh Stephen F. Austin Bethune-Cookman vs. La Salle vs. Sresno State vs. Seton Hall Rutgers vs. Yale at Penn
2019-20 <u>Opposition</u> Louisville Florida Atlantic at UCF Quinnipiac vs. Missoun State vs. Florida vs. UConn at Illinois Alabama A&M vs. Temple	0 4 4 0 4 0 - -	2 0 2 4 0 3 3 -	0 0 0 0 1 -	Opposition Lehigh Stephen F. Austin Bethune-Cookman vs. La Salle vs. Seton Hall Rutgers vs. Yale at Penn Houston Baptist
2019-20 Opposition Louisville Florida Atlantic at UCF Quinnipiac vs. Florida vs. Florida	0 4 4 0 4 0 - -	2 0 2 4 0 3 3 -	0 0 0 0 1 - -	Opposition Lehigh Stephen F. Austin Bethune-Cookman vs. La Salle vs. Freeno State vs. Seton Hall Rutgers vs. Yale at Penn Houston Baptist Florida Atlantic
2019-20 Douisville Florida Atlantic at UCF Quinnipiac vs. Florida vs. Florida vs. Florida vs. Florida vs. Florida tillinois Alabama A&M vs. Temple Coppin State at Clemson Duke at Louisville	0 4 4 0 4 0	2 0 2 4 0 3 3 -	0 0 0 0 1 - -	Opposition Lehigh Stephen F. Austin Bethune-Cookman vs. La Salle vs. Fresno State vs. Seton Hall Rutgers vs. Yale at Penn Houston Baptist Florida Atlantic Campbell
2019-20 Opposition Louisville Florida Atlantic at UCF Quinnipiac vs. Horida vs. UConn at Illinois Alabama A&M vs. Temple Coppin State at Clerison Duke	0 4 4 0 4 0	2 0 2 4 0 3 3 - - - - -	0 0 0 0 1 - -	Opposition Lehigh Stephen F. Austin Bethune-Cookman vs. La Salle vs. Fresno State vs. Seton Hall Rutgers vs. Yale at Penn Houston Baptist Florida Atlantic Campbell NC State
2019-20 Douisville Florida Atlantic at UCF Quinnipiac vs. Florida vs. Florida vs. Florida vs. Florida vs. Florida tillinois Alabama A&M vs. Temple Coppin State at Clemson Duke at Louisville	0 4 4 0 4 0	2 0 2 4 0 3 3 - - - - -	0 0 0 0 1 - -	Opposition Lehigh Stephen F. Austin Bethune-Cookman vs. La Salle vs. Srean State vs. Seton Hall Rutgers vs. Yale at Penn Houston Baptist Florida Atlantic Campbell NC State at Louisville
2019-20 Opposition Louisville Florida Atlantic at UCF Quinnipiac vs. Missouri State vs. Florida at UCr Alabama A&M vs. Temple Coppin State at Clemson Duke Plitsburgh	0 4 4 0 4 0	2 0 2 4 0 3 3 - - - - - - - - - -	0 0 0 0 1 - -	Opposition Lehigh Stephen F. Austin Bethune-Cookman vs. La Salle vs. Fresno State vs. Seton Hall Rutgers vs. Yale at Penn Houston Baptist Florida Atlantic Campbell NC State at Louisville at Florida State
2019-20 Opposition Louisville Florida Atlantic at UCF Quinnipiac vs. Missouri State vs. Florida vs. UCOnn at Illinois Alabama A&M vs. Temple Coppin State at Clemson Duke at Louisville Phitsburgh at NC State at Duke	0 4 4 0 4 0	2 0 2 4 0 3 3 - - - - - - - - - -	0 0 0 0 1 - -	Opposition Lehigh Stephen F. Austin Bethune-Cookman vs. La Salle vs. Seton Hall Rutgers vs. Yale at Penn Houston Baptist Florida Atlantic Campbell NC State at Louisville at Florida State Wake Forest North Carolina at Syracuse
2019-20 Opposition Louisville Florida Atlantic at UCF Quinnipiac vs. Florida sv. Elorida sv. Elorida State vs. Tengle Coppin State at Clemson Duke at Louisville Pittsburgh at NG state Florida State	0 4 4 0 4 0	2 0 2 4 0 3 3 - - - - - - - - - -	0 0 0 0 1 - -	Opposition Lehigh Stephen F. Austin Bethune-Cookman vs. La Salle vs. Sresno State vs. Seton Hall Rutgers vs. Yale at Penn Houston Baptist Florida Atlantic Campbell NG State at Louisville at Florida State Wake Forest North Carolina
2019-20 Opposition Louisville Florida Atlantic at UCF Quinnipiac vs. Missouri State vs. Florida vs. UCOnn at Illinois Alabama A&M vs. Temple Coppin State at Clemson Duke at Louisville Phitsburgh at NC State at Duke	0 4 4 0 4 0	2 0 2 4 0 3 3 - - - - -	0 0 0 0 1 - -	Opposition Lehigh Stephen F. Austin Bethune-Cookman vs. La Salle vs. Seton Hall Rutgers vs. Yale at Penn Houston Baptist Florida Atlantic Campbell NC State at Louisville at Florida State Wake Forest North Carolina at Syracuse
2019-20 Douisville Florida Allantic at UCF Quinnipiac vs. Florida vs. Elorida vs. UConn at Ulinois Alabama A&M vs. Temple Coppin State at Clemson Duke at Louisville Pittsburgh at NCS State Florida State Florida State at North Carolina	0 4 4 0 4 0	2 0 2 4 0 3 3 - - - - - - - - - -	0 0 0 0 1 - -	Opposition Lehigh Stephen F. Austin Bethune-Cookman vs. La Salle vs. Sresno State vs. Seton Hall Rutgers vs. Yale at Penn Houston Baptist Florida Atlantic Campbell NC State at Louisville at Louisville at Ioirida State
2019-20 Opposition Louisville Florida Atlantic at UCF Quinnipiac vs. Florida vs. UConn at Illinois vs. Teropile Coppin State at Clemson Duke at Louisville Pitoburgh at Not State Florida State at Duke at Duke at Duke at Duke at Not Carolina Virginia Tech	0 4 4 0 4 0	2 0 2 4 0 3 3 - - - - - - - - - - - - - - - - -	0 0 0 0 1 - -	Opposition Lehigh Stephen F. Austin Bethune-Cookman vs. La Salle vs. Fresno State vs. Seton Hall Rutgers vs. Yale at Penn Houston Baptist Florida Atlantic Campbell NG State at Louisville at Florida State Wake Forest North Carolina at Syracuse Florida State Virginia Tech
2019-20 Opposition Louisville Florida Atlantic at UCF Quinnipiac vs. Missouri State vs. JConn at UCF Alabama A&M vs. Temple Coppin State at Clemson Duke at Louisville Phitsburgh at Not State at Ouke at Not State at Ronda State at Florida State	0 4 4 0 4 0	2 0 2 4 0 3 3 - - - - - - - - - - - - - - - - -	0 0 0 0 1 - -	Opposition Lehigh Stephen F. Austin Bethune-Cookhune vs. La Salle vs. Seton Hall Rutgers vs. Yale at Penn Houston Baptist Florida Atlantic Campbell NC State at Louisville at Florida State Wake Forest North Carolina at Syracuse Florida State Virginia Tech at Virginia
2019-20 Opposition Louisville Florida Atlantic at UCF Quinnipiac vs. Miscout State vs. Florida Alabama A&M vs. Temple Coppin State at Censon Duke at Censon Duke at Conson Duke at Noth Carolina Virginia Tech at Noth State State State State Alother Acolina Virginia Tech at Noth State	0 4 4 0 4 0	2 0 2 4 0 3 3 - - - - - - - - - - - - - - - - -	0 0 0 0 1 - -	Opposition Lehigh Stephen F. Austin Bethune-Cookman vs. La Salle vs. Fresno State vs. Seton Hall Rutgers vs. Yale at Penn Houston Baptist Florida Atlantic Campbell NG State at Louisville at Florida State Wake Forest North Carolina at Styracuse Florida State Virginia Tech at Virginia Tech at Virginia Tech at Virginia
2019-20 Opposition Louisville Florida Atlantic at UCF Quinnipiac vs. Missouri State vs. JConn at UCF Alabama A&M vs. Temple Coppin State at Clemson Duke at Louisville Phitsburgh at Not State at Ouke at Not State at Ronda State at Florida State	0 4 4 0 4 0	2 0 2 4 0 3 3 - - - - - - - - - - - - - - - - -	0 0 0 0 1 - -	Opposition Lehigh Stephen F. Austin Bethune-Cockman vs. La Salle vs. Fresno State vs. Seton Hall Rutgers vs. Yale at Penn Houston Baptist Florida Atlantic Campbell NC State at Louisville at Florida State Wake Forest North Carolina at Syracuse Florida State Virginia Tech at Virginia
2019-20 Opposition Louisville Florida Atlantic at UCF Quinnipiac vs. Florida vs. UConn at UCF Alabama ASM vs. Temple Coppin State at Clenson Duke at Clenson Duke at Cosiville Pitoburgh at Not State at Outies at Not State at Duke at Pitoburgh at Not State at Duke State at Duke Coppin State at Outies About at Not State at Divida State boston College Wake Forest	0 4 4 0 4 0 - -	2 0 2 4 0 3 3 3 	0 0 0 0 1 - -	Opposition Lehigh Stephen F. Austin Bethune-Cookman vs. La Salle vs. Fresno State vs. Seton Hall Rutgers vs. Yale at Penn Houston Baptist Florida Atlantic Campbell NC State at Louisville at Louisville at Ioirida State Virginia Tech at Virginia North Carolina at Virginia North Carolina Clemson
2019-20 Opposition Louisville Florida Atlantic at UCF Quinnipiac vs. Misouri State vs. JCOnn at UCF Alabama A&M Alabama A&M vs. Temple Coppin State at Clemson Duke at Louisville Pittsburgh at NC State at NC S	0 4 4 0 4 0	2 0 2 4 0 3 3 - - - - - - - - - - - - - - - - -	0 0 0 0 1 - -	Opposition Lehigh Stephen F. Austin Bethune-Cookman vs. La Salle vs. Fresno State vs. Seton Hall Rutgers vs. Yale at Penn Houston Baptist Florida Atlantic Campbell NC State at Louisville at Florida Atlantic Campbell NC State at Louisville at Florida State Wake Forest North Carolina at Syracuse Florida State Virginia Tech at Virginia Norte Dame at North Carolina Clemson at Boston College
2019-20 Opposition Louisville Florida Atlantic at UCF Quinnipiac vs. Florida st UCF vs. Florida vs. Florida State at Clamson Duke at Louisville Pittsburgh at North Catolina Vrignia Tech at North Catolina Vrignia Tech at Pittsburgh NC State at Rinda State Boston College	0 4 4 0 4 0	2 0 2 4 0 3 3 - - - - - - - - - - - - - - - - -	0 0 0 0 1 -	Opposition Lehigh Stephen F. Austin Bethune-Cookman vs. La Salle vs. Fresno State vs. Seton Hail Rutgers vs. Yale at Penn Houston Baptist Florida Atlantic Campbell NC State at Louisville at Louisville at Louisville at State North Carolina at Syracuse Florida State Virginia Tech at Virginia Rotre Dame at North Carolina Clemson at Boston College Georgia Tech

Pittsburgh

at Virginia Tech

vs. Wake Fores

vs. Virginia Tech

_	_		GAK CAREER / SEASON HIGHS
>	R	<u>_</u> A	Points
2	4	0	Career: 8, at Virginia Tech, 12/29/20
3	5	1	Season: 5, vs. Wake Forest, 1/1/22
3	4	0	ACC: 8, at Virginia Tech, 12/29/20
)	3 2	0	Rebounds
3	3	ó	Career: 7~, vs. La Salle, 11/25/18
)	0	0	Season: 4*, vs. Wake Forest, 1/1/22
)	5	0	
)	1	0	ACC: 6, vs. Georgia Tech, 2/20/21
2	0	0	Assists
)	3	1	Career: 2, vs. Duke, 2/1/21
ò	5	0	Season: 1, vs. North Carolina, 1/18/22
-	3 3	0	ACC: 2, vs. Duke, 2/1/21
2	4	2	Steals
2	1	0	Career: 3, vs. Notre Dame, 1/24/21
)	0 6	0	Season: 1*, vs. Wake Forest, 1/1/22
2	5	0	ACC: 3, vs. Notre Dame, 1/24/21
2) 2) 2) 3)	2	0	Blocked Shots
2	0	0	Career: 3, vs. Lehigh, 11/9/18
2	5 5	0	Season: 1*, vs. Wake Forest, 1/1/22
1	4	ŏ	ACC: 2*, at Florida State, 1/27/21
3	5	0	Field Goals Made
			Career: 4, at Virginia Tech, 12/29/20
			Season: 2, vs. Wake Forest, 1/1/22
			ACC: 4, at Virginia Tech, 12/29/20
			Field Goal Attempts
_			Career: 6*, vs. Notre Dame, 1/24/21
			Season: 3, vs. Wake Forest, 1/1/22
>	R	Α	
)	<i>R</i> 6	<u>A</u>	ACC: 6, vs. Notre Dame, 1/24/21
	6 4	1 1	ACC: 6, vs. Notre Dame, 1/24/21 3-Point Field Goals Made
) 2 2	6 4 3	1 1 0	ACC: 6, vs. Notre Dame, 1/24/21 3-Point Field Goals Made Career: 1, at Wake Forest, 1/30/21
) 2 2 1	6 4 3 7	1 1	ACC: 6, vs. Notre Dame, 1/24/21 3-Point Field Goals Made Career: 1, at Wake Forest, 1/30/21 Season: N/A
) 2 2 1 2 1	6 4 3 7 1 3	1 1 1 1 0	ACC: 6, vs. Notre Dame, 1/24/21 3-Point Field Goals Made Career: 1, at Wake Forest, 1/30/21 Season: N/A ACC: 1, at Wake Forest, 1/30/21
) 2 2 1 2 1	6 4 7 1 3 6	1 1 1 1 0 1	ACC: 6, vs. Notre Dame, 1/24/21 3-Point Field Goals Made Career: 1, at Wake Forest, 1/30/21 Season: N/A ACC: 1, at Wake Forest, 1/30/21 3-Point Field Goal Attempts
) 2 2 4 2 4 5	6 4 3 7 1 3	1 1 1 1 0	ACC: 6, vs. Notre Dame, 1/24/21 3-Point Field Goals Made Career: 1, at Wake Forest, 1/30/21 Season: N/A ACC: 1, at Wake Forest, 1/30/21 3-Point Field Goal Attempts Career: 1*,at Wake Forest, 1/30/21
) 2 2 4 2 4 5	6 4 7 1 3 6	1 1 1 1 0 1	ACC: 6, vs. Notre Dame, 1/24/21 3-Point Field Goals Made Career: 1, at Wake Forest, 1/30/21 Season: N/A ACC: 1, at Wake Forest, 1/30/21 3-Point Field Goal Attempts Career: 1*,at Wake Forest, 1/30/21 Season: N/A
) 2 2 4 2 4 5	6 4 3 7 1 3 6 3 -	1 1 1 1 0 1	ACC: 6, vs. Notre Dame, 1/24/21 3-Point Field Goals Made Career: 1, at Wake Forest, 1/30/21 Season: N/A ACC: 1, at Wake Forest, 1/30/21 3-Point Field Goal Attempts Career: 1*,at Wake Forest, 1/30/21 Season: N/A ACC: 1, at Wake Forest, 1/30/21
) 2 2 4 2 4 5	6 4 3 7 1 3 6 3 -	1 1 1 1 0 1	ACC: 6, vs. Notre Dame, 1/24/21 3-Point Field Goals Made Career: 1, at Wake Forest, 1/30/21 Season: N/A ACC: 1, at Wake Forest, 1/30/21 3-Point Field Goal Attempts Career: 1*,at Wake Forest, 1/30/21 Season: N/A ACC: 1, at Wake Forest, 1/30/21 Free Throws Made
) 2 2 4 2 4 5	6 4 3 7 1 3 6 3 -	1 1 1 1 0 1	ACC: 6, vs. Notre Dame, 1/24/21 3-Point Field Goals Made Career: 1, at Wake Forest, 1/30/21 Season: N/A ACC: 1, at Wake Forest, 1/30/21 3-Point Field Goal Attempts Career: 1*,at Wake Forest, 1/30/21 Season: N/A ACC: 1, at Wake Forest, 1/30/21 Free Throws Made
) 2 2 4 2 4 5	6 4 3 7 1 3 6 3 -	1 1 1 1 0 1	ACC: 6, vs. Notre Dame, 1/24/21 3-Point Field Goals Made Career: 1, at Wake Forest, 1/30/21 Season: N/A ACC: 1, at Wake Forest, 1/30/21 3-Point Field Goal Attempts Career: 1*,at Wake Forest, 1/30/21 Season: N/A ACC: 1, at Wake Forest, 1/30/21 Free Throws Made Career: 3~, vs. Yale, 12/1/18 Season: 2~*, vs. Fordham, 12/12/21
) 2 2 4 2 4 5	6 4 3 7 1 3 6 3 -	1 1 0 1 0 - - - -	ACC: 6, vs. Notre Dame, 1/24/21 3-Point Field Goals Made Career: 1, at Wake Forest, 1/30/21 Season: N/A ACC: 1, at Wake Forest, 1/30/21 3-Point Field Goal Attempts Career: 1*,at Wake Forest, 1/30/21 Season: N/A ACC: 1, at Wake Forest, 1/30/21 Free Throws Made Career: 3~, vs. Yale, 12/1/18 Season: 2~*, vs. Fordham, 12/12/21 ACC: 2, vs. Clemson, 12/4/21
) 2 2 4 2 4 5	6 4 3 7 1 3 6 3 -	1 0 1 0 - - - - -	ACC: 6, vs. Notre Dame, 1/24/21 3-Point Field Goals Made Career: 1, at Wake Forest, 1/30/21 Season: N/A ACC: 1, at Wake Forest, 1/30/21 3-Point Field Goal Attempts Career: 1*,at Wake Forest, 1/30/21 Season: N/A ACC: 1, at Wake Forest, 1/30/21 Free Throws Made Career: 3~, vs. Yale, 12/1/18 Season: 2~*, vs. Fordham, 12/12/21 ACC: 2, vs. Clemson, 12/4/21 Free Throw Attempts
) 2 2 4 2 4 5	6 4 3 7 1 3 6 3 -	1 1 0 1 0 - - - -	ACC: 6, vs. Notre Dame, 1/24/21 3-Point Field Goals Made Career: 1, at Wake Forest, 1/30/21 Season: N/A ACC: 1, at Wake Forest, 1/30/21 3-Point Field Goal Attempts Career: 1*, at Wake Forest, 1/30/21 Season: N/A ACC: 1, at Wake Forest, 1/30/21 Free Throws Made Career: 3~, vs. Yale, 12/1/18 Season: 2~*, vs. Fordham, 12/12/21 ACC: 2, vs. Clemson, 12/4/21 Free Throw Attempts Career: 4~, vs. Yale, 12/1/18
) 2 2 4 2 4 5	6 4 3 7 1 3 6 3 -	1 0 1 0 - - - - -	ACC: 6, vs. Notre Dame, 1/24/21 3-Point Field Goals Made Career: 1, at Wake Forest, 1/30/21 Season: N/A ACC: 1, at Wake Forest, 1/30/21 3-Point Field Goal Attempts Career: 1*, at Wake Forest, 1/30/21 Season: N/A ACC: 1, at Wake Forest, 1/30/21 Free Throws Made Career: 3~, vs. Yale, 12/1/18 Season: 2~*, vs. Fordham, 12/12/21 ACC: 2, vs. Clemson, 12/4/21 Free Throw Attempts Career: 4~, vs. Yale, 12/1/18
) 2 2 4 2 4 5	6 4 3 7 1 3 6 3 -	1 1 0 1 1 0 1 0	ACC: 6, vs. Notre Dame, 1/24/21 3-Point Field Goals Made Career: 1, at Wake Forest, 1/30/21 Season: N/A ACC: 1, at Wake Forest, 1/30/21 3-Point Field Goal Attempts Career: 1*,at Wake Forest, 1/30/21 Season: N/A ACC: 1, at Wake Forest, 1/30/21 Free Throws Made Career: 3~, vs. Yale, 12/1/18 Season: 2~*, vs. Fordham, 12/12/21 ACC: 2, vs. Clemson, 12/4/21 Free Throw Attempts
) 2 2 4 2 4 5	6 4 3 7 1 3 6 3 -	1 0 1 0 - - - - -	ACC: 6, vs. Notre Dame, 1/24/21 3-Point Field Goals Made Career: 1, at Wake Forest, 1/30/21 Season: N/A ACC: 1, at Wake Forest, 1/30/21 3-Point Field Goal Attempts Career: 1*,at Wake Forest, 1/30/21 Season: N/A ACC: 1, at Wake Forest, 1/30/21 Free Throws Made Career: 3~, vs. Yale, 12/1/18 Season: 2~*, vs. Fordham, 12/12/21 ACC: 2, vs. Clemson, 12/4/21 Free Throw Attempts Career: 4~, vs. Yale, 12/1/18 Season: 2~*, vs. Fordham, 12/12/21
) 2 2 4 2 4 5	6 4 3 7 1 3 6 3 -	1 1 0 1 1 0 1 0	ACC: 6, vs. Notre Dame, 1/24/21 3-Point Field Goals Made Career: 1, at Wake Forest, 1/30/21 Season: N/A ACC: 1, at Wake Forest, 1/30/21 3-Point Field Goal Attempts Career: Career: 1*, at Wake Forest, 1/30/21 3-Point Field Goal Attempts Career: Career: 1*, at Wake Forest, 1/30/21 Season: N/A ACC: 1, at Wake Forest, 1/30/21 Free Throws Made Career: Career: 3~, vs. Yale, 12/1/18 Season: 2~*, vs. Fordham, 12/12/21 ACC: 2, vs. Clemson, 12/4/21 Free Throw Attempts Career: Career: 4~, vs. Yale, 12/1/18 Season: 2~*, vs. Fordham, 12/12/21 ACC: 2, vs. Clemson, 12/4/21
) 2 2 4 2 4 5	6 4 3 7 1 3 6 3 -	1 1 0 1 1 0 1 0	ACC: 6, vs. Notre Dame, 1/24/21 3-Point Field Goals Made Career: 1, at Wake Forest, 1/30/21 Season: N/A ACC: 1, at Wake Forest, 1/30/21 3-Point Field Goal Attempts Career: 1*, at Wake Forest, 1/30/21 3-Point Field Goal Attempts Career: 1*, at Wake Forest, 1/30/21 Season: N/A ACC: 1, at Wake Forest, 1/30/21 Free Throws Made Career: Career: 3~, vs. Yale, 12/1/18 Season: 2~, vs. Clemson, 12/4/21 Free Throw Attempts Career: Career: 4~, vs. Yale, 12/1/18 Season: 2~, vs. Fordham, 12/12/21 ACC: 2, vs. Clemson, 12/4/21 Minutes Career: Career: 29, at Wake Forest, 1/30/21
) 2 2 4 2 4 5	6 4 3 7 1 3 6 3 -	1 1 0 1 1 0 1 0	ACC: 6, vs. Notre Dame, 1/24/21 3-Point Field Goals Made Gareer: Career: 1, at Wake Forest, 1/30/21 Season: N/A ACC: 1, at Wake Forest, 1/30/21 3-Point Field Goal Attempts Career: 1*, at Wake Forest, 1/30/21 Season: N/A ACC: 1, at Wake Forest, 1/30/21 Season: N/A ACC: 1, at Wake Forest, 1/30/21 Free Throws Made Career: Career: 3~, vs. Yale, 12/1/18 Season: 2~*, vs. Fordham, 12/12/21 ACC: 2, vs. Clemson, 12/4/21 Free Throw Attempts Career: Career: 4~, vs. Yale, 12/1/18 Season: 2~*, vs. Fordham, 12/12/21 ACC: 2, vs. Clemson, 12/4/21 Minutes Career: 29, at Wake Forest, 1/30/21 Career: 29, at Wake Forest, 1/30/21 Season: 21, vs. Wake Forest, 1/1/22
) 2 2 4 2 4 5	6 4 7 1 3 6	1 1 0 1 1 0 1 0	ACC: 6, vs. Notre Dame, 1/24/21 3-Point Field Goals Made Career: 1, at Wake Forest, 1/30/21 Season: N/A ACC: 1, at Wake Forest, 1/30/21 3-Point Field Goal Attempts Career: 1*, at Wake Forest, 1/30/21 3-Point Field Goal Attempts Career: 1*, at Wake Forest, 1/30/21 Season: N/A ACC: 1, at Wake Forest, 1/30/21 Free Throws Made Career: Career: 3~, vs. Yale, 12/1/18 Season: 2~, vs. Clemson, 12/4/21 Free Throw Attempts Career: Career: 4~, vs. Yale, 12/1/18 Season: 2~, vs. Fordham, 12/12/21 ACC: 2, vs. Clemson, 12/4/21 Minutes Career: Career: 29, at Wake Forest, 1/30/21
) 2 2 4 2 4 5	6 4 3 7 1 3 6 3 -	1 1 0 1 1 0 1 0	ACC: 6, vs. Notre Dame, 1/24/21 3-Point Field Goals Made Gareer: Career: 1, at Wake Forest, 1/30/21 Season: N/A ACC: 1, at Wake Forest, 1/30/21 3-Point Field Goal Attempts Career: 1*, at Wake Forest, 1/30/21 Season: N/A ACC: 1, at Wake Forest, 1/30/21 Season: N/A ACC: 1, at Wake Forest, 1/30/21 Free Throws Made Career: Career: 3~, vs. Yale, 12/1/18 Season: 2~*, vs. Fordham, 12/12/21 ACC: 2, vs. Clemson, 12/4/21 Free Throw Attempts Career: Career: 4~, vs. Yale, 12/1/18 Season: 2~*, vs. Fordham, 12/12/21 ACC: 2, vs. Clemson, 12/4/21 Minutes Career: 29, at Wake Forest, 1/30/21 Career: 29, at Wake Forest, 1/30/21 Season: 21, vs. Wake Forest, 1/1/22
) 2 2 1 2 1	6 4 3 7 1 3 6 3 -	1 1 0 1 1 0 1 0	ACC: 6, vs. Notre Dame, 1/24/21 3-Point Field Goals Made Career: 1, at Wake Forest, 1/30/21 Season: N/A ACC: 1, at Wake Forest, 1/30/21 3-Point Field Goal Attempts Career: 1*, at Wake Forest, 1/30/21 Season: N/A ACC: 1, at Wake Forest, 1/30/21 Free Throws Made Career: 3-, vs. Yale, 12/1/18 Season: 2~*, vs. Fordham, 12/12/21 ACC: 2, vs. Clemson, 12/4/21 Free Throw Attempts Career: 4, vs. Yale, 12/1/18 Season: 2~*, vs. Fordham, 12/12/21 ACC: 2, vs. Clemson, 12/4/21 Free Throw Attempts Career: 4, vs. Yale, 12/1/18 Season: 2~*, vs. Fordham, 12/12/21 ACC: 2, vs. Clemson, 12/4/21 Minutes Career: 29, at Wake Forest, 1/30/21 Season: 21, vs. Wake Forest, 1/30/21 Season: 21, vs. Wake Forest, 1/30/21

As a Freshman (2017-18): Redshirted and did not compete.

High School: Member of the 2017 Jordan Brand Classic Regional Team ... Ranked No. 91 nationally by ESPN, including No. 16 among power forwards and first in New Jersey ... Joined former Miami teammate Dejan Vasiljevic on the Australian U19 team, averaging 4.0 points, 4.1 rebounds and 0.7 blocks for the Emus at the 2015 FIBA World Championship ... Played high school basketball at Australia's Centre of Excellence before attending Blair Academy in New Jersey ... Other Blair grads include NBA players Luol Deng, Charlie Villanueva and Royal Ivey ... Played on the AAU circuit for the PSA Cardinals ... Pangos All-American Camp Top 30 Cream of the Crop Game ... Committed to Miami over Connecticut, Florida and Kansas.

Virginia

racuse

vs. Clemso

Personal: Born May 12, 1998, in Cairo ... Moved to Australia at three months old ... Of Dinka descent ... Older brother, Gorjok, plays for ERA Nymburk in the Czech Republic after spending one year at California Baptist and four at Florida ... Younger brother, Akoldah, plays for the Illawarra Hawks of the NBL ... Moved to New Jersey in the fall of 2015 to begin his career at Blair Academy ... Earned a bachelor's degree from Miami in May 2021 after majoring in sociology with a minor in sport administration ... Currently pursuing a second bachelor's degree in liberal arts.

CAREER	STAT	ISTIC	cs		Tota			3-Po	oint		Free	Throws	5		Rebo	ounds							Scori	ng	
Year	GP	GS	Min	Avg	FG	FGA	Pct	FG	FGA	Pct	FT	FTA	Pct	Off	Def	Tot	Avg	PF	FO	Ast	ΤO	Blk	Stl	Pts	Avg
2017-18	DNF	C																							
2018-19	8	1	117	14.6	8	24	.333	0	1	.000	4	10	.400	16	17	33	4.1	15	0	5	3	9	1	20	2.5
2019-20	7	0	84	12.0	5	8	.625	0	0	.000	2	6	.333	4	10	14	2.0	7	0	1	2	4	4	12	1.7
2020-21	25	2	347	13.9	25	54	.463	1	4	.250	3	7	.429	19	59	78	3.1	25	0	5	12	14	8	54	2.2
2021-22	17	3	98	5.8	6	11	.545	0	0	.000	7	8	.875	5	9	14	0.8	10	0	3	1	2	2	19	1.1
TOTAL	57	6	646	11.3	44	97	.454	1	5	.200	16	31	.516	44	95	139	2.4	57	0	14	18	29	15	105	1.8

@CANESHOOPS GAME 21



FILIPPOS GKOGKOS



THIRD-YEAR SOPHOMORE | GUARD | 6-3 | 195

Athens, Greece | International School of Bucharest (Romania)

- A brilliant student who brings an energetic personality to the team

- Solid shooter and ball-handler

- Six of the 11 minutes he played over his first two seasons as a Hurricane came against North Carolina (1/25/20) at the Dean E. Smith Center

As a Sophomore (2020-21): Season did not count towards eligibility due to COVID-19 pandemic ... Played in four games, all against conference foes ... Finished the year with one rebound in seven minutes of action ... Took classes remotely from Romania during the fall and returned to Miami in January, rejoining the team in advance of its win over No. 16/18 Louisville (1/6/21) ... Made his season

2021-22				2020-21				2019-20		
Opposition	Ρ	R	Α	<u>Opposition</u>	Р	R	Α	Opposition	Р	F
Canisius	-	-	-	North Florida	-	-	-	Louisville	-	-
JCF	-	-	-	Stetson	-	-	-	Florida Atlantic	-	-
at Florida Atlantic	-	-	-	Purdue	-	-	-	at UCF	-	-
Florida A&M	-	-	-	FGCU	-	-	-	Quinnipiac	0	(
vs. Dayton	-	-	-	Pittsburgh	-	-	-	vs. Missouri State	-	-
vs. North Texas	-	-	-	Jacksonville	-	-	-	vs. Florida	-	-
vs. Alabama	0	0	0	at Virginia Tech	-	-	-	vs. UConn	-	-
at Penn State	-	-	-	Clemson	-	-	-	at Illinois	-	
Clemson	-	-	-	North Carolina	-	-	-	Alabama A&M	-	
Lipscomb	0	0	0	at NC State	-	-	-	vs. Temple	-	
vs. Fordham	-	-	-	at Boston College	-	-	-	Coppin State	0	2
Stetson	-	-	-	Louisville	-	-	-	at Clemson	-	-
NC State	-	-	-	at Syracuse	-	-	-	Duke	-	-
Wake Forest	-	-	-	Notre Dame	-	-	-	at Louisville	-	
Syracuse	-	-	-	at Florida State	0	0	0	Pittsburgh	-	
at Duke	-	-	-	at Wake Forest	-	-	-	at NC State	0	(
at Florida State	-	-	-	Duke	-	-	-	Florida State	-	
North Carolina	0	1	0	Virginia Tech	-	-	-	at Duke	0	(
Florida State	-	-	-	at Notre Dame	-	-	-	at North Carolina	0	(
at Virginia Tech	-	-	-	Georgia Tech	0	0	0	Virginia Tech	-	
at Georgia Tech	-	-	-	Florida State	0	1	0	at Pittsburgh	-	
Notre Dame	-	-	-	at Clemson	-	-	-	NC State	-	
at Virginia	-	-	-	at Virginia	0	0	0	at Florida State	0	1
Georgia Tech	-	-	-	Boston College	-	-	-	Boston College	0	(
at Wake Forest	-	-	-	vs. Pittsburgh	-	-	-	Wake Forest	1	
at Louisville	-	-	-	vs. Clemson	-	-	-	at Virginia Tech	-	
Virginia	-	-	-	vs. Georgia Tech	-	-	-	at Notre Dame	-	
at Pittsburgh	-	-	-					at Georgia Tech	-	
Virginia Tech		-	-					Virginia	-	
at Boston College								Svracuse	_	
at Syracuse								vs. Clemson	_	

debut at No. 16 Florida State (1/27) ... Also earned playing time versus Georgia Tech (2/20) and No. 11/9 Florida State (2/24), as well as on the road against the reigning national champion, No. 21/20 Virginia (3/1).

As a Freshman (2019-20): Joined the team as a walk-on ... Appeared in seven games, including five in ACC play ... Totaled three rebounds and one steal in 14 minutes of action ... Made his Miami debut against Quinnipiac (11/16) ... Grabbed two rebounds versus Coppin State (12/21) ... Played a season-high six minutes at North Carolina (1/25) and recorded his first steal ... Pulled down a rebound at eighth-ranked Florida State (2/8).

High School: Graduated from the International School of Bucharest in Romania ... Played for Ka Sam Basketball Club ... Aided his team to a third-place finish in the Romanian Basketball Federation tournament in 2019 ... Ranked as a top-five player in the league after averaging 23 points, 12 rebounds and four assists per game ... Helped his team finish second in 2018 after tallying 20 points, 11 boards and five assists per contest ... Finished in fourth place in Romania in 2017 and took second in 2016 ... Competed in national and international fencing tournaments, including winning the Romanian U16 title in 2017 and U17 crown in 2018, as well as the Greek U20 championship in 2018 ... High school prefect and high honors receipt for his academic success.

Personal: Full name is Filippos Gkogkos ... Name is pronounced Fill-EEP-Ose GO-Gose ... Goes by Filip ... Born June 16, 2001 ... Parents are Anargyros Gkogkos and Theano Milla ... Father is a business executive and mother owns a company ... Has an older brother, Alexandros ... Double-majoring in business analytics and finance, with a minor in political economy business ... Favorite athlete is LeBron James because of his athletic ability, accomplishments, community involvement and personality ... Best sports memory is winning the Romanian national title in 2015, the year before starting high school ... Chose Miami because of its great business school, receiving an academic scholarship and the opportunities the University provides ... Also considered attending Drexel, Hofstra, North Carolina and San Diego.

CAREER	STAT	ISTIC	s		Total			3-Po	int		Free	Throws	6		Rebo	ounds							Scor	ring	
Year	GP	GS	Min	Avg	FG	FGA	Pct	FG	FGA	Pct	FT	FTA	Pct	Off	Def	Tot	Avg	PF	FO	Ast	ΤO	Blk	Stl	Pts	Avg
2019-20	7	0	14	2.0	0	3	.000	0	0	.000	0	0	.000	1	2	3	0.4	1	0	0	0	0	1	0	0.0
2020-21	4	0	6	1.5	0	1	.000	0	0	.000	0	0	.000	1	0	1	0.3	0	0	0	0	0	0	0	0.0
2021-22	3	0	4	1.3	0	1	.000	0	1	.000	0	0	.000	0	1	1	0.3	0	0	0	0	0	0	0	0.0
TOTAL	14	0	24	1.7	0	5	.000	0	1	.000	0	0	.000	2	3	5	0.4	1	0	0	0	0	1	0	0.0

i onita	
Career:	N/A
Season:	N/A
ACC:	N/A
Reboun	
Career:	2, vs. Coppin State, 12/21/19
Season:	1, vs. North Carolina, 1/18/22
ACC:	1*, vs. North Carolina, 1/18/22
Assists	
Career:	N/A
Season:	N/A
ACC:	N/A
Steals	
Career:	1, at North Carolina, 1/25/20
Season:	N/A
ACC:	1, at North Carolina, 1/25/20
Blocked	
Career:	N/A
Season:	N/A
ACC:	N/A
	als Made
Career:	N/A
Season:	N/A
ACC:	N/A
	al Attempts
Career:	2, at North Carolina, 1/25/20
Season:	1~, vs. Alabama, 11/28//21
ACC:	2, at North Carolina, 1/25/20
	Field Goals Made
Career:	N/A
Season:	
ACC:	N/A
	Field Goal Attempts
Career:	1~, vs. Alabama, 11/28//21
Season:	1~, vs. Alabama, 11/28//21
ACC:	N/A
	rows Made
Career:	
Season:	
ACC:	N/A
	row Attempts
Career:	N/A
Season:	
ACC:	N/A
Minutes	
Career:	
Season:	2~, vs. Alabama, 11/28//21
ACC:	6, at North Carolina, 1/25/20
	d more than once with most recent listed
~ ĸegular	season game at neutral site

GKOGKOS CAREER / SEASON HIGHS

Points



BENSLEY JOSEPH



FIRST-YEAR FRESHMAN | GUARD | 6-1 | 195

Arlington, Mass. | Putnam Science Academy (Conn.)

- True point guard with strong knowledge of how to guarterback his team on the offensive end

- Relentless defender who is physically prepared to come in as a freshman because of his strength and athletic ability - After not playing in Miami's season opener, earned 17 minutes of action against UCF (11/13/21) and hit a big 3-pointer with 25 seconds left for

his first collegiate points on his first field-goal attempt - Scored eight points on 3-of-4 shooting, including a 2-of-3 clip from deep, versus Dayton (11/25/21) in the ESPN Events Invitational - Tallied seven points in the win over NC State (12/29/21), shooting 2-of-3 from the field, 1-of-2 on 3-pointers and 2-of-2 at the line - Made a 3-pointer in the victory against Wake Forest (1/1/22), his third straight game doing so, and improved 7-of-9 from deep on the season - Hit two 3-pointers against Syracuse (1/5/22), including the go-ahead shot, during Miami's 24-4 run that turned an 18-point deficit into a twopoint lead

High School: Graduated from Putnam Science Academy (Conn.) ... Consensus top-150 recruit, unanimously considered the best prospect in Connecticut ... Considered a four-star recruit by ESPN, 247Sports and the 247Sports Composite ... Ranked No. 80 overall and No. 14 among point guards by ESPN ... Placed No. 126 in the 247 rankings, including No. 19 at his position ... Tabbed as the No. 103 recruit, including No. 16 among point guards, by the 247Sports Composite ... Also finished No. 148 in the Rivals rankings, good for No. 27 at his position ... Missed his entire senior season with a left ankle injury sustained in a scrimmage ... Attended Cushing Academy (Mass.) as a junior and served as the team captain ... Averaged 15.4 points, 7.2 rebounds and 6.8 assists per game, en route to Class AA All-NEPSAC honors ... Went to his hometown Arlington High School (Mass.) for two years ... Played on the soccer team as a sophomore ... The Detroit Pistons' Hamidou Diallo also graduated from Putnam, while the Milwaukee Bucks' Pat Connaughton also hails from Arlington, Mass.

2021-2		_		JOSEPH CAREER / SEASON HIGHS
Opposition Canisius	Р	R	<u>_</u> A	Points
UCF	3	1	1	Career: 8~, vs. Dayton, 11/25/21
at Florida Atlantic	4		Ó	
Florida A&M	0 0	3	1	Season: 8~, vs. Dayton, 11/25/21
vs. Dayton	8		1	ACC: 7, vs. NC State, 12/29/21
vs. North Texas		0	1	Rebounds
vs. Alabama	0	3	0	Career: 4, vs. Lipscomb, 12/8/21
at Penn State	0	2	1	
Clemson	3	2	0	Season: 4, vs. Lipscomb, 12/8/21
Lipscomb		4	2	ACC: 3, vs. North Carolina, 1/18/22
vs. Fordham	0		1	Assists
Stetson		2	1	Career: 2*, vs. North Carolina, 1/18/22
NC State		1	1	
Wake Forest	4		1	Season: 2*, vs. North Carolina, 1/18/22
Syracuse	6		1	ACC: 2, vs. North Carolina, 1/18/22
at Duke	0		0	Steals
at Florida State	0 5	0	0	Career: 1*, at Duke, 1/8/22
North Carolina Florida State	5		2	
at Virginia Tech	0		0	Season: 1*, at Duke, 1/8/22
at Virginia Tech	U	U	0	ACC: 1*, at Duke, 1/8/22
Notre Dame	-	2	-	Blocked Shots
at Virginia	-	-	-	Career: N/A
Georgia Tech	-	-	-	Season: N/A
at Wake Forest	-	-	-	
at Louisville	-	-	-	ACC: N/A
Virginia	-	-	-	Field Goals Made
at Pittsburgh Virginia Tech	-	-	-	Career: 3~, vs. Dayton, 11/25/21
at Boston College				Season: 3~, vs. Dayton, 11/25/21
at Syracuse				
at oyraoudo				ACC: 2*, vs. North Carolina, 1/18/22

ason: 8~, vs. Dayton, 11/25/21 7, vs. NC State, 12/29/21 bounds areer: 4, vs. Lipscomb, 12/8/21 ason: 4, vs. Lipscomb, 12/8/21 3, vs. North Carolina, 1/18/22 sists areer: 2*, vs. North Carolina, 1/18/22 eason: 2*, vs. North Carolina, 1/18/22 2, vs. North Carolina, 1/18/22 eals areer: 1*, at Duke, 1/8/22 eason: 1*, at Duke, 1/8/22 CC: 1*, at Duke, 1/8/22 ocked Shots areer: N/A ason: N/A N/A eld Goals Made reer: 3~, vs. Dayton, 11/25/21 bason: 3~, vs. Dayton, 11/25/21 CC: 2*, vs. North Carolina, 1/18/22 Field Goal Attempts Career: 6, vs. Syracuse, 1/5/22 Season: 6, vs. Syracuse, 1/5/22 ACC: 6, vs. Syracuse, 1/5/22 3-Point Field Goals Made Career: 2*, vs. Syracuse, 1/5/22 Season: 2*, vs. Syracuse, 1/5/22 ACC: 2, vs. Syracuse, 1/5/22 3-Point Field Goal Attempts Career: 6, vs. Syracuse, 1/5/22 Season: 6, vs. Syracuse, 1/5/22 ACC: 6, vs. Syracuse, 1/5/22 Free Throws Made Career: 4, at Florida Atlantic, 11/16/21 Season: 4, at Florida Atlantic, 11/16/21 2, vs. NC State, 12/29/21 ACC: Free Throw Attempts Career: 4, at Florida Atlantic, 11/16/21 Season: 4, at Florida Atlantic, 11/16/21 2*, vs. Wake Forest, 1/1/22 ACC: Minutes Career: 19*, vs. North Carolina, 1/18/22 Season: 19*, vs. North Carolina, 1/18/22 19*, vs. North Carolina, 1/18/22 ACC: * Recorded more than once with most recent listed

Personal: Full name is Bensley Ralph Joseph ... Goes by Benz ... Born Feb. 18, 2002, in Miami ... Lived in Miami for the first eight months of his life, before moving to Massachusetts ... Mother is Rachel Lamonge ... Does not have any siblings ... Majoring in entrepreneurship ... Favorite athlete is Damian Lillard because he is a realist on and off the court, as well as a reliable late-game player ... Best sports memory is hitting a buzzer-beating jump-shot against Canterbury School as a junior and getting mobbed by his teammates ... Committed to Miami over Boston College, Georgetown, Marquette and Providence ... Chose Miami because he felt the staff valued his game and showed the most interest.

CAREER STATISTICS 3-Point Total Scoring Free Throws Rebounds GP GS Min Avg FG FGA Pct FG FGA Pct FTA Pct Off Def Tot PF FO Ast то Blk Pts Avg Year FT Avg Stl 24 2.5 2021-22 19 0 233 12.3 14 35 400 19 .579 .818 24 24 48 21 0 24 TOTAL 19 0 233 12.3 14 35 .400 11 19 .579 11 .818 21 1.3 0 14 11 2.5



KAMERON MCGUSTY

R

20 28 14

14

8 18

21 12 15

19 14 17

20 12 19

A

0

4

2021-22

<u>Opposition</u> Canisius UCF

at Florida Atlantic

Florida A&M vs. Dayton vs. North Texas

vs. Alabama

at Penn State

Clemson

Lipscomb

Stetson NC State

vs. Fordham

Wake Forest

Syracuse at Duke at Florida State

North Carolina

Florida State at Virginia Tech at Georgia Tech

Notre Dame

at Virginia Georgia Tech

at Wake Forest



SIXTH-YEAR REDSHIRT SENIOR | GUARD | 6-5 | 190

Opposition North Florida

Stetson

Purdue

FGCU

Pittsburgh

Jacksonville

at Virginia Tech Clemson North Carolina at NC State

at Boston College Louisville at Syracuse Notre Dame

at Florida State at Wake Forest Duke

Virginia Tech at Notre Dame Georgia Tech

Florida State

at Clemson

at Virginia Boston College

vs. Pittsburgh

vs. Rhode Island

2020-21

R

2

0

10 11

18 5 0 2

3

9

20 13 17 6 18 12 8 12 $\begin{array}{r}
 3 \\
 4 \\
 5 \\
 3 \\
 4 \\
 5 \\
 5 \\
 4 \\
 4 \\
 5 \\
 6 \\
 \end{array}$

4

4 33

0

4

2019-20

R

2 3 10

3 5 5

6 10

12

8 17

22 19 10

13 21 12

3 2

21

/ 0

0

0

2 0

0

4

Opposition Louisville

at UCF

Louisville Florida Atlantic

Quinnipiac vs. Missouri State vs. Florida

vs. UConn at Illinois Alabama A&M

vs. Temple

Coppin State at Clemson Duke

at Louisville

Pittsburgh at NC State

at Duke

Florida State

Virginia Tech at Pittsburgh

at Florida State Boston College

at Virginia Tech

Wake Forest

NC State

at North Carolina

Katy, Texas | Oklahoma | Sunrise Christian Academy (Kan.)

- 20-Point Games: 20 (14 at Miami; seven in 2021-22)

- 10-Point Games: 82 (54 at Miami; 19 in 2021-22)

- 10-Rebound Games: Seven (all at Miami; five in 2021-22)

- Five-Assist Games: Six (all at Miami; three in 2021-22) - Double-Doubles: Seven (all at Miami; five in 2021-22)

- Experienced, multi-dimensional offensive player who is

counted upon as a leader on and off the court - After getting in the best shape of his life, as well as improving his athletic ability, 3-point range and overall game in advance of the 2020-21 season, continued to further that development

heading into 2021-22 - Dropped body fat by eight percent (12 to four) between

August 2019 and October 2021, while upping his vertical jump by seven inches

- Recorded the first double-digit rebounding output (10) and first double-double of his career in his first road game at Miami, a victory at UCF (11/12/19)

- Earned Co-ACC Player of the Week distinction on 12/23/19 after averaging 20.0 points on 58.3 percent shooting to go along with 7.5 boards in Miami's wins over Temple (12/17/19) and Coppin State (12/23/19)

 Averaged 15.6 points in wins and 8.8 points in losses d the 2019-20 season, plus missed three additional defeat to back spasms

- Scored 15 points of his 18 points in the second half in t

win over Purdue (12/8/20) to help Miami rally back from

by 20, including giving the team the lead on a pair of free three-point play with 42.3 ticks to go and icing the game seconds left

- After missing seven of the prior eight games due to a ri action at Syracuse (1/19/21) and scored nine points to s reaching quadruple digits in his 97th collegiate outing

- Of his career-high seven assists at Clemson (2/27/21), alone, already good for a career best

- Logged 14 points and four assists in the ACC Tournam (3/9/21) and Clemson (3/10/21), giving him six outings in least four assists after previously reaching that mark only three times as a collegian - Tallied game highs in points (25) and rebounds (season-high-tying seven) in the ACC Tournament quarterfinals against Georgia Tech (3/11/21), finishing 10-of-16 from the floor to

set a career best in makes, as well as tying for the third-most points and second-most made field goals by a Hurricane in ACC Tournament play - Earned 2021 ACC All-Tournament Second Team honors by averaging 17.7 points (No. 10

overall, third among those who played multiple games) and 36.5 minutes per game (ninth overall, fourth among those who played multiple games) and tying for the second-most made field goals in a game with 10

- According to KenPom, committed just 1.21 fouls per 40 minutes in 2020-21, good for the 11th-fewest of any DI player, trailing only Baylor's MaCio Teague at the Power Five level - Opened 2021-22 with the third double-double and first 20-point, 10-rebound performance of his career, connecting on his first four 3-pointers in the win over Canisius (11/9/21) - Notched his fourth 20-point outing in a six-game span (dating back to 2020-21) when he scored a career-high-tying 28 points versus UCF (11/13/21), setting career bests in free throws made (14) and attempted (17) after drawing 10 fouls, with the 17 attempts tied for the

third-most by a Hurricane since the program rebirth (1985-86)

- Shot 12-of-14 at the line at Florida Atlantic (11/16/21), making him 26-of-31 from the stripe over a two-game stretch after never previously surpassing eight FTM or 10 FTA in an outing - Posted an 18-point, career-high 12-rebound double-double in the ESPN Events Invitational win over North Texas (11/26/21), finishing 10-of-11 from the line, marking his third time in the first six games of 2021-22 he made double-digit free throws

- After logging three double-doubles in 111 games through his first four active collegiate seasons, notched his third in the first seven games of 2021-22, including his second in a row, by recording 21 points and 10 rebounds versus No. 10/9 Alabama (11/28/21) in the ESPN Events Invitational

- Set career highs in points (29), made field goals (12) and blocked shots (three) in the win over Lipscomb (12/8/21), finishing 12-of-19 from the floor and 4-of-7 on 3-pointers in just 31 minutes

- Scored 27 points on 9-of-12 shooting, including a 6-of-8 clip from deep that featured a 6-of-6 mark to start, in the win over Stetson (12/20/21), becoming the first Hurricane in Jim Larrañaga's tenure to make six 3-pointers on just eight attempts and the first Miami player to do so since Rion Brown (3/2/11 vs. Maryland)

- One of two ACC players in the last five years, alongside Virginia's Kyle Guy on 3/14/19 versus NC State, to score 25-plus points in a game while making nine-plus field goals and six-plus 3-pointers, and shooting over 75 percent in both categories, while only one other ACC player during that stretch, Duke's Matthew Hurt on 12/4/20 against Bellarmine, has achieved even the shooting numbers - Notched his fourth double-double of the season with a 20-point, 11-rebound performance versus NC State (12/29/21), adding a season-high five assists in the win

- Shot 10-of-11 from the line against Wake Forest (1/1/22), becoming the first DI player this season to make 10 free throws in a game on four occasions and the second to attempt 11 free throws in four outings - Averaged 17.5 points, 9.5 rebounds, 4.0 assists and 2.0 steals per game in wins over NC State (12/29/21) and Wake Forest (1/1/22) to win ACC Player of the Week (1/3/22) and become the third Hurricane to win the award multiple times, joining Jack McClinton (thrice) and Durand Scott (twice), with McClinton the only other one to do so in multiple seasons

- With Miami trailing by one at second-ranked Duke (1/8/22), converted a contested driving layup with 20 seconds left to put the Hurricanes up for good in the upset victory

- Eclipsed 1,500 collegiate points on a fast-break basket with 13:44 left on the first-half clock at Florida State (1/11/22) in his 128th collegiate appearance

- Posted his fifth double-double of the season with a 20-point, 10-rebound outing in the 28-point victory over North Carolina (1/18/22), adding four assists and a season-best four steals

- Totaled 19 points, including 17 in the final 15 minutes, in the win at Virginia Tech (1/26/22), adding seven rebounds and a season-high-tying five assists

during its due the	at Louisville Virginia at Pittsburgh Virginia Tech at Boston College at Syracuse	-	-	-	vs. Clemson vs. Georgia Tech	14 25	1 7	
down								
	vith 1:36 left, not		·		2017-18 (at Ok Opposition	lahom P	a) R	
e with two i	more free throws	with	th	ee	Omaha	9	3	
					Ball State	8	3	
right hamst	tring injury, returi	ned t	0		vs. Arkansas	7	2	
0	0, 1, 1,				vs. Portland	7	2	
surpass 1,0	000 total in his ca	areer	,		vs. Oregon	5	0	
					North Texas	6	2	
fivo como	e in the first 11 m	inuto			UTSA	3	4	
, live came		inute	5		vs. USC	8	1	
					at Wichita State			
nent wins o	over both Pittsbu	rah			Northwestern State	15		
		0			Northwestern	11	2	
n a span o	of seven games v	vith a	IT		at TCU	22		
ly three tin	nes as a collegia	n			Oklahoma State	15	2	

vs. Georgia Tech	25	7	1	at Notre Dame 5 at Georgia Tech 11 Virginia 0 Syracuse 13 vs. Clemson 12	3
					_
2017-18 (at Ok				2016-17 (at Oklaho	
Opposition	<u>P</u>	R	<u>A</u>	Opposition P	
Omaha	9	3	0	Northwestern State 3	
Ball State	8 7	3	1	vs. Tulane 4 vs. Northern Iowa 3	
vs. Arkansas	7	2	2	10.11010101010	
vs. Portland vs. Oregon	5	2	2	vs. Clemson 14 Abilene Christian 6	
North Texas	5 6	2	1	Northern Colorado 6	
UTSA	3	4	0	at Wisconsin 11	
vs. USC	8	1	1	Oral Roberts 8	
at Wichita State	13	1	0	Wichita State 0	
Northwestern State	15	6	0	Memphis 0	
Northwestern	11	2	0	vs. Auburn 4	
at TCU	22	2	0	Baylor 9	
Oklahoma State	15	2	1	at TCU 11	
at West Virginia	10	4	1	at Kansas State 20)
Texas Tech	5	4	0	Kansas 13	3
TCU	3	0	0	Texas Tech 10)
at Kansas State	0	1	0	at West Virginia 17	7
at Oklahoma State	5	2	0	Iowa State 19	9
Kansas	5	1	0	at Texas 21	1
at Alabama	3	2	0	Florida 10	
Baylor	5	2	0	Oklahoma State 22	
at Texas	4	1	0	at Texas Tech 16	
West Virginia	0	0	0	West Virginia 11	
at Iowa State	0	0	0	at Iowa State 13	
at Texas Tech	13	1	0	Texas 11	
Texas	9	0	0	at Oklahoma State 10	
at Kansas	22	3	0	at Baylor 13	
Kansas State	4	2	0	Kansas State 7	
at Baylor	6	4	1	at Kansas 14	
Iowa State	18	2	0	TCU 22	
vs. Oklahoma State	6	2	0	vs. TCU 9	

(Includes two years at University of Ok	
Points	anomaj
Career: 29, vs. Lipscomb, 12/8/21	
Season: 29, vs. Lipscomb, 12/8/21	
ACC: 27, vs. Boston College, 3/5	5/21
Rebounds)/21
	2/04
Career: 12~, vs. North Texas, 11/2	0/ZI S/04
Season: 12~, vs. North Texas, 11/20	0/21
ACC: 11, vs. NC State, 12/29/21	
Assists	
Career: 7, at Clemson, 2/27/21 Season: 5*, at Virginia Tech, 1/26/2	_
Season: 5*, at Virginia Tech, 1/26/2	2
ACC: 7, at Clemson, 2/27/21	
Steals	
Career: 5, vs. Texas, 2/14/17	
Season: 4, vs. North Carolina, 1/18	/22
ACC: 4, vs. North Carolina, 1/18	22
Blocked Shots	
Career: 3, vs. Lipscomb, 12/8/21	
Season: 3, vs. Lipscomb, 12/8/21	
ACC: 1*, at Wake Forest, 1/30/2	1
Field Goals Made	
Career: 12, vs. Lipscomb, 12/8/21	
Season: 12, vs. Lipscomb, 12/8/21	
ACC: 9, vs. Boston College, 3/5/	21
Field Goal Attempts	
Career: 19, vs. Lipscomb, 12/8/21	
Season: 19, vs. Lipscomb, 12/8/21	
ACC: 18, at Clemson, 12/31/19	
3-Point Field Goals Made	
Career: 6, vs. Stetson, 12/20/21	
Season: 6, vs. Stetson, 12/20/21	
	04
ACC: 4, vs. Boston College, 3/5/	21
3-Point Field Goal Attempts	
Career: 9 ^A , vs. Clemson, 3/11/20	
Season: 8, vs. Stetson, 12/20/21 ACC: 7*, vs. Boston College, 3/	- /04
	5/Z1
Free Throws Made	
Career: 14, vs. UCF, 11/13/21	
Season: 14, vs. UCF, 11/13/21	_
ACC: 10, vs. Wake Forest, 1/1/2	2
Free Throw Attempts	
Career: 17, vs. UCF, 11/13/21 Season: 17, vs. UCF, 11/13/21	
Season: 17, vs. UCF, 11/13/21	
ACC: 11, vs. Wake Forest, 1/1/2	2
Minutes	
Career: 44*, at Virginia Tech, 2/19/	20
Season: 38*, vs. Florida State, 1/22	
ACC: 44, at Virginia Tech, 2/19/2	

McGUSTY CAREER / SEASON HIGHS

* Recorded more than once with most recent listed ~ Regular season game at neutral site

KAMERON MCGUSTY



As a Sixth-Year Redshirt Senior (2021-22): Senior CLASS Award Candidate ... ACC Player of the Week (1/3)

As a Redshirt Senior (2020-21): ACC All-Tournament Second Team

Season did not count towards eligibility due to COVID-19 pandemic ... Appeared in 20 games, missing seven due to injury, and made 18 starts ... Averaged 13.3 points, 3.8 rebounds, 2.8 assists and 1.3 steals per outing ... Ranked second on the team in points, assists, steals and minutes (33.2) per game ... One of 15 ACC players with multiple 25-point performances ... Tied for the third-most points (25) and second-most made field goals (10) by a Hurricane in an ACC Tournament game ... Scored double-digit points in 14 contests, with 15-plus in six, 20-plus in three and 25-plus in two, both within the last four games ... Grabbed five-plus rebounds eight times ... Dished out four-plus assists on seven occasions, with a high of seven ... Played at least 30 minutes 16 times, with 35-plus in his final 13 outings and 39-plus twice ... Led Miami in assists nine times and scoring six times, both second-most on the team, as well as in steals six times and rebounds once ... Totaled 10 points, seven rebounds and four assists in the game against FGCU (12/12), keeping him out for the remainder of the contest and seven of the eight ensuing affairs ... Scored 20 points on 8-of-15 shooting versus Notre Dame (1/24) ... Totaled 13 points, going 3-of-6 from deep, and notching three steals at No. 16 Florida State (1/27) ... Posted 17 points, finishing 7-of-12 overall and 3-of-4 on 3-pointers, at Wake Forest (1/30), adding five rebounds ... Registered 18 points in a season-high three steals at No. 16 Virginia Tech (2/6) ... Compiled 12 points, five rebounds, three assists and a season-high three steals at Notre Dame (2/14) ... Distributed a career-best seven assists at Clemson (2/27) ... Scored 14 points on 6-of-11 shooting at No. 21/20 Virginia (3/1) ... Poured in 25 points —shooting 9-of-6 from deep and 5-of-5 at the line—in 39 minutes versus Boston College (3/5) in the final game of the regular season, adding six rebounds, five assists and two steals ... Tallied 14 points in the ACC Tournament opening round against Pittsburgh (3/9)

As a Redshirt Junior (2019-20): Co-ACC Player of the Week (12/23)

Played in 28 games, missing three due to injury, and earned 21 starts, including in each of the first 18 affairs before getting hurt ... Averaged 12.5 points, third on the team, 4.0 rebounds and 1.6 assists over 29.4 minutes, also third-best on the roster, per game ... Shot 43.5 percent from the floor, second among Hurricanes ... Tenth Hurricane—13th honor—to win ACC Player of the Week, including the first since Tonye Jekiri on 11/23/15 ... Tied for the most points (28) and assists (six) in a game by a Hurricane, as well as posted the second-highest minute total (44) ... Scored in double figures 21 times, with 15-plus in 10 appearances and 20-plus in four ... Grabbed five-plus rebounds 10 times, including doing so in six of the first 11 games, and notched 10 twice ... Played 30-plus minutes 15 times, 35-plus 10 times and 40-plus thrice Paced Miami in scoring on eight occasions and in rebounding twice ... Lone Hurricane with two double-doubles ... Scored 12 points against fifth-ranked Louisville (11/5) in his Miami debut ... Notched a double-double with 17 points and a career-high 10 boards in 35 minutes at UCF (11/12) ... Scored 22 points on 7-of-11 shooting from the floor, including 4-of-6 from deep, and a 4-of-4 mark at the line against Quinnipiac (11/16) ... Totaled 19 points and five boards versus Missouri State (11/21) in the Charleston Classic ... Posted 21 points and six rebounds against Alabama A&M, shooting 9-of-15 from the floor, with a 5-of-7 mark from deep and 5-of-6 tally at the line against Coppin State (12/21), setting career highs in points, made field goals and made 3-pointers, as well as a season high in steals (three) ... Notched 15 points in 41 minutes in the overtime win at Clemson (12/31) ... Compiled 18 points and seven boards at No. 13/11 Louisville (1/7) ... Scored 19 points on 8-of-72 shorting versus Pittsburgh (1/12) ... Registered 15 points and a career-high six assists against Ninth-ranked Florida State (1/18) ... Scored 13 points at eighth-ranked Duke and went 6-of-6 from the

As a Junior (2018-19): Transferred from the University of Oklahoma ... Sat out season in accordance with NCAA transfer rules.

As a Sophomore at Oklahoma (2017-18): Preseason All-Big 12 Team Honorable Mention

Played in 32 games, making eight starts ... Averaged 8.0 points per game in 18.5 minutes per game ... Shot 42.3 percent from field, 33.3 percent from 3-point range and 75.0 percent from free-throw line ... Averaged 8.1 points and shot 40.0 percent (20-50) from 3-point range in Big 12 play ... Had nine games of double-digit scoring, including two games with 20-plus points ... Shot 4-of-6 from the field to score nine points against Omaha (11/12) ... Sunk a pair of 3-pointers and scored eight points against USC (12/8) ... Led Oklahoma reserves with a then-season-high 13 points at Wichita State (12/16), making 3-of-6 attempts from behind the arc ... Produced a career-high-tying 22 points against TCU (12/30) ... Came off bench to shoot 3-of-3 from deep and score 13 points at Texas Tech (2/13) ... Tied his career high with 22 points at Kansas (2/19) ... Scored 18 points with 4-of-7 3-point shooting against lowa State (3/2) ... Started and scored nine points in the NCAA Tournament Round of 64 against Rhode Island (3/15).

As a Freshman at Oklahoma (2016-17): All Big-12 Team Honorable Mention ... Big 12 All-Newcomer Team ... Big 12 Newcomer of the Week (3/5)

Played in all 31 games with 17 starts ... Averaged 10.9 points and 2.2 rebounds in 24.9 minutes ... Shot 43.0 percent from the field, 35.2 percent from 3-point range and 77.8 percent from the line ... During conference play, led the Sooners with 14.4 points (No. 12 in Big 12), 2.3 rebounds and 1.0 steal in 30.7 minutes per game ... Shot 30-of-79 (38.0 percent) from 3-point range in Big 12 games (No. 11 in Big 12) ... First Oklahoma freshman to earn All-Big 12 honors and All-Newcomer status since Tommy Mason-Griffin in 2009-10 ... Finished third in conference scoring among freshmen ... Had a double-figure scoring streak of 15 consecutive outings (Jan. 3-Feb. 21), the longest streak by a Sooner freshman since Jeff Webster (22) in 1990-91 and longest by any Big 12 freshman on the season ... Shot 4-of-4 from the field to score 11 points in first true road game at Wisconsin (12/3) ... Logged 20 points, shooting 5-of-9 from the field and 2-of-3 from 3-point range while making 8-of-9 foul shots, against Kansas State (1/7) ... Made his starting debut versus Kansas (1/10), scoring a team-best 13 points ... Notched 17 points at seventh-ranked West Virginia (1/18) ... Tallied 21 points at Texas (1/23) ... Posted 19 points against Iowa State (1/21) ... Recorded a career-high 22 points against Oklahoma State (1/30) ... Scored 14 points against Kansas (2/27) ... Tied a career best with 22 points versus TCU (3/4).

High School: Graduated from Sunrise Christian Academy (Kan.) ... Consensus four-star, top-55 recruit ... Ranked as the No. 46 prospect, including the No. 10 shooting guards, by ESPN ... Tabbed as the No. 47 overall player, including seventh among shooting guards, by 247Sports, which placed him No. 41 on its composite list ... Listed as the nation's No. 51 recruit by Rivals ... Attended Seven Lakes High School (Texas) the first three years of his prep tenure ... Averaging 22 points, five rebounds and three rebounds as a junior, winning district offensive player of the year honors and helping team reach the third round of the state playoffs ... Became the first player in his district to win MVP as a sophomore after leading Seven Lakes to a perfect 14-0 mark in district play ... NBA standout Buddy Hield and former Miami basketball player Raphael Akpjeiori also attended Sunrise Christian Academy.

Personal: Full name is Kameron Alexander McGusty ... Goes by Kam ... Born Sept. 9, 1997 ... Parents are Kerol McGusty and Julie Winn ... Father played basketball at Stephen F. Austin ... Mother is a talent acquisition manager ... Has a younger half-sister, Kylie, a younger stepsister, Jayden, and a younger stepbrother, Jackson ... Graduated from Miami in May 2021 after majoring in sport administration with a minor in sociology ... Currently pursuing a second bachelor's degree as an exploratory arts and sciences major ... Favorite athlete is LeBron James because of his influence ... Chose Miami because of the opportunity to play and accomplish his goals ... Committed to Miami over Houston and Virginia Tech.

CAREER	STAT	ISTIC	cs		Tota			3-Po	int		Free	Throws	5		Rebo	ounds							Scor	ing	
Year	GP	GS	Min	Avg	FG	FGA	Pct	FG	FGA	Pct	FT	FTA	Pct	Off	Def	Tot	Avg	PF	FO	Ast	TO	Blk	Stl	Pts	Avg
2016-17*	31	17	771	24.9	125	291	.430	38	108	.352	49	63	.778	12	55	67	2.2	41	0	27	48	8	24	337	10.9
2017-18*	32	8	592	18.5	90	213	.423	34	102	.333	42	56	.750	12	50	62	1.9	34	0	11	26	1	11	256	8.0
2018-19	DN	C																							
2019-20	28	21	824	29.4	130	299	.435	38	116	.328	51	68	.750	13	98	111	4.0	35	0	44	64	5	19	349	12.5
2020-21	20	18	664	33.2	98	220	.445	24	75	.320	46	56	.821	10	65	75	3.8	20	0	56	49	1	25	266	13.3
2021-22	20	20	670	33.5	119	244	.488	30	82	.366	89	108	.824	18	105	123	6.2	40	0	48	36	4	33	357	17.9
OKLA.	63	25	1363	21.6	215	504	.427	72	210	.343	91	119	.765	24	105	129	2.0	75	0	38	74	9	35	593	9.4
MIAMI	68	59	2158	31.7	347	763	.455	92	273	.337	186	232	.802	41	268	309	4.5	95	0	148	149	10	77	972	14.3
TOTAL	131	84	3521	26.9	562	1267	.444	164	483	.340	277	351	.789	65	373	438	3.3	170	0	186	223	19	112	1565	5 11.9
* - at Uni	iversit	v of (Oklahoi	na																					



JORDAN MILLER



FOURTH-YEAR JUNIOR | GUARD | 6-7 | 195

Middleburg, Va. | George Mason | Loudoun Valley

- 20-Point Games: Seven (one in 2021-22)
- 10-Point Games: 57 (seven in 2021-22)
- 10-Rebound Games: 10 (one in 2021-22)
- Five-Assist Games: Two (zero in 2021-22)
- Double-Doubles: Seven (zero in 2021-22)

- Extremely confident player who can hit open shots and is an outstanding offensive rebounder

- Fun person to play with because of his high basketball IQ, as he makes good decisions on both ends of the court and is an ideal fit for what Miami needs

- In his first ACC game, scored a season-high 13 points against Clemson (12/4/21), shooting 3-of-5 from 3-point range after making two prior long-range shots all season, including hitting the go-ahead 3-pointer with 2:55 left

- Against Lipscomb (12/8/21), became the second DI player this season to tally 12pts/7reb/5stl/3blk/2ast in a game, joining Utah Valley's Fardaws Aimag (12/1/21 vs. BYU)

- Also became the first DI player to reach each of those figures without recording a turnover in over eight years, dating back to 11/8/13 when Utah's Delon Wright did so against non-DI Evergreen State, as well as the first to do so versus a DI program since Charleston Southern's Kelvin Martin on 12/17/11 against the College of Charleston

- Grabbed a season-high 11 rebounds versus Stetson (12/20/21), marking the second time a Hurricane eclipsed 10 boards this year - Scored a season- and game-high 25 points, tied for the third-most of his career, in the win over NC State (12/29/21), finishing 9-of-16 from the floor, one shy of his career best in makes, and 4-of-6 on 3-pointers, a season high in makes

- Posted 17 points on 7-of-9 shooting, including a 3-of-5 clip from deep, in the victory against Wake Forest (1/1/22) and, with his first basket of the game, eclipsed 1,000 points as a collegian in his 83rd appearance

- Tabbed by ESPN's Seth Greenberg on 1/3/22 as a Co-National Player of the Week after averaging 21.0 points per game in the triumphs over NC State and Wake Forest

- Totaled 11 points, eight rebounds and a career-high six steals in the win over Syracuse (1/5/22), the latter mark then tying for the most ever by a Miami player in an ACC game and third-most in any game, as well as the top figure by a Hurricane in over six years, dating back

to 1/2/16 when Angel Rodriguez had six versus Syracuse

- Scored 17 points in the victory at second-ranked Duke (1/8/22) and grabbed an offensive rebound with 34 seconds left that led to the game-winning basket with 20 ticks remaining

Navy

LIU

LIMBC

at TCU VCU

UMass

St Bonaventure

at La Salle at George Was Richmond

at Davidson Rhode Island

at Richmond

St. Joseph's

at Duquesne

Saint Louis at Fordham vs. St. Joseph's

Dayton

at St. Bonaventure

at UMass at VCU George Washington

17 15 11

8 2

13 12

9

15 8

12

11 2

11 2

10 13

19

13 17

19

9

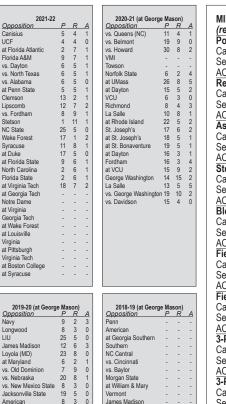
ninaton

3

- Posted 18 points, including 14 in the first half, on 7-of-9 shooting in the win at Virginia Tech (1/26/22), adding seven rebounds, two assists and two blocks

As a Junior at George Mason (2020-21): Third Team All-Atlantic 10 ... DC Paradise Jam All-Tournament Team

Played in 20 of 22 games, logging 18 starts ... Led the team in points (15.8), rebounds (6.1) and minutes (32.9) per outing, while placing third in both assists (2.0) and steals (1.0) ... Finished sixth in the A-10 in offensive rebounds per game (2.4), as well as No. 10 in scoring and No. 11 in field goal percentage (46.3) ... Scored in double figures 17 times, with 15-plus on 13 occasions and 20-plus thrice ... Grabbed five boards in 13 games, with eight-plus in seven of them, reaching double digits twice ... Played 30-plus minutes 16 times, with 35-plus in nine games and over 40 twice ... Compiled two double-doubles ... Posted 19 points, nine rebounds and a career-high-tying nine steals against Belmont (11/27), shooting 8-of-15 ... Set career highs in points (30) and made 3-pointers, while tying a career best in made field goals, against Howard (11/27), finishing 8-of-10 from deep after making his first six attempts and going 10-of-15 overall, as well as logging eight rebounds ... Notched 26 points, eight rebounds and a career-best five assists in a then-career-high 41 minutes at UMass (12/30),



Navy at Kansas State

at St. Joseph's

St. Bonaventure

Davidson at Rhode Island

at Dayton George Washington

at St. Bonaventure

at George Washington 17

vs. George Washington 4

vs. St. Bonaventure

at UMass

Fordham

at VCU

La Salle

UMass

Duquesne Richmond

VCU

at Saint Louis

at Richmond

-14

4 14

14

10 6

10 5

9 13 11 10

15

11 10

13

10

3

3

13

Career: Season: ACC:	
ACC:	25, vs. NC State, 12/29/21
	25, vs. NC State, 12/29/21
Reboun	
	15, vs. George Washington, 2/24/
	11, vs. Stetson, 12/20/21
ACC:	8, vs. Syracuse, 1/5/22
Assists	
Career:	5*, vs. La Salle, 2/27/21
Season:	2*, at Virginia Tech, 1/26/22
ACC:	2*, at Virginia Tech, 1/26/22 2*, at Virginia Tech, 1/26/22
Steals	¥ ·
Career:	6, vs. Syracuse, 1/5/22
Season:	6, vs. Syracuse, 1/5/22
ACC:	6, vs. Syracuse, 1/5/22
Blocked	
Career:	
Season:	3, vs. Lipscomb, 12/8/21
ACC:	2*, at Virginia Tech, 1/26/22
	bals Made
Career:	10~*, vs. Howard, 11/28/20
Season:	9, vs. NC State, 12/29/21 9, vs. NC State, 12/29/21
AUU:	9, VS. NC State, 12/29/21
	al Attempts
	18*, vs. St. Joseph's, 1/20/21 16, vs. NC State, 12/29/21
	16, vs. NC State, 12/29/21
	Field Goals Made
	8~, vs. Howard, 11/28/20
Season.	4, vs. NC State, 12/29/21
ACC:	4, vs. NC State, 12/29/21
	Field Goal Attempts
Career:	10~, vs. Howard, 11/28/20
Season:	6, vs. NC State, 12/29/21
ACC:	6, vs. NC State, 12/29/21 6, vs. NC State, 12/29/21
Free Th	rows Made
Career:	11, vs. Loyola (MD), 11/19/19
Season:	4, at Duke, 1/8/22
ACC:	4, at Duke, 1/8/22
Free Th	row Attempts
Career:	15, at UMass, 12/30/20
Season:	5, vs. NC State, 12/29/21
	5, vs. NC State, 12/29/21
Minutes	
Career:	48, vs. St. Joseph's, 1/20/21
Season:	37, vs. NC State, 12/29/21 37, vs. NC State, 12/29/21

Recorded more than once with most recent listed ~ Regular season game at neutral site

@CANESHOOPS GAME 21 20

JORDAN MILLER



finishing 10-of-15 at the line to set a career high in attempts ... Scored 15 points at Dayton (1/2) ... Logged 10 points and eight boards against La Salle (1/13) ... Recorded 22 points at Rhode Island (1/16), shooting 9-of-17 overall and 4-of-8 on 3-pointers ... Tallied 17 points and six boards in a career-best 48 minutes against St. Joseph's (1/20) ... Notched 18 points in 38 minutes at St. Joseph's (1/23) ... Scored 19 points in 13 minutes at St. Bonaventure (1/30) ... Put up 16 points at Dayton (2/5) ... Compiled 16 points on 7-of-11 shooting against Fordham (2/10) ... Registered 15 points, nine rebounds and three steals in 36 minutes during an overtime win at VCU (2/20) ... Logged a double-double with 14 points and a career-best 15 rebounds versus George Washington (2/24) ... Notched 13 points, a career-high-tying five assists and three steals against La Salle (2/27) to end the regular season ... Tallied a 19-point, 10-rebounds double-double in an A-10 Tournament first-round matchup with George Washington (3/4) ... Capped the season with a 15-point showing versus Davidson (3/5) in the A-10 Tournament guarterfinals, marking his 11th straight game with 13-plus points.

As a Sophomore at George Mason (2019-20): Cayman Islands Classic All-Tournament Team

Lone player to start all 32 games for the Patriots ... Led the team in minutes (32.4), while placing second in scoring (12.7) and third in both rebounding (5.3) and steals (1.1), as well as fourth in assists (1.4) ... Scored double-digit points in 23 games, with 15-plus in 10 and 20-plus in three ... Pulled down five-plus boards 18 times, with eight-plus in seven appearances and double figures twice ... Played at least 30 minutes in 24 games, reaching 35 in 16 of them and 38 in four ... Amassed two double-doubles ... Logged a then-career-best 25 points, shooting 10-of-18 to set a career high in makes, five rebounds and two blocks against LIU (11/13) ... Recorded 23 points and eight rebounds in 35 minutes versus Loyola (MD) (11/19), shooting 11-of-13 from the stripe to set a career best in makes and then-career-best in attempts ... Scored 20 points on 7-of-11 shooting against Nebraska (11/26), adding eight boards ... Tallied 19 points on 8-of-13 shooting, including a 3-of-4 clip from deep, versus Jacksonville State (12/3) ... Put up 17 points on 7-of-11 shooting against UMBC (12/21), adding three steals in 35 minutes ... Scored 15 points at TCU (12/30) ... Posted 13 points at La Salle (1/11) ... Recorded 12 points and six boards in 36 minutes at George Washington (1/15) ... Notched 11 points and seven rebounds against Rhode Island (1/28), the first of 12 straight double-digit showings to end the year ... Registered 15 points, eight rebounds and a season-high four assists in 38 minutes at St. Bonaventure (2/1) ... Compiled 11 points and nine boards in 36 minutes at Richmond (2/18) ... Amassed 10 points, six boards and a co-season-best four assists versus St. Joseph's (2/22) ... Tallied a 13-point, 10-rebound double-double against fourth-ranked Dayton (2/25) ... Followed that with another double-double at Duquesne (2/29), totaling 19 points and a then-career-high 11 rebounds in a then-career-best 39 minutes ... Notched 13 points and five boards against Saint Louis (3/4) ... Scored 17 points on 6-of-10 shooting in

As a Freshman at George Mason (2018-19): Appeared the final 17 games of the season, starting the last 16 ... Did not play in the first 16 contests due to an initial redshirt plan ... Led the team in rebounding (7.1), offensive rebounding (3.8) and field goal percentage (61.2), while placing third in scoring (10.4) ... Tallied double-digit points 10 times, with 15-plus twice ... Grabbed five-plus rebounds on 13 occasions, with eight-plus nine times and double digits five times ... Played 30-plus minutes in nine games, reaching 35 twice ... Amassed three double-doubles ... Debuted with a 14-point showing at Rhode Island (1/13), shooting 6-of-8 ... Earned his first start at UMass (1/16) and scored seven points ... Posted his first double-double with 14 points and a season-high 13 rebounds at VCU (2/2), shooting 6-of-8 ... Tallied 14 points on 7-of-8 shooting at Richmond (2/6), adding eight boards ... Recorded 10 points and six boards in a season-high 36 minutes against UMass (2/13) ... Had 10 points and five rebounds in 35 minutes at St. Bonaventure (2/17) ... Compiled nine points and 11 rebounds against Duquesne (2/23) ... Notched a 13-point, 10-rebound double-double against Richmond (2/27), shooting 6-of-9 ... Posted 15 points and 10 rebounds at Saint Louis (3/2), shooting 7-of-10 at the line to set season highs in both areas ... Registered an 11-point, 10-rebound double-double against VCU (3/5) ... Scored 17 points on 6-of-6 shooting at George Washington (3/14) ... Ended the year with a 13-point, eight-rebound showing against St. Bonaventure (3/15) in the A-10 Tournament first-round matchup with George Washington (3/14) ... Ended the year with a 13-point, eight-rebound showing against St. Bonaventure (3/15) in the A-10 Tournament quarterfinals.

High School: Graduated from Loudoun Valley High School ... Competed in the prestigious Capital Classic in 2018 ... Set his school's scoring record with over 1,700 career points ... Two-time VHSL all-state honoree ... Selected to The Washington Post First Team All-Met as a senior after helping his team to the state semifinals ... Named the VHSL 4A Player of the Year and a WaPo Second Team All-Met designee as a junior ... Led his team to a 30-1 record and the first state title in school history, notching a game-high 26 points in the championship ... Competed on the track & field team in the high jump and 200m ... Played on the AAU circuit with the D1SA Spartans.

Personal: Full name is Jordan Tyler Miller ... Born Jan. 23, 2000 in Anaheim, Calif., and moved to Virginia at age six ... Parents are Jeffery and Donna ... Has three older brothers: Jeffery Jr., Justyn and Jovon, the latter of whom played basketball at Ferrum College ... Majoring in communications studies with a minor in sport administration ... Favorite athlete is Kobe Bryant ... Best sports memory is winning a high school state title ... Chose Miami because he felt it was his best option and the staff showed him they really cared.

CAREER	STAT	ISTIC	s		Total			3-Po	int		Free	Throws	6		Rebo	ounds							Sco	ring	
Year	GP	GS	Min	Avg	FG	FGA	Pct	FG	FGA	Pct	FT	FTA	Pct	Off	Def	Tot	Avg	PF	FO	Ast	ΤO	Blk	Stl	Pts	Avg
2018-19*	17	16	502	29.5	71	116	.612	6	18	.333	29	47	.617	64	56	110	7.1	41	1	11	19	13	14	177	10.4
2019-20*	32	32	1037	32.4	145	324	.448	33	100	.330	82	117	.701	70	98	168	5.3	71	2	46	59	5	34	405	12.7
2020-21*	20	18	660	33.0	118	255	.463	24	72	.333	55	71	.775	48	73	121	6.1	32	0	40	38	7	19	315	15.8
2021-22	20	17	581	29.1	67	136	.493	19	53	.358	25	37	.676	39	76	115	5.8	41	1	18	19	12	30	178	8.9
GMU	69	66	2199	31.9	334	695	.481	63	190	.332	166	235	.706	182	227	409	5.9	144	3	97	116	25	67	897	13.0
TOTAL	89	83	2780	31.2	401	831	.483	82	243	.337	191	272	.702	221	303	524	5.9	185	4	115	135	37	97	1075	12.1
* - at Geo	rae A	1200	n I Inive	reity																					



RODNEY MILLER JR.



SIXTH-YEAR REDSHIRT SENIOR | CENTER | 7-0 | 235

Laurelton, N.Y. | Oak Hill Academy (Va.)

- 10-Point Games: 10 (zero in 2021-22)
- 10-Rebound Games: Two (zero in 2021-22)
- Double-Doubles: One (zero in 2021-22)
- When healthy, his back-to-the-basket game is extremely fundamental, while his left and right jump hooks are both very difficult to guard
- Counted upon to serve as Miami's most reliable inside offensive threat

- Worked hard to rehab his injured knee

and reduced his body weight to enter 2021-22 in the best shape of his life

- Dropped over 40 pounds, cut body fat by 13 percent (22 to 9) and improved vertical jump by six inches between August 2019 and October 2021

- Missed the final 21 contests of the 2020-

21 season with a right knee injury

- Ninth-oldest DI player in the nation, including fourth at the Power Five level

- Did not start in his first three years at Miami, one of which he redshirted, before starting 28 times in 2019-20, beginning on opening night against fifth-ranked Louisville (11/5/19)

- Placed ninth in field goal percentage at the 2019 Charleston Classic with a 55.0 percent clip (11-of-20)

- After notching double-digit points three previous times in his career, did so five times in a six-game span from 1/15/20 to 2/2/20, including hitting that mark in four consecutive outings - Averaged 10.7 points and a team-high 6.9 rebounds per game over a 10-outing stretch from 1/15/20 to 2/19/20, while shooting a team-best 63.2 percent (43-of-68) from the floor and 70.0 percent (21-of-30) at the line

- After missing the final 21 games of last season due to injury. returned to action in the 2021-22 season opener and scored eight points on 4-of-5 shooting in 12 minutes against Canisius (11/9/21)

- At Florida Atlantic (11/16/21), earned his first starting nod since

the 2019-20 regular season finale against Syracuse on 3/7/20, 619 days prior

- Suffered a left groin injury against Lipscomb (12/8/21) that kept him out of action for three weeks until returning to the court versus NC State (12/29/21)

As a Redshirt Senior (2020-21): Season did not count towards eligibility due to COVID-19 pandemic ... Appeared in five games, missing the other 22 due to injuries ... Grabbed a rebound in the season opener against North Florida (11/29) ... Posted two steals and a block in a seasonhigh 10 minutes versus Stetson (12/4) ... Helped Miami rally from a 20-point deficit to beat Purdue (12/8) in the ACC/Big Ten Challenge ... Injured his left groin early against FGCU (12/12) and missed the final 30-plus minutes, as well as the ensuing contest versus Pittsburgh (12/16) ... Returned to the court against Jacksonville (12/19), but departed after 33 seconds of action due to a season-ending right knee injury.

As a Redshirt Junior (2019-20): All-ACC Academic Team

@CANESHOOPS GAME 21

Played in 30 of 31 games, missing one due to injury, and earned 28 starts ... Averaged 7.2 points and 5.5 rebounds, second on the team, over

2021-22 Opposition	Р	R	Α	2020-21 Opposition P R	Α
Canisius	8	2	-	North Florida 0 1	0
UCF	0	0	0	Stetson 2 0	0
at Florida Atlantic	2	0	0	Purdue 0 0	0
Florida A&M	6	3	0	FGCU 0 1	0
vs. Dayton	5	2	1	Pittsburgh	-
vs. North Texas	õ	0	0	Jacksonville 0 0	0
vs. Alabama	2	õ	õ	at Virginia Tech	ž
at Penn State	0	2	0	Clemson	-
Clemson	0	1	0	North Carolina	-
Lipscomb	0	0	0	at NC State	-
vs. Fordham	-	-	-	at Boston College	-
Stetson	-	-	-	Louisville	-
NC State	0	0	0	at Syracuse	-
Wake Forest	-	-	-	Notre Dame	-
Syracuse	-	-	-	at Florida State	-
at Duke	-	-	-	at Wake Forest	-
at Florida State	-	-	-	Duke	-
North Carolina	0	0	0	Virginia Tech	-
Florida State	-	-	-	at Notre Dame	-
at Virginia Tech	-	-	-	Georgia Tech	-
at Georgia Tech	-	-	-	Florida State	-
Notre Dame	-	-	-	at Clemson	-
at Virginia	-	-	-	at Virginia	-
Georgia Tech	-	-	-	Boston College	-
at Wake Forest	-	-	-	vs. Pittsburgh	-
at Louisville	-	-	-	vs. Clemson	-
Virginia	-	-	-	vs. Georgia Tech	-
at Pittsburgh	-	-	-		
Virginia Tech	-	-	-		
at Boston College	-	-	-		
at Syracuse	-	-	-		

2017-18

Opposition Gardner-Webb Navy

Florida A&M

vs. La Salle North Florida at Minnesota vs. Princeton

at Hawai vs. New Mexico State

Boston University at George Washingtor

vs. Middle Tennessee at Pittsburgh

at Georgia Tech

at NC State Louisville at Florida State Pittsburgh at Virginia Tech Wake Forest at Boston College Virginia

Virginia

Svracuse

at Notre Dame Boston College

at North Carolina Virginia Tech vs. North Carolina vs. Loyola Chicago

Florida State at Clemson Duke at NC State

-	-	VS. MISSOURI State	ö	ö	0	
0	0	vs. Florida	4	4	1	
-	-	vs. UConn	10	1	0	
-	-	at Illinois	2	2	2	
-	-	Alabama A&M	6	3	1	
-	-	vs. Temple	11	9	1	
-	-	Coppin State	0	5	1	
-	-	at Clemson	0	2	0	
-	-	Duke	8	3	0	
-	-	at Louisville	0	6	0	
-	-	Pittsburgh	7	7	0	
-	-	at NC State	16	7	0	
-	-	Florida State	4	8	0	
-	-	at Duke	13	13	0	
-	-	at North Carolina	13	4	0	
-	-	Virginia Tech	11	8	0	
-	-	at Pittsburgh	16	4	1	
-	-	NC State	5	3	0	
-	-	at Florida State	-	-	-	
-	-	Boston College	11	7	0	
-	-	Wake Forest	8	10	1	
-	-	at Virginia Tech	10	5	0	
-	-	at Notre Dame	5	6	0	
		at Georgia Tech	8	4	2	
		Virginia	6	4	1	
		Syracuse	4	4	1	
		vs. Clemson	0	1	0	
_		2016-17	_	_		
<u>R</u>	<u>A</u> 0	Opposition	<u>Р</u> 5	<i>R</i> 2	<u>A</u> 0	
0	0	Western Carolina at North Florida	5 4	2	0	
1	0		4	3	0	
0	0	Penn	2	0	U	
	U	vs. Stanford	1	-	-	
-	-	vs. Iowa State vs. Florida	0	-0	-	
-	-	vs. Florida	0	0	0	

vs. Wofford South Carolina State Florida Atlantic

Columbia NC State

at Duke

Boston College North Carolir Florida State

at NC State Virginia Tech at Louisville

Georgia Tech

at Virginia Tech

at Florida State

vs. Syracuse vs. North Carolina

vs. Michigan State

at Virginia Duke

Clem

at Syracuse Notre Dame at Pittsburgh at Wake Fores

George Washingtor

0 0

0 0

0 0

0

0 0

С

2019-20

R A

6 12

Opposition

Louisville Florida Atlantie

at UCF Quinnipi

Career:	16*, at Pittsburgh, 2/2/20
Season:	
ACC:	16*, at Pittsburgh, 2/2/20
Reboun	
Career:	
Season:	
ACC:	13, at Duke, 1/21/20
Assists	
Career:	2*, at Georgia Tech, 2/29/20
Season:	
ACC:	2, at Georgia Tech, 2/29/20
Steals	
	4, at Georgia Tech, 2/29/20
	1~*, vs. Alabama, 11/28/21
ACC:	4, at Georgia Tech, 2/29/20
Blocked	Shots
Career:	2*, at Virginia Tech, 2/19/20 1, vs. Florida A&M, 11/21/21 2*, at Virginia Tech, 2/19/20
Season:	1, vs. Florida A&M, 11/21/21
ACC:	2*, at Virginia Tech, 2/19/20
Field Go	bals Made
Career:	6*, at Pittsburgh, 2/2/20
Season:	4, vs. Canisius, 11/9/21 6*, at Pittsburgh, 2/2/20
ACC:	6*, at Pittsburgh, 2/2/20
Field Go	oal Attempts
Career:	10, Virginia Tech, 2/19/20
	5, vs. Čanisius, 11/9/21
ACC:	10, Virginia Tech, 2/19/20
	Field Goals Made
Career:	
Season:	
ACC:	
	Field Goal Attempts
	1, Virginia Tech, 2/19/20
Season:	
	1, Virginia Tech, 2/19/20
	rows Made
Career:	5, at Duke, 1/21/20
Season:	2, vs. Florida A&M, 11/21/21
ACC:	5, at Duke, 1/21/20
	row Attempts
Career:	
Season:	2~*, vs. Dayton, 11/25/21
ACC:	6, at Duke, 1/21/20
Minutes	
Career:	
	12, vs. Canisius, 11/9/21
Season: ACC:	



RODNEY MILLER JR.



24.1 minutes per game, while shooting a team-high 57.5 percent from the floor ... Tied for No. 15 in ACC-only offensive rebounding (2.0) and tied for No. 20 in ACC-only total rebounding (6.0) ... Registered the fifth-best single-season ACC-only field goal percentage (56.9) in program history ... Recorded two of the four-best single-game field goal marks (5-of-6) and tied for the second-most steals (four) in a game by a Hurricane ... Scored in double figures 10 times and grabbed seven-plus boards 11 times, including 10-plus twice with a high of 13, the secondmost by a Hurricane all season ... Blocked multiple shots five times and played 30-plus minutes in eight outings ... Led Miami in scoring twice and in rebounding eight times ... Grabbed nine boards against fifth-ranked Louisville (11/5) in the season opener in his first collegiate start ... Totaled 12 points, his first double-digit performance, on 5-of-6 shooting in 32 minutes against Florida Atlantic (11/8) ... Notched eight points and eight boards versus Missouri State (11/21) in the Charleston Classic ... Scored 10 points against UConn (11/24), also in the Charleston Classic ... In a return to New York, posted 11 points and nine rebounds versus Temple (12/17) at the Barclays Center ... Scored a career-high 16 points at NC State (1/15), shooting 6-of-8 from the floor and 4-of-5 at the line, while adding seven boards ... Logged his first-career double-double with 13 points and a career-best 13 rebounds at eighth-ranked Duke (1/21) ... Notched 13 points on 6-of-8 shooting at North Carolina (1/25) ... Posted 11 points on 5-of-6 shooting, adding eight rebounds, against Virginia Tech (1/28) ... Recorded a fourth consecutive double-digit scoring total with a career-high-tying 16 points at Pittsburgh (2/2), finishing 6-of-9 from the floor and 4-of-4 at the stripe in 33 minutes ... Did not play at eighth-ranked Florida State (2/8) due to a left ankle injury sustained against NC State (2/5) ... Scored 11 points, made all four of his field goals and grabbed seven boards against Boston College (2/12) ... Compiled eight points and 10 rebounds against Wake Forest (2/15) ... Put up 10 points in a career-high 35 minutes in the triple-overtime win at Virginia Tech (2/19), his seventh double-digit scoring total in a 10-outing stretch during which he averaged 10.7 points per game.

As a Junior (2018-19): Redshirted and did not compete.

As a Sophomore (2017-18): Played in 15 games off bench, including seven in ACC play ... Averaged 1.1 points and 0.5 rebounds per game ... Scored four points in five minutes of action against Navy (11/12) ... Played season-high six minutes against Middle Tennessee (12/25) ... Scored two points and matched career high with three rebounds at Virginia Tech (2/3) ... Recorded three points in five minutes of action in ACC tournament against North Carolina (3/8).

As a Freshman (2016-17): Played 15 games ... Averaged 0.9 points, 0.6 rebounds, 0.1 blocks in 3.8 minutes per game ... Totaled 14 points, nine rebounds and one block in 57 minutes ... Hit 45.5 percent (5-of-11) from the field, and 44.4 percent (4-of-9) at the line ... Season highs: 5 points vs. Western Carolina (11/11); 3 rebounds at North Florida (11/16); 1 blocked shot vs. NC State (12/31); 11 minutes at North Florida (11/16) ... Played in six ACC games ... In ACC play, totaled one point in 10 minutes.

High School: Graduated from Oak Hill Academy (Va.) ... Consensus four-star recruit, ranked No. 90 overall by Scout and No. 96 by 247Sports ... As a center, tabbed No. 15 by ESPN and No. 17 by Scout ... In 2014 participated in the Nike Elite 100 ... Played AAU ball for the NY Lightning ... Played freshman season at St. Benedict's (N.J.) ... On Oak Hill's Honor Court, a leadership committee where student members are chosen by the administration for their citizenship and sound ethical and moral judgment ... Former Oak Hill standouts include Carmelo Anthony, Dwayne Bacon, Michael Beasley, Steve Blake, Quinn Cook, Kevin Durant, Stephen Jackson, Brandon Jennings, Ty Lawson, Ben McLemore, Ron Mercer, Rajon Rondo, Josh Smith, Nolan Smith, Jerry Stackhouse, Rod Strickland and many others.

Personal: Born Dec. 29, 1996 ... Parents are Rodney Sr., and Maria ... Has a sister, Sasha ... Graduated from Miami in May 2020 after majoring in sport administration with a minor in sociology ... Currently pursuing a second bachelor's degree as an exploratory arts and sciences major ... Started playing basketball at age 11 and first dunk was at age 12, in the Rucker League ... While attending Eaglebrook School (Mass.) in seventh and eighth grade, also competed in middle school baseball and water polo.

CAREER	STAT	ISTIC	cs		Total			3-Po	int		Free	Throws	3		Rebo	unds							Scor	ring	
Year	GP	GS	Min	Avg	FG	FGA	Pct	FG	FGA	Pct	FT	FTA	Pct	Off	Def	Tot	Avg	PF	FO	Ast	TO	Blk	Stl	Pts	Avg
2016-17	15	0	57	3.8	5	11	.455	0	0	.000	4	9	.444	4	5	9	0.6	6	0	0	1	1	0	14	0.9
2017-18	15	0	52	3.5	8	14	.571	0	0	.000	2	12	.167	3	4	7	0.5	7	0	0	3	1	0	18	1.2
2018-19	DNF	>																							
2019-20	30	28	723	24.1	92	160	.575	0	1	.000	32	53	.604	57	108	165	5.5	68	0	14	21	22	19	216	7.2
2020-21	5	0	23	4.6	0	2	.000	0	0	.000	2	4	.500	2	0	2	0.4	4	0	0	2	1	2	2	0.4
2021-22	12	3	72	6.0	9	15	.600	0	0	.000	5	7	.714	2	8	10	0.8	12	0	2	3	1	2	23	1.9
TOTAL	77	31	927	12.0	114	202	.564	0	1	.000	45	85	.529	68	125	193	2.5	97	0	16	30	26	23	273	3.5



CHARLIE MOORE



SIXTH-YEAR REDSHIRT SENIOR | GUARD | 5-11 | 180

Chicago, III. | DePaul | Kansas | Cal | Morgan Park

2021-2

Opposition Canisius UCF

vs. Alabama at Penn State

vs. Fordham Stetson NC State

Wake Forest Syracuse at Duke at Florida State

North Carolina Florida State at Virginia Tech

at Virginia Tech at Georgia Tech Notre Dame at Virginia Georgia Tech at Wake Forest

at Louisville

Virginia at Pittsburgh Virginia Tech at Boston College at Syracuse

Clemson Lipscomb

at Florida Atlantic Florida A&M vs. Dayton vs. North Texas

- 20-Point Games: 23 (three in 2021-22)

- 10-Point Games: 69 (12 in 2021-22)
- 10-Assist Games: Five (zero in 2021-22)
- Five-Assist Games: 43 (six in 2021-22) - Double-Doubles: Four (zero in 2021-22)
- True point guard and natural leader with very good

offensive skills, but also serves as a defensive catalyst - Outstanding passer with excellent shooting ability, possessing range well beyond the 3-point line - Entered 2021-22 as one of 15 returning DI players with at least 1,200 points and 425 assists, including one of eight in a high-major league (Power Five + BIG EAST) - Ranks No. 30 among active DI players in assists

(through 1/26/22), including No. 10 among players in a high-major league and third in the ACC - Two of his three transfer decisions (Cal to Kansas and

DePaul to Miami) followed coaching changes, while the other (Kansas to DePaul) was to be closer to home for family reasons

- Initially committed to DePaul when current Miami assistant coach Bill Courtney was there, but Courtney departed for Miami before Moore enrolled at DePaul

- Turned in his first 20-point performance as a Hurricane versus Florida A&M (11/21/21), shooting 5-of-7 from deep to become the first Miami player with five made 3-pointers since the final game of the 2019-20 season (3/11/20)

- Named the Basketball Hall of Fame Invitiational game MVP after leading I a win over Fordham (12/12/21) at the Barclays Center, scoring 18 points an or matching then-season highs in field goals made (seven), rebounds (seve (three) and minutes (38)

 Dished out a season-best eight assists in the win over Stetson (12/20/21), by a Hurricane since Harlond Beverly had nine on 1/30/21 at Wake Forest

- Posted seven first-half assists against the Hatters, the highest number in a a Miami player since Bruce Brown Jr., notched seven in the second half on at NC State

- Registered 18 points, seven assists and one turnover in the win over Wak (1/1/22), shooting 6-of-7 overall and making all three of his 3-pointers

- Tallied a season-high 25 points, six assists and five rebounds, with just on

turnover, in the win over Syracuse (1/5/22), shooting 6-of-10 from 3-point ra a career high in long-range makes

- First player this season with 25 points, six assists, five rebounds and six n 3-pointers against a DI foe, as well as the second-alongside Duke's Paolo (11/22/21 versus The Citadel)-with 25 points, six assists, five rebounds, on and one block without multiple giveaways

- Recorded 18 points and a career-high seven steals in the win at second-ra Duke (1/8/22), the latter mark a program record in ACC play, tied for the third-most ever by a Hurricane in any game and tied for the second-most all-time by a visiting player at Cameron Indoor Stadium

- Posted 20 points, six assists, three steals and just two turnovers at Florida State (1/11/22), finishing 8-of-12 from the floor and 4-of-5 from deep, including hitting a go-ahead 3-pointer with seven seconds remaining

22 PRA	2020-21 (at D Opposition	ePaul) P	R	A	2019-20 (at De	Paul) P	R	A
13 4 4	Western Illinois	22	4	4	Opposition Alcorn State	14	3	5
4 1 3	at Providence	19	5	8	Chicago	17	3	6
8 2 1	at UConn	8	2	4	Farleigh Dickinson	27	1	4
20 1 4	Seton Hall	7	2	5	at Iowa	8	1	3
2 2 2	UConn	9	4	3	Cornell	8	3	2
16 1 3	Valparaiso	14	3	5	at Boston College	24	4	8
12 1 1	Butler	11	2	2	Central Michigan	18	4	13
12 2 4	at Marquette	21	3	3	at Minnesota	21	3	12
8 2 5	St. John's	21	3	4	Texas Tech	6	5	10
8 6 4	Creighton	-	-	-	Buffalo	8	1	6
18 7 2	at Butler	5	3	3	UIC	26	1	5
9 4 8	Providence	-	-	-	at Cleveland State	12	3	3
7 1 4	at Seton Hall	-	-	-	Northwestern	25	3	10
18 3 7	at St. John's	24	6	8	Seton Hall	13	2	4
25 5 6	at Creighton	9	3	3	Providence	11	3	5
18 3 2	Georgetown	22	2	4	at St. John's	14	8	12
20 3 6	Marquette	9	3	6	at Villanova	29	0	6
7 3 4	vs. Providence	21	7	3	Butler	9	6	8
12 3 2	vs. UConn	8	6	2	Creighton	13	3	7
13 2 6					St. John's	20 14	7 4	5 4
					at Seton Hall	14 21	4 6	4 8
					at Marquette	10	ь 5	8
					Xavier at Georgetown	10	5 5	8 9
					at Georgetown at Creighton	20	э 1	5
					Villanova	8	4	2
						20	4	7
					Georgetown at Xavier	12	3	1
					at Butler	8	3	0
					Marquette	15	3	3
					at Providence	14	3	6
					vs. Xavier	18	2	9
							-	-
						_		_
	2018-19 (at K				2016-17 (at 0		_	
Min	Opposition	<u>P</u>	<u>R</u> 3	<u>A</u>	Opposition	<u>Р</u> 6	<u>R</u> 3	<u>_A</u>
Miami to	vs. Michigan State Vermont	7	3	2	South Dakota State UC Irvine	38	2	1
nd setting		0	4	2		30 17	2	2
	Louisiana vs. Marquette	0	4	0	vs. San Diego State Wyoming	18	0	6
en), steals	vs. Tennessee	9	1	2	Southeastn Louisiana		2	4
	Stanford	3	ò	3	Lousiana Tech	19	3	3
41	Wofford	4	0	0	Alcorn State	7	2	4
), the most	New Mexico State	4	1	1	vs. Princeton	15	2	2
	Villanova	2	1	0	vs. Seton Hall	12	2	3
	South Dakota	18	ò	4	UC Davis	22	1	4
a frame by	at Arizona State	3	1	0	Cal Poly	10	2	5
n 1/21/18	Eastern Michigan	3 6	0	1	Virginia	7	2	э 4
1/21/10	Oklahoma	2	3	1	Arizona	12	1	4
	at Iowa State	2	3	2	Arizona State	9	3	6
ke Forest	TCU	2	0	1	at UCLA	9 13	3 1	2
NG FUIESL	at Baylor	0	0	0	at USC	16	1	2
	Texas	0	0	0	Washington	8	3	1
	at West Virginia	0	1	0	Washington State	11	1	1
ne	lowa State	0	ò	0	at Oregon	10	6	5
ange to tie	at Kentucky	-	0	0	at Oregon State	15	2	4
	at Texas	0	0	0	Stanford	4	1	8
	Texas Tech	2	1	6	Utah	17	3	7
made	at Kansas State	2	3	2	Colorado	17	2	8
	Oklahoma State	0 4	0	2	at Arizona State	11	2	3
Banchero	at TCU	0	1	1	at Arizona	2	1	2
ne steal	West Virginia	2	ò	2	at Stanford	6	3	6
10 01001	at Texas Tech	9	1	1	Oregon	8	3	4
	Kansas State	3	1	2	Oregon State	11	6	5
ranked					at Utah			
	at Oklahoma State	0	1	1			1	1
ird-most	at Oklahoma State at Oklahoma	0 3	1 0	1	at Colorado	5 0	1 0	1

vs. Oregon State

vs. Oregon CSU Bakersfield

vs. Utah

21 15

	es one year at Cal, one year at and two years at DePaul)
Points	
Career:	38, vs. UC Irvine, 11/16/16
Season:	25, vs. Syracuse, 1/5/22
ACC:	25, vs. Syracuse, 1/5/22
Reboun	
Career: Season:	8, at St. John's, 1/11/20 7~, vs. Fordham, 12/12/21
ACC:	5, vs. Syracuse, 1/5/22
Assists	0, V3. 09100030, 170722
Career:	13, vs. Central Michigan, 11/26/19
Season:	
ACC:	7, vs. Wake Forest, 1/1/22
Steals	
Career:	7, at Duke, 1/8/22
Season:	7, at Duke, 1/8/22 7, at Duke, 1/8/22
ACC:	7, at Duke, 1/8/22
Blocked Career:	
Season:	2, vs. Clemson, 12/4/21 2, vs. Clemson, 12/4/21
ACC:	2, vs. Clemson, 12/4/21
	als Made
Career	10* vs Villanova 1/4/20
Season:	8*. at Florida State. 1/11/22
ACC:	8*, at Florida State, 1/11/22
Field Go	8*, at Florida State, 1/11/22 bal Attempts
Career:	21*, at Minnesota, 11/29/19
Season:	14, vs. Syracuse, 1/5/22 14, vs. Syracuse, 1/5/22
ACC:	14, vs. Syracuse, 1/5/22
	Field Goals Made
Career:	6*, vs. Syracuse, 1/5/22
Season:	6, vs. Syracuse, 1/5/22 6, vs. Syracuse, 1/5/22
ACC:	6, VS. Syracuse, 1/5/22
Career:	Field Goal Attempts
Season:	
ACC:	10, vs. Syracuse, 1/5/22
	rows Made
Career:	
Season:	
ACC:	
Free Th	row Attempts
Career:	17, vs. UC Irvine, 11/16/16
Season:	4*, vs. North Carolina, 1/18/22
ACC:	4*, vs. North Carolina, 1/18/22
Minutes	
Career:	46, at Providence, 12/27/20
Season:	38*, at Virginia Tech, 1/26/22 38, at Virginia Tech, 1/26/22
AUC:	38, at Virginia Tech, 1/26/22

- Tallied 13 points, six assists and five steals in a season-high-tying 38 minutes at Virginia Tech (1/26/22) and hit a half-court buzzer-beater to win the game, the No. 2 play on SportsCenter that night, as well as eclipsed 500 collegiate assists in the outing

vs. Northeastern vs. Auburn

Baylor vs. Texas vs. West Virginia vs. Iowa State

As a Redshirt Senior at DePaul (2020-21): Preseason First Team All-BIG EAST ... BIG EAST Player of the Week (2/22)

Appeared in 16 of 19 games, earning 15 starts ... Missed three contests due to injuries ... Paced the Blue Demons in assists (4.2), steals (1.5) and minutes (32.3) per game, while co-leading the team in scoring (14.4) ... Finished seventh in the BIG EAST in assists, No. 10 in scoring, No. 11 in assist-to-turnover ratio (1.26:1), No. 12 in free-throw percentage (76.2), No. 13 in 3-pointers per game (1.8) and No. 14 in minutes ... In league-only competition, placed fourth in assists (4.4), ninth in free-throw percentage (80.0), No. 12 in scoring (13.8), No. 12 in assist-to-turnover ratio (1.26:1) and No. 14 in 3-pointers per game (1.6) ... Logged the most made free throws in a game without a miss (10) by any BIG EAST player all season ... Tied for the most made free throws (10) by a player in any BIG EAST game ... Scored in double figures nine times, eclipsing 15 in seven outings and surpassing 20 in six of them ... Pulled down at least five rebounds on four occasions ... Dished out five-plus assists five times, posting a high of eight ... Played 30-plus minutes 10 times, with 35-plus in seven games and over 40 once ... Tallied 22 points on 8-of-15 shooting, including a 4-of-7 clip from deep, in 35 minutes versus Western Illinois (12/23) to open the season ... Recorded 19 points, five rebounds and a season-best eight assists in a career-high 46 minutes at Providence (12/27) ... Notched 14 points and five assists against Valparaiso (1/16) ... Dropped 21 points and shot 10-of-10 at the line in a win at Marquette (1/23) ... Scored 21 points in 35 minutes versus St. John's (1/27) ... Did not play against No. 17/14 Creighton (1/30) due to a right elbow injury ... Missed the games against Providence (2/13) and at Seton Hall (2/17) because of a left knee injury ... Returned to action at St. John's (2/20) with a 24-point, six-rebound, eight-assist performance, finishing 8-of-13 from the floor ... Put up 22 points on 9-of-19 shooting, good for a season

CHARLIE MOORE



best in makes, against Georgetown (2/27) ... Logged 21 points on 8-of-13 shooting, adding a season-high seven rebounds, in a BIG EAST Tournament first-round win over Providence (3/10). As a Redshirt Junior at DePaul (2019-20): Started all 32 games for the Blue Demons ... Led the team in points (15.5) and assists (6.1) per game, while placing second in steals (1.5) and free-throw percentage (81.1) ... Led the BIG EAST in assist average, while placing third in minutes (35.6), sixth in steals, eighth in scoring, ninth in assist-to-turnover ratio (1.75:1), No. 10 in free-throw percentage and No. 15 in 3-pointers per game (1.7) ... Lone player to place top-10 in points, assists and steals ... In conference-only action, finished second in assists (5.6), fourth in minutes (36.4), eighth in scoring (14.7), No. 12 in assist-to-turnover ratio (1.44:1), No. 13 in free-throw percentage (80.5) and tied for No. 13 in steals (1.2) ... Placed fourth on DePaul's singleseason assists list (196) ... Was on pace to be the second Blue Demon, alongside Rod Strickland (1987-88), with 400 points and 200 assists in a season before the cancelation of the BIG EAST Tournament ... Scored at least eight points in all but one game, reaching double figures in 25 of them, with 15-plus 14 times, 20-plus 10 times and 25-plus four times ... Grabbed at least five rebounds in seven appearances ... Logged five-plus assists in 22 outings, with eight-plus in 11 and 10-plus in five, including three straight with double figures ... Totaled at least three steals seven times, twice notching five ... Played 30-plus minutes on 29 occasions, with 35-plus 21 times, 38-plus 14 times and 40-plus five times ... Registered four double-doubles ... Made his DePaul debut against Alcorn State (11/5), totaling 14 points and five assists while making all three of his 3-pointers ... Posted 17 points and six assists, hitting all seven free-throw attempts, versus Chicago (11/6) ... Scored 27 points on 10-of-17 overall shooting, tying a career high in makes, with a 5-of-9 clip from deep against Farleigh Dickinson (11/8) ... Tallied 24 points and eight assists, finishing 7-of-7 at the line, at Boston College (11/23) ... Played all 40 minutes and logged his first double-double with 18 points and a career-best 13 assists against Central Michigan (11/26), also logging four steals ... Recorded a second consecutive double-double with 21 points and 12 assists in 39 minutes during a win at Minnesota (11/29), adding a career-best five steals ... Recorded six points, five rebounds, 10 assists and a career-high-tying five steals in a then-career-high 43 minutes during an overtime win at reigning NCAA runner-up Texas Tech (12/4) ... Scored 26 points and went 9-of-11 at the line against UIC (12/14) ... Registered a 25-point, 10-assist double-double in 39 minutes versus Northwestern (12/21) ... Compiled his fourth double-double with 14 points and 12 assists at St. John's (1/11), also grabbing a career-high eight rebounds in nearly 40 minutes of action ... Dropped a season-high 29 points in 42 minutes at No. 14/15 Villanova (1/14), shooting 10-of-17 from the floor to tie a career high in makes and going 5-of-7 from deep, while adding six assists and three steals ... Totaled nine points, six rebounds and eight assists in a win over fifthranked Butler (1/18) ... Posted 13 points and seven assists, while making all seven of his free throws, versus Creighton (1/22) ... Finished with 20 points, seven rebounds and five assists, while playing all 40 minutes, against St. John's (1/25), shooting 9-of-10 at the line ... Scored 14 points in 39 minutes at No. 10 Seton Hall (1/29) ... Poured in 20 points, shooting 4-of-6 from deep, at No. 23/21 Creighton (2/15) ... Tallied 20 points and seven assists against Georgetown (2/22), going 8-of-10 at the stripe ... Scored 15 points in a win over Marquette (3/3) ... Ended the regular season with 14 points and six assists at Providence (3/7) ... Amassed 18 points and nine assists versus Xavier (3/11) in the BIG EAST Tournament opener, shooting 4-of-8 from long range.

As a Redshirt Sophomore at Kansas (2018-19): Played in 35 of 36 games, earning one start ... Averaged 2.9 points, 1.0 rebound and 1.3 assists per contest ... Scored seven-plus points five times with a high of 18 ... Dished out at least three assists on five occasions with a high of six ... Played 20-plus minutes in six games with a high of 32 ... Debut as a Jayhawk versus No. 10 Michigan State (11/6) in the State Farm Champions Classic at Bankers Life Fieldhouse ... Logged seven points and two assists in 21 minutes against Vermont (11/12) ... Tallied nine points and two assists in a season-high 32 minutes in an overtime win against fifth-ranked Tennessee (11/23) in the NIT Season Tip-Off final at the Barclays Center ... Started and played 24 minutes against New Mexico State (12/8), recording a season-best three steals ... Posted a season-high 18 points, four assists and two steals versus South Dakota (12/18), shooting 6-of-9 from 3-point range, good for a career best in makes, in 21 minutes ... Registered a season-best six assists in a win over No. 16 Texas Tech (2/2) ... Notched eight points, three rebounds, three assists and two steals in 20 minutes at Kansas State (2/5) ... Scored nine points at No. 14 Texas Tech (2/23) ... Made his NCAA Tournament debut with 16 minutes of action in the Round of 64 win against Northeasterm (3/21).

As a Sophomore at Kansas (2017-18): Transferred from the University of California, Berkeley ... Sat out season in accordance with NCAA rules ... Jayhawks finished 31-8, swept the Big 12 titles and reached the NCAA Final Four.

As a Freshman at Cal (2016-17): Pac-12 All-Freshman Honorable Mention ... Pac-12 Player of the Week (11/21)

Lone player to start all 34 games ... Led the team in assists (3.1) and steals (1.1) per game, while ranking third in scoring (12.2) and minutes (28.8) ... Set the Cal single-game freshman scoring record with 38 points, the fourth-most by a freshman in Pac-12 history ... Tied for the eighth-most points in a game by a Golden Bear, recording the top total since Jerome Randle on 1/14/10 ... Finished fifth all-time among Cal freshmen in assists (120), as well as sixth in points (414) and seventh in made free throws (99) ... Scored in double figures 22 times, with 15-plus in 13 outings and 20-plus in four ... Reached five assists in nine appearances, notching eight twice ... Played at least 30 minutes on 17 occasions, with 35-plus seven times and 40-plus thrice ... Scored six points against South Dakota State (11/11) in his collegiate debut ... Dropped 38 points, against UC Irvine (11/16), in his second-career outing, finishing 10-of-20 from the floor, 3-of-7 on 3-pointers and 15-of-17 at the stripe, while playing all 40 minutes ... Scored 17 points versus San Diego State (11/21) at the Golden 1 Center ... Totaled 18 points, six assists and three steals against Wyorning (11/25) and made all seven of his free throws ... Notched 22 points, four assists and three steals versus Southeastern Louisiana (11/27), finishing 4-of-6 on 3-pointers ... Scored 19 points and played all 40 minutes against Louisiana Tech (11/30) ... Logged 15 points on 6-of-9 shooting versus Princeton (12/6) in Honolulu ... Poured in 22 points, shooting 7-of-9 overall and 4-of-5 from deep, against UC Davis (12/10), adding four assists and a season-best four steals ... Tallied 12 points and five assists versus Cal Poly (12/17) Registered 12 points and four assists in 37 minutes versus No. 18 Arizona (12/30) in his Pac-12 debut ... Posted nine points and six assists against Xarizona State (1/1) Scored 13 points, seven assists and three steals in a season-high eight assists against Colorado (2/5), finishing 5-of-8 from 3-point range ... Amass

High School: Graduated from Morgan Park High School where he played for Nick Irvin, now an assistant coach at Western Illinois ... Consensus four-star, top-105 recruit ... Tabbed the top player in Illinois by all three major outlets ... Listed as the No. 55 player nationally, including No. 14 among point guards, by Rivals ... Ranked No. 62 overall, including No. 14 at his position, by ESPN ... Slotted at No. 105 nationally and No. 21 among point guards by 247Sports ... Finished No. 71 in the 247Sports Composite rankings, No. 16 at his position ... Averaged 28.0 points, 7.0 assists and 4.0 per game steals as a senior, guiding his team to a 32-4 record ... Named Illinois Mr. Basketball, Illinois Gatorade Player of the Year and Chicago Sun-Times Player of the Year ... Garnered third team all-state accolades as a junior after tallying 25.0 points per contest ... Two-time 3A state champion, as a freshman and sophomore ... Notable Morgan Park alumni include Ayo Dosunmu, recording artist Jeremih and NASA astronaut Mae Jemison, the first black woman to travel into space.

Personal: Full name is Charles Edward Moore ... Goes by Charlie and nickname is "CMo" ... Born Feb. 3, 1998 ... Parents are Curtis Moore and Tanya Casey ... Has two older brothers, Paris "Moonie" Paramore and Michael Pouncey ... Graduated from DePaul University with a degree in communications ... Enrolled in the international administration master's program at Miami ... Favorite athlete is Kevin Durant because of his combination of size, handles, shooting ability and defensive skill ... Best sports memory is winning the state title as a sophomore ... Chose Miami because of the family-like atmosphere.

CAREER	STAT	ISTIC	s		Total			3-Po	int		Free	Throw	5		Rebounds								Scoring		
Year	GP	GS	Min	Avg	FG	FGA	Pct	FG	FGA	Pct	FT	FTA	Pct	Off	Def	Tot	Avg	PF	FO	Ast	TO	Blk	Stl	Pts	Avg
2016-17*	34	34	980	28.8	135	438	.388	45	128	.352	99	131	.756	12	55	67	2.0	87	0	120	99	0	37	414	12.2
2017-18^	DNF	2																							
2018-19^	35	1	457	13.1	36	126	.286	20	75	.267	10	14	.714	8	27	35	1.0	37	0	44	31	2	21	102	2.9
2019-20!	32	32	1136	35.5	164	436	.376	53	167	.317	116	143	.811	15	91	106	3.3	81	3	196	112	2	49	497	15.5
2020-21!	16	15	515	32.2	85	209	.407	28	81	.346	32	42	.762	12	46	58	3.6	37	0	67	53	0	17	230	14.4
2021-22	20	20	641	32.0	92	207	.444	35	89	.393	31	43	.721	4	52	56	2.8	52	2	78	37	5	41	250	12.5
TOTAL	137	102	3729	27.2	512	1326	.386	181	540	.335	288	373	.772	51	271	322	2.4	294	5	505	332	9	165	1493	10.9
* - at Uni	* - at University of California, Berkeley								^ - at University of Kansas ! - at DePaul University																



THOMAS OOSTERBROEK



FIRST-YEAR FRESHMAN | FORWARD | 6-7 | 235

Amsterdam, Netherlands | Brentwood School (Calif.)

- Walk-on with size, strength and shooting ability is a great addition to the program

 Really helpful in practice and very popular amongst his teammates
 Earned four Division I scholarship offers, but elected to attend Miami and walk on to the basketball team

- Scored the first point of his career on a free throw in the final minute of the win over North Carolina (1/18/22) in his first action in ACC play

High School: Graduated from Brentwood School (Calif.) ... Averaged 21.0 points, 13.0 rebounds, 4.0 assists and 1.5 blocks per game as a senior ... Earned First Team All-Gold Coast League and team MVP recognition ... Led his team to the state playoffs ... Posted 9.3 points, 5.5 rebounds and 1.0 assist per game as a junior, helping his team reach the second round of the state playoffs ... Tra Holder, a former First Team All-Pac-12 guard at Arizona State, also attended Brentwood, as did Jonah Hill and Adam Levine ... Honor Roll student as both a junior and senior.

Personal: Full name is Thomas Jan Enoma William Oosterbroek ... Last name is pronounced OAST-Uhr-Brook ... Born Jan. 2, 2003, in Amsterdam and lived there until 2009 ... Lived in New York from 2009-13 and in Miami from 2013-15 before moving to Los Angeles ... Parents are April McDaniel and the late Norman Oosterbroek ... Mother is the founder of an events and corporate parties company ... Has an older brother, Brian, and a younger brother, Knox ... Intends to major within Miami's business school ... Favorite athlete is LeBron James because he is a great role model and a dominant player who makes others better ... Best sports memory is, as a senior, hitting a step-back corner 3-pointer to force overtime in an eventual win against Beverly Hills High School ... Received scholarship offers from UC Santa Barbara, Cal State Fullerton, Eastern Washington and Loyola Chicago, as well as interest from Montana State, Rutgers and Utah ... Chose to attend Miami because he previously lived in the area, he loved the campus and location and he wanted to part of a quality basketball program with excellent coaches.

2021-22			
Opposition	Р	R	A
Canisius	-	-	-
UCF	-	-	-
at Florida Atlantic	-	-	-
Florida A&M	-	-	-
vs. Dayton	-	-	-
vs. North Texas	-	-	-
vs. Alabama	0	0	0
at Penn State	-	-	-
Clemson	-	-	-
Lipscomb	0	0	0
vs. Fordham	-	-	-
Stetson	-	-	-
NC State	-	-	-
Wake Forest	-	-	-
Syracuse	-	-	-
at Duke	-	-	-
at Florida State	-	-	-
North Carolina	1	0	0
Florida State	÷.	-	-
at Virginia Tech		-	-
at Georgia Tech		-	-
Notre Dame		-	-
at Virginia		-	-
Georgia Tech		-	-
at Wake Forest		-	-
at Louisville		-	-
Virginia		-	-
at Pittsburgh		-	_
Virginia Tech		-	_
at Boston College		-	_
at Syracuse			

Career:	1, vs. North Carolina, 1/18/22
Season:	1, vs. North Carolina, 1/18/22
ACC:	1, vs. North Carolina, 1/18/22
Rebound	
Season:	
ACC:	N/A
Assists	
Career:	N/A
Season:	
ACC:	N/A
Steals	
Career:	N/A
Season:	
ACC:	N/A
Blocked	Shots
	N/A
Season:	N/A
ACC:	N/A
Field Go	als Made
Career:	N/A
Season:	N/A
ACC:	N/A
	al Attempts
Season:	
ACC:	N/A
	Field Goals Made
Career:	
Season:	
	Field Goal Attempts
Career:	
Season:	
ACC:	N/A
	ows Made
	1, vs. North Carolina, 1/18/22
	1, vs. North Carolina, 1/18/22
ACC:	1, vs. North Carolina, 1/18/22
Free Inr	ow Attempts
	2, vs. North Carolina, 1/18/22
	2, vs. North Carolina, 1/18/22
	2, vs. North Carolina, 1/18/22
Minutes	0
Career.	2~, vs. Alabama, 11/28/21
	2~, vs. Alabama, 11/28/21 1, vs. North Carolina, 1/18/22
A ~ ~ .	

OOSTERBROEK CAREER / SEASON HIGHS

Points





WOOGA POPLAR



FIRST-YEAR FRESHMAN | GUARD | 6-5 | 195

Philadelphia, Pa. | Math, Civics and Sciences Charter School

- 10-Point Games: One (one in 2021-22)

- Possesses a tremendous offensive arsenal with a variety of ways to score

- Has deep shooting range, as well as a knack for getting to the basket and finishing with acrobatic layups

- Unlimited potential as a player if his defense catches up to his offense - Legal first name is Nisine, but wishes to be referred to by his nickname, Wooga

- Got his nickname from his aunt when he was a baby

- After playing four total minutes in Miami's first two games, tallied 12 points in 18 minutes at Florida Atlantic (11/16/21), finishing 4-of-5 from the field, 3-of-3 at the line and making his lone 3-pointer

- Unavailable for the Hurricanes' game against NC State (12/29/21) due to COVID protocols

- Led Miami with a career-best six rebounds in the victory at second-ranked Duke (1/8/22)

High School: Graduated from Math, Civics and Sciences Charter School (MCSCS) ... Labeled a four-star recruit by 247Sports and Rivals ... Considered the fifth-best recruit in Pennsylvania by Rivals and sixth-best by 247Sports ... Ranked No. 78 overall, including No. 18 among shooting guards, by Rivals ... Listed as the nation's No. 121 player by 247Sports, while finishing No. 123 the 247Sports Composite rankings ... Three-star prospect according to ESPN ... Three-time all-state pick ... Garnered 3A First Team All-State recognition and led MCSCS to the state semifinals as a senior ... Averaged 22.0 points and 5.0 rebounds per game as a junior, nabbing PIAA 2A Player of the Year and First Team All-Philadelphia Public League accolades ... Helped his team reach the 2A state guarterfinals before the remainder of the season was canceled ... Also led MCSCS to both its first Philadelphia Public League title game appearance and championship, tallying 23 points, six rebounds, three assists and two steals in the league final to earn MVP honors ... Averaged 14.5 points per game as a sophomore, receiving 2A Second Team All-State honors ... Guided his school to the state title, its first crown in eight years ... Started playing high school basketball as a sophomore and

2021-22				POPLAR CAREER / SEASON HIGHS
Opposition	P	<u>R</u>	<u>_</u>	Points
Canisius UCF	0	0	0	Career: 12, at Florida Atlantic, 11/16/2
at Florida Atlantic	12		1	
Florida A&M	6	5	0	Season: 12, at Florida Atlantic, 11/16/2
vs. Dayton	8	1	0	ACC: 6, vs. Clemson, 12/4/21
vs. North Texas	0	0	0	Rebounds
vs. Alabama	3	0	Ő	Career: 6, at Duke, 1/8/22
at Penn State	4	3	Ő	
Clemson	6	1	2	Season: 6, at Duke, 1/8/22
Lipscomb	5	5	4	ACC: 6, at Duke, 1/8/22
vs. Fordham	4	1	0	Assists
Stetson	8	1	0	Career: 4, vs. Lipscomb, 12/8/21
NC State	-	-0	-	
Wake Forest	0		0	Season: 4, vs. Lipscomb, 12/8/21
Syracuse	2	0	0	ACC: 2, vs. Clemson, 12/4/21
at Duke	4	6	0	Steals
at Florida State	0	0	0	Career: 2, vs. Stetson, 12/20/21
North Carolina Florida State	3 1		0	
at Virginia Tech	0	2	0	Season: 2, vs. Stetson, 12/20/21
at Georgia Tech	U	0	U	ACC: 1, at Duke, 1/8/22
Notre Dame	-			Blocked Shots
at Virginia	-	-	-	Career: N/A
Georgia Tech	-	-	-	Season: N/A
at Wake Forest	-	-	-	
at Louisville	-	-	-	ACC: N/A
Virginia	-	-	-	Field Goals Made
at Pittsburgh	-	-	-	Career: 4, at Florida Atlantic, 11/16/21
Virginia Tech	-	-	-	Season: 4, at Florida Atlantic, 11/16/21
at Boston College at Syracuse	-	-	-	
at Syracuse	-	-	-	ACC: 3, vs. Clemson, 12/4/21
				Field Goal Attempte

	40
Career:	
Season:	12, at Florida Atlantic, 11/16/21
ACC:	6, vs. Clemson, 12/4/21
Reboun	
Career:	6, at Duke, 1/8/22
Season:	6, at Duke, 1/8/22 6, at Duke, 1/8/22
	6, at Duke, 1/8/22
Assists	
Career:	4, vs. Lipscomb, 12/8/21
Season:	4, vs. Lipscomb, 12/8/21 2, vs. Clemson, 12/4/21
	2, vs. Clemson, 12/4/21
Steals	0 01 1 10/00/04
Career:	2, vs. Stetson, 12/20/21
	2, vs. Stetson, 12/20/21
	1, at Duke, 1/8/22
Blocked	
Career:	
Season:	
ACC:	N/A Nata Mada
	als Made
Career:	4, at Florida Atlantic, 11/16/21
	4, at Florida Atlantic, 11/16/21 3, vs. Clemson, 12/4/21
Caroor:	al Attempts
Socon.	7~, vs. Dayton, 11/25/21 7~, vs. Dayton, 11/25/21
ACC:	5, vs. Clemson, 12/4/21
	Field Goals Made
Career	1* vs North Carolina 1/18/22
Season	1*, vs. North Carolina, 1/18/22 1*, vs. North Carolina, 1/18/22
ACC:	1, vs. North Carolina, 1/18/22
3-Point	Field Goal Attempts
Career:	3* at Penn State 12/1/21
Season	3*, at Penn State, 12/1/21 3*, at Penn State, 12/1/21
ACC [.]	2, vs. Clemson, 12/4/21
Free Th	rows Made
Career:	4~*, vs. Dayton, 11/25/21
Season:	4~*, vs. Dayton, 11/25/21 4~*, vs. Dayton, 11/25/21
ACC:	2, vs. Syracuse, 1/5/22
Free Thi	row Attempts
Career:	4*, vs. Syracuse, 1/5/22 4*, vs. Syracuse, 1/5/22
Season:	4*, vs. Syracuse, 1/5/22
ACC:	4, vs. Syracuse, 1/5/22
Minutes	
Career:	20, at Penn State, 12/1/21
	20, at Penn State, 12/1/21
Season:	

scored over 1,000 points before the end of his junior season ... Samir Doughty, a 2020 First Team All-SEC performer at Auburn, also attended MCSCS

Personal: Full name is Nisine Hamir Poplar, but goes by Wooga ... Nickname is pronounced WUH-Guh, legal name is pronounced NIYE-Seen and last name is pronounced POP-Lurr ... Born Jan. 5, 2003 ... Parents are Hisine Poplar and Monica Solomon ... Has a younger brother, Niare ... Majoring in exploratory arts and sciences ... Enjoys riding dirt bikes ... Favorite athlete is LeBron James because he is a leader on and off the court ... Best sports memory is winning a state championship ... Committed to Miami over offers from schools such as Auburn, Georgetown, Georgia, LSU, Marquette, Maryland, Penn State, Seton Hall, VCU, Virginia Tech and Wichita State, among others.

CAREER STATISTICS Total 3-Point Free Throws Rebounds Scoring GP GS Min FG FGA Pct FG FGA Pct FΤ FTA Pct Off Def Tot то Pts Avg Year Avg Blk 3.5 **3.5** 2021-22 190 .800 26 20 .190 .800 TOTAL 188 9.9 23 52 442 21 16 20 26 10



JAKAI ROBINSON

#13

ROBINSON CAREER / SEASON HIGHS

Points Career: N/A

Season: N/A ACC: N/A

Rebounds Career: N/A

Season: N/A ACC:

Career: N/A Season: N/A ACC.

Career: N/A Season: N/A

Career: N/A

Season: N/A ACC:

Season: N/A ACC.

Career: N/A Season: N/A

Career: N/A Season: N/A

Career: N/A Season: N/A

Season: N/A ACC:

Season: N/A

ACC:

ACC:

ACC:

ACC:

Assists

Steals

ACC:

N/A

N/A

N/A **Blocked Shots**

N/A

N/A

Field Goal Attempts

N/A 3-Point Field Goals Made

N/A 3-Point Field Goal Attempts

N/A

N/A

Free Throw Attempts Career: N/A

N/A

Free Throws Made Career: N/A

Field Goals Made Career: N/A

FIRST-YEAR FRESHMAN | GUARD | 6-4 | 200

Ossining, N.Y. | Rock Creek Christian Academy (Md.)

- Warrior on the court is a tough, hard-nosed defender

- True competitor at both ends of the court who gives extreme effort every day in practice

- Owns an oustanding midrange pull-up jump-shot and is working to expand his shooting abilities to 3-point range

- Practicing guite hard and very well, while coaching staff considers redshirting him in a decision that will not be finalized for some time

High School: Graduated from Rock Creek Christian Academy (Md.) ... Consensus four-star, top-100 prospect ... Labeled the third-best recruit in Maryland by 247Sports and Rivals, as well as fourth-best by ESPN ... Ranked No. 81 nationally, including No. 15 at the small forward spot, by 247Sports ... Tabbed No. 85 overall and No. 20 at his position by ESPN ... Listed as the No. 96 recruit, including No. 19 among small forwards, by Rivals ... Finished No. 84 overall in the 247Sports Composite rankings, good for No. 16 at his position ... Averaged 19.0 points and 8.0 rebounds

per game as a senior ... Attended National Christian Academy (Md.), where Kevin Durant opened his high school career, for his first three seasons ... Capital Beltway League Player of the Year and scoring leader as both a sophomore and junior ... Named to The Washington Post Third Team All-Met as a junior after averaging 20.0 points, 7.0 rebounds and 3.0 assists per game and helping his team to a 24-7 record ... Eclipsed 1,600 career points by his junior year ... Garnered all-tournament accolades at the elite Saint James Invitational Tournament in 2020, alongside players such as Cade Cunningham, Scottie Barnes, Day'Ron Sharpe and Mark Williams ... Played for Team Takeover on the AAU circuit and helped his team reach the 2019 Nike EYBL Peach Jam U16 title game, scoring 28 points in a double-overtime loss ... Graduated as his class salutatorian with a 4.0 GPA.

Personal: Full name is Jakai Nigel Robinson ... First name is pronounced Juh-KYE ... Born April 29, 2002 ... Parents are Sheldon Sealy and Junice Robinson ... Father is orig St. Lucia ... Has an older sister, Jasmine Mason, a younger sister, Jordyn Robi

a younger brother, Michael Sealy ... Majoring in community and applied psychol e athlete is Kevin Durant because of his demeanor and skill set ... Best sports memory is playing pionship game ... Committed to Miami over Clemson, UConn, Georgetown, NC State and Seton Hall ... Chose Miami because he felt like a priority.

CAREER STATISTICS Total 3-Po									oint		Free	Throw	s		Rebo	ounds							Sco	rina	
Year			Min	Avg		FGA	Pct	FG	FGA	Pct	FT	FTA	Pct	Off	Def	Tot	Avg	PF	FO	Ast	ΤO	Blk			Avg
2021-22	-																								
TOTAL	•																								
20	6		ΔΝΕ	ESH	00		7 A N	4E 2	.1 -																
28	e			-511			JAN											@CA	NESH	HOOP	S M	IAMIH	URR	ICAN	ES.COM

anisus - - ICF - - ICF - - ICA - - Ionda Atlantic - - Ionda Atlantic - - Ionda Atlantic - - S. Dayton - - S. North Texas - - Jamson - - Jemson - - Igescomb - - Idston - - Idston - - Vake Forest - - Iorida State - - Iorida State - - Virginia - - Virginia - - Virginia - - It Usiville - - It Virginia - - It Pitsburgh - -				
anisus - - ICF - - ICF - - ICA - - - Ionda Atlantic - - - Ionda Atlantic - - - S. Dayton - - - S. North Texas - - - Jamson - - - Jemson - - - Igescomb - - - Idston - - - Idston - - - Idston - - - Idston - - - Iorida State - - - Iorida State - - - I Obrop Dame - - - I Virginia - - - I Vispinia - - - I Pitisburgh - <th></th> <th></th> <th></th> <th></th>				
ICF - - t Florida Atlantic - - t Florida Atlantic - - s. Dayton - - - s. Nath Texas - - - s. Nabama - - - Penn State - - - Jamson - - - S. Fordham - - - Vales Forest - - - Vake Forest - - - I Georgia Tech - - - I Georgia Tech - - - I Georgia Tech - - - I Vake Forest - - - I Wake Forest - - - I Uwikile - - - I Uwikile - - - I State - - - I Wake Forest - - - </th <th>Opposition</th> <th>Р</th> <th>R</th> <th>Α</th>	Opposition	Р	R	Α
Florida Atlantic - - Iorida A&M - - S. Dayton - - S. Noth Texas - - S. Noth Texas - - S. Noth Texas - - Jemson - - Ipenn State - - Ipescomb - - S. Fordham - - IC State - - IC State - - ID Uke - - ID Uke - - Ioth Carolina - - Iotrida State - - Iotra Carolina - - Iotra Date - - Iotra Date - - Virginia - - Virginia - - Viverprescher - - I Ober Dame - - Virginia - - I Ubisville - - I Usysteile -	Canisius	-	-	-
Iorida A&M - - s. Dayton - - s. Dayton - - s. Nath Texas - - s. Alabama - - s. Alabama - - Jemson - - Jemson - - S. Fordham - - Vales Forst - - yracuse - - I Divíds State - - I Divíds State - - I Cárda Cabla - - I Orida State - - Virginia - - I Cabergia Tech - - Joidre Dame - - Virginia - - L Duvikille - - I Textorigia - - I Virginia - - I Textorigia - - I Textorigia - -	UCF	-	-	-
s. Dayton	at Florida Atlantic	-	-	-
s. North Texas	Florida A&M	-	-	-
s. Alabama	vs. Dayton	-	-	-
t Penn State	vs. North Texas	-	-	-
Jemson - - jpscomb - - jpscomb - - ketson - - Valke Forest - - Valke Forest - - Torida State - - Iorida State - - Iorida State - - Iorida State - - Iorida State - - Ioregia Tech - - Iotre Deme - - Iotre Strest - - Iotre Wake Forest - - I Usiville - - I Pittsburgh - - I Poston College - -	vs. Alabama	-	-	-
jesomb	at Penn State	-	-	-
s. Fordham	Clemson	-	-	-
tetson - - IC State - - IC State - - Vake Forest - - t Duke - - I Duka - - I Duka - - I Orida State - - I Virginia Tech - - I Georgia Tech - - V Virginia - - V Wake Forest - - I Louisville - - P Httsburgh - - P Boston College - -	Lipscomb	-	-	-
IC State	vs. Fordham	-	-	-
Vake Forest - - Vyracuse - - 1 Flonda State - - lorida State	Stetson	-	-	-
yracuse	NC State	-	-	-
Ú buke - - L Florida State - - Iorida State - - Virginia Tech - - I Ceorgia Tech - - I Ceorgia Tech - - Virginia - - Vorginia - - Vive Scrost - - I Usiville - - I Usiville - - I Pittsburgh - - I Boston College - -	Wake Forest	-	-	-
Florida State - - forth Carolina - - - lorida State - - - t Virginia Tech - - - t Georgia Tech - - - v Virginia - - - scorgia Tech - - - t Wake Forest - - - t Louisville - - - t Pittsburgh - - - t Pittsburgh - - - t Boston College - - -	Syracuse	-	-	-
Iorid State - - Iorida State - - Virginia Tech - - 1 Georgia Tech - - Jotre Dame - - Jotre Dame - - Jotre Dame - - Jotre Dame - - Virginia - - It Wake Forest - - It Louisville - - It Pittsburgh - - It Pittsburgh - - It Boston College - -	at Duke	-	-	-
Iorida State - - 1 Virginia Tech - - 1 Ceorgia Tech - - Iotre Dame - - Vorginia - - veorgia Tech - - t Nusiville - - t Louisville - - triginia - - P Httsburgh - - Irginia Tech - - It Boston College - -	at Florida State	-	-	-
t Virginia Tech	North Carolina	-	-	-
t Ceorgia Tech	Florida State	-	-	-
lotre Dame	at Virginia Tech	-	-	-
t Virginia beorgia Tech t Wake Forest frginia t Ptitsburgh frginia Tech frginia Tech	at Georgia Tech	-	-	-
Jeorgia Tech	Notre Dame	-	-	-
Jeorgia Tech	at Virginia	-	-	-
t Wake Forest t Louisville frignia t Pittsburgh t Boston College	Georgia Tech	-	-	-
frginia t Pittsburgh frginia Tech t Boston College	at Wake Forest	-	-	-
t Pittsburgh firginia Tech t Boston College	at Louisville	-	-	-
t Pittsburgh firginia Tech t Boston College	Virginia	-	-	-
firginia Tech t Boston College	at Pittsburgh	-	-	-
t Boston College	Virginia Tech	-	-	-
	at Boston College	-	-	-
	at Syracuse	-	-	-

Minutes Career:	
Season:	N/A
ACC:	N/A
* Recorde	d more than once with most recent listed

ginally from	* Recorded more than o
oinson, and	
ological stud	ies Favorite
in the Pea	ch Jam champ
	N.41 1.1



SAM WAARDENBURG



SIXTH-YEAR REDSHIRT SENIOR | FORWARD | 6-10 | 225

Campbell

NC State

at Louisville

at Florida State Wake Forest North Carolina

at Syracuse Florida State

Virginia Tech at Virginia

Notre Dame

at North Carolina

Clemson at Boston College

Georgia Tech at Wake Forest at Duke

at Virginia Tech vs. Wake Forest vs. Virginia Tech

Pittsburgh

13 2

10

10

5

Auckland, New Zealand | Rangitoto College

- 20-Point Games: One (in 2021-22)
- 10-Point Games: 19 (seven in 2021-22)
- 10-Rebound Games: Five (zero in 2021-22)
- Five-Assist Games: Two (one in 2021-22)
- Double-Doubles: One (zero in 2021-22)

- Miami's most experienced frontcourt player, as well as its best returning frontcourt defender and rebounder

- Quality 3-point shooter who can also drive to the rim and finish strong

- Added 11 pounds while reducing body fat by eight percent (12 to four) between August 2019 and October 2021, as well as improved his max vert by four inches

- Played just three seasons in his first five years at Miami, as he redshirted in 2016-17 as a midyear enrollee and did not take the court in 2020-21 because of a preseason injury

- Started the first 23 contests of the 2019-20 campaign, then missed a game due to injury and came off the bench in all but one game the rest of the year

- One of three New Zealand natives in a high-major league (Power Five and BIG EAST), along with Virginia's Taine Murray and TCU walk-on Harrison Young, both of whom also hail from Auckland

- After missing the entire 2021-22 season with an injury, started against Canisius (11/9/21) to open this season, posting 10 points, six rebounds, four assists, three blocks and two steals

- Scored a career-high 16 points versus UCF (11/13/21), giving him back-to-back double-digit point totals for the second time as a collegian

- After reaching four-plus assists just three times in 83 outings over his first three active collegiate seasons, did so twice in the first four games of 2021-22

- Led Miami in scoring for the first time as a collegian with a

14-point showing in the win at Penn State (12/1/21), as well as set a career high with four made 3-pointers, including hitting three in the first five minutes

- For the second time in a row, in a win over Clemson (12/4/21) led Miami in scoring and hit four 3-pointers after never previously doing so, as well as scored a career-high 18 points and tied a career high with six made field goals

2021-22				2019-20	
Opposition	Р	R	Α	Opposition P R A	
Canisius	10	6	4	Louisville 2 4 1	
UCF	16	4	1	Florida Atlantic 9 11 2	
at Florida Atlantic	0	5	0	at UCF 2 2 1	
Florida A&M	3	8	4	Quinnipiac 4 5 1	
vs. Dayton	4	1	0	vs. Missouri State 0 5 1	
vs. North Texas	8	3	2	vs. Florida 5 5 1	
vs. Alabama	2	0	1	vs. UConn 6 5 0	
at Penn State	14	4	3	at Illinois 12 8 1	
Clemson	18	3	3	Alabama A&M 11 9 1	
Lipscomb	2	4	1	vs. Temple 8 5 1	
vs. Fordham	0	5	1	Coppin State 15 11 1	
Stetson	12	2	4	at Clemson 7 6 2	
NC State	-	-	2	Duke 11 6 0	
Wake Forest	_	_		at Louisville 5 10 2	
Svracuse	7	5	0	Pittsburgh 7 10 3	
at Duke	2	4	5	at NC State 1 3 0	
at Florida State	8	3	2	Florida State 7 11 1	
North Carolina	21	2	2	at Duke 0 5 2	
Florida State	8	2	0	at North Carolina 2 2 2	
at Virginia Tech	-	-	0	Virginia Tech 9 6 0	
at Georgia Tech	-	-	-	at Pittsburgh 5 5 2	
Notre Dame	-	-	-	NC State 5 7 0	
at Virginia	-	-	-	at Florida State 15 3 1	
	-	-	-		
Georgia Tech at Wake Forest	-	-	-	Dooton oonogo	
	-	-	-		
at Louisville	-	-	-	at Virginia Tech 3 1 0	
Virginia	-	-	-	at Notre Dame 3 4 0	
at Pittsburgh	-	-	-	at Georgia Tech 5 3 0	
Virginia Tech	-	-	-	Virginia 2 5 1	
at Boston College	-	-	-	Syracuse 6 9 3	
at Syracuse	-	-	-	vs. Clemson 0 8 0	
					I
2018-19	-	-		2017-18	
Opposition	<u>P</u>	R	<u>A</u>	Opposition P R A	
Lehigh	11	5	2	Gardner-Webb	
Stephen F. Austin	2	4	5	Navy	
Bethune-Cookman	8	4	1	Florida A&M	
vs. La Salle	10	4	2	vs. La Salle 7 2 0	
vs. Fresno State	6	4	0	North Florida 9 6 1	
vs. Seton Hall	5	5	0	at Minnesota 0 1 0	
Rutgers	2	3	0	vs. Princeton 0 4 0	
vs. Yale	0	0	0	Boston University 0 2 0	
at Penn	14	3	0	at George Washington	
Houston Baptist	6	3	1	at Hawai'i	
Florida Atlantic	4	2	1	vs. New Mexico State 0 0 0	

vs. Middle Tennessee

at Pittsburgh at Georgia Tech

Florida State

at Clemson Duke at NC State

at Florida State

at Virginia Tech Wake Forest at Boston College

at Notre Dame Boston College

at North Carolina

Virginia Tech vs. North Carolina vs. Loyola Chicago

Louisville

Pittsburgh

Virginia

Syracuse

0 7 0 0

0 0

4 0

6 2 5

0

С

0

12

0

WAARDENBURG CAREER / SEASON HIGHS Points Career: 21, vs. North Carolina, 1/18/22 Season: 21, vs. North Carolina, 1/18/22 ACC: 21, vs. North Carolina, 1/18/22 Rebounds Career: 11*, vs. Florida State, 1/18/20 Season: 8, vs. Florida A&M, 11/21/21 ACC: 11, vs. Florida State, 1/18/20 Assists Career: 5*, at Duke, 1/8/22 Season: 5, at Duke, 1/8/22 ACC. 5, at Duke, 1/8/22 Steals Career: 3^{*}, vs. Clemson, 3/11/20 Season: 2*, at Florida State, 1/11/22 3, at Boston College, 2/10/18 ACC. Blocked Shots Career: 3*, vs. Florida State, 1/22/22 Season: 3*, vs. Florida State, 1/22/22 ACC: 3*, vs. Florida State, 1/22/22 Field Goals Made Career: 7, vs. North Carolina, 1/18/22 Season: 7, vs. North Carolina, 1/18/22 ACC: 7, vs. North Carolina, 1/18/22 Field Goal Attempts Career: 11, at Penn State, 12/1/21 Season: 11, at Penn State, 12/1/21 ACC. 10, vs. Clemson, 12/4/21 3-Point Field Goals Made Career: 5, vs. North Carolina, 1/18/22 Season: 5, vs. North Carolina, 1/18/22 ACC: 5, vs. North Carolina, 1/18/22 3-Point Field Goal Attempts Career: 8, at Penn State, 12/1/21 Season: 8, at Penn State, 12/1/21 ACC: 7, vs. Clemson, 12/4/21 Free Throws Made Career: 6, at Florida State, 2/8/20 Season: 4*, vs. UCF, 11/13/21 ACC: 6, at Florida State, 2/8/20 Free Throw Attempts Career: 9, vs. Alabama A&M, 12/14/19 Season: 6, vs. Canisius, 11/9/21 ACC: 6*, at Florida State, 2/8/20 Minutes Career: 41, vs. Florida State, 1/18/20 Season: 37, vs. Florida State, 1/22/22 41, vs. Florida State, 1/18/20 ACC: * Recorded more than once with most recent listed ^ ACC Tournament

- After starting the first 12 games of the year, was unavailable versus NC State (12/29/21) and Wake Forest (1/1/22) due to COVID protocols

- Tied career highs in both assists (five) and blocked shots (three) in the victory at second-ranked Duke (1/8/22)

- Set career bests in points (21), made field goals (seven) and made 3-pointers (five) in the win over North Carolina (1/18/22), finishing 7-of-9 from the floor and 5-of-6 from deep after making his first five long-range shots and scoring 17 first-half points, one shy of his then-career high in a game - Third player this season to score 20-plus points against a Power Five foe while making five-plus 3-pointers and seven-plus field goals on 77 percent shooting in both areas, following Lipscomb's Jacob Ognacevic (12/15/21 at Florida State) and Ole Miss' Matthew Murrell (1/8/22 vs. Mississippi State) - Made all of his field goals (four), 3-pointers (two) and free throws (two) at Virginia Tech (1/26/22), finishing with 12 points in the road victory

As a Redshirt Senior (2020-21): Season did not count towards eligibility due to COVID-19 pandemic ... Missed the entire campaign due to a left foot injury sustained in October during preseason practice.

As a Redshirt Junior (2019-20): Played in 30 of 31 games, missing one due to injury, and earned 24 starts, including in each of the first 23 contests ... Averaged 5.9 points, a team-high 6.0 rebounds and a team-best 1.1 blocks in 28.3 minutes per game ... Placed No. 12 in the ACC in blocked

@CANESHOOPS | MIAMIHURRICANES.COM

SAM WAARDENBURG



shots per game and No. 11 in league-only play, also with 1.1 per contest ... Tied for No. 10 on Miami's ACC-only single-season blocks list (20) ... Moved into the top 10 on the Hurricanes' ACC-only career blocks list (33) ... Scored in double figures five times, registered multiple blocked shots in nine appearances and played at least 30 minutes 10 times, including 40-plus thrice ... Grabbed seven-plus rebounds 11 times, including reaching double figures in five appearances to lead the team ... Paced Miami in rebounding in a team-best 13 outings, including doing so 10 times in the first 17 games ... Put up nine points and a career-high 11 rebounds versus Florida Atlantic (11/8) ... Notched 12 points on 4-of-7 shooting to go along with eight rebounds in 34 minutes in the win at Illinois (12/2) ... Tallied 11 points and nine boards against Alabama A&M (12/14) ... Set a career high with three blocked shots in 35 minutes in the victory over Temple (12/17) at the Barclays Center ... Registered his first double-double with a 15-point, 11-rebound performance, both career highs, against Coppin State (12/21), finishing 6-of-8 from the floor and 3-of-5 from deep to set a new top mark in made field goals and tie his best total in made 3-pointers ... Scored 11 points versus second-ranked Duke (1/4) ... Grabbed 10 boards at No. 13/11 Louisville (1/7) ... Posted 10 rebounds and three assists, playing all 40 minutes, against Pittsburgh (1/12) ... Tied his career high with 11 boards in a career-best 41 minutes against ninth-ranked Florida State (1/18) ... Tied his career high with 15 points at eighth-ranked Florida State (2/8), finishing 4-of-4 from the floor and 6-of-6 at the line ... Missed the game against Boston College (2/12) due to an injury sustained from getting elbowed in the face in practice the day prior ... Tallied nine rebounds, a season-high-tying three assists and career-high-tying three blocks in an overtime win versus Syracuse (3/7) in the regular season finale ... Grabbed eight boards and tied his career high

As a Redshirt Sophomore (2018-19): Played in all 32 games, with 11 starts ... Scored 10 points on perfect shooting (3-3 FG, 2-2 3FG, 2-2 FT) at Boston College (2/17) ... Scored 10 points in 36 minutes at Virginia (2/2) ... Recorded nine points in 30 minutes against Virginia Tech (1/30) ... Scored 13 points on 4-for-4 shooting against Florida State (1/27) ... Grabbed career-high nine rebounds and added six points and three assists in 26 minutes against Wake Forest (1/12) ... Recorded eight rebounds at Louisville (1/6) ... Scored career-high 14 points in 37 minutes at Penn (12/4) ... Averaged 7.0 ppg and 4.3 rpg in three games at Wooden Legacy ... Made first-career start and scored 11 points with career-high five rebounds in career-high 28 minutes in season opener against Lehigh (11/9).

As a Redshirt Freshman (2017-18): Played in 21 games off bench, including each of last 15 contests ... Averaged 3.3 points and 2.8 rebounds per game ... Shot 43.8 percent (14-32) from 3-point range ... Averaged 16.7 minutes per game in conference play ... Did not play in first three games of season (back) ... Made solid Miami debut with seven points and two rebounds in 12 minutes of action vs. La Salle (11/22) ... Scored nine points and added six rebounds against North Florida (11/25) ... Saw first action in ACC play in final minute of first half at NC State (1/21) ... Played 13 minutes off bench against Louisville and recorded career-high seven rebounds (1/24) ... Hit three straight 3-pointers in second half and scored career-high 12 points in win over Wake Forest (2/7) ... Nailed pair of 3-pointers and racked up three steals at Boston College (2/10) ... Played season-high 23 minutes and pulled down six rebounds in comeback win over Boston College (2/24).

As a Freshman (2016-17): Enrolled at Miami at the semester break ... Did not compete and redshirted.

High School: Won tournament MVP honors when he helped Rangitoto College win the SAS Secondary Schools National Championship, tallying 18 points, eight rebounds and four blocks in the final game ... Internationally, represented New Zealand in the FIBA 3x3 U18 World Championship in Kazakhstan ... On the U17 team that won silver at the age-groups FIBA Oceania Championships ... Member of the U16 team that won bronze at the Australian State Championships ... Played in adidas Nations Tournament in Los Angeles, averaging 13.4 points and 6.4 rebounds in five outings, finishing 7-of-11 from long range in the event and to be named one of the top 10 players of the camp ... Participated in the NBPA Top 100 Camp in Charlottesville, Va. ... Named the most outstanding player at both the Nike All Asia Camp in Beijing and the Basketball Without Borders Camp in Australia ... Spent time with the Supercity Rangers and the Breakers Academy, which led him to a role as a development player for the SKYCITY Breakers ... Played games in the United States with Harbour Basketball.

Personal: Born Feb. 21, 1999 ... Spent three seasons (2017-20) as one of of three Hurricanes from the Australasia region of the South Pacific, alongside Dejan Vasiljevic and current teammate Deng Gak, both of Australia ... Earned a bachelor's degree from Miami in May 2020 after majoring in geography with a minor in sociology ... Added a master's degree in sport administration from Miami in August 2021 ... Now enrolled in Miami's graduate liberal studies program, pursuing a second master's degree ... Committed to Miami over offers from Virginia, SMU and Utah.

CAREER	STAT	ISTIC	CS	; Total					int		Free Throws Rebounds										Scoring				
Year	GP	GS	Min	Avg	FG	FGA	Pct	FG	FGA	Pct	FT	FTA	Pct	Off	Def	Tot	Avg	PF	FO	Ast	ΤO	Blk	Stl	Pts	Avg
2016-17	DNF)																							
2017-18	21	0	310	14.8	24	58	.414	14	32	.438	7	8	.875	26	33	59	2.8	31	0	17	14	9	10	69	3.3
2018-19	32	11	798	24.9	56	134	.418	19	54	.352	39	52	.750	35	78	113	3.5	71	0	38	37	11	16	170	5.3
2019-20	30	24	848	28.3	61	148	.412	13	52	.250	41	60	.683	49	132	181	6.0	53	1	31	34	33	23	176	5.9
2020-21	DNF	>																							
2021-22	18	17	511	28.4	53	97	.546	21	45	.467	20	30	.667	20	45	65	3.6	41	0	33	18	21	11	147	8.2
TOTAL	101	52	2467	24.4	194	437	.444	67	183	.366	107	150	.713	130	288	418	4.1	196	1	119	103	74	60	562	5.6



ANTHONY WALKER



THIRD-YEAR SOPHOMORE | FORWARD | 6-9 | 215

Baltimore, Md. | Brewster Academy (N.H.)

- 10-Point Games: 18 (three in 2021-22)

- 10-Rebound Games: Five (zero in 2021-22)

- Double-Doubles: Four (zero in 2021-22) - Shown signs of tremendous long-term potential and improved dramatically from 2019-20 to 2020-21

Now looking to build on his 2020-21 season and has the potential to be a consistent double-double producer

- Extremely gifted athlete working to use that ability every day in practice and games - Wore No. 11 as a freshman in 2019-20

- As a freshman, set season highs in points (14), field goals made (four) and attempted (eight), free throws made (five) and attempted (five), 3-point attempts (four) and minutes (25) at North Carolina (1/25/20) in the Dean E. Smith Center

2021-22				2020-2	1			2019-20			
Opposition	Ρ	R	Α	Opposition	P	R	Α	Opposition	Р	R	<u>A</u>
Canisius	14	4	2	North Florida	8	3	2	Louisville	9	5	
JCF	12	1	1	Stetson	6	4	1	Florida Atlantic	4	2	1
at Florida Atlantic	8	3	0	Purdue	4	2	0	at UCF	6	2	1
Florida A&M	7	4	0	FGCU	12	4	0	Quinnipiac	4	3	1
vs. Dayton	5	4	2	Pittsburgh	12	10	0	vs. Missouri State	0	1	0
vs. North Texas	0	0	0	Jacksonville	18	10	1	vs. Florida	4	1	0
vs. Alabama	2	0	0	at Virginia Tech	2	0	2	vs. UConn	2	2	0
at Penn State	4	1	0	Clemson	1	0	1	at Illinois	0	0	0
Clemson	2	0	0	North Carolina	9	3	0	Alabama A&M	0	0	0
lipscomb	0	1	2	at NC State	0	0	0	vs. Temple	-	-	-
vs. Fordham	8	2	0	at Boston College	6	2	0	Coppin State	3	2	0
Stetson	4		1	Louisville	2		1	at Clemson	-	-	-
VC State	11	4	0	at Syracuse	13	5	0	Duke	0	0	0
Nake Forest	8	5	2	Notre Dame	-	-	-	at Louisville	0	0	0
Syracuse	4	2	0	at Florida State	13	2	1	Pittsburgh	-	-	-
at Duke	6	3	0	at Wake Forest	12	7	1	at NC State	-	-	-
at Florida State	0	0	0	Duke	16	3	2	Florida State	2		0
North Carolina	1	1	0	Virginia Tech	4	3	1	at Duke	4	4	0
Florida State	0	0	0	at Notre Dame	14	10	0	at North Carolina	14	3	0
at Virginia Tech	4	0	1	Georgia Tech	16	1	0	Virginia Tech	7	4	0
at Georgia Tech	-	-	-	Florida State	12	7	1	at Pittsburgh	0	2	0
Notre Dame	-	-	-	at Clemson	13	10	1	NC State	6	7	0
at Virginia	-	-	-	at Virginia	8	10	1	at Florida State	0	5	2
Georgia Tech	-	-	-	Boston College		7	4	Boston College	9	3	0
at Wake Forest	-	-	-	vs. Pittsburgh	14	9	4	Wake Forest	2	1	0
at Louisville	-	-	-	vs. Clemson	15	6	2	at Virginia Tech	0	1	0
Virginia	-	-	-	vs. Georgia Tech	2	4	2	at Notre Dame	4	1	0
at Pittsburgh	-	-	-					at Georgia Tech	-	-	-
Virginia Tech	-	-	-					Virginia	-	-	-
at Boston College	-	-	-					Syracuse	2	1	
at Syracuse	-	-	-					vs. Clemson	0	0	0

- Missed four weeks of 2020-21 preseason practice due to a right knee injury

- Amassed five double-doubles in 2020-21, including one in his first collegiate start and later three in a five-game span, after never eclipsing seven rebounds as a freshman and only logging 10-plus points once - Served as the primary defender on 2020-21 First Team All-ACC honoree Justin Champagnie in Miami's first-round ACC Tournament win over Pittsburgh (3/9/21) and, while playing 39 minutes, held him to a season-low 25.0 percent mark (5-of-20) from the floor

- Scored in double digits 11 times in a 13-outing stretch from 1/19/21 to 3/10/21, the second-to-last game of 2020-21, after previously doing so on just four occasions

- Logged double-figure points in the first two games of 2021-22, giving him 10-plus points in 13 of 16 games, dating back to the middle of last season

- Registered 11 points, all in the second half, on 4-of-4 shooting in Miami's win over NC State (12/29/21) after averaging 3.1 points per game in the prior eight contests

- Notched three steals at Virginia Tech (1/26/22) to tie his career high, matching the mark he set on 3/10/21 versus Clemson in the second round of the ACC Tournament in Greensboro, N.C.

As a Sophomore (2020-21): Season did not count towards eligibility due to COVID-19 pandemic Appeared in 26 contests, missing one due to injury, and made 16 starts ... Averaged 9.6 points, 4.7

rebounds and 1.0 assist per game ... Ranked second on the team in blocked shots (22), as well as fourth

in both scoring and rebounding ... Tied for ninth in the ACC in 10-rebound games (five) and double doubles (four) ... In ACC-only action, tied for sixth in the league in 10-rebound games (four) for eighth in double-doubles (three) ... Scored double-digit points 14 times, including in 12 of his final 15 appearances, with 15-plus on five occasions ... Pulled down five-plus rebounds 10 times, including in six of the last seven games ... Blocked multiple shots in five outings ... Eclipsed 30 minutes 12 times, including in six of the last seven contests, with 35-plus seven times ... Led Miami in rebounding in a team-best nine outings, as well as in blocks nine times to rank second, plus in steals five times and assists once

... Posted the most single-game made free throws without a miss (eight) by a Hurricane ... Logged 12 points and a career-best three blocks versus FGCU (12/12) ... In his first collegiate start, posted a 12-point, career-best 10-rebound double-double against Pittsburgh (12/16), adding two blocks in 35 minutes ... Scored a career-high 18 points, made a career-best eight free throws and tied career bests in rebounds (10), blocks (three) and free-throw attempts (eight) versus Jacksonville (12/19) ... Tallied 13 points and five boards at Syracuse (1/19) ... Did not play against Notre Dame (1/24) due to a right foot injury sustained in practice ... Scored 13 points and went 2-of-3 from deep in 36 minutes at No. 16 Florida State (1/27) ... Amassed 12 points, seven rebounds and two blocks at Wake Forest (1/30) ... Scored 16 points on 6-of-9 shooting in the victory over Duke, setting a career best in made field goals ... Recorded a 14-point, 10-rebound double-double at Notre Dame (2/14)

Points
Career: 18, vs. Jacksonville, 12/19/20
Season 14, vs. Canisius, 11/9/21
ACC: 17, vs. Boston College, 3/5/21
Rebounds
Career: 10*, at Virginia, 3/1/21
Season: 5, vs. Wake Forest, 1/1/22
ACC: 10*, at Virginia, 3/1/21
Assists
Career: 4 [*] , vs. Pittsburgh, 3/9/21
Season: 2*, vs. Wake Forest, 1/1/22
ACC: 4, vs. Boston College, 3/5/21
Steals
Career: 3*, at Virginia Tech, 1/26/22
Season: 3, at Virginia Tech, 1/26/22 ACC: 3, at Virginia Tech, 1/26/22
Blocked Shots
Career: 3*, vs. Canisius, 11/9/21
Season: 3, vs. Canisius, 11/9/21 ACC: 2*, vs. NC State, 12/29/21
ACC: 2*, vs. NC State, 12/29/21
Field Goals Made
Career: 6 ^{A*} , vs. Clemson, 3/10/21 Season: 4*, vs. UCF, 11/13/21 ACC: 6*, vs. Georgia Tech, 2/20/21
Season: 4*, vs. UCF, 11/13/21
ACC: 6*, vs. Georgia Tech, 2/20/21
Field Goal Attempts
Career: 15, at Notre Dame, 2/14/21
Season: 10~, vs. Dayton, 11/25/21
ACC: 15, at Notre Dame, 2/14/21
3-Point Field Goals Made
Career: 2 ^{^*} , vs. Clemson, 3/10/21
Season: 1~*, vs. Dayton, 11/25/21
ACC: 2*, vs. Florida State, 2/24/21
3-Point Field Goal Attempts
Career: 6, vs. Pittsburgh, 12/16/20
Season: 4, vs. Dayton, 11/25/21
ACC: 6, vs. Pittsburgh, 12/16/20
Free Throws Made
Career: 8, vs. Jacksonville, 12/19/20
Season: 5, vs. Canisius, 11/9/21
ACC: 6, vs. Boston College, 3/5/21
Free Throw Attempts
Career: 8*, vs. Jacksonville, 12/19/20
Season: 7*, vs. UCF, 11/13/21
ACC: 8, vs. Pittsburgh, 12/16/20
Minutes
Career: 39 [^] , vs. Pittsburgh, 3/9/21
Season: 26, vs. UCF, 11/13/21
ACC: 38, vs. Virginia Tech, 2/6/21
* Recorded more than once with most recent listed ^ ACC Tournament

WALKER CAREER / SEASON HIGHS

ACC Tournament
 Regular season game at neutral site

ANTHONY WALKER



... Notched 16 points, shooting 6-of-11, against Georgia Tech (2/20) ... Totaled 12 points and seven rebounds versus No. 11/9 Florida State (2/24) ... Registered a 13-point, 10-rebound double-double in 38 minutes of action at Clemson (2/27) ... Posted eight points and 10 boards in 36 minutes at No. 21/20 Virginia (3/1) ... Stuffed the stat sheet with 17 points, seven rebounds, a career-high four assists, two steals and two blocks in 36 minutes in the regular season finale versus Boston College (3/5) ... Logged 14 points, nine rebounds and a career-high-tying four assists, while limiting Justin Champagnie to 5-of-20 shooting, in a career-best 39 minutes during the ACC Tournament opening round win over Pittsburgh (3/9) ... Posted 15 points, six rebounds and a career-high three steals in the victory against Clemson (3/10) in the ACC Tournament second round.

As a Freshman (2019-20): Played in 25 contests, averaging 3.3 points and 2.1 rebounds over 12.3 minutes per game ... Scored in double figures once, grabbed five-plus boards in three appearances, blocked multiple shots on three occasions and played 20-plus minutes five times ... Twice paced Miami in rebounding ... Opened his collegiate career by notching nine points and five rebounds against fifth-ranked Louisville (11/5), finishing 3-of-6 from the floor and hitting a 3-pointer ... Registered six points, two blocks and a season-high two steals in the road win at UCF (11/12) ... Set a season best with three blocked shots in 20 minutes of action against UConn (11/24) in the Charleston Classic ... Played 24 minutes at eighth-ranked Duke (1/21), notching four points and four boards ... Set season highs in points (14), field goals made (four) and attempted (eight), free throws made (five) and attempted (five), and minutes played (25) at North Carolina (1/25) ... Posted seven points and two blocks in the win over Virginia Tech (1/28) ... Recorded six points and a season-best seven rebounds in 21 minutes versus NC State (2/5) ... Grabbed five boards and dished out a season-high two assists in 21 minutes at eighth-ranked Florida State (2/8) ... Scored nine points on 4-of-7 shooting in the victory against Boston College (2/12).

High School: Graduated from Brewster Academy (N.H.) ... Listed as a four-star prospect by ESPN, as well as a three-star recruit by 247Sports and Rivals ... Tabbed as the No. 33 power forward in the country by both 247Sports and Rivals ... McDonald's All-American Game nominee ... Helped Brewster win the National Prep Championships and a region championship, as well as reach the NEPSAC AAA title game, during his lone year with the team ... Led Perry Hall (Md.) to 4A state crowns, the first two in school history, as a junior and sophomore ... Attended Hope Academy (Ga.) as a freshman and did not play basketball ... Member of multiple high schools honor rolls ... Numerous NBA players have attended Brewster, including Will Barton, Donovan Mitchell, Thomas Robinson and TJ Warren.

Personal: Full name is Anthony Edward Walker III ... Born Feb. 9, 2001 ... Parents are Anthony Walker Jr., and Towanda Hayes ... Has a younger brother, Darius ... Majoring in criminology with a minor in sociology ... Started playing competitive basketball as a 15-year-old sophomore ... Favorite athlete is Giannis Antetokounmpo ... Best sports memory is making a game-winning shot in the state playoffs as a junior ... Chose Miami because he felt was a great fit both basketball-wise and academically ... Committed to Miami over Kansas, Maryland, Pittsburgh, Seton Hall and VCU.

CAREER STATISTICS Total						3-Point Free Throws						Rebounds							Scoring						
Year	GP	GS	Min	Avg	FG	FGA	Pct	FG	FGA	Pct	FT	FTA	Pct	Off	Def	Tot	Avg	PF	FO	Ast	TO	Blk	Stl	Pts	Avg
2019-20	25	0	308	12.3	32	79	.405	3	19	.158	15	23	.652	23	30	53	2.1	31	0	5	15	17	13	82	3.3
2020-21	26	16	686	26.4	91	214	.425	15	64	.234	52	73	.712	29	93	122	4.7	52	0	27	47	22	19	249	9.6
2021-22	20	0	285	14.3	36	89	.404	4	18	.222	24	37	.649	13	26	39	2.0	36	2	11	18	12	15	100	5.0
TOTAL	71	16	1279	18.0	159	382	.416	22	101	.218	91	133	.684	65	149	214	3.0	119	2	43	80	51	47	431	6.1



ISAIAH WONG



THIRD-YEAR SOPHOMORE | GUARD | 6-3 | 185

Piscataway, N.J. | Monsignor Bonner (Pa.)

- 20-Point Games: 20 (six in 2021-22)

- 10-Point Games: 52 (19 in 2021-22)

- 10-Rebound Games: Two (zero in 2021-22)

- Five-Assist Games: Four (one in 2021-22)

- Double-Doubles: Two (zero in 2021-22)

 An aggressive player and high-octane scorer consistently in attack mode, he is a relentless worker and a joy to coach
 Quite capable of impacting the game at both ends of the floor and striving to become a lockdown defender and a top-level defensive rebounder among ACC guards

- Added 23 pounds between August 2019 and October 2021, while maintaining four percent body fat and increasing his vertical jump by three inches

 Scored in double figures in each of his first nine starts, beginning with a 19-point performance at North Carolina (1/25/20) in place of the injured Kameron McGusty, after not tallying even nine points in any of his first 18 appearances

- Averaged 3.1 points, 1.7 rebounds and 0.6 assists in 12.9 minutes per game through his first 18 outings, shooting 29.7% overall, 30.8% from deep and 60.9% at the line

- In his next 40 outings (rest of 2019-20 and all of 2020-21), averaged 16.2 points, 4.8 rebounds and 2.1 assists in 34.6 minutes per game, shooting 44.2% from the floor, 35.7% on 3-pointers and 83.9% at the stripe

- With 23 points at eighth-ranked Florida State (2/8/20),

became the eighth Miami freshman (sixth true) with a 20-point performance in the ACC era (2004-05) and the third of that group to do so on the road - His 27 points at Virginia Tech (2/19/20) are the 10th-most by a Miami freshman-ninth-most by a true freshman-since the program rebirth (1985-86) and he is the ninth freshman (eighth true) since then to log a 25-point outing, including the fifth freshman (fourth true) to do so on the road

- The lone five DI players from 2010-11 to 2019-20-a full decade-to post 27-plus points, 12-plus rebounds and 14-plus made free throws in a game without a miss were Wong (2/19/20 at Virginia Tech), Coastal Carolina's DeVante' Jones (3/7/20 at UT Arlington), South Dakota State's Mike Daum (1/3/18 at North Dakota State), High Point's John Brown (2/15/14 at Radford) and USC's Nikola Vucevic (12/29/10 vs. Washington)

- Claimed two straight ACC Freshman of the Week accolades-only six prior Miami players won the award even once-in 2019-20, becoming the third Hurricane to win back-to-back weekly conference rookie accolades, joining Lonnie Walker (2017-18) and Tim James (1995-96 in the BIG EAST), as well as just the 14th individual from any school to do so since 2010-11, with eight of the prior 13 going top-10 in the NBA Draft and all making the NBA - Connected on 32 consecutive free throws over the course of two seasons, from his second attempt on 2/12/20 against Boston College through his second attempt on 12/4/20 versus Stetson

- Tallied career highs in points (30), assists (six) and made field goals (12) in the win over No. 16/18 Louisville (1/16/21), while tying a career best in made 3-pointers (three), grabbing seven rebounds and committing zero turnovers in 39 minutes, becoming the first Miami player in 25 seasons to log at least 30p/5r/5a, per ESPN Stats & Info Group

One of five Hurricanes to score 30-plus points in a game under Jim Larrañaga, joining Bruce Brown Jr. (30 on 1/28/17 vs. No. 9/6 North Carolina),
 Sheldon McClellan (31 on 11/25/14 at Charlotte), Durand Scott (32 on 3/16/13 vs. NC State in ACCT) and Kenny Kadji (30 on 1/2/12 vs. UNCG)
 Over the course of a decade (2011-12 to 2020-21), was one of 14 ACC players–19 total instances–to record 30p/5r/5a in a game, with North Carolina's

Over the course of a decade (2011-12 to 2020-21), was one of 14 ACC players—19 total instances—to record 30p/5r/5a in a game, with North Carolina's Marcus Paige (1/4/16 at Florida State) the only other to do so with zero turnovers
 One of five players to record 30p/5r/5a/Ot against a Division I opponent in 2020-21, alongside Jason Preston of Ohio, Tommy Kuhse of St. Mary's,

- One of five players to record 30p/sr/sa/Ut against a Division I opponent in 2020-21, alongside Jason Preston of Ohio, Tommy Kunse of St. Marys, Tavin Lovan of UAB and Miles McBride of West Virginia

- Fifth ACC player in a decade (2011-12 to 2020-21) to register 30p/7r/6a in a contest, joining Duke's RJ Barrett, Boston College's Ky Bowman, NC State's Dennis Smith and NC State's Anthony Barber, with Wong the only one to tally zero turnovers

- Among the 13 players to post 30p/7r/6a versus a Division I foe in 2020-21, including one of just three for or against a Power Five team, alongside Washington State's Noah Williams (2/18/21 vs. Cal) and Nebraska's Teddy Allen (2/23/21 vs. Penn State)

- Owns two of the three 19p/7r/6a games by a Hurricane during Jim Larrañaga's tenure-Durand Scott (24p/8r/7a) posted the other on 2/1/12 vs. Maryland-and one of 10 ACC players in that same span (since 2011-12) with multiple such games in a season, alongside Anthony Barber, RJ Barrett, Ky Bowman, Elijah Hughes, Tre Jones, Lamar Patterson, Dennis Smith Jr., Coby White and Michael Young

- Co-led the ACC with 120-point performances in 2020-21 and finished as one of four ACC players–joining Syracuse's Buddy Boeheim (six), Georgia Tech's Jose Alvarado (four) and Georgia Tech's Moses Wright (four)–to log four 25-point showings in 2020-21, as well as the first of three-alongside Boeheim and Wright–to reach 28 points three times

- Placed No. 12 in the 2020-21 All-ACC balloting with 102 points to earn Third Team All-ACC status and become the first Hurricane to make an all-conference team since Davon Reed in 2016-17

- Finished as the runner-up for 2020-21 ACC Most Improved Player, logging 13 votes to the 17 earned by Duke's Matthew Hurt, becoming the second Hurricane to place second for the honor, alongside Tonye Jekiri in 2014-15

- Garnered 2021 ACC All-Tournament Second Team status after averaging 17.3 points (No. 11 overall, fourth among those who played multiple games) and 38.6 minutes per game (fourth overall, first among those who played multiple games), as well as notching the second-most made free throws (nine) and tying for the second-most attempts (10) by any player in a game

- Ranked by CBSSports.com as the No. 55 player in the nation entering the season, as well as tabbed as the hardest player in the ACC to guard by his peers an an anonymous poll conducted by The Athletic, marking the second year a in a row a Hurricane led the way in that category

- Scored the game-winning basket at Florida Atlantic (11/16/21) on a contested driving layup with 0.7 seconds remaining

- Tallied 14 of his 19 points in the final 10:09 of Miami's win over NC State (12/29/21), helping the Hurricanes rally back from an eight-point deficit to earn a sixth straight win

- Registered a season-best 25 points on 11-of-18 shooting, adding a co-season-high four assists, to lead the Hurricanes past Wake Forest (1/1/22)

- Logged a season-high-tying 25 points and season-best eight rebounds in the win over North Carolina (1/18/22), finishing 5-of-8 from 3-point range to set a career high in makes

- Scored 22 points, including 18 in the second half, versus Florida State (1/22/22) and, with his second basket, became Miami's 42nd 1,000-point scorer, including the 27th to reach quadruple figures in three or fewer seasons and the 11th to do so under Jim Larrañaga

As a Third-Year Sophomore (2021-22): Preseason First Team All-ACC ... Jerry West Award Watch List

@CANESHOOPS	MIAMIHURRICANES.COM

]								
2021-2		_			2020-2		_		2019-20	_	_	
Opposition	P	R	<u>A</u>		Opposition	P	R	<u>A</u>	Opposition	P	R	A
Canisius	7	2	2		North Florida	20	7	2	Louisville	2	2	0
JCF	20	5	3		Stetson	17	12	3	Florida Atlantic	4	1	0
t Florida Atlantic	18	4	0		Purdue	11	3	1	at UCF	0	1	0
Iorida A&M	19	5	2		FGCU	20	3	1	Quinnipiac	7	1	2
s. Dayton	10	4	1		Pittsburgh	21	3	1	vs. Missouri State	5	0	2
s. vs. North Texas	21	2	1		Jacksonville	25	9	1	vs. Florida	5	3	1
s. Alabama	14	3	3		at Virginia Tech	16	5	3	vs. UConn	7	1	3
t Penn State	12	5	1		Clemson	13	5	4	at Illinois	2	2	0
Clemson	13	3	4		North Carolina	8	4	0	Alabama A&M	4	2	1
ipscomb	20	3	0		at NC State	24	9	2	vs. Temple	0	0	0
s. Fordham	17	7	2		at Boston College	6	5	3	Coppin State	3	2	2
Stetson	16	6	4		Louisville	30	7	6	at Clemson	0	1	0
IC State	19	5	4		at Syracuse	16	4	0	Duke	2	1	0
Vake Forest	25	2	4		Notre Dame	16	4	3	at Louisville	3	2	0
Syracuse	14	2	3		at Florida State	21	1	3	Pittsburgh	2	3	0
t Duke	15	4	1		at Wake Forest	14	7	1	at NC State	2	6	0
t Florida State	10	1	5		Duke	16	3	3	Florida State	0	0	0
Iorth Carolina	25	8	2		Virginia Tech	19	8	6	at Duke	8	1	0
Iorida State	22	4	2		at Notre Dame	17	3	1	at North Carolina	19	2	3
t Virginia Tech	12	1	0		Georgia Tech	4	3	1	Virginia Tech	10	1	1
t Georgia Tech	-	-	-		Florida State	29	4	1	at Pittsburgh	15	2	0
lotre Dame	-	-	-		at Clemson	28	3	1	NC State	12	7	2
t Virginia	-	-	-		at Virginia	10	6	2	at Florida State	23	1	1
Georgia Tech	-	-	-		Boston College	9	1	5	Boston College	21	5	3
t Wake Forest	-	-	-		vs. Pittsburgh	20	2	4	Wake Forest	13	4	3
t Louisville	-	-	-		vs. Clemson	20	6	2	at Virginia Tech	27	12	1
/irginia	-	-	-		vs. Georgia Tech	12	2	4	at Notre Dame	12	3	0
t Pittsburgh	-	-	-		-				at Georgia Tech	6	6	0
/irginia Tech	-	-	-						Virginia	0	3	0
t Boston College	-	-	-						Syracuse	18	9	4
t Syracuse	-	-	-						vs. Clemson	8	6	3
		_										

Points	
Career:	30, vs. Louisville, 1/16/21
Season:	25*, vs. North Carolina, 1/18/22
ACC:	30, vs. Louisville, 1/16/21
Reboun	
Career:	12*, vs. Stetson, 12/4/20
Season:	
ACC:	12, at Virginia Tech, 2/19/20
Assists	
Career:	6*, vs. Virginia Tech, 2/6/21
Season:	5, at Florida State, 1/11/22
ACC:	6*, vs. Virginia Tech, 2/6/21
Steals	
Career:	3*, at Florida State, 1/11/22
Season:	3, at Florida State, 1/11/22 3*, at Florida State, 1/11/22
ACC:	3*, at Florida State, 1/11/22
Blocked	Shots
Career:	
Season:	1*, at Florida State, 1/11/22
ACC:	2, vs. Duke, 2/1/21
	als Made
Career:	12, vs. Louisville, 1/16/21
Season:	11, vs. Wake Forest, 1/1/22
ACC:	12, vs. Louisville, 1/16/21
Field Go	al Attempts
Career:	20, vs. Louisville, 1/16/21 18*, vs. North Carolina, 1/18/22
Season:	18*, vs. North Carolina, 1/18/22
ACC:	20, vs. Louisville, 1/16/21
3-Point	Field Goals Made
Career:	
Season:	5, vs. North Carolina, 1/18/22
ACC:	5, vs. North Carolina, 1/18/22
	Field Goal Attempts
Career:	12, at Syracuse, 1/19/21
Season:	9, vs. Stetson, 12/20/21
ACC:	12, at Syracuse, 1/19/21
	rows Made
Career:	14, at Virginia Tech, 2/19/20
Season:	8, vs. Syracuse, 1/5/22
ACC:	14, at Virginia Tech, 2/19/20
Free Th	row Attempts
Career:	
	9, vs. Syracuse, 1/5/22
	14, at Virginia Tech, 2/19/20
Minutes	
	42, at Virginia Tech, 2/19/20
Soocon.	39, vs. Florida State, 1/22/22
	42, at Virginia Tech, 2/19/20

WONG CAREER / SEASON HIGHS

ISAIAH WONG



As a Sophomore (2020-21): Third Team All-ACC ... ACC All-Tournament Second Team

Season did not count towards eligibility due to COVID-19 pandemic ... One of two Hurricanes to appear in all 27 games, leading the team with 26 starts ... Averaged 17.1 points, 4.8 rebounds, 2.4 assists and 1.1 steals per game ... Paced Miami in scoring and minutes (35.5) averages, while finishing third in rebounds, assists and steals per contest ... Second Hurricane-third occurrence-since the program rebirth (1985-86) to average at least 16.0 points 4.5 rebounds and 2.0 assists per game, alongside Eric Brown (twice) ... Seventh Miami player since the rebirth to average 35-plus minutes per game, tying for fifth place at 35.5 ... Finished top-10 on Miami's single-season ACC-only leaderboards in six categories: tied for second in made free throws (69), third in made field goals (104), third in free-throw attempts (84), tied for fourth in minutes per game (35.1), fifth in scoring (16.1) and tied for ninth in made 3-pointers (40) ... Tallied the most single-season 20-point games by a Hurricane in the Jim Larrañaga era and tied for the most 25-point showings ... Tied for the second-most made field goals by a Hurricane in an ACC game (12), becoming the third—fourth occurrence—to reach that number, including the first since Jack McClinton on 2/7/09 ... Fifth Hurricane to score 30 points in a game under Jim Larrañaga and first since Bruce Brown Jr., on 1/28/17 ... Just the third Hurricane with back-to-back 20-point games in the ACC Tournament, including the second, alongside Shane Larkin, to do so in the same year ... Runner-up in ACC Most Improved Player voting ... One of three ACC players with a trio of 28-point outings and one of four with at least four 25-point games ... Co-led the ACC with 11 20-point performances ... Led the ACC in total points (462; No. 47 in NCAA), made free throws (102; No. 61 in NCAA) and free throws attempted (127; No. 75 in NCAA) ... Placed fourth in the ACC in free-throw percentage (80.3), made field goals (155; No. 86 in NCAA) and total minutes (958; No. 54 in NCAA) ... Ranked fifth in the ACC in points per game (17.1) and minutes per game (35.5), plus ninth in made 3-pointers (50), No. 12 in field goal percentage (43.1) and No. 16 in total steals (30) ... In league-only action, led the ACC in free throws made (69) and attempted (84), as well as placed second in total points (317) and total minutes (666), plus tied for second in 20-point games (six) ... Also finished fourth in made field goals (104), sixth in points per game (16.7), sixth in free-throw percentage (82.1), seventh in made 3-pointers (40), eighth in minutes per game (35.1) and No. 14 in field-goal percentage (41.8) ... Tied for the fourth-most made field goals in a game by an ACC player, notching one of the only six instances of someone reaching 12-plus ... Posted a plus-9.4 scoring increase from 2019-20, the seventh-best improvement of any Power Five player—just eight reached 9.0—and tops in the ACC ... One of four Power Five players to average at least 17.1 points, 4.7 rebounds, 2.3 assists and 1.0 steal per game ... Scored double-figure points 23 times, with 15-plus 18 times, 20-plus 11 times, 25-plus four times and 30 once ... Notched five-plus rebounds 12 times, including in eight of the first 12 games, with eight-plus four times ... Dished out four assists six times, including in three of the last four outings ... Logged multiple steals nine times, including in four of the first five contests ... Tallied one double-double ... Played 30-plus minutes 24 times, 35-plus 20 times and all 40 twice ... Committed three-plus turnovers just seven times, with four only twice ... Led Miami in scoring a team-best 16 times, as well in assists nine times to rank second, plus placed first in steals six times, in blocks six times and in rebounding four times ... Logged the highest single-game totals by a Hurricane in points (30), field goals made (12) and attempted (20), 3-pointers made (four, tied) and attempted (12), free throws made (nine) and attempted (11) ... Posted 20 points, on 9-of-14 shooting, and seven boards against North Florida (11/29) in the season opener ... Recorded a double-double against Stetson (12/4) with 17 points and a career-best 12 rebounds ... Notched 20 points and three steals versus FGCU (12/12), playing all 40 minutes ... Scored 21 points and went 3-of-5 on 3-pointers against Pittsburgh (12/16) ... Poured in 25 points on 9-of-18 shooting, adding nine boards, versus Jacksonville (12/19) ... Registered 24 points, nine rebounds and three steals in the win at NC State (1/9) ... Set career highs in points (30) and assists (six), as well as field goals made (12) and attempted (20), in the victory over No. 16/18 Louisville (1/16), adding seven rebounds, committing no turnovers and shooting 3-of-5 from deep ... Put up 21 points, hitting all six of his free throws, and three steals at No. 16 Florida State (1/24) ... Finished with 19 points, eight rebounds and a career-high-tying six assists against No. 16 Virginia Tech (2/6), posting an 8-of-9 clip at the line ... Suffered a right ankle injury against Georgia Tech (2/20) that kept him out for the entire second half ... Returned against No. 11/9 Florida State (2/24) and dropped 29 points, shooting 9-of-16 overall, 4-of-5 from deep to tie a career best in made 3-pointers and 7-of-8 at the stripe ... Eclipsed 25 points for the second straight game with a 28-point showing at Clemson (2/27), finishing 10-of-18 from the floor, 3-of-6 beyond the arc and 5-of-5 at the line ... Logged 20 points and four assists in the ACC Tournament first-round win over Pittsburgh (3/9), finishing 9-of-10 on free throws ... Amassed 20 points and six boards in the victory over Clemson (3/10) in the second round of the ACC Tournament, shooting 8-of-14 overall.

As a Freshman (2019-20): Two-time ACC Freshman of the Week (2/17, 2/24) ... College Sports Madness ACC Player of the Week (2/17)

One of three Hurricanes to appear in all 31 games, earning starts in the final 13 ... Averaged 7.7 points, 3.0 rebounds and 1.0 assist in 21.2 minutes per contest ... Shot 82.9 percent from the free-throw line and 37.3 percent from 3-point range, both second-best on the team ... Fourth Hurricane to win multiple ACC Freshman of the Week honors and the second to do so back-to-back, joining Lonnie Walker IV (February 2018) ... Lone player to claim the accolade consecutively in 2019-20 and just the 14th in the nine seasons since Jim Larrañaga got to Miami ... Tied for seventh in ACC-only free-throw percentage with an 80.9 clip ... Tied for the most made free throws in a game (14) without a miss by an ACC player—the second-best mark at Miami since the program rebirth in 1985-96—and tied for the third-most made free throws ... Fourth of five DI players in the last 10 years to record a 27-point, 12-rebound game while hitting 14 free throws without a miss and the first high-major player to do so since USC junior Nikola Vucevic on 12/29/10 ... First DI freshman in the last decade to notch a 25-point, 10-rebound game while making 10 free throws without a miss and one of just three players nationally to do so in 2019-20, joining Washington State sophomore CJ Elleby and Coastal Carolina sophomore DeVante' Jones ... First Miami freshman with a double-double since Bruce Brown Jr., on 12/22/16, first to do so in league play since Dwayne Collins on 2/21/07 and first to do so on the road since Collins on 1/16/07 ... Sixth Miami freshman (fifth true) since the program rebirth to notch back-to-back 20-point games, including the second in the ACC era and fourth in league play ... Fifth Miami freshman (fourth true) since the program rebirth with multiple 20-point road games and the second to do so in conference action, joining Darius Rice (2000-01 in the BIG EAST) ... One of 13 Miami freshmen (11 true) since the program rebirth with at least three 20-point showings, including the fourth of the ACC era, alongside Lonnie Walker IV (2017-18), Bruce Brown Jr. (2016-17) and Durand Scott (2009-10) ... Ninth freshman (eighth true) since the program rebirth to tally a 25-point performance, including the fifth (fourth true) to do so on the road ... Logged the second-best single-season free-throw percentage and third-most made free throws (63) by a Miami freshman in the ACC era, as well as played the second-most minutes (42) in a game by a Miami freshman in that time ... Shot 49-of-53 (92.5 percent) from the line in the last 13 games, making his final 28 attempts ... Posted the most (14) and tied for the second-most (eight) made free throws in a game by a Hurricane, as well as tied for the best single-game field goal clip (5-of-6), tallied three of the four perfect 3-point marks on multiple attempts and tied for the third-most points (27) in an outing ... Scored 10-plus points 10 times, all in the final 13 games, notching 15-plus in six outings and 20-plus thrice ... Logged five-plus assists on seven occasions, reaching double figures once, and played 30-plus minutes eight times, all in the last 13 games ... Led the Hurricanes in scoring in seven outings and in rebounding three times ... Made his collegiate debut with 17 minutes in the season opener against fifth-ranked Louisville (11/5) ... Made his first start at North Carolina (1/25) and finished with 19 points and three assists, shooting 6-of-11 from the floor and 5-of-5 at the line in 35 minutes ... Tallied 15 points in 39 minutes at Pittsburgh (2/2), finishing 5-of-6 from the floor, including his first 2-of-2 3-point clip in a four-game span ... Compiled 12 points, seven rebounds and a season-high three steals in 39 minutes against NC State (2/5) ... Put up 23 points on 8-of-12 shooting, both marks season highs, at eighth-ranked Florida State (2/8) ... Notched 21 points on 7-of-10 shooting, adding five rebounds and three assists, versus Boston College (2/12) ... Set season highs in points (27), free throws made (14) and attempted (14), rebounds (12), and minutes played (42) in the triple-overtime win at Virginia Tech (2/19), hitting game-tying jump-shots in the final 20 seconds of the first two extra sessions ... Scored 12 points at Notre Dame (2/23) to conclude a nine-game double-digit scoring streak ... Posted 18 points, nine boards, a season-high four assists and a season-high-tying three steals in 37 minutes in the overtime triumph versus Syracuse (3/7) to cap the regular season.

High School: Graduated from Monsignor Bonner (Pa.) ... Consensus top-90, four-star recruit ... Ranked No. 78 nationally, including No. 12 among point guards, by Rivals ... Tabbed No. 83 in the country and No. 16 among shooting guards by ESPN ... Listed No. 87 overall, including No. 13 among combo guards, by 247Sports, as well as No. 79 nationally in its composite rankings ... McDonald's All-American Game nominee ... Helped Bonner go 22-6 and reach the 4A state finals his senior season, logging 29 points and eight rebounds in the title game ... Averaged 22.0 points and 7.4 rebounds per game, claiming a second straight Philadelphia Catholic League MVP distinction ... Posted 22.3 points and 6.9 boards per game as a junior, winning his first PCL MVP award ... Attended Notre Dame (N.J.) the first two years of his high school tenure ... Won the Mercer County Tournament title as a freshman ... Notable Bonner alums include former NBA general managers John Nash and Ed Stafanski, La Salle head men's basketball coach Ashley Howard, former 42-year Villanova head women's basketball coach Harry Perretta, 1973 Heisman Trophy winner John Cappelletti and 12-year NFL veteran Anthony Becht.

Personal: Full name is Isaiah Robert-Johan Wong ... Nickname is Zay ... Born Jan. 28, 2001 ... Parents are Terrence and Lachelle Wong ... Has two older brothers, Brian and Tyler, and a younger brother, Elijah ... Majoring in criminology with a minor in sociology ... Favorite athlete is Kobe Bryant ... Best sports memory is making a game-winning shot against Roman Catholic in a league game as a senior ... Chose Miami because he felt it was a great opportunity and he could have a big role ... Committed to Miami over Clemson, Connecticut, Pittsburgh and Villanova.

CAREER STATISTICS Total							3-Point Free Throws							Rebounds							Scoring						
Year	GP	GS	Min	Avg	FG	FGA	Pct	FG	FGA	Pct	FT	FTA	Pct	Off	Def	Tot	Avg	PF	FO	Ast	TO	Blk	Stl	Pts A	٨vg		
2019-20	31	13	657	21.2	79	190	.416	19	51	.373	63	76	.829	33	59	92	3.0	43	0	32	52	11	15	240 7.	.7		
2020-21	27	26	960	35.6	155	360	.431	50	144	.347	102	127	.803	22	107	129	4.8	44	0	64	48	13	30	462 17	7.1		
2102-22	20	20	676	33.8	121	257	.471	30	89	.337	57	78	.731	11	65	76	3.8	30	0	44	24	8	21	329 16	6.5		
TOTAL	78	59	2293	29.4	355	807	.440	99	284	.349	222	281	.790	66	231	297	3.8	117	0	140	124	32	66	1031 13	3.2		

BOX SCORES

											Scor									Game II	
							Ca	nisi	us al	Mi	ami	(FL)								uration: 2 dance: 3.5
NC	20.0					11.0			to Cen				s, Fis.							A	
								2021-	22 Mer	ris De	sketb	al							lesal, Tommy Mc		-
Canis	ius - 67		Re	cord: 0	.1											0	ncaa	C AU L	HES, TOTINY MC	aresey, 5	erna Hen
			1	FG	3P	FT	Re	bou	nds	For	uls	_				Blo	cks		Shooti	ng By P	eriod
NO.	Name		Min	M-A	M-A	M-A	oR	DR	тот	PF	FD	TP	AS	то	ST	85	DA	+/-	1 st FG%	13-31	41.95
2	Malek Green	F	34:49	7-11	0.2	7-11	1	7	8	3	8	21	3	2	0	1	0	-11	3PT%	2-12	16.75
10	Jacco Fritz	F	20:57	3.5	0.0	0.0	0	2	2	2	0	6	0	1	0	0	1	-9	FT%	3-5	60
1	Ahamadou Fo			3-8	0.3	0.0	1	4	5	3	1	6	2	1	3	0	0	-10	2nd FG%	11-27	40.75
3	Jordan Hende	irson G	32:44	3-8	2.4	1.2	1	0	1	3	1	9	1	2	2	1	0	-10	3PT%	3-9	33.31
11	Armon Harries	d G	29:51	4-12	1.5	2.7	0	1	1	2	4	11	2	1	1	0	3	-6	ET%	11-19	57.95
0	Akrum Aheme	nd	28:45	3-8	2.5	2.2	0	1	1	2	1	10	3	2	3	0	1	-4	GM FG%	24-58	41.43
22	George Masle	nnikov	03:44	0-1	0-1	0-0	0	1	1	0	0	0	1	1	0	0	0	-3	3PT%	5-21	23.8
25	Xzavier Long		11:31	0.2	0.0	2.2	1	4	5	0	2	2	0	2	1	1	1	4	FT%	14-24	58.31
21	Scott Hitchon		08:59	1-3	0.1	0.0	1	0	1	2	0	2	2	1	0	0	0	-1	Dead	Ball Reb	ounds: 6
Tear	n						2	4	6			0		0							
	de .			24-58	5.21	14-24	7	24	31	17	17	67	14	13	10	3	6	-10			
Tota																					
Tota																					
			Ro	aands 1									т	echn	ical	Fou	ls::N	ONE			
	ii (FL) - 77		Re	cord: 1	-0 3P	FT	Be	bou	nds	Fo	uls	-		_	_		ls::N		Shooti	ng By P	eriod
Miam			Re			FT M-A			nds TOT	Fo		TP		TO	_			4/*	Shooti 1 st FG%	ng By Pi 17-32	eriod 53.11
Miam	i (FL) - 77	nburg F	Min	FG	3P							TP		_	_	Blo	ocks				53.1
Miam	i (FL) - 77 Name	6	Min 25:13 34:58	FG M-A	3P M-A 0-0 0-3	M-A	OR	DR	тот	PF	FD	10 7	4 2	TO 0 3	ST 2 2	Blo	ocks BA	+/-	1 st FG%	17-32	53.1 ⁴
NO.	i (FL) - 77 Name Sam Waarder	G	Min 25:13 34:58	FG M-A 3-4	3P M-A 0-0	M-A 4-6	0R	DR 2	тот	PF 1	FD 4	10	AS 4	то 0	ST	Blc as 3	DCKS BA 0	+/• 6	1 ^{#1} FG% 3PT%	17-32 3-7	53.1 42.9
NO. 21 2	i (FL) - 77 Name Sam Waarder Isalah Wong	6	Min 25:13 34:58 36:10	FG M-A 3-4 3-11	3P M-A 0-0 0-3	M-A 4-6 1-2	0R 4 0	2 2	тот 6 2	PF 1 3	FD 4 2	10 7	4 2	TO 0 3	ST 2 2	Blc BS 3 0	DCKS BA 0 1	+/- 6 7	1 ^{#1} FG% 3PT% FT%	17-32 3-7 0-2	53.11 42.91 01 42.91
NO. 21 2 3 11	Name Sam Waarder Isalah Wong Charlie Moore	0	Min 25:13 34:58 36:10 19:15	FG M-A 3-4 3-11 5-11	3P M-A 0-0 0-3 0-3	M-A 4-6 1-2 3-4	0R 4 0 1	2 2 3	тот 6 2 4	PF 1 3 2 4 2	4 2 4	10 7 13	AS 4 2 4 1	0 3 5 2	ST 2 2 3 0 2	Blc ss 3 0 0	0 0 1 0	+/* 6 7 11	1 st FG% 3PT% FT% 2 nd FG%	17-32 3-7 0-2 12-28	53.1 42.9 0 42.9 20.0
NO. 21 2 3 11	ii (FL) - 77 Name Sam Waarder Isalah Wong Charlie Moore Jordan Miler Kameron McC Anthony Walk	G G Gusty G er	Min 25:13 34:58 36:10 19:15	FG M-A 3-4 3-11 5-11 2-4	3P M-A 0-0 0-3 0-3 0-1	M-A 4-6 1-2 3-4 1-2	0R 4 0 1 2	2 2 3 2	тот 6 2 4 4	PF 1 3 2 4	FD 4 2 4 1	10 7 13 5	AS 4 2 4 1 4 2	TO 0 3 5 2	ST 2 3 0	Blc 85 0 0 0	0 1 0 1	+/- 6 7 11 -1	1 st FG% 3PT% FT% 2 nd FG% 3PT%	17-32 3-7 0-2 12-28 2-10	53.11 42.91 42.91 42.91 20.01 701
NO. 21 2 3 11 23 1 5	ii (FL) - 77 Name Sam Waarden Isaiah Wong Charlie Moore Jordan Miller Kameron McC Anthony Walk Harlond Bever	G G Gusty G er rly	Min 25:13 34:58 36:10 19:15 35:52	FG M-A 3-4 3-11 5-11 2-4 8-14 4-9 0-2	3P M-A 0-0 0-3 0-3 0-1 4-7	M-A 4-6 1-2 3-4 1-2 0-0	0R 4 0 1 2 2	DR 2 2 3 2 8	6 2 4 4 10	PF 1 3 2 4 2 3 0	FD 4 2 4 1 1	10 7 13 5 20 14 0	AS 4 2 4 1	0 3 5 2	ST 2 2 3 0 2	Blc as 3 0 0 0 0	0 0 1 0 1 0	+/* 6 7 11 -1 3	1 ⁴¹ FG% 3PT% FT% 2 nd FG% 3PT% FT%	17.32 3.7 0.2 12.28 2.10 14.20	53.1 ¹ 42.9 ¹ 42.9 ¹ 20.0 ¹ 70 ¹ 48.3 ¹
NO. 21 2 3 11 23 1 5	ii (FL) - 77 Name Sam Waarder Isalah Wong Charlie Moore Jordan Miler Kameron McC Anthony Walk	G G Gusty G er rly	Min 25:13 34:58 36:10 19:15 35:52 22:15	FG M-A 3-4 3-11 5-11 2-4 8-14 4-9	3P M-A 0-0 0-3 0-3 0-1 4-7 1-3	M-A 4-6 1-2 3-4 1-2 0-0 5-7	0R 4 0 1 2 2 1	2 2 3 2 8 3	TOT 6 2 4 4 4 10 4	PF 1 3 2 4 2 3	FD 4 2 4 1 1 4	10 7 13 5 20 14	AS 4 2 4 1 4 2	TO 0 3 5 2 1 2	ST 2 2 3 0 2 0	Bic 85 0 0 0 0 3	0 1 0 1 0 1 0 1 0	*/* 6 7 11 -1 3 6	1 ⁴¹ FG% 3PT% FT% 2 nd FG% 3PT% FT% GM FG%	17-32 3-7 0-2 12-28 2-10 14-20 29-60	53.11 42.91 42.91 20.01 701 48.31 29.41
NO. 21 2 3 11 23 1 5	ii (FL) - 77 Name Sam Waarden Isaiah Wong Charlie Moore Jordan Miller Kameron McC Anthony Walk Harlond Bever	G G Gusty G er dy Jr.	Min 25:13 34:58 36:10 19:15 35:52 22:15 12:15	FG M-A 3-4 3-11 5-11 2-4 8-14 4-9 0-2	3P M-A 0-0 0-3 0-3 0-3 0-3 0-1 4-7 1-3 0-0	M-A 4-6 1-2 3-4 1-2 0-0 5-7 0-0	0R 4 0 1 2 2 1 0	DR 2 3 2 8 3 4	TOT 6 2 4 4 10 4 4 4 4	PF 1 3 2 4 2 3 0	FD 4 2 4 1 1 4 0	10 7 13 5 20 14 0	AS 4 2 4 1 4 2 2 2	TO 0 3 5 2 1 2 0	ST 2 2 3 0 2 0 0	Blc BS 0 0 0 0 3 0 0 3 0	0 1 0 1 0 1 0 1 0 1 0	+/- 6 7 11 -1 3 6 10	1 ⁴¹ FG% 3PT% FT% 2 nd FG% 3PT% FT% GM FG% 3PT% FT%	17-32 3-7 0-2 12-28 2-10 14-20 29-60 5-17	53.11 42.91 42.91 20.01 701 48.31 29.41 63.61
NO. 21 2 3 11 23 1 5 14	i (FL) - 77 Name Sam Waarder Isaiah Wong Charlie Moore Jordan Miler Kameron McC Anthony Walk Harlond Bevet Rodney Miler Wooga Poplar	G G Gusty G er dy Jr.	Min 25:13 34:58 36:10 19:15 35:52 22:15 12:15 12:02	FG M-A 3-4 3-11 5-11 2-4 8-14 4-9 0-2 4-5	3P M-A 0-0 0-3 0-3 0-1 4-7 1-3 0-0 0-0	M-A 4-6 1-2 3-4 1-2 0-0 5-7 0-0 0-1	0R 4 0 1 2 2 1 0 0	DR 2 2 3 2 8 3 4 2	TOT 6 2 4 4 10 4 4 4 4 2	PF 1 3 2 4 2 3 0 2	FD 4 2 4 1 1 4 0 1	10 7 13 5 20 14 0 8	AS 4 2 4 1 4 2 2 1	TO 0 3 5 2 1 2 0 0	ST 2 2 3 0 2 0 1	Blc BS 0 0 0 0 3 0 0 0 0 0 0 0 0 0 0 0 0 0	0 0 1 0 1 0 1 0 1 0 1 0 0 0	*/- 6 7 11 -1 3 6 10 8	1 ⁴¹ FG% 3PT% FT% 2 nd FG% 3PT% FT% GM FG% 3PT% FT%	17.32 3.7 0.2 12.28 2.10 14.20 29.60 5.17 14.22	53.11 42.91 42.91 20.01 701 48.31 29.41 63.61
NO. 21 2 3 11 23 1 5 14 55	i (FL) - 77 Name Sam Waarder Isalah Wong Charlie Moore Jordan Miler Kameron McC Anthony Walk Harlond Bever Rodney Miler Wooga Poplar n	G G Gusty G er dy Jr.	Min 25:13 34:58 36:10 19:15 35:52 22:15 12:15 12:02	FG M-A 3-4 3-11 5-11 2-4 8-14 4-9 0-2 4-5 0-0	3P M-A 0-0 0-3 0-3 0-1 4-7 1-3 0-0 0-0	M-A 4-6 1-2 3-4 1-2 0-0 5-7 0-0 0-1 0-0	0R 4 0 1 2 2 1 0 0 0 0	DR 2 2 3 2 8 3 4 2 0 5	TOT 6 2 4 4 10 4 4 4 2 0	PF 1 3 2 4 2 3 0 2	FD 4 2 4 1 1 4 0 1	10 7 13 5 20 14 0 8 0	AS 4 2 4 1 4 2 2 1	TO 0 3 5 2 1 2 0 0 0	ST 2 2 3 0 2 0 1	Blc BS 0 0 0 0 3 0 0 0 0 0 0 0 0 0 0 0 0 0	0 0 1 0 1 0 1 0 1 0 1 0 0 0	*/- 6 7 11 -1 3 6 10 8	1 ⁴¹ FG% 3PT% FT% 2 nd FG% 3PT% FT% GM FG% 3PT% FT%	17.32 3.7 0.2 12.28 2.10 14.20 29.60 5.17 14.22	53.11 42.91 42.91 20.01 701 48.31 29.41 63.61
NO. 21 2 3 11 23 1 5 14 55 Tear	i (FL) - 77 Name Sam Waarder Isalah Wong Charlie Moore Jordan Miler Kameron McC Anthony Walk Harlond Bever Rodney Miler Wooga Poplar n	G G Gusty G er dy Jr.	Min 25:13 34:58 36:10 19:15 35:52 22:15 12:15 12:02	FG M-A 3-4 3-11 5-11 2-4 8-14 4-9 0-2 4-5 0-0	3P M-A 0-0 0-3 0-3 0-3 0-1 4-7 1-3 0-0 0-0 0-0 0-0	M-A 4-6 1-2 3-4 1-2 0-0 5-7 0-0 0-1 0-0	on 4 0 1 2 2 1 0 0 0 0 1	DR 2 2 3 2 8 3 4 2 0 5	TOT 6 2 4 4 10 4 4 2 0 6	PF 1 3 2 4 2 3 0 2 0	FD 4 2 4 1 1 4 0 1 0	10 7 13 5 20 14 0 8 0 0	AS 4 2 4 1 4 2 1 0 20	TO 3 5 2 1 2 0 0 0 0 13	ST 2 2 3 0 2 0 0 1 0 1 0	Blc as 0 0 0 0 3 0 0 0 0 0 0 0	0 1 0 1 0 1 0 1 0 0 0 0 0	+/- 6 7 11 -1 3 6 10 8 0	1 ⁴¹ FG% 3PT% FT% 2 nd FG% 3PT% FT% GM FG% 3PT% FT%	17.32 3.7 0.2 12.28 2.10 14.20 29.60 5.17 14.22	53.11 42.91 42.91 20.01 701 48.31 29.41 63.61
NO. 21 2 3 11 23 1 5 14 55 Tear	i (FL) - 77 Name Sam Waarder Isalah Wong Charlie Moore Jordan Miler Kameron McC Anthony Walk Harlond Bever Rodney Miler Wooga Poplar n	G G Gusty G er dy Jr.	Min 25:13 34:58 36:10 19:15 35:52 22:15 12:15 12:02	FG M-A 3-4 3-11 5-11 2-4 8-14 4-9 0-2 4-5 0-0 29-60	3P M-A 0-0 0-3 0-3 0-1 4-7 1-3 0-0 0-0 0-0 0-0 0-0 5-17	M-A 4-6 1-2 3-4 1-2 0-0 5-7 0-0 0-1 0-0 0-1 0-0 14-22	on 4 0 1 2 2 1 0 0 0 0 1	2 2 3 2 8 3 4 2 0 5 31	TOT 6 2 4 4 10 4 4 2 0 6 42	PF 1 3 2 4 2 3 0 2 0 17	FD 4 2 4 1 1 4 0 1 0 117	10 7 13 5 20 14 0 8 0 77	AS 4 2 4 1 4 2 1 0 20 Te	TO 0 3 5 2 1 2 0 0 0 0 13 schn	ST 2 2 3 0 2 0 1 0 1 0 1 0 10	Blc ss 3 0 0 0 0 3 0 0 0 0 5 Foul	0 0 1 0 1 0 1 0 0 0 0 3 1 5::N	+/- 6 7 11 -1 3 6 10 8 0	1 ⁴¹ FG% 3PT% FT% 2 nd FG% 3PT% FT% GM FG% 3PT% FT%	17.32 3.7 0.2 12.28 2.10 14.20 29.60 5.17 14.22	53.11 42.91 42.91 20.01 701 48.31 29.41 63.61
NO. 21 2 3 11 23 1 23 1 5 5 14 55 Tear Tota	ii (FL) - 77 Name Sam Waarder Isalah Wong Charlie Moore Jordan Miler Kameron Mec Kameron Walk Harlond Bever Rodney Miler Wooga Poplar n Is	G Gusty G ar rhy Jr. r	Min 25:13 34:58 36:10 19:15 22:15 12:15 12:02 02:00 MIA	FG M-A 3-11 5-11 2-4 8-14 4-9 0-2 4-5 0-0 29-60	3P M-A 0-0 0-3 0-3 0-1 4-7 1-3 0-0 0-0 0-0 0-0 0-0 0-0 0-0 0	M-A 4-6 1-2 3-4 1-2 0-0 5-7 0-0 0-1 0-0 0-1 0-0 14-22 s from	on 4 0 1 2 2 1 0 0 0 0 1	2 2 3 2 3 4 2 3 4 2 0 5 31	TOT 6 2 4 4 10 4 4 2 0 6 42 42 4 4 4 4 4 4 4 4 4 4 4 4 4	PF 1 3 2 4 2 3 0 2 0 17 A	FD 4 2 4 1 1 4 0 1 0 117	10 7 13 5 20 14 0 8 0 77	AS 4 2 4 1 4 2 1 0 20 Te by F	TO 0 3 5 2 1 2 0 0 0 13 schn	ST 2 2 3 0 2 0 1 0 1 0 10 10 10 10 10 10	Blc ss 3 0 0 0 0 3 0 0 0 0 0 0 5 6 Foul	0 0 1 0 1 0 0 0 0 0 3 3 1 5 : N	+/- 6 7 11 -1 3 6 10 8 0	1 ⁴¹ FG% 3PT% FT% 2 nd FG% 3PT% FT% GM FG% 3PT% FT%	17.32 3.7 0.2 12.28 2.10 14.20 29.60 5.17 14.22	53.11 42.91 42.91 20.01 701 48.31 29.41 63.61
NO. 21 2 3 11 23 1 5 14 55 Tear Tota Bigg	i (FL) - 77 Name Sam Waarder Isalah Wong Charlis Moore Jordan Miller Kameron McC Anthony Walk Harlond Bever Rodney Miller Wooga Poplar n N Is sest lead	CAN 0 (1 ^{±1} 20:00)	Min 25:13 34:58 36:10 19:15 35:52 22:15 12:15 12:02 02:00 MIA 17 (2 nd	FG M-A 3-4 3-11 5-11 2-4 8-14 4-9 0-2 4-5 0-0 29-60 7-23)	3P M-A 0-0 0-3 0-3 0-3 0-3 0-3 0-3 0-3	M-A 4-6 1-2 3-4 1-2 0-0 5-7 0-0 0-1 0-0 0-1 0-0 14-22 s from	on 4 0 1 2 2 1 0 0 0 0 1	2 2 3 2 3 4 2 8 3 4 2 0 5 31 31 5	TOT 6 2 4 4 10 4 4 2 0 6 42 42 42 41 11 11 11	PF 1 3 2 4 2 3 0 2 0 17 A 0 0	FD 4 2 4 1 1 4 0 1 0 117	10 7 13 5 20 14 0 8 0 77	AS 4 2 4 1 4 2 1 0 20 Te	TO 0 3 5 2 1 2 0 0 0 13 schn	ST 2 2 3 0 2 0 1 0 1 0 10 10 10 10 10 10	Blc ss 3 0 0 0 0 3 0 0 0 0 5 Foul	0 0 1 0 1 0 0 0 0 0 3 3 1 5 : N	+/- 6 7 11 -1 3 6 10 8 0	1 ⁴¹ FG% 3PT% FT% 2 nd FG% 3PT% FT% GM FG% 3PT% FT%	17.32 3.7 0.2 12.28 2.10 14.20 29.60 5.17 14.22	53.1 ⁴ 42.9 ⁹ 20.0 ⁷ 70 ⁴ 48.3 ⁷ 29.4 ⁴ 63.8 ⁹
NO. 21 2 3 11 23 11 23 1 5 5 5 7 6 8 14 55 7 6 8 19 8 19 8 10 8 10 10 10 10 10 10 10 10 10 10 10 10 10	i (FL) - 77 Name Sam Waarder Lisaih Wong Charlie Moore Jordan Miler Kameron McC Kameron McC Rodney Miller Wogga Poplar Hardon Bover Noga Poplar Is Is	CAN 0 (1 st 20:00) 8(1 st 3:07)	Min 25:13 34:58 36:10 19:15 35:52 22:15 12:15 12:02 02:00 MIA 17 (2 nd 8(2 nd 8	FG M-A 3-4 3-11 5-11 2-4 8-14 4-9 0-2 4-5 0-0 29-60 7-23)	3P M-A 0-0 0-3 0-3 0-3 0-3 0-3 0-3 0-3	M-A 4-6 1-2 3-4 1-2 0-0 5-7 0-0 0-1 0-0 14-22 s from	0R 4 0 1 2 2 1 0 0 0 1 1 11	2 2 3 2 3 4 2 8 3 4 2 0 5 31 31 5 32	TOT 6 2 4 4 10 4 4 2 0 6 42 42 42 41 41 41 42 0 6 42 41 41 41 41 41 41 41 41 41 41	PF 1 3 2 4 2 3 0 2 0 17 A 2 2 2 2 2 2 2 2 2 2 2 2 2 2 2 2 2 2	FD 4 2 4 1 1 4 0 1 0 117	10 7 13 5 20 14 0 8 0 77	AS 4 2 4 1 4 2 1 0 20 Te by F	TO 0 3 5 2 1 2 0 0 0 13 schn	ST 2 2 3 0 2 0 1 0 1 0 10 10 10 10 10 10 10	Blc ss 3 0 0 0 0 3 0 0 0 0 0 0 5 6 Foul	0 0 1 0 1 0 0 0 0 0 3 3 1 5 : N	+/- 6 7 11 -1 3 6 10 8 0	1 ⁴¹ FG% 3PT% FT% 2 nd FG% 3PT% FT% GM FG% 3PT% FT%	17.32 3.7 0.2 12.28 2.10 14.20 29.60 5.17 14.22	53.1 ⁴ 42.9 ⁹ 20.0 ⁷ 70 ⁴ 48.3 ⁷ 29.4 ⁴ 63.8 ⁹
NO. 21 2 3 11 23 1 23 1 5 14 55 Tear Tota Bigg Best Lead	i (FL) - 77 Name Sam Waarder Isalah Wong Charlis Moore Jordan Miller Kameron McC Anthony Walk Harlond Bever Rodney Miller Wooga Poplar n N Is sest lead	CAN 0 (1 ^{±1} 20:00)	Min 25:13 34:58 36:10 19:15 35:52 22:15 12:15 12:02 02:00 MLA 17 (2 nd 8	FG M-A 3-4 3-11 5-11 2-4 8-14 4-9 0-2 4-5 0-0 29-60 7-23)	3P M-A 0-0 0-3 0-3 0-1 4-7 1-3 0-0 0-0 0-0 0-0 0-0 0-0 0-0 0	M-A 4-6 1-2 3-4 1-2 0-0 5-7 0-0 0-1 0-0 0-1 0-0 14-22 s from	0R 4 0 1 2 2 1 0 0 0 1 1 11	2 2 3 2 3 4 2 8 3 4 2 0 5 31 31 5	TOT 6 2 4 4 10 4 4 2 0 6 42 42 42 41 11 11 11	PF 1 3 2 4 2 3 0 2 0 17 A 0 2 5	FD 4 2 4 1 1 1 4 0 1 1 0 117 Per	10 7 13 5 20 14 0 8 0 77	AS 4 2 4 1 4 2 1 0 Te by F	TO 0 3 5 2 1 2 0 0 0 13 2 2 1 2 2 0 0 0 1 2 2 2 2 1 2 2 0 0 0 0 1 2 2 2 2 2 2 2 2 2 2 2 2 2	ST 2 2 3 0 2 0 1 0 1 0 1 0 1 0 10 10 10 10 10 10 10	Bic as 3 0 0 0 0 3 0 0 0 0 0 0 0 0 0 0 0 0 0	0 0 1 0 1 0 0 0 0 0 3 3 1 5 : N	+/- 6 7 11 -1 3 6 10 8 0	1 ⁴¹ FG% 3PT% FT% 2 nd FG% 3PT% FT% GM FG% 3PT% FT%	17.32 3.7 0.2 12.28 2.10 14.20 29.60 5.17 14.22	53.11 42.91 42.91 20.01 701 48.31 29.41 63.61

| ne
Walker
Walker
iss Johnson
iss Johnson
iss Peny
in Green Jr.
ah Adams
indon Mahan
mis Penyenda
hile Reynolds
Fyller Jr.
by Johnson Jr. | Min
F 30.3
F 17.5
G 19.5
G 24.0
G 32-2
28.1
28.1
28.3
09.3
09.3
09.3
02.0
07.4
00.5 | 4 6-8
9 3-4
9 0-3
5 3-4
3 9-16
5 4-11
6 2-7
7 3-4
0 0-2
2 0-1
30-60
8ecord: 1
FG | 3P
N-A
1-2
0-0
0-1
1-2
5-9
2-5
1-6
1-1
0-0
0-1
0-1
0-0
1-1-2
5-9
2-5
1-6
1-1
0-0
0-1
1-2
5-9
2-5
1-6
1-1-2
5-9
2-5
1-6
1-1-2
5-9
2-5
1-6
1-1-2
5-9
2-5
1-6
1-1-2
5-9
2-5
1-6
1-1-2
5-9
2-5
1-6
1-1-2
5-9
2-5
1-6
1-1-2
5-9
2-5
1-6
1-1-2
5-9
2-5
1-6
1-1-2
5-9
2-5
1-6
1-1-2
5-9
2-5
1-6
1-1-2
5-9
1-1-2
1-2
1-2
1-2
1-2
1-2
1-6
1-1-2
1-2
1-2
1-2
1-6
1-1-2
1-2
1-2
1-6
1-1-2
1-2
1-2
1-2
1-6
1-1-2
1-2
1-2
1-6
1-1-2
1-2
1-2
1-6
1-1-2
1-2
1-2
1-6
1-1-2
1-2
1-2
1-2
1-2
1-6
1-1-2
1-2
1-2
1-2
1-2
1-2
1-2
1 | FT | 0F
3
3
2
0
1
1
2
0
1
1
2
0
1
1
2 | B B 3 2 5 1 4 2 1 0 1 0 0 0 27 | 11
6
4
5
2
4
3
0
2
1
2
43
 |
 | FD
3
3
2
3
0
3
6
1
0
3
6
1
0
3
0
7
24 | TP
14
7
2
9
23
12
15
7
0
6
0
95
 | AS
1
3
0
6
0
2
5
0
0
1
0
1
1
1
1
5
0
0
1
1
5
0
0
1
1
5
0
0
1
1
5
0
0
1
1
1
1
1
1
1
1
1
1
1
1
1
 | TO
1
3
2
4
0
1
4
0
1
1
0
0
16
chn | ST
0
0
1
0
2
0
0
0
0
0
0
0
0
0
0
0
0
0
0
0 | 85
0
1
0
0
0
0
0
0
0
0
0
0
0
0 | 0
0
0
1
0
0
0
0
0
0
0
0
0
0
0
0
0
0
0
0 | +/- 4 16 1 18 5 .9 7 .3 .1 .9 1 6 | 1 ⁴¹ FG%
3PT%
FT%
2 nd FG%
3PT%
FT%
GM FG%
3PT%
FT% | ing By Pi
16-33
6-16
5-6
14-27
5-11
19-21
30-60
11-27
24-27 |
 | |
|--|---|---|---|---|--|--
--

--
---|--
--
--|--|--|---|--|---|---|--
---|---|--|
| Walker
sich Mbacke Diong
tius Johnson
tius Penry
in Green Jr.
ah Adams
ndon Mahan
mi Freeman
nille Reynolds
i Fuller Jr.
y Johnson Jr. | F 30.3
F 17.5
G 19.5
G 240.3
G 32.2
28.1
26.3
09.3
02:0
07.4
00.5 | A 6-8
9 3-4
9 0-3
5 3-4
3 9-16
5 4-11
6 2-7
7 3-4
0 0-0
0 0-2
2 0-1
30-60
Becord: 1
FG | N-A
1-2
0-0
0-1
1-2
5-9
2-5
1-6
1-1
0-0
0-1
0-1
0-0
1-1-2
5-9
2-5
1-6
1-1
0-0
0-1
1-2
5-9
2-5
1-6
1-1-2
5-9
2-5
1-6
1-1-2
5-9
2-5
1-6
1-1-2
5-9
2-5
1-6
1-1-2
5-9
2-5
1-6
1-1-2
5-9
2-5
1-6
1-1-2
5-9
2-5
1-6
1-1-2
5-9
2-5
1-6
1-1-2
5-9
2-5
1-6
1-1-2
5-9
2-5
1-6
1-1-2
5-9
2-5
1-6
1-1-2
1-2
1-2
1-2
1-1-2
1-2
1-1-2
1-2 | N-A
1-2
2-2
2-2
2-2
0-0
2-3
10-10
0-0
0-0
6-6
0-0
7
24-27
FT | 0F
3
3
2
0
1
2
0
1
2
0
1
2
0
1
1
2
1
6 | B B 3 2 5 1 4 2 1 0 1 0 0 0 27 | TOT
11
6
4
5
2
4
3
3
0
2
1
2
4
3
4
3
3
0
2
1
2
4
3
 | PF 3 4 5 5 3 1 3 2 0 1 0
 | FD
3
2
3
0
3
6
1
0
3
0
0
3
0 | 14
7
2
9
23
12
15
7
0
6
0
 | 1
3
0
6
0
2
5
0
0
1
0
1
8
 | 1
3
2
4
0
1
4
0
1
4
0
1
0
1
0
1
6 | 000000000000000000000000000000000000000 | 85
0
1
0
0
0
0
0
0
0
0
0
0
0
0 | BA
0
0
1
0
0
0
0
0
0
0
0
0
0
0
1 | 4 16 1 18 5 9 7 3 1 9 1 6 | 1 ⁴¹ FG%
3PT%
FT%
2 nd FG%
3PT%
FT%
GM FG%
3PT%
FT% | 16-33
6-16
5-6
14-27
5-11
19-21
30-60
11-27
24-27 | 48.5%
37.5%
83.3%
51.9%
45.5%
90.5%
50.0%
40.7%
88.9%
 | |
| Walker
sich Mbacke Diong
tius Johnson
tius Penry
in Green Jr.
ah Adams
ndon Mahan
mi Freeman
nille Reynolds
i Fuller Jr.
y Johnson Jr. | F 30.3
F 17.5
G 19.5
G 240.3
G 32.2
28.1
26.3
09.3
02:0
07.4
00.5 | 4 6-8
9 3-4
9 0-3
5 3-4
3 9-16
5 4-11
6 2-7
7 3-4
0 0-2
2 0-1
30-60
8ecord: 1
FG | 1-2
0-0
0-1
1-2
5-9
2-5
1-6
1-1
0-0
0-1
0-0
0-1
0-0
11-27 | 1.2
1.2
2.2
2.2
0.0
2.3
10-10
0.0
6.6
0.0
7
24-27
FT | 3
3
2
0
1
0
1
2
0
1
1
2
0
1
1
1
2
1
6 | 8
3
2
5
1
4
2
1
0
1
0
1
0
0
27 | 11
6
4
5
2
4
3
0
2
1
2
43
 | 34553132010
 | 3
2
3
0
3
6
1
0
3
0 | 7
2
9
23
12
15
7
0
6
0
 | 3
6
0
2
5
0
0
1
0
18
 | 3
2
4
0
1
4
0
1
4
0
1
0
1
0
1
0
1
6 | 0 0 1 0 2 0 0 0 0 3 | 0 1 0 0 0 0 0 0 0 0 0 0 1 | 0 0 1 0 0 0 0 0 0 0 0 0 0 1 1 1 1 1 | 16
1
18
5
-9
7
-3
-1
-9
1
6 | 3PT%
PT%
2 nd FG%
3PT%
FT%
GM FG%
3PT%
FT% | 6-16
5-6
14-27
5-11
19-21
30-60
11-27
24-27 | 37.5%
83.3%
51.9%
45.5%
90.5%
50.0%
40.7%
88.9%
 | |
| akh Mbacke Diong
ius Johnson
ius Penry
in Green Jr.
ah Adams
indon Mahan
im Freeman
nille Roynolds
Feuller Jr.
iy Johnson Jr. | F 17:5
G 19:5
G 24:0
G 32:2
28:1
26:3
09:3
02:0
07:4
00:5 | 9 3.4
9 0.3
5 3.4
3 9.16
5 4.11
6 2.7
7 3.4
0 0.0
2 0.1
30.60
8ecord: 1
FG | 0-0
0-1
1-2
5-9
2-5
1-6
1-1
0-0
0-1
0-0
0-1
0-0
11-27 | 1-2
2-2
2-2
0-0
2-3
10-10
0-0
6-6
0-0
7
24-27
FT | 3
2
0
1
0
1
2
0
1
1
2
0
1
1
1
2
16 | 3
2
5
1
4
2
1
0
1
0
1
0
27 | 6
4
5
2
4
3
0
2
1
2
43
 | 4 5 5 3 1 3 2 0 1 0
 | 3
2
3
0
3
6
1
0
3
0 | 7
2
9
23
12
15
7
0
6
0
 | 3
6
0
2
5
0
0
1
0
18
 | 3
2
4
0
1
4
0
1
4
0
1
0
1
0
1
0
1
6 | 0 0 1 0 2 0 0 0 0 3 | 1 0 0 0 0 0 0 0 0 1 | | 16
1
18
5
-9
7
-3
-1
-9
1
6 | PTS
2 nd FGS
3PTS
FTS
GM FGS
3PTS
FTS | 5-6
14-27
5-11
19-21
30-60
11-27
24-27 | 83.3%
51.9%
45.5%
90.5%
50.0%
40.7%
88.9%
 | |
| ius Johnson
ius Perry
in Green Jr.
ah Adams
ndon Mahan
m Freeman
nile Reynolds
i Fuller Jr.
y Johnson Jr. | G 19:5
G 24:0
G 32:2
28:11
26:3
09:3
09:3
02:0
07:4
00:5 | 9 0.3
5 3.4
3 9-16
5 4-11
6 2-7
7 3.4
0 0-0
0 0-2
2 0-1
30-60
8ecord: 1
FG | 0-1
1-2
5-9
2-5
1-6
1-1
0-0
0-1
0-0
11-27
-1
3P | 2-2
2-2
0-0
2-3
10-10
0-0
6-6
0-0
7
24-27
7
24-27 | 2
0
1
2
0
1
1
2
1
1
1
2
1
6 | 2
5
1
4
2
1
0
1
0
1
0
27 | 4
5
2
4
3
0
2
1
2
43
 | 5
5
3
1
3
2
0
1
0
 | 2
3
6
1
3
0
3
0 | 2
9
23
12
15
7
0
6
0
 | 0
6
0
2
5
0
0
1
0
1
8
 | 2
4
0
1
4
0
1
0
1
0
1
0
16 | 0 1 0 2 0 0 0 3 | 0 0 0 0 0 0 0 0 1 | 1
0
0
0
0
0
0
0
0
0 | 1
18
5
.9
7
.3
.1
.9
1
6 | 2 nd FG%
3PT%
FT%
GM FG%
3PT%
FT% | 14-27
5-11
19-21
30-60
11-27
24-27 | 51.9%
45.5%
90.5%
50.0%
40.7%
88.9%
 | |
| ius Perry
in Green Jr.
ah Adams
ndon Mahan
mr Freeman
nile Reynolds
Fuller Jr.
y Johnson Jr. | G 24:0
G 32:2
28:1
26:3
09:3
02:0
07:4
00:5 | 3 9-16
5 4-11
6 2-7
7 3-4
0 0-0
0 0-2
2 0-1
30-60
8ecord: 1
FG | 5-9
2-5
1-6
1-1
0-0
0-1
0-0
11-27
11-27 | 0-0
2-3
10-10
0-0
6-6
0-0
7
24-27
FT | 1
0
1
2
0
1
1
2 | 1
4
2
1
0
1
0
27 | 2
4
3
0
2
1
2
43
 | 3
1
3
2
0
1
0
 | 3
0
3
6
1
0
3
0 | 9
23
12
15
7
0
6
0
 | 0
2
5
0
1
1
0
18
 | 4
0
1
4
0
1
0
1
0
1
6 | 0 2 0 0 0 0 3 | 000000 | 0 0 0 0 0 0 0 0 1 | 5
.9
7
.3
.1
.9
1
6 | SPT%
PT%
GM FG%
SPT%
PT% | 5-11
19-21
30-60
11-27
24-27 | 45.5%
90.5%
50.0%
40.7%
85.9%
 | |
| ah Adams
ndon Mahan
im Freeman
nile Reynolds
i Fuller Jr.
Iy Johnson Jr. | 28:1
26:3
09:3
02:0
07:4
00:5 | 5 4-11
6 2-7
7 3-4
0 0-0
0 0-2
2 0-1
30-60
Necord: 1
FG | 2-5
1-6
1-1
0-0
0-1
0-0
11-27
-1
3P | 2.3
10-10
0.0
6-6
0-0
7
24-27 | 0 1 2 0 1 1 2 1 1 1 1 1 1 1 1 1 1 1 1 1 | 4
2
1
0
1
0
27 | 4
3
0
2
1
2
43
 | 1
3
2
0
1
0
 | 3
6
1
0
3
0 | 12
15
7
0
6
0
 | 2
5
0
1
0
18
 | 1
4
0
1
0
1
0
16 | 0 2 0 0 0 0 0 3 | 0 0 0 0 0 0 1 | 0 0 0 0 0 0 0 0 1 | -9
7
-3
-1
-9
1
6 | GM FG%
3PT%
FT% | 30-60
11-27
24-27 | 50.0%
40.7%
88.9%
 | |
| ndon Mahan
im Freeman
nile Røynolds
i Fuller Jr.
Iv Johnson Jr. | 26:3
09:3
02:0
07:4
00:5 | 6 2-7
7 3-4
0 0-0
0 0-2
2 0-1
30-60
Necord: 1
FG | 1-6
1-1
0-0
0-1
0-0
11-27 | 10-10
0-0
6-6
0-0
7
24-27
FT | 1
2
0
1
1
2
16 | 2
1
0
1
0
27 | 3
3
0
2
1
2
43
 | 3
2
0
1
0
 | 6
1
3
0 | 15
7
0
6
0
 | 5
0
1
0
18
 | 4
0
1
0
16 | 2
0
0
0
0
3 | 0 0 0 0 | 0 0 0 0 0 0 1 | 7
-3
-1
-9
1
6 | 3PT%
FT% | 11-27
24-27 | 40.7%
 | |
| im Freeman
nille Reynolds
i Fuller Jr.
iy Johnson Jr. | 09:3
02:0
07:4
00:5 | 7 3-4
0 0-0
0 0-2
2 0-1
30-60
Necord: 1
FG | 1-1
0-0
0-1
0-0
11-27 | 0-0
0-0
6-6
0-0
7
24-27 | 2
0
1
1
2 | 1
0
1
0
27 | 3
0
2
1
2
43
 | 2
0
1
0
 | 1
0
3
0 | 7
0
6
0
 | 0
0
1
0
18
 | 0
0
1
0
16 | 0
0
0
0
3 | 0 0 0 0 | 0 0 0 0 1 | 3.1.9.1 | FTS | 24-27 | 85.9%
 | |
| nille Reynolds
i Fuller Jr.
iy Johnson Jr. | 02:0
07:4
00:5 | 0 0-0
0 0-2
2 0-1
30-60
Necord: 1
FG | 0-0
0-1
0-0
11-27 | 0-0
6-6
0-0
7 24-27 | 0
1
1
2
16 | 0 1 0 27 | 0
2
1
2
43
 | 0
1
0
 | 030 | 0
6
0
 | 0
1
0
18
 | 0
1
0
16 | 000 | 000 | 0 0 0 | -1
-9
1 | | |
 | |
| i Fuller Jr.
Iy Johnson Jr. | 07:4 | 0 0-2
2 0-1
30-60
Necord: 1
FG | 0-1
0-0
11-27 | 6-6
0-0
7 24-27
FT | 1 1 2 | 1 0 0 27 | 2
1
2
43
 | 1
 | 3 | 6
0
 | 1
0
18
 | 1
0
0
16 | 00 | 00 | 0 | -9
1
6 | Dead | Ball Rebo | ounds:2,0
 | |
| ıy Johnson Jr. | 00:5 | 2 0-1
30-60
Necord: 1
FG | 0-0
11-27
-1
3P | 0-0
7 24-27
FT | 1 2 | 0 | 1 2 43
 | ò
 | 0 | 0
 | 0
 | 0
0
16 | 0 | 0 | 0 | 1 | | |
 | |
| | | 30-60
Necord: 1 | 11-27
-1
3P | 24-27 | 2 | 0 | 2
43
 | Ē
 | - | 0
 | 18
 | 0
16 | 3 | 1 | 1 | 6 | | |
 | |
| .) - 89 | | Record: 1 | -1
3P | FT | 16 | 27 | 43
 | 27
 | 24 |
 |
 | 16 | | | | | | |
 | |
| .) - 89 | | Record: 1 | -1
3P | FT | | |
 | 27
 | 24 | 95
 |
 | | | | | | | |
 | |
| | | | | | | |
 | For
 | | тр
 | AS
 | то | ST | Blo | | +/- | | ing By Pr |
 | |
| me | | | M-A | M-A | | DR |
 | PF
 | |
 | -
 | | - | RS | uA. | | 1 st FG% | 7-25 | 28.0%
 | |
| m Waardenburg
iah Wong | F 25:3
G 31:0 | | 2.4 | 4.4 | 2 | 2 | 4
 | 4 2
 | | 16
 | 1
 | 1 | 1 | 0 | 0 | -2 | 3PT%
FT% | 2-15 | 13.3%
 | |
| an wong
arlie Moore | G 3130 | | 1-3 | 5-5 | 1 | 4 |
 | 2
 | 1 | 20
 | 3
 | 2 | 0 | 0 | 0 | -8 | 11% | 19-23 | 59.4%
 | |
| dan Miller | G 19:1 | | 0.3 | 2.2 | 3 | 1 |
 | 5
 | 1 | 4
 | 0
 | 3 | 2 | 0 | 1 | -0 | 30T% | 4.11 | 35.4%
 | |
| neron McGusty | 6 364 | | 0.5 | 14.17 | 0 | 3 |
 |
 | | 28
 | 1
 | 0 | 2 | 0 | 0 | .7 | ETS. | 4-11 | 30.4%
 | |
| hony Walker | 25:4 | 7 4-8 | 1-3 | 3.7 | ō | 1 | 1
 | 5
 | 4 | 12
 | 1
 | 2 | 2 | 1 | 0 | 1 | GM EQ15 | 25.57 | 45.0%
 | |
| fond Beverly | 06:4 | 0 0.2 | 0-1 | 0-0 | 1 | 1 | 2
 | 0
 | 2 | 0
 | 1
 | 1 | 2 | 0 | 0 | -9 | 3PT% | 6-26 | 23.1%
 | |
| dney Miller Jr. | 02.3 | | 0-0 | 0-0 | 0 | 0 |
 | 0
 | 0 | 0
 | 0
 | 0 | 0 | 0 | 0 | 3 | FT% | 31-39 | 79.5%
 | |
| oga Poplar | 01:5 | | 0-0 | 0-0 | 0 | 0 |
 | 0
 | 0 | 0
 | 0
 | 0 | 0 | 0 | 0 | -5 | Dead | Ball Rebo | ounds: 3, 1
 | |
| nsley Joseph | 17:0 | | 1-1 | 0-0 | 0 | 1 |
 | 2
 | 0 | 3
 | 1
 | 0 | 1 | 0 | 0 | 10 | | |
 | |
| ng Gak | 06:1 | 1 0-0 | 0-0 | 2.2 | 0 | 0 |
 | 3
 | 1 | 2
 | 0
 | 0 | 0 | 0 | 0 | -1 | | |
 | |
| | | | | _ | 2 | 0 | 2
 |
 | | 0
 |
 | 0 | | | | _ | | |
 | |
| | | 28-57 | 6-28 | 31-39 | э | 14 | 23
 | 24
 | 2/ | 89
 |
 | | | | | | | |
 | |
| 1105 | | | i — | | | |
 |
 | |
 | Te
 | chn | ical | Fou | Is::NO | DNE | | |
 | |
| | | | | | | |
 |
 | Pe | erio
 |
 | | | | | | | |
 | |
| | | | | | | |
 |
 | |
 | 15
 | t 2 | tnd | TC | T | | | |
 | |
| lead 17 (2 nd 1 | (2 ⁿ):30) | ~ 12:21) | | | | |
 |
 | l u | JCF
 | 43
 | ъГ | 52 | 9 | 5 | | | |
 | |
| lead 17 (2 nd 1
pring Run 9(2 nd 17 | | | | | | |
 |
 | ١Ľ |
 | 1
 | - | | | | | | |
 | |
| lead 17 (2 nd 1 | 1 | | | | | |
 |
 | 11 1 | AIN
 | 35
 | 5 | 54 | 8 | 9 | | | |
 | |
| | id 17 (2 nd 1 | id 17 (2 nd 17:30) 2 (1
ing Run 9(2 nd 17:30) 8(2 nd | UCF MIA id 17 (2 nd 17:30) 2 (1 ^{nl} 19:49) ng Run 9(2 nd 17:30) 8(2 nd 12:21) ges 1 1 | UCF MIA Point id 17 (2 nd 17:30) 2 (1 nd 19:49) Turr ng Run 9(2 nd 17:30) 8(2 nd 12:21) Paint ges 1 Second Second | ad 17 (2 nd 17:30) 2 (1 st 19:49) Points from
Turnovers ng Run 9(2 nd 17:30) 8(2 nd 12:21) Paint ges 1 Second Chi | UCF MIA Points from d 17 (2 rd 17:30) 2 (1 rd 19:49) Turnovers ng Run (9 (2 rd 17:30) 8 (2 rd 17:21) Paint Second Chance ges 1 Second Chance Second Chance Second Chance | 26-57 (6-26) 31-39 9 14 UCF MIA To Transvers 8 N (20 ⁻¹ 17-30) 2 (1 ⁴¹ 19-49) Paint Transvers 10 Paint Transvers 10 Paint Transvers 10 Paint Transvers Paint Transvers Paint Transvers Paint Transvers Paint Transvers Paint Transvers <th cols<="" td=""><td>UCF MLA 1 1/2^{2/4} (7.20) 2/1 d 1/2^{2/4} (7.20) 2/1⁴ (19.40) Paint 2/2 Paint ges 1 Paint 0 Fast Breaks 7</td><td>28-57 6-26 3 2 UCF MIA d 102 MIA d 102 MIA d 102 MIA d 2 MIA MIA MIA MIA 3 0 MIA MIA 3 2 MIA MIA 3 <th< td=""><td>UCF MIA Points from UCF MIA Points from UCF MIA Points from UCF MIA Points Point 24 27 id 17 (2nd 17.30) 2 (1nd 19.40) Point 14 32 5 ge 1 2 (2nd 17.30) 2 (1nd 19.40) Point 24 32 1 ges 1 Point 24 32 1 Second Chance 17 12 1 32<</td><td>UCF MIA Points from UCF MIA d 17 (2rd 17:30) 2(1rd 19:40) Points from UCF MIA gs gs 4/17:30) 8(2rd 12:30) 2(1rd 19:40) Points from UCF MIA gs Bart 34 25 Points 19:40 20 UCF gs 0 0 Fast Sersis 7 12 UCF</td><td>28 67 6 38 31-30 9 14 23 24 27 80 11 UCF MIA Output MIA 0 17 2²⁰ 17:30 (21¹⁰ 1400) Terrovers 6 25 98 00 17:30 (2¹⁰ 1400) Terrovers 6 25 98 00 0 Farterskar 7 12 UCF 98 0 0 Farterskar 17 12 UCF</td><td>UCF MIA Points from UCF MIA d 17 (2²⁴ 1730) 2(1⁴¹) 94 Points from UCF MIA gB Run (2⁴⁴ 1730) 2(1⁴¹) 94 Turnovers 8 55 151 51 gB Run (2⁴⁴ 1730) 2(2⁴¹ 1940) 1 Points from UCF MIA Ventovers 8 55 151 51 151 2 2 162 161 2 100 7 12 UCF 4 5 151 51 151 2 16 2 10 10 2 10</td><td>UCF MA Perints from UCF MA 1 17.02⁶ (7.30) (2.1⁶¹ h 20.3¹) 19.11 19.</td><td>UCF MA Perints from UCF MA Query Law of Stars Stars</td><td>Image: Sec: To add the add the</td><td>Bar (P = 0.2) (1 - 0.2) P = 0.2 P = 0.2 P = 1.1 T = 0.1 P = 0.1</td><td>Image: Section 2 and 2 an</td><td>$\begin{tabular}{ c c c c c c c c c c c c c c c c c c c$</td></th<></td></th> | <td>UCF MLA 1 1/2^{2/4} (7.20) 2/1 d 1/2^{2/4} (7.20) 2/1⁴ (19.40) Paint 2/2 Paint ges 1 Paint 0 Fast Breaks 7</td> <td>28-57 6-26 3 2 UCF MIA d 102 MIA d 102 MIA d 102 MIA d 2 MIA MIA MIA MIA 3 0 MIA MIA 3 2 MIA MIA 3 <th< td=""><td>UCF MIA Points from UCF MIA Points from UCF MIA Points from UCF MIA Points Point 24 27 id 17 (2nd 17.30) 2 (1nd 19.40) Point 14 32 5 ge 1 2 (2nd 17.30) 2 (1nd 19.40) Point 24 32 1 ges 1 Point 24 32 1 Second Chance 17 12 1 32<</td><td>UCF MIA Points from UCF MIA d 17 (2rd 17:30) 2(1rd 19:40) Points from UCF MIA gs gs 4/17:30) 8(2rd 12:30) 2(1rd 19:40) Points from UCF MIA gs Bart 34 25 Points 19:40 20 UCF gs 0 0 Fast Sersis 7 12 UCF</td><td>28 67 6 38 31-30 9 14 23 24 27 80 11 UCF MIA Output MIA 0 17 2²⁰ 17:30 (21¹⁰ 1400) Terrovers 6 25 98 00 17:30 (2¹⁰ 1400) Terrovers 6 25 98 00 0 Farterskar 7 12 UCF 98 0 0 Farterskar 17 12 UCF</td><td>UCF MIA Points from UCF MIA d 17 (2²⁴ 1730) 2(1⁴¹) 94 Points from UCF MIA gB Run (2⁴⁴ 1730) 2(1⁴¹) 94 Turnovers 8 55 151 51 gB Run (2⁴⁴ 1730) 2(2⁴¹ 1940) 1 Points from UCF MIA Ventovers 8 55 151 51 151 2 2 162 161 2 100 7 12 UCF 4 5 151 51 151 2 16 2 10 10 2 10</td><td>UCF MA Perints from UCF MA 1 17.02⁶ (7.30) (2.1⁶¹ h 20.3¹) 19.11 19.</td><td>UCF MA Perints from UCF MA Query Law of Stars Stars</td><td>Image: Sec: To add the add the</td><td>Bar (P = 0.2) (1 - 0.2) P = 0.2 P = 0.2 P = 1.1 T = 0.1 P = 0.1</td><td>Image: Section 2 and 2 an</td><td>$\begin{tabular}{ c c c c c c c c c c c c c c c c c c c$</td></th<></td> | UCF MLA 1 1/2 ^{2/4} (7.20) 2/1 d 1/2 ^{2/4} (7.20) 2/1 ⁴ (19.40) Paint 2/2 Paint ges 1 Paint 0 Fast Breaks 7 | 28-57 6-26 3 2 UCF MIA d 102 MIA d 102 MIA d 102 MIA d 2 MIA MIA MIA MIA 3 0 MIA MIA 3 2 MIA MIA 3 <th< td=""><td>UCF MIA Points from UCF MIA Points from UCF MIA Points from UCF MIA Points Point 24 27 id 17 (2nd 17.30) 2 (1nd 19.40) Point 14 32 5 ge 1 2 (2nd 17.30) 2 (1nd 19.40) Point 24 32 1 ges 1 Point 24 32 1 Second Chance 17 12 1 32<</td><td>UCF MIA Points from UCF MIA d 17 (2rd 17:30) 2(1rd 19:40) Points from UCF MIA gs gs 4/17:30) 8(2rd 12:30) 2(1rd 19:40) Points from UCF MIA gs Bart 34 25 Points 19:40 20 UCF gs 0 0 Fast Sersis 7 12 UCF</td><td>28 67 6 38 31-30 9 14 23 24 27 80 11 UCF MIA Output MIA 0 17 2²⁰ 17:30 (21¹⁰ 1400) Terrovers 6 25 98 00 17:30 (2¹⁰ 1400) Terrovers 6 25 98 00 0 Farterskar 7 12 UCF 98 0 0 Farterskar 17 12 UCF</td><td>UCF MIA Points from UCF MIA d 17 (2²⁴ 1730) 2(1⁴¹) 94 Points from UCF MIA gB Run (2⁴⁴ 1730) 2(1⁴¹) 94 Turnovers 8 55 151 51 gB Run (2⁴⁴ 1730) 2(2⁴¹ 1940) 1 Points from UCF MIA Ventovers 8 55 151 51 151 2 2 162 161 2 100 7 12 UCF 4 5 151 51 151 2 16 2 10 10 2 10</td><td>UCF MA Perints from UCF MA 1 17.02⁶ (7.30) (2.1⁶¹ h 20.3¹) 19.11 19.</td><td>UCF MA Perints from UCF MA Query Law of Stars Stars</td><td>Image: Sec: To add the add the</td><td>Bar (P = 0.2) (1 - 0.2) P = 0.2 P = 0.2 P = 1.1 T = 0.1 P = 0.1</td><td>Image: Section 2 and 2 an</td><td>$\begin{tabular}{ c c c c c c c c c c c c c c c c c c c$</td></th<> | UCF MIA Points from UCF MIA Points from UCF MIA Points from UCF MIA Points Point 24 27 id 17 (2 nd 17.30) 2 (1 nd 19.40) Point 14 32 5 ge 1 2 (2 nd 17.30) 2 (1 nd 19.40) Point 24 32 1 ges 1 Point 24 32 1 Second Chance 17 12 1 32< | UCF MIA Points from UCF MIA d 17 (2 rd 17:30) 2(1 rd 19:40) Points from UCF MIA gs gs 4/17:30) 8(2 rd 12:30) 2(1 rd 19:40) Points from UCF MIA gs Bart 34 25 Points 19:40 20 UCF gs 0 0 Fast Sersis 7 12 UCF | 28 67 6 38 31-30 9 14 23 24 27 80 11 UCF MIA Output MIA 0 17 2 ²⁰ 17:30 (21 ¹⁰ 1400) Terrovers 6 25 98 00 17:30 (2 ¹⁰ 1400) Terrovers 6 25 98 00 0 Farterskar 7 12 UCF 98 0 0 Farterskar 17 12 UCF | UCF MIA Points from UCF MIA d 17 (2 ²⁴ 1730) 2(1 ⁴¹) 94 Points from UCF MIA gB Run (2 ⁴⁴ 1730) 2(1 ⁴¹) 94 Turnovers 8 55 151 51 gB Run (2 ⁴⁴ 1730) 2(2 ⁴¹ 1940) 1 Points from UCF MIA Ventovers 8 55 151 51 151 2 2 162 161 2 100 7 12 UCF 4 5 151 51 151 2 16 2 10 10 2 10 | UCF MA Perints from UCF MA 1 17.02 ⁶ (7.30) (2.1 ⁶¹ h 20.3 ¹) 19.11 19. | UCF MA Perints from UCF MA Query Law of Stars Stars | Image: Sec: To add the | Bar (P = 0.2) (1 - 0.2) P = 0.2 P = 0.2 P = 1.1 T = 0.1 P = 0.1 | Image: Section 2 and 2 an | $\begin{tabular}{ c c c c c c c c c c c c c c c c c c c$ |

	-20.0						Alar	ni (F	L) a	t Fla	AI	lan	tic	ten								ration: 2 lance: 2,7
-									22 Me								onk	áale: L	es Janes, F	loger	Ayers, Te	erry Ogles
liam	i (FL) - 68		Re	cord: 2			-			-					_				_	_		
NO.	Name		Min	FG	3P M-A	FT M-A		bou pR		Fo		TΡ	AS	то	ST	Blo	RA	+/-	1 st FG		g By Pe 10-25	40.01
21	Sam Waarder	ibura F	25:51	0.2	0-0	0-0	1	4	5	4	0	0	0	1	0	0	1	3	3P1	15	1-5	20.01
14	Rodney Miller	Jr. C	08:39	0-0	0-0	2.2	0	0	0	4	3	2	0	0	0	0	0	4	ET:	s -	13-15	86.71
2	Isaiah Wong	G	34:37	7-15	0.2	4-5	0	4	4	2	3	18	0	2	0	1	0	-1	2 nd FG	× .	8-25	30.81
3	Charlie Moore		26:47	3-10	0.2	2-3	0	2	2	0	2	8	1	3	1	0	1	6	391	15	1-5	20.01
	Kameron McC		33:16	1-8	0.2	12-14	2	6	8	3	7	14	1	1	0	0	0	8	PT:	S	17-23	73.91
1	Anthony Walk		20:05	3-7	1.2	1-3	1	2	3	4	3	8	0	0	1	1	0	3	GMFG		18-51	35.31
	Wooga Poplar		17:55	4-5	1-1	3-3	0	1	1	1	2	12	1	1	0	0	0	-4	3P1		2-10	20.01
4	Bensley Josep	ph	13:04	0-1	0-0	4-4	0	1	1	0	3	4	0	0	0	0	0	-3	PT:		30-38	78.91
	Jordan Miller		19:45	0-3	0-1	2-4	3	4	7	3	2	2	1	1	0	0	0	-6	D	ead E	all Rebo	unds: 4,
22 Tear	Deng Gak		00:01	0-0	0-0	0-0	0	0	0	٥	0	0	0	0	0	0	0	0				
Tota				18,51	2.10	30.38	2	3	36	21	25				-		-					
Tota	its			18-51	2-10	30-38	9	27	36	21	25	68	4	10	2	2	2	2				
													Т	chni	cal	Foul	s: N	DNE				
la. A	Mantic - 66		Re	FG	-2 3P	FT	B	bou	inda	Fo	uls					Blo	cka		Shi	ootin	g By Pe	ried
NO.	Name		Min	FG M-A	3P M-A	FT M-A	OR	DR	TOT	PF	uls FD	тр	AS	то	ST	Blo	RA	+/-	Shi 1 st FG		g By Pe 9-21	
NO.	Name Vladislav Gold		Min 18:48	FG M-A 1-2	3P M-A 0-0	M-A 1-6	OR 3	DR 8	тот 11	PF 5	FD 4	3	0	1	0	859 1	8A 0	2		5		42.91
NO. 50 2	Name Vladislav Gold Everett Winch	ester G	Min 18:48 25:25	FG M-A 1-2 3-5	3P M-A 0-0	M-A 1-6 1-4	0R 3 2	8 2	тот 11 4	9F 5 3	FD 4 4	37	0	1	0	89 1 0	8A 0	2 4	1 ⁴¹ FG 3P1 FT1	56 1756 16	9-21 1-7 1-8	42.91 14.31 12.51
NO. 50 2 11	Name Vladislav Gold Everett Winch Michael Forre	ester G st G	Min 18:48 25:25 34:47	FG M-A 1-2 3-5 7-16	3P M-A 0-0 0-0 4-9	M-A 1-6 1-4 3-3	0R 3 2 0	8 2 4	тот 11 4 4	PF 5 3	FD 4 4 3	3 7 21	0 1 0	1 1 5	0	859 1	8A 0 0	249	1 ⁴¹ FG 3P1 FT 2 ⁶⁴ FG	5 5 5	9-21 1-7 1-8 16-30	42.91 14.31 12.51 53.31
NO. 50 2 11 15	Name Vladislav Gold Everett Winch Michael Forre Alijah Martin	ester G st G	Min 18:48 25:25 34:47 33:06	FG M-A 1-2 3-5 7-16 6-10	39 M-A 0-0 0-0 4-9 2-5	M-A 1-6 1-4 3-3 3-4	0R 3 2 0	8 2 4 5	тот 11 4 4 6	9F 5 3 1 4	FD 4 4 3 4	3 7 21 17	0 1 0 1 1	1 1 5 2	0 0 3	85 1 0 1	8A 0 0 0	2 4 9 4	1 ⁴¹ FG 3P1 2 ¹⁴ FG 2 ¹⁴ FG 3P1	5 5 5 75	9-21 1-7 1-8 16-30 5-11	42.91 14.31 12.51 53.31 45.51
NO. 2 11 15 20	Name Vladislav Gold Everett Winch Michael Forre Alijah Martin Bitumba Barut	ester G st G ti G	Min 18:48 25:25 34:47 33:06 19:48	FG M-A 1-2 3-5 7-16 6-10 1-2	3P M-A 0-0 0-0 4-9 2-5 0-1	M-A 1-6 1-4 3-3 3-4 1-2	0R 3 2 0 1 2	8 2 4 5 4	TOT 11 4 6 6	PF 5 3 1 4 5	FP 4 4 3 4 2	3 7 21 17 3	0 1 0 1 0 0	1 1 5 2 0	0 0 3 0	85 1 0 0 1 0	8A 0 0 0 0	2464.	1 ⁴¹ FG 3P1 PT1 2 ¹⁴ FG 3P1 FT1	s s s s	9-21 1-7 1-8 16-30 5-11 9-16	42.91 14.31 12.51 53.31 45.51 56.31
NO. 2 11 15 20 1	Name Vladislav Gold Everett Winch Michael Forre Aljah Martin Bitumba Barut Madiaw Niang	ester G st G ti G	Min 18:48 25:25 34:47 33:06 19:48 03:11	FG M-A 1-2 3-5 7-16 6-10 1-2 0-0	39 M-A 0-0 0-0 4-9 2-5 0-1 0-0	M-A 1-6 1-4 3-3 3-4 1-2 0-0	0R 3 2 0 1 2 0	DR 8 2 4 5 4 1	TOT 11 4 6 6 1	PF 5 3 1 4 5 1	FD 4 4 3 4 2 0	3 7 21 17 3 0	0 1 0 1 0 0	1 1 5 2 0	00300	89 1 0 1 0 1 0	8A 0 0 0 0 0	24947.9	1 ⁴¹ FG 3P1 FT 2 ⁴⁴ FG 3P1 FT GM FG		9-21 1-7 1-8 16-30 5-11 9-16 25-51	42.91 14.31 12.51 53.31 45.51 56.31 49.01
NO. 2 11 15 20 1 4	Name Vladislav Gold Everett Winch Michael Forre Alijah Martin Bitumba Barut Madiaw Niang Bryan Greene	ester G st G ti G	Min 18:48 25:25 34:47 33:06 19:48 03:11 29:12	FG M-A 1-2 3-5 7-16 6-10 1-2 0-0 4-6	39 M-A 0-0 4-9 2-5 0-1 0-0 0-1	M-A 1-6 1-4 3-3 3-4 1-2 0-0 1-4	0R 3 2 0 1 2 0 1 2 0	DR 8 2 4 5 4 1 1	TOT 11 4 6 6 1 2	PF 5 3 1 4 5 1 2	FD 4 4 3 4 2 0 3	3 7 21 17 3 0 9	0 1 0 1 0 4	1 1 5 2 0 1	0 0 0 3 0 0 0	85 1 0 1 0 0 0 0	8A 0 0 0 0 0 0 0 0	2 4 6 4 .1 .3 11	1 ⁴¹ PG 3P1 2 ⁴⁴ PG 3P1 2 ⁴⁴ PG 3P1 GM PG 3P1		9-21 1-7 1-8 16-30 5-11 9-16 25-51 6-18	42.91 14.31 12.51 53.31 45.51 56.31 49.01 33.31
NO. 50 2 11 15 20 1 4 5	Name Vladislav Gold Everett Winch Michael Forre Alijah Martin Bitumba Barut Madiaw Niang Bryan Greene Bogdan Zimor	ester G st G ti G	Min 18:48 25:25 34:47 33:06 19:48 03:11 29:12 00:56	FG MA 1-2 3-5 7-18 6-10 1-2 0-0 4-6 0-0	39 M-A 0-0 4-9 2-5 0-1 0-0 0-1 0-0	M-A 1-6 1-4 3-3 3-4 1-2 0-0 1-4 0-0	OR 3 2 0 1 2 0 1 0	DR 8 2 4 5 4 1 1 1	TOT 11 4 6 6 1 2 1	PF 5 3 1 4 5 1 2 0	F2 4 4 3 4 2 0 3 0	3 7 21 17 3 0 9	0 1 0 1 0 4 0	1 1 5 2 0 1 1	0 0 0 0 0 0 0 0	1 0 1 0 0 0 0 0 0	8A 0 0 0 0 0	2 4 6 4 7 3 11 7	1 st FG 3PT 2 ^{std} FG 3PT FT GM FG 3PT FT		9-21 1-7 1-8 16-30 5-11 9-16 25-51 6-18 10-24	42.91 14.31 12.51 53.31 45.51 56.31 49.01 33.31 41.71
NO. 50 2 11 15 20 1 4 5 10	Name Vladislav Golc Everett Winch Michael Forre Aljah Martin Bitumba Barut Madiaw Niang Bryan Greente Bogdan Zimor Johnel Davis	ester G at G ti G ti G ti ti ti ti	Min 18:48 25:25 34:47 33:06 19:48 03:11 29:12	FG M-A 1-2 3-5 7-16 6-10 1-2 0-0 4-6	39 M-A 0-0 4-9 2-5 0-1 0-0 0-1	M-A 1-6 1-4 3-3 3-4 1-2 0-0 1-4	0R 3 2 0 1 2 0 1 2 0 1 0 0	DR 8 2 4 5 4 1 1 1 1	TOT 11 4 6 6 1 2	PF 5 3 1 4 5 1 2	FD 4 4 3 4 2 0 3	3 7 21 17 3 0 9	0 1 0 1 0 4	1 1 5 2 0 1	000000000000000000000000000000000000000	85 1 0 1 0 0 0 0 0 0 0	8A 0 0 0 0 0 0 0 0 0 0	2 4 6 4 7 9 11 7 3	1 st FG 3PT 2 ^{std} FG 3PT FT GM FG 3PT FT		9-21 1-7 1-8 16-30 5-11 9-16 25-51 6-18 10-24	42.91 14.31 12.51 53.31 45.51 56.31 49.01 33.31 41.71
NO. 50 2 11 15 20 1 4 5 10 21	Name Vladislav Gold Everett Winch Michael Forre Alijah Martin Bitumba Barut Madiaw Niang Bryan Greene Bogdan Zimor Johnell Davis Alajandro Rale	ester G at G ti G ti G ti ti ti ti ti ti	Min 18:48 25:25 34:47 33:06 19:48 03:11 29:12 00:56 15:55	FG MA 1-2 3-5 7-18 6-10 1-2 0-0 4-6 0-0 2-5	39 M-A 0-0 0-0 4-9 2-5 0-1 0-0 0-1 0-0 0-1 0-0 0-1	M-A 1-6 1-4 3-3 3-4 1-2 0-0 1-4 0-0 0-0	OR 3 2 0 1 2 0 1 0	DR 8 2 4 5 4 1 1 1	TOT 11 4 6 6 1 2 1 1	PF 5 3 1 4 5 1 2 0 0 1	F2 4 4 3 4 2 0 3 0 0	3 7 21 17 3 0 9 0 4	0 1 0 1 0 4 0	1 1 5 2 0 1 1 1 0 1	0 0 0 0 0 0 0 0 0 0 0 0 0 0 0 0 0 0 0 0	1 0 1 0 0 0 0 0 0	8A 0 0 0 0 0 0 0 0 0 0 0 1	2 4 6 4 7 3 11 7	1 st FG 3PT 2 ^{std} FG 3PT FT GM FG 3PT FT		9-21 1-7 1-8 16-30 5-11 9-16 25-51 6-18 10-24	42.91 14.31 12.51 53.31 45.51 56.31 49.01 33.31 41.71
NO. 50 2 11 15 20 1 4 5 10 21 23	Name Vladislav Golc Everett Winch Michael Forre Aljah Martin Bitumba Barut Madiaw Niang Bryan Greente Bogdan Zimor Johnel Davis	ester G at G ti G ti G ti ti ti ti ti ti	Min 18:48 25:25 34:47 33:06 19:48 03:11 29:12 00:56 15:55 01:43	FG M-A 1-2 3-5 7-16 6-10 1-2 0-0 4-6 0-0 2-5 0-0	39 M-A 0-0 0-0 4-9 2-5 0-1 0-0 0-1 0-0 0-1 0-0 0-1 0-0	M-A 1-6 1-4 3-3 3-4 1-2 0-0 1-4 0-0 0-0 0-0 0-0	0R 3 2 0 1 2 0 1 0 0 0	BR 8 2 4 5 4 1 1 1 1 0	TOT 11 4 6 6 1 2 1 1 0	PF 5 3 1 4 5 1 2 0 0	FP 4 4 3 4 2 0 3 0 0 0	3 7 21 17 3 0 9 0 4 0	0 1 0 1 0 4 0 0 0	1 1 5 2 0 1 1 1 0	000000000000000000000000000000000000000	85 1 0 1 0 0 0 0 0 0 0 0 0	8A 0 0 0 0 0 0 0 0 0 0 1 0	2494791734	1 st FG 3PT 2 ^{std} FG 3PT FT GM FG 3PT FT		9-21 1-7 1-8 16-30 5-11 9-16 25-51 6-18 10-24	42.91 14.31 12.51 53.31 45.51 56.31 49.01 33.31 41.71
NO. 50 2 11 15 20 1 4 5 10 21 23	Name Vladislav Golo Everett Winch Michael Forre Alijah Martin Bitumba Barut Madiaw Niang Bryan Greenk Bogdan Zimor Johnel Davis Bogdan Zimor Johnel Davis Bogdan Zimor Johnel Davis Brandon Weat	eester G st G ti G j jae ijic at therspoon	Min 18:48 25:25 34:47 33:06 19:48 03:11 29:12 00:56 15:55 01:43 05:02	FG MA 1-2 3-5 7-16 6-10 1-2 0-0 4-6 0-0 2-5 0-0 0-2	39 M-A 0-0 0-0 4-9 2-5 0-1 0-0 0-1 0-0 0-1 0-0 0-1 0-0 0-1	M-A 1-6 1-4 3-3 3-4 1-2 0-0 1-4 0-0 0-0 0-0 0-0 0-0	0R 3 2 0 1 2 0 1 0 0 0 0	BR 8 2 4 5 4 1 1 1 1 0 1	TOT 11 4 6 6 1 2 1 1 0 1	PF 5 3 1 4 5 1 2 0 0 1 2	F2 4 4 3 4 2 0 3 0 0 0 0	3 7 21 17 3 0 9 0 4 0	0 1 0 1 0 4 0 0 0 0 0 0	1 1 5 2 0 1 1 1 0 1 0	000000000000000000000000000000000000000	85 1 0 1 0 0 0 0 0 0 0 0 0 0 0 0	RA 0 0 0 0 0 0 0 0 0 0 0 0 0 0 0 0 0 0 0	N 4 9 4 7 9 1 7 3 4 0	1 st FG 3PT 2 ^{std} FG 3PT FT GM FG 3PT FT		9-21 1-7 1-8 16-30 5-11 9-16 25-51 6-18 10-24	42.91 14.31 12.51 53.31 45.51 56.31 49.01 33.31 41.71
NO. 50 2 11 15 20 1 4 5 10 21 23 35	Name Vladislav Golc Everett Winch Michael Forre Alijah Martin Bitumba Barut Madiaw Niang Bryan Greenie Bogdan Zimor Bogdan Zimor Johnell Davis Alejandro Rals Brandon Weat Dardan Kapli Giancarlo Ros	eester G st G ti G j jae ijic at therspoon	Min 18:48 25:25 34:47 33:06 19:48 03:11 29:12 00:56 15:55 01:43 05:02 03:52	FG MA 1-2 3-5 7-16 6-10 1-2 0-0 4-6 0-0 2-5 0-0 0-2 0-0 0-2 0-0	39 M-A 0-0 4-9 2-5 0-1 0-0 0-1 0-0 0-1 0-0 0-1 0-0 0-1 0-0 0-1 0-0 0-1 0-0 0-1 0-0 0-1 0-0 0-1 0-0 0-0	M-A 1-6 1-4 3-3 3-4 1-2 0-0 1-4 0-0 0-0 0-0 0-0 0-0 0-0 0-0	0R 3 2 0 1 2 0 1 2 0 1 0 0 0 0 0 0 0	BR 8 2 4 5 4 1 1 1 1 0 1 0	TOT 11 4 6 6 1 2 1 1 0 1 0	PF 5 3 1 4 5 1 2 0 0 1 2 1	F 4 4 3 4 2 0 3 0 0 0 0 0	3 7 21 17 3 0 9 0 4 0 0 0	0 1 0 1 0 4 0 0 0 0 0 0 0 0 0 0 0 0 0 0	1 1 5 2 0 1 1 1 0 1 0 0	0 0 0 0 0 0 0 0 0 0 0 0 0 0 0 0 0 0 0 0	85 1 0 1 0 0 0 0 0 0 0 0 0 0 0 0 0 0 0 0	RA 0 0 0 0 0 0 0 0 0 0 0 0 1 0 0 0 0 0 0	N 4 9 4 7 7 7 7 8 9 9 9	1 st FG 3PT 2 ^{std} FG 3PT FT GM FG 3PT FT		9-21 1-7 1-8 16-30 5-11 9-16 25-51 6-18 10-24	42.91 14.31 12.51 53.31 45.51 56.31 49.01 33.31 41.71
NO. 50 2 11 15 20 1 4 5 10 21 23 35 3	Name Vladislav Gole Everett Winch Michael Forre Aljah Martin Bitumba Barut Madiaw Niang Bryan Greenfe Bogdan Zimor Johnell Davis Bryandro Rat Brandon Weat Dardan Kapiti Giancarlo Ros m	eester G st G ti G j j se ijic at therspoon	Min 18:48 25:25 34:47 33:06 19:48 03:11 29:12 00:56 15:55 01:43 05:02 03:52	FG MA 1-2 3-5 7-16 6-10 1-2 0-0 4-6 0-0 2-5 0-0 0-2 0-0 0-2 0-0	39 M-A 0-0 4-9 2-5 0-1 0-0 0-1 0-0 0-1 0-0 0-1 0-0 0-1 0-0 0-1 0-0 0-1 0-0 0-1 0-0 0-1 0-0 0-1 0-0 0-0	M-A 1-6 1-4 3-3 3-4 1-2 0-0 1-4 0-0 0-0 0-0 0-0 0-0 0-0 0-0	0R 3 2 0 1 2 0 1 2 0 1 0 0 0 0 0 0 0 0 0 0 0	BR 2 4 5 4 1 1 1 0 1 0 0	TOT 11 4 6 6 1 2 1 1 0 1 0 0 0	PF 5 3 1 4 5 1 2 0 0 1 2 1 1	F 4 4 3 4 2 0 3 0 0 0 0 0	3 7 21 17 3 0 9 0 4 0 0 2	0 1 0 1 0 4 0 0 0 0 0 0 0 0 0 0 0 0 0 0	1 1 5 2 0 1 1 1 0 1 0 0 0 0	0 0 0 0 0 0 0 0 0 0 0 0 0 0 0 0 0 0 0 0	85 1 0 1 0 0 0 0 0 0 0 0 0 0 0 0 0 0 0 0	RA 0 0 0 0 0 0 0 0 0 0 0 0 1 0 0 0 0 0 0	N 4 9 4 7 7 7 7 8 9 9 9	1 st FG 3PT 2 ^{std} FG 3PT FT GM FG 3PT FT		9-21 1-7 1-8 16-30 5-11 9-16 25-51 6-18 10-24	42.91 14.31 12.51 53.31 45.51 56.31 49.01 33.31 41.71
NO. 50 2 11 15 20 1 4 5 10 21 23 35 3 Tear	Name Vladislav Gole Everett Winch Michael Forre Aljah Martin Bitumba Barut Madiaw Niang Bryan Greenfe Bogdan Zimor Johnell Davis Bryandro Rat Brandon Weat Dardan Kapiti Giancarlo Ros m	eester G st G ti G j j se ijic at therspoon	Min 18:48 25:25 34:47 33:06 19:48 03:11 29:12 00:56 15:55 01:43 05:02 03:52	FG MA 1-2 3-5 7-18 6-10 1-2 0-0 4-8 0-0 2-5 0-0 0-2 0-0 1-3	39 M-A 0-0 0-0 4-9 2-5 0-1 0-0 0-1 0-0 0-1 0-0 0-1 0-0 0-1 0-0 0-1 0-0 0-1 0-0 0-1 0-0 0-0	NA 1-6 1-4 3-3 3-4 1-2 0-0 1-4 0-0 0-0 0-0 0-0 0-0 0-1	0R 3 2 0 1 2 0 1 2 0 1 0 0 0 0 0 0 0 0	BR 8 2 4 5 4 1 1 1 1 0 1 0 0 0 0	TOT 11 4 6 6 1 2 1 1 0 1 0 0 0 0	PF 5 3 1 4 5 1 2 0 0 1 2 1 1	F0 4 4 3 4 2 0 3 0 0 0 0 1 21	3 7 21 17 3 0 9 0 4 0 0 2 0 0 2 0 66	0 1 0 0 4 0 0 0 0 0 0	1 1 5 2 0 1 1 1 1 0 1 0 0 0 0 1 1 4	000000000000000000000000000000000000000	853 1 0 0 1 0 0 0 0 0 0 0 0 0 0 0 0 0 0 0	BA 0 0 0 0 0 0 0 0 0 0 0 0 0 0 1 0 0 0 1 2	2 4 8 4 7 3 1 7 3 4 0 9 9 9	1 st FG 3PT 2 ^{std} FG 3PT FT GM FG 3PT FT		9-21 1-7 1-8 16-30 5-11 9-16 25-51 6-18 10-24	42.91 14.31 12.51 53.31 45.51 56.31 49.01 33.31 41.71
NO. 50 2 11 15 20 1 4 5 10 21 23 35 3 Tear	Name Vladislav Gole Everett Winch Michael Forre Aljah Martin Bitumba Barut Madiaw Niang Bryan Greenfe Bogdan Zimor Johnell Davis Bryandro Rat Brandon Weat Dardan Kapiti Giancarlo Ros m	eester G st G ti G j j se ijic at therspoon	Min 18:48 25:25 34:47 33:06 19:48 03:11 29:12 00:56 15:55 01:43 05:02 03:52	FG MA 1-2 3-5 7-16 6-10 1-2 0-0 4-6 0-0 2-5 0-0 0-2 0-0 1-3 25-51	39 M-A 0-0 0-0 4-9 2-5 0-1 0-0 0-0	NA 1-6 1-4 3-3 1-2 0-0 1-4 0-0 0-0 0-0 0-0 0-0 0-0 0-1 10-24	0R 3 2 0 1 2 0 1 2 0 1 0 0 0 0 0 0 0 0	DR 8 2 4 5 4 1 1 1 1 1 0 0 0 28	TOT 11 4 4 6 6 1 2 1 1 0 1 0 0 0 37	PF 5 3 1 4 5 1 2 0 0 1 2 1 1 2 26	FD 4 4 3 4 2 0 3 0 0 0 0 1 1 21 Te	3 7 21 17 3 0 9 0 4 0 0 2 0 66 chr	0 1 0 1 0 0 4 0 0 0 0 0 0 0 0 0 0 0 0 0	1 1 5 2 0 1 1 1 1 0 0 0 0 1 1 1 4 Foul	0 0 3 0 0 0 0 0 0 0 0 0 0 0 1 4 5:G	863 1 0 0 1 0 0 0 0 0 0 0 0 0 0 0 0 0 0 0	RA 0 0 0 0 0 0 0 0 0 0 0 0 0 0 0 0 0 0 0	2 4 6 4 7 3 1 7 3 4 0 9 9 9	1 st FG 3PT 2 ^{std} FG 3PT FT GM FG 3PT FT		9-21 1-7 1-8 16-30 5-11 9-16 25-51 6-18 10-24	42.91 14.31 12.51 53.31 45.51 56.31 49.01 33.31 41.71
NO. 50 2 11 15 20 1 4 5 10 21 23 35 3 Tear Tota	Name Vladislav Gole Everett Winch Michael Forre Aljah Martin Bitumba Barut Madiaw Niang Bryan Greenfe Bogdan Zimor Johnell Davis Bryandro Rat Brandon Weat Dardan Kapiti Giancarlo Ros m	easter G st G ti G j se ijic at therspoon ado	Min 18:48 25:25 34:47 33:06 19:48 03:11 29:12 00:56 15:55 01:43 05:02 03:52 08:15	FG MA 1-2 3-56 6-10 1-2 0-0 4-6 0-0 2-5 0-0 0-2 0-0 1-3 25-51	39 M-A 0-0 0-0 4-9 2-5 0-1 0-0 0-0	N-A 1-6 1-4 3-3 1-2 0-0 1-4 0-0 0-0 0-0 0-0 0-0 0-0 0-1 10-24 from	0R 3 2 0 1 2 0 1 2 0 1 0 0 0 0 0 0 0 0	DR 8 2 4 5 4 1 1 1 1 1 1 1 0 0 0 0 28	TOT 11 4 4 6 6 1 2 1 1 0 0 0 37 FA	PF 5 3 1 4 5 1 2 0 0 1 2 1 1 2 6 U	FD 4 4 3 4 2 0 3 0 0 0 0 1 1 21 Te	3 7 21 17 3 0 9 0 4 0 0 2 0 66 chr	0 1 0 1 0 0 0 0 0 0 0 0 0 0 0 0 0 0 0 0	1 1 5 2 0 1 1 1 1 0 0 0 0 1 1 1 4 Foul	0 0 3 0 0 0 0 0 0 0 0 0 0 0 0 0 1 4 8:G	853 1 0 0 1 0 0 0 0 0 0 0 0 0 0 0 0 0 0 0	RA 0 0 0 0 0 0 0 0 0 0 0 0 0 0 0 0 0 0 0	2 4 6 4 7 3 1 7 3 4 0 9 9 9	1 st FG 3PT 2 ^{std} FG 3PT FT GM FG 3PT FT		9-21 1-7 1-8 16-30 5-11 9-16 25-51 6-18 10-24	42.91 14.31 12.51 53.31 45.51 56.31 49.01 33.31 41.71
NO. 50 2 11 15 20 1 4 5 10 21 23 35 3 Tear Tota Bigg	Name Viadislav Golc Everett Winch Michael Forre Alğah Martin Bitumba Barut Madiaw Niang Bryan Greente Bogdan Zimor Johnel Davis Brandon Weat Brandon Weat Dardan Kapit Giancarlo Ros n Is pest lead	eater G at G ti G ti G ti G ti G ti c therspoon tedo	Min 18:48 25:25 34:47 33:06 19:48 03:11 29:12 00:56 15:55 01:43 05:02 03:52 08:15 FAIL 0 (1# 20)	FG MA 1-2 3-56 6-10 1-2 0-0 4-6 0-0 2-5 0-0 0-2 0-0 1-3 25-51 1000	39 M-A 0-0 0-0 4-9 2-5 0-1 0-0 0-0	N-A 1-6 1-4 3-3 1-2 0-0 1-4 0-0 0-0 0-0 0-0 0-0 0-0 0-1 10-24 from	0R 3 2 0 1 2 0 1 2 0 1 0 0 0 0 0 0 0 0	DR 8 2 4 5 4 1 1 1 1 1 0 0 0 28	TOT 11 4 4 6 6 1 2 1 1 0 1 0 0 0 37	PF 5 3 1 4 5 1 2 0 0 1 2 1 1 1 2 2 6 0 0 1 2 2 6 0 0 0 0 0 0 0 0 0 0 0 0 0 0 0 0 0	FD 4 4 4 3 4 2 0 0 0 0 0 0 0 1 21 Te Per	3 7 21 17 3 0 9 0 4 0 0 2 0 66 chr iod	0 1 0 1 0 0 0 0 0 0 0 0 0 0 0 0 0 0 0 0	1 1 5 2 0 1 1 1 1 0 0 0 1 1 1 1 0 0 0 0 1 1 1 4 Foul	0 0 0 0 0 0 0 0 0 0 0 0 0 0 0 0 0 0 0	20000000000000000000000000000000000000	RA 0 0 0 0 0 0 0 0 0 0 0 0 0 0 0 0 0 0 0	2 4 8 4 7 3 1 7 3 4 0 9 9 9	1 st FG 3PT 2 ^{std} FG 3PT FT GM FG 3PT FT		9-21 1-7 1-8 16-30 5-11 9-16 25-51 6-18 10-24	42.91 14.31 12.51 53.31 45.51 56.31 49.01 33.31 41.71
NO. 50 2 11 15 20 1 4 5 10 21 23 35 3 Tear Tota Bigg Best	Name Vladalav Golc Event Winch Michael Forrer Aljah Marin Blumba Barul Burba Barul Burba Barul Burba Barul Boyan Greenic Alejardro Rali Glancarlo Roa n Is Sooring Run I Sooring Run I Changes	eater G at G ti G ti G ti G ti G ti c therspoon tedo	Min 18:48 25:25 34:47 33:06 19:48 03:11 29:12 00:56 15:55 01:43 05:02 03:52 08:15 FAL 0.(1**2)	FG MA 1-2 3-5 7-16 6-10 1-2 0-0 4-6 0-0 2-5 0-0 0-2 0-0 1-3 25-51 0.000 7:080	3P M-A 0-0 0-0 0-0 0-1 0-0 0-0	N-A 1-6 1-4 3-3 1-2 0-0 1-4 0-0 0-0 0-0 0-0 0-0 0-1 10-24 a from vers add Chai	0R 3 2 0 1 2 0 1 2 0 1 0 0 0 0 0 0 0 0 9	DR 8 2 4 5 4 1 1 1 1 1 1 1 0 0 0 0 28 UN	TOT 11 4 4 6 6 1 2 1 1 0 0 0 0 37 1 FA	PF 5 3 1 4 5 1 2 0 0 1 2 1 1 2 2 6 U 0 4 1 1 2 1 1 2 1 1 1 2 1 1 1 2 1 1 1 2 1 1 1 1 2 1 1 1 1 2 1	FD 4 4 3 4 2 0 3 0 0 0 0 1 1 21 Te	3 7 21 17 3 0 9 0 4 0 0 2 0 66 chr iod	0 1 0 1 0 0 0 0 0 0 0 0 0 0 0 0 0 0 0 0	1 1 5 2 0 1 1 1 1 0 0 0 0 1 1 1 4 Foul	0 0 0 0 0 0 0 0 0 0 0 0 0 0 0 0 0 0 0	853 1 0 0 1 0 0 0 0 0 0 0 0 0 0 0 0 0 0 0	RA 0 0 0 0 0 0 0 0 0 0 0 0 0 0 0 0 0 0 0	2 4 6 4 7 3 1 7 3 4 0 9 9 9	1 st FG 3PT 2 ^{std} FG 3PT FT GM FG 3PT FT		9-21 1-7 1-8 16-30 5-11 9-16 25-51 6-18 10-24	riod 42.91 14.35 53.35 56.37 40.07 33.37 40.07 33.37 41.75 sunda: 4,
NO. 50 2 11 15 20 1 4 5 10 21 23 35 3 35 3 Tear Tota Bigg Best Lead	Name Vladislav Golc Everett Winch Michael Forrer Aligh Martin Blumba Barun Bogdan Zimo Bogdan Zimo Bogdan Zimo Johnel Davis Abigardo Rab Bardan Kapit Giancarlo Ros n is peat lead Scoring Run	eater G at G i	Min 18:48 25:25 34:47 33:06 19:48 03:11 29:12 00:56 15:55 01:43 05:02 03:52 08:15 FAL 0.(1**2)	FG MA 1-2 3-5 3-5 3-5 3-5 3-5 3-5 3-5 3-5 3-5 3-5	3P M-A 0-0 0-0 4-9 2-5 0-1 0-0 0-0	N-A 1-6 1-4 3-3 1-2 0-0 1-4 0-0 0-0 0-0 0-0 0-0 0-1 10-24 a from vers add Chai	0R 3 2 0 1 2 0 1 2 0 1 0 0 0 0 0 0 0 0 9	DR 8 2 4 5 4 1 1 1 1 1 1 0 0 0 0 28 UN 28	TOT 11 4 4 6 6 1 2 1 1 0 0 0 0 37 1 FA	PF 5 3 1 4 5 1 2 0 0 1 2 1 1 1 2 2 6 U 0 4 1 1 1 2 1 1 1 2 1 1 1 1 2 1 1 1 1 2 1 1 1 1 1 2 1	FD 4 4 4 3 4 2 0 0 0 0 0 0 0 1 21 Te Per	3 7 21 17 3 0 9 0 4 0 0 2 0 66 chr iod	0 1 0 1 0 0 0 0 0 0 0 0 0 0 0 0 0 0 0 0	1 1 5 2 0 1 1 1 1 0 0 0 1 1 1 1 0 0 0 0 1 1 1 4 Foul	0 0 3 0 0 0 0 0 0 0 0 0 0 0 0 0 0 0 0 0	85 1 0 0 1 0 0 0 0 0 0 0 0 0 0 0 0 0	RA 0 0 0 0 0 0 0 0 0 0 0 0 0 0 0 0 0 0 0	2 4 6 4 7 3 1 7 3 4 0 9 9 9	1 st FG 3PT 2 ^{std} FG 3PT FT GM FG 3PT FT		9-21 1-7 1-8 16-30 5-11 9-16 25-51 6-18 10-24	42.91 14.31 12.51 53.31 45.51 56.31 49.01 33.31 41.71

	Official Bassettall Box Score - Final Garte Tale: #30 PM		Official Baskeball Box Score - Final				Game Time: 10:00 AM
	Game Duration: 200		Davton at Miami (FL)	Game Duration: 1:53		Official Basketball Box Score - Final Miami (FL) at North Texas	Game Duration: 1:59
NCAA	Honda Advis at Installin (FL) Attendance: 2,175 1121/21 Watsco Genter, Coral Gables, Fla.	NCAA	112521 HP Field House, Lake Burra Vista, Fia.	Attendance: 3,514		112621 HP Field House, Lake Suena Vata, Fis.	Attendance: 3,859
MC-444	2021-22 Meris Rasketball	AND THE REAL PROPERTY OF	2021-22 Meri's Rasketball		NCAA,	2021-22 Meris Basketbal	
	Officials: Tony Henderson, Mike Roberts, Trey Styons			Officials: Rick Crawford, Todd Austin, Shane Staggs			nes Breeding, Amy Bonner, Tyler Kumpf
Florida A&M - 59	Record: 1-2	Dayton - 76	Record: 2-3		Miami (FL) - 69	Record: 4-2	
NO. Name	FG 3P FT Rebounds Fouls TP AS TO ST Blocks + Shooting By Period	NO Name	FG 3P FT Rebounds Fouls TP AS TO S	T Blocks +/- Shooting By Period	(r c) - co	FG 3P FT Rebounds Fouls	Shooting By Period
		2 Toumani Camara	F 16:10 2-6 0-0 3-4 0 6 6 3 3 7 0 1 2	1 0 1 3PT% 4-9 44.4%	NO, Name	Min MA MA MA OR DR TOT PF FD TP AS TO ST BS BA +/-	1# FG% 10-20 50.0%
10 Chase Barrs 25 D.J. Jones	F 15:05 0-3 0-0 0-0 1 3 4 3 1 0 0 1 0 1 1 -8 2PT% 29 22.2% F 32:01 11-19 0-1 2-3 6 2 8 2 3 24 0 2 1 0 0 -15 FT% 1-4 25%	15 DaRon Holmes II	F 32:14 5-6 0-0 5-9 0 3 3 0 5 15 2 1 0	2 0 9 PT% 4-9 44.4%	21 Sam Waardenburg	F 33:12 45 0.1 0.1 1 2 3 1 3 8 2 0 0 2 0 15	3PT% 1-4 25.0%
1 Jalen Speer	G 3629 7-17 4-8 1-2 0 4 4 4 4 19 2 3 2 0 1 -20 and PGs 15-32 46.95	23 R.J. Blakney		0 0 13 pet FQ5 13-20 65.0%	21 Sam Waardenburg 2 Isaiah Wong	G 37:33 9:17 2-7 1-2 0 2 2 1 2 21 1 0 1 1 1 7	3P1% 1-4 25.0% FT% 7-8 87.5%
2 Kamron Beaves	G 2634 0-5 0-2 0-0 0 1 1 3 1 0 1 0 0 0 0 -22 1975 2.5 40.95	0 Eliah Weaver		0 0 0 397% 7-10 70.0%			
3 M.J. Bandoloh	G 3828 313 0-1 3-6 1 3 4 0 5 9 3 0 3 0 2 -26 FT% 6.9 667%	11 Malachi Smith		0 0 16 FT% 7-9 77.8%	3 Charlie Moore		2nd FG% 16-28 57.1%
44 Legend Stamps	14:18 0-1 0-0 0-0 1 1 2 1 0 0 0 0 0 0 0 -21 CM FC% 24-58 25.3%	12 Zimi Nwokeji		0 0 0 GM FG% 27-45 58.7%	11 Jordan Miller	G 31:48 3-5 0-0 0-0 1 4 5 3 1 6 0 3 1 1 0 18	3PT% 3-8 37.5%
13 Jamir Williama	2146 25 00 00 4 1 5 3 1 4 1 3 0 1 0 13 307 414 20 50	22 Mustapha Amzil	30:01 4-10 3-7 0-0 1 5 6 1 2 11 1 4 1	0 0 22 3PT% 11-19 57.9%	23 Kameron McGusty	G 36:01 4-9 0-1 10-11 0 12 12 3 9 18 1 2 3 0 2 12 08:47 0-1 0-0 0-0 0 0 0 0 1 0 1 1 0 0 -4	
0 Dimingus Stevens	02:56 0.4 0.2 1.2 0 0 0 0 1 1 0 0 0 0 2 -6 FTS 7.13 53.8%	4 Koby Brea		1 0 12 FT% 11-16 68.8%	4 Bensley Joseph		GM FG% 26-48 54.2%
5 Keith Littles	09:36 1-1 0-0 0-0 1 2 3 0 0 2 0 0 0 0 0 -2 Dead Ball Rebounds 2.0	24 Kobe Elvis		0 0 0 Dead Ball Rebounds: 3, 2	1 Anthony Walker	06:51 0-2 0-0 0-0 0 0 0 0 0 0 0 0 0 0 0 0 0 -9	3PT% 4-12 33.3%
34 Richard Mathews	01:30 0-0 0-0 0 0 0 0 0 0 0 0 0 0 0 0 0 -1	3 Lynn Greer III		0 0 3	55 Wooga Poplar	07:48 0-0 0-0 0-0 0 0 0 1 0 0 0 0 0 0 -13	FT% 13-16 81.3%
55 Hnric Murray	01:17 00 00 0 0 0 0 0 0 0 0 0 0 0 0 0 0 1	14 Moulaye Sissoko		0 0 4	14 Rodney Miller Jr.	0122 00 00 00 0 0 0 0 0 0 0 0 0 0 0 1	Dead Ball Rebounds: 4, 2
Team	1 1 2 0 1	Team	0 0 0 0		22 Deng Gak	02:10 0-0 0-0 0-1 1 0 0 0 0 0 0 0 0 -6	
Totals	24-68 4-14 7-13 15 18 33 16 16 59 7 10 6 2 6 -27	Totals	27-46 11-19 11-16 2 27 29 9 14 76 14 16 7		Team	0 0 0 0	
	Technical Fouls::NONE		Technica	Fouls: NONE	Totals	26-48 4-12 13-16 2 22 24 12 17 69 8 9 6 5 3 6	
Miami (FL) - 85	Record: 3-1	Miami (FL) - 60	Record: 3-2			Technical Fouls: NONE	
	FG 3P FT Rebounds Fouls TO AD TO OT Blocks , Shooting By Period		FG 3P FT Rebounds Fouls TD AS TO ST	Blocks Shooting By Period	North Texas - 63	Becord: 2-3	
NO. Name	Min M-A M-A M-A OR DR TOT PF FD IP AS ID SI BS BA *** 141 FG% 16-31 51.6%	NO. Name	Min M-A M-A M-A OR DR TOT PF FD IP AS TO ST	BS BA *** 1 ⁴⁶ FG% 9-30 30.0%	North Texas - 63		
21 Sam Waardenburg	F 23.28 1-3 0-1 1-4 3 5 8 4 3 3 4 1 0 1 1 19 3PT% 5-13 38.5%	21 Sam Waardenburg	F 23:11 2-3 0-1 0-0 0 1 1 1 2 4 0 0 0			FG 3P FT Rebounds Fouls TP AS TO ST Blocks +/*	Shooting By Period
14 Rodney Miller Jr.	C 08:49 2.3 0.0 2.2 1 2 3 0 1 6 0 0 0 1 0 5 FT% 5-10 50%	14 Rodney Miller Jr.	C 10.27 2-3 0-0 1-2 0 2 2 2 1 5 1 1 0	0 1 1 FT% 6-8 75%	NO. Name	Min M-A M-A OR DR TOT PF FD BS BA	1# FG% 15-28 53.6%
2 Isaiah Wong	G 3121 8-11 3-6 0-1 2 3 5 0 1 19 2 3 0 1 0 24 2nd FG% 15-31 48.4%	2 Isaiah Wong 3 Charlie Moore	G 30:17 4.9 1.2 1.2 1 3 4 1 1 10 1 0 0 G 27:05 1.7 0.4 0.0 0 2 2 3 0 2 2 1 3	0 0 -10 2nd FG% 14-30 46.7% 0 0 -6 197% 3.0 13.7%	4 Thomas Bell	F 37:52 7-13 3-8 1-1 1 4 5 0 3 18 2 5 0 2 1 -7	3PT% 9-18 50.0%
3 Charlie Moore	G 29:08 6-10 5-7 3-4 0 1 1 2 3 20 4 2 3 0 0 28 397% 5-14 35.7% G 26:23 6-11 1-4 1-2 0 4 4 2 3 14 3 3 1 1 0 12 97% 9-11 81.8%	23 Kameron McGusty	G 2359 2-8 0-3 4-4 1 2 3 0 2 8 0 3 1	0 0 -6 3PT% 3-9 33.3% 0 1 -8 PT% 4-4 100%	33 Abou Ousmane	F 19:14 3-8 0-0 0-0 3 3 6 3 0 6 1 1 0 1 0 1	FT% 1-1 100%
23 Kameron McGusty		1 Anthony Walker		0 1 -8 GM FG% 23-60 38.3%	1 Mardrez McBride	G 38:57 2-9 2-6 0-0 0 2 2 0 1 6 7 0 1 0 1 -4	2nd FG% 8-25 32.0%
1 Anthony Walker 11 Jordan Miller	1732 3-8 0-2 1-1 0 4 4 0 1 7 0 0 0 1 0 7 GM FG% 31-62 50.0% 2754 3-9 1-5 2-3 2 5 7 3 2 9 1 0 1 1 0 20 3PT% 10-27 37.0%	11 Jordan Miller	2236 34 00 00 3 2 5 1 0 6 1 0 2	0 0 -11 3PT% 4-20 20.0%	11 JJ Murray	G 34:20 0-4 0-3 0-0 0 3 3 4 0 0 1 0 0 0 0 -6	3PT% 4-10 40.0%
5 Harlond Beverly	2/54 3.9 1-5 2-3 2 5 7 3 2 9 1 0 1 1 0 20 3PTS 10-27 37.9% 1054 0.0 0.0 0.0 0 0 3 0 0 2 1 0 0 0 10 PTS 14-21 66.7%	55 Wooga Poplar		0 0 -4 PT% 10-12 83.3%	15 Rubin Jones	G 2259 45 34 00 0 2 2 5 2 11 2 4 1 0 0 4	FT% 3-7 42.9%
55 Wooga Poplar	1434 1-3 0-2 4-4 1 4 5 2 2 6 0 0 1 0 0 12 Dent Ball Beburger 4 0	4 Bensley Joseph		0 0 -10 Dead Ball Rebounds: 4, 1	2 Aaron Scott	18:56 3.6 1.1 1.2 3 4 7 2 3 8 0 0 0 0 1 -6	GM FG% 23-53 43.4%
4 Benaley Joseph	0827 03 00 00 0 3 3 0 0 0 1 1 0 0 1 3	5 Harlond Beverly	07.26 1-3 0-1 0-0 0 1 1 2 0 2 0 0 0	0 0 -10	5 Tylor Perry	27:42 4-8 4-6 2-5 0 1 1 3 3 14 1 1 0 0 2 -4	3PT% 13-28 46.4%
22 Deng Gak	0130 11 00 00 1 0 1 0 0 2 0 0 0 0 1	22 Deng Gak	04:42 1-2 0-0 0-0 0 0 0 0 2 0 0 0	0 1 -2	Team	0 0 0 1	FT% 4-8 50.0%
Team	6 2 8 0 2	Team	0 0 0 1		Totals	23-53 13-28 4-8 7 19 26 17 12 63 14 12 2 3 5 -6	Dead Ball Rebounds: 3. 0
Totals	31-62 10-27 14-21 16 33 49 16 16 86 17 13 6 6 2 27	Totals	23-60 4-20 10-12 6 18 24 14 9 60 8 9 9	0 4 -16	1	Technical Fouls: NONE	
	Technical Fouls::NONE		Technica	Fouls:NONE	I		
FAM	M MA		AY MIA		MU		
	Points from FAM MIA Period by Period Scoring		Points from DAY MIA Period by Period		Biggest lead 6 (2 rd)		
Biggest lead 0 (1 st 20		Best Scoring Run 10/2**		TOT	Best Scoring Run 9(2nd 1)		
Best Scoring Run 10(2 nd 1				76			
Lead Changes	0 Second Chance 14 20	Lead Changes	3 Second Chance 3 8	<u> </u>	Lead Changes		
Times Tied	0 Fast Breaks 15 11 MIA 42 44 86	Times Tied Time with Lead 31	4 Fast Breaks 11 12 52 03:52 Bench 20 31 MIA 25 35	60	Times Tied	5 Fast Breaks 13 4 UNT 40 23 63	
Time with Lead 00:0	00 3858 Bench 7 24 8804 42 44 00	Lime with Lead 31	132 03.52 (Demon 20 31		Time with Lead 09:4	9 24:03 Bench 0 22 UNI 40 23 63	
		-			-		

						75 645			1000	300	14 - 31									Game II	
						Mic	mi	(FL)	at A	Alab	am	a È									antion: 1.5 Jance: 3.12
MCAA					11,019	21 HF	Field	House	i, Lak	ce ikus	eca V		ia.							where a	armei 3,12
							2021-	22 Mer	rs Re	sket	hed										
															0	rticial	E Rick	Crawford, I	n ci	resensen,	Tyler Kump
Alami (FL) - 64		B	FG	3.0	FT	0.1	bou		Fo		_	_	_	_	Blo	-	_	-		o Dy Pr	
NO Name		Min	PG	39				TOT		ED	TP	AS	то	ST	8-9	BA.	+/-	1 ⁴¹ FG		11-27	40.7%
21 Sam Waarder	ah an I	19:46	1.2	0.0	0.0	0	0	0	2	0	2	1	1	1	1	1	-20	3P		11-027	12.5%
2 Isaiah Wong	nourg (4-7	0-0	6-6	0	3	3	ő	3	14	3	1	0	0	0	-20	32		7.9	77.8%
 Batan Wong Charlie Moore 			5.11	2.4	0.0	0	1	1	4	0	12	3	3	1	0	1	-30	and EG		10.00	77.8% 50.0%
11 Jordan Miller			2.4	0.2	2.4	1	4	5	2	3	6	0	1	2	1	0	-14	2 ¹⁴ FG		12-23	32.2%
23 Kameron McG			8.13	2.4	3.4	3	7	10	4	2	21	1	4	2	0	1	-14	32		2.11	62.6%
4 Benaley Jose		15:26		0-0	0.1	0	3	3	2	3	0	0	2	ő	0	0	-15				
A Densary Jose 1 Arthony Walk		10:12	0.2	0-0	2.2	0	0	0	ő	2	2	0	ő	1	0	0	-6	GM FG		23-50 4-17	46.0%
55 Wooda Poplar		15:21	1.6	0-1	1.2	0	0	0	0	2	3	0	1	0	0	0	-0			4-1/	23.5%
14 Rodney Miler		12:28	1.2	0-3	0.0	0	0	0	2	~	2	0	0	1	0	0	-14				
22 Deng Gak	ur.	05:38	1-1	0-0	0-0	0	1	1	ő	1	2	0	0	0	0	0	.12	0	ead i	aan Rebe	ounds: 1, 1
10 Filippos Gkog		02:11	0.1	0-0	0.0	0	0	0	0	0	0	0	0	0	0	0	-12				
32 Thomas Oost		01:38	0-1	0-1	0-0	0	0	0	0	0	0	0	0	0	0	0	-4				
Jac Thomas Oost	ALDIORK	01:36	0-0	0-0	0-0	0	0	0	U	0	0	0	0	0	U	0	-4				
Totels			00.50	4.17			19	23		10		0		0			00				
			23-50	4-17	14-20	4	19	23	16	16	64	6	13	8	2	3	-32				
									Tec	hnic	al F		cWala	irdin	nbuŋ	3 14	13:28				
Vabama - 95		в	cord: 6	4					Tec	hnic	sal F	ouls	cWaa	irdin	nbuŋ	9 1 ⁴²	13.28				
			FG	-1 3P	FT	Re	bou		Fo	uls	al F	_	-	_		g 1 st		Şb	ootin	ng Dy Pi	boine
		B Min			FT M-A					uls	TP	AS	то	irdii ST		· .	+/-	5h 1 ⁴¹ FG		14-33	arlod 42.4%
NO. Name 4 Juwan Gary		Min 16:54	FG M-A 5-7	3P	M-A 3-4	OR 3	DR 2	nds TOT 5	Fo PF	uls FD 2	TP	AS	TO	ST 1	Blc RS 0	RA 1			5		
NO. Name 4 Juwan Gary 10 Charles Bedia	iko (Min 16:54	FG M-A 5-7 2-4	3P M-A 0-1 0-0	M-A	OR	DR 2 3	nds TOT 5 8	Fo PF 2 4	FD 2 2	TP 13 5	AS 1 3	TO	ST 1 0	Blc RS 0	RA	+,6 20 18	1 st FG	5	14-33	42.4%
NO. Name 4 Juwan Gary	iko (Min 16:54	FG M-A 5-7	3P M-A 0-1	M-A 3-4	OR 3	2 3 3	nds TOT 5	Fo FF 2 4 0	FD 2 2 5	TP 13 5 15	AS 1 3 0	2 0 1	ST 1 0	Blc 858 0 0	1 0 0	+,4 20 18 22	1 ⁴¹ FG 3P	5 15 5	14-33 3-13	42.4%
NO. Name 4 Juwan Gary 10 Charles Bedia	ako G elford G	Min 16:54 15:15 25:52 24:22	FG M-A 5-7 2-4	3P 0-1 0-0 5-9 1-4	M-A 3-4 1-2	08 3 5	DR 2 3	nds TOT 5 8	Fo PF 2 4 0 0	FD 2 2	TP 13 5 15 7	AS 1 3 0 2	2 0 1	ST 1 0 0	Blc RS 0	ECKS BA 1 0	+ ⁴ 20 18 22 13	1 ⁴¹ FG 3P FT	5 75 5	14-33 3-13 2-5	42.4% 23.1% 40%
NO. Name 4 Juwan Gary 10 Charles Bedis 5 Jaden Shacke	ako G elford G	Min 16:54 15:15 25:52 24:22	FG M-A 5-7 2-4 5-11	3P MA 0-1 0-0 5-9	M-A 3-4 1-2 0-0	0R 3 5 0 1 0	2 3 3	nds ToT 5 8 3 4 4	Fo #F 2 4 0 3	FD 2 2 5	TP 13 5 15 7 22	AS	2 0 1 1 2	ST 1 0 0 0	Bk 83 0 0 0 1	1 0 0 1	+ ⁴ 20 18 22 13 20	1 ⁴¹ FG 3P FT 2 ⁸⁴ FG	Ni Ni Ni Ni	14-33 3-13 2-5 23-36	42.4% 23.1% 40% 63.9%
NO. Name 4 Juwan Gary 10 Charles Bedis 5 Jaden Shacke 13 Jahwon Quine	iko C elford C irty C	Min 16:54 15:15 25:52 24:22	FG N-A 5-7 2-4 5-11 3-9	3P 0-1 0-0 5-9 1-4	M-A 3-4 1-2 0-0 0-1	0R 3 5 0 1	2 3 3 3	nds 101 5 8 3 4	Fo PF 2 4 0 3 1	uls FD 2 2 5 3 1 0	TP 13 5 15 7 22 13	AS 1 3 0 2	2 0 1	ST 1 0 0	Blc 88 0 0 0 1 0 0	1 0 0 0	+ ⁴ 20 18 22 13	1 ⁴¹ FG 3P FT 2 ¹⁴¹ FG 3P	s s s s	14-33 3-13 2-5 23-36 13-17	42.4% 23.1% 40% 63.9% 76.5%
NO. Name 4 Juwan Gary 10 Charles Beda 5 Jaden Shacko 13 Jahvon Quine 14 Keon Ellia 3 JD Davison 0 Noah Gurley	iko C elford C irty C	Min 16:54 15:15 25:52 24:22 29:02 29:44 13:34	FG N-A 5-7 2-4 5-11 3-9 8-11	3P MA 0-1 0-0 5-9 1-4 5-6 1-2 1-2	M-A 3-4 1-2 0-0 0-1 1-1 0-0 0-0	0R 3 5 0 1 0	2 3 3 3 4	nds ToT 5 8 3 4 4	Fo PF 2 4 0 3 1 3	uls FD 2 2 5 3 1 0 0	TP 13 5 15 7 22 13 5	AS 1 3 0 2 2 10 0	TO 2 0 1 1 2 3 1	ST 1 0 0 0 1 1	Blc 888 0 0 0 0 1 0 0 0	1 0 0 1 0 0 0 0	+ ¹ 20 18 21 20 20 0	1 ⁴¹ FG 3P FT 2 ¹⁴¹ FG 3P FT	5 55 55 55	14-03 0-13 2-5 20-06 10-17 4-6	42.4% 23.1% 40% 63.9% 76.5% 66.7%
NO. Name 4 Juwan Gary 10 Charles Beda 5 Jaden Shack 13 Jahvon Quine 14 Keon Elia 3 JD Davison 0 Noah Gurlay 1 Jusiaun Holt	iko C elford C irty C	Min 16.54 15:15 25.52 29:02 29:44 13:34 09:50	FG M-A 5-7 2-4 5-11 3-9 8-11 6-8 2-5 1-2	3P MA 0-1 0-0 5-9 1-4 5-6 1-2 1-2 1-2 1-1	M-A 3-4 1-2 0-0 0-1 1-1 1-1 0-0 0-0 0-0 0-0	0R 3 5 0 1 0 2 0 0	DR 2 3 3 4 4 4 1	nds Tor 5 8 3 4 4 6 1 1	Fo pF 2 4 0 3 1 3 1	uls FD 2 2 5 3 1 0 0	TP 13 5 15 7 22 13 5 3	AS 1 3 0 2 2 10 0 0	TO 2 0 1 1 2 3 1 0	ST 0 0 0 1 1	Blc 858 0 0 0 1 0 0 0 0 0 0	1 0 0 0 1 0 0 0 0	+ 20 18 21 12 20 20 as	1 ⁴¹ FG 3P FT 2 ⁴⁴ FG 3P FT GM FG		14-03 3-13 2-5 23-06 13-17 4-6 37-69	42.4% 23.1% 40% 63.9% 76.5% 66.7% 53.6%
NO. Name 4 Juwan Gary 10 Charles Bedia 5 Jaden Shacke 13 Jahvon Quine 14 Koon Elia 3 JD Davison 0 Nosh Gurley 1 Jusaun Holt 2 Darius Mies	iko (ilford C infy C	Min 16.54 15:15 25.52 29.02 29.04 13.34 09.50 17:43	FG M-A 5-7 2-4 5-111 3-9 8-111 6-8 2-5 1-2 2-5	3P MA 0-1 0-0 5-9 1-4 5-6 1-2 1-2 1-2 1-1 1-3	M-A 3-4 1-2 0-0 0-1 1-1 1-1 0-0 0-0 0-0 0-0 0-0	0R 3 5 0 1 0 2 0 0 1	DR 2 3 3 4 4 1 1	nds Tor 5 8 3 4 4 6 1 1 5	Fo PF 2 4 0 0 3 1 3 1 2	PD 2 2 5 3 1 0 0 0 0	TP 13 5 15 7 22 13 5 3 5	AS 1 3 0 2 2 10 0 2 2 10 0 2	TO 2 0 1 1 2 3 1 0 1	ST 0 0 0 1 1 1 0	Bic 0 0 0 1 0 0 0 0 0 2	1 0 0 0 1 0 0 0 0 0 0 0 0 0 0	+ ⁴ 20 18 22 13 20 20 8 13	1 ⁴¹ FG 3P FT 2 ⁴⁴ FG 3P FT GM FG 3P FT		14-33 3-13 2-5 23-36 13-17 4-6 37-69 16-30 6-11	42.4% 23.1% 40% 63.9% 76.5% 65.7% 53.6% 53.2% 54.5%
NO. Name 4 Juwan Gary 10 Charles Bedia 5 Jaden Shacku 13 Jativon Quine 14 Keon Ellia 3 JD Davison 0 Noah Gurley 1 Jusaun Hot 2 Darius Mies 22 Keon Ambros	iko (ilford C infy C	Min 16:54 15:15 25:52 29:02 29:44 13:34 09:50 17:43 09:00	FG M-A 5-7 2-4 5-111 3-9 8-111 6-8 2-5 1-2 2-5	3P MA 0-1 0-0 5-9 1-4 5-6 1-2 1-2 1-2 1-1	M-A 3-4 1-2 0-0 0-1 1-1 1-1 0-0 0-0 0-0 0-0	0R 3 5 0 1 0 2 0 0	DR 2 3 3 4 4 4 1	nds Tor 5 8 3 4 4 6 1 1	Fo #F 2 4 0 3 1 3 1 2 0	uls FD 2 2 5 3 1 0 0 0	TP 13 5 15 7 22 13 5 3	AS 1 3 0 2 2 10 0 0	TO 2 0 1 1 2 3 1 0 1 0	ST 1 0 0 0 1 1 0 1 0 1 0 1 0 1 0 0 1 0 0 0 1 0 0 0 0 1 0 0 0 0 0 0 0 0 0 0 0 0 0	Blc 858 0 0 0 1 0 0 0 0 0 0 0 2 0	1 0 0 0 1 0 0 0 0 0 0 0 0 0 0 0	+ 20 18 21 12 20 20 as	1 ⁴¹ FG 3P FT 2 ⁴⁴ FG 3P FT GM FG 3P FT		14-33 3-13 2-5 23-36 13-17 4-6 37-69 16-30 6-11	42.4% 23.1% 40% 63.9% 76.5% 65.7% 53.6% 53.2% 54.5%
NO. Name 4 Juwan Gary 10 Charles Bedia 5 Jaden Shacke 13 Jahvon Quine 14 Koon Elia 3 JD Davison 0 Nosh Gurley 1 Jusaun Holt 2 Darius Mies	iko (ilford C infy C	Min 16.54 15:15 25.52 29.02 29.04 13.34 09.50 17:43	FG M-A 5-7 2-4 5-111 3-9 8-111 6-8 2-5 1-2 2-5	3P MA 0-1 0-0 5-9 1-4 5-6 1-2 1-2 1-2 1-1 1-3	M-A 3-4 1-2 0-0 0-1 1-1 1-1 0-0 0-0 0-0 0-0 0-0	0R 3 5 0 1 0 2 0 0 1	DR 2 3 3 4 4 1 1 4 0 0	nds ToT 5 8 3 4 4 6 1 1 5 0 0	Fo FF 2 4 0 0 3 1 2 0 0 0 0 0 0 0 0 0 0 0 0 0	uls FD 2 2 5 3 1 0 0 0 2 0	TP 13 5 15 7 22 13 5 3 5 5 0	AS 1 3 0 2 2 10 0 2 0 1 1	TO 2 0 1 1 2 3 1 0 1 0 1 0	ST 1 0 0 0 1 1 0 1 0 0 0 1 0 0 0 1 0 0 0 0 0 0 0 0 0 0 0 0 0	Blc 888 0 0 0 1 0 0 0 0 0 0 0 0 0 0 0 0 0 0	1 0 0 0 1 0 0 0 0 0 0 0 0 0 0 0 0 0 0 0	+ ⁴ 20 18 22 13 20 20 8 13	1 ⁴¹ FG 3P FT 2 ⁴⁴ FG 3P FT GM FG 3P FT		14-33 3-13 2-5 23-36 13-17 4-6 37-69 16-30 6-11	42.4% 23.1% 40% 63.9% 76.5% 65.7% 53.6% 53.2% 54.5%
NO. Name 4 Juwan Gary 10 Charles Bedia 5 Jaden Shacku 13 Jativon Quine 14 Keon Ellia 3 JD Davison 0 Noah Gurley 1 Jusaun Hot 2 Darius Mies 22 Keon Ambros	ako G elford C inly C e-Hylton	Min 16:54 15:15 25:52 29:02 29:44 13:34 09:50 17:43 09:00	FG MA 5-7 2-4 5-11 3-9 8-11 6-8 2-5 1-2 2-5 2-2 0-1 1-1	3P MA 0-1 0-0 5-9 1-4 5-6 1-2 1-2 1-2 1-1 1-3 0-0	M-A 3-4 1-2 0-0 0-1 1-1 1-1 0-0 0-0 0-0 0-0 0-0 1-3	0R 3 5 0 1 0 2 0 0 1 0 2 0 0	DR 2 3 3 4 4 1 1 4 0	nds ToT 5 8 3 4 4 6 1 1 5 0 0 0	Fo #F 2 4 0 3 1 3 1 2 0	PD 2 2 2 5 3 1 0 0 0 2 0 0 0 0 0 0 0 0 0 0 0 0 0 0 0	TP 13 5 15 7 22 13 5 5 5 5 0 3	AS 1 3 0 2 2 10 0 2 0	TO 2 0 1 2 3 1 0 1 0 0 0 0	ST 1 0 0 0 1 1 0 1 0 0 0 0 0 0 0 0 0 0 0 0 0	Blc 858 0 0 0 1 0 0 0 0 0 0 0 2 0	1 0 0 0 1 0 0 0 0 0 0 0 0 0 0 0	+ 20 18 20 13 20 20 0 8 13 10	1 ⁴¹ FG 3P FT 2 ⁴⁴ FG 3P FT GM FG 3P FT		14-33 3-13 2-5 23-36 13-17 4-6 37-69 16-30 6-11	42.4% 23.1% 40% 63.9% 76.5% 65.7% 53.6% 53.2% 54.5%
NO. Name 4 Junvin Cary 10 Charles Bedi 5 Jaden Shack 13 Jahron Quine 14 Keon Ellis 3 JD Davison 0 Noah Carley 1 Jusian Holt 2 Darius Miles 22 Keon Ambros 21 Sriton Johnse 21 Jariton Johnse 24 Jaden Quineri	ako (elford C inty C e-Hylton on	Min 16:54 15:15 25:52 29:02 29:44 13:34 09:50 17:43 09:00 02:11 02:11	FG M-A 5-7 2-4 5-11 3-9 8-11 6-8 2-5 1-2 2-2 2-2 2-2 0-1 1-1 0-2	3P MA 0-1 0-0 5-9 1-4 5-6 1-2 1-2 1-2 1-1 1-3 0-0 0-1 1-1 0-0	8-A 3-4 1-2 0-0 0-1 1-1 0-0 0-0 0-0 1-3 0-0 0-0 0-0 0-0 0-0	0R 3 5 0 1 0 2 0 0 1 0 0 0 1	2 3 3 4 4 1 1 4 0 0 1	nds ToT 5 8 3 4 4 6 1 5 0 0 2	Fo pF 2 4 0 0 3 1 3 1 2 0 0 0 1	PD 2 2 2 5 3 1 0 0 0 0 0 0 0 0 0 0 0 0 0 0 0 0 0 0	TP 13 5 15 7 222 13 5 5 5 5 0 3 0	AS 1 3 0 2 2 10 0 2 0 1 0 1 0 1 0 1 1 1 1 1 1 1 1 1 1 1 1 1	TO 2 0 1 2 3 1 2 3 1 0 1 0 0 0 0	ST 1 0 0 1 1 0 1 0 0 0 0 0 0 0 0 0 0 0 0 0	Bic 00 01 00 00 00 00 00 00 00 00 00	1 0 0 0 0 0 0 0 0 0 0 0 0 0 0 0 0 0 0 0	+ 2 2 2 2 2 2 2 2 4 4 4 4	1 ⁴¹ FG 3P FT 2 ⁴⁴ FG 3P FT GM FG 3P FT		14-33 3-13 2-5 23-36 13-17 4-6 37-69 16-30 6-11	42.4% 23.1% 40% 63.9% 76.5% 65.7% 53.6% 53.2% 54.5%
NO. Name 4 Juwan Gary 10 Charles Bedis 5 Jaden Shacke 13 Jáhvon Quine 14 Keon Elis 3 JD Davison 0 Nosh Qurley 1 Jusatun Hölt 20 Jarius Mites 22 Keon Ambros 15 Tyler Barnes 21 Britton Johnso	ako (elford C inty C e-Hylton on	Min 16:54 15:15 25:52 29:44 13:34 09:50 17:43 09:00 02:11 02:11	FG MA 5-7 2-4 5-11 3-9 8-11 6-8 2-5 1-2 2-5 2-2 0-1 1-1	3P MA 0-1 0-0 5-9 1-4 5-6 1-2 1-2 1-2 1-1 1-3 0-0 0-1 1-1	N-A 3-4 1-2 0-0 0-1 1-1 0-0 0-0 0-0 0-0 0-0 1-3 0-0 0-0	0R 3 5 0 1 0 2 0 0 1 0 0 0	2 3 3 4 4 1 1 4 0 0 0	nds ToT 5 8 3 4 4 6 1 1 5 0 0 0	Fo #F 2 4 0 0 3 1 3 1 2 0 0 0	PD 2 2 2 5 3 1 0 0 0 2 0 0 0 0 0 0 0 0 0 0 0 0 0 0 0	TP 13 5 15 7 22 13 5 5 5 5 0 3	AS 1 3 0 2 2 10 0 2 2 10 0 2 1 0 0 2 1 0 0 2 1 0 0 2 1 0 0 2 1 0 0 0 0 0 0 0 0 0 0 0 0 0	TO 2 0 1 2 3 1 0 1 0 0 0 0	ST 1 0 0 0 1 1 0 1 0 0 0 0 0 0 0 0 0 0 0 0 0	Bic 858 0 0 0 1 0 0 0 0 0 0 0 0 0 0 0 0 0 0 0	ecks 8A 1 0 0 0 1 0 0 0 0 0 0 0 0 0 0 0 0 0	+ 2 2 2 2 2 2 2 4 4 4 4 4 4 4 4 4 4 4 4	1 ⁴¹ FG 3P FT 2 ⁴⁴ FG 3P FT GM FG 3P FT		14-33 3-13 2-5 23-36 13-17 4-6 37-69 16-30 6-11	42.4% 23.1% 40% 63.9% 76.5% 65.7% 53.6% 53.2% 54.5%
NO. Name 4 Juwan Gary 10 Charles Bedis 5 Jaden Shack 13 Jahvon Quine 14 Keon Elia 3 JD Davison 0 Noah Curley 1 Justam Hot 22 Keon Ambros 25 Hirt Garnes 24 Jaden Quinari 25 Alex Tehkou	ako (elford C inty C e-Hylton on	Min 16:54 15:15 25:52 29:02 29:44 13:34 09:50 17:43 09:00 02:11 02:11	FG M-A 5-7 2-4 5-11 3-9 8-11 6-8 2-5 1-2 2-2 2-2 2-2 0-1 1-1 0-2	3P MA 0-1 0-0 5-9 1-4 5-6 1-2 1-2 1-2 1-1 1-3 0-0 0-1 1-1 0-0	8-A 3-4 1-2 0-0 0-1 1-1 0-0 0-0 0-0 1-3 0-0 0-0 0-0 0-0 0-0	0R 3 5 0 1 0 2 0 0 1 0 0 0 1	2 3 3 4 4 1 1 4 0 0 1	nds ToT 5 8 3 4 4 6 1 5 0 0 2	Fo pF 2 4 0 0 3 1 3 1 2 0 0 0 1	PD 2 2 2 5 3 1 0 0 0 0 0 0 0 0 0 0 0 0 0 0 0 0 0 0	TP 13 5 15 7 222 13 5 5 5 5 0 3 0	AS 1 3 0 2 2 10 0 2 0 1 0 1 0 1 0 1 1 1 1 1 1 1 1 1 1 1 1 1	TO 2 0 1 2 3 1 2 3 1 0 1 0 0 0 0	ST 1 0 0 1 1 0 1 0 0 0 0 0 0 0 0 0 0 0 0 0	Bic 00 01 00 00 00 00 00 00 00 00 00	00000000000000000000000000000000000000	+ 2 2 2 2 2 2 2 2 4 4 4 4	1 ⁴¹ FG 3P FT 2 ⁴⁴ FG 3P FT GM FG 3P FT		14-33 3-13 2-5 23-36 13-17 4-6 37-69 16-30 6-11	42.4% 23.1% 40% 63.9% 76.5% 65.7% 53.6% 53.2% 54.5%
NO. Name 4 Juwan Cary 10 Charles Beddi 5 Jaden Shack 13 Jahron Quine 14 Keon Ellis 3 JD Davison 0 Noah Curley 1 Jusiaur Holl 2 Darius Mees 2 Xeon Ambros 15 Tyle Barnos 21 Britton Johns 24 Jaden Quinerl 35 Alex Tchikou Team	ako (elford C inty C e-Hylton on	Min 16:54 15:15 25:52 29:02 29:44 13:34 09:50 17:43 09:00 02:11 02:11	FG M-A 5-7 2-4 5-11 3-9 8-11 6-8 2-5 1-2 2-2 2-2 2-2 0-1 1-1 0-2	3P MA 0-1 0-0 5-9 1-4 5-6 1-2 1-2 1-2 1-1 1-3 0-0 0-1 1-1 0-0 0-0 0-0 0-0 0-0	8-A 3-4 1-2 0-0 0-1 1-1 0-0 0-0 0-0 1-3 0-0 0-0 0-0 0-0 0-0	0R 3 5 0 1 0 2 0 0 1 0 0 1 0 0 1 1 1	DR 2 3 3 4 4 4 1 1 4 0 0 0 1 2 0	nds TOT 5 8 3 4 4 6 1 1 5 0 0 2 3	Fo #F 2 4 0 0 3 1 3 1 2 0 0 0 1 0	FD 2 2 5 3 1 0 0 0 0 0 0 0 0 0 0 0 0 0 0 0 0 0 0	TP 13 5 15 7 22 13 5 3 5 5 0 3 0 0	AS 1 3 0 2 2 10 0 2 0 1 0 1 0 1 0 1 1 1 1 1 1 1 1 1 1 1 1 1	TO 2 0 1 1 2 3 1 0 1 0 1 0 0 0 0 0 0 0	ST 1 0 0 1 1 0 1 0 0 0 0 0 0 0 0 0 0 0 0 0	Bic 00 01 00 00 00 00 00 00 00 00 00	00000000000000000000000000000000000000	+ 2 2 2 2 2 2 2 2 4 4 4 4	1 ⁴¹ FG 3P FT 2 ⁴⁴ FG 3P FT GM FG 3P FT		14-33 3-13 2-5 23-36 13-17 4-6 37-69 16-30 6-11	42.4% 23.1% 40% 63.9% 76.5% 65.7% 53.6% 53.2%
Juwan Gary Charles Bedia Jaden Shacke Jaden Ambros Fitter Barnes Fitter John Johnse Jaden Ouinert	ako (elford C inty C e-Hylton on	Min 16:54 15:15 25:52 29:02 29:44 13:34 09:50 17:43 09:00 02:11 02:11	FG M-A 5-7 2-4 5-11 3-9 8-11 6-8 2-5 1-2 2-5 2-2 0-1 0-2 0-1	3P MA 0-1 0-0 5-9 1-4 5-6 1-2 1-2 1-2 1-1 1-3 0-0 0-1 1-1 0-0 0-0 0-0 0-0 0-0	8-A 3-4 1-2 0-0 0-1 1-1 1-1 0-0 0-0 0-0 0-0 1-3 0-0 0-0 0-0 0-0 0-0 0-0 0-0 0-0	0R 3 5 0 1 0 2 0 0 1 0 0 1 0 0 1 1 0 0 1 1 0 0 0 1 0 0 0 1 0 0 0 1 0 0 0 0 1 0	DR 2 3 3 3 4 4 4 1 1 4 0 0 0 1 2 2 8	nds TOT 5 8 3 4 4 6 1 1 5 0 0 2 3 0 42	Fo #F 2 4 0 0 3 1 3 1 2 0 0 0 1 0 18	PD 2 2 2 5 3 1 0 0 0 0 0 0 0 0 0 0 0 0 0 0 0 0 0 0	TP 13 5 15 7 22 13 5 5 5 0 3 0 0 0 96	AS 1 3 0 2 2 10 0 2 2 10 0 2 2 0 1 0 1 0 22	TO 2 0 1 1 2 3 1 0 1 0 0 0 0 0 0 0 2 13	ST 1 0 0 1 1 0 1 0 0 0 0 0 0 0 1 1 1 0 0 0 1 1 1 0 0 0 1 1 1 0 0 0 1 1 1 0 0 0 0 1 1 1 0 0 0 0 1 1 0 0 0 0 0 0 0 0 0 0 0 0 0	Bic 63 0 0 0 0 0 0 0 0 0 0 0 0 0	Cks BA 1 0 0 0 0 0 0 0 0 0 0 0 0 0 0 0 0 0 0	+ ⁴ 20 18 20 13 20 20 0 18 13 10 4 4 4 4 4 32	1 ⁴¹ FG 3P FT 2 ⁴⁴ FG 3P FT GM FG 3P FT		14-33 3-13 2-5 23-36 13-17 4-6 37-69 16-30 6-11	42.4% 23.1% 40% 63.9% 76.5% 65.7% 53.6% 53.2% 54.5%
NO. Name 4 Juwan Cary 10 Charles Beddi 5 Jaden Shack 13 Jahron Quine 14 Keon Ellis 3 JD Davison 0 Noah Curley 1 Jusiaur Holl 2 Darius Mees 2 Xeon Ambros 15 Tyle Barnos 21 Britton Johns 24 Jaden Quinerl 35 Alex Tchikou Team	iko C iford C rity C se-Hylton on ly	Min 16:54 15:15 24:22 29:44 13:34 09:50 17:43 09:50 02:11 02:11 02:11	FG M-A 5-7 2-4 5-11 3-9 8-11 6-8 2-5 1-2 2-5 2-2 0-1 0-2 0-1	3P MA 0-1 0-0 5-9 1-4 5-6 1-2 1-2 1-2 1-1 1-3 0-0 0-1 1-1 0-0 0-0 0-0 0-0 0-0	8-A 3-4 1-2 0-0 0-1 1-1 1-1 0-0 0-0 0-0 0-0 1-3 0-0 0-0 0-0 0-0 0-0 0-0 0-0 0-0	0R 3 5 0 1 0 2 0 0 1 0 0 1 0 0 1 1 0 0 1 1 0 0 0 1 0 0 0 1 0 0 0 1 0 0 0 0 1 0	DR 2 3 3 3 4 4 4 1 1 4 0 0 0 1 2 2 8	nds TOT 5 8 3 4 4 6 1 1 5 0 0 0 2 3 0 0	Fo #F 2 4 0 0 3 1 3 1 2 0 0 0 1 0 18	PD 2 2 2 5 3 1 0 0 0 0 0 0 0 0 0 0 0 0 0 0 0 0 0 0	TP 13 5 15 7 22 13 5 5 5 0 3 0 0 0 96	AS 1 3 0 2 2 10 0 2 2 10 0 2 2 0 1 0 1 0 22	TO 2 0 1 1 2 3 1 0 1 0 0 0 0 0 0 0 2 13	ST 1 0 0 1 1 0 1 0 0 0 0 0 0 0 1 1 1 0 0 0 1 1 1 0 0 0 1 1 1 0 0 0 1 1 1 0 0 0 0 1 1 1 0 0 0 0 1 1 0 0 0 0 0 0 0 0 0 0 0 0 0	Bic 65 0 0 0 0 0 0 0 0 0 0 0 0 0	Cks BA 1 0 0 0 0 0 0 0 0 0 0 0 0 0 0 0 0 0 0	+ ⁴ 20 18 20 13 20 20 0 18 13 10 4 4 4 4 4 32	1 ⁴¹ FG 3P FT 2 ⁴⁴ FG 3P FT GM FG 3P FT		14-33 3-13 2-5 23-36 13-17 4-6 37-69 16-30 6-11	42.4% 23.1% 40% 63.9% 76.5% 65.7% 53.6% 53.2% 54.5%
NO. Name 4 Januaro Cary 10 Charles Bedis 5 Jadhur Shacki 13 Jahruce Duine 14 Kaon Ella 3 Jahruce Duine 3 Jahruce Duine 20 Naah Curlay 1 Jasawa Hol 20 Janisa Mitea 22 Kaon Ambros 25 Tyle Barnea 21 Brithon Johns 4 Jaden Quinerl 35 Alex Tchikou Team Totals	ako C alford C rity C se-Hylton on by MLA	Min 16:54 15:15 29:02 29:44 13:34 09:00 02:11 02:11 02:11 02:11	FG M-A 5-7 2-4 5-11 3-9 8-11 6-8 2-5 2-2 2-5 2-2 0-1 1-1 0-1 37-69	3P MA 0-1 0-0 5-9 1-4 5-6 1-2 1-2 1-2 1-1 1-3 0-0 0-1 1-1 0-0 0-0 0-0 0-0 0-0	8-A 3-4 1-2 0-0 0-1 1-1 0-0 0-0 0-0 0-0 0-0 0-0 0-0	0R 3 5 0 1 0 2 0 0 1 0 0 0 1 1 0 0 1 1 1 0 1 1 1 1	DR 2 3 3 3 4 4 4 1 1 4 0 0 0 1 2 2 8	nds TOT 5 8 3 4 4 6 1 1 5 0 0 2 3 0 42	Fo PF 2 4 0 0 3 1 3 1 2 0 0 1 1 0 18 24	FP 2 2 5 3 1 0 0 0 0 0 0 0 0 0 0 0 15 Foul	TP 13 5 15 7 22 13 5 5 5 0 3 0 0 0 98 a:G	AS 1 3 0 2 2 10 0 2 2 10 0 2 0 1 0 1 0 2 2 10 0 2 2 10 0 2 2 10 0 2 2 10 0 2 2 10 0 2 2 10 0 2 2 10 0 2 2 10 0 2 2 10 0 2 2 10 0 2 2 10 0 2 2 2 10 0 2 2 2 10 0 2 2 2 10 0 2 2 2 10 0 2 2 2 10 0 1 2 2 2 10 0 1 2 2 2 10 1 0 2 2 1 1 1 1 1 1 1 1 1 1 1 1 1	TO 2 0 1 1 2 3 1 0 0 0 0 0 0 0 2 13 1 ^d 1	ST 1 0 0 1 1 0 0 0 0 0 0 0 0 0 0 0 0 0	Bic 0 0 0 1 0 0 0 0 0 0 0 0 0 0 0 0 0	ecks 8A 1 0 0 0 0 0 0 0 0 0 0 0 0 0	+ ⁴ 20 18 20 13 20 20 0 18 13 10 4 4 4 4 4 32	1 ⁴¹ FG 3P FT 2 ⁴⁴ FG 3P FT GM FG 3P FT		14-33 3-13 2-5 23-36 13-17 4-6 37-69 16-30 6-11	42.4% 23.1% 40% 63.9% 76.5% 65.7% 53.6% 53.2% 54.5%
NO. Name 4 Januaro Cary 10 Charles Bedis 5 Jadhur Shacki 13 Jahruce Duine 14 Kaon Ella 3 Jahruce Duine 3 Jahruce Duine 20 Naah Curlay 1 Jasawa Hol 20 Janisa Mitea 22 Kaon Ambros 25 Tyle Barnea 21 Brithon Johns 4 Jaden Quinerl 35 Alex Tchikou Team Totals	ako C alford C rity C se-Hylton on by MLA	Min 16:54 15:15 24:22 29:44 13:34 09:50 17:43 09:50 02:11 02:11 02:11	FG M-A 5-7 2-4 5-11 3-9 8-11 6-8 2-5 2-2 2-5 2-2 0-1 1-1 0-1 37-69	3P MA 0-1 0-0 5-6 1-2 1-2 1-2 1-1 1-3 0-0 0-1 1-1 0-0 0-1 1-4 5-6 1-2 1-2 1-2 1-2 1-1 1-3 0-0 0-1 0-1 1-4 1-2 1-2 1-2 1-1 1-2 1-2 1-1 1-2 1-2	8-A 3-4 1-2 0-0 0-1 1-1 1-1 1-1 1-1 0-0 0-0 0-0 0-0	0R 3501020010000000000000000000000000000000	DR 2 3 3 4 4 4 1 1 4 0 0 0 0 1 2 28 Te	nds 101 5 8 3 4 4 6 1 1 5 0 0 2 3 0 42 chnii	Fo PF 2 4 0 0 3 1 3 1 2 0 0 0 1 0 18 24 4 1 2 2 1 2 2 2 2 2 2 2 2 2 2 2 2 2	FP 2 2 5 3 1 0 0 0 0 0 0 0 0 0 0 0 15 Foul	TP 13 5 15 7 22 13 5 5 5 0 3 0 0 0 98 a:G	AS 1 3 0 2 2 10 0 2 0 1 0 1 0 22 10 0 1 0 22 10 0 1 0 2 0 1 0 2 0 0 1 0 1 0 0 2 0 0 0 0 1 0 0 0 0 0 0 0 0 0 0 0 0 0	TO 2 0 1 1 2 3 1 1 0 0 0 0 0 0 0 0 0 1 1 1 2 3 1 1 0 1 1 1 2 3 1 1 0 1 1 1 2 3 1 1 0 1 1 1 2 3 1 1 0 1 0 1 0 1 0 1 0 1 0 1 0 1 0 1 0 1 0 1 0 1 0 1 0 1 0 0 0 0 0 0 0 0 0 0 0 0 0	ST 1 0 0 1 1 0 0 0 0 0 0 0 4 3.28 Sc	Bic ess 0 0 0 1 0 0 0 0 0 0 0 0 0 0 0 0 0 0 0	ecks 8A 1 0 0 0 0 0 0 0 0 0 0 0 0 0	+ ⁴ 20 18 20 13 20 20 0 18 13 10 4 4 4 4 4 32	1 ⁴¹ FG 3P FT 2 ⁴⁴ FG 3P FT GM FG 3P FT		14-33 3-13 2-5 23-36 13-17 4-6 37-69 16-30 6-11	42.4% 23.1% 40% 63.9% 76.5% 65.7% 53.6% 53.2% 54.5%
NO. Name 4 Jurvan Gary 10 Charles Bedő 5 Jaden Shacky 13 Jahron Cluine 14 Keon Elia JD Davison 0 Noah Carley 1 Jusaur Holt 2 Darius Mésa 22 Keon Ambros 15 Tyle Barnes 24 Jaden Quiner 25 Alex Tchkou Team Totals Biggest lead	iko Collord Co	Min 16:54 15:15 29:02 29:44 13:34 09:00 02:11 02:11 02:11 02:11	FG M-A 5-7 2-4 5-11 3-9 8-11 6-8 2-5 1-2 2-5 2-5 2-5 2-5 2-5 2-5 2-5 2	3P M-A 0-1 0-0 5-9 1-4 5-6 1-2 1-2 1-2 1-2 1-1 1-3 0-0 0-1 1-1 1-3 0-0 0-1 1-4 1-2 1-2 1-2 1-2 1-2 1-2 1-2 1-2	8-A 3-4 1-2 0-0 0-1 1-1 1-1 1-1 1-1 0-0 0-0 0-0 0-0	0R 3501020010000000000000000000000000000000	DR 2 3 3 3 4 4 4 1 1 4 0 0 0 1 2 28 28 Te MIA	nds TOT 5 8 3 4 4 6 1 1 5 0 0 2 3 0 42 chnii AL	Fo pr 2 4 0 0 3 1 3 1 2 0 0 0 1 0 18 24 1	Per	TP 13 5 15 7 22 13 5 5 5 5 0 3 0 0 0 96 s:G	AS 1 3 0 2 2 10 0 2 2 10 0 2 0 1 0 1 0 2 2 10 0 0 2 2 10 0 0 2 2 10 0 0 2 2 10 0 0 2 2 10 0 0 2 2 10 0 0 2 2 10 0 0 2 2 10 0 0 2 2 10 0 1 1 0 1 0 1 1 1 0 1 1 0 1 1 1 1 1 1 1 1 1 1 1 1 1	TO 2 0 1 1 2 3 1 0 0 0 0 0 0 0 0 2 13 1 ⁴¹ 1 2 2 1 1 0 1 1 1 2 2 1 1 1 2 2 1 1 1 2 2 1 1 1 2 2 1 1 1 1 2 1 1 1 1 1 1 1 1 1 1 1 1 1	ST 1 0 0 1 1 0 1 0 0 0 0 0 0 0 0 0 0 0 0 0	Bic Bic 0 0 0 0 0 0 0 0 0 0 0 0 0	ecks 8A 1 0 0 0 0 0 0 0 0 0 0 0 0 0	+ ⁴ 20 18 20 13 20 20 0 18 13 10 4 4 4 4 4 32	1 ⁴¹ FG 3P FT 2 ⁴⁴ FG 3P FT GM FG 3P FT		14-33 3-13 2-5 23-36 13-17 4-6 37-69 16-30 6-11	42.4% 23.1% 40% 63.9% 76.5% 65.7% 53.6% 53.2% 54.5%
NO. Name 4 Jowan Cary 10 Charles Bedia 5 Jaden Shack 3 Jahron Cuine 3 JD Davison 0 Noah Curlay 1 Jasiaur Hol 2 Davis Market 2 Davis Market 2 Jaden Quiner 15 Tyler Barnes 11 Britton Johns 24 Jaden Quiner 35 Alex Tchkou Team Totals Biggest lead Best Scoring Run	iko Collord Co	Min 16:54 15:15 29:02 29:44 13:34 09:00 02:11 02:11 02:11 02:11 02:11 02:11 02:11	FG M-A 5-7 2-4 5-11 3-9 8-11 6-8 2-5 2-2 2-5 2-2 0-1 1-1 0-2 0-1 37-69 (44) (24)	3P MA 0-1 0-0 5-9 1-4 5-8 1-2 1-2 1-3 0-0 0-1 1-3 0-0 0-0 16-30 Pointa Turnov Paint	8-A 3-4 1-2 0-0 0-1 1-1 1-1 1-1 1-1 0-0 0-0 0-0 0-0	08 3 5 0 1 0 2 0 0 1 0 0 1 1 1 0 1 1 1 1 4	DR 2 3 3 3 4 4 4 1 1 4 0 0 0 1 2 28 28 Te MIA 16	nds 107 5 8 3 4 4 6 1 1 5 0 0 0 2 3 0 42 chnii AL 25 25 1 25 23 4 25 25 25 25 25 25 25 25 25 25	Fo PF 2 4 0 0 3 1 3 1 2 0 0 0 1 0 18 24 4	FP 2 2 5 3 1 0 0 0 0 0 0 0 0 0 0 0 15 Foul	TP 13 5 15 7 22 13 5 5 5 5 0 3 0 0 0 96 s:G	AS 1 3 0 2 2 10 0 2 0 1 0 1 0 22 10 0 1 0 22 10 0 1 0 2 0 1 0 2 0 0 1 0 1 0 0 2 0 0 0 0 1 0 0 0 0 0 0 0 0 0 0 0 0 0	TO 2 0 1 1 2 3 1 1 0 0 0 0 0 0 0 0 0 1 1 1 2 3 1 1 0 1 1 1 2 3 1 1 0 1 1 1 2 3 1 1 0 1 1 1 2 3 1 1 0 1 0 1 0 1 0 1 0 1 0 1 0 1 0 1 0 1 0 1 0 1 0 1 0 1 0 0 0 0 0 0 0 0 0 0 0 0 0	ST 1 0 0 1 1 0 1 0 0 0 0 0 0 0 0 0 0 0 0 0	Bic ess 0 0 0 1 0 0 0 0 0 0 0 0 0 0 0 0 0 0 0	ecks 8A 1 0 0 0 0 0 0 0 0 0 0 0 0 0	+ ⁴ 20 18 20 13 20 20 0 18 13 10 4 4 4 4 4 32	1 ⁴¹ FG 3P FT 2 ⁴⁴ FG 3P FT GM FG 3P FT		14-33 3-13 2-5 23-36 13-17 4-6 37-69 16-30 6-11	42.4% 23.1% 40% 63.9% 76.5% 65.7% 53.6% 53.2% 54.5%
NO. Name 4 Javan Cary 10 Charles Bedia 5 Jadivon Guine 13 Jahvon Guine 14 Kaon Ella 15 Koon Ella 10 Koon Ella 10 Koon Ella 12 Kaon Ella 13 Kaon Ella 13 Kaon Ella 13 Kaon Ella 14 Kaon Ella 14 Kaon Ambros 25 Tyle Barnas 21 Britton Johns 24 Jaden Quined 25 Alax Tchikou Team Totats Biggest lead Best Scoring Run Lead Changes	illord C illord C illord C se-Hyllon C an 9 9 11 ⁴ 8.22) 8 11 ⁴ 8.22)	Min 18:54 25:52 29:44 09:50 17:43 09:00 22:11 02:11 02:11 02:11 02:11 02:11	FG MA 5-7 2-4 5-11 3-9 8-11 3-9 8-11 3-9 8-11 3-9 8-11 3-9 8-11 3-9 8-11 3-9 8-11 3-9 8-11 3-9 8-11 3-9 8-11 3-9 8-12 1-2 2-2 0-1 1-2 0-1 3-7 0-1 3-9 8-12 3-7 8-12 3-9 8-12 3-7 8-12 3-7 8-12 3-7 8-12 3-7 8-12 3-7 8-12 8-1	3P MA 0-1 0-1 0-0 5-9 1-4 5-6 1-2 1-2 1-1 1-3 0-0 0-1 1-1 0-0 0-0 16-30 Pointa Furnor Paint Secon	M-A 3-4 1-2 0-0 0-1 1-1 0-0 0-0 1-3 0-0 0-0 0-0 0-0 0-0 0-0 0-0 0-0 0-0 0	08 3 5 0 1 0 2 0 0 1 0 0 1 1 1 0 1 1 1 1 4	DR 2 3 3 4 4 4 1 1 4 0 0 0 1 2 0 28 Te MIA 16 28 4	nds 107 5 8 3 4 4 6 1 1 5 0 0 2 3 0 42 chnii AL 25 38 1 1 5 0 0 2 3 0 42 5 8 1 1 5 1 5 8 1 1 5 8 1 1 5 1 5 8 1 1 5 8 1 1 5 8 1 1 5 8 1 1 5 8 1 1 5 8 1 1 5 8 1 1 5 8 1 1 5 8 1 1 5 8 1 1 5 8 1 1 5 8 1 1 5 1 1 5 1 5 1 1 5 1 1 5 1 1 5 1	Fo PF 2 4 0 0 3 1 3 1 2 0 0 0 1 0 18 24	Per Mills	TP 13 5 15 7 222 13 5 5 5 0 3 0 0 96 16 15 7 222 13 5 5 5 5 5 5 5 5 5 5 6 3 6 5 5 5 5 5 5 5 5 5 5 5 5 5	AS 1 3 0 2 2 10 0 2 2 10 0 2 0 1 0 1 0 2 2 10 0 1 0 2 2 10 0 0 2 2 10 0 1 0 2 2 10 0 1 1 1 0 1 1 1 0 1 1 1 1 1 1 1 1 1 1 1 1 1	TO 2 0 1 1 2 3 1 0 1 0 0 0 0 0 0 0 0 0 1 1 1 2 3 1 1 0 0 0 0 0 0 0 0 0 0 0 0 0	ST 1 0 0 1 1 1 0 0 0 0 0 0 0 0 0 0 0 0 0	Bic Bic 0 0 1 0 0 0 0 0 0 0 0 0 0 0 0 0	ecks 8A 1 0 0 0 0 0 0 0 0 0 0 0 0 0	+ ⁴ 20 18 20 13 20 20 0 18 13 10 4 4 4 4 4 32	1 ⁴¹ FG 3P FT 2 ⁴⁴ FG 3P FT GM FG 3P FT		14-33 3-13 2-5 23-36 13-17 4-6 37-69 16-30 6-11	42.4% 23.1% 40% 63.9% 76.5% 65.7% 53.6% 53.2% 54.5%
NO. Name 4 Juwan Gary 10 Charles Bedia 5 Jaden Shack 3 Jahoro Cuine 4 Keon Elia 3 JD Davison 0 Noah Curlay 2 Danier Méteorie 2 Danier Méteorie 2 Danier Méteorie 3 Akar Tchkou Team Totals Bigget4 lead Best Scoring Run	ko c alford C rity C e-Hyton on by MLA 0 0(1 ⁴¹ 6.22) 1 8(1 ⁴¹ 6.22) 1	Min 18:54 25:52 29:44 09:50 17:43 09:00 22:11 02:11 02:11 02:11 02:11 02:11	FG MAA 5-7 2-4 5-11 3-9 8-11 3-9 8-11 3-9 8-11 3-9 8-11 3-9 8-11 1-2 2-5 2-2 2-5 1-2 2-2 5-11 3-9 8-11 1-1 1-1 0-2 2-4 3-7-69 3-7-7-69 3-7-69 3-7-69 3-7-69 3-7-69 3-7-69 3-7-7-69 3-7-7-69 3-7-7-7-7-7-7-7-7-7-7-7-7-7-7-7-7-7-7-7	3P MA 0-1 0-0 5-9 1-4 5-8 1-2 1-2 1-3 0-0 0-1 1-3 0-0 0-0 16-30 Pointa Turnov Paint	M-A 3-4 1-2 0-0 0-1 1-1 0-0 0-0 1-3 0-0 0-0 0-0 0-0 0-0 0-0 0-0 0-0 0-0 0	08 3 5 0 1 0 2 0 0 1 0 0 1 1 1 0 1 1 1 1 1	DR 2 3 3 4 4 4 1 1 4 0 0 0 1 2 28 Te MIA 16 28	nds 107 5 8 3 4 4 6 1 1 5 0 0 0 2 3 0 4 2 3 0 0 2 3 0 0 2 3 0 0 2 3 0 0 2 3 0 0 0 2 3 0 0 0 0 0 0 0 0 0 0 0 0 0	Fo PF 2 4 0 0 3 1 3 1 2 0 0 0 1 0 18 18 18 18 18 18 18 18 18 18 18 18 18	Per	TP 13 5 15 7 222 13 5 5 5 0 3 0 0 96 16 15 7 222 13 5 5 5 5 5 5 5 5 5 5 6 3 6 5 5 5 5 5 5 5 5 5 5 5 5 5	AS 1 3 0 2 2 10 0 2 2 10 0 2 0 1 0 1 0 2 2 10 0 0 2 2 10 0 0 2 2 10 0 0 2 2 10 0 0 2 2 10 0 0 2 2 10 0 0 2 2 10 0 0 2 2 10 0 0 2 2 10 0 1 1 0 1 0 1 1 1 0 1 1 0 1 1 1 1 1 1 1 1 1 1 1 1 1	TO 2 0 1 1 2 3 1 0 0 0 0 0 0 0 0 2 13 1 ⁴¹ 1 2 2 1 1 0 1 1 1 2 2 1 1 1 2 2 1 1 1 2 2 1 1 1 2 2 1 1 1 1 2 1 1 1 1 1 1 1 1 1 1 1 1 1	ST 1 0 0 1 1 1 0 0 0 0 0 0 0 0 0 0 0 0 0	Bic Bic 0 0 0 0 0 0 0 0 0 0 0 0 0	ecks 8A 1 0 0 0 0 0 0 0 0 0 0 0 0 0	+ ⁴ 20 18 20 13 20 20 0 18 13 10 4 4 4 4 4 32	1 ⁴¹ FG 3P FT 2 ⁴⁴ FG 3P FT GM FG 3P FT		14-33 3-13 2-5 23-36 13-17 4-6 37-69 16-30 6-11	42.4% 23.1% 40% 63.9% 76.5% 65.7% 53.6% 53.2% 54.5%

							N	liami (FL) a	t Pe	nn S	it.								ance: 0.221
NC	A A					1201	121.0	iryce Jaro				y Park	Pa.						Alleng	anse. 0,221
								2021-2	2 Meril	s Eask	ettal							Plefer, Donnie		
Miami	(FL) - 63		Be	ord: 5-3											Of	iciala:)	any I	rterer, Donnie	Lippey, Ro	o Nueneman
	((12)-00		1.00	FG	39	FT	Br	bound	IS F	ouls	T	<u> </u>	<u> </u>	_	Blog	ks	Т	Shorti	ing By Pe	boing
NO.	Name		Min	M-A	M-A	M-A		DR TO		F FD	TP	AS	то	ST		BA +	/•	1 st FG%	11-32	34.4%
21	Sam Waarder	nbura F	33:14	5-11	4.8	0-0	0	4 4	1 2	2 4	14	3	1	0	0	0 1	3	3PT%	4-11	36.4%
2	Isaiah Wong	G	33:42	4.12	0.4	4.4	1	4 5	5 1	3	12	1	3	2	1	2 1	5	FT%	3-3	100%
	Charlie Moore			5-10	2-4	0-0	0	2 1			12	4	0	1	0	0 9	Э	and FG%	14-26	53.8%
	Jordan Miller	G	28:52	2-2	1-1	0-0	1	4 8			5	1	0	1	0	0 4	1	3PT%	5-14	35.7%
	Kameron McG			5-10	2-4	0-1	0	2 2			12	3	1	1	0	0 0		FT%	1-2	50%
	Wooga Poplar		20:17	2.6	0.3	0-0	1	2 3			4	0	2	0	0		0	GM FG%	25-58	43.1%
	Rodney Miller		06:46	0-2	0.0	0.0	0	2 2			0	0	0	0	0		3	3PT%	9-25	36.0%
	Anthony Walk		11:08	2-4	0-1	0-0	1		1 1		4	0	1	0	0	0		FT%	4-5	80.0%
	Bensley Jose	ph	10:38	0-1	0-0	0-0	0		2 2	2 0		1	0	1	0	0 -	4	Dead	Ball Rebo	ounds:0,0
Tear					-	-	1	0			0		0		-		_			
Total	ls .			25-58	9-25	4.5	5	22 2	7 1	5 12	63	13	8	6	1		5			
												т	'echr	ical	Foul	::NO	٩E			
Penn S	St 58		Re	cord: 4-3													_			
				FG	3P	FT		bound		ouls	TP	AS	то	ST	Bloc		1-		ing By Pe	
	Name		Min	M-A	M-A	18-A		DR TO		7 70			-	-		DA .		1 st FG%	10-26	38.5%
	Seth Lundy	F		6-14	2.9	0.0	2	6 8			14	0	2	0	1	0 -		3PT%	2-12	16.7%
21	John Harrar	F	27:44	6-6	0.0	4-5	3	9 1		7	16	1	3	1	0	0 4		FT%	1-2	50% 48.1%
																		and FG%		
2	Myles Dread	G		3-9	3-8	0.0	1	3 4			9	2	3	2	0	0 -		E		
2	Sam Sessom	s G	33:06	4.12	0.2	0-0	1	2 3	0	4	8	3	2	1	0	0 1		3PT%	4-12	33.3%
2 3 22	Sam Sessom Jalen Pickett	s G G	33:06		0.2	0-0	1		0	4	8 4			1 0		0 1	2	FT%	4-12 5-7	33.3% 71.4%
2 3 22 11	Sam Sessom	s G G	33:06 35:10 16:44	4-12 2-8	0-2 0-3 1-2	0-0	1	2 3	2	4	8 4 5	3 4	2	1 0 0	0	0 1 2 0 1	0	FT% GM FG%	4-12 5-7 23-53	33.3% 71.4% 43.4%
2 3 22 11 14	Sam Sessom Jalen Pickett Jaheam Com	s G G wall	33:06 35:10	4-12 2-8 1-2	0.2	0-0 0-1 2-3	1 2 0	2 3 6 8	2	4 1 2 0	8 4	3 4 0	2 2 0	1 0	0	0 1 2 0 1	0	FT%	4-12 5-7	33.3% 71.4%
2 3 22 11 14	Sam Sessom Jalen Pickett Jaheam Com Jalanni White Dallion Johnse	s G G wall	33:06 35:10 16:44 12:20	4-12 2-8 1-2 1-1	0-2 0-3 1-2 0-0	0-0 0-1 2-3 0-0	1 2 0	2 3 6 8 1 1 2 2		4 1 2 0	8 4 5 2	3 4 0	2 2 0	1 0 0	0 0 0 1	0 1 2 1 2 1 2 1 2 1 2 1 2 1 2 1 2 1 2 1	0	FT% GM FG% 3PT% FT%	4-12 5-7 23-53 6-24 6-9	33.3% 71.4% 43.4% 25.0%
2 3 22 11 14 23 Team	Sam Sessom Jalen Pickett Jaheam Com Jalanni White Dallion Johnson	s G G wall	33:06 35:10 16:44 12:20	4-12 2-8 1-2 1-1 0-1	0-2 0-3 1-2 0-0 0-0	0-0 0-1 2-3 0-0 0-0	1 2 0 0 0 0	2 3 6 8 1 1 2 2 0 0		4 1 2 0	8 4 5 2 0	3 4 0	2 2 0 1 0	1 0 0 0	0 0 1 0	0 1 2 0 1 0 1 0 1 0 1 0 1 0 1 0 1 0 1 0	0 9 3	FT% GM FG% 3PT% FT%	4-12 5-7 23-53 6-24 6-9	33.3% 71.4% 43.4% 25.0% 68.7%
2 3 22 11 14 23 Team	Sam Sessom Jalen Pickett Jaheam Com Jalanni White Dallion Johnson	s G G wall	33:06 35:10 16:44 12:20	4-12 2-8 1-2 1-1	0-2 0-3 1-2 0-0 0-0	0-0 0-1 2-3 0-0 0-0	1 2 0 0 0 0	2 3 6 8 1 1 2 2 0 0		4 1 2 0	8 4 5 2 0	3 4 0 1	2 2 0 1 0 1 14	1 0 0 0 4	0 0 0 1	0 1 2 0 1 0 1 0 1 0 1 0 1 0 1 0 1 0 1 0	0 9 3	FT% GM FG% 3PT% FT%	4-12 5-7 23-53 6-24 6-9	33.3% 71.4% 43.4% 25.0% 68.7%
2 3 22 11 14 23 Team	Sam Sessom Jalen Pickett Jaheam Com Jalanni White Dallion Johnson	s G G wall	33:06 35:10 16:44 12:20	4-12 2-8 1-2 1-1 0-1 23-53	0-2 0-3 1-2 0-0 0-0 6-24	0-0 0-1 2-3 0-0 0-0 6-9	1 2 0 0 0 9	2 3 6 8 1 1 2 2 0 0 0 0 29 3	1 0 1 3 2 2 2 2 1 0 0 8 1	4 1 2 0 0	8 4 5 2 0 0 58	3 4 0 1 11	2 2 1 1 14 echr	1 0 0 0 4	0 0 1 0 Foul:	0 1 1 2 0 1 0 3 1 3	0 9 3	FT% GM FG% 3PT% FT%	4-12 5-7 23-53 6-24 6-9	33.3% 71.4% 43.4% 25.0% 68.7%
2 3 22 11 14 23 Team Total	Sam Sessom Jalen Pickett Jaheam Com Jalanni White Dallion Johnson Is	s G G wall on MIAMI	33:06 35:10 16:44 12:20 05:20	4-12 2-8 1-2 1-1 0-1 23-53	0-2 0-3 1-2 0-0 0-0 6-24 Point	0-0 0-1 2-3 0-0 0-0 6-9	1 2 0 0 0 9	2 3 6 8 1 1 2 2 0 0 0 0 29 3	I 0 I 3 I 2 I 2 I 0 I 0 I 1 I I 1 I I 1 I I 1 I 1 I 1 I 1 I 1 I	4 1 2 0 0 2 15	8 4 5 2 0 0 58	3 4 0 1 11	2 2 1 1 14 echr	1 0 0 0 4	0 0 0 1 0 2	0 1 1 2 0 1 0 3 1 3	0 9 3	FT% GM FG% 3PT% FT%	4-12 5-7 23-53 6-24 6-9	33.3% 71.4% 43.4% 25.0% 68.7%
2 3 22 11 14 23 Team Total	Sam Sessom Jalen Pickett Jaheam Com Jalanni White Dallion Johnson Is est lead	s G G wall on MIAMI 8 (2 rd 17:19)	33:06 35:10 16:44 12:20 05:20 PS 5 (2 nd 1	4-12 2-8 1-2 1-1 0-1 23-53 J 2:14)	0-2 0-3 1-2 0-0 0-0 6-24 Point Turn	0-0 0-1 2-3 0-0 0-0 6-9	1 2 0 0 0 9	2 3 6 8 1 1 2 2 0 0 29 3 ML	1 0 1 3 2 2 2 2 1 0 0 1 3 1 2 2 2 1 0 0 1 3 1 2 2 1 0 0 1 3 1 2 2 1 1 2 2 1 1 3 1 2 2 1 1 3 1 2 2 1 1 1 1	4 1 2 0 0 2 15	8 4 5 2 0 0 58	3 4 0 1 11	2 2 1 1 14 echr	1 0 0 0 4 4	0 0 1 0 Foul:	0 1 1 2 0 -1 0 -1 0 -1 0 -1 0 -1 0 -1 0 -1 0 -1	0 9 3	FT% GM FG% 3PT% FT%	4-12 5-7 23-53 6-24 6-9	33.3% 71.4% 43.4% 25.0% 68.7%
2 3 22 11 14 23 Team Total Bigg	Sam Sessom Jalen Pickett Jaheam Com Jalanni White Dallion Johnson Is Is est lead Scoring Run	s G G wall on MIAMI 8 (2 nd 17:19) 7(1 st 2:09)	33:06 35:10 16:44 12:20 05:20 05:20 PS 5 (2 nd 1 10(2 nd	4-12 2-8 1-2 1-1 0-1 23-53 J 2:14)	0-2 0-3 1-2 0-0 0-0 6-24 Point Turn Paint	0-0 0-1 2-3 0-0 0-0 6-9	1 2 0 0 0 9	2 3 6 8 1 1 2 2 0 0 0 0 29 3 MIA 8 2 2	MI F	4 1 2 0 0 2 15 2 2 32	8 4 5 2 0 58 Per	3 4 0 1 11 T	2 2 0 1 1 14 'echr by Pe	1 0 0 4 4 4 4	0 0 1 0 Foul: 1 Score	0 1 1 2 0 -1 0 -1 1 -1 1 -1 1 -1 1 -1 1 -1 1 -1	0 9 3	FT% GM FG% 3PT% FT%	4-12 5-7 23-53 6-24 6-9	33.3% 71.4% 43.4% 25.0% 68.7%
2 3 22 11 14 23 Team Total Bigge Best Lead	Sam Sessom Jalen Pickett Jaheam Corm Jalanni White Dallion Johnson n Is est lead Scoring Run Changes	s G G wall on <u>MIAMI</u> 8 (2 rd 17:19) 7(1 st 2:09) 1	33:06 35:10 16:44 12:20 05:20 05:20 PS 5 (2 nd 1 10(2 nd 1	4-12 2-8 1-2 1-1 0-1 23-53 J 2:14)	0-2 0-3 1-2 0-0 0-0 6-24 Point Turn Paint Seco	0-0 0-1 2-3 0-0 0-0 6-9 Is fro	1 2 0 0 0 9	2 3 6 8 1 1 2 2 0 0 29 3 ML/ 8 2 2 29 5	MMI F	4 1 2 0 0 2 15 2 2 32 7	8 4 5 2 0 58 Per	3 4 0 1 11	2 2 0 1 1 14 'echr	1 0 0 4 4 4 4	0 0 1 0 Foul: 1 Score	0 1 1 2 0 -1 0 -1 0 -1 0 -1 0 -1 0 -1 0 -1 0 -1	0 9 3	FT% GM FG% 3PT% FT%	4-12 5-7 23-53 6-24 6-9	33.3% 71.4% 43.4% 25.0% 68.7%
2 3 22 11 14 23 Team Total Bigge Best Lead	Sam Sessom Jalen Pickett Jaheam Com Jalanni White Dallion Johnson Is Is est lead Scoring Run	s G G wall on MIAMI 8 (2 nd 17:19) 7(1 st 2:09)	33:06 35:10 16:44 12:20 05:20 05:20 PS 5 (2 nd 1 10(2 nd 1	4-12 2-8 1-2 1-1 0-1 23-53 U 2:14) (4:05)	0-2 0-3 1-2 0-0 0-0 6-24 Point Turn Paint	0-0 0-1 2-3 0-0 0-0 0-0 6-9 s fro overs	1 2 0 0 0 9	2 3 6 8 1 1 2 2 0 0 0 0 29 3 MIA 8 2 2	1 00 1 3 2 2 2 2 0 00 0 1 1 3 1 3 2 2 2 0 0 0 0 1 1 3 1 3 1 3 1 3 1 3 1 3 1 3 1	4 1 2 0 0 2 15 2 2 32	8 4 5 2 0 0 58 Per	3 4 0 1 11 T	2 2 0 1 1 14 'echr by Pe	1 0 0 0 4 4 4 4 4 4 3	0 0 1 0 Foul: 1 Score 4 4	0 1 1 2 0 -1 0 -1 1 -1 1 -1 1 -1 1 -1 1 -1 1 -1	0 9 3	FT% GM FG% 3PT% FT%	4-12 5-7 23-53 6-24 6-9	33.3% 71.4% 43.4% 25.0% 68.7%

							Cler				0 - Fi	× .								ration: 2
								nson :											Attend	lance: 3,
NC	244					1.		W888C0 21-22 M				2486								
														otta	dale: I	all Cov	ington	Jr., Mike Rober	ts, Clarenc	e Anneb
Clems	aon - 75		Re	cord: 5	5-4 (0-1)															
				FG	3P	FT	Reb	ounds	Fo	uls	TP	AS	то	ST	Blo	cks	+/+	Shooti	ng By P	ried
NO.	Name		Min	M-A	M-A	M-A	OR D	R TO1	PF	FD	IP	AS	10	51	BS .	DA.	+/-	1 st FG%	14-29	48.31
5	Hunter Tyson	F	25:33	3-6	2.4	2.2	1	34	4	1	10	0	1	1	0	0	-5	3PT%	7-12	58.35
24	PJ Hall	F	35:54	6-14	0.4	6-6	1	57	2	5	18	2	2	1	0	1	-5	FT%	5-6	83.35
2	Al-Amir Dawe	s G	24:10	2.5	2.4	0-0	0	1 1	2	0	6	4	3	0	0	0	4	2 nd FG%	13-27	48.15
4	Nick Honor	G	32:33	3.9	1-4	0-0	1	4 5	1	1	7	1	3	2	0	1	-3	3PT%	2.9	22.25
13	David Collins	G	33:13	6-11	1-1	2.4	2	79	3	6	15	5	5	1	0	3	0	FT%	7-8	87.5%
10	Ben Middlebro	oks	02:11	0.0	0.0	0-0	1	0 1	1	0	0	0	1	0	0	0	0	GM FG%	27-56	48.25
	Chase Hunter		23:17	5.7	3-4	2.2		22	4	1	15	0	0	0	0	0	-11	3PT%	9-21	42.91
33	Naz Bohannor	1	19:49	2.4	0-0	0.0	4 :	2 6	0	0	4	4	1	0	0	1	-4	FT%	12-14	85.75
12	Alex Hemenw	ay	03:20	0.0	0.0	0-0	0	0 0	1	0	0	0	0	0	0	0	-1	Dead	Ball Reb	unds: 1.
Tean	n						3	14			0		2	_						
Total	ls			27-58	6 9-21	12-14	13 2	6 39	18	14	75	16	18	5	0	6	-5			
							-					τ.								
iota	-															e 3.10	NNE			
	1.071.1.00												ciiiii	cai	Foul	s::N	ONE			
	i (FL) - 80		Re		6-3 (1-0)				- 15		_		_	_			_	Phone	on Pu D	ulad.
Miemi	i (FL) - 80		Be	FG	5-3 (1-0) 3P	FT		ound		ouls	TP		то	_		s::N	=AC		ng By P	
Miami	Name	burg F	Min	FG	3P M-A				T PI	FD	TP		_	_	Blo	cks	_	Shooti 1 st FG% 3PT%		40.01
Miami NO. 21		burg F G	Min 30:03	FG M-A	3P M-A	M-A	OR	DR TO	т PI	5		AS	то	ST	Blo	cks DA	+/-	1 st FG%	12-30	40.01
Miami NO. 21 2	Name Sam Waarden	G	Min 30:03 30:34	FG M-A 6-10	3P M-A 4-7	M-A 2-2	OR 1	DR T0	T PI	5	18	AS 3	TO 1	ST 1	Blc BS 2 0	cks BA 0	+/* 11 0	1 st FG% 3PT%	12-30 5-12	40.01 41.75 1005
NO. 21 2 3	Name Sam Waarden Isalah Wong		Min 30:03 30:34 34:40	FG M-A 6-10 3-9	3P M-A 4-7 1-4	M-A 2-2 6-6	0R 1 1	DR TO 2 3 2 3	T P1	5 4 3	18 13	AS 3 4	TO	ST 1	Blo ps 2	cks BA 0 0	*/*	1#1 FG% 3PT% FT%	12-30 5-12 5-5	40.09 41.79 1009 60.09
NO. 21 2 3 11	Name Sam Waarden Isalah Wong Charlie Moore Jordan Miller	G	Min 30:03 30:34 34:40	FG M-A 6-10 3-9 3-9	3P M-A 4-7 1-4 1-3 3-5	M-A 2-2 6-6 1-2	0R 1 1 0	DR TO 2 3 2 3 2 2	T P1	5 4 3	18 13 8	AS 3 4 5	TO 1 1 2 0	ST 1 1 2	Blc 85 2 0 2	cks BA 0 0 0	*/* 11 0 10 4	1 ⁴¹ FG% 3PT% FT% 2 nd FG%	12-30 5-12 5-5 15-25	40.01 41.71 1001 60.01 46.21
NO. 21 2 3 11 23	Name Sam Waarden Isaiah Wong Charlie Moore	G G Gusty G	Min 30:03 30:34 34:40 34:59	FG M-A 6-10 3-9 3-9 5-7	3P M-A 4-7 1-4 1-3 3-5	M-A 2-2 6-6 1-2 0-0	0R 1 1 0 0	DR TO 2 3 2 3 2 2 2 2 2 2	T PI	5 4 3 1 4	18 13 8 13	AS 3 4 5 1	TO 1 1 2	ST 1 1	Blc 85 2 0 2 1	cks BA 0 0 0	*/* 11 0 10	1 ⁴¹ FO% 3PT% FT% 2 nd FO% 3PT%	12-30 5-12 5-5 15-25 6-13	40.01 41.75 1005 60.05 46.25 83.35
Miami 21 2 3 11 23 14	Name Sam Waarden Isalah Wong Charlie Moore Jordan Miller Kameron McG Rodney Miller	G G Gusty G Jr.	Min 30:03 30:34 34:40 34:59 37:56	FG M-A 6-10 3-9 3-9 5-7 5-12	3P M-A 4-7 1-4 1-3 3-5 1-3	M-A 2-2 6-6 1-2 0-0 4-5	0R 1 1 0 0 0	DR TO 2 3 2 3 2 2 2 2 4 4	T P1 4	5 4 3 1 4	18 13 8 13 15	AS 3 4 5 1 3	TO 1 1 2 0 2	ST 1 1 2 2	Blc ps 2 0 2 1 0	Cks DA 0 0 0 0	*/* 11 10 10 4 1	1 st FG% 3PT% FT% 2 nd FG% 3PT% FT%	12-30 5-12 5-5 15-25 6-13 10-12	40.01 41.75 1009 60.01 46.25 83.39 49.15
Miami 21 2 3 11 23 14 4	Name Sam Waarden Isalah Wong Charlie Moore Jordan Miller Kameron McG	G G G iusty G Jr. ah	Min 30:03 30:34 34:40 34:59 37:56 02:48	FG M-A 6-10 3-9 3-9 5-7 5-12 0-0	3P M-A 4-7 1-4 1-3 3-5 1-3 0-0	M-A 2-2 6-6 1-2 0-0 4-5 0-0	OR 1 1 0 0 0 1	DR TO 2 3 2 3 2 2 2 2 2 2 4 4 0 1	T PI 4 2 2 2 2 2 3 1 1	5 4 3 1 4 0 0	18 13 8 13 15 0	AS 3 4 5 1 3 0	TO 1 1 2 0 2 2	ST 1 1 2 2 0	Blc ns 2 0 2 1 0 0	cks BA 0 0 0 0 0 0	* ¹ 11 0 10 4 1 4	1 st FG% 3PT% FT% 2 nd FG% 3PT% FT% GM FG%	12-30 5-12 5-5 15-25 6-13 10-12 27-55	40.01 41.75 1001 60.01 46.25 83.35 49.15 49.15
NO. 21 2 3 11 23 14 4 1	Name Sam Waarden Isalah Wong Charlie Moore Jordan Miller Kameron McG Rodney Miller Bensley Josep	G G G iusty G Jr. ah	Min 30:03 30:34 34:40 34:59 37:56 02:48 07:38	FG M-A 6-10 3-9 3-9 5-7 5-12 0-0 1-1	3P M-A 4-7 1-4 1-3 3-5 1-3 0-0 1-1	M-A 2-2 6-6 1-2 0-0 4-5 0-0 0-0 0-0	0R 1 1 0 0 0 1 0	DR TO 2 3 2 3 2 2 2 2 4 4 0 1 2 2	T PI 44 22 23 10 11 10	5 4 3 1 4 0 0	18 13 8 13 15 0 3	AS 3 4 5 1 3 0 0	TO 1 1 2 0 2 2 0	ST 1 1 2 2 0	Blc ns 2 0 2 1 0 0 0 0	cks BA 0 0 0 0 0 0 0	+/- 11 0 10 4 1 -4 -1	1 ⁴¹ FO% SPT% FT% 2 ⁴⁴ FO% SPT% FT% GM FO% SPT% FT%	12-30 5-12 5-5 15-25 6-13 10-12 27-55 11-25	40.01 41.71 1001 60.01 46.25 83.31 40.11 44.01 88.21
NO. 21 2 3 11 23 14 4 1 55	Name Sam Waarden Isalah Wong Charlie Moore Jordan Miller Kameron McC Rodney Miller Bensley Josep Anthony Walk	G G G iusty G Jr. ah	Min 30:03 30:34 34:40 34:59 37:56 02:48 07:38 08:42	FG M-A 6-10 3-9 3-9 5-7 5-12 0-0 1-1 1-2	3P M-A 4-7 1-4 1-3 3-5 1-3 0-0 1-1 0-0	M-A 2-2 6-6 1-2 0-0 4-5 0-0 0-0 0-0 0-0	0R 1 1 0 0 1 0 1 0 0	DR TO 2 3 2 2 2 2 2 2 4 4 0 1 2 2 0 0	T PI 44 22 22 23 33 11 10 10	5 4 3 1 4 0 0 0 0	18 13 13 15 0 3 2	AS 3 4 5 1 3 0 0 0	TO 1 2 2 2 0 0	ST 1 1 2 2 0 0	Blc ns 2 0 2 1 0 0 0 0 1	cks BA 0 0 0 0 0 0 0 0 0 0 0 0 0	*/* 11 0 10 4 1 4 -1 2	1 ⁴¹ FO% SPT% FT% 2 ⁴⁴ FO% SPT% FT% GM FO% SPT% FT%	12-30 5-12 5-5 15-25 6-13 10-12 27-55 11-25 11-25 15-17	40.01 41.71 1001 60.01 46.25 83.31 40.11 44.01 88.21
NO. 21 2 3 11 23 14 4 1 55	Name Sam Waarden Isalah Wong Charlie Moore Jordan Miller Kameron McC Rodney Miller Bensley Josep Anthony Walk Wooga Poplar Deng Gak	G G G iusty G Jr. ah	Min 30:03 30:34 34:40 34:59 37:56 02:48 07:38 08:42 09:12	FG M-A 6-10 3-9 3-9 5-7 5-12 0-0 1-1 1-2 3-5	3P M-A 4-7 1-4 1-3 3-5 1-3 0-0 1-1 0-0 0-2	M-A 2-2 6-6 1-2 0-0 4-5 0-0 0-0 0-0 0-0 0-0	0R 1 1 0 0 1 0 0 0 0 0 0	DR TO 2 3 2 2 2 2 2 2 4 4 0 1 2 2 0 0 1 1	T PI 4 2 2 2 2 2 2 2 2 2 2 2 2 3 1 1 1 1 1 1 1 1 1 1 1 1 1	5 4 3 1 4 0 0 0 0	18 13 13 15 0 3 2 6	AS 3 4 5 1 3 0 0 2	TO 1 2 0 2 2 0 0 0	ST 1 1 2 2 0 0 0 0 0	Bic ns 2 0 2 1 0 0 0 0 1 0	cks BA 0 0 0 0 0 0 0 0 0 0 0 0 0	* ¹ 11 10 10 4 1 4 1 2 5	1 ⁴¹ FO% SPT% FT% 2 ⁴⁴ FO% SPT% FT% GM FO% SPT% FT%	12-30 5-12 5-5 15-25 6-13 10-12 27-55 11-25 11-25 15-17	40.01 41.71 1001 60.01 46.25 83.31 40.11 44.01 88.21
Miami 21 2 3 11 23 14 4 1 55 22	Name Sam Waarden Isalah Wong Charlie Moore Jordan Miller Kameron McC Rodney Miller Bensley Josep Anthony Walk Wooga Poplar Deng Gak n	G G G iusty G Jr. ah	Min 30:03 30:34 34:40 34:59 37:56 02:48 07:38 08:42 09:12	FG M-A 6-10 3-9 3-9 5-7 5-12 0-0 1-1 1-2 3-5	3P M-A 1-4 1-3 3-5 1-3 0-0 1-1 0-0 0-2 0-0	M-A 2-2 6-6 1-2 0-0 4-5 0-0 0-0 0-0 0-0 0-0	0R 1 1 0 0 1 0 0 0 0 0 0 1	DR TO 2 3 2 2 2 2 2 2 4 4 0 1 2 2 0 0 1 1 0 0	T PI 4 2 2 2 3 1 1 1 1 1 1 1 1 1 1 1 1 1	5 4 3 1 4 0 0 0 0	18 13 13 15 0 3 2 6 2	AS 3 4 5 1 3 0 0 2	TO 1 1 2 0 2 2 0 0 0 0 0 0 0 0	ST 1 1 2 2 0 0 0 0 0	Blc ps 2 0 2 1 0 0 0 1 0 0 0 0 0 0 0 0 0 0 0 0 0	cks BA 0 0 0 0 0 0 0 0 0 0 0 0 0	+/4 11 10 10 4 1 4 1 2 5 3	1 ⁴¹ FO% SPT% FT% 2 ⁴⁴ FO% SPT% FT% GM FO% SPT% FT%	12-30 5-12 5-5 15-25 6-13 10-12 27-55 11-25 11-25 15-17	40.01 41.71 1001 60.01 46.25 83.31 40.11 44.01 88.21
Miami 21 2 3 11 23 14 4 1 55 22 Tean	Name Sam Waarden Isalah Wong Charlie Moore Jordan Miller Kameron McC Rodney Miller Bensley Josep Anthony Walk Wooga Poplar Deng Gak n	G G G iusty G Jr. ah	Min 30:03 30:34 34:40 34:59 37:56 02:48 07:38 08:42 09:12	FG M-A 6-10 3-9 5-7 5-12 0-0 1-1 1-2 3-5 0-0	3P M-A 1-4 1-3 3-5 1-3 0-0 1-1 0-0 0-2 0-0	M-A 2-2 6-6 1-2 0-0 4-5 0-0 0-0 0-0 0-0 0-0 2-2	0R 1 1 0 0 1 0 0 0 0 0 0 1	DR TO 2 3 2 3 2 2 2 2 2 2 4 4 0 1 2 2 0 0 2 3	T PI 4 2 2 2 3 1 1 1 1 1 1 1 1 1 1 1 1 1	5 4 3 1 4 0 0 0 0 1	18 13 13 13 15 0 3 2 6 2 0	AS 3 4 5 1 3 0 0 0 2 0 18	TO 1 1 2 0 2 2 0 0 0 0 0 8	ST 1 1 2 2 0 0 0 0 0 7	Blc ns 2 0 2 1 0 0 0 0 1 0 0 0 1 6	cks BA 0 0 0 0 0 0 0 0 0 0 0 0 0	+ ⁴ 11 0 10 4 1 4 1 2 5 3 5	1 ⁴¹ FO% SPT% FT% 2 ⁴⁴ FO% SPT% FT% GM FO% SPT% FT%	12-30 5-12 5-5 15-25 6-13 10-12 27-55 11-25 11-25 15-17	40.01 41.71 1001 60.01 46.25 83.31 40.11 44.01 88.21
Miami 21 2 3 11 23 14 4 1 55 22 Tean	Name Sam Waarden Isalah Wong Charlie Moore Jordan Miller Kameron McC Rodney Miller Bensley Josep Anthony Walk Wooga Poplar Deng Gak n	G G Gusty G Jr. ah ar	Min 30:03 30:34 34:40 34:59 37:56 02:48 07:38 08:42 09:12 03:28	FG M-A 6-10 3-9 5-7 5-12 0-0 1-1 1-2 3-5 0-0	3P M-A 1-4 1-3 3-5 1-3 0-0 1-1 0-0 0-2 0-0	M-A 2-2 6-6 1-2 0-0 4-5 0-0 0-0 0-0 0-0 0-0 2-2	0R 1 1 0 0 1 0 0 0 0 0 0 1	DR TO 2 3 2 3 2 2 2 2 2 2 4 4 0 1 2 2 0 0 2 3	T PI 4 2 2 2 3 1 1 1 1 1 1 1 1 1 1 1 1 1	5 4 3 1 4 0 0 0 0 1	18 13 13 13 15 0 3 2 6 2 0	AS 3 4 5 1 3 0 0 0 2 0 18	TO 1 1 2 0 2 2 0 0 0 0 0 0 0 0	ST 1 1 2 2 0 0 0 0 0 7	Blc ns 2 0 2 1 0 0 0 0 1 0 0 0 1 6	cks BA 0 0 0 0 0 0 0 0 0 0 0 0 0	+ ⁴ 11 0 10 4 1 4 1 2 5 3 5	1 ⁴¹ FO% SPT% FT% 2 ⁴⁴ FO% SPT% FT% GM FO% SPT% FT%	12-30 5-12 5-5 15-25 6-13 10-12 27-55 11-25 11-25 15-17	40.01 41.71 1001 60.01 46.25 83.31 40.11 44.01 88.21
Miami NO. 21 2 3 11 23 14 4 1 55 22 Tean Tota	Name Sam Waarden Lealah Wong Charlie Moore Jordan Miller Kameron McC Rodney Miller Bensley Josep Anthony Walk Wooga Poplar Deng Gak n Is	G G G G Jr. sh ar CLE	Min 30:03 30:34 34:40 34:59 37:56 02:48 07:38 08:42 09:12 03:28 MIA	FG M-A 6-10 3-9 5-7 5-12 0-0 1-1 1-2 3-5 0-0 27-55	3P M-A 1-4 1-3 3-5 1-3 0-0 1-1 0-0 0-2 0-0	M-A 2-2 6-6 1-2 0-0 4-5 0-0 0-0 0-0 0-0 0-0 2-2 5 15-17	08 1 1 0 0 0 0 0 0 0 0 0 0 1 4	DR TO 2 3 2 3 2 2 2 2 2 2 4 4 0 1 2 2 0 0 2 3	T PI i 4 i 2 i 2 i 2 i 1 i 1 i 0 i 1 i 0 i 1 i 0 i 1	FD 5 4 3 1 4 0 0 0 0 1 1	18 13 8 13 15 0 3 2 6 2 0 80	AS 3 4 5 1 3 0 0 0 2 0 1 8 Te	TO 1 1 2 2 0 0 0 0 0 0 0 0 8 schnl	ST 1 1 2 2 0 0 0 0 0 0 0 0 0 0 0 0 0	Blc ns 2 1 0 0 1 0 0 0 1 0 0 0 5 6 Foul	cks BA 0 0 0 0 0 0 0 0 0 0 0 0 0	+ ⁴ 11 0 10 4 1 4 1 2 5 3 5	1 ⁴¹ FO% SPT% FT% 2 ⁴⁴ FO% SPT% FT% GM FO% SPT% FT%	12-30 5-12 5-5 15-25 6-13 10-12 27-55 11-25 11-25 15-17	40.01 41.71 1001 60.01 46.25 83.31 40.11 44.01 88.21
Miami NO. 21 2 3 11 23 14 4 1 55 22 Tean Tota	Name Sam Waarden Isalah Wong Charlie Moore Jordan Miller Kameron McC Rodney Miller Kameron McC Rodney Miller Bensley Josep Anthony Walko Wooga Poplar Deng Gak m Is pest lead	G G G Jr. sh er CLE 9 (2 nd 5.02) i	Min 30:03 30:34 34:40 37:56 02:48 07:38 08:42 09:12 03:28 MIA	FG M-A 6-10 3-9 5-7 5-12 0-0 1-1 1-2 3-5 0-0 27-55	3P M-A 4-7 1-4 1-3 3-5 1-3 0-0 1-1 0-0 0-2 0-0 5 11-25	M-A 2-2 6-6 1-2 0-0 4-5 0-0 0-0 0-0 0-0 0-0 2-2 5 15-17 from	08 1 1 0 0 0 0 0 0 0 0 0 0 1 4	DR TO 2 3 2 2 2 2 2 2 4 4 0 1 2 2 0 0 1 1 0 0 2 3 17 2 LE M	T PI i 4 i 2 i 2 i 2 i 1 i 0 i 1 i 0 i 1 i 0 i 1 i 0 i 1 i 0 i 1	FD 5 4 3 1 4 0 0 0 0 1 1	18 13 8 13 15 0 3 2 6 2 0 80 80	AS 3 4 5 1 3 0 0 0 2 0 0 2 0 1 8 Te	TO 1 1 2 2 0 0 0 0 0 0 0 0 0 0 0 0 0	ST 1 1 2 2 0 0 0 0 0 0 0 0 0 0 0 0 0	Bio ps 2 0 2 1 0 0 1 0 0 1 0 0 Foul oring	cks BA 0 0 0 0 0 0 0 0 0 0 0 0 0	+ ⁴ 11 0 10 4 1 4 1 2 5 3 5	1 ⁴¹ FO% SPT% FT% 2 ⁴⁴ FO% SPT% FT% GM FO% SPT% FT%	12-30 5-12 5-5 15-25 6-13 10-12 27-55 11-25 11-25 15-17	40.01 41.71 1001 60.01 46.25 83.31 40.11 44.01 88.21
Miami NO. 21 2 3 11 23 11 23 12 3 14 4 1 55 22 Tean Tota Bigg	Name Sam Waarden Isalah Wong Charlie Moore Jordan Miller Kameron McC Rodney Miller Kameron McC Rodney Miller Bensley Josep Anthony Walko Wooga Poplar Deng Gak m Is pest lead	G G G Jr. sh ar CLE 9 (2 nd 5.02) 7	Min 30:03 30:34 34:40 34:59 37:56 02:48 07:38 08:42 09:12 03:28 MIA	FG M-A 6-10 3-9 5-7 5-12 0-0 1-1 1-2 3-5 0-0 27-55 0-0 27-55	3P M-A 1 4-7 1-4 1-3 3-5 1-3 0-0 1-1 0-0 0-2 0-0 5 11-25 Points	M-A 2-2 6-6 1-2 0-0 4-5 0-0 0-0 0-0 0-0 0-0 2-2 5 15-17 from	0R 1 1 0 0 0 0 0 0 0 1 4	DR TO 2 3 2 2 2 2 2 2 4 4 0 1 2 3 1 1 0 0 2 3 17 2 LE M 0 2	T PI i 4 i 2 i 2 i 2 i 1 i 0 i 1 i 0 i 1 i 0 i 1 i 0 i 1	FD 5 4 3 1 4 0 0 0 0 1 1 4 18 Peri	18 13 8 13 15 0 3 2 6 2 0 80 80	AS 3 4 5 1 3 0 0 2 0 18 Te sy Pe	TO 1 1 2 2 0 0 0 0 0 0 0 0 0 0 0 0 0	ST 1 1 2 2 0 0 0 0 0 0 0 0 0 0 0 0 0	Blo as 2 0 2 1 0 0 0 1 0 0 1 0 0 Foul oring	cks BA 0 0 0 0 0 0 0 0 0 0 0 0 0	+ ⁴ 11 0 10 4 1 4 1 2 5 3 5	1 ⁴¹ FO% SPT% FT% 2 ⁴⁴ FO% SPT% FT% GM FO% SPT% FT%	12-30 5-12 5-5 15-25 6-13 10-12 27-55 11-25 11-25 15-17	40.01 41.71 1001 60.01 46.25 83.31 40.11 44.01 88.21
Miami NO. 21 2 3 11 23 11 23 14 4 1 55 22 Tean Tota Bigg Best	Name Sam Waarden Isalah Wong Charlie Moore Jordan Miller Kameron McC Rodney Miller Kameron McC Rodney Miller Bensley Josep Anthony Walko Wooga Poplar Deng Gak m Is pest lead	G G G Jr. sh er CLE 9 (2 nd 5.02) i	Min 30:03 30:34 34:40 37:56 02:48 07:38 08:42 09:12 03:28 MIA 7 (2 nd 0:	FG M-A 6-10 3-9 3-9 5-7 5-12 0-0 1-1 1-2 3-5 0-0 27-55 27-55 27-55 27-55	3P M-A 4-7 1-4 1-3 3-5 1-3 0-0 1-1 0-0 0-2 0-0 5 11-25 Points Turnov	MA 2-2 6-6 1-2 0-0 4-5 0-0 0-0 0-0 2-2 5 15-17 from	0R 1 1 0 0 0 0 0 0 0 0 0 0 1 4 C 1 1 3 5 5 5 5 5 5 5 5 5 5 5 5 5	DR TO 2 3 2 2 2 2 2 2 4 4 0 1 2 3 1 1 0 0 2 3 17 2 LE M 0 2	T PI 4 4 2 2 2 2 1 0 1 1 1 0 1 1 1 1 1 1 1 1 1 1	FD 5 4 3 1 4 0 0 0 0 1 1	18 13 8 13 15 0 3 2 6 2 0 80 80	AS 3 4 5 1 3 0 0 0 2 0 0 2 0 1 8 Te	TO 1 1 2 2 0 0 0 0 0 0 0 0 0 0 0 0 0	ST 1 1 2 2 0 0 0 0 0 0 0 0 0 0 0 0 0	Bio ps 2 0 2 1 0 0 1 0 0 1 0 0 Foul oring	cks BA 0 0 0 0 0 0 0 0 0 0 0 0 0	+ ⁴ 11 0 10 4 1 4 1 2 5 3 5	1 ⁴¹ FO% SPT% FT% 2 ⁴⁴ FO% SPT% FT% GM FO% SPT% FT%	12-30 5-12 5-5 15-25 6-13 10-12 27-55 11-25 11-25 15-17	40.01 41.71 1001 60.01 46.25 83.31 40.11 44.01 88.21
NO. 21 23 11 23 14 4 1 55 22 27 20 7 0 10 10 10 10 10 10 10 10 10 10 10 10 1	Name Sam Waarden Isalah Wong Charlie Moore Jordan Miller Kameron McC Rodney Miller Bensley Jose Anthony Walk Wooga Poplar Deng Gak Mooga Poplar Deng Gak Is sest lead Scoring Run	G G G Jr. sh er CLE 9 (2 nd 5.02) i	Min 30:03 30:34 34:40 37:56 02:48 07:38 08:42 09:12 03:28 MIA 7 (2 nd 0:	FG M-A 6-10 3-9 3-9 5-7 5-12 0-0 1-1 1-2 3-5 0-0 27-55 27-55 27-55 29)	3P M-A 4-7 1-4 1-3 3-5 1-3 0-0 0-1-1 0-0 0-2 0-0 5 11-25 Points Turnov Paint	MA 2-2 6-6 1-2 0-0 4-5 0-0 0-0 0-0 0-0 2-2 5 15-17 from hers d Chan	0R 1 1 0 0 0 0 0 0 0 0 0 0 1 4 C 1 1 3 5 5 5 5 5 5 5 5 5 5 5 5 5	DR TO 2 3 2 2 2 2 2 2 2 2 2 2 2 2 4 4 0 1 2 2 3 1 2 2 3 1 1 1 0 0 2 3 17 2 3 17 2 3 17 2 3 17 2 3 17 2 3 17 2 3 4 0 1 1 0 0 2 3 17 2 2 3 3 3 4 3 5 2 8	T PI 4 4 2 2 2 0 3 1 1 0 1 1 1 0 1 1 1 1 1 1 1 1 1	FD 5 4 3 1 4 0 0 0 0 1 1 4 18 Peri	18 13 8 13 15 0 3 2 6 2 0 80 80	AS 3 4 5 1 3 0 0 2 0 18 Te sy Pe	TO 1 1 2 2 0 0 0 0 0 0 0 0 0 0 0 0 0	ST 1 1 2 2 0 0 0 0 0 0 0 0 0 0 0 0 0	Blo as 2 0 2 1 0 0 0 1 0 0 1 0 0 5 Foul oring	cks BA 0 0 0 0 0 0 0 0 0 0 0 0 0	+ ⁴ 11 0 10 4 1 4 1 2 5 3 5	1 ⁴¹ FO% SPT% FT% 2 ⁴⁴ FO% SPT% FT% GM FO% SPT% FT%	12-30 5-12 5-5 15-25 6-13 10-12 27-55 11-25 11-25 15-17	40.01 41.71 1001 60.01 46.25 83.31 40.11 44.01 88.21

							_		ial Ba						_							Game In	
									pscc														lance: 2,7
м	244							120		-22 M				2045									
																	0	ficial	in Jami	Lucká	, Ted Va	Jectice, Ry	an Sassa
lipso	comb - 59			Rec	ord: 5-5															_			
					FG	3P	FT		bour		For		тр	48	то	ST	Blo		+/-			ng By Pe	riod
	Name			lin	M-A	M-A	M-A	OR	DR 1	тот	PF	FD		~~			BS.	BA		141	FG%	10-29	34.51
13	Parker Hazen			:28	2-4	0-1	2.2	3	4	7	1	-	6	1	2	0	0	0	-18		3PT%	3-12	25.0
41	Jacob Ognaci			:52	3-11	1-3	1-2	1	5	6	0	2	8	1	2	0	0	2	-13		FT%	3-3	100
00	KJ Johnson	c		1:15	3-9	0-2	3-3	0	2	2	2	1	9	5	3	0	0	2	-3		FG%	13-33	39.4
1	Greg Jones	c		101	2-7	2-5	0-0	0	4	4	1	1	6	0	1	0	0	1	-16		3PT%	4-16	25.0
2	Will Pruitt	0		5:48	1.7	0-4	0-0	1	3	4	0	4	2	2	0	3	0	1	-8		FT%	3-6	50
11	Quincy Clark			1:34	4-10	1-5	0-0	1	1	2	1	1	9	3	2	2	1	1	-11		FG%	23-62	37.1
35	Grant Asman			1:51	2-3	0-1	0-0	0	2	2	0	0	4	1	2	0	2	0	-6		SPT%	7-28	25.0
5	Kaleb Colema			:26	5-9	2-5	0.2	2	0	2	1	1	12	0	2	0	0	1	-7	1	FT%	6-9	68.7
4	Tanner Shulm	ian	18	:45	1-2	1-2	0-0	0	2	2	0	1	3	0	0	0	0	0	-3		Dead	Ball Rebo	unde: 2
Fear								1	2	3			0		1								
Fota	ls				23-62	7-28	6-9	9	25	34	6	12	59	13	15	5	3	8	-17				
														т	echr	lical	Fou	Is::N	ONE				
liam	i (FL) - 76			Rec	ord: 7-3																		
-					FG	3P	FT		bour		Fo		70		-			cks		1	Shoolin	ng By Pe	boin
	Name			tin	M-A	M-A	M-A		DR	тот	PF	FD	тр	AS		sт	85	BA.	+/-	144	FG%	16-30	53.3
21	Name Sam Waarder		24	:02	M-A	M-A 0-2	M-A 0-0		DR 3	тот 4	PF 0	FD 1	2	1	2	1		8A 0	8	144			53.3
21 2	Sam Waarder Isaiah Wong		24	1:02	M-A 1-4 9-13	M-A 0-2 1-4	M-A 0-0 1-2	0R 1 0	DR 3 3	тот 4 3	9F 0 3	FD 1	2 20	1 0	2	1 2	85 0 1	0 1	8 15	144	FG%	16-30	53.3 22.2
21	Sam Waarder Isaiah Wong Charlie Moore		24 3 32 3 29	:02 :34 :08	M-A 1-4 9-13 4-12	ы-а 0-2 1-4 0-3	M-A 0-0 1-2 0-0	OR 1	BR 3 3 6	4 3 6	PF 0	FD 1 1 2	2 20 8	1 0 4	2 1 2	1 2 0	85 0 1 0	0 1	8 15 13	1 ^{et}	FG% 3PT%	16-30 2-9	53.3 22.2 100
21 2 3 11	Sam Waarder Isaiah Wong Charlie Moore Jordan Miller		24 3 32 3 29 3 34	1:02 1:34 1:08	M-A 9-13 4-12 5-9	N-A 0-2 1-4 0-3 0-2	M-A 0-0 1-2 0-0 2-2	0R 1 0 0	DR 3 6 7	4 3 6 7	PF 0 3 1 1	FD 1 2 0	2 20 8 12	1 0 4 2	2 1 2 0	1 2 0 5	0 1 0 3	0 1 1 0	8 15 13 20	1 ⁶¹ 2 nd	FG% 3PT% FT%	16-30 2-9 1-1	53.3 22.2 100 50.0
21 2 3 11 23	Sam Waarder Isalah Wong Charlie Moore Jordan Miller Kameron McC	a c Gusty C	24 3 32 3 29 3 34 3 31	1:02 1:34 1:08 1:14 1:02	N-A 1-4 9-13 4-12 5-9 12-19	M-A 0-2 1-4 0-3 0-2 4-7	M-A 0-0 1-2 0-0 2-2 1-1	0R 1 0 0 0	DR 3 6 7 2	4 3 6 7 2	PF 0 3 1 1	FD 1 1 2 0 2	2 20 8 12 29	1 0 4 2 3	2 1 2 0 2	1 2 0 5 0	85 0 1 0 3 3	BA 0 1 1 0 0	8 15 13 20 13	1 st 2 nd	FGN 3PTN FTN FGN 3PTN FTN	16-30 2-9 1-1 17-34 4-11 3-4	53.3 22.2 100 50.0 36.4
21 2 3 11 23 1	Sam Waarder Isalah Wong Charlie Moore Jordan Miller Kameron McC Anthony Walk	G G Gusty C Ser	24 3 32 3 29 3 34 3 31 09	1:02 1:34 1:08 1:14 1:02 1:02	M-A 9-13 4-12 5-9 12-19 0-0	0-2 1-4 0-3 0-2 4-7 0-0	M-A 0-0 1-2 0-0 2-2 1-1 0-0	0R 1 0 0 0 0 0	DR 3 3 6 7 2 1	4 3 6 7 2 1	PF 0 3 1 1 1 3	FD 1 1 2 0 2 0 0	2 20 8 12 29 0	1 0 4 2 3 2	2 1 2 0 2 1	1 2 0 5 0	85 0 1 0 3 3 0	BA 0 1 1 0 0 0	8 15 13 20 13 3	1 ⁸¹ 2 nd GM	FGN 3PTN FTN FGN 3PTN FTN FGN	16-30 2-9 1-1 17-34 4-11 3-4 33-64	53.3 22.2 100 50.0 36.4 75 51.6
21 2 3 11 23 1 14	Sam Waarder Isalah Wong Charlie Moore Jordan Miller Kameron McC Anthony Walk Rodney Miller	G G Gusty C Ser	24 3 32 3 29 3 34 3 31 09 00	1:02 1:34 1:08 1:14 1:02 1:09	M-A 9-13 4-12 5-9 12-19 0-0 0-0	M-A 0-2 1-4 0-3 0-2 4-7 0-0 0-0	M-A 0-0 1-2 0-0 2-2 1-1 0-0 0-0	0R 1 0 0 0 0 0 0	DR 3 6 7 2 1 0	4 3 6 7 2 1 0	PF 0 3 1 1 1 3 0	FD 1 1 2 0 2 0 0 0	2 20 8 12 29 0	1 0 4 2 3 2 0	2 1 2 0 2 1 0	1 2 0 5 0 1 0	85 0 1 0 3 3 0 0	BA 0 1 1 0 0 0 0 0	8 15 13 20 13 3 1	1 st 2 nd GM	FGN 3PTN FTN FGN 3PTN FTN FGN 3PTN	16-30 2-9 1-1 17-34 4-11 3-4 33-64 6-20	53.3 22.2 100 50.0 36.4 75 51.6 30.0
21 2 3 11 23 1 14 22	Sam Waarder Isalah Wong Charlie Moore Jordan Miller Kameron McC Anthony Walk Rodney Miller Deng Gak	a C Gusty C Gar Jr.	24 3 32 3 29 3 34 3 31 09 00 03	1:02 1:34 1:08 1:14 1:02 1:00 1:49 1:46	M-A 9-13 4-12 5-9 12-19 0-0 0-0 0-0 0-0	8-A 0-2 1-4 0-3 0-2 4-7 0-0 0-0 0-0 0-0	M-A 0-0 1-2 0-0 2-2 1-1 0-0 0-0 0-0	0R 1 0 0 0 0 0 0 0 0 0 0	DR 3 6 7 2 1 0 0	4 3 6 7 2 1 0 0	PF 0 3 1 1 1 3 0 0	FD 1 1 2 0 2 0 0 0 0 0	2 20 8 12 29 0 0 0	1 0 4 2 3 2 0 0	2 1 2 0 2 1 0 0	1 2 0 5 0 1 0 1	85 0 1 0 3 3 0 0 0 1	BA 0 1 1 0 0 0 0 0 0 0	8 15 13 20 13 3 1 -3	1 st 2 nd GM	FGN 3PTN FTN FGN 3PTN FGN 3PTN FGN 3PTN FTN	16-30 2-9 1-1 17-34 4-11 3-4 33-64 6-20 4-5	53.3 22.2 100 50.0 36.4 75 51.6 30.0 80.0
21 2 3 11 23 1 14 22 55	Sam Waarder Isalah Wong Charlie Moore Jordan Miller Kameron McC Anthony Walk Rodney Miller Deng Gak Wooga Poplar	Gusty C Susty C Jr. r	24 3 32 3 29 3 34 3 31 09 00 03 15	1:02 1:34 1:08 1:14 1:02 1:00 1:49 1:46 1:23	M-A 9-13 4-12 5-9 12-19 0-0 0-0 0-0 0-0 2-5	8-A 0-2 1-4 0-3 0-2 4-7 0-0 0-0 0-0 1-2	M-A 0-0 1-2 0-0 2-2 1-1 0-0 0-0 0-0 0-0	0R 1 0 0 0 0 0 0 0 2	DR 3 6 7 2 1 0 0 3	4 3 6 7 2 1 0 5	PF 0 3 1 1 1 3 0 0	FD 1 1 2 0 2 0 0 0 0 0 0	2 20 8 12 29 0 0 5	1 0 4 2 3 2 0 0 4	2 1 2 0 2 1 0 0 1	1 2 0 5 0 1 0 1 1	85 0 1 0 3 3 0 0 1 0	8A 0 1 1 0 0 0 0 0 0 0	8 15 13 20 13 3 1 -3 -2	1 st 2 nd GM	FGN 3PTN FTN FGN 3PTN FGN 3PTN FGN 3PTN FTN	16-30 2-9 1-1 17-34 4-11 3-4 33-64 6-20	53.3 22.2 100 50.0 36.4 75 51.6 30.0 80.0
21 2 3 11 23 1 14 22 55 4	Sam Waarder Isalah Wong Charlie Moore Jordan Miller Kameron McC Anthony Walk Rodney Miller Deng Gak Wooga Poplar Bensley Jose	Gusty C Susty C Jur. r ph	24 32 32 32 32 32 32 32 32 32 32 32 32 34 33 31 09 00 00 00 00 15 18	1:02 1:34 1:08 1:14 1:02 1:00 1:49 1:46 1:23 1:58	M-A 9-13 4-12 5-9 12-19 0-0 0-0 0-0 0-0 2-5 0-2	M-A 0-2 1-4 0-3 0-2 4-7 0-0 0-0 0-0 1-2 0-0	M-A 0-0 1-2 0-0 2-2 1-1 0-0 0-0 0-0 0-0 0-0	0R 1 0 0 0 0 0 0 2 1	DR 3 6 7 2 1 0 0 3 3 3	4 3 6 7 2 1 0 5 4	PF 0 3 1 1 1 3 0 0 1 2	FD 1 1 2 0 2 0 0 0 0 0 0 0 0	2 20 8 12 29 0 0 5 0	1 0 4 2 3 2 0 0 4 2	2 1 2 0 2 1 0 0 1 1	1 2 0 5 0 1 0 1 1 0	85 0 1 0 3 3 0 0 1 0 0 1 0 0	BA 0 1 1 0 0 0 0 0 0 0 1 0	8 15 13 20 13 3 1 -3 -2 16	1 st 2 nd GM	FGN 3PTN FTN FGN 3PTN FGN 3PTN FGN 3PTN FTN	16-30 2-9 1-1 17-34 4-11 3-4 33-64 6-20 4-5	53.3 22.2 100 50.0 36.4 75 51.6 30.0 80.0
21 2 3 11 23 1 14 22 55 4 10	Sam Waarder Isalah Wong Charlie Moore Jordan Miller Kameron McC Anthony Walk Rodney Miller Deng Gak Wooga Popla Bensley Jose Filippos Gkog	c C 3usty C ar Jr. r ph kos	24 3 32 3 29 3 34 3 31 09 00 03 15 18 00	1:02 1:34 1:08 1:08 1:14 1:02 1:02 1:02 1:02 1:02 1:02 1:02 1:02	M-A 9-13 4-12 5-9 12-19 0-0 0-0 0-0 0-0 0-0 2-5 0-2 0-2 0-0	H-A 0-2 1-4 0-3 0-2 4-7 0-0 0-0 0-0 1-2 0-0 0-0 0-0 0-0	M-A 0-0 1-2 0-0 2-2 1-1 0-0 0-0 0-0 0-0 0-0 0-0 0-0	0R 1 0 0 0 0 0 0 0 2 1 0	DR 3 6 7 2 1 0 0 3 3 0 0	TOT 4 3 6 7 2 1 0 5 4 0	PF 0 3 1 1 1 3 0 0 1 2 0	FD 1 1 2 0 2 0 0 0 0 0 0 0 0	2 20 8 12 29 0 0 5 0 0 5 0	1 0 4 2 3 2 0 0 4 2 0 0 4 2 0	2 1 2 0 2 1 0 0 1 1 0	1 2 0 5 0 1 0 1 0 0	85 0 1 0 3 3 0 0 1 0 0 0 0 0 0 0	BA 0 1 1 0 0 0 0 0 0 0 1 0 0 0 0 0 0 0 0	8 15 13 20 13 3 1 -3 -2 16 1	1 st 2 nd GM	FGN 3PTN FTN FGN 3PTN FGN 3PTN FGN 3PTN FTN	16-30 2-9 1-1 17-34 4-11 3-4 33-64 6-20 4-5	53.3 22.2 100 50.0 36.4 75 51.6 30.0 80.0
21 2 3 11 23 1 23 1 14 22 55 4 10 32	Sam Waarder Isalah Wong Charlie Moore Jordan Miller Kameron McCo Anthony Walk Rodney Miller Deng Gak Wooga Poplar Bensley Jose Filippos Gkog Thomas Oost	c C 3usty C ar Jr. r ph kos	24 3 32 3 29 3 34 3 31 09 00 03 15 18 00	1:02 1:34 1:08 1:14 1:02 1:00 1:49 1:46 1:23 1:58	M-A 9-13 4-12 5-9 12-19 0-0 0-0 0-0 0-0 2-5 0-2	M-A 0-2 1-4 0-3 0-2 4-7 0-0 0-0 0-0 1-2 0-0	M-A 0-0 1-2 0-0 2-2 1-1 0-0 0-0 0-0 0-0 0-0	08 1 0 0 0 0 0 0 0 0 0 0 0 0 0 0 0 0 0 0	DR 3 6 7 2 1 0 3 3 0 0 0 0 0	TOT 4 3 6 7 2 1 0 5 4 0 0 5 4 0 0	PF 0 3 1 1 1 3 0 0 1 2	FD 1 1 2 0 2 0 0 0 0 0 0 0 0	2 20 8 12 29 0 0 5 0 0 5 0 0 0	1 0 4 2 3 2 0 0 4 2	2 1 2 0 2 1 0 2 1 0 1 1 0 0 1 1 0 0	1 2 0 5 0 1 0 1 1 0	85 0 1 0 3 3 0 0 1 0 0 1 0 0	BA 0 1 1 0 0 0 0 0 0 0 1 0	8 15 13 20 13 3 1 -3 -2 16	1 st 2 nd GM	FGN 3PTN FTN FGN 3PTN FGN 3PTN FGN 3PTN FTN	16-30 2-9 1-1 17-34 4-11 3-4 33-64 6-20 4-5	53.3 22.2 100 50.0 36.4 75 51.6 30.0 80.0
21 2 3 11 23 1 14 22 55 4 10 32 Tear	Sam Waarden Isalah Wong Charle Moore Jordan Miller Kameron McC Anthony Walk Rodney Miller Deng Gak Wooga Poplar Benskey Jose Filippos Gkog Thomas Oost n	c C 3usty C ar Jr. r ph kos	24 3 32 3 29 3 34 3 31 09 00 03 15 18 00	102 134 108 102 102 100 149 146 123 158 132 132	N-A 1-4 9-13 4-12 5-9 12-19 0-0 0-0 0-0 0-0 2-5 0-2 0-0 0-0 0-0 0-0 0-0 0-0 0-0	N-A 0-2 1-4 0-3 0-2 4-7 0-0 0-0 0-0 0-0 0-0 0-0 0-0 0-0 0-0 0	M-A 0-0 2-2 1-1 0-0 0-0 0-0 0-0 0-0 0-0 0-0 0-0	0R 1 0 0 0 0 0 0 0 0 0 0 0 0 0 0 0 0 0 0	DR 3 6 7 2 1 0 3 3 0 0 3 3 0 0 3	TOT 4 3 6 7 2 1 0 5 4 0 0 3 3	PF 0 3 1 1 1 3 0 0 1 2 0 0	FD 1 1 2 0 2 0 0 0 0 0 0 0 0 0 0 0 0 0 0 0	2 20 8 12 29 0 0 5 0 0 5 0 0 0 0	1 0 4 2 3 2 0 0 4 2 0 0 4 2 0 0	2 1 2 0 2 1 0 0 1 1 0 0 1 1 0 0	1 2 0 5 0 1 0 1 1 0 0 0	85 0 1 0 3 3 0 0 1 0 0 0 0 0 0	BA 0 1 1 0 0 0 0 0 0 0 0 0 0 0 0 0 0 0 0	8 15 13 20 13 3 1 3 2 16 1 0	1 st 2 nd GM	FGN 3PTN FTN FGN 3PTN FGN 3PTN FGN 3PTN FTN	16-30 2-9 1-1 17-34 4-11 3-4 33-64 6-20 4-5	53.3 22.2 100 50.0 36.4 75 51.6 30.0 80.0
21 2 3 11 23 1 14 22 55 4 10 32 Tear	Sam Waarden Isalah Wong Charle Moore Jordan Miller Kameron McC Anthony Walk Rodney Miller Deng Gak Wooga Poplar Benskey Jose Filippos Gkog Thomas Oost n	c C 3usty C ar Jr. r ph kos	24 3 32 3 29 3 34 3 31 09 00 03 15 18 00	102 134 108 102 102 100 149 146 123 158 132 132	M-A 9-13 4-12 5-9 12-19 0-0 0-0 0-0 0-0 0-0 2-5 0-2 0-2 0-0	H-A 0-2 1-4 0-3 0-2 4-7 0-0 0-0 0-0 1-2 0-0 0-0 0-0 0-0	M-A 0-0 1-2 0-0 2-2 1-1 0-0 0-0 0-0 0-0 0-0 0-0 0-0	08 1 0 0 0 0 0 0 0 0 0 0 0 0 0 0 0 0 0 0	DR 3 6 7 2 1 0 3 3 0 0 0 0 0	TOT 4 3 6 7 2 1 0 5 4 0 0 5 4 0 0	PF 0 3 1 1 1 3 0 0 1 2 0	FD 1 1 2 0 2 0 0 0 0 0 0 0 0	2 20 8 12 29 0 0 5 0 0 5 0 0 0	1 0 4 2 3 2 0 0 4 2 0 0 4 2 0 0 18	2 1 2 1 0 2 1 0 0 1 1 1 0 0 0 1 1 1 0 0 0 1 1	1 2 0 5 0 1 0 1 1 0 0 0 1 1 1 0 0	85 0 1 0 3 3 3 0 0 0 0 0 0 0 0 0 0 0 0 8	RA 0 1 1 0 0 0 0 0 0 0 0 0 0 0 0 0 0 0 0	8 15 13 20 13 3 1 -3 -2 16 1 0 17	1 st 2 nd GM	FGN 3PTN FTN FGN 3PTN FGN 3PTN FGN 3PTN FTN	16-30 2-9 1-1 17-34 4-11 3-4 33-64 6-20 4-5	53.3 22.2 100 50.0 36.4 75 51.6 30.0 80.0
21 2 3 11 23 1 14 22 55 4 10 32 Tear	Sam Waarden Isalah Wong Charle Moore Jordan Miller Kameron McC Anthony Walk Rodney Miller Deng Gak Wooga Poplar Benskey Jose Filippos Gkog Thomas Oost n	c C 3usty C ar Jr. r ph kos	24 3 32 3 29 3 34 3 31 09 00 03 15 18 00	102 134 108 102 102 100 149 146 123 158 132 132	N-A 1-4 9-13 4-12 5-9 12-19 0-0 0-0 0-0 0-0 2-5 0-2 0-0 0-0 0-0 0-0 0-0 0-0 0-0	N-A 0-2 1-4 0-3 0-2 4-7 0-0 0-0 0-0 0-0 0-0 0-0 0-0 0-0 0-0 0	M-A 0-0 2-2 1-1 0-0 0-0 0-0 0-0 0-0 0-0 0-0 0-0	0R 1 0 0 0 0 0 0 0 0 0 0 0 0 0 0 0 0 0 0	DR 3 6 7 2 1 0 3 3 0 0 3 3 0 0 3	TOT 4 3 6 7 2 1 0 5 4 0 0 3 3	PF 0 3 1 1 1 3 0 0 1 2 0 0	FD 1 1 2 0 2 0 0 0 0 0 0 0 0 0 0 0 0 0 0 0	2 20 8 12 29 0 0 5 0 0 5 0 0 0 0 0	1 0 4 2 3 2 0 0 4 2 0 0 4 2 0 0 18	2 1 2 1 0 2 1 0 0 1 1 1 0 0 0 1 1 1 0 0 0 1 1	1 2 0 5 0 1 0 1 1 0 0 0 1 1 1 0 0	85 0 1 0 3 3 3 0 0 0 0 0 0 0 0 0 0 0 0 8	RA 0 1 1 0 0 0 0 0 0 0 0 0 0 0 0 0 0 0 0	8 15 13 20 13 3 1 3 2 16 1 0	1 st 2 nd GM	FGN 3PTN FTN FGN 3PTN FGN 3PTN FGN 3PTN FTN	16-30 2-9 1-1 17-34 4-11 3-4 33-64 6-20 4-5	53.3 22.2 100 50.0 36.4 75 51.6 30.0 80.0
21 2 3 11 23 1 14 22 55 4 10 32 Tear	Sam Waarden Isalah Wong Charle Moore Jordan Miller Kameron McC Anthony Walk Rodney Miller Deng Gak Wooga Poplar Benskey Jose Filippos Gkog Thomas Oost n	c C 3usty C ar Jr. r ph kos	24 3 32 3 29 3 34 3 31 09 00 03 15 18 00 00	102 134 108 102 102 100 149 146 123 158 132 132	NA 1.4 9.13 4.12 5.9 12.19 0.0 0.0 0.0 2.5 0.2 0.2 0.0 0.0 33.64	H-A 0-2 1-4 0-3 0-2 4-7 0-0 0-0 0-0 1-2 0-0 0-0 0-0 0-0 0-0 6-20	M-A 0-0 1-2 0-0 2-2 1-1 0-0 0-0 0-0 0-0 0-0 0-0 0-0 0-0 0-0	0R 1 0 0 0 0 0 0 0 0 0 0 0 0 0 0 0 0 0 0	BR 3 6 7 2 1 0 0 3 3 0 0 0 3 3 1	4 3 6 7 2 1 0 0 5 4 0 0 3 35	PF 0 3 1 1 1 3 0 0 0 1 2 0 0 1 2 0 0	FD 1 2 0 2 0 0 0 0 0 0 0 0 0 0 0 0 0 0 0 0	2 20 8 12 29 0 0 0 5 0 0 0 5 0 0 0 76	1 0 4 2 3 2 0 0 4 2 0 0 4 2 0 0 1 8 7 7	2 1 2 1 0 2 1 1 0 0 1 1 1 0 0 0 1 1 1 0 0 0 0	1 2 0 5 0 1 1 1 0 0 0 0 1 1 1 1 0 0 0	85 0 1 0 3 3 0 0 0 1 0 0 0 0 0 0 0 0 8 Fou	BA 0 1 1 0 0 0 0 0 0 0 0 0 0 0 0 0 0 0 0	8 15 13 20 13 3 1 -3 -2 16 1 0 17	1 st 2 nd GM	FGN 3PTN FTN FGN 3PTN FGN 3PTN FGN 3PTN FTN	16-30 2-9 1-1 17-34 4-11 3-4 33-64 6-20 4-5	53.3 22.2 100 50.0 36.4 75 51.6 30.0 80.0
21 2 3 11 23 1 14 22 55 4 10 32 Tear Tota	Sam Waarder Isalah Wong Charlie Moore Jordan Miller Kameron McC Anthony Walk Rodney Miller Deng Gak Wooga Poplar Bensky Jose Filippos Gkog Thomas Ocst n Is	C C C C C C C C C C C C C C C C C C C	24 3 32 3 29 3 34 3 31 09 00 03 15 18 00 00	1:02 1:34 1:08 1:14 1:02 1:00 1:49 1:46 1:32 1:32	1-4 9-13 4-12 5-9 12-19 0-0 0-0 2-5 0-2 0-0 0-0 333-64	8-A 0-2 1-4 0-3 0-2 4-7 0-0 0-0 1-2 0-0 0-0 1-2 0-0 0-0 0-0 0-0 0-0 1-2 0-0 0-0 0-0 0-0 0-0 0-0 0-0 0-0 0-0 0	M-A 0-0 1-2 0-0 2-2 1-1 0-0 0-0 0-0 0-0 0-0 0-0 0-0 0-0 0-0	0R 1 0 0 0 0 0 0 0 0 0 0 0 0 0 0 0 0 0 0	DR 3 3 6 7 2 1 0 0 3 3 0 0 3 3 3 1	4 3 6 7 2 1 0 0 5 4 0 3 35 M	PF 0 3 1 1 1 1 3 0 0 1 2 0 0 1 2 0 0 1 1 2	FD 1 2 0 2 0 0 0 0 0 0 0 0 0 0 0 0 0 0 0 0	2 20 8 12 29 0 0 0 5 0 0 0 5 0 0 0 76	1 0 4 2 3 2 0 0 4 2 0 0 4 2 0 0 18 T by P	2 1 2 1 0 2 1 0 0 1 1 0 0 1 1 0 0 0 10 10 echr	1 2 0 5 0 1 1 0 1 1 0 0 0 1 1 1 0 0 0 1 1 1 0 0 0 1 1 1 0 0 1 1 1 0 0 1 1 1 0 0 1	85 0 1 0 3 3 0 0 0 1 0 0 0 0 0 0 0 0 0 0 0	BA 0 1 1 0 0 0 0 0 0 0 0 0 0 0 0 0 0 0 0	8 15 13 20 13 3 1 -3 -2 16 1 0 17	1 st 2 nd GM	FGN 3PTN FTN FGN 3PTN FGN 3PTN FGN 3PTN FTN	16-30 2-9 1-1 17-34 4-11 3-4 33-64 6-20 4-5	53.3 22.2 100 50.0 36.4 75 51.6 30.0 80.0
21 2 3 11 23 1 1 23 1 23 1 23 1 23 1 4 22 55 4 10 32 Tear Tota Bigg	Sam Waarder Isalah Wong Charlie Moore Jordan Miller Kameron McC Anthony Walk Rodney Miller Deng Gak Wooga Poplar Bensky Jose Filippos Gkog Thomas Ocst n Is	Ca C Causty C eer Jr. ph kos kos kos kos kos kos kos kos kos kos	24 3 32 3 29 3 34 3 31 09 00 03 15 18 00 00 00 00 00 00 00 00 00 00 00 00 00	1:02 1:34 1:08 1:14 1:02 1:49 1:49 1:49 1:49 1:49 1:49 1:49 1:49	1-4 9-13 4-12 5-9 12-19 0-0 0-0 0-0 2-5 0-2 0-0 0-0 33-64	H-A 0-2 1-4 0-3 0-2 4-7 0-0 0-0 0-0 1-2 0-0 0-0 0-0 0-0 0-0 6-20	M-A 0-0 1-2 0-0 2-2 1-1 0-0 0-0 0-0 0-0 0-0 0-0 0-0 0-0 0-0	0R 1 0 0 0 0 0 0 0 0 0 0 0 0 0 0 0 0 0 0	DR 3 6 7 2 1 0 0 3 3 0 0 3 3 1	4 3 6 7 2 1 0 0 5 4 0 3 3 5 M	PF 0 3 1 1 1 1 3 0 0 1 2 0 0 1 2 0 0 1 2 0 0 1 1 2 7	FD 1 1 2 0 0 0 0 0 0 0 0 0 0 0 0 0 0 0 0 0	2 20 8 12 29 0 0 0 5 0 0 0 5 0 0 0 76	1 0 4 2 3 2 0 0 4 2 0 0 4 2 0 0 1 8 T by P	2 1 2 1 0 2 1 1 0 0 1 1 1 0 0 0 1 1 0 0 0 1 1 0 0 0 1 0 0 0 1 0 0 0 1 1 0 0 0 0 1 1 0 0 0 0 1 1 0	1 2 0 5 0 1 1 0 0 0 0 0 1 1 1 0 0 0 0 1 1 1 1	83 0 1 0 3 3 0 0 0 1 0 0 0 0 0 0 0 0 0 0	BA 0 1 1 0 0 0 0 0 0 0 0 0 0 0 0 0 0 0 0	8 15 13 20 13 3 1 -3 -2 16 1 0 17	1 st 2 nd GM	FGN 3PTN FTN FGN 3PTN FGN 3PTN FGN 3PTN FTN	16-30 2-9 1-1 17-34 4-11 3-4 33-64 6-20 4-5	53.3 22.2 100 50.0 36.4 75 51.6 30.0 80.0
21 2 3 11 23 1 14 22 55 4 10 32 Tear Tota Bigg	Sam Waarder Isalah Wong Charle Moore Jordan Miller Kameron McG Anthony Walk Rodney Miller Deng Gak Hong Gike Deng Gike Thomas Cost n Is pest lead Rooring Run	Ca C Susty C er Jr. r ph kos arbroek LIP 3 (1 ⁴⁷ 6-39) 1 5(2 nd 5-35) 1	24 3 32 3 29 3 34 3 31 09 00 03 15 18 00 00 00 00 00 00 00 00 00 00 00 00 00	1:02 1:34 1:08 1:14 1:02 1:00 1:49 1:46 1:32 1:32 1:32	1-4 9-13 4-12 5-9 12-19 0-0 0-0 0-0 2-5 0-2 0-0 0-0 33-64 33-64	H-A O-2 1-4 O-3 O-2 1-4 O-3 O-2 0-0 O-0 0-0 0-0 0-0 0-0 0-0 0-0 0-0 0-0 0-0 0-0 0-0 0-0	M-A 0-0 1-2 0-0 2-2 1-1 0-0 0-0 0-0 0-0 0-0 0-0 0-0 0-0 0-0	0R 1 0 0 0 0 0 0 0 0 0 0 0 0 0 0 0 0 0 0	DR 3 3 6 7 2 1 0 0 3 3 0 0 3 3 1 1 1 1 3 1 1 1 1 1 1 1 1 1 1 1 1 1	4 3 6 7 2 1 0 0 5 4 0 3 35 M	PF 0 3 1 1 1 1 3 0 0 1 2 0 0 1 2 0 0 1 2 0 0 1 2 7 4	FD 1 1 2 0 0 0 0 0 0 0 0 0 0 0 0 0 0 0 0 0	2 20 8 12 29 0 0 0 5 0 0 0 5 0 0 0 76	1 0 4 2 3 2 0 0 4 2 0 0 4 2 0 0 18 T by P	2 1 2 1 0 2 1 0 0 1 1 0 0 1 1 0 0 0 10 10 echr	1 2 0 5 0 1 1 0 0 0 0 0 1 1 1 0 0 0 0 1 1 1 1	85 0 1 0 3 3 0 0 0 1 0 0 0 0 0 0 0 0 0 0 0	BA 0 1 1 0 0 0 0 0 0 0 0 0 0 0 0 0 0 0 0	8 15 13 20 13 3 1 -3 -2 16 1 0 17	1 st 2 nd GM	FGN 3PTN FTN FGN 3PTN FGN 3PTN FGN 3PTN FTN	16-30 2-9 1-1 17-34 4-11 3-4 33-64 6-20 4-5	53.3 22.2 100 50.0 36.4 75 51.6 30.0 80.0
21 2 3 11 23 1 14 22 55 4 10 32 Tear Tota Bigg	Sam Waarder Isalah Wong Chartie Moore Jordan Miller Kameron McC Anthony Walk Rodney Miller Deng Gak Wooga Poplar Bensley Jose Filippos Gkog Thomas Oost n m Is pest lead	Ca C Causty C eer Jr. ph kos kos kos kos kos kos kos kos kos kos	24 3 32 3 29 3 34 3 31 09 00 03 15 18 00 00 00 00 00 00 00 00 00 00 00 00 00	1:02 1:34 1:08 1:14 1:02 1:49 1:49 1:49 1:49 1:49 1:49 1:49 1:49	1-4 9-13 4-12 5-9 12-19 0-0 0-0 0-0 0-0 2-5 0-2 0-0 0-0 0-0 33-64	8-A 0-2 1-4 0-3 0-2 4-7 0-0 0-0 0-0 0-0 0-0 0-0 0-0 0-0 0-0 0	M-A 0-0 1-2 0-0 2-2 1-1 0-0 0-0 0-0 0-0 0-0 0-0 0-0 0-0 0-0	0R 1 0 0 0 0 0 0 0 0 0 0 0 0 0 0 0 0 0 0	DR 3 3 6 7 2 1 0 0 3 3 0 0 3 31 LIP 13 30	4 3 6 7 2 1 0 5 4 0 0 5 4 0 0 3 3 5 M 1 4	PF 0 3 1 1 1 3 0 0 1 2 0 0 1 2 0 0 1 2 0 0 1 2 0 0 1 1 2 0 0 1 1 2 0 0 1 1 2 0 0 1 1 1 2 0 0 1 1 1 2 0 0 1 1 1 1	FD 1 1 2 0 2 0 0 0 0 0 0 0 0 0 0 0 0 0	2 20 8 12 29 0 0 0 5 0 0 0 5 0 0 0 76	1 0 4 2 3 2 0 0 4 2 0 0 4 2 0 0 1 8 T by P	2 1 2 1 0 2 1 1 0 0 1 1 1 0 0 0 1 1 0 0 0 1 1 0 0 0 1 1 0 0 0 1 1 0 0 0 1 1 0 0 0 1 1 0 0 0 0 1 1 0 0 0 0 1 0	1 2 0 5 0 1 0 1 1 0 0 0 1 1 1 0 0 0 0 1 1 1 1	83 0 1 0 3 3 0 0 0 1 0 0 0 0 0 0 0 0 0 0	BA 0 1 1 0 0 0 0 0 0 0 0 0 0 0 0 0 0 0 0	8 15 13 20 13 3 1 -3 -2 16 1 0 17	1 st 2 nd GM	FGN 3PTN FTN FGN 3PTN FGN 3PTN FGN 3PTN FTN	16-30 2-9 1-1 17-34 4-11 3-4 33-64 6-20 4-5	53.3 22.2 100 50.0 36.4 75 51.6 30.0 80.0

-							6	Mel	al Rai	-kethal	I Bei	See	on - Fi	inal.		_	_				same ran	
										(FL)												ration: 1:54
3.20	244						1			rclave (Attend	lance: 6,978
n.	- And						2021	вно	Finve	tational	Press	inted	by Ho	tels.c	m							
																	ot	licials	Ron C	incover, Clanenc	e Armstron	ng, Sean Hull
Miam	ni (FL) - 72			Rec	cord: 8-	3																
					FG	3P	FT	R	bou	unds	Fo	uls	TP	48	то	ST	Blo		+/-		ng By Pe	
NO.	. Name			Min	M-A	M-A	M-A	OR	DR	TOT	PF	FD		~~			85	DA.	T /-	1 st FG%	13-28	46.4%
21	Sam Waarder			27:06	0.2	0.0	0.0	4	1	5	3	3	0	1	2	0	0	1	6	3PT%	4-8	50.0%
2	Isaiah Wong		3 3	37:28	6-15	2.5	3-5	0	7	7	1	з	17	2	2	0	0	3	12	FT%	5-8	62.5%
з	Charlie Moore			37:42	7-13	2.6	2.2	0	7	7	1	3	18	2	0	з	0	0	14	2nd FG%	13-31	41.9%
11	Jordan Miller		3 35	35:47	2.6	1-1	3-4	2	7	9	1	2	8	1	1	0	0	1	13	3PT%	1-8	12.5%
23	Kameron McC	Busty (3 21	28:10	6-12	0-3	3-3	0	4	4	4	2	15	1	з	0	0	0	2	FT%	10-11	90.9%
22	Deng Gak		0	05:58	0.1	0.0	2.2	2	2	4	2	1	2	0	0	0	0	0	6	GM FG%	26-59	44.1%
1	Anthony Walk	er	0	08:53	3-7	0-0	2-3	1	1	2	з	2	8	0	2	1	0	2	-10	3PT%	5-16	31.3%
4	Bensley Jose	ph	0	06:06	0.0	0-0	0.0	0	0	0	0	0	0	1	1	0	0	0	-6	FT%	15-19	78.9%
55	Wooga Poplar		13	12:50	2.3	0-1	0.0	0	1	1	0	1	4	0	0	0	0	0	-7	Dead	Ball Rebo	ounds: 1, 0
Tear	m							1	1	2			0		0							
Tota	als		-		26-59	5-16	15-19	10	31	41	15	17	72	8	11	4	0	7	6			
Ford	ham - 66		-	Rec	FG	3P	FT	B	apor	inds	Eo	uls					Blo	riks		Shooti	on By Py	wind
	ham - 66 . Name		1,	Rec Min			FT M-A			unds TOT	Fo		тр	AS	то	ST	Blo	cks BA	+ <i>i</i> •	Shooti 1 st FG%	ng By Pv 14-29	ariod 48.3%
		s			FG	3P							TP	AS 0	TO	ST			+/+			
NO.	. Name		F 2	Min	FG M-A	3P M-A	M-A	OR	DR	тот	PF	FD					85	BA		1 st FG%	14-29	48.3%
NO.	Name Chuba Oham:	iberry i	F 25	Min 29:27	FG M-A 6-6	3P M-A 0-0	M-A 3-4	0R 2	DR 4	тот	P#	FD 3	15	0	3	0	85 3	8A 0	-2	1 st FG% 3PT%	14-29 4-17	48.3%
NO. 1 3 5	Name Chuba Ohams Darius Quiser	iberry Jr.	F 29 3 31 3 31	Min 29:27 36:40	FG M-A 6-6 4-15	3P M-A 0-0 2-11	M-A 3-4 2-3	0R 2 0	DR 4 5	тот 6 5	PF 3 2	FD 3	15	0	3	0	85 3 0	8A 0 0	-2 -6	1 st FG% 3PT% FT%	14-29 4-17 5-7	48.3% 23.5% 71.4%
NO. 1 3 5 10	Name Chuba Oham: Darlus Quiser Antonio Daye, Kyle Rose	iberry Jr.	F 29 3 38 3 37 3 10	Min 29:27 36:40 37:46	FG M-A 6-6 4-15 4-11	3P M-A 0-0 2-11 1-6	M-A 3-4 2-3 4-4	0R 2 0 1	DR 4 5 4	тот 6 5 5	9F 3 2 2	FD 3 2 7	15 12 13	0 6	3 0 4	0 1 0	85 3 0 1	84 0 0	ġ ġ ģ	1 ⁸¹ FG% 3PT% FT% 2 nd FG%	14-29 4-17 5-7 9-31	48.3% 23.5% 71.4% 29.0%
NO. 1 3 5 10	Name Chuba Oham: Darlus Quiser Antonio Daye, Kyle Rose	iberry Jr.	F 29 3 31 3 33 3 13 3 33	Min 29:27 36:40 37:46 17:50	FG M-A 6-6 4-15 4-11 1-6	3P 8-A 0-0 2-11 1-6 1-5	M-A 3-4 2-3 4-4 0-0	0R 2 0 1 0	DR 4 5 4	тот 6 5 5	PF 3 2 2 4	FD 3 2 7 0	15 12 13 3	0 0 6 1	3 0 4 0	0 1 0 0	85 3 0 1 0	84 0 0 0	2 6 6 1	1 st FG% 3PT% FT% 2 nd FG% 3PT%	14-29 4-17 5-7 9-31 4-21	48.3% 23.5% 71.4% 29.0% 19.0%
NO. 1 3 5 10 24 21	Name Chuba Oham: Darlus Quiser Antonio Daye, Kyle Rose Antrell Charlto Josh Colon-N	iberry Jr. in avarro	F 21 3 31 3 33 3 13 3 13 3 33 11 3 33	Min 29:27 36:40 37:46 17:50 37:12	FG M-A 6-6 4-15 4-11 1-6 3-12	3P M-A 0-0 2-11 1-6 1-5 1-8	M-A 3-4 2-3 4-4 0-0 0-0	0R 2 0 1 2	DR 4 5 4 1 7	TOT 6 5 5 1 9	PF 3 2 2 4 4	FD 3 2 7 0 0	15 12 13 3 7	0 0 6 1 3	3 0 4 0	0 1 0 1 1	85 3 0 1 0 0	0 0 0 0 0	·2 ·6 ·1 ·14	1 ⁴¹ FG% 3PT% FT% 2 nd FG% 3PT% FT%	14-29 4-17 5-7 9-31 4-21 7-7	48.3% 23.5% 71.4% 29.0%
NO. 1 3 5 10 24 21	Name Chuba Oham: Darlus Quiser Antonio Daye, Kyle Rose Antrell Charlto Josh Colon-N	iberry Jr. avarro la	F 21 3 34 3 33 3 11 3 31 3 31 3 31 3 31 3 3	Min 29:27 36:40 37:46 17:50 37:12 12:28	FG M-A 6-6 4-15 4-11 1-6 3-12 2-4	3P M-A 0-0 2-11 1-6 1-5 1-8 0-2	M-A 3-4 2-3 4-4 0-0 0-0 3-3	0R 2 0 1 2 2 1	DR 4 5 4 1 7 1	TOT 6 5 5 1 9 2	PF 3 2 2 4 4 0	FD 3 2 7 0 0 2	15 12 13 3 7 7	0 0 6 1 3 1	3 0 4 0 0	0 1 0 1 0	85 3 0 1 0 0 0 0	A4 0 0 0 0 0 0	2 6 6 1 4 2	1 ⁴¹ FG% 3PT% FT% 2 nd FG% 3PT% FT% GM FG%	14-29 4-17 5-7 9-31 4-21 7-7 23-60	48.3% 23.5% 71.4% 29.0% 19.0% 100% 38.3%
NO. 1 3 5 10 24 21 30 0 23	Name Chuba Oham Darlus Quiser Antonio Daye, Kyle Rose Antrell Charlto Josh Colon-N Abdou Tsimbi Kam'Ron Cun Patrick Kelly	nberry Jr. avarro la iningham	F 21 3 31 3 33 3 13 3 13 3 33 3 13 3 13 3	Min 29:27 36:40 37:46 17:50 37:12 12:28 05:50	FG M-A 6-6 4-15 4-11 1-6 3-12 2-4 0-0	3P M-A 0-0 2-11 1-6 1-5 1-8 0-2 0-0	M-A 3-4 2-3 4-4 0-0 0-0 3-3 0-0	08 2 0 1 0 2 1 0 2	DR 4 5 4 1 7 1 1	TOT 6 5 5 1 9 2 1	PF 3 2 2 4 4 0 1	FD 3 2 7 0 0 2 0	15 12 13 3 7 7 9 0	0 6 1 3 1 0	3 0 4 0 0 1	0 1 0 1 0 0 0 0	85 3 0 1 0 0 0 2	AB 0 0 0 0 0 0 0	2 6 6 1 4 2 6 4 6	1 ⁴¹ FG% SPT% FT% 2 nd FG% SPT% FT% GM FG% SPT% FT%	14-29 4-17 5-7 9-31 4-21 7-7 23-80 8-38 12-14	48.3% 23.5% 71.4% 29.0% 19.0% 100% 38.3% 21.1%
NO. 1 3 5 10 24 21 30 0 23	Name Chuba Oham Darius Quiser Antonio Daye, Kyle Rose Antreli Charlto Josh Colon-N Abdou Tsimbil Kam'Ron Cun	nberry Jr. avarro la iningham	F 21 3 31 3 3 3 1 3 3 3 1 3 3 1 1 1 0 1 1 0 1	Min 29:27 36:40 37:46 17:50 37:12 12:28 05:50 13:25	FG M-A 6-6 4-15 4-11 1-6 3-12 2-4 0-0 3-5	3P M-A 0-0 2-11 1-6 1-5 1-8 0-2 0-0 3-5	M-A 3-4 2-3 4-4 0-0 0-0 3-3 0-0 0-0 0-0	08 2 0 1 0 2 1 0 2 1 0 0	DR 4 5 4 1 7 1 1 1	TOT 6 5 5 1 9 2 1 1	PF 3 2 2 4 4 0 1 0	FD 3 2 7 0 0 2 0 0 0	15 12 13 3 7 7 9	0 6 1 3 1 0 0	3 0 4 0 0 1 0	0 1 0 1 0 1 0 1	85 3 0 1 0 0 2 0	AB 0 0 0 0 0 0 0 0	2 6 6 1 4 2 6 4	1 ⁴¹ FG% SPT% FT% 2 nd FG% SPT% FT% GM FG% SPT% FT%	14-29 4-17 5-7 9-31 4-21 7-7 23-80 8-38 12-14	48.3% 23.5% 71.4% 29.0% 19.0% 100% 38.3% 21.1% 85.7%
NO. 1 3 5 10 24 21 30 0 23	Name Chuba Oham: Darlus Oulsen Antonio Daye, Kyle Rose Antrell Charlto Josh Colon-N Abdou Tsimbi Kam'Ron Cun Patrick Kelly Ahmad Harris	nberry Jr. avarro la iningham	F 21 3 31 3 3 3 1 3 3 3 1 3 3 1 1 1 0 1 1 0 1	Min 29:27 36:40 37:46 17:50 37:12 12:28 12:28 15:50 13:25 14:47	FG M-A 6-6 4-15 4-11 1-6 3-12 2-4 0-0 3-5 0-1	3P M-A 0-0 2-11 1-6 1-5 1-8 0-2 0-0 3-5 0-1	M-A 34 23 44 00 00 33 00 00 00 00 00	08 2 0 1 0 2 1 0 2 1 0 0 0 0	DR 4 5 4 1 7 1 1 1 1	TOT 6 5 5 1 9 2 1 1 1	PF 3 2 2 4 4 0 1 0 0	FD 3 2 7 0 0 2 0 0 0 0	15 12 13 3 7 7 9 0	0 6 1 3 1 0 0	3 0 4 0 0 1 0 0	0 1 0 1 0 1 0	85 3 0 1 0 0 0 2 0 0	AB 0 0 0 0 0 0 0 0 0	2 6 6 1 4 2 6 4 6	1 ⁴¹ FG% SPT% FT% 2 nd FG% SPT% FT% GM FG% SPT% FT%	14-29 4-17 5-7 9-31 4-21 7-7 23-80 8-38 12-14	48.3% 23.5% 71.4% 29.0% 19.0% 100% 38.3% 21.1% 85.7%
NO. 1 3 5 10 24 21 30 0 23 50	Name Chuba Oham: Darius Quiser Antonio Daye, Kyle Rose Antrell Charlto Josh Colon-N Abdou Tsimbil Kam'Ron Cun Patrick Kely Ahmad Harris m	nberry Jr. avarro la iningham	F 21 3 31 3 3 3 1 3 3 3 1 3 3 1 1 1 0 1 1 0 1	Min 29:27 36:40 37:46 17:50 37:12 12:28 05:50 13:25 04:47 04:35	FG M-A 6-6 4-15 4-11 1-6 3-12 2-4 0-0 3-5 0-1	3P M-A 0-0 2-11 1-6 1-5 1-8 0-2 0-0 3-5 0-1 0-0	M-A 34 23 44 00 00 33 00 00 00 00 00	0R 2 0 1 0 2 1 0 0 0 0 0 0 0	DR 4 5 4 1 7 1 1 1 1 1 1	TOT 6 5 5 1 9 2 1 1 1 1	PF 3 2 2 4 4 0 1 0 0	FD 3 2 7 0 0 2 0 0 0 0 0 0 0 0 0 0 0 0 0 0 0	15 12 13 3 7 7 0 9 0	0 6 1 3 1 0 0	3 0 4 0 0 1 0 1	0 1 0 1 0 1 0	85 3 0 1 0 0 0 2 0 0	AB 0 0 0 0 0 0 0 0 0	2 6 6 1 4 2 6 4 6	1 ⁴¹ FG% SPT% FT% 2 nd FG% SPT% FT% GM FG% SPT% FT%	14-29 4-17 5-7 9-31 4-21 7-7 23-80 8-38 12-14	48.3% 23.5% 71.4% 29.0% 19.0% 100% 38.3% 21.1% 85.7%
NO. 1 3 5 10 24 21 30 0 23 50 Tear	Name Chuba Oham: Darius Quiser Antonio Daye, Kyle Rose Antrell Charlto Josh Colon-N Abdou Tsimbil Kam'Ron Cun Patrick Kely Ahmad Harris m	nberry Jr. avarro la iningham	F 21 3 31 3 3 3 1 3 3 3 1 3 3 1 1 1 0 1 1 0 1	Min 29:27 36:40 37:46 17:50 37:12 12:28 05:50 13:25 04:47 04:35	FG M-A 6-6 4-15 4-11 1-6 3-12 2-4 0-0 3-5 0-1 0-0	3P M-A 0-0 2-11 1-6 1-5 1-8 0-2 0-0 3-5 0-1 0-0	M-A 3.4 2.3 4.4 0.0 0.0 3.3 0.0 0.0 0.0 0.0 0.0 0.0	08 2 0 1 0 2 1 0 0 0 0 0 0 0 0	DR 4 5 4 1 7 1 1 1 1 1 1 1 0	TOT 6 5 5 1 9 2 1 1 1 1 1 0	PF 3 2 2 4 4 0 1 0 0 1 1	FD 3 2 7 0 0 2 0 0 0 0 0 0 0 0 0 0 0 0 0 0 0	15 12 13 3 7 7 0 9 0 0 0	0 6 1 3 1 0 0 0 0	3 0 4 0 0 1 0 1	0 1 0 1 0 1 0 1 4	85 3 0 1 0 0 2 0 0 1 7	A4 0 0 0 0 0 0 0 0 0 0 0 0	2 6 6 7 7 2 6 4 6 5 6	1 ⁴¹ FG% SPT% FT% 2 nd FG% SPT% FT% GM FG% SPT% FT%	14-29 4-17 5-7 9-31 4-21 7-7 23-80 8-38 12-14	48.3% 23.5% 71.4% 29.0% 19.0% 100% 38.3% 21.1% 85.7%
NO. 1 3 5 10 24 21 30 0 23 50 Tear	Name Chuba Oham: Darius Quiser Antonio Daye, Kyle Rose Antrell Charlto Josh Colon-N Abdou Tsimbil Kam'Ron Cun Patrick Kely Ahmad Harris m	nberry Jr. avarro la iningham	F 21 3 31 3 3 3 1 3 3 3 1 3 3 1 1 1 0 1 1 0 1	Min 29:27 36:40 37:46 17:50 37:12 12:28 05:50 13:25 04:47 04:35	FG M-A 6-6 4-15 4-11 1-6 3-12 2-4 0-0 3-5 0-1 0-0 23-60	3P M-A 0-0 2-11 1-6 1-5 1-8 0-2 0-0 3-5 0-1 0-0 8-38	MA 3-4 2-3 4-4 0-0 0-0 3-3 0-0 0-0 0-0 0-0 0-0 0-0 12-14	0R 2 0 1 0 2 1 0 0 0 0 0 0 0 0 6	DR 4 5 4 1 7 1 1 1 1 1 1 1 0 26	TOT 6 5 5 1 9 2 1 1 1 1 1 1 32	PF 3 2 2 4 4 0 1 0 1 1 17	FD 3 2 7 0 0 2 0 0 0 0 0 14	15 12 13 3 7 7 0 9 0 0 0 66	0 6 1 3 1 0 0 0 0 0	3 0 4 0 0 1 0 1 2 11 2 11 2 chn	0 1 0 1 0 1 0 1 0 1 1 0 1 1 0 1	85 3 0 1 0 0 0 2 0 0 1 7 Foul	DA 0 0 0 0 0 0 0 0 0 0 0 0 0 0 0 0 0 0 0	-2 -6 -1 -14 -2 -6 -4 -6 -5 -6 -0 NE	1 ⁴¹ FG% SPT% FT% 2 nd FG% SPT% FT% GM FG% SPT% FT%	14-29 4-17 5-7 9-31 4-21 7-7 23-80 8-38 12-14	48.3% 23.5% 71.4% 29.0% 19.0% 100% 38.3% 21.1% 85.7%
NO. 1 3 5 10 24 21 30 0 23 50 Tear Tota	Name Chuba Oham: Darlus Oulser Antonio Daye, Kyle Rose Antrell Charlto Josh Colon-N Abdou Tsimbil Kam'Ron Cun Patrick Kelly Ahmad Harris m als	berry , Jr. avarro la iningham on MIA	F 21 3 31 3 3 3 1 3 3 1 1 0 1 1 0 0	Min 29:27 36:40 37:46 17:50 37:12 12:28 35:50 13:25 34:47 34:35	FG M-A 6-6 4-15 4-11 1-6 3-12 2-4 0-0 3-5 0-1 0-0 23-60 RD	3P N-A 0-0 2-11 1-6 1-5 1-8 0-2 0-0 3-5 0-1 0-0 8-38 Poir	MA 34 23 44 00 00 33 00 00 00 00 12-14 ts from	0R 2 0 1 0 2 1 0 2 1 0 0 0 0 0 0 0 0 6	DR 4 5 4 1 7 1 1 1 1 1 1 1 1 26	TOT 6 5 5 1 9 2 1 1 1 1 1 1 32	PF 3 2 2 4 4 0 1 0 1 1 17	FD 3 2 7 0 0 2 0 0 0 0 0 14	15 12 13 3 7 7 0 9 0 0 0 66	0 6 1 3 1 0 0 0 0 0	3 0 4 0 0 1 0 1 2 11 2 11 2 0 7 9 9 9 9 9 9	0 1 0 1 0 1 0 1 0 1 1 0 1 1 1 1 1 1 1 1	85 3 0 1 0 0 0 2 0 0 0 1 7 Foul	0 0 0 0 0 0 0 0 0 0 0 0 0 0 0 0 0 0 0	-2 -6 -1 -14 -2 -6 -4 -6 -5 -6 -0 NE	1 ⁴¹ FG% SPT% FT% 2 nd FG% SPT% FT% GM FG% SPT% FT%	14-29 4-17 5-7 9-31 4-21 7-7 23-80 8-38 12-14	48.3% 23.5% 71.4% 29.0% 19.0% 100% 38.3% 21.1% 85.7%
NO. 1 3 5 10 24 21 30 0 23 50 Tota Bigg	Name Chuba Oham Darlus Oulser Antonio Daye, Kyle Rose Antrell Charlto Josh Colon-N Abdou Tsimbi Kam'Ron Cun Patrick Kelly Ahmad Harris m als	Aberry , Jr.	F 21 3 31 3 3 3 3 11 3 3 11 01 11 04 04	Min 29:27 36:40 37:46 17:50 37:12 12:28 15:50 13:25 14:47 14:35 14:35	FG N-A 6-6 4-15 4-11 1-6 3-12 2.4 0-0 3-5 0-1 0-0 23-60 RD 18:57)	3P 1-6 1-6 1-5 1-8 0-2 0-0 3-5 0-1 0-0 8-38 Poir Turn	MA 34 23 44 00 00 33 00 00 00 00 12-14 ts from	0R 2 0 1 0 2 1 0 2 1 0 0 0 0 0 0 0 0 6	DR 4 5 4 1 7 1 1 1 1 1 1 1 1 1 26	TOT 6 5 5 1 9 2 1 1 1 1 1 1 1 1 32 MIA F	PF 3 2 2 4 4 4 0 1 0 1 0 1 1 17 0 0 1	FD 3 2 7 0 0 2 0 0 0 0 0 14	15 12 13 3 7 7 0 9 0 0 0 66	0 6 1 3 1 0 0 0 0 0	3 0 4 0 0 1 0 1 2 11 2 11 2 chn	0 1 0 1 0 1 0 1 0 1 1 0 1 1 1 1 1 1 1 1	85 3 0 1 0 0 0 2 0 0 0 1 7 Foul	DA 0 0 0 0 0 0 0 0 0 0 0 0 0 0 0 0 0 0 0	-2 -6 -1 -14 -2 -6 -4 -6 -5 -6 -0 NE	1 ⁴¹ FG% SPT% FT% 2 nd FG% SPT% FT% GM FG% SPT% FT%	14-29 4-17 5-7 9-31 4-21 7-7 23-80 8-38 12-14	48.3% 23.5% 71.4% 29.0% 19.0% 100% 38.3% 21.1% 85.7%
NO. 1 3 5 10 24 21 30 0 23 50 Tear Tota Bigg Best	Name Chuba Oham: Daitus Ouiser Antonio Daye, Kyle Rose Antroll Chartic Josh Colon-N Abdou Tsimbi Kam'Ron Cun Patrick Kolly Ahmad Harris m als gest lead t Scoring Run	berry , Jr. avarro la iningham on MIA	F 29 3 34 3 3 3 1 3 3 1 1 0 1 1 0 0 0 0 0 0 0	Min 29:27 36:40 37:46 17:50 37:12 12:28 35:50 13:25 34:47 34:35	FG N-A 6-6 4-15 4-11 1-6 3-12 2.4 0-0 3-5 0-1 0-0 23-60 RD 18:57)	3P 8-A 0.0 2-11 1.6 1.5 1.8 0.2 0.0 3.5 0.1 0.0 8-38 8-38 Poir Turn Pair	MA 3.4 2.3 4.4 0.0 0.0 3.3 0.0 0.0 0.0 0.0 0.0	0R 2 0 1 0 2 1 0 0 0 0 0 0 0 0 0 0 0 0	DR 4 5 4 1 7 1 1 1 1 1 1 1 1 26	TOT 6 5 5 1 9 2 1 1 1 1 1 1 32 32	PF 3 2 4 4 4 0 1 0 1 0 1 1 1 7 0 7 0 7 0 7 0 7 0 7 0	FD 3 2 7 0 0 2 0 0 0 0 0 14	15 12 13 3 7 7 0 9 0 0 0 66	0 6 1 3 1 0 0 0 0 11	3 0 4 0 0 1 0 1 2 11 2 11 2 0 7 9 9 9 9 9 9	0 1 0 1 0 1 0 1 0 1 1 0 1 1 1 1 1 1 1 1	85 3 0 1 0 0 0 2 0 0 1 7 Foul	0 0 0 0 0 0 0 0 0 0 0 0 0 0 0 0 0 0 0	-2 -6 -1 -14 -2 -6 -4 -6 -5 -6 -0 NE	1 ⁴¹ FG% SPT% FT% 2 nd FG% SPT% FT% GM FG% SPT% FT%	14-29 4-17 5-7 9-31 4-21 7-7 23-80 8-38 12-14	48.3% 23.5% 71.4% 29.0% 19.0% 100% 38.3% 21.1% 85.7%
NO. 1 3 5 10 24 21 30 0 23 50 10 24 21 30 0 23 50 Tear Tota Bigg Best	Name Chuba Oham: Darius Ouiser Antonio Daye, Kyle Rose Antreil Charlto Josh Colon-N Abdou Tsimbi Kam'Ron Cun Patrick Kelly Ahmad Harris m als gest lead t Scoring Run d Changes	Aberry , Jr.	F 29 3 34 3 3 3 1 3 3 1 1 0 1 1 0 0 0 0 0 0 0 0 0 0 0 0 0 0	Min 29:27 36:40 37:46 17:50 37:12 12:28 15:50 13:25 14:47 14:35 14:35	FG N-A 6-6 4-15 4-11 1-6 3-12 2.4 0-0 3-5 0-1 0-0 23-60 RD 18:57)	3P 8-A 0-0 2-11 1-6 1-5 1-8 0-2 0-0 3-5 0-1 0-0 8-38 Poir Turn Pair Seo	MA 3.4 2.3 4.4 0.0 0.0 3.3 0.0 0.0 0.0 0.0 12-14 Its from novers It	0R 2 0 1 0 2 1 0 0 0 0 0 0 0 0 0 0 0 0 0 0	DR 4 5 4 1 7 1 1 1 1 1 1 1 1 26	TOT 6 5 5 1 9 2 1 1 1 1 1 1 32 32 4 6	PF 3 2 2 4 4 4 0 1 0 1 1 0 1 1 7 7 0 7 1 0 7 9	FD 3 2 7 0 0 2 0 0 0 0 0 14	15 12 13 3 7 7 0 9 0 0 0 66 Peri	0 6 1 3 1 0 0 0 0 0	3 0 4 0 0 1 0 1 2 11 2 11 1 2 11 1 1 5 7 9 9 9 9 9 9 9 9 9 9 9 9 9 9 9 9 9 9	0 1 0 1 0 1 0 1 0 1 0 1 1 1 1 1 1 1 1 1 1 1 1 1	85 3 0 1 0 0 0 2 0 0 1 7 Foul	0 0 0 0 0 0 0 0 0 0 0 0 0 0 0 0 0 0 0	-2 -6 -1 -14 -2 -6 -4 -6 -5 -6 -0 NE	1 ⁴¹ FG% SPT% FT% 2 nd FG% SPT% FT% GM FG% SPT% FT%	14-29 4-17 5-7 9-31 4-21 7-7 23-80 8-38 12-14	48.3% 23.5% 71.4% 29.0% 19.0% 100% 38.3% 21.1% 85.7%
NO. 1 3 5 10 24 21 30 0 23 50 Tear Tota Bigg Best Lead	Name Chuba Oham: Daitus Ouiser Antonio Daye, Kyle Rose Antroll Chartic Josh Colon-N Abdou Tsimbi Kam'Ron Cun Patrick Kolly Ahmad Harris m als gest lead t Scoring Run	Aberry , Jr.	F 29 3 34 3 3 3 1 3 3 1 1 0 1 1 0 0 0 0 0 0 0 0 0 0 0 0 0 0	Min 29:27 36:40 37:46 17:50 37:12 12:28 15:50 13:25 14:47 14:35 14:35	FG 844 6-6 4-15 4-11 1-6 3-12 2-4 0-0 3-5 0-1 0-0 23-60 RD 18:57] 7:53)	3P 8-A 0-0 2-11 1-6 1-5 1-8 0-2 0-0 3-5 0-1 0-0 8-38 Poir Turn Pair Seo	MA 3.4 2.3 4.4 0.0 0.0 0.0 0.0 0.0 0.0 0.0	0R 2 0 1 0 2 1 0 0 0 0 0 0 0 0 0 0 0 0 0 0	DR 4 5 4 1 7 1 1 1 1 1 1 1 1 26	TOT 6 5 5 1 9 2 1 1 1 1 1 1 32 32	PF 3 2 4 4 4 0 1 0 1 0 1 1 1 7 0 7 0 7 0 7 0 7 0 7 0	FD 3 2 7 0 0 2 0 0 0 0 0 14	15 12 13 3 7 7 0 9 0 0 0 0 0 66 M	0 6 1 3 1 0 0 0 0 0	3 0 4 0 0 1 0 1 2 11 2 11 1 2 11 1 1 5 7 9 9 9 9 9 9 9 9 9 9 9 9 9 9 9 9 9 9	0 1 0 1 0 1 0 1 0 1 0 1 1 1 1 1 1 1 1 1 1 1 1 1	85 3 0 1 0 0 2 0 0 2 0 0 1 7 Foul 7 7	0 0 0 0 0 0 0 0 0 0 0 0 0 0 0 0 0 0 0	-2 -6 -1 -14 -2 -6 -4 -6 -5 -6 -0 NE	1 ⁴¹ FG% SPT% FT% 2 nd FG% SPT% FT% GM FG% SPT% FT%	14-29 4-17 5-7 9-31 4-21 7-7 23-80 8-38 12-14	48.3% 23.5% 71.4% 29.0% 19.0% 100% 38.3% 21.1% 85.7%

							Stet	son a	t Mia	Score - I mi (FL	.)								Game Du	ration: 1:4 ance: 2.23
NC	22					120		ISCO CO		oral Gabi	is, Fla								A	
							200	(1-22 M	875 MS	K PEM					-	e: Doo	Groov	er Per D	iscol. Bill (
Renter			Be	cord: 4-	7															
			1	EG	3P	FT	Reho	unds	Fou	6		то		Blo	riks			Shooti	na By Pr	riod
NO.	Name		Min	M-A	M-A		OR DR	TOT	PF F		AS	то	ST	88	BA	+/-	, at	FG%	11-29	37.9%
15	Mahamadou D	iawara C	20:02	2.3	0.0	0-0	1 5	6	2	1 4	2	2	0	0	0	-8	1	3PT%	4-13	30.8%
0	Christiaan Jon	is G	31:48	5-10	2.4	0-0	1 6	7	3	1 12	1	1	1	0	1	-13		FT%	0-0	0%
2	Rob Perry	G	33:34	5-12	2.4	4.4	1 5	6	2 .	4 16	3	1	0	0	1	-7	224	FG%	16-25	61.5%
11	Chase Johnsto	in G	36:22	6-11	6-11	0-0	2 2	4	1	0 18	2	1	0	0	0	-8		3PT%	9-13	09.2%
30	Stephan Swen	son G	25:50	2.5	1.2	1.2	0 2	2	3	2 6	8	3	2	0	0	-1		FT%	5.6	83.3%
12	Josh Smith		19:14	4-5	0-1	0-0	0 3	3	2	1 8	1	2	0	0	0	-6	GM	EQ15	27.55	49,1%
5	GianCarlo Valo	lez	06:05	0-1	0.0	0-0	0 0	0	0	0 0	2	0	0	0	0	-8		3PT%	13-25	50.0%
35	Alvin Tumblin		13:01	3-5	2.2	0-0	0 1	1	0	0 8	2	0	0	0	0	-7		FT%	5.6	83.3%
3	Tasos Cook		02:38	0-0	0-0	0-0	0 0	0	0	0 0	0	1	0	0	0	1	-	Dead	Ball Rebo	unds: 1.1
1	Wheza Panzo		05:19	0-3	0.2	0-0	0 1	1	0	0 0	0	1	0	0	0	2				
24	Alex Crawford		05:23	0.0	0.0	0-0	0 0	0	0	0 0	0	0	0	0	0	1				
4	Keith Lamar		00:44	0.0	0.0	0-0	0 0	0	0	0 0	0	0	0	0	0	4				
Tear							1 0	4	-	0		0	_	-	-					
Tota	ls		Be	27-55		5-6	6 25		13	9 72	21 Ti	12	3 ical	0 Foul	2 19: N	-10 ONE				
Tota			Be			5-6	6 25			9 72	т	12 ichn	ical	Foul		ONE	_	Shooti	ng By Pi	riod
Tota	ls		Be Min	cord: 9-	3		6 25	31	s Fo	9 72	т	12	ical	Foul	ls:N		1.42	Shooti FG%	ng By Pi 13-28	riod 45.4%
Tota iliam NO.	i (FL) - 82	burg F	Min	cord: 9-	3 3P	FT	6 25	31 ound	s Fo	9 72 uls TI FD 11	Ti P AS 2 4	12 ichn TO 2	ical	Foul	ls::N	ONE	14	FG% 3PT%	13-28 6-13	46.4%
Tota iliam NO. 21	i (FL) - 82 Name	ourg F G	Min	FG M-A	3 3P M-A	FT M-A	6 25	31 ound	s Fo T PF	9 72	Ti P AS 2 4	12 ichn TO 2 1	ST 0 1	Blo	IS::N DCKS	+/4 -2 14	1 st	FG%	13-28	45.4%
Tota iliam NO. 21 2	is i (FL) - 82 Name Sam Waardent		Min 32:13	FG N-A 4-8	3 3P M-A 1-2	FT M-A 3-4	6 25	ound or to 2 2	s Fo T PF	9 72 uls TI FD 11	Ti P AS 2 4 3 4	12 chn 2 1 0	ST 0	Blo BS 0	Docks BA 0	+/4 -2	1	FG% 3PT%	13-28 6-13	46.4%
Tota iliam NO. 21 2 3 11	Is I (FL) - 82 Name Sam Waardent Isalah Wong Charlie Moore Jordan Miller	G	Min 32:13 32:39 30:35 25:23	FG N-A 4-8 6-14 3-10 0-3	3 M-A 1-2 3-9 2-6 0-1	FT 84-A 3-4 1-4 1-2 1-2	6 25 Ret: 0 3 1 4	0 31 0 0 10 2 2 3 6 3 4 7 11	5 Fo T PF 1 5	9 72 FD 1 3 12 2 11 1 9 1 1	T AS	12 ichn 2 1 0 1	0 1 3 0	Blo BS 0 0 0	0 0 0 0 0	ONE +/* -2 14 5 -2	1	FG% 3PT% FT%	13-28 6-13 7-12	46.4% 46.2% 58.3%
Tota iliam 21 2 3 11 23	Is Name Sam Waardent Isaiah Wong Charlie Moore Jordan Miller Kameron McG	G	Min 32:13 32:39 30:35 25:23 32:24	FG M-A 4-8 6-14 3-10 0-3 9-12	3 3P M-A 1-2 3-9 2-6 0-1 6-8	FT M-A 3-4 1-4 1-2 1-2 3-5	6 25 Reb oR 1 0 3 1 4 1	6 31 6 0 0 0 0 0 0 0 0 0 0 0 0 0 0 0 0 0 0 0	s Fo T PF 1 0 5 1 1	9 72 uls TI FD 1 3 12 1 9 1 1 2 2	T AS	12 chn 2 1 0 1 0	0 1 3 2	Blc BS 0 0 0 0	0 0 0 0 0 0 0	ONE +/- -2 14 5 -2 7	1	FG% 3PT% FT% FG%	13-28 6-13 7-12 15-34	46.4% 46.2% 58.3% 44.1%
Tota #Lam 21 2 3 11 23 22	Is Name Sam Waardent Isaiah Wong Charlie Moore Jordan Miller Kameron Mich Deng Gak	G G usty G	Min 32:13 32:39 30:35 25:23 32:24 05:09	FG M-A 4-8 6-14 3-10 0-3 9-12 0-0	3 3P M-A 1-2 3-9 2-6 0-1 6-8 0-0	FT M-A 3-4 1-4 1-2 1-2 3-5 0-0	6 25 Reb 0 3 1 4 1 0	6 31 6 10 2 2 3 6 3 4 7 11 3 4 0 0	S Fo T PF 1 5 1 1 1	9 72 uls TI F0 3 12 2 11 1 9 1 1 2 2 0 0	T AS	12 chn 2 1 0 1 0 0	5T 0 1 3 0 2 0	Blc 85 0 0 0 0 0	8::N 8A 0 0 0 0 0 0	ONE +/- 14 5 -2 7 9	274	FGS 3PTS FTS FGS 3PTS	13-28 6-13 7-12 15-34 8-16	46.4% 46.2% 58.3% 44.1% 50.0%
Tota NO. 21 2 3 11 23 22 1	Is I (FL) - 82 Name Sam Waardent Isaiah Wong Charlie Moore Jordan Miller Kameron McG Deng Gak Anthony Wake	G G usty G	Min 32:13 32:39 30:35 25:23 32:24 05:09 13:58	FG M-A 4-8 6-14 3-10 0-3 9-12 0-0 2-8	3P M-A 1-2 3-9 2-6 0-1 6-8 0-0 0-0 0-0	FT M-A 3-4 1-2 1-2 3-5 0-0 0-0	6 25 Reb 0 3 1 4 1 0 2	ound 0 0 10 2 2 3 6 3 4 7 11 3 4 0 0 2 4	s Fo T PF 1 5 1 1 1 0 0	9 72 H 72	P AS 2 4 3 4 1 8 1 1 7 0 1 1	12 schn 2 1 0 1 0 0 0 0	57 0 1 3 0 2 0 0	Blc BS 0 0 0 0 0 0 2	8:N 8A 0 0 0 0 0 0 0 0	ONE +/- -2 14 5 -2 7 9 9	274	FG% 3PT% FT% FG% 3PT% FT%	13-28 6-13 7-12 15-34 8-16 5-8	46.4% 46.2% 58.3% 44.1% 50.0% 62.5%
Tota NO. 21 2 3 11 23 22 1 4	is i (FL) - 82 Name Sam Waarderti Isalah Wong Charle Moore Jordan Miler Jordan Miler Kameron McG Deng Gak Anthony Wake Bensley Josep	G G usty G	Min 32:13 32:39 30:35 25:23 32:24 05:09 13:58 16:46	FG M-A 4-8 6-14 3-10 0-3 9-12 0-0 2-8 1-3	3P M-A 1-2 3-9 2-6 0-1 6-8 0-0 0-0 1-1	FT M-A 3-4 1-4 1-2 1-2 3-5 0-0	6 25 Reb 0 3 1 4 1 0 2 2	ound 0 0 0 2 2 3 6 3 4 7 11 3 4 0 0 2 4 0 2	S FO T PF 1 5 1 1 1 0 0 1	9 72 H 72	T AS	12 tchn 2 1 0 1 0 0 1 0 1 0 1	ST 0 1 3 0 2 0 0 0	Blc as 0 0 0 0 0 2 0	8:N 8A 0 0 0 0 0 0 0 0 0 0 0 0	ONE +- -2 14 5 -2 7 9 9 1	274	FG% 3PT% FT% FG% SPT% FT% FG%	13-28 6-13 7-12 15-34 8-16 5-8 28-62	46.4% 46.2% 58.3% 44.1% 50.0% 62.5%
Tota atiam NO. 21 2 3 11 23 22 1 23 22 1 4 55	is i (FL) - 82 Name Sam Waardent Isalah Wong Charlie Moore Jordan Miller Kameron McG Deng Gak Anthony Wake Bensley Josep Bensley Josep	G G usty G	Min 32:13 32:39 30:35 25:23 32:24 05:09 13:58	FG M-A 4-8 6-14 3-10 0-3 9-12 0-0 2-8	3P M-A 1-2 3-9 2-6 0-1 6-8 0-0 0-0 0-0	FT M-A 3-4 1-2 1-2 3-5 0-0 0-0	6 25 Reb 0 3 1 4 1 0 2 2	ound as to 2 2 3 6 3 4 7 11 3 4 0 0 2 4 0 2 1 1	S Fo T PF 1 5 1 1 1 1 0 0 1 0 1 0	9 72 H 72 FD 71 FD 71 FD 71 FD 71 FD 71 FD 72 FD 72 F	T AS	12 technologia 2 1 0 1 0 0 0 1 1 1	57 0 1 3 0 2 0 0	Blc BS 0 0 0 0 0 0 2	8:N 8A 0 0 0 0 0 0 0 0	ONE +/- -2 14 5 -2 7 9 9	274	FGS 3PTS FGS 3PTS FTS FGS 3PTS FTS	13-28 6-13 7-12 15-34 8-16 5-8 28-62 14-29	46.4% 46.2% 58.3% 44.1% 50.0% 62.5% 45.2% 45.2% 60.0%
Tota NO. 21 2 3 11 23 22 1 4	is i (FL) - 82 Name Sam Waardent Isalah Wong Charlie Moore Jordan Miller Kameron McG Deng Gak Anthony Wake Bensley Josep Bensley Josep	G G usty G	Min 32:13 32:39 30:35 25:23 32:24 05:09 13:58 16:46	FG M-A 4-8 6-14 3-10 0-3 9-12 0-0 2-8 1-3	3P M-A 1-2 3-9 2-6 0-1 6-8 0-0 0-0 1-1	FT M-A 3-4 1-4 1-2 3-5 0-0 0-0 2-2	6 25 Reb 08 1 0 3 1 4 1 0 2 2 0	ound 0 0 0 2 2 3 6 3 4 7 11 3 4 0 0 2 4 0 2	S Fo T PF 1 5 1 1 1 1 0 0 1 0 1 0	9 72 H 72	T AS	12 tchn 2 1 0 1 0 0 1 0 1 0 1	ST 0 1 3 0 2 0 0 0	Blc as 0 0 0 0 0 2 0	8:N 8A 0 0 0 0 0 0 0 0 0 0 0 0	ONE +- -2 14 5 -2 7 9 9 1	274	FGS 3PTS FGS 3PTS FTS FGS 3PTS FTS	13-28 6-13 7-12 15-34 8-16 5-8 28-62 14-29 12-20	46.4% 46.2% 58.3% 44.1% 50.0% 62.5% 45.2% 45.2% 60.0%
Tota iliam NO. 21 2 3 11 23 22 1 4 55 Tear	is (FL) - 82 Name Sam Waardent Isalah Wong Charlse Moore Jordan Miller Kameron McB Deng Galk Anthony Walke Bensley Josep Walke Bensley Josep Name Na	G G usty G	Min 32:13 32:39 30:35 25:23 32:24 05:09 13:58 16:46	FG M-A 4-8 6-14 3-10 0-3 9-12 0-0 2-8 1-3	3P M-A 1-2 3-9 2-6 0-1 6-8 0-0 0-0 1-1	FT M-A 3-4 1-4 1-2 3-5 0-0 0-0 2-2	6 25 Ret 08 1 0 3 1 4 1 0 2 0 1 1	ound 08 TO 2 2 3 6 3 4 7 11 3 4 0 0 2 4 0 2 1 1 1 2	s Fo T PF 1 5 1 1 1 0 0 1 0	9 72 H 72 FD 71 FD 71 FD 71 FD 71 FD 71 FD 72 FD 72 F	P AS 2 4 3 4 1 8 1 1 1 1 1 1 1 1	12 technologia 2 1 0 1 0 0 0 1 1 1	ST 0 1 3 0 2 0 0 0	Blc as 0 0 0 0 0 2 0	8:N 8A 0 0 0 0 0 0 0 0 0 0 0 0 0	ONE +- -2 14 5 -2 7 9 9 1	274	FGS 3PTS FGS 3PTS FTS FGS 3PTS FTS	13-28 6-13 7-12 15-34 8-16 5-8 28-62 14-29 12-20	46.4% 46.2% 58.3% 44.1% 50.0% 62.5% 45.2% 45.2% 60.0%
NO. 21 2 3 11 23 22 1 4 55	is (FL) - 82 Name Sam Waardent Isalah Wong Charlse Moore Jordan Miller Kameron McB Deng Galk Anthony Walke Bensley Josep Walke Bensley Josep Name Na	G G usty G	Min 32:13 32:39 30:35 25:23 32:24 05:09 13:58 16:46	FG M-A 4-8 6-14 3-10 0-3 9-12 0-0 2-8 1-3 3-4	3 3P M-A 1-2 3-9 2-6 0-1 6-8 0-0 0-0 1-1 1-2	FT M-A 3-4 1-4 1-2 1-2 3-5 0-0 0-0 2-2 1-1	6 25 Ret 08 1 0 3 1 4 1 0 2 0 1 1	ound 08 TO 2 2 3 6 3 4 7 11 3 4 0 0 2 4 0 2 1 1 1 2	s Fo T PF 1 5 1 1 1 0 0 1 0	9 72 uls TI F0 3 12 2 14 1 9 1 1 2 2 0 0 0 4 1 5 3 8 0	P AS 2 4 3 4 1 1 1 1 1 1 1 1 2 20	12 chn 2 1 0 1 0 0 1 1 1 0 6	50 1 3 0 2 0 0 0 2 8	Blc as 0 0 0 0 0 0 0 0 0 0 0 0 2 0 0 0 2 2 0 0 0	Is::N BA 0 0 0 0 0 0 0 0 0 0 0 0 0 0 0 0 0 0	ONE +/- -2 14 5 -2 7 9 9 1 9	274	FGS 3PTS FGS 3PTS FTS FGS 3PTS FTS	13-28 6-13 7-12 15-34 8-16 5-8 28-62 14-29 12-20	46.4% 46.2% 58.3% 44.1% 50.0% 62.5% 45.2% 45.2% 60.0%
Tota iliam NO. 21 2 3 11 23 22 1 4 55 Tear	is (FL) - 82 Name Sam Waardent Isalah Wong Charlse Moore Jordan Miller Kameron McB Deng Galk Anthony Walke Bensley Josep Walke Bensley Josep Name Na	G G usty G	Min 32:13 32:39 30:35 25:23 32:24 05:09 13:58 16:46	FG MA 4.8 6-14 3-10 0-3 9-12 0-0 2-8 1-3 3-4 28-62	3 3P M-A 1-2 3-9 2-6 0-1 6-8 0-0 0-0 1-1 1-2 14-29	FT M-A 3-4 1-4 1-2 1-2 3-5 0-0 0-0 2-2 1-1 12-20	6 25 Ret 0 3 1 4 1 0 2 0 1 1 1 0 1 1 1 0 1 1 1 0 1 1 1 0 1 1 1 0 1 1 1 0 1 1 1 0 1 1 1 0 1 1 1 1 1 1 1 1 1 1 1 1 1	i 31 iound ar to 2 2 3 6 3 4 7 11 3 4 0 0 2 4 0 2 1 1 1 2 22 30	5 Fo T PF 1 0 5 1 1 1 1 1 0 0 1 0 1 0 5 9	9 72 FD 11 3 12 2 19 1 9 1 2 2 0 0 4 1 5 3 8 0 13 8	Tr P AS 2 4 3 4 1 8 1 1 1 1 1 1 1 1 2 20 Tr	12 techn 2 1 0 1 1 0 0 0 1 1 1 0 6 techn	0 1 3 0 2 0 0 2 8 kcal	Blc as 0 0 0 0 0 0 2 0 0 0 2 5 0 0	scks ax 0 0 0 0 0 0 0 0 0 0 0 0 0	ONE +- -2 14 5 -2 7 9 9 1 9 10	274	FGS 3PTS FGS 3PTS FTS FGS 3PTS FTS	13-28 6-13 7-12 15-34 8-16 5-8 28-62 14-29 12-20	46.4% 46.2% 58.3% 44.1% 50.0% 62.5% 45.2% 45.2% 60.0%
Tota diam NO. 21 23 11 23 22 1 4 55 Tear Tota	is i (FL) - 82 Name Sam Waardont Isalah Wong Charle Moore Samdan Wiler Kameron McG Deng Gak Anthony Walke Bensley Josep Wooga Poplar n Is	G G usty G r h	Min 32:13 32:39 30:35 25:23 32:24 05:09 13:58 16:46 10:53	FG MA 4.8 6-14 3-10 0-3 9-12 0-0 2-8 1-3 3-4 28-62	3 3P M-A 1-2 3-9 2-6 0-1 6-8 0-0 0-0 1-1 1-2	FT 8-A 3-4 1-4 1-2 1-2 3-5 0-0 0-0 2-2 1-1 12-20 from	6 25 Reb or 1 0 3 1 4 1 0 2 2 0 1 1 4 5 S	i 31 i 31 i 31 i 31 i 31 i 31 i 31 i 32 i 3 i 4 i 3 i 4 i 3 i 4 i 7 i 11 i 3 i 4 i 0 2 4 i 0 2 4 i 0 2 2 2 3 i 6 3 i 4 i 1 0 2 2 4 i 1 0 2 2 2 3 i 6 3 i 4 i 1 1 1 1 1 1 1 1 1 1 1 1 1 1	5 Fo T PF 1 0 5 1 1 1 1 1 0 0 1 0 1 0 5 9	9 72 uls TI F0 3 12 2 14 1 9 1 1 2 2 0 0 0 4 1 5 3 8 0	Tr P AS 2 4 3 4 1 8 1 1 1 1 2 200 Tr 1 by F	12 techn 2 1 0 1 0 1 0 0 1 1 1 0 0 0 1 1 1 0 0 0 0 1 1 0 0 0 0 1 1 0 0 0 0 0 1 1 0 0 0 0 0 0 1 0	0 1 3 0 2 0 0 2 8 1 8 1 3 0 2 0 0 2 0 0 2 8 8 1 8 1 8 1 8 1 8 1 1 8 1 8 1 8 1 8	Bic as 0 0 0 0 0 0 0 0 2 0 0 0 2 5 0 0 0 2 5 5 0 0 0 0	scks aA 0 0 0 0 0 0 0 0 0 0 0 0 0	ONE +- -2 14 5 -2 7 9 9 1 9 10	274	FGS 3PTS FGS 3PTS FTS FGS 3PTS FTS	13-28 6-13 7-12 15-34 8-16 5-8 28-62 14-29 12-20	46.4% 46.2% 58.3% 44.1% 50.0% 62.5% 45.2% 45.2% 60.0%
Tota Miam NO. 21 2 3 11 23 22 1 23 22 1 4 55 Tear Tota Bigg	Is I (FL) - 82 Name Sam Waardent Isaiah Wong Charlse Moore Jordan Miller Kameron Miller Kameron Miller Bensley Josep Wooga Poplar Is est lead	G G usty G r h STE 0 (1 st 20:00) (1	Min 32:13 32:39 30:35 25:23 32:24 05:09 13:58 16:46 10:53 Miz	FG H-A 4-8 6-14 3-10 0-3 9-12 0-0 2-8 1-3 3-4 28-62 4:49)	3 3P M-A 1-2 3-9 2-6 0-1 6-8 0-0 0-0 1-1 1-2 14-29 Points	FT 8-A 3-4 1-4 1-2 1-2 3-5 0-0 0-0 2-2 1-1 12-20 from	6 25 08 1 0 3 1 4 1 0 2 2 0 1 1 1 5 5	i 31 i 31 i 31 i 31 i 31 i 31 i 31 i 32 i 3 i 4 i 3 i 4 i 7 i 11 i 3 i 4 i 0 i 0 i 2 i 2 i 3 i 6 i 3 i 4 i 7 i 11 i 3 i 4 i 0 i 2 i 4 i 4 i 1 i 2 i 4 i 4 i 1 i 1 i 1 i 1 i 1 i 1 i 1 i 1	5 Fo T PF 1 0 5 1 1 1 1 0 0 1 0 0 1 0 0 1 0 9	9 72 10	T ASS 2 4 3 4 1 1 7 0 1 1 2 200 T 1 1 by F 1 st	12 tohn 2 1 0 1 0 1 1 0 0 1 1 1 0 6 tohn tohn 2 1 0 0 0 1 1 0 0 0 1 1 0 0 0 1 1 0 0 0 1 1 0 0 0 1 1 1 1 1 1 1 1 1 1 1 1 1	51 0 1 3 0 2 0 0 2 0 0 2 0 0 2 1 3 0 2 0 0 2 0 0 0 2 0 0 0 0 1 3 0 0 0 0 0 0 0 0 0 0 0 0 0	Foul Blc B	15:1N 10 10 10 10 10 10 10 10 10 10	ONE +- -2 14 5 -2 7 9 9 1 9 10	274	FGS 3PTS FGS 3PTS FTS FGS 3PTS FTS	13-28 6-13 7-12 15-34 8-16 5-8 28-62 14-29 12-20	46.4% 46.2% 58.3% 44.1% 50.0% 62.5% 45.2% 45.2% 60.0%
Tota Miam 21 2 3 11 23 22 1 4 55 Tear Tota Bigg Best	Is I (FL) - 82 Name Sam Waardent Isaiah Wong Charlse Moore Jordan Miller Kameron Miller Kameron Miller Bensley Josep Wooga Poplar Is est lead	G G usty G r h STE 0 (1 st 20:00) (1	Min 32:13 32:39 30:35 25:23 32:24 05:09 13:58 16:46 10:53 10:53 MIZ 20 (2 nd	FG H-A 4-8 6-14 3-10 0-3 9-12 0-0 2-8 1-3 3-4 28-62 4:49)	3 3P N-A 1-2 3-9 2-6 0-1 6-8 0-0 0-0 1-1 1-2 14-29 Points Turnov	FT 8-4 3-4 1-4 1-2 1-2 3-5 0-0 0-0 2-2 1-1 12-20 from	6 25 08 1 0 3 1 4 1 0 2 2 0 1 1 1 5 5 5 5 5 5 5 5 5 5 5 5 5	ound or To 2 2 3 3 4 7 11 3 4 0 0 2 4 0 2 1 1 1 2 22 30 TE N 4 4 24 3	S Fo T PF 1 0 5 1 1 1 1 0 0 1 0 0 1 0 0 1 0 1 1 0 1	9 72 FD 11 3 12 2 19 1 9 1 2 2 0 0 4 1 5 3 8 0 13 8	Tr P AS 2 4 3 4 1 8 1 1 1 1 2 200 Tr 1 by F	12 techn 2 1 0 1 0 1 0 0 1 1 1 0 0 0 1 1 1 0 0 0 0 1 1 0 0 0 0 1 1 0 0 0 0 0 1 1 0	51 0 1 3 0 2 0 0 2 0 0 2 0 0 2 1 3 0 2 0 0 2 0 0 0 2 0 0 0 0 1 3 0 0 0 0 0 0 0 0 0 0 0 0 0	Bic as 0 0 0 0 0 0 0 0 2 0 0 0 2 5 0 0 0 2 5 5 0 0 0 0	15:1N 10 10 10 10 10 10 10 10 10 10	ONE +- -2 14 5 -2 7 9 9 1 9 10	274	FGS 3PTS FGS 3PTS FTS FGS 3PTS FTS	13-28 6-13 7-12 15-34 8-16 5-8 28-62 14-29 12-20	46.4% 46.2% 58.3% 44.1% 50.0% 62.5% 45.2% 45.2% 60.0%
Tota iliam NO. 21 2 3 11 23 22 1 4 55 Tear Tota Bigg Best Lead	Is ((FL) - 82 ((FL) - 82 Sam Waardent Isalah Wong Charls Moore Jordan Miller Kameron McG Deng Gak Anthony Wake Bensity Josep Wooga Poplar Is sett lead Scoring Run	G G G usty G r h STE 0 (1 st 20:00) 2 7(2 rd 10:29)	Min 32:13 32:39 30:35 25:23 32:24 05:09 13:58 16:46 10:53 10:53 MIZ 20 (2 nd	Cord: 9 FG M-A 4.8 6-14 3-10 0.3 9-12 0.0 2.8 1.3 3.4 28-62 4:49) :25)	3 3P N-A 1-2 3-9 2-6 0-1 6-8 0-0 0-0 1-1 1-2 14-29 Points Turnov Paint	FT 8-A 3-4 1-4 1-2 1-2 3-5 0-0 0-0 2-2 1-1 12-20 from ners	6 25 6 25 0 1 0 3 1 4 1 0 2 2 0 1 1 2 0 1 1 5 5 5 5 5 5 5 5 5 5 5 5 5	ound oe ro 2 3 4 0 2 4 2 3 4 2 3	s Fo T PF 1 0 5 1 1 1 0 0 1 0 0 1 0 0 1 0 1 0 1 0	9 72 10	T ASS 2 4 3 4 1 1 7 0 1 1 2 200 T 1 1 by F 1 st	12 tohn 2 1 0 1 0 1 1 0 0 1 1 1 0 6 tohn tohn 2 1 0 0 0 1 1 0 0 0 1 1 0 0 0 1 1 0 0 0 1 1 0 0 0 1 1 1 1 1 1 1 1 1 1 1 1 1	1 3 0 2 0 0 2 8 1 3 0 2 0 0 2 8 8 1 3 0 2 0 0 2 8 8 1 6 1 6	Foul Blc B	85:N 84 0 0 0 0 0 0 0 0 0 0 0 0 0 0 0 0 0 0	ONE +- -2 14 5 -2 7 9 9 1 9 10	274	FGS 3PTS FGS 3PTS FTS FGS 3PTS FTS	13-28 6-13 7-12 15-34 8-16 5-8 28-62 14-29 12-20	46.4% 46.2% 58.3% 44.1% 50.0% 62.5% 45.2% 45.2% 60.0%

BOX SCORES

						C C			ebal												Cases II	
									te at													anation: 21 dance: 3.0
NC	'AA					125			o Cert				r, Fia.									
								2021-3	22 Meri	's Ba	iskett	lac								in Rear		Jerry Heat
	tate - 83		Re	cord: 7-	6 (0.2)														10 2.90	oo, naga	a sijora.	July real
			1	FG	3P	FT	Re	hour	when i	For	ule			-		Blo	oke		Π.	Shoot	na By P	eriod
NO	Name		Min	M-A	M-A	MA		DR		PF		TP	AS	то	ST	DS DS	DA	+/-		EQ%	15.98	39.5%
4	Jericole Helle	ms F	36:36	9-17	2.6	4-4	3	3	6	4	3	24	1	0	2	0	0	1	· / ·	3PT%	3-14	21.4%
21	Ebenezer Dov	wuona F	17:18	0-2	0-0	4-4	0	3	3	1	2	4	0	0	0	2	0	8		FT%	8-9	88.9%
0	Terguavion St	mith G	25:09	5-17	3.9	1.3	2	2	4	2	2	14	1	2	3	0	2	-10	100	FO%	15.94	44 1%
1	Dereon Seabr	ron G	30:48	6-9	0.0	2.2	7	4	11	2	4	14	6	3	0	0	1	-11		397%	5.13	38.5%
3	Cam Haves	G	24:38	0.6	0.4	0.0	1	2	3	3	1	0	4	1	1	0	1	-17		FT%	7-10	70%
5	Thomas Allen		27:27	6-10	1-4	0.0	0	7	7	3	0	13	3	1	1	0	0	-4	GN	FG%	30-72	41.7%
10	Breon Pass		11:38	1-3	1-2	2.2	0	2	2	3	1	5	2	0	0	0	0	6		3PT%	8-27	29.6%
14	Casey Morse	4	14:41	1-5	1.2	1.2	0	0	0	0	1	4	1	0	0	0	0	-13		FT%	15-19	78.9%
24	Ernest Ross		11:45	2.3	0.0	1.2	0	0	0	1	1	5	0	0	1	1	0	0	-	Dead	Ball Reb	sundic 1.0
Tear	n						5	0	5			0		0								
	de .			30-72	8-27	15-19	18	23	41	19	15	83	18	7	8	3	4	-8				
Tota	ii (FL) - 91		Re	cord: 1									Те	chn	ical		ls::N	ONE	_			
Niam	i (FL) - 91			FG	3P	FT			unds		ouls	TP				Blo	ocks		Г		ng By P	
Miam	i (FL) - 91 Name		Min	FG M-A	3P M-A	FT M-A	05	DR	тот	Pf	FD	TP	AS	то	ST	Bio	ocks BA	+/•	144	FG%	13-28	46.4%
NO.	i (FL) - 91 Name Deng Gak	F	Min 15:56	FG M-A 1-1	3P M-A 0-0	FT M-A 0-0	0	1	тот 1	pr 1	FD	2	AS 1		ST 0	Blo ss 0	DCKS BA 0	+/• 2	144	FG% 3PT%	13-28 7-13	46.4% 53.8%
NO. 22 2	i (FL) - 91 Name Deng Gak Isaiah Wong	G	Min 15:56 36:25	FG M-A 1-1 7-13	3P M-A 0-0 2-4	FT M-A 0-0 3-6	05 0 1	1 4	тот 1 5	PF 1 2	7D 0 3	2 19	AS	0 1	ST 0 0	Blo as 0	DCks BA 0 1	+/• 2 1	ľ	FG% 3PT% FT%	13-28 7-13 7-10	46.4% 53.8% 70%
NO. 22 2 3	Name Deng Gak Isalah Wong Charlie Moore	G	Min 15:56 36:25 28:58	FG M-A 1-1 7-13 2-8	3P M-A 0-0 2-4 1-4	FT M-A 0-0 3-6 2-2	05	1 4 1	тот 1 5 1	1 2 1	0 3 5	2 19 7	AS 1 4 4	0 1 2	ST 0 3	Bk 85 0 0	0 1 2	+/• 2 1 ·2	ľ	FG% 3PT% FT% FG%	13-28 7-13 7-10 18-28	46.4% 53.8% 70% 64.3%
NO. 22 2 3 11	Name Deng Gak Isalah Wong Charlie Moore Jordan Miller	G G G	Min 15:56 36:25 28:58 36:49	FG M-A 1-1 7-13 2-8 9-16	3P M-A 0-0 2-4 1-4 4-6	FT M-A 0-0 3-6 2-2 3-5	0 0 1 0 2	1 DR 1 4 1 3	тот 1 5 1 5	1 2 1 3	0 3 5 3	2 19 7 25	AS 1 4 4 0	0 1 2 3	ST 0 3 0	Bk 85 0 0 2	0 0 1 2 0	+/* 2 1 ·2 4	ľ	FG% 3PT% FT% FG% 3PT%	13-28 7-13 7-10 18-28 3-6	48.4% 53.8% 70% 64.3% 50.0%
NO. 22 2 3 11 23	i (FL) - 91 Name Deng Gak Isaiah Wong Charlie Moore Jordan Miller Kameron McO	G G G Gusty G	Min 15:56 36:25 28:58 36:49 36:33	FG M-A 1-1 7-13 2-8 9-16 6-11	3P M-A 0-0 2-4 1-4 4-6 2-3	FT M-A 0-0 3-6 2-2 3-5 6-7	08 0 1 0 2 0	1 DR 1 4 1 3 11	тот 1 5 1 5 11	PF 1 2 1 3 1	0 3 5 3 4	2 19 7 25 20	AS 1 4 4 0 5	0 1 2 3 2	ST 0 3 0 2	Bk 85 0 0 0 2 0	0 1 2 0 0 0	+/* 2 1 ·2 4 8	200	FG% 3PT% FT% FG% 3PT% FT%	13-28 7-13 7-10 18-28 3-6 12-16	48.4% 53.8% 70% 64.3% 50.0% 75%
NO. 22 2 3 11 23 1	ii (FL) - 91 Name Deng Gak Isaiah Wong Charlie Moore Jordan Miller Kameron McC Anthony Walk	G G G Gusty G ar	Min 15:56 36:25 28:58 36:49 36:33 23:15	FG M-A 1-1 7-13 2-8 9-16 6-11 4-4	3P M-A 0-0 2-4 1-4 4-6 2-3 0-0	FT M-A 0-0 3-6 2-2 3-5 6-7 3-4	05 0 1 0 2 0 1	1 4 1 3 11 3	тот 1 5 1 5 11 4	1 2 1 3 1 3	0 3 5 3 4 2	2 19 7 25 20 11	AS 1 4 4 5 0	0 1 2 3 2 0	ST 0 3 0 2 1	Bk 0 0 2 0 2	0 1 2 0 0 0 0	+/* 2 1 ·2 4 8 12	200	FG% 3PT% FT% 5G% 3PT% FT% FG%	13-28 7-13 7-10 18-28 3-6 12-16 31-56	48.4% 53.8% 70% 64.3% 50.0% 75% 55.4%
NO. 22 2 3 11 23 1 4	ii (FL) - 91 Name Deng Gak Isaiah Wong Charlie Moore Jordan Miller Kameron McC Anthony Walk Bensley Jose	G G G Gusty G ar ph	Min 15:56 36:25 28:58 36:49 36:33	FG M-A 1-1 7-13 2-8 9-16 6-11	3P M-A 0-0 2-4 1-4 4-6 2-3	FT M-A 0-0 3-6 2-2 3-5 6-7	0 1 0 2 0 1 0	1 4 1 3 11 3 1	тот 1 5 1 5 11 4 1	PF 1 2 1 3 1	0 3 5 3 4	2 19 7 25 20 11 7	AS 1 4 4 0 5 0	0 1 2 3 2 0	ST 0 3 0 2	Bk 85 0 0 0 2 0	0 1 2 0 0 0 0 0 0 0 0 0 0 0 0 0 0 0 0 0	+/* 2 1 ·2 4 8 12 18	200	FG% 3PT% FT% FG% 3PT% FT%	13-28 7-13 7-10 18-28 3-6 12-16	46.4% 53.8% 70% 64.3% 50.0% 75% 55.4% 52.6%
NO. 22 2 3 11 23 1 4	ii (FL) - 91 Name Deng Gak Isaiah Wong Charlie Moore Jordan Miller Kameron McC Anthony Walk Bensley Jose Rodney Miller	G G G Gusty G ar ph	Min 15:56 36:25 28:58 36:49 36:33 23:15 18:41	FG M-A 1-1 7-13 2-8 9-16 6-11 4-4 2-3	3P M-A 0-0 2-4 1-4 4-6 2-3 0-0 1-2	FT M-A 0-0 3-6 2-2 3-5 6-7 3-4 2-2	05 0 1 0 2 0 1	1 4 1 3 11 3	тот 1 5 1 5 11 4	1 2 1 3 1 3 3	70 0 3 5 3 4 2 2	2 19 7 25 20 11	AS 1 4 4 5 0	0 1 2 3 2 0	ST 0 3 0 2 1	Bk 0 0 2 0 2 0	0 1 2 0 0 0 0	+/* 2 1 ·2 4 8 12	200	FG% 3PT% FT% FG% 3PT% FG% 3PT% FT%	13-28 7-13 7-10 18-28 3-6 12-16 31-56 10-19 19-26	46.4% 53.8% 70% 64.3% 50.0% 75% 55.4% 52.6% 73.1%
NO. 22 2 3 11 23 1 4 14	ii (FL) - 91 Name Deng Gak Isaiah Wong Charlie Moore Jordan Miller Kameron McC Anthony Walk Bensley Jose Bodney Miller n	G G G Gusty G ar ph	Min 15:56 36:25 28:58 36:49 36:33 23:15 18:41	FG MA 1-1 7-13 2-8 9-16 6-11 4-4 2-3 0-0	3P M-A 0-0 2-4 1-4 4-6 2-3 0-0 1-2 0-0	FT M-A 0-0 3-6 2-2 3-5 6-7 3-4 2-2 0-0	0 1 0 2 0 1 0 0 2 2	1 4 1 3 11 3 1 0	TOT 1 5 1 5 11 4 1 0	PF 1 2 1 3 1 3 1 3 1	70 0 3 5 3 4 2 2	2 19 7 25 20 11 7 0	AS 1 4 4 0 5 0	0 1 2 3 2 0	ST 0 3 0 2 1	Bk 0 0 2 0 2 0	0 1 2 0 0 0 0 0 0 0 0 0 0 0 0 0 0 0 0 0	+/* 2 1 ·2 4 8 12 18	200	FG% 3PT% FT% FG% 3PT% FG% 3PT% FT%	13-28 7-13 7-10 18-28 3-6 12-16 31-56 10-19 19-26	46.4% 53.8% 70% 64.3% 50.0% 75% 55.4% 52.6%
NO. 22 2 3 11 23 1 4 14 Tear	ii (FL) - 91 Name Deng Gak Isaiah Wong Charlie Moore Jordan Miller Kameron McC Anthony Walk Bensley Jose Bodney Miller n	G G G Gusty G ar ph	Min 15:56 36:25 28:58 36:49 36:33 23:15 18:41	FG MA 1-1 7-13 2-8 9-16 6-11 4-4 2-3 0-0	3P M-A 0-0 2-4 1-4 4-6 2-3 0-0 1-2 0-0	FT M-A 0-0 3-6 2-2 3-5 6-7 3-4 2-2 0-0	0 1 0 2 0 1 0 0 2 2	1 4 1 3 11 3 1 0 2	тот 1 5 1 5 11 4 1 0 4	PF 1 2 1 3 1 3 1 3 1	FD 0 3 5 3 4 2 2 0	2 19 7 25 20 11 7 0 0	AS 1 4 4 0 5 0 1 0 1 5 15	TO 0 1 2 3 2 0 0 0 0 1 9	ST 0 3 0 2 1 1 0 7	Blc 00 00 20 20 00 4	00000000000000000000000000000000000000	+/* 2 1 -2 4 8 12 18 -3 8	200	FG% 3PT% FT% FG% 3PT% FG% 3PT% FT%	13-28 7-13 7-10 18-28 3-6 12-16 31-56 10-19 19-26	46.4% 53.8% 70% 64.3% 50.0% 75% 55.4% 52.6% 73.1%
NO. 22 2 3 11 23 1 4 14 Tear	ii (FL) - 91 Name Deng Gak Isaiah Wong Charlie Moore Jordan Miller Kameron McC Anthony Walk Bensley Jose Bodney Miller n	Gusty G gr ph Jr.	Min 15:56 36:25 28:58 36:49 36:33 23:15 18:41 03:23	FG M-A 1-1 7-13 2-8 9-16 6-11 4-4 2-3 0-0 31-56	3P M-A 0-0 2-4 1-4 4-6 2-3 0-0 1-2 0-0	FT M-A 0-0 3-6 2-2 3-5 6-7 3-4 2-2 0-0	0 1 0 2 0 1 0 0 2 2	1 4 1 3 11 3 1 0 2	тот 1 5 1 5 11 4 1 0 4	PF 1 2 1 3 1 3 1 3 1	FD 0 3 5 3 4 2 2 0	2 19 7 25 20 11 7 0 0	AS 1 4 4 0 5 0 1 0 1 5 15	TO 0 1 2 3 2 0 0 0 0 1 9	ST 0 3 0 2 1 1 0 7	Blc 00 00 20 20 00 4	00000000000000000000000000000000000000	+/+ 2 1 -2 4 8 12 18 -3	200	FG% 3PT% FT% FG% 3PT% FG% 3PT% FT%	13-28 7-13 7-10 18-28 3-6 12-16 31-56 10-19 19-26	46.4% 53.8% 70% 64.3% 50.0% 75% 55.4% 52.6% 73.1%
NO. 22 2 3 11 23 1 1 4 14 7 car Tota	ii (FL) - 91 Name Deng Gak Isaiah Wong Charlie Moore Jordan Miller Kameron McC Anthony Walk Bensley Jose Bensley Jose Bodney Miller n	Gusty G Gusty G aer ph Jr.	Min 15:56 36:25 28:58 36:49 36:33 23:15 18:41 03:23 ML	FG M-A 1-1 7-13 2-8 9-16 6-11 4-4 2-3 0-0 31-56 A	3P M-A 0-0 2-4 1-4 4-6 2-3 0-0 1-2 0-0 10-19	FT M-A 0-0 3-6 2-2 3-5 6-7 3-4 2-2 0-0	0 1 0 2 0 1 0 0 2 2	DR 1 4 1 3 11 3 1 0 2 26 NC	TOT 1 5 1 5 11 4 1 0 4 32 S M	PF 1 2 1 3 1 3 3 1 1 5	FD 0 3 5 3 4 2 2 0 19	2 19 7 25 20 11 7 0 0 91	AS 1 4 4 0 5 0 1 0 1 5 15	TO 1 2 3 2 0 0 0 1 9 schn	ST 0 3 0 2 1 1 0 7 7	Blc 0 0 2 0 2 0 0 4 Fou	00ks 8A 0 1 2 0 0 0 0 0 0 0 0 0 3 1 s::N	+/* 2 1 -2 4 8 12 18 -3 8	200	FG% 3PT% FT% FG% 3PT% FG% 3PT% FT%	13-28 7-13 7-10 18-28 3-6 12-16 31-56 10-19 19-26	46.4% 53.8% 70% 64.3% 50.0% 75% 55.4% 52.6% 73.1%
NO. 22 2 3 11 23 1 23 1 4 14 14 Tear Tota Bigg	i (FL) - 91 Name Deng Gak Isaiah Wong Charlie Moore Jordan Miller Kameron McC Anthony Walk Bensley Jose Rodney Miller n Is pest lead	G Gusty G Gar gh Jr. NCS 8 (2 nd 12:27)	Min 15:56 36:25 28:58 36:49 36:33 23:15 18:41 03:23 Min 11 (2 rd	FG M-A 1-1 7-13 2-8 9-16 6-11 4-4 2-3 0-0 31-56 A 1:45)	3P M-A 0-0 2-4 1-4 4-6 2-3 0-0 1-2 0-0 10-19 Point Turno	FT N-A 0-0 3-6 2-2 3-5 6-7 3-4 2-2 0-0 19-26	0 1 0 2 0 1 0 0 2 2	DR 1 4 1 3 11 3 11 3 10 2 26 NC 8	TOT 1 5 1 5 11 4 1 0 4 32 S M	PF 1 2 1 3 1 3 1 3 1 3 1 1 5 15	FD 0 3 5 3 4 2 2 0 19	2 19 7 25 20 11 7 0 0 91	AS 1 4 4 0 5 0 1 0 15 Te	0 1 2 3 2 0 0 0 1 9 schn	ST 0 3 0 2 1 1 0 7 7	Blc 0 0 2 0 2 0 0 4 Fou	0 0 1 2 0 0 0 0 0 0 3 1 5::N	+/* 2 1 -2 4 8 12 18 -3 8	200	FG% 3PT% FT% FG% 3PT% FG% 3PT% FT%	13-28 7-13 7-10 18-28 3-6 12-16 31-56 10-19 19-26	46.4% 53.8% 70% 64.3% 50.0% 75% 55.4% 52.6% 73.1%
NO. 22 2 3 11 23 1 23 1 1 4 14 14 Tear Tota Bigg	i (FL) - 91 Name Deng Gak Isalah Wong Charle Moorg Jordan Miller Kameron McC Anthony Walk Bensley Jose Rodney Miller In Is sest lead Scoring Run	G G G G G G G G G G G G G G G G G G G	Min 15:56 36:25 28:58 36:49 36:33 23:15 18:41 03:23 Min 11:(2 rd 10(2 rd	FG M-A 1-1 7-13 2-8 9-16 6-11 4-4 2-3 0-0 31-56 A 1:45)	3P M-A 0-0 2-4 1-4 4-6 2-3 0-0 1-2 0-0 10-19 Point Turno Paint	FT N-A 0-0 3-6 2-2 3-5 6-7 3-4 2-2 0-0 19-26 s from	000 1 0 2 0 1 0 2 6 6	DR 1 4 1 3 11 3 11 3 1 2 26 NC 8 38 38	TOT 1 5 1 5 11 4 1 0 4 32 S MI 1 1 4 32	PF 1 2 1 3 1 3 1 3 1 3 1 1 5 1 5 1 5 1 5 1 5 1	0 3 5 3 4 2 2 0 19	2 19 7 25 20 11 7 0 0 91	AS 1 4 4 0 5 0 1 0 15 Te	TO 0 1 2 3 2 0 0 1 9 echn Perii	ST 0 3 0 2 1 1 1 0 7 ical	Blk 0 0 2 0 2 0 0 2 0 0 4 Fou	00ks 00 1 2 0 0 0 0 0 0 0 0 0 0 0 0 0 0 0 0	+/* 2 1 -2 4 8 12 18 -3 8	200	FG% 3PT% FT% FG% 3PT% FG% 3PT% FT%	13-28 7-13 7-10 18-28 3-6 12-16 31-56 10-19 19-26	46.4% 53.8% 70% 64.3% 50.0% 75% 55.4% 52.6% 73.1%
NO. 22 2 3 11 23 1 23 1 4 14 14 Tear Tota Bigg Best	i (FL) - 91 Name Deng Gak Isaiah Wong Charle Moore Jordan Miller Kameron McC Bensley Jose Bensley Jose Bensley Jose Bensley Jose Bensley Jose Sensley Jose Sensley Jose Sensley Jose Sense Jose Se	G G G G G G G G G G G G G G G G G G G	Min 15:56 36:25 28:58 36:49 36:33 23:15 18:41 03:23 Min 11 (2 rd 10(2 rd)	FG M-A 1-1 7-13 2-8 9-16 6-11 4-4 2-3 0-0 31-56 A 1:45)	3P M-A 0-0 2-4 1-4 4-6 2-3 0-0 1-2 0-0 10-19 Point Turno Paint Second	FT N-A 0-0 3-6 2-2 3-5 6-7 3-4 2-2 0-0 19-26 s from	000 1 0 2 0 1 0 2 6 6	DR 1 4 1 3 11 3 11 3 1 2 26 NC 8 38 21	TOT 1 5 1 5 11 4 1 0 4 32 S MI 1 1 1 1 1 1 5 1 1 5 1 1 5 1 1 5 1 1 1 5 1 1 5 1 1 5 1 1 5 1 1 5 1 1 1 1 1 1 1 1 1 1 1 1 1	PF 1 2 1 3 1 3 1 1 15 IA 0 0 0	0 3 5 3 4 2 2 0 19	2 19 7 25 20 11 7 0 91	AS 1 4 4 0 5 0 1 1 0 15 Te by I	TO 0 1 2 3 2 0 0 1 9 echn Perii	ST 0 0 3 0 2 1 1 1 0 7 ical od S	Blc 0 0 2 0 2 0 0 2 0 0 4 Fou TO	00ks 00 1 2 0 0 0 0 0 0 0 0 0 0 0 0 0 0 0 0	+/* 2 1 -2 4 8 12 18 -3 8	200	FG% 3PT% FT% FG% 3PT% FG% 3PT% FT%	13-28 7-13 7-10 18-28 3-6 12-16 31-56 10-19 19-26	46.4% 53.8% 70% 64.3% 50.0% 75% 55.4% 52.6% 73.1%
NO. 22 2 3 11 23 1 4 14 14 Tear Tota Bigg Best Leac Time	i (FL) - 91 Name Deng Gak Isalah Wong Charle Moorg Jordan Miller Kameron McC Anthony Walk Bensley Jose Rodney Miller In Is sest lead Scoring Run	G G G G G G G G G G G G G G G G G G G	Min 15:56 36:25 28:58 36:49 36:33 23:15 18:41 03:23 Min 11 (2 rd 10(2 rd)	FG MA 1-1 7-13 2-8 9-16 6-11 4-4 2-3 0-0 31-56 A 1:45) 1:45)	3P M-A 0-0 2-4 1-4 4-6 2-3 0-0 1-2 0-0 10-19 Point Turno Paint Second	FT 84-A 0-0 3-6 2-2 3-5 6-7 3-4 2-2 0-0 19-26 s from overs ad Cha 3reaks	000 1 0 2 0 1 0 2 6 6	DR 1 4 1 3 11 3 11 3 1 2 26 NC 8 38 38	TOT 1 5 1 5 11 4 1 0 4 32 S MI 1 4 1 1 1 1 1 1 1 1 1 1 1 1 1	PF 1 2 1 3 1 3 1 3 1 1 15 IA 0 0 7	0 3 5 3 4 2 2 0 19 Pe	2 19 7 25 20 11 7 0 91	AS 1 4 4 0 5 0 1 1 0 15 Te by I	TO 0 1 2 3 2 0 0 0 1 9 9 chn Perii	ST 0 0 3 0 2 1 1 1 0 7 ical od S	Blc 0 0 2 0 2 0 0 2 0 0 4 Fou TO	000ks 84 0 1 2 0 0 0 0 0 0 0 0 0 0 0 0 0 0 0 0 0	+/* 2 1 -2 4 8 12 18 -3 8	200	FG% 3PT% FT% FG% 3PT% FG% 3PT% FT%	13-28 7-13 7-10 18-28 3-6 12-16 31-56 10-19 19-26	46.4% 53.8% 70% 64.3% 50.0% 75% 55.4% 52.6% 73.1%

NCAA							ke Fo 2 Wats			al Gab								Atten	dance: 3,3	50 75	
							2021	22 Me	r's Bas	lected							Dezai, Brett Har				
Wake Forest - 84		Be	cord: 11	1-3 (1-2										Ott	cas	AJ.	Deela, brett Har	mpson, Jus	sn Ponen	Swacu	40 . 97
			FG	3P	FT	Re	bour	nds	Foul	5	AS	TO		Block	s		Shooti	ing By P	eriod	1	26 - 07
NO. Name		Min	M-A	M-A	M-A	oR	DR	тот	PF F	2		10	51	DS D	۰.	•/•	1 st FG%	18-33	54.59	NO. I	Name
1 Isaiah Mucius		37:29	6-10	5.9	0.0	1	3	4	3 2		2	2	0	0		2	3PT%	2-10	20.09	0.	Jimmy
13 Dallas Walton	C	27:58	5-6	1-1	2.2	0	4	4	2 2		1	0	0	0		0	FT%	0-0	09		Cole S
0 Jake LaRavia		40:00	9-13	0-3	1-3	3	4	7	3 4		6	2	0			8	2 nd FG%	17-31	54.89		Jesse
4 Daivien Williamson		27:16	2-10	2.7	0.0		1	1	2 1	6	3	0	1			-7	3PT%	8-20	40.09		Joseph
31 Alondes Williams		29:31	6-14	2.6	1-3	3	3	6	3 7		7	3	2			18	FT%	4-8	509	35 F	Buddy
20 Khadim Sy		11:43	5-6	0-1	0-0	1	4	5	3 (0	1	0			-3	GM FG%	35-84	54.79	13 F	Benny
2 Cameron Hildreth		13:19	1.2	0-1	0-0	0	2	2	3 (2	2	1			-1	3PT%	10-30	33.39	10.5	Symir '
23 Lucas Taylor		02:09	0.0	0.0	0.0	0	0	0	0 0		0	1	0			-5	FT%	4-8	50.09	Team	
11 Carter Whitt		10:35	1-3	0-2	0-0	0	0	0	1 (2	2	1	0	1	4	Dead	Ball Reb	ounds:3,	• Total	
Team						1	0	1		0		0								Total	<u> </u>
Totals			35-64	10-3	4-8	9	21	30	20 1	5 84	23	13	5	1 .	2	-8				1 1	
Niami (FL) - 92		Rø	cord: 11								т	echni	ical	Fouls		NE				Miami	
Miami (FL) - 92			FG	3P	FT		lebou		Fou		1	TO	_	Bloc	ks	NE		ing By P		NO. I	Name
Miami (FL) - 92 NO. Name		Min	FG M-A	3P M-A	FT M-A		R DR	тот	PF I	TI O	AS	то	ST	Bloc	ks M	+/-	1 st FG%	16-27	59.39	NO. 1	Name Deng (
Miami (FL) - 92 NO. Name 22 Deng Gak		Min 20:32	FG M-A 2-3	3P M-A 0-0	FT 84-A 1-1	1	a da	тот 4	рег I 1	1 5	AS	то 0	ST 1	Bloc as	ks au 0	•/• 9	1 st FG% 3PT%	16-27 7-11	59.39 63.69	NO. 1 22 1 2 1	Name Deng (Isaiah
Miami (FL) - 92 NO. Name 22 Deng Gak 2 Isaiah Wong	G	Min 20:32 35:40	FG M-A 2-3 11-18	3P 8-A 0-0 1-5	FT 8-A 1-1 2-5	1	3 2	тот 4 2	рег н 1 1	1 5 3 2!	AS	TO 0	ST 1 0	Bloc ss 1 0	ks BA 0 1	+/• 9 6	1 st FG% 3PT% FT%	16-27 7-11 4-8	59.39 63.69 509	NO. 1 22 1 3 (Name Deng C Isaiah I Charlie
Miami (FL) - 92 NO. Name 22 Deng Gak	G	Min 20:32 35:40 33:17	FG M-A 2-3	3P M-A 0-0	FT 84-A 1-1	1	3 2 3	тот 4	PF 1 1 1	1 5	AS	то 0	ST 1 0 1	Bloc 85 1 0 0	ks 0 1 0	+/- 9 6 13	1 st FO% 3PT% FT% 2 nd FO%	16-27 7-11 4-8 16-25	59.39 63.69 509 64.09	NO. 1 22 1 3 0 11	Name Deng C Isaiah I Charlie Jordan
Miami (FL) - 92 NO. Name 22 Dong Gak 2 Isalah Wong 3 Charle Moore 11 Jordan Miller	G G	Min 20:32 35:40 33:17 35:48	FG M-A 2-3 11-18 6-7	3P M-A 0-0 1-5 3-3	FT 84A 1-1 2-5 3-4	1 0	3 2 3	тот 4 2 3	PF 1 1 1 0	1 5 3 2! 4 18	AS 0 5 4 7 2	TO 0 1	ST 1 0 1 2	Bloc ss 1 0	ks 0 1 0	+/• 9 6	1 st FO% 3PT% FT% 2 nd FO% 3PT%	16-27 7-11 4-8 16-25 2-7	59.39 63.69 509 64.09 28.69	NO. 1 22 (2) 3 (11 , 23)	Name Deng C Isaiah I Charlie Jordan Kamer
Miami (FL) - 92 NO. Name 22 Deng Gak 2 Isalah Wong 3 Charle Moore 11 Jordan Miller	G G G	Min 20:32 35:40 33:17	FG M-A 2-3 11-18 6-7 7-9	3P M-A 0-0 1-5 3-3 3-5	FT 8-A 1-1 2-5 3-4 0-0	1 0	3 2 3 0 7	TOT 4 2 3 1	PF 1 1 1 2	1 5 3 2! 4 18 1 1	AS 0 5 4 7 2 5 3	TO 0 1 0	ST 1 0 1	Bloc 85 1 0 0 0	ks 0 1 0 0	+/• 9 6 13 4	1 st FO% 3PT% FT% 2 nd FO%	16-27 7-11 4-8 16-25	59.39 63.69 509 64.09	NO. 1 22 1 3 (11 , 23 1 1)	Name Deng C Isaiah I Charlie Jordan Kamer Anthon
Miami (FL) - 92 NO. Name 22 Deng Gak 22 Isalah Wong 3 Charlie Moore 11 Jordan Miller 23 Kameron McGusty 1 Anthony Walker	G G G G	Min 20:32 35:40 33:17 35:48 37:03	FG M-A 2-3 11-18 6-7 7-9 2-8	3P M-A 0-0 1-5 3-3 3-5 1-4	FT 8-A 1-1 2-5 3-4 0-0 10-11	01 1 0 1 1	3 2 3 0 7 5	TOT 4 2 3 1 8	PF 1 1 1 1 2	1 5 3 2! 4 18 1 17 7 1!	AS 0 5 4 7 2 5 3	TO 0 1 0 4	ST 1 0 1 2 2	Bloc 85 1 0 0 0	ks 0 1 0 0 0	+/- 9 6 13 4 0	1 ⁴⁴ FG% 3PT% FT% 2 nd FG% 3PT% FT%	16-27 7-11 4-8 16-25 2-7 15-19	59.39 63.69 509 64.09 28.69 78.99	NO. 1 22 1 3 (11 , 23 1 1 / 21 5	Name Deng C Isaiah I Charlie Jordan Kamen Anthon Sam W
Miami (FL) - 92 NO. Name 22 Deng Gak 2 Isalah Wong 3 Charlie Moore 11 Jordan Miller 23 Kameron McGusty 1 Anthony Walker	G G G G	Min 20:32 35:40 33:17 35:48 37:03 22:52	FG M-A 2-3 11-18 6-7 7-9 2-8 3-6	3P 8-A 0-0 1-5 3-3 3-5 1-4 0-0	FT 8-A 1-1 2-5 3-4 0-0 10-11 2-4	01 0 0 1 1 0	8 DR 3 3 3 0 7 5 0	TOT 4 2 3 1 8 5	PF 1 1 1 1 2 5 4	1 5 3 2! 4 18 1 11 7 1! 3 8	AS 0 4 7 2 3 2 1	TO 0 1 0 4 3	1 0 1 2 2 2	Bloc 85 1 0 0 0 0 1	ks 0 1 0 0 0 0	+/- 9 6 13 4 0 2	1 ⁴⁴ FG% 3PT% FT% 2 nd FG% 3PT% FT% GM FG%	16-27 7-11 4-8 16-25 2-7 15-19 32-52	59.39 63.69 509 64.09 28.69 78.99 61.59	NO. 1 22 1 3 (11 - 23 1 1 / 21 5 4 1	Name Deng C Isaiah I Charlie Jordan Kamer Anthon Sam W Bensle
Miami (FL) - 92 NO. Name 22 Deng Gak 2 Isalah Wong 3 Charlie Moore 11 Jordan Miller 23 Kameron McGusty 1 Anthony Walker 4 Bensley Joseph	G G G G	Min 20:32 35:40 33:17 35:48 37:03 22:52 11:34	FG M-A 2·3 11·18 6·7 7·9 2·8 3·6 1·1	3P M-A 0-0 1-5 3-3 3-5 1-4 0-0 1-1	FT 84.4 1-1 2-5 3-4 0-0 10-11 2-4 1-2	1 0 0 1 1 0 0 0	R DR 3 2 3 0 7 5 0 0 7 0 0 0 0	TOT 4 2 3 1 8 5 0	PF 1 1 1 1 2 5 4	1 5 3 2! 4 18 1 17 7 1! 3 8 1 4	AS 0 4 7 2 3 7 2 3 2 1 0	TO 0 1 0 4 3	ST 1 0 1 2 2 2 1	Bloc ss 1 0 0 0 0 1 0	ks 0 1 0 0 0 0	+/- 9 6 13 4 0 2 6	1 ⁴¹ FO% 3PT% FT% 2 nd FO% 3PT% FT% GM FO% 3PT% FT%	16-27 7-11 4-8 16-25 2-7 15-19 32-52 9-18	59.39 63.69 509 64.09 28.69 78.99 61.59 50.09 70.49	NO. 1 22 1 2 1 3 0 11 . 23 1 1 J 21 5 4 E 55 1	Name Deng C Isaiah I Charlie Jordan Kamer Anthon Sam W Bensle
Miami (FL) - 92 NO. Name 22 Deng Gak 2 Isaiah Wong 3 Charlie Moore 11 Jordan Miller 23 Kameron McGusty 1 Anthony Walker 4 Bensiky Joseph 55 Wooga Poplar	G G G G	Min 20:32 35:40 33:17 35:48 37:03 22:52 11:34	FG M-A 2·3 11·18 6·7 7·9 2·8 3·6 1·1	3P M-A 0-0 1-5 3-3 3-5 1-4 0-0 1-1 0-0	FT 84-A 1-1 2-5 3-4 0-0 10-11 2-4 1-2 0-0	01 0 1 1 0 0 0 0 0	3 2 3 0 7 5 0 0 7 1 5 0 1 0	TOT 4 2 3 1 8 5 0	PF 1 1 1 1 2 5 4	1 5 3 25 4 18 1 11 7 15 3 8 1 4 0 0	AS 0 4 7 2 5 3 2 1 0	TO 0 1 0 4 3 0	ST 1 0 1 2 2 2 1	Bloc ss 1 0 0 0 0 1 0	ks 0 1 0 0 0 0 0 0	+/- 9 6 13 4 0 2 6	1 ⁴¹ FO% 3PT% FT% 2 nd FO% 3PT% FT% GM FO% 3PT% FT%	16-27 7-11 4-8 16-25 2-7 15-19 32-52 9-18 19-27	59.39 63.69 509 64.09 28.69 78.99 61.59 50.09 70.49	NO. 1 22 1 2 1 3 0 11 - 23 1 1 - 21 5 4 E 55 1	Name Deng C Isaiah I Charlie Jordan Kamen Kamen Anthon Sam W Bensle Wooga
Miami (FL) - 92 NO. Name 22 Deng Gak 2 Isalah Wong 3 Charle Moore 11 Jordan Miller 23 Kameron McGusty 1 Anthony Walker 4 Bensley Joseph 55 Wooga Poplar Team	G G G G	Min 20:32 35:40 33:17 35:48 37:03 22:52 11:34	FG M-A 2-3 11-18 6-7 7-9 2-8 3-6 1-1 0-0	3P M-A 0-0 1-5 3-3 3-5 1-4 0-0 1-1 0-0	FT 84-A 1-1 2-5 3-4 0-0 10-11 2-4 1-2 0-0	01 0 0 1 1 0 0 0 0 0	3 2 3 0 7 5 0 0 7 1 5 0 1 0	TOT 4 2 3 1 8 5 0 0 0	P# 1 1 1 1 2 5 4 2	1 5 3 25 4 18 1 11 7 15 3 8 1 4 0 0	AS 0 5 4 3 7 2 3 2 1 0 2 19	TO 0 1 0 4 3 0 1 0 9	ST 1 2 2 2 1 0	Bloc ss 1 0 0 0 1 0 0 1 0 0 0 1 0 0 0 1 0 0 0 0 0 0 0 0 0 0 0 0 0	ks 0 0 1 0 0 0 0 0 0	+/- 9 6 13 4 0 2 6 0 8	1 ⁴¹ FO% 3PT% FT% 2 nd FO% 3PT% FT% GM FO% 3PT% FT%	16-27 7-11 4-8 16-25 2-7 15-19 32-52 9-18 19-27	59.39 63.69 509 64.09 28.69 78.99 61.59 50.09 70.49	NO. 1 22 1 3 (11 - 23 k 1 - 21 5 4 k 55 V 7 Team	Name Deng C Isaiah I Charlie Jordan Kamen Kamen Anthon Sam W Bensle Wooga
Miami (FL) - 92 NO. Name 22 Deng Gak 2 Isatih Wong 3 Charle Moore 11 Jordan Miler 23 Kameron McCusty 1 Arthony Walker 4 Bensley Joseph 55 Wooga Poplar Team Totals WAK	GGG	Min 20:32 35:40 33:17 35:48 37:03 22:52 11:34 03:14 MIA	FG M-A 2-3 11-18 6-7 7-9 2-8 3-6 1-1 0-0 32-52	3P M-A 0-0 1-5 3-3 3-5 1-4 0-0 1-1 0-0	FT 84-A 1-1 2-5 3-4 0-0 10-11 2-4 1-2 0-0 19-25	01 0 0 1 1 0 0 0 0 0	3 2 3 0 7 5 0 0 7 1 5 0 1 0	TOT 4 2 3 1 8 5 0 0 1 24	P# 1 1 1 1 2 5 4 2 16	TI 5 3 2! 4 13 4 13 1 17 7 1! 3 8 1 4 0 0 0 20 93	AS 0 5 4 7 2 3 2 1 0 1 2 19 T	TO 0 1 0 4 3 0 1 0 9 9	ST 1 2 2 2 1 0 9	Bloc 85 1 0 0 1 0 1 0 2 Fouls	ks 0 0 1 0 0 0 0 0 0	+/- 9 6 13 4 0 2 6 0 8	1 ⁴¹ FO% 3PT% FT% 2 nd FO% 3PT% FT% GM FO% 3PT% FT%	16-27 7-11 4-8 16-25 2-7 15-19 32-52 9-18 19-27	59.39 63.69 509 64.09 28.69 78.99 61.59 50.09 70.49	NO. 1 22 (2) 3 (11) 23) 1 / 21 3 4 (55) Team Totals	Name Deng C Isaiah I Charlie Jordan Kamen Anthon Sam W Bensle Wooga
Miuni (PL) - 92 NO. Name 22 Dang Gak 2 Isabit Wong 3 Charle Moore 11 Jordan Miller 23 Kameron McGusty 1 Anthory Walker 4 Bensky Joseph 55 Wooga Poplar Team Teatals Biggest lead 0 (1 ⁴² 20:	G G G G 19 00) 19	Min 20:32 35:40 33:17 35:48 37:03 22:52 11:24 03:14 03:14 MIA 5 (1 ¹¹ 8	FG M-A 2-3 11-18 6-7 7-9 2-8 3-6 1-1 0-0 32-52 (22)	3P M-A 0-0 1-5 3-3 3-5 1-4 0-0 1-1 0-0 1-1 0-0 9-18 Points Turno	FT 84-A 1-1 2-5 3-4 0-0 10-11 2-4 1-2 0-0 19-23	01 0 0 1 1 0 0 0 0 0	3 3 3 0 7 5 0 7 1 5 0 1 0 1 1 2 1	TOT 4 2 3 1 8 5 0 0 1 24 K M 1 1	PF 1 1 1 1 1 2 5 4 2 16 7	TI 5 3 2! 4 13 4 13 1 17 7 1! 3 8 1 4 0 0 0 20 93	AS 0 5 4 7 2 3 2 1 0 1 2 19 T	TO 0 1 0 4 3 0 1 0 9 9 9 9	ST 1 1 2 2 2 1 0 9 ical d Sc	Bloc ss 1 0 0 0 1 0 0 2	ks 0 0 1 0 0 0 0 0 0	+/- 9 6 13 4 0 2 6 0 8	1 ⁴¹ FO% 3PT% FT% 2 nd FO% 3PT% FT% GM FO% 3PT% FT%	16-27 7-11 4-8 16-25 2-7 15-19 32-52 9-18 19-27	59.39 63.69 509 64.09 28.69 78.99 61.59 50.09 70.49	NO. 1 22 1 3 0 11 2 23 1 23 1 23 1 21 5 5 V Team Total	Name Deng C Isaiah 1 Charlie Jordan Kamen Anthon Sam W Bensle Wooga s s t lea
Norma (FL) - 92 NO. Name 22 Deng Gak 2 Isalah Wong 3 Charle Moore 11 Jordan MicGusty 13 Arthony Walker 4 Bensby Joseph 56 Wooga Poplat Team Feam Biggest lead 0 (1 ⁴⁷ 02) 865 Soring Bar), 7(1 ⁴¹ 14	G G G G 100) 11 56) 10	Min 20:32 35:40 33:17 35:48 37:03 22:52 11:34 03:14 MIA	FG M-A 2:3 11-18 6-7 7-9 2:8 3:6 1-1 0:0 32:52 32:52 (22)	3P M-A 0-0 1-5 3-3 3-5 1-4 0-0 1-1 0-0 9-18 Points Turno Paint	FT 84A 1-1 2-5 3-4 0-0 10-11 2-4 1-2 0-0 19-23 19-23	01 1 0 0 1 1 0 0 0 0 0 0 0 0 0 0 0 0 0	R DR 3 2 3 0 7 5 0 1 1 21 WAA 11 48	TOT 4 2 3 1 8 5 0 0 1 24 K M 1 3 3 1 3 4 5 5 0 0 1 24 5 5 1 1 3 5 1 1 3 5 1 1 3 5 1 1 3 5 1 1 3 5 1 1 1 1 1 1 1 1 1 1 1 1 1	PF 1 1 1 1 1 2 5 4 2 16 1 1 1 7 8	ro Ti 1 5 3 25 4 18 1 17 7 15 3 8 1 4 0 0 0 0 20 95 Perio	AS 0 4 7 2 3 7 2 3 2 1 0 2 19 To d by F	TO 0 1 0 4 3 0 1 0 9 9 echni	5T 1 2 2 2 1 0 9 9 1 1 0 9 1 1 0 1 2 2 1 0 1 1 0 1 2 2 1 0 1 0 1 1 0 1 2 2 1 0 1 1 1 1 1 1 1 1 1 1 1 1 1	Bloc as 1 0 0 0 1 0 0 1 0 0 1 0 0 2 Fouls TOT	ks 0 0 1 0 0 0 0 0 0	+/- 9 6 13 4 0 2 6 0 8	1 ⁴¹ FO% 3PT% FT% 2 nd FO% 3PT% FT% GM FO% 3PT% FT%	16-27 7-11 4-8 16-25 2-7 15-19 32-52 9-18 19-27	59.39 63.69 509 64.09 28.69 78.99 61.59 50.09 70.49	NO. 1 22 (2) 3 (11) 23) 21 5 4 E 55 (1) 75am Totals Bigge Best 5	Name Deng C Isaiah 1 Charlie Jordan Jordan Kamen Anthon Sam W Bensle Bensle Wooga s s s
Manni (FL) - 22 NO. Name 22 Deg Gak 2 Linsia Morg 3 Chale Morg 3 Chale Morg 13 John Miller 23 Kanzon McGazy 14 Bongkow 55 Woog Reglar Teals UPAR Biggest lead 0 (1**20) Lead Changes UPAR	G G G G 11 56) 10 0	Min 20:32 35:40 33:17 35:48 37:03 22:52 11:24 03:14 03:14 MIA 5 (1 ¹¹ 8	FG M-A 2:3 11-18 6-7 7-9 2:8 3-6 1-1 0-0 32:52 (22) (22)	3P M-A 0-0 1-5 3-3 3-5 1-4 0-0 1-1 0-0 9-18 9-18 Points Turno Paint Secon	FT 8-A 1-1 2-5 3-4 0-0 10-11 2-4 1-2 0-0 19-21 19-22 19-22 19-22 19-22 19-22	01 1 0 0 1 1 0 0 0 0 0 0 0 0 0 0 0 0 0	R DR 3 2 3 0 7 5 0 1 0 1 1 4 8 WAA 14 48 8 14 14 14 14 14 14 14 14 14 14	TOT 4 2 3 1 8 5 0 0 1 24 K M 1 3 4 6 6 6 6 6 7 7 7 7 7 7 7 7 7 7 7 7 7	PF 1 1 1 1 1 2 5 4 2 16 1 1 1 1 5 5 4 5 1 6 5 1 1 1 1 1 1 1 1 1 1 1 1 1 1 1 1	TI 5 3 2! 4 13 4 13 1 17 7 1! 3 8 1 4 0 0 0 20 93	AS 0 4 7 2 3 7 2 3 2 1 0 2 19 To d by F	TO 0 1 0 4 3 0 1 0 9 9 echni	5T 1 2 2 2 1 0 9 9 1 1 0 9 1 1 0 1 2 2 1 0 1 1 0 1 2 2 1 0 1 0 1 1 0 1 2 2 1 0 1 1 1 1 1 1 1 1 1 1 1 1 1	Bloc ss 1 0 0 0 1 0 1 0 2 Fouls soring	ks 0 0 1 0 0 0 0 0 0	+/- 9 6 13 4 0 2 6 0 8	1 ⁴¹ FO% 3PT% FT% 2 nd FO% 3PT% FT% GM FO% 3PT% FT%	16-27 7-11 4-8 16-25 2-7 15-19 32-52 9-18 19-27	59.39 63.69 509 64.09 28.69 78.99 61.59 50.09 70.49	NO. 1 22 (2) 3 (11) 23) 21 5 4 E 55 (1) 75am Totals Bigge Best 5	Name Deng C Isaiah 1 Charlie Jordan Jordan Kamen Anthon Sam W Bensle Bensle Wooga s s s
Norma (FL) - 92 NO. Name 22 Deng Gak 2 Isalah Wong 3 Charle Moore 11 Jordan MicGusty 13 Arthony Walker 4 Bensby Joseph 56 Wooga Poplat Team Feam Biggest lead 0 (1 ⁴⁷ 02) 865 Soring Bar), 7(1 ⁴¹ 14	G G G S S S S S S S S S S S S S S S S S	Min 20:32 35:40 33:17 35:48 37:03 22:52 11:24 03:14 03:14 MIA 5 (1 ¹¹ 8	FG 8-A 2-3 11-18 6-7 7-9 2-8 3-6 1-1 0-0 32-52 (22) (22)	3P M-A 0-0 1-5 3-3 3-5 1-4 0-0 1-1 0-0 9-18 Points Turno Paint	FT 8-A 1-1 2-5 3-4 0-0 10-11 2-4 1-2 0-0 19-21 19-22 1	01 1 0 0 1 1 0 0 0 0 0 0 0 0 0 0 0 0 0	R DR 3 2 3 0 7 5 0 1 1 21 WAA 11 48	TOT 4 2 3 1 8 5 0 0 1 24 K M 1 3 4 6 5 0 0 1 24 5 0 0 1 24 5 5 0 0 1 2 4 5 5 0 0 1 2 4 5 5 5 5 6 6 6 7 1 1 1 1 1 1 1 1 1 1 1 1 1	PF 1 1 1 1 1 2 5 4 2 16	ro Ti 1 5 3 25 4 18 1 17 7 15 3 8 1 4 0 0 0 0 20 95 Perio	AS 0 4 3 7 2 3 2 1 0 2 19 Tr 4 3 2 19 Tr 4 3 2 19 15 3 2 19 15 15 15 15 15 15 15 15 15 15	TO 0 1 0 4 3 0 1 0 9 9 9 9 9 9 9 9 9 9 9 9 9 9 9	ST 1 0 1 2 2 2 1 0 9 9 1 1 0 9 1 1 0 1 2 2 2 1 0 1 0 1 1 2 2 2 1 0 1 0 1 1 1 0 1 1 1 1 1 1 1 1 1 1 1 1 1	Bloc as 1 0 0 0 1 0 0 1 0 0 1 0 0 2 Fouls TOT	ks 0 0 1 0 0 0 0 0 0	+/- 9 6 13 4 0 2 6 0 8	1 ⁴¹ FO% 3PT% FT% 2 nd FO% 3PT% FT% GM FO% 3PT% FT%	16-27 7-11 4-8 16-25 2-7 15-19 32-52 9-18 19-27	59.39 63.69 509 64.09 28.69 78.99 61.59 50.09 70.49	NO. 1 22 (2) 3 (11) 23) 21 5 4 E 55 (1) 75am Totals Bigge Best 5	Name Deng C Isaiah 1 Charlie Jordan Kamen Anthon Sam W Bensle Wooga s Soorin Chang s Tied

					0	ficial	Bask	ethal	Βακ	Scor	w - Fi	nal	-	-	-		-	-			INC BOUPS
															ration: 2:05						
NCAA					01/05	5221	Natac	o Cent	er, C	oral C	lables	cra.								Attent	lance: 4,505
ALC: NO.						2	021-2	2 Meri	's Ba	sketb	al .										
-															c	Itticial	s: Rop	er Aye	rs, Bert Sr	nih, Tomr	ry Morrissey
Syracuse - 87		Re	cord: 7-																		
			FG	3P	FT		bou		Fo		TP	AS	то	ST		cks	+/-			ng By P	
NO. Name		Min	M-A	M-A	M-A			TOT		FD.		-	-	·	85	BA		181	FG%	17-31	54.8%
0 Jimmy Boehr		32:13	2.6	1-2	2-5	3	4	7	1	3	7	3	3	1	0	0	-10		3PT%	9-15	60.0%
21 Cole Swider	F	34:51	6-11	6-9	2-2	2	5	7	4		20	2	3	0	0	0	2		FT%	1-4	25%
14 Jesse Edwar		38:06	10-13	0-0	2-3	2	7	9	5		22	2	6	2	7	1	-3	270	FG%	12-27	44.4%
11 Joseph Giran			8-15	7-12	3-4	0	1	1	1		26	2	1	1	1	1	2		3PT%	8-17	47.1%
35 Buddy Boehe		35:21	2.7	2-6	3-4	1	4	5	5	3	9	6	5	1	0	0	-5		FT%	11-14	78.6%
13 Benny William		09:15	1-3	1-2	0-0	1	0	1	1	0	3	1	0	0	0	0	9	GN	FG%	29-58	50.0%
10 Symir Torren	ce	13:38	0-3	0-1	0-0	1	1	2	2	1	0	6	1	0	0	0	0		3PT%	17-32	53.1%
Team						2	2	4			0		0						FT%	12-18	68.7%
Totals			29-58	17-32	12-18	12	24	36	19	13	87	22	19	5	8	2	÷		Dead	Ball Reb	runds: 2,0
												Te	chn	ical	Fou	ls::N	ONE				
Miami (FL) - 88		Br	cord: 12	0.3 (4.0)																	
			FG	3P	FT	Br	hou	nds	Fo	als				1	Bl	wks.			Shooti	na By P	riod
NO, Name		Min	M-A	M-A	M-A	OR	DR	TOT	PF	10	TP	AS	то	ST	85	DA.	+/-	sat	FG%	12-35	34.3%
22 Deng Gak	F	06:17	0-0	0-0	0-0	0	0	0	0	0	0	0	0	0	0	0	-2		3PT%	4-14	28.6%
2 Isaiah Wong	G	29:34	3-9	0-3	8-9	0	2	2	3	6	14	3	0	1	0	2	-4		FT%	2.4	50%
3 Charlie Moon	9 G	36:35	8-14	6-10	3-4	0	5	5	4	3	25	6	1	1	1	0	7	270	FG%	17-30	56.7%
11 Jordan Miller	G	32:43	5-11	0-3	1-2	4	4	8	0	3	11	1	1	6	0	1	-3	-	3PT%	7-16	43.8%
23 Kameron Mo	Gusty G	36:14	8-15	2-5	1-1	3	2	5	3	2	19	5	3	3	0	3	8		FT%	17-20	85%
1 Anthony Wali	ver	12:06	0-2	0-0	4-4	1	1	2	1	2	4	0	1	1	0	1	8			29.65	44.6%
21 Sam Waarde													1	1					FG%		
	nburg	28:54	3-7	1-2	0-0	1	4	5	2	1	7	0	1	1	1	1	-1	GN	3PT%	29-65	38.7%
4 Bensley Jose		28:54	3.7	1.2	0-0	1 0	4	5	2									GN			
	ph						4 1 0			1	7		1	1	1	1	-1	Gw	3PT% FT%	11-30 19-24	38.7%
4 Bensley Jose	ph	12:36	2.6	2.6	0-0	0	1	1	0	1	76	0	1	1	1 0	1	-1 -1		3PT% FT%	11-30 19-24	38.7% 79.2%
4 Bensley Jose 55 Wooga Popla	ph	12:36	2-6 0-1	2.6	0-0 2-4	0 0 4	1 0 2	1 0	0	1 0 2	762	0	1 1 0	1	1 0	1	-1 -1		3PT% FT%	11-30 19-24	38.7% 79.2%
4 Bensley Jose 55 Wooga Popla Team	ph	12:36	2-6 0-1	2-6 0-1	0-0 2-4	0 0 4	1 0 2	1 0	0	1 0 2	7 6 2 0	0 1 0 16	1 1 0 2 10	1 1 0 14	1 0 0	1 0 0	-1 -1 -7		3PT% FT%	11-30 19-24	38.7% 79.2%
4 Bensley Jose 55 Wooga Popla Team	ph r	12:36 05:01	2-6 0-1 29-65	2-6 0-1	0-0 2-4	0 0 4	1 0 2	1 0	0	1 0 2	7 6 2 0	0 1 0 16	1 1 0 2 10	1 1 0 14	1 0 0	1 0 0	-1 -1 -7		3PT% FT%	11-30 19-24	38.7% 79.2%
4 Bensley Jose 55 Wooga Popla Team Totals	ph r SYR	12:36 05:01 MI	2-6 0-1 29-65	2-6 0-1 11-30	0-0 2-4	0 0 4	1 0 2	1 0 6 34	0 0 13	1 0 2 19	7 6 2 0 88	0 1 0 16 Te	1 1 0 2 10 chn	1 1 0 14	1 0 2 Fou	1 0 0 8 ls::N	-1 -1 -7		3PT% FT%	11-30 19-24	38.7% 79.2%
4 Bensley Jose 55 Wooga Popla Team Totals Biggest lead	ph r 18 (1 st 0:59)	12:36 05:01 MI 8 (2 nd	2-6 0-1 29-65 A 9:51)	2-6 0-1 11-30	0-0 2-4 19-24	0 0 4	1 0 2 21	1 0 6 34	0 0 13	1 0 2 19	7 6 2 0 88	0 1 0 16	1 1 2 10 chn	1 1 0 14	1 0 2 Fou	1 0 0 8 Is::N	-1 -1 -7		3PT% FT%	11-30 19-24	38.7% 79.2%
4 Bensley Jose 55 Wooga Popla Team Totals	ph r 18 (1 st 0:59)	12:36 05:01 MI	2-6 0-1 29-65 A 9:51)	2-6 0-1 11-30 Point	0-0 2-4 19-24	0 0 4	1 0 2 21 SY	1 0 6 34 8 M	0 0 13	1 0 2 19	7 6 2 0 88	0 1 0 16 Te	1 1 2 10 chn Perio	1 1 14 14 14 14	1 0 2 Fou	1 0 0 8 ls::N	-1 -1 -7		3PT% FT%	11-30 19-24	38.7% 79.2%
4 Bensley Jose 55 Wooga Popla Team Totals Biggest lead	SYR 18 (1 st 0:59) 10(1 st 12:42)	12:36 05:01 MI 8 (2 nd	2-6 0-1 29-65 A 9:51)	2-6 0-1 11-30 Point Turno Paint	0-0 2-4 19-24	0 0 4 13	1 0 2 21 SY	1 0 6 34 8 8 8	0 0 13 13	1 0 2 19	7 6 2 0 88	0 1 0 16 Te	1 1 2 10 chn Perio	1 1 0 14 cal	1 0 2 Fou	1 0 0 8 ls::N	-1 -1 -7		3PT% FT%	11-30 19-24	38.7% 79.2%
4 Bensley Jose 55 Wooga Popla Team Totals Biggest lead Best Scoring Run	ph r 18 (1 st 0:59) 10(1 st 12:42)	12:36 05:01 MI 8 (2 nd 10(2 nd	2-6 0-1 29-65 A 9:51)	2-6 0-1 11-30 Point Turno Paint Secon	0-0 2-4 19-24	0 0 4 13	1 0 2 21 SY 11 22	1 0 6 34 8 8 8 2 34	0 0 13 14	1 0 2 19 Pe	7 6 2 0 88	0 1 0 16 Te 15 44	1 1 2 10 chn Perie	1 1 14 14 14 14	1 0 2 Fou TC 8	1 0 8 ls::N	-1 -1 -7		3PT% FT%	11-30 19-24	38.7% 79.2%
4 Bensley Jose 55 Wooga Popla Team Totals Biggest lead Best Scoring Run Lead Changes	ph r 18 (1 st 0:59) 10(1 st 12:42)	12:36 05:01 MI 8 (2 nd 10(2 nd	2-6 0-1 29-65 A 9:51) 18:43)	2-6 0-1 11-30 Point Turno Paint Secon	0-0 2-4 19-24 s from wers and Cha Breaks	0 0 4 13	1 0 2 21 5 7 11 22 13	1 0 6 34 8 8 8 1 1	0 0 13 13	1 0 2 19 Pe	7 6 2 0 88	0 1 0 16 Te	1 1 2 10 chn Perie	1 1 14 14 14 14	1 0 2 Fou	1 0 8 ls::N	-1 -1 -7		3PT% FT%	11-30 19-24	38.7% 79.2%

<text></text>						
						March Constitute at Minut (F1) Game Duration: 154
Control Contro Control Control		Miami at #2 Duke Attentioner 9 314			ALC: N	
	NCAA		NCAA		NCAA	2021-22 Meris Rusketball
Number Stand Stand <t< td=""><td></td><td></td><td></td><td></td><td></td><td></td></t<>						
Name No Name No Name No Name No Name No Name No Name	Mami - 76		Miami (FL) - 64	Record: 13-4 (5-1)	North Carolina - 57	
No. Nom No	- 10			FG 3P FT Rebounds Fouls and the sea Blocks Shooting By Period		
$ \frac{1}{2} See Number log P 2 \ l = 0 \ $	NO Name		NO. Name	Min M-A M-A M-A OR DR TOT PF F0 IP AS ID SI BS BA *** 1# F0% 12.27 44.4%		
1 1					45 Brady Manek	
3 Control More G Jack 1			2 Isaiah Wong		1 Leaky Black	G 11:11 0-2 0-1 0-0 2 1 3 1 0 0 2 0 0 0 0 -13 24 F05 15-34 44.15
$\frac{11}{2} \frac{1}{2 convert Network of a base brit base$						
12 Among Mada 10 0 <t< td=""><td></td><td></td><td></td><td></td><td></td><td></td></t<>						
$\frac{1}{2} \log_2(\log_2 + \log_2 + \log_$						
$\frac{1}{2} concers from the transformed to the trans$						
$ \frac{1}{10000} \frac{1}{10000} \frac{1}{10000} \frac{1}{10000} \frac{1}{10000} \frac{1}{10000} \frac{1}{10000} \frac{1}{100000} \frac{1}{1000000} \frac{1}{1000000} \frac{1}{1000000} \frac{1}{10000000} \frac{1}{10000000} \frac{1}{10000000000000000000000000000000000$						
$\frac{ }{ $						
$ \frac{1}{1000} \frac{1}{100$						
Inter Inter <th< td=""><td></td><td></td><td></td><td></td><td>Team</td><td>2 2 4 0 0</td></th<>					Team	2 2 4 0 0
$\frac{1}{2 \cos k_{1} \cdot r_{1}} + \frac{1}{2 \cos k_{2} \cdot r_{2}} + \frac{1}{2 \cos k_{2} \cdot r_{2} \cdot r_{2}} + \frac{1}{2 \cos k_{2} \cdot r_{2} \cdot r_{2}} + \frac{1}{2 \cos k_{2} \cdot r_{2} \cdot r_{2}} + \frac{1}{2 \cos k_{2} \cdot r_{2} \cdot r_{2} - r_{2} - \frac{1}{2 \cos k_{2} \cdot r_{2} - r_{2$			Totals		Totals	22-65 6-30 7-11 15 30 45 18 13 57 13 14 1 5 1 -28
Bit N Bit N <th< td=""><td>Totals</td><td></td><td></td><td>Technical Fouls: NONE</td><td></td><td>Technical Fouls: NONE</td></th<>	Totals			Technical Fouls: NONE		Technical Fouls: NONE
Norm Norm <t< td=""><td></td><td>Technical Fouls::NONE</td><td>Florida State - 65</td><td></td><td>Miami (FL) - 65</td><td></td></t<>		Technical Fouls::NONE	Florida State - 65		Miami (FL) - 65	
No. Nom No. No	#2 Duke - 74	Record: 12-2 (2-1)				
Image: Normal Product Moreau Image: Normal Product Moreau <th< td=""><td></td><td>FG 3P FT Rebounds Fouls TO AS TO BLOCKS // Shooting By Period</td><td></td><td></td><td></td><td></td></th<>		FG 3P FT Rebounds Fouls TO AS TO BLOCKS // Shooting By Period				
0 0	NO. Name	Min NA NA NA OR DR TOT PF FD P AD DD BS BA *** 1= F0% 10.29 34.5%		F 31:39 2-7 1-3 2-2 2 6 8 1 1 7 2 1 1 0 1 2 3PT% 1-10 10.0%		F 23:38 7-9 5-6 2-4 0 2 2 1 4 21 2 0 1 1 1 23 3PT% 8-14 57.1%
6 6 6 6 8 6 9 8 9 8 9 9 7 8 9 7 8 9 7 8 9 7 8 9 7 8 9 7 8 9 7 8 9 7 8 9 7 8 9 7 8 9 7 8 9	0 Wendell Moore Jr.					
15 Max Willings C 232 61 0	5 Paolo Banchero	F 35:18 6-10 2-4 6-7 1 6 7 1 5 20 2 3 1 2 0 -7 FT% 8-8 100%				
1 Three Yeas 0 (1) (2) (2) (2) (1	15 Mark Williams	C 26:33 68 0.0 0.1 2 5 7 3 1 12 2 3 0 6 0 0 2nd F0% 17.30 56.7%				
1 1	1 Trevor Keels	G 36:16 2-11 1-6 4-4 3 3 6 1 5 9 4 0 0 0 1 -10 3PT% 2.9 22.2%				1426 0-0 0-0 1-2 1 0 1 1 1 1 0 1 0 0 0 22 GM PG5 29-50 46.05
12 Inclusion 2229 1.5 0.6 0.1 0.0 0.1 0.0 0.1 0.0	3 Jeremy Roach				4 Bensley Joseph	
21 Algebra in data 24 4.9 25 3.2 1.0 0 1.0 0	12 Theo John	02:29 1-1 0-0 0-0 0 1 1 0 0 2 0 1 0 0 0 2 0MF0% 27.59 45.8%			55 Wooga Poplar	
13. Jogs State 10. State	21 AJ Griffin	24:14 4-9 2-5 0-1 1 5 6 3 2 10 0 1 0 0 1 3 3PT% 6-21 28.6%				
Team 2 1 3 0 0 Team 1 1 2 0 0 1 1 2 0 0 1 1 2 0 0 1 1 2 0 0 1 1 2 0 0 1 1 2 0 0 1 1 2 0 0 1 1 2 0 0 1 1 2 0 0 1 1 2 0 0 1 1 2 0 0 0 0 1 1 2 0 0 0 0 1 1 2 0 0 0 0 1 1 2 0 0	13 Joey Baker	05:59 00 00 00 0 1 1 1 0 0 0 0 0 0 1 FPs 14:17 82.4%		22219 5-7 1-2 4-5 1 3 4 1 3 15 0 2 0 0 1 5 Dead Ball Rebounds: 1,		
Totals 27.08 (c) 57.06 (c) 10.00 (c) 1	Team	2 1 3 0 0 Dead Ball Rebounds: 1.0				
MAM DURE Fachts for distribute Difference Difference <thdifference< th=""> Difference <thdifference<< td=""><td>Totals</td><td>27-59 6-21 14-17 13 31 44 14 16 74 19 17 2 9 4 -2</td><td></td><td></td><td></td><td></td></thdifference<<></thdifference<>	Totals	27-59 6-21 14-17 13 31 44 14 16 74 19 17 2 9 4 -2				
MIAM DUKE Prints from MIAM DUKE Technical Evolution Technical Evolution Biggest lead § (1 ⁶ 4:26) § (1 ⁶ 4:26) § (1 ⁶ 2:26) (1 ⁶ 2:			Totals			29-63 13-28 14-22 8 31 39 13 18 85 16 4 10 1 5 28
Biggest lasd p(1 ⁺ Log) p(1 ⁺ Direct) p(1 ⁺ Log) p(1 ⁺ Direct) p(1 ⁺ Direct)<					l I.	Technical Fouls: NONE
Biggest lead 8 (1 ^{eff} 149) 8 (1 ^{eff} 220) 4 (1 ^{eff}				Points from UM FSU Paried by Paried Scoring		
				2:50) 4 (1 ¹¹¹ 8:28) Turnovers 21 15 1st 2nd TOT	Biggest lead 3/15	
	Best Scoring Run 10(1st 2:52	2) 13/1 ^{4/} 9/52) Paint 52 38	Best Scoring Run 9(1st 5	(16) 11(1 st 9:11) Paint 20 32		ar an analia and the second se
Lad Change 15 Second Change 12 14 MIAM 22 44 76	Lead Changes	15 Second Chance 12 14 MIAMI 32 44 76	Lead Changes	11 Second Chance 8 17 UM 29 35 64		
Times Tiel 5 Fast Brasis 6 2		10 East Branks 0 16	Times Tied	5 Fast Breaks 6 2 men as an		for the second sec
Immersion Immersion <t< td=""><td></td><td></td><td>Time with Lead 32:0</td><td>3 05:31 Bench 0 25 FSU 28 37 65</td><td></td><td></td></t<>			Time with Lead 32:0	3 05:31 Bench 0 25 FSU 28 37 65		

							264	al Ba	ske far	Day	Sec	ne - J	inal .				_			_		Tel: 2 100 PM
							Flo	orida	St.	at M	iaπ	ni (E	L)									aration: 2:10 Jance: 7.972
AFC	20.0					01	22.2		ico Ce				s, Fia.								Attend	sance: 7,972
and the								2021	-22 M	n's R	isket	ball										
																Officia	âș: Dri	an Dor	sey, R	symie Sty	ons, Tomr	ny Marrissey
Floric	la St 61		Re	cord: 13		_	_			_		_	_	_	_	-		-				
				FG	3P	FT		bou		Fo		TP	AS	то	ST		cks	4.64			ng By P	
	Name		Min	M-A	M-A	M-A	OR	DR		PF					i.	89	RA		142	FG%	18-32	56.3%
22	John Butler	F	12:32	1-4	0-2	0-2	1	3	4	2	2	2	1	1	0	1	1	1		3PT%	3-6	50.0%
24	Naheem McLeod	C	05:53	0-0	0-0	0-0	0	1	1	0	0	0	0	0	0	1	0	7		FT%	4-5	80%
0	RayQuan Evans	G	27:23	3-4	1-1	0-0	0	2	2	2	0	7	4	2	1	0	1	-7	200	FG%	7-20	35.0%
2	Anthony Polite	G	34:36	6-9	1-3	2.4	2	5	7	1	5	15	2	2	0	1	0	-4		3PT%	0-6	0.0%
4	Caleb Mills	G	32:14	7.9	0-1	2.2	0	3	3	1	4	16	1	7	1	2	0	-8		FTS	4-7	57.1%
1	Jalen Warley		12:37	2.4	0-0	0-0	0	1	1	0	1	4	4	0	2	0	0	8	GN	FG%	25.52	48.1%
10	Malik Osborne		22:51	1-10	0.2	2.2	4	4	8	4	2	4	0	0	2	0	1	-7		3PT%	3.12	25.0%
31	Wyatt Wikes		13:50	1.4	1.3	0.0	0	0	0	0	0	3	0	0	2	0	0	11		ET%	8,12	66.7%
35	Matthew Cleveland		21.55	2.5	0.0	0.0	2	5	7	2	0	4	1	1	0	0	0	.4	_	Deed	Rel Reb	sundar 1.0
11	Tanor Noom		06:55	2.2	0.0	2.2	0	2	2	2	1	6	0	0	0	0	0	4		Deau	an ree	annan 1,0
21	Cam'Bon Fletcher		05:59	0.1	0.0	0.0	0	1	1	4	0	0	1	0	0	0	1	4				
	Cam Hon Hetcher Harrison Prieto		03:15				0	0	0	1	0	0	1	0	0	0	0					
			03:15	0-0	0-0	0-0				1	U		0		0	0	0	0				
Tear							2	1	3			0		4								
Tota	ia l			25-52	3-12	8-12	11	28	39	16	15	61	14	17	8	5						
1.00													Te	chn	ical	Foul	Is::N	ONE				
1	(FL) - 60		Re	cord: 14									Te	chn	ical	Foul	Is::N	ONE				
1	i (FL) - 60		Re	cord: 14		FT	B	ebou	unds	Fo	uls			_	_	Foul				Shooti	ng By P	eriod
Mam	i (FL) - 60 Name		Re Min		-5 (6-2				unds	Fo	uls	тр	Ti AS	to	ical ST			ONE +/•	,10	Shooti FG%	ng By Pi 6-23	eriod 26.1%
Mam	Name	F		FG M-A	-5 (6-2 3P	FT				PF			AS	_	_	Blo	cks		142			
Miam NO.	Name Sam Waardenburg		Min 36:44	FG	-5 (6-2 3P M-A	FT M-A	08	DR	тот 2	PF 2	FD 2	8	AS 0	TO	ST 1	Blo as 3	cks BA	+/-	144	FG%	6-23	26.1%
Miam NO. 21 2	Name Sam Waardenburg Isalah Wong	G	Min 36:44 39:04	FG M-A 3-7 7-17	5 (6-2 3P M-A 2-6 3-8	FT M-A 0-0 5-6	0	2 4	тот 2 4	PF 2 3	FD 2 4	8 22	AS 0 2	TO	ST 1 2	Blo as 3 0	cks BA 0 1	*/* 3 -1	ľ	FG% 3PT% FT%	6-23 1-12 6-9	26.1% 8.3% 66.7%
Miam 21 2 3	Name Sam Waardenburg Isalah Wong Charlie Moore	G	Min 36:44 39:04 37:27	FG M-A 3-7 7-17 5-13	5 (6-2 3P M-A 2-6 3-8 0-3	FT M-A 0-0 5-6 2-3	0	2 4 2	2 4 3	2 3 2	FD 2 4 2	8 22 12	AS 0 2 2	TO 2 0 4	ST 1 2 0	Blo as 3 0 1	0 1	+/• 3 •1 1	ľ	FG% 3PT% FT% FG%	6-23 1-12 6-9 14-31	26.1% 8.3% 66.7% 45.2%
Miam NO. 21 2 3 11	Name Sam Waardenburg Isalah Wong Charlie Moore Jordan Miller	G G	Min 36:44 39:04 37:27 23:01	FG M-A 3-7 7-17 5-13 1-4	5 (8-2 3P 2-6 3-8 0-3 0-1	FT M-A 0-0 5-6 2-3 0-0	08	2 4 2 4	2 4 3 6	PF 2 3 2 4	FD 2 4 2 2 2	8 22 12 2	AS 0 2 2 1	TO 2 0 4 2	ST 1 2 0 2	Blo as 3 0 1 0	0 1 1 2	*/* 3 -1 1	ľ	FG% 3PT% FT% FG% 3PT%	6-23 1-12 6-9 14-31 6-13	26.1% 8.3% 66.7% 45.2% 46.2%
Miam NO. 21 2 3 11 23	Name Sam Waardenburg Isalah Wong Charlie Moore Jordan Miler Kameron McGusty	G G	Min 36:44 39:04 37:27 23:01 38:10	FG M-A 3-7 7-17 5-13 1-4 3-10	5 (6-2 3P 2-6 3-8 0-3 0-1 1-5	FT M-A 0-0 5-6 2-3 0-0 5-6	08 0 1 2 1	2 4 2 4 4	2 4 3 6 5	PF 2 3 2 4 1	FD 2 4 2 2 5	8 22 12 2 12	AS 0 2 2 1 4	TO 2 0 4	ST 1 2 0 2 2	Blo as 3 0 1 0 0	0ks 0 1 1 2	+/+ 3 -1 1 14 -5	206	FG% SPT% FT% FG% SPT% FT%	6-23 1-12 6-9 14-31 6-13 7-8	26.1% 8.3% 66.7% 45.2% 46.2% 87.5%
Miam 21 2 3 11 23 1	Name Sam Waardenburg Isaiah Wong Charlie Moore Jordan Miller Kameron McGusty Anthory Walker	G G	Min 36:44 39:04 37:27 23:01 38:10 03:14	FG M-A 3-7 7-17 5-13 1-4 3-10 0-0	5 (6-2 3P 2-6 3-8 0-3 0-1 1-5 0-0	FT N-A 0-0 5-6 2-3 0-0 5-6 0-0	08	2 4 2 4 4 4 0	TOT 2 4 3 6 5 0	PF 2 3 2 4 1 1	FD 2 4 2 2 5 0	8 22 12 2 12 12 0	AS 0 2 2 1 4 0	TO 2 0 4 2 0 1	ST 1 2 0 2 2 0	Blo 85 3 0 1 0 0 0	0 1 1 2 1 0	*/* 3 -1 1 14 -5 -6	206	FOS SPTS FTS FOS SPTS FTS FOS FOS	6-23 1-12 6-9 14-31 6-13 7-8 20-54	26.1% 8.3% 66.7% 45.2% 46.2% 87.5% 37.0%
Miam NO. 21 2 3 11 23 1 1 4	Name Sam Waardenburg Isalah Wong Charlie Moore Jordan Miler Kameron McGusty Anthony Walker Bersley Joseph	G G	Min 36:44 39:04 37:27 23:01 38:10 03:14 06:32	FG M-A 3-7 7-17 5-13 1-4 3-10 0-0 1-1	5 (8-2 3P 2-6 3-8 0-3 0-1 1-5 0-0 1-1	FT M-A 0-0 5-6 2-3 0-0 5-6 0-0 0-0 0-0	0 0 1 2 1 0 0	2 4 2 4 4 0 0	TOT 2 4 3 6 5 0 0	PF 2 3 2 4 1 1 1	FD 2 4 2 2 5 0 0	8 22 12 2 12 12 0 3	AS 0 2 1 4 0	TO 2 0 4 2 0 1 0	ST 1 2 2 2 0 0	Blo es 3 0 1 0 0 0 0	0 1 1 2 1 0 0	+/* 3 -1 1 14 -5 -6 5	206	FG% 3PT% FT% FG% 3PT% FG% 3PT%	6-23 1-12 6-9 14-31 6-13 7-8 20-54 7-25	26.1% 8.3% 66.7% 45.2% 46.2% 87.5% 37.0% 28.0%
Miam NO. 21 2 3 11 23 11 23 1 4 55	Name Sam Waardenburg Isalah Wong Charlie Moore Jordan Miler Kameron McGusty Anthony Walker Bensley Joseph Wooga Poplar	G G	Min 36:44 39:04 37:27 23:01 38:10 03:14 06:32 12:06	FG M-A 3.7 7.17 5.13 1.4 3.10 0.0 1.1 0.1	5 (62 3P 2-6 3-8 0-3 0-1 1-5 0-0 1-1 0-1	FT M-A 0-0 5-6 2-3 0-0 5-6 0-0 0-0 0-0 1-2	0 0 1 2 1 0 0 0	2 4 2 4 4 0 0 2	TOT 2 4 3 6 5 0 0 2	PF 2 3 2 4 1 1 1 0	FD 2 4 2 2 5 0 0 1	8 22 12 2 12 12 0 3 1	AS 0 2 2 1 4 0 0	TO 2 0 4 2 0 1 0 0	ST 1 2 0 2 2 0 0 0	Blo es 3 0 1 0 0 0 0 0 0	0 1 1 2 1 0 0 0	*/* 3 -1 1 14 -5 -6 5 -11	206	FG% 3PT% FT% FG% 3PT% FT% FG% 3PT% FT%	6-23 1-12 6-9 14-31 6-13 7-8 20-54 7-25 13-17	26.1% 8.3% 66.7% 45.2% 87.5% 37.0% 28.0% 76.5%
Miam NO. 21 2 3 11 23 11 23 1 4 55 22	Name Sam Waardenburg Isaiah Wong Charlie Moore Jordan Miller Kameron McGusty Anthony Walker Bersley Joseph Wooga Poplar Deng Gak	G G	Min 36:44 39:04 37:27 23:01 38:10 03:14 06:32	FG M-A 3-7 7-17 5-13 1-4 3-10 0-0 1-1	5 (8-2 3P 2-6 3-8 0-3 0-1 1-5 0-0 1-1	FT M-A 0-0 5-6 2-3 0-0 5-6 0-0 0-0 0-0	0 0 1 2 1 0 0 0 0 0	2 4 2 4 4 0 2 1	TOT 2 4 3 6 5 0 0 2 1	PF 2 3 2 4 1 1 1	FD 2 4 2 2 5 0 0	8 22 12 2 12 0 3 1 0	AS 0 2 1 4 0	TO 2 0 4 2 0 1 0 0 0	ST 1 2 2 2 0 0	Blo es 3 0 1 0 0 0 0	0 1 1 2 1 0 0	+/* 3 -1 1 14 -5 -6 5	206	FG% 3PT% FT% FG% 3PT% FT% FG% 3PT% FT%	6-23 1-12 6-9 14-31 6-13 7-8 20-54 7-25 13-17	26.1% 8.3% 66.7% 45.2% 46.2% 87.5% 37.0% 28.0%
Miam NO. 21 2 3 11 23 11 23 1 4 55 22 Tear	Name Sam Waardenburg Isalah Wong Charlis Moore Jordan Miles Kameron McGusty Anthony Walker Bensley Joseph Wooga Poplar Deng Gak n	G G	Min 36:44 39:04 37:27 23:01 38:10 03:14 06:32 12:06	FG M-A 3-7 7-17 5-13 1-4 3-10 0-0 1-1 0-1 0-1	5 (6-2 3P 3-4 2-6 3-8 0-3 0-1 1-5 0-0 1-1 0-1 0-1 0-0	FT N-A 0-0 5-6 2-3 0-0 5-6 0-0 0-0 1-2 0-0	0 0 1 2 1 0 0 0 0 4	2 4 2 4 4 0 0 2 1 0	TOT 2 4 3 6 5 0 0 2 1 4	PF 2 3 2 4 1 1 1 0 1	FD 2 4 2 2 5 0 0 1 0	8 22 12 2 12 0 3 1 0 0	AS 0 2 2 1 4 0 0 0	TO 2 0 4 2 0 1 0 0 1 0 0	ST 1 2 2 0 0 0 0 0	Blo es 3 0 1 0 0 0 0 0 0	0 1 1 2 1 0 0 0 0 0	*/* 3 -1 1 14 -5 -6 5 -11	206	FG% 3PT% FT% FG% 3PT% FT% FG% 3PT% FT%	6-23 1-12 6-9 14-31 6-13 7-8 20-54 7-25 13-17	26.1% 8.3% 66.7% 45.2% 87.5% 37.0% 28.0% 76.5%
Miam NO. 21 2 3 11 23 11 23 1 4 55 22	Name Sam Waardenburg Isalah Wong Charlis Moore Jordan Miles Kameron McGusty Anthony Walker Bensley Joseph Wooga Poplar Deng Gak n	G G	Min 36:44 39:04 37:27 23:01 38:10 03:14 06:32 12:06	FG M-A 3.7 7.17 5.13 1.4 3.10 0.0 1.1 0.1	5 (62 3P 2-6 3-8 0-3 0-1 1-5 0-0 1-1 0-1	FT M-A 0-0 5-6 2-3 0-0 5-6 0-0 0-0 0-0 1-2	0 0 1 2 1 0 0 0 0 0	2 4 2 4 4 0 2 1	TOT 2 4 3 6 5 0 0 2 1	PF 2 3 2 4 1 1 1 0	FD 2 4 2 2 5 0 0 1	8 22 12 2 12 0 3 1 0	AS 0 2 2 1 4 0 0	TO 2 0 4 2 0 1 0 0 0	ST 1 2 0 2 2 0 0 0	Blo es 3 0 1 0 0 0 0 0 0	0 1 1 2 1 0 0 0	*/* 3 -1 1 14 -5 -6 5 -11	206	FG% 3PT% FT% FG% 3PT% FT% FG% 3PT% FT%	6-23 1-12 6-9 14-31 6-13 7-8 20-54 7-25 13-17	26.1% 8.3% 66.7% 45.2% 87.5% 37.0% 28.0% 76.5%
Miam NO. 21 2 3 11 23 11 23 1 4 55 22 Tear	Name Sam Waardenburg Isalah Wong Charlis Moore Jordan Miles Kameron McGusty Anthony Walker Bensley Joseph Wooga Poplar Deng Gak n	G G	Min 36:44 39:04 37:27 23:01 38:10 03:14 06:32 12:06	FG M-A 3-7 7-17 5-13 1-4 3-10 0-0 1-1 0-1 0-1	5 (6-2 3P 3-4 2-6 3-8 0-3 0-1 1-5 0-0 1-1 0-1 0-1 0-0	FT N-A 0-0 5-6 2-3 0-0 5-6 0-0 0-0 1-2 0-0	0 0 1 2 1 0 0 0 0 4	2 4 2 4 4 0 0 2 1 0	TOT 2 4 3 6 5 0 0 2 1 4	PF 2 3 2 4 1 1 1 0 1	FD 2 4 2 2 5 0 0 1 0	8 22 12 2 12 0 3 1 0 0	AS 0 2 1 4 0 0 0 0 9	TO 2 0 4 2 0 1 0 0 0 0 1 10	ST 1 2 0 2 2 0 0 0 0 0 7	Blo 85 3 0 1 0 0 0 0 0 0 0 4	0 1 1 2 1 0 0 0 0 0	+/- 3 -1 1 14 -5 -6 5 -11 -5 -1	2 ¹⁰ GN	FG% 3PT% FT% FG% 3PT% FT% FG% 3PT% FT%	6-23 1-12 6-9 14-31 6-13 7-8 20-54 7-25 13-17	26.1% 8.3% 66.7% 45.2% 87.5% 37.0% 28.0% 76.5%
Miam NO. 21 2 3 11 23 11 23 1 4 55 22 Tear	Name Sam Waardenburg Isalah Wong Charlie Moore Jordan Miler Kameron McGusty Anthony Walker Bensley Joseph Wooga Poplar Deng Gak n Is	GGG	Min 36:44 39:04 37:27 23:01 38:10 03:14 06:32 12:06 03:42	FG M-A 3-7 5-13 1-4 3-10 0-0 1-1 0-1 0-1 20-54	5 (6-2 3P M-A 2-6 3-8 0-3 0-1 1-5 0-0 1-1 0-1 0-1 0-0 7-25	FT M-A 0-0 5-6 2-3 0-0 5-6 0-0 0-0 1-2 0-0 1-2 0-0 1-2 0-0	08 0 1 2 1 0 0 0 0 0 4 8	2 4 2 4 4 0 0 2 1 0 19	TOT 2 4 3 6 5 0 0 2 1 4 27	PF 2 3 2 4 1 1 1 1 0 1 1 15	FD 2 4 2 2 5 0 0 1 0	8 22 12 2 12 0 3 1 0 0	AS 0 2 1 4 0 0 0 0 9	TO 2 0 4 2 0 1 0 0 0 0 1 10	ST 1 2 0 2 2 0 0 0 0 0 7	Blo 85 3 0 1 0 0 0 0 0 0 0 4	0 1 1 2 1 0 0 0 0 5	+/- 3 -1 1 14 -5 -6 5 -11 -5 -1	2 ¹⁰ GN	FG% 3PT% FT% FG% 3PT% FT% FG% 3PT% FT%	6-23 1-12 6-9 14-31 6-13 7-8 20-54 7-25 13-17	26.1% 8.3% 66.7% 45.2% 87.5% 37.0% 28.0% 76.5%
Miam NO. 21 2 3 11 23 11 23 11 4 55 22 Tear Tota	Name Sam Waardenburg Isalah Wong Charlie Moore Jordan Miler Kameron McGusty Anthony Walker Bensley Joseph Wooga Poplar Deng Gak n 14 15	GGG	Min 36:44 39:04 37:27 23:01 38:10 03:14 06:32 12:06 03:42 MI	FG M-A 3.7 7.17 5.13 1.4 3.10 0.0 1.1 0.1 0.1 0.1 20.54 A	-5 (6-2 3P M-A 2-6 3-8 0-1 1-5 0-0 1-1 0-0 1-1 0-0 7-25 Point	FT N-A 0-0 5-6 0-0 0-0 1-2 0-0 1-2 0-0 1-2 0-0	08 0 1 2 1 0 0 0 0 0 4 8	2 4 4 4 0 2 1 0 19	ToT 2 4 3 6 5 0 0 2 1 4 27 5	PF 2 3 2 4 1 1 1 1 1 1 1 5	FD 2 4 2 2 5 0 0 1 0 16	8 22 12 2 12 0 3 1 0 0 60	AS 0 2 2 1 4 0 0 0 0 0 0 1 1 4 0 0 0 0 0 0 0 0 0 0 0 0 0	TO 2 0 4 2 0 1 0 0 0 1 10 20 0 0 1 10 20 7 10 20 7 10 20 7 10 10 10 10 10 10 10 10 10 10 10 10 10	ST 1 2 2 0 0 0 0 0 7 ical	Blo ss 3 0 1 0 0 0 0 0 0 0 0 0 0 0 0 0	cks BA 0 1 1 2 1 0 0 0 0 0 0 0 0 0 0 0 0 0	+/- 3 -1 1 14 -5 -6 5 -11 -5 -1	2 ¹⁰ GN	FG% 3PT% FT% FG% 3PT% FT% FG% 3PT% FT%	6-23 1-12 6-9 14-31 6-13 7-8 20-54 7-25 13-17	26.1% 8.3% 66.7% 45.2% 87.5% 37.0% 28.0% 76.5%
Miam NO. 21 2 3 11 23 11 23 11 4 55 22 Tear Tota Bigg	Sam Waardsorburg Baalah Woong Jordan Miler Kameron McGusty Anthony Walkar Bensley Joseph Wooga Poplar Deng Gak n Is Set Lead 26 (2011)	G G G 9.33)	Min 36:44 39:04 37:27 23:01 38:10 03:14 06:32 12:06 03:42 MI 0 (1#2)	FG MAA 3-7 7-17 5-13 1-4 3-10 0-0 1-1 0-1 0-1 0-1 20-54 A 20:00	5 (6-2 3P 3-A 2-6 3-8 0-3 0-1 1-5 0-0 1-1 0-0 7-25 Poin Turn	FT 0-0 5-6 2-3 0-0 5-6 0-0 0-0 1-2 0-0 13-17 13-17 0vers	08 0 1 2 1 0 0 0 0 0 4 8	2 4 2 4 4 0 0 2 1 0 19	TOT 2 4 3 6 5 0 0 2 1 4 27 SU 1 10	PF 2 3 2 4 1 1 1 1 1 1 5 15	FD 2 4 2 2 5 0 0 1 0 16	8 22 12 2 12 0 3 1 0 0 60	AS 0 2 2 1 4 0 0 0 0 0 9	TO 2 0 4 2 0 1 0 0 0 1 10 20 0 0 1 10 20 0 0 1 10 20 0 0 10 20 0 10 10 10 10 10 10 10 10 10 10 10 10	ST 1 2 2 0 0 0 0 0 7 ical	Blo s 3 0 1 0 0 0 0 0 0 0 0 0 0 0 0 0	cks BA 0 1 1 2 1 0 0 0 0 0 0 0 0 0 0 0 0 0	+/- 3 -1 1 14 -5 -6 5 -11 -5 -1	2 ¹⁰ GN	FG% 3PT% FT% FG% 3PT% FT% FG% 3PT% FT%	6-23 1-12 6-9 14-31 6-13 7-8 20-54 7-25 13-17	26.1% 8.3% 66.7% 45.2% 87.5% 37.0% 28.0% 76.5%
Miam NO. 21 2 3 11 23 11 23 11 4 55 52 22 Tear Tota Bigg Best	Name Sam Waardenburg Isaah Worg Charle Morg Charle Morg Charle Morg Charle Morg Anthony Walee Bensley Joseph Bensley Joseph Mooga Poplar Deng Gak n Is E E E E E E E E E E E E E E E E E E	G G G 9:33) 504)	Min 36:44 39:04 37:27 23:01 38:10 03:14 06:32 12:06 03:42 MI 0 (1 ^{#1} 2 12(2 nd)	FG MAA 3-7 7-17 5-13 1-4 3-10 0-0 1-1 0-1 0-1 0-1 20-54 A 20:00	5 (6-2 3P N-A 2-6 3-8 0-3 0-1 1-5 0-0 1-1 0-0 7-25 Poin Turn Pain	FT NA 0.0 5.6 0.0 5.6 0.0 0.0 1.2 0.0 13.17 13.17 vvers	0 0 0 1 2 1 0 0 0 0 0 0 0 4 8	2 4 2 4 4 0 0 2 1 19	TOT 2 4 3 6 5 0 0 2 1 1 4 27 SU 1 10 40	PF 2 3 2 4 1 1 1 1 1 1 1 1 1 1 1 1 1 1 1 1 1 1	FD 2 4 2 2 5 0 0 1 0 16	8 22 12 2 12 0 3 1 0 0 60	AS 0 2 2 1 4 0 0 0 0 0 0 1 1 4 0 0 0 0 0 0 0 0 0 0 0 0 0	TO 2 0 4 2 0 1 0 0 1 10 achnol Peri	ST 1 2 2 0 0 0 0 0 0 0 0 0 0 0 0 0	Blo ss 3 0 1 0 0 0 0 0 0 0 0 0 0 0 0 0	cks a.A 0 1 1 2 1 0 0 0 0 0 0 0 0 0 0 0 0 0	+/- 3 -1 1 14 -5 -6 5 -11 -5 -1	2 ¹⁰ GN	FG% 3PT% FT% FG% 3PT% FT% FG% 3PT% FT%	6-23 1-12 6-9 14-31 6-13 7-8 20-54 7-25 13-17	26.1% 8.3% 66.7% 45.2% 87.5% 37.0% 28.0% 76.5%
Miam NO. 21 2 3 11 23 1 1 23 1 1 23 1 1 4 55 22 Tear Tota Bigg Best Lead	Name Sam Waardenburg Isalah Wong Charlie Moore Jordan Mike' Kamaron McClauly Arthory Walae Bendity Joseph Uong Gak It Is Sooring Run So (2 rd 1	G G G 9:33) 104)	Min 36:44 39:04 37:27 23:01 38:10 03:14 06:32 12:06 03:42 03:42 00:14 2 00:14 2 12:2 rd	FG MAA 3-7 7-17 5-13 1-4 3-10 0-0 1-1 0-1 0-1 0-1 20-54 A 20:00	5 (6-2 3P M-A 2-6 3-8 0-3 0-1 1-5 0-0 1-1 0-0 1-1 0-0 7-25 Point Paint Seco	FT 84.4 0.0 5-6 2.3 0.0 5-6 0.0 0.0 0.0 0.0 1.2 0.0 13-17 13-17 13-17 13-17 13-17 13-17	0 0 0 1 2 1 0 0 0 0 0 0 0 0 0 0 0 0 0 0	DR 2 4 2 4 4 0 0 2 1 0 19 19	TOT 2 4 3 6 5 0 0 2 1 4 27 SU 1 10 8	PF 2 3 2 4 1 1 1 1 1 1 1 1 1 5 20 26 9	FD 2 4 2 2 5 0 0 1 0 16	8 22 12 12 12 12 12 12 12 12 12 12 10 3 1 0 0 60	AS 0 2 2 1 4 0 0 0 0 0 1 1 1 1 1 1 1 1 1 1 1 1 1	TO 2 0 4 2 0 1 0 0 1 10 achnol Peri	ST 1 2 2 2 0 0 0 0 0 0 0 0 0 0 0 0 0	Blo as 3 0 1 0 0 0 0 0 0 0 0 0 0 0 0 0 0 0 0 0	cks a.A 0 1 1 2 1 0 0 0 0 0 0 0 0 0 0 0 0 0	+/- 3 -1 1 14 -5 -6 5 -11 -5 -1	2 ¹⁰ GN	FG% 3PT% FT% FG% 3PT% FT% FG% 3PT% FT%	6-23 1-12 6-9 14-31 6-13 7-8 20-54 7-25 13-17	26.1% 8.3% 66.7% 45.2% 87.5% 37.0% 28.0% 76.5%
Miam NO. 21 23 11 23 11 23 11 23 11 23 11 23 11 23 11 23 11 23 11 23 11 23 11 23 11 23 11 23 11 24 25 22 12 23 11 24 23 11 24 25 25 20 12 21 23 21 24 23 21 24 24 25 25 24 24 24 25 24 24 24 24 24 24 24 24 24 24 24 24 24	Name Sam Waardenburg Isaah Worg Charle Morg Charle Morg Charle Morg Charle Morg Anthony Walee Bensley Joseph Bensley Joseph Mooga Poplar Deng Gak n Is E E E E E E E E E E E E E E E E E E	G G G G 9.33) 9.33) 9.34) 0 0	Min 36:44 39:04 37:27 23:01 38:10 03:14 06:32 12:06 03:42 03:42 00:14 2 00:14 2 12:2 rd	FG M-A 3-7 7-17 5-13 1-4 3-10 0-0 1-1 0-1 0-1 0-1 20-54 8 20:00) 5:48)	5 (6-2 3P M-A 2-6 3-8 0-3 0-1 1-5 0-0 1-1 0-0 1-1 0-0 7-25 Point Paint Seco	FT 84.4 0.0 5-6 2.3 0.0 5-6 0.0 0.0 0.0 0.0 1.2 0.0 13-17 13	0 0 0 1 2 1 0 0 0 0 0 0 0 0 0 0 0 0 0 0	DR 2 4 2 4 4 0 0 2 1 0 19	TOT 2 4 3 6 5 0 0 2 1 1 4 27 SU 1 10 40	PF 2 3 2 4 1 1 1 1 1 1 1 1 1 1 1 1 1 1 1 1 1 1	FD 2 4 2 2 5 0 0 1 0 16	8 22 12 12 12 12 12 12 12 12 12 12 10 3 1 0 0 60	AS 0 2 2 1 4 0 0 0 0 0 1 1 1 1 1 1 1 1 1 1 1 1 1	TO 2 0 4 2 0 1 0 0 1 10 10 10 10 10 10	ST 1 2 2 2 0 0 0 0 0 0 0 0 0 0 0 0 0	Blo as 3 0 1 0 0 0 0 0 0 0 0 0 0 0 0 0 0 0 0 0	dks aA 0 1 1 2 1 0 0 0 0 0 5 5 1 1 1 1 1 1 1 1 1 1 1 1 1	+/- 3 -1 1 14 -5 -6 5 -11 -5 -1	2 ¹⁰ GN	FG% 3PT% FT% FG% 3PT% FT% FG% 3PT% FT%	6-23 1-12 6-9 14-31 6-13 7-8 20-54 7-25 13-17	26.1% 8.3% 66.7% 45.2% 87.5% 37.0% 28.0% 76.5%

					0	ficial	Basketbe	(I Bec	Sco	ne - Fi	nal	-	-	-	-	-				H4: 730 Ph
	Miami at Virginia Tech Game Duration: 1:54 Attendance: 7:05																			
NCAA					01/3	15/22 C	assel Co	leeum	Bac	skabur									~0800	anse: 7,00
						2	221-22 M	in's B	isket	bal										
														0	ficials	: Ted)	Valentin	e, Brian C	Connell, J	leb Hartnes
Miami - 78		He	EG	5-5 (7-2) 3P				le.		-	_				nks	_	-	0h	ta By Pr	and and
NO. Name		Min	PG M-A		FT		ounds		rp	TP	AS	то	ST			+/-		EQ%	14-27	51.9%
21 Sam Waarder	abura F	Min 35:46	M-A 4-4	M-A 2-2	M-A 2-2	0R	3 4	PF	2	10	0	1		85	8A 0	9		SPT%	4.9	51.9% 44.4%
2 Isaiah Wong	iburg F	35:46	4-4	1.2	3.3	1	3 4	1	2	12	0		0	1	2	6		3P1%		44.4%
 Isaian wong Charlie Moore 		34:44		3.6	0-0		2 2	3	1	12	6	2	1	1	2				44	
11 Jordan Miller	G		7-9	2-4	2-3		5 7	3	2	13	2	0	0	2	0	1		FG%	15-26	57.7%
							5 / 6 7			18	2				3			3PT%	7-9	77.8%
23 Kameron McC		32:14	7-14	3-4	2.2			2	2			3	1	0		10		FT%	5-6	83.3%
1 Anthony Walk		12:24	2.3	0.0	0-0		0 0	2	1	4	1	2	3	0	0			FG%	29-53	54.7%
4 Bensley Jose		13:27	0-1	0.0			0 0	1	0	0	0		0	0	1	-8		3PT%	11-18	61.1%
55 Wooga Poplar		02:05	0-0	0.0	0.0			0	0	0	0	0	0	0	0	0		FT%	9-10	90.0%
Team							0 1			0		0						Dead	Ball Rebo	ounds:1,0
Totals			29-53	11-18	9-10	5	17 22	13	9	78	14	10	10	4	6	3				
											Te	chni	ical	Fou	ls::N	ONE				
Virginia Tech - 75		Be	cord: 1	0-10 (2-7	n															
			FG	3P	FT	Bel	bounds	Fc	uls		45			Blo	icks			Shootin	tig By Pr	ariod
NO. Name		Min	M-A	M-A	M-A	on	DR TOT	PF	FD	TP	AS	10	ST	85	BA	+/-	, at	FG%	10-25	40.0%
22 Keve Aluma	F	32:25	5-8	1.2	3-3	1	2 3	1	2	14	3	1	1	3	1	-11		3PT%	7-16	43.8%
25 Justyn Mutts	F	29:21	4.7	1-1	0.0	5	5 10	4	2	9	8	4	0	1	2	8		FT%	4.6	66.7%
0 Hunter Cattoo	r G	36:34	4-9	4-8	1.1	0	2 2	1	2	13	2	1	1	0	0	-6	ond	FG%	15-25	60.0%
4 Nahiem Allevr	e G	28:17	4.9	3-5	2.2	1	1 2	1	1	13	0	1	0	0	0	-12		3PT%	6.10	60.0%
5 Storm Murphy	G	25:43	1-4	1-4	0-0	0	3 3	0	2	3	1	3	0	0	0	-5		FT%	8.9	88.9%
1 David N'Gues	san	18:14	2.3	0-1	2.4	0	2 2	1	2	6	1	0	0	0	0	-3	GM	EQ%	25.50	50.0%
3 Sean Pedula		14-17	1-4	1-1	1.2	0	2 2	1	1	4	1	4	0	0	1	2		397%	13-26	50.0%
13 Darius Maddo	x	15:09	4-6	2.4	3-3	1	2 3	0	1	13	4	0	0	2	0	12		FT%	12-15	80.0%
Team						1	0 1	17	-	0		0	-	-	-					wands 2.0
Totals			25-50	13-26	12-15	9	19 28	9	13	75	20	14	2	6	4	-3		- 380		
		-						1.0		1.0					is N					
			_								ie		-cdi	. 30		~ 4E				
	Canes	Hok		Points	from		Canes	Hok	es	Per	iod b	w Pr	erio	d Sc	orin	7				
Biggest lead	11 (1 st 13:18)	6 (2 nd	6:35)	Turno	vers		23	8	-			115		nd	TOT	4				
Best Scoring Run	12(1 st 14:20)	6(2 nd 1	(8:58)	Paint			30	20		H		1.00	-	-		1				
Lead Changes	14			Secor	d Cha	nce	10	8		C	anes	36	5 1	42	78	1				
Times Tied	9			Fast B	reaks		16	3		-	-	+	+		-	-				
Time with Lead	23.22	090	40	Rench			4	25		Ho	okies	31	11	44	75	1				



2021-22 Miami (FL) Men's Basketball Team Game-by-Game All games

Page 1/1 as of Jan 27, 2022

			Total		3-Point	ers	Free thr	ows		Rebo	ounds								
Opponent	Date	Score	FG-FGA	РСТ	3FG-3FGA	РСТ	FT-FTA	РСТ	OFF	DEF	тот	AVG	PF	Α	то	BLK	STL	PTS	AVG
Canisius	11/09/2021	77-67 W	29-60	.483	5-17	.294	14-22	.636	11	31	42	42.0	17	20	13	6	10	77	77.0
UCF	11/13/2021	89-95 L	26-57	.456	6-26	.231	31-39	.795	9	14	23	32.5	24	11	9	1	11	89	83.0
at Fla. Atlantic	11/16/2021	68-66 W	18-51	.353	2-10	.200	30-38	.789	9	27	36	33.7	21	4	10	2	2	68	78.0
Florida A&M	11/21/2021	86-59 W	31-62	.500	10-27	.370	14-21	.667	16	33	49	37.5	16	17	13	6	6	86	80.0
vs Dayton	11/25/2021	60-76 L	23-60	.383	4-20	.200	10-12	.833	6	18	24	34.8	14	8	9	0	9	60	76.0
vs North Texas	11/26/2021	69-63 W	26-48	.542	4-12	.333	13-16	.813	2	22	24	33.0	12	8	9	5	6	69	74.8
vs Alabama	11/28/2021	64-96 L	23-50	.460	4-17	.235	14-20	.700	4	19	23	31.6	16	6	13	2	8	64	73.3
at Penn St.	12/01/2021	63-58 W	25-58	.431	9-25	.360	4-5	.800	5	22	27	31.0	15	13	8	1	6	63	72.0
Clemson	12/04/2021	80-75 W	27-55	.491	11-25	.440	15-17	.882	4	17	21	29.9	14	18	8	6	7	80	72.9
Lipscomb	12/08/2021	76-59 W	33-64	.516	6-20	.300	4-5	.800	4	31	35	30.4	12	18	10	8	11	76	73.2
vs Fordham	12/12/2021	72-66 W	26-59	.441	5-16	.313	15-19	.789	10	31	41	31.4	15	8	11	0	4	72	73.1
Stetson	12/20/2021	82-72 W	28-62	.452	14-29	.483	12-20	.600	14	22	36	31.8	9	20	6	2	8	82	73.8
NC State	12/29/2021	91-83 W	31-56	.554	10-19	.526	19-26	.731	6	26	32	31.8	15	15	9	4	7	91	75.2
Wake Forest	01/01/2022	92-84 W	32-52	.615	9-18	.500	19-27	.704	3	21	24	31.2	16	19	9	2	9	92	76.4
Syracuse	01/05/2022	88-87 W	29-65	.446	11-30	.367	19-24	.792	13	21	34	31.4	13	16	10	2	14	88	77.1
at Duke	01/08/2022	76-74 W	32-70	.457	4-16	.250	8-11	.727	10	20	30	31.3	16	8	5	4	15	76	77.1
at Florida St.	01/11/2022	64-65 L	24-52	.462	9-21	.429	7-10	.700	6	19	25	30.9	17	15	11	5	10	64	76.3
North Carolina	01/18/2022	85-57 W	29-63	.460	13-28	.464	14-22	.636	8	31	39	31.4	13	16	4	1	10	85	76.8
Florida St.	01/22/2022	60-61 L	20-54	.370	7-25	.280	13-17	.765	8	19	27	31.2	15	9	10	4	7	60	75.9
at Virginia Tech	01/26/2022	78-75 W	29-53	.547	11-18	.611	9-10	.900	5	17	22	30.7	13	14	10	4	10	78	76.0
Total		1520	541-1151	.470	154-419	.368	284-381	.745	153	461	614	30.7	303	263	187	65	170	1520	76.0
Opponents		1438	529-1165	.454	178-492	.362	202-291	.694	214	501	715	35.8	323	307	280	70	96	1438	71.9

Miami (FL) Averages

Games Played	Points/ game	FG Pct	3FG Pct	FT Pct	Rebounds/ game	Assists/ game	Turnovers/ game	Assist/Turnover ratio	Steals/ game	Blocks/ game
20	76.0	47.0	36.8	74.5	30.7	13.2	9.4	1.4	8.5	3.3

	SPECIALITY STATS																		
Date	Oppon.	W/L	Big	.Lead	Ties	Lead	Lead	Time	Tied	Off	Turn.	In	Paint	2nd	.Chan.	Fast.	Brk.	Benc	hPts
			UM	OPP		Chng	UM	OPP		UM	OPP	UM	OPP	UM	OPP	UM	OPP	UM	OPP
11/9	Canisius	W	17	N/A	2	0	39:04	0:00	0:56	10	15	42	32	15	8	16	11	22	14
11/13	UCF	L	2	17	0	1	0:35	39:14	0:11	25	8	32	24	12	17	8	7	17	40
11/16	@ FAU	W	16	0	1	0	39:34	0:00	0:26	11	10	26	34	4	9	13	9	26	15
11/21	FAMU	W	30	0	0	0	38:58	0:00	1:02	13	11	36	32	20	14	11	15	24	7
11/25	v. Dayton	L	4	18	4	3	3:52	31:52	4:16	19	7	30	30	8	3	12	11	31	20
11/26	v. UNT	W	6	14	5	10	9:49	24:03	6:08	12	5	34	18	6	8	13	4	0	22
11/28	v. 'Bama	L	9	34	2	7	16:47	21:21	1:52	16	25	28	38	4	15	9	17	9	34
12/1	@ PSU	W	8	5	6	11	26:16	6:54	6:50	8	2	20	32	5	7	7	3	8	7
12/4	Clemson*	W	7	9	3	1	2:55	35:41	1:24	21	10	24	36	3	18	8	3	13	19
12/8	Lipscomb	W	19	3	3	6	33:11	3:18	3:31	17	13	44	30	5	7	12	18	5	28
12/12	v. Ford	W	14	4	6	11	29:11	6:23	4:26	11	10	34	26	6	9	12	15	14	16
12/20	Stetson	W	20	0	1	0	38:49	0:00	1:11	14	4	26	24	14	3	16	3	17	16
12/29	NC St.*	W	11	8	5	10	17:08	18:33	4:19	10	8	40	38	10	21	17	24	18	27
1/1	Wake*	W	15	0	0	0	39:20	0:00	0:40	17	11	38	48	6	14	7	4	12	14
1/5	'Cuse*	W	8	18	2	9	13:27	26:05	0:28	25	11	22	34	12	13	18	3	19	3
1/8	@Duke*	W	8	8	10	15	18:54	14:18	6:48	17	2	52	38	12	14	8	16	10	12
1/11	@FSU*	L	8	4	5	11	32:03	5:31	2:26	21	15	20	32	8	17	6	2	0	25
1/18	UNC*	W	33	3	1	1	36:42	2:32	0:46	30	5	24	30	11	11	13	4	10	21
1/22	FSU*	L	0	26	0	0	0:00	38:46	1:14	20	10	26	40	9	8	11	6	4	21
1/26	@VT*	W	11	6	9	14	23:22	9:40	6:58	23	8	30	20	10	8	16	3	4	23
n/a	TOTALS	15-5	Hi 33	Hi 34	65	110	459:57	284:11	55:52	340	190	628	636	180	224	233	178	263	384

SPECIALTY STATS



2021-22 Miami (FL) Men's Basketball Team High/Low Analysis All games

Miami (FL) - Game Highs

POINTS92Wake Forest (10/10/2022)91NC State (12/29/2021)92UC (11/13/2021)93UC (11/13/2021)FIEDD GOALS MADE33Lipscomb (12/08/2021)7433Lipscomb (12/08/2021)7523at Duke (01/08/2022)7632at Duke (01/08/2022)7632Vake Forest (01/01/2022)76354(31-56)76354(32-52)7654(32-52)7654(31-56)7654(31-56)7754(31-56)7878Syracuse (01/05/2022)7979Steson (12/20/2021)7979Steson (12/20/2021)7079Steson (12/20/2021)7079Steson (12/20/2021)7079Steson (12/20/2021)7079Steson (12/20/2021)7070Steson (12/20/2021)7170Steson (12/20/2021)7270Steson (12/20/2021)7470Steson (12/20/2021)7470Steson (12/04/2021)7670Steson (12/04/2021)7770Steson (12/04/2021)7870Steson (12/04/2021)7870Steson (12/04/2021)7970Steson (12/04/2021)7070Steson (12/04/2021)7170Steson (12/04/2021)7270Steson (12/04/2021)7370Steson (12/04/20	Mialili (FL) - Galile Highs			
89 UCF (11/13/2021) FIELD GOALS MADE 33 Lipscomb (12/08/2021) 32 at Duke (01/08/2021) 32 33 Lipscomb (12/08/2021) 32 4 at Duke (01/08/2022) 32 5 Syracuse (01/08/2022) 32 FIELD GOAL ATTEMPTS 65 Syracuse (01/08/2022) FIELD GOAL PERCENTAGE 615 (32-52) 5 (32-52) Wake Forest (01/01/2022) FIELD GOAL PERCENTAGE 615 (32-52) 5 (32-52) Wake Forest (01/01/2022) 5 (31-56) NC State (12/29/2021) 3 PT FG MADE 14 Stetson (12/20/2021) 3 PT FG PERCENTAGE 531 UCF (11/13/2021) 3 PT FG PERCENTAGE 511 (11-18) at Virginia Tech (01/26/2022) 526 (10-19) NC State (12/29/2021) 5 FREE THROWS MADE 33 UCF (11/13/2021) 538 at Fla. Atlantic (11/16/2021) 5 540 (15-17) Clemson (12/04/2021) 541	POINTS	92		Wake Forest (01/01/2022)
88Syracuse (01/05/2022)FIELD GOALS MADE33Lipscomb (12/08/2021)32at Duke (01/08/2022)3233Wake Forest (01/01/2022)FIELD GOAL ATTEMPTS70at Duke (01/08/2022)65597acuse (01/05/2022)FIELD GOAL PERCENTAGE.615(32-52)70At Duke (01/08/2022)71554(31-56)72Make Forest (01/01/2022)7374Stetson (12/20/2021)7414Stetson (12/20/2021)7537767672Stetson (12/20/2021)7773North Carolina (01/18/2022)7879Stetson (12/20/2021)7979Stetson (12/20/2021)7979Stetson (12/20/2021)7979Stetson (12/20/2021)7979Stetson (12/20/2021)7979Stetson (12/20/2021)7979Stetson (12/20/2021)7979Stetson (12/20/2021)7979Stetson (12/04/2021)7038at Fla. Atlantic (11/16/2021)7038at Fla. Atlantic (11/16/2021)7038at Fla. Atlantic (11/16/2021)7038at Fla. Atlantic (11/16/2021)7039CC faisius (11/09/2021)7172Cansisus (11/09/2021)7272Cansisus (11/09/2021)7374Stetson (12/04/2021)7474Syrause (01/08/2022)7574Gansisus (11/09		91		NC State (12/29/2021)
Field GOALS MADE86Fiorida A&M (11/21/2021)Field GOALS MADE33Lipscomb (12/08/2021)32at Duke (01/08/2022)3232Wake Forest (01/01/2022)Field GOAL ATTEMPTS70at Duke (01/08/2022)Field GOAL PERCENTAGE.615(32-52)ATTEMPTS.554(31-56)NC State (12/29/2021)3 PT FG MADE.14Stetson (12/20/2021)3 PT FG ATTEMPTS.29Stetson (12/20/2021)3 PT FG PERCENTAGE.611(11-18)at Virginia Tech (01/26/2022)3 PT FG PERCENTAGE.611(11-18)at Virginia Tech (01/26/2022)3 PT FG PERCENTAGE.611(11-18)at Virginia Tech (01/26/2022)3 PT FG PERCENTAGE.611(11-18)at Fla. Atlantic (11/16/2021)FREE THROWS MADE.31.002.0023 PT FG PERCENTAGE.30.002.0023 PT FG PERCENTAGE.31.002.0023 PT FG PERCENTAGE.30.002.0023 PT FG PERCENTAGE.31.002.0023 PT FG PERCENTAGE.31.002.0023 PT FG PERCENTAGE.30.002.0023 PT FG PERCENTAGE.31.002.0023 PT FG PERCENTAGE.30.002.0023 PT FG PERCENTAGE.30.002.0023 PT FG PERCENTAGE.30.002.0025 PERCENTAGE.30.002.0025 PERCENTAGE.30.002.0026 EDUNDS.42 <td< th=""><th></th><th>89</th><th></th><th>UCF (11/13/2021)</th></td<>		89		UCF (11/13/2021)
FIELD GOALS MADE 33 Lipscomb (12/08/2021) at Duke (01/08/2022) 32 Wake Forest (01/01/2022) FIELD GOAL ATTEMPTS 70 at Duke (01/08/2022) FIELD GOAL PERCENTAGE 615 (32-52) Wake Forest (01/01/2022) FIELD GOAL PERCENTAGE .615 (32-52) Wake Forest (01/01/2022) 3 PT FG MADE .14 Stetson (12/20/2021) 3 PT FG ATTEMPTS 30 Syracuse (01/05/2022) 3 PT FG PERCENTAGE .011 (11-18) at Virginia Tech (01/26/2022) 3 PT FG PERCENTAGE .011 (11-18) at Virginia Tech (01/26/2022) 3 PT FG PERCENTAGE .011 (11-18) at Virginia Tech (01/26/2022) 5266 (10-19) NC State (12/29/2021) 14 FREE THROW SMADE 31 UCF (11/13/2021) 14 FREE THROW ATTEMPTS .39 UCF (11/13/2021) 14 FREE THROW PERCENTAGE .900 (9-10) at Virginia Tech (01/26/2022) FREE THROW PERCENTAGE .39 UCF (11/13/2021) 20 REBOUNDS 49 Florida A&M (11/21/202		88		Syracuse (01/05/2022)
32 at Duke (01/08/2022) 32 Wake Forest (01/01/2022) FIELD GOAL ATTEMPTS 70 at Duke (01/08/2022) 56 Syracuse (01/05/2022) Syracuse (01/05/2022) FIELD GOAL PERCENTAGE 615 (32-52) Wake Forest (01/01/2022) 3 PT FG MADE 14 Stetson (12/20/2021) 3 PT FG ATTEMPTS 30 Syracuse (01/05/2022) 3 PT FG PERCENTAGE 111 North Carolina (01/18/2022) 3 PT FG PERCENTAGE 101 111-18) at Virginia Tech (01/26/2022) 3 PT FG PERCENTAGE 101 111-18) at Virginia Tech (01/26/2022) FREE THROWS MADE 31 UCF (11/13/2021) UCF (11/13/2021) FREE THROW PERCENTAGE 39 UCF (11/13/2021) UCF (11/16/2021) FREE THROW PERCENTAGE 30 at Fla. Atlantic (11/16/2021) at Fla. Atlantic (11/16/2021) FREE THROW PERCENTAGE 39 UCF (11/13/2021) at Fla. Atlantic (11/16/2021) FREE THROW PERCENTAGE 30 at Fla. Atlantic (11/16/2021) at Fla. Atlantic (11/16/2021) Stetson (12/20/2021) 38 at F		86		Florida A&M (11/21/2021)
32 Wake Forest (01/01/2022) FIELD GOAL ATTEMPTS 70 at Duke (01/08/2022) FIELD GOAL PERCENTAGE 615 Syracuse (01/05/2022) FIELD GOAL PERCENTAGE 615 (32-52) Wake Forest (01/01/2022) 3 PT FG MADE 14 Stetson (12/20/2021) 3 PT FG ATTEMPTS 30 Syracuse (01/05/2022) 3 PT FG PERCENTAGE 11 North Carolina (01/18/2022) 3 PT FG PERCENTAGE 11 11-181 X Virginia Tech (01/26/2022) 3 PT FG PERCENTAGE 11 11-181 X Virginia Tech (01/26/2022) FRE THROWS MADE 31 UCF (11/13/2021) UCF (11/13/2021) FREE THROW ATTEMPTS 39 UCF (11/13/2021) UCF (11/16/2021) FREE THROW PERCENTAGE 900 (9-10) at Virginia Tech (01/26/202) FREE THROW PERCENTAGE 30 at Fla. Atlantic (11/16/2021) FREE THROW PERCENTAGE 30 UCF (11/13/2021) ASISTS 20 Setson (12/20/2021) REBOUNDS 49 Florida AGM (11/21/2021) ASISISTS 20 Canisius (11	FIELD GOALS MADE	33		Lipscomb (12/08/2021)
FIELD GOAL ATTEMPTS 70 at Duke (01/08/2022) Syracuse (01/05/2022) FIELD GOAL PERCENTAGE 615 (32-52) Wake Forest (01/01/2022) 3 PT FG MADE 14 Stetson (12/20/2021) 3 PT FG ATTEMPTS 30 Syracuse (01/05/2022) 3 PT FG ATTEMPTS 30 Syracuse (01/05/2022) 3 PT FG PERCENTAGE 651 (11-18) 3 PT FG PERCENTAGE 651 (11-18) 526 (10-19) NC State (12/20/2021) 3 PT FG PERCENTAGE 651 (11-18) 526 (10-19) NC State (12/20/2021) FREE THROWS MADE 31 UCF (11/13/2021) 576 (10-19) NC State (11/16/2021) FREE THROW ATTEMPTS 39 UCF (11/13/2021) 788 at Fla. Atlantic (11/16/2021) FREE THROW PERCENTAGE 90 (9-10) 80 (15-17) Clemson (12/04/2021) REBOUNDS 49 Florida A&M (11/21/2021) 61 Stetson (12/20/2021) Canisius (11/09/2021) 70 Stetson (12/06/2022) Stetso		32		at Duke (01/08/2022)
field65Syracuse (01/05/2022)Field.615(32-52)Wake Forest (01/01/2022)3 PT FG MADE.554(01-50)NC State (12/29/2021)3 PT FG ATTEMPTS.30Stetson (12/20/2021)3 PT FG PERCENTAGE.31.00Syracuse (01/05/2022)3 PT FG PERCENTAGE.526(10-19)NC State (12/29/2021)FREE THROWS MADE.526(10-19)NC State (12/29/2021)FREE THROW ATTEMPTS.30UCF (11/13/2021)FREE THROW PERCENTAGE.31UCF (11/13/2021)FREE THROW PERCENTAGE.30UCF (11/13/2021)FREE THROW PERCENTAGE.30UCF (11/13/2021)STEALS.20Stetson (12/20/2021)STEALS.20Stetson (12/20/2021)STEALS.20Stetson (12/20/2021)STEALS.20Stetson (12/20/2021)TURNOVERS.31Upscomb (12/08/2021)TURNOVERS.33.41JD STEALS.34STEALS.35STEALS.34LICKED SHOTS.34LICKED SHOTS.34LICKED SHOTS.34JD STEALS.33STEALS.34LICKED SHOTS.34LICKED SHOTS.34 </th <th></th> <th>32</th> <th></th> <th>Wake Forest (01/01/2022)</th>		32		Wake Forest (01/01/2022)
FIELD GOAL PERCENTAGE .615 (32-52) Wake Forest (01/01/2022) 3 PT FG MADE 14 Stetson (12/20/2021) 3 PT FG ATTEMPTS 30 Syracuse (01/05/2022) 3 PT FG ATTEMPTS 30 Syracuse (01/05/2022) 3 PT FG PERCENTAGE .611 (11-18) at Virginia Tech (01/26/2022) 3 PT FG PERCENTAGE .611 (11-18) at Virginia Tech (01/26/2022) FREE THROWS MADE .526 (10-19) NC State (12/29/2021) FREE THROW ATTEMPTS 39 UCF (11/13/2021) UCF (11/13/2021) FREE THROW ATTEMPTS 39 UCF (11/13/2021) UCF (11/13/2021) FREE THROW PERCENTAGE .900 (9-10) at Virginia Tech (01/26/2022) REBOUNDS 49 Florida A&M (11/21/2021) Canisius (11/09/2021) ASSISTS 20 Stetson (12/20/2021) Stetson (12/20/2021) STEALS 15 at Duke (01/08/2022) Stetson (12/09/2021) Ganisius (11/09/2021) 6 Clanisius (11/09/2021) Ganisius (11/09/2021) Stracuse (01/05/2022) 8 15 at Duke (0	FIELD GOAL ATTEMPTS	70		at Duke (01/08/2022)
.554 (31-56) NC State (12/29/2021) 3 PT FG MADE 14 Stetson (12/20/2021) 13 North Carolina (01/18/2022) 3 PT FG ATTEMPTS 30 Stracuse (01/05/2022) 3 PT FG PERCENTAGE .611 (11-18) at Virginia Tech (01/26/2022) 5 FG PERCENTAGE .611 (11-18) at Virginia Tech (01/26/2022) FREE THROWS MADE .611 (11-18) at Virginia Tech (01/26/2022) FREE THROW ATTEMPTS .39 UCF (11/13/2021) FREE THROW ATTEMPTS .39 UCF (11/13/2021) FREE THROW PERCENTAGE .900 (9-10) at Fla. Atlantic (11/16/2021) FREE THROW PERCENTAGE .900 (9-10) at Fla. Atlantic (11/16/2021) FREE THROW PERCENTAGE .900 (9-10) at Fla. Atlantic (11/16/2021) REBOUNDS .49 Florida A&M (11/21/2021) REBOUNDS .49 Florida A&M (11/21/2021) STEALS .14 Syracuse (01/05/2022) BLOCKED SHOTS .8 Lipscomb (12/08/2021) 6 Clemson (12/08/2021) Canisius (11/		65		Syracuse (01/05/2022)
3 PT FG MADE 14 Stetson (12/20/2021) 3 PT FG ATTEMPTS 30 Syracuse (01/05/2022) 29 Stetson (12/20/2021) 29 3 PT FG PERCENTAGE .611 (11-18) at Virginia Tech (01/26/2022) 5 PT FG PERCENTAGE .611 (11-18) at Virginia Tech (01/26/2022) FREE THROWS MADE .526 (10-19) NC State (12/29/2021) FREE THROW ATTEMPTS 39 UCF (11/13/2021) 7 FEE THROW ATTEMPTS 39 UCF (11/13/2021) FREE THROW PERCENTAGE .900 (9-10) at Fla. Atlantic (11/16/2021) FREE THROW PERCENTAGE .900 (9-10) at Virginia Tech (01/26/2022) REBOUNDS 49 Florida &&M (11/21/2021) ASSISTS 20 Stetson (12/20/2021) STEALS 15 at Duke (01/08/2022) BLOCKED SHOTS 8 Lipscomb (12/08/2021) 6 Clemson (12/04/2021) Florida &&M (11/21/2021) 7 6 Clemson (12/08/2021) 8 Lipscomb (12/08/2021) Florida &&M (11/28/2021) <	FIELD GOAL PERCENTAGE	.615	(32-52)	Wake Forest (01/01/2022)
13North Carolina (01/18/2022)3 PT FG ATTEMPTS30Syracuse (01/05/2022)3 PT FG PERCENTAGE6.11(11-18)at Virginia Tech (01/26/2022)5 PT FG PERCENTAGE31(10-19)NC State (12/29/2021)FREE THROWS MADE31UCF (11/13/2021)6 BE CENTAGE33at Fla. Atlantic (11/16/2021)FREE THROW ATTEMPTS39UCF (11/13/2021)7 BE THROW PERCENTAGE900(9-10)at Virginia Tech (01/26/2022)8 BE CENTAGE900(9-10)at Virginia Tech (01/26/2022)8 BE CENTAGE900(9-10)at Virginia Tech (01/26/2022)8 BE CENTAGE900(9-10)at Virginia Tech (01/26/2022)8 CENTAGE10Stetson (12/20/2021)8 CENTAGE10at Duke (01/08/2022)8 CENTAGE15at Duke (01/08/2021)8 CENTAGE16Clemson (12/04/2021)8 CENTAGE16Clemson (12/04/2021)8 CENTAGE13Virginia Aki (11/21/2021)8 CENTAGE13Virginia Aki (11/21/2021)8 CENTAGE13Virginia Aki (11/21/2021)8 CENTAGE13Canisius (11/09/2021)8 CENTAGE13Canisius (11/09/2021)8 CENTAGE13Canisius		.554	(31-56)	NC State (12/29/2021)
3 PT FG ATTEMPTS 30 Syracuse (01/05/2022) Stetson (12/20/2021) 3 PT FG PERCENTAGE .611 (11-18) at Virginia Tech (01/26/2022) .526 (10-19) NC State (12/29/2021) FREE THROWS MADE 31 UCF (11/13/2021) 30 at Fla. Atlantic (11/16/2021) at Fla. Atlantic (11/16/2021) FREE THROW ATTEMPTS 39 UCF (11/13/2021) FREE THROW PERCENTAGE .900 (9-10) at Virginia Tech (01/26/2022) REBOUNDS .49 Florida A&M (11/21/2021) Canisius (11/09/2021) ASSISTS 20 Stetson (12/04/2021) Canisius (11/09/2021) STEALS 15 at Duke (01/08/2022) Stetson (12/08/2021) BLOCKED SHOTS 8 Lipscomb (12/08/2021) Ganisus (11/09/2021) 6 Clemson (12/04/2021) 6 Clemson (12/04/2021) 7 6 Lipscomb (12/08/2021) 5 8 Lipscomb (12/08/2021) 6 Clemson (12/04/2021) 6 Clemson (12/04/2021) 6 Clemson (12/04/2021) 7 6 Clemson (3 PT FG MADE	14		Stetson (12/20/2021)
29Stetson (12/20/2021)3 PT FG PERCENTAGE.611(11-18)at Virginia Tech (01/26/2022).526(10-19)NC State (12/29/2021)FREE THROWS MADE.31UCF (11/13/2021)30at Fla. Atlantic (11/16/2021)FREE THROW ATTEMPTS.39UCF (11/13/2021)FREE THROW PERCENTAGE.900(9-10)at Virginia Tech (01/26/2022)REBOUNDS.882(15-17)Clemson (12/04/2021)REBOUNDS.42Canisius (11/09/2021)ASSISTS.20Stetson (12/20/2021)STEALS.15at Duke (01/08/2022)BLOCKED SHOTS.88Lipscomb (12/08/2021)TURNOVERS.33VS Alabama (N) (11/21/2021)TURNOVERS.33VS Alabama (N) (11/28/2021)FURIS.34VS Alabama (N) (11/28/2021)FURIS.33VS Alabama (N) (11/28/2021)FURIS.34VC F (11/13/2021)FURIS.34VC F (11/13/2021)		13		North Carolina (01/18/2022)
3 PT FG PERCENTAGE .611 (11-18) at Virginia Tech (01/26/2022) FREE THROWS MADE 31 UCF (11/13/2021) at Fla. Atlantic (11/16/2021) FREE THROW ATTEMPTS 39 UCF (11/13/2021) at Fla. Atlantic (11/16/2021) FREE THROW PERCENTAGE 900 (9-10) at Virginia Tech (01/26/2022) FREE THROW PERCENTAGE 900 (9-10) at Virginia Tech (01/26/2022) REBOUNDS 49 Florida A&M (11/21/2021) ASSISTS 20 Stetson (12/04/2021) STEALS 15 at Duke (01/08/2022) STEALS 15 at Duke (01/08/2022) BLOCKED SHOTS 8 Lipscomb (12/08/2021) 6 Clemson (12/04/2021) 6 Clemson (12/04/2021) 7 13 vS Alabama (N) (11/21/2021) 6 Clemson (12/04/2021) 6 Clemson (11/09/2021) 7 6 Clemson (11/16/2021) 7 6 Clemson (11/12/12021) 7 6 Clemson (11/12/12021) 7 6 Clemson (11/	3 PT FG ATTEMPTS	30		Syracuse (01/05/2022)
Image: state s		29		Stetson (12/20/2021)
FREE THROWS MADE 31 UCF (11/13/2021) at Fla. Atlantic (11/16/2021) FREE THROW ATTEMPTS 39 UCF (11/13/2021) at Fla. Atlantic (11/16/2021) FREE THROW PERCENTAGE .900 (9-10) .882 at Virginia Tech (01/26/2022) REBOUNDS (15-17) Clemson (12/04/2021) ASSISTS 20 Stetson (12/20/2021) ASSISTS 20 Stetson (12/20/2021) STEALS 15 at Duke (01/08/2022) BLOCKED SHOTS 8 Lipscomb (12/08/2021) Gennsius (11/09/2021) 6 Clemson (12/04/2021) TURNOVERS 13 vs Alabama (N) (11/21/2021) Ganisius (11/09/2021) 6 Clemson (12/04/2021) Florida A&M (11/21/2021) 6 Clemson (12/04/2021) Florida A&M (11/21/2021) 6 Clemson (N) (11/28/2021) 13 Vs Alabama (N) (11/28/2021) 13 13 Florida A&M (11/21/2021) 13 Canisius (11/09/2021) 13 Florida A&M (11/21/2021) 13 Florida A&M (11/28/2021) 13 Clipsius (11/09/2021) <t< th=""><th>3 PT FG PERCENTAGE</th><th>.611</th><th>(11-18)</th><th>at Virginia Tech (01/26/2022)</th></t<>	3 PT FG PERCENTAGE	.611	(11-18)	at Virginia Tech (01/26/2022)
30at Fla. Atlantic (11/16/2021)FREE THROW ATTEMPTS39UCF (11/13/2021)38at Fla. Atlantic (11/16/2021)FREE THROW PERCENTAGE.900(9-10)at Virginia Tech (01/26/2022).882(15-17)Clemson (12/04/2021)REBOUNDS49Florida A&M (11/21/2021)ASSISTS20Stetson (12/20/2021)STEALS20Stetson (12/20/2021)BLOCKED SHOTS15at Duke (01/08/2022)BLOCKED SHOTS8Lipscomb (12/04/2021)6Clemson (12/04/2021)6Florida A&M (11/21/2021)6Florida A&M (11/21/2021)713vs Alabama (N) (11/28/2021)713Florida A&M (11/21/2021)6Florida A&M (11/21/2021)713Vs Alabama (N) (11/28/2021)FOULS24UCF (11/13/2021)		.526	(10-19)	NC State (12/29/2021)
FREE THROW ATTEMPTS 39 38 UCF (11/13/2021) at Fla. Atlantic (11/16/2021) FREE THROW PERCENTAGE .900 .882 (9-10) .882 at Virginia Tech (01/26/2022) Clemson (12/04/2021) REBOUNDS 49 42 Florida A&M (11/21/2021) Canisius (11/09/2021) ASSISTS 20 20 Stetson (12/20/2021) STEALS 15 31 at Duke (01/08/2022) 34 BLOCKED SHOTS 8 42 Lipscomb (12/08/2021) 6 40 Clemson (12/20/201) 44 Syracuse (01/05/2022) 8 40 Lipscomb (12/20/201) 6 41 Syracuse (01/05/2022) 8 41 Lipscomb (12/08/2021) 6 42 Clemson (11/20/2021) 6 43 Clemson (11/20/2021) 44 Syracuse (01/05/2022) 8 44 Syracuse (01/05/2022) 8 45 Lipscomb (12/08/2021) 46 Clemson (11/20/2021) 47 Canisius (11/09/2021) 48 Lipscomb (01/12/2021) 49 Florida A&M (11/21/2021) 40 Clemson (00/12/20/20) 41 Syracuse (01/09/2021) 41 <t< th=""><th>FREE THROWS MADE</th><th>31</th><th></th><th>UCF (11/13/2021)</th></t<>	FREE THROWS MADE	31		UCF (11/13/2021)
38 at Fla. Atlantic (11/16/2021) FREE THROW PERCENTAGE .900 (9-10) at Virginia Tech (01/26/2022) REBOUNDS 49 Florida A&M (11/21/2021) REBOUNDS 49 Florida A&M (11/21/2021) ASSISTS 20 Stetson (12/04/2021) STEALS 20 Stetson (12/20/2021) BLOCKED SHOTS 88 Lipscomb (12/08/2022) BLOCKED SHOTS 88 Lipscomb (12/08/2021) 6 Clemson (12/04/2021) Clemson (12/04/2021) 7 7 7 8 Lipscomb (12/08/2021) 7 7 7 8 Lipscomb (12/08/2021) 6 Clemson (12/04/2021) 6 Clemson (12/04/2021) 6 Florida A&M (11/21/2021) 7 7 7 7 13 7 7 7 7 7 7 7 8 Lipscomb (11/19/2021) 6 Florida A&M (11/21/2021) 7 7 <th< th=""><th></th><th>30</th><th></th><th>at Fla. Atlantic (11/16/2021)</th></th<>		30		at Fla. Atlantic (11/16/2021)
FREE THROW PERCENTAGE .900 (9-10) at Virginia Tech (01/26/2022) REBOUNDS 49 (15-17) Clemson (12/04/2021) REBOUNDS 49 Florida A&M (11/21/2021) ASSISTS 20 Stetson (12/20/2021) STEALS 20 Stetson (12/20/2021) BLOCKED SHOTS 15 at Duke (01/08/2022) BLOCKED SHOTS 8 Lipscomb (12/08/2021) 6 Clemson (12/04/2021) 7 9 Stracuse (01/05/2022) BLOCKED SHOTS 8 Lipscomb (12/08/2021) 6 Clemson (12/04/2021) Canisius (11/09/2021) 7 6 Clemson (12/04/2021) 7 6 Florida A&M (11/21/2021) 7 6 Clemson (N) (11/28/2021) 7 7 7 7 13 Florida A&M (11/21/2021) 7 13 Florida A&M (11/21/2021) 7 13 Florida A&M (11/21/2021) 7 13 Canisius (11/09/2021) 7 24 UCF (11/13/2021) </th <th>FREE THROW ATTEMPTS</th> <th>39</th> <th></th> <th>UCF (11/13/2021)</th>	FREE THROW ATTEMPTS	39		UCF (11/13/2021)
.882 (15-17) Clemson (12/04/2021) REBOUNDS 49 Florida A&M (11/21/2021) A2 Canisius (11/09/2021) ASSISTS 20 Stetson (12/04/2021) STEALS 20 Canisius (11/09/2021) STEALS 15 at Duke (01/08/2022) BLOCKED SHOTS 8 Lipscomb (12/08/2021) 6 Clemson (12/04/2021) 6 Clemson (12/04/2021) 7 6 Clemson (12/04/2021) 7 7 8 8 Lipscomb (12/08/2021) 7 6 Clemson (12/04/2021) 7 6 Clemson (12/04/2021) 7 6 Florida A&M (11/21/2021) 7 6 Canisius (11/09/2021) 7 13 Vs Alabama (N) (11/28/2021) 13 Florida A&M (11/21/2021) 13 Canisius (11/09/2021) 13 Canisius (11/09/2021) 13 Canisius (11/09/2021) 13 Canisius (11/09/2021) 13 Canisius (11/09/2021		38		at Fla. Atlantic (11/16/2021)
REBOUNDS 49 Florida A&M (11/21/2021) ASSISTS 20 Canisius (11/09/2021) ASSISTS 20 Stetson (12/20/2021) STEALS 15 at Duke (01/08/2022) BLOCKED SHOTS 8 Lipscomb (12/08/2021) 6 Clemson (12/04/2021) 6 Clemson (12/04/2021) 6 Clemson (11/09/2021) 7 6 7 Canisius (11/09/2021) 6 Florida A&M (11/21/2021) 6 Clemson (12/04/2021) 7 6 7 Canisius (11/09/2021) 7 7 7 13 7 Ya Alabama (N) (11/28/2021) 7 13 7 Canisius (11/09/2021) 7 13 7 Canisius (11/09/2021) 7 13 7 Canisius (11/09/2021) 7 7 7 24	FREE THROW PERCENTAGE	.900	(9-10)	at Virginia Tech (01/26/2022)
42 Canisius (11/09/2021) ASSISTS 20 Stetson (12/20/2021) 20 Canisius (11/09/2021) Canisius (11/09/2021) STEALS 15 at Duke (01/08/2022) BLOCKED SHOTS 8 Lipscomb (12/08/2021) 6 Clemson (12/04/2021) 6 Clemson (12/04/2021) 7 6 Canisius (11/09/2021) 7 7 8 7 7 8 8 Lipscomb (12/08/2021) 7 6 Clemson (12/04/2021) 7 7 7 7 7 8 8 Lipscomb (12/08/2021) 7 6 Clemson (12/04/2021) 7 7 7 8 Vs Alabama (N) (11/28/2021) 9 7 7 9 7 7 9 7 7 9 7 7 9 7 7 9 7 7 9		.882	(15-17)	Clemson (12/04/2021)
ASSISTS 20 Stetson (12/20/2021) 20 Canisius (11/09/2021) STEALS 15 at Duke (01/08/2022) BLOCKED SHOTS 8 Lipscomb (12/08/2021) 6 Clemson (12/04/2021) 6 Clemson (12/04/2021) 6 Clemson (12/04/2021) 7 6 7 7 8 Lipscomb (12/08/2021) 7 6 7 Canisius (11/09/2021) 7 6 7 7 7 7 7 7 7 7 7 7 7 7 7 7 7 7 7 7 7 7 7 7 7 7 7 7 7 7 7 7 7 7 7 7 8 7 <t< th=""><th>REBOUNDS</th><th>49</th><th></th><th>Florida A&M (11/21/2021)</th></t<>	REBOUNDS	49		Florida A&M (11/21/2021)
20 Canisius (11/09/2021) STEALS 15 at Duke (01/08/2022) BLOCKED SHOTS 8 Lipscomb (12/08/2021) 6 Clemson (12/04/2021) 6 Florida A&M (11/21/2021) 6 Canisius (11/09/2021) 7 13 vs Alabama (N) (11/28/2021) 7 13 Canisius (11/09/2021) 7 13 Vs Alabama (N) (11/28/2021) 7 13 UCF (11/09/2021)		42		Canisius (11/09/2021)
STEALS 15 at Duke (01/08/2022) BLOCKED SHOTS 14 Syracuse (01/05/2022) BLOCKED SHOTS 8 Lipscomb (12/08/2021) 6 Clemson (12/04/2021) 6 Florida A&M (11/21/2021) 7 6 Canisius (11/09/2021) 7 13 vs Alabama (N) (11/28/2021) 8 Lipscomb (12/04/2021) 7 13 Vs Alabama (N) (11/28/2021) 7 13 Vs Alabama (N) (11/28/2021) 7 13 UCF (11/09/2021) 7 24 UCF (11/13/2021)	ASSISTS	20		Stetson (12/20/2021)
14 Syracuse (01/05/2022) BLOCKED SHOTS 8 Lipscomb (12/08/2021) 6 Clemson (12/04/2021) 6 Florida A&M (11/21/2021) 6 Canisius (11/09/2021) 7URNOVERS 13 vs Alabama (N) (11/28/2021) 13 Florida A&M (11/21/2021) 6 Canisius (11/09/2021) 700LS 24 UCF (11/13/2021)		20		Canisius (11/09/2021)
BLOCKED SHOTS 8 Lipscomb (12/08/2021) 6 Clemson (12/04/2021) 6 Florida A&M (11/21/2021) 6 Canisius (11/09/2021) TURNOVERS 13 13 vs Alabama (N) (11/28/2021) Florida A&M (11/21/2021) 13 Canisius (11/09/2021) FOULS 24 UCF (11/13/2021)	STEALS	15		at Duke (01/08/2022)
6 Clemson (12/04/2021) 6 Florida A&M (11/21/2021) 6 Canisius (11/09/2021) 7URNOVERS 13 vs Alabama (N) (11/28/2021) 13 Florida A&M (11/21/2021) 13 Canisius (11/09/2021) 13 Canisius (11/09/2021) 13 UCF (11/13/2021)		14		Syracuse (01/05/2022)
6 Florida A&M (11/21/2021) Canisius (11/09/2021) TURNOVERS 13 vs Alabama (N) (11/28/2021) 13 Vs Alabama (N) (11/28/2021) 13 Florida A&M (11/21/2021) 13 UCF (11/09/2021)	BLOCKED SHOTS	8		Lipscomb (12/08/2021)
6 Canisius (11/09/2021) TURNOVERS 13 vs Alabama (N) (11/28/2021) 13 Florida A&M (11/21/2021) 13 Canisius (11/09/2021) FOULS 24 UCF (11/13/2021)		6		Clemson (12/04/2021)
TURNOVERS 13 vs Alabama (N) (11/28/2021) 13 Florida A&M (11/21/2021) Florida A&M (11/21/2021) 13 Canisius (11/09/2021) UCF (11/13/2021)		6		
13 Florida A&M (11/21/2021) 13 Canisius (11/09/2021) FOULS 24 UCF (11/13/2021)		6		Canisius (11/09/2021)
13 Canisius (11/09/2021) FOULS 24 UCF (11/13/2021)	TURNOVERS			
FOULS 24 UCF (11/13/2021)				
		-		
21 at Fla. Atlantic (11/16/2021)	FOULS			
		21		at Fla. Atlantic (11/16/2021)

Individual Double-Doubles (as of Jan 27, 2022) All games

Kameron McGusty	20 pts, 10 reb; CANISIUS, 11/09/21
Kameron McGusty	18 pts, 12 reb; vs North Texas, 11/26/21
Kameron McGusty	21 pts, 10 reb; vs Alabama, 11/28/21
Kameron McGusty	20 pts, 11 reb; NC STATE, 12/29/21
Kameron McGusty	20 pts, 10 reb; NORTH CAROLINA, 01/18/22



2021-22 Miami (FL) Men's Basketball Player Highs Analysis All games

Miami (FL) - Individual Game Highs

Miami (FL) - Individual Game Highs	· · ·		
POINTS	29		Kameron McGusty vs Lipscomb (12/08/2021)
	28		Kameron McGusty vs UCF (11/13/2021)
	27		Kameron McGusty vs Stetson (12/20/2021)
	25		Isaiah Wong vs North Carolina (01/18/2022)
	25		Charlie Moore vs Syracuse (01/05/2022)
	25		Isaiah Wong vs Wake Forest (01/01/2022)
	25		Jordan Miller vs NC State (12/29/2021)
FIELD GOALS MADE	12		Kameron McGusty vs Lipscomb (12/08/2021)
	11		Isaiah Wong vs Wake Forest (01/01/2022)
FIELD GOAL ATTEMPTS	19		Kameron McGusty vs Lipscomb (12/08/2021)
	18		Isaiah Wong vs North Carolina (01/18/2022)
	18		Isaiah Wong vs Wake Forest (01/01/2022)
FIELD GOAL PERCENTAGE (min 5 made)	.857	(6-7)	Charlie Moore vs Wake Forest (01/01/2022)
	.778	(7-9)	Jordan Miller at Virginia Tech (01/26/2022)
	.778	(7-9)	Sam Waardenburg vs North Carolina (01/18/2022)
	.778	(7-9)	Jordan Miller vs Wake Forest (01/01/2022)
3 PT FG MADE	6	(1-5)	Charlie Moore vs Syracuse (01/05/2022)
S FT FG MADE	6		Kameron McGusty vs Stetson (12/20/2021)
3 PT FG ATTEMPTS	10		Charlie Moore vs Syracuse (01/05/2022)
S FI FG ATTEMPTS	9		
2 DT FC DEDCENTAGE (min 2 mode)		(2.2)	Isaiah Wong vs Stetson (12/20/2021)
3 PT FG PERCENTAGE (min 2 made)	1.000	(3-3)	Charlie Moore vs Wake Forest (01/01/2022)
	1.000	(2-2)	Sam Waardenburg at Virginia Tech (01/26/2022)
FREE THROWS MADE	14		Kameron McGusty vs UCF (11/13/2021)
	12		Kameron McGusty at Fla. Atlantic (11/16/2021)
FREE THROW ATTEMPTS	17		Kameron McGusty vs UCF (11/13/2021)
	14	(0.0)	Kameron McGusty at Fla. Atlantic (11/16/2021)
FREE THROW PERCENTAGE (min 3 made)	1.000	(6-6)	Isaiah Wong vs Clemson (12/04/2021)
	1.000	(6-6)	Isaiah Wong vs Alabama (N) (11/28/2021)
	1.000	(5-5)	Isaiah Wong vs UCF (11/13/2021)
	1.000	(4-4)	Jordan Miller at Duke (01/08/2022)
	1.000	(4-4)	Anthony Walker vs Syracuse (01/05/2022)
	1.000	(4-4)	Isaiah Wong at Penn St. (12/01/2021)
	1.000	(4-4)	Kameron McGusty vs Dayton (N) (11/25/2021)
	1.000	(4-4)	Wooga Poplar vs Dayton (N) (11/25/2021)
	1.000	(4-4)	Wooga Poplar vs Florida A&M (11/21/2021)
	1.000	(4-4)	Bensley Joseph at Fla. Atlantic (11/16/2021)
	1.000	(4-4)	Sam Waardenburg vs UCF (11/13/2021)
	1.000	(3-3)	Isaiah Wong at Virginia Tech (01/26/2022)
	1.000	(3-3)	Kameron McGusty vs Fordham (N) (12/12/2021)
	1.000	(3-3)	Wooga Poplar at Fla. Atlantic (11/16/2021)
REBOUNDS	12		Kameron McGusty vs North Texas (N) (11/26/2021)
	11		Kameron McGusty vs NC State (12/29/2021)
	11		Jordan Miller vs Stetson (12/20/2021)
ASSISTS	8		Charlie Moore vs Stetson (12/20/2021)
	7		Charlie Moore vs Wake Forest (01/01/2022)
STEALS	7		Charlie Moore at Duke (01/08/2022)
	6		Jordan Miller vs Syracuse (01/05/2022)
BLOCKED SHOTS	3		Sam Waardenburg vs Florida St. (01/22/2022)
	3		Sam Waardenburg at Florida St. (01/11/2022)
	3		Sam Waardenburg at Duke (01/08/2022)
	3		Kameron McGusty vs Lipscomb (12/08/2021)
	3		Jordan Miller vs Lipscomb (12/08/2021)
	3		Anthony Walker vs Canisius (11/09/2021)
	3		Sam Waardenburg vs Canisius (11/09/2021)



2021-22 Miami (FL) Men's Basketball Player Highs Analysis All games

Miami (FL) - Individual Game Highs

TURNOVERS	5	Charlie Moore vs Canisius (11/09/2021)
	4	Charlie Moore vs Florida St. (01/22/2022)
	4	Kameron McGusty vs Wake Forest (01/01/2022)
	4	Kameron McGusty vs Alabama (N) (11/28/2021)
FOULS	5	Charlie Moore at Florida St. (01/11/2022)
	5	Anthony Walker vs Wake Forest (01/01/2022)
	5	Charlie Moore vs Stetson (12/20/2021)
	5	Jordan Miller vs UCF (11/13/2021)
	5	Anthony Walker vs UCF (11/13/2021)



2021-22 Miami (FL) Men's Basketball Season Schedule/Results & Leaders All games

Page 1/1 as of Jan 27, 2022

Game Records

Record	Overall	Home	Away	Neutral
ALL GAMES	15-5	9-2	4-1	2-2
CONFERENCE	7-2	5-1	2-1	0-0
NON-CONFERENCE	8-3	4-1	2-0	2-2

Team Results

Date	Opponent		Score	Att.	High Points	High Rebounds
11/09/2021	Canisius	W	77-67	3234	(20) MCGUSTY, Kameron	(10) MCGUSTY, Kameron
11/13/2021	UCF	L	89-95	2950	(28) MCGUSTY, Kameron	(5) WONG, Isaiah
11/16/2021	at Fla. Atlantic	W	68-66	2772	(18) WONG, Isaiah	(8) MCGUSTY, Kameron
11/21/2021	Florida A&M	W	86-59	3175	(20) MOORE, Charlie	(8) WAARDENBURG, Sam
11/25/2021	vs Dayton	L	60-76	3514	(10) WONG, Isaiah	(5) MILLER, Jordan
11/26/2021	vs North Texas	W	69-63	3859	(21) WONG, Isaiah	(12) MCGUSTY, Kameron
11/28/2021	vs Alabama	L	64-96	3127	(21) MCGUSTY, Kameron	(10) MCGUSTY, Kameron
12/01/2021	at Penn St.	W	63-58	8221	(14) WAARDENBURG, Sam	(5) MILLER, Jordan
						(5) WONG, Isaiah
12/04/2021	Clemson	W	80-75	3388	(18) WAARDENBURG, Sam	(4) MCGUSTY, Kameron
12/08/2021	Lipscomb	W	76-59	2753	(29) MCGUSTY, Kameron	(7) MILLER, Jordan
12/12/2021	vs Fordham	W	72-66	6978	(18) MOORE, Charlie	(9) MILLER, Jordan
12/20/2021	Stetson	W	82-72	2232	(27) MCGUSTY, Kameron	(11) MILLER, Jordan
12/29/2021	NC State	W	91-83	3014	(25) MILLER, Jordan	(11) MCGUSTY, Kameron
01/01/2022	Wake Forest	W	92-84	3376	(25) WONG, Isaiah	(8) MCGUSTY, Kameron
01/05/2022	Syracuse	W	88-87	4506	(25) MOORE, Charlie	(8) MILLER, Jordan
01/08/2022	at Duke	w	76-74	9314	(18) MOORE, Charlie	(6) POPLAR, Wooga
01/11/2022	at Florida St.	L	64-65	10339	(20) MOORE, Charlie	(9) MCGUSTY, Kameron
01/18/2022	North Carolina	W	85-57	5979	(25) WONG, Isaiah	(10) MCGUSTY, Kameron
01/22/2022	Florida St.	L	60-61	7972	(22) WONG, Isaiah	(6) MILLER, Jordan
01/26/2022	at Virginia Tech	W	78-75	7086	(19) MCGUSTY, Kameron	(7) MILLER, Jordan
						(7) MCGUSTY, Kameron

Attendance Summary

	Games	Attend	Avg/Game
Home	11	42579	3871
Away	5	37732	7546
Neutral	4	17478	4370
Total	20	97789	4889



2021-22 Miami (FL) Men's Basketball Combined Team Statistics In Conference games

Page 1/1 as of Jan 27, 2022

Game Records				_ Score by Periods										
Record	Overall	Home	Away	Neutral	Team	1st	2nd	ОТ	тот					
ALL GAMES	7-2	5-1	2-1	0-0	Miami (FL)	-	402	0	71.4					
CONFERENCE	7-2	5-1	2-1	0-0	- ()	312		0	/14					
NON-CONFERENCE	0-0	0-0	0-0	0-0	Opponents	319	342	0	661					

Team Box Score

No	Diavor	Player			Tota	Total		nt	F-Thr	ow		Rebo	ounds									
NO.	riayei	GP-GS	MIN	AVG	FG-FGA	FG%	3FG-3FGA	3FG%	FT-FTA	FT%	OFF	DEF	тот	AVG	PF	DQ	Α	то	BLK	STL	PTS	AVG
2	WONG, Isaiah	9-9	305:53	34.0	54-123	.439	17-42	.405	30-40	.750	3	27	30	3.3	16	0	25	8	3	12	155	17.2
23	MCGUSTY, Kameron	9-9	327:02	36.3	51-114	.447	11-34	.324	38-46	.826	9	52	61	6.8	18	0	30	16	0	19	151	16.8
3	MOORE, Charlie	9-9	306:02	34.0	46-96	.479	19-41	.463	17-24	.708	2	23	25	2.8	25	1	42	16	4	22	128	14.2
11	MILLER, Jordan	9-9	296:47	33.0	44-80	.550	16-36	.444	10-14	.714	17	29	46	5.1	14	0	9	7	6	16	114	12.7
21	WAARDENBURG, Sam	7-6	218:33	31.2	27-46	.587	14-26	.538	8-11	.727	4	19	23	3.3	18	0	12	7	14	6	76	10.9
1	WALKER, Anthony	9-0	117:25	13.0	13-24	.542	0-2	.000	10-14	.714	6	9	15	1.7	16	1	3	9	4	8	36	4.0
4	JOSEPH, Bensley	9-0	106:21	11.8	9-18	.500	7-14	.500	3-4	.750	0	7	7	0.8	13	0	5	3	0	4	28	3.1
55	POPLAR, Wooga	8-0	50:20	6.3	6-13	.462	1-5	.200	3-6	.500	2	7	9	1.1	4	0	2	3	0	1	16	2.0
22	GAK, Deng	8-3	62:03	7.8	3-6	.500	0-0	.000	3-3	1.000	2	5	7	0.9	5	0	2	1	1	1	9	1.1
32	OOSTERBROEK, Thomas	1-0	00:45	0.8	0-0	.000	0-0	.000	1-2	.500	0	0	0	0.0	1	0	0	0	0	0	1	1.0
10	GKOGKOS, Filippos	1-0	01:01	1.0	0-0	.000	0-0	.000	0-0	.000	0	1	1	1.0	0	0	0	0	0	0	0	0.0
14	MILLER JR., Rodney	3-0	07:48	2.6	0-0	.000	0-0	.000	0-0	.000	1	0	1	0.3	2	0	0	2	0	0	0	0.0
Теа	m										17	12	29					4				
Tot	al	9	1800		253-520	.487	85-200	.425	123-164	.750	63	191	254	28.2	132	2	130	76	32	89	714	79.3
Op	ponents	9	1800		243-530	.458	78-219	.356	97-130	.746	114	225	339	37.7	146	2	156	134	40	44	661	73.4

Team Statistics

	MIAMI	OPP
Scoring	714	661
Points per game	79.3	73.4
Scoring margin	+5.9	-
Field goals-att	253-520	243-530
Field goal pct	.487	.458
3 point fg-att	85-200	78-219
3-point FG pct	.425	.356
3-pt FG made per game	9.4	8.7
Free throws-att	123-164	97-130
Free throw pct	.750	.746
F-Throws made per game	13.7	10.8
Rebounds	254	339
Rebounds per game	28.2	37.7
Rebounding margin	-9.4	-
Assists	130	156
Assists per game	14.4	17.3
Turnovers	76	134
Turnovers per game	8.4	14.9
Turnover margin	+6.4	-
Assist/turnover ratio	1.7	1.2
Steals	89	44
Steals per game	9.9	4.9
Blocks	32	40
Blocks per game	3.6	4.4
Winning streak	1	-
Home win streak	0	-
Attendance	28235	26739
Home games-Avg/Game	6-4706	3-8913
Neutral site-Avg/Game	-	0-0

Team Results

i cum nesules				
Date	Opponent		Score	Att.
12/04/2021	Clemson	W	80-75	3388
12/29/2021	NC State	W	91-83	3014
01/01/2022	Wake Forest	W	92-84	3376
01/05/2022	Syracuse	W	88-87	4506
01/08/2022	at Duke	W	76-74	9314
01/11/2022	at Florida St.	L	64-65	10339
01/18/2022	North Carolina	W	85-57	5979
01/22/2022	Florida St.	L	60-61	7972
01/26/2022	at Virginia Tech	W	78-75	7086



2021-22 Miami (FL) Men's Basketball **Combined Team Statistics** All games

Page 1/1 as of Jan 27, 2022

Game Records					Score by Periods				
Record	Overall	Home	Away	Neutral	Team	1st	2nd	ОТ	тот
ALL GAMES	15-5	9-2	4-1	2-2	Miami (FL)	681	839	0	1520
CONFERENCE	7-2	5-1	2-1	0-0				0	
NON-CONFERENCE	8-3	4-1	2-0	2-2	Opponents	655	783	0	1438

ca	m Box Score				Tota	Total 3-Point			F-Throw Rebounds													
No.	Player	GP-GS	MIN	AVG	FG-FGA	:		:	FT-FTA	FT%	OFF				PF	DQ	Α	то	BI K	STL	PTS	AVG
23	MCGUSTY, Kameron	20-20	670:20	33.5	119-244	.488	30-82	.366	89-108	.824	18	105	123	6.2	40	0	48	36	4	33	357	17.9
2		20-20	673:05	33.7	121-257	.471	30-89	.337	57-78	.731	11	65	76	3.8	30	0	44	24	8	21	329	
	MOORE, Charlie	20-20	642:23	32.1	92-207	.444	35-89	.393	31-43	.721	4	52	56	2.8	52	2	78	37	5	41	250	
11	MILLER, Jordan	20-17	585:38	29.3	67-136	.493	19-53	.358	25-37	.676	39	76	115	5.8	41	1	18	19	12	30	178	8.9
21	WAARDENBURG, Sam	18-17	511:27	28.4	53-97	.546	21-45	.467	20-30	.667	20	45	65	3.6	41	0	33	18	21	11	147	8.2
1	WALKER, Anthony	20-0	282:10	14.1	36-89	.404	4-18	.222	24-37	.649	13	26	39	2.0	36	2	11	18	12	15	100	5.0
55	POPLAR, Wooga	19-0	187:37	9.9	23-52	.442	4-21	.190	16-20	.800	6	20	26	1.4	11	0	7	10	0	6	66	3.5
4	JOSEPH, Bensley	19-0	234:29	12.3	14-35	.400	11-19	.579	9-11	.818	3	21	24	1.3	24	0	14	11	0	7	48	2.5
14	MILLER JR., Rodney	12-3	71:48	6.0	9-15	.600	0-0	.000	5-7	.714	2	8	10	0.8	12	0	2	3	1	2	23	1.9
22	GAK, Deng	17-3	97:08	5.7	6-11	.545	0-0	.000	7-8	.875	5	9	14	0.8	10	0	3	1	2	2	19	1.1
5	BEVERLY, Harlond	4-0	37:15	9.3	1-7	.143	0-2	.000	0-0	.000	1	6	7	1.8	5	0	5	2	0	2	2	0.5
32	OOSTERBROEK, Thomas	3-0	02:55	1.0	0-0	.000	0-0	.000	1-2	.500	0	0	0	0.0	1	0	0	0	0	0	1	0.3
10	GKOGKOS, Filippos	3-0	03:44	1.2	0-1	.000	0-1	.000	0-0	.000	0	1	1	0.3	0	0	0	0	0	0	0	0.0
Теа	im										31	27	58					8				
Tot	al	20	4000		541-1151	.470	154-419	.368	284-381	.745	153	461	614	30.7	303	5	263	187	65	170	1520	76.0
Op	ponents	20	4000		529-1165	.454	178-492	.362	202-291	.694	214	501	715	35.8	323	7	307	280	70	96	1438	71.9

Team Statistics

Home games-Avg/Game

Neutral site-Avg/Game

42

Team Results ΜΙΑΜΙ OPP Date Opponent Score Att. Scoring 1520 1438 11/09/2021 Canisius W 77-67 3234 Points per game 76.0 71.9 11/13/2021 UCF L 89-95 2950 Scoring margin +4.1 11/16/2021 at Fla. Atlantic W 68-66 2772 11/21/2021 541-1151 529-1165 Florida A&M W 86-59 3175 Field goals-att Field goal pct .470 .454 11/25/2021 vs Dayton L 60-76 3514 11/26/2021 vs North Texas W 69-63 3859 154-419 3 point fg-att 178-492 11/28/2021 vs Alabama 64-96 3127 3-point FG pct .368 .362 L 12/01/2021 at Penn St. W 63-58 8221 3-pt FG made per game 7.7 8.9 12/04/2021 Clemson W 80-75 3388 Free throws-att 284-381 202-291 12/08/2021 Lipscomb W 76-59 2753 Free throw pct .745 .694 12/12/2021 vs Fordham W 72-66 6978 F-Throws made per game 14.2 10.1 12/20/2021 Stetson W 82-72 2232 Rebounds 614 715 NC State 91-83 12/29/2021 W 3014 Rebounds per game 30.7 35.8 01/01/2022 Wake Forest W 92-84 3376 Rebounding margin -5.1 01/05/2022 88-87 4506 Svracuse W 263 307 Assists 01/08/2022 at Duke W 76-74 9314 Assists per game 13.2 15.4 01/11/2022 at Florida St. 64-65 10339 L Turnovers 187 280 01/18/2022 North Carolina W 85-57 5979 9.4 14.0 Turnovers per game 01/22/2022 7972 Florida St. 60-61 Turnover margin +4.7 01/26/2022 at Virginia Tech W 78-75 7086 Assist/turnover ratio 1.4 1.1 Steals 170 96 4.8 Steals per game 8.5 Blocks 65 70 3.3 3.5 Blocks per game Winning streak 1 -Home win streak 0 42579 37732 Attendance

5-7546

4-4370

11-3871