

# 2021-22 @CANESHOOPS GAME NOTES

Miami Athletics Communications • 5821 San Amaro Drive • Coral Gables, FL 33146 • MiamiHurricanes.com Director of Communications: Alex Schwartz • Email: alexschwartz@miami.edu • Phone: 609-802-3674/305-284-3249 Twitter: @CanesHoops | Instagram: @CanesHoops | Facebook: /CanesHoops

#### **NO FREBIES**

Miami took zero (0) free throws at Virginia, just the second time an ACC team has attempted none in a game (first in ACC play).

#### **BACK-TO-BACK SETBACKS**

The Hurricanes have dropped two (2) consecutive games for the first time all season, yet still remain top-four in the ACC.

4

Four (4) coaches own at least 150 wins at three-plus DI schools: Jim Larrañaga, John Calipari, Lefty Driesell and Cliff Ellis.

CLOSE CONTESTS (NOTE PER ESPN STATS & INFO) Miami is the third ACC team in the last 16 years, including the first since North Carolina in January 2015, to play three straight games (Jan. 5/8/11) decided by four (4) total points.

#### **SLOWED DOWN A STAR**

Miami held Michael Devoe to 12 points on 4-of-11 shooting on Jan. 29, good for his co-fifth-lowest scoring output of the year.

#### **MAGIC NUMBER**

The Hurricanes are 15-1 on the season when scoring **65**-plus points and have won 14 such games in a row. 65

#### SIGNIFICANT STRIDES

After going 43-69 (.384) in ACC play from 2004-11, Miami is 99-94 (.513) in Jim Larrañaga's 11 seasons, good for the fifthmost ACC wins of any team in the league over that stretch.

#### FREE-THROW FACTOR

Through 23 games, the Hurricanes have made 309 free 309 throws, just one fewer than their foes have even attempted.

#### WINNING WAYS

**OPPONENT** 

Sporting a 686-471 career record, Jim Larrañaga is No. 10 in victories among active DI coaches and No. 34 all-time (min. 10 years at DI school). More on pages 10-11

#### 2021-22 SCHEDULE

TIME/SCORE (TV)

DAIL	OPPONENT	INIE/SCORE (IV)				
OCT. 20	NOVA SOUTHEASTERN (EXHIB.)	W, 106-95 (ACCNX)				
NOV. 9	CANISIUS	W, 77-67 (ACCNX)				
NOV. 13	UCF	L, 95-89 (ACCNX)				
Nov. 16	at Florida Atlantic	W, 68-66 (CBSSN)				
NOV. 21	FLORIDA A&M	W, 86-59 (ACCN)				
Nov. 25	vs. Dayton^	L, 76-60 (ESPN2)				
Nov. 26	vs. North Texas <sup>^</sup>	W, 69-63 (ESPN2)				
Nov. 28	vs. #10/9 Alabama^	L, 96-64 (ESPNU)				
Dec. 1	at Penn State+	W, 63-58 (ESPNU)				
DEC. 4	CLEMSON*	W, 80-75 (ACCN)				
DEC. 8	LIPSCOMB	W, 76-59 (ACCN)				
Dec. 12	vs. Fordham&	W, 72-66 (FloSports)				
DEC. 20	STETSON	W, 82-72 (RSN)				
DEC. 29	NC STATE*	W, 91-83 (ESPNU)				
JAN. 1	RV/RV WAKE FOREST*	W, 92-84 (ESPNU)				
JAN. 5	SYRACUSE*	W, 88-87 (ACCN)				
Jan. 8	at #2/2 Duke*	W, 76-74 (ACCN)				
Jan. 11	[RV/RV] at Florida State*	L, 65-64 (ACCN)				
JAN. 18	[RV/RV] RV/RV NORTH CAROLINA	A* W, 85-57 (ACCN)				
JAN. 22	[RV/RV] FLORIDA STATE*	L, 61-60 (ESPN)				
Jan. 26	[RV/RV] at Virginia Tech*	W, 78-75 (ACCN)				
Jan. 29	[RV/RV] at Georgia Tech*	W, 73-62 (RSN)				
FEB. 2	[RV/RV] RV/RV NOTRE DAME*	L, 68-64 (RSN)				
Feb. 5	[RV/RV] at Virginia*	L, 71-58 (ACCN)				
FEB. 9	[/RV] GEORGIA TECH*	7 p.m. (RSN)				
Feb. 12	[/RV] at RV/25 Wake Forest*	3 p.m. (RSN)				
Feb. 16	at Louisville*	7 p.m. (RSN)				
FEB. 19	VIRGINIA*	5 p.m. (ACCN)				
Feb. 22	at Pittsburgh	8 p.m. (ACCN)				
FEB. 26	VIRGINIA TECH*	3 p.m. (RSN)				
March 2	at Boston College*	9 p.m. (ACCN)				
March 5	at Syracuse*	1 p.m. (ESPNU)				
March 8-12	ACC Tournament (Brooklyn, N.Y.)	TBD (TBD)				
BOLD CAPS - home game, played at the Watsco Center in Coral Gables, Fla.						

ACC game
ESPN Events Invitational (Kissimmee, Fla.)
Big Ten/ACC Challenge Presented by Continental Tire (University Park, Pa.)

& - Basketball Hall of Fame Invitational (Brooklyn, N.Y.) All times Eastern and subject to change

# GAME 24 | FEB. 9, 2022 • 7 P.M. ET • CORAL GABLES, FLA.



# --/RV MIAMI HURRICANES (16-7, 8-4 ACC)

Head Coach: Jim Larrañaga (Providence, 1971)

Record at UM: 216-137 (11th season). Career Record: 686-471 (38th season)



# GEORGIA TECH YELLOW JACKETS (10-12, 3-8 ACC)

Head Coach: Josh Pastner (Arizona, 1997)

Record at GT: 92-88 (sixth season), Career Record: 259-161 (13th season)

All-Time: 15-12 (14-11 since rebirth) | Home: 7-5 | Away: 7-6 | Neutral: 1-1 | Coach L: 8-7 (8-6 at UM) Streak: Won 1 | Last Meeting: 73-62 road win (Jan. 29, 2022) | First Meeting: 82-60 home win (Jan. 3, 1953)

#### **BROADCAST INFORMATION**

RSN • Play-by-Play: Tom Werme • Color: Brian Oliver | Bally Sports Sun | es.pn/3oqgrrx

AM 560 WQAM • Joe Zagacki • Danny Rabinowitz | audacy.com/wqam

90.5 FM WVUM • Cal Friedman • Andrew Klein | wvum.org

990 AM WMYM • Jose Martinez • Broderick Zerpa | unanimodeportes.com

### **NEWS & NOTES**

#### **A LOOK BACK**

This is the second meeting between Miami and Georgia Tech in 12 days. The Hurricanes earned a 73-62 road win on Jan. 29 behind Kameron McGusty, who went 8-of-8 at the line and posted 16 of his game-high 20 points in the last 21 minutes. Miami had a season-high 16 turnovers, but won the rebounding battle, 38-31, for the only time in ACC play.

Entering 2021-22, Miami had two total seven-steal showings by an individual in program history (since the stat was first tracked in 1985-86) and none in ACC action. Two Hurricanes have hit that mark over the last month in ACC play, as Charlie Moore logged seven in the win at second-ranked Duke on 1/8/22 and Jordan Miller matched that total on 2/5/22 at Virginia, tying the John Paul Jones Arena record and setting the record for a visitor there.

Kameron McGusty is one of 24 players averaging at least 17.6 points, 5.6 rebounds and 2.2 assists per game. Just five other Power Five players are on the list: Wisconsin's Johnny Davis, Michigan's Hunter Dickinson, Ohio State's EJ Liddell, NC State's Dereon Seabron and Wake Forest's Alondes Williams. Only 11 of those 24 individuals also average 1.4 steals per game, with McGusty and Seabron the lone two from the Power Five group.

#### TAKING (AND NOT GIVING) IT AWAY

Miami has forced 313 turnovers and committed just 222, good for a +3.96 margin to lead the ACC. Only thrice have the Hurricanes logged more turnovers than their foe and they own a 381-220 edge in points off turnovers, a +7.0 margin. Miami is seventh nationally in offensive turnover percentage (14.2), per KenPom. After logging 14-plus steals twice in its first 296 ACC games as a program, it did so back-to-back against Syracuse (14) and Duke (15).

Jim Larrañaga ranks second at Miami with 216 victories and fourth with a .612 winning percentage. His six 20-win seasons at The U are the most of any coach and a third of the program's total. Coach L has also led Miami to all three of its 25-win campaigns, two of its three Sweet 16 berths and four of its 10 NCAA Tournament trips.

The Yellow Jackets, 10-12 (3-8), are led by senior guard Michael Devoe's 18.6 points per game, third-best in the ACC. After going 17-9 (11-6) and making the NCAA Tournament, Georgia Tech was voted No. 10 in the ACC preseason poll.

### PROJECTED STARTERS

**ISAIAH WONG** 3Yr So. | G | 6-3 | 185 Piscataway, N.J.

2021-22: 15.7 ppg, 4.0 rpg, 2.2 apg

**CHARLIE MOORE** 6Yr Sr. | G | 5-11 | 180 Chicago, III.

2021-22: 12.7 ppg, 2.8 rpg, 3.9 apg

**JORDAN MILLER** 4Yr Jr. | G | 6-7 | 195 Middleburg, Va. 2021-22: 8.7 ppg, 5.7 rpg, 1.1 apg

SAM WAARDENBURG 6Yr RJr. | F | 6-10 | 225 Auckland, New Zealand 2021-22: 7.8 ppg, 3.7 rpg, 1.8 apg

KAMERON McGUSTY 6Yr RSr. | G | 6-5 | 190 Katy, Texas 2021-22: 17.6 ppg, 5.7 rpg, 2.2 apg



**CAREER HIGHS** Ast: 6

NOTES Preseason First Team Pts: 30 Stl: 3 All-ACC; Scored 10+ Reb: 12 Blk: 2 in 34 of last 39 games Min: 42 (15+ 24x, 20+ 12x)



**CAREER HIGHS** Pts: 38 Stl: 7 Reb: 8 Blk: 2 Ast: 13 Min: 46 NOTES T-No. 26 among active DI players in assists; One of 14 D1 players with 1500pts & 500ast



**CAREER HIGHS** Pts: 30 Stl: 7 Reb: 15 Blk: 3 Ast: 5 Min: 48

**CAREER HIGHS** 

Averaging 10.5p, 5.9r & 1.4a over his last 15 games; 2020-21 Third Team All-Atlantic 10

NOTES



Stl: 3 Pts: 21 Reb: 11 Blk: 3 Ast: 5 Min: 41 Career-high 21 points in victory over UNC: Missed 2020-21 due to a left foot injury



**CAREER HIGHS** Pts: 29 Stl: 5 Reb: 12 Blk: 3 Ast: 7 Min: 44

**NOTES** Co-fourth in the ACC with nine 20-point games; Two career ACC POTW honors

# OSTER BREAKDOWN

# UMERICAL ROSTER

NO.	NAME	POS.	HT.	WT.	YR.	CL.	HOMETOWN / LAST SCHOOL
1	Anthony Walker	F	6-9	215	3Yr	So.	Baltimore, Md. / Brewster Academy (N.H.)
2	Isaiah Wong	G	6-3	185	3Yr	So.	Piscataway, N.J. / Monsignor Bonner (Pa.)
3	Charlie Moore	G	5-11	180	6Yr	RSr.	Chicago, III. / DePaul / Kansas / Cal / Morgan Park
4	Bensley Joseph	G	6-1	195	1Yr.	Fr.	Arlington, Mass. / Putnam Science Academy (Conn.)
5	Harlond Beverly	G	6-5	195	3Yr	So.	Detroit, Mich. / Montverde Academy (Fla.)
10	Filippos Gkogkos	G	6-3	195	3Yr	So.	Athens, Greece / International School of Bucharest (Romania)
11	Jordan Miller	G	6-7	195	4Yr	Jr.	Middleburg, Va. / George Mason / Loudoun Valley
13	Jakai Robinson	G	6-4	200	1Yr	Fr.	Ossining, N.Y. / Rock Creek Christian Academy (Md.)
14	Rodney Miller Jr.	С	7-0	235	6Yr	RSr.	Laurelton, N.Y. / Oak Hill Academy (Va.)
21	Sam Waardenburg	F	6-10	225	6Yr	RSr.	Auckland, New Zealand / Rangitoto College
22	Deng Gak	F	6-11	220	5Yr	RJr.	Sydney, Australia / Blair Academy (N.J.)
23	Kameron McGusty	G	6-5	190	6Yr	RSr.	Katy, Texas / Oklahoma / Sunrise Christian Academy (Kan.)
32	Thomas Oosterbroek	F	6-7	235	1Yr	Fr.	Amsterdam, Netherlands / Brentwood School (Calif.)
55	Wooga Poplar	G	6-5	195	1Yr	Fr.	Philadelphia, Pa. / Math, Civics and Sciences Charter School

## **ALPHABETICAL ROSTER**

NO.	NAME	POS.	HT.	WT.	YR.	CL.	HOMETOWN / LAST SCHOOL
5	Harlond Beverly	G	6-5	195	3Yr	So.	Detroit, Mich. / Montverde Academy (Fla.)
22	Deng Gak	F	6-11	220	5Yr	RJr.	Sydney, Australia / Blair Academy (N.J.)
10	Filippos Gkogkos	G	6-3	195	3Yr	So.	Athens, Greece / International School of Bucharest (Romania)
4	Bensley Joseph	G	6-1	195	1Yr.	Fr.	Arlington, Mass. / Putnam Science Academy (Conn.)
23	Kameron McGusty	G	6-5	190	6Yr	RSr.	Katy, Texas / Oklahoma / Sunrise Christian Academy (Kan.)
11	Jordan Miller	G	6-7	195	4Yr	Jr.	Middleburg, Va. / George Mason / Loudoun Valley
14	Rodney Miller Jr.	С	7-0	235	6Yr	RSr.	Laurelton, N.Y. / Oak Hill Academy (Va.)
3	Charlie Moore	G	5-11	180	6Yr	RSr.	Chicago, III. / DePaul / Kansas / Cal / Morgan Park
32	Thomas Oosterbroek	F	6-7	235	1Yr	Fr.	Amsterdam, Netherlands / Brentwood School (Calif.)
55	Wooga Poplar	G	6-5	195	1Yr	Fr.	Philadelphia, Pa. / Math, Civics and Sciences Charter School
13	Jakai Robinson	G	6-4	200	1Yr	Fr.	Ossining, N.Y. / Rock Creek Christian Academy (Md.)
21	Sam Waardenburg	F	6-10	225	6Yr	RSr.	Auckland, New Zealand / Rangitoto College
1	Anthony Walker	F	6-9	215	3Yr	So.	Baltimore, Md. / Brewster Academy (N.H.)
2	Isaiah Wong	G	6-3	185	3Yr	So.	Piscataway, N.J. / Monsignor Bonner (Pa.)

NOTE: "YR." indicates number of years as a college student and "CL." indicates athletic class without the 2020-21 season counting towards eligibility

## **COACHING STAFF**

Head Coach: Jim Larrañaga (Providence '71, 11th season) Associate Head Coach: Chris Caputo (Westfield State [Mass.] '02, 11th season) Assistant Coach: Bill Courtney (Bucknell '92, third season) Assistant Coach: DJ Irving (Boston University '14, first season)

Director of Basketball Operations: Jeff Dyer (Delaware '14, fifth season, first as DOBO) Associate Director of Basketball Operations: Joe Gimbel (Temple '18, first season) Athletic Trainer: Sam Johnson (Grand Valley State [Mich.] '14, first season) Strength & Conditioning Coach: Phil Baier (Springfield [Mass.] '13, third season)

# PRONUNCIATION GUIDE

Jim Larrañaga: Lare-Uh-NAY-Guh Chris Caputo: Kuh-PEW-Toe Joe Gimbel: GIMM-Bull Phil Baier: BUY-er Deng Gak: GACK

Filippos Gkogkos: Fill-EEP-Ose GO-Gose Thomas Oosterbroek: OAST-Uhr-Brook Wooga Poplar: WUH-Guh POP-Lurr Jakai Robinson: Juh-KYE Sam Waardenburg: WAR-Din-Berg

### **RETURNERS (8)**

No. 1	Anthony Walker*
No. 2	Isaiah Wong*
No. 5	Harlond Beverly
No. 10	Filippos Gkogkos
No. 14	Rodney Miller, Jr.
No. 21	Sam Waardenburg
No. 22	Deng Gak
No. 23	Kameron McGustv*

<sup>\*</sup> returning starter

### FRESHMEN (4)

No. 4	Bensley Joseph (1st year)
No. 13	Jakai Robinson (1st year)
No. 32	Thomas Oosterbroek (1st year)
No. 55	Wooga Poplar (1st year)

# SOPHOMORES (4)

No. 1	Anthony Walker (3rd year)
No. 2	Isaiah Wong (3rd year)
No. 5	Harlond Beverly (3rd year)
No. 10	Filippos Gkogkos (3rd year)

# **JUNIORS (2)**

No. 11	Jordan Miller (4th year)
No. 22	Deng Gak (RJr.: 5th year

# **NEWCOMERS (6)**

No. 3	Charlie Moore
No. 4	Bensley Joseph
No. 11	Jordan Miller
No. 13	Jakai Robinson
No. 32	Thomas Oosterbroek
No. 55	Wooga Poplar

# SENIORS (4)

No. 3	Charlie Moore (RSr.; 6th year)
No. 14	Rodney Miller Jr. (RSr.; 6th year)
No. 21	Sam Waardenburg (RSr.; 6th year)
No. 23	Kameron McGusty (RSr.: 6th year)

#### BY LOCATION

NEW Y	ORK (2) Jakai Robinson
No. 13	
No. 14	Rodnev Miller Jr

ILLINOIS (1) No. 3 Charlie Moore

MARYLAND (1) No. 1 Anthony Walker

MASSACHUSETTS (1) No. 4 Bensley Joseph

MICHIGAN (1) No. 5 Harlond Beverly

NEW JERSEY (1) No. 2 Isaiah Wong

PENNSYLVANIA (1) No. 55 Wooga Poplar

TEXAS (1) No. 23 Kameron McGusty

VIRGINIA (1) No. 11 Jordan Miller

AUSTRALIA (1) No. 22 Deng Gak

**GREECE (1)** No. 10 Filippos Gkogkos

NETHERLANDS (1) No. 32 Thomas Oosterbroek

**NEW ZEALAND (1)** No. 21 Sam Waardenburg

# **PLAYER SPOTLIGHTS**



**#1 ANTHONY WALKER** 3Yr So. • F • 6-9 • 215 Baltimore, Md.

	GP-GS	PPG	RPG	APG	MPG
2021-22	23-0	5.2	2.3	0.7	14.1
CAREER	74-16	6.1	3.1	0.6	17.8



3Yr So. • G • 6-5 • 195

#5 HARLOND BEVERLY	

Detroit, Mich.							
	GP-GS	PPG	RPG	APG	MPG		
2021-22	4-0	0.5	1.8	1.3	9.3		
CAREER	54-20	6.6	3.0	2.6	22.2		



**#10 FILIPPOS GKOGKOS** 3Yr So. • G • 6-3 • 195 Athens, Greece

Atlicio, dicece							
	GP-GS	PPG	RPG	APG	MPG		
2021-22	3-0	0.0	0.3	0.0	1.2		
CAREER	14-0	0.0	0.4	0.0	1.7		



**#3 CHARLIE MOORE** 6Yr RSr. • G • 5-11 • 180 Chicago, III.

		_	,		
	GP-GS	PPG	RPG	APG	MPG
2021-22	23-23	12.7	2.8	3.9	32.2
CAREER	140-105	11.0	2.4	3.7	27.3



**#11 JORDAN MILLER** 4Yr Jr. • G • 6-7 • 195 Middleburg, Va.

	GP-GS	PPG	RPG	APG	MPG
2021-22	23-20	8.7	5.7	1.1	29.9
CAREER	92-86	11.9	5.9	1.3	31.3



**#4 BENSLEY JOSEPH** 

1Yr Fr. • G • 6-1 • 195

Arlington, Mass.

PPG RPG APG MPG

2.7 1.5 0.9 13.0

2.7 1.5 0.9 13.0

22-0

22-0

2021-22

CAREER

**#13 JAKAI ROBINSON** 1Yr Fr. • G • 6-4 • 200 Ossining, N.Y.

		_			
	GP-GS	PPG	RPG	APG	MPG
2021-22	-	-	-	-	-
CAREER	-	-	-	-	-



#2 ISAIAH WONG

3Yr So. • G • 6-3 • 185

Piscataway, N.J.

PPG RPG APG MPG

15.7

13.1

4.0

2.2 33.8

GP-GS

23-23

81-62

2021-22

CAREER

#14 RODNEY MILLER JR. 6Yr RSr. • C • 7-0 • 235 Laurelton, N.Y.

	GP-GS	PPG	RPG	APG	MPG
2021-22	13-3	1.8	0.8	0.2	5.6
CAREER	78-31	3.5	2.5	0.2	11.9



#21 SAM WAARDENBURG 6Yr RSr. • F • 6-10 • 225 Auckland, New Zealand

	GP-GS	PPG	RPG	APG	MPG
2021-22	21-20	7.8	3.7	1.8	28.4
CAREER	104-55	5.6	4.1	1.2	24.6



**#22 DENG GAK** 5Yr RJr. • F • 6-11 • 220 Sydney, Australia

	GP-GS	PPG	RPG	APG	MPG
2021-22	19-3	1.1	0.8	0.2	5.3
CAREER	59-6	1.8	2.4	0.2	11.0



#23 KAMERON McGUSTY 6Yr RSr. • G • 6-5 • 190 Katy, Texas

	GP-GS	PPG	RPG	APG	MPG
2021-22	23-23	17.6	5.7	2.2	33.4
CAREER	134-87	12.0	3.3	1.4	27.0



**#32 THOMAS OOSTERBROEK** 1Yr Fr. • F • 6-7 • 235 Amsterdam, Netherlands

		- ,			
	GP-GS	PPG	RPG	APG	MPG
2021-22	3-0	0.3	0.0	0.0	1.0
CAREER	3-0	0.3	0.0	0.0	1.0



**#55 WOOGA POPLAR** 1Yr Fr. • G • 6-5 • 195 Philadelphia, Pa.

	GP-GS	PPG	RPG	APG	MPG
2021-22	22-0	3.1	1.3	0.4	9.3
CAREER	22-0	3.1	1.3	0.4	9.3

# HE LAST TIME IT HAPPENED...

Darius Rice (43), vs. Connecticut, 1/20/03 Miami Opponent Sean Singletary (41), vs. Virginia, 3/1/08

Player Scored 35+ Points

Jack McClinton (35), vs. North Carolina, 3/15/09 Miami Opponent Xavier Rathan-Mayes (35), vs. Florida State, 2/25/15

Player Scored 30+ Points

Miami Isaiah Wong (30), vs. Louisville, 1/16/21
Opponent Coby White (33), at North Carolina, 2/9/19

Two (not 2+) Players Scored 20 Points

Miami Jordan Miller (25), Kameron McGusty (20), vs. NC State, 12/29/21
Opponent Buddy Boeheim (23), Joseph Girard III (23), at Syracuse, 1/19/21

Three Players Scored 20+ Points

Isaiah Wong (25), Sam Waardenburg (21), Kameron McGusty (20), vs. North Carolina, 1/18/22 Miami

Opponent Joseph Girard III (26), Jesse Edwards (22), Cole Swider (20), Syracuse,

Five (not 5+) Players Scored in Double Figures

Miami

Kameron McGusty (19), Jordan Miller (18), Charlie Moore (13), Sam

Waardenburg (12), Isaiah Wong (12), at Virginia Tech, 1/26/22

Waardenburg (12), Isaiah Wong (12), Alandae Williams (15), Dallas

Jake LaRavia (19), Isaiah Mucius (17), Alondes Williams (15), Dallas Walton Opponent (13), Khadim Sy (10), vs. Wake Forest, 1/1/22

Six (not 6+) Players Scored in Double Figures

Chris Lykes (18), Ja'Quan Newton (15), Dewan Huell (14), Lonnie Walker IV Miami

(13), Ebuka Izundu (12), DJ Vasiljevic (10), at North Carolina, 2/27/18 James Karnik (15), Makai Ashton-Langford (13), Frederick Scott (11), Kamari Opponent Williams (11), CJ Felder (10), Jay Heath (10), vs. Boston College, 3/5/21

Seven+ Players Scored in Double Figures

Sheldon McClellan (18), Ja'Quan Newton (15), James Palmer (14), Ebuka Izundu (11) Angel Rodriguez (11), Ivan Cruz Uceda (10), Anthony Lawrence II Miami

(10), vs. Mississippi State, 11/19/15

Player Grabbed 15+ Rebounds

Miami Nysier Brooks (15), vs. FGCU, 12/8/20 Opponent Day'Ron Sharpe (16), vs. North Carolina, 1/5/21

Player Grabbed 20+ Rebounds

Miami Reggie Johnson (20), vs. Florida Atlantic, 3/16/11 Opponent Kelly Wise (21), vs. Memphis, 12/21/00

Two Players Grabbed 10+ Rebounds

Miami Nysier Brooks (11) & Elijah Olaniyi (10), vs. Louisville, 1/16/21

Opponent Landers Nolley II (11) & Tyrece Radford (10), at Virginia Tech, 2/19/20

Three Players Grabbed 10+ Rebounds

Miami Mark Richardson (11), Eric Brown (10), Joe Wylie (10) vs. FIU, 3/6/89
Opponent Matt Harpring (12), Dion Glover (10), Michael Maddox (10), Georgia Tech, 12/27/97

Player Had 10+ Assists

Miami Bruce Brown, Jr. (10), vs. Gardner-Webb, 11/10/17 Opponent Reece Beekman (10), at Virginia, 2/5/22

Player Had 10+ Blocks

Miami Anthony King (10), vs. Florida Atlantic, 11/29/04 Opponent Jarvis Varnado (10), Mississippi State, 12/13/07

Player Had a Double-Double

Miami Kameron McGusty (20 pts, 10 reb), vs. North Carolina, 1/18/22
Opponent Paul Atkinson Jr. (23 pts, 11 reb), vs. Notre Dame, 2/2/22

Player Had a Triple-Double

Bruce Brown, Jr. (10 pts, 11 reb, 11 ast), vs. Gardner-Webb, 11/10/17 Opponent Brendan Haywood (18 pts, 14 reb, 10 blk), North Carolina, 12/4/00

Two Players Had Double-Doubles

Keith Stone (12 pts, 18 reb) & Isaiah Wong (27 pts, 12 reb), at Virginia Tech, Miami

Opponent RaiQuan Gray (10 pts, 11 reb) & Malik Osborne (11 pts, 10 reb), at Florida State, 1/27/21

Hit Last-Second Shot to Win

Charlie Moore, half-court bank-shot at the buzzer at Virginia Tech to win, 78-Miami

Opponent RayQuan Evans, at Florida State, two free throws with 0.8 seconds remaining

to win, 65-64, 1/11/22

Team Scored 100+ Points

102, at Virginia Tech (3OT), 2/19/20 | In regulation: 105, vs. Mississippi State,

11/19/15

Opponent 103, at Florida State (OT), 1/27/18 | In regulation: 105, at North Carolina,

Team Scored 90-99 Points

Miami 92, vs. Wake Forest, 1/1/22
Opponent 96, vs. Alabama in ESPN Events Invitational, 11/28/21

Team Scored 50 Points in a Half

Miami 58, second half, vs. Syracuse, 1/5/22

Opponent 63, second half, vs. Alabama in ESPN Events Invitational, 11/28/21

Team Shot 50 Percent in Both Halves

**Miami** .519 (14-27) / .577 (15-26), at Virginia Tech, 1/26/22 **Opponent** .625 (15-24) / .577 (15-26), at Virginia, 2/5/22

Team Shot 60 Percent in a Half

Miami 640 (16-25), second half, vs. Wake Forest, 1/1/22 Opponent .625 (15-24), first half, at Virginia, 2/5/22

Team Shot 70 Percent in a Half
Miami .720 (18-25), second half, vs. Middle Tennessee in Diamond Head Classic, 12/25/17

Team Shot 60 Percent in a Game

 Miami
 .615 (32-52), vs. Wake Forest, 1/1/22

 Opponent
 .600 (30-50), at Virginia, 2/5/22

Team Shot Under 30 Percent in a Game

Miami .279 (17-61), at Louisville, 1/7/20 Opponent .288 (15-52), vs. La Salle in Reading, Pa., 11/22/17

Team Shot 60 Percent on 3-Pointers in a Game *Miami* .611 (11-18), at Virginia Tech, 1/26/22 *Opponent* .600 (12-20), vs. Florida State, 1/27/19

Team Won by 50+ Points

Miami 50, vs. Nova Southeastern (108-58), 11/16/09 **Opponent** 53, vs. Notre Dame (126-73), 2/22/86

Team won by 40-49 Points

49, vs. Western Carolina (92-43), 11/11/16 **Opponent** 41, at North Carolina (105-64), 1/31/07

Team Won by 30-39 Points

31, vs. Coppin State (91-60), 12/21/19

Opponent 32, vs. Alabama in ESPN Events Invitational (96-64), 11/28/21

Miami won in overtime 69-65 (OT), vs. Syracuse, 3/7/20 83-79 (OT), vs. Florida State, 1/18/20

Rankings

Miami defeated a ranked opponent 76-74, at No. 2 Duke, 1/8/22

96-64, vs. No. 10/9 Alabama in ESPN Events Inv., 11/28/21 Miami lost to a ranked opponent Miami defeated a top-10 opponent 76-74, at No. 2 Duke, 1/8/22

Miami lost to a top-10 opponent 96-64, vs. No. 10/9 Alabama in ESPN Events Inv., 11/28/21

Miami defeated a top-five opponent 76-74, at No. 2 Duke, 1/8/22 Miami lost to a top-five opponent 95-62, vs. No. 2 Duke, 1/4/20

Comebacks

Comebacks
Miami won when down 10+ points
Miami lost when up 10+ points
Miami lost when down 15+ points
Miami lost when up 15+ points
Miami won when down 20+ points
Miami won when down at halftime
Miami lost when up at halftime
Miami won when down 10+ at halftime
Miami lost when up 10+ points
Me-765 (up 10), vs. North Carolina, 1/5/22
Miami lost when up 15+ points
Me-87 (down 18), vs. Syracuse, 1/5/22
Miami won when down 15+ points
Me-87 (down 18), vs. Syracuse, 1/5/22
Me-765 (up 10), vs. North Carolina, 1/5/21
Me-765 (up 10), vs. North Carolina, 1/5/22
Me-77 (up 15), at Louisville, 1/6/19
Me-78 (down 20), vs. Purdue, 12/8/20
Me-78 (down 14), vs. Syracuse, 1/5/22
Me-78 (down 18), vs. Syracuse, 1/5/22
Me-78 (d

### THE LAST TIME A MIAMI FRESHMAN...

Scored 30 Points: Bruce Brown Jr. (30), vs. North Carolina, 1/28/17 Scored 20+ Points: Isaiah Wong (27), at Virginia Tech, 2/19/20 Perfect from Field (5+ att): Reggie Johnson (RS), 8-of-8, vs. Wake Forest, 3/11/10 Perfect from 3-Pt (3+ att): Anthony Lawrence II, 4-of-4, vs. Notre Dame, 2/3/16 Perfect from FT Line (5+ att): Isaiah Wong, 14-of-14, at Virginia Tech, 2/19/20 10+ Rebounds: Isaiah Wong, 12, at Virginia Tech, 2/19/20 10+ Assists: Bruce Brown, Jr., 10, vs. South Carolina State, 12/6/16 5-9 Assists: Earl Timberlake, 5, vs. North Carolina, 1/5/21 5+ Steals: Earl Timberlake, 5, vs. North Carolina, 1/5/21 4+ Blocks: Raphael Akpejiori, 4, McNeese State, 11/24/10 Double-Double: Isaiah Wong (27 pts, 12 reb), at Virginia Tech, 2/19/20 Triple-Double: Bruce Brown Jr. (11 pts, 11 reb, 10 ast), vs. South Carolina State, 12/21

Triple-Double: Bruce Brown Jr. (11 pts, 11 reb, 10 ast), vs. South Carolina State, 12/6/16

## **UPCOMING CAREER MILESTONES**

**Deng Gak** is five made field goals away from 50 ... **Kameron McGusty** is four rebounds away from 450 ... **Jordan Miller** is two points away from 1,100, four made free throws from 200 and 10 rebounds from 550 ... **Rodney Miller Jr.**, is five made free throws away from 50 ... **Charlie Moore** is 16 points away from 1,550 ... **Anthony Walker** is one game played away from 75 and seven made free throws from 100 ... **Isaiah Wong** is four assists away from 150 and nine free-throw attempts from 300.

### TEAM STREAKS

Overall	Lost 2	Non-Con	Won 4	Making More 3Ps	Lost 1
Home	Lost 2	Non-Con Home	Won 3	Making Fewer 3Ps	Lost 1
Away	Lost 1	Non-Con Away	Won 4*	Outrebounding Opp.	Won 9*
Neutral	Won 1	vs. Ranked	Won 1	Opp. Outrebounds	Lost 2
ACC	Lost 2	Overtime	Lost 1*	Scoring 70-Plus	Won 12
ACC Home	Lost 2	Up at Half	Won 3	Allowing 70-Plus	Lost 1
ACC Away	Lost 1	Down at Half	Lost 3	4-Plus Score 10-Plus	Won 7
-	* ' ' ' '		, ,	<b>\</b>	

<sup>\*</sup> asterisk indicates streak includes prior season(s)

# 2021-22 STARTING LINEUPS (3)

- ~ McGusty/J. Miller/Moore/Waardenburg/Wong: 17x, 11-6 record, most recent: 2/5/22
- ~ McGusty/R. Miller Jr./Moore/Waardenburg/Wong: 3x, 2-1 record, most recent: 11/25/21
- ~ Gak/McGusty/J. Miller/Moore/Wong: 3x, 3-0 record, most recent: 1/5/22

### BEATING THE BLUE BLOODS (MORE ON PAGE 6)

During Jim Larrañaga's 11 seasons, the Hurricanes are 14-17 against Duke (7-7) and North Carolina (7-10), tied for the second-most wins–Virginia is 15-15 and Duke is 14-10–by any school against those two teams since 2011-12. Miami has a win over at least one of them in nine of Coach L's 11 years, including each of the first seven, topping both in 2012-13 (four total), 2016-17 and 2021-22. Before his arrival, Miami was 4-31 all-time (2-20 in its ACC era) against the two. The Hurricanes are the only team with at least seven victories over those schools by double digits since 2011-12 (only Duke [six] and Virginia have five) and one of two teams, alongside Duke, with six road wins against the two since then. Miami is also the only team with at least five triumphs by 15-plus (just Louisville and North Carolina have even three), the only team with three decisions by 20-plus (only Ohio State has even two) and the only team with three wins by 25-plus (no one else has two). Duke's most lopsided loss of the last 11 years is to Miami (90-63 on 1/23/13) and it is the third-largest loss ever for an AP No. 1 team. North Carolina's third- and fifth-most lopsided defeats of that stretch are to the Hurricanes (85-57 on 1/18/22 and 87-61 on 2/9/13). In 2012-13, Miami became the first team to beat both schools by 20-plus since Maryland did so in 1974-75.

# QUITE THE COACH

Jim Larrañaga, who passed John Wooden on the all-time wins list on 1/9/21, is one of 20 active coaches with 650 victories, including one of 13 at the DI level. He is the 64th of 70 NCAA coaches all-time to reach 650, including the 39th of 44 with DI experience and the 38th of 43 with at least 10 years at that level. Coach L is tied for No. 13 all-time in ACC victories (regular season and ACC Tournament) with 110, No. 14 all-time in ACC league wins (99) and tied for No. 14 all-time in total victories while serving as an ACC head coach (216), all fourth-most among active coaches. In addition, Larrañaga, John Calipari, Lefty Driesell and Cliff Ellis are the only four coaches in history with 150-plus wins at three DI schools, while just 21 coaches (six active) have logged even 100-plus victories at three DI schools. Coach L is also among the 16 coaches (seven active) with 200-plus wins at two DI institutions. Larrañaga is tied for No. 20 all-time (co-fifth active) in number of years as a DI head coach, as one of just 27 individuals to reach 38 total seasons. Also among the 26 active DI head coaches to lead a program to the Final Four, Larrañaga's 1,134 games coached entering 2021-22 placed him No. 17 all-time (sixth active).

### THE U TO THE LEAGUE

Miami is one of 21 schools—six are in the ACC—with both four-plus NBA Draft choices over the past five years and a player picked in at least three of those five drafts. In 2017, Davon Reed went No. 32 to Phoenix. In 2018—the third time Miami has had two players selected, along with 1968 and 1970—Lonnie Walker IV went No. 18 to San Antonio and Bruce Brown Jr., went No. 42 to Detroit. In 2019, Dewan Hernandez went No. 59 to Toronto, then the reigning NBA champion.

## **MIAMI'S RECORD WHEN...**

Record All games Home Away Neutral November December January February March April  vs. Top-10 opponents vs. Top-25 (includes top-10) vs. RV opponents vs. Teams over .500 on gameday vs. Teams at .500 on gameday vs. Teams at .500 on gameday vs. Teams at .500 on gameday While UM in Top 10 While UM in Top 25 (includes top 10) While UM is RV (only) In Top-25 matchups In Top-10 matchups Note: above rankings records include in either poll, with precedence given to	the tean	ACC 8-4 5-2 3-2 - 2-0 6-2 0-2 - - 1-0 2-1 7-4 1-0 - 3-4 - - at were ton's higher	r ranking
Leading at halftime Trailing at halftime Tied at halftime In overtime games Single overtime Double overtime Triple overtime Leading w/2:00 left in regulation Trailing w/2:00 left in regulation Tied w/2:00 left in regulation	10-1 5-6 1-0 - - - 15-1 1-6	4-1 3-3 1-0 - - 7-1 1-3	161-25 69-19 44-102 25-69 11-10 5-6 11-12 8-7 7-11 5-6 3-1 2-1 1-0 1-0 198-15 88-10 14-118 9-80 4-4 2-4
UM shoots 50% or better from field UM shoots 40-49.9% from field UM shoots under 40% from field Opp. shoots 50% or better from field Opp. shoots 40-49.9% from field Opp. shoots under 40% from field UM shoots 70% or better from line UM shoots under 70% from line UM makes more 3-point FGs UM makes fewer 3-point FGs 3-point FGs are even 4+ Canes in double figures 2 or fewer Canes in double figures	6-1 9-4 1-2 2-4 10-3 4-0 12-5 3-3 7-3 8-4 1-0 8-1 8-4 0-2	3-1 5-2 0-1 2-1 5-3 1-0 7-2 0-3 4-3 4-1 - 6-0 2-3 0-1	86-10 30-5 106-53 58-41 24-74 11-48 18-51 11-32 95-64 49-47 103-22 38-16 138-76 66-55 77-62 32-40 120-47 55-38 72-70 33-49 24-20 11-7 113-36 48-27 80-54 41-34 23-47 10-33
Outrebounding opponent Opponent outrebounds UM Tied in rebounds UM records 10 or more steals UM records 10 or more assists UM records 15 or more assists UM records fewer than 15 assists UM records fewer than 15 turnovers UM commits fewer than 15 turnovers UM commits fewer turnovers than opp UM commits fewer turnovers than opp. Tied in turnovers		1-0 7-4 - 4-2 4-2 4-2 4-2 4-2 7-4 1-0 6-2 2-0 0-2	134-39 54-26 74-96 41-66 8-2 4-2 32-17 13-13 184-119 86-81 199-12 36-11 137-125 63-83 185-114 86-75 31-23 13-19 129-58 56-39 70-57 34-40 17-22 9-15
Games decided by 3 points or fewer Games decided by 4-9 points Games decided by 10-19 points Games decided by 20-29 points Games decided by 30-39 points Games decided by 40+ points Playing in morning Playing in afternoon (12-4:59 p.m.) Playing in evening (5 p.m. or later) Note: above game times are based of	4-2 6-2 4-2 2-0 0-1 - 2-0 2-3 12-4	3-2 3-1 1-1 1-0 - - 2-1 6-3 e at gam	33-26 19-18 65-45 38-33 74-46 30-30 30-16 12-10 12-4 0-3 2-0 - 6-1 - 72-52 39-35 138-84 60-59 le location
UM scores 49 points or fewer UM scores 50-59 points UM scores 60-69 points UM scores 70-79 points UM scores 80-89 points UM scores 90-99 points UM scores 90-99 points UM scores 100 or more points Opponent scores 40-49 points Opponent scores 60-69 points Opponent scores 60-69 points Opponent scores 70-79 points Opponent scores 70-79 points Opponent scores 90-99 points Opponent scores 90-99 points Opponent scores 100 or more points	-0-1 3-5 6-0 5-1 2-0 - - 4-0 5-3 4-2 3-0 0-2		2-8 1-6 12-52 6-35 51-43 28-24 46-27 39-24 47-6 18-4 16-1 6-1 2-0 1-0 2-0 - 29-2 14-2 66-12 24-9 61-39 32-25 43-46 20-28 13-28 8-23 2-9 0-1 0-1

# **DOWN GOES DUKE . . . AGAIN**

Miami notched a 76-74 road victory at second-ranked Duke on 1/8/22. The win continued the Hurricanes' string of success against the Blue Devils under Jim Larrañaga. During his 11-year tenure at The U, since the start of the 2011-12 campaign, the Hurricanes are 7-7 against Duke, including 4-3 at home and 3-4 on the road. During that stretch, Miami is...

- ~ one of only two teams with seven-plus wins over the Blue Devils, joining North Carolina (10-13)
- ~ one of only two teams with at least three road wins at Cameron Indoor Stadium, alongside North Carolina (four)
- $\sim$  one of only two teams with three double-digit wins over Duke, joining North Carolina
- ~ one of only two teams with multiple 15-point victories over the Blue Devils, alongside North Carolina (four)
- ~ one of only two teams with at least a .500 record in ACC play versus Duke, joining Louisville (.556 at 5-4)
- ~ one of only five teams with at least a .500 overall record against the Blue Devils across multiple meetings, alongside Ohio State (.667 at 2-1), Kansas (.600 at 3-2), Louisville (.500 at 6-6) and Utah (.500 at 1-1)

With the most recent win over the Blue Devils, Larrañaga became just the fifth coach with multiple road wins over an AP top-five Duke team, per ESPN Stats & Info. He joins Dean Smith (five), Gary Williams (three), Roy Williams (three) and Dave Odom (two) on that list. In his third road win at Duke, the Blue Devils were ranked No. 7 in the AP Poll and No. 5 in the Coaches Poll.

Duke's largest loss of the last 13 seasons, since the start of the 2009-10 campaign, was a 27-point setback, 90-63, at Miami on 1/23/13. It is the third-largest loss ever by an AP No. 1 team and marked the Hurricanes' first win over a top-ranked team in program history.

Before Larrañaga got to Miami, the Hurricanes were just 2-15 (.118) versus Duke, including 0-7 at Cameron Indoor Stadium.

## TOP-TWO TRIUMPH

With its win over Duke, Miami became the first team in the country this season to defeat a top-two team on the road. It became just the second to do so against a top-three foe, following only then-No. 23 Wisconsin's 74-69 triumph at then-third-ranked Purdue on 1/3/22.

The win tied for the highest-ranked road victory in program history, matching a 73-71 result at second-ranked Connecticut in Storrs, Conn., on 2/20/99 when Miami was ranked No. 16/21.

Miami now has five AP top-three wins, including three under Coach L and three over Duke. Four of those wins are versus top-two foes, including two under Larrañaga and three against Duke.

The decision marked the second time Miami has ever beat a top-three team while unranked, joining a 71-69 win over second-ranked Duke on 12/21/62.

The victory marked the 21st over an AP top-10 foe in Miami history, nine of which–including eight in ACC play–have come under Jim Larrañaga.

Miami now has seven AP top-five wins in program history, including four under Larrañaga and five over Duke. Miami also won, 78-74 in overtime, at No. 7/5 Duke on 2/5/12, giving the Hurricanes eight top-five wins regardless of poll, including five under Coach L and six versus Duke.

The victory was Miami's first over a top-10 team since a 91-88 triumph at ninth-ranked North Carolina on 2/27/18 and its first over a top-five team since a 64-61 home result against third-ranked Virginia on 2/22/16.

# **SNATCHING STEALS**

Miami recorded 15 steals in the 1/8/22 victory at Duke, tied for its most ever in ACC play and its highest such mark since 1/22/05 at sixth-ranked North Carolina. The Hurricanes logged 11 steals in the first half alone, a program record in any half since joining the ACC (2004-05). Miami finished the night with a 17-2 edge in points off turnovers.

Charlie Moore totaled a career-best seven steals in the win over the Blue Devils. That figure set a school record in ACC play, as well as equaled the second-highest total by a Hurricane in any game and matched the second-highest tally ever by a visiting player at Cameron Indoor Stadium. Under a month later, Jordan Miller matched that seven-steal total at Virginia (2/5/22), tying the John Paul Jones Arena record and setting the top mark by a visitor.

# **TOPPLING THE TAR HEELS...AGAIN**

The Hurricanes tallied an 85-57 win over North Carolina on 1/18/22. They led by as many as 33 points and held an edge of 22-plus the entire second half. The triumph furthered Miami's strong run versus the Tar Heels under Jim Larrañaga. During his 11-year tenure at The U, since the start of the 2011-12 campaign, Miami is 7-10 versus North Carolina. During that stretch, Miami is...

- $\sim$  one of only three teams with seven-plus wins over North Carolina, joining Duke (14-10) and Virginia (11-7)
- ~ one of three teams with at least four double-digit victories against the Tar Heels, alongside Duke (six) and Virginia (five)
- $\sim$  the only team with three 15-point wins over North Carolina (only Duke, Louisville and Wake Forest have even two)
- $\sim$  the only team with two victories against the Tar Heels by 25-plus or even by 20-plus
- $\sim$  responsible for two of North Carolina's three ACC regular season defeats by 23-plus points (26 and 28)
- ~ responsible for two of the Tar Heels' five overall losses by over 25 points

Miami's 27-point halftime margin, 49-22, tied North Carolina's largest halftime deficit of the last 25 years, per ESPN's Bryan Ives, matching Duke's 53-26 edge on 3/6/10 at Cameron Indoor Stadium.

The loss was North Carolina's first by 25-plus in ACC play since 2/9/13, also at Miami (87-61). It was the Tar Heels' largest loss in ACC play since 1/14/12 at Florida State (90-57).

The Hurricanes had three 20-point scorers in the win, their first time doing so in a regulation game in over 16 years, since 1/7/06 against No. 14/12 Maryland. Miami had a 30-5 edge in points off turnovers and committed just four giveaways, the latter tied for its third-lowest mark ever in ACC play.

Before Larrañaga arrived in Coral Gables, Miami was just 2-16 (.111) against North Carolina, including 1-8 at the Dean E. Smith Center.

### ACC LEADERBOARDS (THROUGH 2/6)

**SCORING:** 6. Kameron McGusty (17.61) | 9. Isaiah Wong (15.70)

FIELD GOALS MADE: T-7. Kameron McGusty (136) | 10. Isaiah Wong (133)

**ASSISTS:** 6. Charlie Moore (3.91)

FIELD GOAL PCT: 14. Kameron McGusty (.477) FREE THROW PCT: 5. Kameron McGusty (.836) FREE THROWS MADE: 3. Kameron McGusty (97)

**STEALS:** 2. C. Moore (2.13) | T-5. J. Miller (1.74) | 14. K. McGusty (1.48)

BLOCKED SHOTS: 8. Sam Waardenburg (1.14)
ASSIST/TURNOVER RATIO: 9. Charlie Moore (1.91)
DEFENSIVE REBOUNDS: 13. Kameron McGusty (4.83)

### **HAPPY AT HOME**

The Hurricanes are 124-46 (.729) at the Watsco Center in Jim Larrañaga's 11 seasons at the helm, including 74-26 (.740) over their last 100 outings. A year-by-year breakdown is below. As a whole, Miami is 219-90 (.709) at the Watsco Center, which opened as the Miami Convocation Center Jan. 4, 2003. Prior to Coach L's arrival, the Hurricanes were 95-44 (.683) there.

Year	Overall	Non-Conf	ACC
2011-12	14-4 (.778)	8-2 (.800)	6-2 (.750)
2012-13	14-1 (.933)	6-0 (1.000)	8-1 (.889)
2013-14	8-8 (.500)	5-2 (.714)	3-6 (.333)
2014-15	12-6 (.667)	7-2 (.778)	5-4 (.556)
2015-16	15-1 (.938)	6-1 (.857)	9-0 (1.000)
2016-17	14-2 (.875)	7-0 (1.000)	7-2 (.778)
2017-18	11-3 (.786)	5-0 (1.000)	6-3 (.667)
2018-19	11-5 (.688)	6-1 (.857)	5-4 (.556)
2019-20	9-5 (.643)	4-0 (1.000)	5-5 (.500)
2020-21	7-8 (.467)	4-1 (.800)	3-7 (.300)
2021-22	9-3 (.750)	4-1 (.800)	5-2 (.714)
Totals	124-46 (.729)	62-10 (.862)	62-36 (.633)

# **CURRENT PRO CANES (25)**

NI	BA	(	3)

Name	Letter Years	Team
Bruce Brown Jr.*	2016-18	Brooklyn Nets
Davon Reed*	2013-17	Denver Nuggets
Lonnie Walker IV*	2017-18	San Antonio Spurs

NFL (1)

NameLetter YearsTeamJimmy Graham2005-09Chicago Bears

NBA G League (1)

Name Letter Years Team

Dewan Hernandez\* 2016-18 Westchester Knicks Anthony Lawrence II\* 2015-19 Fort Wayne Mad Ants

The Basketball League (1)

Name Letter Years Team

Ja'Quan Newton\* 2015-18 Albany Patroons

#### International (18)

Name	Letter Years	Team	Country
Rion Brown*	2010-14	BC Enisey	Russia
Ivan Cruz Uceda*	2014-16	CB Leche Río Breogán	Spain
Guillermo Diaz	2003-06	Cariduros de Fajardo	Puerto Rico
Julian Gamble*	2008-11; 12-13	Hereda San Pablo Burgos	s Spain
Gary Hamilton	2002-06	Ryukyu Golden Kings	Japan
Ebuka Izundu*	2015-19	KK FMP Belgrade	Serbia
Tonye Jekiri*	2012-16	BC UNICS	Russia
DeQuan Jones*	2008-12	Nishinomiya Storks	Japan
Kenny Kadji*	2011-13	BCM Gravelines-Dunkerq	ue France
Anthony King	2003-06; 07-08	Apollon Limassol B.C	Cyprus
Shane Larkin*	2011-13	Anadolu Efes S.K.	Turkey
Sheldon Mac*	2014-16	ESSM Le Portel	France
Trey McKinney Jones*	2011-13	Gunma Crane Thunders	Japan
Kamari Murphy*	2015-17	BC Kalev/Cramo	Estonia
Angel Rodriguez*	2014-16	Vaqueros de Bayamón	Puerto Rico
Durand Scott*	2009-13	Mets de Guaynabo	Puerto Rico
Keith Stone*	2019-20	Obras Basket	Argentina
DJ Vasiljevic*	2016-20	Sydney Kings	Australia

<sup>\*</sup> asterisk indicates the individual played for Jim Larrañaga at Miami

Four former Miami players won league titles in 2020-21, led by Shane Larkin doing so in both Turkey and the prestigous EuroLeague. Trey McKinney Jones claimed playoff MVP in his team's run to a Japanese crown, while Rion Brown (Slovenia) and Julian Gamble (Italy) also earned trophies.

## PRIME PROGRAM

Through Jim Larrañaga's first 10 seasons at Miami (2011-21), the Hurricanes had the sixth-most victories (200) of any team in the ACC for that full stretch. In addition, Miami had the fourth-most road wins (52) and the fifth-most victories away from home (86) of any such program. In conference play only, the Hurricanes tallied the fifth-most total triumphs (91) and sixth-most road wins (34) during that 10-year span.

## SHOTS FROM THE STRIPE

In Jim Larrañaga's first 10 seasons, Miami posted 38-plus free-throw attempts in a game just twice and logged 30-plus makes only three times. The Hurricanes met or exceeded those marks in two of their first three outings this year. Miami went 31-of-39 versus UCF (11/13) and 30-of-38 at Florida Atlantic (11/16), good for a 61-of-77 (79.2 percent) ledger over those contests. Individually, Kameron McGusty shot 26-of-31 (83.9 percent) in those games, notching 12-plus makes and 14-plus attempts in each, after never previously reaching either mark in his first 112 games.

## SAM'S STRONG SHOWINGS

Through his first 90 outings, Sam Waardenburg never led Miami in scoring, nor did he ever make four 3-pointers in a game. Then, in consecutive victories at Penn State (12/1/21) and versus Clemson (12/4/21), he did both. Waardenburg tallied 14 points and shot 4-of-8 from deep in the Big Ten/ ACC Challenge triumph over the Nittany Lions. Then, in the ACC-opening win against the Tigers, he scored a career-high 18 points and went 4-of-7 beyond the arc, plus tied a career best in made field goals, finishing 6-of-10.

### **MILLER'S TIME**

In the win over Lipscomb (12/8/21), Jordan Miller became the first player to log at least 12pts/7reb/5stl/3blk/2ast with no turnovers in a game against a Division I foe in nearly a decade, dating back to 12/17/11, when Charleston Southern's Kelvin Martin did so versus the College of Charleston.

# **INJURY ISSUES**

In 2020-21, Miami's four returning senior starters totaled only 23–of a possible 108–outings in which they were available start to finish. In addition, five other players combined to miss a total of 32 contests due to injuries. Miami was the only high-major (Power Five + BIG EAST) school with 100-plus missed games due to injury (113), the only one with six players missing eight-plus games (no other had even five) and the only one with four players missing 20-plus games (no other had four with even 15-plus). The lone other high-major programs to have nine players miss a game due to injury were Butler and Washington State, while only Kansas State even hit eight.

### **BALLIN' ABROAD**

Former Miami guard Shane Larkin, the 2013 ACC Player of the Year, set the EuroLeague scoring record (49) on 11/29/19 on just 19 shots in Anadolu Efes' 103-75 win over FC Bayern Munich. He also owns the EuroLeague Final Four-era title game scoring record (29), set 5/19/19 in Anadolu Efes' 91-83 loss to CSKA Moscow. In addition, he holds the EuroLeague record for most points in a Final Four (59), as he tallied 30 in a 92-73 semifinal win over Fenerbahçe Basketball two days before posting 29 in the championship, both in Spain. After a 2019-20 season in which he became the first player with two 40-point games in a campaign, Eurobasket.com tabbed Larkin as the EuroLeague MVP. The website then also listed him as the top player in the league entering 2020-21.

# **2021-22 DUNK COUNTER (47)**

Name	Total	Single-Game High
Sam Waardenburg	14	2* (most recent vs. North Carolina, 1/18/22)
Jordan Miller	11	2* (most recent at Georgia Tech, 1/29/22)
Anthony Walker	6	2* (most recent vs. Wake Forest, 1/1/22)
Isaiah Wong	6	1* (most recent at Florida State, 1/11/22)
Kameron McGusty	5	1* (most recent vs. Florida State, 1/22/22)
Deng Gak	2	1* (most recent vs. NC State, 12/29/21)
Wooga Poplar	2	1* (most recent at Duke, 1/8/22)
Harlond Beverly	1	1 (vs. Dayton in Kissimmee, Fla., 11/25/21)

### CARDIAC CANES

Miami is 5-6 when trailing at halftime—it won four such games in a row—and 1-0 when tied at the break. The Hurricanes have eight wins when trailing in the second half (all listed below). In five of those games, Miami, at some point, faced a deficit of eight-plus points, including a deficit of 14-plus twice.

Date	Opponent	Halftime	Top Deficit	Final
11/26/21	vs. North Texas	28-40 (-12)	14 (1H, 0:58)	W, 69-63
12/1/21	at Penn State	29-23 (+6)	5 (2H, 12:14)	W, 63-58
12/4/21	Clemson*	34-40 (-6)	9 (2H, 5:02)	W, 80-75
12/12/21	vs. Fordham	35-37 (-2)	4 (2H, 18:57)	W, 72-66
12/29/21	NC State*	40-41 (-1)	8 (2H, 12:27)	W, 91-83
1/5/22	Syracuse*	30-44 (-14)	18 (1H, 0:59)	W, 88-87
1/8/22	at #2 Duke*	32-32 (0)	8 (1H, 14:49)	W, 76-74
1/26/22	at Virginia Tech*	36-31 (+5)	6 (2H, 6:35)	W, 78-75
In addition, the Hurricanes trailed Florida State (1/22/22) by 24 at halftime				
and by 26 in the second half before losing by one, 61-60, to finish just shy of				
breaking the ACC's largest comeback record (23, thrice).				

# **UNFORTUNATE & UNCOMMON**

According to ESPN's Bryan Ives, Miami is the fifth team in ACC history to lose two regular season games to the same team (Florida State) by exactly one point. The only other team to do so in the last 45 seasons were the 2016-17 Clemson Tigers, who did so against Virginia Tech.

### RARE PAIR

Kameron McGusty scored 27 points on 9-of-12 shooting, with an 8-of-9 clip from deep, versus Stetson. He is the second ACC player in the last five years, alongside Virginia's Kyle Guy (3/14/19), to score 25-plus points while making at least nine shots and six 3-pointers on 75 percent shooting in both areas.

## SCINTILLATING SHOOTING

Miami went 11-of-18 from 3-point range in the win over Virginia Tech, good for a 61.1 percent clip. That is the top mark by the Hurricanes since 2/27/16 (72.7 versus Louisville), the third-best 3-point percentage (min. seven 3PM) in an ACC game in program history and the highest ledger the Hokies have allowed in Mike Young's three years at the helm.

### WELCOME TO THE U

The Hurricanes inked four recruits on 11/9/21, the first day of the early signing period. The group, on that day, took the No. 17 spot in the 247Sports Composite rankings, tops in Florida and sixth-best in the ACC.

- ~ Favour Aire: 6'10, 212, PF/C Ekpoma, Nigeria Bishop McNamara (Md.)
- ~ AJ Casey: 6'8, 205, F Chicago, III. Whitney Young
- ~ Danilo Jovanovich: 6'8, 200, F Milwaukee, Wis. Whitnall
- ~ Christian Watson: 6'7, 200, G Lanham, Md. St. John's Coll. HS (D.C.)

## DISHING OUT DIMES

Miami had 20 assists on 29 made field goals in its season-opening win over Canisius (11/29/21) and also logged 20 assists on 28 makes in the victory over Stetson (12/20/21). It has now recorded 20-plus assists on 17 ocassions in Jim Larrañaga's tenure, owning a 16-1 record in those games.

# WATCH OUT FOR WONG

Isaiah Wong, the ACC's second-leading returning scorer at 17.1 points per game, earned Preseason First Team All-ACC accolades, joining Syracuse's Buddy Boeheim, Virginia Tech's Keve Aluma, Duke's Paolo Banchero and North Carolina's Armando Bacot. Wong, Aluma, Bacot and Notre Dame's Prentiss Hubb are the lone returning All-ACC honorees. Wong also made the cut as one of 20 shooting guards on the Jerry West Award Watch List.

# **BIG 12 CONNECTION**

In 2017-18, Kameron McGusty was a sophomore at Oklahoma and Charlie Moore was a sophmore at Kansas. Their teams met twice, first with McGusty scoring five points in a 85-80 home win on 1/23/18. Later, on 2/19/18, McGusty tallied a then-career-high-tying 22 points on 9-of-15 shooting in a 104-74 road loss. Moore did not play in either game, as he sat out that season in accordance with NCAA transfer rules.

### PERFECTION

The Miami men's basketball team posted its first perfect Graduate Success Rate (GSR) in 2018 and then repeated the feat in 2019, 2020 and 2021. The Hurricanes' 100 score was at least 12 points above the national average, regardless of sport, each year. In addition, University of Miami student-athletes as a whole tallied a 91 in 2021, the ninth time in 10 years and sixth in a row the Hurricanes posted a figure of 90-plus.

### **HURRICANE LEGENDS**

After his 2020 UM Sports Hall of Fame induction was delayed due to COVID-19, Johnny Hemsley, a two-time All-BIG EAST designee, will officially receive his golden jacket on April 21, 2022. Jack McClinton, a three-time All-ACC selection who twice earned first-team honors, will join Hemsley in the UMSHoF as a class of 2022 inductee, also at the same spring ceremony.

Additionally, Rick Barry earned a spot on the NBA 75th Anniversary Team. A 12-time NBA All-Star and five-time First Team All-NBA pick, Barry scored a Miami record 2,298 points in just three years. He averaged 37.4 points per game in 1964-95, the 12th-best mark in NCAA history, en route to consensus First Team All-America status.

## 10 COMMITMENTS OF MIAMI BASKETBALL

Prior to each practice, 10 poster boards are placed on the baseline, each featuring one commitment of Miami basketball. The 10 are as follows:

- ~ We will set our defense every time.
- ~ We will pressure the man with the ball.
- ~ We will pack the lane to prevent penetration.
- ~ We will contest all shots, hands high. Without fouling.
- ~ We will block out, rebound and run.
- ~ We will run for layups and open threes.
- ~ We will share the ball.
- ~ We will penetrate the defense.
- ~ We will create good shots both inside and outside.
- ~ We will attack the offensive boards.

# **NOT MANY LIKE LARRAÑAGA**

Jim Larrañaga is among the 14 active Division I head coaches with coach of the year honors at three-plus schools. Of those, he is one of seven with at least five total honors. The full list, noted with total honors, is below.

- ~ Dana Altman, Oregon, 7x total
- ~ Chris Holtmann, Ohio State, 3x total
- ~ Rick Barnes, Tennessee, 6x total
- ~ Mick Cronin, UCLA, 3x total
- ~ Kermit Davis, Ole Miss, 4x total
- ~ Ed DeChellis, Navy, 3x total
- ~ Ben Howland, Miss. State, 3x total
- ~ John Calipari, Kentucky, 10x total ~ Bob Huggins, West Virginia, 5x total
  - ~ Jim Larrañaga, Miami, 5x total
  - ~ Herb Sendek, Santa Clara, 3x total
  - ~ Tubby Smith, High Point, 6x total
- ~ Cliff Ellis, Coastal Carolina, 5x total ~ Bruce Weber, Kansas State, 3x total

These 14 individuals, plus Florida's Mike White, are the only 15 active Division I head coaches with recognitions in three leagues.

## **COACHING CONTINUITY**

Miami's three assistant coaches are in their 33rd combined season working for Jim Larrañaga. Associate head coach Chris Caputo is in his 20th year (11 at Miami, nine at George Mason), Bill Courtney is in his 12th (three at Miami, eight at George Mason, one at Bowling Green) and DJ Irving is in his first. That is the second-highest total in the ACC, behind only the 38-year tally from Florida State's three assistants, four years of which came at Miami.

## **FAMILIAR FACES...**

Associate head coach Chris Caputo is in his 20th year on Jim Larrañaga's coaching staff, dating back to 2002-03 at George Mason. Only one assistant in the ACC has worked for his current head coach longer; Florida State's Stan Jones is in his 25th year with Leonard Hamilton, four of which were at Miami (1996-2000).

In addition, Caputo and Larrañaga are both New York natives and graduates of Archbishop Molloy High School, where they played for the legendary Jack Curran. Just four other Division I staffs have two coaches who attended the same high school: Missouri, Rice, Southern Illinois and Wake Forest.

## ...AND A FRESH FACE

DJ Irving is the fifth-youngest Power Five assistant coach in the country and one of the only five who entered the season under the age of 30.

5.	DJ Irving	Miami	1/27/92
4.	Shane Southwell	Kansas State	2/12/92
3.	John Andrzejek	Washington State	11/8/92
2.	Rod Clark	Tennessee	1/6/93
1.	Brian Steele	South Carolina	11/10/93
	,	9	

## **COACHING COORDINATORS**

Jim Larrañaga's assistant coaching staff is set up in a coordinator system. Associate head coach Chris Captuo, in his 11th year with the Hurricanes, is the defensive coordinator. Bill Courtney, in his third season at Miami, is the offensive coordinator. DJ Irving, in his first year with the Hurricanes, handles the scout for every opponent.

## SPECTACULAR STUDENT SHOWINGS

A total of 1,682 students attended Miami's game against Florida State on 1/22/22 to break the record of 1,667 set 12/2/09 versus Minnesota. Then, in the Hurricanes' next home game on 2/2/22 against Notre Dame, the record fell once again, as 1,986 students came to the Watsco Center.

# **EXCEEDING EXPECTATIONS**

Through Jim Larrañaga's first nine years, before an injury-riddled 2020-21, Miami finished higher than its ACC preseason poll ranking seven times and never more than one spot lower.

Year	Pre	Final	Mar.	Year	Pre	Final	Mar.
2011-12	5th	t-4th	+1	2016-17	9th	t-7th	+2
2012-13	5th	1st	+4	2017-18	4th	t-3rd	+1
2013-14	12th	10th	+2	2018-19	10th	t-11th	-1
2014-15	10th	t-6th	+4	2019-20	9th	t-10th	-1
2015-16	5th	t-2nd	+3	2020-21	7th	13th	-6

#### VETERAN VIBES

Miami, with four sixth-year players, is the ninth-oldest Division I team in the nation. It was one of just 10 with an average age over 21 to open the year.

			,		,
1.	Eastern Kentucky	22.02	6.	Penn State	21.61
2.	Drake	21.85	7.	Cincinnati	21.56
3.	Chattanooga	21.69	8.	Ohio State	21.54
4.	Buffalo	21.67	9.	Miami	21.38
5.	Richmond	21.63	10.	Belmont	21.25

# TWO OF A KIND

Miami's Rodney Miller Jr., and Kameron McGusty are among the only 20 Division I players who opened 2021-22 while already at least 24 years and two months of age. Just seven of those 20 are at the Power Five level.

LVVO	months of age. Just se	ven or those 20 are at the		FIGVEI.
1.	Josh Ayeni	Chattanooga	3/30/95	26yr, 7mo
2.	Jalen Coleman-Lands	s Kansas	7/15/96	25yr, 3mo
3.	Grant Weatherford	Georgia Southern	8/5/96	25yr, 3mo
4.	Frederick Scott	Boston College	10/7/96	25yr, 1mo
5.	Abdul Mohamed	Montana State	12/3/96	24yr, 11mo
6.	Nysier Brooks	Ole Miss	12/5/96	24yr, 11mo
7.	Bryce Aiken	Seton Hall	12/14/96	24yr, 10mo
8.	Arkel Lamar	UMKC	12/18/96	24yr, 10mo
9.	Rodney Miller Jr.	Miami	12/29/96	24yr, 10mo
10.	Braxton Beverly	Eastern Kentucky	2/18/97	24yr, 8mo
11.	Tremell Murphy	Drake	4/21/97	24yr, 6mo
12.	John Fulkerson	Tennessee	4/29/97	24yr, 6mo
13.	Jordan Bohannon	lowa	6/19/97	24yr, 4mo
14.	Tre Cobbs	Georgia Southern	4/4/97	24yr, 4mo
15.	Iran Bennett	Eastern Kentucky	7/8/97	24yr, 4mo
16.	Jannson Williams	Eastern Kentucky	8/7/97	24yr, 3mo
17.	Jamon Bivens	Buffalo	8/14/97	24yr, 2mo
18.	Roman Penn	Drake	9/1/97	24yr, 2mo
19.	Russhard Cruicksha	Eastern Kentucky	9/2/97	24yr, 2mo
20.	Kameron McGusty	Miami	9/9/97	24yr, 2mo

### MIAMI'S FIVE COLLEGE GRADUATES

- ~ Deng Gak earned a bachelor's degree from Miami in May 2021 (sociology major, sport administration minor) and is now pursuing a second bachelor's degree (liberal arts).
- ~ Kameron McGusty earned a bachelor's degree from Miami in May 2021 (sport administration major, sociology minor) and is now pursuing a second bachelor's degree (exploratory arts and sciences).
- ~ Rodney Miller Jr., earned a bachelor's degree from Miami in May 2020 (sport administration major, sociology minor) and is now pursuing a second bachelor's degree (exploratory arts and sciences).
- ~ Charlie Moore earned a bachelor's degree from DePaul in May 2021 (communications) and is now pursuing a master's degree (international administration).
- ~ Sam Waardenburg earned a bachelor's degree in May 2020 (geography major, sociology minor), added a master's degree in August 2021 (sport administration) and is now pursuing a second master's degree (liberal studies).

# **QUICK FACTS**

UNIVERSITY INFORMATION	
Location	Coral Gables, Fla.
Enrollment	19,096
Founded	1925
Nickname	Hurricanes
Colors	Orange (PMS 1665), Green (PMS 3435) and White
President	Dr. Julio Frenk
Vice President & Director of Athletics	Dan Radakovich
Faculty Athletics Representative	Dr. Marvin Dawkins
Conference	Atlantic Coast Conference (joined in 2004)
Arena / Capacity	Watsco Center / 7,972
Ticket Office Phone	1-800-GO-CANES
Press Row Phone	305 <b>-</b> 284-2111
Website	MiamiHurricanes.com
Mailing Address	5821 San Amaro Drive, Coral Gables, FL 33146
COACHING STAFF	
Head Coach	Jim Larrañaga (Providence, 1971)
Record at Miami	216-137, 99-94 ACC (11th season)
Career Record	686-471 (38th season)
Associate Head Coach	Chris Caputo (Westfield State [Mass.] '02, 11th season)
Assistant Coach	Bill Courtney (Bucknell '92, third season)
Assistant Coach	DJ Irving (Boston University '14, first season)
Director of Basketball Operations	Jeff Dyer (Delaware '14, fifth season, first as DOBO)
Associate Director of Basketball Ope	
Athletic Trainer	Sam Johnson (Grand Valley State [Mich.] '14, second season)
Strength & Conditioning Coach	Phil Baier (Springfield [Mass.] '13, third season)

# PROGRAM INFORMATION

First Year of Basketball All-Time Record All-Time ACC Record NCAA Tournament Appearances Last NCAA Tournament Opponen NIT Appearances 12 (19 Last NIT Opponent					
2020-21 Overall Record Home / Away / Neutral ACC Record / Finish Letter Winners Returning / Lost Starters Returning / Lost Newcomers				7-8 H /	10-17 1-8 A / 2-1 N 4-15 / 13th 8 / 6 3 / 2 6
RETURNING STARTERS	CL	POS	PPG	RPG	APG
Kameron McGusty	6Yr RSr.	G	13.3	3.8	2.8
Anthony Walker	3Yr So.	G	9.6	4.7	1.0
Isaiah Wong	3Yr So.	G	17.1	4.8	2.4
LOSSES	GP	POS	PPG	RPG	APG
Nysier Brooks (grad transfer)	27 14	C F	7.4 6.9	5.8 3.5	0.8 1.4
Matt Cross (transfer) Willie Herenton (graduation)	14	G	1.2	3.5 0.5	0.2
Chris Lykes (grad transfer)	2	G	15.5	4.0	5.5
Elijah Olaniyi (grad transfer)	21	G	10.5	5.1	0.9
Earl Timberlake (transfer)	7	F	9.3	5.0	2.4
RETURNING NUMBERS	•	AVG/NUM	0.0	PCT	2
Points		43.0		.647	
Rebounds (excludes team rebounds	s)	18.3		.575	
Assists	-,	7.9		.702	
Blocks		2.1		.548	
Steals		4.2		.631	
Starts		77 of 135		.570	
NEWCOMERS	POS	HT	WT		CL
Bensley Joseph	G	6-1	195		1Yr Fr.
Jordan Miller	G	6-7	195		4Yr So.
Charlie Moore	G	5-11	180		6Yr. RSr.
Thomas Oosterbroek	F	6-7	235		1Yr Fr.
Wooga Poplar	G	6-5	195		1Yr Fr.
Jakai Robinson	G	6-4	200		1Yr Fr.

## ATHLETICS COMMUNICATIONS

Director of Communications (MBB Primary)	Alex Schwartz
Phone	C: 609-802-3674 / O: 305-284-3249
Email	alexschwartz@miami.edu
Twitter	@AlexJSchwartz
Twitter	@CanesHoops   @MiamiHurricanes
Instagram	@CanesHoops   @Miami Hurricanes
Facebook	/CanesHoops   /MiamiHurricanes
Athletics YouTube	/CanesAllAccess
Jim Larrañaga Twitter	@CanesCoachL

# **WINNINGEST COACHES OF ALL-TIME**

Minimum 10 head coaching seasons in Division 1 All coaches with 600+ career victorias are listed; Coaches in bold are still active List includes games played through Feb. 6, 2022 Rank Name Schools Wins 1, Mike Krzyewski Army West Point, Duke 1,189 2. Jim Boeheim Syracuse 994 4. Bob Huggins Kansas, North Carolina Roy Williams Kansas, North Carolina Roy Milleams Ransas, North Carolina Roy Mount St. Marry West Point, Indiana, Texas Tech 902 Morth Carolina Roy Walsh (OH), Akron, Cincinnati, Kansas St., West Virginia 913 Kansas, North Carolina Roy Walsh (OH), Akron, Cincinnati, Kansas St., West Virginia 913 Kansas, North Carolina Roy Walsh (OH), Akron, Cincinnati, Kansas St., West Virginia 913 Kansas, North Carolina Roy Walsh (OH), Akron, Cincinnati, Kansas St., West Virginia 913 Kansas, North Carolina Roy Walsh (OH), Akron, Cincinnati, Kansas St., West Virginia 913 Kansas, North Carolina Roy Walsh (OH), Akron, Cincinnati, Kansas Tech 902 Morth West Mansouri, Lindiana, Texas Tech 902 Mount St. Marry West Point, Duke 1,189 Marshall, Ordina, Texas Tech 902 Mount St. Marry West Point, Indiana, Texas Tech 902 Mount St. Marry West Point, Indiana, Texas Tech 902 Mount St. Marry West Point, Duke 1,189 Mount St. Marsas, Vest Virginia 913 Kentucky (2x) Mansas Marludy, Oklahoma St., San Francsos 86 Mary Harshian Packer Kentucky Nitronal Mary Willer Point, Marshall, Kansas State, Colorado, Oklahoma State 755 Morthern Iowa, Missouri Texas, Tennessee 743 Marshall, Kansas State, Colorado, Oklahoma State 755 Morthern Iowa, Missouri State, Colorado, Oklahoma State 755 Morthern Iowa, Missouri State, Colorado, Oklahoma State 755 Morthern Iowa, Missouri State, Colorado, Oklahoma State 755 Morthern Iowa, Marshall, Kansas State, Colorado, Oklahoma State,	Minim	um 10 hood oooo	hing coosens in Division I	
List includes games played through Feb. 6, 2022 Rank Name Schools Wins  Milke Krzyewski Army West Point, Duke 1,189  Jim Boeheim Garboun Bob Huggins  S. Roy Williams Cansas, North Carolina 903  Adolph Rupp Jim Phelan Rollie Massimino Stony Brook, Villanova, UNLV, Cleveland St., Keiser (FL) 816  Cliff Ellis Cliff Elli				tivo
Rank Name Schools Wins  1. Mike Krzyewski Army West Point, Duke 1,189 3. Jim Boeheim Jim Calhoun Holden Syracuse Syracuse 3. Jim Boeheim Syracuse Northeastern, UConn, St. Joseph (CT) 920 4. Bob Huggins 5. Roy Williams 6. Bob Knight 7. Dean Smith Adolph Rupp 9. Jim Phelan Morth Carolina 879 8. Adolph Rupp 9. Jim Phelan Morth Carolina 879 9. John Calipari Morth Morth Mark St. Mary's 100 11. Lou Henson Harville (TN), Lincoln Memorial, Belmont 805 12. John Beilein 20. John Beilein 90 12. Bill Self Boldle Hardin Morth Mor				live
1. Mike Krzyewski Army West Point, Duke 3. Jim Boeheim Jim Calhoun 4. Bob Huggins 6. Bob Knight 7. Dean Smith 7. Dean Smith 8. Adolph Rupp 9. Jim Phelan 8. Adolph Rupp 9. Jim Phelan 9. Morth Carolina 8. Army West Point, Indiana, Texas Tech 9. Ozo North Carolina 8. Army West Point, Indiana, Texas Tech 9. Ozo North Carolina 8. Adolph Rupp 9. Jim Phelan 8. Adolph R				Mina
2. Jim Boeheim 3. Jim Calhoun 4. Bob Huggins 5. Roy Williams 6. Bob Knight 7. Dean Smith 8. Adolph Rupp 9. Jim Phelan 10. Rollie Massimino 11. Cliff Ellis 12. Eddie Sutton 13. Rick Byrd 14. Lefty Driesell 15. Lute Olson 16. Lou Henson 17. Bo Ryan 18. John Calipari 19. Ed Diddle 20. Henry Iba 19. John Beilein 21. John Beilein 22. Bill Self 23. Phog Allen 24. Rick Barnes 25. John Chaney 26. Norm Stewart Jerry Tarkanian 27. Donny Crum 28. Ray Meyer 29. Jerry Slocum 39. Dana Altman 30. Dana Altman 31. Dana Altman 32. Larry Hunter 33. Larry Hunter 34. Lafty Dinisel 35. Rick Pitino 36. Bob Knitino 37. Morth Carolina 38. John Chaney 39. Kentucky (2x) 30. Don Haskins 31. Dana Altman 31. Dana Altman 32. Larry Hunter 33. Larry Hunter 34. Lifty Briese 35. Rick Pitino 36. Bob Knitino 37. Denny Crum 38. Adolph Rupp 39. Morth Carolina 39. Morth Carolina 39. Morth Carolina 39. Morth Carolina 39. Kentucky 39. Morth Carolina 39.				
3. Jim Calhoun Bob Huggins Walsh (OH), Akron, Cincinnati, Kansas St., West Virginia 913 6. Roy Williams Bob Knight Adolph Rupp Jam Bob Knight Phelan Bob Knight Phelan Rasan St. Adolph Rupp Jim Phelan Rasan St. Adolph Rupp Jim Phelan Roth Cliff Ellis Cliff El				
4. Bob Huggins 5. Roy Williams 6. Bob Knight 7. Dean Smith 8. Adolph Rupp 9. Jim Phelan 10. Rollie Massimino 11. Cliff Ellis 12. Eddie Sutton 13. Rick Byrd 14. Lefty Driesell 15. Lute Olson 16. Lou Henson 16. Lou Henson 17. Bo Ryan 18. John Calipari 19. Ed Diddle 19. Henry Iba 20. Henry Iba 21. John Beilein 22. Bill Self 23. Phop Allen 24. Rick Barnes 25. John Chaney 26. Norm Stewatt Jerry Tarkanian 27. Bor Ray Meyer 28. Ray Meyer 29. Jerry Slocum 30. Don Haskins 31. Dana Altman 32. Larry Hunter 33. Keick Pitino 34. Jim Larrañaga 35. Rick Pitino 36. Rick Pitino 37. Denny Crum 38. Adolph Miler 39. George Mason, Providence, Clemson, Texas, Tennessee 743. Jim Larrañaga 744. Marshall, Kansas Státe, Florida, Illinois, Unly, Oklahoma, Total 745. John Wooden 747. Billy Tubbs 748. Lon Kruger 759. Mount St. Mary's 750. Walsh Mabama, Clemson, Auburn, Coastal Carolina 751. Lou Henson 752. Steve Alford 753. Jay Wright 754. Bob McKillop 755. Norm Sloan 755. Port Steva Hord 756. Norm Sloan 757. Port Stevat 758. Port Steve Alford 759. South Alabama, Clemson, Auburn, Coastal Carolina 750. Port Maryville (TN), Lincoln Memorial, Belmont 750. South Alabama, Clemson, Auburn, Coastal Carolina 757. Morthars Maryville (TN), Lincoln Memorial, Belmont 750. South Alabama, Clemson, Auburn, Coastal Carolina 759. Adolph Rupy 759. Morthars, Kentucky 759. Western Kentucky 750. Western Kentucky				
5. Roy Williams Bob Knight Army West Point, Indiana, Texas Tech 902 North Carolina 8 Army West Point, Indiana, Texas Tech 902 North Carolina 8 Army Mest Point, Indiana, Texas Tech 902 North Carolina 8 Army Mest Point, Indiana, Texas Tech 902 North Carolina 8 Army Mest Point, Indiana, Texas Tech 902 North Carolina 8 Army Mest Point, Indiana, Texas Tech 902 North Carolina 8 Army Mest Point, Indiana, Texas Tech 902 North Carolina 8 Army Mest Point, Indiana, Texas Tech 902 North St. Mary St. 9 Army Mount St. Moun				
6. Bob Knight Army West Point, Indiana, Texas Tech 902 7. Dean Smith North Carolina 879 8. Adolph Rupp 9. Jim Phelan Kentucky (2x) 876 10. Rollie Massimino Stony Brook, Villanova, UNLV, Cleveland St., Keiser (FL) 816 11. Cliff Ellis Eddie Sutton Eddie Sutton Rick Byrd Maryville (TN), Lincoln Memorial, Belmont Box Maryville (TN), Lincoln Memorial, Belmont Davidson, Maryland, James Madison, Georgia State 786 14. Lefty Driesell Lute Olson Lou Henson Hardin-Simmons (TX), New Mexico St. (2x), Illinois 779 16. Lou Henson Hardin-Simmons (TX), New Mexico St. (2x), Illinois 779 17. Bo Ryan Western Kentucky Mestern Kentucky Northwest Missouri State, Colorado, Oklahoma State 755 18. John Calipari Western Kentucky Northwest Missouri State, Colorado, Oklahoma State 755 18. John Chaney Arizona Mass Memphis, Kentucky 759 19. Ed Diddle Western Kentucky Northwest Missouri State, Colorado, Oklahoma State 755 21. John Beilein Saker (KS) (2x), Kansas (3x), Haskell (KS), Central Missouri 746 22. Bill Self Oral Roberts, Tulsa, Illinois, Kansas 748 23. Phog Allen Rick Barnes George Mason, Providence, Clemson, Texas, Tennessee 743 24. John Chaney Lord Marshall, Kansas State, UNLV, Fresno State 729 25. John Haskins Don Hask				
7. Dean Smith Adolph Rupp Mount St. Mary's 876 9. Jim Phelan Mount St. Mary's 830 10. Rollie Massimino Stony Brook, Villanova, UNLV, Cleveland St., Keiser (FL) 816 11. Cliff Ellis Cleide Sutton Rick Byrd Lefty Driesell Lefty Driesell Lote Olson Long Beach State, lowa, Arizona Roll Hardin-Simmons (TX), New Mexico St. (2x), Illinois 779 17. Bo Ryan Wisconsin-Platteville, Milwaukee, Wisconsin 762 18. John Calipari Wasser Kentucky Western Kentucky Western Kentucky Western Kentucky Western Kentucky 761 19. Ed Diddle Western Kentucky Western Kentucky 761 19. Ed Diddle Western Kentucky 762 10. John Beilein Six schools 763 11. John Beilein George Mason, Providence, Clemson, Texas, Tennessee 743 12. John Chaney Jerry Tarkanian Jerry Tarkanian Jerry Tarkanian Jerry Tarkanian Larry Hunter John Alltman Larry Hunter Rick Pitno Mike Montgomery Montana State, Creighton, Oregon 705 13. Dana Altman Larry Hunter Lon Kruger Gary Williams American, Boston College, Ohio State, Maryland Gea Barbol Montana State, UCLA Montana, State, Creighton, Oregon 705 18. John Wooden Montana State, Creighton, Oregon 705 19. Denny Crum Lon Kruger Gary Williams American, Boston College, Ohio State, Maryland Gea Michigan State 700 19. Denny Crum Lon Kruger Gene Bartow Montana State, UCLA Mark Few Tom Izco Mark Few Tom Izco Mark Few Tom Izco Mark Few Tom Izco Williams State, UCLA Mark Few Tom Izco				
8. Adolph Rupp 9. Jim Phelan 10. Rollie Massimino 11. Cliff Ellis 12. Eddie Sutton 13. Rick Byrd 14. Lefty Driesell 15. Lute Olson 16. Lou Henson 17. Bo Ryan 18. John Calipari 19. Ed Diddle 19. Ed Diddle 19. Ed Diddle 19. Henry Iba 20. Henry Iba 21. John Beilein 22. Bill Self 23. Phog Allen 24. Rick Barnes 25. John Chaney 26. Norm Stewart 27. John Rakins 28. Ray Meyer 29. Jerry Slocum 30. Don Haskins 31. Dana Altman 31. Dana Rick Pitino Mike Montgomery Montana Tech, Washington St. Ate, Mark Few Tom Penders 36. Gene Bartow 37. Ate Mark Few Tom Penders 38. Ralph Miller 39. Gerge Kampe Tom Penders 30. Wotshaman 30. Don Haskins 30. Don Haskins 31. Dana Steven 32. Don Chaney 33. Cerital Missouri 34. Jim Larrañaga 35. Rick Pitino Mike Montgomery Montana Tech, Washington St. Age, Carlos Indiana State, UCLA 38. Ralph Miller 39. Gerge Kampe 30. Wotstern (TX), Lincoln Mike Montgomery Montana State, UCLA 30. John Wooden 31. Correct Marker 32. Ponny Crum 33. Lon Kruger 34. Jim Larrañaga 35. Rick Pitino Mike Montgomery Montana, Stanford, California 36. Gerge Kampe 37. Denny Crum 38. Lon Kruger 39. Gary Williams 40. John Wooden 41. Tom Izzo 41. Mark Few Tom Penders 52. Steve Alford 53. Billy Tubbs 54. Billy Tubbs 55. Norm Sloan 56. Steve Alford 57. Steve Alford 58. Steve Alford 59. Gerge Kalford 50. Norm Sloan 50. Pititode, Ckishoma, Lelmoty, Cokalahoma, TCU 50. Adalon 50. Gerge Kampe 50. Oxidanon 50. John Wooden 50. Algorital State, Cultifornia 60. Oxidanon 60.				
9. Jim Phelan Mount St. Mary's Rollie Massimino Stony Brook, Villanova, UNLV, Cleveland St., Keiser (FL) 816 11. Cliff Ellis Eddie Sutton Eddie Sutton Rick Byrd Maryville (TN), Lincoln Memorial, Belmont 805 12. Lefty Driesell Lute Olson Lou Henson Hardin-Simmons (TX), New Mexico St. (2x), Illinois 779 16. Lou Henson Hardin-Simmons (TX), New Mexico St. (2x), Illinois 779 17. Bo Ryan Wisconsin-Platteville, Milwaukee, Wisconsin 762 18. John Calipari Ped Diddle Western Kentucky Western Kentucky Western Kentucky Western Kentucky Northwest Missouri State, Colorado, Oklahoma State 755 17. Bo Bill Self Oral Roberts, Tulsa, Illinois, Kansas 748 18. John Chaney John Chaney John Chaney John Chaney Jerry Slocum John Haskins John Chaney Jerry Slocum John Haskins Dana Altman Larry Hunter Wittenberg, Ohio, Western Carolina Rick Pitino Mike Montgomery Montana Tech, Washington St. (2k), Ransas State, Creighton, Oregon 705 18. Larry Hunter Wittenberg, Ohio, Western Carolina Rick Pitino Mike Montgomery Montana Tech, Washington St. (2k), Nalona, Missouri 729 19. Jerry Slocum John Haskins Dana Altman St. (NY), Geneva (PA), Gannon (PA), Youngstown St. 723 10. Don Haskins Dana Altman St. (NY), Geneva (PA), Gannon (PA), Youngstown St. 723 11. Clarry Hunter Wittenberg, Ohio, Western Carolina Rick Pitino Mike Montgomery Montana State, Currently at Iona) Missouri 749 11. Clarry Millams American Int (MA), Bowling Green, George Mason, Miami 686 12. Steve Alford Mark Few Tom Penders Seven schools (currently at Ingh Point) 641 13. Relph Miller Wichita State, Ioua, Oregon State 649 14. Tom Izzo Marshama Pacific Lutheran (WA), Washington St., Washington 637 15. Hugh Durham Florida State, Georgia, Jacksonville 512 15. Steve Alford State, Schools (currently at High Point) 641 18. Lon Krüger Tork Schools (currently at High Point) 641 18. Lon Krüger Tork Schools (currently at High Point) 641 18. Lon Krüger Tork Schools (currently at High Point) 641 18. Lon Krüger Tork Schools (currently at Nevada) 631 18. Steve Alford Schools (currently at Nevada)	_			
10. Rollie Massimino Stony Brook, Villanova, UNLV, Cleveland St., Keiser (FL) 816 11. Cliff Ellis South Alabama, Clemson, Abubum, Coastal Carolina 810 12. Edic Sutton Creighton, Arkansas, Kentucky, Oklahoma St., San Francisco 806 13. Rick Byrd Maryville (TN), Lincoln Memorial, Belmont 805 14. Lefty Driesell Lute Olson Long Beach State, lowa, Arizona 781 16. Lou Henson Bo Ryan Bo			Kentucky (2x)	
11. Cliff Ellis Eddie Sutton Rick Byrd Maryville (TN), Lincoln Memorial, Belmont 805 Maryville (TN), Lincoln Memorial, Belmont 8				
12. Eddie Sutton 13. Rick Byrd 14. Lefty Driesell 15. Lute Olson 16. Lou Henson 17. Bo Ryan 17. Bo Ryan 18. John Calipari 19. Ed Diddle 19. Henry Iba 20. Henry Iba 21. John Beilein 22. Bill Self 23. Phog Allen 24. Rick Barnes 25. John Chaney 26. Norm Stewart 27. John Chaney 28. Ray Meyer 29. Jerry Slocum 29. Jerry Slocum 21. John Altman 20. Larry Hunter 21. John Skins 22. Bill Self 23. Phog Allen 24. Rick Barnes 25. John Chaney 26. Norm Stewart 27. John Skins 28. Ray Meyer 29. Jerry Slocum 30. Don Haskins 31. Dana Altman 32. Larry Hunter 33. Kelvin Sampson 34. Jim Larrañaga 35. Rick Pitino 36. Rick Pitino 37. Denny Crum 38. Lon Kruger 39. Gary Williams 40. John Wooden 41. Tom Izzo 42. Greg Kampe 43. Ralph Miller 44. Mark Few 56. Gene Bartow 46. Gene Bartow 47. Billy Tubbs 48. Tubby Smith 49. Homer Drew 50. Steve Alford 53. Jay Wright 54. Bob McKillop 55. Norm Sloan				
13. Rick Byrd Lefty Driesell Lefty Driesell Lefty Driesell Lefty Driesell Lute Olson Lute Olson Lou Henson Horizon Bo Ryan Bo Ryan Bo Ryan Bo Ryan Bory Misconsin-Platteville, Milwaukee, Wisconsin 762 UMass, Memphis, Kentucky 763 Wisconsin-Platteville, Milwaukee, Wisconsin 762 UMass, Memphis, Kentucky 764 Western Kentucky 765 Wisconsin-Platteville, Milwaukee, Wisconsin 762 UMass, Memphis, Kentucky 765 Western Kentucky 769 Western Kentucky 769 Western Kentucky 769 Worthwest Missouri State, Colorado, Oklahoma State 755 six schools 763 Oral Roberts, Tulsa, Illinois, Kansas 748 Baker (KS) (2x), Kansas (3x), Haskell (KS), Central Missouri 746 George Mason, Providence, Clemson, Texas, Tennessee 743 Cheyney (PA), Temple 741 Northern lowa, Missouri 729 DePaul Nyack (NY), Geneva (PA), Gannon (PA), Youngstown St. 729 DePaul Nyack (NY), Geneva (PA), Gannon (PA), Youngstown St. 729 UTEP 719 Montana State, UCIA Mike Montgomery Montana Tech, Washington St. Oklahoma, Indiana, Houston 687 American Int'l (MA), Bowling Green, George Mason, Miami 686 six schools (currently at Iona) Michigan State UTRGV, Kansas State, Florida, Illinois, UNLV, Oklahoma 674 American, Boston College, Ohio State, Maryland Indiana State, UCLA Michigan State UCLA Michigan State Oakland Wichita State, Iova, Oregon State 664 Michigan State Oakland Wichita State, Iowa, Oregon State 664 Michigan State Oakland Wichita State, Georgia, Jacksonville 633 six schools (currently at High Point) 641 Seven schools (currently at High Point) 641 Seven schools (currently at Nevada) 631 Hofstra, Villanova 624 Norm Sloan Presbyterian, The Citadel, Florida (2x), NC State 624				
14. Lefty Driesell Lute Olson Lou Henson Hardin-Simmons (TX), New Mexico St. (2x), Illinois 779 16. Lou Henson Hardin-Simmons (TX), New Mexico St. (2x), Illinois 779 17. Bo Ryan Wisconsin-Platteville, Milwaukee, Wisconsin 762 18. John Calipari UMass, Memphis, Kentucky 761 19. Ed Diddle Western Kentucky 762 10. Henry Iba Northwest Missouri State, Colorado, Oklahoma State 755 10. John Beilein Six schools 763 12. Bill Self Oral Roberts, Tulsa, Illinois, Kansas 748 12. Baker (KS) (2x), Kansas (3x), Haskell (KS), Central Missouri 746 12. Lefty Driesell Lough Western Kentucky 761 13. Dana Altman 14. Lefty Driesell Missouri 746 14. Ray Meyer 14. DePaul 14. Northern lowa, Missouri 729 15. John Chaney 16. DePaul 16. DePaul 17. Denny (PA), Temple 74. Northern lowa, Missouri 729 16. Norm Stewart 17. Dena Altman 17. Dena Mick Montgomery Montana Tech, Washington St. Oklahoma, Indiana, Houston 687 17. Denny Crum 18. Lon Kruger 18. Cary Williams 19. Dena Marshall, Kansas State, Creighton, Oregon 705 18. John Wooden 19. American Int'l (MA), Bowling Green, George Mason, Miami 686 18. Alter Pew 19. American Int'l (MA), Bowling Green, George Mason, Miami 686 18. Alter Pew 19. American Int'l (MA), Bowling Green, George Mason, Miami 686 18. Alter Pew 19. American Int'l (MA), Bowling Green, George Mason, Miami 686 18. Alter Pew 19. American Int'l (MA), Washington St. Oklahoma, TCU 641 19. American Int'l (MA), Washington St. Washington St. Schools (currently at High Point) 641 19. American India State, Georgia, Jacksonville 633 19. Steve Alford 634 19. American India Marshall 635 19. Kelvin Sampson Montana State, UCLA 645 19. American India Marshall 636 19. American India				
15. Lute Olson 16. Lou Henson 17. Bo Ryan 17. Bo Ryan 18. John Calipari 19. Ed Diddle 19. Henry Iba 20. Henry Iba 21. John Beilein 22. Bill Self 23. Phog Allen 24. Rick Barnes 25. John Chaney 26. Norm Stewart Jerry Tarkanian 27. Depaul 28. Ray Meyer 29. Jerry Slocum 30. Don Haskins 31. Dana Altman 32. Larry Hunter 32. Larry Hunter 33. Kelvin Sampson 34. Jim Larrañaga 25. John Chaney 36. Rick Pitino Mike Montgomery Montana Tech, Washington St. Oklahoma, Indiana, Houston Mike Montgomery Montana, Stanford, California 37. Denny Crum 38. Lon Kruger 39. Gary Williams 40. John Wooden 41. Tom Izzo 42. Greg Kampe 43. Ralph Miller 44. Mark Few Tom Penders 46. Gene Bartow 47. Billy Tubbs 50. Marv Harshman 51. Tubby Smith 49. Homer Drew 50. Marv Harshman 51. Hugh Durham 51. Hugh Durham 52. Steve Alford 53. Jay Wright 54. Bob McKillop 55. Norm Sloan 5762  Wisconsin-Platteville, Milwaukee, Wisconsin 762  Miscancher 761  Wissouri State, Colorado, Oklahoma State 748  Raphus (KS), Central Missouri 729  Jery Slocum 729			Maryville (TN), Lincoln Memorial, Belmont	
16. Lou Henson 17. Bo Ryan 18. John Calipari 19. Ed Diddle 20. Henry Iba 21. John Beilein 22. Bill Self 23. Phog Allen 24. Rick Barnes 25. John Chaney 26. Norm Stewart Jerry Tarkanian 27. Jerry Tarkanian 28. Ray Meyer 29. Jerry Slocum 30. Don Haskins 31. Dana Altman 32. Larry Hunter 33. Keivin Sampson 34. Jim Larrañaga 35. Rick Pitino 36. Rick Pitino 37. Denny Crum 38. Lon Kruger 39. Gary Williams 40. John Wooden 41. Tom Izzo 41. Tom Izzo 42. Greg Kampe 42. Greg Kampe 43. Ralph Miller 44. Mark Few Tom Penders 46. Gene Bartow 47. Billy Tubbs 50. Marv Harshman 51. Hugh Durham 52. Steve Alford 53. John Chaipari 54. Bob McKillop 55. Norm Sloan 57. Particular, Wittenberg, Ohio, Western Carolina 57. Southwestern (TX), New Mexico St. (2x), Illinois, 762 10. UMass, Memphis, Kentucky 76. 10. Western Kentucky 76. Western Kentucky 77. Sp 76. Western Kentucky 78. Western Kentucky 78. Western Kentucky 78. Vestern Kentucky 78. Southwestern Kentucky 78. Southwestern Kentucky 78. Vestern Kentucky				
17. Bo Ryan John Calipari 19. Ed Diddle Henry Iba Diddle Western Kentucky 769 20. Henry Iba Northwest Missouri State, Colorado, Oklahoma State 755 753 21. John Beilein Six schools 753 22. Bill Self Oral Roberts, Tulsa, Illinois, Kansas 748 23. Phog Allen Baker (KS) (2x), Kansas (3x), Haskell (KS), Central Missouri 746 24. Rick Barnes John Chaney Jerry Tarkanian Jerry Tarkanian Jerry Tarkanian Jerry Tarkanian Jerry Tarkanian Jerry Stocum Jerry Slocum Jerry Slocum John Haskins 30. Don Haskins 31. Larry Hunter Kelvin Sampson Montana Tech, Washington St Oklahoma, Indiana, Houston 687 34. Jim Larrañaga American Int'l (MA), Bowling Green, George Mason, Miami 686 35. Rick Pitino Mike Montgomery Montana, Stanford, California 517 37. Denny Crum John Wooden 41. Tom Izzo Michigan State Geng Bartow 72. Southwestern (TX), Lamar (2x), Oklahoma, TCU 641 48. Tubby Smith Homer Drew Bethel (IN), Indiana-South Bend, Valparariso 642 49. Steve Alford 19. Steve Alford 19. Willanova 625 50. Marv Harshman Pacific Lutheran (WA), Washington St., Washington St., Washington St. Florida Lutheran (WA), Washington St. Presbyterian, The Citadel, Florida (2x), NC State 624	-		Long Beach State, Iowa, Arizona	
18. John Calipari 19. Ed Diddle 20. Henry Iba 30. Northwest Missouri State, Colorado, Oklahoma State 21. John Beilein 22. Bill Self 22. Bill Self 23. Phog Allen 24. Rick Barnes 25. John Chaney 26. Norm Stewart 3 Jerry Slocum 27. Jerry Slocum 38. Don Haskins 39. Don Haskins 21. Larry Hunter 31. Dana Altman 32. Larry Hunter 33. Keivin Sampson 34. Jim Larrañaga 35. Rick Pitino 36. Rick Pitino 37. Denny Crum 38. Lon Kruger 39. Gary Williams 40. John Wooden 41. Tom Izzo 41. Tom Izzo 42. Michanan 42. Greg Kampe 43. Ralph Miller 44. Mark Few 46. Gene Bartow 47. Billy Tubbs 48. Tubby Smith 49. Homer Drew 49. Morthwest Missouri State, Colorado, Oklahoma State 52. Steve Alford 54. Bob McKillop 55. Norm Sloan  UMass, Memphis, Kentucky 759 759 759 759 759 759 759 759 759 759	-			
19. Ed Diddle Henry Iba Northwest Missouri State, Colorado, Oklahoma State 755 21. John Beilein Six schools 753 22. Bill Self Oral Roberts, Tulsa, Illinois, Kansas 748 23. Phog Allen Baker (KS) (2x), Kansas (3x), Haskel (KS), Central Missouri 746 24. Rick Barnes George Mason, Providence, Clemson, Texas, Tennessee 743 25. John Chaney Cheyney (PA), Temple 741 26. Norm Stewart Jerry Tarkanian Long Beach State, UNLV, Fresno State 729 28. Ray Meyer DePaul 724 29. Jerry Slocum Nyack (NY), Geneva (PA), Gannon (PA), Youngstown St. 723 30. Don Haskins UTEP 719 31. Dana Altman Marshall, Kansas State, Creighton, Oregon 705 32. Larry Hunter Wittenberg, Ohio, Western Carolina 702 33. Kelvin Sampson Montana Tech, Washington St. Oklahoma, Indiana, Houston 687 34. Jim Larrañaga American Int'l (MA), Bowling Green, George Mason, Miami 686 35. Rick Pitino Six schools (currently at Iona) 677 37. Denny Crum Mike Montgomery Montana, Stanford, California 677 38. Lon Kruger Gonzaga 649 40. John Wooden Holdiana State, UCLA 664 41. Tom Izzo Michigan State Gene Bartow 700 42. Greg Kampe 700 43. Ralph Miller 700 44. Mark Few 700 75. Gonzaga 649 75. Gene Bartow 75. Sandrod, California 702 75. Denny Crum 100 75. Southwestern (TX), Lamar (2x), Oklahoma, TCU 641 75. Billy Tubbs 700 75. Southwestern (TX), Lamar (2x), Oklahoma, TCU 641 75. Steve Alford 700 75. Steve Alford 700 75. Steve Alford 700 75. Southwestern (WA), Washington 700 75. Norm Sloan 700 75. Presbyterian, The Citadel, Florida (2x), NC State 624				
20. Henry Iba John Beilein Six schools 753 22. Bill Self Oral Roberts, Tulsa, Illinois, Kansas 748 23. Phog Allen Baker (KS) (2x), Kansas (3x), Haskell (KS), Central Missouri 746 24. Rick Barnes George Mason, Providence, Clemson, Texas, Tennessee 743 25. John Chaney Jerry Tarkanian Jerry Tarkanian Jerry Tarkanian Jerry Tarkanian Jerry Tarkanian Long Beach State, UNLV, Fresno State 729 28. Ray Meyer DePaul Jerry Slocum Don Haskins UTEP 719 30. Dana Altman Marshall, Kansas State, Creighton, Oregon 705 31. Dana Altman Marshall, Kansas State, Creighton, Oregon 705 32. Larry Hunter Wittenberg, Ohio, Western Carolina 702 33. Kelvin Sampson Montana Tech, Washington St. Oklahoma, Indiana, Houston 687 34. Jim Larrañaga Rick Pitino Mike Montgomery Montana, Stanford, California 677 37. Denny Crum Joenny	-			-
21.John Beileinsix schools75322.Bill SelfOral Roberts, Tulsa, Illinois, Kansas74823.Phog AllenBaker (KS) (2x), Kansas (3x), Haskell (KS), Central Missouri74624.Rick BarnesGeorge Mason, Providence, Clemson, Texas, Tennessee74325.John ChaneyCheyney (PA), Temple74126.Norm Stewart Jerry TarkanianNorthern Iowa, Missouri72928.Ray MeyerDePaul72429.Jerry SlocumNyack (NY), Geneva (PA), Gannon (PA), Youngstown St.72330.Don HaskinsUTEP71931.Dana AltmanMarshall, Kansas State, Creighton, Oregon70532.Larry HunterWittenberg, Ohio, Western Carolina70234.Jim LarrañagaAmerican Int'l (MA), Bowling Green, George Mason, Miami 68635.Rick Pitino Mike MontgomeryMontana Tech, Washington St. Oklahoma, Indiana, Houston 68737.Denny Crum Denny CrumLouisville67738.Lon KrugerUTRGV, Kansas State, Florida, Illinois, UNLV, Oklahoma67439.Gary WilliamsAmerican, Boston College, Ohio State, Maryland66840.John WoodenIndiana State66041.Tom IzzoMichigan State66042.Greg KampeOakland65843.Ralph MillerWichita State, Iowa, Oregon State64744.Mark Few Tom PendersGonzaga Southwestern (TX), Lamar (2x), Oklahoma, TCU641	-			
22.Bill SelfOral Roberts, Tulsa, Illinois, Kansas74823.Phog AllenBaker (KS) (2x), Kansas (3x), Haskell (KS), Central Missouri74624.Rick BarnesGeorge Mason, Providence, Clemson, Texas, Tennessee74325.John ChaneyCheyney (PA), Temple74126.Norm Stewart Jerry Tarkanian Jerry Slocum Don Haskins Don Haskins UTEPNorthern lowa, Missouri DePaul Wasck (NY), Geneva (PA), Gannon (PA), Youngstown St. UTEP Tub Marshall, Kansas State, Creighton, Oregon Wittenberg, Ohio, Western Carolina Wittenberg, Ohio, Western Carolina Western Carolina Western Carolina Workland, Bouting Green, George Mason, Miami 686 Washington St. Valland Windiana State, UCLA Michigan State Wichita State, Iowa, Oregon State Wichita State, Iowa, Oregon State Wichita State, Iowa, Oregon State Wichita State, Iowa, Oregon State66044.Mark Few Tom Penders Wichita State, Iowa, Oregon State65745.Billy Tubbs Southwestern (				
23. Phog Allen Rick Barnes John Chaney Cheyney (PA), Temple 741 26. Norm Stewart Jerry Tarkanian Long Beach State, UNLV, Fresno State 729 27. Jerry Slocum Don Haskins UTEP 749 28. Ray Meyer DePaul 724 29. Jerry Slocum Nyack (NY), Geneva (PA), Gannon (PA), Youngstown St. 723 30. Don Haskins UTEP 719 31. Dana Altman Wittenberg, Ohio, Western Carolina 702 32. Larry Hunter Wittenberg, Ohio, Western Carolina 702 33. Kelvin Sampson Mortana Tech, Washington St. Oklahoma, Indiana, Houston 687 34. Jim Larrañaga American Int'l (MA), Bowling Green, George Mason, Miami 686 35. Rick Pitino six schools (currently at Iona) 677 37. Denny Crum Louisville UTRGV, Kansas State, Florida, Illinois, UNLV, Oklahoma 674 39. Gary Williams American, Boston College, Ohio State, Maryland 668 40. John Wooden 41. Tom Izzo Michigan State 660 41. Tom Izzo Mark Few Tom Penders 660 42. Greg Kampe 764 44. Mark Few Tom Penders 660 45. Gene Bartow 876 46. Gene Bartow 876 47. Billy Tubbs 877 48. Tubby Smith 888 49. Homer Drew Bethel (IN), Indiana-South Bend, Valparaiso 640 55. Steve Alford 349 56. Steve Alford 662 56. Norm Sloan 745 572 574 575 576 576 577 577 577 577 577 578 578 578 578 578				
24.Rick BarnesGeorge Mason, Providence, Clemson, Texas, Tennessee 74325.John ChaneyCheyney (PA), Temple74126.Norm StewartNorthern Iowa, Missouri729Jerry TarkanianLong Beach State, UNLV, Fresno State72928.Ray MeyerDePaul72429.Jerry SlocumNyack (NY), Geneva (PA), Gannon (PA), Youngstown St.72330.Don HaskinsUTEP71931.Dana AltmanMarshall, Kansas State, Creighton, Oregon70532.Larry HunterWittenberg, Ohio, Western Carolina70233.Kelvin SampsonMontana Tech, Washington St. Oklahoma, Indiana, Houston 68734.Jim LarrañagaAmerican Int'l (MA), Bowling Green, George Mason, Miami 68635.Rick Pitinosix schools (currently at Iona)67737.Denny CrumLouisville67538.Lon KrugerUTRGV, Kansas State, Florida, Illinois, UNLV, Oklahoma67439.Gary WilliamsAmerican, Boston College, Ohio State, Maryland66840.John WoodenIndiana State, UCLA66441.Tom IzzoMichigan State66042.Greg KampeOakland65844.Mark FewGonzaga649Tom Penderssix schools64946.Gene Bartowsix schools64748.Tubby Smithseven schools (currently at High Point)64149.Homer DrewBethel (IN), Indiana-South Bend, Valparaiso64			Oral Roberts, Tulsa, Illinois, Kansas	
25. John Chaney 26. Norm Stewart Jerry Tarkanian Jerry Tarkanian 28. Ray Meyer DePaul 29. Jerry Slocum John Haskins John Huster Hitenberg, Ohio, Western Carolina American Int'l (MA), Bowling Green, George Mason, Miami 686 Xix schools (currently at Iona) John Wooden John Wooden John Wooden John Wooden Horizoo Hichigan State John Wooden John Wooden John Wooden John Wooden Horizoo Michigan State John Wooden Horizoo Michigan State John Wooden John Wooden John Wooden John Wooden Horizoo Michigan State John Wooden John Haskins John Hiller Wichita State, Iowa, Oregon State John Wichita State, Iowa, Oregon State John Wooden			Baker (KS) (2x), Kansas (3x), Haskell (KS), Central Missouri	/46
26. Norm Stewart Jerry Tarkanian Jerry Tarkanian Long Beach State, UNLV, Fresno State DePaul DePaul Jerry Slocum Nyack (NY), Geneva (PA), Gannon (PA), Youngstown St. 723 Jon Haskins Jona Altman Larry Hunter Wittenberg, Ohio, Western Carolina Jim Larrañaga Kelvin Sampson Montana Tech, Washington St. Oklahoma, Indiana, Houston 687 Kick Pitino Kike Montgomery Montana, Stanford, California Cary Williams John Wooden John Wooden John Wooden Careg Kampe Careg Kampe American, Boston College, Ohio State, Maryland Michigan State Careg Kampe Michigan State Michigan State Michigan State Mark Few Gonzaga Tom Penders Seven schools Billy Tubbs Southwestern (TX), Lamar (2x), Oklahoma, TCU Marv Harshman Pacific Lutheran (WA), Washington St., Washington Marv Harshman Pacific Lutheran (WA), Washington St., Washington Mortana, Stanford, California Mortana, Hullinois, UNLV, Oklahoma Mortana, Stanford, California Mortana, Stanford, California Mortana, Stanford, California Mortana, Houston 687 M			George Mason, Providence, Clemson, Texas, Tennessee	
Jerry Tarkanian Long Beach State, UNLV, Fresno State 729 Ray Meyer DePaul 724 Persy Slocum Nyack (NY), Geneva (PA), Gannon (PA), Youngstown St. 723 Don Haskins UTEP 719 Larry Hunter Wittenberg, Ohio, Western Carolina 702 Kelvin Sampson Montana Tech, Washington St. Oklahoma, Indiana, Houston 687 Larry Hunter Wittenberg, Ohio, Western Carolina 702 Kelvin Sampson Montana Tech, Washington St. Oklahoma, Indiana, Houston 687 Larry Hunter Wittenberg, Ohio, Western Carolina 702 Kelvin Sampson Montana Tech, Washington St. Oklahoma, Indiana, Houston 687 Larry Hunter Wittenberg, Ohio, Western Carolina 702 Kelvin Sampson Montana Tech, Washington St. Oklahoma, Indiana, Houston 687 Larry Hunter Wittenberg, Ohio, Western Carolina 702 Kelvin Sampson Montana Tech, Washington St. Oklahoma, Indiana, Houston 687 Larry Hunter Wittenberg, Ohio, Western Carolina 702 Kelvin Sampson Montana Tech, Washington St. Oklahoma, Indiana, Houston 687 Lon Kruger UTRGV, Kansas State, Florida, Illinois, UNLV, Oklahoma 674 Denny Crum Louisville 675 Lon Kruger UTRGV, Kansas State, Florida, Illinois, UNLV, Oklahoma 674 Michigan State, UCLA 664 Lor Michigan State 660 Michigan State 660 Michigan State 660 Aland 658 Aland 658 Aland 658 Aland 664 Michigan State 6657 Mark Few Gonzaga 649 Tom Penders seven schools 649 Tubby Smith 8even schools (currently at High Point) 641 Mark Few Gonzaga 649 Tubby Smith 9even schools (currently at High Point) 641 Mary Harshman Pacific Lutheran (WA), Washington St., Washington 637 Hugh Durham Florida State, Georgia, Jacksonville 633 Steve Alford 532 Steve Alford 534, Bob McKillop Davidson 626 Bob McKillop Davidson 626 Freshverian, The Citadel, Florida (2x), NC State	-			
28. Ray Meyer DePaul 724 29. Jerry Slocum Nyack (NY), Geneva (PA), Gannon (PA), Youngstown St. 723 30. Don Haskins UTEP 719 31. Dana Altman Marshall, Kansas State, Creighton, Oregon 705 32. Larry Hunter Wittenberg, Ohio, Western Carolina 702 33. Kelvin Sampson Montana Tech, Washington St. Oklahoma, Indiana, Houston 687 34. Jim Larrañaga American Int'l (MA), Bowling Green, George Mason, Miami 686 35. Rick Pitino six schools (currently at Iona) 677 Mike Montgomery Montana, Stanford, California 677 37. Denny Crum Louisville 675 38. Lon Kruger UTRGV, Kansas State, Florida, Illinois, UNLV, Oklahoma 674 39. Gary Williams American, Boston College, Ohio State, Maryland 668 40. John Wooden Indiana State, UCLA Michigan State 660 42. Greg Kampe Oakland 658 43. Ralph Miller Wichita State, Iowa, Oregon State 657 44. Mark Few Gonzaga 649 45. Gene Bartow six schools 647 47. Billy Tubbs Southwestern (TX), Lamar (2x), Oklahoma, TCU 641 48. Tubby Smith seven schools (currently at High Point) 641 49. Homer Drew Bethel (IN), Indiana-South Bend, Valparaiso 640 50. Marv Harshman Pacific Lutheran (WA), Washington St., Washington 637 51. Hugh Durham Florida State, Georgia, Jacksonville 633 52. Steve Alford 53. Jay Wright Hofstra, Villanova 626 55. Norm Sloan Presbyterian, The Citadel, Florida (2x), NC State	26.			
29. Jerry Slocum Don Haskins UTEP 719 31. Dana Altman 22. Larry Hunter Wittenberg, Ohio, Western Carolina 702 33. Kelvin Sampson Montana Tech, Washington St. Oklahoma, Indiana, Houston 687 34. Jim Larrañaga American Int'l (MA), Bowling Green, George Mason, Miami 686 35. Rick Pitino six schools (currently at Iona) 677 Mike Montgomery Montana, Stanford, California 677 37. Denny Crum UTRGV, Kansas State, Florida, Illinois, UNLV, Oklahoma 674 38. Lon Kruger UTRGV, Kansas State, Florida, Illinois, UNLV, Oklahoma 674 39. Gary Williams American, Boston College, Ohio State, Maryland 668 40. John Wooden Indiana State, UCLA 664 41. Tom Izzo Michigan State 660 42. Greg Kampe Oakland 658 43. Ralph Miller Wichita State, Iowa, Oregon State 657 44. Mark Few Gonzaga 649 45. Gene Bartow six schools 647 46. Gene Bartow six schools 647 47. Billy Tubbs Southwestern (TX), Lamar (2x), Oklahoma, TCU 641 48. Tubby Smith seven schools (currently at High Point) 641 49. Homer Drew Bethel (IN), Indiana-South Bend, Valparaiso 640 50. Marv Harshman Pacific Lutheran (WA), Washington St., Washington 637 51. Hugh Durham Florida State, Georgia, Jacksonville 633 52. Steve Alford six schools (currently at Nevada) 631 53. Jay Wright Hofstra, Villanova 626 55. Norm Sloan Presbyterian, The Citadel, Florida (2x), NC State				
30. Don Haskins UTEP 719 31. Dana Altman Marshall, Kansas State, Creighton, Oregon 705 32. Larry Hunter Wittenberg, Ohio, Western Carolina 702 33. Kelvin Sampson Montana Tech, Washington St. Oklahoma, Indiana, Houston 687 34. Jim Larrañaga American Int'l (MA), Bowling Green, George Mason, Miami 686 35. Rick Pitino six schools (currently at Iona) 677 Mike Montgomery Montana, Stanford, California 677 37. Denny Crum Louisville 675 38. Lon Kruger UTRGV, Kansas State, Florida, Illinois, UNLV, Oklahoma 674 49. John Wooden Indiana State, UCLA 664 41. Tom Izzo Michigan State 660 42. Greg Kampe Oakland 658 43. Ralph Miller Wichita State, Iowa, Oregon State 657 44. Mark Few Gonzaga 649 Tom Penders seven schools 647 46. Gene Bartow six schools 647 47. Billy Tubbs Southwestern (TX), Lamar (2x), Oklahoma, TCU 641 48. Tubby Smith seven schools (currently at High Point) 641 49. Homer Drew Bethel (IN), Indiana-South Bend, Valparaiso 640 50. Marv Harshman Pacific Lutheran (WA), Washington St., Washington 637 51. Hugh Durham Florida State, Georgia, Jacksonville 633 52. Steve Alford six schools (currently at Nevada) 631 53. Jay Wright Hofstra, Villanova 629 55. Norm Sloan Presbyterian, The Citadel, Florida (2x), NC State 624	-		T. T. T. T. L	
31.Dana Altman Larry HunterMarshall, Kansas State, Creighton, Oregon Wittenberg, Ohio, Western Carolina705 70233.Kelvin Sampson Montana Tech, Washington St. Oklahoma, Indiana, Houston Montana Tech, Washington St. Oklahoma, Indiana, Houston Mark Pitino Gary Williams John WoodenMontana Tech, Washington St. Oklahoma, Indiana, Houston Montana Tech, Washington St. Oklahoma, Indiana, Houston Montana, Stanford, California676 67737.Denny Crum John Wooden John Wooden Homer Drew Billy TubbsLouisville UTRGV, Kansas State, Florida, Illinois, UNLV, Oklahoma American, Boston College, Ohio State, Maryland Hodinan State Michigan State Michigan State Michigan State Michigan State Michigan State Michigan State Michigan State Michigan State Monzaga Tom Penders Seven schools Seven schools Suthwestern (TX), Lamar (2x), Oklahoma, TCU Mark Few Tubby Smith Homer Drew Bethel (IN), Indiana-South Bend, Valparaiso Marv Harshman Pacific Lutheran (WA), Washington St., Washington State, Georgia, Jacksonville Six schools (currently at Nevada) Morm Sloan631 631 632 633 634 635 636 636 637 638 639 639 630 630 631 631 632 633 634 635 635 636 636 637 638 639 639 639 630 630 631 631 632 632 633 634 634 635 635 636 636 637 637 638 639 639 639 630 630 631 631 632 632 633 634 634 635 635 636 636 637 637 638 639 639 639 630 630 631 631 632 632 633 634 634 635 635 636 636 637 637 638 639 639 639 630 630 631 631 632<				
32. Larry Hunter Wittenberg, Ohio, Western Carolina 702 33 Kelvin Sampson Montana Tech, Washington St. Oklahoma, Indiana, Houston 687 34. Jim Larrañaga American Int'l (MA), Bowling Green, George Mason, Miami 686 35. Rick Pitino six schools (currently at Iona) 677 Mike Montgomery Montana, Stanford, California 677 37. Denny Crum Louisville 675 38. Lon Kruger UTRGV, Kansas State, Florida, Illinois, UNLV, Oklahoma 674 39. Gary Williams American, Boston College, Ohio State, Maryland 668 40. John Wooden Indiana State, UCLA 664 41. Tom Izzo Michigan State 660 42. Greg Kampe Oakland 658 43. Ralph Miller Wichita State, Iowa, Oregon State 657 44. Mark Few Gonzaga 649 Tom Penders seven schools 647 46. Gene Bartow six schools 647 47. Billy Tubbs Southwestern (TX), Lamar (2x), Oklahoma, TCU 641 48. Tubby Smith seven schools (currently at High Point) 641 49. Homer Drew Bethel (IN), Indiana-South Bend, Valparaiso 640 50. Marv Harshman Pacific Lutheran (WA), Washington St., Washington 637 51. Hugh Durham Florida State, Georgia, Jacksonville 633 52. Steve Alford six schools (currently at Nevada) 631 53. Jay Wright Hofstra, Villanova 626 55. Norm Sloan Presbyterian, The Citadel, Florida (2x), NC State 624				-
33. Kelvin Sampson Montana Tech, Washington St. Oklahoma, Indiana, Houston 687  34. Jim Larrañaga American Int'l (MA), Bowling Green, George Mason, Miami 686 35. Rick Pitino six schools (currently at Iona) 677  Mike Montgomery Montana, Stanford, California 677  37. Denny Crum Louisville 675 38. Lon Kruger UTRGV, Kansas State, Florida, Illinois, UNLV, Oklahoma 674 39. Gary Williams American, Boston College, Ohio State, Maryland 668 40. John Wooden Indiana State, UCLA 664 41. Tom Izzo Michigan State 660 42. Greg Kampe Oakland 658 43. Ralph Miller Wichita State, Iowa, Oregon State 657  44. Mark Few Gonzaga 649 46. Gene Bartow seven schools 647 47. Billy Tubbs Southwestern (TX), Lamar (2x), Oklahoma, TCU 641 48. Tubby Smith seven schools (currently at High Point) 641 49. Homer Drew Bethel (IN), Indiana-South Bend, Valparaiso 640 50. Marv Harshman Pacific Lutheran (WA), Washington St., Washington 637 51. Hugh Durham Florida State, Georgia, Jacksonville 633 52. Steve Alford six schools (currently at Nevada) 631 53. Jay Wright Hofstra, Villanova 626 55. Norm Sloan Presbyterian, The Citadel, Florida (2x), NC State 624	-			
34. Jim Larrañaga American Int'l (MA), Bowling Green, George Mason, Miami 686 35. Rick Pitino six schools (currently at Iona) 677 Mike Montgomery Montana, Stanford, California 677 37. Denny Crum Louisville 675 38. Lon Kruger UTRGV, Kansas State, Florida, Illinois, UNLV, Oklahoma 674 39. Gary Williams American, Boston College, Ohio State, Maryland 668 40. John Wooden Indiana State, UCLA 664 41. Tom Izzo Michigan State 660 42. Greg Kampe Oakland 658 43. Ralph Miller Wichita State, Iowa, Oregon State 657 44. Mark Few Gonzaga 649 Tom Penders seven schools 647 46. Gene Bartow six schools 647 47. Billy Tubbs Southwestern (TX), Lamar (2x), Oklahoma, TCU 641 48. Tubby Smith seven schools (currently at High Point) 641 49. Homer Drew Bethel (IN), Indiana-South Bend, Valparaiso 640 50. Marv Harshman Pacific Lutheran (WA), Washington St., Washington 637 51. Hugh Durham Florida State, Georgia, Jacksonville 633 52. Steve Alford six schools (currently at Nevada) 631 53. Jay Wright Hofstra, Villanova 626 55. Norm Sloan Presbyterian, The Citadel, Florida (2x), NC State				
35. Rick Pitino six schools (currently at Iona) Mike Montgomery Montana, Stanford, California 37. Denny Crum Louisville 38. Lon Kruger UTRGV, Kansas State, Florida, Illinois, UNLV, Oklahoma 39. Gary Williams American, Boston College, Ohio State, Maryland 40. John Wooden Indiana State, UCLA 41. Tom Izzo Michigan State 42. Greg Kampe 43. Ralph Miller Wichita State, Iowa, Oregon State 44. Mark Few Gonzaga Tom Penders seven schools 46. Gene Bartow six schools 47. Billy Tubbs Southwestern (TX), Lamar (2x), Oklahoma, TCU 48. Tubby Smith seven schools (currently at High Point) 49. Homer Drew Bethel (IN), Indiana-South Bend, Valparaiso 40. Marv Harshman Pacific Lutheran (WA), Washington St., Washington 51. Hugh Durham Florida State, Georgia, Jacksonville 53. Steve Alford 54. Bob McKillop Davidson 55. Norm Sloan 57. Presbyterian, The Citadel, Florida (2x), NC State	1 1			
Mike Montgomery Montana, Stanford, California 677 37. Denny Crum Louisville 075 38. Lon Kruger UTRGV, Kansas State, Florida, Illinois, UNLV, Oklahoma 674 39. Gary Williams American, Boston College, Ohio State, Maryland 668 40. John Wooden Indiana State, UCLA 664 41. Tom Izzo Michigan State 660 42. Greg Kampe Oakland 658 43. Ralph Miller Wichita State, Iowa, Oregon State 657 44. Mark Few Gonzaga 649 Tom Penders seven schools 647 46. Gene Bartow six schools 647 47. Billy Tubbs Southwestern (TX), Lamar (2x), Oklahoma, TCU 641 48. Tubby Smith seven schools (currently at High Point) 641 49. Homer Drew Bethel (IN), Indiana-South Bend, Valparaiso 640 50. Marv Harshman Pacific Lutheran (WA), Washington St., Washington 637 51. Hugh Durham Florida State, Georgia, Jacksonville 633 52. Steve Alford six schools (currently at Nevada) 631 53. Jay Wright Hofstra, Villanova 629 54. Bob McKillop Davidson Presbyterian, The Citadel, Florida (2x), NC State	-			
37.         Denny Crum         Louisville         675           38.         Lon Kruger         UTRGV, Kansas State, Florida, Illinois, UNLV, Oklahoma         674           39.         Gary Williams         American, Boston College, Ohio State, Maryland         668           40.         John Wooden         Indiana State, UCLA         664           41.         Tom Izzo         Michigan State         660           42.         Greg Kampe         Oakland         658           43.         Ralph Miller         Wichita State, Iowa, Oregon State         657           44.         Mark Few Tom Penders Seven schools         649           46.         Gene Bartow Six schools         647           47.         Billy Tubbs         Southwestern (TX), Lamar (2x), Oklahoma, TCU         641           48.         Tubby Smith Seven schools (currently at High Point)         641           49.         Homer Drew Bethel (IN), Indiana-South Bend, Valparaiso         640           50.         Marv Harshman Pacific Lutheran (WA), Washington St., Washington St., Washington St. Washington St.         633           52.         Steve Alford State, Georgia, Jacksonville         633           53.         Jay Wright Hofstra, Villanova         629           54.         Bob McKillop Davidson	35.			
38.         Lon Kruger         UTRGV, Kansas State, Florida, Illinois, UNLV, Oklahoma         674           39.         Gary Williams         American, Boston College, Ohio State, Maryland         668           40.         John Wooden         Indiana State, UCLA         664           41.         Tom Izzo         Michigan State         660           42.         Greg Kampe         Oakland         658           43.         Ralph Miller         Wichita State, Iowa, Oregon State         657           44.         Mark Few Tom Penders         Gonzaga         649           46.         Gene Bartow Six schools         647           47.         Billy Tubbs         Southwestern (TX), Lamar (2x), Oklahoma, TCU         641           48.         Tubby Smith         seven schools (currently at High Point)         641           49.         Homer Drew         Bethel (IN), Indiana-South Bend, Valparaiso         640           50.         Marv Harshman         Pacific Lutheran (WA), Washington St., Washington         637           51.         Hugh Durham         Florida State, Georgia, Jacksonville         633           52.         Steve Alford         six schools (currently at Nevada)         631           53.         Jay Wright         Hofstra, Villanova <td< td=""><td>07</td><td></td><td></td><td>-</td></td<>	07			-
39. Gary Williams American, Boston College, Ohio State, Maryland 668 10diana State, UCLA 664 41. Tom Izzo Michigan State 660 42. Greg Kampe Oakland 658 43. Ralph Miller Wichita State, Iowa, Oregon State 657 44. Mark Few Gonzaga 649 46. Gene Bartow seven schools 647 47. Billy Tubbs Southwestern (TX), Lamar (2x), Oklahoma, TCU 641 48. Tubby Smith seven schools (currently at High Point) 641 49. Homer Drew Bethel (IN), Indiana-South Bend, Valparaiso 640 50. Marv Harshman Pacific Lutheran (WA), Washington St., Washington 637 51. Hugh Durham Florida State, Georgia, Jacksonville 633 52. Steve Alford 53. Jay Wright Hofstra, Villanova 626 54. Bob McKillop Davidson Presbyterian, The Citadel, Florida (2x), NC State 660	-			
40.         John Wooden         Indiana State, UCLA         664           41.         Tom Izzo         Michigan State         660           42.         Greg Kampe         Oakland         658           43.         Ralph Miller         Wichida State, Iowa, Oregon State         657           44.         Mark Few Tom Penders         Gonzaga         649           46.         Gene Bartow         six schools         647           47.         Billy Tubbs         Southwestern (TX), Lamar (2x), Oklahoma, TCU         641           48.         Tubby Smith         seven schools (currently at High Point)         641           49.         Homer Drew         Bethel (IN), Indiana-South Bend, Valparaiso         640           50.         Mary Harshman         Pacific Lutheran (WA), Washington St., Washington         637           51.         Hugh Durham         Florida State, Georgia, Jacksonville         633           52.         Steve Alford         six schools (currently at Nevada)         631           53.         Jay Wright         Hofstra, Villanova         629           54.         Bob McKillop         Davidson         626           55.         Norm Sloan         Presbyterian, The Citadel, Florida (2x), NC State         624 <td></td> <td></td> <td></td> <td></td>				
41.         Tom Izzo         Michigan State         660           42.         Greg Kampe         Oakland         658           43.         Ralph Miller         Wichita State, Iowa, Oregon State         657           44.         Mark Few Gonzaga Seven schools         649           46.         Gene Bartow Six schools         647           47.         Billy Tubbs Southwestern (TX), Lamar (2x), Oklahoma, TCU         641           48.         Tubby Smith Homer Drew Bethel (IN), Indiana-South Bend, Valparaiso         640           50.         Marv Harshman Pacific Lutheran (WA), Washington St., Washington Florida State, Georgia, Jacksonville         633           52.         Steve Alford State, Georgia, Jacksonville         631           53.         Jay Wright Bob McKillop Davidson         Hofstra, Villanova         629           54.         Bob McKillop Davidson         Presbyterian, The Citadel, Florida (2x), NC State         624				
42. Greg Kampe 43. Ralph Miller Wichita State, Iowa, Oregon State 44. Mark Few Gonzaga Tom Penders seven schools 46. Gene Bartow Six schools 47. Billy Tubbs Southwestern (TX), Lamar (2x), Oklahoma, TCU 48. Tubby Smith 49. Homer Drew Bethel (IN), Indiana-South Bend, Valparaiso 50. Marv Harshman Pacific Lutheran (WA), Washington St., Washington 637 51. Hugh Durham Florida State, Georgia, Jacksonville 52. Steve Alford Six schools (currently at Nevada) 53. Jay Wright Hofstra, Villanova 54. Bob McKillop Davidson 55. Norm Sloan 658 658 658 658 657 649 649 647 647 641 641 651 641 642 645 647 646 647 647 641 641 641 641 641 641 642 640 658 649 649 647 647 641 641 641 641 641 642 640 641 641 641 641 652 640 641 641 641 641 642 641 642 642 643 644 645 644 645 646 647 647 648 649 649 649 649 649 649 649 649 647 647 641 641 641 641 641 642 643 644 645 646 647 647 641 641 641 641 641 642 643 644 648 649 649 649 649 649 649 649 649 649 647 641 641 641 641 641 642 643 644 648 649 647 648 649 649 649 649 649 647 641 641 641 641 641 642 643 644 648 649 647 647 641 641 641 641 642 643 644 648 648 649 649 649 649 649 649 649 649 649 649	-			
43. Ralph Miller Wichita State, Iowa, Oregon State 657 44. Mark Few Gonzaga 649 Tom Penders seven schools 647 46. Gene Bartow six schools 647 47. Billy Tubbs Southwestern (TX), Lamar (2x), Oklahoma, TCU 641 48. Tubby Smith seven schools (currently at High Point) 641 49. Homer Drew Bethel (IN), Indiana-South Bend, Valparaiso 640 50. Marv Harshman Pacific Lutheran (WA), Washington St., Washington 637 51. Hugh Durham Florida State, Georgia, Jacksonville 633 52. Steve Alford six schools (currently at Nevada) 631 53. Jay Wright Hofstra, Villanova 629 54. Bob McKillop Davidson 626 55. Norm Sloan Presbyterian, The Citadel, Florida (2x), NC State 624			<b>U</b> .	
44. Mark Few Tom Penders seven schools 649 46. Gene Bartow six schools 647 47. Billy Tubbs Southwestern (TX), Lamar (2x), Oklahoma, TCU 641 48. Tubby Smith seven schools (currently at High Point) 641 49. Homer Drew Bethel (IN), Indiana-South Bend, Valparaiso 640 50. Marv Harshman Pacific Lutheran (WA), Washington St., Washington 637 51. Hugh Durham Florida State, Georgia, Jacksonville 633 52. Steve Alford six schools (currently at Nevada) 631 53. Jay Wright Hofstra, Villanova 629 54. Bob McKillop Davidson 626 55. Norm Sloan Presbyterian, The Citadel, Florida (2x), NC State 624				
Tom Penders seven schools 649 46. Gene Bartow six schools 647 47. Billy Tubbs Southwestern (TX), Lamar (2x), Oklahoma, TCU 641 48. Tubby Smith seven schools (currently at High Point) 641 49. Homer Drew Bethel (IN), Indiana-South Bend, Valparaiso 640 50. Marv Harshman Pacific Lutheran (WA), Washington St., Washington 637 51. Hugh Durham Florida State, Georgia, Jacksonville 633 52. Steve Alford six schools (currently at Nevada) 631 53. Jay Wright Hofstra, Villanova 629 54. Bob McKillop Davidson 626 55. Norm Sloan Presbyterian, The Citadel, Florida (2x), NC State 624	-			
46. Gene Bartow six schools 647 47. Billy Tubbs Southwestern (TX), Lamar (2x), Oklahoma, TCU 641 48. Tubby Smith seven schools (currently at High Point) 641 49. Homer Drew Bethel (IN), Indiana-South Bend, Valparaiso 640 50. Marv Harshman Pacific Lutheran (WA), Washington St., Washington 637 51. Hugh Durham Florida State, Georgia, Jacksonville 633 52. Steve Alford six schools (currently at Nevada) 631 53. Jay Wright Hofstra, Villanova 629 54. Bob McKillop Davidson 626 55. Norm Sloan Presbyterian, The Citadel, Florida (2x), NC State 624	44.			
47. Billy Tubbs Southwestern (TX), Lamar (2x), Oklahoma, TCU 641 48. Tubby Smith seven schools (currently at High Point) 641 49. Homer Drew Bethel (IN), Indiana-South Bend, Valparaiso 640 50. Marv Harshman Pacific Lutheran (WA), Washington St., Washington 637 51. Hugh Durham Florida State, Georgia, Jacksonville 633 52. Steve Alford six schools (currently at Nevada) 631 53. Jay Wright Hofstra, Villanova 629 54. Bob McKillop Davidson 626 55. Norm Sloan Presbyterian, The Citadel, Florida (2x), NC State 624	40			
48.Tubby Smith 49.seven schools (currently at High Point)64149.Homer Drew 50.Bethel (IN), Indiana-South Bend, Valparaiso64051.Hugh Durham 52.Pacific Lutheran (WA), Washington St., Washington Florida State, Georgia, Jacksonville63353.Jay Wright 54.Hofstra, Villanova62954.Bob McKillop 55.Norm SloanPresbyterian, The Citadel, Florida (2x), NC State624				-
49. Homer Drew Bethel (IN), Indiana-South Bend, Valparaiso 640 50. Marv Harshman Pacific Lutheran (WA), Washington St., Washington 637 51. Hugh Durham Florida State, Georgia, Jacksonville 633 52. Steve Alford six schools (currently at Nevada) 631 53. Jay Wright Hofstra, Villanova 629 54. Bob McKillop Davidson 626 55. Norm Sloan Presbyterian, The Citadel, Florida (2x), NC State 624				
<ul> <li>Marv Harshman Pacific Lutheran (WA), Washington St., Washington 637</li> <li>Hugh Durham Florida State, Georgia, Jacksonville 633</li> <li>Steve Alford six schools (currently at Nevada) 631</li> <li>Jay Wright Hofstra, Villanova 629</li> <li>Bob McKillop Davidson 626</li> <li>Norm Sloan Presbyterian, The Citadel, Florida (2x), NC State 624</li> </ul>	-		seven schools (currently at High Point)	
51.Hugh DurhamFlorida State, Georgia, Jacksonville63352.Steve Alfordsix schools (currently at Nevada)63153.Jay WrightHofstra, Villanova62954.Bob McKillopDavidson62655.Norm SloanPresbyterian, The Citadel, Florida (2x), NC State624			Betnei (IN), Indiana-South Bend, Valparaiso	640
52.Steve Alfordsix schools (currently at Nevada)63153.Jay WrightHofstra, Villanova62954.Bob McKillopDavidson62655.Norm SloanPresbyterian, The Citadel, Florida (2x), NC State624			Pacific Lutheran (WA), Washington St., Washington	
53.Jay Wright 54.Hofstra, Villanova Davidson629 62655.Norm SloanPresbyterian, The Citadel, Florida (2x), NC State624				
54.Bob McKillopDavidson62655.Norm SloanPresbyterian, The Citadel, Florida (2x), NC State624			six schools (currently at Nevada)	
55. Norm Sloan Presbyterian, The Citadel, Florida (2x), NC State 624		Jay Wright		
56. Bruce Pearl Southern Indiana. Milwaukee. Tennessee. Auburn 622				
57. Stew Morrill Montana, Colorado State, Utah State 620				
58. Ben Braun Siena Heights (MI), Eastern Michigan, California, Rice 615	58.	Ben Braun	Sieria neignts (IVII), Eastern Michigan, California, Rice	010

# **TERRIFIC TENURE**

In his first 10 seasons, Jim Larrañaga has led Miami to 13 more wins (200) than it had in any prior 10-year stretch (187 from 1958-59 to 1967-68). The six 20-win campaigns in Coach L's tenure are over half of the program's previous total (11) and match the full prior total since the rebirth (1985-96). Miami's four NCAA Tournament trips under Coach L are two shy of its previous total, including just one short of its combined total after the rebirth. The Hurricanes' six postseason trips in their first seven campaigns under Coach L match the program record for any seven-year span.

2011-12: 20-13 (9-7 ACC; T4th); NIT Second Round 2012-13: 29-7 (15-3 ACC; 1st), NCAA Tournament Sweet 16 2013-14: 17-16 (7-11 ACC; 10th), no postseason 2014-15: 25-13 (10-8 ACC; T6th), NIT Final 2015-16: 27-8 (13-5 ACC; T2nd), NCAA Tournament First Round 2016-17: 21-12 (10-8; T7th), NCAA Tournament First Round

2017-18: 22-10 (11-7; T3rd), NCAA Tournament First Round 2018-19: 14-18 (5-13 ACC; T11th), no postseason 2019-20: 15-16 (7-13 ACC; T10th), postseason play canceled due to COVID-19

**2020-21:** 10-17 (4-15 ACC, 13th), no postseason



# HEAD COACH JIM LARRAÑAGA

11th Season At Miami | 38th Season Overall

# Alma Mater: Providence, 1971 | Hometown: Bronx, N.Y.

#### LARRAÑAGA'S CAREER

1971-76	Davidson Assistant Coach
1976-77	Geronemo BC Player/Coach
1977-79	American Int'l Head Coach
1979-86	Virginia Assistant Coach
1986-97	Bowling Green Head Coach
1997-2011	George Mason Head Coach
2011-pres.	Miami Head Coach

#### **EDUCATION**

Archbishop Molloy High School, 1967 Providence College, 1971 (B.A. Economics)

#### **NCAA APPEARANCES**

1999 - George Mason - First Round 2001 - George Mason - First Round 2006 - George Mason - Final Four

2008 - George Mason - First Round

2011 - George Mason - Second Round 2013 - Miami - Sweet 16

2016 - Miami - Sweet 16 2017 - Miami - First Round 2018 - Miami - First Round

#### **NIT APPEARANCES**

1990 - Bowling Green - First Round 1991 - Bowling Green - First Round 1997 - Bowling Green - First Round 2002 - George Mason - Opening Round 2004 - George Mason - Round of 16 2009 - George Mason - First Round 2012 - Miami - Round of 16 2015 - Miami - Final

#### **CIT APPEARANCES**

2010 - George Mason - First Round

#### **PLAYING CAREER**

Archbishop Molloy High School, 1963-67 Providence College, 1968-71 1971 NBA Draft sixth-round pick (Detroit) Geronemo BC (Belgium), 1976-77

#### NATIONAL COACHING HONORS

Associated Press - 2013 Naismith - 2013 Rupp - 2013 USBWA Henry Iba - 2013 Clair Bee - 2006

#### **REGION COACHING HONORS**

USBWA District IV - 2016, 2013 (2x) NABC All-District II - 2013

#### **CONFERENCE COACHING HONORS**

ACC - 2016, 2013 (2x) CAA - 2011, 1999 (2x) MAC - 1997

#### **TEAM SUCCESS**

18 postseason appearances (six at Miami) Nine NCAA Tournament beths (four at Miami) Eight NIT appearances (two at Miami) 12 20-win campaigns (six at Miami) 21 10-win conference seasons (six at Miami) In his 10 seasons at the University of Miami, head coach Jim Larrañaga has led the Hurricanes to four NCAA Tournament appearances, including two trips to the Sweet 16, and won the 2013 ACC regular-season and tournament titles. He has been named the Associated Press, Naismith, USBWA and Henry Iba National Coach of the Year, twice was both the ACC and USBWA District Coach of the Year and was the 2013 NABC District Coach of the Year.

LARRAÑAGA'S CAREER RECORDS					
School	Years	Overall	Conf.		
American International	1977-79 (2)	27-26	n/a		
Bowling Green	1986-97 (11)	170-144	101-85		
George Mason	1997-2011 (14)	273-164	165-79		
Miami	2011-pres. (11)	216-137	99-94		
Overall	38	686-471	365-258		

Larrañaga has posted three 25-win seasons at UM – the only Miami coach to do so – and five in his career. He also has recorded six 20-win campaigns at Miami and 12 in his career. In conference action, the Canes have won nine or more league games in six of 10 seasons, while prior to Larrañaga's arrival, Miami had never won more than eight ACC games in a season. Larrañaga has helped the Canes to 20 postseason victories, including four in the NCAA Tournament (three appearances), 11 in the ACC Tournament (10) and five in the NIT (two).

Miami's 52 total road wins in the past 10 seasons are fourth-most among ACC teams during Larrañaga's tenure and its 86 total victories away from home place fourth. During that same stretch, the Hurricanes are fifth in overall ACC wins (91), as well as sixth both ACC road (34) and home victories (57). In the six years prior to Larrañaga's arrival, when the ACC had only 12 teams, Miami was tied for ninth in ACC victories (36) and won just 10 total ACC road games.

Miami has seen unprecedented fan interest in the program under Larrañaga. In 2017-18, for the third straight season, Miami sold out its season-ticket allotment at the Watsco Center. The 2015-16 season marked the first time in Miami Hurricanes' history that any team sold out of season tickets.

From 2017-19, Miami was one of two ACC programs, alongside Duke, to have a player selected in each NBA Draft. Four total Hurricanes were picked in that span, including Lonnie Walker IV going No. 18 in 2018.

Miami played in its fourth NCAA Tournament in the past six years in 2017-18, claiming a No. 6 seed in the South Region. The Hurricanes tied for third in the ACC and finished the season with a 22-10 mark, including an 11-7 record in conference play. The Canes were nationally ranked for 15 weeks, reaching as high as No. 6 in the polls.

Freshman Lonnie Walker IV was named Honorable Mention All-ACC, becoming the first freshman all-conference honoree in program history. He also was named to the ACC All-Freshman Team. Miami earned road wins over then-No. 12 Minnesota and then-No. 9 North Carolina, the fourth straight year and the sixth time in Larrañaga's seven seasons that the Canes defeated two or more top-15 teams.

The 2015-16 Hurricanes played their way into the NCAA Tournament's Sweet 16 for the second time in four seasons, and just the third time in school history.

In 2012-13, Larrañaga helped Miami to a No. 2 national ranking by both the AP and USA TODAY and a No. 2 seed in the NCAA tournament. At the time, he was the 10th coach in the last 10 years to lead two top-10 programs, as Miami was No. 2 on Feb. 18, 2013, and George Mason was No. 8 in the final Top 25 poll in 2006.

Individually, Shane Larkin earned the ACC Player of the Year and Lute Olson National Player of the Year awards, as well as All-American status and finalist nods for the Bob Cousy, John Wooden and James Naismith player of the year honors before declaring early for the 2013 NBA Draft. Larkin was also the ACC Tournament MVP, on the ACC All-Defensive Team and a Defensive All-American. Durand Scott was the ACC Defensive Player of the Year.

Larrañaga came to Miami after serving as the head coach at George Mason for 14 seasons. He guided the program to five NCAA Tournament appearances (1999, 2001, 2006, 2008, 2011), including an unprecedented run to the 2006 Final Four that captured the nation's attention, as the Patriots defeated Michigan State, North Carolina,

# WINNINGEST ACTIVE COACHES AT DIVISION I SCHOOLS (600+ VICTORIES)

	401 1 11	` , 5, , ,	,
	num 10 head coaching		
Rank	Name	School	Wins
1.	Mike Krzyzewski	Duke	1,189
2.	Jim Boeheim	Syracuse	994
3.	Bob Huggins	West Virginia	913
4.	Cliff Ellis	Coastal Carolina	810
5.	John Calipari	Kentucky	761
6.	Bill Self	Kansas	748
7.	Rick Barnes	Tennessee	743
8.	Dana Altman	Oregon	705
9.	Kelvin Sampson	Houston	687
10.	Jim Larrañaga	Miami	686
11.	Rick Pitino	lona	678
12.	Tom Izzo	Michigan State	660
13.	Greg Kampe	Oakland	658
14.	Mark Few	Gonzaga	649
15.	Tubby Smith	High Point	641
16.	Steve Alford	Nevada	631
17.	Jay Wright	Villanova	629
18.	Bob McKillop	Davidson	626
19.	Brue Pearl	Auburn	622
List inclu	ides games played thr	ough Feb. 6, 2022	

Wichita State and UConn along the way. Following that run, Larrañaga was selected the 2006 Clair Bee National Coach of the Year.

Larrañaga built the George Mason program into a perennial contender in the highlyregarded Colonial Athletic Association, winning more games than any other coach in program and conference history (273) en route to three conference titles (1999, 2001, 2008).

In 2006, Larrañaga became the first coach at a mid-major school to take his team to the Final Four in 27 years and earned the CAA's first NCAA tournament at-large berth in 20 years. Along the way, he led Mason to a school record in wins, its first-ever national ranking, its first-ever appearance in the Top 10 and its first wins over Top 10 teams.

Larrañaga served as the head coach at Bowling Green for 11 seasons (1986-1997) and at Division II American International for two seasons (1977-79).

At Bowling Green, he made an immediate impact in his first season. In 1986-87, the Falcons were the nation's most improved team under a first-year head coach that took over a program with a losing record, posting a 15-14 record for an eight-game improvement over the previous season. Larrañaga went on to record a 170-144 mark in 11 years at Bowling Green, earning 1997 Mid-American Conference Coach of the Year honors after leading Bowling Green to a 22-10 record, a conference regular season co-championship and a berth in the NIT. The 22 victories were the most by a Bowling Green team in 47 years and the 13 conference wins were the second- highest total in BGSU history.

Larrañaga's 170 victories at Bowling Green ranked second all-time on the Falcons' coaching list and he was only the second coach to record consecutive postseason appearances. Larrañaga led his squad to NIT berths in 1990 (18-11) and again in 1991 (17-13), the first time the Falcons enjoyed back-to-back postseason appearances since the early '60s. Bowling Green won better than 60 percent of its games in Larrañaga's last four years, recording a 70-44 mark during that stretch. The Falcons finished fourth or better in the MAC in five of Larrañaga's 11 seasons and he is among the winningest coaches in MAC history.

Larrañaga received his first head coaching position in 1977 when he was named to the post at American International, a Division II program in Springfield, Mass. Taking over a team that had suffered through five consecutive losing seasons prior to his arrival, Larrañaga turned AIC into a winning program in his first year and compiled a 28-25 mark in two seasons.

Larrañaga's first coaching opportunity came at Davidson College from 1971-76, serving as an assistant coach to Terry Holland. Davidson captured three Southern Conference regular-season championships and an NIT berth in his five years there, and he compiled a 47-12 record doubling as the freshman team coach. In 1976, he left Davidson and spent one season as player-coach for the Geronemo Basketball Club in Belgium.

After his two-year stint at American International, Larrañaga was reunited with Holland

at the University of Virginia in April 1979. An assistant coach under Holland at UVA for seven seasons from 1979-86, he helped the Cavaliers reach the NCAA Final Four on two occasions

(1981 and 1984), finish in the top five of the AP and UPI polls and average more than 24 victories per season.

The Cavaliers were 169-62, won three regular-season Atlantic Coast Conference championships and made four NCAA Tournament appearances in that span. Virginia also made a pair of NIT appearances, winning the NIT Championship in 1980. Larrañaga was on the staff during the careers of three-time National Player of the Year Ralph Sampson and NBA first-round draft choice Olden Polynice.

A 1971 graduate of Providence College with a degree in economics, Larrañaga was a four-year letterman for the Friars. As the team captain in his senior season, he led Providence to a 20-8 record and an NIT appearance. He graduated as the school's fifth all-time leading scorer with 1,258 points and was selected in the sixth round of the draft by the Detroit Pistons of the National Basketball Association. He was the team's top scorer as a sophomore and junior and was named New England's Division I Sophomore of the Year in 1969. He was inducted into the Providence College Hall of Fame in 1991.

Larrañaga and his wife, Liz, have two sons and four grandchildren. Their son, Jay, played for his father at Bowling Green, was the head coach of the NBDL's Erie Bayhawks and is now an assistant coach with the Boston Celtics. Jon was a member of his father's George Mason teams from 1999-2003, earning first team Academic All-America honors for NCAA Division I-AAA schools.

# STUDENT-ATHLETE HONORS AT MIAMI

One All-American
One USBWA All-District IV selection
One Basketball Times All-District honoree
One ACC Player of the Year
One ACC Defensive Player of the Year
One ACC Skip Prosser Award winner (ACC scholar-athlete of the year)
One ACC Tournament MVP
Two ACC All-Rookie Team members
Four Preseason All-ACC honorees
Five NABC Honors Court designees
Six ACC-All-Defensive Team members
Seven ACC All-Tournament team honorees
Eight ACC Rookie of the Week selections
Eight ACC Player of the Week choices

#### PRIOR TO MIAMI

16 All-ACC honorees

Eight NBA players (five drafted)

Two All-Americans
Two MAC Freshman of the Year designees
Three Dean Ehlers Award winners (CAA
player who best meets criteria of academic
achievement, leadership and community service)
Four MAC All-Freshman Team selections
Eight CAA All-Rookie Team honorees
Nine CAA All-Defensive Team picks
12 All-MAC honorees
28 All-Colonial Athletic Association selections

.,		Overall	Conf.		Post-
Year	School	W-L	W-L	Finish	Season
1977-78	American Int'l	14-13			
1978-79	American Int'l	13-13	40.0		
1986-87	Bowling Green	15-14	10-6	3	
1987-88	Bowling Green	12-16	7-9	t-5	
1988-89	Bowling Green	13-15	6-10	t-6	
1989-90	Bowling Green	18-11	9-7	t-3	NIT 0-1
1990-91	Bowling Green	17-13	9-7	t-4	NIT 0-1
1991-92	Bowling Green	14-15	8-8	5	
1992-93	Bowling Green	11-16	8-10	t-6	
1993-94	Bowling Green	18-10	12-6	t-2	
1994-95	Bowling Green	16-11	10-8	t-5	
1995-96	Bowling Green	14-13	9-9	t-6	
1996-97	Bowling Green	22-10	13-5	t-1	NIT 0-1
1997-98	George Mason	9-18	6-10	6	
1998-99	George Mason	19-11	13-3	1	NCAA 0-1
1999-2000	George Mason	19-11	12-4	t-1	
2000-01	George Mason	18-12	11-5	3	NCAA 0-1
2001-02	George Mason	19-10	13-5	2	NIT 0-1
2002-03	George Mason	16-12	11-7	4	
2003-04	George Mason	23-10	12-6	3	NIT 2-1
2004-05	George Mason	16-13	10-8	6	
2005-06	George Mason	27-8	15-3	t-1	NCAA 4-1
2006-07	George Mason	18-15	9-9	5	
2007-08	George Mason	23-11	12-6	2	NCAA 0-1
2008-09	George Mason	22-11	13-5	2	NIT 0-1
2009-10	George Mason	17-15	12-6	4	CIT 0-1
2010-11	George Mason	27-7	16-2	1	NCAA 1-1
2011-12	Miami	20-13	9-7	t-4	NIT 1-1
2012-13	Miami	29-7	15-3	1	NCAA 2-1
2013-14	Miami	17-16	7-11	10	
2014-15	Miami	25-13	10-8	t-6	NIT 4-1
2015-16	Miami	27-8	13-5	t-2	NCAA 2-1
2016-17	Miami	21-12	10-8	t-7	NCAA 0-1
2017-18	Miami	22-10	11-7	t-3	NCAA 0-1
2018-19	Miami	14-18	5-13	t-11	140/1/10-1
2019-20	Miami	15-16	7-13	t-10	n/a (COVID
2020-21	Miami	10-17	4-15	1.10	11/4 (00 11)
2020-21	Miami	16-7	8-4		
2021-22	Overall	686-471	365-2	E0	16-18

#### NBA PLAYERS/DRAFTEES COACHED

NDA FLATENS/DNAI	ILLO COACIILD
Name	School
Lance Blanks	Virginia
Frank Booker	Bowling Green
Bruce Brown Jr.	Miami
Rick Carlisle	Virginia
Antonio Daniels	Bowling Green
Dewan Hernandez	Miami
DeQuan Jones	Miami
Jeff Jones	Virginia
Andrew Kennedy	Virginia
Jeff Lamp	Virginia
Shane Larkin	Miami
Lewis Latimore	Virginia
Sheldon Mac	Miami
Trey McKinney Jones	Miami
Jason Miskiri	George Mason
Olden Polynice	Virginia
Lee Raker	Virginia
Davon Reed	Miami
Ralph Sampson	Virginia
Tom Sheehey	Virginia
Clinton Venable	Bowling Green
Lonnie Walker IV	Miami
Othell Wilson	Virginia





# HARLOND BEVERLY

THIRD-YEAR SOPHOMORE | GUARD | 6-5 | 195

# Detroit, Mich. | Montverde Academy (Fla.)

- 20-Point Games: One (zero in 2021-22)

**- 10-Point Games:** 13 (zero in 2021-22) - Five-Assist Games: Eight (zero in 2021-22)

- Double-Doubles: One (zero in 2021-22) - Size, skill and versatility give Miami the
- flexibility to play him at multiple positions on both offense and defense
- Brings experience and a genuine, youthful enthusiam to the team; fun for everyone to be around and play basketball with
- Has the capability to develop into an elite defender and defensive rebounder at the guard spot
- Logged 20 points on 7-of-12 shooting in 40 minutes of action against NC State (2/5/20), becoming the first Miami freshman to tally 20 points in a game since 1/27/18 when Lonnie Walker IV had 23 versus Florida

2021-22	_	_
<u>Opposition</u>	Р	R
Canisius	0	4
UCF	0	2
at Florida Atlantic	-	-
Florida A&M	0	0
vs. Dayton	2	1
vs. North Texas	-	-
vs. Alabama	-	-
at Penn State	-	-
Clemson	-	-
Lipscomb	-	-
vs. Fordham	-	-
Stetson	-	-
NC State	-	-
Wake Forest	-	-
Syracuse	-	-
at Duke	-	-
at Florida State	-	-
North Carolina	-	-
Florida State	-	-
at Virginia Tech	-	-
at Georgia Tech	-	-
Notre Dame	-	-
at Virginia	-	-
Georgia Tech	-	-
at Wake Forest	-	-
at Louisville	-	-
Virginia	-	-
at Pittsburgh	-	-
Virginia Tech	_	_

2020-21			
<u>Opposition</u>	Р	R	Α
North Florida	11	11	2
Stetson	5	8	6
Purdue	9	9	6
FGCU	9	5	4
Pittsburgh	9	4	3
Jacksonville	5	4	3
at Virginia Tech	14	9	6
Clemson	10	3	3
North Carolina	9	2	2
at NC State	6	4	3
at Boston College	10	5	2
Louisville	5	4	2
at Syracuse	3	3	3
Notre Dame	0	1	2
at Florida State	5	3	0
at Wake Forest	4	3	9
Duke	8	4	2
Virginia Tech	4	1	1
at Notre Dame	2	3	3
Georgia Tech	-	-	-
Florida State	-	-	-
at Clemson	-	-	-
at Virginia	-	-	-
Boston College	-	-	-
vs. Pittsburgh	-	-	-
vs. Clemson	-	-	-
vs. Georgia Tech	-	-	-

<u>Opposition</u>	on	Р	R	Α
Louisville		9	1	2 4 4
Florida Atla	intic	14	3	4
at UCF		15	1	4
Quinnipiac		10	3	3
vs. Missour	ri State	6	1	1
vs. Florida		2	2	1
vs. UConn		7	3	3
at Illinois		2	0	0
Alabama A	&M	12	4	3
vs. Temple		6	0	1
Coppin Sta	te	3	4	6
at Clemsor	1	3	3	1
Duke		6	1	1
at Louisville	Э	2	0	0
Pittsburgh		6	1	5
at NC State	9	6	0	0
Florida Sta	te	8	3	3
at Duke		0	2	3
at North Ca	arolina	9	3	3 2 6
Virginia Ted	ch	13	4	6
at Pittsburg	jh	11	5	2 3 1 6
NC State		20	3	3
at Florida S	State	14	2	1
Boston Col		9	7	6
Wake Fore		2	2	3 2 3 0
at Virginia	Tech	0	1	2
at Notre Da	ame	12	6	3
at Georgia	Tech	6	1	0
Virginia		6	2	1
Syracuse		6	2	1
vs. Clemso	n	0	1	0

Jahaun	do	
ACC:	20, vs.	NC State, 2/5/20
Jougouii.	Z , VO.	Duyton, Inzorzi

**BEVERLY CAREER / SEASON HIGHS** 

Rebounds Career: 11, vs. North Florida, 11/29/20

Career: 20, vs. NC State, 2/5/20

Season: 4, vs. Canisius, 11/9/21 9, at Virginia Tech, 12/29/20 Career: 9, at Wake Forest, 1/30/21

9, at Wake Forest, 1/30/21

Season: 2\*, vs. Florida A&M, 11/21/21

Steals Career: 4, vs. Purdue, 12/8/20 Season: 2, vs. UCF, 11/13/21 3\*, vs. Virginia Tech, 1/28/20

Blocked Shots

Career: 2\*, at Notre Dame, 2/14/21

Season: N/A ACC: 2\*, at Notre Dame, 2/14/21

Career: 7, vs. NC State, 2/5/20 Season: 1~, vs. Dayton, 11/25/21 ACC: 7, vs. NC State, 2/5/20

Field Goal Attempts

Career: 14, vs. North Carolina, 1/5/21 Season: 3~, vs. Dayton, 11/25/21 14, vs. North Carolina, 1/5/21

3-Point Field Goals Made Career: 2\*, vs. Clemson, 1/2/21

Season: N/A

ACC: 2\*, vs. Clemson, 1/2/21 3-Point Field Goal Attempts Career: 7, at Pittsburgh, 2/2/20 Season: 1~\*, vs. Dayton, 11/25/21

7, at Pittsburgh, 2/2/20 Free Throws Made

Career: 8, at Florida State, 2/8/20

Season: N/A

8, at Florida State, 2/8/20 ACC:

Free Throw Attempts

Career: 10, at Florida State, 2/8/20

Season: N/A

10, at Florida State, 2/8/20

ACC: Minutes

Career: 40, vs. NC State, 2/5/20 Season: 12, vs. Canisius, 11/9/21 40, vs. NC State, 2/5/20

\* Recorded more than once with most recent listed ~ Regular season game at neutral site

- Became the fifth Miami true freshman-then-11th total showing-with a 20-point game in the program's ACC era (2004-05 to present), joining Lonnie Walker IV (three), Bruce Brown, Jr., (three), Durand Scott (three) and Dwayne Collins (one)

at Boston College

- Grabbed eight-plus rebounds in four of the first seven games of 2020-21, including each of the first three, after posting a high of seven in 2019-20
- Connected on multiple 3-pointers in consecutive ACC games, at No. 24/RV Virginia Tech (12/29/20) and against Clemson (1/2/21), after making one or zero in each of the first 21 league games of his career
- Totaled a career-high nine assists at Wake Forest (1/30/21), good for the top mark by a Hurricane since Chris Lykes logged the same amount on 3/8/19 at Virginia Tech
- After appearing in the first 50 games of his career, announced on 2/20/21 as out indefinitely due to a lingering back injury and then, on 2/27/21, ruled out for the remainder of the season, missing the final eight games
- In 2020-21, became the 13th ACC player-14th occurrence-over the last 15 years to average 4.5 points, 3.3 assists and 1.5 steals per game, including the fourth freshman or sophomore, alongside Florida State's Trent Forrest (2017-18), NC State's Dennis Smith Jr. (2016-17) and NC State's Lorenzo Brown (2011-12)
- Ruled out for the remainder of the 2021-22 season on 12/27/21 due to back surgery for a lingering injury that prematurely ended his 2020-21 campaign and limited him to just four games this season

As a Sophomore (2020-21): Season did not count towards eligibility due to COVID-19 pandemic ... Played in 19 games, starting 15, before missing the final eight contests due to a lingering back injury ... Averaged 6.7 points, 4.5 rebounds, 3.3 assists and 1.5 steals per game ... Paced the Hurricanes in both assists and steals average, as well as ranked fifth in rebounding ... One of four Power Five players in the nation to average 4.5 rebounds, 3.3 assists and 1.5 steals per game, alongside Oklahoma State's Cade Cunningham, Alabama's Herb Jones and Kansas' Marcus Garrett ... Posted the most single-game assists (nine) by a Hurricane since Chris Lykes on 3/8/19 ... If eligible, would have placed sixth in the ACC in steals per game and No. 12 in assists per game ... Finished No. 15 in ACC-only play with 2.93 assists per game ... Tallied double-digit points four times, five-plus rebounds on six occasions, five-plus assists in four outings and multiple steals 10 times, as well as notched one doubledouble ... Led Miami in assists in a team-best 10 outings, in steals on a co-team-high seven occasions and in both rebounding and blocks thrice ... Recorded Miami's top single-game assist mark (nine) ... Compiled his first double-double with an 11-point, career-high 11-rebound outing in the season opener against North Florida (11/29), adding three steals ... Grabbed eight boards versus Stetson (12/4) ... Entered the starting lineup for the win over Purdue (12/8), notching nine points, nine rebounds, six assists, four steals and two blocks ... Totaled nine points, five rebounds, four assists and two steals against FGCU (12/12) ... Finished with a season-high 14 points, nine rebounds, six assists and two steals, connecting

# HARLOND BEVERLY



on two 3-pointers, at No. 24/RV Virginia Tech (12/29) ... Scored 10 points and shot 2-of-3 from deep against Clemson (1/2) ... Posted nine points versus North Carolina (1/5) ... Amassed 10 points and five boards at Boston College (1/12) ... Dished out a career-best nine assists at Wake Forest (1/30) ... Scored eight points in the win over Duke (2/1).

As a Freshman (2019-20): One of three Hurricanes to play in all 31 games, earning five starts ... Averaged 7.2 points, 2.3 rebounds and 2.3 assists, second on the team, across 19.9 minutes per game ... Seventh of eight Miami freshmen (six true) with a 20-point game in the ACC era, including the first since Lonnie Walker IV on 1/27/18 ... Tied for the fifth-most minutes (40) in a contest by a Miami freshman in the ACC era ... First Miami freshman with a five-assist game since Chris Lykes on 1/31/18 ... Amassed three of the team's six, six-assist games and tied for the second-most made free throws (eight) in a contest by a Hurricane ... Logged double-digit points nine times, five-plus rebounds in three appearances and multiple steals on five occasions, while playing 30-plus minutes in four affairs ... Led Miami with four five-assist performances and with 71 total assists ... Paced the Hurricanes twice each in scoring and rebounding ... Scored nine points against fifth-ranked Louisville (11/5) in his college debut ... Notched 14 points and four assists versus Florida Atlantic (11/8), finishing 6-of-9 from the floor and 2-of-3 beyond the arc ... Posted 15 points on 6-of-11 shooting, adding four assists, in his first road game, a win at UCF (11/12) ... Notched 10 points and went 2-of-4 from deep against Quinnipiac (11/16) ... Scored 12 points and went 6-of-8 at the line versus Alabama A&M (12/14) ... Dished out a season-best six assists versus Coppin State (12/21) ... Limited to three minutes at No. 13/11 Louisville (1/7) due to upper back spasms ... Posted five assists and a season-high two blocks against Pittsburgh (1/12) ... Scored nine points in 35 minutes in his first start, a road affair at North Carolina (1/25) ... Tallied 13 points, including six in the final 42 seconds, plus tied season highs in both assists (six) and steals (three), against Virginia Tech (1/28) in his first home start ... Logged 11 points and five boards in 35 minutes at Pittsburgh (2/2) ... Scored a season-high 20 points against NC State (2/5), finishing 7-of-12 from the floor and 5-of-6 at the line while playing all 40 minutes, also setting season bests in made field goals and minutes ... Scored 14 points at eighth-ranked Florida State (2/8), setting season highs in free throws made (eight) and attempted (10) ... Stuffed the stat sheet with nine points, a season-high seven rebounds, a season-high-tying six assists and two steals against Boston College (2/12), while making all of his shots from the field and the line ... Compiled 12 points on 6-of-12 shooting and a co-season-high six steals at Notre Dame (2/23).

High School: Graduated from Montverde Academy (Fla.) ... Consensus four-star recruit ... Tabbed as the No. 42 prospect nationally by Rivals, including ninth among shooting guards ... Ranked No. 69 in the country by 247Sports and No. 55 by ESPN ... Averaged 14.0 points per game in his lone year at Montverde, aiding the team to a 22-3 record and a No. 4 spot in the USA TODAY Super 25 Expert Rankings ... Scored a teamhigh 23 points in the GEICO Nationals semifinals against national champion IMG Academy ... Led Southfield Christian (Mich.) to the Class D state championship during his junior season, tallying 23 points, seven rebounds, four assists, eight blocks and six steals in the title game ... Earned Associated Press Class D Player of the Year honors after averaging 16 points, six rebounds, six assists and three steals per game ... Helped his team to the Class D semifinals as a sophomore ... Attended University of Detroit Jesuit as a freshman and scored 51 points in a junior varsity game ... Former Montverde basketball players include Precious Achiuwa, RJ Barrett, Joel Embiid, Luc Richard Mbah a Moute, D'Angelo Russell and Ben Simmons ... Roommate of Achiuwa, now with the Toronto Raptors, during their year together at Montverde.

**Personal:** Full name is Harlond Terrill Beverly ... Goes by "H" ... Born May 31, 2001 ... Parents are Clayton and Rebecca Holmes ... Father works for an energy company and mother works in a senior citizen community ... Has a younger sister, Madison ... First cousin once removed is Jon Berti of the Miami Marlins ... Majoring in sport administration with a minor in sociology ... Favorite athlete is CJ McCollum ... Best sports memory is playing in the 2019 GEICO Nationals ... Committed to Miami over Georgia, Indiana, Kansas and Michigan State.

CAREER	STAT	ISTIC	cs		Total			3-Po	int		Free	Throw	S		Rebo	ounds							Sco	ring	
Year	GP	GS	Min	Avg	FG	FGA	Pct	FG	FGA	Pct	FT	FTA	Pct	Off	Def	Tot	Avg	PF	F0	Ast	TO	Blk	StI	Pts	Avg
2019-20	31	5	617	19.9	85	210	.405	14	64	.219	40	54	.741	11	60	71	2.3	48	0	71	69	6	21	224	7.2
2020-21	19	15	545	28.7	51	154	.331	7	47	.149	19	47	.404	6	80	86	4.5	32	0	62	52	6	29	128	6.7
2021-22	4	0	37	9.3	1	7	.143	0	2	.000	0	0	.000	1	6	7	1.8	5	0	5	2	0	2	2	0.5
TOTAL	54	20	1199	22.2	137	371	.369	21	113	.186	59	101	.584	18	146	164	3.0	85	0	138	123	12	52	354	6.6



# DENG GAK

# FIFTH-YEAR REDSHIRT JUNIOR | FORWARD | 6-11 | 220

# Sydney, Australia | Blair Academy (N.J.)

- Height and length are exaftly what the Hurricanes need to protect the rim when the defense
- Offensive game is steadily improving and has expanded his shooting range
- Played in just 15 games over his first three years at Miami after redshirting in 2017-18 and then suffering early season-ending injuries in each of the next two campaigns
- Missed the final 24 games of 2018-19 due to a left knee injury
- Missed the last 24 contests of 2019-20 due to a right knee injury sustained in practice
- Grabbed five rebounds, the third-most of his career, against Purdue (12/8/20) and earned credit from Jim Larrañaga as a key cog in Miami's rally to victory after trailing by 20 points
- At Wake Forest (1/30/21), set or tied a career high in minutes for the third straight game, notching a new top mark of 29, while also making his first collegiate 3-pointer
- Made his fourth collegiate start, including his first of 2021-22, against NC State (12/29/21) and played a then-season-high 16 minutes in the win
- Earned a second straight start in the victory over Wake Forest (1/1/22) and set new season highs in points (five), minutes (21) and made field goals (two), while matching his top mark in rebounds (four), as well as logging a block and a steal

As a Redshirt Junior (2020-21): Season did not count towards eligibility due to COVID-19 pandemic ... Played in 25 of 27 contests, earning two starts ... Averaged 2.2 points and 3.1 rebounds per game ... Logged 14 blocked shots, third-most on the team, and 19 offensive rebounds, good for fifth-most among Hurricanes ... Grabbed five-plus rebounds eight times, including in five of the final eight games ... Paced the team in blocks five times and in steals once ... Pulled down five rebounds to help Miami rally from a 20-point deficit and beat Purdue (12/8) ... Scored a career-high eight points on 4-of-4 shooting, a career best in makes, in his first ACC road game, at No. 24/RV Virginia Tech (12/29) ... Totaled five boards versus North Carolina (1/5) ... Did not play at Boston College (1/12) because of his left knee ... Amassed six points, a co-team-high five rebounds and a career-high three steals in 20 minutes against Notre Dame (1/24) ... Blocked two shots in 25 minutes of action at No. 16 Florida State (1/27) ... Earned the start at Wake Forest (1/30) and played a career-high 29 minutes, scoring seven points on 3-of-4 shooting, including connecting on his first collegiate 3-pointer ... In the victory over Duke (2/1), tallied six points on 3-of-4 shooting, as well as a career-best two assists ... Notched six boards in 27 minutes against Georgia Tech (2/20) ... Pulled down five rebounds versus No. 11/9 Florida State (2/24) ... Started the regular season finale against Boston College (3/5) and grabbed five boards ... Compiled five rebounds in the first round of the ACC Tournament versus Pittsburgh (3/9) ... Grabbed five rebounds against Georgia Tech (3/11) in the ACC Tournament quarterfinals.

As a Redshirt Sophomore (2019-20): Played in the first seven affairs of the season before suffering a season-ending right knee injury in practice ... Averaged 1.7 points and 2.0 rebounds in 12.0 minutes per game ... Returned to action in the season opener against fifth-ranked Louisville (11/5), recording two rebounds, two blocks and two steals ... Scored four points in the victory at UCF (11/12) ... Notched four points, a season-high four rebounds and two blocks against Quinnipiac (11/16) ... Scored four points in a matchup with his brother, Gorjok, of Florida (11/22) at the Charleston Classic ... Played a career-high 20 minutes against UConn (11/24) at the Charleston Classic in his final outing of the season.

As a Redshirt Freshman (2018-19): Played in eight games, including making one start ... Suffered season-ending left knee injury on Dec. 1 against Yale ... Played at least 11 minutes off the bench in each of his eight games ... Recorded six rebounds and three blocks in 14 minutes of action in his Miami debut against Lehigh (11/9) ... Scored first college points in win over Stephen F. Austin (11/13) ... Made first college start against Yale (12/1), scored five points

2021-22		_		2020-21	
Opposition	Р	R	<u>A</u>	Opposition	P
Canisius	-	-	-	North Florida	-
UCF	2	0	0	Stetson	2
at Florida Atlantic	0	0	0	Purdue	3
Florida A&M	2	1	0	FGCU	3
vs. Dayton	2	0	0	Pittsburgh	0
vs. North Texas	0	1	0	Jacksonville	0
vs. Alabama	2	1	0	at Virginia Tech	8
at Penn State	-	-	-	Clemson	0
Clemson	2	0	0	North Carolina	0
Lipscomb	0	0	0	at NC State	0
vs. Fordham	2	4	0	at Boston College	-
Stetson	0	0	1	Louisville	2
NC State	2	1	1	at Syracuse	0
Wake Forest	5	4	0	Notre Dame	6
Syracuse	0	0	0	at Florida State	2
at Duke	0	0	0	at Wake Forest	7
at Florida State	0	0	0	Duke	6
North Carolina	0	1	1	Virginia Tech	2
Florida State	0	1	0	at Notre Dame	0
at Virginia Tech	-	-	-	Georgia Tech	2
at Georgia Tech	-	-	-	Florida State	0
Notre Dame	0	0	0	at Clemson	0
at Virginia	2	1	0	at Virginia	2
Georgia Tech	-	-	-	Boston College	0
at Wake Forest	-	-	-	vs. Pittsburgh	2
at Louisville	-	-	-	vs. Clemson	4
Virginia	-	-	-	vs. Georgia Tech	3
at Pittsburgh	-	-	-		
Virginia Tech	-	-	-		
at Boston College	-	-	-		
at Syracuse	-	-	-		

2019-20				
Opposition 2019-20	Р	R	Α	
Louisville	0	2	0	
Florida Atlantic	0	0	0	
at UCF	4	2	0	
Quinnipiac	4	4	0	
vs. Missouri State	0	0	0	
vs. Florida	4	3	0	
vs. UConn	0	3	1	
at Illinois	-	-	-	
Alabama A&M	-	-	-	
vs. Temple	-	-	-	
Coppin State	-	-	-	
at Clemson	-	-	-	
Duke	-	-	-	
at Louisville	-	-	-	
Pittsburgh	-	-	-	
at NC State	-	-	-	
Florida State	-	-	-	
at Duke	-	-	-	
at North Carolina	-	-	-	
Virginia Tech	-	-	-	
at Pittsburgh	-	-	-	
NC State	-	-	-	
at Florida State	-	-	-	
Boston College	-	-	-	
Wake Forest	-	-	-	
at Virginia Tech	-	-	-	
at Notre Dame	-	-	-	
at Georgia Tech	-	-	-	
Virginia	-	-	-	
Syracuse	-	-	-	
vs. Clemson	-	-	-	

2018-19			
Opposition	P	R	_
Lehigh	0	6	
Stephen F. Austin	2	4	
Bethune-Cookman	2	3	۰
vs. La Salle	4	7	
vs. Fresno State	2	1	
vs. Seton Hall	4	3	۰
Rutgers	1	6	
vs. Yale	5	3	۰
at Penn	-	-	
Houston Baptist	-	-	
Florida Atlantic	-	-	
Campbell	-	-	
NC State	-	-	
at Louisville	-	-	
at Florida State	-	-	
Wake Forest	-	-	
North Carolina	-	-	
at Syracuse	-	-	
Florida State	-	-	
Virginia Tech	-	-	
at Virginia	-	-	
Notre Dame	-	-	
at North Carolina	-	-	
Clemson	-	-	
at Boston College	-	-	
Georgia Tech	-	-	
at Wake Forest	-	-	
at Duke	-	-	
Pittsburgh	-	-	
at Virginia Tech	-	-	
vs. Wake Forest	-	-	
vs. Virginia Tech	-	-	

<b>GAK CA</b>	REER / SEASON HIGHS
Points	
Career:	8, at Virginia Tech, 12/29/20
Season:	5 vs Wake Forest 1/1/22

8, at Virginia Tech, 12/29/20

Career: 7~, vs. La Salle, 11/25/18 Season: 4\*, vs. Wake Forest, 1/1/22 6, vs. Georgia Tech, 2/20/21

Career: 2, vs. Duke, 2/1/21 Season: 1, vs. North Carolina, 1/18/22 2, vs. Duke, 2/1/21

Steals

Career: 3, vs. Notre Dame, 1/24/21 Season: 1\*, vs. Wake Forest, 1/1/22 3, vs. Notre Dame, 1/24/21

Blocked Shots

Career: 3, vs. Lehigh, 11/9/18 Season: 1\*, vs. Wake Forest, 1/1/22 ACC: 2\*, at Florida State, 1/27/21

Field Goals Made

Career: 4, at Virginia Tech, 12/29/20 Season: 2, vs. Wake Forest, 1/1/22 ACC: 4, at Virginia Tech, 12/29/20

Field Goal Attempts
Career: 6\*, vs. Notre Dame, 1/24/21 Season: 3, vs. Wake Forest, 1/1/22 ACC: 6, vs. Notre Dame, 1/24/21 3-Point Field Goals Made

Career: 1, at Wake Forest, 1/30/21 Season: N/A

ACC: 1, at Wake Forest, 1/30/21
3-Point Field Goal Attempts Career: 1\*,at Wake Forest, 1/30/21

Season: N/A ACC: 1, at Wake Forest, 1/30/21

Free Throws Made

Career: 3~, vs. Yale, 12/1/18 Season: 2~\*, vs. Fordham, 12/12/21 2, vs. Clemson, 12/4/21

Free Throw Attempts

Career: 4~, vs. Yale, 12/1/18 Season: 2~\*, vs. Fordham, 12/12/21 2, vs. Clemson, 12/4/21

Minutes

Career: 29, at Wake Forest, 1/30/21 Season: 21, vs. Wake Forest, 1/1/22 29, at Wake Forest, 1/30/21

\* Recorded more than once with most recent listed

~ Regular season game at neutral site

As a Freshman (2017-18): Redshirted and did not compete.

High School: Member of the 2017 Jordan Brand Classic Regional Team ... Ranked No. 91 nationally by ESPN, including No. 16 among power forwards and first in New Jersey ... Joined former Miami teammate Dejan Vasiljevic on the Australian U19 team, averaging 4.0 points, 4.1 rebounds and 0.7 blocks for the Emus at the 2015 FIBA World Championship ... Played high school basketball at Australia's Centre of Excellence before attending Blair Academy in New Jersey ... Other Blair grads include NBA players Luol Deng, Charlie Villanueva and Royal Ivey ... Played on the AAU circuit for the PSA Cardinals ... Pangos All-American Camp Top 30 Cream of the Crop Game ... Committed to Miami over Connecticut, Florida and Kansas.

Personal: Born May 12, 1998, in Cairo ... Moved to Australia at three months old ... Of Dinka descent ... Older brother, Gorjok, plays for ERA Nymburk in the Czech Republic after spending one year at California Baptist and four at Florida ... Younger brother, Akoldah, plays for the Illawarra Hawks of the NBL ... Moved to New Jersey in the fall of 2015 to begin his career at Blair Academy ... Earned a bachelor's degree from Miami in May 2021 after majoring in sociology with a minor in sport administration ... Currently pursuing a second bachelor's degree in liberal arts.

CAREER	STAT	ISTI	CS		Tota			3-Po	int		Free	Throws	6		Rebo	unds							Sco	ring	
Year	GP	GS	Min	Avg	FG	FGA	Pct	FG	FGA	Pct	FT	FTA	Pct	Off	Def	Tot	Avg	PF	FO	Ast	TO	Blk	StI	Pts	Avg
2017-18	DNF	P																							
2018-19	8	1	117	14.6	8	24	.333	0	1	.000	4	10	.400	16	17	33	4.1	15	0	5	3	9	1	20	2.5
2019-20	7	0	84	12.0	5	8	.625	0	0	.000	2	6	.333	4	10	14	2.0	7	0	1	2	4	4	12	1.7
2020-21	25	2	347	13.9	25	54	.463	1	4	.250	3	7	.429	19	59	78	3.1	25	0	5	12	14	8	54	2.2
2021-22	19	3	101	5.3	7	12	.583	0	0	.000	7	8	.875	6	9	15	8.0	11	0	3	1	2	2	21	1.1
TOTAL	59	6	649	11.0	45	98	.459	1	5	.200	16	31	.516	45	95	140	2.4	58	0	14	18	29	15	107	1.8





# FILIPPOS GKOGKOS

THIRD-YEAR SOPHOMORE | GUARD | 6-3 | 195

# Athens, Greece | International School of Bucharest (Romania)

- A brilliant student who brings an energetic personality to the team
- Solid shooter and ball-handler
- Six of the 11 minutes he played over his first two seasons as a Hurricane came against North Carolina (1/25/20) at the Dean E. Smith Center

As a Sophomore (2020-21): Season did not count towards eligibility due to COVID-19 pandemic ... Played in four games, all against conference foes ... Finished the year with one rebound in seven minutes of action ... Took classes remotely from Romania during the fall and returned to Miami in January, rejoining the team in advance of its win over No. 16/18

2021-22			
Opposition 2021-22	Р	R	
Canisius		-	
UCF			
at Florida Atlantic			
Florida A&M			
vs. Dayton			
vs. North Texas			
vs. Alahama	0	0	
at Penn State	-	-	
Clemson	į.		
Lipscomb	0	0	
vs. Fordham	-	-	
Stetson			
NC State			
Wake Forest			
Syracuse		_	
at Duke		_	
at Florida State		_	
North Carolina	0	1	
Florida State	-		
at Virginia Tech		_	
at Georgia Tech	_	-	
Notre Dame	_	-	
at Virginia	_	-	
Georgia Tech	_	-	
at Wake Forest	-	-	
at Louisville	-	-	
Virginia	-	-	
at Pittsburgh	-	-	
Virginia Tech	-	-	
at Boston College	-	-	
at Syracuso			

2020-21			
Opposition	Р	R	Α
North Florida	-	-	-
Stetson	-	-	-
Purdue	-	-	-
FGCU	-	-	-
Pittsburgh	-	-	-
Jacksonville	-	-	-
at Virginia Tech	-	-	-
Clemson	-	-	-
North Carolina	-	-	-
at NC State	-	-	-
at Boston College	-	-	-
Louisville	-	-	-
at Syracuse	-	-	-
Notre Dame	-	-	-
at Florida State	0	0	0
at Wake Forest	-	-	-
Duke	-	-	-
Virginia Tech	-	-	-
at Notre Dame	-	-	-
Georgia Tech	0	0	0
Florida State	0	1	0
at Clemson	-	-	-
at Virginia	0	0	0
Boston College	-	-	-
vs. Pittsburgh	-	-	-
vs. Clemson	-	-	-
vs. Georgia Tech	-	-	-

2019-20			
Opposition	P	R	,
Louisville	-	-	
Florida Atlantic	-	-	
at UCF	-	-	
Quinnipiac	0	0	-
vs. Missouri State	-	-	
vs. Florida	-	-	
vs. UConn	-	-	
at Illinois	-	-	
Alabama A&M	-	-	
vs. Temple	-	-	
Coppin State	0	2	-
at Clemson	-	-	
Duke	-	-	
at Louisville	-	-	
Pittsburgh	-	-	
at NC State	0	0	-
Florida State	-	-	
at Duke	0	0	-
at North Carolina	0	0	-
Virginia Tech	-	-	
at Pittsburgh	-	-	
NC State	-	-	
at Florida State	0	1	
Boston College	0	0	-
Wake Forest	-	-	
at Virginia Tech	-	-	
at Notre Dame	-	-	
at Georgia Tech	-	-	
Virginia	-	-	
Syracuse	-	-	
vs. Clemson	-	-	

ACC: N/A Rebounds Career: 2, vs. Coppin State, 12/21/19 Season: 1, vs. North Carolina, 1/18/22 1\*, vs. North Carolina, 1/18/22 Assists Career: N/A Season: N/A ACC: Steals Career: 1, at North Carolina, 1/25/20 Season: N/A 1, at North Carolina, 1/25/20 Blocked Shots Career: N/A Season: N/A ACC: N/A Field Goals Made Career: N/A Season: N/A N/A ACC: Field Goal Attempts Career: 2, at North Carolina, 1/25/20 Season: 1~, vs. Alabama, 11/28//21 2, at North Carolina, 1/25/20

GKOGKOS CAREER / SEASON HIGHS

Points Career: N/A

Season: N/A

3-Point Field Goals Made Career: N/A Season: N/A N/A

3-Point Field Goal Attempts Career: 1~, vs. Alabama, 11/28//21 Season: 1~, vs. Alabama, 11/28//21 ACC: N/A

Free Throws Made Career: N/A Season: N/A ACC: Free Throw Attempts

Career: N/A Season: N/A ACC: N/A Minutes

Career: 6, at North Carolina, 1/25/20 Season: 2~, vs. Alabama, 11/28//21 6, at North Carolina, 1/25/20

\* Recorded more than once with most recent listed ~ Regular season game at neutral site

Louisville (1/6/21) ... Made his season debut at No. 16 Florida State (1/27) ... Also earned playing time versus Georgia Tech (2/20) and No. 11/9

As a Freshman (2019-20): Joined the team as a walk-on ... Appeared in seven games, including five in ACC play ... Totaled three rebounds and one steal in 14 minutes of action ... Made his Miami debut against Quinnipiac (11/16) ... Grabbed two rebounds versus Coppin State (12/21) ... Played a seasonhigh six minutes at North Carolina (1/25) and recorded his first steal ... Pulled down a rebound at eighth-

Florida State (2/24), as well as on the road against the reigning national champion, No. 21/20 Virginia

High School: Graduated from the International School of Bucharest in Romania ... Played for Ka Sam Basketball Club ... Aided his team to a third-place finish in the Romanian Basketball Federation tournament in 2019 ... Ranked as a top-five player in the league after averaging 23 points, 12 rebounds and four assists per game ... Helped his team finish second in 2018 after tallying 20 points, 11 boards and five assists per contest ... Finished in fourth place in Romania in 2017 and took second in 2016 ... Competed in national and international fencing tournaments, including winning the Romanian U16 title in 2017 and U17 crown in 2018, as well as the Greek U20 championship in 2018 ... High school prefect and high honors receipt for his academic success.

Personal: Full name is Filippos Gkogkos ... Name is pronounced Fill-EEP-Ose GO-Gose ... Goes by Filip ... Born June 16, 2001 ... Parents are Anargyros Gkogkos and Theano Milla ... Father is a business executive and mother owns a company ... Has an older brother, Alexandros ... Double-majoring in business analytics and finance, with a minor in political economy business ... Favorite athlete is LeBron James because of his athletic ability, accomplishments, community involvement and personality ... Best sports memory is winning the Romanian national title in 2015, the year before starting high school ... Chose Miami because of its great business school, receiving an academic scholarship and the opportunities the University provides ... Also considered attending Drexel, Hofstra, North Carolina and San Diego.

CAREER	STAT	ISTIC	cs		Total			3-Po	int		Free	Throws	S		Rebo	unds							Scor	ring	
Year	GP	GS	Min	Avg	FG	FGA	Pct	FG	FGA	Pct	FT	FTA	Pct	Off	Def	Tot	Avg	PF	FO	Ast	TO	Blk	StI	Pts	Avg
2019-20	7	0	14	2.0	0	3	.000	0	0	.000	0	0	.000	1	2	3	0.4	1	0	0	0	0	1	0	0.0
2020-21	4	0	6	1.5	0	1	.000	0	0	.000	0	0	.000	1	0	1	0.3	0	0	0	0	0	0	0	0.0
2021-22	3	0	4	1.3	0	1	.000	0	1	.000	0	0	.000	0	1	1	0.3	0	0	0	0	0	0	0	0.0
TOTAL	14	0	24	1.7	0	5	.000	0	1	.000	0	0	.000	2	3	5	0.4	1	0	0	0	0	1	0	0.0

(3/1).

ranked Florida State (2/8).





# BENSLEY JOSEPH

FIRST-YEAR FRESHMAN | GUARD | 6-1 | 195

# Arlington, Mass. | Putnam Science Academy (Conn.)

- True point guard with strong knowledge of how to quarterback his team on the offensive end
- Relentless defender who is physically prepared to come in as a freshman because of his strength and athletic ability
- After not playing in Miami's season opener, earned 17 minutes of action against UCF (11/13/21) and hit a big 3-pointer with 25 seconds left for his first collegiate points on his first field-goal attempt
- Scored eight points on 3-of-4 shooting, including a 2-of-3 clip from deep, versus Dayton (11/25/21) in the ESPN Events Invitational
- Tallied seven points in the win over NC State (12/29/21), shooting 2-of-3 from the field, 1-of-2 on 3-pointers and 2-of-2 at the line
- Made a 3-pointer in the victory against Wake Forest (1/1/22), his third straight game doing so, and improved 7-of-9 from deep on the season
- Hit two 3-pointers against Syracuse (1/5/22), including the go-ahead shot, during Miami's 24-4 run that turned an 18-point deficit into a twopoint lead
- Posted five points, a career-high five rebounds and a career-high-tying two assists in a career-best 22 minutes in the victory at Georgia Tech (1/29/22)

High School: Graduated from Putnam Science Academy (Conn.) ... Consensus top-150 recruit, unanimously considered the best prospect in Connecticut ... Considered a four-star recruit by ESPN, 247Sports and the 247Sports Composite ... Ranked No. 80 overall and No. 14 among point guards by ESPN ... Placed No. 126 in the 247 rankings, including No. 19 at his position ... Tabbed as the No. 103 recruit, including No. 16 among point guards, by the 247Sports Composite ... Also finished No. 148 in the Rivals rankings, good for No. 27 at his position ... Missed his entire senior season with a left ankle injury sustained in a scrimmage ... Attended Cushing Academy (Mass.) as a junior and served as the team captain ... Averaged 15.4 points, 7.2 rebounds and 6.8 assists per game, en route to Class AA All-NEPSAC honors ... Went to his hometown Arlington High School (Mass.) for two years ... Played on the soccer team as a sophomore ... The Detroit Pistons' Hamidou Diallo also

graduated from Putnam, while the Milwaukee Bucks' Pat Connaughton also hails from Arlington, Mass.

Opposition Canisius UCF at Florida Atlantic Florida A&M vs. Dayton vs. North Texas vs. Alabama at Penn State vs. Fordham Stetson NC State Wake Forest Syracuse at Duke at Florida State North Carolina Florida State at Virginia Tech at Georgia Tech Notre Dame at Virginia Georgia Tech at Wake Forest at Louisville Virginia at Pittsburgh Virginia Tech at Boston College at Syracuse

JOSEPH CAREER / SEASON HIGHS Points Career: 8~, vs. Dayton, 11/25/21 Season: 8~, vs. Dayton, 11/25/21 ACC: 7, vs. NC State, 12/29/21

Rebounds

Career: 5, at Georgia Tech, 1/29/22 Season: 5, at Georgia Tech, 1/29/22 5, at Georgia Tech, 1/29/22

Career: 2\*, vs. Notre Dame, 2/2/22 Season: 2\*, vs. Notre Dame, 2/2/22 2\*, vs. Notre Dame, 2/2/22

Steals

Career: 2, at Virginia, 2/5/22 Season: 2, at Virginia, 2/5/22 ACC: 2, at Virginia, 2/5/22

Blocked Shots

Career: 1, at Virginia, 2/5/22 Season: 1, at Virginia, 2/5/22 1, at Virginia, 2/5/22

Field Goals Made

Career: 3~, vs. Dayton, 11/25/21 Season: 3~, vs. Dayton, 11/25/21 ACC: 2\*, vs. Notre Dame, 2/2/22

Field Goal Attempts

Career: 6, vs. Syracuse, 1/5/22 Season: 6, vs. Syracuse, 1/5/22 ACC: 6, vs. Syracuse, 1/5/22 3-Point Field Goals Made

Career: 2\*, vs. Syracuse, 1/5/22 Season: 2\*, vs. Syracuse, 1/5/22 ACC: 2, vs. Syracuse, 1/5/22

3-Point Field Goal Attempts Career: 6, vs. Syracuse, 1/5/22 Season: 6, vs. Syracuse, 1/5/22 ACC: 6, vs. Syracuse, 1/5/22

Free Throws Made

Career: 4, at Florida Atlantic, 11/16/21 Season: 4, at Florida Atlantic, 11/16/21 2\*, at Georgia Tech, 1/29/22

Free Throw Attempts

Career: 4, at Florida Atlantic, 11/16/21 Season: 4, at Florida Atlantic, 11/16/21 3, at Georgia Tech, 1/29/22

Career: 22, at Georgia Tech, 1/29/22 Season: 22, at Georgia Tech, 1/29/22 22, at Georgia Tech, 1/29/22

\* Recorded more than once with most recent listed

Personal: Full name is Bensley Ralph Joseph ... Goes by Benz ... Born Feb. 18, 2002, in Miami ... Lived in Miami for the first eight months of his life, before moving to Massachusetts ... Mother is Rachel Lamonge ... Does not have any siblings ... Majoring in entrepreneurship ... Favorite athlete is Damian Lillard because he is a realist on and off the court, as well as a reliable late-game player ... Best sports memory is hitting a buzzer-beating jump-shot against Canterbury School as a junior and getting mobbed by his teammates ... Committed to Miami over Boston College, Georgetown, Marquette and Providence ... Chose Miami because he felt the staff valued his game and showed the most interest.

CAREER	STA	TIST	ICS		Tota	!		3-Po	int		Free	Throw	s		Rebo	unds							Scor	ing	
Year	GP	GS	Min	Avg	FG	FGA	Pct	FG	FGA	Pct	FT	FTA	Pct	Off	Def	Tot	Avg	PF	FO	Ast	TO	Blk	StI	Pts	Avg
2021-22	22	0	285	13.0	18	42	.429	13	22	.591	11	14	.786	5	27	32	1.5	27	0	19	15	1	9	60	2.7
TOTAL	22	0	285	13.0	18	42	.429	13	22	.591	11	14	.786	5	27	32	1.5	27	0	19	15	1	9	60	2.7





# KAMERON McGusty

Opposition Canisius UCF

at Florida Atlantic

Florida A&M vs. Dayton vs. North Texas

vs. Alabama

at Penn State

Lipscomb

Stetson NC State

vs. Fordham

Wake Forest Syracuse at Duke at Florida State

North Carolina Florida State at Virginia Tech at Georgia Tech

Notre Dame at Virginia Georgia Tech at Wake Forest

Virginia at Pittsburgh

at Syracuse

Virginia Tech at Boston College

# 23

SIXTH-YEAR REDSHIRT SENIOR | GUARD | 6-5 | 190

# Katy, Texas | Oklahoma | Sunrise Christian Academy (Kan.)

- 20-Point Games: 22 (16 at Miami; nine in 2021-22)
- 10-Point Games: 84 (56 at Miami; 21 in 2021-22)
- 10-Rebound Games: Seven (all at Miami; five in 2021-22)
- Five-Assist Games: Six (all at Miami; three in 2021-22)
- Double-Doubles: Seven (all at Miami; five in 2021-22)
- Experienced, multi-dimensional offensive player who is counted upon as a leader on and off the court
- After getting in the best shape of his life, as well as improving his athletic ability, 3-point range and overall game in advance of the 2020-21 season, continued to further that development heading into 2021-22
- Dropped body fat by eight percent (12 to four) between August 2019 and October 2021, while upping his vertical jump by seven inches
- Recorded the first double-digit rebounding output (10) and first double-double of his career in his first road game at Miami, a victory at UCF (11/12/19)
- Earned Co-ACC Player of the Week distinction on 12/23/19 after averaging 20.0 points on 58.3 percent shooting to go along with 7.5 boards in Miami's wins over Temple (12/17/19) and Coppin State (12/23/19)
- Averaged 15.6 points in wins and 8.8 points in losses during the 2019-20 season, plus missed three additional defeats due to back spasms
- Scored 15 points of his 18 points in the second half in the win over Purdue (12/8/20) to help Miami rally back from down
- by 20, including giving the team the lead on a pair of free throws with 1:36 left, notching a three-point play with 42.3 ticks to go and icing the game with two more free throws with three
- After missing seven of the prior eight games due to a right hamstring injury, returned to action at Syracuse (1/19/21) and scored nine points to surpass 1,000 total in his career, reaching quadruple digits in his 97th collegiate outing
- Of his career-high seven assists at Clemson (2/27/21), five came in the first 11 minutes alone, already good for a career best
- Logged 14 points and four assists in the ACC Tournament wins over both Pittsburgh (3/9/21) and Clemson (3/10/21), giving him six outings in a span of seven games with at least four assists after previously reaching that mark only three times as a collegian
- Tallied game highs in points (25) and rebounds (season-high-tying seven) in the ACC Tournament quarterfinals against Georgia Tech (3/11/21), finishing 10-of-16 from the floor to set a career best in makes, as well as tying for the third-most points and second-most made field goals by a Hurricane in ACC Tournament play
- Earned 2021 ACC All-Tournament Second Team honors by averaging 17.7 points (No. 10 overall, third among those who played multiple games) and 36.5 minutes per game (ninth overall, fourth among those who played multiple games) and tying for the second-most made field goals in a game with 10
- According to KenPom, committed just 1.21 fouls per 40 minutes in 2020-21, good for the 11th-fewest of any DI player, trailing only Baylor's MaCio Teague at the Power Five level
- Opened 2021-22 with the third double-double and first 20-point, 10-rebound performance of his career, connecting on his first four 3-pointers in the win over Canisius (11/9/21)
- Notched his fourth 20-point outing in a six-game span (dating back to 2020-21) when he scored a career-high-tying 28 points versus UCF (11/13/21), setting career bests in free

throws made (14) and attempted (17) after drawing 10 fouls, with the 17 attempts tied for the third-most by a Hurricane since the program rebirth (1985-86)

- Shot 12-of-14 at the line at Florida Atlantic (11/16/21), making him 26-of-31 from the stripe over a two-game stretch after never previously surpassing eight FTM or 10 FTA in an outing

- Posted an 18-point, career-high 12-rebound double-double in the ESPN Events Invitational win over North Texas (11/26/21), finishing 10-of-11 from the line, marking his third time in the first six games of 2021-22 he made double-digit free throws

- After logging three double-doubles in 111 games through his first four active collegiate seasons, notched his third in the first seven games of 2021-22, including his second in a row, by recording 21 points and 10 rebounds versus No. 10/9 Alabama (11/28/21) in the ESPN Events Invitational

- Set career highs in points (29), made field goals (12) and blocked shots (three) in the win over Lipscomb (12/8/21), finishing 12-of-19 from the floor and 4-of-7 on 3-pointers in just 31 minutes

- Scored 27 points on 9-of-12 shooting, including a 6-of-8 clip from deep that featured a 6-of-6 mark to start, in the win over Stetson (12/20/21), becoming the first Hurricane in Jim Larrañaga's tenure to make six 3-pointers on just eight attempts and the first Miami player to do so since Rion Brown (3/2/11 vs. Maryland)

- One of two ACC players in the last five years, alongside Virginia's Kyle Guy on 3/14/19 versus NC State, to score 25-plus points in a game while making nine-plus field goals and six-plus 3-pointers, and shooting over 75 percent in both categories, while only one other ACC player during that stretch, Duke's Matthew Hurt on 12/4/20 against Bellarmine, has achieved even the shooting numbers

- Notched his fourth double-double of the season with a 20-point, 11-rebound performance versus NC State (12/29/21), adding a season-high five assists in the win

- Shot 10-of-11 from the line against Wake Forest (1/1/22), becoming the first DI player this season to make 10 free throws in a game on four occasions and the second to attempt 11 free throws in four outings - Averaged 17.5 points, 9.5 rebounds, 4.0 assists and 2.0 steals per game in wins over NC State (12/29/21) and Wake Forest (1/1/22) to win ACC Player of the Week (1/3/22) and become the third Hurricane to win the award multiple times, joining Jack McClinton (thrice) and Durand Scott (twice), with McClinton the only other one to do so in multiple seasons

- With Miami trailing by one at second-ranked Duke (1/8/22), converted a contested driving layup with 20 seconds left to put the Hurricanes up for good in the upset victory

- Eclipsed 1,500 collegiate points on a fast-break basket with 13:44 left on the first-half clock at Florida State (1/11/22) in his 128th collegiate appearance

- Posted his fifth double-double of the season with a 20-point, 10-rebound outing in the 28-point victory over North Carolina (1/18/22), adding four assists and a season-best four steals

- Totaled 19 points, including 17 in the final 15 minutes, in the win at Virginia Tech (1/26/22), adding seven rebounds and a season-high-tying five assists

2020-21				2019-20
Opposition 2020-21	Р	R	Α	Opposition P R A
North Florida	10	7	4	Louisville 12 2 1
Stetson	11	2	3	Florida Atlantic 8 3 1
Purdue	18	5	2	at UCF 17 10 3
FGCU	3	0	1	Quinnipiac 22 3 3
Pittsburgh	-	-	-	vs. Missouri State 19 5 1
Jacksonville	-	-	-	vs. Florida 10 5 3
at Virginia Tech	-	-	-	vs. UConn 5 3 4
Clemson	9	1	0	at Illinois 13 3 3
North Carolina	-	-	-	Alabama A&M 21 6 3
at NC State	-	-	-	vs. Temple 12 10 0
at Boston College	-	-	-	Coppin State 28 5 2
Louisville	-	-	-	at Clemson 15 3 1
at Syracuse	9	0	1	Duke 12 0 0
Notre Dame	20	3	3	at Louisville 18 7 1
at Florida State	13	4	3	Pittsburgh 19 3 1
at Wake Forest	17	5	2	at NC State 2 8 1
Duke	6	3	2	Florida State 15 1 6
Virginia Tech	18	4	2	at Duke 13 4 1
at Notre Dame	12	5	3	at North Carolina
Georgia Tech	8	5	4	Virginia Tech 3 2 1
Florida State	12	4	4	at Pittsburgh
at Clemson	6	4	7	NC State
at Virginia	14	5	1	at Florida State 0 2 1
Boston College	27	6	5	Boston College 12 1 2
vs. Pittsburgh	14	4	4	Wake Forest 11 5 0
vs. Clemson	14	7	4	at Virginia Tech 21 4 1
vs. Georgia Tech	25	/	1	at Notre Dame 5 2 1 at Georgia Tech 11 5 1
				at Georgia Tech 11 5 1

2017-18 (at Ok	lahom			2016-17 (at Ok	lahon
Opposition	P	R	<u>A</u>	Opposition	P
Omaha	9	3	0	Northwestern State	3
Ball State	8	3	1	vs. Tulane	4
vs. Arkansas	7	2	1	vs. Northern Iowa	3
vs. Portland	7	2	2	vs. Clemson	14
vs. Oregon	5	0	0	Abilene Christian	6
North Texas	6	2	1	Northern Colorado	6
UTSA	3	4	0	at Wisconsin	11
vs. USC	8	1	1	Oral Roberts	8
at Wichita State	13	1	0	Wichita State	0
Northwestern State	15		0	Memphis	0
Northwestern	11	2	0	vs. Auburn	4
at TCU	22	2	0	Baylor	9
Oklahoma State	15	2	1	at TCU	11
at West Virginia	10	4	1	at Kansas State	20
Texas Tech	5	4	0	Kansas	13
TCU	3	0	0	Texas Tech	10
at Kansas State	0	1	0	at West Virginia	17
at Oklahoma State	5	2	0	Iowa State	19
Kansas	5	1	0	at Texas	21
at Alabama	3	2	0	Florida	10
Baylor	5	2	0	Oklahoma State	22
at Texas	4	1	0	at Texas Tech	16
West Virginia	0	0	0	West Virginia	- 11
at Iowa State	0	0	0	at Iowa State	13
at Texas Tech	13	1	0	Texas	- 11
Texas	9	0	0	at Oklahoma State	10
at Kansas	22	3	0	at Baylor	13
Kansas State	4	2	0	Kansas State	7
at Baylor	6	4	1	at Kansas	14
Iowa State	18	2	0	TCU	22
vs. Oklahoma State	6	2	0	vs. TCU	9
vs. Rhode Island	9	1	2		

McGUST	Y CAREE	R / SEAS	ON HIGH	S
(Includes	two years a	t Universit	y of Oklaho	oma)
Points	-			

Career: 29, vs. Lipscomb, 12/8/21 Season: 29, vs. Lipscomb, 12/8/21 27, vs. Boston College, 3/5/21

Rebounds Career: 12~, vs. North Texas, 11/26/21 Season: 12~, vs. North Texas, 11/26/21

11, vs. NC State, 12/29/21 ACC: Assists Career: 7, at Clemson, 2/27/21

Season: 5\*, at Virginia Tech, 1/26/22 7, at Clemson, 2/27/21 Steals

Career: 5, vs. Texas, 2/14/17 Season: 4, vs. North Carolina, 1/18/22 ACC: 4, vs. North Carolina, 1/18/22

**Blocked Shots** Career: 3, vs. Lipscomb, 12/8/21 Season: 3, vs. Lipscomb, 12/8/21 2, at Virginia, 2/5/22

Field Goals Made Career: 12, vs. Lipscomb, 12/8/21 Season: 12, vs. Lipscomb, 12/8/21 9\*, at Virginia, 2/5/22

Field Goal Attempts Career: 19, vs. Lipscomb, 12/8/21 Season: 19, vs. Lipscomb, 12/8/21 18, at Clemson, 12/31/19

3-Point Field Goals Made Career: 6, vs. Stetson, 12/20/21 Season: 6, vs. Stetson, 12/20/21 4, vs. Boston College, 3/5/21

3-Point Field Goal Attempts Career: 9<sup>^</sup>, vs. Clemson, 3/11/20 Season: 8, vs. Stetson, 12/20/21 ACC: 7\*, at Georgia Tech, 1/29/22 Free Throws Made

Career: 14, vs. UCF, 11/13/21 Season: 14, vs. UCF, 11/13/21 10, vs. Wake Forest, 1/1/22 Free Throw Attempts

Career: 17, vs. UCF, 11/13/21 Season: 17, vs. UCF, 11/13/21 11, vs. Wake Forest, 1/1/22

Minutes

Career: 44\*, at Virginia Tech, 2/19/20 Season: 38\*, at Georgia Tech, 1/29/22 44, at Virginia Tech, 2/19/20

~ Regular season game at neutral site

<sup>\*</sup> Recorded more than once with most recent listed

# KAMERON McGusty



- Scored 21 points on 9-of-13 shooting, tying his top mark for made field goals in ACC play, at Virginia (2/5/22) and became the 43rd Hurricane to eclipse 1,000 points, including the 28th in three or fewer seasons and the 12th to do so under Jim Larrañaga

As a Sixth-Year Redshirt Senior (2021-22): Senior CLASS Award Candidate ... ACC Player of the Week (1/3)

#### As a Redshirt Senior (2020-21): ACC All-Tournament Second Team

Season did not count towards eligibility due to COVID-19 pandemic ... Appeared in 20 games, missing seven due to injury, and made 18 starts ... Averaged 13.3 points, 3.8 rebounds, 2.8 assists and 1.3 steals per outing ... Ranked second on the team in points, assists, steals and minutes (33.2) per game ... One of 15 ACC players with multiple 25-point performances ... Tied for the third-most points (25) and second-most made field goals (10) by a Hurricane in an ACC Tournament game ... Scored double-digit points in 14 contests, with 15-plus in six, 20-plus in three and 25-plus in two, both within the last four games ... Grabbed five-plus rebounds eight times ... Dished out four-plus assists on seven occasions, with a high of seven ... Played at least 30 minutes 16 times, with 35-plus in his final 13 outings and 39-plus twice ... Led Miami in assists nine times and scoring six times, both second-most on the team, as well as in steals six times and rebounds once ... Totaled 10 points, seven rebounds and four assists in the season opener against North Florida (11/29) ... Helped Miami overcome a 20-point deficit in the win over Purdue (12/8), notching 18 points and five boards ... Suffered a hamstring injury just 4:33 into the game against FGCU (12/12), keeping him out for the remainder of the contest and seven of the eight ensuing affairs ... Scored 20 points on 8-of-15 shooting versus Notre Dame (1/24) ... Totaled 13 points, going 3-of-6 from deep, and notching three steals at No. 16 Florida State (1/27) ... Posted 17 points, finishing 7-of-12 overall and 3-of-4 on 3-pointers, at Wake Forest (1/30), adding five rebounds ... Registered 18 points in a season-high 41 minutes against No. 16 Virginia Tech (2/6) ... Compiled 12 points, five rebounds, three assists and a season-high three steals at Notre Dame (2/14) ... Distributed a career-best seven assists at Clemson (2/27) ... Scored 14 points on 6-of-11 shooting at No. 21/20 Virginia (3/1) ... Poured in 25 points—shooting 9-of-12 overall, 4-of-7 from deep and 5-of-5 a

#### As a Redshirt Junior (2019-20): Co-ACC Player of the Week (12/23)

Played in 28 games, missing three due to injury, and earned 21 starts, including in each of the first 18 affairs before getting hurt ... Averaged 12.5 points, third on the team, 4.0 rebounds and 1.6 assists over 29.4 minutes, also third-best on the roster, per game ... Shot 43.5 percent from the floor, second among Hurricanes ... Tenth Hurricane—13th honor—to win ACC Player of the Week, including the first since Tonye Jekiri on 11/23/15 ... Tied for the most points (28) and assists (six) in a game by a Hurricane, as well as posted the second-highest minute total (44) ... Scored in double figures 21 times, with 15-plus in 10 appearances and 20-plus in four ... Grabbed five-plus rebounds 10 times, including doing so in six of the first 11 games, and notched 10 twice ... Played 30-plus minutes 15 times, 35-plus 10 times and 40-plus thrice ... Paced Miami in scoring on eight occasions and in rebounding twice ... Lone Hurricane with two double-doubles ... Scored 12 points against fifth-ranked Louisville (11/5) in is Miami debut ... Notched a double-double with 17 points and a career-high 10 boards in 35 minutes at UCF (11/12) ... Scored 22 points on 7-of-11 shooting from the floor, including 4-of-6 from deep, and a 4-of-4 mark at the line against Quinnipiac (11/16) ... Totaled 19 points and five boards versus Missouri State (11/21) in the Charleston Classic ... Posted 21 points and six rebounds against Alabama A&M, shooting 9-of-15 from the floor ... Tallied his second double-double in the win over Temple (12/17) at the Barclays Center, posting 12 points and a career-high-tying 10 rebounds ... Poured in 28 points on 9-of-11 shooting from the floor, with a 5-of-7 mark from deep and 5-of-6 tally at the line against Coppin State (12/21), setting career highs in points, made field goals and made 3-pointers, as well as a season high in steals (three) ... Notched 15 points in 41 minutes in the overtime win at Clemson (12/31) ... Compiled 18 points and seven boards at No. 13/11 Louisville (1/7) ... Scored 19 points on 8-of

As a Junior (2018-19): Transferred from the University of Oklahoma ... Sat out season in accordance with NCAA transfer rules.

#### As a Sophomore at Oklahoma (2017-18): Preseason All-Big 12 Team Honorable Mention

Played in 32 games, making eight starts ... Averaged 8.0 points per game in 18.5 minutes per game ... Shot 42.3 percent from field, 33.3 percent from 3-point range and 75.0 percent from free-throw line ... Averaged 8.1 points and shot 40.0 percent (20-50) from 3-point range in Big 12 play ... Had nine games of double-digit scoring, including two games with 20-plus points ... Shot 4-of-6 from the field to score nine points against Omaha (11/12) ... Sunk a pair of 3-pointers and scored eight points against USC (12/8) ... Led Oklahoma reserves with a then-season-high 13 points at Wichita State (12/16), making 3-of-6 attempts from behind the arc ... Produced a career-high-tying 22 points against TCU (12/30) ... Came off bench to shoot 3-of-3 from deep and score 13 points at Texas Tech (2/13) ... Tied his career high with 22 points at Kansas (2/19) ... Scored 18 points with 4-of-7 3-point shooting against lowa State (3/2) ... Started and scored nine points in the NCAA Tournament Round of 64 against Rhode Island (3/15).

#### As a Freshman at Oklahoma (2016-17): All Big-12 Team Honorable Mention ... Big 12 All-Newcomer Team ... Big 12 Newcomer of the Week (3/5)

Played in all 31 games with 17 starts ... Averaged 10.9 points and 2.2 rebounds in 24.9 minutes ... Shot 43.0 percent from the field, 35.2 percent from 3-point range and 77.8 percent from the line ... During conference play, led the Sooners with 14.4 points (No. 12 in Big 12), 2.3 rebounds and 1.0 steal in 30.7 minutes per game ... Shot 30-of-79 (38.0 percent) from 3-point range in Big 12 games (No. 11 in Big 12) ... First Oklahoma freshman to earn All-Big 12 honors and All-Newcomer status since Tommy Mason-Griffin in 2009-10 ... Finished third in conference scoring among freshmen ... Had a double-figure scoring streak of 15 consecutive outings (Jan. 3-Feb. 21), the longest streak by a Sooner freshman since Jeff Webster (22) in 1990-91 and longest by any Big 12 freshman on the season ... Shot 4-of-4 from the field to score 11 points in first true road game at Wisconsin (12/3) ... Logged 20 points, shooting 5-of-9 from the field and 2-of-3 from 3-point range while making 8-of-9 foul shots, against Kansas State (1/7) ... Made his starting debut versus Kansas (1/10), scoring a team-best 13 points ... Notched 17 points at seventh-ranked West Virginia (1/18) ... Tallied 21 points at Texas (1/23) ... Posted 19 points against lowa State (1/21) ... Recorded a career-high 22 points against Oklahoma State (1/30) ... Scored 14 points against Kansas (2/27) ... Tied a career best with 22 points versus TCU (3/4).

High School: Graduated from Sunrise Christian Academy (Kan.) ... Consensus four-star, top-55 recruit ... Ranked as the No. 46 prospect, including the No. 10 shooting guard, by ESPN ... Tabbed as the No. 47 overall player, including seventh among shooting guards, by 247Sports, which placed him No. 41 on its composite list ... Listed as the nation's No. 51 recruit by Rivals ... Attended Seven Lakes High School (Texas) the first three years of his prep tenure ... Averaging 22 points, five rebounds and three rebounds as a junior, winning district offensive player of the year honors and helping team reach the third round of the state playoffs ... Became the first player in his district to win MVP as a sophomore after leading Seven Lakes to a perfect 14-0 mark in district play ... NBA standout Buddy Hield and former Miami basketball player Raphael Akpjeiori also attended Sunrise Christian Academy.

Personal: Full name is Kameron Alexander McGusty ... Goes by Kam ... Born Sept. 9, 1997 ... Parents are Kerol McGusty and Julie Winn ... Father played basketball at Stephen F. Austin ... Mother is a talent acquisition manager ... Has a younger half-sister, Kylie, a younger stepsister, Jayden, and a younger stepbrother, Jackson ... Graduated from Miami in May 2021 after majoring in sport administration with a minor in sociology ... Currently pursuing a second bachelor's degree as an exploratory arts and sciences major ... Favorite athlete is LeBron James because of his influence ... Chose Miami because of the opportunity to play and accomplish his goals ... Committed to Miami over Houston and Virginia Tech.

CAREER	STAT	ISTIC	cs		Total			3-Po	int		Free	Throw	s		Rebo	ounds							Scor	ing	
Year	GP	GS	Min	Avg	FG	FGA	Pct	FG	FGA	Pct	FT	FTA	Pct	Off	Def	Tot	Avg	PF	F0	Ast	TO	Blk	Stl	Pts	Avg
2016-17*	31	17	771	24.9	125	291	.430	38	108	.352	49	63	.778	12	55	67	2.2	41	0	27	48	8	24	337	10.9
2017-18*	32	8	592	18.5	90	213	.423	34	102	.333	42	56	.750	12	50	62	1.9	34	0	11	26	1	11	256	8.0
2018-19	DNI	)																							
2019-20	28	21	824	29.4	130	299	.435	38	116	.328	51	68	.750	13	98	111	4.0	35	0	44	64	5	19	349	12.5
2020-21	20	18	664	33.2	98	220	.445	24	75	.320	46	56	.821	10	65	75	3.8	20	0	56	49	1	25	266	13.3
2021-22	23	23	769	33.4	136	285	.477	36	100	.360	97	116	.836	20	111	131	5.7	45	0	51	43	7	34	405	17.6
OKLA.	63	25	1363	21.6	215	504	.427	72	210	.343	91	119	.765	24	105	129	2.0	75	0	38	74	9	35	593	9.4
MIAMI	71	62	2257	31.8	364	804	.453	98	291	.337	194	240	.808	43	274	317	4.5	100	0	151	156	13	78	1020	14.4
TOTAL	134	87	3620	27.0	579	1308	.443	170	501	.339	285	359	.794	67	379	446	3.3	175	0	189	230	22	113	1613	12.0
* - at Univ	versit	v of (	Oklahor	na																					





# JORDAN MILLER

#11

FOURTH-YEAR JUNIOR | GUARD | 6-7 | 195

# Middleburg, Va. | George Mason | Loudoun Valley

- 20-Point Games: Seven (one in 2021-22)
- 10-Point Games: 58 (eight in 2021-22)
- 10-Rebound Games: 10 (one in 2021-22)
- Five-Assist Games: Two (zero in 2021-22)
- Double-Doubles: Seven (zero in 2021-22)

- Extremely confident player who can hit open shots and is an outstanding offensive rebounder

- Fun person to play with because of his high basketball IQ, as he makes good decisions on both ends of the court and is an ideal fit for what Miami needs
- In his first ACC game, scored a season-high 13 points against Clemson (12/4/21), shooting 3-of-5 from 3-point range after making two prior long-range shots all season, including hitting the go-ahead 3-pointer with 2:55 left
- Against Lipscomb (12/8/21), became the second DI player this season to tally 12pts/7reb/5stl/3blk/2ast in a game, joining Utah Valley's Fardaws Aimaq (12/1/21 vs. BYU)
- Also became the first DI player to reach each of those figures without recording a turnover in over eight years, dating back to 11/8/13 when Utah's Delon Wright did so against non-DI Evergreen State, as well as the first to do so versus a DI program since Charleston Southern's Kelvin Martin on 12/17/11 against the College of Charleston
- Grabbed a season-high 11 rebounds versus Stetson (12/20/21), marking the second time a Hurricane eclipsed 10 boards this year
- Scored a season- and game-high 25 points, tied for the third-most of his career, in the win over NC State (12/29/21), finishing 9-of-16 from the floor, one shy of his career best in makes, and 4-of-6 on 3-pointers, a season high in makes
- Posted 17 points on 7-of-9 shooting, including a 3-of-5 clip from deep, in the victory against Wake Forest (1/1/22) and, with his first basket of the game, eclipsed 1,000 points as a collegian in his 83rd appearance
- Tabbed by ESPN's Seth Greenberg on 1/3/22 as a Co-National Player of the Week after averaging 21.0 points per game in the triumphs over NC State and Wake Forest
- Totaled 11 points, eight rebounds and a career-high six steals in the win over Syracuse (1/5/22), the latter mark then then tying for the most ever by a Miami player in an ACC game and third-most in any game, as well as the top figure by a Hurricane in over six years, dating back to 1/2/16 when Angel Rodriguez had six versus Syracuse

2021-22	_	_	
Opposition	<u>P</u>	R	
Canisius UCF	5	4	1
	4	4	0
at Florida Atlantic Florida A&M	9	7 7	1
	6	5	1
vs. Dayton vs. North Texas	6	5	1
vs. North Texas vs. Alabama	6	5	0
	5	5	1
at Penn State	13	2	1
Clemson	12	7	
Lipscomb vs. Fordham	8	9	1
vs. Forunam Stetson	1	11	1
NC State	25	5	0
Wake Forest	17	1	2
Syracuse	11	8	1
at Duke	17	5	0
at Florida State	9	6	1
North Carolina	2	6	1
Florida State	2	6	1
at Virginia Tech	18	7	2
at Georgia Tech	13	8	2
Notre Dame	8	6	2
at Virginia	2	2	4
Georgia Tech	2	2	4
at Wake Forest	-	-	
at Louisville	-	-	
Virginia	-	-	
at Pittsburgh	-	-	
Virginia Tech	-	-	
at Boston College	-	-	
at Syracuse		-	
at Syracuse	-	-	

vs. Queens (NC) 11 vs. Belmont 19 vs. Howard 30 VMI	son) R	Α
vs. Howard 30 VMI - Towson - Norfolk State 6 at UMass 26 at Dayton 15 VCU 6 Richmond 8 La Salle 10 at Rhode Island 22 St. Joseph's 17 at St. Joseph's 18 at St. Bonaventure 19 at Dayton 16 Fordham 16 at VCU 15 George Washington 14 La Salle 13 vs. George Washington 13 vs. George Washington 13	4	1
VMI - 1 Towson - Norfolk State 6 at UMass 26 at Daylon 15 VCU 6 Richmond 8 La Salle 10 at Rhode Island 22 St. Joseph's 17 at St. Joseph's 18 at St. Bonaventure 19 at Daylon 16 Fordham 16 at VCU 15 George Washington 14 La Salle 13 vs. George Washington 14	9	0
Towson	8	2
Norfolk State   6   at UMass   26   at Daylon   15   VCU   6   Richmond   8   La Salle   10   at Rhode Island   22   St. Joseph's   17   at St. Joseph's   18   at St. Bonaventure   19   at Daylon   16   Fordham   16   at VCU   15   George Washington   14   La Salle   13   vs. George Washington   13   vs. George Washington   14   La Salle   13   vs. George Washington   14   VS. George Washington   15   VS. George Washington   17   VS. George Washington   18   VS. George Wash	-	-
at UMass 26 at Daylon 15 VCU 6 Richmond 8 La Salle 10 at Rhode Island 22 St. Joseph's 17 at St. Joseph's 17 at St. Joseph's 16 at St. Bonaventure 19 at Daylon 16 Fordham 16 at VCU 15 George Washington 14 La Salle 13 vs. George Washington 13	-	-
at Dayton 15 VCU 6 Richmond 8 La Salle 10 at Rhode Island 22 St. Joseph's 17 at St. Joseph's 18 at St. Bonaventure 19 at Dayton 16 Fordham 16 at VCU 15 George Washington 14 La Salle 13 vs. George Washington 13 vs. George Washington 13	2	4
VCU 6 Richmond 8 La Salle 10 at Rhode Island 22 St. Joseph's 17 at St. Joseph's 18 at St. Bonaventure 19 at Dayton 16 Fordham 16 at VCU 15 George Washington 14 La Salle 13 vs. George Washington 13		5
Richmond		2
La Salle 10 at Rhode Island 22 St. Joseph's 17 at St. Joseph's 18 at St. Joseph's 18 at Daylon 16 Fordham 16 at VCU 15 George Washington 14 La Salle 13 vs. George Washington 13		0
at Rhode Island 22 S.L. Joseph's 17 at St. Joseph's 18 at St. Bonaventure 19 at Dayton 16 Fordham 16 at VCU 15 George Washington 14 La Salle 13 vs. George Washington 13		3
St. Joseph's 17 at St. Joseph's 18 at St. Bonaventure 19 at Dayton 16 Fordham 16 at VCU 15 George Washington 14 La Salle vs. George Washington 19		1
at St. Joseph's 18 at St. Bonaventure 19 at Dayton 16 Fordham 16 at VCU 15 George Washington 14 La Salle 13 vs. George Washington 19		2
at St. Bonaventure 19 at Dayton 16 Fordham 16 at VCU 15 George Washington 14 La Salle 13 vs. George Washington 19	6	2
at Dayton 16 Fordham 16 at VCU 15 George Washington 14 La Salle 13 vs. George Washington 19		1
Fordham 16 at VCU 15 George Washington 14 La Salle 13 vs. George Washington 19		1
at VCU 15 George Washington 14 La Salle 13 vs. George Washington 19		1
George Washington 14 La Salle 13 vs. George Washington 19		4
La Salle 13 vs. George Washington 19		2
vs. George Washington 19		2
	-	5
vs. Davidson 15		2
	4	0

							Т
2019-20 (at George	Mas		2018-19 (at George		50		
Opposition	Р	R	<u>A</u>		Opposition Opposition	P	F
Navy	9	2	3		Penn	-	-
Longwood	8	3	0		American	-	-
LIU	25	5	0		at Georgia Southern	-	
James Madison	12	6	3		Southern	-	
Loyola (MD)	23	8	0		NC Central	-	-
at Maryland	6	2	1		vs. Cincinnati	-	-
vs. Old Dominion	7	9	0		vs. Baylor	-	-
vs. Nebraska	20	8	1		Morgan State	-	-
vs. New Mexico State	8	3	0		at William & Mary	-	-
Jacksonville State	19	5	0		Vermont	-	-
American	8	3	0		James Madison	-	-
UMBC	17	5	0		Navy	-	-
at TCU	15	3	0		at Kansas State	-	-
VCU	11	3	3		at St. Joseph's	-	-
St. Bonaventure	8	2	2		St. Bonaventure	-	-
at La Salle	13	3	2		Davidson	-	-
at George Washington	12	6	1		at Rhode Island	14	-1
Richmond	12	1	2		at UMass	7	3
UMass	9	7	0		Fordham	9	3
at Davidson	1	4	1		at Dayton	5	5
Rhode Island	11	7	1		George Washington	4	
at St. Bonaventure	15	8	4		at VCU	14	1
at UMass	12	4	2		at Richmond	14	8
at VCU	11	4	2		La Salle	8	6
George Washington	11	4	2		UMass	10	6
at Richmond	11	9	2		at St. Bonaventure	10	Ę
St. Joseph's	10	6	4		Duquesne	9	1
Dayton	13	10	2		Richmond	13	1
at Duquesne	19	11	1		at Saint Louis	15	9
Saint Louis	13	5	1		VCU	11	1
at Fordham	17	5	4		at George Washington	17	(
vs. St. Joseph's	19	7	2		vs. George Washington	4	1
					vs. St. Bonaventure	13	8
				,			

MILLER CAREER / SEASON HIGHS
(recorded at George Mason University)
Dointo

Points
Career: 30~, vs. Howard, 11/28/20
Season: 25, vs. NC State, 12/29/21
ACC: 25, vs. NC State, 12/29/21

Rebounds
Career: 15, vs. George Washington, 2/24/21
Season: 11, vs. Stetson, 12/20/21
ACC: 8\*, at Georgia Tech, 1/29/22

Assists
Career: 5\*, vs. La Salle, 2/27/21
Season: 4, at Virginia, 2/5/22
ACC: 4, at Virginia, 2/5/22

Steals
Career: 7, at Virginia, 2/5/22
Season: 7, at Virginia, 2/5/22
ACC: 7, at Virginia, 2/5/22

Blocked Shots
Career: 3, vs. Lipscomb, 12/8/21
Season: 3, vs. Lipscomb, 12/8/21
ACC: 2\*, at Virginia Tech, 1/26/22
Field Goals Made

Field Goals Made

Career: 10~\*, vs. Howard, 11/28/20

Season: 9, vs. NC State, 12/29/21

ACC: 9, vs. NC State, 12/29/21

Field Goal Attempts
Career: 18\*, vs. St. Joseph's, 1/20/21
Season: 16, vs. NC State, 12/29/21
ACC: 16, vs. NC State, 12/29/21

3-Point Field Goals Made Career: 8~, vs. Howard, 11/28/20 Season: 4, vs. NC State, 12/29/21 ACC: 4, vs. NC State, 12/29/21 3-Point Field Goal Attempts

Career: 10~, vs. Howard, 11/28/20 Season: 6, vs. NC State, 12/29/21 ACC: 6, vs. NC State, 12/29/21 Free Throws Made

Career: 11, vs. Loyola (MD), 11/19/19 Season: 4, at Duke, 1/8/22

ACC: 4, at Duke, 1/8/22
Free Throw Attempts

Career: 15, at UMass, 12/30/20 Season: 5, vs. NC State, 12/29/21 ACC: 5, vs. NC State, 12/29/21

Minutes
Career: 48, vs. St. Joseph's, 1/20/21
Season: 37, vs. NC State, 12/29/21
ACC: 37, vs. NC State, 12/29/21

\* Recorded more than once with most recent listed

~ Regular season game at neutral site

- Scored 17 points in the victory at second-ranked Duke (1/8/22) and grabbed an offensive rebound with 34 seconds left that led to the game-winning basket with 20 ticks remaining
- Posted 18 points, including 14 in the first half, on 7-of-9 shooting in the win at Virginia Tech (1/26/22), adding seven rebounds, two assists and two blocks
- Notched a season-high four assists and a career-best seven steals at Virginia (2/5/22), the latter figure tying for the most ever by a Hurricane in ACC play, matching the second-highest total in any game in program history, tying the John Paul Jones Arena record and setting the top mark for a visitor at the venue

#### As a Junior at George Mason (2020-21): Third Team All-Atlantic 10 ... DC Paradise Jam All-Tournament Team

Played in 20 of 22 games, logging 18 starts ... Led the team in points (15.8), rebounds (6.1) and minutes (32.9) per outing, while placing third in both assists (2.0) and steals (1.0) ... Finished sixth in the A-10 in offensive rebounds per game (2.4), as well as No. 10 in scoring and No. 11 in field goal percentage (46.3) ... Scored in double figures 17 times, with 15-plus on 13 occasions and 20-plus thrice ... Grabbed five boards in 13 games, with eight-plus in seven of them, reaching double digits twice ... Played 30-plus minutes 16 times, with 35-plus in nine games and over 40 twice ... Compiled two double-doubles ... Posted 19 points, nine rebounds and a career-high-tying nine steals against Belmont (11/27), shooting 8-of-15 ... Set career highs in points (30) and made 3-pointers, while tying a career best in made field goals, against Howard (11/27), finishing 8-of-10 from deep after making his first six attempts and going 10-of-15 overall, as well as logging eight rebounds ... Notched 26 points, eight rebounds and a career-best five assists in a then-career-high 41 minutes at UMass (12/30), finishing 10-

# JORDAN MILLER



of-15 at the line to set a career high in attempts ... Scored 15 points at Dayton (1/2) ... Logged 10 points and eight boards against La Salle (1/13) ... Recorded 22 points at Rhode Island (1/16), shooting 9-of-17 overall and 4-of-8 on 3-pointers ... Tallied 17 points and six boards in a career-best 48 minutes against St. Joseph's (1/20) ... Notched 18 points in 38 minutes at St. Joseph's (1/23) ... Scored 19 points in 13 minutes at St. Bonaventure (1/30) ... Put up 16 points at Dayton (2/5) ... Compiled 16 points on 7-of-11 shooting against Fordham (2/10) ... Registered 15 points, nine rebounds and three steals in 36 minutes during an overtime win at VCU (2/20) ... Logged a double-double with 14 points and a career-best 15 rebounds versus George Washington (2/24) ... Notched 13 points, a career-high-tying five assists and three steals against La Salle (2/27) to end the regular season ... Tallied a 19-point, 10-rebounds double-double in an A-10 Tournament first-round matchup with George Washington (3/4) ... Capped the season with a 15-point showing versus Davidson (3/5) in the A-10 Tournament quarterfinals, marking his 11th straight game with 13-plus points.

#### As a Sophomore at George Mason (2019-20): Cayman Islands Classic All-Tournament Team

Lone player to start all 32 games for the Patriots ... Led the team in minutes (32.4), while placing second in scoring (12.7) and third in both rebounding (5.3) and steals (1.1), as well as fourth in assists (1.4) ... Scored double-digit points in 23 games, with 15-plus in 10 and 20-plus in three ... Pulled down five-plus boards 18 times, with eight-plus in seven appearances and double figures twice ... Played at least 30 minutes in 24 games, reaching 35 in 16 of them and 38 in four ... Amassed two double-doubles ... Logged a then-career-best 25 points, shooting 10-of-18 to set a career high in makes, five rebounds and two blocks against LIU (11/13) ... Recorded 23 points and eight rebounds in 35 minutes versus Loyola (MD) (11/19), shooting 11-of-13 from the stripe to set a career best in makes and then-career-best in attempts ... Scored 20 points on 7-of-11 shooting against Nebraska (11/26), adding eight boards ... Tallied 19 points on 8-of-13 shooting, including a 3-of-4 clip from deep, versus Jacksonville State (12/3) ... Put up 17 points on 7-of-11 shooting against UMBC (12/21), adding three steals in 35 minutes ... Scored 15 points at TCU (12/30) ... Posted 13 points at La Salle (1/11) ... Recorded 12 points and six boards in 36 minutes at George Washington (1/15) ... Notched 11 points and seven rebounds against Rhode Island (1/28), the first of 12 straight double-digit showings to end the year ... Registered 15 points, eight rebounds and a season-high four assists in 38 minutes at St. Bonaventure (2/1) ... Compiled 11 points and nine boards in 36 minutes at Richmond (2/18) ... Amassed 10 points, six boards and a co-season-best four assists versus St. Joseph's (2/22) ... Tallied a 13-point, 10-rebound double-double against fourth-ranked Dayton (2/25) ... Followed that with another double-double at Duquesne (2/29), totaling 19 points and a then-career-high 11 rebounds in a then-career-best 39 minutes ... Notched 13 points and five boards against Saint Louis (3/4) ... Scored 17 points on 6-of-10 shooting in

As a Freshman at George Mason (2018-19): Appeared the final 17 games of the season, starting the last 16 ... Did not play in the first 16 contests due to an initial redshirt plan ... Led the team in rebounding (7.1), offensive rebounding (3.8) and field goal percentage (61.2), while placing third in scoring (10.4) ... Tallied double-digit points 10 times, with 15-plus twice ... Grabbed five-plus rebounds on 13 occasions, with eight-plus nine times and double digits five times ... Played 30-plus minutes in nine games, reaching 35 twice ... Amassed three double-doubles ... Debuted with a 14-point showing at Rhode Island (1/13), shooting 6-of-8 ... Earned his first start at UMass (1/16) and scored seven points ... Posted his first double-double with 14 points and a season-high 13 rebounds at VCU (2/2), shooting 6-of-8 ... Tallied 14 points on 7-of-8 shooting at Richmond (2/6), adding eight boards ... Recorded 10 points and six boards in a season-high 36 minutes against UMass (2/13) ... Had 10 points and five rebounds in 35 minutes at St. Bonaventure (2/17) ... Compiled nine points and 11 rebounds against Duquesne (2/23) ... Notched a 13-point, 10-rebound double-double against Richmond (2/27), shooting 6-of-9 ... Posted 15 points and 10 rebounds at Saint Louis (3/2), shooting 7-of-10 at the line to set season highs in both areas ... Registered an 11-point, 10-rebound double-double against VCU (3/5) ... Scored 17 points on 6-of-6 shooting at George Washington (3/9) in the regular season finale, adding nine boards ... Pulled down 10 rebounds in an A-10 Tournament first-round matchup with George Washington (3/14) ... Ended the year with a 13-point, eight-rebound showing against St. Bonaventure (3/15) in the A-10 Tournament quarterfinals.

High School: Graduated from Loudoun Valley High School ... Competed in the prestigious Capital Classic in 2018 ... Set his school's scoring record with over 1,700 career points ... Two-time VHSL all-state honoree ... Selected to The Washington Post First Team All-Met as a senior after helping his team to the state semifinals ... Named the VHSL 4A Player of the Year and a WaPo Second Team All-Met designee as a junior ... Led his team to a 30-1 record and the first state title in school history, notching a game-high 26 points in the championship ... Competed on the track & field team in the high jump and 200m ... Played on the AAU circuit with the D1SA Spartans.

**Personal:** Full name is Jordan Tyler Miller ... Born Jan. 23, 2000 in Anaheim, Calif., and moved to Virginia at age six ... Parents are Jeffery and Donna ... Has three older brothers: Jeffery Jr., Justyn and Jovon, the latter of whom played basketball at Ferrum College ... Majoring in communications studies with a minor in sport administration ... Favorite athlete is Kobe Bryant ... Best sports memory is winning a high school state title ... Chose Miami because he felt it was his best option and the staff showed him they really cared.

CAREER	STAT	ISTIC	cs		Total			3-Po	int		Free	Throw	S		Rebo	unds							Scor	ing	
Year	GP	GS	Min	Avg	FG	FGA	Pct	FG	FGA	Pct	FT	FTA	Pct	Off	Def	Tot	Avg	PF	FO	Ast	TO	Blk	Stl	Pts	Avg
2018-19*	17	16	502	29.5	71	116	.612	6	18	.333	29	47	.617	64	56	110	7.1	41	1	11	19	13	14	177	10.4
2019-20*	32	32	1037	32.4	145	324	.448	33	100	.330	82	117	.701	70	98	168	5.3	71	2	46	59	5	34	405	12.7
2020-21*	20	18	660	33.0	118	255	.463	24	72	.333	55	71	.775	48	73	121	6.1	32	0	40	38	7	19	315	15.8
2021-22	23	20	682	29.7	76	153	.497	19	58	.328	30	42	.714	42	89	131	5.7	45	1	26	20	12	40	201	8.7
GMU	69	66	2199	31.9	334	695	.481	63	190	.332	166	235	.706	182	227	409	5.9	144	3	97	116	25	67	897	13.0
TOTAL	92	86	2881	31.3	410	848	.483	82	248	.331	196	277	.708	224	316	540	5.9	189	4	123	136	37	107	1098	11.9
* - at George Mason University																									





# RODNEY MILLER JR.

SIXTH-YEAR REDSHIRT SENIOR | CENTER | 7-0 | 235

- 10-Point Games: 10 (zero in 2021-22)
- 10-Rebound Games: Two (zero in 2021-22)
- Double-Doubles: One (zero in 2021-22)
- When healthy, his back-to-the-basket game is extremely fundamental, while his left and right jump hooks are both very difficult to guard
- Counted upon to serve as Miami's most reliable inside offensive threat
- Worked hard to rehab his injured knee and reduced his body weight to enter 2021-22 in the best shape of his life
- Dropped over 40 pounds, cut body fat by 13 percent (22 to 9) and improved vertical jump by six inches between August 2019 and October 2021
- Missed the final 21 contests of the 2020-21 season with a right knee injury
- Ninth-oldest DI player in the nation, including fourth at the Power Five level
- Did not start in his first three years at Miami, one of which he redshirted, before starting 28 times in 2019-20, beginning on opening night against fifth-ranked Louisville (11/5/19)
- Placed ninth in field goal percentage at the 2019 Charleston Classic with a 55.0 percent clip (11-of-20)
- After notching double-digit points three previous times in his career, did so five times in a six-game span from 1/15/20 to 2/2/20, including hitting that mark in four consecutive outings
- Averaged 10.7 points and a team-high 6.9 rebounds per game over a 10-outing stretch from 1/15/20 to 2/19/20, while shooting a team-best 63.2 percent (43-of-68) from the floor and 70.0 percent (21-of-30) at the line
- After missing the final 21 games of last season due to injury. returned to action in the 2021-22 season opener and scored eight points on 4-of-5 shooting in 12 minutes against Canisius (11/9/21)
- At Florida Atlantic (11/16/21), earned his first starting nod since the 2019-20 regular season finale against Syracuse on 3/7/20, 619 days prior
- Suffered a left groin injury against Lipscomb (12/8/21) that kept him out of action for three weeks until returning to the court versus NC State (12/29/21)

As a Redshirt Senior (2020-21): Season did not count towards eligibility due to COVID-19 pandemic ... Appeared in five games, missing the other 22 due to injuries ... Grabbed a rebound in the season opener against North Florida (11/29) ... Posted two steals and a block in a seasonhigh 10 minutes versus Stetson (12/4) ... Helped Miami rally from a 20-point deficit to beat Purdue (12/8) in the ACC/Big Ten Challenge ... Injured his left groin early against FGCU (12/12) and missed the final 30-plus minutes, as well as the ensuing contest versus Pittsburgh (12/16) ... Returned to the court against Jacksonville (12/19), but departed after 33 seconds of action due to a season-ending right knee injury.

Laurelton, N.Y. | Oak Hill Academy (Va.)

2021-22 Opposition	Р	R	Α
Canisius	8	2	1
UCF	0	0	0
at Florida Atlantic	2	0	0
Florida A&M	6	3	0
vs. Dayton	5	2	1
vs. North Texas	0	0	0
vs. Alabama	2	0	0
at Penn State	0	2	0
Clemson	0	1	0
Lipscomb	0	0	0
vs. Fordham	-	-	-
Stetson	-	-	-
NC State	0	0	0
Wake Forest	-	-	-
Syracuse	-	-	-
at Duke	-	-	-
at Florida State	-	-	-
North Carolina	0	0	0
Florida State	-	-	-
at Virginia Tech	-	-	-
at Georgia Tech	0	0	0
Notre Dame	-	-	-
at Virginia	-	-	-
Georgia Tech	-	-	-
at Wake Forest	-	-	-
at Louisville	-	-	-
Virginia	-	-	-
at Pittsburgh	-	-	-
Virginia Tech	-	-	-
at Boston College	-	-	-
at Syracuse	-	-	-

2020-21			
Opposition	Ρ	R	
North Florida	0	1	
Stetson	2	0	
Purdue	0	0	
FGCU	0	1	
Pittsburgh	-	-	
Jacksonville	0	0	
at Virginia Tech	-	-	
Clemson	-	-	
North Carolina	-	-	
at NC State	-	-	
at Boston College	-	-	
Louisville	-	-	
at Syracuse	-	-	
Notre Dame	-	-	
at Florida State	-	-	
at Wake Forest	-	-	
Duke	-	-	
Virginia Tech	-	-	
at Notre Dame	-	-	
Georgia Tech	-	-	
Florida State	-	-	
at Clemson	-	-	
at Virginia	-	-	
Boston College	-	-	
vs. Pittsburgh	-	-	
vs. Clemson	-	-	
vs. Georgia Tech	-	-	

Louisville	6	9	0
Florida Atlantic	12	5	2
at UCF	8	6	0
Quinnipiac	4	7	0
vs. Missouri State	8	8	0
vs. Florida	4	4	-1
vs. UConn	10	1	0
at Illinois	2	2	2
Alabama A&M	6	3	1
vs. Temple	11	9	1
Coppin State	0	5	1
at Clemson	0	2	0
Duke	8	3	0
at Louisville	0	6	0
Pittsburgh	7	7	0
at NC State	16	7	0
Florida State	4	8	0
at Duke	13	13	0
at North Carolina	13	4	0
Virginia Tech	11	8	0
at Pittsburgh	16	4	1
NC State	5	3	0
at Florida State	-	-	-
Boston College	11	7	0
Wake Forest	8	10	1
at Virginia Tech	10	5	0
at Notre Dame	5	6	0
at Georgia Tech	8	4	2
Virginia	6	4	1
Syracuse	4	4	1
vs. Clemson	0	1	0

2019-20

Opposition

PRA

				. –		_
2017-18 oposition	Р	R		Ш.	2016-17 Opposition	_
oposition ardner-Webb	0	1	<u>A</u>		Western Carolina	<u>P</u>
	4	0	0		vvestern Carolina at North Florida	4
ivy orida A&M	2	1	0		at North Florida Penn	2
	0	0	0			2
La Salle	U	U	U		vs. Stanford	-
rth Florida	-	-	-		vs. Iowa State	-
Minnesota	1	- 1	-		vs. Florida	0
. Princeton	2	0	0		Rutgers	0
ston University	-	-	-		vs. Wofford	-
George Washington	-	-	-		South Carolina State	0
Hawai'i	-	-	-		Florida Atlantic	0
New Mexico State	0	1	0		George Washington	-
Middle Tennessee	2	0	0		Columbia	-
Pittsburgh	0	0	0		NC State	0
Georgia Tech	0	0	0		at Syracuse	0
orida State	-	-	-		Notre Dame	-
Clemson	-	-	-		at Pittsburgh	0
ike	-	-	-		at Wake Forest	1
NC State	-	-	-		at Duke	-
uisville	-	-	-		Boston College	-
Florida State	-	-	-		North Carolina	-
tsburgh	-	-	-		Florida State	0
Virginia Tech	2	3	0		at NC State	-
ake Forest	1	0	0	,	Virginia Tech	-
Boston College	0	0	0		at Louisville	0
ginia	-	-	_		Georgia Tech	-
racuse	_	-	_		Clemson	-
Notre Dame	0	0	0	;	at Virginia	_
ston College	-	-	_		Duke	_
North Carolina	_	_	_		at Virginia Tech	-
ginia Tech	2	0	0		at Florida State	_
. North Carolina	3	1	0		vs. Syracuse	
Loyola Chicago	_	Ė	_		vs. North Carolina	2
					vs. Michigan State	0
				I II	· o. mongan otato	0

MILLER .	JR. C	CAREER	SEASON	HIGHS
Dainta				

oints Career: 16\*, at Pittsburgh, 2/2/20 Season: 8, vs. Canisius, 11/9/21 16\*, at Pittsburgh, 2/2/20

Rebounds

Career: 13, at Duke, 1/21/20 Season: 3, vs. Florida A&M, 11/21/21 13, at Duke, 1/21/20

Career: 2\*, at Georgia Tech, 2/29/20 Season: 1~\*, vs. Dayton, 11/25/21 2, at Georgia Tech, 2/29/20

Steals

Career: 4, at Georgia Tech, 2/29/20 Season: 1~\*, vs. Alabama, 11/28/21 4, at Georgia Tech, 2/29/20

Blocked Shots

Career: 2\*, at Virginia Tech, 2/19/20 Season: 1, vs. Florida A&M, 11/21/21 ACC: 2\*, at Virginia Tech, 2/19/20

Field Goals Made

Career: 6\*, at Pittsburgh, 2/2/20 Season: 4, vs. Canisius, 11/9/21 ACC: 6\*, at Pittsburgh, 2/2/20

Field Goal Attempts

Career: 10, Virginia Tech, 2/19/20 Season: 5, vs. Canisius, 11/9/21 10, Virginia Tech, 2/19/20

3-Point Field Goals Made

Career: N/A Season: N/A N/A

0

0

0

0

3-Point Field Goal Attempts Career: 1, Virginia Tech, 2/19/20

Season: N/A

ACC: 1, Virginia Tech, 2/19/20

Free Throws Made

Career: 5, at Duke, 1/21/20 Season: 2, vs. Florida A&M, 11/21/21 5, at Duke, 1/21/20

Free Throw Attempts

Career: 6\*, at Duke, 1/21/20 Season: 2~\*, vs. Dayton, 11/25/21 6, at Duke, 1/21/20

Minutes

Career: 36, vs. Pittsburgh, 1/12/20 Season: 12, vs. Canisius, 11/9/21 36, vs. Pittsburgh, 1/12/20

- \* Recorded more than once with most recent listed
- ~ Regular season game at neutral site

As a Redshirt Junior (2019-20): All-ACC Academic Team

Played in 30 of 31 games, missing one due to injury, and earned 28 starts ... Averaged 7.2 points and 5.5 rebounds, second on the team, over

# RODNEY MILLER JR.

24.1 minutes per game, while shooting a team-high 57.5 percent from the floor ... Tied for No. 15 in ACC-only offensive rebounding (2.0) and tied for No. 20 in ACC-only total rebounding (6.0) ... Registered the fifth-best single-season ACC-only field goal percentage (56.9) in program history ... Recorded two of the four-best single-game field goal marks (5-of-6) and tied for the second-most steals (four) in a game by a Hurricane ... Scored in double figures 10 times and grabbed seven-plus boards 11 times, including 10-plus twice with a high of 13, the secondmost by a Hurricane all season ... Blocked multiple shots five times and played 30-plus minutes in eight outings ... Led Miami in scoring twice and in rebounding eight times ... Grabbed nine boards against fifth-ranked Louisville (11/5) in the season opener in his first collegiate start ... Totaled 12 points, his first double-digit performance, on 5-of-6 shooting in 32 minutes against Florida Atlantic (11/8) ... Notched eight points and eight boards versus Missouri State (11/21) in the Charleston Classic ... Scored 10 points against UConn (11/24), also in the Charleston Classic ... In a return to New York, posted 11 points and nine rebounds versus Temple (12/17) at the Barclays Center ... Scored a career-high 16 points at NC State (1/15), shooting 6-of-8 from the floor and 4-of-5 at the line, while adding seven boards ... Logged his first-career double-double with 13 points and a career-best 13 rebounds at eighth-ranked Duke (1/21) ... Notched 13 points on 6-of-8 shooting at North Carolina (1/25) ... Posted 11 points on 5-of-6 shooting, adding eight rebounds, against Virginia Tech (1/28) ... Recorded a fourth consecutive double-digit scoring total with a career-high-tying 16 points at Pittsburgh (2/2), finishing 6-of-9 from the floor and 4-of-4 at the stripe in 33 minutes ... Did not play at eighth-ranked Florida State (2/8) due to a left ankle injury sustained against NC State (2/5) ... Scored 11 points, made all four of his field goals and grabbed seven boards against Boston College (2/12) ... Compiled eight points and 10 rebounds against Wake Forest (2/15) ... Put up 10 points in a career-high 35 minutes in the triple-overtime win at Virginia Tech (2/19), his seventh double-digit scoring total in a 10-outing stretch during which he averaged 10.7 points per game.

As a Junior (2018-19): Redshirted and did not compete.

As a Sophomore (2017-18): Played in 15 games off bench, including seven in ACC play ... Averaged 1.1 points and 0.5 rebounds per game ... Scored four points in five minutes of action against Navy (11/12) ... Played season-high six minutes against Middle Tennessee (12/25) ... Scored two points and matched career high with three rebounds at Virginia Tech (2/3) ... Recorded three points in five minutes of action in ACC tournament against North Carolina (3/8).

As a Freshman (2016-17): Played 15 games ... Averaged 0.9 points, 0.6 rebounds, 0.1 blocks in 3.8 minutes per game ... Totaled 14 points, nine rebounds and one block in 57 minutes ... Hit 45.5 percent (5-of-11) from the field, and 44.4 percent (4-of-9) at the line ... Season highs: 5 points vs. Western Carolina (11/11); 3 rebounds at North Florida (11/16); 1 blocked shot vs. NC State (12/31); 11 minutes at North Florida (11/16) ... Played in six ACC games ... In ACC play, totaled one point in 10 minutes.

**High School:** Graduated from Oak Hill Academy (Va.) ... Consensus four-star recruit, ranked No. 90 overall by Scout and No. 96 by 247Sports ... As a center, tabbed No. 15 by ESPN and No. 17 by Scout ... In 2014 participated in the Nike Elite 100 ... Played AAU ball for the NY Lightning ... Played freshman season at St. Benedict's (N.J.) ... On Oak Hill's Honor Court, a leadership committee where student members are chosen by the administration for their citizenship and sound ethical and moral judgment ... Former Oak Hill standouts include Carmelo Anthony, Dwayne Bacon, Michael Beasley, Steve Blake, Quinn Cook, Kevin Durant, Stephen Jackson, Brandon Jennings, Ty Lawson, Ben McLemore, Ron Mercer, Rajon Rondo, Josh Smith, Nolan Smith, Jerry Stackhouse, Rod Strickland and many others.

**Personal:** Born Dec. 29, 1996 ... Parents are Rodney Sr., and Maria ... Has a sister, Sasha ... Graduated from Miami in May 2020 after majoring in sport administration with a minor in sociology ... Currently pursuing a second bachelor's degree as an exploratory arts and sciences major ... Started playing basketball at age 11 and first dunk was at age 12, in the Rucker League ... While attending Eaglebrook School (Mass.) in seventh and eighth grade, also competed in middle school baseball and water polo.

CAREER	STAT	ISTIC	cs		Total			3-Po	int		Free	Throws	5		Rebo	ounds							Scor	ring	
Year	GP	GS	Min	Avg	FG	FGA	Pct	FG	FGA	Pct	FT	FTA	Pct	Off	Def	Tot	Avg	PF	FO	Ast	TO	Blk	StI	Pts	Avg
2016-17	15	0	57	3.8	5	11	.455	0	0	.000	4	9	.444	4	5	9	0.6	6	0	0	1	1	0	14	0.9
2017-18	15	0	52	3.5	8	14	.571	0	0	.000	2	12	.167	3	4	7	0.5	7	0	0	3	1	0	18	1.2
2018-19	DNF	)																							
2019-20	30	28	723	24.1	92	160	.575	0	1	.000	32	53	.604	57	108	165	5.5	68	0	14	21	22	19	216	7.2
2020-21	5	0	23	4.6	0	2	.000	0	0	.000	2	4	.500	2	0	2	0.4	4	0	0	2	1	2	2	0.4
2021-22	13	3	73	5.6	9	15	.600	0	0	.000	5	7	.714	2	8	10	8.0	12	0	2	3	1	2	23	1.8
TOTAL	78	31	928	11.9	114	202	.564	0	1	.000	45	85	.529	68	125	193	2.5	97	0	16	30	26	23	273	3.5





# CHARLIE MOORE

Lipscomb

Stetson NC State

vs. Fordham

Wake Forest

Syracuse at Duke at Florida State

North Carolina

at Virginia Tech

at Georgia Tech

at Virginia Georgia Tech at Wake Forest

Virginia at Pittsburgh

Virginia Tech at Boston College at Syracuse

Florida State

Notre Dame

# 11

SIXTH-YEAR REDSHIRT SENIOR | GUARD | 5-11 | 180

# Chicago, III. | DePaul | Kansas | Cal | Morgan Park

20

- 20-Point Games: 23 (three in 2021-22) - 10-Point Games: 72 (15 in 2021-22) - 10-Assist Games: Five (zero in 2021-22) - Five-Assist Games: 44 (seven in 2021-22)

- True point guard and natural leader with very good

- Outstanding passer with excellent shooting ability, possessing range well beyond the 3-point line

least 1,200 points and 425 assists, including one of eight in a high-major league (Power Five + BIG EAST)

- Tied for No. 26 among active DI players in assists (through 2/2/22), including ninth among players in a high-

- Two of his three transfer decisions (Cal to Kansas and DePaul to Miami) followed coaching changes, while the other (Kansas to DePaul) was to be closer to home for family reasons

- Turned in his first 20-point performance as a Hurricane versus Florida A&M (11/21/21), shooting 5-of-7 from deep to become the first Miami player with five made 3-pointers since the final game of the 2019-20 season (3/11/20)

(three) and minutes (38)

a Hurricane since Harlond Beverly had nine on 1/30/21 at Wake Forest

(1/1/22), shooting 6-of-7 overall and making all three of his 3-pointers

- Tallied a season-high 25 points, six assists and five rebounds, with just one turnover,

3-pointers against a DI foe, as well as the second–alongside Duke's Paolo Banchero (11/22/21 versus The Citadel)-with 25 points, six assists, five rebounds, one steal and one block without multiple giveaways

Cameron Indoor Stadium

(1/11/22), finishing 8-of-12 from the floor and 4-of-5 from deep, including hitting a go-

Virginia Tech (1/26/22) and hit a half-court buzzer-beater to win the game, the No. 2 play on SportsCenter that night, as well as eclipsed 500 collegiate assists in the outing

Baylor

vs. Texas vs. West Virginia vs. Iowa State

vs. Northeastern vs. Auburn

- Surpassed 1,500 career points in the win at Georgia Tech (1/29/22), becoming the 12th active Division I player to reach both that number and the 500-assist mark

Opposition Canisius UCF at Florida Atlantic Florida A&M vs. Dayton vs. North Texas - Double-Doubles: Four (zero in 2021-22)

offensive skills, but also serves as a defensive catalyst

- Entered 2021-22 as one of 15 returning DI players with at

major league and third in the ACC

- Initially committed to DePaul when current Miami assistant coach Bill Courtney was there, but Courtney departed for Miami before Moore enrolled at DePaul

- Named the Basketball Hall of Fame Invitiational game MVP after leading Miami to a win over Fordham (12/12/21) at the Barclays Center, scoring 18 points and setting or matching then-season highs in field goals made (seven), rebounds (seven), steals

- Dished out a season-best eight assists in the win over Stetson (12/20/21), the most by

- Posted seven first-half assists against the Hatters, the highest number in a frame by a Miami player since Bruce Brown Jr., notched seven in the second half on 1/21/18 at

- Registered 18 points, seven assists and one turnover in the win over Wake Forest

in the win over Syracuse (1/5/22), shooting 6-of-10 from 3-point range to tie a career

- First player this season with 25 points, six assists, five rebounds and six made

- Recorded 18 points and a career-high seven steals in the win at second-ranked Duke (1/8/22), the latter mark a program record in ACC play, tied for the third-most ever by a Hurricane in any game and tied for the second-most all-time by a visiting player at

- Posted 20 points, six assists, three steals and just two turnovers at Florida State ahead 3-pointer with seven seconds remaining

- Tallied 13 points, six assists and five steals in a season-high-tying 38 minutes at

2020-21 (at DePaul) at Providence at UConn Seton Hall UConn Valparaiso vs. Alabama at Penn State

at Marquette St. John's Creighton at Butler 5 3 Providence at Seton Hall at St. John's 24 at Creighton Georgetown Marquette

vs. Providence vs. UConn

LIIC at Cleveland State 3 Northwestern Seton Hall 13 Providence at St. John's at Villanova 29 Butler Creighton St. John's at Seton Hall at Marquette

2019-20 (at DePaul)

18

13 12 10

Chicago

Farleigh Dickinson

at Iowa Cornell at Boston College

Central Michigan

at Minnesota Texas Tech

Buffalo

Xavier at Georgetowr at Creighton 20 8 20 12 Villanova Georgetown at Xavier at Butler Marquette at Providence

vs. Xavier

18

12

12

16

15

Opposition 201 South Dakota State vs. Michigan State Vermont LIC Irvine Louisiana vs. Marquette vs. Tennessee Wyoming Southeastn Louisiana Lousiana Tech Alcorn State vs. Princeton Stanford Wofford New Mexico State Villanova vs. Seton Hall UC Davis

South Dakota at Arizona State Eastern Michigan Virginia Oklahoma Arizona at Iowa State TCU at Baylor Texas at West Virginia Iowa State at USC Washington Washington State at Oregon at Oregon State Stanford Utah at Kentucky at Texas Texas Tech at Kansas State Colorado Oklahoma State at Arizona State at Arizona at Stanford at Texas Tech Oregon Kansas State at Oklahoma State at Oklahoma

Oregon State at Utah at Colorado vs. Oregon State vs. Utah 10 0 1 2 1 vs. Oregon CSU Bakersfield

MOORE CAREER / SEASON HIGHS (includes one year at Cal, one year at Kansas and two years at DePaul)

38, vs. UC Irvine, 11/16/16 Career: Season: 25, vs. Syracuse, 1/5/22 25, vs. Syracuse, 1/5/22

Rebounds

Career: 8, at St. John's, 1/11/20 Season: 7~, vs. Fordham, 12/12/21 5, vs. Syracuse, 1/5/22

Assists

Career: 13, vs. Central Michigan, 11/26/19 Season: 8, vs. Stetson, 12/20/21 7\*, vs. Notre Dame, 2/2/22

Steals

Career: 7. at Duke. 1/8/22 Season: 7, at Duke, 1/8/22 ACC: 7, at Duke, 1/8/22

Blocked Shots

Career: 2, vs. Clemson, 12/4/21 Season: 2, vs. Clemson, 12/4/21 ACC: 2, vs. Clemson, 12/4/21

Field Goals Made

Career: 10\*, vs. Villanova, 1/4/20 Season: 8\*, at Virginia, 2/522 8\*, at Virginia, 2/522

Field Goal Attempts

Career: 21\*, at Minnesota, 11/29/19 Season: 15, vs. Notre Dame, 2/2/22 15, vs. Notre Dame, 2/2/22

3-Point Field Goals Made

Career: 6\*, vs. Syracuse, 1/5/22 Season: 6, vs. Syracuse, 1/5/22 6, vs. Syracuse, 1/5/22

3-Point Field Goal Attempts Career: 10\*, vs. Syracuse, 1/5/22 Season: 10, vs. Syracuse, 1/5/22 10, vs. Syracuse, 1/5/22

Free Throws Made

Career: 15, vs. UC Irvine, 11/16/16 Season: 3\*, vs. North Carolina, 1/18/22 3\*, vs. North Carolina, 1/18/22

Free Throw Attempts

Career: 17, vs. UC Irvine, 11/16/16 Season: 4\*, vs. North Carolina, 1/18/22 ACC: 4\*, vs. North Carolina, 1/18/22

Minutes

Career: 46, at Providence, 12/27/20 Season: 38\*, at Virginia Tech, 1/26/22 38, at Virginia Tech, 1/26/22

~ Regular season game at neutral site

#### As a Redshirt Senior at DePaul (2020-21): Preseason First Team All-BIG EAST ... BIG EAST Player of the Week (2/22)

Appeared in 16 of 19 games, earning 15 starts ... Missed three contests due to injuries ... Paced the Blue Demons in assists (4.2), steals (1.5) and minutes (32.3) per game, while co-leading the team in scoring (14.4) ... Finished seventh in the BIG EAST in assists, No. 10 in scoring, No. 11 in assist-to-turnover ratio (1.26:1), No. 12 in free-throw percentage (76.2), No. 13 in 3-pointers per game (1.8) and No. 14 in minutes ... In league-only competition, placed fourth in assists (4.4), ninth in free-throw percentage (80.0), No. 12 in scoring (13.8), No. 12 in assist-to-turnover ratio (1.26:1) and No. 14 in 3-pointers per game (1.6) ... Logged the most made free throws in a game without a miss (10) by any BIG EAST player all season ... Tied for the most made free throws (10) by a player in any BIG EAST game ... Scored in double figures nine times, eclipsing 15 in seven outings and surpassing 20 in six of them ... Pulled down at least five rebounds on four occasions ... Dished out five-plus assists five times, posting a high of eight ... Played 30-plus minutes 10 times, with 35-plus in seven games and over 40 once ... Tallied 22 points on 8-of-15 shooting, including a 4-of-7 clip from deep, in 35 minutes versus Western Illinois (12/23) to open the season ... Recorded 19 points, five rebounds and a season-best eight assists in a career-high 46 minutes at Providence (12/27) ... Notched 14 points and five assists against Valparaiso (1/16) ... Dropped 21 points and shot 10-of-10 at the line in a win at Marquette (1/23) ... Scored 21 points in 35 minutes versus St. John's (1/27) ... Did not play against No. 17/14 Creighton (1/30) due to a right elbow injury ... Missed the games against Providence (2/13) and at Seton Hall (2/17) because of a left knee injury ... Returned to action at St. John's (2/20) with a 24-point, six-rebound, eight-assist performance, finishing 8-of-13 from the floor ... Put up 22 points on 9-of-19 shooting, good for a season best in makes, against Georgetown (2/27) ... Logged 21 points on 8-of-13 shooting, adding a season-high seven rebounds, in a BIG EAST Tournament first-round win over Providence (3/10).

<sup>\*</sup> Recorded more than once with most recent listed

# CHARLIE MOORE



As a Redshirt Junior at DePaul (2019-20): Started all 32 games for the Blue Demons ... Led the team in points (15.5) and assists (6.1) per game, while placing second in steals (1.5) and free-throw percentage (81.1) ... Led the BIG EAST in assist average, while placing third in minutes (35.6), sixth in steals, eighth in scoring, ninth in assist-to-turnover ratio (1.75:1), No. 10 in free-throw percentage and No. 15 in 3-pointers per game (1.7) ... Lone player to place top-10 in points, assists and steals ... In conference-only action, finished second in assists (5.6), fourth in minutes (36.4), eighth in scoring (14.7), No. 12 in assist-to-turnover ratio (1.44:1), No. 13 in free-throw percentage (80.5) and tied for No. 13 in steals (1.2) ... Placed fourth on DePaul's single-season assists list (196) ... Was on pace to be the second Blue Demon, alongside Rod Strickland (1987-88), with 400 points and 200 assists in a season before the cancelation of the BIG EAST Tournament ... Scored at least eight points in all but one game, reaching double figures in 25 of them, with 15-plus 14 times, 20-plus 10 times and 25-plus four times ... Grabbed at least five rebounds in seven appearances ... Logged five-plus assists in 22 outings, with eight-plus in 11 and 10-plus in five, including three straight with double figures ... Totaled at least three steals seven times, twice notching five ... Played 30-plus minutes on 29 occasions, with 35-plus 21 times, 38-plus 14 times and 40-plus five times ... Registered four double-doubles ... Made his DePaul debut against Alcorn State (11/5), totaling 14 points and five assists while making all three of his 3-pointers ... Posted 17 points and six assists, hitting all seven free-throw attempts, versus Chicago (11/6) ... Scored 27 points on 10-of-17 overall shooting, tying a career high in makes, with a 5-of-9 clip from deep against Farleigh Dickinson (11/8) ... Tallied 24 points and eight assists, finishing 7-of-7 at the line, at Boston College (11/23) ... Played all 40 minutes and logged his first double-double with 18 points and a career-best 13 assists against Central Michigan (11/26), also logging four steals ... Recorded a second consecutive double-double with 21 points and 12 assists in 39 minutes during a win at Minnesota (11/29), adding a career-best five steals ... Recorded six points, five rebounds, 10 assists and a career-high-tying five steals in a thencareer-high 43 minutes during an overtime win at reigning NCAA runner-up Texas Tech (12/4) ... Scored 26 points and went 9-of-11 at the line against UIC (12/14) ... Registered a 25-point, 10-assist double-double in 39 minutes versus Northwestern (12/21) ... Compiled his fourth double-double with 14 points and 12 assists at St. John's (1/11), also grabbing a career-high eight rebounds in nearly 40 minutes of action ... Dropped a season-high 29 points in 42 minutes at No. 14/15 Villanova (1/14), shooting 10-of-17 from the floor to tie a career high in makes and going 5-of-7 from deep, while adding six assists and three steals ... Totaled nine points, six rebounds and eight assists in a win over fifth-ranked Butler (1/18) ... Posted 13 points and seven assists, while making all seven of his free throws, versus Creighton (1/22) ... Finished with 20 points, seven rebounds and five assists, while playing all 40 minutes, against St. John's (1/25), shooting 9-of-10 at the line ... Scored 14 points in 39 minutes at No. 10 Seton Hall (1/29) ... Poured in 20 points, shooting 4-of-6 from deep, at No. 23/21 Creighton (2/15) ... Tallied 20 points and seven assists against Georgetown (2/22), going 8-of-10 at the stripe ... Scored 15 points in a win over Marquette (3/3) ... Ended the regular season with 14 points and six assists at Providence (3/7) ... Amassed 18 points and nine assists versus Xavier (3/11) in the BIG EAST Tournament opener, shooting 4-of-8 from long range.

As a Redshirt Sophomore at Kansas (2018-19): Played in 35 of 36 games, earning one start ... Averaged 2.9 points, 1.0 rebound and 1.3 assists per contest ... Scored seven-plus points five times with a high of 18 ... Dished out at least three assists on five occasions with a high of six ... Played 20-plus minutes in six games with a high of 32 ... Debut as a Jayhawk versus No. 10 Michigan State (11/6) in the State Farm Champions Classic at Bankers Life Fieldhouse ... Logged seven points and two assists in 21 minutes against Vermont (11/12) ... Tallied nine points and two assists in a season-high 32 minutes in an overtime win against fifth-ranked Tennessee (11/23) in the NIT Season Tip-Off final at the Barclays Center ... Started and played 24 minutes against New Mexico State (12/8), recording a season-best three steals ... Posted a season-high 18 points, four assists and two steals versus South Dakota (12/18), shooting 6-of-9 from 3-point range, good for a career best in makes, in 21 minutes ... Registered a season-best six assists in a win over No. 16 Texas Tech (2/2) ... Notched eight points, three rebounds, three assists and two steals in 20 minutes at Kansas State (2/5) ... Scored nine points at No. 14 Texas Tech (2/23) ... Made his NCAA Tournament debut with 16 minutes of action in the Round of 64 win against Northeastern (3/21).

As a Sophomore at Kansas (2017-18): Transferred from the University of California, Berkeley ... Sat out season in accordance with NCAA rules ... Jayhawks finished 31-8, swept the Big 12 titles and reached the NCAA Final Four.

#### As a Freshman at Cal (2016-17): Pac-12 All-Freshman Honorable Mention ... Pac-12 Player of the Week (11/21)

Lone player to start all 34 games ... Led the team in assists (3.1) and steals (1.1) per game, while ranking third in scoring (12.2) and minutes (28.8) ... Set the Cal single-game freshman scoring record with 38 points, the fourth-most by a freshman in Pac-12 history ... Tied for the eighth-most points in a game by a Golden Bear, recording the top total since Jerome Randle on 1/14/10 ... Finished fifth all-time among Cal freshmen in assists (120), as well as sixth in points (414) and seventh in made free throws (99) ... Scored in double figures 22 times, with 15-plus in 13 outings and 20-plus in four ... Reached five assists in nine appearances, notching eight twice ... Played at least 30 minutes on 17 occasions, with 35-plus seven times and 40-plus thrice ... Scored six points against South Dakota State (11/11) in his collegiate debut ... Dropped 38 points, against UC Irvine (11/16), in his second-career outing, finishing 10-of-20 from the floor, 3-of-7 on 3-pointers and 15-of-17 at the stripe, while playing all 40 minutes ... Scored 17 points versus San Diego State (11/21) at the Golden 1 Center ... Totaled 18 points, six assists and three steals against Wyoning (11/25) and made all seven of his free throws ... Notched 22 points, four assists and three steals versus Southeastern Louisiana (11/27), finishing 4-of-6 on 3-pointers ... Scored 19 points and played all 40 minutes against Louisiana Tech (11/30) ... Logged 15 points on 6-of-9 shooting versus Princeton (12/6) in Honolulu ... Poured in 22 points, shooting 7-of-9 overall and 4-of-5 from deep, against UC Davis (12/10), adding four assists and a season-best four steals ... Tallied 12 points and five assists versus Cal Poly (12/17) ... Registered 12 points and four assists in 37 minutes versus No. 18 Arizona State (1/1) ... Scored 13 points at fourth-ranked UCLA (1/5) ... Recorded 16 points on 6-of-8 shooting, including a 3-of-4 clip from deep, at No. 25 USC (1/8) ... Compiled 10 points, a season-best six rebounds and five assists and three steals in a sea

High School: Graduated from Morgan Park High School where he played for Nick Irvin, now an assistant coach at Western Illinois ... Consensus four-star, top-105 recruit ... Tabbed the top player in Illinois by all three major outlets ... Listed as the No. 55 player nationally, including No. 14 among point guards, by Rivals ... Ranked No. 62 overall, including No. 14 at his position, by ESPN ... Slotted at No. 105 nationally and No. 21 among point guards by 247Sports ... Finished No. 71 in the 247Sports Composite rankings, No. 16 at his position ... Averaged 28.0 points, 7.0 assists and 4.0 per game steals as a senior, guiding his team to a 32-4 record ... Named Illinois Mr. Basketball, Illinois Gatorade Player of the Year and Chicago Sun-Times Player of the Year ... Garnered third team all-state accolades as a junior after tallying 25.0 points per contest ... Two-time 3A state champion, as a freshman and sophomore ... Notable Morgan Park alumni include Ayo Dosunmu, recording artist Jeremih and NASA astronaut Mae Jemison, the first black woman to travel into space.

Personal: Full name is Charles Edward Moore ... Goes by Charlie and nickname is "CMo" ... Born Feb. 3, 1998 ... Parents are Curtis Moore and Tanya Casey ... Has two older brothers, Paris "Moonie" Paramore and Michael Pouncey ... Graduated from DePaul University with a degree in communications ... Enrolled in the international administration master's program at Miami ... Favorite athlete is Kevin Durant because of his combination of size, handles, shooting ability and defensive skill ... Best sports memory is winning the state title as a sophomore ... Chose Miami because of the family-like atmosphere.

CAREER	STAT	ISTIC	S		Total			3-Po	int		Free	Throws	5		Rebo	unds							Scor	ing	
Year	GP	GS	Min	Avg	FG	FGA	Pct	FG	FGA	Pct	FT	FTA	Pct	Off	Def	Tot	Avg	PF	FO	Ast	TO	Blk	Stl	Pts	Avg
2016-17*	34	34	980	28.8	135	438	.388	45	128	.352	99	131	.756	12	55	67	2.0	87	0	120	99	0	37	414	12.2
2017-18^	DNF	)																							
2018-19^	35	1	457	13.1	36	126	.286	20	75	.267	10	14	.714	8	27	35	1.0	37	0	44	31	2	21	102	2.9
2019-20!	32	32	1136	35.5	164	436	.376	53	167	.317	116	143	.811	15	91	106	3.3	81	3	196	112	2	49	497	15.5
2020-21!	16	15	515	32.2	85	209	.407	28	81	.346	32	42	.762	12	46	58	3.6	37	0	67	53	0	17	230	14.4
2021-22	23	23	738	32.1	110	245	.449	40	105	.381	31	43	.721	6	59	65	2.8	61	3	90	47	5	49	291	12.7
TOTAL	140	105	3826	27.3	530	1364	.389	186	556	.335	288	373	.772	53	278	331	2.4	303	6	517	342	9	173	1534	11.0
* - at Univ	at University of California, Berkeley ^ - at University of Kansas										! - at i	DePaul (	Univer	sity											





# THOMAS OOSTERBROEK

#32

FIRST-YEAR FRESHMAN | FORWARD | 6-7 | 235

# Amsterdam, Netherlands | Brentwood School (Calif.)

- Walk-on with size, strength and shooting ability is a great addition to the program
- Really helpful in practice and very popular amongst his teammates
- Earned four Division I scholarship offers, but elected to attend Miami and walk on to the basketball team
- Scored the first point of his career on a free throw in the final minute of the win over North Carolina (1/18/22) in his first action in ACC play

**High School:** Graduated from Brentwood School (Calif.) ... Averaged 21.0 points, 13.0 rebounds, 4.0 assists and 1.5 blocks per game as a senior ... Earned First Team All-Gold Coast League and team MVP recognition ... Led his team to the state playoffs ... Posted 9.3 points, 5.5 rebounds and 1.0 assist per game as a junior, helping his team reach the second round of the state playoffs ... Tra Holder, a former First Team All-Pac-12 guard at Arizona State, also attended Brentwood, as did Jonah Hill and Adam Levine ... Honor Roll student as both a junior and senior.

2021-22			
Opposition	Р	R	<u>A</u>
Canisius	-	-	-
UCF	-	-	-
at Florida Atlantic	-	-	-
Florida A&M	-	-	-
vs. Dayton	-	-	
vs. North Texas	-	-	-
vs. Alabama	0	0	0
at Penn State	-	-	-
Clemson	-	-	0
Lipscomb	0	0	0
vs. Fordham	-	-	-
Stetson	-	-	-
NC State	-	-	-
Wake Forest	-	-	0
Syracuse	-	-	-
at Duke	-	-	-
at Florida State	-	-	-
North Carolina	1	0	0
Florida State	-	-	-
at Virginia Tech	-	-	-
at Georgia Tech	-	-	-
Notre Dame	-	-	-
at Virginia	-	-	-
Georgia Tech	-	-	-
at Wake Forest	-	-	-
at Louisville	-	-	-
Virginia	-	-	-
at Pittsburgh	-	-	-
Virginia Tech	-	-	-
at Boston College	-	-	-
at Syracuse	-	-	-

Personal: Full name is Thomas Jan Enoma William Oosterbroek ... Last name is pronounced OAST-Uhr-Brook ... Born Jan. 2, 2003, in Amsterdam and lived there until 2009 ... Lived in New York from 2009-13 and in Miami from 2013-15 before moving to Los Angeles ... Parents are April McDaniel and the late Norman Oosterbroek ... Mother is the founder of an events and corporate parties company ... Has an older brother, Brian, and a younger brother, Knox ... Intends to major within Miami's business school ... Favorite athlete is LeBron James because he is a great role model and a dominant player who makes others better ... Best sports memory is, as a senior, hitting a step-back corner 3-pointer to force overtime in an eventual win against Beverly Hills High School ... Received scholarship offers from UC Santa Barbara, Cal State Fullerton, Eastern Washington and Loyola Chicago, as well as interest from Montana State, Rutgers and Utah ... Chose to attend Miami because he previously lived in the area, he loved the campus and location and he wanted to part of a quality basketball program with excellent coaches.

OOSTERBROEK	CAREER / SEASON HIGHS
Points	
Career: 1. vs. N	North Carolina, 1/18/22
	North Carolina, 1/18/22
	North Carolina, 1/18/22
Rebounds	torur Garonna, 1/10/22
Career: N/A	
Season: N/A	
ACC: N/A	
Assists	
Career: N/A	
Season: N/A	
ACC: N/A	
Steals	<del></del>
Career: N/A	
Season: N/A	
ACC: N/A	
Blocked Shots	
Career: N/A	
Season: N/A	
ACC: N/A Field Goals Ma	do
	ue
Career: N/A	
Season: N/A	
ACC: N/A	
Field Goal Atte	mpts
Career: N/A	
Season: N/A	
ACC: N/A	M
3-Point Field G	oais Made
Career: N/A	
Season: N/A	
ACC: N/A	140
3-Point Field G	oai Attempts
Career: N/A	
Season: N/A	
ACC: N/A	
Free Throws M	
	North Carolina, 1/18/22
	North Carolina, 1/18/22
	North Carolina, 1/18/22
Free Throw Att	
	North Carolina, 1/18/22
	North Carolina, 1/18/22
	North Carolina, 1/18/22
Minutes	
	Alabama, 11/28/21
Season: 2~, vs.	Alabama, 11/28/21
ACC: 1, vs. N	North Carolina, 1/18/22

\* Recorded more than once with most recent listed ~ Regular season game at neutral site

CAREER	STAT	TISTI	cs		Tota	I		3-Pc	oint		Free	Throw	S		Rebo	ounds							Scor	ring	
Year	GP	GS	Min	Avg	FG	FGA	Pct	FG	FGA	Pct	FT	FTA	Pct	Off	Def	Tot	Avg	PF	FΟ	Ast	TO	Blk	Stl	Pts	Avg
2021-22	3	0	4	1.3	0	0	.000	0	0	.000	1	2	.500	0	0	0	0.0	1	0	0	0	0	0	1	0.3
TOTAL	3	0	4	1.3	0	0	.000	0	0	.000	1	2	.500	0	0	0	0.0	1	0	0	0	0	0	1	0.3





# Wooga Poplar

FIRST-YEAR FRESHMAN | GUARD | 6-5 | 195

Philadelphia, Pa. | Math, Civics and Sciences Charter School

- 10-Point Games: One (one in 2021-22)
- Possesses a tremendous offensive arsenal with a variety of ways to score
- Has deep shooting range, as well as a knack for getting to the basket and finishing with acrobatic layups
- Unlimited potential as a player if his defense catches up to his offense
- Legal first name is Nisine, but wishes to be referred to by his nickname, Wooga
- Got his nickname from his aunt when he was a baby
- After playing four total minutes in Miami's first two games, tallied 12 points in 18 minutes at Florida Atlantic (11/16/21), finishing 4-of-5 from the field, 3-of-3 at the line and making his lone 3-pointer
- Unavailable for the Hurricanes' game against NC State (12/29/21) due to COVID protocols
- Led Miami with a career-best six rebounds in the victory at second-ranked Duke (1/8/22)

High School: Graduated from Math, Civics and Sciences Charter School (MCSCS) ... Labeled a four-star recruit by 247Sports and Rivals ... Considered the fifth-best recruit in Pennsylvania by Rivals and sixth-best by 247Sports ... Ranked No. 78 overall, including No. 18 among shooting quards, by Rivals ... Listed as the nation's No. 121 player by 247Sports, while finishing No. 123 the 247Sports Composite rankings ... Three-star prospect according to ESPN ... Three-time all-state pick ... Garnered 3A First Team All-State recognition and led MCSCS to the state semifinals as a senior ... Averaged 22.0 points and 5.0 rebounds per game as a junior, nabbing PIAA 2A Player of the Year and First Team All-Philadelphia Public League accolades ... Helped his team reach the 2A state guarterfinals before the remainder of the season was canceled ... Also led MCSCS to both its first Philadelphia Public League title game appearance and championship, tallying 23 points, six rebounds, three assists and two steals in the league final to earn MVP honors ... Averaged 14.5 points per game as a sophomore, receiving 2A Second Team All-State honors ... Guided his school to the state title, its first crown in eight years ... Started playing high school basketball as a sophomore and

POPLAR CAREER / SEASON HIGHS Opposition Canisius UCF Points at Florida Atlantic Florida A&M vs. Dayton vs. North Texas vs. Alabama at Penn State Clemson Lipscomb vs. Fordham Stetson NC State Wake Forest Syracuse at Duke at Florida State North Carolina Florida State at Virginia Tech at Georgia Tech Notre Dame at Virginia Georgia Tech at Wake Forest at Louisville Virginia at Pittsburgh Virginia Tech at Boston College at Syracuse

Career: 12, at Florida Atlantic, 11/16/21 Season: 12, at Florida Atlantic, 11/16/21 ACC: 6, vs. Clemson, 12/4/21 Rebounds Career: 6, at Duke, 1/8/22 Season: 6, at Duke, 1/8/22 6, at Duke, 1/8/22 Assists Career: 4, vs. Lipscomb, 12/8/21 Season: 4, vs. Lipscomb, 12/8/21 2, vs. Clemson, 12/4/21 Steals Career: 2, vs. Stetson, 12/20/21 Season: 2, vs. Stetson, 12/20/21 1, at Duke, 1/8/22 Blocked Shots Career: N/A Season: N/A ACC: N/A Field Goals Made Career: 4, at Florida Atlantic, 11/16/21 Season: 4, at Florida Atlantic, 11/16/21 3, vs. Clemson, 12/4/21 Field Goal Attempts Career: 7~, vs. Dayton, 11/25/21 Season: 7~, vs. Dayton, 11/25/21 ACC: 5, vs. Clemson, 12/4/21
3-Point Field Goals Made Career: 1\*, vs. North Carolina, 1/18/22 Season: 1\*, vs. North Carolina, 1/18/22 ACC: 1, vs. North Carolina, 1/18/22
3-Point Field Goal Attempts Career: 3\*, at Penn State, 12/1/21 Season: 3\*, at Penn State, 12/1/21 ACC: 2, vs. Clemson, 12/4/21 Free Throws Made Career: 4~\*, vs. Dayton, 11/25/21 Season: 4~\*, vs. Dayton, 11/25/21 2, vs. Syracuse, 1/5/22 Free Throw Attempts Career: 4\*, vs. Syracuse, 1/5/22 Season: 4\*, vs. Syracuse, 1/5/22

4, vs. Syracuse, 1/5/22

Minutes

Career: 20, at Penn State, 12/1/21 Season: 20, at Penn State, 12/1/21 12, vs. Florida State, 1/22/22

\* Recorded more than once with most recent listed ~ Regular season game at neutral site

scored over 1,000 points before the end of his junior season ... Samir Doughty, a 2020 First Team All-SEC performer at Auburn, also attended MCSCS.

Personal: Full name is Nisine Hamir Poplar, but goes by Wooga ... Nickname is pronounced WUH-Guh, legal name is pronounced NIYE-Seen and last name is pronounced POP-Lurr ... Born Jan. 5, 2003 ... Parents are Hisine Poplar and Monica Solomon ... Has a younger brother, Niare ... Majoring in exploratory arts and sciences ... Enjoys riding dirt bikes ... Favorite athlete is LeBron James because he is a leader on and off the court ... Best sports memory is winning a state championship ... Committed to Miami over offers from schools such as Auburn, Georgetown, Georgia, LSU, Marquette, Maryland, Penn State, Seton Hall, VCU, Virginia Tech and Wichita State, among others.

CAREER	STAT	ISTI	cs		Total			3-Po	int		Free	Throws	s		Rebo	unds							Scor	ing	
Year	GP	GS	Min	Avg	FG	FGA	Pct	FG	FGA	Pct	FT	FTA	Pct	Off	Def	Tot	Avg	PF	FO	Ast	TO	Blk	StI	Pts	Avg
2021-22	22	0	204	9.3	24	55	.436	4	22	.182	16	20	.800	6	22	28	1.3	12	0	8	11	0	6	68	3.1
TOTAL	22	0	204	9.3	24	55	.436	4	22	.182	16	20	.800	6	22	28	1.3	12	0	8	11	0	6	68	3.1





# JAKAI ROBINSON

#13

FIRST-YEAR FRESHMAN | GUARD | 6-4 | 200

# Ossining, N.Y. | Rock Creek Christian Academy (Md.)

- Warrior on the court is a tough, hard-nosed defender
- True competitor at both ends of the court who gives extreme effort every day in practice
- Owns an oustanding midrange pull-up jump-shot and is working to expand his shooting abilities to 3-point range
- Practicing quite hard and very well, while coaching staff considers redshirting him in a decision that will not be finalized for some time

**High School:** Graduated from Rock Creek Christian Academy (Md.) ... Consensus four-star, top-100 prospect ... Labeled the third-best recruit in Maryland by 247Sports and Rivals, as well as fourth-best by ESPN ... Ranked No. 81 nationally, including No. 15 at the small forward spot, by 247Sports ... Tabbed No. 85 overall and No. 20 at his position by ESPN ... Listed as the No. 96 recruit, including No. 19 among small forwards, by Rivals ... Finished No. 84 overall in the 247Sports Composite rankings, good for No. 16 at his position ... Averaged 19.0 points and 8.0 rebounds

per game as a senior ... Attended National Christian Academy (Md.), where Kevin Durant opened his high school career, for his first three seasons ... Capital Beltway League Player of the Year and scoring leader as both a sophomore and junior ... Named to The Washington Post Third Team All-Met as a junior after averaging 20.0 points, 7.0 rebounds and 3.0 assists per game and helping his team to a 24-7 record ... Eclipsed 1,600 career points by his junior year ... Garnered all-tournament accolades at the elite Saint James Invitational Tournament in 2020, alongside players such as Cade Cunningham, Scottie Barnes, Day'Ron Sharpe and Mark Williams ... Played for Team Takeover on the AAU circuit and helped his team reach the 2019 Nike EYBL Peach Jam U16 title game, scoring 28 points in a double-overtime loss ... Graduated as his class salutatorian with a 4.0 GPA.

**Personal:** Full name is Jakai Nigel Robinson ... First name is pronounced Juh-KYE ... Born April 29, 2002 ... Parents are Sheldon Sealy and Junice Robinson ... Father is originally from St. Lucia ... Has an older sister, Jasmine Mason, a younger sister, Jordyn Robinson, and

2021-22 Opposition Canisius UCF at Florida Atlantic Florida A&M vs. Dayton vs. North Texas vs. Alabama at Penn State Clemson Lipscomb vs. Fordham Wake Forest North Carolina Florida State at Virginia Tech at Georgia Tech Notre Dame at Virginia Georgia Tech at Louisville Virginia at Pittsburgh Virginia Tech at Boston College at Syracuse

ROBINSON CAREER / SEASON HIGHS Points Career: N/A Season: N/A ACC: Rebounds Career: N/A Season: N/A ACC: N/A Assists Career: N/A Season: N/A ACC: Steals Career: N/A Season: N/A ACC: **Blocked Shots** Career: N/A Season: N/A ACC: N/A Field Goals Made Career: N/A Season: N/A ACC: N/A **Field Goal Attempts** Career: N/A Season: N/A ACC: N/A 3-Point Field Goals Made Career: N/A Season: N/A ACC: N/A 3-Point Field Goal Attempts Career: N/A Season: N/A ACC: N/A Free Throws Made Career: N/A Season: N/A ACC: N/A Free Throw Attempts Career: N/A Season: N/A ACC: N/A Minutes Career: N/A Season: N/A ACC: \* Recorded more than once with most recent listed

a younger brother, Michael Sealy ... Majoring in community and applied psychological studies ... Favorite athlete is Kevin Durant because of his demeanor and skill set ... Best sports memory is playing in the Peach Jam championship game ... Committed to Miami over Clemson, UConn, Georgetown, NC State and Seton Hall ... Chose Miami because he felt like a priority.

CAREER STATISTICS
Total
3-Point
Free Throws
Rebounds
Scoring
Year GP GS Min Avg FG FGA Pct FG FGA Pct FT FTA Pct Off Def Tot Avg PF FO Ast TO Blk Stl Pts Avg
2021-22 TOTAL -





# SAM WAARDENBURG

#21

Sixth-Year Redshirt Senior | Forward | 6-10 | 225

# Auckland, New Zealand | Rangitoto College

- 20-Point Games: One (in 2021-22)
- 10-Point Games: 19 (seven in 2021-22)
- 10-Rebound Games: Five (zero in 2021-22)
- Five-Assist Games: Two (one in 2021-22)
- Double-Doubles: One (zero in 2021-22)

- Miami's most experienced frontcourt player, as well as its best returning frontcourt defender and rebounder

- Quality 3-point shooter who can also drive to the rim and finish strong
- Added 11 pounds while reducing body fat by eight percent (12 to four) between August 2019 and October 2021, as well as improved his max vert by four inches
- Played just three seasons in his first five years at Miami, as he redshirted in 2016-17 as a midyear enrollee and did not take the court in 2020-21 because of a preseason injury
- Started the first 23 contests of the 2019-20 campaign, then missed a game due to injury and came off the bench in all but one game the rest of the year
- One of three New Zealand natives in a high-major league (Power Five and BIG EAST), along with Virginia's Taine Murray and TCU walk-on Harrison Young, both of whom also hail from Auckland
- After missing the entire 2021-22 season with an injury, started against Canisius (11/9/21) to open this season, posting 10 points, six rebounds, four assists, three blocks and two steals
- Scored a career-high 16 points versus UCF (11/13/21), giving him back-to-back double-digit point totals for the second time as a collegian
- After reaching four-plus assists just three times in 83 outings over his first three active collegiate seasons, did so twice in the first four games of 2021-22
- Led Miami in scoring for the first time as a collegian with a 14-point showing in the win at Penn State (12/1/21), as well as set a career high with four made 3-pointers, including hitting three in the first five minutes
- For the second time in a row, in a win over Clemson (12/4/21) led Miami in scoring and hit four 3-pointers after never previously doing so, as well as scored a career-high 18 points and tied a career high with six made field goals

2021-22				2019-20			
Opposition	Р	R	A	Opposition	Ρ	R	Α
Canisius	10	6	4	Louisville	2	4	1
UCF	16	4	1	Florida Atlantic	9	11	2
at Florida Atlantic	0	5	0	at UCF	2	2	1
Florida A&M	3	8	4	Quinnipiac	4	5	1
vs. Dayton	4	1	0	vs. Missouri State	0	5	1
vs. North Texas	8	3	2	vs. Florida	5	5	1
vs. Alabama	2	0	1	vs. UConn	6	5	0
at Penn State	14	4	3	at Illinois	12	8	1
Clemson	18	3	3	Alabama A&M	11	9	1
Lipscomb	2	4	1	vs. Temple	8	5	1
vs. Fordham	0	5	1	Coppin State	15	11	1
Stetson	12	2	4	at Clemson	7	6	2
NC State	-	-	-	Duke	11	6	0
Wake Forest	-	-	-	at Louisville	5	10	2
Syracuse	7	5	0	Pittsburgh	7	10	3
at Duke	2	4	5	at NC State	1	3	0
at Florida State	8	3	2	Florida State	7	11	1
North Carolina	21	2	2	at Duke	0	5	2
Florida State	8	2	0	at North Carolina	2	2	2
at Virginia Tech	12	4	0	Virginia Tech	9	6	0
at Georgia Tech	8	4	1	at Pittsburgh	5	5	2
Notre Dame	2	3	2	NC State	5	7	0
at Virginia	6	5	2	at Florida State	15	3	1
Georgia Tech	-	-	-	Boston College	-	-	-
at Wake Forest	-	-	-	Wake Forest	9	7	0
at Louisville	-	-	-	at Virginia Tech	3	1	0
Virginia	-	-	-	at Notre Dame	3	4	0
at Pittsburgh	-	-	-	at Georgia Tech	5	3	0
Virginia Tech	-	-	-	Virginia	2	5	1
at Boston College	-	-	-	Syracuse	6	9	3
at Syracuse	-	-	-	vs. Clemson	0	8	0

2018-19					2017-18			
Opposition	P	R	<u>A</u>	<u>Oppos</u>		P	R	<u>A</u>
Lehigh	11	5	2	Gardne	r-Webb	-	-	-
Stephen F. Austin	2	4	5	Navy		-	-	-
Bethune-Cookman	8	4	1	Florida		-	-	-
vs. La Salle	10	4	2	vs. La S		7	2	0
vs. Fresno State	6	4	0	North F		9	6	1
vs. Seton Hall	5	5	0	at Minn		0	1	0
Rutgers	2	3	0	vs. Prin		0	4	0
vs. Yale	0	0	0		University	0	2	0
at Penn	14	3	0		ge Washington	-	-	-
Houston Baptist	6	3	1	at Hawa		-	-	-
Florida Atlantic	4	2	1		Mexico State	0	0	0
Campbell	2	4	1		dle Tennessee	-	-	-
NC State	0	0	0	at Pittsb		-	-	-
at Louisville	2	8	1	at Geor	gia Tech	-	-	-
at Florida State	4	0	0	Florida	State	-	-	-
Wake Forest	6	9	3	at Clem	son	-	-	-
North Carolina	5	3	3	Duke		-	-	-
at Syracuse	0	3	1	at NC S	tate	0	0	0
Florida State	13	2	1	Louisvil	le	0	7	1
Virginia Tech	9	6	3	at Florid	la State	5	1	0
at Virginia	10	3	0	Pittsbur	gh	4	4	1
Notre Dame	2	5	0	at Virgir	nia Tech	3	5	0
at North Carolina	8	3	1	Wake F	orest	12	3	1
Clemson	6	2	0	at Bosto	n College	6	0	0
at Boston College	10	5	2	Virginia		6	0	0
Georgia Tech	7	2	1	Syracus	e	2	4	0
at Wake Forest	4	1	3	at Notre	Dame	6	2	0
at Duke	6	3	2	Boston	College	4	6	1
Pittsburgh	0	1	2	at North	Carolina	3	2	4
at Virginia Tech	0	5	0	Virginia	Tech	0	5	1
vs. Wake Forest	6	5	1	vs. Nort	h Carolina	2	3	3
vs. Virginia Tech	2	6	1	vs. Loy	ola Chicago	0	2	4

Career: 21, vs. North Carolina, 1/18/22	WAARDENBURG CAREER / SEASON HIGHS
Season: 21, vs. North Carolina, 1/18/22 ACC: 21, vs. North Carolina, 1/18/22 Rebounds Career: 11*, vs. Florida State, 1/18/20 Season: 8, vs. Florida State, 1/18/20 Assists Career: 5*, at Duke, 1/8/22 Season: 5, at Duke, 1/8/22 ACC: 5, at Duke, 1/8/22 ACC: 5, at Duke, 1/8/22 Steals Career: 3/*, vs. Clemson, 3/11/20 Season: 2*, at Florida State, 1/11/22 ACC: 3, at Boston College, 2/10/18 Blocked Shots Career: 3/*, vs. Florida State, 1/22/22 ACC: 3*, vs. Florida State, 1/22/22 ACC: 3*, vs. Florida State, 1/22/22 ACC: 3*, vs. Florida State, 1/22/22 Field Goals Made Career: 7, vs. North Carolina, 1/18/22 Season: 7, vs. North Carolina, 1/18/22 Field Goal Attempts Career: 11, at Penn State, 12/1/21 Season: 11, at Penn State, 12/1/21 Season: 11, at Penn State, 12/1/21 ACC: 10, vs. Clemson, 12/4/21 3-Point Field Goals Made Career: 5, vs. North Carolina, 1/18/22 Season: 5, vs. North Carolina, 1/18/22 Season: 5, vs. North Carolina, 1/18/22 ACC: 5, vs. North Carolina, 1/18/22 ACC: 5, vs. North Carolina, 1/18/22 Season: 8, at Penn State, 12/1/21 ACC: 10, vs. Clemson, 12/4/21 Free Throws Made Career: 8, at Penn State, 12/1/21 ACC: 7, vs. Clemson, 12/4/21 Free Throws Made Career: 9, vs. Alabama A&M, 12/14/19 Season: 4*, vs. UCF, 11/13/21 ACC: 6*, at Florida State, 2/8/20 Free Throw Attempts Career: 9, vs. Alabama A&M, 12/14/19 Season: 6, vs. Canisius, 11/9/21 ACC: 6*, at Florida State, 2/8/20 Minutes Career: 41, vs. Florida State, 1/18/20 Season: 37, vs. Florida State, 1/18/20	
ACC: 21, vs. North Carolina, 1/18/22  Rebounds Career: 11*, vs. Florida State, 1/18/20 Season: 8, vs. Florida State, 1/18/20 Assists Career: 5*, at Duke, 1/8/22 Season: 5, at Duke, 1/8/22 ACC: 5, at Duke, 1/8/22 Steals Career: 3^*, vs. Clemson, 3/11/20 Season: 2*, at Florida State, 1/11/22 ACC: 3, at Boston College, 2/10/18 Blocked Shots Career: 3*, vs. Florida State, 1/22/22 Season: 3*, vs. Florida State, 1/22/22 Season: 3*, vs. Florida State, 1/22/22 Season: 3*, vs. Florida State, 1/22/22 Field Goals Made Career: 7, vs. North Carolina, 1/18/22 Season: 7, vs. North Carolina, 1/18/22 Field Goal Attempts Career: 11, at Penn State, 12/1/21 Season: 11, at Penn State, 12/1/21 Season: 11, at Penn State, 12/1/21 Season: 11, at Penn State, 12/1/21 ACC: 10, vs. Clemson, 12/4/21 3-Point Field Goals Made Career: 5, vs. North Carolina, 1/18/22 Season: 5, vs. North Carolina, 1/18/22 Season: 5, vs. North Carolina, 1/18/22 Season: 6, vs. North Carolina, 1/18/22 Season: 6, vs. North Carolina, 1/18/22 Season: 4*, vs. UCF, 11/13/21 ACC: 7, vs. Clemson, 12/4/21 Free Throws Made Career: 6, at Florida State, 2/8/20 Season: 4*, vs. UCF, 11/13/21 ACC: 6, at Florida State, 2/8/20 Free Throw Attempts Career: 9, vs. Alabama A&M, 12/14/19 Season: 6, vs. Canisius, 11/9/21 ACC: 6*, at Florida State, 2/8/20 Minutes Career: 41, vs. Florida State, 1/18/20 Season: 37, vs. Florida State, 1/18/20	
Rebounds Career: 11*, vs. Florida State, 1/18/20 Season: 8, vs. Florida A&M, 11/21/21 ACC: 11, vs. Florida State, 1/18/20 Assists Career: 5*, at Duke, 1/8/22 Season: 5, at Duke, 1/8/22 Season: 5, at Duke, 1/8/22 Steals Career: 3^*, vs. Clemson, 3/11/20 Season: 2*, at Florida State, 1/11/22 ACC: 3, at Boston College, 2/10/18 Blocked Shots Career: 3*, vs. Florida State, 1/22/22 Season: 3*, vs. Florida State, 1/22/22 ACC: 3*, vs. Florida State, 1/22/22 Field Goals Made Career: 7, vs. North Carolina, 1/18/22 Season: 7, vs. North Carolina, 1/18/22 Field Goal Attempts Career: 11, at Penn State, 12/1/21 Season: 11, at Penn State, 12/1/21 Season: 11, at Penn State, 12/1/21 ACC: 10, vs. Clemson, 12/4/21 3-Point Field Goals Made Career: 5, vs. North Carolina, 1/18/22 Season: 6, vs. North Carolina, 1/18/22 Season: 6, vs. North Carolina, 1/18/22 Season: 8, at Penn State, 12/1/21 Season: 8, at Penn State, 12/1/21 Season: 8, at Penn State, 12/1/21 Season: 4*, vs. Clemson, 12/4/21 Free Throws Made Career: 9, vs. Alabama A&M, 12/14/19 Season: 6, vs. Canisius, 11/9/21 ACC: 6*, at Florida State, 2/8/20 Minutes Career: 41, vs. Florida State, 1/18/20 Season: 37, vs. Florida State, 1/18/20 Season: 37, vs. Florida State, 1/18/20	
Career: 11*, vs. Florida State, 1/18/20 Season: 8, vs. Florida A&M, 11/21/21 ACC: 11, vs. Florida State, 1/18/20 Assists Career: 5*, at Duke, 1/8/22 Season: 5, at Duke, 1/8/22 ACC: 5, at Duke, 1/8/22 Steals Career: 3^*, vs. Clemson, 3/11/20 Season: 2*, at Florida State, 1/11/22 ACC: 3, at Boston College, 2/10/18 Blocked Shots Career: 3*, vs. Florida State, 1/22/22 Season: 3*, vs. Florida State, 1/22/22 Season: 3*, vs. Florida State, 1/22/22 ACC: 3*, vs. Florida State, 1/22/22 Field Goals Made Career: 7, vs. North Carolina, 1/18/22 Season: 7, vs. North Carolina, 1/18/22 Field Goal Attempts Career: 11, at Penn State, 12/1/21 Season: 11, at Penn State, 12/1/21 Season: 11, at Penn State, 12/1/21 Season: 5, vs. North Carolina, 1/18/22 Season: 8, at Penn State, 12/1/21 ACC: 5, vs. North Carolina, 1/18/22 3-Point Field Goal Attempts Career: 8, at Penn State, 12/1/21 Season: 4*, vs. Clemson, 12/4/21 Free Throws Made Career: 6, at Florida State, 2/8/20 Season: 4*, vs. UCF, 11/13/21 ACC: 6, at Florida State, 2/8/20 Free Throw Attempts Career: 9, vs. Alabama A&M, 12/14/19 Season: 6, vs. Canisius, 11/9/21 ACC: 6*, at Florida State, 2/8/20 Minutes Career: 41, vs. Florida State, 1/18/20 Season: 37, vs. Florida State, 1/18/20	
Season: 8, vs. Florida A&M, 11/21/21 ACC: 11, vs. Florida State, 1/18/20 Assists Career: 5*, at Duke, 1/8/22 Season: 5, at Duke, 1/8/22 ACC: 5, at Duke, 1/8/22 Steals Career: 3^*, vs. Clemson, 3/11/20 Season: 2*, at Florida State, 1/11/22 ACC: 3, at Boston College, 2/10/18 Blocked Shots Career: 3*, vs. Florida State, 1/22/22 Season: 3*, vs. Florida State, 1/22/22 ACC: 3*, vs. Florida State, 1/22/22 ACC: 3*, vs. Florida State, 1/22/22 Field Goals Made Career: 7, vs. North Carolina, 1/18/22 Season: 7, vs. North Carolina, 1/18/22 Field Goal Attempts Career: 11, at Penn State, 12/1/21 Season: 11, at Penn State, 12/1/21 Season: 11, at Penn State, 12/1/21 Season: 10, vs. Clemson, 12/4/21 3-Point Field Goals Made Career: 5, vs. North Carolina, 1/18/22 Season: 5, vs. North Carolina, 1/18/22 Season: 5, vs. North Carolina, 1/18/22 Season: 8, at Penn State, 12/1/21 ACC: 5, vs. North Carolina, 1/18/22 Season: 8, at Penn State, 12/1/21 ACC: 7, vs. Clemson, 12/4/21 Free Throws Made Career: 6, at Florida State, 2/8/20 Season: 4*, vs. UCF, 11/13/21 ACC: 6, at Florida State, 2/8/20 Free Throw Attempts Career: 9, vs. Alabama A&M, 12/14/19 Season: 6, vs. Canisius, 11/9/21 ACC: 6*, at Florida State, 2/8/20 Minutes Career: 41, vs. Florida State, 1/18/20 Season: 37, vs. Florida State, 1/18/20	
ACC: 11, vs. Florida State, 1/18/20  Assists  Career: 5*, at Duke, 1/8/22 Season: 5, at Duke, 1/8/22 ACC: 5, at Duke, 1/8/22 Steals  Career: 3^*, vs. Clemson, 3/11/20 Season: 2*, at Florida State, 1/11/22 ACC: 3, at Boston College, 2/10/18  Blocked Shots  Career: 3*, vs. Florida State, 1/22/22 Season: 3*, vs. Florida State, 1/22/22 ACC: 3*, vs. Florida State, 1/22/22 Field Goals Made  Career: 7, vs. North Carolina, 1/18/22 Season: 7, vs. North Carolina, 1/18/22 Field Goal Attempts  Career: 11, at Penn State, 12/1/21 Season: 11, at Penn State, 12/1/21 Season: 11, at Penn State, 12/1/21 Season: 10, vs. Clemson, 12/4/21 3-Point Field Goals Made  Career: 5, vs. North Carolina, 1/18/22 Season: 5, vs. North Carolina, 1/18/22 Season: 5, vs. North Carolina, 1/18/22 Season: 8, at Penn State, 12/1/21 ACC: 5, vs. North Carolina, 1/18/22 ACC: 7, vs. Clemson, 12/4/21 Free Throws Made Career: 8, at Penn State, 12/1/21 ACC: 7, vs. Clemson, 12/4/21 Free Throws Made Career: 6, at Florida State, 2/8/20 Season: 4*, vs. UCF, 11/13/21 ACC: 6, at Florida State, 2/8/20 Free Throw Attempts Career: 9, vs. Alabama A&M, 12/14/19 Season: 6, vs. Canisius, 11/9/21 ACC: 6*, at Florida State, 2/8/20 Minutes Career: 41, vs. Florida State, 1/18/20 Season: 37, vs. Florida State, 1/18/20 Season: 37, vs. Florida State, 1/18/20	
Assists Career: 5*, at Duke, 1/8/22 Season: 5, at Duke, 1/8/22 ACC: 5, at Duke, 1/8/22 Steals Career: 3^*, vs. Clemson, 3/11/20 Season: 2*, at Florida State, 1/11/22 ACC: 3, at Boston College, 2/10/18 Blocked Shots Career: 3*, vs. Florida State, 1/22/22 Season: 3*, vs. Florida State, 1/22/22 ACC: 3*, vs. Florida State, 1/22/22 Field Goals Made Career: 7, vs. North Carolina, 1/18/22 Season: 7, vs. North Carolina, 1/18/22 Field Goal Attempts Career: 11, at Penn State, 12/1/21 Season: 11, at Penn State, 12/1/21 Season: 11, at Penn State, 12/1/21 ACC: 10, vs. Clemson, 12/4/21 3-Point Field Goal Made Career: 5, vs. North Carolina, 1/18/22 Season: 5, vs. North Carolina, 1/18/22 ACC: 7, vs. Clemson, 12/4/21 3-Point Field Goal Attempts Career: 8, at Penn State, 12/1/21 Season: 8, at Penn State, 12/1/21 ACC: 7, vs. Clemson, 12/4/21 Free Throws Made Career: 6, at Florida State, 2/8/20 Season: 4*, vs. UCF, 11/13/21 ACC: 6, at Florida State, 2/8/20 Free Throw Attempts Career: 9, vs. Alabama A&M, 12/14/19 Season: 6, vs. Canisius, 11/9/21 ACC: 6*, at Florida State, 1/18/20 Season: 37, vs. Florida State, 1/18/20 Season: 37, vs. Florida State, 1/18/20 Season: 37, vs. Florida State, 1/18/20	
Career: 5*, at Duke, 1/8/22 Season: 5, at Duke, 1/8/22 ACC: 5, at Duke, 1/8/22 Steals Career: 3^*, vs. Clemson, 3/11/20 Season: 2*, at Florida State, 1/11/22 ACC: 3, at Boston College, 2/10/18 Blocked Shots Career: 3*, vs. Florida State, 1/22/22 Season: 3*, vs. Florida State, 1/22/22 Season: 3*, vs. Florida State, 1/22/22 ACC: 3*, vs. Florida State, 1/22/22 Field Goals Made Career: 7, vs. North Carolina, 1/18/22 Season: 7, vs. North Carolina, 1/18/22 Field Goal Attempts Career: 11, at Penn State, 12/1/21 Season: 11, at Penn State, 12/1/21 ACC: 10, vs. Clemson, 12/4/21 3-Point Field Goals Made Career: 5, vs. North Carolina, 1/18/22 Season: 8, at Penn State, 12/1/21 Season: 8, at Penn State, 12/1/21 Season: 8, at Penn State, 12/1/21 Season: 4*, vs. Clemson, 12/4/21 Free Throws Made Career: 6, at Florida State, 2/8/20 Season: 4*, vs. UCF, 11/13/21 ACC: 6, at Florida State, 2/8/20 Free Throw Attempts Career: 9, vs. Alabama A&M, 12/14/19 Season: 6, vs. Canisius, 11/9/21 ACC: 6*, at Florida State, 2/8/20 Minutes Career: 41, vs. Florida State, 1/18/20 Season: 37, vs. Florida State, 1/18/20 Season: 37, vs. Florida State, 1/18/20	
Season: 5, at Duke, 1/8/22 ACC: 5, at Duke, 1/8/22 Steals Career: 3^*, vs. Clemson, 3/11/20 Season: 2*, at Florida State, 1/11/22 ACC: 3, at Boston College, 2/10/18 Blocked Shots Career: 3*, vs. Florida State, 1/22/22 Season: 3*, vs. Florida State, 1/22/22 ACC: 3*, vs. Florida State, 1/22/22 Field Goals Made Career: 7, vs. North Carolina, 1/18/22 Season: 7, vs. North Carolina, 1/18/22 ACC: 7, vs. North Carolina, 1/18/22 Field Goal Attempts Career: 11, at Penn State, 12/1/21 Season: 11, at Penn State, 12/1/21 Season: 10, vs. Clemson, 12/4/21 3-Point Field Goals Made Career: 5, vs. North Carolina, 1/18/22 Season: 8, at Penn State, 12/1/21 ACC: 7, vs. Clemson, 12/4/21 Free Throws Made Career: 6, at Florida State, 2/8/20 Season: 4*, vs. UCF, 11/13/21 ACC: 6, at Florida State, 2/8/20 Free Throw Attempts Career: 9, vs. Alabama A&M, 12/14/19 Season: 6, vs. Canisius, 11/9/21 ACC: 6*, at Florida State, 2/8/20 Minutes Career: 41, vs. Florida State, 1/18/20 Season: 37, vs. Florida State, 1/18/20 Season: 37, vs. Florida State, 1/18/20	
Steals  Career: 3^*, vs. Clemson, 3/11/20  Season: 2*, at Florida State, 1/11/22  ACC: 3, at Boston College, 2/10/18  Blocked Shots Career: 3*, vs. Florida State, 1/22/22  Season: 3*, vs. Florida State, 1/22/22  ACC: 3*, vs. Florida State, 1/22/22  Field Goals Made Career: 7, vs. North Carolina, 1/18/22  Season: 7, vs. North Carolina, 1/18/22  ACC: 7, vs. North Carolina, 1/18/22  Field Goal Attempts Career: 11, at Penn State, 12/1/21  Season: 11, at Penn State, 12/1/21  ACC: 10, vs. Clemson, 12/4/21  3-Point Field Goals Made Career: 5, vs. North Carolina, 1/18/22  Season: 5, vs. North Carolina, 1/18/22  ACC: 5, vs. North Carolina, 1/18/22  3-Point Field Goal Attempts Career: 8, at Penn State, 12/1/21  Season: 8, at Penn State, 12/1/21  Season: 8, at Penn State, 12/1/21  ACC: 7, vs. Clemson, 12/4/21  Free Throws Made Career: 6, at Florida State, 2/8/20  Season: 4*, vs. UCF, 11/13/21  ACC: 6, at Florida State, 2/8/20  Free Throw Attempts Career: 9, vs. Alabama A&M, 12/14/19  Season: 6, vs. Canisius, 11/9/21  ACC: 6*, at Florida State, 2/8/20  Minutes Career: 41, vs. Florida State, 1/18/20  Season: 37, vs. Florida State, 1/18/20  Season: 37, vs. Florida State, 1/18/20	Career: 5*, at Duke, 1/8/22
Steals  Career: 3^*, vs. Clemson, 3/11/20  Season: 2*, at Florida State, 1/11/22  ACC: 3, at Boston College, 2/10/18  Blocked Shots Career: 3*, vs. Florida State, 1/22/22  Season: 3*, vs. Florida State, 1/22/22  ACC: 3*, vs. Florida State, 1/22/22  Field Goals Made Career: 7, vs. North Carolina, 1/18/22  Season: 7, vs. North Carolina, 1/18/22  ACC: 7, vs. North Carolina, 1/18/22  Field Goal Attempts Career: 11, at Penn State, 12/1/21  Season: 11, at Penn State, 12/1/21  ACC: 10, vs. Clemson, 12/4/21  3-Point Field Goals Made Career: 5, vs. North Carolina, 1/18/22  Season: 5, vs. North Carolina, 1/18/22  ACC: 5, vs. North Carolina, 1/18/22  3-Point Field Goal Attempts Career: 8, at Penn State, 12/1/21  Season: 8, at Penn State, 12/1/21  Season: 8, at Penn State, 12/1/21  ACC: 7, vs. Clemson, 12/4/21  Free Throws Made Career: 6, at Florida State, 2/8/20  Season: 4*, vs. UCF, 11/13/21  ACC: 6, at Florida State, 2/8/20  Free Throw Attempts Career: 9, vs. Alabama A&M, 12/14/19  Season: 6, vs. Canisius, 11/9/21  ACC: 6*, at Florida State, 2/8/20  Minutes Career: 41, vs. Florida State, 1/18/20  Season: 37, vs. Florida State, 1/18/20  Season: 37, vs. Florida State, 1/18/20	Season: 5, at Duke, 1/8/22
Career: 3^*, vs. Clemson, 3/11/20 Season: 2*, at Florida State, 1/11/22 ACC: 3, at Boston College, 2/10/18 Blocked Shots Career: 3*, vs. Florida State, 1/22/22 Season: 3*, vs. Florida State, 1/22/22 ACC: 3*, vs. Florida State, 1/22/22 Field Goals Made Career: 7, vs. North Carolina, 1/18/22 Season: 7, vs. North Carolina, 1/18/22 ACC: 7, vs. North Carolina, 1/18/22 Field Goal Attempts Career: 11, at Penn State, 12/1/21 Season: 11, at Penn State, 12/1/21 ACC: 10, vs. Clemson, 12/4/21 3-Point Field Goals Made Career: 5, vs. North Carolina, 1/18/22 Season: 5, vs. North Carolina, 1/18/22 Season: 5, vs. North Carolina, 1/18/22 3-Point Field Goal Attempts Career: 8, at Penn State, 12/1/21 Season: 8, at Penn State, 12/1/21 ACC: 7, vs. Clemson, 12/4/21 Free Throws Made Career: 6, at Florida State, 2/8/20 Season: 4*, vs. UCF, 11/13/21 ACC: 6, at Florida State, 2/8/20 Free Throw Attempts Career: 9, vs. Alabama A&M, 12/14/19 Season: 6, vs. Canisius, 11/9/21 ACC: 6*, at Florida State, 2/8/20 Minutes Career: 41, vs. Florida State, 1/18/20 Season: 37, vs. Florida State, 1/18/20 Season: 37, vs. Florida State, 1/18/20	ACC. 5, at Duke, 1/6/22
Season: 2*, at Florida State, 1/11/22 ACC: 3, at Boston College, 2/10/18 Blocked Shots Career: 3*, vs. Florida State, 1/22/22 Season: 3*, vs. Florida State, 1/22/22 ACC: 3*, vs. Florida State, 1/22/22 Field Goals Made Career: 7, vs. North Carolina, 1/18/22 Season: 7, vs. North Carolina, 1/18/22 ACC: 7, vs. North Carolina, 1/18/22 Field Goal Attempts Career: 11, at Penn State, 12/1/21 Season: 11, at Penn State, 12/1/21 ACC: 10, vs. Clemson, 12/4/21 3-Point Field Goals Made Career: 5, vs. North Carolina, 1/18/22 Season: 5, vs. North Carolina, 1/18/22 Season: 5, vs. North Carolina, 1/18/22 3-Point Field Goal Attempts Career: 8, at Penn State, 12/1/21 Season: 4*, vs. Clemson, 12/4/21 Free Throws Made Career: 6, at Florida State, 2/8/20 Season: 4*, vs. UCF, 11/13/21 ACC: 6, at Florida State, 2/8/20 Free Throw Attempts Career: 9, vs. Alabama A&M, 12/14/19 Season: 6, vs. Canisius, 11/9/21 ACC: 6*, at Florida State, 2/8/20 Minutes Career: 41, vs. Florida State, 1/18/20 Season: 37, vs. Florida State, 1/18/20	
ACC: 3, at Boston College, 2/10/18  Blocked Shots  Career: 3*, vs. Florida State, 1/22/22 Season: 3*, vs. Florida State, 1/22/22 ACC: 3*, vs. Florida State, 1/22/22 Field Goals Made Career: 7, vs. North Carolina, 1/18/22 Season: 7, vs. North Carolina, 1/18/22 ACC: 7, vs. North Carolina, 1/18/22 Field Goal Attempts Career: 11, at Penn State, 12/1/21 Season: 11, at Penn State, 12/1/21 ACC: 10, vs. Clemson, 12/4/21 3-Point Field Goals Made Career: 5, vs. North Carolina, 1/18/22 Season: 5, vs. North Carolina, 1/18/22 Season: 5, vs. North Carolina, 1/18/22 3-Point Field Goal Attempts Career: 8, at Penn State, 12/1/21 Season: 8, at Penn State, 12/1/21 ACC: 7, vs. Clemson, 12/4/21 Free Throws Made Career: 6, at Florida State, 2/8/20 Season: 4*, vs. UCF, 11/13/21 ACC: 6, at Florida State, 2/8/20 Free Throw Attempts Career: 9, vs. Alabama A&M, 12/14/19 Season: 6, vs. Canisius, 11/9/21 ACC: 6*, at Florida State, 2/8/20 Minutes Career: 41, vs. Florida State, 1/18/20 Season: 37, vs. Florida State, 1/18/20 Season: 37, vs. Florida State, 1/18/20	
Blocked Shots Career: 3*, vs. Florida State, 1/22/22 Season: 3*, vs. Florida State, 1/22/22 ACC: 3*, vs. Florida State, 1/22/22 Field Goals Made Career: 7, vs. North Carolina, 1/18/22 Season: 7, vs. North Carolina, 1/18/22 ACC: 7, vs. North Carolina, 1/18/22 Field Goal Attempts Career: 11, at Penn State, 12/1/21 Season: 11, at Penn State, 12/1/21 ACC: 10, vs. Clemson, 12/4/21 3-Point Field Goals Made Career: 5, vs. North Carolina, 1/18/22 Season: 5, vs. North Carolina, 1/18/22 Season: 5, vs. North Carolina, 1/18/22 ACC: 5, vs. North Carolina, 1/18/22 Season: 8, at Penn State, 12/1/21 ACC: 7, vs. Clemson, 12/4/21 Free Throws Made Career: 8, at Penn State, 12/1/21 ACC: 7, vs. Clemson, 12/4/21 Free Throws Made Career: 6, at Florida State, 2/8/20 Season: 4*, vs. UCF, 11/13/21 ACC: 6, at Florida State, 2/8/20 Free Throw Attempts Career: 9, vs. Alabama A&M, 12/14/19 Season: 6, vs. Canisius, 11/9/21 ACC: 6*, at Florida State, 2/8/20 Minutes Career: 41, vs. Florida State, 1/18/20 Season: 37, vs. Florida State, 1/18/20 Season: 37, vs. Florida State, 1/18/20	
Career: 3*, vs. Florida State, 1/22/22 Season: 3*, vs. Florida State, 1/22/22 ACC: 3*, vs. Florida State, 1/22/22 Field Goals Made Career: 7, vs. North Carolina, 1/18/22 Season: 7, vs. North Carolina, 1/18/22 ACC: 7, vs. North Carolina, 1/18/22 ACC: 7, vs. North Carolina, 1/18/22 Field Goal Attempts Career: 11, at Penn State, 12/1/21 Season: 11, at Penn State, 12/1/21 ACC: 10, vs. Clemson, 12/4/21 3-Point Field Goals Made Career: 5, vs. North Carolina, 1/18/22 Season: 5, vs. North Carolina, 1/18/22 Season: 5, vs. North Carolina, 1/18/22 ACC: 5, vs. North Carolina, 1/18/22 3-Point Field Goal Attempts Career: 8, at Penn State, 12/1/21 Season: 8, at Penn State, 12/1/21 ACC: 7, vs. Clemson, 12/4/21 Free Throws Made Career: 6, at Florida State, 2/8/20 Season: 4*, vs. UCF, 11/13/21 ACC: 6, at Florida State, 2/8/20 Free Throw Attempts Career: 9, vs. Alabama A&M, 12/14/19 Season: 6, vs. Canisius, 11/9/21 ACC: 6*, at Florida State, 2/8/20 Minutes Career: 41, vs. Florida State, 1/18/20 Season: 37, vs. Florida State, 1/18/20 Season: 37, vs. Florida State, 1/18/20	
Season: 3*, vs. Florida State, 1/22/22 ACC: 3*, vs. Florida State, 1/22/22 Field Goals Made Career: 7, vs. North Carolina, 1/18/22 Season: 7, vs. North Carolina, 1/18/22 ACC: 7, vs. North Carolina, 1/18/22 ACC: 7, vs. North Carolina, 1/18/22 Field Goal Attempts Career: 11, at Penn State, 12/1/21 Season: 11, at Penn State, 12/1/21 ACC: 10, vs. Clemson, 12/4/21 3-Point Field Goals Made Career: 5, vs. North Carolina, 1/18/22 Season: 5, vs. North Carolina, 1/18/22 Season: 5, vs. North Carolina, 1/18/22 3-Point Field Goal Attempts Career: 8, at Penn State, 12/1/21 Season: 8, at Penn State, 12/1/21 Season: 8, at Penn State, 12/1/21 Free Throws Made Career: 6, at Florida State, 2/8/20 Season: 4*, vs. UCF, 11/1/3/21 ACC: 6, at Florida State, 2/8/20 Free Throw Attempts Career: 9, vs. Alabama A&M, 12/14/19 Season: 6, vs. Canisius, 11/9/21 ACC: 6*, at Florida State, 2/8/20 Minutes Career: 41, vs. Florida State, 1/18/20 Season: 37, vs. Florida State, 1/18/20 Season: 37, vs. Florida State, 1/18/20	
Field Goals Made Career: 7, vs. North Carolina, 1/18/22 Season: 7, vs. North Carolina, 1/18/22 ACC: 7, vs. North Carolina, 1/18/22 Field Goal Attempts Career: 11, at Penn State, 12/1/21 Season: 11, at Penn State, 12/1/21 ACC: 10, vs. Clemson, 12/4/21 3-Point Field Goals Made Career: 5, vs. North Carolina, 1/18/22 Season: 5, vs. North Carolina, 1/18/22 ACC: 5, vs. North Carolina, 1/18/22 3-Point Field Goal Attempts Career: 8, at Penn State, 12/1/21 Season: 8, at Penn State, 12/1/21 Season: 8, at Penn State, 12/1/21 ACC: 7, vs. Clemson, 12/4/21 Free Throws Made Career: 6, at Florida State, 2/8/20 Season: 4*, vs. UCF, 11/13/21 ACC: 6, at Florida State, 2/8/20 Free Throw Attempts Career: 9, vs. Alabama A&M, 12/14/19 Season: 6, vs. Canisius, 11/9/21 ACC: 6*, at Florida State, 2/8/20 Minutes Career: 41, vs. Florida State, 1/18/20 Season: 37, vs. Florida State, 1/18/20 Season: 37, vs. Florida State, 1/18/20	Career: 3*, vs. Florida State, 1/22/22
Field Goals Made Career: 7, vs. North Carolina, 1/18/22 Season: 7, vs. North Carolina, 1/18/22 ACC: 7, vs. North Carolina, 1/18/22 Field Goal Attempts Career: 11, at Penn State, 12/1/21 Season: 11, at Penn State, 12/1/21 ACC: 10, vs. Clemson, 12/4/21 3-Point Field Goals Made Career: 5, vs. North Carolina, 1/18/22 Season: 5, vs. North Carolina, 1/18/22 ACC: 5, vs. North Carolina, 1/18/22 3-Point Field Goal Attempts Career: 8, at Penn State, 12/1/21 Season: 8, at Penn State, 12/1/21 Season: 8, at Penn State, 12/1/21 ACC: 7, vs. Clemson, 12/4/21 Free Throws Made Career: 6, at Florida State, 2/8/20 Season: 4*, vs. UCF, 11/13/21 ACC: 6, at Florida State, 2/8/20 Free Throw Attempts Career: 9, vs. Alabama A&M, 12/14/19 Season: 6, vs. Canisius, 11/9/21 ACC: 6*, at Florida State, 2/8/20 Minutes Career: 41, vs. Florida State, 1/18/20 Season: 37, vs. Florida State, 1/18/20 Season: 37, vs. Florida State, 1/18/20	Season: 3*, vs. Florida State, 1/22/22
Field Goals Made Career: 7, vs. North Carolina, 1/18/22 Season: 7, vs. North Carolina, 1/18/22 ACC: 7, vs. North Carolina, 1/18/22 Field Goal Attempts Career: 11, at Penn State, 12/1/21 Season: 11, at Penn State, 12/1/21 ACC: 10, vs. Clemson, 12/4/21 3-Point Field Goals Made Career: 5, vs. North Carolina, 1/18/22 Season: 5, vs. North Carolina, 1/18/22 ACC: 5, vs. North Carolina, 1/18/22 3-Point Field Goal Attempts Career: 8, at Penn State, 12/1/21 Season: 8, at Penn State, 12/1/21 Season: 8, at Penn State, 12/1/21 ACC: 7, vs. Clemson, 12/4/21 Free Throws Made Career: 6, at Florida State, 2/8/20 Season: 4*, vs. UCF, 11/13/21 ACC: 6, at Florida State, 2/8/20 Free Throw Attempts Career: 9, vs. Alabama A&M, 12/14/19 Season: 6, vs. Canisius, 11/9/21 ACC: 6*, at Florida State, 2/8/20 Minutes Career: 41, vs. Florida State, 1/18/20 Season: 37, vs. Florida State, 1/18/20 Season: 37, vs. Florida State, 1/18/20	ACC: 3*, vs. Florida State, 1/22/22
Season: 7, vs. North Carolina, 1/18/22 ACC: 7, vs. North Carolina, 1/18/22 Field Goal Attempts Career: 11, at Penn State, 12/1/21 Season: 17, at Penn State, 12/1/21 ACC: 10, vs. Clemson, 12/4/21 3-Point Field Goals Made Career: 5, vs. North Carolina, 1/18/22 Season: 5, vs. North Carolina, 1/18/22 ACC: 5, vs. North Carolina, 1/18/22 3-Point Field Goal Attempts Career: 8, at Penn State, 12/1/21 Season: 8, at Penn State, 12/1/21 ACC: 7, vs. Clemson, 12/4/21 Free Throws Made Career: 6, at Florida State, 2/8/20 Season: 4*, vs. UCF, 11/1/3/21 ACC: 6, at Florida State, 2/8/20 Free Throw Attempts Career: 9, vs. Alabama A&M, 12/14/19 Season: 6, vs. Canisius, 11/9/21 ACC: 6*, at Florida State, 2/8/20 Minutes Career: 41, vs. Florida State, 1/18/20 Season: 37, vs. Florida State, 1/18/20 Season: 37, vs. Florida State, 1/18/20	Field Goals Made
ACC: 7, vs. North Carolina, 1/18/22  Field Goal Attempts Career: 11, at Penn State, 12/1/21 Season: 11, at Penn State, 12/1/21 ACC: 10, vs. Clemson, 12/4/21  3-Point Field Goals Made Career: 5, vs. North Carolina, 1/18/22 Season: 5, vs. North Carolina, 1/18/22 ACC: 5, vs. North Carolina, 1/18/22 ACC: 5, vs. North Carolina, 1/18/22 3-Point Field Goal Attempts Career: 8, at Penn State, 12/1/21 Season: 8, at Penn State, 12/1/21 ACC: 7, vs. Clemson, 12/4/21 Free Throws Made Career: 6, at Florida State, 2/8/20 Season: 4*, vs. UCF, 11/13/21 ACC: 6, at Florida State, 2/8/20 Free Throw Attempts Career: 9, vs. Alabama A&M, 12/14/19 Season: 6, vs. Canisius, 11/9/21 ACC: 6*, at Florida State, 2/8/20 Minutes Career: 41, vs. Florida State, 1/18/20 Season: 37, vs. Florida State, 1/18/20 Season: 37, vs. Florida State, 1/18/20	Career: 7, vs. North Carolina, 1/18/22
ACC: 7, vs. North Carolina, 1/18/22  Field Goal Attempts Career: 11, at Penn State, 12/1/21 Season: 11, at Penn State, 12/1/21 ACC: 10, vs. Clemson, 12/4/21  3-Point Field Goals Made Career: 5, vs. North Carolina, 1/18/22 Season: 5, vs. North Carolina, 1/18/22 ACC: 5, vs. North Carolina, 1/18/22 ACC: 5, vs. North Carolina, 1/18/22 3-Point Field Goal Attempts Career: 8, at Penn State, 12/1/21 Season: 8, at Penn State, 12/1/21 ACC: 7, vs. Clemson, 12/4/21 Free Throws Made Career: 6, at Florida State, 2/8/20 Season: 4*, vs. UCF, 11/13/21 ACC: 6, at Florida State, 2/8/20 Free Throw Attempts Career: 9, vs. Alabama A&M, 12/14/19 Season: 6, vs. Canisius, 11/9/21 ACC: 6*, at Florida State, 2/8/20 Minutes Career: 41, vs. Florida State, 1/18/20 Season: 37, vs. Florida State, 1/18/20 Season: 37, vs. Florida State, 1/18/20	Season: 7, vs. North Carolina, 1/18/22
Career: 11, at Penn State, 12/1/21 Season: 11, at Penn State, 12/1/21 ACC: 10, vs. Clemson, 12/4/21 3-Point Field Goals Made Career: 5, vs. North Carolina, 1/18/22 Season: 5, vs. North Carolina, 1/18/22 ACC: 5, vs. North Carolina, 1/18/22 ACC: 5, vs. North Carolina, 1/18/22 3-Point Field Goal Attempts Career: 8, at Penn State, 12/1/21 Season: 8, at Penn State, 12/1/21 ACC: 7, vs. Clemson, 12/4/21 Free Throws Made Career: 6, at Florida State, 2/8/20 Season: 4*, vs. UCF, 11/13/21 ACC: 6, at Florida State, 2/8/20 Free Throw Attempts Career: 9, vs. Alabama A&M, 12/14/19 Season: 6, vs. Canisius, 11/9/21 ACC: 6*, at Florida State, 2/8/20 Minutes Career: 41, vs. Florida State, 1/18/20 Season: 37, vs. Florida State, 1/18/20 Season: 37, vs. Florida State, 1/12/22	ACC: 7, vs. North Carolina, 1/18/22
Season: 11, at Penn State, 12/1/21 ACC: 10, vs. Clemson, 12/4/21 3-Point Field Goals Made Career: 5, vs. North Carolina, 1/18/22 Season: 5, vs. North Carolina, 1/18/22 ACC: 5, vs. North Carolina, 1/18/22 3-Point Field Goal Attempts Career: 8, at Penn State, 12/1/21 Season: 8, at Penn State, 12/1/21 ACC: 7, vs. Clemson, 12/4/21 Free Throws Made Career: 6, at Florida State, 2/8/20 Season: 4*, vs. UCF, 11/13/21 ACC: 6, at Florida State, 2/8/20 Free Throw Attempts Career: 9, vs. Alabama A&M, 12/14/19 Season: 6, vs. Canisius, 11/9/21 ACC: 6*, at Florida State, 2/8/20 Minutes Career: 41, vs. Florida State, 1/18/20 Season: 37, vs. Florida State, 1/18/20 Season: 37, vs. Florida State, 1/12/22	
ACC: 10, vs. Clemson, 12/4/21 3-Point Field Goals Made Career: 5, vs. North Carolina, 1/18/22 Season: 5, vs. North Carolina, 1/18/22 ACC: 5, vs. North Carolina, 1/18/22 3-Point Field Goal Attempts Career: 8, at Penn State, 12/1/21 Season: 8, at Penn State, 12/1/21 ACC: 7, vs. Clemson, 12/4/21 Free Throws Made Career: 6, at Florida State, 2/8/20 Season: 4*, vs. UCF, 11/1/3/21 ACC: 6, at Florida State, 2/8/20 Free Throw Attempts Career: 9, vs. Alabama A&M, 12/14/19 Season: 6, vs. Canisius, 11/9/21 ACC: 6*, at Florida State, 2/8/20 Minutes Career: 41, vs. Florida State, 1/18/20 Season: 37, vs. Florida State, 1/18/20 Season: 37, vs. Florida State, 1/12/22	Career: 11, at Penn State, 12/1/21
3-Point Field Goals Made Career: 5, vs. North Carolina, 1/18/22 Season: 5, vs. North Carolina, 1/18/22 ACC: 5, vs. North Carolina, 1/18/22 3-Point Field Goal Attempts Career: 8, at Penn State, 12/1/21 Season: 8, at Penn State, 12/1/21 ACC: 7, vs. Clemson, 12/4/21 Free Throws Made Career: 6, at Florida State, 2/8/20 Season: 4*, vs. UCF, 11/1/3/21 ACC: 6, at Florida State, 2/8/20 Free Throw Attempts Career: 9, vs. Alabama A&M, 12/14/19 Season: 6, vs. Canisius, 11/9/21 ACC: 6*, at Florida State, 2/8/20 Minutes Career: 41, vs. Florida State, 1/18/20 Season: 37, vs. Florida State, 1/18/20 Season: 37, vs. Florida State, 1/22/22	Season: 11, at Penn State, 12/1/21
Career: 5, vs. North Carolina, 1/18/22 Season: 5, vs. North Carolina, 1/18/22 ACC: 5, vs. North Carolina, 1/18/22 ACC: 5, vs. North Carolina, 1/18/22 APoint Field Goal Attempts Career: 8, at Penn State, 12/1/21 Season: 8, at Penn State, 12/1/21 ACC: 7, vs. Clemson, 12/4/21 Free Throws Made Career: 6, at Florida State, 2/8/20 Season: 4*, vs. UCF, 11/13/21 ACC: 6, at Florida State, 2/8/20 Free Throw Attempts Career: 9, vs. Alabama A&M, 12/14/19 Season: 6, vs. Canisius, 11/9/21 ACC: 6*, at Florida State, 2/8/20 Minutes Career: 41, vs. Florida State, 1/18/20 Season: 37, vs. Florida State, 1/18/20 Season: 37, vs. Florida State, 1/22/22	
Season: 5, vs. North Carolina, 1/18/22 ACC: 5, vs. North Carolina, 1/18/22 3-Point Field Goal Attempts Career: 8, at Penn State, 12/1/21 Season: 8, at Penn State, 12/1/21 ACC: 7, vs. Clemson, 12/4/21 Free Throws Made Career: 6, at Florida State, 2/8/20 Season: 4*, vs. UCF, 11/13/21 ACC: 6, at Florida State, 2/8/20 Free Throw Attempts Career: 9, vs. Alabama A&M, 12/14/19 Season: 6, vs. Canisius, 11/9/21 ACC: 6*, at Florida State, 2/8/20 Minutes Career: 41, vs. Florida State, 1/18/20 Season: 37, vs. Florida State, 1/12/22	
ACC: 5, vs. North Carolina, 1/18/22 3-Point Field Goal Attempts Career: 8, at Penn State, 12/1/21 Season: 8, at Penn State, 12/1/21 ACC: 7, vs. Clemson, 12/4/21 Free Throws Made Career: 6, at Florida State, 2/8/20 Season: 4*, vs. UCF, 11/13/21 ACC: 6, at Florida State, 2/8/20 Free Throw Attempts Career: 9, vs. Alabama A&M, 12/14/19 Season: 6, vs. Canisius, 11/9/21 ACC: 6*, at Florida State, 2/8/20 Minutes Career: 41, vs. Florida State, 1/18/20 Season: 37, vs. Florida State, 1/12/22	
3-Point Field Goal Attempts Career: 8, at Penn State, 12/1/21 Season: 8, at Penn State, 12/1/21 ACC: 7, vs. Clemson, 12/4/21 Free Throws Made Career: 6, at Florida State, 2/8/20 Season: 4*, vs. UCF, 11/13/21 ACC: 6, at Florida State, 2/8/20 Free Throw Attempts Career: 9, vs. Alabama A&M, 12/14/19 Season: 6, vs. Canisius, 11/9/21 ACC: 6*, at Florida State, 2/8/20 Minutes Career: 41, vs. Florida State, 1/18/20 Season: 37, vs. Florida State, 1/22/22	
Career: 8, at Penn State, 12/1/21 Season: 8, at Penn State, 12/1/21 ACC: 7, vs. Clemson, 12/4/21 Free Throws Made Career: 6, at Florida State, 2/8/20 Season: 4*, vs. UCF, 11/13/21 ACC: 6, at Florida State, 2/8/20 Free Throw Attempts Career: 9, vs. Alabama A&M, 12/14/19 Season: 6, vs. Canisius, 11/9/21 ACC: 6*, at Florida State, 2/8/20 Minutes Career: 41, vs. Florida State, 1/18/20 Season: 37, vs. Florida State, 1/22/22	
Season: 8, at Penn State, 12/1/21 ACC: 7, vs. Clemson, 12/4/21 Free Throws Made Career: 6, at Florida State, 2/8/20 Season: 4*, vs. UCF, 11/13/21 ACC: 6, at Florida State, 2/8/20 Free Throw Attempts Career: 9, vs. Alabama A&M, 12/14/19 Season: 6, vs. Canisius, 11/9/21 ACC: 6*, at Florida State, 2/8/20 Minutes Career: 41, vs. Florida State, 1/18/20 Season: 37, vs. Florida State, 1/22/22	
ACC: 7, vs. Clemson, 12/4/21 Free Throws Made Career: 6, at Florida State, 2/8/20 Season: 4*, vs. UCF, 11/13/21 ACC: 6, at Florida State, 2/8/20 Free Throw Attempts Career: 9, vs. Alabama A&M, 12/14/19 Season: 6, vs. Canisius, 11/9/21 ACC: 6*, at Florida State, 2/8/20 Minutes Career: 41, vs. Florida State, 1/18/20 Season: 37, vs. Florida State, 1/22/22	Career: 8, at Penn State, 12/1/21
Free Throws Made Career: 6, at Florida State, 2/8/20 Season: 4*, vs. UCF, 11/13/21 ACC: 6, at Florida State, 2/8/20 Free Throw Attempts Career: 9, vs. Alabama A&M, 12/14/19 Season: 6, vs. Canisius, 11/9/21 ACC: 6*, at Florida State, 2/8/20 Minutes Career: 41, vs. Florida State, 1/18/20 Season: 37, vs. Florida State, 1/22/22	
Career: 6, at Florida State, 2/8/20 Season: 4*, vs. UCF, 11/13/21 ACC: 6, at Florida State, 2/8/20 Free Throw Attempts Career: 9, vs. Alabama A&M, 12/14/19 Season: 6, vs. Canisius, 11/9/21 ACC: 6*, at Florida State, 2/8/20 Minutes Career: 41, vs. Florida State, 1/18/20 Season: 37, vs. Florida State, 1/22/22	
Season: 4*, vs. UCF, 11/13/21 ACC: 6, at Florida State, 2/8/20 Free Throw Attempts Career: 9, vs. Alabama A&M, 12/14/19 Season: 6, vs. Canisius, 11/9/21 ACC: 6*, at Florida State, 2/8/20 Minutes Career: 41, vs. Florida State, 1/18/20 Season: 37, vs. Florida State, 1/22/22	
ACC: 6, at Florida State, 2/8/20 Free Throw Attempts Career: 9, vs. Alabama A&M, 12/14/19 Season: 6, vs. Canisius, 11/9/21 ACC: 6*, at Florida State, 2/8/20 Minutes Career: 41, vs. Florida State, 1/18/20 Season: 37, vs. Florida State, 1/22/22	Career: 6, at Florida State, 2/8/20
Free Throw Attempts Career: 9, vs. Alabama A&M, 12/14/19 Season: 6, vs. Canisius, 11/9/21 ACC: 6*, at Florida State, 2/8/20 Minutes Career: 41, vs. Florida State, 1/18/20 Season: 37, vs. Florida State, 1/22/22	Season: 4*, vs. UCF, 11/13/21
Career: 9, vs. Alabama A&M, 12/14/19 Season: 6, vs. Canisius, 11/9/21 ACC: 6*, at Florida State, 2/8/20 Minutes Career: 41, vs. Florida State, 1/18/20 Season: 37, vs. Florida State, 1/22/22	
Season: 6, vs. Canisius, 11/9/21 ACC: 6*, at Florida State, 2/8/20 Minutes Career: 41, vs. Florida State, 1/18/20 Season: 37, vs. Florida State, 1/22/22	
ACC: 6*, at Florida State, 2/8/20 Minutes Career: 41, vs. Florida State, 1/18/20 Season: 37, vs. Florida State, 1/22/22	
ACC: 6*, at Florida State, 2/8/20 Minutes Career: 41, vs. Florida State, 1/18/20 Season: 37, vs. Florida State, 1/22/22	Season: 6, vs. Canisius, 11/9/21
Career: 41, vs. Florida State, 1/18/20 Season: 37, vs. Florida State, 1/22/22	ACC: 6*, at Florida State, 2/8/20
Season: 37, vs. Florida State, 1/22/22	Minutes
Season: 37, vs. Florida State, 1/22/22 ACC: 41, vs. Florida State, 1/18/20	Career: 41, vs. Florida State, 1/18/20
ACC: 41, vs. Florida State, 1/18/20	Season: 37, vs. Florida State, 1/22/22
	ACC: 41, vs. Florida State, 1/18/20

\* Recorded more than once with most recent listed

- After starting the first 12 games of the year, was unavailable versus NC State (12/29/21) and Wake Forest (1/1/22) due to COVID protocols
- Tied career highs in both assists (five) and blocked shots (three) in the victory at second-ranked Duke (1/8/22)
- Set career bests in points (21), made field goals (seven) and made 3-pointers (five) in the win over North Carolina (1/18/22), finishing 7-of-9 from the floor and 5-of-6 from deep after making his first five long-range shots and scoring 17 first-half points, one shy of his then-career high in a game
- Third player this season to score 20-plus points against a Power Five foe while making five-plus 3-pointers and seven-plus field goals on 77 percent shooting in both areas, following Lipscomb's Jacob Ognacevic (12/15/21 at Florida State) and Ole Miss' Matthew Murrell (1/8/22 vs. Mississippi State)
- Made all of his field goals (four), 3-pointers (two) and free throws (two) at Virginia Tech (1/26/22), finishing with 12 points in the road victory

As a Redshirt Senior (2020-21): Season did not count towards eligibility due to COVID-19 pandemic ... Missed the entire campaign due to a left foot injury sustained in October during preseason practice.

As a Redshirt Junior (2019-20): Played in 30 of 31 games, missing one due to injury, and earned 24 starts, including in each of the first 23 contests ... Averaged 5.9 points, a team-high 6.0 rebounds and a team-best 1.1 blocks in 28.3 minutes per game ... Placed No. 12 in the ACC in blocked

# SAM WAARDENBURG

shots per game and No. 11 in league-only play, also with 1.1 per contest ... Tied for No. 10 on Miami's ACC-only single-season blocks list (20) ... Moved into the top 10 on the Hurricanes' ACC-only career blocks list (33) ... Scored in double figures five times, registered multiple blocked shots in nine appearances and played at least 30 minutes 10 times, including 40-plus thrice ... Grabbed seven-plus rebounds 11 times, including reaching double figures in five appearances to lead the team ... Paced Miami in rebounding in a team-best 13 outings, including doing so 10 times in the first 17 games ... Put up nine points and a career-high 11 rebounds versus Florida Atlantic (11/8) ... Notched 12 points on 4-of-7 shooting to go along with eight rebounds in 34 minutes in the win at Illinois (12/2) ... Tallied 11 points and nine boards against Alabama A&M (12/14) ... Set a career high with three blocked shots in 35 minutes in the victory over Temple (12/17) at the Barclays Center ... Registered his first double-double with a 15-point, 11-rebound performance, both career highs, against Coppin State (12/21), finishing 6-of-8 from the floor and 3-of-5 from deep to set a new top mark in made field goals and tie his best total in made 3-pointers ... Scored 11 points versus second-ranked Duke (1/4) ... Grabbed 10 boards at No. 13/11 Louisville (1/7) ... Posted 10 rebounds and three assists, playing all 40 minutes, against Pittsburgh (1/12) ... Tied his career high with 11 boards in a career-best 41 minutes against ninth-ranked Florida State (1/18) ... Tied his career high with 15 points at eighth-ranked Florida State (2/8), finishing 4-of-4 from the floor and 6-of-6 at the line ... Missed the game against Boston College (2/12) due to an injury sustained from getting elbowed in the face in practice the day prior ... Tallied nine rebounds, a season-high-tying three assists and career-high-tying three blocks in an overtime win versus Syracuse (3/7) in the regular season finale ... Grabbed eight boards and tied his career high

As a Redshirt Sophomore (2018-19): Played in all 32 games, with 11 starts ... Scored 10 points on perfect shooting (3-3 FG, 2-2 3FG, 2-2 FT) at Boston College (2/17) ... Scored 10 points in 36 minutes at Virginia (2/2) ... Recorded nine points in 30 minutes against Virginia Tech (1/30) ... Scored 13 points on 4-for-4 shooting against Florida State (1/27) ... Grabbed career-high nine rebounds and added six points and three assists in 26 minutes against Wake Forest (1/12) ... Recorded eight rebounds at Louisville (1/6) ... Scored career-high 14 points in 37 minutes at Penn (12/4) ... Averaged 7.0 ppg and 4.3 rpg in three games at Wooden Legacy ... Made first-career start and scored 11 points with career-high five rebounds in career-high 28 minutes in season opener against Lehigh (11/9).

As a Redshirt Freshman (2017-18): Played in 21 games off bench, including each of last 15 contests ... Averaged 3.3 points and 2.8 rebounds per game ... Shot 43.8 percent (14-32) from 3-point range ... Averaged 16.7 minutes per game in conference play ... Did not play in first three games of season (back) ... Made solid Miami debut with seven points and two rebounds in 12 minutes of action vs. La Salle (11/22) ... Scored nine points and added six rebounds against North Florida (11/25) ... Saw first action in ACC play in final minute of first half at NC State (1/21) ... Played 13 minutes off bench against Louisville and recorded career-high seven rebounds (1/24) ... Hit three straight 3-pointers in second half and scored career-high 12 points in win over Wake Forest (2/7) ... Nailed pair of 3-pointers and racked up three steals at Boston College (2/10) ... Played season-high 23 minutes and pulled down six rebounds in comeback win over Boston College (2/24).

As a Freshman (2016-17): Enrolled at Miami at the semester break ... Did not compete and redshirted.

High School: Won tournament MVP honors when he helped Rangitoto College win the SAS Secondary Schools National Championship, tallying 18 points, eight rebounds and four blocks in the final game ... Internationally, represented New Zealand in the FIBA 3x3 U18 World Championship in Kazakhstan ... On the U17 team that won silver at the age-groups FIBA Oceania Championships ... Member of the U16 team that won bronze at the Australian State Championships ... Played in adidas Nations Tournament in Los Angeles, averaging 13.4 points and 6.4 rebounds in five outings, finishing 7-of-11 from long range in the event and to be named one of the top 10 players of the camp ... Participated in the NBPA Top 100 Camp in Charlottesville, Va. ... Named the most outstanding player at both the Nike All Asia Camp in Beijing and the Basketball Without Borders Camp in Australia ... Spent time with the Supercity Rangers and the Breakers Academy, which led him to a role as a development player for the SKYCITY Breakers ... Played games in the United States with Harbour Basketball.

**Personal:** Born Feb. 21, 1999 ... Spent three seasons (2017-20) as one of of three Hurricanes from the Australasia region of the South Pacific, alongside Dejan Vasiljevic and current teammate Deng Gak, both of Australia ... Earned a bachelor's degree from Miami in May 2020 after majoring in geography with a minor in sociology ... Added a master's degree in sport administration from Miami in August 2021 ... Now enrolled in Miami's graduate liberal studies program, pursuing a second master's degree ... Committed to Miami over offers from Virginia, SMU and Utah.

CAREER	STAT	ISTIC	cs		Tota			3-Po	int		Free	Throws	5		Rebo	ounds							Sco	ring	
Year	GP	GS	Min	Avg	FG	FGA	Pct	FG	FGA	Pct	FT	FTA	Pct	Off	Def	Tot	Avg	PF	FO	Ast	TO	Blk	Stl	Pts	Avg
2016-17	DNF	)																							
2017-18	21	0	310	14.8	24	58	.414	14	32	.438	7	8	.875	26	33	59	2.8	31	0	17	14	9	10	69	3.3
2018-19	32	11	798	24.9	56	134	.418	19	54	.352	39	52	.750	35	78	113	3.5	71	0	38	37	11	16	170	5.3
2019-20	30	24	848	28.3	61	148	.412	13	52	.250	41	60	.683	49	132	181	6.0	53	1	31	34	33	23	176	5.9
2020-21	DNF	)																							
2021-22	21	20	598	28.5	59	110	.536	23	52	.442	22	32	.688	22	55	77	3.7	46	0	38	22	24	12	163	7.8
TOTAL	104	55	2554	24.6	200	450	.444	69	190	.363	109	152	.717	132	298	430	4.1	201	1	124	107	77	61	578	5.6



# ANTHONY WALKER



THIRD-YEAR SOPHOMORE | FORWARD | 6-9 | 215

Baltimore, Md. | Brewster Academy (N.H.)

- 10-Point Games: 19 (four in 2021-22)
- 10-Rebound Games: Five (zero in 2021-22)
- Double-Doubles: Four (zero in 2021-22)
- Shown signs of tremendous long-term potential and improved dramatically from 2019-20 to 2020-21
- Now looking to build on his 2020-21 season and has the potential to be a consistent double-double producer
- Extremely gifted athlete working to use that ability every day in practice and games
- Wore No. 11 as a freshman in 2019-20
- As a freshman, set season highs in

Opposition 2021-22	Р	R
Canisius	14	4
UCF	12	1
at Florida Atlantic	8	3
Florida A&M	7	4
vs. Dayton	5	4
vs. North Texas	0	0
vs. Alabama	2	0
at Penn State	4	1
Clemson	2	0
Lipscomb	0	1
vs. Fordham	8	2
Stetson	4	4
NC State	11	4
Wake Forest	8	5
Syracuse	4	2
at Duke	6	3
at Florida State	0	0
North Carolina	1	1
Florida State	0	0
at Virginia Tech	4	0
at Georgia Tech	7	2
Notre Dame	12	8
at Virginia	0	3
Georgia Tech	-	-
at Wake Forest	-	-
at Louisville	-	-
Virginia	-	-
at Pittsburgh	-	-
Virginia Tech	-	-
at Boston College	-	-
at Syracuse	-	-

Opposition	P	R	<u>A</u>	0
North Florida	8	3	<u>A</u>	Lo
Stetson	6	4	1	Flo
Purdue	4	2	0	at
FGCU	12	4	0	Qι
Pittsburgh	12	10	0	VS.
Jacksonville	18	10	1	VS.
at Virginia Tech	2	0	2	VS.
Clemson	1	0	1	at
North Carolina	9	3	0	Ala
at NC State	0	0	0	VS.
at Boston College	6	2	0	Co
Louisville	2	0	1	at
at Syracuse	13	5	0	Du
Notre Dame	-	-	-	at
at Florida State	13	2	1	Pit
at Wake Forest	12	7	1	at
Duke	16	3	2	Flo
Virginia Tech	4	3	1	at
at Notre Dame	14	10	0	at
Georgia Tech	16	1	0	Vir
Florida State	12	7	1	at
at Clemson	13	10	1	NC
at Virginia	8	10	1	at
Boston College	17	7	4	Во
vs. Pittsburgh	14	9	4	Wa
vs. Clemson	15	6	2	at '
vs. Georgia Tech	2	4	2	at
				at
				Vir
				C.

4	Opposition	Ρ	R	A
<u>4</u> 2	Louisville	9	5	<u>A</u> 0
1	Florida Atlantic	4	2	1 1 1 0
0 1 2 1	at UCF	6	2	1
0	Quinnipiac	4	3	1
0	vs. Missouri State	0	1	0
1	vs. Florida	4	1	0
2	vs. UConn	2	2	0
1	at Illinois	0	0	0
0 0 0 1	Alabama A&M	0	0	0
0	vs. Temple	-	-	0
0	Coppin State	3	2	0
1	at Clemson	-	-	-
0	Duke	0	0	0
-	at Louisville	0	0	0
	Pittsburgh	-	-	- 0
1	at NC State	-	-	-
2	Florida State	2	3	0
1	at Duke	4	4	0
2 1 0 0 1	at North Carolina	14	3	0 0 0 0 2 0
0	Virginia Tech	7	4	0
	at Pittsburgh	0	2 7	0
1	NC State	6		0
1	at Florida State	0	5	2
4	Boston College	9	3	0
4	Wake Forest	2	1	0
2	at Virginia Tech	0	1	0
2	at Notre Dame	4	1	0
	at Georgia Tech	-	-	- 0
	Virginia	-	-	-
	Syracuse	2	1	
	vs. Clemson	0	0	0
_			_	

2	0	Career:
0	0	Season:
0	0	
-	-	ACC:
2	0	Assists
-	-	Career:
0	0	
0	0	Season:
		100

4\*, at Virginia, 2/5/22 4, at Virginia, 2/5/22 4\*, at Virginia, 2/5/22 Steals

ACC:

Rebounds

Career: 3\*, at Virginia Tech, 1/26/22 Season: 3, at Virginia Tech, 1/26/22 3, at Virginia Tech, 1/26/22

WALKER CAREER / SEASON HIGHS

Career: 18, vs. Jacksonville, 12/19/20

10\*, at Virginia, 3/1/21

8, vs. Notre Dame, 2/2/22 10\*, at Virginia, 3/1/21

17, vs. Boston College, 3/5/21

Season 14, vs. Canisius, 11/9/21

Blocked Shots

Career: 3\*, vs. Canisius, 11/9/21 Season: 3, vs. Canisius, 11/9/21 ACC: 2\*, vs. NC State, 12/29/21 Field Goals Made

Career: 6<sup>^\*</sup>, vs. Clemson, 3/10/21 Season: 5, vs. Notre Dame, 2/2/22 ACC: 6\*, vs. Georgia Tech, 2/20/21

Field Goal Attempts

Career: 15, at Notre Dame, 2/14/21 Season: 10~, vs. Dayton, 11/25/21 15, at Notre Dame, 2/14/21

3-Point Field Goals Made Career: 2\*, vs. Notre Dame, 2/2/22 Season: 2, vs. Notre Dame, 2/2/22

ACC: 2\*, vs. Notre Dame, 2/2/22
3-Point Field Goal Attempts Career: 6, vs. Pittsburgh, 12/16/20 Season: 4, vs. Dayton, 11/25/21 6, vs. Pittsburgh, 12/16/20 ACC:

Free Throws Made

Career: 8, vs. Jacksonville, 12/19/20 Season: 5, vs. Canisius, 11/9/21 6, vs. Boston College, 3/5/21

Free Throw Attempts

Career: 8\*, vs. Jacksonville, 12/19/20 Season: 7\*, vs. UCF, 11/13/21 8, vs. Pittsburgh, 12/16/20

Minutes

Career: 39<sup>A</sup>, vs. Pittsburgh, 3/9/21 Season: 26, vs. UCF, 11/13/21 38, vs. Virginia Tech, 2/6/21 ACC:

- \* Recorded more than once with most recent listed
- ^ ACC Tournament
- ~ Regular season game at neutral site

points (14), field goals made (four) and attempted (eight), free throws made (five) and attempted (five), 3-point attempts (four) and minutes (25) at North Carolina (1/25/20) in the Dean E. Smith Center

- Missed four weeks of 2020-21 preseason	practice due to a right knee injury
- Amassed five double-doubles in 2020-21	including one in his first collegiat

- Tive double-doubles in 2020-21, including one in his first collegiate start and later three in a five-game span, after never eclipsing seven rebounds as a freshman and only logging 10-plus points once
- Served as the primary defender on 2020-21 First Team All-ACC honoree Justin Champagnie in Miami's first-round ACC Tournament win over Pittsburgh (3/9/21) and, while playing 39 minutes, held him to a season-low 25.0 percent mark (5-of-20) from the floor
- Scored in double digits 11 times in a 13-outing stretch from 1/19/21 to 3/10/21, the second-to-last game of 2020-21, after previously doing so on just four occasions
- Logged double-figure points in the first two games of 2021-22, giving him 10-plus points in 13 of 16 games, dating back to the middle of last season
- Registered 11 points, all in the second half, on 4-of-4 shooting in Miami's win over NC State (12/29/21) after averaging 3.1 points per game in the prior eight contests
- Notched three steals at Virginia Tech (1/26/22) to tie his career high, matching the mark he set on 3/10/21 versus Clemson in the second round of the ACC Tournament in Greensboro, N.C.
- Scored 12 points on 5-of-7 shooting, including a 2-of-2 clip from deep, against Notre Dame (2/2/22) to match his point total from the prior five games combined, adding a season-best eight rebounds to equal his total from the previous seven games combined
- Dished out a career-high-tying four assists in just 12 minutes of action at Virginia (2/5/22), matching a mark he posted twice before, on 3/5/21 versus Boston College and on 3/9/21 against Pittsburgh in the ACC Tournament in Greensboro, N.C.

As a Sophomore (2020-21): Season did not count towards eligibility due to COVID-19 pandemic ... Appeared in 26 contests, missing one due to injury, and made 16 starts ... Averaged 9.6 points, 4.7 rebounds and 1.0 assist per game ... Ranked second on the team in blocked shots (22), as well as fourth in both scoring and rebounding ... Tied for ninth in the ACC in 10-rebound games (five) and double doubles (four) ... In ACC-only action, tied for sixth in the league in 10-rebound games (four) for eighth in double-doubles (three) ... Scored double-digit points 14 times, including in 12 of his final 15 appearances, with 15-plus on five occasions ... Pulled down five-plus rebounds 10 times, including in six of the last seven games ... Blocked multiple shots in five outings ... Eclipsed 30 minutes 12 times, including in six of the last seven contests, with 35-plus seven times ... Led Miami in rebounding in a team-best nine outings, as well as in blocks nine times to rank second, plus in steals five times and assists once ... Posted the most single-game made free throws without a miss (eight) by a Hurricane ... Logged 12 points and a career-best three blocks versus FGCU (12/12) ... In his first collegiate start, posted a 12-point, career-best 10-rebound double-double against Pittsburgh (12/16), adding two blocks in 35 minutes ... Scored a career-high 18 points, made a career-best eight free throws and tied

# ANTHONY WALKER



career bests in rebounds (10), blocks (three) and free-throw attempts (eight) versus Jacksonville (12/19) ... Tallied 13 points and five boards at Syracuse (1/19) ... Did not play against Notre Dame (1/24) due to a right foot injury sustained in practice ... Scored 13 points and went 2-of-3 from deep in 36 minutes at No. 16 Florida State (1/27) ... Amassed 12 points, seven rebounds and two blocks at Wake Forest (1/30) ... Scored 16 points on 6-of-9 shooting in the victory over Duke, setting a career best in made field goals ... Recorded a 14-point, 10-rebound double-double at Notre Dame (2/14) ... Notched 16 points, shooting 6-of-11, against Georgia Tech (2/20) ... Totaled 12 points and seven rebounds versus No. 11/9 Florida State (2/24) ... Registered a 13-point, 10-rebound double-double in 38 minutes of action at Clemson (2/27) ... Posted eight points and 10 boards in 36 minutes at No. 21/20 Virginia (3/1) ... Stuffed the stat sheet with 17 points, seven rebounds, a career-high four assists, two steals and two blocks in 36 minutes in the regular season finale versus Boston College (3/5) ... Logged 14 points, nine rebounds and a career-high-tying four assists, while limiting Justin Champagnie to 5-of-20 shooting, in a career-best 39 minutes during the ACC Tournament opening round win over Pittsburgh (3/9) ... Posted 15 points, six rebounds and a career-high three steals in the victory against Clemson (3/10) in the ACC Tournament second round.

As a Freshman (2019-20): Played in 25 contests, averaging 3.3 points and 2.1 rebounds over 12.3 minutes per game ... Scored in double figures once, grabbed five-plus boards in three appearances, blocked multiple shots on three occasions and played 20-plus minutes five times ... Twice paced Miami in rebounding ... Opened his collegiate career by notching nine points and five rebounds against fifth-ranked Louisville (11/5), finishing 3-of-6 from the floor and hitting a 3-pointer ... Registered six points, two blocks and a season-high two steals in the road win at UCF (11/12) ... Set a season best with three blocked shots in 20 minutes of action against UConn (11/24) in the Charleston Classic ... Played 24 minutes at eighth-ranked Duke (1/21), notching four points and four boards ... Set season highs in points (14), field goals made (four) and attempted (eight), free throws made (five) and attempted (five), and minutes played (25) at North Carolina (1/25) ... Posted seven points and two blocks in the win over Virginia Tech (1/28) ... Recorded six points and a season-best seven rebounds in 21 minutes versus NC State (2/5) ... Grabbed five boards and dished out a season-high two assists in 21 minutes at eighth-ranked Florida State (2/8) ... Scored nine points on 4-of-7 shooting in the victory against Boston College (2/12).

High School: Graduated from Brewster Academy (N.H.) ... Listed as a four-star prospect by ESPN, as well as a three-star recruit by 247Sports and Rivals ... Tabbed as the No. 33 power forward in the country by both 247Sports and Rivals ... McDonald's All-American Game nominee ... Helped Brewster win the National Prep Championships and a region championship, as well as reach the NEPSAC AAA title game, during his lone year with the team ... Led Perry Hall (Md.) to 4A state crowns, the first two in school history, as a junior and sophomore ... Attended Hope Academy (Ga.) as a freshman and did not play basketball ... Member of multiple high schools honor rolls ... Numerous NBA players have attended Brewster, including Will Barton, Donovan Mitchell, Thomas Robinson and TJ Warren.

**Personal:** Full name is Anthony Edward Walker III ... Born Feb. 9, 2001 ... Parents are Anthony Walker Jr., and Towanda Hayes ... Has a younger brother, Darius ... Majoring in criminology with a minor in sociology ... Started playing competitive basketball as a 15-year-old sophomore ... Favorite athlete is Giannis Antetokounmpo ... Best sports memory is making a game-winning shot in the state playoffs as a junior ... Chose Miami because he felt was a great fit both basketball-wise and academically ... Committed to Miami over Kansas, Maryland, Pittsburgh, Seton Hall and VCU.

CAREER	STAT	ISTIC	cs		Total			3-Po	int		Free	Throw	3		Rebo	unds							Sco	ring	
Year	GP	GS	Min	Avg	FG	FGA	Pct	FG	FGA	Pct	FT	FTA	Pct	Off	Def	Tot	Avg	PF	FO	Ast	TO	Blk	StI	Pts	Avg
2019-20	25	0	308	12.3	32	79	.405	3	19	.158	15	23	.652	23	30	53	2.1	31	0	5	15	17	13	82	3.3
2020-21	26	16	686	26.4	91	214	.425	15	64	.234	52	73	.712	29	93	122	4.7	52	0	27	47	22	19	249	9.6
2021-22	23	0	326	14.2	43	100	.430	7	22	.318	26	40	.650	15	37	52	2.3	40	2	15	19	12	18	119	5.2
TOTAL	74	16	1320	17.8	166	393	.422	25	105	.238	93	136	.684	67	160	227	3.1	123	2	47	81	51	50	450	6.1



# ISAIAH WONG



# THIRD-YEAR SOPHOMORE | GUARD | 6-3 | 185

# Piscataway, N.J. | Monsignor Bonner (Pa.)

- 20-Point Games: 20 (six in 2021-22) - 10-Point Games: 53 (20 in 2021-22) - 10-Rebound Games: Two (zero in 2021-22) - Five-Assist Games: Four (one in 2021-22) - Double-Doubles: Two (zero in 2021-22)

- An aggressive player and high-octane scorer consistently in attack mode, he is a relentless worker and a joy to coach

- Quite capable of impacting the game at both ends of the floor and striving to become a lockdown defender and a top-level defensive rebounder among ACC guards

- Added 23 pounds between August 2019 and October 2021, while maintaining four percent body fat and increasing his vertical jump by three inches

- Scored in double figures in each of his first nine starts, beginning with a 19-point performance at North Carolina (1/25/20) in place of the injured Kameron McGusty, after not tallying even nine points in any of his first 18 appearances

- Averaged 3.1 points, 1.7 rebounds and 0.6 assists in 12.9 minutes per game through his first 18 outings, shooting 29.7% overall, 30.8% from deep and 60.9% at the line

- In his next 40 outings (rest of 2019-20 and all of 2020-21), averaged 16.2 points, 4.8 rebounds and 2.1 assists in 34.6 minutes per game, shooting 44.2% from the floor, 35.7% on 3-pointers and 83.9% at the stripe

- With 23 points at eighth-ranked Florida State (2/8/20),

second attempt on 12/4/20 versus Stetson

at least 30p/5r/5a, per ESPN Stats & Info Group

Tavin Lovan of UAB and Miles McBride of West Virginia

Marcus Paige (1/4/16 at Florida State) the only other to do so with zero turnovers

Opposition Canisius UCF at Florida Atlantic Florida A&M vs. Dayton vs. vs. North Texas vs. Alabama at Penn State Clemson Lipscomb 20 17 vs. Fordham Wake Forest Syracuse at Duke at Florida State 15 10 25 22 12 North Carolina Florida State at Virginia Tech at Georgia Tech Notre Dame at Virginia Georgia Tech at Wake Forest at Louisville Virginia at Pittsburgh Virginia Tech at Boston College at Syracuse

- His 27 points at Virginia Tech (2/19/20) are the 10th-most by a Miami freshman-ninth-most by a true freshman-since the program rebirth (1985-86) and

- The lone five DI players from 2010-11 to 2019-20-a full decade-to post 27-plus points, 12-plus rebounds and 14-plus made free throws in a game

without a miss were Wong (2/19/20 at Virginia Tech), Coastal Carolina's DeVante' Jones (3/7/20 at UT Arlington), South Dakota State's Mike Daum

- Claimed two straight ACC Freshman of the Week accolades-only six prior Miami players won the award even once-in 2019-20, becoming the third

Hurricane to win back-to-back weekly conference rookie accolades, joining Lonnie Walker (2017-18) and Tim James (1995-96 in the BIG EAST), as

well as just the 14th individual from any school to do so since 2010-11, with eight of the prior 13 going top-10 in the NBA Draft and all making the NBA

- Connected on 32 consecutive free throws over the course of two seasons, from his second attempt on 2/12/20 against Boston College through his

- Tallied career highs in points (30), assists (six) and made field goals (12) in the win over No. 16/18 Louisville (1/16/21), while tying a career best in

made 3-pointers (three), grabbing seven rebounds and committing zero turnovers in 39 minutes, becoming the first Miami player in 25 seasons to log

- One of five Hurricanes to score 30-plus points in a game under Jim Larrañaga, joining Bruce Brown Jr. (30 on 1/28/17 vs. No. 9/6 North Carolina),

- Over the course of a decade (2011-12 to 2020-21), was one of 14 ACC players-19 total instances-to record 30p/5r/5a in a game, with North Carolina's

- One of five players to record 30p/5r/5a/0t against a Division I opponent in 2020-21, alongside Jason Preston of Ohio, Tommy Kuhse of St. Mary's,

Sheldon McClellan (31 on 11/25/14 at Charlotte), Durand Scott (32 on 3/16/13 vs. NC State in ACCT) and Kenny Kadji (30 on 1/2/12 vs. UNCG)

he is the ninth freshman (eighth true) since then to log a 25-point outing, including the fifth freshman (fourth true) to do so on the road

(1/3/18 at North Dakota State), High Point's John Brown (2/15/14 at Radford) and USC's Nikola Vucevic (12/29/10 vs. Washington)

Opposition North Florida 12 Purdue FGCU Pittsburgh Jacksonville at Virginia Tech at NC State at Boston College Louisville at Syracuse Notre Dame at Florida State at Wake Forest Duke Virginia Tech at Notre Dame Georgia Tech Florida State at Clemson at Virginia Boston College 20 vs. Pittsburgh vs. Clemson vs. Georgia Tech

2020-21

Opposition Torida Atlanti at UCF Quinnipiac vs. Missouri State vs. Florida vs. UConn at Illinois Alabama A&M vs. Temple Coppin State at Clemson Duke at Louisville Pittsburgh at NC State Florida State at Duke at North Carolina 2 1 2 7 1 5 4 12 3 6 3 9 6 Virginia Tech at Pittsburgh NC State at Florida State Boston College 23 21 13 Wake Forest at Virginia Tech at Notre Dame at Georgia Tech Virginia became the eighth Miami freshman (sixth true) with a 20-point performance in the ACC era (2004-05) and the third of that group to do so on the road WONG CAREER / SEASON HIGHS 30, vs. Louisville, 1/16/21

Season: 25\*, vs. North Carolina, 1/18/22 ACC: 30, vs. Louisville, 1/16/21

Rebounds

Career: 12\*, vs. Stetson, 12/4/20 Season: 8, vs. North Carolina, 1/18/22 12, at Virginia Tech, 2/19/20

Career: 6\*, vs. Virginia Tech, 2/6/21 Season: 5, at Florida State, 1/11/22 6\*, vs. Virginia Tech, 2/6/21

Steals

Career: 3\*, at Florida State, 1/11/22 Season: 3, at Florida State, 1/11/22 3\*, at Florida State, 1/11/22

Blocked Shots

Career: 2, vs. Duke, 2/1/21 Season: 1\*, vs. Notre Dame, 2/2/22 2, vs. Duke, 2/1/21

Field Goals Made

Career: 12, vs. Louisville, 1/16/21 Season: 11, vs. Wake Forest, 1/1/22 ACC: 12, vs. Louisville, 1/16/21

Field Goal Attempts
Career: 20, vs. Louisville, 1/16/21 Season: 18\*, vs. North Carolina, 1/18/22 20, vs. Louisville, 1/16/21

3-Point Field Goals Made

Career: 5, vs. North Carolina, 1/18/22 Season: 5, vs. North Carolina, 1/18/22

ACC: 5, vs. North Carolina, 1/18/22 3-Point Field Goal Attempts Career: 12, at Syracuse, 1/19/21 Season: 9, vs. Stetson, 12/20/21 12, at Syracuse, 1/19/21

Free Throws Made

Career: 14, at Virginia Tech, 2/19/20 Season: 8, vs. Syracuse, 1/5/22 14, at Virginia Tech, 2/19/20 Free Throw Attempts

Career: 14, at Virginia Tech, 2/19/20 Season: 9, vs. Syracuse, 1/5/22 14, at Virginia Tech, 2/19/20

Minutes

Career: 42, at Virginia Tech, 2/19/20 Season: 39, vs. Florida State, 1/22/22 42, at Virginia Tech, 2/19/20

\* Recorded more than once with most recent listed

~ Regular season game at neutral site

- Fifth ACC player in a decade (2011-12 to 2020-21) to register 30p/7r/6a in a contest, joining Duke's RJ Barrett, Boston College's Ky Bowman, NC State's Dennis Smith and NC State's Anthony Barber, with Wong the only one to tally zero turnovers - Among the 13 players to post 30p/7r/6a versus a Division I foe in 2020-21, including one of just three for or against a Power Five team, alongside

Washington State's Noah Williams (2/18/21 vs. Cal) and Nebraska's Teddy Allen (2/23/21 vs. Penn State)

- Owns two of the three 19p/7r/6a games by a Hurricane during Jim Larrañaga's tenure-Durand Scott (24p/8r/7a) posted the other on 2/1/12 vs.

Maryland-and one of 10 ACC players in that same span (since 2011-12) with multiple such games in a season, alongside Anthony Barber, RJ Barrett, Ky Bowman, Elijah Hughes, Tre Jones, Lamar Patterson, Dennis Smith Jr., Coby White and Michael Young

- Co-led the ACC with 11 20-point performances in 2020-21 and finished as one of four ACC players—joining Syracuse's Buddy Boeheim (six), Georgia Tech's Jose Alvarado (four) and Georgia Tech's Moses Wright (four)-to log four 25-point showings in 2020-21, as well as the first of three-alongside Boeheim and Wright-to reach 28 points three times
- Placed No. 12 in the 2020-21 All-ACC balloting with 102 points to earn Third Team All-ACC status and become the first Hurricane to make an all-conference team since Davon Reed in 2016-17
- Finished as the runner-up for 2020-21 ACC Most Improved Player, logging 13 votes to the 17 earned by Duke's Matthew Hurt, becoming the second Hurricane to place second for the honor, alongside
- Garnered 2021 ACC All-Tournament Second Team status after averaging 17.3 points (No. 11 overall, fourth among those who played multiple games) and 38.6 minutes per game (fourth overall, first among those who played multiple games), as well as notching the second-most made free throws (nine) and tying for the second-most attempts (10) by any player in a game
- Ranked by CBSSports.com as the No. 55 player in the nation entering the season, as well as tabbed as the hardest player in the ACC to guard by his peers an an anonymous poll conducted by The Athletic, marking the second year a in a row a Hurricane led the way in that category
- Scored the game-winning basket at Florida Atlantic (11/16/21) on a contested driving layup with 0.7 seconds remaining
- Tallied 14 of his 19 points in the final 10:09 of Miami's win over NC State (12/29/21), helping the Hurricanes rally back from an eight-point deficit to earn a sixth straight win
- Registered a season-best 25 points on 11-of-18 shooting, adding a co-season-high four assists, to lead the Hurricanes past Wake Forest (1/1/22)
- Logged a season-high-tying 25 points and season-best eight rebounds in the win over North Carolina (1/18/22), finishing 5-of-8 from 3-point range to set a career high in makes
- Scored 22 points, including 18 in the second half, versus Florida State (1/22/22) and, with his second basket, became Miami's 42nd 1,000-point scorer, including the 27th to reach quadruple figures in three or fewer seasons and the 11th to do so under Jim Larrañaga

As a Third-Year Sophomore (2021-22): Preseason First Team All-ACC ... Jerry West Award Watch List

# ISAIAH WONG



#### As a Sophomore (2020-21): Third Team All-ACC ... ACC All-Tournament Second Team

Season did not count towards eligibility due to COVID-19 pandemic ... One of two Hurricanes to appear in all 27 games, leading the team with 26 starts ... Averaged 17.1 points, 4.8 rebounds, 2.4 assists and 1.1 steals per game ... Paced Miami in scoring and minutes (35.5) averages, while finishing third in rebounds, assists and steals per contest ... Second Hurricane—third occurrence—since the program rebirth (1985-86) to average at least 16.0 points 4.5 rebounds and 2.0 assists per game, alongside Eric Brown (twice) ... Seventh Miami player since the rebirth to average 35-plus minutes per game, tying for fifth place at 35.5 ... Finished top-10 on Miami's single-season ACC-only leaderboards in six categories: tied for second in made free throws (69), third in made field goals (104), third in free-throw attempts (84), tied for fourth in minutes per game (35.1), fifth in scoring (16.1) and tied for ninth in made 3-pointers (40) ... Tallied the most single-season 20-point games by a Hurricane in the Jim Larrañaga era and tied for the most 25-point showings ... Tied for the second-most made field goals by a Hurricane in an ACC game (12), becoming the third—fourth occurrence—to reach that number, including the first since Jack McClinton on 2/7/09 ... Fifth Hurricane to score 30 points in a game under Jim Larrañaga and first since Bruce Brown Jr., on 1/28/17 ... Just the third Hurricane with back-to-back 20-point games in the ACC Tournament, including the second, alongside Shane Larkin, to do so in the same year ... Runner-up in ACC Most Improved Player voting ... One of three ACC players with a trio of 28-point outings and one of four with at least four 25-point games ... Co-led the ACC with 11 20-point performances ... Led the ACC in total points (462; No. 47 in NCAA), made free throws (102; No. 61 in NCAA) and free throws attempted (127; No. 75 in NCAA) ... Placed fourth in the ACC in free-throw percentage (80.3), made field goals (155; No. 86 in NCAA) and total minutes (958; No. 54 in NCAA) ... Ranked fifth in the ACC in points per game (17.1) and minutes per game (35.5), plus ninth in made 3-pointers (50), No. 12 in field goal percentage (43.1) and No. 16 in total steals (30) ... In league-only action, led the ACC in free throws made (69) and attempted (84), as well as placed second in total points (317) and total minutes (666), plus tied for second in 20-point games (six) ... Also finished fourth in made field goals (104), sixth in points per game (16.7), sixth in free-throw percentage (82.1), seventh in made 3-pointers (40), eighth in minutes per game (35.1) and No. 14 in field-goal percentage (41.8) ... Tied for the fourth-most made field goals in a game by an ACC player, notching one of the only six instances of someone reaching 12-plus ... Posted a plus-9.4 scoring increase from 2019-20, the seventh-best improvement of any Power Five player—just eight reached 9.0—and tops in the ACC ... One of four Power Five players to average at least 17.1 points, 4.7 rebounds, 2.3 assists and 1.0 steal per game ... Scored double-figure points 23 times, with 15-plus 18 times, 20-plus 11 times, 25-plus four times and 30 once ... Notched five-plus rebounds 12 times, including in eight of the first 12 games, with eight-plus four times ... Dished out four assists six times, including in three of the last four outings ... Logged multiple steals nine times, including in four of the first five contests ... Tallied one double-double ... Played 30-plus minutes 24 times, 35-plus 20 times and all 40 twice ... Committed three-plus turnovers just seven times, with four only twice ... Led Miami in scoring a team-best 16 times, as well in assists nine times to rank second, plus placed first in steals six times, in blocks six times and in rebounding four times ... Logged the highest single-game totals by a Hurricane in points (30), field goals made (12) and attempted (20), 3-pointers made (four, tied) and attempted (12), free throws made (nine) and attempted (11) ... Posted 20 points, on 9-of-14 shooting, and seven boards against North Florida (11/29) in the season opener ... Recorded a double-double against Stetson (12/4) with 17 points and a career-best 12 rebounds ... Notched 20 points and three steals versus FGCU (12/12), playing all 40 minutes ... Scored 21 points and went 3-of-5 on 3-pointers against Pittsburgh (12/16) ... Poured in 25 points on 9-of-18 shooting, adding nine boards, versus Jacksonville (12/19) ... Registered 24 points, nine rebounds and three steals in the win at NC State (1/9) ... Set career highs in points (30) and assists (six), as well as field goals made (12) and attempted (20), in the victory over No. 16/18 Louisville (1/16), adding seven rebounds, committing no turnovers and shooting 3-of-5 from deep ... Put up 21 points, hitting all six of his free throws, and three steals at No. 16 Florida State (1/24) ... Finished with 19 points, eight rebounds and a career-high-tying six assists against No. 16 Virginia Tech (2/6), posting an 8-of-9 clip at the line ... Suffered a right ankle injury against Georgia Tech (2/20) that kept him out for the entire second half ... Returned against No. 11/9 Florida State (2/24) and dropped 29 points, shooting 9-of-16 overall, 4-of-5 from deep to tie a career best in made 3-pointers and 7-of-8 at the stripe ... Eclipsed 25 points for the second straight game with a 28-point showing at Clemson (2/27), finishing 10-of-18 from the floor, 3-of-6 beyond the arc and 5-of-5 at the line ... Logged 20 points and four assists in the ACC Tournament first-round win over Pittsburgh (3/9), finishing 9-of-10 on free throws ... Amassed 20 points and six boards in the victory over Clemson (3/10) in the second round of the ACC Tournament, shooting 8-of-14 overall.

#### As a Freshman (2019-20): Two-time ACC Freshman of the Week (2/17, 2/24) ... College Sports Madness ACC Player of the Week (2/17)

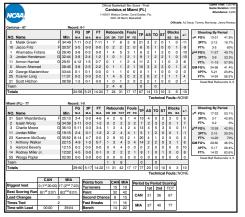
One of three Hurricanes to appear in all 31 games, earning starts in the final 13 ... Averaged 7.7 points, 3.0 rebounds and 1.0 assist in 21.2 minutes per contest ... Shot 82.9 percent from the free-throw line and 37.3 percent from 3-point range, both second-best on the team ... Fourth Hurricane to win multiple ACC Freshman of the Week honors and the second to do so back-to-back, joining Lonnie Walker IV (February 2018) ... Lone player to claim the accolade consecutively in 2019-20 and just the 14th in the nine seasons since Jim Larrañaga got to Miami ... Tied for seventh in ACC-only free-throw percentage with an 80.9 clip ... Tied for the most made free throws in a game (14) without a miss by an ACC player—the second-best mark at Miami since the program rebirth in 1985-96—and tied for the third-most made free throws ... Fourth of five DI players in the last 10 years to record a 27-point, 12-rebound game while hitting 14 free throws without a miss and the first high-major player to do so since USC junior Nikola Vucevic on 12/29/10 ... First DI freshman in the last decade to notch a 25-point, 10-rebound game while making 10 free throws without a miss and one of just three players nationally to do so in 2019-20, joining Washington State sophomore CJ Elleby and Coastal Carolina sophomore DeVante' Jones ... First Miami freshman with a double-double since Bruce Brown Jr., on 12/22/16, first to do so in league play since Dwayne Collins on 2/21/07 and first to do so on the road since Collins on 1/16/07 ... Sixth Miami freshman (fifth true) since the program rebirth to notch back-to-back 20-point games, including the second in the ACC era and fourth in league play ... Fifth Miami freshman (fourth true) since the program rebirth with multiple 20-point road games and the second to do so in conference action, joining Darius Rice (2000-01 in the BIG EAST) ... One of 13 Miami freshmen (11 true) since the program rebirth with at least three 20-point showings, including the fourth of the ACC era, alongside Lonnie Walker IV (2017-18), Bruce Brown Jr. (2016-17) and Durand Scott (2009-10) ... Ninth freshman (eighth true) since the program rebirth to tally a 25-point performance, including the fifth (fourth true) to do so on the road ... Logged the second-best single-season free-throw percentage and third-most made free throws (63) by a Miami freshman in the ACC era, as well as played the second-most minutes (42) in a game by a Miami freshman in that time ... Shot 49-of-53 (92.5 percent) from the line in the last 13 games, making his final 28 attempts ... Posted the most (14) and tied for the second-most (eight) made free throws in a game by a Hurricane, as well as tied for the best single-game field goal clip (5-of-6), tallied three of the four perfect 3-point marks on multiple attempts and tied for the third-most points (27) in an outing ... Scored 10-plus points 10 times, all in the final 13 games, notching 15-plus in six outings and 20-plus thrice ... Logged five-plus assists on seven occasions, reaching double figures once, and played 30-plus minutes eight times, all in the last 13 games ... Led the Hurricanes in scoring in seven outings and in rebounding three times ... Made his collegiate debut with 17 minutes in the season opener against fifth-ranked Louisville (11/5) ... Made his first start at North Carolina (1/25) and finished with 19 points and three assists, shooting 6-of-11 from the floor and 5-of-5 at the line in 35 minutes ... Tallied 15 points in 39 minutes at Pittsburgh (2/2), finishing 5-of-6 from the floor, including his first 2-of-2 3-point clip in a four-game span ... Compiled 12 points, seven rebounds and a season-high three steals in 39 minutes against NC State (2/5) ... Put up 23 points on 8-of-12 shooting, both marks season highs, at eighth-ranked Florida State (2/8) ... Notched 21 points on 7-of-10 shooting, adding five rebounds and three assists, versus Boston College (2/12) ... Set season highs in points (27), free throws made (14) and attempted (14), rebounds (12), and minutes played (42) in the triple-overtime win at Virginia Tech (2/19), hitting game-tying jump-shots in the final 20 seconds of the first two extra sessions ... Scored 12 points at Notre Dame (2/23) to conclude a nine-game double-digit scoring streak ... Posted 18 points, nine boards, a season-high four assists and a season-high-tying three steals in 37 minutes in the overtime triumph versus Syracuse (3/7) to cap the regular season.

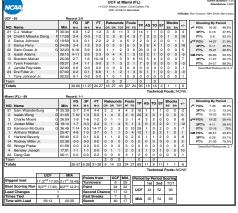
High School: Graduated from Monsignor Bonner (Pa.) ... Consensus top-90, four-star recruit ... Ranked No. 78 nationally, including No. 12 among point guards, by Rivals ... Tabbed No. 83 in the country and No. 16 among shooting guards by ESPN ... Listed No. 87 overall, including No. 13 among combo guards, by 247Sports, as well as No. 79 nationally in its composite rankings ... McDonald's All-American Game nominee ... Helped Bonner go 22-6 and reach the 4A state finals his senior season, logging 29 points and eight rebounds in the title game ... Averaged 22.0 points and 7.4 rebounds per game, claiming a second straight Philadelphia Catholic League MVP distinction ... Posted 22.3 points and 6.9 boards per game as a junior, winning his first PCL MVP award ... Attended Notre Dame (N.J.) the first two years of his high school tenure ... Won the Mercer County Tournament title as a freshman ... Notable Bonner alums include former NBA general managers John Nash and Ed Stafanski, La Salle head men's basketball coach Ashley Howard, former 42-year Villanova head women's basketball coach Harry Perretta, 1973 Heisman Trophy winner John Cappelletti and 12-year NFL veteran Anthony Becht.

Personal: Full name is Isaiah Robert-Johan Wong ... Nickname is Zay ... Born Jan. 28, 2001 ... Parents are Terrence and Lachelle Wong ... Has two older brothers, Brian and Tyler, and a younger brother, Elijah ... Majoring in criminology with a minor in sociology ... Favorite athlete is Kobe Bryant ... Best sports memory is making a game-winning shot against Roman Catholic in a league game as a senior ... Chose Miami because he felt it was a great opportunity and he could have a big role ... Committed to Miami over Clemson, Connecticut, Pittsburgh and Villanova.

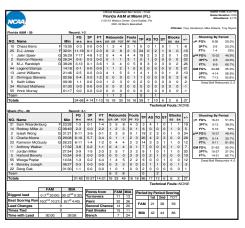
CAREER	STAT	ISTIC	cs		Total			3-Po	int		Free	Throw	s		Rebo	unds							Sco	ring	
Year	GP	GS	Min	Avg	FG	FGA	Pct	FG	FGA	Pct	FT	FTA	Pct	Off	Def	Tot	Avg	PF	FΟ	Ast	TO	Blk	StI	Pts	Avg
2019-20	31	13	657	21.2	79	190	.416	19	51	.373	63	76	.829	33	59	92	3.0	43	0	32	52	11	15	240	7.7
2020-21	27	26	960	35.6	155	360	.431	50	144	.347	102	127	.803	22	107	129	4.8	44	0	64	48	13	30	462	17.1
2102-22	23	23	779	33.9	133	289	.460	32	102	.314	63	88	.716	13	78	91	4.0	35	0	50	30	9	22	361	15.7
TOTAL	81	62	2396	29.6	367	839	.437	101	297	.340	228	291	.784	68	244	312	3.9	122	0	146	130	33	67	1063	13.1

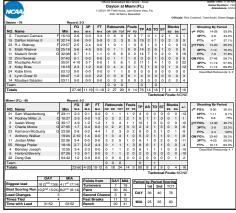
# **BOX SCORES**

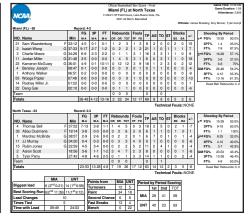


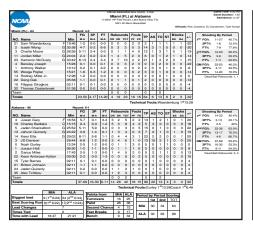


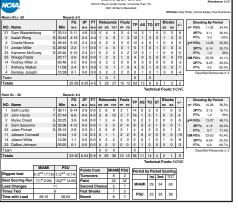
Game Duration: 2:2 Astendance: 7 Astendance:
ar Ayens, Tany Oglebing By Period 10-25 40.0% 10-25 40.0% 10-5 20.0% 10-5 20.0% 10-5 20.0% 10-5 30.0% 10-5 30.0% 30-38 78.9% 30-38 Rebounder 4, 0
ting By Period 10-25 40.0% 10-25 40.0% 10-5 20.0% 13-15 80.0% 13-15 80.08% 11-5 20.0% 17-23 73.9% 18-51 20.0% 20-38 78.9% 20-38 Rebounds: 4, 0
ting By Period 10-25 40.0% 10-25 40.0% 10-5 20.0% 13-15 80.0% 13-15 80.08% 11-5 20.0% 17-23 73.9% 18-51 20.0% 20-38 78.9% 20-38 Rebounds: 4, 0
10-25 40.0% 1-5 20.0% 1-5 20.0% 1-5 20.0% 1-5 20.0% 1-5 20.0% 1-5 20.0% 1-5 20.0% 10-51 20.3% 2-10 20.3% 30-38 78.9% 30-38 78.9% 30-38 78.9% 30-38 78.9%
15 20.0% 13-15 86.7% 5-26 20.0% 15-5 20.0% 15-5 20.0% 17-23 73.9% 2-10 20.0% 2-10 2
13-15 86.7% 8-26 30.8% 1-5 20.8% 1-5 20.8% 17-23 73.9% 18-51 30.3% 2-10 20.9% 30-38 78.9% 30-38 78.9% 4 Bail Rebounds: 4, 0
5-26 30.8% 1-5 20.0% 17-23 73.9% 18-51 30.3% 2-10 20.0% 30-38 78.9% 5 Ball Rebounds: 4, 0
1-5 20.0% 17-23 73.9% 18-51 35.3% 2-10 20.0% 30-38 78.9% d Ball Rebounds: 4,6 ling By Period 9-21 42.9%
17-23 73.9% 18-51 35.3% 2-10 20.0% 30-38 78.9% d Ball Rebounds: 4, 0 ling By Period 9-21 42.9%
18-51 35.3% 2-10 20.0% 30-38 78.9% d Ball Rebounds: 4, 0
2-10 20.0% 30-38 78.9% d Ball Rebounds: 4, 0 ling By Period 9-21 42.9%
30-38 78.9% d Ball Rebounds: 4, 0 d Ball Rebounds: 4, 0 d Ball Rebounds: 4, 0 d Ball Rebounds: 4, 0 d Ball Rebounds: 4, 0
d Ball Rebounds: 4, 0
ling By Period 9-21 42.9%
9-21 42.9%
9-21 42.9%
9-21 42.9%
9-21 42.9%
9-21 42.9%
9-21 42.9%
9-21 42.9%
1.7 14.79
1-0 12.5%
16-30 53.3%
5-11 45.5%
9-16 56.3%
25-51 49.0%
10-24 41.7%
d Ball Rebounds: 4, 0
a man Presidence. 4, s



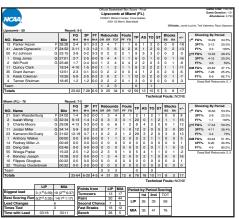


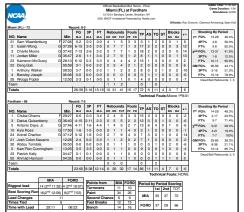


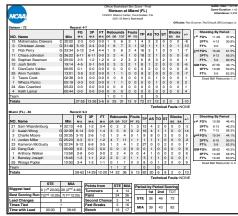




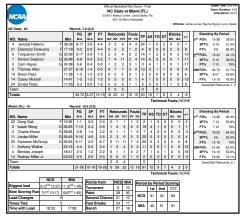
										ami										dance
NC44					1			tsco Ci 22 Mars		Con		iles								
							2021-2	22 Men	's Dis	aket:	all			Offic	tale:	DII Co	vinnine	Jr., Mike Robe	rts Clarens	na Ann
Clemson - 75		Re	cord: 5-	4 (0.1)														and and a second		
		- "	FG	3P	FT	Re	bour	nds	Fou	uls	TP	ΔS	τo		Blo	cks		Shoot	ing By P	erioc
NO. Name		Min	M-A	M-A	M-A	OR			PF		110	AS	10	ъГ	DS	DA	+/-	1 <sup>81</sup> FG%	14-29	40
5 Hunter Tyson	F	25:33	3-6	2.4	2-2	1	3	4	4	1	10	0	1	1	0	0	-5	3PT%	7-12	58
24 PJ Hall	F	35:54	6-14	0-4	6-6	1	6	7	2	5	18	2	2	1	0	1	-5	FT%	5-6	83
2 Al-Amir Dawe	ıs G	24:10	2-5	2-4	0-0	0	1	1	2	0	6	4	3	0	0	0	4	2 <sup>nd</sup> FG%	13-27	40
4 Nick Honor	G	32:33	3-9	1-4	0-0	1	4	5	1	1	7	1	3	2	0	1	-3	3PT%	2.9	2
13 David Collins	G		6-11	1-1	2-4	2	7	9	3	6	15	5	5	1	0	3	0	FT%	7-8	8
10 Ben Middlebro	ooks	02:11	0.0	0.0	0-0	1	0	1	1	0	0	0	1	0	0	0	0	GM FG%	27-56	40
3 Chase Hunter		23:17	5-7	3-4	2-2	0	2	2	4	1	15	0	0	0	0	0	-11	3PT%		43
33 Naz Bohanno		19:49	2-4	0-0	0.0	4	2	6		0	4	4	1	0	0	1	-4	FT%	12-14	85
12 Alex Hemenw	ray	03:20	0.0	0.0	0-0	0	0	0	1	0	0	0	0	0	0	0	-1	Dead	Ball Reb	ound
Team						3	1	4			0		2							
Totals			27-56	9-21	12-14	13	26	39	18	14	75	16	18	5	0	6	ģ.			
								_				To	chn							
																ls::N	ONE			
Miami (FL) - 80		Re	cord: 6-	-3 (1-0)										icai i	Foul	ls::N	ONE			
diami (FL) - 80		Re	FG	3 (1-0) 3P	FT	В	ebou	ınds	Fo	ouls	70	_	_			s::N		Shoot	ing By P	erioc
NO. Name		Min	FG M-A	3P M-A	M-A		DR	TOT	PF	FD	TP	AS	то		Blo	cks	+/-	1st FG%	12-30	40
NO. Name 21 Sam Waarder		Min 30:03	FG M-A 6-10	3P M-A 4-7	M-A 2-2	06	DR 2	тот	рғ 4	FD 5	18	AS 3	то		Blo ns 2	ecks BA	+/-	1 <sup>st</sup> FG% 3PT%	12-30 5-12	41
NO. Name 21 Sam Waarder 2 Isalah Wong	G	Min 30:03 30:34	FG M-A 6-10 3-9	3P M-A 4-7 1-4	M-A 2-2 6-6	0F	2 2	3 3	9F 4 2	5 4	18	AS 3 4	TO 1	ST	Blo ns 2 0	DA 0	+/- 11 0	1 <sup>61</sup> FG% 3PT% FT%	12-30 5-12 5-5	41
NO. Name 21 Sam Waarder 2 Isalah Wong 3 Charlie Moore	G G	Min 30:03 30:34 34:40	FG M-A 6-10 3-9 3-9	3P M-A 4-7 1-4 1-3	M-A 2-2 6-6 1-2	1 1 0	2 2 2	3 3 2	9F 4 2	5 4 3	18	AS 3 4 5	TO 1 1 2	ST 1 1 1 1	Blo ns 2 0 2	ocks BA 0 0	+/- 11 0 10	1 <sup>81</sup> FG% 3PT% FT% 2 <sup>80</sup> FG%	12-30 5-12 5-5 15-25	40 41 1 60
NO. Name 21 Sam Waarder 2 Isalah Wong 3 Charlie Moore 11 Jordan Miller	G G	Min 30:03 30:34 34:40 34:59	FG M-A 6-10 3-9 3-9 5-7	3P M-A 4-7 1-4 1-3 3-5	M-A 2-2 6-6 1-2 0-0	1 1 0 0	2 2 2 2	3 3 2 2	PF 4 2 2 0	5 4 3 1	18 13 8 13	AS 3 4 5 1	10 1 1 2 0	ST 1 1 1 2	Blo ns 2 0 2	DA 0 0 0	+/- 11 0 10 4	1 <sup>st</sup> FG% 3PT% FT% 2 <sup>nd</sup> FG% 3PT%	12-30 5-12 5-5 15-25 6-13	41 41 1 61 44
NO. Name 21 Sam Waarder 2 Isalah Wong 3 Charlie Moore 11 Jordan Miller 23 Kameron McC	G G Gusty G	Min 30:03 30:34 34:40 34:59 37:56	FG M-A 6-10 3-9 3-9 5-7 5-12	3P M-A 4-7 1-4 1-3 3-5 1-3	M-A 2-2 6-6 1-2 0-0 4-5	0F 1 1 0 0	2 2 2 2 2 4	3 3 2 2 4	9F 4 2 2 0 3	5 4 3 1 4	18 13 8 13	AS 3 4 5 1 3	10 1 1 2 0 2	ST 1 1 1 2 2 2	Blo 05 2 0 2 1	0 0 0 0 0	+/- 11 0 10 4	1 <sup>81</sup> FG% 3PT% FT% 2 <sup>93</sup> FG% 3PT% FT%	12-30 5-12 5-5 15-25 6-13 10-12	41 4 1 61 44 83
NO. Name 21 Sam Waarder 2 Isalah Wong 3 Charle Moore 11 Jordan Miller 23 Kameron McC 14 Rodney Miller	G G G Gusty G	Min 30:03 30:34 34:40 34:59 37:56 02:48	FG M-A 6-10 3-9 3-9 5-7 5-12 0-0	3P M-A 4-7 1-4 1-3 3-5 1-3 0-0	M-A 2-2 6-6 1-2 0-0 4-5 0-0	0F 1 1 0 0 0	2 2 2 2 2 4 0	3 3 2 2 4 1	2 2 0 3	5 4 3 1 4 0	18 13 8 13 15 0	AS 3 4 5 1 3 0	TO 1 1 2 0 2 2	ST 1 1 1 2 2 0	Blo ns 2 0 2 1 0	0 0 0 0 0	+/- 11 0 10 4 1	1 <sup>81</sup> FG% 3PT% FT% 2 <sup>94</sup> FG% 3PT% FT% GM FG%	12-30 5-12 5-5 15-25 6-13 10-12 27-55	41 41 11 61 41 83
NO. Name 21 Sam Waarder 2 Isalah Wong 3 Charlie Moore 11 Jordan Miller 23 Kameron McC 14 Rodney Miller 4 Bensley Jose	G G G Gusty G Jr.	Min 30:03 30:34 34:40 34:59 37:56 02:48 07:38	FG M-A 6-10 3-9 3-9 5-7 5-12 0-0 1-1	3P M-A 4-7 1-4 1-3 3-5 1-3 0-0 1-1	M-A 2-2 6-6 1-2 0-0 4-5 0-0 0-0	0 0 0 0 1 0 0 0	2 2 2 2 2 4 0	TOT 3 3 2 2 2 4 1	PF 4 2 2 0 3 1 1	5 4 3 1 4 0	18 13 8 13 15 0	AS 3 4 5 1 3 0 0	1 1 2 0 2 2 0	ST 1 1 1 2 2 0 0	Blo ns 2 0 2 1 0 0	0 0 0 0 0 0	+/- 11 0 10 4 1 -4 -1	1 <sup>81</sup> FG% 3PT% FT% 2 <sup>94</sup> FG% 3PT% FT% GM FG% 3PT%	12-30 5-12 5-5 15-25 6-13 10-12 27-55 11-25	41 4 1 61 41 83 44 44
NO. Name 21 Sam Waarder 2 Isalah Wong 3 Charlie Moore 11 Jordan Miller 23 Kameron McC 14 Rodney Miller 4 Bensley Jose 1 Anthony Walk	G G Gusty G Jr. ph	Min 30:03 30:34 34:40 34:59 37:56 02:48 07:38 08:42	FG M-A 6-10 3-9 3-9 5-7 5-12 0-0 1-1 1-2	3P M-A 4-7 1-4 1-3 3-5 1-3 0-0 1-1	M-A 2-2 6-6 1-2 0-0 4-5 0-0 0-0	0F 1 1 0 0 0 1 0	2 2 2 2 2 4 0 2	3 3 2 2 4 1 2	2 2 0 3 1 1	5 4 3 1 4 0 0	18 13 8 13 15 0 3	AS 3 4 5 1 3 0 0 0 0	10 1 1 2 0 2 2 0 0	ST 1 1 1 2 2 0 0 0	Bic ns 2 0 2 1 0 0 0 1	0 0 0 0 0 0 0	11 0 10 4 1 -4 -1 2	1 <sup>st</sup> FG% 3PT% FT% 2 <sup>sd</sup> FG% 3PT% FT% GM FG% 3PT% FT%	12-30 5-12 5-5 15-25 6-13 10-12 27-55 11-25 15-17	40 41 1 60 46 80 46 44 44 88
NO. Name 21 Sam Waarder 21 Isalah Wong 3 Charlie Moore 11 Jordan Miller 22 Kameron McC 14 Rodney Miller 4 Bensiley Jose 1 Anthony Walk 55 Wooga Poplai	G G Gusty G Jr. ph	Min 30:03 30:34 34:40 34:59 37:56 02:48 07:38 08:42 09:12	FG M-A 6-10 3-9 3-9 5-7 5-12 0-0 1-1 1-2 3-5	3P M-A 4-7 1-4 1-3 3-5 1-3 0-0 1-1 0-0 0-2	M-A 2-2 6-6 1-2 0-0 4-5 0-0 0-0 0-0	0 0 0 0 0 0 0 0 0 0 0 0 0 0 0 0 0 0 0	2 2 2 2 2 4 0 2 0	3 3 2 2 4 1 2 0	2 2 0 3 1 1 0	5 4 3 1 4 0 0 0	18 13 8 13 15 0 3 2 6	AS 3 4 5 1 3 0 0 0 2	10 1 1 2 0 2 2 0 0 0 0	ST 1 1 1 2 2 0 0 0 0 0	Bic ns 2 0 2 1 0 0 0 1	0 0 0 0 0 0 0	+/- 11 0 10 4 1 -4 -1 2	1 <sup>st</sup> FG% 3PT% FT% 2 <sup>sd</sup> FG% 3PT% FT% GM FG% 3PT% FT%	12-30 5-12 5-5 15-25 6-13 10-12 27-55 11-25	40 41 1 60 46 80 46 44 44 88
NO. Name 21 Sam Waarder 21 Isam Waarder 22 Isalah Wong 3 Charlie Moore 11 Jordan Miller 23 Kameron McC 14 Rodney Miller 4 Bensley Jose 1 Anthony Walk 55 Wooga Poplat 22 Dang Gak	G G Gusty G Jr. ph	Min 30:03 30:34 34:40 34:59 37:56 02:48 07:38 08:42	FG M-A 6-10 3-9 3-9 5-7 5-12 0-0 1-1 1-2	3P M-A 4-7 1-4 1-3 3-5 1-3 0-0 1-1	M-A 2-2 6-6 1-2 0-0 4-5 0-0 0-0	0F 1 1 0 0 0 1 0 0	2 2 2 2 2 4 0 2 0 1	3 3 2 2 4 1 2 0 1	2 2 0 3 1 1	5 4 3 1 4 0 0	18 13 8 13 15 0 3 2 6 2	AS 3 4 5 1 3 0 0 0 0	TO 1 1 2 0 2 2 0 0 0 0 0	ST 1 1 1 2 2 0 0 0	Bic ns 2 0 2 1 0 0 0 1	0 0 0 0 0 0 0	11 0 10 4 1 -4 -1 2	1 <sup>st</sup> FG% 3PT% FT% 2 <sup>sd</sup> FG% 3PT% FT% GM FG% 3PT% FT%	12-30 5-12 5-5 15-25 6-13 10-12 27-55 11-25 15-17	40 41 1 60 46 80 46 44 44 88
NO. Name 21 Sam Waarder 2 Isalah Wong 3 Charlie Moore 11 Jordan Millier 23 Kameron McC 14 Rodney Miller 4 Bensley Jose 1 Anthony Walk 55 Wooga Poplar 22 Deng Gak Team	G G Gusty G Jr. ph	Min 30:03 30:34 34:40 34:59 37:56 02:48 07:38 08:42 09:12	FG M-A 6-10 3-9 3-9 5-7 5-12 0-0 1-1 1-2 3-5 0-0	3P M-A 4-7 1-4 1-3 3-5 1-3 0-0 1-1 0-0 0-2 0-0	M-A 2-2 6-6 1-2 0-0 4-5 0-0 0-0 0-0 0-0 2-2	0 0 0 0 0 0 0 1 1	2 2 2 2 4 0 2 0 1	TOT 3 3 2 2 4 1 2 0 1 0	PF 4 2 2 0 3 1 1 0 1 0	5 4 3 1 4 0 0 0 1	18 13 8 13 15 0 3 2 6 2	AS 3 4 5 1 3 0 0 2 0	TO 1 1 2 0 2 2 0 0 0 0 0 0 0	ST 1 1 1 2 2 0 0 0 0 0 0	Bic 0 2 1 0 0 0 1 0 0 0	0 0 0 0 0 0 0 0	+/- 11 0 10 4 1 -4 -1 2 5	1 <sup>st</sup> FG% 3PT% FT% 2 <sup>sd</sup> FG% 3PT% FT% GM FG% 3PT% FT%	12-30 5-12 5-5 15-25 6-13 10-12 27-55 11-25 15-17	41 4 1 61 41 83 44 44 84
21 Sam Waarder 2 Isalah Wong 3 Charlie Moore 11 Jordan Miller 23 Kameron McC 14 Rodney Miller 4 Bensiley Jose 1 Anthony Walk 55 Wooga Poplat 22 Deng Gak	G G Gusty G Jr. ph	Min 30:03 30:34 34:40 34:59 37:56 02:48 07:38 08:42 09:12	FG M-A 6-10 3-9 3-9 5-7 5-12 0-0 1-1 1-2 3-5	3P M-A 4-7 1-4 1-3 3-5 1-3 0-0 1-1 0-0 0-2	M-A 2-2 6-6 1-2 0-0 4-5 0-0 0-0 0-0 0-0 2-2	0 0 0 0 0 0 0 1 1	2 2 2 2 4 0 2 0 1	3 3 2 2 4 1 2 0 1	PF 4 2 2 0 3 1 1 0 1 0	5 4 3 1 4 0 0 0	18 13 8 13 15 0 3 2 6 2	AS 3 4 5 1 3 0 0 2 0	TO 1 1 2 0 2 2 0 0 0 0 0 8	ST 1 1 1 2 2 0 0 0 0 0 0 7	Bic 0 2 0 2 1 0 0 0 1 0 0	0 0 0 0 0 0 0 0 0	+/- 111 0 10 4 1 -4 -1 2 5 -3	1 <sup>st</sup> FG% 3PT% FT% 2 <sup>sd</sup> FG% 3PT% FT% GM FG% 3PT% FT%	12-30 5-12 5-5 15-25 6-13 10-12 27-55 11-25 15-17	40 41 1 60 46 80 46 44 44 88
NO. Name 21 Sam Waarder 2 Isalah Wong 3 Charlie Moore 11 Jordan Millier 23 Kameron McC 14 Rodney Miller 4 Bensley Jose 1 Anthony Walk 55 Wooga Poplar 22 Deng Gak Team	G G Gusty G Jr. ph	Min 30:03 30:34 34:40 34:59 37:56 02:48 07:38 08:42 09:12	FG M-A 6-10 3-9 3-9 5-7 5-12 0-0 1-1 1-2 3-5 0-0	3P M-A 4-7 1-4 1-3 3-5 1-3 0-0 1-1 0-0 0-2 0-0	M-A 2-2 6-6 1-2 0-0 4-5 0-0 0-0 0-0 0-0 2-2	0 0 0 0 0 0 0 1 1	2 2 2 2 4 0 2 0 1	TOT 3 3 2 2 4 1 2 0 1 0	PF 4 2 2 0 3 1 1 0 1 0	5 4 3 1 4 0 0 0 1	18 13 8 13 15 0 3 2 6 2	AS 3 4 5 1 3 0 0 2 0	TO 1 1 2 0 2 2 0 0 0 0 0 8	ST 1 1 1 2 2 0 0 0 0 0 0 7	Bic 0 2 0 2 1 0 0 0 1 0 0	0 0 0 0 0 0 0 0	+/- 111 0 10 4 1 -4 -1 2 5 -3	1 <sup>st</sup> FG% 3PT% FT% 2 <sup>sd</sup> FG% 3PT% FT% GM FG% 3PT% FT%	12-30 5-12 5-5 15-25 6-13 10-12 27-55 11-25 15-17	41 4 1 61 41 83 44 44 84
NO. Name 21 Sam Waarder 2 Isalah Wong 3 Charlie Moore 11 Jordan Millier 23 Kameron McC 14 Rodney Miller 4 Bensley Jose 1 Anthony Walk 55 Wooga Poplar 22 Deng Gak Team	G G Gusty G Jr. ph	Min 30:03 30:34 34:40 34:59 37:56 02:48 07:38 08:42 09:12	FG M-A 6-10 3-9 3-9 5-7 5-12 0-0 1-1 1-2 3-5 0-0	3P M-A 4-7 1-4 1-3 3-5 1-3 0-0 1-1 0-0 0-2 0-0	M-A 2-2 6-6 1-2 0-0 4-5 0-0 0-0 0-0 2-2	0F 1 1 0 0 0 0 1 0 0 0 0 1 0 0 0 1 4 4 4 4	2 2 2 2 2 4 0 2 0 1 0 2	TOT 3 3 2 2 4 1 2 0 1 0 3 21	2 2 0 3 1 1 0 1 0	5 4 3 1 4 0 0 0 1	18 13 8 13 15 0 3 2 6 2 0 80	AS 3 4 5 1 3 0 0 2 0 18	1 1 2 0 2 2 2 0 0 0 0 0 8 echn	ST 1 1 1 2 2 0 0 0 0 0 0 7 call	Bic ss 2 0 2 1 0 0 0 1 1 0 0 0 Foul	0 0 0 0 0 0 0 0 0 0 0 0 0 0 0 0 0 0 0	+/- 111 0 10 4 1 -4 -1 2 5 -3	1 <sup>st</sup> FG% 3PT% FT% 2 <sup>sd</sup> FG% 3PT% FT% GM FG% 3PT% FT%	12-30 5-12 5-5 15-25 6-13 10-12 27-55 11-25 15-17	41 4 1 61 41 83 44 44 84
NO. Name 21 Sam Waarder 2 Isalah Wong 3 Charlie Moore 11 Jordan Millier 23 Kameron McC 14 Rodney Miller 4 Bensley Jose 1 Anthony Walk 55 Wooga Poplar 22 Deng Gak Team	G G G G G Justy G Jr. ph	Min 30:03 30:34 34:40 34:59 37:56 02:48 07:38 08:42 09:12 03:28	FG M-A 6-10 3-9 3-9 5-7 5-12 0-0 1-1 1-2 3-5 0-0	3P M-A 4-7 1-4 1-3 3-5 1-3 0-0 1-1 0-0 0-2 0-0	M-A 2-2 6-6 1-2 0-0 4-5 0-0 0-0 0-0 2-2 15-17	0F 1 1 0 0 0 0 1 0 0 0 0 1 0 0 0 1 4 4 4 4	2 2 2 2 4 0 2 0 1 0 2 17	TOT 3 3 2 2 2 4 1 2 0 1 0 3 2 2	2 2 0 3 1 1 0 1 0	5 4 3 1 4 0 0 0 1	18 13 8 13 15 0 3 2 6 2 0 80	AS 3 4 5 1 3 0 0 2 0 18 Te	1 1 2 0 2 2 0 0 0 0 0 8 schn	ST 1 1 1 2 2 0 0 0 0 0 0 0 Cal I	Bic ns 2 0 2 1 0 0 0 1 0 0 Foul	0 0 0 0 0 0 0 0 0 0 0 0 0 0 0 0 0 0 0	+/- 111 0 10 4 1 -4 -1 2 5 -3	1 <sup>st</sup> FG% 3PT% FT% 2 <sup>sd</sup> FG% 3PT% FT% GM FG% 3PT% FT%	12-30 5-12 5-5 15-25 6-13 10-12 27-55 11-25 15-17	41 4 1 61 41 83 44 44 84
NO. Name 21 Sam Waarder 21 Isam Waarder 22 Isalah Wong 31 Charlie Moore 11 Jordan Miller 13 Kameron McC 14 Rodney Miller 14 Bensley Josel 1 Anthony Josel 15 Wooga Poplar 22 Dang Gak Totals Biggest lead	G G G G G G G G G G G G G G G G G G G	Min 30:03 30:34 34:40 34:59 37:56 02:48 07:38 08:42 09:12 03:28 MIA	FG M-A 6-10 3-9 3-9 5-7 5-12 0-0 1-1 1-2 3-5 0-0 27-55	3P M-A 4-7 1-4 1-3 3-5 1-3 0-0 1-1 0-0 0-2 0-0 11:25	M-A 2-2 6-6 1-2 0-0 4-5 0-0 0-0 0-0 2-2 15-17	0F 1 1 0 0 0 0 1 0 0 0 0 1 0 0 0 1 4 4 4 4	2 2 2 2 2 2 4 0 2 0 1 0 2 17	TOT 3 3 2 2 2 4 1 1 2 0 1 1 0 3 3 21	2 2 0 3 1 1 0 1 0	5 4 3 1 4 0 0 0 1	18 13 8 13 15 0 3 2 6 2 0 80	AS 3 4 5 1 3 0 0 2 0 18	1 1 2 0 2 2 2 0 0 0 0 0 8 echn	ST 1 1 1 2 2 0 0 0 0 0 0 0 Cal I	Bic ss 2 0 2 1 0 0 0 1 1 0 0 0 Foul	0 0 0 0 0 0 0 0 0 0 0 0 0 0 0 0 0 0 0	+/- 111 0 10 4 1 -4 -1 2 5 -3	1 <sup>st</sup> FG% 3PT% FT% 2 <sup>sd</sup> FG% 3PT% FT% GM FG% 3PT% FT%	12-30 5-12 5-5 15-25 6-13 10-12 27-55 11-25 15-17	41 4 1 61 41 83 44 44 84
NO. Name 21 Sam Waarder 21 Isam Waarder 2 Isalah Wong 3 Charlie Moore 11 Jordan Miller 23 Kameron McC 14 Rodney Miller 14 Benelsy Jose 1 Anthony Walk 55 Wooga Poplat 22 Deng Gak Team Totals  Biggest lead  Best Scoring Run	G G G G G G G G G G G G G G G G G G G	Min 30:03 30:34 34:40 34:59 37:56 02:48 07:38 08:42 09:12 03:28 MIA	FG M-A 6-10 3-9 3-9 5-7 5-12 0-0 1-1 1-2 3-5 0-0 27-55	3P M-A 4-7 1-4 1-3 3-5 1-3 0-0 1-1 0-0 0-2 0-0 Points I	M-A 2-2 6-6 1-2 0-0 4-5 0-0 0-0 0-0 2-2 15-17	0F 1 1 0 0 0 0 1 1 0 0 0 0 1 1 4	2 2 2 2 2 2 4 0 2 0 1 0 2 17	TOT 3 3 2 2 4 1 2 0 1 0 3 21	2 2 0 3 1 1 0 1 0	5 4 3 1 4 0 0 0 1	18 13 8 13 15 0 3 2 6 2 0 80	AS 3 4 5 1 3 0 0 2 0 18 Te	1 1 2 0 2 2 0 0 0 0 0 8 schn	ST 1 1 1 2 2 0 0 0 0 0 0 0 0 0 0 0 0 0 0 0	Bic ns 2 0 2 1 0 0 0 1 0 0 Foul	0 0 0 0 0 0 0 0 0 0 0 0 0 0 0 0 0 0 0	+/- 111 0 10 4 1 -4 -1 2 5 -3	1 <sup>st</sup> FG% 3PT% FT% 2 <sup>sd</sup> FG% 3PT% FT% GM FG% 3PT% FT%	12-30 5-12 5-5 15-25 6-13 10-12 27-55 11-25 15-17	41 4 1 61 41 83 44 44 84
NO. Name 21 Sam Waarder 21 Isam Waarder 22 Isalah Wong 31 Charlie Moore 11 Jordan Miller 13 Kameron McC 14 Rodney Miller 14 Bensley Josel 1 Anthony Josel 15 Wooga Poplar 22 Dang Gak Totals Biggest lead	G G G G G G G G G G G G G G G G G G G	Min 30:03 30:34 34:40 34:59 37:56 02:48 07:38 08:42 09:12 03:28 MIA	FG M-A 6-10 3-9 3-9 5-7 5-12 0-0 1-1 1-2 3-5 0-0 27-55	3P M-A 4-7 1-4 1-3 3-5 1-3 0-0 1-1 0-0 0-2 0-0 11:25	M-A 2-2 6-6 1-2 0-0 4-5 0-0 0-0 0-0 2-2 15-17	0F 1 1 0 0 0 0 1 1 0 0 0 0 1 1 4	2 2 2 2 2 2 4 0 2 0 1 0 2 17	TOT 3 3 2 2 2 4 1 1 2 0 1 1 0 3 3 21	2 2 0 3 1 1 0 1 0	5 4 3 1 4 0 0 0 0 1 1 1 1 1 1 1 1 1 1 1 1 1 1	18 13 8 13 15 0 3 2 6 2 0 80 ed t	AS 3 4 5 1 3 0 0 0 2 0 18 Te	TO  1 1 2 0 2 2 2 0 0 0 0 0 0 8 schn eriod 2nd	ST 1 1 1 2 2 0 0 0 0 0 0 0 Call T	8 8 8 9 9 9 9 9 9 9 9 9 9 9 9 9 9 9 9 9	0 0 0 0 0 0 0 0 0 0 0 0 0 0 0 0 0 0 0	+/- 111 0 10 4 1 -4 -1 2 5 -3	1 <sup>st</sup> FG% 3PT% FT% 2 <sup>sd</sup> FG% 3PT% FT% GM FG% 3PT% FT%	12-30 5-12 5-5 15-25 6-13 10-12 27-55 11-25 15-17	41 4 1 61 41 83 44 44 84





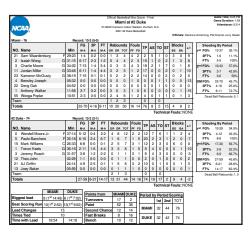


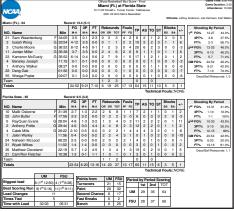
# **BOX SCORES**



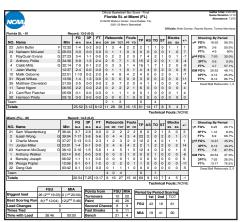
								e Fo			Mia		FL)									antion: 25 dance: 3.37
NC44	)					01		Wats					u, Fis.								Attack	sance: 3,34
	i .							2021-	22 Mes	O De	ssket	ball										
Nake Fores	1.84		Re	cord: 11	3112	,										0	motal	E AJ	Detai	Brett Han	opton, Jus	in Porterie
		_		FG	3P	FT	D٨	hour	de	For	de					Rlo	-be		т	Shorti	na By P	erind
NO Nam			Min	M-A	M-A	M-A		DR .		PF		TP	AS	то	ST		DA	+/-	, 25	FO%	18.33	54 5%
1 Isaia	h Mucius	F	37:29	6-10	5-9	0.0	1	3	4	3	2	17	2	2	0	0	0	-2	١.	3PT%	2-10	20.0%
13 Dalla	s Walton	C	27:58	5-6	1-1	2.2	0	4	4	2	2	13	1	0	0	0	1	0		FT%	0.0	0%
0 Jake	LaBavia	G	40:00	9-13	0-3	1-3	3	4	7	3	4	19	6	2	0	0	0	-8	-,0	FO%	17,31	54.8%
4 Daivi	ien Williamson	G	27:16	2-10	2.7	0.0	0	1	1	2	1	6	3	0	1	0	0	-7	1	3PT%	8-20	40.0%
31 Alono	des Williams	G	29:31	6-14	2-6	1-3	3	3	6	3	7	15	7	3	2	1	0	-18		FT%	4-8	50%
20 Khad	lim Sy		11:43	5-6	0-1	0-0	1	4	5	3	0	10	0	1	0	0	0	-3	GN	FG%	35-64	54.7%
2 Cam	eron Hildreth		13:19	1-2	0-1	0-0	0	2	2	3	0	2	2	2	1	0	0	-1	- 11	3PT%	10-30	33.3%
23 Luca	s Taylor		02:09	0.0	0.0	0.0	0	0	0	0	0	0	0	1	0	0	0	-5		FT%	4-8	50.0%
11 Carte	ar Whitt		10:35	1-3	0.2	0.0	0	0	0	1	0	2	2	2	1	0	1	4		Dead	Ball Reb	ounds:3.
Team							1	0	1			0		0								
Totals				35-64	10-30	0 4-8	9	21	30	20	16	84	23	13	5	1	2	-8				
													T	echr	ical	Foul	s:N	ONE				
Miami (FL)	- 92		Re	cord: 11	-3 (3-0)	)																
				FG	3P	FT	R	ebou	nds	Fo	uls	-				Blo	cks			Shooti	ng By P	eriod
NO. Nam	e		Min	FG M-A	3P M-A	FT NA			nds TOT		uls ro	TP	AS	то	ST	Blo ss	cks BA	+/-	,=		16-27	
NO. Nam 22 Deng		F	Min 20:32									TP 5	AS 0	TO	ST 1			+/- 9	100			
22 Deng		G		M-A	M-A	M-A	OR	3 2	тот		FD	5 25	0 4		-	85	DA	6	110	FG%	16-27	59.3%
22 Deng 2 Isaial	Gak	G	20:32	M-A 2-3	M-A 0-0	M-A 1-1	OR 1	3 2 3	тот	per 1	1	5 25 18	0 4 7	0 0 1	1 0 1	1	0	6	ľ	FG% 3PT%	16-27 7-11	59.3% 63.6%
22 Deng 2 Isaial 3 Char 11 Jorda	g Gak h Wong lie Moore an Miller	G	20:32 35:40 33:17 35:48	M-A 2-3 11-18	M-A 0-0 1-5	M-A 1-1 2-5	0R	3 2 3 0	4 2	1 1 1 0	1 3 4	5 25 18 17	0 4 7 2	0	1 0 1 2	1 0	0	6	ľ	FG% 3PT% FT%	16-27 7-11 4-8	59.3% 63.6% 50%
22 Deng 2 Isaial 3 Chari 11 Jorda 23 Kami	g Gak h Wong fie Moore an Miller eron McGusty	G	20:32 35:40 33:17 35:48 37:03	M-A 2-3 11-18 6-7 7-9 2-8	0-0 1-5 3-3 3-5 1-4	M-A 1-1 2-5 3-4 0-0 10-11	0 0 0 1	3 2 3 0 7	4 2 3 1 8	1 1 1 0 2	1 3 4 1 7	5 25 18 17	0 4 7 2 3	0 0 1 0 4	1 0 1 2 2	1 0 0 0 0	0 1 0 0 0	6 13 4 0	ľ	FG% SPT% FT%	16-27 7-11 4-8 16-25	59.3% 63.6% 50% 64.0%
22 Deng 2 Isaial 3 Chari 11 Jorda 23 Kame 1 Antho	g Gak in Wong file Moore an Miller eron McGusty ony Walker	GGG	20:32 35:40 33:17 35:48 37:03 22:52	2-3 11-18 6-7 7-9 2-8 3-6	0-0 1-5 3-3 3-5 1-4 0-0	M-A 1-1 2-5 3-4 0-0 10-11 2-4	0 0 0 1 1 0	3 2 3 0 7 5	TOT 4 2 3 1 8 5	1 1 1 0 2 5	1 3 4 1 7	5 25 18 17 15 8	0 4 7 2 3	0 0 1 0 4 3	1 0 1 2 2 2	1 0 0 0 0	0 1 0 0 0 0	6 13 4 0 2	270	FG% SPT% FT% FG% SPT% FT%	16-27 7-11 4-8 16-25 2-7 15-19 32-52	59.3% 63.6% 50% 64.0% 28.6% 78.9% 61.5%
22 Deng 2 Isaial 3 Chari 11 Jorda 23 Kami 1 Antho 4 Bens	g Gak In Wong Ilie Moore In Miller In McGusty In Walker Iliey Joseph	GGG	20:32 35:40 33:17 35:48 37:03 22:52 11:34	8-A 2-3 11-18 6-7 7-9 2-8 3-6 1-1	0-0 1-5 3-3 3-5 1-4 0-0 1-1	8-A 1-1 2-5 3-4 0-0 10-11 2-4 1-2	0 0 1 1 1 0 0 0	3 2 3 0 7 5	4 2 3 1 8 5 0	1 1 1 0 2 5 4	1 3 4 1 7 3	5 25 18 17 15 8 4	0 4 7 2 3 2	0 0 1 0 4 3	1 0 1 2 2 2 1	1 0 0 0 0 1	0 1 0 0 0 0	6 13 4 0 2 6	270	FG% SPT% FG% SPT% FG% SPT%	16-27 7-11 4-8 16-25 2-7 15-19 32-52 9-18	59.3% 63.6% 50% 64.0% 28.6% 78.9% 61.5% 50.0%
22 Deng 2 Isaial 3 Chari 11 Jorda 23 Kam 1 Antho 4 Bens 55 Woos	g Gak in Wong file Moore an Miller eron McGusty ony Walker	GGG	20:32 35:40 33:17 35:48 37:03 22:52	2-3 11-18 6-7 7-9 2-8 3-6	0-0 1-5 3-3 3-5 1-4 0-0	M-A 1-1 2-5 3-4 0-0 10-11 2-4	0 0 1 1 0 0 0 0 0	3 2 3 0 7 5 0	4 2 3 1 8 5 0 0	1 1 1 0 2 5	1 3 4 1 7	5 25 18 17 15 8 4 0	0 4 7 2 3	0 0 1 0 4 3 0	1 0 1 2 2 2	1 0 0 0 0	0 1 0 0 0 0	6 13 4 0 2	270	FG% SPT% FT% FG% SPT% FT%	16-27 7-11 4-8 16-25 2-7 15-19 32-52	59.3% 63.6% 50% 64.0% 28.6% 78.9% 61.5% 50.0%
22 Deng 2 Isaial 3 Charl 11 Jorda 23 Kame 1 Antho 4 Bens 55 Woog Team	g Gak In Wong Ilie Moore In Miller In McGusty In Walker Iliey Joseph	GGG	20:32 35:40 33:17 35:48 37:03 22:52 11:34	8-A 2-3 11-18 6-7 7-9 2-8 3-6 1-1 0-0	M-A 0-0 1-5 3-3 3-5 1-4 0-0 1-1 0-0	M-A 1-1 2-5 3-4 0-0 10-11 2-4 1-2 0-0	0 0 1 1 0 0 0 0 0	3 2 3 0 7 5 0 0	TOT 4 2 3 1 8 5 0 0 1	1 1 1 0 2 5 4 2	1 3 4 1 7 3 1	5 25 18 17 15 8 4 0	0 4 7 2 3 2 1	0 0 1 0 4 3 0 1 0	1 0 1 2 2 2 1 0	0 0 0 0 1 0	0 1 0 0 0 0	6 13 4 0 2 6	270	FG% SPT% FT% FG% SPT% FG% SPT% FT%	16-27 7-11 4-8 16-25 2-7 15-19 32-52 9-18 19-27	59.3% 63.6% 50% 64.0% 28.6% 78.9% 61.5% 50.0% 70.4%
22 Deng 2 Isaial 3 Char 11 Jorda 23 Kam 1 Antho 4 Bens 55 Woog	g Gak In Wong Ilie Moore In Miller In McGusty In Walker Iliey Joseph	GGG	20:32 35:40 33:17 35:48 37:03 22:52 11:34	8-A 2-3 11-18 6-7 7-9 2-8 3-6 1-1	M-A 0-0 1-5 3-3 3-5 1-4 0-0 1-1 0-0	M-A 1-1 2-5 3-4 0-0 10-11 2-4 1-2 0-0	0 0 1 1 0 0 0 0 0	3 2 3 0 7 5 0	4 2 3 1 8 5 0 0	1 1 1 0 2 5 4 2	1 3 4 1 7 3	5 25 18 17 15 8 4 0	0 4 7 2 3 2 1	0 0 1 0 4 3 0	1 0 1 2 2 2 1	1 0 0 0 0 1	0 1 0 0 0 0	6 13 4 0 2 6	270	FG% SPT% FT% FG% SPT% FG% SPT% FT%	16-27 7-11 4-8 16-25 2-7 15-19 32-52 9-18 19-27	59.3% 63.6% 50% 64.0% 28.6% 78.9% 61.5% 50.0% 70.4%
22 Deng 2 Isaial 3 Charl 11 Jorda 23 Kame 1 Antho 4 Bens 55 Woog Team	g Gak In Wong Ilie Moore In Miller In McGusty In Walker Iliey Joseph	GGG	20:32 35:40 33:17 35:48 37:03 22:52 11:34	8-A 2-3 11-18 6-7 7-9 2-8 3-6 1-1 0-0	M-A 0-0 1-5 3-3 3-5 1-4 0-0 1-1 0-0	M-A 1-1 2-5 3-4 0-0 10-11 2-4 1-2 0-0	0 0 1 1 0 0 0 0 0	3 2 3 0 7 5 0 0	TOT 4 2 3 1 8 5 0 0 1	1 1 1 0 2 5 4 2	1 3 4 1 7 3 1	5 25 18 17 15 8 4 0	0 4 7 2 3 2 1 0	0 0 1 0 4 3 0 1	1 0 1 2 2 2 1 0	0 0 0 0 1 0	0 1 0 0 0 0 0	6 13 4 0 2 6 0	270	FG% SPT% FT% FG% SPT% FG% SPT% FT%	16-27 7-11 4-8 16-25 2-7 15-19 32-52 9-18 19-27	59.3% 63.6% 50% 64.0% 28.6% 78.9% 61.5% 50.0% 70.4%
22 Deng 2 Isaial 3 Charl 11 Jorda 23 Kame 1 Antho 4 Bens 55 Woog Team	g Gak In Wong Ilie Moore In Miller In McGusty In Walker Iliey Joseph	GGG	20:32 35:40 33:17 35:48 37:03 22:52 11:34	M-A 2-3 11-18 6-7 7-9 2-8 3-6 1-1 0-0 32-52	M-A 0-0 1-5 3-3 3-5 1-4 0-0 1-1 0-0	M-A 1-1 2-5 3-4 0-0 10-11 2-4 1-2 0-0	0 0 1 1 0 0 0 0 0	3 2 3 0 7 5 0 0 1	TOT 4 2 3 1 8 5 0 0 1 24	1 1 1 0 2 5 4 2	1 3 4 1 7 3 1 0	5 25 18 17 15 8 4 0 0	0 4 7 2 3 2 1 0	0 0 1 0 4 3 0 1 0 9	1 0 1 2 2 2 1 0 9 mical	0 0 0 0 1 0 0 2 Foul	0 1 0 0 0 0 0 0 0	6 13 4 0 2 6 0	270	FG% SPT% FT% FG% SPT% FG% SPT% FT%	16-27 7-11 4-8 16-25 2-7 15-19 32-52 9-18 19-27	59.3% 63.6% 50% 64.0% 28.6% 78.9% 61.5% 50.0% 70.4%
22 Deng 2 Isaial 3 Charl 11 Jorda 23 Kame 1 Antho 4 Bens 55 Woog Team	g Galk h Wong life Moore an Miller eron McGusty ony Walker lay Joseph ga Poplar  WAK	G G G	20:32 35:40 33:17 35:48 37:03 22:52 11:34 03:14	M-A 2-3 11-18 6-7 7-9 2-8 3-6 1-1 0-0	M-A 0-0 1-5 3-3 3-5 1-4 0-0 1-1 0-0 9-18	8-A 1-1 2-5 3-4 0-0 10-11 2-4 1-2 0-0 19-27	0 0 1 1 0 0 0 0 0	3 2 3 0 7 5 0 0 1	TOT 4 2 3 1 8 5 0 0 1 1 24	1 1 1 0 2 5 4 2 16	1 3 4 1 7 3 1 0	5 25 18 17 15 8 4 0 0	0 4 7 2 3 2 1 0	0 0 1 0 4 3 0 1 0 9	1 0 1 2 2 2 1 0 9 mical	0 0 0 0 1 0 0 0 2 Foul	0 1 0 0 0 0 0 0 0 1 s: N	6 13 4 0 2 6 0	270	FG% SPT% FT% FG% SPT% FG% SPT% FT%	16-27 7-11 4-8 16-25 2-7 15-19 32-52 9-18 19-27	59.3% 63.6% 50% 64.0% 28.6% 78.9% 61.5% 50.0% 70.4%
22 Deng 2 Isalal 3 Charl 11 Jorda 23 Kami 1 Anthi 4 Bens 55 Woog Team Totals	g Gak h Wong lie Moore an Miller eron McGusty onny Walker aley Joseph ga Poplar  WAK 0 (1 <sup>81</sup> 20:0	G G G G	20:32 35:40 33:17 35:48 37:03 22:52 11:34 03:14	M-A 2-3 11-18 6-7 7-9 2-8 3-6 1-1 0-0 32-52	M-A 0-0 1-5 3-3 3-5 1-4 0-0 1-1 0-0	8-A 1-1 2-5 3-4 0-0 10-11 2-4 1-2 0-0 19-27	0 0 1 1 0 0 0 0 0	3 2 3 0 7 5 0 0 1	101 4 2 3 1 8 5 0 0 1 24	1 1 1 0 2 5 4 2 16 A	70 1 3 4 1 7 3 1 0	5 25 18 17 15 8 4 0 0 92	0 4 7 2 3 2 1 0 19 To	0 0 1 0 4 3 0 1 0 9 echr	1 0 1 2 2 2 1 0 9 sical sid S	0 0 0 0 1 0 0 0 Foul	0 1 0 0 0 0 0 0 0 1 s: N	6 13 4 0 2 6 0	270	FG% SPT% FT% FG% SPT% FG% SPT% FT%	16-27 7-11 4-8 16-25 2-7 15-19 32-52 9-18 19-27	59.3% 63.6% 50% 64.0% 28.6% 78.9% 61.5% 50.0% 70.4%
22 Deng 2 Isalal 3 Charl 11 Jorda 23 Kami 1 Anthi 4 Bens 55 Woog Team Totals	g Gak h Wong is Moore an Miller eron McGusty nny Walker iley Joseph ga Poplar  WAK vad 0 (1 <sup>st</sup> 200 ing Run 7/1 <sup>st</sup> 1.56	G G G G	20:32 35:40 33:17 35:48 37:03 22:52 11:34 03:14	M-A 2-3 11-18 6-7 7-9 2-8 3-6 1-1 0-0 32-52	9-18 Points Furno Paint	8-A 1-1 2-5 3-4 0-0 10-11 2-4 1-2 0-0 19-27	0R 1 0 0 1 1 1 0 0 0 0 0 3	3 2 3 0 7 5 0 0 1 21	TOT 4 2 3 1 8 5 0 0 1 1 24	1 1 1 0 2 5 4 2 16 A	70 1 3 4 1 7 3 1 0	5 25 18 17 15 8 4 0 0	0 4 7 2 3 2 1 0	0 0 1 0 4 3 0 1 0 9 echr	1 0 1 2 2 2 1 0 9 mical	0 0 0 0 1 0 0 0 2 Foul	0 1 0 0 0 0 0 0 0 1 s: N	6 13 4 0 2 6 0	270	FG% SPT% FT% FG% SPT% FG% SPT% FT%	16-27 7-11 4-8 16-25 2-7 15-19 32-52 9-18 19-27	59.3% 63.6% 50% 64.0% 28.6% 78.9% 61.5% 50.0% 70.4%
22 Deng 2 Isalal 3 Char 11 Jords 23 Kam 1 Anths 4 Bens 55 Woo; Team Totals  Biggest le Best Scor	g Gak In Wong Ise Moore In Miller In Moore In Miller In Moore In Miller In Moore In Miller In Moore In	G G G G G G G G G G G G G G G G G G G	20:32 35:40 33:17 35:48 37:03 22:52 11:34 03:14	85.8 2.3 11-18 6-7 7-9 2-8 3-6 1-1 0-0 32-52 (22)	9-18 Points Furno Paint	M-A 1-1 2-5 3-4 0-0 10-11 2-4 1-2 0-0 19-27 i from vers	0R 1 0 0 1 1 1 0 0 0 0 0 3	3 2 3 0 7 5 0 0 1 21	TOT 4 2 3 1 1 8 5 0 0 1 1 24 K MI	1 1 1 0 2 5 4 2 16 A 7 8	1 3 4 1 7 3 1 0 20 Pe	5 25 18 17 15 8 4 0 0 92	0 4 7 2 3 2 1 0 19 To	0 0 1 0 4 3 0 1 0 9 echr	1 0 1 2 2 2 1 0 9 sical sid S	0 0 0 0 1 0 0 0 Foul	0 1 0 0 0 0 0 0 0 1 s: N	6 13 4 0 2 6 0	270	FG% SPT% FT% FG% SPT% FG% SPT% FT%	16-27 7-11 4-8 16-25 2-7 15-19 32-52 9-18 19-27	59.3% 63.6% 50% 64.0% 28.6% 78.9% 61.5%

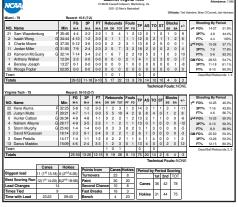
					Of	icial	Bask	rbal	Вах	Scor	na - Fi	nal	_	_	_	_				MAC GLOUP
						Svra	cus	e a	t Mi	ime	(FL	)								uration: 2:
NCAA							Vatace												Atten	dance: 4,5
						2	021-2	2 Mer	ns Ba	ketb	al									
															0	fficial	a: Roge	er Ayens, Bent	Smith, Tom	ny Morriso
Syracuse - 87		Re	cord: 7							_	_	_	_				_			
			FG	3P	FT	Rel	bour	nds	For	ıls	TP	AS	то	ST	Blo		+/-		ting By F	eriod
NO. Name		Min	M-A	M-A	M-A		DR '		ž		ľ	-	10	5	85	BA		1 <sup>81</sup> FG%	17-31	54.89
0 Jimmy Boeheim	1 F	32:13	2-6	1-2	2-5	3	4	7	1	3	7	3	8	1	0	0	-10	3PT9	9-15	60.09
21 Cale Swider	F	34:51	6-11	6-9	2-2	2	5	7	4	2	20	2	3	0	0	0	2	FT%	1-4	259
14 Jesse Edwards	C	38:06	10-13	0-0	2-3	2	7	9	5	2	22	2	6	2	7	1	-3	2 <sup>nd</sup> FG%	12-27	44.45
11 Joseph Girard II	l G	36:36	8-15	7-12	3-4	0	1	1	1	2	26	2	1	1	1	1	2	3PT9	6 8-17	47.19
35 Buddy Boeheim	G	35:21	2.7	2-6	3-4	1	4	5	5	3	9	6	5	1	0	0	-5	FT%	11-14	78.69
13 Benny Williams		09:15	1-3	1-2	0.0	1	0	1	1	0	3	1	0	0	0	0	9	GM FG%	29-58	50.09
10 Symir Torrence		13:38	0-3	0-1	0.0	1	1	2	2	1	0	6	1	0	0	0	0	3PT9	6 17-32	53.19
Team		•	•			2	2	4			0		0					FT%	12-18	66.79
Totals			29-58	17-32	12-18	12	24	36	19	13	87	22	19	5	8	2	-1	Des	d Ball Ret	ounds: 2
										_		Te	chn	ical	Eoul	الأها	ONE			
Miami (FL) - 88		_	cord: 1											~			OIL			
Miami (FL) - 88		HE	FG	2-3 (4-0) 3P	FT	_	hou		-		_	_	_				_	-	tina By F	
NO. Name		Min	M.A	MA.A	MA.				PE	uls	TP	AS	то	ST	BIG	cks	45-	est FG%		34.31
			M-A 0-0				DR							١.			_		12-35	
22 Deng Gak 2 Isaiah Wong	F	06:17	3-9	0-0	0-0 8-9	0	0	0	0	6	14	0	0	0	0	2	-2	3PT9	6 4-14 2-4	28.69
2 Isaiah Wong 3 Charlie Moore	G				3-4	0	5	5	4	3	25	6	1	1	1	0	7			
		36:35	8-14	6-10				8										2 <sup>nd</sup> FG%	17-30	56.79
11 Jordan Miller	G	32:43	5-11	0-3	1-2	4	4		0	3	11	1	1	6	0	- 1	-3	3PT9		43.89
23 Kameron McGu		36:14	8-15	2-5	1-1	3	2	5	3	2	19	5	3	3	0	3	8	FT%	17-20	859
1 Anthony Walker		12:06	0-2	0-0	4-4	1		5	1	1	4	0	1	1	0	1	8	GM FG%	29-65	44.69
21 Sam Waardenbu		28:54	3-7	1-2	0-0	1	4		2	•		0	1	1	1	1	-1	3PT9		38.79
4 Bensley Joseph		1236	2-6	2-6	0-0	0	1	1	0	0	6	1	1	1	0	0	-1	FT%	19-24	79.29
55 Wooga Poplar		05:01	0-1	0-1	2-4	0	0	0	0	2	2	0	0	0	0	0	-7	Des	d Ball Ret	ounds: 4,
Team						4	2	6			0		2							
Totals			29-65	11-30	19-24	13	21	34	13	19	88	16	10	14	2	8	1			
												Te	chn	ical	Foul	s::N	ONE			
	SYR	М	Α																	
Biggest lead 1					s from		SY		IIA	Pe	erioc	by	Peri	od S	Scori	ng				
		8 (2 <sup>nd</sup>		Turno	wers		11	17	55	г		1s	2	nd	TC	ıΤ				
Best Scoring Run 10	0(1 <sup>st</sup> 12:42)	10(2 <sup>nd</sup>	18:43)	Paint			22	1	34	H		١.	т		٠.	_				
Lead Changes	9	)		Secon	nd Cha	nce	13	1	12	Is	YR	44	1 '	43	87	7				
Times Tied	2	2		Fast E	Breaks		3		18	Ι.										
Times Tied Time with Lead	26:05	13:	27	Fast E			3		18	٨	MΙΑ	30	1	58	88	3				





								Car												Game Di	aration: 1:1
22	20.0							Wate	co Cer	eer, C	Coral t	Sable								Attend	dance: 5,90
								2021	22 Mo	Ys Ru	sked	sall									
	Carolina - 57		_	cord: 12													Hicks	s: Rog	er Ayens, Pat Di	iscoll, Ton	y Henders
Nortin	Carolina - 57		710	FG	3P	FT	Do	bour	ode.	Fou	de I	_				Blo	oko		Phone	no By P	and and
NO	Name		Min	M-A	M-A	M-A					60	TP	AS	TO	ST	89	BA	+/-	est FG%	7-31	22.61
5	Armando Bac	ot F		6.9	0.0	3.4	4	8	12			15	1	4	0	1	1	-18	10T%	4.17	23.55
	Brady Manek	F		2.8	2.8	1-2	0	3	3	1	1	7	3	1	0	1	0	-20	ET%	4.5	801
1	Leaky Black	G		0.2	0.1	0.0	2	1	3		0	ó	2	0	0	0	0	-13	and FOX	15-34	44 12
2	Caleb Love	G		2.12	1.5	0.0	0	3	3		3	5	3	2	0	1	0	-13			
	R.I Davis	G		3-10	0.3	3.3		4			3	9	3	4	0	1	0	-19	3PT%	2-13	15.41
4							1		5										FT%	3-6	505
	Kerwin Walton		18:52	2-5	1-3	0-0	1	1	2		0	5	0	0	0	0	0	-24	GM FG%	22-65	33.81
13	Dawson Gard		15:18	1-4	1-4	0-0	0	1	1		0	3	0	1	1	1	0	-12	3PT%	6-30	20.0
	Justin McKoy		16:22	1-4	0-2	0-0	2	2	4	2	1	2	3	1	0	0	0	-5	FT%	7-11	63.65
3	Dontrez Style	a	12:22	3-5	1-2	0-1	1	1	2	1	1	7	0	0	0	0	0	1	Dead	Ball Reb	ounds: 1
11	D'Marco Duni	n	09:17	2-3	0-1	0.0	0	2	2	1	0	4	1	0	0	0	0	-1			
14	Puff Johnson		05:00	0-3	0-1	0-1	2	2	4	1	1	0	0	1	0	0	0	-2			
Foor	n						2	2	4			0		0	_						
Foto				22,65	6-30	7,11				18	40	57	13	14	1	5	1	-28			
	18			00-44	0.30	7-11	12	-	70	10	10	21			_		_				
fiam	(FL) - 85		De.	cord: 14									- 14	echn	ncar	Foul	SC N	ONE			
				FG	3P	FT	F	Rebo	unds		ouls	70				Blo	cks		Shooti	ng By P	eriod
	Name		Min			FT M-A		Rebo		Fo		TP	AS	то	ST	Blo	ecks BA	+/-	Shooti	ng By P	
	Name Sam Waarder	nburo F		FG	3P		. 0	R DA				TP	AS 2	то	ST 1			+/- 23			58.11
NO.		nburg F	Min	FG M-A	3P M-A	M-A	. 0	R DA	TOT	PF	FD					88	RA	+/- 23 28	1 <sup>61</sup> FG%	18-31	58.11 57.11
NO.	Sam Waarder	G	Min 23:38	FG M-A 7-9 9-18	3P M-A 5-6	M-A	0	R DA	TOT 2	1 0	FD 4	21 25	2	0	1 2	1 0	9A 1 0	28	1 <sup>51</sup> FG% 3PT% FT%	18-31 8-14 5-8	58.11 57.11 62.51
NO. 21 2 3	Sam Waarder Isaiah Wong Charlie Moore	G G	Min 23:38 34:43 26:41	FG M-A 7-9 9-18 2-8	3P M-A 5-6 5-8 0-3	2-4 2-3 3-4		R DR	2 8 3	1 0 3	4 3 4	21 25 7	2 2 4	0 2 1	1 2 1	1 0 0	9A 1 0 3	28 11	1 <sup>61</sup> FG% 3PT% FT% 2 <sup>64</sup> FG%	18-31 8-14 5-8 11-32	58.11 57.11 62.51 34.41
NO. 21 2 3 11	Sam Waarder Isaiah Wong Charlie Moore Jordan Miller	G G	Min 23:38 34:43 26:41 32:11	FG M-A 7-9 9-18 2-8 1-6	3P M-A 5-6 5-8 0-3 0-3	M-A 2-4 2-3 3-4 0-0		R DR	2 8 3 6	1 0 3	4 3 4 1	21 25 7 2	2 4 1	0 2 1 0	1 2 1 2	1 0 0 0	1 0 3 1	28 11 17	1 <sup>61</sup> FG% 3PT% FT% 2 <sup>64</sup> FG% 3PT%	18-31 8-14 5-8 11-32 5-14	58.11 57.11 62.51 34.41 35.71
NO. 21 2 3 11 23	Sam Waarder Isaiah Wong Charlie Moore Jordan Miller Kameron McC	G G G Susty G	Min 23:38 34:43 26:41 32:11 34:41	FG M-A 7-9 9-18 2-8 1-6 7-15	3P M-A 5-6 5-8 0-3 0-3 1-5	2-4 2-3 3-4 0-0 5-7		R DR 2 1 7 3 3 1 5	2 8 3 6	1 0 3 1 3	4 3 4 1 4	21 25 7 2 20	2 4 1 4	0 2 1 0 0	1 2 1 2 4	89 1 0 0 0	8A 1 0 3 1	28 11 17 33	1 <sup>81</sup> FG% 3PT% FT% 2 <sup>82</sup> FG% 3PT% FT%	18-31 8-14 5-8 11-32 5-14 9-14	58.11 57.11 62.51 34.41 35.71 64.31
NO. 21 2 3 11 23 1	Sam Waarder Isaiah Wong Charlie Moore Jordan Miller Kameron McC Anthony Walk	G G G Gusty G	Min 23:38 34:43 26:41 32:11 34:41 14:26	FG M-A 7-9 9-18 2-8 1-6 7-15 0-0	3P M-A 5-6 5-8 0-3 0-3 1-5 0-0	2-4 2-3 3-4 0-0 5-7		8 DR 0 2 1 7 0 3 1 5 1 9	2 8 3 6 10	1 0 3 1 3	4 3 4 1 4	21 25 7 2 20 1	2 2 4 1 4 0	0 2 1 0 0 1	1 2 1 2 4 0	1 0 0 0 0 0 0 0	9A 1 0 3 1 0 0	28 11 17 33 22	1 <sup>81</sup> FG% 3PT% FT% 2 <sup>83</sup> FG% 3PT% FT% GM FG%	18-31 8-14 5-8 11-32 5-14 9-14 29-63	58.11 57.11 62.51 34.41 35.71 64.31 46.01
NO. 21 2 3 11 23 1 4	Sam Waarder Isaiah Wong Charlie Moore Jordan Miller Kameron McC Anthony Walk Bensley Jose	G G G Gusty G ser ph	Min 23:38 34:43 26:41 32:11 34:41 14:26 19:07	FG M-A 7-9 9-18 2-8 1-6 7-15 0-0 2-4	3P 5-6 5-8 0-3 0-3 1-5 0-0 1-2	M-A 2-4 2-3 3-4 0-0 5-7 1-2		R DR	2 8 3 6 10 1	1 0 3 1 3 1 2	4 3 4 1 4 1 0	21 25 7 2 20 1	2 2 4 1 4 0 2	0 2 1 0 0 1 0	1 2 1 2 4 0 0	1 0 0 0 0 0 0 0 0	9A 1 0 3 1 0 0	28 11 17 33 22 15	1 <sup>81</sup> FG% 3PT% FT% 2 <sup>80</sup> FG% 3PT% FT% GM FG% 3PT%	18-31 8-14 5-6 11-32 5-14 9-14 29-63 13-28	58.17 57.17 62.57 34.47 35.77 64.37 46.07 46.47
21 2 3 11 23 1 4 55	Sam Waarder laaiah Wong Charlie Moore Jordan Miller Kameron McC Anthony Walk Bensley Jose Wooga Poplar	G G G Gusty G ser ph	Min 23:38 34:43 26:41 32:11 34:41 14:26 19:07 05:44	FG M-A 7-9 9-18 2-8 1-6 7-15 0-0 2-4 1-2	3P 5-6 5-8 0-3 0-3 1-5 0-0 1-2 1-1	M-A 2-4 2-3 3-4 0-0 5-7 1-2 0-0		9 1 7 0 3 1 5 1 9 1 0 0 3	2 8 3 6 10 1 3 0	1 0 3 1 3 1 2	4 3 4 1 4 1 0 0	21 25 7 2 20 1 5	2 4 1 4 0 2 0	0 2 1 0 0 1 0 0	1 2 1 2 4 0 0	1 0 0 0 0 0 0 0 0 0 0 0	1 0 3 1 0 0 0 0 0 0	28 11 17 33 22 15 -1	1 <sup>81</sup> FG% 3PT% FT% 2 <sup>80</sup> FG% 3PT% FT% GM FG% 3PT% FT%	18-31 8-14 5-8 11-32 5-14 9-14 29-63 13-28 14-22	58.17 57.17 62.57 34.47 35.77 64.37 46.07 46.47
21 2 3 11 23 1 4 55	Sam Waarder Isaiah Wong Charlie Moore Jordan Miller Kameron McC Anthony Walk Bensley Jose Wooga Poplar Rodney Miller	G G G Gusty G ser ph	Min 23:38 34:43 26:41 32:11 34:41 14:26 19:07 05:44 01:37	FG M-A 7-9 9-18 2-8 1-6 7-15 0-0 2-4 1-2 0-0	3P 5-6 5-8 0-3 0-3 1-5 0-0 1-2 1-1 0-0	8-A 2-4 2-3 3-4 0-0 5-7 1-2 0-0 0-0		8 DA 0 2 1 7 0 3 1 5 1 9 1 0 0 3 0 0	2 8 3 6 10 1 3 0 0	1 0 3 1 3 1 2 0	4 3 4 1 4 1 0 0	21 25 7 2 20 1 5 3	2 2 4 1 4 0 2 0	0 2 1 0 0 1 0 0 0	1 2 1 2 4 0 0	1 0 0 0 0 0 0 0 0 0 0 0	1 0 3 1 0 0 0 0 0 0 0	28 11 17 33 22 15 -1	1 <sup>81</sup> FG% 3PT% FT% 2 <sup>80</sup> FG% 3PT% FT% GM FG% 3PT% FT%	18-31 8-14 5-6 11-32 5-14 9-14 29-63 13-28	58.17 57.17 62.57 34.47 35.77 64.37 46.07 46.47
NO. 21 2 3 11 23 1 4 55 14 22	Sam Waarder Isaiah Wong Charlie Moore Jordan Miller Kameron McC Anthony Walk Bensley Josep Wooga Poplar Rodney Miller Deng Gak	G G G Gusty G ser ph T	Min 23:38 34:43 26:41 32:11 34:41 14:26 19:07 05:44 01:37 05:26	FG M-A 7-9 9-18 2-8 1-6 7-15 0-0 2-4 1-2 0-0 0-1	3P 5-6 5-8 0-3 1-5 0-0 1-2 1-1 0-0 0-0	8-A 2-4 2-3 3-4 0-0 5-7 1-2 0-0 0-0 0-0		R DR 0 2 1 7 0 3 1 5 1 9 1 0 0 3 0 0 0 0	2 8 3 6 10 1 3 0 0	1 0 3 1 3 1 2 0 0	4 3 4 1 4 1 0 0	21 25 7 2 20 1 5 3 0	2 2 4 1 4 0 2 0 0	0 2 1 0 0 1 0 0 0	1 2 1 2 4 0 0 0	0 0 0 0 0 0 0 0 0 0 0 0 0 0 0 0 0 0 0	1 0 3 1 0 0 0 0 0 0 0 0	28 11 17 33 22 15 -1 -3 -3	1 <sup>81</sup> FG% 3PT% FT% 2 <sup>80</sup> FG% 3PT% FT% GM FG% 3PT% FT%	18-31 8-14 5-8 11-32 5-14 9-14 29-63 13-28 14-22	58.17 57.17 62.57 34.47 35.77 64.37 46.07 46.47
NO. 21 2 3 11 23 1 4 55 14 22 10	Sam Waarder Isaiah Wong Charlie Moore Jordan Miller Kameron McC Anthony Walk Bensley Jose Wooga Poplar Rodney Miller Deng Gak Filippos Gkog	G G G Gusty G er ph	Min 23:38 34:43 26:41 32:11 34:41 14:26 19:07 05:44 01:37 05:26 01:01	FG M-A 7-9 9-18 2-8 1-6 7-15 0-0 2-4 1-2 0-0 0-1 0-0	3P 5-6 5-8 0-3 1-5 0-0 1-2 1-1 0-0 0-0 0-0	M-A 2-4 2-3 3-4 0-0 5-7 1-2 0-0 0-0 0-0	0	R DR	2 8 3 6 10 1 3 0 0	1 0 3 1 3 1 2 0 0	4 3 4 1 4 1 0 0 0 0	21 25 7 2 20 1 5 3 0 0	2 4 1 4 0 2 0 0 1	0 2 1 0 0 0 0 0 0 0	1 2 1 2 4 0 0 0 0 0	0 0 0 0 0 0 0 0 0 0 0 0 0 0 0 0 0 0 0	1 0 3 1 0 0 0 0 0 0 0 0 0	28 11 17 33 22 15 -1 -3 -3	1 <sup>81</sup> FG% 3PT% FT% 2 <sup>80</sup> FG% 3PT% FT% GM FG% 3PT% FT%	18-31 8-14 5-8 11-32 5-14 9-14 29-63 13-28 14-22	58.17 57.17 62.57 34.47 35.77 64.37 46.07 46.47
NO. 21 2 3 11 23 1 4 55 14 22 10 32	Sam Waarder Isaiah Wong Charlie Moore Jordan Miller Kameron McC Anthony Walk Bensley Jose Wooga Poplar Rodney Miller Deng Gak Filippos Gkog Thomas Oost	G G G Gusty G er ph	Min 23:38 34:43 26:41 32:11 34:41 14:26 19:07 05:44 01:37 05:26	FG M-A 7-9 9-18 2-8 1-6 7-15 0-0 2-4 1-2 0-0 0-1	3P 5-6 5-8 0-3 1-5 0-0 1-2 1-1 0-0 0-0	8-A 2-4 2-3 3-4 0-0 5-7 1-2 0-0 0-0 0-0	0	8 DR 0 2 1 7 0 3 1 5 1 9 1 0 0 0 0 0 0 0 1 0	2 8 3 6 10 1 3 0 0 1 1	1 0 3 1 3 1 2 0 0	4 3 4 1 4 1 0 0	21 25 7 2 20 1 5 3 0 0	2 2 4 1 4 0 2 0 0	0 2 1 0 0 0 0 0 0 0 0	1 2 1 2 4 0 0 0	0 0 0 0 0 0 0 0 0 0 0 0 0 0 0 0 0 0 0	1 0 3 1 0 0 0 0 0 0 0 0	28 11 17 33 22 15 -1 -3 -3	1 <sup>81</sup> FG% 3PT% FT% 2 <sup>80</sup> FG% 3PT% FT% GM FG% 3PT% FT%	18-31 8-14 5-8 11-32 5-14 9-14 29-63 13-28 14-22	58.17 57.17 62.57 34.47 35.77 64.37 46.07 46.47
NO. 21 2 3 11 23 1 4 55 14 22 10 32 Tear	Sam Waarder Isaiah Wong Charlie Moore Jordan Miller Kameron McC Anthony Walk Bersley Josep Wooga Poplar Rodney Miller Deng Gak Filippos Gkog Thomas Oost	G G G Gusty G er ph	Min 23:38 34:43 26:41 32:11 34:41 14:26 19:07 05:44 01:37 05:26 01:01	FG M-A 7-9 9-18 2-8 1-6 7-15 0-0 2-4 1-2 0-0 0-1 0-0 0-0	3P 5-6 5-8 0-3 1-5 0-0 1-2 1-1 0-0 0-0 0-0	M-A 2-4 2-3 3-4 0-0 5-7 1-2 0-0 0-0 0-0 0-0 1-2	0	8 DR 0 2 1 7 0 3 1 5 1 9 1 0 0 3 0 0 0 0 0 1 0 0 1 0	2 8 3 6 10 1 3 0 0 1 1 1 4	PF 1 0 3 3 1 1 3 1 2 0 0 0 1 1 0 1 1	4 3 4 1 4 1 0 0 0 0	21 25 7 2 20 1 5 3 0 0 1	2 4 1 4 0 2 0 0 1 0	0 2 1 0 0 0 0 0 0 0	1 2 1 2 4 0 0 0 0 0	0 0 0 0 0 0 0 0 0 0 0 0 0 0 0 0 0 0 0	1 0 3 1 0 0 0 0 0 0 0 0 0	28 11 17 33 22 15 -1 -3 -3	1 <sup>81</sup> FG% 3PT% FT% 2 <sup>80</sup> FG% 3PT% FT% GM FG% 3PT% FT%	18-31 8-14 5-8 11-32 5-14 9-14 29-63 13-28 14-22	58.17 57.17 62.57 34.47 35.77 64.37 46.07 46.47
NO. 21 2 3 11 23 1 4 55 14 22 10	Sam Waarder Isaiah Wong Charlie Moore Jordan Miller Kameron McC Anthony Walk Bersley Josep Wooga Poplar Rodney Miller Deng Gak Filippos Gkog Thomas Oost	G G G Gusty G er ph	Min 23:38 34:43 26:41 32:11 34:41 14:26 19:07 05:44 01:37 05:26 01:01	FG M-A 7-9 9-18 2-8 1-6 7-15 0-0 2-4 1-2 0-0 0-1 0-0	3P 5-6 5-8 0-3 1-5 0-0 1-2 1-1 0-0 0-0 0-0	M-A 2-4 2-3 3-4 0-0 5-7 1-2 0-0 0-0 0-0	0	8 DR 0 2 1 7 0 3 1 5 1 9 1 0 0 0 0 0 0 0 1 0	2 8 3 6 10 1 3 0 0 1 1	PF 1 0 3 3 1 1 3 1 2 0 0 0 1 1 0 1 1	4 3 4 1 4 1 0 0 0 0	21 25 7 2 20 1 5 3 0 0	2 4 1 4 0 2 0 0 1 0	0 2 1 0 0 0 0 0 0 0 0	1 2 1 2 4 0 0 0 0 0	0 0 0 0 0 0 0 0 0 0 0 0 0 0 0 0 0 0 0	1 0 3 1 0 0 0 0 0 0 0 0 0	28 11 17 33 22 15 -1 -3 -3	1 <sup>81</sup> FG% 3PT% FT% 2 <sup>80</sup> FG% 3PT% FT% GM FG% 3PT% FT%	18-31 8-14 5-8 11-32 5-14 9-14 29-63 13-28 14-22	58.17 57.17 62.57 34.47 35.79 64.37 46.07 46.47 63.67
NO. 21 2 3 11 23 1 4 55 14 22 10 32 Tear	Sam Waarder Isaiah Wong Charlie Moore Jordan Miller Kameron McC Anthony Walk Bersley Josep Wooga Poplar Rodney Miller Deng Gak Filippos Gkog Thomas Oost	G G G Gusty G er ph	Min 23:38 34:43 26:41 32:11 34:41 14:26 19:07 05:44 01:37 05:26 01:01	FG M-A 7-9 9-18 2-8 1-6 7-15 0-0 2-4 1-2 0-0 0-1 0-0 0-0	3P 5-6 5-8 0-3 1-5 0-0 1-2 1-1 0-0 0-0 0-0	M-A 2-4 2-3 3-4 0-0 5-7 1-2 0-0 0-0 0-0 0-0 1-2	0	8 DR 0 2 1 7 0 3 1 5 1 9 1 0 0 3 0 0 0 0 0 1 0 0 1 0	2 8 3 6 10 1 3 0 0 1 1 1 4	PF 1 0 3 3 1 1 3 1 2 0 0 0 1 1 0 1 1	4 3 4 1 4 1 0 0 0 0	21 25 7 2 20 1 5 3 0 0 1	2 2 4 1 4 0 2 0 0 1 0 0	0 2 1 0 0 1 0 0 0 0 0 0 0 0	1 2 1 2 4 0 0 0 0 0 0 0 0 0 0 0 0 0 0 0 0 0 0	0 0 0 0 0 0 0 0 0	9A 1 0 3 1 0 0 0 0 0 0 0 0	28 11 17 33 22 15 -1 -3 -3 -1 -1	1 <sup>81</sup> FG% 3PT% FT% 2 <sup>80</sup> FG% 3PT% FT% GM FG% 3PT% FT%	18-31 8-14 5-8 11-32 5-14 9-14 29-63 13-28 14-22	58.17 57.17 62.57 34.47 35.77 64.37 46.07 46.47
NO. 21 2 3 11 23 1 4 55 14 22 10 32 Tear	Sam Waarder Isaiah Wong Charlie Moore Jordan Miller Kameron McC Anthony Walk Bensley Jose Wooga Poplar Bodney Miller Deng Gak Filippos Gkog Thomas Ocet n Is	G G G G G G G G G G G G G G G G G G G	Min 23:38 34:43 26:41 32:11 14:26 19:07 05:44 01:37 05:26 01:01 00:45	FG M-A 7-9 9-18 2-8 1-6 7-15 0-0 2-4 1-2 0-0 0-1 0-0 0-0	3P 5-6 5-8 0-3 1-5 0-0 1-2 1-1 0-0 0-0 0-0	M-A 2-4 2-3 3-4 0-0 5-7 1-2 0-0 0-0 0-0 0-0 1-2	2 3	8 DR 0 2 1 7 0 3 1 5 1 9 1 0 0 3 0 0 0 0 0 1 0 0 1 0	2 8 3 6 10 1 3 0 0 1 1 1 1 0 4 3 9	PF 1 0 3 1 1 3 1 1 2 0 0 1 1 0 1 1 1 1 3	4 3 4 1 1 1 1 1 1 1 1 1 1 1 1 1 1 1 1 1	21 25 7 2 20 1 5 3 0 0 0 1 0 0 1 0 85	2 2 4 1 1 4 0 0 2 0 0 0 1 1 0 0 0 Te	0 2 1 0 0 1 0 0 0 0 0 0 0 0 4 4 echm	1 2 1 2 4 0 0 0 0 0 0 0 0 0 0 0 0 0 0 0 0 0 0	1 0 0 0 0 0 0 0 0 0 0 0 0 0 0 0 0 0 0 0	8A 1 0 3 1 0 0 0 0 0 0 0 0 0 0 5 8c:N	28 11 17 33 22 15 -1 -3 -3 -1 -1	1 <sup>81</sup> FG% 3PT% FT% 2 <sup>80</sup> FG% 3PT% FT% GM FG% 3PT% FT%	18-31 8-14 5-8 11-32 5-14 9-14 29-63 13-28 14-22	58.17 57.17 62.57 34.47 35.77 64.37 46.07 46.47
NO. 21 22 3 11 23 1 4 55 14 22 10 32 Tear	Sam Waarder Isaiah Wong Charlie Moore Jordan Miller Kameron McC Anthony Walk Bersley Josep Wooga Poplar Rodney Miller Deng Gak Filippos Gkog Thomas Oost	G G G G G G G G G G G G G G G G G G G	Min 23:38 34:43 26:41 32:11 34:41 14:26 19:07 05:44 01:37 05:26 01:01 00:45	FG M-A 7-9 9-18 2-8 1-6 7-15 0-0 2-4 1-2 0-0 0-1 0-0 0-0	3P M-A 5-6 5-8 0-3 0-3 1-5 0-0 1-2 1-1 0-0 0-0 0-0 13-28	2-44 2-33 3-44 0-00 5-7 1-2 0-0 0-0 0-0 1-2 14-2	2 3	R DR	2 8 3 6 10 1 3 0 0 1 1 1 1 0 4 3 9	PF 1 1 0 3 1 1 3 1 1 2 0 0 1 1 1 1 1 1 3	4 3 4 1 1 1 1 1 1 1 1 1 1 1 1 1 1 1 1 1	21 25 7 2 20 1 5 3 0 0 0 1 0 0 1 0 85	2 2 4 1 1 4 0 0 2 0 0 0 1 1 0 0 0 Te	0 2 1 0 0 0 1 0 0 0 0 0 4 4 Period	1 2 1 2 4 0 0 0 0 0 0 0 0 0 0 0 0 0 0 0 0 0 0	1 0 0 0 0 0 0 0 0 0 0 0 0 0 0 0 0 0 0 0	8A 1 0 3 1 0 0 0 0 0 0 0 0 0 0 5 8c:N	28 11 17 33 22 15 -1 -3 -3 -1 -1	1 <sup>81</sup> FG% 3PT% FT% 2 <sup>80</sup> FG% 3PT% FT% GM FG% 3PT% FT%	18-31 8-14 5-8 11-32 5-14 9-14 29-63 13-28 14-22	58.17 57.17 62.57 34.47 35.77 64.37 46.07 46.47
NO. 21 22 3 3 11 23 1 4 55 14 22 10 32 Tear Tota	Sam Waarder Isalah Wong Isalah Wong Orcharlis Moore Jordan Miller Kameron McC Anthony Walk Bensley Jose Wooga Poline Rodney Miller Deng Galk Filippos Glkog Thomas Oost In Is	G G G G G G G G G G G G G G G G G G G	Min 23:38 34:43 26:41 32:11 14:26 19:07 05:44 01:37 05:26 01:01 00:45	FG M-A 7-9 9-18 2-8 1-6 7-15 0-0 2-4 1-2 0-0 0-1 0-0 0-0 29-63	3P M-A 5-6 5-8 0-3 1-5 0-0 1-2 1-1 0-0 0-0 0-0 13-28 Points	2-4 2-3 3-4 0-0 5-7 1-2 0-0 0-0 0-0 0-0 1-2 from	22 8	R DR	2 8 3 6 100 1 1 3 0 0 0 1 1 1 0 0 4 3 3 9 CC MM	9F 1 0 3 1 1 3 1 1 2 0 0 0 1 1 0 1 1 1 1 3 1 1 3 1 1 3 1 1 3 1 1 3 1 1 3 1 1 3 1 1 4 1 4	4 3 4 1 1 4 1 0 0 0 0 0 1	21 25 7 2 20 1 5 3 0 0 0 1 1 0 85	2 2 4 1 1 4 0 2 2 0 0 0 1 1 0 0 0 Te	0 2 1 0 0 0 1 0 0 0 0 0 0 0 0 0 0 0 0 0	1 2 1 2 4 0 0 0 0 0 0 0 0 0 0 0 0 0 0 0 0 0 0	0 0 0 0 0 0 0 0 0 0 0 0 0 0 0 0 0 0 0	8A 1 0 3 1 0 0 0 0 0 0 0 0 0 0 5 8c:N	28 11 17 33 22 15 -1 -3 -3 -1 -1	1 <sup>81</sup> FG% 3PT% FT% 2 <sup>80</sup> FG% 3PT% FT% GM FG% 3PT% FT%	18-31 8-14 5-8 11-32 5-14 9-14 29-63 13-28 14-22	58.17 57.17 62.57 34.47 35.77 64.37 46.07 46.47
21 2 3 11 23 1 4 55 14 22 10 32 Tear Tota	Sam Waarder Isaliah Wong Isaliah Wong Charlis Moore Jordan Miller Kameron Miller Kameron Walk Bensley Josep Wooga Poplar Rodney Miller Deng Gak Filippos Gkog Thomas Oost In Isaliah Sooring Run Isaliah Sooring Run Ichanges	G G G G G G G G G G G G G G G G G G G	Min 23:38 34:43 26:41 32:11 14:26 19:07 05:44 01:37 05:26 05:26 05:26 00:45	FG M-A 7-9 9-18 2-8 1-6 7-15 0-0 2-4 1-2 0-0 0-1 0-0 0-0 29-63	3P M-A 5-6 5-8 0.3 0.3 1-5 0-0 1-2 1-1 0-0 0-0 0-0 13-28 Points Points Paint Secon	2-4 2-3 3-4 0-0 5-7 1-2 0-0 0-0 0-0 0-0 1-2 from wers	0 ( ) ( ) ( ) ( ) ( ) ( ) ( ) ( ) ( ) (	R DR 0 2 3 1 5 1 5 1 0 3 1 5 1 0 3 0 1 0 0 0 0 0	2 8 3 6 10 1 1 3 0 0 0 1 1 1 0 0 4 39 CC MM	1 0 3 1 1 3 1 1 2 0 0 1 1 1 1 1 1 1 1 1 1 1 1 1 1 1	4 3 4 1 1 4 1 0 0 0 0 0 1	21 25 7 2 20 1 5 3 0 0 0 1 0 0 1 0 85	2 2 4 1 1 4 0 0 2 0 0 0 1 1 0 0 0 Te	0 2 1 0 0 0 1 0 0 0 0 0 0 0 0 0 0 0 0 0	1 2 1 2 4 0 0 0 0 0 0 0 0 0 0 0 0 0 0 0 0 0 0	1 0 0 0 0 0 0 0 0 0 0 0 0 0 0 0 0 0 0 0	8A 1 0 3 1 0 0 0 0 0 0 0 0 0 0 5 8c:N	28 11 17 33 22 15 -1 -3 -3 -1 -1	1 <sup>81</sup> FG% 3PT% FT% 2 <sup>80</sup> FG% 3PT% FT% GM FG% 3PT% FT%	18-31 8-14 5-8 11-32 5-14 9-14 29-63 13-28 14-22	58.17 57.17 62.57 34.47 35.77 64.37 46.07 46.47
21 2 3 11 23 1 4 55 14 22 10 32 Tear Tota Bigg Best	Sam Waarder Isalah Wong Isalah Wong Orcharlis Moore Jordan Miller Kameron McC Anthony Walk Bensley Jose Wooga Poline Rodney Miller Deng Galk Filippos Glkog Thomas Oost In Is	G G G G G G G G G G G G G G G G G G G	Min 23:38 34:43 26:41 32:11 14:26 19:07 05:44 01:37 05:26 05:26 05:26 00:45	FG M-A 7-9 9-18 2-8 1-6 7-15 0-0 2-4 1-2 0-0 0-1 0-0 0-0 29-63	3P M-A 5-6 5-8 0-3 1-5 0-0 1-2 1-1 0-0 0-0 0-0 13-28 Points	2-4 2-3 3-4 0-0 5-7 1-2 0-0 0-0 0-0 0-0 1-2 14-2 from	0 ( ) ( ) ( ) ( ) ( ) ( ) ( ) ( ) ( ) (	R DR 0 2 3 1 5 1 5 1 0 3 1 5 1 0 3 0 1 0 0 0 0 0	2 8 3 6 100 1 1 3 0 0 0 1 1 1 0 0 4 3 3 9 CC MM	1 0 3 1 1 3 1 1 2 0 0 1 1 1 3 1 1 1 1 3 1 1 1 1 3 1 1 1 1	4 4 3 4 4 1 1 1 1 1 1 1 1 1 1 1 1 1 1 1	21 25 7 2 20 1 5 3 0 0 0 1 1 0 85	2 2 4 1 1 4 0 2 2 0 0 0 1 1 0 0 0 Te	0 2 1 0 0 0 1 0 0 0 0 0 0 4 4 2 2 2 2 2 2 2	1 2 1 2 4 4 0 0 0 0 0 0 0 0 0 0 0 0 0 0 0 0 0	0 0 0 0 0 0 0 0 0 0 0 0 0 0 0 0 0 0 0	8A 1 0 3 1 0 0 0 0 0 0 0 0 0 0 5 8c:N	28 11 17 33 22 15 -1 -3 -3 -1 -1	1 <sup>81</sup> FG% 3PT% FT% 2 <sup>80</sup> FG% 3PT% FT% GM FG% 3PT% FT%	18-31 8-14 5-8 11-32 5-14 9-14 29-63 13-28 14-22	58.17 57.17 62.57 34.47 35.77 64.37 46.07 46.47





									McCan												Attend	lance: 5,135
M	<b>'AA</b>						01/2		McCan orda T				nea									
								_									Of	Ticials:	Dert Sc	nth, AJ	Desal, Jem	el Spearman
Miam	i (FL) - 73		Re	cord: 16	-5 (8-2	)																
I				FG	3P	FT	R	ebo	unds	Fc	uls	TP	AS	то	ST	Blo	ocks			Shoot	ing By Po	rriod
NO.	Name		Min	M-A	M-A	M-A	OR	00	101	PF	FO	,   11	AS	10	51	85	DA.	+/-	1 <sup>st</sup>	FG%	10-26	38.5%
21	Sam Waardenburg		23:22	2-4	2-4	2-2	1	3	4	2	4		1	0	0	0	0	6		3PT%	5-12	41.7%
2		G	34:57	2-10	0.5	4-7	1	5	6	3	3		3	4	1	0	1	9		FT%	11-12	91.7%
3			24:49	5-10	2-4	0.0	1	3	4	5	2		3	4	4	0	0	10	2nd	FG%	12-27	44.4%
11			34:35	5-8	0.2	3-3	1	7	8	1	3	13	2	0	2	0	0	10		3PT%	3-13	23.1%
23		G	38:06	5-16	2-7	8-8	2	3	5	2	4	20	2	3	1	0	0	11		FT%	10-13	78.9%
1	Anthony Walker		12:59	2-3	1-1	2-2	0	2	2	3	-1	7	0	1	0	0	0	4	GM	FG%	22-53	41.5%
4	Bensley Joseph		22:08	1-1	1-1	2-3	0	5	5	0	2	5	2	3	0	0	0	3		зрт%	8-25	32.0%
	Rodney Miller Jr.		01:28	0.0	0.0	0.0	0	0	0	0	0		0	0	0	0	0	-6		FT%	21-25	84.0%
55	Wooga Poplar		07:36	0-1	0-1	0.0	0	0	0	1	0	0	0	0	0	0	0	8	_	Dead	Ball Rebo	unds: 2, 0
Tear	п						1	3	4	Т		0		1	Т							
Tota	ils			22-53	8-25	21-25	7	31	38	17	15	73	13	16	8	0	- 1	11				
I—							_						T	echn	ical	Fou	ls::N	ONE				
Georg	gia Tech - 62		Re	cord: 9-	11 (2.7	1																
_				FG	3P	FT	Re	bou	ınds	For	ıls					Blo	cks			Shoot	ing By Po	riod
I NO.	Name		Min	16-A	M-A	M-A	OR	DR	TOT	PF	FD	TP	AS	то	ST	BS.	BA	+/-	, at	FG%	12-33	38.4%
4	Jordan Usher	F	36:42	7-14	1-6	0-1	1	9	10	2	3	15	6	3	0	0	0	-10	т.	3PT%	3-10	30.0%
12	Khalid Moore	F	35:05	9-12	0.0	1-2	2	1	3	4	2	19	0	2	1	0	0	-5	٠,	FT%	1-4	25%
24	Rodney Howard	C	11:07	0-1	0.0	0.0	0	0	0	4	0	0	0	2	1	0	0	-4	2nd	FG%	14-26	53.8%
0	Michael Devoe	G	31:21	4-11	2-4	2-4	0	5	5	1	6	12	4	3	2	1	0	-20	т.	3PT%	4-11	38.4%
1	Kyle Sturdivant	G	24:29	0-5	0-1	0-1	0	2	2	3	1	0	3	2	2	0	0	-9		FT%	2-6	33.3%
5	Deivon Smith		19:38	2.4	0.0	0.2	2	3	5	1	4	4	3	1	1	0	0	-6	GM	FG%	26-59	44,1%
	Dallan "Deebo" Coleman		26:00	1-6	1-4	0.0	0	1	1	2	1	3	1	1	3	0	0	-5	ш.	3PT%	7-21	33.3%
	Miles Kelly		15:38	3-6	3-6	0.0	0	0	0	2	0	9	0	0	1	0	0	4	1	FT%	3-10	30.0%
Tear							1	4	5			0		0					_	Dead	Ball Rebo	unds: 3, 1
Tota	ıls			26-59	7-21	3-10	6	25	31	20	17	62	17	14	11	1	0	-11				
ı —					_					_	-	Fache	nical	Entr	le-C	cach	2nd	15-20				
ı	MIA			-													'					
l <sub>e</sub>		_	G		Poin	ts fron	n	N.	AIA	GT	16	Perio	d by	Per	iod:	Scor	ina					
	gest lead 19 (2 <sup>nd</sup> 13:3			18:56)	Turn	overs		Т	16	12	16		11:		2nd	TC						
Best	Scoring Run 8(1st 8:12	)	11(2 <sup>nc</sup>	5:10)	Pain			1	28	34	٦t		٠.			-						
Lead	i Changes	4			Seco	nd Ch	anc	e	8	4	11	MIA	38	6	37	7.	3					
	es Tied	2			Fast	Break	s		15	24	11	GT	21	,	34	6	2					
Time	with Lead 38:50		00:	44	Bene	h		Т	12	16	11	GΤ	21	8	34	6	2					

NC	ZAĄ					0	No	tre E	Dami tico Ci 11-22 M	e at	Mia	ami (	FL)			Mirial	er Boo	ar Acces	u Jaffe		Attend	ne: 7:00 PN ration: 1:40 ance: 6,360 w Morrisser
Notre	Dame - 68		Re	ord: 15-	7 (8-3)										-				.,	,,		,
				FG	3P	FT		bou			uls	TP	ΔS	TO	ST	Blo		+/-			ng By Pu	
	Name		Min	M-A	M-A	M-A		DR		PF	•••				ï	BS	BA			FG%	14-32	43.8%
14	Nate Laszews		27:14	2-5	0-2	0-1	0	5	5	0	1	4	0	1	0	0	1	8		3PT%	1-15	6.7%
20	Paul Atkinson		35:22	11-16	0-0	1-1	5	6	11	1	4	23	0	0	1	0	2	7		FT%	1-1	100%
0	Blake Wesley	G	30:07	2-13	0-7	1-2	0	3	3	1	3	5	7	1	1	0	1	5		FG%	15-31	48.4%
3	Prentiss Hubb		37:09	6-12	3-8	0-0	0	2	2	3	1	15	6	1	2	0	0	2		3PT%	5-11	45.5%
23	Dane Goodwin	n G	34:14	6-10	2-4	0-0	2	2	4	0	2	14	2	1	0	0	0	9		FT%	3-5	60%
2	Trey Wertz		14:07	0-1	0-1	0-0	0	4	4	0	0	0	3	1	0	0	0	-1		FG%	29-63	46.0%
5	Cormac Ryan		21:47	2-6	1-4	2-2	2	5	7	1	1	7	2	1	1	0	0	-10		3PT%	6-26	23.1%
Tear	n						1	1	2			0		0						FT%	4-6	66.7%
Tota	ls			29-63	6-26	46	10	28	38	6	12	68	20	6	5	0	4	4		Dead	Ball Rebo	unds: 0, 0
Nam	i (FL) - 64		Re	ord: 16-			_			_		_		_	_				_			
				FG	3P	FT		bou			uls	TP	AS	то	ST	Blo		+/-			ng By Po	
	Name		Min 26:51	M-A	M-A	M-A	OR	DR		1	FD					BS	BA			FG%	13-27	48.1%
21	Sam Waarden Isaiah Wong	burg F	26:51	7-13	0-1 2-5	0-0	0	2	3	2	2	18	2	1 2	0	2	0	-12		3PT% FT%	2-7	28.6%
						2-3										1						
3	Charlie Moore	G	36:25	5-15	2-8	0-0	0	4	4	2	0	12	7	2	3	0	0	-6		FG%	13-33	39.4%
										15												33.3%
11	Jordan Miller	Ğ	35:26	3-5	0-1	2-2	2	4	6	3	2	8	2	0	1	0		-12		3PT%	6-18	
11 23	Kameron McG	Susty G	26:24	3-12	1-6	0-0	0	2	2	0	0	7	1	0	0	1	0	-15		FT%	4-6	66.7%
11 23 1	Kameron McG Anthony Walk	Gusty G	26:24 16:43	3-12 5-7	1-6 2-2	0-0 0-1	0	6	8	0	0	7	1	0	0	1	0	-15 15	GM	FT% FG%	4-6 26-60	66.7% 43.3%
11 23 1 4	Kameron McG Anthony Walk Bensley Josep	Susty G er ph	26:24 16:43 18:47	3-12 5-7 2-4	1-6 2-2 1-2	0-0 0-1 0-0	0 2	6	8 2	0 1 2	0 2 0	7 12 5	1 0 2	0 0	0 1 0	0	0	-15 15 14	GM	FT% FG% 3PT%	4-6 26-60 8-25	66.7% 43.3% 32.0%
11 23 1 4 55	Kameron McG Anthony Walk Bensley Josep Wooga Poplar	Susty G er ph	26:24 16:43 18:47 04:50	3-12 5-7 2-4 0-0	1-6 2-2 1-2 0-0	0-0 0-1 0-0 0-0	0 2 1 0	2 6 1 2	2 8 2 2	0 1 2 0	0 2 0	7 12 5 0	1 0 2 1	0 0 0 1	0 1 0	0 0	0 0 0	-15 15 14 0	GM	FT% FG% 3PT% FT%	4-6 26-60 8-25 4-6	66.7% 43.3% 32.0% 66.7%
11 23 1 4 55 22	Kameron McG Anthony Walk Bensley Joses Wooga Poplar Deng Gak	Susty G er ph	26:24 16:43 18:47	3-12 5-7 2-4	1-6 2-2 1-2	0-0 0-1 0-0	0 2	2 6 1 2 0	2 8 2 2 0	0 1 2	0 2 0	7 12 5 0	1 0 2	0 0 0 1 0	0 1 0	0	0	-15 15 14	GM	FT% FG% 3PT% FT%	4-6 26-60 8-25 4-6	66.7% 43.3% 32.0%
11 23 1 4 55 22 Tear	Kameron McG Anthony Walk Bensley Joses Wooga Poplar Deng Gak	Susty G er ph	26:24 16:43 18:47 04:50	3-12 5-7 2-4 0-0 0-0	1-6 2-2 1-2 0-0 0-0	0-0 0-1 0-0 0-0 0-0	0 2 1 0 0	2 6 1 2 0	2 8 2 2 0	0 1 2 0 1	0 0 0	7 12 5 0 0	1 0 2 1 0	0 0 0 1 0	0 1 0 0	1 0 0 0	0 0 0 0	-15 15 14 0 3	GM	FT% FG% 3PT% FT%	4-6 26-60 8-25 4-6	66.7% 43.3% 32.0% 66.7%
11 23 1 4 55 22	Kameron McG Anthony Walk Bensley Joses Wooga Poplar Deng Gak	Susty G er ph	26:24 16:43 18:47 04:50	3-12 5-7 2-4 0-0	1-6 2-2 1-2 0-0 0-0	0-0 0-1 0-0 0-0 0-0	0 2 1 0	2 6 1 2 0	2 8 2 2 0	0 1 2 0	0 0 0	7 12 5 0	1 0 2 1 0	0 0 0 1 0 0	0 1 0 0 0	1 0 0 0 0	0 0 0 0	-15 15 14 0 3	GM	FT% FG% 3PT% FT%	4-6 26-60 8-25 4-6	66.7% 43.3% 32.0% 66.7%
11 23 1 4 55 22 Tear	Kameron McG Anthony Walk Bensley Joses Wooga Poplar Deng Gak	Susty G er ph	26:24 16:43 18:47 04:50 01:13	3-12 5-7 2-4 0-0 0-0	1-6 2-2 1-2 0-0 0-0	0-0 0-1 0-0 0-0 0-0	0 2 1 0 0	2 6 1 2 0	2 8 2 2 0	0 1 2 0 1	0 0 0	7 12 5 0 0	1 0 2 1 0	0 0 0 1 0 0	0 1 0 0 0	1 0 0 0 0	0 0 0 0	-15 15 14 0 3	GM	FT% FG% 3PT% FT%	4-6 26-60 8-25 4-6	66.7% 43.3% 32.0% 66.7%
11 23 1 4 55 22 Tear Tota	Kameron MoG Anthony Walk Bensley Josep Wooga Poplar Deng Gak n Is	Gusty G or ph	26:24 16:43 18:47 04:50 01:13	3·12 5·7 2·4 0·0 0·0	1-6 2-2 1-2 0-0 0-0	0-0 0-1 0-0 0-0 0-0	0 2 1 0 0 1	2 6 1 2 0 1	2 8 2 2 0 2 33	0 1 2 0 1	0 0 0	7 12 5 0 0 0	1 0 2 1 0	0 0 0 1 0 0 6	0 1 0 0 0	0 0 0 0	0 0 0 0 0	-15 15 14 0 3	GM	FT% FG% 3PT% FT%	4-6 26-60 8-25 4-6	66.7% 43.3% 32.0% 66.7%
11 23 1 4 55 22 Tear	Kameron MoG Anthony Walk Bensley Josep Wooga Poplar Deng Gak n Is	Susty G er ph	26:24 16:43 18:47 04:50 01:13	3-12 5-7 2-4 0-0 0-0 26-60	1-6 2-2 1-2 0-0 0-0 8-25	0-0 0-1 0-0 0-0 0-0 4-6	0 2 1 0 0 1 7	2 6 1 2 0 1	2 8 2 2 0 2 33	0 1 2 0 1	0 0 0	7 12 5 0 0 0	1 0 2 1 0	0 0 0 1 0 0 6	0 1 0 0 0 5 nical	1 0 0 0 0	0 0 0 0 0 0	-15 15 14 0 3	GM	FT% FG% 3PT% FT%	4-6 26-60 8-25 4-6	66.7% 43.3% 32.0% 66.7%
11 23 1 4 55 22 Tear Tota	Kameron McG Anthony Walk Bensley Jose Wooga Poplar Deng Gak n Is	Gusty G er ph  UND 14 (2 <sup>nd</sup> 10:01)	26:24 16:43 18:47 04:50 01:13	3-12 5-7 2-4 0-0 0-0 26-60 A 9:02)	1-6 2-2 1-2 0-0 0-0 8-25	0-0 0-1 0-0 0-0 4-6	0 2 1 0 0 1 7	2 6 1 2 0 1 26	2 8 2 2 0 2 33	0 1 2 0 1	0 2 0 0 0	7 12 5 0 0 0 64	1 0 2 1 0	0 0 0 1 0 0 6 echi	0 0 0 0 5 nical	1 0 0 0 0 4 Four	0 0 0 0 0 0 ls::N	-15 15 14 0 3	GM	FT% FG% 3PT% FT%	4-6 26-60 8-25 4-6	66.7% 43.3% 32.0% 66.7%
11 23 1 4 55 22 Tear Tota	Kameron McG Anthony Walk Bensley Josep Wooga Poplar Deng Gak n Is	Gusty G er ph  UND 14 (2 <sup>nd</sup> 10:01)	26:24 16:43 18:47 04:50 01:13 MI 4 (1 <sup>st</sup> 1	3-12 5-7 2-4 0-0 0-0 26-60 A 9:02) 7:54)	1-6 2-2 1-2 0-0 0-0 8-25 Point Turn Paint Seco	0-0 0-1 0-0 0-0 0-0 4-6	0 2 1 0 0 1 7	2 6 1 2 0 1 26	2 8 2 2 0 2 33 JND 6 44 8	0 1 2 0 1 1 12	0 2 0 0 0	7 12 5 0 0 0	1 0 2 1 0	0 0 0 1 0 0 6	0 1 0 0 0 5 nical	0 0 0 0 0 Four	0 0 0 0 0 0 ls::N	-15 15 14 0 3	GM	FT% FG% 3PT% FT%	4-6 26-60 8-25 4-6	66.7% 43.3% 32.0% 66.7%
11 23 1 4 55 22 Tear Tota Bigg Best Leac	Kameron McG Anthony Walk Bensley Jose Wooga Poplar Deng Gak n Is	Susty G er ph  UND 14 (2 <sup>nd</sup> 10:01) 10 (1 <sup>st</sup> 15:35)	26:24 16:43 18:47 04:50 01:13 MI 4 (1 <sup>st</sup> )	3-12 5-7 2-4 0-0 0-0 26-60 A 9:02) 7:54)	1-6 2-2 1-2 0-0 0-0 8-25 Point Turn Paint	0-0 0-1 0-0 0-0 0-0 4-6	0 2 1 0 0 1 7	2 6 1 2 0 1 26	2 8 2 2 0 2 33 JND 6 44	0 1 2 0 1 1 12 ML 8 26	0 2 0 0 0	7 12 5 0 0 0 64	1 0 2 1 0 17 T 17 D 1	0 0 0 1 0 0 6 echi	0 0 0 0 5 nical	1 0 0 0 0 4 Four	0 0 0 0 0 0 0 0 s::N	-15 15 14 0 3	GM	FT% FG% 3PT% FT%	4-6 26-60 8-25 4-6	66.7% 43.3% 32.0% 66.7%

								Mian				ore -								Game D	uration: 1
NC	1.0					02							riottess	de .						Attend	ance: 14,0
	-						Virgi	nia vs	Mami	(Fla.)	Men's	Dasi.	ettal								
Miami (I	EL) - 58		Ber	ord: 16	J 08-40												Officia	le: Jam	ie Luckie, Brent	Hampton,	Jerry Hea
				FG	3P	FT	Re	abou	ehn	Fo	nile				_	Blo	nks		Shooti	na By P	eriod
NO. N	lame		Min	M-A	M-A	M-A		DR		PF		TP	AS	то	ST	99	DA.	+/-	1 <sup>st</sup> FG%	12-27	44.45
21 S	Sam Waardenburg	F	35:35	3-5	0-2	0.0	0	5	5	2	3	6	2	3	1	1	0	-15	3PT%	2-12	16.75
2 ls	salah Wong	G	34:54	3-9	0-3	0-0	1	4	5	0	2	6	1	0	0	0	0	-15	FT%	0.0	05
3 C	Charlie Moore	G	35:51	8-13	1-4	0-0	1	0	1	2	0	17	2	4	1	0	1	-7	2nd FG%	15-23	65.25
11 J	lordan Miller	G	31:11	1-4	0.2	0.0	0	2	2	0	1	2	4	1	7	0	0	-21	3PT%	2.5	40.03
23 K	Cameron McGusty	G	33:36	9-13	3-5	0-0	0	1	1	3	1	21	0	4	0	2	0	-19	FT%	0.0	05
1 A	Anthony Walker		11:38	0-1	0-1	0.0	0	3	3	0	0	0	4	0	2	0	0	2	GM FG%	27-50	54.03
4 B	Bensley Joseph		11:23	1.2	0-0	0-0	1	0	1	1	1	2	1	1	2	1	0	-2	3PT%	4-17	23.51
55 W	Vooga Poplar		04:16	1.2	0.0	0.0	0	0	0	0	1	2	0	0	0	0	0	4	FT%	0.0	0.05
22 D	Deng Gak		01:36	1-1	0.0	0-0	1	0	1	0	0	2	0	0	0	0	0	8	Dead	Dall Reb	ounds:0.
Team					•	•	0	0	0			0		0							
Totals				27-50	4-17	0.0	4	15	19	8	9	58	14	13	13	4	1	-13			
					_		_			_			_	ochr	لومت	Ear	le-N	ONE			
Virginia			Res	ord: 14	-9 (8-5)																
/irginia	i - 71		Rec	FG	-9 (8-5) 3P		Be	ehou	nds	Fo	nils	_			_	Ble	vnks		Shooti	na By P	eriod
			Res			FT M-A			nds TOT	Fo	uls FD	TP	AS	то	ST	Blo	ecks BA	+/-	Shooti	ng By P	
NO. N		F		FG	3P	FT						TP	AS 4	TO 1	ST 1			+/-			62.51
NO. N	lame	F	Min	FG M-A	3P M-A	FT M-A	OR	DR	TOT	PΕ	FD					22	BA		1 <sup>st</sup> FG%	15-24	62.51 71.41
1 J.	lame layden Gardner		Min 35:59	FG M-A 6-9	3P M-A 0-0	FT M-A 0-0	OR 1	6	7	pr 2	FD 0	12		1	1	0	BA 1	23	1 <sup>st</sup> FG% 3PT%	15-24 5-7	62.57 71.47 01
NO. N 1 J 22 F 0 K	lame layden Gardner Francisco Cattaro	С	Min 35:59 22:42	FG M-A 6-9 4-4	3P M-A 0-0 0-0	0-0 0-0	0R 1 1	6 4	7 5	2 0	0 2	12	4	1 1	1 0	0	BA 1	23	1 <sup>st</sup> FG% 3PT% FT%	15-24 5-7 0-0	62.55 71.45 05 57.75
NO. N 1 J 22 F 0 K 2 R	lame layden Gardner Francisco Caffaro Chel Clark	G	Min 35:59 22:42 37:14	FG M-A 6-9 4-4 4-8	3P M-A 0-0 0-0 3-5	0-0 0-0 0-0	0R 1 1	6 4 2	7 5 2	2 0 1	0 2 3	12 8 11 9	4 1 3	1 1 4	1 0 3	0 0	1 0 1	23 -2 19	1 <sup>st</sup> FG% 3PT% FT% 2 <sup>nd</sup> FG%	15-24 5-7 0-0 15-26	62.57 71.47 07 57.79 37.59
NO. N 1 J 22 F 0 K 2 R 4 A	lame layden Gardner Francisco Caffaro Chel Clark Reece Beekman	G	Min 35:59 22:42 37:14 35:15	FG M-A 6-9 4-4 4-8 4-6	3P M-A 0-0 0-0 3-5 1-1	0-0 0-0 0-0	0R 1 1 0 0 2	6 4 2 2	7 5 2 2	2 0 1 0	0 2 3 0	12 8 11 9	4 1 3 10	1 1 4 3	1 0 3 2	0 0 0 1	1 0 1 0	23 -2 19 23	1 <sup>st</sup> FG% 3PT% FT% 2 <sup>nd</sup> FG% 3PT%	15-24 5-7 0-0 15-26 3-8	62.57 71.47 07 57.79 37.59 1009
NO. N 1 J 22 F 0 K 2 R 4 A 21 K	lame layden Gardner Francisco Caffaro Chel Clark Reece Beekman krmaan Franklin	G	Min 35:59 22:42 37:14 35:15 34:30	FG M-A 6-9 4-4 4-8 4-6 8-16	3P M-A 0-0 0-0 3-5 1-1 3-8	0-0 0-0 0-0 0-0 3-3	0R 1 1 0 0 2	6 4 2 2	7 5 2 2 3	2 0 1 0	0 2 3 0 3	12 8 11 9	4 1 3 10 4	1 4 3 1	1 0 3 2 4 0	0 0 0 1	1 0 1 0	23 -2 19 23 16	1 <sup>st</sup> FG% 3PT% FT% 2 <sup>nd</sup> FG% 3PT% FT%	15-24 5-7 0-0 15-26 3-8 3-3	62.57 71.47 07 57.79 37.57 1007
NO. N 1 J 22 F 0 K 2 R 4 A 21 K 23 K	lame layden Gardner Francisco Caffaro Clark Reece Beekman kmaan Franklin Cadin Shedrick	G	Min 35:59 22:42 37:14 35:15 34:30 15:42	FG M-A 6-9 4-4 4-8 4-6 8-16 3-3	3P M-A 0-0 0-0 3-5 1-1 3-8 0-0	0-0 0-0 0-0 0-0 3-3 0-0	0R 1 1 0 0 2 0	0R 6 4 2 2 1 4	TOT 7 5 2 2 3 4	2 0 1 0 1 3	0 2 3 0 3 0	12 8 11 9 22 6	4 1 3 10 4 0	1 1 4 3 1 0	1 0 3 2 4 0	0 0 0 1 0	1 0 1 0 1 0 0 1 0 0	23 -2 19 23 16 23	1 <sup>st</sup> FG% 3PT% FT% 2 <sup>nd</sup> FG% 3PT% FT% GM FG%	15-24 5-7 0-0 15-26 3-8 3-3 30-50	62.57 71.49 07 57.79 37.59 1009 60.09 53.39
NO. N 1 J 22 F 0 K 2 R 4 A 21 K 23 K 10 T	lame layden Gardner Francisco Caffaro Chel Clark Reece Beekman irmaan Franklin cadin Shedrick Cody Stattmann	G	Min 35:59 22:42 37:14 35:15 34:30 15:42 10:38	FG 6-9 4-4 4-8 4-6 8-16 3-3 1-2	3P M-A 0-0 0-0 3-5 1-1 3-8 0-0 1-1	0-0 0-0 0-0 0-0 3-3 0-0	0R 1 1 0 0 2 0 0	6 4 2 2 1 4 0	7 5 2 2 3 4 0	2 0 1 0 1 3	0 2 3 0 3 0	12 8 11 9 22 6 3	4 1 3 10 4 0	1 1 4 3 1 0 1	1 0 3 2 4 0	0 0 0 1 0 0	1 0 1 0 1 0 1 1 0 1	23 -2 19 23 16 23 3	1 <sup>st</sup> FG% 3PT% FT% 2 <sup>std</sup> FG% 3PT% FT% GM FG% 3PT% FT%	15-24 5-7 0-0 15-26 3-8 3-3 30-50 8-15 3-3	62.57 71.49 07 57.79 37.59 1009 60.09 53.39
NO. N 1 J 22 F 0 K 2 R 4 A 21 K 23 K 10 T	lanne layden Gardner Francisco Caffaro Chel Clark Reece Beekman Irmaan Franklin Cadin Shedrick Cody Stattmann Taine Murray	G	Min 35:59 22:42 37:14 35:15 34:30 15:42 10:38 01:36	FG MA 6-9 4-4 4-8 4-6 8-16 3-3 1-2 0-0	3P M-A 0-0 0-0 3-5 1-1 3-8 0-0 1-1 0-0	FT 0-0 0-0 0-0 3-3 0-0 0-0	0R 1 1 0 0 2 0 0 0	6 4 2 2 1 4 0	7 5 2 2 3 4 0 0	2 0 1 0 1 3 1	0 2 3 0 3 0 0 0	12 8 11 9 22 6 3	4 1 3 10 4 0 1	1 1 4 3 1 0 1	1 0 3 2 4 0 1 0	0 0 0 1 0 0 0	1 0 1 0 1 0 1 0 0 1 0 0 1	23 -2 19 23 16 23 3 -8	1 <sup>st</sup> FG% 3PT% FT% 2 <sup>std</sup> FG% 3PT% FT% GM FG% 3PT% FT%	15-24 5-7 0-0 15-26 3-8 3-3 30-50 8-15 3-3	62.57 71.49 07 57.79 37.59 1009 60.09 53.39
NO. N 1 J 22 F 0 K 2 R 4 A 21 K 23 K 10 T 11 N 12 C	layden Gardner Francisco Caffaro Chei Clark leece Beekman kmaan Franklin Kadin Shedrick Kody Stattmann Taine Murray Aalachi Poindexter	G	Min 35:59 22:42 37:14 35:15 34:30 15:42 10:38 01:36 01:36	FG M-A 6-9 4-4 4-8 4-6 8-16 3-3 1-2 0-0 0-0	3P M-A 0-0 0-0 3-5 1-1 3-8 0-0 1-1 0-0 0-0	0-0 0-0 0-0 3-3 0-0 0-0 0-0	0R 1 1 0 0 2 0 0 0	6 4 2 2 1 4 0 0	7 5 2 2 3 4 0 0 0	2 0 1 0 1 3 1	0 2 3 0 3 0 0 0	12 8 11 9 22 6 3 0	4 1 3 10 4 0 1 0	1 1 4 3 1 0 1 0	1 0 3 2 4 0 1 0 0	0 0 0 1 0 0 0 0 0 0	0 1 0 1 0 1 0 0 0 0 0	23 -2 19 23 16 23 3 -8	1 <sup>st</sup> FG% 3PT% FT% 2 <sup>std</sup> FG% 3PT% FT% GM FG% 3PT% FT%	15-24 5-7 0-0 15-26 3-8 3-3 30-50 8-15 3-3	62.57 71.49 07 57.79 37.59 1009 60.09 53.39
NO. N 1 J. 22 F 0 K 2 B 4 A 21 K 23 K 10 T 11 N 12 C 24 Iç	lame layden Gardner rrancisco Caffaro thei Clark Resce Beekman kmaan Franklin tadin Shedrick tody Stattmann raine Murray fallach I Poindexter rhase Coleman	G	Min 35:59 22:42 37:14 35:15 34:30 15:42 10:38 01:36 01:36 01:36	FG M-A 6-9 4-4 4-8 4-6 8-16 3-3 1-2 0-0 0-0 0-0	3P M-A 0-0 0-0 3-5 1-1 3-8 0-0 1-1 0-0 0-0	0-0 0-0 0-0 3-3 0-0 0-0 0-0 0-0	0R 1 1 0 0 2 0 0 0 0 0	6 4 2 2 1 4 0 0 0	7 5 2 2 3 4 0 0 0 0 0	2 0 1 0 1 3 1 1 0	0 2 3 0 3 0 0 0 0	12 8 11 9 22 6 3 0 0	4 1 3 10 4 0 1 0 0	1 1 4 3 1 0 1 0 0	1 0 3 2 4 0 1 0 0 0	0 0 0 1 0 0 0 0 0 0 0 0	1 0 1 0 1 0 0 0 0 0	23 -2 19 23 16 23 3 -8 -8	1 <sup>st</sup> FG% 3PT% FT% 2 <sup>std</sup> FG% 3PT% FT% GM FG% 3PT% FT%	15-24 5-7 0-0 15-26 3-8 3-3 30-50 8-15 3-3	62.57 71.49 07 57.79 37.59 1009 60.09 53.39
NO. N 1 J. 22 F 0 K 2 B 4 A 21 K 23 K 10 T 11 N 12 C 24 Iç	Jame Jayden Gardner Francisco Cafflaro Chel Clark Resce Beekman Imman Franklin Cadin Sheddrick Cody Stattmann Franklin Calins Murray Atalachi Poindexter Thase Goleman gor Milété Jr.	G	Min 35:59 22:42 37:14 35:15 34:30 15:42 10:38 01:36 01:36 01:36 01:36	FG M-A 6-9 4-4 4-8 4-6 8-16 3-3 1-2 0-0 0-0 0-0	3P M-A 0-0 0-0 3-5 1-1 3-8 0-0 1-1 0-0 0-0 0-0	0-0 0-0 0-0 0-0 3-3 0-0 0-0 0-0 0-0	0R 1 1 0 0 2 0 0 0 0 0	0R 6 4 2 2 1 4 0 0 0 0	7 5 2 2 3 4 0 0 0 0	2 0 1 0 1 3 1 0 0	0 2 3 0 3 0 0 0 0 0	12 8 11 9 22 6 3 0 0 0	4 1 3 10 4 0 1 0 0 0	1 1 4 3 1 0 1 0 1 0	1 0 3 2 4 0 1 0 0	0 0 0 1 0 0 0 0 0 0 0 0 0	1 0 1 0 1 0 0 0 0 0 0	23 22 19 23 16 23 3 8 8 8	1 <sup>st</sup> FG% 3PT% FT% 2 <sup>std</sup> FG% 3PT% FT% GM FG% 3PT% FT%	15-24 5-7 0-0 15-26 3-8 3-3 30-50 8-15 3-3	62.57 71.49 07 57.79 37.59 1009 60.09 53.39
NO. N 1 J. 22 F 0 K 2 R 4 A 21 K 23 K 10 T 11 N 12 C 24 Iq 33 C	Jame Jayden Gardner Francisco Cafflaro Chel Clark Recce Beekman kmaan Franklin kadin Shedrick cody Stattmann falen Murray Alalach Poindoxer Thase Colleman gor Miličić Jr. Jarson McCorkle	G	Min 35:59 22:42 37:14 35:15 34:30 15:42 10:38 01:36 01:36 01:36 01:36	FG MA 6-9 4-4 4-8 4-6 8-16 3-3 1-2 0-0 0-0 0-1 0-1	3P M-A 0-0 0-0 3-5 1-1 3-8 0-0 1-1 0-0 0-0 0-0 0-0	FT M-A 0-0 0-0 0-0 3-3 0-0 0-0 0-0 0-0 0-0	0R 1 1 0 0 2 0 0 0 0 0	6 4 2 2 1 4 0 0 0 0	TOT 7 5 2 2 3 4 0 0 0 0 0 0 0 0	2 0 1 0 1 3 1 0 0 0	0 2 3 0 3 0 0 0 0 0	12 8 11 9 22 6 3 0 0 0	4 1 3 10 4 0 1 0 0 0	1 1 4 3 1 0 1 0 0 1 0 1	1 0 3 2 4 0 1 0 0	0 0 0 1 0 0 0 0 0 0 0 0 0	1 0 1 0 1 0 0 0 0 0 0	23 22 19 23 16 23 3 8 8 8	1 <sup>st</sup> FG% 3PT% FT% 2 <sup>std</sup> FG% 3PT% FT% GM FG% 3PT% FT%	15-24 5-7 0-0 15-26 3-8 3-3 30-50 8-15 3-3	62.57 71.49 07 57.79 37.59 1009 60.09 53.39
NO. N 1 J 22 F 0 K 2 B 4 A 21 K 23 K 10 T 11 M 12 C 24 k 33 C	Jame Jayden Gardner Francisco Cafflaro Chel Clark Recce Beekman kmaan Franklin kadin Shedrick cody Stattmann falen Murray Alalach Poindoxer Thase Colleman gor Miličić Jr. Jarson McCorkle	G	Min 35:59 22:42 37:14 35:15 34:30 15:42 10:38 01:36 01:36 01:36 01:36	FG MA 6-9 4-4 4-8 4-6 8-16 3-3 1-2 0-0 0-0 0-1 0-1	3P M-A 0-0 0-0 3-5 1-1 3-8 0-0 1-1 0-0 0-0 0-0 0-0	FT M-A 0-0 0-0 0-0 3-3 0-0 0-0 0-0 0-0 0-0	0R 1 1 0 0 2 0 0 0 0 0 0 0	0R 6 4 2 2 1 4 0 0 0 0 0	7 5 2 2 3 4 0 0 0 0 0	2 0 1 0 1 3 1 1 0 0 0 0	0 2 3 0 0 0 0 0 0 0 0 0 0	12 8 11 9 22 6 3 0 0 0 0	4 1 3 10 4 0 1 0 0 0 0 0	1 1 4 3 1 0 1 0 0 1 1 0 1 0 1	1 0 3 2 4 0 1 0 0 0 0 0 0 0 11	0 0 0 1 0 0 0 0 0 0 0 0	0 1 0 1 0 0 0 0 0 0 0 0	23 -2 19 23 16 23 3 -8 -8 -8 -8	1 <sup>st</sup> FG% 3PT% FT% 2 <sup>std</sup> FG% 3PT% FT% GM FG% 3PT% FT%	15-24 5-7 0-0 15-26 3-8 3-3 30-50 8-15 3-3	62.57 71.49 07 57.79 37.59 1009 60.09 53.39
NO. N 1 J 22 F 0 K 2 B 4 A 21 K 23 K 10 T 11 M 12 C 24 k 33 C	Jame Jayden Gardner Francisco Cafflaro Chel Clark Recce Beekman kmaan Franklin kadin Shedrick cody Stattmann falen Murray Alalach Poindoxer Thase Colleman gor Miličić Jr. Jarson McCorkle	G	Min 35:59 22:42 37:14 35:15 34:30 15:42 10:38 01:36 01:36 01:36 01:36	FG MA 6-9 4-4 4-8 8-16 3-3 1-2 0-0 0-0 0-1 0-1 0-1	3P M-A 0-0 0-0 3-5 1-1 3-8 0-0 1-1 0-0 0-0 0-0 0-0 0-0 0-0	PT M-A 0-0 0-0 0-0 0-0 0-0 0-0 0-0 0-0 0-0 0	0R 1 1 0 0 0 0 0 0 0 0 0	0R 6 4 2 2 1 4 0 0 0 0 0 0 0	7 5 2 2 3 4 0 0 0 0 0 0 1 24	2 0 1 0 1 3 1 1 0 0 0 0 0	8 B	12 8 11 9 22 6 3 0 0 0 0 0	4 1 3 10 4 0 0 0 0 0 0 0 0 0 0 0 0 0 0 0 0 0	1 1 4 3 1 0 1 0 0 1 0 1 0 1 0 1 0	1 0 3 2 4 0 1 0 0 0 0 0 0 11 mical	0 0 0 1 0 0 0 0 0 0 0 0 0 0 0 0 0 0 0 0	1 0 1 0 1 0 1 0 0 1 0 0 0 0 0 0 0 0 0 0	23 -2 19 23 16 23 3 -8 -8 -8 -8	1 <sup>st</sup> FG% 3PT% FT% 2 <sup>std</sup> FG% 3PT% FT% GM FG% 3PT% FT%	15-24 5-7 0-0 15-26 3-8 3-3 30-50 8-15 3-3	62.57 71.49 07 57.79 37.59 1009 60.09 53.39
NO. N 1 J 22 F 0 K 2 B 4 A 21 K 23 K 10 T 11 M 12 C 24 k 33 C	fame layden Gardner rancisco Caffaro rhot Clark face Beskman rumaan Franklin kadin Shedrick Kody Statimann rahe Murray Alabeth Poindexter rhase Coleman gor Milité Jr. arson McCorkle	G G G	Min 35:59 22:42 37:14 35:15 34:30 15:42 10:38 01:36 01:36 01:36 01:36	FG M-A 6-9 4-4 4-8 8-16 3-3 1-2 0-0 0-0 0-1 0-1 0-1	3P M-A 0-0 0-0 3-5 1-1 3-8 0-0 1-1 0-0 0-0 0-0 0-0 0-0 8-15	FT M-A 00 00 00 00 00 00 00 00 00 00 00 00 00	0R 1 1 0 0 0 0 0 0 0 0 0	0R 6 4 2 2 1 4 0 0 0 0 0 0 0 0 19	7 5 2 2 3 4 0 0 0 0 0 0 1 24	9 PF 2 0 1 1 0 1 3 1 1 1 0 0 0 0 0 9	8 B	12 8 11 9 22 6 3 0 0 0 0 0	4 1 3 10 4 0 1 1 0 0 0 0 0 0 0 T 23 T	1 1 4 3 1 0 0 1 0 0 1 0 1 0 0 1 0 0 1 0 0 0 1 0	1 0 3 2 4 0 1 0 0 0 0 0 0 111 nical	0 0 0 0 0 0 0 0 0 0 0 0 0 0 0 0 0 0 0	8A 1 0 1 0 1 0 1 0 0 1 0 0 0 0 0 0 0 0 0	23 -2 19 23 16 23 3 -8 -8 -8 -8	1 <sup>st</sup> FG% 3PT% FT% 2 <sup>std</sup> FG% 3PT% FT% GM FG% 3PT% FT%	15-24 5-7 0-0 15-26 3-8 3-3 30-50 8-15 3-3	62.57 71.49 07 57.79 37.59 1009 60.09 53.39
NO. N 1 J. 22 F 0 K 2 B 4 A 21 K 10 T 11 N 12 C 24 k 33 C Team Totals	Jame  Jayden Gardner  Francisco Califaro  Chel Clark  Feece Beelman  Imman Franklin  Lody Stattmann  Franklin  Frank	G G G	Min 35.59 22.42 37.14 35.15 34.30 15.42 01.36 01.36 01.36 01.36 01.36	FG M-A 6-9 4-4 4-8 8-16 3-3 1-2 0-0 0-0 0-1 0-1 30-50	3P M-A 0-0 0-0 3-5 1-1 3-8 0-0 1-1 0-0 0-0 0-0 0-0 0-0 0-0	FT M-A 00 00 00 00 00 00 00 00 00 00 00 00 00	0R 1 1 0 0 0 0 0 0 0 0 0	0R 6 4 2 2 1 4 0 0 0 0 0 0 0	77 5 2 2 3 4 0 0 0 0 0 0 1 1 24 IA IL	PF 2 0 1 1 3 1 1 0 0 0 0 0 1 9 1 1 2	0 2 3 0 0 0 0 0 0 0 0 0 0 0 0 8	12 8 11 9 22 6 3 0 0 0 0 71	4 1 3 10 4 0 1 0 0 0 0 0 0 0	1 1 4 3 1 0 0 1 0 0 1 1 0 0 1 1 3 echr	1 0 3 2 4 0 0 1 0 0 0 0 0 11 11 nical	0 0 0 0 0 0 0 0 0 0 0 0 0 0 0 0 0 0 0	8A 1 0 1 0 1 1 0 0 1 1 0 0 0 0 0 0 0 0	23 -2 19 23 16 23 3 -8 -8 -8 -8	1 <sup>st</sup> FG% 3PT% FT% 2 <sup>std</sup> FG% 3PT% FT% GM FG% 3PT% FT%	15-24 5-7 0-0 15-26 3-8 3-3 30-50 8-15 3-3	62.57 71.49 07 57.79 37.59 1009 60.09 53.39
NO. N 1 J 22 F 0 K 2 R 4 A 21 K 23 K 10 T 11 M 12 C 24 k 33 C Team Totals	Jame Jayden Gardner Francisco Califaro Chel Clark Feece Beelman Kmain Franklin Kody Stattmann Franklin	G G G	Min 35:59 22:42 37:14 35:15 34:30 15:42 10:36 01:36 01:36 01:36 01:36	FG M-A 6-9 4-4 4-8 8-16 3-3 1-2 0-0 0-0 0-1 0-1 0-1 30-50	3P M-A 0-0 0-0 3-5 1-1 3-8 0-0 1-1 0-0 0-0 0-0 0-0 0-0 0-0	FT M-A 0-0 0-0 0-0 0-0 0-0 0-0 0-0 0-0 0-0 0	0R 1 1 0 0 0 0 0 0 0 0 0 1 5	0R 6 4 2 2 1 4 0 0 0 0 0 0 0 0 19	77 5 2 2 2 3 4 0 0 0 0 0 0 1 24 IA L	9 PF 2 0 1 1 0 1 3 1 1 1 0 0 0 0 0 9	0 2 3 0 0 0 0 0 0 0 0 0 0 0 0 8	12 8 11 9 22 6 3 0 0 0 0 0	4 1 3 10 4 0 1 1 0 0 0 0 0 0 0 T 23 T	1 1 4 3 1 0 0 1 0 0 1 1 0 0 1 1 3 echr	1 0 3 2 4 0 1 0 0 0 0 0 0 111 nical	0 0 0 0 0 0 0 0 0 0 0 0 0 0 0 0 0 0 0	8A 1 0 1 0 1 1 0 0 1 1 0 0 0 0 0 0 0 0	23 -2 19 23 16 23 3 -8 -8 -8 -8	1 <sup>st</sup> FG% 3PT% FT% 2 <sup>std</sup> FG% 3PT% FT% GM FG% 3PT% FT%	15-24 5-7 0-0 15-26 3-8 3-3 30-50 8-15 3-3	62.57 71.49 07 57.79 37.59 1009 60.09 53.39
NO. N 1 J 22 F 0 K 2 R 4 A 21 K 23 K 10 T 11 M 12 C 24 k 33 C Team Totals	James ayden Gardner  rancisco Gardner  rancisco Gardner  rancisco Gardner  chec Clark  reaces Beelman  tmaan Franklin  Gody Stattmann  rance Murray  rates Murray  rates Murray  rates Murray  rates of  ranco McConkie   MIA  st lead  3 (111 44   Jamages Mun  Rund  Run  Rund  Ru	G G G G S59) 2	Min 35.59 22.42 37.14 35.15 34.30 15.42 01.36 01.36 01.36 01.36 01.36	FG M-A 6-9 4-4 4-8 8-16 3-3 1-2 0-0 0-0 0-1 0-1 30-50	3P M-A 0-0 0-0 3-5 1-1 3-8 0-0 0-0 0-0 0-0 0-0 0-0 0-0	FT M-A 0-0 0-0 0-0 0-0 0-0 0-0 0-0 0-0 0-0 0	0R 1 1 0 0 0 0 0 0 0 0 0 0 1 5	0R 6 4 2 2 1 4 0 0 0 0 0 0 0 0 19	7 7 5 2 2 3 4 0 0 0 0 0 1 1 24 IA IL 7 0 0 3	9 PF 2 0 1 1 0 0 1 1 3 1 1 1 0 0 0 0 0 1 2 3 6	8 P	12 8 11 9 22 6 3 0 0 0 0 71	4 1 3 10 4 0 1 0 0 0 0 0 0 0	1 1 4 3 1 0 0 1 1 0 0 1 1 0 0 1 1 0 Perio	1 0 3 2 4 0 0 1 0 0 0 0 0 11 11 nical	0 0 0 0 0 0 0 0 0 0 0 0 0 0 0 0 0 0 0	8A 1 0 1 0 1 0 1 0 0 0 0 0 0 0 0 0 0 0 T	23 -2 19 23 16 23 3 -8 -8 -8 -8	1 <sup>st</sup> FG% 3PT% FT% 2 <sup>std</sup> FG% 3PT% FT% GM FG% 3PT% FT%	15-24 5-7 0-0 15-26 3-8 3-3 30-50 8-15 3-3	eriod 62.5% 71.4% 0% 57.7% 37.5% 100% 60.0% 53.3% 100.0% 50.0% 50.0% 50.0% 50.0% 50.0% 50.0% 50.0% 50.0%



### 2021-22 Miami (FL) Men's Basketball Team Game-by-Game All games

Page 1/1 as of Feb 06, 2022

				Total		3-Pointe	ers	Free thr	ows		Rebo	ounds	l							
Opponent	Date	Score		FG-FGA	PCT	3FG-3FGA	PCT	FT-FTA	PCT	OFF	DEF	тот	AVG	PF	Α	то	BLK	STL	PTS	AVG
Canisius	11/09/2021	77-67	W	29-60	.483	5-17	.294	14-22	.636	11	31	42	42.0	17	20	13	6	10	77	77.0
UCF	11/13/2021	89-95	L	26-57	.456	6-26	.231	31-39	.795	9	14	23	32.5	24	11	9	1	11	89	83.0
at Fla. Atlantic	11/16/2021	68-66	W	18-51	.353	2-10	.200	30-38	.789	9	27	36	33.7	21	4	10	2	2	68	78.0
Florida A&M	11/21/2021	86-59	W	31-62	.500	10-27	.370	14-21	.667	16	33	49	37.5	16	17	13	6	6	86	80.0
vs Dayton	11/25/2021	60-76	L	23-60	.383	4-20	.200	10-12	.833	6	18	24	34.8	14	8	9	0	9	60	76.0
vs North Texas	11/26/2021	69-63	W	26-48	.542	4-12	.333	13-16	.813	2	22	24	33.0	12	8	9	5	6	69	74.8
vs Alabama	11/28/2021	64-96	L	23-50	.460	4-17	.235	14-20	.700	4	19	23	31.6	16	6	13	2	8	64	73.3
at Penn St.	12/01/2021	63-58	W	25-58	.431	9-25	.360	4-5	.800	5	22	27	31.0	15	13	8	1	6	63	72.0
Clemson	12/04/2021	80-75	W	27-55	.491	11-25	.440	15-17	.882	4	17	21	29.9	14	18	8	6	7	80	72.9
Lipscomb	12/08/2021	76-59	W	33-64	.516	6-20	.300	4-5	.800	4	31	35	30.4	12	18	10	8	11	76	73.2
vs Fordham	12/12/2021	72-66	W	26-59	.441	5-16	.313	15-19	.789	10	31	41	31.4	15	8	11	0	4	72	73.1
Stetson	12/20/2021	82-72	W	28-62	.452	14-29	.483	12-20	.600	14	22	36	31.8	9	20	6	2	8	82	73.8
NC State	12/29/2021	91-83	W	31-56	.554	10-19	.526	19-26	.731	6	26	32	31.8	15	15	9	4	7	91	75.2
Wake Forest	01/01/2022	92-84	W	32-52	.615	9-18	.500	19-27	.704	3	21	24	31.2	16	19	9	2	9	92	76.4
Syracuse	01/05/2022	88-87	W	29-65	.446	11-30	.367	19-24	.792	13	21	34	31.4	13	16	10	2	14	88	77.1
at Duke	01/08/2022	76-74	W	32-70	.457	4-16	.250	8-11	.727	10	20	30	31.3	16	8	5	4	15	76	77.1
at Florida St.	01/11/2022	64-65	L	24-52	.462	9-21	.429	7-10	.700	6	19	25	30.9	17	15	11	5	10	64	76.3
North Carolina	01/18/2022	85-57	W	29-63	.460	13-28	.464	14-22	.636	8	31	39	31.4	13	16	4	1	10	85	76.8
Florida St.	01/22/2022	60-61	L	20-54	.370	7-25	.280	13-17	.765	8	19	27	31.2	15	9	10	4	7	60	75.9
at Virginia Tech	01/26/2022	78-75	W	29-53	.547	11-18	.611	9-10	.900	5	17	22	30.7	13	14	10	4	10	78	76.0
at Georgia Tech	01/29/2022	73-62	W	22-53	.415	8-25	.320	21-25	.840	7	31	38	31.0	17	13	16	0	8	73	75.9
Notre Dame	02/02/2022	64-68	L	26-60	.433	8-25	.320	4-6	.667	7	26	33	31.1	12	17	6	4	5	64	75.3
at Virginia	02/05/2022	58-71	L	27-50	.540	4-17	.235	0-0	.000	4	15	19	30.6	8	14	13	4	13	58	74.6
Total		1715		616-1314	.469	174-486	.358	309-412	.750	171	533	704	30.6	340	307	222	73	196	1715	74.6
Opponents		1639		614-1337	.459	199-554	.359	212-310	.684	235	573	808	35.1	357	367	313	72	123	1639	71.3

# Miami (FL) Averages

Games Played	Points/ game	FG Pct	3FG Pct	FT Pct	Rebounds/ game	Assists/ game	Turnovers/ game	Assist/Turnover ratio	Steals/ game	Blocks/ game
23	74.6	46.9	35.8	75.0	30.6	13.3	9.7	1.4	8.5	3.2

# **SPECIALTY STATS**

Date	Oppon.	W/L	Big	Lead	Ties	Lead	Lead	.Time	Tied	Off	Turn.	In	Paint	2nd	.Chan.	Fast.	Brk.	Benc	hPts
			UM	OPP		Chng	UM	OPP		UM	OPP	UM	OPP	UM	OPP	UM	OPP	UM	OPP
11/9	Canisius	W	17	N/A	2	0	39:04	0:00	0:56	10	15	42	32	15	8	16	11	22	14
11/13	UCF	L	2	17	0	1	0:35	39:14	0:11	25	8	32	24	12	17	8	7	17	40
11/16	@ FAU	W	16	0	1	0	39:34	0:00	0:26	11	10	26	34	4	9	13	9	26	15
11/21	FAMU	$\bigvee$	30	0	0	0	38:58	0:00	1:02	13	11	36	32	20	14	11	15	24	7
11/25	v. Dayton	L	4	18	4	3	3:52	31:52	4:16	19	7	30	30	8	3	12	11	31	20
11/26	v. UNT	$\bigvee$	6	14	5	10	9:49	24:03	6:08	12	5	34	18	6	8	13	4	0	22
11/28	v. 'Bama	L	9	34	2	7	16:47	21:21	1:52	16	25	28	38	4	15	9	17	9	34
12/1	@ PSU	$\bigvee$	8	5	6	11	26:16	6:54	6:50	8	2	20	32	5	7	7	3	8	7
12/4	Clemson*	W	7	9	3	1	2:55	35:41	1:24	21	10	24	36	3	18	8	3	13	19
12/8	Lipscomb	$\bigvee$	19	3	3	6	33:11	3:18	3:31	17	13	44	30	5	7	12	18	5	28
12/12	v. Ford	W	14	4	6	11	29:11	6:23	4:26	11	10	34	26	6	9	12	15	14	16
12/20	Stetson	W	20	0	1	0	38:49	0:00	1:11	14	4	26	24	14	3	16	3	17	16
12/29	NC St.*	W	11	8	5	10	17:08	18:33	4:19	10	8	40	38	10	21	17	24	18	27
1/1	Wake*	$\bigvee$	15	0	0	0	39:20	0:00	0:40	17	11	38	48	6	14	7	4	12	14
1/5	'Cuse*	W	8	18	2	9	13:27	26:05	0:28	25	11	22	34	12	13	18	3	19	3
1/8	@Duke*	$\bigvee$	8	8	10	15	18:54	14:18	6:48	17	2	52	38	12	14	8	16	10	12
1/11	@FSU*	L	8	4	5	11	32:03	5:31	2:26	21	15	20	32	8	17	6	2	0	25
1/18	UNC*	VV	33	3	1	1	36:42	2:32	0:46	30	5	24	30	11	11	13	4	10	21
1/22	FSU*	L	0	26	0	0	0:00	38:46	1:14	20	10	26	40	9	8	11	6	4	21
1/26	@VT*	W	11	6	9	14	23:22	9:40	6:58	23	8	30	20	10	8	16	3	4	23
1/29	@GT*	W	19	1	2	4	38:50	0:44	0:26	16	12	28	34	8	4	15	24	12	16
2/2	ND*	L	4	14	4	3	3:39	33:50	2:31	8	6	26	44	6	8	11	6	17	7
2/5	@UVA*	L	3	21	2	3	4:53	33:52	1:15	17	12	40	36	6	8	13	7	6	9
n/a	TOTALS	16-7	Hi 33	Hi 34	73	120	507:19	352:37	60:04	381	220	722	750	200	244	272	215	298	416



## 2021-22 Miami (FL) Men's Basketball Team High/Low Analysis All games

Page 1/4 as of Feb 06, 2022

Miami (FL) - Game Highs

Miami (FL) - Game Highs			
POINTS	92		Wake Forest (01/01/2022)
	91		NC State (12/29/2021)
	89		UCF (11/13/2021)
	88		Syracuse (01/05/2022)
	86		Florida A&M (11/21/2021)
FIELD GOALS MADE	33		Lipscomb (12/08/2021)
	32		at Duke (01/08/2022)
	32		Wake Forest (01/01/2022)
FIELD GOAL ATTEMPTS	70		at Duke (01/08/2022)
	65		Syracuse (01/05/2022)
FIELD GOAL PERCENTAGE	.615	(32-52)	Wake Forest (01/01/2022)
	.554	(31-56)	NC State (12/29/2021)
3 PT FG MADE	14		Stetson (12/20/2021)
	13		North Carolina (01/18/2022)
3 PT FG ATTEMPTS	30		Syracuse (01/05/2022)
	29		Stetson (12/20/2021)
3 PT FG PERCENTAGE	.611	(11-18)	at Virginia Tech (01/26/2022)
	.526	(10-19)	NC State (12/29/2021)
FREE THROWS MADE	31		UCF (11/13/2021)
	30		at Fla. Atlantic (11/16/2021)
FREE THROW ATTEMPTS	39		UCF (11/13/2021)
	38		at Fla. Atlantic (11/16/2021)
FREE THROW PERCENTAGE	.900	(9-10)	at Virginia Tech (01/26/2022)
	.882	(15-17)	Clemson (12/04/2021)
REBOUNDS	49		Florida A&M (11/21/2021)
	42		Canisius (11/09/2021)
ASSISTS	20		Stetson (12/20/2021)
	20		Canisius (11/09/2021)
STEALS	15		at Duke (01/08/2022)
	14		Syracuse (01/05/2022)
BLOCKED SHOTS	8		Lipscomb (12/08/2021)
	6		Clemson (12/04/2021)
	6		Florida A&M (11/21/2021)
	6		Canisius (11/09/2021)
TURNOVERS	16		at Georgia Tech (01/29/2022)
	13		at Virginia (02/05/2022)
	13		vs Alabama (N) (11/28/2021)
	13		Florida A&M (11/21/2021)
	13		Canisius (11/09/2021)
FOULS	24		UCF (11/13/2021)
	21		at Fla. Atlantic (11/16/2021)



## 2021-22 Miami (FL) Men's Basketball **Player Highs Analysis** All games

Page 1/4 as of Feb 06, 2022

Miami (FL) - Individual Game Highs			
POINTS	29		Kameron McGusty vs Lipscomb (12/08/2021)
	28		Kameron McGusty vs UCF (11/13/2021)
	27		Kameron McGusty vs Stetson (12/20/2021)
	25		Isaiah Wong vs North Carolina (01/18/2022)
	25		Charlie Moore vs Syracuse (01/05/2022)
	25		Isaiah Wong vs Wake Forest (01/01/2022)
	25		Jordan Miller vs NC State (12/29/2021)
FIELD GOALS MADE	12		Kameron McGusty vs Lipscomb (12/08/2021)
	11		Isaiah Wong vs Wake Forest (01/01/2022)
FIELD GOAL ATTEMPTS	19		Kameron McGusty vs Lipscomb (12/08/2021)
	18		Isaiah Wong vs North Carolina (01/18/2022)
	18		Isaiah Wong vs Wake Forest (01/01/2022)
FIELD GOAL PERCENTAGE (min 5 made)	.857	(6-7)	Charlie Moore vs Wake Forest (01/01/2022)
THE CONT I INCINITION (IIIII O IIII GO)	.778	(7-9)	Jordan Miller at Virginia Tech (01/26/2022)
	.778	(7-9)	Sam Waardenburg vs North Carolina (01/18/2022)
	.778	(7-9)	Jordan Miller vs Wake Forest (01/01/2022)
3 PT FG MADE	6	(7 3)	Charlie Moore vs Syracuse (01/05/2022)
J. I. G. PIADE	6		Kameron McGusty vs Stetson (12/20/2021)
3 PT FG ATTEMPTS	10		Charlie Moore vs Syracuse (01/05/2022)
STITU ATTEMPTS	9		Isaiah Wong vs Stetson (12/20/2021)
3 PT FG PERCENTAGE (min 2 made)	1.000	(3-3)	Charlie Moore vs Wake Forest (01/01/2022)
3 FT FG FERCENTAGE (IIIIII 2 IIIaue)	1.000	(2-2)	Anthony Walker vs Notre Dame (02/02/2022)
	1.000	(2-2)	
EDEE TUDOWS MADE		(2-2)	Sam Waardenburg at Virginia Tech (01/26/2022)
FREE THROWS MADE	14		Kameron McGusty vs UCF (11/13/2021)
	12		Kameron McGusty at Fla. Atlantic (11/16/2021)
FREE THROW ATTEMPTS	17		Kameron McGusty vs UCF (11/13/2021)
	14	(0.0)	Kameron McGusty at Fla. Atlantic (11/16/2021)
FREE THROW PERCENTAGE (min 3 made)	1.000	(8-8)	Kameron McGusty at Georgia Tech (01/29/2022)
	1.000	(6-6)	Isaiah Wong vs Clemson (12/04/2021)
	1.000	(6-6)	Isaiah Wong vs Alabama (N) (11/28/2021)
	1.000	(5-5)	Isaiah Wong vs UCF (11/13/2021)
	1.000	(4-4)	Jordan Miller at Duke (01/08/2022)
	1.000	(4-4)	Anthony Walker vs Syracuse (01/05/2022)
	1.000 1.000	(4-4) (4-4)	Anthony Walker vs Syracuse (01/05/2022) Isaiah Wong at Penn St. (12/01/2021)
	1.000 1.000 1.000	(4-4) (4-4) (4-4)	Anthony Walker vs Syracuse (01/05/2022) Isaiah Wong at Penn St. (12/01/2021) Kameron McGusty vs Dayton (N) (11/25/2021)
	1.000 1.000 1.000 1.000	(4-4) (4-4) (4-4)	Anthony Walker vs Syracuse (01/05/2022) Isaiah Wong at Penn St. (12/01/2021) Kameron McGusty vs Dayton (N) (11/25/2021) Wooga Poplar vs Dayton (N) (11/25/2021)
	1.000 1.000 1.000 1.000 1.000	(4-4) (4-4) (4-4) (4-4)	Anthony Walker vs Syracuse (01/05/2022) Isaiah Wong at Penn St. (12/01/2021) Kameron McGusty vs Dayton (N) (11/25/2021) Wooga Poplar vs Dayton (N) (11/25/2021) Wooga Poplar vs Florida A&M (11/21/2021)
	1.000 1.000 1.000 1.000 1.000 1.000	(4-4) (4-4) (4-4) (4-4) (4-4)	Anthony Walker vs Syracuse (01/05/2022) Isaiah Wong at Penn St. (12/01/2021) Kameron McGusty vs Dayton (N) (11/25/2021) Wooga Poplar vs Dayton (N) (11/25/2021) Wooga Poplar vs Florida A&M (11/21/2021) Bensley Joseph at Fla. Atlantic (11/16/2021)
	1.000 1.000 1.000 1.000 1.000 1.000 1.000	(4-4) (4-4) (4-4) (4-4) (4-4) (4-4)	Anthony Walker vs Syracuse (01/05/2022) Isaiah Wong at Penn St. (12/01/2021) Kameron McGusty vs Dayton (N) (11/25/2021) Wooga Poplar vs Dayton (N) (11/25/2021) Wooga Poplar vs Florida A&M (11/21/2021) Bensley Joseph at Fla. Atlantic (11/16/2021) Sam Waardenburg vs UCF (11/13/2021)
	1.000 1.000 1.000 1.000 1.000 1.000 1.000	(4-4) (4-4) (4-4) (4-4) (4-4) (4-4) (4-4) (3-3)	Anthony Walker vs Syracuse (01/05/2022) Isaiah Wong at Penn St. (12/01/2021) Kameron McGusty vs Dayton (N) (11/25/2021) Wooga Poplar vs Dayton (N) (11/25/2021) Wooga Poplar vs Florida A&M (11/21/2021) Bensley Joseph at Fla. Atlantic (11/16/2021) Sam Waardenburg vs UCF (11/13/2021) Jordan Miller at Georgia Tech (01/29/2022)
	1.000 1.000 1.000 1.000 1.000 1.000 1.000 1.000	(4-4) (4-4) (4-4) (4-4) (4-4) (4-4) (3-3) (3-3)	Anthony Walker vs Syracuse (01/05/2022) Isaiah Wong at Penn St. (12/01/2021) Kameron McGusty vs Dayton (N) (11/25/2021) Wooga Poplar vs Dayton (N) (11/25/2021) Wooga Poplar vs Florida A&M (11/21/2021) Bensley Joseph at Fla. Atlantic (11/16/2021) Sam Waardenburg vs UCF (11/13/2021) Jordan Miller at Georgia Tech (01/29/2022) Isaiah Wong at Virginia Tech (01/26/2022)
	1.000 1.000 1.000 1.000 1.000 1.000 1.000 1.000 1.000	(4-4) (4-4) (4-4) (4-4) (4-4) (4-4) (3-3) (3-3) (3-3)	Anthony Walker vs Syracuse (01/05/2022) Isaiah Wong at Penn St. (12/01/2021) Kameron McGusty vs Dayton (N) (11/25/2021) Wooga Poplar vs Dayton (N) (11/25/2021) Wooga Poplar vs Florida A&M (11/21/2021) Bensley Joseph at Fla. Atlantic (11/16/2021) Sam Waardenburg vs UCF (11/13/2021) Jordan Miller at Georgia Tech (01/29/2022) Isaiah Wong at Virginia Tech (01/26/2022) Kameron McGusty vs Fordham (N) (12/12/2021)
	1.000 1.000 1.000 1.000 1.000 1.000 1.000 1.000 1.000 1.000	(4-4) (4-4) (4-4) (4-4) (4-4) (4-4) (3-3) (3-3)	Anthony Walker vs Syracuse (01/05/2022) Isaiah Wong at Penn St. (12/01/2021) Kameron McGusty vs Dayton (N) (11/25/2021) Wooga Poplar vs Dayton (N) (11/25/2021) Wooga Poplar vs Florida A&M (11/21/2021) Bensley Joseph at Fla. Atlantic (11/16/2021) Sam Waardenburg vs UCF (11/13/2021) Jordan Miller at Georgia Tech (01/29/2022) Isaiah Wong at Virginia Tech (01/26/2022) Kameron McGusty vs Fordham (N) (12/12/2021) Wooga Poplar at Fla. Atlantic (11/16/2021)
REBOUNDS	1.000 1.000 1.000 1.000 1.000 1.000 1.000 1.000 1.000 1.000	(4-4) (4-4) (4-4) (4-4) (4-4) (4-4) (3-3) (3-3) (3-3)	Anthony Walker vs Syracuse (01/05/2022) Isaiah Wong at Penn St. (12/01/2021) Kameron McGusty vs Dayton (N) (11/25/2021) Wooga Poplar vs Dayton (N) (11/25/2021) Wooga Poplar vs Florida A&M (11/21/2021) Bensley Joseph at Fla. Atlantic (11/16/2021) Sam Waardenburg vs UCF (11/13/2021) Jordan Miller at Georgia Tech (01/29/2022) Isaiah Wong at Virginia Tech (01/26/2022) Kameron McGusty vs Fordham (N) (12/12/2021) Wooga Poplar at Fla. Atlantic (11/16/2021) Kameron McGusty vs North Texas (N) (11/26/2021)
REBOUNDS	1.000 1.000 1.000 1.000 1.000 1.000 1.000 1.000 1.000 1.000	(4-4) (4-4) (4-4) (4-4) (4-4) (4-4) (3-3) (3-3) (3-3)	Anthony Walker vs Syracuse (01/05/2022) Isaiah Wong at Penn St. (12/01/2021) Kameron McGusty vs Dayton (N) (11/25/2021) Wooga Poplar vs Dayton (N) (11/25/2021) Wooga Poplar vs Florida A&M (11/21/2021) Bensley Joseph at Fla. Atlantic (11/16/2021) Sam Waardenburg vs UCF (11/13/2021) Jordan Miller at Georgia Tech (01/29/2022) Isaiah Wong at Virginia Tech (01/26/2022) Kameron McGusty vs Fordham (N) (12/12/2021) Wooga Poplar at Fla. Atlantic (11/16/2021) Kameron McGusty vs North Texas (N) (11/26/2021) Kameron McGusty vs NC State (12/29/2021)
	1.000 1.000 1.000 1.000 1.000 1.000 1.000 1.000 1.000 1.000 1.000	(4-4) (4-4) (4-4) (4-4) (4-4) (4-4) (3-3) (3-3) (3-3)	Anthony Walker vs Syracuse (01/05/2022) Isaiah Wong at Penn St. (12/01/2021) Kameron McGusty vs Dayton (N) (11/25/2021) Wooga Poplar vs Dayton (N) (11/25/2021) Wooga Poplar vs Florida A&M (11/21/2021) Bensley Joseph at Fla. Atlantic (11/16/2021) Sam Waardenburg vs UCF (11/13/2021) Jordan Miller at Georgia Tech (01/29/2022) Isaiah Wong at Virginia Tech (01/26/2022) Kameron McGusty vs Fordham (N) (12/12/2021) Wooga Poplar at Fla. Atlantic (11/16/2021) Kameron McGusty vs North Texas (N) (11/26/2021) Kameron McGusty vs NC State (12/29/2021) Jordan Miller vs Stetson (12/20/2021)
REBOUNDS	1.000 1.000 1.000 1.000 1.000 1.000 1.000 1.000 1.000 1.000 1.000 1.1000 1.000	(4-4) (4-4) (4-4) (4-4) (4-4) (4-4) (3-3) (3-3) (3-3)	Anthony Walker vs Syracuse (01/05/2022) Isaiah Wong at Penn St. (12/01/2021) Kameron McGusty vs Dayton (N) (11/25/2021) Wooga Poplar vs Dayton (N) (11/25/2021) Wooga Poplar vs Florida A&M (11/21/2021) Bensley Joseph at Fla. Atlantic (11/16/2021) Sam Waardenburg vs UCF (11/13/2021) Jordan Miller at Georgia Tech (01/29/2022) Isaiah Wong at Virginia Tech (01/26/2022) Kameron McGusty vs Fordham (N) (12/12/2021) Wooga Poplar at Fla. Atlantic (11/16/2021) Kameron McGusty vs North Texas (N) (11/26/2021) Kameron McGusty vs NC State (12/29/2021) Jordan Miller vs Stetson (12/20/2021) Charlie Moore vs Stetson (12/20/2021)
	1.000 1.000 1.000 1.000 1.000 1.000 1.000 1.000 1.000 1.000 1.1000 1.000 1.000	(4-4) (4-4) (4-4) (4-4) (4-4) (4-4) (3-3) (3-3) (3-3)	Anthony Walker vs Syracuse (01/05/2022) Isaiah Wong at Penn St. (12/01/2021) Kameron McGusty vs Dayton (N) (11/25/2021) Wooga Poplar vs Dayton (N) (11/25/2021) Wooga Poplar vs Florida A&M (11/21/2021) Bensley Joseph at Fla. Atlantic (11/16/2021) Sam Waardenburg vs UCF (11/13/2021) Jordan Miller at Georgia Tech (01/29/2022) Isaiah Wong at Virginia Tech (01/26/2022) Kameron McGusty vs Fordham (N) (12/12/2021) Wooga Poplar at Fla. Atlantic (11/16/2021) Kameron McGusty vs North Texas (N) (11/26/2021) Kameron McGusty vs NC State (12/29/2021) Jordan Miller vs Stetson (12/20/2021) Charlie Moore vs Notre Dame (02/02/2022)
ASSISTS	1.000 1.000 1.000 1.000 1.000 1.000 1.000 1.000 1.000 1.000 1.000 1.000	(4-4) (4-4) (4-4) (4-4) (4-4) (4-4) (3-3) (3-3) (3-3)	Anthony Walker vs Syracuse (01/05/2022) Isaiah Wong at Penn St. (12/01/2021) Kameron McGusty vs Dayton (N) (11/25/2021) Wooga Poplar vs Dayton (N) (11/25/2021) Wooga Poplar vs Florida A&M (11/21/2021) Bensley Joseph at Fla. Atlantic (11/16/2021) Sam Waardenburg vs UCF (11/13/2021) Jordan Miller at Georgia Tech (01/29/2022) Isaiah Wong at Virginia Tech (01/26/2022) Kameron McGusty vs Fordham (N) (12/12/2021) Wooga Poplar at Fla. Atlantic (11/16/2021) Kameron McGusty vs North Texas (N) (11/26/2021) Kameron McGusty vs NC State (12/29/2021) Jordan Miller vs Stetson (12/20/2021) Charlie Moore vs Notre Dame (02/02/2022) Charlie Moore vs Wake Forest (01/01/2022)
	1.000 1.000 1.000 1.000 1.000 1.000 1.000 1.000 1.000 1.000 1.1000 1.000 1.000	(4-4) (4-4) (4-4) (4-4) (4-4) (4-4) (3-3) (3-3) (3-3)	Anthony Walker vs Syracuse (01/05/2022) Isaiah Wong at Penn St. (12/01/2021) Kameron McGusty vs Dayton (N) (11/25/2021) Wooga Poplar vs Dayton (N) (11/25/2021) Wooga Poplar vs Florida A&M (11/21/2021) Bensley Joseph at Fla. Atlantic (11/16/2021) Sam Waardenburg vs UCF (11/13/2021) Jordan Miller at Georgia Tech (01/29/2022) Isaiah Wong at Virginia Tech (01/26/2022) Kameron McGusty vs Fordham (N) (12/12/2021) Wooga Poplar at Fla. Atlantic (11/16/2021) Kameron McGusty vs North Texas (N) (11/26/2021) Kameron McGusty vs NC State (12/29/2021) Jordan Miller vs Stetson (12/20/2021) Charlie Moore vs Notre Dame (02/02/2022)



# 2021-22 Miami (FL) Men's Basketball Player Highs Analysis All games

Page 2/4 as of Feb 06, 2022

Miami (FL) - Individual Game Highs

main (12) mairiadai came mgm		
BLOCKED SHOTS	3	Sam Waardenburg vs Florida St. (01/22/2022)
	3	Sam Waardenburg at Florida St. (01/11/2022)
	3	Sam Waardenburg at Duke (01/08/2022)
	3	Kameron McGusty vs Lipscomb (12/08/2021)
	3	Jordan Miller vs Lipscomb (12/08/2021)
	3	Anthony Walker vs Canisius (11/09/2021)
	3	Sam Waardenburg vs Canisius (11/09/2021)
TURNOVERS	5	Charlie Moore vs Canisius (11/09/2021)
	4	Charlie Moore at Virginia (02/05/2022)
	4	Kameron McGusty at Virginia (02/05/2022)
	4	Isaiah Wong at Georgia Tech (01/29/2022)
	4	Charlie Moore at Georgia Tech (01/29/2022)
	4	Charlie Moore vs Florida St. (01/22/2022)
	4	Kameron McGusty vs Wake Forest (01/01/2022)
	4	Kameron McGusty vs Alabama (N) (11/28/2021)
FOULS	5	Charlie Moore at Georgia Tech (01/29/2022)
	5	Charlie Moore at Florida St. (01/11/2022)
	5	Anthony Walker vs Wake Forest (01/01/2022)
	5	Charlie Moore vs Stetson (12/20/2021)
	5	Anthony Walker vs UCF (11/13/2021)
	5	Jordan Miller vs UCF (11/13/2021)

# Individual Double-Doubles (as of Feb 06, 2022) All games

Kameron M	cGusty 20	pts, 1	10 reb;	CANISIUS, 11/09/21	
Kameron M	cGusty 18	pts, 1	12 reb;	vs North Texas, 11/26/21	
Kameron M	cGusty 21	pts, 1	10 reb;	vs Alabama, 11/28/21	
Kameron M	cGusty 20	pts, 1	11 reb;	NC STATE, 12/29/21	
Kameron M	cGusty 20	pts, 1	10 reb;	NORTH CAROLINA, 01/18/2	2



## 2021-22 Miami (FL) Men's Basketball **Season Schedule/Results & Leaders** All games

Page 1/1 as of Feb 06, 2022

### **Game Records**

Record	Overall	Home	Away	Neutral
ALL GAMES	16-7	9-3	5-2	2-2
CONFERENCE	8-4	5-2	3-2	0-0
NON-CONFERENCE	8-3	4-1	2-0	2-2

#### **Team Results**

Date	Opponent		Score	Att.	High Points	High Rebounds
11/09/2021	Canisius	W	77-67	3234		(10) MCGUSTY, Kameron
11/13/2021	UCF	L	89-95	2950	,	(5) WONG, Isaiah
11/16/2021	at Fla. Atlantic	W	68-66	2772	(18) WONG, Isaiah	(8) MCGUSTY, Kameron
11/21/2021	Florida A&M	W	86-59	3175		(8) WAARDENBURG, Sam
11/25/2021	vs Dayton	L	60-76	3514	, ,	(5) MILLER, Jordan
11/26/2021	vs North Texas	W	69-63	3859	, , ,	(12) MCGUSTY, Kameron
11/28/2021	vs Alabama	L	64-96	3127	(21) MCGUSTY, Kameron	(10) MCGUSTY, Kameron
12/01/2021	at Penn St.	W	63-58	8221		(5) MILLER, Jordan
12,01,2021	T de l'ellit del	1 **		0221		(5) WONG, Isaiah
12/04/2021	Clemson	W	80-75	3388	(18) WAARDENBURG, Sam	(4) MCGUSTY, Kameron
12/08/2021	Lipscomb	W	76-59	2753	(29) MCGUSTY, Kameron	(7) MILLER, Jordan
12/12/2021	vs Fordham	W	72-66	6978	(18) MOORE, Charlie	(9) MILLER, Jordan
12/20/2021	Stetson	W	82-72	2232	(27) MCGUSTY, Kameron	(11) MILLER, Jordan
12/29/2021	NC State	W	91-83	3014	(25) MILLER, Jordan	(11) MCGUSTY, Kameron
01/01/2022	Wake Forest	W	92-84	3376	(25) WONG, Isaiah	(8) MCGUSTY, Kameron
01/05/2022	Syracuse	W	88-87	4506	(25) MOORE, Charlie	(8) MILLER, Jordan
01/08/2022	at Duke	W	76-74	9314	(18) MOORE, Charlie	(6) POPLAR, Wooga
01/11/2022	at Florida St.	L	64-65	10339	(20) MOORE, Charlie	(9) MCGUSTY, Kameron
01/18/2022	North Carolina	W	85-57	5979	(25) WONG, Isaiah	(10) MCGUSTY, Kameron
01/22/2022	Florida St.	L	60-61	7972	(22) WONG, Isaiah	(6) MILLER, Jordan
01/26/2022	at Virginia Tech	W	78-75	7086	(19) MCGUSTY, Kameron	(7) MILLER, Jordan
						(7) MCGUSTY, Kameron
01/29/2022	at Georgia Tech	W	73-62	5135	(20) MCGUSTY, Kameron	(8) MILLER, Jordan
02/02/2022	Notre Dame	L	64-68	6363	(18) WONG, Isaiah	(8) WALKER, Anthony
02/05/2022	at Virginia	L	58-71	14089	(21) MCGUSTY, Kameron	(5) WAARDENBURG, Sam
						(5) WONG, Isaiah

### **Attendance Summary**

	Games	Attend	Avg/Game
Home	12	48942	4079
Away	7	56956	8137
Neutral	4	17478	4370
Total	23	123376	5364



## 2021-22 Miami (FL) Men's Basketball Combined Team Statistics In Conference games

Page 1/1 as of Feb 06, 2022

**Game Records** Record Overall Home Away Neutral ALL GAMES 5-2 5-2 0-0 8-4 8-4 3-2 3-2 CONFERENCE 0-0 NON-CONFERENCE 0-0 0-0 0-0 0-0

Score by Periods											
Team	1st	2nd	ОТ	тот							
Miami (FL)	402	507	0	909							
Opponents	412	450	0	862							

Na Blassas				Tota	ı	3-Poir	nt	F-Thr	ow		Rebo	unds	3								
No. Player	GP-GS	MIN	AVG	FG-FGA	FG%	3FG-3FGA	3FG%	FT-FTA	FT%	OFF	DEF	TOT	AVG	PF	DQ	Α	то	BLK	STL	PTS	AVG
23 MCGUSTY, Kameron	12-12	425:08	35.4	68-155	.439	17-52	.327	46-54	.852	11	58	69	5.8	23	0	33	23	3	20	199	16.6
2 WONG, Isaiah	12-12	409:05	34.1	66-155	.426	19-55	.345	36-50	.720	5	40	45	3.8	21	0	31	14	4	13	187	15.6
3 MOORE, Charlie	12-12	403:08	33.6	64-134	.478	24-57	.421	17-24	.708	4	30	34	2.8	34	2	54	26	4	30	169	14.1
11 MILLER, Jordan	12-12	397:59	33.2	53-97	.546	16-41	.390	15-19	.789	20	42	62	5.2	18	0	17	8	6	26	137	11.4
21 WAARDENBURG, Sam	10-9	304:21	30.4	33-59	.559	16-33	.485	10-13	.769	6	29	35	3.5	23	0	17	11	17	7	92	9.2
1 WALKER, Anthony	12-0	158:45	13.2	20-35	.571	3-6	.500	12-17	.706	8	20	28	2.3	20	1	7	10	4	11	55	4.6
4 JOSEPH, Bensley	12-0	158:38	13.2	13-25	.520	9-17	.529	5-7	.714	2	13	15	1.3	16	0	10	7	1	6	40	3.3
55 POPLAR, Wooga	11-0	67:02	6.1	7-16	.438	1-6	.167	3-6	.500	2	9	11	1.0	5	0	3	4	0	1	18	1.6
22 GAK, Deng	10-3	64:52	6.5	4-7	.571	0-0	.000	3-3	1.000	3	5	8	0.8	6	0	2	1	1	1	11	1.1
32 OOSTERBROEK, Thomas	1-0	00:45	0.8	0-0	.000	0-0	.000	1-2	.500	0	0	0	0.0	1	0	0	0	0	0	1	1.0
14 MILLER JR., Rodney	4-0	09:16	2.3	0-0	.000	0-0	.000	0-0	.000	1	0	1	0.3	2	0	0	2	0	0	0	0.0
10 GKOGKOS, Filippos	1-0	01:01	1.0	0-0	.000	0-0	.000	0-0	.000	0	1	1	1.0	0	0	0	0	0	0	0	0.0
Team										19	16	35					5				
Total	12	2400		328-683	.480	105-267	.393	148-195	.759	81	263	344	28.7	169	3	174	111	40	115	909	75.8
Opponents	12	2400		328-702	.467	99-281	.352	107-149	.718	135	297	432	36.0	180	2	216	167	42	71	862	71.8

#### **Team Statistics**

	MIAMI	OPP
Scoring	909	862
Points per game	75.8	71.8
Scoring margin	+3.9	-
Field goals-att	328-683	328-702
Field goal pct	.480	.467
3 point fg-att	105-267	99-281
3-point FG pct	.393	.352
3-pt FG made per game	8.8	8.3
Free throws-att	148-195	107-149
Free throw pct	.759	.718
F-Throws made per game	12.3	8.9
Rebounds	344	432
Rebounds per game	28.7	36.0
Rebounding margin	-7.3	-
Assists	174	216
Assists per game	14.5	18.0
Turnovers	111	167
Turnovers per game	9.3	13.9
Turnover margin	+4.7	-
Assist/turnover ratio	1.6	1.3
Steals	115	71
Steals per game	9.6	5.9
Blocks	40	42
Blocks per game	3.3	3.5
Winning streak	0	
Home win streak	0	-
Attendance	34598	45963
Home games-Avg/Game	7-4943	5-9193
Neutral site-Avg/Game	-	0-0

#### **Team Results**

Touris Modules											
Date	Opponent	Score	Att.								
12/04/2021	Clemson	W	80-75	3388							
12/29/2021	NC State	W	91-83	3014							
01/01/2022	Wake Forest	w	92-84	3376							
01/05/2022	Syracuse	W	88-87	4506							
01/08/2022	at Duke	W	76-74	9314							
01/11/2022	at Florida St.	L	64-65	10339							
01/18/2022	North Carolina	w	85-57	5979							
01/22/2022	Florida St.	L	60-61	7972							
01/26/2022	at Virginia Tech	W	78-75	7086							
01/29/2022	at Georgia Tech	W	73-62	5135							
02/02/2022	Notre Dame	L	64-68	6363							
02/05/2022	at Virginia	L	58-71	14089							



## 2021-22 Miami (FL) Men's Basketball **Combined Team Statistics** All games

Page 1/1 as of Feb 06, 2022

Record
ALL GAMES
CONFERENCE
NON-CONFERENCE Neutral Overall Home Away 16-7 8-4 8-3 5-2 3-2 2-0 9-3 5-2 4-1 2-2 0-0 2-2

Score by Periods											
Team	1st	2nd	ОТ	тот							
Miami (FL)	771	944	0	1715							
Opponents	748	891	0	1639							

Tea	m Box Score																					
N.	Player				Tota		3-Poi	nt	F-Thre	ow		Rebo	ounds	3								
NO.	riayei	GP-GS	MIN	AVG	FG-FGA	FG%	3FG-3FGA	3FG%	FT-FTA	FT%	OFF	DEF	TOT	AVG	PF	DQ	Α	то	BLK	STL	PTS	AVG
23	MCGUSTY, Kameron	23-23	768:26	33.4	136-285	.477	36-100	.360	97-116	.836	20	111	131	5.7	45	0	51	43	7	34	405	17.6
2	WONG, Isaiah	23-23	776:17	33.8	133-289	.460	32-102	.314	63-88	.716	13	78	91	4.0	35	0	50	30	9	22	361	15.7
3	MOORE, Charlie	23-23	739:28	32.2	110-245	.449	40-105	.381	31-43	.721	6	59	65	2.8	61	3	90	47	5	49	291	12.7
11	MILLER, Jordan	23-20	686:50	29.9	76-153	.497	19-58	.328	30-42	.714	42	89	131	5.7	45	1	26	20	12	40	201	8.7
21	WAARDENBURG, Sam	21-20	597:15	28.4	59-110	.536	23-52	.442	22-32	.688	22	55	77	3.7	46	0	38	22	24	12	163	7.8
1	WALKER, Anthony	23-0	323:30	14.1	43-100	.430	7-22	.318	26-40	.650	15	37	52	2.3	40	2	15	19	12	18	119	5.2
55	POPLAR, Wooga	22-0	204:19	9.3	24-55	.436	4-22	.182	16-20	.800	6	22	28	1.3	12	0	8	11	0	6	68	3.1
4	JOSEPH, Bensley	22-0	286:47	13.0	18-42	.429	13-22	.591	11-14	.786	5	27	32	1.5	27	0	19	15	1	9	60	2.7
14	MILLER JR., Rodney	13-3	73:16	5.6	9-15	.600	0-0	.000	5-7	.714	2	8	10	0.8	12	0	2	3	1	2	23	1.8
22	GAK, Deng	19-3	99:57	5.3	7-12	.583	0-0	.000	7-8	.875	6	9	15	0.8	11	0	3	1	2	2	21	1.1
5	BEVERLY, Harlond	4-0	37:15	9.3	1-7	.143	0-2	.000	0-0	.000	1	6	7	1.8	5	0	5	2	0	2	2	0.5
32	OOSTERBROEK, Thomas	3-0	02:55	1.0	0-0	.000	0-0	.000	1-2	.500	0	0	0	0.0	1	0	0	0	0	0	1	0.3
10	GKOGKOS, Filippos	3-0	03:44	1.2	0-1	.000	0-1	.000	0-0	.000	0	1	1	0.3	0	0	0	0	0	0	0	0.0
Tea	m										33	31	64					9				
Tot	al	23	4600		616-1314	.469	174-486	.358	309-412	.750	171	533	704	30.6	340	6	307	222	73	196	1715	74.6
Op	ponents	23	4600		614-1337	.459	199-554	.359	212-310	.684	235	573	808	35.1	357	7	367	313	72	123	1639	71.3

#### **Team Statistics**

	MIAMI	OPP
Scoring	1715	1639
Points per game	74.6	71.3
Scoring margin	+3.3	-
Field goals-att	616-1314	614-1337
Field goal pct	.469	.459
3 point fg-att	174-486	199-554
3-point FG pct	.358	.359
3-pt FG made per game	7.6	8.7
Free throws-att	309-412	212-310
Free throw pct	.750	.684
F-Throws made per game	13.4	9.2
Rebounds	704	808
Rebounds per game	30.6	35.1
Rebounding margin	-4.5	-
Assists	307	367
Assists per game	13.3	16.0
Turnovers	222	313
Turnovers per game	9.7	13.6
Turnover margin	+4.0	-
Assist/turnover ratio	1.4	1.2
Steals	196	123
Steals per game	8.5	5.3
Blocks	73	72
Blocks per game	3.2	3.1
Winning streak	0	-
Home win streak	0	-
Attendance	48942	56956
Home games-Avg/Game	12-4079	7-8137
Neutral site-Avg/Game	-	4-4370

#### **Team Results**

Date	Opponent		Score	Att.
11/09/2021	Canisius	W	77-67	3234
11/13/2021	UCF	L	89-95	2950
11/16/2021	at Fla. Atlantic	W	68-66	2772
11/21/2021	Florida A&M	W	86-59	3175
11/25/2021	vs Dayton	L	60-76	3514
11/26/2021	vs North Texas	W	69-63	3859
11/28/2021	vs Alabama	L	64-96	3127
12/01/2021	at Penn St.	W	63-58	8221
12/04/2021	Clemson	w	80-75	3388
12/08/2021	Lipscomb	W	76-59	2753
12/12/2021	vs Fordham	w	72-66	6978
12/20/2021	Stetson	W	82-72	2232
12/29/2021	NC State	W	91-83	3014
01/01/2022	Wake Forest	W	92-84	3376
01/05/2022	Syracuse	W	88-87	4506
01/08/2022	at Duke	W	76-74	9314
01/11/2022	at Florida St.	L	64-65	10339
01/18/2022	North Carolina	W	85-57	5979
01/22/2022	Florida St.	L	60-61	7972
01/26/2022	at Virginia Tech	W	78-75	7086
01/29/2022	at Georgia Tech	W	73-62	5135
02/02/2022	Notre Dame	L	64-68	6363
02/05/2022	at Virginia	L	58-71	14089