

## 2021-22 @CANESHOOPS GAME NOTES

Miami Athletics Communications • 5821 San Amaro Drive • Coral Gables, FL 33146 • MiamiHurricanes.com Director of Communications: Alex Schwartz • Email: alexschwartz@miami.edu • Phone: 609-802-3674/305-284-3249 Twitter: @CanesHoops | Instagram: @CanesHoops | Facebook: /CanesHoops

#### **UNCOMMON OCCURRENCE**

Miami has played on a date with one (1) number twice before: earlier this month versus Notre Dame (2/2/22) and Coach L's first game at The U, against Tennessee Tech (11/11/11).

#### RARE AIR

1

Four (4) coaches own at least 150 wins at three-plus DI schools: 4 Jim Larrañaga, John Calipari, Lefty Driesell and Cliff Ellis.

#### **OH, SO CLOSE**

Four of Miami's five ACC losses are by four (4) points or fewer, including three by one possession and two by a point. 4

#### **QUALITY QUARTET**

Miami is one of 14 teams, including the only one in the ACC, with four players who have scored 1,000 points at DI schools. 14

#### **STREAKS SNAPPED**

Before falling to Virginia, 74-71, Miami had **17** straight wins when scoring 65-plus and 15 in a row when tallying 70-plus. 17

#### ΔΙΙ ΔΙ ΟΝΕ

Jim Larrañaga is the only coach in NCAA history with **100**-plus conference wins in three DI leagues and/or at three DI schools. 100

#### SIGNIFICANT STRIDES

After going 43-69 (.384) in ACC play from 2004-11, Miami is
 102-95 (.518) in Jim Larrañaga's 11 seasons, good for the fifth-most ACC wins of any team in the league over that span.

#### **ONE AWAY**

All times Eastern and subject to change

220 With his next victory, Jim Larrañaga will tie Bruce Hale (1954-67) for first place on Miami's all-time wins list with 220.

#### WINNING WAYS

Sporting a 689-472 career record, Jim Larrañaga is ninth in victories among active DI coaches and No. 33 all-time (min. 689 victories among active DI coaches and no. 0 10 years at DI school). More on pages 11-12

### 2021-22 SCHEDULE

DATE	OPPONENT T	IME/SCORE (TV)
OCT. 20	NOVA SOUTHEASTERN (EXHIB.)	W, 106-95 (ACCNX)
NOV. 9	CANISIUS	W, 77-67 (ACCNX)
NOV. 13	UCF	L, 95-89 (ACCNX)
Nov. 16	at Florida Atlantic	W, 68-66 (CBSSN)
NOV. 21	FLORIDA A&M	W, 86-59 (ACCN)
Nov. 25	vs. Dayton^	L, 76-60 (ÈSPN2)
Nov. 26	vs. North Texas <sup>^</sup>	W, 69-63 (ESPN2)
Nov. 28	vs. #10/9 Alabama^	L, 96-64 (ESPNU)
Dec. 1	at Penn State+	W, 63-58 (ESPNU)
DEC. 4	CLEMSON*	W, 80-75 (ACCN)
DEC. 8	LIPSCOMB	W, 76-59 (ACCN)
Dec. 12	vs. Fordham&	W, 72-66 (FloSports)
DEC. 20	STETSON	W, 82-72 (RSN)
DEC. 29	NC STATE*	W, 91-83 (ESPNU)
JAN. 1	RV/RV WAKE FOREST*	W, 92-84 (ESPNU)
JAN. 5	SYRACUSE*	W, 88-87 (ACCN)
Jan. 8	at #2/2 Duke*	W, 76-74 (ACCN)
Jan. 11	[RV/RV] at Florida State*	L, 65-64 (ACCN)
JAN. 18	[RV/RV] RV/RV NORTH CAROLIN/	A* W, 85-57 (ACCN)
JAN. 22	[RV/RV] FLORIDA STATE*	L, 61-60 (ESPN)
Jan. 26	[RV/RV] at Virginia Tech*	W, 78-75 (ACCN)
Jan. 29	[RV/RV] at Georgia Tech*	W, 73-62 (RSN)
FEB. 2	[RV/RV] RV/RV NOTRE DAME*	L, 68-64 (RSN)
Feb. 5	[RV/RV] at Virginia*	L, 71-58 (ACCN)
FEB. 9	[/RV] GEORGIA TECH*	W, 79-70 (RSN)
Feb. 12	[/RV] at RV/25 Wake Forest*	W, 76-72 (RSN)
Feb. 16	[RV/RV] at Louisville*	W, 70-63 (RSN)
FEB. 19	[RV/RV] RV/ VIRGINIA*	L, 74-71 (ACCN)
Feb. 22	[/RV] at Pittsburgh	8 p.m. (ACCN)
FEB. 26	[/RV] VIRGINIA TECH*	3 p.m. (RSN)
March 2	at Boston College*	9 p.m. (ACCN)
March 5	at Syracuse*	1 p.m. (ESPNU)
March 8-12	ACC Tournament (Brooklyn, N.Y.)	TBD (TBD)
	ome game, played at the Watsco Center in Coral	Gables, Fla.
<ul> <li>ACC game</li> <li>ESPN Events</li> </ul>	Invitational (Kissimmee, Fla.)	
+ - Big Ten/ACC	Challenge Presented by Continental Tire (University	ity Park, Pa.)
	all of Fame Invitational (Brooklyn, N.Y.)	

--/RV MIAMI HURRICANES (19-8, 11-5 ACC) Head Coach: Jim Larrañaga (Providence, 1971) Record at UM: 219-138 (11th season). Career Record: 689-472 (38th season) VS

## PITTSBURGH PANTHERS (11-17, 6-11 ACC)

Head Coach: Jeff Capel (Duke, 1997) UC, Record at UP: 51-65 (fourth season), Career Record: 213-175 (13th season)

#### SERTES HISTORY

All-Time: 24-20 (17-16 since rebirth) | Home: 14-8 | Away: 8-10 | Neutral: 2-2 | Coach L: 8-4 (8-3 at UM) Streak: Won 1 | Last Meeting: 79-73 neutral-site win (March 9, 2021) | First Meeting: 43-40 road win (Dec. 26, 1947)

#### **BROADCAST INFORMATION**

ACCN • Play-by-Play: Dave O'Brien • Color: Cory Alexander | es.pn/34MZIrW AM 560 WQAM · Joe Zagacki | audacy.com/wgam

## **NEWS & NOTES**

#### TAKING THE SHOW ON THE ROAD

The Hurricanes, at 7-2, are one of just 14 Division I teams with seven-plus true road wins and fewer than three such losses. Miami joins Arizona (7-2), Auburn (7-2), Boise State (7-2), Davidson (8-1), Drake (7-2), Loyola Chicago (7-2), Murray State (10-1), New Mexico State (8-2), North Texas (8-0), USC (7-2), Wagner (9-2), Wisconsin (7-2) and VCU (8-1), Thirteen of the 14 rank top-90 in NET, with 11 in the top 65, and the full group has an average NET. rating of 46.3. Eleven of the 14 place top-75 in KenPom and the full group has an average KenPom ranking of 50.1.

#### **BACK ON TRACK**

Miami played 27 games during the COVID-shortened 2020-21 campaign and, while battling numerous injuries, posted a 10-17 (.370) record. This season, the Hurricanes are 19-8 (.704) through 27 games, a nine-win improvement. In addition, Miami is currently tied for third in the ACC, nine spots above where it was picked in the league's preseason poll, the largest jump of any team in the conference.

#### **NO ONE HAS MORE THAN MOORE**

Charlie Moore owns Miami's ACC-only single-season steals record with 37, breaking Guillermo Diaz's mark of 34 set in 2004-05, the Hurricanes' first year in the league. He also leads the ACC in both overall steals per game (2.07) and conference-only steals per game (2.31).

#### TAKING (AND NOT GIVING) IT AWAY

Miami has forced 369 turnovers and committed just 257, good for a +4.15 margin to lead the ACC. Only thrice have the Hurricanes logged more turnovers than their foe and they own a 431-244 edge in points off turnovers, a +6.93 margin. Miami is seventh nationally in offensive turnover percentage (14.0), per KenPom. After logging 14-plus steals twice in its first 296 ACC games as a program, it did so back-to-back against Syracuse (14) and Duke (15).

#### **HURRICANE HERO**

Jim Larrañaga ranks second at Miami with 219 victories and fourth with a .613 winning percentage. His six 20-win seasons at The U are the most of any coach and a third of the program's total. Coach L has also led Miami to all three of its 25-win campaigns, two of its three Sweet 16 berths and four of its 10 NCAA Tournament trips.

#### PITTSBURGH

The Panthers, currently 11-17 (6-11), are led by sophomore forward John Hugley's 14.5 points and 8.2 rebounds per game. Pittsburgh, coming off a 10-12 (6-10) campaign, was picked No. 14 in the ACC preseason poll.

## PROJECTED STARTERS

<b>ISAIAH WONG</b> 3Yr So.   G   6-3   185 Piscataway, N.J. 2021-22: 15.6 ppg, 4.4 rpg, 2.1 apg	CAREER HIGHSPts:30Stl: 3Reb:12Blk: 2Ast:6Min: 42	NOTES Preseason First Team All-ACC; Scored 10+ in 39 of last 44 games (15+ 26x, 20+ 13x)
CHARLIE MOORE 6Yr Sr.   G   5-11   180 Chicago, III. 2021-22: 12.4 ppg, 2.6 rpg, 4.0 apg	CAREER HIGHS           Pts:         38         Stl: 7           Reb:         8         Blk: 2           Ast:         13         Min: 46	NOTES No. 27 among active DI players in assists; One of 16 D1 players with 1500pts & 500ast
<b>3</b> <b>3</b> <b>4</b> Yr Jr.   G   6-7   195 Middleburg, Va. 2021-22: 9.0 ppg, 5.8 rpg, 1.1 apg	CAREER HIGHS           Pts:         30         Stl: 7           Reb:         15         Blk: 3           Ast:         5         Min: 48	NOTES Shooting 68.8% (53- of-77) on 2Ps in ACC play; 2020-21 Third Team All-Atlantic 10
<b>SAM WAARDENBURG</b> 6Yr RJr.   F   6-10   225 Auckland, New Zealand 2021-22: 8.3 ppg, 4.1 rpg, 1.8 apg	CAREER HIGHS           Pts:         21         Stl: 3           Reb:         11         Blk: 3           Ast:         5         Min: 41	NOTES Career-high 21 points in victory over UNC; Missed 2020-21 due to a left foot injury
<b>KAMERON McGUSTY</b> 6Yr RSr.   G   6-5   190 Katy, Texas 2021-22: 17.7 ppg, 5.1 rpg, 2.4 apg	CAREER HIGHS           Pts:         29         Stl: 5           Reb:         12         Blk: 3           Ast:         7         Min: 44	NOTES Ranks fourth in the ACC with 11 20-point showings; Two career ACC POTW honors



## ROSTER BREAKDOWN UMERICAL ROSTER

NO.	NAME	POS.	HT.	WT.	YR.	CL.	HOMETOWN / LAST SCHOOL
1	Anthony Walker	F	6-9	215	3Yr	So.	Baltimore, Md. / Brewster Academy (N.H.)
2	Isaiah Wong	G	6-3	185	3Yr	So.	Piscataway, N.J. / Monsignor Bonner (Pa.)
3	Charlie Moore	G	5-11	180	6Yr	RSr.	Chicago, III. / DePaul / Kansas / Cal / Morgan Park
4	Bensley Joseph	G	6-1	195	1Yr.	Fr.	Arlington, Mass. / Putnam Science Academy (Conn.)
5	Harlond Beverly	G	6-5	195	3Yr	So.	Detroit, Mich. / Montverde Academy (Fla.)
10	Filippos Gkogkos	G	6-3	195	3Yr	So.	Athens, Greece / International School of Bucharest (Romania)
11	Jordan Miller	G	6-7	195	4Yr	Jr.	Middleburg, Va. / George Mason / Loudoun Valley
13	Jakai Robinson	G	6-4	200	1Yr	Fr.	Ossining, N.Y. / Rock Creek Christian Academy (Md.)
14	Rodney Miller Jr.	С	7-0	235	6Yr	RSr.	Laurelton, N.Y. / Oak Hill Academy (Va.)
21	Sam Waardenburg	F	6-10	225	6Yr	RSr.	Auckland, New Zealand / Rangitoto College
22	Deng Gak	F	6-11	220	5Yr	RJr.	Sydney, Australia / Blair Academy (N.J.)
23	Kameron McGusty	G	6-5	190	6Yr	RSr.	Katy, Texas / Oklahoma / Sunrise Christian Academy (Kan.)
32	Thomas Oosterbroek	F	6-7	235	1Yr	Fr.	Amsterdam, Netherlands / Brentwood School (Calif.)
55	Wooga Poplar	G	6-5	195	1Yr	Fr.	Philadelphia, Pa. / Math, Civics and Sciences Charter School

## **ALPHABETICAL ROSTER**

NO.	NAME	POS.	HT.	WT.	YR.	CL.	HOMETOWN / LAST SCHOOL
5	Harlond Beverly	G	6-5	195	3Yr	So.	Detroit, Mich. / Montverde Academy (Fla.)
22	Deng Gak	F	6-11	220	5Yr	RJr.	Sydney, Australia / Blair Academy (N.J.)
10	Filippos Gkogkos	G	6-3	195	3Yr	So.	Athens, Greece / International School of Bucharest (Romania)
4	Bensley Joseph	G	6-1	195	1Yr.	Fr.	Arlington, Mass. / Putnam Science Academy (Conn.)
23	Kameron McGusty	G	6-5	190	6Yr	RSr.	Katy, Texas / Oklahoma / Sunrise Christian Academy (Kan.)
11	Jordan Miller	G	6-7	195	4Yr	Jr.	Middleburg, Va. / George Mason / Loudoun Valley
14	Rodney Miller Jr.	С	7-0	235	6Yr	RSr.	Laurelton, N.Y. / Oak Hill Academy (Va.)
3	Charlie Moore	G	5-11	180	6Yr	RSr.	Chicago, III. / DePaul / Kansas / Cal / Morgan Park
32	Thomas Oosterbroek	F	6-7	235	1Yr	Fr.	Amsterdam, Netherlands / Brentwood School (Calif.)
55	Wooga Poplar	G	6-5	195	1Yr	Fr.	Philadelphia, Pa. / Math, Civics and Sciences Charter School
13	Jakai Robinson	G	6-4	200	1Yr	Fr.	Ossining, N.Y. / Rock Creek Christian Academy (Md.)
21	Sam Waardenburg	F	6-10	225	6Yr	RSr.	Auckland, New Zealand / Rangitoto College
1	Anthony Walker	F	6-9	215	3Yr	So.	Baltimore, Md. / Brewster Academy (N.H.)
2	Isaiah Wong	G	6-3	185	3Yr	So.	Piscataway, N.J. / Monsignor Bonner (Pa.)

NOTE: "YR." indicates number of years as a college student and "CL." indicates athletic class without the 2020-21 season counting towards eligibility

### COACHING STAFF

Head Coach: Jim Larrañaga (Providence '71, 11th season) Associate Head Coach: Chris Caputo (Westfield State [Mass.] '02, 11th season) Assistant Coach: Bill Courtney (Bucknell '92, third season) Assistant Coach: DJ Irving (Boston University '14, first season) Director of Basketball Operations: Jeff Dyer (Delaware '14, fifth season, first as DOBO) Associate Director of Basketball Operations: Joe Gimbel (Temple '18, first season) Athletic Trainer: Sam Johnson (Grand Valley State [Mich.] '14, first season) Strength & Conditioning Coach: Phil Baier (Springfield [Mass.] '13, third season)

#### **RETURNERS (8)**

- Anthony Walker\* No. 1
- Isaiah Wong\* No. 2
- Harlond Beverly No. 5
- No. 10 Filippos Gkogkos
- Rodney Miller, Jr. No 14
- No. 21 Sam Waardenburg
- No. 22 Deng Gak
- Kameron McGusty\* No. 23

\* returning starter

### **NEWCOMERS**(6)

- No. 3
- No. 4
- No. 11
- No. 13
- No. 32
- No. 55 Wooga Poplar

### FRESHMEN (4)

- No. 4 Bensley Joseph (1st year)
- Jakai Robinson (1st year) No. 13
- Thomas Oosterbroek (1st year) No 32
- Wooga Poplar (1st year) No. 55

#### SOPHOMORES (4)

- Anthony Walker (3rd year) No. 1
- No. 2 Isaiah Wong (3rd year)
- Harlond Beverly (3rd year) No. 5
- Filippos Gkogkos (3rd year) No 10

#### JUNIORS (2)

- Jordan Miller (4th year) No. 11 No. 22 Deng Gak (RJr.; 5th year)

### SENIORS (4)

- Charlie Moore (RSr.; 6th year) No. 3
- No. 14 Rodney Miller Jr. (RSr.: 6th year)
- No. 21 Sam Waardenburg (RSr.; 6th year)
- Kameron McGusty (RSr.; 6th year) No. 23

## **@CANESHOOPS GAME 28**

### PRONUNCIATION GUIDE

Jim Larrañaga: Lare-Uh-NAY-Guh Chris Caputo: Kuh-PEW-Toe Joe Gimbel: GIMM-Bull Phil Baier: BUY-er Deng Gak: GACK

Wooga Poplar: WUH-Guh POP-Lurr Jakai Robinson: Juh-KYE Sam Waardenburg: WAR-Din-Berg

Filippos Gkogkos: Fill-EEP-Ose GO-Gose

Thomas Oosterbroek: OAST-Uhr-Brook

### **BY LOCATION**

NEW YORK (2) No. 13 Jakai Robinson No. 14 Rodney Miller Jr.

ILLINOIS (1) No. 3 Charlie Moore

MARYLAND (1) No. 1 Anthony Walker

MASSACHUSETTS (1) No. 4 Bensley Joseph Bensley Joseph

MICHIGAN (1) No. 5 Harlond Beverly

NEW JERSEY (1) No. 2 Isaiah Wong

PENNSYLVANIA (1) No. 55 Wooga Poplar

TEXAS (1) No. 23 Kameron McGusty

VIRGINIA (1) No. 11 Jordan Miller

AUSTRALIA (1) No. 22 Deng Gak

GREECE (1) No. 10 Filippos Gkogkos

NETHERLANDS (1) No. 32 Thomas Oosterbroek

NEW ZEALAND (1) No. 21 Sam Waardenburg

Charlie Moore Bensley Joseph Jordan Miller


- Jakai Robinson
- Thomas Oosterbroek

## **PLAYER SPOTLIGHTS**



#1 ANTHONY WALKER 3Yr So. • F • 6-9 • 215 Baltimore, Md.

	,							
	GP-GS	PPG	RPG	APG	MPG			
2021-22	27-2	5.4	2.5	0.7	14.5			
CAREER	78-18	6.1	3.1	0.7	17.8			




4 BENSLEY JOSEPH 1Yr Fr. • G • 6-1 • 195 Arlington, Mass.

	GP-GS	PPG	RPG	APG	MPG
2021-22	26-0	2.6	1.8	1.0	13.8
CAREER	26-0	2.6	1.8	1.0	13.8



#5 HARLOND BEVERLY 3Yr So. • G • 6-5 • 195 Detroit, Mich.

GP-GS	PPG	RPG	APG	MPG				
4-0	0.5	1.8	1.3	9.3				
54-20	6.6	3.0	2.6	22.2				
	4-0	4-0 0.5	4-0 0.5 1.8	4-0 0.5 1.8 1.3				



3Yr So. • G • 6-3 • 195 Athens. Greece

	Allelis, Oleece										
	GP-GS	PPG	RPG	APG	MPG						
2021-22	3-0	0.0	0.3	0.0	1.2						
CAREER	14-0	0.0	0.4	0.0	1.7						



#3 CHARLIE MOORE 6Yr RSr. • G • 5-11 • 180 Chicago, III.

	GP-GS	PPG	RPG	APG	MPG	
2021-22	27-27	12.4	2.6	4.0	31.6	
CAREER	144-109	11.0	2.3	3.7	27.4	



#11 JORDAN MILLER 4Yr Jr. • G • 6-7 • 195 Middleburg, Va.

•						
	GP-GS	PPG	RPG	APG	MPG	
2021-22	26-22	9.0	5.8	1.1	30.0	
CAREER	95-88	11.9	5.9	1.3	31.3	



#13 JAKAI ROBINSON 1Yr Fr. • G • 6-4 • 200 Ossining, N.Y.

<b>J</b> ,									
	GP-GS	PPG	RPG	APG	MPG				
2021-22	-	-	-	-	-				
CAREER	-	-	-	-	-				



#22 DENG GAK 5Yr RJr. • F • 6-11 • 220 Sydney, Australia

oyuney, Australia										
	GP-GS	PPG	RPG	APG	MPG					
2021-22	21-3	1.1	0.8	0.2	5.3					
CAREER	61-6	1.8	2.3	0.2	10.8					



#2 ISAIAH WONG

3Yr So. • G • 6-3 • 185

Piscataway, N.J.

PPG RPG APG MPG

15.6

13.2 4.0 1.8 29.9

4.4

2.1 34.1

GP-GS

27-27

85-66

2021-22

CAREER

#14 RODNEY MILLER JR. 6Yr RSr. • C • 7-0 • 235 Laurelton, N.Y.

Eddrontoni, Mini					
	GP-GS	PPG	RPG	APG	MPG
2021-22	13-3	1.8	0.8	0.2	5.6
CAREER	78-31	3.5	2.5	0.2	11.9



#23 KAMERON McGUST 6Yr RSr. • G • 6-5 • 190

Katy, Texas					
	GP-GS	PPG	RPG	APG	MPG
2021-22	27-27	17.7	5.1	2.4	33.5
CAREER	138-91	12.2	3.3	1.5	27.2



#32 THOMAS OOSTERBROEK 1Yr Fr. • F • 6-7 • 235 Amsterdam, Netherlands

Amotor dam, Notronando					
	GP-GS	PPG	RPG	APG	MPG
2021-22	3-0	0.3	0.0	0.0	1.0
CAREER	3-0	0.3	0.0	0.0	1.0



#21 SAM WAARDENBURG 6Yr RSr. • F • 6-10 • 225 Auckland, New Zealand

	GP-GS	PPG	RPG	APG	MPG
2021-22	25-24	8.3	4.1	1.8	29.2
CAREER	108-59	5.8	4.2	1.2	24.9



#55 WOOGA POPLAR 1Yr Fr. • G • 6-5 • 195 Philadelphia, Pa.

		GP-GS	PPG	RPG	APG	MPG
	2021-22	26-0	2.8	1.3	0.4	8.9
	CAREER	26-0	2.8	1.3	0.4	8.9

## HE LAST TIME IT HAPPENED.... Plaver Scored 40+ Points

#### Darius Rice (43), vs. Connecticut, 1/20/03 Miami Opponent Sean Singletary (41), vs. Virginia, 3/1/08

#### Player Scored 35+ Points

Miami Jack McClinton (35), vs. North Carolina, 3/15/09 Opponent Xavier Rathan-Mayes (35), vs. Florida State, 2/25/15

Player Scored 30+ Points

*Miami* Isaiah Wong (30), vs. Louisville, 1/16/21 *Opponent* Coby White (33), at North Carolina, 2/9/19

Two Players Scored 20 Points Miami Kameron McGusty (22), Isaiah Wong (20), at Wake Forest, 2/12/22

Opponent Buddy Boeheim (23), Joseph Girard III (23), at Syracuse, 1/19/21

- **Three Players Scored 20+ Points**
- Isaiah Wong (25), Sam Waardenburg (21), Kameron McGusty (20), vs. North Carolina, 1/18/22 Miami
- Opponent Joseph Girard III (26), Jesse Edwards (22), Cole Swider (20), Syracuse, 1/5/22

#### Five (not 5+) Players Scored in Double Figures

- Sam Waardenburg (19), Kameron McGusty (17), Isaiah Wong (14), Charlie Moore (13), Anthony Walker (12), vs. Georgia Tech, 2/9/22 Miami
- Opponent Jake LaRavia (19), Isaiah Mucius (17), Alondes Williams (15), Dallas Walton (13), Khadim Sy (10), vs. Wake Forest, 1/1/22

#### Six (not 6+) Players Scored in Double Figures

- Chris Lykes (18), Ja'Quan Newton (15), Dewan Huell (14), Lonnie Walker IV Miami (13), Ebuka Izundu (12), DJ Vasiljevic (10), at North Carolina, 2/27/18 James Karnik (15), Makai Ashton-Langford (13), Frederick Scott (11), Kamari Williams (11), CJ Felder (10), Jay Heath (10), vs. Boston College, 3/5/21 Opponent

#### Seven+ Players Scored in Double Figures

Sheldon McClellan (18), Ja'Quan Newton (15), James Palmer (14), Ebuka Izundu (11) Angel Rodriguez (11), Ivan Cruz Uceda (10), Anthony Lawrence II Miami (10), vs. Mississippi State, 11/19/15

#### Player Grabbed 15+ Rebounds

Miami Nysier Brooks (15), vs. FGCU, 12/8/20 Opponent Day'Ron Sharpe (16), vs. North Carolina, 1/5/21

#### Player Grabbed 20+ Rebounds

Miami Reggie Johnson (20), vs. Florida Atlantic, 3/16/11 Opponent Kelly Wise (21), vs. Memphis, 12/21/00

#### **Two Players Grabbed 10+ Rebounds**

Miami Nysier Brooks (11) & Elijah Olaniyi (10), vs. Louisville, 1/16/21 Opponent Landers Nolley II (11) & Tyrece Radford (10), at Virginia Tech, 2/19/20

#### Three Players Grabbed 10+ Rebounds

Miami Mark Richardson (11), Eric Brown (10), Joe Wylie (10) vs. FIU, 3/6/89 Opponent Matt Harpring (12), Dion Glover (10), Michael Maddox (10), Georgia Tech, 12/27/97

Player Had 10+ Assists

Miami Bruce Brown, Jr. (10), vs. Gardner-Webb, 11/10/17 **Opponent** Reece Beekman (10), at Virginia, 2/5/22

#### Player Had 10+ Blocks

Miami Anthony King (10), vs. Florida Atlantic, 11/29/04 Opponent Jarvis Varnado (10), Mississippi State, 12/13/07

#### Player Had a Double-Double

Miami Kameron McGusty (20 pts, 10 reb), vs. North Carolina, 1/18/22 Opponent Kadin Shedrick (13 pts, 13 reb), vs. Virginia, 2/19/22

#### Player Had a Triple-Double

Bruce Brown, Jr. (10 pts, 11 reb, 11 ast), vs. Gardner-Webb, 11/10/17 Miami Opponent Brendan Haywood (18 pts, 14 reb, 10 blk), North Carolina, 12/4/00

#### **Two Players Had Double-Doubles**

Miami	Keith Stone (12 pts, 18 reb) & Isaiah Wong (27 pts, 12 reb), at Virginia Tech, 2/19/20
Opponent	RaiQuan Gray (10 pts, 11 reb) & Malik Osborne (11 pts, 10 reb), at Florida State, 1/27/21

#### Hit Last-Second Shot to Win

4

- Charlie Moore, half-court bank-shot at the buzzer at Virginia Tech to win, 78-Miami 75 1/26/22
- Opponent RayQuan Evans, at Florida State, two free throws with 0.8 seconds remaining to win, 65-64, 1/11/22

#### Team Scored 100+ Points

102, at Virginia Tech (3OT), 2/19/20 | In regulation: 105, vs. Mississippi State, Miami 11/19/15 Opponent 103, at Florida State (OT), 1/27/18 | In regulation: 105, at North Carolina, 1/3/07

#### Team Scored 90-99 Points

Miami 92, vs. Wake Forest, 1/1/22 Opponent 96, vs. Alabama in ESPN Events Invitational, 11/28/21

Team Scored 50 Points in a Half Miami 58, second half, vs. Syracuse, 1/5/22 **Opponent** 63, second half, vs. Alabama in ESPN Events Invitational, 11/28/21

Team Shot 50 Percent in Both Halves Miami .519 (14-27) / .577 (15-26), at Virginia Tech, 1/26/22 Opponent .556 (15-27) / .542 (13-24), at Wake Forest, 2/12/22

Team Shot 60 Percent in a Half *Miami* .640 (16-25), second half, vs. Wake Forest, 1/1/22 *Opponent* .625 (15-24), second half, vs. Virginia, 2/19/22

Team Shot 70 Percent in a Half Miami .720 (18-25), second half, vs. Middle Tennessee in Diamond Head Classic, 12/25/17

Team Shot 60 Percent in a Game *Miami* .615 (32-52), vs. Wake Forest, 1/1/22 *Opponent* .600 (30-50), at Virginia, 2/5/22

Team Shot Under 30 Percent in a Game Miami .279 (17-61), at Louisville, 1/7/20 Opponent .288 (15-52), vs. La Salle in Reading, Pa., 11/22/17

Team Shot 60 Percent on 3-Pointers in a Game *Miami* .611 (11-18), at Virginia Tech, 1/26/22 *Opponent* .600 (12-20), vs. Florida State, 1/27/19

 
 Team Won by 50+ Points

 Miami
 50, vs. Nova Southeastern (108-58), 11/16/09
 Opponent 53, vs. Notre Dame (126-73), 2/22/86

#### Team won by 40-49 Points 49, vs. Western Carolina (92-43), 11/11/16 Miami

**Opponent** 41, at North Carolina (105-64), 1/31/07

### Team Won by 30-39 Points

31, vs. Coppin State (91-60), 12/21/19 Miami Opponent 32, vs. Alabama in ESPN Events Invitational (96-64), 11/28/21

#### Overtime

Miami won in overtime 69-65 (OT), vs. Syracuse, 3/7/20 Miami lost in overtime 83-79 (OT), vs. Florida State, 1/18/20

### Rankings

Miami lost to a ranked opponent Miami defeated a top-10 opponent Miami lost to a top-10 opponent Miami defeated a top-five opponent Miami lost to a top-five opponent

#### Comebacks

Miami lost when up 10+ at halftime 77-73 (up 10), vs. Yale at American Airlines Arena, 12/1/18

Miami defeated a ranked opponent 76-72, at RV/No. 25 Wake Forest, 2/12/22 96-64, vs. No. 10/9 Alabama in ESPN Events Inv., 11/28/21 76-74, at No. 2 Duke, 1/8/22 96-64, vs. No. 10/9 Alabama in ESPN Events Inv., 11/28/21 76-74, at No. 2 Duke, 1/8/22 95-62, vs. No. 2 Duke, 1/4/20

ComediacksMiami won when down 10+ points76-72 (down 13), at Wake Forest, 2/12/22Miami won when down 15+ points74-71 (up 10), vs. Virginia, 2/19/22Miami won when down 15+ points88-87 (down 18), vs. Syracuse, 1/5/22Miami won when down 20+ points90-73 (up 15), at Louisville, 1/6/19Miami won when down 20+ points58-54 (down 20), vs. Purdue, 12/8/20Miami won when down at halftime76-72 (down 7), at Wake Forest, 2/12/22Miami won when down 10+ at halftime74-71 (up 8), vs. Virginia, 2/19/22Miami won when down 10+ at halftime74-72 (down 14), vs. Syracuse, 1/5/22Miami won when down 10+ at halftime74-77 (up 8), vs. Virginia, 2/19/22

## THE LAST TIME A MIAMI FRESHMAN...

Scored 30 Points: Bruce Brown Jr. (30), vs. North Carolina, 1/28/17 Scored 20+ Points: Isaiah Wong (27), at Virginia Tech, 2/19/20 Perfect from Field (5+ att): Reggie Johnson (RS), 8-of-8, vs. Wake Forest, 3/11/10 Perfect from 3-Pt (3+ att): Anthony Lawrence II, 4-of-4, vs. Notre Dame, 2/3/16 Perfect from FT Line (5+ att): Isaiah Wong, 14-of-14, at Virginia Tech, 2/19/20 10+ Rebounds: Isaiah Wong, 12, at Virginia Tech, 2/19/20 10+ Assists: Bruce Brown, Jr., 10, vs. South Carolina State, 12/6/16 5-9 Assists: Earl Timberlake, 5, vs. North Carolina, 1/5/21 5+ Steals: Earl Timberlake, 5, vs. North Carolina, 1/5/21 4+ Blocks: Raphael Akpejiori, 4, McNeese State, 11/24/10 Double-Double: Isaiah Wong (27 pts, 12 reb), at Virginia Tech, 2/19/20 Triple-Double: Bruce Brown Jr. (11 pts, 11 reb, 10 ast), vs. South Carolina State, 12/ Triple-Double: Bruce Brown Jr. (11 pts, 11 reb, 10 ast), vs. South Carolina State, 12/6/16

## UPCOMING CAREER MILESTONES

**Bensley Joseph** is four rebounds away from 50 ... **Kameron McGusty** is one made free throw away from 300 and 14 points from 1,700 ... **Jordan Miller** is three made free throws away from 200 and 26 minutes from 3,000 ... **Charlie Moore** is four made field goals away from 550 and 21 points from 1,600 ... **Sam Waardenburg** is one made 3-pointer away from 75 ... **Anthony Walker** is seven rebounds away from 250 ... **Isaiah Wong** is nine rebounds away from 350.

TEAM STREAKS					
Overall	Lost 1	Non-Con	Won 4	Making More 3Ps	Lost 1
Home	Lost 1	Non-Con Home	Won 3	Making Fewer 3Ps	Won 2
Away	Won 2	Non-Con Away	Won 4*	Outrebounding Opp.	Won 10*
Neutral	Won 1	vs. Ranked	Won 2	Opp. Outrebounds	Lost 1
ACC	Lost 1	Overtime	Lost 1*	Scoring 70-Plus	Lost 1
ACC Home	Lost 1	Up at Half	Lost 1	Allowing 70-Plus	Lost 1
ACC Away	Won 2	Down at Half	Won 2	4-Plus Score 10-Plus	Lost 1

\* asterisk indicates streak includes prior season(s)

## 2021-22 STARTING LINEUPS (4)

~ McGusty/J. Miller/Moore/Waardenburg/Wong: 19x, 12-7 record, most recent: 2/19/22

~ McGusty/R. Miller Jr./Moore/Waardenburg/Wong: 3x, 2-1 record, most recent: 11/25/21

~ Gak/McGusty/J. Miller/Moore/Wong: 3x, 3-0 record, most recent: 1/5/22

~ McGusty/Moore/Waardenburg/Walker/Wong: 2x, 2-0 record, most recent: 2/12/22

### BEATING THE BLUE BLOODS (MORE ON PAGE 6)

During Jim Larrañaga's 11 seasons, the Hurricanes are 14-17 against Duke (7-7) and North Carolina (7-10), tied for the second-most wins–Virginia is 16-15 and Duke is 14-10–by any school against those two teams since 2011-12. Miami has a win over at least one of them in nine of Coach L's 11 years, including each of the first seven, topping both in 2012-13 (four total), 2016-17 and 2021-22. Before his arrival, Miami was 4-31 all-time (2-20 in its ACC era) against the two. The Hurricanes are the only team with at least seven victories over those schools by double digits since 2011-12 (only Duke [six] and Virginia have five) and one of two teams, alongside Duke, with six road wins against the two since then. Miami is also the only team with at least five triumphs by 15-plus (just Louisville and North Carolina have even three), the only team with three decisions by 20-plus (only Ohio State has even two) and the only team with three wins by 25-plus (no one else has two). Duke's most lopsided loss of the last 11 years is to Miami (90-63 on 1/23/13) and it is the third-largest loss ever for an AP No. 1 team. North Carolina's third- and fifth-most lopsided defeats of that stretch are to the Hurricanes (85-57 on 1/18/22 and 87-61 on 2/9/13). In 2012-13, Miami became the first team to beat both schools by 20-plus since Maryland did so in 1974-75.

## QUITE THE COACH

Jim Larrañaga, who passed John Wooden on the all-time wins list on 1/9/21, is one of 20 active coaches with 650 victories, including one of 13 at the DI level. He is the 64th of 71 NCAA coaches all-time to reach 650, including the 39th of 45 with DI experience and the 38th of 44 with at least 10 years at that level. Coach L is No. 14 all-time in total victories while serving as an ACC head coach with 219, No. 13 in ACC victories (regular season and ACC Tournament) with 113 and No. 13 in ACC league wins with 102, all fourth-most among active coaches. In addition, Larrañaga, John Calipari, Lefty Driesell and Cliff Ellis are the only four coaches in history with 150-plus wins at three DI schools, while just 21 coaches (six active) have logged even 100-plus victories at three DI schools. Coach L is also among the 16 coaches (seven active) with 200-plus wins at two DI institutions. Larrañaga is tied for No. 20 all-time (co-fifth active) in number of years as a DI head coach, as one of just 27 individuals to reach 38 total seasons. Also among the 26 active DI head coaches to lead a program to the Final Four, Larrañaga's 1,134 games coached entering 2021-22 placed him No. 17 all-time (sixth active).

## THE U TO THE LEAGUE

Miami is one of 21 schools–six are in the ACC–with both four-plus NBA Draft choices over the past five years and a player picked in at least three of those five drafts. In 2017, Davon Reed went No. 32 to Phoenix. In 2018–the third time Miami has had two players selected, along with 1968 and 1970–Lonnie Walker IV went No. 18 to San Antonio and Bruce Brown Jr., went No. 42 to Detroit. In 2019, Dewan Hernandez went No. 59 to Toronto, then the reigning NBA champion.

## MIAMI'S RECORD WHEN...

Record All games Home Away Neutral November December January February March April	<b>2021-2</b> <b>All</b> 19-8 10-4 7-2 2-2 4-3 6-0 6-2 3-3 -	<b>ACC</b> 11-5 6-3 5-2 - 2-0 6-2 3-3 -	Larrañ At UM 219-138 125-47 58-64 36-27 49-17 50-15 41-44 48-38 31-23 0-1	
vs. Top-10 opponents vs. Top-25 (includes top-10) vs. RV opponents vs. Teams over .500 on gameday vs. Teams under .500 on gameday While UM in Top 10 While UM in Top 25 (includes top 10) While UM is RV (only) In Top-25 matchups In Top-10 matchups Note: above rankings records include i	1-1 2-2 11-7 4-1 4-0 - 6-5 - -	1-0 2-0 2-2 8-5 3-0 - 6-5 - -	9-25 22-58 19-14 137-119 53-14 29-5 21-10 58-25 56-23 8-10 0-3	22-12 6-2 9-7 29-17 26-14 6-6 0-2

in either poll, with precedence given to the team's higher ranking

Leading at halftime Trailing at halftime Tied at halftime In overtime games Single overtime Double overtime Triple overtime Leading w/2:00 left in regulation Trailing w/2:00 left in regulation Tied w/2:00 left in regulation	11-2 7-6 1-0 - - - 18-1 1-7 -	5-2 5-3 1-0 - - 10-1 1-4 -	162-26 46-102 11-10 11-12 7-11 3-1 1-0 201-15 14-119 4-4	70-20 27-69 5-6 8-7 5-6 2-1 1-0 91-10 9-81 2-4
UM shoots 50% or better from field UM shoots 40-49.9% from field Opp. shoots 50% or better from field Opp. shoots 40-49.9% from field Opp. shoots 40-49.9% from field UM shoots 70% or better from line UM shoots under 70% from line UM makes more 3-point FGs 3-point FGs are even 4+ Canes in double figures 3 Canes in double figures 2 or fewer Canes in double figures	7-1 11-5 1-2 3-4 12-4 4-0 14-6 5-2 8-4 10-4 10-4 10-2 9-4 0-2	4-1 7-3 0-1 3-1 7-4 1-0 9-3 1-2 5-4 6-1 - 8-1 3-3 0-1	87-10 108-54 24-74 19-51 97-65 103-22 140-77 79-61 121-48 74-70 24-20 115-37 81-54 23-47	31-5 60-42 11-48 12-32 51-48 38-16 68-56 33-39 56-39 35-49 11-7 50-28 42-34 10-33
Outrebounding opponent Opponent outrebounds UM Tied in rebounds UM records 10 or more steals UM records fewer than 10 steals UM records 15 or more assists UM records fewer than 15 assists UM commits fewer than 15 turnovers UM commits fewer turnovers than opp UM commits fewer turnovers than opp. Tied in turnovers		2-0 9-5 - 6-2 5-3 6-2 5-3 10-5 1-0 8-3 2-0 1-2	135-39 76-97 8-2 34-17 185-120 81-12 138-126 188-115 31-23 131-59 70-57 18-22	38-11 64-84 89-76 13-19
Games decided by 3 points or fewer Games decided by 4-9 points Games decided by 10-19 points Games decided by 20-29 points Games decided by 30-39 points Games decided by 40+ points Playing in morning Playing in evening (5 p.m. or later) Note: above game times are based off	4-3 9-2 4-2 2-0 0-1 - 2-0 3-3 14-5 Flocal tim	3-3 6-1 1-1 1-0 - 3-1 8-4 we at gam	33-27 68-45 74-46 30-16 12-4 2-0 6-1 73-52 140-85 <i>e location</i>	19-19 41-33 30-30 12-10 0-3 - - 40-35 62-60
UM scores 49 points or fewer UM scores 50-59 points UM scores 60-69 points UM scores 70-79 points UM scores 90-99 points UM scores 90-99 points UM scores 90-99 points Opponent scores 40-49 points Opponent scores 40-49 points Opponent scores 60-69 points Opponent scores 70-79 points Opponent scores 70-79 points Opponent scores 80-89 points Opponent scores 80-99 points Opponent scores 90-99 points Opponent scores 100 or more points	- 3-5 9-1 5-1 2-0 - - 4-0 6-3 6-3 3-0 0-2 -		2-8 12-52 51-43 89-28 47-6 16-1 2-0 29-2 66-12 62-39 45-47 13-28 2-9 0-1	1-6 6-35 28-24 42-25 18-4 6-1 1-0 - 14-2 24-9 33-25 22-29 8-23 1-6 0-1

@CANESHOOPS GAME 28

## DOWN GOES DUKE ... AGAIN

Miami notched a 76-74 road victory at second-ranked Duke on 1/8/22. The win continued the Hurricanes' string of success against the Blue Devils under Jim Larrañaga. During his 11-year tenure at The U, since the start of the 2011-12 campaign, the Hurricanes are 7-7 against Duke, including 4-3 at home and 3-4 on the road. During that stretch, Miami is...

 $\sim$  one of only two teams with seven-plus wins over the Blue Devils, joining North Carolina (10-13)

 $\sim$  one of only two teams with at least three road wins at Cameron Indoor Stadium, alongside North Carolina (four)

 $\sim$  one of only two teams with three double-digit wins over Duke, joining North Carolina

 $\sim$  one of only two teams with multiple 15-point victories over the Blue Devils, alongside North Carolina (four)

 $\sim$  one of only two teams with at least a .500 record in ACC play versus Duke, joining Louisville (.556 at 5-4)

 $\sim$  one of only five teams with at least a .500 overall record against the Blue Devils across multiple meetings, alongside Ohio State (.667 at 2-1), Kansas (.600 at 3-2), Louisville (.500 at 6-6) and Utah (.500 at 1-1)

With the most recent win over the Blue Devils, Larrañaga became just the fifth coach with multiple road wins over an AP top-five Duke team, per ESPN Stats & Info. He joins Dean Smith (five), Gary Williams (three), Roy Williams (three) and Dave Odom (two) on that list. In his third road win at Duke, the Blue Devils were ranked No. 7 in the AP Poll and No. 5 in the Coaches Poll.

Duke's largest loss of the last 13 seasons, since the start of the 2009-10 campaign, was a 27-point setback, 90-63, at Miami on 1/23/13. It is the third-largest loss ever by an AP No. 1 team and marked the Hurricanes' first win over a top-ranked team in program history.

Before Larrañaga got to Miami, the Hurricanes were just 2-15 (.118) versus Duke, including 0-7 at Cameron Indoor Stadium.

## TOP-TWO TRIUMPH

With its win over Duke, Miami became the first team in the country this season to defeat a top-two team on the road. It became just the second to do so against a top-three foe, following only then-No. 23 Wisconsin's 74-69 triumph at then-third-ranked Purdue on 1/3/22.

The win tied for the highest-ranked road victory in program history, matching a 73-71 result at second-ranked Connecticut in Storrs, Conn., on 2/20/99 when Miami was ranked No. 16/21.

Miami now has five AP top-three wins, including three under Coach L and three over Duke. Four of those wins are versus top-two foes, including two under Larrañaga and three against Duke.

The decision marked the second time Miami has ever beat a top-three team while unranked, joining a 71-69 win over second-ranked Duke on 12/21/62.

The victory marked the 21st over an AP top-10 foe in Miami history, nine of which–including eight in ACC play–have come under Jim Larrañaga.

Miami now has seven AP top-five wins in program history, including four under Larrañaga and five over Duke. Miami also won, 78-74 in overtime, at No. 7/5 Duke on 2/5/12, giving the Hurricanes eight top-five wins regardless of poll, including five under Coach L and six versus Duke.

The victory was Miami's first over a top-10 team since a 91-88 triumph at ninth-ranked North Carolina on 2/27/18 and its first over a top-five team since a 64-61 home result against third-ranked Virginia on 2/22/16.

## **SNATCHING STEALS**

Miami recorded 15 steals in the 1/8/22 victory at Duke, tied for its most ever in ACC play and its highest such mark since 1/22/05 at sixth-ranked North Carolina. The Hurricanes logged 11 steals in the first half alone, a program record in any half since joining the ACC (2004-05). Miami finished the night with a 17-2 edge in points off turnovers.

Charlie Moore totaled a career-best seven steals in the win over the Blue Devils. That figure set a school record in ACC play, as well as equaled the second-highest total by a Hurricane in any game and matched the second-highest tally ever by a visiting player at Cameron Indoor Stadium. Under a month later, Jordan Miller matched that seven-steal total at Virginia (2/5/22), tying the John Paul Jones Arena record and setting the top mark by a visitor.

## TOPPLING THE TAR HEELS ... AGAIN

The Hurricanes tallied an 85-57 win over North Carolina on 1/18/22. They led by as many as 33 points and held an edge of 22-plus the entire second half. The triumph furthered Miami's strong run versus the Tar Heels under Jim Larrañaga. During his 11-year tenure at The U, since the start of the 2011-12 campaign, Miami is 7-10 versus North Carolina. During that stretch, Miami is...

 $\sim$  one of only three teams with seven-plus wins over North Carolina, joining Duke (14-10) and Virginia (11-7)

 $\sim$  one of three teams with at least four double-digit victories against the Tar Heels, alongside Duke (six) and Virginia (five)

~ the only team with three 15-point wins over North Carolina (only Duke, Louisville and Wake Forest have even two)

 $\sim$  the only team with two victories against the Tar Heels by 25-plus or even by 20-plus

 $\sim$  responsible for two of North Carolina's three ACC regular season defeats by 23-plus points (26 and 28)

 $\sim$  responsible for two of the Tar Heels' five overall losses by over 25 points

Miami's 27-point halftime margin, 49-22, tied North Carolina's largest halftime deficit of the last 25 years, per ESPN's Bryan Ives, matching Duke's 53-26 edge on 3/6/10 at Cameron Indoor Stadium.

The loss was North Carolina's first by 25-plus in ACC play since 2/9/13, also at Miami (87-61). It was the Tar Heels' largest loss in ACC play since 1/14/12 at Florida State (90-57).

The Hurricanes had three 20-point scorers in the win, their first time doing so in a regulation game in over 16 years, since 1/7/06 against No. 14/12 Maryland. Miami had a 30-5 edge in points off turnovers and committed just four giveaways, the latter tied for its third-lowest mark ever in ACC play.

Before Larrañaga arrived in Coral Gables, Miami was just 2-16 (.111) against North Carolina, including 1-8 at the Dean E. Smith Center.

## ACC LEADERBOARDS (THROUGH 2/19)

SCORING: 5. Kameron McGusty (17.70) | T-9. Isaiah Wong (15.56) FIELD GOALS MADE: 10. Kameron McGusty (161) | 11. Isaiah Wong (151) ASSISTS: 6. Charlie Moore (3.96) FIELD GOAL PCT: 13. Kameron McGusty (.471) FREE THROW PCT: 6. Kameron McGusty (.835) FREE THROWS MADE: 3. Kameron McGusty (111) STEALS: 1. C. Moore (2.07) | 4. K. McGusty (1.70) | T-5. J. Miller (1.69) BLOCKED SHOTS: 8. Sam Waardenburg (1.20) ASSIST/TURNOVER RATIO: 6. Charlie Moore (1.98) MINUTES: 12. Isaiah Wong (34.14)

## HAPPY AT HOME

The Hurricanes are 125-47 (.727) at the Watsco Center in Jim Larrañaga's 11 seasons at the helm, including 75-27 (.735) over their last 102 outings. A year-by-year breakdown is below. As a whole, Miami is 220-91 (.707) at the Watsco Center, which opened as the Miami Convocation Center Jan. 4, 2003. Prior to Coach L's arrival, the Hurricanes were 95-44 (.683) there.

Year 2011-12 2012-13 2013-14 2014-15 2015-16 2016-17 2017-18 2018-19 2019-20 2020-21 2021-22	Overall 14-4 (.778) 14-1 (.933) 8-8 (.500) 12-6 (.667) 15-1 (.938) 14-2 (.875) 11-3 (.786) 11-5 (.688) 9-5 (.643) 7-8 (.467) 10-4 (.714)	Non-Conf 8-2 (.800) 6-0 (1.000) 5-2 (.714) 7-2 (.778) 6-1 (.857) 7-0 (1.000) 5-0 (1.000) 6-1 (.857) 4-0 (1.000) 4-1 (.800)	ACC 6-2 (.750) 8-1 (.889) 3-6 (.333) 5-4 (.556) 9-0 (1.000) 7-2 (.778) 6-3 (.667) 5-4 (.556) 5-5 (.500) 3-7 (.300) 6-3 (.667)
2021-22 Totals	10-4 (.714) <b>125-47 (.727)</b>	4-1 (.800) <b>62-10 (.862)</b>	6-3 (.667) <b>63-37 (.630)</b>

## **CURRENT PRO CANES (25)**

NBA (3)

NBA (3) Name Bruce Brown Jr.* Davon Reed* Lonnie Walker IV*	Letter Years 2016-18 2013-17 2017-18	<b>Team</b> Brooklyn Nets Denver Nuggets San Antonio Spurs	
<b>NFL (1)</b> Name Jimmy Graham	Letter Years 2005-09	<b>Team</b> Chicago Bears	
NBA G League (1) Name Dewan Hernandez* Anthony Lawrence II*	Letter Years 2016-18 2015-19	<b>Team</b> Westchester Knicks Fort Wayne Mad Ants	
The Basketball Leag Name Ja'Quan Newton*	ue (1) Letter Years 2015-18	<b>Team</b> Albany Patroons	
International (18) Name Rion Brown* Ivan Cruz Uceda* Guillermo Diaz Julian Gamble* Gary Hamilton Ebuka Izundu* Tonye Jekiri* DeQuan Jones* Kenny Kadji* Anthony King Shane Larkin* Sheldon Mac* Trey McKinney Jones* Kamari Murphy* Angel Rodriguez* Durand Scott* Keith Stone* DJ Vasiljevic*	2002-06 2015-19 2012-16 2008-12 2011-13 2003-06; 07-08 2011-13 2014-16	Team BC Enisey CB Leche Río Breogán Cariduros de Fajardo Hereda San Pablo Burgos Ryukyu Golden Kings KK FMP Belgrade BC UNICS Nishinomiya Storks BCM Gravelines-Dunkerq Apollon Limassol B.C Anadolu Efes S.K. ESSM Le Portel Gunma Crane Thunders BC Kalev/Cramo Vaqueros de Bayamón Mets de Guaynabo Obras Basket Sydney Kings	Japan Serbia Russia Japan
± , , , , , , , , ,,			

\* asterisk indicates the individual played for Jim Larrañaga at Miami

Four former Miami players won league titles in 2020-21, led by Shane Larkin doing so in both Turkey and the prestigous EuroLeague. Trey McKinney Jones claimed playoff MVP in his team's run to a Japanese crown, while Rion Brown (Slovenia) and Julian Gamble (Italy) also earned trophies.

## PRIME PROGRAM

Through Jim Larrañaga's first 10 seasons at Miami (2011-21), the Hurricanes had the sixth-most victories (200) of any team in the ACC for that full stretch. In addition, Miami had the fourth-most road wins (52) and the fifth-most victories away from home (86) of any such program. In conference play only, the Hurricanes tallied the fifth-most total triumphs (91) and sixth-most road wins (34) during that 10-year span.

## SWEET SWEEP

Miami went 5-0 against the ACC's four North Carolina schools this season, including winning at second-ranked Duke and at RV/No. 25 Wake Forest. This is the first time the Hurricanes have ever beat Duke, North Carolina, NC State and Wake Forest in the same year without losing to any of them.

## **CLOSE CONTESTS**

On Jan. 5, 8 and 11, Miami became just the third ACC team in the last 16 years, including the first since North Carolina in January 2015, to play three consecutive games decided by just four total points, per ESPN Stats & Info.

## SHOTS FROM THE STRIPE

In Jim Larrañaga's first 10 seasons, Miami posted 38-plus free-throw attempts in a game just twice and logged 30-plus makes only three times. The Hurricanes met or exceeded those marks in two of their first three outings this year. Miami went 31-of-39 versus UCF (11/13) and 30-of-38 at Florida Atlantic (11/16), good for a 61-of-77 (79.2 percent) ledger over those contests. Individually, Kameron McGusty shot 26-of-31 (83.9 percent) in those games, notching 12-plus makes and 14-plus attempts in each, after never previously reaching either mark in his first 112 games.

## SAM'S STRONG SHOWINGS

Through his first 90 outings, Sam Waardenburg never led Miami in scoring, nor did he ever make four 3-pointers in a game. Then, in consecutive victories at Penn State (12/1/21) and versus Clemson (12/4/21), he did both. Waardenburg tallied 14 points and shot 4-of-8 from deep in the Big Ten/ ACC Challenge triumph over the Nittany Lions. Then, in the ACC-opening win against the Tigers, he scored a career-high 18 points and went 4-of-7 beyond the arc, plus tied a career best in made field goals, finishing 6-of-10.

## **MILLER'S TIME**

In the win over Lipscomb (12/8/21), Jordan Miller became the first player to log at least 12pts/7reb/5stl/3blk/2ast with no turnovers in a game against a Division I foe in nearly a decade, dating back to 12/17/11, when Charleston Southern's Kelvin Martin did so versus the College of Charleston.

### **INJURY ISSUES**

In 2020-21, Miami's four returning senior starters totaled only 23–of a possible 108–outings in which they were available start to finish. In addition, five other players combined to miss a total of 32 contests due to injuries. Miami was the only high-major (Power Five + BIG EAST) school with 100-plus missed games due to injury (113), the only one with six players missing eight-plus games (no other had even five) and the only one with four players missing 20-plus games (no other had four with even 15-plus). The lone other high-major programs to have nine players miss a game due to injury were Butler and Washington State, while only Kansas State even hit eight.

## 2021-22 DUNK COUNTER (62)

Name	Total	Single-Game High
Sam Waardenburg	17	2* (most recent at Louisville, 2/16/22)
Jordan Miller	13	2* (most recent at Georgia Tech, 1/29/22)
Anthony Walker	12	3 (vs. Georgia Tech, 2/9/22)
Isaiah Wong	8	2 (at Louisville, 2/16/22)
Kameron McGusty	6	1* (most recent at Wake Forest, 2/12/22)
Deng Gak	3	1* (most recent at Wake Forest, 2/12/22)
Wooga Poplar	2	1* (most recent at Duke, 1/8/22)
Harlond Beverly	1	1 (vs. Dayton in Kissimmee, Fla., 11/25/21)

## **CARDIAC CANES**

The Hurricanes have 10 wins when trailing in the second half this season, all of which are listed below. In seven of those games, Miami, at some point, faced a deficit of eight-plus points, including a deficit of 13-plus in four.

Date	Opponent	Halftime	Top Deficit	Final
11/26/21	vs. North Texas	28-40 (-12)	14 (1H, 0:58)	W, 69-63
12/1/21	at Penn State	29-23 (+6)	5 (2H, 12:14)	W, 63-58
12/4/21	Clemson*	34-40 (-6)	9 (2H, 5:02)	W, 80-75
12/12/21	vs. Fordham	35-37 (-2)	4 (2H, 18:57)	W, 72-66
12/29/21	NC State*	40-41 (-1)	8 (2H, 12:27)	W, 91-83
1/5/22	Syracuse*	30-44 (-14)	18 (1H, 0:59)	W, 88-87
1/8/22	at #2 Duke*	32-32 (0)	8 (1H, 14:49)	W, 76-74
1/26/22	at Virginia Tech*	36-31 (+5)	6 (2H, 6:35)	W, 78-75
2/9/22	Georgia Tech*	34-36 (-2)	14 (1H, 5:56)	W, 79-70
2/12/22	at RV/#25 Wake*	33-40 (-7)	13 (1H, 3:11)	W, 76-72

In addition, the Hurricanes trailed Florida State (1/22/22) by 24 at halftime and by 26 in the second half before losing by one, 61-60, to finish just shy of breaking the ACC's largest comeback record (23, thrice).

## **NO FREEBIES**

Miami attempted zero free throws on 2/5/22 at Virginia. It marked just the second time in ACC history a team had no such attempts, including the first in conference play. The Hurricanes, who entered that game averaging 18.7 free-throw attempts per contest, became just the second DI team this season to go without one, joining Merrimack on 11/21/21 at Virginia Tech.

## **UNFORTUNATE & UNCOMMON**

According to ESPN's Bryan Ives, Miami is the fifth team in ACC history to lose two regular season games to the same team (Florida State) by exactly one point. The only other team to do so in the last 45 seasons were the 2016-17 Clemson Tigers, who did so against Virginia Tech.

## SCINTILLATING SHOOTING

Miami went 11-of-18 from 3-point range in the win over Virginia Tech, good for a 61.1 percent clip. That is the top mark by the Hurricanes since 2/27/16 (72.7 versus Louisville), the third-best 3-point percentage (min. seven 3PM) in an ACC game in program history and the highest ledger the Hokies have allowed in Mike Young's three years at the helm.

## **RARE PAIR**

Kameron McGusty scored 27 points on 9-of-12 shooting, with an 8-of-9 clip from deep, versus Stetson. He became just the second ACC player in the last five years, alongside Virginia's Kyle Guy (3/14/19), to score 25-plus points while making at least nine shots and six 3-pointers on 75 percent shooting in both areas.

## **DISHING OUT DIMES**

Miami had 20 assists on 29 made field goals in its season-opening win over Canisius (11/29/21) and also logged 20 assists on 28 makes in the victory over Stetson (12/20/21). It has now recorded 20-plus assists on 17 ocasssions in Jim Larrañaga's tenure, owning a 16-1 record in those games.

## WELCOME TO THE U

The Hurricanes inked four recruits on 11/9/21, the first day of the early signing period. The group, on that day, took the No. 17 spot in the 247Sports Composite rankings, tops in Florida and sixth-best in the ACC.

- ~ Favour Aire: 6'10, 212, PF/C Ekpoma, Nigeria Bishop McNamara (Md.)
- ~ AJ Casey: 6'8, 205, F Chicago, III. Whitney Young
- ~ Danilo Jovanovich: 6'8, 200, F Milwaukee, Wis. Whitnall

~ Christian Watson: 6'7, 200, G - Lanham, Md. - St. John's Coll. HS (D.C.)

## **BIG 12 CONNECTION**

In 2017-18, Kameron McGusty was a sophomore at Oklahoma and Charlie Moore was a sophmore at Kansas. Their teams met twice, first with McGusty scoring five points in a 85-80 home win on 1/23/18. Later, on 2/19/18, McGusty tallied a then-career-high-tying 22 points on 9-of-15 shooting in a 104-74 road loss. Moore did not play in either game, as he sat out that season in accordance with NCAA transfer rules.

## PERFECTION

The Miami men's basketball team posted its first perfect Graduate Success Rate (GSR) in 2018 and then repeated the feat in 2019, 2020 and 2021. The Hurricanes' 100 score was at least 12 points above the national average, regardless of sport, each year. In addition, University of Miami student-athletes as a whole tallied a 91 in 2021, the ninth time in 10 years and sixth in a row the Hurricanes posted a figure of 90-plus.

## HURRICANE LEGENDS

After his 2020 UM Sports Hall of Fame induction was delayed, Johnny Hemsley, a two-time All-BIG EAST designee, will officially receive his golden jacket on April 21, 2022. Jack McClinton, a three-time All-ACC selection who twice earned first-team honors, will join Hemsley in the UMSHoF as a class of 2022 inductee, also at the same spring ceremony.

Additionally, Rick Barry earned a spot on the NBA 75th Anniversary Team. A 12-time NBA All-Star and five-time First Team All-NBA pick, Barry scored a Miami record 2,298 points in just three years. He averaged 37.4 points per game in 1964-65, the 12th-best mark in NCAA history, en route to consensus First Team All-America status.

## **10 COMMITMENTS OF MIAMI BASKETBALL**

Prior to each practice, 10 poster boards are placed on the baseline, each featuring one commitment of Miami basketball. The 10 are as follows:

- ~ We will set our defense every time.
- ~ We will pressure the man with the ball.
- ~ We will pack the lane to prevent penetration.
- ~ We will contest all shots, hands high. Without fouling.
- ~ We will block out, rebound and run.
- $\sim$  We will run for layups and open threes.
- ~ We will share the ball.
- ~ We will penetrate the defense.
- $\sim$  We will create good shots both inside and outside.
- ~ We will attack the offensive boards.

Jim Larrañaga is among the 14 active Division I head coaches with coach of the year honors at three-plus schools. Of those, he is one of seven with at least five total honors. The full list, noted with total honors, is below.

- ~ Dana Altman, Oregon, 7x total
- ~ Chris Holtmann, Ohio State, 3x total ~ Ben Howland, Miss, State, 3x total
- ~ Rick Barnes, Tennessee, 6x total ~ John Calipari, Kentucky, 10x total ~ Bob Huggins, West Virginia, 5x total
- ~ Mick Cronin, UCLA, 3x total
- ~ Kermit Davis, Ole Miss, 4x total
- ~ Ed DeChellis, Navy, 3x total
- ~ Jim Larrañaga, Miami, 5x total ~ Herb Sendek, Santa Clara, 3x total

- ~ Tubby Smith, High Point , 6x total

~ Cliff Ellis, Coastal Carolina, 5x total ~ Bruce Weber, Kansas State, 3x total These 14 individuals, plus Florida's Mike White, are the only 15 active Division I head coaches with recognitions in three leagues.

## **COACHING CONTINUITY**

Miami's three assistant coaches are in their 33rd combined season working for Jim Larrañaga. Associate head coach Chris Caputo is in his 20th year (11 at Miami, nine at George Mason), Bill Courtney is in his 12th (three at Miami, eight at George Mason, one at Bowling Green) and DJ Irving is in his first. That is the second-highest total in the ACC, behind only the 38-year tally from Florida State's three assistants, four years of which came at Miami.

## FAMILIAR FACES...

Associate head coach Chris Caputo is in his 20th year on Jim Larrañaga's coaching staff, dating back to 2002-03 at George Mason. Only one assistant in the ACC has worked for his current head coach longer; Florida State's Stan Jones is in his 25th year with Leonard Hamilton, four of which were at Miami (1996-2000).

In addition, Caputo and Larrañaga are both New York natives and graduates of Archbishop Molloy High School, where they played for the legendary Jack Curran. Just four other Division I staffs have two coaches who attended the same high school: Missouri, Rice, Southern Illinois and Wake Forest.

## ...AND A FRESH FACE

DJ Irving is the fifth-youngest Power Five assistant coach in the country and one of the only five who entered the season under the age of 30.

1.	Brian Steele	South Carolina	11/10/93
2.	Rod Clark	Tennessee	1/6/93
3.	John Andrzejek	Washington State	11/8/92
4.	Shane Southwell	Kansas State	2/12/92
5.	DJ Irving	Miami	1/27/92
	5		

## **COACHING COORDINATORS**

Jim Larrañaga's assistant coaching staff is set up in a coordinator system. Associate head coach Chris Captuo, in his 11th year with the Hurricanes, is the defensive coordinator. Bill Courtney, in his third season at Miami, is the offensive coordinator. DJ Irving, in his first year with the Hurricanes, handles the scout for every opponent.

## SPECTACULAR STUDENT SHOWINGS

A total of 1,682 students attended Miami's game against Florida State on 1/22/22 to break the record of 1,667 set 12/2/09 versus Minnesota. Then, in the Hurricanes' next home game on 2/2/22 against Notre Dame, the record fell once again, as 1,986 students came to the Watsco Center.

## **EXCEEDING EXPECTATIONS**

Through Jim Larrañaga's first nine years, before an injury-riddled 2020-21, Miami finished higher than its ACC preseason poll ranking seven times and never more than one spot lower.

Year	Pre	Final	Mar.	Year	Pre	Final	Mar.
2011-12	5th	t-4th	+1	2016-17	9th	t-7th	+2
2012-13	5th	1st	+4	2017-18	4th	t-3rd	+1
2013-14	12th	10th	+2	2018-19	10th	t-11th	-1
2014-15	10th	t-6th	+4	2019-20	9th	t-10th	-1
2015-16	5th	t-2nd	+3	2020-21	7th	13th	-6

## VETERAN VIBES

Miami, with four sixth-year players, is the ninth-oldest Division I team in the nation. It was one of just 10 with an average age over 21 to open the year.

Feetern Kentucky	00.00	6	Donn Cioto	01.61
Eastern Kentucky	22.02	б.	Penn State	21.61
Drake	21.85	7.	Cincinnati	21.56
Chattanooga	21.69	8.	Ohio State	21.54
Buffalo	21.67	9.	Miami	21.38
Richmond	21.63	10.	Belmont	21.25
	Drake Chattanooga Buffalo	Chattanooga 21.69 Buffalo 21.67	Drake         21.85         7.           Chattanooga         21.69         8.           Buffalo         21.67         9.	Drake21.857.CincinnatiChattanooga21.698.Ohio StateBuffalo21.679.Miami

## **TWO OF A KIND**

Miami's Rodney Miller Jr., and Kameron McGusty are among the only 20 Division I players who opened 2021-22 while already at least 24 years and two months of age. Just seven of those 20 are at the Power Five level.

1.	Josh Ayeni	Chattanooga	3/30/95	26yr, 7mo
2.	Jalen Coleman-Lands	Kansas	7/15/96	25yr, 3mo
3.	Grant Weatherford	Georgia Southern	8/5/96	25yr, 3mo
4.	Frederick Scott	Boston College	10/7/96	25yr, 1mo
5.	Abdul Mohamed	Montana State	12/3/96	24yr, 11mo
6.	Nysier Brooks	Ole Miss	12/5/96	24yr, 11mo
7.	Bryce Aiken	Seton Hall	12/14/96	24yr, 10mo
8.	Arkel Lamar	UMKC	12/18/96	24yr, 10mo
9.	Rodney Miller Jr.	Miami	12/29/96	24yr, 10mo
10.	Braxton Beverly	Eastern Kentucky	2/18/97	24yr, 8mo
11.	Tremell Murphy	Drake	4/21/97	24yr, 6mo
12.	John Fulkerson	Tennessee	4/29/97	24yr, 6mo
13.	Jordan Bohannon	lowa	6/19/97	24yr, 4mo
14.	Tre Cobbs	Georgia Southern	4/4/97	24yr, 4mo
15.	Iran Bennett	Eastern Kentucky	7/8/97	24yr, 4mo
16.	Jannson Williams	Eastern Kentucky	8/7/97	24yr, 3mo
17.	Jamon Bivens	Buffalo	8/14/97	24yr, 2mo
18.	Roman Penn	Drake	9/1/97	24yr, 2mo
19.	Russhard Cruicksha	Eastern Kentucky	9/2/97	24yr, 2mo
20.	Kameron McGusty	Miami	9/9/97	24yr, 2mo

## **MIAMI'S FIVE COLLEGE GRADUATES**

~ Deng Gak earned a bachelor's degree from Miami in May 2021 (sociology major, sport administration minor) and is now pursuing a second bachelor's degree (liberal arts).

~ Kameron McGusty earned a bachelor's degree from Miami in May 2021 (sport administration major, sociology minor) and is now pursuing a second bachelor's degree (exploratory arts and sciences).

~ Rodney Miller Jr., earned a bachelor's degree from Miami in May 2020 (sport administration major, sociology minor) and is now pursuing a second bachelor's degree (exploratory arts and sciences).

~ Charlie Moore earned a bachelor's degree from DePaul in May 2021 (communications) and is now pursuing a master's degree (international administration).

~ Sam Waardenburg earned a bachelor's degree in May 2020 (geography major, sociology minor), added a master's degree in August 2021 (sport administration) and is now pursuing a second master's degree (liberal studies).

## WIAMI LEADERBOARDS... ACC-ONLY SINGLE-SEASON

Scoring				
Rank	Name	Season	PPG	Total
1.	Jack McClinton	2008-09	21.8	348
6.	Rion Brown	2013-14	16.1	290
7.	Davon Reed	2016-17	16.0	288
8. 9.	Chris Lykes Sheldon McClellan	2018-19 2015-16	15.9 15.8	286 285
3. 10.	Robert Hite	2005-06	17.4	203
11.	Kameron McGusty	2021-22	17.0	272
Field Octoberry				
Rank	tage (min. 100 FGA) Name	Season	FGM-FGA	Pct.
1.	Ebuka Izundu	2018-19	80-127	.630
3.	Reggie Johnson	2010-11	78-132	.591
4.	Jordan Miller	2021-22	69-120	.575
5. 6.	Dwayne Collins Rodney Miller Jr.	2007-08 2019-20	65-114 62-109	.570 .569
0.	Roulley Miller Jr.	2013-20	02-105	.505
Field Goals Made				
Rank	Name	Season		Total
T-1. T-1.	Jack McClinton Guillermo Diaz	2008-09 2004-05		113 FGM 113 FGM
	Chris Lykes	2004-03		94 FGM
T-9.	Davon Reed	2016-17		94 FGM
11.	Kameron McGusty	2021-22		93 FGM
12.	Shane Larkin	2012-13		89 FGM
13.	Isaiah Wong	2021-22	2	88 FGM
Free-Throw Perce	ntage (min. 40 FTM)			
Rank	Name	Season	FTM-FTA	Pct.
1.	Jack McClinton	2007-08	57-62	.919
4.	Robert Hite	2004-05	43-50	.860
T-5.	Davon Reed	2016-17 2007-08	54-63	.857
T-5. <b>7.</b>	Lance Hurdle Kameron McGusty	2007-08 2021-22	54-63 <b>60-71</b>	.857 <b>.845</b>
8.	Chris Lykes	2019-20	43-51	.843
9.	DJ Vasiljevic	2019-20	41-49	.837
Free Throws Made Rank	Name	Season		Total
1.	Sheldon McClellan	2015-16		86 FTM
4.	Guillermo Diaz	2004-05		66 FTM
5.	Chris Lykes	2018-19		63 FTM
6.	Angel Rodriguez	2014-15		62 FTM
<u>T-7.</u>	Kameron McGusty	2021-22		60 FTM
T-7.	Guillermo Diaz	2005-06	)	60 FTM
Free Throws Attte	npted			
Free Throws Attte	npted Name	Season		Total
Rank 1.	Name Sheldon McClellan	<b>Season</b> 2015-16	i	103 FTA
Rank 1. 6.	Name Sheldon McClellan Chris Lykes	<b>Season</b> 2015-16 2018-19		103 FTA 78 FTA
Rank 1. 6. T-7.	Name Sheldon McClellan Chris Lykes Jack McClinton	<b>Season</b> 2015-16 2018-19 2008-09		103 FTA 78 FTA 77 FTA
Rank 1. 6. T-7. T-7.	Name Sheldon McClellan Chris Lykes Jack McClinton Dwayne Collins	Season 2015-16 2018-19 2008-09 2008-09		103 FTA 78 FTA 77 FTA 77 FTA
Rank 1. 6. T-7.	Name Sheldon McClellan Chris Lykes Jack McClinton Dwayne Collins Guillermo Diaz	<b>Season</b> 2015-16 2018-19 2008-09		103 FTA 78 FTA 77 FTA 77 FTA 76 FTA
Rank 1. 6. T-7. T-7. T-9. T-9. 11.	Name Sheldon McClellan Chris Lykes Jack McClinton Dwayne Collins Guillermo Diaz Dwayne Collins Reggie Johnson	Season 2015-16 2018-19 2008-09 2008-09 2005-06 2009-10 2010-11		103 FTA 78 FTA 77 FTA 77 FTA 76 FTA 76 FTA 72 FTA
Rank 1. 6. T-7. T-7. T-9. T-9.	Name Sheldon McClellan Chris Lykes Jack McClinton Dwayne Collins Guillermo Diaz Dwayne Collins	Season 2015-16 2018-19 2008-09 2008-09 2005-06 2009-10		103 FTA 78 FTA 77 FTA 77 FTA 76 FTA 76 FTA
Rank 1. 6. T-7. T-7. T-9. T-9. 11. <b>12.</b>	Name Sheldon McClellan Chris Lykes Jack McClinton Dwayne Collins Guillermo Diaz Dwayne Collins Reggie Johnson <i>Kameron McGusty</i>	Season 2015-16 2018-19 2008-09 2008-09 2005-06 2009-10 2010-11		103 FTA 78 FTA 77 FTA 77 FTA 76 FTA 76 FTA 72 FTA
Rank 1. 6. T-7. T-7. T-9. T-9. 11.	Name Sheldon McClellan Chris Lykes Jack McClinton Dwayne Collins Guillermo Diaz Dwayne Collins Reggie Johnson <i>Kameron McGusty</i>	Season 2015-16 2018-19 2008-09 2005-06 2009-10 2010-11 2021-22		103 FTA 78 FTA 77 FTA 77 FTA 76 FTA 76 FTA 72 FTA
Rank 1. 6. T-7. T-7. T-9. T-9. 11. 12. 3-Point Percentage Rank 1.	Name Sheldon McClellan Chris Lykes Jack McClinton Dwayne Collins Guillermo Diaz Dwayne Collins Reggie Johnson Kameron McGusty e (min. 35 3PA) Name Davon Reed	Season 2015-16 2018-19 2008-09 2005-06 2009-10 2010-11 2021-22 Season 2014-15	FTM-FTA 29-55	103 FTA 78 FTA 77 FTA 76 FTA 76 FTA 76 FTA 71 FTA 71 FTA Pct. .527
Rank 1. 6. T-7. T-9. T-9. T-9. 11. 12. 3-Point Percentage Rank 1. 2.	Name Sheldon McClellan Chris Lykes Jack McClinton Dwayne Collins Guillermo Diaz Dwayne Collins Reggie Johnson <i>Kameron McGusty</i> e (min. 35 3PA) Name Davon Reed Manu Lecomte	Season 2015-16 2018-19 2008-09 2005-06 2009-10 2010-11 2010-11 2021-22 Season 2014-15 2014-15	FTM-FTA 29-55 23-44	103 FTA 78 FTA 77 FTA 76 FTA 76 FTA 76 FTA 72 FTA <b>71 FTA</b> <b>Pct.</b> .527 .523
Rank 1. 6. T-7. T-7. T-9. T-9. 11. 12. 3-Point Percentage Rank 1. 2. 3.	Name Sheldon McClellan Chris Lykes Jack McClinton Dwayne Collins Guillermo Diaz Dwayne Collins Reggie Johnson Kameron McGusty e (min. 35 3PA) Name Davon Reed Manu Lecomte Sam Waardenburg	Season 2015-16 2018-19 2008-09 2005-06 2009-10 2010-11 2021-22 Season 2014-15 2014-15 2014-15 2014-22	FTM-FTA 29-55 23-44 21-44	103 FTA 78 FTA 77 FTA 76 FTA 76 FTA 72 FTA 71 FTA Pct. .527 .523 .477
Rank 1. 6. T-7. T-9. T-9. 11. 12. 3-Point Percentage Rank 1. 2. 3. 4.	Name Sheldon McClellan Chris Lykes Jack McClinton Dwayne Collins Reggie Johnson Kameron McGusty e (min. 35 3PA) Name Davon Reed Manu Lecomte Sam Waardenburg Jack McClinton	Season 2015-16 2018-19 2008-09 2005-06 2009-10 2010-11 2010-11 2021-22 2014-15 2014-15 2014-15 2014-22 2008-09	FTM-FTA 29-55 23-44 21-44 53-117	103 FTA 78 FTA 77 FTA 77 FTA 76 FTA 76 FTA 72 FTA 71 FTA Pct. 527 523 .477 .445
Rank 1. 6. T-7. T-7. T-9. T-9. 11. 12. 3-Point Percentage Rank 1. 2. 3.	Name Sheldon McClellan Chris Lykes Jack McClinton Dwayne Collins Guillermo Diaz Dwayne Collins Reggie Johnson Kameron McGusty e (min. 35 3PA) Name Davon Reed Manu Lecomte Sam Waardenburg	Season 2015-16 2018-19 2008-09 2005-06 2009-10 2010-11 2021-22 Season 2014-15 2014-15 2014-15 2014-22	FTM-FTA 29-55 23-44 21-44 53-117 32-74 20-46	103 FTA 78 FTA 77 FTA 76 FTA 76 FTA 72 FTA 71 FTA Pct. .527 .523 .477
Rank 1.  7.7 T-7. T-9. 11. <b>3-Point Percentag:</b> <b>Rank</b> 1. 2. 3. 4. 5. 6. 7.	Name Sheldon McClellan Chris Lykes Jack McClinton Dwayne Collins Guillermo Diaz Dwayne Collins Reggie Johnson Kameron McGusty e (min. 35 3PA) Name Davon Reed Manu Lecomte Sam Weardenburg Jack McClinton Kenny Kadji Kenny Kadji Kenny Kadji Charlie Moore	Season 2015-16 2018-19 2008-09 2005-06 2009-10 2010-11 2021-22 Season 2014-15 2014-15 2021-22 2008-09 2012-13 2011-12 2021-22	FTM-FTA 29-55 23-44 21-44 53-117 32-74 20-46 31-73	103 FTA 77 FTA 77 FTA 76 FTA 76 FTA 76 FTA 71 FTA 71 FTA Pct. .527 .523 .477 .445 .438 .435 .425
Rank 1. 6. T-7. T-7. T-9. T-9. T1. <b>12.</b> <b>3-Point Percentag:</b> Rank 1. 2. 3. 4. 5. 6.	Name Sheldon McClellan Chris Lykes Jack McClinton Dwayne Collins Guillermo Diaz Dwayne Collins Reggie Johnson Kameron McGusty e (min. 35 3PA) Name Davon Reed Manu Lecomte Sam Waardenburg Jack McClinton Kenny Kadji	Season 2015-16 2018-19 2008-09 2005-06 2009-10 2010-11 2021-22 Season 2014-15 2014-15 2014-15 2014-15 2014-15 2014-12 2008-09 2012-13 2011-12	FTM-FTA 29-55 23-44 21-44 53-117 32-74 20-46	103 FTA 77 FTA 77 FTA 76 FTA 76 FTA 76 FTA 72 FTA 71 FTA 9ct. 527 523 477 .445 .438 .435
Rank 1.  T-7. T-7. T-9. 11. <b>3-Point Percentage</b> <b>Rank</b> 1. 2. <b>3.</b> <b>4.</b> 5. 6. 7. 8.	Name Sheldon McClellan Chris Lykes Jack McClinton Dwayne Collins Guillermo Diaz Dwayne Collins Reggie Johnson Kameron McGusty e (min. 35 3PA) Name Davon Reed Manu Lecomte Sam Weardenburg Jack McClinton Kenny Kadji Kenny Kadji Kenny Kadji Charlie Moore	Season 2015-16 2018-19 2008-09 2005-06 2009-10 2010-11 2021-22 Season 2014-15 2014-15 2021-22 2008-09 2012-13 2011-12 2021-22	FTM-FTA 29-55 23-44 21-44 53-117 32-74 20-46 31-73	103 FTA 77 FTA 77 FTA 76 FTA 76 FTA 76 FTA 71 FTA 71 FTA Pct. .527 .523 .477 .445 .438 .435 .425
Rank 1. 6. T-7. T-9. T	Name Sheldon McClellan Chris Lykes Jack McClinton Dwayne Collins Guillermo Diaz Dwayne Collins Reggie Johnson <i>Kameron McGusty</i> e (min. 35 3PA) Name Davon Reed Manu Lecomte Sam Waardenburg Jack McClinton Kenny Kadji Kenny Kadji <i>Charlie Moore</i> Robert Hite	Season 2015-16 2018-19 2008-09 2005-06 2009-10 2010-11 2021-22 Season 2014-15 2014-15 2014-15 2021-22 2008-09 2012-13 2011-12 2021-22 2005-06	FTM-FTA 29-55 23-44 21-44 53-117 32-74 20-46 31-73 47-111	103 FTA 77 FTA 77 FTA 76 FTA 76 FTA 72 FTA 72 FTA 71 FTA 9ct. .527 .523 .477 .445 .438 .435 .425 .423
Rank 1.  T-7. T-7. T-9. 11. <b>3-Point Percentage</b> Rank 1. 2. <b>3.</b> 4. 5. 6. 7. 8.	Name Sheldon McClellan Chris Lykes Jack McClinton Dwayne Collins Guillermo Diaz Dwayne Collins Reggie Johnson Kameron McGusty e (min. 35 3PA) Name Davon Reed Manu Lecomte Sam Weardenburg Jack McClinton Kenny Kadji Kenny Kadji Kenny Kadji Charlie Moore	Season 2015-16 2018-19 2008-09 2005-06 2009-10 2010-11 2021-22 Season 2014-15 2014-15 2021-22 2008-09 2012-13 2011-12 2021-22	FTM-FTA 29-55 23-44 21-44 53-117 32-74 20-46 <b>31-73</b> 47-111	103 FTA 77 FTA 77 FTA 76 FTA 76 FTA 76 FTA 71 FTA 71 FTA Pct. .527 .523 .477 .445 .438 .435 .425
Rank 1. 6. T-7. T-7. T-9. T-9. T1. 12. 3-Point Percentage Rank 1. 2. 3. 4. 5. 6. 7. 8. Assists Rank	Name Sheldon McClellan Chris Lykes Jack McClinton Dwayne Collins Guillermo Diaz Dwayne Collins Reggie Johnson Kameron McGusty (min. 35 3PA) Name Davon Reed Manu Lecomte Sam Waardenburg Jack McClinton Kenny Kadji Charlie Moore Robert Hite Name Shane Larkin Anthony Harris	Season 2015-16 2018-19 2008-09 2005-06 2009-10 2010-11 2021-22 Season 2014-15 2014-15 2014-15 2014-15 2014-15 2014-15 2014-12 2008-09 2012-13 2011-12 2008-06 Season 2012-13 2015-06	FTM-FTA 29-55 23-44 21-44 53-117 32-74 20-46 31-73 47-111	103 FTA 77 FTA 77 FTA 77 FTA 76 FTA 76 FTA 72 FTA 72 FTA 71 FTA Pct. 527 523 477 .445 .438 .435 .425 .423 Total 87 74
Rank 1. 6. T-7. T-7. T-9. 11. 2. 3-Point Percentage Rank 1. 2. 4. 5. 6. 7. 8. Assists Rank 1.	Name Sheldon McClellan Chris Lykes Jack McClinton Dwayne Collins Guillermo Diaz Dwayne Collins Reggie Johnson Kameron McGusty e (min. 35 3PA) Name Davon Reed Manu Lecomte Sam Waardenburg Jack McClinton Kenny Kadji Kenny Kadji Charlie Moore Robert Hite	Season 2015-16 2018-19 2008-09 2005-06 2009-10 2010-11 2021-22 2014-15 2014-15 2021-22 2008-09 2012-13 2021-22 2008-09 2012-13 2021-22 2005-06 Season 2012-13	FTM-FTA 29-55 23-44 21-44 53-117 32-74 20-46 31-73 47-111	103 FTA 77 FTA 77 FTA 76 FTA 76 FTA 72 FTA 71 FTA 71 FTA 71 FTA Pct. .527 .523 .477 .445 .438 .435 .423 Total 87
Rank 1. 6. T-7. T-7. T-9. T-9. 11. <b>12.</b> <b>3-Point Percentag:</b> Rank 1. 2. 3. 4. <b>Assists</b> Rank 1. 3. <b>4.</b> 4.	Name Sheldon McClellan Chris Lykes Jack McClinton Dwayne Collins Guillermo Diaz Dwayne Collins Reggie Johnson Kameron McGusty (min. 35 3PA) Name Davon Reed Manu Lecomte Sam Waardenburg Jack McClinton Kenny Kadji Charlie Moore Robert Hite Name Shane Larkin Anthony Harris	Season 2015-16 2018-19 2008-09 2005-06 2009-10 2010-11 2021-22 Season 2014-15 2014-15 2014-15 2014-15 2014-15 2014-15 2014-12 2008-09 2012-13 2011-12 2008-06 Season 2012-13 2015-06	FTM-FTA 29-55 23-44 21-44 53-117 32-74 20-46 31-73 47-111	103 FTA 77 FTA 77 FTA 77 FTA 76 FTA 76 FTA 72 FTA 72 FTA 71 FTA Pct. 527 523 477 .445 .438 .435 .425 .423 Total 87 74
Rank 1. 6. T-7. T-7. T-9. 11. 2. 3-Point Percentage Rank 1. 2. 4. 5. 6. 7. 8. Assists Rank 1.	Name Sheldon McClellan Chris Lykes Jack McClinton Dwayne Collins Guillermo Diaz Dwayne Collins Reggie Johnson Kameron McGusty (min. 35 3PA) Name Davon Reed Manu Lecomte Sam Waardenburg Jack McClinton Kenny Kadji Charlie Moore Robert Hite Name Shane Larkin Anthony Harris	Season 2015-16 2018-19 2008-09 2005-06 2009-10 2010-11 2021-22 Season 2014-15 2014-15 2014-15 2014-15 2014-15 2014-15 2014-12 2008-09 2012-13 2011-12 2008-06 Season 2012-13 2015-06	FTM-FTA 29-55 23-44 53-117 32-74 20-46 <b>31-73</b> 47-111	103 FTA 77 FTA 77 FTA 77 FTA 76 FTA 76 FTA 72 FTA 72 FTA 71 FTA Pct. 527 523 477 .445 .438 .435 .425 .423 Total 87 74
Rank 1. 6. T-7. T-7. T-9. T	Name Sheldon McClellan Chris Lykes Jack McClinton Dwayne Collins Guillermo Diaz Dwayne Collins Reggie Johnson Kameron McGusty (min. 35 3PA) Name Davon Reed Manu Lecomte Sam Waardenburg Jack McClinton Kenny Kadji Charlie Moore Robert Hite Name Shane Larkin Anthony Harris Charlie Moore	Season 2015-16 2018-19 2008-09 2005-06 2009-10 2010-11 2021-22 Season 2014-15 2014-15 2014-15 2014-15 2014-15 2014-15 2014-15 2014-12 2008-09 2012-13 2011-12 2005-06 Season 2012-13 2004-05 2005-06 2	FTM-FTA 29-55 23-44 53-117 32-74 20-46 <b>31-73</b> 47-111	103 FTA 77 FTA 77 FTA 76 FTA 76 FTA 72 FTA 72 FTA 72 FTA 72 FTA 74 FTA 9ct. 527 523 .477 .445 .438 .435 .425 .423 Total 87 74 71 Total 46
Rank 1. 6. T-7. T-9. T-9. 11. 2. 3-Point Percentage Rank 1. 2. 3. 4. 5. 6. 7. 8. Assists Rank 1. 3. 4. Blocked Shots Rank 1. 3.	Name Sheldon McClellan Chris Lykes Jack McClinton Dwayne Collins Guillermo Diaz Dwayne Collins Reggie Johnson Kameron McGusty e (min. 35 3PA) Name Davon Reed Manu Lecomte Sam Waardenburg Jack McClinton Kenny Kadji Charlie Moore Robert Hite Name Shane Larkin Anthony Harris Charlie Moore Name Anthony King Kenny Kadji	Season 2015-16 2018-19 2008-09 2005-06 2009-10 2010-11 2021-22 2014-15 2014-15 2014-15 2021-22 2008-09 2012-13 2021-22 2005-06 Season 2012-13 2004-05 2021-22 2005-06 Season 2012-13 2004-05 2021-22 2005-06	FTM-FTA 29-55 23-44 53-117 32-74 20-46 <b>31-73</b> 47-111	103 FTA 77 FTA 77 FTA 76 FTA 76 FTA 76 FTA 71 FTA 9 Ct. 527 523 .477 .445 .438 .425 .423 Total 87 74 71
Rank 1. 6. T-7. T-7. T-9. T	Name Sheldon McClellan Chris Lykes Jack McClinton Dwayne Collins Guillermo Diaz Dwayne Collins Reggie Johnson Kameron McGusty e (min. 35 3PA) Name Davon Reed Manu Leconte Sam Waardenburg Jack McClinton Kenny Kadji Kenny Kadji Charlie Moore Robert Hite Name Shane Larkin Anthony Harris Charlie Moore Name Anthony Kadji Charlie Moore	Season 2015-16 2018-19 2008-09 2005-06 2009-10 2010-11 2021-22 Season 2014-15 2014-15 2014-15 2014-15 2014-15 2014-15 2014-15 2014-15 2014-12 2005-06 Season 2012-22 2005-06 Season 2012-23 2021-22 2005-06	FTM-FTA 29-55 23-44 21-44 53-117 32-74 20-46 31-73 47-111	103 FTA 77 FTA 77 FTA 76 FTA 76 FTA 72 FTA 72 FTA 72 FTA 72 FTA 72 FTA 72 FTA 74 FTA 9ct. 523 427 445 423 423 Total 87 74 71 Total 46 25 24
Rank 1. 	Name Sheldon McClellan Chris Lykes Jack McClinton Dwayne Collins Guillermo Diaz Dwayne Collins Reggie Johnson Kameron McGusty e (min. 35 3PA) Name Davon Reed Manu Lecomte Sam Waardenburg Jack McClinton Kenny Kadji Kenny Kadji Charlie Moore Robert Hite Name Anthony King Kenny Kadji Tonye Jakiri Sam Waardenburg	Season 2015-16 2018-19 2008-09 2005-06 2009-10 2010-11 2021-22 2014-15 2014-15 2014-15 2014-15 2014-15 2014-15 2014-12 2008-09 2012-13 2011-12 2005-06 Season 2012-13 2004-05 2021-22 2005-06	FTM-FTA 29-55 23-44 53-117 32-74 20-46 <b>31-73</b> 47-111	103 FTA 77 FTA 77 FTA 76 FTA 76 FTA 72 FTA 72 FTA 72 FTA 74 FTA 9 71 FTA 9 71 FTA 9 71 FTA 9 71 FTA 145 .435 .423 7 71 7 1 71 7 1 71 7 1 71 7 1 71 7 7 1 7
Rank 1. 6. T-7. T-7. T-9. T	Name Sheldon McClellan Chris Lykes Jack McClinton Dwayne Collins Guillermo Diaz Dwayne Collins Reggie Johnson Kameron McGusty e (min. 35 3PA) Name Davon Reed Manu Leconte Sam Waardenburg Jack McClinton Kenny Kadji Kenny Kadji Charlie Moore Robert Hite Name Shane Larkin Anthony Harris Charlie Moore Name Anthony Kadji Charlie Moore	Season 2015-16 2018-19 2008-09 2005-06 2009-10 2010-11 2021-22 Season 2014-15 2014-15 2014-15 2014-15 2014-15 2014-15 2014-15 2014-15 2014-12 2005-06 Season 2012-22 2005-06 Season 2012-23 2021-22 2005-06	FTM-FTA 29-55 23-44 53-117 32-74 20-46 <b>31-73</b> 47-111	103 FTA 77 FTA 77 FTA 76 FTA 76 FTA 72 FTA 72 FTA 72 FTA 72 FTA 72 FTA 72 FTA 74 FTA 9ct. 523 427 445 423 423 Total 87 74 71 Total 46 25 24
Rank 1. 6. T-7. T-9. T-9. 11. 2. 3-Point Percentage Rank 1. 2. 4. 5. 6. 7. 8. Assists Rank 1. 3. 4. Blocked Shots Rank 1. 3. 4. T-5. Steals	Name Sheldon McClellan Chris Lykes Jack McClinton Dwayne Collins Guillermo Diaz Dwayne Collins Reggie Johnson Kameron McGusty e (min. 35 3PA) Name Davon Read Manu Lecomte Sam Waardenburg Jack McClinton Kenny Kadji Charlie Moore Robert Hite Name Shane Larkin Anthony Harris Charlie Moore Name Anthony King Kenny Kadji Tonye Jekiri Sam Waardenburg Kenny Kadji Tonye Jekiri Sam Waardenburg Kenny Kadji	Season 2015-16 2018-19 2008-09 2005-06 2009-10 2010-11 2021-22 2014-15 2014-15 2014-15 2014-15 2014-15 2014-15 2021-22 2008-09 2012-13 2001-12 2005-06 Season 2012-13 2004-05 2021-22 2005-06 Season 2014-15 2021-22 2011-12 2011-12 2011-12 2011-12 2011-12 2011-13	FTM-FTA 29-55 23-44 53-117 32-74 20-46 31-73 47-111	103 FTA 77 FTA 77 FTA 77 FTA 76 FTA 76 FTA 72 FTA 72 FTA 71 FTA 9ct. 527 523 477 445 438 435 423 74 74 71 74 71 74 71 70 74 71
Rank 1. 6. T-7. T-7. T-9. T	Name Sheldon McClellan Chris Lykes Jack McClinton Dwayne Collins Guillermo Diaz Dwayne Collins Reggie Johnson Kameron McGusty (min. 35 3PA) Name Davon Reed Manu Leconte Sam Waardenburg Jack McClinton Kenny Kadji Kenny Kadji Charlie Moore Robert Hite Name Shane Larkin Anthony Harris Charlie Moore Name Anthony Kadji Sam Waardenburg Kenny Kadji Sam Waardenburg Kenny Kadji	Season 2015-16 2008-09 2009-00 2009-10 2005-06 2009-10 2010-11 2021-22 2010-11 2021-22 2008-09 2012-13 2014-15 2014-15 2014-15 2014-15 2014-15 2014-15 2014-15 2014-15 2014-15 2014-15 2004-05 2012-22 2005-06 Season 2012-23 Season 2014-15 2021-22 2005-06 Season 2012-23 Season 2012-23 Season 2012-23 Season 2012-23 Season 2012-13 Season	FTM-FTA 29-55 23-44 53-117 32-74 20-46 <b>31-73</b> 47-111	103 FTA 77 FTA 77 FTA 77 FTA 76 FTA 76 FTA 72 FTA 72 FTA 72 FTA 71 FTA 9ct. 527 523 477 .445 .438 .435 .423 Total 87 74 71 Total 46 25 24 23 23 Total
Rank 16. T-7. T-9. T-9. 11. 12. 3-Point Percentage Rank 1. 2. 3. 4. 5. 6. 7. 8. Assists Rank 13. 4. Blocked Shots Rank 13. 4. Blocked Shots Rank 13. 4. Steals Rank 13. 5. Steals Rank 5. Steals Steals Rank 5. Steals Steals Steals Steals Rank 5. Steals	Name Sheldon McClellan Chris Lykes Jack McClinton Dwayne Collins Guillermo Diaz Dwayne Collins Reggie Johnson Kameron McGusty e (min. 35 3PA) Name Davon Reed Manu Lecomte Sam Waardenburg Jack McClinton Kenny Kadji Charlie Moore Robert Hite Name Shane Larkin Anthony Harris Charlie Moore Name Anthony King Kenny Kadji Tonye Jakiri Sam Waardenburg Kenny Kadji Tonye Jakiri Sam Waardenburg Kenny Kadji Tonye Jakiri Sam Waardenburg Kenny Kadji	Season           2015-16           2018-19           2008-09           2005-06           2009-10           2014-15           2014-15           2014-15           2014-15           2014-15           2014-22           2008-09           2012-13           2011-12           2021-22           2005-06           Season           2004-05           2021-22           Season           2004-05           2021-22           Season           2004-15           2021-22           Season           2004-15           2021-22           Season           2004-15           2021-22           Season           2011-12           2011-12           2014-15           2021-22           2012-13           2012-13           2012-12           2014-15           2021-22           2012-13           2012-13           2012-13           2012-13           2014-1	FTM-FTA 29-55 23-44 53-117 32-74 20-46 <b>31-73</b> 47-111	103 FTA 77 FTA 77 FTA 76 FTA 76 FTA 76 FTA 72 FTA 72 FTA 74 FTA 9ct. 523  523  477  445  435  423 74 71 71 71 71 71 71 71 71 71 71 71 71 71
Rank 1. 6. T-7. T-7. T-9. T	Name Sheldon McClellan Chris Lykes Jack McClinton Dwayne Collins Guillermo Diaz Dwayne Collins Reggie Johnson Kameron McGusty e (min. 35 3PA) Name Davon Reed Manu Lecomte Sam Waardenburg Jack McClinton Kenny Kadji Charlie Moore Robert Hite Name Shane Larkin Anthony Harris Charlie Moore Name Anthony Kadji Sam Waardenburg Kenny Kadji Sam Waardenburg Kenny Kadji Sam Waardenburg Kenny Kadji Sam Waardenburg Kenny Kadji Sam Waardenburg Kenny Kadji	Season 2015-16 2018-19 2008-09 2005-06 2009-10 2010-11 2021-22 Season 2014-15 2014-15 2014-15 2014-15 2014-15 2014-15 2021-22 2006-09 2012-13 2014-15 2021-22 2005-06 Season 2012-13 2004-05 2012-13 2004-05 2012-13 2004-05 2011-12 2004-05 2011-12 2004-05 2011-12 2004-05 2011-12 2004-05 2011-12 2004-05 2011-12 2014-15 2012-13 2004-05 2011-13 2014-15 2012-13 2014-15 2012-13 2014-15 2012-13 2014-15 2012-13 2014-15 2012-13 2014-15 2012-13 2014-15 2012-12 2012-13 2014-15 2012-12 2012-13 2012-13 2014-15 2012-12 2012-13 2012-13 2012-13 2014-15 2012-12 2015-16 2012-12 2005-06 2011-12 2005-06 2011-12 2005-06 2012-12 2005-06 2012-12 2005-06 2012-12 2005-06 2012-13 2	FTM-FTA 29-55 23-44 21-44 53-117 32-74 20-46 31-73 47-111	103 FTA 77 FTA 77 FTA 76 FTA 76 FTA 72 FTA 72 FTA 72 FTA 72 FTA 72 FTA 72 FTA 74 FTA 74 74 71 74 71 74 71 74 71 74 71 70 74 71 71 74 71 71 74 71 71 74 71 71 74 71 71 74 71 71 74 71 71 74 71 71 74 71 71 71 71 71 71 71 71 71 71 71 71 71
Rank 1	Name Sheldon McClellan Chris Lykes Jack McClinton Dwayne Collins Guillermo Diaz Dwayne Collins Reggie Johnson Kameron McGusty e (min. 35 3PA) Name Davon Reed Manu Lecomte Sam Waardenburg Jack McClinton Kenny Kadji Kenny Kadji Charlie Moore Robert Hite Name Anthony King Kenny Kadji Tonye Jakiri Sam Waardenburg Jakiri Shane Larkin Anthony King Kenny Kadji Tonye Jakiri Sam Waardenburg Kenny Kadji Tonye Jakiri Sam Waardenburg Kenny Kadji	Season 2015-16 2018-19 2008-09 2005-06 2009-10 2010-11 2021-22 2014-15 2014-15 2014-15 2014-15 2014-15 2014-15 2021-22 2008-09 2012-13 2011-12 2021-22 2005-06 Season 2012-13 2004-05 2021-22 2021-22 2012-13 2004-05 2021-22 2012-13 2004-05 2021-22 2012-13 2014-15 2021-22 2012-13 2014-15 2021-22 2012-13 2014-15 2021-22 2014-15 2021-22 2014-15 2021-22 2014-15 2021-22 2014-15 2021-22 2014-15 2021-22 2014-15 2021-22 2014-15 2021-22 2014-15 2021-22 2014-15 2021-22 2014-15 2021-22 2014-15 2021-22 2014-15 2021-22 2014-15 2021-22 2014-15 2021-22 2005-06	FTM-FTA 29-55 23-44 53-117 32-74 20-46 <b>31-73</b> 47-111	103 FTA 77 FTA 77 FTA 77 FTA 76 FTA 76 FTA 72 FTA 72 FTA 72 FTA 74 FTA 74 74 74 74 71 74 71 71 71 71 71 71 71 71 71 71 71 71 71
Rank 1. 6. T-7. T-7. T-9. T	Name Sheldon McClellan Chris Lykes Jack McClinton Dwayne Collins Guillermo Diaz Dwayne Collins Reggie Johnson Kameron McGusty e (min. 35 3PA) Name Davon Reed Manu Lecomte Sam Waardenburg Jack McClinton Kenny Kadji Charlie Moore Robert Hite Name Shane Larkin Anthony Harris Charlie Moore Name Anthony King Kenny Kadji Tonye Jekiri Sam Waardenburg Kenny Kadji	Season 2015-16 2018-19 2008-09 2005-06 2009-10 2010-11 2021-22 Season 2014-15 2014-15 2014-15 2014-15 2014-15 2014-15 2021-22 2006-09 2012-13 2014-15 2021-22 2005-06 Season 2012-13 2004-05 2012-13 2004-05 2012-13 2004-05 2011-12 2004-05 2011-12 2004-05 2011-12 2004-05 2011-12 2004-05 2011-12 2004-05 2011-12 2014-15 2012-13 2004-05 2011-13 2014-15 2012-13 2014-15 2012-13 2014-15 2012-13 2014-15 2012-13 2014-15 2012-13 2014-15 2012-13 2014-15 2012-12 2012-13 2014-15 2012-12 2012-13 2012-13 2014-15 2012-12 2012-13 2012-13 2012-13 2014-15 2012-12 2015-16 2012-12 2005-06 2011-12 2005-06 2011-12 2005-06 2012-12 2005-06 2012-12 2005-06 2012-12 2005-06 2012-13 2	FTM-FTA 29-55 23-44 21-44 53-117 32-74 20-46 31-73 47-111	103 FTA 77 FTA 77 FTA 76 FTA 76 FTA 72 FTA 72 FTA 72 FTA 72 FTA 72 FTA 72 FTA 74 FTA 74 74 71 74 71 74 71 74 71 74 71 70 74 71 71 74 71 71 74 71 71 74 71 71 74 71 71 74 71 71 74 71 71 74 71 71 74 71 71 71 71 71 71 71 71 71 71 71 71 71
Rank 1. 6. T-7. T-7. T-9. 11. <b>3-Point Percentage</b> Rank 1. <b>3.</b> <b>4.</b> <b>5.</b> 6. 7. 8. <b>Assists</b> Rank 1. 3. <b>4.</b> <b>Blocked Shots</b> Rank 1. 3. <b>4.</b> <b>7.</b> <b>5.</b> 5. 5. 5. 5. 5. 5. 5. 5. 5. 5. 5. 5. 5.	Name Sheldon McClellan Chris Lykes Jack McClinton Dwayne Collins Guillermo Diaz Dwayne Collins Reggie Johnson Kameron McGusty e (min. 35 3PA) Name Davon Reed Manu Lecomte Sam Waardenburg Jack McClinton Kenny Kadji Charlie Moore Robert Hite Name Anthony King Kenny Kadji Tonye Jakiri Sam Waardenburg Shane Larkin Anthony King Kenny Kadji Tonye Jakiri Sam Waardenburg Kenny Kadji Tonye Jakiri Sam Waardenburg Kenny Kadji	Season 2015-16 2018-19 2008-09 2005-06 2009-10 2010-11 2021-22 2008-09 2014-15 2014-15 2014-15 2021-22 2008-09 2012-13 2011-12 2005-06 Season 2004-05 2021-22 2005-06 Season 2004-05 2011-12 2014-15 2	FTM-FTA 29-55 23-44 53-117 32-74 20-46 <b>31-73</b> 47-111	103 FTA 77 FTA 77 FTA 76 FTA 76 FTA 72 FTA 72 FTA 72 FTA 72 FTA 72 FTA 72 FTA 74 FTA 74 74 74 74 74 71 74 74 71 74 71 74 71 70 74 71 71 70 74 71 71 71 71 72 72 73 73 73 73 73 73 73 73 73 73 73 73 73
Rank 1. 	Name Sheldon McClellan Chris Lykes Jack McClinton Dwayne Collins Guillermo Diaz Dwayne Collins Reggie Johnson Kameron McGusty e (min. 35 3PA) Name Davon Reed Manu Lecomte Sam Waardenburg Jack McClinton Kenny Kadji Charlie Moore Robert Hite Name Shane Larkin Anthony Harris Charlie Moore Robert Hite Name Anthony King Kenny Kadji Tonye Jekiri Sam Waardenburg Kenny Kadji Name Anthony King Kenny Kadji Tonye Jekiri Sam Waardenburg Kenny Kadji Name Charlie Moore Charlie Moore Guillermo Diaz Kamero McGusty Shane Larkin Jordan Miller	Season 2015-16 2018-19 2008-09 2005-06 2009-10 2010-11 2021-22 2014-15 2014-15 2014-15 2014-15 2014-15 2012-13 2014-15 2012-13 2014-15 2012-13 2014-15 2012-13 2014-15 2012-13 2014-15 2012-13 2005-06 Season 2012-13 2021-22 2012-13 2021-22 2012-13 Season 2012-13 2014-15 2021-22 2014-15 2021-22 2014-15 2021-22 2014-15 2021-22 2014-15 2021-22 2014-15 2021-22 2014-15 2021-22 2014-15 2021-22 2014-15 2021-22 2014-15 2021-22 2014-15 2021-22 2014-15 2021-22 2014-15 2021-22 2014-15 2021-22 2014-15 2021-22 2014-15 2021-22 2014-15 2021-22 2014-15 2021-22 2014-15 2021-22 2005-06	FTM-FTA 29-55 23-44 53-117 32-74 20-46 <b>31-73</b> 47-111	103 FTA 77 FTA 77 FTA 77 FTA 76 FTA 76 FTA 72 FTA 72 FTA 72 FTA 72 FTA 74 FTA 74 71 FTA 74 71 Total 71 Total 71 Total 71 71 Total 71 71 71 71 71 71 71 71 71 71 71 71 71

	C	AREER		
Scoring Rank 1. 30. 31. 32. 33. 34. 35.	Name Rick Barry Ja Quan Newton Constantin Popa Rion Brown Isaiah Wong Sheldon McClellan Kameron McGusty	Years 1962-65 2014-18 1991-95 2010-14 2019-pres. 2014-16 2019-pres.	<b>Games</b> 77 GP 127 GP 113 GP 136 GP <b>85 GP</b> 73 GP <b>75 GP</b>	<b>Total</b> 2,298 1,145 1,132 1,124 <b>1,122</b> 1,120 <b>1,093</b>
Free-Throw Percentage (min. 2 FTM per game)         Years         FTM-FTA         Pct.           Rank         Name         2006-09         332-369         .900           1.         Jack McClinton         2009-12         238-292         .815           11.         Kameron McGusty         2019-pres.         208-257         .809				

## SINGLE-SEASON

	SING	LE-SEASC	JN	
Steals				
Rank 1.	Name Jerome Scott	Season 1991-92	Games 32 GP	Total 77 STL
5. 6.	Robert Hite Vernon Jennings	2003-04 1998-99	30 GP 30 GP	61 STL 60 STL
7. 8.	Angel Rodriguez Angel Rodriguez	2014-15 2015-16	32 GP 35 GP	59 STL 58 STL
T-9.	John Salmons	2001-02	32 GP	57 STL
T-9. <b>T-11.</b>	John Salmons Charlie Moore	2000-01 2021-22	29 GP 26 GP	57 STL 56 STL
T-11.	Steven Edwards	1992-93	27 GP	56 STL
			ECK	
Scoring Rank	Name	Years	PPG	Total
1.	Jack McClinton	2006-09	18.7	888
2. 3.	Durand Scott <i>Isaiah Wong</i>	2009-13 2019-pres.	12.1 <b>13.8</b>	798 <b>758</b>
7. 8.	Guillermo Diaz Kameron McGusty	2004-06 <b>2019-pres</b> .	19.7 <b>13.6</b>	629 625
Rebounding	News	Veere	RPG	Tatal
Rank	Name Tonye Jekiri	Years 2012-16	6.8	<b>Total</b> 490
6. 7.	Durand Scott Sam Waardenburg	2009-13 2017-pres.	4.2 <b>4.1</b>	274 268
Field-Goal Per	centage (min. 1.5 FGM per game)			
Rank 1.	Name Ebuka Izundu	Years 2015-19	FGM-FGA 155-247	Pct. .628
<b>2.</b> 3.	Jordan Miller Dwayne Collins	2021-pres. 2015-18	69-120 236-429	.575 .550
9.	Tonye Jekiri	2012-16	166-341	.487
10. <b>11.</b>	Raymond Hicks Charlie Moore	2004-08 <b>2021-pres.</b>	90-190 <b>80-170</b>	.474 .471
Field Goals Ma				<b>T</b> .4 *
Rank 1.	Name Durand Scott	Years 2009-13		Total 293
2. 3.	Jack McClinton Isaiah Wong	2006-09 <b>2019-pr</b> e	es.	289 255
7. 8.	DJ Vasiljevic Kameron McGusty	2016-20 2019-pre		228 224
Free-Throw Pe	rcentage (min. 1 FTM per game)			
Rank 1.	Name Jack McClinton	Years 2006-09	FTM-FTA 170-188	Pct. .904
5. 6.	Robert Hite Kameron McGusty	2004-06	81-89 <b>115-140</b>	.827 .821
7.	Brian Asbury	2019-pres. 2005-09	112-139	.806
8. 9.	Davon Reed Malcolm Grant	2013-17 2009-12	128-159 82-102	.805 .804
10. 11.	Jordan Miller Isaiah Wong	2021-pres. 2019-pres.	16-20 172-217	.800 .793
12.	Chris Lykes	2019-pres. 2017-21	159-201	.791
Free Throws M Rank	lade Name	Years		Total
1. T-2.	Isaiah Wong	2019-pre	es.	172 170
T-2.	Durand Scott Jack McClinton	2009-13 2006-09		170
9. 10.	Reggie Johnson Kameron McGusty	2009-13 <b>2019-pr</b> e	es.	125 <b>115</b>
Free Throws A				
Rank 1.	Name Dwayne Collins	Years 2006-10		<b>Total</b> 249
2. 3.	Durand Scott Isaiah Wong	2009-13 <b>2019-pr</b> e	es.	224 217
10. <b>11.</b>	Anthony Lawrence II Kameron McGusty	2015-19 <b>2019-pr</b>		147 140
	tage (min. 100 3PA)	2013-010		140
Rank	Name	Years 2011-13	3PM-3PA 52-119	Pct.
1. 3.	Kenny Kadji Davon Reed	2014-17	116-286	.437 .406
<b>4.</b> 5.	Sam Waardenburg Adrian Thomas	2017-pres. 2005-11	<b>54-136</b> 99-258	.397 .384
10. <b>11.</b>	Malcolm Grant Isaiah Wong	2009-12 2019-pres.	104-285 76-213	.365 .357
12.	Sheldon McClellan	2014-16	55-158	.348
3-Pointers Mad Rank	le Name	Years		Total
1.	Jack McClinton	2006-09 2015-19		150 80
8. 9.	Anthony Lawrence II Guillermo Diaz	2004-06		77
10.	Isaiah Wong	2019-pre	łs.	76
Assists Rank	Name	Years	APG	Total
1. 9.	Anthony Harris Jack McClinton	2004-07 2006-09	3.9 2.3	187 111
10.	Isaiah Wong	2019-pres.	1.8	101
Blocked Shots Rank	Name	Years	BPG	Total
1. 3.	Anthony King Tonye Jekiri	2004-08 2012-16	1.8 0.9	90 62
<b>4.</b> 10.	Sam Waardenburg	2017-pres.	0.9	56
10. 11.	Ebuka Izundu Anthony Walker	2015-18 <b>2019-pres.</b>	0.6 <b>0.6</b>	34 27
Steals	Nama	Voors	SPG	Tatal
Rank	Name Durand Scott	Years 2009-13	1.4	Total 91
3. 4.	Davon Reed Guillermo Diaz	2013-17 2004-06	0.8 1.8	59 57
5. 7.	Kameron McGusty Brian Asbury	2004-00 2019-pres. 2005-09	<b>1.2</b> 0.8	56 53
8.	Angel Rodriguez	2014-16	1.5	52
<b>7-9.</b> T-9.	<b>Isaiah Wong</b> James Dews	<b>2019-pres.</b> 2006-10	<b>0.9</b> 0.8	<b>48</b> 48
Minutes				_
Rank 1.	Name Durand Scott	Years 2009-13	MPG 32.7	Total 2,155
4. 5.	Anthony Lawrence II Isaiah Wong	2015-19	25.8 31.3	1,835 <b>1,720</b>
6. 7.	Tonye Jekiri	2019-pres. 2012-16 2017-pres	23.0 25.7	1,657 <b>1,646</b>
1.	Sam Waardenburg	2017-pres.	£0./	1,040

**@CANESHOOPS GAME 28** 

## QUICK FACTS

UNIVERSITY INFORMATION	
Location	Coral Gables, Fla.
Enrollment	19,096
Founded	1925
Nickname	Hurricanes
Colors	Orange (PMS 1665), Green (PMS 3435) and White
President	Dr. Julio Frenk
Vice President & Director of Athletics	Dan Radakovich
Faculty Athletics Representative	Dr. Marvin Dawkins
Conference	Atlantic Coast Conference (joined in 2004)
Arena / Capacity	Watsco Center / 7,972
Ticket Office Phone	1-800-GO-CANES
Press Row Phone	305 <b>-</b> 284-2111
Website	MiamiHurricanes.com
Mailing Address	5821 San Amaro Drive, Coral Gables, FL 33146
COACHING STAFF	
Head Coach	Jim Larrañaga (Providence, 1971)
Record at Miami	219-138, 102-95 ACC (11th season)
Career Record	689-472 (38th season)
Associate Head Coach	Chris Caputo (Westfield State [Mass.] '02, 11th season)
Assistant Coach	Bill Courtney (Bucknell '92, third season)
Assistant Coach	DJ Irving (Boston University '14, first season)
Director of Basketball Operations	Jeff Dyer (Delaware '14, fifth season, first as DOBO)
Associate Director of Basketball Operation	
	Johnson (Grand Valley State [Mich.] '14, second season)
Strength & Conditioning Coach	Phil Baier (Springfield [Mass.] '13, third season)

## PROGRAM INFORMATION

First Year of Basketball All-Time Record All-Time ACC Record NCAA Tournament Appearances Last NCAA Tournament Opponen NIT Appearances 12 (19 Last NIT Opponent	t	.) 145-164 98, '99, 2000, '0 Loyola	27 (no team fro 469)   93-63 H i 2, '08, '13, '16, Chicago, 2018 5, '06, '09, '11, '' Stanford, 201	1,091 (.596)   52-1 '17, '18 8 (L, 64-62, F 12, '15 11	-808 (.575) 01 A (.340) -10 record) first Round) -12 record)
2020-21 Overall Record Home / Away / Neutral ACC Record / Finish Letter Winners Returning / Lost Starters Returning / Lost Newcomers				7-8 H / 1	10-17 -8 A / 2-1 N 4-15 / 13th 8 / 6 3 / 2 6
RETURNING STARTERS	CL	POS	PPG	RPG	APG
Kameron McGusty	6Yr RSr.	G	13.3	3.8	2.8
Anthony Walker	3Yr So.	G	9.6	4.7	1.0
Isaiah Wong	3Yr So.	G	17.1	4.8	2.4
LOSSES	GP	POS	PPG	RPG	APG
Nysier Brooks (grad transfer)	27	С	7.4	5.8	0.8
Matt Cross (transfer)	14	F	6.9	3.5	1.4
Willie Herenton (graduation)	17	G	1.2	0.5	0.2
Chris Lykes (grad transfer)	2	G	15.5	4.0	5.5
Elijah Olaniyi (grad transfer)	21	G	10.5	5.1	0.9
Earl Timberlake (transfer)	7	F	9.3	5.0	2.4
RETURNING NUMBERS		AVG/NUM		PCT	
Points		43.0		.647	
Rebounds (excludes team rebounds	5)	18.3		.575	
Assists		7.9		.702	
Blocks		2.1		.548	
Steals		4.2		.631	
Starts		77 of 135		.570	
NEWCOMERS	POS	HT	WT		CL
Bensley Joseph	G	6-1	195		1Yr Fr.
Jordan Miller	G	6-7	195		4Yr So.
Charlie Moore	G	5-11	180		6Yr. RSr.
Thomas Oosterbroek	F	6-7	235		1Yr Fr.
Wooga Poplar	G	6-5	195		1Yr Fr.
Jakai Robinson	G	6-4	200		1Yr Fr.

## ATHLETICS COMMUNICATIONS

Director of Communications (MBB Primary) Phone Email Twitter Twitter Instagram Facebook

Athletics YouTube

Jim Larrañaga Twitter

Alex Schwartz C: 609-802-3674 / O: 305-284-3249 alexschwartz@miami.edu @AlexJSchwartz @CanesHoops | @MiamiHurricanes /CanesHoops | MiamiHurricanes /CanesAllAccess @CanesCoachL

## WINNINGEST COACHES OF ALL-TIME

Minimum 10 head coaching seasons in Division I All coaches with 600+ career victories are listed: Coaches in bold are still active List includes games played through Feb. 19, 2022 Wins Rank Name Schools Mike Krzyewski Army West Point, Duke 1,193 2. Jim Boeheim Syracuse 996 3. Jim Calhoun Northeastern, UConn, St. Joseph (CT) 920 4. **Bob Huggins** Walsh (OH), Akron, Cincinnati, Kansas St., West Virginia 914 5. Roy Williams Kansas, North Carolina 903 6. Bob Knight Army West Point, Indiana, Texas Tech 902 Dean Smith North Carolina 879 7. 8. 9. Adolph Rupp Kentucky (2x) Mount St. Mary's 876 Jim Phelan 830 10 Rollie Massimino Stony Brook, Villanova, UNLV, Cleveland St., Keiser (FL) 816 South Alabama, Clemson, Auburn, Coastal Carolina 812 11. **Cliff Ellis** 12 Eddie Sutton Creighton, Arkansas, Kentucky, Oklahoma St., San Francisco 806 Rick Byrd 13. Maryville (TN), Lincoln Memorial, Belmont 805 14 Lefty Driesell Davidson, Maryland, James Madison, Georgia State 786 15. Lute Olson Long Beach State, Iowa, Arizona 781 16. Hardin-Simmons (TX), New Mexico St. (2x), Illinois Lou Henson 779 UMass, Memphis, Kentucky 17. John Calipari 764 18. Wisconsin-Platteville, Milwaukee, Wisconsin 762 Bo Rvan 19 Ed Diddle Western Kentucky 759 20. Northwest Missouri State, Colorado, Oklahoma State Henry Iba 755 21. John Beilein six schools 753 22. Oral Roberts, Tulsa, Illinois, Kansas Bill Self 751 23. **Rick Barnes** George Mason, Providence, Clemson, Texas, Tennessee 746 Phog Allen Baker (KS) (2x), Kansas (3x), Haskell (KS), Central Missouri 746 Cheyney (PA), Temple Northern Iowa, Missouri 25. John Chaney 741 Norm Stewart 26. 729 Long Beach State, UNLV, Fresno State 729 Jerry Tarkanian 28 Ray Meyer DePaul 724 29. Jerry Slocum Nyack (NY), Geneva (PA), Gannon (PA), Youngstown St. 723 30. UTEP Don Haskins 719 707 31. Dana Altman Marshall, Kansas State, Creighton, Oregon Larry Hunter 32. Wittenberg, Ohio, Western Carolina 702 33. Jim Larrañaga American Int'l (MA), Bowling Green, George Mason, Miami 689 Kelvin Sampson Montana Tech, Washington St. Oklahoma, Indiana, Houston 688 34. 35. Rick Pitino six schools (currently at lona) 680 Mike Montgomery 36. Montana, Stanford, California 677 37 Denny Crum Louisville 675 38 UTRGV, Kansas State, Florida, Illinois, UNLV, Oklahoma Lon Kruger 674 39. Gary Williams American, Boston College, Ohio State, Maryland 668 40. 664 John Wooden Indiana State, UCLA 661 41 Tom Izzo Michigan State 42. Greg Kampe Oakland 660 43. Ralph Miller Wichita State, Iowa, Oregon State 657 Gonzaga seven schools 44. Mark Few 653 45. 649 Tom Penders 647 46 Gene Bartow six schools 47. Tubby Smith 642 seven schools Southwestern (TX), Lamar (2x), Oklahoma, TCU Bethel (IN), Indiana-South Bend, Valparaiso 48. Billy Tubbs 641 49 640 Homer Drew Marv Harshman Pacific Lutheran (WA), Washington St., Washington 50. 637 51. Steve Alford six schools (currently at Nevada) 633 Hugh Durham Florida State, Georgia, Jacksonville 633 Jay Wright Bob McKillop 53. Hofstra, Villanova 632 54. Davidson 629 55. **Bruce Pearl** Southern Indiana, Milwaukee, Tennessee, Auburn 624 Norm Sloan Presbyterian, The Citadel, Florida (2x), NC State 624 Stew Morrill Montana, Colorado State, Utah State 620 57. Ben Braun 58. Siena Heights (MI), Eastern Michigan, California, Rice 615

## TERRIFIC TENURE

In his first 10 seasons, Jim Larrañaga has led Miami to 13 more wins (200) than it had in any prior 10-year stretch (187 from 1958-59 to 1967-68). The six 20-win campaigns in Coach L's tenure are over half of the program's previous total (11) and match the full prior total since the rebirth (1985-86). Miami's four NCAA Tournament trips under Coach L are two shy of its previous total, including just one short of its combined total after the rebirth. The Hurricanes' six postseason trips in their first seven campaigns under Coach L match the program record for any seven-year span.

2011-12: 20-13 (9-7 ACC; T4th); NIT Second Round 2012-13: 29-7 (15-3 ACC; 1st), NCAA Tournament Sweet 16 2013-14: 17-16 (7-11 ACC; 10th), no postseason 2014-15: 25-13 (10-8 ACC; T6th), NIT Final 2015-16: 27-8 (13-5 ACC; T2nd), NCAA Tournament Sweet 16 2016-17: 21-12 (10-8; T7th), NCAA Tournament First Round 2017-18: 22-10 (11-7; T3rd), NCAA Tournament First Round 2018-19: 14-18 (5-13 ACC; T11th), no postseason 2019-20: 15-16 (7-13 ACC; T10th), postseason play canceled due to COVID-19 2020-21: 10-17 (4-15 ACC, 13th), no postseason



## HEAD COACH JIM LARRAÑAGA

11TH SEASON AT MIAMI | 38TH SEASON OVERALL

### Alma Mater: Providence, 1971 | Hometown: Bronx, N.Y.

#### LARRAÑAGA'S CAREER

1971-76	Davidson Assistant Coach
1976-77	Geronemo BC Player/Coach
1977-79	American Int'l Head Coach
1979-86	Virginia Assistant Coach
1986-97	Bowling Green Head Coach
1997-2011	George Mason Head Coach
2011-pres.	Miami Head Coach

#### EDUCATION

Archbishop Molloy High School, 1967 Providence College, 1971 (B.A. Economics)

#### NCAA APPEARANCES

1999 - George Mason - First Round
2001 - George Mason - First Round
2006 - George Mason - Final Four
2008 - George Mason - First Round
2011 - George Mason - Second Round
2013 - Miami - Sweet 16
2016 - Miami - Sweet 16
2017 - Miami - First Round
2018 - Miami - First Round

#### **NIT APPEARANCES**

1990 - Bowling Green - First Round
1991 - Bowling Green - First Round
1997 - Bowling Green - First Round
2002 - George Mason - Opening Round
2004 - George Mason - Round of 16
2009 - George Mason - First Round
2012 - Miami - Round of 16
2015 - Miami - Final

#### **CIT APPEARANCES**

2010 - George Mason - First Round

#### **PLAYING CAREER**

Archbishop Molloy High School, 1963-67 Providence College, 1968-71 1971 NBA Draft sixth-round pick (Detroit) Geronemo BC (Belgium), 1976-77

#### NATIONAL COACHING HONORS

Associated Press - 2013 Naismith - 2013 Rupp - 2013 USBWA Henry Iba - 2013 Clair Bee - 2006

#### **REGION COACHING HONORS**

USBWA District IV - 2016, 2013 (2x) NABC All-District II - 2013

#### **CONFERENCE COACHING HONORS**

ACC - 2016, 2013 (2x) CAA - 2011, 1999 (2x) MAC - 1997

#### **TEAM SUCCESS**

12

18 postseason appearances (six at Miami) Nine NCAA Tournament beths (four at Miami) Eight NIT appearances (two at Miami) 12 20-win campaigns (six at Miami) 21 10-win conference seasons (six at Miami) In his 10 seasons at the University of Miami, head coach Jim Larrañaga has led the Hurricanes to four NCAA Tournament appearances, including two trips to the Sweet 16, and won the 2013 ACC regular-season and tournament titles. He has been named the Associated Press, Naismith, USBWA and Henry Iba National Coach of the Year, twice was both the ACC and USBWA District Coach of the Year and was the 2013 NABC District Coach of the Year.

#### LARRAÑAGA'S CAREER RECORDS School Years Overall Conf.

301001	Tears	Overall	Com.
American International	1977-79 (2)	27-26	n/a
Bowling Green	1986-97 (11)	170-144	101-85
George Mason	1997-2011 (14)	273-164	165-79
Miami	2011-pres. (11)	219-138	102-95
Overall	38	689-472	368-259

Larrañaga has posted three 25-win seasons at UM – the only Miami coach to do so – and five in his career. He also has recorded six 20-win campaigns at Miami and 12 in his career. In conference action, the Canes have won nine or more league games in six of 10 seasons, while prior to Larrañaga's arrival, Miami had never won more than eight ACC games in a season. Larrañaga has helped the Canes to 20 postseason victories, including four in the NCAA Tournament (three appearances), 11 in the ACC Tournament (10) and five in the NIT (two).

Miami's 52 total road wins in the past 10 seasons are fourth-most among ACC teams during Larrañaga's tenure and its 86 total victories away from home place fourth. During that same stretch, the Hurricanes are fifth in overall ACC wins (91), as well as sixth both ACC road (34) and home victories (57). In the six years prior to Larrañaga's arrival, when the ACC had only 12 teams, Miami was tied for ninth in ACC victories (36) and won just 10 total ACC road games.

Miami has seen unprecedented fan interest in the program under Larrañaga. In 2017-18, for the third straight season, Miami sold out its season-ticket allotment at the Watsco Center. The 2015-16 season marked the first time in Miami Hurricanes' history that any team sold out of season tickets.

From 2017-19, Miami was one of two ACC programs, alongside Duke, to have a player selected in each NBA Draft. Four total Hurricanes were picked in that span, including Lonnie Walker IV going No. 18 in 2018.

Miami played in its fourth NCAA Tournament in the past six years in 2017-18, claiming a No. 6 seed in the South Region. The Hurricanes tied for third in the ACC and finished the season with a 22-10 mark, including an 11-7 record in conference play. The Canes were nationally ranked for 15 weeks, reaching as high as No. 6 in the polls.

Freshman Lonnie Walker IV was named Honorable Mention All-ACC, becoming the first freshman allconference honoree in program history. He also was named to the ACC All-Freshman Team. Miami earned road wins over then-No. 12 Minnesota and then-No. 9 North Carolina, the fourth straight year and the sixth time in Larrañaga's seven seasons that the Canes defeated two or more top-15 teams.

The 2015-16 Hurricanes played their way into the NCAA Tournament's Sweet 16 for the second time in four seasons, and just the third time in school history.

In 2012-13, Larrañaga helped Miami to a No. 2 national ranking by both the AP and USA TODAY and a No. 2 seed in the NCAA tournament. At the time, he was the 10th coach in the last 10 years to lead two top-10 programs, as Miami was No. 2 on Feb. 18, 2013, and George Mason was No. 8 in the final Top 25 poll in 2006.

Individually, Shane Larkin earned the ACC Player of the Year and Lute Olson National Player of the Year awards, as well as All-American status and finalist nods for the Bob Cousy, John Wooden and James Naismith player of the year honors before declaring early for the 2013 NBA Draft. Larkin was also the ACC Tournament MVP, on the ACC All-Defensive Team and a Defensive All-American. Durand Scott was the ACC Defensive Player of the Year.

Larrañaga came to Miami after serving as the head coach at George Mason for 14 seasons. He guided the program to five NCAA Tournament appearances (1999, 2001, 2006, 2008, 2011), including an unprecedented run to the 2006 Final Four that captured the nation's attention, as the Patriots defeated Michigan State, North Carolina,

#### WINNINGEST ACTIVE COACHES AT DIVISION I SCHOOLS (600+ VICTORIES)

Rank	Name	School	Wins
1.	Mike Krzyzewski	Duke	1,193
2.	Jim Boeheim	Syracuse	996
3.	Bob Huggins	West Virginia	914
4.	Cliff Ellis	Coastal Carolina	812
5.	John Calipari	Kentucky	764
6.	Bill Self	Kansas	751
7.	Rick Barnes	Tennessee	746
8.	Dana Altman	Oregon	707
9.	Jim Larrañaga	Miami	689
10.	Kelvin Sampson	Houston	688
11.	Rick Pitino	lona	680
12.	Tom Izzo	Michigan State	661
13.	Greg Kampe	Oakland	660
14.	Mark Few	Gonzaga	653
15.	Steve Alford	Nevada	634
16.	Jay Wright	Villanova	633
17.	Bob McKillop	Davidson	629
18.	Brue Pearl	Auburn	624
List inclu	ides games played thr	ough Feb. 19, 2022	

Wichita State and UConn along the way. Following that run, Larrañaga was selected the 2006 Clair Bee National Coach of the Year.

Larrañaga built the George Mason program into a perennial contender in the highlyregarded Colonial Athletic Association, winning more games than any other coach in program and conference history (273) en route to three conference titles (1999, 2001, 2008).

In 2006, Larrañaga became the first coach at a mid-major school to take his team to the Final Four in 27 years and earned the CAA's first NCAA tournament at-large berth in 20 years. Along the way, he led Mason to a school record in wins, its first-ever national ranking, its first-ever appearance in the Top 10 and its first wins over Top 10 teams.

Larrañaga served as the head coach at Bowling Green for 11 seasons (1986-1997) and at Division II American International for two seasons (1977-79).

At Bowling Green, he made an immediate impact in his first season. In 1986-87, the Falcons were the nation's most improved team under a first-year head coach that took over a program with a losing record, posting a 15-14 record for an eight-game improvement over the previous season. Larrañaga went on to record a 170-144 mark in 11 years at Bowling Green, earning 1997 Mid-American Conference Coach of the Year honors after leading Bowling Green to a 22-10 record, a conference regular season co-championship and a berth in the NIT. The 22 victories were the most by a Bowling Green team in 47 years and the 13 conference wins were the second- highest total in BGSU history.

Larrañaga's 170 victories at Bowling Green ranked second all-time on the Falcons' coaching list and he was only the second coach to record consecutive postseason appearances. Larrañaga led his squad to NIT berths in 1990 (18-11) and again in 1991 (17-13), the first time the Falcons enjoyed back-to-back postseason appearances since the early '60s. Bowling Green won better than 60 percent of its games in Larrañaga's last four years, recording a 70-44 mark during that stretch. The Falcons finished fourth or better in the MAC in five of Larrañaga's 11 seasons and he is among the winningest coaches in MAC history.

Larrañaga received his first head coaching position in 1977 when he was named to the post at American International, a Division II program in Springfield, Mass. Taking over a team that had suffered through five consecutive losing seasons prior to his arrival, Larrañaga turned AIC into a winning program in his first year and compiled a 28-25 mark in two seasons.

Larrañaga's first coaching opportunity came at Davidson College from 1971-76, serving as an assistant coach to Terry Holland. Davidson captured three Southern Conference regular-season championships and an NIT berth in his five years there, and he compiled a 47-12 record doubling as the freshman team coach. In 1976, he left Davidson and spent one season as player-coach for the Geronemo Basketball Club in Belgium.

at the University of Virginia in April 1979. An assistant coach under Holland at UVA for seven seasons from 1979-86, he helped the Cavaliers reach the NCAA Final Four on two occasions

(1981 and 1984), finish in the top five of the AP and UPI polls and average more than 24 victories per season.

The Cavaliers were 169-62, won three regular-season Atlantic Coast Conference championships and made four NCAA Tournament appearances in that span. Virginia also made a pair of NIT appearances, winning the NIT Championship in 1980. Larrañaga was on the staff during the careers of three-time National Player of the Year Ralph Sampson and NBA first-round draft choice Olden Polynice.

A 1971 graduate of Providence College with a degree in economics, Larrañaga was a four-year letterman for the Friars. As the team captain in his senior season, he led Providence to a 20-8 record and an NIT appearance. He graduated as the school's fifth all-time leading scorer with 1,258 points and was selected in the sixth round of the draft by the Detroit Pistons of the National Basketball Association. He was the team's top scorer as a sophomore and junior and was named New England's Division I Sophomore of the Year in 1969. He was inducted into the Providence College Hall of Fame in 1991.

Larrañaga and his wife, Liz, have two sons and four grandchildren. Their son, Jay, played for his father at Bowling Green, was the head coach of the NBDL's Erie Bayhawks and is now an assistant coach with the Boston Celtics. Jon was a member of his father's George Mason teams from 1999-2003, earning first team Academic All-America honors for NCAA Division I-AAA schools.

	NAGA YEAR	Overall	Conf.		Post-
Year	School	W-L	W-L	Finish	Season
1977-78	American Int'l	14-13			
1978-79	American Int'l	13-13			
1986-87	Bowling Green	15-14	10-6	3	
1987-88	Bowling Green	12-16	7-9	t-5	
1988-89	Bowling Green	13-15	6-10	t-6	
1989-90	Bowling Green	18-11	9-7	t-3	NIT 0-1
1990-91	Bowling Green	17-13	9-7	t-4	NIT 0-1
1991-92	Bowling Green	14-15	8-8	5	
1992-93	Bowling Green	11-16	8-10	t-6	
1993-94	Bowling Green	18-10	12-6	t-2	
1994-95	Bowling Green	16-11	10-8	t-5	
1995-96	Bowling Green	14-13	9-9	t-6	
1996-97	Bowling Green	22-10	13-5	t-1	NIT 0-1
1997-98	George Mason	9-18	6-10	6	
1998-99	George Mason	19-11	13-3	1	NCAA 0-1
1999-2000	George Mason	19-11	12-4	t-1	
2000-01	George Mason	18-12	11-5	3	NCAA 0-1
2001-02	George Mason	19-10	13-5	2	NIT 0-1
2002-03	George Mason	16-12	11-7	4	
2003-04	George Mason	23-10	12-6	3	NIT 2-1
2004-05	George Mason	16-13	10-8	6	
2005-06	George Mason	27-8	15-3	t-1	NCAA 4-1
2006-07	George Mason	18-15	9-9	5	
2007-08	George Mason	23-11	12-6	2	NCAA 0-1
2008-09	George Mason	22-11	13-5	2	NIT 0-1
2009-10	George Mason	17-15	12-6	4	CIT 0-1
2010-11	George Mason	27-7	16-2	1	NCAA 1-1
2011-12	Miami	20-13	9-7	t-4	NIT 1-1
2012-13	Miami	29-7	15-3	1	NCAA 2-1
2013-14	Miami	17-16	7-11	10	
2014-15	Miami	25-13	10-8	t-6	NIT 4-1
2015-16	Miami	27-8	13-5	t-2	NCAA 2-1
2016-17	Miami	21-12	10-8	t-7	NCAA 0-1
2017-18	Miami	22-10	11-7	t-3	NCAA 0-1
2018-19	Miami	14-18	5-13	t-11	
2019-20	Miami	15-16	7-13	t-10	n/a (COVID
2020-21	Miami	10-17	4-15		
2021-22	Miami	19-8	11-5		
-	Overall	689-472	368-2	59	16-18

NBA PLAYERS/DRAFTEE	S COACHED
Name	School
Lance Blanks	Virginia
Frank Booker	Bowling Green
Bruce Brown Jr.	Miami
Rick Carlisle	Virginia
Antonio Daniels	Bowling Green
Dewan Hernandez	Miami
DeQuan Jones	Miami
Jeff Jones	Virginia
Andrew Kennedy	Virginia
Jeff Lamp	Virginia
Shane Larkin	Miami
Lewis Latimore	Virginia
Sheldon Mac	Miami
Trey McKinney Jones	Miami
Jason Miskiri	George Mason
Olden Polynice	Virginia
Lee Raker	Virginia
Davon Reed	Miami
Ralph Sampson	Virginia
Tom Sheehey	Virginia
Clinton Venable	Bowling Green
Lonnie Walker IV	Miami
Othell Wilson	Virginia

After his two-year stint at American International, Larrañaga was reunited with Holland

STUDENT-ATHLETE HONORS AT MIAMI

#### One All-American

One USBWA All-District IV selection One Basketball Times All-District honoree One ACC Player of the Year One ACC Defensive Player of the Year One ACC Skip Prosser Award winner (ACC scholar-athlete of the year) One ACC Tournament MVP Two ACC All-Rookie Team members Four Preseason All-ACC honorees Five NABC Honors Court designees Six ACC-All-Defensive Team members Seven ACC All-Tournament team honorees Eight ACC Rookie of the Week selections Eight ACC Player of the Week choices Eight NBA players (five drafted) 16 All-ACC honorees

#### PRIOR TO MIAMI

**Two All-Americans** 

Two MAC Freshman of the Year designees Three Dean Ehlers Award winners (CAA player who best meets criteria of academic achievement, leadership and community service) Four MAC All-Freshman Team selections Eight CAA All-Rookie Team honorees Nine CAA All-Defensive Team picks 12 All-MAC honorees 28 All-Colonial Athletic Association selections



# HARLOND BEVERLY



THIRD-YEAR SOPHOMORE | GUARD | 6-5 | 195

#### Detroit, Mich. | Montverde Academy (Fla.)

2021-22

R

4

0

Opposition Canicius

Florida A&M

vs. Alabama

at Penn State

vs. Fordham

Wake Forest

at Duke at Florida State

North Carolina Florida State at Virginia Tech

at Georgia Tech

Notre Dame at Virginia Georgia Tech at Wake Forest

at Louisville

Virginia at Pittsburgh

at Syracuse

Virginia Tech at Boston College

Clemson Lipscomb

Stetson NC State

Syracuse

at Florida Atlantic

vs. Dayton vs. North Texas

- 20-Point Games: One (zero in 2021-22)

- 10-Point Games: 13 (zero in 2021-22)
 - Five-Assist Games: Eight (zero in 2021-22)

Double-Doubles: One (zero in 2021-2)

- Size, skill and versatility give Miami the flexibility to play him at multiple

positions on both offense and defense

- Brings experience and a genuine, youthful enthusiam to the team; fun for everyone to be around and play basketball with

- Has the capability to develop into an elite defender and defensive rebounder at the guard spot

 Logged 20 points on 7-of-12 shooting in 40 minutes of action against NC State (2/5/20), becoming the first Miami freshman to tally 20 points in a game since 1/27/18 when Lonnie Walker IV had 23 versus Florida State

 Became the fifth Miami true freshman-then-11th total showing-with a 20-point game in the program's ACC era (2004-05 to present), joining Lonnie Walker IV (three), Bruce Brown, Jr., (three), Durand Scott (three) and Dwavne Collins (one)

- Grabbed eight-plus rebounds in four of the first seven games of 2020-21, including each of the first three, after posting a high of seven in 2019-20

- Connected on multiple 3-pointers in consecutive ACC games, at No. 24/ RV Virginia Tech (12/29/20) and against Clemson (1/2/21), after making one or zero in each of the first 21 league games of his career

 Totaled a career-high nine assists at Wake Forest (1/30/21), good for the top mark by a Hurricane since Chris Lykes logged the same amount on 3/8/19 at Virginia Tech

- After appearing in the first 50 games of his career, announced on 2/20/21 as out indefinitely due to a lingering back injury and then, on

2/27/21, ruled out for the rest of the season, missing the final eight games

- In 2020-21, became the 13th ACC player–14th occurrence-over the last 15 years to average 4.5 points, 3.3 assists and 1.5 steals per game, including the fourth freshman or sophomore, alongside Florida State's Trent Forrest (2017-18), NC State's Dennis Smith Jr. (2016-17) and NC State's Lorenzo Brown (2011-12)

- Ruled out for the remainder of the 2021-22 season on 12/27/21 due to back surgery for a lingering injury that prematurely ended his 2020-21 campaign and limited him to just four games this season

As a Sophomore (2020-21): Season did not count towards eligibility due to COVID-19 pandemic ... Played in 19 games, starting 15, before missing the final eight contests due to a lingering back injury ... Averaged 6.7 points, 4.5 rebounds, 3.3 assists and 1.5 steals per game... Paced the Hurricanes in both assists and steals average, as well as ranked fifth in rebounding ... One of four Power Five players in the nation to average 4.5 rebounds, 3.3 assists and 1.5 steals per game, alongside Oklahoma State's Cade Cunningham, Alabama's Herb Jones and Kansas' Marcus Garrett ... Posted the most single-game assists (nine) by a Hurricane since Chris Lykes on 3/8/19... If eligible, would have placed sixth in the ACC in steals per game and No. 12 in assists per game ... Finished No. 15 in ACC-only play with 2.93 assists per game ... Tallied double-digit points four times, five-plus rebounds on six occasions, five-plus assists in four outings and multiple steals 10 times, as well as notched one double-double ... Led Miami in assists in a team-best 10 outings, in steals on a co-team-high seven occasions and in both rebounding and blocks thrice ... Recorded Miami's top single-game assist mark (nine) ... Compiled his first double-double with an 11-point, career-high 11-rebound outing in the season opener against North Florida (11/29), adding three steals ... Grabbed eight boards versus Stetson (12/4) ... Entered the starting lineup for the win over Purdue (12/8), notching nine points, nine rebounds, six assists, four steals and two steals... Grabbed eight boards versus Stetson (12/4) ... Entered the starting lineup for the win over Purdue (12/8), notching nine points, nine rebounds, six assists and two steals... Grabbed eight boards versus, four assists and two steals against FGCU (12/12) ... Finished with a season-high 14 points, nine rebounds, six assists, dour steals... Grabbed eight boards versus, four assists and two steals against FGCU (12/12) ... Finished with a Season opener against North Florida (11/29), adding thre

As a Freshman (2019-20): One of three Hurricanes to play in all 31 games, earning five starts ... Averaged 7.2 points, 2.3 rebounds and 2.3 assists, second on the team, across 19.9 minutes per game ... Seventh of eight Miami freshmen (six true) with a 20-point game in the ACC era, including the first since Lonnie Walker IV on 1/27/18 ... Thed for the fifth-most minutes (40) in a contest by a Miami freshman in the ACC era ... First Miami freshman with a five-assist game since Chris Lykes on 1/31/18 ... Amassed three of the team's six, six-assist games and tied for the second-most made free throws (eight) in a contest by a Hurricane ... Logged double-digit points nine times, five-plus rebounds in three appearances and multiple steals on five occasions, while playing 30-plus minutes in four affairs ... Led Miami with four five-assist performances and with 71 total assists ... Paced the Hurricanes twice each in scoring and rebounding ... Scored nine points against fifth-ranked Louixille (11/5) in his college debut ... Notched 14 points and four assists versus Florida Atlantic (11/8), finishing 6-of-9 from the floor and 2-of-3 beyond the arc ... Posted 15 points on 6-of-11 shooting, adding four assists, in his first road game, a win at UCF (11/12) ... Notched 10 points and went 2-of-4 from deep against Quinnipiac (11/16) ... Scored 12 points and went 6-of-8 at the line versus Alabama A&M (12/14) ... Dished out a season-best six assists versus Coppin State (12/21) ... Limited to three minutes at No. 13/11 Louisville (1/7) due to upper back spasms ... Posted five assists and a season-

2020-21				2019-20				
<b>Opposition</b>	Р	R	Α	<b>Opposition</b>	Р	R	Α	
North Florida	11	11	2	Louisville	9	1	2	
Stetson	5	8	6	Florida Atlantic	14	3	4	
Purdue	9	9	6	at UCF	15	1	4	
FGCU	9	5	4	Quinnipiac	10	3	3	
Pittsburgh	9	4	3	vs. Missouri State	6	1	1	
Jacksonville	5	4	3	vs. Florida	2	2	1	
at Virginia Tech	14	9	6	vs. UConn	7	3	3	
Clemson	10	3	3	at Illinois	2	0	0	
North Carolina	9	2	2	Alabama A&M	12	4	3	
at NC State	6	4	3	vs. Temple	6	0	1	
at Boston College	10	5	2	Coppin State	3	4	6	
Louisville	5	4	2	at Clemson	3	3	1	
at Syracuse	3	3	3	Duke	6	1	1	
Notre Dame	0	1	2	at Louisville	2	0	0	
at Florida State	5	3	0	Pittsburgh	6	1	5	
at Wake Forest	4	3	9	at NC State	6	0	0	
Duke	8	4	2	Florida State	8	3	3	
Virginia Tech	4	1	1	at Duke	0	2	3	
at Notre Dame	2	3	3	at North Carolina	9	3	2	
Georgia Tech	-	-	-	Virginia Tech	13	4	6	
Florida State	-	-	-	at Pittsburgh	11	5	2	
at Clemson	-	-	-	NC State	20	3	3	
at Virginia	-	-	-	at Florida State	14	2	1	
Boston College	-	-	-	Boston College	9	7	6	
vs. Pittsburgh	-	-	-	Wake Forest	2	2	3	
vs. Clemson	-	-	-	at Virginia Tech	0	1	2	
vs. Georgia Tech	-	-	-	at Notre Dame	12	6	3	
				at Georgia Tech	6	1	0	
				Virginia	6	2	1	
				Syracuse	6	2	1	
				vs. Clemson	0	1	0	

Points	
Career:	20, vs. NC State, 2/5/20
Season:	2~, vs. Dayton, 11/25/21
ACC:	20, vs. NC State, 2/5/20
Reboun	
Career:	11, vs. North Florida, 11/29/20
	4, vs. Canisius, 11/9/21
ACC:	9, at Virginia Tech, 12/29/20
Assists	
Career:	9, at Wake Forest, 1/30/21
Season:	
ACC:	
	9, at Wake Forest, 1/30/21
Steals	1 Durdus 10/0/00
	4, vs. Purdue, 12/8/20
	2, vs. UCF, 11/13/21
ACC:	<u> </u>
Blocked	
Career:	2*, at Notre Dame, 2/14/21
Season:	
ACC:	2*, at Notre Dame, 2/14/21
Field Go	als Made
Career:	7, vs. NC State, 2/5/20
Season:	7, vs. NC State, 2/5/20 1~, vs. Dayton, 11/25/21
ACC:	7, vs. NC State, 2/5/20
Field Go	al Attempts
Career.	14 vs. North Carolina 1/5/21
Season.	3~, vs. Dayton, 11/25/21
ACC:	14, vs. North Carolina, 1/5/21
	Field Goals Made
	2*, vs. Clemson, 1/2/21
Season:	
	2*, vs. Clemson, 1/2/21
	Field Goal Attempts
	7, at Pittsburgh, 2/2/20
	1~*, vs. Dayton, 11/25/21
ACC:	7, at Pittsburgh, 2/2/20
Free Th	rows Made
Career:	8, at Florida State, 2/8/20
Season:	N/A
ACC:	8, at Florida State, 2/8/20
	row Attempts
Career:	
Season:	
ACC:	10, at Florida State, 2/8/20
Minutes	
	40, vs. NC State, 2/5/20
	12, vs. Canisius, 11/9/21
ACC:	40, vs. NC State, 2/5/20

BEVERLY CAREER / SEASON HIGHS

Points

\* Recorded more than once with most recent listed ~ Regular season game at neutral site

high two blocks against Pittsburgh (1/12) ... Scored nine points in 35 minutes in his first start, a road affair at North Carolina (1/25) ... Tallied 13 points, including six in the final 42 econds, plus fied season highs in both assits (six) and steals (three), against Virginia Tech (1/28) in his first home start ... Logged 11 points and five boards in 35 minutes at Pittsburgh (2/2) ... Scored a season-high 20 points against NC State (2/5), finishing 7-of-12 from the floor and 5-of-6 at the line while playing all 40 minutes, also setting season bests in made field goals and minutes ... Scored 14 points at eighth-ranked Florida State (2/8), setting season highs in free throws made (eight) and attempted (10) ... Stuffed the stat sheet with nine points, a season-high six sease as a season-high-tying six assists and two steals against Boston College (2/12), while making all of his shots from the field and the line ... Compiled 12 points on 6-of-12 shooting and a co-season-high six steals at Notre Dame (2/23).

High School: Graduated from Montverde Academy (Fla.) ... Consensus four-star recruit ... Tabbed as the No. 42 prospect nationally by Rivals, including ninth among shooting guards ... Ranked No. 69 in the country by 247Sports and No. 55 by ESPN ... Averaged 14.0 points per game in his lone year at Montverde, aiding the team to a 22-3 record and a No. 4 spot in the USA TODAY Super 25 Expert Rankings ... Scored a team-high 23 points in the GEICO Nationals semifinals against national champion IMG Academy ... Led Southfield Christian (Mich.) to the Class D state championship during his junior season, tallying 23 points, seven rebounds, four assists, eight blocks and six steals in the title game ... Earned Associated Press Class D Player of the Year honors after averaging 16 points, six rebounds, six assists and three steals per game ... Helped his team to the Class D semifinals as a sophomore ... Attended University of Detroit Jesuit as a freshman and scored 51 points in a junior varsity game ... Former Montverde basketball players include Precious Achiuwa, RJ Barrett, Joel Embild, Luc Richard Mbah a Moute, D'Angelo Russell and Ben Simmons ... Roommate of Achiuwa, now with the Toronto Raptors, during their year together at Montverde.

Personal: Full name is Harlond Terrill Beverly ... Goes by "H" ... Born May 31, 2001 ... Parents are Clayton and Rebecca Holmes ... Father works for an energy company and mother works in a senior citizen community ... Has a younger sister, Madison ... First cousin once removed is Jon Berti of the Miami Marlins ... Majoring in sport administration with a minor in sociology ... Favorite athlete is CJ McCollum ... Best sports memory is playing in the 2019 GEICO Nationals. Committed to Miami over Georcia Indiana Kanassa and Michiana State

Committee i	o mian	10001	Geolyia,	inulana, N	ansas ai	iu micriiga	an olale.																		
CAREER	STAT	ISTIC	CS		Total			3-Po	int		Free	Throws	s		Rebo	ounds							Sco	ring	
Year	GP	GS	Min	Avg	FG	FGA	Pct	FG	FGA	Pct	FT	FTA	Pct	Off	Def	Tot	Avg	PF	FO	Ast	TO	Blk	Stl	Pts	Avg
2019-20	31	5	617	19.9	85	210	.405	14	64	.219	40	54	.741	11	60	71	2.3	48	0	71	69	6	21	224	7.2
2020-21	19	15	545	28.7	51	154	.331	7	47	.149	19	47	.404	6	80	86	4.5	32	0	62	52	6	29	128	6.7
2021-22	4	0	37	9.3	1	7	.143	0	2	.000	0	0	.000	1	6	7	1.8	5	0	5	2	0	2	2	0.5
TOTAL	54	20	1199	22.2	137	371	.369	21	113	.186	59	101	.584	18	146	164	3.0	85	0	138	123	12	52	354	6.6



## DENG GAK



FIFTH-YEAR REDSHIRT JUNIOR | FORWARD | 6-11 | 220

### Sydney, Australia | Blair Academy (N.J.)

- Height and length are exaftly what the Hurricanes need to protect the rim when the defense breaks down

- Offensive game is steadily improving and has expanded his shooting range

- Played in just 15 games over his first three years at Miami after redshirting in 2017-18 and then suffering early season-ending injuries in each of the next two campaigns

- Missed the final 24 games of 2018-19 due to a left knee injury

- Missed the last 24 contests of 2019-20 due to a right knee injury sustained in practice - Grabbed five rebounds, the third-most of his career, against Purdue (12/8/20) and earned

credit from Jim Larrañaga as a key cog in Miami's rally to victory after trailing by 20 points

- At Wake Forest (1/30/21), set or tied a career high in minutes for the third straight game, notching a new top mark of 29, while also making his first collegiate 3-pointer

- Made his fourth collegiate start, including his first of 2021-22, against NC State (12/29/21) and played a then-season-high 16 minutes in the win

- Earned a second straight start in the victory over Wake Forest (1/1/22) and set new season highs in points (five), minutes (21) and made field goals (two), while matching his top mark in rebounds (four), as well as logging a block and a steal

As a Redshirt Junior (2020-21): Season did not count towards eligibility due to COVID-19 pandemic ... Played in 25 of 27 contests, earning two starts ... Averaged 2.2 points and 3.1 rebounds per game ... Logged 14 blocked shots, third-most on the team, and 19 offensive rebounds, good for fifth-most among Hurricanes ... Grabbed five-plus rebounds eight times, including in five of the final eight games ... Paced the team in blocks five times and in steals once ... Pulled down five rebounds to help Miami rally from a 20-point deficit and beat Purdue (12/8) ... Scored a career-high eight points on 4-of-4 shooting, a career best in makes, in his first ACC road game, at No. 24/RV Virginia Tech (12/29) ... Totaled five boards versus North Carolina (1/5) ... Did not play at Boston College (1/12) because of his left knee ... Amassed six points, a co-team-high five rebounds and a career-high three steals in 20 minutes against Notre Dame (1/24) ... Blocked two shots in 25 minutes of action at No. 16 Florida State (1/27) ... Earned the start at Wake Forest (1/30) and played a career-high 29 minutes, scoring seven points on 3-of-4 shooting, including connecting on his first collegiate 3-pointer ... In the victory over Duke (2/1), tallied six points on 3-of-4 shooting, as well as a career-best two assists ... Notched six boards in 27 minutes against Georgia Tech (2/20) ... Pulled down five rebounds versus No. 11/9 Florida State (2/24) ... Started the regular season finale against Boston College (3/5) and grabbed five boards ... Compiled five rebounds in the first round of the ACC Tournament versus Pittsburgh (3/9) ... Grabbed five rebounds against Georgia Tech (3/11) in the ACC Tournament quarterfinals.

As a Redshirt Sophomore (2019-20): Played in the first seven affairs of the season before suffering a season-ending right knee injury in practice ... Averaged 1.7 points and 2.0 rebounds in 12.0 minutes per game ... Returned to action in the season opener against fifth-ranked Louisville (11/5), recording two rebounds, two blocks and two steals ... Scored four points in the victory at UCF (11/12) ... Notched four points in a matchup with his brother, Gorjok, of Florida (11/22) at the Charleston Classic ... Played a career-high 20 minutes against UConn (11/24) at the Charleston Classic in his final outing of the season.

As a Redshirt Freshman (2018-19): Played in eight games, including making one start ... Suffered season-ending left knee injury on Dec. 1 against Yale ... Played at least 11 minutes off the bench in each of his eight games ... Recorded six rebounds and three blocks in 14 minutes of action in his Miami debut against Lehigh (11/9) ... Scored first college points in win over Stephen F. Austin (11/13) ... Made first college start against Yale (12/1), scored five points in season-high 19 minutes.

2021-22				2020-2
Opposition	Р	R	Α	Opposition
Canisius	-	-	-	North Florida
UCF	2	0	0	Stetson
at Florida Atlantic	0 2	0 1	0 0	Purdue FGCU
Florida A&M vs. Dayton	2	0	0	Pittsburgh
vs. North Texas	0	1	0	Jacksonville
vs. Alabama	2	1	0	at Virginia Tech
at Penn State	-	1	-	Clemson
Clemson	2	0	0	North Carolina
Lipscomb	0	0	0	at NC State
vs. Fordham	2	4	0	at Boston College
Stetson	0	0	1	Louisville
NC State	2	1	1	at Syracuse
Wake Forest	5	4	0	Notre Dame
Syracuse	0	0	0	at Florida State
at Duke	0	0	0	at Wake Forest
at Florida State	0	0	0	Duke
North Carolina Florida State	0 0	1 1	1	Virginia Tech
			0	at Notre Dame
at Virginia Tech at Georgia Tech	-	-	-	Georgia Tech Florida State
Notre Dame	0	0	0	at Clemson
at Virginia	2	1	Ő	at Virginia
Georgia Tech	0	0	õ	Boston College
at Wake Forest	2	1	1	vs. Pittsburgh
at Louisville	-	-	-	vs. Clemson
Virginia	-	-	-	vs. Georgia Tech
at Pittsburgh	-	-	-	-
Virginia Tech	-	-	-	
at Boston College	-	-	-	
at Syracuse	-	-	-	
			_	
2019-20 Opposition	P	R	A	2018-1 Opposition
2019-20 Opposition Louisville	P 0	<i>R</i> 2	<u>A</u> 0	2018-1 Opposition Lehigh
Opposition	0 0	2 0		Opposition
Opposition Louisville	0 0 4	2 0 2	0	Opposition Lehigh
Opposition Louisville Florida Atlantic at UCF Quinnipiac	0 0 4 4	2 0 2 4	0 0 0 0	Opposition Lehigh Stephen F. Austin Bethune-Cookman vs. La Salle
Opposition Louisville Florida Atlantic at UCF Quinnipiac vs. Missouri State	0 0 4 4 0	2 0 2 4 0	0 0 0 0	Opposition Lehigh Stephen F. Austin Bethune-Cookman vs. La Salle vs. Fresno State
Opposition Louisville Florida Atlantic at UCF Quinnipiac vs. Missouri State vs. Florida	0 4 4 0 4	2 0 2 4 0 3	0 0 0 0 0	Opposition Lehigh Stephen F. Austin Bethune-Cookman vs. La Salle vs. Fresno State vs. Seton Hall
Opposition Louisville Florida Atlantic at UCF Quinnipiac vs. Missouri State vs. Florida vs. UConn	0 4 4 0 4 0	2 0 2 4 0 3 3	0 0 0 0	Opposition Lehigh Stephen F. Austin Bethune-Cookman vs. La Salle vs. Fresno State vs. Seton Hall Rutgers
Opposition Louisville Florida Atlantic at UCF Quinnipiac vs. Missouri State vs. Florida vs. UConn at Illinois	0 4 4 0 4 0 -	2 0 2 4 0 3 3	0 0 0 0 0	Opposition Lehigh Stephen F. Austin Bethune-Cookman vs. La Salle vs. Fresno State vs. Seton Hall Rutgers vs. Yale
Opposition Louisville Florida Atlantic at UCF Quinnipiac vs. Missouri State vs. IConn at Illinois Alabama A&M	0 4 4 0 4 0 -	2 0 2 4 0 3 3	0 0 0 0 0	Opposition Lehigh Stephen F. Austin Bethune-Cookman vs. Ia Salle vs. Fresno State vs. Seton Hall Rutgers vs. Yale at Penn
Opposition Louisville Florida Atlantic at UCF Quinnipiac vs. Missouri State vs. Florida vs. UConn at Illinois Alabama A&M vs. Temple	0 4 4 0 4 0 -	2 0 2 4 0 3 3 -	0 0 0 0 0	Opposition Lehigh Stephen F. Austin Bethune-Cookman vs. La Salle vs. Fresno State vs. Seton Hall Rutgers vs. Yale at Penn Houston Baptist
Opposition Louisville Florida Atlantic at UCF Quinnipiac vs. Florida vs. Florida vs. UConn at Illinois Alabama A&M vs. Temple Coppin State	0 4 4 0 4 0 - -	2 0 2 4 0 3 - - -	0 0 0 0 1 - -	Opposition Lehigh Stephen F. Austin Bethune-Cookman vs. La Salle vs. Fresno State vs. Seton Hall Rutgers vs. Yale at Penn Houston Baptist Florida Atlantic
Opposition Louisville Florida Atlantic at UCF Quinnipiac vs. Hisooun State vs. Florida vs. UConn at Illinois Alabama A&M vs. Temple Coppin State at Clemson	0 4 4 0 4 0 - -	2 0 2 4 0 3 - -	0 0 0 0 0	Opposition Lehigh Stephen F. Austin Bethune-Cookman vs. La Salle vs. Fresno State vs. Seton Hall Rutgers vs. Yale at Penn Houston Baptist Florida Atlantic Campbell
Opposition Louisville Florida Atlantic Torida Atlantic Quimipiac vs. Florida vs. UConn at Illinois Alabama A&M Vs. Temple Coppin State at Clemson Duke	0 4 4 0 4 0 - -	2 0 2 4 0 3 - -	0 0 0 0 1 - -	Opposition Lehigh Stephen F. Austin Bethune-Cookman vs. La Salle vs. Fresno State vs. Seton Hall Rutgers vs. Yale at Penn Houston Baptist Florida Atlantic Campbell NC State
Opposition Louisville Florida Atlantic at UCF Quinnipiac vs. Missoun State vs. JUConn at Illinois Alabama A&M vs. Temple Coppin State at Clemson Duke at Louisville	0 4 4 0 4 0 - -	2 0 2 4 0 3 3 - - - - - -		Opposition Lehigh Stephen F. Austin Bethune-Cookman vs. La Salle vs. Fresno State vs. Seton Hall Rutgers vs. Yale at Penn Houston Baptist Florida Atlantic Campbell NG State at Louisville
Opposition Louisville Finida Atlantic Finida Atlantic Tonida Atlantic At UCF Quinniplac vs. Missouri State s.s. UConn at Illinois Alabama A&M Asa Temple Coppin State at Clemson Duke at Louisville Pittsburgh	0 4 4 0 4 0 - -	2 0 2 4 0 3 3 - - - - - -		Opposition Lehigh Stephen F. Austin Bethune-Cookman vs. La Salle vs. Fresno State vs. Seton Hall Rutgers vs. Yale at Penn Houston Baptist Florida Atlantic Campbell NC State at Louisville at Florida State
Opposition Louisville Florida Atlantic at UCF Quinnipiac vs. Missoun State vs. JUConn at Illinois Alabama A&M vs. Temple Coppin State at Clemson Duke at Louisville	0 4 4 0 4 0 - -	2 0 2 4 0 3 3 - - - - - -	000001	Opposition Lehigh Stephen F. Austin Bethune-Cookman vs. La Salle vs. Fresno State vs. Seton Hall Rutgers vs. Yale at Penn Houston Baptist Florida Atlantic Campbell NG State at Louisville
Opposition Louisville Florida Atlantic at UCF Quinnipiac vs. Missouri State vs. VicConn at Illinois Akabama A&M vs. Temple Coopin State at Clemson Duke at Louisville Pittsburgh at NC State	0 4 4 0 4 0 - -	2 0 2 4 0 3 3 - - - - - -		Opposition Lehigh Stephen F. Austin Bethune-Cookman vs. La Salle vs. Fresno State vs. Seton Hall Rutgers vs. Yale at Penn Houston Baptist Florida Atlantic Campbell NC State at Louisville at Florida State Wake Forest
Opposition Louisville Florida Atlantic at UCF Quinnipiac vs. Missouru State vs. Florida vs. UConn at Illinois Akabama A&M vs. Temple Coppin State at Comson Duke at Louisville Phttsburgh at NC State Florida State	0 4 4 0 4 0 - -	2 0 2 4 0 3 3 - - - - - -	000001	Opposition Lehigh Stephen F. Austin Bethune-Cookman vs. La Salle vs. Fresno State vs. Seton Hall Rutgers vs. Yale at Penn Houston Baptist Florida Atlantic Campbell NC State at Louisville at Florida State Wake Forest North Carolina
Opposition Louisville Florida Atlantic at UCF Quinnipiac vs. Missoun State vs. Storda Vs. Storna Alabama A&M Alabama A&M Alaba	0 4 4 0 4 0 - -	2 0 2 4 0 3 3 3 - - - - - - - - - - - - - -		Opposition Lehigh Stephen F. Austin Bethune-Cockwan ws. La Salle ws. Seton Hall Rutgers ws. Yale at Penn Houston Baptist Florida Atlantic Campbell NC State at Louisville at Florida State Wake Forest North Carolina at Syracuse
Opposition Louisville Florida Atlantic at UCF Quinnipiac vs. Missouri State vs. Scorn State vs. UConn at Illinois Alabama A&M Alabama A&M	0 4 4 0 4 0 - -	2 0 2 4 0 3 3 3 - - - - - - - - - - - - - -		Opposition Lehigh Stephen F. Austin Bethune-Cookman vs. La Salle vs. Fresno State vs. Seton Hall Rutgers vs. Yale at Penn Houston Baptist Florida Atlantic Campbell NC State at Louisville at Louisville at Louisville at State North Carolina at Syracuse Florida State Virginia Tech virginia
Opposition Louisville Florida Atlantic tat UCF Quinnipiac vs. Missouru State vs. Florida vs. UConn tat Illinois Akabama A&M vs. Temple Coppin State at Colemson Duke at Nort State Florida State at North Carolina Virginia Tech at North Carolina Virginia Tech at Pittsburgh VS State	0 4 4 0 4 0 - -	2 0 2 4 0 3 3 3 - - - - - - - - - - - - - -		Opposition Lehigh Stephen F. Austin Bethune-Cookman vs. La Salle vs. Fresno State vs. Seton Hall Rutgers vs. Yale at Penn Houston Baptist Florida Atlantic Campbell NC State at Louisville at Florida State Wake Forest North Carolina at Styracuse Florida State Virginia Tech at Virginia
Opposition Louisville Florida Atlantic at UCF Quinnipiac vs. Missouri State vs. VicConn at illinois Alabama A&M vs. Temple Coopin State at Clemson Duke at Louisville Pittsburgh at NC State at NC state at NC state at NC virginia Tech at NC state at Roirds State	0 4 4 0 4 0 - -	2 0 2 4 0 3 3 - - - - - - - - - - - - - - - - -		Opposition Lehigh Stephen F. Austin Bethune-Cockhar vs. La Salle vs. Fresno State vs. Seton Hall Rufgers vs. Yale at Penn Houston Baptist Florida Atlantic Campbell NC State at Louisville at Florida State Wake Forest North Carolina at Syracuse Florida State Virginia Tech at Virginia Noftre Dame at North Carolina
Opposition Louisville Florida Atlantic at UCF Quinnipiac vs. Missoun State vs. Jossoun State vs. Florida vs. UConn at Illinois Akabama AAM vs. Temple Coopin State at Clemson Duke at Louisville At Louisville At CS state at Out at North Carolina Virginia Tech at North Carolina Virginia Tech at Pintsburgh NC State at Florida State Soston College	0 4 4 0 4 0 - -	2 0 2 4 0 3 3 - - - - - - - - - - - - - - - - -		Opposition Lehigh Stephen F. Austin Bethune-Cookman vs. La Salle vs. Fresno State vs. Seton Hall Rutgers vs. Yale at Penn Houston Baptist Florida Atlantic Campbell NG State Tlorida Atlantic Campbell NG State Tlorida State Virginia Tech at Virginia State Dares North Carolina At Virginia Notre Dame at North Carolina Clemson
Opposition Louisville Florida Atlantic at UCF Quinnipiac vs. Missoun State vs. Storda vs. UConn at lillinois Alabama A&M Alabama A&M Alabama A&M Alabama A&M Alabama A&M Coppin State at Colisville Phitsburgh at NC State at Duke at Not State at Duke at Not State at Duke Costate at Phitsburgh NC State at Phitsburgh NC State at Florida State at Florida State at Florida State at Florida State Boston College Wake Forest	0 4 4 0 4 0 - -	2 0 2 4 0 3 3 - - - - - - - - - - - - - - - - -		Opposition Lehigh Stephen F. Austin Bethune-Cookman vs. La Saile vs. Fresno State vs. Seton Hall Rutgers vs. Yale at Penn Houston Baptist Florida Atlantic Campbell NC State at Louisville at Florida State Wake Forest North Carolina State Virginia Tech at Virginia Tech at North Carolina Clemson at Boston Callege
Opposition Louisville Florida Atlantic at UCF Quinnipiac vs. Missouri State vs. Seronda vs. UConn at Illinois Alabama A&M Akabama A Akabama A Akababa A Akababa A Akababa Akababa Akababa Akababa Akababa Akababa Akababa Akababa	0 4 4 0 4 0 - -	2 0 2 4 0 3 3 - - - - - - - - - - - - - - - - -		Opposition Lehigh Stephen F. Austin Bethune-Cookman vs. La Salle vs. Fresno State vs. Seton Hall Rutgers vs. Yale at Pann Houston Baptist Florida Atlantic Campbell NG State at Louisville at Louisville at Louisville at State Virginia Tech State Virginia Tech at Virginia Notre Dame at North Carolina at Syracuse Florida State Virginia Tech at Virginia Notre Dame at North Carolina Clemson at Boston College Georgia Tech
Opposition Louisville Florida Atlantic at UCF Quinnipiac vs. Missoun State vs. Storda vs. UConn at lillinois Alabama A&M Alabama A&M Alabama A&M Alabama A&M Alabama A&M Coppin State at Colisville Phitsburgh at NC State at Duke at Not State at Duke at Not State at Duke Costate at Phitsburgh NC State at Phitsburgh NC State at Florida State at Florida State at Florida State at Florida State Boston College Wake Forest	0 4 4 0 4 0 -	2 0 2 4 0 3 3 3 - - - - - - - - - - - - - -		Opposition Lehigh Stephen F. Austin Bethune-Cookman vs. La Saile vs. Fresno State vs. Seton Hall Rutgers vs. Yale at Penn Houston Baptist Florida Atlantic Campbell NC State at Louisville at Florida State Wake Forest North Carolina State Virginia Tech at Virginia Tech at North Carolina Clemson at Boston Callege

PRA

4

0

2 0

4 4 3 5

R

4

7 1 3

6 3

0

2

5

Pittsburgh

at Virginia Tech vs. Wake Forest

vs. Virginia Tech

#### GAK CAREER / SEASON HIGHS Points Career: 8, at Virginia Tech, 12/29/20 Season: 5, vs. Wake Forest, 1/1/22 ACC: 8, at Virginia Tech, 12/29/20 Rebounds Career: 7~, vs. La Salle, 11/25/18 Season: 4\*, vs. Wake Forest, 1/1/22 ACC: 6, vs. Georgia Tech, 2/20/21 Assists Career: 2, vs. Duke, 2/1/21 Season: 1\*, at Wake Forest, 2/12/22 ACC. 2, vs. Duke, 2/1/21 Steals Career: 3, vs. Notre Dame, 1/24/21 Season: 1\*, at Wake Forest, 2/12/22 3, vs. Notre Dame, 1/24/21 ACC. Blocked Shots Career: 3, vs. Lehigh, 11/9/18 Season: 1\*, vs. Wake Forest, 1/1/22 ACC: 2\*, at Florida State, 1/27/21 Field Goals Made Career: 4, at Virginia Tech, 12/29/20 Season: 2, vs. Wake Forest, 1/1/22 ACC: 4, at Virginia Tech, 12/29/20 Field Goal Attempts Career: 6\*, vs. Notre Dame, 1/24/21 Season: 3, vs. Wake Forest, 1/1/22 ACC: 6, vs. Notre Dame, 1/24/21 3-Point Field Goals Made Career: 1, at Wake Forest, 1/30/21 Season: N/A ACC: 1, at Wake Forest, 1/30/21 3-Point Field Goal Attempts Career: 1\*,at Wake Forest, 1/30/21 0 Season: N/A ACC: 1, at Wake Forest, 1/30/21 Free Throws Made Career: 3~, vs. Yale, 12/1/18 Season: 2~\*, vs. Fordham, 12/12/21 2, vs. Clemson, 12/4/21 ACC: Free Throw Attempts Career: 4~, vs. Yale, 12/1/18 Season: 2~\*, vs. Fordham, 12/12/21 ACC: 2, vs. Clemson, 12/4/21 Minutes Career: 29, at Wake Forest, 1/30/21 Season: 21, vs. Wake Forest, 1/1/22 29, at Wake Forest, 1/30/21 ACC: \* Recorded more than once with most recent listed

~ Regular season game at neutral site

As a Freshman (2017-18): Redshirted and did not compete.

High School: Member of the 2017 Jordan Brand Classic Regional Team ... Ranked No. 91 nationally by ESPN, including No. 16 among power forwards and first in New Jersey ... Joined former Miami teammate Dejan Vasiljevic on the Australian U19 team, averaging 4.0 points, 4.1 rebounds and 0.7 blocks for the Emus at the 2015 FIBA World Championship ... Played high school basketball at Australia's Centre of Excellence before attending Blair Academy in New Jersey ... Other Blair grads include NBA players Luol Deng, Charlie Villanueva and Royal Ivey ... Played on the AAU circuit for the PSA Cardinals ... Pangos All-American Camp Top 30 Cream of the Crop Game ... Committed to Miami over Connecticut, Florida and Kansas.

Virginia

racuse

vs. Clemsor

Personal: Born May 12, 1998, in Cairo ... Moved to Australia at three months old ... Of Dinka descent ... Older brother, Gorjok, plays for ERA Nymburk in the Czech Republic after spending one year at California Baptist and four at Florida ... Younger brother, Akoldah, plays for the Illawarra Hawks of the NBL ... Moved to New Jersey in the fall of 2015 to begin his career at Blair Academy ... Earned a bachelor's degree from Miami in May 2021 after majoring in sociology with a minor in sport administration ... Currently pursuing a second bachelor's degree in liberal arts.

CAREER	STAT	ISTIC	CS		Tota			3-Po	oint		Free Throws Rebounds										Scoring				
Year	GP	GS	Min	Avg	FG	FGA	Pct	FG	FGA	Pct	FT	FTA	Pct	Off	Def	Tot	Avg	PF	FO	Ast	то	Blk	Stl	Pts	Avg
2017-18	DNF	C																							
2018-19	8	1	117	14.6	8	24	.333	0	1	.000	4	10	.400	16	17	33	4.1	15	0	5	3	9	1	20	2.5
2019-20	7	0	84	12.0	5	8	.625	0	0	.000	2	6	.333	4	10	14	2.0	7	0	1	2	4	4	12	1.7
2020-21	25	2	347	13.9	25	54	.463	1	4	.250	3	7	.429	19	59	78	3.1	25	0	5	12	14	8	54	2.2
2021-22	21	3	113	5.4	8	13	.615	0	0	.000	7	8	.875	6	10	16	0.8	11	0	4	1	2	2	23	1.1
TOTAL	61	6	661	10.8	46	99	.465	1	5	.200	16	31	.516	45	96	141	2.3	58	0	15	18	29	15	109	1.8

#### @CANESHOOPS GAME 28



## FILIPPOS GKOGKOS



THIRD-YEAR SOPHOMORE | GUARD | 6-3 | 195

#### Athens, Greece | International School of Bucharest (Romania)

- A brilliant student who brings an energetic personality to the team

- Solid shooter and ball-handler

- Six of the 11 minutes he played over his first two seasons as a Hurricane came against North Carolina (1/25/20) at the Dean E. Smith Center

As a Sophomore (2020-21): Season did not count towards eligibility due to COVID-19 pandemic ... Played in four games, all against conference foes ... Finished the year with one rebound in seven minutes of action ... Took classes remotely from Romania during the fall and returned to Miami in January, rejoining the team in advance of its win over No. 16/18 Louisville (1/6/21) ... Made his season

2021-22					2020-21				2019-20		
Opposition	Ρ	R	A		Opposition	Р	R	<u>A</u>	Opposition	Р	R
Canisius	-	-	-		North Florida	-	-	-	Louisville	-	-
UCF	-	-	-		Stetson	-	-	-	Florida Atlantic	-	-
at Florida Atlantic	-	-	-		Purdue	-	-	-	at UCF	-	-
Florida A&M	-	-	-		FGCU	-	-	-	Quinnipiac	0	0
vs. Dayton	-	-	-		Pittsburgh	-	-	-	vs. Missouri State	-	-
vs. North Texas	-	-	-		Jacksonville	-	-	-	vs. Florida	-	-
vs. Alabama	0	0	0		at Virginia Tech	-	-	-	vs. UConn	-	-
at Penn State	-	-	-		Clemson	-	-	-	at Illinois	-	-
Clemson	-	-	-		North Carolina	-	-	-	Alabama A&M	-	-
Lipscomb	0	0	0		at NC State	-	-	-	vs. Temple	-	-
vs. Fordham	-	-	-		at Boston College	-	-	-	Coppin State	0	2
Stetson	-	-	-		Louisville	-	-	-	at Clemson	-	-
NC State	-	-	-		at Syracuse	-	-	-	Duke	-	-
Wake Forest	-	-	-		Notre Dame	-	-	-	at Louisville	-	-
Syracuse	-	-	-		at Florida State	0	0	0	Pittsburgh	-	-
at Duke	-	-	-		at Wake Forest	-	-	-	at NC State	0	0
at Florida State	-	-	-		Duke	-	-	-	Florida State	-	-
North Carolina	0	1	0		Virginia Tech	-	-	-	at Duke	0	0
Florida State	-	-	-		at Notre Dame	-	-	-	at North Carolina	0	0
at Virginia Tech	-	-	-		Georgia Tech	0	0	0	Virginia Tech	-	-
at Georgia Tech	-	-	-		Florida State	0	1	0	at Pittsburgh	-	-
Notre Dame	-	-	-		at Clemson	-	-	-	NC State	-	-
at Virginia	-	-	-		at Virginia	0	0	0	at Florida State	0	1
Georgia Tech	-	-	-		Boston College	-	-	-	Boston College	0	0
at Wake Forest	-	-	-		vs. Pittsburgh	-	-	-	Wake Forest	-	-
at Louisville	-	-	-		vs. Clemson	-	-	-	at Virginia Tech	-	-
Virginia	-	-	-		vs. Georgia Tech	-	-	-	at Notre Dame	-	-
at Pittsburgh	-	-	-		, i i i i i i i i i i i i i i i i i i i				at Georgia Tech	-	-
Virginia Tech	-	-	-						Virginia	-	-
at Boston College	-	-	-						Syracuse	-	
at Syracuse		-							vs. Clemson	-	

debut at No. 16 Florida State (1/27) ... Also earned playing time versus Georgia Tech (2/20) and No. 11/9 Florida State (2/24), as well as on the road against the reigning national champion, No. 21/20 Virginia (3/1).

As a Freshman (2019-20): Joined the team as a walk-on ... Appeared in seven games, including five in ACC play ... Totaled three rebounds and one steal in 14 minutes of action ... Made his Miami debut against Quinnipiac (11/16) ... Grabbed two rebounds versus Coppin State (12/21) ... Played a season-high six minutes at North Carolina (1/25) and recorded his first steal ... Pulled down a rebound at eighth-ranked Florida State (2/8).

**High School:** Graduated from the International School of Bucharest in Romania ... Played for Ka Sam Basketball Club ... Aided his team to a third-place finish in the Romanian Basketball Federation tournament in 2019 ... Ranked as a top-five player in the league after averaging 23 points, 12 rebounds and four assists per game ... Helped his team finish second in 2018 after tallying 20 points, 11 boards and five assists per contest ... Finished in fourth place in Romania in 2017 and took second in 2016 ... Competed in national and international fencing tournaments, including winning the Romanian U16 title in 2017 and U17 crown in 2018, as well as the Greek U20 championship in 2018 ... High school prefect and high honors receipt for his academic success.

**Personal:** Full name is Filippos Gkogkos ... Name is pronounced Fill-EEP-Ose GO-Gose ... Goes by Filip ... Born June 16, 2001 ... Parents are Anargyros Gkogkos and Theano Milla ... Father is a business executive and mother owns a company ... Has an older brother, Alexandros ... Double-majoring in business analytics and finance, with a minor in political economy business ... Favorite athlete is LeBron James because of his athletic ability, accomplishments, community involvement and personality ... Best sports memory is winning the Romanian national title in 2015, the year before starting high school ... Chose Miami because of its great business school, receiving an academic scholarship and the opportunities the University provides ... Also considered attending Drexel, Hofstra, North Carolina and San Diego.

CAREER	STAT	ISTIC	cs		Total			3-Po	int		Free	Throws	3		Rebo	ounds							Scor	Scoring		
Year	GP	GS	Min	Avg	FG	FGA	Pct	FG	FGA	Pct	FT	FTA	Pct	Off	Def	Tot	Avg	PF	FO	Ast	ΤO	Blk	Stl	Pts	Avg	
2019-20	7	0	14	2.0	0	3	.000	0	0	.000	0	0	.000	1	2	3	0.4	1	0	0	0	0	1	0	0.0	
2020-21	4	0	6	1.5	0	1	.000	0	0	.000	0	0	.000	1	0	1	0.3	0	0	0	0	0	0	0	0.0	
2021-22	3	0	4	1.3	0	1	.000	0	1	.000	0	0	.000	0	1	1	0.3	0	0	0	0	0	0	0	0.0	
TOTAL	14	0	24	1.7	0	5	.000	0	1	.000	0	0	.000	2	3	5	0.4	1	0	0	0	0	1	0	0.0	

Points Career:	N/A
Season:	
ACC:	N/A
Reboun	
Career:	
	1, vs. North Carolina, 1/18/22
ACC:	1*, vs. North Carolina, 1/18/22
Assists	1, vs. North Oarolina, 1/10/22
Career:	N/A
Season:	
ACC:	N/A
Steals	1477
Career:	1, at North Carolina, 1/25/20
Season:	
	1, at North Carolina, 1/25/20
Blocked	
Career:	
Season:	
ACC:	N/A
	als Made
Career:	
Season:	
ACC:	N/A
	al Attempts
Career <sup>.</sup>	2 at North Carolina 1/25/20
Season:	1~, vs. Alabama, 11/28//21
ACC:	2, at North Carolina, 1/25/20
	Field Goals Made
Career:	N/A
Season:	N/A
	N/A
3-Point	Field Goal Attempts
	1~, vs. Alabama, 11/28//21
	1~, vs. Alabama, 11/28//21
ACC:	N/A
Free Thi	rows Made
Career:	N/A
Season:	N/A
ACC:	N/A
Free Th	row Attempts
Career:	N/A
Season:	
ACC:	N/A
Minutes	
<b>^</b>	6, at North Carolina, 1/25/20
Season:	2~, vs. Alabama, 11/28//21 6, at North Carolina, 1/25/20

GKOGKOS CAREER / SEASON HIGHS



## BENSLEY JOSEPH



FIRST-YEAR FRESHMAN | GUARD | 6-1 | 195

## Arlington, Mass. | Putnam Science Academy (Conn.)

- True point guard with strong knowledge of how to quarterback his team on the offensive end

- Relentless defender who is physically prepared to come in as a freshman because of his strength and athletic ability

- After not playing in Miami's season opener, earned 17 minutes of action against UCF (11/13/21) and hit a big 3-pointer with 25 seconds left for his first collegiate points on his first field-goal attempt

- Scored eight points on 3-of-4 shooting, including a 2-of-3 clip from deep, versus Dayton (11/25/21) in the ESPN Events Invitational

- Tallied seven points in the win over NC State (12/29/21), shooting 2-of-3 from the field, 1-of-2 on 3-pointers and 2-of-2 at the line

- Made a 3-pointer in the victory against Wake Forest (1/1/22), his third straight game doing so, and improved 7-of-9 from deep on the season - Hit two 3-pointers against Syracuse (1/5/22), including the go-ahead shot, during Miami's 24-4 run that turned an 18-point deficit into a two-point lead

- Posted five points, a career-high five rebounds and a career-high-tying two assists in a career-best 22 minutes in the victory at Georgia Tech (1/29/22)

- Scored four points and set career highs in rebounds (six), assists (four) and minutes (28) in the win over Georgia Tech (2/9/22)

**High School:** Graduated from Putnam Science Academy (Conn.) ... Consensus top-150 recruit, unanimously considered the best prospect in Connecticut ... Considered a four-star recruit by ESPN, 247Sports and the 247Sports Composite ... Ranked No. 80 overall and No. 14 among point guards by ESPN ... Placed No. 126 in the 247 rankings, including No. 19 at his position ... Tabbed as the No. 103 recruit, including No. 16 among point guards, by the 247Sports Composite ... Also finished No. 148 in the Rivals rankings, good for No. 27 at his position ... Missed his entire senior season with a left ankle injury sustained in a scrimmage ... Attended Cushing Academy (Mass.) as a junior and served as the team captain ... Averaged 15.4 points, 7.2 rebounds and 6.8 assists per game, en route to Class AA All-NEPSAC honors

... Went to his hometown Arlington High School (Mass.) for two years ... Played on the soccer

team as a sophomore ... The Detroit Pistons' Hamidou Diallo also graduated from Putnam, while the Milwaukee Bucks' Pat Connaughton also hails from Arlington, Mass.

**Personal:** Full name is Bensley Ralph Joseph ... Goes by Benz ... Born Feb. 18, 2002, in Miami ... Lived in Miami for the first eight months of his life, before moving to Massachusetts ... Mother is Rachel Lamonge ... Does not have any siblings ... Majoring in entrepreneurship ... Favorite athlete is Damian Lillard because he is a realist on and off the court, as well as a reliable late-game player ... Best sports memory is hitting a buzzer-beating jump-shot against Canterbury School as a junior and getting mobbed by his teammates ... Committed to Miami over Boston College, Georgetown, Marquette and Providence ... Chose Miami because he felt the staff valued his game and showed the most interest.

CAREER STATISTICS 3-Point Total Free Throws Rebounds Scoring GP GS Min Avg FG FGA Pct FG FGA Pct FTA Pct Off Def PF FO Ast то Blk Stl Pts Avg Year Tot Avg 2.6 **2.6** 2021-22 26 0 358 13.8 21 60 350 .448 .813 10 46 32 68 13 29 13 16 36 0 25 25 Ů .448 13 .350 TOTAL 26 0 358 13.8 21 60 13 29 16 .813 10 36 46 1.8 32 19

2021-22			
Opposition	Р	R	Α
Canisius	-	-	-
UCF	3	1	1
at Florida Atlantic	4	1	0
Florida A&M	0	3	1
vs. Dayton	8	1	1
vs. North Texas	0	0	1
vs. Alabama	0	3	0
at Penn State	0	2	1
Clemson	3	2	0
Lipscomb	0	4	2
vs. Fordham	0	0	1
Stetson	5	2	1
NC State	7	1	1
Wake Forest	4	0	1
Syracuse	6	1	1
at Duke	0	0	0
at Florida State	0	0	0
North Carolina	5	3	2
Florida State	3	0	0
at Virginia Tech	0	0	0
at Georgia Tech	5	5	2
Notre Dame	5	2	2
at Virginia	2	1	1
Georgia Tech	4	6	4
at Wake Forest	2	4	2
at Louisville	0	2	0
Virginia	2	2	0
at Pittsburgh	-	-	-
Virginia Tech	-	-	-
at Boston College	-	-	-
at Syracuse	-	-	-

Career: 6, vs. Georgia Tech, 2/9/22 Season: 6, vs. Georgia Tech, 2/9/22 ACC: 6, vs. Georgia Tech, 2/9/22 Assists Career: 4, vs. Georgia Tech, 2/9/22 Season: 4, vs. Georgia Tech, 2/9/22 ACC. 4, vs. Georgia Tech, 2/9/22 Steals Career: 2, at Virginia, 2/5/22 Season: 2, at Virginia, 2/5/22 ACC: 2, at Virginia, 2/5/22 Blocked Shots Career: 1, at Virginia, 2/5/22 Season: 1, at Virginia, 2/5/22 1, at Virginia, 2/5/22 ACC. Field Goals Made Career: 3~, vs. Dayton, 11/25/21 Season: 3~, vs. Dayton, 11/25/21 AC<u>C:</u> 2\*, vs. Notre Dame, 2/2/22 Field Goal Attempts Career: 10, vs. Virginia, 2/19/22 Season: 10, vs. Virginia, 2/19/22 ACC: 10, vs. Virginia, 2/19/22 3-Point Field Goals Made Career: 2\*, vs. Syracuse, 1/5/22 Season: 2\*, vs. Syracuse, 1/5/22 ACC: 2, vs. Syracuse, 1/5/22 3-Point Field Goal Attempts Career: 6, vs. Syracuse, 1/5/22 Season: 6, vs. Syracuse, 1/5/22 ACC: 6, vs. Syracuse, 1/5/22 Free Throws Made Career: 4, at Florida Atlantic, 11/16/21 Season: 4, at Florida Atlantic, 11/16/21 2\*, at Georgia Tech, 1/29/22 ACC: Free Throw Attempts Career: 4, at Florida Atlantic, 11/16/21 Season: 4, at Florida Atlantic, 11/16/21 3, at Georgia Tech, 1/29/22 ACC: Minutes Career: 28, vs. Georgia Tech, 2/9/22 Season: 28, vs. Georgia Tech, 2/9/22 28, vs. Georgia Tech, 2/9/22 ACC: \* Recorded more than once with most recent listed

JOSEPH CAREER / SEASON HIGHS

7, vs. NC State, 12/29/21

Career: 8~, vs. Dayton, 11/25/21

Season: 8~, vs. Dayton, 11/25/21

Points

ACC:

Rebounds



# KAMERON MCGUSTY



SIXTH-YEAR REDSHIRT SENIOR | GUARD | 6-5 | 190

Opposition North Florida

Stetson

Purdue

FGCU

Pittsburgh

Jacksonville

vs. Oregon North Texas

vs. USC at Wichita State Northwestern State

Northwestern

at TCU Oklahoma State

at West Virginia

at Kansas State

at Oklahoma State Kansas at Alabama

Texas Tech TCU

Baylor

at Texas West Virginia at Iowa State

at Baylor lowa State vs. Oklahoma Stat

vs. Rhode Island

at Texas Tech Texas at Kansas Kansas State

UTSA

at Virginia Tech Clemson North Carolina at NC State

2020-21

R

2

0

3 4

10 11

18 5 0 2

3

4 33

0

3 2 2

2

2019-20

R

2 3 10

3 5 5

8 17

22 19 10

3 2

4

1 0 1

0

Points

Opposition Louisville

at UCF

Louisville Florida Atlantic

Quinnipiac vs. Missouri State vs. Florida

vs. UConn at Illinois Alabama A&M

vs. Temple

Coppin State at Clemson Duke

at Louisville

Pittsburgh at NC State

at Duke at North Carolina

Florida State

Virginia Tech at Pittsburgh

NC State at Florida State Boston College

#### Katy, Texas | Oklahoma | Sunrise Christian Academy (Kan.)

R

20 28 14

14

29

A

0

2021-22

Opposition Canisius UCF

at Florida Atlantic

Florida A&M vs. Dayton vs. North Texas

vs. Alabama

at Penn State Clemson

Lipscomb

- 20-Point Games: 24 (18 at Miami; 11 in 2021-22)

- 10-Point Games: 88 (60 at Miami; 25 in 2021-22)

- 10-Rebound Games: Seven (all at Miami; five in 2021-22)

- Five-Assist Games: Seven (all at Miami; four in 2021-22)

- Double-Doubles: Seven (all at Miami; five in 2021-22) - Experienced, multi-dimensional offensive player who is

counted upon as a leader on and off the court

- After getting in the best shape of his life, as well as improving his athletic ability, 3-point range and overall game in advance of the 2020-21 season, continued to further that development heading into 2021-22

- Dropped body fat by eight percent (12 to four) between August 2019 and October 2021, while upping his vertical ju by seven inches

- Recorded the first double-digit rebounding output (10) an first double-double of his career in his first road game at Miami, a victory at UCF (11/12/19)

- Earned Co-ACC Player of the Week distinction on 12/23/ after averaging 20.0 points on 58.3 percent shooting to go along with 7.5 boards in Miami's wins over Temple (12/17/ and Coppin State (12/23/19)

 Averaged 15.6 points in wins and 8.8 points in losses due the 2019-20 season, plus missed three additional defeats to back spasms

- Scored 15 points of his 18 points in the second half in the

win over Purdue (12/8/20) to help Miami rally back from do

by 20, including giving the team the lead on a pair of free three-point play with 42.3 ticks to go and icing the game w seconds left

- After missing seven of the prior eight games due to a right hamstring injury, returned to action at Syracuse (1/19/21) and scored nine points to surpass 1,000 total in his career, reaching quadruple digits in his 97th collegiate outing

- Of his career-high seven assists at Clemson (2/27/21), five came in the first 11 minutes alone, already good for a career best

- Logged 14 points and four assists in the ACC Tournament wins over both Pittsburgh (3/9/21) and Clemson (3/10/21), giving him six outings in a span of seven games with at least four assists after previously reaching that mark only three times as a collegian - Tallied game highs in points (25) and rebounds (season-high-tying seven) in the ACC

Tournament quarterfinals against Georgia Tech (3/11/21), finishing 10-of-16 from the floor to set a career best in makes, as well as tying for the third-most points and second-most made field goals by a Hurricane in ACC Tournament play - Earned 2021 ACC All-Tournament Second Team honors by averaging 17.7 points (No. 10

overall, third among those who played multiple games) and 36.5 minutes per game (ninth overall, fourth among those who played multiple games) and tying for the second-most made field goals in a game with 10

- According to KenPom, committed just 1.21 fouls per 40 minutes in 2020-21, good for the 11th-fewest of any DI player, trailing only Baylor's MaCio Teague at the Power Five level - Opened 2021-22 with the third double-double and first 20-point, 10-rebound performance of his career, connecting on his first four 3-pointers in the win over Canisius (11/9/21) - Notched his fourth 20-point outing in a six-game span (dating back to 2020-21) when he scored a career-high-tying 28 points versus UCF (11/13/21), setting career bests in free throws made (14) and attempted (17) after drawing 10 fouls, with the 17 attempts tied for the

third-most by a Hurricane since the program rebirth (1985-86)

- Shot 12-of-14 at the line at Florida Atlantic (11/16/21), making him 26-of-31 from the stripe over a two-game stretch after never previously surpassing eight FTM or 10 FTA in an outing - Posted an 18-point, career-high 12-rebound double-double in the ESPN Events Invitational win over North Texas (11/26/21), finishing 10-of-11 from the line, marking his third time in the first six games of 2021-22 he made double-digit free throws

- After logging three double-doubles in 111 games through his first four active collegiate seasons, notched his third in the first seven games of 2021-22, including his second in a row, by recording 21 points and 10 rebounds versus No. 10/9 Alabama (11/28/21) in the ESPN Events Invitational

1

- Set career highs in points (29), made field goals (12) and blocked shots (three) in the win over Lipscomb (12/8/21), finishing 12-of-19 from the floor and 4-of-7 on 3-pointers in just 31 minutes

- Scored 27 points on 9-of-12 shooting, including a 6-of-8 clip from deep that featured a 6-of-6 mark to start, in the win over Stetson (12/20/21), becoming the first Hurricane in Jim Larrañaga's tenure to make six 3-pointers on just eight attempts and the first Miami player to do so since Rion Brown (3/2/11 vs. Maryland)

- One of two ACC players in the last five years, alongside Virginia's Kyle Guy on 3/14/19 versus NC State, to score 25-plus points in a game while making nine-plus field goals and six-plus 3-pointers, and shooting over 75 percent in both categories, while only one other ACC player during that stretch, Duke's Matthew Hurt on 12/4/20 against Bellarmine, has achieved even the shooting numbers - Notched his fourth double-double of the season with a 20-point, 11-rebound performance versus NC State (12/29/21), adding a season-high five assists in the win

- Shot 10-of-11 from the line against Wake Forest (1/1/22), becoming the first DI player this season to make 10 free throws in a game on four occasions and the second to attempt 11 free throws in four outings - Averaged 17.5 points, 9.5 rebounds, 4.0 assists and 2.0 steals per game in wins over NC State (12/29/21) and Wake Forest (1/1/22) to win ACC Player of the Week (1/3/22) and become the third Hurricane to win the award multiple times, joining Jack McClinton (thrice) and Durand Scott (twice), with McClinton the only other one to do so in multiple seasons

- With Miami trailing by one at second-ranked Duke (1/8/22), converted a contested driving layup with 20 seconds left to put the Hurricanes up for good in the upset victory

- Eclipsed 1,500 collegiate points on a fast-break basket with 13:44 left on the first-half clock at Florida State (1/11/22) in his 128th collegiate appearance

- Posted his fifth double-double of the season with a 20-point, 10-rebound outing in the 28-point victory over North Carolina (1/18/22), adding four assists and a season-best four steals

- Totaled 19 points, including 17 in the final 15 minutes, in the win at Virginia Tech (1/26/22), adding seven rebounds and a season-high-tying five assists

nont	vs. Fordnam	15	4		1 18	at Boston College
	Stetson	27	4	0	11	Louisville
	NC State	20	11	5		at Syracuse
	Wake Forest	15	8	3	11	Notre Dame
jump	Syracuse	19	5	5		at Florida State
J. I.	at Duke	14	2	0		at Wake Forest
	at Florida State	17	9	1	11	Duke
nd	North Carolina	20	10	4		Virginia Tech
	Florida State	12	5	4		at Notre Dame
	at Virginia Tech	19	7	5		Georgia Tech
	at Georgia Tech	20	5	2	11	Florida State
3/19	Notre Dame	7	2	1		at Clemson
	at Virginia	21	1	0		at Virginia
0	Georgia Tech	17	0	2		Boston College
/19)	at Wake Forest	22		2		vs. Pittsburgh
'	at Louisville	14		6		vs. Clemson
	Virginia	20	3	4		vs. Georgia Tech
uring	at Pittsburgh	-	-	-		
due	Virginia Tech	-	-	-		
auc	at Boston College	-	-	-		
	at Syracuse	-	-	-		
ne						
lown						
					- 1	
throws v	vith 1:36 left, no	tchin	gа		- 1	2017-18 (at Okla
with two	more free throw	s with	h th	ree		Opposition
		• .ma			- 11	Omaha
						Ball State
ht hams	tring injury, retur	rned	to			vs. Arkansas
						vs. Portland

	14	4	4		ake Forest	11	5	
	14	1	4		Virginia Tech	21	4	
	25	7	1	at	Notre Dame	5	2	
				at	Georgia Tech	11	5	
				Vir	ginia	0	2	
				Sy	racuse	13	4	
				VS.	Clemson	12	3	
_		_	_				_	
Ok	lahom P	a) R	Α	0	2016-17 (at Ok oposition	lahoma P	a) R	
	9	3	0		orthwestern State	3	1	
	8	3	1		Tulane	4	2	
	7	2	1		Northern Iowa	3	1	
	7	2	2		Clemson	14	1	
	5	0	0		ilene Christian	6	2	
	6	2	1		rthern Colorado	6	3	
	3	4	0		Wisconsin	11	1	
	8	1	1		al Roberts	8	3	
	13	1	0		chita State	Ő	0	
	15	6	0		emphis	0	0	
-	11	2	0		Auburn	4	2	
	22	2	0		ylor	9	2	
	15	2	1		TCU	11	3	
	10	4	1		Kansas State	20	1	
	5	4	0		nsas	13	1	
	3	0	0		xas Tech	10	2	
	ő	1	0		West Virginia	17	5	
	5	2	0		va State	19	2	
	5	1	0		Texas	21	1	
	3	2	0		orida	10	2	
	5	2	0		lahoma State	22	4	
	4	1	0		Texas Tech	16	3	
	0	0	0		est Virginia	11	3	
	Ő	0	0		lowa State	13	3	
	13	1	0		xas	11	2	
	9	0	0		Oklahoma State	10	2	
	22	3	0		Baylor	13	1	
	4	2	0		nsas State	7	4	
	6	4	1		Kansas	14	2	
	18	2	0	TC		22	1	
е	6	2	0		TCU	9	7	
6	U	4	U	15	100	5	- 1	

Points
Career: 29, vs. Lipscomb, 12/8/21
Season: 29, vs. Lipscomb, 12/8/21
ACC: 27, vs. Boston College, 3/5/21
Rebounds
Career: 12~, vs. North Texas, 11/26/21 Season: 12~, vs. North Texas, 11/26/21
ACC: 11, vs. NC State, 12/29/21
Assists
Career: 7, at Clemson, 2/27/21
Season: 6, at Louisville, 2/16/22
ACC: 7, at Clemson, 2/27/21
Steals
Career: 5, vs. Texas, 2/14/17 Season: 4*, vs. Virginia, 2/19/22
Season: 4*, vs. Virginia, 2/19/22
ACC: 4*, vs. Virginia, 2/19/22
Blocked Shots
Career: 3, vs. Lipscomb, 12/8/21
Season: 3, vs. Lipscomb, 12/8/21
ACC: 2, at Virginia, 2/5/22
Field Goals Made
Career: 12, vs. Lipscomb, 12/8/21 Season: 12, vs. Lipscomb, 12/8/21 ACC: 9*, at Virginia, 2/5/22
Season: 12 vs Lipscomb 12/8/21
ACC: 9*, at Virginia, 2/5/22
Field Goal Attempts
Career: 19, vs. Lipscomb, 12/8/21
Season: 19, vs. Lipscomb, 12/8/21
ACC: 18, at Clemson, 12/31/19
3-Point Field Goals Made
Career: 6, vs. Stetson, 12/20/21 Season: 6, vs. Stetson, 12/20/21
ACC: 4, vs. Boston College, 3/5/21
3-Point Field Goal Attempts
Career: 9 <sup>^</sup> , vs. Clemson, 3/11/20
Season: 8*, vs. Georgia Tech, 2/9/22
ACC: 8, vs. Georgia Tech, 2/9/22
Free Throws Made
Career: 14, vs. UCF, 11/13/21 Season: 14, vs. UCF, 11/13/21
Season: 14, vs. UCF, 11/13/21
ACC: 10, vs. Wake Forest, 1/1/22
Free Throw Attempts
Career: 17, vs. UCF, 11/13/21
Season: 17, vs. UCF, 11/13/21
ACC: 11, vs. Wake Forest, 1/1/22
Minutes
Career: 44*, at Virginia Tech, 2/19/20
Casesan $29^{*}$ via Virginia 1001, 2/10/20

McGUSTY CAREER / SEASON HIGHS

(Includes two years at University of Oklahoma)

Season: 38\*, vs. Virginia, 2/19/22 44, at Virginia Tech, 2/19/20 ACC:

\* Recorded more than once with most recent listed ~ Regular season game at neutral site

@CANESHOOPS GAME 28 18

## KAMERON MCGUSTY



- Scored 21 points on 9-of-13 shooting, tying his top mark for made field goals in ACC play, at Virginia (2/5/22) and became the 43rd Hurricane to eclipse 1,000 points, including the 28th in three or fewer seasons and the 12th to do so under Jim Larrañaga

- First player in program history named a finalist for the prestigious Senior CLASS Award and the lone ACC player to make the cut in 2021-22

#### As a Sixth-Year Redshirt Senior (2021-22): Senior CLASS Award Finalist ... ACC Player of the Week (1/3)

#### As a Redshirt Senior (2020-21): ACC All-Tournament Second Team

Season did not count towards eligibility due to COVID-19 pandemic ... Appeared in 20 games, missing seven due to injury, and made 18 starts ... Averaged 13.3 points, 3.8 rebounds, 2.8 assists and 1.3 steals per outing ... Ranked second on the team in points, assists, steals and minutes (33.2) per game ... One of 15 ACC players with multiple 25-point performances ... Tied for the third-most points (25) and second-most made field goals (10) by a Hurricane in an ACC Tournament game ... Scored double-digit points in 14 contests, with 15-plus in six, 20-plus in three and 25-plus in two, both within the last four games ... Grabbed five-plus rebounds eight times ... Dished out four-plus assists on seven occasions, with a high of seven ... Played at least 30 minutes 16 times, with 35-plus in his final 13 outings and 39-plus twice ... Led Miami in assists nine times and scoring six times, both second-most on the team, as well as in steals six times and rebounds once ... Totaled 10 points, seven rebounds and four assists in the game against North Florida (11/29) ... Helped Miami overcome a 20-point deficit in the win over Purdue (12/8), notching 18 points and five boards ... Suffered a hamstring injury just 4:33 into the game against FGCU (12/12), keeping him out for the remainder of the contest and seven of the eight ensuing affairs ... Scored 20 points on 8-of-15 shooting versus Notre Dame (1/24) ... Totaled 13 points, going 3-of-6 from deep, and notching three steals at No. 16 Virginia Tech (2/6) ... Compiled 12 points, five rebounds, three assists and a season-high three steals at Notre Dame (2/14) ... Distributed a career-best seven assists at Clemson (2/27) ... Scored 14 points on 6-of-11 shooting at No. 21/20 Virginia (3/1) ... Poured in 25 points –shooting 9-of-12 overall, 4-of-7 from deep and 5-of-5 at the line—in 39 minutes versus Boston College (3/5) in the final game of the regular season, adding six rebounds, five assists and 14 points in the ACC Tournament opening round against Pittsburgh (3/9) ... Scored 1

#### As a Redshirt Junior (2019-20): Co-ACC Player of the Week (12/23)

Played in 28 games, missing three due to injury, and earned 21 starts, including in each of the first 18 affairs before getting hurt ... Averaged 12.5 points, third on the team, 4.0 rebounds and 1.6 assists over 29.4 minutes, also third-best on the roster, per game ... Shot 43.5 percent from the floor, second among Hurricanes ... Tenth Hurricane—13th honor—to win ACC Player of the Week, including the first since Tonye Jekiri on 11/23/15 ... Tied for the most points (28) and assists (six) in a game by a Hurricane, as well as posted the second-highest minute total (44) ... Scored in double figures 21 times, with 15-plus in 0 appearances and 20-plus in four ... Grabbed five-plus rebounds 10 times, including doing so in six of the first 11 games, and notched 10 twice ... Played 30-plus minutes 15 times, 35-plus 10 times and 40-plus thrice ... Paced Miami in scoring on eight occasions and in rebounding twice ... Lone Hurricane with two double-doubles ... Scored 12 points against fifth-ranked Louisville (11/5) in his Miami debut ... Notched a double-double with 17 points and a career-high 10 boards in 35 minutes at UCF (11/12) ... Scored 22 points on 7-of-11 shooting from the floor, including 4o-of-6 from deep, and a 4-of-4 mark at the line against Quinnipiac (11/16) ... Totaled 19 points and five boards versus Missouri State (11/21) in the Charleston Classic ... Posted 21 points and six rebounds against Alabama A&M, shooting 9-of-15 from the floor, with a 5-of-7 mark from deep and 5-of-6 tally at the line against Coppin State (12/21), setting career highs in points, made field goals and made 3-pointers, as well as a season high in steals (three) ... Notched 15 points in 41 minutes in the overtime win at Clemson (12/31) ... Compiled 18 points and seven boards at No. 13/11 Louisville (1/7) ... Scored 19 points on 8-of-6 tally at the line against Coppin State (12/21), setting career highs in points, made field goals and made 3-pointers, as well as a season high in steals (three) ... Notched 15 points in 41 minutes in t

As a Junior (2018-19): Transferred from the University of Oklahoma ... Sat out season in accordance with NCAA transfer rules.

#### As a Sophomore at Oklahoma (2017-18): Preseason All-Big 12 Team Honorable Mention

Played in 32 games, making eight starts ... Averaged 8.0 points per game in 18.5 minutes per game ... Shot 42.3 percent from field, 33.3 percent from 3-point range and 75.0 percent from free-throw line ... Averaged 8.1 points and shot 40.0 percent (20-50) from 3-point range in Big 12 play ... Had nine games of double-digit scoring, including two games with 20-plus points ... Shot 4-of-6 from the field to score nine points against Omaha (11/12) ... Sunk a pair of 3-pointers and scored eight points against USC (12/8) ... Led Oklahoma reserves with a then-season-high 13 points at Wichita State (12/16), making 3-of-6 attempts from behind the arc ... Produced a career-high-tying 22 points against TCU (12/30) ... Came off bench to shoot 3-of-3 from deep and score 13 points at Texas Tech (2/13) ... Tied his career high with 22 points at Kansas (2/19) ... Scored 18 points with 4-of-7 3-point shooting against lowa State (3/2) ... Started and scored nine points in the NCAA Tournament Round of 64 against Rhode Island (3/15).

#### As a Freshman at Oklahoma (2016-17): All Big-12 Team Honorable Mention ... Big 12 All-Newcomer Team ... Big 12 Newcomer of the Week (3/5)

Played in all 31 games with 17 starts ... Averaged 10.9 points and 2.2 rebounds in 24.9 minutes ... Shot 43.0 percent from the field, 35.2 percent from 3-point range and 77.8 percent from the line ... During conference play, led the Sooners with 14.4 points (No. 12 in Big 12), 2.3 rebounds and 1.0 steal in 30.7 minutes per game ... Shot 30-of-79 (38.0 percent) from 3-point range in Big 12 games (No. 11 in Big 12) ... First Oklahoma freshman to earn All-Big 12 honors and All-Newcomer status since Tommy Mason-Griffin in 2009-10 ... Finished third in conference scoring among freshmen ... Had a double-figure scoring streak of 15 consecutive outings (Jan. 3-Feb. 21), the longest streak by a Sooner freshman since Jeff Webster (22) in 1990-91 and longest by any Big 12 freshman on the season ... Shot 4-of-4 from the field to score 11 points in first true road game at Wisconsin (12/3) ... Logged 20 points, shooting 5-of-9 from the field and 2-of-3 from 3-point range while making 8-of-9 foul shots, against Kansas State (1/7) ... Made his starting debut versus Kansas (1/10), scoring a team-best 13 points ... Notched 17 points at seventh-ranked West Virginia (1/18) ... Tallied 21 points at Texas (1/23) ... Posted 19 points against Iowa State (1/21) ... Recorded a career -high 22 points against Oklahoma State (1/30) ... Scored 14 points against Kansas (2/27) ... Tied a career best with 22 points versus TCU (3/4).

High School: Graduated from Sunrise Christian Academy (Kan.) ... Consensus four-star, top-55 recruit ... Ranked as the No. 46 prospect, including the No. 10 shooting guards, by ESPN ... Tabbed as the No. 47 overall player, including seventh among shooting guards, by 247Sports, which placed him No. 41 on its composite list ... Listed as the nation's No. 51 recruit by Rivals ... Attended Seven Lakes High School (Texas) the first three years of his prep tenure ... Averaging 22 points, five rebounds and three rebounds as a junior, winning district offensive player of the year honors and helping team reach the third round of the state playoffs ... Became the first player in his district to win MVP as a sophomore after leading Seven Lakes to a perfect 14-0 mark in district play ... NBA standout Buddy Hield and former Miami basketball player Raphael Akpjeiori also attended Sunrise Christian Academy.

Personal: Full name is Kameron Alexander McGusty ... Goes by Kam ... Born Sept. 9, 1997 ... Parents are Kerol McGusty and Julie Winn ... Father played basketball at Stephen F. Austin ... Mother is a talent acquisition manager ... Has a younger half-sister, Kylie, a younger stepsister, Jayden, and a younger stepbrother, Jackson ... Graduated from Miami in May 2021 after majoring in sport administration with a minor in sociology ... Currently pursuing a second bachelor's degree as an exploratory arts and sciences major ... Favorite athlete is LeBron James because of his influence ... Chose Miami because of the opportunity to play and accomplish his goals ... Committed to Miami over Houston and Virginia Tech.

	andy to p	nay ai		ipiloi ilio	godio				01 110000	on and vi	i ginna ra														
CAREE	R STA	<b>IISTI</b>	CS		Total			3-Po	int		Free	Throws	s		Rebo	ounds							Scor	ing	
Year	GP	GS	Min	Avg	FG	FGA	Pct	FG	FGA	Pct	FT	FTA	Pct	Off	Def	Tot	Avg	PF	FO	Ast	TO	Blk	Stl	Pts	Avg
2016-17	′* 31	17	771	24.9	125	291	.430	38	108	.352	49	63	.778	12	55	67	2.2	41	0	27	48	8	24	337	10.9
2017-18	3* 32	8	592	18.5	90	213	.423	34	102	.333	42	56	.750	12	50	62	1.9	34	0	11	26	1	11	256	8.0
2018-19	) DN	Р																							
2019-20	) 28	21	824	29.4	130	299	.435	38	116	.328	51	68	.750	13	98	111	4.0	35	0	44	64	5	19	349	12.5
2020-2	20	18	664	33.2	98	220	.445	24	75	.320	46	56	.821	10	65	75	3.8	20	0	56	49	1	25	266	13.3
2021-22	2 27	27	906	33.6	161	342	.471	45	125	.360	111	133	.835	20	119	139	5.1	57	0	65	51	7	46	478	17.7
OKLA.	63	25	1363	21.6	215	504	.427	72	210	.343	91	119	.765	24	105	129	2.0	75	0	38	74	9	35	593	9.4
MIAMI	75	66	2394	31.9	389	861	.452	107	316	.339	208	257	.809	43	282	325	4.3	112	0	165	164	13	90	1093	14.6
TOTAL	138	91	3757	27.2	604	1365	.442	179	526	.340	299	376	.795	67	387	454	3.3	187	0	203	238	22	125	1686	12.2
* - at U	niversi	y of (	Oklahoi	ma																					



## JORDAN MILLER



FOURTH-YEAR JUNIOR | GUARD | 6-7 | 195

### Middleburg, Va. | George Mason | Loudoun Valley

- 20-Point Games: Seven (one in 2021-22)
- 10-Point Games: 60 (10 in 2021-22)
- 10-Rebound Games: 10 (one in 2021-22)
- Five-Assist Games: Two (zero in 2021-22)
- Double-Doubles: Seven (zero in 2021-22)

- Extremely confident player who can hit open shots and is an outstanding offensive rebounder

- Fun person to play with because of his high basketball IQ, as he makes good decisions on both ends of the court and is an ideal fit for what Miami needs

- In his first ACC game, scored a season-high 13 points against Clemson (12/4/21), shooting 3-of-5 from 3-point range after making two prior long-range shots all season, including hitting the go-ahead 3-pointer with 2:55 left

- Against Lipscomb (12/8/21), became the second DI player this season to tally 12pts/7reb/5stl/3blk/2ast in a game, joining Utah Valley's Fardaws Aimaq (12/1/21 vs. BYU)

- Also became the first DI player to reach each of those figures without recording a turnover in over eight years, dating back to 11/8/13 when Utah's Delon Wright did so against non-DI Evergreen State, as well as the first to do so versus a DI program since Charleston Southern's Kelvin Martin on 12/17/11 against the College of Charleston

- Grabbed a season-high 11 rebounds versus Stetson (12/20/21), marking the second time a Hurricane eclipsed 10 boards this year - Scored a season- and game-high 25 points, tied for the third-most of his career, in the win over NC State (12/29/21), finishing 9-of-16 from the floor, one shy of his career best in makes, and 4-of-6 on 3-pointers, a season high in makes

- Posted 17 points on 7-of-9 shooting, including a 3-of-5 clip from deep, in the victory against Wake Forest (1/1/22) and, with his first basket of the game, eclipsed 1,000 points as a collegian in his 83rd appearance

- Tabbed by ESPN's Seth Greenberg on 1/3/22 as a Co-National Player of the Week after averaging 21.0 points per game in the triumphs over NC State and Wake Forest

- Totaled 11 points, eight rebounds and a career-high six steals in the win over Syracuse (1/5/22), the latter mark then then tying for the most ever by a Miami player in an ACC game and third-most in any game, as well as the top figure by a Hurricane in over six years, dating back to 1/2/16 when Angel Rodriguez had six versus Syracuse

2021-22 Opposition	Р	R	Α	2020-21 (at George Mason) Opposition P R A	MILLE
Canisius	5	4	1	vs. Queens (NC) 11 4 1	(recor
JCF	4	4	ò	vs. Belmont 19 9 0	Points
at Florida Atlantic	2	7	1	vs. Howard 30 8 2	Career
lorida A&M	9	7	1	VMI	
s. Dayton		5	1	Towson	Seaso
	6		1	Norfolk State 6 2 4	ACC:
s. Alabama	6		0	at UMass 26 8 5	Rebou
t Penn State	5	5	1	at Dayton 15 5 2	
Clemson	13	2	1	VCU 6 3 0	Career
ipscomb	12	7	2	Richmond 8 4 3	Seaso
s. Fordham		9	1	La Salle 10 8 1	ACC:
Stetson	1	11	1	at Rhode Island 22 5 2	
VC State	25	5	0	St. Joseph's 17 6 2	Assist
Vake Forest	17	1	2	at St. Joseph's 18 5 1	Caree
Syracuse	11	8	1	at St. Bonaventure 19 5 1	Seaso
it Duke	17	5	0	at Dayton 16 3 1	ACC:
	9	6	1	Fordham 16 3 4	
lorth Carolina	2		1	at VCU 15 9 2	Steals
Iorida State	2	6	1	George Washington 14 15 2	Career
t Virginia Tech	18		2		Seaso
		8	2	vs. George Washington 19 10 2	
lotre Dame		6		vs. Davidson 15 4 0	ACC:
it Virginia		2	4		Block
Georgia Tech	-	-	-		Caree
at Wake Forest	8		1		
it Louisville	10		2		Seaso
	15		0		ACC:
t Pittsburgh	-	-	-		Field (
irginia Tech	-	-	-		
t Boston College	-	-	-		Caree
t Syracuse	-	-	-		Seaso
					ACC:
		_	_		Field (
0040 00 / 1 0					-
2019-20 (at George	e Ma P	son) R	А	2018-19 (at George Mason) Opposition P R A	Career
Opposition Navy	9	2	3	Opposition PRA Penn	Seaso
Longwood	8	2	0	American	ACC:
Longwood LIU	0 25	3 5	0	at Georgia Southern	
	25 12		3	Southern	3-Poin
Loyola (MD)	23		0	NC Central	Career
at Maryland	6	2	1	vs. Cincinnati	Seaso
is. Old Dominion		2	0	vs. Cincinnati	
s. Nebraska	20	8	1	Morgan State	ACC:
s. New Mexico State			0	at William & Mary	3-Poin
	19	5	0	Vermont	Career
American	8	э 3	0	James Madison	
JMBC	0 17	3 5	0	Navy	Seaso
at TCU	15	3	0	at Kansas State	ACC:
/CU	15	3	3	at St. Joseph's	Free T
St. Bonaventure	8	2	2	St. Bonaventure	
it La Salle	13		2	Davidson	Caree
at George Washington			2	at Rhode Island 14 1 0	Seaso
Richmond	12	1	2	at UMass 7 3 1	ACC:
JMass	9	7	0	Fordham 9 3 0	
at Davidson	9		1	at Dayton 5 5 0	Free T
Rhode Island	11		1		Caree
at St. Bonaventure			4	George Washington 4 3 0 at VCU 14 13 1	Seaso
					00030
	15 12			at Richmond 1/ 8 1	
	12	4	2	at Richmond 14 8 1	ACC:
at VCU	12 11	4 4	2 2	La Salle 8 6 0	ACC:
at VCU George Washington	12 11 11	4 4 4	2 2 2	La Salle 8 6 0 UMass 10 6 1	ACC: Minute
at VCU George Washington at Richmond	12 11 11 11	4 4 4 9	2 2 2 2	La Salle         8         6         0           UMass         10         6         1           at St. Bonaventure         10         5         1	ACC: Minute Career
at VCU George Washington at Richmond St. Joseph's	12 11 11 11 11 10	4 4 9 6	2 2 2 2 4	La Salle         8         6         0           UMass         10         6         1           at St. Bonaventure         10         5         1           Duquesne         9         11         0	ACC: Minute Career Seaso
at Richmond St. Joseph's Dayton	12 11 11 11	4 4 9 6 10	2 2 2 2	La Salle         8         6         0           UMass         10         6         1           at St. Bonaventure         10         5         1	

11 17 0

13

R CAREER / SEASON HIGHS ded at George Mason University) 30~, vs. Howard, 11/28/20 n: 25, vs. NC State, 12/29/21 25, vs. NC State, 12/29/21 inds 15, vs. George Washington, 2/24/21 n: 11, vs. Stetson, 12/20/21 8\*, at Georgia Tech, 1/29/2 s 5\*, vs. La Salle, 2/27/21 n: 4, at Virginia, 2/5/22 4, at Virginia, 2/5/22 7, at Virginia, 2/5/22 n: 7, at Virginia, 2/5/22 7, at Virginia, 2/5/22 ed Shots 3, vs. Lipscomb, 12/8/21 n: 3, vs. Lipscomb, 12/8/21 2\*, at Virginia Tech, 1/26/22 Goals Made r: 10~\*, vs. Howard, 11/28/20 nn: 9, vs. NC State, 12/29/21 9, vs. NC State, 12/29/21 Goal Attempts r: 18\*, vs. St. Joseph's, 1/20/21 nn: 16, vs. NC State, 12/29/21 16, vs. NC State, 12/29/21 t Field Goals Made 8~, vs. Howard, 11/28/20 n: 4, vs. NC State, 12/29/21 4, vs. NC State, 12/29/21 t Field Goal Attempts 10~, vs. Howard, 11/28/20 n: 6, vs. NC State, 12/29/21 6, vs. NC State, 12/29/21 hrows Made 11, vs. Loyola (MD), 11/19/19 n: 4, at Duke, 1/8/22 4, at Duke, 1/8/22 hrow Attempts 15, at UMass, 12/30/20 n: 5, vs. NC State, 12/29/21 5, vs. NC State, 12/29/21 es Career: 48, vs. St. Joseph's, 1/20/21 Season: 37, vs. NC State, 12/29/21 37, vs. NC State, 12/29/21 ACC \* Recorded more than once with most recent listed ~ Regular season game at neutral site

- Scored 17 points in the victory at second-ranked Duke (1/8/22) and grabbed an offensive rebound with 34 seconds left that led to the game-winning basket with 20 ticks remaining

at Duquesne Saint Louis at Fordham vs. St. Joseph's

13 17

VCU

at George Washington

vs. St. Bonaventure

vs. George Washington 4

- Posted 18 points, including 14 in the first half, on 7-of-9 shooting in the win at Virginia Tech (1/26/22), adding seven rebounds, two assists and two blocks

- Notched a season-high four assists and a career-best seven steals at Virginia (2/5/22), the latter figure tying for the most ever by a Hurricane in ACC play, matching the second-highest total in any game in program history, tying the John Paul Jones Arena record and setting the top mark for a visitor at the venue

- After appearing in each of the first 23 games of the season and starting 20 of them, missed Miami's win over Georgia Tech (2/9/22) due to a right knee injury - Totaled 15 points and six rebounds against Virginia (2/19/22), finishing 7-of-11 from the floor

#### As a Junior at George Mason (2020-21): Third Team All-Atlantic 10 ... DC Paradise Jam All-Tournament Team

Played in 20 of 22 games, logging 18 starts ... Led the team in points (15.8), rebounds (6.1) and minutes (32.9) per outing, while placing third in both assists (2.0) and steals (1.0) ... Finished sixth in the A-10 in offensive rebounds per game (2.4), as well as No. 10 in scoring and No. 11 in field goal percentage (46.3) ... Scored in double figures 17 times, with 15-plus on 13 occasions and 20-plus thrice ... Grabbed five boards in 13 games, with eight-plus in seven of them, reaching double digits twice ... Played 30-plus minutes 16 times, with 35-plus in nine games and over 40 twice ... Compiled two double-doubles ... Posted 19 points, nine rebounds and a career-high-tying nine steals against Belmont (11/27), shooting 8-of-15 ... Set career highs in points (30) and made 3-pointers, while

# JORDAN MILLER



tying a career best in made field goals, against Howard (11/27), finishing 8-of-10 from deep after making his first six attempts and going 10-of-15 overall, as well as logging eight rebounds ... Notched 26 points, eight rebounds and a career-best five assists in a then-career-high 41 minutes at UMass (12/30), finishing 10-of-15 at the line to set a career high in attempts ... Scored 15 points at Dayton (1/2) ... Logged 10 points and eight boards against La Salle (1/13) ... Recorded 22 points at Rhode Island (1/16), shooting 9-of-17 overall and 4-of-8 on 3-pointers ... Tallied 17 points and six boards in a career-best 48 minutes against St. Joseph's (1/20) ... Notched 18 points in 38 minutes at St. Joseph's (1/23) ... Scored 19 points in 13 minutes at St. Bonaventure (1/30) ... Put up 16 points at Dayton (2/5) ... Compiled 16 points on 7-of-11 shooting against Fordham (2/10) ... Registered 15 points, nine rebounds and three steals in 36 minutes during an overtime win at VCU (2/20) ... Logged a double-double with 14 points and a career-best 15 rebounds versus George Washington (2/24) ... Notched 13 points, a career-high-tying five assists and three steals against La Salle (2/27) to end the regular season ... Tallied a 19-point, 10-rebounds double-double in an A-10 Tournament first-round matchup with George Washington (3/4) ... Capped the season with a 15-point showing versus Davidson (3/5) in the A-10 Tournament guarterfinals, marking his 11th straight game with 13-plus points.

#### As a Sophomore at George Mason (2019-20): Cayman Islands Classic All-Tournament Team

Lone player to start all 32 games for the Patriots ... Led the team in minutes (32.4), while placing second in scoring (12.7) and third in both rebounding (5.3) and steals (1.1), as well as fourth in assists (1.4) ... Scored double-digit points in 23 games, with 15-plus in 10 and 20-plus in three ... Pulled down five-plus boards 18 times, with eight-plus in seven appearances and double figures twice ... Played at least 30 minutes in 24 games, reaching 35 in 16 of them and 38 in four ... Amassed two double-doubles ... Logged a then-career-best 25 points, shooting 10-of-18 to set a career high in makes, five rebounds and two blocks against LIU (11/13) ... Recorded 23 points and eight rebounds in 35 minutes versus Loyola (MD) (11/19), shooting 11-of-13 from the stripe to set a career best in makes and then-career-best in attempts ... Scored 20 points on 7-of-11 shooting against Nebraska (11/26), adding eight boards ... Tallied 19 points on 8-of-13 shooting, including a 3-of-4 clip from deep, versus Jacksonville State (12/3) ... Put up 17 points on 7-of-11 shooting against UMBC (12/21), adding three steals in 35 minutes ... Scored 15 points at TCU (12/30) ... Posted 13 points at La Salle (1/11) ... Recorded 12 points and six boards in 36 minutes at George Washington (1/15) ... Notched 11 points and seven rebounds against Rhode Island (1/28), the first of 12 straight double-digit showings to end the year ... Registered 15 points, eight rebounds and a season-high four assists in 38 minutes at St. Bonaventure (2/1) ... Compiled 11 points and nine boards in 36 minutes at Richmond (2/18) ... Amassed 10 points, six boards and a co-season-best four assists versus St. Joseph's (2/22) ... Tallied a 13-point, 10-rebound double-double against fourth-ranked Dayton (2/25) .... Followed that with another double-double at Duquesne (2/29), totaling 19 points and a then-career-high 11 rebounds in a then-career-best 39 minutes ... Notched 13 points and five boards against Saint Louis (3/4) .... Scored 17 points on 6-of-10 shooting i

As a Freshman at George Mason (2018-19): Appeared the final 17 games of the season, starting the last 16 ... Did not play in the first 16 contests due to an initial redshirt plan ... Led the team in rebounding (7.1), offensive rebounding (3.8) and field goal percentage (61.2), while placing third in scoring (10.4) ... Tallied double-digit points 10 times, with 15-plus twice ... Grabbed five-plus rebounds on 13 occasions, with eight-plus nine times and double digits five times ... Played 30-plus minutes in nine games, reaching 35 twice ... Amassed three double-doubles ... Debuted with a 14-point showing at Rhode Island (1/13), shooting 6-of-8 ... Earned his first start at UMass (1/16) and scored seven points ... Posted his first double-double with 14 points and a season-high 13 rebounds at VCU (2/2), shooting 6-of-8 ... Tallied 14 points on 7-of-8 shooting at Richmond (2/6), adding eight boards ... Recorded 10 points and six boards in a season-high 36 minutes against UMass (2/13) ... Had 10 points and five rebounds in 35 minutes at St. Bonaventure (2/17) ... Compiled nine points and 11 rebounds against Duquesne (2/23) ... Notched a 13-point, 10-rebound double-double against Richmond (2/27), shooting 6-of-9 ... Posted 15 points and 10 rebounds at Saint Louis (3/2), shooting 7-of-10 at the line to set season highs in both areas ... Registered an 11-point, 10-rebound double-double against VCU (3/5) ... Scored 17 points on 6-of-6 shooting at George Washington (3/14) ... Ended the year with a 13-point, eight-rebound showing against St. Bonaventure (3/15) in the A-10 Tournament quarterfinals.

**High School:** Graduated from Loudoun Valley High School ... Competed in the prestigious Capital Classic in 2018 ... Set his school's scoring record with over 1,700 career points ... Two-time VHSL all-state honoree ... Selected to The Washington Post First Team All-Met as a senior after helping his team to the state semifinals ... Named the VHSL 4A Player of the Year and a WaPo Second Team All-Met designee as a junior ... Led his team to a 30-1 record and the first state title in school history, notching a game-high 26 points in the championship ... Competed on the track & field team in the high jump and 200m ... Played on the AAU circuit with the D1SA Spartans.

**Personal:** Full name is Jordan Tyler Miller ... Born Jan. 23, 2000 in Anaheim, Calif., and moved to Virginia at age six ... Parents are Jeffery and Donna ... Has three older brothers: Jeffery Jr., Justyn and Jovon, the latter of whom played basketball at Ferrum College ... Majoring in communications studies with a minor in sport administration ... Favorite athlete is Kobe Bryant ... Best sports memory is winning a high school state title ... Chose Miami because he felt it was his best option and the staff showed him they really cared.

CAREER	STAT	ISTIC	s		Tota			3-Po	int		Free	Throws	s		Rebo	ounds							Scor	ing	
Year	GP	GS	Min	Avg	FG	FGA	Pct	FG	FGA	Pct	FT	FTA	Pct	Off	Def	Tot	Avg	PF	FO	Ast	TO	Blk	Stl	Pts	Avg
2018-19*	17	16	502	29.5	71	116	.612	6	18	.333	29	47	.617	64	56	110	7.1	41	1	11	19	13	14	177	10.4
2019-20*	32	32	1037	32.4	145	324	.448	33	100	.330	82	117	.701	70	98	168	5.3	71	2	46	59	5	34	405	12.7
2020-21*	20	18	660	33.0	118	255	.463	24	72	.333	55	71	.775	48	73	121	6.1	32	0	40	38	7	19	315	15.8
2021-22	26	22	775	29.8	92	176	.523	19	60	.317	31	43	.721	50	100	150	5.8	52	1	29	21	13	44	234	9.0
GMU	69	66	2199	31.9	334	695	.481	63	190	.332	166	235	.706	182	227	409	5.9	144	3	97	116	25	67	897	13.0
TOTAL	95	88	2974	31.3	426	871	.489	82	250	.328	197	278	.709	232	327	559	5.9	196	4	126	137	38	111	1131	11.9
* - at Geo	orae N	laso	n Unive	ersitv																					



## RODNEY MILLER JR.



SIXTH-YEAR REDSHIRT SENIOR | CENTER | 7-0 | 235

## Laurelton, N.Y. | Oak Hill Academy (Va.)

- 10-Point Games: 10 (zero in 2021-22)
- 10-Rebound Games: Two (zero in 2021-22)
- Double-Doubles: One (zero in 2021-22)
- When healthy, his back-to-the-basket game is extremely fundamental, while his left and right jump hooks are both very difficult to guard
- Counted upon to serve as Miami's most reliable inside offensive threat

- Worked hard to rehab his injured knee

and reduced his body weight to enter 2021-22 in the best shape of his life

- Dropped over 40 pounds, cut body fat by 13 percent (22 to 9) and improved vertical jump by six inches between August 2019 and October 2021

- Missed the final 21 contests of the 2020-

21 season with a right knee injury

- Ninth-oldest DI player in the nation, including fourth at the Power Five level

- Did not start in his first three years at Miami, one of which he redshirted, before starting 28 times in 2019-20, beginning on opening night against fifth-ranked Louisville (11/5/19)

- Placed ninth in field goal percentage at the 2019 Charleston Classic with a 55.0 percent clip (11-of-20)

- After notching double-digit points three previous times in his career, did so five times in a six-game span from 1/15/20 to 2/2/20, including hitting that mark in four consecutive outings - Averaged 10.7 points and a team-high 6.9 rebounds per game over a 10-outing stretch from 1/15/20 to 2/19/20, while shooting a team-best 63.2 percent (43-of-68) from the floor and 70.0 percent (21-of-30) at the line

- After missing the final 21 games of last season due to injury. returned to action in the 2021-22 season opener and scored eight points on 4-of-5 shooting in 12 minutes against Canisius (11/9/21)

- At Florida Atlantic (11/16/21), earned his first starting nod since

the 2019-20 regular season finale against Syracuse on 3/7/20, 619 days prior

- Suffered a left groin injury against Lipscomb (12/8/21) that kept him out of action for three weeks until returning to the court versus NC State (12/29/21)

As a Redshirt Senior (2020-21): Season did not count towards eligibility due to COVID-19 pandemic ... Appeared in five games, missing the other 22 due to injuries ... Grabbed a rebound in the season opener against North Florida (11/29) ... Posted two steals and a block in a seasonhigh 10 minutes versus Stetson (12/4) ... Helped Miami rally from a 20-point deficit to beat Purdue (12/8) in the ACC/Big Ten Challenge ... Injured his left groin early against FGCU (12/12) and missed the final 30-plus minutes, as well as the ensuing contest versus Pittsburgh (12/16) ... Returned to the court against Jacksonville (12/19), but departed after 33 seconds of action due to a season-ending right knee injury.

### As a Redshirt Junior (2019-20): All-ACC Academic Team

Played in 30 of 31 games, missing one due to injury, and earned 28 starts ... Averaged 7.2 points and 5.5 rebounds, second on the team, over

2021-22 Opposition					
	Р	R		2020-21 Opposition P R	
Canisius	8	2	<u>A</u>		<u>A</u>
UCF	0	2	0		0
at Florida Atlantic	2	0	0		0
Florida A&M	6	3	0		0
vs. Davton	5	2	1	Pittsburgh	U
vs. Dayton vs. North Texas	0	2	0		0
vs. Alabama	2	0	0	000100111110 0 0	U
at Penn State	2	2	0	at Virginia Tech Clemson	-
	0	2	0	North Carolina	-
Clemson	0	1	0	at NC State	-
Lipscomb	0	U	-		-
vs. Fordham	-	-	-	at Boston College	-
Stetson	-	0	-	Louisville	-
NC State	0	U	0	at Syracuse	-
Wake Forest	-	-	-	Notre Dame	-
Syracuse	-	-	-	at Florida State	-
at Duke	-	-	-	at Wake Forest	-
at Florida State	5	-	1	Duke	-
North Carolina	0	0	0	Virginia Tech	-
Florida State	-	-	-	at not o banno	-
at Virginia Tech	5	-	1	ooongia room	-
at Georgia Tech	0	0	0	Florida State	-
Notre Dame	-	-	-	at Clemson	-
at Virginia	-	-	-	at Virginia	-
Georgia Tech	-	-	-	Boston College	-
at Wake Forest	-	-	-	vs. Pittsburgh	-
at Louisville	-	-	-	vs. Clemson	-
Virginia	-	-	-	vs. Georgia Tech	-
at Pittsburgh	-	-	-		
Virginia Tech	-	-	-		
at Boston College	-	-	-		
at Syracuse	-	-	-		

A	Opposition	Р	R	A	
<u>A</u> 0	Louisville	6	9	<u>A</u> 0	
0	Florida Atlantic	12		2	
0	at UCF	8	6		
0	Quinnipiac	4	7	0	
-	vs. Missouri State	8	8	0	
-0	vs. Florida	4	4	1	
-	vs. UConn	10	1	0	
-	at Illinois	2	2	2	
-	Alabama A&M	6	3	1	
-	vs. Temple	11	9	1	
-	Coppin State	0	5	1	
-	at Clemson	0	2	0	
-	Duke	8	3	0	
-	at Louisville	0	6	0	
-	Pittsburgh	7	7	0	
-	at NC State	16	7	0	
-	Florida State	4	8	0	
-	at Duke	13		0	
-	at North Carolina	13	4	0	
-	Virginia Tech	11	8	0	
-	at Pittsburgh	16		1	
-	NC State	5	3	0	
-	at Florida State	-	-	-	
-	Boston College	11	7	0	
-	Wake Forest	8	10	1	
-	at Virginia Tech	10	5	0	
-	at Notre Dame	5	6	0	
	at Georgia Tech	8	4	2	
	Virginia	6	4	1	
	Syracuse	4	4	1	
	vs. Clemson	0	1	0	

2010-20

2017-18			
	Р	R	Α
	0	1	0
Navy	4	0	0
Florida A&M	2	1	0
vs. La Salle	0	0	0
North Florida	-	-	-
at Minnesota	-	-	-
vs. Princeton	2	0	0
Boston University	-	2	-
	-	-	-
at Hawai'i	-	-	-
vs. New Mexico State	0	1	0
vs. Middle Tennessee	2	0	0
at Pittsburgh	0	0	0
at Georgia Tech	0	0	0
Florida State	-	-	-
at Clemson	-	-	-
Duke	-	-	-
at NC State	-	-	-
Louisville	-	-	-
at Florida State	-	-	-
Pittsburgh	-	-	-
at Virginia Tech	2	3	0
Wake Forest	1	0	0
at Boston College	0	0	0
Virginia	-	-	-
Syracuse	-	-	-
at Notre Dame	0	0	0
Boston College	-	-	-
at North Carolina	-	-	-
	2	0	0
vs. North Carolina	3	1	0
vs. Loyola Chicago	-	-	-

Season: ACC: Rebound Career:	16*, at Pittsburgh, 2/2/20 8, vs. Canisius, 11/9/21 16*, at Pittsburgh, 2/2/20 <b>is</b> 13, at Duke, 1/21/20
ACC: Rebound Career:	16*, at Pittsburgh, 2/2/20 Is
Rebound Career:	s
	13, at Duke, 1/21/20
	3, vs. Florida A&M, 11/21/21
ACC:	13, at Duke, 1/21/20
Assists	, ,
Career: 2	2*, at Georgia Tech, 2/29/20
Season:	1~*, vs. Dayton, 11/25/21
	2, at Georgia Tech, 2/29/20
Steals	
Career: 4	4, at Georgia Tech, 2/29/20
Season:	1~*, vs. Alabama, 11/28/21
	4, at Georgia Tech, 2/29/20
Blocked	Shots
	2*, at Virginia Tech, 2/19/20
ACC:	1, vs. Florida A&M, 11/21/21 2*, at Virginia Tech, 2/19/20
Field Goa	
Career:	6*, at Pittsburgh, 2/2/20
Season: 4	4, vs. Canisius, 11/9/21
ACC:	6*, at Pittsburgh, 2/2/20
Field Goa	al Attempts
Career:	10, Virginia Tech, 2/19/20
	5, vs. Čanisius, 11/9/21
	10, Virginia Tech, 2/19/20
	ield Goals Made
	N/A
Season:	
	N/A
	ield Goal Attempts
	1, Virginia Tech, 2/19/20
Season: I	
	1, Virginia Tech, 2/19/20
	ows Made
Career:	5, at Duke, 1/21/20
Season:	2, vs. Florida A&M, 11/21/21
	5, at Duke, 1/21/20
	ow Attempts
Career:	6*, at Duke, 1/21/20
Season: 2	2~*, vs. Dayton, 11/25/21
	6, at Duke, 1/21/20
Minutes	20
	36, vs. Pittsburgh, 1/12/20
	12, vs. Canisius, 11/9/21
ACC:	36, vs. Pittsburgh, 1/12/20
	more than once with most recent listed season game at neutral site

MILLER JR. CAREER / SEASON HIGHS

Points



# RODNEY MILLER JR.



24.1 minutes per game, while shooting a team-high 57.5 percent from the floor ... Tied for No. 15 in ACC-only offensive rebounding (2.0) and tied for No. 20 in ACC-only total rebounding (6.0) ... Registered the fifth-best single-season ACC-only field goal percentage (56.9) in program history ... Recorded two of the four-best single-game field goal marks (5-of-6) and tied for the second-most steals (four) in a game by a Hurricane ... Scored in double figures 10 times and grabbed seven-plus boards 11 times, including 10-plus twice with a high of 13, the secondmost by a Hurricane all season ... Blocked multiple shots five times and played 30-plus minutes in eight outings ... Led Miami in scoring twice and in rebounding eight times ... Grabbed nine boards against fifth-ranked Louisville (11/5) in the season opener in his first collegiate start ... Totaled 12 points, his first double-digit performance, on 5-of-6 shooting in 32 minutes against Florida Atlantic (11/8) ... Notched eight points and eight boards versus Missouri State (11/21) in the Charleston Classic ... Scored 10 points against UConn (11/24), also in the Charleston Classic ... In a return to New York, posted 11 points and nine rebounds versus Temple (12/17) at the Barclays Center ... Scored a career-high 16 points at NC State (1/15), shooting 6-of-8 from the floor and 4-of-5 at the line, while adding seven boards ... Logged his first-career double-double with 13 points and a career-best 13 rebounds at eighth-ranked Duke (1/21) ... Notched 13 points on 6-of-8 shooting at North Carolina (1/25) ... Posted 11 points on 5-of-6 shooting, adding eight rebounds, against Virginia Tech (1/28) ... Recorded a fourth consecutive double-digit scoring total with a career-high-tying 16 points at Pittsburgh (2/2), finishing 6-of-9 from the floor and 4-of-4 at the stripe in 33 minutes ... Did not play at eighth-ranked Florida State (2/8) due to a left ankle injury sustained against NC State (2/5) ... Scored 11 points, made all four of his field goals and grabbed seven boards against Boston College (2/12) ... Compiled eight points and 10 rebounds against Wake Forest (2/15) ... Put up 10 points in a career-high 35 minutes in the triple-overtime win at Virginia Tech (2/19), his seventh double-digit scoring total in a 10-outing stretch during which he averaged 10.7 points per game.

As a Junior (2018-19): Redshirted and did not compete.

As a Sophomore (2017-18): Played in 15 games off bench, including seven in ACC play ... Averaged 1.1 points and 0.5 rebounds per game ... Scored four points in five minutes of action against Navy (11/12) ... Played season-high six minutes against Middle Tennessee (12/25) ... Scored two points and matched career high with three rebounds at Virginia Tech (2/3) ... Recorded three points in five minutes of action in ACC tournament against North Carolina (3/8).

As a Freshman (2016-17): Played 15 games ... Averaged 0.9 points, 0.6 rebounds, 0.1 blocks in 3.8 minutes per game ... Totaled 14 points, nine rebounds and one block in 57 minutes ... Hit 45.5 percent (5-of-11) from the field, and 44.4 percent (4-of-9) at the line ... Season highs: 5 points vs. Western Carolina (11/11); 3 rebounds at North Florida (11/16); 1 blocked shot vs. NC State (12/31); 11 minutes at North Florida (11/16) ... Played in six ACC games ... In ACC play, totaled one point in 10 minutes.

**High School:** Graduated from Oak Hill Academy (Va.) ... Consensus four-star recruit, ranked No. 90 overall by Scout and No. 96 by 247Sports ... As a center, tabbed No. 15 by ESPN and No. 17 by Scout ... In 2014 participated in the Nike Elite 100 ... Played AAU ball for the NY Lightning ... Played freshman season at St. Benedict's (N.J.) ... On Oak Hill's Honor Court, a leadership committee where student members are chosen by the administration for their citizenship and sound ethical and moral judgment ... Former Oak Hill standouts include Carmelo Anthony, Dwayne Bacon, Michael Beasley, Steve Blake, Quinn Cook, Kevin Durant, Stephen Jackson, Brandon Jennings, Ty Lawson, Ben McLemore, Ron Mercer, Rajon Rondo, Josh Smith, Nolan Smith, Jerry Stackhouse, Rod Strickland and many others.

**Personal:** Born Dec. 29, 1996 ... Parents are Rodney Sr., and Maria ... Has a sister, Sasha ... Graduated from Miami in May 2020 after majoring in sport administration with a minor in sociology ... Currently pursuing a second bachelor's degree as an exploratory arts and sciences major ... Started playing basketball at age 11 and first dunk was at age 12, in the Rucker League ... While attending Eaglebrook School (Mass.) in seventh and eighth grade, also competed in middle school baseball and water polo.

CAREER	STAT	ISTIC	cs		Tota			3-Po	int		Free	Throws	3		Rebo	unds							Scor	ring	
Year	GP	GS	Min	Avg	FG	FGA	Pct	FG	FGA	Pct	FT	FTA	Pct	Off	Def	Tot	Avg	PF	FO	Ast	TO	Blk	Stl	Pts	Avg
2016-17	15	0	57	3.8	5	11	.455	0	0	.000	4	9	.444	4	5	9	0.6	6	0	0	1	1	0	14	0.9
2017-18	15	0	52	3.5	8	14	.571	0	0	.000	2	12	.167	3	4	7	0.5	7	0	0	3	1	0	18	1.2
2018-19	DN	D																							
2019-20	30	28	723	24.1	92	160	.575	0	1	.000	32	53	.604	57	108	165	5.5	68	0	14	21	22	19	216	7.2
2020-21	5	0	23	4.6	0	2	.000	0	0	.000	2	4	.500	2	0	2	0.4	4	0	0	2	1	2	2	0.4
2021-22	13	3	73	5.6	9	15	.600	0	0	.000	5	7	.714	2	8	10	0.8	12	0	2	3	1	2	23	1.8
TOTAL	78	31	928	11.9	114	202	.564	0	1	.000	45	85	.529	68	125	193	2.5	97	0	16	30	26	23	273	3.5



## Charlie Moore



SIXTH-YEAR REDSHIRT SENIOR | GUARD | 5-11 | 180

### Chicago, III. | DePaul | Kansas | Cal | Morgan Park

2021-22

- 20-Point Games: 23 (three in 2021-22)

- 10-Point Games: 75 (18 in 2021-22)
- 10-Assist Games: Five (zero in 2021-22) - Five-Assist Games: 46 (nine in 2021-22)
- Five-Assist Games: 46 (nine in 2021-2)
- Double-Doubles: Four (zero in 2021-22) - True point guard and natural leader with very good

offensive skills, but also serves as a defensive catalyst Outstanding passer with excellent shooting ability, possessing range well beyond the 3-point line

- Entered 2021-22 as one of 15 returning DI players with at least 1,200 points and 425 assists, including one of eight in a high-major league (Power Five + BIG EAST)

 Ranks No. 27 among active DI players in assists (through 2/19/22), including ninth among players in a high-major league and third in the ACC

- Two of his three transfer decisions (Cal to Kansas and DePaul to Miami) followed coaching changes, while the other (Kansas to DePaul) was to be closer to home for family reasons

- Initially committed to DePaul when current Miami assistant coach Bill Courtney was there, but Courtney departed for Miami before Moore enrolled at DePaul

- Turned in his first 20-point performance as a Hurricane versus Florida A&M (11/21/21), shooting 5-of-7 from deep to become the first Miami player with five made 3-pointers since the final game of the 2019-20 season (3/11/20)

- Named the Basketball Hall of Fame Invitiational game MVP after leading Miami to a win over Fordham (12/12/21) at the Barclays Center, scoring 18 points and setting or matching then-season highs in field goals made (seven), rebounds (seven), steals (three) and minutes (38)

- Dished out a season-best eight assists in the win over Stetson (12/20/21), the most by

a Hurricane since Harlond Beverly had nine on 1/30/21 at Wake Forest - Posted seven first-half assists against the Hatters, the highest number in a frame by

a Miami player since Bruce Brown Jr., notched seven in the second half on 1/21/18 at NC State

- Registered 18 points, seven assists and one turnover in the win over Wake Forest (1/1/22), shooting 6-of-7 overall and making all three of his 3-pointers

- Tallied a season-high 25 points, six assists and five rebounds, with just one turnover, in the win over Syracuse (1/5/22), shooting 6-of-10 from 3-point range to tie a career high in long-range makes

- First player this season with 25 points, six assists, five rebounds and six made 3-pointers against a DI foe, as well as the second–alongside Duke's Paolo Banchero

 (11/22/21 versus The Citadel)–with 25 points, six assists, five rebounds, one steal and one block without multiple giveaways
 Recorded 18 points and a career-high seven steals in the win at second-ranked Duke

 - Recorded 18 points and a career-nign seven stears in the win at second-ranked Duke (1/8/22), the latter mark a program record in ACC play, tied for the third-most ever by a Hurricane in any game and tied for the second-most all-time by a visiting player at Cameron Indoor Stadium

- Posted 20 points, six assists, three steals and just two turnovers at Florida State (1/11/22), finishing 8-of-12 from the floor and 4-of-5 from deep, including hitting a go-ahead 3-pointer with seven seconds remaining

- Tallied 13 points, six assists and five steals in a season-high-tying 38 minutes at

Opposition Canisius UCF Opposition Western Illinois Opposition Alcorn State R P 13 22 19 . 14 17 Chicago at Providence 3 at Florida Atlantic 8 2 at UConn 8 Farleigh Dickinson 27 2 Florida A&M vs. Dayton vs. North Texas 20 2 16 at Iowa Cornell Seton Hall 2 UConn 9 14 at Boston College 3 Valparaiso 3 5 24 4 4 3 5 vs. Alabama at Penn State 12 Butler 11 2 2 Central Michigan 18 12 2 at Marquette St. John's 21 21 3 at Minnesota Texas Tech 21 6 Clemson Lipscomb 8 6 Creighton Buffalo 8 at Butler Providence at Seton Hall vs. Fordham 18 5 3 3 LIC Stetson NC State 6 24 Wake Forest 18 3 at St. John's Syracuse at Duke at Florida State 25 18 at Creighton 9 22 3 5 3 Georgetown Marquette 20 7 3 6 9 3 7 6 vs. Providence vs. UConn North Carolina 21 Florida State . 12 13 26 8 at Virginia Tech at Georgia Tech 12 4 3 Notre Dame 4 12 17 13 at Virginia Georgia Tech at Wake Forest 5 3 3 at Louisville 15 2 5 4 14 Virginia at Pittsburgh Virginia Tech at Boston College at Syracuse 2018-19 (at Ka Opposition R vs. Michigan State Vermont Louisiana vs. Marquette vs. Tennessee Stanford 0 Wofford New Mexico State Villanova South Dakota at Arizona State 18 3 0 1 0 3 0 0 0 1 0 Eastern Michigan Oklahoma at Iowa State TCU at Baylor Texas at West Virginia Iowa State 0

2020-21 (at DePaul

1		at Cleveland State Northwestern	12 25	3 3	3 10	ACC: 5
8		Seton Hall	13	2	4	Assists
3		Providence	11	3	5	Career: 1
4		at St. John's	14	8	12	Season: 8
6		at Villanova	29	0	6	
3 2		Butler	9	6	8	
2		Creighton St. John's	13 20	3 7	7 5	Steals
		at Seton Hall	14	4	4	Career: 7
		at Marguette	21	6	8	Season: 7
		Xavier	10	5	8	ACC: 7
		at Georgetown	14	5	9	Blocked
		at Creighton	20	1	5	Career: 2
		Villanova Georgetown	8 20	4 3	2	
		at Xavier	12	3	1	Season: 2
		at Butler	8	3	Ó	ACC: 2
		Marquette	15	3	3	Field Goa
		at Providence	14	3	6	Career: '
		vs. Xavier	18	2	9	Season: 8
						ACC: 8
	1					Field Goa
		2016-17 (at 0	Cal)			Career: 2
A		Opposition	<u></u> <u> </u>	R	A	Season:
0 2		South Dakota State UC Irvine	6 38	3 2	1	ACC:
2		vs. San Diego State	30 17	1	2	ACC:
Ő		Wyoming	18	ò	6	3-Point F
2		Southeastn Louisiana		2	4	Career: 6
3		Lousiana Tech	19	3	3	Season: 6
0		Alcorn State	7	2	4	ACC: 6
1 0		vs. Princeton	15 12	3 2	2 3	3-Point F
4		vs. Seton Hall UC Davis	22	1	4	Career:
0		Cal Poly	10	2	5	
1		Virginia	7	2	4	Season:
1		Arizona	12	1	4	ACC:
2		Arizona State	9	3	6	Free Thro
1 0		at UCLA at USC	13 16	1	2 3	Career: 1
0		Washington	8	3	3	Season: 3
0		Washington State	11	1	1	Season: 3 ACC: 3
0		at Oregon	10	6	5	Free Thro
-		at Oregon State	15	2	4	
0		Stanford	4	1	8	Career: 7
6 2		Utah	17 17	3	7 8	Season: 4
2		Colorado at Arizona State	17	2	8 3	ACC: 4
1		at Arizona	2	1	2	Minutes
2		at Stanford	6	3	6	Career: 4
1		Oregon	8	3	4	Season: 3
2		Oregon State	11	6	5	
1		at Utah	5	1	1	ACC: 3
2 0		at Colorado vs. Oregon State	0 10	0	1 4	* Deserted
0		vs. Utah	21	1	2	* Recorded
1		vs. Oregon	15	2	3	~ Regular s
1		CSU Bakersfield	0	1	1	

2019-20 (at DePaul)

13 12 10

Points	and two years at DePaul)
Career:	38, vs. UC Irvine, 11/16/16
Season:	
ACC: Reboun	25, vs. Syracuse, 1/5/22
	8, at St. John's, 1/11/20
Season.	7~ vs Fordham 12/12/21
ACC.	7~, vs. Fordham, 12/12/21 5, vs. Syracuse, 1/5/22
Assists	0, 10, 0, 10, 0, 10, 22
Career <sup>.</sup>	13, vs. Central Michigan, 11/26/19
Season:	8, vs. Stetson, 12/20/21
ACC:	8, vs. Stetson, 12/20/21 7*, vs. Notre Dame, 2/2/22
Steals	
Career:	7, at Duke, 1/8/22
Season:	7, at Duke, 1/8/22
ACC:	7, at Duke, 1/8/22
Career:	
Season.	2 vs. Clemson, 12/4/21
ACC.	2, vs. Clemson, 12/4/21 2, vs. Clemson, 12/4/21
Field Go	bals Made
Career:	10*. vs. Villanova, 1/4/20
Season:	8*, at Virginia, 2/522 8*, at Virginia, 2/522
ACC:	8*, at Virginia, 2/522
Field Go	pal Attempts
Career:	21*, at Minnesota, 11/29/19 15, vs. Notre Dame, 2/2/22
Season:	15, vs. Notre Dame, 2/2/22
ACC:	15, vs. Notre Dame, 2/2/22 Field Goals Made
S-Point	6*, vs. Syracuse, 1/5/22
Season.	6, vs. Syracuse, 1/5/22
	6, vs. Syracuse, 1/5/22
3-Point	Field Goal Attempts
Career	$10^{*}$ vs Syracuse $1/5/22$
Season:	10. vs. Svracuse. 1/5/22
ACC:	10*, vs. Syracuse, 1/5/22 10, vs. Syracuse, 1/5/22 10, vs. Syracuse, 1/5/22
Free Th	rows Made
Career:	
Season:	3*, vs. North Carolina, 1/18/22
ACC:	3*, vs. North Carolina, 1/18/22
Free Th	row Attempts
Career:	17, vs. UC Irvine, 11/16/16
Season:	4*, vs. North Carolina, 1/18/22 4*, vs. North Carolina, 1/18/22
ACC: Minutes	4, vs. Norun Carollina, 1/10/22
Career	46, at Providence, 12/27/20
Season.	38*, at Virginia Tech, 1/26/22
ACC:	38, at Virginia Tech, 1/26/22

Virginia Tech (1/26/22) and hit a half-court buzzer-beater to win the game, the No. 2 play on SportsCenter that night, as well as eclipsed 500 collegiate assists in the outing

- Surpassed 1,500 career points in the win at Georgia Tech (1/29/22), becoming the 12th active Division I player to reach both that number and the 500-assist mark

- In the 15th ACC game of the year, a win at Louisville (2/16/22), broke the program record for single-season steals in ACC play, passing the mark of 34 set by Guillermo Diaz in Miami's inaugural campaign in the league in 2004-05

at Kentucky

at Texas Texas Tech

at Kansas State Oklahoma State

at TCU West Virginia

at Texas Tech Kansas State at Oklahoma State at Oklahoma

vs. Texas vs. West Virginia vs. Iowa State

vs. Northeastern vs. Auburn

Baylor

-0

0 1 0

0

#### As a Redshirt Senior at DePaul (2020-21): Preseason First Team All-BIG EAST ... BIG EAST Player of the Week (2/22)

Appeared in 16 of 19 games, earning 15 starts ... Missed three contests due to injuries ... Paced the Blue Demons in assists (4.2), steals (1.5) and minutes (32.3) per game, while co-leading the team in scoring (14.4) ... Finished seventh in the BIG EAST in assists, No. 10 in scoring, No. 11 in assist-to-turnover ratio (1.26:1), No. 12 in free-throw percentage (76.2), No. 13 in 3-pointers per game (1.8) and No. 14 in minutes ... In league-only competition, placed fourth in assists (4.4), ninth in free-throw percentage (80.0), No. 12 in scoring (13.8), No. 12 in assist-to-turnover ratio (1.26:1) and No. 14 in 3-pointers per game (1.6) ... Logged the most made free throws in a game without a miss (10) by any BIG EAST player all season ... Tied for the most made free throws (10) by a player in any BIG EAST game ... Scored in double figures nine times, eclipsing 15 in seven outings and surpassing 20 in six of them ... Pulled down at least five rebounds on four occasions ... Dished out five-plus assists five times, posting a high of eight ... Played 30-plus minutes 10 times, with 35-plus in seven games and over 40 once ... Tallied 22 points on 8-of-15 shooting, including a 4-of-7 clip from deep, in 35 minutes versus Western Illinois (12/23) to open the season ... Recorded 19 points, five rebounds and a season-best eight assists in a career-high 46 minutes at Providence (12/27) ... Notched 14 points and five assists against Valparaiso (1/16) ... Dropped 21 points and stot 10-of-10 at the line in a win at Marquette (1/23) ... Scored 21 points in 55 minutes versus St. John's (1/27) ... Did not play against No. 17/14 Creighton (1/30) due to a right elbow injury ... Missed the games against Providence (2/13) and at Seton Hall (2/17) because of a left knee injury ... Returned to action at

## CHARLIE MOORE



St. John's (2/20) with a 24-point, six-rebound, eight-assist performance, finishing 8-of-13 from the floor ... Put up 22 points on 9-of-19 shooting, good for a season best in makes, against Georgetown (2/27) ... Logged 21 points on 8-of-13 shooting, adding a season-high seven rebounds, in a BIG EAST Tournament first-round win over Providence (3/10).

As a Redshirt Junior at DePaul (2019-20): Started all 32 games for the Blue Demons ... Led the team in points (15.5) and assists (6.1) per game, while placing second in steals (1.5) and free-throw percentage (81.1) ... Led the BIG EAST in assist average, while placing third in minutes (35.6), sixth in steals, eighth in scoring, ninth in assist-to-turnover ratio (1.75:1), No. 10 in free-throw percentage and No. 15 in 3-pointers per game (1.7) ... Lone player to place top-10 in points, assists and steals ... In conference-only action, finished second in assists (5.6), fourth in minutes (36.4), eighth in scoring (14.7), No. 12 in assist-to-turnover ratio (1.44:1), No. 13 in free-throw percentage (80.5) and tied for No. 13 in steals (1.2) ... Placed fourth on DePaul's single-season assists list (196) ... Was on pace to be the second Blue Demon, alongside Rod Strickland (1987-88), with 400 points and 200 assists in a season before the cancelation of the BIG EAST Tournament ... Scored at least eight points in all but one game, reaching double figures in 25 of them, with 15-plus 14 times, 20-plus 10 times and 25-plus four times ... Grabbed at least five rebounds in seven appearances ... Logged five-plus assists in 22 outings, with eight-plus in 11 and 10-plus in five, including three straight with double figures ... Totaled at least three steals seven times, twice notching five ... Played 30-plus minutes on 29 occasions, with 35-plus 21 times, 38-plus 14 times and 40-plus five times ... Registered four double-doubles ... Made his DePaul debut against Alcorn State (11/5), totaling 14 points and five assists while making all three of his 3-pointers ... Posted 17 points and six assists, hitting all seven free-throw attempts, versus Chicago (11/6) ... Scored 27 points on 10-of-17 overall shooting, tying a career high in makes, with a 5-of-9 clip from deep against Farleigh Dickinson (11/8) ... Tallied 24 points and eight assists, finishing 7-of-7 at the line, at Boston College (11/23) ... Played all 40 minutes and logged his first double-double with 18 points and a career-best 13 assists against Central Michigan (11/26), also logging four steals ... Recorded a second consecutive double-double with 21 points and 12 assists in 39 minutes during a win at Minnesota (11/29), adding a career-best five steals ... Recorded six points, five rebounds, 10 assists and a career-high-tying five steals in a thencareer-high 43 minutes during an overtime win at reigning NCAA runner-up Texas Tech (12/4) ... Scored 26 points and went 9-of-11 at the line against UIC (12/14) ... Registered a 25-point, 10-assist double-double in 39 minutes versus Northwestern (12/21) ... Compiled his fourth double-double with 14 points and 12 assists at St. John's (1/11), also grabbing a career-high eight rebounds in nearly 40 minutes of action ... Dropped a season-high 29 points in 42 minutes at No. 14/15 Villanova (1/14), shooting 10-of-17 from the floor to tie a career high in makes and going 5-of-7 from deep, while adding six assists and three steals ... Totaled nine points, six rebounds and eight assists in a win over fifth-ranked Butler (1/18) ... Posted 13 points and seven assists, while making all seven of his free throws, versus Creighton (1/22) ... Finished with 20 points, seven rebounds and five assists, while playing all 40 minutes, against St. John's (1/25), shooting 9-of-10 at the line ... Scored 14 points in 39 minutes at No. 10 Seton Hall (1/29) ... Poured in 20 points, shooting 4-of-6 from deep, at No. 23/21 Creighton (2/15) ... Tallied 20 points and seven assists against Georgetown (2/22), going 8-of-10 at the stripe ... Scored 15 points in a win over Marquette (3/3) ... Ended the regular season with 14 points and six assists at Providence (3/7) ... Amassed 18 points and nine assists versus Xavier (3/11) in the BIG EAST Tournament opener, shooting 4-of-8 from long range.

As a Redshirt Sophomore at Kansas (2018-19): Played in 35 of 36 games, earning one start ... Averaged 2.9 points, 1.0 rebound and 1.3 assists per contest ... Scored seven-plus points five times with a high of 18 ... Dished out at least three assists on five occasions with a high of six ... Played 20-plus minutes in six games with a high of 32 ... Debut as a Jayhawk versus No. 10 Michigan State (11/6) in the State Farm Champions Classic at Bankers Life Fieldhouse ... Logged seven points and two assists in 21 minutes against Vermont (11/12) ... Tallied nine points and two assists in a season-high 32 minutes in an overtime win against fifth-ranked Tennessee (11/23) in the NIT Season Tip-Off final at the Barclays Center ... Started and played 24 minutes against New Mexico State (12/8), recording a season-best three steals ... Posted a season-high 18 points, four assists and two steals versus South Dakota (12/18), shooting 6-of-9 from 3-point range, good for a career best in makes, in 21 minutes ... Registered a season-best six assists in a win over No. 16 Texas Tech (2/2) ... Notched eight points, three rebounds, three assists and two steals in 20 minutes at Kansas State (2/5) ... Scored nine points at No. 14 Texas Tech (2/23) ... Made his NCAA Tournament debut with 16 minutes of action in the Round of 64 win against Northeastern (3/21).

As a Sophomore at Kansas (2017-18): Transferred from the University of California, Berkeley ... Sat out season in accordance with NCAA rules ... Jayhawks finished 31-8, swept the Big 12 titles and reached the NCAA Final Four.

#### As a Freshman at Cal (2016-17): Pac-12 All-Freshman Honorable Mention ... Pac-12 Player of the Week (11/21)

Lone player to start all 34 games ... Led the team in assists (3.1) and steals (1.1) per game, while ranking third in scoring (12.2) and minutes (28.8) ... Set the Cal single-game freshman scoring record with 38 points, the fourth-most by a freshman in Pac-12 history ... Tied for the eighth-most points in a game by a Golden Bear, recording the top total since Jerome Randle on 1/14/10 ... Finished fifth all-time among Cal freshmen in assists (120), as well as sixth in points (414) and seventh in made free throws (99) ... Scored in double figures 22 times, with 15-plus in 13 outings and 20-plus in four ... Reached five assists in nine appearances, notching eight twice ... Played at least 30 minutes on 17 occasions, with 35-plus seven times and 40-plus thrice ... Scored six points against South Dakota State (11/11) in his collegiate debut ... Dropped 38 points, against UC Irvine (11/16), in his second-career outing, finishing 10-of-20 from the floor, 3-of-7 on 3-pointers and 15-of-17 at the stripe, while playing all 40 minutes ... Scored 17 points versus San Diego State (11/21) at the Golden 1 Center ... Totaled 18 points, six assists and three steals against Wyoming (11/25) and made all seven of his free throws ... Notched 22 points, four assists and three steals versus Southeastern Louisiana (11/27), finishing 4-of-6 on 3-pointers ... Scored 19 points and played all 40 minutes assists and a season-best four steals ... Tallied 12 points and five assists versus Cal Poly (12/17) ... Registered 12 points and four assists in 37 minutes versus No. 18 Arizona (12/30) in his Pac-12 debut ... Posted nine points and six assists against Arizona State (1/11) ... Scored 13 points at fourth-ranked UCLA (1/5) .... Recorded 16 points on 6-of-8 shooting, including a 3-of-4 clip from deep, at No. 25 USC (1/8) ... Compiled 10 points, a season-best six rebounds and five assists at No. 11 Oregon (1/19) ... Finished with 15 points, four assists against Colorado (2/5), finishing 5-of-8 from 3-point range ... Amassed 11 points, a co-se

High School: Graduated from Morgan Park High School where he played for Nick Irvin, now an assistant coach at Western Illinois ... Consensus four-star, top-105 recruit ... Tabbed the top player in Illinois by all three major outlets ... Listed as the No. 55 player nationally, including No. 14 among point guards, by Rivals ... Ranked No. 62 overall, including No. 14 at his position, by ESPN ... Slotted at No. 105 nationally and No. 21 among point guards by 247Sports ... Finished No. 71 in the 247Sports Composite rankings, No. 16 at his position ... Averaged 28.0 points, 7.0 assists and 4.0 per game steals as a senior, guiding his team to a 32-4 record ... Named Illinois Mr. Basketball, Illinois Gatorade Player of the Year and Chicago Sun-Times Player of the Year ... Garnered third team all-state accolades as a junior after tallying 25.0 points per contest ... Two-time 3A state champion, as a freshman and sophomore ... Notable Morgan Park alumni include Ayo Dosunmu, recording artist Jeremih and NASA astronaut Mae Jemison, the first black woman to travel into space.

Personal: Full name is Charles Edward Moore ... Goes by Charlie and nickname is "CMo" ... Born Feb. 3, 1998 ... Parents are Curtis Moore and Tanya Casey ... Has two older brothers, Paris "Moonie" Paramore and Michael Pouncey ... Graduated from DePaul University with a degree in communications ... Enrolled in the international administration master's program at Miami ... Favorite athlete is Kevin Durant because of his combination of size, handles, shooting ability and defensive skill ... Best sports memory is winning the state title as a sophomore ... Chose Miami because of the family-like atmosphere.

CAREER	STAT	ISTIC	cs		Total			3-Po	int		Free	Throw	5		Rebo	ounds							Scor	ing	
Year	GP	GS	Min	Avg	FG	FGA	Pct	FG	FGA	Pct	FT	FTA	Pct	Off	Def	Tot	Avg	PF	FO	Ast	ΤO	Blk	Stl	Pts	Avg
2016-17*	34	34	980	28.8	135	438	.388	45	128	.352	99	131	.756	12	55	67	2.0	87	0	120	99	0	37	414	12.2
2017-18^	DNF	2																							
2018-19^	35	1	457	13.1	36	126	.286	20	75	.267	10	14	.714	8	27	35	1.0	37	0	44	31	2	21	102	2.9
2019-20!	32	32	1136	35.5	164	436	.376	53	167	.317	116	143	.811	15	91	106	3.3	81	3	196	112	2	49	497	15.5
2020-21!	16	15	515	32.2	85	209	.407	28	81	.346	32	42	.762	12	46	58	3.6	37	0	67	53	0	17	230	14.4
2021-22	27	27	851	31.5	126	281	.448	47	121	.388	37	50	.740	7	63	70	2.6	73	3	107	54	5	56	336	12.4
TOTAL	144	109	3939	27.4	546	1400	.390	193	572	.337	294	380	.774	54	282	336	2.3	315	6	534	349	9	180	1579	11.0
* - at Uni	versit	v of (	Californ	ia. Berl	elev		^ - at l	Univers	sity of K	lansas		! - at	DePaul	Univer	sity										



## THOMAS OOSTERBROEK



FIRST-YEAR FRESHMAN | FORWARD | 6-7 | 235

#### Amsterdam, Netherlands | Brentwood School (Calif.)

- Walk-on with size, strength and shooting ability is a great addition to the program

 Really helpful in practice and very popular amongst his teammates
 Earned four Division I scholarship offers, but elected to attend Miami and walk on to the basketball team

- Scored the first point of his career on a free throw in the final minute of the win over North Carolina (1/18/22) in his first action in ACC play

**High School:** Graduated from Brentwood School (Calif.) ... Averaged 21.0 points, 13.0 rebounds, 4.0 assists and 1.5 blocks per game as a senior ... Earned First Team All-Gold Coast League and team MVP recognition ... Led his team to the state playoffs ... Posted 9.3 points, 5.5 rebounds and 1.0 assist per game as a junior, helping his team reach the second round of the state playoffs ... Tra Holder, a former First Team All-Pac-12 guard at Arizona State, also attended Brentwood, as did Jonah Hill and Adam Levine ... Honor Roll student as both a junior and senior.

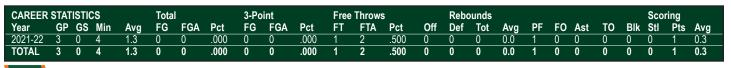
**Personal:** Full name is Thomas Jan Enoma William Oosterbroek ... Last name is pronounced OAST-Uhr-Brook ... Born Jan. 2, 2003, in Amsterdam and lived there until 2009 ... Lived in New York from 2009-13 and in Miami from 2013-15 before moving to Los Angeles ... Parents are April McDaniel and the late Norman Oosterbroek ... Mother is the founder of an events and corporate parties company ... Has an older brother, Brian, and a younger brother, Knox ... Intends to major within Miami's business school ... Favorite athlete is LeBron James because he is a great role model and a dominant player who makes others better ... Best sports memory is, as a senior, hitting a step-back corner 3-pointer to force overtime in an eventual win against Beverly Hills High School ... Received scholarship offers from UC Santa Barbara, Cal State Fullerton, Eastern Washington and Loyola Chicago, as well as interest from Montana State, Rutgers and Utah ... Chose to attend Miami because he previously lived in the area, he loved the campus and location and he wanted to part of a quality basketball program with excellent coaches.

2021-22			
Opposition	Р	R	A
Canisius	-	-	-
UCF	-	-	-
at Florida Atlantic	-	-	-
Florida A&M	-	-	-
vs. Dayton	-	-	-
vs. North Texas	-	-	-
vs. Alabama	0	0	0
at Penn State	-	-	-
Clemson	-	-	-
Lipscomb	0	0	0
vs. Fordham	-	-	-
Stetson	-	-	-
NC State	-	-	-
Wake Forest	-	-	-
Syracuse	-	-	-
at Duke	-	-	-
at Florida State	-	-	-
North Carolina	1	0	0
Florida State	÷.	-	-
at Virginia Tech		-	-
at Georgia Tech		-	-
Notre Dame		-	-
at Virginia		-	-
Georgia Tech		-	-
at Wake Forest		-	-
at Louisville		-	-
Virginia		-	-
at Pittsburgh		-	_
Virginia Tech		-	_
at Boston College		-	_
at Syracuse			

Career:	1, vs. North Carolina, 1/18/22
Season:	1, vs. North Carolina, 1/18/22
ACC:	1, vs. North Carolina, 1/18/22
Rebound	
Career:	
Season:	
ACC:	N/A
Assists	
Career:	N/A
Season:	N/A
ACC:	N/A
Steals	
Career:	N/A
Season:	N/A
ACC:	N/A
Blocked	
Career:	N/A
Season:	
ACC:	N/A
	als Made
Career:	N/A
Season:	
ACC:	N/A
	al Attempts
Career:	
Season:	
ACC:	N/A
	Field Goals Made
Career:	
Season:	
ACC: 3-Point I	Field Goal Attempts
Career:	· · · · · · · · · · · · · · · · · · ·
Season:	
ACC:	N/A N/A
	rows Made
	1, vs. North Carolina, 1/18/22
	1, vs. North Carolina, 1/18/22
ACC:	1, vs. North Carolina, 1/18/22
	row Attempts
	2, vs. North Carolina, 1/18/22
Season:	2, vs. North Carolina, 1/18/22
ACC:	2, vs. North Carolina, 1/18/22
Minutes	
	2~, vs. Alabama, 11/28/21
Soacon	2~, vs. Alabama, 11/28/21
000000	1, vs. North Carolina, 1/18/22

**OOSTERBROEK CAREER / SEASON HIGHS** 

Points





## Wooga Poplar



FIRST-YEAR FRESHMAN | GUARD | 6-5 | 195

### Philadelphia, Pa. | Math, Civics and Sciences Charter School

- 10-Point Games: One (one in 2021-22)

- Possesses a tremendous offensive arsenal with a variety of ways to score

- Has deep shooting range, as well as a knack for getting to the basket and finishing with acrobatic layups

 Unlimited potential as a player if his defense catches up to his offense
 Legal first name is Nisine, but wishes to be referred to by his nickname, Wooga

- Got his nickname from his aunt when he was a baby

- After playing four total minutes in Miami's first two games, tallied 12 points in 18 minutes at Florida Atlantic (11/16/21), finishing 4-of-5 from the field, 3-of-3 at the line and making his lone 3-pointer

- Unavailable for the Hurricanes' game against NC State (12/29/21) due to COVID protocols

- Led Miami with a career-best six rebounds in the victory at second-ranked Duke (1/8/22)

**High School:** Graduated from Math, Civics and Sciences Charter School (MCSCS) ... Labeled a four-star recruit by 247Sports and Rivals ... Considered the fifth-best recruit in Pennsylvania by Rivals and sixth-best by 247Sports ... Ranked No. 78 overall, including No. 18 among shooting guards, by Rivals ... Listed as the nation's No. 121 player by 247Sports, while finishing No. 123 the 247Sports Composite rankings ... Three-star prospect according to ESPN ... Three-time all-state pick ... Garnered 3A First Team All-State recognition and led MCSCS to the state semifinals as a senior ... Averaged 22.0 points and 5.0 rebounds per game as a junior, nabbing PIAA 2A Player of the Year and First Team All-Philadelphia Public League accolades ... Helped his team reach the 2A state quarterfinals before the remainder of the season was canceled ... Also led MCSCS to both its first Philadelphia Public League title game appearance and championship, tallying 23 points, six rebounds, three assists and two steals in the league final to earn MVP honors ... Averaged 14.5 points per game as a sophomore, receiving 2A Second Team All-State honors ... Guided his school to the state title, its first crown in eight years ... Started playing high school basketball as a sophomore and

2021-22		_	
Opposition	P	R	A
Canisius	0	0	0
UCF	0	0	0
at Florida Atlantic	12	1	1
Florida A&M	6		0
vs. Dayton	8	1	0
vs. North Texas	0		
vs. Alabama	3	0	0
at Penn State	4	3	0
Clemson	6	1	2
Lipscomb	5	5	4
vs. Fordham	4	1	0
Stetson	8	1	0
NC State	-	-	-
Wake Forest	0	0	0
Svracuse	2	0	0
at Duke	4	6	0
at Florida State	0	0	0
North Carolina	3	0	0
Florida State	1	2	0
at Virginia Tech	Ó		0
at Georgia Tech	Ō	0	Ō
Notre Dame	0	2	1
at Virginia	2	0	0
Georgia Tech	0	1	Ő
at Wake Forest	3	2	1
at Louisville	2	2	ò
Virginia	0		0
at Pittsburgh			-
Virginia Tech			
at Boston College			
at Syracuse	-	-	-
al Sylacuse	-	-	-

	12, at Florida Atlantic, 11/16/21
	12, at Florida Atlantic, 11/16/21
ACC:	6, vs. Clemson, 12/4/21
Reboun	
	6, at Duke, 1/8/22
Season:	6, at Duke, 1/8/22
ACC:	6, at Duke, 1/8/22
Assists	
Career:	4, vs. Lipscomb, 12/8/21
Season:	4, vs. Lipscomb, 12/8/21 2, vs. Clemson, 12/4/21
ACC:	2, vs. Clemson, 12/4/21
Steals	
Career:	2, vs. Stetson, 12/20/21
Season:	2, vs. Stetson, 12/20/21 1*, vs. Georgia Tech, 2/9/22
ACC:	1*, vs. Georgia Tech, 2/9/22
Blocked	
Career:	
Season:	
ACC:	N/A
	bals Made
	4, at Florida Atlantic, 11/16/21
	4, at Florida Atlantic, 11/16/21
	3, vs. Clemson, 12/4/21
	oal Attempts
Career:	7~, vs. Dayton, 11/25/21
	7~, vs. Dayton, 11/25/21
ACC:	5, vs. Clemson, 12/4/21
3-Point	Field Goals Made
Career:	1*, at Wake Forest, 2/12/22
Season:	1*, at Wake Forest, 2/12/22 1*, at Wake Forest, 2/12/22 1*, at Wake Forest, 2/12/22
ACC:	1*, at Wake Forest, 2/12/22
3-Point	Field Goal Attempts
Career:	3*, at Penn State, 12/1/21
	3*, at Penn State, 12/1/21
ACC:	2, vs. Clemson, 12/4/21
Free Th	rows Made
Career:	4~*, vs. Dayton, 11/25/21 4~*, vs. Dayton, 11/25/21
Season:	4~*, vs. Dayton, 11/25/21
ACC:	2, vs. Syracuse, 1/5/22
	row Attempts
Career:	4*, vs. Syracuse, 1/5/22 4*, vs. Syracuse, 1/5/22
Season:	4*, vs. Syracuse, 1/5/22
ACC:	4, vs. Syracuse, 1/5/22
Minutes	
Career:	20, at Penn State, 12/1/21
	20, at Penn State, 12/1/21
ACC:	12, vs. Florida State, 1/22/22
* Recorde	d more than once with most recent listed

POPLAR CAREER / SEASON HIGHS

Points

scored over 1,000 points before the end of his junior season ... Samir Doughty, a 2020 First Team All-SEC performer at Auburn, also attended MCSCS.

**Personal:** Full name is Nisine Hamir Poplar, but goes by Wooga ... Nickname is pronounced WUH-Guh, legal name is pronounced NIYE-Seen and last name is pronounced POP-Lurr ... Born Jan. 5, 2003 ... Parents are Hisine Poplar and Monica Solomon ... Has a younger brother, Niare ... Majoring in exploratory arts and sciences ... Enjoys riding dirt bikes ... Favorite athlete is LeBron James because he is a leader on and off the court ... Best sports memory is winning a state championship ... Committed to Miami over offers from schools such as Auburn, Georgetown, Georgia, LSU, Marquette, Maryland, Penn State, Seton Hall, VCU, Virginia Tech and Wichita State, among others.

CAREER STATISTICS Total 3-Point Free Throws Rebounds Scoring GP GS Min FG FGA Pct FG FGA Pct FΤ FTA Pct Off Def Tot PF FO то Pts Avg Year Avg Blk 2.8 **2.8** 2021-22 26 22 727 .208 TOTAL 8.9 26 60 433 24 16 22 .727



## **JAKAI ROBINSON**

FIRST-YEAR FRESHMAN | GUARD | 6-4 | 200

## Ossining, N.Y. | Rock Creek Christian Academy (Md.)

- Warrior on the court is a tough, hard-nosed defender

- True competitor at both ends of the court who gives extreme effort every day in practice

- Owns an oustanding midrange pull-up jump-shot and is working to expand his shooting abilities to 3-point range

- Practicing guite hard and very well, while coaching staff considers redshirting him in a decision that will not be finalized for some time

High School: Graduated from Rock Creek Christian Academy (Md.) ... Consensus four-star, top-100 prospect ... Labeled the third-best recruit in Maryland by 247Sports and Rivals, as well as fourth-best by ESPN ... Ranked No. 81 nationally, including No. 15 at the small forward spot, by 247Sports ... Tabbed No. 85 overall and No. 20 at his position by ESPN ... Listed as the No. 96 recruit, including No. 19 among small forwards, by Rivals ... Finished No. 84 overall in the 247Sports Composite rankings, good for No. 16 at his position ... Averaged 19.0 points and 8.0 rebounds

per game as a senior ... Attended National Christian Academy (Md.), where Kevin Durant opened his high school career, for his first three seasons ... Capital Beltway League Player of the Year and scoring leader as both a sophomore and junior ... Named to The Washington Post Third Team All-Met as a junior after averaging 20.0 points, 7.0 rebounds and 3.0 assists per game and helping his team to a 24-7 record ... Eclipsed 1,600 career points by his junior year ... Garnered all-tournament accolades at the elite Saint James Invitational Tournament in 2020, alongside players such as Cade Cunningham, Scottie Barnes, Day'Ron Sharpe and Mark Williams ... Played for Team Takeover on the AAU circuit and helped his team reach the 2019 Nike EYBL Peach Jam U16 title game, scoring 28 points in a double-overtime loss ... Graduated as his class salutatorian with a 4.0 GPA.

Personal: Full name is Jakai Nigel Robinson ... First name is pronounced Juh-KYE ... Born April 29, 2002 ... Parents are Sheldon Sealy and Junice Robinson ... Father is originally from St. Lucia ... Has an older sister, Jasmine Mason, a younger sister, Jordyn Robinson, and

a younger brother, Michael Sealy ... Majoring in community and applied psychological studies ... Favorite athlete is Kevin Durant because of his demeanor and skill set ... Best sports memory is playing in the Peach Jam championship game ... Committed to Miami over Clemson, UConn, Georgetown, NC State and Seton Hall ... Chose Miami because he felt like a priority.

CAREER STATISTICS			Total			3-Point			Free Throws			Rebo								Scoring					
Year	GP	GS	Min	Avg	FG	FGA	Pct	FG	FGA	Pct	FT	FTA	Pct	Off	Def	Tot	Avg	PF	FO	Ast	TO	Blk	Stl	Pts	Avg
2021-22	-																								
TOTAL																									
	B @CANESHOOPS GAME 28								0																
28									•									@CA	NESH	IOOP	S   M	IAMIH	URR	ICANE	S.COM

2021-22	_	_		ROBINSON CAREER / SEASON HIGHS
Opposition	Р	R	A	Points
Canisius UCF	-	-	-	Career N/A
at Florida Atlantic	-	-	-	Season: N/A
Florida A&M			2	
vs. Dayton	-	-	-	ACC: N/A
vs. North Texas	-	-	-	Rebounds
vs. Alabama	-	-	-	Career: N/A
at Penn State	-	-	-	Season: N/A
Clemson	-	-	-	
Lipscomb	-	-	-	ACC: N/A
vs. Fordham	-	-	-	Assists
Stetson	-	-	-	Career: N/A
NC State Wake Forest	-	-	-	Season: N/A
Syracuse	-	-	-	
at Duke		-	-	ACC: N/A
at Florida State	_	_	_	Steals
North Carolina	-	-	-	Career: N/A
Florida State	-	-	-	Season: N/A
at Virginia Tech	-	-	-	ACC: N/A
at Georgia Tech	-	-	-	
Notre Dame	-	-	-	Blocked Shots
at Virginia	-	-	-	Career: N/A
Georgia Tech	-	-	-	Season: N/A
at Wake Forest at Louisville	-	-	-	ACC: N/A
Virginia	-	-	-	
at Pittsburgh	-	-	-	Field Goals Made
Virginia Tech				Career: N/A
at Boston College	-	-	-	Season: N/A
at Syracuse	-	-	-	ACC: N/A
				Field Goal Attempts
				Career: N/A
				Soason: N/A

Points Career:	N/A
Season:	
ACC:	N/A
Reboun	
Career:	N/A
Season:	
ACC:	N/A
Assists	N1/A
Career:	
Season:	
ACC:	N/A
Steals	
Career:	N/A
Season:	
ACC:	N/A
Blocked	
Career:	
Season:	
ACC:	N/A
Field Go	oals Made
Career:	N/A
Season:	N/A
ACC:	N/A
Field Go	al Attempts
Career:	N/A .
Season:	N/A
ACC:	N/A
3-Point	Field Goals Made
	N/A
Season:	N/A
ACC:	N/A
	Field Goal Attempts
Career:	N/A
Season:	
ACC:	N/A
Free Th	rows Made
Career:	
Season:	
ACC:	N/A
Free Th	row Attempts
Career:	
Season:	
ACC:	N/A N/A
Minutes	
Career:	
Season: ACC:	
ALIC	N/A

#13



## SAM WAARDENBURG



WAARDENBURG CAREER / SEASON HIGHS

SIXTH-YEAR REDSHIRT SENIOR | FORWARD | 6-10 | 225

2021-22

### Auckland, New Zealand | Rangitoto College

- 20-Point Games: One (in 2021-22)
- 10-Point Games: 21 (nine in 2021-22)
- 10-Rebound Games: Five (zero in 2021-22)
- Five-Assist Games: Three (two in 2021-22)
- Double-Doubles: One (zero in 2021-22)

- Miami's most experienced frontcourt player, as well as its best returning frontcourt defender and rebounder

- Quality 3-point shooter who can also drive to the rim and finish strong

- Added 11 pounds while reducing body fat by eight percent (12 to four) between August 2019 and October 2021, as well as improved his max vert by four inches

- Played just three seasons in his first five years at Miami, as he redshirted in 2016-17 as a midyear enrollee and did not take the court in 2020-21 because of a preseason injury

- Started the first 23 contests of the 2019-20 campaign, then missed a game due to injury and came off the bench in all but one game the rest of the year

- One of three New Zealand natives in a high-major league (Power Five and BIG EAST), along with Virginia's Taine Murray and TCU walk-on Harrison Young, both of whom also hail from Auckland - After missing the entire 2021-22 season with an injury, started against Canisius (11/9/21) to open this season, posting 10 points, six rebounds, four assists, three blocks and two steals

- Scored a career-high 16 points versus UCF (11/13/21), giving him back-to-back double-digit point totals for the second time as a collegian

- After reaching four-plus assists just three times in 83 outings over his first three active collegiate seasons, did so twice in the first four games of 2021-22

- Led Miami in scoring for the first time as a collegian with a 14-point showing in the win at Penn State (12/1/21), as well as set a career high with four made 3-pointers, including hitting three in the first five minutes

- For the second time in a row, in a win over Clemson (12/4/21) led Miami in scoring and hit four 3-pointers after never previously doing so, as well as scored a career-high 18 points and tied a career high with six made field goals

- After starting the first 12 games of the year, was unavailable versus

NC State (12/29/21) and Wake Forest (1/1/22) due to COVID protocols

- Tied career highs in both assists (five) and blocked shots (three) in the victory at second-ranked Duke (1/8/22)

- Set career bests in points (21), made field goals (seven) and made 3-pointers (five) in the win over North Carolina (1/18/22), finishing 7-of-9 from the floor and 5-of-6 from deep after making his first five long-range shots and scoring 17 first-half points, one shy of his then-career high in a game

- Third player this season to score 20-plus points against a Power Five foe while making five-plus 3-pointers and seven-plus field goals on 77 percent shooting in both areas, following Lipscomb's Jacob Ognacevic (12/15/21 at Florida State) and Ole Miss' Matthew Murrell (1/8/22 vs. Mississippi State)

- Made all of his field goals (four), 3-pointers (two) and free throws (two) at Virginia Tech (1/26/22), finishing with 12 points in the road victory

- Tallied 19 points, a season-high-tying eight rebounds and a career-high-tying five assists in a season-best 38 minutes in the victory over Georgia Tech (2/9/22), finishing 5-of-8 from the floor, 3-of-4 from deep and 6-of-6 at the line to tie a career high in makes

- Logged eight points, a season-high nine rebounds and, for the fifth time in 2021-22, a career-high-tying three blocks in the win at Louisville (2/16/22)

As a Redshirt Senior (2020-21): Season did not count towards eligibility due to COVID-19 pandemic ... Missed the entire campaign due to a left foot injury sustained in October during preseason practice.

pposition	Р	R	<u>A</u>	Opposition	
anisius	10	6	4	Louisville	
CF	16	4	1	Florida Atlantic	
Florida Atlantic	0	5	0	at UCF	
orida A&M	3	8	4	Quinnipiac	
. Dayton	4	1	0	vs. Missouri State	
. North Texas	8	3	2	vs. Florida	
. Alabama	2	0	1	vs. UConn	
Penn State	14	4	3	at Illinois	1
emson	18	3	3	Alabama A&M	1
oscomb	2	4	1	vs. Temple	
. Fordham	0	5	1	Coppin State	1
etson	12	2	4	at Clemson	
C State	-	-	-	Duke	1
ake Forest	-	-	-	at Louisville	
racuse	7	5	0	Pittsburgh	
Duke	2	4	5	at NC State	
Florida State	8	3	2	Florida State	
orth Carolina	21	2	2	at Duke	
orida State	8	2	0	at North Carolina	
Virginia Tech	12	4	0	Virginia Tech	
Georgia Tech	8	4	1	at Pittsburgh	
otre Dame	2	3	2	NC State	
Virginia	6	5	2	at Florida State	1
eorgia Tech	19	8	5	Boston College	
Wake Forest	12	2	1	Wake Forest	
Louisville	8	9	1	at Virginia Tech	
rginia	6	7	1	at Notre Dame	
Pittsburgh	-	-	-	at Georgia Tech	
rginia Tech	-	-	-	Virginia	
Boston College	-	-	-	Syracuse	
Syracuse	-	-	-	vs. Clemson	

2019-20

12 11

017-18

PR

12

					-
2018-19	_	_			2
<u>Opposition</u>	Р	R	<u>A</u> 2	<u>Opposition</u>	_
Lehigh	11	5	2	Gardner-Webb	J
Stephen F. Austin	2	4	5	Navy	
Bethune-Cookman	8	4	1	Florida A&M	
vs. La Salle	10	4	2	vs. La Salle	
vs. Fresno State	6	4	0	North Florida	
vs. Seton Hall	5	5	0	at Minnesota	
Rutgers	2	3	0	vs. Princeton	
vs. Yale	0	0	0	Boston Univer-	
at Penn	14	3	0	at George Was	s
Houston Baptist	6	3	1	at Hawai'i	
Florida Atlantic	4	2	1	vs. New Mexic	20
Campbell	2	4	1	vs. Middle Ten	n
NC State	0	0	0	at Pittsburgh	
at Louisville	2	8	1	at Georgia Teo	r
at Florida State	4	0	0	Florida State	
Wake Forest	6	9	3	at Clemson	
North Carolina	5	3	3	Duke	
at Syracuse	0	3	1	at NC State	
Florida State	13	2	1	Louisville	
Virginia Tech	9	6	3	at Florida State	e
at Virginia	10	3	0	Pittsburgh	
Notre Dame	2	5	0	at Virginia Tecl	h
at North Carolina	8	3	1	Wake Forest	
Clemson	6	2	0	at Boston Colle	e
at Boston College	10	5	2	Virginia	
Georgia Tech	7	2	1	Syracuse	
at Wake Forest	4	1	3	at Notre Dame	e
at Duke	6	3	2	Boston College	e
Pittsburgh	0	1	2	at North Caroli	
at Virginia Tech	0	5	0	Virginia Tech	
vs. Wake Forest	6	5	1	vs. North Caro	oli
vs. Virginia Tech	2	6	1	vs. Loyola Chi	с

Season:	21, vs. North Carolina, 1/18/22
ACC:	21, vs. North Carolina, 1/18/22
Reboun	
Career:	11*, vs. Florida State, 1/18/20
Season:	9, at Louisville, 2/16/22
ACC:	11, vs. Florida State, 1/18/20
Assists	
Career:	5*, vs. Georgia Tech, 2/9/22
Season:	5*, vs. Georgia Tech, 2/9/22
ACC: Steals	5*, vs. Georgia Tech, 2/9/22
	3*, at Wake Forest, 2/12/22
Season:	
ACC:	3*, at Wake Forest, 2/12/22
Blocked	
Career:	3*. at Louisville, 2/16/22
Season:	3*, at Louisville, 2/16/22
ACC:	3*, at Louisville, 2/16/22 3*, at Louisville, 2/16/22
Field Go	oals Made
Career:	7, vs. North Carolina, 1/18/22
Season:	7, vs. North Carolina, 1/18/22
ACC:	7, vs. North Carolina, 1/18/22 7, vs. North Carolina, 1/18/22
	oal Attempts
Career:	11*, at Wake Forest, 2/12/22
	11*, at Wake Forest, 2/12/22
	11, at Wake Forest, 2/12/22
	Field Goals Made
Caleel.	5, vs. North Carolina, 1/18/22 5, vs. North Carolina, 1/18/22
ACC:	5, vs. North Carolina, 1/18/22
	Field Goal Attempts
Career:	
	8, at Penn State, 12/1/21
ACC:	7, vs. Clemson, 12/4/21
	rows Made
Career:	6*. vs. Georgia Tech. 2/9/22
Season:	6, vs. Georgia Tech, 2/9/22
ACC:	6, vs. Georgia Tech, 2/9/22 6*, vs. Georgia Tech, 2/9/22
Free Th	row Attempts
Career:	
	6*, at Wake Forest, 2/12/22
ACC:	6*, at Wake Forest, 2/12/22
Minutes	
Career:	41, vs. Florida State, 1/18/20
Season:	38, vs. Georgia Tech, 2/9/22 41, vs. Florida State, 1/18/20
ACC:	

# SAM WAARDENBURG



As a Redshirt Junior (2019-20): Played in 30 of 31 games, missing one due to injury, and earned 24 starts, including in each of the first 23 contests ... Averaged 5.9 points, a team-high 6.0 rebounds and a team-best 1.1 blocks in 28.3 minutes per game ... Placed No. 12 in the ACC in blocked shots per game and No. 11 in league-only play, also with 1.1 per contest ... Tied for No. 10 on Miami's ACC-only single-season blocks list (20) ... Moved into the top 10 on the Hurricanes' ACC-only career blocks list (33) ... Scored in double figures five times, registered multiple blocked shots in nine appearances and played at least 30 minutes 10 times, including 40-plus thrice ... Grabbed seven-plus rebounds 11 times, including reaching double figures in five appearances to lead the team ... Paced Miami in rebounding in a team-best 13 outings, including doing so 10 times in the first 17 games ... Put up nine points and a career-high 11 rebounds versus Florida Atlantic (11/8) ... Notched 12 points on 4-of-7 shooting to go along with eight rebounds in 34 minutes in the win at Illinois (12/2) ... Tallied 11 points and nine boards against Alabama A&M (12/14) ... Set a career high with three blocked shots in 35 minutes in the victory over Temple (12/17) at the Barclays Center ... Registered his first double-double with a 15-point, 11-rebound performance, both career highs, against Coppin State (12/21), finishing 6-of-8 from the floor and 3-of-5 from deep to set a new top mark in made field goals and tie his best total in made 3-pointers ... Scored 11 points versus second-ranked Duke (1/4) ... Grabbed 10 boards at No. 13/11 Louisville (1/7) ... Posted 10 rebounds and three assists, playing all 40 minutes, against Pittsburgh (1/12) ... Tied his career high with 11 boards in a career-best 41 minutes against ninth-ranked Florida State (1/18) ... Tied his career high with 15 points at eighth-ranked Florida State (2/8), finishing 4-of-4 from the floor and 6-of-6 at the line ... Missed the game against Boston College (2/12) due to an injury sustained from getting elbowed in the face in practice the day prior ... Tallied nine rebounds, a season-high-tying three assists and career-high-tying three blocks in an overtime win versus Syracuse (3/7) in the regular season finale ... Grabbed eight boards and tied his career high with three steals against Clemson (3/11) in the ACC Tournament to cap the season.

As a Redshirt Sophomore (2018-19): Played in all 32 games, with 11 starts ... Scored 10 points on perfect shooting (3-3 FG, 2-2 3FG, 2-2 FT) at Boston College (2/17) ... Scored 10 points in 36 minutes at Virginia (2/2) ... Recorded nine points in 30 minutes against Virginia Tech (1/30) ... Scored 13 points on 4-for-4 shooting against Florida State (1/27) ... Grabbed career-high nine rebounds and added six points and three assists in 26 minutes against Wake Forest (1/12) ... Recorded eight rebounds at Louisville (1/6) ... Scored career-high 14 points in 37 minutes at Penn (12/4) ... Averaged 7.0 ppg and 4.3 rpg in three games at Wooden Legacy ... Made first-career start and scored 11 points with career-high five rebounds in career-high 28 minutes in season opener against Lehigh (11/9).

As a Redshirt Freshman (2017-18): Played in 21 games off bench, including each of last 15 contests ... Averaged 3.3 points and 2.8 rebounds per game ... Shot 43.8 percent (14-32) from 3-point range ... Averaged 16.7 minutes per game in conference play ... Did not play in first three games of season (back) ... Made solid Miami debut with seven points and two rebounds in 12 minutes of action vs. La Salle (11/22) ... Scored nine points and added six rebounds against North Florida (11/25) ... Saw first action in ACC play in final minute of first half at NC State (1/21) ... Played 13 minutes off bench against Louisville and recorded career-high seven rebounds (1/24) ... Hit three straight 3-pointers in second half and scored career-high 12 points in win over Wake Forest (2/7) ... Nailed pair of 3-pointers and racked up three steals at Boston College (2/10) ... Played season-high 23 minutes and pulled down six rebounds in comeback win over Boston College (2/24).

As a Freshman (2016-17): Enrolled at Miami at the semester break ... Did not compete and redshirted.

**High School:** Won tournament MVP honors when he helped Rangitoto College win the SAS Secondary Schools National Championship, tallying 18 points, eight rebounds and four blocks in the final game ... Internationally, represented New Zealand in the FIBA 3x3 U18 World Championship in Kazakhstan ... On the U17 team that won silver at the age-groups FIBA Oceania Championships ... Member of the U16 team that won bronze at the Australian State Championships ... Played in adidas Nations Tournament in Los Angeles, averaging 13.4 points and 6.4 rebounds in five outings, finishing 7-of-11 from long range in the event and to be named one of the top 10 players of the camp ... Participated in the NBPA Top 100 Camp in Charlottesville, Va. ... Named the most outstanding player at both the Nike All Asia Camp in Beijing and the Basketball Without Borders Camp in Australia ... Spent time with the Supercity Rangers and the Breakers Academy, which led him to a role as a development player for the SKYCITY Breakers ... Played games in the United States with Harbour Basketball.

**Personal:** Born Feb. 21, 1999 ... Spent three seasons (2017-20) as one of of three Hurricanes from the Australasia region of the South Pacific, alongside Dejan Vasiljevic and current teammate Deng Gak, both of Australia ... Earned a bachelor's degree from Miami in May 2020 after majoring in geography with a minor in sociology ... Added a master's degree in sport administration from Miami in August 2021 ... Now enrolled in Miami's graduate liberal studies program, pursuing a second master's degree ... Committed to Miami over offers from Virginia, SMU and Utah.

CAREER	STAT	ISTIC	s		Tota			3-Po	int		Free	Throws	6		Rebo	unds							Sco	ring	
Year	GP	GS	Min	Avg	FG	FGA	Pct	FG	FGA	Pct	FT	FTA	Pct	Off	Def	Tot	Avg	PF	FO	Ast	ΤO	Blk	Stl	Pts	Avg
2016-17	DNF	2																							
2017-18	21	0	310	14.8	24	58	.414	14	32	.438	7	8	.875	26	33	59	2.8	31	0	17	14	9	10	69	3.3
2018-19	32	11	798	24.9	56	134	.418	19	54	.352	39	52	.750	35	78	113	3.5	71	0	38	37	11	16	170	5.3
2019-20	30	24	848	28.3	61	148	.412	13	52	.250	41	60	.683	49	132	181	6.0	53	1	31	34	33	23	176	5.9
2020-21	DNF	C																							
2021-22	25	24	731	29.2	74	141	.525	28	63	.444	32	46	.696	29	74	103	4.1	55	0	46	25	30	16	208	8.3
TOTAL	108	59	2687	24.9	215	481	.447	74	201	.368	119	166	.717	139	317	456	4.2	210	1	132	110	83	65	623	5.8



# **ANTHONY WALKER**



THIRD-YEAR SOPHOMORE | FORWARD | 6-9 | 215

### Baltimore, Md. | Brewster Academy (N.H.)

- 10-Point Games: 20 (five in 2021-22)

- 10-Rebound Games: Five (zero in 2021-22)

- Double-Doubles: Four (zero in 2021-22)

- Shown signs of tremendous long-term potential and improved dramatically from 2019-20 to 2020-21

Now looking to build on his 2020-21 season and has the potential to be a consistent double-double producer

- Extremely gifted athlete working to use that ability every day in practice and games - Wore No. 11 as a freshman in 2019-20

- As a freshman, set season highs in points (14), field goals made (four) and attempted (eight), free throws made (five) and attempted (five), 3-point attempts (four) and minutes (25) at North Carolina (1/25/20) in the Dean E. Smith Center

2021-22				2020-21				2019-20			
Opposition	Р	R	Α	Opposition	Р	R	Α	<u>Opposition</u>	Ρ	R	/
Canisius	14	4	2	North Florida	8	3	2	Louisville	9	5	(
JCF	12	1	1	Stetson	6	4	1	Florida Atlantic	4	2	1
it Florida Atlantic	8	3	0	Purdue	4	2	0	at UCF	6	2	1
Iorida A&M	7	4	0	FGCU	12	4	0	Quinnipiac	4	3	
s. Dayton	5	4	2	Pittsburgh	12	10	0	vs. Missouri State	0	1	1
s. North Texas	0	0	0	Jacksonville	18	10	1	vs. Florida	4	1	1
s. Alabama	2	0	0	at Virginia Tech	2	0	2	vs. UConn	2	2	1
it Penn State	4	1	0	Clemson	1	0	1	at Illinois	0	0	1
Clemson	2	0	0	North Carolina	9	3	0	Alabama A&M	0	0	1
.ipscomb	0	1	2	at NC State	0	0	0	vs. Temple	-	-	
s. Fordham	8	2	0	at Boston College	6	2	0	Coppin State	3	2	1
Stetson	4	4	1	Louisville	2	0	1	at Clemson	-	-	
IC State	11	4	0	at Syracuse	13	5	0	Duke	0	0	
Vake Forest	8	5	2	Notre Dame	-	-	-	at Louisville	0	0	
Syracuse	4	2	0	at Florida State	13	2	1	Pittsburgh	-	-	
t Duke	6	3	0	at Wake Forest	12	7	1	at NC State	-	-	
it Florida State	0	0	0	Duke	16	3	2	Florida State	2	3	1
orth Carolina	1	1	0	Virginia Tech	4	3	1	at Duke	4	4	1
Iorida State	0	0	0	at Notre Dame	14	10	0	at North Carolina	14	3	1
it Virginia Tech	4	0	1	Georgia Tech	16	1	0	Virginia Tech	7	4	1
it Georgia Tech	7	2	0	Florida State	12	7	1	at Pittsburgh	0	2	1
lotre Dame	12	8	0	at Clemson	13	10	1	NC State	6	7	1
ıt Virginia	0	3	4	at Virginia	8	10	1	at Florida State	0	5	
Georgia Tech	12	8	2	Boston College	17	7	4	Boston College	9	3	1
t Wake Forest	4	2	0	vs. Pittsburgh	14	9	4	Wake Forest	2	1	1
t Louisville	6	2	1	vs. Clemson	15	6	2	at Virginia Tech	0	1	1
/irginia	4	4	1	vs. Georgia Tech	2	4	2	at Notre Dame	4	1	1
it Pittsburgh	2	1	÷.					at Georgia Tech	1	1	
/irginia Tech	-	-	-					Virginia	-		
it Boston College								Svracuse	2	1	1
it Syracuse								vs. Clemson	0	0	1
									-	-	

- Missed four weeks of 2020-21 preseason practice due to a right knee injury

- Amassed five double-doubles in 2020-21, including one in his first collegiate start and later three in a five-game span, after never eclipsing seven rebounds as a freshman and only logging 10-plus points once - Served as the primary defender on 2020-21 First Team All-ACC honoree Justin Champagnie in Miami's first-round ACC Tournament win over Pittsburgh (3/9/21) and, while playing 39 minutes, held him to a season-low 25.0 percent mark (5-of-20) from the floor

- Scored in double digits 11 times in a 13-outing stretch from 1/19/21 to 3/10/21, the second-to-last game of 2020-21, after previously doing so on just four occasions

- Logged double-figure points in the first two games of 2021-22, giving him 10-plus points in 13 of 16 games, dating back to the middle of last season

- Registered 11 points, all in the second half, on 4-of-4 shooting in Miami's win over NC State (12/29/21) after averaging 3.1 points per game in the prior eight contests

- Notched three steals at Virginia Tech (1/26/22) to tie his career high, matching the mark he set on 3/10/21 versus Clemson in the second round of the ACC Tournament in Greensboro, N.C.

- Scored 12 points on 5-of-7 shooting, including a 2-of-2 clip from deep, against Notre Dame (2/2/22) to match his point total from the prior five games combined, adding a season-best eight rebounds to equal his total from the previous seven games combined

- Dished out a career-high-tying four assists in just 12 minutes of action at Virginia (2/5/22), matching a mark he posted twice before, on 3/5/21 versus Boston College and on 3/9/21 against Pittsburgh in the ACC Tournament in Greensboro, N.C.

- Earned his first start of the season versus Georgia Tech (2/9/22) and, on his 21st birthday, posted 12 points and a season-high-tying eight rebounds, while shooting 6-of-10 from the floor to tie a career high in makes in a co-season-best 26 minutes

As a Sophomore (2020-21): Season did not count towards eligibility due to COVID-19 pandemic ... Appeared in 26 contests, missing one due to injury, and made 16 starts ... Averaged 9.6 points, 4.7 rebounds and 1.0 assist per game ... Ranked second on the team in blocked shots (22), as well as fourth in both scoring and rebounding ... Tied for ninth in the ACC in 10-rebound games (five) and double doubles (four) ... In ACC-only action, tied for sixth in the league in 10-rebound games (four) for eighth in double-doubles (three) ... Scored double-digit points 14 times, including in 12 of his final 15 appearances, with 15-plus on five occasions ... Pulled down five-plus rebounds 10 times, including in six of the last seven games ... Blocked multiple shots in five outings ... Eclipsed 30 minutes 12 times, including in six of the last seven contests, with 35-plus seven times ... Led Miami in rebounding in a team-best nine outings, as well as in blocks nine times to rank second, plus in steals five times and assists once ... Posted the most single-game made free throws without a miss (eight) by a Hurricane ... Logged 12 points

	Points
	Career: 18, vs. Jacksonville, 12/19/20
	Season 14, vs. Canisius, 11/9/21
	ACC: 17, vs. Boston College, 3/5/21
	Rebounds
	Career: 10*, at Virginia, 3/1/21
	Season: 8*, vs. Georgia Tech, 2/9/22
	ACC: 10*, at Virginia, 3/1/21
	Assists
	Career: 4*, at Virginia, 2/5/22
	Season: 4, at Virginia, 2/5/22
	ACC: 4*, at Virginia, 2/5/22
	Steals
	Career: 3*, at Virginia Tech, 1/26/22
	Season: 3, at Virginia Tech, 1/26/22
	ACC: 3, at Virginia Tech, 1/26/22
	Blocked Shots
	Career: 3*, vs. Canisius, 11/9/21
	Season: 3, vs. Canisius, 11/9/21
	ACC: 2*, vs. NC State, 12/29/21
	Field Goals Made
	Career: 6*, vs. Georgia Tech, 2/9/22
	Season: 6, vs. Georgia Tech, 2/9/22 ACC: 6*, vs. Georgia Tech, 2/9/22
	ACC: 6*, vs. Georgia Tech, 2/9/22
	Field Goal Attempts
	Career: 15, at Notre Dame, 2/14/21 Season: 10*, vs. Georgia Tech, 2/9/22
	Season: 10 <sup>*</sup> , vs. Georgia Tech, 2/9/22
	ACC: 15, at Notre Dame, 2/14/21
l	3-Point Field Goals Made
	Career: 2*, vs. Notre Dame, 2/2/22
	Season: 2, vs. Notre Dame, 2/2/22 ACC: 2*, vs. Notre Dame, 2/2/22
;	ACC: 2, VS. Notre Dame, 2/2/22
	3-Point Field Goal Attempts
l	Career: 6, vs. Pittsburgh, 12/16/20 Season: 4, vs. Dayton, 11/25/21
	ACC: 6, vs. Pittsburgh, 12/16/20
	Free Throws Made
•	Career: 8, vs. Jacksonville, 12/19/20
	Season: 5, vs. Canisius, 11/9/21
	ACC: 6, vs. Boston College, 3/5/21
	Free Throw Attempts
	Career: 8* vs. lacksonville 12/19/20
	Career: 8*, vs. Jacksonville, 12/19/20 Season: 7*, vs. UCF, 11/13/21
	ACC: 8, vs. Pittsburgh, 12/16/20
	Minutes
	Career: 39 <sup>^</sup> , vs. Pittsburgh, 3/9/21

WALKER CAREER / SEASON HIGHS

38, vs. Virginia Tech, 2/6/21 \* Recorded more than once with most recent listed ^ ACC Tournament

Season: 26\*, vs. Georgia Tech, 2/9/22

ACC:

# **ANTHONY WALKER**



and a career-best three blocks versus FGCU (12/12) ... In his first collegiate start, posted a 12-point, career-best 10-rebound double-double against Pittsburgh (12/16), adding two blocks in 35 minutes ... Scored a career-high 18 points, made a career-best eight free throws and tied career bests in rebounds (10), blocks (three) and free-throw attempts (eight) versus Jacksonville (12/19) ... Tallied 13 points and five boards at Syracuse (1/19) ... Did not play against Notre Dame (1/24) due to a right foot injury sustained in practice ... Scored 13 points and went 2-of-3 from deep in 36 minutes at No. 16 Florida State (1/27) ... Amassed 12 points, seven rebounds and two blocks at Wake Forest (1/30) ... Scored 16 points on 6-of-9 shooting in the victory over Duke, setting a career best in made field goals ... Recorded a 14-point, 10-rebound double-double at Notre Dame (2/14) ... Notched 16 points, shooting 6-of-11, against Georgia Tech (2/20) ... Totaled 12 points and seven rebounds versus No. 11/9 Florida State (2/24) ... Registered a 13-point, 10-rebound double-double in 38 minutes of action at Clemson (2/27) ... Posted eight points and 10 boards in 36 minutes at No. 21/20 Virginia (3/1) ... Stuffed the stat sheet with 17 points, seven rebounds, a career-high four assists, two steals and two blocks in 36 minutes in the regular season finale versus Boston College (3/5) ... Logged 14 points, nine rebounds and a career-high-tying four assists, while limiting Justin Champagnie to 5-of-20 shooting, in a career-best 39 minutes during the ACC Tournament opening round win over Pittsburgh (3/9) ... Posted 15 points, six rebounds and a career-high three steals in the victory against Clemson (3/10) in the ACC Tournament second round.

As a Freshman (2019-20): Played in 25 contests, averaging 3.3 points and 2.1 rebounds over 12.3 minutes per game ... Scored in double figures once, grabbed five-plus boards in three appearances, blocked multiple shots on three occasions and played 20-plus minutes five times ... Twice paced Miami in rebounding ... Opened his collegiate career by notching nine points and five rebounds against fifth-ranked Louisville (11/5), finishing 3-of-6 from the floor and hitting a 3-pointer ... Registered six points, two blocks and a season-high two steals in the road win at UCF (11/12) ... Set a season best with three blocked shots in 20 minutes of action against UConn (11/24) in the Charleston Classic ... Played 24 minutes at eighth-ranked Duke (1/21), notching four points and four boards ... Set season highs in points (14), field goals made (four) and attempted (eight), free throws made (five) and attempted (five), and minutes played (25) at North Carolina (1/25) ... Posted seven points and two blocks in the win over Virginia Tech (1/28) ... Recorded six points and a season-best seven rebounds in 21 minutes versus NC State (2/5) ... Grabbed five boards and dished out a season-high two assists in 21 minutes at eighth-ranked Florida State (2/8) ... Scored nine points on 4-of-7 shooting in the victory against Boston College (2/12).

**High School:** Graduated from Brewster Academy (N.H.) ... Listed as a four-star prospect by ESPN, as well as a three-star recruit by 247Sports and Rivals ... Tabbed as the No. 33 power forward in the country by both 247Sports and Rivals ... McDonald's All-American Game nominee ... Helped Brewster win the National Prep Championships and a region championship, as well as reach the NEPSAC AAA title game, during his lone year with the team ... Led Perry Hall (Md.) to 4A state crowns, the first two in school history, as a junior and sophomore ... Attended Hope Academy (Ga.) as a freshman and did not play basketball ... Member of multiple high schools honor rolls ... Numerous NBA players have attended Brewster, including Will Barton, Donovan Mitchell, Thomas Robinson and TJ Warren.

**Personal:** Full name is Anthony Edward Walker III ... Born Feb. 9, 2001 ... Parents are Anthony Walker Jr., and Towanda Hayes ... Has a younger brother, Darius ... Majoring in criminology with a minor in sociology ... Started playing competitive basketball as a 15-year-old sophomore ... Favorite athlete is Giannis Antetokounmpo ... Best sports memory is making a game-winning shot in the state playoffs as a junior ... Chose Miami because he felt was a great fit both basketball-wise and academically ... Committed to Miami over Kansas, Maryland, Pittsburgh, Seton Hall and VCU.

CAREER	STAT	ISTI	CS		Tota			3-Po	int		Free	Throws	5		Rebo	ounds							Sco	ring	
Year	GP	GS	Min	Avg	FG	FGA	Pct	FG	FGA	Pct	FT	FTA	Pct	Off	Def	Tot	Avg	PF	FO	Ast	TO	Blk	Stl	Pts	Avg
2019-20	25	0	308	12.3	32	79	.405	3	19	.158	15	23	.652	23	30	53	2.1	31	0	5	15	17	13	82	3.3
2020-21	26	16	686	26.4	91	214	.425	15	64	.234	52	73	.712	29	93	122	4.7	52	0	27	47	22	19	249	9.6
2021-22	27	2	393	14.6	56	123	.455	7	26	.269	26	40	.650	20	48	68	2.5	49	2	19	23	14	20	145	5.4
TOTAL	78	18	1387	17.8	179	416	.430	25	109	.229	93	136	.684	72	171	243	3.1	132	2	51	85	53	52	476	6.1



## Isaiah Wong



THIRD-YEAR SOPHOMORE | GUARD | 6-3 | 185

### Piscataway, N.J. | Monsignor Bonner (Pa.)

- 20-Point Games: 21 (seven in 2021-22)

- 10-Point Games: 57 (24 in 2021-22)

- 10-Rebound Games: Two (zero in 2021-22)

- Five-Assist Games: Four (one in 2021-22)

- Double-Doubles: Two (zero in 2021-22)

- An aggressive player and high-octane scorer consistently in attack mode, he is a relentless worker and a joy to coach

 Quite capable of impacting the game at both ends of the floor and striving to become a lockdown defender and a top-level defensive rebounder among ACC guards

 Added 23 pounds between August 2019 and October 2021, while maintaining four percent body fat and increasing his vertical jump by three inches

- Scored in double figures in each of his first nine starts, beginning with a 19-point performance at North Carolina (1/25/20) in place of the injured Kameron McGusty, after not tallying even nine points in any of his first 18 appearances

 Averaged 3.1 points, 1.7 rebounds and 0.6 assists in 12.9 minutes per game through his first 18 outings, shooting 29.7% overall, 30.8% from deep and 60.9% at the line

- In his next 40 outings (rest of 2019-20 and all of 2020-21), averaged 16.2 points, 4.8 rebounds and 2.1 assists in 34.6 minutes per game, shooting 44.2% from the floor, 35.7% on 3-pointers and 83.9% at the stripe

- With 23 points at eighth-ranked Florida State (2/8/20), became the eighth Miami freshman (sixth true) with a 20-point

performance in the ACC era (2004-05) and the third of that group to do so on the road

- His 27 points at Virginia Tech (2/19/20) are the 10th-most by a Miami freshman-ninth-most by a true freshman-since the program rebirth (1985-86) and he is the ninth freshman (eighth true) since then to log a 25-point outing, including the fifth freshman (fourth true) to do so on the road

- The lone five DI players from 2010-11 to 2019-20-a full decade-to post 27-plus points, 12-plus rebounds and 14-plus made free throws in a game without a miss were Wong (2/19/20 at Virginia Tech), Coastal Carolina's DeVante' Jones (3/7/20 at UT Arlington), South Dakota State's Mike Daum (1/3/18 at North Dakota State), High Point's John Brown (2/15/14 at Radford) and USC's Nikola Vucevic (12/29/10 vs. Washington)

- Claimed two straight ACC Freshman of the Week accolades–only six prior Miami players won the award even once–in 2019-20, becoming the third Hurricane to win back-to-back weekly conference rookie accolades, joining Lonnie Walker (2017-18) and Tim James (1995-96 in the BIG EAST), as well as just the 14th individual from any school to do so since 2010-11, with eight of the prior 13 going top-10 in the NBA Draft and all making the NBA - Connected on 32 consecutive free throws over the course of two seasons, from his second attempt on 2/12/20 against Boston College through his second attempt on 12/4/20 versus Stetson

- Tallied career highs in points (30), assists (six) and made field goals (12) in the win over No. 16/18 Louisville (1/16/21), while tying a career best in made 3-pointers (three), grabbing seven rebounds and committing zero turnovers in 39 minutes, becoming the first Miami player in 25 seasons to log at least 30p/5r/5a, per ESPN Stats & Info Group

 One of five Hurricanes to score 30-plus points in a game under Jim Larrañaga, joining Bruce Brown Jr. (30 on 1/28/17 vs. No. 9/6 North Carolina), Sheldon McClellan (31 on 11/25/14 at Charlotte), Durand Scott (32 on 3/16/13 vs. NC State in ACCT) and Kenny Kadji (30 on 1/2/12 vs. UNCG)
 Over the course of a decade (2011-12 to 2020-21), was one of 14 ACC players–19 total instances–to record 30p/5r/5a in a game, with North Carolina's Marcus Paige (1/4/16 at Florida State) the only other to do so with zero turnovers

- One of five players to record 30/5r/5a/0t against a Division I opponent in 2020-21, alongside Jason Preston of Ohio, Tommy Kuhse of St. Mary's, Tavin Lovan of UAB and Miles McBride of West Virginia

- Fifth ACC player in a decade (2011-12 to 2020-21) to register 30p/7r/6a in a contest, joining Duke's RJ Barrett, Boston College's Ky Bowman, NC State's Dennis Smith and NC State's Anthony Barber, with Wong the only one to tally zero turnovers

- Among the 13 players to post 30p/7r/6a versus a Division I foe in 2020-21, including one of just three for or against a Power Five team, alongside Washington State's Noah Williams (2/18/21 vs. Cal) and Nebraska's Teddy Allen (2/23/21 vs. Penn State)

- Owns two of the three 19p/7r/6a games by a Hurricane during Jim Larrañaga's tenure–Durand Scott (24p/8r/7a) posted the other on 2/1/12 vs. Maryland–and one of 10 ACC players in that same span (since 2011-12) with multiple such games in a season, alongside Anthony Barber, RJ Barrett, Ky Bowman, Elijah Hughes, Tre Jones, Lamar Patterson, Dennis Smith Jr., Coby White and Michael Young

- Co-led the ACC with 11 20-point performances in 2020-21 and finished as one of four ACC players-joining Syracuse's Buddy Boeheim (six), Georgia Tech's Jose Alvarado (four) and Georgia Tech's Moses Wright (four)-to log four 25-point showings in 2020-21, as well as the first of three-alongside Boeheim and Wright-to reach 28 points three times

- Placed No. 12 in the 2020-21 All-ACC balloting with 102 points to earn Third Team All-ACC status and become the first Hurricane to make an all-conference team since Davon Reed in 2016-17

- Finished as the runner-up for 2020-21 ACC Most Improved Player, logging 13 votes to the 17 earned by Duke's Matthew Hurt, becoming the second Hurricane to place second for the honor, alongside Tonye Jekiri in 2014-15

- Garnered 2021 ACC All-Tournament Second Team status after averaging 17.3 points (No. 11 overall, fourth among those who played multiple games) and 38.6 minutes per game (fourth overall, first among those who played multiple games), as well as notching the second-most made free throws (nine) and tying for the second-most attempts (10) by any player in a game

- Ranked by CBSSports com as the No. 55 player in the nation entering the season, as well as tabbed as the hardest player in the ACC to guard by his peers an an anonymous poll conducted by The Athletic, marking the second year a in a row a Hurricane led the way in that category

- Scored the game-winning basket at Florida Atlantic (11/16/21) on a contested driving layup with 0.7 seconds remaining

- Tallied 14 of his 19 points in the final 10:09 of Miami's win over NC State (12/29/21), helping the Hurricanes rally back from an eight-point deficit to earn a sixth straight win

- Registered a season-best 25 points on 11-of-18 shooting, adding a co-season-high four assists, to lead the Hurricanes past Wake Forest (1/1/22)

- Logged a season-high-tying 25 points and season-best eight rebounds in the win over North Carolina (1/18/22), finishing 5-of-8 from 3-point range to set a career high in makes

- Scored 22 points, including 18 in the second half, versus Florida State (1/22/22) and, with his second basket, became Miami's 42nd 1,000-point scorer, including the 27th to reach quadruple figures in three or fewer seasons and the 11th to do so under Jim Larrañaga

- Posted 20 points and a co-game-high seven rebounds at RV/No. 25 Wake Forest (2/12/22), icing the win with a contested, banked-in jump-shot with 11.2 ticks left that doubled the lead from two to four - Made three free throws in the win at Louisville (2/16/22) to reach 171 in his career in ACC play, breaking the program record of 170 previously held by Durand Scott (2009-13) and Jack McClinton (2006-09)

2021-22					2020-21				2019-20		
Opposition	Р	R	Α		<b>Opposition</b>	Р	R	Α	Opposition	Р	R
Canisius	7	2	2		North Florida	20	7	2	Louisville	2	2
UCF	20	5	3		Stetson	17	12	3	Florida Atlantic	4	1
at Florida Atlantic	18	4	0		Purdue	11	3	1	at UCF	0	1
Florida A&M	19	5	2		FGCU	20	3	1	Quinnipiac	7	1
vs. Dayton	10	4	1		Pittsburgh	21	3	1	vs. Missouri State	5	0
vs. vs. North Texas	21	2	1		Jacksonville	25	9	1	vs. Florida	5	3
vs. Alabama	14	3	3		at Virginia Tech	16	5	3	vs. UConn	7	1
at Penn State	12	5	1		Clemson	13	5	4	at Illinois	2	2
Clemson	13	3	4		North Carolina	8	4	0	Alabama A&M	4	2
Lipscomb	20	3	0		at NC State	24	9	2	vs. Temple	0	0
vs. Fordham	17	7	2		at Boston College	6	5	3	Coppin State	3	2
Stetson	16	6	4		Louisville	30	7	6	at Clemson	0	1
NC State	19	5	4		at Syracuse	16	4	0	Duke	2	1
Wake Forest	25	2	4		Notre Dame	16	4	3	at Louisville	3	2
Syracuse	14	2	3		at Florida State	21	1	3	Pittsburgh	2	3
at Duke	15	4	1		at Wake Forest	14	7	1	at NC State	2	6
at Florida State	10	1	5		Duke	16	3	3	Florida State	0	0
North Carolina	25	8	2		Virginia Tech	19	8	6	at Duke	8	1
Florida State	22	4	2		at Notre Dame	17	3	1	at North Carolina	19	2
at Virginia Tech	12	1	0		Georgia Tech	4	3	1	Virginia Tech	10	1
at Georgia Tech	8	6	3		Florida State	29	4	1	at Pittsburgh	15	2
Notre Dame	18	4	2		at Clemson	28	3	1	NC State	12	7
at Virginia	6	5	1		at Virginia	10	6	2	at Florida State	23	1
Georgia Tech	14	7	1		Boston College	9	1	5	Boston College	21	5
at Wake Forest	20	7	1		vs. Pittsburgh	20	2	4	Wake Forest	13	4
at Louisville	15	8	1		vs. Clemson	20	6	2	at Virginia Tech	27	12
Virginia	10	7	3		vs. Georgia Tech	12	2	4	at Notre Dame	12	3
at Pittsburgh	-	-	-						at Georgia Tech	6	6
Virginia Tech	-	-	-						Virginia	0	3
at Boston College	-	-	-						Syracuse	18	9
at Syracuse	-	-	-						vs. Clemson	8	6
				1							

Career:	30, vs. Louisville, 1/16/21
Season:	25*, vs. North Carolina, 1/18/22
ACC:	30, vs. Louisville, 1/16/21
Reboun	
Career:	12*, vs. Stetson, 12/4/20
Season:	
ACC:	12, at Virginia Tech, 2/19/20
Assists	
Career:	6*, vs. Virginia Tech, 2/6/21
Season:	5, at Florida State, 1/11/22
ACC:	6*, vs. Virginia Tech, 2/6/21
Steals	
Career:	3*, at Florida State, 1/11/22
Season:	3*, at Florida State, 1/11/22 3, at Florida State, 1/11/22
ACC:	3*, at Florida State, 1/11/22
Blocked	Shots
Career:	2, vs. Duke, 2/1/21 1*, vs. Notre Dame, 2/2/22
Season:	1*, vs. Notre Dame, 2/2/22
ACC:	2, vs. Duke, 2/1/21
Field Go	bals Made
Career:	12, vs. Louisville, 1/16/21
Season:	11, vs. Wake Forest, 1/1/22
ACC:	12, vs. Louisville, 1/16/21
Field Go	oal Attempts
Career:	
Season:	18*, vs. North Carolina, 1/18/22
ACC:	20, vs. Louisville, 1/16/21
	Field Goals Made
Career:	5, vs. North Carolina, 1/18/22
Season:	
ACC:	5, vs. North Carolina, 1/18/22
	Field Goal Attempts
	12, at Syracuse, 1/19/21
Season:	
ACC:	12, at Syracuse, 1/19/21
	rows Made
Career:	
	8, vs. Syracuse, 1/5/22
ACC:	14, at Virginia Tech, 2/19/20
	row Attempts
Career:	
Season:	9, vs. Syracuse, 1/5/22
ACC:	14, at Virginia Tech, 2/19/20
Minutes	
Career:	42, at Virginia Tech, 2/19/20
Season:	39, vs. Florida State, 1/22/22 42, at Virginia Tech, 2/19/20
100	

WONG CAREER / SEASON HIGHS

0

0

Points

## ISAIAH WONG



As a Third-Year Sophomore (2021-22): Preseason First Team All-ACC ... Jerry West Award Watch List

#### As a Sophomore (2020-21): Third Team All-ACC ... ACC All-Tournament Second Team

Season did not count towards eligibility due to COVID-19 pandemic ... One of two Hurricanes to appear in all 27 games, leading the team with 26 starts ... Averaged 17.1 points, 4.8 rebounds, 2.4 assists and 1.1 steals per game ... Paced Miami in scoring and minutes (35.5) averages, while finishing third in rebounds, assists and steals per contest ... Second Hurricane-third occurrence-since the program rebirth (1985-86) to average at least 16.0 points 4.5 rebounds and 2.0 assists per game, alongside Eric Brown (twice) ... Seventh Miami player since the rebirth to average 35-plus minutes per game, tying for fifth place at 35.5 ... Finished top-10 on Miami's single-season ACC-only leaderboards in six categories: tied for second in made free throws (69), third in made field goals (104), third in free-throw attempts (84), tied for fourth in minutes per game (35.1), fifth in scoring (16.1) and tied for ninth in made 3-pointers (40) ... Tallied the most single-season 20-point games by a Hurricane in the Jim Larrañaga era and tied for the most 25-point showings ... Tied for the second-most made field goals by a Hurricane in an ACC game (12), becoming the third-fourth occurrence-to reach that number, including the first since Jack McClinton on 2/7/09 ... Fifth Hurricane to score 30 points in a game under Jim Larrañaga and first since Bruce Brown Jr., on 1/28/17 ... Just the third Hurricane with back-to-back 20-point games in the ACC Tournament, including the second, alongside Shane Larkin, to do so in the same year ... Runner-up in ACC Most Improved Player voting ... One of three ACC players with a trio of 28-point outings and one of four with at least four 25-point games ... Co-led the ACC with 11 20-point performances ... Led the ACC in total points (462; No. 47 in NCAA), made free throws (102; No. 61 in NCAA) and free throws attempted (127; No. 75 in NCAA) ... Placed fourth in the ACC in free-throw percentage (80.3), made field goals (155; No. 86 in NCAA) and total minutes (958; No. 54 in NCAA) ... Ranked fifth in the ACC in points per game (17.1) and minutes per game (35.5), plus ninth in made 3-pointers (50), No. 12 in field goal percentage (43.1) and No. 16 in total steals (30) ... In league-only action, led the ACC in free throws made (69) and attempted (84), as well as placed second in total points (317) and total minutes (666), plus tied for second in 20-point games (six) ... Also finished fourth in made field goals (104), sixth in points per game (16.7), sixth in free-throw percentage (82.1), seventh in made 3-pointers (40), eighth in minutes per game (35.1) and No. 14 in field-goal percentage (41.8) ... Tied for the fourth-most made field goals in a game by an ACC player, notching one of the only six instances of someone reaching 12-plus ... Posted a plus-9.4 scoring increase from 2019-20, the seventh-best improvement of any Power Five player—just eight reached 9.0—and tops in the ACC ... One of four Power Five players to average at least 17.1 points, 4.7 rebounds, 2.3 assists and 1.0 steal per game ... Scored double-figure points 23 times, with 15-plus 18 times, 20-plus 11 times, 25-plus four times and 30 once ... Notched five-plus rebounds 12 times, including in eight of the first 12 games, with eight-plus four times ... Dished out four assists six times, including in three of the last four outings ... Logged multiple steals nine times, including in four of the first five contests ... Tallied one double-double ... Played 30-plus minutes 24 times, 35-plus 20 times and all 40 twice ... Committed three-plus turnovers just seven times, with four only twice ... Led Miami in scoring a team-best 16 times, as well in assists nine times to rank second, plus placed first in steals six times, in blocks six times and in rebounding four times ... Logged the highest single-game totals by a Hurricane in points (30), field goals made (12) and attempted (20), 3-pointers made (four, tied) and attempted (12), free throws made (nine) and attempted (11) ... Posted 20 points, on 9-of-14 shooting, and seven boards against North Florida (11/29) in the season opener ... Recorded a double-double against Stetson (12/4) with 17 points and a career-best 12 rebounds ... Notched 20 points and three steals versus FGCU (12/12), playing all 40 minutes ... Scored 21 points and went 3-of-5 on 3-pointers against Pittsburgh (12/16) ... Poured in 25 points on 9-of-18 shooting, adding nine boards, versus Jacksonville (12/19) ... Registered 24 points, nine rebounds and three steals in the win at NC State (1/9) ... Set career highs in points (30) and assists (six), as well as field goals made (12) and attempted (20), in the victory over No. 16/18 Louisville (1/16), adding seven rebounds, committing no turnovers and shooting 3-of-5 from deep ... Put up 21 points, hitting all six of his free throws, and three steals at No. 16 Florida State (1/24) ... Finished with 19 points, eight rebounds and a career-high-tying six assists against No. 16 Virginia Tech (2/6), posting an 8-of-9 clip at the line ... Suffered a right ankle injury against Georgia Tech (2/20) that kept him out for the entire second half ... Returned against No. 11/9 Florida State (2/24) and dropped 29 points, shooting 9-of-16 overall, 4-of-5 from deep to tie a career best in made 3-pointers and 7-of-8 at the stripe ... Eclipsed 25 points for the second straight game with a 28-point showing at Clemson (2/27), finishing 10-of-18 from the floor, 3-of-6 beyond the arc and 5-of-5 at the line ... Logged 20 points and four assists in the ACC Tournament first-round win over Pittsburgh (3/9), finishing 9-of-10 on free throws ... Amassed 20 points and six boards in the victory over Clemson (3/10) in the second round of the ACC Tournament, shooting 8-of-14 overall.

#### As a Freshman (2019-20): Two-time ACC Freshman of the Week (2/17, 2/24) ... College Sports Madness ACC Player of the Week (2/17)

One of three Hurricanes to appear in all 31 games, earning starts in the final 13 ... Averaged 7.7 points, 3.0 rebounds and 1.0 assist in 21.2 minutes per contest ... Shot 82.9 percent from the free-throw line and 37.3 percent from 3-point range, both second-best on the team ... Fourth Hurricane to win multiple ACC Freshman of the Week honors and the second to do so back-to-back, joining Lonnie Walker IV (February 2018) ... Lone player to claim the accolade consecutively in 2019-20 and just the 14th in the nine seasons since Jim Larrañaga got to Miami ... Tied for seventh in ACC-only free-throw percentage with an 80.9 clip ... Tied for the most made free throws in a game (14) without a miss by an ACC player—the second-best mark at Miami since the program rebirth in 1985-96—and tied for the third-most made free throws ... Fourth of five DI players in the last 10 years to record a 27-point, 12-rebound game while hitting 14 free throws without a miss and the first high-major player to do so since USC junior Nikola Vucevic on 12/29/10 ... First DI freshman in the last decade to notch a 25-point, 10-rebound game while making 10 free throws without a miss and one of just three players nationally to do so in 2019-20, joining Washington State sophomore CJ Elleby and Coastal Carolina sophomore DeVante' Jones ... First Miami freshman with a double-double since Brown Jr., on 12/22/16, first to do so in league play since Dwayne Collins on 2/21/07 and first to do so on the road since Collins on 1/16/07 ... Sixth Miami freshman (fifth true) since the program rebirth to notch back-to-back 20-point games, including the second in the ACC era and fourth in league play ... Fifth Miami freshman (fourth true) since the program rebirth with multiple 20-point road games and the second to do so in conference action, joining Darius Rice (2000-01 in the BIG EAST) ... One of 13 Miami freshmen (11 true) since the program rebirth with at least three 20-point showings, including the fourth of the ACC era, alongside Lonnie Walker IV (2017-18), Bruce Brown Jr. (2016-17) and Durand Scott (2009-10) ... Ninth freshman (eighth true) since the program rebirth to tally a 25-point performance, including the fifth (fourth true) to do so on the road ... Logged the secondbest single-season free-throw percentage and third-most made free throws (63) by a Miami freshman in the ACC era, as well as played the second-most minutes (42) in a game by a Miami freshman in that time ... Shot 49-of-53 (92.5 percent) from the line in the last 13 games, making his final 28 attempts ... Posted the most (14) and tied for the second-most (eight) made free throws in a game by a Hurricane, as well as tied for the best single-game field goal clip (5-of-6), tallied three of the four perfect 3-point marks on multiple attempts and tied for the third-most points (27) in an outing ... Scored 10-plus points 10 times, all in the final 13 games, notching 15-plus in six outings and 20-plus thrice ... Logged five-plus assists on seven occasions, reaching double figures once, and played 30-plus minutes eight times, all in the last 13 games ... Led the Hurricanes in scoring in seven outings and in rebounding three times ... Made his collegiate debut with 17 minutes in the season opener against fifth-ranked Louisville (11/5) ... Made his first start at North Carolina (1/25) and finished with 19 points and three assists, shooting 6-of-11 from the floor and 5-of-5 at the line in 35 minutes ... Tallied 15 points in 39 minutes at Pittsburgh (2/2), finishing 5-of-6 from the floor, including his first 2-of-2 3-point clip in a four-game span ... Compiled 12 points, seven rebounds and a season-high three steals in 39 minutes against NC State (2/5) ... Put up 23 points on 8-of-12 shooting, both marks season highs, at eighth-ranked Florida State (2/8) ... Notched 21 points on 7-of-10 shooting, adding five rebounds and three assists, versus Boston College (2/12) ... Set season highs in points (27), free throws made (14) and attempted (14), rebounds (12), and minutes played (42) in the triple-overtime win at Virginia Tech (2/19), hitting game-tying jump-shots in the final 20 seconds of the first two extra sessions ... Scored 12 points at Notre Dame (2/23) to conclude a nine-game double-digit scoring streak ... Posted 18 points, nine boards, a season-high four assists and a season-high-tying three steals in 37 minutes in the overtime triumph versus Syracuse (3/7) to cap the regular season.

High School: Graduated from Monsignor Bonner (Pa.) ... Consensus top-90, four-star recruit ... Ranked No. 78 nationally, including No. 12 among point guards, by Rivals ... Tabbed No. 83 in the country and No. 16 among shooting guards by ESPN ... Listed No. 87 overall, including No. 13 among combo guards, by 247Sports, as well as No. 79 nationally in its composite rankings ... McDonald's All-American Game nominee ... Helped Bonner go 22-6 and reach the 4A state finals his senior season, logging 29 points and eight rebounds in the title game ... Averaged 22.0 points and 7.4 rebounds per game, claiming a second straight Philadelphia Catholic League MVP distinction ... Posted 22.3 points and 6.9 boards per game as a junior, winning his first PCL MVP award ... Attended Notre Dame (N.J.) the first two years of his high school tenure ... Won the Mercer County Tournament title as a freshman ... Notable Bonner alums include former NBA general managers John Nash and Ed Stafanski, La Salle head men's basketball coach Ashley Howard, former 42-year Villanova head women's basketball coach Harry Perretta, 1973 Heisman Trophy winner John Cappelletti and 12-year NFL veteran Anthony Becht.

Personal: Full name is Isaiah Robert-Johan Wong ... Nickname is Zay ... Born Jan. 28, 2001 ... Parents are Terrence and Lachelle Wong ... Has two older brothers, Brian and Tyler, and a younger brother, Elijah ... Majoring in criminology with a minor in sociology ... Favorite athlete is Kobe Bryant ... Best sports memory is making a game-winning shot against Roman Catholic in a league game as a senior ... Chose Miami because he felt it was a great opportunity and he could have a big role ... Committed to Miami over Clemson, Connecticut, Pittsburgh and Villanova.

CAREER	STAT	ISTIC	CS		Total			3-Po	int		Free	Throws	\$		Rebo	ounds							Sco	ring	
Year	GP	GS	Min	Avg	FG	FGA	Pct	FG	FGA	Pct	FT	FTA	Pct	Off	Def	Tot	Avg	PF	FO	Ast	ΤO	Blk	Stl	Pts A	٩vg
2019-20	31	13	657	21.2	79	190	.416	19	51	.373	63	76	.829	33	59	92	3.0	43	0	32	52	11	15	240 7	.7
2020-21	27	26	960	35.6	155	360	.431	50	144	.347	102	127	.803	22	107	129	4.8	44	0	64	48	13	30	462 1	7.1
2102-22	27	27	923	34.2	155	337	.460	35	117	.299	75	103	.728	15	105	120	4.4	40	0	56	37	9	24	420 1	5.6
TOTAL	85	66	2540	29.9	389	887	.439	104	312	.333	240	306	.784	70	271	341	4.0	127	0	152	137	33	69	1122 1	3.2

## **BOX SCORES**

											Scor									Game II	
							Ca	nisi	us al	Mi	ami	(FL	)								uration: 2 dance: 3.5
NC	20.0					11.0			to Cen				s, Fis.							A	
								2021-	22 Mer	ris De	sketb	al							lesal, Tommy Mc		-
Canis	ius - 67		Re	cord: 0	.1											0	ncaa	C AU L	HES, TOTINY MC	aresey, 5	erna Hen
			1	FG	3P	FT	Re	bou	nds	For	uls	_				Blo	cks		Shooti	ng By P	eriod
NO.	Name		Min	M-A	M-A	M-A	oR	DR	тот	PF	FD	TP	AS	то	ST	85	DA	+/-	1 <sup>st</sup> FG%	13-31	41.95
2	Malek Green	F	34:49	7-11	0.2	7-11	1	7	8	3	8	21	3	2	0	1	0	-11	3PT%	2-12	16.75
10	Jacco Fritz	F	20:57	3.5	0.0	0.0	0	2	2	2	0	6	0	1	0	0	1	-9	FT%	3-5	60
1	Ahamadou Fo			3-8	0.3	0.0	1	4	5	3	1	6	2	1	3	0	0	-10	2nd FG%	11-27	40.75
3	Jordan Hende	irson G	32:44	3-8	2.4	1.2	1	0	1	3	1	9	1	2	2	1	0	-10	3PT%	3.0	33.31
11	Armon Harries	d G	29:51	4-12	1.5	2.7	0	1	1	2	4	11	2	1	1	0	3	-6	ET%	11-19	57.95
0	Akrum Aheme	nd	28:45	3-8	2.5	2.2	0	1	1	2	1	10	3	2	3	0	1	-4	GM FG%	24-58	41.43
22	George Masle	nnikov	03:44	0-1	0-1	0-0	0	1	1	0	0	0	1	1	0	0	0	-3	3PT%	5-21	23.8
25	Xzavier Long		11:31	0.2	0.0	2.2	1	4	5	0	2	2	0	2	1	1	1	4	FT%	14-24	58.31
21	Scott Hitchon		08:59	1-3	0.1	0.0	1	0	1	2	0	2	2	1	0	0	0	-1	Dead	Ball Reb	ounds: 6
Tear	n						2	4	6			0		0							
	de .			24-58	5.21	14-24	7	24	31	17	17	67	14	13	10	3	6	-10			
Tota																					
Tota																					
			Ro	aands 1									т	echn	ical	Fou	ls::N	ONE			
	ii (FL) - 77		Re	cord: 1	-0 3P	FT	Be	bou	nds	Fo	uls	-		_	_		ls::N		Shooti	ng By P	eriod
Miam			Re			FT M-A			nds TOT	Fo		TP		TO	_			4/*	Shooti 1 <sup>st</sup> FG%	ng By Pi 17-32	eriod 53.11
Miam	i (FL) - 77	nburg F	Min	FG	3P							<b>TP</b>		_	_	Blo	ocks				53.1
Miam	i (FL) - 77 Name	6	Min 25:13 34:58	FG M-A	3P M-A 0-0 0-3	M-A	OR	DR	тот	PF	FD	10 7	4 2	<b>TO</b> 0 3	ST 2 2	Blo	ocks BA	+/-	1 <sup>st</sup> FG%	17-32	53.1 <sup>4</sup>
NO.	i (FL) - 77 Name Sam Waarder	G	Min 25:13 34:58	FG M-A 3-4	3P M-A 0-0	M-A 4-6	0R	DR 2	тот	PF 1	FD 4	10	AS 4	то 0	<b>ST</b>	Blc as 3	ocks BA 0	+/• 6	1 <sup>#1</sup> FG% 3PT%	17-32 3-7	53.1 42.9
NO. 21 2	i (FL) - 77 Name Sam Waarder Isalah Wong	6	Min 25:13 34:58 36:10	FG M-A 3-4 3-11	3P M-A 0-0 0-3	M-A 4-6 1-2	0R 4 0	2 2	тот 6 2	PF 1 3	FD 4 2	10 7	4 2	<b>TO</b> 0 3	ST 2 2	Blc BS 3 0	DCKS BA 0 1	+/- 6 7	1 <sup>#1</sup> FG% 3PT% FT%	17-32 3-7 0-2	53.11 42.91 01 42.91
NO. 21 2 3 11	Name Sam Waarder Isalah Wong Charlie Moore	0	Min 25:13 34:58 36:10 19:15	FG M-A 3-4 3-11 5-11	3P M-A 0-0 0-3 0-3	M-A 4-6 1-2 3-4	0R 4 0 1	2 2 3	тот 6 2 4	PF 1 3 2 4 2	4 2 4	10 7 13	AS 4 2 4 1	0 3 5 2	ST 2 2 3 0 2	Blc ss 3 0 0	0 0 1 0	+/* 6 7 11	1 <sup>st</sup> FG% 3PT% FT% 2 <sup>nd</sup> FG%	17-32 3-7 0-2 12-28	53.1 42.9 0 42.9 20.0
NO. 21 2 3 11	ii (FL) - 77 Name Sam Waarder Isalah Wong Charlie Moore Jordan Miler Kameron McC Anthony Walk	G G Gusty G er	Min 25:13 34:58 36:10 19:15	FG M-A 3-4 3-11 5-11 2-4	3P M-A 0-0 0-3 0-3 0-1	M-A 4-6 1-2 3-4 1-2	0R 4 0 1 2	2 2 3 2	тот 6 2 4 4	PF 1 3 2 4	FD 4 2 4 1	10 7 13 5	AS 4 2 4 1 4 2	TO 0 3 5 2	ST 2 2 3 0	Blc 85 0 0 0	0 1 0 1	+/- 6 7 11 -1	1 <sup>st</sup> FG% 3PT% FT% 2 <sup>nd</sup> FG% 3PT%	17-32 3-7 0-2 12-28 2-10	53.11 42.91 42.91 42.91 20.01 701
NO. 21 2 3 11 23 1 5	ii (FL) - 77 Name Sam Waarden Isalah Wong Charlie Moore Jordan Miller Kameron McC Anthony Walk Harlond Bever	G G Gusty G er rly	Min 25:13 34:58 36:10 19:15 35:52	FG M-A 3-4 3-11 5-11 2-4 8-14 4-9 0-2	3P M-A 0-0 0-3 0-3 0-1 4-7	M-A 4-6 1-2 3-4 1-2 0-0	0R 4 0 1 2 2	DR 2 2 3 2 8	6 2 4 4 10	PF 1 3 2 4 2 3 0	FD 4 2 4 1 1	10 7 13 5 20 14 0	AS 4 2 4 1	0 3 5 2	ST 2 2 3 0 2	Blc as 3 0 0 0 0	0 0 1 0 1 0	+/* 6 7 11 -1 3	1 <sup>41</sup> FG% 3PT% FT% 2 <sup>nd</sup> FG% 3PT% FT%	17.32 3.7 0.2 12.28 2.10 14.20	53.1 <sup>1</sup> 42.9 <sup>1</sup> 42.9 <sup>1</sup> 20.0 <sup>1</sup> 70 <sup>1</sup> 48.3 <sup>1</sup>
NO. 21 2 3 11 23 1 5	ii (FL) - 77 Name Sam Waarder Isalah Wong Charlie Moore Jordan Miler Kameron McC Anthony Walk	G G Gusty G er rly	Min 25:13 34:58 36:10 19:15 35:52 22:15	FG M-A 3-4 3-11 5-11 2-4 8-14 4-9	3P M-A 0-0 0-3 0-3 0-1 4-7 1-3	M-A 4-6 1-2 3-4 1-2 0-0 5-7	0R 4 0 1 2 2 1	2 2 3 2 8 3	TOT 6 2 4 4 4 10 4	PF 1 3 2 4 2 3	FD 4 2 4 1 1 4	10 7 13 5 20 14	AS 4 2 4 1 4 2	TO 0 3 5 2 1 2	ST 2 2 3 0 2 0	Bic 85 0 0 0 0 3	0 1 0 1 0 1 0 1 0	*/* 6 7 11 -1 3 6	1 <sup>41</sup> FG% 3PT% FT% 2 <sup>nd</sup> FG% 3PT% FT% GM FG%	17-32 3-7 0-2 12-28 2-10 14-20 29-60	53.11 42.91 42.91 20.01 701 48.31 29.41
NO. 21 2 3 11 23 1 5	ii (FL) - 77 Name Sam Waarden Isalah Wong Charlie Moore Jordan Miller Kameron McC Anthony Walk Harlond Bever	G G Gusty G er dy Jr.	Min 25:13 34:58 36:10 19:15 35:52 22:15 12:15	FG M-A 3-4 3-11 5-11 2-4 8-14 4-9 0-2	3P M-A 0-0 0-3 0-3 0-3 0-3 0-1 4-7 1-3 0-0	M-A 4-6 1-2 3-4 1-2 0-0 5-7 0-0	0R 4 0 1 2 2 1 0	DR 2 3 2 8 3 4	TOT 6 2 4 4 10 4 4 4 4	PF 1 3 2 4 2 3 0	FD 4 2 4 1 1 4 0	10 7 13 5 20 14 0	AS 4 2 4 1 4 2 2 2	TO 0 3 5 2 1 2 0	ST 2 2 3 0 2 0 0	Blc BS 0 0 0 0 3 0 0 3 0	0 1 0 1 0 1 0 1 0 1 0	+/- 6 7 11 -1 3 6 10	1 <sup>41</sup> FG% 3PT% FT% 2 <sup>nd</sup> FG% 3PT% FT% GM FG% 3PT% FT%	17-32 3-7 0-2 12-28 2-10 14-20 29-60 5-17	53.11 42.91 42.91 20.01 701 48.31 29.41 63.61
NO. 21 2 3 11 23 1 5 14	i (FL) - 77 Name Sam Waarder Isaiah Wong Charlie Moore Jordan Miler Kameron McC Anthony Walk Harlond Bevet Rodney Miler Wooga Poplar	G G Gusty G er dy Jr.	Min 25:13 34:58 36:10 19:15 35:52 22:15 12:15 12:02	FG M-A 3-4 3-11 5-11 2-4 8-14 4-9 0-2 4-5	3P M-A 0-0 0-3 0-3 0-1 4-7 1-3 0-0 0-0	M-A 4-6 1-2 3-4 1-2 0-0 5-7 0-0 0-1	0R 4 0 1 2 2 1 0 0	DR 2 2 3 2 8 3 4 2	TOT 6 2 4 4 10 4 4 4 2 2	PF 1 3 2 4 2 3 0 2	FD 4 2 4 1 1 4 0 1	10 7 13 5 20 14 0 8	AS 4 2 4 1 4 2 2 1	TO 0 3 5 2 1 2 0 0	ST 2 2 3 0 2 0 1	Blc BS 0 0 0 0 3 0 0 0 0 0 0 0 0 0 0 0 0 0	0 0 1 0 1 0 1 0 1 0 1 0 0 0	+/- 6 7 11 -1 3 6 10 8	1 <sup>41</sup> FG% 3PT% FT% 2 <sup>nd</sup> FG% 3PT% FT% GM FG% 3PT% FT%	17.32 3.7 0.2 12.28 2.10 14.20 29.60 5.17 14.22	53.11 42.91 42.91 20.01 701 48.31 29.41 63.61
NO. 21 2 3 11 23 1 5 14 55	i (FL) - 77 Name Sam Waarder Isalah Wong Charlie Moore Jordan Miler Kameron McC Anthony Walk Harlond Bever Rodney Miler Wooga Poplar n	G G Gusty G er dy Jr.	Min 25:13 34:58 36:10 19:15 35:52 22:15 12:15 12:02	FG M-A 3-4 3-11 5-11 2-4 8-14 4-9 0-2 4-5 0-0	3P M-A 0-0 0-3 0-3 0-1 4-7 1-3 0-0 0-0	M-A 4-6 1-2 3-4 1-2 0-0 5-7 0-0 0-1 0-0	0R 4 0 1 2 2 1 0 0 0 0	DR 2 2 3 2 8 3 4 2 0 5	TOT 6 2 4 4 10 4 4 4 2 0	PF 1 3 2 4 2 3 0 2	FD 4 2 4 1 1 4 0 1	10 7 13 5 20 14 0 8 0	AS 4 2 4 1 4 2 2 1	TO 0 3 5 2 1 2 0 0 0	ST 2 2 3 0 2 0 1	Blc BS 0 0 0 0 3 0 0 0 0 0 0 0 0 0 0 0 0 0	0 0 1 0 1 0 1 0 1 0 1 0 0 0	+/- 6 7 11 -1 3 6 10 8	1 <sup>41</sup> FG% 3PT% FT% 2 <sup>nd</sup> FG% 3PT% FT% GM FG% 3PT% FT%	17.32 3.7 0.2 12.28 2.10 14.20 29.60 5.17 14.22	53.11 42.91 42.91 20.01 701 48.31 29.41 63.61
NO. 21 2 3 11 23 1 5 14 55 Tear	i (FL) - 77 Name Sam Waarder Isalah Wong Charlie Moore Jordan Miler Kameron McC Anthony Walk Harlond Bever Rodney Miler Wooga Poplar n	G G Gusty G er dy Jr.	Min 25:13 34:58 36:10 19:15 35:52 22:15 12:15 12:02	FG M-A 3-4 3-11 5-11 2-4 8-14 4-9 0-2 4-5 0-0	3P M-A 0-0 0-3 0-3 0-3 0-1 4-7 1-3 0-0 0-0 0-0 0-0	M-A 4-6 1-2 3-4 1-2 0-0 5-7 0-0 0-1 0-0	on 4 0 1 2 2 1 0 0 0 0 1	DR 2 2 3 2 8 3 4 2 0 5	TOT 6 2 4 4 10 4 4 2 0 6	PF 1 3 2 4 2 3 0 2 0	FD 4 2 4 1 1 4 0 1 0	10 7 13 5 20 14 0 8 0 0	AS 4 2 4 1 4 2 2 1 0 20	TO 3 5 2 1 2 0 0 0 0 13	ST 2 2 3 0 2 0 0 1 0 1 0	Blc as 0 0 0 0 3 0 0 0 0 0 0 0	0 1 0 1 0 1 0 1 0 0 0 0 0	+/- 6 7 11 -1 3 6 10 8 0	1 <sup>41</sup> FG% 3PT% FT% 2 <sup>nd</sup> FG% 3PT% FT% GM FG% 3PT% FT%	17.32 3.7 0.2 12.28 2.10 14.20 29.60 5.17 14.22	53.11 42.91 42.91 20.01 701 48.31 29.41 63.61
NO. 21 2 3 11 23 1 5 14 55 Tear	i (FL) - 77 Name Sam Waarder Isalah Wong Charlie Moore Jordan Miler Kameron McC Anthony Walk Harlond Bever Rodney Miler Wooga Poplar n	G G Gusty G er dy Jr.	Min 25:13 34:58 36:10 19:15 35:52 22:15 12:15 12:02	FG M-A 3-4 3-11 5-11 2-4 8-14 4-9 0-2 4-5 0-0 29-60	3P M-A 0-0 0-3 0-3 0-1 4-7 1-3 0-0 0-0 0-0 0-0 0-0 5-17	M-A 4-6 1-2 3-4 1-2 0-0 5-7 0-0 0-1 0-0 0-1 0-0 14-22	on 4 0 1 2 2 1 0 0 0 0 1	2 2 3 2 8 3 4 2 0 5 31	TOT 6 2 4 4 10 4 4 2 0 6 42	PF 1 3 2 4 2 3 0 2 0 17	FD 4 2 4 1 1 4 0 1 0 117	10 7 13 5 20 14 0 8 0 77	AS 4 2 4 1 4 2 1 0 20 Te	TO 0 3 5 2 1 2 0 0 0 0 13 schn	ST 2 2 3 0 2 0 1 0 1 0 1 0 10	Blc ss 3 0 0 0 0 3 0 0 0 0 5 Foul	0 0 1 0 1 0 1 0 0 0 0 3 1 5::N	+/- 6 7 11 -1 3 6 10 8 0	1 <sup>41</sup> FG% 3PT% FT% 2 <sup>nd</sup> FG% 3PT% FT% GM FG% 3PT% FT%	17.32 3.7 0.2 12.28 2.10 14.20 29.60 5.17 14.22	53.11 42.91 42.91 20.01 701 48.31 29.41 63.61
NO. 21 2 3 11 23 1 23 1 5 5 14 55 Tear Tota	ii (FL) - 77 Name Sam Waarder Isalah Wong Charlie Moore Jordan Miler Kameron Mec Kameron Walk Harlond Bever Rodney Miler Wooga Poplar ti S	G Gusty G ar rhy Jr. r	Min 25:13 34:58 36:10 19:15 22:15 12:15 12:02 02:00 MIA	FG M-A 3-4 3-11 5-11 2-4 8-14 4-9 0-2 4-5 0-0 29-60	3P M-A 0-0 0-3 0-3 0-1 4-7 1-3 0-0 0-0 0-0 0-0 0-0 0-0 0-0 0	M-A 4-6 1-2 3-4 1-2 0-0 5-7 0-0 0-1 0-0 0-1 0-0 14-22 s from	on 4 0 1 2 2 1 0 0 0 0 1	2 2 3 2 3 4 2 3 4 2 0 5 31	TOT 6 2 4 4 10 4 4 2 0 6 42 42 4 4 4 4 4 4 4 4 4 4 4 4 4	PF 1 3 2 4 2 3 0 2 0 17 A	FD 4 2 4 1 1 4 0 1 0 117	10 7 13 5 20 14 0 8 0 77	AS 4 2 4 1 4 2 1 0 20 Te by F	TO 0 3 5 2 1 2 0 0 0 13 schn	ST 2 2 3 0 2 0 1 0 1 0 10 10 10 10 10 10	Blc ss 3 0 0 0 0 3 0 0 0 0 0 0 5 6 Foul	0 0 1 0 1 0 0 0 0 0 3 3 1 5 : N	+/- 6 7 11 -1 3 6 10 8 0	1 <sup>41</sup> FG% 3PT% FT% 2 <sup>nd</sup> FG% 3PT% FT% GM FG% 3PT% FT%	17.32 3.7 0.2 12.28 2.10 14.20 29.60 5.17 14.22	53.11 42.91 42.91 20.01 701 48.31 29.41 63.61
NO. 21 2 3 11 23 1 5 14 55 Tear Tota Bigg	i (FL) - 77 Name Sam Waarder Isalah Wong Charlis Moore Jordan Miller Kameron McC Anthony Walk Harlond Bever Rodney Miller Wooga Poplar n N Is sest lead	CAN 0 (1 <sup>±1</sup> 20:00)	Min 25:13 34:58 36:10 19:15 35:52 22:15 12:15 12:02 02:00 MIA 17 (2 <sup>nd</sup>	FG M-A 3-4 3-11 5-11 2-4 8-14 4-9 0-2 4-5 0-0 29-60 7-23)	3P M-A 0-0 0-3 0-3 0-3 0-3 0-3 0-3 0-3	M-A 4-6 1-2 3-4 1-2 0-0 5-7 0-0 0-1 0-0 0-1 0-0 14-22 s from	on 4 0 1 2 2 1 0 0 0 0 1	2 2 3 2 3 4 2 8 3 4 2 0 5 31 31 5	TOT 6 2 4 4 10 4 4 2 0 6 42 42 42 41 11 11 11	PF 1 3 2 4 2 3 0 2 0 17 A 0 0	FD 4 2 4 1 1 4 0 1 0 1 17	10 7 13 5 20 14 0 8 0 77	AS 4 2 4 1 4 2 1 0 20 Te	TO 0 3 5 2 1 2 0 0 0 13 schn	ST 2 2 3 0 2 0 1 0 1 0 1 0 10 10 10 10 10 10 10 10 1	Blc ss 3 0 0 0 0 3 0 0 0 0 5 Foul	0 0 1 0 1 0 0 0 0 0 3 3 1 5 : N	+/- 6 7 11 -1 3 6 10 8 0	1 <sup>41</sup> FG% 3PT% FT% 2 <sup>nd</sup> FG% 3PT% FT% GM FG% 3PT% FT%	17.32 3.7 0.2 12.28 2.10 14.20 29.60 5.17 14.22	53.1 <sup>4</sup> 42.9 <sup>9</sup> 20.0 <sup>7</sup> 70 <sup>4</sup> 48.3 <sup>7</sup> 29.4 <sup>4</sup> 63.8 <sup>9</sup>
NO. 21 2 3 11 23 11 23 1 5 5 5 7 6 8 14 55 7 6 8 19 8 19 8 10 8 10 10 10 10 10 10 10 10 10 10 10 10 10	i (FL) - 77 Name Sam Waarder Lisaih Wong Charlie Moore Jordan Miler Kameron McC Rodney Miller Wogga Poplar Hardon Bover Noga Poplar Is Is	CAN 0 (1 <sup>st</sup> 20:00) 8(1 <sup>st</sup> 3:07)	Min 25:13 34:58 36:10 19:15 35:52 22:15 12:15 12:02 02:00 MIA 17 (2 <sup>nd</sup> 8(2 <sup>nd</sup> 8	FG M-A 3-4 3-11 5-11 2-4 8-14 4-9 0-2 4-5 0-0 29-60 7-23)	3P M-A 0-0 0-3 0-3 0-3 0-3 0-3 0-3 0-3	M-A 4-6 1-2 3-4 1-2 0-0 5-7 0-0 0-1 0-0 14-22 s from	0R 4 0 1 2 2 1 0 0 0 1 1 11	2 2 3 2 3 4 2 8 3 4 2 0 5 31 31 5 32	TOT 6 2 4 4 10 4 4 2 0 6 42 42 42 41 41 41 42 0 6 42 41 41 41 41 41 41 41 41 41 41	PF 1 3 2 4 2 3 0 2 0 17 A 2 2 2 2 2 2 2 2 2 2 2 2 2 2 2 2 2 2	FD 4 2 4 1 1 4 0 1 0 1 17	10 7 13 5 20 14 0 8 0 77	AS 4 2 4 1 4 2 1 0 20 Te by F	TO 0 3 5 2 1 2 0 0 0 13 schn	ST 2 2 3 0 2 0 1 0 1 0 10 10 10 10 10 10 10	Blc ss 3 0 0 0 0 3 0 0 0 0 0 0 5 6 Foul	0 0 1 0 1 0 0 0 0 0 3 3 1 5 : N	+/- 6 7 11 -1 3 6 10 8 0	1 <sup>41</sup> FG% 3PT% FT% 2 <sup>nd</sup> FG% 3PT% FT% GM FG% 3PT% FT%	17.32 3.7 0.2 12.28 2.10 14.20 29.60 5.17 14.22	53.1 <sup>4</sup> 42.9 <sup>9</sup> 20.0 <sup>7</sup> 70 <sup>4</sup> 48.3 <sup>7</sup> 29.4 <sup>4</sup> 63.8 <sup>9</sup>
NO. 21 2 3 11 23 1 23 1 5 14 55 Tear Tota Bigg Best Lead	i (FL) - 77 Name Sam Waarder Isalah Wong Charlis Moore Jordan Miller Kameron McC Anthony Walk Harlond Bever Rodney Miller Wooga Poplar n N Is sest lead	CAN 0 (1 <sup>±1</sup> 20:00)	Min 25:13 34:58 36:10 19:15 35:52 22:15 12:15 12:02 02:00 MLA 17 (2 <sup>nd</sup> 8	FG M-A 3-4 3-11 5-11 2-4 8-14 4-9 0-2 4-5 0-0 29-60 7-23)	3P M-A 0-0 0-3 0-3 0-1 4-7 1-3 0-0 0-0 0-0 0-0 0-0 0-0 0-0 0	M-A 4-6 1-2 3-4 1-2 0-0 5-7 0-0 0-1 0-0 0-1 0-0 14-22 s from	0R 4 0 1 2 2 1 0 0 0 1 1 11	2 2 3 2 3 4 2 8 3 4 2 0 5 31 31 5	TOT 6 2 4 4 10 4 4 2 0 6 42 42 42 41 11 11 11	PF 1 3 2 4 2 3 0 2 0 17 A 0 2 5	FD 4 2 4 1 1 4 0 1 0 17 Per	10 7 13 5 20 14 0 8 0 77	AS 4 2 4 1 4 2 1 0 Te by F	TO 0 3 5 2 1 2 0 0 0 13 2 2 1 2 2 0 0 0 1 2 2 2 2 1 2 2 0 0 0 0 1 2 2 2 2 2 2 2 2 2 2 2 2 2	ST 2 2 3 0 2 0 1 0 1 0 1 0 1 0 10 10 10 10 10 10 10	Bic as 3 0 0 0 0 3 0 0 0 0 0 0 0 0 0 0 0 0 0	0 0 1 0 1 0 0 0 0 0 3 3 1 5 : N	+/- 6 7 11 -1 3 6 10 8 0	1 <sup>41</sup> FG% 3PT% FT% 2 <sup>nd</sup> FG% 3PT% FT% GM FG% 3PT% FT%	17.32 3.7 0.2 12.28 2.10 14.20 29.60 5.17 14.22	53.11 42.91 42.91 20.01 701 48.31 29.41 63.61

JCF - S	15		Be	FG	-0 3P	1	-			-		-	-	_	_				+		
	Nama		Min	FG	31	FT					uls co	ΤР	AS	то	ST	Blo	DA	+/-	Shootii	ng By P 16-33	45 5%
	C.I. Walker	E	30:34	6.8	1.2	1.2	3		11	3	3	14	1	1	0	0	0	4	107%	6.16	37.5%
	Cheikh Mbacke Diono	Ē	17:59	3.4	0.0	1.2	3		6	4	3	7	3	3	0	1	0	16	ETS	5.6	83.3%
	Darius Johnson	G	19:59	0.3	0.1	2.2	2		4	5	2	2	0	2	ō	0	1	1	and ECH.	14.77	51.9%
	Darius Perry	G	24:05	3.4	1.2	2.2	10		5	5	3	9	6	4	1	0	0	18	30T%	5.11	45.5%
	Darin Green Jr.	G	32:23	9.16	5.9	0.0	1	1	2	3	0	23	0	0	0	0	0	5	FTS	19-21	90.5%
	Isaiah Adams		28:15	4-11	2.5	2.3	0	4	4	1	3	12	2	1	ō	0	0	.9	GM FG%	30,60	50.0%
13 E	Brandon Mahan		26:36	2.7	1-6	10-10	1	2	3	3	6	15	5	4	2	0	0	7	3PT%	11-27	40.7%
11 1	Tvern Freeman		09:37	3.4	1-1	0.0	2	1	3	2	1	7	0	0	0	0	0	-3	FTS	24-27	85.9%
	Jamille Reynolds		02:00	0.0	0-0	0.0	0		0	0	0	0	0	0	0	0	0	-1	Dead	Dall Reb	ounds:2,0
	Dre Fuller Jr.		07:40	0.2	0-1	6-6	1		2	1	3	6	1	1	0	0	0	-9			
1.1	Tony Johnson Jr.		00:52	0-1	0-0	0-0	1	0	1	0	0	0	0	0	0	0	0	1			
Team							2		2	Т		0		0							
Totals	\$			30-60	11.2	24-27	16	3 27	43	27	24	95	18	16	3	1	1	6			
Aiami	(FL) - 89	_	Be	cord: 1			0.		-	E au	de l	_	_	_	_			DNE	Phone		and and
NO. I	Name		Re	FG M-A	3P M-A	FT N-A			nds TOT	For		TP	_	то	_	Bloc		+/+	Shootii 1 <sup>at</sup> FG%	ng By P 7-25	eriod 28.0%
NO. I		F	Min	FG	3P						FD	<b>TP</b> 16	_	_	_	Bloc	ks	-1			
NO. 1 21 8 2 1	Name Sam Waardenburg Isaiah Wong	G	Min 25:38 31:05	FG M-A 5-7 7-10	3P M-A 2-4 1-3	M-A 4-4 5-5	0R 2 1	DR	тот	РЕ 4 2	FD 2	16 20	AS 1 3	1 0	ST 1	Bloc es 0	8A 0 0	+/- -2 0	IN FOS	7-25	28.0%
NO. 1 21 8 2 1 3 0	Name Sam Waardenburg Isaiah Wong Charlie Moore	G	Min 25:38 31:05 26:59	FG M-A 5-7 7-10 1-8	3P M-A 2-4 1-3 1-6	M-A 4-4 5-5 1-2	0R 2 1 0	DR 2 4 1	тот 4 5 1	9F 4 2 3	FD 2 6 1	16 20 4	AS 1 3	1 0 2	ST 1 1 0	Bloc es 0 0	8ks 8A 0 0	+/- -2 0 -8	1 <sup>st</sup> FG% 3PT%	7-25 2-15	28.0%
NO. 1 21 8 2 1 3 0 11 5	Name Sam Waardenburg Isalah Wong Charlie Moore Jordan Miller	G	Min 25:38 31:05 26:59 19:14	FG M-A 5-7 7-10 1-8 1-7	3P M-A 2-4 1-3 1-6 0-3	M-A 4-4 5-5 1-2 2-2	0R 2 1 0 3	DR 2 4 1	4 5 1 4	PF 4 2 3 5	FD 2 6 1 1	16 20 4 4	AS 1 3 0	1 0 2 3	ST 1 1 0 2	Bloc es 0 0 0	0 0 1	+/- -2 0 -8 -12	1 <sup>st</sup> FG% 3PT% FT% 2 <sup>nd</sup> FG% 3PT%	7-25 2-15 19-23 19-32 4-11	28.0% 13.3% 82.6% 59.4% 36.4%
NO. 1 21 3 2 1 3 0 11 5 23 1	Name Sam Waardenburg Isalah Wong Charlie Moore Jordan Miller Kameron McGusty	G	Min 25:38 31:05 26:59 19:14 36:49	FG 8-A 5-7 7-10 1-8 1-7 7-14	3P M-A 2-4 1-3 1-6 0-3 0-5	M-A 4-4 5-5 1-2 2-2 14-17	0R 2 1 0 3 0	DR 2 4 1 1 3	TOT 4 5 1 4 3	PF 4 2 3 5 0	FD 2 6 1 1 10	16 20 4 4 28	AS 1 3 3 0	1 0 2 3 0	ST 1 1 2 2	Bloc es 0 0 0 0	8A 0 0 1 0	+/- -2 -8 -12 -7	1 <sup>st</sup> FGS 3PTS FTS 2 <sup>nd</sup> FGS 3PTS FTS	7-25 2-15 19-23 19-32 4-11 12-16	28.0% 13.3% 82.6% 59.4% 35.4% 75%
NO. 1 21 3 2 1 3 0 11 5 23 1 1 J	Name Sam Waardenburg Isalah Wong Charlie Moore Jordan Miller Kameron McGusty Anthony Walker	G	Min 25:38 31:05 26:59 19:14 36:49 25:47	FG M-A 5-7 7-10 1-8 1-7 7-14 4-8	3P M-A 2-4 1-3 1-6 0-3 0-5 1-3	M-A 4-4 5-5 1-2 2-2 14-17 3-7	0R 2 1 0 3 0 0	DR 2 4 1 1 3 1	TOT 4 5 1 4 3 1	PF 4 2 3 5 0 5	FD 2 6 1 1 10 4	16 20 4 4 28 12	AS 1 3 0 1 1	1 0 2 3 0 2	ST 1 1 2 2 2	Bloc es 0 0 0 0 0 1	8ks 8A 0 0 1 0 0	+/- -2 0 -8 -12 -7 1	1 <sup>44</sup> FG% 3PT% FT% 2 <sup>nd</sup> FG% 3PT% FT% GM FG%	7-25 2-15 19-23 19-32 4-11 12-16 26-57	28.0% 13.3% 82.6% 59.4% 35.4% 75% 45.6%
NO. 1 21 3 2 1 3 ( 11 , 23 1 1 <i>J</i> 5 1	Name Sam Waardenburg Isalah Wong Charle Moore Jordan Miller Kameron McGusty Anthony Walker Harlond Beverly	G	Min 25:38 31:05 26:59 19:14 36:49 25:47 06:40	FG M-A 5-7 7-10 1-8 1-7 7-14 4-8 0-2	3P M-A 2-4 1-3 1-6 0-3 0-5 1-3 0-1	M-A 4-4 5-5 1-2 2-2 14-17 3-7 0-0	0R 2 1 0 3 0 1	DR 2 4 1 1 3 1 1	TOT 4 5 1 4 3 1 2	PF 4 2 3 5 0 5 0	FD 2 6 1 1 10 4 2	16 20 4 4 28 12 0	AS 1 3 3 0 1 1 1	TO 1 2 3 0 2 1	ST 1 1 2 2 2 2	Bloc as 0 0 0 0 1 0	2ks 8A 0 0 1 0 0 0	*** -2 0 -8 12 -7 1 -9	1 <sup>44</sup> FG% 3PT% FT% 2 <sup>nd</sup> FG% 3PT% FT% GM FG% 3PT%	7-25 2-15 19-23 19-32 4-11 12-16 26-57 6-26	28.0% 13.3% 82.6% 59.4% 36.4% 75% 45.6% 23.1%
NO. 1 21 3 2 1 3 0 11 5 1 7 5 1 14 1	Name Sam Waardenburg Isalah Wong Charle Moore Jordan Miller Kameron McGusty Anthony Walker Harlond Beverly Rodnay Miller Jr.	G	Min 25.38 31:05 26.59 19:14 36:49 25:47 06:40 02:38	FG M-A 5-7 7-10 1-8 1-7 7-14 4-8 0-2 0-0	3P M-A 2-4 1-3 1-6 0-3 0-5 1-3 0-1 0-1 0-0	M-A 4-4 5-5 1-2 2-2 14-17 3-7 0-0 0-0	0R 2 1 0 3 0 0 1 0	DR 2 4 1 3 1 1 0	TOT 4 5 1 4 3 1 2 0	¥ 4 2 3 5 0 5 0 0	FD 2 6 1 1 10 4 2 0	16 20 4 4 28 12 0 0	AS 1 3 0 1 1 1 1 0	TO 1 2 3 0 2 1 0	ST 1 1 2 2 2 2 2 0	Bloc BS 0 0 0 0 1 0 0 1 0 0 0 1 0 0 0 1 0 0 0 0 0 0 0 0 0 0 0 0 0	2ks 8A 0 0 0 1 0 0 0 0 0 0 0	+/- 2 0 -8 12 -7 1 -9 3	1 <sup>44</sup> PGN 3PTN PTN 2 <sup>64</sup> PGN 3PTN PTN GM PGN 3PTN PTN	7-25 2-15 19-23 19-32 4-11 12-16 26-87 6-26 31-39	28.0% 13.3% 82.6% 59.4% 36.4% 75% 45.6% 23.1% 79.5%
NO. 1 21 3 2 1 3 0 11 5 5 1 14 F 55 1	Name Sam Waardenburg Isalah Wong Charlie Moore Jordan Miller Kameron McGusty Anthony Walker Harlond Beverly Rodney Miller Jr. Wooga Poplar	G	Min 25:38 31:05 26:59 19:14 36:49 25:47 06:40 02:38 01:58	FG M-A 5-7 7-10 1-8 1-7 7-14 4-8 0-2 0-0 0-0 0-0	3P M-A 1-3 1-6 0-3 0-5 1-3 0-1 0-0 0-0	M-A 4-4 5-5 1-2 2-2 14-17 3-7 0-0 0-0 0-0 0-0	0R 2 1 0 3 0 0 1 0 0	DR 2 4 1 1 3 1 1 0 0	TOT 4 5 1 4 3 1 2 0 0	¥ 4 2 3 5 0 5 0 0 0	FD 2 6 1 1 10 4 2 0 0	16 20 4 4 28 12 0 0 0	AS 1 3 0 1 1 1 0 0	TO 1 2 3 0 2 1 0 0	ST 1 1 2 2 2 2 0 0	Bloc 85 0 0 0 0 0 1 0 0 0 0 0	845 8A 0 0 0 1 0 0 0 0 0 0 0 0 0 0	+/- -2 0 -8 -12 -7 1 -9 3 -5	1 <sup>44</sup> PGN 3PTN PTN 2 <sup>64</sup> PGN 3PTN PTN GM PGN 3PTN PTN	7-25 2-15 19-23 19-32 4-11 12-16 26-87 6-26 31-39	28.0% 13.3% 82.6% 59.4% 36.4% 75% 45.6% 23.1%
NO. 1 21 3 2 1 3 0 11 . 23 1 1 J 5 1 14 F 55 1 4 E	Name Sam Waardenburg Isalah Wong Charlie Moore Jordan Miller Kameron McGusty Anthony Walker Harlond Beverly Rodney Miller Jr. Wooga Poplar Bensley Joseph	G	Min 25.38 31:05 26.59 19:14 36:49 25:47 06:40 02:38	FG M-A 5-7 7-10 1-8 1-7 7-14 4-8 0-2 0-0	3P M-A 2-4 1-3 1-6 0-3 0-5 1-3 0-1 0-1 0-0	M-A 4-4 5-5 1-2 2-2 14-17 3-7 0-0 0-0	0R 2 1 0 3 0 0 1 0 0 0	DR 2 4 1 3 1 1 0	TOT 4 5 1 4 3 1 2 0	4 2 3 5 0 5 0 0	FD 2 6 1 1 10 4 2 0	16 20 4 4 28 12 0 0 0 3	AS 1 3 0 1 1 1 1 0	TO 1 2 3 0 2 1 0 0 0	ST 1 1 2 2 2 2 2 0	Bloc BS 0 0 0 0 1 0 0 1 0 0 0 1 0 0 0 1 0 0 0 0 0 0 0 0 0 0 0 0 0	2ks 8A 0 0 0 1 0 0 0 0 0 0 0	+/- 2 0 -8 12 -7 1 -9 3	1 <sup>44</sup> PGN 3PTN PTN 2 <sup>64</sup> PGN 3PTN PTN GM PGN 3PTN PTN	7-25 2-15 19-23 19-32 4-11 12-16 26-87 6-26 31-39	28.0% 13.3% 82.6% 59.4% 36.4% 75% 45.6% 23.1% 79.5%
NO. 1 21 3 2 1 3 0 11 . 23 1 1 J 5 1 14 F 55 1 4 E	Name Sam Waardenburg Isalah Wong Charle Mooro Jordan Miller Gordan Miller Kameron McGusty Anthony Walker Harlond Bevenly Rodney Miller Jr. Wooga Poplar Bensley Joseph Deng Gak	G	Min 25:38 31:05 26:59 19:14 36:49 25:47 06:40 02:38 01:58 17:01	FG 8-A 5-7 7-10 1-8 1-7 7-14 4-8 0-2 0-0 0-0 0-0 1-1	3P M-A 1-3 1-6 0-3 0-5 1-3 0-1 0-0 0-0 1-1	M-A 4-4 5-5 1-2 2-2 14-17 3-7 0-0 0-0 0-0 0-0 0-0 0-0	0R 2 1 0 3 0 0 1 0 0	DR 2 4 1 1 3 1 1 0 0 1	TOT 4 5 1 4 3 1 2 0 0 1 1	¥ 4 2 3 5 0 5 0 0 0 2	FD 2 6 1 1 10 4 2 0 0 0	16 20 4 4 28 12 0 0 0	AS 1 3 0 1 1 1 0 0 1	TO 1 2 3 0 2 1 0 0	ST 1 1 2 2 2 2 2 0 0 1	Bloc es 0 0 0 0 0 1 0 0 0 0 0 0 0 0 0 0 0 0 0	8A 0 0 1 0 0 0 0 0 0 0 0 0 0 0 0 0 0	+/- -2 0 -8 12 -7 1 -9 3 -5 10	1 <sup>44</sup> PGN 3PTN PTN 2 <sup>64</sup> PGN 3PTN PTN GM PGN 3PTN PTN	7-25 2-15 19-23 19-32 4-11 12-16 26-87 6-26 31-39	28.0% 13.3% 82.6% 59.4% 36.4% 75% 45.6% 23.1% 79.5%
NO. 1 21 3 2 1 3 0 11 5 14 F 55 1 4 8 22 0	Name Sam Waardenburg Isalah Wong Charlis Moore Jordan Miller Kameron McGuaty Anthony Walker Hartong Beverly Rodney Miller Jr. Wooga Poplar Bensley Joseph Dang Gak	G	Min 25:38 31:05 26:59 19:14 36:49 25:47 06:40 02:38 01:58 17:01	FG 8-A 5-7 7-10 1-8 1-7 7-14 4-8 0-2 0-0 0-0 0-0 1-1	3P M-A 2-4 1-3 1-6 0-3 0-5 1-3 0-1 0-0 0-0 1-1 0-0	M-A 4-4 5-5 1-2 2-2 14-17 3-7 0-0 0-0 0-0 0-0 0-0 0-0	0R 2 1 0 3 0 0 1 0 0 0 0 0	DR 2 4 1 1 3 1 1 0 0 1 0 1 0	ToT 4 5 1 4 3 1 2 0 0 0 1 0	¥ 4 2 3 5 0 5 0 0 0 2	FD 2 6 1 1 10 4 2 0 0 1 1	16 20 4 4 28 12 0 0 0 3 2	AS 1 3 0 1 1 1 0 0 1	TO 1 0 2 3 0 2 1 0 0 0 0 0 0 0	ST 1 1 2 2 2 2 2 0 0 1	Bloc es 0 0 0 0 0 1 0 0 0 0 0 0 0 0 0 0 0 0 0	8A 0 0 1 0 0 0 0 0 0 0 0 0 0 0 0 0 0	+/- -2 0 -8 12 -7 1 -9 3 -5 10	1 <sup>44</sup> PGN 3PTN PTN 2 <sup>64</sup> PGN 3PTN PTN GM PGN 3PTN PTN	7-25 2-15 19-23 19-32 4-11 12-16 26-87 6-26 31-39	28.0% 13.3% 82.6% 59.4% 36.4% 75% 45.6% 23.1% 79.5%
21 3 2 1 3 0 11 5 5 8 14 8 55 14 4 8 22 0 Team	Name Sam Waardenburg Isalah Wong Charlis Moore Jordan Miller Kameron McGuaty Anthony Walker Hartong Beverly Rodney Miller Jr. Wooga Poplar Bensley Joseph Dang Gak	G	Min 25:38 31:05 26:59 19:14 36:49 25:47 06:40 02:38 01:58 17:01	FG 8-A 5-7 7-10 1-8 1-7 7-14 4-8 0-2 0-0 0-0 1-1 0-0	3P M-A 2-4 1-3 1-6 0-3 0-5 1-3 0-1 0-0 0-0 1-1 0-0	M-A 4-4 5-5 1-2 2-2 14-17 3-7 0-0 0-0 0-0 0-0 0-0 2-2	0R 2 1 0 3 0 0 1 0 0 0 2	DR 2 4 1 1 3 1 1 0 0 1 0 0	ToT 4 5 1 4 3 1 2 0 0 1 0 1 0 2	¥ 4 2 3 5 0 5 0 0 2 3	FD 2 6 1 1 10 4 2 0 0 1 1	16 20 4 4 28 12 0 0 3 2 0	AS 1 3 0 1 1 1 0 0 1 0 1 1 1 1 1 1 1 1 1 1 1 1 1	TO 1 0 2 3 0 2 1 0 0 0 0 0 9	ST 1 1 2 2 2 2 2 0 0 1 0 1	Bloc es 0 0 0 1 0 0 0 0 0 0 0 0 0 0 0	8ks 8A 0 0 0 1 0 0 0 0 0 0 0 0 0 1 1 1 1 1 1 1 1 1 1 1 1 1	+/- -2 0-8 -12 -7 1-9 3-5 10-1 -6	1 <sup>44</sup> PGN 3PTN PTN 2 <sup>64</sup> PGN 3PTN PTN GM PGN 3PTN PTN	7-25 2-15 19-23 19-32 4-11 12-16 26-87 6-26 31-39	28.0% 13.3% 82.6% 59.4% 36.4% 75% 45.6% 23.1% 79.5%
NO. 1 21 3 2 1 3 0 11 5 14 F 55 V 4 E 22 T	Name Sam Waardenburg Isalah Wong Charlis Moore Jordan Miller Kameron McGuaty Anthony Walker Hartong Beverly Rodney Miller Jr. Wooga Poplar Bensley Joseph Dang Gak	GGG	Min 25:38 31:05 26:59 19:14 36:49 25:47 06:40 02:38 01:58 17:01	FG M-A 5-7 7-10 1-8 1-7 7-14 4-8 0-2 0-0 0-0 0-0 1-1 0-0 28-57	3P M-A 2-4 1-3 1-6 0-3 0-5 1-3 0-1 0-0 0-0 1-1 0-0 6-26	M-A 4-4 5-5 1-2 2-2 14-17 3-7 0-0 0-0 0-0 0-0 2-2 31-39	0R 2 1 0 3 0 0 1 0 0 0 2 9	DR 2 4 1 1 3 1 1 0 0 1 0 1 4 1 4	ToT 4 5 1 4 3 1 2 0 0 1 0 2 23	PF 4 2 3 5 0 5 0 0 2 3 24	FD 2 6 1 1 10 4 2 0 0 1 1 27	16 20 4 4 28 12 0 0 0 3 2 0 89	AS 1 3 3 0 1 1 1 0 0 1 1 0 1 1 1 0 1 1 1 0 1 1 1 1 0 1 1 1 1 0 1 1 1 1 0 1 1 1 1 1 0 1 1 1 1 1 0 1 1 1 1 0 1 1 1 1 0 1 1 1 1 0 1 1 1 1 0 1 1 1 1 1 1 0 1 1 1 1 1 1 0 1 1 1 1 1 1 1 0 1 1 1 1 1 1 1 0 1 1 1 1 1 1 1 1 1 1 1 1 1	TO 1 0 2 3 0 2 1 0 0 0 0 0 9 chni	ST 1 1 2 2 2 2 2 0 0 1 0 1 1 cal	Bloc es 0 0 0 0 0 0 0 0 0 0 0 0 0 0 0 0 0 0	ks RA 0 0 0 0 0 0 0 0 0 0 0 0 0	+/- -2 0-8 -12 -7 1-9 3-5 10-1 -6	1 <sup>44</sup> PGN 3PTN PTN 2 <sup>64</sup> PGN 3PTN PTN GM PGN 3PTN PTN	7-25 2-15 19-23 19-32 4-11 12-16 26-87 6-26 31-39	28.0% 13.3% 82.6% 59.4% 36.4% 75% 45.6% 23.1% 79.5%
NO. 1 21 3 2 1 3 0 11 4 5 1 14 5 5 4 4 8 22 1 7 5 1 4 8 22 1 7 6 7 7 7 7 7 7 8 7 7 8 7 8 7 8 7 8 7 8	Name Sam Waardenburg Isalah Wong Charlis Moore Jordan Miller Kameron McGusty Anthony Walker Harlond Beventy Rodnsy Miller Jr. Wooga Poplar Bensley Joseph Dang Gak	GG	Min 25:38 31:05 26:59 19:14 36:49 25:47 06:40 02:38 01:58 17:01 06:11	FG H-A 5-7 7-10 1-8 1-7 7-14 4-8 0-2 0-0 0-0 1-1 0-0 26-57 A	3P M-A 2-4 1-3 1-6 0-3 0-5 1-3 0-1 0-0 0-0 1-1 0-0 6-26 Poir	4-4 5-5 1-2 2-2 14-17 3-7 0-0 0-0 0-0 0-0 0-0 0-0 2-2 31-39 ts from	0R 2 1 0 3 0 0 1 0 0 0 2 9	DR 2 4 1 1 3 1 1 0 0 0 1 0 0 14	TOT 4 5 1 4 3 1 2 0 0 1 0 2 23 CF N	PF 4 2 3 5 0 5 0 0 0 2 3 24	FD 2 6 1 1 10 4 2 0 0 1 1 27	16 20 4 4 28 12 0 0 0 3 2 0 89	AS 1 3 0 1 1 1 0 0 1 1 0 1 1 Te	TO 1 0 2 3 0 2 1 0 0 0 0 0 0 0 0 0 0 0 0 0	ST 1 1 2 2 2 2 2 2 0 0 1 0 1 0 1 0 1 0 1 0	Bloc as 0 0 0 0 0 0 0 0 0 0 0 0 0	ks RA 0 0 0 0 0 0 0 0 0 0 0 0 0	+/- -2 0-8 -12 -7 1-9 3-5 10-1 -6	1 <sup>44</sup> PGN 3PTN PTN 2 <sup>64</sup> PGN 3PTN PTN GM PGN 3PTN PTN	7-25 2-15 19-23 19-32 4-11 12-16 26-87 6-26 31-39	28.0% 13.3% 82.6% 59.4% 36.4% 75% 45.6% 23.1% 79.5%
NO. 1 21 3 2 1 3 0 11 4 5 1 14 F 55 1 4 E 22 0 Team Totals	Name Sam Waardecbung Isalah Wong Dorlan Motor Jordan Miter Anthony Walkar Harbong Devarly Rodney Miter Jr. Wooga Poplar Bensilsy Joseph Deng Gak s s UCP est lead 17 (2 <sup>rd</sup> 1, 2 <sup>rd</sup> 1,	G G G G	Min 25:38 31:05 26:59 19:14 36:49 25:47 06:40 02:38 01:58 17:01 06:11 06:11 06:11	FG M-A 5-7 7-10 1-8 1-7 7-14 4-8 0-2 0-0 0-0 1-1 0-0 26-57 A 19:49)	3P M-A 2-4 1-3 1-6 0-3 0-5 1-3 0-1 0-0 0-0 1-1 0-0 6-26 Poir	M-A 4-4 5-5 1-2 2-2 14-17 3-7 0-0 0-0 0-0 0-0 0-0 0-0 0-0 2-2 31-39 31-39	0R 2 1 0 3 0 0 1 0 0 0 2 9	DR 2 4 1 1 3 1 1 0 0 0 1 0 0 14	TOT 4 5 1 4 3 1 2 0 0 1 0 2 23 CF N	PF 4 2 3 5 0 5 0 0 2 3 24 11A 25	FD 2 6 1 1 10 4 2 0 0 1 1 27	16 20 4 4 28 12 0 0 0 3 2 0 89 89	AS 1 3 0 1 1 1 0 0 1 0 1 1 Te 1 5 1 1 1 1 1 1 1 1 1 1 1 1 1	TO 1 2 3 0 2 1 0 0 0 0 0 9 chni Perio	ST 1 1 2 2 2 2 2 0 0 1 0 1 0 1 0 1 0 1 0 1 0 1 0 1 0 1 0 1 0 1 0 1 0 1 0 1 0 1 0 0 0 0 0 0 0 0 0 0 0 0 0	Bloc es 0 0 0 0 0 0 0 0 0 0 0 0 0 0 0 0 0 0	ks a 0 0 0 0 0 0 0 0 0 0 0 0 0	+/- -2 0-8 -12 -7 1-9 3-5 10-1 -6	1 <sup>44</sup> PGN 3PTN PTN 2 <sup>64</sup> PGN 3PTN PTN GM PGN 3PTN PTN	7-25 2-15 19-23 19-32 4-11 12-16 26-87 6-26 31-39	28.0% 13.3% 82.6% 59.4% 36.4% 75% 45.6% 23.1% 79.5%
NO. I 21 3 2 1 3 ( 11 , 23 1 5 1 5 5 5 5 1 4 F 55 1 22 1 7 6 5 5 1 4 F 22 1 3 ( 1 1 , 5 5 5 1 7 6 8 1 9 7 8 1 9 8 1 9 1 9 1 9 1 9 1 9 1 9 1 9 1 9	Name Sam Waardeebung Isalah Weng Charle Mone Jordan Mitar Anthony Walkar Harlond Devely Rodniky Millior Jr. Wooga Poplar Bensiky Joseph Deing Gak s s	G G G G	Min 25:38 31:05 26:59 19:14 36:49 25:47 06:40 02:38 01:58 17:01 06:11	FG M-A 5-7 7-10 1-8 1-7 7-14 4-8 0-2 0-0 0-0 1-1 0-0 26-57 A 19:49)	3P MA 2.4 1.3 1.6 0.3 0.5 1.3 0.5 1.3 0.1 0.0 0.0 1.1 0.0 1.1 0.0 1.1 0.0 1.2 Poir Turr Pair	M-A 4-4 5-5 1-2 2-2 14-17 3-7 0-0 0-0 0-0 0-0 0-0 0-0 0-0 2-2 31-39 31-39	08 2 1 0 3 0 0 1 0 0 0 0 2 9	DR 2 4 1 1 3 1 1 0 0 0 1 0 0 1 4 1 0 0 1 1 0 0 1 1 2 1 1 1 1 0 0 0 1 1 1 1	Tor 4 5 1 4 3 1 2 0 0 1 0 2 23 CF N 8 3 2 4 3 1 2 2 3 3 1 1 2 2 3 3 1 1 2 2 3 3 1 1 2 2 3 3 1 1 2 3 1 1 1 1 1 1 1 1 1 1 1 1 1	PF 4 2 3 5 0 5 0 0 0 2 3 24	FD 2 6 1 1 10 4 2 0 0 1 1 27	16 20 4 4 28 12 0 0 0 3 2 0 89	AS 1 3 0 1 1 1 0 0 1 1 0 1 1 Te	TO 1 2 3 0 2 1 0 0 0 0 0 9 chni Perio	ST 1 1 2 2 2 2 2 2 0 0 1 0 1 0 1 0 1 0 1 0	Bloc as 0 0 0 0 0 0 0 0 0 0 0 0 0	ks a 0 0 0 0 0 0 0 0 0 0 0 0 0	+/- -2 0-8 -12 -7 1-9 3-5 10-1 -6	1 <sup>44</sup> PGN 3PTN PTN 2 <sup>64</sup> PGN 3PTN PTN GM PGN 3PTN PTN	7-25 2-15 19-23 19-32 4-11 12-16 26-87 6-26 31-39	28.0% 13.3% 82.6% 59.4% 36.4% 75% 45.6% 23.1% 79.5%

Game Time: 1:00 PM Game Duration: 2:34

						ï	Alar	ni (F	EL) a	t Fla	. A	tian	tic									unation: 2 dance: 2
NC	'AA					11/16/2			Court 22 Ma				oca Ri	iéon.							Aman	
<								2001-	22 Me	16.90	SANT.						on	iale: L	es Jor	es, Roge	Ayers, T	erry Ogle
liam	(FL) - 68		Re	cord: 2			_			_									_			
NO.	Name		Min	FG M-A	3P M-A	FT M-A		bou DR		Fo PF		TΡ	AS	то	зτ	Blo	RA BA	+/-	141	Shooti FG%	10-25	eriod 40.0
21	Sam Waarder		25:51	0.2	0-0	0-0	1	4	5	4	Ö	0	0	1	0	0	1	3		3PT%	1-5	20.0
14	Rodney Miller	Jr. C	08:39	0-0	0-0	2.2	0	0	0	4	3	2	0	0	0	0	0	4		FT%	13-15	86.7
2	Isaiah Wong	G	34:37	7-15	0-2	4-5	0	4	4	2	3	18	0	2	0	1	0	-1	204	FG%	8-25	30.8
3	Charlie Moore		26:47	3-10	0.2	2-3	0	2	2	0	2	8	1	3	1	0	1	6		3PT%	1-5	20.0
	Kameron McC		33:16	1-8	0-2	12-14	2	6	8	3	7	14	1	1	0	0	0	8		FT%	17-23	73.9
1	Anthony Walk		20:05	3-7	1.2	1-3	1	2	3	4	3	8	0	0	1	1	0	3	GN	FG%	18-51	35.3
55	Wooga Poplar Bensley Jose		17:55	4-5	1-1	3-3	0	1	1	1	2	12	1	1	0	0	0	4 3		3PT%	2-10	20.0
	Jordan Miler	pri	19:45	0.3	0.1	2.4	3	÷.	7	3	2	2	1	1	0	0	0	-9				
	Deng Gak		00:01	0.0	0.0	0.0	0	0	0	0	0	6	0	0	0	0	0	-0		Dead	Iall Reb	ounds: 4
Tear			00:01	0-0	0-0	0-0	2	3	5	0	0	0	0	1	U	0	0	0				
Tota			-	18-51	2.10	30.38	9	27	36	21	25	68	4	10	2	2	2	2				
1018	1.4			10-51	A-10	50-50		-	50		£.J	00					le-N					
	dantic - 66			cord: 1-									16	chn	cal	Fou	8C3N	JNE				
				FG	3P	FT		bou		Fo		тр		TO	от		cks	. 4			ng By P	
	Name		Min	M-A	M-A	M-A	OR	DR	TOT	PF	FD	ΤР	AS	то		8	RA	+/-	141	FG%	9-21	42.9
50	Vladislav Gold		18:48	M-A 1-2	M-A	M-A 1-6	OR 3	DR 8	тот 11	PF 5	FD 4	3	0	1	0	85 1	8A 0	2	1.01	FG% 3PT%	9-21 1-7	42.9 14.3
50 2	Vladislav Gold Everett Winch	ester G	18:48 25:25	M-A 1-2 3-5	M-A 0-0	M-A 1-6 1-4	0R 3 2	8 2	тот 11 4	9F 5 3	FD 4 4	3 7	0	1	0	89 1 0	8A 0	2 4		FG% 3PT% FT%	9-21 1-7 1-8	42.9 14.3 12.5
50 2 11	Vladislav Gold Everett Winch Michael Forre	ester G st G	18:48 25:25 34:47	M-A 1-2 3-5 7-16	M-A 0-0 0-0 4-9	M-A 1-6 1-4 3-3	0R 3 2 0	8 2 4	тот 11 4 4	PF 5 3	FD 4 4 3	3 7 21	0 1 0	1 1 5	0	89 1 0 0	8A 0 0	249		FG% 3PT% FT% FG%	9-21 1-7 1-8 16-30	42.9 14.3 12.5 53.3
50 2 11 15	Vladislav Gold Everett Winch Michael Forrer Alijah Martin	ester G st G	18:48 25:25 34:47 33:06	M-A 1-2 3-5 7-16 6-10	M-A 0-0 0-0 4-9 2-5	M-A 1-6 1-4 3-3 3-4	0R 3 2 0	8 2 4 5	тот 11 4 4 6	9F 5 3 1 4	4 4 3 4	3 7 21 17	0 1 0 1 1	1 1 5 2	0 0 3	1 0 1	8A 0 0 0	2 4 9 4		FG% SPT% FT% FG% SPT%	9-21 1-7 1-8 16-30 5-11	42.9 14.3 12.5 53.3 45.5
50 2 11 15 20	Vladislav Gold Everett Winch Michael Forre Alijah Martin Bitumba Barut	ester G st G ti G	18:48 25:25 34:47 33:06 19:48	MA 1-2 3-5 7-16 6-10 1-2	M-A 0-0 4-9 2-5 0-1	M-A 1-6 1-4 3-3 3-4 1-2	0R 3 2 0 1 2	8 2 4 5 4	TOT 11 4 6 6	PF 5 3 1 4 5	FD 4 4 3 4 2	3 7 21 17 3	0 1 0 1 0 1 0	1 1 5 2 0	0 0 3 0	1 0 0 1 0	8A 0 0 0 0	24947	274	FG% 3PT% FT% FG% 3PT% FT%	9-21 1-7 1-8 16-30 5-11 9-16	42.9 14.3 12.5 53.3 45.5 56.3
50 2 11 15 20 1	Vladislav Gold Everett Winch Michael Forre Alijah Martin Bitumba Barut Madiaw Niang	ester G st G ti G	18:48 25:25 34:47 33:06	M-A 1-2 3-5 7-16 6-10	M-A 0-0 0-0 4-9 2-5	M-A 1-6 1-4 3-3 3-4	0R 3 2 0	8 2 4 5	тот 11 4 4 6	PF 5 3 1 4 5 1	4 4 3 4	3 7 21 17	0 1 0 1 1	1 1 5 2	0 0 3	1 0 1	8A 0 0 0	24947.9	274	FGS 3PTS FGS 3PTS FTS FGS	9-21 1-7 1-8 16-30 5-11 9-16 25-51	42.9 14.3 12.5 53.3 45.5 56.3 49.0
50 2 11 15 20 1 4	Vladislav Gold Everett Winch Michael Forre Alijah Martin Bitumba Barut Madiaw Niang Bryan Greenke	ester G st G ti G	18:48 25:25 34:47 33:06 19:48 03:11	M-A 1-2 3-5 7-16 6-10 1-2 0-0	M-A 0-0 4-9 2-5 0-1 0-0	M-A 1-6 1-4 3-3 3-4 1-2 0-0	0R 3 2 0 1 2 0 1 2 0	DR 8 2 4 5 4 1	TOT 11 4 6 6 1	PF 5 3 1 4 5 1 2	FD 4 4 3 4 2 0	3 7 21 17 3 9	0 1 0 1 0 4	1 1 5 2 0	0 0 0 3 0 0 0	89 1 0 1 0 1 0 0 0	8A 0 0 0 0 0	2 4 6 4 7 3 11	274	PG% 3PT% PG% 3PT% PG% 3PT% 3PT%	9-21 1-7 1-8 16-30 5-11 9-16	42.9 14.3 12.5 53.3 45.5 56.3 40.0 33.3
50 2 11 15 20 1 4 5	Vladislav Gold Everett Winch Michael Forre Aljah Martin Bitumba Barut Madiaw Niang Bryan Greenie Bogdan Zimor	ester G st G ti G	18:48 25:25 34:47 33:06 19:48 03:11 29:12	MA 1-2 3-5 7-16 6-10 1-2 0-0 4-6	M-A 0-0 4-9 2-5 0-1 0-0 0-1	M-A 1-6 1-4 3-3 3-4 1-2 0-0 1-4	OR 3 2 0 1 2 0 1 0	DR 8 2 4 5 4 1 1	TOT 11 4 6 6 1 2	PF 5 3 1 4 5 1 2 0	FD 4 4 3 4 2 0 3	3 7 21 17 3 0	0 1 0 1 0 4 0	1 1 5 2 0 1 1	0 0 0 0 0 0 0 0	89 1 0 1 0 1 0	8A 0 0 0 0 0 0 0	2 4 6 4 7 3 11 7	274	PGS 3PTS PGS 3PTS PTS PTS PTS PTS PTS	9-21 1-7 1-8 16-30 5-11 9-16 25-51 6-18 10-24	42.9 14.3 12.5 53.3 45.5 56.3 49.0 33.3 41.7
50 2 11 15 20 1 4 5 10	Vladislav Gold Everett Winch Michael Forre Alijah Martin Bitumba Barut Madiaw Niang Bryan Greenke	ester G at G ti G ti G ti ti ti ti	18:48 25:25 34:47 33:06 19:48 03:11 29:12 00:56	MA 1-2 3-5 7-16 6-10 1-2 0-0 4-6 0-0	M-A 0-0 4-9 2-5 0-1 0-0 0-1 0-0	M-A 1-6 1-4 3-3 3-4 1-2 0-0 1-4 0-0	0R 3 2 0 1 2 0 1 2 0	DR 8 2 4 5 4 1 1 1	TOT 11 4 6 6 1 2 1	PF 5 3 1 4 5 1 2	FD 4 4 3 4 2 0 3 0 3 0	3 7 21 17 3 0 9	0 1 0 1 0 4	1 1 5 2 0 1	0 0 0 3 0 0 0	89 1 0 1 0 0 0 0 0 0	8A 0 0 0 0 0 0 0 0 0	2 4 6 4 7 3 11	274	PGS 3PTS PGS 3PTS PTS PTS PTS PTS PTS	9-21 1-7 1-8 16-30 5-11 9-16 25-51 6-18	42.9 14.3 12.5 53.3 45.5 56.3 49.0 33.3 41.7
50 2 11 15 20 1 4 5 10	Vladislav Gold Everett Winch Michael Forrer Alijah Martin Bitumba Barut Madiaw Niang Bryan Greenle Bogdan Zimor Johnel Davis	ester G at G ti G ti G ti ti ti ti ti ti	18:48 25:25 34:47 33:06 19:48 03:11 29:12 00:56 15:55	MA 1-2 3-5 7-16 6-10 1-2 0-0 4-6 0-0 2-5	M-A 0-0 4-9 2-5 0-1 0-0 0-1 0-0 0-1 0-1	M-A 1-6 1-4 3-3 3-4 1-2 0-0 1-4 0-0 0-0	0R 3 2 0 1 2 0 1 2 0 1 0 0	DR 8 2 4 5 4 1 1 1 1	TOT 11 4 6 6 1 2 1 1	PF 5 3 1 4 5 1 2 0 0	FD 4 4 3 4 2 0 3 0 0 0	3 7 21 17 3 0 9 0 4	0 1 0 1 0 4 0	1 1 5 2 0 1 1 1 0	000000000000000000000000000000000000000	89 1 0 1 0 0 0 0 0 0 0	8A 0 0 0 0 0 0 0 0 0 0 1	2 4 6 4 7 9 11 7 3	274	PGS 3PTS PGS 3PTS PTS PTS PTS PTS PTS	9-21 1-7 1-8 16-30 5-11 9-16 25-51 6-18 10-24	42.9 14.3 12.5 53.3 45.5 56.3 49.0 33.3 41.7
50 2 11 15 20 1 4 5 10 21 23 35	Vladislav Gole Everett Winch Michael Forre Alijah Martin Bitumba Barut Madiaw Niang Bryan Greenke Bogdan Zimor Johnell Davis Alejandro Ralé Brandon Weat Dardan Kapiti	eester G st G ti G j jae ijic at therspoon	18:48 25:25 34:47 33:06 19:48 03:11 29:12 00:56 15:55 01:43 05:02 03:52	MA 1-2 3-5 7-16 6-10 1-2 0-0 4-6 0-0 2-5 0-0 0-2 0-0 0-2 0-0	M-A 0-0 4-9 2-5 0-1 0-0 0-1 0-0 0-1 0-0 0-1 0-0 0-1 0-0 0-1 0-0	M-A 1-6 1-4 3-3 3-4 1-2 0-0 1-4 0-0 0-0 0-0 0-0 0-0 0-0 0-0	0R 3 2 0 1 2 0 1 2 0 1 0 0 0 0 0 0 0	BR 8 2 4 5 4 1 1 1 1 0 1 0	TOT 11 4 6 6 1 2 1 1 0 1 0	PF 5 3 1 4 5 1 2 0 0 1	FD 4 4 3 4 2 0 3 0 0 0 0	3 7 21 17 3 0 9 0 4 0 0	0 1 0 1 0 4 0 0 0 0 0 0 0 0 0 0 0 0 0 0	1 1 5 2 0 1 1 1 0 1 0 0	0 0 0 0 0 0 0 0 0 0 0 0 0 0 0 0 0 0 0 0	1 0 1 0 0 0 0 0 0 0 0 0 0 0 0 0 0 0 0 0	BA 0 0 0 0 0 0 0 0 0 0 0 0 1 0	N 4 9 4 7 7 7 7 8 9 9 9	274	PGS 3PTS PGS 3PTS PTS PGS 3PTS PTS PTS	9-21 1-7 1-8 16-30 5-11 9-16 25-51 6-18 10-24	42.9 14.3 12.5 53.3 45.5 56.3 49.0 33.3 41.7
50 2 11 15 20 1 4 5 10 21 23	Vladislav Gold Everett Winch Michael Forre Alijah Martin Bitumba Barut Madiaw Niang Bryan Greenle Bogdan Zimor Johnell Davis Alejandro Rala Brandon Weat	eester G st G ti G j jae ijic at therspoon	18:48 25:25 34:47 33:06 19:48 03:11 29:12 00:56 15:55 01:43 05:02	MA 1-2 3-5 7-16 6-10 1-2 0-0 4-6 0-0 2-5 0-0 0-2	M-A 0-0 4-9 2-5 0-1 0-0 0-1 0-0 0-1 0-0 0-1 0-0 0-1	M-A 1-6 1-4 3-3 3-4 1-2 0-0 1-4 0-0 0-0 0-0 0-0 0-0	0R 3 2 0 1 2 0 1 0 0 0 0	BR 8 2 4 5 4 1 1 1 1 0 1	TOT 11 4 6 6 1 2 1 1 0 1	PF 5 3 1 4 5 1 2 0 0 1 2	FD 4 4 3 4 2 0 3 0 0 0 0 0	3 7 21 17 3 0 9 0 4 0 0	0 1 0 1 0 4 0 0 0 0	1 1 5 2 0 1 1 1 0 1 0	000000000000000000000000000000000000000	1 0 1 0 0 0 0 0 0 0 0 0 0 0 0 0	BA 0 0 0 0 0 0 0 0 0 0 0 0 0 0 0 0 0 0 0	N 4 4 4 7 9 1 7 3 4 0	274	PGS 3PTS PGS 3PTS PTS PGS 3PTS PTS PTS	9-21 1-7 1-8 16-30 5-11 9-16 25-51 6-18 10-24	42.9 14.3 12.5 53.3 45.5 56.3 49.0 33.3 41.7
50 2 11 15 20 1 4 5 10 21 23 35 3 Tear	Vladislav Gold Everett Winch Michael Forree Alijah Martin Bitumbe Banut Madiaw Niang Boydan Zimor Johnel Davis Boydan Zimor Johnel Davis Boydan Zimor Johnel Davis Brandon Weat Dardan Kapiti Giancarlo Ros n	eester G st G ti G j jae ijic at therspoon	18:48 25:25 34:47 33:06 19:48 03:11 29:12 00:56 15:55 01:43 05:02 03:52	MA 1-2 3-5 7-16 6-10 1-2 0-0 4-6 0-0 2-5 0-0 0-2 0-0 1-3	M-A 0-0 4-9 2-5 0-1 0-0 0-1 0-0 0-1 0-0 0-1 0-0 0-1 0-0 0-1 0-0	NA 1-6 1-4 3-3 3-4 1-2 0-0 1-4 0-0 0-0 0-0 0-0 0-0 0-1	0R 3 2 0 1 2 0 1 2 0 1 0 0 0 0 0 0 0 0	BR 8 2 4 5 4 1 1 1 1 0 1 0 0 0 0	TOT 11 4 6 6 1 2 1 1 0 1 0 0 0 0	PF 5 3 1 4 5 1 2 0 0 1 2 1 1	FD 4 4 3 4 2 0 3 0 0 0 0 0 0 1	3 7 21 17 3 0 9 0 4 0 0 2 0	0 1 0 1 0 4 0 0 0 0 0 0 0 0 0 0 0 0 0 0	1 1 5 2 0 1 1 1 0 1 0 0	0 0 0 0 0 0 0 0 0 0 0 0 0 0 0 0 0 0 0 0	1 0 1 0 0 0 0 0 0 0 0 0 0 0 0 0 0 0 0 0	8A 0 0 0 0 0 0 0 0 0 0 0 0 0 0 0 1 0 0 0	2 4 9 4 7 9 1 7 3 4 0 9 9	274	PGS 3PTS PGS 3PTS PTS PGS 3PTS PTS PTS	9-21 1-7 1-8 16-30 5-11 9-16 25-51 6-18 10-24	42.9 14.3 12.5 53.3 45.5 56.3 49.0 33.3 41.7
50 2 11 15 20 1 4 5 10 21 23 35 3	Vladislav Gold Everett Winch Michael Forree Alijah Martin Bitumbe Banut Madiaw Niang Boydan Zimor Johnel Davis Boydan Zimor Johnel Davis Boydan Zimor Johnel Davis Brandon Weat Dardan Kapiti Giancarlo Ros n	eester G st G ti G j jae ijic at therspoon	18:48 25:25 34:47 33:06 19:48 03:11 29:12 00:56 15:55 01:43 05:02 03:52	MA 1-2 3-5 7-16 6-10 1-2 0-0 4-6 0-0 2-5 0-0 0-2 0-0 0-2 0-0	M-A 0-0 4-9 2-5 0-1 0-0 0-1 0-0 0-1 0-0 0-1 0-0 0-1 0-0 0-1 0-0	M-A 1-6 1-4 3-3 3-4 1-2 0-0 1-4 0-0 0-0 0-0 0-0 0-0 0-0 0-0	0R 3 2 0 1 2 0 1 2 0 1 0 0 0 0 0 0 0 0 0 0 0	BR 2 4 5 4 1 1 1 0 1 0 0	TOT 11 4 6 6 1 2 1 1 0 1 0 0 0	PF 5 3 1 4 5 1 2 0 0 1 2 1 1	FD 4 4 3 4 2 0 3 0 0 0 0 0 0 0	3 7 21 17 3 0 9 0 4 0 0 2	0 1 0 1 0 4 0 0 0 0 0 0 0 0 0 0 0 0 0 0	1 1 5 2 0 1 1 1 0 1 0 0 0 0	0 0 0 0 0 0 0 0 0 0 0 0 0 0 0 0 0 0 0 0	1 0 1 0 0 0 0 0 0 0 0 0 0 0 0 0 0 0 0 0	BA 0 0 0 0 0 0 0 0 0 0 0 0 0 0 0 0 0 0 0	N 4 9 4 7 7 7 7 8 9 9 9	274	PGS 3PTS PGS 3PTS PTS PGS 3PTS PTS PTS	9-21 1-7 1-8 16-30 5-11 9-16 25-51 6-18 10-24	42.9 14.3 12.5 53.3 45.5 56.3 49.0 33.3 41.7
50 2 11 15 20 1 4 5 10 21 23 35 3 Tear	Vladislav Gold Everett Winch Michael Forree Alijah Martin Bitumbe Banut Madiaw Niang Boydan Zimor Johnel Davis Boydan Zimor Johnel Davis Boydan Zimor Johnel Davis Brandon Weat Dardan Kapiti Giancarlo Ros n	eester G st G ti G j jae ijic at therspoon	18:48 25:25 34:47 33:06 19:48 03:11 29:12 00:56 15:55 01:43 05:02 03:52	MA 1-2 3-5 7-16 6-10 1-2 0-0 4-6 0-0 2-5 0-0 0-2 0-0 1-3	M-A 0-0 4-9 2-5 0-1 0-0 0-1 0-0 0-1 0-0 0-1 0-0 0-1 0-0 0-1 0-0	NA 1-6 1-4 3-3 3-4 1-2 0-0 1-4 0-0 0-0 0-0 0-0 0-0 0-1	0R 3 2 0 1 2 0 1 2 0 1 0 0 0 0 0 0 0 0	BR 8 2 4 5 4 1 1 1 1 0 1 0 0 0 0	TOT 11 4 6 6 1 2 1 1 0 1 0 0 0 0	PF 5 3 1 4 5 1 2 0 0 1 2 1 1	FD 4 4 3 4 2 0 3 0 0 0 0 0 0 1 21	3 7 21 7 3 0 9 0 4 0 0 2 0 66	0 1 0 0 4 0 0 0 0 0 0	1 1 5 2 0 1 1 1 1 0 1 0 0 0 0 1 1 4	000000000000000000000000000000000000000	85 1 0 1 0 0 0 0 0 0 0 0 0 0 0 0 0 0 0 0	8A 0 0 0 0 0 0 0 0 0 0 0 0 1 0 0 0 1 2	2 4 8 4 7 3 1 7 3 4 0 9 9 9	274	PGS 3PTS PGS 3PTS PTS PGS 3PTS PTS PTS	9-21 1-7 1-8 16-30 5-11 9-16 25-51 6-18 10-24	42.9 14.3 12.5 53.3 45.5 56.3 49.0 33.3 41.7
50 2 11 15 20 1 4 5 10 21 23 35 3 Tear Tota	Vladislav Gold Everett Winche Michael Forre Alijah Martin Bitumba Barut Madiaw Niang Bryan Greente Bogdan Zimor Johnel Davis Alejandro Rala Brandro Weat Brandro Weat Dardan Kapit Giancarlo Ros n Is	eester G st G ti G j jae ijic at therspoon	18:48 25:25 34:47 33:06 19:48 03:11 29:12 00:56 15:55 01:43 05:02 03:52	MA 1-2 3-5 7-16 6-10 1-2 0-0 4-6 0-0 2-5 0-0 0-2 0-0 1-3 25-51	M-A 0-0 0-0 4-9 2-5 0-1 0-0 0-1 0-0 0-1 0-0 0-1 0-0 0-1 0-0 0-1 0-0 0-1 0-0 0-1 0-0 0-1 0-0 0-1 0-0 0-1 0-0 0-0	NA 1-6 1-4 3-3 3-4 1-2 0-0 1-4 0-0 0-0 0-0 0-0 0-0 0-1	0R 3 2 0 1 2 0 1 2 0 1 0 0 0 0 0 0 0 0	BR 8 2 4 5 4 1 1 1 1 0 1 0 0 0 0	TOT 11 4 4 6 6 1 2 1 1 0 1 0 0 0 37	PF 5 3 1 4 5 1 2 0 0 1 2 1 1 2 2 6	FD 4 4 3 4 2 0 3 0 0 0 0 0 0 1 21 Te	3 7 21 17 3 0 9 0 4 0 0 2 0 66 66	0 1 0 1 0 0 4 0 0 0 0 0 0 0 0 0 0 0 0 0	1 1 5 2 0 1 1 1 1 0 0 0 0 1 1 1 4 Foul	0 0 3 0 0 0 0 0 0 0 0 0 0 0 1 4 5:G	85 1 0 0 1 0 0 0 0 0 0 0 0 0 0 0 0 0	8A 0 0 0 0 0 0 0 0 0 0 0 0 0 0 0 0 0 0 0	2 4 6 4 7 3 1 7 3 4 0 9 9 9	274	PGS 3PTS PGS 3PTS PTS PGS 3PTS PTS PTS	9-21 1-7 1-8 16-30 5-11 9-16 25-51 6-18 10-24	42.9 14.3 12.5 53.3 45.5 56.3 49.0 33.3 41.7
50 2 11 15 20 1 4 5 10 21 23 35 3 Tear Tota	Vladislav Gold Everett Winch Michael Forree Alijah Martin Bitumbe Banut Madiaw Niang Boydan Zimor Johnel Davis Boydan Zimor Johnel Davis Boydan Zimor Johnel Davis Brandon Weat Dardan Kapiti Giancarlo Ros n	eater G at G ti G ae yijc at therspoon	18:48 25:25 34:47 33:06 19:48 03:11 29:12 00:56 01:43 05:02 03:52 08:15 FAL	1-2 3-5 7-16 6-10 1-2 0-0 2-5 0-0 0-2 0-0 1-3 25-51	M-A 0-0 0-0 4-9 2-5 0-1 0-0 0-1 0-0 0-1 0-0 0-1 0-0 0-1 0-0 0-1 0-0 0-1 0-0 0-1 0-0 0-1 0-0 0-1 0-0 0-1 0-0 0-0	N-A 1-6 1-4 3-3 1-2 0-0 1-4 0-0 0-0 0-0 0-0 0-0 0-0 0-1 10-24 from	0R 3 2 0 1 2 0 1 2 0 1 0 0 0 0 0 0 0 0	DR 8 2 4 5 4 1 1 1 1 1 0 0 0 28	TOT 11 4 4 6 6 1 2 1 1 0 1 0 0 0 37	PF 5 3 1 4 5 1 2 0 0 1 2 1 1 2 6 U	FD 4 4 3 4 2 0 3 0 0 0 0 0 0 1 21 Te	3 7 21 17 3 0 9 0 4 0 0 2 0 66 66	0 1 0 1 0 0 0 0 0 0 0 0 0 0 0 0 0 0 0 0	1 1 5 2 0 1 1 1 1 0 0 0 0 1 1 1 4 Foul	0 0 3 0 0 0 0 0 0 0 0 0 0 0 0 0 1 4 8:G	85 1 0 0 1 0 0 0 0 0 0 0 0 0 0 0 0 0	8A 0 0 0 0 0 0 0 0 0 0 0 0 0 0 0 0 0 0 0	2 4 6 4 7 3 1 7 3 4 0 9 9 9	274	PGS 3PTS PGS 3PTS PTS PGS 3PTS PTS PTS	9-21 1-7 1-8 16-30 5-11 9-16 25-51 6-18 10-24	42.9 14.3 12.5 53.3 45.5 56.3 49.0 33.3 41.7
50 2 11 15 20 1 4 5 10 21 23 35 3 Tear Tota Bigg	Vladislav Golc Everett Winche Michael Forre Alijah Martin Bitumba Barut Madiaw Niang Bryan Greente Bogdan Zimor Johnel Davis Alejandro Rale Brandon Weat Dardan Kapiti Giancarlo Ros n Is	eater G at G ti G ti G ti G ti e ti G ti c therspoon tedo	18:48 25:25 34:47 33:06 19:48 03:11 29:12 00:56 15:55 01:43 05:02 03:52 08:15 01:43 05:02 03:52 08:15	1-2 3-5 7-16 6-10 1-2 0-0 4-6 0-0 2-5 0-0 0-2 0-0 1-3 25-51 25-51	M-A 0-0 0-0 4-9 2-5 0-1 0-0 0-1 0-0 0-1 0-0 0-1 0-0 0-1 0-0 0-1 0-0 0-1 0-0 0-1 0-0 0-1 0-0 0-1 0-0 0-1 0-0 0-0	N-A 1-6 1-4 3-3 1-2 0-0 1-4 0-0 0-0 0-0 0-0 0-0 0-0 0-1 10-24 from	0R 3 2 0 1 2 0 1 2 0 1 0 0 0 0 0 0 0 0	DR 8 2 4 5 4 1 1 1 1 1 1 1 0 0 0 0 28	TOT 11 4 4 6 6 1 2 1 1 0 0 0 37 FA	PF 5 3 1 4 5 1 2 0 0 1 2 1 1 1 2 2 6 0 0 1 2 2 6 0 0 0 0 0 0 0 0 0 0 0 0 0 0 0 0 0	FD 4 4 3 4 2 0 3 0 0 0 0 0 0 0 1 21 Te	3 7 21 17 3 0 9 0 4 0 0 0 2 0 0 4 0 0 0 2 0 0 66 schr	0 1 0 1 0 0 0 0 0 0 0 0 0 0 0 0 0 0 0 0	1 1 5 2 0 1 1 1 1 0 0 0 1 1 1 1 0 0 0 0 1 1 1 4 Foul	0 0 0 0 0 0 0 0 0 0 0 0 0 0 0 0 0 0 0	85 1 0 0 0 0 0 0 0 0 0 0 0 0 0	8A 0 0 0 0 0 0 0 0 0 0 0 0 0 0 0 0 0 0 0	2 4 6 4 7 3 1 7 3 4 0 9 9 9	274	PGS 3PTS PGS 3PTS PTS PGS 3PTS PTS PTS	9-21 1-7 1-8 16-30 5-11 9-16 25-51 6-18 10-24	42.9 14.3 12.5 53.3 45.5 56.3 49.0 33.3 41.7
50 2 11 15 20 1 4 5 10 21 23 3 5 3 1 23 5 3 7 10 21 23 5 3 3 7 10 21 15 20 1 4 5 10 21 15 20 2 1 1 5 20 2 1 1 5 20 2 1 1 5 20 2 1 1 5 20 2 1 1 5 20 2 1 2 1 5 20 2 1 2 20 2 2 3 5 3 3 5 3 8 3 5 3 8 1 1 5 2 1 2 2 1 2 2 3 5 3 3 5 3 3 5 3 8 1 1 5 2 1 2 1 2 2 3 5 3 3 5 3 3 5 3 3 5 3 3 5 3 3 5 3 5	Vladslav Golc Eventt Winch Michael Forrer Aljäh Martin Blumbe Barulu Madiaw Niang Bryan Greenk Bogdan Zimor Johnel Davis Alejandro Rabi Giancarlo Ros n Is Scoring Run Changes	eater G at G ti G ti G ti G ti e ti G ti c therspoon tedo	18:48 25:25 34:47 33:06 19:48 03:11 29:12 00:56 01:43 05:02 03:52 08:15 FAL 0.(1# 2)	1-2 3-5 7-16 6-10 1-2 0-0 4-6 0-0 2-5 0-0 0-2 0-0 1-3 25-51	0-0 0-0 4-9 2-5 0-1 0-0 0-1 0-0 0-1 0-0 0-1 0-0 0-1 0-0 0-1 0-0 0-1 0-0 0-1 0-0 0-1 0-0 0-1 0-0 0-1 0-0 0-1 0-1	N-A 1-6 1-4 3-3 1-2 0-0 1-4 0-0 0-0 0-0 0-0 0-0 0-0 0-1 10-24 from	0R 3 2 0 1 2 0 1 2 0 1 0 0 0 0 0 0 0 0 9	DR 8 2 4 5 4 1 1 1 1 1 1 1 0 0 0 0 28 UN	TOT 11 4 4 6 6 1 2 1 1 0 0 0 0 37 1 FA	PF 5 3 1 4 5 1 2 0 0 1 2 1 1 2 2 6 U 0 4	FD 4 4 3 4 2 0 3 0 0 0 0 0 0 1 21 Te	3 7 21 17 3 0 9 0 4 0 0 0 2 0 0 4 0 0 0 2 0 0 66 schr	0 1 0 1 0 0 0 0 0 0 0 0 0 0 0 0 0 0 0 0	1 1 5 2 0 1 1 1 1 0 0 0 0 1 1 1 4 Foul	0 0 0 0 0 0 0 0 0 0 0 0 0 0 0 0 0 0 0	85 1 0 0 1 0 0 0 0 0 0 0 0 0 0 0 0 0	8A 0 0 0 0 0 0 0 0 0 0 0 0 0 0 0 0 0 0 0	2 4 6 4 7 3 1 7 3 4 0 9 9 9	274	PGS 3PTS PGS 3PTS PTS PGS 3PTS PTS PTS	9-21 1-7 1-8 16-30 5-11 9-16 25-51 6-18 10-24	42.9 14.3 12.5 53.3 45.5 56.3 40.0 33.3 41.7
50 2 11 15 20 1 21 20 21 23 35 3 3 Tear Tota Bigg Best Lead	Vladislav Golc Everett Winche Michael Forre Alijah Martin Bitumbe Banut Bitumbe Banut Bogdan Zimor Johnell Davis Alojandro Rale Brandon Weat Dardan Kapit Giancarlo Ros n Is set lead Scoring Run	eater G at G i	18:48 25:25 34:47 33:06 19:48 03:11 29:12 00:56 01:43 05:02 03:52 08:15 FAL 0.(1# 2)	1-2 3-5 7-16 6-10 1-2 0-0 4-6 0-0 4-6 0-0 2-5 0-0 0-2 0-0 1-3 25-51 1 0000	0-0 0-0 4-9 2-5 0-1 0-0 0-1 0-0 0-1 0-0 0-1 0-0 0-1 0-0 0-1 0-0 0-1 0-0 0-1 0-0 0-1 0-0 0-1 0-0 0-1 0-0 0-1 0-0 0-0	N-A 1-6 1-4 3-3 3-4 1-2 0-0 1-4 0-0 0-0 0-0 0-0 0-0 0-1 10-24 a from	0R 3 2 0 1 2 0 1 2 0 1 0 0 0 0 0 0 0 0 9	DR 8 2 4 5 4 1 1 1 1 1 1 0 0 0 0 28 UN 28	TOT 11 4 4 6 6 1 2 1 1 0 0 0 0 37 1 FA	PF 5 3 1 4 5 1 2 0 0 1 2 1 1 1 2 2 6 U 0 4 1 1 1 2 1 1 1 2 1 1 1 1 2 1 1 1 1 2 1 1 1 1 1 2 1	FD 4 4 3 4 2 0 3 0 0 0 0 0 0 0 1 21 Te	3 7 21 17 3 0 9 0 4 0 0 2 0 66 66 66 66 66 66	0 1 0 1 0 0 0 0 0 0 0 0 0 0 0 0 0 0 0 0	1 1 5 2 0 1 1 1 1 0 0 0 1 1 1 1 0 0 0 0 1 1 1 4 Foul	0 0 3 0 0 0 0 0 0 0 0 0 0 0 0 0 0 0 0 0	85 1 0 0 0 0 0 0 0 0 0 0 0 0 0	8A 0 0 0 0 0 0 0 0 0 0 0 0 0 0 0 0 0 0 0	2 4 6 4 7 3 1 7 3 4 0 9 9 9	274	PGS 3PTS PGS 3PTS PTS PGS 3PTS PTS PTS	9-21 1-7 1-8 16-30 5-11 9-16 25-51 6-18 10-24	42.9 14.3 12.5 53.3 45.5 56.3 40.0 33.3 41.7

		Official Basketball Box Score - Final Game Take: #30 PM		Oficial Baskeball Box Score - Final			Official Basketball Box Score - Final	19770 (1977) (1977) (1970) AM
		Game Duration: 200			Game Duration: 1:52			
	31000		1000		Attendance: 3,514			
	NCAA		NCAA	2021-22 Meris Basketball		NC44		
		Officials: Tony Henderson, Mike Roberts, Trey Styons		Officials: R	ick Crawlord, Todd Austin, Shane Staggs			
0.0         wa         w	Florida A&M - 59		Dayton - 76	Record: 2-3				the breeding, Party borner, Tyle Harty
Dimension         Dimension <t< td=""><td>T.</td><td></td><td></td><td></td><td></td><td>Miami (FL) - 69</td><td></td><td></td></t<>	T.					Miami (FL) - 69		
0       0								
						NO. Name	Min M-A M-A M-A OR DR TOT PF FD DS BA	
	25 D.J. Jones					21 Sam Waardenburg		
		G 3629 7-17 4-8 1-2 0 4 4 4 4 19 2 3 2 0 1 -20 2nd FG% 15-32 46.9%				2 Isaiah Wong		FT% 7-8 87.5%
44       Approx       Prime       P		G 2634 0-5 0-2 0-0 0 1 1 3 1 0 1 0 0 0 0 -22 3PT% 2.5 40.0%				3 Charlie Moore	G 34:28 69 23 22 0 1 1 3 1 16 3 3 1 1 0 9	2nd FG% 16-28 57.1%
44       Appendix						11 Jordan Miller	G 31:48 3.5 0.0 0.0 1 4 5 3 1 5 0 3 1 1 0 18	90TK 9.9 97 EK
0         0								
$ \frac{1}{2} = 1$								
Since Number         Option         O					Dead Ball Rebounds: 3, 2			
$\frac{1}{1 + \frac{1}{1 + 1}}}}}}}}}}}}}}}}}}}}}}}}}}}}}}}$								
land         land <th< td=""><td></td><td></td><td></td><td></td><td>4 1</td><td></td><td></td><td>Dead Ball Rebounds: 4, 2</td></th<>					4 1			Dead Ball Rebounds: 4, 2
	Team				4 1	22 Deng Gak	02:10 0-0 0-0 0 1 1 0 0 0 0 0 0 0 -6	
	Totals	24-68 4-14 7-13 15 18 33 16 16 59 7 10 6 2 6 -27	Totals			Team	0 0 0 0 0	
Num         Num <td></td> <td>Technical Fouls::NONE</td> <td></td> <td>Technical Fouls: NONE</td> <td>E</td> <td>Totals</td> <td>26-48 4-12 13-16 2 22 24 12 17 69 8 9 6 5 3 6</td> <td>1</td>		Technical Fouls::NONE		Technical Fouls: NONE	E	Totals	26-48 4-12 13-16 2 22 24 12 17 69 8 9 6 5 3 6	1
Norma         Norma <th< td=""><td>Miami (FL) - 85</td><td>Record: 3-1</td><td>Miami (FL) - 60</td><td>Record: 3-2</td><td></td><td>1</td><td>Technical Faula AIONE</td><td></td></th<>	Miami (FL) - 85	Record: 3-1	Miami (FL) - 60	Record: 3-2		1	Technical Faula AIONE	
Diamon Mundaria         Diamon Mun		FG 3P FT Rebounds Fouls Blocks Shooting By Period			Shooting By Period	1		
Mark	NO, Name	Min MA MA MA OR OR TOT PF FD IP AS ID SI BS BA +1 14 FQ5 16-31 51.05	NO. Name	Min M-A M-A M-A OR DR TOT PF FD IF AD IO DI BS BA +1"	1 <sup>46</sup> FG% 9-30 30.0%	North Texas - 63		
2 user warg 0 122 4 15 0 12 5 0 1 2 5 0 1 2 5 0 1 2 5 0 1 2 5 0 1 2 5 0 1 2 5 0 1 0 1 0 0 0 0 0 0 0 0 0 0 0 0 0 0 0	21 Sam Waardenburg	F 2328 1-3 0-1 1-4 3 5 8 4 3 3 4 1 0 1 1 19 3PT% 5-13 38.5%	21 Sam Waardenburg					Shooting By Period
3 Distance       0 Distance       Distance       Distance       Distance       Distance	14 Rodney Miller Jr.	C 0849 23 0.0 2.2 1 2 3 0 1 6 0 0 0 1 0 5 FT% 510 50%				NO. Name		
State         State <th< td=""><td>2 Isaiah Wong</td><td></td><td></td><td>G 30:17 4-9 1-2 1-2 1 3 4 1 1 10 1 0 0 0 0 -10</td><td></td><td>4 Thomas Bell</td><td>F 37:52 7-13 3-8 1-1 1 4 5 0 3 18 2 5 0 2 1 -7</td><td>3PT% 9-18 50.0%</td></th<>	2 Isaiah Wong			G 30:17 4-9 1-2 1-2 1 3 4 1 1 10 1 0 0 0 0 -10		4 Thomas Bell	F 37:52 7-13 3-8 1-1 1 4 5 0 3 18 2 5 0 2 1 -7	3PT% 9-18 50.0%
1. Alteriory Water         1. State of the constraints         1. Alteriory Water         1. State of the constraints         1. Alteriory Water         1. State of the constraints         1. Alteriory Water         1. State         1.	3 Charlie Moore	G 29:08 6-10 5-7 3-4 0 1 1 2 3 20 4 2 3 0 0 28 3PT% 5-14 35.7%				33 Abou Ousmane	F 19:14 3-8 0-0 0-0 3 3 6 3 0 6 1 1 0 1 0 1	FT% 1-1 100%
$\frac{1}{10000} \frac{1}{10000} \frac{1}$	23 Kameron McGusty					1 Mardrez McBride	6 3857 29 26 00 0 2 2 0 1 6 7 0 1 0 1 4	and FON. 8.25 32.0%
1 where with wing (254)       9 0       5 0       0 0 <th0< td=""><td>1 Anthony Walker</td><td>17:32 3-8 0-2 1-1 0 4 4 0 1 7 0 0 0 1 0 7 GM PG5 31-62 50.0%</td><td></td><td></td><td></td><td></td><td></td><td></td></th0<>	1 Anthony Walker	17:32 3-8 0-2 1-1 0 4 4 0 1 7 0 0 0 1 0 7 GM PG5 31-62 50.0%						
Three properties       Three proproperinte       Three properin <t< td=""><td>11 Jordan Miller</td><td>2754 39 1-5 2-3 2 5 7 3 2 9 1 0 1 1 0 20 3PT% 10-27 37.0%</td><td></td><td></td><td></td><td></td><td></td><td></td></t<>	11 Jordan Miller	2754 39 1-5 2-3 2 5 7 3 2 9 1 0 1 1 0 20 3PT% 10-27 37.0%						
at based based part and point oper square pa		10:54 0-0 0-0 0-0 0 0 0 3 0 0 2 1 0 0 0 10 PT% 14-21 66.7%						
2         Congram         0x00         1         0        0        0         0<			4 Bensley Joseph	1255 34 23 00 0 1 1 2 0 8 1 1 1 0 0 10				
Construint         Constru								
Construint         Disc [1027]         Disc [1027] <thdisc [1027]<="" th=""> <thdisc [1027]<="" th=""></thdisc></thdisc>					4 1			
Construction         Description         Description <thdescription< th=""> <thdescription< th=""></thdescription<></thdescription<>	Team				4 1	Totals	23-53 13-28 4-8 7 19 26 17 12 63 14 12 2 3 5 -6	Dead Ball Rebounds: 3, 0
Team         Team <th< td=""><td>Totals</td><td>31-62 10-27 14-21 16 33 49 16 16 86 17 13 6 6 2 27</td><td>Totals</td><td></td><td></td><td></td><td>Technical Fouls: NONE</td><td></td></th<>	Totals	31-62 10-27 14-21 16 33 49 16 16 86 17 13 6 6 2 27	Totals				Technical Fouls: NONE	
FAU         Byolic from         FAU         Byolic from         FAU         Byolic from	1	Technical Fouls::NONE		Technical Fouls: NONE	E		1977	
Openation         Openation <t< td=""><td>6</td><td>FAM MIA</td><td>DAY</td><td>MIA</td><td></td><td></td><td></td><td></td></t<>	6	FAM MIA	DAY	MIA				
Starting Run (groups)         Conversion         Tail Charges         Tail Role         Tail Role <thtail role<="" th="">         Tail Role         <thtail role<<="" td=""><td></td><td>For one until a con-</td><td>Biggest lead 18 (2<sup>nd</sup></td><td></td><td></td><td>Biggest lead 6 (2<sup>rd</sup></td><td></td><td></td></thtail></thtail>		For one until a con-	Biggest lead 18 (2 <sup>nd</sup>			Biggest lead 6 (2 <sup>rd</sup>		
Last Changes         0/2         <						Best Scoring Bun grand a		
ad Change 0 Becond Chance 14 (2) The Table 14 (2) The Tab								
		0 Second Chance 14 20						
	Time with Lead 00	0000 3858 Bench 7 24	Time with Lead 31:5	2 U3:32 Demon 20 31		Time with Lead 09:	9 24:03 Bench 0 22	
	h		-			•		

							15645														turation: 1.5
							Mia	ami	(FL)	at A	Alat	am	a								dance: 3.12
100	744					11,019			1 House				ista, F	ia.						A1.00	
								2021	22 Me	ris Re	sekied	2ed									
_	((FL) - 64		-	cord: 4-												0	Ticasi	E POOR	Crawford, DJ	Caretanises	s, Tyler Kurry
wam	1 (FL) - 64	_	100	FG	30	FT	Re	bou	nde	Fo	ulo	_	_	_	_	Blo	a de la		Char	ting By P	and and
NO	Name		Min				OR		TOT	PF		TP	AS	то	ST	89	-	+/-	1 <sup>st</sup> FG%	11-27	40.7%
	Sam Waardenburg	c	19:46	1.2	0-0	0.0	0	0	0	2	0	2	1	1	1	1	1	-20	aPT1		12.5%
	Isaiah Wong	G	30:58	4-7	0-2	6-6	0	3	3	ô	3	14	3	1	0	0	0	-30	ETS	7.9	77.8%
	Charlie Moore	ä	28:36	5.11	2.4	0.0	0	1	1	4	0	12	1	3	1	õ	1	.10	and EQS.	12.23	10.0%
11	Jordan Miller	a	24:04	2.4	0.2	2.4	1	4	5	2	3	6	0	1	2	1	0	.14	200 PG/5		22.2%
	Kameron McGusty	6	33:42	8.13	2.4	3.4	3	7	10	4	2	21	1	4	2	0	1	-14	3P15	7-11	62.6%
	Benaley Joseph	G	1526	0-13	0-0	0-1	0	3	3	2	3	0	0	2	ő	0	0	-15	GM EQN.	23.50	45.0%
	Anthony Walker		10:12	0-1	0-0	2.2	0	0	0	õ	2	2	0	õ	1	0	0	-6	GM FG%		46.0%
	Wooga Poplar		15:21	1-6	0-1	1.2	0	0	0	0	2	3	0	1	0	0	0	-14	ETS	14-20	23.5%
	Rodney Miller Jr.		12:28	1.2	0-3	0.0	0	0	0	2	×	2	0	0	1	0	0	-14			
	Deng Gak		05:38	1-1	0-0	0-0	0	1	1	ő	1	2	0	0	0	0	0	-12	Dea	d Ball Reb	ounds: 1, 1
			02.11	0.1	0.1	0.0	0	0		0	0	0	0	0	0	0	0	-12			
	Filippos Gkogkos Thomas Oosterbroek				0-1		0		0	0	0	0	0	0	0	0	0	-4			
			01:38	0-0	0-0	0-0	0	0		0	0		0	0	0	0	0	-4			
Tean								0	0			0									
Tota	ils			23-50	4-17	14-20	4	19	23	16	16	\$	6	13	8	2	3	-32			
										Tec	hnis	al F	ouls	cWas	irdin	nburg	110	13:28			
Maha	ma - 95		De	cont: 6.	a.																
Vaba	ima - 96		Re	FG	1 3P	FT	Bi	rbos			ula	_				Blo	cka		Shoo	iting Dy P	Period
	ima - 95 Name		Re			FT		pR	inds			TP	AS	то	ST	Blo	cks	+/-	Shoo	iting Dy F	Veriod
	Name	F		FG	3P				inds	Fo	uls	<b>TP</b>	AS		ST					14-33	
NO.	Name Juwan Gary		Min 16:54	FG M-A	3P M-A	M-A 3-4	OR	DR	TOT 5	Fo	uls FD 2	TP 13	1	2	1	88	84	*, <sup>c</sup> 20	1 <sup>st</sup> FG%	14-33	42.4%
NO.	Name Juwan Gary Charles Bediako	c	Min 16:54 15:15	FG M-A 5-7	3P M-A 0-1	M-A	OR 3	2	Inds TOT	Fo PF	uls FD	TP 13 5	1 3	2	1	83 0 0	RA	+,6 20 18	1 <sup>41</sup> FGN 3PT1 FT%	14-33 6 3-13 2-5	42.4% 23.1% 40%
NO. 4 10 5	Name Juwan Gary		Min 16:54	FG M-A 5-7 2-4	3P M-A 0-1 0-0	M-A 3-4 1-2	оя 3 5	2 3	nds ToT 5 8	Fo 9F 2 4	uls FD 2 2	5	1	2	1	88	8A 1 0	*, <sup>c</sup> 20	1 <sup>41</sup> FG% 3PT1	14-33 - 3-13 2-5 	42.4% 23.1% 40% 63.9%
NO. 4 10 5 13	Name Juwan Gary Charles Bediako Jaden Shackelford	G	Min 16:54 15:15 25:52 24:22	FG M-A 5-7 2-4 5-11	3P M-A 0-1 0-0 5-9	M-A 3-4 1-2 0-0	0R 3 5 0	2 3 3	TOT 5 8 3	Fo PF 2 4 0	uls FD 2 2 5	5 15 7	1 3 0 2	2 0 1 1	1 0 0	85 0 0	8A 1 0 0	* <sup>4</sup> 20 18 21 21 21 21 21	1 <sup>41</sup> FGN 3PT1 FTN 2 <sup>64</sup> FGN 3PT1	14-03 2-13 2-5 23-06 4 13-17	42.4% 23.1% 40% 63.9% 76.5%
NO. 4 10 5 13 14	Name Juwan Gary Charles Bediako Jaden Shackelford Jahron Quinerly Keon Elia	G	Min 16:54 15:15 25:52 24:22 29:02	FG N-A 5-7 2-4 5-11 3-9	3P MA 0-1 0-0 5-9 1-4 5-6	M-A 3-4 1-2 0-0 0-1 1-1	0R 3 5 0 1 0	2 3 3 3	101 5 8 3 4 4	Fo #F 2 4 0 0 3	uls FD 2 2 5 3 1	5 15 7 22	1 3 0	2 0 1 1 2	1 0 0 0	838 0 0 1 1 0	8A 1 0 0 0	+ 20 18 21 20 13 20	1 <sup>41</sup> FG% 3PT9 FT% 2 <sup>44</sup> FG% 3PT9 FT%	14-03 2-13 2-5 23-06 13-17 4-6	42.4% 23.1% 40% 63.9% 76.5% 66.7%
NO. 4 10 5 13 14 3	Name Juwan Gary Charles Bediako Jaden Shackelford Jahron Quinerly Keon Elia JD Davision	G	Min 16:54 15:15 25:52 24:22 29:02 29:44	FG M-A 5-7 2-4 5-11 3-9 8-11 6-8	3P M-A 0-1 0-0 5-9 1-4	M-A 3-4 1-2 0-0 0-1 1-1 0-0	08 3 5 0 1 0 2	2 3 3 3 4	101 5 8 3 4	Fo PF 2 4 0 3 1	uls FD 2 2 5 3	5 15 7 22 13	1 3 0 2 2 10	2 0 1 1	1 0 0 0 1	83 0 0 1 0 0	8A 1 0 0 0 1	* <sup>4</sup> 20 18 21 21 21 21 21	1 <sup>41</sup> FGS 3PT1 FTS 2 <sup>44</sup> FGS 3PT1 FTS GM FGS	14-00 2-10 25 20-06 10-17 4-6 27-69	42.4% 23.1% 40% 63.9% 76.5% 66.7% 53.6%
NO. 4 10 5 13 14 3 0	Name Juwan Gary Charles Bediako Jaden Shackefford Jathvon Quinerly Keon Ellis JD Davision Noah Qurley	G	Min 16:54 15:15 25:52 24:22 29:02 29:44 13:34	FG M-A 5-7 2-4 5-11 3-9 8-11 6-8 2-5	3P MA 0-1 0-0 5-9 1-4 5-6 1-2 1-2	M-A 3-4 1-2 0-0 0-1 1-1 0-0 0-0	0R 3 5 0 1 0 2 0	DR 2 3 3 3 4 4	101 5 8 3 4 4 6 1	Fo pF 2 4 0 3 1 3	uls FD 2 2 5 3 1 0 0	5 15 7 22 13 5	1 3 0 2 2 10 0	2 0 1 1 2 3 1	1 0 0 0 1 1	83 0 0 1 0 0 0 0	8A 1 0 0 0 1 0	* 20 18 21 22 20 0	1 <sup>41</sup> FG% 3PT% FT% 2 <sup>44</sup> FG% 3PT% FT% GM FG% 3PT%	14-00 2-13 2-5 20-06 13-17 4-6 37-69 5-16-00	42.4% 23.1% 40% 63.9% 76.5% 65.7% 53.6% 53.2%
NO. 4 10 5 13 14 3 0 1	Name Juwan Gary Charles Bediako Jaden Shackelford Jahron Quinerly Keon Elia JD Davision	G	Min 16:54 15:15 25:52 24:22 29:02 29:44	FG M-A 5-7 2-4 5-11 3-9 8-11 6-8	3P MA 0-1 0-0 5-9 1-4 5-6 1-2	M-A 3-4 1-2 0-0 0-1 1-1 0-0	08 3 5 0 1 0 2	DR 2 3 3 4 4 1	101 5 8 3 4 4 6	Fo PF 2 4 0 3 1	uls FD 2 2 5 3 1 0	5 15 7 22 13	1 3 0 2 2 10 0 0	2 0 1 1 2 3 1 0	1 0 0 0 1	83 0 0 1 0 0 0 0 0	8A 1 0 0 0 1	* 20 18 21 20 12 20 20 20	1 <sup>44</sup> FOS 3PT1 FTS 2 <sup>44</sup> FOS 3PT1 FTS GM FOS 3PT1 FTS	14-00 2-13 2-5 23-06 13-17 4-6 27-69 16-00 6-11	42.4% 23.1% 40% 63.9% 76.5% 66.7% 53.6% 53.6% 53.2% 54.5%
NO. 4 10 5 13 14 3 0 1 2	Name Juwan Gary Charles Beclako Jaden Shackeford Jahvon Quinerly Keon Elis JD Davison Noah Garley Jusiaun Hot Darius Mites	G	Min 16:54 15:15 25:52 29:02 29:44 13:34 09:50 17:43	FG M-A 5-7 2-4 5-11 3-9 8-11 6-8 2-5 1-2	3P MA 0-1 0-0 5-9 1-4 5-6 1-2 1-2 1-2 1-1	M-A 3-4 1-2 0-0 0-1 1-1 1-1 0-0 0-0 0-0 0-0 0-0	0R 3 5 0 1 0 2 0 0 1	DR 2 3 3 4 4 1 1 4	1 1 5	Fo pF 2 4 0 0 3 1 3 1 2	uls FD 2 2 5 3 1 0 0 0 0	5 15 7 22 13 5 3 5	1 3 0 2 2 10 0	2 0 1 1 2 3 1 0 1	1 0 0 1 1 1 0	83 0 0 1 0 0 1 0 0 0 2	8A 1 0 0 0 1 0 0 0 0 0 0 0 0 0 0 0 0 0 0	* 2 2 2 2 2 2 0 0	1 <sup>44</sup> FOS 3PT1 FTS 2 <sup>44</sup> FOS 3PT1 FTS GM FOS 3PT1 FTS	14-00 2-13 2-5 20-06 10-17 4-6 27-69 16-00 6-11	42.4% 23.1% 40% 63.9% 76.5% 65.7% 53.6% 53.2%
NO. 4 10 5 13 14 3 0 1 2 22	Name Juwan Cary Charles Bediako Jaden Shackeford Jahvon Quinerly Keon Elia JD Davison Noah Curley Jusiaun Hot Darius Mites Keon Ambose-Hyton	G	Min 16:54 15:15 25:52 29:02 29:44 13:34 09:50 17:43 09:00	FG M-A 5-7 2-4 5-11 3-9 8-11 6-8 2-5 1-2 2-5 2-2	3P M-A 0-1 0-0 5-9 1-4 5-6 1-2 1-2 1-2 1-1 1-3 0-0	M-A 3-4 1-2 0-0 0-1 1-1 1-1 0-0 0-0 0-0 0-0 0-0 1-3	0R 3 5 0 1 0 2 0 0 1 0 2 0 0	DR 2 3 3 3 4 4 1 1 4 0	1 1 5 0	F0 F2 4 0 0 3 1 3 1 2 0	uls FD 2 2 5 3 1 0 0 0 2	5 15 7 22 13 5 3 5 5 5	1 3 0 2 2 10 0 2 0 2 0 2 0	2 0 1 1 2 3 1 0 1 0	1 0 0 1 1 0 1 0	83 0 0 1 0 0 0 0 0 0 0 0 0 0 0 0 0 0 0 0	8A 1 0 0 0 1 0 0 0 0 0 0 0 0 0	+ 22 28 28 28 29 0 a 23 29	1 <sup>44</sup> FOS 3PT1 FTS 2 <sup>44</sup> FOS 3PT1 FTS GM FOS 3PT1 FTS	14-00 2-13 2-5 20-06 10-17 4-6 27-69 16-00 6-11	42.4% 23.1% 40% 63.9% 76.5% 66.7% 53.6% 53.6% 53.2%
NO. 4 10 5 13 14 3 0 1 2 22 15	Name Juwan Gary Charles Bediako Jaden Shackeford Jahvon Quinerly Keon Elis JD Davison Noah Gurley Jusiaun Holt Darius Mites Keon Ambrose-Hybon Tyler Barnes	G	Min 16:54 15:15 25:52 29:02 29:44 13:34 09:50 17:43 09:00 02:11	FG M-A 5-7 2-4 5-11 3-9 8-11 6-8 2-5 1-2 2-5 2-2 0-1	3P M-A 0-1 0-0 5-9 1-4 5-6 1-2 1-2 1-2 1-1 1-3 0-0 0-1	N-A 3-4 1-2 0-0 0-1 1-1 0-0 0-0 0-0 0-0 0-0 0-0 1-3 0-0	0R 3 5 0 1 0 2 0 0 1 0 0	DR 2 3 3 4 4 1 1 4 0 0	1 1 5 0 0	Fo # 2 4 0 0 3 1 3 1 2 0 0	uls FD 2 2 5 3 1 0 0 0 2 0	5 15 7 22 13 5 3 5 5 0	1 3 0 2 2 10 0 2 0 1	20112310100	1 0 0 1 1 0 1 0	818 0 0 1 0 0 0 0 0 0 0 0 0 0 0 0 0 0 0	8A 1 0 0 0 1 0 0 0 0 0 0 0 0 0 0 0 0 0 0	+ 22 28 23 23 28 0 8 22 2 4	1 <sup>44</sup> FOS 3PT1 FTS 2 <sup>44</sup> FOS 3PT1 FTS GM FOS 3PT1 FTS	14-00 2-13 2-5 20-06 10-17 4-6 27-69 16-00 6-11	42.4% 23.1% 40% 63.9% 76.5% 66.7% 53.6% 53.6% 53.2%
NO. 4 10 5 13 14 3 0 1 2 22 15 21	Name Juwan Cary Charles Bediako Jaden Shackefford Jahron Guinetry Keon Elis JD Davison Noah Quriky Jusaun Holt Darius Mites Keon Ambrosse-Hylton Tyler Barnes Pritton Johnson	G	Min 16:54 15:15 25:52 29:02 29:44 13:34 09:50 17:43 09:00 02:11 02:11	FG MA 5-7 2-4 5-11 3-9 8-11 6-8 2-5 1-2 2-5 2-2 0-1 1-1	3P M-A 0-1 0-0 5-9 1-4 5-6 1-2 1-2 1-2 1-1 1-3 0-0	N-A 3-4 1-2 0-0 0-1 1-1 0-0 0-0 0-0 0-0 0-0 1-3 0-0 0-0	0R 3 5 0 1 0 2 0 0 1 0 2 0 0	DR 2 3 3 3 4 4 1 1 4 0	101 5 8 3 4 4 6 1 1 5 0 0 0	F0 F2 4 0 0 3 1 3 1 2 0	uls FD 2 2 5 3 1 0 0 0 2	5 15 7 22 13 5 3 5 5 0 3	1 3 0 2 2 10 0 2 0 2 0 2 0	20112310100	1 0 0 0 1 1 0 1 0 0 0	818 0 0 0 1 0 0 0 0 0 0 0 0 0 0 0 0 0 0	8A 1 0 0 1 0 0 0 0 0 0 0 0 0 0 0 0 0	+ 22 28 28 28 29 0 a 23 29	1 <sup>44</sup> FOS 3PT1 FTS 2 <sup>44</sup> FOS 3PT1 FTS GM FOS 3PT1 FTS	14-00 2-13 2-5 20-06 10-17 4-6 27-69 16-00 6-11	42.4% 23.1% 40% 63.9% 76.5% 66.7% 53.6% 53.6% 53.2%
NO. 4 10 5 13 14 3 0 1 2 22 15 21 24	Name Juman Cary Churles Bediato Jahron Dunetly Keon Elis JD Davison Noah Curley Jusiaun Holt Darius Mes Keon Ambrose-Hylton Tyler Barnes Britton Johnson Jaden Quinetly	G	Min 16:54 15:15 25:52 29:02 29:44 13:34 09:50 17:43 09:00 02:11 02:11 02:11	FG M-A 5-7 2-4 5-11 3-9 8-11 6-8 2-5 2-2 2-5 2-2 0-1 1-1 0-2	3P M-A 0-1 0-0 5-9 1-4 5-6 1-2 1-2 1-2 1-2 1-1 1-3 0-0 0-1 1-1	N-A 3-4 1-2 0-0 0-1 1-1 0-0 0-0 0-0 1-3 0-0 0-0 0-0 0-0 0-0	0R 3 5 0 1 0 2 0 0 1 0 0 0	2 3 3 4 4 1 1 4 0 0 0	101 5 8 3 4 4 6 1 1 5 0 0 0 2	Fo # 2 4 0 0 3 1 2 0 0 0 1 1 2 0 0 1 1 2 0 0 0 1 1 2 1 1 1 2 1 2 1 1 1 1 1 1 1 1 1 1 1 1 1	uls FD 2 2 5 3 1 0 0 0 0 2 0 0 0 0	5 15 7 2 13 5 3 5 5 0 3 0	1 3 0 2 2 10 0 2 0 1 0 1	2011231010000	1 0 0 0 0 1 1 0 1 0 0 0 0	818 0 0 1 0 0 0 0 0 0 0 0 0 0 0 0 0 0 0	8A 1 0 0 0 1 0 0 0 0 0 0 0 0 0 0 0 0 0 0	+ 20 18 21 22 22 0 8 23 12 4 4 4	1 <sup>44</sup> FOS 3PT1 FTS 2 <sup>44</sup> FOS 3PT1 FTS GM FOS 3PT1 FTS	14-00 2-13 2-5 20-06 10-17 4-6 27-69 16-00 6-11	42.4% 23.1% 40% 63.9% 76.5% 66.7% 53.6% 53.6% 53.2%
NO. 4 10 5 12 14 3 0 - 2 2 15 12 24 35	Name Juman Gary Charles Bediako Jaden Shackeford Jakon Shackeford Jahvon Quinety Moon Shackeford Jubixon Noah Quinety Jusaam Holt Darlus Mies Keen Ambrose-Hyton Tyler Barnes Britton Johnson Jaden Quinety Alex Tchikou	G	Min 16:54 15:15 25:52 29:02 29:44 13:34 09:50 17:43 09:00 02:11 02:11	FG MA 5-7 2-4 5-11 3-9 8-11 6-8 2-5 1-2 2-5 2-2 0-1 1-1	3P MA 0-1 0-0 5-9 1-4 5-8 1-2 1-2 1-1 1-3 0-0 0-1 1-1 0-0	N-A 3-4 1-2 0-0 0-1 1-1 0-0 0-0 0-0 0-0 0-0 1-3 0-0 0-0	0R 3 5 0 1 0 2 0 0 1 0 0 0 1 1	DR 2 3 3 3 4 4 4 1 1 4 0 0 0 0 1 2	101 5 8 3 4 4 6 1 1 5 0 0 2 3	Fo # 2 4 0 0 3 1 3 1 2 0 0 0 0	uls FD 2 2 5 3 1 0 0 0 0 2 0 0 0 0 0 0 0 0	5 15 7 22 13 5 3 5 5 0 3 0 0	1 3 0 2 2 10 0 2 0 1 0	2011231010000	1 0 0 0 1 1 0 1 0 0 0	858 0 0 1 0 0 0 0 0 0 0 0 0 0 0 0 0 0 0 0	8A 1 0 0 1 0 0 0 0 0 0 0 0 0 0 0 0 0	+ 20 18 20 20 20 20 20 20 4 4	1 <sup>44</sup> FOS 3PT1 FTS 2 <sup>44</sup> FOS 3PT1 FTS GM FOS 3PT1 FTS	14-00 2-13 2-5 20-06 10-17 4-6 27-69 16-00 6-11	42.4% 23.1% 40% 63.9% 76.5% 66.7% 53.6% 53.6% 53.2%
NO. 4 10 5 13 14 3 0 1 2 22 15 21 4 35 Team	Name Juman Cary Churles Bediato Jaden Shackeford Jahron Quinerly Koon Ellis JD Davison Noah Qurley Josaun Holl Darius Mites Keon Ambrose-Hylton Tyler Barnes Britton Johnson Jaden Quinerly Alex Tchkou n	G	Min 16:54 15:15 25:52 29:02 29:44 13:34 09:50 17:43 09:00 02:11 02:11 02:11	FG MA 5-7 2-4 5-11 3-9 8-11 6-8 2-5 2-2 2-5 2-2 0-1 1-1 0-2 0-1	3P MA 0-1 0-0 5-9 1-4 5-6 1-2 1-2 1-2 1-1 1-3 0-0 0-1 1-1 0-0 0-0 0-0 0-0 0-0	8-A 3-4 1-2 0-0 0-1 1-1 1-1 0-0 0-0 0-0 0-0 1-3 0-0 0-0 0-0 0-0 0-0 0-0 0-0 0-0	0R 350102001001100011100	DR 2 3 3 4 4 4 1 1 4 0 0 0 0 1 2 0	rnds 5 8 3 4 4 6 1 1 5 0 0 0 2 3 0 0	Fo #F 2 4 0 0 3 1 3 1 2 0 0 0 1 0	FD 2 2 5 3 1 0 0 0 2 0 0 0 0 0 0 0 0 0 0 0 0 0 0 0	5 15 7 22 13 5 3 5 5 0 3 0 0 0	1 3 0 2 2 10 0 0 2 0 1 0 1 0	20112310100002	1 0 0 1 1 1 0 0 0 0 0 0 0 0 0	858 0 0 1 0 0 0 0 0 0 0 0 0 0 0 0 0 0 0 0	8A 1 0 0 0 1 0 0 0 0 0 0 0 0 0 0 0 0 0 0	+ 20 18 20 13 20 20 0 8 13 10 4 4 4 4	1 <sup>44</sup> FOS 3PT1 FTS 2 <sup>44</sup> FOS 3PT1 FTS GM FOS 3PT1 FTS	14-00 2-13 2-5 20-06 10-17 4-6 27-69 16-00 6-11	42.4% 23.1% 40% 63.9% 76.5% 66.7% 53.6% 53.6% 53.2%
NO. 4 10 5 12 14 3 0 - 2 2 15 12 24 35	Name Juman Cary Churles Bediato Jaden Shackeford Jahron Quinerly Koon Ellis JD Davison Noah Qurley Josaun Holl Darius Mites Keon Ambrose-Hylton Tyler Barnes Britton Johnson Jaden Quinerly Alex Tchkou n	G	Min 16:54 15:15 25:52 29:02 29:44 13:34 09:50 17:43 09:00 02:11 02:11 02:11	FG M-A 5-7 2-4 5-11 3-9 8-11 6-8 2-5 2-2 2-5 2-2 0-1 1-1 0-2	3P MA 0-1 0-0 5-9 1-4 5-6 1-2 1-2 1-2 1-1 1-3 0-0 0-1 1-1 0-0 0-0 0-0 0-0 0-0	N-A 3-4 1-2 0-0 0-1 1-1 0-0 0-0 0-0 1-3 0-0 0-0 0-0 0-0 0-0	0R 350102001001100011100	DR 2 3 3 3 4 4 4 1 1 4 0 0 0 1 2 28	rnds 5 8 3 4 4 6 1 1 5 0 0 0 2 3 0 4 2 3 0 4 2	Fo #F 2 4 0 3 1 3 1 2 0 0 1 0 1 1 1 1 1 1 1 1 1 1 1 1 1	uls FD 2 2 5 3 1 0 0 0 2 0 0 0 0 15	5 15 7 22 13 5 5 5 5 5 0 3 0 0 0 96	1 3 0 2 2 10 0 2 0 1 0 1 0 22	2 0 1 1 2 3 1 0 1 0 0 0 0 0 0 2 13	1 0 0 0 1 1 0 0 0 0 0 0 0 0 0 0 4	88 0 0 1 0 0 0 0 0 0 0 0 0 0 0 0 0 0 0 0	8A 1 0 0 0 1 0 0 0 0 0 0 0 0 0 0 2 2	+ 21 22 22 22 22 22 22 22 22 22 22 22 22	1 <sup>44</sup> FOS 3PT1 FTS 2 <sup>44</sup> FOS 3PT1 FTS GM FOS 3PT1 FTS	14-00 2-13 2-5 20-06 10-17 4-6 27-69 16-00 6-11	42.4% 23.1% 40% 63.9% 76.5% 66.7% 53.6% 53.6% 53.2%
NO. 4 10 5 13 14 3 0 1 2 22 15 21 4 35 Team	Name Juman Cary Churles Bediato Jaden Shackeford Jahron Quinerly Koon Ellis JD Davison Noah Qurley Josaun Holl Darius Mites Keon Ambrose-Hylton Tyler Barnes Britton Johnson Jaden Quinerly Alex Tchkou n	G	Min 16:54 15:15 25:52 29:02 29:44 13:34 09:50 17:43 09:00 02:11 02:11 02:11	FG MA 5-7 2-4 5-11 3-9 8-11 6-8 2-5 2-2 2-5 2-2 0-1 1-1 0-2 0-1	3P MA 0-1 0-0 5-9 1-4 5-6 1-2 1-2 1-2 1-1 1-3 0-0 0-1 1-1 0-0 0-0 0-0 0-0 0-0	8-A 3-4 1-2 0-0 0-1 1-1 1-1 0-0 0-0 0-0 0-0 1-3 0-0 0-0 0-0 0-0 0-0 0-0 0-0 0-0	0R 350102001001100011100	DR 2 3 3 3 4 4 4 1 1 4 0 0 0 1 2 28	rnds 5 8 3 4 4 6 1 1 5 0 0 0 2 3 0 0	Fo #F 2 4 0 3 1 3 1 2 0 0 1 0 1 1 1 1 1 1 1 1 1 1 1 1 1	uls FD 2 2 5 3 1 0 0 0 2 0 0 0 0 15	5 15 7 22 13 5 5 5 5 5 0 3 0 0 0 96	1 3 0 2 2 10 0 2 0 1 0 1 0 22	2 0 1 1 2 3 1 0 1 0 0 0 0 0 0 2 13	1 0 0 0 1 1 0 0 0 0 0 0 0 0 0 0 4	88 0 0 1 0 0 0 0 0 0 0 0 0 0 0 0 0 0 0 0	8A 1 0 0 0 1 0 0 0 0 0 0 0 0 0 0 2 2	+ 21 22 22 22 22 22 22 22 22 22 22 22 22	1 <sup>44</sup> FOS 3PT1 FTS 2 <sup>44</sup> FOS 3PT1 FTS GM FOS 3PT1 FTS	14-00 2-13 2-5 20-06 10-17 4-6 27-69 16-00 6-11	42.4% 23.1% 40% 63.9% 76.5% 66.7% 53.6% 53.6% 53.2%
NO. 4 10 5 13 14 3 0 1 2 22 15 21 4 35 Team	Name Juman Cary Churles Bediato Jaden Shackeford Jahron Quinerly Koon Ellis JD Davison Noah Qurley Josaun Holl Darius Mites Keon Ambrose-Hylton Tyler Barnes Britton Johnson Jaden Quinerly Alex Tchkou n	G	Min 16:54 15:15 25:52 29:02 29:44 13:34 09:50 17:43 09:00 02:11 02:11 02:11	FG M-A 5-7 2-4 5-11 3-9 8-11 6-8 2-5 1-2 2-5 2-2 2-5 1-2 2-5 2-2 0-1 1-1 0-2 0-1 37-69	39 M-A 0-1 0-0 5-9 1-4 5-6 1-2 1-2 1-1 1-3 0-0 0-1 1-1 1-3 0-0 0-1 1-1 1-3 0-0 0-1 1-4 1-2 1-2 1-2 1-1 1-3 0-0 0-1 1-4 1-2 1-2 1-2 1-1 1-3 0-0 0-1 1-4 1-2 1-2 1-2 1-1 1-3 0-0 0-1 1-4 1-2 1-2 1-2 1-2 1-1 1-3 0-0 0-1 1-4 1-2 1-2 1-2 1-1 1-3 0-0 0-1 1-4 1-2 1-2 1-1 1-3 0-0 0-1 1-4 1-3 0-0 0-1 1-4 1-3 0-0 0-1 1-4 1-3 0-0 0-1 1-4 1-3 0-0 0-1 1-4 1-3 0-0 0-1 1-1 1-1 1-1 0-0 0-1 1-1 1	8-A 3-4 1-2 0-0 0-1 1-1 0-0 0-0 0-0 0-0 1-3 0-0 0-0 0-0 0-0 0-0 0-0 0-0 0-0 0-0 0	0R 3 5 0 1 0 2 0 0 1 0 0 0 1 1 0 0 1 1 1 1 4	DR 2 3 3 4 4 4 1 1 1 4 0 0 0 0 1 2 28 <b>T</b>	rnds ToT 5 8 3 4 4 6 1 1 5 0 0 0 2 3 0 42 chni	Fo PF 2 4 0 3 1 3 1 2 0 0 0 1 0 1 1 2 0 0 1 1 2 0 0 1 1 2 0 0 1 1 2 0 0 1 1 2 0 0 0 1 1 2 0 0 0 1 1 2 0 0 0 0 0 0 0 0 0 0 0 0 0	uls FP 2 2 5 3 1 0 0 0 0 0 0 0 0 0 0 15 Fou	5 15 7 222 13 5 5 5 5 5 0 3 0 0 0 0 96 96	1 3 0 2 2 10 0 0 2 0 1 0 1 0 1 0 2 2 0 1 0 0 2 2 0 1 0 0 2 2 0 0 0 2 2 0 0 0 2 2 0 0 0 2 2 0 0 0 0 0 2 2 0	2 0 1 1 2 3 1 0 1 0 0 0 0 0 0 0 2 1 3 1 1 1 1 1 0 0 0 0 0 0 0 0 1 1 1 1 1	1 0 0 1 1 0 0 0 0 0 0 0 0 0 0 0 0 0 0 0	85 0 0 0 0 0 0 0 0 0 0 0 0 0 0 0 0 0 0 0	RA 1 0 0 0 0 0 0 0 0 0 0 0 0 0	+ 21 22 22 22 22 22 22 22 22 22 22 22 22	1 <sup>44</sup> FOS 3PT1 FTS 2 <sup>44</sup> FOS 3PT1 FTS GM FOS 3PT1 FTS	14-00 2-13 2-5 20-06 10-17 4-6 27-69 16-00 6-11	42.4% 23.1% 40% 63.9% 76.5% 66.7% 53.6% 53.6% 53.2%
NO. 4 10 5 13 14 3 0 1 22 15 21 24 35 Tean Total	Name Juwan Gary Charles Becike Jacken Duskeford Jacken Duskeford Ween Elis JD Davison Noah Curley Jusiam Holt Darius Messer-Hyleon Jacken Holt Darius Messer Hyleon Johnson Jacken Culmerly Adex Tehkou n is	G	Min 16:54 15:15 24:22 29:02 29:44 13:34 09:50 02:11 02:11 02:11 02:11 02:11	FG M-A 5-7 2-4 5-11 3-9 8-11 6-8 2-5 2-2 0-1 1-1 0-2 0-1 37-69	3P M-A 0-1 0-0 5-8 1-2 1-2 1-2 1-2 1-2 1-2 1-2 1-2	8-A 3-4 1-2 0-0 0-1 1-1 1-1 1-1 1-1 0-0 0-0 0-0 0-0	0R 3 5 0 1 0 2 0 0 1 0 0 0 1 1 0 0 1 1 1 1 4	DR 2 3 3 3 4 4 4 1 1 1 4 0 0 0 1 2 28 7 6 MIA	Inds TOT 5 8 3 4 4 6 1 1 5 0 0 0 2 3 0 42 chni AL	Fo FF 2 4 0 0 1 1 2 0 0 1 0 1 1 1 1 2 0 0 1 1 1 2 0 0 1 1 1 2 0 0 1 1 1 2 0 0 1 1 1 2 0 0 1 1 1 2 0 0 0 1 1 1 2 0 0 0 1 1 1 2 0 0 0 1 1 1 2 0 0 0 1 1 1 2 0 0 0 1 1 1 2 0 0 0 1 1 1 2 0 0 0 1 1 1 2 0 0 0 1 1 1 2 0 0 0 1 1 1 2 0 0 0 1 1 1 2 0 0 0 1 1 0 0 0 1 0 0 1 0 0 1 0 0 1 0 0 0 1 0 0 0 1 0 0 0 1 0 0 0 1 0 0 0 0 1 0 0 0 0 0 1 0 0 0 0 0 1 0 0 0 0 0 0 0 0 0 0 0 0 0	uls FP 2 2 5 3 1 0 0 0 0 0 0 0 0 0 0 0 15 Fou	5 15 7 222 13 5 5 5 5 5 0 3 0 0 0 0 96 96	1 3 0 2 2 10 0 0 2 0 1 0 1 0 1 0 2 2 0 1 0 0 2 2 0 1 0 0 2 2 0 0 0 2 2 0 0 0 0	2 0 1 1 2 3 1 0 0 0 0 0 0 0 0 0 0 0 0 0 0 0 0 0 0	1 0 0 1 1 1 0 0 0 0 0 0 0 0 0 0 4 3:28	85 0 0 0 0 0 0 0 0 0 0 0 0 0 0 0 0 0 0 0	RA 1 0 0 0 0 0 0 0 0 0 0 0 0 0	+ 21 22 22 22 22 22 22 22 22 22 22 22 22	1 <sup>44</sup> FOS 3PT1 FTS 2 <sup>44</sup> FOS 3PT1 FTS GM FOS 3PT1 FTS	14-00 2-13 2-5 20-06 10-17 4-6 27-69 16-00 6-11	42.4% 23.1% 40% 63.9% 76.5% 66.7% 53.6% 53.6% 53.2%
NO. 4 10 5 13 14 3 0 1 2 22 15 21 24 35 Tean Bigg	Name Juwan Carly Charles Bediato Jaden Shackeford Jaden Shackeford Jaden Shackeford Jaden Shackeford Jaden Shackeford Jaden Charles Koon Anthosas-Tytkon Tyter Barnes Britton Johnson Jaden Charley Jasa Tohkou Italen Charley Mak Tohkou Italen Mak	2)	Min 16:54 15:15 25:52 24:22 29:44 09:50 17:43 09:50 17:43 09:50 02:11 02:11 02:11 02:11 02:11 02:11 02:11 02:11 02:11 02:11 02:11 02:11	FG MA 5-7 2-4 5-11 3-9 8-11 3-9 8-11 6-8 2-5 2-2 2-5 2-2 0-1 1-1 0-2 0-1 37-69 44)	3P M-A 0-1 0-0 5-9 1-4 5-6 1-2 1-2 1-2 1-2 1-2 1-2 1-2 1-2	8-A 3-4 1-2 0-0 0-1 1-1 1-1 1-1 1-1 0-0 0-0 0-0 0-0	0R 3 5 0 1 0 2 0 0 1 0 0 0 1 1 0 0 1 1 1 1 4	DR 2 3 3 3 4 4 4 1 1 1 4 0 0 0 1 2 28 28 Te MIA	nds tor 5 8 3 4 4 6 1 1 5 0 0 0 2 3 0 42 chai 42 42 42 42 42 42 42 42 42 42	Fo FF 2 4 0 0 3 1 3 1 2 0 0 0 1 0 18 18 cal	uls FP 2 2 5 3 1 0 0 0 0 0 0 0 0 0 0 0 15 Fou	5 15 7 222 13 5 5 5 5 5 0 3 0 0 0 0 96 96	1 3 0 2 2 10 0 0 2 0 1 0 1 0 1 0 2 2 0 1 0 0 2 2 0 1 0 0 2 2 0 0 0 2 2 0 0 0 2 2 0 0 0 2 2 0 0 0 0 0 2 2 0	2 0 1 1 2 3 1 0 1 0 0 0 0 0 0 0 2 1 3 1 1 1 1 1 0 0 0 0 0 0 0 0 1 1 1 1 1	1 0 0 1 1 1 0 0 0 0 0 0 0 0 0 0 4 3:28	85 0 0 0 0 0 0 0 0 0 0 0 0 0 0 0 0 0 0 0	RA 1 0 0 0 0 0 0 0 0 0 0 0 0 0	+ 21 22 22 22 22 22 22 22 22 22 22 22 22	1 <sup>44</sup> FOS 3PT1 FTS 2 <sup>44</sup> FOS 3PT1 FTS GM FOS 3PT1 FTS	14-00 2-13 2-5 20-06 10-17 4-6 27-69 16-00 6-11	42.4% 23.1% 40% 63.9% 76.5% 66.7% 53.6% 53.6% 53.2%
NO. 4 10 5 13 14 3 0 1 2 22 15 21 24 35 Team Bigg Best	Name Juwan Gary Charlang Beddinord Julion Charlang Beddinord Julion Oxinarity Keon Elia JD Davison Noah Carlay JD Davison Noah Carlay JD Davison Noah Carlay JD Davison Noah Carlay Asaaan Hol Davison Name Name Name Name Name Name Name Name	2) 34	Min 16:54 15:15 24:22 29:02 29:44 13:34 09:50 02:11 02:11 02:11 02:11 02:11	FG MA 5-7 2-4 5-11 3-9 8-11 6-8 2-5 2-2 2-5 2-2 0-1 1-1 0-2 0-1 37-69 444)	3P MA 0-1 0-0 5-9 1-4 5-6 1-2 1-2 1-1 1-3 0-0 0-1 1-1 1-3 0-0 0-0 16-31 Pointai Furnescontractiones Pointai Poi	8-A 3-4 1-2 0-0 0-1 1-1 0-0 0-0 0-0 0-0 0-0 0-0 0-0	0R 3501020010000000000000000000000000000000	DR 2 3 3 4 4 4 1 1 4 0 0 0 1 2 28 Te MLA 16 28	nds tor 5 8 3 4 4 6 1 1 5 0 0 0 2 3 0 0 2 3 0 4 4 4 5 5 8 3 3 4 4 6 1 1 5 8 3 3 4 4 4 6 1 5 8 3 1 5 8 3 1 5 8 3 1 5 8 3 1 5 8 1 5 8 1 5 8 1 5 8 1 1 5 8 1 1 1 1 5 1 5 8 1 1 1 1 1 1 1 1 1 1 1 1 1	Fo PF 2 4 0 0 3 1 2 0 0 0 1 0 1 0 1 0 1 1 0 0 1 1 0 0 0 1 1 0 0 0 1 1 0 0 0 0 0 0 0 0 0 0 0 0 0	uls FD 2 2 5 3 1 0 0 0 0 2 0 0 0 0 0 15 FOU Per	5 15 7 222 13 5 5 5 5 0 3 0 0 0 96 96 18:G	1 3 0 2 2 10 0 2 0 1 0 2 0 1 0 1 0 1 0 1 0	2 0 1 1 2 3 1 0 1 0 0 0 0 0 0 0 0 0 1 3 1 1 1 1 0 0 0 0	1 0 0 1 1 1 0 0 0 0 0 0 0 0 0 0 0 0 0 0	858 0 0 0 1 0 0 0 0 0 0 0 0 0 0 0 0 0 0 0	RA 1 0 0 0 0 0 0 0 0 0 0 0 0 0	+ 21 22 22 22 22 22 22 22 22 22 22 22 22	1 <sup>44</sup> FOS 3PT1 FTS 2 <sup>44</sup> FOS 3PT1 FTS GM FOS 3PT1 FTS	14-00 2-13 2-5 23-06 13-17 4-6 27-69 16-00 6-11	42.4% 23.1% 40% 63.9% 76.5% 66.7% 53.6% 53.6% 53.2%
NO. 4 10 5 13 14 3 0 1 2 22 15 21 24 35 Tean Tota Bigg Best Lead	Name Javain Gary Javain Garakako Javano Dakatkod Jalavon Ouineniy Konn Elis JD Davison Noin Gurkey JD Davison Nies Kenn Amboras-Hybon Tyler Bernes Betton Johnson Max Tchikou 10 Betton Johnson MAA Stocharg Run (1 <sup>-10</sup> cc <sup>-10</sup> )	C G G G G G G G G G G G G G G G G G G G	Min 16:54 15:15 25:52 24:22 29:44 09:50 17:43 09:50 17:43 09:50 02:11 02:11 02:11 02:11 02:11 02:11 02:11 02:11 02:11 02:11 02:11 02:11	FG MA 5-7 2-4 5-11 3-9 8-11 3-9 8-11 3-9 8-11 8-8 2-5 2-2 0-1 0-2 0-1 37-69 444) 444	3P MA 0-1 0-0 5-9 1-4 5-6 1-2 1-2 1-1 1-3 0-0 0-1 1-1 1-3 0-0 0-0 16-31 Pointai Secon	M-A 3-4 1-2 0-0 0-1 1-1 0-0 0-0 1-3 0-0 0-0 0-0 0-0 0-0 0-0 0-0 0-0 0-0 0	0R 3501020010000110000111000000000000000000	DR 2 3 3 4 4 4 1 1 4 0 0 0 1 2 28 Te MIA 16 28 4	Inds Tor 5 8 3 4 4 6 1 1 5 0 0 2 3 0 42 1 5 6 1 1 5 6 1 1 5 6 1 1 5 6 7 7 8 8 8 8 8 8 8 8 8 8 8 8 8	Fo 0 3 1 3 1 2 0 0 1 1 0 18 call	uls FP 2 2 5 3 1 0 0 0 0 0 0 0 0 0 0 15 Fou	5 15 7 222 13 5 5 5 5 0 3 0 0 0 96 96 18:G	1 3 0 2 2 10 0 0 2 0 1 0 1 0 1 0 2 2 0 1 0 0 2 2 0 1 0 0 2 2 0 0 0 2 2 0 0 0 0	2 0 1 1 2 3 1 0 0 0 0 0 0 0 0 0 0 0 0 2 2 13 1 1 1 1 1 1 2 3 1 1 1 1 2 3 1 1 1 1	1 0 0 1 1 1 0 0 0 0 0 0 0 0 0 0 0 0 0 0	85 0 0 0 0 0 0 0 0 0 0 0 0 0 0 0 0 0 0 0	RA 1 0 0 0 0 0 0 0 0 0 0 0 0 0	+ 21 22 22 22 22 22 22 22 22 22 22 22 22	1 <sup>44</sup> FOS 3PT1 FTS 2 <sup>44</sup> FOS 3PT1 FTS GM FOS 3PT1 FTS	14-00 2-13 2-5 23-06 13-17 4-6 27-69 16-00 6-11	42.4% 23.1% 40% 63.9% 76.5% 66.7% 53.6% 53.6% 53.2%
NO. 4 10 5 13 14 3 0 1 2 22 15 21 24 35 Tean Tota Bigg Best Lead	Name Juwan Gary Charlang Beddinord Julion Charlang Beddinord Julion Oxinarity Keon Elia JD Davison Noah Carlay JD Davison Noah Carlay JD Davison Noah Carlay JD Davison Noah Carlay Asaaan Hol Davison Name Name Name Name Name Name Name Name	2) 34	Min 16:54 15:15 25:52 24:22 29:44 09:50 17:43 09:50 17:43 09:50 02:11 02:11 02:11 02:11 02:11 02:11 02:11 02:11 02:11 02:11 02:11 02:11	FG MA 5-7 2-4 5-11 3-9 8-11 3-9 8-11 3-9 8-11 8-8 2-5 2-2 0-1 0-2 0-1 37-69 444) 444	3P MA 0-1 0-0 5-9 1-4 5-6 1-2 1-2 1-1 1-3 0-0 0-1 1-1 1-3 0-0 0-0 16-31 Pointai Furnescontractiones Pointai Poi	M-A 3-4 1-2 0-0 0-1 1-1 0-0 0-0 1-3 0-0 0-0 0-0 0-0 0-0 0-0 0-0 0-0 0-0 0	0R 3501020010000110000111000000000000000000	DR 2 3 3 4 4 4 1 1 4 0 0 0 1 2 28 Te MLA 16 28	nds tor 5 8 3 4 4 6 1 1 5 0 0 0 2 3 0 0 2 3 0 4 4 4 5 5 8 3 3 4 4 6 1 1 5 8 3 3 4 4 4 6 1 5 8 3 1 5 8 3 1 5 8 3 1 5 8 3 1 5 8 1 5 8 1 5 8 1 5 8 1 1 5 8 1 1 1 1 5 1 5 8 1 1 1 1 1 1 1 1 1 1 1 1 1	Fo 97 4 0 3 1 2 0 0 1 0 1 1 1 2 0 0 1 1 1 2 0 0 1 1 1 2 0 0 1 1 1 2 0 0 1 1 1 2 0 0 1 1 1 2 0 0 1 1 1 1 1 1 1 1 1 1 1 1 1	uls FD 2 2 5 3 1 0 0 0 0 2 0 0 0 0 0 15 FOU Per	5 15 7 222 13 5 5 5 0 3 0 0 0 96 96 96 96 10 4	1 3 0 2 2 10 0 2 0 1 0 2 0 1 0 1 0 1 0 1 0	2 0 1 1 2 3 1 0 1 0 0 0 0 0 0 0 0 0 1 3 1 1 1 1 0 0 0 0	1 0 0 1 1 1 0 0 0 0 0 0 0 0 0 0 0 0 0 0	858 0 0 0 1 0 0 0 0 0 0 0 0 0 0 0 0 0 0 0	RA 1 0 0 0 0 0 0 0 0 0 0 0 0 0	+ 21 22 22 22 22 22 22 22 22 22 22 22 22	1 <sup>44</sup> FOS 3PT1 FTS 2 <sup>44</sup> FOS 3PT1 FTS GM FOS 3PT1 FTS	14-00 2-13 2-5 23-06 13-17 4-6 27-69 16-00 6-11	42.4% 23.1% 40% 63.9% 76.5% 66.7% 53.6% 53.6% 53.2%

						. 1	<b>liam</b>			enn:	st.								dance: 0,221
NCAA					1201	1215				Univers	ty Pari	, Pa.						A.1815	
							2021	-22 M	ie's B	iskettal						Kalle	Plefer, Donnie	Depley De	th Kusawara
Miami (FL) - 63		Ber	cord: 5-3													rany	Freed, Donne	copiny, ris	A Participa
		1	FG	3P	FT	R	bour	nds	Fou	IS TF		-	ST	Blo	ks		Shoot	ng By Pi	eriod
NO. Name		Min	M-A	M-A	M-A	OR	DR	тот	PF	10	AS	10	51	85	BA	+/-	1 <sup>st</sup> FG%	11-32	34.4%
21 Sam Waarde	nburg P	33:14	5-11	4.8	0-0	0	4	4	2	4 14	3	1	0	0	0	8	3PT%	4-11	38.4%
2 Isaiah Wong	G	33:42	4-12	0-4	4-4	1	4	5	1	3 12	1	3	2	1	2	0	FT%	3-3	100%
3 Charlie Moore	e G	29:43	5-10	2-4	0-0	0	2	2	3	0 12	4	0	1	0	0	9	2nd FG%	14-26	53.8%
11 Jordan Miller	G	28:52	2-2	1-1	0-0	1	4	5	3	1 5	1	0	1	0	0	4	3PT%	5-14	35.7%
23 Kameron Mcl			5-10	2-4	0-1	0	2	2	2	2 12		1	1	0	0	0	FT%	1-2	50%
55 Wooga Popla		20:17	2.6	0.3	0-0	1	2	3	1	2 4	0	2	0	0	0	10	GM FG%	25-58	43.1%
14 Rodney Miller		06:46	0-2	0.0	0-0	0	2	2		0 0	0	0	0	0	0	-3	3PT%	9-25	36.0%
1 Anthony Walk		11:08	2-4	0-1	0-0	1	0	1		0 4	0	1	0	0	0	1	FT%	4-5	80.0%
4 Bensley Jose	aph	10:38	0-1	0.0	0-0	0	2	2	2	0 0	1	0	1	0	0	-4	Dead	Ball Rebo	ounds:0,0
Team				·	·	1	0	1		0		0		·	_				
Totals			25-58	9-25	4-5	5	22	27	15	12 63	13	8	6	1	2	5			
												lach	nical	Foul					
Penn St 58		Rec	cord: 4-3	8									incui		K.194	ANE			
			FG	3P	FT	Re	bour	nds	Fou	IS TO		_	-	Bloc	ks	_		ng By Pi	
NO. Name		Be:			FT M-A		bour		Fou		AS	_	-	Bloc	ke l	+/•	Shooti 1#1 FG%	ng By P 10-26	eriod 38.5%
NO. Name 1 Seth Lundy	F	Min 36:11	FG M-A 6-14	3P M-A 2-9	M-A 0-0	оя 2	DR 6	тот	рғ 2	1 14		<b>TO</b>	ST 0	Bloc as	ks DA	+/• •5	1 <sup>st</sup> FG% 3PT%	10-26 2-12	38.5% 16.7%
NO. Name 1 Seth Lundy 21 John Harrar	F	Min 36:11 27:44	FG M-A 6-14 6-6	3P M-A 2-9 0-0	M-A 0-0 4-5	0R 2 3	DR 6 9	тот 8 12	2 3	1 14 7 16	AS 0 1	<b>TO</b>	ST 0 1	Bloc as 1	ks 0.0	+/• •5 4	1# FG% 3PT% FT%	10-26 2-12 1-2	38.5% 16.7% 50%
NO. Name 1 Seth Lundy 21 John Harrar 2 Myles Dread	F	Min 36:11 27:44 33:25	FG M-A 6-14 6-6 3-9	3P M-A 2-9 0-0 3-8	M-A 0-0 4-5 0-0	оя 2 3 1	6 9 3	12 4	2 3 0	1 14 7 16 0 9	AS 0 1 2	<b>TO</b> 2 3 3	0 1 2	Bloc 85 1 0 0	ks 0 0 0	*/* -5 4 -5	1 <sup>st</sup> FG% 3PT%	10-26 2-12	38.5% 16.7%
NO. Name 1 Seth Lundy 21 John Harrar 2 Myles Dread 3 Sam Sesson	ns G	Min 36:11 27:44 33:25 33:06	FG M-A 6-14 6-6 3-9 4-12	3P M-A 2-9 0-0 3-8 0-2	M-A 0-0 4-5 0-0 0-0	OR 2 3 1	DR 6 9 3 2	тот 8 12 4 3	2 3 0	1 14 7 16 0 9 4 8	AS 0 1 2 3	2 3 3 2	ST 0 1 2 1	Bloc ss 1 0 0 0	ks 0 0 0 0	+/- -5 4 -5 1	1#1 FO% 3PT% FT% 2nd FO% 3PT%	10-26 2-12 1-2 13-27 4-12	38.5% 16.7% 50% 48.1% 33.3%
NO. Name Seth Lundy John Harrar Myles Dread Sam Sessom 22 Jalen Pickett	ns G	Min 36:11 27:44 33:25 33:06 35:10	FG M-A 6-14 6-6 3-9 4-12 2-8	3P M-A 2·9 0·0 3·8 0·2 0·3	M-A 0-0 4-5 0-0 0-0 0-1	0R 2 3 1 1 2	6 9 3	12 4 3 8	PF 2 3 0 0 3	TP 1 14 7 16 0 9 4 8 1 4	AS 0 1 2 3 4	2 3 3 2 2	0 1 2 1 0	Bloc ss 1 0 0 0 0	ks 0 0 0 0 1	+/- -5 4 -5 1 2	1# FG% 3PT% FT% 2nd FG% 3PT% FT%	10-26 2-12 1-2 13-27 4-12 5-7	38.5% 16.7% 50% 48.1% 33.3% 71.4%
NO. Name 1 Seth Lundy 21 John Harrar 2 Myles Dread 3 Sam Sessom 22 Jalen Pickett 11 Jaheam Com	ns G G	Min 36:11 27:44 33:25 33:06 35:10 16:44	FG M-A 6-14 6-6 3-9 4-12 2-8 1-2	3P M-A 2:9 0:0 3:8 0:2 0:3 1:2	M-A 0-0 4-5 0-0 0-0 0-1 2-3	0R 2 3 1 1 2 0	DR 6 9 3 2 6 1	TOT 8 12 4 3 8 1	2 3 0 0 3 2	TP 1 14 7 16 0 9 4 8 1 4 2 5	AS 0 1 2 3 4 0	TO 2 3 3 2 2 0	0 1 2 1 0 0	Bloc ss 1 0 0 0 0 0 0	ks 0 0 0 1 0	+/- 5 4 5 1 2 10	1# FG% 3PT% FT% 2nd FG% 3PT% FT% GM FG%	10-26 2-12 1-2 13-27 4-12 5-7 23-53	38.5% 16.7% 50% 48.1% 33.3% 71.4% 43.4%
NO. Name 1 Seth Lundy 21 John Harrar 2 Myles Dread 3 Sam Sessom 22 Jalen Pickett 11 Jaheam Com 14 Jalanni White	ns G G Iwall	Min 36:11 27:44 33:25 33:06 35:10 16:44 12:20	FG M-A 6-14 6-6 3-9 4-12 2-8 1-2 1-1	3P M-A 2·9 0·0 3·8 0·2 0·3 1·2 0·0	M-A 0-0 4-5 0-0 0-0 0-1 2-3 0-0	0R 2 3 1 1 2 0 0	DR 6 9 3 2 6 1 2	TOT 8 12 4 3 8 1 2	2 3 0 0 3 2 2	TP 1 14 7 16 0 9 4 8 1 4 2 5 0 2	AS 0 1 2 3 4	TO 2 3 2 2 0 1	0 1 2 1 0 0 0	Bloc es 1 0 0 0 0 0 1	ks 0 0 0 0 1 0 0	+/- -5 4 -5 1 2 -0 -9	1 <sup>44</sup> FG% 3PT% FT% 2 <sup>nd</sup> FG% 3PT% FT% GM FG% 3PT%	10-26 2-12 1-2 13-27 4-12 5-7 23-53 6-24	38.5% 16.7% 50% 48.1% 33.3% 71.4% 43.4% 25.0%
NO. Name 1 Seth Lundy 21 John Harrar 2 Myles Dread 3 Sam Sesson 22 Jalen Pickett 11 Jaheam Com 14 Jalanni White 23 Dallion Johns	ns G G Iwall	Min 36:11 27:44 33:25 33:06 35:10 16:44	FG M-A 6-14 6-6 3-9 4-12 2-8 1-2	3P M-A 2:9 0:0 3:8 0:2 0:3 1:2	M-A 0-0 4-5 0-0 0-0 0-1 2-3	0R 2 3 1 1 2 0 0 0	DR 6 9 3 2 6 1 2 0	TOT 8 12 4 3 8 1 2 0	2 3 0 0 3 2 2 2	TP 1 14 7 16 0 9 4 8 1 4 2 5 0 2 0 0	AS 0 1 2 3 4 0	TO 2 3 2 2 2 0 1 0	0 1 2 1 0 0	Bloc ss 1 0 0 0 0 0 0	ks 0 0 0 1 0	+/- 5 4 5 1 2 10	1 <sup>st</sup> FO% 3PT% FT% 2 <sup>nd</sup> FO% 3PT% FT% GM FO% 3PT% FT%	10-26 2-12 1-2 13-27 4-12 5-7 23-53 6-24 6-9	38.5% 16.7% 50% 48.1% 33.3% 71.4% 43.4% 25.0% 66.7%
NO. Name 1 Seth Lundy 21 John Harrar 2 Myles Dread 3 Sam Sessom 22 Jalen Pickett 11 Jaheam Com 14 Jalanni White 23 Dallion Johns Team	ns G G Iwall	Min 36:11 27:44 33:25 33:06 35:10 16:44 12:20	FG M-A 6-14 6-6 3-9 4-12 2-8 1-2 1-1 0-1	3P M-A 2·9 0·0 3·8 0·2 0·3 1·2 0·0 0·0 0·0	M-A 0-0 4-5 0-0 0-1 2-3 0-0 0-0	0R 2 3 1 2 0 0 0 0 0	DR 6 9 3 2 6 1 2 0 0	TOT 8 12 4 3 8 1 2 0 0	2 3 0 3 2 2 2 0	TP 1 14 7 16 0 9 4 8 1 4 2 5 0 2 0 0 0 0	AS 0 1 2 3 4 0 0 1	TO 2 3 2 2 0 1 0 1	ST 0 1 2 1 0 0 0 0	Bloc as 1 0 0 0 0 1 0 1 0 0 1 0 0 0 1 0 0 0 0 0 0 0 0 0 0 0 0 0	ks 0 0 0 0 1 0 0 0	+/- 5 4 5 1 2 10 -9 -3	1 <sup>st</sup> FO% 3PT% FT% 2 <sup>nd</sup> FO% 3PT% FT% GM FO% 3PT% FT%	10-26 2-12 1-2 13-27 4-12 5-7 23-53 6-24 6-9	38.5% 16.7% 50% 48.1% 33.3% 71.4% 43.4% 25.0%
NO. Name 1 Seth Lundy 21 John Harrar 2 Myles Dread 3 Sam Sesson 22 Jalen Pickett 11 Jaheam Com 14 Jalanni White 23 Dallion Johns	ns G G Iwall	Min 36:11 27:44 33:25 33:06 35:10 16:44 12:20	FG M-A 6-14 6-6 3-9 4-12 2-8 1-2 1-1	3P M-A 2·9 0·0 3·8 0·2 0·3 1·2 0·0 0·0 0·0	M-A 0-0 4-5 0-0 0-1 2-3 0-0 0-0	0R 2 3 1 1 2 0 0 0	DR 6 9 3 2 6 1 2 0 0	TOT 8 12 4 3 8 1 2 0 0	2 3 0 0 3 2 2	TP 1 14 7 16 0 9 4 8 1 4 2 5 0 2 0 0 0 0	AS 0 1 2 3 4 0 0 1	TO 2 3 2 2 0 1 0 1 1 1 1 4	ST 0 1 2 1 0 0 0 0 0 4	Bloc ss 1 0 0 0 0 1 0 2	ks 0 0 0 1 0 0 0	+/- -5 4 -5 1 2 -10 -9 -3 -5	1 <sup>st</sup> FO% 3PT% FT% 2 <sup>nd</sup> FO% 3PT% FT% GM FO% 3PT% FT%	10-26 2-12 1-2 13-27 4-12 5-7 23-53 6-24 6-9	38.5% 16.7% 50% 48.1% 33.3% 71.4% 43.4% 25.0% 66.7%
NO. Name 1 Seth Lundy 21 John Harrar 2 Myles Dread 3 Sam Sessom 22 Jalen Pickett 11 Jaheam Com 14 Jalanni White 23 Dallion Johns Team	ns G G Iwall	Min 36:11 27:44 33:25 33:06 35:10 16:44 12:20	FG M-A 6-14 6-6 3-9 4-12 2-8 1-2 1-1 0-1	3P M-A 2·9 0·0 3·8 0·2 0·3 1·2 0·0 0·0 0·0	M-A 0-0 4-5 0-0 0-1 2-3 0-0 0-0	0R 2 3 1 2 0 0 0 0 0	DR 6 9 3 2 6 1 2 0 0	TOT 8 12 4 3 8 1 2 0 0	2 3 0 3 2 2 2 0	TP 1 14 7 16 0 9 4 8 1 4 2 5 0 2 0 0 0 0	AS 0 1 2 3 4 0 0 1	TO 2 3 2 2 0 1 0 1 1 1 1 4	ST 0 1 2 1 0 0 0 0 0 4	Bloc as 1 0 0 0 0 1 0 1 0 0 1 0 0 0 1 0 0 0 0 0 0 0 0 0 0 0 0 0	ks 0 0 0 1 0 0 0	+/- -5 4 -5 1 2 -10 -9 -3 -5	1 <sup>st</sup> FO% 3PT% FT% 2 <sup>nd</sup> FO% 3PT% FT% GM FO% 3PT% FT%	10-26 2-12 1-2 13-27 4-12 5-7 23-53 6-24 6-9	38.5% 16.7% 50% 48.1% 33.3% 71.4% 43.4% 25.0% 66.7%
Seth Lundy     John Harrar     Myles Dread     Sam Sessom     Zalaen Pickett     Jaheam Com     Jahanni White     Za Dallion Johns     Team	ns G G Iwall	Min 36:11 27:44 33:25 33:06 35:10 16:44 12:20	FG M-A 6-14 6-6 3-9 4-12 2-8 1-2 1-1 0-1 23-53	3P M-A 2·9 0·0 3·8 0·2 0·3 1·2 0·0 0·0 6·24	M-A 0-0 4-5 0-0 0-1 2-3 0-0 0-0 0-0 0-0	0R 2 3 1 1 2 0 0 0 0 9	DR 6 9 3 2 6 1 2 0 0 2 9	TOT 8 12 4 3 8 1 2 0 0 38	PF 2 3 0 0 3 2 2 0 12	TP 1 14 7 16 0 9 4 8 1 4 2 5 0 2 0 0 15 58	AS 0 1 2 3 4 0 0 1 1 11	TO 2 3 3 2 2 0 1 1 0 1 1 4 Fech	ST 0 1 2 1 0 0 0 0 0 0 4	Bloc ss 1 0 0 0 1 0 1 0 2 Foul	ks 0 0 0 1 0 0 0 0 1 5 : N	+/- -5 4 -5 1 2 -10 -9 -3 -5	1 <sup>st</sup> FO% 3PT% FT% 2 <sup>nd</sup> FO% 3PT% FT% GM FO% 3PT% FT%	10-26 2-12 1-2 13-27 4-12 5-7 23-53 6-24 6-9	38.5% 16.7% 50% 48.1% 33.3% 71.4% 43.4% 25.0% 66.7%
NO. Name 1 Seth Lundy 21 John Harrar 2 Myles Dread 3 Sam Sesson 22 Jalen Pickett 11 Jaheam Com 14 Jalanni White 23 Dallion Johns Team Totals	ns G mwali son MIAMI	Min 36:11 27:44 33:25 33:06 35:10 16:44 12:20 05:20 PS	FG M-A 6-14 6-6 3-9 4-12 2-8 1-2 1-1 0-1 23-53 U	3P M-A 2·9 0·0 3·8 0·2 0·3 1·2 0·0 0·0 6·24 Point	8-A 0-0 4-5 0-0 0-1 2-3 0-0 0-0 0-0 0-0 0-0 6-9	on 2 3 1 1 2 0 0 0 0 9	DR 6 9 3 2 6 1 2 0 0 2 9	TOT 8 12 4 3 8 1 2 0 0 38	PF 2 3 0 0 3 2 2 0 12 12	TP 1 14 7 16 0 9 4 8 1 4 2 5 0 2 0 0 15 58	AS 0 1 2 3 4 0 0 1 1 11	TO 2 3 2 2 0 1 1 1 1 14 Fech	ST 0 1 2 1 0 0 0 0 0 4 4 erioc	Bloc ts 1 0 0 0 0 0 1 0 0 7 0 1 0 0 7 5 0 1 0 0 1 0 0 1 0 0 1 0 0 0 1 0 0 0 1 1 0 0 0 0 1 1 0 0 0 0 1 1 1 0 0 0 1 0 1 0 0 1 0 1 0 0 1 0 0 1 0 0 1 0 0 1 0 0 0 0 0 0 1 0	ks 0 0 0 0 1 0 0 0 1 5 : N	+/- -5 4 -5 1 2 -10 -9 -3 -5	1 <sup>st</sup> FO% 3PT% FT% 2 <sup>nd</sup> FO% 3PT% FT% GM FO% 3PT% FT%	10-26 2-12 1-2 13-27 4-12 5-7 23-53 6-24 6-9	38.5% 16.7% 50% 48.1% 33.3% 71.4% 43.4% 25.0% 66.7%
NO. Name 1 Seth Lundy 21 John Harrar 2 Myles Dread 3 Sam Sesson 22 Jalen Pickett 11 Jaheam Com 14 Jalenni White 23 Dallon Johns Team Totals Biggest lead	ns G wall on <u>MIAMI</u> 8 (2 <sup>nd</sup> 17:19)	Min 36:11 27:44 33:25 33:06 35:10 16:44 12:20 05:20 05:20 PSI 5 (2 <sup>nd</sup> 1	FG M-A 6-14 6-6 3-9 4-12 2-8 1-2 1-1 0-1 23-53 U 22:14)	3P M-A 2-9 0-0 3-8 0-2 0-3 1-2 0-0 0-0 6-24 Point Turn	8-A 0-0 4-5 0-0 0-1 2-3 0-0 0-0 0-0 0-0 0-0 0-0 0-0 0-0 0-0 0	on 2 3 1 1 2 0 0 0 0 9	DR 6 9 3 2 6 1 2 0 0 0 29	TOT 8 12 4 3 8 1 2 0 0 38 IIAM	PF 2 3 0 0 3 2 2 0 12 12 12	TP 1 14 7 16 0 9 4 8 1 4 2 5 0 2 0 0 15 58 J Pe	AS 0 1 2 3 4 0 0 1 1 11	TO 2 3 3 2 2 0 1 1 0 1 1 4 Fech	ST 0 1 2 1 0 0 0 0 0 4 4 erioc	Bloc ts 1 0 0 0 0 0 1 0 0 7 0 1 0 0 7 5 0 1 0 0 1 0 0 1 0 0 1 0 0 0 1 0 0 0 1 1 0 0 0 0 1 1 0 0 0 0 1 1 1 0 0 0 1 0 1 0 0 1 0 1 0 0 1 0 0 1 0 0 1 0 0 1 0 0 0 0 0 0 1 0	ks 0 0 0 1 0 0 0 0 1 5 : N	+/- -5 4 -5 1 2 -10 -9 -3 -5	1 <sup>st</sup> FO% 3PT% FT% 2 <sup>nd</sup> FO% 3PT% FT% GM FO% 3PT% FT%	10-26 2-12 1-2 13-27 4-12 5-7 23-53 6-24 6-9	38.5% 16.7% 50% 48.1% 33.3% 71.4% 43.4% 25.0% 66.7%
NO. Name 1 Seth Lundy 21 John Harrar 2 Myles Dradi 3 Sam Sesson 22 Jalen Pickett 11 Jaheam Com 14 Jalanni White 23 Dallion Johns Team Totals Biggest lead Best Scoring Run	ms G mwall on 8 (2 <sup>nd</sup> 17:19) 7 (1 <sup>st</sup> 2:09)	Min 36:11 27:44 33:25 33:06 35:10 16:44 12:20 05:20 05:20 PSI 5 (2 <sup>nd</sup> 1 10)2 <sup>nd</sup> 1	FG M-A 6-14 6-6 3-9 4-12 2-8 1-2 1-1 0-1 23-53 U 22:14)	3P M-A 2·9 0·0 3·8 0·2 0·3 1·2 0·0 0·0 0·0 6·24 Point Turn Paint	8-A 0-0 4-5 0-0 0-1 2-3 0-0 0-0 0-0 0-0 6-9	on 2 3 1 1 2 0 0 0 0 0 9 0 9	DR 6 9 3 2 6 1 2 0 0 29	TOT 8 12 4 3 8 1 2 0 0 38 IIAM 8 20	PF 2 3 0 0 3 2 2 0 12 12 12 32 32 32 32 32	TP 1 14 7 16 0 9 4 8 1 4 2 5 0 2 0 0 15 58 J Pe	AS 0 1 2 3 4 0 0 1 1 11	TO 2 3 2 2 0 1 1 14 14 Fech 15	ST 0 1 2 1 0 0 0 0 0 4 4 erioc	Bloc ss 1 0 0 0 0 1 0 1 0 Foul sco d T	ks 0 0 0 0 1 0 0 0 1 5 : N	+/- -5 4 -5 1 2 -10 -9 -3 -5	1 <sup>st</sup> FO% 3PT% FT% 2 <sup>nd</sup> FO% 3PT% FT% GM FO% 3PT% FT%	10-26 2-12 1-2 13-27 4-12 5-7 23-53 6-24 6-9	38.5% 16.7% 50% 48.1% 33.3% 71.4% 43.4% 25.0% 66.7%
NO. Name 1 Seth Lundy 21 John Harrar 2 Myles Dread 3 Sam Sesson 22 Jalen Pickett 11 Jaheam Com 14 Jalenni White 23 Dallon Johns Team Totals Biggest lead	ns G wall on <u>MIAMI</u> 8 (2 <sup>nd</sup> 17:19) 7(1 <sup>st</sup> 2:09)	Min 36:11 27:44 33:25 33:06 35:10 16:44 12:20 05:20 05:20 PSI 5 (2 <sup>nd</sup> 1 10)2 <sup>nd</sup> 1	FG M-A 6-14 6-6 3-9 4-12 2-8 1-2 1-1 0-1 23-53 U 22:14)	3P M-A 2-9 0-0 3-8 0-2 0-3 1-2 0-0 0-0 6-24 Point Turn	8-A 0-0 4-5 0-0 0-1 2-3 0-0 0-0 0-0 0-0 0-0 0-0 0-0 0-0 0-0 0	on 2 3 1 1 2 0 0 0 0 0 9 9 sm	DR 6 9 3 2 6 1 2 0 0 29	TOT 8 12 4 3 8 1 2 0 0 38 1 1 2 0 0 38 1 1 38 1 2 0 0 38 1 38 1 2 0 0 38 1 38 1 2 1 1 1 1 1 1 1 1 1 1 1 1 1	PF 2 3 0 0 3 2 2 0 12 12 12 12 32 7	TP TF	AS 0 1 2 3 4 0 1 1 1 1 1 1 1 1 1 1 1 1 1 1 1 1 1 1	TO 2 3 2 2 0 1 0 1 14 Fech 12 2 2 1 1 2 2 1 1 2 2 1 1 1 2 2 2 1 1 1 2 2 2 1 1 1 2 2 2 2 2 1 1 1 2 2 2 2 2 2 2 2 2 2 2 2 2	ST 0 1 2 1 0 0 0 0 0 4 erioc t 2 3	Bloc ps 1 0 0 0 0 0 1 0 0 1 0 0 1 0 0 1 0 0 0 1 0 0 0 1 0 0 0 1 0 0 0 1 0 0 0 0 0 0 0 1 0 0 0 0 0 0 0 0 0 0 0 0 0	ks 0 0 0 1 0 0 0 1 0 0 0 1 5 N 5 3	+/- -5 4 -5 1 2 -10 -9 -3 -5	1 <sup>st</sup> FO% 3PT% FT% 2 <sup>nd</sup> FO% 3PT% FT% GM FO% 3PT% FT%	10-26 2-12 1-2 13-27 4-12 5-7 23-53 6-24 6-9	38.5% 16.7% 50% 48.1% 33.3% 71.4% 43.4% 25.0% 66.7%
NO. Name 1 Seth Lundy 21 John Harrar 2 Myles Draad 3 Sam Sesson 22 Jalen Pickett 11 Jaheam Com 14 Jalanni White 23 Dallon Johns Team Totals Biggest lead Best Scoring Run Lead Changes	ns G wall on <u>MIAMI</u> 8 (2 <sup>nd</sup> 17:19) 7(1 <sup>st</sup> 2:09)	Min 36:11 27:44 33:25 33:06 35:10 16:44 12:20 05:20 PSI 5 (2 <sup>nd</sup> 1 10)2 <sup>nd</sup> 1	FG B-A 6-14 6-6 3-9 4-12 2-8 1-2 1-1 0-1 23-53 U 2:14) 14:05)	3P M-A 2·9 0·0 3·8 0·2 0·3 1·2 0·0 0·0 6·24 Point Turn Paint Seco	M-A 0-0 4-5 0-0 0-1 2-3 0-0 0-1 2-3 0-0 0-0 0-0 0-0 0-0 0-0 0-0 0-0 0-0 0	on 2 3 1 1 2 0 0 0 0 0 9 9 sm	DR 6 9 3 2 6 1 2 0 0 29	TOT 8 12 4 3 8 12 4 3 8 12 0 0 38 10 38 10 12 12 12 12 12 12 12 12 12 12	PF 2 3 0 0 3 2 2 0 12 12 12 32 32 32 32 32	TP TF	AS 0 1 2 3 4 0 1 1 11 11	TO 2 3 2 2 0 1 1 14 14 Fech 15	ST 0 1 2 1 0 0 0 0 0 4 erioc t 2 3	Bloc ps 1 0 0 0 0 0 1 0 0 1 0 0 1 0 0 1 0 0 0 1 0 0 0 1 0 0 0 1 0 0 0 1 0 0 0 0 0 0 0 1 0 0 0 0 0 0 0 0 0 0 0 0 0	ks 0 0 0 1 0 0 0 0 1 0 0 0 1 0 0 0 0 0 0	+/- -5 4 -5 1 2 -10 -9 -3 -5	1 <sup>st</sup> FO% 3PT% FT% 2 <sup>nd</sup> FO% 3PT% FT% GM FO% 3PT% FT%	10-26 2-12 1-2 13-27 4-12 5-7 23-53 6-24 6-9	38.5% 16.7% 50% 48.1% 33.3% 71.4% 43.4% 25.0% 66.7%

Min F 25:3 F 35:5 G 24:1 G 32:2 G 33:1 02:1 19:4	3 3-6 4 6-14 0 2-5 3 3-9 3 6-11	3P M-A 2-4	FT M-A 2-2 5-5	204 R/	21 Wa		lecter	, Cors	al Gal aal	ikes		om			vington	Jr., Mike Rober	s, Clareno	ance: 3,3 e Armstri
Min F 25:3 F 35:5 G 24:1 G 32:2 G 33:1 02:1 19:4	FG M-A 3 3-6 4 6-14 0 2-5 3 3-9 3 6-11	3P M-A 2-4 0-4	FT M-A 2-2	Rion	2021-	22 Me	vis De	sket	sal			om			vington		s, Clareno	e Annetr
Min F 25:3 F 35:5 G 24:1 G 32:2 G 33:1 02:1 19:4	FG M-A 3 3-6 4 6-14 0 2-5 3 3-9 3 6-11	3P M-A 2-4 0-4	M-A 2-2	OR	abou	nds						om			vington			
Min F 25:3 F 35:5 G 24:1 G 32:2 G 33:1 02:1 19:4	FG M-A 3 3-6 4 6-14 0 2-5 3 3-9 3 6-11	3P M-A 2-4 0-4	M-A 2-2	OR			Fo	uls			_	ons			rington			
Min F 25:3 F 35:5 G 24:1 G 32:2 G 33:1 02:1 19:4	FG M-A 3 3-6 4 6-14 0 2-5 3 3-9 3 6-11	3P M-A 2-4 0-4	M-A 2-2	OR			Fo	uls		_	-	_			-			
F 25:3 F 35:5 G 24:1 G 32:3 G 33:1 02:1 23:1 19:4	M-A 3 3-6 4 6-14 0 2-5 3 3-9 3 6-11	M-A 2-4 0-4	M-A 2-2	OR													na By Pe	
F 25:3 F 35:5 G 24:1 G 32:3 G 33:1 02:1 23:1 19:4	3 3-6 4 6-14 0 2-5 3 3-9 3 6-11	2.4	2.2				PF	_	TP	AS	то	ST	Blo	CKS DA	+/-	sat FO%	14-29	48.3
F 35:5 G 24:1 G 32:3 G 33:1 02:1 23:1 19:4	4 6-14 0 2-5 3 3-9 3 6-11	0-4			3	4	4	1	10	Ő.	4	1	0	0	.5	SPT%	7.12	58.3
G 24:1 G 32:3 G 33:1 02:1 23:1 19:4	0 2-5 3 3-9 3 6-11			1	6	7	2	5	18	2	2	1	0	1	-5	ET%	5-6	58.J 83.3
G 32:3 G 33:1 02:1 23:1 19:4	3 3-9 3 6-11		0.0	0	1	1	2	0	6	4	3	0	0	0	4	and FOX	13.27	48.1
G 33:1 02:1 23:1 19:4	3 6-11	1.4	0.0	1	4	5	1	1	7	1	3	2	0	1	-3	2*** PG% 3PT%	2.9	48.1
02:1 23:1 19:4		1.1	2.4	2	7	9	3	6	15	5	5	1	0	3	0	ET%	7.8	87.5
19:4		0.0	0.0	1	Ó	1	1	0	0	0	1	0	0	0	o	GM FG%	27.58	48.2
19:4		3.4	2.2	0	2	2	4	1	15	0	0	0	0	0	-11	SPT%	9.21	40.2
		0.0	0.0	4	2	6	0	0	4	4	1	0	0	1	.4	ET%	12.14	85.7
03:2	0.0	0.0	0.0	0	0	0	1	0	0	0	0	0	0	0	-1	Deed	Ball Rebo	and as it
				3	1	4	Ľ	5	0	-	2	~	-		- <u>-</u>	Dead	wan riebo	nurndit: 1
	27.54	9-21	12-14		26	39	18	14	75	16	18	5	0	6	-5			
	21-56	521	12-14		20	00	10	14	15									
											ecnn	cai	Fou	ISC:N	UNE			
_			-	-			-		-	-	-	-	-		_			
									TP	AS	то	ST			+/-			
									_	_		_						40.0
																		41.7
																		60.0
																		46.2
																		46.2
																		40.1
																		40.1
		0.0	0.0										1					88.2
						1												
																Dead	pai riebo	iunda: 0
		1 0.0	1.474			3	ť	-	0	1	0	ŕ						
	27.55	11.2	1 15 15				10	10		10		7		0	5			
	LA/100	quise	10.0	1.5	• 1/	21	1.12	10	1.30									
	_										runn	cal	rdu	IQC:N	UNE			
		Points	from	Т	CLE	MIA		Dari	od P	D.	wind	<u> </u>	vin					
7 (2 <sup>nd</sup>	0:05)	Turno	vers		10	21	1	- 40						4				
12(2 <sup>nd</sup>	2.29)	Paint			36		1		-			-		-				
1		Secon	d Chan	ce	18	3	1	CL	E	40	35	1	75	1				
		Fast R																
3					3	8		ML		34	46	+	ສກ	-				
	Min F 30.00 G 30.33 G 34.44 G 34.59 G 37.59 02.44 07.33 08.43 09:13 03.20 Min 0.32 0.32 0.32 0.32 0.32 0.32 0.32 0.32	Min         FG           F         30:03         6-10           G         30:34         3-9           G         34:40         3-9           G         37:56         5-12           02:48         0.00         07:38           1.1         08:42         1-2           09:12         3-5         03:28           09:12         3-5         03:28           10         7.12 <sup>rd</sup> 0.00           12(2 <sup>rd</sup> 2.29)         12(2 <sup>rd</sup>	Min         us.         tex.           53003         6-10         4.7           6         3004         3.9         1.4           G         3.43         3.9         1.4           G         3.44         3.9         1.3           G         3.43         5.7         3.5           G         3.56         5-12         1.3           G         3.26         5-12         1.3           0.6342         1.2         0.0         0.0           0.512         3.5         0.2         0.0           0.528         0.0         0.0         0.52           27.55         11.2         1.1           MIA         7 (2 <sup>rd</sup> 0.05)         Points           7 (2 <sup>rd</sup> 0.05)         Turmoon         Turmoon           12(2 <sup>rd</sup> 2.9.5)         Points	FG         3P         FG         3P         Istan         Max         Max <thmax< th=""> <thmax< th=""> <thmax< th=""></thmax<></thmax<></thmax<>	Mn         wash         app         pr         st         ash         o           F         300.0         610         4.7         2.2         3.6         0.4         3.6         0.4         3.6         0.4         3.6         0.4         3.6         0.4         3.6         0.4         3.6         0.4         3.6         0.4         3.6         0.4         3.6         0.4         3.6         0.7         3.5         0.0         0.7         3.5         0.0         0.7         3.5         0.0         0.7         3.5         0.0         0.7         3.5         0.0         0.7         3.5         0.0         0.7         3.5         0.0         0.2         0.7         3.5         0.0         0.2         0.7         3.5         0.0         0.2	Image         P         P         P         P           Image         a.s.         c.c.         a.c.         c.c.         c.c.	$\begin{tabular}{ c c c c c c c c c c c c c c c c c c c$	m         FG         3P         T         Results in a second p in the interval of a second p in	$\begin{tabular}{ c c c c c c c c c c c c c c c c c c c$	$ \begin{array}{ c c c c c c c c c c c c c c c c c c c$	Booted 31-05         FT         Rebound         Fourier         Fourier <t< td=""><td><math display="block">\begin{array}{c c c c c c c c c c c c c c c c c c c </math></td><td><math display="block">\begin{tabular}{ c c c c c c c c c c c c c c c c c c c</math></td><td><math display="block">\begin{tabular}{ c c c c c c c c c c c c c c c c c c c</math></td><td></td><td><math display="block"> \begin{array}{ c c c c c c c c c c c c c c c c c c c</math></td><td><math display="block"> \begin{array}{ c c c c c c c c c c c c c c c c c c c</math></td><td><math display="block"> \begin{array}{ c c c c c c c c c c c c c c c c c c c</math></td></t<>	$\begin{array}{c c c c c c c c c c c c c c c c c c c $	$\begin{tabular}{ c c c c c c c c c c c c c c c c c c c$	$\begin{tabular}{ c c c c c c c c c c c c c c c c c c c$		$ \begin{array}{ c c c c c c c c c c c c c c c c c c c$	$ \begin{array}{ c c c c c c c c c c c c c c c c c c c$	$ \begin{array}{ c c c c c c c c c c c c c c c c c c c$

-			_				_	05	ial Da	ske D	all D	14 54	DC6 -	Final	_	_	_	_	_	_			INC 7 SUPP
								L L	psco	omb	at I	Miar	ni (F	L)									ration: 1.5
3.20	24							120	821 V					ables -								Attend	lance: 2,75
									202	-22 M	at's	Baske	thal										
																	0	ficia	a: Jam	ie Luck	ie, Ted Vz	lectine, R <sub>1</sub>	an Sassan
Lipsc	omb - 59			Rec	ord: 5			_			_		_				_		_	-			
					FG	3P	FT		bou		Fo		ΤР	AS	то	ST	Blo		+/-			ng By Pe	
	Name			Min	M-A	M-A	M-A		DR		PF			-	-	-	89	84		145		10-29	34.5%
13	Parker Hazer		F		2-4	0-1	2.2	3	4	7	1	1	6	1	2	0	0	0	-18	u l	3PT%	3-12	25.0%
41	Jacob Ognac	evic	F	24:52	3-11	1-3	1-2	1	5	6	0	2	8	1	2	0	0	2	-13	u l	FT%	3-3	100%
00	KJ Johnson		G	23:15	3.9	0-2	3-3	0	2	2	2	1	9	5	3	0	0	2	-3	200	FG%	13-33	39.4%
1	Greg Jones		G	27:01	2.7	2-5	0-0	0	4	4	1	1	6	0	1	0	0	1	-16	i I	3PT%	4-16	25.0%
2	Wil Pruitt		G	25:48	1.7	0-4	0-0	1	3	4	0	4	2	2	0	з	0	1	-8	i I	FT%	3-6	50%
11	Quincy Clark			19:34	4-10	1-5	0-0	1	1	2	1	1	9	3	2	2	1	1	-11	GN	FG%	23-62	37.1%
35	Grant Asman			12:51	2-3	0-1	0-0	0	2	2	0	0	4	1	2	0	2	0	-6	u E	3PT%	7-28	25.0%
5	Kaleb Colema	ın		19:26	5.9	2.5	0.2	2	0	2	1	1	12	0	2	0	0	1	-7	u l	FT%	6-9	68.7%
4	Tanner Shulm	ian		18:45	1.2	1-2	0-0	0	2	2	0	1	3	0	0	0	0	0	-3		Dead	Ial Reb:	unds: 2, 1
Tear	1							1	2	3			0		1								
Tota	a				23-62	7.28	6-9	9	25	34	6	12	59	13	15	5	3	8	-17				
									-	-	-				inche	aloal	Eou	ler th	ONE				
	(FL) - 76				ord: 7											iii cu			One				
Mart	(FL) - 76		_	Public	EG	38	FT	1 -	hou		1-	elu	-	r –	r –	<u> </u>	1	cks	1	r —		to By Pr	
	Name			Min	M-A	M-A	M-A			TOT		FD	TP	AS	то	ST	0.0	RA	+/-	- 11		16-30	53.3%
21	Sam Waarde		F		1.4	0.2	0.0	- Ch	3	4	0	1	2	1	2	1	0	0	8	· 1'''	3PT%	2.9	22.2%
2	Isaiah Wong	eong.	à	32-34	9.13	1.4	1.2	0	3	3	3	1	20	0	1	2	1	1	15	u l	FT%	1.1	100%
3	Charlie Moore		G	29:08	4.12	0.3	0.0	0	6	6	1	2	8	4	2	ò	0	1	13	1	FON.	17.34	50.0%
11	Jordan Miler		G	34:14	5.9	0.2	2.2	0	7	7	1	0	12	2	0	5	3	0	20	2**	3PT%	4-11	36.4%
23	Kameron Mcl		G	31:02	12.19	4.7	1.1	0	2	2	1	2	29	3	2	0	3	0	13	i I	BT%	3.4	75%
1	Anthony Walk		G	09:00	0.0	0.0	0.0	0	1	1	3	6	0	2	1	1	0	0	3		FIN IFON	31.64	
14	Bodney Miller			00:49	0.0	0.0	0.0	0	0	0	0	0	0	0	0	0	0	0	1	GN	3PT%	53-64 6-20	51.6%
22	Deng Gak	01.		03:46	0.0	0.0	0.0	0	0	0	0	0	0	0	0	1	1	0	-3	u l	ETS	4.5	80.0%
55	Wooga Popla			15:23	2.5	1.2	0.0	2	3	5	1	0	5	4	1	1	0	1	.2				
4	Bensley Jose			18:58	0.2	0.0	0.0	1	3	4	2	0	0	2	1	0	0	0	16		Lead	uas Aebo	ounde: 2, 0
10	Filippos Gkoo			00:32	0.0	0.0	0.0	0	0	0	0	0	0	0	0	0	0	0	10				
	Thomas Oost			00:32	0.0	0.0	0.0	0	0	0	0	0	0	0	0	0	0	0	0				
Tear		anuroith.	-	00:32	0.0	0.0	0.0	0	3	3	0	3	0	0	0	10	0	0	1.3	r			
Tota					33-64	6-20	4-5	4	31	35	12	6	76	18	10		8	3	17	r			
1012	19		_		33-64	0-20	4-5	4	31	35	12	ő	76			ш							
														т	echr	nical	Fou	ls::N	ONE				
		LIP	17	MIA	E I	oints !	trom	_	LIP	M		-						-					
Bigg	est lead	3 (1 <sup>st</sup> 6:39)	19	(2 <sup>nd</sup> 6:		urnov		-	13	1		Pe	riod	by P				2					
Rest	Scoring Run	5(2 <sup>nd</sup> 5:35)		4(1# 1:1		urnov aint	ers		13	4		L		1st	2n	4	TOT	-					
	Changes	-4× (0.30)	6	ND CLU		econd	0.		30			L	IP	26	33		59	1					
	s Tied		3			econo ast Br		nce	18		2	F			-	_		-					
	with Lead	03:18	<u> </u>	33:11			CURS	_	28			N	IIA	35	41		76						
1 mg	with Lead	03:18	1	33:11	1 1	ench			28	1.5	2	1			1			1					

NC	244						Mia 2/12/2	mi (I	FL) a	at For Denter, B	dha	m NY	am						Game D	uration: 1:54 dance: 6,978
_	ii (FL) - 72			cord- 8											٥	fficials	: Ron C	iroover, Claren	ce Armstro	ing, Sean Hul
	. Name		Min	FG M-A	3P M-A	FT M-A		DOUR 1		Fouls		AS	то	ST	Blo	ocks	+/-	Shoot 181 FG%	ing By P 13-28	veriod 46.4%
21	Sam Waardenb	oura F	27:06	0.2	0.0	0.0	4	1	5	3 3	0	1	2	0	0	1	6	3PT%	4-8	50.0%
2	Isaiah Wong	G	37:28	6-15	2.5	3.5	0	7	7	1 3	17	2	2	0	0	3	12	FT%	5-8	62.5%
з	Charlie Moore	G	37:42	7-13	2.6	2.2	0	7	7	1 3	18	2	0	3	0	0	14	2nd FG%	13-31	41.9%
	Jordan Miller	G		2.6	1-1	3-4	2	7	9	1 2	8	1	1	0	0	1	13	3PT%	1-8	12.5%
	Kameron McGi	usty G	28:10	6-12	0.3	3-3	0	4	4	4 2	15	1	3	0	0	0	2	FT%	10-11	90.9%
	Deng Gak		05:58	0-1	0-0	2.2	2	2	4	2 1	2	0	0	0	0	0	6	GM FG%	26-59	44.1%
1	Anthony Walke		08:53	3-7	0-0	2-3	1	1	2	3 2	8	0	2	1	0	2	-10	3PT%	5-16	31.3%
4	Bensley Joseph	h	06:06	0.0	0.0	0.0	0	0	0	0 0	0	1	1	0	0	0	-6	FT%	15-19	78.9%
55 Tear	Wooga Poplar		12:50	23	0-1	0-0	1	1	1	0 1	4	U	0	0	U	0	-1	Dead	Ball Reb	ounds: 1, 0
					-	-									-					
Tota	uis			26-59	5-16	15-19	10	31	41	15 17		8	11	4	0	7	6 18:01			
Ford	ham - 66		Re	cord: 7-	-5 3P	FT	Pol	bour	de	Fouls		-		-	Pk	ndks	_	Shoot	on Pr D	under d
NO.	Name		Min	M-A	M-A	M-A		DR 1		PF FC		AS	то	ST			+/-	1 <sup>st</sup> FG%	14-29	48.3%
NO. 1	Name Chuba Ohams	F	Min 29:27	M-A 6-6	M-A 0-0	M-A 3-4						AS 0	<b>TO</b> 3	ST 0			+/• •2	1 <sup>st</sup> FG% 3PT%		
1	Chuba Ohams Darius Quisent	berry G	29:27 36:40	6-6 4-15	0-0 2-11	3-4 2-3	0R 2 0	0R 1	тот 6 5	PF FC 3 3 2 2	15 12	0	3	0	85	88 0 0	-2 -6		14-29	48.3%
1 3 5	Chuba Ohams Darius Quisent Antonio Daye,	Jr. G	29:27 36:40 37:46	6-6 4-15 4-11	0-0 2-11 1-6	3-4 2-3 4-4	0R 2 0 1	4 5 4	тот 6 5 5	PF FE 3 3 2 2 2 7	15 12 13	0	3 0 4	0 1 0	85 3 0 1	8A 0 0	-2 -6	3PT%	14-29 4-17	48.3% 23.5%
1 3 5 10	Chuba Ohams Darius Quisent Antonio Daye, - Kyle Rose	Jr. G	29:27 36:40 37:46 17:50	6-6 4-15 4-11 1-6	0-0 2-11 1-6 1-5	3-4 2-3 4-4 0-0	0R 2 0 1 0	4 5 4 1	6 5 5	PF FC 3 3 2 2 2 7 4 0	15 12 13 3	0 0 6 1	3 0 4 0	0 1 0 0	as 3 0 1 0	84 0 0 0	2 6 1	3PT% FT% 2 <sup>nd</sup> FG% 3PT%	14-29 4-17 5-7 9-31 4-21	48.3% 23.5% 71.4% 29.0%
1 3 5 10 24	Chuba Ohams Darius Quisent Antonio Daye, - Kyle Rose Antrell Charlton	berry G Jr. G I G	29:27 36:40 37:46 17:50 37:12	6-6 4-15 4-11 1-6 3-12	0-0 2-11 1-6 1-5 1-8	34 23 44 00 00	0R 2 0 1 0 2	4 5 4 1 7	6 5 5 1 9	PF FE 3 3 2 2 2 7 4 0 4 0	15 12 13 3 7	0 0 6 1 3	3 0 4 0 0	0 1 0 0	85 3 0 1 0 0	AB 0 0 0 0	2 6 5 1	3PT% FT% 2 <sup>nd</sup> FG% 3PT% FT%	14-29 4-17 5-7 9-31 4-21 7-7	48.3% 23.5% 71.4% 29.0% 19.0%
1 3 5 10 24 21	Chuba Ohams Darius Quisent Antonio Daye, - Kyle Rose Antrell Charlton Josh Colon-Na	Jr. G Jr. G I G varro	29:27 36:40 37:46 17:50 37:12 12:28	6-6 4-15 4-11 1-6 3-12 2-4	0-0 2-11 1-6 1-5 1-8 0-2	34 23 44 00 00 33	08 2 0 1 0 2 1	4 5 4 1 7	6 5 5 1 9 2	PF FE 3 3 2 2 2 7 4 0 4 0 0 2	15 12 13 3 7 7	0 6 1 3 1	3 0 4 0 0	0 1 0 1 1 0	85 3 0 1 0 0 0 0	AB 0 0 0 0 0 0	2 6 6 1 14 2	3PT% FT% 2 <sup>nd</sup> FG% 3PT% FT% GM FG%	14-29 4-17 5-7 9-31 4-21 7-7 23-60	48.3% 23.5% 71.4% 29.0% 19.0% 100% 38.3%
1 3 5 10 24 21 30	Chuba Ohams Darlus Quisent Antonio Daye, - Kyle Rose Antrell Charlton Josh Colon-Na Abdou Tsimbila	berry G Jr. G I G Varro	29:27 36:40 37:46 17:50 37:12 12:28 05:50	6-6 4-15 4-11 1-6 3-12 2-4 0-0	0-0 2-11 1-6 1-5 1-8 0-2 0-0	34 23 44 00 00 33 00	0R 2 0 1 0 2 1 0	4 5 4 1 7 1	6 5 5 1 9 2	PF FE 3 3 2 2 2 7 4 0 4 0 0 2 1 0	15 12 13 3 7 7 0	0 6 1 3 1 0	3 0 4 0 0 0 1	0 1 0 1 1 0 0	85 3 0 1 0 0 0 2	A4 0 0 0 0 0 0 0 0 0 0 0 0 0 0 0 0 0 0 0	2661426	3PT% FT% 2 <sup>nd</sup> FG% 3PT% FT% GM FG% 3PT%	14-29 4-17 5-7 9-31 4-21 7-7 23-60 8-38	48.3% 23.5% 71.4% 29.0% 19.0% 100% 38.3% 21.1%
1 3 5 10 24 21 30 0	Chuba Ohams Darius Quisent Antonio Daye, « Kyle Rose Antrell Charlton Josh Colon-Na Abdou Tsimbila Kam'Ron Cunn	berry G Jr. G I G Varro	29:27 36:40 37:46 17:50 37:12 12:28 05:50 13:25	6-6 4-15 4-11 1-6 3-12 2-4 0-0 3-5	0-0 2-11 1-6 1-5 1-8 0-2 0-0 3-5	34 23 44 00 00 33 30 00 00	0R 2 0 1 2 1 0 2 1 0 0	4 5 4 1 7 1 1 1	6 5 5 1 9 2 1	PF FC 3 3 2 2 2 7 4 0 4 0 0 2 1 0 0 0	15 12 13 3 7 7 9	0 6 1 3 1 0 0	3 0 4 0 0 1 0	0 1 0 1 0 1 0 1 0	85 3 0 1 0 0 0 2 0	A4 0 0 0 0 0 0 0 0 0 0 0 0 0 0 0 0 0 0 0	26614264	3PT% FT% 2 <sup>nd</sup> FG% 3PT% FT% GM FG% 3PT% FT%	14-29 4-17 5-7 9-31 4-21 7-7 23-60 8-38 12-14	48.3% 23.5% 71.4% 29.0% 19.0% 100% 38.3% 21.1% 85.7%
1 3 5 10 24 21 30 0 23	Chuba Ohams Darlus Quisent Antonio Daye, . Kyle Rose Antrell Charlton Josh Colon-Nar Abdou Tsimbila Kam'Ron Cunn Patrick Kelly	berry G Jr. G G I G varro I lingham	29:27 36:40 37:46 17:50 37:12 12:28 05:50 13:25 04:47	6-6 4-15 4-11 1-6 3-12 2-4 0-0	0-0 2-11 1-6 1-5 1-8 0-2 0-0	34 23 44 00 00 33 00	OR 2 0 1 0 2 1 0 0 0 0	4 5 4 1 7 1	6 5 5 1 9 2	PF FE 3 3 2 2 2 7 4 0 4 0 0 2 1 0	TP 15 12 13 3 7 7 0 9 0	0 6 1 3 1 0	3 0 4 0 0 0 1	0 1 0 1 1 0 0	85 3 0 1 0 0 0 2	A4 0 0 0 0 0 0 0 0 0 0 0 0 0 0 0 0 0 0 0	2661426	3PT% FT% 2 <sup>nd</sup> FG% 3PT% FT% GM FG% 3PT% FT%	14-29 4-17 5-7 9-31 4-21 7-7 23-60 8-38 12-14	48.3% 23.5% 71.4% 29.0% 19.0% 100% 38.3% 21.1%
1 3 5 10 24 21 30 0 23	Chuba Ohams Darius Quisent Antonio Daye, . Kyle Rose Antrell Charlton Josh Colon-Nar Abdou Tsimbila Kam'Ron Cunn Patrick Kelly Ahmad Harriso	berry G Jr. G G I G varro I lingham	29:27 36:40 37:46 17:50 37:12 12:28 05:50 13:25	6-6 4-15 4-11 1-6 3-12 2-4 0-0 3-5 0-1	0-0 2-11 1-6 1-5 1-8 0-2 0-0 3-5 0-1	34 23 44 00 00 33 00 00 00 00	0R 2 0 1 2 1 0 2 1 0 0	4 5 4 1 7 1 1 1	6 5 5 1 9 2 1 1 1	PF FC 3 3 2 2 2 7 4 0 4 0 0 2 1 0 0 0 0 0	15 12 13 3 7 7 9	0 6 1 3 1 0 0	3 0 4 0 0 1 0	0 1 0 1 0 1 0 1 0	85 3 0 1 0 0 0 2 0	A4 0 0 0 0 0 0 0 0 0 0 0 0 0 0 0 0 0 0 0	266142646	3PT% FT% 2 <sup>nd</sup> FG% 3PT% FT% GM FG% 3PT% FT%	14-29 4-17 5-7 9-31 4-21 7-7 23-60 8-38 12-14	48.3% 23.5% 71.4% 29.0% 19.0% 100% 38.3% 21.1% 85.7%
1 3 5 10 24 21 30 0 23 50 Tear	Chuba Ohams Darlus Quisent Antonio Daye, - Kyle Rose Antrell Charlton Josh Colon-Nar Abdou Tsimbila Kam'Ron Cunn Patrick Kelly Ahmad Harriso m	berry G Jr. G G I G varro I lingham	29:27 36:40 37:46 17:50 37:12 12:28 05:50 13:25 04:47	6-6 4-15 4-11 1-6 3-12 2-4 0-0 3-5 0-1 0-0	0.0 2.11 1.6 1.5 1.8 0.2 0.0 3.5 0.1 0.0	34 23 44 00 00 33 00 00 00 00 00	OR 2 0 1 0 2 1 0 0 0 0 0 0 0	DR 1 5 4 1 7 1 1 1 1 1 1 0	6 5 5 1 9 2 1 1 1	PF FC 3 3 2 2 2 7 4 0 4 0 0 2 1 0 0 0 0 0	TP 15 12 13 3 7 7 0 9 0 0 0 0	0 6 1 3 1 0 0 0	3 4 0 0 1 0 1 0 1	0 1 0 1 0 1 0 1 0	85 3 0 1 0 0 0 2 0	A4 0 0 0 0 0 0 0 0 0 0 0 0 0 0 0 0 0 0 0	266142646	3PT% FT% 2 <sup>nd</sup> FG% 3PT% FT% GM FG% 3PT% FT%	14-29 4-17 5-7 9-31 4-21 7-7 23-60 8-38 12-14	48.3% 23.5% 71.4% 29.0% 19.0% 100% 38.3% 21.1% 85.7%
1 3 5 10 24 21 30 0 23 50	Chuba Ohams Darlus Quisent Antonio Daye, - Kyle Rose Antrell Charlton Josh Colon-Nar Abdou Tsimbila Kam'Ron Cunn Patrick Kelly Ahmad Harriso m	berry G Jr. G G I G varro I lingham	29:27 36:40 37:46 17:50 37:12 12:28 05:50 13:25 04:47	6-6 4-15 4-11 1-6 3-12 2-4 0-0 3-5 0-1 0-0	0.0 2.11 1.6 1.5 1.8 0.2 0.0 3.5 0.1 0.0	34 23 44 00 00 33 00 00 00 00	OR 2 0 1 0 2 1 0 0 0 0 0 0 0	DR 1 5 4 1 7 1 1 1 1 1 1 0	6 5 5 1 9 2 1 1 1 0	PF FC 3 3 2 2 2 7 4 0 4 0 0 2 1 0 0 0 1 0	TP 15 12 13 3 7 7 0 9 0 0 0 0	0 6 1 3 1 0 0 0 0	3 0 4 0 0 1 0 1 2 11	0 1 0 1 0 1 0 1 0 1 0 1 4	as 3 0 1 0 0 2 0 0 1 7		2661426465	3PT% FT% 2 <sup>nd</sup> FG% 3PT% FT% GM FG% 3PT% FT%	14-29 4-17 5-7 9-31 4-21 7-7 23-60 8-38 12-14	48.3% 23.5% 71.4% 29.0% 19.0% 100% 38.3% 21.1% 85.7%
1 3 5 10 24 21 30 0 23 50 Tear	Chuba Ohams Darlus Quisent Antonio Daye, - Kyle Rose Antrell Charlton Josh Colon-Nar Abdou Tsimbila Kam'Ron Cunn Patrick Kelly Ahmad Harriso m	berry G Jr. G G I G varro I lingham	29:27 36:40 37:46 17:50 37:12 12:28 05:50 13:25 04:47	6-6 4-15 4-11 1-6 3-12 2-4 0-0 3-5 0-1 0-0 23-60	0.0 2-11 1-6 1-5 1-8 0-2 0-0 3-5 0-1 0-0 8-38	3-4 2-3 4-4 0-0 0-0 3-3 0-0 0-0 0-0 0-0 0-0 12-14	OR 2 0 1 0 2 1 0 0 0 0 0 0 0 0 0 6	DR 1 4 5 4 1 7 1 1 1 1 1 1 1 26	00T 6 5 5 1 9 2 1 1 1 1 1 0 32	PF FC 3 3 2 2 2 7 4 0 4 0 0 2 1 0 0 0 1 0 17 14	TP 15 12 13 3 7 7 0 9 0 0 0 0 0 0 66	0 6 1 3 1 0 0 0 0 0 0	3 0 4 0 0 1 0 1 2 11 2 11	0 1 0 1 0 1 0 1 0 1 4	as 3 0 1 0 0 2 0 0 1 7 Fou	0 0 0 0 0 0 0 0 0 0 0 0 0 0 0 0 0 0 0	2 6 14 2 6 4 5 0 0 0	3PT% FT% 2 <sup>nd</sup> FG% 3PT% FT% GM FG% 3PT% FT%	14-29 4-17 5-7 9-31 4-21 7-7 23-60 8-38 12-14	48.3% 23.5% 71.4% 29.0% 19.0% 100% 38.3% 21.1% 85.7%
1 3 5 10 24 21 30 0 23 50 Tear Tota	Chuba Ohams Darlus Quieenk Antonio Daye, . Kyle Rose Antrel Chartton Josh Colon-Na Josh Colon-Na Josh Colon-Na Josh Colon-Na Abdou Tsimbila Kam'Bon Cunn Patrick Kelly Ahmad Harriso m Iss	berry G Jr. G U G varro L ingham n MIA	29:27 36:40 37:46 17:50 37:12 12:28 05:50 13:25 04:47 04:35	6-6 4-15 4-11 1-6 3-12 2-4 0-0 3-5 0-1 0-0 23-60 RD	0-0 2-11 1-6 1-5 1-8 0-2 0-0 3-5 0-1 0-0 8-38 8-38	3-4 2-3 4-4 0-0 0-0 3-3 0-0 0-0 0-0 0-0 0-0 12-14	OR 2 0 1 0 2 1 0 0 0 0 0 0 0 0 0 0 0 0	DR 1 4 5 4 1 7 1 1 1 1 1 0 26 MI	A F	PF FE 3 3 2 2 2 7 4 0 4 0 0 2 1 0 0 0 0 0 1 0 17 14 ORD	TP 15 12 13 3 7 7 0 9 0 0 0 0 0 0 66	0 6 1 3 1 0 0 0 0 0 0	3 0 4 0 0 1 0 1 2 11 2 11 2 0 1 2 11 2 0 0 1 2 11 2 0 0 0 1 2 11 11 2 11 11 11 11 11 11 11 11 11	0 1 0 1 0 1 0 1 0 1 1 4 4	85 3 0 1 0 0 0 2 0 0 1 7 Fou	0 0 0 0 0 0 0 0 0 0 0 0 0 0 0 0 0 0 0	2 6 14 2 6 4 5 0 0 0	3PT% FT% 2 <sup>nd</sup> FG% 3PT% FT% GM FG% 3PT% FT%	14-29 4-17 5-7 9-31 4-21 7-7 23-60 8-38 12-14	48.3% 23.5% 71.4% 29.0% 19.0% 100% 38.3% 21.1% 85.7%
1 3 5 10 24 21 30 0 23 50 Tear Tota Bigg	Chuba Ohams Darlus Quisenk Antonio Daye, . Kyle Rose Antroli Charton Josh Colon-Na Abdou Tsimbila Kam'Bon Cunn Patrick Kelly Ahmad Harriso m ats	MIA	29:27 36:40 37:46 17:50 37:12 12:28 05:50 13:25 04:47 04:35 <b>FO</b> 4 (2 <sup>rd</sup>	6-6 4-15 4-11 1-6 3-12 2-4 0-0 3-5 0-1 0-0 23-60 8D 18:57)	0-0 2-11 1-6 1-5 1-8 0-2 0-0 3-5 0-1 0-0 8-38 8-38 <b>Poli</b> Tur	3-4 2-3 4-4 0-0 0-0 3-3 0-0 0-0 0-0 0-0 0-0 12-14 12-14	OR 2 0 1 0 2 1 0 0 0 0 0 0 0 0 0 0 0 0	DR 1 4 5 4 1 7 1 1 1 1 0 26 MI	A F	PF FE 3 3 2 2 2 7 4 0 4 0 0 2 1 0 0 0 1 0 17 14 ORD 10	TP 15 12 13 3 7 7 0 9 0 0 0 0 0 0 66	0 6 1 3 1 0 0 0 0 0 0	3 0 4 0 0 1 0 1 2 11 2 11	0 1 0 1 0 1 0 1 0 1 1 4 4	85 3 0 1 0 0 0 2 0 0 1 7 Fou	0 0 0 0 0 0 0 0 0 0 0 0 0 0 0 0 0 0 0	2 6 14 2 6 4 5 0 0 0	3PT% FT% 2 <sup>nd</sup> FG% 3PT% FT% GM FG% 3PT% FT%	14-29 4-17 5-7 9-31 4-21 7-7 23-60 8-38 12-14	48.3% 23.5% 71.4% 29.0% 19.0% 100% 38.3% 21.1% 85.7%
1 3 5 10 24 21 30 0 23 50 Tota Tota Bigg Best	Chuba Ohams Darlus Quieenk Antonio Daye, - Kyle Rose Antrall Charlton Josh Colon-Na Josh Colon-Na Josh Colon-Na Josh Colon-Na Man'Ban Cuan Patrick Kelly Ahmad Harriso m als sest lead 1 Scoring Run 1	berry         G           Jr.         G           Jr.         G           warro         Mingham           iningham         MIA           14 (2 <sup>nd</sup> 11:52)         16(2 <sup>nd</sup> 12:58)	29:27 36:40 37:46 17:50 37:12 12:28 05:50 13:25 04:47 04:35 <b>FO</b> 4 (2 <sup>rd</sup> 8(2 <sup>rd</sup>	6-6 4-15 4-11 1-6 3-12 2-4 0-0 3-5 0-1 0-0 23-60 8D 18:57)	0-0 2-11 1-6 1-5 1-8 0-2 0-0 3-5 0-1 0-0 3-5 0-1 0-0 8-38 8-38 <b>Poli</b> Tur Pali	3-4 2-3 4-4 0-0 0-0 3-3 0-0 0-0 0-0 12-14 12-14	OR 2 0 1 0 2 1 0 0 0 0 0 0 0 0 6	DR 1 4 5 4 1 7 1 1 1 1 1 0 26 MI 1 3	A F	PF FC 3 3 2 2 2 7 4 0 4 0 0 2 1 0 0 0 1 0 17 14 ORD 10 26	TP 15 12 13 3 7 7 0 9 0 0 0 0 0 0 0 0 0 0 0 0 0 0 0 0	0 6 1 3 1 0 0 0 0 0 0	3 0 4 0 0 1 0 1 2 11 2 11 2 0 1 2 11 2 0 0 1 2 11 2 0 0 0 1 2 11 11 2 11 11 11 11 11 11 11 11 11	0 1 0 1 0 1 0 1 0 1 1 4 4	3 0 1 0 0 2 0 0 1 7 Fou	0 0 0 0 0 0 0 0 0 0 0 0 0 0 0 0 0 0 0	2 6 14 2 6 4 5 0 0 0	3PT% FT% 2 <sup>nd</sup> FG% 3PT% FT% GM FG% 3PT% FT%	14-29 4-17 5-7 9-31 4-21 7-7 23-60 8-38 12-14	48.3% 23.5% 71.4% 29.0% 19.0% 100% 38.3% 21.1% 85.7%
1 3 5 10 24 21 30 0 23 50 Tear Tota Bigg Best	Chuba Ohams Darlus Quisenk Antonio Daye, . Kyle Rose Antroli Charton Josh Colon-Na Abdou Tsimbila Kam'Bon Cunn Patrick Kelly Ahmad Harriso m ats	MIA	29:27 36:40 37:46 17:50 37:12 12:28 05:50 13:25 04:47 04:35 4 (2 <sup>rd</sup> 8(2 <sup>rd</sup>	6-6 4-15 4-11 1-6 3-12 2-4 0-0 3-5 0-1 0-0 23-60 8D 18:57)	0-0 2-11 1-6 1-5 1-8 0-2 0-0 3-5 0-1 0-0 8-38 8-38 <b>Poli</b> <b>Tur</b> Pali Sec	3-4 2-3 4-4 0-0 0-0 3-3 0-0 0-0 0-0 0-0 0-0 12-14 12-14	OR 2 0 1 0 2 1 0 0 0 0 0 0 0 0 6	DR 1 4 5 4 1 7 1 1 1 1 1 0 26 MI 1 3	6 5 5 1 9 2 1 1 1 1 32 4 4	PF FE 3 3 2 2 2 7 4 0 4 0 0 2 1 0 0 0 1 0 17 14 ORD 10	TP 15 12 13 3 7 7 0 9 0 0 0 0 0 0 0 0 0 0 0 0 0 0 0 0	0 6 1 3 1 0 0 0 0 11 11 T	3 0 4 0 0 1 0 1 0 1 2 11 2 11 2 11 1 9 9 9 9 9 9 9 9 9 9	0 1 0 1 0 1 0 1 0 1 0 1 0 1 0 1 0 1 0 1	3 0 1 0 0 2 0 0 1 7 Fou	8A 0 0 0 0 0 0 0 0 0 0 0 0 0 0 0 0 0 0 0	2 6 14 2 6 4 5 0 0 0	3PT% FT% 2 <sup>nd</sup> FG% 3PT% FT% GM FG% 3PT% FT%	14-29 4-17 5-7 9-31 4-21 7-7 23-60 8-38 12-14	48.3% 23.5% 71.4% 29.0% 19.0% 100% 38.3% 21.1% 85.7%

NC	zan,						St	etsor	Center	Alar	Score - 1 mi (FL ral Gabk kettal	)								Game D Atten	anation: 1:43 dance: 2,232
Steta	on - 72		Be	cord: 4-	7										0	rica	s: Ror	Gree	ver, Pat D	riscoli, Bili	Covington Jr.
			1	FG	3P	FT		ound		oul		48	то	ST	Blo		+/-	Г	Shoot	ing By P	eriod
	Name		Min	M-A	M-A		OR I			F F	D					BA.		1*	FG%	11-29	37.9%
15	Mahamadou Diawara			2.3	0.0	0-0		5 1				2	2	0	0	0	ģ		3PT%	4-13	30.8%
0	Christiaan Jones	G		5-10	2-4	0-0		6 3				1	1	1	0	1	-13		FT%	0-0	0%
2	Rob Perry	G		5-12	2-4	4-4		5 1				3	1	0	0	1	-7	2"	FG%	16-25	61.5%
11	Chase Johnston	G		6-11	6-11	0-0		2 4				2	1	0	0	0	-8		3PT%	9-13	69.2%
30	Stephan Swenson	G		2-5	1-2	1-2		2 3				8	3	2	0	0	-1		FT%	5-6	83.3%
12	Josh Smith		19:14	4-5	0-1	0-0		3 3				1	2	0	0	0	-6	GI	AFG%	27-55	49.1%
5	GianCarlo Valdez		06:05	0-1	0-0	0-0		0 0						0	0		-8		3PT%	13-26	50.0%
35	Alvin Tumblin		13:01	3-5	2-2	0-0		1 1				2	0	0	0	0	-7		FT%	5-6	83.3%
3	Tasos Cook Wheza Parzo		02:38	0.0	0.0	0-0		0 0				0	1	0	0	0	1		Dead	Ball Reb	ounds: 1, 0
	Alex Crawford		05:19	0.0	0.0	0.0		0 0				0	1	0	0	0	2				
24	Keith Lamar		05:23	0.0	0-0	0.0		0 1				0	0	0	0	0	4				
			00,44	0-0	0.0	0.0		0 1		, ,	0	U	0	0	0	0	-				
Tear						1															
Tota	ls			27-55	13-26	5-6	6 3	25 3	1 13	3 1	72	21	12	3	0	2	-10				
													cnr	ucai	Foul	ls::N	UNE				
Miam	i (FL) - 82		Re	cord: 9-		ET	D.	shou	ode	Eor	ule		_		Inte		_		Shool	ing By P	eriod
Г			Re	FG	3 3P	FT	B	abou		For	uls TF		TC		Inte	s:N	+/*		Shoot	ing By P	eriod
Г	Name	F	Min	FG	3P							AS	тс		Blo	cks	+/-	1.			
NO.	Name Sam Waardenburg	F	Min	FG M-A	3P M-A	M-A	08	DR	тот 2	PF 1	FD	AS	_	ST	Blo	cks BA	_	1.0	FG%	13-28	45.4%
NO. 21	Name	G	Min 32:13	FG M-A 4-8	3P M-A 1-2	M-A 3-4	OR	2	тот 2 6	PF 1 0	FD 12	AS	TC	0 ST	Blo	eks BA 0	+/- -2 14	ľ	FG% 3PT%	13-28 6-13	46.4%
NO. 21 2	Name Sam Waardenburg Isalah Wong		Min 32:13 32:39	FG M-A 4-8 6-14	3P M-A 1-2 3-9	8-A 3-4 1-4	08	2 3	тот 2 6	PF 1	FD 12 3 12 2 16	AS	2 1	0 ST	Blo BS 0 0	eks BA 0 0	+/* -2	ľ	FG% 3PT% FT%	13-28 6-13 7-12	45.4% 45.2% 58.3%
NO. 21 2 3 11	Name Sam Waardenburg Isalah Wong Charlie Moore	G	Min 32:13 32:39 30:35	FG M-A 4-8 6-14 3-10	3P M-A 1-2 3-9 2-6	M-A 3-4 1-4 1-2	09	2 3 3	2 6 4	PF 1 0 5	FD 11 3 12 2 16 1 9	AS	2 1 0	0 ST	Blc 85 0 0 0	0 0 0 0	+/- -2 14 5	ľ	FG% 3PT% FT%	13-28 6-13 7-12 15-34	46.4% 46.2% 58.3% 44.1%
NO. 21 2 3 11 23	Name Sam Waardenburg Isalah Wong Charlie Moore Jordan Miller	G	Min 32:13 32:39 30:35 25:23	FG M-A 4-8 6-14 3-10 0-3	3P N-A 1-2 3-9 2-6 0-1	8-A 3-4 1-4 1-2 1-2	08 0 3 1 4	2 3 3 7	TOT 2 6 4 11 4	PF 1 0 5	FD 12 2 16 1 9 1 1	AS	2 1 0	0 ST 0 1 3 0	Blc as 0 0 0 0	0 0 0 0 0	+/* -2 14 5 -2	27	FG% 3PT% FT% FG% 3PT%	13-28 6-13 7-12 15-34 8-16	46.4% 46.2% 58.3% 44.1% 50.0%
NO. 21 2 3 11 23	Name Sam Waardenburg Isalah Wong Charlie Moore Jordan Miller Kameron McGusty	G	Min 32:13 32:39 30:35 25:23 32:24	FG M-A 4-8 6-14 3-10 0-3 9-12	3P M-A 1-2 3-9 2-6 0-1 6-8	M-A 3-4 1-4 1-2 1-2 3-5	08 0 3 1 4 1	2 3 3 7 3	TOT 2 6 4 11 4 0	PF 1 0 5 1	FD 11 3 12 2 16 1 9 1 1 2 23	AS	2 1 0 1 0	0 ST 0 1 3 0 2	Blc BS 0 0 0 0 0 0 0 0	0 0 0 0 0 0	+/- -2 14 5 -2 7	27	FG% 3PT% FT% FG% 3PT% FT%	13-28 6-13 7-12 15-34 8-16 5-8	46.4% 46.2% 58.3% 44.1% 50.0% 62.5%
NO. 21 2 3 11 23 22	Name Sam Waardenburg Isalah Wong Charlie Moore Jordan Miller Kameron McGusty Deng Gak	G	Min 32:13 32:39 30:35 25:23 32:24 05:09	FG 4-8 6-14 3-10 0-3 9-12 0-0	3P N-A 1-2 3-9 2-6 0-1 6-8 0-0	M-A 3-4 1-4 1-2 1-2 3-5 0-0	0F 0 3 1 4 1 0	2 3 3 7 3 0	TOT 2 6 4 11 4 0 4	PF 1 5 1 1 0	FD 10 3 12 2 16 1 9 1 1 2 20 0 0	AS	2 1 0 1 0	0 ST 0 1 3 0 2 0	Blc 0 0 0 0 0 0 0 0 0 0	0 0 0 0 0 0 0	*/* -2 14 5 -2 7 9	27	FG% 3PT% FT% FG% 3PT% FT% FT%	13-28 6-13 7-12 15-34 8-16 5-8 28-62	46.4% 46.2% 58.3% 44.1% 50.0% 62.5% 45.2%
NO. 21 2 3 11 23 22 1 4	Name Sam Waardenburg Isalah Wong Charlie Moore Jordan Miller Kameron McGusty Deng Gak Anthony Walker	G	Min 32:13 32:39 30:35 25:23 32:24 05:09 13:58	FG 4-8 6-14 3-10 0-3 9-12 0-0 2-8	3P N-A 1-2 3-9 2-6 0-1 6-8 0-0 0-0 0-0	M-A 3-4 1-4 1-2 1-2 3-5 0-0 0-0	08 0 3 1 4 1 0 2	2 3 3 7 3 0 2	TOT 2 6 4 11 4 0 4 2	PF 1 5 1 1 0 0 0	FD 11 2 16 1 9 1 1 2 27 0 0 0 4	AS	2 1 0 1 0 0	0 ST 0 1 3 0 2 0 0	Blc 0 0 0 0 0 0 0 2	0 0 0 0 0 0 0 0 0	+/- -2 14 5 -2 7 9	27	FGS 3PTS FTS 3PTS FTS AFGS 3PTS FTS	13-28 6-13 7-12 15-34 8-16 5-8 28-62 14-29 12-20	46.4% 46.2% 58.3% 44.1% 50.0% 62.5% 45.2% 48.3%
NO. 21 2 3 11 23 22 1 4	Name Sam Waardenburg Isaiah Wong Charle Moore Jordan Miler Kameron McGusty Deng Gak Anthony Waker Bensley Joseph Wooga Poplar	G	Min 32:13 32:39 30:35 25:23 32:24 05:09 13:58 16:46	FG M-A 4-8 6-14 3-10 0-3 9-12 0-0 2-8 1-3	3P N-A 1-2 3-9 2-6 0-1 6-8 0-0 0-0 1-1	MA 3.4 1.4 1.2 1.2 3.5 0.0 0.0 2.2	08 0 3 1 4 1 0 2 2	2 3 3 7 3 0 2 0	TOT 2 6 4 11 4 0 4 2	PF 1 5 1 1 0 0 1	FD 11 2 16 1 9 1 1 2 20 0 0 0 4 1 5	AS	2 1 0 1 0 0 1	0 ST 0 1 3 0 2 0 0 0	Blc as 0 0 0 0 0 0 0 2 0	0 0 0 0 0 0 0 0 0 0 0 0 0	*/* -2 14 5 -2 7 9 9	27	FGS 3PTS FTS 3PTS FTS AFGS 3PTS FTS	13-28 6-13 7-12 15-34 8-16 5-8 28-62 14-29 12-20	46.4% 46.2% 58.3% 44.1% 50.0% 62.5% 45.2% 45.2% 45.2%
NO. 21 2 3 11 23 22 1 4 55	Name Sam Waardenburg Isalah Wong Charle Moore Jordan Miller Kameron McGusty Deng Gak Anthony Waker Bensley Joseph Wooga Poplar n	G	Min 32:13 32:39 30:35 25:23 32:24 05:09 13:58 16:46	FG M-A 4-8 6-14 3-10 0-3 9-12 0-0 2-8 1-3	3P M-A 1.2 3.9 2.6 0.1 6.8 0.0 0.0 1.1 1.2	MA 3.4 1.4 1.2 1.2 3.5 0.0 0.0 2.2	08 0 3 1 4 1 0 2 2 0 1	2 3 3 7 3 0 2 0 1	TOT 2 6 4 11 4 0 4 2 1 2	PF 1 0 5 1 1 0 0 1 0	FD 1 3 12 2 16 1 9 1 1 2 27 0 0 0 4 1 5 3 8	AS 4 4 4 4 8 1 1 1 1 1 0	2 1 0 1 0 0 1 1	0 ST 0 1 3 0 2 0 0 0	Blc as 0 0 0 0 0 0 0 2 0	0 0 0 0 0 0 0 0 0 0 0 0 0	*/* -2 14 5 -2 7 9 9	27	FGS 3PTS FTS 3PTS FTS AFGS 3PTS FTS	13-28 6-13 7-12 15-34 8-16 5-8 28-62 14-29 12-20	46.4% 46.2% 58.3% 44.1% 50.0% 62.5% 45.2% 45.2% 45.2%
NO. 21 2 3 11 23 22 1 4 55 Tear	Name Sam Waardenburg Isalah Wong Charle Moore Jordan Miller Kameron McGusty Deng Gak Anthony Waker Bensley Joseph Wooga Poplar n	G	Min 32:13 32:39 30:35 25:23 32:24 05:09 13:58 16:46	FG M-A 4.8 6.14 3.10 0.3 9.12 0.0 2.8 1.3 3.4	3P M-A 1.2 3.9 2.6 0.1 6.8 0.0 0.0 1.1 1.2	M-A 3-4 1-4 1-2 1-2 3-5 0-0 0-0 2-2 1-1	08 0 3 1 4 1 0 2 2 0 1	2 3 3 7 3 0 2 0 1	TOT 2 6 4 11 4 0 4 2 1 2	PF 1 0 5 1 1 0 0 1 0	FD 1 2 16 1 9 1 1 2 27 0 0 0 4 1 5 3 8 0	AS AS AS AS AS AS AS AS AS AS AS AS AS A	TC 2 1 0 1 0 0 1 1 1 0 6	0 ST 0 1 3 0 2 0 0 0 2 0 0 0 2 8	Blc BS 0 0 0 0 0 0 0 0 0 0 0 0 0	00000000000000000000000000000000000000	+/- -2 14 5 -2 7 9 9 1 9 1 9	27	FGS 3PTS FTS 3PTS FTS AFGS 3PTS FTS	13-28 6-13 7-12 15-34 8-16 5-8 28-62 14-29 12-20	46.4% 46.2% 58.3% 44.1% 50.0% 62.5% 45.2% 45.2% 45.2%
NO. 21 2 3 11 23 22 1 4 55 Tear	Name Sam Waardenburg Isalah Wong Charle Moore Jordan Miller Kameron McGusty Deng Gak Anthony Waker Bensley Joseph Wooga Poplar n	G G G	Min 32:13 32:39 30:35 25:23 32:24 05:09 13:58 16:46	FG M-A 4.8 6-14 3-10 0-3 9-12 0-0 2-8 1-3 3-4 28-62	3P N-A 1-2 3-9 2-6 0-1 6-8 0-0 0-0 1-1 1-2 14-29	MA 3.4 1.4 1.2 1.2 3.5 0.0 0.0 2.2 1.1 12.20	08 0 3 1 4 1 0 2 2 0 1	2 3 3 7 3 0 2 0 1 1 2 2	TOT 2 6 4 11 4 0 4 2 1 2 36	PF 1 0 5 1 1 0 0 1 9 9	FD 1 3 12 2 16 1 9 1 1 2 27 0 0 0 4 1 5 3 8 0 13 85	AS AS AS AS AS AS AS AS AS AS	2 1 0 1 0 0 1 1 0 0 0 0 1 1 0 0 0 0 0 0	0 ST 0 1 3 0 2 0 0 0 2 8 8 bical	Bic ss 0 0 0 0 0 0 2 0 0 0 2 Foul	0 0 0 0 0 0 0 0 0 0 0 0 0 0 0 0 0 0 0	+/- -2 14 5 -2 7 9 9 1 9 1 9	27	FGS 3PTS FTS 3PTS FTS AFGS 3PTS FTS	13-28 6-13 7-12 15-34 8-16 5-8 28-62 14-29 12-20	46.4% 46.2% 58.3% 44.1% 50.0% 62.5% 45.2% 45.2% 45.2%
NO. 21 2 3 11 23 22 1 4 55 Teal Tota	Name Sam Waardenburg Isaiah Wong Charle Moore Jordan Miller Kameron McGusty Deng Gak Anthony Waker Bensley Joseph Wooga Poplar n Is	G G G	Min 32:13 32:39 30:35 25:23 32:24 05:09 13:58 16:46 10:53	FG M-A 4.8 6-14 3-10 0.3 9-12 0-0 2-8 1-3 3-4 28-62	3P N-A 1-2 3-9 2-6 0-1 6-8 0-0 0-0 1-1 1-2 14-29 Points	M-A 3-4 1-4 1-2 1-2 3-5 0-0 0-0 2-2 1-1 12-20 from	08 0 3 1 4 1 0 2 2 0 1	DR 2 3 7 3 0 2 0 1 1 1 22 5TE	TOT 2 6 4 11 4 0 4 2 1 2 36 MIA	PF 1 0 5 1 1 0 0 1 9 9	FD 1 2 16 1 9 1 1 2 27 0 0 0 4 1 5 3 8 0	AS AS AS AS AS AS AS AS AS AS	2 1 0 1 0 0 0 1 1 0 0 0 1 1 0 0 0 0 1 1 0 0 0 0 0 1 1 0	0 ST 0 1 3 0 2 0 0 0 2 2 8 8 0 (cal	Bic ss 0 0 0 0 0 0 0 2 0 0 0 2 Foul confirm	0 0 0 0 0 0 0 0 0 0 0 0 0 0 0 0 0 0 0	+/- -2 14 5 -2 7 9 9 1 9 1 9	27	FGS 3PTS FTS 3PTS FTS AFGS 3PTS FTS	13-28 6-13 7-12 15-34 8-16 5-8 28-62 14-29 12-20	46.4% 46.2% 58.3% 44.1% 50.0% 62.5% 45.2% 45.2% 45.2%
NO. 21 2 3 11 23 22 1 4 55 Teal Tota Bigg	Name Sam Waardenburg Isaiah Wong Charle Moore Jordan Miller Kameron McGuaty Deng Gak Anthony Walker Bensley Joseph Wooga Poplar n Is	G G G G 8000	Min 32:13 32:39 30:35 25:23 32:24 05:09 13:58 16:46 10:53 MIA	FG 4.8 6.14 3.10 0.3 9.12 0.0 2.8 1.3 3.4 28-62 4:49)	3P N-A 1-2 3-9 2-6 0-1 6-8 0-0 0-0 1-1 1-2 14-29	M-A 3-4 1-4 1-2 1-2 3-5 0-0 0-0 2-2 1-1 12-20 from	08 0 3 1 4 1 0 2 2 0 1	2 3 3 7 3 0 2 0 1 1 2 2	TOT 2 6 4 11 4 0 4 2 1 2 36	PF 1 0 5 1 1 0 0 1 9 9	FD 1 2 16 1 9 1 1 2 2 16 1 9 1 1 2 2 20 0 0 4 1 5 3 8 0 13 80 Period	AS AS 4 4 4 1 1 1 1 1 2 200 T 1 1 1 1 1 1 1 1 1 1 1 1 1	TC 2 1 0 1 0 0 0 1 1 1 0 6 6 6 6 6 6 7 6 7 6 7 7 7 7 7 7 7 7 7	ST 0 1 3 0 2 0 0 0 0 2 8 8 0 2 8 0 0 0 2 8 0 0 0 0	Bic as 0 0 0 0 0 0 0 2 0 0 0 2 0 0 0 2 5 0 0 0 2 7 0 0 0 0 0 0 0 0 0 0 0 0 0 0 0	0 0 0 0 0 0 0 0 0 0 0 0 0 0 0 0 0 0 0	+/- -2 14 5 -2 7 9 9 1 9 1 9	27	FGS 3PTS FTS 3PTS FTS AFGS 3PTS FTS	13-28 6-13 7-12 15-34 8-16 5-8 28-62 14-29 12-20	46.4% 46.2% 58.3% 44.1% 50.0% 62.5% 45.2% 45.2% 45.2%
NO. 21 2 3 11 23 22 1 4 55 Tea Tota Bigg Best	Name Sam Waarderburg Isalah Wong Chalis Moore Jordan Miler Kameon McGusty Deng Gak Arthory Wake Bensky Joseph Mooga Poplar n Is sest lead 0 (1 <sup>st</sup> 2 <sup>sd</sup> ) Scoring Run 72 <sup>rd</sup> 1 Changes	G G G G 0 0 20:00) 2 0 0 20:00) 2 0	Min 32:13 32:39 30:35 25:23 32:24 05:09 13:58 16:46 10:53 MIA MIA	FG MA 4.8 6-14 3-10 0-3 9-12 0-0 2-8 1-3 3-4 28-62 4449 4449 125 1	3P N-A 1.2 3.9 2.6 0.1 6-8 0.0 0.0 1.1 1.2 14.29 Points Turnov Paint	3-4 1-4 1-2 1-2 3-5 0-0 0-0 2-2 1-1 12-20 from	08 0 3 1 4 1 0 2 2 0 0 1 1 4	DR 2 3 3 7 3 0 2 0 1 1 1 2 2 0 1 1 1 2 2 5 7 5 7 5 7 8 7 8 7 8 7 8 7 8 9 8 9 8 9 8 9 8 9 8	ToT 2 6 4 11 4 0 4 2 1 2 36 MIA 24 14 26 14 26 14 26 14 26 14 26 14 26 15 26 26 26 26 26 26 26 26 26 26	PF 1 0 5 1 1 0 0 1 9 9	FD 1 3 12 2 16 1 9 1 1 2 27 0 0 0 4 1 5 3 8 0 13 85	AS AS AS AS AS AS AS AS AS AS	TC 2 1 0 1 0 0 0 1 1 1 0 6 6 6 6 6 6 7 6 7 6 7 7 7 7 7 7 7 7 7	0 ST 0 1 3 0 2 0 0 0 2 2 8 8 0 (cal	Bic ss 0 0 0 0 0 0 0 2 0 0 0 2 Foul confirm	0 0 0 0 0 0 0 0 0 0 0 0 0 0 0 0 0 0 0	+/- -2 14 5 -2 7 9 9 1 9 1 9	27	FGS 3PTS FTS 3PTS FTS AFGS 3PTS FTS	13-28 6-13 7-12 15-34 8-16 5-8 28-62 14-29 12-20	46.4% 46.2% 58.3% 44.1% 50.0% 62.5% 45.2% 45.2% 45.2%
NO. 21 2 3 11 23 22 1 4 55 Teal Tota Bigg Besi Leat Timi	Name Sam Waardenburg Isalah Wong Charle Moore Jordan Miler Kameron McGusty Deng Gak Anthony Waker Bensitey Joseph Wooga Poplar n Is Societ Read 0 (1 <sup>47</sup> /2 Societ Ratury 2016)	E (0:29) 0 1	Min 32:13 32:39 30:35 25:23 32:24 05:09 13:58 16:46 10:53 MIA MIA	FG N-A 4-8 6-14 3-10 0-3 9-12 0-0 2-8 1-3 3-4 28-62 28-62 4:49) (25)	3P N-A 1.2 3.9 2.6 0.1 6.8 0.0 0.0 1.1 1.2 14.29 Points Turnov Paint	3-4 1-4 1-2 1-2 3-5 0-0 0-0 2-2 1-1 12-20 from	08 0 3 1 4 1 0 2 2 0 0 1 1 4	DR 2 3 3 7 3 0 2 0 1 1 2 2 0 1 1 2 2 2 5TE 4 24	ToT 2 6 4 11 4 0 4 2 1 2 36 MIA 24 2 36 MIA	PF 1 0 5 1 1 0 0 1 9 9	FD 1 2 16 1 9 1 1 2 2 16 1 9 1 1 2 2 20 0 0 4 1 5 3 8 0 13 80 Period	AS AS 4 4 4 1 1 1 1 1 2 200 T 1 1 1 1 1 1 1 1 1 1 1 1 1	TC 2 1 0 1 0 0 0 0 1 1 1 0 0 0 0 1 1 1 0 0 0 0 0 1 1 1 0 0 0 0 0 0 0 1 1 1 0 0 0 0 0 0 1 1 1 0 0 0 0 0 0 0 0 1 1 1 0	ST 0 1 3 0 2 0 0 0 0 2 8 8 0 2 8 0 0 0 2 8 0 0 0 0	Bic as 0 0 0 0 0 0 0 2 0 0 0 2 0 0 0 2 5 0 0 0 2 7 0 0 0 0 0 0 0 0 0 0 0 0 0 0 0	0 0 0 0 0 0 0 0 0 0 0 0 0 0 0 0 0 0 0	+/- -2 14 5 -2 7 9 9 1 9 1 9	27	FGS 3PTS FTS 3PTS FTS AFGS 3PTS FTS	13-28 6-13 7-12 15-34 8-16 5-8 28-62 14-29 12-20	46.4% 46.2% 58.3% 44.1% 50.0% 62.5% 45.2% 45.2% 45.2%

## **BOX SCORES**

						0						ine - P									Game II	ration: 20
								Stat														ination: 21 lance: 3.0
м	24					125		Watso					s, Fis.									
-								2021-2	2 Mer	in Br	asket	ball									e Styons.	
NC St	ute - 83		Re	cord: 7-	6 (0-2)												neus	at Jan	e Lucke,	raym	e sryone,	Jerry Hea
	Name		Min	FG M-A	3P M-A	FT 3		boun			uls m	TP	AS	то	ST	Blo	cks	+/-	5 1 <sup>81</sup> F		ng By Pi 15.98	ariod
	Jericole Heller																					
				9-17	2.6	4-4	3		6	4	3	24	1	0	2	0	0	1		РТ%	3-14	21.49
	Ebenezer Dow			0-2	0-0		0	3		1	2	4	0	0	0	2	0	8		Т%	8-9	88.99
	Terquavion Sn Deceon Seabo			5-17	3-9	1-3	27		4	2	2	14	1	2	3	0		-10	2 <sup>nd</sup> F		15-34	44.19
				6-9	0-0	2.2			11	2		14	6		0	0	1	-11		РТ%	5-13	38.59
	Cam Hayes		24:38	0-6	0-4	0.0	1	2	3	3	1	0	4	1	1	0	1	-17		Т%	7-10	709
	Thomas Allen		27:27	6-10	1-4	0.0	0	7	7	3	0	13	3	1	1	0	0	-4	GM F		30-72	41.79
	Breon Pass		11:38	1-3	1-2	2.2	0		2	3	1	5	2	0	0	0	0	6		РТ%	8-27	29.69
	Casey Morsel		14:41	1-5	1-2	1-2	0		0	0	1	4	1	0	0	0	0	-13		Т%	15-19	78.99
	Ernest Ross		11:45	2.3	0.0	1.2	0	0	0	1	1	5	0	0	1	1	0	0		Dead	Ball Rebo	unds:1,
Tean							5	0	5			0		0								
														7		3						
	ls i (FL) - 91		Re	30-72	3-3 (2-0)	15-19			41		15	83	18 Te		8 ical	Fou		-8 ONE				
Viami	i (FL) - 91			cord: 10 FG	3 (2-0) 3 P	FT	B	ebou	nds	E	ouls		Те	schn	ical	Fou	s::N				ng By Pi	
Wiami NO.	i (FL) - 91 Name		Min	FG M-A	3P M-A	FT N-A	B	ebou I DR	nds TOT	Fe	ouls	тр	Te AS	TO	ST	Blo	s::N icks BA	•/•	1 <sup>st</sup> F	G%	13-28	46.4%
NO.	i (FL) - 91 Name Deng Gak	F	Min 15:56	FG M-A 1-1	3 (2-0) 3P M-A 0-0	FT M-A 0-0	R of	ebou I DR 1	nds tot	Fe pr	ouls r ro	2	AS 1	TO 0	sT 0	Fou Blk BS 0	s::N icks BA 0	+/• 2	1 <sup>#1</sup> F 3	'G% РТ%	13-28 7-13	46.49 53.89
Wiami NO. 22 2	i (FL) - 91 Name Deng Gak Isaiah Wong	G	Min 15:56 36:25	FG M-A 1-1 7-13	3P M-A 0-0 2-4	FT N-A 0-0 3-6	B 07 0	ebou I DR 1 4	nds TOT	Fi pr 1	0 0 0	2 19	Te AS 1 4	TO 1	ST 0	Fou Blo 0 0	s::N BA 0 1	+/• 2 1	1 <sup>st</sup> F 3 F	6% РТ% Т%	13-28 7-13 7-10	46.4% 53.8% 70%
NO. 22 2 3	i (FL) - 91 Name Deng Gak Isaiah Wong Charlie Moore	G	Min 15:56 36:25 28:58	FG M-A 1-1 7-13 2-8	3P M-A 0-0 2-4 1-4	FT M-A 0-0 3-6 2-2	B 07 0 1 0	ebou I DR 1 4 1	nds tot 1 5 1	Fr pr 1 2 1	0 0 3 5	2 19 7	Te AS 1 4 4	TO 0 1 2	ST 0 3	Fou Blc Blc Blc Blc Blc Blc Blc Blc Blc Blc	s::N EA 0 1 2	+/* 2 1 ·2	1 <sup>st</sup> F 3 F 2 <sup>nd</sup> F	0% PT% T%	13-28 7-13 7-10 18-28	46.4% 53.8% 70% 64.3%
NO. 22 2 3 11	i (FL) - 91 Name Deng Gak Isaiah Wong Charlie Moore Jordan Miller	G	Min 15:56 36:25 28:58 36:49	FG M-A 1-1 7-13 2-8 9-16	3(2-0) 3P M-A 0-0 2-4 1-4 4-6	FT M-A 0-0 3-6 2-2 3-5	B 01 0 1 0 2	ebou 1 DR 1 4 1 3	nds TOT 1 5 1 5	Fr pr 1 2 1 3	0 0 3 5 3	2 19 7 25	Te AS 1 4 4 0	TO 0 1 2 3	ST 0 3 0	Fou 88 0 0 2	s::N icks BA 0 1 2 0	+/• 2 1 •2 4	1 <sup>st</sup> F 3 F 2 <sup>nd</sup> F 3	0% PT% T% 0% PT%	13-28 7-13 7-10 18-28 3-6	46.49 53.89 709 64.39 50.09
NO. 22 2 3 11 23	i (FL) - 91 Name Deng Gak Isaiah Wong Charlie Moore Jordan Miller Kameron McG	G G Gusty G	Min 15:56 36:25 28:58 36:49 36:33	FG M-A 1-1 7-13 2-8 9-16 6-11	3 (2-0) 3P M-A 0-0 2-4 1-4 4-6 2-3	FT M-A 0-0 3-6 2-2 3-5 6-7	B 05 0 1 0 2 0	ebou 1 DR 1 4 1 3 11	nds ToT 1 5 1 5 11	Fr pr 1 2 1 3 1	0 0 3 5 4	2 19 7 25 20	Te AS 1 4 4 5	0 1 2 3 2	0 3 2	Foul 88 0 0 2 0	s:N BA 0 1 2 0 0	+/+ 2 1 -2 4 8	1 <sup>st</sup> F 3 2 <sup>nd</sup> F 3 F	0% PT% T% 0% PT% T%	13-28 7-13 7-10 18-28 3-6 12-16	46.4% 53.8% 70% 64.3% 50.0% 75%
NO. 22 2 3 11 23 1	i (FL) - 91 Name Deng Gak Isaiah Wong Charle Moore Jordan Miller Kameron McG Anthony Walke	G G G Gusty G er	Min 15:56 36:25 28:58 36:49 36:33 23:15	FG M-A 1-1 7-13 2-8 9-16 6-11 4-4	3(2-0) 3P M-A 0-0 2-4 1-4 4-6 2-3 0-0	FT M-A 0-0 3-6 2-2 3-5 6-7 3-4	B 0 1 0 2 0 1	ebou 1 DR 1 4 1 3 11 3	nds TOT 1 5 1 5	Fi PF 1 2 1 3 1 3	0 3 5 4 2	2 19 7 25 20 11	Te AS 1 4 4 0 5 0	TO 0 1 2 3 2 0	0 3 0 2 1	Bio 0 0 0 2 0 2	s:N ncks nA 0 1 2 0 0 0 0 0	+/* 2 1 -2 4 8 12	1 <sup>st</sup> F 3 2 <sup>nd</sup> F 3 F GM F	0% PT% T% 0% PT% T%	13-28 7-13 7-10 18-28 3-8 12-16 31-56	46.4% 53.8% 70% 64.3% 50.0% 75%
NO. 22 2 3 11 23 1 4	i (FL) - 91 Name Deng Gak Isalah Wong Charlie Moore Jordan Miller Kameron McG Kameron McG Anthony Walk Bensley Josep	G G Gusty G er ph	Min 15:56 36:25 28:58 36:49 36:33 23:15 18:41	FG M-A 1-1 7-13 2-8 9-16 6-11 4-4 2-3	3 (2-0) 3 P M-A 0-0 2-4 1-4 4-6 2-3 0-0 1-2	FT M-A 0-0 3-6 2-2 3-5 6-7 3-4 2-2	B 07 0 1 0 2 0 1 0	ebou 1 DR 1 4 1 3 11 3 1	nds TOT 1 5 11 5 11 4 1	Fr PT 1 2 1 3 1 3 3	0 3 5 4 2	2 19 7 25 20 11 7	Te AS 1 4 4 0 5 0 1	Chn 0 1 2 3 2 0 0 0	ST 0 3 0 2 1	Blc 85 0 0 2 0 2 0	s:N icks BA 0 1 2 0 0 0 0 0 0	+/+ 2 1 -2 4 8 12 18	1 <sup>st</sup> F 3 2 <sup>nd</sup> F 3 F GM F 3	0% PT% T% 0% PT% T% 0% PT%	13-28 7-13 7-10 18-28 3-6 12-16 31-56 10-19	46.4% 53.8% 70% 64.3% 50.0% 75% 55.4% 52.6%
NO. 22 2 3 11 23 1 4 14	i (FL) - 91 Name Deng Gak Isalah Wong Charle Moore Jordan Miller Kameron McG Anthony Walko Bensley Josep Rodney Miller	G G Gusty G er ph	Min 15:56 36:25 28:58 36:49 36:33 23:15	FG M-A 1-1 7-13 2-8 9-16 6-11 4-4	3(2-0) 3P M-A 0-0 2-4 1-4 4-6 2-3 0-0	FT M-A 0-0 3-6 2-2 3-5 6-7 3-4	B 0 1 0 2 0 1	ebou 1 DR 1 4 1 3 11 3	nds TOT 1 5 1 5 11 4	Fi PF 1 2 1 3 1 3	0 3 5 4 2	2 19 7 25 20 11	Te AS 1 4 4 0 5 0	TO 0 1 2 3 2 0	0 3 0 2 1	Bio 0 0 0 2 0 2	s:N ncks nA 0 1 2 0 0 0 0 0	+/* 2 1 -2 4 8 12	1 <sup>41</sup> F 3 F 2 <sup>nd</sup> F 3 F GM F 3 F	G% PT% T% G% PT% T% G% PT% T%	13-28 7-13 7-10 18-28 3-8 12-16 31-56	46.4% 53.8% 70% 64.3% 50.0% 75% 55.4% 52.6% 73.1%
NO. 22 2 3 11 23 1 4	i (FL) - 91 Name Deng Gak Isalah Wong Charlie Moore Jordan Miller Kameron McG Anthony Walk Bensley Josep Rodney Miller. n	G G Gusty G er ph	Min 15:56 36:25 28:58 36:49 36:33 23:15 18:41	FG M-A 1-1 7-13 2-8 9-16 6-11 4-4 2-3 0-0	3 (2-0) 3 P M-A 0-0 2-4 1-4 4-6 2-3 0-0 1-2	FT M-A 0-0 3-6 2-2 3-5 6-7 3-4 2-2	B 07 0 1 0 2 0 1 0 0 1 0 0 2	ebou 1 DR 1 4 1 3 11 3 11 3 1 0	nds TOT 1 5 11 4 1 0	Fr pr 1 2 1 3 1 3 1 3 1	0 3 5 4 2	2 19 7 25 20 111 7 0 0	Te AS 1 4 4 0 5 0 1 0	TO 0 1 2 3 2 0 0 0	ST 0 3 0 2 1	Blc 85 0 0 2 0 2 0	s:N icks BA 0 1 2 0 0 0 0 0 0	+/+ 2 1 -2 4 8 12 18	1 <sup>41</sup> F 3 F 2 <sup>nd</sup> F 3 F GM F 3 F	G% PT% T% G% PT% T% G% PT% T%	13-28 7-13 7-10 18-28 3-6 12-16 31-56 10-19 19-26	46.4% 53.8% 70% 64.3% 50.0% 75% 55.4% 52.6% 73.1%
NO. 22 2 3 11 23 1 4 14 Tean	i (FL) - 91 Name Deng Gak Isalah Wong Charlie Moore Jordan Miller Kameron McG Anthony Walk Bensley Josep Rodney Miller. n	G G Gusty G er ph	Min 15:56 36:25 28:58 36:49 36:33 23:15 18:41	FG M-A 1-1 7-13 2-8 9-16 6-11 4-4 2-3 0-0	3(2-0) 3P M-A 0-0 2-4 1-4 4-6 2-3 0-0 1-2 0-0	FT M-A 0-0 3-6 2-2 3-5 6-7 3-4 2-2 0-0	B 07 0 1 0 2 0 1 0 0 1 0 0 2	ebou 1 DR 1 4 1 3 11 3 1 1 0 2	nds TOT 1 5 1 1 5 11 4 1 0 4	Fr pr 1 2 1 3 1 3 1 3 1	0001s 700 3 5 3 4 2 2 0	2 19 7 25 20 111 7 0 0	AS 1 4 4 0 5 0 1 1 0 15	TO 0 1 2 3 2 0 0 0 0 1 9	ST 0 0 2 1 1 0 7	Blo 50 50 50 50 50 50 50 50 50 50	s::N ncks nA 0 1 2 0 0 0 0 0 0 0 0 3	+/+ 2 1 -2 4 8 12 18 -3	1 <sup>41</sup> F 3 F 2 <sup>nd</sup> F 3 F GM F 3 F	G% PT% T% G% PT% T% G% PT% T%	13-28 7-13 7-10 18-28 3-6 12-16 31-56 10-19 19-26	46.4% 53.8% 70% 64.3% 50.0% 75% 55.4% 52.6% 73.1%
NO. 22 2 3 11 23 1 4 14 Tean	i (FL) - 91 Name Deng Gak Isalah Wong Charlie Moore Jordan Miller Kameron McG Anthony Walk Bensley Josep Rodney Miller. n	G G Gusty G er ph	Min 15:56 36:25 28:58 36:49 36:33 23:15 18:41	eord: 10 FG M-A 1-1 7-13 2-8 9-16 6-11 4-4 2-3 0-0 31-56	3 (2-0) 3 P M-A 0-0 2-4 1-4 4-6 2-3 0-0 1-2 0-0 1-2 0-0 10-19	FT M-A 0-0 3-6 2-2 3-5 6-7 3-4 2-2 0-0 19-26	B 07 0 1 0 2 0 1 0 0 1 0 0 2	ebou 1 DR 1 4 1 3 11 3 1 1 0 2 26	nds tot 1 5 11 4 1 0 4 32	Fri Prr 1 2 1 3 3 3 1 1 1 5	0 0 0 0 0 0 0 0 0 0 0 0 0 0 0 0 0 0 0	TP 2 19 7 25 20 11 7 0 0 9 91	Te AS 1 4 4 0 5 0 1 0 1 5 0 1 1 0 15 Te	TO 0 1 2 3 2 0 0 0 0 1 9 9	ST 0 3 0 2 1 1 0 7 ical	Blk 85 0 0 2 0 2 0 2 0 2 0 2 0 2 0 2 0 2 0 2 0 1 2 0 0 2 0 0 2 0 0 1 2 0 0 0 0 0 0 0 0 0 0 0 0 0	s::N icks BA 0 1 2 0 0 0 0 0 0 0 0 3 s::N	ONE +/- 2 1 -2 4 8 12 18 -3 8	1 <sup>41</sup> F 3 F 2 <sup>nd</sup> F 3 F GM F 3 F	G% PT% T% G% PT% T% G% PT% T%	13-28 7-13 7-10 18-28 3-6 12-16 31-56 10-19 19-26	46.4% 53.8% 70% 64.3% 50.0% 75% 55.4% 52.6% 73.1%
Wami 22 2 3 11 23 1 4 14 14 Tean Tota	i (FL) - 91 Name Deng Gak Isalah Wong Charlie Moore Jordan Miller Kameron McG Anthony Walko Bensley Josep Rodney Miller n Is	G G Susty G ar Jr. NCS	Min 15:56 36:25 28:58 36:49 36:33 23:15 18:41 03:23 ML	FG M-A 1-1 7-13 2-8 9-16 6-11 4-4 2-3 0-0 31-56	3 (2-0) 3 P M-A 0-0 2-4 1-4 4-6 2-3 0-0 1-2 0-0 1-2 0-0 10-19 Points	FT M-A 0-0 3-6 2-2 3-5 6-7 3-4 2-2 0-0 19-26	B 07 0 1 0 2 0 1 0 0 1 0 0 0 2	ebou 1 DR 1 4 1 3 11 3 11 3 1 0 2 26	nds TOT 1 5 11 4 1 0 4 32 M	Fr pr 1 2 1 3 1 3 3 1 1 1 5 1 5 1 1 5 1 5 1 1 1 5 1 1 1 3 3 3 1 1 1 1	0 0 0 0 0 0 0 0 0 0 0 0 0 0 0 0 0 0 0	TP 2 19 7 25 20 11 7 0 0 9 91	Te AS 1 4 4 0 5 0 1 1 0 15 Te 15	TO 0 1 2 3 2 0 0 0 1 9 schn	0 3 0 2 1 1 7 ical	Fou Blo 0 0 2 0 2 0 2 0 2 0 2 0 4 Fou corri	s::N cks nA 0 1 2 0 0 0 0 0 0 0 0 0 0 0 0 0	ONE +/- 2 1 -2 4 8 12 18 -3 8	1 <sup>41</sup> F 3 F 2 <sup>nd</sup> F 3 F GM F 3 F	G% PT% T% G% PT% T% G% PT% T%	13-28 7-13 7-10 18-28 3-6 12-16 31-56 10-19 19-26	46.4% 53.8% 70% 64.3% 50.0% 75% 55.4% 52.6% 73.1%
NO. 22 3 11 23 1 4 14 14 Tean Tota Bigg	i (FL) - 91 Name Deng Gak Isalah Wong Charlie Moore Jordan Miller Kameron Make Bensley Josep Rodney Miller. n is pest lead	G G Susty G er Jr. NCS 8 (2 <sup>nd</sup> 12:27)	Min 15:56 36:25 28:58 36:49 36:33 23:15 18:41 03:23 Min 11 (2 <sup>rd</sup>	Cord: 10 FG M-A 1-1 7-13 2-8 9-16 6-11 4-4 2-3 0-0 31-56 31-56 A 1:45)	-3 (2-0) 3P M-A 0-0 2-4 1-4 4-6 2-3 0-0 1-2 0-0 10-19 Points Turno	FT M-A 0-0 3-6 2-2 3-5 6-7 3-4 2-2 0-0 19-26	B 07 0 1 0 2 0 1 0 0 1 0 0 0 2	ebou 1 DR 1 4 1 3 11 3 1 0 2 26 NC3 8	nds TOT 1 5 11 4 1 0 4 32 M 1 1	Fri pr 1 2 1 3 3 1 3 3 1 1 1 5 1 5 1 5 1 5 1 5 1 5	0 3 3 4 2 2 0 5 19	TP 2 19 7 25 20 111 7 0 0 9 911	Te AS 1 4 4 0 5 0 1 1 5 0 1 1 5 7 0 1 1 5 7 1 5 7 1 1 5 7 1 1 5 7 1 1 1 5 7 1 1 1 5 7 1 1 1 5 7 1 1 1 5 7 1 1 5 7 1 1 5 7 1 1 5 7 1 1 5 7 1 1 5 7 1 1 5 7 1 1 1 5 7 1 1 1 5 7 1 1 1 1	TO 0 1 2 3 2 0 0 0 1 9 9 schn	ST 0 0 2 1 1 0 7 ical od S	Blo Blo	s::N cks 0 1 2 0 0 0 0 0 0 0 0 0 0 0 5 :N N 1 2 0 0 0 0 0 0 0 0 0 1 2 0 0 1 2 0 0 0 0 1 2 0 0 0 0 0 0 0 0 0 0 0 0 0	ONE +/- 2 1 -2 4 8 12 18 -3 8	1 <sup>41</sup> F 3 F 2 <sup>nd</sup> F 3 F GM F 3 F	G% PT% T% G% PT% T% G% PT% T%	13-28 7-13 7-10 18-28 3-6 12-16 31-56 10-19 19-26	46.49 53.89 709 64.39 50.09 759 55.49 52.69 73.19
Miami NO. 22 2 3 11 23 1 23 1 1 4 14 14 Tean Tota Bigg Best	i (FL) - 91 Name Deng Gak Isalah Wong Charlie Moore Jordan Miller Kameron Make Bensley Josep Rodney Miller. n is pest lead	G G Susty G er Jr. NCS 8 (2 <sup>nd</sup> 12:27)	Min 15:56 36:25 28:58 36:49 36:33 23:15 18:41 03:23 Min 11:(2 <sup>rd</sup> 10(2 <sup>rd</sup>	Cord: 10 FG M-A 1-1 7-13 2-8 9-16 6-11 4-4 2-3 0-0 31-56 31-56 A 1:45)	3 (2-0) 3P MA 0-0 2-4 1-4 4-6 2-3 0-0 1-2 0-0 10-19 Point: Turno Paint	FT M-A 0-0 3-6 2-2 3-5 6-7 3-4 2-2 0-0 19-26	B 07 0 1 0 2 0 1 0 2 6	ebou 1 DR 1 4 1 3 11 3 11 3 1 0 2 26	nds TOT 1 5 1 5 11 4 1 0 4 32 M 1 4 32	Fr pr 1 2 1 3 1 3 3 1 1 1 5 1 5 1 1 5 1 5 1 1 1 5 1 1 1 3 3 3 1 1 1 1	0 3 3 4 2 2 0 5 19	TP 2 19 7 25 20 11 7 0 0 9 91	Te AS 1 4 4 0 5 0 1 1 0 15 Te 15	TO 0 1 2 3 2 0 0 0 1 9 9 schn	0 3 0 2 1 1 7 ical	Fou Blo 0 0 2 0 2 0 2 0 2 0 2 0 4 Fou corri	s::N cks 0 1 2 0 0 0 0 0 0 0 0 0 0 0 0 0	ONE +/- 2 1 -2 4 8 12 18 -3 8	1 <sup>41</sup> F 3 F 2 <sup>nd</sup> F 3 F GM F 3 F	G% PT% T% G% PT% T% G% PT% T%	13-28 7-13 7-10 18-28 3-6 12-16 31-56 10-19 19-26	46.4% 53.8% 70% 64.3% 50.0% 75% 55.4% 52.6% 73.1%
NO. 22 2 3 11 23 1 4 14 14 Tean Tota Bigg Best Lead	i (FL) - 91 Name Deng Gak Isalah Wong Charle Moorg Jordan Miller Kameron McG Anthony Wakk Beneley Josep Rodney Miller n Is set lead Scoring Run	G G G G G G G G G G G G G G G G G G G	Min 15:56 36:25 28:58 36:49 36:33 23:15 18:41 03:23 Min 11 (2 <sup>rd</sup> 10(2 <sup>rd</sup> )	Cord: 10 FG M-A 1-1 7-13 2-8 9-16 6-11 4-4 2-3 0-0 31-56 31-56 A 1:45)	3 (2-0) 3 P MA 0-0 2-4 1-4 4-6 2-3 0-0 1-2 0-0 10-19 Point: Turno Paint Secon	FT M-A 0 0 3 6 2 · 2 3 · 5 6 · 7 3 · 4 2 · 2 0 · 0 19 · 26 19 · 26 s from wers	B 07 0 1 0 2 0 1 0 2 6	abou a ba a ba	nds tor 1 5 1 5 11 4 1 0 4 32 5 M 1 1 4 1 1 1 5 1 5 1 1 5 1 5 1 5 1 1 5 1 5 1 5 1 1 5 1 5 1 5 1 5 1 1 5 1 5 1 1 5 1 5 1 1 1 1 1 1 1 1 1 1 1 1 1	Fri prr 1 2 1 3 1 3 3 1 1 3 3 1 1 1 5 1 5 1 1 5 1 1 1 5 1 1 1 2 1 3 1 3 1 1 3 1 1 3 1 1 5 1 1 1 1 5 1 1 1 1	0 3 5 3 4 2 2 0 5 19	TP 2 19 7 25 20 111 7 0 0 9 911	Te AS 1 4 4 0 5 0 1 1 5 0 1 1 5 7 0 1 5 7 1 5 7 1 1 5 7 1 1 5 7 1 1 5 7 1 1 1 5 7 1 1 5 7 1 1 5 7 1 1 5 7 1 1 1 5 7 1 1 1 1	Chn Constant C	ST 0 0 2 1 1 0 7 ical od S	Blo Blo	s::N cks 0 1 2 0 0 0 0 0 0 0 0 0 0 0 0 0	ONE +/- 2 1 -2 4 8 12 18 -3 8	1 <sup>41</sup> F 3 F 2 <sup>nd</sup> F 3 F GM F 3 F	G% PT% T% G% PT% T% G% PT% T%	13-28 7-13 7-10 18-28 3-6 12-16 31-56 10-19 19-26	46.4% 53.8% 70% 64.3% 50.0% 75% 55.4% 52.6% 73.1%

						Vake														
NCAA						01/221	Nataco	o Cente									Atten	dance: 3,37	NCA	17
						2	1021-23	2 Menis	Baske	Dal				00000		Desal, Brett Har	and the second second	to Destrolation		
Wake Forest - 84		Rec	cord: 11	-3 (1-2)										Children	a. n.s.	Deca, anni ria	ipani, sua		Syracus	w - 87
			FG	3P	FT		ound		ouls	70	40	то в		Blocks	+/-		ng By P	eriod		
NO. Name		Min	M-A	M-A		OR D			7 70					IS BA		1 <sup>st</sup> FG%	18-33	54.5%	NO. N	lame
1 Isaiah Mucius		37:29	6-10	5.9	0.0			4 3		17	2			0 0	-2	3PT%	2-10	20.0%	0 J	immy Boeh
13 Dallas Walton		27:58	5-6	1-1	2.2			4 2		13	1			0 1	0	FT%	0-0	0%	21 C	cole Swider
0 Jake LaRavia		40:00	9-13	0-3	1-3			7 3		19	6			0 0	-8	2 <sup>nd</sup> FG%	17-31	54.8%	14 J	esse Edwar
4 Daivien Williamson		27:16	2-10	2.7	0.0		1 '	1 2		6	3			0 0	-7	3PT%	8-20	40.0%	11 J	oseph Girar
31 Alondes Williams		29:31	6-14	2.6	1-3			6 3		15	7		2	1 0	-18	FT%	4-8	50%	35 B	luddy Boehe
20 Khadim Sy		11:43	5-6	0-1	0-0			5 3		10	0			0 0	-3	GM FG%	35-84	54.7%		lenny William
2 Cameron Hildreth		13:19	1.2	0-1	0-0			2 3		2	2	2		0 0	-1	3PT%	10-30	33.3%		wmir Torren
23 Lucas Taylor		02:09	0-0	0.0	0.0			0 0		0	0			0 0	-5	FT%	4-8	50.0%	Team	
11 Carter Whitt		10:35	1-3	0.2	0-0			0 1	0	2	2	2	1	0 1	4	Dead	Ball Reb	ounds:3,0	Totals	
Team						1	0	1		0		0							Totals	
Totals			35-64	10-30	48	9 2	21 3	30 2	0 16	84	23	13	5	1 2	ġ					
											Te	chnii	al F	ouls: N	ONE				Miami (	12/100
		Rec	FG	-3 (3-0) 3P	FT	Be	bour	nds II	Fouls				_	Blocks	П	Shooti	ng By P	eriod	NO. N	lame
		Be:			FT B-A		boun		Fouls			chnii TO	ст			Shooti 1 <sup>st</sup> FG%	ng By P 16-27	eriod 59.3%	NO. N 22 D	lame Deng Gak
Miami (FL) - 92	F		FG	3P			DR 1						ст	Blocks	П				NO. N 22 D 2 k	lame Deng Gak salah Wong
Miami (FL) - 92 NO. Name 22 Deng Gak 2 Isaiah Wong	G	Min 20:32 35:40	FG M-A 2-3 11-18	3P M-A 0-0 1-5	M-A 1-1 2-5		DR 1 3 2	4 2	1 1	5 25	AS 0 4	то	ст	Blocks ss sA 1 0 0 1	+/• 9 6	1 <sup>st</sup> FG%	16-27	59.3%	NO. N 22 D 2 k 3 C	lame Deng Gak saiah Wong Charlie Moor
Miami (FL) - 92 NO. Name 22 Deng Gak 2 Isalah Wong 3 Charle Moore	G	Min 20:32 35:40 33:17	FG M-A 2-3 11-18 6-7	3P 8-A 0-0 1-5 3-3	M-A 1-1 2-5 3-4	оя 1	DR 1 3 2 3	4 2	η στ 1 1	5 25 18	AS 0 4 7	<b>TO</b>	ST 1 0 1	Blocks as aA 1 0 0 1 0 0	+/• 9 6 13	1 <sup>st</sup> FG% 3PT%	16-27 7-11	59.3% 63.6%	NO. N 22 C 2 k 3 C 11 J	lame Deng Gak saiah Wong Charlie Moor Iordan Miller
Miami (FL) - 92 NO. Name 22 Dang Gak 2 Isalah Wong 3 Charlie Moore 11 Jordan Miller	G G G	Min 20:32 35:40 33:17 35:48	FG M-A 2-3 11-18 6-7 7-9	3P M-A 0-0 1-5	M-A 1-1 2-5 3-4 0-0	0R 1 0	DR 3 2 3 0	4 2 3 1	1 1 1 3 1 4 0 1	5 25 18 17	AS 0 4 7 2	<b>TO</b> 0	ST 1 0 1 2	Blocks ss sA 1 0 0 1	+/* 9 6 13 4	1 <sup>st</sup> FG% 3PT% FT%	16-27 7-11 4-8	59.3% 63.6% 50%	NO. N 22 D 2 k 3 C 11 J 23 K	lame Deng Gak salah Wong Charlie Moor ordan Miller Gameron Mo
Miami (FL) - 92 NO. Name 22 Deng Gak 2 Isalah Wong 3 Charlie Moore 11 Jordan Miller 23 Kameron McGusty	G G G	Min 20:32 35:40 33:17	FG M-A 2-3 11-18 6-7	3P 8-A 0-0 1-5 3-3	M-A 1-1 2-5 3-4	0R 1 0 0	DR 3 2 3 0 7	4 2 3 1 8	7 FC 1 1 1 3 1 4 0 1 2 7	5 25 18	AS 0 4 7	0 0 1	ST 1 0 1	Blocks as aA 1 0 0 1 0 0	+/• 9 6 13	1 <sup>st</sup> FG% 3PT% FT% 2 <sup>nd</sup> FG%	16-27 7-11 4-8 16-25	59.3% 63.6% 50% 64.0%	NO. N 22 D 2 k 3 C 11 J 23 K 1 A	lame Deng Gak salah Wong Charlie Moor lordan Miller Cameron Mc inthony Wal
Miami (FL) - 92 NO. Name 22 Deng Gak 22 Isalah Wong 3 Charle Moore 11 Jordan Miller 23 Kameron McGusty 1 Anthony Walker	G G G	Min 20:32 35:40 33:17 35:48	FG M-A 2-3 11-18 6-7 7-9	3P 8-A 0-0 1-5 3-3 3-5	M-A 1-1 2-5 3-4 0-0	0R 1 0 1	DR 3 2 3 0	4 2 3 1 8	1 1 1 3 1 4 0 1	5 25 18 17	AS 0 4 7 2	0 0 1 0	ST 1 0 1 2	Blocks s BA 1 0 0 1 0 0 0 0	+/* 9 6 13 4	1 <sup>at</sup> FG% 3PT% FT% 2 <sup>nd</sup> FG% 3PT%	16-27 7-11 4-8 16-25 2-7	59.3% 63.6% 50% 64.0% 28.6%	NO. N 22 D 2 k 3 C 11 J 23 k 1 A 21 S	lame Deng Gak saiah Wong Charlie Moor lordan Miller (ameron Mc lameron Mc lam Waarde
Miami (FL) - 92 NO. Name 22 Deng Gak 2 Isalah Wong 3 Charlie Moore 11 Jordan Miller 23 Kameron McGusty 1 Anthony Walker 4 Bensley Joseph	G G G	Min 20:32 35:40 33:17 35:48 37:03 22:52 11:34	FG 8-A 2-3 11-18 6-7 7-9 2-8 3-6 1-1	3P M-A 0-0 1-5 3-3 3-5 1-4	N-A 1-1 2-5 3-4 0-0 10-11 2-4 1-2	08 1 0 1 1 1 0 0	DR 3 2 3 0 7 5 0	4 2 3 1 8 5 0	7 FE 1 1 1 3 1 4 0 1 2 7 5 3 4 1	5 25 18 17 15 8 4	AS 0 4 7 2 3 2 1	0 0 1 4	ST 1 0 1 2 2 2 1	Blocks as ax 1 0 0 1 0 0 0 0 0 0 1 0 0 0 1 0 0 0	+/* 9 6 13 4 0	1 <sup>st</sup> FO% 3PT% FT% 2 <sup>nd</sup> FO% 3PT% FT%	16-27 7-11 4-8 16-25 2-7 15-19	59.3% 63.6% 50% 64.0% 28.6% 78.9%	NO. N 22 D 2 H 3 C 11 J 23 K 1 A 21 S 4 B	lame Deng Gak saiah Wong Charlie Moor ordan Miller (ameron Mc (ameron Mc (anthony Wal Gam Waarde Jensley Jose
Miami (FL) - 92 NO. Name 22 Deng Gak 2 Isaiah Wong 3 Charlie Moore 11 Jordan Miller 23 Kameron McGusty 1 Anthony Walker 4 Bensiky Joseph 55 Wooga Poplar	G G G	Min 20:32 35:40 33:17 35:48 37:03 22:52	FG M-A 2-3 11-18 6-7 7-9 2-8 3-6	3P M-A 0-0 1-5 3-3 3-5 1-4 0-0	8-A 1-1 2-5 3-4 0-0 10-11 2-4	08 1 0 1 1 0 0 0 0 0	DR 3 2 3 0 7 5 0	4 2 3 1 8 5 0	7 FE 1 1 1 3 1 4 0 1 2 7 5 3	5 25 18 17 15 8 4 0	AS 0 4 7 2 3	<b>TO</b> 0 0 1 0 4 3 0 1	ST 1 0 1 2 2	Blocks as aa 1 0 0 1 0 0 0 0 0 0 1 0	+/* 9 6 13 4 0 2	1 <sup>st</sup> FG% 3PT% FT% 2 <sup>nd</sup> FG% 3PT% FT% GM FG%	16-27 7-11 4-8 16-25 2-7 15-19 32-52	59.3% 63.6% 50% 64.0% 28.6% 78.9% 61.5%	NO. N 22 C 2 k 3 C 111 J 23 k 1 A 21 S 4 B 55 V	lame Deng Gak saiah Wong Charlie Moor ordan Miller (ameron Mc (ameron Mc (anthony Wal Gam Waarde Jensley Jose
Miami (FL) - 92 NO. Name 22 Deng Gak 2 Isalah Wong 3 Charle Moore 11 Jordan Miller 23 Kameron McGuaty 1 Anthony Walker 4 Bensley Joseph 55 Wooga Poplar Team	G G G	Min 20:32 35:40 33:17 35:48 37:03 22:52 11:34	FG 8-A 2-3 11-18 6-7 7-9 2-8 3-6 1-1 0-0	3P 84A 0-0 1-5 3-3 3-5 1-4 0-0 1-1 0-0	M-A 1-1 2-5 3-4 0-0 10-11 2-4 1-2 0-0	08 1 0 1 1 1 0 0	DR 3 2 3 0 7 5 0	4 2 3 1 8 5 0 0 1	7 FC 1 1 1 3 1 4 0 1 2 7 5 3 4 1 2 0	TP 5 25 18 17 15 8 4 0 0	AS 0 4 7 2 3 2 1	TO 0 1 0 4 3 0	ST 1 0 1 2 2 2 1	Blocks as ax 1 0 0 1 0 0 0 0 0 0 1 0 0 0 1 0 0 0	+/* 9 6 13 4 0 2 6	1 <sup>41</sup> F0% 3PT% FT% 2 <sup>nd</sup> F0% 3PT% FT% GM F0% 3PT% FT%	16-27 7-11 4-8 16-25 2-7 15-19 32-52 9-18 19-27	59.3% 63.6% 50% 64.0% 28.6% 78.9% 61.5% 50.0%	NO. N 22 D 2 k 3 C 11 J 23 K 11 A 21 S 4 B 55 V Team	lame Deng Gak salah Wong Charlie Moor ordan Miller Cameron Mo inthony Wal Sam Waarde Iensley Jos Vooga Popla
Miami (FL) - 92 NO. Name 22 Deng Gak 2 Isaiah Wong 3 Charlie Moore 11 Jordan Miller 23 Kameron McGusty 1 Anthony Walker 4 Bensley Joseph 55 Wooga Peoplar	G G G	Min 20:32 35:40 33:17 35:48 37:03 22:52 11:34	FG 8-A 2-3 11-18 6-7 7-9 2-8 3-6 1-1 0-0	3P 84A 0-0 1-5 3-3 3-5 1-4 0-0 1-1 0-0	N-A 1-1 2-5 3-4 0-0 10-11 2-4 1-2	08 1 0 1 1 0 0 0 0 0	DR 3 2 3 0 7 5 0 0 0	4 2 3 1 8 5 0 0 1	7 FE 1 1 1 3 1 4 0 1 2 7 5 3 4 1	TP 5 25 18 17 15 8 4 0 0	AS 0 4 7 2 3 2 1 0	<b>TO</b> 0 0 1 0 4 3 0 1	ST 1 0 1 2 2 2 1 0	Blocks as ax 1 0 0 1 0 0 0 0 0 0 1 0 0 0 1 0 0 0	+/* 9 6 13 4 0 2 6	1 <sup>41</sup> F0% 3PT% FT% 2 <sup>nd</sup> F0% 3PT% FT% GM F0% 3PT% FT%	16-27 7-11 4-8 16-25 2-7 15-19 32-52 9-18 19-27	59.3% 63.6% 50% 64.0% 28.6% 78.9% 61.5% 50.0% 70.4%	NO. N 22 C 2 k 3 C 111 J 23 k 1 A 21 S 4 B 55 V	lame Deng Gak salah Wong Charlie Moor ordan Miller Kameron Mc inthony Wal am Waarde Iensley Jose Vooga Popla
Miami (FL) - 92 NO. Name 22 Deng Gak 2 Isalah Wong 3 Charle Moore 11 Jordan Miller 23 Kameron McGuaty 4 Bensley Joseph 55 Wooga Poplar Team	G G G	Min 20:32 35:40 33:17 35:48 37:03 22:52 11:34	FG 8-A 2-3 11-18 6-7 7-9 2-8 3-6 1-1 0-0	3P 84A 0-0 1-5 3-3 3-5 1-4 0-0 1-1 0-0	M-A 1-1 2-5 3-4 0-0 10-11 2-4 1-2 0-0	08 1 0 1 1 0 0 0 0 0	DR 3 2 3 0 7 5 0 0 0	4 2 3 1 8 5 0 0 1	7 FC 1 1 1 3 1 4 0 1 2 7 5 3 4 1 2 0	TP 5 25 18 17 15 8 4 0 0	AS 0 4 7 2 3 2 1 0	TO 0 1 0 4 3 0 1 0 9	ST 1 0 1 2 2 2 1 0 9	Blocks ns bA 1 0 0 1 0 0 0 0 1 0 0 0 1 0 0 0 0	+/* 9 6 13 4 0 2 6 0	1 <sup>41</sup> F0% 3PT% FT% 2 <sup>nd</sup> F0% 3PT% FT% GM F0% 3PT% FT%	16-27 7-11 4-8 16-25 2-7 15-19 32-52 9-18 19-27	59.3% 63.6% 50% 64.0% 28.6% 78.9% 61.5% 50.0% 70.4%	NO. N 22 D 2 k 3 C 11 J 23 K 11 A 21 S 4 B 55 V Team	lame Deng Gak salah Wong Charlie Moor ordan Miller Kameron Mc inthony Wal am Waarde Iensley Jose Vooga Popla
Miami (FL) - 92 NO. Name 22 Deng Gak 2 Isalah Wong 3 Charle Moore 11 Jordan Miller 23 Kameron McGuaty 4 Bensley Joseph 55 Wooga Poplar Team	G G G	Min 20:32 35:40 33:17 35:48 37:03 22:52 11:34	FG H-A 2-3 11-18 6-7 7-9 2-8 3-6 1-1 0-0 32-52	3P M-A 0-0 1-5 3-3 3-5 1-4 0-0 1-1 0-0 9-18	M-A 1-1 2-5 3-4 0-0 10-11 2-4 1-2 0-0 19-27	on 1 0 1 1 0 0 0 0 3	DR 3 2 3 0 7 5 0 0 1 21	TOT 1 4 2 3 1 8 5 0 0 1 24	7 FC 1 1 1 3 1 4 0 1 2 7 5 3 4 1 2 0 16 20	5 25 18 17 15 8 4 0 0 92	AS 0 4 7 2 3 2 1 0 19 Te	TO 0 1 0 4 3 0 1 0 9 9 9 chnie	ST 1 0 1 2 2 1 0 9 Sal F	Blocks ns nA 1 0 0 1 0 0 0 0 0 0 1 0 0 0 1 0 0 0 2 1 ouls: N	+/* 9 6 13 4 0 2 6 0	1 <sup>41</sup> F0% 3PT% FT% 2 <sup>nd</sup> F0% 3PT% FT% GM F0% 3PT% FT%	16-27 7-11 4-8 16-25 2-7 15-19 32-52 9-18 19-27	59.3% 63.6% 50% 64.0% 28.6% 78.9% 61.5% 50.0% 70.4%	NO. N 22 D 2 k 3 C 11 J 23 K 11 A 21 S 4 B 55 V Team	lame Deng Gak salah Wong Charlie Moor ordan Miller Cameron Mo inthony Wal Sam Waarde Iensley Jos Vooga Popla
Miami (FL) - 92 NO. Name 22 Deng Gak 2 Isaish Wong 3 Charle Moore 11 Jordan Miler 23 Kameron McGuaty 1 Arthony Walker 4 Bensley Joseph 55 Wooga Poplar Team Totals WAK	G G G	Min 20:32 35:40 33:17 35:48 37:03 22:52 11:34 03:14	FG M-A 2-3 11-18 6-7 7-9 2-8 3-6 1-1 0-0 32-52	3P M-A 0-0 1-5 3-3 3-5 1-4 0-0 1-1 0-0 9-18 Points	M-A 1-1 2-5 3-4 0-0 10-11 2-4 1-2 0-0 19-27 from	on 1 0 1 1 0 0 0 0 3	DR 1 3 2 3 0 7 5 0 0 1 21	TOT 1 4 2 3 1 8 5 0 0 1 24 1 24	7 FC 1 1 1 3 1 4 0 1 2 7 5 3 4 1 2 0 16 20	TP 5 25 18 17 15 8 4 0 0	AS 0 4 7 2 3 2 1 0 19 Te	TO 0 1 0 4 3 0 1 0 9 9 9 9 9	ST 1 0 1 2 2 2 1 0 9 cal F	Blocks s bA 1 0 0 1 0 0 0 0 0 0 1 0 0 0 1 0 0 0 2 1 ouls: N oring	+/* 9 6 13 4 0 2 6 0	1 <sup>41</sup> F0% 3PT% FT% 2 <sup>nd</sup> F0% 3PT% FT% GM F0% 3PT% FT%	16-27 7-11 4-8 16-25 2-7 15-19 32-52 9-18 19-27	59.3% 63.6% 50% 64.0% 28.6% 78.9% 61.5% 50.0% 70.4%	NO. N 22 D 2 k 3 C 11 J 23 K 11 A 21 S 4 B 55 V Team	lame Jeng Gak saiah Wong Charlie Moor ordan Millei fameron Mc inthony Wal sam Waarde kensley Jos Vooga Popla
Minni (FL) - 92           NO. Name           122 Dang Gak           23 Dang Gak           23 Lisalia Wong           3 Charle Moore           11 Jorden Miller           23 Kameron McGuaty           24 Bensky Joseph           55 Wooga Poplar           Team           Totals           Biggest lead         0 (1 <sup>e1</sup> 20	G G G 3 3 3 3 3 3 3 3 3 3 3 3 3 3 3 3 3	Min 20:32 35:40 33:17 35:48 37:03 22:52 11:34 03:14 MIA	FG M-A 2-3 11-18 6-7 7-9 2-8 3-6 1-1 0-0 32-52 (22)	3P M-A 0-0 1-5 3-3 3-5 1-4 0-0 1-1 0-0 9-18	M-A 1-1 2-5 3-4 0-0 10-11 2-4 1-2 0-0 19-27 from	on 1 0 1 1 0 0 0 0 3	DR 3 2 3 0 7 5 0 0 1 21	TOT 1 4 2 3 1 8 5 0 0 1 24	pr         rc           1         1           1         3           1         4           0         1           2         7           5         3           4         1           2         0           16         20	TP 5 25 18 17 15 8 4 0 0 92	AS 0 4 7 2 3 2 1 0 19 19 Te by P	TO 0 1 0 4 3 0 1 0 9 9 schnie erioc 2n	ST 1 0 1 2 2 2 1 0 9 1 Scott H 1 1 0 1 2 2 2 1 0 1 1 2 2 2 1 0 1 1 2 2 2 1 0 1 1 1 1 1 1 2 2 2 1 1 0 1 1 1 1 1 1 1 1 1 1 1 1 1	Blocks BS BA 1 0 0 1 0 0 0 0 0 0 1 0 0 0 0 0	+/* 9 6 13 4 0 2 6 0	1 <sup>41</sup> F0% 3PT% FT% 2 <sup>nd</sup> F0% 3PT% FT% GM F0% 3PT% FT%	16-27 7-11 4-8 16-25 2-7 15-19 32-52 9-18 19-27	59.3% 63.6% 50% 64.0% 28.6% 78.9% 61.5% 50.0% 70.4%	NO. N 22 C 3 C 11 J 23 K 1 A 21 S 4 B 55 V Team Totals	lame beng Gak saiah Wong Crordan Miller fameron Mc Inthony Wal fam Waarde kensley Joss Vooga Pople s st lead
Minni (FL) - 92           NO. Name           122 Dang Gak           23 Lasiah Wong           3 Charle Moore           11 Jordan Miller           23 Kameron McGazty           12 Anthon Waiher           4 Bensky Joseph           55 Wooga Poplar           Team           Walke           Biggest lead         0 (1 <sup>er</sup> 20	G G G 3 3 3 3 3 3 3 3 3 3 3 3 3 3 3 3 3	Min 20:32 35:40 33:17 35:48 37:03 22:52 11:34 03:14 03:14 MIA 5 (1 <sup>11</sup> 8	FG 88-A 2-3 11-18 6-7 7-9 2-8 3-6 1-1 0-0 32-52 32-52 32-52	3P 84-A 0-0 1-5 3-3 3-5 1-4 0-0 1-1 0-0 9-18 9-18	M-A 1-1 2-5 3-4 0-0 10-11 2-4 1-2 0-0 19-27 from rers	08 1 0 1 1 0 0 0 0 3	08 1 3 2 3 0 7 5 0 0 1 21	TOT 1 4 2 3 1 8 5 0 0 1 24 1 1 24 1 7	pr         rc           1         1           1         3           1         4           0         1           2         7           5         3           4         1           2         0           16         20	5 25 18 17 15 8 4 0 0 92	AS 0 4 7 2 3 2 1 0 19 Te	TO 0 1 0 4 3 0 1 0 9 9 9 9 9	ST 1 0 1 2 2 2 1 0 9 1 Scott H 1 1 0 1 2 2 2 1 0 1 1 2 2 2 1 0 1 1 2 2 2 1 0 1 1 1 1 1 1 2 2 2 1 1 0 1 1 1 1 1 1 1 1 1 1 1 1 1	Blocks s bA 1 0 0 1 0 0 0 0 0 0 1 0 0 0 1 0 0 0 2 1 ouls: N oring	+/* 9 6 13 4 0 2 6 0	1 <sup>41</sup> F0% 3PT% FT% 2 <sup>nd</sup> F0% 3PT% FT% GM F0% 3PT% FT%	16-27 7-11 4-8 16-25 2-7 15-19 32-52 9-18 19-27	59.3% 63.6% 50% 64.0% 28.6% 78.9% 61.5% 50.0% 70.4%	NO.         N           22         C           22         C           3         C           11         J           23         K           1         A           21         S           4         B           55         V           Tearm         Totals           Bigger         Best S	lame Jeng Gak salah Wong Charlie Moor ordan Miller fameron Mc inthony Wal Sam Waarde kensley Josi Vooga Popla
NO. Name           22 Deng Gak           22 Leang Vong           3 Charle Moore           11 Jordan McGuaty           23 Kameron McGuaty           24 Rentey Joseph           4 Benstey Joseph           50 Wooga Poplar           Totals           Biggest lead         (WAR           Biggest lead         1/1*12	G G G (0) 1 (0) 1 (0) 0 0	Min 20:32 35:40 33:17 35:48 37:03 22:52 11:34 03:14 03:14 MIA 5 (1 <sup>11</sup> 8	FG B-A 2-3 11-18 6-7 7-9 2-8 3-6 1-1 0-0 32-52 (22) (22)	3P 8-A 0-0 1-5 3-3 3-5 1-4 0-0 1-1 0-0 9-18 Points Furnor Paint	1-1 2-5 3-4 0-0 10-11 2-4 1-2 0-0 19-27 from rers	08 1 0 1 1 0 0 0 0 3	00 1 3 2 3 0 7 5 0 0 1 21 WAK 11 48	Tot         I           4         2           3         1           8         5           0         1           24         1           17         38	Pr PC 1 1 1 1 3 1 4 0 1 2 7 5 3 4 1 2 0 16 20 16 20 1 1 1 1 1 1 1 1 1 1 1 1 1	TP 5 25 18 17 15 8 4 0 0 92	AS 0 4 7 2 3 2 1 0 19 19 Te by P	TO 0 1 0 4 3 0 1 0 9 9 schnie erioc 2n	ST 1 0 1 2 2 2 1 0 9 9 1 Scot d 1 1 2 2 2 1 0 1 2 2 2 1 0 1 2 2 2 1 0 1 2 2 2 1 0 1 2 2 2 1 0 1 2 2 2 1 0 1 1 2 2 2 1 0 1 1 2 2 2 1 0 1 1 2 2 2 1 0 1 1 1 2 2 2 1 0 1 1 1 1 1 1 1 1 1 1 1 1 1	Blocks BS BA 1 0 0 1 0 0 0 0 0 0 1 0 0 0 0 0	+/* 9 6 13 4 0 2 6 0	1 <sup>41</sup> F0% 3PT% FT% 2 <sup>nd</sup> F0% 3PT% FT% GM F0% 3PT% FT%	16-27 7-11 4-8 16-25 2-7 15-19 32-52 9-18 19-27	59.3% 63.6% 50% 64.0% 28.6% 78.9% 61.5% 50.0% 70.4%	NO.         N           22         C           22         C           3         C           11         J           23         K           1         A           21         S           4         B           55         V           Tearm         Totals           Bigger         Best S	lame Deng Gak saiah Wong charlie Moon ordan Miller fameron Mc lensley Jos Vooga Popla store and the second store and store and store an

al Box Score - Final

NC	aa)						Syra 522 W	cuse	at I		i (FL Gabler	)							Game D Atten	unation: 1 dance: 4
_				cord: 7											0	fficials	i: Rogi	er Ayens, Bert S	inith, Tom	my Morrie
Syrac	use - 87		H	FG	3P	FT		ound	. Le	ouls	-	-	-	_	Blo		_	Oheed	ing By F	and and
NO	Name		Min	PG MA	MA	MA		DUIID		e ro	TP	AS	то			84	4/-	est FON	17.31	54.8
	Jimmy Boeheir	n F		2.6	1.2	2.5	3	4 7	, .	1 3	7	3	3	1	0	0	-10	3PT%	9.15	60.0
	Cole Swider	F		6-11	6-9	2.2		5 7			20	2	3	0	0	0	2	ET%	14	25
	Jesse Edwards			10-13	0-0	2.3		7 6			22	2	6	2	7	1	-3	and FON	12.27	44.4
11	Joseph Girard	G		8-15	7.12	3-4	0	1 1			26	2	1	1	1	1	2	3PT%	8-17	47.1
35	Buddy Boeheim	n G	35:21	2.7	2.6	3.4	1	4 6	5 1	53	9	6	5	1	0	0	-5	ET%	11-14	78.6
	Benny Williams		09-15	1.3	1.2	0-0	1	0 1			3	1	0	0	0	0	9	GM FG%	29-58	50.0
	Symir Torrence		13:38	0-3	0-1	0.0		1 2	2		0	6	1	0	0	0	0	3PT%	17.30	53.1
Tean	n						2	2 4	1		0		0					ET%	12-18	66.7
Tota				20.59	17.22	12-18	12 1	34 3	6 1	9 13	87	22	19	5	8	2	-1	Dead	Ball Reb	auguster 1
												Te	chn	ical I	Foul	Is::NI	ONE			
	i (FL) - 88		Re		2-3 (4-0)							Те	chn	ical I			ONE			
Miami				FG	3P	FT		ound		Fouls		Te			Blo	ocks	_		ing By F	
Miami NO.	Name		Min	FG M-A	3P M-A	FT M-A	OR	DR TI	от	PF FC	, TP	AS	то	ST	Blo	cks BA	+/-	1 <sup>st</sup> FG%	12-35	34.3
Miami NO. 22	Name Deng Gak	F	Min 06:17	FG M-A 0-0	3P M-A 0-0	FT M-A 0-0	0	0 1	от I 0	0 0	0	<b>AS</b> 0	<b>то</b> 0	ST 0	Blc ss	ocks BA 0	+/- -2	1 <sup>st</sup> FG% 3PT%	12-35 4-14	34.3 28.6
NO.	Name Deng Gak Isaiah Wong	G	Min 06:17 29:34	FG M-A 0-0 3-9	3P M-A 0-0 0-3	FT M-A 0-0 8-9	0 0 0	0 TI 0 1 2 1	от I 0 2	0 0 3 6	0 14	AS 0 3	то 0 0	ST 0 1	Blc BS 0 0	ocks BA 0 2	+/- -2 -4	1#1 FG% 3PT% FT%	12-35 4-14 2-4	34.3 28.6 50
NO. 22 2 3	Name Deng Gak Isaiah Wong Charlie Moore	G	Min 06:17 29:34 36:35	FG M-A 0-0 3-9 8-14	3P M-A 0-0 0-3 6-10	FT M-A 0-0 8-9 3-4	0 0 0	0 TI 2 : 5 !	от 1 0 2 5	0 0 3 6 4 3	0 14 25	AS 0 3 6	0 0 1	0 1	Blc 85 0 1	0 2 0	+/- -2 -4 7	1 <sup>#1</sup> FG% 3PT% FT% 2 <sup>nd</sup> FG%	12-35 4-14 2-4 17-30	34.3 28.6 50 56.7
NO. 22 2 3 11	Name Deng Gak Isalah Wong Charlie Moore Jordan Miller	G	Min 06:17 29:34 36:35 32:43	FG M-A 0-0 3-9 8-14 5-11	3P M-A 0-0 0-3 6-10 0-3	FT M-A 0-0 8-9 3-4 1-2	0R 0 0 4	0 1 2 2 5 1 4 1	от 1 0 2 5 8	0 0 3 6 4 3 0 3	0 14 25 11	AS 0 3 6 1	0 0 1	0 1 1 6	Blc 85 0 1 0	0 2 0 1	+/- -2 -4 7 -3	1** FG% 3PT% FT% 2 <sup>nd</sup> FG% 3PT%	12-35 4-14 2-4 17-30 7-16	34.3 28.6 50 56.7 43.8
NO. 22 2 3 11 23	Name Deng Gak Isaiah Wong Charlie Moore Jordan Miller Kameron McGi	G G usty G	Min 06:17 29:34 36:35 32:43 36:14	FG M-A 0-0 3-9 8-14 5-11 8-15	3P M-A 0-0 0-3 6-10 0-3 2-5	FT M-A 0-0 8-9 3-4 1-2 1-1	0R 0 0 4 3	0 1 2 2 5 1 2 1	0 2 5 8 5	0 0 3 6 4 3 0 3 3 2	0 14 25 11 19	AS 0 3 6 1 5	0 0 1 1 3	0 1 1 3	Blc 85 0 1 0 0	0 2 0 1 3	+/- -2 -4 7 -3 8	1#1 FG% 3PT% FT% 2 <sup>nd</sup> FG% 3PT% FT%	12-35 4-14 2-4 17-30 7-16 17-20	34.3 28.6 50 56.7 43.8 85
NO. 22 2 3 11 23 1	Name Deng Gak Isaiah Wong Charlie Moore Jordan Miller Kameron McGi Anthony Walke	G G usty G r	Min 06:17 29:34 36:35 32:43 36:14 12:06	FG M-A 0-0 3-9 8-14 5-11 8-15 0-2	3P M-A 0-0 0-3 6-10 0-3 2-5 0-0	FT M-A 0-0 8-9 3-4 1-2	0R 0 0 4	0 1 2 2 5 1 4 1 2 1	0 2 5 8 5 2	PF FC 0 0 3 6 4 3 0 3 3 2 1 2	0 14 25 11 19	AS 0 3 6 1	0 0 1	0 1 1 6	Blc 85 0 1 0	0 2 0 1	+/- -2 -4 7 -3	1#1 FG% 3PT% FT% 2 <sup>nd</sup> FG% 3PT% FT% GM FG%	12-35 4-14 2-4 17-30 7-16 17-20 29-65	34.3 28.6 50 56.7 43.8 85 44.6
NO. 22 2 3 11 23 1 21	Name Deng Gak Isaiah Wong Charlie Moore Jordan Miller Kameron McGi Anthony Walke Sam Waardenb	G G usty G r surg	Min 06:17 29:34 36:35 32:43 36:14 12:06 28:54	FG M-A 0-0 3-9 8-14 5-11 8-15 0-2 3-7	3P M-A 0-0 0-3 6-10 0-3 2-5 0-0 1-2	FT M-A 0-0 8-9 3-4 1-2 1-1 4-4 0-0	0 0 0 4 3 1	0 1 2 2 5 1 4 1 2 1 1 2	or 0 2 5 8 5 2 5	PF FC 0 0 3 6 4 3 0 3 3 2 1 2 2 1	0 14 25 11 19 4 7	AS 0 3 6 1 5 0	TO 0 1 1 3 1 1	0 1 6 3 1	Blc 85 0 1 0 0 0 1	0 2 0 1 3 1 1	*/- -2 -4 7 -3 8 8 -1	1** FG% 3PT% FT% 2** FG% 3PT% FT% GM FG% 3PT%	12-35 4-14 2-4 17-30 7-16 17-20 29-65 11-30	34.3 28.6 50 56.7 43.8 85 44.6 36.7
NO. 22 2 3 11 23 1 21 4	Name Deng Gak Isaiah Wong Charlie Moore Jordan Miller Kameron McGi Anthony Walke Sam Waardenb Bensley Josepl	G G usty G r surg	Min 06:17 29:34 36:35 32:43 36:14 12:06 28:54 12:36	FG M-A 0-0 3-9 8-14 5-11 8-15 0-2 3-7 2-6	3P M-A 0-0 0-3 6-10 0-3 2-5 0-0 1-2 2-6	FT MAA 0-0 8-9 3-4 1-2 1-1 4-4 0-0 0-0	0 0 0 4 3 1 1 0	0 1 2 2 5 1 4 1 2 1 1 2 1 1	or 1 0 2 5 8 5 2 5 1	PF FC 0 0 3 6 4 3 0 3 3 2 1 2 2 1 0 0	14 25 11 19 4 7 6	AS 0 3 6 1 5 0	TO 0 1 1 3 1 1 1	0 1 6 3 1 1	Blc 85 0 1 0 0 1 0 1 0 1 0 1 0	0 2 0 1 3 1	*/* -2 -4 7 -3 8 8 -1 -1	1 <sup>41</sup> FG% 3PT% FT% 2 <sup>nd</sup> FG% 3PT% FT% GM FG% 3PT% FT%	12-35 4-14 2-4 17-30 7-16 17-20 29-65 11-30 19-24	34.3 28.6 50 56.7 43.8 85 44.6 36.7 79.2
NO. 22 2 3 11 23 1 21 4	Name Deng Gak Isaiah Wong Charlie Moore Jordan Miller Kameron McGa Anthony Walke Sam Waardent Bensley Josepl Wooga Poplar	G G usty G r surg	Min 06:17 29:34 36:35 32:43 36:14 12:06 28:54	FG M-A 0-0 3-9 8-14 5-11 8-15 0-2 3-7	3P M-A 0-0 0-3 6-10 0-3 2-5 0-0 1-2	FT M-A 0-0 8-9 3-4 1-2 1-1 4-4 0-0	0 0 0 4 3 1 1 0	0 1 2 2 5 1 2 1 1 2 1 2 1 1 1 1 1 1 1 1 1 1	or 1 0 2 5 8 5 2 5 1	PF FC 0 0 3 6 4 3 0 3 3 2 1 2 2 1	14 25 11 19 4 7 6	AS 0 3 6 1 5 0 0	TO 0 1 1 3 1 1	0 1 6 3 1	Blc 85 0 1 0 0 0 1	0 2 0 1 3 1 1 0	*/- -2 -4 7 -3 8 8 -1	1 <sup>41</sup> FG% 3PT% FT% 2 <sup>nd</sup> FG% 3PT% FT% GM FG% 3PT% FT%	12-35 4-14 2-4 17-30 7-16 17-20 29-65 11-30	34.3 28.6 50 56.7 43.8 85 44.6 36.7 79.2
NO. 22 2 3 11 23 1 21 4 55	Name Deng Gak Isalah Wong Charlie Moore Jordan Miller Kameron McGa Anthony Walke Sam Waardenb Bensley Josepi Wooga Poplar n	G G usty G r surg	Min 06:17 29:34 36:35 32:43 36:14 12:06 28:54 12:36	FG M-A 0-0 3-9 8-14 5-11 8-15 0-2 3-7 2-6 0-1	3P M-A 0-0 0-3 6-10 0-3 2-5 0-0 1-2 2-6 0-1	FT MAA 0-0 8-9 3-4 1-2 1-1 4-4 0-0 0-0	0 0 0 4 3 1 1 0 0 4	0 1 2 2 5 1 4 1 2 1 1 2 1 2 1 2 1 2 1 2 1 2 1 2 1 2 1	01 1 2 5 8 5 2 5 1 0 6	PF FC 0 0 3 6 4 3 0 3 3 2 1 2 2 1 0 0	0 14 25 11 19 4 7 6 2 0	AS 0 3 6 1 5 0 0 1 0	TO 0 1 1 3 1 1 1 1 0 2	ST 0 1 1 6 3 1 1 1 1 0	Blc 0 0 1 0 0 0 1 0 0 0 1 0 0	0 2 0 1 3 1 1 0	*/* -2 -4 7 -3 8 8 -1 -1	1 <sup>41</sup> FG% 3PT% FT% 2 <sup>nd</sup> FG% 3PT% FT% GM FG% 3PT% FT%	12-35 4-14 2-4 17-30 7-16 17-20 29-65 11-30 19-24	34.3 28.6 50 56.7 43.8 85 44.6 36.7 79.2
NO. 22 2 3 11 23 1 21 4 55 Tean	Name Deng Gak Isalah Wong Charlie Moore Jordan Miller Kameron McGa Anthony Walke Sam Waardenb Bensley Josepi Wooga Poplar n	G G usty G r sung h	Min 06:17 29:34 36:35 32:43 36:14 12:06 28:54 12:36 05:01	FG M-A 0-0 3-9 8-14 5-11 8-15 0-2 3-7 2-6 0-1 29-65	3P M-A 0-0 0-3 6-10 0-3 2-5 0-0 1-2 2-6 0-1	FT M-A 0-0 8-9 3-4 1-2 1-1 4-4 0-0 0-0 2-4	0 0 0 4 3 1 1 0 0 4	0 1 2 2 5 1 4 1 2 1 1 2 1 2 1 2 1 2 1 2 1 2 1 2 1 2 1	ot 1 0 2 5 8 5 2 5 1 0 6	PF FC 0 0 3 6 4 3 0 3 2 1 2 1 0 0 0 2	0 14 25 11 19 4 7 6 2 0	AS 0 3 6 1 5 0 0 1 0 1 0	TO 0 1 1 1 1 1 1 1 0 2 10	ST 0 1 1 6 3 1 1 1 1 0 14	Blc as 0 1 0 0 0 1 0 0 0 1 0 0 2	0 2 0 1 3 1 1 0 0	+/- -2 -4 7 -3 8 8 -1 -1 -7 1	1 <sup>41</sup> FG% 3PT% FT% 2 <sup>nd</sup> FG% 3PT% FT% GM FG% 3PT% FT%	12-35 4-14 2-4 17-30 7-16 17-20 29-65 11-30 19-24	34.3 28.6 50 56.7 43.8 85 44.6 36.7 79.2
NO. 22 2 3 11 23 1 21 4 55 Tean Tota	Name Dong Gak Isaiah Wong Charlie Moore Jordan Miller Kameron McGi Anthony Walke Sam Waardenb Bensley Josepi Wooga Poplar n Is	G G usty G f b h SYR	Min 06:17 29:34 36:35 32:43 36:14 12:06 28:54 12:36 05:01 MI	FG M-A 0-0 3-9 8-14 5-11 8-15 0-2 3-7 2-6 0-1 29-65 A	3P M-A 0-0 0-3 6-10 0-3 2-5 0-0 1-2 2-6 0-1 11-30	FT M-A 0-0 8-9 3-4 1-2 1-1 4-4 0-0 0-0 2-4	000 00 4 3 1 1 0 0 0 4 13	0 1 2 2 5 1 4 1 2 1 1 2 1 2 1 2 1 2 2 1 2 1 2 1 2 1 2	ot 1 0 2 5 8 5 2 5 1 0 6	PF FC 0 0 3 6 4 3 0 3 3 2 1 2 2 1 0 0 0 2 13 19	0 14 25 11 19 4 7 6 2 0 88	AS 0 3 6 1 5 0 0 1 0 1 0 1 1 6 7 7 7 7	TO 0 1 1 1 1 1 1 1 2 10 cchn	ST 0 1 1 6 3 1 1 1 1 0 14	Bic 85 0 0 1 0 0 0 1 0 0 1 0 0 2 Foul	0 2 0 1 3 1 1 0 0 8 5::N	+/- -2 -4 7 -3 8 8 -1 -1 -7 1	1 <sup>41</sup> FG% 3PT% FT% 2 <sup>nd</sup> FG% 3PT% FT% GM FG% 3PT% FT%	12-35 4-14 2-4 17-30 7-16 17-20 29-65 11-30 19-24	34.3 28.6 50 56.7 43.8 85 44.6 36.7 79.2
NO. 22 2 3 11 23 1 21 4 55 Tean Tota	Name Dong Gak Isaiah Wong Charlie Moore Jordan Miller Kameron McGi Anthony Walke Sam Waardenb Bensley Josepi Wooga Poplar n Is	G G usty G r sung h	Min 06:17 29:34 36:35 32:43 36:14 12:06 28:54 12:36 05:01	FG M-A 0-0 3-9 8-14 5-11 8-15 0-2 3-7 2-6 0-1 29-65 A	3P M-A 0-0 0-3 6-10 0-3 2-5 0-0 1-2 2-6 0-1 11-30	FT MAA 0-0 8-9 3-4 1-2 1-1 4-4 0-0 0-0 2-4 19-24	000 00 4 3 1 1 0 0 0 4 13	0 1 2 2 5 1 4 1 2 1 1 2 1 2 1 2 1 2 2 1 2 1 2 1 2 1 2	00 2 5 5 5 5 5 5 5 5 5 5 5 5 5 5 5 5 5 5	PF FC 0 0 0 3 6 4 3 0 3 3 2 2 1 2 1 2 1 0 0 0 2 13 19	0 14 25 11 19 4 7 6 2 0	AS 0 3 6 1 5 0 0 1 0 1 0 16 Te	TO 0 1 1 1 1 1 1 1 0 2 10 echn	ST 0 1 1 6 3 1 1 1 1 1 0 14 14 call	Bic 85 0 0 1 0 0 0 1 0 0 1 0 0 2 Foul	0 2 0 1 3 1 1 0 0 8 5::N	+/- -2 -4 7 -3 8 8 -1 -1 -7 1	1 <sup>41</sup> FG% 3PT% FT% 2 <sup>nd</sup> FG% 3PT% FT% GM FG% 3PT% FT%	12-35 4-14 2-4 17-30 7-16 17-20 29-65 11-30 19-24	34.3 28.6 50 56.7 43.8 85 44.6 36.7 79.2
NO. 22 2 3 11 23 1 21 4 55 Tean Total Bigg	Name Dong Gak Isaiah Wong Charlie Moore Jordan Miller Kameron McGi Anthony Walke Sam Waardenb Bensley Josepi Wooga Poplar n Is	G G usty G surg h SYR 18 (1 <sup>st</sup> 0.59)	Min 06:17 29:34 36:35 32:43 36:14 12:06 28:54 12:36 05:01 MI	FG M-A 0-0 3-9 8-14 5-11 8-15 0-2 3-7 2-6 0-1 29-65 A 9:51)	3P M-A 0-0 0-3 6-10 0-3 2-5 0-0 1-2 2-6 0-1 11-30 Point	FT 84A 0-0 8-9 3-4 1-2 1-1 4-4 0-0 0-0 2-4 19-24 19-24	000 00 4 3 1 1 0 0 0 4 13	0 1 2 2 5 1 4 1 2 1 1 2 1 2 1 2 2 1 2 1 2 1 3 SYR	00 0 2 5 8 5 2 5 1 0 6 1 1 0 6 MD	PF FC 0 0 0 3 6 4 3 0 3 2 1 2 1 0 0 0 2 13 15	14 25 11 19 4 7 6 2 0 88	AS 0 3 6 1 5 0 0 1 0 1 0 1 6 7 6 7 1 7 1 5 7 6 1 1 0 1 1 1 5 7 7 1 1 1 1 1 1 1 1 1 1 1 1 1 1	TO 0 1 1 1 1 1 1 1 2 10 echn Perint t 2	ST 0 1 1 6 3 1 1 1 1 0 14 14 10 0 14 14 10 0 14	Blc 85 0 0 1 0 0 1 0 0 1 0 0 1 0 0 1 0 0 1 0 0 1 0 0 1 0 0 1 0 0 1 0 0 1 0 0 0 1 0 0 0 1 0 0 0 1 0 0 0 1 0 0 0 0 1 0 0 0 0 0 1 0 0 0 0 0 1 0 0 0 0 0 0 0 0 0 0 0 0 0	cks BA 0 2 0 1 3 1 1 0 0 0 1 3 1 1 0 0 0 1 3 1 1 1 0 0 0 1 3 1 1 1 0 0 0 1 1 1 1 1 0 0 0 1 1 1 1 1 0 0 0 0 1 1 1 1 0 0 0 0 1 1 1 1 0 0 0 0 1 1 1 1 1 1 1 0 0 0 0 1 1 1 1 1 1 1 1 1 1 1 1 1	+/- -2 -4 7 -3 8 8 -1 -1 -7 1	1 <sup>41</sup> FG% 3PT% FT% 2 <sup>nd</sup> FG% 3PT% FT% GM FG% 3PT% FT%	12-35 4-14 2-4 17-30 7-16 17-20 29-65 11-30 19-24	34.3 28.6 50 56.7 43.8 85 44.6 36.7 79.2
NO. 22 2 3 11 23 1 21 4 55 Tean Tota Bigg Best	Name Deng Gak Isaiah Wong Charlie Moore Jordan Miller Kameron McGi Anthony Walke Sam Waardenb Wooga Poplar n Is est lead	G G usty G surg h SYR 18 (1 <sup>st</sup> 0.59)	Min 06:17 29:34 36:36 32:43 36:14 12:36 05:01 8 (2 <sup>nd</sup> 10(2 <sup>nd</sup>	FG M-A 0-0 3-9 8-14 5-11 8-15 0-2 3-7 2-6 0-1 29-65 A 9:51)	3P M-A 0-0 0-3 6-10 0-3 2-5 0-0 1-2 2-6 0-1 11-30 Point Turni Paint	FT 84A 0-0 8-9 3-4 1-2 1-1 4-4 0-0 0-0 2-4 19-24 19-24	on 0 0 4 3 1 1 1 0 0 4 4 13	0 1 2 2 5 2 4 1 2 2 1 2 1 2 1 2 1 2 1 2 1 3 SYR 11	00 0 0 0 0 0 0 0 0 0 0 0 0 0 0 0 0 0 0	PF FC 0 0 0 3 6 4 3 0 3 3 2 2 1 0 0 0 2 13 19	0 14 25 11 19 4 7 6 2 0 88	AS 0 3 6 1 5 0 0 1 0 1 0 16 Te	TO 0 1 1 1 1 1 1 1 2 10 echn Perint t 2	ST 0 1 1 6 3 1 1 1 1 1 0 14 14 call	Blc ns 0 0 1 0 0 1 0 0 1 0 0 1 2 Foul cori	cks BA 0 2 0 1 3 1 1 0 0 0 1 3 1 1 0 0 0 1 3 1 1 1 0 0 0 1 3 1 1 1 0 0 0 1 1 1 1 1 0 0 0 1 1 1 1 1 0 0 0 0 1 1 1 1 0 0 0 0 1 1 1 1 0 0 0 0 1 1 1 1 1 1 1 0 0 0 0 1 1 1 1 1 1 1 1 1 1 1 1 1	+/- -2 -4 7 -3 8 8 -1 -1 -7 1	1 <sup>41</sup> FG% 3PT% FT% 2 <sup>nd</sup> FG% 3PT% FT% GM FG% 3PT% FT%	12-35 4-14 2-4 17-30 7-16 17-20 29-65 11-30 19-24	34.3 28.6 50 56.7 43.8 85 44.6 36.7 79.2
NO. 22 2 3 11 23 1 21 4 55 Tean Total Bigg Best Lead	Name Deng Gak Isaiah Wong Charlie Moore Jordan Miller Xameron McGa Anthony Walko Sam Waardent Bensley Josepi Wooga Poplar n Is est lead Scoring Run	G G G susty G f surg h 18 (1 <sup>st</sup> 0:59) 10(1 <sup>st</sup> 12:42)	Min 06:17 29:34 36:36 32:43 36:14 12:06 28:54 12:36 05:01 8:(2 <sup>nd</sup> 10(2 <sup>nd</sup>	FG M-A 0-0 3-9 8-14 5-11 8-15 0-2 3-7 2-6 0-1 29-65 A 9:51)	3P M-A 0-0 0-3 6-10 0-3 2-5 0-0 1-2 2-6 0-1 11-30 Point Turne Paint Seco	FT MA 0-0 8-9 3-4 1-2 1-1 4-4 0-0 0-0 2-4 19-24	on 0 0 4 3 1 1 1 0 0 4 4 13	DR TI 0 1 2 : 5 ! 4 1 2 ! 1 : 2 ! 2 ! 3 ! 5 ! 1 : 4 ! 1 : 2 ! 2 ! 3 ! 3 ! 3 ! 3 ! 3 ! 3 ! 3 ! 3	00 0 0 0 0 0 0 0 0 0 0 0 0 0 0 0 0 0 0	PF         PC           0         0         0         3         6           4         3         2         1         2         1         2         1         2         1         1         2         1         1         2         1	14 25 11 19 4 7 6 2 0 88	AS 0 3 6 1 5 0 0 1 0 1 0 1 6 7 6 7 1 7 1 5 7 6 1 1 0 1 1 1 5 7 7 1 1 1 1 1 1 1 1 1 1 1 1 1 1	TO 0 1 1 1 1 1 1 1 1 1 2 10 0 2 10 0 2 10	ST 0 1 1 6 3 1 1 1 1 0 14 14 10 0 14 14 10 0 14	Blc 85 0 0 1 0 0 1 0 0 1 0 0 1 0 0 1 0 0 1 0 0 1 0 0 1 0 0 1 0 0 1 0 0 1 0 0 0 1 0 0 0 1 0 0 0 1 0 0 0 1 0 0 0 0 1 0 0 0 0 0 1 0 0 0 0 0 1 0 0 0 0 0 0 0 0 0 0 0 0 0	0 2 0 1 3 1 1 0 0 8 8 5 5 7	+/- -2 -4 7 -3 8 8 -1 -1 -7 1	1 <sup>41</sup> FG% 3PT% FT% 2 <sup>nd</sup> FG% 3PT% FT% GM FG% 3PT% FT%	12-35 4-14 2-4 17-30 7-16 17-20 29-65 11-30 19-24	34.3 28.6 50 56.7 43.8 85 44.6 36.7 79.2

Official Baskefoul Box Score - Final Game Time: 11:00 PM Game Duration: 12:00 PM	Oficial Baskeball Box Score - Final Game Time: 1 Minute (CE) baskeball Box Score - Final Game Durate Minute (CE) baskeball Box Score - Final Game Durate	Oficial Baseball Bio Score - Final Cante David State - 100-00
Mami at #2 Duke Attendence: 9.114		
0106022 Cameron Indoor Stadium, Durham, N.C.	NC44, 01/11/22 Donald L. Tucker Center, Talahassee	1329 On 1922 Waters Executed and Contract an
2021-22 Dake Baskeball Officials: Clarence Amstrong, Pat Driscoll, Jerry Heater	Difficials: Jeffey Anderson, Jeb Hartness, Ear	Officials: Roger Ayers, Pat Driscoil, Tony Henderson
	Miami (FI ) - 64 Becord: 13d (5d)	North Carolina - 57 Record: 12-5 (4-2)
Miami - 76 Record: 13-3 (5-0)	FG 3P FT Rebounds Fouls Blocks Shooting By Perior	FG 3P FT Rebounds Fouls TO AD TO AT Blocks Shooting By Period
FG 3P FT Rebounds Fouls TP AS TO ST Blocks 4/r Shooling By Period	NO. Name Min M-A M-A M-A OR DR TOT PF FD TP AS TO ST BS BA +/* 1 <sup>eff</sup> F0% 12-27 4	NO. Name Min M-A M-A M-A OR DR TOT PF F0 IP AS IO SI BS BA +** 1** F055 7-31 22.05
NO. Name Min M-A M-A M-A OR DR TOT PF FD IF AD IO DI BS BA *** 1# F0% 13-37 35.1%	21 Sam Waardenburg F 34:05 3-5 0-1 2-3 0 3 3 4 2 8 2 1 2 3 0 5 3PT% 38 3	
21 Sam Waardenburg F 29:23 1-4 0-2 0-0 1 3 4 4 2 2 5 1 0 3 0 9 3PT% 1-9 11.1%	21 Sam Waardenburg F 3405 3-5 0-1 2-3 0 3 3 4 2 8 2 1 2 3 0 5 397% 38 3 2 Isajah Wong G 3354 4-12 2-5 0-0 0 1 1 2 2 10 5 2 3 1 1 6 FT% 2-3 6	
2 Isaiah Wong G 31:15 6-17 2-3 1-2 0 4 4 2 3 15 1 0 2 1 3 8 FT% 55 100%		
3 Charlie Moore G 34:02 7-13 1-4 3-4 0 3 3 4 3 18 2 1 7 0 1 8 and F0% 19:33 57.8%		
11 Jordan Miller G 33:48 6-11 1-4 4-4 3 2 5 1 2 17 0 0 2 0 1 10 3PT% 3-7 42.9%		
23 Kameron McGusty G 38:19 7-15 0-1 0-1 0 2 2 2 2 14 0 0 2 0 2 0 FT% 3-6 50%		
4 Bensley Joseph 05:32 0.0 0-0 0-0 0 0 0 1 0 0 0 1 1 0 0 -13 0MF6% 32-70 45.75		
22 Denny Gate 0452 00 00 00 0 0 0 0 0 0 0 1 1 0 0 0 0 0 0	1 Anthony Walker 06:27 0-0 0-0 0-0 0 0 0 2 0 0 0 1 1 0 0 -6 3PT% 9-21 4	
1 Anthony Walker 11:58 3-7 0-2 0-0 3 0 3 1 0 6 0 0 0 0 1 155 FT% 8-11 72.7%	22 Deng Gak 01:50 0-0 0-0 0-0 0 0 0 1 0 0 0 0 0 0 -7 FT% 7-10 7	11 Dilama Duna 0917 22 01 00 0 2 2 1 0 4 1 0 0 0 1
	55 Wooga Poplar 02:07 0-1 0-0 0-0 0 0 0 0 0 0 1 0 0 0 -6 Dead Ball Rebound	1.0 14 Puff Johnson 05:00 0-3 0-1 0-1 2 2 4 1 1 0 0 1 0 0 0 -2
	Team 1 2 3 0 0	Team 2 2 4 0 0
	Totals 24-52 9-21 7-10 6 19 25 17 13 64 15 11 10 5 3 -1	Totals 22-65 6-30 7-11 15 30 45 18 13 57 13 14 1 5 1 -28
Totals 32-70 4-16 8-11 10 20 30 16 14 76 8 5 15 4 9 2	Technical Fouls: NONE	Technical Fouls: NONE
Technical Fouls::NONE	Florida State - 65 Record: 9-5 (3-2)	Miami (FL) - 65 Record: 14-4 (5-1)
#2 Duke - 74 Becord: 12-2 (2-1)	FG 3P FT Rebounds Fouls	FG 3P FT Rebounds Fouls Blocks Shooting By Period
FG 3P FT Rebounds Fouls Blocks Steering By Period	NO. Name Min MA MA MA MA OR DR TOT PF FD TP AS TO ST B5 BA +1 1 1 F0% 13:31 4	
NO. Name Min MA HA HA HA OR DETTO TO TO TO ST DE DA +/- HI FOX 10.29 34.55	10 Malk Osborne F 31:39 27 1-3 2-2 2 6 8 1 1 7 2 1 1 0 1 2 3PT% 1-10 1	21 Sem Waardenburg F 2338 7-9 5-6 2-4 0 2 2 1 4 21 2 0 1 1 1 1 23 3PT% 5-14 57.1%
0 Wendel Moore Jr. F 37:14 5 12 0 4 2 2 4 8 12 2 2 12 7 6 1 1 2 4 3PT% 412 33.3%		2 Isaiah Wong G 34:43 9-18 5-8 2-3 1 7 8 0 3 25 2 2 2 0 0 28 FT% 5-8 62.5%
5 Pado Banchero F 35:18 6-10 2-4 6-7 1 6 7 1 5 20 2 3 1 2 0 -7 FT% 8-8 100%	0 BayQuan Evans G 28:04 48 1-3 2-2 1 3 4 0 3 11 2 2 2 0 1 11 204 F05 10-23 4	3 Charlie Moore G 26:41 2-8 0-3 3-4 0 3 3 3 4 7 4 1 1 0 3 11 2*** FG5 11-32 34.45
	2 Anthony Polite G 29:44 4-6 0.0 4-4 4-4 8 2 3 12 2 2 0 1 1 2 3PT% 5-10 5	11 Jordan Miller G 32:11 1-6 0-3 0-0 1 5 6 1 1 2 1 0 2 0 1 17 3PT% 5-14 35.7%
		23 Kameron McGusty G 34:41 7-15 1-5 5-7 1 9 10 3 4 20 4 0 4 0 0 33 FT% 9-14 64.3%
1 Trevor Keels G 36:16 2-11 1-6 4-4 3 3 6 1 5 9 4 0 0 0 1 -10 3PT% 2.9 22.2%	1 Jalen Warley 11:56 0.4 0.0 0.2 2 2 4 3 1 0 1 0 2 0 0 -10 GM FG% 23:54 4	1 Anthony Walker 1426 0-0 0-0 1-2 1 0 1 1 1 1 0 1 0 0 0 22 GM FCh. 29-63 46.0%
3 Jeremy Roach G 31:57 3-8 1-2 2-2 0 1 1 3 1 9 4 3 0 0 0 -3 FT% 6-9 66.7%	24 Naheem McLeod 08:20 23 0.0 0.0 2 0 2 2 1 4 0 1 0 0 0 1 3PT% 6:20 3	
12 Theo John 02:29 1-1 0-0 0-0 0 1 1 0 0 2 0 1 0 0 0 2 0 0 5 0 45.8%	31 Wyatt Wikes 11:02 1.4 1.4 0.0 0 0 0 0 3 0 0 1 0 0 2 FT% 13-16 8	
21 AJ Griffin 24:14 4-9 2-5 0-1 1 5 6 3 2 10 0 1 0 0 1 3 3PT% 6-21 28.6%	35 Matthew Cleveland 22:19 57 1-2 4-5 1 3 4 1 3 15 0 2 0 0 1 5 Dead Ball Rebound	
13 Joey Baker 05:59 0.0 0.0 0.0 0 1 1 1 0 0 0 0 0 0 1 FT% 14:17 82.4%	21 CamBon Fletcher 10:38 1:3 0-1 1:1 1 0 1 1 3 0 1 0 0 0 3	1 D Filoso Glookos 0101 0-0 0-0 0 1 1 0 0 0 0 0 0 0 -1
Team 2 1 3 0 0 Dead Ball Rebounds: 1.0	Team 1 1 2 0 0	32 Thomas Ocsterbroek 0045 0-0 0-0 1-2 0 0 0 1 1 1 0 0 0 0 0 0 -1
Totals 27-59 6-21 14-17 13 31 44 14 16 74 19 17 2 9 4 -2	Totals 23-54 6-20 13-16 14 23 37 13 17 65 11 15 8 3 5 1	Team 3 1 4 0 0
Technical Fouls::NONE		Totala 29-63 13-28 14-22 8 31 39 13 18 85 16 4 10 1 5 28
	Technical Fouls::NONE	Technical Fouls: NONE
MIAMI DUKE Points from MIAMI DUKE Period by Period Scoring	UM FSU Points from UM FSU Period by Period Scoring	1000
Biggest lead 8 (1 <sup>st</sup> 14:49) 8 (1 <sup>st</sup> 7:02) Turnovers 17 2 1st 2nd TOT		Points from UNC MIA Period by Period Scoring
Best Scoring Run 10(1 <sup>41</sup> 2-52) 13(1 <sup>41</sup> 952) Paint 52 38	Best Scoring Run 9(1 <sup>st</sup> 5:16) 11(1 <sup>st</sup> 9:11) Paint 20 32	
		Best Scoring Run 6(2 <sup>nd</sup> 15:45) 14(1 <sup>st</sup> 14:10) Paint 30 24 UNC 22 35 57
Lead Changes 15 Second Change 12 14		Lead Changes 1 Second Chance 11 11
Times Tied 10 Fast Breaks 8 16 DUKE 32 42 74		Times Tied 1 Fast Breaks 4 13 Direct H and 0000 000 000 000 000 000 000 000 000
Time with Lead 18:54 14:18 Bench 10 12 Doke 32 42 74	Time with Lead 32:03 05:31 Bench 0 25 PB0 28 37 65	Time with Lead 02:32 36:42 Bench 21 10 MLA 49 36 85

NC	YAA						Flo	rida	St. i St. i co Cei -22 Me	at M	am oral 0	Gable	_)			Officia	ág: Dri	an Dor	sey, Raymie Sty	Game Di Atteni	me: 200 PH aration: 2:1 fance: 7,97 ny Morrisse
lori	da St 61		Re	cord: 12		_										_		_			
				FG	3P	FT		bou		Fou		TP	48	то	ST		cks	+/+		ng By P	
	Name		Min	M-A	M-A	M-A			TOT	PF						89	84		1 <sup>st</sup> FG%	18-32	56.3%
22	John Butler	F		1-4	0-2	0-2	1	3	4		2	2	1	1	0	1	1	1	3PT%	3-6	50.0%
	Naheem McLe			0-0	0.0	0.0	0	1	1		0	0	0	0	0	1	0	7	FT%	4.5	80%
0	RayQuan Eva			3-4	1-1	0-0	0	2	2	2	0	7	4	2	1	0	1	-7	2 <sup>nd</sup> FG%	7-20	35.0%
2	Anthony Polite		34:36	6-9	1-3	2-4	2	5	7	1	5	15	2	2	0	1	0	-4	3PT%	8-0	0.0%
4	Caleb Mills	G		7.9	0-1	2.2	0	3	3	1	4	16	1	7	1	2	0	-8	FT%	4-7	57.1%
1	Jalen Warley		12:37	2.4	0-0	0-0	0	1	1	0	1	4	4	0	2	0	0	8	GM FG%	25-52	48.1%
	Malik Osborne	0	22:51	1-10	0.2	2.2	4	4	8	4	2	4	0	0	2	0	1	-7	3PT%	3-12	25.0%
31			13:50	1-4	1-3	0-0	0	0	0	0	0	3	0	0	2	0	0	11	FT%	8-12	68.7%
35	Matthew Cleve	eland	21:55	2-5	0-0	0-0	2	5	7	2	0	4	1	1	0	0	0	-4	Dead	Ball Reb	ounds: 1, 0
11	Tanor Ngom		06:55	2.2	0.0	2.2	0	2	2	2	1	6	0	0	0	0	0	4			
21	Cam'Ron Flet		05:59	0-1	0-0	0-0	0	1	1	1	0	0	1	0	0	0	1	4			
30	Harrison Priet	10	03:15	0-0	0-0	0-0	0	0	0	1	0	0	0	0	0	0	0	0			
Tear	n						2	1	3			0		4							
												61	14	17	8	5					
				25-52		8-12	11	28	39	16	15	61		chn			4 Is::N	ONE			
	ils i (FL) - 60		Re	25-52		8-12 FT		28		16 For			Т	schn	ical		ls::N		Shoot	ng By P	eriod
Narr			Re Min	cord: 14	1-5 (6-2)		Re		inds	Fou		61 TP		schn		Foul	ls::N	1 ONE +/•	Shooti 1 <sup>st</sup> FG%	ng By Pi 6-23	eriod 26.1%
liarr	i (FL) - 60	iburg F		FG	-5 (6-2 3P	FT	Re	bou	inds	For PF	ıls		AS 0	schn	ical	Foul	ls::N		1 <sup>41</sup> FG% 3PT%		26.1% 8.3%
Alarr	i (FL) - 60 Name	iburg F	Min	FG M-A	-5 (6-2 3P M-A	FT M-A	Re	bou	inds TOT	Fou	uls FD	тр	Ti AS	to TO	ical ST	Foul Blo BS	cks DA	+/-	1 <sup>st</sup> FG%	6-23	26.1%
NO.	i (FL) - 60 Name Sam Waarden	G	Min 36:44	FG M-A 3-7	5 (6-2 3P M-A 2-6	FT M-A 0-0	Re or	bou DR 2	inds TOT 2	For PF	JIS FD 2	TP 8	AS 0	TO 2	ICAI ST	Blo as 3	cks BA 0	*/* 3	1 <sup>41</sup> FG% 3PT%	6-23 1-12	26.1% 8.3%
NO. 21 2	i (FL) - 60 Name Sam Waarden Isalah Wong	G	Min 36:44 39:04	FG M-A 3-7 7-17	5 (6-2 3P M-A 2-6 3-8	FT M-A 0-0 5-6	Re or	bou DR 2 4	Inds TOT 2 4	Foi PF 2 3	IIS FD 2 4	TP 8 22 12 2	AS 0 2	2 0	ST 1 2	Blo as 3 0	oks BA 0 1	*/* 3 -1	1 <sup>44</sup> FG% 3PT% FT%	6-23 1-12 6-9	26.1% 8.3% 66.7%
NO. 21 2 3 11	i (FL) - 60 Name Sam Waarden Isalah Wong Charlie Moore	G	Min 36:44 39:04 37:27	FG M-A 3-7 7-17 5-13	3P M-A 2-6 3-8 0-3	FT M-A 0-0 5-6 2-3	Re or 0 0	bou DR 2 4 2	Indis TOT 2 4 3	Fox PF 2 3 2 4	115 FD 2 4 2	TP 8 22 12 2 12	AS 0 2 2	TO 2 0 4	<b>ST</b> 1 2 0	Blo as 3 0	oks BA 0 1	+/• 3 •1 1	1 <sup>st</sup> FG% 3PT% FT% 2 <sup>nd</sup> FG%	6-23 1-12 6-9 14-31	26.1% 8.3% 66.7% 45.2%
NO. 21 2 3 11	i (FL) - 60 Name Sam Waarden Isalah Wong Charlie Moore Jordan Miler	G G G Gusty G	Min 36:44 39:04 37:27 23:01	FG M-A 3-7 7-17 5-13 1-4	5 (6-2 3P 2-6 3-8 0-3 0-1	FT M-A 0-0 5-6 2-3 0-0	Re 0R 0 1 2	2 4 2 4	1005 101 2 4 3 6	Foi PF 2 3 2 4	11s FD 2 4 2 2	TP 8 22 12 2	AS 0 2 1	TO 2 0 4 2	<b>ST</b> 1 2 0 2	Blo as 3 0 1 0	oks BA 0 1 2	*/* 3 -1 1	1 <sup>st</sup> FG% 3PT% FT% 2 <sup>nd</sup> FG% 3PT%	6-23 1-12 6-9 14-31 6-13	26.1% 8.3% 66.7% 45.2% 46.2%
NO. 21 2 3 11 23	i (FL) - 60 Name Sam Waarden Isalah Wong Charlie Moore Jordan Miller Kameron McG	G G G G G G Susty G er	Min 36:44 39:04 37:27 23:01 38:10	FG M-A 3-7 7-17 5-13 1-4 3-10	3P 3-5 (6-2 3-8 0-3 0-1 1-5	FT M-A 0-0 5-6 2-3 0-0 5-6	Re 0R 0 1 2	2 4 2 4 4 4	100 100 100 100 100 100 100 100 100 100	Fox PF 2 3 2 4	11s FD 2 4 2 2 5	TP 8 22 12 2 12	AS 0 2 1 4	2 0 4 2 0	<b>ST</b> 1 2 0 2	Blo as 3 0 1 0 0	cks BA 0 1 1 2 1	+/+ 3 -1 1 14 -5	1 <sup>41</sup> FGS 3PTS FTS 2 <sup>nd</sup> FGS 3PTS FTS	6-23 1-12 6-9 14-31 6-13 7-8	26.1% 8.3% 66.7% 45.2% 46.2% 87.5%
NO. 21 2 3 11 23 1 4	i (FL) - 60 Name Sam Waarden Isalah Wong Charlie Moore Jordan Miler Kameron McG Anthony Walki	G G G G Justy G er ph	Min 36:44 39:04 37:27 23:01 38:10 03:14	FG M-A 3-7 7-17 5-13 1-4 3-10 0-0	3P 3P 3-6 3-8 0-3 0-1 1-5 0-0	FT N-A 0-0 5-6 2-3 0-0 5-6 0-0	Re 0R 0 1 2 1 0	2 2 4 2 4 4 2 4 0	101 2 4 3 6 5 0	Fox PF 2 3 2 4 1 1	19 FD 2 4 2 2 5 0	<b>TP</b> 8 22 12 2 12 12 0	AS 0 2 1 4 0	TO 2 0 4 2 0 1	ST 1 2 0 2 2 0	Blo es 3 0 1 0 0 0	cks BA 0 1 1 2 1 0	*/* 3 -1 1 14 -5 -6	1 <sup>41</sup> FG% 3PT% FT% 2 <sup>nd</sup> FG% 3PT% FT% GM FG%	6-23 1-12 6-9 14-31 6-13 7-8 20-54	26.1% 8.3% 66.7% 45.2% 46.2% 87.5% 37.0%
NO. 21 2 3 11 23 1 4 55	i (FL) - 60 Name Sam Waarden Isalah Wong Charlie Moore Jordan Miller Kameron McG Anthony Walk Bersley Josep	G G G G Justy G er ph	Min 36:44 39:04 37:27 23:01 38:10 03:14 06:32	FG M-A 3-7 7-17 5-13 1-4 3-10 0-0 1-1	5 (6-2 3P 2-6 3-8 0-3 0-1 1-5 0-0 1-1	FT M-A 0-0 5-6 2-3 0-0 5-6 0-0 0-0 0-0	R4 0R 0 1 2 1 0 0	2 4 2 4 4 0 0	100 100 2 4 3 6 5 0 0 0	Fox PF 2 3 2 4 1 1	15 FP 2 4 2 2 5 0 0	TP 8 22 12 12 2 12 3	AS 0 2 2 1 4 0 0	TO 2 0 4 2 0 1 0	ST 1 2 0 2 2 0 0	Blo es 3 0 1 0 0 0 0 0	0ks 0ks 0 1 1 2 1 0 0 0	*/* 3 -1 1 14 -5 -6 5	1 <sup>et</sup> FG% 3PT% FT% 2 <sup>nd</sup> FG% 3PT% FT% GM FG% 3PT% FT%	6-23 1-12 6-9 14-31 6-13 7-8 20-54 7-25 13-17	26.1% 8.3% 66.7% 46.2% 87.5% 37.0% 28.0% 76.5%
NO. 21 2 3 11 23 1 23 1 4 55 22	Arrest Arrest Sam Waarden Isalah Wong Charlie Moore Jordan Miler Kameron McC Anthony Walks Bersley Josep Wooga Poplar Wooga Poplar	G G G G Justy G er ph	Min 36:44 39:04 37:27 23:01 38:10 03:14 06:32 12:06	FG MA 3-7 7-17 5-13 1-4 3-10 0-0 1-1 0-1	-5 (6-2 3P 2-6 3-8 0-3 0-1 1-5 0-0 1-1 0-1	FT M-A 0-0 5-6 2-3 0-0 5-6 0-0 0-0 0-0 1-2	Re 08 0 1 2 1 0 0 0	2 2 4 2 4 4 0 0 2	1005 1007 2 4 3 6 5 0 0 0 2	Fox PF 2 3 2 4 1 1 0	als FD 2 4 2 2 5 0 0 1	TP 8 22 12 2 12 12 0 3 1	AS 0 2 2 1 4 0 0 0	TO 2 0 4 2 0 1 0 0	ST 1 2 0 2 2 0 0 0	Blo as 3 0 1 0 0 0 0 0 0 0	cks BA 0 1 1 2 1 0 0 0 0 0	*/* 3 -1 1 14 -5 -6 5 -11	1 <sup>st</sup> FG% 3PT% FT% 2 <sup>nd</sup> FG% 3PT% FT% GM FG% 3PT% FT%	6-23 1-12 6-9 14-31 6-13 7-8 20-54 7-25 13-17	26.1% 8.3% 66.7% 46.2% 87.5% 37.0% 28.0% 76.5%
NO. 21 2 3 11 23 1 23 1 4 55 22 Tea	i (FL) - 60 Name Sam Waarden Isalah Wong Charlie Moore Charlie Moore Charlie Moore Anthony Walk Bensley Josep Wooga Poplar Deng Gak Ti	G G G G Justy G er ph	Min 36:44 39:04 37:27 23:01 38:10 03:14 06:32 12:06	FG MA 3-7 7-17 5-13 1-4 3-10 0-0 1-1 0-1	-5 (6-2 3P 2-6 3-8 0-3 0-1 1-5 0-0 1-1 0-1	FT M-A 0-0 5-6 2-3 0-0 5-6 0-0 0-0 0-0 1-2	Re 0R 0 1 2 1 0 0 0 0 0 0	DR 2 4 2 4 4 2 4 0 0 2 1	1000 1000 1000 1000 1000 1000 1000 100	For pr 2 3 2 4 1 1 1 1 0 1	als FD 2 4 2 2 5 0 0 1	TP 8 22 12 2 12 0 3 1 0	AS 0 2 2 1 4 0 0 0	TO 2 0 4 2 0 1 0 0 0 0	ST 1 2 0 2 2 0 0 0	Blo as 3 0 1 0 0 0 0 0 0 0	cks BA 0 1 1 2 1 0 0 0 0 0	*/* 3 -1 1 14 -5 -6 5 -11	1 <sup>st</sup> FG% 3PT% FT% 2 <sup>nd</sup> FG% 3PT% FT% GM FG% 3PT% FT%	6-23 1-12 6-9 14-31 6-13 7-8 20-54 7-25 13-17	26.1% 8.3% 66.7% 46.2% 87.5% 37.0% 28.0%
NO. 21 2 3 11 23 1 4 55	i (FL) - 60 Name Sam Waarden Isalah Wong Charlie Moore Charlie Moore Charlie Moore Anthony Walk Bensley Josep Wooga Poplar Deng Gak Ti	G G G G Justy G er ph	Min 36:44 39:04 37:27 23:01 38:10 03:14 06:32 12:06	FG MA 3.7 7.17 5.13 1.4 3.10 0.0 1.1 0.1 0.1	5 (8-2 3P 3-4 3-8 0-3 0-1 1-5 0-0 1-1 0-1 0-0	FT N-A 0-0 5-6 2-3 0-0 5-6 0-0 0-0 1-2 0-0	Re 0R 0 1 2 1 0 0 0 0 4	bbou <u>DR</u> 2 4 2 4 2 4 0 0 2 1 0	1 1 1 1 1 1 1 1 1 1 1 1 1 1 1 1 1 1 1	For pr 2 3 2 4 1 1 1 1 0 1	11s FD 2 4 2 2 5 0 0 1 0	TP 8 22 12 2 12 0 3 1 0 0	AS 0 2 2 1 4 0 0 0 0 0 9	TO 2 0 4 2 0 1 0 0 0 1 0 0 0 1	ST 1 2 0 2 2 0 0 0 0 0 0 7	Foul Blo Blo 1 0 0 0 0 0 0 0 0 0 0 0 0 0	cks n cks n 0 1 1 2 1 0 0 0 0 0 0 0 0 0 0 0 0 0	+/- 3 -1 14 -5 -6 5 -11 -5	1 <sup>st</sup> FG% 3PT% FT% 2 <sup>nd</sup> FG% 3PT% FT% GM FG% 3PT% FT%	6-23 1-12 6-9 14-31 6-13 7-8 20-54 7-25 13-17	26.1% 8.3% 66.7% 46.2% 87.5% 37.0% 28.0% 76.5%
NO. 21 2 3 11 23 1 23 1 4 55 22 Tea	i (FL) - 60 Name Sam Waarden Isalah Wong Charlie Moore Charlie Moore Charlie Moore Anthony Walk Bensley Josep Wooga Poplar Deng Gak Ti	G G G G Justy G er ph	Min 36:44 39:04 37:27 23:01 38:10 03:14 06:32 12:06	FG FG 3-7 7-17 5-13 1-4 3-10 0-0 1-1 0-1 0-1 0-1 20-54	3P N-A 2-6 3-8 0-3 0-1 1-5 0-0 1-1 0-1 0-1 0-1 0-1 0-1 0-1	FT M-A 0-0 5-6 2-3 0-0 5-6 0-0 0-0 1-2 0-0 1-2 0-0 1-2 0-0	Re 0R 0 1 2 1 0 0 0 0 4 8	2 4 2 4 4 0 2 1 0 19	1000 1000 1000 1000 1000 1000 1000 100	For pr 2 3 2 4 1 1 1 1 0 1 15	als FD 2 4 2 5 0 0 1 0 16	TP 8 22 12 2 12 0 3 1 0 0 60	AS 0 2 2 1 4 0 0 0 0 0 9 T	TO 2 0 4 2 0 1 0 0 0 1 1 0 0 0 0 1 10 achn	I 2 0 2 2 0 0 0 0 0 0 0 0 0 0 0 0 0 0 0	Foul Blo as 3 0 1 0 0 0 0 0 0 0 0 0 0 0 0 0	cks BA 0 1 1 2 1 0 0 0 0 0 0 5 5 5	+/- 3 -1 1 14 -5 -6 5 -11 -5 -1	1 <sup>st</sup> FG% 3PT% FT% 2 <sup>nd</sup> FG% 3PT% FT% GM FG% 3PT% FT%	6-23 1-12 6-9 14-31 6-13 7-8 20-54 7-25 13-17	26.1% 8.3% 66.7% 46.2% 87.5% 37.0% 28.0% 76.5%
NO. 21 2 3 11 23 1 1 4 55 22 Teal	i (FL) - 60 Name Sam Waarden Isalah Wong Charlie Moore Jordan Miler Kameron McG Anthory Walk Bersley Josep Wooga Poplar Deng Gak Deng Gak n Is	G G Gusty G er ph	Min 36:44 39:04 37:27 23:01 38:10 03:14 06:32 12:06 03:42 03:42	Cond: 14 FG MAA 3-7 7-17 5-13 1-4 3-10 0-0 1-1 0-1 0-1 0-1 20-54 A	+5 (6-2 3P 1-4 2-6 3-8 0-3 0-1 1-5 0-0 1-1 0-1 0-1 0-1 0-1 0-1 0-1 0-1 0-1	FT N-A 0-0 5-6 2-3 0-0 5-6 0-0 0-0 1-2 0-0	Re 0R 0 1 2 1 0 0 0 0 4 8	2 4 2 4 4 0 2 1 0 19	nds TOT 2 4 3 6 5 0 0 2 1 4 27 SU 1	For pr 2 3 2 4 1 1 1 1 0 1	als FD 2 4 2 5 0 0 1 0 16	TP 8 22 12 2 12 0 3 1 0 0 60	AS 0 2 2 2 1 4 0 0 0 0 0 0 0 0 0 0 0 0 0 0 0 0 0 0	TO 2 0 4 2 0 1 0 0 0 1 10 2 0 0 1 10 2 0 0 0 0 1 10 2 0 0 0 0	1 2 0 2 2 0 0 0 0 0 0 0 0 0 0 0 0 0 0 0	Foul Blo as 3 0 1 0 0 0 0 0 0 0 0 0 0 0 0 0	cks BA 0 1 1 2 1 0 0 0 0 0 0 0 0 0 0 0 0 0	+/- 3 -1 1 14 -5 -6 5 -11 -5 -1	1 <sup>st</sup> FG% 3PT% FT% 2 <sup>nd</sup> FG% 3PT% FT% GM FG% 3PT% FT%	6-23 1-12 6-9 14-31 6-13 7-8 20-54 7-25 13-17	26.1% 8.3% 66.7% 46.2% 87.5% 37.0% 28.0% 76.5%
NO. 21 2 3 11 23 1 23 1 23 1 23 1 23 1 23	i (FL) - 60 Name Sam Waarden Isalah Wong Charlie Moore Jordan Miler Kameron McG Anthory Walk Bersley Josep Wooga Poplar Deng Gak Deng Gak n Is	G B G G G G G G G G G G G G G G G G G G	Min 36:44 39:04 37:27 23:01 38:10 03:14 06:32 12:06 03:42 03:42	Example 2015	+5 (6-2 3P 1-4 2-6 3-8 0-3 0-1 1-5 0-0 1-1 0-1 0-1 0-1 0-1 0-1 0-1 0-1 0-1	FT 0-0 5-6 2-3 0-0 5-6 0-0 0-0 1-2 0-0 13-17 13-17 0vers	Re 0R 0 1 2 1 0 0 0 0 4 8	DR 2 4 2 4 4 4 0 2 1 0 19	nds TOT 2 4 3 6 5 0 0 2 1 4 27 5 0 0 2 1 4 27 5 0 0 0 2 1 4 2 1 0 0 0 0 0 1 0 1 0 1 0 0 0 0 0 0 0 0 0 0 0 0 0	For PF 2 3 2 4 1 1 1 1 1 1 1 1 1 1 1 1 1	15 FD 2 4 2 2 5 0 0 1 0 16 P	P 8 22 12 2 12 2 12 0 3 1 0 0 60	AS 0 2 2 1 4 0 0 0 0 0 0 1 1 1 1 1 1	TO 2 0 4 2 0 1 1 0 0 0 1 10 achin Peri	ST 1 2 2 0 0 0 0 0 0 0 0 0 0 0 0 0 0 0 0 0	Foul Blo as 3 0 1 0 0 0 0 0 0 0 0 0 0 0 0 0	cks n 0 1 1 2 1 0 0 0 0 0 0 0 0 0 0 0 0 0	+/- 3 -1 1 14 -5 -6 5 -11 -5 -1	1 <sup>st</sup> FG% 3PT% FT% 2 <sup>nd</sup> FG% 3PT% FT% GM FG% 3PT% FT%	6-23 1-12 6-9 14-31 6-13 7-8 20-54 7-25 13-17	26.1% 8.3% 66.7% 46.2% 87.5% 37.0% 28.0% 76.5%
NO. 21 2 3 11 23 1 23 1 23 1 23 1 23 1 23	4 (PL) - 60 Name Sam Waarden Isalah Wong Charlie Moore Kameron McC Anthony Wake Bersley Joog Wooga Poplar Densley Joog Wooga Poplar Densley Joog Wooga Poplar Densley Joog Mooga Poplar Densley Joog Bersley Joog Ber	G G G G G G G G G G G G G G	Min 36:44 39:04 37:27 23:01 38:10 03:14 06:32 12:06 03:42 00:14 0(14 2 12(2 <sup>rd</sup> )	Example 2015	38 (6-2 39 2-6 3-8 0-1 1-5 0-0 1-1 0-1 0-1 0-1 7-25 Point Paint Secc	FT 84.4 0.0 5-6 2.3 0.0 5-6 0.0 0.0 0.0 0.0 1.2 0.0 13-17 13-17 13-17 13-17 13-17 13-17	Re 0R 0 0 0 1 2 1 0 0 0 0 4 8 8 1 1 1 1 1 1 1 1 1 1 1 1 1 1 1 1 1	2 2 4 2 4 4 0 0 2 1 0 19	Inds TOT 2 4 3 6 5 0 2 1 4 27 5 0 0 2 1 4 27 5 0 0 2 1 1 0 0 2 1 0 0 2 1 0 0 0 0 0 0 0 0 0 0 0 0 0	Fox PF 2 3 2 4 1 1 1 1 1 1 1 1 1 1 2 2 4 1 1 1 2 2 4 1 1 1 2 2 4 1 1 1 2 2 4 1 1 1 1 1 1 1 1 1 1 1 1 1	15 FD 2 4 2 2 5 0 0 1 0 16 P	TP 8 22 12 2 12 0 3 1 0 0 60	AS 0 2 2 2 1 4 0 0 0 0 0 0 0 0 0 0 0 0 0 0 0 0 0 0	TO 2 0 4 2 0 1 1 0 0 0 1 1 10 achin Peri	1 2 0 2 2 0 0 0 0 0 0 0 0 0 0 0 0 0 0 0	Foul Blo as 3 0 1 0 0 0 0 0 0 0 0 0 0 0 0 0	cks n 0 1 1 2 1 0 0 0 0 0 0 0 0 0 0 0 0 0	+/- 3 -1 1 14 -5 -6 5 -11 -5 -1	1 <sup>st</sup> FG% 3PT% FT% 2 <sup>nd</sup> FG% 3PT% FT% GM FG% 3PT% FT%	6-23 1-12 6-9 14-31 6-13 7-8 20-54 7-25 13-17	26.1% 8.3% 66.7% 46.2% 87.5% 37.0% 28.0% 76.5%
NO. 21 2 3 11 23 1 23 1 23 1 23 1 23 1 23	4 (FL) - 60 Name Sam Waarden Lealah Wong Charlie Moore Jordan Miller Kameron McG Anthony Walk Bensley Josep Wooga Poplar Deng Gak n Je Jest lead I Scoring Run	G G G G G G G G G G FSU 26 (2 <sup>nd</sup> 19:33) 8(1 <sup>st</sup> 12:04)	Min 36:44 39:04 37:27 23:01 38:10 03:14 06:32 12:06 03:42 00:14 0(14 2 12(2 <sup>rd</sup> )	Example 2015	38 (6-2 39 2-6 3-8 0-1 1-5 0-0 1-1 0-1 0-1 0-1 7-25 Point Paint Secc	FT NA 0.0 5.6 0.0 5.6 0.0 0.0 1.2 0.0 13.17 13.17 vvers	Re 0R 0 0 0 1 2 1 0 0 0 0 4 8 8 1 1 1 1 1 1 1 1 1 1 1 1 1 1 1 1 1	2 2 4 2 4 4 0 0 2 1 0 19	100 100 100 100 100 100 100 100	Fox pr 2 3 2 4 1 1 1 1 1 1 1 1 1 1 20 26	IIS FD 2 4 2 2 5 0 0 1 0 16 F	P 8 22 12 2 12 2 12 0 3 1 0 60	AS 0 2 2 1 4 0 0 0 0 0 0 1 1 1 1 1 1	TO 2 0 4 2 0 4 2 0 1 0 0 1 10 10 Peri 3	ST 1 2 2 0 0 0 0 0 0 0 0 0 0 0 0 0 0 0 0 0	Foul Blo as 3 0 1 0 0 0 0 0 0 0 0 0 0 0 0 0	s::N cks 0 1 1 2 1 0 0 0 0 0 5 5 5 1 1 1 1 2 1 0 0 0 0 1 1 1 2 1 1 2 1 0 0 0 0	+/- 3 -1 1 14 -5 -6 5 -11 -5 -1	1 <sup>st</sup> FG% 3PT% FT% 2 <sup>nd</sup> FG% 3PT% FT% GM FG% 3PT% FT%	6-23 1-12 6-9 14-31 6-13 7-8 20-54 7-25 13-17	26.1% 8.3% 66.7% 46.2% 87.5% 37.0% 28.0% 76.5%

NCAA						Mia 5/22 0	Basketba mi at V assel Co 221-22 M	irginia iseum, D	Tec	h						Game Di Atten	ma: 7.30 PM antion: 1.54 dance: 7,005	M	CAA
Miami - 78			cord: 15										onic	sials: Tec	Valentine, Brian G	Connell, .	leb Hartness	Him	ni (FL) - 73
Miami - 70	- 1	Page	FG	3P	FT	Del	ounds	East		1	1	-	Bloc	he l	Short	ing By P	ariad		1000-10
NO. Name		Min	M-A	M-A	M-A		DR TOT	PF F		AS	то	ST		BA +/-	1#1 FG%	14-27	51.9%	NO	. Name
21 Sam Waardenburg	F 3	35:46	4.4	2.2	2.2	1	3 4	1 3	2 12	0	1	0	1	0 9	3PT%	4.9	44.4%		Sam Waardenburg
2 Isaiah Wong	G 3	34:44	4-10	1.2	3-3	0	1 1	1		0	2	1	1	2 6	FT%	4.4	100%		
3 Charlie Moore	G 3	37:30	5-12	3-6	0.0	0	2 2	3	1 13	6	2	5	0	0 1	2 <sup>nd</sup> FG%	15-26	57.7%	3	Charlie Moore
11 Jordan Miller	G 3	31:50	7-9	2-4	2-3	2	5 7	3 :	2 18	2	0	0	2	0 4	3PT%	7-9	77.8%		Jordan Miller
23 Kameron McGusty	G 3	32:14	7-14	3-4	2.2	1	6 7	2 :	2 19	5	3	1	0	3 10	FT%	5.6	83.3%	23	Kameron McGusty
1 Anthony Walker	1	2:24	2.3	0-0	0-0	0	0 0	2	1 4	1	2	3	0	0 -7	GM EQ%	29.53	54.7%	1	Anthony Walker
4 Bensley Joseph	1	3:27	0-1	0-0	0-0	0	0 0	1 1	0 0	0	0	0	0	1 -8	3PT%	11-18	61.1%	4	Bensley Joseph
55 Wooga Poplar	0	12:05	0-0	0.0	0-0	0	0 0	0	0 0	0	0	0	0	0 0	FT%	9.10	90.0%		Rodney Miller Jr.
Team						1	0 1		0		0				Dead	Rell Reb	nunda 1.0		Wooga Poplar
Totals		_	20.52	11-18	0.10	6	17 22	13	0 70	14	10	10	4	6 3	+			Tea	
NO. Name		Min	FG M-A	3P M-A	FT N-A		bounds	PF F	D	AS	то	ST		3A +/-	1 <sup>st</sup> FG%	10-25	40.0%	NO	Name
22 Keve Aluma		2:25	5-8	1-2	3-3	1	2 3		2 14	3	1	1		1 -11	3PT%	7-16	43.8%	4	
25 Justyn Mutts		9:21	4.7	1-1	0-0	5	5 10	4 :		8	4	0		2 8	FT%	4-6	66.7%	12	Khalid Moore
0 Hunter Cattoor		6:34	4-9	4-8	1-1														
4 Nahiem Alleyne						0	2 2	1 3		2	1	1		0 -6	2nd FG%	15-25	60.0%		Rodney Howard
		8:17	4-9	3-5	2.2	1	1 2	1	1 13	0	1	0	0	0 -12	3PT%	6-10	60.0%		Rodney Howard Michael Devoe
5 Storm Murphy	G 2	5:43	1-4	3-5 1-4	2-2 0-0	1	1 2 3 3	1 0	1 13	0 1	1	0	0	0 -12	3PT% FT%	6-10 8-9	60.0% 88.9%		
5 Storm Murphy 1 David N'Guessan	G 2	5:43 8:14	1-4 2-3	3-5 1-4 0-1	2-2 0-0 2-4	1 0 0	1 2 3 3 2 2	1 1	1 13 2 3 2 6		1 3 0	0 0 0	0	0 -12 0 -5 0 -3	3PT% FT% GM FG%	6-10 8-9 25-50	60.0% 88.9% 50.0%		Michael Devoe Kyle Sturdivant
5 Storm Murphy 1 David N'Guessan 3 Sean Pedulla	G 2	5:43 8:14 4:17	1-4 2-3 1-4	3-5 1-4 0-1 1-1	2-2 0-0 2-4 1-2	1	1 2 3 3 2 2 2 2	1 1 1 1	1 13 2 3 2 6 1 4	0 1 1	1 3 0 4	0 0 0	0	0 -12 0 -5 0 -3 1 2	3PT% FT% GM FG% 3PT%	6-10 8-9 25-50 13-26	60.0% 88.9% 50.0% 50.0%	0 1 5	Michael Devoe Kyle Sturdivant Deivon Smith
5 Storm Murphy 1 David N'Guessan 3 Sean Pedulla 13 Darius Maddox	G 2	5:43 8:14	1-4 2-3	3-5 1-4 0-1	2-2 0-0 2-4	1 0 0	1 2 3 3 2 2 2 2 2 3	1 1	1 13 2 3 2 6 1 4 1 13	0 1	1 3 0 4 0	0 0 0	0	0 -12 0 -5 0 -3	3PT% FT% GM FG% 3PT% FT%	6-10 8-9 25-50 13-26 12-15	60.0% 88.9% 50.0% 50.0% 80.0%	0 1 5 10	Michael Devoe Kyle Sturdivant
5 Storm Murphy 1 David N'Guessan 3 Sean Pedulla 13 Darius Maddox Team	G 2	5:43 8:14 4:17 5:09	1-4 2-3 1-4 4-6	3-5 1-4 0-1 1-1 2-4	2-2 0-0 2-4 1-2 3-3	1 0 0 1 1	1 2 3 3 2 2 2 2 2 3 0 1	1 0 1 1 0	1 13 2 3 2 6 1 4 1 13 0	0 1 1 1 4	1 3 0 4 0	0 0 0 0	0 0 0 2	0 -12 0 -5 0 -3 1 2 0 12	3PT% FT% GM FG% 3PT% FT%	6-10 8-9 25-50 13-26 12-15	60.0% 88.9% 50.0% 50.0%	0 1 5 10	Michael Devoe Kyle Sturdivant Deivon Smith Dallan "Deebo" Cole Miles Kelly
5 Storm Murphy 1 David N'Guessan 3 Sean Pedulla 13 Darius Maddox	G 2	5:43 8:14 4:17 5:09	1-4 2-3 1-4 4-6	3-5 1-4 0-1 1-1 2-4	2-2 0-0 2-4 1-2	1 0 0 1 1	1 2 3 3 2 2 2 2 2 3 0 1	1 1 1 1	1 13 2 3 2 6 1 4 1 13 0	0 1 1 4 20	1 3 0 4 0 0 14	0 0 0 0 2	0 0 0 2	0 -12 0 -5 0 -3 1 2 0 12 4 -3	3PT% FT% GM FG% 3PT% FT% Dead	6-10 8-9 25-50 13-26 12-15	60.0% 88.9% 50.0% 50.0% 80.0%	0 1 5 10 13	Michael Devoe Kyle Sturdivant Deivon Smith Dallan "Deebo" Cole Miles Kelly m
5 Storm Murphy 1 David N'Guessan 3 Sean Pedulla 13 Darius Maddox Team	G 2	5:43 8:14 4:17 5:09	1-4 2-3 1-4 4-6	3-5 1-4 0-1 1-1 2-4	2-2 0-0 2-4 1-2 3-3	1 0 0 1 1	1 2 3 3 2 2 2 2 2 3 0 1	1 0 1 1 0	1 13 2 3 2 6 1 4 1 13 0	0 1 1 4 20	1 3 0 4 0 0 14	0 0 0 0 2	0 0 0 2	0 -12 0 -5 0 -3 1 2 0 12	3PT% FT% GM FG% 3PT% FT% Dead	6-10 8-9 25-50 13-26 12-15	60.0% 88.9% 50.0% 50.0% 80.0%	0 1 5 10 13 Tea	Michael Devoe Kyle Sturdivant Deivon Smith Dallan "Deebo" Cole Miles Kelly m
5 Storm Murphy 1 David NGuessan 3 Sean Podula 13 Darius Maddox Team Totals Canes	G 2 1 1	5:43 8:14 4:17 5:09 Hoki	1-4 2-3 1-4 4-6 25-50	3-5 1-4 0-1 1-1 2-4	2-2 0-0 2-4 1-2 3-3 12-15	1 0 0 1 1 9	1 2 3 3 2 2 2 2 2 3 0 1	1 0 1 1 0	1 13 2 3 2 6 1 4 1 13 0 3 75	0 1 1 4 20 T	1 3 0 4 0 14 echn	0 0 0 0 2	0 0 2 6 Fouls	0 -12 0 -5 0 -3 1 2 0 12 4 -3 :NON	3PT% FT% GM FG% 3PT% FT% Dead	6-10 8-9 25-50 13-26 12-15	60.0% 88.9% 50.0% 50.0% 80.0%	0 1 5 10 13 Tea	Michael Devoe Kyle Sturdivant Delvon Smith Dallan "Deebo" Cole Miles Kelly m als
5 Storm Murphy 1 David WGuessan 3 Sean Pedula 13 Darius Maddox Team Totals Biggest lead 11 (1 <sup>st</sup> 13:	G 2 1 1	5:43 8:14 4:17 5:09 Hoki	1-4 2-3 1-4 4-6 25-50	3-5 1-4 0-1 1-1 2-4	2-2 0-0 2-4 1-2 3-3 12-15	1 0 0 1 1 9	1 2 3 3 2 2 2 2 2 3 0 1 19 28	1 0 1 1 0	1 13 2 3 2 6 1 4 1 13 0 3 75	0 1 1 4 20 T	1 3 0 4 0 14 echn	0 0 0 0 2 ical	0 0 2 Fouls	0 -12 0 -5 0 -3 1 2 0 12 4 -3 :NON	3PT% FT% GM FG% 3PT% FT% Dead	6-10 8-9 25-50 13-26 12-15	60.0% 88.9% 50.0% 50.0% 80.0%	0 1 5 10 13 Tea Tot	Michael Devoe Kyle Sturdivant Deivon Smith Dallan "Deebo" Cole Miles Kelly m
5 Storm Murphy 1 David NGuessan 3 Sean Pedula 13 Darius Maddox Team Totals Biggest lead 11 (1 <sup>141</sup> 12: Best Scoring Run 12(1 <sup>141</sup> 42: Best Scoring Run	G 2 1 1 1 1 1 8) 6 20) 6	5:43 8:14 4:17 5:09 Hoki	1-4 2-3 1-4 4-6 25-50 es 6:35)	3-5 1-4 0-1 1-1 2-4 13-26 Points Turno Paint	2-2 0-0 2-4 1-2 3-3 12-15 from	1 0 0 1 1 9	1 2 3 3 2 2 2 2 2 3 0 1 19 28 Canes 23 30	1 0 1 1 0 9 1 9 1 8 20	1 13 2 3 2 6 1 4 1 13 0 3 75	0 1 1 4 20 To	1 3 0 4 0 14 echn 1:	0 0 0 0 1 0 0 0 0 0 0 0 0 0 0 0 0 0 0 0	0 0 0 2 Fouls d Scor nd T	0 -12 0 -5 0 -3 1 2 0 12 4 -3 :NON ring OT	3PT% FT% GM FG% 3PT% FT% Dead	6-10 8-9 25-50 13-26 12-15	60.0% 88.9% 50.0% 50.0% 80.0%	0 1 5 10 13 Tea Tot Big	Michael Devoe Kyle Studivant Deivon Smith Dallan "Deebo" Cole i Miles Kelly im als gest lead 19 (2º
5 Storm Murphy 1 David NGuessan 3 Saan Pedula 13 Darius Maddox Team Totals Biggest lead 11 (1 <sup>141</sup> 13: Best Scoring Run 12(1 <sup>141</sup> 14: Lead Changes	G 2 1 1 1 1 1 8) 6 20) 6 14	5:43 8:14 4:17 5:09 Hoki	1-4 2-3 1-4 4-6 25-50 es 6:35)	3-5 1-4 0-1 1-1 2-4 13-26 Points Turno Paint Secon	2-2 0-0 2-4 1-2 3-3 12-15 from vers	1 0 0 1 1 9	1 2 3 3 2 2 2 2 2 3 0 1 19 28 Canes 23 30 10	1 0 1 1 0 9 1 9 1 8 20 8	1 13 2 3 2 6 1 4 1 13 0 3 75	0 1 1 4 20 T	1 3 0 4 0 14 echn by P	0 0 0 0 1 0 0 0 0 0 0 0 0 0 0 0 0 0 0 0	0 0 2 Fouls d Scor	0 -12 0 -5 0 -3 1 2 0 12 4 -3 :NON	3PT% FT% GM FG% 3PT% FT% Dead	6-10 8-9 25-50 13-26 12-15	60.0% 88.9% 50.0% 50.0% 80.0%	0 1 5 10 13 Tea Tot Big Bes	Michael Devoe Kyle Studivant Deivon Smith Dallan 'Deebo' Cole i Miles Kelly m als gest lead 19 (2 <sup>6</sup>
5 Storm Murphy 1 David NGuessan 3 Sean Podula 13 Darius Maddox Team Totals Biggest lead 11 (1 <sup>st</sup> 13: Best Scoring Run 12(1 <sup>st</sup> 14: 12(1 <sup>st</sup> 14:	G 2 1 1 1 1 1 8) 6 20) 6	5:43 8:14 4:17 5:09 Hoki	1-4 2-3 1-4 4-6 25-50 es 6:35) 8:58)	3-5 1-4 0-1 1-1 2-4 13-26 Points Turno Paint	2-2 0-0 2-4 1-2 3-3 12-15 from vers	1 0 0 1 1 9	1 2 3 3 2 2 2 2 2 3 0 1 19 28 Canes 23 30	1 0 1 1 0 9 1 9 1 8 20	1 13 2 3 2 6 1 4 1 13 0 3 75 8 Pe	0 1 1 4 20 To	1 3 0 4 0 14 0 14 14 echn 15 5 3	0 0 0 0 0 0 0 0 0 0 0 0 0 0 0 0 0 0 0	0 0 0 2 Fouls d Scor nd T 42	0 -12 0 -5 0 -3 1 2 0 12 4 -3 :NON ring OT	3PT% FT% GM FG% 3PT% FT% Dead	6-10 8-9 25-50 13-26 12-15	60.0% 88.9% 50.0% 50.0% 80.0%	0 1 5 10 13 Tea Tot Big Bes Les	Michael Devoe Kyle Studivant Deivon Smith I Dallan 'Deebo' Cole I Mies Kolly m als gest lead 19 (2') at Scoring Run 8(1

N							Aian	ni (FL 19/22 Me Geon	.) at	Ges ah Pa	org	ia Te	ech								Game Tan Game Du Attend	
								Geory	gaire	en va	. Ma						or	licials	Bert Smi	ih, AJ C	Decal, Jerra	el Spearm
Miam	ni (FL) - 73		Re	cord: 1			_					-	-		-	_		_	_			
				FG	3P	FT		ebou			uls m	TP	AS	то	ST	Blo	cks na	+/-	,st p		ng By Pe	
	Name	itera E	Min 23-22	2-4			OF	3													10-26	38.59
21	Sam Waarder	iburg F G		2.4	2-4	2.2	11		4	2	4	8	1	0	0	0	0	6		PT%	5-12	41.73
2	Isaiah Wong						1			3	3	8	3	4	1	0						
3	Charlie Moore		24:49	5-10	2.4	0.0	1	3	4	5	2	12	3	4	4	0	0	10	2nd F		12-27	44.43
	Jordan Miller	G	34:35	5-8	0.2	3-3	1	7	8	1	3	13	2	0	2	0	0	10		PT%	3-13	23.19
	Kameron McC		38:05	5-16	2.7	8-8	2		5	2	4	20	2	3	1	0	0	11		T%	10-13	78.99
1	Anthony Walk		12:59	2.3	1-1	2.2	0		2	3	1			1	0	0	0	4	GM F		22-53	41.59
4	Bensley Jose		22:08	1-1	1-1	2.3	0		5	0	2	5	2	3	0	0	0	3		PT%	8-25	32.09
	Rodney Miller		01:28	0.0	0.0	0.0	0		0	0	0	0	0	0	0	0	0	-6		T%	21-25	84.09
	Wooga Poplar		07:36	0-1	0-1	0.0	0		0	1	0	0	0	0	0	0	0	8		Dead	Ball Rebo	unds: 2,
Tear							1	3	4			0		1								
Tota	als			22-53	8.25	21-25	7	31	38	17	19	73	13	16	8	0	1	11				
NO.	Name		Min	M-A	M-A	M-A	OR	DR 1	тот	PF	10	TP	AS	то	ST	85	BA	+/-	1 <sup>st</sup> F	G%	12-33	38.49
4	Jordan Usher	F	36:42	7-14	1-6	0-1	1		10	2	3	15	6	3	0	0	0	-10	3	PT%	3-10	30.09
12	Khalid Moore	F	35:05	9-12	0.0	1.2	2		3	4	2	19	0	2	1	0	0	-5	F	T%	1-4	25%
24	Rodney Howa		11:07	0-1	0.0	0.0	0		0	4	0	0	0	2	1	0	0	-4	2 <sup>nd</sup> F	G%	14-26	53.89
0	Michael Devo	e G	31-21	4-11	2.4	2.4	0	5	5	1	6	12	4	3	2	1	0	-20	3	PT%	4-11	38.49
1	Kyle Sturdivar	nt G	24:29	0.5	0-1	0-1	0	2	2	3	1	0	3	2	2	0	0	-9	F	T%	2-6	33.39
5	Deivon Smith		19:38	2.4	0.0	0.2	0	2	5	3	1 4	0 4	3	2	1	0	0	-6	F GM F		2-6 26-59	33.39 44.19
5 10	Deivon Smith Dallan "Deebo		19:38 26:00	2-4 1-6	0-0 1-4	0-2	0 2 0	2 3 1	5	3 1 2	1 4 1	0 4 3	3	2 1 1	1	0	0	-6 -5	GM F 3	G% PT%	26-59 7-21	44.19
5 10 13	Deivon Smith Dallan "Deebo Miles Kelly		19:38	2.4	0.0	0.2	0 2 0 0	2 3 1 0	5 1 0	3	1 4	0439	3	2 1 1 0	1	0	0	-6	GM F 3 F	G% PT% T%	26-59 7-21 3-10	44.19 33.39 30.09
5 10 13 Tear	Deivon Smith Dallan "Deebo Miles Kelly m		19:38 26:00	2-4 1-6 3-6	0-0 1-4 3-6	0-2 0-0 0-0	0 2 0 0 1	2 3 1 0 4	5 1 0 5	3 1 2 2	1 4 1 0	04390	3 1 0	2 1 1 0	1 3 1	0 0 0	0 0 0	-6 -5 4	GM F 3 F	G% PT% T%	26-59 7-21	44.19 33.39 30.09
5 10 13	Deivon Smith Dallan "Deebo Miles Kelly m		19:38 26:00	2-4 1-6	0-0 1-4 3-6	0-2	0 2 0 0	2 3 1 0 4	5 1 0	3 1 2	1 4 1 0	0439062	3 1 0 17	2 1 1 0 0	1 3 1	0 0 0	0 0 0	-6 -5 4	GM F 3 F	G% PT% T%	26-59 7-21 3-10	44.19 33.39 30.09
5 10 13 Tear	Deivon Smith Dallan "Deebo Miles Kelly m		19:38 26:00	2-4 1-6 3-6	0-0 1-4 3-6	0-2 0-0 0-0	0 2 0 0 1	2 3 1 0 4	5 1 0 5	3 1 2 2	1 4 1 0	0439062	3 1 0	2 1 1 0 0	1 3 1	0 0 0	0 0 0	-6 -5 4	GM F 3 F	G% PT% T%	26-59 7-21 3-10	44.19 33.39 30.09
5 10 13 Tear Tota	Deivon Smith Dallan "Deebo Miles Kelly m als	" Coleman	19:38 26:00 15:38	2-4 1-6 3-6 26-59	0-0 1-4 3-6 7-21	0-2 0-0 0-0	0 2 0 0 1 6	2 3 1 0 4	5 1 0 5 31	3 1 2 2 20	1 4 1 0 17 T	0 4 3 9 0 62 echr	3 1 0 17 17	2 1 0 14 Fou	1 3 1 11 15:C	0 0 0 1	0 0 0 2 <sup>nd</sup>	-6 -5 4	GM F 3 F	G% PT% T%	26-59 7-21 3-10	44.19 33.39 30.09
5 10 13 Tear Tota	Deivon Smith Dallan "Deebo Miles Kelly m	" Coleman	19:38 26:00 15:38	2-4 1-6 3-6 26-59	0-0 1-4 3-6 7-21 Poin	0-2 0-0 0-0 3-10	0 2 0 0 1 6	2 3 1 0 4 25	5 1 0 5 31	3 1 2 2	1 4 1 0 17 T	0 4 3 9 0 62 echr	3 1 0 17	2 1 0 14 Fou	1 3 1 11 15:C	0 0 0 1	0 0 0 2 <sup>nd</sup>	-6 -5 4	GM F 3 F	G% PT% T%	26-59 7-21 3-10	44.19 33.39 30.09
5 10 13 Tear Totz Bigg	Deivon Smith Dallan "Deebo Miles Kelly m als	" Coleman	19:38 26:00 15:38	2-4 1-6 3-6 26-59 T 18:56)	0-0 1-4 3-6 7-21 Poin Turn Pain	0-2 0-0 0-0 3-10 ts fror overs	0 2 0 1 6	2 3 1 0 4 25 5 5	5 1 5 31 6	3 1 2 2 20 GT	1 4 1 0 17 T	0 4 3 9 0 62 echr	3 1 0 17 nical d by	2 1 0 14 Fou	1 3 1 11 1s:C	0 0 0 1 cach	0 0 0 2 <sup>nd</sup>	-6 -5 4	GM F 3 F	G% PT% T%	26-59 7-21 3-10	44.19 33.39 30.09
5 10 13 Tear Tota Bigg Best	Deivon Smith Dallan *Deebo Miles Kelly m als gest lead t Scoring Run d Changes	MIA 19 (2 <sup>rd</sup> 13:30) 8(1 <sup>st</sup> 8:12) 4	19:38 26:00 15:38 <b>G</b> 1 (1 <sup>st</sup> 11(2 <sup>rc</sup>	2-4 1-6 3-6 26-59 T 18:56)	0-0 1-4 3-6 7-21 Poin Turn Pain Seco	0-2 0-0 0-0 3-10 ts from overs	0 2 0 1 6	2 3 1 0 4 25 5 1 1 0 4 25 5 1 1 1 1 1 25 5 1 20 5 1 20 5 1 2 5 5 1 2 5 5 1 2 5 5 5 5 5 5 5 5 5	5 1 5 31 6 8	3 1 2 2 20 GT 12	1 4 1 0 17 T	0 4 3 9 0 62 echr	3 1 0 17 nical	2 1 0 14 Fou	1 3 1 11 15:C	0 0 0 1 cach	0 0 0 2 <sup>nd</sup>	-6 -5 4	GM F 3 F	G% PT% T%	26-59 7-21 3-10	44.19 33.39 30.09
5 10 13 Tear Totz Bigg Besi Leas	Deivon Smith Dallan "Deebo Miles Kelly m als gest lead t Scoring Run	<sup>17</sup> Coleman 19 (2 <sup>rd</sup> 13:30) 8(1 <sup>st</sup> 8:12)	19:38 26:00 15:38 <b>G</b> 1 (1 <sup>st</sup> 11(2 <sup>rc</sup>	2-4 1-6 3-6 26-59 T 18:56) 5:10)	0-0 1-4 3-6 7-21 Poin Turn Pain Seco	0-2 0-0 0-0 3-10 ts from overs t md Ch Break	0 2 0 1 6	2 3 1 0 4 25 5 5	5 1 0 5 31 8 8 1 5	3 1 2 2 20 GT 12 34	1 4 1 0 17 T	0 4 3 9 0 62 echr	3 1 0 17 nical d by	2 1 0 14 Fou	1 3 1 11 1s:C	0 0 0 1 cach	0 0 0 2 <sup>nd</sup>	-6 -5 4	GM F 3 F	G% PT% T%	26-59 7-21 3-10	44.19 33.39 30.09

			_	_	_	_			aske D					_	_	_	_	_			ne: 7:00 PA ration: 1:4
									Dam Inco C												ance: 6,36
, NC	744								21-22 N												
															c	mcia	la: Roș	per Ayer	s, Jethey Ander	son, Tomm	y Montese;
Notre	Dame - 68		Re	cord: 15																	
				FG	3P	FT			inds		uls	TP	AS	то	ST		cks	+/-		ng By Pe	
	Name		Min	M-A	M-A	M-A	OR		TOT		FD					85	BA		1 <sup>st</sup> FG%	14-32	43.8%
14	Nate Laszew:		27:14	2-5	0-2	0-1	0	5	5	0	1	4	0	1	0	0	1	8	3PT%	1-15	6.7%
	Paul Atkinson		35:22		0-0	1-1		6	11	1	4	23	0	0	1	0	2	7	FT%	1-1	100%
0	Blake Wesley		30:07	2-13	0.7	1-2	0	3	3	1	3	5	7	1	1	0	1	5	2 <sup>nd</sup> FG%	15-31	48.4%
3	Prentiss Hubb		37:09	6-12	3-8	0-0	0	2	2	3	1	15	6	1	2	0	0	2	3PT%	5-11	45.5%
23	Dane Goodwi	n G		6-10	2-4	0-0	2	2	4	0	2	14	2	1	0	0	0	9	FT%	3-5	60%
2	Trey Wertz		14:07	0-1	0-1	0-0	0	4	4	0	0	0	3	1	0	0	0	-1	GM FG%	29-63	46.0%
5	Cormac Ryar	1	21:47	2-6	1-4	2-2	2	5	7	1	1	7	2	1	1	0	0	-10	3PT%	6-26	23.1%
Tear							1	1	2			0		0				_	FT%	4-6	68.7%
Tota	ils			29-63	6-26	4-6	10	28	38	6	12	68	20	6	5	0	4	4	Dead	Ball Rebo	unds: 0, 0
													1	fech	nical	Fou	ds::N	IONE			
Miam	i (FL) - 64		Re	cord: 16	-6 (8-3)																
				FG	3P	FT	Re	bou	inds	Fo	uls	TP	AS	то	eT.	Bk	ocks	+/-	Shooti	ng By Pe	riod
NO.	Name		Min	M-A	M-A	M-A	OR		TOT	PT	10		~~		Ľ.	85	BA	41	1 <sup>st</sup> FG%	13-27	48.1%
21	Sam Waarder		26:51	14	0-1	0-0	1	2	3	1	0	2	2	1	0	2	0	-12	3PT%	2-7	28.6%
2	Isaiah Wong		33:21	7-13	2.5	2-3	0	4	4	2	2	18	2	2	0	1	0	-7	FT%	0-0	0%
3	Charlie Moore		36:25	5-15	2-8	0-0	0	4	4	2	0	12	7	2	3	0	0	-6	2nd FG%	13-33	39.4%
11	Jordan Miller		35:26	3-5	0-1	2-2		4	6	3	2	8	2	0	1	0	0	-12	3PT%	6-18	33.3%
	Kameron McI		26:24	3-12	1-6	0-0	0	2	2	0	0	7	1	0	0	1	0	-15	FT%	4-6	66.7%
1	Anthony Walk		16:43	5-7	2.2	0-1	2	6	8	1	2	12	0	0	1	0	0	15	GM FG%	26-60	43.3%
4	Bensley Jose		18:47	2-4	1-2	0-0	1	1	2	2	0	5	2	0	0	0	0	14	3PT%	8-25	32.0%
	Wooga Popla		04:50	0-0	0-0	0-0	0	2	2	0	0	0	1	1	0	0	0	0	FT%	4-6	68.7%
	Deng Gak		01:13	0-0	0-0	0-0	0	0	0	1	0	0	0	0	0	0	0	3	Dead	Ball Rebo	unds: 1, 0
												0		0							
Tear							1	1	2	_											
Tear Tota				26-60	8-25	4-6	1	1 26	33	12	6	64		6	5	4	0	4			
				26-60	8-25	4-6	7	1 26	_	12	6	64					0 /::sh				
		UND	м						33				1	ech	nical	Fou	uls::N				
Tota		UND 14 (2 <sup>nd</sup> 10:01)		A	8-25 Point	sfro	m		_	12 ML		64 Peri	1 od by	ech	nical	Fou	uls::N				
Tota	ls	14 (2 <sup>nd</sup> 10:01)		A 19:02)	Point	is fro	m		33 JND	MIZ	4	Peri	od by	rechi y Per	nical riod 2nd	Sco	ring TC				
Tota Bigg Best	ils jest lead	14 (2 <sup>nd</sup> 10:01)	4 (1 <sup>st</sup> 1 6(2 <sup>nd</sup> 1	A 19:02)	Point	s fro	s		33 JND 6	MI/ 8	4		od by	ech	nical	Sco	uls::N				
Tota Bigg Best Lead	est lead t Scoring Run	14 (2 <sup>nd</sup> 10:01) 10(1 <sup>st</sup> 15:35)	4 (1 <sup>st</sup> 1 6(2 <sup>nd</sup> 1	A 19:02)	Point Turn Paint	s fro over	om s		33 JND 6 44	MI/ 8 26	4	Peri	od by	rechi y Per	nical riod 2nd	Sco T	ring TC				

							1	Mian	ni (Fl	L) a	t Vi	rgini								Game D	anation: 1:39 ance: 14,089
NC	'AA					040			Mami					-							
-																6	Micial	le: Jam	e Luckie, Bren	t Hampton,	Jerry Heater
Miam	i (FL) - 58	_	Rec	FG	-7 (8-4) 3P	ET		hou	- 4-	le-	uls		_			Blo	alua -	_	Phon	ling By P	mind 1
NO	Name		Min	M-A	M-A	MA	OR		TOT		E0	ΤР	AS	то	ST	85	DA	+/-	18 EQS	12.27	44.4%
21	Sam Waardenburg	F	35:35	3.5	0.2	0.0	0	5	5	2	3	6	2	3	1	1	0	.15	307%	2,12	16.7%
2	Isaiah Wong	à	34.54	3.9	0.3	0.0	1	4	5	ô	2	6	1	0	0	0	0	.15	ETS	0.0	0%
3	Charlie Moore	G	35:51	8.13	1.4	0-0	1	0	1	2	ñ	17	2	4	1	0	1	-7	and EChi.	15.23	65.2%
11	Jordan Miler	ä	31.11	1.4	0.2	0-0	0	2	2	ô	1	2	4	1	7	0	0	-21	307%		40.0%
	Kameron McGusty	G	33:36	9.13	3-5	0.0	0	1	1	3	1	21	0	4	0	2	0	-19	ETS.	0.0	40.0%
1	Anthony Walker	~	11:38	0.1	0.1	0.0	0	3	3	õ	0	0	4	0	2	0	0	2	GM EQ%	27.50	54.0%
4	Bensley Joseph		11:23	1.2	0.0	0.0	1	0	1	1	1	2	1	1	2	1	0	-2	3075		23.5%
	Wooga Poplar		04:16	1.2	0.0	0.0	0	0	0	ò	÷.	2	0	0	0	0	0	4	ETS.	0.0	0.0%
	Deng Gak		01:36	1.1	0.0	0.0	1	0	1	ŏ	ò	2	0	0	0	0	0	8			0.0.0
Tear		-	01.50	191	0.0	0.0	0	0	0	, v	-	0		0				0	Des	3 BAI 1685	ounds:0,0
Tota		_		27-50	4-17	0-0	4	15	19	8	9	58	14	13	13	4		-13			
100	10	_		27-50	4+17	0-0	4	15	19	•	9	30					1				
				ord: 14-									т	echr	vical	Fou	Is::N	ONE			
Virgi	nia - 71	_	Pupe				1		-	le.		1		_	r	DIe	alua.	-	Phone	line By B	holes
				FG	3P	FT		bou			uls	TP	AS	то	ST	Blo		+/•		ling By P	
	Name	-	Min	FG M-A	3P M-A	FT M-A	OR	DR	TOT	PF	FD				÷	85	BA		1# FG%	15-24	62.5%
NO.	Name Jayden Gardner	F	Min 35:59	FG M-A 6-9	3P M-A 0-0	FT M-A 0-0	OR 1	DR 6	тот 7	РF 2	FD	12	4	1	1	85 0	8A 1	23	1 <sup>st</sup> FG% 3PT%	15-24 5-7	62.5% 71.4%
NO. 1 22	Name Jayden Gardner Francisco Caffaro	C	Min 35:59 22:42	FG M-A 6-9 4-4	3P M-A 0-0 0-0	FT M-A 0-0	0R 1 1	6 4	тот 7 5	PF	FD 0 2		4	1	1	85 0 0	8A 1 0	23 -2	1 <sup>46</sup> FG% 3PT% FT%	15-24 5-7 0-0	62.5% 71.4% 0%
NO. 1 22 0	Name Jayden Gardner Francisco Caffaro Kihei Clark	G	Min 35:59 22:42 37:14	FG M-A 6-9 4-4 4-8	3P M-A 0-0 0-0 3-5	FT M-A 0-0 0-0	0R 1 1 0	DR 6 4 2	тот 7 5 2	PF 2 0 1	FD 0 2 3	12 8 11	4 1 3	1 1 4	1 0 3	85 0 0	8A 1 0	23 -2 19	1 <sup>#</sup> FG% 3PT% FT% 2 <sup>nd</sup> FG%	15-24 5-7 0-0 15-26	62.5% 71.4% 0% 57.7%
NO. 1 22 0 2	Name Jayden Gardner Francisco Caffaro Kihei Clark Reece Beekman	G	Min 35:59 22:42 37:14 35:15	FG MA 6-9 4-4 4-8 4-6	3P M-A 0-0 0-0 3-5 1-1	FT N-A 0-0 0-0 0-0	0R 1 1 0 0	DR 6 4 2 2	TOT 7 5 2 2	PF 2 0 1 0	FD 2 3 0	12 8 11 9	4 1 3 10	1 1 4 3	1 0 3 2	85 0 0 1	8A 1 0	23 -2 19 23	1 <sup>41</sup> FG% 3PT% FT% 2 <sup>nd</sup> FG% 3PT%	15-24 5-7 0-0 15-26 3-8	62.5% 71.4% 0% 57.7% 37.5%
NO. 1 22 0 2 4	Name Jayden Gardner Francisco Caffaro Kihei Clark Reece Beekman Armaan Franklin	G	Min 35:59 22:42 37:14 35:15 34:30	FG M-A 6-9 4-4 4-8 4-6 8-16	3P M-A 0-0 3-5 1-1 3-8	FT M-A 0-0 0-0 0-0 3-3	0R 1 1 0 2	DR 6 4 2 2 1	TOT 7 5 2 2 3	PF 2 0 1 0 1	FD 2 3 0 3	12 8 11 9 22	4 1 3 10 4	1 1 4 3 1	1 0 3 2 4	85 0 0 1 0	8A 1 0 1 0	23 -2 19 23 16	1 <sup>41</sup> FG% 3PT% FT% 2 <sup>nd</sup> FG% 3PT% FT%	15-24 5-7 0-0 15-26 3-8 3-3	62.5% 71.4% 0% 57.7% 37.5% 100%
NO. 1 22 0 2 4	Name Jayden Gardner Francisco Caffaro Kihei Clark Reece Beekman Armaan Franklin Kadin Shedrick	G	Min 35:59 22:42 37:14 35:15	FG MA 6-9 4-4 4-8 4-6	3P M-A 0-0 0-0 3-5 1-1	FT M-A 0-0 0-0 0-0 0-0 3-3 0-0	0R 1 1 0 2	DR 6 4 2 2	TOT 7 5 2 2	PF 2 0 1 0	FD 2 3 0	12 8 11 9	4 1 3 10	1 1 4 3	1 0 3 2	85 0 0 1	8A 1 0 1	23 -2 19 23	1 <sup>41</sup> FG% 3PT% FT% 2 <sup>nd</sup> FG% 3PT%	15-24 5-7 0-0 15-26 3-8 3-3 30-50	62.5% 71.4% 0% 57.7% 37.5%
NO. 1 22 0 2 4 21 23	Name Jayden Gardner Francisco Caffaro Kihei Clark Reece Beekman Armaan Franklin Kadin Shedrick Kody Stattmann	G	Min 35:59 22:42 37:14 35:15 34:30 15:42	FG M-A 6-9 4-4 4-8 4-6 8-16 3-3	3P M-A 0-0 3-5 1-1 3-8 0-0	FT M-A 0-0 0-0 0-0 3-3	0R 1 1 0 2 0 0	DR 6 4 2 2 1 4	TOT 7 5 2 2 3 4	PF 2 0 1 0 1 3	FD 2 3 0 3 0	12 8 11 9 22 6	4 1 3 10 4 0	1 1 4 3 1 0	1 0 3 2 4 0 1	85 0 0 1 0 0 0 0	8A 1 0 1 0 1 0	23 -2 19 23 16 23 3	1 <sup>st</sup> FG% 3PT% FT% 2 <sup>nd</sup> FG% 3PT% FT% GM FG%	15-24 5-7 0-0 15-26 3-8 3-3 30-50	62.5% 71.4% 0% 57.7% 37.5% 100% 60.0%
NO. 1 22 0 2 4 21 23	Name Jayden Gardner Francisco Caffaro Kihei Clark Reece Beekman Armaan Franklin Kadin Shedrick	G	Min 35:59 22:42 37:14 35:15 34:30 15:42 10:38 01:36	FG M-A 6-9 4-4 4-8 4-6 8-16 3-3 1-2	3P N-A 0-0 3-5 1-1 3-8 0-0 1-1	FT M-A 0-0 0-0 0-0 3-3 0-0 0-0 0-0 0-0	0R 1 1 0 2 0 0 0 0	DR 6 4 2 2 1 4 0	TOT 7 5 2 2 3 4 0	PF 2 0 1 0 1 3 1 1	FD 2 3 0 3 0 0 0	12 8 11 9 22 6 3 0	4 1 3 10 4 0 1	1 1 4 3 1 0 1 0	1 0 3 2 4 0 1 0	85 0 0 1 0 0	8A 1 0 1 0 1 0 1 0	23 -2 19 23 16 23 3 -8	1 <sup>46</sup> FGS 3PTS FTS 2 <sup>nd</sup> FGS 3PTS FTS GM FGS 3PTS FTS	15-24 5-7 0-0 15-25 3-8 3-3 30-50 8-15 3-3	62.5% 71.4% 0% 57.7% 37.5% 100% 60.0% 53.3% 100.0%
NO. 1 22 0 2 4 21 23 10	Name Jayden Gardner Francisco Caffaro Kihei Clark Reoce Beekman Armaan Franklin Kadin Shedrick Kody Stattmann Taine Murray Malach Poindexter	G	Min 35:59 22:42 37:14 35:15 34:30 15:42 10:38 01:36 01:36	FG M-A 6-9 4-4 4-8 4-6 8-16 3-3 1-2 0-0	3P M-A 0-0 3-5 1-1 3-8 0-0 1-1 0-0	FT M-A 0-0 0-0 0-0 3-3 0-0 0-0 0-0 0-0	0R 1 0 0 2 0 0 0 0 0 0	DR 6 4 2 2 1 4 0 0	TOT 7 5 2 3 4 0 0 0	PF 2 0 1 0 1 3 1 1 0	FD 0 2 3 0 3 0 0 0 0 0 0 0	12 8 11 9 22 6 3 0 0	4 1 3 10 4 0 1 0 0	1 1 4 3 1 0 1 0 0	1 0 3 2 4 0 1 0 0	85 0 0 1 0 0 0 0 0 0 0	BA 1 0 1 0 1 0 1 0 0 0	23 -2 19 23 16 23 3 -8 -8	1 <sup>46</sup> FGS 3PTS FTS 2 <sup>nd</sup> FGS 3PTS FTS GM FGS 3PTS FTS	15-24 5-7 0-0 15-25 3-8 3-3 30-50 8-15 3-3	62.5% 71.4% 0% 57.7% 37.5% 100% 60.0% 53.3%
NO. 1 22 0 2 4 21 23 10 11 12	Name Jayden Gardner Francisco Caffaro Khei Clark Reoce Beekman Armaan Franklin Kadin Shedrick Kody Stattmann Taine Murray Malachi Poindexter Chase Coleman	G	Min 35:59 22:42 37:14 35:15 34:30 15:42 10:38 01:36	FG M-A 6-9 4-4 4-8 4-6 8-16 3-3 1-2 0-0 0-0 0-0	3P N-A 0-0 3-5 1-1 3-8 0-0 1-1 0-0 0-0	FT M-A 0-0 0-0 0-0 3-3 0-0 0-0 0-0 0-0	0R 1 1 0 2 0 0 0 0 0 0 0	DR 6 4 2 2 1 4 0	TOT 7 5 2 2 3 4 0 0	PF 2 0 1 0 1 3 1 1	FD 2 3 0 3 0 0 0	12 8 11 9 22 6 3 0	4 1 3 10 4 0 1 0	1 1 4 3 1 0 1 0	1 0 3 2 4 0 1 0	85 0 0 1 0 0 0 0 0	8A 1 0 1 0 1 0 1 0	23 -2 19 23 16 23 3 -8 -8 -8 -8	1 <sup>46</sup> FGS 3PTS FTS 2 <sup>nd</sup> FGS 3PTS FTS GM FGS 3PTS FTS	15-24 5-7 0-0 15-25 3-8 3-3 30-50 8-15 3-3	62.5% 71.4% 0% 57.7% 37.5% 100% 60.0% 53.3% 100.0%
NO. 1 22 0 2 4 21 23 10 11 12 24	Name Jayden Gardner Francisco Caffaro Kihei Clark Reoce Beekman Armaan Franklin Kadin Shedrick Kody Stattmann Taine Murray Malach Poindexter	G	Min 35:59 22:42 37:14 35:15 34:30 15:42 10:38 01:36 01:36 01:36	FG M-A 6-9 4-4 4-8 4-6 8-16 3-3 1-2 0-0 0-0 0-0 0-0	3P M-A 0-0 3-5 1-1 3-8 0-0 1-1 0-0 0-0 0-0 0-0	FT N-A 0-0 0-0 0-0 3-3 0-0 0-0 0-0 0-0 0-0 0-0	0R 1 1 0 2 0 0 0 0 0 0 0	6 4 2 1 4 0 0 0 0	TOT 7 5 2 2 3 4 0 0 0 0 0	PF 2 0 1 0 1 3 1 1 0 0	FD 2 3 0 3 0 0 0 0 0 0 0	12 8 11 9 22 6 3 0 0	4 1 3 10 4 0 1 0 0 0 0	1 4 3 1 0 1 0 1 0	1 0 3 2 4 0 1 0 0 0	85 0 0 1 0 0 0 0 0 0 0 0 0 0	BA 1 0 1 0 1 0 1 0 0 0 0 0	23 -2 19 23 16 23 3 -8 -8	1 <sup>46</sup> FGS 3PTS FTS 2 <sup>nd</sup> FGS 3PTS FTS GM FGS 3PTS FTS	15-24 5-7 0-0 15-25 3-8 3-3 30-50 8-15 3-3	62.5% 71.4% 0% 57.7% 37.5% 100% 60.0% 53.3% 100.0%
NO. 1 22 0 2 4 21 23 10 11 12 24	Name Jayden Gardner Frankico Caffaro Khei Clark Reece Beekman Arman Franklin Kadin Shedrick Kody Stattmann Taine Murray Malach Poindoxter Chase Coleman Igor Milči Jr. Carson McCorkle	G	Min 35:59 22:42 37:14 35:15 34:30 15:42 10:38 01:36 01:36 01:36 01:36	FG M-A 6-9 4-4 4-8 4-6 8-16 3-3 1-2 0-0 0-0 0-0 0-1	3P M-A 0-0 3-5 1-1 3-8 0-0 1-1 0-0 0-0 0-0 0-0 0-0	FT M-A 0-0 0-0 0-0 3-3 0-0 0-0 0-0 0-0 0-0 0-0	OR 1 1 0 2 0 0 0 0 0 0 0 0 0 0	BR 6 4 2 2 1 4 0 0 0 0 0 0	TOT 7 5 2 2 3 4 0 0 0 0 0 0	PF 2 0 1 0 1 3 1 1 0 0 0 0	FP 2 3 0 3 0 0 0 0 0 0 0 0 0 0 0	12 8 11 9 22 6 3 0 0 0 0	4 1 3 10 4 0 1 0 0 0 0	1 4 3 1 0 1 0 0 1 0	1 0 3 2 4 0 1 0 0 0 0	85 0 0 1 0 0 0 0 0 0 0 0 0 0 0 0	8A 1 0 1 0 1 0 1 0 0 0 0 0 0 0	23 -2 19 23 16 23 -8 -8 -8 -8 -8 -8	1 <sup>46</sup> FGS 3PTS FTS 2 <sup>nd</sup> FGS 3PTS FTS GM FGS 3PTS FTS	15-24 5-7 0-0 15-25 3-8 3-3 30-50 8-15 3-3	62.5% 71.4% 0% 57.7% 37.5% 100% 60.0% 53.3% 100.0%
1 22 0 2 4 21 23 10 11 12 24 33 Tear	Name Jayden Gardner Francisco Caflaro Khei Clark Reoco Beekman Armaan Franklin Kadr Stattmann Taine Murray Malach Poindexter Chase Coleman Igor Milčić Jr. Carison McCorkle n	G	Min 35:59 22:42 37:14 35:15 34:30 15:42 10:38 01:36 01:36 01:36 01:36	FG 69 44 48 46 8-16 3-3 1-2 0-0 0-0 0-0 0-1 0-1	3P M-A 0-0 3-5 1-1 3-8 0-0 1-1 0-0 0-0 0-0 0-0 0-0 0-0	FT M-A 0-0 0-0 0-0 0-0 0-0 0-0 0-0 0-0 0-0 0	08 1 1 0 2 0 0 0 0 0 0 0 0 0 0 0 0 0 1	BR 6 4 2 2 1 4 0 0 0 0 0 0 0	TOT 7 5 2 2 3 4 0 0 0 0 0 0 0 0	PF 2 0 1 0 1 3 1 1 0 0 0 0	FD 0 2 3 0 3 0 0 0 0 0 0 0 0 0 0 0 0 0 0 0	12 8 11 9 22 6 3 0 0 0 0 0	4 1 3 10 4 0 1 0 0 0 0	1 1 4 3 1 0 1 0 1 0 1 0 1 0	1 0 3 2 4 0 1 0 0 0 0	85 0 0 1 0 0 0 0 0 0 0 0 0 0 0 0	8A 1 0 1 0 1 0 1 0 0 0 0 0 0 0	23 -2 19 23 6 23 3 8 8 8 8 8 8 8 8	1 <sup>46</sup> FGS 3PTS FTS 2 <sup>nd</sup> FGS 3PTS FTS GM FGS 3PTS FTS	15-24 5-7 0-0 15-25 3-8 3-3 30-50 8-15 3-3	62.5% 71.4% 0% 57.7% 37.5% 100% 60.0% 53.3% 100.0%
NO. 1 22 0 2 4 21 23 10 11 12 24 33	Name Jayden Gardner Francisco Caflaro Khei Clark Reoco Beekman Armaan Franklin Kadr Stattmann Taine Murray Malach Poindexter Chase Coleman Igor Milčić Jr. Carison McCorkle n	G	Min 35:59 22:42 37:14 35:15 34:30 15:42 10:38 01:36 01:36 01:36 01:36	FG 69 44 48 46 8-16 3-3 1-2 0-0 0-0 0-0 0-1 0-1	3P M-A 0-0 3-5 1-1 3-8 0-0 1-1 0-0 0-0 0-0 0-0 0-0 0-0	FT M-A 0-0 0-0 0-0 0-0 0-0 0-0 0-0 0-0 0-0 0	08 1 1 0 2 0 0 0 0 0 0 0 0 0 0 0 0 0 1	DR 6 4 2 2 1 4 0 0 0 0 0 0 0 0 0	TOT 7 5 2 2 3 4 0 0 0 0 0 0 1	PF 2 0 1 0 1 3 1 1 0 0 0 0	FP 2 3 0 3 0 0 0 0 0 0 0 0 0 0 0	12 8 11 9 22 6 3 0 0 0 0 0 0 0	4 1 3 10 4 0 1 0 0 0 0 0 0 23	1 1 4 3 1 0 1 0 1 0 1 0 1 0 1 3	1 0 3 2 4 0 1 0 0 0 0 0 0 1	85 0 0 1 0 0 0 0 0 0 0 0 0 0 0 0 0	BA 1 0 1 0 1 0 1 0 0 0 0 0 0 0 0 4	23 -2 19 23 16 23 3 -8 -8 -8 -8 -8 -8 -8 -8 -8 -8 -8 -8 -8	1 <sup>46</sup> FGS 3PTS FTS 2 <sup>nd</sup> FGS 3PTS FTS GM FGS 3PTS FTS	15-24 5-7 0-0 15-25 3-8 3-3 30-50 8-15 3-3	62.5% 71.4% 0% 57.7% 37.5% 100% 60.0% 53.3% 100.0%
NO. 1 22 4 21 23 10 11 12 24 33 Tear	Name Jayden Gardner Francisco Cafaro Khal Clark Beoce Boekman Armaan Franklin Kadn Shedrick Kody Stattmann Taine Murray Malach Poindexter Chase Coleman Igor Milció Jr. Carson McCorkie n 6	G	Min 35:59 22:42 37:14 35:15 34:30 15:42 10:38 01:36 01:36 01:36 01:36	FG 69 44 48 46 8-16 3-3 1-2 0-0 0-0 0-0 0-1 0-1	3P M-A 0-0 3-5 1-1 3-8 0-0 1-1 0-0 0-0 0-0 0-0 0-0 0-0	FT M-A 0-0 0-0 0-0 0-0 0-0 0-0 0-0 0-0 0-0 0	08 1 1 0 2 0 0 0 0 0 0 0 0 0 0 0 0 0 1	DR 6 4 2 2 1 4 0 0 0 0 0 0 0 0 0	TOT 7 5 2 2 3 4 0 0 0 0 0 0 1	PF 2 0 1 0 1 3 1 1 0 0 0 0	FD 0 2 3 0 3 0 0 0 0 0 0 0 0 0 0 0 0 0 0 0	12 8 11 9 22 6 3 0 0 0 0 0 0 0	4 1 3 10 4 0 1 0 0 0 0 0 0 23	1 1 4 3 1 0 1 0 1 0 1 0 1 0 1 3	1 0 3 2 4 0 1 0 0 0 0 0 0 1 1	85 0 0 1 0 0 0 0 0 0 0 0 0 0 0 0 0	BA 1 0 1 0 1 0 1 0 0 0 0 0 0 0 0	23 -2 19 23 16 23 3 -8 -8 -8 -8 -8 -8 -8 -8 -8 -8 -8 -8 -8	1 <sup>46</sup> FGS 3PTS FTS 2 <sup>nd</sup> FGS 3PTS FTS GM FGS 3PTS FTS	15-24 5-7 0-0 15-25 3-8 3-3 30-50 8-15 3-3	62.5% 71.4% 0% 57.7% 37.5% 100% 60.0% 53.3% 100.0%
NO. 1 22 0 2 4 21 23 10 11 12 24 33 Tear Tota	Name Jayden Gardner Francisco Callaro Khel Clark Reece Beekman Armaan Franklin Kadin Shedrick Kody Stattmann Taihes Murray Malach Poindexter Chase Coleman Igor Milck Jr. Caracon McCockle n 6s	GGG	Min 35:59 22:42 37:14 35:15 34:30 15:42 10:38 01:36 01:36 01:36 01:36 01:36	FG M-A 6-9 4-4 4-8 4-6 8-16 3-3 1-2 0-0 0-0 0-0 0-1 0-1 30-50	3P M-A 0-0 3-5 1-1 3-8 0-0 1-1 0-0 0-0 0-0 0-0 0-0 0-0	FT N-A 0-0 0-0 0-0 0-0 0-0 0-0 0-0 0-0 0-0 0	08 1 1 0 2 0 0 0 0 0 0 0 0 0 0 0 0 0 0 0 0	DR 6 4 2 2 1 4 0 0 0 0 0 0 0 0 0	TOT 7 5 2 2 3 4 0 0 0 0 0 0 0 1 24	PF 2 0 1 0 1 3 1 1 0 0 0 0	FD 0 2 3 0 3 0 0 0 0 0 0 0 0 0 0 0 0 0	12 8 11 9 22 6 3 0 0 0 0 0 0 0 71	4 1 3 10 4 0 1 0 0 0 0 0 0 23	1 1 4 3 1 0 1 0 1 0 1 0 1 0 1 0 1 0 1 3 8 chr	1 0 3 2 4 0 1 0 0 0 0 0 0 0 0 1 1 1 1 1 1	85 0 0 1 0 0 0 0 0 0 0 0 0 0 0 0 0 0 0 0	BA 1 0 1 0 1 0 1 0 0 0 0 0 0 0 0 0 0 0 0	23 -2 19 23 16 23 3 -8 -8 -8 -8 -8 -8 -8 -8 -8 -8 -8 -8 -8	1 <sup>46</sup> FGS 3PTS FTS 2 <sup>nd</sup> FGS 3PTS FTS GM FGS 3PTS FTS	15-24 5-7 0-0 15-25 3-8 3-3 30-50 8-15 3-3	62.5% 71.4% 0% 57.7% 37.5% 100% 60.0% 53.3% 100.0%
NO. 1 22 0 2 4 21 23 10 11 12 24 33 Tota Bigg	Name Jayden Gardner Francisco Cafaro Khal Clark Reces Beekman Armaan Franklin Kadi Shadrick Kadi Shadrick Kadi Shadrick Carson McCorkie n fale MIA set lead g (111 45	C G G G G 9)2	Min 35:59 22:42 37:14 35:15 34:30 15:42 01:36 01:36 01:36 01:36 01:36 01:36 01:36 01:36 01:36	FG 6-9 4-4 4-8 8-16 3-3 1-2 0-0 0-0 0-0 0-1 0-1 30-50	3P M-A 0-0 0-0 3-5 1-1 3-8 0-0 1-1 0-0 0-0 0-0 0-0 0-0 0-0	FT N-A 0-0 0-0 0-0 0-0 0-0 0-0 0-0 0-0 0-0 0	08 1 1 0 2 0 0 0 0 0 0 0 0 0 0 0 0 0 0 0 0	DR 6 4 2 1 4 0 0 0 0 0 0 0 0 19	TOT 7 5 2 2 3 4 0 0 0 0 0 0 0 0 0 1 2 4	PF 2 0 1 0 1 3 1 1 0 0 0 0 9	FD 0 2 3 0 3 0 0 0 0 0 0 0 0 0 0 0 0 0	12 8 11 9 22 6 3 0 0 0 0 0 0 0 71	4 1 3 10 4 0 1 0 0 0 0 0 0 0 0 0 0 7 7	1 1 4 3 1 0 1 0 1 0 1 0 1 0 1 0 1 0 1 3 echr	1 0 3 2 4 0 1 0 0 0 0 0 0 0 0 1 1 1 1 1 1	85 0 0 1 0 0 0 0 0 0 0 0 0 0 0 0 0 0 0 0	BA 1 0 1 1 0 1 0 1 0 0 0 0 0 0 0 0 0 0 0	23 -2 19 23 16 23 3 -8 -8 -8 -8 -8 -8 -8 -8 -8 -8 -8 -8 -8	1 <sup>46</sup> FGS 3PTS FTS 2 <sup>nd</sup> FGS 3PTS FTS GM FGS 3PTS FTS	15-24 5-7 0-0 15-25 3-8 3-3 30-50 8-15 3-3	62.5% 71.4% 0% 57.7% 37.5% 100% 60.0% 53.3% 100.0%
NO. 1 22 0 2 4 21 23 10 11 12 24 33 Tear Tota Bigg Best	Name Jayden Gardner Francisco Caffaro Khel Clark Reces Bedeman Armaan Franklin Kody Stattmann Taleid Marriy Kody Stattmann Mahar Ockninkin Upo Miklé Jr. Carsen McCorkle n Statta Stattmann Statta	C G G G G 9)2 5)7	Min 35:59 22:42 37:14 35:15 34:30 15:42 10:38 01:36 01:36 01:36 01:36 01:36	FG M-A 6-9 4-4 4-8 8-16 3-3 1-2 0-0 0-0 0-0 0-1 0-1 30-50 54)	3P M-A 0-0 0-0 3-5 1-1 3-8 0-0 1-1 0-0 0-0 0-0 0-0 0-0 0-0 0-0 0-0	FT M-A 0-0 0-0 0-0 0-0 0-0 0-0 0-0 0-0 0-0 0	0R 1 1 0 2 0 0 0 0 0 0 0 0 0 0 0 0 0 0 0 0	DR 6 4 2 2 1 4 0 0 0 0 0 0 0 0 0 0 19 19	TOT 7 5 2 2 3 4 0 0 0 0 0 0 0 1 24 IA L 7 0	PF 2 0 1 0 1 3 1 1 0 0 0 0 0 9 9 12 36	F0 2 3 0 3 0 0 0 0 0 0 0 0 0 0 0 0 0 0 0	12 8 11 9 22 6 3 0 0 0 0 0 0 0 0 0 71	4 1 3 10 4 0 1 0 0 0 0 0 0 0 0 0 0 0 1 1 1 1	1 1 4 3 1 0 0 1 0 0 1 0 0 1 0 0 1 0 0 1 0 0 1 0 0 1 0 0 1 0 0 1 0 0 1 0 0 0 1 0 0 0 1 0 0 0 0 0 0 0 0 0 0 0 0 0	1 3 2 4 0 1 0 0 0 0 0 0 0 0 1 1 1 1 1 1 0	25 0 0 0 1 0 0 0 0 0 0 0 0 0 0 0 0 0 0 0	BA 1 0 1 1 0 1 0 1 0 0 0 0 0 0 0 0 0 0 0	23 -2 19 23 16 23 3 -8 -8 -8 -8 -8 -8 -8 -8 -8 -8 -8 -8 -8	1 <sup>46</sup> FGS 3PTS FTS 2 <sup>nd</sup> FGS 3PTS FTS GM FGS 3PTS FTS	15-24 5-7 0-0 15-25 3-8 3-3 30-50 8-15 3-3	62.5% 71.4% 0% 57.7% 37.5% 100% 60.0% 53.3% 100.0%
NO. 1 22 0 2 4 21 23 10 11 12 24 33 Teal Tota Bigg Besl Lead	Name Jayden Gardner Francisco Cafaro Khał Clark Rece Błedeman Armaa Piszkin Armaa Piszkin Kody Statiman Take Murzy Malach Pondoxter Chase Coloman gor Miklé Jr. Casson McColkie n te Secoring Run (2070 D)	C G G G G 3 3	Min 35:59 22:42 37:14 35:15 34:30 15:42 01:36 01:36 01:36 01:36 01:36 01:36 01:36 01:36 01:36	FG M-A 6-9 4-4 8-16 3-3 1-2 0-0 0-0 0-0 0-1 0-1 30-50 54)	3P M-A 0-0 0-0 3-5 1-1 3-8 0-0 1-1 0-0 0-0 0-0 0-0 0-0 0-0	FT M-A 0-0 0-0 0-0 0-0 0-0 0-0 0-0 0-0 0-0 0	0R 1 1 0 2 0 0 0 0 0 0 0 0 0 0 0 0 0 0 0 0	00000000000000000000000000000000000000	TOT 7 5 2 2 3 4 0 0 0 0 0 0 0 0 1 24 IA L 7 0 5 5 5 2 2 3 4 0 0 0 0 0 0 0 0 0 0 0 0 0	PF 2 0 1 0 1 3 1 1 0 0 0 0 0 9 9 1 1 2 3 6 8	F0 2 3 0 3 0 0 0 0 0 0 0 0 0 0 0 0 0 0 0	12 8 11 9 22 6 3 0 0 0 0 0 0 0 71	4 1 3 10 4 0 1 0 0 0 0 0 0 0 0 0 0 7 T	1 1 4 3 1 0 0 1 0 0 1 0 0 1 0 0 1 0 0 1 0 0 1 0 0 1 0 0 1 0 0 1 0 0 1 0 0 0 1 0 0 0 1 0 0 0 0 0 0 0 0 0 0 0 0 0	1 0 3 2 4 0 1 0 0 0 0 0 0 0 0 1 1 1 1 1 1 1 1 0	85 0 0 1 0 0 0 0 0 0 0 0 0 0 0 0 0 0 0 0	BA 1 0 1 1 0 1 0 1 0 0 0 0 0 0 0 0 0 0 0	23 -2 19 23 16 23 3 -8 -8 -8 -8 -8 -8 -8 -8 -8 -8 -8 -8 -8	1 <sup>46</sup> FGS 3PTS FTS 2 <sup>nd</sup> FGS 3PTS FTS GM FGS 3PTS FTS	15-24 5-7 0-0 15-25 3-8 3-3 30-50 8-15 3-3	62.5% 71.4% 0% 57.7% 37.5% 100% 60.0% 53.3% 100.0%
NO. 1 22 0 2 4 21 23 10 11 12 24 33 Teal Tota Bigg Best Lead Time	Name Jayden Gardner Francisco Caffaro Khel Clark Reces Bedeman Armaan Franklin Kody Stattmann Taleid Marriy Kody Stattmann Mahar Ockninkin Upo Miklé Jr. Carsen McCorkle n Statta Stattmann Statta	C G G G G 3 G 3 3 3 3 3 3 3 3 3 3 3 3 3	Min 35:59 22:42 37:14 35:15 34:30 15:42 01:36 01:36 01:36 01:36 01:36 01:36 01:36 01:36 01:36	FG MA 69 44 48 8-16 3-3 1-2 0-0 0-1 0-1 0-1 30-50 FF FG 69 44 8-16 5-16 6-17 7-16 7	3P M-A 0-0 0-0 3-5 1-1 3-8 0-0 1-1 0-0 0-0 0-0 0-0 0-0 0-0 0-0 0-0	FT M-A 0-0 0-0 0-0 0-0 0-0 0-0 0-0 0-0 0-0 0	0R 1 1 0 2 0 0 0 0 0 0 0 0 0 0 0 0 0 0 0 0	DR 6 4 2 1 4 0 0 0 0 0 0 0 0 0 0 0 0 19 19	TOT 7 5 2 2 3 4 0 0 0 0 0 0 0 1 24 IA L 7 0	PF 2 0 1 0 1 3 1 1 0 0 0 0 0 9 9 12 36	F0 2 3 0 3 0 0 0 0 0 0 0 0 0 0 8 8	12 8 11 9 22 6 3 0 0 0 0 0 0 0 0 0 71	4 1 3 10 4 0 1 0 0 0 0 0 0 0 0 0 0 0 1 1 1 1	1 1 4 3 1 0 1 0 1 0 1 0 1 0 1 1 0 1 1 0 1 0 1 0 1 0 1 0 1 0 1 0 1 0 1 0 0 1 0 0 1 0 0 1 0 0 1 0 0 1 0 0 1 0 0 0 1 0 0 0 1 0 0 0 0 1 0 0 0 0 0 0 0 0 0 0 0 0 0	1 3 2 4 0 1 0 0 0 0 0 0 0 0 1 1 1 1 1 1 0	25 0 0 0 1 0 0 0 0 0 0 0 0 0 0 0 0 0 0 0	BA 1 0 1 1 0 1 0 1 0 0 0 0 0 0 0 0 0 0 0	23 -2 19 23 16 23 3 -8 -8 -8 -8 -8 -8 -8 -8 -8 -8 -8 -8 -8	1 <sup>46</sup> FGS 3PTS FTS 2 <sup>nd</sup> FGS 3PTS FTS GM FGS 3PTS FTS	15-24 5-7 0-0 15-25 3-8 3-3 30-50 8-15 3-3	62.5% 71.4% 0% 57.7% 37.5% 100% 60.0% 53.3% 100.0%

N	744					G	eor	Wate	Kelbal Tech co Cer 22 Mer	n at	Mia	mi (	FL)								Game D	ime: 7.00 P uration: 2.0 dance: 3,00
_	aia Tech - 70			cord- 11												om	cials:	BH Co	vington	Mke Ro	berts, Tor	y Henderso
	Name		Min	FG M-A	3P	FT	Re	bou	nds		uls m	TP	AS	то	ST	Blo	cks	+/-	- 11	Shooti	ng By P 14-30	eriod 46.7%
4	Jordan Usher	F	28:01	6-10	1.4	3.4	0	3	3	4	3	16	2	6	0	0	0	-12		SPT%	6.15	40.0%
12	Khalid Moore	E	21.19	0.2	0-0	0-0	1	1	2	5	0	0	1	0	0	0	0	-18		ET%	2.2	100%
	Rodney Howard	G	02-07	0.0	0.0	0-0	0	0	0	0	0	0	0	0	0	0	0	-4	200	EG%	12.25	48.0%
	Michael Devoe	G	36-57	6.15	2.7	6.7	1	6	7	3	4	20	3	3	1	0	0	-2	1	SPT%	1.9	11 196
1	Kyle Sturdivant	G		5.11	1.5	1-1	0	3	3	5	2	12	4	3	2	0	0	.2		ET%	9.12	75%
5	Deivon Smith		21:45	3-5	0-1	0-0	0	7	7	2	0	6	0	2	1	1	0	-19	GN	EQ16	26.55	47.3%
	Dallan "Deebo" Colema	ın	31:28	6-10	3.7	0-0	1	0	1	3	2	15	1	1	3	0	0	3		3PT%	7-24	29.2%
23	Jordan Meka		15:20	0-1	0.0	0-0	1	4	5	4	2	0	1	1	1	2	1	0		FT%	11-14	78.6%
13	Miles Kelly		17:41	0-1	0.0	1.2	0	0	0	1	1	1	2	1	2	0	1	9	-	Dead	Ball Reb	ounds: 3.0
Tear	Π						3	1	4			0		1								
Totz	ils i (FL) - 79		Be	cord: 1	7-7 (9-4		7	25	32	27		_	14 inica	_	-			-9 <sup>d</sup> 1:28		Shooti	on Pu D	wind
Mipm	i (FL) - 79		Re				B	sbou		Fo				il Foi	als:l		e 2ª		1.81		ng By P 13.26	eriod
Mipm	i (FL) - 79 Name	F	Min	cord: 1 FG	7-7 (9-4 3P	FT	B	sbou	inds	Fo	uls	Tech	nica	il Foi	als:l	Blo	e 2ª	<sup>d</sup> 1:28	141	Shooti FG% 3PT%		
Miam NO.	i (FL) - 79 Name Anthony Walker	F	Min	FG M-A	3P M-A	FT M-A	R) OR	ebou	nds TOT	Fo	uls ro	Tech	AS	TO	als:I	Blc	e 2 <sup>n</sup> icks BA	<sup>d</sup> 1:28 +/•	7 <sup>at</sup>	FG%	13-26	50.0%
NO.	i (FL) - 79 Name Anthony Walker		Min 26:03	FG M-A 6-10	3P M-A 0-1	FT M-A 0-0	Ri on 4	on 4	nds TOT 8	Fo pr 0	uls ro 1	Tech TP	AS 2	TO 3 1 3	als:1	Blc ss	e 2 <sup>n</sup> icks BA 0	41:28	ľ.	FG% 3PT%	13-26 2-10	50.0% 20.0%
NO. 1 21	i (FL) - 79 Name Anthony Walker Sam Waardenburg	F	Min 26:03 38:00 38:27	FG M-A 6-10 5-8	3P M-A 0-1 3-4	FT M-A 0-0 6-6	R 08	abou pre 4 5	nds TOT 8 8	Fo pr 0 2	uls ro 1 5	Tech TP 12 19	AS 2 5	TO 3 1	st 0	Blc ss 1	e 2 <sup>n</sup> icks BA 0 2	+/+ 15 15	ľ.	FG% 3PT% FT%	13-26 2-10 6-7	50.0% 20.0% 85.7%
NO. 1 21 2 3 23	i (FL) - 79 Name Arthory Walker Sam Waardenburg Isalah Wong Charlie Moore Kameron McGusty	G	Min 26:03 38:00 38:27 25:19 30:53	6-10 5-8 5-10 5-6 5-17	7-7 (9-4 3P M-A 0-1 3-4 0-4 1-2 1-8	FT M-A 0-0 6-6 4-6 2-3 6-8	R 07 4 3 0 0 0 0	abou on 4 5 7 1 0	nds TOT 8 8 7 1 0	F0 PF 0 2 3 4 4	uls ro 1 5 6 5	Tech 12 19 14 13 17	AS 2 5 1 5 2	TO 3 1 3 1 3	als:1 ST 0 2 2 4	Blc ss 1 1 0 0	e 2 <sup>n</sup> tcks 0 2 0 0 1	+/+ 15 15 11 7 2	ľ.	FG% 3PT% FT% FG%	13-26 2-10 6-7 14-30	50.0% 20.0% 85.7% 46.7%
NO. 1 21 2 3 23 55	i (FL) - 79 Name Anthony Walker Sam Waardenburg Isaiah Wong Charlie Moore Kameron McGusty Wooga Poplar	G	Min 26:03 38:00 38:27 25:19 30:53 10:50	cord: 17 FG M-A 6-10 5-8 5-10 5-6 5-17 0-0	7-7 (9-4 3P M-A 0-1 3-4 0-4 1-2 1-8 0-0	FT M-A 0-0 6-6 4-6 2-3 6-8 0-1	R) 0 4 3 0 0 0 0	2000 2017 4 5 7 1 0 1	nds TOT 8 8 7 1 0 1	Fo pr 0 2 3 4 4 1	uls ro 1 5 6 5 1	TP 12 19 14 13 17 0	AS 2 5 1 5 2 0	TO 3 1 3 1 3 0	als: ST 0 2 2 4 1	Blc 85 1 1 0 0 0	e 2 <sup>n</sup> eks 0 2 0 1 0	+/+ 15 15 11 7 2 -7	204	FG% 3PT% FT% FG% 3PT%	13-26 2-10 6-7 14-30 3-12	50.0% 20.0% 85.7% 48.7% 25.0%
NO. 1 21 2 3 23 55 4	k (FL) - 79 Name Anthony Walker Sam Waardenburg Isalah Wong Charlis Moore Kameron McGusty Wooga Poplar Bensky Joseph	G	Min 26:03 38:00 38:27 25:19 30:53 10:50 28:21	eord: 17 FG M-A 6-10 5-8 5-10 5-6 5-17 0-0 1-5	-7 (9-4 3P M-A 0-1 3-4 0-4 1-2 1-8 0-0 0-3	FT M-A 0-0 6-6 4-6 2-3 6-8 0-1 2-2	R) 08 08 08 08 08 08 08 08 08 08 08 08 08	2000 2017 4 5 7 1 0 1 4	nds TOT 8 8 7 1 0 1 6	Fa pr 0 2 3 4 4 1	uls ro 1 5 6 6 5 1 2	TP 12 19 14 13 17 0 4	AS 2 5 1 5 2 0 4	TO 3 1 3 1 3 0 1	st 0 2 2 4 1	Blc ss 1 1 0 0 0 0 0 0	e 2 <sup>n</sup> cks 0 2 0 1 0 1 0 0	+/+ 15 15 11 7 2 -7 8	204	FG% 3PT% FT% FG% 3PT% FG% 3PT%	13-26 2-10 6-7 14-30 3-12 14-19 27-56 5-22	50.0% 20.0% 85.7% 46.7% 25.0% 73.7% 48.2% 22.7%
NO. 1 21 2 3 23 55 4 22	i (FL) - 79 Name Anthony Walker Sam Waardenburg Isalah Wong Charlie Moore Kameron McGusty Wooga Poplar Bensley Joseph Deng Gak	G	Min 26:03 38:00 38:27 25:19 30:53 10:50	cord: 17 FG M-A 6-10 5-8 5-10 5-6 5-17 0-0	7-7 (9-4 3P M-A 0-1 3-4 0-4 1-2 1-8 0-0	FT M-A 0-0 6-6 4-6 2-3 6-8 0-1	B) 000 4 3 0 0 0 2 0	2000 2007 4 5 7 1 0 1 4 0	nds <u>tot</u> 8 7 1 0 1 6 0	Fo PF 0 2 3 4 4 1	uls ro 1 5 6 5 1	TP 12 19 14 13 17 0 4 0	AS 2 5 1 5 2 0	TO 3 1 3 1 3 0 1 0	als: ST 0 2 2 4 1	Blc ss 1 1 0 0 0	e 2 <sup>n</sup> eks 0 2 0 1 0	+/+ 15 15 11 7 2 -7	204	FG% 3PT% FT% FG% 3PT% FG% 3PT% FT%	13-26 2-10 6-7 14-30 3-12 14-19 27-56 5-22 20-26	50.0% 20.0% 85.7% 46.7% 25.0% 73.7% 48.2% 22.7% 78.9%
NO. 1 21 23 55 4 22 Tear	i (FL) - 79 Name Anthony Walker Sam Waardenburg Izalah Worg Charlie Moore Kameron McGusty Wooga Poplar Bensky Joseph Deng Gak n	G	Min 26:03 38:00 38:27 25:19 30:53 10:50 28:21	Cord: 1 FG M-A 6-10 5-8 5-10 5-6 5-17 0-0 1-5 0-0	3P M-A 0-1 3-4 0-4 1-2 1-8 0-0 0-3 0-0	FT M-A 0-0 6-6 4-6 2-3 6-8 0-1 2-2 0-0	Ri 08 4 3 0 0 0 2 0 0 0 0	2000 07 4 5 7 1 0 1 4 0 0	nds TOT 8 8 7 1 0 1 6 0 0	Fo pr 0 2 3 4 4 1 1 0	uls ro 1 5 6 6 5 1 2 0	TP 12 19 14 13 17 0 4 0 0	AS 2 5 1 5 2 0 4 0	TO 3 1 3 1 3 0 1 0 1 0 0	st 0 2 2 4 1 0	Bic ss 1 1 0 0 0 0 0 0 0 0 0 0	e 2 <sup>n</sup> tcks BA 0 2 0 0 1 0 0 0 0 0 0 0 0 0 0 0 0 0	+/- 15 15 11 7 2 -7 8 -6	204	FG% 3PT% FT% FG% 3PT% FG% 3PT% FT%	13-26 2-10 6-7 14-30 3-12 14-19 27-56 5-22 20-26	50.0% 20.0% 85.7% 46.7% 25.0% 73.7% 48.2% 22.7% 78.9%
NO. 1 21 2 3 23 55 4 22	i (FL) - 79 Name Anthony Walker Sam Waardenburg Izalah Worg Charlie Moore Kameron McGusty Wooga Poplar Bensky Joseph Deng Gak n	G	Min 26:03 38:00 38:27 25:19 30:53 10:50 28:21	eord: 17 FG M-A 6-10 5-8 5-10 5-6 5-17 0-0 1-5	-7 (9-4 3P M-A 0-1 3-4 0-4 1-2 1-8 0-0 0-3	FT M-A 0-0 6-6 4-6 2-3 6-8 0-1 2-2	B) 000 4 3 0 0 0 2 0	2000 2007 4 5 7 1 0 1 4 0	nds <u>tot</u> 8 7 1 0 1 6 0	Fo pr 0 2 3 4 4 1 1 0	uls ro 1 5 6 6 5 1 2	TP 12 19 14 13 17 0 4 0	AS 2 5 1 5 2 0 4	TO 3 1 3 1 3 0 1 0	st 0 2 2 4 1	Blc ss 1 1 0 0 0 0 0 0	e 2 <sup>n</sup> cks 0 2 0 1 0 1 0 0	+/+ 15 15 11 7 2 -7 8	204	FG% 3PT% FT% FG% 3PT% FG% 3PT% FT%	13-26 2-10 6-7 14-30 3-12 14-19 27-56 5-22 20-26	50.0% 20.0% 85.7% 46.7% 25.0% 73.7% 48.2% 22.7% 78.9%
NO. 1 21 23 55 4 22 Tear	i (FL) - 79 Name Anthony Walker Sam Waardenburg Izalah Worg Charlie Moore Kameron McGusty Wooga Poplar Bensky Joseph Deng Gak n	G	Min 26:03 38:00 38:27 25:19 30:53 10:50 28:21	Cord: 1 FG M-A 6-10 5-8 5-10 5-6 5-17 0-0 1-5 0-0	3P M-A 0-1 3-4 0-4 1-2 1-8 0-0 0-3 0-0	FT M-A 0-0 6-6 4-6 2-3 6-8 0-1 2-2 0-0 20-26	R) 0 0 0 0 0 0 0 0 0 0 0 0 0 0 0 0 0 0 0	2000 2010 2010 2010 2010 2010 2010 2010	nds TOT 8 8 7 1 0 1 6 0 0	Fo pr 0 2 3 4 4 1 1 0 15	uls ro 1 5 6 6 5 1 2 0 26	Tech 12 19 14 13 17 0 4 0 79	AS 2 5 1 5 2 0 4 0	TO 3 1 3 1 3 0 1 0 1 0 0 12	st 0 2 2 4 1 1 0	Bic ss 1 1 0 0 0 0 0 0 2	e 2 <sup>n</sup> eks 0 2 0 1 0 0 1 0 0 3	+/+ 15 15 11 7 2 -7 8 -6 9	2** GN	FG% 3PT% FT% FG% 3PT% FG% 3PT% FT%	13-26 2-10 6-7 14-30 3-12 14-19 27-56 5-22 20-26	50.0% 20.0% 85.7% 46.7% 25.0% 73.7% 48.2% 22.7%
NO. 1 21 23 55 4 22 Teat	I (FL) - 79 Name Anthony Walker Sam Waarderburg Isalah Wong Charlis Mone Kameron McGutty Wooga Popiar Benelay Joseph Deng Gak n Isa Gutt Gutt	G	Min 26:03 38:00 38:27 25:19 30:53 10:50 28:21 02:07 MIA	cord: 17 FG M-A 6-10 5-8 5-10 5-6 5-6 5-6 5-6 5-6 5-6 5-6 5-6 5-0 1-5 0-0 27-56	-7 (9-4 3P M-A 0-1 3-4 0-4 1-2 1-8 0-0 0-3 0-0 5-22	FT M-A 0-0 6-6 4-6 2-3 6-8 0-1 2-2 0-0 20-26	R) 0 0 0 0 0 0 0 0 0 0 0 0 0 0 0 0 0 0 0	ebou on 4 5 7 1 0 1 4 0 22 22 cal Fe	nds TOT 8 8 7 1 0 1 6 0 0 31 puls:	Fo pr 2 3 4 4 1 1 0 15	uls ro 1 5 6 6 5 1 2 0 26 arde	TP 12 19 14 13 17 0 4 0 79 mbu	AS 2 5 1 5 2 0 4 0 19 19	TO 3 1 3 1 3 0 1 0 12 10:11	st 0 2 2 4 1 1 0 10 0 0 0 0 2 2 0 0 0 0 2 0 0 0 0	Blc ss 1 1 0 0 0 0 0 0 0 0 0 0 0 0 0	e 2 <sup>n</sup> eks 0 2 0 0 1 0 0 1 0 0 3 y 2 <sup>n</sup>	+/+ 15 15 11 7 2 -7 8 -6 9	2** GN	FG% 3PT% FT% FG% 3PT% FG% 3PT% FT%	13-26 2-10 6-7 14-30 3-12 14-19 27-56 5-22 20-26	50.0% 20.0% 85.7% 46.7% 25.0% 73.7% 48.2% 22.7% 78.9%
NO. 1 21 23 55 4 22 Teal Tota Bigg	I (FL) - 79  Name Arthory Waker Sam Waarderborg Isalah Worg Charlis Moore Kameron McGuty Wooga Poplar Benelay Joseph Deng Gak n is  fget lead I (14)	F G G 56) 1	Min 26:03 38:00 38:27 25:19 30:53 10:50 28:21 02:07 MLA 1 (2 <sup>nd</sup>	eord: 17 FG M-A 6-10 5-8 5-10 5-8 5-10 5-8 5-17 0-0 1-5 0-0 1-5 0-0 27-56	-7 (9-4 3P M-A 0-1 3-4 0-4 1-2 1-8 0-0 0-3 0-0 5-22	FT M-A 0-0 6-6 4-6 2-3 6-8 0-1 2-2 0-0 20-26 Tecl s from	R) 0 0 0 0 0 0 0 0 0 0 0 0 0 0 0 0 0 0 0	2000 2010 2010 2010 2010 2010 2010 2010	nds TOT 8 8 7 1 0 1 6 0 0 31 puls:	Fo pr 0 2 3 4 4 1 1 1 0 15 Was	uls ro 1 5 6 6 5 1 2 0 26 arde	TP 12 19 14 13 17 0 4 0 79 mbu	AS 2 5 1 5 2 0 4 0	TO 3 1 3 1 3 1 3 0 1 0 1 0 12 10:11	st 0 2 2 4 1 1 0 0 0 0 2 2 4 1 1 0 0 0 0 0 2 3 4 0 0 0 2 2 4 1 1 0 0 0 0 2 2 4 0 0 0 0 0 0 0 0 0 0 0 0 0	Blc ss 1 1 0 0 0 0 0 0 0 0 0 0 0 0 0	e 2 <sup>n</sup> eks 0 2 0 1 0 0 1 0 0 0 1 0 0 2 0 1 0 0 2 0 0 1 0 0 0 1 0 0 0 0 1 0 0 0 0 0 0 0 0 0 0 0 0 0	+/+ 15 15 11 7 2 -7 8 -6 9	2** GN	FG% 3PT% FT% FG% 3PT% FG% 3PT% FT%	13-26 2-10 6-7 14-30 3-12 14-19 27-56 5-22 20-26	50.0% 20.0% 85.7% 46.7% 25.0% 73.7% 48.2% 22.7% 78.9%
NO. 1 21 23 55 4 22 Teal Tota Bigg	I (FL) - 79 Name Anthony Walker Sam Waarderburg Isalah Wong Charlis Mone Kameron McGutty Wooga Popiar Benelay Joseph Deng Gak n Isa Gutt Gutt	F G G 56) 1	Min 26:03 38:00 38:27 25:19 30:53 10:50 28:21 02:07 MIA	eord: 17 FG M-A 6-10 5-8 5-10 5-8 5-10 5-8 5-17 0-0 1-5 0-0 1-5 0-0 27-56	7.7 (24 3P 0-1 3-4 0-4 1-2 1-8 0-0 0-3 0-0 5-22 Point	FT M-A 0-0 6-6 4-6 2-3 6-8 0-1 2-2 0-0 20-26 Tecl s from	R) 0 0 0 0 0 0 0 0 0 0 0 0 0 0 0 0 0 0 0	abou on 4 5 7 1 0 1 4 0 22 cal For Gat	rot 8 8 7 1 0 1 6 0 0 31 0 0 31	Fo PF 0 2 3 4 4 1 1 0 15 Was IA	uls ro 1 5 6 5 1 2 0 26 arde Pe	TP 12 19 14 13 17 0 4 0 0 79 mbut	AS 2 5 1 5 2 0 4 0 19 19 19 19 19 19	TO 3 1 3 1 3 0 1 0 12 10:11 Perio	st 0 2 2 4 1 1 0 0 0 0 0 0 0 0 0 0 0 0 0 0 0 0 0	Bic ss 1 1 0 0 0 0 0 0 0 0 0 0 0 0 0	e 2 <sup>n</sup> eks 0 2 0 1 0 0 1 0 0 0 1 0 0 2 0 1 0 0 2 0 0 1 0 0 0 1 0 0 0 0 1 0 0 0 0 0 0 0 0 0 0 0 0 0	+/+ 15 15 11 7 2 -7 8 -6 9	2** GN	FG% 3PT% FT% FG% 3PT% FG% 3PT% FT%	13-26 2-10 6-7 14-30 3-12 14-19 27-56 5-22 20-26	50.0% 20.0% 85.7% 46.7% 25.0% 73.7% 48.2% 22.7% 78.9%
NO. 1 21 23 23 55 4 22 Tear Totz Bigg	I (FL) - 79  Name Arthory Waker Sam Waarderborg Isalah Worg Charlis Moore Kameron McGuty Wooga Poplar Benelay Joseph Deng Gak n is  fget lead I (14)	F G G 56) 1	Min 26:03 38:00 38:27 25:19 30:53 10:50 28:21 02:07 MLA 1 (2 <sup>nd</sup>	cord: 11 FG M-A 6-10 5-8 5-10 5-6 5-17 0-0 1-5 0-0 27-56 27-56	7-7 (9-4 3P M-A 0-1 3-4 0-4 1-2 1-8 0-0 0-3 0-0 5-22 Point Turno Paint	FT M-A 0-0 6-6 4-6 2-3 6-8 0-1 2-2 0-0 20-26 Tecl s from	R) 0 0 0 0 0 0 0 0 0 0 0 0 0 0 0 0 0 0 0	ebou or 4 5 7 1 0 1 4 0 22 cal Fr Gai	rot 8 8 7 1 0 1 6 0 0 31 0 0 31 5 0 1 1 1 1 1	Fo pr 0 2 3 4 4 1 1 1 1 5 6	uls ro 1 5 6 5 1 2 0 26 arde Pe	TP 12 19 14 13 17 0 4 0 79 mbu	AS 2 5 1 5 2 0 4 0 19 9 1 <sup>st</sup>	TO 3 1 3 1 3 1 3 0 1 0 12 10:11 Perio	st 0 2 2 4 1 1 0 0 0 0 0 0 0 0 0 0 0 0 0 0 0 0 0	Bic ss 1 1 0 0 0 0 0 0 0 0 0 0 0 0 0	e 2 <sup>n</sup> eks 0 2 0 1 0 0 1 0 0 0 1 0 0 2 0 1 0 0 2 0 0 1 0 0 0 1 0 0 0 0 1 0 0 0 0 0 0 0 0 0 0 0 0 0	+/+ 15 15 11 7 2 -7 8 -6 9	2** GN	FG% 3PT% FT% FG% 3PT% FG% 3PT% FT%	13-26 2-10 6-7 14-30 3-12 14-19 27-56 5-22 20-26	50.0% 20.0% 85.7% 46.7% 25.0% 73.7% 48.2% 22.7% 78.9%
NO. 1 21 23 55 4 22 Teal Bigg Besi Leas Time	(PL) - 79 Name Arthory Waker Sam Waardenburg Isaah Wong Charlie Moore Kameron McGusty Wooga Poplar Benelay Joseph Deng Gak n fe set lead Isa (11) Storing Run J(11) Storing Run J(11)	F G G G G 56) 1	Min 26:03 38:00 38:27 25:19 30:53 10:50 28:21 02:07 MLA 1 (2 <sup>nd</sup>	cord: 11 FG M-A 6-10 5-8 5-10 5-6 5-17 0-0 1-5 0-0 27-56 27-56	7-7 (9-4 3P N-A 0-1 3-4 0-4 1-2 1-8 0-0 0-3 0-0 5-22 Point Turno Paint Secon	FT M-A 0-0 6-6 4-6 2-3 6-8 0-1 2-2 0-0 20-26 Tecl s from	R) 0 0 0 0 0 0 0 0 0 0 0 0 0 0 0 0 0 0 0	bou pr 4 5 7 1 0 1 4 0 0 22 cal Fe Gal 30	nds TOT 8 8 7 1 0 1 6 0 0 31 5 5 1 1 1 3 3	Fo pr 0 2 3 4 4 1 1 0 15 Was Mas 5 6 5 8	uls ro 1 5 6 5 1 2 0 26 arde G	TP 12 19 14 13 17 0 4 0 0 79 mbut	AS 2 5 1 5 2 0 4 0 19 19 19 19 11	TO 3 1 3 1 3 0 1 0 12 10:11 Perio	st 0 2 2 4 1 1 0 0 0 0 2 2 4 1 1 0 0 0 0 2 2 4 1 1 0 0 0 2 2 4 4 1 1 0 0 0 2 2 4 4 1 0 0 0 2 4 4 1 0 0 0 2 4 4 4 1 0 0 0 0 2 4 4 4 1 0 0 0 0 2 4 4 1 0 0 0 0 0 0 0 0 0 0 0 0 0 0 0 0 0	Bic ss 1 1 0 0 0 0 0 0 0 0 0 0 0 0 0	e 2 <sup>n</sup> eks 0 2 0 1 0 0 1 0 0 0 1 0 0 2 0 1 0 0 2 0 0 1 0 0 0 1 0 0 0 0 1 0 0 0 0 0 0 0 0 0 0 0 0 0	+/+ 15 15 11 7 2 -7 8 -6 9	2** GN	FG% 3PT% FT% FG% 3PT% FG% 3PT% FT%	13-26 2-10 6-7 14-30 3-12 14-19 27-56 5-22 20-26	50.0% 20.0% 85.7% 46.7% 25.0% 73.7% 48.2% 22.7% 78.9%

## **BOX SCORES**

NCAA	Citical Basketal Bor Score - Final Gane - Store - Sinal Gane Score - Sinal Gane Score - Sinal Gane Scores - 100 Milami (FL) at Wake Forest Gane Scores - Attendance: 7,000 001202 Unit Colsman, Wittenion Scient Occurred, Torenty Montany 2021-22 Merit Baskatual Otticale: For Scorest Base OfCorest Torenty Montany	Charao Sapaketa Nortonia Mana (PL) at Louisvile Gave Charante 2012 Der Mana der Sama Charaoter List 2012 Der Mana der Sama der Sa	Official Sub-share         Colors - Fruit         Caller area to or to           Virginia st Manin (FL)         Gara Doutise: 15:         Caller Doutise: 15:           20122 Note Colors Colors Galaxy Fa         Attinuance: 15:         20122 Note Colors Attinuance
Miami (FL) - 76	Record: 18-7 (10-4)	Miami (FL) - 70 Record: 19-7 (11-4)	Officials: Ted Valentine, Jaffery Clark, Earl Watton Vireinia , 74 Barowri: 17,10 (11,6)
NO. Name 1 Arthory Walker 21 Sam Waardenburg 2 Isalah Wong 3 Charle Moore 28 Kameron McGusty 4 Bensley Joseph 11 Jordan Miller 55 Wooga Poplar 22 Deng Gak	$ \begin{array}{ c c c c c c c c c c c c c c c c c c c$	Fig.         Fig.         Size         Size <th< th=""><th>Report: 17:8 (1:1-6)           Blocks at 17:8 (1:1-6)           Block at 18:4         Block at 18:4</th></th<>	Report: 17:8 (1:1-6)           Blocks at 17:8 (1:1-6)           Block at 18:4
Team Totals	0 0 0 0 0 0 0 0 0 0 0 0 0 0 0 0 0 0 0	Totals 28-61 7-25 7-9 8 30 38 10 13 70 16 10 6 3 1 7 Technical Fouls: NONE	Team 2 0 2 0 0
Totala	Technical Fouls:NONE	Louisville - 63 Record: 11-14 (5-10)	Totals 25-51 5-16 19-25 8 28 36 15 21 74 17 11 1 6 2 3 Technical Equils: VONE
Wake Forest - 72	Record: 20-6 (10-5)	FG 3P FT Rebounds Fouls Blocks Shooting By Period	Technical Fouls::NONE Miami (FL) - 71 Becord: 19-8 (11-5)
NO. Name 1 Isalah Muclus 13 Dalks Waton 0 Jake LaRavia 4 Dalvien Williamson 20 Khadim Sy 30 Damari Monsanto 2 Cameron Hidreth 11 Carte Whitt Team Totals	Iffer         as         as<	NO. Name         Min         is a         No.	RO. Name         RO. T         Rote T
Mile           Biggest lead         5 (2 <sup>nd</sup> 1)           Best Scoring Run 10(2 <sup>nd</sup> 1)         10(2 <sup>nd</sup> 1)           Lead Changes         Times Tied           Time with Lead         09:4	Ist (1*3:11)         Points from         MMA (WFU)         Period Spremiod Scoring           0:03)         5(1*1:652)         Paint         36         35           6         Second Chance         5         5         MA         33         43         75           8         Fast Breaks         13         8         WEU         42         75	MAL Biggest lad         LOU (x) (x) (x) (x) (x) (x) (x) (x) (x) (x)	UVA         MA         Pendot by montor Source           Bigset and         Q <sup>2</sup> /21:30         Q <sup>2</sup> /21:30

							S	PECI	ALTY	' STA	ATS								
Date	Oppon.	W/L	Big	.Lead	Ties	Lead	Lead	Time	Tied	Off	.Turn.	In	.Paint	2nd	Chan.	Fast.	Brk.	Benc	hPts
			UM	OPP		Chng	UM	OPP		UM	OPP	UM	OPP	UM	OPP	UM	OPP	UM	OPP
11/9	Canisius	W	17	N/A	2	0	39:04	0:00	0:56	10	15	42	32	15	8	16	11	22	14
11/13	UCF	L	2	17	0	1	0:35	39:14	0:11	25	8	32	24	12	17	8	7	17	40
11/16	@ FAU	W	16	0	1	0	39:34	0:00	0:26	11	10	26	34	4	9	13	9	26	15
11/21	FAMU	W	30	0	0	0	38:58	0:00	1:02	13	11	36	32	20	14	11	15	24	7
11/25	v. Dayton	L	4	18	4	3	3:52	31:52	4:16	19	7	30	30	8	3	12	11	31	20
11/26	v. UNT	W	6	14	5	10	9:49	24:03	6:08	12	5	34	18	6	8	13	4	0	22
11/28	v. 'Bama	L	9	34	2	7	16:47	21:21	1:52	16	25	28	38	4	15	9	17	9	34
12/1	@ PSU	W	8	5	6	11	26:16	6:54	6:50	8	2	20	32	5	7	7	3	8	7
12/4	Clemson*	W	7	9	3	1	2:55	35:41	1:24	21	10	24	36	3	18	8	3	13	19
12/8	Lipscomb	W	19	3	3	6	33:11	3:18	3:31	17	13	44	30	5	7	12	18	5	28
12/12	v. Ford	W	14	4	6	11	29:11	6:23	4:26	11	10	34	26	6	9	12	15	14	16
12/20	Stetson	W	20	0	1	0	38:49	0:00	1:11	14	4	26	24	14	3	16	3	17	16
12/29	NC St.*	W	11	8	5	10	17:08	18:33	4:19	10	8	40	38	10	21	17	24	18	27
1/1	Wake*	W	15	0	0	0	39:20	0:00	0:40	17	11	38	48	6	14	7	4	12	14
1/5	'Cuse*	W	8	18	2	9	13:27	26:05	0:28	25	11	22	34	12	13	18	3	19	3
1/8	@Duke*	W	8	8	10	15	18:54	14:18	6:48	17	2	52	38	12	14	8	16	10	12
1/11	@FSU*	L	8	4	5	11	32:03	5:31	2:26	21	15	20	32	8	17	6	2	0	25
1/18	UNC*	W	33	3	1	1	36:42	2:32	0:46	30	5	24	30	11	11	13	4	10	21
1/22	FSU*	L	0	26	0	0	0:00	38:46	1:14	20	10	26	40	9	8	11	6	4	21
1/26	@VT*	W	11	6	9	14	23:22	9:40	6:58	23	8	30	20	10	8	16	3	4	23
1/29	@GT*	W	19	1	2	4	38:50	0:44	0:26	16	12	28	34	8	4	15	24	12	16
2/2	ND*	L	4	14	4	3	3:39	33:50	2:31	8	6	26	44	6	8	11	6	17	7
2/5	@UVA*	L	3	21	2	3	4:53	33:52	1:15	17	12	40	36	6	8	13	7	6	9
2/9	GT*	W	11	14	7	6	15:03	20:34	4:23	15	11	36	30	6	6	18	6	4	22
2/12	@Wake*	W	5	13	8	6	9:49	26:12	3:59	19	0	36	36	5	5	13	8	15	13
2/16	@UofL*	W	12	3	0	3	36:29	2:12	1:19	6	10	38	46	10	9	10	4	8	15
<u>2/19</u>	UVA*	L	10	9	6	5	19:32	16:36	3:52	10	3	42	24	6	7	15	1	6	21
n/a	TOTALS	19-8	Hi 33	<u>Hi 34</u>	94	140	588:12	418:11	73:37	431	244	874	886	227	271	328	234	331	487
<u>n/a</u>	ACC	11-5	Hi 33	Hi 26	64	91	312:06	295:06	42:48	275	134	522	566	128	171	199	121	158	268



#### 2021-22 Miami (FL) Men's Basketball Team Game-by-Game All games

Page 1/1 as of Feb 20, 2022

				Total		3-Pointe	ers	Free th	rows		Rebo	unds								
Opponent	Date	Score		FG-FGA	РСТ	3FG-3FGA	РСТ	FT-FTA	РСТ	OFF	DEF	тот	AVG	PF	Α	то	BLK	STL	PTS	AVG
Canisius	11/09/2021	77-67	W	29-60	.483	5-17	.294	14-22	.636	11	31	42	42.0	17	20	13	6	10	77	77.0
UCF	11/13/2021	89-95	L	26-57	.456	6-26	.231	31-39	.795	9	14	23	32.5	24	11	9	1	11	89	83.0
at Fla. Atlantic	11/16/2021	68-66	W	18-51	.353	2-10	.200	30-38	.789	9	27	36	33.7	21	4	10	2	2	68	78.0
Florida A&M	11/21/2021	86-59	W	31-62	.500	10-27	.370	14-21	.667	16	33	49	37.5	16	17	13	6	6	86	80.0
vs Dayton	11/25/2021	60-76	L	23-60	.383	4-20	.200	10-12	.833	6	18	24	34.8	14	8	9	0	9	60	76.0
vs North Texas	11/26/2021	69-63	W	26-48	.542	4-12	.333	13-16	.813	2	22	24	33.0	12	8	9	5	6	69	74.8
vs Alabama	11/28/2021	64-96	L	23-50	.460	4-17	.235	14-20	.700	4	19	23	31.6	16	6	13	2	8	64	73.3
at Penn St.	12/01/2021	63-58	W	25-58	.431	9-25	.360	4-5	.800	5	22	27	31.0	15	13	8	1	6	63	72.0
Clemson	12/04/2021	80-75	W	27-55	.491	11-25	.440	15-17	.882	4	17	21	29.9	14	18	8	6	7	80	72.9
Lipscomb	12/08/2021	76-59	W	33-64	.516	6-20	.300	4-5	.800	4	31	35	30.4	12	18	10	8	11	76	73.2
vs Fordham	12/12/2021	72-66	W	26-59	.441	5-16	.313	15-19	.789	10	31	41	31.4	15	8	11	0	4	72	73.1
Stetson	12/20/2021	82-72	W	28-62	.452	14-29	.483	12-20	.600	14	22	36	31.8	9	20	6	2	8	82	73.8
NC State	12/29/2021	91-83	W	31-56	.554	10-19	.526	19-26	.731	6	26	32	31.8	15	15	9	4	7	91	75.2
Wake Forest	01/01/2022	92-84	W	32-52	.615	9-18	.500	19-27	.704	3	21	24	31.2	16	19	9	2	9	92	76.4
Syracuse	01/05/2022	88-87	W	29-65	.446	11-30	.367	19-24	.792	13	21	34	31.4	13	16	10	2	14	88	77.1
at Duke	01/08/2022	76-74	W	32-70	.457	4-16	.250	8-11	.727	10	20	30	31.3	16	8	5	4	15	76	77.1
at Florida St.	01/11/2022	64-65	L	24-52	.462	9-21	.429	7-10	.700	6	19	25	30.9	17	15	11	5	10	64	76.3
North Carolina	01/18/2022	85-57	W	29-63	.460	13-28	.464	14-22	.636	8	31	39	31.4	13	16	4	1	10	85	76.8
Florida St.	01/22/2022	60-61	L	20-54	.370	7-25	.280	13-17	.765	8	19	27	31.2	15	9	10	4	7	60	75.9
at Virginia Tech	01/26/2022	78-75	W	29-53	.547	11-18	.611	9-10	.900	5	17	22	30.7	13	14	10	4	10	78	76.0
at Georgia Tech	01/29/2022	73-62	W	22-53	.415	8-25	.320	21-25	.840	7	31	38	31.0	17	13	16	0	8	73	75.9
Notre Dame	02/02/2022	64-68	L	26-60	.433	8-25	.320	4-6	.667	7	26	33	31.1	12	17	6	4	5	64	75.3
at Virginia	02/05/2022	58-71	L	27-50	.540	4-17	.235	0-0	.000	4	15	19	30.6	8	14	13	4	13	58	74.6
Georgia Tech	02/09/2022	79-70	W	27-56	.482	5-22	.227	20-26	.769	9	22	31	30.6	15	19	12	2	10	79	74.8
at Wake Forest	02/12/2022	76-72	W	30-58	.517	7-18	.389	9-14	.643	4	23	27	30.5	17	12	7	2	11	76	74.8
at Louisville	02/16/2022	70-63	W	28-61	.459	7-25	.280	7-9	.778	8	30	38	30.8	10	16	10	3	6	70	74.6
Virginia	02/19/2022	71-74	L	28-67	.418	6-17	.353	9-9	1.000	11	22	33	30.9	21	13	6	2	7	71	74.5
Total		2011		729-1556	.469	199-568	.350	354-470	.753	203	630	833	30.9	403	367	257	82	230	2011	74.5
Opponents		1918		720-1557	.462	222-628	.354	256-373	.686	264	679	943	34.9	426	417	369	86	144	1918	71.0

### Miami (FL) Averages

Games Played	Points/ game	FG Pct	3FG Pct	FT Pct	Rebounds/ game	Assists/ game	Turnovers/ game	Assist/Turnover ratio	Steals/ game	Blocks/ game
27	74.5	46.9	35.0	75.3	30.9	13.6	9.5	1.4	8.5	3.0



#### 2021-22 Miami (FL) Men's Basketball Team High/Low Analysis All games

Page 1/4 as of Feb 20, 2022

### Miami (FL) - Game Highs

POINTS	92		Wake Forest (01/01/2022)
	91		NC State (12/29/2021)
	89		UCF (11/13/2021)
	88		Syracuse (01/05/2022)
	86		Florida A&M (11/21/2021)
FIELD GOALS MADE	33		Lipscomb (12/08/2021)
	32		at Duke (01/08/2022)
	32		Wake Forest (01/01/2022)
FIELD GOAL ATTEMPTS	70		at Duke (01/08/2022)
	67		Virginia (02/19/2022)
FIELD GOAL PERCENTAGE	.615	(32-52)	Wake Forest (01/01/2022)
	.554	(31-56)	NC State (12/29/2021)
3 PT FG MADE	14		Stetson (12/20/2021)
	13		North Carolina (01/18/2022)
3 PT FG ATTEMPTS	30		Syracuse (01/05/2022)
	29		Stetson (12/20/2021)
3 PT FG PERCENTAGE	.611	(11-18)	
	.526	(10-19)	NC State (12/29/2021)
FREE THROWS MADE	31		UCF (11/13/2021)
	30		at Fla. Atlantic (11/16/2021)
FREE THROW ATTEMPTS	39		UCF (11/13/2021)
	38		at Fla. Atlantic (11/16/2021)
FREE THROW PERCENTAGE	1.000	(9-9)	Virginia (02/19/2022)
	.900	(9-10)	at Virginia Tech (01/26/2022)
REBOUNDS	49		Florida A&M (11/21/2021)
	42		Canisius (11/09/2021)
ASSISTS	20		Stetson (12/20/2021)
	20		Canisius (11/09/2021)
STEALS	15		at Duke (01/08/2022)
	14		Syracuse (01/05/2022)
BLOCKED SHOTS	8		Lipscomb (12/08/2021)
	6		Clemson (12/04/2021)
	6		Florida A&M (11/21/2021)
	6		Canisius (11/09/2021)
TURNOVERS	16		at Georgia Tech (01/29/2022)
	13		at Virginia (02/05/2022)
	13		vs Alabama (N) (11/28/2021)
	13		Florida A&M (11/21/2021)
	13		Canisius (11/09/2021)
FOULC			
FOULS	24		UCF (11/13/2021)
FOULS	24 21 21		UCF (11/13/2021) Virginia (02/19/2022) at Fla. Atlantic (11/16/2021)



#### 2021-22 Miami (FL) Men's Basketball Player Highs Analysis All games

#### Miami (FL) - Individual Game Highs

POINTS         29         Kameron McGusty vs UCF (11/13/2021)           28         Kameron McGusty vs UCF (11/13/2021)           28         Kameron McGusty vs UCF (11/13/2021)           25         Isaiah Wong vs North Carolina (01/18/2022)           25         Isaiah Wong vs Wake Forest (01/01/2022)           25         Jordan Miller vs NC State (12/29/2021)           12         Kameron McGusty vs Lipscomb (12/08/2021)           12         Kameron McGusty vs Lipscomb (12/08/2021)           13         Kameron McGusty vs Lipscomb (12/08/2021)           14         Kameron McGusty vs Lipscomb (12/08/2021)           15         Isaiah Wong vs Wake Forest (01/01/2022)           16         Kameron McGusty vs Lipscomb (12/08/2021)           18         Kameron McGusty vs Lipscomb (12/08/2021)           19         Kameron McGusty vs Lipscomb (12/08/2021)           19         Kameron McGusty vs Lipscomb (12/08/2021)           19         Kameron McGusty vs Lipscomb (12/08/2021)           18         Isaiah Wong vs Wake Forest (01/01/2022)           18         Kameron McGusty vs Lipscomb (12/08/2021)           18         Isaiah Wong vs Wake Forest (01/01/2022)           18         Isaiah Wong vs States (11/02/022)           18         Isaiah Wong vs States (12/20/202)
27         Kameron McGusty vs Stetson (12/20/2021)           25         Isaiah Wong vs North Carolina (01/18/2022)           25         Isaiah Wong vs North Carolina (01/18/2022)           25         Isaiah Wong vs Wake Forest (01/01/2022)           26         Jordan Miller vs NC State (12/29/2021)           25         Jordan Miller vs NC State (12/29/2021)           26         Jordan Miller vs NC State (12/29/2021)           27         Isaiah Wong vs Wake Forest (01/01/2022)           28         Jordan Miller vs NC State (12/29/2021)           29         Isaiah Wong vs Wake Forest (01/01/2022)           20         Isaiah Wong vs Wake Forest (01/01/2022)           20         Isaiah Wong vs Wake Forest (01/01/2022)           20         Isaiah Wong vs Wake Forest (01/01/2022)           218         Isaiah Wong vs Wake Forest (01/01/2022)           218         Isaiah Wong vs Stetson (12/20/2021)           218         Isaiah Wong vs Stetson (12/20/2021)           320         F6         Jordan Miller at Louisville (02/16/2022)           221         Rameron McGusty vs Stetson (12/20/2021)           320         F6 AATEE Moore vs Syracuse (01/05/2022)           320         F6 ATTEMPTS         10           320         Chartile Moore vs Syracuse (01/05/2022)
25Isaiah Wong vs North Carolina (01/18/2022)2525Charlie Moore vs Syracuse (01/05/2022)2525Jordan Miller vs NC State (12/29/2021)FIELD GOALS MADE12Kameron McGusty vs Lipscomb (12/08/2021)FIELD GOAL ATTEMPTS19Kameron McGusty vs Lipscomb (12/08/2021)18Isaiah Wong vs Wake Forest (01/01/2022)18Isaiah Wong vs Wake Forest (01/01/2022)18Isaiah Wong vs Wake Forest (01/01/2022)18Isaiah Wong vs North Carolina (01/18/2022)18Isaiah Wong vs Wake Forest (01/01/2022)18Isaiah Wong vs Wake Forest (01/01/2022)18Isaiah Wong vs Wake Forest (01/01/2022)18Isaiah Wong vs Wake Forest (01/01/2022)1883319Gordan Miller at Louisville (02/16/2022)20833215-6021Charlie Moore vs Syracuse (01/05/2022)23PT FG ATTEMPTS10Charlie Moore vs Syracuse (01/05/2022)3 PT FG PERCENTAGE (min 2 made)1.00010(2-2)21Anthony Wake rost (01/01/2022)3 PT FG PERCENTAGE (min 2 made)1.00010(2-2)3 PT FG PERCENTAGE (min 3 made)1.00011Kameron McGusty vs UCF (11/13/2021)5Kameron McGusty vs UCF (11/13/2021)5FREE THROW PERCENTAGE (min 3 made)1000(6-6)1000(6-6)1000(6-6)1000(6-6)1000(6-6)1000(6-6)1
25Charlie Moore vs Syracuse (01/05/2022)25Isaiah Wong vs Wake Forest (01/01/2022)Jordan Miller vs NC State (12/29/2021)FIELD GOALS MADE12FIELD GOAL ATTEMPTS19IELD GOAL PERCENTAGE (min 5 made)19Kameron McGusty vs Lipscomb (12/08/2021)ISaiah Wong vs Wake Forest (01/01/2022)IELD GOAL PERCENTAGE (min 5 made).85710(6-7)Charlie Moore vs Wake Forest (01/01/2022).833(5-6)JPT FG MADE66Charlie Moore vs Wake Forest (01/01/2022)3 PT FG MADE676Charlie Moore vs Syracuse (01/05/2022)3 PT FG ATTEMPTS1010Charlie Moore vs Syracuse (01/05/2022)3 PT FG PERCENTAGE (min 2 made)10011Charlie Moore vs Wake Forest (01/01/2022)11Saiah Wong vs Stetson (12/20/2021)3 PT FG PERCENTAGE (min 2 made)100012Charlie Moore vs Wake Forest (01/01/2022)1000(2-2)100
25Isaiah Wong vs Wake Forest (01/01/2022) Jordan Miller vs NC State (12/29/2021)FIELD GOALS MADE12Kameron McGusty vs Lipscomb (12/08/2021) Isaiah Wong vs Wake Forest (01/01/2022)FIELD GOAL ATTEMPTS19Kameron McGusty vs Lipscomb (12/08/2021) Isaiah Wong vs Wake Forest (01/01/2022)FIELD GOAL PERCENTAGE (min 5 made).857(6-7)Charlie Moore vs Wake Forest (01/01/2022) Isaiah Wong vs Wake Forest (01/01/2022)FIELD GOAL PERCENTAGE (min 5 made).857(5-6)Charlie Moore vs Wake Forest (01/01/2022) Isaiah Wong vs Stets on (12/20/2022)3 PT FG MADE6Charlie Moore vs Seergia Tech (02/09/2022)3 PT FG ATTEMPTS10Charlie Moore vs Sytracuse (01/05/2022) Isaiah Wong vs Stetson (12/20/2021)3 PT FG PERCENTAGE (min 2 made)1.000(3-3)1 Charlie Moore vs Sytracuse (01/01/2022) Isaiah Wong vs Stetson (12/20/2021)Sam Waardenburg at Virginia Tech (01/26/2022)7 FG E THROWS MADE14Kameron McGusty vs UCF (11/13/2021) Kameron McGusty vs UCF (11/13/2021)FREE THROW ATTEMPTS17Kameron McGusty vs UCF (11/13/2021)7 FREE THROW PERCENTAGE (min 3 made)1.000(8-8)1 1000(6-6)Isaiah Wong vs Clerson (12/04/2022)1 1000(6-6)Isaiah Wong vs Virginia (02/19/2022)1 1000(6-6)Isaiah Wong vs Virginia (01/12/04/2021)1 1000(6-6)Isaiah Wong vs Clerson (12/04/2021)1 1000(6-6)Isaiah Wong vs Clerson (12/04/2021)1 1000(6-6)Isaiah Wong vs Clerson (12/04/2021)1 1000(6-6)Isaiah Wong
25Jordan Miller vs NC State (12/29/2021)FIELD GOALS MADE12Kameron McGusty vs Lipscomb (12/08/2021)FIELD GOAL ATTEMPTS11Isaiah Wong vs Wake Forest (01/01/2022)FIELD GOAL PERCENTAGE (min 5 made)
FIELD GOALS MADE       12       Kameron McGusty vs Lipscomb (12/08/2021)         Isaiah Wong vs Wake Forest (01/01/2022)       Isaiah Wong vs Wake Forest (01/01/2022)         FIELD GOAL ATTEMPTS       19       Kameron McGusty vs Lipscomb (12/08/2021)         Isaiah Wong vs North Carolina (01/18/2022)       Isaiah Wong vs North Carolina (01/18/2022)         Isaiah Wong vs Wake Forest (01/01/2022)       Isaiah Wong vs Wake Forest (01/01/2022)         FIELD GOAL PERCENTAGE (min 5 made)       .857       (6-7)         .833       (5-6)       Jordan Miller at Louisville (02/16/2022)         .833       (5-6)       Jordan Miller at Louisville (02/16/2022)         .833       (5-6)       Charlie Moore vs Syracuse (01/05/2022)         .833       (5-6)       Charlie Moore vs Syracuse (01/05/2022)         .833       (5-6)       Charlie Moore vs Syracuse (01/05/2022)         .833       10       Charlie Moore vs Syracuse (01/05/2022)         .834       100       (3-3)         .9       Isaiah Wong vs UCF (10/12/02/2)         .1000       (2-2)       Anthony Walker vs Notre Dame (02/02/20/22)         .1000       (2-2)       Sam Waardenburg at Virginia Tech (01/26/2022)         .1000       (2-2)       Sam Waardenburg vs UCF (11/13/2021)         .1000       (2-2)       Sam Waardenburg
11Isaiah Wong vs Wake Forest (01/01/2022)FIELD GOAL ATTEMPTS19Kameron McGusty vs Lipscomb (12/08/2021)18Isaiah Wong vs North Carolina (01/18/2022)18Isaiah Wong vs Wake Forest (01/01/2022)FIELD GOAL PERCENTAGE (min 5 made).857.833(5-6).833(5-6).833(5-6).8433(5-6).833(5-6).8434Charlie Moore vs Georgia Tech (02/09/2022).833(5-6).8444Charlie Moore vs Syracuse (01/05/2022).84456.8445Charlie Moore vs Syracuse (01/05/2022).84466.8446Charlie Moore vs Syracuse (01/05/2022).844610.8447Charlie Moore vs Syracuse (01/05/2022).844610.8446Charlie Moore vs Syracuse (01/05/2022).844710.8447Charlie Moore vs Syracuse (01/05/2022).84471000.8448Charlie Moore vs Syracuse (01/01/2022).84481000.8448Charlie Moore vs Wake Forest (01/01/2022).84491000.8440(2-2).8440Saiah Wong vs Notre Dame (02/02/2022).84401000.8440Kameron McGusty vs UCF (11/13/2021).8440Kameron McGusty vs UCF (11/13/2021).8440Kameron McGusty vs UCF (11/13/2021).8440Kameron McGusty vs Georgia Tech (01/29/2022).8440Isaih Wong vs Clemson (12/04/2021).8440Isaih Wong vs Clemson (12/04/202
FIELD GOAL ATTEMPTS19Kameron McGusty vs Lipscomb (12/08/2021) Isaiah Wong vs North Carolina (01/18/2022) Isaiah Wong vs North Carolina (01/18/2022) Isaiah Wong vs Wake Forest (01/01/2022)FIELD GOAL PERCENTAGE (min 5 made).857(6-7) .833Charlie Moore vs Wake Forest (01/01/2022) Jordan Miller at Louisville (02/16/2022) .833FIELD GOAL PERCENTAGE (min 5 made).857.6-7) .833Charlie Moore vs Wake Forest (01/01/2022) Jordan Miller at Louisville (02/16/2022) .8333 PT FG MADE6Charlie Moore vs Syracuse (01/05/2022) .833Charlie Moore vs Syracuse (01/05/2022) .8333 PT FG ATTEMPTS10Charlie Moore vs Syracuse (01/05/2022) .8aiah Wong vs Stetson (12/20/2021)3 PT FG PERCENTAGE (min 2 made)1.000(3-3) .000Charlie Moore vs Wake Forest (01/01/2022) .222FREE THROWS MADE14Kameron McGusty vs UCF (11/13/2021) .8ameron McGusty vs Georgia Tech (01/29/2022)FREE THROW PERCENTAGE (min 3 made)1.000(8-8) .8ameron McGusty vs Georgia Tech (01/29/2022)FREE THROW PERCENTAGE (min 3 made)1.000(6-6) .8ai Woardenburg vs Georgia Tech (01/29/2022)FREE THROW PERCENTAGE (min 3 made)1.000(6-6) .8ai Woardenburg vs Georgia Tech (01/29/2022) .8ai Waardenburg vs Georgia Tech (01/29/2022)FREE THROW PERCENTAGE (min 3 made)1.000(6-6) .8ai Woardenburg vs Georgia Tech (01/29/2022)1.000(6-6) .8ai Waardenburg vs Viegnia (02/19/2022)
18Isaiah Wong vs North Carolina (01/18/2022) Isaiah Wong vs Wake Forest (01/01/2022)FIELD GOAL PERCENTAGE (min 5 made).857(6-7)Charlie Moore vs Wake Forest (01/01/2022) .833S PT FG MADE.6Charlie Moore vs Georgia Tech (02/09/2022)3 PT FG MADE.6Charlie Moore vs Syracuse (01/05/2022) .8333 PT FG ATTEMPTS.10Charlie Moore vs Syracuse (01/05/2022) Isaiah Wong vs Stetson (12/20/2021)3 PT FG PERCENTAGE (min 2 made)1.000(3-3)1 PT FG PERCENTAGE (min 2 made)1.000(2-2)1 Charlie Moore vs Urignia Tech (01/26/2022).201 Charlie Moore vs UCF (11/13/2021).20FREE THROW ATTEMPTS.14FREE THROW PERCENTAGE (min 3 made).201 Charlie Moore vs Georgia Tech (02/09/2022)1 Charlie Moore vs Georgia Tech (02/09/2022)1 Charlie Moore vs UCF (11/13/2021)FREE THROW PERCENTAGE (min 3 made).201 Charlie Moore vs Georgia Tech (02/09/2022)1 Charlie Moore vs Georgia Tech (02/09/2022)
18Isaiah Wong vs Wake Forest (01/01/2022)FIELD GOAL PERCENTAGE (min 5 made).857(6-7)Charlie Moore vs Wake Forest (01/01/2022).833(5-6)Jordan Miller at Louisville (02/16/2022).8333 PT FG MADE6Charlie Moore vs Georgia Tech (02/09/2022)3 PT FG ATTEMPTS6Charlie Moore vs Syracuse (01/05/2022)3 PT FG PERCENTAGE (min 2 made)10Charlie Moore vs Syracuse (01/05/2022)3 PT FG PERCENTAGE (min 2 made)1.000(3-3)Charlie Moore vs Syracuse (01/01/2022)1 1000(2-2)Anthony Walker vs Notre Dame (02/02/2022)5 PT FG PERCENTAGE (min 2 made)1.000(2-2)Sam Waardenburg at Virginia Tech (01/26/2022)5 PT FG PERCENTAGE (min 2 made)14Kameron McGusty vs UCF (11/13/2021)7 FREE THROWS MADE14Kameron McGusty vs UCF (11/13/2021)7 FREE THROW ATTEMPTS17Kameron McGusty vs UCF (11/13/2021)7 FREE THROW PERCENTAGE (min 3 made)1.000(8-8)Kameron McGusty vs UCF (11/13/2021)7 FREE THROW PERCENTAGE (min 3 made)1.000(6-6)Sam Waardenburg vs Georgia Tech (02/09/2022)1 1.000(6-6)Isaiah Wong vs Alabama (N) (11/28/2021)7 FREE THROW PERCENTAGE (min 3 made)1.000(6-6)Isaiah Wong vs Virginia (02/19/2022)1 1.000(6-6)Isaiah Wong vs Clemson (12/04/2021)7 FREE THROW PERCENTAGE (min 3 made)1.000(6-6)Isaiah Wong vs Clemson (12/04/2021)7 FREE THROW PERCENTAGE (min 3 made)1.000(6-6)Isaiah Wong vs Alabam
18Isaiah Wong vs Wake Forest (01/01/2022)FIELD GOAL PERCENTAGE (min 5 made).857(6-7)Charlie Moore vs Wake Forest (01/01/2022).833(5-6)Jordan Miller at Louisville (02/16/2022).8333 PT FG MADE6Charlie Moore vs Georgia Tech (02/09/2022)3 PT FG ATTEMPTS6Charlie Moore vs Syracuse (01/05/2022)3 PT FG PERCENTAGE (min 2 made)10Charlie Moore vs Syracuse (01/05/2022)3 PT FG PERCENTAGE (min 2 made)1.000(3-3)Charlie Moore vs Syracuse (01/01/2022)1 1000(2-2)Anthony Walker vs Notre Dame (02/02/2022)5 PT FG PERCENTAGE (min 2 made)1.000(2-2)Sam Waardenburg at Virginia Tech (01/26/2022)5 PT FG PERCENTAGE (min 2 made)14Kameron McGusty vs UCF (11/13/2021)7 FREE THROWS MADE14Kameron McGusty vs UCF (11/13/2021)7 FREE THROW ATTEMPTS17Kameron McGusty vs UCF (11/13/2021)7 FREE THROW PERCENTAGE (min 3 made)1.000(8-8)Kameron McGusty vs UCF (11/13/2021)7 FREE THROW PERCENTAGE (min 3 made)1.000(6-6)Sam Waardenburg vs Georgia Tech (02/09/2022)1 1.000(6-6)Isaiah Wong vs Alabama (N) (11/28/2021)7 FREE THROW PERCENTAGE (min 3 made)1.000(6-6)Isaiah Wong vs Virginia (02/19/2022)1 1.000(6-6)Isaiah Wong vs Clemson (12/04/2021)7 FREE THROW PERCENTAGE (min 3 made)1.000(6-6)Isaiah Wong vs Clemson (12/04/2021)7 FREE THROW PERCENTAGE (min 3 made)1.000(6-6)Isaiah Wong vs Alabam
FIELD GOAL PERCENTAGE (min 5 made).857 .833(6-7) .833Charlie Moore vs Wake Forest (01/01/2022) .Jordan Miller at Louisville (02/16/2022) .Gharlie Moore vs Georgia Tech (02/09/2022)3 PT FG MADE6 6Charlie Moore vs Georgia Tech (02/09/2022) .Gharlie Moore vs Syracuse (01/05/2022) .Kameron McGusty vs Stetson (12/20/2021)3 PT FG ATTEMPTS10 9Charlie Moore vs Syracuse (01/05/2022) .Kameron McGusty vs Stetson (12/20/2021)3 PT FG PERCENTAGE (min 2 made)1.000 1.000(3-3) (2-2) .Anthony Walker vs Notre Dame (02/02/2022) .Sam Waardenburg at Virginia Tech (01/26/2022) .Sam Waardenburg at Virginia Tech (01/26/2022) .Sam Waardenburg at Virginia Tech (01/26/2022)FREE THROWS MADE14 .Kameron McGusty vs UCF (11/13/2021) .Kameron McGusty at Fla. Atlantic (11/16/2021)FREE THROW ATTEMPTS17 .4000Kameron McGusty at Georgia Tech (02/09/2022) .Sam Waardenburg vs Georgia Tech (01/29/2022)FREE THROW PERCENTAGE (min 3 made)1.000 .000(6-6) .Sam Waardenburg vs Georgia Tech (01/29/2022) .Sam Waardenburg vs Georgia Tech (02/09/2022)FREE THROW PERCENTAGE (min 3 made)1.000 .000(6-6) .Sam Waardenburg vs Georgia Tech (02/09/2022)1.000 .000(6-6) .Saiah Wong vs Clemson (12/04/2021) .000(6-6) .Sam Waardenburg vs Clemson (12/04/2021) .Sam Waardenburg vs Virginia (02/19/2022)
1.833(5-6)Charlie Moore vs Georgia Tech (02/09/2022)3 PT FG MADE6Charlie Moore vs Syracuse (01/05/2022) Kameron McGusty vs Stetson (12/20/2021)3 PT FG ATTEMPTS10Charlie Moore vs Syracuse (01/05/2022) Isaiah Wong vs Stetson (12/20/2021)3 PT FG PERCENTAGE (min 2 made)1.000(3-3)Charlie Moore vs Wake Forest (01/01/2022) Anthony Walker vs Notre Dame (02/02/2022)3 PT FG PERCENTAGE (min 2 made)1.000(2-2)Anthony Walker vs Notre Dame (02/02/2022) Sam Waardenburg at Virginia Tech (01/26/2022)FREE THROWS MADE14Kameron McGusty vs UCF (11/13/2021) Kameron McGusty vs UCF (11/13/2021)FREE THROW ATTEMPTS17Kameron McGusty vs UCF (11/13/2021) Kameron McGusty vs UCF (11/13/2021)FREE THROW PERCENTAGE (min 3 made)1.000(6-6)Sam Waardenburg vs Georgia Tech (02/09/2022)1.000(6-6)Isaiah Wong vs Clemson (12/04/2021)1.000(6-6)Isaiah Wong vs Alabama (N) (11/28/2021)1.000(5-5)Kameron McGusty vs Virginia (02/19/2022)
3 PT FG MADE         6         Charlie Moore vs Syracuse (01/05/2022)           3 PT FG ATTEMPTS         10         Charlie Moore vs Syracuse (01/05/2022)           3 PT FG PERCENTAGE (min 2 made)         10         Charlie Moore vs Syracuse (01/05/2022)           3 PT FG PERCENTAGE (min 2 made)         1.000         (3-3)         Charlie Moore vs Wake Forest (01/01/2022)           3 PT FG PERCENTAGE (min 2 made)         1.000         (2-2)         Anthony Walker vs Notre Dame (02/02/2022)           1.000         (2-2)         Sam Waardenburg at Virginia Tech (01/26/2022)         Sam Waardenburg at Virginia Tech (01/26/2022)           FREE THROWS MADE         14         Kameron McGusty vs UCF (11/13/2021)           FREE THROW ATTEMPTS         17         Kameron McGusty at Fla. Atlantic (11/16/2021)           FREE THROW PERCENTAGE (min 3 made)         1.000         (8-8)         Kameron McGusty at Georgia Tech (01/29/2022)           1.000         (6-6)         Isaiah Wong vs Clemson (12/04/2021)         1.000         (6-6)           1.000         (6-6)         Isaiah Wong vs Virginia (02/19/2022)         1.000         (6-6)         Isaiah Wong vs Virginia (02/19/2022)
6Kameron McGusty vs Stetson (12/20/2021)3 PT FG ATTEMPTS10Charlie Moore vs Syracuse (01/05/2022)3 PT FG PERCENTAGE (min 2 made)1.000(3-3)Charlie Moore vs Wake Forest (01/01/2022)1.000(2-2)Anthony Walker vs Notre Dame (02/02/2022)(2-2)1.000(2-2)Sam Waardenburg at Virginia Tech (01/26/2022)FREE THROWS MADE14Kameron McGusty vs UCF (11/13/2021)FREE THROW ATTEMPTS17Kameron McGusty vs UCF (11/13/2021)FREE THROW PERCENTAGE (min 3 made)1.000(8-8)Kameron McGusty at Fla. Atlantic (11/16/2021)FREE THROW PERCENTAGE (min 3 made)1.000(6-6)Sam Waardenburg vs Georgia Tech (02/09/2022)1.000(6-6)Isaiah Wong vs Clemson (12/04/2021)1.000(6-6)Isaiah Wong vs Alabama (N) (11/28/2021)1.000(5-5)Kameron McGusty vs Virginia (02/19/2022)
3 PT FG ATTEMPTS10Charlie Moore vs Syracuse (01/05/2022) Isaiah Wong vs Stetson (12/20/2021)3 PT FG PERCENTAGE (min 2 made)1.000(3-3)Charlie Moore vs Wake Forest (01/01/2022) Anthony Walker vs Notre Dame (02/02/2022) 1.0007 FREE THROWS MADE14Kameron McGusty vs UCF (11/13/2021) Kameron McGusty at Fla. Atlantic (11/16/2021)7 FREE THROW ATTEMPTS17Kameron McGusty vs UCF (11/13/2021) Kameron McGusty at Fla. Atlantic (11/16/2021)7 FREE THROW PERCENTAGE (min 3 made)1.000(8-8)Kameron McGusty at Georgia Tech (01/29/2022)1.000(6-6)Isaiah Wong vs Clemson (12/04/2021)1.0001.000(6-6)Isaiah Wong vs Alabama (N) (11/28/2021)1.000(5-5)Kameron McGusty vs Virginia (02/19/2022)
9Isaiah Wong vs Stetson (12/20/2021)3 PT FG PERCENTAGE (min 2 made)1.000(3-3)Charlie Moore vs Wake Forest (01/01/2022)1.000(2-2)Anthony Walker vs Notre Dame (02/02/2022)(2-2)1.000(2-2)Sam Waardenburg at Virginia Tech (01/26/2022)FREE THROWS MADE14Kameron McGusty vs UCF (11/13/2021)FREE THROW ATTEMPTS117Kameron McGusty vs UCF (11/13/2021)FREE THROW PERCENTAGE (min 3 made)1.000(8-8)Kameron McGusty at Fla. Atlantic (11/16/2021)FREE THROW PERCENTAGE (min 3 made)1.000(6-6)Sam Waardenburg vs Georgia Tech (02/09/2022)1.000(6-6)Isaiah Wong vs Clemson (12/04/2021)1.000(6-6)Isaiah Wong vs Alabama (N) (11/28/2021)1.000(5-5)Kameron McGusty vs Virginia (02/19/2022)
3 PT FG PERCENTAGE (min 2 made)         1.000         (3-3)         Charlie Moore vs Wake Forest (01/01/2022)           1.000         (2-2)         Anthony Walker vs Notre Dame (02/02/2022)         (2-2)           1.000         (2-2)         Sam Waardenburg at Virginia Tech (01/26/2022)           FREE THROWS MADE         14         Kameron McGusty vs UCF (11/13/2021)           FREE THROW ATTEMPTS         17         Kameron McGusty vs UCF (11/13/2021)           FREE THROW PERCENTAGE (min 3 made)         1.000         (8-8)         Kameron McGusty at Fla. Atlantic (11/16/2021)           FREE THROW PERCENTAGE (min 3 made)         1.000         (8-8)         Kameron McGusty at Georgia Tech (01/29/2022)           1.000         (6-6)         Isaiah Wong vs Clemson (12/04/2021)         1.000           1.000         (5-5)         Kameron McGusty vs Virginia (02/19/2022)
1.000(2-2)Anthony Walker vs Notre Dame (02/02/2022) <b>FREE THROWS MADE</b> 14Kameron McGusty vs UCF (11/13/2021) <b>FREE THROW ATTEMPTS</b> 17Kameron McGusty vs UCF (11/13/2021) <b>FREE THROW PERCENTAGE (min 3 made)</b> 1.000(8-8)Kameron McGusty at Fla. Atlantic (11/16/2021) <b>FREE THROW PERCENTAGE (min 3 made)</b> 1.000(8-8)Kameron McGusty at Georgia Tech (01/29/2022)1.000(6-6)Isaiah Wong vs Clemson (12/04/2021)1.000(6-6)Isaiah Wong vs Alabama (N) (11/28/2021)1.000(5-5)Kameron McGusty vs Virginia (02/19/2022)
1.000(2-2)Sam Waardenburg at Virginia Tech (01/26/2022)FREE THROWS MADE14Kameron McGusty vs UCF (11/13/2021)FREE THROW ATTEMPTS17Kameron McGusty vs UCF (11/13/2021)FREE THROW PERCENTAGE (min 3 made)1.000(8-8)Kameron McGusty at Fla. Atlantic (11/16/2021)FREE THROW PERCENTAGE (min 3 made)1.000(6-6)Sam Waardenburg vs Georgia Tech (01/29/2022)Intro(6-6)Isaiah Wong vs Clemson (12/04/2021)Isaiah Wong vs Alabama (N) (11/28/2021)Intro(6-6)Isaiah Wong vs Virginia (02/19/2022)Intro(5-5)Kameron McGusty vs Virginia (02/19/2022)
FREE THROWS MADE14Kameron McGusty vs UCF (11/13/2021) Kameron McGusty at Fla. Atlantic (11/16/2021)FREE THROW ATTEMPTS17Kameron McGusty vs UCF (11/13/2021) Kameron McGusty vs UCF (11/13/2021)FREE THROW PERCENTAGE (min 3 made)1.000(8-8)Kameron McGusty at Fla. Atlantic (11/16/2021)FREE THROW PERCENTAGE (min 3 made)1.000(8-8)Kameron McGusty at Georgia Tech (01/29/2022)Interval1.000(6-6)Isaiah Wong vs Clemson (12/04/2021)Interval1.000(6-6)Isaiah Wong vs Alabama (N) (11/28/2021)Interval1.000(5-5)Kameron McGusty vs Virginia (02/19/2022)
12Kameron McGusty at Fla. Atlantic (11/16/2021)FREE THROW ATTEMPTS17Kameron McGusty vs UCF (11/13/2021)14Kameron McGusty at Fla. Atlantic (11/16/2021)FREE THROW PERCENTAGE (min 3 made)1.000(8-8)Kameron McGusty at Georgia Tech (01/29/2022)1.000(6-6)Sam Waardenburg vs Georgia Tech (02/09/2022)1.000(6-6)Isaiah Wong vs Clemson (12/04/2021)1.000(6-6)Isaiah Wong vs Alabama (N) (11/28/2021)1.000(5-5)Kameron McGusty vs Virginia (02/19/2022)
FREE THROW ATTEMPTS         17         Kameron McGusty vs UCF (11/13/2021)           14         Kameron McGusty at Fla. Atlantic (11/16/2021)           FREE THROW PERCENTAGE (min 3 made)         1.000         (8-8)         Kameron McGusty at Georgia Tech (01/29/2022)           1.000         (6-6)         Sam Waardenburg vs Georgia Tech (02/09/2022)         1.000           1.000         (6-6)         Isaiah Wong vs Clemson (12/04/2021)         1.000           1.000         (6-6)         Isaiah Wong vs Alabama (N) (11/28/2021)         1.000           1.000         (5-5)         Kameron McGusty vs Virginia (02/19/2022)
14         Kameron McGusty at Fla. Atlantic (11/16/2021)           FREE THROW PERCENTAGE (min 3 made)         1.000         (8-8)         Kameron McGusty at Georgia Tech (01/29/2022)           1.000         (6-6)         Sam Waardenburg vs Georgia Tech (02/09/2022)         1.000           1.000         (6-6)         Isaiah Wong vs Clemson (12/04/2021)         1.000           1.000         (6-6)         Isaiah Wong vs Alabama (N) (11/28/2021)         1.000           1.000         (5-5)         Kameron McGusty vs Virginia (02/19/2022)
FREE THROW PERCENTAGE (min 3 made)         1.000         (8-8)         Kameron McGusty at Georgia Tech (01/29/2022)           1.000         (6-6)         Sam Waardenburg vs Georgia Tech (02/09/2022)           1.000         (6-6)         Isaiah Wong vs Clemson (12/04/2021)           1.000         (6-6)         Isaiah Wong vs Alabama (N) (11/28/2021)           1.000         (5-5)         Kameron McGusty vs Virginia (02/19/2022)
1.000       (6-6)       Sam Waardenburg vs Georgia Tech (02/09/2022)         1.000       (6-6)       Isaiah Wong vs Clemson (12/04/2021)         1.000       (6-6)       Isaiah Wong vs Alabama (N) (11/28/2021)         1.000       (5-5)       Kameron McGusty vs Virginia (02/19/2022)
1.000       (6-6)       Isaiah Wong vs Clemson (12/04/2021)         1.000       (6-6)       Isaiah Wong vs Alabama (N) (11/28/2021)         1.000       (5-5)       Kameron McGusty vs Virginia (02/19/2022)
1.000(6-6)Isaiah Wong vs Alabama (N) (11/28/2021)1.000(5-5)Kameron McGusty vs Virginia (02/19/2022)
1.000 (5-5) Kameron McGusty vs Virginia (02/19/2022)
1.000 = (5-5) = Isaian Wond VS UCF (11/13/2021)
1.000 (4-4) Isaiah Wong at Wake Forest (02/12/2022)
1.000 (4-4) Jordan Miller at Duke (01/08/2022)
1.000 (4-4) Anthony Walker vs Syracuse (01/05/2022)
1.000 (4-4) Isaiah Wong at Penn St. (12/01/2021)
1.000 (4-4) Kameron McGusty vs Dayton (N) (11/25/2021)
1.000 (4-4) Wooga Poplar vs Dayton (N) (11/25/2021)
1.000 (4-4) Wooga Poplar vs Florida A&M (11/21/2021)
1.000 (4-4) Bensley Joseph at Fla. Atlantic (11/16/2021)
1.000 (4-4) Sam Waardenburg vs UCF (11/13/2021)
1.000 (3-3) Jordan Miller at Georgia Tech (01/29/2022)
1.000 (3-3) Isaiah Wong at Virginia Tech (01/26/2022)
1.000 (3-3) Kameron McGusty vs Fordham (N) (12/12/2021)
1.000 (3-3) Wooga Poplar at Fla. Atlantic (11/16/2021)
<b>REBOUNDS</b> 12       Kameron McGusty vs North Texas (N) (11/26/2021)
11 Kameron McGusty vs NC State (12/29/2021)
11 Jordan Miller vs Stetson (12/20/2021)
ASSISTS 8 Charlie Moore vs Stetson (12/20/2021)
7 Charlie Moore vs Notre Dame (02/02/2022)
7 Charlie Moore vs Wake Forest (01/01/2022)
STEALS   7   Jordan Miller at Virginia (02/05/2022)
7 Charlie Moore at Duke (01/08/2022)



#### 2021-22 Miami (FL) Men's Basketball Player Highs Analysis All games

Miami (FL) - Individual Game Highs		
BLOCKED SHOTS	3	Sam Waardenburg at Louisville (02/16/2022)
	3	Sam Waardenburg vs Florida St. (01/22/2022)
	3	Sam Waardenburg at Florida St. (01/11/2022)
	3	Sam Waardenburg at Duke (01/08/2022)
	3	Kameron McGusty vs Lipscomb (12/08/2021)
	3	Jordan Miller vs Lipscomb (12/08/2021)
	3	Anthony Walker vs Canisius (11/09/2021)
	3	Sam Waardenburg vs Canisius (11/09/2021)
TURNOVERS	5	Charlie Moore vs Canisius (11/09/2021)
	4	Charlie Moore at Virginia (02/05/2022)
	4	Kameron McGusty at Virginia (02/05/2022)
	4	Isaiah Wong at Georgia Tech (01/29/2022)
	4	Charlie Moore at Georgia Tech (01/29/2022)
	4	Charlie Moore vs Florida St. (01/22/2022)
	4	Kameron McGusty vs Wake Forest (01/01/2022)
	4	Kameron McGusty vs Alabama (N) (11/28/2021)
FOULS	5	Charlie Moore at Georgia Tech (01/29/2022)
	5	Charlie Moore at Florida St. (01/11/2022)
	5	Anthony Walker vs Wake Forest (01/01/2022)
	5	Charlie Moore vs Stetson (12/20/2021)
	5	Anthony Walker vs UCF (11/13/2021)
	5	Jordan Miller vs UCF (11/13/2021)

#### Individual Double-Doubles (as of Feb 20, 2022) All games

Kameron McGusty	20 pts, 10 reb; CANISIUS, 11/09/21
Kameron McGusty	18 pts, 12 reb; vs North Texas, 11/26/21
Kameron McGusty	21 pts, 10 reb; vs Alabama, 11/28/21
Kameron McGusty	20 pts, 11 reb; NC STATE, 12/29/21
Kameron McGusty	20 pts, 10 reb; NORTH CAROLINA, 01/18/22



#### 2021-22 Miami (FL) Men's Basketball Season Schedule/Results & Leaders All games

Page 1/2 as of Feb 20, 2022

#### **Game Records**

Record	Overall	Home	Away	Neutral
ALL GAMES	19-8	10-4	7-2	2-2
CONFERENCE	11-5	6-3	5-2	0-0
NON-CONFERENCE	8-3	4-1	2-0	2-2

Date	Opponent		Score	Att.	High Points	High Rebounds
11/09/2021	Canisius	W	77-67	3234	(20) MCGUSTY, Kameron	(10) MCGUSTY, Kameron
11/13/2021	UCF	L	89-95	2950	(28) MCGUSTY, Kameron	(5) WONG, Isaiah
11/16/2021	at Fla. Atlantic	W	68-66	2772	(18) WONG, Isaiah	(8) MCGUSTY, Kameron
11/21/2021	Florida A&M	W	86-59	3175	(20) MOORE, Charlie	(8) WAARDENBURG, Sam
11/25/2021	vs Dayton	L	60-76	3514	(10) WONG, Isaiah	(5) MILLER, Jordan
11/26/2021	vs North Texas	W	69-63	3859	(21) WONG, Isaiah	(12) MCGUSTY, Kameron
11/28/2021	vs Alabama	L	64-96	3127	(21) MCGUSTY, Kameron	(10) MCGUSTY, Kameron
12/01/2021	at Penn St.	W	63-58	8221	(14) WAARDENBURG, Sam	(5) MILLER, Jordan
		•				(5) WONG, Isaiah
12/04/2021	Clemson	W	80-75	3388	(18) WAARDENBURG, Sam	(4) MCGUSTY, Kameron
12/08/2021	Lipscomb	W	76-59	2753	(29) MCGUSTY, Kameron	(7) MILLER, Jordan
12/12/2021	vs Fordham	W	72-66	6978	(18) MOORE, Charlie	(9) MILLER, Jordan
12/20/2021	Stetson	W	82-72	2232	(27) MCGUSTY, Kameron	(11) MILLER, Jordan
12/29/2021	NC State	W	91-83	3014	(25) MILLER, Jordan	(11) MCGUSTY, Kameron
01/01/2022	Wake Forest	W	92-84	3376	(25) WONG, Isaiah	(8) MCGUSTY, Kameron
01/05/2022	Syracuse	W	88-87	4506	(25) MOORE, Charlie	(8) MILLER, Jordan
01/08/2022	at Duke	w	76-74	9314	(18) MOORE, Charlie	(6) POPLAR, Wooga
01/11/2022	at Florida St.	L	64-65	10339	(20) MOORE, Charlie	(9) MCGUSTY, Kameron
01/18/2022	North Carolina	W	85-57	5979	(25) WONG, Isaiah	(10) MCGUSTY, Kameron
01/22/2022	Florida St.	L	60-61	7972	(22) WONG, Isaiah	(6) MILLER, Jordan
01/26/2022	at Virginia Tech	W	78-75	7086	(19) MCGUSTY, Kameron	(7) MILLER, Jordan
						(7) MCGUSTY, Kameron
01/29/2022	at Georgia Tech	w	73-62	5135	(20) MCGUSTY, Kameron	(8) MILLER, Jordan
02/02/2022	Notre Dame	L	64-68	6363	(18) WONG, Isaiah	(8) WALKER, Anthony
02/05/2022	at Virginia	L	58-71	14089	(21) MCGUSTY, Kameron	(5) WAARDENBURG, Sam
						(5) WONG, Isaiah
02/09/2022	Georgia Tech	W	79-70	3866	(19) WAARDENBURG, Sam	(8) WAARDENBURG, Sam
						(8) WALKER, Anthony
02/12/2022	at Wake Forest	W	76-72	7698	(22) MCGUSTY, Kameron	(7) WONG, Isaiah
02/16/2022	at Louisville	W	70-63	12065	(15) MOORE, Charlie	(9) WAARDENBURG, Sam
					(15) WONG, Isaiah	
02/19/2022	Virginia	L	71-74	5596	(20) MCGUSTY, Kameron	(7) WAARDENBURG, Sam
						(7) WONG, Isaiah



#### 2021-22 Miami (FL) Men's Basketball Combined Team Statistics In Conference games

#### Page 1/1 as of Feb 20, 2022

Game Records				Score by Periods					
Record	Overall	Home	Away	Neutral	Team	1st	2nd	ОТ	тот
ALL GAMES	11-5	6-3	5-2	0-0	Miami (FL)	542	663	0	1205
CONFERENCE	11-5	6-3	5-2	0-0		-		0	
NON-CONFERENCE	0-0	0-0	0-0	0-0	Opponents	543	598	0	1141

#### Team Box Score

	Diawan				Tota	d 🗌	3-Poi	nt	F-Thr	ow		Rebo	ounds									
NO.	Player	GP-GS	MIN	AVG	FG-FGA	FG%	3FG-3FGA	3FG%	FT-FTA	FT%	OFF	DEF	тот	AVG	PF	DQ	Α	то	BLK	STL	PTS	AVG
23	MCGUSTY, Kameron	16-16	561:38	35.1	93-212	.439	26-77	.338	60-71	.845	11	66	77	4.8	35	0	47	31	3	32	272	17.0
2	WONG, Isaiah	16-16	554:34	34.7	88-203	.433	22-70	.314	48-65	.738	7	67	74	4.6	26	0	37	21	4	15	246	15.4
3	MOORE, Charlie	16-16	515:31	32.2	80-170	.471	31-73	.425	23-31	.742	5	34	39	2.4	46	2	71	33	4	37	214	13.4
11	MILLER, Jordan	15-14	490:31	32.7	69-120	.575	16-43	.372	16-20	.800	28	53	81	5.4	25	0	20	9	7	30	170	11.3
21	WAARDENBURG, Sam	14-13	438:18	31.3	48-90	.533	21-44	.477	20-27	.741	13	48	61	4.4	32	0	25	14	23	11	137	9.8
1	WALKER, Anthony	16-2	226:29	14.2	33-58	.569	3-10	.300	12-17	.706	13	31	44	2.8	29	1	11	14	6	13	81	5.1
4	JOSEPH, Bensley	16-0	231:06	14.4	16-43	.372	9-24	.375	7-9	.778	7	22	29	1.8	21	0	16	11	1	8	48	3.0
55	POPLAR, Wooga	15-0	93:53	6.3	9-21	.429	2-8	.250	3-8	.375	3	13	16	1.1	9	0	4	5	0	2	23	1.5
22	GAK, Deng	12-3	76:58	6.4	5-8	.625	0-0	.000	3-3	1.000	3	6	9	0.8	6	0	3	1	1	1	13	1.1
32	OOSTERBROEK, Thomas	1-0	00:45	0.8	0-0	.000	0-0	.000	1-2	.500	0	0	0	0.0	1	0	0	0	0	0	1	1.0
14	MILLER JR., Rodney	4-0	09:16	2.3	0-0	.000	0-0	.000	0-0	.000	1	0	1	0.3	2	0	0	2	0	0	0	0.0
10	GKOGKOS, Filippos	1-0	01:01	1.0	0-0	.000	0-0	.000	0-0	.000	0	1	1	1.0	0	0	0	0	0	0	0	0.0
Теа	m										22	19	41					5				
Tot	al	16	3200		441-925	.477	130-349	.372	193-253	.763	113	360	473	29.6	232	3	234	146	49	149	1205	75.3
Ор	ponents	16	3200		434-922	.471	122-355	.344	151-212	.712	164	403	567	35.4	249	5	266	223	56	92	1141	71.3

#### **Team Statistics**

	MIAMI	OPP
Scoring	1205	1141
Points per game	75.3	71.3
Scoring margin	+4.0	-
Field goals-att	441-925	434-922
Field goal pct	.477	.471
3 point fg-att	130-349	122-355
3-point FG pct	.372	.344
3-pt FG made per game	8.1	7.6
Free throws-att	193-253	151-212
Free throw pct	.763	.712
F-Throws made per game	12.1	9.4
Rebounds	473	567
Rebounds per game	29.6	35.4
Rebounding margin	-5.9	-
Assists	234	266
Assists per game	14.6	16.6
Turnovers	146	223
Turnovers per game	9.1	13.9
Turnover margin	+4.8	-
Assist/turnover ratio	1.6	1.2
Steals	149	92
Steals per game	9.3	5.8
Blocks	49	56
Blocks per game	3.1	3.5
Winning streak	0	-
Home win streak	0	-
Attendance	44060	65726
Home games-Avg/Game	9-4896	7-9389
Neutral site-Avg/Game	-	0-0

Team Results				
Date	Opponent		Score	Att.
12/04/2021	Clemson	W	80-75	3388
12/29/2021	NC State	w	91-83	3014
01/01/2022	Wake Forest	w	92-84	3376
01/05/2022	Syracuse	w	88-87	4506
01/08/2022	at Duke	w	76-74	9314
01/11/2022	at Florida St.	L	64-65	10339
01/18/2022	North Carolina	W	85-57	5979
01/22/2022	Florida St.	L	60-61	7972
01/26/2022	at Virginia Tech	w	78-75	7086
01/29/2022	at Georgia Tech	W	73-62	5135
02/02/2022	Notre Dame	L	64-68	6363
02/05/2022	at Virginia	L	58-71	14089
02/09/2022	Georgia Tech	w	79-70	3866
02/12/2022	at Wake Forest	w	76-72	7698
02/16/2022	at Louisville	w	70-63	12065
02/19/2022	Virginia	L	71-74	5596



#### 2021-22 Miami (FL) Men's Basketball **Combined Team Statistics** All games

#### Page 1/1 as of Feb 20, 2022

Game Records				_ Score by Periods						
Record	Overall	Home	Away	Neutral	Team	1st	2nd	ОТ	тот	
ALL GAMES	19-8	10-4	7-2	2-2	Miami (FL)	911	1100	0	2011	
CONFERENCE	11-5	6-3	5-2	0-0				U		
NON-CONFERENCE	8-3	4-1	2-0	2-2	Opponents	879	1039	0	1918	

#### **Team Box Score**

	Diawan				Tota		3-Poir	nt	F-Thre	ow		Rebo	ounds	5								
NO.	Player	GP-GS	MIN	AVG	FG-FGA	FG%	3FG-3FGA	3FG%	FT-FTA	FT%	OFF	DEF	тот	AVG	PF	DQ	Α	то	BLK	STL	PTS	AVG
23	MCGUSTY, Kameron	27-27	904:56	33.5	161-342	.471	45-125	.360	111-133	.835	20	119	139	5.1	57	0	65	51	7	46	478	17.7
2	WONG, Isaiah	27-27	921:46	34.1	155-337	.460	35-117	.299	75-103	.728	15	105	120	4.4	40	0	56	37	9	24	420	15.6
3	MOORE, Charlie	27-27	851:51	31.6	126-281	.448	47-121	.388	37-50	.740	7	63	70	2.6	73	3	107	54	5	56	336	12.4
11	MILLER, Jordan	26-22	779:22	30.0	92-176	.523	19-60	.317	31-43	.721	50	100	150	5.8	52	1	29	21	13	44	234	9.0
21	WAARDENBURG, Sam	25-24	731:12	29.2	74-141	.525	28-63	.444	32-46	.696	29	74	103	4.1	55	0	46	25	30	16	208	8.3
1	WALKER, Anthony	27-2	391:14	14.5	56-123	.455	7-26	.269	26-40	.650	20	48	68	2.5	49	2	19	23	14	20	145	5.4
55	POPLAR, Wooga	26-0	231:10	8.9	26-60	.433	5-24	.208	16-22	.727	7	26	33	1.3	16	0	9	12	0	7	73	2.8
4	JOSEPH, Bensley	26-0	359:15	13.8	21-60	.350	13-29	.448	13-16	.813	10	36	46	1.8	32	0	25	19	1	11	68	2.6
14	MILLER JR., Rodney	13-3	73:16	5.6	9-15	.600	0-0	.000	5-7	.714	2	8	10	0.8	12	0	2	3	1	2	23	1.8
22	GAK, Deng	21-3	112:04	5.3	8-13	.615	0-0	.000	7-8	.875	6	10	16	0.8	11	0	4	1	2	2	23	1.1
5	BEVERLY, Harlond	4-0	37:15	9.3	1-7	.143	0-2	.000	0-0	.000	1	6	7	1.8	5	0	5	2	0	2	2	0.5
32	OOSTERBROEK, Thomas	3-0	02:55	1.0	0-0	.000	0-0	.000	1-2	.500	0	0	0	0.0	1	0	0	0	0	0	1	0.3
10	GKOGKOS, Filippos	3-0	03:44	1.2	0-1	.000	0-1	.000	0-0	.000	0	1	1	0.3	0	0	0	0	0	0	0	0.0
Теа	m										36	34	70					9				
Tot	al	27	5400		729-1556	.469	199-568	.350	354-470	.753	203	630	833	30.9	403	6	367	257	82	230	2011	74.5
Op	ponents	27	5400		720-1557	.462	222-628	.354	256-373	.686	264	679	943	34.9	426	10	417	369	86	144	1918	71.0

#### **Team Statistics**

	MIAMI	OPP	Date	Opponent		Score	Att
Scoring	2011	1918	11/09/2021	Canisius	W	77-67	3234
Points per game	74.5	71.0	11/13/2021	UCF	L	89-95	2950
Scoring margin	+3.4	-	11/16/2021	at Fla. Atlantic	W	68-66	2772
Field goals-att	729-1556	720-1557	11/21/2021	Florida A&M	w	86-59	3175
Field goal pct	.469	.462	11/25/2021	vs Dayton	L	60-76	3514
3 point fg-att	199-568	222-628	11/26/2021	vs North Texas	w	69-63	3859
3-point FG pct	.350	.354	11/28/2021	vs Alabama	L	64-96	3127
3-pt FG made per game	7.4	8.2	12/01/2021	at Penn St.	w	63-58	8221
Free throws-att	354-470	256-373	12/04/2021	Clemson	w	80-75	3388
Free throw pct	.753	.686	12/08/2021	Lipscomb	W	76-59	2753
F-Throws made per game	13.1	9.5	12/12/2021	vs Fordham	W	72-66	6978
Rebounds	833	943	12/20/2021	Stetson	W	82-72	2232
Rebounds per game	30.9	34.9	12/29/2021	NC State	W	91-83	3014
Rebounding margin	-4.1	-	01/01/2022	Wake Forest	W	92-84	3376
Assists	367	417	01/05/2022	Syracuse	W	88-87	4506
Assists per game	13.6	15.4	01/08/2022	at Duke	W	76-74	9314
Turnovers	257	369	01/11/2022	at Florida St.	L	64-65	10339
Turnovers per game	9.5	13.7	01/18/2022	North Carolina	W	85-57	5979
Turnover margin	+4.1	15.7	01/22/2022	Florida St.	L	60-61	7972
Assist/turnover ratio	1.4	1.1	01/26/2022	at Virginia Tech	W	78-75	7086
Steals	230	144	01/29/2022	at Georgia Tech	W	73-62	5135
Steals per game	8.5	5.3	02/02/2022	Notre Dame	L	64-68	6363
Blocks	82	86	02/05/2022	at Virginia	L	58-71	14089
Blocks per game	3.0	3.2	02/09/2022	Georgia Tech	W	79-70	3866
1.5		5.2	02/12/2022	at Wake Forest	w	76-72	7698
Winning streak	0	-	02/16/2022	at Louisville	W	70-63	12065
Home win streak	0	-	02/19/2022	Virginia	L	71-74	5596
Attendance	58404	76719					
Home games-Avg/Game	14-4172	9-8524					
Neutral site-Avg/Game	-	4-4370					