afsuwbb

fsu_wbasketball

GAME 23

at Miami February 13, 2022 | Miami, Fla. Watsco Center 66th meeting against Miami

GAME COVERAGE

4CCN

TV/LIVE STREAM | ACC NETWORK

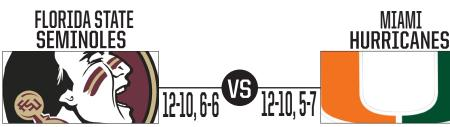
RADIO | 96.5 FM

2021-22 SCHEDULE

FLORIDA STATE (12-10, 6-6)

| Date | Opponent EST | Time/Result |
|--------------------------------------------------------------------------------------------------------------------------------------------------------------------------------------------------------------------------------------|------------------------------------------------------------------------------------------------------------------------------------------------------------------------------------------------------------------------------------------------------------------------------------------------------------------------------------------------------------------------------------------------------------------|--------------------------------------------------------------------------------------------------------------------------------------|
| Nov. 3 (Wed.) | West Florida (Exhibition) | W. 91-47 |
| Nov. 9 (Tue.) | UNF (ACC Network Extra) | W, 78-50 |
| Nov. 14 (Sun.) | Milwaukee (ACC Network Extra) | Ŵ, 79-42 |
| Nov. 18 (Thurs.) | Jacksonville (ACC Network Extra) | W, 64-39 |
| Nov. 21 (Sun.) | Grambling State (ACC Network Extra) | Ŵ. 76-53 |
| Nov. 25 (Thu.) | vs. BYU (FloSports)^ | Ĺ, 54-61 |
| Nov. 27 (Sat.) | vs. Purdue (FloSports)^ | Ĺ, 61-66 |
| Dec. 2 (Thu.) | at Illinois (Big Ten+)! | Ŵ, 67-58 |
| Dec. 5 (Sun.) | Charleston Southern (ACC Network Extra) | Ŵ, 83-32 |
| Dec. 12 (Sun.) | at Florida (SEC Network) | L, 55-69 |
| Dec. 16 (Thu.) | Houston (ACC Network Extra) | L, 68-78 |
| Dec. 19 (Sun.) | Virginia Tech (ACC Network)* | Ĺ, 75-92 |
| Dec. 21 (Tue.) | at Kent State (ESPN+) | Canceled |
| Dec. 30 (Thu.) | at Wake Forest (ACC Network Extra)* | L, 69-75 OT |
| Jan. 2 (Sun.) | at Syracuse (ACC Network Extra)* | Postponed |
| Jan. 6 (Thu.) | Clemson (ACC Network)* P | Postponed |
| Jan. 9 (Sun.) | Wake Forest (ACC Network)* | W, 87-46 |
| | mano i bi bot (neo notmorn) | III, UI-TU |
| Jan. 13 (Thu.) | at #15 Georgia Tech (ACC Network)* | L, 64-68 |
| | | |
| Jan. 13 (Thu.) | at #15 Georgia Tech (ACC Network)* | Ĺ, 64-68 |
| Jan. 13 (Thu.) Jan. 18 (Tue.) | at #15 Georgia Tech (ACC Network)* at Clemson (ACCNX)* | Ĺ, 64-68 W, 79-68 |
| Jan. 13 (Thu.) Jan. 18 (Tue.) Jan. 20 (Thu.) | at #15 Georgia Tech (ACC Network)* at Clemson (ACCNX)* Miami (Bally Sports Sun)* | Ĺ, 64-68 W, 79-68 L, 52-59 |
| Jan. 13 (Thu.) Jan. 18 (Tue.) Jan. 20 (Thu.) Jan. 23 (Sun.) | at #15 Georgia Tech (ACC Network)* at Clemson (ACCNX)* Miami (Bally Sports Sun)* Clemson (Bally Sports Florida)* | Ĺ, 64-68 W, 79-68 L, 52-59 W, 75-70 |
| Jan. 13 (Thu.) Jan. 18 (Tue.) Jan. 20 (Thu.) Jan. 23 (Sun.) Jan. 27 (Thu.) | at #15 Georgia Tech (ACC Network)* at Clemson (ACCNX)* Miami (Bally Sports Sun)* Clemson (Bally Sports Florida)* at #5 Louisville (ACC Network)* | L, 64-68 W, 79-68 L, 52-59 W, 75-70 L, 62-75 |
| Jan. 13 (Thu.) Jan. 18 (Tue.) Jan. 20 (Thu.) Jan. 23 (Sun.) Jan. 27 (Thu.) Jan. 30 (Sun.) | at #15 Georgia Tech (ACC Network)* at Clemson (ACCNX)* Miami (Bally Sports Sun)* Clemson (Bally Sports Florida)* at #5 Louisville (ACC Network)* Virginia (Bally Sports Florida)* | L, 64-68 W, 79-68 L, 52-59 W, 75-70 L, 62-75 W, 62-37 |
| Jan. 13 (Thu.) Jan. 18 (Tue.) Jan. 20 (Thu.) Jan. 23 (Sun.) Jan. 27 (Thu.) Jan. 30 (Sun.) Feb. 3 (Thu.) Feb. 6 (Sun.) Feb. 10 (Thu.) | at #15 Georgia Tech (ACC Network)* at Clemson (ACCNX)* Miami (Bally Sports Sun)* Clemson (Bally Sports Florida)* at #5 Louisville (ACC Network)* Virginia (Bally Sports Florida)* at #3 NC State (ACC Network)* | L, 64-68 W, 79-68 L, 52-59 W, 75-70 L, 62-75 W, 62-37 L, 48-68 |
| Jan. 13 (Thu.) Jan. 18 (Tue.) Jan. 20 (Thu.) Jan. 23 (Sun.) Jan. 27 (Thu.) Jan. 30 (Sun.) Feb. 3 (Thu.) Feb. 6 (Sun.) | at #15 Georgia Tech (ACC Network)* at Clemson (ACCNX)* Miami (Bally Sports Sun)* Clemson (Bally Sports Florida)* at #5 Louisville (ACC Network)* Virginia (Bally Sports Florida)* at #3 NC State (ACC Network)* #20 Notre Dame (ACC Network)* | L, 64-68 W, 79-68 L, 52-59 W, 75-70 L, 62-75 W, 62-37 L, 48-68 W, 70-65 |
| Jan. 13 (Thu.) Jan. 18 (Tue.) Jan. 20 (Thu.) Jan. 23 (Sun.) Jan. 27 (Thu.) Jan. 30 (Sun.) Feb. 3 (Thu.) Feb. 6 (Sun.) Feb. 10 (Thu.) | at #15 Georgia Tech (ACC Network)* at Clemson (ACCNX)* Miami (Bally Sports Sun)* Clemson (Bally Sports Florida)* at #5 Louisville (ACC Network)* Virginia (Bally Sports Florida)* at #3 NC State (ACC Network)* #20 Notre Dame (ACC Network)* at Duke (ACC Network Extra)* | L, 64-68 W, 79-68 L, 52-59 W, 75-70 L, 62-75 W, 62-37 L, 48-68 W, 70-65 W, 59-56 |
| Jan. 13 (Thu.) Jan. 18 (Tue.) Jan. 20 (Thu.) Jan. 23 (Sun.) Jan. 27 (Thu.) Teb. 3 (Thu.) Feb. 3 (Thu.) Feb. 6 (Sun.) Feb. 10 (Thu.) Feb. 13 (Sun.) | at #15 Georgia Tech (ACC Network)* at Clemson (ACCNX)* Miami (Bally Sports Sun)* Clemson (Bally Sports Florida)* at #5 Louisville (ACC Network)* Virginia (Bally Sports Florida)* at #3 NC State (ACC Network)* #20 Notre Dame (ACC Network)* at Duke (ACC Network Extra)* at Miami (ACC Network)* | L, 64-68 W, 79-68 L, 52-59 W, 75-70 L, 62-75 W, 62-37 L, 48-68 W, 70-65 W, 59-56 Noon 6PM |
| Jan. 13 (Thu.) Jan. 18 (Tue.) Jan. 20 (Thu.) Jan. 27 (Thu.) Jan. 27 (Thu.) Feb. 3 (Thu.) Feb. 3 (Thu.) Feb. 10 (Thu.) Feb. 13 (Sun.) Feb. 15 (Tue.) | at #15 Georgia Tech (ACC Network)* at Clemson (ACCNX)* Miami (Bally Sports Sun)* Clemson (Bally Sports Florida)* at #5 Louisville (ACC Network)* Virginia (Bally Sports Florida)* at #3 NC State (ACC Network)* #20 Notre Dame (ACC Network)* at Duke (ACC Network Centra)* at Miami (ACC Network Extra)* Boston College (ACC Network Extra)* #23 North Carolina (Bally Sports) | L, 64-68 W, 79-68 L, 52-59 W, 75-70 L, 62-75 W, 62-37 L, 48-68 W, 70-65 W, 59-56 Noon 6PM tra]* 7PM |
| Jan. 13 (Thu.) Jan. 18 (Tue.) Jan. 20 (Thu.) Jan. 27 (Thu.) Jan. 27 (Thu.) Jan. 30 (Sun.) Feb. 3 (Thu.) Feb. 3 (Thu.) Feb. 10 (Thu.) Feb. 13 (Sun.) Feb. 15 (Tue.) Feb. 17 (Thu.) | at #15 Georgia Tech (ACC Network)* at Clemson (ACCNX)* Miami (Bally Sports Sun)* Clemson (Bally Sports Florida)* at #5 Louisville (ACC Network)* Virginia (Bally Sports Florida)* at #3 NC State (ACC Network)* #20 Notre Dame (ACC Network)* at Duke (ACC Network Extra)* at Miami (ACC Network)* at Syracuse (ACC Network Extra)* Boston College (ACC Network Extra)* | L, 64-68 W, 79-68 L, 52-59 W, 75-70 L, 62-75 W, 62-37 L, 48-68 W, 70-65 W, 59-56 Noon 6PM tra]* 7PM |
| Jan. 13 (Thu.) Jan. 18 (Tue.) Jan. 20 (Thu.) Jan. 27 (Thu.) Jan. 27 (Thu.) Jan. 30 (Sun.) Feb. 3 (Thu.) Feb. 3 (Thu.) Feb. 10 (Thu.) Feb. 13 (Sun.) Feb. 15 (Tue.) Feb. 17 (Thu.) Feb. 20 (Sun.) | at #15 Georgia Tech (ACC Network)* at Clemson (ACCNX)* Miami (Bally Sports Sun)* Clemson (Bally Sports Florida)* at #5 Louisville (ACC Network)* Virginia (Bally Sports Florida)* at #3 NC State (ACC Network)* #20 Notre Dame (ACC Network)* at Duke (ACC Network Centra)* at Miami (ACC Network Extra)* Boston College (ACC Network Extra)* #23 North Carolina (Bally Sports) | L, 64-68 W, 79-68 L, 52-59 W, 75-70 L, 62-75 W, 62-37 L, 48-68 W, 70-65 W, 59-56 Noon 6PM tra]* 7PM |

*ACC Game ^St. Pete Showcase (Eckerd College in St. Petersburg, Fla.) ! B1G/ACC Challenge **Rankings** AP



Head Coach Sue Semrau (UC San Diego, 1985) Career Record: 465-267 | 24th Season Record at FSU: 465-267 | 24th Season

/FSUWomensBasketball

Head Coach Katie Meier (Duke, 1989)

Career Record: 391-253 | 21st Season Record at Miami: 315-208 | 17th Season

GAMEDAY FACTS

- Florida State Women's Basketball heads to rival Miami for the 66th meeting between the two schools on Super Bowl Sunday at Noon on the ACC Network. The Seminoles (12-10, 6-6) are looking to avenge a 59-52 loss to the Hurricanes (12-10, 5-7) on Jan. 20 in Tallahassee. The Seminoles lead the all-time series 48-17 and have won 15 of the last 19 meetings.
- For the second straight game, FSU faces a critical matchup against an opponent within a game of the Seminoles in the ACC standings. FSU enters Sunday's matchup one game ahead of Miami in sole possession of seventh place in the league. The Hurricanes are 10th in the ACC. FSU's 59-56 road win at Duke on Thursday allowed it to jump two spots in the conference standings.
- FSU has consecutive Top 40 NET victories entering Sunday's matchup with the Hurricanes, whom rank 72nd in the latest NET. The Seminoles defeated Notre Dame at home last Sunday, 70-65, when the Irish were rated 12th in the NET. FSU's recent road win came at Duke, which was ranked 39th in the NET. Currently, the Seminoles are 50th in the NET rankings.
- The Seminoles continue to be led by Senior CLASS Award finalist Morgan Jones. The Jonesboro, Ga., native averages 14.7 points, nearly doubling the next closest player on the scoring list. She led FSU with 13 points in its 59-56 win at Duke on Thursday, her 18th double figure game of the season and the 13th time she has led the Seminoles in scoring in 20 games played.
- FSU continues to navigate its difficult remaining schedule to the season. Based on current NET rankings, FSU still has road games at Miami (72), Syracuse (87) and Pittsburgh (97) and home games against Boston College (56), North Carolina (5) and Georgia Tech (19).
- Over the course of its two-game win streak vs. quality opponents Notre Dame and Duke, the Seminoles have combined to shoot 49 percent (51-of-104) while holding those two teams to just 36.3 percent (45-of-124) from the floor. In its last game, FSU held Duke to just 31.8 percent shooting (21-of-66).

| | | PO | SSIBLE STARTERS INFO |
|-----------------|-----|----------------------------------------------------------------------------|----------------------------------------------------------------------------------------------------------------------------------------------------------------------------------------------------------------------------------------------------------------------|
| <u>PG</u> 11 | | O'Mariah Gordon 5-4 / Freshman Bradenton, Fla. Braden River HS | ⇔ First FSU true freshman PG to start since Courtney Ward in the 2007-08 season. ⇔ Led FSU in scoring last week vs. NC State and Notre Dame, averaging 11.5 pts. ⇔ Two-time Florida Gatorade Player of the Year (2019 and 2020). |
| <u>G</u> 2 | 000 | Sammie Puisis 6-1 / Junior Mason, Ohio Mason HS | ⇒ Impact player on both ends of the floor. ⇒ Has started 13 of FSU's 22 games played this season. ⇒ Majoring in Business Finance. |
| <u>G</u> 24 | 6 | Morgan Jones 6-2 / Senior Jonesboro, Ga. Our Lady of Mercy HS | ⇒ Named a Senior CLASS Award finalist on Thursday - 1 of 10 in women's hoops. ⇒ Leads FSU in scoring, rebounding, blocks, steals and free throws made. ⇒ Chose No. 24 on her jersey because of Kobe Bryant. |
| <u>Е</u> 14 | | Erin Howard 6-1 / Redshirt Junior Madison, Wis. Auburn University | ⇒ Missed the first seven games this season due to injury. ⇒ Solid all-around game at Duke: six points, seven rebounds and four assists. ⇒ If she started a podcast, the main topics would be social justice issues and sports. |
| <u>F</u> 32 | | Valencia Myers 6-3 / Senior Solon, Ohio Solon HS | ⇒ Became the ninth Seminole to start 100 games in a career on Thursday at Duke. ⇒ FSU is 28-3 when she scores in double figures in her career. ⇒ A professional athlete who inspires her is Liz Cambage. |

BEST OF THE REST

| <u>G</u> 0 | Bianca Jackson 5-11 / R-Senior Montgomery, Ala Univ. of South Carolina | |
|----------------|---------------------------------------------------------------------------------|---------------------------------------------------------------------------------------------------------------------------------------------------------------------------------------------------------------------------------------------------------------------------------|
| <u>C</u> 1 | River Baldwin 6-5 / Junior Andalusia, Ala. Pleasant Home HS | ➡ Impact performance at Duke: 9 points and 3 rebounds in 11:07. ➡ Averaging 6.1 points and 4.5 rebounds this season. ➡ Family and Child Sciences major who hopes to work with children with special needs one day. |
| <u>G</u> 3 | Amaya Brown 5-11 / R-Junior Albuquerque, N.N Cibola High | Averaging 5.3 minutes off the bench this season. ⇒ Redshirted last season to add the necessary strength to her knee needed for a full recovery. ⇒ Her dream job would be to work for Nike or Adidas. |
| <u>G</u> 4 | Sara Bejedi 5-7 / Junior Helsinki, Finland Arizona State | ⇔ Recorded an FSU career high 12 points against the 20th-ranked Irish last Sunday. ⇔ Continues to share point-guard duties with freshman O'Mariah Gordon. ⇔ Has 113,300 likes on her Tik Tok account (@sarzbbyy). |
| <u>F</u> 5 | Mariana Valenzuela 6-2 / Freshman Mazatlán, Mexico Montverde Academ | ➡ Has earned 10.9 minutes off the bench this year. ➡ Missed two games at Clemson (1/18) and vs. Miami (1/20). ➡ Having a docuseries filmed about her life playing basketball and growing up in Mexico. |
| <u>G</u> 10 | Kourtney Weber 5-10 / Senior New Orleans, La. Ursuline Academ | ⇔ Tied for 24th in FSU history with 75 career 3-point field goals made. ⇔ FSU's lone captain for the 2021-22 season. y⇔ If she started her own podcast, her main topics would be sports and fashion. |
| <u>F</u> 21 | Makayla Timpson 6-2 / Freshman Edison, Georgia Early County | ⇔ Finished with eight points in 10:54 last game at Duke. ⇔ Tied with Morgan Jones for the FSU lead with 26 blocked shots. ⇔ Enjoys designing her own shoes in her spare time. |
| <u>G</u> 23 | Tiana England 5-7 / Graduate Stamford, Conn. St. John's University | ⇒ Averaged 4.4 points, 1.9 rebounds and 2.0 assists in nine games played off the bench in 2020-21. ⇒ Fastest St. John's player to reach 500 career assists. ⇒ Has been sitting out with Postural orthostatic tachycardia syndrome (POTS). |
| <u>G</u> 33 | Izabela Nicoletti 5-10 / R-Junior Americana, Sao Paulo Brazil | ➡ Had a comeback season after missing the first two years due to injury, playing in 10 games in 2020-21. ➡ Averaging 7.0 minutes off the bench this season. ➡ Favorite pre-game hype song is "Remember The Name." |

MORE GAMEDAY FACTS

- Junior center River Baldwin's impact was felt at Duke on Thursday: FSU out-scored the Blue Devils 21-13 when she
 was on the floor and got out-scored 38-43 when she was on the bench.
- FSU closed out a tight game against the Blue Devils in a big way on Thursday. The Seminoles shot 57.1 percent in the fourth quarter to finish its biggest road win of the season.
- The Seminoles have won seven of their last nine meetings on the road against the Hurricanes.
- Head Coach Sue Semrau will coach in her 39th game against Miami on Sunday. In her career, which doesn't include the 2020-21 season, FSU is 28-10 against the Hurricanes.
- Florida State ranks 30th nationally averaging 4.7 blocked shots per game.
- Florida State is one of 10 programs whom have made the NCAA Tournament in each of the past eight seasons, joining Baylor, Louisville, Maryland, South Carolina, Stanford, Syracuse, Tennessee, Texas A&M and UConn.
- Junior guard Sammie Puisis has enjoyed renewed confidence since the start of the New Year, shooting 47.2 percent (17-of-36) from 3-point range in that time span. Her improved defensive play has been a big reason why she has earned several starts this season in a year where the Seminoles have had 11 different starting lineup combinations due to injuries and COVID-19 protocols.
- FSU has out-scored its opponents off the bench in 20 of 22 games this season, and has out-rebounded the opposition in 17 of its 22 games.

FSU'S RECORD WHEN

| Overall12-10 |
|--------------------------------------------------------------------------|
| Home |
| Away |
| Neutral/Tournament0-2 |
| Leading at Halftime9-3 |
| Trailing at Halftime |
| Tied at Halftime0-0 |
| Overtime Games 0-1 |
| TV Games12-10 |
| vs. Top-25 Opponents1-3 |
| vs. Top-10 Opponents0-0 |
| FSU shoots 50% or better from field 5-0 |
| FSU shoots 40-49% from field6-6 |
| FSU shoots under 40% from field1-4 |
| Opponent shoots 50% or better from fieldO-1 |
| Opponent shoots 40-49% from field |
| Opponent shoots under 40% from field |
| Opponent shoots under 35% from field8-1 |
| FSU outrebounds opponent12-7 |
| Opponent outrebounds FSU 0-2 |
| Tied in rebounds0-1 |
| FSU records 10 or more steals4-1 |
| FSU records 15 or more assists 10-1 |
| FSU commits less than 15 turnovers |
| FSU commits 15 or more turnovers |
| FSU commits less turnovers than opp9-1 |
| FSU commits more turnovers than opp |
| FSU shoots 70% or better from the line7-6 |
| FSU shoots under 70% from the line5-3 |
| FSU scores 59 points or less |
| FSU scores between 60-69 points |
| FSU scores between 70-79 points |
| FSU scores between 80-89 points2-0 FSU scores between 90-99 points0-0 |
| FSU scores more than 100 points |
| Two or fewer Noles in double figures (pts) |
| Three Noles in double figures (pts) |
| Four or more in double figures (pts) |
| Playing in November |
| Playing in December |
| Playing in January |
| Playing in February |
| Playing in March0-0 |
| Playing on Saturday01 |
| Playing on Sunday |
| Playing on Monday0-0 |
| Playing on Tuesday |
| Playing on Wednesday0-0 |
| Playing on Thursday |
| Playing on Friday |
| Playing during the afternoon or morning7-3 |
| Playing during the evening5-7 |
| Games decided by three points or less1-0 |
| Games decided by four to 10 points |
| Games decided by 11-20 points1-4 |
| Games decided by more than 20 points7-0 |



#1 RIVER BALDWIN

C I 6-5 I Jr. Andalusia, Ala. Pleasant Home High

CAREER HIGHS

| Statistic | Value | |
|-------------|-------|------------------------------------------------------|
| Points | 19 | vs North Florida 12/18/19 |
| Rebounds | 10 | at Clemson 12/08/19 |
| Assists | 3 | vs Clemson 01/21/21 |
| Steals | 3 | vs North Florida 12/18/19, vs Clemson 01/23/22 |
| Blocks | 6 | vs Clemson 01/21/21 |
| FG Made | 8 | vs North Florida 12/18/19 |
| FG Attempts | 10 | vs North Florida 12/18/19, vs Virginia Tech 12/29/19 |
| FT Made | 6 | at Wake Forest 01/23/20 |
| FT Attempts | 8 | at Wake Forest 01/23/20 |

2021-22 GAME BY GAME

| | | | | Tot | al | 3-Pointers | | Free throws | | Rebounds | | | | | | | | | | |
|-----------------|------------|----|--------|--------|-------|------------|------|-------------|-------|----------|-----|-----|-----|----|----|----|-----|-----|-----|------|
| Opponent | Date | GS | MIN | FG-FGA | PCT | 3FG-3FGA | РСТ | FT-FTA | PCT | OFF | DEF | тот | AVG | PF | Α | то | BLK | STL | PTS | AVG |
| North Florida | 11/09/2021 | * | 21:40 | 3-8 | .375 | 0-0 | .000 | 2-3 | .667 | 3 | 4 | 7 | 7.0 | 2 | 1 | 2 | 1 | 2 | 8 | 8.0 |
| Milwaukee | 11/14/2021 | * | 22:36 | 6-8 | .750 | 0-0 | .000 | 0-0 | .000 | 2 | 4 | 6 | 6.5 | 1 | 1 | 3 | 1 | 0 | 12 | 10.0 |
| Jacksonville | 11/18/2021 | * | 23:07 | 1-1 | 1.000 | 0-0 | .000 | 2-2 | 1.000 | 0 | 4 | 4 | 5.7 | 2 | 2 | 0 | 0 | 0 | 4 | 8.0 |
| Grambling | 11/21/2021 | * | 19:38 | 5-7 | .714 | 0-0 | .000 | 2-2 | 1.000 | 3 | 1 | 4 | 5.3 | 2 | 1 | 1 | 2 | 0 | 12 | 9.0 |
| vs BYU | 11/25/2021 | * | 18:47 | 1-4 | .250 | 0-0 | .000 | 0-0 | .000 | 1 | 3 | 4 | 5.0 | 1 | 0 | 2 | 1 | 0 | 2 | 7.6 |
| vs Purdue | 11/27/2021 | * | 18:59 | 1-4 | .250 | 0-0 | .000 | 0-0 | .000 | 0 | 2 | 2 | 4.5 | 2 | 1 | 2 | 0 | 0 | 2 | 6.7 |
| at Illinois | 12/02/2021 | * | 19:15 | 2-3 | .667 | 0-0 | .000 | 1-2 | .500 | 1 | 5 | 6 | 4.7 | 4 | 0 | 2 | 0 | 2 | 5 | 6.4 |
| Charleston So. | 12/05/2021 | * | 14:08 | 6-8 | .750 | 0-0 | .000 | 1-1 | 1.000 | 2 | 2 | 4 | 4.6 | 2 | 1 | 0 | 0 | 0 | 13 | 7.3 |
| at Florida | 12/12/2021 | * | 26:07 | 7-8 | .875 | 0-0 | .000 | 1-3 | .333 | 2 | 7 | 9 | 5.1 | 3 | 0 | 5 | 1 | 0 | 15 | 8.1 |
| Houston | 12/16/2021 | * | 23:28 | 3-4 | .750 | 0-0 | .000 | 0-0 | .000 | 1 | 5 | 6 | 5.2 | 1 | 2 | 1 | 1 | 0 | 6 | 7.9 |
| Virginia Tech | 12/19/2021 | * | 18:15 | 1-2 | .500 | 0-0 | .000 | 0-0 | .000 | 0 | 2 | 2 | 4.9 | 4 | 0 | 0 | 0 | 0 | 2 | 7.4 |
| at Wake Forest | 12/30/2021 | | 15:48 | 1-2 | .500 | 0-0 | .000 | 2-2 | 1.000 | 2 | 5 | 7 | 5.1 | 3 | 0 | 2 | 0 | 0 | 4 | 7.1 |
| Wake Forest | 01/09/2022 | | 09:59 | 2-3 | .667 | 0-0 | .000 | 3-4 | .750 | 1 | 1 | 2 | 4.8 | 0 | 0 | 0 | 2 | 0 | 7 | 7.1 |
| at Georgia Tech | 01/13/2022 | | 08:46 | 1-2 | .500 | 0-0 | .000 | 0-0 | .000 | 1 | 1 | 2 | 4.6 | 0 | 0 | 0 | 0 | 0 | 2 | 6.7 |
| at Clemson | 01/18/2022 | | 11:08 | 2-4 | .500 | 0-0 | .000 | 1-2 | .500 | 0 | 2 | 2 | 4.5 | 1 | 1 | 0 | 0 | 2 | 5 | 6.6 |
| Miami (FL) | 01/20/2022 | | 19:10 | 0-3 | .000 | 0-0 | .000 | 2-6 | .333 | 2 | 4 | 6 | 4.6 | 2 | 0 | 0 | 0 | 0 | 2 | 6.3 |
| Clemson | 01/23/2022 | | 29:02 | 4-7 | .571 | 0-0 | .000 | 3-3 | 1.000 | 3 | 5 | 8 | 4.8 | 3 | 1 | 1 | 1 | 3 | 11 | 6.6 |
| at Louisville | 01/27/2022 | * | 29:40 | 3-7 | .429 | 0-0 | .000 | 2-2 | 1.000 | 2 | 6 | 8 | 4.9 | 3 | 1 | 1 | 3 | 0 | 8 | 6.7 |
| Virginia | 01/30/2022 | | 08:39 | 0-3 | .000 | 0-0 | .000 | 0-0 | .000 | 0 | 1 | 1 | 4.7 | 1 | 0 | 0 | 0 | 0 | 0 | 6.3 |
| at NC State | 02/03/2022 | | 10:59 | 1-2 | .500 | 0-0 | .000 | 2-2 | 1.000 | 0 | 3 | 3 | 4.7 | 4 | 0 | 1 | 0 | 1 | 4 | 6.2 |
| Notre Dame | 02/06/2022 | | 09:25 | 1-2 | .500 | 0-0 | .000 | 0-0 | .000 | 2 | 1 | 3 | 4.6 | 3 | 0 | 1 | 0 | 0 | 2 | 6.0 |
| at Duke | 02/10/2022 | | 11:07 | 4-5 | .800 | 0-0 | .000 | 1-2 | .500 | 0 | 3 | 3 | 4.5 | 1 | 0 | 2 | 0 | 0 | 9 | 6.1 |
| Totals | | 12 | 389:45 | 55-97 | .567 | 0-0 | .000 | 25-36 | .694 | 28 | 71 | 99 | 4.5 | 45 | 12 | 26 | 13 | 10 | 135 | 6.1 |

Player Averages

| Games Played | | Points/ game | FG Pct | 3FG Pct | FT Pct | Rebounds/ game | Assists/ game | Turnovers/ game | Assist/Turnover ratio | Steals/ game | Blocks/ game |
|-----------------|--------|-----------------|--------|------------|--------|-------------------|------------------|--------------------|--------------------------|-----------------|-----------------|
| 2 | 2 17.7 | 6.1 | 56.7 | 0.0 | 69.4 | 4.5 | 0.5 | 1.2 | 0.5 | 0.5 | 0.6 |

AWARDS AND HONORS

2020-21 ACC Academic Honor Roll.

2019-20 ACC Academic Honor Roll.

2020 All-ACC Academic Team.

2019-20 ACC Freshman of the Week (Dec. 23, 2019). 2019-20 ACC Freshman of the Week (Dec. 30, 2019).

JUNIOR SEASON (2021-22):

• Had eight points and seven rebounds vs. UNF.

• Had 12 points on 6-of-8 shooting along with six rebounds in 22:36 vs. Milwaukee.

 Totaled 12 points along with four boards and two blocks vs. Grambling State.

• Scored 13 points in 14:08 vs. Charleston Southern.

• Recorded second career double-double at Florida: 15 points and 10 boards.

• Pulled down six rebounds vs. Houston.

• Recorded seven rebounds in 16 minutes at Wake Forest.

• Chipped in with seven points vs. Wake Forest at home.

• Big game vs. Clemson at home with 11 points and eight rebounds.

• Tallied eight points, eight rebounds and three blocks at No. 5 Louisville.

• Had nine points with three rebounds in 11:07 at Duke.

THIS PAST SEASON:

• Improved in minutes played (17.9) and free throw percentage (73.7 percent) in her sophomore season.

• Averaged 3.6 points, 3.6 rebounds and shot 42.2 percent (27-of-64) from the floor in almost 18 minutes per game.

• Had four games with 20+ minutes off the bench, including 37 minutes, 54 seconds played in a 20T thriller vs. Clemson.

• Recorded multiple blocked shots in three games vs. Florida (2), Clemson (6) and Oregon State (2).

Strong defense vs. Florida with seven rebounds and two blocks in 15 minutes.

• Brought down four rebounds and scored two points in 13 minutes vs Virginia.

• Tied ACC career high with 12 points at Clemson in just under 20 minutes.

Spark off the bench with seven points in 16 minutes vs. Pitt.
 Had nine points, eight boards and career high six blocks vs. Clemson in

20T win.

• Led the team with eight rebounds and scored four points vs. Syracuse.

PERSONAL:

• Born on: March 30, 2001.

• Parents: Gabrielle and John Baldwin.

• Major: Family and Child Sciences.

• How would you describe your fashion style?: Athletic.

- What is your favorite pair of sneakers you own?: Arctic Orange Jordan 1's.
- Who is your role model?: My mom.
- Who is your favorite super-hero?: Wonder Woman.
- If your TikTok went viral, what would the video be?: A video about being tall.
- Favorite place to visit in Tallahassee: Painting With A Twist.
- Who is a professional athlete that inspires you?: Elena Delle Donne.
- My go-to breakfast: Eggs, sausage, and grits.
- My dream job: To work with children with special needs.

• If you started your own podcast, what type of conversations would you

spend time on? Cows.

· My favorite Coach Sue moment: The first day back at practice after her year away.

| CAREER STATS |
|---------------------|
|---------------------|

| | | — | | , | | | | | | | | | | | | | | | | |
|---------|------|-------|-----------|---------|------|----------|------|----------|------|----------|-----|-----|-----|-------|----|----|-----|-----|------|-----|
| | | | | Field G | oals | 3-Point | | F-Throws | | Rebounds | | | | | | | | Sco | ring | |
| SEASON | TEAM | GP-GS | MIN/AVG | FG-FGA | FG% | 3FG-3FGA | 3FG% | FT-FTA | FT% | OFF | DEF | тот | AVG | PF-FO | Α | то | BLK | STL | PTS | AVG |
| 2019-20 | FSU | 32-1 | 483/15.1 | 68-120 | .567 | 0-0 | .000 | 45-68 | .662 | 37 | 79 | 116 | 3.6 | 59-1 | 12 | 35 | 31 | 14 | 181 | 5.7 |
| 2020-21 | FSU | 19-0 | 340/17.9 | 27-64 | .422 | 0-0 | .000 | 14-19 | .737 | 30 | 38 | 68 | 3.6 | 37-2 | 12 | 23 | 17 | 11 | 68 | 3.6 |
| 2021-22 | FSU | 22-12 | 390/17.7 | 55-97 | .567 | 0-0 | .000 | 25-36 | .694 | 28 | 71 | 99 | 4.5 | 45-0 | 12 | 26 | 13 | 10 | 135 | 6.1 |
| тот | AL | 73-13 | 1213/16.6 | 150-281 | .534 | 0-0 | .000 | 84-123 | .683 | 95 | 188 | 283 | 3.9 | 141-3 | 36 | 84 | 61 | 35 | 384 | 5.3 |



#4 SARA BEJEDI

G | 5-7 | Jr. Helsinki, Finland Arizona State

CAREER HIGHS

| Statistic | Value | |
|--------------|-------|---------------------------------------------------|
| Points | 16 | vs New Mexico 12/14/19 |
| Rebounds | 8 | vs Middle Tenn. 12/01/19 |
| Assists | 5 | vs Milwaukee 11/14/21, vs Purdue 11/27/21 |
| Steals | 3 | vs Army West Point 11/10/19, vs Cal Poly 11/24/19 |
| Blocks | 1 | vs Jacksonville 11/18/21 |
| FG Made | 5 | vs Air Force 11/05/19 |
| FG Attempts | 12 | at Florida 12/12/21 |
| 3FG Made | 3 | vs New Mexico 12/14/19, vs Notre Dame 02/06/22 |
| 3FG Attempts | 6 | at Southern California 01/05/20 |
| FT Made | 6 | vs Miami (FL) 01/20/22 |
| FT Attempts | 8 | vs Miami (FL) 01/20/22 |

2021-22 GAME BY GAME

| | | | | Tot | al | 3-Point | ers | Free t | hrows | F | ≀ebo | unds | 5 | | | | | | | |
|-----------------|------------|----|--------|--------|-------|----------|-------|--------|-------|-----|-------------|------|-----|----|----|----|-----|-----|-----|-----|
| Opponent | Date | GS | MIN | FG-FGA | PCT | 3FG-3FGA | PCT | FT-FTA | PCT | OFF | DEF | тот | AVG | PF | Α | то | BLK | STL | PTS | AVG |
| North Florida | 11/09/2021 | | 12:35 | 2-6 | .333 | 1-3 | .333 | 0-0 | .000 | 1 | 1 | 2 | 2.0 | 1 | 1 | 2 | 0 | 0 | 5 | 5.0 |
| Milwaukee | 11/14/2021 | | 12:15 | 2-5 | .400 | 2-3 | .667 | 0-0 | .000 | 0 | 2 | 2 | 2.0 | 0 | 5 | 0 | 0 | 0 | 6 | 5.5 |
| Jacksonville | 11/18/2021 | | 18:42 | 1-3 | .333 | 1-2 | .500 | 4-4 | 1.000 | 0 | 3 | 3 | 2.3 | 2 | 3 | 2 | 1 | 1 | 7 | 6.0 |
| Grambling | 11/21/2021 | * | 20:45 | 2-7 | .286 | 1-5 | .200 | 3-4 | .750 | 1 | 3 | 4 | 2.8 | 1 | 3 | 2 | 0 | 1 | 8 | 6.5 |
| vs BYU | 11/25/2021 | * | 17:59 | 0-6 | .000 | 0-4 | .000 | 0-2 | .000 | 2 | 2 | 4 | 3.0 | 2 | 3 | 4 | 0 | 1 | 0 | 5.2 |
| vs Purdue | 11/27/2021 | | 22:16 | 4-10 | .400 | 2-5 | .400 | 1-2 | .500 | 0 | 5 | 5 | 3.3 | 1 | 5 | 2 | 0 | 1 | 11 | 6.2 |
| at Illinois | 12/02/2021 | * | 09:47 | 2-5 | .400 | 1-2 | .500 | 1-1 | 1.000 | 1 | 0 | 1 | 3.0 | 0 | 1 | 1 | 0 | 0 | 6 | 6.1 |
| Charleston So. | 12/05/2021 | | 14:36 | 1-4 | .250 | 1-4 | .250 | 1-2 | .500 | 0 | 0 | 0 | 2.6 | 0 | 4 | 0 | 0 | 0 | 4 | 5.9 |
| at Florida | 12/12/2021 | | 19:44 | 3-12 | .250 | 1-3 | .333 | 1-1 | 1.000 | 1 | 2 | 3 | 2.7 | 2 | 0 | 2 | 0 | 0 | 8 | 6.1 |
| Houston | 12/16/2021 | * | 14:55 | 3-5 | .600 | 2-2 | 1.000 | 0-0 | .000 | 1 | 1 | 2 | 2.6 | 3 | 0 | 2 | 0 | 0 | 8 | 6.3 |
| Virginia Tech | 12/19/2021 | | 05:40 | 1-2 | .500 | 1-1 | 1.000 | 0-0 | .000 | 0 | 1 | 1 | 2.5 | 1 | 1 | 1 | 0 | 0 | 3 | 6.0 |
| at Wake Forest | 12/30/2021 | | 20:15 | 1-1 | 1.000 | 1-1 | 1.000 | 1-2 | .500 | 0 | 0 | 0 | 2.3 | 0 | 1 | 2 | 0 | 0 | 4 | 5.8 |
| Wake Forest | 01/09/2022 | | 22:21 | 4-6 | .667 | 1-1 | 1.000 | 0-0 | .000 | 1 | 2 | 3 | 2.3 | 1 | 4 | 2 | 0 | 0 | 9 | 6.1 |
| at Georgia Tech | 01/13/2022 | * | 16:42 | 1-7 | .143 | 0-2 | .000 | 0-0 | .000 | 0 | 3 | 3 | 2.4 | 4 | 1 | 2 | 0 | 0 | 2 | 5.8 |
| at Clemson | 01/18/2022 | | 20:27 | 2-7 | .286 | 1-4 | .250 | 2-2 | 1.000 | 0 | 2 | 2 | 2.3 | 2 | 2 | 1 | 0 | 0 | 7 | 5.9 |
| Miami (FL) | 01/20/2022 | | 19:25 | 1-2 | .500 | 0-1 | .000 | 6-8 | .750 | 0 | 1 | 1 | 2.3 | 4 | 1 | 1 | 0 | 2 | 8 | 6.0 |
| Clemson | 01/23/2022 | | 16:46 | 1-2 | .500 | 0-1 | .000 | 1-1 | 1.000 | 1 | 0 | 1 | 2.2 | 2 | 2 | 1 | 0 | 0 | 3 | 5.8 |
| at Louisville | 01/27/2022 | | 09:54 | 1-3 | .333 | 0-1 | .000 | 0-1 | .000 | 0 | 1 | 1 | 2.1 | 2 | 1 | 3 | 0 | 0 | 2 | 5.6 |
| Virginia | 01/30/2022 | | 16:11 | 2-5 | .400 | 0-2 | .000 | 0-0 | .000 | 0 | 1 | 1 | 2.1 | 2 | 4 | 2 | 0 | 1 | 4 | 5.5 |
| at NC State | 02/03/2022 | | 18:16 | 3-9 | .333 | 1-1 | 1.000 | 0-0 | .000 | 1 | 3 | 4 | 2.2 | 1 | 1 | 1 | 0 | 1 | 7 | 5.6 |
| Notre Dame | 02/06/2022 | | 11:52 | 4-5 | .800 | 3-3 | 1.000 | 1-3 | .333 | 0 | 1 | 1 | 2.1 | 1 | 1 | 2 | 0 | 0 | 12 | 5.9 |
| at Duke | 02/10/2022 | | 16:43 | 1-3 | .333 | 0-0 | .000 | 0-0 | .000 | 0 | 0 | 0 | 2.0 | 1 | 1 | 2 | 0 | 0 | 2 | 5.7 |
| Totals | | 5 | 358:06 | 42-115 | .365 | 20-51 | .392 | 22-33 | .667 | 10 | 34 | 44 | 2.0 | 33 | 45 | 37 | 1 | 8 | 126 | 5.7 |

| | Player Averages | | | | | | | | | | | | | | |
|-----|-----------------|------------------|-----------------|--------|------------|--------|-------------------|------------------|--------------------|--------------------------|-----------------|-----------------|--|--|--|
| | Games Played | Minutes/ game | Points/ game | FG Pct | 3FG Pct | FT Pct | Rebounds/ game | Assists/ game | Turnovers/ game | Assist/Turnover ratio | Steals/ game | Blocks/ game | | | |
| | 22 | 16.3 | 5.7 | 36.5 | 39.2 | 66.7 | 2.0 | 2.0 | 1.7 | 1.2 | 0.4 | 0.0 | | | |
| - 2 | | | | | | | | | | | | | | | |

JUNIOR SEASON (2021-22):

• Had five points and two rebounds in 12:35 vs. UNF.

AWARDS AND HONORS

- Dealt five assists in 12:15 along with six points vs. Milwaukee.
- Recorded seven points, drew six fouls and had three assists vs. Jacksonville.
- Made her first career start at FSU vs. Grambling State, finishing with eight points, four boards and three assists in 20:45.
- Recorded 11 points against Purdue.
- Add eight points and drew five fouls against Florida.
- Totaled nine points, including one 3-point field goal, as well as four assists vs. Wake Forest at home.
- Had seven points with two assists at Clemson.
- Totaled eight points and two steals vs. Miami at home.
- Dished out four assists vs. Virginia.

• Big game vs. No. 20 Notre Dame: 12 points (3-of-3) from three.

THIS PAST SEASON (2020-21):

- Averaged 5.0 points, 2.3 rebounds and 1.8 assists in four games played in 2020-21.
- Saw first action as a Seminole vs. Virginia with three points, two rebounds, and two assists in 8 minutes.
- Chipped in with seven points vs. Pitt.
- Added eight points and three assists at Virginia Tech.

PERSONAL:

- Born: June 18, 2000.
- Parents: Justin and Mounia Beiedi.
- Major: Criminology.
- How would you describe your fashion style?: Classy and boujee with a switch up. • What is your favorite pair of sneakers you own?: All of them.
- What is your pre-game hype song?: Over by Drake.
- Who is your role model? Why? My parents, they love me unconditionally and set an
- example.
- Who is your favorite super-hero?: Hulk.
- If your TikTok went viral, what would the video be?: A basketball video with
- Kourtney.
- Favorite place to visit in Tallahassee: Cascades Park.
- Why did you choose your jersey number?: I started basketball after watching Skylar
- Diggins-Smith play at Notre Dame, and she played with No. 4.
- Who is a professional athlete that inspires you?: Derrick Rose.
- My go-to breakfast: Waffles, eggs, and turkey bacon.
- My dream job: To play in the WNBA, be a lawyer, and an artist all at the same time.
- · If you started your own podcast, what type of conversations would you spend time
- on?: Struggles with being a D1 athlete and what it takes to get to the top.

 My favorite Coach Sue moment: When she starts feeling the music before practice and dances.

| | | | | Field G | ioals | 3-Poi | nt | F-Thr | ows | | Rebo | und | 5 | | | | | | Sco | ring |
|----------|-------|-------|----------|---------|-------|----------|------|--------|------|-----|----------|-----|-----|-------|----|----|-----|-----|-----|------|
| SEASON | TEAM | GP-GS | MIN/AVG | FG-FGA | FG% | 3FG-3FGA | 3FG% | FT-FTA | FT% | OFF | DEF | тот | AVG | PF-FO | Α | то | BLK | STL | PTS | AVG |
| 2019-20 | ASU | 31-0 | 335/10.8 | 37-123 | .301 | 17-69 | .246 | 19-27 | .704 | 4 | 28 | 32 | 1.0 | 38-0 | 15 | 36 | 0 | 17 | 110 | 3.5 |
| 2020-21 | FSU | 4-0 | 44/11.1 | 6-19 | .316 | 2-7 | .286 | 6-8 | .750 | 1 | 8 | 9 | 2.3 | 6-0 | 7 | 12 | 0 | 1 | 20 | 5.0 |
| 2021-22 | FSU | 22-5 | 358/16.3 | 42-115 | .365 | 20-51 | .392 | 22-33 | .667 | 10 | 34 | 44 | 2.0 | 33-0 | 45 | 37 | 1 | 8 | 126 | 5.7 |
| TOTAL FO | R FSU | 26-5 | 403/15.5 | 48-134 | .358 | 22-58 | .379 | 28-41 | .683 | 11 | 42 | 53 | 2.0 | 39-0 | 52 | 49 | 1 | 9 | 146 | 5.6 |
| тоти | AL . | 57-5 | 737/12.9 | 85-257 | .331 | 39-127 | .307 | 47-68 | .691 | 15 | 70 | 85 | 1.5 | 77-0 | 67 | 85 | 1 | 26 | 256 | 4.5 |



#3 AMAYA BROWN

G I 5-11 I R-Jr. Albuquerque, N.M. Cibola High School

CAREER HIGHS

| Statistic | Value | |
|--------------|-------|-------------------------------------------------------|
| Points | 10 | vs North Florida 11/09/18 |
| Rebounds | 5 | vs North Florida 11/09/18, vs Charleston So. 12/05/21 |
| Assists | 4 | vs Troy 11/06/18, at Milwaukee 12/20/18 |
| Steals | 3 | vs Jacksonville 11/15/18 |
| Blocks | 2 | at Boston College 01/17/19 |
| FG Made | 4 | vs North Florida 11/09/18 |
| FG Attempts | 8 | vs North Florida 11/09/18 |
| 3FG Made | 1 | vs North Florida 11/09/18, vs Florida 11/11/18 |
| 3FG Attempts | 3 | vs North Florida 11/09/18 |
| FT Made | 4 | at Boston College 01/17/19 |
| FT Attempts | 6 | at Boston College 01/17/19 |

2021-22 GAME BY GAME

| | | | | Tot | al | 3-Pointe | ers | Free th | rows | | Rebo | unds | 5 | | | | | | | |
|----------------|------------|----|-------|--------|-------|----------|------|---------|------|-----|------|------|-----|----|---|----|-----|-----|-----|-----|
| Opponent | Date | GS | MIN | FG-FGA | PCT | 3FG-3FGA | РСТ | FT-FTA | РСТ | OFF | DEF | тот | AVG | PF | A | то | BLK | STL | PTS | AVG |
| North Florida | 11/09/2021 | | 03:50 | 0-0 | .000 | 0-0 | .000 | 0-0 | .000 | 0 | 1 | 1 | 1.0 | 0 | 1 | 1 | 0 | 0 | 0 | 0.0 |
| Milwaukee | 11/14/2021 | | 05:32 | 0-0 | .000 | 0-0 | .000 | 0-0 | .000 | 0 | 0 | 0 | 0.5 | 0 | 1 | 1 | 0 | 1 | 0 | 0.0 |
| Jacksonville | 11/18/2021 | | 07:21 | 1-1 | 1.000 | 0-0 | .000 | 0-0 | .000 | 0 | 1 | 1 | 0.7 | 1 | 1 | 2 | 0 | 0 | 2 | 0.7 |
| Grambling | 11/21/2021 | | 10:30 | 3-4 | .750 | 0-0 | .000 | 1-2 | .500 | 1 | 3 | 4 | 1.5 | 0 | 1 | 0 | 1 | 0 | 7 | 2.3 |
| Charleston So. | 12/05/2021 | | 11:52 | 1-5 | .200 | 0-1 | .000 | 0-0 | .000 | 0 | 5 | 5 | 2.2 | 1 | 1 | 0 | 1 | 0 | 2 | 2.2 |
| at Florida | 12/12/2021 | | 04:42 | 0-0 | .000 | 0-0 | .000 | 0-0 | .000 | 0 | 1 | 1 | 2.0 | 0 | 0 | 0 | 0 | 1 | 0 | 1.8 |
| at Wake Forest | 12/30/2021 | | 00:51 | 0-0 | .000 | 0-0 | .000 | 0-0 | .000 | 0 | 0 | 0 | 1.7 | 0 | 0 | 0 | 0 | 0 | 0 | 1.6 |
| Wake Forest | 01/09/2022 | | 04:43 | 0-1 | .000 | 0-0 | .000 | 0-0 | .000 | 0 | 0 | 0 | 1.5 | 0 | 0 | 0 | 0 | 0 | 0 | 1.4 |
| Virginia | 01/30/2022 | | 03:13 | 0-1 | .000 | 0-0 | .000 | 0-0 | .000 | 0 | 1 | 1 | 1.4 | 0 | 0 | 0 | 0 | 0 | 0 | 1.2 |
| at NC State | 02/03/2022 | | 00:22 | 0-0 | .000 | 0-0 | .000 | 0-0 | .000 | 0 | 0 | 0 | 1.3 | 0 | 0 | 0 | 0 | 0 | 0 | 1.1 |
| Totals | | 0 | 52:55 | 5-12 | .417 | 0-1 | .000 | 1-2 | .500 | 1 | 12 | 13 | 1.3 | 2 | 5 | 4 | 2 | 2 | 11 | 1.1 |

Player Averages

| Games Played | Minutes/ game | Points/ game | FG Pct | 3FG Pct | FT Pct | Rebounds/ game | Assists/ game | Turnovers/ game | Assist/Turnover ratio | Steals/ game | Blocks/ game |
|-----------------|------------------|-----------------|--------|------------|--------|-------------------|------------------|--------------------|--------------------------|-----------------|-----------------|
| 10 | 5.3 | 1.1 | 41.7 | 0.0 | 50.0 | 1.3 | 0.5 | 0.4 | 1.3 | 0.2 | 0.2 |

AWARDS AND HONORS

REDSHIRT JUNIOR SEASON (2021-22):

• Earned key minutes vs. Jacksonville, getting two points and one assist in 7:21.

• Recorded seven points (3-of-4) and four boards in 10:30 vs. Grambling State.

THIS PAST SEASON:

• Announced on Nov. 24, 2020, that she will redshirt the 2020-21 season to add the necessary strength in her knee needed for a full recovery.

PERSONAL:

- Born: February 2, 2000.
- Parents: Catina and Greg Brown.
- Major: Social Science.
- How would you describe your fashion style?: Streetwear/ tomboy style.

• What is your favorite pair of sneakers you own?: Fear of God Jordan 1's.

• What is your pre-game hype song?: Hellcats and Track Hawks by Lil Durk.

• Who is your role model? Why?: My parents are my role models because they have taught me everything I know.

• Who is your favorite super-hero?: Black Panther.

• If your TikTok went viral, what would the video be?: Dancing.

Favorite place to visit in Tallahassee: Cancun's because I love

tacos. • Why did you choose your jarsey number?• I shose No ?

• Why did you choose your jersey number?: I chose No. 3 because I have been wearing that number since I was a kid.

• Who is a professional athlete that inspires you?: Derrick Rose.

• My go-to breakfast: Eggs. waffles. and bacon.

• My dream job: Working for Adidas or Nike.

• If you started your own podcast, what type of conversations would you spend time on?: Relationships.

| CA | RE | ER | S 1 | ΤΑΤ | S |
|----|----|----|------------|-----|---|
| | | - | | | |

| | | | | Field G | ioals | 3-Poir | nt | F-Thr | ows | F | Rebo | und | 5 | | | | | | Sco | ring |
|---------|------|-------|----------|---------|-------|----------|------|--------|------|-----|------|-----|-----|-------|----|----|-----|-----|-----|------|
| SEASON | TEAM | GP-GS | MIN/AVG | FG-FGA | FG% | 3FG-3FGA | 3FG% | FT-FTA | FT% | OFF | DEF | тот | AVG | PF-FO | Α | то | BLK | STL | PTS | AVG |
| 2018-19 | FSU | 20-3 | 312/15.6 | 20-49 | .408 | 2-9 | .222 | 19-27 | .704 | 20 | 17 | 37 | 1.9 | 40-1 | 29 | 24 | 4 | 13 | 61 | 3.1 |
| 2019-20 | FSU | 13-0 | 77/6.0 | 2-8 | .250 | 0-1 | .000 | 3-5 | .600 | 2 | 3 | 5 | 0.4 | 10-0 | 3 | 2 | 0 | 2 | 7 | 0.5 |
| 2021-22 | FSU | 10-0 | 53/5.3 | 5-12 | .417 | 0-1 | .000 | 1-2 | .500 | 1 | 12 | 13 | 1.3 | 2-0 | 5 | 4 | 2 | 2 | 11 | 1.1 |
| тоти | ۹L | 43-3 | 442/10.3 | 27-69 | .391 | 2-11 | .182 | 23-34 | .676 | 23 | 32 | 55 | 1.3 | 52-1 | 37 | 30 | 6 | 17 | 79 | 1.8 |



#23 TIANA ENGLAND

G I 5-7 I Gr. Stamford, Conn. St. John's

CAREER HIGHS

| Statistic | Value | |
|--------------|-------|-------------------------------------------|
| Points | 23 | at Georgetown 02/24/19 |
| Rebounds | 10 | at Georgetown 02/02/20 |
| Assists | 13 | vs Butler 02/01/19 |
| Steals | 7 | at Army West Point 11/16/18 |
| Blocks | 2 | 5 times |
| FG Made | 9 | vs DePaul 02/23/18, vs Villanova 01/05/20 |
| FG Attempts | 20 | vs Villanova 01/05/20 |
| 3FG Made | 3 | at Georgetown 02/02/20 |
| 3FG Attempts | 6 | vs Fordham 12/12/17 |
| FT Made | 6 | at Providence 02/10/19 |
| FT Attempts | 8 | at Providence 02/10/19 |

2020-21 GAME BY GAME

| | | | | Tota | al | 3-Point | ers | Free t | hrows | | Rebo | unds | 5 | | | | | | | |
|---------------|------------|----|--------|--------|------|----------|-------|--------|-------|-----|------|------|-----|----|----|-----|-----|-----|-----|-----|
| Opponent | Date | GS | MIN | FG-FGA | РСТ | 3FG-3FGA | PCT | FT-FTA | PCT | OFF | DEF | тот | AVG | PF | A | T/O | BLK | STL | PTS | AVG |
| at Miami (FL) | 02/07/2021 | | 12:39 | 0-1 | .000 | 0-0 | .000 | 0-0 | .000 | 0 | 0 | 0 | 0.0 | 1 | 1 | 1 | 0 | 0 | 0 | 0.0 |
| Syracuse | 02/11/2021 | | 14:48 | 1-2 | .500 | 0-0 | .000 | 1-2 | .500 | 0 | 0 | 0 | 0.0 | 0 | 2 | 1 | 0 | 1 | 3 | 1.5 |
| Miami (FL) | 02/14/2021 | | 09:49 | 0-0 | .000 | 0-0 | .000 | 0-0 | .000 | 0 | 1 | 1 | 0.3 | 0 | 1 | 1 | 0 | 1 | 0 | 1.0 |
| Georgia Tech | 02/18/2021 | | 12:51 | 2-7 | .286 | 0-1 | .000 | 0-0 | .000 | 2 | 0 | 2 | 0.8 | 0 | 0 | 1 | 0 | 0 | 4 | 1.8 |
| Louisville | 02/21/2021 | | 22:14 | 1-7 | .143 | 1-1 | 1.000 | 5-6 | .833 | 0 | 3 | 3 | 1.2 | 2 | 2 | 1 | 1 | 0 | 8 | 3.0 |
| at Notre Dame | 02/25/2021 | | 19:42 | 1-7 | .143 | 1-2 | .500 | 0-0 | .000 | 1 | 0 | 1 | 1.2 | 0 | 2 | 1 | 0 | 2 | 3 | 3.0 |
| Wake Forest | 02/28/2021 | | 20:04 | 1-3 | .333 | 0-1 | .000 | 4-4 | 1.000 | 0 | 3 | 3 | 1.4 | 1 | 3 | 3 | 1 | 1 | 6 | 3.4 |
| vs Syracuse | 03/05/2021 | | 26:01 | 2-5 | .400 | 0-0 | .000 | 1-1 | 1.000 | 1 | 3 | 4 | 1.8 | 1 | 3 | 1 | 0 | 2 | 5 | 3.6 |
| vs Oregon St. | 03/21/2021 | | 30:08 | 5-10 | .500 | 1-3 | .333 | 0-0 | .000 | 0 | 3 | 3 | 1.9 | 0 | 4 | 3 | 0 | 1 | 11 | 4.4 |
| Totals | | 0 | 168:16 | 13-42 | .310 | 3-8 | .375 | 11-13 | .846 | 4 | 13 | 17 | 1.9 | 5 | 18 | 13 | 2 | 8 | 40 | 4.4 |

Player Averages

| Games Played | Minutes/ game | Points/ game | FG Pct | 3FG Pct | FT Pct | Rebounds/ game | Assists/ game | Turnovers/ game | Assist/Turnover ratio | Steals/ game | Blocks/ game |
|-----------------|------------------|-----------------|--------|------------|--------|-------------------|------------------|--------------------|--------------------------|-----------------|-----------------|
| 9 | 18.7 | 4.4 | 31.0 | 37.5 | 84.6 | 1.9 | 2.0 | 1.4 | 1.4 | 0.9 | 0.2 |

AWARDS AND HONORS

THIS PAST SEASON (2020-21):

• Averaged 4.4 points, 1.9 rebounds and 2.0 assists in nine games played off the bench.

- Provided steady point-guard duties in a key bench role.
- · Shot 84.6 percent from the free throw line (84.6 percent).
- Made her FSU debut on Feb. 7, 2021, at Miami (missed the team's previous games due to injury).
- Season-high 11 points vs. Oregon State in FSU's NCAA First Round appearance.
- Added eight points in FSU's 68-59 home win over No. 3 Louisville on Feb. 21.
- Played 20+ minutes in four games off the bench vs. Louisville (22), Wake Forest (20), Syracuse (26) and Oregon State (30).

• Named to the ACC Blue Ribbon Panel's five-member Newcomer Watch List.

• Rated as ESPN's 16th-most impactful transfer (includes freshmen and transfers).

PERSONAL:

- Born: December 18, 1998.
- Parents: Shandra Gregory.
- Major: Marketing & Management Communication- MS.
- Totaled 1,501 career points in her high school career.

| | | | | Field G | oals | 3-Poir | nt | F-Thro | ws | | Rebo | unds | | | | | | | Sco | ring |
|----------|--------|--------|-----------|---------|------|----------|------|---------|------|-----|------|------|-----|-------|-----|-----|-----|-----|-----|------|
| SEASON | TEAM | GP-GS | MIN/AVG | FG-FGA | FG% | 3FG-3FGA | 3FG% | FT-FTA | FT% | OFF | DEF | тот | AVG | PF-FO | Α | то | BLK | STL | PTS | AVG |
| 2017-18 | SJU | 34-32 | 1178/34.6 | 124-301 | .412 | 16-67 | .239 | 57-76 | .750 | 14 | 91 | 105 | 3.1 | 59-1 | 171 | 105 | 8 | 45 | 321 | 9.4 |
| 2018-19 | SJU | 31-31 | 1145/36.9 | 136-288 | .472 | 22-60 | .367 | 38-56 | .679 | 8 | 102 | 110 | 3.5 | 47-0 | 176 | 106 | 8 | 48 | 332 | 10.7 |
| 2019-20 | SJU | 31-30 | 1033/33.3 | 119-262 | .454 | 16-45 | .356 | 42-57 | .737 | 9 | 114 | 123 | 4.0 | 52-0 | 162 | 88 | 11 | 38 | 296 | 9.5 |
| 2020-21 | FSU | 9-0 | 168/18.7 | 13-42 | .310 | 3-8 | .375 | 11-13 | .846 | 4 | 13 | 17 | 1.9 | 5-0 | 18 | 13 | 2 | 8 | 40 | 4.4 |
| TOTAL FO | OR FSU | 9-0 | 168/18.7 | 13-42 | .310 | 3-8 | .375 | 11-13 | .846 | 4 | 13 | 17 | 1.9 | 5-0 | 18 | 13 | 2 | 8 | 40 | 4.4 |
| тот | AL | 105-93 | 3523/33.6 | 392-893 | .439 | 57-180 | .317 | 148-202 | .733 | 35 | 320 | 355 | 3.4 | 163-1 | 527 | 312 | 29 | 139 | 989 | 9.4 |



#11 O'MARIAH GORDON

G I 5-4 I Fr. Bradenton, Fla. Braden River HS

CAREER HIGHS

| Statistic | Value | |
|--------------|-------|-------------------------------------------------------------------------|
| Points | 16 | vs Houston 12/16/21 |
| Rebounds | 6 | vs Wake Forest 01/09/22 |
| Assists | 8 | vs Wake Forest 01/09/22 |
| Steals | 4 | vs Houston 12/16/21 |
| Blocks | 1 | vs North Florida 11/09/21, vs Milwaukee 11/14/21, vs Grambling 11/21/21 |
| FG Made | 6 | vs Houston 12/16/21 |
| FG Attempts | 12 | vs Houston 12/16/21 |
| 3FG Made | 2 | vs Houston 12/16/21, at Illinois 12/02/21 |
| 3FG Attempts | 4 | vs Houston 12/16/21 |
| FT Made | 5 | vs Notre Dame 02/06/22 |
| FT Attempts | 6 | vs Notre Dame 02/06/22 |

2021-22 GAME BY GAME

| | | | | Tot | al | 3-Point | ers | Free th | hrows | | Rebo | unds | 5 | | | | | | | |
|-----------------|------------|----|--------|--------|-------|----------|-------|---------|-------|-----|------|------|-----|----|----|----|-----|-----|-----|-----|
| Opponent | Date | GS | MIN | FG-FGA | РСТ | 3FG-3FGA | РСТ | FT-FTA | PCT | OFF | DEF | тот | AVG | PF | A | то | BLK | STL | PTS | AVG |
| North Florida | 11/09/2021 | | 08:26 | 2-3 | .667 | 0-0 | .000 | 1-2 | .500 | 1 | 2 | 3 | 3.0 | 1 | 1 | 3 | 1 | 1 | 5 | 5.0 |
| Milwaukee | 11/14/2021 | | 11:36 | 3-4 | .750 | 1-1 | 1.000 | 2-3 | .667 | 0 | 3 | 3 | 3.0 | 0 | 3 | 2 | 1 | 0 | 9 | 7.0 |
| Jacksonville | 11/18/2021 | | 05:43 | 1-4 | .250 | 1-1 | 1.000 | 0-0 | .000 | 1 | 1 | 2 | 2.7 | 1 | 0 | 0 | 0 | 0 | 3 | 5.7 |
| Grambling | 11/21/2021 | | 19:15 | 1-2 | .500 | 0-0 | .000 | 0-0 | .000 | 0 | 0 | 0 | 2.0 | 3 | 5 | 2 | 1 | 2 | 2 | 4.8 |
| vs BYU | 11/25/2021 | | 22:01 | 3-6 | .500 | 0-1 | .000 | 1-2 | .500 | 1 | 0 | 1 | 1.8 | 0 | 3 | 5 | 0 | 1 | 7 | 5.2 |
| vs Purdue | 11/27/2021 | * | 17:44 | 2-4 | .500 | 0-0 | .000 | 0-1 | .000 | 0 | 3 | 3 | 2.0 | 0 | 1 | 0 | 0 | 0 | 4 | 5.0 |
| at Illinois | 12/02/2021 | | 16:21 | 5-7 | .714 | 2-3 | .667 | 0-0 | .000 | 0 | 4 | 4 | 2.3 | 1 | 2 | 2 | 0 | 2 | 12 | 6.0 |
| Charleston So. | 12/05/2021 | | 16:07 | 1-4 | .250 | 1-2 | .500 | 0-0 | .000 | 1 | 1 | 2 | 2.3 | 3 | 4 | 1 | 0 | 0 | 3 | 5.6 |
| at Florida | 12/12/2021 | | 13:27 | 1-6 | .167 | 0-2 | .000 | 1-1 | 1.000 | 1 | 1 | 2 | 2.2 | 1 | 3 | 0 | 0 | 0 | 3 | 5.3 |
| Houston | 12/16/2021 | | 25:05 | 6-12 | .500 | 2-4 | .500 | 2-2 | 1.000 | 2 | 1 | 3 | 2.3 | 3 | 5 | 2 | 0 | 4 | 16 | 6.4 |
| Virginia Tech | 12/19/2021 | * | 17:29 | 1-5 | .200 | 0-1 | .000 | 2-2 | 1.000 | 0 | 2 | 2 | 2.3 | 4 | 3 | 3 | 0 | 0 | 4 | 6.2 |
| at Wake Forest | 12/30/2021 | * | 23:54 | 5-9 | .556 | 1-2 | .500 | 2-4 | .500 | 2 | 1 | 3 | 2.3 | 4 | 4 | 1 | 0 | 1 | 13 | 6.8 |
| Wake Forest | 01/09/2022 | * | 18:27 | 2-5 | .400 | 0-2 | .000 | 2-2 | 1.000 | 2 | 4 | 6 | 2.6 | 0 | 8 | 1 | 0 | 0 | 6 | 6.7 |
| at Georgia Tech | 01/13/2022 | | 23:07 | 4-7 | .571 | 0-0 | .000 | 0-0 | .000 | 0 | 3 | 3 | 2.6 | 3 | 4 | 1 | 0 | 0 | 8 | 6.8 |
| at Clemson | 01/18/2022 | * | 19:33 | 2-2 | 1.000 | 0-0 | .000 | 0-0 | .000 | 0 | 2 | 2 | 2.6 | 1 | 2 | 3 | 0 | 1 | 4 | 6.6 |
| Miami (FL) | 01/20/2022 | * | 20:35 | 3-6 | .500 | 1-3 | .333 | 1-4 | .250 | 2 | 1 | 3 | 2.6 | 2 | 3 | 5 | 0 | 1 | 8 | 6.7 |
| Clemson | 01/23/2022 | * | 23:42 | 4-7 | .571 | 0-1 | .000 | 2-2 | 1.000 | 1 | 3 | 4 | 2.7 | 3 | 2 | 2 | 0 | 0 | 10 | 6.9 |
| at Louisville | 01/27/2022 | * | 26:08 | 3-7 | .429 | 0-1 | .000 | 2-3 | .667 | 0 | 2 | 2 | 2.7 | 1 | 1 | 3 | 0 | 1 | 8 | 6.9 |
| Virginia | 01/30/2022 | * | 23:49 | 3-6 | .500 | 0-1 | .000 | 0-0 | .000 | 1 | 3 | 4 | 2.7 | 0 | 2 | 1 | 0 | 0 | 6 | 6.9 |
| at NC State | 02/03/2022 | * | 21:22 | 5-9 | .556 | 0-2 | .000 | 2-3 | .667 | 0 | 1 | 1 | 2.7 | 1 | 2 | 3 | 0 | 0 | 12 | 7.2 |
| Notre Dame | 02/06/2022 | * | 28:02 | 3-7 | .429 | 0-1 | .000 | 5-6 | .833 | 0 | 2 | 2 | 2.6 | 1 | 2 | 3 | 0 | 0 | 11 | 7.3 |
| at Duke | 02/10/2022 | * | 23:18 | 1-6 | .167 | 0-1 | .000 | 0-0 | .000 | 0 | 0 | 0 | 2.5 | 3 | 2 | 1 | 0 | 0 | 2 | 7.1 |
| Totals | | 12 | 425:12 | 61-128 | .477 | 9-29 | .310 | 25-37 | .676 | 15 | 40 | 55 | 2.5 | 36 | 62 | 44 | 3 | 14 | 156 | 7.1 |
| | | | | | | · | | | | | | | | | | | | | | |

| Player A | verages | | | | | | | | | | |
|-----------------|------------------|-----------------|--------|------------|--------|-------------------|------------------|--------------------|--------------------------|-----------------|-----------------|
| Games Played | Minutes/ game | Points/ game | FG Pct | 3FG Pct | FT Pct | Rebounds/ game | Assists/ game | Turnovers/ game | Assist/Turnover ratio | Steals/ game | Blocks/ game |
| 22 | 19.3 | 7.1 | 47.7 | 31.0 | 67.6 | 2.5 | 2.8 | 2.0 | 1.4 | 0.6 | 0.1 |

AWARDS AND HONORS

FRESHMAN SEASON (2021-22):

- · Had five points, three rebounds and one block in debut vs. UNF.
- Had nine points along with three rebounds and three assists in 11:36 vs. Milwaukee.
- Big game at Illinois with 12 points in 16:21 off the bench.
- Career-high 16 points along with 5 points and 4 steals vs. Houston.
- Had 13 points, four assists and three boards at Wake Forest.
- Tallied eight assists in an 87-46 win over Wake Forest at home.
- Recorded eight points and four assists at No. 15 Georgia Tech.
- Scored 10 points with four rebounds and two assists vs. Clemson.
- Eight points at No. 5 Louisville.
- Led FSU with 12 points at No. 3 NC State.
- Delivered 11 points vs. No. 20 Notre Dame.

BEFORE FLORIDA STATE:

• One of the nation's elite players in the 2021 class, being ranked among the Top 7 point guards according to the 2021 ESPNW Hoopgurlz Recruiting Rankings.

• Rated 31st overall, being named Florida's Gatorade Player of the Year both in 2019 and 2020.

• Florida Dairy Farmers Miss Basketball in 2021 - first player from the Bradenton area to earn the award.

• Florida Dairy Farmers 6A Player of the Year in 2020 and 2021.

• Averaged 23 points, 4.8 assists, 4.6 rebounds and 2.5 steals per game in the 2020-21 season.

• As a junior, she delivered 23.1 points, 6.8 rebounds, 5.8 assists, 4.2 steals and 1.0 blocked shots per game in the 2019-20 season.

Averaged 29.7 points, 6.6 rebounds, 6.8 assists, 5.3 steals and 0.7

blocks per game as a sophomore. She had a pair of 42-point performances in that impressive 2018-19 season.

| | | | | Field G | ioals | 3-Poir | nt | F-Thr | ows | F | Rebo | unds | 5 | | | | | | Sco | ring |
|---------|------|-------|----------|---------|-------|----------|------|--------|------|-----|------|------|-----|-------|----|----|-----|-----|-----|------|
| SEASON | TEAM | GP-GS | MIN/AVG | FG-FGA | FG% | 3FG-3FGA | 3FG% | FT-FTA | FT% | OFF | DEF | тот | AVG | PF-FO | Α | то | BLK | STL | PTS | AVG |
| 2021-22 | FSU | 22-12 | 425/19.3 | 61-128 | .477 | 9-29 | .310 | 25-37 | .676 | 15 | 40 | 55 | 2.5 | 36-0 | 62 | 44 | 3 | 14 | 156 | 7.1 |
| тот | 4L | 22-12 | 425/19.3 | 61-128 | .477 | 9-29 | .310 | 25-37 | .676 | 15 | 40 | 55 | 2.5 | 36-0 | 62 | 44 | 3 | 14 | 156 | 7.1 |



CAREER HIGHS

| Statistic | Value | |
|--------------|-------|--------------------------------------------------|
| Points | 22 | at Missouri 02/27/20 |
| Rebounds | 10 | at Wake Forest 12/30/21 |
| Assists | 5 | at Alabama 01/10/19 |
| Steals | 4 | at South Alabama 12/04/19, vs Florida 01/09/20 |
| Blocks | 3 | at Arkansas 02/10/19, at South Carolina 02/13/20 |
| FG Made | 8 | at Missouri 02/27/20 |
| FG Attempts | 13 | vs Alabama St. 12/29/18, at Missouri 02/27/20 |
| 3FG Made | 5 | vs Vanderbilt 03/04/20 |
| 3FG Attempts | 9 | vs Alabama St. 12/29/18 |
| FT Made | 2 | 7 times |
| FT Attempts | 4 | at Missouri 02/27/20 |

#14 ERIN HOWARD

Madison, Wisconsin

FI 6-1 | R-Jr.

Auburn

2021-22 GAME BY GAME

| | | | | Tota | al | 3-Pointe | ers | Free th | rows | I | Rebo | und | 5 | | | | | | | |
|-----------------|------------|----|--------|--------|------|----------|------|---------|------|-----|------|-----|-----|----|----|----|-----|-----|-----|-----|
| Opponent | Date | GS | MIN | FG-FGA | РСТ | 3FG-3FGA | РСТ | FT-FTA | РСТ | OFF | DEF | тот | AVG | PF | Α | то | BLK | STL | PTS | AVG |
| Charleston So. | 12/05/2021 | | 15:19 | 1-7 | .143 | 0-3 | .000 | 1-2 | .500 | 3 | 1 | 4 | 4.0 | 2 | 2 | 1 | 0 | 2 | 3 | 3.0 |
| at Florida | 12/12/2021 | | 14:15 | 0-3 | .000 | 0-3 | .000 | 1-2 | .500 | 0 | 1 | 1 | 2.5 | 2 | 0 | 0 | 0 | 0 | 1 | 2.0 |
| Houston | 12/16/2021 | | 10:50 | 0-1 | .000 | 0-0 | .000 | 0-0 | .000 | 0 | 1 | 1 | 2.0 | 0 | 0 | 0 | 0 | 0 | 0 | 1.3 |
| Virginia Tech | 12/19/2021 | | 13:37 | 1-4 | .250 | 0-2 | .000 | 0-0 | .000 | 1 | 4 | 5 | 2.8 | 1 | 1 | 0 | 0 | 0 | 2 | 1.5 |
| at Wake Forest | 12/30/2021 | * | 39:07 | 4-9 | .444 | 1-5 | .200 | 1-2 | .500 | 6 | 4 | 10 | 4.2 | 4 | 1 | 0 | 1 | 0 | 10 | 3.2 |
| Wake Forest | 01/09/2022 | * | 25:42 | 3-7 | .429 | 2-5 | .400 | 0-0 | .000 | 2 | 4 | 6 | 4.5 | 1 | 3 | 2 | 0 | 1 | 8 | 4.0 |
| at Georgia Tech | 01/13/2022 | * | 26:31 | 4-7 | .571 | 3-5 | .600 | 0-0 | .000 | 0 | 4 | 4 | 4.4 | 1 | 0 | 0 | 1 | 1 | 11 | 5.0 |
| at Clemson | 01/18/2022 | * | 26:48 | 3-5 | .600 | 2-4 | .500 | 0-0 | .000 | 1 | 1 | 2 | 4.1 | 0 | 1 | 4 | 0 | 0 | 8 | 5.4 |
| Miami (FL) | 01/20/2022 | * | 26:13 | 2-5 | .400 | 1-4 | .250 | 0-0 | .000 | 1 | 1 | 2 | 3.9 | 2 | 2 | 0 | 0 | 2 | 5 | 5.3 |
| Clemson | 01/23/2022 | * | 22:15 | 2-4 | .500 | 1-2 | .500 | 0-0 | .000 | 0 | 3 | 3 | 3.8 | 4 | 0 | 1 | 0 | 0 | 5 | 5.3 |
| at Louisville | 01/27/2022 | * | 24:21 | 1-4 | .250 | 0-2 | .000 | 0-0 | .000 | 1 | 3 | 4 | 3.8 | 2 | 4 | 1 | 1 | 0 | 2 | 5.0 |
| Virginia | 01/30/2022 | * | 23:30 | 3-7 | .429 | 0-3 | .000 | 0-0 | .000 | 2 | 1 | 3 | 3.8 | 3 | 2 | 1 | 0 | 3 | 6 | 5.1 |
| at NC State | 02/03/2022 | * | 23:19 | 1-4 | .250 | 0-3 | .000 | 0-0 | .000 | 0 | 2 | 2 | 3.6 | 2 | 0 | 1 | 0 | 0 | 2 | 4.8 |
| Notre Dame | 02/06/2022 | * | 34:01 | 2-6 | .333 | 2-6 | .333 | 1-2 | .500 | 1 | 4 | 5 | 3.7 | 2 | 3 | 1 | 0 | 2 | 7 | 5.0 |
| at Duke | 02/10/2022 | * | 29:32 | 2-5 | .400 | 1-4 | .250 | 1-2 | .500 | 0 | 7 | 7 | 3.9 | 1 | 4 | 0 | 1 | 1 | 6 | 5.1 |
| Totals | | 11 | 355:19 | 29-78 | .372 | 13-51 | .255 | 5-10 | .500 | 18 | 41 | 59 | 3.9 | 27 | 23 | 12 | 4 | 12 | 76 | 5.1 |

Player Averages

| | Games Played | Minutes/ game | Points/ game | FG Pct | 3FG Pct | FT Pct | Rebounds/ game | Assists/ game | Turnovers/ game | Assist/Turnover ratio | Steals/ game | Blocks/ game |
|------------------------------------------------|-----------------|------------------|-----------------|--------|------------|--------|-------------------|------------------|--------------------|--------------------------|-----------------|-----------------|
| 15 23.7 5.1 37.2 25.5 50.0 3.9 1.5 0.8 1.9 0.8 | 15 | 23.7 | 5.1 | | 25.5 | 50.0 | 3.9 | 1.5 | 0.8 | 1.9 | 0.8 | 0.3 |

AWARDS AND HONORS

Named to the 2020-21 ACC Academic Honor Roll.

REDSHIRT JUNIOR SEASON (2021-22):

- Made her FSU debut vs. Charleston Southern.
- Tallied 10 points and 10 rebounds in first start for FSU at Wake Forest.
- · Had eight points and three assists vs. Wake Forest at home.
- Drilled three 3-point field goals and had 11 points with four
- rebounds at No. 15 Georgia Tech.
- Had eight points at Clemson.
- Six points and three steals vs. Virginia.
- Two big 3-pointers in FSU's 70-65 win over No. 20 Notre Dame.
- Scored six points, seven rebounds and four assists vs. Duke.

THIS PAST SEASON (2020-21):

- Redshirted the 2020-21 season due to injury.
- Gained immediate eligibility for the 2020-21 season by the NCAA on Nov. 17, 2020.

PERSONAL:

- Born: May 7, 2000.
- Parents: James and Kathryn Howard.
- Major: Pre-Social Science.
- How would you describe your fashion style?: Athletic and comfortable.
- What is your favorite pair of sneakers you own?: Turbo Green Jordan 1's.
- What is your pre-game hype song?: Anything by Lil Durk.
- Who is your role model? Why?: My parents because they have set a great example for me and made me who I am today.
- Who is your favorite super-hero?: Batman.
- Favorite place to visit in Tallahassee: Cascades Park.
 - Why did you choose your jersey number?: My father wore the same number when he played.
- Who is a professional athlete that inspires you?: Maya Moore.
- My go-to breakfast: Pancakes.
- My dream job: To play in the WNBA.
- If you started your own podcast, what type of conversations would • you spend time on?: Social justice issues and sports.
- $\boldsymbol{\cdot}$ My favorite Coach Sue moment: She showed us a video of her falling.

| | | | | Field G | oals | 3-Poir | nt | F-Thr | ows | | Rebo | unds | ; | | | | | | Sco | ring |
|----------|-------|-------|-----------|---------|------|----------|------|--------|------|-----|------|------|-----|-------|----|----|-----|-----|-----|------|
| SEASON | TEAM | GP-GS | MIN/AVG | FG-FGA | FG% | 3FG-3FGA | 3FG% | FT-FTA | FT% | OFF | DEF | тот | AVG | PF-FO | Α | то | BLK | STL | PTS | AVG |
| 2018-19 | AUB | 31-17 | 622/20.1 | 42-128 | .328 | 20-79 | .253 | 5-6 | .833 | 26 | 64 | 90 | 2.9 | 55-0 | 36 | 25 | 17 | 27 | 109 | 3.5 |
| 2019-20 | AUB | 29-17 | 804/27.7 | 80-204 | .392 | 45-131 | .344 | 15-24 | .625 | 31 | 91 | 122 | 4.2 | 66-0 | 31 | 41 | 21 | 40 | 220 | 7.6 |
| 2021-22 | FSU | 15-11 | 355/23.7 | 29-78 | .372 | 13-51 | .255 | 5-10 | .500 | 18 | 41 | 59 | 3.9 | 27-0 | 23 | 12 | 4 | 12 | 76 | 5.1 |
| TOTAL FO | R FSU | 15-11 | 355/23.7 | 29-78 | .372 | 13-51 | .255 | 5-10 | .500 | 18 | 41 | 59 | 3.9 | 27-0 | 23 | 12 | 4 | 12 | 76 | 5.1 |
| TOTA | ۱L | 75-45 | 1781/23.7 | 151-410 | .368 | 78-261 | .299 | 25-40 | .625 | 75 | 196 | 271 | 3.6 | 148-0 | 90 | 78 | 42 | 79 | 405 | 5.4 |



#O BIANCA JACKSON

G | 5-11 | R-Sr. Montgomery, Ala. **South Carolina**

CAREER HIGHS

| Statistic | Value | |
|--------------|-------|------------------------------------------------------------------|
| Points | 25 | vs Syracuse 03/05/21 |
| Rebounds | 10 | vs Col. of Charleston 12/05/17 |
| Assists | 8 | vs Miami (FL) 02/14/21 |
| Steals | 6 | vs ETSU 11/22/18 |
| Blocks | 2 | vs Alabama St. 11/10/17, at Alabama 02/08/18 |
| FG Made | 10 | vs Syracuse 03/05/21 |
| FG Attempts | 19 | at Wake Forest 12/30/21 |
| 3FG Made | 4 | at Temple 12/21/17, vs Kentucky 02/18/18, at Notre Dame 02/25/21 |
| 3FG Attempts | 8 | at Wake Forest 12/30/21 |
| FT Made | 8 | vs Florida 12/01/20 |
| FT Attempts | 8 | vs Florida 12/01/20, vs Clemson 01/21/21 |

2021-22 GAME BY GAME

| | | | | Tota | al | 3-Point | ers | Free t | hrows | | Rebo | und | 5 | | | | | | | |
|-----------------|------------|----|--------|--------|------|----------|-------|--------|-------|-----|------|-----|-----|----|----|----|-----|-----|-----|------|
| Opponent | Date | GS | MIN | FG-FGA | PCT | 3FG-3FGA | PCT | FT-FTA | РСТ | OFF | DEF | тот | AVG | PF | Α | то | BLK | STL | PTS | AVG |
| North Florida | 11/09/2021 | * | 20:33 | 6-11 | .545 | 1-3 | .333 | 0-0 | .000 | 0 | 1 | 1 | 1.0 | 2 | 1 | 0 | 0 | 1 | 13 | 13.0 |
| Milwaukee | 11/14/2021 | * | 19:33 | 4-5 | .800 | 0-1 | .000 | 2-2 | 1.000 | 0 | 3 | 3 | 2.0 | 0 | 6 | 1 | 0 | 2 | 10 | 11.5 |
| Jacksonville | 11/18/2021 | * | 29:49 | 3-9 | .333 | 1-2 | .500 | 1-1 | 1.000 | 0 | 2 | 2 | 2.0 | 1 | 2 | 4 | 0 | 2 | 8 | 10.3 |
| at Illinois | 12/02/2021 | | 20:06 | 2-8 | .250 | 1-3 | .333 | 0-0 | .000 | 0 | 0 | 0 | 1.5 | 0 | 2 | 2 | 0 | 0 | 5 | 9.0 |
| Charleston So. | 12/05/2021 | * | 14:21 | 2-6 | .333 | 0-2 | .000 | 0-0 | .000 | 0 | 1 | 1 | 1.4 | 1 | 4 | 0 | 0 | 2 | 4 | 8.0 |
| at Florida | 12/12/2021 | * | 11:42 | 1-5 | .200 | 1-2 | .500 | 1-2 | .500 | 0 | 2 | 2 | 1.5 | 0 | 1 | 0 | 0 | 0 | 4 | 7.3 |
| Virginia Tech | 12/19/2021 | | 19:29 | 3-5 | .600 | 2-3 | .667 | 0-0 | .000 | 0 | 0 | 0 | 1.3 | 2 | 2 | 2 | 0 | 1 | 8 | 7.4 |
| at Wake Forest | 12/30/2021 | * | 31:02 | 6-19 | .316 | 2-8 | .250 | 2-2 | 1.000 | 0 | 4 | 4 | 1.6 | 3 | 2 | 2 | 0 | 0 | 16 | 8.5 |
| at Georgia Tech | 01/13/2022 | | 17:33 | 2-7 | .286 | 1-2 | .500 | 2-2 | 1.000 | 0 | 0 | 0 | 1.4 | 2 | 4 | 2 | 0 | 1 | 7 | 8.3 |
| at Clemson | 01/18/2022 | | 26:32 | 5-11 | .455 | 1-4 | .250 | 0-0 | .000 | 0 | 2 | 2 | 1.5 | 3 | 1 | 3 | 0 | 2 | 11 | 8.6 |
| Miami (FL) | 01/20/2022 | * | 27:24 | 3-9 | .333 | 1-4 | .250 | 2-2 | 1.000 | 1 | 3 | 4 | 1.7 | 2 | 2 | 2 | 0 | 0 | 9 | 8.6 |
| Clemson | 01/23/2022 | | 24:54 | 2-7 | .286 | 1-3 | .333 | 4-4 | 1.000 | 1 | 0 | 1 | 1.7 | 1 | 3 | 3 | 0 | 0 | 9 | 8.7 |
| at Louisville | 01/27/2022 | | 16:27 | 1-4 | .250 | 0-1 | .000 | 0-0 | .000 | 0 | 0 | 0 | 1.5 | 2 | 1 | 1 | 0 | 0 | 2 | 8.2 |
| Virginia | 01/30/2022 | | 17:24 | 3-4 | .750 | 2-2 | 1.000 | 0-0 | .000 | 0 | 0 | 0 | 1.4 | 1 | 1 | 2 | 0 | 0 | 8 | 8.1 |
| at NC State | 02/03/2022 | | 16:39 | 1-7 | .143 | 1-3 | .333 | 0-0 | .000 | 0 | 2 | 2 | 1.5 | 1 | 1 | 0 | 0 | 0 | 3 | 7.8 |
| Notre Dame | 02/06/2022 | | 22:36 | 3-8 | .375 | 0-1 | .000 | 1-2 | .500 | 0 | 2 | 2 | 1.5 | 0 | 4 | 0 | 0 | 1 | 7 | 7.8 |
| at Duke | 02/10/2022 | | 19:23 | 3-8 | .375 | 1-3 | .333 | 0-0 | .000 | 0 | 2 | 2 | 1.5 | 0 | 1 | 2 | 0 | 1 | 7 | 7.7 |
| Totals | | 7 | 355:29 | 50-133 | .376 | 16-47 | .340 | 15-17 | .882 | 2 | 24 | 26 | 1.5 | 21 | 38 | 26 | 0 | 13 | 131 | 7.7 |

Player Averages

| Games Played | Minutes/ game | Points/ game | FG Pct | 3FG Pct | FT Pct | Rebounds/ game | Assists/ game | Turnovers/ game | Assist/Turnover ratio | Steals/ game | Blocks/ game |
|-----------------|------------------|-----------------|--------|------------|--------|-------------------|------------------|--------------------|--------------------------|-----------------|-----------------|
| 17 | 20.9 | 7.7 | 37.6 | 34.0 | 88.2 | 1.5 | 2.2 | 1.5 | 1.5 | 0.8 | 0.0 |

AWARDS AND HONORS

REDSHIRT SENIOR SEASON (2021-22):

Team-high 13 points on 6-of-11 shooting against UNF.

- Had 10 points in 19:33 vs. Milwaukee.
- Added eight points vs. Virginia Tech.
- Led FSU with 16 points, four rebounds and two assists at Wake Forest. Added seven points and four assists at No. 15 Georgia Tech.
- Had 11 points (5-of-11) with two steals at Clemson.
- Team-high nine points in home game vs. Miami.
- Added nine points and three assists vs. Clemson at home.
- Chipped in with eight points vs. Virginia.
- Chipped in with seven points and four assists vs. No. 20 Notre Dame.
- Made clutch shots at Duke, scoring seven points.

THIS PAST SEASON (2020-21):

Became the first FSU player to lead the team in scoring AND assists since April

- Traylor in 2001 (also Allison Peercy in 1995 and Wanda Burns in 1991). Led FSU with 14.1 points and 68 assists after willingly handling point-guard duties
- despite being an off-the-ball player through most of her career.
- Led the Seminoles in scoring in nine games, the most of any player.
- Scored in double figures in 15 of her 19 games played.
- Shot 83.3 percent (55-of-66) from the free throw line, ranking sixth in the ACC and tied for the fourth highest in a season at FSU.
- Ranked 13th in the ACC averaging 32.89 minutes per game (most on the team). Generated a positive assist/turnover ratio in 10 games played, including in each of her last four games (15/9 combined).
- Scored 14 points and brought down six rebounds vs Florida, along with shooting a perfect 8-8 from the free throw line.

Scored 13 points in 33 minutes vs Virginia, along with putting up four assists and three rebounds.

- Added 13 points with six rebounds vs. Pitt.
- Had 11 points along with three assists at Virginia Tech.

Set a new career high with 21 points at Louisville, along with four rebounds, an assist, and a steal.

- Dropped 18 points with six assists vs. Clemson in 20T win.
- Put up seven points, four assists, and three rebounds at GT.
- Scored nine points, along with five assists, at Wake Forest.
- Recorded 13 of her 19 points in second half at UNC.
- Led team in scoring with 12 points at Miami.
- Scored 18 points and had five assists and two blocks vs. Syracuse.
- Put up 13 points and a career-high eight assists vs. Miami.
- Recorded team-high 13 points and five assists vs Georgia Tech.
- Team-high 18 points at Notre Dame.
- Had 11 points, seven rebounds, four assists, and two blocks vs. Wake Forest.
- Scored a career-high 25 points and seven assists vs Syracuse.
- Led FSU with 17 points in NCAA First Round vs. Oregon State.

PERSONAL: Born on: May 11, 1999.

- Parents: Freda Freeman-Jackson and Lewis Jackson.

Major: Information Technology.

- Graduated with a Bachelor's Degree in Interdisciplinary Social Sciences in the summer 2021.
- How would you describe your fashion style?: Chill, but on point.
- What is your favorite pair of sneakers you own?: Off-Whites.
- What is your pre-game hype song?: Anything by King Von.
- Who is your role model? Why?: My mom inspires me.
- Favorite place to visit in Tallahassee: Shulas.
- Who is a professional athlete that inspires you?: Steph Curry.
- My go-to breakfast: Conecuh Sausage sandwich.
- My dream job: Real estate agent.
- The best game show I've ever watched: Family Feud.

If you started your own podcast, what type of conversations would you spend time on?: I would let the audience choose.

| | | | | Field G | oals | 3-Poir | nt | F-Thro | ws | | Rebo | unds | | | | | | | Sco | ring |
|----------|--------|--------|-----------|---------|------|----------|------|---------|------|-----|------|------|-----|-------|-----|-----|-----|-----|-----|------|
| SEASON | TEAM | GP-GS | MIN/AVG | FG-FGA | FG% | 3FG-3FGA | 3FG% | FT-FTA | FT% | OFF | DEF | тот | AVG | PF-FO | Α | то | BLK | STL | PTS | AVG |
| 2017-18 | USC | 36-25 | 1092/30.3 | 93-236 | .394 | 41-104 | .394 | 37-49 | .755 | 30 | 93 | 123 | 3.4 | 69-1 | 66 | 47 | 12 | 30 | 264 | 7.3 |
| 2018-19 | USC | 32-5 | 565/17.7 | 46-124 | .371 | 21-65 | .323 | 15-23 | .652 | 19 | 42 | 61 | 1.9 | 31-0 | 22 | 30 | 6 | 16 | 128 | 4.0 |
| 2020-21 | FSU | 19-19 | 625/32.9 | 96-257 | .374 | 20-52 | .385 | 55-66 | .833 | 8 | 49 | 57 | 3.0 | 39-0 | 68 | 61 | 2 | 18 | 267 | 14.1 |
| 2021-22 | FSU | 17-7 | 355/20.9 | 50-133 | .376 | 16-47 | .340 | 15-17 | .882 | 2 | 24 | 26 | 1.5 | 21-0 | 38 | 26 | 0 | 13 | 131 | 7.7 |
| TOTAL FO | OR FSU | 36-26 | 980/27.2 | 146-390 | .374 | 36-99 | .364 | 70-83 | .843 | 10 | 73 | 83 | 2.3 | 60-0 | 106 | 87 | 2 | 31 | 398 | 11.1 |
| тот | AL | 104-56 | 2637/25.4 | 285-750 | .380 | 98-268 | .366 | 122-155 | .787 | 59 | 208 | 267 | 2.6 | 160-1 | 194 | 164 | 20 | 77 | 790 | 7.6 |



#24 MORGAN JONES

G I 6-2 I Sr. Jonesboro, Ga. **Our Lady of Mercy High**

CAREER HIGHS

| Value | |
|-------|-------------------------------------------------------------------------------|
| 36 | vs Clemson 01/21/21 |
| 11 | vs Virginia 02/09/20, vs Clemson 01/21/21 |
| 6 | at Illinois 12/02/21 |
| 4 | at Illinois 12/02/21 |
| 4 | vs Wake Forest 02/20/20 |
| 14 | vs Clemson 01/21/21 |
| 23 | vs Clemson 01/21/21 |
| 1 | vs Jacksonville 11/15/18, at Virginia Tech 12/31/20, vs Georgia Tech 02/18/21 |
| 2 | vs Troy 11/06/18 |
| 12 | vs Louisville 02/21/21 |
| 15 | vs Louisville 02/21/21 |
| | 11 6 4 14 23 1 2 12 |

2021-22 GAME BY GAME

| | | | | Tota | | 3-Pointe | ers | Free th | rows | | Rebo | ound | 5 | | | | | | | |
|-----------------|------------|----|--------|---------|------|----------|------|---------|-------|-----|------|------|------|----|----|----|-----|-----|-----|------|
| Opponent | Date | GS | MIN | FG-FGA | PCT | 3FG-3FGA | PCT | FT-FTA | PCT | OFF | DEF | тот | AVG | PF | Α | то | BLK | STL | PTS | AVG |
| North Florida | 11/09/2021 | * | 23:54 | 3-9 | .333 | 0-1 | .000 | 2-3 | .667 | 3 | 7 | 10 | 10.0 | 0 | 4 | 2 | 0 | 1 | 8 | 8.0 |
| Milwaukee | 11/14/2021 | * | 21:36 | 9-12 | .750 | 0-0 | .000 | 1-1 | 1.000 | 1 | 1 | 2 | 6.0 | 0 | 3 | 1 | 3 | 1 | 19 | 13.5 |
| Jacksonville | 11/18/2021 | * | 25:48 | 3-6 | .500 | 0-0 | .000 | 6-10 | .600 | 2 | 6 | 8 | 6.7 | 3 | 4 | 2 | 2 | 0 | 12 | 13.0 |
| Grambling | 11/21/2021 | * | 30:20 | 8-12 | .667 | 0-0 | .000 | 9-14 | .643 | 2 | 1 | 3 | 5.8 | 2 | 2 | 2 | 3 | 2 | 25 | 16.0 |
| vs BYU | 11/25/2021 | * | 30:37 | 4-11 | .364 | 0-1 | .000 | 4-6 | .667 | 4 | 6 | 10 | 6.6 | 2 | 1 | 2 | 1 | 1 | 12 | 15.2 |
| vs Purdue | 11/27/2021 | | 23:46 | 4-5 | .800 | 0-0 | .000 | 6-6 | 1.000 | 2 | 5 | 7 | 6.7 | 2 | 2 | 3 | 1 | 0 | 14 | 15.0 |
| at Illinois | 12/02/2021 | * | 33:32 | 6-12 | .500 | 0-0 | .000 | 0-0 | .000 | 1 | 9 | 10 | 7.1 | 2 | 6 | 1 | 0 | 4 | 12 | 14.6 |
| Charleston So. | 12/05/2021 | * | 15:25 | 5-12 | .417 | 0-0 | .000 | 6-6 | 1.000 | 5 | 3 | 8 | 7.3 | 0 | 0 | 1 | 0 | 1 | 16 | 14.8 |
| at Florida | 12/12/2021 | * | 26:37 | 5-10 | .500 | 0-0 | .000 | 2-4 | .500 | 0 | 7 | 7 | 7.2 | 3 | 3 | 3 | 0 | 1 | 12 | 14.4 |
| Houston | 12/16/2021 | * | 29:47 | 5-9 | .556 | 0-0 | .000 | 6-6 | 1.000 | 0 | 6 | 6 | 7.1 | 2 | 1 | 7 | 1 | 1 | 16 | 14.6 |
| Virginia Tech | 12/19/2021 | * | 32:51 | 8-14 | .571 | 0-0 | .000 | 5-5 | 1.000 | 0 | 3 | 3 | 6.7 | 2 | 0 | 1 | 2 | 1 | 21 | 15.2 |
| Wake Forest | 01/09/2022 | * | 26:36 | 5-9 | .556 | 0-0 | .000 | 1-1 | 1.000 | 1 | 3 | 4 | 6.5 | 0 | 2 | 1 | 0 | 0 | 11 | 14.8 |
| at Georgia Tech | 01/13/2022 | * | 26:25 | 4-13 | .308 | 0-1 | .000 | 4-4 | 1.000 | 4 | 5 | 9 | 6.7 | 0 | 0 | 2 | 1 | 1 | 12 | 14.6 |
| at Clemson | 01/18/2022 | * | 24:58 | 9-16 | .563 | 0-0 | .000 | 2-3 | .667 | 2 | 3 | 5 | 6.6 | 1 | 0 | 0 | 1 | 3 | 20 | 15.0 |
| Miami (FL) | 01/20/2022 | * | 20:56 | 3-9 | .333 | 0-0 | .000 | 2-2 | 1.000 | 0 | 3 | 3 | 6.3 | 0 | 0 | 2 | 2 | 3 | 8 | 14.5 |
| Clemson | 01/23/2022 | * | 24:41 | 2-7 | .286 | 0-0 | .000 | 11-12 | .917 | 0 | 4 | 4 | 6.2 | 3 | 3 | 3 | 1 | 3 | 15 | 14.6 |
| at Louisville | 01/27/2022 | * | 33:11 | 11-18 | .611 | 0-0 | .000 | 6-7 | .857 | 1 | 5 | 6 | 6.2 | 1 | 1 | 2 | 1 | 0 | 28 | 15.4 |
| Virginia | 01/30/2022 | * | 23:58 | 7-15 | .467 | 0-0 | .000 | 2-4 | .500 | 2 | 5 | 7 | 6.2 | 0 | 0 | 2 | 3 | 2 | 16 | 15.4 |
| at NC State | 02/03/2022 | * | 30:49 | 3-10 | .300 | 0-0 | .000 | 3-4 | .750 | 0 | 3 | 3 | 6.1 | 2 | 1 | 1 | 3 | 1 | 9 | 15.1 |
| Notre Dame | 02/06/2022 | * | 26:02 | 4-11 | .364 | 0-0 | .000 | 2-3 | .667 | 0 | 3 | 3 | 5.9 | 0 | 3 | 5 | 1 | 1 | 10 | 14.8 |
| at Duke | 02/10/2022 | * | 24:51 | 5-12 | .417 | 0-0 | .000 | 3-3 | 1.000 | 1 | 5 | 6 | 5.9 | 3 | 0 | 1 | 0 | 2 | 13 | 14.7 |
| Totals | | 20 | 556:40 | 113-232 | .487 | 0-3 | .000 | 83-104 | .798 | 31 | 93 | 124 | 5.9 | 28 | 36 | 44 | 26 | 29 | 309 | 14.7 |

| Play | ed | Minutes/ game | Points/ game | FG Pct | 3FG Pct | FT Pct | Rebounds/ game | Assists/ game | Turnovers/ game | Assist/Turnover ratio | Steals/ game | Blocks/ game |
|------|----|------------------|-----------------|--------|------------|--------|-------------------|------------------|--------------------|--------------------------|-----------------|-----------------|
| | 21 | 26.5 | 14.7 | 48.7 | 0.0 | 79.8 | 5.9 | 1.7 | 2.1 | 0.8 | 1.4 | 1.2 |

AWARDS AND HONORS

- 2021-22 Senior CLASS Award finalist. 2020-21 WBCA Honorable Mention All-American.
- · 2020-21 WBCA All-Region.
- 2020-21 All-ACC First Team.
- 2020-21 ACC Defensive Team.
- · 2021 All-ACC Academic Team.
- · 2020-21 ACC Academic Honor Roll.
- Selected to the ACC Search Advisory Committee in Aug. 2020.
- 2019-20 ACC Academic Honor Roll.
- · 2020 All-ACC Academic Team

SENIOR SEASON (2021-22):

| Pulled down 10 rebounds in FSU's season opener vs. UNF. |
|----------------------------------------------------------------------------------------------------------|
| Led all scorers with 19 points on 9-of-12 shooting vs. Milwaukee. |
| Finished with 12 points, eight boards and four assists vs. Jacksonville. |
| • Fourth career 20-point game with 25 points, three blocks and 10 fouls drawn vs. Grambling State. |
| Had 12 points and 10 rebounds vs. BYU. |
| Totaled 14 points and 7 boards vs. Purdue. |
| Had 12 points, 10 boards and career-high six assists at Illinois. |
| Delivered 16 points in 15:25 vs. Charleston Southern. |
| Eighth straight game in double figures with 12 points and seven rebounds at Florida. |
| • Had 16 points and six boards vs. Houston. |
| Delivered a 21-point performance vs. Virginia Tech in ACC opener. |
| Added 11 points and two assists vs. Wake Forest at home. |
| Team-high 12 points with nine rebounds at No. 15 Georgia Tech. |
| Led FSU with 20 points and five rebounds at Clemson. |
| Team-high 15 points, including 11-of-12 from the line, in home win vs. Clemson. |
| • Dropped 28 points at No. 5 Louisville, the most points allowed by the Cardinals in over three years. |
| Team-best 16 points with seven rebounds vs. Virginia. |
| Recorded 10 points and three assists in 70-65 win over No. 20 Notre Dame. |
| Led the Seminoles with 13 points against Duke. |
| |
| THIS PAST SEASON (2020-21): |
| Became Florida State's 21st All-American and the 15th All-ACC First Team selection in FSU history. |
| • The FSU guard ever to be named to the ACC First Team and the All-Defensive Team in the same season. |

• The · Joins FSÜ legends Natasha Howard, Jacinta Monroe and Brooke Wyckoff as the program's four All-Americans who made both of those teams. Proved to not be your average guard in 2020-21, being the first one to lead the Seminoles in rebounding since 2006 and the third ever at FSU. • Averaged 12.8 points, 6.3 rebounds, shot 45.4 percent (89-of-196) from the floor and added 23 steals and 17 blocks. • Finished in the Top 15 in the ACC in rebounding (14th), defensive rebounding (10th), 30-point performances (1), 20-point performances (3) and double-doubles (3). • Posted a then-career-high 22 points on 10-17 shooting vs. Florida, along with seven rebounds and three blocks. · Scored 12 points on 4-9 shooting and brought down four rebounds vs. Virginia in 31 minutes. · Added 13 points and nine rebounds at Clemson. • Had 15 points and two blocked shots at Virginia Tech.

Scored 14 points with three rebounds and two blocks at Louisville.

• Historic performance vs. Clemson on Jan. 21, scoring a career-high 36 points with 11 boards.

• Put up 14 points, three rebounds, and three blocks at GT.

• Had eight points, five rebounds, three assists and three blocks at Wake Forest.

Second double-double of the season with 16 points and 10 rebounds at UNC.

• Recorded 10 points, eight rebounds, and three steals at Miami.

· Scored 13 points and brought down seven rebounds vs. Syracuse.

Brought down a team-high eight rebounds vs. Miami.

• Had seven points, five rebounds, and two assists vs. Georgia Tech.

 Recorded double double with 26 points and 10 rebounds, along with two assists, two blocks, and a steal vs. No. 3 Louisville.

· Scored 11 points with seven rebounds and two assists vs. Wake Forest.

PERSONAL:

Born: October 2, 1999

 Parents: Andrew and Jackie Jones. • Major: Sport Management.

How would you describe your fashion style?: Chill and relaxed.

- How wood you can be done assume that a state of an one rease of the state of the state

Avorite place to visit in Tallahassee: Big Easy Snowballs.
Why did you choose your jersey number?: Because of Kobe.
Who is a professional athlete that inspires you?: Kobe.

- My go-to breakfast: Scrambled eggs and toast.
- My dream job: To work in sport psychology.

If you started your own podcast, what type of conversations would you spend time on?: Mental health. Mý favorite Coách Sue moment: Whenever we are so happy, I pick her up.

| | | - | | | | | | | | | | | | | | | | | | |
|---------|------|--------|-----------|---------|------|----------|------|---------|------|-----|------|------|-----|-------|----|-----|-----|-----|-----|------|
| | | | | Field G | oals | 3-Poir | nt | F-Thro | ws | | Rebo | unds | | | | | | | Sco | ring |
| SEASON | TEAM | GP-GS | MIN/AVG | FG-FGA | FG% | 3FG-3FGA | 3FG% | FT-FTA | FT% | OFF | DEF | тот | AVG | PF-FO | Α | то | BLK | STL | PTS | AVG |
| 2018-19 | FSU | 33-9 | 532/16.1 | 72-130 | .554 | 1-6 | .167 | 25-49 | .510 | 34 | 59 | 93 | 2.8 | 54-1 | 9 | 33 | 9 | 19 | 170 | 5.2 |
| 2019-20 | FSU | 32-29 | 629/19.7 | 83-150 | .553 | 0-0 | .000 | 20-37 | .541 | 49 | 94 | 143 | 4.5 | 53-0 | 27 | 33 | 27 | 24 | 186 | 5.8 |
| 2020-21 | FSU | 19-18 | 531/28.0 | 89-196 | .454 | 2-3 | .667 | 64-92 | .696 | 25 | 94 | 119 | 6.3 | 45-0 | 25 | 34 | 17 | 23 | 244 | 12.8 |
| 2021-22 | FSU | 21-20 | 557/26.5 | 113-232 | .487 | 0-3 | .000 | 83-104 | .798 | 31 | 93 | 124 | 5.9 | 28-0 | 36 | 44 | 26 | 29 | 309 | 14.7 |
| тот | AL | 105-76 | 2250/21.4 | 357-708 | .504 | 3-12 | .250 | 192-282 | .681 | 139 | 340 | 479 | 4.6 | 180-1 | 97 | 144 | 79 | 95 | 909 | 8.7 |



#32 VALENCIA MYERS

F I 6-3 I Sr. Solon, Ohio Solon High School

CAREER HIGHS

| Statistic | Value | |
|--------------|-------|-------------------------------------|
| Points | 19 | vs Syracuse 02/28/19 |
| Rebounds | 14 | vs Penn St. 11/29/18 |
| Assists | 3 | 7 times |
| Steals | 4 | vs Boston College 01/30/20 |
| Blocks | 9 | vs Virginia 12/13/20 |
| FG Made | 7 | 4 times |
| FG Attempts | 12 | vs LSU 11/18/18, vs Purdue 11/27/21 |
| 3FG Made | 1 | 4 times |
| 3FG Attempts | 3 | vs Virginia Tech 12/19/21 |
| FT Made | 9 | vs Syracuse 02/28/19 |
| FT Attempts | 10 | at Syracuse 01/02/20 |

2021-22 GAME BY GAME

| | ponent Date GS MIN | | | | | 3-Pointe | ers | Free t | nrows | 1 | Rebo | ounds | 5 | | | | | | | |
|-----------------|--------------------|----|--------|--------|-------|----------|------|--------|-------|-----|------|-------|-----|----|----|----|-----|-----|-----|-----|
| Opponent | Date | GS | MIN | FG-FGA | PCT | 3FG-3FGA | РСТ | FT-FTA | РСТ | OFF | DEF | тот | AVG | PF | Α | то | BLK | STL | PTS | AVG |
| North Florida | 11/09/2021 | * | 24:20 | 4-7 | .571 | 0-0 | .000 | 1-1 | 1.000 | 5 | 3 | 8 | 8.0 | 3 | 2 | 2 | 3 | 1 | 9 | 9.0 |
| Milwaukee | 11/14/2021 | * | 16:03 | 0-1 | .000 | 0-0 | .000 | 0-0 | .000 | 1 | 0 | 1 | 4.5 | 4 | 0 | 1 | 1 | 0 | 0 | 4.5 |
| Jacksonville | 11/18/2021 | * | 25:33 | 6-8 | .750 | 0-1 | .000 | 3-4 | .750 | 3 | 4 | 7 | 5.3 | 2 | 2 | 3 | 1 | 0 | 15 | 8.0 |
| Grambling | 11/21/2021 | * | 20:52 | 3-8 | .375 | 0-1 | .000 | 4-6 | .667 | 2 | 8 | 10 | 6.5 | 2 | 2 | 5 | 2 | 1 | 10 | 8.5 |
| vs BYU | 11/25/2021 | * | 25:24 | 3-6 | .500 | 0-1 | .000 | 2-2 | 1.000 | 0 | 4 | 4 | 6.0 | 3 | 0 | 6 | 1 | 2 | 8 | 8.4 |
| vs Purdue | 11/27/2021 | * | 31:52 | 4-12 | .333 | 0-2 | .000 | 0-0 | .000 | 2 | 8 | 10 | 6.7 | 5 | 0 | 1 | 0 | 0 | 8 | 8.3 |
| at Illinois | 12/02/2021 | * | 16:31 | 1-5 | .200 | 0-1 | .000 | 0-0 | .000 | 2 | 1 | 3 | 6.1 | 4 | 2 | 0 | 1 | 1 | 2 | 7.4 |
| Charleston So. | 12/05/2021 | * | 15:00 | 7-10 | .700 | 1-2 | .500 | 0-0 | .000 | 2 | 2 | 4 | 5.9 | 0 | 0 | 2 | 2 | 1 | 15 | 8.4 |
| at Florida | 12/12/2021 | * | 10:18 | 0-1 | .000 | 0-0 | .000 | 0-0 | .000 | 2 | 3 | 5 | 5.8 | 5 | 0 | 6 | 0 | 0 | 0 | 7.4 |
| Houston | 12/16/2021 | * | 16:47 | 0-5 | .000 | 0-2 | .000 | 0-0 | .000 | 1 | 5 | 6 | 5.8 | 4 | 2 | 2 | 1 | 2 | 0 | 6.7 |
| Virginia Tech | 12/19/2021 | | 18:19 | 2-7 | .286 | 1-3 | .333 | 0-0 | .000 | 0 | 2 | 2 | 5.5 | 3 | 1 | 1 | 0 | 1 | 5 | 6.5 |
| at Wake Forest | 12/30/2021 | * | 15:05 | 0-1 | .000 | 0-0 | .000 | 0-0 | .000 | 1 | 3 | 4 | 5.3 | 4 | 3 | 2 | 2 | 0 | 0 | 6.0 |
| Wake Forest | 01/09/2022 | * | 16:40 | 5-9 | .556 | 0-0 | .000 | 2-2 | 1.000 | 0 | 3 | 3 | 5.2 | 1 | 0 | 1 | 2 | 0 | 12 | 6.5 |
| at Georgia Tech | 01/13/2022 | * | 17:32 | 1-3 | .333 | 0-0 | .000 | 0-0 | .000 | 1 | 5 | 6 | 5.2 | 3 | 0 | 1 | 0 | 0 | 2 | 6.1 |
| at Clemson | 01/18/2022 | * | 24:30 | 2-2 | 1.000 | 0-0 | .000 | 3-4 | .750 | 4 | 2 | 6 | 5.3 | 2 | 2 | 3 | 0 | 1 | 7 | 6.2 |
| Miami (FL) | 01/20/2022 | * | 14:38 | 0-4 | .000 | 0-0 | .000 | 0-0 | .000 | 1 | 3 | 4 | 5.2 | 3 | 0 | 3 | 1 | 0 | 0 | 5.8 |
| Clemson | 01/23/2022 | * | 10:29 | 0-1 | .000 | 0-0 | .000 | 2-2 | 1.000 | 1 | 0 | 1 | 4.9 | 1 | 0 | 1 | 0 | 1 | 2 | 5.6 |
| at Louisville | 01/27/2022 | | 10:17 | 1-2 | .500 | 0-0 | .000 | 0-0 | .000 | 1 | 1 | 2 | 4.8 | 5 | 0 | 2 | 0 | 0 | 2 | 5.4 |
| Virginia | 01/30/2022 | * | 24:16 | 2-6 | .333 | 0-0 | .000 | 4-4 | 1.000 | 3 | 5 | 8 | 4.9 | 2 | 3 | 2 | 1 | 2 | 8 | 5.5 |
| at NC State | 02/03/2022 | * | 22:11 | 0-3 | .000 | 0-0 | .000 | 0-0 | .000 | 2 | 2 | 4 | 4.9 | 2 | 1 | 2 | 0 | 2 | 0 | 5.3 |
| Notre Dame | 02/06/2022 | * | 26:41 | 7-9 | .778 | 0-0 | .000 | 0-0 | .000 | 1 | 7 | 8 | 5.0 | 4 | 0 | 1 | 1 | 1 | 14 | 5.7 |
| at Duke | 02/10/2022 | * | 28:22 | 2-3 | .667 | 0-0 | .000 | 1-2 | .500 | 2 | 6 | 8 | 5.2 | 2 | 2 | 4 | 1 | 1 | 5 | 5.6 |
| Totals | | 20 | 431:40 | 50-113 | .442 | 2-13 | .154 | 22-27 | .815 | 37 | 77 | 114 | 5.2 | 64 | 22 | 51 | 20 | 17 | 124 | 5.6 |

| ۲ | layer A | werages | | | | | | | | | | |
|---|-----------------|------------------|-----------------|--------|------------|--------|-------------------|------------------|--------------------|--------------------------|-----------------|-----------------|
| | Games Played | Minutes/ game | Points/ game | FG Pct | 3FG Pct | FT Pct | Rebounds/ game | Assists/ game | Turnovers/ game | Assist/Turnover ratio | Steals/ game | Blocks/ game |
| | 22 | 19.6 | 5.6 | 44.2 | 15.4 | 81.5 | 5.2 | 1.0 | 2.3 | 0.4 | 0.8 | 0.9 |

AWARDS AND HONORS

- 2021 ACC Academic Team.
- 2020-21 ACC Academic Honor Roll.
- 2019-20 ACC Academic Honor Roll.
- 2019 All-ACC Freshmen Team.
- ACC Rookie of the Week (Nov. 12, 2018).
- 2019 Wyckoff Rookie of the Year.
- 2018-19 ACC Academic Honor Roll.

SENIOR SEASON (2021-22):

- ${\boldsymbol \cdot}$ Had nine points, eight rebounds and three blocks vs. UNF.
- Led the Seminoles with 15 points and seven rebounds vs. Jacksonville.
- Totaled fifth career double-double with 10 points and 10 rebounds vs. Grambling State.
- Had eight points and 10 rebounds vs. Purdue at the St. Pete Showcase.
- Recorded 15 points and two blocks vs. Charleston Southern.
- Picked up 12 points in an 87-46 win over Wake Forest at home.
- Pulled down six rebounds at No. 15 Georgia Tech.
- Added seven points and six rebounds at Clemson.
- Contributed with eight points and eight boards along with three assists vs. Virginia.
- Big game with 14 points and eight rebounds in win over No. 20 Notre Dame.
- Led FSU with eight rebounds in a 59-56 win at Duke.

THIS PAST SEASON (2020-21):

• Averaged 8.2 points (fourth-most on team) along with 5.6 rebounds in 21.6 minutes played in 2020-21.

• Shot 53.2 percent (67-of-126) from the floor and added a team-best 25 blocked shots in FSU's shortened 19-game season.

 \bullet Posted a double-double in the season-opener vs. Florida bringing down 11 rebounds and scoring 14 points.

• Tied the program record for most blocks in a game vs. Virginia with nine blocks and lead the team with 14 points on 6-8 shooting, along with bringing down five rebounds and two assists.

Added seven points and seven rebounds vs. Pitt.

• Finished with eight points, five boards and two blocks at Virginia Tech.

Played a well-rounded game at Louisville with six points, five rebounds, three assists, and three steals.

• Recorded nine points and three rebounds at GT.

- Scored 14 points on 7-9 shooting, five rebounds, and four blocks at Wake Forest.
- Put up six points, seven rebounds, and two steals vs. Syracuse.
- Scored 12 points and had six rebounds vs. Miami.
- Recorded nine points and seven rebounds vs. Louisville.
- Had 11 points, nine rebounds, and three assists vs. Wake Forest.

PERSONAL:

• Born: December 7, 1999.

• Parents: Chris and Dana Myers.

• Major: Interdisciplinary Social Sciences.

• Who is your favorite super-hero?: Black Widow.

• Favorite place to visit in Tallahassee: Fun Spot.

 ${\scriptstyle \bullet}$ Why did you choose your jersey number ?: I have had the same number since middle school.

• Who is a professional athlete that inspires you?: Liz Cambage.

• My go-to breakfast: Gritz, eggs, and chicken sausage.

• My dream job: TV show host.

• The best game show I've ever watched: Family Feud.

• If you started your own podcast, what type of conversations would you spend time on?: Relationships.

| | | | Field G | oals | 3-Poir | nt | F-Thro | ws | | Rebo | unds | | | | | | | Sco | ring |
|------------|----------|-----------|---------|------|----------|------|---------|------|-----|------|------|-----|--------|----|-----|-----|-----|-----|------|
| SEASON TE | AM GP-GS | MIN/AVG | FG-FGA | FG% | 3FG-3FGA | 3FG% | FT-FTA | FT% | OFF | DEF | тот | AVG | PF-FO | Α | то | BLK | STL | PTS | AVG |
| 2018-19 FS | U 32-31 | 768/24.0 | 106-224 | .473 | 2-12 | .167 | 73-93 | .785 | 73 | 115 | 188 | 5.9 | 110-5 | 18 | 79 | 54 | 36 | 287 | 9.0 |
| 2019-20 FS | U 32-29 | 611/19.1 | 66-127 | .520 | 0-1 | .000 | 49-75 | .653 | 44 | 108 | 152 | 4.8 | 89-2 | 25 | 63 | 27 | 14 | 181 | 5.7 |
| 2020-21 FS | U 19-19 | 410/21.6 | 67-126 | .532 | 0-0 | .000 | 22-33 | .667 | 38 | 68 | 106 | 5.6 | 70-7 | 17 | 28 | 25 | 16 | 156 | 8.2 |
| 2021-22 FS | U 22-20 | 432/19.6 | 50-113 | .442 | 2-13 | .154 | 22-27 | .815 | 37 | 77 | 114 | 5.2 | 64-3 | 22 | 51 | 20 | 17 | 124 | 5.6 |
| TOTAL | 105-99 | 2221/21.2 | 289-590 | .490 | 4-26 | .154 | 166-228 | .728 | 192 | 368 | 560 | 5.3 | 333-17 | 82 | 221 | 126 | 83 | 748 | 7.1 |



#33 IZABELA NICOLETTI

G I 5-10 I R-Jr. Americana, Sao Paulo, Brazil Neuse Christian Academy

CAREER HIGHS

| Statistic | Value | |
|--------------|-------|--------------------------------------------------|
| Points | 6 | vs Virginia 12/13/20 |
| Rebounds | 3 | vs Grambling 11/21/21 |
| Assists | 4 | vs Pittsburgh 12/20/20, at Clemson 12/17/20 |
| Steals | 2 | vs Virginia 12/13/20, vs Charleston So. 12/05/21 |
| Blocks | 1 | vs Florida 12/01/20, vs Virginia 12/13/20 |
| FG Made | 2 | vs Virginia 12/13/20 |
| FG Attempts | 6 | at Clemson 12/17/20 |
| 3FG Made | 2 | vs Virginia 12/13/20 |
| 3FG Attempts | 4 | vs Virginia 12/13/20, at Clemson 12/17/20 |
| FT Made | 1 | at Clemson 12/17/20 |
| FT Attempts | 2 | at Clemson 12/17/20 |

2021-22 GAME BY GAME

| | | | | Tot | al | 3-Point | ers | Free th | rows | I | Rebo | unds | 5 | | | | | | | |
|----------------|------------|----|-------|--------|-------|----------|-------|---------|------|-----|------|------|-----|----|---|----|-----|-----|-----|-----|
| Opponent | Date | GS | MIN | FG-FGA | PCT | 3FG-3FGA | PCT | FT-FTA | РСТ | OFF | DEF | тот | AVG | PF | A | то | BLK | STL | PTS | AVG |
| North Florida | 11/09/2021 | | 05:08 | 0-0 | .000 | 0-0 | .000 | 0-0 | .000 | 0 | 0 | 0 | 0.0 | 0 | 0 | 0 | 0 | 0 | 0 | 0.0 |
| Milwaukee | 11/14/2021 | | 08:46 | 1-1 | 1.000 | 0-0 | .000 | 0-0 | .000 | 0 | 0 | 0 | 0.0 | 1 | 0 | 0 | 0 | 0 | 2 | 1.0 |
| Jacksonville | 11/18/2021 | | 04:51 | 0-0 | .000 | 0-0 | .000 | 0-0 | .000 | 0 | 0 | 0 | 0.0 | 0 | 1 | 1 | 0 | 0 | 0 | 0.7 |
| Grambling | 11/21/2021 | | 11:37 | 0-0 | .000 | 0-0 | .000 | 0-0 | .000 | 0 | 3 | 3 | 0.8 | 1 | 1 | 3 | 0 | 0 | 0 | 0.5 |
| Charleston So. | 12/05/2021 | | 12:58 | 1-4 | .250 | 0-3 | .000 | 0-0 | .000 | 0 | 1 | 1 | 0.8 | 1 | 1 | 0 | 0 | 2 | 2 | 0.8 |
| at Florida | 12/12/2021 | | 07:41 | 1-2 | .500 | 1-2 | .500 | 0-0 | .000 | 0 | 0 | 0 | 0.7 | 0 | 1 | 0 | 0 | 1 | 3 | 1.2 |
| Wake Forest | 01/09/2022 | | 07:02 | 1-2 | .500 | 1-1 | 1.000 | 0-0 | .000 | 0 | 1 | 1 | 0.7 | 2 | 0 | 1 | 0 | 0 | 3 | 1.4 |
| Virginia | 01/30/2022 | | 03:13 | 0-0 | .000 | 0-0 | .000 | 0-0 | .000 | 0 | 1 | 1 | 0.8 | 1 | 0 | 1 | 0 | 0 | 0 | 1.3 |
| at NC State | 02/03/2022 | | 02:00 | 0-1 | .000 | 0-1 | .000 | 0-0 | .000 | 0 | 0 | 0 | 0.7 | 0 | 0 | 0 | 0 | 0 | 0 | 1.1 |
| Totals | | 0 | 63:16 | 4-10 | .400 | 2-7 | .286 | 0-0 | .000 | 0 | 6 | 6 | 0.7 | 6 | 4 | 6 | 0 | 3 | 10 | 1.1 |

Player Averages

| Played | game | game | FG Pct | Pct | Pct | game | Assists/ game | Turnovers/ game | Assist/Turnover ratio | Steals/ game | Blocks/ game |
|--------|------|------|--------|------|-----|------|------------------|--------------------|--------------------------|-----------------|-----------------|
| 9 | 7.0 | 1.1 | 40.0 | 28.6 | 0.0 | 0.7 | 0.4 | 0.7 | 0.7 | 0.3 | 0.0 |

AWARDS AND HONORS

- 2020-21 ACC Academic Honor Roll.
- 2019-20 ACC Academic Honor Roll.
- 2018-19 ACC Academic Honor Roll.

THIS PAST SEASON (2020-21):

- Had a comeback season after missing the first two years due to injury, playing in 10 games.
- Saw action vs. Virginia, recording six points in 12 minutes.
- Made FSU debut vs. Florida on Dec. 1, 2020.

PERSONAL:

- Born on: Aug. 9, 1999
- Parents: Mariza Nicoletti and Walter Costa Leite.
- Major: Sports Management.
- How would you describe your fashion style?: Fire.
- What is your favorite pair of sneakers you own?: Air Force 1 Shadow.
- What is your pre-game hype song?: Remember The Name.
- Who is your role model? Why?: My mother and sister. I grew up watching them and following in their footsteps
 Who is your favorite super-hero?: Spider Man.
- Favorite place to visit in Tallahassee: Tom Brown Park.
- Why did you choose your jersey number?: I was always No. 6 internationally. I chose 33 because 3+3=6
- Who is a professional athlete that inspires you?: Diana Taurasi.
- My go-to breakfast: Scrambled eggs with bacon and pancakes.
- My dream job: Anything related to sports and kids.
- If you started your own podcast, what type of conversations would you spend time on?: On differences between Brazil and the United States.
- My favorite Coach Sue moment: The first practice of this year after not having her for the past season.

| | | | | Field G | ioals | 3-Poir | nt | F-Thr | ows | | Rebo | unds | 5 | | | | | | Sco | ring |
|---------|------|-------|----------|---------|-------|----------|------|--------|------|-----|------|------|-----|-------|----|----|-----|-----|-----|------|
| SEASON | TEAM | GP-GS | MIN/AVG | FG-FGA | FG% | 3FG-3FGA | 3FG% | FT-FTA | FT% | OFF | DEF | тот | AVG | PF-FO | Α | то | BLK | STL | PTS | AVG |
| 2020-21 | FSU | 10-0 | 118/11.8 | 3-20 | .150 | 3-16 | .188 | 1-2 | .500 | 0 | 10 | 10 | 1.0 | 6-0 | 10 | 11 | 2 | 4 | 10 | 1.0 |
| 2021-22 | FSU | 9-0 | 63/7.0 | 4-10 | .400 | 2-7 | .286 | 0-0 | .000 | 0 | 6 | 6 | 0.7 | 6-0 | 4 | 6 | 0 | 3 | 10 | 1.1 |
| тоти | ۹L | 19-0 | 182/9.6 | 7-30 | .233 | 5-23 | .217 | 1-2 | .500 | 0 | 16 | 16 | 0.8 | 12-0 | 14 | 17 | 2 | 7 | 20 | 1.1 |



#2 SAMMIE PUISIS

G I 6-1 I Jr. Mason, Ohio William Mason High

CAREER HIGHS

| Statistic | Value | |
|--------------|-------|---------------------------------------------------------------------|
| Points | 18 | vs Clemson 01/21/21 |
| Rebounds | 9 | vs Virginia 12/13/20, at North Carolina 02/04/21 |
| Assists | 4 | at UIC 11/23/19 |
| Steals | 4 | at Miami (FL) 01/05/20 |
| Blocks | 1 | 4 times |
| FG Made | 6 | at Clemson 12/08/19, vs Clemson 01/21/21, vs BYU 11/25/21 |
| FG Attempts | 14 | vs Clemson 01/21/21 |
| 3FG Made | 5 | at Clemson 12/08/19, at Virginia Tech 12/31/20, vs Clemson 01/21/21 |
| 3FG Attempts | 12 | vs Clemson 01/21/21 |
| FT Made | 5 | vs Virginia Tech 12/19/21 |
| FT Attempts | 5 | vs Virginia Tech 12/19/21 |

2021-22 GAME BY GAME

| | | | | Tota | al | 3-Pointe | ers | Free t | nrows | 1 | Rebo | und | 5 | | | | | | | |
|-----------------|------------|----|--------|--------|------|----------|------|--------|-------|-----|------|-----|-----|----|----|----|-----|-----|-----|-----|
| Opponent | Date | GS | MIN | FG-FGA | PCT | 3FG-3FGA | РСТ | FT-FTA | PCT | OFF | DEF | тот | AVG | PF | Α | то | BLK | STL | PTS | AVC |
| North Florida | 11/09/2021 | | 21:23 | 2-7 | .286 | 2-7 | .286 | 0-0 | .000 | 0 | 0 | 0 | 0.0 | 1 | 0 | 1 | 0 | 0 | 6 | 6.0 |
| Milwaukee | 11/14/2021 | | 19:56 | 1-3 | .333 | 1-2 | .500 | 0-0 | .000 | 0 | 2 | 2 | 1.0 | 1 | 1 | 6 | 0 | 0 | 3 | 4.5 |
| Jacksonville | 11/18/2021 | * | 27:46 | 0-6 | .000 | 0-6 | .000 | 1-2 | .500 | 0 | 1 | 1 | 1.0 | 0 | 0 | 0 | 1 | 0 | 1 | 3.3 |
| Grambling | 11/21/2021 | * | 27:33 | 1-4 | .250 | 1-4 | .250 | 0-0 | .000 | 1 | 3 | 4 | 1.8 | 0 | 2 | 1 | 0 | 0 | 3 | 3.3 |
| vs BYU | 11/25/2021 | * | 27:35 | 6-11 | .545 | 4-8 | .500 | 0-0 | .000 | 1 | 3 | 4 | 2.2 | 2 | 0 | 1 | 0 | 0 | 16 | 5.8 |
| vs Purdue | 11/27/2021 | * | 23:47 | 2-5 | .400 | 1-2 | .500 | 0-0 | .000 | 0 | 2 | 2 | 2.2 | 2 | 0 | 3 | 0 | 0 | 5 | 5.7 |
| at Illinois | 12/02/2021 | | 22:53 | 2-7 | .286 | 1-5 | .200 | 0-1 | .000 | 0 | 0 | 0 | 1.9 | 2 | 0 | 1 | 0 | 0 | 5 | 5.6 |
| Charleston So. | 12/05/2021 | | 15:23 | 3-6 | .500 | 3-6 | .500 | 0-0 | .000 | 0 | 3 | 3 | 2.0 | 1 | 2 | 2 | 0 | 1 | 9 | 6.0 |
| at Florida | 12/12/2021 | | 11:41 | 0-0 | .000 | 0-0 | .000 | 0-0 | .000 | 0 | 1 | 1 | 1.9 | 0 | 1 | 0 | 0 | 0 | 0 | 5.3 |
| Houston | 12/16/2021 | | 22:33 | 2-7 | .286 | 1-5 | .200 | 0-0 | .000 | 1 | 1 | 2 | 1.9 | 0 | 1 | 0 | 1 | 0 | 5 | 5.3 |
| Virginia Tech | 12/19/2021 | | 17:24 | 2-5 | .400 | 1-3 | .333 | 5-5 | 1.000 | 1 | 2 | 3 | 2.0 | 0 | 0 | 0 | 0 | 0 | 10 | 5.7 |
| at Wake Forest | 12/30/2021 | | 27:14 | 1-6 | .167 | 1-5 | .200 | 0-0 | .000 | 0 | 2 | 2 | 2.0 | 1 | 0 | 2 | 0 | 0 | 3 | 5.5 |
| Wake Forest | 01/09/2022 | * | 21:38 | 3-6 | .500 | 3-4 | .750 | 0-0 | .000 | 1 | 1 | 2 | 2.0 | 2 | 2 | 1 | 0 | 1 | 9 | 5.8 |
| at Georgia Tech | 01/13/2022 | * | 23:16 | 2-5 | .400 | 2-3 | .667 | 2-2 | 1.000 | 0 | 1 | 1 | 1.9 | 3 | 0 | 1 | 0 | 0 | 8 | 5.9 |
| at Clemson | 01/18/2022 | * | 13:55 | 3-5 | .600 | 2-4 | .500 | 0-0 | .000 | 0 | 2 | 2 | 1.9 | 0 | 2 | 2 | 0 | 1 | 8 | 6.1 |
| Miami (FL) | 01/20/2022 | | 14:49 | 2-5 | .400 | 1-4 | .250 | 1-1 | 1.000 | 0 | 0 | 0 | 1.8 | 0 | 0 | 1 | 0 | 0 | 6 | 6.1 |
| Clemson | 01/23/2022 | * | 30:53 | 3-11 | .273 | 2-6 | .333 | 0-0 | .000 | 0 | 1 | 1 | 1.8 | 2 | 3 | 0 | 0 | 1 | 8 | 6.2 |
| at Louisville | 01/27/2022 | * | 29:30 | 4-8 | .500 | 2-4 | .500 | 0-0 | .000 | 1 | 2 | 3 | 1.8 | 0 | 1 | 3 | 0 | 0 | 10 | 6.4 |
| Virginia | 01/30/2022 | * | 21:55 | 1-3 | .333 | 1-3 | .333 | 0-0 | .000 | 0 | 2 | 2 | 1.8 | 0 | 2 | 1 | 0 | 0 | 3 | 6.2 |
| at NC State | 02/03/2022 | * | 23:54 | 2-4 | .500 | 2-4 | .500 | 0-0 | .000 | 0 | 2 | 2 | 1.9 | 0 | 0 | 1 | 0 | 0 | 6 | 6.2 |
| Notre Dame | 02/06/2022 | * | 31:29 | 1-2 | .500 | 1-2 | .500 | 2-2 | 1.000 | 0 | 3 | 3 | 1.9 | 0 | 2 | 3 | 0 | 1 | 5 | 6.1 |
| at Duke | 02/10/2022 | * | 30:35 | 3-5 | .600 | 1-2 | .500 | 0-0 | .000 | 1 | 3 | 4 | 2.0 | 2 | 1 | 1 | 0 | 1 | 7 | 6.2 |
| Totals | | 13 | 507:01 | 46-121 | .380 | 33-89 | .371 | 11-13 | .846 | 7 | 37 | 44 | 2.0 | 19 | 20 | 31 | 2 | 6 | 136 | 6.2 |

| Player A | verages | | | | | | | | | | |
|-----------------|------------------|-----------------|--------|------------|--------|-------------------|------------------|--------------------|--------------------------|-----------------|-----------------|
| Games Played | Minutes/ game | Points/ game | FG Pct | 3FG Pct | FT Pct | Rebounds/ game | Assists/ game | Turnovers/ game | Assist/Turnover ratio | Steals/ game | Blocks/ game |
| 22 | 23.0 | 6.2 | 38.0 | 37.1 | 84.6 | 2.0 | 0.9 | 1.4 | 0.6 | 0.3 | 0.1 |

AWARDS AND HONORS

- 2021 All-ACC Academic Team.
- 2020-21 ACC Academic Honor Roll.
- 2019-20 ACC Academic Honor Roll.

JUNIOR SEASON (2021-22):

- Recorded six points on two 3-point field goals vs. UNF.
- Delivered team-high 16 points vs. BYU at the St. Pete Showcase.
- Drilled three 3-point field goals vs. Charleston Southern.
- Tallied 10 points in 17:24 vs. Virginia Tech in ACC opener.
- Became the 16th Seminole to record 100 3s vs. Wake Forest at home.
- Added eight points in 23 minutes in start at No. 15 Georgia Tech.
- Recorded eight points with two 3-point field goals at Clemson.
- Tallied eight points and three assists vs. Clemson at home.
- Had 10 points and three rebounds at No. 5 Louisville.
- Recorded seven points and four rebounds in a 59-56 win at Duke.

THIS PAST SEASON (2020-21):

• Led the Seminoles in 3-point field goals made for the second straight year, averaging 1.7 makes per game.

 Became just the eighth Seminole to lead FSU in 3-point field goals made in consecutive seasons (record is three straight by Christy Derlak and Wendy Hampton).

• Second on FSU averaging 31 minutes, 26 seconds per game.

• Joined teammates Morgan Jones and Bianca Jackson in starting all 19 games in 2020-21.

• Embraced a new role where she defended more in the post, finishing third on FSU with 4.5 rebounds per game.

 \cdot Averaged 6.9 points, $\dot{4.5}$ rebounds and shot 29.2 percent (33-of-113) from beyond the arc.

 Recorded four double-figure games, topping out with 18 points in a 20T home win over Clemson.

Had a pair of nine-rebound performances vs. Virginia and at North Carolina.
 Averaged 1.0 steals per game.

• Brought down eight rebounds vs. Florida in 27 minutes.

• Strong defensive performance vs. Virginia, bringing down a career-high nine rebounds and scored four points in 29 minutes.

• Drilled five 3-point field goals and had 15 points at Virginia Tech.

 \bullet Tied career high with five 3-point field goals vs. Clemson, scoring 18 points in 50 minutes.

- Scored eight points and brought down a team-high five rebounds at GT.
- Recorded eight points and had nine rebounds at North Carolina.
- Put up six points and five rebounds vs. Syracuse.

• Scored 12 points, along with three rebounds, three assists, and three steals vs. Miami.

• Recorded six points, four rebounds, and a steal vs. Syracuse in the ACC Tournament Quarterfinals.

PERSONAL:

• Born on: Sept. 6, 2000.

- Parents: Kelly and Edward Puisis.
- Major: Business Finance.
- How would you describe your fashion style?: Athletic.
- What is your favorite pair of sneakers you own?: Nike Dunks.
- Who is your role model? Why?: My brother Eddie because of his work ethic and heart.
- Who is your favorite super-hero?: Wonder Woman.
- Favorite place to visit in Tallahassee: Kiku Sushi.
- Why did you choose your jersey number?: Valencia took my number.
- Who is a professional athlete that inspires you?: Allie Quigley.
- My go-to breakfast: Bacon and eggs.
- The best game show I've ever watched is: The Challenge.
- My favorite Coach Sue moment: Is when we see her game day outfit.

| - | - | | | | | | | | | | | | | | | | | - | - | |
|---------|--------|-------|-----------|---------|------|----------|------|--------|------|-----|------|------|-----|-------|----|----|-----|-----|-----|------|
| | | | | Field G | oals | 3-Poir | nt | F-Thr | ows | | Rebo | unds | | | | | | | Sco | ring |
| SEASON | Ι ΤΕΑΜ | GP-GS | MIN/AVG | FG-FGA | FG% | 3FG-3FGA | 3FG% | FT-FTA | FT% | OFF | DEF | тот | AVG | PF-FO | Α | то | BLK | STL | PTS | AVG |
| 2019-20 | FSU | 31-0 | 646/20.8 | 56-148 | .378 | 49-123 | .398 | 9-13 | .692 | 29 | 41 | 70 | 2.3 | 26-0 | 25 | 16 | 0 | 18 | 170 | 5.5 |
| 2020-21 | FSU | 19-19 | 597/31.4 | 47-146 | .322 | 33-113 | .292 | 5-9 | .556 | 24 | 61 | 85 | 4.5 | 29-0 | 18 | 24 | 2 | 19 | 132 | 6.9 |
| 2021-22 | FSU | 22-13 | 507/23.0 | 46-121 | .380 | 33-89 | .371 | 11-13 | .846 | 7 | 37 | 44 | 2.0 | 19-0 | 20 | 31 | 2 | 6 | 136 | 6.2 |
| тот | AL | 72-32 | 1750/24.3 | 149-415 | .359 | 115-325 | .354 | 25-35 | .714 | 60 | 139 | 199 | 2.8 | 74-0 | 63 | 71 | 4 | 43 | 438 | 6.1 |



#21 MAKAYLA TIMPSON

F I 6-2 I Fr. Edison, Ga. Early County HS

CAREER HIGHS

| Statistic | Value | |
|--------------|-------|--------------------------------------------------------------------------|
| Points | 13 | vs Wake Forest 01/09/22 |
| Rebounds | 9 | at Illinois 12/02/21 |
| Assists | 4 | vs Charleston So. 12/05/21 |
| Steals | 3 | at Clemson 01/18/22 |
| Blocks | 3 | vs Milwaukee 11/14/21, vs Jacksonville 11/18/21, vs Wake Forest 01/09/22 |
| FG Made | 6 | 4 times |
| FG Attempts | 11 | at Georgia Tech 01/13/22 |
| 3FG Attempts | 1 | at Illinois 12/02/21 |
| FT Made | 5 | at Wake Forest 12/30/21, vs Wake Forest 01/09/22 |
| FT Attempts | 8 | at Clemson 01/18/22 |

2021-22 GAME BY GAME

| | | | | Tot | al | 3-Pointe | ers | Free th | nrows | 1 | Rebo | und | 5 | | | | | | | |
|-----------------|------------|----|--------|--------|-------|----------|------|---------|-------|-----|------|-----|-----|----|----|----|-----|-----|-----|------|
| Opponent | Date | GS | MIN | FG-FGA | PCT | 3FG-3FGA | РСТ | FT-FTA | PCT | OFF | DEF | тот | AVG | PF | Α | то | BLK | STL | PTS | AVG |
| North Florida | 11/09/2021 | | 18:39 | 4-5 | .800 | 0-0 | .000 | 2-3 | .667 | 1 | 0 | 1 | 1.0 | 1 | 0 | 2 | 1 | 1 | 10 | 10.0 |
| Milwaukee | 11/14/2021 | | 22:04 | 6-10 | .600 | 0-0 | .000 | 0-0 | .000 | 1 | 4 | 5 | 3.0 | 1 | 0 | 2 | 3 | 0 | 12 | 11.0 |
| Jacksonville | 11/18/2021 | | 26:31 | 6-9 | .667 | 0-0 | .000 | 0-0 | .000 | 3 | 5 | 8 | 4.7 | 1 | 1 | 2 | 3 | 0 | 12 | 11.3 |
| Grambling | 11/21/2021 | | 21:39 | 2-4 | .500 | 0-0 | .000 | 2-2 | 1.000 | 4 | 1 | 5 | 4.8 | 1 | 3 | 1 | 1 | 2 | 6 | 10.0 |
| vs BYU | 11/25/2021 | | 19:21 | 1-4 | .250 | 0-0 | .000 | 0-0 | .000 | 3 | 3 | 6 | 5.0 | 3 | 0 | 1 | 1 | 0 | 2 | 8.4 |
| vs Purdue | 11/27/2021 | | 16:05 | 2-3 | .667 | 0-0 | .000 | 0-1 | .000 | 0 | 2 | 2 | 4.5 | 1 | 1 | 0 | 1 | 1 | 4 | 7.7 |
| at Illinois | 12/02/2021 | | 30:20 | 5-9 | .556 | 0-1 | .000 | 2-3 | .667 | 7 | 2 | 9 | 5.1 | 1 | 1 | 3 | 0 | 2 | 12 | 8.3 |
| Charleston So. | 12/05/2021 | | 17:36 | 0-1 | .000 | 0-0 | .000 | 3-6 | .500 | 4 | 1 | 5 | 5.1 | 1 | 4 | 1 | 2 | 1 | 3 | 7.6 |
| at Florida | 12/12/2021 | | 22:03 | 3-3 | 1.000 | 0-0 | .000 | 1-4 | .250 | 3 | 1 | 4 | 5.0 | 3 | 2 | 4 | 2 | 0 | 7 | 7.6 |
| Houston | 12/16/2021 | | 28:55 | 6-7 | .857 | 0-0 | .000 | 0-4 | .000 | 2 | 1 | 3 | 4.8 | 2 | 1 | 0 | 1 | 0 | 12 | 8.0 |
| Virginia Tech | 12/19/2021 | * | 29:49 | 3-6 | .500 | 0-0 | .000 | 0-2 | .000 | 1 | 1 | 2 | 4.5 | 1 | 3 | 1 | 2 | 0 | 6 | 7.8 |
| at Wake Forest | 12/30/2021 | | 15:22 | 3-4 | .750 | 0-0 | .000 | 5-5 | 1.000 | 2 | 4 | 6 | 4.7 | 1 | 1 | 1 | 0 | 0 | 11 | 8.1 |
| Wake Forest | 01/09/2022 | | 16:53 | 4-5 | .800 | 0-0 | .000 | 5-6 | .833 | 1 | 0 | 1 | 4.4 | 1 | 1 | 0 | 3 | 0 | 13 | 8.5 |
| at Georgia Tech | 01/13/2022 | | 23:40 | 6-11 | .545 | 0-0 | .000 | 0-0 | .000 | 3 | 1 | 4 | 4.4 | 2 | 0 | 2 | 0 | 0 | 12 | 8.7 |
| at Clemson | 01/18/2022 | | 17:34 | 2-2 | 1.000 | 0-0 | .000 | 4-8 | .500 | 2 | 0 | 2 | 4.2 | 1 | 0 | 1 | 1 | 3 | 8 | 8.7 |
| Miami (FL) | 01/20/2022 | | 19:59 | 2-5 | .400 | 0-0 | .000 | 2-2 | 1.000 | 2 | 0 | 2 | 4.1 | 0 | 2 | 1 | 2 | 1 | 6 | 8.5 |
| Clemson | 01/23/2022 | | 17:16 | 5-5 | 1.000 | 0-0 | .000 | 2-2 | 1.000 | 0 | 1 | 1 | 3.9 | 0 | 1 | 0 | 1 | 1 | 12 | 8.7 |
| at Louisville | 01/27/2022 | | 14:59 | 0-2 | .000 | 0-0 | .000 | 0-0 | .000 | 1 | 4 | 5 | 3.9 | 1 | 0 | 0 | 0 | 1 | 0 | 8.2 |
| Virginia | 01/30/2022 | | 18:17 | 4-9 | .444 | 0-0 | .000 | 1-2 | .500 | 5 | 0 | 5 | 4.0 | 1 | 0 | 3 | 0 | 0 | 9 | 8.3 |
| at NC State | 02/03/2022 | | 23:31 | 2-5 | .400 | 0-0 | .000 | 1-2 | .500 | 3 | 1 | 4 | 4.0 | 3 | 0 | 2 | 1 | 1 | 5 | 8.1 |
| Notre Dame | 02/06/2022 | | 09:43 | 1-1 | 1.000 | 0-0 | .000 | 0-0 | .000 | 0 | 3 | 3 | 4.0 | 2 | 0 | 0 | 0 | 0 | 2 | 7.8 |
| at Duke | 02/10/2022 | | 10:54 | 4-6 | .667 | 0-0 | .000 | 0-0 | .000 | 2 | 3 | 5 | 4.0 | 0 | 1 | 1 | 1 | 0 | 8 | 7.8 |
| Totals | | 1 | 441:10 | 71-116 | .612 | 0-1 | .000 | 30-52 | .577 | 50 | 38 | 88 | 4.0 | 28 | 22 | 28 | 26 | 14 | 172 | 7.8 |

| | | Games Played | Minutes/ game | Points/ game | FG Pct | 3FG Pct | FT Pct | Rebounds/ game | Assists/ game | Turnovers/ game | Assist/Turnover ratio | Steals/ game | Blocks/ game |
|--|--|-----------------|------------------|-----------------|--------|------------|--------|-------------------|------------------|--------------------|--------------------------|-----------------|-----------------|
|--|--|-----------------|------------------|-----------------|--------|------------|--------|-------------------|------------------|--------------------|--------------------------|-----------------|-----------------|

AWARDS AND HONORS

FRESHMAN SEASON (2021-22):

- Recorded 10 points in just under 19 minutes in debut vs. UNF.
- Had 12 points and five rebounds against Milwaukee in 22:04.

• First Seminole freshman since Valencia Myers in 2018-19 to start her career with three straight double-figure games, scoring 12 points with eight rebounds vs. Jacksonville.

- Scored 12 points and had nine rebounds at Illinois.
- Tallied seven points and four rebounds at Florida.
- Gave FSU a spark vs. Houston with 12 points off the bench.
- Had three assists in ACC opener vs. Virginia Tech.
- Recorded 11 points and six rebounds in 15 minutes at Wake Forest.
- Had 13 points in 16:53 minutes played vs. Wake Forest at home.
- Delivered 12 points on 6-of-11 shooting at No. 15 Georgia Tech.
- Totaled eight points with three steals at Clemson.
- Dropped 12 points in 17:16 in home win vs. Clemson.
- Added nine points along with five boards vs. Virginia.
- Totaled eight points and five rebounds in 10:54 at Duke.

BEFORE FLORIDA STATE:

 Rated 48th overall by ESPNW Hoopgurlz and is a Top 11 forward in the class.

• Known as a productive player in the interior, showcasing a soft touch with her jumper and a lethal face up game.

• As a junior in the 2019-20 season, Timpson averaged 22.7 points and 10.8 rebounds and shot 54 percent from the floor.

 ${\boldsymbol \cdot}$ She averaged 19.7 points as a sophomore and 19.4 points as a freshman.

• Recognized for her outstanding play by the *Atlanta Journal Constitution*, earning first-team all-state honors in 2019 and second-state all-state honors in 2018 in a state that is flooded with high school basketball talent.

PERSONAL:

- Born: September 20, 2002.
- Parents: Rena and Eric Timpson.
- Major: Mechanical Engineering.
- How would you describe your fashion style?: Comfortable.
- What is your favorite pair of sneakers you own?: Jordan 1's.
- What is your pre-game hype song?: Kidd Ink.
- Who is your role model? Why?: My parents, they have done so much
- for me on my journey as a basketball player.

• Who is your favorite super-hero?: Aqua Man.

| | | | | Field G | oals | 3-Poiı | nt | F-Thr | ows | F | Rebo | ounds | 5 | | | | | | Sco | ring |
|---------|------|-------|----------|---------|------|----------|------|--------|------|-----|------|-------|-----|-------|----|----|-----|-----|-----|------|
| SEASON | TEAM | GP-GS | MIN/AVG | FG-FGA | FG% | 3FG-3FGA | 3FG% | FT-FTA | FT% | OFF | DEF | тот | AVG | PF-FO | Α | то | BLK | STL | PTS | AVG |
| 2021-22 | FSU | 22-1 | 441/20.1 | 71-116 | .612 | 0-1 | .000 | 30-52 | .577 | 50 | 38 | 88 | 4.0 | 28-0 | 22 | 28 | 26 | 14 | 172 | 7.8 |
| тот | AL | 22-1 | 441/20.1 | 71-116 | .612 | 0-1 | .000 | 30-52 | .577 | 50 | 38 | 88 | 4.0 | 28-0 | 22 | 28 | 26 | 14 | 172 | 7.8 |



#5 MARIANA VALENZUELA

F I 6-2 I Fr. Mazatlán, Mexico Montverde Academy

CAREER HIGHS

| Statistic | Value | |
|--------------|-------|-----------------------------------------------------------------------------|
| Points | 7 | vs North Florida 11/09/21 |
| Rebounds | 9 | vs Milwaukee 11/14/21, vs Charleston So. 12/05/21 |
| Assists | 2 | vs Charleston So. 12/05/21 |
| Steals | 2 | vs Grambling 11/21/21, vs Charleston So. 12/05/21 |
| Blocks | 1 | vs Grambling 11/21/21, vs Charleston So. 12/05/21 |
| FG Made | 2 | vs North Florida 11/09/21, at Illinois 12/02/21, vs Charleston So. 12/05/21 |
| FG Attempts | 6 | vs North Florida 11/09/21 |
| 3FG Made | 1 | vs Grambling 11/21/21, at Illinois 12/02/21 |
| 3FG Attempts | 2 | vs North Florida 11/09/21 |
| FT Made | 3 | vs North Florida 11/09/21 |
| FT Attempts | 4 | vs North Florida 11/09/21 |

2021-22 GAME BY GAME

| | | | | Tot | al | 3-Point | ers | Free th | rows | F | Rebo | unds | 5 | | | | | | | |
|-----------------|------------|----|--------|--------|-------|----------|-------|---------|------|-----|------|------|-----|----|---|----|-----|-----|-----|-----|
| Opponent | Date | GS | MIN | FG-FGA | PCT | 3FG-3FGA | PCT | FT-FTA | РСТ | OFF | DEF | тот | AVG | PF | Α | то | BLK | STL | PTS | AVG |
| North Florida | 11/09/2021 | | 15:21 | 2-6 | .333 | 0-2 | .000 | 3-4 | .750 | 4 | 4 | 8 | 8.0 | 3 | 0 | 1 | 0 | 1 | 7 | 7.0 |
| Milwaukee | 11/14/2021 | | 19:17 | 0-3 | .000 | 0-0 | .000 | 1-2 | .500 | 1 | 8 | 9 | 8.5 | 3 | 1 | 2 | 0 | 0 | 1 | 4.0 |
| Jacksonville | 11/18/2021 | | 04:49 | 0-0 | .000 | 0-0 | .000 | 0-0 | .000 | 0 | 1 | 1 | 6.0 | 1 | 0 | 2 | 0 | 0 | 0 | 2.7 |
| Grambling | 11/21/2021 | | 17:51 | 1-1 | 1.000 | 1-1 | 1.000 | 0-0 | .000 | 1 | 1 | 2 | 5.0 | 0 | 1 | 0 | 1 | 2 | 3 | 2.8 |
| vs BYU | 11/25/2021 | | 16:16 | 1-2 | .500 | 0-0 | .000 | 0-0 | .000 | 0 | 4 | 4 | 4.8 | 1 | 1 | 0 | 0 | 0 | 2 | 2.6 |
| vs Purdue | 11/27/2021 | | 21:43 | 1-2 | .500 | 0-0 | .000 | 0-0 | .000 | 0 | 1 | 1 | 4.2 | 1 | 0 | 0 | 0 | 0 | 2 | 2.5 |
| at Illinois | 12/02/2021 | | 07:05 | 2-2 | 1.000 | 1-1 | 1.000 | 0-0 | .000 | 0 | 0 | 0 | 3.6 | 0 | 0 | 3 | 0 | 1 | 5 | 2.9 |
| Charleston So. | 12/05/2021 | | 17:57 | 2-3 | .667 | 0-0 | .000 | 1-2 | .500 | 4 | 5 | 9 | 4.3 | 1 | 2 | 0 | 1 | 2 | 5 | 3.1 |
| at Florida | 12/12/2021 | | 07:16 | 0-1 | .000 | 0-0 | .000 | 0-0 | .000 | 0 | 1 | 1 | 3.9 | 1 | 1 | 0 | 0 | 0 | 0 | 2.8 |
| at Wake Forest | 12/30/2021 | | 04:38 | 0-2 | .000 | 0-0 | .000 | 0-0 | .000 | 0 | 1 | 1 | 3.6 | 1 | 0 | 1 | 0 | 0 | 0 | 2.5 |
| Wake Forest | 01/09/2022 | | 10:47 | 1-1 | 1.000 | 0-0 | .000 | 0-0 | .000 | 0 | 3 | 3 | 3.5 | 1 | 0 | 0 | 0 | 0 | 2 | 2.5 |
| at Georgia Tech | 01/13/2022 | | 03:31 | 0-0 | .000 | 0-0 | .000 | 0-0 | .000 | 0 | 0 | 0 | 3.3 | 0 | 0 | 0 | 0 | 0 | 0 | 2.3 |
| at Louisville | 01/27/2022 | | 00:48 | 0-0 | .000 | 0-0 | .000 | 0-0 | .000 | 0 | 0 | 0 | 3.0 | 0 | 1 | 0 | 0 | 0 | 0 | 2.1 |
| Virginia | 01/30/2022 | | 05:18 | 0-1 | .000 | 0-1 | .000 | 0-0 | .000 | 0 | 0 | 0 | 2.8 | 3 | 1 | 0 | 0 | 0 | 0 | 1.9 |
| Totals | | 0 | 152:36 | 10-24 | .417 | 2-5 | .400 | 5-8 | .625 | 10 | 29 | 39 | 2.8 | 16 | 8 | 9 | 2 | 6 | 27 | 1.9 |

| | Player A | verages | | | | | | | | | | |
|---|-----------------|------------------|-----------------|--------|------------|--------|-------------------|------------------|--------------------|--------------------------|-----------------|-----------------|
| | Games Played | Minutes/ game | Points/ game | FG Pct | 3FG Pct | FT Pct | Rebounds/ game | Assists/ game | Turnovers/ game | Assist/Turnover ratio | Steals/ game | Blocks/ game |
| [| 14 | 10.9 | 1.9 | 41.7 | 40.0 | 62.5 | 2.8 | 0.6 | 0.6 | 0.9 | 0.4 | 0.1 |

AWARDS AND HONORS

FRESHMAN SEASON (2021-22):

• Scored seven points and had eight rebounds in FSU debut vs. UNF.

• Led the Seminoles with nine rebounds against Milwaukee.

BEFORE FLORIDA STATE:

• Rated 95th overall, and 18th-best forward, in the 2021 class by ESPN's HoopGurlz.

• Named Player of the Game six times in Montverde's 2020-2021 season.

• Represented Mexico at the 2019 FIBA U16 Americas Women's Championship where in six games she averaged 13.3 points and 15.3 rebounds, along with two 20-rebound performances.

• In all five games of the 2019 Centrobasket U17 Championship, Valenzuela averaged 14.4 points and 11.4 rebounds, recording double-doubles in each matchup.

• Participated in the NBA Academy Women's Program Latin America Camp in March 2019.

• Joined the NBA Academy Women's Program for a three-day minicamp at the NCAA Women's Final Four in 2019.

| | | | | Field G | ioals | 3-Poiı | nt | F-Thr | ows | R | lebo | unds | 6 | | | | | | Sco | oring |
|---------|------|-------|----------|---------|-------|----------|------|--------|------|-----|------|------|-----|-------|---|----|-----|-----|-----|-------|
| SEASON | TEAM | GP-GS | MIN/AVG | FG-FGA | FG% | 3FG-3FGA | 3FG% | FT-FTA | FT% | OFF | DEF | тот | AVG | PF-FO | A | то | BLK | STL | PTS | AVG |
| 2021-22 | FSU | 14-0 | 153/10.9 | 10-24 | .417 | 2-5 | .400 | 5-8 | .625 | 10 | 29 | 39 | 2.8 | 16-0 | 8 | 9 | 2 | 6 | 27 | 1.9 |
| тоти | ۹L | 14-0 | 153/10.9 | 10-24 | .417 | 2-5 | .400 | 5-8 | .625 | 10 | 29 | 39 | 2.8 | 16-0 | 8 | 9 | 2 | 6 | 27 | 1.9 |



#10 KOURTNEY WEBER

G | 5-10 | Sr. New Orleans, La. **Ursuline Academy**

CAREER HIGHS

| Statistic | Value | |
|--------------|-------|---------------------------------------------------|
| Points | 22 | at Wake Forest 01/28/21 |
| Rebounds | 6 | at Wake Forest 01/28/21, vs Georgia Tech 02/18/21 |
| Assists | 6 | at Notre Dame 02/25/21 |
| Steals | 5 | vs Syracuse 02/11/21 |
| Blocks | 2 | 5 times |
| FG Made | 8 | at Wake Forest 01/28/21 |
| FG Attempts | 16 | at Wake Forest 01/28/21 |
| 3FG Made | 4 | at Milwaukee 12/20/18 |
| 3FG Attempts | 8 | vs North Florida 11/09/18 |
| FT Made | 7 | vs Pittsburgh 12/20/20, vs Clemson 01/21/21 |
| FT Attempts | 10 | vs Clemson 01/21/21 |

2021-22 GAME BY GAME

| | | | | Tota | al | 3-Pointe | ers | Free t | hrows | 1 | Rebo | unds | 5 | | | | | | | |
|-----------------|------------|----|--------|--------|------|----------|------|--------|-------|-----|------|------|-----|----|----|----|-----|-----|-----|-----|
| Opponent | Date | GS | MIN | FG-FGA | PCT | 3FG-3FGA | РСТ | FT-FTA | PCT | OFF | DEF | тот | AVG | PF | Α | то | BLK | STL | PTS | AVG |
| North Florida | 11/09/2021 | * | 24:11 | 3-8 | .375 | 0-3 | .000 | 1-2 | .500 | 1 | 4 | 5 | 5.0 | 0 | 5 | 1 | 0 | 1 | 7 | 7.0 |
| Milwaukee | 11/14/2021 | * | 20:46 | 2-6 | .333 | 1-4 | .250 | 0-0 | .000 | 0 | 3 | 3 | 4.0 | 2 | 2 | 1 | 0 | 3 | 5 | 6.0 |
| vs BYU | 11/25/2021 | | 22:00 | 2-6 | .333 | 0-1 | .000 | 1-1 | 1.000 | 2 | 0 | 2 | 3.3 | 1 | 1 | 2 | 0 | 2 | 5 | 5.7 |
| vs Purdue | 11/27/2021 | * | 33:04 | 4-9 | .444 | 1-4 | .250 | 2-2 | 1.000 | 0 | 1 | 1 | 2.8 | 1 | 0 | 2 | 2 | 0 | 11 | 7.0 |
| at Illinois | 12/02/2021 | * | 24:10 | 1-7 | .143 | 0-5 | .000 | 1-2 | .500 | 0 | 4 | 4 | 3.0 | 1 | 1 | 2 | 0 | 0 | 3 | 6.2 |
| Charleston So. | 12/05/2021 | * | 19:18 | 1-8 | .125 | 0-5 | .000 | 2-2 | 1.000 | 2 | 3 | 5 | 3.3 | 1 | 0 | 1 | 2 | 0 | 4 | 5.8 |
| at Florida | 12/12/2021 | * | 24:26 | 1-4 | .250 | 0-2 | .000 | 0-0 | .000 | 1 | 0 | 1 | 3.0 | 0 | 0 | 0 | 0 | 0 | 2 | 5.3 |
| Houston | 12/16/2021 | * | 27:40 | 2-8 | .250 | 1-4 | .250 | 0-0 | .000 | 0 | 4 | 4 | 3.1 | 3 | 0 | 1 | 0 | 0 | 5 | 5.3 |
| Virginia Tech | 12/19/2021 | * | 27:07 | 6-10 | .600 | 2-4 | .500 | 0-1 | .000 | 0 | 1 | 1 | 2.9 | 3 | 4 | 0 | 0 | 1 | 14 | 6.2 |
| at Wake Forest | 12/30/2021 | * | 31:44 | 4-10 | .400 | 0-3 | .000 | 0-0 | .000 | 0 | 2 | 2 | 2.8 | 2 | 0 | 3 | 0 | 1 | 8 | 6.4 |
| Wake Forest | 01/09/2022 | | 19:13 | 3-6 | .500 | 1-3 | .333 | 0-0 | .000 | 0 | 1 | 1 | 2.6 | 2 | 1 | 0 | 0 | 1 | 7 | 6.5 |
| at Georgia Tech | 01/13/2022 | | 12:57 | 0-3 | .000 | 0-2 | .000 | 0-0 | .000 | 1 | 0 | 1 | 2.5 | 4 | 2 | 1 | 0 | 1 | 0 | 5.9 |
| at Clemson | 01/18/2022 | | 14:35 | 0-3 | .000 | 0-1 | .000 | 1-2 | .500 | 0 | 4 | 4 | 2.6 | 2 | 3 | 2 | 0 | 0 | 1 | 5.5 |
| Miami (FL) | 01/20/2022 | | 16:51 | 0-2 | .000 | 0-1 | .000 | 0-0 | .000 | 0 | 3 | 3 | 2.6 | 0 | 0 | 1 | 0 | 1 | 0 | 5.1 |
| at Louisville | 01/27/2022 | | 04:45 | 0-0 | .000 | 0-0 | .000 | 0-0 | .000 | 0 | 0 | 0 | 2.5 | 0 | 1 | 0 | 0 | 1 | 0 | 4.8 |
| Virginia | 01/30/2022 | | 10:17 | 0-2 | .000 | 0-0 | .000 | 2-2 | 1.000 | 0 | 0 | 0 | 2.3 | 1 | 0 | 0 | 0 | 0 | 2 | 4.6 |
| at NC State | 02/03/2022 | | 06:38 | 0-0 | .000 | 0-0 | .000 | 0-0 | .000 | 0 | 0 | 0 | 2.2 | 0 | 0 | 0 | 0 | 0 | 0 | 4.4 |
| Notre Dame | 02/06/2022 | | 00:10 | 0-0 | .000 | 0-0 | .000 | 0-0 | .000 | 0 | 0 | 0 | 2.1 | 1 | 0 | 0 | 0 | 0 | 0 | 4.1 |
| at Duke | 02/10/2022 | | 05:14 | 0-0 | .000 | 0-0 | .000 | 0-0 | .000 | 1 | 0 | 1 | 2.0 | 1 | 0 | 1 | 0 | 0 | 0 | 3.9 |
| Totals | | 9 | 345:05 | 29-92 | .315 | 6-42 | .143 | 10-14 | .714 | 8 | 30 | 38 | 2.0 | 25 | 20 | 18 | 4 | 12 | 74 | 3.9 |

Player Averages

| Games Played | Minutes/ game | Points/ game | FG Pct | 3FG Pct | FT Pct | Rebounds/ game | Assists/ game | Turnovers/ game | Assist/Turnover ratio | Steals/ game | Blocks/ game |
|-----------------|------------------|-----------------|--------|------------|--------|-------------------|------------------|--------------------|--------------------------|-----------------|-----------------|
| 19 | 18.2 | 3.9 | 31.5 | 14.3 | 71.4 | 2.0 | 1.1 | 0.9 | 1.1 | 0.6 | 0.2 |

AWARDS AND HONORS

- 2021 All-ACC Academic Team.
- 2019-20 ACC Academic Honor Roll.
- 2018-19 ACC Academic Honor Roll.

SENIOR SEASON (2021-22): • Had seven points, five rebounds and five assists vs. UNF.

• Recorded 11 points against Purdue.

• Season-high 14 points on 6-of-10 shooting in ACC opener vs. Virginia Tech.

• Added eight points at Wake Forest. • Recorded seven points in just over 19 minutes vs. Wake Forest at home.

THIS PAST SEASON (2020-21):

• Despite the hectic COVID-19 year, Weber enjoyed a career season averaging 11.8 points, 3.5 rebounds, 1.3 steals, shooting 44.3 percent from the floor and 39.7 percent from 3-point range.

 Led the Seminoles in 3-point shooting and tied with Morgan Jones for the team lead with 23 steals.

• Her 39.7 percent shooting (27-of-68) from 3-point range is the 10th best in a season in program history.

• Recorded two 20-point games at Wake Forest (22) and at Clemson (21).

 Shot 50 percent or better in 10 of FSU's 18 games played, including each of the first five games played.

•Totaled nine double figure scoring performances and had eight games with multiple 3-point field goals made.

• Averaged 32.3 minutes per game, including three where she played more than 35 minutes vs. Pittsburgh (38:07), Clemson (47:27) and Miami (36:18).

• Compared to her sophomore season, she averaged +7.1 more points, shot 6.5 percent better from the floor and improved from the free throw line by 11.8 percent.

 Scored 14 points vs. Florida in 33 minutes, along with posting four rebounds, two assists, and two steals.

• Scored 13 points and brought down three rebounds vs. Virginia in 30 minutes on 5-7 shooting.

• Scored a career-high 21 points at Clemson.

• Recorded 15 of her 19 points in the first half vs. Pitt.

• Had 14 points and four rebounds at Virginia Tech.

• Put up nine points, three rebounds, and a steal at Louisville.

· Scored nine points with five assists and drew seven fouls in 95-88 20T win over Clemson.

• Recorded nine points, four rebounds, and a steal at GT.

• Scored a career-high 22 points on 8-16 from the field and 3-5 from 3PT range at Wake Forest, along with a team-high six rebounds.

• Put up nine points and a block at Miami.

 Recorded a career-high five steals, along with eight points and four assists vs. Syracuse.

Scored a team-high 15 points on 6-10 shooting vs. Miami.

• Had a team-high six rebounds, along with seven points and a steal vs. Georgia Tech.

• Put up 14 points and five rebounds vs. Louisville.

· Scored eight points, three rebounds, and two steals vs. Syracuse in the ACC Tournament Quarterfinals.

PERSONAL:

• Born on: Feb. 16, 2000

 Parents: Kecia Charles and Derrick Weber. • Major: Commercial Entrepreneurship.

• How would you describe your fashion style?: I wear anything that I look and feel good in.

• What is your favorite pair of sneakers you own?: Off-White Dunks. • What is your pre-game hype song?: Lo Mein by Lil Uzi.

• Who is your role model? Why?: Maya Moore because she is an amazing, classy player that chose

her calling over the sport of basketball.

• Who is your favorite super-hero?: Batman.

• If your TikTok went viral, what would the video be?: Our team hitting the Griddy.

• Favorite place to visit in Tallahassee: District 850.

· Who is a professional athlete that inspires you?: Maya Moore. My go-to breakfast: Waffles or pancakes.

• My dream job: To own an athleisure wear brand.

· If you started your own podcast, what type of conversations would you spend time on?: Sports and fashion.

 My favorite Coach Sue moment: When she came into the locker room dancing after we defeated Louisville in the ACC tournament.

| | | | | Field G | oals | 3-Poi | nt | F-Thr | ows | | Rebo | ounds | | | | | | | Sco | ring |
|---------|------|--------|-----------|---------|------|----------|------|--------|-------|-----|------|-------|-----|-------|-----|-----|-----|-----|-----|------|
| SEASON | TEAM | GP-GS | MIN/AVG | FG-FGA | FG% | 3FG-3FGA | 3FG% | FT-FTA | FT% | OFF | DEF | тот | AVG | PF-FO | Α | то | BLK | STL | PTS | AVG |
| 2018-19 | FSU | 33-22 | 577/17.5 | 37-117 | .316 | 20-71 | .282 | 8-8 | 1.000 | 16 | 43 | 59 | 1.8 | 45-1 | 28 | 27 | 11 | 8 | 102 | 3.1 |
| 2019-20 | FSU | 32-7 | 607/19.0 | 54-143 | .378 | 22-59 | .373 | 19-27 | .704 | 36 | 48 | 84 | 2.6 | 51-0 | 32 | 46 | 9 | 19 | 149 | 4.7 |
| 2020-21 | FSU | 18-18 | 581/32.3 | 74-167 | .443 | 27-68 | .397 | 37-45 | .822 | 21 | 42 | 63 | 3.5 | 33-0 | 27 | 50 | 3 | 23 | 212 | 11.8 |
| 2021-22 | FSU | 19-9 | 345/18.2 | 29-92 | .315 | 6-42 | .143 | 10-14 | .714 | 8 | 30 | 38 | 2.0 | 25-0 | 20 | 18 | 4 | 12 | 74 | 3.9 |
| тот | AL | 102-56 | 2111/20.7 | 194-519 | .374 | 75-240 | .313 | 74-94 | .787 | 81 | 163 | 244 | 2.4 | 154-1 | 107 | 141 | 27 | 62 | 537 | 5.3 |

2021-22 OVERALL STATISTICS



2021-22 Florida St. Women's Basketball **Combined Team Statistics** All games

Page 1/1 as of Feb 11, 2022

| Reco | ord | | Ov | erall | Home | A | way N | eutral | Team | Perio | | 1 | 1st | | 2nd | | 3rd | | 4th | ОТ | 1 | TOT |
|------|---------------------|-------|--------|-------|----------|------|----------|--------|------------|-------|-----|------|-------|------|-----|----|-----|-----|-----|-----|------|------|
| | GAMES | | | 2-10 | 9-3 | | 3-5 | 0-2 | | | | - | - | | | | | | | - | | |
| CON | IFERENCE | | | 6-6 | 4-2 | | 2-4 | 0-0 | Florida St | - | | | 357 | | 359 | | 393 | | 373 | 5 | | 1487 |
| NON | I-CONFERENCE | | | 6-4 | 5-1 | | 1-1 | 0-2 | Opponent | ts | | | 352 | | 288 | | 317 | | 359 | 11 | | 1327 |
| Геа | m Box Score | | | | | | | | | | | | | | | | | | | | | |
| | | | | | Tota | | 3-Poir | nt | F-Thre | ow | | Rebo | ounds | ; | | | | | | | | |
| NO. | Player | GP-GS | 6 MIN | AVG | FG-FGA | FG% | 3FG-3FGA | 3FG% | FT-FTA | FT% | OFF | DEF | тот | AVG | PF | DQ | A | то | BLK | STL | PTS | AVG |
| 24 | JONES, Morgan | 21-20 | 556:40 | 26.5 | 113-232 | .487 | 0-3 | .000 | 83-104 | .798 | 31 | 93 | 124 | 5.9 | 28 | 0 | 36 | 44 | 26 | 29 | 309 | 14.7 |
| 21 | TIMPSON, Makayla | 22-1 | 441:10 | 20.1 | 71-116 | .612 | 0-1 | .000 | 30-52 | .577 | 50 | 38 | 88 | 4.0 | 28 | 0 | 22 | 28 | 26 | 14 | 172 | 7.8 |
| 0 | JACKSON, Bianca | 17-7 | 355:29 | 20.9 | 50-133 | .376 | 16-47 | .340 | 15-17 | .882 | 2 | 24 | 26 | 1.5 | 21 | 0 | 38 | 26 | 0 | 13 | 131 | 7.7 |
| 11 | GORDON, O'Mariah | 22-12 | 425:12 | 19.3 | 61-128 | .477 | 9-29 | .310 | 25-37 | .676 | 15 | 40 | 55 | 2.5 | 36 | 0 | 62 | 44 | 3 | 14 | 156 | 7.1 |
| 2 | PUISIS, Sammie | 22-13 | 507:01 | 23.0 | 46-121 | .380 | 33-89 | .371 | 11-13 | .846 | 7 | 37 | 44 | 2.0 | 19 | 0 | 20 | 31 | 2 | 6 | 136 | 6.2 |
| 1 | BALDWIN, River | 22-12 | 389:45 | 17.7 | 55-97 | .567 | 0-0 | .000 | 25-36 | .694 | 28 | 71 | 99 | 4.5 | 45 | 0 | 12 | 26 | 13 | 10 | 135 | 6.1 |
| 4 | BEJEDI, Sara | 22-5 | 358:06 | 16.3 | 42-115 | .365 | 20-51 | .392 | 22-33 | .667 | 10 | 34 | 44 | 2.0 | 33 | 0 | 45 | 37 | 1 | 8 | 126 | 5.7 |
| 32 | MYERS, Valencia | 22-20 | 431:40 | 19.6 | 50-113 | .442 | 2-13 | .154 | 22-27 | .815 | 37 | 77 | 114 | 5.2 | 64 | 3 | 22 | 51 | 20 | 17 | 124 | 5.6 |
| 14 | HOWARD, Erin | 15-11 | 355:19 | 23.7 | 29-78 | .372 | 13-51 | .255 | 5-10 | .500 | 18 | 41 | 59 | 3.9 | 27 | 0 | 23 | 12 | 4 | 12 | 76 | 5.1 |
| 10 | WEBER, Kourtney | 19-9 | 345:05 | 18.2 | 29-92 | .315 | 6-42 | .143 | 10-14 | .714 | 8 | 30 | 38 | 2.0 | 25 | 0 | 20 | 18 | 4 | 12 | 74 | 3.9 |
| 5 | VALENZUELA, Mariana | 14-0 | 152:36 | 10.9 | 10-24 | .417 | 2-5 | .400 | 5-8 | .625 | 10 | 29 | 39 | 2.8 | 16 | 0 | 8 | 9 | 2 | 6 | 27 | 1.9 |
| 33 | NICOLETTI, Izabela | 9-0 | 63:16 | 7.0 | 4-10 | .400 | 2-7 | .286 | 0-0 | .000 | 0 | 6 | 6 | 0.7 | 6 | 0 | 4 | 6 | 0 | 3 | 10 | 1.1 |
| 3 | BROWN, Amaya | 10-0 | 52:55 | 5.3 | 5-12 | .417 | 0-1 | .000 | 1-2 | .500 | 1 | 12 | 13 | 1.3 | 2 | 0 | 5 | 4 | 2 | 2 | 11 | 1.1 |
| Теа | im | | | | | | | | | | 34 | 46 | 80 | | | | | 10 | | | | |
| Tot | tal | 22 | 4434 | | 565-1271 | .445 | 103-339 | .304 | 254-353 | .720 | 251 | 578 | 829 | 37.7 | 350 | 3 | 317 | 346 | 103 | 146 | 1487 | 67.6 |
| Op | ponents | 22 | 4425 | | 471-1276 | .369 | 153-459 | .333 | 232-313 | .741 | 245 | 474 | 719 | 32.7 | 390 | 11 | 268 | 344 | 68 | 159 | 1327 | 60.3 |

| Team Statistics | |
|-----------------|--|
|-----------------|--|

Tea . . .

| | FSU | OPP | |
|------------------------|----------|----------|---|
| Scoring | 1487 | 1327 | |
| Points per game | 67.6 | 60.3 | |
| Scoring margin | +7.3 | - | |
| Field goals-att | 565-1271 | 471-1276 | |
| Field goal pct | .445 | .369 | |
| 3 point fg-att | 103-339 | 153-459 | |
| 3-point FG pct | .304 | .333 | |
| 3-pt FG made per game | 4.7 | 7.0 | |
| Free throws-att | 254-353 | 232-313 | |
| Free throw pct | .720 | .741 | |
| F-Throws made per game | 11.5 | 10.5 | |
| Rebounds | 829 | 719 | |
| Rebounds per game | 37.7 | 32.7 | |
| Rebounding margin | +5.0 | - | |
| Assists | 317 | 268 | |
| Assists per game | 14.4 | 12.2 | |
| Turnovers | 346 | 344 | L |
| Turnovers per game | 15.7 | 15.6 | |
| Turnover margin | -0.1 | - | |
| Assist/turnover ratio | 0.9 | 0.8 | |
| Steals | 146 | 159 | |
| Steals per game | 6.6 | 7.2 | |
| Blocks | 103 | 68 | |
| Blocks per game | 4.7 | 3.1 | |
| Winning streak | 2 | - | |
| Home win streak | 3 | - | |
| Attendance | 25403 | 19255 | |
| Home games-Avg/Game | 12-2117 | 8-2407 | |
| Neutral site-Avg/Game | _ | 2-295 | |

| am Results | | | | |
|------------|-----------------|-----|-------|------|
| Date | Opponent | | Score | Att. |
| 11/09/2021 | North Florida | w | 78-50 | 1819 |
| 11/14/2021 | Milwaukee | w | 79-42 | 2307 |
| 11/18/2021 | Jacksonville | w | 64-39 | 1881 |
| 11/21/2021 | Grambling | w | 76-53 | 2010 |
| 11/25/2021 | vs BYU | L L | 54-61 | 340 |
| 11/27/2021 | vs Purdue | L | 61-66 | 250 |
| 12/02/2021 | at Illinois | w | 67-58 | 1027 |
| 12/05/2021 | Charleston So. | w | 83-32 | 2094 |
| 12/12/2021 | at Florida | L | 55-69 | 1609 |
| 12/16/2021 | Houston | L | 68-78 | 1916 |
| 12/19/2021 | Virginia Tech | L | 75-92 | 2155 |
| 12/30/2021 | at Wake Forest | Lot | 69-75 | 703 |
| 01/09/2022 | Wake Forest | w | 87-46 | 2068 |
| 01/13/2022 | at Georgia Tech | L | 64-68 | 1459 |
| 01/18/2022 | at Clemson | w | 79-68 | 253 |
| 01/20/2022 | Miami (FL) | L | 52-59 | 2190 |
| 01/23/2022 | Clemson | w | 75-70 | 2141 |
| 01/27/2022 | at Louisville | L | 62-75 | 7755 |
| 01/30/2022 | Virginia | w | 62-37 | 2144 |
| 02/03/2022 | at NC State | L | 48-68 | 4122 |
| 02/06/2022 | Notre Dame | w | 70-65 | 2678 |
| 02/10/2022 | at Duke | w | 59-56 | 2327 |

2021-22 ACC STATISTICS



2021-22 Florida St. Women's Basketball Combined Team Statistics In Conference games

Page 1/1 as of Feb 11, 2022

| Gar | me Records | | | | | | | | Score by I | Period | 5 | | | | | | | | | | | |
|-----|---------------------|-------|--------|------|---------|------|----------|------|-------------|--------|-----|------|-------|------|-----|----|-----|-----|-----|-----|-----|------|
| Rec | ord | | Over | | Home | Av | vay N | | Team | | | | 1st | 2 | nd | | 3rd | 4 | lth | 0. | Г | тот |
| | . GAMES | | - | 5-6 | 4-2 | | 2-4 | 0-0 | Florida St. | | | | 185 | 1 | 97 | - | 223 | 1 | 92 | 5 | | 802 |
| | NFERENCE | | | 5-6 | 4-2 | | 2-4 | 0-0 | Opponent | c | | | 189 | | 80 | | 177 | | 22 | 11 | | 779 |
| NOI | N-CONFERENCE | | L | 0-0 | 0-0 | | 0-0 | 0-0 | opponent | 5 | | | 105 | - | | | | - | | | ·] | |
| Tea | am Box Score | | | | | | | | | | | | | | | | | | | | | |
| | Diaman | | | | Tota | I | 3-Poi | nt | F-Thr | ow | | Rebo | ounds | ; | | | | | | | | |
| NO | . Player | GP-GS | MIN | AVG | FG-FGA | FG% | 3FG-3FGA | 3FG% | FT-FTA | FT% | OFF | DEF | тот | AVG | PF | DQ | Α | то | BLK | STL | PTS | AVG |
| 24 | JONES, Morgan | 11-11 | 295:18 | 26.8 | 61-134 | .455 | 0-1 | .000 | 41-48 | .854 | 11 | 42 | 53 | 4.8 | 12 | 0 | 10 | 20 | 15 | 17 | 163 | 14.8 |
| 0 | JACKSON, Bianca | 11-2 | 239:23 | 21.8 | 32-89 | .360 | 12-34 | .353 | 11-12 | .917 | 2 | 15 | 17 | 1.5 | 17 | 0 | 22 | 19 | 0 | 6 | 87 | 7.9 |
| 21 | TIMPSON, Makayla | 12-1 | 217:57 | 18.2 | 36-61 | .590 | 0-0 | .000 | 20-29 | .690 | 22 | 18 | 40 | 3.3 | 13 | 0 | 9 | 12 | 11 | 7 | 92 | 7.7 |
| 11 | GORDON, O'Mariah | 12-11 | 269:26 | 22.5 | 36-76 | .474 | 2-15 | .133 | 18-26 | .692 | 8 | 24 | 32 | 2.7 | 23 | 0 | 35 | 27 | 0 | 4 | 92 | 7.7 |
| 2 | PUISIS, Sammie | 12-9 | 286:32 | 23.9 | 27-65 | .415 | 19-44 | .432 | 10-10 | 1.000 | 4 | 21 | 25 | 2.1 | 10 | 0 | 13 | 16 | 0 | 5 | 83 | 6.9 |
| 14 | HOWARD, Erin | 12-11 | 314:56 | 26.2 | 28-67 | .418 | 13-45 | .289 | 3-6 | .500 | 15 | 38 | 53 | 4.4 | 23 | 0 | 21 | 11 | 4 | 10 | 72 | 6.0 |
| 4 | BEJEDI, Sara | 12-1 | 194:33 | 16.2 | 22-52 | .423 | 8-18 | .444 | 11-17 | .647 | 3 | 15 | 18 | 1.5 | 21 | 0 | 20 | 20 | 0 | 4 | 63 | 5.3 |
| 32 | MYERS, Valencia | 12-10 | 229:01 | 19.1 | 22-50 | .440 | 1-3 | .333 | 12-14 | .857 | 17 | 39 | 56 | 4.7 | 32 | 1 | 12 | 23 | 8 | 9 | 57 | 4.8 |
| 1 | BALDWIN, River | 12-2 | 181:59 | 15.2 | 20-42 | .476 | 0-0 | .000 | 16-23 | .696 | 13 | 34 | 47 | 3.9 | 25 | 0 | 3 | 8 | 6 | 6 | 56 | 4.7 |
| 10 | WEBER, Kourtney | 11-2 | 149:30 | 13.6 | 13-36 | .361 | 3-14 | .214 | 3-5 | .600 | 2 | 11 | 13 | 1.2 | 16 | 0 | 11 | 8 | 0 | 6 | 32 | 2.9 |
| 33 | NICOLETTI, Izabela | 3-0 | 12:15 | 4.1 | 1-3 | .333 | 1-2 | .500 | 0-0 | .000 | 0 | 2 | 2 | 0.7 | 3 | 0 | 0 | 2 | 0 | 0 | 3 | 1.0 |
| 5 | VALENZUELA, Mariana | 5-0 | 25:01 | 5.0 | 1-4 | .250 | 0-1 | .000 | 0-0 | .000 | 0 | 4 | 4 | 0.8 | 5 | 0 | 2 | 1 | 0 | 0 | 2 | 0.4 |
| 3 | BROWN, Amaya | 4-0 | 09:09 | 2.3 | 0-2 | .000 | 0-0 | .000 | 0-0 | .000 | 0 | 1 | 1 | 0.3 | 0 | 0 | 0 | 0 | 0 | 0 | 0 | 0.0 |
| Tea | am | | | | | - | | | | | 21 | 24 | 45 | | | | | 6 | | | | |
| То | tal | 12 | 2425 | | 299-681 | .439 | 59-177 | .333 | 145-190 | .763 | 118 | 288 | 406 | 33.8 | 200 | 1 | 158 | 173 | 44 | 74 | 802 | 66.8 |
| Op | ponents | 12 | 2425 | | 277-685 | .404 | 82-226 | .363 | 143-193 | .741 | 130 | 267 | 397 | 33.1 | 198 | 4 | 162 | 174 | 50 | 80 | 779 | 64.9 |

Team Statistics

| | FSU | OPP |
|------------------------|---------|---------|
| Scoring | 802 | 779 |
| Points per game | 66.8 | 64.9 |
| Scoring margin | +1.9 | - |
| Field goals-att | 299-681 | 277-685 |
| Field goal pct | .439 | .404 |
| 3 point fg-att | 59-177 | 82-226 |
| 3-point FG pct | .333 | .363 |
| 3-pt FG made per game | 4.9 | 6.8 |
| Free throws-att | 145-190 | 143-193 |
| Free throw pct | .763 | .741 |
| F-Throws made per game | 12.1 | 11.9 |
| Rebounds | 406 | 397 |
| Rebounds per game | 33.8 | 33.1 |
| Rebounding margin | +0.8 | - |
| Assists | 158 | 162 |
| Assists per game | 13.2 | 13.5 |
| Turnovers | 173 | 174 |
| Turnovers per game | 14.4 | 14.5 |
| Turnover margin | +0.1 | - |
| Assist/turnover ratio | 0.9 | 0.9 |
| Steals | 74 | 80 |
| Steals per game | 6.2 | 6.7 |
| Blocks | 44 | 50 |
| Blocks per game | 3.7 | 4.2 |
| Winning streak | 2 | - |
| Home win streak | 3 | - |
| Attendance | 13376 | 16619 |
| Home games-Avg/Game | 6-2229 | 6-2770 |
| Neutral site-Avg/Game | - | 0-0 |

| Date | Opponent | | Score | Att |
|------------|-----------------|-----|-------|------|
| 12/19/2021 | Virginia Tech | L | 75-92 | 2155 |
| 12/30/2021 | at Wake Forest | Lot | 69-75 | 703 |
| 01/09/2022 | Wake Forest | W | 87-46 | 2068 |
| 01/13/2022 | at Georgia Tech | L | 64-68 | 1459 |
| 01/18/2022 | at Clemson | W | 79-68 | 253 |
| 01/20/2022 | Miami (FL) | L | 52-59 | 2190 |
| 01/23/2022 | Clemson | W | 75-70 | 2141 |
| 01/27/2022 | at Louisville | L | 62-75 | 7755 |
| 01/30/2022 | Virginia | W | 62-37 | 2144 |
| 02/03/2022 | at NC State | L | 48-68 | 4122 |
| 02/06/2022 | Notre Dame | W | 70-65 | 2678 |
| 02/10/2022 | at Duke | W | 59-56 | 2327 |

2021-22 FSU AND OPPONENT GAME-BY-GAME



2021-22 Florida St. Women's Basketball Team Game-by-Game All games

Page 1/1 as of Feb 11, 2022

| | | | | Total | | 3-Pointe | ers | Free th | rows | | Rebo | unds | ; | | | | | | | |
|-----------------|------------|-------|-----|----------|------|----------|------|---------|-------|-----|------|------|------|-----|-----|-----|-----|-----|------|------|
| Opponent | Date | Score | | FG-FGA | РСТ | 3FG-3FGA | РСТ | FT-FTA | РСТ | OFF | DEF | тот | AVG | PF | Α | то | BLK | STL | PTS | AVG |
| North Florida | 11/09/2021 | 78-50 | W | 31-70 | .443 | 4-19 | .211 | 12-18 | .667 | 20 | 28 | 48 | 48.0 | 14 | 16 | 17 | 6 | 9 | 78 | 78.0 |
| Milwaukee | 11/14/2021 | 79-42 | W | 34-58 | .586 | 5-11 | .455 | 6-8 | .750 | 6 | 36 | 42 | 45.0 | 13 | 23 | 20 | 9 | 7 | 79 | 78.5 |
| Jacksonville | 11/18/2021 | 64-39 | W | 22-47 | .468 | 3-12 | .250 | 17-23 | .739 | 10 | 32 | 42 | 44.0 | 14 | 16 | 18 | 8 | 3 | 64 | 73.7 |
| Grambling | 11/21/2021 | 76-53 | W | 26-49 | .531 | 3-11 | .273 | 21-30 | .700 | 15 | 24 | 39 | 42.8 | 12 | 21 | 17 | 11 | 10 | 76 | 74.3 |
| vs BYU | 11/25/2021 | 54-61 | L | 21-56 | .375 | 4-16 | .250 | 8-13 | .615 | 15 | 25 | 40 | 42.2 | 15 | 9 | 25 | 4 | 7 | 54 | 70.2 |
| vs Purdue | 11/27/2021 | 61-66 | L | 24-54 | .444 | 4-13 | .308 | 9-12 | .750 | 4 | 31 | 35 | 41.0 | 15 | 10 | 13 | 4 | 2 | 61 | 68.7 |
| at Illinois | 12/02/2021 | 67-58 | W | 28-65 | .431 | 6-21 | .286 | 5-9 | .556 | 14 | 26 | 40 | 40.9 | 15 | 15 | 17 | 1 | 12 | 67 | 68.4 |
| Charleston So. | 12/05/2021 | 83-32 | W | 31-78 | .397 | 6-28 | .214 | 15-21 | .714 | 26 | 30 | 56 | 42.8 | 14 | 25 | 9 | 8 | 12 | 83 | 70.3 |
| at Florida | 12/12/2021 | 55-69 | L | 22-55 | .400 | 3-14 | .214 | 8-17 | .471 | 13 | 30 | 43 | 42.8 | 20 | 12 | 22 | 3 | 3 | 55 | 68.6 |
| Houston | 12/16/2021 | 68-78 | L | 27-58 | .466 | 6-17 | .353 | 8-12 | .667 | 10 | 28 | 38 | 42.3 | 18 | 12 | 15 | 5 | 7 | 68 | 68.5 |
| Virginia Tech | 12/19/2021 | 75-92 | L | 28-60 | .467 | 7-17 | .412 | 12-15 | .800 | 6 | 18 | 24 | 40.6 | 21 | 15 | 9 | 4 | 4 | 75 | 69.1 |
| at Wake Forest | 12/30/2021 | 69-75 | Lot | 25-63 | .397 | 6-24 | .250 | 13-17 | .765 | 15 | 30 | 45 | 41.0 | 23 | 12 | 16 | 3 | 2 | 69 | 69.1 |
| Wake Forest | 01/09/2022 | 87-46 | W | 33-60 | .550 | 8-16 | .500 | 13-15 | .867 | 11 | 27 | 38 | 40.8 | 11 | 21 | 9 | 7 | 3 | 87 | 70.5 |
| at Georgia Tech | 01/13/2022 | 64-68 | L | 25-65 | .385 | 6-15 | .400 | 8-8 | 1.000 | 12 | 24 | 36 | 40.4 | 22 | 11 | 12 | 2 | 4 | 64 | 70.0 |
| at Clemson | 01/18/2022 | 79-68 | W | 30-57 | .526 | 6-17 | .353 | 13-21 | .619 | 11 | 23 | 34 | 40.0 | 13 | 14 | 19 | 2 | 13 | 79 | 70.6 |
| Miami (FL) | 01/20/2022 | 52-59 | L | 16-50 | .320 | 4-17 | .235 | 16-25 | .640 | 10 | 20 | 30 | 39.4 | 15 | 10 | 16 | 5 | 10 | 52 | 69.4 |
| Clemson | 01/23/2022 | 75-70 | W | 23-51 | .451 | 4-13 | .308 | 25-26 | .962 | 8 | 19 | 27 | 38.6 | 19 | 15 | 12 | 3 | 9 | 75 | 69.8 |
| at Louisville | 01/27/2022 | 62-75 | L | 25-55 | .455 | 2-9 | .222 | 10-13 | .769 | 10 | 25 | 35 | 38.4 | 17 | 12 | 17 | 5 | 3 | 62 | 69.3 |
| Virginia | 01/30/2022 | 62-37 | W | 25-62 | .403 | 3-12 | .250 | 9-12 | .750 | 15 | 22 | 37 | 38.4 | 15 | 15 | 16 | 4 | 8 | 62 | 68.9 |
| at NC State | 02/03/2022 | 48-68 | L | 18-54 | .333 | 4-14 | .286 | 8-11 | .727 | 8 | 22 | 30 | 38.0 | 16 | 6 | 14 | 4 | 6 | 48 | 67.9 |
| Notre Dame | 02/06/2022 | 70-65 | W | 26-51 | .510 | 6-13 | .462 | 12-18 | .667 | 4 | 28 | 32 | 37.7 | 14 | 15 | 16 | 2 | 6 | 70 | 68.0 |
| at Duke | 02/10/2022 | 59-56 | W | 25-53 | .472 | 3-10 | .300 | 6-9 | .667 | 8 | 30 | 38 | 37.7 | 14 | 12 | 17 | 3 | 6 | 59 | 67.6 |
| Total | | 1487 | | 565-1271 | .445 | 103-339 | .304 | 254-353 | .720 | 251 | 578 | 829 | 37.7 | 350 | 317 | 346 | 103 | 146 | 1487 | 67.6 |
| Opponents | | 1327 | | 471-1276 | .369 | 153-459 | .333 | 232-313 | .741 | 245 | 474 | 719 | 32.7 | 390 | 268 | 344 | 68 | 159 | 1327 | 60.3 |

Florida St. Averages

| Games Played | Points/ game | FG Pct | 3FG Pct | FT Pct | Rebounds/ game | Assists/ game | Turnovers/ game | Assist/Turnover ratio | Steals/ game | Blocks/ game |
|-----------------|-----------------|--------|------------|--------|-------------------|------------------|--------------------|--------------------------|-----------------|-----------------|
| 22 | 67.6 | 44.5 | 30.4 | 72.0 | 37.7 | 14.4 | 15.7 | 0.9 | 6.6 | 4.7 |



2021-22 Florida St. Women's Basketball Opponents Game-by-Game All games

Page 1/1 as of Feb 11, 2022

| | | | | Total | | 3-Point | are | Free th | rowe | | Poho | ounds | | | | | | | | |
|-----------------|----------------|----------|-----|----------|------|----------|------|---------|-------|-------|------|-------|------|-----|-----|-----|------|-----|------|------|
| . | D - 1 - | c | | | | | | | | 0.5.5 | | | | | | - | DI K | | DTC | |
| Opponent | Date | Score | | FG-FGA | | 3FG-3FGA | РСТ | FT-FTA | | OFF | DEF | | AVG | PF | Α | | BLK | - | - | AVG |
| North Florida | | 78-50 | W | 19-60 | .317 | 6-25 | .240 | 6-8 | .750 | 12 | 20 | 32 | 32.0 | 22 | 5 | 23 | 1 | 8 | 50 | 50.0 |
| Milwaukee | | 79-42 | W | 15-65 | .231 | 8-31 | .258 | 4-4 | 1.000 | 13 | 17 | 30 | 31.0 | 17 | 13 | 22 | 2 | 8 | 42 | 46.0 |
| Jacksonville | 11/18/2021 | 64-39 | W | 16-57 | .281 | 4-16 | .250 | 3-6 | .500 | 11 | 15 | 26 | 29.3 | 26 | 8 | 15 | 3 | 9 | 39 | 43.7 |
| Grambling | 11/21/2021 | 76-53 | W | 18-56 | .321 | 9-23 | .391 | 8-11 | .727 | 14 | 12 | 26 | 28.5 | 23 | 9 | 20 | 1 | 8 | 53 | 46.0 |
| vs BYU | 11/25/2021 | 54-61 | L | 21-57 | .368 | 5-20 | .250 | 14-17 | .824 | 13 | 23 | 36 | 30.0 | 17 | 9 | 18 | 3 | 14 | 61 | 49.0 |
| vs Purdue | 11/27/2021 | 61-66 | L | 25-62 | .403 | 12-33 | .364 | 4-5 | .800 | 6 | 28 | 34 | 30.7 | 17 | 19 | 10 | 3 | 2 | 66 | 51.8 |
| at Illinois | 12/02/2021 | 67-58 | W | 18-53 | .340 | 7-24 | .292 | 15-20 | .750 | 10 | 25 | 35 | 31.3 | 13 | 9 | 23 | 1 | 9 | 58 | 52.7 |
| Charleston So. | 12/05/2021 | 83-32 | W | 11-47 | .234 | 3-16 | .188 | 7-13 | .538 | 6 | 19 | 25 | 30.5 | 18 | 4 | 23 | 2 | 3 | 32 | 50.1 |
| at Florida | 12/12/2021 | 55-69 | L | 25-69 | .362 | 4-19 | .211 | 15-20 | .750 | 18 | 26 | 44 | 32.0 | 22 | 13 | 7 | 1 | 9 | 69 | 52.2 |
| Houston | 12/16/2021 | 68-78 | L | 26-65 | .400 | 13-26 | .500 | 13-16 | .813 | 12 | 22 | 34 | 32.2 | 17 | 17 | 9 | 1 | 9 | 78 | 54.8 |
| Virginia Tech | 12/19/2021 | 75-92 | L | 31-55 | .564 | 10-21 | .476 | 20-25 | .800 | 8 | 25 | 33 | 32.3 | 17 | 20 | 9 | 4 | 4 | 92 | 58.2 |
| at Wake Forest | 12/30/2021 | 69-75 | Lot | 25-62 | .403 | 4-15 | .267 | 21-26 | .808 | 11 | 23 | 34 | 32.4 | 17 | 11 | 7 | 0 | 5 | 75 | 59.6 |
| Wake Forest | 01/09/2022 | 87-46 | w | 21-59 | .356 | 4-18 | .222 | 0-0 | .000 | 7 | 17 | 24 | 31.8 | 21 | 13 | 17 | 4 | 5 | 46 | 58.5 |
| at Georgia Tech | 01/13/2022 | 64-68 | L | 26-57 | .456 | 4-12 | .333 | 12-18 | .667 | 9 | 24 | 33 | 31.9 | 11 | 14 | 11 | 5 | 6 | 68 | 59.2 |
| at Clemson | 01/18/2022 | 79-68 | w | 26-60 | .433 | 8-20 | .400 | 8-13 | .615 | 12 | 20 | 32 | 31.9 | 18 | 12 | 23 | 4 | 12 | 68 | 59.8 |
| Miami (FL) | 01/20/2022 | 52-59 | L | 19-57 | .333 | 11-31 | .355 | 10-17 | .588 | 19 | 28 | 47 | 32.8 | 18 | 10 | 20 | 4 | 11 | 59 | 59.8 |
| Clemson | 01/23/2022 | 75-70 | W | 25-54 | .463 | 9-18 | .500 | 11-11 | 1.000 | 6 | 18 | 24 | 32.3 | 25 | 13 | 13 | 3 | 4 | 70 | 60.4 |
| at Louisville | 01/27/2022 | 62-75 | L | 26-63 | .413 | 7-16 | .438 | 16-19 | .842 | 14 | 21 | 35 | 32.4 | 9 | 16 | 8 | 9 | 6 | 75 | 61.2 |
| Virginia | 01/30/2022 | 62-37 | W | 11-45 | .244 | 2-10 | .200 | 13-20 | .650 | 12 | 21 | 33 | 32.5 | 18 | 7 | 25 | 7 | 6 | 37 | 59.9 |
| at NC State | 02/03/2022 | 48-68 | 1 | 22-49 | .449 | 11-23 | .478 | 13-17 | .765 | 7 | 30 | 37 | 32.7 | 12 | 16 | 13 | 4 | 6 | 68 | 60.3 |
| Notre Dame | 02/06/2022 | 70-65 | w | 24-58 | .414 | 5-18 | .278 | 12-16 | .750 | 8 | 22 | 30 | 32.6 | 17 | 15 | 14 | 3 | 8 | 65 | 60.5 |
| at Duke | 02/10/2022 | 59-56 | | 21-66 | .318 | 7-24 | .292 | 7-11 | .636 | 17 | 18 | 35 | 32.7 | 15 | 15 | 14 | 3 | 7 | 56 | 60.3 |
| Total | ,, | 1327 | | 471-1276 | .369 | 153-459 | .333 | 232-313 | .741 | | - | 719 | 32.7 | - | 268 | 344 | | | 1327 | |
| Florida St. | | 1487 | | 565-1271 | .445 | 103-339 | .304 | 254-353 | .720 | 251 | 578 | 829 | 37.7 | 350 | 317 | 346 | 103 | 146 | 1487 | 67.6 |

Opponents Averages

| Games Played | Points/ game | FG Pct | 3FG Pct | FT Pct | Rebounds/ game | Assists/ game | Turnovers/ game | Assist/Turnover ratio | Steals/ game | Blocks/ game |
|-----------------|-----------------|--------|------------|--------|-------------------|------------------|--------------------|--------------------------|-----------------|-----------------|
| 22 | | 36.9 | 33.3 | 74.1 | 32.7 | 12.2 | 15.6 | 0.8 | 7.2 | 3.1 |



ALL ABOUT SUE HEAD COACH SUE SEMRAU

• Took a single-season leave of absence in the 2020-21 season to help care for her mother, who was battling cancer and is now in remeission (announced on Sept. 8, 2020).

• She has coached Florida State for 24 seasons with a 465-267³ career record.

• Earned the 2015 Associated Press, WBCA and espnW National Coach of the Year awards.

• Has guided FSU to 15 NCAA Tournament appearances, including 14 in the past 15 seasons (no NCAA Tournament in 2020 due to COVID-19).

• Led Florida State to three NCAA Elite Eight appearances (2010; 2015; 2017), five NCAA Sweet 16s (2007, 2010, 2015, 2016, 2017) and two ACC regularseason championships (2009, 2010).

• Coach Sue's 465³ career wins more than double the second-winningest coach in FSU history.

• Four-time ACC Coach of the Year (2001, 2005, 2009, 2015), which is the most among active ACC coaches and third all-time.

• Inherited a program that had a combined 27-85 record (.241) in its previous four seasons, including an 18-game losing streak vs. ACC opponents.

• Has 51 AP Top 25 wins. Prior to her arrival, FSU had not defeated a Top 25 opponent in the previous four seasons.

• Owns 14 20-win seasons as head coach of Florida State, including eight straight.

YEAR-BY-YEAR AT FSU

| Season | Overall Record | ACC Record (Place) |
|---------|-------------------|-----------------------|
| 1997-98 | 9-18 | 5-11 (7th) |
| 1998-99 | 7-20 | 2-14 (9th) |
| 1999-00 | 12-17 | 4-12 (8th) |
| 2000-01 | 19-12 | 9-7 (4th) |
| 2001-02 | 13-15 | 4-12 (9th) |
| 2002-03 | 17-13 | 8-8 (4th) |
| 2003-04 | 15-15 | 7-9 (5th |
| 2004-05 | 24-8 | 9-5 (4th) |
| 2005-06 | 20-10 | 10-4 (4th) |
| 2006-07 | 24-10 | 10-4 (4th) |
| 2007-08 | 19-14 | 7-7 (5th) |
| 2008-09 | 26-8 | 12-2 (T-1st) |
| 2009-10 | 29-6 | 12-2 (T-1st) |
| 2010-11 | 24-8 | 11-3 (3rd) |
| 2011-12 | 14-17 | 6-10 (8th) |
| 2012-13 | 23-10 | 11-7 (4th) |
| 2013-14 | 21-12 | 7-9 (9th) |
| 2014-15 | 32-5 | 14-2 (2nd) |
| 2015-16 | 25-8 | 13-3 (4th) |
| 2016-17 | 28-7 | 13-3 (2nd) |
| 2017-18 | 26-7 | 12-4 (3rd) |
| 2018-19 | 24-9 | 10-6 (6th) |
| 2019-20 | 24-8 | 11-7 (4th) |
| 2021-22 | 12-10 | 6-6 |
| Totals | 487-267 (.646)* | 213-157 (.576) |
| * | 22 wins vacated N | CAA record is 465-267 |

*22 wins vacated. NCAA record is 465-267

SEMRAU'S TOP MOMENTS

➡ Nov. 16, 1997: 22 points by Latavia Coleman and 17 more by Brooke Wyckoff gave FSU a 79-70 win at Florida A&M, marking Semrau's first win at FSU.

⇒ Feb. 8, 2001: The first signature win of the Semrau era came at Cameron Indoor Stadium when FSU defeated No. 4 Duke, 71-69. Senior Brooke Wyckoff guided the way with 20 points, eight rebounds, five steals and three assists. It was monumental win for a program that hadn't defeated a ranked team since 1993.

➡ March 16, 2001: After guiding FSU to its first NCAA Tournament appearance in 10 years, Semrau and the No. 7 seed Seminoles upended No. 10 Tulane, 72-70, behind April Traylor's 30 points in the NCAA First Round.

⇒ 2001: Semrau's Seminoles snapped their 10-year NCAA Tournament drought, helping Coach Sue to the first of four ACC Coach of the Year honors. She would also win the league's highest coaching honor in 2005, 2009 and 2015.

⇒ Feb. 19, 2006: An 80-72 overtime win on the road at Clemson made Coach Sue the all-time winningest head coach at FSU, passing former coach Marynell Meadors with her 133rd victory. The Noles out-scored the Tigers 17-9 in the extra period to ensure the win.

➡ March 19, 2007: Magic struck in March for the Seminoles. No. 10 seed Florida State knocked off No. 2 Stanford in Palo Alto, Calif., 68-61, to reach the NCAA Sweet 16 for the first time ever.

➡ March 1, 2009: A 58-47 road win at Wake Forest clinched FSU's first-ever ACC regular-season title in the 2008-09 season. FSU would follow with a share of the conference crown in 2010.

⇒ March 28, 2010: Another program feat was marked off as the No. 3 seeded Seminoles defeated No. 7 seed Mississippi State, 74-71, to reach its first NCAA Elite Eight. FSU also set the program benchmark at the time with 29 wins.

⇒ March 21, 2015: The No. 2 seeded Seminoles, the highest in program history, defeated Alabama State, 91-49, in the NCAA First Round. The win established a new program record with 30 wins.


➡ March 27, 2015: No. 2 seed FSU reached its second NCAA Elite Eight after defeating No. 3 seed Arizona State, 66-65, in a nail-biter at Greensboro.

⇒ 2015: Coach Sue earned national honors, being named the Associated Press, WBCA and espnW National Coach of the Year following a remarkable 32-5 season.

➡ March 25, 2017: The third-seeded Seminoles advanced to their third NCAA Elite Eight since 2010 after defeating No. 2 seed Oregon State, 66-53, in Stockton, Calif.

➡ March 7, 2020: The No. 4 seed Seminoles knocked out top-seeded Louisville in the ACC Tournament, 62-60, to reach their second ACC title game.

➡ April 1, 2021: Returned as head coach of Florida State following a single-season leave of absence to assist in her mother's fight against cancer.



ASSOCIATE HEAD COACH BROOKE WYCKOFF

WHAT YOU NEED TO KNOW:

- Announced on Sept. 8, 2020, Brooke Wyckoff stepped in as Interim Head Coach for the Florida State Women's Basketball team after Head Coach Sue Semrau opted to take a single-season leave of absence to assist her mother, Rosemary, in her fight against cancer. Semrau returned to her position as head coach on April 1, 2021.
- Wyckoff's basketball-playing experience is immense. She was an outstanding player for the Seminoles from 1997-01, then played professionally in the WNBA and overseas for another nine seasons.
- While playing overseas in Spain, she became fluent in Spanish and has been a huge connector in Florida State landing several talented International recruits, including Spanish Olympic silver medalist Leticia Romero.
- The native of West Chester, Ohio, began playing for FSU the same year as Coach Sue's first season in 1997-98 as a freshman. On the recruiting trail, Wyckoff has made huge waves in the basketball-rich state of Ohio by landing McDonald's All-Americans Sammie Puisis and Valencia Myers.
- Wyckoff joined the FSU coaching staff as an assistant in the 2011-12 season. In what is now her 11th season on the coaching staff, she has been in charge of both the offense and defense in different times. Since her arrival, the Seminoles have become one of the nation's most consistent programs over the last decade.
- As she was winding down her professional playing career, Wyckoff originally did not think coaching was in her future. On a Zoom media call in late October 2020, however, she said "In retrospect, I wouldn't have written it any other way. I'm 100 percent where I'm supposed to be."
- One of the few things that exceeds her passion for coaching is being a mother. Wyckoff is the mother to her daughter, Avery (8). Wyckoff is a founding member of Moms in Coaching, a group of mothers who coach basketball that meet every year at the NCAA Women's Final Four. Wyckoff often emphasizes the multiple roles basketball-coaching moms carry, but believes it is one of the most rewarding experiences anyone can ever have.

LAST GAME VS. MIAMI (JANUARY 20, 2022)

Official Basketball Box Score - Final Miami (FL) at Florida State 01/20/22 Donald L. Tucker Center, Tallahassee 2021-22 ACC Women's Basketball

Game Time: 8:00 PM Game Duration: 2:06 Attendance: 2,190

Officials: Angela Suffren, Rod Oreech, Saif Esho

| Mian | ni (FL) - 59 | F | Record: | 10-6 (3- | 3) | | | | | | | | | | | | | | | |
|------|-------------------------------|---------|---------|----------|-------|----|-----|-----|----|-----|----|----|------|------|------|-------|-------------|---------------------|-------------|----------------|
| | | | FG | 3P | FT | Re | bou | nds | Fo | uls | тр | 10 | то | ет | Blo | cks | +/- | Shootir | ng By Pe | eriod |
| NO. | Name | Min | M-A | M-A | M-A | OR | DR | тот | PF | FD | IF | AS | 10 | 31 | BS | BA | - /- | 1 st FG% | 4-11 | 36.4% |
| 3 | Destiny Harden | F 23:58 | 3-8 | 2-4 | 2-4 | 1 | 4 | 5 | 4 | 3 | 10 | 0 | 1 | 4 | 0 | 1 | 5 | 3PT% | 3-5 | 60.0% |
| 21 | Lola Pendande | F 23:54 | 1-3 | 0-0 | 3-4 | 3 | 6 | 9 | 4 | 3 | 5 | 0 | 3 | 2 | 1 | 0 | 6 | FT% | 2-4 | 50% |
| 12 | Ja'Leah Williams | G 29:12 | 2-5 | 0-0 | 1-2 | 6 | 0 | 6 | 4 | 3 | 5 | 2 | 4 | 2 | 0 | 1 | 4 | 2 nd FG% | 5-16 | 31.3% |
| 20 | Kelsey Marshall | G 35:47 | 7-19 | 5-14 | 2-2 | 1 | 4 | 5 | 1 | 2 | 21 | 2 | 3 | 0 | 0 | 1 | 11 | 3PT% | 4-13 | 30.8% |
| 25 | Karla Erjavec | G 28:57 | 1-5 | 1-4 | 0-0 | 0 | 2 | 2 | 0 | 0 | 3 | 5 | 4 | 1 | 0 | 0 | 5 | FT% | 2-2 | 100% |
| 35 | Naomi Mbandu | 04:00 | 0-0 | 0-0 | 0-0 | 0 | 1 | 1 | 1 | 0 | 0 | 0 | 0 | 0 | 0 | 0 | -2 | 3 rd FG% | 6-19 | 31.6% |
| 5 | Mykea Gray | 15:34 | 3-7 | 2-4 | 2-5 | 1 | 3 | 4 | 1 | 3 | 10 | 0 | 2 | 1 | 1 | 0 | -1 | 3PT% | 3-10 | 30.0% |
| 33 | Maeva Djaldi-Tabdi | 16:06 | 0-5 | 0-3 | 0-0 | 2 | 3 | 5 | 2 | 1 | 0 | 0 | 3 | 0 | 2 | 2 | 1 | FT% | 0-0 | 0% |
| 13 | Lashae Dwyer | 01:50 | 0-0 | 0-0 | 0-0 | 0 | 0 | 0 | 0 | 0 | 0 | 0 | 0 | 0 | 0 | 0 | -2 | 4 th FG% | 4-11 | 36.4% |
| 1 | Moulayna Johnson Sidi Baba | 11:12 | 1-3 | 1-2 | 0-0 | 0 | 2 | 2 | 0 | 0 | 3 | 1 | 0 | 0 | 0 | 0 | 4 | 3PT% FT% | 1-3 6-11 | 33.3% 54.5% |
| 4 | Jasmyne Roberts | 09:29 | 1-2 | 0-0 | 0-0 | 1 | 2 | 3 | 1 | 0 | 2 | 0 | 0 | 1 | 0 | 0 | 4 | GM FG% | 19-57 | 33.3% |
| 23 | Paula Fraile Ruiz | 00:01 | 0-0 | 0-0 | 0-0 | 0 | 0 | 0 | 0 | 0 | 0 | 0 | 0 | 0 | 0 | 0 | 0 | 3PT% | 11-31 | 35.5% |
| Теа | m | | | | | 4 | 1 | 5 | | | 0 | | 0 | | | | | FT% | 10-17 | 58.8% |
| Tot | als | | 19-57 | 11-31 | 10-17 | 19 | 28 | 47 | 18 | 15 | 59 | 10 | 20 | 11 | 4 | 5 | 7 | Dead B | all Rebo | unds: 5, 0 |
| - | | | | | | | | | | | | Te | chni | call | Foul | s: N(| | | | |

Record: 8-8 (2-4)

Florida State - 52

Technical Fouls: NONE

| | | | 1.4 | | | 7 | | | | | | | | | | | | | | | |
|------|-----------------|---|-------|-------|------|-------|----|-----|------|----|-----|----|----|-----|------|-----|-------|-----|---------------------|---------|-------|
| | | | | FG | 3P | FT | Re | bou | Inds | Fo | uls | ΤР | 46 | то | ет | Blo | cks | +/- | Shootir | ng By P | eriod |
| NO. | Name | | Min | M-A | M-A | M-A | OR | DR | тот | PF | FD | IP | AS | 10 | 51 | BS | BA | +/- | 1 st FG% | 4-13 | 30.8% |
| 14 | Erin Howard | F | 26:13 | 2-5 | 1-4 | 0-0 | 1 | 1 | 2 | 2 | 0 | 5 | 2 | 0 | 2 | 0 | 0 | -9 | 3PT% | 1-3 | 33.3% |
| 32 | Valencia Myers | F | 14:38 | 0-4 | 0-0 | 0-0 | 1 | 3 | 4 | 3 | 1 | 0 | 0 | 3 | 0 | 1 | 1 | 11 | FT% | 9-9 | 100% |
| 0 | Bianca Jackson | G | 27:24 | 3-9 | 1-4 | 2-2 | 1 | 3 | 4 | 2 | 1 | 9 | 2 | 2 | 0 | 0 | 0 | -2 | 2 nd FG% | 4-17 | 23.5% |
| 11 | O'Mariah Gordon | G | 20:35 | 3-6 | 1-3 | 1-4 | 2 | 1 | 3 | 2 | 4 | 8 | 3 | 5 | 1 | 0 | 0 | -10 | 3PT% | 1-7 | 14.3% |
| 24 | Morgan Jones | G | 20:57 | 3-9 | 0-0 | 2-2 | 0 | 3 | 3 | 0 | 1 | 8 | 0 | 2 | 3 | 2 | 1 | -10 | FT% | 0-0 | 0% |
| 1 | River Baldwin | | 19:10 | 0-3 | 0-0 | 2-6 | 2 | 4 | 6 | 2 | 4 | 2 | 0 | 0 | 0 | 0 | 2 | -1 | 3 rd FG% | 6-10 | 60.0% |
| 4 | Sara Bejedi | | 19:25 | 1-2 | 0-1 | 6-8 | 0 | 1 | 1 | 4 | 4 | 8 | 1 | 1 | 2 | 0 | 0 | 3 | 3PT% | 2-6 | 33.3% |
| 21 | Makayla Timpson | | 19:59 | 2-5 | 0-0 | 2-2 | 2 | 0 | 2 | 0 | 2 | 6 | 2 | 1 | 1 | 2 | 0 | -15 | FT% | 1-3 | 33.3% |
| 2 | Sammie Puisis | | 14:48 | 2-5 | 1-4 | 1-1 | 0 | 0 | 0 | 0 | 1 | 6 | 0 | 1 | 0 | 0 | 0 | 0 | 4 th FG% | 2-10 | 20.0% |
| 10 | Kourtney Weber | | 16:51 | 0-2 | 0-1 | 0-0 | 0 | 3 | 3 | 0 | 0 | 0 | 0 | 1 | 1 | 0 | 0 | -2 | 3PT% | 0-1 | 0.0% |
| Теа | , | | | | | | 1 | 1 | 2 | | - | 0 | | 0 | | - | | _ | FT% | 6-13 | 46.2% |
| Tota | | | | 16 50 | 1 17 | 16-25 | 10 | 20 | 30 | 15 | 18 | - | 10 | 16 | 10 | 5 | 4 | -7 | GM FG% | 16-50 | 32.0% |
| 100 | a15 | | | 10-50 | 4-17 | 10-25 | 10 | 20 | 30 | 15 | 10 | 52 | | | | | | | 3PT% | 4-17 | 23.5% |
| | | | | | | | | | | | | | Те | chn | ical | Fou | ls: N | ONE | FT% | 16-25 | 64.0% |

33.3% % 1-3 9-9 100% 23.5% 4-17 1-7 14.3% % 0-0 0% ó 6-10 60.0% 6 33.3% 2-6 % 1-3 33.3% 2-10 20.0% 0-1 0.0% % 6-13 46.2% 16-50 32.0% % 4-17 23.5% 16-25 64.0% FT%

Dead Ball Rebounds: 5, 1

30.8%

| | UM | FSU |
|------------------|---------------------------|---------------------------|
| Biggest lead | 8 (4 th 4:14) | 10 (2 nd 9:13) |
| Best Scoring Run | 16 (2 nd 2:27) | 7 (1 st 2:40) |
| Lead Changes | 1 | 1 |
| Times Tied | 1 | 7 |
| Time with Lead | 23:33 | 14:11 |

| Points from | UM | FSU |
|---------------|----|-----|
| Turnovers | 14 | 17 |
| Paint | 8 | 16 |
| Second Chance | 14 | 5 |
| Fast Breaks | 7 | 8 |
| Bench | 15 | 22 |

| Pe | Period by Period Scoring | | | | | | | | | | | |
|----|--------------------------|-----|-----|-----|-----|-----|--|--|--|--|--|--|
| | | 1st | 2nd | 3rd | 4th | тот | | | | | | |
| U | N | 13 | 16 | 15 | 15 | 59 | | | | | | |
| FS | υ | 18 | 9 | 15 | 10 | 52 | | | | | | |

GAME RECORDS

| | SCORING | | |
|-----|-------------------------------------|--------------|-----|
| | Name | Date | Pts |
| 1. | Natasha Howard - at SYRACUSE | Feb 13, 2014 | 40 |
| 2. | Roneeka Hodges - MARYLAND | Jan 16, 2005 | 39 |
| 3. | Tia Paschal - at NORTH CAROLINA | Jan 10, 1993 | 38 |
| | Latavia Coleman - NORTH CAROLINA | Dec 5, 1998 | 38 |
| 5. | Sue Galkantas - FLORIDA | Dec 3, 1980 | 37 |
| 6. | Tia Paschal - vs MARYLAND | Mar 6, 1993 | 36 |
| | Morgan Jones - vs CLEMSON | Jan 21, 2021 | 36 |
| 8. | Natasha Howard - at MARYLAND | Feb 20, 2014 | 35 |
| 9. | Laine Lasseter - SOUTHEASTERN LA | Feb 13, 1980 | 34 |
| | Sue Galkantas - FLORIDA A&M | Jan 14, 1981 | 34 |
| | Sue Galkantas - at TULANE | Feb 5, 1983 | 34 |
| | Bev Burnett - FLORIDA A&M | Feb 13, 1986 | 34 |
| | Bev Burnett - at VIRGINIA TECH | Feb 20, 1988 | 34 |
| | Chantelle Dishman - MARQUETTE | Dec 1, 1990 | 34 |
| | Natasha Howard - GEORGIA TECH | Feb 27, 2014 | 34 |
| 16. | Sue Galkantas - at GEORGIA STATE | Nov 21, 1980 | 33 |
| | Laine Lasseter - MERCER | Jan 26, 1981 | 33 |
| | Sue Galkantas - at VIRGINIA TECH | Jan 16, 1982 | 33 |
| | Sue Galkantas - MIDDLE TENNESSEE ST | Nov 26, 1983 | 33 |
| | Danielle Ryan - MARYLAND | Jan 12, 1993 | 33 |
| | Christy Derlak - at UT-CHATTANOOGA | Nov 26, 1993 | 33 |
| | Roneeka Hodges - TEXAS-ARLINGTON | Dec 18, 2004 | 33 |
| | Natasha Howard - VIRGINIA | Mar 2, 2014 | 33 |
| | Imani Wright - NORTH CAROLINA | Dec 31, 2017 | 33 |
| 25. | Cherry Rivers - vs FLORIDA | Feb 24, 1978 | 32 |
| | Laine Lasseter - vs FLORIDA | Feb 22, 1979 | 32 |
| | Sue Galkantas - MIAMI | Dec 6, 1980 | 32 |
| | Sue Galkantas - SOUTH ALABAMA | Feb 16, 1981 | 32 |
| | Bev Burnett - SOUTH FLORIDA | Feb 10, 1986 | 32 |
| | Tia Paschal - vs TENNESSEE TECH | Dec 21, 1992 | 32 |
| | Latavia Coleman - TULSA | Nov 19, 1999 | 32 |
| | Shakayla Thomas - GEORGIA TECH | Jan 10, 2016 | 32 |

FIELD GOALS MADE

| | I TEED OONEO MINE | | |
|-----|-----------------------------------------|--------------|-----|
| | Name | Date | FGM |
| | Laine Lasseter - SOUTHEASTERN LA | Feb 13, 1980 | 17 |
| 2. | Latavia Coleman - NORTH CAROLINA | Dec 5, 1998 | 16 |
| 3. | Laine Lasseter - at ALABAMA-BIRMINGHAM | Dec 31, 1978 | 15 |
| | Cherry Rivers - at MIAMI | Dec 14, 1979 | 15 |
| | Sue Galkantas - FLORIDA A&M | Jan 14, 1981 | 15 |
| | Tia Paschal - vs MARYLAND | Mar 6, 1993 | 15 |
| | Latavia Coleman - vs MARYLAND | Mar 4, 2000 | 15 |
| | Roneeka Hodges - MARYLAND | Jan 16, 2005 | 15 |
| 9. | Laine Lasseter - vs FLORIDA | Feb 22, 1979 | 14 |
| | Sue Galkantas - at GEORGIA STATE | Nov 21, 1980 | 14 |
| | Laine Lasseter - MERCER | Jan 26, 1981 | 14 |
| | Sue Galkantas - vs NORTH CAROLINA | Jan 5, 1982 | 14 |
| | Chantelle Dishman - MARQUETTE | Dec 1, 1990 | 14 |
| | Tia Paschal - vs TENNESSEE TECH | Dec 21, 1992 | 14 |
| | Natasha Howard - DUKE | Jan 23, 2014 | 14 |
| | Natasha Howard - at SYRACUSE | Feb 13, 2014 | 14 |
| | Natasha Howard - VIRGINIA | Mar 2, 2014 | 14 |
| | Natasha Howard - vs NOTRE DAME | Mar 7, 2014 | 14 |
| | Shakayla Thomas - GEORGIA TECH | Jan 10, 2016 | 14 |
| | Shakayla Thomas - at IOWA | Nov 29, 2017 | 14 |
| | Morgan Jones - CLEMSON | Jan 21, 2021 | 14 |
| 22. | Laine Lasseter - vs FLORIDA | Feb 23, 1979 | 13 |
| | Sue Galkantas - FLORIDA | Dec 3, 1980 | 13 |
| | Sue Galkantas - MIAMI | Dec 6, 1980 | 13 |
| | Sue Galkantas - at SOUTHERN MISSISSIPPI | Jan 24, 1981 | 13 |
| | Sue Galkantas - at VIRGINIA TECH | Jan 16, 1982 | 13 |
| | LeeVayne Oliver - GEORGIA SOUTHERN | Mar 12, 1982 | 13 |
| | Bev Burnett - FLORIDA A&M | Feb 13, 1986 | 13 |
| | Bev Burnett - at MEMPHIS STATE | Feb 22, 1986 | 13 |
| | Bev Burnett - MEMPHIS STATE | Jan 16, 1988 | 13 |
| | Chris Davis - CINCINNATI | Mar 10, 1988 | 13 |
| | Chris Davis - GEORGIA SOUTHERN | Dec 3, 1988 | 13 |
| | Lysa Moorefield - at GEORGIA TECH | Jan 18, 1998 | 13 |
| | Roneeka Hodges - TEXAS-ARLINGTON | Dec 18, 2004 | 13 |
| | Alicia Gladden - OAKLAND | Nov 19, 2006 | 13 |
| | Britany Miller - at WAKE FOREST | Feb 25, 2007 | 13 |
| | Natasha Howard - at MARYLAND | Feb 20, 2014 | 13 |
| | Shakayla Thomas - SACRED HEART | Nov 24, 2017 | 13 |
| | Shakayla Thomas - at JAMES MADISON | Dec 3, 2017 | 13 |
| | , | | |

FIELD GOALS ATTEMPTED

| Na | me | Date | FGA |
|-------|---------------------------------|--------------|-----|
| 1. Be | v Burnett - at GEORGIA SOUTHERN | Dec 16, 1987 | 34 |
| Sh | akayla Thomas - TEXAS | Feb 13, 2017 | 34 |
| 3. La | ine Lasseter - MERCER | Jan 26, 1981 | 30 |

| | Bev Burnett - FLORIDA | Feb 27, 1988 | 30 |
|-----|----------------------------------------|--------------|----|
| 5. | Latavia Coleman - NORTH CAROLINA | Dec 5, 1998 | 29 |
| 6. | Tia Paschal - vs MARYLAND | Mar 6, 1993 | 28 |
| 7. | Bev Burnett - at FLORIDA | Feb 19, 1986 | 27 |
| | Bev Burnett - at VIRGINIA TECH | Feb 20, 1988 | 27 |
| 9. | Cherry Rivers - FLORIDA | Dec 4, 1978 | 26 |
| | Cherry Rivers - vs FLORIDA | Feb 23, 1980 | 26 |
| | Sue Galkantas - FLORIDA A&M | Jan 14, 1981 | 26 |
| | Bev Burnett - CINCINNATI | Mar 10, 1988 | 26 |
| | Roneeka Hodges - MARYLAND | Jan 16, 2005 | 26 |
| | Tanae Davis-Cain - vs OHIO STATE | Mar 22, 2008 | 26 |
| 15. | Jackie Arnold - at FLORIDA A&M | Feb 13, 1979 | 25 |
| | Cherry Rivers - at SOUTH FLORIDA | Dec 1, 1979 | 25 |
| | Lisa Foglio - at ALABAMA-BIRMINGHAM | Jan 22, 1983 | 25 |
| | Bev Burnett - MEMPHIS STATE | Jan 16, 1988 | 25 |
| | April Traylor - UT-CHATTANOOGA | Nov 26, 1999 | 25 |
| | Roneeka Hodges - VIRGINIA TECH | Feb 19, 2005 | 25 |
| 21. | Yvette McKinney - SHORTER COLLEGE | Jan 24, 1975 | 24 |
| | Jackie Arnold - at STETSON | Nov 29, 1978 | 24 |
| | Cherry Rivers - vs FLORIDA | Feb 24, 1980 | 24 |
| | Sue Galkantas - vs VALDOSTA STATE COLL | Nov 28, 1980 | 24 |
| | Sue Galkantas - vs ALABAMA | Nov 29, 1980 | 24 |
| | Sue Galkantas - at SOUTH FLORIDA | Feb 12, 1981 | 24 |
| | Sue Galkantas - vs NORTH CAROLINA | Jan 5, 1982 | 24 |
| | Sue Galkantas - MEMPHIS STATE | Jan 25, 1982 | 24 |
| | Bev Burnett - SOUTH FLORIDA | Feb 10, 1986 | 24 |
| | Bev Burnett - at MEMPHIS STATE | Feb 22, 1986 | 24 |
| | Bev Burnett - at DEPAUL | Nov 28, 1987 | 24 |
| | Latavia Coleman - FLORIDA | Dec 7, 1999 | 24 |
| | Tasheika Morris - at NORTH CAROLINA | Feb 13, 2003 | 24 |
| | | | |

FIELD GOAL PERCENTAGE (MINIMUM 10 ATTEMPTS)

| | (inizitizitioiti zo iti | | | | |
|-----|-----------------------------------------|---------|------|---------|------|
| | Name | | Date | FGM-FGA | Pct |
| 1. | Cierra Bravard - at AKRON | Dec 10, | 2011 | 11-12 | .917 |
| 2. | Laine Lasseter - CENTRAL FLORIDA | Dec 12, | 1980 | 10-11 | .909 |
| | Glenda Stokes - vs NEBRASKA | Dec 31, | 1982 | 10-11 | .909 |
| | Brittany Brown - VIRGINIA | Mar 2, | 2014 | 10-11 | .909 |
| 5. | Glenda Stokes - MONTCLAIR STATE | Jan 10, | 1983 | 9-10 | .900 |
| | Chris Davis - at TULANE | Feb 5, | 1990 | 9-10 | .900 |
| | Tia Paschal - CINCINNATI | Jan 12, | 1991 | 9-10 | .900 |
| | Shakayla Thomas - MURRAY STATE | Dec 19, | 2015 | 9-10 | .900 |
| 9. | Natasha Howard - TENNESSEE-MARTIN | Dec 28, | 2013 | 12-14 | .857 |
| 10. | Sue Galkantas - TULANE | Feb 20, | 1984 | 11-13 | .846 |
| | Cierra Bravard - VIRGINIA | Feb 26, | 2012 | 11-13 | .846 |
| 12. | Cherry Rivers - SOUTH FLORIDA | Dec 2, | 1978 | 10-12 | .833 |
| | Lisa Foglio - SOUTH CAROLINA | Jan 27, | 1982 | 10-12 | .833 |
| | Sue Galkantas - at ALASKA-ANCHORAGE | Feb 24, | 1984 | 10-12 | .833 |
| | Aline Harvis - MEMPHIS STATE | Jan 9, | 1989 | 10-12 | .833 |
| | Chantelle Dishman - at LOUISIANA STATE | Nov 30, | 1991 | 10-12 | .833 |
| | Latavia Coleman - at MARYLAND | Jan 12, | 2000 | 10-12 | .833 |
| | Trinetta Moore - at NORTH CAROLINA | Feb 1, | 2004 | 10-12 | .833 |
| | Mara Freshour - FORDHAM | Nov 20, | 2007 | 10-12 | .833 |
| | Shakayla Thomas - at BOSTON COLLEGE | Feb 2, | 2017 | 10-12 | .833 |
| | Shakayla Thomas - WAKE FOREST | Feb 9, | 2017 | 10-12 | .833 |
| 22. | Chantelle Dishman - MARQUETTE | Dec 1, | 1990 | 14-17 | .824 |
| | Tia Paschal - vs TENNESSEE TECH | Dec 21, | 1992 | 14-17 | .824 |
| 24. | LeeVayne Oliver - FLORIDA | Jan 20, | 1984 | 9-11 | .818 |
| | Chantelle Dishman - at GEORGIA SOUTHERN | Jan 4, | 1990 | 9-11 | .818 |
| | Chantelle Dishman - LOUISIANA STATE | Dec 2, | 1990 | 9-11 | .818 |
| | Danielle Ryan - ALABAMA | Jan 16, | | 9-11 | .818 |
| | Danielle Ryan - LOUISIANA STATE | Dec 5, | 1992 | 9-11 | .818 |
| | Katelyn Vujas - at LOYOLA-CHICAGO | Dec 19, | 1999 | 9-11 | .818 |
| | Trinetta Moore - at MARYLAND | Jan 16, | 2003 | 9-11 | .818 |
| | Shante Williams - vs STANFORD | Mar 20, | 2006 | 9-11 | .818 |
| | Alicia Gladden - at CLEMSON | Jan 18, | 2007 | 9-11 | .818 |
| | Natasha Howard - vs ARIZONA STATE | Nov 27, | 2010 | 9-11 | .818 |
| | Leticia Romero - NORTH FLORIDA | Dec 19, | 2016 | 9-11 | .818 |
| | | | | | |

THREE POINT FIELD GOALS MADE

| | Name | Date | 3FGM |
|----|-------------------------------------|---------------|------|
| 1. | Imani Wright - AT WAKE FOREST | Jan 18, 2018 | 9 |
| 2. | Imani Wright - NORTH CAROLINA | Dec 31, 2017 | 8 |
| 3. | Christy Derlak - at UT-CHATTANOOGA | Nov 26, 1993 | 7 |
| | Wendy Hampton - STETSON | Dec 22, 1996 | 7 |
| | Courtney Ward - VANDERBILT | Nov 21, 2010 | 7 |
| | Imani Wright - at IOWA | Nov 29, 2017 | 7 |
| | AJ Alix - at Pittsburgh | Feb 4, 2018 | 7 |
| 8. | Robin Storey - at ALABAMA-BIRMINGHA | MDec 19, 1988 | 6 |
| | Robin Storey - at MEMPHIS STATE | Mar 2, 1989 | 6 |
| | Jen Robinson - GEORGIA TECH | Jan 31, 1999 | 6 |
| | Linnea Liljestrand - at RICHMOND | Mar 21, 2004 | 6 |
| | Linnea Liljestrand - COLGATE | Dec 31, 2004 | 6 |
| | | | |

| | Tanae Davis-Cain - at GEORGIA TECH | Feb 3, 2008 | 6 |
|-----|-----------------------------------------|--------------|---|
| | Alysha Harvin - BOSTON COLLEGE | Jan 24, 2010 | 6 |
| | Courtney Ward - at VIRGINIA | Feb 22, 2010 | 6 |
| | Courtney Ward - DUKE | Jan 14, 2011 | 6 |
| | Courtney Ward - at BOSTON COLLEGE | Jan 27, 2011 | 6 |
| | Alexa Deluzio - at BOSTON COLLEGE | Jan 19, 2012 | 6 |
| | Alexa Deluzio - at VIRGINIA | Mar 3, 2013 | 6 |
| | Morgan Jones - at MARYLAND | Feb 20, 2014 | 6 |
| | AJ Alix - at FLORIDA | Nov 17, 2017 | 6 |
| | Imani Wright - at GRAMBLING STATE | Nov 19, 2017 | 6 |
| 23. | Robin Storey - at MEMPHIS STATE | Feb 13, 1988 | 5 |
| | Robin Storey - at SOUTH FLORIDA | Feb 24, 1989 | 5 |
| | Alison Arnoldi - at WAKE FOREST | Feb 18, 1994 | 5 |
| | Tanisha Rickman - FLORIDA | Dec 3, 1994 | 5 |
| | Molly Beal - VIRGINIA | Jan 9, 2000 | 5 |
| | April Traylor - at FLORIDA | Nov 21, 2000 | 5 |
| | Molly Beal - at MARYLAND | Feb 11, 2001 | 5 |
| | April Traylor - vs TULANE | Mar 16, 2001 | 5 |
| | Ganiyat Adeduntan - ALABAMA STATE | Nov 22, 2002 | 5 |
| | Ganiyat Adeduntan - CLEMSON | Feb 9, 2005 | 5 |
| | Holly Johnson - LIPSCOMB | Dec 30, 2005 | 5 |
| | Tanae Davis-Cain - at SE MISSOURI STATE | Nov 17, 2006 | 5 |
| | Mara Freshour - vs WAKE FOREST | Mar 1, 2007 | 5 |
| | Mara Freshour - FORDHAM | Nov 20, 2007 | 5 |
| | Tanae Davis-Cain - at FLORIDA | Nov 23, 2007 | 5 |
| | Mara Freshour - at MARYLAND | Feb 24, 2008 | 5 |
| | Mara Freshour - CLEMSON | Mar 1, 2008 | 5 |
| | Tanae Davis-Cain - vs OHIO STATE | Mar 22, 2008 | 5 |
| | Tanae Davis-Cain - vs CONNECTICUT | Dec 21, 2008 | 5 |
| | Alysha Harvin - MIAMI | Feb 25, 2010 | 5 |
| | Courtney Ward - at CLEMSON | Jan 20, 2011 | 5 |
| | Emiah Bingley - at VIRGINIA | Jan 19, 2014 | 5 |
| | Morgan Jones - MIAMI | Feb 16, 2014 | 5 |
| | Maegan Conwright - at PURDUE | Dec 3, 2014 | 5 |
| | Emiah Bingley - at GEORGIA TECH | Jan 30, 2015 | 5 |
| | Emiah Bingley - CLEMSON | Feb 7, 2016 | 5 |
| | Leticia Romero - at MERCER | Dec 21, 2016 | 5 |
| | AJ Alix - UNF | Nov 10, 2017 | 5 |
| | AJ Alix - STETSON | Dec 7, 2017 | 5 |
| | AJ Alix - at TEXAS | Dec 17, 2017 | 5 |
| | Imani Wright - NOTRE DAME | Jan 28, 2018 | 5 |
| | Nausia Woolfolk - JACKSONVILLE | Nov 15, 2018 | 5 |
| | Nausia Woolfolk - NC STATE | Feb 7, 2019 | 5 |
| | Sammie Puisis - at CLEMSON | Dec 8, 2019 | 5 |
| | Sammie Puisis - at VIRGINIA TECH | Dec 31, 2020 | 5 |
| | Sammie Puisis - CLEMSON | Jan 21, 2021 | 5 |

THREE POINT FIELD GOALS ATTEMPTED

| | Name | Date | 3FGA |
|-----|-------------------------------------|--------------|------|
| 1. | Courtney Ward - vs BOSTON COLLEGE | Mar 5, 2010 | 17 |
| | Imani Wright - at IOWA | Nov 29, 2017 | 17 |
| | Imani Wright - at WAKE FOREST | Jan 18, 2018 | 17 |
| 4. | Imani Wright - at GRAMBLING STATE | Nov 19, 2017 | 16 |
| 5. | Tanae Davis-Cain - MARYLAND | Feb 2, 2009 | 15 |
| 6. | Courtney Ward - NORTH CAROLINA | Feb 2, 2011 | 14 |
| 7. | Courtney Ward - at CLEMSON | Jan 20, 2011 | 12 |
| | Courtney Ward - vs NORTH CAROLINA | Mar 4, 2011 | 12 |
| | Imani Wright - NORTH CAROLINA | Dec 31, 2017 | 12 |
| | Imani Wright - NOTRE DAME | Jan 28, 2018 | 12 |
| | Imani Wright - at Pittsburgh | Feb 4, 2018 | 12 |
| | Sammie Puisis - CLEMSON | Jan 21, 2021 | 12 |
| 12. | Wanda Burns - at AUBURN | Jan 17, 1990 | 11 |
| | Wanda Burns - GEORGIA | Feb 21, 1990 | 11 |
| | Christy Derlak - vs KENTUCKY | Dec 30, 1993 | 11 |
| | Tanisha Rickman - vs MICHIGAN STATE | Dec 21, 1994 | 11 |
| | Jen Robinson - VIRGINIA | Jan 19, 1997 | 11 |
| | Jen Robinson - at DUKE | Dec 2, 1998 | 11 |
| | Jen Robinson - GEORGIA TECH | Jan 31, 1999 | 11 |
| | Tasheika Morris - at NORTH CAROLINA | Feb 13, 2003 | 11 |
| | Mara Freshour - at MARYLAND | Feb 24, 2008 | 11 |
| | Tanae Davis-Cain - vs DUKE | Mar 7, 2009 | 11 |
| | Alysha Harvin - BOSTON COLLEGE | Jan 24, 2010 | 11 |
| | Alexa Deluzio - at VIRGINIA | Mar 3, 2013 | 11 |
| | Morgan Jones - NORTH CAROLINA | Jan 12, 2014 | 11 |
| | Imani Wright - CONNECTICUT | Nov 14, 2016 | 11 |
| | Imani Wright - at SYRACUSE | Jan 7, 2018 | 11 |

GAME RECORDS

THREE POINT FIELD GOAL PERCENTAGE (MINIMUM 4 ATTEMPTS)

| (INININUNI 4 ATTEMPTS) | | | | |
|-----------------------------------------------------|---------|------|-----------|-------|
| Name | | Date | 3FGM-3FGA | Pct |
| Robin Storey - at SOUTH FLORIDA | Feb 24, | 1989 | 5-5 | 1.000 |
| Mara Freshour - vs WAKE FOREST | Mar 1, | 2007 | 5-5 | 1.000 |
| Emiah Bingley - at GEORGIA TECH | Jan 30, | 2015 | 5-5 | 1.000 |
| Jen Robinson - at DUKE | Jan 16, | 1998 | 4-4 | 1.000 |
| Tasheika Allen - FLORIDA | Dec 6, | 2003 | 4-4 | 1.000 |
| Tanae Davis-Cain - at TEMPLE | Dec 7, | 2008 | 4-4 | 1.000 |
| Alexa Deluzio - vs HAWAII | Dec 21, | 2009 | 4-4 | 1.000 |
| Alexa Deluzio - at WAKE FOREST | Feb 17, | 2011 | 4-4 | 1.000 |
| Leonor Rodriguez - at NEBRASKA | Dec 8, | 2012 | 4-4 | 1.000 |
| Kourtney Weber - at MILWAUKEE | Dec 20, | 2018 | 4-4 | 1.000 |
| Sammie Puisis - at LSU | Nov 9, | 2019 | 4-4 | 1.000 |
| 12. Robin Storey - at MEMPHIS STATE | Mar 2, | 1989 | 6-7 | .857 |
| Courtney Ward - at BOSTON COLLEGE | Jan 27, | 2011 | 6-7 | .857 |
| 14. Alison Arnoldi - at WAKE FOREST | Feb 18, | | 5-6 | .833 |
| Ganiyat Adeduntan - ALABAMA STATE | Nov 22, | 2002 | 5-6 | .833 |
| Tanae Davis-Cain - at SE MISSOURI STATE | Nov 17, | | 5-6 | .833 |
| Mara Freshour - CLEMSON | Mar 1, | | 5-6 | .833 |
| Emiah Bingley - CLEMSON | Feb 7, | | 5-6 | .833 |
| AJ Alix - STETSON | Dec 7, | 2017 | 5-6 | .833 |
| 20. Molly Beal - CLEMSON | Jan 27, | 2000 | 4-5 | .800 |
| Linnea Liljestrand - at CLEMSON | Jan 30, | 2003 | 4-5 | .800 |
| Holly Johnson - at GEORGIA TECH | Jan 2, | 2004 | 4-5 | .800 |
| Roneeka Hodges - MIAMI OF OHIO | Nov 27, | 2004 | 4-5 | .800 |
| Mara Freshour - CENTRAL FLORIDA | Dec 4, | 2005 | 4-5 | .800 |
| Holly Johnson - at MIAMI | Feb 9, | 2006 | 4-5 | .800 |
| Tanae Davis-Cain - CLEMSON | Feb 22, | 2007 | 4-5 | .800 |
| Courtney Ward - at VIRGINIA | Jan 23, | 2009 | 4-5 | .800 |
| Mara Freshour - at BOSTON COLLEGE | Feb 5, | 2009 | 4-5 | .800 |
| Courtney Ward - VIRGINIA | Feb 24, | 2009 | 4-5 | .800 |
| Courtney Ward - VIRGINIA TECH | Feb 18, | 2010 | 4-5 | .800 |
| Maegan Conwright - ALABAMA-BIRMINGHAM | Nov 14, | 2014 | 4-5 | .800 |
| Morgan Jones - vs EASTERN ILLINOIS | Nov 21, | 2014 | 4-5 | .800 |
| Morgan Jones - SAVANNAH STATE | Dec 19, | 2014 | 4-5 | .800 |
| Leticia Romero - NORTH FLORIDA | Dec 19, | 2016 | 4-5 | .800 |
| Savannah Wilkinson - at CLEMSON | Jan 4, | | 4-5 | .800 |
| Nausia Woolfolk - SAMFORD | Nov 17, | 2019 | 4- 5 | .800 |
| | | | | |

FREE THROWS MADE

| | No | | |
|-----|------------------------------------------|--------------|-----|
| | Name | Date | FTM |
| 1. | Carla Williams - at NORTH CAROLINA STATE | Feb 11, 1996 | 15 |
| | Cierra Bravard - at BOSTON COLLEGE | Jan 27, 2011 | 15 |
| 3. | Sue Galkantas - MEMPHIS STATE | Jan 25, 1982 | 14 |
| | Sue Galkantas - at TULANE | Feb 5, 1983 | 14 |
| | Wanda Burns - at MEMPHIS STATE | Jan 19, 1991 | 14 |
| | Tia Paschal - FLORIDA | Dec 15, 1991 | 14 |
| | Tia Paschal - at NORTH CAROLINA | Jan 10, 1993 | 14 |
| | Latavia Coleman - at CLEMSON | Jan 29, 1998 | 14 |
| 9. | Bev Burnett - VIRGINIA TECH | Jan 30, 1988 | 13 |
| | Carla Williams - DUKE | Jan 28, 1995 | 13 |
| | Carla Williams - vs FLORIDA | Dec 1, 1995 | 13 |
| | Carla Williams - UT-CHATTANOOGA | Dec 17, 1995 | 13 |
| | Carla Williams - at NORTH CAROLINA | Jan 3, 1996 | 13 |
| | Carla Williams - GEORGIA TECH | Jan 31, 1996 | 13 |
| 15. | Lynn Dee McDonald - FLORIDA A&M | Dec 4, 1979 | 12 |
| | Lori Smith - at TULANE | Jan 28, 1984 | 12 |
| | Chantelle Dishman - TULANE | Jan 28, 1991 | 12 |
| | Christy Derlak - at WAKE FOREST | Feb 18, 1994 | 12 |
| | Christy Derlak - DUKE | Feb 25, 1994 | 12 |
| | Carla Williams - WAKE FOREST | Feb 23, 1995 | 12 |
| | Carla Williams - CLEMSON | Jan 7, 1996 | 12 |
| | Latavia Coleman - LOUISIANA TECH | Nov 19, 1998 | 12 |
| | Alicia Gladden - FLORIDA | Nov 24, 2006 | 12 |
| | Cierra Bravard - vs ALABAMA | Nov 26, 2010 | 12 |
| | Cierra Bravard - vs NORTH CAROLINA | Mar 4, 2011 | 12 |
| | Natasha Howard - at SYRACUSE | Feb 13, 2014 | 12 |
| | Natasha Howard - GEORGIA TECH | Feb 27, 2014 | 12 |
| | Nicki Ekhomu - TROY | Nov 6, 2018 | 12 |
| | Morgan Jones - LOUISVILLE | Feb 21, 2021 | 12 |

FREE THROWS ATTEMPTED

| | Name | Date | FTA |
|---|------------------------------------------|--------------|-----|
| 1 | Carla Williams - at NORTH CAROLINA STATE | Feb 11, 1996 | 22 |
| | April Traylor - at FLORIDA | Feb 11, 1999 | 22 |
| 3 | Tia Paschal - FLORIDA | Dec 15, 1991 | 19 |
| | Carla Williams - DUKE | Jan 28, 1995 | 19 |
| 5 | Latavia Coleman - at CLEMSON | Jan 29, 1998 | 18 |
| | Cierra Bravard - at BOSTON COLLEGE | Jan 27, 2011 | 18 |
| 7 | Sue Galkantas - at TULANE | Feb 5, 1983 | 17 |
| | Tia Paschal - at NORTH CAROLINA | Jan 10, 1993 | 17 |

| 9. | Sue Galkantas - MEMPHIS STATE | Jan 25, 1982 | 16 |
|-----|---------------------------------------|--------------|----|
| | Sue Galkantas - FLORIDA A&M | Feb 10, 1982 | 16 |
| | Chantelle Dishman - MISSISSIPPI STATE | Dec 1, 1989 | 16 |
| | Christy Derlak - at WAKE FOREST | Feb 18, 1994 | 16 |
| | April Traylor - EAST TENNESSEE STATE | Nov 24, 2001 | 16 |
| 14. | Lori Smith - at TULANE | Jan 28, 1984 | 15 |
| | Chris Davis - WEST VIRGINIA | Dec 5, 1987 | 15 |
| | Bev Burnett - VIRGINIA TECH | Jan 30, 1988 | 15 |
| | Wanda Burns - at MEMPHIS STATE | Jan 19, 1991 | 15 |
| | Chantelle Dishman - GEORGIA TECH | Dec 17, 1991 | 15 |
| | Carla Williams - vs FLORIDA | Dec 1, 1995 | 15 |
| | Carla Williams - GEORGIA TECH | Jan 31, 1996 | 15 |
| | Alicia Gladden - FLORIDA | Nov 24, 2006 | 15 |
| | Cierra Bravard - vs NORTH CAROLINA | Mar 4, 2011 | 15 |
| | Chelsea Davis - GEORGIA STATE | Nov 21, 2011 | 15 |
| | Natasha Howard - at SYRACUSE | Feb 13, 2014 | 15 |
| | Morgan Jones - LOUISVILLE | Feb 21, 2021 | 15 |
| | | | |

FREE THROW PERCENTAGE (MINIMUM 10 ATTEMPTS)

| Name | Date | FTM-FTA | Pct | | |
|-------------------------------------|--------------|---------|-------|--|--|
| 1. Chantelle Dishman - TULANE | Jan 28, 1991 | 12-12 | 1.000 | | |
| Cierra Bravard - LOUISVILLE | Nov 25, 2011 | 11-11 | 1.000 | | |
| Nicki Ekhomu - NOTRE DAME | Feb 10, 2018 | 11-11 | 1.000 | | |
| Chris Davis - TULANE | Jan 8, 1990 | 10-10 | 1.000 | | |
| Wanda Burns - LOUISVILLE | Jan 14, 1991 | 10-10 | 1.000 | | |
| Christy Derlak - vs RICHMOND | Dec 29, 1993 | 10-10 | 1.000 | | |
| Tasheika Morris - at GEORGIA TECH | Dec 5, 2001 | 10-10 | 1.000 | | |
| Chatrice White - MIAMI | Feb 6, 2017 | 10-10 | 1.000 | | |
| Chatrice White - GEORGIA TECH | Feb 25, 2018 | 10-10 | 1.000 | | |
| 10. Wanda Burns - at MEMPHIS STATE | Jan 19, 1991 | 14-15 | .933 | | |
| 11. Carla Williams - UT-CHATTANOOGA | Dec 17, 1995 | 13-14 | .929 | | |
| Carla Williams - at NORTH CAROLINA | Jan 3, 1996 | 13-14 | .929 | | |
| 13. Lynn Dee McDonald - FLORIDA A&M | Dec 4, 1979 | 12-13 | .923 | | |
| Latavia Coleman - LOUISIANA TECH | Nov 19, 1998 | 12-13 | .923 | | |
| Cierra Bravard - vs ALABAMA | Nov 26, 2010 | 12-13 | .923 | | |

| 16. | Sue Galkantas - FLORIDA | Dec 3, 1980 | 11-12 | .917 |
|-----|-------------------------------------|--------------|-------|------|
| | Bev Burnett - at LOUISVILLE | Mar 3, 1988 | 11-12 | .917 |
| | Christy Derlak - RHODE ISLAND | Dec 3, 1993 | 11-12 | .917 |
| | Holly Johnson - MONTANA | Nov 27, 2005 | 11-12 | .917 |
| | Morgan Jones - CLEMSON | Jan 23, 2022 | 11-12 | .917 |
| 21. | Sue Galkantas - vs DELTA STATE | Dec 11, 1982 | 10-11 | .909 |
| | Sue Galkantas - FLORIDA A&M | Feb 9, 1983 | 10-11 | .909 |
| | Sheri Kaminski - at LOUISVILLE | Feb 7, 1987 | 10-11 | .909 |
| | Carla Williams - NORTH CAROLINA | Jan 4, 1995 | 10-11 | .909 |
| | Jacinta Monroe - vs WAKE FOREST | Mar 1, 2007 | 10-11 | .909 |
| 26. | Cherry Rivers - vs FLORIDA | Feb 23, 1979 | 9-10 | .900 |
| | Sue Galkantas - MIDDLE TENNESSEE ST | Nov 26, 1983 | 9-10 | .900 |
| | Bev Burnett - MEMPHIS STATE | Feb 27, 1985 | 9-10 | .900 |
| | Bev Burnett - TULANE | Jan 24, 1986 | 9-10 | .900 |
| | Val Garrett - ALABAMA | Feb 1, 1988 | 9-10 | .900 |
| | Wanda Burns - LOUISVILLE | Jan 13, 1990 | 9-10 | .900 |
| | Wanda Burns - at MEMPHIS STATE | Jan 28, 1990 | 9-10 | .900 |
| | Tia Paschal - at GEORGIA TECH | Jan 18, 1993 | 9-10 | .900 |
| | Shante Williams - GEORGIA TECH | Feb 9, 2007 | 9-10 | .900 |
| | Tanae Davis-Cain - at VIRGINIA | Feb 10, 2008 | 9-10 | .900 |
| | Cierra Bravard - at WAKE FOREST | Feb 17, 2011 | 9-10 | .900 |
| | Leonor Rodriguez - at GEORGIA TECH | Jan 3, 2013 | 9-10 | .900 |
| | | | | |



Cierra Bravard

GAME RECORDS

REBOUNDS

| | KEDUUNDJ | | |
|-----|-------------------------------------|--------------|-----|
| | Name | Date | Reb |
| 1. | Levys Torres - COPPIN STATE | Dec 28, 2000 | 24 |
| 2. | Laine Lasseter - SOUTH FLORIDA | Dec 2, 1978 | 23 |
| 3. | Natasha Howard - DUKE | Jan 23, 2014 | 22 |
| 4. | Glenda Stokes - at VIRGINIA TECH | Jan 16, 1982 | 21 |
| | Brenda Cliette - RICE | Dec 6, 1986 | 21 |
| | Jacinta Monroe - ALABAMA-BIRMINGHAM | Nov 12, 2006 | 21 |
| 7. | Chris Brokas - TROY STATE | Dec 6, 1977 | 19 |
| | LeeVayne Oliver - at CINCINNATI | Jan 10, 1981 | 19 |
| | Carla Williams - vs FURMAN | Dec 30, 1995 | 19 |
| 10. | Sarah Hall - at CENTRAL FLORIDA | Jan 18, 1986 | 18 |
| | Katina Cobbins - vs WAKE FOREST | Mar 4, 1994 | 18 |
| | Levys Torres - WAKE FOREST | Feb 15, 2001 | 18 |
| | Alicia Gladden - FLORIDA A&M | Dec 2, 2004 | 18 |
| | Chasity Clayton - SAMFORD | Nov 11, 2012 | 18 |
| | Natasha Howard - at GEORGIA TECH | Jan 3, 2013 | 18 |
| | Natasha Howard - at MIAMI | Jan 9, 2014 | 18 |
| | Adut Bulgak - DUKE | Jan 11, 2015 | 18 |
| | Kiah Gillespie - vs SOUTH CAROLINA | Mar 24, 2019 | 18 |
| | Kiah Gillespie - at FLORIDA | Nov 26, 2019 | 18 |
| 20. | | Feb 23, 1979 | 17 |
| | Sue Galkantas - FLORIDA | Dec 3, 1980 | 17 |
| | Brenda Cliette - MONTCLAIR STATE | Jan 10, 1983 | 17 |
| | Sarah Hall - WEST GEORGIA | Nov 23, 1985 | 17 |
| | Lorraine Rimson - GEORGETOWN | Dec 6, 1985 | 17 |
| | Lorraine Rimson - RADFORD | Dec 7, 1985 | 17 |
| | Bev Burnett - SOUTH FLORIDA | Feb 10, 1986 | 17 |
| | Chantelle Dishman - MIAMI | Nov 23, 1991 | 17 |
| | Ursula Woods - at WAKE FOREST | Jan 16, 1993 | 17 |
| | Jacinta Monroe - at NORTH CAROLINA | Feb 1, 2010 | 17 |
| | Cierra Bravard - ALABAMA STATE | Nov 12, 2010 | 17 |
| | Natasha Howard - MIAMI | Jan 15, 2012 | 17 |
| | Adut Bulgak - MIAMI | Feb 8, 2015 | 17 |
| | | | |

ASSISTS

| 1. Cheetah Delgado - BOSTON COLLEGE Feb 9, 2014 2. Shante Williams - ALABAMA STATE Dec 16, 2007 | 15 13 12 |
|-------------------------------------------------------------------------------------------------------------------------------------------|----------------|
| Shante Williams - ALABAMA STATE Dec 16, 2007 | |
| | 12 |
| Rose Harper - vs FLORIDA Feb 23, 1980 | |
| Cheetah Delgado - at SYRACUSE Feb 13, 2014 | 12 |
| AJ Alix - SACRED HEART Nov 24, 2017 | 12 |
| Nicki Ekhomu - vs TEXAS A&M Dec 1, 2019 | 12 |
| Sheri Kaminski - at SOUTH FLORIDA Dec 10, 1983 | 11 |
| Robin Corn - vs SOUTH ALABAMA Nov 24, 1989 | 11 |
| Allison Peercy - at FLORIDA Feb 3, 1993 | 11 |
| Courtney Ward - vs HAWAII Dec 21, 2009 | 11 |
| Cheetah Delgado - VIRGINIA Mar 2, 2014 | 11 |
| Leticia Romero - at BOSTON COLLEGE Feb 22, 2015 | 11 |
| Brittany Brown - at WAKE FOREST Jan 28, 2016 | 11 |
| AJ Alix - at GRAMBLING STATE Nov 19, 2017 | 11 |
| AJ Alix - ARIZONA STATE Dec 10, 2017 | 11 |
| AJ Alix - JACKSONVILLE Dec 28, 2017 | 11 |
| AJ Alix - CLEMSON Feb 15, 2018 | 11 |
| 18. Lynn Marnie - vs NORTH CAROLINA Jan 5, 1982 | 10 |
| Sheri Kaminski - MIAMI Jan 13, 1984 | 10 |
| Sheri Kaminski - FLORIDA A&M Feb 15, 1984 | 10 |
| Jan Piatnik - FLORIDA A&M Jan 21, 1988 | 10 |
| Wanda Burns - HOWARD Feb 6, 1989 | 10 |
| Wanda Burns - MARQUETTE Dec 1, 1990 | 10 |
| Wanda Burns - at LOUISVILLE Feb 11, 1991 | 10 |
| Jen Robinson - at FLORIDA A&M Dec 10, 1995 | 10 |
| Jen Robinson - at VIRGINIA Jan 2, 1998 | 10 |
| April Traylor - at CLEMSON Feb 27, 2000 | 10 |
| April Traylor - vs DUKE Mar 5, 2000 | 10 |
| Courtney Ward - DUKE Jan 29, 2009 | 10 |
| Courtney Ward - HARVARD Jan 21, 2010 | 10 |
| Courtney Ward - CLEMSON Feb 11, 2010 | 10 |
| Courtney Ward - at GEORGIA TECH Feb 15, 2010 | 10 |
| Morgan Toles - vs EASTERN KENTUCKY Nov 23, 2012 | 10 |
| Morgan Toles - at GEORGIA TECH Jan 3, 2013 | 10 |
| Cheetah Delgado - UNC-GREENSBORO Nov 8, 2013 | 10 |
| Cheetah Delgado - at MIAMI Jan 9, 2014 | 10 |
| Cheetah Delgado - at MARYLAND Feb 20, 2014 | 10 |
| Leticia Romero - ALABAMA STATE Mar 21, 2015 | 10 |
| Leticia Romero - vs SAM HOUSTON STATE Nov 28, 2015 | 10 |
| Brittany Brown - at NORTH CAROLINA Jan 5, 2017 | 10 |
| Nausia Woolfolk - at MIAMI Feb 11, 2018 | 10 |
| Kiah Gillespie - vs MICHIGAN Dec 22, 2019 | 10 |



CheetahDelgadobroketheFSUassistsrecordor/PaintitPinkdayonFeb92014.Shededicatedtheperformancetoher late mother, who passed away from breast cancer.

BLOCKED SHOTS

| | DLUGKLD JIIU | | |
|-----|---------------------------------------------------------|--------------|--------|
| | Name | Date | Blk |
| 1. | Jacinta Monroe - GEORGIA TECH | Jan 18, 2009 | 9 |
| | Valencia Myers - VIRGINIA | Dec 13, 2020 | 9 |
| 3. | Brooke Wyckoff - SW MISSOURI STATE | Dec 21, 1997 | 8 |
| 4. | | Nov 26, 1997 | 7 |
| | Brooke Wyckoff - at MARYLAND | Feb 22, 1998 | 7 |
| | Jacinta Monroe - ALABAMA STATE | Dec 16, 2007 | 7 |
| | Jacinta Monroe - DUKE | Jan 29, 2009 | 7 |
| | Jacinta Monroe - AUBURN | Nov 27, 2009 | 7 |
| 9. | Laine Lasseter - MERCER | Nov 17, 1978 | 6 |
| • | Brenda Cliette - vs ARMY | Jan 2, 1983 | 6 |
| | Brooke Wyckoff - at WAKE FOREST | Feb 8, 1998 | ő |
| | Brooke Wyckoff - SOUTH FLORIDA | Dec 14, 1998 | 6 |
| | Ronalda Pierce - vs MARYLAND | Mar 6, 2004 | 6 |
| | Jacinta Monroe - SAMFORD | Dec 27, 2007 | 6 |
| | Jacinta Monroe - NORTH CAROLINA STATE | Feb 7, 2008 | 6 |
| | Jacinta Monroe - MERCER | Dec 14, 2008 | 6 |
| | Natasha Howard - at WAKE FOREST | Feb 2, 2014 | 6 |
| | Chatrice White - GEORGIA TECH | | 6 |
| | | Feb 25, 2018 | 6 |
| 20. | River Baldwin - CLEMSON Laine Lasseter - at WINTHROP | Jan 21, 2021 | 5 |
| 20. | | Feb 8, 1979 | 5 |
| | Sarah Hall - FLORIDA A&M | Feb 12, 1985 | |
| | Veronica Bouknight - at SOUTH FLORIDA | | 5 |
| | Sarah Hall - at ALBANY STATE | Jan 30, 1986 | 5 |
| | Mary Buchanan - VALDOSTA STATE COLL | | 5 |
| | Chantelle Dishman - WAKE FOREST | Feb 17, 1992 | 5 5 |
| | Brooke Wyckoff - at VIRGINIA | Jan 2, 1998 | 5 |
| | Brooke Wyckoff - VIRGINIA | Feb 1, 1998 | 5 |
| | Levys Torres - at IOWA STATE | Mar 18, 2001 | 5 |
| | Britany Miller - STETSON | Dec 6, 2006 | 5 |
| | Jacinta Monroe - vs OLD DOMINION | Mar 17, 2007 | 5 |
| | Britany Miller - at TEXAS A&M | Dec 6, 2007 | 5 |
| | Jacinta Monroe - FLORIDA | Nov 23, 2008 | 5 |
| | Cierra Bravard - VIRGINIA | Feb 24, 2009 | 5 |
| | Jacinta Monroe - ALCORN STATE | Dec 6, 2009 | 5 |
| | Jacinta Monroe - CONNECTICUT | Dec 28, 2009 | 5 |
| | Jacinta Monroe - vs MISSISSIPPI STATE | Mar 28, 2010 | 5 |
| | Natasha Howard - at VIRGINIA | Mar 3, 2013 | 5 |
| | Natasha Howard - vs PRINCETON | Mar 24, 2013 | 5 |
| | Natasha Howard - vs PACIFIC | Dec 20, 2013 | 5 |
| | Natasha Howard - at VIRGINIA | Jan 19, 2014 | 5 |
| | Natasha Howard - DUKE | Jan 23, 2014 | 5 |
| | Adut Bulgak - at PURDUE | Dec 3, 2014 | 5 |
| | Adut Bulgak - at TEMPLE | Dec 14, 2014 | 5 |
| | Chatrice White - at GEORGIA TECH | Jan 26, 2017 | 5 |
| | Chatrice White - CLEMSON | Feb 18, 2017 | 5 |
| | Chatrice White - STETSON | Dec 7, 2017 | 5 |
| | Chatrice White - at TEXAS | Dec 17, 2017 | 5 |
| | Valencia Myers - TROY | Nov 6, 2018 | 5 |
| | Valencia Myers - at ST. JOHN'S | Dec 9, 2018 | 5 |
| | | Feb 7, 2019 | 5 |
| | Valencia Myers - NC STATE | Feb /, 2019 | 5 |

| S | TE | A | .S |
|---|----|---|----|
| | | | |

| | Name | Date | Stl |
|----|-------------------------------------|--------------|-----|
| 1. | Wanda Burns - vs SOUTH ALABAMA | Nov 24, 1989 | 10 |
| 2. | Ivey Slaughter - vs OREGON STATE | Mar 25, 2017 | 9 |
| 3. | Brenda Cliette - ALABAMA-BIRMINGHAM | Dec 18, 1986 | 8 |
| | Tia Paschal - LOUISIANA STATE | Dec 5, 1992 | 8 |
| | Wendy Hampton - FLORIDA A&M | Dec 3, 1996 | 8 |
| | April Traylor - at XAVIER | Feb 1, 2001 | 8 |
| | Brittany Brown - BOSTON COLLEGE | Jan 7, 2016 | 8 |
| 8. | Sunnie O'Neal - SOUTH FLORIDA | Jan 16, 1981 | 7 |
| | Glenda Stokes - SOUTH FLORIDA | Jan 16, 1981 | 7 |
| | Brenda Cliette - vs UT-CHATTANOOGA | Nov 26, 1982 | 7 |
| | Brenda Cliette - FLORIDA | Feb 19, 1983 | 7 |
| | Val Garrett - at ALBANY STATE | Jan 30, 1986 | 7 |
| | Sheri Kaminski - at ALBANY STATE | Jan 30, 1986 | 7 |
| | Brenda Cliette - at SOUTH ALABAMA | Jan 16, 1987 | 7 |
| | Chris Davis - HOWARD | Feb 6, 1989 | 7 |
| | Wanda Burns - LOUISVILLE | Jan 13, 1990 | 7 |
| | Tia Paschal - at SW MISSOURI STATE | Nov 24, 1990 | 7 |
| | Wanda Burns - ALABAMA | Jan 16, 1991 | 7 |
| | Tia Paschal - FLORIDA ATLANTIC | Dec 1, 1992 | 7 |
| | Allison Peercy - at NORTH CAROLINA | Jan 10, 1993 | 7 |
| | Tia Paschal - FLORIDA A&M | Jan 27, 1993 | 7 |
| | Tia Paschal - DUKE | Feb 28, 1993 | 7 |
| | Aletha Penn - at FLORIDA A&M | Dec 10, 1995 | 7 |
| | Brooke Wyckoff - LONG BEACH STATE | Nov 22, 1998 | 7 |
| | Angela Sutton - vs DUKE | Feb 26, 1999 | 7 |
| | LaQuinta Neely - at JACKSONVILLE | Dec 18, 2002 | 7 |
| | Alicia Gladden - MIAMI | Jan 9, 2005 | 7 |
| | Alicia Gladden - TULSA | Nov 27, 2006 | 7 |
| | Brittany Brown - RUTGERS | Dec 3, 2015 | 7 |
| | Brittany Brown - at CLEMSON | Jan 14, 2016 | 7 |
| | AJ Alix - at GRAMBLING STATE | Nov 19, 2017 | 7 |
| | | | |

TRIPLE-DOUBLES

| Name | Date | Pts | Reb | Ast |
|---------------------------------------------|--------------|-----|-----|-----|
| Wanda Burns - MARQUETTE | Dec 1, 1990 | 22 | 12 | 10 |
| 2. Leticia Romero - at BOSTON COLLEGE | Feb 22, 2015 | 19 | 11 | 11 |
| 3. Kiah Gillespie - vs MICHIGAN | Dec 22, 2019 | 14 | 13 | 10 |
| | | | | |

SEASON RECORDS

AVERAGE

| | Name | Year | Gm-Pts | Avg | |
|-----|-------------------|---------|--------|------|--|
| 1. | Sue Galkantas | 1980-81 | 29-627 | 21.6 | |
| 2. | Bev Burnett | 1987-88 | 25-533 | 21.3 | |
| 3. | Sue Galkantas | 1981-82 | 34-710 | 20.9 | |
| 4. | Natasha Howard | 2013-14 | 33-675 | 20.5 | |
| 5. | Tia Paschal | 1992-93 | 27-524 | 19.4 | |
| 6. | Roneeka Hodges | 2004-05 | 32-615 | 19.2 | |
| 7. | Wanda Burns | 1990-91 | 31-572 | 18.5 | |
| 8. | Wanda Burns | 1989-90 | 29-515 | 17.8 | |
| | Shakayla Thomas | 2017-18 | 33-586 | 17.8 | |
| 10. | Laine Lasseter | 1979-80 | 21-371 | 17.7 | |
| | Sue Galkantas | 1983-84 | 28-495 | 17.7 | |
| | Latavia Coleman | 1997-98 | 25-443 | 17.7 | |
| 13. | Christy Derlak | 1993-94 | 27-469 | 17.4 | |
| 14. | Bev Burnett | 1985-86 | 21-363 | 17.3 | |
| 15. | Lisa Foglio | 1981-82 | 26-439 | 16.9 | |
| | Sue Galkantas | 1982-83 | 29-491 | 16.9 | |
| 16. | Cherry Rivers | 1979-80 | 31-514 | 16.6 | |
| 17. | Shakayla Thomas | 2015-16 | 32-524 | 16.4 | |
| 18. | Lorraine Rimson | 1984-85 | 24-391 | 16.3 | |
| | Danielle Ryan | 1992-93 | 27-441 | 16.3 | |
| | Imani Wright | 2017-18 | 32-523 | 16.3 | |
| 21. | Chantelle Dishman | 1990-91 | 31-503 | 16.2 | |
| | Kiah Gillespie | 2018-19 | 33-533 | 16.2 | |
| 23. | Latavia Coleman | 1999-00 | 29-467 | 16.1 | |
| 24. | Bev Burnett | 1988-89 | 23-365 | 15.9 | |
| 25. | Carla Williams | 1995-96 | 28-443 | 15.8 | |
| | | | | | |

| | POINTS | | | | | | |
|-------|-------------------|---------|----|-----|-----|-----|----------|
| | Name | Year | Gm | FG | 3FG | FT | Pts Avg |
| 1. | Sue Galkantas | 1981-82 | 34 | 282 | | 146 | 710 20.9 |
| 2. | Natasha Howard | 2013-14 | 33 | 266 | 0 | 143 | 675 20.5 |
| 3. | Sue Galkantas | 1980-81 | 29 | 261 | | 105 | 627 21.6 |
| 4. | Roneeka Hodges | 2004-05 | 32 | 236 | 42 | 101 | 615 19.2 |
| 5. | Shakayla Thomas | 2017-18 | 33 | 251 | | 84 | 586 17.8 |
| 6. | Wanda Burns | 1990-91 | 31 | 203 | 41 | 125 | 572 18.5 |
| 7. | Bev Burnett | 1987-88 | 25 | 201 | 0 | 131 | 533 21.3 |
| | Kiah Gillespie | 2018-19 | 33 | 212 | 53 | 56 | 533 16.2 |
| 9. | Tia Paschal | 1992-93 | 27 | 219 | 3 | 83 | 524 19.4 |
| | Shakayla Thomas | 2015-16 | 32 | 227 | 0 | 70 | 524 16.4 |
| _ 11. | Imani Wright | 2017-18 | 32 | 189 | 103 | 42 | 523 16.3 |
| 12. | Wanda Burns | 1989-90 | 29 | 186 | 28 | 115 | 515 17.8 |
| 13. | Cherry Rivers | 1979-80 | 31 | 216 | | 82 | 514 16.6 |
| 14. | Chantelle Dishman | 1990-91 | 31 | 191 | 0 | 121 | 503 16.2 |
| 15. | Kiah Gillespie | 2019-20 | 32 | 195 | 44 | 65 | 499 15.6 |
| 16. | Nicki Ekhomu | 2018-19 | 33 | 162 | 45 | 127 | 496 15.0 |
| 17. | Sue Galkantas | 1983-84 | 28 | 192 | | 111 | 495 17.7 |
| 18. | Sue Galkantas | 1982-83 | 29 | 184 | | 123 | 491 16.9 |
| | Leonor Rodriguez | 2012-13 | 33 | 176 | 46 | 93 | 491 14.9 |
| | Shakayla Thomas | 2016-17 | 33 | 212 | 0 | 67 | 491 14.9 |
| 21. | Cierra Bravard | 2010-11 | 32 | 162 | 0 | 156 | 480 15.0 |
| 22. | Nicki Ekhomu | 2019-20 | 32 | 168 | 47 | 94 | 477 14.9 |
| 23. | Christy Derlak | 1993-94 | 27 | 150 | 47 | 122 | 469 17.4 |
| 24. | Latavia Coleman | 1999-00 | 29 | 180 | 1 | 106 | 467 16.1 |
| | April Traylor | 2000-01 | 31 | 161 | 39 | 106 | 467 15.1 |
| | | | | | | | |

FIELD GOALS MADE

| | Name | Year | FGM | |
|----|---------------------|---------|-----|--|
| 1 | Sue Galkantas | 1981-82 | 282 | |
| 2 | Natasha Howard | 2013-14 | 266 | |
| 3 | Sue Galkantas | 1980-81 | 261 | |
| 4 | . Shakayla Thomas | 2017-18 | 251 | |
| 5 | Roneeka Hodges | 2004-05 | 236 | |
| 6 | Shakayla Thomas | 2015-16 | 227 | |
| 7 | . Tia Paschal | 1992-93 | 219 | |
| 8 | . Cherry Rivers | 1979-80 | 216 | |
| 9 | | 2016-17 | 212 | |
| | Kiah Gillespie | 2018-19 | 212 | |
| 11 | Wanda Burns | 1990-91 | 203 | |
| 12 | . Bev Burnett | 1987-88 | 201 | |
| 13 | . Cherry Rivers | 1978-79 | 197 | |
| 14 | Kiah Gillespie | 2019-20 | 195 | |
| 15 | Sue Galkantas | 1983-84 | 192 | |
| 16 | . Chantelle Dishman | 1990-91 | 191 | |
| 17 | Lisa Foglio | 1981-82 | 190 | |
| 18 | . Imani Wright | 2017-18 | 189 | |
| 19 | Wanda Burns | 1989-90 | 186 | |
| 20 | . Sue Galkantas | 1982-83 | 184 | |
| | Lisa Foglio | 1982-83 | 184 | |
| | Tia Paschal | 1990-91 | 184 | |
| | Britany Miller | 2006-07 | 184 | |
| 24 | . Lorraine Rimson | 1983-84 | 182 | |
| 25 | . Latavia Coleman | 1999-00 | 180 | |

FIELD GOALS ATTEMPTED

| | Name | Year | FGA | | | | |
|-----|------------------|---------|-----|--|--|--|--|
| 1. | Sue Galkantas | 1981-82 | 536 | | | | |
| 2. | Sue Galkantas | 1980-81 | 520 | | | | |
| 3. | Roneeka Hodges | 2004-05 | 504 | | | | |
| 4. | Kiah Gillespie | 2018-19 | 497 | | | | |
| 5. | Shakayla Thomas | 2017-18 | 485 | | | | |
| 6. | Cherry Rivers | 1979-80 | 476 | | | | |
| 7. | Tasheika Morris | 2002-03 | 467 | | | | |
| 8. | Imani Wright | 2017-18 | 464 | | | | |
| 9. | Jackie Arnold | 1978-79 | 463 | | | | |
| 10. | Bev Burnett | 1987-88 | 459 | | | | |
| 11. | Nausia Woolfolk | 2018-19 | 453 | | | | |
| 12. | Natasha Howard | 2013-14 | 448 | | | | |
| 13. | Wanda Burns | 1990-91 | 435 | | | | |
| 14. | Kiah Gillespie | 2019-20 | 432 | | | | |
| 15. | Shakayla Thomas | 2016-17 | 429 | | | | |
| 16. | Cherry Rivers | 1978-79 | 427 | | | | |
| 17. | Shakayla Thomas | 2015-16 | 423 | | | | |
| 18. | Tanae Davis-Cain | 2008-09 | 421 | | | | |
| 19. | Tia Paschal | 1992-93 | 418 | | | | |
| 20. | Wanda Burns | 1989-90 | 404 | | | | |
| 21. | Morgan Jones | 2013-14 | 401 | | | | |
| 22. | Nicki Ekhomu | 2018-19 | 399 | | | | |
| 23. | April Traylor | 2000-01 | 396 | | | | |
| 24. | Tasheika Allen | 2003-04 | 395 | | | | |
| | Nausia Woolfolk | 2019-20 | 395 | | | | |
| | | | | | | | |

FIELD GOAL PERCENTAGE

| | Name | Year | FGM-FGA | Pct | |
|-----|-------------------|---------|---------|------|--|
| 1. | Chantelle Dishman | 1990-91 | 191-291 | .656 | |
| 2. | Glenda Stokes | 1982-83 | 103-171 | .602 | |
| 3. | Lisa Foglio | 1981-82 | 190-319 | .596 | |
| 4. | Natasha Howard | 2013-14 | 266-448 | .594 | |
| 5. | Jacinta Monroe | 2007-08 | 135-228 | .592 | |
| 6. | Chantelle Dishman | 1991-92 | 146-251 | .582 | |
| 7. | Cierra Bravard | 2008-09 | 115-199 | .578 | |
| 8. | Sue Galkantas | 1982-83 | 184-323 | .570 | |
| 9. | Chantelle Dishman | 1989-90 | 131-232 | .565 | |
| | Tamara Gracey | 1998-99 | 109-193 | .565 | |
| 11. | Laine Lasseter | 1979-80 | 162-290 | .559 | |
| 12. | Chris Davis | 1990-91 | 131-237 | .553 | |
| 13. | Danielle Ryan | 1990-91 | 130-237 | .549 | |
| 14. | Cierra Bravard | 2011-12 | 154-282 | .546 | |
| 15. | Cierra Bravard | 2010-11 | 162-297 | .545 | |
| 16. | Levys Torres | 2000-01 | 120-222 | .541 | |
| 17. | Jacinta Monroe | 2006-07 | 111-206 | .539 | |
| 18. | Shakayla Thomas | 2015-16 | 227-423 | .537 | |
| 19. | LeeVayne Oliver | 1983-84 | 140-262 | .534 | |
| 20. | Chatrice White | 2016-17 | 113-213 | .531 | |
| 21. | Shakayla Thomas | 2014-15 | 161-304 | .530 | |
| 22. | Sue Galkantas | 1981-82 | 282-536 | .526 | |
| 23. | Tia Paschal | 1992-93 | 219-418 | .524 | |
| | Ivey Slaughter | 2016-17 | 118-225 | .524 | |
| 25. | LeeVayne Oliver | 1982-83 | 147-281 | .523 | |
| | Carla Williams | 1995-96 | 127-243 | .523 | |
| | Britany Miller | 2005-06 | 148-283 | .523 | |
| | | | | | |

THREE POINT FIELD GOALS MADE

| | | | | J IVIAUE |
|-----|--------------------|---------|------|----------|
| | Name | Year | 3FGM | |
| 1. | Imani Wright | 2017-18 | 103 | |
| 2. | Courtney Ward | 2010-11 | 78 | |
| 3. | Tanae Davis-Cain | 2008-09 | 77 | |
| 4. | Maegan Conwright | 2014-15 | 68 | |
| | Imani Wright | 2016-17 | 68 | |
| 6. | Mara Freshour | 2007-08 | 66 | |
| 7. | AJ Alix | 2017-18 | 65 | |
| 8. | Alysha Harvin | 2009-10 | 64 | |
| | Courtney Ward | 2009-10 | 64 | |
| 10. | Morgan Jones | 2013-14 | 58 | |
| 11. | Leticia Romero | 2016-17 | 56 | |
| 12. | Linnea Liljestrand | 2004-05 | 54 | |
| | Alexa Deluzio | 2012-13 | 54 | |
| 14. | Kiah Gillespie | 2018-19 | 53 | |
| 15. | Tanae Davis-Cain | 2006-07 | 52 | |
| 16. | Wendy Hampton | 1996-97 | 51 | |
| | Mara Freshour | 2008-09 | 51 | |
| 18. | Tanae Davis-Cain | 2007-08 | 49 | |
| | Sammie Puisis | 2019-20 | 49 | |
| 20. | Robin Storey | 1988-89 | 47 | |
| | Christy Derlak | 1993-94 | 47 | |
| | Alexa Deluzio | 2011-12 | 47 | |
| | Nicki Ekhomu | 2019-20 | 47 | |
| 24. | Leonor Rodriguez | 2012-13 | 46 | |
| 25. | Nicki Ekhomu | 2018-19 | 45 | |

THREE POINT FIELD GOALS ATTEMPTED

| | | | 001120 | |
|-----|--------------------|---------|--------|--|
| | Name | Year | 3FGA | |
| 1. | Imani Wright | 2017-18 | 269 | |
| 2. | Tanae Davis-Cain | 2008-09 | 208 | |
| 3. | Morgan Jones | 2013-14 | 195 | |
| 4. | Courtney Ward | 2010-11 | 193 | |
| 5. | Maegan Conwright | 2014-15 | 189 | |
| 6. | Tanae Davis-Cain | 2006-07 | 181 | |
| 7. | Imani Wright | 2016-17 | 180 | |
| 8. | Alysha Harvin | 2009-10 | 177 | |
| | AJ Alix | 2017-18 | 177 | |
| 10. | Courtney Ward | 2009-10 | 174 | |
| 11. | Kiah Gillespie | 2018-19 | 172 | |
| 12. | Wendy Hampton | 1996-97 | 163 | |
| 13. | Nausia Woolfolk | 2018-19 | 161 | |
| 14. | Tasheika Morris | 2002-03 | 155 | |
| 15. | Mara Freshour | 2007-08 | 154 | |
| 16. | Linnea Liljestrand | 2004-05 | 153 | |
| 17. | Alexa Deluzio | 2012-13 | 148 | |
| 18. | Nicki Ekhomu | 2019-20 | 146 | |
| 19. | Kiah Gillespie | 2019-20 | 145 | |
| 20. | Tanae Davis-Cain | 2007-08 | 144 | |
| 21. | Tasheika Allen | 2003-04 | 139 | |
| 22. | Christy Derlak | 1993-94 | 138 | |
| | Nicki Ekhomu | 2018-19 | 138 | |
| 24. | Alexa Deluzio | 2011-12 | 134 | |
| 25. | Nausia Woolfolk | 2019-20 | 133 | |
| | | | | |

THREE POINT FIELD GOAL PERCENTAGE

| | Name | Year | 3FGM-3FGA | Pct |
|-----|-------------------|---------|-----------|------|
| 1. | Leticia Romero | 2016-17 | 56-110 | .509 |
| 2. | Courtney Ward | 2008-09 | 37-74 | .500 |
| 3. | Robin Storey | 1988-89 | 47-99 | .475 |
| 4. | Leticia Romero | 2015-16 | 38-85 | .447 |
| 5. | Mara Freshour | 2007-08 | 66-154 | .429 |
| 6. | Alexa Deluzio | 2009-10 | 40-99 | .404 |
| | Courtney Ward | 2010-11 | 78-193 | .404 |
| 8. | Tasheika Morris | 2001-02 | 28-70 | .400 |
| 9. | Sammie Puisis | 2019-20 | 49-123 | .398 |
| 10. | Alison Arnoldi | 1993-94 | 41-104 | .394 |
| 11. | Kourtney Weber | 2020-21 | 24-61 | .393 |
| 12. | Mara Freshour | 2008-09 | 51-131 | .389 |
| 13. | Imani Wright | 2017-18 | 103-269 | .383 |
| 14. | Leonor Rodriguez | 2011-12 | 24-63 | .381 |
| 15. | Imani Wright | 2016-17 | 68-180 | .378 |
| 16. | Ganiyat Adeduntan | 2004-05 | 36-96 | .375 |
| | Brittany Brown | 2014-15 | 21-56 | .375 |
| 18. | Wendy Hampton | 1995-96 | 28-75 | .373 |
| | Kourtney Weber | 2019-20 | 22-59 | .373 |
| 20. | Tanae Davis-Cain | 2008-09 | 77-208 | .370 |
| 21. | Courtney Ward | 2009-10 | 64-174 | .368 |
| | Natasha Howard | 2010-11 | 21-57 | .368 |
| 23. | AJ Alix | 2017-18 | 65-177 | .367 |
| 24. | Alexa Deluzio | 2010-11 | 41-112 | .366 |
| 25. | Alexa Deluzio | 2012-13 | 54-148 | .365 |

SEASON RECORDS

FREE THROWS MADE

| | Name | Year | FTM | | | | | |
|-----|-------------------|---------|-----|--|--|--|--|--|
| 1. | Carla Williams | 1995-96 | 189 | | | | | |
| 2. | Cierra Bravard | 2010-11 | 156 | | | | | |
| 3. | Carla Williams | 1994-95 | 153 | | | | | |
| 4. | Sue Galkantas | 1981-82 | 146 | | | | | |
| 5. | Natasha Howard | 2013-14 | 143 | | | | | |
| 6. | Cierra Bravard | 2011-12 | 133 | | | | | |
| 7. | Bev Burnett | 1987-88 | 131 | | | | | |
| 8. | Nicki Ekhomu | 2018-19 | 127 | | | | | |
| 9. | Wanda Burns | 1990-91 | 125 | | | | | |
| 10. | Sue Galkantas | 1982-83 | 123 | | | | | |
| 11. | Christy Derlak | 1993-94 | 122 | | | | | |
| 12. | Chantelle Dishman | 1990-91 | 121 | | | | | |
| 13. | Ivey Slaughter | 2014-15 | 117 | | | | | |
| 14. | Wanda Burns | 1989-90 | 115 | | | | | |
| | Nicki Ekhomu | 2017-18 | 115 | | | | | |
| 16. | Latavia Coleman | 1997-98 | 112 | | | | | |
| 17. | Sue Galkantas | 1983-84 | 111 | | | | | |
| 18. | Jacinta Monroe | 2008-09 | 108 | | | | | |
| | Jacinta Monroe | 2009-10 | 108 | | | | | |
| 20. | Latavia Coleman | 1999-00 | 106 | | | | | |
| | April Traylor | 2000-01 | 106 | | | | | |
| | Chelsea Davis | 2012-13 | 106 | | | | | |
| 23. | Sue Galkantas | 1980-81 | 105 | | | | | |
| | Chantelle Dishman | 1991-92 | 105 | | | | | |
| 25. | Allison Peercy | 1994-95 | 104 | | | | | |
| | Natasha Howard | 2012-13 | 104 | | | | | |
| | | | | | | | | |

FREE THROWS ATTEMPTED

| 1. Carla Williams 1995-96 244 2. Natasha Howard 2013-14 220 3. Carla Williams 1994-95 216 4. Sue Galkantas 1981-82 214 | |
|----------------------------------------------------------------------------------------------------------------------------------------------------------------------------------------------------------------------|---|
| 3. Carla Williams 1994-95 216 | |
| | |
| 4. Sue Galkantas 1981-82 214 | |
| | |
| 5. Cierra Bravard 2010-11 198 | |
| 6. Cierra Bravard 2011-12 188 | |
| 7. Chantelle Dishman 1990-91 173 | |
| 8. Natasha Howard 2012-13 170 | |
| 9. Bev Burnett 1987-88 169 | |
| 10. Ivey Slaughter 2014-15 165 | |
| 11. Christy Derlak 1993-94 164 | |
| 12. Latavia Coleman 1997-98 163 | |
| 13. Wanda Burns 1990-91 159 | |
| Roneeka Hodges 2004-05 159 | |
| Nicki Ekhomu 2018-19 159 | |
| 16. Jacinta Monroe 2008-09 157 | |
| 17. Sue Galkantas 1982-83 154 | |
| 18. April Traylor 1998-99 153 | |
| 19. Latavia Coleman 1999-00 151 | |
| April Traylor 2000-01 151 | |
| 21. Lynn Dee McDonald 1979-80 150 | |
| 22. Cierra Bravard 2008-09 148 | |
| 23. Christy Derlak 1992-93 147 | _ |
| Levys Torres 2000-01 147 | |
| 25. Glenda Stokes 1981-82 146 | |
| Jacinta Monroe 2009-10 146 | |

FREE THROW PERCENTAGE

| | | | LIVOLIUIN | | |
|-----|----------------|---------|-----------|------|--|
| | Name | Year | FTM-FTA | Pct | |
| 1. | Leticia Romero | 2016-17 | 72-81 | .889 | |
| 2. | Alexa Deluzio | 2011-12 | 78-93 | .839 | |
| | Bianca Jackson | 2020-21 | 52-62 | .839 | |
| 4. | Holly Johnson | 2004-05 | 72-86 | .837 | |
| 5. | Leticia Romero | 2015-16 | 50-60 | .833 | |
| 6. | Wanda Burns | 1989-90 | 115-139 | .827 | |
| 7. | Mara Freshour | 2007-08 | 90-109 | .826 | |
| | Mara Freshour | 2008-09 | 76-92 | .826 | |
| 9. | Lisa Foglio | 1982-83 | 77- 94 | .819 | |
| 10. | Nicki Ekhomu | 2017-18 | 115-141 | .816 | |
| 11. | Mara Freshour | 2006-07 | 53-65 | .815 | |
| 12. | Alysha Harvin | 2007-08 | 48- 59 | .814 | |
| 13. | Alexa Deluzio | 2009-10 | 43- 53 | .811 | |
| | Courtney Ward | 2010-11 | 73-90 | .811 | |
| 15. | Chris Davis | 1989-90 | 76-94 | .809 | |
| 16. | Danielle Ryan | 1991-92 | 91-113 | .805 | |
| | Lauren Bradley | 2003-04 | 70- 87 | .805 | |
| 18. | Lisa Foglio | 1980-81 | 65-81 | .802 | |
| 19. | Danielle Ryan | 1992-93 | 72-90 | .800 | |
| | Tamara Gracey | 1998-99 | 72-90 | .800 | |
| | Courtney Ward | 2009-10 | 64-80 | .800 | |
| 22. | Sue Galkantas | 1982-83 | 123-154 | .799 | |
| | Nicki Ekhomu | 2018-19 | 127-159 | .799 | |
| 24. | Sheri Kaminski | 1984-85 | 51-64 | .797 | |
| | Ivey Slaughter | 2016-17 | 94-118 | .797 | |
| | | | | | |

| 1. <i>F</i> 2. L 3. k 4. N | Vame Adut Bulgak Levys Torres Kiah Gillespie Vatasha Howard Sue Galkantas | Year 2014-15 2000-01 2018-19 2013-14 1981-82 | GP 35 31 33 | Tot 332 310 307 | Avg 9.5 10.0 | |
|-------------------------------------|------------------------------------------------------------------------------------------|-------------------------------------------------------------|----------------------|--------------------------|--------------------|--|
| 2. L 3. k 4. N 5. S | Levys Torres Kiah Gillespie Natasha Howard Sue Galkantas | 2000-01 2018-19 2013-14 | 31 33 | 310 | 10.0 | |
| 3. k 4. N 5. S | Kiah Gillespie Natasha Howard Sue Galkantas | 2018-19 2013-14 | 33 | | | |
| 4. N 5. S | Natasha Howard Sue Galkantas | 2013-14 | | 307 | | |
| 5. 5 | Sue Galkantas | | 20 | | 9.3 | |
| | | 1001 00 | 33 | 306 | 9.3 | |
| | | 1901-02 | 34 | 296 | 8.7 | |
| 6. 0 | Glenda Stokes | 1979-80 | 35 | 294 | 8.4 | |
| 7. 1 | Vatasha Howard | 2011-12 | 31 | 282 | 9.1 | |
| 8. k | Kiah Gillespie | 2019-20 | 32 | 279 | 8.7 | |
| 9. L | aine Lasseter | 1978-79 | 26 | 277 | 10.7 | |
| 10. 0 | Glenda Stokes | 1981-82 | 37 | 276 | 7.5 | |
| 11. 5 | Sue Galkantas | 1980-81 | 29 | 270 | 9.3 | |
| 12. E | Brenda Cliette | 1982-83 | 29 | 269 | 9.3 | |
| L | orraine Rimson | 1983-84 | 31 | 269 | 8.7 | |
| 14. L | _eeVayne Oliver | 1981-82 | 35 | 260 | 7.4 | |
| 15. A | Adut Bulgak | 2015-16 | 33 | 259 | 7.8 | |
| 16. 0 | Chatrice White | 2017-18 | 33 | 258 | 7.7 | |
| 17. (| Cherry Rivers | 1979-80 | 31 | 257 | 8.3 | |
| 18. J | Jacinta Monroe | 2009-10 | 35 | 255 | 7.3 | |
| 19. (| Cherry Rivers | 1978-79 | 31 | 253 | 8.2 | |
| ŀ | vey Slaughter | 2013-14 | 33 | 253 | 7.7 | |
| 21. J | Jacinta Monroe | 2008-09 | 34 | 251 | 7.4 | |
| 22. (| Cierra Bravard | 2010-11 | 32 | 250 | 7.8 | |
| 23. L | _eeVayne Oliver | 1982-83 | 30 | 248 | 8.3 | |
| Ν | Vatasha Howard | 2012-13 | 33 | 248 | 7.5 | |
| 25. 0 | Chantelle Dishman | 1991-92 | 28 | 246 | 8.8 | |

ASSISTS

| | Name | Year | Ast | |
|-----|-----------------|---------|-----|--|
| 1. | Cheetah Delgado | 2013-14 | 216 | |
| 2. | AJ Alix | 2017-18 | 201 | |
| 3. | Courtney Ward | 2009-10 | 198 | |
| 4. | Courtney Ward | 2008-09 | 170 | |
| | Brittany Brown | 2016-17 | 170 | |
| 6. | Nicki Ekhomu | 2019-20 | 156 | |
| 7. | Sheri Kaminski | 1983-84 | 155 | |
| 8. | Shante Williams | 2003-04 | 150 | |
| 9. | Cheetah Delgado | 2012-13 | 148 | |
| 10. | April Traylor | 1999-00 | 145 | |
| 11. | Brittany Brown | 2015-16 | 139 | |
| 12. | Leticia Romero | 2015-16 | 138 | |
| 13. | Wanda Burns | 1990-91 | 136 | |
| 14. | Lynn Marnie | 1981-82 | 135 | |
| 15. | Nicki Ekhomu | 2018-19 | 133 | |
| 16. | Courtney Ward | 2010-11 | 132 | |
| 17. | Allison Peercy | 1992-93 | 129 | |
| 18. | Holly Johnson | 2004-05 | 127 | |
| | Morgan Toles | 2012-13 | 127 | |
| | Leticia Romero | 2014-15 | 127 | |
| 21. | Rose Harper | 1979-80 | 125 | |
| | Shante Williams | 2007-08 | 125 | |
| 23. | Allison Peercy | 1994-95 | 123 | |
| | Leticia Romero | 2016-17 | 123 | |
| 25. | Sunnie O'Neal | 1981-82 | 120 | |
| | | | | |

BLOCKED SHOTS

| DECONED SHOTS | | | | | | |
|---------------|----------------|---------|-----|--|--|--|
| | Name | Year | Blk | | | |
| 1. | Jacinta Monroe | 2008-09 | 84 | | | |
| 2. | Brooke Wyckoff | 1997-98 | 80 | | | |
| 3. | Jacinta Monroe | 2007-08 | 78 | | | |
| 4. | Jacinta Monroe | 2009-10 | 76 | | | |
| | Natasha Howard | 2013-14 | 76 | | | |
| 6. | Brooke Wyckoff | 1998-99 | 64 | | | |
| 7. | Jacinta Monroe | 2006-07 | 63 | | | |
| 8. | Britany Miller | 2006-07 | 55 | | | |
| 9. | Adut Bulgak | 2014-15 | 54 | | | |
| | Chatrice White | 2017-18 | 54 | | | |
| | Valencia Myers | 2018-19 | 54 | | | |
| 12. | Chatrice White | 2016-17 | 50 | | | |
| 13. | Natasha Howard | 2012-13 | 49 | | | |
| 14. | Laine Lasseter | 1980-81 | 48 | | | |
| 15. | Britany Miller | 2005-06 | 39 | | | |
| | Natasha Howard | 2011-12 | 39 | | | |
| 17. | Chelsea Davis | 2012-13 | 38 | | | |
| 18. | Laine Lasseter | 1978-79 | 37 | | | |
| 19. | Mary Buchanan | 1986-87 | 34 | | | |
| | Brooke Wyckoff | 1999-00 | 34 | | | |
| | Cierra Bravard | 2011-12 | 34 | | | |
| | Adut Bulgak | 2015-16 | 34 | | | |
| 23. | Cierra Bravard | 2008-09 | 33 | | | |
| 24. | Brenda Cliette | 1982-83 | 32 | | | |
| | Sarah Hall | 1985-86 | 32 | | | |
| | | | | | | |

| STEALS | | | | | | |
|--------|------------------|---------|-----|--|--|--|
| | Name | Year | Stl | | | |
| 1. | Alicia Gladden | 2004-05 | 101 | | | |
| 2. | Brittany Brown | 2015-16 | 98 | | | |
| 3. | Tia Paschal | 1992-93 | 96 | | | |
| 4. | Brenda Cliette | 1986-87 | 91 | | | |
| | Brittany Brown | 2016-17 | 91 | | | |
| 6. | Brenda Cliette | 1982-83 | 77 | | | |
| | Wanda Burns | 1989-90 | 77 | | | |
| | Brittany Brown | 2013-14 | 77 | | | |
| 9. | Tia Paschal | 1990-91 | 75 | | | |
| | April Traylor | 2000-01 | 75 | | | |
| 11. | Alicia Gladden | 2006-07 | 73 | | | |
| 12. | Glenda Stokes | 1981-82 | 68 | | | |
| | Angela Sutton | 1999-00 | 68 | | | |
| | Courtney Ward | 2009-10 | 68 | | | |
| | Natasha Howard | 2013-14 | 68 | | | |
| 16. | April Traylor | 1999-00 | 67 | | | |
| | Leonor Rodriguez | 2012-13 | 67 | | | |
| 18. | Shante Williams | 2003-04 | 65 | | | |
| 19. | Lisa Foglio | 1981-82 | 64 | | | |
| | Chris Davis | 1990-91 | 64 | | | |
| | Cheetah Delgado | 2012-13 | 64 | | | |
| 22. | Allison Peercy | 1992-93 | 63 | | | |
| | Courtney Ward | 2010-11 | 63 | | | |
| | Cheetah Delgado | 2013-14 | 63 | | | |
| 25. | Danielle Ryan | 1990-91 | 62 | | | |
| | Alicia Gladden | 2005-06 | 62 | | | |
| | Ivey Slaughter | 2016-17 | 62 | | | |

DOUBLE-DOUBLES

| | DOODLL DOODLLG | | | | | | | | |
|-----|-------------------|---------|---------|--|--|--|--|--|--|
| | Name | Year | Dbl-Dbl | | | | | | |
| 1. | Natasha Howard | 2013-14 | 15 | | | | | | |
| 2. | Kiah Gillespie | 2018-19 | 13 | | | | | | |
| 3. | Laine Lasseter | 1978-79 | 12 | | | | | | |
| | Natasha Howard | 2011-12 | 12 | | | | | | |
| | Adut Bulgak | 2014-15 | 12 | | | | | | |
| | Kiah Gillespie | 2019-20 | 12 | | | | | | |
| 7. | Cherry Rivers | 1978-79 | 11 | | | | | | |
| | Brenda Cliette | 1982-83 | 11 | | | | | | |
| | Brenda Cliette | 1986-87 | 11 | | | | | | |
| | Natasha Howard | 2012-13 | 11 | | | | | | |
| 11. | Cherry Rivers | 1979-80 | 10 | | | | | | |
| | Sue Galkantas | 1980-81 | 10 | | | | | | |
| | Lorraine Rimson | 1983-84 | 10 | | | | | | |
| | Chantelle Dishman | 1990-91 | 10 | | | | | | |
| | Chantelle Dishman | 1991-92 | 10 | | | | | | |
| | Cierra Bravard | 2010-11 | 10 | | | | | | |
| 17. | Jackie Arnold | 1978-79 | 9 | | | | | | |
| | Sue Galkantas | 1981-82 | 9 | | | | | | |
| | Carla Williams | 1995-96 | 9 | | | | | | |
| | Levys Torres | 2000-01 | 9 | | | | | | |
| | Ivey Slaughter | 2013-14 | 9 | | | | | | |
| 22. | Sarah Hall | 1985-86 | 8 | | | | | | |
| | Lorraine Rimson | 1985-86 | 8 | | | | | | |
| | Tia Paschal | 1992-93 | 8 | | | | | | |
| | Jacinta Monroe | 2008-09 | 8 | | | | | | |
| | | | | | | | | | |

CAREER RECORDS

AVERAGE

| | AVLINAUL | | | | | | | |
|-----|-------------------|-------------|----------|------|--|--|--|--|
| | Name | Year | Gm-Pts | Avg | | | | |
| 1. | Sue Galkantas | 1981-84 | 120-2323 | 19.4 | | | | |
| 2. | Wanda Burns | 1989-91 | 87-1395 | 16.0 | | | | |
| 3. | Kiah Gillespie | 2018-20 | 65-1032 | 15.9 | | | | |
| 4. | Latavia Coleman | 1997-00 | 91-1428 | 15.7 | | | | |
| 5. | Cherry Rivers | 1978-80 | 89- 1376 | 15.5 | | | | |
| | Bev Burnett 198 | 85-86,88-89 | 97-1508 | 15.5 | | | | |
| 7. | Lisa Foglio | 1981-83 | 82-1227 | 15.0 | | | | |
| 8. | Lorraine Rimson | 1984-86 | 71-1056 | 14.9 | | | | |
| 9. | Shakayla Thomas | 2015-18 | 135-1971 | 14.6 | | | | |
| 10. | Tia Paschal | 1990-93 | 116-1660 | 14.3 | | | | |
| 11. | Brenda Cliette | 1983,87 | 53-750 | 14.2 | | | | |
| 12. | Laine Lasseter | 1979-82 | 90-1266 | 14.1 | | | | |
| 13. | Tasheika Allen | 2002-04 | 88-1229 | 14.0 | | | | |
| | Natasha Howard | 2011-14 | 129-1811 | 14.0 | | | | |
| 15. | Chantelle Dishmar | n 1990-93 | 94-1280 | 13.6 | | | | |
| 16. | April Traylor | 1999-02 | 112-1503 | 13.4 | | | | |
| | Imani Wright | 2016-2018 | 67-898 | 13.4 | | | | |
| 18. | Carla Williams | 1995-96 | 58-770 | 13.3 | | | | |
| 19. | Jackie Arnold | 1978-79 | 53-700 | 13.2 | | | | |
| 20. | Adut Bulgak | 2015-16 | 68-851 | 12.5 | | | | |
| 21. | Chris Davis | 1988-91 | 110-1365 | 12.4 | | | | |
| | Brooke Wyckoff | 1998-01 | 109-1350 | 12.4 | | | | |
| 23. | Leticia Romero | 2015-17 | 87-1026 | 11.8 | | | | |
| 24. | Alexa Deluzio | 2010-13 | 131-1539 | 11.7 | | | | |
| 25. | Britany Miller | 2006-08 | 70- 798 | 11.4 | | | | |
| | Cierra Bravard | 2009-12 | 132-1501 | 11.4 | | | | |
| | | | | | | | | |

| POINTS | | | | | | | | |
|---------|-----------------|-----------|-----|-----|-----|-----|------|------|
| Na | me | Year | Gm | FG | 3FG | FT | Pts | Avg |
| 1. Su | e Galkantas | 1981-84 | 120 | 919 | | 485 | 2323 | 19.4 |
| 2. Sh | akayla Thomas | 2015-18 | 135 | 851 | 0 | 269 | 1971 | 14.6 |
| 3. Na | tasha Howard | 2011-14 | 129 | 711 | 25 | 364 | 1811 | 14.0 |
| 4. Tia | Paschal | 1990-93 | 116 | 683 | 10 | 284 | 1660 | 14.3 |
| 5. Ale | exa Deluzio | 2010-13 | 131 | 537 | 182 | 283 | 1539 | 11.7 |
| | cinta Monroe | 2007-10 | 136 | 590 | 2 | 336 | 1518 | 11.2 |
| 7. Be | v Burnett 1985 | -86,88-89 | 97 | 577 | 0 | 354 | 1508 | 15.5 |
| 8. Ap | ril Traylor | 1999-02 | 112 | 516 | 115 | 356 | 1503 | 13.4 |
| 9. Cie | erra Bravard | 2009-12 | 132 | 524 | 0 | 453 | 1501 | 11.4 |
| | tavia Coleman | 1997-00 | 91 | 556 | 13 | 303 | 1428 | 15.7 |
| 11. Nic | cki Ekhomu | 2019-20 | 130 | 467 | 114 | 366 | 1414 | 10.9 |
| 12. Ali | cia Gladden | 2004-07 | 126 | 548 | 13 | 294 | 1403 | 11.1 |
| | anda Burns | 1989-91 | 87 | 527 | 69 | 272 | 1395 | 16.0 |
| 14. Ch | erry Rivers | 1978-80 | 89 | 584 | | 208 | 1376 | 15.5 |
| 15. Ch | ris Davis | 1988-91 | 110 | 554 | 7 | 250 | 1365 | 12.4 |
| 16. Bro | ooke Wyckoff | 1998-01 | 109 | 485 | 60 | 320 | 1350 | 12.4 |
| 17. Da | nielle Ryan | 1990-93 | 117 | 508 | 29 | 252 | 1297 | 11.1 |
| 18. Ch | antelle Dishman | 1990-93 | 94 | 483 | 0 | 314 | 1280 | 13.6 |
| 19. lve | y Slaughter | 2014-17 | 137 | 446 | 4 | 372 | 1268 | 9.3 |
| 20. La | ine Lasseter | 1979-82 | 90 | 540 | | 186 | 1266 | 14.1 |
| 21. Ta | nae Davis-Cain | 2006-09 | 121 | 474 | 198 | 116 | 1262 | 10.4 |
| 22. Ta | sheika Allen | 2002-04 | 88 | 445 | 114 | 225 | 1229 | 14.0 |
| 23. Lis | a Foglio | 1981-83 | 82 | 513 | | 201 | 1227 | 15.0 |
| 24. Na | usia Woolfolk | 2017-20 | 113 | 455 | 111 | 181 | 1202 | 10.6 |
| 25. Co | urtney Ward | 2008-11 | 134 | 385 | 208 | 221 | 1199 | 8.9 |

FIELD GOALS MADE

| | Name | Year | FGM | |
|-----|-------------------|-----------|-----|--|
| 1. | Sue Galkantas | 1981-84 | 919 | |
| 2. | Shakayla Thomas | 2015-18 | 851 | |
| 3. | Natasha Howard | 2011-14 | 711 | |
| 4. | Tia Paschal | 1990-93 | 683 | |
| 5. | Jacinta Monroe | 2007-10 | 590 | |
| 6. | Cherry Rivers | 1978-80 | 584 | |
| 7. | Bev Burnett 1985 | -86,88-89 | 577 | |
| 8. | Latavia Coleman | 1997-00 | 556 | |
| 9. | Chris Davis | 1988-91 | 554 | |
| 10. | Alicia Gladden | 2004-07 | 548 | |
| 11. | Laine Lasseter | 1979-82 | 540 | |
| 12. | Alexa Deluzio | 2010-13 | 537 | |
| 13. | Wanda Burns | 1989-91 | 527 | |
| 14. | Cierra Bravard | 2009-12 | 524 | |
| 15. | April Traylor | 1999-02 | 516 | |
| 16. | Lisa Foglio | 1981-83 | 513 | |
| 17. | Danielle Ryan | 1990-93 | 508 | |
| 18. | LeeVayne Oliver | 1981-84 | 498 | |
| 19. | Brooke Wyckoff | 1998-01 | 485 | |
| 20. | Chantelle Dishman | 1990-93 | 483 | |
| 21. | Tanae Davis-Cain | 2006-09 | 474 | |
| 22. | Nicki Ekhomu | 2019-20 | 467 | |
| 23. | Nausia Woolfolk | 2019-20 | 455 | |
| 24. | Ivey Slaughter | 2014-17 | 446 | |
| 25. | Tasheika Allen | 2002-04 | 445 | |
| | Brittany Brown | 2014-17 | 445 | |
| | | | | |

FIELD GOALS ATTEMPTED

| | Name | Year | FGA | | | | | |
|-----|-------------------|-----------|------|--|--|--|--|--|
| 1. | Sue Galkantas | 1981-84 | 1753 | | | | | |
| 2. | Shakayla Thomas | 2015-18 | 1641 | | | | | |
| 3. | Natasha Howard | 2011-14 | 1378 | | | | | |
| 4. | Tia Paschal | 1990-93 | 1360 | | | | | |
| 5. | April Traylor | 1999-02 | 1347 | | | | | |
| 6. | Bev Burnett 1985 | -86,88-89 | 1291 | | | | | |
| 7. | Alexa Deluzio | 2010-13 | 1250 | | | | | |
| 8. | Tanae Davis-Cain | 2006-09 | 1249 | | | | | |
| 9. | Brittany Brown | 2014-17 | 1176 | | | | | |
| 10. | Latavia Coleman | 1997-00 | 1170 | | | | | |
| 11. | Alicia Gladden | 2004-07 | 1157 | | | | | |
| 12. | Tasheika Allen | 2002-04 | 1156 | | | | | |
| 13. | Chris Davis | 1988-91 | 1150 | | | | | |
| 14. | Nausia Woolfolk | 2017-20 | 1148 | | | | | |
| 15. | Wanda Burns | 1989-91 | 1134 | | | | | |
| 16. | Nicki Ekhomu | 2017-20 | 1116 | | | | | |
| 17. | Jacinta Monroe | 2007-10 | 1108 | | | | | |
| 18. | Brooke Wyckoff | 1998-01 | 1105 | | | | | |
| 19. | Laine Lasseter | 1979-82 | 1036 | | | | | |
| 20. | Jen Robinson | 1996-99 | 1025 | | | | | |
| 21. | Ganiyat Adeduntan | 2003-06 | 1012 | | | | | |
| 22. | Chasity Clayton | 2010-13 | 1007 | | | | | |
| 23. | Christy Derlak | 1991-94 | 996 | | | | | |
| 24. | Danielle Ryan | 1990-93 | 989 | | | | | |
| | Courtney Ward | 2008-11 | 989 | | | | | |
| | | | | | | | | |

FIELD GOAL PERCENTAGE

| | Name | Year | FGM-FGA | Pct | |
|-----|-------------------|---------|----------|------|--|
| 1. | Ama Degbeon | 2015-18 | 159-257 | .619 | |
| 2. | Chantelle Dishman | 1990-93 | 483-805 | .600 | |
| 3. | Tracy Walker | 1990-92 | 165-279 | .591 | |
| 4. | Aline Harvis | 1988-89 | 159-281 | .566 | |
| 5. | Lisa Foglio | 1981-83 | 513-946 | .542 | |
| 6. | Cierra Bravard | 2009-12 | 524-969 | .541 | |
| 7. | River Baldwin | 2020-Pr | 150-281 | .534 | |
| 8. | Jacinta Monroe | 2007-10 | 590-1108 | .532 | |
| 9. | Levys Torres | 2000-01 | 161-305 | .528 | |
| 10. | Sue Galkantas | 1981-84 | 919-1753 | .524 | |
| 11. | Trinetta Moore | 2002-04 | 225-430 | .523 | |
| 12. | Laine Lasseter | 1979-82 | 540-1036 | .521 | |
| 13. | LeeVayne Oliver | 1981-84 | 498-957 | .520 | |
| 14. | Shakayla Thomas | 2015-18 | 851-1641 | .519 | |
| 15. | Britany Miller | 2006-08 | 357-691 | .517 | |
| 16. | Natasha Howard | 2011-14 | 711-1378 | .516 | |
| 17. | Danielle Ryan | 1990-93 | 508-989 | .514 | |
| 18. | Chelsea Davis | 2010-13 | 366-713 | .513 | |
| 19. | Kai James | 2014-17 | 178-349 | .510 | |
| 20. | Genesis Choice | 2002-04 | 182-360 | .506 | |
| 21. | Glenda Stokes | 1980-83 | 417-827 | .505 | |
| 22. | Morgan Jones | 2019-Pr | 357-708 | .504 | |
| 23. | Tia Paschal | 1990-93 | 683-1360 | .502 | |
| 24. | Ivey Slaughter | 2014-17 | 446-900 | .496 | |
| 25. | Carla Williams | 1995-96 | 214-432 | .495 | |
| | | | | | |

THREE POINT FIELD GOALS MADE

| | I MALL FU. | | | |
|-----|--------------------|---------|------|--|
| | Name | Year | 3FGM | |
| 1. | Courtney Ward | 2008-11 | 208 | |
| 2. | Tanae Davis-Cain | 2006-09 | 198 | |
| 3. | Alexa Deluzio | 2010-13 | 182 | |
| 4. | Imani Wright | 2016-18 | 171 | |
| 5. | Mara Freshour | 2006-09 | 168 | |
| 6. | Wendy Hampton | 1995-98 | 134 | |
| 7. | Alysha Harvin | 2007-10 | 117 | |
| 8. | April Traylor | 1999-02 | 115 | |
| | Sammie Puisis | 2020-Pr | 115 | |
| 10. | Tasheika Allen | 2002-04 | 114 | |
| | Nicki Ekhomu | 2017-20 | 114 | |
| 12. | Ganiyat Adeduntan | 2003-06 | 113 | |
| 13. | Leticia Romero | 2015-17 | 112 | |
| 14. | Nausia Woolfolk | 2017-20 | 111 | |
| 15. | Linnea Liljestrand | 2002-05 | 110 | |
| 16. | Holly Johnson | 2003-06 | 100 | |
| 17. | Morgan Jones | 2014-15 | 99 | |
| 18. | Brittany Brown | 2014-17 | 97 | |
| | Kiah Gillespie | 2019-20 | 97 | |
| 20. | Jen Robinson | 1996-99 | 90 | |
| 21. | Christy Derlak | 1991-94 | 89 | |
| | Emiah Bingley | 2014-16 | 89 | |
| 23. | Leonor Rodriguez | 2010-13 | 77 | |
| 24. | Robin Storey | 1988-89 | 75 | |
| | Kourtney Weber | 2019-Pr | 75 | |

THREE POINT FIELD GOALS ATTEMPTED

| | Name | Year | 3FGA | |
|-----|--------------------|---------|------|--|
| 1. | Tanae Davis-Cain | 2006-09 | 603 | |
| 2. | Courtney Ward | 2008-11 | 523 | |
| 3. | Alexa Deluzio | 2010-13 | 493 | |
| 4. | Imani Wright | 2016-18 | 449 | |
| 5. | Mara Freshour | 2006-09 | 424 | |
| 6. | Nausia Woolfolk | 2017-20 | 405 | |
| 7. | April Traylor | 1999-02 | 404 | |
| 8. | Wendy Hampton | 1995-98 | 402 | |
| 9. | Tasheika Allen | 2002-04 | 364 | |
| 10. | Nicki Ekhomu | 2017-20 | 357 | |
| 11. | Jen Robinson | 1996-99 | 351 | |
| 12. | Ganiyat Adeduntan | 2003-06 | 342 | |
| | Holly Johnson | 2003-06 | 342 | |
| 14. | Alysha Harvin | 2007-10 | 340 | |
| 15. | Brittany Brown | 2014-17 | 336 | |
| 16. | Sammie Puisis | 2020-Pr | 325 | |
| 17. | Kiah Gillespie | 2019-20 | 317 | |
| 18. | Linnea Liljestrand | 2002-05 | 311 | |
| | Morgan Jones | 2014-15 | 311 | |
| 20. | Emiah Bingley | 2014-16 | 270 | |
| 21. | Christy Derlak | 1991-94 | 261 | |
| 22. | Kourtney Weber | 2018-Pr | 240 | |
| 23. | | 1992-95 | 239 | |
| 24. | Leticia Romero | 2015-17 | 235 | |
| 25. | Wanda Burns | 1989-91 | 225 | |
| | | | | |

THREE POINT FIELD GOAL PERCENTAGE

| | | | OOME I ENV | |
|-----|--------------------|---------|------------|------|
| | Name | Year | 3FGM-3FGA | Pct |
| 1. | Leticia Romero | 2015-17 | 112-235 | .477 |
| 2. | Robin Storey | 1988-89 | 75-181 | .414 |
| 3. | Courtney Ward | 2008-11 | 208-523 | .398 |
| 4. | Mara Freshour | 2006-09 | 168-424 | .396 |
| 5. | Imani Wright | 2017-18 | 171-449 | .381 |
| 6. | Alison Arnoldi | 1991-94 | 61-163 | .374 |
| 7. | Alexa Deluzio | 2010-13 | 182-493 | .369 |
| 8. | AJ Alix | 2018 | 65-177 | .367 |
| 9. | Leonor Rodriguez | 2010-13 | 77-214 | .360 |
| | Maegan Conwright | 2015 | 68-189 | .360 |
| 11. | Linnea Liljestrand | 2002-05 | 110-311 | .354 |
| | Sammie Puisis | 2020-Pr | 115-325 | .354 |
| 13. | Alysha Harvin | 2007-10 | 117-340 | .344 |
| | Adut Bulgak | 2015-16 | 54-157 | .344 |
| 15. | Christy Derlak | 1991-94 | 89-261 | .341 |
| 16. | Wendy Hampton | 1995-98 | 134-402 | .333 |
| 17. | Ganiyat Adeduntan | 2003-06 | 113-342 | .330 |
| | Emiah Bingley | 2014-16 | 89-270 | .330 |
| 19. | Tanae Davis-Cain | 2006-09 | 198-603 | .328 |
| 20. | Nicki Ekhomu | 2017-20 | 114-357 | .319 |
| 21. | Morgan Jones | 2014-15 | 99-311 | .318 |
| 22. | Kourtney Weber | 2019-Pr | 75-240 | .313 |
| | Tasheika Allen | 2002-04 | 114-364 | .313 |
| 24. | Wanda Burns | 1989-91 | 69-225 | .307 |
| | Chasity Clayton | 2010-13 | 61-199 | .307 |
| | | | | |

FREE THROWS MADE

| | Name | Year | FTM | | | | |
|-----|-------------------|-----------|-----|--|--|--|--|
| 1. | Sue Galkantas | 1981-84 | 485 | | | | |
| 2. | Cierra Bravard | 2009-12 | 453 | | | | |
| 3. | Ivey Slaughter | 2014-17 | 372 | | | | |
| 4. | Nicki Ekhomu | 2017-20 | 366 | | | | |
| 5. | Natasha Howard | 2011-14 | 364 | | | | |
| 6. | April Traylor | 1999-02 | 356 | | | | |
| 7. | Bev Burnett 1985 | -86,88-89 | 354 | | | | |
| 8. | Carla Williams | 1995-96 | 342 | | | | |
| 9. | Jacinta Monroe | 2007-10 | 336 | | | | |
| 10. | Brooke Wyckoff | 1998-01 | 320 | | | | |
| 11. | Chantelle Dishman | 1990-93 | 314 | | | | |
| 12. | Christy Derlak | 1991-94 | 312 | | | | |
| 13. | Latavia Coleman | 1997-00 | 303 | | | | |
| 14. | Allison Peercy | 1992-95 | 299 | | | | |
| 15. | Alicia Gladden | 2004-07 | 294 | | | | |
| 16. | Shante Williams 2 | 004,06-08 | 291 | | | | |
| 17. | Chelsea Davis | 2010-13 | 287 | | | | |
| 18. | Glenda Stokes | 1980-83 | 284 | | | | |
| | Tia Paschal | 1990-93 | 284 | | | | |
| 20. | Alexa Deluzio | 2010-13 | 283 | | | | |
| 21. | Wanda Burns | 1989-91 | 272 | | | | |
| 22. | Shakayla Thomas | 2015-18 | 269 | | | | |
| 23. | Danielle Ryan | 1990-93 | 252 | | | | |
| 24. | Chris Davis | 1988-91 | 250 | | | | |
| 25. | Holly Johnson | 2003-06 | 242 | | | | |
| | | | | | | | |

CAREER RECORDS

FREE THROWS ATTEMPTED

| | | | | ILD |
|-----|--------------------|-----------|-----|-----|
| | Name | Year | FTA | |
| 1. | Sue Galkantas | 1981-84 | 651 | |
| 2. | Cierra Bravard | 2009-12 | 627 | |
| 3. | Natasha Howard | 2011-14 | 590 | |
| 4. | April Traylor | 1999-02 | 562 | |
| 5. | Ivey Slaughter | 2014-17 | 513 | |
| 6. | Bev Burnett 1985 | -86,88-89 | 498 | |
| | Jacinta Monroe | 2007-10 | 498 | |
| 8. | Christy Derlak | 1991-94 | 489 | |
| 9. | Nicki Ekhomu | 2017-20 | 476 | |
| 10. | Glenda Stokes | 1980-83 | 468 | |
| | Shante Williams 20 | 004,06-08 | 468 | |
| 12. | Chantelle Dishman | 1990-93 | 466 | |
| 13. | Carla Williams | 1995-96 | 460 | |
| 14. | Brooke Wyckoff | 1998-01 | 457 | |
| 15. | Latavia Coleman | 1997-00 | 452 | |
| 16. | Shakayla Thomas | 2015-18 | 435 | |
| 17. | Alicia Gladden | 2004-07 | 424 | |
| 18. | Tia Paschal | 1990-93 | 406 | |
| 19. | Chelsea Davis | 2010-13 | 396 | |
| 20. | Allison Peercy | 1992-95 | 393 | |
| 21. | Alexa Deluzio | 2010-13 | 361 | |
| 22. | Chris Davis | 1988-91 | 356 | |
| 23. | Wanda Burns | 1989-91 | 352 | |
| 24. | Danielle Ryan | 1990-93 | 331 | |
| | Brittany Brown | 2014-17 | 331 | |

FREE THROW PERCENTAGE

| | LUT | | | UL | |
|-----|--------------------|---------|---------|------|--|
| | Name | Year | FTM-FTA | Pct | |
| 1. | Leticia Romero | 2015-17 | 170-203 | .837 | |
| 2. | Mara Freshour | 2006-09 | 234-286 | .818 | |
| 3. | Liberty Taylor | 1992-95 | 90-114 | .789 | |
| 4. | Lisa Foglio | 1981-83 | 201-255 | .788 | |
| 5. | Chatrice White | 2016-18 | 165-210 | .786 | |
| 6. | Alexa Deluzio | 2010-13 | 283-361 | .784 | |
| 7. | Wanda Burns | 1989-91 | 272-352 | .773 | |
| | Holly Johnson | 2003-06 | 242-313 | .773 | |
| 9. | Leonor Rodriguez | 2010-13 | 121-157 | .771 | |
| 10. | Nicki Ekhomu | 2017-20 | 366-476 | .769 | |
| 11. | Danielle Ryan | 1990-93 | 252-331 | .761 | |
| | Allison Peercy | 1992-95 | 299-393 | .761 | |
| 13. | Alysha Harvin | 2007-10 | 202-266 | .759 | |
| 14. | Linnea Liljestrand | 2002-05 | 75-100 | .750 | |
| 15. | Lauren Bradley | 2000-04 | 172-230 | .748 | |
| 16. | Courtney Ward | 2008-11 | 221-296 | .747 | |
| 17. | Sue Galkantas | 1981-84 | 485-651 | .745 | |
| 18. | Carla Williams | 1995-96 | 342-460 | .743 | |
| | Tasheika Allen | 2002-04 | 225-303 | .743 | |
| 20. | Sheri Kaminski | 1984-87 | 208-285 | .730 | |
| | Katelyn Vujas | 2000-03 | 146-200 | .730 | |
| 22. | Adut Bulgak | 2015-16 | 161-221 | .729 | |
| 23. | Valencia Myers | 2019-22 | 166-228 | .728 | |
| 24. | Chelsea Davis | 2010-13 | 287-396 | .725 | |
| | Ivey Slaughter | 2014-17 | 372-513 | .725 | |
| | | | | | |

REBOUNDS

| | | REDUL | JINDO | | | |
|-----|-------------------|---------|-------|------|-----|--|
| | Name | Year | GP | Tot | Avg | |
| 1. | Natasha Howard | 2011-14 | 129 | 1046 | 8.1 | |
| 2. | Sue Galkantas | 1981-84 | 120 | 1006 | 8.4 | |
| 3. | Glenda Stokes | 1980-83 | 130 | 938 | 7.2 | |
| 4. | Jacinta Monroe | 2007-10 | 136 | 913 | 6.7 | |
| 5. | Ivey Slaughter | 2014-17 | 137 | 912 | 6.7 | |
| 6. | LeeVayne Oliver | 1981-84 | 122 | 869 | 7.1 | |
| 7. | Brooke Wyckoff | 1998-01 | 109 | 804 | 7.4 | |
| 8. | Sarah Hall | 1985-88 | 110 | 784 | 7.1 | |
| 9. | Shakayla Thomas | 2015-18 | 135 | 772 | 5.7 | |
| 10. | Cierra Bravard | 2009-12 | 132 | 768 | 5.8 | |
| 11. | Chantelle Dishman | 1990-93 | 94 | 713 | 7.6 | |
| 12. | Tia Paschal | 1990-93 | 116 | 703 | 6.1 | |
| 13. | Alicia Gladden | 2004-07 | 126 | 700 | 5.6 | |
| 14. | Laine Lasseter | 1979-82 | 90 | 679 | 7.5 | |
| 15. | Brittany Brown | 2014-17 | 138 | 676 | 4.9 | |
| 16. | Lorraine Rimson | 1984-86 | 71 | 624 | 8.8 | |
| 17. | Latavia Coleman | 1997-00 | 91 | 603 | 6.6 | |
| 18. | Chasity Clayton | 2010-13 | 123 | 599 | 4.9 | |
| 19. | Katelyn Vujas | 2000-03 | 114 | 597 | 5.2 | |
| 20. | Adut Bulgak | 2015-16 | 68 | 591 | 8.7 | |
| 21. | Kiah Gillespie | 2019-20 | 65 | 586 | 9.0 | |
| 22. | Valencia Myers | 2018-P | 106 | 562 | 5.3 | |
| 23. | Ganiyat Adeduntan | 2003-06 | 120 | 517 | 4.3 | |
| 24. | Cherry Rivers | 1979-80 | 62 | 510 | 8.2 | |
| 25. | Brenda Cliette | 1983,87 | 53 | 508 | 9.6 | |
| | | | | | | |

ASSISTS

| 1. Courtney Ward 2008-11 602 2. Brittany Brown 2014-17 451 3. Shante Williams 2004,06-08 447 4. Nicki Ekhomu 2017-20 400 5. Jen Robinson 1996-99 388 Leticia Romero 2015-17 388 7. April Traylor 1999-02 387 8. Allison Peercy 1992-95 385 9. Cheetah Delgado 2013-14 364 10. Robin Corn 1988-92 358 11. Sheri Kaminski 1984-87 354 12. Holly Johnson 2003-06 342 13. Wanda Burns 1989-91 331 14. LaQuinta Neely 2002-06 329 15. Danielle Ryan 1990-93 301 16. Mara Freshour 2006-09 294 17. Lynn Marnie 1981-83 274 20. Rose Harper 1978-81 268 21. Alicia Gladden 2004-07 247 Alexa Deluzio 2010-13 247 23. Sue Galkantas 19 | | Name | Year | Ast | |
|--------------------------------------------------------------------------------------------------------------------------------------------------------------------------------------------------------------------------------------------------------------------------------------------------------------------------------------------------------------------------------------------------------------------------------------------------------------------------------------------------------------------------------------------------------------------------------------------------------------------------------------------------------------------------------------------------------------------------------------------------------------------------------------------------------------------------------------------------------------------------------------------------------------------------------------------------------------------------------------------------------------------------------------------------------------------------------------------------------------------------------------------------------------------------------|------|-----------------|------------|-----|--|
| 3. Shante Williams 2004,06-08 447 4. Nicki Ekhomu 2017-20 400 5. Jen Robinson 1996-99 388 Leticia Romero 2015-17 388 7. April Traylor 1999-02 387 8. Allison Peercy 1999-02 387 9. Cheetah Delgado 2013-14 364 10. Robin Corn 1988-92 358 11. Sheri Kaminski 1984-87 354 12. Holly Johnson 2003-06 342 13. Wanda Burns 1980-91 331 14. LaQuinta Neely 2002-06 329 15. Danielle Ryan 1990-93 301 16. Mara Freshour 2006-09 294 17. Lynn Marnie 1981-83 293 18. Chris Davis 1988-91 282 19. Lisa Foglio 1981-83 274 20. Rose Harper 1978-81 268 21. Alicia Gladden 204-07 247 23. Sue Galkantas 1981-84 240 24. Jan Piatnik 1985 | 1. | Courtney Ward | 2008-11 | 602 | |
| 4. Nicki Ekhomu 2017-20 400 5. Jen Robinson 1996-99 388 Leticia Romero 2015-17 388 7. April Traylor 1999-02 387 8. Allison Peercy 1992-95 385 9. Cheetah Delgado 2013-14 364 10. Robin Com 1988-92 358 11. Sheri Kaminski 1984-87 354 12. Holly Johnson 2003-06 342 13. Wanda Burns 1989-91 331 14. LaQuinta Neely 2002-06 329 15. Danielle Ryan 1990-93 301 16. Mara Freshour 2006-09 294 17. Lynn Marnie 1981-83 293 18. Chris Davis 1988-91 282 19. Lisa Foglio 1981-83 274 20. Rose Harper 1978-81 268 21. Alicia Gladden 204-07 247 22. Sue Galkantas 1981-84 240 24. Jan Piatnik 1985-88 237 | 2. | Brittany Brown | 2014-17 | 451 | |
| 5. Jen Robinson 1996-99 388 Leticia Romero 2015-17 388 7. April Traylor 1999-02 387 8. Allison Peercy 1992-95 385 9. Cheetah Delgado 2013-14 364 10. Robin Corn 1988-92 358 11. Sheri Kaminski 1984-87 354 12. Holly Johnson 2002-06 329 13. Wanda Burns 1989-91 331 14. LaQuinta Neely 2002-06 329 15. Danielle Ryan 1990-93 301 16. Mara Freshour 2006-09 294 17. Lynn Marnie 1981-83 274 20. Rose Harper 1978-81 268 21. Alicia Gladden 204-07 247 22. Sue Galkantas 1981-84 240 24. Jan Piatnik 1985-88 237 | 3. | Shante Williams | 2004,06-08 | 447 | |
| Leticia Romero 2015-17 388 7. April Traylor 1999-02 387 8. Allison Peercy 1992-95 385 9. Cheetah Delgado 2013-14 364 10. Robin Com 1988-92 358 11. Sheri Kaminski 1984-87 354 12. Holly Johnson 2003-06 342 13. Wanda Burns 1980-91 331 14. LaQuinta Neely 2002-06 329 15. Danielle Ryan 1990-93 301 16. Mara Freshour 2006-09 294 17. Lynn Marriie 1981-83 293 18. Chris Davis 1988-91 282 19. Lisa Foglio 1981-83 274 20. Rose Harper 1978-81 268 21. Alicia Gladden 2010-13 247 23. Sue Galkantas 1981-84 240 24. Jan Piatnik 1985-88 237 | 4. | Nicki Ekhomu | 2017-20 | 400 | |
| 7. April Traylor 1999-02 387 8. Allison Peercy 1992-95 385 9. Cheetah Delgado 2013-14 364 10. Robin Corn 1988-92 358 11. Sheri Kaminski 1984-87 354 12. Holly Johnson 2003-06 342 13. Wanda Burns 1980-91 331 14. LaQuinta Neely 2002-06 329 15. Danielle Ryan 1990-93 301 16. Mara Freshour 2006-09 294 17. Lynn Marnie 1981-83 293 18. Chris Davis 1988-91 282 19. Lisa Foglio 1981-83 274 20. Rose Harper 1978-81 268 21. Alicia Gladden 204-07 247 23. Sue Galkantas 1981-84 240 24. Jan Piatnik 1985-88 237 | 5. | Jen Robinson | 1996-99 | 388 | |
| 8. Allison Peercy 1992-95 385 9. Cheetah Delgado 2013-14 364 10. Robin Corn 1988-92 358 11. Sheri Kaminski 1984-87 354 12. Holly Johnson 2003-06 342 13. Wanda Burns 1989-91 331 14. LaQuinta Neely 2002-06 329 15. Danielle Ryan 1990-93 301 16. Mara Freshour 2006-09 294 17. Lynn Marrie 1981-83 293 18. Chris Davis 1988-91 282 19. Lisa Foglio 1981-83 274 20. Rose Harper 1978-81 268 21. Alicia Gladden 204-07 247 23. Sue Galkantas 1981-84 240 24. Jan Piatnik 1985-88 237 | | Leticia Romero | 2015-17 | 388 | |
| 9. Cheetah Delgado 2013-14 364 10. Robin Com 1988-92 358 11. Sheri Kaminski 1984-87 354 12. Holly Johnson 2003-06 342 13. Wanda Burns 1989-91 331 14. LaQuinta Neely 2002-06 329 15. Danielle Ryan 1990-93 301 16. Mara Freshour 2006-09 294 17. Lynn Marnie 1981-83 293 18. Chris Davis 1988-91 282 19. Lisa Foglio 1981-83 274 20. Rose Harper 1978-81 268 21. Alicia Gladden 2010-13 247 22. Sue Galkantas 1981-84 240 24. Jan Piatnik 1985-88 237 | 7. | April Traylor | 1999-02 | 387 | |
| 10. Robin Corn 1988-92 358 11. Sheri Kaminski 1984-87 354 12. Holly Johnson 2003-06 342 13. Wanda Burns 1989-91 331 14. LaQuinta Neely 2002-06 329 15. Danielle Ryan 1990-93 301 16. Mara Freshour 2006-09 294 17. Lynn Marnie 1981-83 293 18. Chris Davis 1988-91 282 19. Lisa Foglio 1981-83 274 20. Rose Harper 1978-81 268 21. Alicia Gladden 204-07 247 Alexa Deluzio 2010-13 247 23. Sue Galkantas 1981-84 240 24. Jan Piatnik 1985-88 237 | 8. | Allison Peercy | 1992-95 | 385 | |
| 11. Sheri Kaminski 1984-87 354 12. Holly Johnson 2003-06 342 13. Wanda Burns 1989-91 331 14. LaQuinta Neety 2002-06 329 15. Danielle Ryan 1990-93 301 16. Mara Freshour 2006-09 294 17. Lynn Marrie 1981-83 293 18. Chris Davis 1988-91 282 19. Lisa Foglio 1981-83 274 20. Rose Harper 1978-81 268 21. Alicia Gladden 2004-07 247 23. Sue Galkantas 1981-84 240 24. Jan Piatnik 1985-88 237 | 9. | Cheetah Delgado | 2013-14 | 364 | |
| 12. Holly Johnson 2003-06 342 13. Wanda Burns 1989-91 331 14. LaQuinta Neely 2002-06 329 15. Danielle Ryan 1990-93 301 16. Mara Freshour 2006-09 294 17. Lynn Marnie 1981-83 293 18. Chris Davis 1988-91 282 19. Lisa Foglio 1981-83 274 20. Rose Harper 1978-81 268 21. Alicia Gladden 2010-13 247 23. Sue Galkantas 1981-84 240 24. Jan Piatnik 1985-88 237 | 10. | Robin Corn | 1988-92 | 358 | |
| 13. Wanda Burns 1989-91 331 14. LaQuinta Neely 2002-06 329 15. Danielle Ryan 1990-93 301 16. Mara Freshour 2006-09 294 17. Lynn Marnie 1981-83 293 18. Chris Davis 1988-91 282 19. Lisa Foglio 1981-83 274 20. Rose Harper 1978-81 268 21. Alicia Gladden 2010-13 247 23. Sue Galkantas 1981-84 240 24. Jan Piatnik 1985-88 237 | 11. | Sheri Kaminski | 1984-87 | 354 | |
| 14. LaQuinta Neely 2002-06 329 15. Danielle Ryan 1990-93 301 16. Mara Freshour 2006-09 294 17. Lynn Marnie 1981-83 293 18. Chris Davis 1988-91 282 19. Lisa Foglio 1981-83 274 20. Rose Harper 1978-81 268 21. Alicia Gladden 204-07 247 23. Sue Galkantas 1981-84 240 24. Jan Piatnik 1985-88 237 | 12. | Holly Johnson | 2003-06 | 342 | |
| 15. Danielle Ryan 1990-93 301 16. Mara Freshour 2006-09 294 17. Lynn Marnie 1981-83 293 18. Chris Davis 1988-91 282 19. Lisa Foglio 1981-83 274 20. Rose Harper 1978-81 268 21. Alicia Gladden 2010-13 247 23. Sue Galkantas 1981-84 240 24. Jan Piatnik 1985-88 237 | 13. | Wanda Burns | 1989-91 | 331 | |
| 16. Mara Freshour 2006-09 294 17. Lynn Marnie 1981-83 293 18. Chris Davis 1988-91 282 19. Lisa Foglio 1981-83 274 20. Rose Harper 1978-81 268 21. Alicia Gladden 2004-07 247 Alexa Deluzio 2010-13 247 23. Sue Galkantas 1981-84 240 24. Jan Piatnik 1985-88 237 | _14. | LaQuinta Neely | 2002-06 | 329 | |
| 17. Lynn Marnie 1981-83 293 18. Chris Davis 1988-91 282 19. Lisa Foglio 1981-83 274 20. Rose Harper 1978-81 268 21. Alicia Gladden 2004-07 247 23. Sue Galkantas 1981-84 240 24. Jan Piatnik 1985-88 237 | 15. | Danielle Ryan | 1990-93 | 301 | |
| 18. Chris Davis 1988-91 282 19. Lisa Foglio 1981-83 274 20. Rose Harper 1978-81 268 21. Alicia Gladden 2004-07 247 Alexa Deluzio 2010-13 247 23. Sue Galkantas 1981-84 240 24. Jan Piatnik 1985-88 237 | 16. | Mara Freshour | 2006-09 | 294 | |
| 19. Lisa Foglio 1981-83 274 20. Rose Harper 1978-81 268 21. Alicia Gladden 2004-07 247 Alexa Deluzio 2010-13 247 23. Sue Galkantas 1981-84 240 24. Jan Piatnik 1985-88 237 | _17. | | 1981-83 | 293 | |
| 20. Rose Harper 1978-81 268 21. Alicia Gladden 2004-07 247 Alexa Deluzio 2010-13 247 23. Sue Galkantas 1981-84 240 24. Jan Piatnik 1985-88 237 | 18. | Chris Davis | 1988-91 | 282 | |
| 21. Alicia Gladden 2004-07 247 Alexa Deluzio 2010-13 247 23. Sue Galkantas 1981-84 240 24. Jan Piatnik 1985-88 237 | 19. | Lisa Foglio | 1981-83 | 274 | |
| Alexa Deluzio 2010-13 247 23. Sue Galkantas 1981-84 240 24. Jan Piatnik 1985-88 237 | 20. | | 1978-81 | 268 | |
| 23. Sue Galkantas 1981-84 240 24. Jan Piatnik 1985-88 237 | 21. | Alicia Gladden | 2004-07 | 247 | |
| 24. Jan Piatnik 1985-88 237 | | Alexa Deluzio | 2010-13 | = | |
| | 23. | Sue Galkantas | 1981-84 | 240 | |
| Nausia Woolfolk 2017-20 237 | 24. | Jan Piatnik | 1985-88 | 237 | |
| | | Nausia Woolfolk | 2017-20 | 237 | |

BLOCKED SHOTS

| 1. Jacinta Monroe 2007-10 301 2. Brooke Wyckoff 1998-01 209 3. Natasha Howard 2011-14 186 4. Valencia Myers 2019-Pr 126 5. Laine Lasseter 1979-82 121 | |
|-------------------------------------------------------------------------------------------------------------------------------------------------------------------------------------------------------------------------------------------------------------------------------|--|
| 3. Natasha Howard 2011-14 186 4. Valencia Myers 2019-Pr 126 | |
| 4. Valencia Myers 2019-Pr 126 | |
| | |
| 5 Laine Lasseter 1979-82 121 | |
| 0. Lano Lasseloi 1575-02 121 | |
| 6. Cierra Bravard 2009-12 114 | |
| 7. Chatrice White 2016-18 104 | |
| 8. Britany Miller 2006-08 103 | |
| 9. Sarah Hall 1985-88 100 | |
| 10. Lauren Bradley 2000-04 89 | |
| 11. Adut Bulgak 2015-16 88 | |
| 12. Morgan Jones 2019-Pr 79 | |
| 13. Chris Davis 1988-91 75 | |
| 14. Chelsea Davis 2010-13 73 | |
| 15. Lysa Moorefield 1995-98 72 | |
| 16. Glenda Stokes 1980-83 70 | |
| Alicia Gladden 2004-07 70 | |
| Shakayla Thomas 2015-18 70 | |
| 19. Ivey Slaughter 2014-17 66 | |
| 20. River Baldwin 2020-Pr 61 | |
| 21. Chantelle Dishman 1990-93 59 | |
| 22. Katelyn Vujas 2000-03 52 | |
| 23. Brenda Cliette 1983,87 49 | |
| 24. Arleshia Davidson 1996-99 47 | |
| 25. Alexa Deluzio 2010-13 44 | |

STEALS

| 1. Brittany Brown 2014-17 319 2. Alicia Gladden 2004-07 275 3. Tia Paschal 1990-93 269 4. Ivey Slaughter 2014-17 222 5. Chris Davis 1988-91 219 6. April Traylor 1999-02 217 7. Courtney Ward 2008-11 214 8. Natasha Howard 2011-14 209 9. Glenda Stokes 1980-03 194 10. Shante Williams 2004,06-08 199 11. Danielle Ryan 1990-03 194 12. Brooke Wyckoff 1998-01 189 13. Angela Sutton 1999-00,03-04 182 14. Lisa Foglio 1981-83 181 15. Robin Corn 1988-92 176 16. Wanda Burns 1984-87 169 18. Brenda Cliette 1983,87 168 19. Allison Peercy 1992-95 167 20. Wendy Hampton 1995-98 165 21. Sue Galkantas 1981-84 162 22. Nausia Woolfolk 2017- | | Name | Year | Stl | |
|-----------------------------------------------------------------------------------------------------------------------------------------------------------------------------------------------------------------------------------------------------------------------------------------------------------------------------------------------------------------------------------------------------------------------------------------------------------------------------------------------------------------------------------------------------------------------------------------------------------------------------------------------------------------------------------------------------------------------------------------------------------------------------------------------------------------------------------------------------------------------------------------------------------------------------------------------------------------------------------------------------------------------------------------------------------------------------------------------------------------------------------------------------------------------------------------|-----|------------------|-------------|-----|--|
| 3. Tia Paschal 1990-93 269 4. Ivey Slaughter 2014-17 222 5. Chris Davis 1988-91 219 6. April Traylor 1999-02 217 7. Courtney Ward 2008-11 214 8. Natasha Howard 2011-14 209 9. Glenda Stokes 1980-83 201 10. Shante Williams 2004,06-08 199 11. Danielle Ryan 1990-03 194 12. Brooke Wyckoff 1998-01 189 13. Angela Sutton 1999-00,03-04 182 14. Lisa Foglio 1981-83 181 15. Robin Corn 1989-91 172 17. Sheri Kaminski 1984-87 169 18. Brenda Cliette 1983,87 168 19. Allison Peercy 1992-95 167 20. Wendy Hampton 1995-98 165 21. Statvia Coleman 1997-90 149 24. LaQuinta Neely 2002-06 144 | 1. | Brittany Brown | 2014-17 | 319 | |
| 4. Ivey Slaughter 2014-17 222 5. Chris Davis 1988-91 219 6. April Traylor 1999-02 217 7. Courtney Ward 2008-11 214 8. Natasha Howard 2011-14 209 9. Glenda Stokes 1980-83 201 10. Shante Williams 2004,06-08 199 11. Danielle Ryan 1990-03 194 12. Brooke Wyckoff 1998-01 189 13. Angela Sutton 1999-00,03-04 182 14. Lisa Foglio 1981-83 181 15. Robin Corn 1988-92 176 16. Wanda Burns 1989-91 172 17. Sheri Kaminski 1984-87 169 18. Brenda Clieitte 1983.87 168 19. Allison Peercy 1992-95 167 20. Wendy Hampton 195-98 165 21. Sue Galkant | 2. | Alicia Gladden | 2004-07 | 275 | |
| 5. Chris Davis 1988-91 219 6. April Traylor 1999-02 217 7. Courtney Ward 2008-11 214 8. Natasha Howard 2011-14 209 9. Glenda Stokes 1980-83 201 10. Shante Williams 2004,06-08 199 11. Danielle Ryan 1990-93 194 12. Brooke Wyckoff 1998-01 189 13. Angela Sutton 1999-00,03-04 182 14. Lisa Foglio 1981-83 181 15. Robin Corn 1988-92 176 16. Wanda Burns 1989-91 172 17. Sheri Kaminski 1984-87 169 18. Brenda Cliette 1983.87 168 19. Allison Peercy 1992-95 167 20. Wendy Hampton 1995-98 165 21. Sua Galkantas 1891-84 162 22. Nausia Woolfolk 2017-20 156 23. Latavia Coleman 1997-00 149 24. LaQuinta Neely 2002-06 144 | 3. | Tia Paschal | 1990-93 | 269 | |
| 6. April Traylor 1999-02 217 7. Courtney Ward 2008-11 214 8. Natasha Howard 2011-14 209 9. Glenda Stokes 1980-83 201 10. Shante Williams 2004,06-08 199 11. Danielle Ryan 1990-93 194 12. Brooke Wyckoff 1998-01 189 13. Angela Sutton 1999-00,03-04 182 14. Lisa Foglio 1981-83 181 15. Robin Corn 1988-92 176 16. Wanda Burns 1989-91 172 17. Sheri Kaminski 1984-87 169 18. Brenda Cliette 1983,87 168 19. Allison Peercy 1992-95 167 20. Wendy Hampton 1995-98 165 21. Sue Galkantas 1891-84 162 22. Nausia Woolfolk 2017-20 156 23. Latavia Coleman 1997-00 149 24. LaQuinta Neely 2002-06 144 | 4. | Ivey Slaughter | 2014-17 | 222 | |
| 7. Courtney Ward 2008-11 214 8. Natasha Howard 2011-14 209 9. Glenda Stokes 1980-83 201 10. Shante Williams 2004,06-08 199 11. Danielle Ryan 1990-93 194 12. Brocke Wyckoff 1998-01 189 13. Angela Sutton 1999-00,03-04 182 14. Lisa Foglio 1981-83 181 15. Robin Corn 1988-92 176 16. Wanda Burns 1989-91 172 17. Sheri Kaminski 1984-87 169 18. Brenda Cliette 1983,87 168 19. Allison Peercy 1992-95 167 20. Wendy Hampton 1995-98 165 21. Sue Galkantas 1891-84 162 22. Nausia Woolfolk 2017-20 156 23. Latavia Coleman 1997-00 149 24. LaQuinta Neely 2002-06 144 | 5. | Chris Davis | 1988-91 | 219 | |
| 8. Natasha Howard 2011-14 209 9. Glenda Stokes 1980-83 201 10. Shante Williams 2004,06-08 199 11. Danielle Ryan 1990-93 194 12. Brooke Wyckoff 1999-01 189 13. Angela Sutton 1999-00,03-04 182 14. Lisa Foglio 1981-83 181 15. Robin Corn 1988-92 176 16. Wanda Burns 1989-91 172 17. Sheri Kaminski 1984-87 169 18. Brenda Cliette 1983,87 168 19. Allison Peercy 1992-95 167 20. Wendy Hampton 1995-98 165 21. Sue Galkantas 1981-84 162 22. Nausia Woolfolk 2017-20 156 23. Latavia Coleman 1997-00 149 24. LaQuinta Neely 2002-06 144 | 6. | April Traylor | 1999-02 | 217 | |
| 9. Glenda Stokes 1980-83 201 10. Shante Williams 2004,06-08 199 11. Danielle Ryan 1990-93 194 12. Brooke Wyckoff 1999-01 189 13. Angela Sutton 1999-00,03-04 182 14. Lisa Foglio 1981-83 181 15. Robin Corn 1988-92 176 16. Wanda Burns 1989-91 172 17. Sheri Kaminski 1984-87 169 18. Brenda Cliette 1983.87 168 19. Allison Peercy 1992-95 167 20. Wendy Hampton 195-98 165 21. Sue Galkantas 1981-84 162 22. Nausia Woolfolk 2017-20 156 23. Latavia Coleman 1997-00 149 24. LaQuinta Neely 2002-06 144 | 7. | Courtney Ward | 2008-11 | 214 | |
| 10. Shante Williams 2004,06-08 199 11. Danielle Ryan 1990-93 194 12. Brooke Wyckoff 1998-01 189 13. Angela Sutton 1999-00,03-04 182 14. Lisa Foglio 1981-83 181 15. Robin Corn 1988-92 176 16. Wanda Burns 1989-91 172 17. Sheri Kaminski 1984-87 169 18. Brenda Cliette 1983,87 168 19. Allison Peercy 1992-95 167 20. Wendy Hampton 1995-98 165 21. Sue Galkantas 1891-84 162 22. Nausia Woolfolk 2017-20 156 23. Latavia Coleman 1997-00 149 24. LaQuinta Neely 2002-06 144 | 8. | Natasha Howard | 2011-14 | 209 | |
| 11. Danielle Ryan 1990-93 194 12. Brocke Wyckoff 1998-01 189 13. Angela Sutton 1999-00,03-04 182 14. Lisa Foglio 1981-83 181 15. Robin Corn 1988-92 176 16. Wanda Burns 1989-91 172 17. Sheri Kaminski 1984-87 169 18. Brenda Cliette 1983,87 168 19. Allison Peercy 1992-95 167 20. Wendy Hampton 1995-98 165 21. Sue Galkantas 1891-84 162 22. Nausia Woolfolk 2017-20 156 23. Latavia Coleman 1997-00 149 24. LaQuinta Neely 2002-06 144 | 9. | Glenda Stokes | 1980-83 | 201 | |
| 12. Brooke Wyckoff 1998-01 189 13. Angela Sutton 1999-00,03-04 182 14. Lisa Foglio 1981-83 181 15. Robin Corn 1988-92 176 16. Wanda Burns 1989-91 172 17. Sheri Kaminski 1984-87 169 18. Brenda Cliette 1983,87 168 19. Allison Peercy 1992-95 167 20. Wendy Hampton 1995-98 165 21. Sue Galkantas 1981-84 162 22. Nausia Woolfolk 2017-20 156 23. Latavia Coleman 1997-00 149 24. LaQuinta Neely 2002-06 144 | 10. | Shante Williams | 2004,06-08 | 199 | |
| 13. Angela Sutton 1999-00,03-04 182 14. Lisa Foglio 1981-83 181 15. Robin Corn 1988-92 176 16. Wanda Burns 1989-91 172 17. Sheri Kaminski 1984-87 169 18. Brenda Cliette 1983,87 168 19. Allison Peercy 1992-95 167 20. Wendy Hampton 1995-98 165 21. Sue Galkantas 1981-84 162 22. Nausia Woolfolk 2017-20 156 23. Latavia Coleman 1997-00 149 24. LaQuinta Neely 2002-06 144 | 11. | Danielle Ryan | 1990-93 | 194 | |
| 14. Lisa Foglio 1981-83 181 15. Robin Corn 1988-92 176 16. Wanda Burns 1989-91 172 17. Sheri Kaminski 1984-87 169 18. Brenda Cliette 1983.87 168 19. Allison Peercy 1992-95 167 20. Wendy Hampton 1995-98 165 21. Sue Galkantas 1981-84 162 22. Nausia Woolfolk 2017-20 156 23. Latavia Coleman 1997-00 149 24. LaQuinta Neely 2002-06 144 | 12. | Brooke Wyckoff | 1998-01 | 189 | |
| 15. Robin Corn 1988-92 176 16. Wanda Burns 1989-91 172 17. Sheri Kaminski 1984-87 169 18. Brenda Cliette 1983,87 168 19. Allison Peercy 1992-95 167 20. Wendy Hampton 1995-98 165 21. Sue Galkantas 1801-84 162 22. Nausia Woolfolk 2017-20 156 23. Latavia Coleman 1997-00 149 24. LaQuinta Neely 2002-06 144 | 13. | Angela Sutton 19 | 99-00,03-04 | 182 | |
| 16. Wanda Burns 1989-91 172 17. Sheri Kaminski 1984-87 169 18. Brenda Cliette 1983,87 168 19. Allison Peercy 1992-95 167 20. Wendy Hampton 1995-98 165 21. Sue Galkantas 1981-84 162 22. Nausia Woolfolk 2017-20 156 23. Latavia Coleman 1997-00 149 24. LaQuinta Neely 2002-06 144 | 14. | Lisa Foglio | 1981-83 | 181 | |
| 17. Sheri Kaminski 1984-87 169 18. Brenda Cliette 1983,87 168 19. Allison Peercy 1992-95 167 20. Wendy Hampton 1995-98 165 21. Sue Galkantas 1981-84 162 22. Nausia Woolfolk 2017-20 156 23. Latavia Coleman 1997-00 149 24. LaQuinta Neely 2002-06 144 | 15. | Robin Corn | 1988-92 | 176 | |
| 18. Brenda Cliette 1983,87 168 19. Allison Peercy 1992-95 167 20. Wendy Hampton 1995-98 165 21. Sue Galkantas 1981-84 162 22. Nausia Woolfolk 2017-20 156 23. Latavia Coleman 1997-00 149 24. LaQuinta Neely 2002-06 144 | 16. | Wanda Burns | 1989-91 | 172 | |
| 19. Allison Peercy 1992-95 167 20. Wendy Hampton 1995-98 165 21. Sue Galkantas 1981-84 162 22. Nausia Woolfolk 2017-20 156 23. Latavia Coleman 1997-00 149 24. LaQuinta Neely 2002-06 144 | 17. | Sheri Kaminski | 1984-87 | 169 | |
| 20. Wendy Hampton 1995-98 165 21. Sue Galkantas 1981-84 162 22. Nausia Woolfolk 2017-20 156 23. Latavia Coleman 1997-00 149 24. LaQuinta Neely 2002-06 144 | 18. | Brenda Cliette | 1983,87 | 168 | |
| 21. Sue Galkantas 1981-84 162 22. Nausia Woolfolk 2017-20 156 23. Latavia Coleman 1997-00 149 24. LaQuinta Neely 2002-06 144 | 19. | Allison Peercy | 1992-95 | 167 | |
| 22. Nausia Woolfolk 2017-20 156 23. Latavia Coleman 1997-00 149 24. LaQuinta Neely 2002-06 144 | 20. | Wendy Hampton | 1995-98 | 165 | |
| 23. Latavia Coleman 1997-00 149 24. LaQuinta Neely 2002-06 144 | 21. | Sue Galkantas | 1981-84 | 162 | |
| 24. LaQuinta Neely 2002-06 144 | 22. | Nausia Woolfolk | 2017-20 | 156 | |
| | 23. | Latavia Coleman | 1997-00 | 149 | |
| 25. Nicki Ekhomu 2017-20 137 | 24. | LaQuinta Neely | 2002-06 | 144 | |
| | 25. | Nicki Ekhomu | 2017-20 | 137 | |

DOUBLE-DOUBLES

| | Name | Year | Dbl-Dbl | |
|-----|-------------------|-----------|---------|--|
| 1. | Natasha Howard | 2011-14 | 41 | |
| 2. | Sue Galkantas | 1981-84 | 32 | |
| 3. | Chantelle Dishman | 1990-93 | 26 | |
| 4. | Kiah Gillespie | 2018-20 | 25 | |
| 5. | Cherry Rivers | 1978-80 | 24 | |
| 6. | Brenda Cliette | 1983,87 | 22 | |
| | Lorraine Rimson | 1984-86 | 22 | |
| | Jacinta Monroe | 2007-10 | 22 | |
| 9. | Ivey Slaughter | 2014-17 | 21 | |
| 10. | Adut Bulgak | 2015-16 | 19 | |
| 11. | Laine Lasseter | 1979-82 | 17 | |
| | Sarah Hall | 1985-88 | 17 | |
| | Tia Paschal | 1990-93 | 17 | |
| 14. | LeeVayne Oliver | 1981-84 | 16 | |
| | Cierra Bravard | 2009-12 | 16 | |
| | Shakayla Thomas | 2015-18 | 16 | |
| 17. | Brooke Wyckoff | 1998-01 | 15 | |
| 18. | Carla Williams | 1995-96 | 14 | |
| 19. | Latavia Coleman | 1997-00 | 13 | |
| | Chatrice White | 2016-18 | 13 | |
| 21. | Alicia Gladden | 2004-07 | 12 | |
| 22. | Bev Burnett 1985 | -86,88-89 | 11 | |
| 23. | Jackie Arnold | 1978-79 | 10 | |
| | Glenda Stokes | 1980-83 | 10 | |
| 25. | Levys Torres | 2000-01 | 9 | |

GAMES PLAYED

| | Name | Years | GP | |
|-----|---------------------|-----------|-----|--|
| 1. | Brittany Brown | 2014-17 | 138 | |
| 2. | Ivey Slaughter | 2014-17 | 137 | |
| 3. | Jacinta Monroe | 2007-10 | 136 | |
| 4. | Shakayla Thomas | 2015-18 | 135 | |
| 5. | Courtney Ward | 2008-11 | 134 | |
| 6. | Cierra Bravard | 2009-12 | 132 | |
| 7. | Mara Freshour | 2006-09 | 131 | |
| | Alexa Deluzio | 2010-13 | 131 | |
| 9. | Glenda Stokes | 1980-83 | 130 | |
| | Nicki Ekhomu | 2017-20 | 130 | |
| 11. | Christian Hunnicutt | 2008-11 | 129 | |
| | Natasha Howard | 2011-14 | 129 | |
| 13. | Alysha Harvin | 2007-10 | 127 | |
| | Chelsea Davis | 2010-13 | 127 | |
| 15. | Alicia Gladden | 2004-07 | 126 | |
| 16. | Chasity Clayton | 2010-13 | 123 | |
| 17. | LeeVayne Oliver | 1981-84 | 122 | |
| | Holly Johnson | 2003-06 | 122 | |
| 19. | Shante Williams 20 | 004,06-08 | 121 | |
| | Tanae Davis-Cain | 2006-09 | 121 | |
| 21. | Sue Galkantas | 1981-84 | 120 | |
| | Ganiyat Adeduntan | 2003-06 | 120 | |
| 23. | Danielle Ryan | 1990-93 | 117 | |
| 24. | Rose Harper | 1978-81 | 116 | |
| | Tia Paschal | 1990-93 | 116 | |
| | LaQuinta Neely | 2002-06 | 116 | |
| | | | | |

GAMES STARTED

| | Name | Years | GS | |
|-----|-------------------|-----------|-----|--|
| 1. | Brittany Brown | 2014-17 | 136 | |
| 2. | | 2014-17 | 132 | |
| 3. | Natasha Howard | 2011-14 | 127 | |
| 4. | Courtney Ward | 2008-11 | 115 | |
| 5. | Alicia Gladden | 2004-07 | 113 | |
| 6. | Brooke Wyckoff | 1998-01 | 107 | |
| 7. | April Traylor | 1999-02 | 106 | |
| 8. | Jacinta Monroe | 2007-10 | 101 | |
| 9. | Valencia Myers | 2019-Pr | 100 | |
| 10. | Mara Freshour | 2006-09 | 99 | |
| 11. | Robin Corn | 1988-92 | 97 | |
| | Lysa Moorefield | 1995-98 | 97 | |
| 13. | Alexa Deluzio | 2010-13 | 93 | |
| 14. | Jen Robinson | 1996-99 | 90 | |
| 15. | Tia Paschal | 1990-93 | 89 | |
| | Cierra Bravard | 2009-12 | 89 | |
| 17. | Chantelle Dishman | 1990-93 | 87 | |
| | Latavia Coleman | 1997-00 | 87 | |
| | Tasheika Allen | 2002-04 | 87 | |
| 20. | Danielle Ryan | 1990-93 | 85 | |
| 21. | Allison Peercy | 1992-95 | 83 | |
| 22. | Katelyn Vujas | 2000-03 | 82 | |
| 23. | Leticia Romero | 2015-17 | 79 | |
| 24. | Shante Williams 2 | 004,06-08 | 78 | |
| 25. | Tanae Davis-Cain | 2006-09 | 77 | |
| | | | | |

| | POINTS |
|---------------------------------------------------------------------------------------------------------------------------------------------------------------|---------------------------------------------------------------------------------------------------------------------------------------------------------------------------------------------------------------------------------------------------------------------------------------------------------------------------------------------------------------------------------------------------------------|
| MOST GAME MOST SEASON | 114 vs. Stetson (2/6/9 2,883 (1981-82 |
| LEAST GAME LEAST SEASON | 26 vs. Clemson (2/7/94 488 (1973-74 |
| | FIELD GOALS MADE |
| MOST GAME | 49 vs. Stetson (2/6/91 |
| MOST SEASON LEAST GAME | 1,171 (1981-82 8 vg. Clampon (2/7/0/ |
| LEAST GAME LEAST SEASON | 8 vs. Clemson (2/7/94 538 (1993-94 |
| FT | ELD GOAL ATTEMPTS |
| MOST GAME | 97 vs. Florida (12/4/78 |
| MOST SEASON | 97 vs. Monmouth (11/30/85 2,384 (1979-80 |
| LEAST GAME | 35 vs. Clemson (2/7/94 |
| LEAST SEASON | 1,051 (1973-74 |
| FIE HIGH GAME | LD GOAL PERCENTAGE .731 vs. Denver (12/15/80 |
| HIGH SEASON | .520 (1990-9 |
| LOW GAME | .214 vs. Alabama (12/31/93 |
| LOW SEASON | .340 (1973-74 |
| 3-PO MOST GAME | INT FIELD GOALS MADE 15 vs. Milwaukee (12/20/18 |
| MOST SEASON | 229 (2017-18 |
| LEAST GAME LEAST SEASON | 0 Several Time |
| | 32 (1991-92 |
| 3-PUIN MOST GAME | IT FIELD GOAL ATTEMPTS 34 at UIC (11/23/15 |
| MOST SEASON | 650 (2017-18 |
| LEAST GAME LEAST SEASON | 0 vs. Lamar (11/29/9 120 (1991-92 |
| | |
| HIGH SEASON | FIELD GOAL PERCENTAGE .434 (1988-89 |
| LOW SEASON | .244 (1998-99 |
| - | REE THROWS MADE |
| MOST GAME MOST SEASON | 36 vs. Fordham (12/31/84 573 (1990-9 |
| LEAST GAME | 0 vs. Duke (1/23/14 |
| LEAST SEASON | 245 (1996-97 |
| FRI MOST GAME | EE THROW ATTEMPTS 51 vs. Georgia Tech (1/31/96) (301 |
| MOST SEASON | 826 (1990-9 |
| LEAST GAME LEAST SEASON | 2 vs. Duke (1/23/14 419 (1996-97 |
| | |
| HIGH GAME | E THROW PERCENTAGE 1.000 (13-13) vs. Notre Dame (2/10/19 |
| HIGH SEASON | .723 (2017-18 |
| LEAST GAME LEAST SEASON | .000 vs. Duke (1/23/14 .510 (1973-74 |
| | REBOUNDS |
| HIGH GAME | 74 vs. Florida (12/4/78 |
| HIGH SEASON LEAST GAME | 1,545 (1981-82 13 vs. Maryland (1994 |
| LEAST SEASON | 774 (1993-94 |
| | |
| | REBOUND AVERAGE |
| HIGH SEASON | 45.5 (1986-87 |
| HIGH SEASON LEAST SEASON | 45.5 (1986-8) 28.7 (1993-94 |
| HIGH SEASON LEAST SEASON | 45.5 (1986-8) 28.7 (1993-94 ASSISTS |
| HIGH SEASON LEAST SEASON HIGH GAME HIGH SEASON | 45.5 (1986-8: 28.7 (1993-94 ASSISTS 29 vs. FAMU (1/20/82) & (1/21/9 601 (1981-82 |
| HIGH SEASON LEAST SEASON HIGH GAME | 45.5 (1986-8) 28.7 (1993-94 ASSISTS 29 vs. FAMU (1/20/82) & (1/21/9 601 (1981-8) 2 vs. Tulane (1984-85), Texas Tec |
| HIGH SEASON LEAST SEASON HIGH GAME HIGH SEASON | 45.5 (1986-8) 28.7 (1993-94 ASSISTS 29 vs. FAMU (1/20/82) & (1/21/9 601 (1981-8) 2 vs. Tulane (1984-85), Texas Tec (1994-93 |
| HIGH SEASON LEAST SEASON HIGH GAME HIGH SEASON LEAST GAME | 45.5 (1986-8) 28.7 (1993-94 ASSISTS 29 vs. FAMU (1/20/82) & (1/21/9 601 (1981-8) 2 vs. Tulane (1984-85), Texas Tec (1994-9) 169 (1973-74 |
| HIGH SEASON LEAST SEASON HIGH GAME HIGH SEASON LEAST GAME LEAST SEASON HIGH GAME | 45.5 (1986-8) 28.7 (1993-94 ASSISTS 29 vs. FAMU (1/20/82) & (1/21/9 601 (1981-8) 2 vs. Tulane (1984-85), Texas Tec (1994-9) 169 (1973-74 STEALS 31 vs. South Florida (2/12/8) |
| HIGH SEASON LEAST SEASON HIGH GAME HIGH SEASON LEAST GAME LEAST SEASON HIGH GAME HIGH SEASON | 45.5 (1986-8) 28.7 (1993-94 ASSISTS 29 vs. FAMU (1/20/82) & (1/21/9) 601 (1981-8) 2 vs. Tulane (1984-85), Texas Tec (1994-9) 169 (1973-74 STEALS 31 vs. South Florida (2/12/8) 406 (1981-8) |
| HIGH SEASON LEAST SEASON HIGH GAME HIGH SEASON LEAST GAME LEAST SEASON HIGH GAME | 45.5 (1986-8) 28.7 (1993-94 ASSISTS 29 vs. FAMU (1/20/82) & (1/21/9 601 (1981-8) 2 vs. Tulane (1984-85), Texas Tec (1994-9) 169 (1973-74 STEALS 31 vs. South Florida (2/12/8) 406 (1981-8) 1 vs. Georgia Tech (1995-90) |
| HIGH SEASON LEAST SEASON HIGH GAME HIGH SEASON LEAST GAME LEAST SEASON HIGH GAME HIGH SEASON LEAST GAME | 45.5 (1986-8) 28.7 (1993-94 ASSISTS 29 vs. FAMU (1/20/82) & (1/21/9 601 (1981-8) 2 vs. Tulane (1984-85), Texas Tec (1994-9) 169 (1973-74 STEALS 31 vs. South Florida (2/12/8) 406 (1981-8) 1 vs. Georgia Tech (1995-90) |
| HIGH SEASON LEAST SEASON HIGH GAME HIGH SEASON LEAST GAME LEAST SEASON HIGH GAME LEAST GAME LEAST SEASON LEAST SEASON HIGH GAME | 45.5 (1986-8) 28.7 (1993-94 ASSISTS 29 vs. FAMU (1/20/82) & (1/21/9) 601 (1981-8) 2 vs. Tulane (1984-85), Texas Tec (1994-9) 169 (1973-74 500 (1981-8) 169 (1973-74 500 (1981-8) 169 (1973-74 50 (1981-8) 100 (1981-8) 100 (1981-8) 100 (1981-8) 100 (1981-8) 100 (1981-8) 100 (1981-8) 100 (1981-8) 100 (1981-8) 15 vs. Alabama A&M (12/19/1) |
| HIGH SEASON LEAST SEASON HIGH GAME HIGH SEASON LEAST GAME LEAST SEASON HIGH GAME HIGH SEASON LEAST GAME LEAST GAME LEAST SEASON | 45.5 (1986-87 28.7 (1993-94 ASSISTS 29 vs. FAMU (1/20/82) & (1/21/97 601 (1981-82 2 vs. Tulane (1984-85), Texas Tec (1994-95 169 (1973-74 STEALS 31 vs. South Florida (2/12/8 406 (1981-82 1 vs. Georgia Tech (1995-96 181 (2011-12 |

TEAM RECORDS

TOP GAME PERFORMANCES

POINTS

| 114 | vs. Stetson (2/6/91) |
|-----|--------------------------------|
| 110 | vs. Wake Forest (1/25/15) |
| 110 | vs. Marquette (12/1/90) |
| 109 | vs. UNF (11/10/17) |
| 107 | vs. Savannah State (11/23/03) |
| 107 | vs. Virginia Tech (1/14/18) |
| 106 | vs. Memphis State (1/19/91) |
| 105 | vs. Georgia Southern (12/3/88) |
| 105 | vs. Miami (1/11/18) |
| 104 | vs. Tulane (2/25/91) |
| 104 | vs. Oral Roberts (2/29/92) |
| | |

MOST FIELD GOALS MADE IN A GAME

| 49 | vs. Stetson (2/6/91) |
|----|--------------------------------------|
| 47 | vs. Georgia Southern (12/3/88) |
| 47 | vs. Dayton (1/21/77) |
| 46 | vs. Southeastern Louisiana (1/22/81) |
| 45 | vs. Stetson (1/28/83) |
| | |
| | MOST FIELD GOALS ATTEMPTED IN A GAME |
| 97 | vs. Monmouth (11/30/85) |

| 97 | vs. Florida (12/4/78) |
|----|---------------------------------|
| 91 | vs. Central Michigan (11/25/88) |
| 91 | vs. Miami (12/11/88) |
| 86 | vs. Marquette (12/1/90) |
| 86 | vs. Wisconsin (12/4/87) |
| 86 | vs. Duke (1/23/14) |
| 86 | vs. Texas (2/13/17) |

28

HIGHEST FIELD GOAL PERCENTAGE IN A GAME

| 731 | vs. Denver (12/15/80) |
|-----|----------------------------------------|
| 661 | vs. Memphis State (1/19/90) |
| 660 | vs. Nebraska (12/31/82) |
| 654 | vs. South Florida (12/10/83) |
| 644 | vs. Austin Peay (12/2/01) |
| | |
| MU | IST 3-POINT FIELD GOALS MADE IN A GAME |
| 5 | vs Milwaukoo (12/20/18) |

| 15 | vs. Milwaukee (12/20/18) |
|----|--------------------------------------|
| 14 | vs. UIC (11/23/19) |
| 12 | vs. Wake Forest (1/25/15) |
| 12 | vs. Richmond (3/21/04) |
| 12 | vs. Maryland (2/28/10) |
| 12 | vs. Boston College (1/27/11) |
| 12 | vs. Miami (1/11/18) |
| 12 | vs. Jacksonville (11/15/18) |
| 11 | vs. Tennessee-Chattanooga (11/26/93) |
| 11 | vs. Boston College (1/24/10) |
| 11 | vs. UNF (11/10/17) |
| 11 | vs. Florida (11/17/17) |
| 11 | vs. Texas (12/17/17) |
| 11 | vs. Penn State (11/29/18) |
| 10 | vs. Mercer (12/15/15) |
| 10 | vs. Clemson (2/9/05) |
| 10 | vs. Miami Ohio (11/27/04) |
| 10 | vs. Georgia Tech (12/5/01) |
| 10 | vs. Maryland (2/11/01) |
| 10 | vs. Florida (12/3/94) |
| 10 | vs. Mercer (12/21/16) |
| 10 | vs. North Carolina (12/31/17) |
| 10 | vs. Wake Forest (1/18/18) |
| 10 | vs. Clemson (12/8/19) |

MOST 3-POINT FIELD GOALS

| | AT LEIVIPTED IN A DAIVIE |
|----------------------|-----------------------------------|
| 34 | at UIC (11/23/19) |
| 31 | vs. Duke (1/11/15) |
| 31 31 31 30 | vs. Auburn (1/17/90) |
| 31 | vs. Florida (11/17/09) |
| | vs. Troy (11/6/18) |
| 29 | vs. Alcorn State (12/6/09) |
| 29 | vs. Clemson (12/8/19) |
| 28 | vs. UNF (11/10/17) |
| 28 | at Florida (11/17/17) |
| 28 | vs. Notre Dame (1/28/18) |
| 28 | at Pittsburgh (2/4/18) |
| 28 | vs. Charleston Southern (12/5/21) |
| 27 | at Mercer (12/21/16) |
| 27 | at Iowa (11/29/17) |
| 27 | vs. Florida (11/11/18) |
| 27 | vs. Jacksonville (11/15/18) |
| 26 | vs. Clemson (2/27/98) |
| 26 | at Maryland (2/24/08) |
| 26 | at Grambling State (11/19/17) |
| 26 | vs. Miami (1/11/18) |
| 26 | vs. Penn State (11/29/18) |
| | |

HIGHEST 3-POINT PERCENTAGE IN A GAME 1.000 vs. Oral Roberts (2/29/92)

| .833 | vs. Georgia Tech (12/5/01) |
|-----------------|-----------------------------------------------------|
| .778 | vs. Nebraska (12/8/12) |
| .750 | vs. Maryland (2/28/10) |
| .750 | vs. North Carolina (2/9/95) |
| .714 | vs. Florida (11/15/12) |
| .700 | vs. Tennessee Tech (12/21/92) |
| .700 | vs. Jacksonville (11/17/16) |
| .667 | vs. Clemson (12/16/97) |
| .667 | at Syracuse (2/13/14) |
| | MOST FREE THROWS MADE IN A GAME |
| 36 | vs. Fordham (12/31/84) |
| 35 | vs. Northern Illinois (2/22/92) |
| 33 | vs. NC State (1/20/13) |
| 33 | vs. Georgia State (11/21/11) |
| 33 | vs. Georgia Tech (1/31/96) |
| 33 | vs. Memphis State (2/16/91) |
| 33 | vs. Louisville (2/10/90) |
| 33 | vs. Tulane (2/5/83) |
| М | OST FREE THROWS ATTEMPTED IN A GAME |
| 51 IVI | vs. Georgia Tech (1/22/96) |
| 47 | vs. Rice (12/6/86) |
| 47 | vs. Fordham (12/13/84) |
| 46 | vs. Wake Forest (1/15/05) |
| 43 | vs. Georgia State (11/21/11); vs. Tulane (11/19/15) |
| HTE | GHEST FREE THROW PERCENTAGE IN A GAME |
| 1.000 | vs. Notre Dame (2/10/19) |
| 1.000 | vs. Clemson (2/7/16) |
| .962 | vs. Clemson (1/23/22) |
| .955 | vs. Virginia Tech (12/31/20) |
| .952 | vs. North Carolina (1/4/94) |
| .944 | vs. Maryland (1/10/01) |
| .941 | vs. Georgia State (12/29/18) |
| .938 | vs. Duke (2/12/12) |
| | |
| 74 | MOST REBOUNDS IN A GAME vs. Florida (12/4/78) |
| 70 | vs. Georgia Southern (12/16/87) |
| 69 | vs. Rice (12/6/86) |
| 69 | vs. Monmouth (11/30/85) |
| 67 | vs. Florida A&M (2/15/90) |
| 01 | |
| 21 | MOST ASSISTS IN A GAME |
| <u>31</u> 29 | vs. Central Michigan (11/25/88) |
| | vs. Florida A&M (1/20/82) |
| 29 | vs. Florida A&M (1/21/88) |
| 29 | vs. Florida A&M (2/24/92) |
| | |

MOGT GTEALG TH A CAME

vs. Southern Mississippi (2/23/91)

| IVIUST STEALS IN A GAIVIE | |
|---------------------------------|--------------------------------------------------------------------------------------------------------------------------------------------------------|
| vs. South Florida (2/12/81) | |
| vs. UNC-Greensboro (12/22/12) | |
| vs. Florida A&M (12/3/96) | |
| vs. Southern Alabama (11/24/89) | |
| vs. Fordham (12/13/84) | |
| vs. Lewis (1/2/81) | |
| | vs. South Florida (2/12/81) vs. UNC-Greensboro (12/22/12) vs. Florida A&M (12/3/96) vs. Southern Alabama (11/24/89) vs. Fordham (12/13/84) |

MOST BLOCKED SHOTS IN A GAME

| 15 | vs. Alabama A&M (12/19/11) |
|-----------------------|-----------------------------------|
| 12 | vs. Mercer (11/17/78) |
| 11 | vs. Minnesota (11/30/16) |
| 11 | at St. John's (12/9/18) |
| 11 | vs. Virginia (12/13/20) |
| 11 | vs. Grambling State (11/21/21) |
| 10 | at Clemson (2/23/12) |
| 10 10 | vs. Miami Ohio (11/27/04) |
| 10 | vs. Hawaii (12/21/09) |
| 10 | vs. UCF (12/16/09) |
| 10 | vs. Georgia Tech (2/25/18) |
| 9 | vs. Jacksonville (12/29/14) |
| 9 | vs. Charleston Southern (11/5/19) |
| 9 | vs. Stetson (11/29/13) |
| 9 | vs. Army (1/2/83) |
| 9 9 9 9 9 | vs. South Florida (2/10/86) |
| 9 | vs. Mississippi (11/26/97) |
| 9 | vs. Stetson (12/6/06) |
| 9 | at Texas A&M (12/6/07) |
| 9 | vs. Jacksonville (11/15/18) |
| 9 | vs. Milwaukee (11/14/21) |
| | |

MOST TURNOVERS IN A GAME

| 42 | vs. St. Louis (2/6/81) |
|----|----------------------------|
| 40 | vs. Texas (2/24/84) |
| 37 | vs. Maryland (2/22/98) |
| 36 | vs. Tennessee (1/26/86) |
| 36 | vs. Stetson (11/20/09) |
| 35 | vs. Georgia Tech (1/31/95) |
| 35 | vs. New Orleans (2/25/87) |
| | · · · |

MOST FOULS IN A GAME

| vs. Clemson (1/7/99) |
|-----------------------------|
| vs. South Florida (1/8/82) |
| vs. Mississippi (1982-1983) |
| vs. Georgia Tech (1/20/02) |
| at Miami (2/24/11) |

MISCELLANEOUS RECORDS

71

22

22

3

| SEASON OPENERS (Record: 40-10) | | | | |
|------------------------------------------------|---------------------|---------------|----------|----------------------------|
| YEAR | OPPONENT | SCORE, W/L | SITE | DATE |
| 1972-73 | FAMU | 53-47, W | n/a | n/a |
| 1973-74 | Florida | 39-41, L | n/a | n/a |
| 1974-75 | Albany State | 62-55, W | n/a | n/a |
| 1975-76 | Rollins | 56-43, W | n/a | n/a |
| 1976-77 | Albany State | 38-87, L | n/a | n/a |
| 1977-78 | Valdosta State | 57-92, L | n/a | n/a |
| 1978-79 | Mississippi State | 60-64, L | n/a | n/a |
| 1979-80 | Mississippi State | 61-73, L | n/a | n/a |
| 1980-81 | Georgia Tech | 84-97, L | А | 11/20/80 |
| 1981-82 | Stetson | 81-54, W | н | 11/23/81 |
| 1982-83 | UT-Chattanooga | 94-77, W | Ν | 11/26/82 |
| 1983-84 | Arizona State | 70-85, L | Ν | 11/18/83 |
| 1984-85 | Albany State | 66-60, W | Н | 11/14/84 |
| 1985-86 | West Georgia | 67-57, W | Н | 11/23/85 |
| 1986-87 | Albany State | 71-72, L (OT) | Н | 12/1/86 |
| 1987-88 | New Mexico St | 73-64, W | N | 11/27/87 |
| 1988-89 | Central Michigan | 100-78, W | N | 11/25/88 |
| 1989-90 | South Alabama | 89-82, W(2OT | | 11/24/89 |
| 1990-91 | UM-Kansas City | 66-52,W | N | 11/23/90 |
| 1991-92 | Miami | 71-69, W (OT) | Н | 11/23/91 |
| 1992-93 | Florida Atlantic | 97-67, W | н | 12/1/92 |
| 1993-94 | UT-Chattanooga | 85-86, L | A | 11/26/93 |
| 1994-95 | Fresno State | 67-62, W | N | 11/25/94 |
| 1995-96 | Florida Atlantic | 69-46, W | A | 11/27/95 |
| 1996-97 | South Florida | 68-59. W | A | 11/22/96 |
| 1997-98 | Florida A&M | 79-70, W | A | 11/16/97 |
| 1998-99 | Tulsa | 76-67, W | A | 11/14/98 |
| 1999-00 | Tulsa | 77-70, W | Ĥ | 11/19/99 |
| 2000-01 | UNC-Asheville | 89-64, W | Н | 11/19/00 |
| 2000-01 | Saint Mary's | 78-57, W | N | 11/18/01 |
| 2001-02 | Alabama State | 89-61, W | H | 11/22/02 |
| 2002-03 | Savannah State | 107-28, W | H | 11/23/03 |
| 2003-04 | Xavier | 56-48. W | Н | 11/19/04 |
| 2004-05 | Georgia Southern | | H | 11/18/05 |
| 2005-00 | UAB | 93-77, W | H | 11/12/06 |
| 2000-07 | Florida Gulf Coast | | A | |
| | Florida Gulf Coast | | H | <u>11/9/07</u> 11/16/08 |
| 2008-09 2009-10 | North Florida | 99-50, W | H | 11/13/09 |
| - | | | | |
| 2010-11 | Alabama State | 89-39, W | H | 11/12/10 |
| 2011-12 | USF | 62-49, W | <u>N</u> | 11/11/11 |
| 2012-13 | Samford | 77-42, W | H | 11/11/12 |
| 2013-14 | UNCG | 93-59, W | <u>H</u> | 11/8/13 |
| 2014-15 | UAB | 92-62, W | <u>H</u> | 11/14/14 |
| 2015-16 | Florida | 72-82, L | A | 11/16/15 |
| 2016-17 | Jacksonville St. | 73-62, W | H | 11/11/16 |
| 2017-18 | UNF | 109-51, W | <u>H</u> | 11/10/17 |
| 2018-19 | Troy | 103-67, W | H | 11/6/18 |
| 2019-20 | Charleston Southern | | H | 11/5/19 |
| 2020-21 | | 81-75, W | H | 12/1/20 |
| 2021-22 | UNF | 78-50, W | Н | 11/9/21 |
| HOME OPENERS (Record: 38-4 - since 1980-81) | | | | |

| HOME OPENERS (Record: 38-4 - since 1980-81) | | | |
|------------------------------------------------|--------------------|---------------|----------|
| YEAR | OPPONENT | SCORE, W/L | DATE |
| 1980-81 | Florida | 90-48, W | 12/3/80 |
| 1981-82 | Stetson | 81-54, W | 11/23/81 |
| 1982-83 | Albany State | 94-52, W | 12/1/82 |
| 1983-84 | Mid Tennessee St. | 75-67, W | 11/26/83 |
| 1984-85 | Albany State | 66-60, W | 11/14/84 |
| 1985-86 | West Georgia | 67-57, W | 11/23/85 |
| 1986-87 | Albany State | 71-72, L (OT) | 12/1/86 |
| 1987-88 | Wisconsin | 100-67, W | 12/4/87 |
| 1988-89 | UNC-Asheville | 99-58, W | 12/2/88 |
| 1989-90 | Mississippi State | 86-62, W | 12/1/89 |
| 1990-91 | Marquette | 110-75, W | 12/1/90 |
| 1991-92 | Miami | 71-69, W (OT) | 11/23/91 |
| 1992-93 | Florida Atlantic | 97-67, W | 12/1/92 |
| 1993-94 | Rhode Island | 71-76, L | 12/3/93 |
| 1994-95 | Central Florida | 74-59, W | 11/29/94 |
| 1995-96 | UT-Chattanooga | 58-60, L | 12/17/95 |
| 1996-97 | Florida A&M | 91-59, W | 12/3/96 |
| 1997-98 | Mississippi | 64-54, W | 11/26/97 |
| 1998-99 | Louisiana Tech | 72-88, L | 11/19/98 |
| 1999-00 | Tulsa | 77-70, W | 11/19/99 |
| 2000-01 | UNC-Asheville | 89-64, W | 11/19/00 |
| 2001-02 | E Tenn State | 99-66, W | 11/24/01 |
| 2002-03 | Alabama State | 89-61, W | 11/22/02 |
| 2003-04 | Savannah State | 107-28, W | 11/23/03 |
| 2004-05 | Xavier | 56-48, W | 11/19/04 |
| 2005-06 | Georgia Southern | 82-57, W | 11/18/05 |
| 2006-07 | UAB | 93-77, W | 11/12/06 |
| 2007-08 | North Florida | 75-48, W | 11/11/07 |
| 2008-09 | Florida Gulf Coast | 81-62, W | 11/16/08 |
| 2009-10 | North Florida | 99-50, W | 11/13/09 |
| 2010-11 | Alabama State | 89-39, W | 11/12/10 |

10

32

5

.864

.185

MAR

<u>84</u>

<u>79</u>

1973-74

2014-15 (32-5)

1996-97 (5-22)

2014-15 (32-5)

1996-97 (5-22)

Savannah State

OPPONENT

West Florida

MOST WINS IN A SEASON

FEWEST WINS IN A SEASON

HIGHEST WINNING PERCENTAGE

LOWEST WINNING PERCENTAGE

TOP 10 BIGGEST WINS (BY MARGIN)

SCORE

100-16

107-28

DATE

1975-76

11/23/03

| 0044 40 | O O | 04 74 144 | 44/04/44 |
|----------------|---------------------|-----------|----------|
| <u>2011-12</u> | Georgia State | 94-74, W | 11/21/11 |
| <u>2012-13</u> | Samford | 77-42, W | 11/11/12 |
| <u>2013-14</u> | UNCG | 93-59, W | 11/8/13 |
| 2014-15 | UAB | 92-62, W | 11/14/14 |
| 2015-16 | Tulane | 78-72, W | 11/19/15 |
| 2016-17 | Jacksonville St. | 73-62, W | 11/11/16 |
| <u>2017-18</u> | UNF | 109-51, W | 11/10/17 |
| 2018-19 | Troy | 103-67, W | 11/6/18 |
| <u>2019-20</u> | Charleston Southern | 88-36, W | 11/5/19 |
| 2020-21 | Florida | 81-75, W | 12/1/20 |
| 2021-22 | UNF | 78-50, W | 11/9/21 |
| | | | |

OVERTIME GAMES

| (Record: 26-21) | | | | |
|--------------------------|-------------------|----------------------|------|----------|
| YEAR | OPPONENT | SCORE, W/L | SITE | DATE |
| 1977-78 | South Florida | 84-76, W | A | n/a |
| 1982-83 | Montclair State | 89-81, W | Н | 1/10/83 |
| 1983-84 | Missouri | 82-75, W | N | 1/5/84 |
| 1984-85 | South Florida | 71-69, W | н | 1/14/85 |
| 1985-86 | Monmouth (3OT) | 81-69, W | N | 11/30/85 |
| 1000-00 | Radford | 80-87, L | Н | 12/7/85 |
| 1986-87 | Albany State | 71-72, L | A | 1/30/86 |
| 1987-88 | West Virginia | 68-58, W | H | 1/30/00 |
| 1907-00 | Ū. | | | |
| | Georgia Southern | 83-77, W | A | 12/16/87 |
| | Memphis State | 90-91, L | H | 12/16/88 |
| 1989-90 | S. Alabama (2OT) | | N | 11/24/89 |
| | Louisville | 69-66, W | Н | 1/13/90 |
| <u>1990-91</u> | S. Carolina (20T) | 91-92, L | Н | 2/4/91 |
| 1991-92 | Miami | 71-69, W | Н | 11/23/91 |
| | Louisiana State | 88-96, L | А | 11/30/91 |
| | Florida | 90-78, W | Н | 12/15/91 |
| 1995-96 | Ga Tech (3OT) | 90-85, W | Н | 1/31/96 |
| 1997-98 | Virginia | 76-83, L | Н | 2/1/98 |
| 1998-99 | North Carolina | 101-112, L | Н | 12/5/98 |
| 2000-01 | North Carolina | 80-78, W | Α | 2/18/01 |
| 2001-02 | Florida | 74-78. L | Н | 11/29/01 |
| 2002-03 | Wake Forest (3OT) | 62-60. W | Н | 2/2/03 |
| 2003-04 | Virginia | 80-82, L | Н | 1/23/04 |
| 2004-05 | Maryland | 95-91. W | Н | 1/16/05 |
| 2004 00 | North Carolina | 79-73, W | н | 1/20/05 |
| | Va Tech (2OT) | 81-78, W | A | 1/24/05 |
| | Va Tech (3OT) | 94-83, W | Н | 2/19/05 |
| | Virginia | 94-83, W 67-71, L | N | 3/5/05 |
| 2005-06 | Clemson | 80-72, W | A | 2/19/06 |
| | | | | |
| 2006-07 | Miss. State | 60-65, L | A | 11/30/06 |
| 2007-08 | Georgia | 62-71, L | N | 12/29/07 |
| | Miami | 75-70, W | A | 1/24/08 |
| | Virginia | 66-69, L | Н | 1/26/08 |
| | Maryland | 84-92, L | А | 2/24/08 |
| | Oklahoma State | 72-73, L | Ν | 3/24/06 |
| 2008-09 | Duke | 82-75, W | Н | 1/29/09 |
| <u>2009-10</u> | St. John's | 66-65, W | Ν | 3/22/10 |
| 2011-12 | Ohio State | 75-78, L | A | 11/30/11 |
| <u>2013-14</u> | Louisville | 59-69, L | Α | 11/24/13 |
| 2013-14 | Duke | 77-85, L | Н | 1/23/14 |
| 2013-14 | Miami | 72-67 W | Ν | 3/6/14 |
| 2014-15 | Purdue | 67-64 W | А | 12/3/14 |
| 2016-17 | Texas (2OT) | 88-92 L | Н | 2/13/17 |
| 2017-18 | Wake Forest | 81-79 W | Α | 1/18/18 |
| 2019-20 | Syracuse | 89-90 L | A | 1/2/20 |
| 2020-21 | Clemson | 95-88 W | Н | 1/21/21 |
| 2021-22 | Wake Forest | 69-75 L | A | 12/30/21 |
| MOST GAMES IN A SEASON | | | | |
| 38 1981-82 | | | | |
| FEWEST GAMES IN A SEASON | | | | |

Dayton 1976-77 69 Bethune-Cookman 103-34 11/18/14 101-35 66 Stetson 11/20/09 63 Winthrop 98-36 11/24/16 <u>59</u> Clemson 86-27 1/15/17 <u>58</u> UNF 109-51 11/10/17 <u>57</u> Sam Houston State 94-37 11/28/15 <u>56</u> North Florida 95-39 12/19/16 55 South Alabama 99-44 12/19/81 Tulane 100-45 11/8/90

104-33

MOST LOSSES IN A SEASON

1994-95 (8-22) 1996-97 (5-22)

FEWEST LOSSES IN A SEASON 1973-74 (7-3)

TOP 10 BIGGEST LOSSES

| (By Margin) | | | |
|-------------|----------------|--------|----------|
| MAR | OPPONENT | SCORE | DATE |
| 63 | South Carolina | 52-115 | 1977-78 |
| 62 | Duke | 30-92 | 12/6/95 |
| 54 | Alabama | 33-87 | 12/31/93 |
| 54 | Clemson | 26-80 | 2/7/94 |
| 51 | Valdosta State | 50-101 | 1975-76 |
| 49 | Albany State | 38-87 | 1976-77 |
| 47 | Valdosta State | 44-91 | 1975-76 |
| 46 | Delta State | 60-106 | 1976-77 |
| 46 | Tennessee | 43-89 | 11/26/86 |
| 46 | Texas | 43-89 | 2/24/84 |
| | | | |

LONGEST WINNING STREAK 13 GAMES - 2019-20

| | 10 | Ordine o Eoro Eo | |
|--------|---------|-------------------------|-------|
| GAME | DATE | OPPONENT | SCORE |
| No. 1 | Nov. 5 | Charleston Southern (H) | 88-36 |
| No. 2 | Nov. 9 | LSU (A) | 70-62 |
| No. 3 | Nov. 13 | Jacksonville (H) | 75-41 |
| No. 4 | Nov. 17 | Samford (H) | 88-59 |
| No. 5 | Nov. 23 | UIC (A) | 86-42 |
| No. 6 | Nov. 26 | Florida (A) | 66-55 |
| No. 7 | Dec. 1 | #6 Texas A&M (N) | 80-58 |
| No. 8 | Dec. 5 | #19 Michigan State (H) | 78-68 |
| No. 9 | Dec. 8 | Clemson (A) | 81-64 |
| No. 10 | Dec. 15 | St. John's (H) | 74-70 |
| No. 11 | Dec. 18 | UNF (H) | 70-41 |
| No. 12 | Dec. 22 | #24 Michigan (N) | 79-69 |
| No. 13 | Dec. 29 | Virginia Tech (H) | 86-62 |

LONGEST HOME COURT

Winning Streak (since 1980-81)

31 GAMES - 2014-15 to 2015-16

LONGEST LOSING STREAK 18 GAMES - 1986-87

LONGEST HOME COURT

LOSING STREAK (since 1980-81)

1994-95 (12/26/94-2/11/95) 1996-97 (1/8/86-2/23/96)

8

GEMTNOLE 100 DOTNT GAMES

| JE | INITIANTE TAA | PUINI | GAIVI | EJ |
|---------|------------------|--------|-------|----------|
| YEAR | OPPONENT | SCORE | SITE | DATE |
| 1975-76 | West Florida | 100-16 | n/a | n/a |
| 1976-77 | Dayton | 104-33 | n/a | n/a |
| 1978-79 | New Orleans | 101-66 | n/a | n/a |
| 1978-79 | Florida | 101-94 | n/a | n/a |
| 1979-80 | South Florida | 100-88 | n/a | n/a |
| 1981-82 | Stetson | 102-92 | Н | 12/4/82 |
| 1982-83 | Nebraska | 100-84 | Ν | 12/31/82 |
| 1987-88 | Wisconsin | 100-67 | Н | 1/6/88 |
| 1988-89 | Central Michigan | 100-78 | Ν | 11/25/88 |
| | Ga Southern | 105-78 | Н | 12/3/88 |
| | Howard | 101-73 | Н | 2/6/89 |
| 1989-90 | Tulane | 103-66 | Н | 1/8/90 |
| 1990-91 | Marquette | 110-75 | Н | 12/1/90 |
| | Memphis State | 106-94 | Α | 1/19/91 |
| | Stetson | 114-71 | Н | 2/6/91 |
| | Memphis State | 101-77 | Н | 2/16/91 |
| | Tulane | 104-66 | Α | 2/25/91 |
| 1991-92 | Florida A&M | 100-71 | Н | 2/24/92 |

| | Oral Roberts | 104-59 | Н | 2/29/92 |
|----------------|-----------------|---------|---|----------|
| 1998-99 | North Carolina | 101-112 | Н | 12/5/98 |
| 1999-00 | Loyola | 102-70 | А | 12/19/99 |
| 2003-04 | Savannah State | 107-28 | Н | 11/23/03 |
| 2009-10 | Stetson | 101-35 | Н | 11/20/09 |
| <u>2010-11</u> | Boston College | 102-93 | А | 1/27/11 |
| 2014-15 | Bethune-Cookman | 103-34 | Н | 11/18/14 |
| 2014-15 | Wake Forest | 110-80 | Н | 1/25/15 |
| 2015-16 | Murray State | 101-59 | Н | 12/19/15 |
| 2016-17 | Wake Forest | 102-60 | Н | 2/9/17 |
| 2017-18 | UNF | 109-51 | Н | 11/10/17 |
| | Sacred Heart | 101-52 | Н | 11/24/17 |
| | North Carolina | 103-65 | Н | 12/31/17 |
| | Miami | 105-67 | Н | 1/11/18 |
| | Virginia Tech | 107-62 | Н | 1/14/18 |
| 2018-19 | Troy | 103-67 | Н | 11/6/18 |
| | | | | |

OPPONENT 100 POINT GAMES

| YEAR | OPPONENT | SCORE | SITE | DATE |
|---------|-------------------|---------|------|----------|
| 1975-76 | Talladega College | 55-100 | n/a | n/a |
| 1976-77 | Delta State | 60-106 | n/a | n/a |
| 1977-78 | South Carolina | 52-115 | n/a | n/a |
| | Florida | 63-102 | n/a | n/a |
| 1978-79 | Memphis State | 78-101 | n/a | n/a |
| 1979-80 | Southern Miss | 65-107 | n/a | n/a |
| | Mercer | 86-100 | n/a | n/a |
| 1981-82 | Old Dominion | 65-100 | А | 1/17/82 |
| | Memphis State | 90-104 | Н | 1/25/82 |
| 1991-92 | Maryland | 70-101 | А | 2/5/92 |
| 1993-94 | North Carolina | 61-102 | А | 12/11/93 |
| 1998-99 | North Carolina | 101-112 | Н | 12/5/98 |
| 2000-01 | Duke | 80-102 | Н | 1/27/02 |
| 2017-18 | Notre Dame | 69-100 | Н | 1/28/18 |
| | | | | |

MOST POINTS IN A GAME

| Overall | 114, 1990-91 vs. Stetson (114-71) 2/6/91 |
|------------------|-------------------------------------------------|
| At Home | 114, 1990-91 vs. Stetson (114-71) 2/6/91 |
| Away | 106, 1990-91 vs. Memphis State |
| | (106-94) 1/19/91 |
| Neutral court | 100, 1982-83 vs. Nebraska (100-84) 12/31/82; |
| | 1988-89 vs. Central Michigan |
| | (100-78) 11/25/88 |
| In losing effort | 101, 1998-99 vs. North Carolina |
| | (101-112 OT) 12/5/98 |
| By an opponent | 115, 1977-78 by S Carolina (52-115) |
| Both teams total | 213, 1998-99 vs. North Carolina |
| | (101-112 OT) 12/5/98 |
| | |

FEWEST POINTS IN A GAME

| Overall | 26, 1993-94 vs. Clemson (26-80) 2/7/94 |
|-------------------|-----------------------------------------|
| At Home | 37, 1995-96 vs. Florida (37-76) 2/26/96 |
| Away | 26, 1993-94 vs. Clemson (26-80) 2/7/94 |
| Neutral court | 33, 1993-94 vs. Alabama (33-87) |
| | 12/31/93 |
| In winning effort | 32, 1973-74 vs. Florida (32-31) |
| By an opponent | 16, 1975-76 by W Florida (100-16) |
| Both teams total | 72, 1973-74 vs. Flagler (31-41) |
| | |

TALLEST PLAYER IN HISTORY

Mary Berryhill-Buchanan 6-6, 1986-93 (returned to school after three years in Army)

SHORTEST PLAYER IN HISTORY

Mary Anne Cannon 5-1, 1972-76

2021-22 FLORIDA STATE ROSTER

| 2021-22 Numerical Roster | | | | | | | | |
|--------------------------|--------------------|------|------|-------------------|------------------------------|-------------------------|--|--|
| No. | Name | Pos. | H⊤. | Cl. | Нометоwn | Previous School | | |
| 0 | Bianca Jackson | G | 5-11 | RS _R . | Montgomery, Ala. | South Carolina | | |
| 1 | RIVER BALDWIN | С | 6-5 | J _R . | Andalusia, Ala. | Pleasant Home High | | |
| 2 | Sammie Puisis | G | 6-1 | J _R . | Mason, Ohio | William Mason High | | |
| З | Amaya Brown | G | 5-11 | RJ _R . | Albuquerque, N.M. | Cibola High | | |
| 4 | SARA BEJEDI | G | 5-7 | J _R . | Helsinki, Finland | Arizona State | | |
| 5 | Mariana Valenzuela | F | 6-2 | Fr. | Mazatlán, Mexico | Montverde Academy | | |
| 10 | Kourtney Weber | G | 5-10 | Sr. | New Orleans, La. | URSULINE ACADEMY | | |
| 11 | O'MARIAH GORDON | G | 5-4 | Fr. | Bradenton, Fla. | Braden River High | | |
| 14 | Erin Howard | F | 6-1 | RJ _R . | Madison, Wis. | AUBURN | | |
| 21 | Makayla Timpson | F | 6-2 | Fr. | Edison, Ga. | Early County High | | |
| 23 | TIANA ENGLAND | G | 5-7 | Gr. | Stamford, Conn. | Sт. Јони's | | |
| 24 | Morgan Jones | G | 6-2 | Sr. | Jonesboro, Ga. | Our Lady of Mercy High | | |
| 32 | Valencia Myers | F | 6-3 | Sr. | Solon, Ohio | Solon High | | |
| 33 | Izabela Nicoletti | G | 5-10 | RJ _R . | Americana, Sao Paulo, Brazil | Neuse Christian Academy | | |
| | | | | | | | | |

2021-22 ALPHABETICAL ROSTER

| No. | Name | Pos. | Ητ. | Cl. | Нометоwn | Previous School | |
|-----|--------------------|------|------|-------------------|------------------------------|-------------------------|--|
| 1 | RIVER BALDWIN | С | 6-5 | J _R . | Andalusia, Ala. | PLEASANT HOME HIGH | |
| 4 | Sara Bejedi | G | 5-7 | J _R . | Helsinki, Finland | Arizona State | |
| З | Amaya Brown | G | 5-11 | RJ _R . | Albuquerque, N.M. | Cibola High | |
| 23 | Tiana England | G | 5-7 | Gr. | Stamford, Conn. | St. John's | |
| 11 | O'MARIAH GORDON | G | 5-4 | Fr. | Bradenton, Fla. | Braden River High | |
| 14 | Erin Howard | F | 6-1 | RJ _R . | Madison, Wis. | Auburn | |
| 0 | Bianca Jackson | G | 5-11 | RS _R . | Montgomery, Ala. | South Carolina | |
| 24 | Morgan Jones | G | 6-2 | Sr. | Jonesboro, Ga. | Our Lady of Mercy High | |
| 32 | VALENCIA MYERS | F | 6-3 | Sr. | Solon, Ohio | Solon High | |
| 33 | Izabela Nicoletti | G | 5-10 | RJ _R . | Americana, Sao Paulo, Brazil | Neuse Christian Academy | |
| 2 | Sammie Puisis | G | 6-1 | J _R . | Mason, Ohio | William Mason High | |
| 21 | Makayla Timpson | F | 6-2 | Fr. | Edison, Ga. | Early County High | |
| 5 | Mariana Valenzuela | F | 6-2 | Fr. | Mazatlán, Mexico | Montverde Academy | |
| 10 | Kourtney Weber | G | 5-10 | Sr. | New Orleans, La. | Ursuline Academy | |
| | | | | | | | |

Head Coach: Sue Semrau (24th season) Associate Head Coach: Brooke Wyckoff (11th season) Assistant Coach: Craig Carter (1st season) Assistant Coach: Morgan Toles (2nd season) Director of Scouting and Analytics: Adam Surguine (3rd season) Director of Player Development: Will Cowen (4th season) Director of Basketball Operations: Melissa Bruner (16th season) Director of Recruiting Operations: Becca Moore (4th season) Athletic Trainer: Nicole Lowery (1st season)

Pronunciations: Amaya: UH-MY-UH Bejedi: Beh-Jeh-Dee (RHYMES with spaghetti) Nicoletti: Nick-Oh-Let-T O'Mariah: Omar-E-UH Puisis: Pwee-Sis Surguine: Sir-Guy-N Valenzuela: Vale-N-Zway-Luh Weber: Web-Er Wyckoff: WHY-Cough

2021-22 FLORIDA STATE PHOTO ROSTER



BIANCA JACKSON G, 5-11, R-SR. Montgomery, Ala. Brewbaker Tech Magnet



RIVER BALDWIN C, 6-5, JR. Andalusia, Ala. Pleasant Home High



Z SAMMIE PUISIS G, 6-1, JR. Mason, Ohio William Mason High




3 AMAYA BROWN G, 5-11, R-JR. Albuquerque, N.M. Cibola High



4 SARA BEJEDI G, 5-7, JR. Helsinki, Finland Arizona State







JRTNEY WEBER G, 5-10, SR. New Orleans, La. Ursuline Academy O'MARIAH GORDON 6, 5-4 FR

G , 5-4, FR. Bradenton, Fla. Braden River High



ERIN HOWARD F, 6-1, R-JR. Madison, Wis. Auburn

21 MAKAYLA TIMPSON F, 6-2, FR. Edison, Ga. Early County High



Z3 TIANA ENGLAND G, 5-7, GR. Stamford, Conn. St. John's



SUE SEMRAU Head coach



MORGAN JONES G, 6-2, SR. Jonesboro, Ga. Our Lady of Mercy High

BROOKE WYCKOFF

ASSOCIATE HEAD COACH



32 VALENCIA MYERS F, 6-3, SR. Solon, Ohio Solon High

MORGAN TOLES

ASSISTANT COACH



IZABELA NICOLETTI G, 5-10, R-JR. Americana, Sao Paulo, Brazil Neuse Christian Academy

33



CRAIG CARTER Assistant coach