

2021-22 @CANESHOOPS GAME NOTES

Miami Athletics Communications • 5821 San Amaro Drive • Coral Gables, FL 33146 • MiamiHurricanes.com Director of Communications: Alex Schwartz • Email: alexschwartz@miami.edu • Phone: 609-802-3674/305-284-3249 Twitter: @CanesHoops | Instagram: @CanesHoops | Facebook: /CanesHoops

RARE AIR

Four (4) coaches own at least 150 wins at three-plus DI schools: Jim Làrrañaga, John Calipari, Lefty Driesell and Cliff Ellis.

CLOSE CONTESTS (NOTE PER ESPN STATS & INFO) Miami is the third ACC team in the last 16 years, including the first since North Carolina in January 2015, to play three straight games (Jan. 5/8/11) decided by four (4) total points.

SHARPSHOOTER (NOTE PER KENPOM) Sam Waardenburg is top-**30** nationally in effective field-goal pct. (65.2), true shooting pct. (66.9) and 3-point pct. (46.4). 30

DEFENSIVE DYNAMO

Charlie Moore has 32 steals in ACC play, two shy of Guillermo Diaz's ACC single-season program record of 34 in 2004-05.

MAGIC NUMBER

The Hurricanes are 16-1 on the season when scoring 65-plus points and have won 15 such games in a row.

SIGNIFICANT STRIDES

After going 43-69 (.384) in ACC play from 2004-11, Miami is **100**-94 (.515) in Jim Larrañaga's 11 seasons, good for the 100 fifth-most ACC wins of any team in the league over that span.

APPROACHING A RECORD

Isaiah Wong owns 164 made free throws in ACC play in his career, six behind Jack McClinton and Durand Scott's record.

FREE-THROW FACTOR Through 24 games, the Hurricanes have made 329 free

329 throws, five more than their foes have even attempted.

WINNING WAYS

Sporting a **687**-471 career record, Jim Larrañaga is tied for ninth in victories among active DI coaches and tied for No. 33 all-time (min. 10 years at DI school). More on pages 10-11

2021-22 SCHEDULE

DATE	OPPONENT T	IME/SCORE (TV)
OCT. 20	NOVA SOUTHEASTERN (EXHIB.)	
NOV. 9	CANISIUS	W, 77-67 (ACCNX)
NOV. 13	UCF	L, 95-89 (ACCNX)
Nov. 16	at Florida Atlantic	W, 68-66 (CBSSN)
NOV. 21	FLORIDA A&M	W, 86-59 (ACCN)
Nov. 25	vs. Dayton^	L, 76-60 (ESPN2)
Nov. 26	vs. North Texas [^]	W, 69-63 (ESPN2)
Nov. 28	vs. #10/9 Alabama^	L, 96-64 (ESPNU)
Dec. 1	at Penn State+	W, 63-58 (ESPNU)
DEC. 4	CLEMSON*	W, 80-75 (ACCN)
DEC. 8	LIPSCOMB	W, 76-59 (ACCN)
Dec. 12	vs. Fordham&	W, 72-66 (FloSports)
DEC. 20	STETSON	W, 82-72 (RSN)
DEC. 29	NC STATE*	W, 91-83 (ESPNU)
JAN. 1	RV/RV WAKE FOREST*	W, 92-84 (ESPNU)
JAN. 5	SYRACUSE*	W, 88-87 (ACCN)
Jan. 8	at #2/2 Duke*	W, 76-74 (ACCN)
Jan. 11	[RV/RV] at Florida State*	L, 65-64 (ACCN)
JAN. 18	[RV/RV] RV/RV NORTH CAROLINA	
JAN. 22	[RV/RV] FLORIDA STATE*	L, 61-60 (ESPN)
Jan. 26	[RV/RV] at Virginia Tech*	W, 78-75 (ACCN)
Jan. 29	[RV/RV] at Georgia Tech*	W, 73-62 (RSN)
FEB. 2	[RV/RV] RV/RV NOTRE DAME*	L, 68-64 (RSN)
Feb. 5	[RV/RV] at Virginia*	L, 71-58 (ACCN)
FEB. 9	[/RV] GEORGIA TECH*	W, 79-70 (RSN)
Feb. 12	[/RV] at RV/25 Wake Forest*	3 p.m. (RSN)
Feb. 16	at Louisville*	7 p.m. (RSN)
FEB. 19	VIRGINIA*	5 p.m. (ACCN)
Feb. 22	at Pittsburgh	8 p.m. (ACCN)
FEB. 26	VIRGINIA TECH*	3 p.m. (RSN)
March 2	at Boston College*	9 p.m. (ACCN)
March 5	at Syracuse*	1 p.m. (ESPNU)
March 8-12	ACC Tournament (Brooklyn, N.Y.)	TBD (TBD)
BOLD CAPS - H	nome game, played at the Watsco Center in Coral	Gables, Fla.

ACC game
ESPN Events Invitational (Kissimmee, Fla.)
Big Ten/ACC Challenge Presented by Continental Tire (University Park, Pa.)

Basketball Hall of Fame Invitational (Brooklyn, N.Y.)

All times Eastern and subject to change

GAME 25 | FEB. 12, 2022 • 3 P.M. ET • WINSTON-SALEM, N.C.



--/RV MIAMI HURRICANES (17-7, 9-4 ACC)

Head Coach: Jim Larrañaga (Providence, 1971)

Record at UM: 217-137 (11th season), Career Record: 687-471 (38th season)



RV/25 WAKE FOREST DEMON DEACONS (20-5, 10-4 ACC)

Head Coach: Steve Forbes (Southern Arkansas, 1988)

Record at WF: 26-21 (second season), Career Record: 286-92 (12th season)

SERIES HISTORY

All-Time: 13-13 (13-12 since rebirth) | Home: 10-2 | Away: 1-11 | Neutral: 2-0 | Coach L: 8-6 (8-5 at UM) Streak: Won 1 | Last Meeting: 92-84 home win (Jan. 1, 2022) | First Meeting: 46-17 road loss (Feb. 5, 1940)

BROADCAST INFORMATION

RSN • Play-by-Play: Evan Lepler • Color: Mike Gminski | Bally Sports Sun | es.pn/3Lr8EmW AM 560 WQAM • Joe Zagacki | audacy.com/wqam

NEWS & NOTES

ONE OF A KIND

With the win over Georgia Tech, Jim Larrañaga became the 14th head coach to register 100 ACC regular season victories. Coach L now has triple-digit conference wins in three different DI leagues and at three different DI schools, making him the first head coach in NCAA history to achieve either of those feats. Larrañaga won 101 MAC contests at Bowling Green from 1986-97 and 165 CAA affairs at George Mason from 1997-2011.

Miami, playing without Sam Waardenburg due to COVID-19 protocols, beat Wake Forest, 92-84, on the first day of 2022. Isaiah Wong (25), Charlie Moore (18), Jordan Miller (17) and Kameron McGusty (15) combined for 75 points. The Hurricanes' 92 points, 61.5 field-goal percentage (32-of-52) and 1.30 points per possession all remain season highs. Miami never trailed, led by as many as 15 points and held the advantage for over 39 minutes.

Since Jim Larrañaga took over at the helm of the Hurricanes in 2011-12, the home team has won all 12 campussite games between Miami and Wake Forest. The Hurricanes are 7-0 at home, 0-5 on the road and 1-0 in the ACC Tournament versus the Demon Deacons during Larrañaga's tenure. Lawrence Joel Veterans Memorial Coliseum is one of two ACC venues Coach L has not won at, alongside KFC Yum! Center, which is where Miami goes next.

TAKING (AND NOT GIVING) IT AWAY

Miami has forced 331 turnovers and committed just 234, good for a +4.04 margin to lead the ACC. Only thrice have the Hurricanes logged more turnovers than their foe and they own a 396-231 edge in points off turnovers, a +6.88 margin. Miami is seventh nationally in offensive turnover percentage (14.3), per KenPom. After logging 14-plus steals twice in its first 296 ACC games as a program, it did so back-to-back against Syracuse (14) and Duke (15)

HURRICANE HERO

Jim Larrañaga ranks second at Miami with 217 victories and fourth with a .613 winning percentage. His six 20-win seasons at The U are the most of any coach and a third of the program's total. Coach L has also led Miami to all three of its 25-win campaigns, two of its three Sweet 16 berths and four of its 10 NCAA Tournament trips.

WAKE FOREST

The Demon Deacons, at 20-5 (10-4), are led by graduate student guard Alondes Williams, the ACC's leader in points (19.6) and assists (5.2) per game. Wake Forest was picked No. 13 in the ACC after going 6-16 (3-15) in 2020-21.

PROJECTED STARTERS

ANTHONY WALKER 3Yr So. | F | 6-9 | 215 Baltimore, Md.

2021-22: 5.5 ppg, 2.5 rpg, 0.7 apg

ISAIAH WONG 3Yr So. | G | 6-3 | 185 Piscataway, N.J. 2021-22: 15.6 ppg, 4.1 rpg, 2.1 apg

CHARLIE MOORE 6Yr Sr. | G | 5-11 | 180 Chicago, III. 2021-22: 12.7 ppg, 2.8 rpg, 4.0 apg

SAM WAARDENBURG 6Yr RJr. | F | 6-10 | 225 Auckland, New Zealand 2021-22: 8.3 ppg, 3.9 rpg, 2.0 apg

KAMERON McGUSTY 6Yr RSr. | G | 6-5 | 190 Katy, Texas 2021-22: 17.6 ppg, 5.5 rpg, 2.2 apg



CAREER HIGHS Pts: 18 Stl: 3 Reb: 10 Blk: 3 Ast: 4 Min: 38 **CAREER HIGHS**

NOTES First 2021-22 start vs. Georgia Tech (12pts, 8reb); Four doubledoubles in 2020-21



Pts: 30 Stl: 3 Reb: 12 Blk: 2 Ast: 6 Min: 42

Preseason First Team All-ACC; Scored 10+ in 35 of last 40 games (15+ 24x, 20+ 12x) NOTES



Pts: 38 Stl: 7 Reb: 8 Blk: 2 Ast: 13 Min: 46

CAREER HIGHS

CAREER HIGHS

No. 26 among active DI players in assists: One of 14 D1 players with 1500pts & 500ast



Pts: 21 Stl: 3 Blk: 3 Reb: 11 Ast: 5 Min: 41 Career-high 21 points in victory over UNC: Missed 2020-21 due to a left foot injury



CAREER HIGHS Stl: 5 Pts: 29 Reb: 12 Blk: 3 Ast: 7 Min: 44 **NOTES** Averaging 9.7pts on 48.5% shooting after halftime; Two career

ACC POTW honors

ROSTER BREAKDOWN

UMERICAL ROSTER

NO.	NAME	POS.	HT.	WT.	YR.	CL.	HOMETOWN / LAST SCHOOL
1	Anthony Walker	F	6-9	215	3Yr	So.	Baltimore, Md. / Brewster Academy (N.H.)
2	Isaiah Wong	G	6-3	185	3Yr	So.	Piscataway, N.J. / Monsignor Bonner (Pa.)
3	Charlie Moore	G	5-11	180	6Yr	RSr.	Chicago, III. / DePaul / Kansas / Cal / Morgan Park
4	Bensley Joseph	G	6-1	195	1Yr.	Fr.	Arlington, Mass. / Putnam Science Academy (Conn.)
5	Harlond Beverly	G	6-5	195	3Yr	So.	Detroit, Mich. / Montverde Academy (Fla.)
10	Filippos Gkogkos	G	6-3	195	3Yr	So.	Athens, Greece / International School of Bucharest (Romania)
11	Jordan Miller	G	6-7	195	4Yr	Jr.	Middleburg, Va. / George Mason / Loudoun Valley
13	Jakai Robinson	G	6-4	200	1Yr	Fr.	Ossining, N.Y. / Rock Creek Christian Academy (Md.)
14	Rodney Miller Jr.	С	7-0	235	6Yr	RSr.	Laurelton, N.Y. / Oak Hill Academy (Va.)
21	Sam Waardenburg	F	6-10	225	6Yr	RSr.	Auckland, New Zealand / Rangitoto College
22	Deng Gak	F	6-11	220	5Yr	RJr.	Sydney, Australia / Blair Academy (N.J.)
23	Kameron McGusty	G	6-5	190	6Yr	RSr.	Katy, Texas / Oklahoma / Sunrise Christian Academy (Kan.)
32	Thomas Oosterbroek	F	6-7	235	1Yr	Fr.	Amsterdam, Netherlands / Brentwood School (Calif.)
55	Wooga Poplar	G	6-5	195	1Yr	Fr.	Philadelphia, Pa. / Math, Civics and Sciences Charter School

ALPHABETICAL ROSTER

NO.	NAME	POS.	HT.	WT.	YR.	CL.	HOMETOWN / LAST SCHOOL
5	Harlond Beverly	G	6-5	195	3Yr	So.	Detroit, Mich. / Montverde Academy (Fla.)
22	Deng Gak	F	6-11	220	5Yr	RJr.	Sydney, Australia / Blair Academy (N.J.)
10	Filippos Gkogkos	G	6-3	195	3Yr	So.	Athens, Greece / International School of Bucharest (Romania)
4	Bensley Joseph	G	6-1	195	1Yr.	Fr.	Arlington, Mass. / Putnam Science Academy (Conn.)
23	Kameron McGusty	G	6-5	190	6Yr	RSr.	Katy, Texas / Oklahoma / Sunrise Christian Academy (Kan.)
11	Jordan Miller	G	6-7	195	4Yr	Jr.	Middleburg, Va. / George Mason / Loudoun Valley
14	Rodney Miller Jr.	С	7-0	235	6Yr	RSr.	Laurelton, N.Y. / Oak Hill Academy (Va.)
3	Charlie Moore	G	5-11	180	6Yr	RSr.	Chicago, III. / DePaul / Kansas / Cal / Morgan Park
32	Thomas Oosterbroek	F	6-7	235	1Yr	Fr.	Amsterdam, Netherlands / Brentwood School (Calif.)
55	Wooga Poplar	G	6-5	195	1Yr	Fr.	Philadelphia, Pa. / Math, Civics and Sciences Charter School
13	Jakai Robinson	G	6-4	200	1Yr	Fr.	Ossining, N.Y. / Rock Creek Christian Academy (Md.)
21	Sam Waardenburg	F	6-10	225	6Yr	RSr.	Auckland, New Zealand / Rangitoto College
1	Anthony Walker	F	6-9	215	3Yr	So.	Baltimore, Md. / Brewster Academy (N.H.)
2	Isaiah Wong	G	6-3	185	3Yr	So.	Piscataway, N.J. / Monsignor Bonner (Pa.)

NOTE: "YR." indicates number of years as a college student and "CL." indicates athletic class without the 2020-21 season counting towards eligibility

COACHING STAFF

Head Coach: Jim Larrañaga (Providence '71, 11th season) Associate Head Coach: Chris Caputo (Westfield State [Mass.] '02, 11th season) Assistant Coach: Bill Courtney (Bucknell '92, third season)

Assistant Coach: DJ Irving (Boston University '14, first season) Director of Basketball Operations: Jeff Dyer (Delaware '14, fifth season, first as DOBO) Associate Director of Basketball Operations: Joe Gimbel (Temple '18, first season) Athletic Trainer: Sam Johnson (Grand Valley State [Mich.] '14, first season) Strength & Conditioning Coach: Phil Baier (Springfield [Mass.] '13, third season)

PRONUNCIATION GUIDE

Jim Larrañaga: Lare-Uh-NAY-Guh Chris Caputo: Kuh-PEW-Toe Joe Gimbel: GIMM-Bull Phil Baier: BUY-er Deng Gak: GACK

Filippos Gkogkos: Fill-EEP-Ose GO-Gose Thomas Oosterbroek: OAST-Uhr-Brook Wooga Poplar: WUH-Guh POP-Lurr Jakai Robinson: Juh-KYE Sam Waardenburg: WAR-Din-Berg

RETURNERS (8)

No. 1	Anthony Walker*
No. 2	Isaiah Wong*
No. 5	Harlond Beverly
No. 10	Filippos Gkogkos
No. 14	Rodney Miller, Jr.
No. 21	Sam Waardenburg
No. 22	Deng Gak
No. 23	Kameron McGusty*

^{*} returning starter

FRESHMEN (4)

No. 4	Bensley Joseph (1st year)
No. 13	Jakai Robinson (1st year)
No. 32	Thomas Oosterbroek (1st year)
No. 55	Wooga Poplar (1st year)

SOPHOMORES (4)

No. 1	Anthony Walker (3rd year)
No. 2	Isaiah Wong (3rd year)
No. 5	Harlond Beverly (3rd year)
No. 10	Filippos Gkogkos (3rd year)

JUNIORS (2)

No. 11	Jordan Miller (4th year)
No. 22	Deng Gak (RJr.; 5th year)

NEWCOMERS (6)

No. 3	Charlie Moore
No. 4	Bensley Joseph
No. 11	Jordan Miller
No. 13	Jakai Robinson
No. 32	Thomas Oosterbroek
No. 55	Wooga Poplar

No. 11	Jordan Miller (4th year)
No. 22	Deng Gak (RJr.; 5th year)

SENIORS (4)

No. 3	Charlie Moore (RSr.; 6th year)
No. 14	Rodney Miller Jr. (RSr.; 6th year)
No. 21	Sam Waardenburg (RSr.; 6th year)
No. 23	Kameron McGusty (RSr.: 6th year)

BY LOCATION

NEW Y No. 13 No. 14	ORK (2) Jakai Robinson Rodney Miller Jr.
No. 14	Rodney Miller Jr.

ILLINOIS (1) No. 3 Charlie Moore

MARYLAND (1) No. 1 Anthony Walker

MASSACHUSETTS (1) No. 4 Bensley Joseph

MICHIGAN (1) No. 5 Harlond Beverly

NEW JERSEY (1) No. 2 Isaiah Wong

PENNSYLVANIA (1) No. 55 Wooga Poplar

TEXAS (1) No. 23 Kameron McGusty

VIRGINIA (1) No. 11 Jordan Miller

AUSTRALIA (1) No. 22 Deng Gak

GREECE (1) No. 10 Filippos Gkogkos

NETHERLANDS (1) No. 32 Thomas Oosterbroek

NEW ZEALAND (1) No. 21 Sam Waardenburg

PLAYER SPOTLIGHTS



#1 ANTHONY WALKER 3Yr So. • F • 6-9 • 215 Baltimore, Md.

	GP-GS	PPG	RPG	APG	MPG
2021-22	24-1	5.5	2.5	0.7	14.6
CAREER	75-17	6.2	3.1	0.7	17.9

#4 BENSLEY JOSEPH

1Yr Fr. • G • 6-1 • 195

Arlington, Mass.

PPG RPG APG MPG

2.8 1.7 1.0 13.7

2.8

1.7 | 1.0 | 13.7

23-0

23-0

2021-22

CAREER



#5 HARLOND BEVERLY 3Yr So. • G • 6-5 • 195 Detroit, Mich.

Delioit, Micii.									
	GP-GS	PPG	RPG	APG	MPG				
2021-22	4-0	0.5	1.8	1.3	9.3				
CAREER	54-20	6.6	3.0	2.6	22.2				



#2 ISAIAH WONG 3Yr So. • G • 6-3 • 185 Piscataway, N.J.

	GP-GS	PPG	RPG	APG	MPG
2021-22	24-24	15.6	4.1	2.1	33.9
CAREER	82-63	13.1	3.9	1.8	29.7



#3 CHARLIE MOORE 6Yr RSr. • G • 5-11 • 180 Chicago, III.

	GP-GS	PPG	RPG	APG	MPG
2021-22	24-24	12.7	2.8	4.0	31.9
CAREER	141-106	11.0	2.4	3.7	27.3



#11 JORDAN MILLER 4Yr Jr. • G • 6-7 • 195 Middleburg, Va.

	GP-GS	PPG	RPG	APG	MPG
2021-22	23-20	8.7	5.7	1.1	29.9
CAREER	92-86	11.9	5.9	1.3	31.3



#13 JAKAI ROBINSON 1Yr Fr. • G • 6-4 • 200 Ossining, N.Y.

	GP-GS	PPG	RPG	APG	MPG			
2021-22	-	-	-	-	-			
CAREER	-	-	-	-	-			



2021-22

CAREER

#14 RODNEY MILLER JR. 6Yr RSr. • C • 7-0 • 235 Laurelton, N.Y.

	GP-GS	PPG	RPG	APG	MPG
2021-22	13-3	1.8	0.8	0.2	5.6
CAREER	78-31	3.5	2.5	0.2	11.9



#21 SAM WAARDENBURG 6Yr RSr. • F • 6-10 • 225 Auckland, New Zealand

	GP-GS	PPG	RPG	APG	MPG
2021-22	22-21	8.3	3.9	2.0	28.9
CAREER	105-56	5.7	4.2	1.2	24.7



#22 DENG GAK 5Yr RJr. • F • 6-11 • 220 Sydney, Australia

	GP-GS	PPG	RPG	APG	MPG
2021-22	20-3	1.1	0.8	0.2	5.1
CAREER	60-6	1.8	2.3	0.2	10.9



#23 KAMERON McGUSTY 6Yr RSr. • G • 6-5 • 190 Katy, Texas

	GP-GS	PPG	RPG	APG	MPG
2021-22	24-24	17.6	5.5	2.2	33.3
CAREER	135-88	12.1	3.3	1.4	27.0



#10 FILIPPOS GKOGKOS

3Yr So. • G • 6-3 • 195

Athens, Greece

PPG RPG APG MPG

0.0 0.3 0.0 1.2

0.0 0.4 0.0 1.7

3-0

14-0

#32 THOMAS OOSTERBROEK

1Yr Fr. • F • 6-7 • 235

Amsterdam, Netherlands

		- ,			
	GP-GS	PPG	RPG	APG	MPG
2021-22	3-0	0.3	0.0	0.0	1.0
CAREER	3-0	0.3	0.0	0.0	1.0



#55 WOOGA POPLAR 1Yr Fr. • G • 6-5 • 195 Philadelphia, Pa.

	GP-GS	PPG	RPG	APG	MPG
2021-22	22-0	3.1	1.3	0.4	9.3
CAREER	22-0	3.1	1.3	0.4	9.3

HE LAST TIME IT HAPPENED...

Darius Rice (43), vs. Connecticut, 1/20/03 Miami Opponent Sean Singletary (41), vs. Virginia, 3/1/08

Player Scored 35+ Points

Jack McClinton (35), vs. North Carolina, 3/15/09 Miami Opponent Xavier Rathan-Mayes (35), vs. Florida State, 2/25/15

Player Scored 30+ Points

Miami Isaiah Wong (30), vs. Louisville, 1/16/21
Opponent Coby White (33), at North Carolina, 2/9/19

Two (not 2+) Players Scored 20 Points

Miami Jordan Miller (25), Kameron McGusty (20), vs. NC State, 12/29/21
Opponent Buddy Boeheim (23), Joseph Girard III (23), at Syracuse, 1/19/21

Three Players Scored 20+ Points

Isaiah Wong (25), Sam Waardenburg (21), Kameron McGusty (20), vs. North Carolina, 1/18/22 Miami

Opponent Joseph Girard III (26), Jesse Edwards (22), Cole Swider (20), Syracuse,

Five (not 5+) Players Scored in Double Figures

Sam Waardenburg (19), Kameron McGusty (17), Isaiah Wong (14), Charlie Moore (13), Anthony Walker (12), vs. Georgia Tech, 2/9/22 Miami

Jake LaRavia (19), Isaiah Mucius (17), Alondes Williams (15), Dallas Walton Opponent (13), Khadim Sy (10), vs. Wake Forest, 1/1/22

Six (not 6+) Players Scored in Double Figures

Chris Lykes (18), Ja'Quan Newton (15), Dewan Huell (14), Lonnie Walker IV Miami

(13), Ebuka Izundu (12), DJ Vasiljevic (10), at North Carolina, 2/27/18 James Karnik (15), Makai Ashton-Langford (13), Frederick Scott (11), Kamari Opponent Williams (11), CJ Felder (10), Jay Heath (10), vs. Boston College, 3/5/21

Seven+ Players Scored in Double Figures

Sheldon McClellan (18), Ja'Quan Newton (15), James Palmer (14), Ebuka Izundu (11) Angel Rodriguez (11), Ivan Cruz Uceda (10), Anthony Lawrence II Miami

(10), vs. Mississippi State, 11/19/15

Player Grabbed 15+ Rebounds

Miami Nysier Brooks (15), vs. FGCU, 12/8/20 Opponent Day'Ron Sharpe (16), vs. North Carolina, 1/5/21

Player Grabbed 20+ Rebounds

Miami Reggie Johnson (20), vs. Florida Atlantic, 3/16/11 Opponent Kelly Wise (21), vs. Memphis, 12/21/00

Two Players Grabbed 10+ Rebounds

Miami Nysier Brooks (11) & Elijah Olaniyi (10), vs. Louisville, 1/16/21

Opponent Landers Nolley II (11) & Tyrece Radford (10), at Virginia Tech, 2/19/20

Three Players Grabbed 10+ Rebounds

Miami Mark Richardson (11), Eric Brown (10), Joe Wylie (10) vs. FIU, 3/6/89
Opponent Matt Harpring (12), Dion Glover (10), Michael Maddox (10), Georgia Tech, 12/27/97

Player Had 10+ Assists

Miami Bruce Brown, Jr. (10), vs. Gardner-Webb, 11/10/17 Opponent Reece Beekman (10), at Virginia, 2/5/22

Player Had 10+ Blocks

Miami Anthony King (10), vs. Florida Atlantic, 11/29/04 Opponent Jarvis Varnado (10), Mississippi State, 12/13/07

Player Had a Double-Double

Miami Kameron McGusty (20 pts, 10 reb), vs. North Carolina, 1/18/22
Opponent Paul Atkinson Jr. (23 pts, 11 reb), vs. Notre Dame, 2/2/22

Player Had a Triple-Double

Bruce Brown, Jr. (10 pts, 11 reb, 11 ast), vs. Gardner-Webb, 11/10/17 Opponent Brendan Haywood (18 pts, 14 reb, 10 blk), North Carolina, 12/4/00

Two Players Had Double-Doubles

Keith Stone (12 pts, 18 reb) & Isaiah Wong (27 pts, 12 reb), at Virginia Tech, Miami

Opponent RaiQuan Gray (10 pts, 11 reb) & Malik Osborne (11 pts, 10 reb), at Florida State, 1/27/21

Hit Last-Second Shot to Win

Charlie Moore, half-court bank-shot at the buzzer at Virginia Tech to win, 78-Miami

Opponent RayQuan Evans, at Florida State, two free throws with 0.8 seconds remaining

to win, 65-64, 1/11/22

Team Scored 100+ Points

102, at Virginia Tech (3OT), 2/19/20 | In regulation: 105, vs. Mississippi State,

11/19/15

Opponent 103, at Florida State (OT), 1/27/18 | In regulation: 105, at North Carolina,

Team Scored 90-99 Points

Miami 92, vs. Wake Forest, 1/1/22
Opponent 96, vs. Alabama in ESPN Events Invitational, 11/28/21

Team Scored 50 Points in a Half

Miami 58, second half, vs. Syracuse, 1/5/22

Opponent 63, second half, vs. Alabama in ESPN Events Invitational, 11/28/21

Team Shot 50 Percent in Both Halves

Miami .519 (14-27) / .577 (15-26), at Virginia Tech, 1/26/22 **Opponent** .625 (15-24) / .577 (15-26), at Virginia, 2/5/22

Team Shot 60 Percent in a Half

Miami 640 (16-25), second half, vs. Wake Forest, 1/1/22 Opponent .625 (15-24), first half, at Virginia, 2/5/22

Team Shot 70 Percent in a Half
Miami .720 (18-25), second half, vs. Middle Tennessee in Diamond Head Classic, 12/25/17 Miami

Team Shot 60 Percent in a Game

Miami .615 (32-52), vs. Wake Forest, 1/1/22 **Opponent** .600 (30-50), at Virginia, 2/5/22

Team Shot Under 30 Percent in a Game

Miami .279 (17-61), at Louisville, 1/7/20 Opponent .288 (15-52), vs. La Salle in Reading, Pa., 11/22/17

Team Shot 60 Percent on 3-Pointers in a Game *Miami* .611 (11-18), at Virginia Tech, 1/26/22 *Opponent* .600 (12-20), vs. Florida State, 1/27/19

Team Won by 50+ Points

Miami 50, vs. Nova Southeastern (108-58), 11/16/09 **Opponent** 53, vs. Notre Dame (126-73), 2/22/86

Team won by 40-49 Points

49, vs. Western Carolina (92-43), 11/11/16 **Opponent** 41, at North Carolina (105-64), 1/31/07

Team Won by 30-39 Points

31, vs. Coppin State (91-60), 12/21/19

Opponent 32, vs. Alabama in ESPN Events Invitational (96-64), 11/28/21

Miami won in overtime 69-65 (OT), vs. Syracuse, 3/7/20 83-79 (OT), vs. Florida State, 1/18/20

Rankings

Miami defeated a ranked opponent 76-74, at No. 2 Duke, 1/8/22 96-64, vs. No. 10/9 Alabama in ESPN Events Inv., 11/28/21 Miami lost to a ranked opponent

Miami defeated a top-10 opponent 76-74, at No. 2 Duke, 1/8/22

Miami lost to a top-10 opponent 96-64, vs. No. 10/9 Alabama in ESPN Events Inv., 11/28/21 Miami defeated a top-five opponent 76-74, at No. 2 Duke, 1/8/22

Miami lost to a top-five opponent 95-62, vs. No. 2 Duke, 1/4/20

Comebacks

79-70 (down 14), vs. Georgia Tech, 2/9/22 67-65 (up 10), vs. North Carolina, 1/5/21 88-87 (down 18), vs. Syracuse, 1/5/22 90-73 (up 15), at Louisville, 1/6/19 58-54 (down 20), vs. Purdue, 12/8/20 70 70 (down 20), vs. Purdue, 12/8/20 Miami won when down 10+ points Miami lost when up 10+ points Miami won when down 15+ points Miami lost when up 15+ points Miami won when down 20+ points Miami won when down at halftime
Miami lost when up at halftime
Miami lost when down 10+ at halftime
Miami lost when up 10+ at halftime
Miami lost when down 2), vs. Pridude, 12/8/20
S6-34 (up 1), vs. Georgia Tech, 2/9/22
Miami won when down 10+ at halftime
Miami won when down 10+ at halftime
Miami won when down 2), vs. Pridude, 12/8/20
Miami won when down 10+ at halftime
Miami won when down 10

THE LAST TIME A MIAMI FRESHMAN...

Scored 30 Points: Bruce Brown Jr. (30), vs. North Carolina, 1/28/17 Scored 20+ Points: Isaiah Wong (27), at Virginia Tech, 2/19/20 Perfect from Field (5+ att): Reggie Johnson (RS), 8-of-8, vs. Wake Forest, 3/11/10 Perfect from 3-Pt (3+ att): Anthony Lawrence II, 4-of-4, vs. Notre Dame, 2/3/16 Perfect from FT Line (5+ att): Isaiah Wong, 14-of-14, at Virginia Tech, 2/19/20 10+ Rebounds: Isaiah Wong, 12, at Virginia Tech, 2/19/20 10+ Assists: Bruce Brown, Jr., 10, vs. South Carolina State, 12/6/16 5-9 Assists: Earl Timberlake, 5, vs. North Carolina, 1/5/21 5+ Steals: Earl Timberlake, 5, vs. North Carolina, 1/5/21 4+ Blocks: Raphael Akpejiori, 4, McNeese State, 11/24/10 Double-Double: Isaiah Wong (27 pts, 12 reb), at Virginia Tech, 2/19/20 Triple-Double: Bruce Brown Jr. (11 pts, 11 reb, 10 ast), vs. South Carolina State, 12/

Triple-Double: Bruce Brown Jr. (11 pts, 11 reb, 10 ast), vs. South Carolina State, 12/6/16

UPCOMING CAREER MILESTONES

Kameron McGusty is four rebounds from 450, nine made free throws from 300 and 20 points from 1,650 ... Jordan Miller is two points from 1,100, four made free throws from 200 and 10 rebounds from 550 ... Charlie Moore is three points from 1,550 ... Sam Waardenburg is three points from 600 and 12 rebounds from 450 ... Anthony Walker is one assist from 50 ... Isaiah Wong is three assists from 150, three free-throw attempts from 300 and 23 points from 1,100.

TEAM STREAKS

Won 1	Non-Con	Won 4	Making More 3Ps	Lost 1
Won 1	Non-Con Home	Won 3	Making Fewer 3Ps	Won 1
Lost 1	Non-Con Away	Won 4*	Outrebounding Opp.	Won 9*
Won 1	vs. Ranked	Won 1	Opp. Outrebounds	Won 1
Won 1	Overtime	Lost 1*	Scoring 70-Plus	Won 13
Won 1	Up at Half	Won 3	Allowing 70-Plus	Won 1
Lost 1	Down at Half	Won 1	4-Plus Score 10-Plus	Won 8
	Won 1 Lost 1 Won 1 Won 1 Won 1	Won 1 Non-Con Home Lost 1 Non-Con Away Won 1 vs. Ranked Won 1 Overtime Won 1 Up at Half	Won 1 Non-Con Home Won 3 Lost 1 Non-Con Away Won 4* Won 1 vs. Ranked Won 1 Won 1 Overtime Lost 1* Won 1 Up at Half Won 3	Won 1 Non-Con Home Won 3 Making Fewer 3Ps Lost 1 Non-Con Away Won 4* Outrebounding Opp. Won 1 vs. Ranked Won 1 Opp. Outrebounds Won 1 Overtime Lost 1* Scoring 70-Plus Won 1 Up at Half Won 3 Allowing 70-Plus

^{*} asterisk indicates streak includes prior season(s)

2021-22 STARTING LINEUPS (4)

- ~ McGusty/J. Miller/Moore/Waardenburg/Wong: 17x, 11-6 record, most recent: 2/5/22
- ~ McGusty/R. Miller Jr./Moore/Waardenburg/Wong: 3x, 2-1 record, most recent: 11/25/21
- ~ Gak/McGusty/J. Miller/Moore/Wong: 3x, 3-0 record, most recent: 1/5/22
- ~ McGusty/Moore/Waardenburg/Walker/Wong: 1x, 1-0 record, most recent: 2/9/22

BEATING THE BLUE BLOODS (MORE ON PAGE 6)

During Jim Larrañaga's 11 seasons, the Hurricanes are 14-17 against Duke (7-7) and North Carolina (7-10), tied for the second-most wins–Virginia is 16-15 and Duke is 14-10–by any school against those two teams since 2011-12. Miami has a win over at least one of them in nine of Coach L's 11 years, including each of the first seven, topping both in 2012-13 (four total), 2016-17 and 2021-22. Before his arrival, Miami was 4-31 all-time (2-20 in its ACC era) against the two. The Hurricanes are the only team with at least seven victories over those schools by double digits since 2011-12 (only Duke [six] and Virginia have five) and one of two teams, alongside Duke, with six road wins against the two since then. Miami is also the only team with at least five triumphs by 15-plus (just Louisville and North Carolina have even three), the only team with three decisions by 20-plus (only Ohio State has even two) and the only team with three wins by 25-plus (no one else has two). Duke's most lopsided loss of the last 11 years is to Miami (90-63 on 1/23/13) and it is the third-largest loss ever for an AP No. 1 team. North Carolina's third- and fifth-most lopsided defeats of that stretch are to the Hurricanes (85-57 on 1/18/22 and 87-61 on 2/9/13). In 2012-13, Miami became the first team to beat both schools by 20-plus since Maryland did so in 1974-75.

QUITE THE COACH

Jim Larrañaga, who passed John Wooden on the all-time wins list on 1/9/21, is one of 20 active coaches with 650 victories, including one of 13 at the DI level. He is the 64th of 70 NCAA coaches all-time to reach 650, including the 39th of 44 with DI experience and the 38th of 43 with at least 10 years at that level. Coach L is No. 14 all-time in total victories while serving as an ACC head coach with 217, No. 13 in ACC victories (regular season and ACC Tournament) with 111 and No. 14 in ACC league wins with 100, all fourth-most among active coaches. In addition, Larrañaga, John Calipari, Lefty Driesell and Cliff Ellis are the only four coaches in history with 150-plus wins at three DI schools, while just 21 coaches (six active) have logged even 100-plus victories at three DI schools. Coach L is also among the 16 coaches (seven active) with 200-plus wins at two DI institutions. Larrañaga is tied for No. 20 all-time (co-fifth active) in number of years as a DI head coach, as one of just 27 individuals to reach 38 total seasons. Also among the 26 active DI head coaches to lead a program to the Final Four, Larrañaga's 1,134 games coached entering 2021-22 placed him No. 17 all-time (sixth active).

THE U TO THE LEAGUE

Miami is one of 21 schools—six are in the ACC—with both four-plus NBA Draft choices over the past five years and a player picked in at least three of those five drafts. In 2017, Davon Reed went No. 32 to Phoenix. In 2018—the third time Miami has had two players selected, along with 1968 and 1970—Lonnie Walker IV went No. 18 to San Antonio and Bruce Brown Jr., went No. 42 to Detroit. In 2019, Dewan Hernandez went No. 59 to Toronto, then the reigning NBA champion.

MIAMI'S RECORD WHEN...

	2021-2	2	Larrañaga
Record	All	ACC	At UM ACC
All games Home	17-7 10-3	9-4 6-2	217-137 100-9 4 125-46 63-36
Away Neutral	5-2 2-2	3-2 -	56-64 37-58 36-27 –
November	4-3	-	49-17 0-1
December January	6-0 6-2	2-0 6-2	50-15 5-3 41-44 39-44
February March	1-2	1-2	46-37 45-37 31-23 11-9
April	-	-	0-1 0-0
vs. Top-10 opponents	1-1	1-0	9-25 8-20
vs. Top-25 (includes top-10) vs. RV opponents	1-1 2-1	1-0 2-1	21-58 15-46 19-13 11-7
vs. Teams over .500 on gameday	10-6	7-4	136-118 73-80
vs. Teams under .500 on gameday vs. Teams at .500 on gameday	3-1 4-0	2-0 _	52-14 21-12 29-5 6-2
While UM in Top 10 While UM in Top 25 (includes top 10)	_	_	21-10 9-7 58-25 29-17
While UM is RV (only)	4-4	4-4	54-22 24-13 8-10 6-6
In Top-25 matchups In Top-10 matchups	_	Ξ.	0-3 0-2
Note: above rankings records include in either poll, with precedence given to			
	10-1	4-1	161-25 69-19
Leading at halftime Trailing at halftime	6-6	4-3	45-102 26-69
Tied at halftime In overtime games	1-0 -	1-0 -	11-10 5-6 11-12 8-7
Single overtime Double overtime	_	_	7-11 5-6 3-1 2-1
Triple overtime	-	_	1-0 1-0
Leading w/2:00 left in regulation Trailing w/2:00 left in regulation	16-1 1-6	8-1 1-3	199-15 89-10 14-118 9-80
Tied w/2:00 left in regulation	-	-	4-4 2-4
UM shoots 50% or better from field	6-1	3-1	86-10 30-5
UM shoots 40-49.9% from field UM shoots under 40% from field	10-4 1-2	6-2 0-1	107-53 59-41 24-74 11-48
Opp. shoots 50% or better from field Opp. shoots 40-49.9% from field	2-4 11-3	2-1 6-3	18-51 11-32 96-64 50-47
Opp. shoots under 40% from field	4-0	1-0	103-22 38-16
UM shoots 70% or better from line UM shoots under 70% from line	13-5 3-3	8-2 0-3	139-76 67-55 77-62 32-40
UM makes more 3-point FGs UM makes fewer 3-point FGs	7-3 9-4	4-3 5-1	120-47 55-38 73-70 34-49
3-point FGs are even	1-0 9-1	7-0	24-20 11-7 114-36 49-27
4+ Canes in double figures 3 Canes in double figures	8-4	2-3	80-54 41-34
2 or fewer Canes in double figures	0-2	0-1	23-47 10-33
Outrebounding opponent Opponent outrebounds UM	6-0 11-7	1-0 8-4	134-39 54-26 75-96 42-66
Tied in rebounds	_	_	8-2 4-2
UM records 10 or more steals UM records fewer than 10 steals	7-3 10-4	5-2 4-2	33-17 14-13 184-119 86-81
UM records 15 or more assists UM records fewer than 15 assists	9-2 8-5	5-2 4-2	80-12 37-11 137-125 63-83
UM commits fewer than 15 turnovers UM commits 15 or more turnovers	16-7 1-0	8-4 1-0	186-114 87-75 31-23 13-19
UM commits fewer turnovers than opp	. 12-4	7-2	130-58 57-39
UM commits more turnovers than opp. Tied in turnovers	. 3-0 2-3	2-0 0-2	70-57 34-40 17-22 9-15
Games decided by 3 points or fewer	4-2	3-2	33-26 19-18
Games decided by 4-9 points	7-2	4-1 1-1	66-45 39-33
Games decided by 10-19 points Games decided by 20-29 points	4-2 2-0	1-0	74-46 30-30 30-16 12-10
Games decided by 30-39 points Games decided by 40+ points	0-1	_	12-4 0-3 2-0 –
Playing in morning	2-0	- 2-1	6-1 –
Playing in afternoon (12-4:59 p.m.) Playing in evening (5 p.m. or later)	2-3 1 3-4	7-3	72-52 39-35 139-84 61-59
Note: above game times are based off	f local tin	e at gam	e location
UM scores 49 points or fewer UM scores 50-59 points	- 0-1	- 0-1	2-8 1-6 12-52 6-35
UM scores 60-69 points	3-5	0-3	51-43 28-24
UM scores 70-79 points UM scores 80-89 points	7-0 5-1	4-0 3-0	87-27 40-24 47-6 18-4
UM scores 90-99 points UM scores 100 or more points	2-0	2-0	16-1 6-1 2-0 1-0
Opponent scores 39 points or fewer	-	-	2-0 –
Opponent scores 40-49 points Opponent scores 50-59 points	4-0	1-0	29-2 14-2 66-12 24-9
Opponent scores 60-69 points Opponent scores 70-79 points	5-3 5-2	1-3 4-1	61-39 32-25 44-46 21-28
Opponent scores 80-89 points	3-0	3-0	13-28 8-23
Opponent scores 90-99 points Opponent scores 100 or more points	0-2 -	_	2-9 1-6 0-1 0-1

DOWN GOES DUKE . . . AGAIN

Miami notched a 76-74 road victory at second-ranked Duke on 1/8/22. The win continued the Hurricanes' string of success against the Blue Devils under Jim Larrañaga. During his 11-year tenure at The U, since the start of the 2011-12 campaign, the Hurricanes are 7-7 against Duke, including 4-3 at home and 3-4 on the road. During that stretch, Miami is...

- ~ one of only two teams with seven-plus wins over the Blue Devils, joining North Carolina (10-13)
- ~ one of only two teams with at least three road wins at Cameron Indoor Stadium, alongside North Carolina (four)
- \sim one of only two teams with three double-digit wins over Duke, joining North Carolina
- ~ one of only two teams with multiple 15-point victories over the Blue Devils, alongside North Carolina (four)
- ~ one of only two teams with at least a .500 record in ACC play versus Duke, joining Louisville (.556 at 5-4)
- ~ one of only five teams with at least a .500 overall record against the Blue Devils across multiple meetings, alongside Ohio State (.667 at 2-1), Kansas (.600 at 3-2), Louisville (.500 at 6-6) and Utah (.500 at 1-1)

With the most recent win over the Blue Devils, Larrañaga became just the fifth coach with multiple road wins over an AP top-five Duke team, per ESPN Stats & Info. He joins Dean Smith (five), Gary Williams (three), Roy Williams (three) and Dave Odom (two) on that list. In his third road win at Duke, the Blue Devils were ranked No. 7 in the AP Poll and No. 5 in the Coaches Poll.

Duke's largest loss of the last 13 seasons, since the start of the 2009-10 campaign, was a 27-point setback, 90-63, at Miami on 1/23/13. It is the third-largest loss ever by an AP No. 1 team and marked the Hurricanes' first win over a top-ranked team in program history.

Before Larrañaga got to Miami, the Hurricanes were just 2-15 (.118) versus Duke, including 0-7 at Cameron Indoor Stadium.

TOP-TWO TRIUMPH

With its win over Duke, Miami became the first team in the country this season to defeat a top-two team on the road. It became just the second to do so against a top-three foe, following only then-No. 23 Wisconsin's 74-69 triumph at then-third-ranked Purdue on 1/3/22.

The win tied for the highest-ranked road victory in program history, matching a 73-71 result at second-ranked Connecticut in Storrs, Conn., on 2/20/99 when Miami was ranked No. 16/21.

Miami now has five AP top-three wins, including three under Coach L and three over Duke. Four of those wins are versus top-two foes, including two under Larrañaga and three against Duke.

The decision marked the second time Miami has ever beat a top-three team while unranked, joining a 71-69 win over second-ranked Duke on 12/21/62.

The victory marked the 21st over an AP top-10 foe in Miami history, nine of which–including eight in ACC play–have come under Jim Larrañaga.

Miami now has seven AP top-five wins in program history, including four under Larrañaga and five over Duke. Miami also won, 78-74 in overtime, at No. 7/5 Duke on 2/5/12, giving the Hurricanes eight top-five wins regardless of poll, including five under Coach L and six versus Duke.

The victory was Miami's first over a top-10 team since a 91-88 triumph at ninth-ranked North Carolina on 2/27/18 and its first over a top-five team since a 64-61 home result against third-ranked Virginia on 2/22/16.

SNATCHING STEALS

Miami recorded 15 steals in the 1/8/22 victory at Duke, tied for its most ever in ACC play and its highest such mark since 1/22/05 at sixth-ranked North Carolina. The Hurricanes logged 11 steals in the first half alone, a program record in any half since joining the ACC (2004-05). Miami finished the night with a 17-2 edge in points off turnovers.

Charlie Moore totaled a career-best seven steals in the win over the Blue Devils. That figure set a school record in ACC play, as well as equaled the second-highest total by a Hurricane in any game and matched the second-highest tally ever by a visiting player at Cameron Indoor Stadium. Under a month later, Jordan Miller matched that seven-steal total at Virginia (2/5/22), tying the John Paul Jones Arena record and setting the top mark by a visitor.

TOPPLING THE TAR HEELS . . . AGAIN

The Hurricanes tallied an 85-57 win over North Carolina on 1/18/22. They led by as many as 33 points and held an edge of 22-plus the entire second half. The triumph furthered Miami's strong run versus the Tar Heels under Jim Larrañaga. During his 11-year tenure at The U, since the start of the 2011-12 campaign, Miami is 7-10 versus North Carolina. During that stretch, Miami is...

- \sim one of only three teams with seven-plus wins over North Carolina, joining Duke (14-10) and Virginia (11-7)
- \sim one of three teams with at least four double-digit victories against the Tar Heels, alongside Duke (six) and Virginia (five)
- \sim the only team with three 15-point wins over North Carolina (only Duke, Louisville and Wake Forest have even two)
- \sim the only team with two victories against the Tar Heels by 25-plus or even by 20-plus
- \sim responsible for two of North Carolina's three ACC regular season defeats by 23-plus points (26 and 28)
- ~ responsible for two of the Tar Heels' five overall losses by over 25 points

Miami's 27-point halftime margin, 49-22, tied North Carolina's largest halftime deficit of the last 25 years, per ESPN's Bryan Ives, matching Duke's 53-26 edge on 3/6/10 at Cameron Indoor Stadium.

The loss was North Carolina's first by 25-plus in ACC play since 2/9/13, also at Miami (87-61). It was the Tar Heels' largest loss in ACC play since 1/14/12 at Florida State (90-57).

The Hurricanes had three 20-point scorers in the win, their first time doing so in a regulation game in over 16 years, since 1/7/06 against No. 14/12 Maryland. Miami had a 30-5 edge in points off turnovers and committed just four giveaways, the latter tied for its third-lowest mark ever in ACC play.

Before Larrañaga arrived in Coral Gables, Miami was just 2-16 (.111) against North Carolina, including 1-8 at the Dean E. Smith Center.

ACC LEADERBOARDS (THROUGH 2/9)

SCORING: 5. Kameron McGusty (17.58) | 8. Isaiah Wong (15.63)

FIELD GOALS MADE: 8. Kameron McGusty (141) | T-9. Isaiah Wong (138)

ASSISTS: 6. Charlie Moore (3.96)

FIELD GOAL PCT: 15. Kameron McGusty (.467)
FREE THROW PCT: 6. Kameron McGusty (.831)
FREE THROWS MADE: 3. Kameron McGusty (103)

STEALS: 2. C. Moore (2.13) | 4. J. Miller (1.74) | 8. K. McGusty (1.58)

BLOCKED SHOTS: 9. Sam Waardenburg (1.14)
ASSIST/TURNOVER RATIO: 8. Charlie Moore (1.98)
DEFENSIVE REBOUNDS: 14. Kameron McGusty (4.63)

MINUTES: 14. Isaiah Wong (33.95)

HAPPY AT HOME

The Hurricanes are 125-46 (.731) at the Watsco Center in Jim Larrañaga's 11 seasons at the helm, including 75-26 (.743) over their last 101 outings. A year-by-year breakdown is below. As a whole, Miami is 220-90 (.710) at the Watsco Center, which opened as the Miami Convocation Center Jan. 4, 2003. Prior to Coach L's arrival, the Hurricanes were 95-44 (.683) there.

Year	Overall	Non-Conf	ACC
2011-12	14-4 (.778)	8-2 (.800)	6-2 (.750)
2012-13	14-1 (.933)	6-0 (1.000)	8-1 (.889)
2013-14	8-8 (.500)	5-2 (.714)	3-6 (.333)
2014-15	12-6 (.667)	7-2 (.778)	5-4 (.556)
2015-16	15-1 (.938)	6-1 (.857)	9-0 (1.000)
2016-17	14-2 (.875)	7-0 (1.000)	7-2 (.778)
2017-18	11-3 (.786)	5-0 (1.000)	6-3 (.667)
2018-19	11-5 (.688)	6-1 (.857)	5-4 (.556)
2019-20	9-5 (.643)	4-0 (1.000)	5-5 (.500)
2020-21	7-8 (.467)	4-1 (.800)	3-7 (.300)
2021-22	10-3 (.750)	4-1 (.800)	6-2 (.750)
Totals	125-46 (.731)	62-10 (.862)	63-36 (.636)

CURRENT PRO CANES (25)

N	B	4 ((3)

Name	Letter Years	Team
Bruce Brown Jr.*	2016-18	Brooklyn Nets
Davon Reed*	2013-17	Denver Nuggets
Lonnie Walker IV*	2017-18	San Antonio Spurs

NFL (1)

NameLetter YearsTeamJimmy Graham2005-09Chicago Bears

NBA G League (1)

Name Letter Years Team

Dewan Hernandez* 2016-18 Westchester Knicks Anthony Lawrence II* 2015-19 Fort Wayne Mad Ants

The Basketball League (1)

Name Letter Years Team

Ja'Quan Newton* 2015-18 Albany Patroons

International (18)

Name	Letter Years	Team	Country
Rion Brown*	2010-14	BC Enisey	Russia
Ivan Cruz Uceda*	2014-16	CB Leche Río Breogán	Spain
Guillermo Diaz	2003-06	Cariduros de Fajardo	Puerto Rico
Julian Gamble*	2008-11; 12-13	Hereda San Pablo Burgos	s Spain
Gary Hamilton	2002-06	Ryukyu Golden Kings	Japan
Ebuka Izundu*	2015-19	KK FMP Belgrade	Serbia
Tonye Jekiri*	2012-16	BC UNICS	Russia
DeQuan Jones*	2008-12	Nishinomiya Storks	Japan
Kenny Kadji*	2011-13	BCM Gravelines-Dunkerq	ue France
Anthony King	2003-06; 07-08	Apollon Limassol B.C	Cyprus
Shane Larkin*	2011-13	Anadolu Efes S.K.	Turkey
Sheldon Mac*	2014-16	ESSM Le Portel	France
Trey McKinney Jones*	2011-13	Gunma Crane Thunders	Japan
Kamari Murphy*	2015-17	BC Kalev/Cramo	Estonia
Angel Rodriguez*	2014-16	Vaqueros de Bayamón	Puerto Rico
Durand Scott*	2009-13	Mets de Guaynabo	Puerto Rico
Keith Stone*	2019-20	Obras Basket	Argentina
DJ Vasiljevic*	2016-20	Sydney Kings	Australia

^{*} asterisk indicates the individual played for Jim Larrañaga at Miami

Four former Miami players won league titles in 2020-21, led by Shane Larkin doing so in both Turkey and the prestigous EuroLeague. Trey McKinney Jones claimed playoff MVP in his team's run to a Japanese crown, while Rion Brown (Slovenia) and Julian Gamble (Italy) also earned trophies.

PRIME PROGRAM

Through Jim Larrañaga's first 10 seasons at Miami (2011-21), the Hurricanes had the sixth-most victories (200) of any team in the ACC for that full stretch. In addition, Miami had the fourth-most road wins (52) and the fifth-most victories away from home (86) of any such program. In conference play only, the Hurricanes tallied the fifth-most total triumphs (91) and sixth-most road wins (34) during that 10-year span.

SHOTS FROM THE STRIPE

In Jim Larrañaga's first 10 seasons, Miami posted 38-plus free-throw attempts in a game just twice and logged 30-plus makes only three times. The Hurricanes met or exceeded those marks in two of their first three outings this year. Miami went 31-of-39 versus UCF (11/13) and 30-of-38 at Florida Atlantic (11/16), good for a 61-of-77 (79.2 percent) ledger over those contests. Individually, Kameron McGusty shot 26-of-31 (83.9 percent) in those games, notching 12-plus makes and 14-plus attempts in each, after never previously reaching either mark in his first 112 games.

SAM'S STRONG SHOWINGS

Through his first 90 outings, Sam Waardenburg never led Miami in scoring, nor did he ever make four 3-pointers in a game. Then, in consecutive victories at Penn State (12/1/21) and versus Clemson (12/4/21), he did both. Waardenburg tallied 14 points and shot 4-of-8 from deep in the Big Ten/ ACC Challenge triumph over the Nittany Lions. Then, in the ACC-opening win against the Tigers, he scored a career-high 18 points and went 4-of-7 beyond the arc, plus tied a career best in made field goals, finishing 6-of-10.

MILLER'S TIME

In the win over Lipscomb (12/8/21), Jordan Miller became the first player to log at least 12pts/7reb/5stl/3blk/2ast with no turnovers in a game against a Division I foe in nearly a decade, dating back to 12/17/11, when Charleston Southern's Kelvin Martin did so versus the College of Charleston.

INJURY ISSUES

In 2020-21, Miami's four returning senior starters totaled only 23–of a possible 108–outings in which they were available start to finish. In addition, five other players combined to miss a total of 32 contests due to injuries. Miami was the only high-major (Power Five + BIG EAST) school with 100-plus missed games due to injury (113), the only one with six players missing eight-plus games (no other had even five) and the only one with four players missing 20-plus games (no other had four with even 15-plus). The lone other high-major programs to have nine players miss a game due to injury were Butler and Washington State, while only Kansas State even hit eight.

BALLIN' ABROAD

Former Miami guard Shane Larkin, the 2013 ACC Player of the Year, set the EuroLeague scoring record (49) on 11/29/19 on just 19 shots in Anadolu Efes' 103-75 win over FC Bayern Munich. He also owns the EuroLeague Final Four-era title game scoring record (29), set 5/19/19 in Anadolu Efes' 91-83 loss to CSKA Moscow. In addition, he holds the EuroLeague record for most points in a Final Four (59), as he tallied 30 in a 92-73 semifinal win over Fenerbahçe Basketball two days before posting 29 in the championship, both in Spain. After a 2019-20 season in which he became the first player with two 40-point games in a campaign, Eurobasket.com tabbed Larkin as the EuroLeague MVP. The website then also listed him as the top player in the league entering 2020-21.

2021-22 DUNK COUNTER (50)

Name	Total	Single-Game High
Sam Waardenburg	14	2* (most recent vs. North Carolina, 1/18/22)
Jordan Miller	11	2* (most recent at Georgia Tech, 1/29/22)
Anthony Walker	9	3 (vs. Georgia Tech, 2/9/22)
Isaiah Wong	6	1* (most recent at Florida State, 1/11/22)
Kameron McGusty	5	1* (most recent vs. Florida State, 1/22/22)
Deng Gak	2	1* (most recent vs. NC State, 12/29/21)
Wooga Poplar	2	1* (most recent at Duke, 1/8/22)
Harlond Beverly	1	1 (vs. Dayton in Kissimmee, Fla., 11/25/21)

CARDIAC CANES

The Hurricanes have nine wins when trailing in the second half this season, all of which are listed below. In six of those games, Miami, at some point, faced a deficit of eight-plus points, including a deficit of 14-plus thrice.

Date	Opponent	Halftime	Top Deficit	Final
11/26/21	vs. North Texas	28-40 (-12)	14 (1H, 0:58)	W, 69-63
12/1/21	at Penn State	29-23 (+6)	5 (2H, 12:14)	W, 63-58
12/4/21	Clemson*	34-40 (-6)	9 (2H, 5:02)	W, 80-75
12/12/21	vs. Fordham	35-37 (-2)	4 (2H, 18:57)	W, 72-66
12/29/21	NC State*	40-41 (-1)	8 (2H, 12:27)	W, 91-83
1/5/22	Syracuse*	30-44 (-14)	18 (1H, 0:59)	W, 88-87
1/8/22	at #2 Duke*	32-32 (0)	8 (1H, 14:49)	W, 76-74
1/26/22	at Virginia Tech*	36-31 (+5)	6 (2H, 6:35)	W, 78-75
2/9/22	Georgia Tech*	34-36 (-2)	14 (1H, 5:56)	W, 79-70
In addition, the Hurricanes trailed Florida State (1/22/22) by 24 at halftime				
and by 26 in the second half before losing by one, 61-60, to finish just shy of				

NO FREEBIES

breaking the ACC's largest comeback record (23, thrice).

Miami attempted zero free throws on 2/5/22 at Virginia. It marked just the second time in ACC history a team had no such attempts, including the first in conference play. The Hurricanes, who entered that game averaging 18.7 free-throw attempts per contest, became just the second DI team this season to go without one, joining Merrimack on 11/21/21 at Virginia Tech.

UNFORTUNATE & UNCOMMON

According to ESPN's Bryan Ives, Miami is the fifth team in ACC history to lose two regular season games to the same team (Florida State) by exactly one point. The only other team to do so in the last 45 seasons were the 2016-17 Clemson Tigers, who did so against Virginia Tech.

SCINTILLATING SHOOTING

Miami went 11-of-18 from 3-point range in the win over Virginia Tech, good for a 61.1 percent clip. That is the top mark by the Hurricanes since 2/27/16 (72.7 versus Louisville), the third-best 3-point percentage (min. seven 3PM) in an ACC game in program history and the highest ledger the Hokies have allowed in Mike Young's three years at the helm.

RARE PAIR

Kameron McGusty scored 27 points on 9-of-12 shooting, with an 8-of-9 clip from deep, versus Stetson. He became just the second ACC player in the last five years, alongside Virginia's Kyle Guy (3/14/19), to score 25-plus points while making at least nine shots and six 3-pointers on 75 percent shooting in both areas.

DISHING OUT DIMES

Miami had 20 assists on 29 made field goals in its season-opening win over Canisius (11/29/21) and also logged 20 assists on 28 makes in the victory over Stetson (12/20/21). It has now recorded 20-plus assists on 17 ocassions in Jim Larrañaga's tenure, owning a 16-1 record in those games.

WELCOME TO THE U

The Hurricanes inked four recruits on 11/9/21, the first day of the early signing period. The group, on that day, took the No. 17 spot in the 247Sports Composite rankings, tops in Florida and sixth-best in the ACC.

- ~ Favour Aire: 6'10, 212, PF/C Ekpoma, Nigeria Bishop McNamara (Md.)
- ~ AJ Casey: 6'8, 205, F Chicago, III. Whitney Young
- ~ Danilo Jovanovich: 6'8, 200, F Milwaukee, Wis. Whitnall
- ~ Christian Watson: 6'7, 200, G Lanham, Md. St. John's Coll. HS (D.C.)

BIG 12 CONNECTION

In 2017-18, Kameron McGusty was a sophomore at Oklahoma and Charlie Moore was a sophmore at Kansas. Their teams met twice, first with McGusty scoring five points in a 85-80 home win on 1/23/18. Later, on 2/19/18, McGusty tallied a then-career-high-tying 22 points on 9-of-15 shooting in a 104-74 road loss. Moore did not play in either game, as he sat out that season in accordance with NCAA transfer rules.

PERFECTION

The Miami men's basketball team posted its first perfect Graduate Success Rate (GSR) in 2018 and then repeated the feat in 2019, 2020 and 2021. The Hurricanes' 100 score was at least 12 points above the national average, regardless of sport, each year. In addition, University of Miami student-athletes as a whole tallied a 91 in 2021, the ninth time in 10 years and sixth in a row the Hurricanes posted a figure of 90-plus.

HURRICANE LEGENDS

After his 2020 UM Sports Hall of Fame induction was delayed, Johnny Hemsley, a two-time All-BIG EAST designee, will officially receive his golden jacket on April 21, 2022. Jack McClinton, a three-time All-ACC selection who twice earned first-team honors, will join Hemsley in the UMSHoF as a class of 2022 inductee, also at the same spring ceremony.

Additionally, Rick Barry earned a spot on the NBA 75th Anniversary Team. A 12-time NBA All-Star and five-time First Team All-NBA pick, Barry scored a Miami record 2,298 points in just three years. He averaged 37.4 points per game in 1964-65, the 12th-best mark in NCAA history, en route to consensus First Team All-America status.

10 COMMITMENTS OF MIAMI BASKETBALL

Prior to each practice, 10 poster boards are placed on the baseline, each featuring one commitment of Miami basketball. The 10 are as follows:

- ~ We will set our defense every time.
- ~ We will pressure the man with the ball.
- ~ We will pack the lane to prevent penetration.
- ~ We will contest all shots, hands high. Without fouling.
- ~ We will block out, rebound and run.
- ~ We will run for lavups and open threes.
- ~ We will share the ball.
- ~ We will penetrate the defense.
- ~ We will create good shots both inside and outside.
- ~ We will attack the offensive boards.

NOT MANY LIKE LARRAÑAGA

Jim Larrañaga is among the 14 active Division I head coaches with coach of the year honors at three-plus schools. Of those, he is one of seven with at least five total honors. The full list, noted with total honors, is below.

- ~ Dana Altman, Oregon, 7x total
- ~ Chris Holtmann, Ohio State, 3x total
- ~ Rick Barnes, Tennessee, 6x total
- ~ Ben Howland, Miss. State, 3x total
- ~ John Calipari, Kentucky, 10x total ~ Bob Huggins, West Virginia, 5x total
- ~ Mick Cronin, UCLA, 3x total
- ~ Jim Larrañaga, Miami, 5x total
- ~ Kermit Davis, Ole Miss, 4x total
- ~ Herb Sendek, Santa Clara, 3x total
- ~ Ed DeChellis, Navy, 3x total
- ~ Tubby Smith, High Point, 6x total

~ Cliff Ellis, Coastal Carolina, 5x total ~ Bruce Weber, Kansas State, 3x total These 14 individuals, plus Florida's Mike White, are the only 15 active Division I head coaches with recognitions in three leagues.

COACHING CONTINUITY

Miami's three assistant coaches are in their 33rd combined season working for Jim Larrañaga. Associate head coach Chris Caputo is in his 20th year (11 at Miami, nine at George Mason), Bill Courtney is in his 12th (three at Miami, eight at George Mason, one at Bowling Green) and DJ Irving is in his first. That is the second-highest total in the ACC, behind only the 38-year tally from Florida State's three assistants, four years of which came at Miami.

FAMILIAR FACES...

Associate head coach Chris Caputo is in his 20th year on Jim Larrañaga's coaching staff, dating back to 2002-03 at George Mason. Only one assistant in the ACC has worked for his current head coach longer; Florida State's Stan Jones is in his 25th year with Leonard Hamilton, four of which were at Miami (1996-2000).

In addition, Caputo and Larrañaga are both New York natives and graduates of Archbishop Molloy High School, where they played for the legendary Jack Curran. Just four other Division I staffs have two coaches who attended the same high school: Missouri, Rice, Southern Illinois and Wake Forest.

...AND A FRESH FACE

DJ Irving is the fifth-youngest Power Five assistant coach in the country and one of the only five who entered the season under the age of 30.

5.	DJ Irving	Miami	1/27/92
4.	Shane Southwell	Kansas State	2/12/92
3.	John Andrzejek	Washington State	11/8/92
2.	Rod Clark	Tennessee	1/6/93
1.	Brian Steele	South Carolina	11/10/93
	,	9	

COACHING COORDINATORS

Jim Larrañaga's assistant coaching staff is set up in a coordinator system. Associate head coach Chris Captuo, in his 11th year with the Hurricanes, is the defensive coordinator. Bill Courtney, in his third season at Miami, is the offensive coordinator. DJ Irving, in his first year with the Hurricanes, handles the scout for every opponent.

SPECTACULAR STUDENT SHOWINGS

A total of 1,682 students attended Miami's game against Florida State on 1/22/22 to break the record of 1,667 set 12/2/09 versus Minnesota. Then, in the Hurricanes' next home game on 2/2/22 against Notre Dame, the record fell once again, as 1,986 students came to the Watsco Center.

EXCEEDING EXPECTATIONS

Through Jim Larrañaga's first nine years, before an injury-riddled 2020-21, Miami finished higher than its ACC preseason poll ranking seven times and never more than one spot lower.

Year	Pre	Final	Mar.	Year	Pre	Final	Mar.
2011-12	5th	t-4th	+1	2016-17	9th	t-7th	+2
2012-13	5th	1st	+4	2017-18	4th	t-3rd	+1
2013-14	12th	10th	+2	2018-19	10th	t-11th	-1
2014-15	10th	t-6th	+4	2019-20	9th	t-10th	-1
2015-16	5th	t-2nd	+3	2020-21	7th	13th	-6

VETERAN VIBES

Miami, with four sixth-year players, is the ninth-oldest Division I team in the nation. It was one of just 10 with an average age over 21 to open the year.

					,
1.	Eastern Kentucky	22.02	6.	Penn State	21.61
2.	Drake	21.85	7.	Cincinnati	21.56
3.	Chattanooga	21.69	8.	Ohio State	21.54
4.	Buffalo	21.67	9.	Miami	21.38
5.	Richmond	21.63	10.	Belmont	21.25

TWO OF A KIND

Miami's Rodney Miller Jr., and Kameron McGusty are among the only 20 Division I players who opened 2021-22 while already at least 24 years and two months of age. Just seven of those 20 are at the Power Five level.

LVVO	months of age. Just se	ven or those 20 are at the		FIGVEI.
1.	Josh Ayeni	Chattanooga	3/30/95	26yr, 7mo
2.	Jalen Coleman-Lands	s Kansas	7/15/96	25yr, 3mo
3.	Grant Weatherford	Georgia Southern	8/5/96	25yr, 3mo
4.	Frederick Scott	Boston College	10/7/96	25yr, 1mo
5.	Abdul Mohamed	Montana State	12/3/96	24yr, 11mo
6.	Nysier Brooks	Ole Miss	12/5/96	24yr, 11mo
7.	Bryce Aiken	Seton Hall	12/14/96	24yr, 10mo
8.	Arkel Lamar	UMKC	12/18/96	24yr, 10mo
9.	Rodney Miller Jr.	Miami	12/29/96	24yr, 10mo
10.	Braxton Beverly	Eastern Kentucky	2/18/97	24yr, 8mo
11.	Tremell Murphy	Drake	4/21/97	24yr, 6mo
12.	John Fulkerson	Tennessee	4/29/97	24yr, 6mo
13.	Jordan Bohannon	lowa	6/19/97	24yr, 4mo
14.	Tre Cobbs	Georgia Southern	4/4/97	24yr, 4mo
15.	Iran Bennett	Eastern Kentucky	7/8/97	24yr, 4mo
16.	Jannson Williams	Eastern Kentucky	8/7/97	24yr, 3mo
17.	Jamon Bivens	Buffalo	8/14/97	24yr, 2mo
18.	Roman Penn	Drake	9/1/97	24yr, 2mo
19.	Russhard Cruicksha	Eastern Kentucky	9/2/97	24yr, 2mo
20.	Kameron McGusty	Miami	9/9/97	24yr, 2mo

MIAMI'S FIVE COLLEGE GRADUATES

- ~ Deng Gak earned a bachelor's degree from Miami in May 2021 (sociology major, sport administration minor) and is now pursuing a second bachelor's degree (liberal arts).
- ~ Kameron McGusty earned a bachelor's degree from Miami in May 2021 (sport administration major, sociology minor) and is now pursuing a second bachelor's degree (exploratory arts and sciences).
- ~ Rodney Miller Jr., earned a bachelor's degree from Miami in May 2020 (sport administration major, sociology minor) and is now pursuing a second bachelor's degree (exploratory arts and sciences).
- ~ Charlie Moore earned a bachelor's degree from DePaul in May 2021 (communications) and is now pursuing a master's degree (international administration).
- ~ Sam Waardenburg earned a bachelor's degree in May 2020 (geography major, sociology minor), added a master's degree in August 2021 (sport administration) and is now pursuing a second master's degree (liberal studies).

QUICK FACTS

UNIVERSITY INFORMATION	
Location	Coral Gables, Fla.
Enrollment	19,096
Founded	1925
Nickname	Hurricanes
Colors	Orange (PMS 1665), Green (PMS 3435) and White
President	Dr. Julio Frenk
Vice President & Director of Athletics	Dan Radakovich
Faculty Athletics Representative	Dr. Marvin Dawkins
Conference	Atlantic Coast Conference (joined in 2004)
Arena / Capacity	Watsco Center / 7,972
Ticket Office Phone	1-800-GO-CANES
Press Row Phone	305 - 284-2111
Website	MiamiHurricanes.com
Mailing Address	5821 San Amaro Drive, Coral Gables, FL 33146
COACHING STAFF	
Head Coach	Jim Larrañaga (Providence, 1971)
Record at Miami	217-137, 100-94 ACC (11th season)
Career Record	687-471 (38th season)
Associate Head Coach	Chris Caputo (Westfield State [Mass.] '02, 11th season)
Assistant Coach	Bill Courtney (Bucknell '92, third season)
Assistant Coach	DJ Irving (Boston University '14, first season)
Director of Basketball Operations	Jeff Dyer (Delaware '14, fifth season, first as DOBO)
Associate Director of Basketball Ope	
Athletic Trainer	Sam Johnson (Grand Valley State [Mich.] '14, second season)
Strength & Conditioning Coach	Phil Baier (Springfield [Mass.] '13, third season)

PROGRAM INFORMATION

First Year of Basketball All-Time Record All-Time ACC Record NCAA Tournament Appearances Last NCAA Tournament Opponer NIT Appearances Last NIT Opponent	it	143-163 (. 98, '99, 2000, '0	Chicago, 2018	1,089 (.600) 50- '17, '18 (L, 64-62, I 12, '15 1	9-807 (.574) 101 A (.331) 8-10 record) First Round) 1-12 record)
2020-21 Overall Record Home / Away / Neutral ACC Record / Finish Letter Winners Returning / Lost Starters Returning / Lost Newcomers				7-8 H / ′	10-17 1-8 A / 2-1 N 4-15 / 13th 8 / 6 3 / 2 6
RETURNING STARTERS	CL	POS	PPG	RPG	APG
Kameron McGusty	6Yr RSr.	G	13.3	3.8	2.8
Anthony Walker	3Yr So.	G	9.6	4.7	1.0
Isaiah Wong	3Yr So.	G	17.1	4.8	2.4
LOSSES	GP	POS	PPG	RPG	APG
Nysier Brooks (grad transfer)	27	C	7.4	5.8	8.0
Matt Cross (transfer)	14	F	6.9	3.5	1.4
Willie Herenton (graduation)	17	G	1.2	0.5	0.2
Chris Lykes (grad transfer)	2	G	15.5	4.0	5.5
Elijah Olaniyi (grad transfer)	21	G	10.5	5.1	0.9
Earl Timberlake (transfer)	7	F	9.3	5.0	2.4
RETURNING NUMBERS		AVG/NUM		PCT	
Points		43.0		.647	
Rebounds (excludes team rebound	s)	18.3		.575	
Assists		7.9		.702	
Blocks		2.1		.548	
Steals		4.2		.631	
Starts		77 of 135		.570	
NEWCOMERS	POS	HT	WT		CL
Bensley Joseph	G	6-1	195		1Yr Fr.
Jordan Miller	G	6-7	195		4Yr So.
Charlie Moore	G	5-11	180		6Yr. RSr.
Thomas Oosterbroek	F	6-7	235		1Yr Fr.
Wooga Poplar	G	6-5	195		1Yr Fr.
Jakai Robinson	G	6-4	200		1Yr Fr.

ATHLETICS COMMUNICATIONS

Director of Communications (MBB Primary) Alex Schwing Phone C: 609-802-3674 / O: 305-284-3; Email alexschwartz@miami. Twitter @AlexJSchwing Twitter @CanesHoops @MiamiHurrical	
Email alexschwartz@miami. Twitter @Alex.JSchw. Twitter @CanesHoops @MiamiHurrical	tz
Twitter @AlexJSchw: Twitter @CanesHoops @MiamiHurrical	9
Twitter @CanesHoops @MiamiHurrical	lu
	tz
In the second se	s
Instagram @CanesHoops @Miami Hurrical	es
Facebook /CanesHoops /MiamiHurrical	es
Athletics YouTube /CanesAllAcc	ss
Jim Larrañaga Twitter @CanesCoa	ıL

WINNINGEST COACHES OF ALL-TIME

			hing seasons in Division I areer victories are listed: Coaches in bold are still ac	tive
ı			yed through Feb. 9, 2022	
ı	Rank	Name	Schools	Wins
ı	1.		Army West Point, Duke	1,189
ı	2.	Jim Boeheim	Syracuse	995
ı	3.	Jim Calhoun	Northeastern, UConn, St. Joseph (CT)	920
ı	4.	Bob Huggins	Walsh (OH), Akron, Cincinnati, Kansas St., West Virginia	
ı	5.	Roy Williams	Kansas, North Carolina	903
ı	6. 7.	Bob Knight Dean Smith	Army West Point, Indiana, Texas Tech North Carolina	902 879
ı	8.		Kentucky (2x)	876
ı	9.	Jim Phelan	Mount St. Mary's	830
ı	10.		Stony Brook, Villanova, UNLV, Cleveland St., Keiser (FL)	
ı	11.	Cliff Ellis	South Alabama, Clemson, Auburn, Coastal Carolina	
ı	12.	Eddie Sutton	Creighton, Arkansas, Kentucky, Oklahoma St., San Francisco	
ı	13.	Rick Byrd	Maryville (TN), Lincoln Memorial, Belmont	805
ı	14.	Lefty Driesell	Davidson, Maryland, James Madison, Georgia State	
ı	15.	Lute Olson	Long Beach State, Iowa, Arizona	781
	16.	Lou Henson	Hardin-Simmons (TX), New Mexico St. (2x), Illinois	
	17.	John Calipari	UMass, Memphis, Kentucky	762
ı	19.	Bo Ryan	Wisconsin-Platteville, Milwaukee, Wisconsin	762 759
ı	20.	Ed Diddle	Western Kentucky Northwest Missouri State, Colorado, Oklahoma State	
ı	21.	Henry Iba John Beilein	six schools	753
ı	22.	Bill Self	Oral Roberts, Tulsa, Illinois, Kansas	748
ı	23.	Phog Allen	Baker (KS) (2x), Kansas (3x), Haskell (KS), Central Missouri	
ı	24.	Rick Barnes	George Mason, Providence, Clemson, Texas, Tennessee	
ı	25.	John Chaney	Cheyney (PA), Temple	741
ı	26.	Norm Stewart	Northern Iowa, Missouri	729
ı		Jerry Tarkanian	Long Beach State, UNLV, Fresno State	729
ı	28.	Ray Meyer	DePaul (BA) (CA) (CA)	724
ı	29.	Jerry Slocum	Nyack (NY), Geneva (PA), Gannon (PA), Youngstown St.	
ı	30. 31.	Don Haskins Dana Altman	UTEP Marshall, Kansas State, Creighton, Oregon	719 705
ı	32.	Larry Hunter	Wittenberg, Ohio, Western Carolina	702
ı	33.		American Int'l (MA), Bowling Green, George Mason, Miami	
ı			Montana Tech, Washington St. Oklahoma, Indiana, Houston	
ı	35.	Rick Pitino	six schools (currently at Iona)	678
ı	36.	Mike Montgomery	Montana, Stanford, California	677
ı	37.	Denny Crum	Louisville	675
	38.	Lon Kruger	UTRGV, Kansas State, Florida, Illinois, UNLV, Oklahoma	
	39.	Gary Williams	American, Boston College, Ohio State, Maryland	668
	40. 41.	John Wooden Tom Izzo	Indiana State, UCLA	664 660
	41. 42.	Greg Kampe	Michigan State Oakland	658
	43.	Ralph Miller	Wichita State, Iowa, Oregon State	657
	44.	Mark Few	Gonzaga	649
		Tom Penders	seven schools	649
	46.	Gene Bartow	six schools	647
١	47.	Tubby Smith	seven schools (currently at High Point)	642
	48.	Billy Tubbs	Southwestern (TX), Lamar (2x), Oklahoma, TCU	641
١	49.	Homer Drew	Bethel (IN), Indiana-South Bend, Valparaiso	640
	50.		Pacific Lutheran (WA), Washington St., Washington	
	51. 52.	Hugh Durham Steve Alford	Florida State, Georgia, Jacksonville six schools (currently at Nevada)	633 631
	52. 53.	Jay Wright	Hofstra, Villanova	630
١	54.	Bob McKillop	Davidson	627
	55.	Norm Sloan	Presbyterian, The Citadel, Florida (2x), NC State	624
	56.	Bruce Pearl	Southern Indiana, Milwaukee, Tennessee, Auburn	
	57.	Stew Morrill	Montana, Colorado State, Utah State	620
	58.	Ben Braun	Siena Heights (MI), Eastern Michigan, California, Rice	615
L				

TERRIFIC TENURE

In his first 10 seasons, Jim Larrañaga has led Miami to 13 more wins (200) than it had in any prior 10-year stretch (187 from 1958-59 to 1967-68). The six 20-win campaigns in Coach L's tenure are over half of the program's previous total (11) and match the full prior total since the rebirth (1985-86). Miami's four NCAA Tournament trips under Coach L are two shy of its previous total, including just one short of its combined total after the rebirth. The Hurricanes' six postseason trips in their first seven campaigns under Coach L match the program record for any seven-year span.

2011-12: 20-13 (9-7 ACC; T4th); NIT Second Round **2012-13:** 29-7 (15-3 ACC; 1st), NCAA Tournament Sweet 16 **2013-14:** 17-16 (7-11 ACC; 10th), no postseason **2014-15:** 25-13 (10-8 ACC; T6th), NIT Final **2015-16:** 27-8 (13-5 ACC; T2nd), NCAA Tournament Sweet 16

2016-17: 21-12 (10-8; T7th), NCAA Tournament First Round 2016-17: 21-12 (10-8; T7th), NCAA Tournament First Round 2017-18: 22-10 (11-7; T3rd), NCAA Tournament First Round 2018-19: 14-18 (5-13 ACC; T11th), no postseason 2019-20: 15-16 (7-13 ACC; T10th), postseason play canceled due to COVID-19

2020-21: 10-17 (4-15 ACC, 13th), no postseason



HEAD COACH JIM LARRAÑAGA

11th Season At Miami | 38th Season Overall

Alma Mater: Providence, 1971 | Hometown: Bronx, N.Y.

LARRAÑAGA'S CAREER

Davidson Assistant Coach 1971-76 Geronemo BC Player/Coach 1976-77 1977-79 American Int'l Head Coach 1979-86 Virginia Assistant Coach 1986-97 Bowling Green Head Coach 1997-2011 George Mason Head Coach 2011-pres. Miami Head Coach

EDUCATION

Archbishop Molloy High School, 1967 Providence College, 1971 (B.A. Economics)

NCAA APPEARANCES

1999 - George Mason - First Round 2001 - George Mason - First Round

2006 - George Mason - Final Four 2008 - George Mason - First Round

2011 - George Mason - Second Round

2013 - Miami - Sweet 16

2016 - Miami - Sweet 16

2017 - Miami - First Round

2018 - Miami - First Round

NIT APPEARANCES

1990 - Bowling Green - First Round

1991 - Bowling Green - First Round

1997 - Bowling Green - First Round 2002 - George Mason - Opening Round

2004 - George Mason - Round of 16

2009 - George Mason - First Round

2012 - Miami - Round of 16

2015 - Miami - Final

CIT APPEARANCES

2010 - George Mason - First Round

PLAYING CAREER

Archbishop Molloy High School, 1963-67 Providence College, 1968-71 1971 NBA Draft sixth-round pick (Detroit) Geronemo BC (Belgium), 1976-77

NATIONAL COACHING HONORS

Associated Press - 2013 Naismith - 2013 Rupp - 2013 USBWA Henry Iba - 2013 Clair Bee - 2006

REGION COACHING HONORS

USBWA District IV - 2016, 2013 (2x) NABC All-District II - 2013

CONFERENCE COACHING HONORS

ACC - 2016, 2013 (2x) CAA - 2011, 1999 (2x) MAC - 1997

TEAM SUCCESS

18 postseason appearances (six at Miami) Nine NCAA Tournament beths (four at Miami) Eight NIT appearances (two at Miami) 12 20-win campaigns (six at Miami) 21 10-win conference seasons (six at Miami)

In his 10 seasons at the University of Miami, head coach Jim Larrañaga has led the Hurricanes to four NCAA Tournament appearances, including two trips to the Sweet 16, and won the 2013 ACC regular-season and tournament titles. He has been named the Associated Press, Naismith, USBWA and Henry Iba National Coach of the Year, twice was both the ACC and USBWA District Coach of the Year and was the 2013 NABC District Coach

LARRAÑAGA'S CAREER RECORDS													
School	Years	Overall	Conf.										
American International	1977-79 (2)	27-26	n/a										
Bowling Green	1986-97 (11)	170-144	101-85										
George Mason	1997-2011 (14)	273-164	165-79										
Miami	2011-pres. (11)	217-137	100-94										
Overall	38	687-471	366-258										

Larrañaga has posted three 25-win seasons at UM – the only Miami coach to do so – and five in his career. He also has recorded six 20-win campaigns at Miami and 12 in his career. In conference action, the Canes have won nine or more league games in six of 10 seasons, while prior to Larrañaga's arrival, Miami had never won more than eight ACC games in a season. Larrañaga has helped the Canes to 20 postseason victories, including four in the NCAA Tournament (three appearances), 11 in the ACC Tournament (10) and five in the NIT (two).

Miami's 52 total road wins in the past 10 seasons are fourth-most among ACC teams during Larrañaga's tenure and its 86 total victories away from home place fourth. During that same stretch, the Hurricanes are fifth in overall ACC wins (91), as well as sixth both ACC road (34) and home victories (57). In the six years prior to Larrañaga's arrival, when the ACC had only 12 teams, Miami was tied for ninth in ACC victories (36) and won just 10 total ACC road games.

Miami has seen unprecedented fan interest in the program under Larrañaga. In 2017-18, for the third straight season, Miami sold out its season-ticket allotment at the Watsco Center. The 2015-16 season marked the first time in Miami Hurricanes' history that any team sold out of season tickets.

From 2017-19, Miami was one of two ACC programs, alongside Duke, to have a player selected in each NBA Draft. Four total Hurricanes were picked in that span, including Lonnie Walker IV going No. 18 in 2018.

Miami played in its fourth NCAA Tournament in the past six years in 2017-18, claiming a No. 6 seed in the South Region. The Hurricanes tied for third in the ACC and finished the season with a 22-10 mark, including an 11-7 record in conference play. The Canes were nationally ranked for 15 weeks, reaching as high as No. 6 in the

Freshman Lonnie Walker IV was named Honorable Mention All-ACC, becoming the first freshman allconference honoree in program history. He also was named to the ACC All-Freshman Team. Miami earned road wins over then-No. 12 Minnesota and then-No. 9 North Carolina, the fourth straight year and the sixth time in Larrañaga's seven seasons that the Canes defeated two or more top-15 teams.

The 2015-16 Hurricanes played their way into the NCAA Tournament's Sweet 16 for the second time in four seasons, and just the third time in school history.

In 2012-13, Larrañaga helped Miami to a No. 2 national ranking by both the AP and USA TODAY and a No. 2 seed in the NCAA tournament. At the time, he was the 10th coach in the last 10 years to lead two top-10 programs, as Miami was No. 2 on Feb. 18, 2013, and George Mason was No. 8 in the final Top 25 poll in 2006.

Individually, Shane Larkin earned the ACC Player of the Year and Lute Olson National Player of the Year awards, as well as All-American status and finalist nods for the Bob Cousy, John Wooden and James Naismith player of the year honors before declaring early for the 2013 NBA Draft. Larkin was also the ACC Tournament MVP, on the ACC All-Defensive Team and a Defensive All-American. Durand Scott was the ACC Defensive Player of the Year.

Larrañaga came to Miami after serving as the head coach at George Mason for 14 seasons. He guided the program to five NCAA Tournament appearances (1999, 2001, 2006, 2008, 2011), including an unprecedented run to the 2006 Final Four that captured the nation's attention, as the Patriots defeated Michigan State, North Carolina,

WINNINGEST ACTIVE COACHES AT **DIVISION I SCHOOLS (600+ VICTORIES)**

Rank	Name	School	Wins
1.	Mike Krzyzewski	Duke	1,189
2.	Jim Boeheim	Syracuse	995
3.	Bob Huggins	West Virginia	914
4.	Cliff Ellis	Coastal Carolina	810
5.	John Calipari	Kentucky	762
6.	Bill Self	Kansas	748
7.	Rick Barnes	Tennessee	744
8.	Dana Altman	Oregon	705
9.	Jim Larrañaga	Miami	687
	Kelvin Sampson	Houston	687
11.	Rick Pitino	Iona	678
12.	Tom Izzo	Michigan State	660
13.	Greg Kampe	Oakland	658
14.	Mark Few	Gonzaga	649
15.	Tubby Smith	High Point	642
16.	Steve Alford	Nevada	631
17.	Jay Wright	Villanova	630
18.	Bob McKillop	Davidson	627
19.	Brue Pearl	Auburn	622
List inclu	ides games played thr	ough Feb. 9, 2022	

Wichita State and UConn along the way. Following that run, Larrañaga was selected the 2006 Clair Bee National Coach of the Year.

Larrañaga built the George Mason program into a perennial contender in the highlyregarded Colonial Athletic Association, winning more games than any other coach in program and conference history (273) en route to three conference titles (1999, 2001, 2008).

In 2006, Larrañaga became the first coach at a mid-major school to take his team to the Final Four in 27 years and earned the CAA's first NCAA tournament at-large berth in 20 years. Along the way, he led Mason to a school record in wins, its first-ever national ranking, its first-ever appearance in the Top 10 and its first wins over Top 10 teams.

Larrañaga served as the head coach at Bowling Green for 11 seasons (1986-1997) and at Division II American International for two seasons (1977-79).

At Bowling Green, he made an immediate impact in his first season. In 1986-87, the Falcons were the nation's most improved team under a first-year head coach that took over a program with a losing record, posting a 15-14 record for an eight-game improvement over the previous season. Larrañaga went on to record a 170-144 mark in 11 years at Bowling Green, earning 1997 Mid-American Conference Coach of the Year honors after leading Bowling Green to a 22-10 record, a conference regular season co-championship and a berth in the NIT. The 22 victories were the most by a Bowling Green team in 47 years and the 13 conference wins were the second- highest total in BGSU history.

Larrañaga's 170 victories at Bowling Green ranked second all-time on the Falcons' coaching list and he was only the second coach to record consecutive postseason appearances. Larrañaga led his squad to NIT berths in 1990 (18-11) and again in 1991 (17-13), the first time the Falcons enjoyed back-to-back postseason appearances since the early '60s. Bowling Green won better than 60 percent of its games in Larrañaga's last four years, recording a 70-44 mark during that stretch. The Falcons finished fourth or better in the MAC in five of Larrañaga's 11 seasons and he is among the winningest coaches in MAC history.

Larrañaga received his first head coaching position in 1977 when he was named to the post at American International, a Division II program in Springfield, Mass. Taking over a team that had suffered through five consecutive losing seasons prior to his arrival, Larrañaga turned AIC into a winning program in his first year and compiled a 28-25 mark in two seasons.

Larrañaga's first coaching opportunity came at Davidson College from 1971-76, serving as an assistant coach to Terry Holland. Davidson captured three Southern Conference regular-season championships and an NIT berth in his five years there, and he compiled a 47-12 record doubling as the freshman team coach. In 1976, he left Davidson and spent one season as player-coach for the Geronemo Basketball Club in Belgium.

After his two-year stint at American International, Larrañaga was reunited with Holland

at the University of Virginia in April
1979. An assistant coach under Holland at UVA for seven seasons from
1979-86, he helped the Cavaliers reach
the NCAA Final Four on two occasions

(1981 and 1984), finish in the top five of the AP and UPI polls and average more than 24 victories per season.

The Cavaliers were 169-62, won three regular-season Atlantic Coast Conference championships and made four NCAA Tournament appearances in that span. Virginia also made a pair of NIT appearances, winning the NIT Championship in 1980. Larrañaga was on the staff during the careers of three-time National Player of the Year Ralph Sampson and NBA first-round draft choice Olden Polynice.

A 1971 graduate of Providence College with a degree in economics, Larrañaga was a four-year letterman for the Friars. As the team captain in his senior season, he led Providence to a 20-8 record and an NIT appearance. He graduated as the school's fifth all-time leading scorer with 1,258 points and was selected in the sixth round of the draft by the Detroit Pistons of the National Basketball Association. He was the team's top scorer as a sophomore and junior and was named New England's Division I Sophomore of the Year in 1969. He was inducted into the Providence College Hall of Fame in 1991.

Larrañaga and his wife, Liz, have two sons and four grandchildren. Their son, Jay, played for his father at Bowling Green, was the head coach of the NBDL's Erie Bayhawks and is now an assistant coach with the Boston Celtics. Jon was a member of his father's George Mason teams from 1999-2003, earning first team Academic All-America honors for NCAA Division I-AAA schools.

STUDENT-ATHLETE HONORS AT MIAMI

One All-American
One USBWA All-District IV selection
One Basketball Times All-District honoree
One ACC Player of the Year
One ACC Defensive Player of the Year
One ACC Skip Prosser Award winner (ACC scholar-athlete of the year)
One ACC Tournament MVP
Two ACC All-Rookie Team members
Four Preseason All-ACC honorees
Five NABC Honors Court designees
Six ACC-All-Defensive Team members
Seven ACC All-Tournament team honorees
Eight ACC Rookie of the Week selections
Eight ACC Player of the Week choices

PRIOR TO MIAMI

16 All-ACC honorees

Eight NBA players (five drafted)

Two All-Americans
Two MAC Freshman of the Year designees
Three Dean Ehlers Award winners (CAA
player who best meets criteria of academic
achievement, leadership and community service)
Four MAC All-Freshman Team selections
Eight CAA All-Rookie Team honorees
Nine CAA All-Defensive Team picks
12 All-MAC honorees
28 All-Colonial Athletic Association selections

V	Cahaal	Overall	Conf.	Finish	Post-
<u>Year</u> 1977-78	School American Int'l	W-L 14-13	W-L	Finish	Season
1977-76	American Int'l	13-13			
		15-13	10-6	3	
1986-87	Bowling Green				
1987-88	Bowling Green	12-16	7-9	t-5	
1988-89	Bowling Green	13-15	6-10	t-6	NUT O 4
1989-90	Bowling Green	18-11	9-7	t-3	NIT 0-1
1990-91	Bowling Green	17-13	9-7	t-4	NIT 0-1
1991-92	Bowling Green	14-15	8-8	5	
1992-93	Bowling Green	11-16	8-10	t-6	
1993-94	Bowling Green	18-10	12-6	t-2	
1994-95	Bowling Green	16-11	10-8	t-5	
1995-96	Bowling Green	14-13	9-9	t-6	NUT 0 4
1996-97	Bowling Green	22-10	13-5	t-1	NIT 0-1
1997-98	George Mason	9-18	6-10	6	
1998-99	George Mason	19-11	13-3	1	NCAA 0-1
1999-2000	George Mason	19-11	12-4	t-1	
2000-01	George Mason	18-12	11-5	3	NCAA 0-1
2001-02	George Mason	19-10	13-5	2	NIT 0-1
2002-03	George Mason	16-12	11-7	4	
2003-04	George Mason	23-10	12-6	3	NIT 2-1
2004-05	George Mason	16-13	10-8	6	
2005-06	George Mason	27-8	15-3	t-1	NCAA 4-1
2006-07	George Mason	18-15	9-9	5	
2007-08	George Mason	23-11	12-6	2	NCAA 0-1
2008-09	George Mason	22-11	13-5	2	NIT 0-1
2009-10	George Mason	17-15	12-6	4	CIT 0-1
2010-11	George Mason	27-7	16-2	1	NCAA 1-1
2011-12	Miami	20-13	9-7	t-4	NIT 1-1
2012-13	Miami	29-7	15-3	1	NCAA 2-1
2013-14	Miami	17-16	7-11	10	
2014-15	Miami	25-13	10-8	t-6	NIT 4-1
2015-16	Miami	27-8	13-5	t-2	NCAA 2-1
2016-17	Miami	21-12	10-8	t-7	NCAA 0-1
2017-18	Miami	22-10	11-7	t-3	NCAA 0-1
2018-19	Miami	14-18	5-13	t-11	
2019-20	Miami	15-16	7-13	t-10	n/a (COVID
2020-21	Miami	10-17	4-15		
2021-22	Miami	17-7	9-4		
	Overall	687-471	366-2	58	16-18

NBA PLAYERS/DRAFTEES COACHED

NDA FLATENS/DNAI	ILLO COACIILD
Name	School
Lance Blanks	Virginia
Frank Booker	Bowling Green
Bruce Brown Jr.	Miami
Rick Carlisle	Virginia
Antonio Daniels	Bowling Green
Dewan Hernandez	Miami
DeQuan Jones	Miami
Jeff Jones	Virginia
Andrew Kennedy	Virginia
Jeff Lamp	Virginia
Shane Larkin	Miami
Lewis Latimore	Virginia
Sheldon Mac	Miami
Trey McKinney Jones	Miami
Jason Miskiri	George Mason
Olden Polynice	Virginia
Lee Raker	Virginia
Davon Reed	Miami
Ralph Sampson	Virginia
Tom Sheehey	Virginia
Clinton Venable	Bowling Green
Lonnie Walker IV	Miami
Othell Wilson	Virginia





HARLOND BEVERLY

THIRD-YEAR SOPHOMORE | GUARD | 6-5 | 195

Detroit, Mich. | Montverde Academy (Fla.)

- 20-Point Games: One (zero in 2021-22)

- 10-Point Games: 13 (zero in 2021-22) - Five-Assist Games: Eight (zero in 2021-22)

- Double-Doubles: One (zero in 2021-22)

- Size, skill and versatility give Miami the flexibility to play him at multiple positions on both offense and defense

- Brings experience and a genuine, youthful enthusiam to the team; fun for everyone to be around and play basketball with

- Has the capability to develop into an elite defender and defensive rebounder at the guard spot

- Logged 20 points on 7-of-12 shooting in 40 minutes of action against NC State (2/5/20), becoming the first Miami freshman to tally 20 points in a game since 1/27/18 when Lonnie Walker IV had 23 versus Florida

2021-22	_	_
Opposition Canisius	P 0	<u>R</u>
UCF	0	2
at Florida Atlantic	U	2
	-	0
Florida A&M	0	1
vs. Dayton	2	1
vs. North Texas	-	-
vs. Alabama	-	-
at Penn State	-	-
Clemson	-	-
Lipscomb	-	-
vs. Fordham	-	-
Stetson	-	-
NC State	-	-
Wake Forest	-	-
Syracuse	-	-
at Duke	-	-
at Florida State	-	-
North Carolina	-	-
Florida State	-	-
at Virginia Tech	-	-
at Georgia Tech	-	-
Notre Dame	-	-
at Virginia	-	-
Georgia Tech	-	-
at Wake Forest	-	-
at Louisville	-	-
Virginia	-	-
at Pittsburgh	_	_
Virginia Tech	_	_
at Boston College		_
10		

2020-21	P	_	
Opposition North Florida	11	11	<u>A</u>
Stetson	5	8	6
Purdue	9	9	6
FGCU	9	5	4
Pittsburgh	9	4	3
Jacksonville	5	4	3
at Virginia Tech	14	9	6
Clemson	10	3	3
North Carolina	9	2	2
at NC State	6	4	3
at Boston College	10	5	2
Louisville	5	4	2
at Syracuse	3	3	3
Notre Dame	0	1	2
at Florida State	5	3	0
at Wake Forest	4	3	9
Duke	8	4	2
Virginia Tech	4	1	1
at Notre Dame	2	3	3
Georgia Tech	-	-	-
Florida State	-	-	-
at Clemson	-	-	-
at Virginia	-	-	-
Boston College	-	-	-
vs. Pittsburgh	-	-	-
vs. Clemson	-	-	-
vs. Georgia Tech	-	-	-

Opposition	Ρ	R	Α
Louisville	9	1	<u>A</u>
Florida Atlantic	14	3	4
at UCF	15	1	4
Quinnipiac	10	3	3
vs. Missouri State	6	1	1
vs. Florida	2		1
vs. UConn		3	3
at Illinois	2	0	0
Alabama A&M	12	4	3
vs. Temple	6	0	1
Coppin State	3	4	6
at Clemson	3	3	1
Duke			1
at Louisville	2	0	0
Pittsburgh	6	1	5
at NC State			0
Florida State			3
at Duke			3
at North Carolina			3 2 6 2 3 1 6
Virginia Tech			6
at Pittsburgh	11		2
NC State	20		3
at Florida State		2	1
Boston College			6
			3
at Virginia Tech			2 3 0
at Notre Dame			3
at Georgia Tech			0
Virginia			1
Syracuse			1
vs. Clemson	0	1	0
	Florida Atlantic at UCF at UCF Using India Atlantic Alabama A&M vs. Temple Coppin State at Clemson Duke at Louisville Pittsburgh at Louisville Pittsburgh at NC State Florida State at North Carolina Virginia Tech at Pittsburgh NC State at Pittsburgh NC State at North Carolina Virginia Tech at Pittsburgh NC State at Florida State Boston College Wake Forest at Virginia Tech at Notre Dame at Georgia Tech Virginia	Florida Atlantic	Florida Atlantic

В	E٧	ERLY	CAREER /	SEASON	HIGHS

Points Career: 20, vs. NC State, 2/5/20 Season: 2~, vs. Dayton, 11/25/21 20, vs. NC State, 2/5/20

Rebounds

Career: 11, vs. North Florida, 11/29/20 Season: 4, vs. Canisius, 11/9/21 9, at Virginia Tech, 12/29/20

Career: 9, at Wake Forest, 1/30/21 Season: 2*, vs. Florida A&M, 11/21/21 9, at Wake Forest, 1/30/21

Steals

Career: 4, vs. Purdue, 12/8/20 Season: 2, vs. UCF, 11/13/21 3*, vs. Virginia Tech, 1/28/20

Blocked Shots

Career: 2*, at Notre Dame, 2/14/21 Season: N/A ACC: 2*, at Notre Dame, 2/14/21

Career: 7, vs. NC State, 2/5/20 Season: 1~, vs. Dayton, 11/25/21 ACC: 7, vs. NC State, 2/5/20

Field Goal Attempts

Career: 14, vs. North Carolina, 1/5/21 Season: 3~, vs. Dayton, 11/25/21 14, vs. North Carolina, 1/5/21

3-Point Field Goals Made Career: 2*, vs. Clemson, 1/2/21

Season: N/A

ACC: 2*, vs. Clemson, 1/2/21 3-Point Field Goal Attempts Career: 7, at Pittsburgh, 2/2/20

Season: 1~*, vs. Dayton, 11/25/21 7, at Pittsburgh, 2/2/20 Free Throws Made

Career: 8, at Florida State, 2/8/20

Season: N/A 8, at Florida State, 2/8/20 ACC:

Free Throw Attempts

Career: 10, at Florida State, 2/8/20

Season: N/A

ACC: 10, at Florida State, 2/8/20

Minutes

Career: 40, vs. NC State, 2/5/20 Season: 12, vs. Canisius, 11/9/21 40, vs. NC State, 2/5/20

* Recorded more than once with most recent listed

~ Regular season game at neutral site

- Became the fifth Miami true freshman-then-11th total showing-with a 20-point game in the program's ACC era (2004-05 to present), joining Lonnie Walker IV (three), Bruce Brown, Jr., (three), Durand Scott (three) and Dwayne Collins (one)

- Grabbed eight-plus rebounds in four of the first seven games of 2020-21, including each of the first three,

after posting a high of seven in 2019-20

- Connected on multiple 3-pointers in consecutive ACC games, at No. 24/RV Virginia Tech (12/29/20) and against Clemson (1/2/21), after making one or zero in each of the first 21 league games of his career

- Totaled a career-high nine assists at Wake Forest (1/30/21), good for the top mark by a Hurricane since Chris Lykes logged the same amount on 3/8/19 at Virginia Tech

- After appearing in the first 50 games of his career, announced on 2/20/21 as out indefinitely due to a lingering back injury and then, on 2/27/21, ruled out for the remainder of the season, missing the final eight games

- In 2020-21, became the 13th ACC player-14th occurrence-over the last 15 years to average 4.5 points, 3.3 assists and 1.5 steals per game, including the fourth freshman or sophomore, alongside Florida State's Trent Forrest (2017-18), NC State's Dennis Smith Jr. (2016-17) and NC State's Lorenzo Brown (2011-12)

- Ruled out for the remainder of the 2021-22 season on 12/27/21 due to back surgery for a lingering injury that prematurely ended his 2020-21 campaign and limited him to just four games this season

As a Sophomore (2020-21): Season did not count towards eligibility due to COVID-19 pandemic ... Played in 19 games, starting 15, before missing the final eight contests due to a lingering back injury ... Averaged 6.7 points, 4.5 rebounds, 3.3 assists and 1.5 steals per game ... Paced the Hurricanes in both assists and steals average, as well as ranked fifth in rebounding ... One of four Power Five players in the nation to average 4.5 rebounds, 3.3 assists and 1.5 steals per game, alongside Oklahoma State's Cade Cunningham, Alabama's Herb Jones and Kansas' Marcus Garrett ... Posted the most single-game assists (nine) by a Hurricane since Chris Lykes on 3/8/19 ... If eligible, would have placed sixth in the ACC in steals per game and No. 12 in assists per game ... Finished No. 15 in ACC-only play with 2.93 assists per game ... Tallied double-digit points four times, five-plus rebounds on six occasions, five-plus assists in four outings and multiple steals 10 times, as well as notched one doubledouble ... Led Miami in assists in a team-best 10 outings, in steals on a co-team-high seven occasions and in both rebounding and blocks thrice ... Recorded Miami's top single-game assist mark (nine) ... Compiled his first double-double with an 11-point, career-high 11-rebound outing in the season opener against North Florida (11/29), adding three steals ... Grabbed eight boards versus Stetson (12/4) ... Entered the starting lineup for the win over Purdue (12/8), notching nine points, nine rebounds, six assists, four steals and two blocks ... Totaled nine points, five rebounds, four assists and two steals against FGCU (12/12) ... Finished with a season-high 14 points, nine rebounds, six assists and two steals, connecting

HARLOND BEVERLY



on two 3-pointers, at No. 24/RV Virginia Tech (12/29) ... Scored 10 points and shot 2-of-3 from deep against Clemson (1/2) ... Posted nine points versus North Carolina (1/5) ... Amassed 10 points and five boards at Boston College (1/12) ... Dished out a career-best nine assists at Wake Forest (1/30) ... Scored eight points in the win over Duke (2/1).

As a Freshman (2019-20): One of three Hurricanes to play in all 31 games, earning five starts ... Averaged 7.2 points, 2.3 rebounds and 2.3 assists, second on the team, across 19.9 minutes per game ... Seventh of eight Miami freshmen (six true) with a 20-point game in the ACC era, including the first since Lonnie Walker IV on 1/27/18 ... Tied for the fifth-most minutes (40) in a contest by a Miami freshman in the ACC era ... First Miami freshman with a five-assist game since Chris Lykes on 1/31/18 ... Amassed three of the team's six, six-assist games and tied for the second-most made free throws (eight) in a contest by a Hurricane ... Logged double-digit points nine times, five-plus rebounds in three appearances and multiple steals on five occasions, while playing 30-plus minutes in four affairs ... Led Miami with four five-assist performances and with 71 total assists ... Paced the Hurricanes twice each in scoring and rebounding ... Scored nine points against fifth-ranked Louisville (11/5) in his college debut ... Notched 14 points and four assists versus Florida Atlantic (11/8), finishing 6-of-9 from the floor and 2-of-3 beyond the arc ... Posted 15 points on 6-of-11 shooting, adding four assists, in his first road game, a win at UCF (11/12) ... Notched 10 points and went 2-of-4 from deep against Quinnipiac (11/16) ... Scored 12 points and went 6-of-8 at the line versus Alabama A&M (12/14) ... Dished out a season-best six assists versus Coppin State (12/21) ... Limited to three minutes at No. 13/11 Louisville (1/7) due to upper back spasms ... Posted five assists and a season-high two blocks against Pittsburgh (1/12) ... Scored nine points in 35 minutes in his first start, a road affair at North Carolina (1/25) ... Tallied 13 points, including six in the final 42 seconds, plus tied season highs in both assists (six) and steals (three), against Virginia Tech (1/28) in his first home start ... Logged 11 points and five boards in 35 minutes at Pittsburgh (2/2) ... Scored a season-high 20 points against NC State (2/5), finishing 7-of-12 from the floor and 5-of-6 at the line while playing all 40 minutes, also setting season bests in made field goals and minutes ... Scored 14 points at eighth-ranked Florida State (2/8), setting season highs in free throws made (eight) and attempted (10) ... Stuffed the stat sheet with nine points, a season-high seven rebounds, a season-high-tying six assists and two steals against Boston College (2/12), while making all of his shots from the field and the line ... Compiled 12 points on 6-of-12 shooting and a co-season-high six steals at Notre Dame (2/23).

High School: Graduated from Montverde Academy (Fla.) ... Consensus four-star recruit ... Tabbed as the No. 42 prospect nationally by Rivals, including ninth among shooting guards ... Ranked No. 69 in the country by 247Sports and No. 55 by ESPN ... Averaged 14.0 points per game in his lone year at Montverde, aiding the team to a 22-3 record and a No. 4 spot in the USA TODAY Super 25 Expert Rankings ... Scored a teamhigh 23 points in the GEICO Nationals semifinals against national champion IMG Academy ... Led Southfield Christian (Mich.) to the Class D state championship during his junior season, tallying 23 points, seven rebounds, four assists, eight blocks and six steals in the title game ... Earned Associated Press Class D Player of the Year honors after averaging 16 points, six rebounds, six assists and three steals per game ... Helped his team to the Class D semifinals as a sophomore ... Attended University of Detroit Jesuit as a freshman and scored 51 points in a junior varsity game ... Former Montverde basketball players include Precious Achiuwa, RJ Barrett, Joel Embiid, Luc Richard Mbah a Moute, D'Angelo Russell and Ben Simmons ... Roommate of Achiuwa, now with the Toronto Raptors, during their year together at Montverde.

Personal: Full name is Harlond Terrill Beverly ... Goes by "H" ... Born May 31, 2001 ... Parents are Clayton and Rebecca Holmes ... Father works for an energy company and mother works in a senior citizen community ... Has a younger sister, Madison ... First cousin once removed is Jon Berti of the Miami Marlins ... Majoring in sport administration with a minor in sociology ... Favorite athlete is CJ McCollum ... Best sports memory is playing in the 2019 GEICO Nationals ... Committed to Miami over Georgia, Indiana, Kansas and Michigan State.

CAREER	STAT	ISTIC	cs		Total			3-Po	int		Free	Throws	3		Rebo	unds							Sco	ring	
Year	GP	GS	Min	Avg	FG	FGA	Pct	FG	FGA	Pct	FT	FTA	Pct	Off	Def	Tot	Avg	PF	FΟ	Ast	TO	Blk	StI	Pts	Avg
2019-20	31	5	617	19.9	85	210	.405	14	64	.219	40	54	.741	11	60	71	2.3	48	0	71	69	6	21	224	7.2
2020-21	19	15	545	28.7	51	154	.331	7	47	.149	19	47	.404	6	80	86	4.5	32	0	62	52	6	29	128	6.7
2021-22	4	0	37	9.3	1	7	.143	0	2	.000	0	0	.000	1	6	7	1.8	5	0	5	2	0	2	2	0.5
TOTAL	54	20	1199	22.2	137	371	.369	21	113	.186	59	101	.584	18	146	164	3.0	85	0	138	123	12	52	354	6.6



DENG GAK

#22

FIFTH-YEAR REDSHIRT JUNIOR | FORWARD | 6-11 | 220

Sydney, Australia | Blair Academy (N.J.)

- Height and length are exaftly what the Hurricanes need to protect the rim when the defense breaks down
- Offensive game is steadily improving and has expanded his shooting range
- Played in just 15 games over his first three years at Miami after redshirting in 2017-18 and then suffering early season-ending injuries in each of the next two campaigns
- Missed the final 24 games of 2018-19 due to a left knee injury
- Missed the last 24 contests of 2019-20 due to a right knee injury sustained in practice
- Grabbed five rebounds, the third-most of his career, against Purdue (12/8/20) and earned credit from Jim Larrañaga as a key cog in Miami's rally to victory after trailing by 20 points
- At Wake Forest (1/30/21), set or tied a career high in minutes for the third straight game, notching a new top mark of 29, while also making his first collegiate 3-pointer
- Made his fourth collegiate start, including his first of 2021-22, against NC State (12/29/21) and played a then-season-high 16 minutes in the win
- Earned a second straight start in the victory over Wake Forest (1/1/22) and set new season highs in points (five), minutes (21) and made field goals (two), while matching his top mark in rebounds (four), as well as logging a block and a steal

As a Redshirt Junior (2020-21): Season did not count towards eligibility due to COVID-19 pandemic ... Played in 25 of 27 contests, earning two starts ... Averaged 2.2 points and 3.1 rebounds per game ... Logged 14 blocked shots, third-most on the team, and 19 offensive rebounds, good for fifth-most among Hurricanes ... Grabbed five-plus rebounds eight times, including in five of the final eight games ... Paced the team in blocks five times and in steals once ... Pulled down five rebounds to help Miami rally from a 20-point deficit and beat Purdue (12/8) ... Scored a career-high eight points on 4-of-4 shooting, a career best in makes, in his first ACC road game, at No. 24/RV Virginia Tech (12/29) ... Totaled five boards versus North Carolina (1/5) ... Did not play at Boston College (1/12) because of his left knee ... Amassed six points, a co-team-high five rebounds and a career-high three steals in 20 minutes against Notre Dame (1/24) ... Blocked two shots in 25 minutes of action at No. 16 Florida State (1/27) ... Earned the start at Wake Forest (1/30) and played a career-high 29 minutes, scoring seven points on 3-of-4 shooting, including connecting on his first collegiate 3-pointer ... In the victory over Duke (2/1), tallied six points on 3-of-4 shooting, as well as a career-best two assists ... Notched six boards in 27 minutes against Georgia Tech (2/20) ... Pulled down five rebounds versus No. 11/9 Florida State (2/24) ... Started the regular season finale against Boston College (3/5) and grabbed five boards ... Compiled five rebounds in the first round of the ACC Tournament versus Pittsburgh (3/9) ... Grabbed five rebounds against Georgia Tech (3/11) in the ACC Tournament quarterfinals.

As a Redshirt Sophomore (2019-20): Played in the first seven affairs of the season before suffering a season-ending right knee injury in practice ... Averaged 1.7 points and 2.0 rebounds in 12.0 minutes per game ... Returned to action in the season opener against fifth-ranked Louisville (11/5), recording two rebounds, two blocks and two steals ... Scored four points in the victory at UCF (11/12) ... Notched four points, a season-high four rebounds and two blocks against Quinnipiac (11/16) ... Scored four points in a matchup with his brother, Gorjok, of Florida (11/22) at the Charleston Classic ... Played a career-high 20 minutes against UConn (11/24) at the Charleston Classic in his final outing of the season.

As a Redshirt Freshman (2018-19): Played in eight games, including making one start ... Suffered season-ending left knee injury on Dec. 1 against Yale ... Played at least 11 minutes off the bench in each of his eight games ... Recorded six rebounds and three blocks in 14 minutes of action in his Miami debut against Lehigh (11/9) ... Scored first college points in win over Stephen F. Austin (11/13) ... Made first college start against Yale (12/1), scored five points in season-high 19 minutes.

2021-22		_		2020-21	
Opposition Canisius	P	R	<u>A</u>	Opposition P R North Florida	? A
UCF	2	0	0	Stetson 2 4	0
at Florida Atlantic	0	0	0	Purdue 3 5	
Florida A&M	2	1	0	FGCU 3 4	
vs. Dayton	2	0	0	Pittsburgh 0 3	
vs. North Texas	0	1	0	Jacksonville 0 2	
vs. North Texas	2	1	0	at Virginia Tech 8 3	
at Penn State	2	- 1	U	Clemson 0 0	
Clemson	2	0	0	North Carolina 0 5	
Lipscomb	0	0	0	at NC State 0 1	
vs. Fordham	2	4	0	at Boston College	U
Stetson	0	0	1	Louisville 2 0	0
NC State	2	1	1		
Wake Forest	5	4	0	at Syracuse 0 3 Notre Dame 6 5	
Syracuse	0	0	0	at Florida State 2 3	
at Duke	0	0	0	at Florida State 2 3 at Wake Forest 7 3	
at Florida State	0	0	0	Duke 6 4	
North Carolina	0	1	1		
Florida State	0	1	0	Virginia Tech 2 1 at Notre Dame 0 0	
	U		-		
at Virginia Tech	-	-	-	Georgia Tech 2 6 Florida State 0 5	
at Georgia Tech Notre Dame	0	0	0	at Clemson 0 2	
	2	1	0		
at Virginia	0	0	0		
Georgia Tech at Wake Forest	U	U	-		
at wake Forest	-	-	-	vs. Pittsburgh 2 5 vs. Clemson 4 4	
	-	-	-		
Virginia	-	-	-	vs. Georgia Tech 3 5	0
at Pittsburgh	-	-	-		
Virginia Tech	-	-	-		
at Boston College	-	-	-		
at Syracuse	-	-	-		

Opposition 2019-20	Р	R	Α	Oppositio
Louisville	0	2	0	Lehigh
Florida Atlantic	0	0	0	Stephen F.
at UCF	4	2	0	Bethune-C
Quinnipiac	4	4	0	vs. La Salle
vs. Missouri State	0	0	0	vs. Fresno
vs. Florida	4	3	0	vs. Seton F
vs. UConn	0	3	1	Rutgers
at Illinois	-	-	-	vs. Yale
Alabama A&M	-	-	-	at Penn
vs. Temple	-	-	-	Houston Ba
Coppin State	-	-	-	Florida Atla
at Clemson	-	-	-	Campbell
Duke	-	-	-	NC State
at Louisville	-	-	-	at Louisville
Pittsburgh	-	-	-	at Florida S
at NC State	-	-	-	Wake Fore
Florida State	-	-	-	North Caro
at Duke	-	-	-	at Syracus
at North Carolina	-	-	-	Florida Sta
Virginia Tech	-	-	-	Virginia Ter
at Pittsburgh	-	-	-	at Virginia
NC State	-	-	-	Notre Dam
at Florida State	-	-	-	at North Ca
Boston College	-	-	-	Clemson
Wake Forest	-	-	-	at Boston (
at Virginia Tech	-	-	-	Georgia Te
at Notre Dame	-	-	-	at Wake Fo
at Georgia Tech	-	-	-	at Duke
Virginia	-	-	-	Pittsburgh
Syracuse	-	-	-	at Virginia
vs. Clemson	-	-	-	vs. Wake F
				vs. Virginia

GAK CAREER / SEASON HIGHS
Points
Career: 8, at Virginia Tech, 12/29/20
Season: 5, vs. Wake Forest, 1/1/22
ACC: 8, at Virginia Tech, 12/29/20
Rebounds
Career: 7~, vs. La Salle, 11/25/18
Season: 4*, vs. Wake Forest, 1/1/22
ACC: 6, vs. Georgia Tech, 2/20/21
Assists
Career: 2, vs. Duke, 2/1/21
Season: 1, vs. North Carolina, 1/18/22
ACC: 2, vs. Duke, 2/1/21
Steals
Career: 3, vs. Notre Dame, 1/24/21
Season: 1*, vs. Wake Forest, 1/1/22
ACC: 3, vs. Notre Dame, 1/24/21
Blocked Shots
Career: 3, vs. Lehigh, 11/9/18
Season: 1*, vs. Wake Forest, 1/1/22
ACC: 2*, at Florida State, 1/27/21
Field Goals Made
Career: 4, at Virginia Tech, 12/29/20
Season: 2, vs. Wake Forest, 1/1/22
ACC: 4, at Virginia Tech, 12/29/20
Field Goal Attempts
Career: 6*, vs. Notre Dame, 1/24/21
Season: 3, vs. Wake Forest, 1/1/22
ACC: 6, vs. Notre Dame, 1/24/21
3-Point Field Goals Made
Career: 1, at Wake Forest, 1/30/21
Season: N/A
ACC: 1, at Wake Forest, 1/30/21
3-Point Field Goal Attempts
Career: 1*,at Wake Forest, 1/30/21
Season: N/A
ACC: 1, at Wake Forest, 1/30/21
Free Throws Made
Career: 3~, vs. Yale, 12/1/18
Season: 2~*, vs. Fordham, 12/12/21
ACC: 2, vs. Clemson, 12/4/21
Free Throw Attempts
Career: 4~, vs. Yale, 12/1/18
Season: 2~*, vs. Fordham, 12/12/21
ACC: 2, vs. Clemson, 12/4/21
Minutes
Career: 29, at Wake Forest, 1/30/21
Season: 21, vs. Wake Forest, 1/1/22
ACC: 29, at Wake Forest, 1/30/21

* Recorded more than once with most recent listed

~ Regular season game at neutral site

As a Freshman (2017-18): Redshirted and did not compete.

High School: Member of the 2017 Jordan Brand Classic Regional Team ... Ranked No. 91 nationally by ESPN, including No. 16 among power forwards and first in New Jersey ... Joined former Miami teammate Dejan Vasiljevic on the Australian U19 team, averaging 4.0 points, 4.1 rebounds and 0.7 blocks for the Emus at the 2015 FIBA World Championship ... Played high school basketball at Australia's Centre of Excellence before attending Blair Academy in New Jersey ... Other Blair grads include NBA players Luol Deng, Charlie Villanueva and Royal Ivey ... Played on the AAU circuit for the PSA Cardinals ... Pangos All-American Camp Top 30 Cream of the Crop Game ... Committed to Miami over Connecticut, Florida and Kansas.

Personal: Born May 12, 1998, in Cairo ... Moved to Australia at three months old ... Of Dinka descent ... Older brother, Gorjok, plays for ERA Nymburk in the Czech Republic after spending one year at California Baptist and four at Florida ... Younger brother, Akoldah, plays for the Illawarra Hawks of the NBL ... Moved to New Jersey in the fall of 2015 to begin his career at Blair Academy ... Earned a bachelor's degree from Miami in May 2021 after majoring in sociology with a minor in sport administration ... Currently pursuing a second bachelor's degree in liberal arts.

CAREER	CAREER STATISTICS Total						3-Po	int		Free	Throws	S		Rebounds							Scoring				
Year	GP	GS	Min	Avg	FG	FGA	Pct	FG	FGA	Pct	FT	FTA	Pct	Off	Def	Tot	Avg	PF	FO	Ast	TO	Blk	StI	Pts	Avg
2017-18	DNI)																							
2018-19	8	1	117	14.6	8	24	.333	0	1	.000	4	10	.400	16	17	33	4.1	15	0	5	3	9	1	20	2.5
2019-20	7	0	84	12.0	5	8	.625	0	0	.000	2	6	.333	4	10	14	2.0	7	0	1	2	4	4	12	1.7
2020-21	25	2	347	13.9	25	54	.463	1	4	.250	3	7	.429	19	59	78	3.1	25	0	5	12	14	8	54	2.2
2021-22	20	3	103	5.2	7	12	.583	0	0	.000	7	8	.875	6	9	15	8.0	11	0	3	1	2	2	21	1.1
TOTAL	60	6	651	10.9	45	98	.459	1	5	.200	16	31	.516	45	95	140	2.3	58	0	14	18	29	15	107	1.8





FILIPPOS GKOGKOS

THIRD-YEAR SOPHOMORE | GUARD | 6-3 | 195

Athens, Greece | International School of Bucharest (Romania)

- A brilliant student who brings an energetic personality to the team
- Solid shooter and ball-handler
- Six of the 11 minutes he played over his first two seasons as a Hurricane came against North Carolina (1/25/20) at the Dean E. Smith Center

As a Sophomore (2020-21): Season did not count towards eligibility due to COVID-19 pandemic ... Played in four games, all against conference foes ... Finished the year with one rebound in seven minutes of action ... Took classes remotely from Romania during the fall and returned to Miami in January, rejoining the team in advance of its win over No. 16/18

0004.00		
2021-22 Opposition	Р	R
Canisius	<u>-</u>	-
UCF	_	_
at Florida Atlantic	_	_
Florida A&M	_	_
vs. Dayton	_	-
vs. North Texas	_	-
vs. Alabama	0	0
at Penn State	-	-
Clemson	-	-
Lipscomb	0	0
vs. Fordham	-	-
Stetson	-	-
NC State	-	-
Wake Forest	-	-
Syracuse	-	-
at Duke	-	-
at Florida State	-	-
North Carolina	0	1
Florida State	-	-
at Virginia Tech	-	-
at Georgia Tech	-	-
Notre Dame	-	-
at Virginia	-	-
Georgia Tech	-	-
at Wake Forest	-	-
at Louisville	-	-
Virginia	-	-
at Pittsburgh	-	-
Virginia Tech	-	-
at Boston College	-	-

2020-21			
Opposition	Р	R	Α
North Florida	-	-	-
Stetson	-	-	-
Purdue	-	-	-
FGCU	-	-	-
Pittsburgh	-	-	-
Jacksonville	-	-	-
at Virginia Tech	-	-	-
Clemson	-	-	-
North Carolina	-	-	-
at NC State	-	-	-
at Boston College	-	-	-
Louisville	-	-	-
at Syracuse	-	-	-
Notre Dame	-	-	-
at Florida State	0	0	0
at Wake Forest	-	-	-
Duke	-	-	-
Virginia Tech	-	-	-
at Notre Dame	-	-	-
Georgia Tech	0	0	0
Florida State	0	1	0
at Clemson	-	-	-
at Virginia	0	0	0
Boston College	-	-	-
vs. Pittsburgh	-	-	-
vs. Clemson	-	-	-
vs. Georgia Tech	-	-	-

2019-20	_	_	
Opposition	Р	R	<u>A</u>
Louisville	-	-	-
Florida Atlantic	-	-	-
at UCF	-	-	-
Quinnipiac	0	0	0
vs. Missouri State	-	-	-
vs. Florida	-	-	-
vs. UConn	-	-	-
at Illinois	-	-	-
Alabama A&M	-	-	-
vs. Temple	-	-	-
Coppin State	0	2	0
at Clemson	-	-	-
Duke	-	-	-
at Louisville	-	-	-
Pittsburgh	-	-	-
at NC State	0	0	0
Florida State	-	-	-
at Duke	0	0	0
at North Carolina	0	0	0
Virginia Tech	-	-	-
at Pittsburgh	-	-	-
NC State	-	-	-
at Florida State	0	1	0
Boston College	0	0	0
Wake Forest	-	-	-
at Virginia Tech	-	-	-
at Notre Dame	-	-	-
at Georgia Tech	-	-	-
Virginia	-	-	-
Syracuse	-	-	-
vs. Clemson	-	-	-

Points Career: N/A Season: N/A ACC: N/A Rebounds Career: 2, vs. Coppin State, 12/21/19 Season: 1, vs. North Carolina, 1/18/22 1*, vs. North Carolina, 1/18/22 Assists Career: N/A Season: N/A ACC: Steals Career: 1, at North Carolina, 1/25/20 Season: N/A 1, at North Carolina, 1/25/20 Blocked Shots Career: N/A Season: N/A N/A Field Goals Made Career: N/A Season: N/A N/A ACC: Field Goal Attempts

GKOGKOS CAREER / SEASON HIGHS

Career: 2, at North Carolina, 1/25/20 Season: 1~, vs. Alabama, 11/28//21 2, at North Carolina, 1/25/20 3-Point Field Goals Made

Career: N/A Season: N/A N/A

3-Point Field Goal Attempts Career: 1~, vs. Alabama, 11/28//21 Season: 1~, vs. Alabama, 11/28//21 ACC: N/A

Free Throws Made Career: N/A Season: N/A ACC: Free Throw Attempts

Career: N/A Season: N/A ACC: N/A Minutes

Career: 6, at North Carolina, 1/25/20 Season: 2~, vs. Alabama, 11/28//21 6, at North Carolina, 1/25/20

* Recorded more than once with most recent listed ~ Regular season game at neutral site

Louisville (1/6/21) ... Made his season

debut at No. 16 Florida State (1/27) ... Also earned playing time versus Georgia Tech (2/20) and No. 11/9 Florida State (2/24), as well as on the road against the reigning national champion, No. 21/20 Virginia (3/1).

As a Freshman (2019-20): Joined the team as a walk-on ... Appeared in seven games, including five in ACC play ... Totaled three rebounds and one steal in 14 minutes of action ... Made his Miami debut against Quinnipiac (11/16) ... Grabbed two rebounds versus Coppin State (12/21) ... Played a seasonhigh six minutes at North Carolina (1/25) and recorded his first steal ... Pulled down a rebound at eighthranked Florida State (2/8).

High School: Graduated from the International School of Bucharest in Romania ... Played for Ka Sam Basketball Club ... Aided his team to a third-place finish in the Romanian Basketball Federation tournament in 2019 ... Ranked as a top-five player in the league after averaging 23 points, 12 rebounds and four assists per game ... Helped his team finish second in 2018 after tallying 20 points, 11 boards and five assists per contest ... Finished in fourth place in Romania in 2017 and took second in 2016 ... Competed in national and international fencing tournaments, including winning the Romanian U16 title in 2017 and U17 crown in 2018, as well as the Greek U20 championship in 2018 ... High school prefect and high honors receipt for his academic success.

Personal: Full name is Filippos Gkogkos ... Name is pronounced Fill-EEP-Ose GO-Gose ... Goes by Filip ... Born June 16, 2001 ... Parents are Anargyros Gkogkos and Theano Milla ... Father is a business executive and mother owns a company ... Has an older brother, Alexandros ... Double-majoring in business analytics and finance, with a minor in political economy business ... Favorite athlete is LeBron James because of his athletic ability, accomplishments, community involvement and personality ... Best sports memory is winning the Romanian national title in 2015, the year before starting high school ... Chose Miami because of its great business school, receiving an academic scholarship and the opportunities the University provides ... Also considered attending Drexel, Hofstra, North Carolina and San Diego.

CAREER	CAREER STATISTICS Total							3-Po	int		Free	Throws	s		Rebo	unds						Scoring			
Year	GP	GS	Min	Avg	FG	FGA	Pct	FG	FGA	Pct	FT	FTA	Pct	Off	Def	Tot	Avg	PF	FO	Ast	TO	Blk	StI	Pts	Avg
2019-20	7	0	14	2.0	0	3	.000	0	0	.000	0	0	.000	1	2	3	0.4	1	0	0	0	0	1	0	0.0
2020-21	4	0	6	1.5	0	1	.000	0	0	.000	0	0	.000	1	0	1	0.3	0	0	0	0	0	0	0	0.0
2021-22	3	0	4	1.3	0	1	.000	0	1	.000	0	0	.000	0	1	1	0.3	0	0	0	0	0	0	0	0.0
TOTAL	14	0	24	1.7	0	5	.000	0	1	.000	0	0	.000	2	3	5	0.4	1	0	0	0	0	1	0	0.0





BENSLEY JOSEPH

FIRST-YEAR FRESHMAN | GUARD | 6-1 | 195

Arlington, Mass. | Putnam Science Academy (Conn.)

- True point guard with strong knowledge of how to guarterback his team on the offensive end
- Relentless defender who is physically prepared to come in as a freshman because of his strength and athletic ability
- After not playing in Miami's season opener, earned 17 minutes of action against UCF (11/13/21) and hit a big 3-pointer with 25 seconds left for his first collegiate points on his first field-goal attempt
- Scored eight points on 3-of-4 shooting, including a 2-of-3 clip from deep, versus Dayton (11/25/21) in the ESPN Events Invitational
- Tallied seven points in the win over NC State (12/29/21), shooting 2-of-3 from the field, 1-of-2 on 3-pointers and 2-of-2 at the line
- Made a 3-pointer in the victory against Wake Forest (1/1/22), his third straight game doing so, and improved 7-of-9 from deep on the season
- Hit two 3-pointers against Syracuse (1/5/22), including the go-ahead shot, during Miami's 24-4 run that turned an 18-point deficit into a twopoint lead
- Posted five points, a career-high five rebounds and a career-high-tying two assists in a career-best 22 minutes in the victory at Georgia Tech (1/29/22)
- Scored four points and set career highs in rebounds (six), assists (four) and minutes (28) in the win over Georgia Tech (2/9/22)

High School: Graduated from Putnam Science Academy (Conn.) ... Consensus top-150 recruit, unanimously considered the best prospect in Connecticut ... Considered a four-star recruit by ESPN, 247Sports and the 247Sports Composite ... Ranked No. 80 overall and No. 14 among point guards by ESPN ... Placed No. 126 in the 247 rankings, including No. 19 at his position ... Tabbed as the No. 103 recruit, including No. 16 among point guards, by the 247Sports Composite ... Also finished No. 148 in the Rivals rankings, good for No. 27 at his position ... Missed his entire senior season with a left ankle injury sustained in a scrimmage ... Attended Cushing Academy (Mass.) as a junior and served as the team captain ... Averaged 15.4 points, 7.2 rebounds and 6.8 assists per game, en route to Class AA All-NEPSAC honors ... Went to his hometown Arlington High School (Mass.) for two years ... Played on the soccer

Opposition Canisius UCF at Florida Atlantic Florida A&M vs. Dayton vs. North Texas vs. Alabama at Penn State vs. Fordham Stetson NC State Wake Forest Syracuse at Duke at Florida State North Carolina Florida State at Virginia Tech at Georgia Tech Notre Dame at Virginia Georgia Tech at Wake Forest at Louisville Virginia at Pittsburgh Virginia Tech at Boston College at Syracuse

JOSEPH CAREER / SEASON HIGHS **Points**

Career: 8~, vs. Dayton, 11/25/21 Season: 8~, vs. Dayton, 11/25/21 ACC: 7, vs. NC State, 12/29/21

Rebounds

Career: 6, vs. Georgia Tech, 2/9/22 Season: 6, vs. Georgia Tech, 2/9/22 6, vs. Georgia Tech, 2/9/22

Career: 4, vs. Georgia Tech, 2/9/22 Season: 4, vs. Georgia Tech, 2/9/22 4, vs. Georgia Tech, 2/9/22

Steals

Career: 2, at Virginia, 2/5/22 Season: 2, at Virginia, 2/5/22 ACC: 2, at Virginia, 2/5/22

Blocked Shots

Career: 1, at Virginia, 2/5/22 Season: 1, at Virginia, 2/5/22 1, at Virginia, 2/5/22

Field Goals Made

Career: 3~, vs. Dayton, 11/25/21 Season: 3~, vs. Dayton, 11/25/21 ACC: 2*, vs. Notre Dame, 2/2/22

Field Goal Attempts

Career: 6, vs. Syracuse, 1/5/22 Season: 6, vs. Syracuse, 1/5/22 ACC: 6, vs. Syracuse, 1/5/22 3-Point Field Goals Made

Career: 2*, vs. Syracuse, 1/5/22 Season: 2*, vs. Syracuse, 1/5/22 ACC: 2, vs. Syracuse, 1/5/22

3-Point Field Goal Attempts Career: 6, vs. Syracuse, 1/5/22

Season: 6, vs. Syracuse, 1/5/22 ACC: 6, vs. Syracuse, 1/5/22

Free Throws Made

Career: 4, at Florida Atlantic, 11/16/21 Season: 4, at Florida Atlantic, 11/16/21 2*, at Georgia Tech, 1/29/22

Free Throw Attempts

Career: 4, at Florida Atlantic, 11/16/21 Season: 4, at Florida Atlantic, 11/16/21 3, at Georgia Tech, 1/29/22

Career: 28, vs. Georgia Tech, 2/9/22 Season: 28, vs. Georgia Tech, 2/9/22 28, vs. Georgia Tech, 2/9/22

* Recorded more than once with most recent listed

team as a sophomore ... The Detroit Pistons' Hamidou Diallo also graduated from Putnam, while the Milwaukee Bucks' Pat Connaughton also hails from Arlington, Mass.

Personal: Full name is Bensley Ralph Joseph ... Goes by Benz ... Born Feb. 18, 2002, in Miami ... Lived in Miami for the first eight months of his life, before moving to Massachusetts ... Mother is Rachel Lamonge ... Does not have any siblings ... Majoring in entrepreneurship ... Favorite athlete is Damian Lillard because he is a realist on and off the court, as well as a reliable late-game player ... Best sports memory is hitting a buzzer-beating jump-shot against Canterbury School as a junior and getting mobbed by his teammates ... Committed to Miami over Boston College, Georgetown, Marquette and Providence ... Chose Miami because he felt the staff valued his game and showed the most interest.

CAREER	STAT	ISTIC	cs		Tota			3-Po	int			Rebo	unds					Scoring							
Year	GP	GS	Min	Avg	FG	FGA	Pct	FG	FGA	Pct	FT	FTA	Pct	Off	Def	Tot	Avg	PF	FO	Ast	TO	Blk	StI	Pts	Avg
2021-22	23	0	314	13.7	19	47	.404	13	25	.520	13	16	.813	7	31	38	1.7	28	0	23	16	1	10	64	2.8
TOTAL	23	0	314	13.7	19	47	.404	13	25	.520	13	16	.813	7	31	38	1.7	28	0	23	16	1	10	64	2.8





KAMERON McGusty

2021-22

Opposition Canisius UCF

at Florida Atlantic

Florida A&M vs. Dayton vs. North Texas

vs. Alabama

at Penn State

Lipscomb

Stetson NC State

vs. Fordham

Wake Forest

Syracuse at Duke at Florida State

North Carolina

Florida State at Virginia Tech at Georgia Tech

Notre Dame at Virginia Georgia Tech at Wake Forest

Virginia at Pittsburgh

at Syracuse

Virginia Tech at Boston College

23

SIXTH-YEAR REDSHIRT SENIOR | GUARD | 6-5 | 190

Katy, Texas | Oklahoma | Sunrise Christian Academy (Kan.)

- 20-Point Games: 22 (16 at Miami; nine in 2021-22)
- 10-Point Games: 85 (57 at Miami; 22 in 2021-22)
- 10-Rebound Games: Seven (all at Miami; five in 2021-22)
- Five-Assist Games: Six (all at Miami; three in 2021-22)
- Double-Doubles: Seven (all at Miami; five in 2021-22)
- Experienced, multi-dimensional offensive player who is counted upon as a leader on and off the court
- After getting in the best shape of his life, as well as improving his athletic ability, 3-point range and overall game in advance of the 2020-21 season, continued to further that development heading into 2021-22
- Dropped body fat by eight percent (12 to four) between August 2019 and October 2021, while upping his vertical jump by seven inches
- Recorded the first double-digit rebounding output (10) and first double-double of his career in his first road game at Miami, a victory at UCF (11/12/19)
- Earned Co-ACC Player of the Week distinction on 12/23/19 after averaging 20.0 points on 58.3 percent shooting to go along with 7.5 boards in Miami's wins over Temple (12/17/19) and Coppin State (12/23/19)
- Averaged 15.6 points in wins and 8.8 points in losses during the 2019-20 season, plus missed three additional defeats due to back spasms
- Scored 15 points of his 18 points in the second half in the win over Purdue (12/8/20) to help Miami rally back from down

by 20, including giving the team the lead on a pair of free throws with 1:36 left, notching a three-point play with 42.3 ticks to go and icing the game with two more free throws with three

- After missing seven of the prior eight games due to a right hamstring injury, returned to action at Syracuse (1/19/21) and scored nine points to surpass 1,000 total in his career, reaching quadruple digits in his 97th collegiate outing
- Of his career-high seven assists at Clemson (2/27/21), five came in the first 11 minutes alone, already good for a career best
- Logged 14 points and four assists in the ACC Tournament wins over both Pittsburgh (3/9/21) and Clemson (3/10/21), giving him six outings in a span of seven games with at least four assists after previously reaching that mark only three times as a collegian
- Tallied game highs in points (25) and rebounds (season-high-tying seven) in the ACC Tournament quarterfinals against Georgia Tech (3/11/21), finishing 10-of-16 from the floor to set a career best in makes, as well as tying for the third-most points and second-most made field goals by a Hurricane in ACC Tournament play
- Earned 2021 ACC All-Tournament Second Team honors by averaging 17.7 points (No. 10 overall, third among those who played multiple games) and 36.5 minutes per game (ninth overall, fourth among those who played multiple games) and tying for the second-most made field goals in a game with 10
- According to KenPom, committed just 1.21 fouls per 40 minutes in 2020-21, good for the 11th-fewest of any DI player, trailing only Baylor's MaCio Teague at the Power Five level
- Opened 2021-22 with the third double-double and first 20-point, 10-rebound performance of his career, connecting on his first four 3-pointers in the win over Canisius (11/9/21)
- Notched his fourth 20-point outing in a six-game span (dating back to 2020-21) when he scored a career-high-tying 28 points versus UCF (11/13/21), setting career bests in free

throws made (14) and attempted (17) after drawing 10 fouls, with the 17 attempts tied for the third-most by a Hurricane since the program rebirth (1985-86)

10 rebounds versus No. 10/9 Alabama (11/28/21) in the ESPN Events Invitational

- Shot 12-of-14 at the line at Florida Atlantic (11/16/21), making him 26-of-31 from the stripe over a two-game stretch after never previously surpassing eight FTM or 10 FTA in an outing - Posted an 18-point, career-high 12-rebound double-double in the ESPN Events Invitational win over North Texas (11/26/21), finishing 10-of-11 from the line, marking his third time in the first six games of

2021-22 he made double-digit free throws - After logging three double-doubles in 111 games through his first four active collegiate seasons, notched his third in the first seven games of 2021-22, including his second in a row, by recording 21 points and

- Set career highs in points (29), made field goals (12) and blocked shots (three) in the win over Lipscomb (12/8/21), finishing 12-of-19 from the floor and 4-of-7 on 3-pointers in just 31 minutes

- Scored 27 points on 9-of-12 shooting, including a 6-of-8 clip from deep that featured a 6-of-6 mark to start, in the win over Stetson (12/20/21), becoming the first Hurricane in Jim Larrañaga's tenure to make six 3-pointers on just eight attempts and the first Miami player to do so since Rion Brown (3/2/11 vs. Maryland)

- One of two ACC players in the last five years, alongside Virginia's Kyle Guy on 3/14/19 versus NC State, to score 25-plus points in a game while making nine-plus field goals and six-plus 3-pointers, and shooting over 75 percent in both categories, while only one other ACC player during that stretch, Duke's Matthew Hurt on 12/4/20 against Bellarmine, has achieved even the shooting numbers

- Notched his fourth double-double of the season with a 20-point, 11-rebound performance versus NC State (12/29/21), adding a season-high five assists in the win

- Shot 10-of-11 from the line against Wake Forest (1/1/22), becoming the first DI player this season to make 10 free throws in a game on four occasions and the second to attempt 11 free throws in four outings - Averaged 17.5 points, 9.5 rebounds, 4.0 assists and 2.0 steals per game in wins over NC State (12/29/21) and Wake Forest (1/1/22) to win ACC Player of the Week (1/3/22) and become the third Hurricane to win the award multiple times, joining Jack McClinton (thrice) and Durand Scott (twice), with McClinton the only other one to do so in multiple seasons

- With Miami trailing by one at second-ranked Duke (1/8/22), converted a contested driving layup with 20 seconds left to put the Hurricanes up for good in the upset victory

- Eclipsed 1,500 collegiate points on a fast-break basket with 13:44 left on the first-half clock at Florida State (1/11/22) in his 128th collegiate appearance

- Posted his fifth double-double of the season with a 20-point, 10-rebound outing in the 28-point victory over North Carolina (1/18/22), adding four assists and a season-best four steals

- Totaled 19 points, including 17 in the final 15 minutes, in the win at Virginia Tech (1/26/22), adding seven rebounds and a season-high-tying five assists

Opposition North Florida Opposit Louisville at UCF Purdue 5 Quinnipia vs. Misso vs. Florida **FGCU** Pittsburgh vs. UCon at Illinois Alabama at Virginia Tech Clemson North Carolina at NC State vs. Temp at Boston College Louisville at Syracuse Notre Dame Coppin Si at Clemso Duke at Louisville 18 19 2 15 13 at Florida State at Wake Forest Duke Pittsburgh at NC State Florida State Virginia Tech at Notre Dame Georgia Tech Florida State at Duke at North Carolina Virginia Tech at Pittsburgh at Clemson NC State at Virginia Boston College at Florida State Boston College vs. Pittsburgh Wake Forest at Virginia Tech at Notre Dame at Georgia Tech Virginia Syracuse vs. Clemson vs. Clemson vs. Georgia Tech 21 5 11

2017-18 (at Ok				2016-17 (a
Opposition		R	_ <u>A</u>	Opposition
maha	9	3	0	Northwestern Sta
all State	8	3	1	vs. Tulane
s. Arkansas	7		1	vs. Northern low
s. Portland	7	2	2	vs. Clemson
s. Oregon	5	0	0	Abilene Christian
lorth Texas	6		1	Northern Colorad
ITSA	3		0	at Wisconsin
s. USC	8		1	Oral Roberts
t Wichita State	13	1	0	Wichita State
lorthwestern State	15		0	Memphis
lorthwestern	11	2	0	vs. Auburn
t TCU	22		0	Baylor
klahoma State	15		1	at TCU
t West Virginia	10	4	1	at Kansas State
exas Tech	5	4	0	Kansas
CU	3	0	0	Texas Tech
t Kansas State	0	1	0	at West Virginia
t Oklahoma State	5	2	0	Iowa State
ansas	5	1	0	at Texas
t Alabama	3	2	0	Florida
aylor	5	2	0	Oklahoma State
t Texas	4	1	0	at Texas Tech
Vest Virginia	0	0	0	West Virginia
t Iowa State	0	0	0	at Iowa State
t Texas Tech	13	1	0	Texas
exas	9	0	0	at Oklahoma Sta
t Kansas	22	3	0	at Baylor
ansas State	4	2	0	Kansas State
t Baylor	6	4	1	at Kansas
owa State	18	2	0	TCU
s. Oklahoma State	6	2	0	vs. TCU
s. Rhode Island	9	1	2	

2019-20 tion	Р	R	A	McGUSTY CAREER / SEASON HIGHS
•	12	2	1	(Includes two years at University of Oklahoma)
tlantic	8	3	1	Points
	17		3	Career: 29, vs. Lipscomb, 12/8/21
ac ac	22		3	
ouri State	19	5	1	Season: 29, vs. Lipscomb, 12/8/21
la	10	5	3	ACC: 27, vs. Boston College, 3/5/21
ın		3	4	Rebounds
	13	3	3	
A&M	21	6	3	Career: 12~, vs. North Texas, 11/26/21
le	12	10	0	Season: 12~, vs. North Texas, 11/26/21
State	28	5	2	ACC: 11, vs. NC State, 12/29/21
on	15	3	1	

Assists Career: 7, at Clemson, 2/27/21 Season: 5*, at Virginia Tech, 1/26/22 7, at Clemson, 2/27/21

Steals

Career: 5, vs. Texas, 2/14/17 Season: 4*, vs. Georgia Tech, 2/9/22 4*, vs. Georgia Tech, 2/9/22

Blocked Shots

Career: 3, vs. Lipscomb, 12/8/21 Season: 3, vs. Lipscomb, 12/8/21 2, at Virginia, 2/5/22

Field Goals Made

Career: 12, vs. Lipscomb, 12/8/21 Season: 12, vs. Lipscomb, 12/8/21 9*, at Virginia, 2/5/22

Field Goal Attempts

Career: 19, vs. Lipscomb, 12/8/21 Season: 19, vs. Lipscomb, 12/8/21 18, at Clemson, 12/31/19

3-Point Field Goals Made Career: 6, vs. Stetson, 12/20/21 Season: 6, vs. Stetson, 12/20/21 4, vs. Boston College, 3/5/21 3-Point Field Goal Attempts

Career: 9[^], vs. Clemson, 3/11/20 Season: 8*, vs. Georgia Tech, 2/9/22 8, vs. Georgia Tech, 2/9/22 Free Throws Made

Season: 14, vs. UCF, 11/13/21 10, vs. Wake Forest, 1/1/22

Career: 14, vs. UCF, 11/13/21

Free Throw Attempts Career: 17, vs. UCF, 11/13/21 Season: 17, vs. UCF, 11/13/21 11, vs. Wake Forest, 1/1/22

Minutes

16 11 13

11 10 13

22 9

Career: 44*, at Virginia Tech, 2/19/20 Season: 38*, at Georgia Tech, 1/29/22 44, at Virginia Tech, 2/19/20

~ Regular season game at neutral site

^{*} Recorded more than once with most recent listed

KAMERON McGusty



- Scored 21 points on 9-of-13 shooting, tying his top mark for made field goals in ACC play, at Virginia (2/5/22) and became the 43rd Hurricane to eclipse 1,000 points, including the 28th in three or fewer seasons and the 12th to do so under Jim Larrañaga

As a Sixth-Year Redshirt Senior (2021-22): Senior CLASS Award Candidate ... ACC Player of the Week (1/3)

As a Redshirt Senior (2020-21): ACC All-Tournament Second Team

Season did not count towards eligibility due to COVID-19 pandemic ... Appeared in 20 games, missing seven due to injury, and made 18 starts ... Averaged 13.3 points, 3.8 rebounds, 2.8 assists and 1.3 steals per outing ... Ranked second on the team in points, assists, steals and minutes (33.2) per game ... One of 15 ACC players with multiple 25-point performances ... Tied for the third-most points (25) and second-most made field goals (10) by a Hurricane in an ACC Tournament game ... Scored double-digit points in 14 contests, with 15-plus in six, 20-plus in three and 25-plus in two, both within the last four games ... Grabbed five-plus rebounds eight times ... Dished out four-plus assists on seven occasions, with a high of seven ... Played at least 30 minutes 16 times, with 35-plus in his final 13 outings and 39-plus twice ... Led Miami in assists nine times and scoring six times, both second-most on the team, as well as in steals six times and rebounds once ... Totaled 10 points, seven rebounds and four assists in the season opener against North Florida (11/29) ... Helped Miami overcome a 20-point deficit in the win over Purdue (12/8), notching 18 points and five boards ... Suffered a hamstring injury just 4:33 into the game against FGCU (12/12), keeping him out for the remainder of the contest and seven of the eight ensuing affairs ... Scored 20 points on 8-of-15 shooting versus Notre Dame (1/24) ... Totaled 13 points, going 3-of-6 from deep, and notching three steals at No. 16 Florida State (1/27) ... Posted 17 points, finishing 7-of-12 overall and 3-of-4 on 3-pointers, at Wake Forest (1/30), adding five rebounds ... Registered 18 points in a season-high 41 minutes against No. 16 Virginia Tech (2/6) ... Compiled 12 points, five rebounds, three assists and a season-high three steals at Notre Dame (2/14) ... Distributed a career-best seven assists at Clemson (2/27) ... Scored 14 points on 6-of-11 shooting at No. 21/20 Virginia (3/1) ... Poured in 25 points—shooting 9-of-12 overall, 4-of-7 from deep and 5-of-5 a

As a Redshirt Junior (2019-20): Co-ACC Player of the Week (12/23)

Played in 28 games, missing three due to injury, and earned 21 starts, including in each of the first 18 affairs before getting hurt ... Averaged 12.5 points, third on the team, 4.0 rebounds and 1.6 assists over 29.4 minutes, also third-best on the roster, per game ... Shot 43.5 percent from the floor, second among Hurricanes ... Tenth Hurricane—13th honor—to win ACC Player of the Week, including the first since Tonye Jekiri on 11/23/15 ... Tied for the most points (28) and assists (six) in a game by a Hurricane, as well as posted the second-highest minute total (44) ... Scored in double figures 21 times, with 15-plus in 10 appearances and 20-plus in four ... Grabbed five-plus rebounds 10 times, including doing so in six of the first 11 games, and notched 10 twice ... Played 30-plus minutes 15 times, 35-plus 10 times and 40-plus thrice ... Paced Miami in scoring on eight occasions and in rebounding twice ... Lone Hurricane with two double-doubles ... Scored 12 points against fifth-ranked Louisville (11/5) in his Miami debut ... Notched a double-double with 17 points and a career-high 10 boards in 35 minutes at UCF (11/12) ... Scored 22 points on 7-of-11 shooting from the floor, including 4-of-6 from deep, and a 4-of-4 mark at the line against Quinnipiac (11/16) ... Totaled 19 points and five boards versus Missouri State (11/21) in the Charleston Classic ... Posted 21 points and six rebounds against Alabama A&M, shooting 9-of-15 from the floor ... Tallied his second double-double in the win over Temple (12/17) at the Barclays Center, posting 12 points and a career-high-tying 10 rebounds ... Poured in 28 points on 9-of-11 shooting from the floor, with a 5-of-7 mark from deep and 5-of-6 tally at the line against Coppin State (12/21), setting career highs in points, made field goals and made 3-pointers, as well as a season high in steals (three) ... Notched 15 points in 41 minutes in the overtime win at Clemson (12/31) ... Compiled 18 points and seven boards at No. 13/11 Louisville (1/7) ... Scored 19 points on 8-o

As a Junior (2018-19): Transferred from the University of Oklahoma ... Sat out season in accordance with NCAA transfer rules.

As a Sophomore at Oklahoma (2017-18): Preseason All-Big 12 Team Honorable Mention

Played in 32 games, making eight starts ... Averaged 8.0 points per game in 18.5 minutes per game ... Shot 42.3 percent from field, 33.3 percent from 3-point range and 75.0 percent from free-throw line ... Averaged 8.1 points and shot 40.0 percent (20-50) from 3-point range in Big 12 play ... Had nine games of double-digit scoring, including two games with 20-plus points ... Shot 4-of-6 from the field to score nine points against Omaha (11/12) ... Sunk a pair of 3-pointers and scored eight points against USC (12/8) ... Led Oklahoma reserves with a then-season-high 13 points at Wichita State (12/16), making 3-of-6 attempts from behind the arc ... Produced a career-high-tying 22 points against TCU (12/30) ... Came off bench to shoot 3-of-3 from deep and score 13 points at Texas Tech (2/13) ... Tied his career high with 22 points at Kansas (2/19) ... Scored 18 points with 4-of-7 3-point shooting against lowa State (3/2) ... Started and scored nine points in the NCAA Tournament Round of 64 against Rhode Island (3/15).

As a Freshman at Oklahoma (2016-17): All Big-12 Team Honorable Mention ... Big 12 All-Newcomer Team ... Big 12 Newcomer of the Week (3/5)

Played in all 31 games with 17 starts ... Averaged 10.9 points and 2.2 rebounds in 24.9 minutes ... Shot 43.0 percent from the field, 35.2 percent from 3-point range and 77.8 percent from the line ... During conference play, led the Sooners with 14.4 points (No. 12 in Big 12), 2.3 rebounds and 1.0 steal in 30.7 minutes per game ... Shot 30-of-79 (38.0 percent) from 3-point range in Big 12 games (No. 11 in Big 12) ... First Oklahoma freshman to earn All-Big 12 honors and All-Newcomer status since Tommy Mason-Griffin in 2009-10 ... Finished third in conference scoring among freshmen ... Had a double-figure scoring streak of 15 consecutive outings (Jan. 3-Feb. 21), the longest streak by a Sooner freshman since Jeff Webster (22) in 1990-91 and longest by any Big 12 freshman on the season ... Shot 4-of-4 from the field to score 11 points in first true road game at Wisconsin (12/3) ... Logged 20 points, shooting 5-of-9 from the field and 2-of-3 from 3-point range while making 8-of-9 foul shots, against Kansas State (1/7) ... Made his starting debut versus Kansas (1/10), scoring a team-best 13 points ... Notched 17 points at seventh-ranked West Virginia (1/18) ... Tallied 21 points at Texas (1/23) ... Posted 19 points against lowa State (1/21) ... Recorded a career-high 22 points against Oklahoma State (1/30) ... Scored 14 points against Kansas (2/27) ... Tied a career best with 22 points versus TCU (3/4).

High School: Graduated from Sunrise Christian Academy (Kan.) ... Consensus four-star, top-55 recruit ... Ranked as the No. 46 prospect, including the No. 10 shooting guard, by ESPN ... Tabbed as the No. 47 overall player, including seventh among shooting guards, by 247Sports, which placed him No. 41 on its composite list ... Listed as the nation's No. 51 recruit by Rivals ... Attended Seven Lakes High School (Texas) the first three years of his prep tenure ... Averaging 22 points, five rebounds and three rebounds as a junior, winning district offensive player of the year honors and helping team reach the third round of the state playoffs ... Became the first player in his district to win MVP as a sophomore after leading Seven Lakes to a perfect 14-0 mark in district play ... NBA standout Buddy Hield and former Miami basketball player Raphael Akpjeiori also attended Sunrise Christian Academy.

Personal: Full name is Kameron Alexander McGusty ... Goes by Kam ... Born Sept. 9, 1997 ... Parents are Kerol McGusty and Julie Winn ... Father played basketball at Stephen F. Austin ... Mother is a talent acquisition manager ... Has a younger half-sister, Kylie, a younger stepsister, Jayden, and a younger stepbrother, Jackson ... Graduated from Miami in May 2021 after majoring in sport administration with a minor in sociology ... Currently pursuing a second bachelor's degree as an exploratory arts and sciences major ... Favorite athlete is LeBron James because of his influence ... Chose Miami because of the opportunity to play and accomplish his goals ... Committed to Miami over Houston and Virginia Tech.

CAREER	CAREER STATISTICS Total							3-Point Free Throws							Rebo	unds						Scoring						
Year	GP	GS	Min	Avg	FG	FGA	Pct	FG	FGA	Pct	FT	FTA	Pct	Off	Def	Tot	Avg	PF	FO	Ast	TO	Blk	Stl	Pts	Avg			
2016-17*	31	17	771	24.9	125	291	.430	38	108	.352	49	63	.778	12	55	67	2.2	41	0	27	48	8	24	337	10.9			
2017-18*	32	8	592	18.5	90	213	.423	34	102	.333	42	56	.750	12	50	62	1.9	34	0	11	26	1	11	256	8.0			
2018-19	DNF)																										
2019-20	28	21	824	29.4	130	299	.435	38	116	.328	51	68	.750	13	98	111	4.0	35	0	44	64	5	19	349	12.5			
2020-21	20	18	664	33.2	98	220	.445	24	75	.320	46	56	.821	10	65	75	3.8	20	0	56	49	1	25	266	13.3			
2021-22	24	24	800	33.3	141	302	.467	37	108	.343	103	124	.831	20	111	131	5.5	49	0	53	46	7	38	422	17.6			
OKLA.	63	25	1363	21.6	215	504	.427	72	210	.343	91	119	.765	24	105	129	2.0	75	0	38	74	9	35	593	9.4			
MIAMI	72	63	2288	31.8	369	821	.449	99	299	.331	200	248	.806	43	274	317	4.4	104	0	153	159	13	82	1037	14.4			
TOTAL	135	88	3651	27.0	584	1325	.441	171	509	.336	291	367	.793	67	379	446	3.3	179	0	191	233	22	117	1630	12.1			
* - at Univ	versit	v of (Oklahor	na																								





JORDAN MILLER

FOURTH-YEAR JUNIOR | GUARD | 6-7 | 195

Middleburg, Va. | George Mason | Loudoun Valley

- 20-Point Games: Seven (one in 2021-22) - 10-Point Games: 58 (eight in 2021-22) - 10-Rebound Games: 10 (one in 2021-22) - Five-Assist Games: Two (zero in 2021-22) - Double-Doubles: Seven (zero in 2021-22)

- Extremely confident player who can hit open shots and is an outstanding offensive rebounder

- Fun person to play with because of his high basketball IQ, as he makes good decisions on both ends of the court and is an ideal fit for what Miami needs
- In his first ACC game, scored a season-high 13 points against Clemson (12/4/21), shooting 3-of-5 from 3-point range after making two prior long-range shots all season, including hitting the go-ahead 3-pointer with 2:55 left
- Against Lipscomb (12/8/21), became the second DI player this season to tally 12pts/7reb/5stl/3blk/2ast in a game, joining Utah Valley's Fardaws Aimaq (12/1/21 vs. BYU)
- Also became the first DI player to reach each of those figures without recording a turnover in over eight years, dating back to 11/8/13 when Utah's Delon Wright did so against non-DI Evergreen State, as well as the first to do so versus a DI program since Charleston Southern's Kelvin Martin on 12/17/11 against the College of Charleston
- Grabbed a season-high 11 rebounds versus Stetson (12/20/21), marking the second time a Hurricane eclipsed 10 boards this year
- Scored a season- and game-high 25 points, tied for the third-most of his career, in the win over NC State (12/29/21), finishing 9-of-16 from the floor, one shy of his career best in makes, and 4-of-6 on 3-pointers, a season high in makes
- Posted 17 points on 7-of-9 shooting, including a 3-of-5 clip from deep, in the victory against Wake Forest (1/1/22) and, with his first basket of the game, eclipsed 1,000 points as a collegian in his 83rd
- Tabbed by ESPN's Seth Greenberg on 1/3/22 as a Co-National Player of the Week after averaging 21.0 points per game in the triumphs over NC State and Wake Forest
- Totaled 11 points, eight rebounds and a career-high six steals in the win over Syracuse (1/5/22), the latter mark then then tying for the most ever by a Miami player in an ACC game and third-most in any game, as well as the top figure by a Hurricane in over six years, dating back to 1/2/16 when Angel Rodriguez had six versus Syracuse

2021-2		_	
Opposition Continue		<u>R</u>	A
Canisius UCF	5 4	4	0
at Florida Atlantic	2	7	1
Florida Atlantic	9	7	1
vs. Davton	6	5	1
vs. North Texas	6	5	1
vs. North Texas vs. Alahama	6	5	0
at Penn State	5	5	1
at Penn State Clemson	13	2	1
	12	7	2
Lipscomb	8	9	1
vs. Fordham	8 1	11	1
Stetson	25		0
NC State Wake Forest	25 17	5	2
Syracuse	11 17	8 5	1
at Duke			0
at Florida State	9	6	1
North Carolina	2	6	1
Florida State	2	6	1
at Virginia Tech	18	7	2
at Georgia Tech	13	8	2
Notre Dame	8	6	2
at Virginia	2	2	4
Georgia Tech	-	-	-
at Wake Forest	-	-	-
at Louisville	-	-	-
Virginia	-	-	-
at Pittsburgh	-	-	-
Virginia Tech	-	-	-
at Boston College	-	-	-
at Syracuse	-	-	-

2020-21 (at George Opposition	Mas P	on) R	Α
vs. Queens (NC)	11	4	1
vs. Belmont	19	9	0
vs. Howard	30	8	2
VMI	-	-	-
Towson	-	-	-
Norfolk State	6	2	4
at UMass	26	8	5
at Dayton	15		2
VCU	6	3	0
Richmond	8	4	3
La Salle	10	8	1
	22	5	2
St. Joseph's	17	6	2
at St. Joseph's	18	5	1
at St. Bonaventure	19	5	1
at Dayton	16	3	1
Fordham	16	3	4
at VCU	15	9	2
George Washington	14	15	2
La Salle	13	5	5
vs. George Washington		10	2
vs. Davidson	15	4	0

2019-20 (at George	Ma	eon)		2018-19 (at George	Ma	eon)
Opposition	P	R	Opposition	P	R	
Navy	9	2	3	Penn	-	-
Longwood	8	3	0	American	-	-
LIU	25	5	0	at Georgia Southern	-	-
James Madison	12	6	3	Southern	-	-
Loyola (MD)	23	8	0	NC Central	-	-
at Maryland	6	2	1	vs. Cincinnati	-	-
vs. Old Dominion	7	9	0	vs. Baylor	-	-
vs. Nebraska	20	8	1	Morgan State	-	-
vs. New Mexico State	8	3	0	at William & Mary	-	-
Jacksonville State	19	5	0	Vermont	-	-
American	8	3	0	James Madison	-	-
UMBC	17	5	0	Navy	-	-
at TCU	15	3	0	at Kansas State	-	-
VCU	11	3	3	at St. Joseph's	-	-
St. Bonaventure	8	2	2	St. Bonaventure	-	-
at La Salle	13	3	2	Davidson	-	-
at George Washington	12	6	1	at Rhode Island	14	1
Richmond	12	1	2	at UMass	7	3
UMass	9	7	0	Fordham	9	3
at Davidson	1	4	1	at Dayton	5	5
Rhode Island	11	7	1	George Washington	4	3
at St. Bonaventure	15	8	4	at VCU	14	13
at UMass	12	4	2	at Richmond	14	8
at VCU	11	4	2	La Salle	8	6
George Washington	11	4	2	UMass	10	6
at Richmond	11	9	2	at St. Bonaventure	10	5
St. Joseph's	10	6	4	Duquesne	9	11
Dayton	13	10	2	Richmond	13	10
at Duquesne	19	11	1	at Saint Louis	15	9
Saint Louis	13		1	VCU	11	10
at Fordham	17		4	at George Washington	17	9
vs. St. Joseph's	19	7	2	vs. George Washington	4	10
				vs. St. Bonaventure	13	8

MILLER CAREER / SEASON HIGHS
(recorded at George Mason University)
Dointe

Career: 30~, vs. Howard, 11/28/20 Season: 25, vs. NC State, 12/29/21 25, vs. NC State, 12/29/21

Rebounds Career: 15, vs. George Washington, 2/24/21 Season: 11, vs. Stetson, 12/20/21 8*, at Georgia Tech, 1/29/2

Assists Career: 5*, vs. La Salle, 2/27/21 Season: 4, at Virginia, 2/5/22 ACC: 4, at Virginia, 2/5/22

Steals Career: 7, at Virginia, 2/5/22 Season: 7, at Virginia, 2/5/22 ACC: 7, at Virginia, 2/5/22

Blocked Shots Career: 3, vs. Lipscomb, 12/8/21 Season: 3, vs. Lipscomb, 12/8/21 ACC: 2*, at Virginia Tech, 1/26/22 Field Goals Made

Career: 10~*, vs. Howard, 11/28/20 Season: 9, vs. NC State, 12/29/21 ACC: 9, vs. NC State, 12/29/21

Field Goal Attempts Career: 18*, vs. St. Joseph's, 1/20/21 Season: 16, vs. NC State, 12/29/21 16, vs. NC State, 12/29/21

3-Point Field Goals Made Career: 8~, vs. Howard, 11/28/20 Season: 4, vs. NC State, 12/29/21 4, vs. NC State, 12/29/21 3-Point Field Goal Attempts

Career: 10~, vs. Howard, 11/28/20 Season: 6, vs. NC State, 12/29/21 6, vs. NC State, 12/29/21

Free Throws Made Career: 11, vs. Loyola (MD), 11/19/19

Season: 4, at Duke, 1/8/22 ACC: 4, at Duke, 1/8/22

Free Throw Attempts

Career: 15, at UMass, 12/30/20 Season: 5, vs. NC State, 12/29/21 5, vs. NC State, 12/29/21

Minutes

Career: 48, vs. St. Joseph's, 1/20/21 Season: 37, vs. NC State, 12/29/21 37, vs. NC State, 12/29/21

- * Recorded more than once with most recent listed
- ~ Regular season game at neutral site
- Scored 17 points in the victory at second-ranked Duke (1/8/22) and grabbed an offensive rebound with 34 seconds left that led to the game-winning basket with 20 ticks remaining
- Posted 18 points, including 14 in the first half, on 7-of-9 shooting in the win at Virginia Tech (1/26/22), adding seven rebounds, two assists and two blocks
- Notched a season-high four assists and a career-best seven steals at Virginia (2/5/22), the latter figure tying for the most ever by a Hurricane in ACC play, matching the second-highest total in any game in program history, tying the John Paul Jones Arena record and setting the top mark for a visitor at the venue
- After appearing in each of the first 23 games of the season and starting 20 of them, missed Miami's win over Georgia Tech (2/9/22) due to a right knee injury

As a Junior at George Mason (2020-21): Third Team All-Atlantic 10 ... DC Paradise Jam All-Tournament Team

Played in 20 of 22 games, logging 18 starts ... Led the team in points (15.8), rebounds (6.1) and minutes (32.9) per outing, while placing third in both assists (2.0) and steals (1.0) ... Finished sixth in the A-10 in offensive rebounds per game (2.4), as well as No. 10 in scoring and No. 11 in field goal percentage (46.3) ... Scored in double figures 17 times, with 15-plus on 13 occasions and 20-plus thrice ... Grabbed five boards in 13 games, with eight-plus in seven of them, reaching double digits twice ... Played 30-plus minutes 16 times, with 35-plus in nine games and over 40 twice ... Compiled two double-doubles ... Posted 19 points, nine rebounds and a career-high-tying nine steals against Belmont (11/27), shooting 8-of-15 ... Set career highs in points (30) and made 3-pointers, while tying a career best in made field goals, against Howard (11/27), finishing 8-of-10 from deep after making his first six attempts and going 10-of-15 overall, as well

JORDAN MILLER



as logging eight rebounds ... Notched 26 points, eight rebounds and a career-best five assists in a then-career-high 41 minutes at UMass (12/30), finishing 10-of-15 at the line to set a career high in attempts ... Scored 15 points at Dayton (1/2) ... Logged 10 points and eight boards against La Salle (1/13) ... Recorded 22 points at Rhode Island (1/16), shooting 9-of-17 overall and 4-of-8 on 3-pointers ... Tallied 17 points and six boards in a career-best 48 minutes against St. Joseph's (1/20) ... Notched 18 points in 38 minutes at St. Joseph's (1/23) ... Scored 19 points in 13 minutes at St. Bonaventure (1/30) ... Put up 16 points at Dayton (2/5) ... Compiled 16 points on 7-of-11 shooting against Fordham (2/10) ... Registered 15 points, nine rebounds and three steals in 36 minutes during an overtime win at VCU (2/20) ... Logged a double-double with 14 points and a career-best 15 rebounds versus George Washington (2/24) ... Notched 13 points, a career-high-tying five assists and three steals against La Salle (2/27) to end the regular season ... Tallied a 19-point, 10-rebounds double-double in an A-10 Tournament first-round matchup with George Washington (3/4) ... Capped the season with a 15-point showing versus Davidson (3/5) in the A-10 Tournament quarterfinals, marking his 11th straight game with 13-plus points.

As a Sophomore at George Mason (2019-20): Cayman Islands Classic All-Tournament Team

Lone player to start all 32 games for the Patriots ... Led the team in minutes (32.4), while placing second in scoring (12.7) and third in both rebounding (5.3) and steals (1.1), as well as fourth in assists (1.4) ... Scored double-digit points in 23 games, with 15-plus in 10 and 20-plus in three ... Pulled down five-plus boards 18 times, with eight-plus in seven appearances and double figures twice ... Played at least 30 minutes in 24 games, reaching 35 in 16 of them and 38 in four ... Amassed two double-doubles ... Logged a then-career-best 25 points, shooting 10-of-18 to set a career high in makes, five rebounds and two blocks against LIU (11/13) ... Recorded 23 points and eight rebounds in 35 minutes versus Loyola (MD) (11/19), shooting 11-of-13 from the stripe to set a career best in makes and then-career-best in attempts ... Scored 20 points on 7-of-11 shooting against Nebraska (11/26), adding eight boards ... Tallied 19 points on 8-of-13 shooting, including a 3-of-4 clip from deep, versus Jacksonville State (12/3) ... Put up 17 points on 7-of-11 shooting against UMBC (12/21), adding three steals in 35 minutes ... Scored 15 points at TCU (12/30) ... Posted 13 points at La Salle (1/11) ... Recorded 12 points and six boards in 36 minutes at George Washington (1/15) ... Notched 11 points and seven rebounds against Rhode Island (1/28), the first of 12 straight double-digit showings to end the year ... Registered 15 points, eight rebounds and a season-high four assists in 38 minutes at St. Bonaventure (2/1) ... Compiled 11 points and nine boards in 36 minutes at Richmond (2/18) ... Amassed 10 points, six boards and a co-season-best four assists versus St. Joseph's (2/22) ... Tallied a 13-point, 10-rebound double-double against fourth-ranked Dayton (2/25) ... Followed that with another double-double at Duquesne (2/29), totaling 19 points and a then-career-high 11 rebounds in a then-career-best 39 minutes ... Notched 13 points and five boards against Saint Louis (3/4) ... Scored 17 points on 6-of-10 shooting in

As a Freshman at George Mason (2018-19): Appeared the final 17 games of the season, starting the last 16 ... Did not play in the first 16 contests due to an initial redshirt plan ... Led the team in rebounding (7.1), offensive rebounding (3.8) and field goal percentage (61.2), while placing third in scoring (10.4) ... Tallied double-digit points 10 times, with 15-plus twice ... Grabbed five-plus rebounds on 13 occasions, with eight-plus nine times and double digits five times ... Played 30-plus minutes in nine games, reaching 35 twice ... Amassed three double-doubles ... Debuted with a 14-point showing at Rhode Island (1/13), shooting 6-of-8 ... Earned his first start at UMass (1/16) and scored seven points ... Posted his first double-double with 14 points and a season-high 13 rebounds at VCU (2/2), shooting 6-of-8 ... Tallied 14 points on 7-of-8 shooting at Richmond (2/6), adding eight boards ... Recorded 10 points and six boards in a season-high 36 minutes against UMass (2/13) ... Had 10 points and five rebounds in 35 minutes at St. Bonaventure (2/17) ... Compiled nine points and 11 rebounds against Duquesne (2/23) ... Notched a 13-point, 10-rebound double-double against Richmond (2/27), shooting 6-of-9 ... Posted 15 points and 10 rebounds at Saint Louis (3/2), shooting 7-of-10 at the line to set season highs in both areas ... Registered an 11-point, 10-rebound double-double against VCU (3/5) ... Scored 17 points on 6-of-6 shooting at George Washington (3/9) in the regular season finale, adding nine boards ... Pulled down 10 rebounds in an A-10 Tournament first-round matchup with George Washington (3/14) ... Ended the year with a 13-point, eight-rebound showing against St. Bonaventure (3/15) in the A-10 Tournament quarterfinals.

High School: Graduated from Loudoun Valley High School ... Competed in the prestigious Capital Classic in 2018 ... Set his school's scoring record with over 1,700 career points ... Two-time VHSL all-state honoree ... Selected to The Washington Post First Team All-Met as a senior after helping his team to the state semifinals ... Named the VHSL 4A Player of the Year and a WaPo Second Team All-Met designee as a junior ... Led his team to a 30-1 record and the first state title in school history, notching a game-high 26 points in the championship ... Competed on the track & field team in the high jump and 200m ... Played on the AAU circuit with the D1SA Spartans.

Personal: Full name is Jordan Tyler Miller ... Born Jan. 23, 2000 in Anaheim, Calif., and moved to Virginia at age six ... Parents are Jeffery and Donna ... Has three older brothers: Jeffery Jr., Justyn and Jovon, the latter of whom played basketball at Ferrum College ... Majoring in communications studies with a minor in sport administration ... Favorite athlete is Kobe Bryant ... Best sports memory is winning a high school state title ... Chose Miami because he felt it was his best option and the staff showed him they really cared.

CAREER	STAT	ISTIC	cs	Total					int		Free	Throw	s		Rebo	unds						Scoring			
Year	GP	GS	Min	Avg	FG	FGA	Pct	FG	FGA	Pct	FT	FTA	Pct	Off	Def	Tot	Avg	PF	FO	Ast	TO	Blk	Stl	Pts	Avg
2018-19*	17	16	502	29.5	71	116	.612	6	18	.333	29	47	.617	64	56	110	7.1	41	1	11	19	13	14	177	10.4
2019-20*	32	32	1037	32.4	145	324	.448	33	100	.330	82	117	.701	70	98	168	5.3	71	2	46	59	5	34	405	12.7
2020-21*	20	18	660	33.0	118	255	.463	24	72	.333	55	71	.775	48	73	121	6.1	32	0	40	38	7	19	315	15.8
2021-22	23	20	682	29.7	76	153	.497	19	58	.328	30	42	.714	42	89	131	5.7	45	1	26	20	12	40	201	8.7
GMU	69	66	2199	31.9	334	695	.481	63	190	.332	166	235	.706	182	227	409	5.9	144	3	97	116	25	67	897	13.0
TOTAL	92	86	2881	31.3	410	848	.483	82	248	.331	196	277	.708	224	316	540	5.9	189	4	123	136	37	107	1098	11.9
* - at Geo	* - at George Mason University																								





RODNEY MILLER JR.

SIXTH-YEAR REDSHIRT SENIOR | CENTER | 7-0 | 235

- 10-Point Games: 10 (zero in 2021-22)
- 10-Rebound Games: Two (zero in 2021-22)
- Double-Doubles: One (zero in 2021-22)
- When healthy, his back-to-the-basket game is extremely fundamental, while his left and right jump hooks are both very difficult to guard
- Counted upon to serve as Miami's most reliable inside offensive threat
- Worked hard to rehab his injured knee and reduced his body weight to enter 2021-22 in the best shape of his life
- Dropped over 40 pounds, cut body fat by 13 percent (22 to 9) and improved vertical jump by six inches between August 2019 and October 2021
- Missed the final 21 contests of the 2020-
- 21 season with a right knee injury
- Ninth-oldest DI player in the nation, including fourth at the Power Five level
- Did not start in his first three years at Miami, one of which he redshirted, before starting 28 times in 2019-20, beginning on opening night against fifth-ranked Louisville (11/5/19)
- Placed ninth in field goal percentage at the 2019 Charleston Classic with a 55.0 percent clip (11-of-20)
- After notching double-digit points three previous times in his career, did so five times in a six-game span from 1/15/20 to 2/2/20, including hitting that mark in four consecutive outings
- Averaged 10.7 points and a team-high 6.9 rebounds per game over a 10-outing stretch from 1/15/20 to 2/19/20, while shooting a team-best 63.2 percent (43-of-68) from the floor and 70.0 percent (21-of-30) at the line
- After missing the final 21 games of last season due to injury. returned to action in the 2021-22 season opener and scored eight points on 4-of-5 shooting in 12 minutes against Canisius (11/9/21)
- At Florida Atlantic (11/16/21), earned his first starting nod since the 2019-20 regular season finale against Syracuse on 3/7/20, 619 days prior
- Suffered a left groin injury against Lipscomb (12/8/21) that kept him out of action for three weeks until returning to the court versus NC State (12/29/21)

As a Redshirt Senior (2020-21): Season did not count towards eligibility due to COVID-19 pandemic ... Appeared in five games, missing the other 22 due to injuries ... Grabbed a rebound in the season opener against North Florida (11/29) ... Posted two steals and a block in a seasonhigh 10 minutes versus Stetson (12/4) ... Helped Miami rally from a 20-point deficit to beat Purdue (12/8) in the ACC/Big Ten Challenge ... Injured his left groin early against FGCU (12/12) and missed the final 30-plus minutes, as well as the ensuing contest versus Pittsburgh (12/16) ... Returned to the court against Jacksonville (12/19), but departed after 33 seconds of action due to a season-ending right knee injury.

Laurelton, N.Y. | Oak Hill Academy (Va.)

2021-22	_	_	
Opposition	Р	R	<u>A</u>
Canisius	8	2	1
UCF	0	0	0
at Florida Atlantic	2	0	0
Florida A&M	6	3	0
vs. Dayton	5	2	1
vs. North Texas	0	0	0
vs. Alabama	2	0	0
at Penn State	0	2	0
Clemson	0	1	0
Lipscomb	0	0	0
vs. Fordham	-	-	-
Stetson	-	-	-
NC State	0	0	0
Wake Forest	-	-	-
Syracuse	-	-	-
at Duke	-	-	-
at Florida State	-	-	-
North Carolina	0	0	0
Florida State	-	-	-
at Virginia Tech	-	-	-
at Georgia Tech	0	0	0
Notre Dame	-	-	-
at Virginia	-	-	-
Georgia Tech	-	-	-
at Wake Forest	-	-	-
at Louisville	-	-	-
Virginia	-	-	-

Virginia Tech at Boston College

2020-21			
Opposition	Ρ	R	
North Florida	0	1	
Stetson	2	0	
Purdue	0	0	
FGCU	0	1	
Pittsburgh	-	-	
Jacksonville	0	0	
at Virginia Tech	-	-	
Clemson	-	-	
North Carolina	-	-	
at NC State	-	-	
at Boston College	-	-	
Louisville	-	-	
at Syracuse	-	-	
Notre Dame	-	-	
at Florida State	-	-	
at Wake Forest	-	-	
Duke	-	-	
Virginia Tech	-	-	
at Notre Dame	-	-	
Georgia Tech	-	-	
Florida State	-	-	
at Clemson	-	-	
at Virginia	-	-	
Boston College	-	-	
vs. Pittsburgh	-	-	
vs. Clemson	-	-	
vs. Georgia Tech	-	-	

Louisville	6	9	U
Florida Atlantic	12	5	2
at UCF	8	6	0
Quinnipiac	4	7	0
vs. Missouri State	8	8	0
vs. Florida	4	4	1
vs. UConn	10	1	0
at Illinois	2	2	2
Alabama A&M	6	3	1
vs. Temple	- 11	9	1
Coppin State	0	5	1
at Clemson	0	2	0
Duke	8	3	0
at Louisville	0	6	0
Pittsburgh	7	7	0
at NC State	16	7	0
Florida State	4	8	0
at Duke	13	13	0
at North Carolina	13	4	0
Virginia Tech	11	8	0
at Pittsburgh	16	4	1
NC State	5	3	0
at Florida State	-	-	-
Boston College	11	7	0
Wake Forest	8	10	1
at Virginia Tech	10	5	0
at Notre Dame	5	6	0
at Georgia Tech	8	4	2
Virginia	6	4	1
Syracuse	4	4	1
vs. Clemson	0	1	0

2019-20

Opposition

					Ξ
2017-18 position	P	R	4	2016-17 Opposition	P
dner-Webb	0	1	<u>A</u>		5
V	4	0	0		4
y ida A&M	2	1	0		2
La Salle	0	0	0	vs. Stanford	۷
th Florida	-	-	-		
linnesota	-		-		- 0
Princeton	2	0	0		0
ton University	-	U	U	vs. Wofford	J
		-	-		0
eorge Washington awai'i	-	-	-		0
New Mexico State	0	1	0		-
Middle Tennessee	2	0	0	George Washington Columbia	-
	0	0	0		0
ittsburgh	0	0	0		0
ieorgia Tech ida State	U	U	U		-
	-	-	-		- 0
lemson	-	-	-		1
e	-	-	-		1
C State	-	-	-	at Duke	
isville	-	-	-	Boston College	
lorida State	-	-	-		-
burgh	-	-	-		0
irginia Tech	2	3	0	at NC State	
e Forest		0	0		0
oston College	0	0	0		J
inia	-	-	-	Georgia Tech	
acuse	-	-	-	Clemson	-
otre Dame	0	0	0	at Virginia	-
ton College	-	-	-	Duke	-
orth Carolina	-	-	-	at Virginia Tech	-
inia Tech	2	0	0	at Florida State	-
North Carolina	3	1	0	vs. Syracuse	-
Loyola Chicago	-	-	-		2
				vs. Michigan State	0

MILLER JR.	CAREER / SEASON HIGHS
Points	

Career: 16*, at Pittsburgh, 2/2/20 Season: 8, vs. Canisius, 11/9/21 16*, at Pittsburgh, 2/2/20

Rebounds

Career: 13, at Duke, 1/21/20 Season: 3, vs. Florida A&M, 11/21/21 13, at Duke, 1/21/20

Career: 2*, at Georgia Tech, 2/29/20 Season: 1~*, vs. Dayton, 11/25/21 2, at Georgia Tech, 2/29/20

Steals

Career: 4, at Georgia Tech, 2/29/20 Season: 1~*, vs. Alabama, 11/28/21 4, at Georgia Tech, 2/29/20

Blocked Shots

Career: 2*, at Virginia Tech, 2/19/20 Season: 1, vs. Florida A&M, 11/21/21 ACC: 2*, at Virginia Tech, 2/19/20

Field Goals Made

Career: 6*, at Pittsburgh, 2/2/20 Season: 4, vs. Canisius, 11/9/21 ACC: 6*, at Pittsburgh, 2/2/20

Field Goal Attempts

Career: 10, Virginia Tech, 2/19/20 Season: 5, vs. Canisius, 11/9/21 10, Virginia Tech, 2/19/20

3-Point Field Goals Made

Career: N/A Season: N/A N/A

0

0

0

0

0

3-Point Field Goal Attempts Career: 1, Virginia Tech, 2/19/20

Season: N/A

ACC: 1, Virginia Tech, 2/19/20

Free Throws Made

Career: 5, at Duke, 1/21/20 Season: 2, vs. Florida A&M, 11/21/21 5, at Duke, 1/21/20

Free Throw Attempts

Career: 6*, at Duke, 1/21/20 Season: 2~*, vs. Dayton, 11/25/21 6, at Duke, 1/21/20

Minutes

Career: 36, vs. Pittsburgh, 1/12/20 Season: 12, vs. Canisius, 11/9/21 36, vs. Pittsburgh, 1/12/20

* Recorded more than once with most recent listed

~ Regular season game at neutral site

As a Redshirt Junior (2019-20): All-ACC Academic Team

Played in 30 of 31 games, missing one due to injury, and earned 28 starts ... Averaged 7.2 points and 5.5 rebounds, second on the team, over

RODNEY MILLER JR.

24.1 minutes per game, while shooting a team-high 57.5 percent from the floor ... Tied for No. 15 in ACC-only offensive rebounding (2.0) and tied for No. 20 in ACC-only total rebounding (6.0) ... Registered the fifth-best single-season ACC-only field goal percentage (56.9) in program history ... Recorded two of the four-best single-game field goal marks (5-of-6) and tied for the second-most steals (four) in a game by a Hurricane ... Scored in double figures 10 times and grabbed seven-plus boards 11 times, including 10-plus twice with a high of 13, the secondmost by a Hurricane all season ... Blocked multiple shots five times and played 30-plus minutes in eight outings ... Led Miami in scoring twice and in rebounding eight times ... Grabbed nine boards against fifth-ranked Louisville (11/5) in the season opener in his first collegiate start ... Totaled 12 points, his first double-digit performance, on 5-of-6 shooting in 32 minutes against Florida Atlantic (11/8) ... Notched eight points and eight boards versus Missouri State (11/21) in the Charleston Classic ... Scored 10 points against UConn (11/24), also in the Charleston Classic ... In a return to New York, posted 11 points and nine rebounds versus Temple (12/17) at the Barclays Center ... Scored a career-high 16 points at NC State (1/15), shooting 6-of-8 from the floor and 4-of-5 at the line, while adding seven boards ... Logged his first-career double-double with 13 points and a career-best 13 rebounds at eighth-ranked Duke (1/21) ... Notched 13 points on 6-of-8 shooting at North Carolina (1/25) ... Posted 11 points on 5-of-6 shooting, adding eight rebounds, against Virginia Tech (1/28) ... Recorded a fourth consecutive double-digit scoring total with a career-high-tying 16 points at Pittsburgh (2/2), finishing 6-of-9 from the floor and 4-of-4 at the stripe in 33 minutes ... Did not play at eighth-ranked Florida State (2/8) due to a left ankle injury sustained against NC State (2/5) ... Scored 11 points, made all four of his field goals and grabbed seven boards against Boston College (2/12) ... Compiled eight points and 10 rebounds against Wake Forest (2/15) ... Put up 10 points in a career-high 35 minutes in the triple-overtime win at Virginia Tech (2/19), his seventh double-digit scoring total in a 10-outing stretch during which he averaged 10.7 points per game.

As a Junior (2018-19): Redshirted and did not compete.

As a Sophomore (2017-18): Played in 15 games off bench, including seven in ACC play ... Averaged 1.1 points and 0.5 rebounds per game ... Scored four points in five minutes of action against Navy (11/12) ... Played season-high six minutes against Middle Tennessee (12/25) ... Scored two points and matched career high with three rebounds at Virginia Tech (2/3) ... Recorded three points in five minutes of action in ACC tournament against North Carolina (3/8).

As a Freshman (2016-17): Played 15 games ... Averaged 0.9 points, 0.6 rebounds, 0.1 blocks in 3.8 minutes per game ... Totaled 14 points, nine rebounds and one block in 57 minutes ... Hit 45.5 percent (5-of-11) from the field, and 44.4 percent (4-of-9) at the line ... Season highs: 5 points vs. Western Carolina (11/11); 3 rebounds at North Florida (11/16); 1 blocked shot vs. NC State (12/31); 11 minutes at North Florida (11/16) ... Played in six ACC games ... In ACC play, totaled one point in 10 minutes.

High School: Graduated from Oak Hill Academy (Va.) ... Consensus four-star recruit, ranked No. 90 overall by Scout and No. 96 by 247Sports ... As a center, tabbed No. 15 by ESPN and No. 17 by Scout ... In 2014 participated in the Nike Elite 100 ... Played AAU ball for the NY Lightning ... Played freshman season at St. Benedict's (N.J.) ... On Oak Hill's Honor Court, a leadership committee where student members are chosen by the administration for their citizenship and sound ethical and moral judgment ... Former Oak Hill standouts include Carmelo Anthony, Dwayne Bacon, Michael Beasley, Steve Blake, Quinn Cook, Kevin Durant, Stephen Jackson, Brandon Jennings, Ty Lawson, Ben McLemore, Ron Mercer, Rajon Rondo, Josh Smith, Nolan Smith, Jerry Stackhouse, Rod Strickland and many others.

Personal: Born Dec. 29, 1996 ... Parents are Rodney Sr., and Maria ... Has a sister, Sasha ... Graduated from Miami in May 2020 after majoring in sport administration with a minor in sociology ... Currently pursuing a second bachelor's degree as an exploratory arts and sciences major ... Started playing basketball at age 11 and first dunk was at age 12, in the Rucker League ... While attending Eaglebrook School (Mass.) in seventh and eighth grade, also competed in middle school baseball and water polo.

CAREER	STAT	ISTIC	cs	Total				3-Po	int		Free	Throws	5		Rebo	ounds						Scoring			
Year	GP	GS	Min	Avg	FG	FGA	Pct	FG	FGA	Pct	FT	FTA	Pct	Off	Def	Tot	Avg	PF	FO	Ast	TO	Blk	StI	Pts	Avg
2016-17	15	0	57	3.8	5	11	.455	0	0	.000	4	9	.444	4	5	9	0.6	6	0	0	1	1	0	14	0.9
2017-18	15	0	52	3.5	8	14	.571	0	0	.000	2	12	.167	3	4	7	0.5	7	0	0	3	1	0	18	1.2
2018-19	DNF)																							
2019-20	30	28	723	24.1	92	160	.575	0	1	.000	32	53	.604	57	108	165	5.5	68	0	14	21	22	19	216	7.2
2020-21	5	0	23	4.6	0	2	.000	0	0	.000	2	4	.500	2	0	2	0.4	4	0	0	2	1	2	2	0.4
2021-22	13	3	73	5.6	9	15	.600	0	0	.000	5	7	.714	2	8	10	8.0	12	0	2	3	1	2	23	1.8
TOTAL	78	31	928	11.9	114	202	.564	0	1	.000	45	85	.529	68	125	193	2.5	97	0	16	30	26	23	273	3.5





CHARLIE MOORE

#11

SIXTH-YEAR REDSHIRT SENIOR | GUARD | 5-11 | 180

Chicago, III. | DePaul | Kansas | Cal | Morgan Park

- 20-Point Games: 23 (three in 2021-22) - 10-Point Games: 73 (16 in 2021-22) - 10-Assist Games: Five (zero in 2021-22) - Five-Assist Games: 45 (eight in 2021-22) - Double-Doubles: Four (zero in 2021-22)

- True point guard and natural leader with very good offensive skills, but also serves as a defensive catalyst

- Outstanding passer with excellent shooting ability, possessing range well beyond the 3-point line

 Entered 2021-22 as one of 15 returning DI players with at least 1,200 points and 425 assists, including one of eight in a high-major league (Power Five + BIG EAST)

 Ranks No. 26 among active DI players in assists (through 2/9/22), including ninth among players in a high-major league and third in the ACC

 Two of his three transfer decisions (Cal to Kansas and DePaul to Miami) followed coaching changes, while the other (Kansas to DePaul) was to be closer to home for family reasons

- Initially committed to DePaul when current Miami assistant coach Bill Courtney was there, but Courtney departed for Miami before Moore enrolled at DePaul

- Turned in his first 20-point performance as a Hurricane versus Florida A&M (11/21/21), shooting 5-of-7 from deep to become the first Miami player with five made 3-pointers since the final game of the 2019-20 season (3/11/20)

- Named the Basketball Hall of Fame Invitiational game MVP after leading Miami to a win over Fordham (12/12/21) at the Barclays Center, scoring 18 points and setting or matching then-season highs in field goals made (seven), rebounds (seven), steals (three) and minutes (38)

- Dished out a season-best eight assists in the win over Stetson (12/20/21), the most by a Hurricane since Harlond Beverly had nine on 1/30/21 at Wake Forest

 Posted seven first-half assists against the Hatters, the highest number in a frame by a Miami player since Bruce Brown Jr., notched seven in the second half on 1/21/18 at NC State

- Registered 18 points, seven assists and one turnover in the win over Wake Forest (1/1/22), shooting 6-of-7 overall and making all three of his 3-pointers

- Tallied a season-high 25 points, six assists and five rebounds, with just one turnover, in the win over Syracuse (1/5/22), shooting 6-of-10 from 3-point range to tie a career high in long-range makes

 First player this season with 25 points, six assists, five rebounds and six made
 3-pointers against a DI foe, as well as the second-alongside Duke's Paolo Banchero (11/22/21 versus The Citadel)-with 25 points, six assists, five rebounds, one steal and one block without multiple giveaways

- Recorded 18 points and a career-high seven steals in the win at second-ranked Duke (1/8/22), the latter mark a program record in ACC play, tied for the third-most ever by a Hurricane in any game and tied for the second-most all-time by a visiting player at Cameron Indoor Stadium

- Posted 20 points, six assists, three steals and just two turnovers at Florida State (1/11/22), finishing 8-of-12 from the floor and 4-of-5 from deep, including hitting a goahead 3-pointer with seven seconds remaining

- Tallied 13 points, six assists and five steals in a season-high-tying 38 minutes at

Virginia Tech (1/26/22) and hit a half-court buzzer-beater to win the game, the No. 2 play on SportsCenter that night, as well as eclipsed 500 collegiate assists in the outing

- Surpassed 1,500 career points in the win at Georgia Tech (1/29/22), becoming the 12th active Division I player to reach both that number and the 500-assist mark

es: 23 (three in 2021-22)

2021-22 Opposition Canisius UCF at Florida Atlantic Florida A&M vs. Dayton vs. North Texas vs. Alabama at Penn State Lipscomb vs. Fordham Stetson NC State Wake Forest Syracuse at Duke at Florida State 20 North Carolina Florida State at Virginia Tech at Georgia Tech Notre Dame at Virginia Georgia Tech at Wake Forest Virginia at Pittsburgh Virginia Tech at Boston College at Syracuse

2020-21 (at DePaul) at Providence at UConn Seton Hall UConn Valparaiso at Marquette St. John's Creighton at Butler Providence at Seton Hall 5 3 at St. John's 24 at Creighton Georgetown Marquette vs. Providence vs. UConn

Chicago Farleigh Dickinson at Iowa Cornell at Boston College Central Michigan 18 13 12 10 at Minnesota Texas Tech Buffalo LIIC at Cleveland State 3 Northwestern Seton Hall 13 Providence at St. John's at Villanova 29 Butler Creighton St. John's at Seton Hall at Marquette Xavier at Georgetowr at Creighton 20 8 20 12 Villanova Georgetown at Xavier at Butler Marquette at Providence 3 3 2 18 vs. Xavier

2019-20 (at DePaul)

Opposition 201 South Dakota State vs. Michigan State Vermont LIC Irvine Louisiana vs. Marquette vs. Tennessee Wyoming Southeastn Louisiana Lousiana Tech Alcorn State vs. Princeton Stanford Wofford New Mexico State Villanova vs. Seton Hall 12 South Dakota at Arizona State UC Davis Eastern Michigan Virginia 12 Oklahoma Arizona at Iowa State TCU at Baylor Texas at West Virginia Iowa State at USC 16 Washington Washington State at Oregon at Oregon State Stanford Utah at Kentucky 15 at Texas Texas Tech at Kansas State Colorado Oklahoma State at Arizona State at Arizona at Stanford at Texas Tech Oregon Kansas State at Oklahoma State at Oklahoma Oregon State at Utah at Colorado Baylor vs. Oregon State vs. Utah 10 0 1 2 1 vs. Texas vs. West Virginia vs. Iowa State vs. Oregon CSU Bakersfield vs. Northeastern vs. Auburn

MOORE CAREER / SEASON HIGHS (includes one year at Cal, one year at Kansas and two years at DePaul)
Points

Career: 38, vs. UC Irvine, 11/16/16 Season: 25, vs. Syracuse, 1/5/22 ACC: 25, vs. Syracuse, 1/5/22

Rebounds

Career: 8, at St. John's, 1/11/20 Season: 7~, vs. Fordham, 12/12/21 ACC: 5, vs. Syracuse, 1/5/22

Assists

Career: 13, vs. Central Michigan, 11/26/19 Season: 8, vs. Stetson, 12/20/21 ACC: 7*, vs. Notre Dame, 2/2/22

Steals

Career: 7, at Duke, 1/8/22 Season: 7, at Duke, 1/8/22 ACC: 7, at Duke, 1/8/22

Blocked Shots

Career: 2, vs. Clemson, 12/4/21 Season: 2, vs. Clemson, 12/4/21 ACC: 2, vs. Clemson, 12/4/21

Field Goals Made

Career: 10*, vs. Villanova, 1/4/20 Season: 8*, at Virginia, 2/522 ACC: 8*, at Virginia, 2/522

Field Goal Attempts

Career: 21*, at Minnesota, 11/29/19 Season: 15, vs. Notre Dame, 2/2/22 ACC: 15, vs. Notre Dame, 2/2/22

3-Point Field Goals Made Career: 6*, vs. Syracuse, 1/5/22

Season: 6, vs. Syracuse, 1/5/22 ACC: 6, vs. Syracuse, 1/5/22 3-Point Field Goal Attempts

Career: 10*, vs. Syracuse, 1/5/22 Season: 10, vs. Syracuse, 1/5/22 ACC: 10, vs. Syracuse, 1/5/22

Free Throws Made

Career: 15, vs. UC Irvine, 11/16/16 Season: 3*, vs. North Carolina, 1/18/22 ACC: 3*, vs. North Carolina, 1/18/22

Free Throw Attempts

Career: 17, vs. UC Irvine, 11/16/16 Season: 4*, vs. North Carolina, 1/18/22 ACC: 4*, vs. North Carolina, 1/18/22

Minutes

Career: 46, at Providence, 12/27/20 Season: 38*, at Virginia Tech, 1/26/22 ACC: 38, at Virginia Tech, 1/26/22

* Recorded more than once with most recent listed ~ Regular season game at neutral site

As a Redshirt Senior at DePaul (2020-21): Preseason First Team All-BIG EAST ... BIG EAST Player of the Week (2/22)

Appeared in 16 of 19 games, earning 15 starts ... Missed three contests due to injuries ... Paced the Blue Demons in assists (4.2), steals (1.5) and minutes (32.3) per game, while co-leading the team in scoring (14.4) ... Finished seventh in the BIG EAST in assists, No. 10 in scoring, No. 11 in assist-to-turnover ratio (1.26:1), No. 12 in free-throw percentage (76.2), No. 13 in 3-pointers per game (1.8) and No. 14 in minutes ... In league-only competition, placed fourth in assists (4.4), ninth in free-throw percentage (80.0), No. 12 in scoring (13.8), No. 12 in assist-to-turnover ratio (1.26:1) and No. 14 in 3-pointers per game (1.6) ... Logged the most made free throws in a game without a miss (10) by any BIG EAST player all season ... Tied for the most made free throws (10) by a player in any BIG EAST game ... Scored in double figures nine times, eclipsing 15 in seven outings and surpassing 20 in six of them ... Pulled down at least five rebounds on four occasions ... Dished out five-plus assists five times, posting a high of eight ... Played 30-plus minutes 10 times, with 35-plus in seven games and over 40 once ... Tallied 22 points on 8-of-15 shooting, including a 4-of-7 clip from deep, in 35 minutes versus Western Illinois (12/23) to open the season ... Recorded 19 points, five rebounds and a season-best eight assists in a career-high 46 minutes at Providence (12/27) ... Notched 14 points and five assists against Valparaiso (1/16) ... Dropped 21 points and shot 10-of-10 at the line in a win at Marquette (1/23) ... Scored 21 points in 35 minutes versus St. John's (1/27) ... Did not play against No. 17/14 Creighton (1/30) due to a right elbow injury ... Missed the games against Providence (2/13) and at Seton Hall (2/17) because of a left knee injury ... Returned to action at St. John's (2/20) with a 24-point, six-rebound, eight-assist performance, finishing 8-of-13 from the floor ... Put up 22 points on 9-of-19 shooting, good for a season best in makes, against Georgetown (2/27) ... Logged 21 points on 8-of-

CHARLIE MOORE



As a Redshirt Junior at DePaul (2019-20): Started all 32 games for the Blue Demons ... Led the team in points (15.5) and assists (6.1) per game, while placing second in steals (1.5) and free-throw percentage (81.1) ... Led the BIG EAST in assist average, while placing third in minutes (35.6), sixth in steals, eighth in scoring, ninth in assist-to-turnover ratio (1.75:1), No. 10 in free-throw percentage and No. 15 in 3-pointers per game (1.7) ... Lone player to place top-10 in points, assists and steals ... In conference-only action, finished second in assists (5.6), fourth in minutes (36.4), eighth in scoring (14.7), No. 12 in assist-to-turnover ratio (1.44:1), No. 13 in free-throw percentage (80.5) and tied for No. 13 in steals (1.2) ... Placed fourth on DePaul's single-season assists list (196) ... Was on pace to be the second Blue Demon, alongside Rod Strickland (1987-88), with 400 points and 200 assists in a season before the cancelation of the BIG EAST Tournament ... Scored at least eight points in all but one game, reaching double figures in 25 of them, with 15-plus 14 times, 20-plus 10 times and 25-plus four times ... Grabbed at least five rebounds in seven appearances ... Logged five-plus assists in 22 outings, with eight-plus in 11 and 10-plus in five, including three straight with double figures ... Totaled at least three steals seven times, twice notching five ... Played 30-plus minutes on 29 occasions, with 35-plus 21 times, 38-plus 14 times and 40-plus five times ... Registered four double-doubles ... Made his DePaul debut against Alcorn State (11/5), totaling 14 points and five assists while making all three of his 3-pointers ... Posted 17 points and six assists, hitting all seven free-throw attempts, versus Chicago (11/6) ... Scored 27 points on 10-of-17 overall shooting, tying a career high in makes, with a 5-of-9 clip from deep against Farleigh Dickinson (11/8) ... Tallied 24 points and eight assists, finishing 7-of-7 at the line, at Boston College (11/23) ... Played all 40 minutes and logged his first double-double with 18 points and a career-best 13 assists against Central Michigan (11/26), also logging four steals ... Recorded a second consecutive double-double with 21 points and 12 assists in 39 minutes during a win at Minnesota (11/29), adding a career-best five steals ... Recorded six points, five rebounds, 10 assists and a career-high-tying five steals in a thencareer-high 43 minutes during an overtime win at reigning NCAA runner-up Texas Tech (12/4) ... Scored 26 points and went 9-of-11 at the line against UIC (12/14) ... Registered a 25-point, 10-assist double-double in 39 minutes versus Northwestern (12/21) ... Compiled his fourth double-double with 14 points and 12 assists at St. John's (1/11), also grabbing a career-high eight rebounds in nearly 40 minutes of action ... Dropped a season-high 29 points in 42 minutes at No. 14/15 Villanova (1/14), shooting 10-of-17 from the floor to tie a career high in makes and going 5-of-7 from deep, while adding six assists and three steals ... Totaled nine points, six rebounds and eight assists in a win over fifth-ranked Butler (1/18) ... Posted 13 points and seven assists, while making all seven of his free throws, versus Creighton (1/22) ... Finished with 20 points, seven rebounds and five assists, while playing all 40 minutes, against St. John's (1/25), shooting 9-of-10 at the line ... Scored 14 points in 39 minutes at No. 10 Seton Hall (1/29) ... Poured in 20 points, shooting 4-of-6 from deep, at No. 23/21 Creighton (2/15) ... Tallied 20 points and seven assists against Georgetown (2/22), going 8-of-10 at the stripe ... Scored 15 points in a win over Marquette (3/3) ... Ended the regular season with 14 points and six assists at Providence (3/7) ... Amassed 18 points and nine assists versus Xavier (3/11) in the BIG EAST Tournament opener, shooting 4-of-8 from long range.

As a Redshirt Sophomore at Kansas (2018-19): Played in 35 of 36 games, earning one start ... Averaged 2.9 points, 1.0 rebound and 1.3 assists per contest ... Scored seven-plus points five times with a high of 18 ... Dished out at least three assists on five occasions with a high of six ... Played 20-plus minutes in six games with a high of 32 ... Debut as a Jayhawk versus No. 10 Michigan State (11/6) in the State Farm Champions Classic at Bankers Life Fieldhouse ... Logged seven points and two assists in 21 minutes against Vermont (11/12) ... Tallied nine points and two assists in a season-high 32 minutes in an overtime win against fifth-ranked Tennessee (11/23) in the NIT Season Tip-Off final at the Barclays Center ... Started and played 24 minutes against New Mexico State (12/8), recording a season-best three steals ... Posted a season-high 18 points, four assists and two steals versus South Dakota (12/18), shooting 6-of-9 from 3-point range, good for a career best in makes, in 21 minutes ... Registered a season-best six assists in a win over No. 16 Texas Tech (2/2) ... Notched eight points, three rebounds, three assists and two steals in 20 minutes at Kansas State (2/5) ... Scored nine points at No. 14 Texas Tech (2/23) ... Made his NCAA Tournament debut with 16 minutes of action in the Round of 64 win against Northeastern (3/21).

As a Sophomore at Kansas (2017-18): Transferred from the University of California, Berkeley ... Sat out season in accordance with NCAA rules ... Jayhawks finished 31-8, swept the Big 12 titles and reached the NCAA Final Four.

As a Freshman at Cal (2016-17): Pac-12 All-Freshman Honorable Mention ... Pac-12 Player of the Week (11/21)

Lone player to start all 34 games ... Led the team in assists (3.1) and steals (1.1) per game, while ranking third in scoring (12.2) and minutes (28.8) ... Set the Cal single-game freshman scoring record with 38 points, the fourth-most by a freshman in Pac-12 history ... Tied for the eighth-most points in a game by a Golden Bear, recording the top total since Jerome Randle on 1/14/10 ... Finished fifth all-time among Cal freshmen in assists (120), as well as sixth in points (414) and seventh in made free throws (99) ... Scored in double figures 22 times, with 15-plus in 13 outings and 20-plus in four ... Reached five assists in nine appearances, notching eight twice ... Played at least 30 minutes on 17 occasions, with 35-plus seven times and 40-plus thrice ... Scored six points against South Dakota State (11/11) in his collegiate debut ... Dropped 38 points, against UC Irvine (11/16), in his second-career outing, finishing 10-of-20 from the floor, 3-of-7 on 3-pointers and 15-of-17 at the stripe, while playing all 40 minutes ... Scored 17 points versus San Diego State (11/21) at the Golden 1 Center ... Totaled 18 points, six assists and three steals against Wyoning (11/25) and made all seven of his free throws ... Notched 22 points, four assists and three steals versus Southeastern Louisiana (11/27), finishing 4-of-6 on 3-pointers ... Scored 19 points and played all 40 minutes against Louisiana Tech (11/30) ... Logged 15 points on 6-of-9 shooting versus Princeton (12/6) in Honolulu ... Poured in 22 points, shooting 7-of-9 overall and 4-of-5 from deep, against UC Davis (12/10), adding four assists and a season-best four steals ... Tallied 12 points and five assists versus Cal Poly (12/17) ... Registered 12 points and four assists in 37 minutes versus No. 18 Arizona State (1/1) ... Scored 13 points at fourth-ranked UCLA (1/5) ... Recorded 16 points on 6-of-8 shooting, including a 3-of-4 clip from deep, at No. 25 USC (1/8) ... Compiled 10 points, a season-best six rebounds and five assists and three steals in a sea

High School: Graduated from Morgan Park High School where he played for Nick Irvin, now an assistant coach at Western Illinois ... Consensus four-star, top-105 recruit ... Tabbed the top player in Illinois by all three major outlets ... Listed as the No. 55 player nationally, including No. 14 among point guards, by Rivals ... Ranked No. 62 overall, including No. 14 at his position, by ESPN ... Slotted at No. 105 nationally and No. 21 among point guards by 247Sports ... Finished No. 71 in the 247Sports Composite rankings, No. 16 at his position ... Averaged 28.0 points, 7.0 assists and 4.0 per game steals as a senior, guiding his team to a 32-4 record ... Named Illinois Mr. Basketball, Illinois Gatorade Player of the Year and Chicago Sun-Times Player of the Year ... Garnered third team all-state accolades as a junior after tallying 25.0 points per contest ... Two-time 3A state champion, as a freshman and sophomore ... Notable Morgan Park alumni include Ayo Dosunmu, recording artist Jeremih and NASA astronaut Mae Jemison, the first black woman to travel into space.

Personal: Full name is Charles Edward Moore ... Goes by Charlie and nickname is "CMo" ... Born Feb. 3, 1998 ... Parents are Curtis Moore and Tanya Casey ... Has two older brothers, Paris "Moonie" Paramore and Michael Pouncey ... Graduated from DePaul University with a degree in communications ... Enrolled in the international administration master's program at Miami ... Favorite athlete is Kevin Durant because of his combination of size, handles, shooting ability and defensive skill ... Best sports memory is winning the state title as a sophomore ... Chose Miami because of the family-like atmosphere.

CAREER	CAREER STATISTICS Total							3-Po	int		Free	Throws	\$		Rebo	unds							Scoring		
Year	GP	GS	Min	Avg	FG	FGA	Pct	FG	FGA	Pct	FT	FTA	Pct	Off	Def	Tot	Avg	PF	FO	Ast	TO	Blk	StI	Pts	Avg
2016-17*	34	34	980	28.8	135	438	.388	45	128	.352	99	131	.756	12	55	67	2.0	87	0	120	99	0	37	414	12.2
2017-18^	DNF)																							
2018-19^	35	1	457	13.1	36	126	.286	20	75	.267	10	14	.714	8	27	35	1.0	37	0	44	31	2	21	102	2.9
2019-20!	32	32	1136	35.5	164	436	.376	53	167	.317	116	143	.811	15	91	106	3.3	81	3	196	112	2	49	497	15.5
2020-21!	16	15	515	32.2	85	209	.407	28	81	.346	32	42	.762	12	46	58	3.6	37	0	67	53	0	17	230	14.4
2021-22	24	24	763	31.8	115	251	.458	41	107	.383	33	46	.717	6	60	66	2.8	65	3	95	48	5	51	304	12.7
TOTAL	141	106	3851	27.3	535	1370	.391	187	558	.335	290	376	.771	53	279	332	2.4	307	6	522	343	9	175	1547	11.0
* - at Univ	- at University of California, Berkeley ^ - at University								sity of K	Cansas		! - at !	DePaul	Univer:	sity										





THOMAS OOSTERBROEK

#32

FIRST-YEAR FRESHMAN | FORWARD | 6-7 | 235

Amsterdam, Netherlands | Brentwood School (Calif.)

- Walk-on with size, strength and shooting ability is a great addition to the program
- Really helpful in practice and very popular amongst his teammates
- Earned four Division I scholarship offers, but elected to attend Miami and walk on to the basketball team
- Scored the first point of his career on a free throw in the final minute of the win over North Carolina (1/18/22) in his first action in ACC play

High School: Graduated from Brentwood School (Calif.) ... Averaged 21.0 points, 13.0 rebounds, 4.0 assists and 1.5 blocks per game as a senior ... Earned First Team All-Gold Coast League and team MVP recognition ... Led his team to the state playoffs ... Posted 9.3 points, 5.5 rebounds and 1.0 assist per game as a junior, helping his team reach the second round of the state playoffs ... Tra Holder, a former First Team All-Pac-12 guard at Arizona State, also attended Brentwood, as did Jonah Hill and Adam Levine ... Honor Roll student as both a junior and senior.

2021-22 Opposition	P	R	Α
Canisius	-	-	
UCF			
at Florida Atlantic	_	_	_
Florida A&M	_	_	_
vs. Dayton	_	_	0
vs. North Texas	_	_	-
vs. Alabama	0	0	0
at Penn State	_	-	-
Clemson	-	-	
Lipscomb	0	0	- 0
vs. Fordham	-	-	-
Stetson	-	-	0
NC State	-	-	-
Wake Forest	-	-	-
Syracuse	-	-	-
at Duke	-	-	-
at Florida State	-	-	-
North Carolina	1	0	0
Florida State	-	-	-
at Virginia Tech	-	-	-
at Georgia Tech	-	-	
Notre Dame	-	-	-
at Virginia	-	-	-
Georgia Tech	-	-	-
at Wake Forest	-	-	-
at Louisville	-	-	-
Virginia	-	-	-
at Pittsburgh	-	-	-
Virginia Tech	-	-	-
at Boston College	-	-	-
at Syracuse	-	-	-

Personal: Full name is Thomas Jan Enoma William Oosterbroek ... Last name is pronounced OAST-Uhr-Brook ... Born Jan. 2, 2003, in Amsterdam and lived there until 2009 ... Lived in New York from 2009-13 and in Miami from 2013-15 before moving to Los Angeles ... Parents are April McDaniel and the late Norman Oosterbroek ... Mother is the founder of an events and corporate parties company ... Has an older brother, Brian, and a younger brother, Knox ... Intends to major within Miami's business school ... Favorite athlete is LeBron James because he is a great role model and a dominant player who makes others better ... Best sports memory is, as a senior, hitting a step-back corner 3-pointer to force overtime in an eventual win against Beverly Hills High School ... Received scholarship offers from UC Santa Barbara, Cal State Fullerton, Eastern Washington and Loyola Chicago, as well as interest from Montana State, Rutgers and Utah ... Chose to attend Miami because he previously lived in the area, he loved the campus and location and he wanted to part of a quality basketball program with excellent coaches.

	OOSTERBROEK CAREER / SEASON HIGHS
	Points
	Career: 1, vs. North Carolina, 1/18/22
	Season: 1, vs. North Carolina, 1/18/22
	ACC: 1, vs. North Carolina, 1/18/22
	Rebounds
	Career: N/A
	Season: N/A
	ACC: N/A
	Assists
	Career: N/A
	Season: N/A
	ACC: N/A
	Steals
	Career: N/A
	Season: N/A
	ACC: N/A
	Blocked Shots
	Career: N/A
	Season: N/A ACC: N/A
	Field Goals Made
	Career: N/A
	Season: N/A
	ACC: N/A
	Field Goal Attempts
	Career: N/A
	Season: N/A
	ACC: N/A
	3-Point Field Goals Made
	Career: N/A
	Season: N/A
	ACC: N/A
	3-Point Field Goal Attempts
	Career: N/A
	Season: N/A
	ACC: N/A
	Free Throws Made
	Career: 1, vs. North Carolina, 1/18/22
	Season: 1, vs. North Carolina, 1/18/22
.	ACC: 1, vs. North Carolina, 1/18/22
1	Free Throw Attempts
	Career: 2, vs. North Carolina, 1/18/22
	Season: 2, vs. North Carolina, 1/18/22
	ACC: 2, vs. North Carolina, 1/18/22
	Minutes
	Career: 2~, vs. Alabama, 11/28/21
	Season: 2~, vs. Alabama, 11/28/21
	ACC: 1, vs. North Carolina, 1/18/22

* Recorded more than once with most recent listed ~ Regular season game at neutral site

CARE	EER S	TAT	ISTIC	cs		Tota			3-Pc	oint		Free	Throws	s		Rebo	ounds							Scor	ring	
Year		GP	GS	Min	Avg	FG	FGA	Pct	FG	FGA	Pct	FT	FTA	Pct	Off	Def	Tot	Avg	PF	F0	Ast	TO	Blk	StI	Pts	Avg
2021-	-22	3	0	4	1.3	0	0	.000	0	0	.000	1	2	.500	0	0	0	0.0	1	0	0	0	0	0	1	0.3
TOTA	۱L	3	0	4	1.3	0	0	.000	0	0	.000	1	2	.500	0	0	0	0.0	1	0	0	0	0	0	1	0.3





Wooga Poplar

FIRST-YEAR FRESHMAN | GUARD | 6-5 | 195

Philadelphia, Pa. | Math, Civics and Sciences Charter School

- 10-Point Games: One (one in 2021-22)
- Possesses a tremendous offensive arsenal with a variety of ways to score
- Has deep shooting range, as well as a knack for getting to the basket and finishing with acrobatic layups
- Unlimited potential as a player if his defense catches up to his offense
- Legal first name is Nisine, but wishes to be referred to by his nickname, Wooga
- Got his nickname from his aunt when he was a baby
- After playing four total minutes in Miami's first two games, tallied 12 points in 18 minutes at Florida Atlantic (11/16/21), finishing 4-of-5 from the field, 3-of-3 at the line and making his lone 3-pointer
- Unavailable for the Hurricanes' game against NC State (12/29/21) due to COVID protocols
- Led Miami with a career-best six rebounds in the victory at second-ranked Duke (1/8/22)

High School: Graduated from Math, Civics and Sciences Charter School (MCSCS) ... Labeled a four-star recruit by 247Sports and Rivals ... Considered the fifth-best recruit in Pennsylvania by Rivals and sixth-best by 247Sports ... Ranked No. 78 overall, including No. 18 among shooting quards, by Rivals ... Listed as the nation's No. 121 player by 247Sports, while finishing No. 123 the 247Sports Composite rankings ... Three-star prospect according to ESPN ... Three-time all-state pick ... Garnered 3A First Team All-State recognition and led MCSCS to the state semifinals as a senior ... Averaged 22.0 points and 5.0 rebounds per game as a junior, nabbing PIAA 2A Player of the Year and First Team All-Philadelphia Public League accolades ... Helped his team reach the 2A state guarterfinals before the remainder of the season was canceled ... Also led MCSCS to both its first Philadelphia Public League title game appearance and championship, tallying 23 points, six rebounds, three assists and two steals in the league final to earn MVP honors ... Averaged 14.5 points per game as a sophomore, receiving 2A Second Team All-State honors ... Guided his school to the state title, its first crown in eight years ... Started playing high school basketball as a sophomore and

POPLAR CAREER / SEASON HIGHS Opposition Canisius UCF Points Career: 12, at Florida Atlantic, 11/16/21 at Florida Atlantic Florida A&M ACC: vs. Dayton vs. North Texas Rebounds vs. Alabama at Penn State Clemson Lipscomb vs. Fordham Assists Stetson NC State Wake Forest Syracuse at Duke at Florida State North Carolina Steals Florida State at Virginia Tech at Georgia Tech Notre Dame at Virginia Georgia Tech at Wake Forest ACC: at Louisville Virginia at Pittsburgh

Virginia Tech at Boston College at Syracuse

Season: 12, at Florida Atlantic, 11/16/21 6, vs. Clemson, 12/4/21 Career: 6, at Duke, 1/8/22 Season: 6, at Duke, 1/8/22 6, at Duke, 1/8/22 Career: 4, vs. Lipscomb, 12/8/21 Season: 4, vs. Lipscomb, 12/8/21 2, vs. Clemson, 12/4/21 Career: 2, vs. Stetson, 12/20/21 Season: 2, vs. Stetson, 12/20/21 1*, vs. Georgia Tech, 2/9/22 Blocked Shots Career: N/A Season: N/A N/A Field Goals Made Career: 4, at Florida Atlantic, 11/16/21 Season: 4, at Florida Atlantic, 11/16/21 3, vs. Clemson, 12/4/21 Field Goal Attempts Career: 7~, vs. Dayton, 11/25/21 Season: 7~, vs. Dayton, 11/25/21 ACC: 5, vs. Clemson, 12/4/21
3-Point Field Goals Made Career: 1*, vs. North Carolina, 1/18/22 Season: 1*, vs. North Carolina, 1/18/22 ACC: 1, vs. North Carolina, 1/18/22
3-Point Field Goal Attempts Career: 3*, at Penn State, 12/1/21 Season: 3*, at Penn State, 12/1/21 ACC: 2, vs. Clemson, 12/4/21 Free Throws Made Career: 4~*, vs. Dayton, 11/25/21 Season: 4~*, vs. Dayton, 11/25/21 2, vs. Syracuse, 1/5/22 Free Throw Attempts

Career: 4*, vs. Syracuse, 1/5/22 Season: 4*, vs. Syracuse, 1/5/22 4, vs. Syracuse, 1/5/22 Minutes

Career: 20, at Penn State, 12/1/21 Season: 20, at Penn State, 12/1/21 12, vs. Florida State, 1/22/22

* Recorded more than once with most recent listed ~ Regular season game at neutral site

scored over 1,000 points before the end of his junior season ... Samir Doughty, a 2020 First Team All-SEC performer at Auburn, also attended MCSCS.

Personal: Full name is Nisine Hamir Poplar, but goes by Wooga ... Nickname is pronounced WUH-Guh, legal name is pronounced NIYE-Seen and last name is pronounced POP-Lurr ... Born Jan. 5, 2003 ... Parents are Hisine Poplar and Monica Solomon ... Has a younger brother, Niare ... Majoring in exploratory arts and sciences ... Enjoys riding dirt bikes ... Favorite athlete is LeBron James because he is a leader on and off the court ... Best sports memory is winning a state championship ... Committed to Miami over offers from schools such as Auburn, Georgetown, Georgia, LSU, Marquette, Maryland, Penn State, Seton Hall, VCU, Virginia Tech and Wichita State, among others.

CAREER	STAT	ISTI	cs		Tota			3-Po	int		Free	Throws	s		Rebo	unds							Scor	ing	
Year	GP	GS	Min	Avg	FG	FGA	Pct	FG	FGA	Pct	FT	FTA	Pct	Off	Def	Tot	Avg	PF	FO	Ast	TO	Blk	StI	Pts	Avg
2021-22	23	0	215	9.3	24	55	.436	4	22	.182	16	21	.762	6	23	29	1.3	13	0	8	11	0	7	68	3.0
TOTAL	23	0	215	9.3	24	55	.436	4	22	.182	16	21	.762	6	23	29	1.3	13	0	8	11	0	7	68	3.0





JAKAI ROBINSON

#13

FIRST-YEAR FRESHMAN | GUARD | 6-4 | 200

Ossining, N.Y. | Rock Creek Christian Academy (Md.)

- Warrior on the court is a tough, hard-nosed defender
- True competitor at both ends of the court who gives extreme effort every day in practice
- Owns an oustanding midrange pull-up jump-shot and is working to expand his shooting abilities to 3-point range
- Practicing quite hard and very well, while coaching staff considers redshirting him in a decision that will not be finalized for some time

High School: Graduated from Rock Creek Christian Academy (Md.) ... Consensus four-star, top-100 prospect ... Labeled the third-best recruit in Maryland by 247Sports and Rivals, as well as fourth-best by ESPN ... Ranked No. 81 nationally, including No. 15 at the small forward spot, by 247Sports ... Tabbed No. 85 overall and No. 20 at his position by ESPN ... Listed as the No. 96 recruit, including No. 19 among small forwards, by Rivals ... Finished No. 84 overall in the 247Sports Composite rankings, good for No. 16 at his position ... Averaged 19.0 points and 8.0 rebounds

per game as a senior ... Attended National Christian Academy (Md.), where Kevin Durant opened his high school career, for his first three seasons ... Capital Beltway League Player of the Year and scoring leader as both a sophomore and junior ... Named to The Washington Post Third Team All-Met as a junior after averaging 20.0 points, 7.0 rebounds and 3.0 assists per game and helping his team to a 24-7 record ... Eclipsed 1,600 career points by his junior year ... Garnered all-tournament accolades at the elite Saint James Invitational Tournament in 2020, alongside players such as Cade Cunningham, Scottie Barnes, Day'Ron Sharpe and Mark Williams ... Played for Team Takeover on the AAU circuit and helped his team reach the 2019 Nike EYBL Peach Jam U16 title game, scoring 28 points in a double-overtime loss ... Graduated as his class salutatorian with a 4.0 GPA.

Personal: Full name is Jakai Nigel Robinson ... First name is pronounced Juh-KYE ... Born April 29, 2002 ... Parents are Sheldon Sealy and Junice Robinson ... Father is originally from St. Lucia ... Has an older sister, Jasmine Mason, a younger sister, Jordyn Robinson, and

2021-22 Opposition Canisius UCF at Florida Atlantic Florida A&M vs. Dayton vs. North Texas vs. Alabama at Penn State Clemson Lipscomb vs. Fordham Wake Forest North Carolina Florida State at Virginia Tech at Georgia Tech Notre Dame at Virginia Georgia Tech at Louisville Virginia at Pittsburgh Virginia Tech at Boston College at Syracuse

ROBINSON CAREER / SEASON HIGHS Points Career: N/A Season: N/A ACC: Rebounds Career: N/A Season: N/A ACC: N/A Assists Career: N/A Season: N/A ACC: Steals Career: N/A Season: N/A ACC: **Blocked Shots** Career: N/A Season: N/A ACC: N/A Field Goals Made Career: N/A Season: N/A ACC: N/A **Field Goal Attempts** Career: N/A Season: N/A ACC: N/A 3-Point Field Goals Made Career: N/A Season: N/A ACC: N/A 3-Point Field Goal Attempts Career: N/A Season: N/A ACC: N/A Free Throws Made Career: N/A Season: N/A ACC: N/A Free Throw Attempts Career: N/A Season: N/A ACC: N/A Minutes Career: N/A Season: N/A ACC: * Recorded more than once with most recent listed

a younger brother, Michael Sealy ... Majoring in community and applied psychological studies ... Favorite athlete is Kevin Durant because of his demeanor and skill set ... Best sports memory is playing in the Peach Jam championship game ... Committed to Miami over Clemson, UConn, Georgetown, NC State and Seton Hall ... Chose Miami because he felt like a priority.

CAREER STATISTICS
Total
3-Point
Free Throws
Rebounds
Scoring
Year GP GS Min Avg FG FGA Pct FG FGA Pct FT FTA Pct Off Def Tot Avg PF FO Ast TO Blk Stl Pts Avg
2021-22 TOTAL -





SAM WAARDENBURG

#21

SIXTH-YEAR REDSHIRT SENIOR | FORWARD | 6-10 | 225

Auckland, New Zealand | Rangitoto College

- 20-Point Games: One (in 2021-22) - 10-Point Games: 20 (eight in 2021-22) - 10-Rebound Games: Five (zero in 2021-22) - Five-Assist Games: Three (two in 2021-22) - Double-Doubles: One (zero in 2021-22)

- Miami's most experienced frontcourt player, as well as its best returning frontcourt defender and rebounder
- Quality 3-point shooter who can also drive to the rim and finish
- Added 11 pounds while reducing body fat by eight percent (12 to four) between August 2019 and October 2021, as well as improved his max vert by four inches
- Played just three seasons in his first five years at Miami, as he redshirted in 2016-17 as a midyear enrollee and did not take the court in 2020-21 because of a preseason injury
- Started the first 23 contests of the 2019-20 campaign, then missed a game due to injury and came off the bench in all but one game the rest of the year
- One of three New Zealand natives in a high-major league (Power Five and BIG EAST), along with Virginia's Taine Murray and TCU walk-on Harrison Young, both of whom also hail from Auckland
- After missing the entire 2021-22 season with an injury, started against Canisius (11/9/21) to open this season, posting 10 points, six rebounds, four assists, three blocks and two steals
- Scored a career-high 16 points versus UCF (11/13/21), giving him back-to-back double-digit point totals for the second time as a collegian
- After reaching four-plus assists just three times in 83 outings over his first three active collegiate seasons, did so twice in the first four games of 2021-22
- Led Miami in scoring for the first time as a collegian with a 14-point showing in the win at Penn State (12/1/21), as well as set a career high with four made 3-pointers, including hitting three in the first five minutes
- For the second time in a row, in a win over Clemson (12/4/21) led Miami in scoring and hit four 3-pointers after never previously doing so, as well as scored a career-high 18 points and tied a career high with six made field goals
- After starting the first 12 games of the year, was unavailable versus NC State (12/29/21) and Wake Forest (1/1/22) due to COVID protocols
- Tied career highs in both assists (five) and blocked shots (three) in the victory at second-ranked Duke (1/8/22)
- Set career bests in points (21), made field goals (seven) and made 3-pointers (five) in the win over North Carolina (1/18/22), finishing 7-of-9 from the floor and 5-of-6 from deep after making his first five long-range shots and scoring 17 first-half points, one shy of his then-career high in a game
- Third player this season to score 20-plus points against a Power Five foe while making five-plus 3-pointers and seven-plus field goals on 77 percent shooting in both areas, following Lipscomb's Jacob Ognacevic (12/15/21 at Florida State) and Ole Miss' Matthew Murrell (1/8/22 vs. Mississippi State)

Pittsburgh

at Virginia Tech vs. Wake Forest vs. Virginia Tech

- Made all of his field goals (four), 3-pointers (two) and free throws (two) at Virginia Tech (1/26/22), finishing with 12 points in the road victory
- Tallied 19 points, a season-high-tying eight rebounds and a career-high-tying five assists in a season-best 38 minutes in the victory over Georgia Tech (2/9/22), finishing 5-of-8 from the floor, 3-of-4 from deep and 6-of-6 at the line to tie a career high in makes

2021-22 Opposition Canisius UCF at Florida Atlantic Florida A&M vs. Dayton vs. North Texas

vs. Alabama at Penn State Clemson Lipscomb vs. Fordham NC State Wake Forest Syracuse at Duke at Florida State North Carolina 21 8 12 Florida State at Virginia Tech at Georgia Tech Notre Dame

at Virginia Georgia Tech at Wake Forest

Virginia at Pittsburgh

Virginia Tech at Boston College at Syracuse

5 11 6 6 10 10 3 11 Coppin State at Clemson Duke 15 at Louisville Pittsburgh at NC State Florida State at Duke at North Carolina Virginia Tech at Pittsburgh NC State at Florida State 15 Boston College Wake Forest at Virginia Tech at Notre Dame at Georgia Tech Virginia Syracuse vs. Clemson

Opposition Louisville Florida Atlantic

Quinnipiac vs. Missouri State vs. Florida

vs. UConn at Illinois Alabama A&M

vs. Temple

at UCF

2018-19 Opposition Lehigh Stephen F. Austin Bethune-Cookman vs. La Salle vs. La Salle
vs. Fresno State
vs. Seton Hall
Rutgers
vs. Yale
at Penn
Houston Baptist Florida Atlantic Campbell NC State at Louisville at Florida State Wake Forest North Carolina at Syracuse Florida State 13 Virginia Tech at Virginia Notre Dame at North Carolina Clemson at Boston College Georgia Tech at Wake Forest at Duke

Navy Florida A&M vs. La Salle North Florida at Minnesota vs. Princeton Boston University at George Washington at Hawai'i vs. New Mexico State vs. Middle Tennessee at Pittsburgh at Georgia Tech Florida State at Clemson Duke at NC State Louisville at Florida State Pittsburgh at Virginia Tech Wake Forest at Boston College 12 Virginia at Notre Dame Boston College at North Carolina Virginia Tech vs. North Carolina vs. Loyola Chicago

2017-18

PRA

Opposition

WAARDENBURG CAREER / SEASON HIGHS

Career: 21, vs. North Carolina, 1/18/22 Season: 21, vs. North Carolina, 1/18/22 ACC: 21, vs. North Carolina, 1/18/22

Rebounds

Career: 11*, vs. Florida State, 1/18/20 Season: 8*, vs. Georgia Tech, 2/9/22 11, vs. Florida State, 1/18/20

Assists

Career: 5*, vs. Georgia Tech, 2/9/22 Season: 5*, vs. Georgia Tech, 2/9/22 5*, vs. Georgia Tech, 2/9/22

Steals

0

Career: 3^{^*}, vs. Clemson, 3/11/20 Season: 2*, at Florida State, 1/11/22 3, at Boston College, 2/10/18

Blocked Shots

Career: 3*, vs. Florida State, 1/22/22 Season: 3*, vs. Florida State, 1/22/22 ACC: 3*, vs. Florida State, 1/22/22

Field Goals Made

Career: 7, vs. North Carolina, 1/18/22 Season: 7, vs. North Carolina, 1/18/22 ACC: 7, vs. North Carolina, 1/18/22

Field Goal Attempts

Career: 11, at Penn State, 12/1/21 Season: 11. at Penn State. 12/1/21 10, vs. Clemson, 12/4/21

3-Point Field Goals Made

Career: 5, vs. North Carolina, 1/18/22 Season: 5, vs. North Carolina, 1/18/22 ACC: 5, vs. North Carolina, 1/18/22
3-Point Field Goal Attempts

Career: 8, at Penn State, 12/1/21 Season: 8, at Penn State, 12/1/21 ACC: 7, vs. Clemson, 12/4/21

Free Throws Made

Career: 6*, vs. Georgia Tech, 2/9/22 Season: 6, vs. Georgia Tech, 2/9/22 6*, vs. Georgia Tech, 2/9/22

Free Throw Attempts

Career: 9, vs. Alabama A&M, 12/14/19 Season: 6*, vs. Georgia Tech, 2/9/22 6*, vs. Georgia Tech, 2/9/22

Career: 41, vs. Florida State, 1/18/20 Season: 38, vs. Georgia Tech, 2/9/22 41, vs. Florida State, 1/18/20

Recorded more than once with most recent listed

^ ACC Tournament

As a Redshirt Senior (2020-21): Season did not count towards eligibility due to COVID-19 pandemic ... Missed the entire campaign due to a left foot injury sustained in October during preseason practice.

As a Redshirt Junior (2019-20): Played in 30 of 31 games, missing one due to injury, and earned 24 starts, including in each of the first 23 contests ...

SAM WAARDENBURG

Averaged 5.9 points, a team-high 6.0 rebounds and a team-best 1.1 blocks in 28.3 minutes per game ... Placed No. 12 in the ACC in blocked shots per game and No. 11 in league-only play, also with 1.1 per contest ... Tied for No. 10 on Miami's ACC-only single-season blocks list (20) ... Moved into the top 10 on the Hurricanes' ACC-only career blocks list (33) ... Scored in double figures five times, registered multiple blocked shots in nine appearances and played at least 30 minutes 10 times, including 40-plus thrice ... Grabbed seven-plus rebounds 11 times, including reaching double figures in five appearances to lead the team ... Paced Miami in rebounding in a team-best 13 outings, including doing so 10 times in the first 17 games ... Put up nine points and a career-high 11 rebounds versus Florida Atlantic (11/8) ... Notched 12 points on 4-of-7 shooting to go along with eight rebounds in 34 minutes in the win at Illinois (12/2) ... Tallied 11 points and nine boards against Alabama A&M (12/14) ... Set a career high with three blocked shots in 35 minutes in the victory over Temple (12/17) at the Barclays Center ... Registered his first double-double with a 15-point, 11-rebound performance, both career highs, against Coppin State (12/21), finishing 6-of-8 from the floor and 3-of-5 from deep to set a new top mark in made field goals and tie his best total in made 3-pointers ... Scored 11 points versus second-ranked Duke (1/4) ... Grabbed 10 boards at No. 13/11 Louisville (1/7) ... Posted 10 rebounds and three assists, playing all 40 minutes, against Pittsburgh (1/12) ... Tied his career high with 11 boards in a career-best 41 minutes against ninth-ranked Florida State (1/18) ... Tied his career high with 15 points at eighth-ranked Florida State (2/8), finishing 4-of-4 from the floor and 6-of-6 at the line ... Missed the game against Boston College (2/12) due to an injury sustained from getting elbowed in the face in practice the day prior ... Tallied nine rebounds, a season-high-tying three assists and career-high-

As a Redshirt Sophomore (2018-19): Played in all 32 games, with 11 starts ... Scored 10 points on perfect shooting (3-3 FG, 2-2 3FG, 2-2 FT) at Boston College (2/17) ... Scored 10 points in 36 minutes at Virginia (2/2) ... Recorded nine points in 30 minutes against Virginia Tech (1/30) ... Scored 13 points on 4-for-4 shooting against Florida State (1/27) ... Grabbed career-high nine rebounds and added six points and three assists in 26 minutes against Wake Forest (1/12) ... Recorded eight rebounds at Louisville (1/6) ... Scored career-high 14 points in 37 minutes at Penn (12/4) ... Averaged 7.0 ppg and 4.3 rpg in three games at Wooden Legacy ... Made first-career start and scored 11 points with career-high five rebounds in career-high 28 minutes in season opener against Lehigh (11/9).

As a Redshirt Freshman (2017-18): Played in 21 games off bench, including each of last 15 contests ... Averaged 3.3 points and 2.8 rebounds per game ... Shot 43.8 percent (14-32) from 3-point range ... Averaged 16.7 minutes per game in conference play ... Did not play in first three games of season (back) ... Made solid Miami debut with seven points and two rebounds in 12 minutes of action vs. La Salle (11/22) ... Scored nine points and added six rebounds against North Florida (11/25) ... Saw first action in ACC play in final minute of first half at NC State (1/21) ... Played 13 minutes off bench against Louisville and recorded career-high seven rebounds (1/24) ... Hit three straight 3-pointers in second half and scored career-high 12 points in win over Wake Forest (2/7) ... Nailed pair of 3-pointers and racked up three steals at Boston College (2/10) ... Played season-high 23 minutes and pulled down six rebounds in comeback win over Boston College (2/24).

As a Freshman (2016-17): Enrolled at Miami at the semester break ... Did not compete and redshirted.

High School: Won tournament MVP honors when he helped Rangitoto College win the SAS Secondary Schools National Championship, tallying 18 points, eight rebounds and four blocks in the final game ... Internationally, represented New Zealand in the FIBA 3x3 U18 World Championship in Kazakhstan ... On the U17 team that won silver at the age-groups FIBA Oceania Championships ... Member of the U16 team that won bronze at the Australian State Championships ... Played in adidas Nations Tournament in Los Angeles, averaging 13.4 points and 6.4 rebounds in five outings, finishing 7-of-11 from long range in the event and to be named one of the top 10 players of the camp ... Participated in the NBPA Top 100 Camp in Charlottesville, Va. ... Named the most outstanding player at both the Nike All Asia Camp in Beijing and the Basketball Without Borders Camp in Australia ... Spent time with the Supercity Rangers and the Breakers Academy, which led him to a role as a development player for the SKYCITY Breakers ... Played games in the United States with Harbour Basketball.

Personal: Born Feb. 21, 1999 ... Spent three seasons (2017-20) as one of of three Hurricanes from the Australasia region of the South Pacific, alongside Dejan Vasiljevic and current teammate Deng Gak, both of Australia ... Earned a bachelor's degree from Miami in May 2020 after majoring in geography with a minor in sociology ... Added a master's degree in sport administration from Miami in August 2021 ... Now enrolled in Miami's graduate liberal studies program, pursuing a second master's degree ... Committed to Miami over offers from Virginia, SMU and Utah.

CAREER	STATIS	STIC	S		Total			3-Po	int		Free	Throws	5		Rebo	unds							Sco	ring	
Year	GP	GS	Min	Avg	FG	FGA	Pct	FG	FGA	Pct	FT	FTA	Pct	Off	Def	Tot	Avg	PF	FO	Ast	TO	Blk	StI	Pts	Avg
2016-17	DNP																								
2017-18	21	0	310	14.8	24	58	.414	14	32	.438	7	8	.875	26	33	59	2.8	31	0	17	14	9	10	69	3.3
2018-19	32	11	798	24.9	56	134	.418	19	54	.352	39	52	.750	35	78	113	3.5	71	0	38	37	11	16	170	5.3
2019-20	30	24	848	28.3	61	148	.412	13	52	.250	41	60	.683	49	132	181	6.0	53	1	31	34	33	23	176	5.9
2020-21	DNP																								
2021-22	22	21	636	28.9	64	118	.542	26	56	.464	28	38	.737	25	60	85	3.9	48	0	43	23	25	12	182	8.3
TOTAL	105	56	2592	24.7	205	458	.448	72	194	.371	115	158	.728	135	303	438	4.2	203	1	129	108	78	61	597	5.7



ANTHONY WALKER



THIRD-YEAR SOPHOMORE | FORWARD | 6-9 | 215

Baltimore, Md. | Brewster Academy (N.H.)

- 10-Point Games: 20 (five in 2021-22)
- 10-Rebound Games: Five (zero in 2021-22)
- Double-Doubles: Four (zero in 2021-22)
- Shown signs of tremendous long-term potential and improved dramatically from 2019-20 to 2020-21
- Now looking to build on his 2020-21 season and has the potential to be a consistent double-double producer
- Extremely gifted athlete working to use that ability every day in practice and games
- Wore No. 11 as a freshman in 2019-20
- As a freshman, set season highs in points (14), field goals made (four) and attempted (eight), free throws made (five) and attempted (five), 3-point attempts (four) and minutes (25) at North Carolina (1/25/20) in the Dean E. Smith Center

season-low 25.0 percent mark (5-of-20) from the floor

games, dating back to the middle of last season

his total from the previous seven games combined

of 2020-21, after previously doing so on just four occasions

after averaging 3.1 points per game in the prior eight contests

2021-22 Opposition	P	R
Canisius	14	4
UCF	12	1
at Florida Atlantic	8	3
Florida A&M	7	4
vs. Dayton	5	4
vs. North Texas	0	0
vs. Alabama	2	0
at Penn State	4	1
Clemson	2	0
Lipscomb	0	1
vs. Fordham	8	2
Stetson	4	4
NC State	11	4
Wake Forest	8	5
Syracuse	4	2
at Duke	6	3
at Florida State	0	0
North Carolina	1	1
Florida State	0	0
at Virginia Tech	4	0
at Georgia Tech	7	2
Notre Dame	12	8
at Virginia	0	3
Georgia Tech	12	8
at Wake Forest	-	-
at Louisville	-	-
Virginia	-	-
at Pittsburgh	-	-

at Boston College at Syracuse

- Amassed five double-doubles in 2020-21, including one in his first collegiate start and later three in a

five-game span, after never eclipsing seven rebounds as a freshman and only logging 10-plus points once

- Served as the primary defender on 2020-21 First Team All-ACC honoree Justin Champagnie in Miami's

first-round ACC Tournament win over Pittsburgh (3/9/21) and, while playing 39 minutes, held him to a

- Scored in double digits 11 times in a 13-outing stretch from 1/19/21 to 3/10/21, the second-to-last game

- Logged double-figure points in the first two games of 2021-22, giving him 10-plus points in 13 of 16

- Registered 11 points, all in the second half, on 4-of-4 shooting in Miami's win over NC State (12/29/21)

- Notched three steals at Virginia Tech (1/26/22) to tie his career high, matching the mark he set on

- Scored 12 points on 5-of-7 shooting, including a 2-of-2 clip from deep, against Notre Dame (2/2/22) to

match his point total from the prior five games combined, adding a season-best eight rebounds to equal

3/10/21 versus Clemson in the second round of the ACC Tournament in Greensboro, N.C.

- Missed four weeks of 2020-21 preseason practice due to a right knee injury

Opposition	P	R	A	0
North Florida	8	3	<u>A</u>	Lo
Stetson	6	4	1	Flo
Purdue	4	2	0	at
FGCU	12	4	0	Qι
Pittsburgh	12	10	0	VS.
Jacksonville	18	10	1	VS.
at Virginia Tech	2	0	2	VS.
Clemson	1	0	1	at
North Carolina	9	3	0	Ala
at NC State	0	0	0	VS.
at Boston College	6	2	0	Co
Louisville	2	0	1	at
at Syracuse	13	5	0	Du
Notre Dame	-	-	-	at
at Florida State	13	2	1	Pit
at Wake Forest	12	7	1	at
Duke	16	3	2	Flo
Virginia Tech	4	3	1	at
at Notre Dame	14	10	0	at
Georgia Tech	16	1	0	Vir
Florida State	12	7	1	at
at Clemson	13	10	1	NC
at Virginia	8	10	1	at
Boston College	17	7	4	Во
vs. Pittsburgh	14	9	4	Wa
vs. Clemson	15	6	2	at '
vs. Georgia Tech	2	4	2	at
				at
				Vir

	vs. Missouri State	0	1	0
	vs. Florida	4	1	0
	vs. UConn	2	2	0
	at Illinois	0	0	0
	Alabama A&M	0	0	0
	vs. Temple	-	-	-
	Coppin State	3	2	0
	at Clemson	-	-	-
	Duke	0	0	0
	at Louisville	0	0	0
	Pittsburgh	-	-	-
	at NC State	-	-	-
	Florida State	2	3	0
ı	at Duke	4	4	0
ı	at North Carolina	14	3	0
	Virginia Tech	7	4	0
	at Pittsburgh	0	2	0
	NC State	6	7	0
ı	at Florida State	0	5	2
ı	Boston College	9	3	0
ı	Wake Forest	2	1	0
ı	at Virginia Tech	0	1	0
ı	at Notre Dame	4	1	0
	at Georgia Tech	-	-	-
ı	Virginia	-	-	-
ı	Syracuse	2	1	0
	vs. Clemson	0	0	0

2019-20

position

uisville orida Atlantio

	Assists
	C

Career: 39[^], vs. Pittsburgh, 3/9/21 Season: 26*, vs. Georgia Tech, 2/9/22 38, vs. Virginia Tech, 2/6/21

* Recorded more than once with most recent listed

^ ACC Tournament

- Dished out a career-high-tying four assists in just 12 minutes of action at Virginia (2/5/22), matching a mark he posted twice before, on 3/5/21 versus Boston College and on 3/9/21 against Pittsburgh in the ACC Tournament in Greensboro, N.C.
- Earned his first start of the season versus Georgia Tech (2/9/22) and, on his 21st birthday, posted 12 points and a season-high-tying eight rebounds, while shooting 6-of-10 from the floor to tie a career high in makes in a co-season-best 26 minutes

As a Sophomore (2020-21): Season did not count towards eligibility due to COVID-19 pandemic ... Appeared in 26 contests, missing one due to injury, and made 16 starts ... Averaged 9.6 points, 4.7 rebounds and 1.0 assist per game ... Ranked second on the team in blocked shots (22), as well as fourth in both scoring and rebounding ... Tied for ninth in the ACC in 10-rebound games (five) and double doubles (four) ... In ACC-only action, tied for sixth in the league in 10-rebound games (four) for eighth in double-doubles (three) ... Scored double-digit points 14 times, including in 12 of his final 15 appearances, with 15-plus on five occasions ... Pulled down five-plus rebounds 10 times, including in six of the last seven games ... Blocked multiple shots in five outings ... Eclipsed 30 minutes 12 times, including in six of the last seven contests, with 35-plus seven times ... Led Miami in rebounding in a team-best nine outings, as well as in blocks nine times to rank second, plus in steals five times and assists once ... Posted the most single-game made free throws without a miss (eight) by a Hurricane ... Logged 12 points

WALKER CAREER / SEASON HIGHS

Career: 18, vs. Jacksonville, 12/19/20

ANTHONY WALKER



and a career-best three blocks versus FGCU (12/12) ... In his first collegiate start, posted a 12-point, career-best 10-rebound double-double against Pittsburgh (12/16), adding two blocks in 35 minutes ... Scored a career-high 18 points, made a career-best eight free throws and tied career bests in rebounds (10), blocks (three) and free-throw attempts (eight) versus Jacksonville (12/19) ... Tallied 13 points and five boards at Syracuse (1/19) ... Did not play against Notre Dame (1/24) due to a right foot injury sustained in practice ... Scored 13 points and went 2-of-3 from deep in 36 minutes at No. 16 Florida State (1/27) ... Amassed 12 points, seven rebounds and two blocks at Wake Forest (1/30) ... Scored 16 points on 6-of-9 shooting in the victory over Duke, setting a career best in made field goals ... Recorded a 14-point, 10-rebound double-double at Notre Dame (2/14) ... Notched 16 points, shooting 6-of-11, against Georgia Tech (2/20) ... Totaled 12 points and seven rebounds versus No. 11/9 Florida State (2/24) ... Registered a 13-point, 10-rebound double-double in 38 minutes of action at Clemson (2/27) ... Posted eight points and 10 boards in 36 minutes at No. 21/20 Virginia (3/1) ... Stuffed the stat sheet with 17 points, seven rebounds, a career-high four assists, two steals and two blocks in 36 minutes in the regular season finale versus Boston College (3/5) ... Logged 14 points, nine rebounds and a career-high-tying four assists, while limiting Justin Champagnie to 5-of-20 shooting, in a career-best 39 minutes during the ACC Tournament opening round win over Pittsburgh (3/9) ... Posted 15 points, six rebounds and a career-high three steals in the victory against Clemson (3/10) in the ACC Tournament second round.

As a Freshman (2019-20): Played in 25 contests, averaging 3.3 points and 2.1 rebounds over 12.3 minutes per game ... Scored in double figures once, grabbed five-plus boards in three appearances, blocked multiple shots on three occasions and played 20-plus minutes five times ... Twice paced Miami in rebounding ... Opened his collegiate career by notching nine points and five rebounds against fifth-ranked Louisville (11/5), finishing 3-of-6 from the floor and hitting a 3-pointer ... Registered six points, two blocks and a season-high two steals in the road win at UCF (11/12) ... Set a season best with three blocked shots in 20 minutes of action against UConn (11/24) in the Charleston Classic ... Played 24 minutes at eighth-ranked Duke (1/21), notching four points and four boards ... Set season highs in points (14), field goals made (four) and attempted (eight), free throws made (five) and attempted (five), and minutes played (25) at North Carolina (1/25) ... Posted seven points and two blocks in the win over Virginia Tech (1/28) ... Recorded six points and a season-best seven rebounds in 21 minutes versus NC State (2/5) ... Grabbed five boards and dished out a season-high two assists in 21 minutes at eighth-ranked Florida State (2/8) ... Scored nine points on 4-of-7 shooting in the victory against Boston College (2/12).

High School: Graduated from Brewster Academy (N.H.) ... Listed as a four-star prospect by ESPN, as well as a three-star recruit by 247Sports and Rivals ... Tabbed as the No. 33 power forward in the country by both 247Sports and Rivals ... McDonald's All-American Game nominee ... Helped Brewster win the National Prep Championships and a region championship, as well as reach the NEPSAC AAA title game, during his lone year with the team ... Led Perry Hall (Md.) to 4A state crowns, the first two in school history, as a junior and sophomore ... Attended Hope Academy (Ga.) as a freshman and did not play basketball ... Member of multiple high schools honor rolls ... Numerous NBA players have attended Brewster, including Will Barton, Donovan Mitchell, Thomas Robinson and TJ Warren.

Personal: Full name is Anthony Edward Walker III ... Born Feb. 9, 2001 ... Parents are Anthony Walker Jr., and Towanda Hayes ... Has a younger brother, Darius ... Majoring in criminology with a minor in sociology ... Started playing competitive basketball as a 15-year-old sophomore ... Favorite athlete is Giannis Antetokounmpo ... Best sports memory is making a game-winning shot in the state playoffs as a junior ... Chose Miami because he felt was a great fit both basketball-wise and academically ... Committed to Miami over Kansas, Maryland, Pittsburgh, Seton Hall and VCU.

CAREER	STAT	ISTIC	cs		Total			3-Po	int		Free	Throws	3		Rebo	unds							Sco	ring	
Year	GP	GS	Min	Avg	FG	FGA	Pct	FG	FGA	Pct	FT	FTA	Pct	Off	Def	Tot	Avg	PF	FO	Ast	TO	Blk	StI	Pts	Avg
2019-20	25	0	308	12.3	32	79	.405	3	19	.158	15	23	.652	23	30	53	2.1	31	0	5	15	17	13	82	3.3
2020-21	26	16	686	26.4	91	214	.425	15	64	.234	52	73	.712	29	93	122	4.7	52	0	27	47	22	19	249	9.6
2021-22	24	1	352	14.7	49	110	.445	7	23	.304	26	40	.650	19	41	60	2.5	40	2	17	22	13	18	131	5.5
TOTAL	75	17	1346	17.9	172	403	.427	25	106	.236	93	136	.684	71	164	235	3.1	123	2	49	84	52	50	462	6.2



ISAIAH WONG



THIRD-YEAR SOPHOMORE | GUARD | 6-3 | 185

Piscataway, N.J. | Monsignor Bonner (Pa.)

- 20-Point Games: 20 (six in 2021-22) - 10-Point Games: 54 (21 in 2021-22) - 10-Rebound Games: Two (zero in 2021-22) - Five-Assist Games: Four (one in 2021-22) - Double-Doubles: Two (zero in 2021-22)

- An aggressive player and high-octane scorer consistently in attack mode, he is a relentless worker and a joy to coach

- Quite capable of impacting the game at both ends of the floor and striving to become a lockdown defender and a top-level defensive rebounder among ACC guards

- Added 23 pounds between August 2019 and October 2021, while maintaining four percent body fat and increasing his vertical jump by three inches

- Scored in double figures in each of his first nine starts, beginning with a 19-point performance at North Carolina (1/25/20) in place of the injured Kameron McGusty, after not tallying even nine points in any of his first 18 appearances

- Averaged 3.1 points, 1.7 rebounds and 0.6 assists in 12.9 minutes per game through his first 18 outings, shooting 29.7% overall, 30.8% from deep and 60.9% at the line

- In his next 40 outings (rest of 2019-20 and all of 2020-21), averaged 16.2 points, 4.8 rebounds and 2.1 assists in 34.6 minutes per game, shooting 44.2% from the floor, 35.7% on 3-pointers and 83.9% at the stripe

- With 23 points at eighth-ranked Florida State (2/8/20), became the eighth Miami freshman (sixth true) with a 20-point performance in the ACC era (2004-05) and the third of that group to do so on the road

second attempt on 12/4/20 versus Stetson

at least 30p/5r/5a, per ESPN Stats & Info Group

Tavin Lovan of UAB and Miles McBride of West Virginia

Marcus Paige (1/4/16 at Florida State) the only other to do so with zero turnovers

State's Dennis Smith and NC State's Anthony Barber, with Wong the only one to tally zero turnovers

Opposition Canisius UCF at Florida Atlantic Florida A&M vs. Dayton vs. vs. North Texas vs. Alabama at Penn State Clemson Lipscomb 20 17 vs. Fordham Wake Forest Syracuse at Duke at Florida State 15 10 25 22 12 North Carolina Florida State at Virginia Tech at Georgia Tech Notre Dame at Virginia Georgia Tech at Wake Forest 18 at Louisville Virginia at Pittsburgh Virginia Tech at Boston College at Syracuse

- His 27 points at Virginia Tech (2/19/20) are the 10th-most by a Miami freshman-ninth-most by a true freshman-since the program rebirth (1985-86) and

- The lone five DI players from 2010-11 to 2019-20-a full decade-to post 27-plus points, 12-plus rebounds and 14-plus made free throws in a game

without a miss were Wong (2/19/20 at Virginia Tech), Coastal Carolina's DeVante' Jones (3/7/20 at UT Arlington), South Dakota State's Mike Daum

- Claimed two straight ACC Freshman of the Week accolades-only six prior Miami players won the award even once-in 2019-20, becoming the third

Hurricane to win back-to-back weekly conference rookie accolades, joining Lonnie Walker (2017-18) and Tim James (1995-96 in the BIG EAST), as

well as just the 14th individual from any school to do so since 2010-11, with eight of the prior 13 going top-10 in the NBA Draft and all making the NBA

- Connected on 32 consecutive free throws over the course of two seasons, from his second attempt on 2/12/20 against Boston College through his

- Tallied career highs in points (30), assists (six) and made field goals (12) in the win over No. 16/18 Louisville (1/16/21), while tying a career best in

made 3-pointers (three), grabbing seven rebounds and committing zero turnovers in 39 minutes, becoming the first Miami player in 25 seasons to log

- One of five Hurricanes to score 30-plus points in a game under Jim Larrañaga, joining Bruce Brown Jr. (30 on 1/28/17 vs. No. 9/6 North Carolina),

- Over the course of a decade (2011-12 to 2020-21), was one of 14 ACC players-19 total instances-to record 30p/5r/5a in a game, with North Carolina's

- One of five players to record 30p/5r/5a/0t against a Division I opponent in 2020-21, alongside Jason Preston of Ohio, Tommy Kuhse of St. Mary's,

- Fifth ACC player in a decade (2011-12 to 2020-21) to register 30p/7r/6a in a contest, joining Duke's RJ Barrett, Boston College's Ky Bowman, NC

Sheldon McClellan (31 on 11/25/14 at Charlotte), Durand Scott (32 on 3/16/13 vs. NC State in ACCT) and Kenny Kadji (30 on 1/2/12 vs. UNCG)

he is the ninth freshman (eighth true) since then to log a 25-point outing, including the fifth freshman (fourth true) to do so on the road

(1/3/18 at North Dakota State), High Point's John Brown (2/15/14 at Radford) and USC's Nikola Vucevic (12/29/10 vs. Washington)

Opposition North Florida 12 Purdue FGCU Pittsburgh Jacksonville at Virginia Tech at NC State at Boston College Louisville at Syracuse Notre Dame at Florida State at Wake Forest Duke Virginia Tech at Notre Dame Georgia Tech Florida State at Clemson at Virginia Boston College 20 vs. Pittsburgh vs. Clemson vs. Georgia Tech

2020-21

Torida Atlanti at UCF Quinnipiac vs. Missouri State vs. Florida vs. UConn at Illinois Alabama A&M vs. Temple Coppin State at Clemson Duke at Louisville Pittsburgh at NC State Florida State at Duke at North Carolina 2 1 2 7 1 5 4 12 3 6 3 9 6 Virginia Tech at Pittsburgh NC State at Florida State Boston College 23 21 13 Wake Forest at Virginia Tech at Notre Dame at Georgia Tech Virginia

Opposition

WONG CAREER / SEASON HIGHS

30, vs. Louisville, 1/16/21 Season: 25*, vs. North Carolina, 1/18/22

ACC: 30, vs. Louisville, 1/16/21 Rebounds

Career: 12*, vs. Stetson, 12/4/20 Season: 8, vs. North Carolina, 1/18/22 12, at Virginia Tech, 2/19/20

Career: 6*, vs. Virginia Tech, 2/6/21 Season: 5, at Florida State, 1/11/22 6*, vs. Virginia Tech, 2/6/21

Steals

Career: 3*, at Florida State, 1/11/22 Season: 3, at Florida State, 1/11/22 3*, at Florida State, 1/11/22

Blocked Shots

Career: 2, vs. Duke, 2/1/21 Season: 1*, vs. Notre Dame, 2/2/22 2, vs. Duke, 2/1/21

Field Goals Made

Career: 12, vs. Louisville, 1/16/21 Season: 11, vs. Wake Forest, 1/1/22 ACC: 12, vs. Louisville, 1/16/21

Field Goal Attempts
Career: 20, vs. Louisville, 1/16/21 Season: 18*, vs. North Carolina, 1/18/22 20, vs. Louisville, 1/16/21

3-Point Field Goals Made

Career: 5, vs. North Carolina, 1/18/22 Season: 5, vs. North Carolina, 1/18/22

ACC: 5, vs. North Carolina, 1/18/22 3-Point Field Goal Attempts Career: 12, at Syracuse, 1/19/21 Season: 9, vs. Stetson, 12/20/21

12, at Syracuse, 1/19/21 Free Throws Made

Career: 14, at Virginia Tech, 2/19/20 Season: 8, vs. Syracuse, 1/5/22 14, at Virginia Tech, 2/19/20 Free Throw Attempts

Career: 14, at Virginia Tech, 2/19/20 Season: 9, vs. Syracuse, 1/5/22 14, at Virginia Tech, 2/19/20

Minutes

Career: 42, at Virginia Tech, 2/19/20 Season: 39, vs. Florida State, 1/22/22 42, at Virginia Tech, 2/19/20

* Recorded more than once with most recent listed

~ Regular season game at neutral site

- Among the 13 players to post 30p/7r/6a versus a Division I foe in 2020-21, including one of just three for or against a Power Five team, alongside

Washington State's Noah Williams (2/18/21 vs. Cal) and Nebraska's Teddy Allen (2/23/21 vs. Penn State) - Owns two of the three 19p/7r/6a games by a Hurricane during Jim Larrañaga's tenure-Durand Scott (24p/8r/7a) posted the other on 2/1/12 vs.

Maryland-and one of 10 ACC players in that same span (since 2011-12) with multiple such games in a season, alongside Anthony Barber, RJ Barrett, Ky Bowman, Elijah Hughes, Tre Jones, Lamar Patterson, Dennis Smith Jr., Coby White and Michael Young

- Co-led the ACC with 11 20-point performances in 2020-21 and finished as one of four ACC players—joining Syracuse's Buddy Boeheim (six), Georgia Tech's Jose Alvarado (four) and Georgia Tech's Moses Wright (four)-to log four 25-point showings in 2020-21, as well as the first of three-alongside Boeheim and Wright-to reach 28 points three times
- Placed No. 12 in the 2020-21 All-ACC balloting with 102 points to earn Third Team All-ACC status and become the first Hurricane to make an all-conference team since Davon Reed in 2016-17
- Finished as the runner-up for 2020-21 ACC Most Improved Player, logging 13 votes to the 17 earned by Duke's Matthew Hurt, becoming the second Hurricane to place second for the honor, alongside
- Garnered 2021 ACC All-Tournament Second Team status after averaging 17.3 points (No. 11 overall, fourth among those who played multiple games) and 38.6 minutes per game (fourth overall, first among those who played multiple games), as well as notching the second-most made free throws (nine) and tying for the second-most attempts (10) by any player in a game
- Ranked by CBSSports.com as the No. 55 player in the nation entering the season, as well as tabbed as the hardest player in the ACC to guard by his peers an an anonymous poll conducted by The Athletic, marking the second year a in a row a Hurricane led the way in that category
- Scored the game-winning basket at Florida Atlantic (11/16/21) on a contested driving layup with 0.7 seconds remaining
- Tallied 14 of his 19 points in the final 10:09 of Miami's win over NC State (12/29/21), helping the Hurricanes rally back from an eight-point deficit to earn a sixth straight win
- Registered a season-best 25 points on 11-of-18 shooting, adding a co-season-high four assists, to lead the Hurricanes past Wake Forest (1/1/22)
- Logged a season-high-tying 25 points and season-best eight rebounds in the win over North Carolina (1/18/22), finishing 5-of-8 from 3-point range to set a career high in makes
- Scored 22 points, including 18 in the second half, versus Florida State (1/22/22) and, with his second basket, became Miami's 42nd 1,000-point scorer, including the 27th to reach quadruple figures in three or fewer seasons and the 11th to do so under Jim Larrañaga

As a Third-Year Sophomore (2021-22): Preseason First Team All-ACC ... Jerry West Award Watch List

ISAIAH WONG



As a Sophomore (2020-21): Third Team All-ACC ... ACC All-Tournament Second Team

Season did not count towards eligibility due to COVID-19 pandemic ... One of two Hurricanes to appear in all 27 games, leading the team with 26 starts ... Averaged 17.1 points, 4.8 rebounds, 2.4 assists and 1.1 steals per game ... Paced Miami in scoring and minutes (35.5) averages, while finishing third in rebounds, assists and steals per contest ... Second Hurricane—third occurrence—since the program rebirth (1985-86) to average at least 16.0 points 4.5 rebounds and 2.0 assists per game, alongside Eric Brown (twice) ... Seventh Miami player since the rebirth to average 35-plus minutes per game, tying for fifth place at 35.5 ... Finished top-10 on Miami's single-season ACC-only leaderboards in six categories: tied for second in made free throws (69), third in made field goals (104), third in free-throw attempts (84), tied for fourth in minutes per game (35.1), fifth in scoring (16.1) and tied for ninth in made 3-pointers (40) ... Tallied the most single-season 20-point games by a Hurricane in the Jim Larrañaga era and tied for the most 25-point showings ... Tied for the second-most made field goals by a Hurricane in an ACC game (12), becoming the third—fourth occurrence—to reach that number, including the first since Jack McClinton on 2/7/09 ... Fifth Hurricane to score 30 points in a game under Jim Larrañaga and first since Bruce Brown Jr., on 1/28/17 ... Just the third Hurricane with back-to-back 20-point games in the ACC Tournament, including the second, alongside Shane Larkin, to do so in the same year ... Runner-up in ACC Most Improved Player voting ... One of three ACC players with a trio of 28-point outings and one of four with at least four 25-point games ... Co-led the ACC with 11 20-point performances ... Led the ACC in total points (462; No. 47 in NCAA), made free throws (102; No. 61 in NCAA) and free throws attempted (127; No. 75 in NCAA) ... Placed fourth in the ACC in free-throw percentage (80.3), made field goals (155; No. 86 in NCAA) and total minutes (958; No. 54 in NCAA) ... Ranked fifth in the ACC in points per game (17.1) and minutes per game (35.5), plus ninth in made 3-pointers (50), No. 12 in field goal percentage (43.1) and No. 16 in total steals (30) ... In league-only action, led the ACC in free throws made (69) and attempted (84), as well as placed second in total points (317) and total minutes (666), plus tied for second in 20-point games (six) ... Also finished fourth in made field goals (104), sixth in points per game (16.7), sixth in free-throw percentage (82.1), seventh in made 3-pointers (40), eighth in minutes per game (35.1) and No. 14 in field-goal percentage (41.8) ... Tied for the fourth-most made field goals in a game by an ACC player, notching one of the only six instances of someone reaching 12-plus ... Posted a plus-9.4 scoring increase from 2019-20, the seventh-best improvement of any Power Five player—just eight reached 9.0—and tops in the ACC ... One of four Power Five players to average at least 17.1 points, 4.7 rebounds, 2.3 assists and 1.0 steal per game ... Scored double-figure points 23 times, with 15-plus 18 times, 20-plus 11 times, 25-plus four times and 30 once ... Notched five-plus rebounds 12 times, including in eight of the first 12 games, with eight-plus four times ... Dished out four assists six times, including in three of the last four outings ... Logged multiple steals nine times, including in four of the first five contests ... Tallied one double-double ... Played 30-plus minutes 24 times, 35-plus 20 times and all 40 twice ... Committed three-plus turnovers just seven times, with four only twice ... Led Miami in scoring a team-best 16 times, as well in assists nine times to rank second, plus placed first in steals six times, in blocks six times and in rebounding four times ... Logged the highest single-game totals by a Hurricane in points (30), field goals made (12) and attempted (20), 3-pointers made (four, tied) and attempted (12), free throws made (nine) and attempted (11) ... Posted 20 points, on 9-of-14 shooting, and seven boards against North Florida (11/29) in the season opener ... Recorded a double-double against Stetson (12/4) with 17 points and a career-best 12 rebounds ... Notched 20 points and three steals versus FGCU (12/12), playing all 40 minutes ... Scored 21 points and went 3-of-5 on 3-pointers against Pittsburgh (12/16) ... Poured in 25 points on 9-of-18 shooting, adding nine boards, versus Jacksonville (12/19) ... Registered 24 points, nine rebounds and three steals in the win at NC State (1/9) ... Set career highs in points (30) and assists (six), as well as field goals made (12) and attempted (20), in the victory over No. 16/18 Louisville (1/16), adding seven rebounds, committing no turnovers and shooting 3-of-5 from deep ... Put up 21 points, hitting all six of his free throws, and three steals at No. 16 Florida State (1/24) ... Finished with 19 points, eight rebounds and a career-high-tying six assists against No. 16 Virginia Tech (2/6), posting an 8-of-9 clip at the line ... Suffered a right ankle injury against Georgia Tech (2/20) that kept him out for the entire second half ... Returned against No. 11/9 Florida State (2/24) and dropped 29 points, shooting 9-of-16 overall, 4-of-5 from deep to tie a career best in made 3-pointers and 7-of-8 at the stripe ... Eclipsed 25 points for the second straight game with a 28-point showing at Clemson (2/27), finishing 10-of-18 from the floor, 3-of-6 beyond the arc and 5-of-5 at the line ... Logged 20 points and four assists in the ACC Tournament first-round win over Pittsburgh (3/9), finishing 9-of-10 on free throws ... Amassed 20 points and six boards in the victory over Clemson (3/10) in the second round of the ACC Tournament, shooting 8-of-14 overall.

As a Freshman (2019-20): Two-time ACC Freshman of the Week (2/17, 2/24) ... College Sports Madness ACC Player of the Week (2/17)

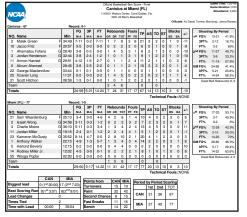
One of three Hurricanes to appear in all 31 games, earning starts in the final 13 ... Averaged 7.7 points, 3.0 rebounds and 1.0 assist in 21.2 minutes per contest ... Shot 82.9 percent from the free-throw line and 37.3 percent from 3-point range, both second-best on the team ... Fourth Hurricane to win multiple ACC Freshman of the Week honors and the second to do so back-to-back, joining Lonnie Walker IV (February 2018) ... Lone player to claim the accolade consecutively in 2019-20 and just the 14th in the nine seasons since Jim Larrañaga got to Miami ... Tied for seventh in ACC-only free-throw percentage with an 80.9 clip ... Tied for the most made free throws in a game (14) without a miss by an ACC player—the second-best mark at Miami since the program rebirth in 1985-96—and tied for the third-most made free throws ... Fourth of five DI players in the last 10 years to record a 27-point, 12-rebound game while hitting 14 free throws without a miss and the first high-major player to do so since USC junior Nikola Vucevic on 12/29/10 ... First DI freshman in the last decade to notch a 25-point, 10-rebound game while making 10 free throws without a miss and one of just three players nationally to do so in 2019-20, joining Washington State sophomore CJ Elleby and Coastal Carolina sophomore DeVante' Jones ... First Miami freshman with a double-double since Bruce Brown Jr., on 12/22/16, first to do so in league play since Dwayne Collins on 2/21/07 and first to do so on the road since Collins on 1/16/07 ... Sixth Miami freshman (fifth true) since the program rebirth to notch back-to-back 20-point games, including the second in the ACC era and fourth in league play ... Fifth Miami freshman (fourth true) since the program rebirth with multiple 20-point road games and the second to do so in conference action, joining Darius Rice (2000-01 in the BIG EAST) ... One of 13 Miami freshmen (11 true) since the program rebirth with at least three 20-point showings, including the fourth of the ACC era, alongside Lonnie Walker IV (2017-18), Bruce Brown Jr. (2016-17) and Durand Scott (2009-10) ... Ninth freshman (eighth true) since the program rebirth to tally a 25-point performance, including the fifth (fourth true) to do so on the road ... Logged the second-best single-season free-throw percentage and third-most made free throws (63) by a Miami freshman in the ACC era, as well as played the second-most minutes (42) in a game by a Miami freshman in that time ... Shot 49-of-53 (92.5 percent) from the line in the last 13 games, making his final 28 attempts ... Posted the most (14) and tied for the second-most (eight) made free throws in a game by a Hurricane, as well as tied for the best single-game field goal clip (5-of-6), tallied three of the four perfect 3-point marks on multiple attempts and tied for the third-most points (27) in an outing ... Scored 10-plus points 10 times, all in the final 13 games, notching 15-plus in six outings and 20-plus thrice ... Logged five-plus assists on seven occasions, reaching double figures once, and played 30-plus minutes eight times, all in the last 13 games ... Led the Hurricanes in scoring in seven outings and in rebounding three times ... Made his collegiate debut with 17 minutes in the season opener against fifth-ranked Louisville (11/5) ... Made his first start at North Carolina (1/25) and finished with 19 points and three assists, shooting 6-of-11 from the floor and 5-of-5 at the line in 35 minutes ... Tallied 15 points in 39 minutes at Pittsburgh (2/2), finishing 5-of-6 from the floor, including his first 2-of-2 3-point clip in a four-game span ... Compiled 12 points, seven rebounds and a season-high three steals in 39 minutes against NC State (2/5) ... Put up 23 points on 8-of-12 shooting, both marks season highs, at eighth-ranked Florida State (2/8) ... Notched 21 points on 7-of-10 shooting, adding five rebounds and three assists, versus Boston College (2/12) ... Set season highs in points (27), free throws made (14) and attempted (14), rebounds (12), and minutes played (42) in the triple-overtime win at Virginia Tech (2/19), hitting game-tying jump-shots in the final 20 seconds of the first two extra sessions ... Scored 12 points at Notre Dame (2/23) to conclude a nine-game double-digit scoring streak ... Posted 18 points, nine boards, a season-high four assists and a season-high-tying three steals in 37 minutes in the overtime triumph versus Syracuse (3/7) to cap the regular season.

High School: Graduated from Monsignor Bonner (Pa.) ... Consensus top-90, four-star recruit ... Ranked No. 78 nationally, including No. 12 among point guards, by Rivals ... Tabbed No. 83 in the country and No. 16 among shooting guards by ESPN ... Listed No. 87 overall, including No. 13 among combo guards, by 247Sports, as well as No. 79 nationally in its composite rankings ... McDonald's All-American Game nominee ... Helped Bonner go 22-6 and reach the 4A state finals his senior season, logging 29 points and eight rebounds in the title game ... Averaged 22.0 points and 7.4 rebounds per game, claiming a second straight Philadelphia Catholic League MVP distinction ... Posted 22.3 points and 6.9 boards per game as a junior, winning his first PCL MVP award ... Attended Notre Dame (N.J.) the first two years of his high school tenure ... Won the Mercer County Tournament title as a freshman ... Notable Bonner alums include former NBA general managers John Nash and Ed Stafanski, La Salle head men's basketball coach Ashley Howard, former 42-year Villanova head women's basketball coach Harry Perretta, 1973 Heisman Trophy winner John Cappelletti and 12-year NFL veteran Anthony Becht.

Personal: Full name is Isaiah Robert-Johan Wong ... Nickname is Zay ... Born Jan. 28, 2001 ... Parents are Terrence and Lachelle Wong ... Has two older brothers, Brian and Tyler, and a younger brother, Elijah ... Majoring in criminology with a minor in sociology ... Favorite athlete is Kobe Bryant ... Best sports memory is making a game-winning shot against Roman Catholic in a league game as a senior ... Chose Miami because he felt it was a great opportunity and he could have a big role ... Committed to Miami over Clemson, Connecticut, Pittsburgh and Villanova.

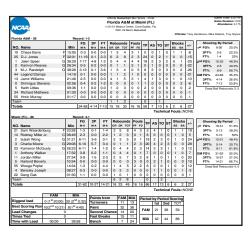
CAREER	STAT	ISTIC	cs		Total			3-Po	int		Free	Throw	s		Rebo	unds							Sco	ring	
Year	GP	GS	Min	Avg	FG	FGA	Pct	FG	FGA	Pct	FT	FTA	Pct	Off	Def	Tot	Avg	PF	FΟ	Ast	TO	Blk	StI	Pts	Avg
2019-20	31	13	657	21.2	79	190	.416	19	51	.373	63	76	.829	33	59	92	3.0	43	0	32	52	11	15	240	7.7
2020-21	27	26	960	35.6	155	360	.431	50	144	.347	102	127	.803	22	107	129	4.8	44	0	64	48	13	30	462	17.1
2102-22	24	24	817	34.0	138	299	.462	32	106	.302	67	94	.713	13	85	98	4.1	38	0	51	33	9	24	375	15.6
TOTAL	82	63	2434	29.7	372	849	.438	101	301	.336	232	297	.781	68	251	319	3.9	125	0	147	133	33	69	1077	13.1

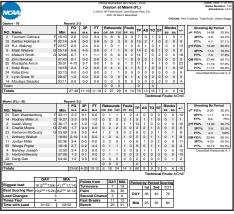
BOX SCORES

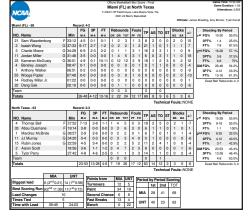


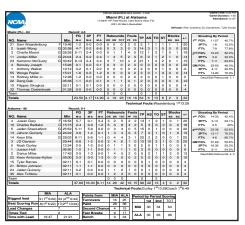
										UCI	at N												untion: 2: dance: 2,9
W	44							11			co Cen				i, Fla.								
										2021	-22 Mei	15 145	D.AC	591						Official	s: Ron Groove	r. Red Smit	h. Rart Lec
JCF -	- 95				Re	cord: 2-																	
						FG	3P	FT	R	ebo	unds	Fe	uls				I	Bk	cks	١.	Shoot	ing By P	eriod
NO.	. Name				Min	M-A	M-A	M-A	o	R DI	TOT	pp	FD	TP	AS	то	ST	BS.	RA	+/-	1st FG%	16-33	48.5%
21	C.J. Wa	ker		F	30:34	6-8	1.2	1.2	3	8	- 11	3	3	14	1	1	0	0	0	4	3PT%	6-16	37.55
34	Chekh	Mbacki	Diong	F	17:59	3-4	0.0	1-2	3	3	6	4	3	7	3	3	0	1	0	16	FT%	5-6	83.35
0	Darius .	lohnsor	1	G	19:59	0-3	0-1	2-2	2	2	4	5	2	2	0	2	0	0	- 1	1	ond FG%	14-27	51.93
2	Darius I	Perry		G	24:05	3-4	1.2	2.2	0	5	5	5	3	9	6	4	1	0	0	18	3PT%	5-11	45.57
22	Darin G	reen Jr		G	32:23	9-16	5.9	0-0	1	- 1	2	3	0	23	0	0	0	0	0	5	FT%	19-21	90.51
3	Isaiah A				28:15	4-11	2.5	2-3	0		4	1	3	12	2	1	0	0	0	-9	GM FG%	30-60	50.0%
	Brandor				26:36	2.7	1-6	10-1		2	3	3	6	15	5	4	2	0	0	7	3PT%	11-27	40.7%
11	Tyem F				09:37	3-4	1-1	0-0	2		3	2	1	7	0	0	0	0	0	-3	FT%	24-27	85.9%
4	Jamille		da		02:00	0-0	0-0	0.0	0		0	0	0	0	0	0	0	0	0	-1	Dear	dall Reb	cunds:2,
	Dre Full				07:40	0.2	0-1	6-6	1	- 1	2	1	3	6	1	1	0	0	0	-9			
1	Tony Jo	hnson	Jr.		00:52	0-1	0-0	0-0	1	0	- 1	0	0	0	0	0	0	0	0	1			
Tear									2		2	1		0		0							
						30-60	11-27	24-2	7 16	8 27	43	27	24	95	18	16	3	1	1	6			
	205																						
	ars																ical	Foul	s::N	ONE			
Tota	11 (FL) - 81	,			Re	cord: 1-	-1								Te	ehn	ical	Foul	s::N	ONE			
Tota					Re	cord: 1-	-1 3P	FT	Re	bor	ında	For	ıla		_	_	_	Foul			Shoot	ing By P	eriod
Tota					Re			FT N-A		bor	inds TOT	For		TP	_	_	ST			e/e	Shoot 1 st FG%	ing By P	
Tota	ni (FL) - 80		ourg	F		FG	3P							TP	_	_	_	Blo	cks				28.05
Tota tiam NO.	ni (FL) - 85	aardeni	ourg	F	Min	FG M-A	3P M-A	M-A	OR	DR	TOT	pp.	FD		AS	то	ST	Blo	cks BA	+/-	1 st FG%	7-25	28.09
Miam NO.	Name Sam W	aardeni Vong	ourg		Min 25:38	FG M-A 5-7	3P M-A 2-4	M-A 4-4	on 2	DR 2	тот 4	PF 4 2 3	FD 2	16	AS 1	TO 1 0 2	ST 1 1 0	Blo BS 0	cks RA	+/-	1 ⁶⁴ FG% 3PT%	7-25 2-15	28.0%
Miam NO. 21 2	Name Sam W Isaiah V	aardeni Vong Moore	ourg	G	Min 25:38 31:05	FG M-A 5-7 7-10	3P M-A 2-4 1-3	M-A 4-4 5-5	0R 2 1	2 4	тот 4 5	9F 4 2	FD 2 6	16 20	AS 1 3	TO 1 0	ST 1 1 0 2	Blo es 0	cks BA 0	+/- -2 0	1 ⁶⁴ FG% 3PT% FT%	7-25 2-15 19-23 19-32	28.0% 13.3% 82.6%
NO. 21 2 3 11 23	Name Sam W Isaiah V Charlie Jordan Kamero	aardeni Vong Moore Viiller n McG	usty	G	Min 25:38 31:05 26:59 19:14 36:49	FG 8-A 5-7 7-10 1-8 1-7 7-14	3P M-A 2-4 1-3 1-6 0-3 0-5	M-A 4-4 5-5 1-2 2-2 14-17	0R 2 1 0 3 0	DR 2 4 1 1 3	4 5 1 4 3	# 4 2 3 5 0	2 6 1 1	16 20 4 4 28	AS 1 3 3 0 1	1 0 2 3	ST 1 1 0 2 2	Blo 88 0 0 0 0	0 0 0 0 1	+/- -2 0 -8 -12 -7	1 st FG% 3PT% FT% 2 nd FG%	7-25 2-15 19-23 19-32	28.0% 13.3% 82.6% 59.4%
NO.	Name Sam W Isaiah V Charlie Jordan Kamero Anthony	aardeni Vong Moore Viller n McG Walke	usty	0 0	Min 25:38 31:05 26:59 19:14	FG 8-A 5-7 7-10 1-8 1-7 7-14 4-8	3P M-A 2-4 1-3 1-6 0-3	M-A 5-5 1-2 2-2	0R 2 1 0 3	2 4 1	4 5 1 4 3 1	4 2 3 5 0 5	2 6 1 1 10 4	16 20 4 4 28 12	AS 1 3 3	TO 1 0 2 3	ST 1 1 0 2 2 2 2	Blo es 0 0 0 0 0	0 0 0 1 0 0 0	+/- -2 0 -8 -12 -7 1	1 st FG% 3PT% FT% 2 nd FG% 3PT%	7-25 2-15 19-23 19-32 4-11	28.0% 13.3% 82.6% 59.4% 36.4%
NO. 21 2 3 11 23	Name Sam W Isaiah V Charle Jordan Kamero Anthony Harland	aardeni Vong Moore Viller n McG Walke Beverl	usty ir y	0 0	Min 25:38 31:05 26:59 19:14 36:49 25:47 06:40	FG M-A 5-7 7-10 1-8 1-7 7-14 4-8 0-2	3P M-A 2-4 1-3 1-6 0-3 0-5 1-3 0-1	M-A 4-4 5-5 1-2 2-2 14-17 3-7 0-0	0R 2 1 0 3 0 0	2 4 1 1 3 1	4 5 1 4 3 1 2	9F 4 2 3 5 0 5 0	2 6 1 1 10 4 2	16 20 4 4 28 12 0	AS 1 3 3 0 1 1	TO 1 0 2 3 0 2 1	ST 1 1 0 2 2 2 2 2	Blo BS 0 0 0 0 0 1	0 0 0 1 0 0 0 0 0	+/- -2 0 -8 -12 -7 1	1 st FG% 3PT% FT% 2 nd FG% 3PT% FT%	7-25 2-15 19-23 19-32 4-11 12-16 26-57	28.0% 13.3% 82.6% 59.4% 36.4% 75%
NO. 21 2 3 11 23 1 5	Name Sam W Isaiah V Charlie Jordan Kamero Anthony Harland Rodney	aardeni Vong Moore Willer n McG Walke Beverl Miller	usty ir y	0 0	Min 25:38 31:05 26:59 19:14 36:49 25:47 06:40 02:38	FG M-A 5-7 7-10 1-8 1-7 7-14 4-8 0-2 0-0	3P M-A 2-4 1-3 1-6 0-3 0-5 1-3 0-1 0-0	M-A 4-4 5-5 1-2 2-2 14-17 3-7 0-0 0-0	0R 2 1 0 3 0 0 1	2 4 1 1 3 1 1 0	TOT 4 5 1 4 3 1 2 0	4 2 3 5 0 5 0 0	2 6 1 1 10 4 2 0	16 20 4 4 28 12 0	AS 1 3 3 0 1 1 1	TO 1 0 2 3 0 2 1	ST 1 0 2 2 2 2 0	Blo 0 0 0 0 0 1 0	0 0 0 1 0 0 0 0 0 0 0 0 0 0 0 0 0 0 0 0	+/- -2 0 -8 -12 -7 1 -9 3	1 ⁶⁵ FG% 3PT% FT% 2 ⁶⁵ FG% 3PT% FT% GM FG%	7-25 2-15 19-23 19-32 4-11 12-16 26-57	28.0% 13.3% 82.6% 59.4% 36.4% 75% 45.6% 23.1%
NO. 21 2 3 11 23 1 5	Name Sam W Isaiah V Charle Jordan Kamerc Anthony Harlord Rodney Wooga	aardeni long Moore Willer n McG Walke Beverl Miller Poplar	usty ir y Jr.	0 0	Min 25:38 31:05 26:59 19:14 36:49 25:47 06:40 02:38 01:58	FG 8-A 5-7 7-10 1-8 1-7 7-14 4-8 0-2 0-0 0-0	3P M-A 2-4 1-3 1-6 0-3 0-5 1-3 0-1 0-0 0-0	M-A 4-4 5-5 1-2 2-2 14-17 3-7 0-0 0-0 0-0	0R 2 1 0 3 0 0 1 0	2 4 1 1 3 1 1 0 0	TOT 4 5 1 4 3 1 2 0 0 0	4 2 3 5 0 5 0 0	2 6 1 1 10 4 2 0	16 20 4 4 28 12 0 0	AS 1 3 0 1 1 1 0 0	TO 1 0 2 3 0 2 1 0 0	ST 1 1 0 2 2 2 2 0 0	Blo 0 0 0 0 0 1 0 0	0 0 0 1 0 0 0 0 0 0 0 0 0 0 0 0 0 0 0 0	-/- -2 0 -8 -12 -7 1 -9 3 -5	THE FORM SPINS FITS OM FORM SPINS FITS OM FORM SPINS FITS FITS FITS FITS FITS FITS FITS FIT	7-25 2-15 19-23 19-32 4-11 12-16 26-57 6-26	28.0% 13.3% 82.6% 59.4% 36.4% 75% 45.6% 23.1% 79.5%
NO. 21 2 3 11 23 1 5 14 55 4	Name Sam W Isaiah V Charle Jordan Kamero Anthony Harlond Wooga Bensley	aardeni long Moore Willer n McG Walke Beverl Miller Josep	usty ir y Jr.	0 0	Min 25:38 31:05 26:59 19:14 36:49 25:47 06:40 02:38 01:58 17:01	FG 8-A 5-7 7-10 1-8 1-7 7-14 4-8 0-2 0-0 0-0 1-1	3P M-A 2-4 1-3 1-6 0-3 0-5 1-3 0-1 0-0 0-0 1-1	M-A 4-4 5-5 1-2 2-2 14-17 3-7 0-0 0-0 0-0 0-0	0R 2 1 0 3 0 0 1 0 0	2 4 1 1 3 1 1 0 0	TOT 4 5 1 4 3 1 2 0 0 1 1	4 2 3 5 0 5 0 0 2	2 6 1 1 10 4 2 0 0 0	16 20 4 4 28 12 0 0 3	AS 1 3 0 1 1 1 0 0 1	TO 1 0 2 3 0 2 1 0 0 0	ST 1 1 0 2 2 2 2 0 0 1	Blo 0 0 0 0 0 1 0 0 0	0 0 0 0 0 0 0 0 0 0 0 0 0 0 0 0 0 0 0	-/- -2 0 -8 -12 -7 1 -9 3 -5 10	1 st FG% 3PT% FT% 2 st FG% 3PT% FT% GM FG% 3PT% FT%	7-25 2-15 19-23 19-32 4-11 12-16 26-57 6-26 31-39	28.0% 13.3% 82.6% 59.4% 36.4% 75% 45.6% 23.1% 79.5%
NO. 21 2 3 11 23 1 5 14 55 4 22	Name Sam W Isaiah V Charlie Jordan Kamero Anthony Harlond Rodney Wooga Bensley	aardeni long Moore Willer n McG Walke Beverl Miller Josep	usty ir y Jr.	0 0	Min 25:38 31:05 26:59 19:14 36:49 25:47 06:40 02:38 01:58	FG 8-A 5-7 7-10 1-8 1-7 7-14 4-8 0-2 0-0 0-0	3P M-A 2-4 1-3 1-6 0-3 0-5 1-3 0-1 0-0 0-0	M-A 4-4 5-5 1-2 2-2 14-17 3-7 0-0 0-0 0-0	0R 2 1 0 3 0 0 1 0 0 0	2 4 1 1 3 1 1 0 0	4 5 1 4 3 1 2 0 0 1 0	4 2 3 5 0 5 0 0	2 6 1 1 10 4 2 0	16 20 4 4 28 12 0 0 0 3 2	AS 1 3 0 1 1 1 0 0	TO 1 0 2 3 0 2 1 0 0 0 0 0	ST 1 1 0 2 2 2 2 0 0	Blo 0 0 0 0 0 1 0 0	0 0 0 1 0 0 0 0 0 0 0 0 0 0 0 0 0 0 0 0	-/- -2 0 -8 -12 -7 1 -9 3 -5	1 st FG% 3PT% FT% 2 st FG% 3PT% FT% GM FG% 3PT% FT%	7-25 2-15 19-23 19-32 4-11 12-16 26-57 6-26 31-39	28.0% 13.3% 82.6% 59.4% 36.4% 75% 45.6% 23.1% 79.5%
NO. 21 2 3 11 23 1 5 14 22 Tear	. Name Sam W Isalah V Charlis Jordan Kamero Anthony Harland Rodney Wooga Bensley Deng G	aardeni long Moore Willer n McG Walke Beverl Miller Josep	usty ir y Jr.	0 0	Min 25:38 31:05 26:59 19:14 36:49 25:47 06:40 02:38 01:58 17:01	FG M-A 5-7 7-10 1-8 1-7 7-14 4-8 0-2 0-0 0-0 1-1 0-0	3P M-A 2-4 1-3 1-6 0-3 0-5 1-3 0-1 0-0 0-0 1-1 0-0	M-A 4-4 5-5 1-2 2-2 14-17 3-7 0-0 0-0 0-0 0-0 0-0 2-2	OR 2 1 0 3 0 0 1 0 0 0 0 2	0R 2 4 1 1 3 1 1 0 0 1 0	TOT 4 5 1 4 3 1 2 0 0 1 1 0 2	# 4 2 3 5 0 5 0 0 0 2 3	2 6 1 1 10 4 2 0 0 1	16 20 4 4 4 28 12 0 0 3 2	AS 1 3 0 1 1 1 0 0 1	TO 1 0 2 3 0 2 1 0 0 0 0 0	ST 1 1 0 2 2 2 2 0 0 1	Blo 0 0 0 0 0 1 0 0 0	0 0 0 0 0 0 0 0 0 0 0 0 0 0 0 0 0 0 0	+/2 0 -8 -12 -7 1 -9 3 -5 10 -1	1 st FG% 3PT% FT% 2 st FG% 3PT% FT% GM FG% 3PT% FT%	7-25 2-15 19-23 19-32 4-11 12-16 26-57 6-26 31-39	28.0% 13.3% 82.6% 59.4% 75% 45.6% 23.1% 79.5%
NO. 21 2 3 11 23 1 5 14 55 4 22	. Name Sam W Isalah V Charlis Jordan Kamero Anthony Harland Rodney Wooga Bensley Deng G	aardeni long Moore Willer n McG Walke Beverl Miller Josep	usty ir y Jr.	0 0	Min 25:38 31:05 26:59 19:14 36:49 25:47 06:40 02:38 01:58 17:01	FG 8-A 5-7 7-10 1-8 1-7 7-14 4-8 0-2 0-0 0-0 1-1	3P M-A 2-4 1-3 1-6 0-3 0-5 1-3 0-1 0-0 0-0 1-1	M-A 4-4 5-5 1-2 2-2 14-17 3-7 0-0 0-0 0-0 0-0	0R 2 1 0 3 0 0 1 0 0 0	2 4 1 1 3 1 1 0 0	4 5 1 4 3 1 2 0 0 1 0	4 2 3 5 0 5 0 0 2	2 6 1 1 10 4 2 0 0 1	16 20 4 4 28 12 0 0 0 3 2	AS 1 3 0 1 1 1 0 0 1	TO 1 0 2 3 0 2 1 0 0 0 0 0	ST 1 1 0 2 2 2 2 0 0 1	Blo 0 0 0 0 0 1 0 0 0	0 0 0 0 0 0 0 0 0 0 0 0 0 0 0 0 0 0 0	-/- -2 0 -8 -12 -7 1 -9 3 -5 10	1 st FG% 3PT% FT% 2 st FG% 3PT% FT% GM FG% 3PT% FT%	7-25 2-15 19-23 19-32 4-11 12-16 26-57 6-26 31-39	28.0% 13.3% 82.6% 59.4% 75% 45.6% 23.1% 79.5%
NO. 21 2 3 11 23 1 5 14 22 Tear	. Name Sam W Isalah V Charlis Jordan Kamero Anthony Harland Rodney Wooga Bensley Deng G	aardeni long Moore Willer n McG Walke Beverl Miller Josep	usty ir y Jr.	0 0	Min 25:38 31:05 26:59 19:14 36:49 25:47 06:40 02:38 01:58 17:01	FG M-A 5-7 7-10 1-8 1-7 7-14 4-8 0-2 0-0 0-0 1-1 0-0	3P M-A 2-4 1-3 1-6 0-3 0-5 1-3 0-1 0-0 0-0 1-1 0-0	M-A 4-4 5-5 1-2 2-2 14-17 3-7 0-0 0-0 0-0 0-0 0-0 2-2	OR 2 1 0 3 0 0 1 0 0 0 0 2	0R 2 4 1 1 3 1 1 0 0 1 0	TOT 4 5 1 4 3 1 2 0 0 1 1 0 2	# 4 2 3 5 0 5 0 0 0 2 3	2 6 1 1 10 4 2 0 0 1	16 20 4 4 4 28 12 0 0 3 2	AS 1 3 3 0 1 1 1 0 0 0 1 0 0 1 1 0 0	TO 1 0 2 3 0 2 1 0 0 0 0 0 9	ST 1 1 0 2 2 2 2 0 0 1 0 1 1 0	Blo es 0 0 0 0 0 0 0 0 0 0 0 0 0 0 0 0 0 0	0 0 0 0 0 0 0 0 0 0 0 0 0 0 0 0 0 0 0	+/2 0 -8 -12 -7 1 -9 3 -5 10 -1	1 st FG% 3PT% FT% 2 st FG% 3PT% FT% GM FG% 3PT% FT%	7-25 2-15 19-23 19-32 4-11 12-16 26-57 6-26 31-39	28.0% 13.3% 82.6% 59.4% 36.4% 75% 45.6% 23.1% 79.5%
NO. 21 2 3 11 23 1 5 14 22 Tear	. Name Sam W Isalah V Charlis Jordan Kamero Anthony Harland Rodney Wooga Bensley Deng G	aardeni long Moore Willer n McG Walke Beverl Miller Josep	usty ir y Jr.	0 0	Min 25:38 31:05 26:59 19:14 36:49 25:47 06:40 02:38 01:58 17:01	FG III-A 5-7 7-10 1-8 1-7 7-14 4-8 0-2 0-0 0-0 1-1 0-0 26-57	3P M-A 2-4 1-3 1-6 0-3 0-5 1-3 0-1 0-0 0-0 1-1 0-0	M-A 4-4 5-5 1-2 2-2 14-17 3-7 0-0 0-0 0-0 0-0 2-2 31-39	0R 2 1 0 3 0 0 1 0 0 0 0 2 9	DR 2 4 1 1 3 1 1 0 0 0 1 0 0 14	TOT 4 5 1 4 3 1 2 0 0 1 0 2 2 3	4 2 3 5 0 5 0 0 2 3 24	FD 2 6 1 1 10 4 2 0 0 0 1	16 20 4 4 28 12 0 0 0 3 2 0	AS 1 3 3 0 1 1 1 0 0 0 1 1 0 Te	1 0 2 3 0 2 1 0 0 0 0 0 0 9 sehn	ST 1 1 0 2 2 2 2 0 0 1 0 11 ical	Blo 88 0 0 0 0 0 0 0 0 0 0 0 0 0 0 0 0 0 0	0 0 0 0 0 0 0 0 0 0 0 0 0 0 0 0 0 0 0	+/2 0 -8 -12 -7 1 -9 3 -5 10 -1	1 st FG% 3PT% FT% 2 st FG% 3PT% FT% GM FG% 3PT% FT%	7-25 2-15 19-23 19-32 4-11 12-16 26-57 6-26 31-39	28.0% 13.3% 82.6% 59.4% 36.4% 75% 45.6% 23.1% 79.5%
NO. 21 2 3 11 23 1 5 14 55 4 22 Team	Name Sam W Isaiah V Charle Jordan Kamerc Anthony Harlond Rodney Wooga Bensley Deng G m	aardeni long Moore Viller n McG Walke Beverl Miller Josep ak	usty r y Jr.	GGGG	Min 25:38 31:05 26:59 19:14 36:49 25:49 06:40 02:38 17:01 06:11	FG 8-A 5-7 7-10 1-8 1-7 7-14 4-8 0-2 0-0 0-0 1-1 0-0 26-57	3P M-A 2-4 1-3 1-6 0-3 0-5 1-3 0-1 0-0 0-0 1-1 0-0	M-A 4-4 5-5 1-2 2-2 14-17 3-7 0-0 0-0 0-0 0-0 2-2 31-39	0R 2 1 0 3 0 0 1 0 0 0 0 2 9	DR 2 4 1 1 3 1 1 0 0 0 1 1 4	TOT 4 5 1 4 3 1 2 0 0 1 1 0 2 23	PF 4 2 3 5 0 0 0 0 2 3 24	FD 2 6 1 1 10 4 2 0 0 0 1	16 20 4 4 28 12 0 0 0 3 2 0	AS 1 3 3 0 1 1 1 0 0 1 1 0 Te	TO 1 0 2 3 0 2 1 0 0 0 0 9 echn	ST 1 1 0 2 2 2 2 2 0 0 1 1 0 0 11 ical	Bio 85 0 0 0 0 0 0 0 0 0 0 0 0 0 0 0 0 0 0	0 0 0 0 0 0 0 0 0 0 0 0 0 0 0 0 0 0 0	+/2 0 -8 -12 -7 1 -9 3 -5 10 -1	1 st FG% 3PT% FT% 2 st FG% 3PT% FT% GM FG% 3PT% FT%	7-25 2-15 19-23 19-32 4-11 12-16 26-57 6-26 31-39	28.0% 13.3% 82.6% 59.4% 36.4% 75% 45.6% 23.1% 79.5%
NO. 21 2 3 11 23 1 5 14 55 4 22 Tear Tota	Name Sam W Isaiah V Charle Jordan Kamero Anthony Harlond Rodney Wooga Bensley Deng G mals	aardeni long Moore Viller n McG Walke Beverl Miller Josep ak	usty if y Ir. h	G G G G	Min 25:38 31:05 26:59 19:14 36:49 26:40 02:38 17:01 06:11 MI 2 (1st - 25)	FG III-A 5-7 7-10 1-8 1-7 7-14 4-8 0-2 0-0 0-0 1-1 0-0 26-57	3P M-A 2-4 1-3 1-6 0-3 0-5 1-3 0-1 0-0 1-1 0-0 6-26	M-A 4-4 5-5 1-2 2-2 14-17 3-7 0-0 0-0 0-0 0-0 2-2 31-39	0R 2 1 0 3 0 0 1 0 0 0 0 2 9	DR 2 4 1 1 3 1 1 0 0 0 1 1 4 U	TOT 4 5 1 4 3 3 1 2 2 0 0 1 1 0 2 2 2 3	PF 4 2 3 5 0 0 5 0 0 2 3 24	FD 2 6 1 1 10 4 2 0 0 0 1	16 20 4 4 28 12 0 0 0 3 2 0	AS 1 3 3 0 1 1 1 0 0 0 1 1 0 Te	TO 1 0 2 3 0 2 1 0 0 0 0 9 echn	ST 1 1 0 2 2 2 2 0 0 1 0 11 ical	Blo 88 0 0 0 0 0 0 0 0 0 0 0 0 0 0 0 0 0 0	0 0 0 0 0 0 0 0 0 0 0 0 0 0 0 0 0 0 0	+/2 0 -8 -12 -7 1 -9 3 -5 10 -1	1 st FG% 3PT% FT% 2 st FG% 3PT% FT% GM FG% 3PT% FT%	7-25 2-15 19-23 19-32 4-11 12-16 26-57 6-26 31-39	28.0% 13.3% 82.6% 59.4% 36.4% 75% 45.6% 23.1% 79.5%
NO. 21 2 3 11 5 14 55 4 22 Tear Tota	Name Sam W Isaiah V Charie Jordan Kamero Anthon Harlond Rodney Wooga Bensley Denig Om als gest lead t Scoring	aardeni long Moore Viller n McG walke Beven Miller Josep ak	usty r y Jr.	G G G G	Min 25:38 31:05 26:59 19:14 36:49 25:49 06:40 02:38 17:01 06:11	FG III-A 5-7 7-10 1-8 1-7 7-14 4-8 0-2 0-0 0-0 1-1 0-0 26-57	3P MA 2.4 1.3 1.6 0.3 0.5 1.3 0.1 0.0 0.0 1.1 0.0 0.0 1.1 0.0	M-A 4-4 5-5 1-2 2-2 14-17 3-7 0-0 0-0 0-0 0-0 2-2 31-39	0R 2 1 0 3 0 0 1 0 0 0 0 2 9	DR 2 4 1 1 3 1 1 0 0 0 1 1 4 U	TOT 4 5 1 4 3 1 2 0 0 0 1 0 2 23 23	9F 4 2 3 5 0 5 0 0 0 2 3 24 24 32 5 32	FD 2 6 1 1 10 4 2 0 0 1 1 27	16 20 4 4 28 12 0 0 0 3 2 0 89	AS 1 3 0 1 1 1 0 0 1 1 Te	TO 1 0 2 3 0 2 1 0 0 0 0 0 9 echn	ST 1 1 0 2 2 2 2 2 0 0 1 1 0 1 1 1 1 1 1 1	0 0 0 0 0 0 0 0 0 0 0 0 0 0 0 0 0 0 0	0 0 0 0 0 0 0 0 0 0 0 0 0 0 0 0 0 0 0	+/2 0 -8 -12 -7 1 -9 3 -5 10 -1	1 st FG% 3PT% FT% 2 st FG% 3PT% FT% GM FG% 3PT% FT%	7-25 2-15 19-23 19-32 4-11 12-16 26-57 6-26 31-39	28.0% 13.3% 82.6% 59.4% 36.4% 75% 45.6% 23.1% 79.5%
NO. 21 2 3 11 23 1 5 14 4 22 Tear Total Bigg Best Lead	Name Sam W Isaiah V Charle Jordan Kamerc Anthon Harlond Rodney Wooga Bensley Deng G m als	aardeni long Moore Viller n McG walke Beven Miller Josep ak	usty if y Ir. h	G G G G	Min 25:38 31:05 26:59 19:14 36:49 25:47 06:40 02:38 01:58 17:01 06:11	FG III-A 5-7 7-10 1-8 1-7 7-14 4-8 0-2 0-0 0-0 1-1 0-0 26-57	3P MA 2.4 1.3 1.6 0.3 0.5 1.3 0.1 0.0 0.0 0.0 1.1 0.0 0.0 1.1 0.0 0.0	M-A 4-4 5-5 1-2 2-2 14-17 3-7 0-0 0-0 0-0 0-0 2-2 31-39	0R 2 1 0 3 0 0 0 0 0 0 0 2 9	DR 2 4 1 1 3 1 1 0 0 0 1 1 4 U	707 4 5 1 4 3 1 2 0 0 1 0 2 23 23	9F 4 2 3 5 0 5 0 0 0 2 3 24 24 11A	FD 2 6 1 1 10 4 2 0 0 1 1 27	16 20 4 4 28 12 0 0 0 3 2 0	AS 1 3 3 0 1 1 1 0 0 1 1 0 Te	TO 1 0 2 3 0 2 1 0 0 0 0 0 9 echn	ST 1 1 0 2 2 2 2 2 0 0 1 1 0 0 11 ical	Bio 85 0 0 0 0 0 0 0 0 0 0 0 0 0 0 0 0 0 0	0 0 0 0 0 0 0 0 0 0 0 0 0 0 0 0 0 0 0	+/2 0 -8 -12 -7 1 -9 3 -5 10 -1	1 st FG% 3PT% FT% 2 st FG% 3PT% FT% GM FG% 3PT% FT%	7-25 2-15 19-23 19-32 4-11 12-16 26-57 6-26 31-39	28.0% 13.3% 82.6% 59.4% 36.4% 75% 45.6% 23.1% 79.5%
NO. 21 2 3 11 5 5 14 4 22 Tear Total Bigg Best Lead	Name Sam W Isaiah V Charie Jordan Kamero Anthon Harlond Rodney Wooga Bensley Denig Om als gest lead t Scoring	asardeni ifong Moore Miller n McG Severi Miller Poplar Josep Josep Jak	usty if y Ir. h	G G G G	Min 25:38 31:05 26:59 19:14 36:49 25:47 06:40 02:38 01:58 17:01 06:11	FG M-A 5-7 7-10 1-8 1-7 7-14 4-8 0-2 0-0 1-1 0-0 26-57	3P MA 2.4 1.3 1.6 0.3 0.5 1.3 0.1 0.0 0.0 0.0 1.1 0.0 0.0 1.1 0.0 0.0	M-A 4-4 5-5 1-2 2-2 14-17 3-7 0-0 0-0 0-0 0-0 2-2 31-39 ats from overs t	0R 2 1 0 3 0 0 0 0 0 0 0 2 9	DR 2 4 1 1 3 1 1 1 0 0 0 1 4 U	707 4 5 1 4 3 1 2 0 0 0 1 1 0 2 23 23 23 24 17 7	9F 4 2 3 5 0 5 0 0 0 2 3 24 24 32 5 32	FD 2 6 1 1 10 4 2 0 0 1 1 27	16 20 4 4 28 12 0 0 0 3 2 0 89	AS 1 3 0 1 1 1 0 0 1 1 Te	TO 1 0 2 3 0 2 1 0 0 0 0 0 9 pechn tt 2 3	ST 1 1 0 2 2 2 2 2 0 0 1 1 0 1 1 1 1 1 1 1	0 0 0 0 0 0 0 0 0 0 0 0 0 0 0 0 0 0 0	0 0 0 0 0 0 0 0 0 0 0 0 0 0 0 0 0 0 0	+/2 0 -8 -12 -7 1 -9 3 -5 10 -1	1 st FG% 3PT% FT% 2 st FG% 3PT% FT% GM FG% 3PT% FT%	7-25 2-15 19-23 19-32 4-11 12-16 26-57 6-26 31-39	28.0% 13.3% 82.6% 59.4% 75% 45.6% 23.1% 79.5%

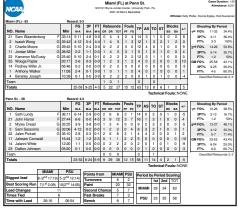
CAA.					ï	Man	ni (F	Court	Fla	L A	tlan	tic	ston						Game D	unation: 2: dance: 2,7
								2000			_					Offi	date:	Les Jones, Ro	ger Ayers, 1	erry Ogles
ii (FL) - 68		Re				_			_		_	_	_	_	_					
											TP	AS	то	ST			+/-			
											_									40.01
																				20.01
																				86.7
																				30.81
																				20.0
	G																			73.91
																				35.31
																				78.91
																		Dec	ad Ball Reb	ounds: 4
	_	00:01	0-0	0-0	0-0				٥	U		U		U	U	U	U	1		
	_		10.51	0.40	00.00					00						_				
IIS	_		10-31	2-10	30-30	9	21	30	21	25	66							Į.		
												Te	chni	ical	Fou	ls:N	ONE			
Mantic - 66	_	Re			- CT	n.	h	- 4-	r-		_			_	n.		_	Char	allen Bu F	and and
N											TP	AS	то	ST			+/-			42.01
	-										2	0		0			2			14.75
																				12.51
																				53.33
		33:06			3.4	1	5			4	17		2	3	1					45.55
	G	19:48	1.2	0.1	1.2	2	4			2	3	0	0		0	0	-1			55.31
		03:11	0.0	0.0	0.0	0	1			0	0	0	1		0	0	-3			49.0
Bryan Greenlee		29:12	4-6	0-1	1-4	1	1	2	2	3	9	4	1	0	0	0	11			33.31
Boodan Zimoniic		00:56	0-0	0-0	0-0	0	1	1	0	0	0	0	1	0	0	0	-1	FT%	10-24	41.73
Johnell Davis		15:55	2-5	0-1	0-0	0	1	1	0	0	4	0	0	0	0	1	3	Dec	ad Ball Dah	ounds: 4
Alejandro Ralat		01:43	0-0	0-0	0-0	0	0	0	1	0	0	0	1	0	0	0	-4			
Brandon Weatherspoon		05:02	0.2	0-1	0-0	0	1	1	2	0	0	0	0	0	0	0	0			
Dardan Kapiti		03:52	0-0	0-0	0-0	0	0	0	1	0	0	0	0	0	0	0	-9			
		08:15	1-3	0.0	0-1	0	0	0	1	1	2	0	0	1	0	1	-2			
Giancarlo Rosado																		1		
Giancarlo Rosado m	_	08:15	1-3	1	_	0	0	0			0		1							
		08:15	25-51	6-18	10-24	9	0 28	0 37	26	21	0 66	6	14	4	2	2	-2	1		
m		08:15		6-18	10-24				26		66	6 ical	14					1		
m		08:15 FAL	25-51				28	37		Te	66 echr	ical	14 Foul	ls:G	oldir	2 nd		1		
m als	3)		25-51	Point	s from		28 UM	37 FA	U	Te	66 echr	ical by P	14 Foul	ls:G	oldir	2 nd :		1		
m als UM gest lead 16 (1st 0:5		FAL 0 (1 st 20	25-51 J ():00)		s from		28	37 FA	U	Per	66 echr	by P	14 Foul	d Si	oldir corir	2 nd :]		
um gest lead 16 (1 st 0:5 1 Scoring Run 10(1 st 13:3	12)	FAL	25-51 ():00) (7:08)	Point: Turno Paint	s from	9	28 UM	37 FA 16 34	U	Per	66 echr	ical by P	14 Foul	d Si	oldir	2 nd :]		
m als UM gest lead 16 (1st 0:5		FAL 0 (1 st 20	25-51 0:00) 7:08)	Point: Turno Paint Secor	s from	9	28 UM 11 26	37 FA	U	Per	66 echr	by P	14 Foul	d Si d Si	oldir corir	2 nd :]		
	Marine Sam Waarderburg Rodwy Miller Jr. Sam Waarderburg Rodwy Miller Jr. Sam Warderburg Rodwy Miller Jr. Sam Warderburg Rodwy Miller Jr. Sam Warder Wooga Propiale Wooga Propiale Wooga Propiale Wooga Propiale Jordan Miller Jord	I PS - 188 Name Sam Wasdestoury F Flooring Miller Jr Contain Moore Contain Moo	PT-1-10	Ph. 19	Ph. 1-80	Fig. 4 St. S	Fig. 48 Section 14 Sectio	Fig. 4	This series	Fig. 48	The content of the	Fig. 48	Section Sect	Fig. 48	The content of the	Fig. 48 Section Proceedings Proceedi	The second state	The state of the property of	The continue of the continue	Fig. 4 1



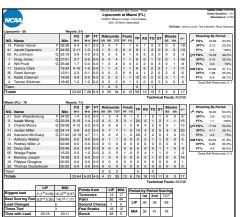


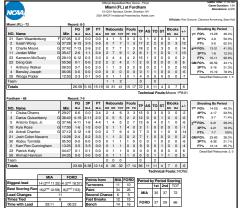


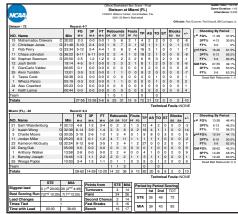




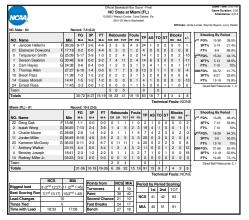
NC	жа						2/040	21 Wat	on at tsco Ci 12 Men	enter.	Coral	il Gab			Offi	riale:	BII Co	vientne	- M	ka Doher	Attend	ration: 2:1 lance: 3,36 e Armstror
Clem:	son - 75		Re	cord: 5	4 (0-1)																	
				FG	3P	FT	Re	bour	nds	Fou	ds .	TP	ΔS	TΩ	ST	Blo	cks	+/-	Г	Shooti	ng By Pe	rriod
NO.	Name		Min	M-A	M-A	M-A	OR	DR	тот	PF I	FD	11	MO	10	01	ns	DA.	+,/*	pat	FG%	14-29	48.31
5	Hunter Tyson	. F	25:33	3-6	24	2-2	1	3	4	4	1	10	0	1	1	0	0	-5		3PT%	7-12	58.31
24	PJ Hall	F	35:54	6-14	0-4	6-6	1	6	7	2	5	18	2	2	1	0	1	-5		FT%	5-6	83.31
2	Al-Amir Dawe	ıs G	24:10	2-5	2-4	0-0	0	1	1	2	0	6	4	3	0	0	0	4	200	FG%	13-27	48.19
4	Nick Honor	0	32:33	3-9	1-4	0-0	1	4	5	1	1	7	1	3	2	0	1	-3		3PT%	2-9	22.25
	David Collins	G		6-11	1-1	2-4	2	7	9			15	5	5	1	0	3	0		FT%	7-8	87.5%
10	Ben Middlebro		02:11	0.0	0.0	0-0	1	0	1			0	0	1	0	0	0	0	GM	FG%	27-56	48.25
3	Chase Hunter		23:17	5-7	3-4	2-2	0	2	2	4		15	0	0	0	0	0	-11	1	3PT%	9-21	42.91
	Naz Bohanno		19:49	2.4	0.0	0.0	4	2	6		0	4	4	1	0	0	1	-4		FT%	12-14	85.79
12	Alex Hemenw	ray	03:20	0.0	0.0	0-0	0	0	0	1	0	0	0	0	0	0	0	-1		Dead	Ball Rebo	unds: 1,
Tear	n						3	1	4			0		2								
Tota	ıls			27-56	9-21	12-14	13	26	39	18	14	75	16	18	5	0	6	-5				
Miam	i (FL) - 80		Re	cord: 6	3 (1-0) 3P	FT	B	ehoi	inds	Fo	uls					Blo	voks		_	Shooti	na By Pe	riod
NO.	Name		Min	M-A	M-A	M-A	OF	R DR	TOT		FD	TP	AS	то	ST	DS	DA	+/-	181	FG%	12-30	40.09
21	Sam Waarder	abura F	30:03	6-10	4.7	2.2	1	2	3	4	5	18	3	1	1	2	0	11		SPT%	5-12	41.79
2	Isaiah Wong	G	30:34	3-9	1-4	6-6	1	2	3	2	4	13	4	1	1	0	0	0		FT%	5-5	1009
3	Charlie Moore	9 0	34:40	3-9	1-3	1-2	0	2	2	2	3	8	5	2	1	2	0	10	200	FT% FG%	5-5 15-25	1009
3	Charlie Moore Jordan Miller	G G	34:40 34:59	3-9 5-7	1-3	1-2		2	2	2	3	8	5	2	1 2		0	10 4	200			60.09
3 11 23	Charlie Moore Jordan Miller Kameron McC	G G Gusty G	34:40 34:59 37:56	3-9 5-7 5-12	1-3 3-5 1-3	1-2 0-0 4-5	0	2 4	2 2 4	0 3	3 1 4	8 13 15	5 1 3	0 2	1 2 2	1 0	0	10 4 1	-	FG% SPT% FT%	15-25 6-13 10-12	60.01 46.21 83.31
3 11 23 14	Charlie Moore Jordan Miller Kameron McC Rodney Miller	G G Gusty G	34:40 34:59 37:56 02:48	3-9 5-7 5-12 0-0	1-3 3-5 1-3 0-0	1-2 0-0 4-5 0-0	0 0	2 4 0	2 4 1	2	3 1 4 0	8 13 15 0	5 1 3 0	2 0 2 2	1 2 2 0	2 1 0	0 0	10 4	-	FG% 3PT% FT% FG%	15-25 6-13	60.01 46.21 83.31
3 11 23 14 4	Charlie Moore Jordan Miller Kameron McC Rodney Miller Bensley Jose	G G G Gusty G Jr.	34:40 34:59 37:56 02:48 07:38	3-9 5-7 5-12 0-0 1-1	1-3 3-5 1-3 0-0 1-1	1-2 0-0 4-5 0-0 0-0	0 0 1	2 4 0 2	2 4 1 2	2 0 3 1	3 1 4 0 0	8 13 15 0 3	5 1 3 0	2 0 2 2 0	1 2 2 0	1 0 0	0 0 0	10 4 1 -4 -1	-	FG% SPT% FT% FG% SPT%	15-25 6-13 10-12 27-55 11-25	60.09 46.29 83.39 49.19 44.09
3 11 23 14 4 1	Charlie Moore Jordan Miller Kameron McC Rodney Miller Bensley Jose Anthony Walk	G G Gusty G Jr. ph	34:40 34:59 37:56 02:48 07:38 08:42	3-9 5-7 5-12 0-0 1-1 1-2	1-3 3-5 1-3 0-0 1-1	1-2 0-0 4-5 0-0 0-0	0 0 1 0 0	2 4 0 2	2 4 1 2 0	2 0 3 1 1	3 1 4 0 0 0	8 13 15 0 3 2	5 1 3 0 0	2 0 2 2 0 0	1 2 2 0 0	2 1 0 0 0	0 0 0 0	10 4 1 -4 -1 2	-	FG% 3PT% FT% FG%	15-25 6-13 10-12 27-55	60.09 46.29 83.39 49.19
3 11 23 14 4 1 55	Charlie Moore Jordan Miller Kameron McC Rodney Miller Bensley Jose Anthony Walk Wooga Poplar	G G Gusty G Jr. ph	34:40 34:59 37:56 02:48 07:38 08:42 09:12	3-9 5-7 5-12 0-0 1-1 1-2 3-5	1-3 3-5 1-3 0-0 1-1 0-0	1-2 0-0 4-5 0-0 0-0 0-0	0 0 0 1 0 0	2 4 0 2 0	2 2 4 1 2 0	2 0 3 1 1 0	3 1 4 0 0 0 0	8 13 15 0 3 2 6	5 1 3 0 0 0	2 2 0 0 0	1 2 2 0 0 0	2 1 0 0 0 1 0	0 0 0 0 0	10 4 1 -4 -1 2	-	FO% SPT% FT% FO% SPT% FT%	15-25 6-13 10-12 27-55 11-25	60.09 46.29 83.39 49.19 44.09 88.29
3 11 23 14 4 1 55 22	Charlie Moore Jordan Miller Kameron McC Rodney Miller Bensley Jose Anthony Walk Wooga Poplar Deng Gak	G G Gusty G Jr. ph	34:40 34:59 37:56 02:48 07:38 08:42	3-9 5-7 5-12 0-0 1-1 1-2	1-3 3-5 1-3 0-0 1-1	1-2 0-0 4-5 0-0 0-0	0 0 0 0 0 0	2 4 0 2 0 1	2 2 4 1 2 0 1	2 0 3 1 1	3 1 4 0 0 0	8 13 15 0 3 2 6 2	5 1 3 0 0	2 0 2 2 0 0 0	1 2 2 0 0	2 1 0 0 0	0 0 0 0	10 4 1 -4 -1 2	-	FO% SPT% FT% FO% SPT% FT%	15-25 6-13 10-12 27-55 11-25 15-17	60.09 46.29 83.39 49.19 44.09 88.29
3 11 23 14 4 1 55 22 Tear	Charlie Moore Jordan Miller Kameron McC Rodney Miller Bensley Jose Anthony Walk Wooga Poplar Deng Gak	G G Gusty G Jr. ph	34:40 34:59 37:56 02:48 07:38 08:42 09:12	3-9 5-7 5-12 0-0 1-1 1-2 3-5 0-0	1-3 3-5 1-3 0-0 1-1 0-0 0-2 0-0	1-2 0-0 4-5 0-0 0-0 0-0 0-0 2-2	0 0 0 0 0 0 1	2 4 0 2 0 1	2 2 4 1 2 0 1 0	2 0 3 1 1 0 1	3 1 4 0 0 0 1	8 13 15 0 3 2 6 2	5 1 3 0 0 0 2	2 0 2 2 0 0 0 0 0	1 2 2 0 0 0	2 1 0 0 0 1 0 0	0 0 0 0 0 0	10 4 1 -4 -1 2 5	-	FO% SPT% FT% FO% SPT% FT%	15-25 6-13 10-12 27-55 11-25 15-17	60.0% 46.2% 83.3% 49.1% 44.0% 88.2%
3 11 23 14 4 1 55 22	Charlie Moore Jordan Miller Kameron McC Rodney Miller Bensley Jose Anthony Walk Wooga Poplar Deng Gak	G G Gusty G Jr. ph	34:40 34:59 37:56 02:48 07:38 08:42 09:12	3-9 5-7 5-12 0-0 1-1 1-2 3-5 0-0	1-3 3-5 1-3 0-0 1-1 0-0	1-2 0-0 4-5 0-0 0-0 0-0 0-0 2-2	0 0 0 0 0 0 1	2 4 0 2 0 1	2 2 4 1 2 0 1	2 0 3 1 1 0	3 1 4 0 0 0 1	8 13 15 0 3 2 6 2	5 1 3 0 0 0 2 0	2 0 0 0 0 0 0 8	1 2 2 0 0 0 0	2 1 0 0 1 0 0	0 0 0 0 0	10 4 1 -4 -1 2 5 -3	-	FO% SPT% FT% FO% SPT% FT%	15-25 6-13 10-12 27-55 11-25 15-17	60.09 46.29 83.39 49.19 44.09 88.29
3 11 23 14 4 1 55 22 Tear	Charlie Moore Jordan Miller Kameron McC Rodney Miller Bensley Jose Anthony Walk Wooga Poplar Deng Gak	G G Gusty G Jr. ph	34:40 34:59 37:56 02:48 07:38 08:42 09:12	3-9 5-7 5-12 0-0 1-1 1-2 3-5 0-0	1-3 3-5 1-3 0-0 1-1 0-0 0-2 0-0	1-2 0-0 4-5 0-0 0-0 0-0 0-0 2-2	0 0 0 0 0 0 1	2 4 0 2 0 1	2 2 4 1 2 0 1 0	2 0 3 1 1 0 1	3 1 4 0 0 0 1	8 13 15 0 3 2 6 2	5 1 3 0 0 0 2 0	2 0 0 0 0 0 0 8	1 2 2 0 0 0 0	2 1 0 0 1 0 0	0 0 0 0 0 0	10 4 1 -4 -1 2 5 -3	-	FO% SPT% FT% FO% SPT% FT%	15-25 6-13 10-12 27-55 11-25 15-17	60.09 46.29 83.39 49.19 44.09 88.29
3 11 23 14 4 1 55 22 Tear	Charlie Moore Jordan Miller Kameron McC Rodney Miller Bensley Jose Anthony Walk Wooga Poplar Deng Gak	G G Gusty G Jr. ph	34:40 34:59 37:56 02:48 07:38 08:42 09:12	3-9 5-7 5-12 0-0 1-1 1-2 3-5 0-0	1-3 3-5 1-3 0-0 1-1 0-0 0-2 0-0	1-2 0-0 4-5 0-0 0-0 0-0 0-0 2-2	0 0 0 1 0 0 0 1 4	2 4 0 2 0 1 0 2	2 2 4 1 2 0 1 0 3	2 0 3 1 1 0 1 0	3 1 4 0 0 0 1	8 13 15 0 3 2 6 2 0 80	5 1 3 0 0 0 2 0	2 0 2 2 0 0 0 0 0 8	1 2 2 0 0 0 0 0 0 7 ical	2 1 0 0 1 0 0 1 0	0 0 0 0 0 0	10 4 1 -4 -1 2 5 -3	-	FO% SPT% FT% FO% SPT% FT%	15-25 6-13 10-12 27-55 11-25 15-17	60.09 46.29 83.39 49.19 44.09 88.29
3 11 23 14 4 1 55 22 Tear	Charlie Moore Jordan Miller Kameron McC Rodney Miller Bensley Jose Anthony Walk Wooga Poplar Deng Gak	G G G G G Justy G G Jur. ph ser	34:40 34:59 37:56 02:48 07:38 08:42 09:12 03:28	3-9 5-7 5-12 0-0 1-1 1-2 3-5 0-0	1-3 3-5 1-3 0-0 1-1 0-0 0-2 0-0	1-2 0-0 4-5 0-0 0-0 0-0 2-2 15-17	0 0 0 1 0 0 0 1 4	2 2 4 0 2 0 1 0 2	2 2 4 1 2 0 1 0 3 21	2 0 3 1 1 0 1 0	3 1 4 0 0 0 1	8 13 15 0 3 2 6 2 0 80	5 1 3 0 0 0 2 0	2 0 2 2 0 0 0 0 0 8 schn	1 2 2 0 0 0 0 0 0 7 cal	2 1 0 0 1 0 0 1 0 0 0 0	0 0 0 0 0 0	10 4 1 -4 -1 2 5 -3	-	FO% SPT% FT% FO% SPT% FT%	15-25 6-13 10-12 27-55 11-25 15-17	60.09 46.29 83.39 49.19 44.09 88.29
3 11 23 14 4 1 55 22 Tear Tota	Charlie Moore Jordan Miller Kameron McC Rodney Miller Bensley Jose Anthony Walk Wooga Poplar Deng Gak n	Gausty G Gausty G Jr. ph oor r	34:40 34:59 37:56 02:48 07:38 08:42 09:12 03:28 MIA 7 (2 nd 0.	3-9 5-7 5-12 0-0 1-1 1-2 3-5 0-0 27-55	1-3 3-5 1-3 0-0 1-1 0-0 0-2 0-0	1-2 0-0 4-5 0-0 0-0 0-0 2-2 15-17	0 0 0 1 0 0 0 1 4	2 4 0 2 0 1 0 2 17	2 2 4 1 2 0 1 0 3 21	2 0 3 1 1 0 1 0	3 1 4 0 0 0 1	8 13 15 0 3 2 6 2 0 80	5 1 3 0 0 0 2 0	2 0 2 2 0 0 0 0 0 8	1 2 2 0 0 0 0 0 0 7 cal	2 1 0 0 1 0 0 1 0	0 0 0 0 0 0	10 4 1 -4 -1 2 5 -3	-	FO% SPT% FT% FO% SPT% FT%	15-25 6-13 10-12 27-55 11-25 15-17	60.09 46.29 83.39 49.19 44.09 88.29
3 11 23 14 4 1 55 22 Tear Tota	Charlie Moore Jordan Miller Kameron McC Rodney Miller Bensley Jose Anthony Walk Wooga Poplar Deng Gak n is	Gausty G Gausty G Jr. ph oor r	34:40 34:59 37:56 02:48 07:38 08:42 09:12 03:28 MIA 7 (2 nd 0.	3-9 5-7 5-12 0-0 1-1 1-2 3-5 0-0 27-55	1-3 3-5 1-3 0-0 1-1 0-0 0-2 0-0 11-25 Furnov	1-2 0-0 4-5 0-0 0-0 0-0 2-2 15-17	0 0 0 1 1 4	2 2 4 0 2 2 0 1 1 0 2 17 TO THE CLE	2 2 4 1 2 0 1 0 3 21	2 0 3 1 1 0 1 0	3 1 4 0 0 0 1	8 13 15 0 3 2 6 2 0 80	5 1 3 0 0 0 2 0	2 0 2 2 0 0 0 0 0 8 schn	1 2 2 0 0 0 0 0 0 7 cal	2 1 0 0 1 0 0 1 0 0 0 0	0 0 0 0 0 0	10 4 1 -4 -1 2 5 -3	-	FO% SPT% FT% FO% SPT% FT%	15-25 6-13 10-12 27-55 11-25 15-17	60.09 46.29 83.39 49.19 44.09 88.29
3 11 23 14 4 1 55 22 Tear Tota Bigg Best Leac	Charlie Moore Jordan Miller Karmeron McC Rodney Miller Bensley Jose Anthony Walk Wooga Poplai Deng Gak n ils gest lead Sooring Run I Changes	G G G G G G G G G G G G G G G G G G G	34:40 34:59 37:56 02:48 07:38 08:42 09:12 03:28 MIA 7 (2 nd 0.	3-9 5-7 5-12 0-0 1-1 1-2 3-5 0-0 27-55	1-3 3-5 1-3 0-0 1-1 0-0 0-2 0-0 11-25 Points Turnov	1-2 0-0 4-5 0-0 0-0 0-0 2-2 15-17	0 0 0 1 1 4	2 2 4 0 2 0 1 1 0 2 17	2 2 4 1 2 0 1 0 3 21 MIA 21 24 3	2 0 3 1 1 0 1 0	3 1 4 0 0 0 0 1	8 13 15 0 3 2 6 2 0 80	5 1 3 0 0 0 2 0 18 To	2 0 2 2 2 0 0 0 0 0 8 echni	1 2 2 0 0 0 0 0 0 7 cal	2 1 0 0 1 0 0 1 0 0 Foul	0 0 0 0 0 0	10 4 1 -4 -1 2 5 -3	-	FO% SPT% FT% FO% SPT% FT%	15-25 6-13 10-12 27-55 11-25 15-17	60.09 46.29 83.39 49.19 44.09 88.29
3 11 23 14 4 1 55 22 Tear Tota Bigg Best Lead Time	Charlie Moore Jordan Miller Kameron McC Rodney Miller Bensley Jose Anthony Walk Wooga Poplar Deng Gak n is	Gausty G Gausty G Jr. ph oor r	34:40 34:59 37:56 02:48 07:38 08:42 09:12 03:28 MIA 7 (2 nd 0.	3-9 5-7 5-12 0-0 1-1 1-2 3-5 0-0 27-55	1-3 3-5 1-3 0-0 1-1 0-0 0-2 0-0 11-25 Furnov	1-2 0-0 4-5 0-0 0-0 0-0 2-2 15-17	0 0 0 1 1 4	2 2 4 0 2 0 1 0 2 17	2 2 4 1 2 0 1 0 3 21	2 0 3 1 1 0 1 0	3 1 4 0 0 0 0 1	8 13 15 0 3 2 6 2 0 80	5 1 3 0 0 0 2 0 18 To	2 0 2 2 2 0 0 0 0 0 8 echni	1 2 2 0 0 0 0 0 0 7 cal	2 1 0 0 1 0 0 1 0 0 Foul	0 0 0 0 0 0	10 4 1 -4 -1 2 5 -3	-	FO% SPT% FT% FO% SPT% FT%	15-25 6-13 10-12 27-55 11-25 15-17	60.09 46.29 83.39 49.19 44.09 88.29





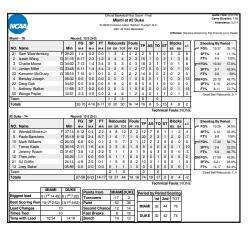


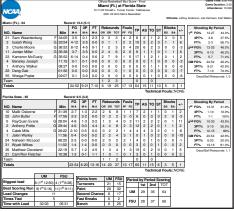
BOX SCORES



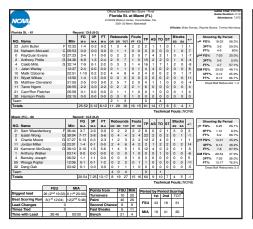
	zaa							Wats	oo Cen			mi (l Gable									Atten	dance: 3,33
	744							2021	22 Me	e's B	ssket	ball										
Voke	Forest - 84		Re	cord: 11	3112											01	Ticlat	E AJ.	Desai,	Brett Han	opton, Jus	in Porterie
			T	FG	3P	FT	Rei	hou	ıds	For	ıls					Bloc	ks		т	Shooti	na By P	eriod
NO.	Name		Min	M-A	M-A	M-A	OR	DR	TOT	PF		TP	AS	TO	ST	DS.	DA	+/-	, at	FG%	18.33	54.5%
1	Isaiah Mucius		37:29	6-10	5-9	0.0	1	3	4	3	2	17	2	2	0	0	0	-2	1	3PT%	2-10	20.0%
13	Dallas Walton		27:58	5-6	1-1	2.2	0	4	4	2	2	13	1	0	0	0	1	0		FT%	0.0	0%
0	Jake LaRavia		40:00	9-13	0-3	1-3	3	4	7	3	4	19	6	2	0	0	0	-8	-pnd	FG%	17-31	54.8%
4	Daivien Willian	mson C	27:16	2-10	2.7	0.0	0	1	1	2	1	6	3	0	1	0	0	-7	Г	3PT%	8-20	40.0%
31	Alondes Willia	ms C	29:31	6-14	2-6	1-3	3	3	6	3	7	15	7	3	2	1	0	-18		FT%	4-8	50%
20	Khadim Sy		11:43	5-6	0-1	0-0	1	4	5	3	0	10	0	1	0	0	0	-3	GM	FG%	35-64	54.7%
	Cameron Hild	reth	13:19	1-2	0-1	0-0	0	2	2	3	0	2	2	2	1	0	0	-1	1	3PT%	10-30	33.3%
23	Lucas Taylor		02:09	0-0	0.0	0.0	0	0	0	0	0	0	0	1	0	0	0	-5	1	FT%	4-8	50.0%
11	Carter Whitt		10:35	1-3	0-2	0.0	0	0	0	1	0	2	2	2	1	0	1	4	_	Dead	Ball Reb	ounds:3,
Tean	n						1	0	-			0		0								
Tota	ıls			35-64	10-30	4-8	9	21	30	20	16	84	23	13	5	1	2	ġ				
															ical							
điam	ii (FL) - 92		Re	cord: 11	-3 (3-0)	,										roui	s::N	ONE				
				FG	3P	FT		ebou			uls	тр	_	TO	ет	Blo	cks		г		ng By P	
NO.	. Name		Min	FG M-A	3P M-A	N-A	OR	DR	тот		FD	TP	AS	то		Blo	cks ax	+/-	1 st	FG%	16-27	59.3%
NO.	Name Deng Gak		Min 20:32	FG M-A 2-3	3P M-A 0-0	M-A	on 1	OR 3	тот		FD 1	5	AS 0	0	1	Blo as	cks BA 0	+/-	1 ^{nt}	FG% 3PT%	16-27 7-11	59.3% 63.6%
NO. 22 2	Name Deng Gak Isalah Wong	Ċ	Min 20:32 35:40	FG M-A 2-3 11-18	3P M-A 0-0 1-5	M-A 1-1 2-5	0R	3 2	тот 4 2	per 1 1	1 3	5 25	AS 0 4	0	1 0	Blo es 1	cks BA 0	+/- 9 6	ľ	FG% 3PT% FT%	16-27 7-11 4-8	59.3% 63.6% 50%
NO. 22 2 3	Name Deng Gak Isaiah Wong Charlie Moore		Min 20:32 35:40 33:17	FG M-A 2-3 11-18 6-7	3P M-A 0-0 1-5 3-3	1-1 2-5 3-4	0 0 0	3 2 3	4 2 3	1 1 1	1 3 4	5 25 18	AS 0 4 7	0 0 1	1 0 1	Blo ss 1 0	cks BA 0 1	+/- 9 6 13	ľ	FG% SPT% FT% FG%	16-27 7-11 4-8 16-25	59.3% 63.6% 50% 64.0%
NO. 22 2 3 11	Name Deng Gak Isalah Wong Charlie Moore Jordan Miller		Min 20:32 35:40 33:17 35:48	FG M-A 2-3 11-18 6-7 7-9	3P M-A 0-0 1-5 3-3 3-5	1-1 2-5 3-4 0-0	0 0 0	3 2 3 0	4 2 3 1	1 1 1 0	1 3 4 1	5 25 18 17	0 4 7 2	0 0 1 0	1 0 1 2	Blo 85 1 0 0	0 1 0 0	+/- 9 6 13 4	ľ	FG% 3PT% FT% FG% 3PT%	16-27 7-11 4-8 16-25 2-7	59.3% 63.6% 50% 64.0% 28.6%
NO. 22 2 3 11 23	Name Deng Gak Isalah Wong Charlie Moore Jordan Miller Kameron McC	Gusty C	Min 20:32 35:40 33:17 35:48 37:03	FG M-A 2-3 11-18 6-7 7-9 2-8	3P M-A 0-0 1-5 3-3 3-5 1-4	N-A 1-1 2-5 3-4 0-0 10-11	0 0 0 1 1 1	3 2 3 0 7	4 2 3 1 8	1 1 1 0 2	1 3 4 1 7	5 25 18 17	AS 0 4 7 2 3	0 0 1 0 4	1 0 1 2 2	Blo 85 1 0 0 0	0 1 0 0 0	4/• 9 6 13 4	2 nd	FO% SPT% FT% FO% SPT% FT%	16-27 7-11 4-8 16-25 2-7 15-19	59.3% 63.6% 50% 64.0% 28.6% 78.9%
NO. 22 2 3 11 23 1	Name Deng Gak Isaiah Wong Charlie Moore Jordan Miller Kameron McC Anthony Walk	Gusty G	Min 20:32 35:40 33:17 35:48 37:03 22:52	FG M-A 2-3 11-18 6-7 7-9 2-8 3-6	3P M-A 0-0 1-5 3-3 3-5 1-4 0-0	1-1 2-5 3-4 0-0 10-11 2-4	0 0 0 1 1 1 0 0	3 2 3 0 7 5	4 2 3 1 8 5	1 1 1 0 2 5	1 3 4 1 7 3	5 25 18 17 15 8	0 4 7 2	0 0 1 0 4 3	1 0 1 2 2 2	Blo ss 1 0 0 0 1	0 1 0 0 0 0 0	4/- 9 6 13 4 0 2	2 nd	FG% SPT% FG% SPT% FT% FG%	16-27 7-11 4-8 16-25 2-7 15-19 32-52	59.3% 63.6% 50% 64.0% 28.6% 78.9% 61.5%
NO. 22 2 3 11 23 1	Name Deng Gak Isalah Wong Charlie Moore Jordan Miller Kameron McC Anthony Walk Bensley Jose	Gusty G	Min 20:32 35:40 33:17 35:48 37:03 22:52 11:34	FG M-A 2-3 11-18 6-7 7-9 2-8 3-6 1-1	3P M-A 0-0 1-5 3-3 3-5 1-4 0-0 1-1	8-A 1-1 2-5 3-4 0-0 10-11 2-4 1-2	0 0 1 1 1 0 0 0 0	3 2 3 0 7 5	101 4 2 3 1 8 5	1 1 1 0 2 5 4	1 3 4 1 7 3	5 25 18 17 15 8 4	AS 0 4 7 2 3 2	0 0 1 0 4 3 0	1 0 1 2 2 2 1	Blo ms 1 0 0 0 0 1	0 1 0 0 0 0 0 0	+/- 9 6 13 4 0 2	2 nd	FG% SPT% FG% SPT% FG% SPT%	16-27 7-11 4-8 16-25 2-7 15-19 32-52 9-18	59.3% 63.6% 50% 64.0% 28.6% 78.9% 61.5% 50.0%
NO. 22 2 3 11 23 1 4 55	Name Deng Gak Isalah Wong Charlie Moore Jordan Miller Kameron McC Anthony Walk Bensley Jose Wooga Poplar	Gusty G	Min 20:32 35:40 33:17 35:48 37:03 22:52	FG M-A 2-3 11-18 6-7 7-9 2-8 3-6	3P M-A 0-0 1-5 3-3 3-5 1-4 0-0	1-1 2-5 3-4 0-0 10-11 2-4	0 0 0 1 1 0 0 0 0 0	3 2 3 0 7 5 0	4 2 3 1 8 5 0	1 1 1 0 2 5	1 3 4 1 7 3	5 25 18 17 15 8 4 0	AS 0 4 7 2 3	0 0 1 0 4 3 0	1 0 1 2 2 2	Blo ss 1 0 0 0 1	0 1 0 0 0 0 0	4/- 9 6 13 4 0 2	2 nd	FG% 3PT% FG% 3PT% FG% 3PT% FG% 3PT% FT%	16-27 7-11 4-8 16-25 2-7 15-19 32-52 9-18 19-27	59.3% 63.6% 50% 64.0% 28.6% 78.9% 61.5% 50.0% 70.4%
NO. 22 2 3 11 23 1 4 55 Tean	Name Deng Gak Isalah Wong Charlie Moore Jordan Miller Kameron McC Anthony Walk Bensley Jose Wooga Poplan	Gusty G	Min 20:32 35:40 33:17 35:48 37:03 22:52 11:34	FG M-A 2-3 11-18 6-7 7-9 2-8 3-6 1-1 0-0	3P M-A 0-0 1-5 3-3 3-5 1-4 0-0 1-1 0-0	8-A 1-1 2-5 3-4 0-0 10-11 2-4 1-2 0-0	0 0 0 0 0 0 0	3 2 3 0 7 5 0	TOT 4 2 3 1 8 5 0 0 1	1 1 1 0 2 5 4 2	1 3 4 1 7 3 1 0	5 25 18 17 15 8 4 0	AS 0 4 7 2 3 2 1 0	0 0 1 0 4 3 0 1	1 0 1 2 2 2 1 0	Blo 85 1 0 0 0 1 0 0	0 1 0 0 0 0 0 0	9 6 13 4 0 2 6 0	2 nd	FG% 3PT% FG% 3PT% FG% 3PT% FG% 3PT% FT%	16-27 7-11 4-8 16-25 2-7 15-19 32-52 9-18 19-27	59.3% 63.6% 50% 64.0% 28.6% 78.9% 61.5% 50.0% 70.4%
NO. 22 2 3 11 23 1 4 55 Tean	Name Deng Gak Isalah Wong Charlie Moore Jordan Miller Kameron McC Anthony Walk Bensley Jose Wooga Poplan	Gusty Ger	Min 20:32 35:40 33:17 35:48 37:03 22:52 11:34	FG M-A 2-3 11-18 6-7 7-9 2-8 3-6 1-1	3P M-A 0-0 1-5 3-3 3-5 1-4 0-0 1-1 0-0	8-A 1-1 2-5 3-4 0-0 10-11 2-4 1-2	0 0 0 1 1 0 0 0 0 0	3 2 3 0 7 5 0	4 2 3 1 8 5 0	1 1 1 0 2 5 4 2	1 3 4 1 7 3	5 25 18 17 15 8 4 0	AS 0 4 7 2 3 2 1 0	0 0 1 0 4 3 0 1	1 0 1 2 2 2 1 0	Blo 85 1 0 0 0 0 1 0 0	0 1 0 0 0 0 0 0 0 1	9 6 13 4 0 2 6 0	2 nd	FG% 3PT% FG% 3PT% FG% 3PT% FG% 3PT% FT%	16-27 7-11 4-8 16-25 2-7 15-19 32-52 9-18 19-27	59.3% 63.6% 50% 64.0% 28.6% 78.9% 61.5% 50.0% 70.4%
NO. 22 2 3 11 23 1 4 55 Tean	Name Deng Gak Isalah Wong Charlie Moore Jordan Miller Kameron McC Anthony Walk Bensley Jose Wooga Poplan	Gusty C	Min 20:32 35:40 33:17 35:48 37:03 22:52 11:34 03:14	FG M-A 2-3 11-18 6-7 7-9 2-8 3-6 1-1 0-0	3P M-A 0-0 1-5 3-3 3-5 1-4 0-0 1-1 0-0	8-A 1-1 2-5 3-4 0-0 10-11 2-4 1-2 0-0	0 0 0 0 0 0 0	3 2 3 0 7 5 0	TOT 4 2 3 1 8 5 0 0 1	1 1 1 0 2 5 4 2	1 3 4 1 7 3 1 0	5 25 18 17 15 8 4 0	AS 0 4 7 2 3 2 1 0	0 0 1 0 4 3 0 1	1 0 1 2 2 2 1 0	Blo 85 1 0 0 0 1 0 0	0 1 0 0 0 0 0 0 0 1	9 6 13 4 0 2 6 0	2 nd	FG% 3PT% FG% 3PT% FG% 3PT% FG% 3PT% FT%	16-27 7-11 4-8 16-25 2-7 15-19 32-52 9-18 19-27	59.3% 63.6% 50% 64.0% 28.6% 78.9% 61.5% 50.0% 70.4%
22 2 3 11 23 1 4 55 Tean	Name Deng Gak Isalah Wong Charlie Moore Jordan Miller Kameron McC Anthony Walk Bensloy Jose Wooga Poplar m	Gusty Ger	Min 20:32 35:40 33:17 35:48 37:03 22:52 11:34 03:14	FG M-A 2-3 11-18 6-7 7-9 2-8 3-6 1-1 0-0 32-52	3P M-A 0-0 1-5 3-3 3-5 1-4 0-0 1-1 0-0	M-A 1-1 2-5 3-4 0-0 10-11 2-4 1-2 0-0	0 0 0 0 0 0 3	3 2 3 0 7 5 0	TOT 4 2 3 1 8 5 0 0 1 24	1 1 1 1 0 2 5 4 2	1 3 4 1 7 3 1 0	5 25 18 17 15 8 4 0 0	AS 0 4 7 2 3 2 1 0 19 Te	0 0 1 0 4 3 0 1 0 9	1 0 1 2 2 2 1 0	Bio 85 1 0 0 0 0 1 1 0 0 0 Foul	0 1 0 0 0 0 0 1 1 ss: N	9 6 13 4 0 2 6 0	2 nd	FG% 3PT% FG% 3PT% FG% 3PT% FG% 3PT% FT%	16-27 7-11 4-8 16-25 2-7 15-19 32-52 9-18 19-27	59.3% 63.6% 50% 64.0% 28.6% 78.9% 61.5% 50.0% 70.4%
NO. 22 2 3 11 23 1 4 55 Team	Name Deng Gak Isalah Wong Charlie Moore Jordan Miller Kameron McC Anthony Walk Bensloy Jose Wooga Poplar m	Gusty Coer	Min 20:32 35:40 33:17 35:48 37:03 22:52 11:34 03:14	FG M-A 2-3 11-18 6-7 7-9 2-8 3-6 1-1 0-0	3P M-A 0-0 1-5 3-3 3-5 1-4 0-0 1-1 0-0	M-A 1-1 2-5 3-4 0-0 10-11 2-4 1-2 0-0 19-27	0 0 0 0 0 0 3	3 2 3 0 7 5 0 0 1	TOT 4 2 3 1 8 5 0 0 1 24	1 1 1 1 0 2 5 4 2	1 3 4 1 7 3 1 0	5 25 18 17 15 8 4 0 0	AS 0 4 7 2 3 2 1 0 19 To	0 0 1 0 4 3 0 1 0 9	1 0 1 2 2 2 1 0 9 sical	Blo 05 1 0 0 0 1 0 0 0 0 0 0 0 0 0 0 0 0 0	0 1 0 0 0 0 0 1 1 ss: N	9 6 13 4 0 2 6 0	2 nd	FG% 3PT% FG% 3PT% FG% 3PT% FG% 3PT% FT%	16-27 7-11 4-8 16-25 2-7 15-19 32-52 9-18 19-27	59.3% 63.6% 50% 64.0% 28.6% 78.9% 61.5% 50.0% 70.4%
22 2 3 11 23 1 4 55 Tean	Name Deng Gak Isalah Wong Charlie Moore Jordan Miller Kameron McC Anthony Walk Bensloy Jose Wooga Poplar m	Gusty Cerring	Min 20:32 35:40 33:17 35:48 37:03 22:52 11:34 03:14	FG M-A 2-3 11-18 6-7 7-9 2-8 3-6 1-1 0-0 32-52	3P M-A 0-0 1-5 3-3 3-5 1-4 0-0 1-1 0-0 9-18 Points	M-A 1-1 2-5 3-4 0-0 10-11 2-4 1-2 0-0 19-27 from	0R 1 0 0 1 1 1 0 0 0 0 0 0 3	3 2 3 0 7 5 0 0 1	TOT 4 2 3 1 8 5 0 0 1 1 24 K M	1 1 1 1 0 2 5 4 2	70 1 3 4 1 7 3 1 0	5 25 18 17 15 8 4 0 0	AS 0 4 7 2 3 2 1 0 19 To by F 1st	0 0 1 0 4 3 0 1 0 9 schn	1 0 1 2 2 2 1 0 9 sical ad S	Bio 85 1 0 0 0 0 1 1 0 0 0 TOT	0 1 0 0 0 0 0 1 1 ss: N	9 6 13 4 0 2 6 0	2 nd	FG% 3PT% FG% 3PT% FG% 3PT% FG% 3PT% FT%	16-27 7-11 4-8 16-25 2-7 15-19 32-52 9-18 19-27	59.3% 63.6% 50% 64.0% 28.6% 78.9% 61.5% 50.0% 70.4%
NO. 22 2 3 11 23 1 4 55 Team Total	Name Deng Gak Isalah Wong Charlie Moore Jordan Miller Kameron McC Anthony Walk Bensley Jose Wooga Poplar m sls gest lead	Gusty Cerring	Min 20:32 35:40 33:17 33:48 37:03 22:52 11:34 03:14	FG M-A 2-3 11-18 6-7 7-9 2-8 3-6 1-1 0-0 32-52	3P M-A 0-0 1-5 3-3 3-5 1-4 0-0 1-1 0-0 9-18	M-A 1-1 2-5 3-4 0-0 10-11 2-4 1-2 0-0 19-27 from	0R 1 0 0 1 1 1 0 0 0 0 0 0 3	3 2 3 0 7 5 0 0 1 21 WA	TOT 4 2 3 1 8 5 0 0 1 24 K M 1 1 3	1 1 1 0 2 5 4 2 16 7	70 1 3 4 1 7 3 1 0	5 25 18 17 15 8 4 0 0	AS 0 4 7 2 3 2 1 0 19 To	0 0 1 0 4 3 0 1 0 9 schn	1 0 1 2 2 2 1 0 9 sical	Blo 05 1 0 0 0 1 0 0 0 0 0 0 0 0 0 0 0 0 0	0 1 0 0 0 0 0 1 1 ss: N	9 6 13 4 0 2 6 0	2 nd	FG% 3PT% FG% 3PT% FG% 3PT% FG% 3PT% FT%	16-27 7-11 4-8 16-25 2-7 15-19 32-52 9-18 19-27	59.3% 63.6% 50% 64.0% 28.6% 78.9% 61.5% 50.0% 70.4%
NO. 22 2 3 111 23 1 4 55 Team Tota Bigg Best Lead Time	Name Deng Gak Isaiah Wong Charile Moore Jordan Miller Kameron McC Anthony Walk Bensley Jose Wooga Poplar m als gest lead	WAK 0 (1 st 20:00) 7 (1 st 1:56)	Min 20:32 35:40 33:17 33:48 37:03 22:52 11:34 03:14	FG B-A 2-3 11-18 6-7 7-9 2-8 3-6 1-1 0-0 32-52 (22)	3P M-A 0-0 1-5 3-3 3-5 1-4 0-0 1-1 0-0 9-18 Points	M-A 1-1 2-5 3-4 0-0 10-11 2-4 1-2 0-0 19-27 from vers	0R 1 0 0 1 1 1 0 0 0 0 0 0 3	3 2 3 0 7 5 0 0 1 21	TOT 4 2 3 1 8 5 0 0 1 24 K M 1 3 3 6 6	1 1 1 1 1 1 1 1 1 1 1 1 1 1 1 1 1 1 1	1 3 4 1 7 3 1 0 Pe	5 25 18 17 15 8 4 0 0	AS 0 4 7 2 3 2 1 0 19 To by F 1st	0 0 1 0 4 3 0 1 0 9 schn	1 0 1 2 2 2 1 0 9 sical ad S	Bio 85 1 0 0 0 0 1 1 0 0 0 TOT	0 1 0 0 0 0 0 1 1 ss: N	9 6 13 4 0 2 6 0	2 nd	FG% 3PT% FG% 3PT% FG% 3PT% FG% 3PT% FT%	16-27 7-11 4-8 16-25 2-7 15-19 32-52 9-18 19-27	59.3% 63.6% 50% 64.0% 28.6% 78.9% 61.5% 50.0%

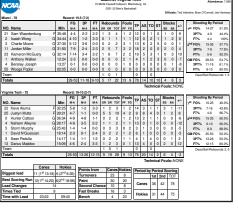
					0	ficial	Bask	etal	Вак	Score	ı-Fi	nal								MAK GLUUP
						Syr	acu	se a	Mi	ime	(FL)								aration: 21
NCAA					01/0			o Cen				,Fb.							Attend	sance: 4,5
						2	021-2	2 Mer	ns Ba	ketbe	ď							r Avers, Bert 5		
Syracuse - 87		_	cord: 7-												۰	fficial	s: Roge	r Ayers, Bert 5	lenth, Tomo	ny Morrissa
Syracuse - 87		HE	FG FG	7 (1-2) 3P	FT	ю.	hou	- 4-	For	4.	_	_	_	_	DI.	. 1	$\overline{}$	Ohead	ina By P	
NO. Name		Min	N-A	M-A	M-A		DR		PO		TP	AS	TO	ST	Blo	DA.	45-	*at EG#	17,31	54 8%
Jimmy Boeheim	F	32-13	2-6	1-2	2-5	3	4	7	1	3	7	3	3	1	0	0	-10	SPT%	9.15	60.0%
21 Cale Swider	F	34-51	6-11	6.9	2.2	2	5	7	4		20	2	3	0	0	0	2	5F1%	1.4	25%
14 Jesse Edwards	C	38:06	10-13	0-0	2-3	2	7	9	5		22	2	6	2	7	1	-3	and EGS.	12.27	44.4%
11 Joseph Girard III	G	36:36	8-15	7-12	3-4		1	1	1		26	2	1	1	1	1	2	200 FG% 3PT%	8.17	47,1%
35 Buddy Boeheim	G	35:21	2.7	2-6	3-4	1	4	5	5	3	9	6	5	1	0	0	-6	57%	11.14	78.6%
13 Benny Williams	G	09-15	1-3	1-2	0-0	1	0	1	1	0	3	1	0	0	0	0	9	GM FG%	29-58	50.0%
10 Symir Torrence		13:38	0-3	0-1	0-0	i	1	2	2	1	0	6	1	0	0	0	0	SPT%	17.30	53 195
Team		10.00	00	0.1	00	2	2	4	•	÷	0	,	0	_		_		5F1%	12-18	66.7%
Totals			29-58	17-32	12-18	12		36	19	12	87	22	19	5	8	2	-1		Ball Rah	
Totals		_	25'00	17:32	12110	12	24	30	19	13	0/					e∵N		Dead	Dial Mebi	ounds: 2, 0
												Te	chn	ical	Foul	Is::N	ONE			
Miami (FL) - 88		Re	cord: 12			_			_	_		_	_	_			_			
			FG	3P	FT			ınds	Fo		TP	ΔS	то	ST		cks	+/-		ing By P	
NO. Name		Min	M-A	M-A	M-A		DR		PF	FD	•				85	BA		1st FG%	12-35	34.3%
22 Deng Gak	F	06:17	0-0	0-0	0-0	0	0	0	0	0	0	0	0	0	0	0	-2	3PT%	4-14	28.6%
2 Isaiah Wong	G	29:34	3-9	0-3	8-9	0	2	2	3	6	14	3	0	1	0	2	-4	FT%	2-4	50%
3 Charlie Moore	G	36:35	8-14	6-10	3-4	0	5	5	4	3	25	6	1	1	1	0	7	2 nd FG%	17-30	56.7%
11 Jordan Miller	G	32:43	5-11	0-3	1-2	4	4	8	0		11	1	1	6	0	1	-3	3PT%	7-16	43.8%
23 Kameron McGusty	G	36:14	8-15	2-5	1-1	3	2	5	3	2	19	5	3	3	0	3	8	FT%	17-20	85%
1 Anthony Walker		12:06	0-2	0-0	4-4												8	GM FG%	29.65	44.6%
						1	1	2	1	2	4	0	1	1						
21 Sam Waardenburg		28:54	3-7	1-2	0-0	1	4	5	2	1	7	0	1	1	1	-1	-1	3PT%		36.7%
4 Bensley Joseph		12:36	3-7 2-6	1-2 2-6	0-0	1	4	5	2	1 0	7	0	1	1	1	1	-1 -1	3PT% FT%	19-24	79.2%
4 Bensley Joseph 55 Wooga Poplar			3-7	1-2	0-0	1 0 0	4 1 0	5 1 0	2	1	7 6 2	0	1 1 0	1	1	-1	-1	3PT% FT%		79.2%
4 Bensley Joseph 55 Wooga Poplar Team		12:36	3-7 2-6 0-1	1-2 2-6 0-1	0-0 0-0 2-4	1 0 0	1 0 2	5 1 0	0	1 0 2	7 6 2	0 1 0	1 1 0 2	1 1 0	0 0	0 0	-1 -1 -7	3PT% FT%	19-24	79.2%
4 Bensley Joseph 55 Wooga Poplar		12:36	3-7 2-6 0-1	1-2 2-6	0-0 0-0 2-4	1 0 0	1 0 2	5 1 0	2	1 0 2	7 6 2	0 1 0	1 0 2	1 0	0 0	0 0	-1 -1 -7	3PT% FT%	19-24	79.2%
4 Bensley Joseph 55 Wooga Poplar Team		12:36	3-7 2-6 0-1	1-2 2-6 0-1	0-0 0-0 2-4	1 0 0	1 0 2	5 1 0	0	1 0 2	7 6 2	0 1 0	1 0 2	1 0	0 0	0 0	-1 -1 -7	3PT% FT%	19-24	79.2%
4 Bensley Joseph 55 Wooga Poplar Team		12:36	3-7 2-6 0-1 29-65	1-2 2-6 0-1 11-30	0-0 0-0 2-4	1 0 0	4 1 0 2	5 1 0 6 34	0 0	1 0 2	7 6 2 0 88	0 1 0 16 Te	1 1 0 2 10 chn	1 1 0	1 0 0	1 0 0 8	-1 -1 -7	3PT% FT%	19-24	79.2%
4 Bensley Joseph 55 Wooga Poplar Team Totals	50)	12:36 05:01 MI	3-7 2-6 0-1 29-65	1-2 2-6 0-1 11-30	0-0 0-0 2-4 19-24	1 0 0	4 1 0 2 21	5 1 0 6 34	2 0 0	1 0 2	7 6 2 0 88	0 1 0 16 Te	1 1 0 2 10 chn	1 1 0 14 cal	1 0 0 Foul	1 0 0 8 s::N	-1 -1 -7	3PT% FT%	19-24	79.2%
4 Bensley Joseph 55 Wooga Poplar Team Totals SYR Biggest lead 18 (1st 0:		12:36 05:01 MI 8 (2 nd	3-7 2-6 0-1 29-65 A 9:51)	1-2 2-6 0-1 11-30 Point Turno	0-0 0-0 2-4 19-24	1 0 0	4 1 0 2 21	5 1 0 6 34	2 0 0 13	1 0 2	7 6 2 0 88	0 1 0 16 Te	1 1 0 2 10 chn	1 1 0	1 0 0	1 0 0 8 s::N	-1 -1 -7	3PT% FT%	19-24	79.2%
4 Bensley Joseph 55 Wooga Poplar Team Totals SYR Biggest lead 18 (1 ²¹ 0.2 Best Scoring Run 10 (1 ²¹ 12	:42)	12:36 05:01 MI 8 (2 nd	3-7 2-6 0-1 29-65 A 9:51)	1-2 2-6 0-1 11-30 Point Turno Paint	0-0 0-0 2-4 19-24 s from	1 0 0 4 13	4 1 0 2 21	5 1 0 6 34	2 0 0 13	1 0 2 19	7 6 2 0 88	0 1 0 16 Te	1 0 2 10 chn	1 1 0 14 cal	1 0 0 Foul	1 0 0 8 s::N	-1 -1 -7	3PT% FT%	19-24	79.2%
4 Bensley Joseph 55 Woga Poplar Team Totals SYR Biggest lead 18 (1 ¹⁴ 0: Best Scoring Run 10(1 ¹⁴ 12 Lead Changes	:42)	12:36 05:01 MI 8 (2 nd	3-7 2-6 0-1 29-65 A 9:51)	2-6 0-1 11-30 Point Turno Paint Secon	0-0 0-0 2-4 19-24 s from vers	1 0 0 4 13	4 1 0 2 21 11 22 13	5 1 0 6 34	2 0 0 13	1 0 2 19	7 6 2 0 88	0 1 0 16 Te	1 0 2 10 chn	1 1 0 14 ical	1 0 0 Foul	1 0 0 8 s::N	-1 -1 -7	3PT% FT%	19-24	79.2%
4 Bensley Joseph 55 Wooga Poplar Team Totals SYR Biggest lead 18 (1 ²¹ 0.2 Best Scoring Run 10 (1 ²¹ 12	(42) 9	12:36 05:01 MI 8 (2 nd	3-7 2-6 0-1 29-65 A 9:51) 18:43)	2-6 0-1 11-30 Point Turno Paint Secon	0-0 0-0 2-4 19-24 s from vers	1 0 0 4 13	4 1 0 2 21	5 1 0 6 34 R N	2 0 0 13	1 0 2 19	7 6 2 0 88	0 1 0 16 Te	1 0 2 10 chn	1 1 0 14 ical	1 0 0 Foul	1 0 0 8 ss::N	-1 -1 -7	3PT% FT%	19-24	79.2%





												70 - F									CONTROL I	
						N	orth	Can	olina	a at	Mia	imi	(FL)								Game D	uration: 1: dance: 5.9
220	244					01/		Water					s,Fb.								Atten	dance: 5,5
								2021-2	t2 Mec	ns Ro	sketb	tac										
-																0	Hicks	s: Rog	er Aya	ns, Pat Dr	iscoll, To	y Henden
North	Carolina - 57		Re	cord: 1										_		_	_	_	_			
				FG	3P	FT		oun		Fou		TP	AS	то	от	Blo		+/-			ng By F	
	Name		Min	M-A	M-A		OR				FD		~~		٠.	88	RA		162	FG%	7-31	22.61
5	Armando Bac			6-9	9	3-4	4		12			15	1	4	0	1	-	-18		3PT%	4-17	23.51
45	Brady Manek	F	25:17	2-8	2-8	1-2	0	3	3	1	1	7	3	1	0	1	0	-20		FT%	4-5	801
1	Leaky Black	C		0-2	0-1	0-0			3			0	2	0	0	0	0	-13	200	FG%	15-34	44.15
2	Caleb Love	G	30:11	2-12	1-5	0-0	0	3	3	1	3	5	3	2	0	1	0	-19		SPT%	2-13	15.41
4	RJ Davis	G	29:19	3-10	0-3	3-3	1	4	5	1		9	0	4	0	1	0	-27		FT%	3-6	501
24	Kerwin Walton	1	18:52	2.5	1-3	0-0	1	1				5	0	0	0	0	0	-24	GM	FG%	22-65	22.81
	Dawson Garc	ia	15:18	1-4	1-4	0-0						3	0	1	1	1	0	-12	II.	3PT%	6-30	20.01
22	Justin McKoy		16:22	1-4	0-2	0-0	2					2	3	1	0	0	0	-5		FT%	7-11	63.61
3	Dontrez Styles	a	12:22	3-5	1-2	0-1	1	1	2	1	1	7	0	0	0	0	0	1	_	Dead	Dall Reb	ounds: 1.
11	D'Marco Dunr	1	09:17	2-3	0-1	0.0			2			4	1	0	0	0	0	-1				
14	Puff Johnson		05:00	0-3	0-1	0-1	2	2	4	1	1	0	0	1	0	0	0	-2				
Tear	n		•	•			2	2	4		\neg	0		0								
Tota	ile			22-65	6-30	7-11	15	30 4	45	18	13	57	13	14	1	5	1	-28				
IOI																	sc:N					
	i (FL) - 85		Re	cord: 1		,							16	cnn	near			ONE				
diam				FG	3P	FT		ebou			ouls	те	_		_	Blo	ocks	_			ng By F	
iliam NO.	Name		Min	FG M-A	3P M-A	M-A	OF	DR	TOT	PF	FD	TP	AS	то	ST	Blo	ecks BA	+/-		FG%	18-31	58.11
NO.	Name Sam Waarden		Min 23:38	FG M-A 7-9	3P M-A 5-6	M-A 2-4	06	DR 2	TOT 2	PF 1	FD 4	21	AS	то	ST	Blo es	eks BA	+/-		FG% SPT%	18-31 8-14	58.11 57.11
NO.	Name Sam Waarden Isaiah Wong	G	Min 23:38 34:43	FG M-A 7-9 9-18	3P M-A 5-6 5-8	M-A 2-4 2-3	0 F	2 7	2 8	1 0	FD 4 3	21 25	AS 2 2	TO 0 2	ST 1 2	Blo as 1	BA 1 0	+/- 23 28	141	FG% SPT% FT%	18-31 8-14 5-8	58.11 57.11 62.51
NO. 21 2 3	Name Sam Waarden Isaiah Wong Charlie Moore	G	Min 23:38 34:43 26:41	FG M-A 7-9 9-18 2-8	3P M-A 5-6 5-8 0-3	M-A 2-4 2-3 3-4	0 1 0	2 7 3	2 8 3	1 0 3	4 3 4	21 25 7	AS 2 2 4	0 2 1	ST 1 2 1	Blo as 1 0 0	eks BA 1 0 3	+/- 23 28 11	141	FG% SPT% FT% FG%	18-31 8-14 5-8 11-32	58.11 57.11 62.51 34.41
NO. 21 2 3 11	Name Sam Waarden Isaiah Wong Charlie Moore Jordan Miller	9	Min 23:38 34:43 26:41 32:11	FG M-A 7-9 9-18 2-8 1-6	3P M-A 5-6 5-8 0-3 0-3	M-A 2-4 2-3 3-4 0-0	0 1 0 1	2 7 3 5	2 8 3 6	1 0 3	4 3 4 1	21 25 7 2	2 2 4 1	0 2 1	ST 1 2 1 2	1 0 0 0	1 0 3 1	+/- 23 28 11	141	FG% SPT% FT% FG% SPT%	18-31 8-14 5-8 11-32 5-14	58.17 57.17 62.57 34.47 35.77
NO. 21 2 3 11 23	Name Sam Waarden Isaiah Wong Charlie Moore Jordan Miller Kameron McG	G G Busty G	Min 23:38 34:43 26:41 32:11 34:41	FG M-A 7-9 9-18 2-8 1-6 7-15	3P M-A 5-6 5-8 0-3 0-3 1-5	M-A 2-4 2-3 3-4 0-0 5-7	0 1 0 1 1	2 7 3 5	2 8 3 6 10	1 0 3 1 3	FD 4 3 4 1 4	21 25 7 2 20	2 2 4 1	0 2 1 0 0	1 2 1 2	1 0 0 0 0 0	0 3 1 0	+/- 23 28 11 17	1 ^{nt} 2 nd	FON SPTN FTN FON SPTN FTN	18-31 8-14 5-8 11-32 5-14 9-14	58.11 57.11 62.51 34.41 35.71 64.31
NO. 21 2 3 11 23 1	Name Sam Waarden Isaiah Wong Charlie Moore Jordan Miller Kameron McG Anthony Walki	G G Gusty G	Min 23:38 34:43 26:41 32:11 34:41 14:26	FG M-A 7-9 9-18 2-8 1-6 7-15 0-0	3P M-A 5-6 5-8 0-3 0-3 1-5 0-0	2-4 2-3 3-4 0-0 5-7 1-2	0 1 1 1 1 1 1	2 7 3 5 9	2 8 3 6 10	1 0 3 1 3	4 3 4 1 4	21 25 7 2 20 1	2 2 4 1 4 0	0 2 1 0 0	ST 1 2 1 2 4 0	1 0 0 0 0 0 0 0 0	0 3 1 0 0	+/- 23 28 11 17 33 22	1 ^{nt} 2 nd	FON SPTN FON SPTN FTN FON	18-31 8-14 5-8 11-32 5-14 9-14 29-63	58.17 57.17 62.57 34.47 35.77 64.37 46.07
NO. 21 2 3 11 23 1	Name Sam Waarden Isaiah Wong Charlie Moore Jordan Miller Kameron McG Anthony Walk Bensley Josep	G G Gusty G er	Min 23:38 34:43 26:41 32:11 34:41 14:26 19:07	FG M-A 7-9 9-18 2-8 1-6 7-15 0-0 2-4	3P M-A 5-6 5-8 0-3 0-3 1-5 0-0 1-2	2-4 2-3 3-4 0-0 5-7 1-2 0-0	0 1 0 1 1 1 1	2 7 3 5 9 0	2 8 3 6 10 1 3	1 0 3 1 3 1 2	4 3 4 1 4 1 0	21 25 7 2 20 1	2 2 4 1 4 0 2	0 2 1 0 0 1	1 2 1 2 4 0 0	1 0 0 0 0 0 0 0 0	1 0 3 1 0 0 0 0	+/- 23 28 11 17 33 22 15	1 ^{nt} 2 nd	FOS. SPTS. FOS. SPTS. FOS. SPTS.	18-31 8-14 5-8 11-32 5-14 9-14 29-63 13-28	58.17 57.17 62.57 34.47 35.77 64.37 46.07 46.47
NO. 21 2 3 11 23 1 4 55	Name Sam Waarden Isaiah Wong Charlie Moore Jordan Miller Kameron McC Anthony Walk Bensley Josep Wooga Poplar	G G G Busty G er ph	Min 23:38 34:43 26:41 32:11 34:41 14:26 19:07 05:44	FG M-A 7-9 9-18 2-8 1-6 7-15 0-0 2-4 1-2	3P M-A 5-6 5-8 0-3 1-5 0-0 1-2 1-1	M-A 2-4 2-3 3-4 0-0 5-7 1-2 0-0 0-0	0 1 0 1 1 1 0 0	2 7 3 5 9 0 3	2 8 3 6 10 1 3 0	1 0 3 1 3 1 2 0	4 3 4 1 4 1 0 0	21 25 7 2 20 1 5	2 2 4 1 4 0 2	0 2 1 0 0 1 0 0 0	1 2 1 2 4 0 0	1 0 0 0 0 0 0 0 0 0 0	1 0 3 1 0 0 0 0 0	+/- 23 28 11 17 33 22 15 -1	1 ^{nt} 2 nd	FON SPTN FON SPTN FTN FON SPTN FTN	18-31 8-14 5-8 11-32 5-14 9-14 29-63 13-28 14-22	58.17 57.17 62.57 34.47 35.77 64.37 46.07 46.47 63.67
NO. 21 2 3 11 23 1 4 55 14	Name Sam Waarden Isaiah Wong Charlie Moore Jordan Miller Kameron McG Anthony Walk Bensley Jose Wooga Poplar Rodney Miller	G G G Busty G er ph	Min 23:38 34:43 26:41 32:11 34:41 14:26 19:07 05:44 01:37	FG M-A 7-9 9-18 2-8 1-6 7-15 0-0 2-4 1-2 0-0	3P M-A 5-6 5-8 0-3 1-5 0-0 1-2 1-1 0-0	M-A 2-4 2-3 3-4 0-0 5-7 1-2 0-0 0-0	0 1 0 1 1 1 0 0	2 7 3 5 9 0 3 0	2 8 3 6 10 1 3 0 0	1 0 3 1 3 1 2 0	4 3 4 1 4 1 0 0	21 25 7 2 20 1 5 3	2 2 4 1 4 0 2 0 0	0 2 1 0 0 1 0 0 0	1 2 1 2 4 0 0 0 0 0	1 0 0 0 0 0 0 0 0 0 0 0 0	1 0 3 1 0 0 0 0 0 0 0	+/- 23 28 11 17 33 22 15 -1 -3	1 ^{nt} 2 nd	FON SPTN FON SPTN FTN FON SPTN FTN	18-31 8-14 5-8 11-32 5-14 9-14 29-63 13-28 14-22	58.17 57.17 62.57 34.47 35.77 64.37 46.07 46.47 63.67
NO. 21 2 3 11 23 1 4 55 14 22	Name Sam Waarden Isalah Wong Charlie Moore Jordan Miller Kameron McC Anthony Walk Bensley Josep Wooga Poplar Rodney Miller Deng Gak	G G G Gusty G er ph	Min 23:38 34:43 26:41 32:11 34:41 14:26 19:07 05:44 01:37 05:26	FG M-A 7-9 9-18 2-8 1-6 7-15 0-0 2-4 1-2 0-0 0-1	3P M-A 5-6 5-8 0-3 1-5 0-0 1-2 1-1 0-0 0-0	M-A 2-4 2-3 3-4 0-0 5-7 1-2 0-0 0-0 0-0	0 1 1 1 1 1 0 0 0 0 1 1	2 7 3 5 9 0 3 0 0	2 8 3 6 10 1 3 0 0	1 0 3 1 3 1 2 0 0	FD 4 3 4 1 1 0 0 0 0 0	21 25 7 2 20 1 5 3 0	2 2 4 1 4 0 2 0 0 1	TO 0 2 1 0 0 0 0 0 0	ST 1 2 1 2 4 0 0 0 0 0 0 0 0 0 0	1 0 0 0 0 0 0 0 0 0 0 0 0 0 0 0 0 0 0 0	1 0 3 1 0 0 0 0 0 0 0 0	+/- 23 28 11 17 33 22 15 -1 -3 -3	1 ^{nt} 2 nd	FON SPTN FON SPTN FTN FON SPTN FTN	18-31 8-14 5-8 11-32 5-14 9-14 29-63 13-28 14-22	58.17 57.17 62.57 34.47 35.77 64.37 46.07 46.47 63.67
NO. 21 2 3 11 23 1 4 55 14 22 10	Name Sam Waarden Isalah Wong Charlie Moore Jordan Miller Kameron McIo Anthony Wallo Bensley Josep Wooga Poplar Rodney Miller Deng Gak Filippos Gkogl	G G G Busty G er oh	Min 23:38 34:43 26:41 32:11 34:41 14:26 19:07 05:44 01:37 05:26 01:01	7-9 9-18 2-8 1-6 7-15 0-0 2-4 1-2 0-0 0-1 0-0	3P M-A 5-6 5-8 0-3 1-5 0-0 1-2 1-1 0-0 0-0 0-0	M-A 2-4 2-3 3-4 0-0 5-7 1-2 0-0 0-0 0-0 0-0	0 1 1 1 1 1 0 0 0 0 1 1 0 0	2 7 3 5 9 0 3 0 0	2 8 3 6 10 1 3 0 0 1	1 0 3 1 3 1 2 0 0	4 3 4 1 4 1 0 0 0 0	21 25 7 2 20 1 5 3 0 0	2 2 4 1 4 0 2 0 0	TO 0 2 1 0 0 0 0 0 0 0	ST 1 2 1 2 4 0 0 0 0 0 0 0 0 0 0	1 0 0 0 0 0 0 0 0 0 0 0 0 0 0 0 0 0 0 0	1 0 3 1 0 0 0 0 0 0 0 0 0 0	+/- 23 28 11 17 33 22 15 -1 -3 -3 -3	1 ^{nt} 2 nd	FON SPTN FON SPTN FTN FON SPTN FTN	18-31 8-14 5-8 11-32 5-14 9-14 29-63 13-28 14-22	58.17 57.17 62.57 34.47 35.77 64.37 46.07 46.47 63.67
NO. 21 2 3 11 23 1 4 55 14 22 10 32	Name Sam Waarden Isalah Wong Charlie Moore Jordan Miller Kameron McG Anthony Walk Bensley Josep Wooga Poplar Rodney Miller Deng Gak Filippos Gkogl Thomas Ocet	G G G Busty G er oh	Min 23:38 34:43 26:41 32:11 34:41 14:26 19:07 05:44 01:37 05:26	FG M-A 7-9 9-18 2-8 1-6 7-15 0-0 2-4 1-2 0-0 0-1	3P M-A 5-6 5-8 0-3 1-5 0-0 1-2 1-1 0-0 0-0	M-A 2-4 2-3 3-4 0-0 5-7 1-2 0-0 0-0 0-0	0 1 1 1 1 0 0 0 1 1 0 0 0 0 0 0 0 0 0 0	2 7 3 5 9 0 3 0 0 0	2 8 3 6 10 1 3 0 0 1 1 1	1 0 3 1 3 1 2 0 0	FD 4 3 4 1 1 0 0 0 0 0	21 25 7 2 20 1 5 3 0 0	2 2 4 1 4 0 2 0 0 1	TO 0 2 1 0 0 0 0 0 0 0 0	ST 1 2 1 2 4 0 0 0 0 0 0 0 0 0 0	1 0 0 0 0 0 0 0 0 0 0 0 0 0 0 0 0 0 0 0	1 0 3 1 0 0 0 0 0 0 0 0	+/- 23 28 11 17 33 22 15 -1 -3 -3	1 ^{nt} 2 nd	FON SPTN FON SPTN FTN FON SPTN FTN	18-31 8-14 5-8 11-32 5-14 9-14 29-63 13-28 14-22	eriod 58.17 57.17 62.57 34.47 35.77 64.37 46.07 46.47 63.67 ounds: 4,
NO. 21 2 3 11 23 1 4 55 14 22 10 32 Tear	Name Sam Waarden Isaiah Wong Charlie Moore Jordan Miller Kameron McG Anthony Walk Bensley Josep Wooga Poplar Rodney Miller Deng Gak Filippos Gkogl Thomas Ocete n	G G G Busty G er oh	Min 23:38 34:43 26:41 32:11 34:41 14:26 19:07 05:44 01:37 05:26 01:01	FG M-A 7-9 9-18 2-8 1-6 7-15 0-0 2-4 1-2 0-0 0-1 0-0 0-0	3P M-A 5-6 5-8 0-3 1-5 0-0 1-2 1-1 0-0 0-0 0-0	8-A 2-4 2-3 3-4 0-0 5-7 1-2 0-0 0-0 0-0 0-0 1-2	0F 0 0 1 0 0 1 1 1 1 1 1 0 0 0 0 1 1 0	2 7 3 5 9 0 3 0 0 1	2 8 3 6 10 1 3 0 0 1 1 1 0	1 0 3 1 1 3 1 2 0 0 0 1 1 0 1	4 3 4 1 4 1 0 0 0 0 1	21 25 7 2 20 1 5 3 0 0 1	AS 2 2 4 1 1 4 0 0 2 0 0 0 1 1 0 0 0	TO 0 2 1 0 0 0 0 0 0 0 0 0 0	ST 1 2 1 2 4 0 0 0 0 0 0 0 0 0 0 0	Bic 89 1 0 0 0 0 0 0 0 0 0 0 0 0 0 0 0 0 0 0	8A 1 0 3 1 0 0 0 0 0 0 0 0	+/- 23 28 11 17 33 22 15 -1 -3 -3 -1 -1	1 ^{nt} 2 nd	FON SPTN FON SPTN FTN FON SPTN FTN	18-31 8-14 5-8 11-32 5-14 9-14 29-63 13-28 14-22	58.11 57.11 62.51 34.41 35.71 64.31 46.01 46.41
NO. 21 2 3 11 23 1 4 55 14 22 10 32	Name Sam Waarden Isaiah Wong Charlie Moore Jordan Miller Kameron McG Anthony Walk Bensley Josep Wooga Poplar Rodney Miller Deng Gak Filippos Gkogl Thomas Ocete n	G G G Busty G er oh	Min 23:38 34:43 26:41 32:11 34:41 14:26 19:07 05:44 01:37 05:26 01:01	7-9 9-18 2-8 1-6 7-15 0-0 2-4 1-2 0-0 0-1 0-0	3P M-A 5-6 5-8 0-3 1-5 0-0 1-2 1-1 0-0 0-0 0-0	M-A 2-4 2-3 3-4 0-0 5-7 1-2 0-0 0-0 0-0 0-0	0F 0 0 1 0 0 1 1 1 1 1 1 0 0 0 0 1 1 0	2 7 3 5 9 0 3 0 0 1	2 8 3 6 10 1 3 0 0 1 1 1	1 0 3 1 1 3 1 2 0 0 0 1 1 0 1	4 3 4 1 4 1 0 0 0 0	21 25 7 2 20 1 5 3 0 0	AS 2 2 4 1 1 4 0 2 0 0 0 1 1 0 0	TO 0 2 1 0 0 0 0 0 0 0 0 0 4	1 2 1 2 4 0 0 0 0 0 0 0 0 0 0 0 0 0 0 0 0 0 0	Bic 82 1 0 0 0 0 0 0 0 0 0 0 0 0 0 0 0 0 0 0	8A 1 0 3 1 0 0 0 0 0 0	23 28 11 17 33 22 15 -1 -3 -3 -1 -1	1 ^{nt} 2 nd	FON SPTN FON SPTN FTN FON SPTN FTN	18-31 8-14 5-8 11-32 5-14 9-14 29-63 13-28 14-22	58.17 57.17 62.57 34.47 35.77 64.37 46.07 46.47 63.67
NO. 21 2 3 11 23 1 4 55 14 22 10 32 Tear	Name Sam Waarden Isaiah Wong Charlie Moore Jordan Miller Kameron McG Anthony Walk Bensley Josep Wooga Poplar Rodney Miller Deng Gak Filippos Gkogl Thomas Ocete n	G G G G G G G G G G G G G G G G G G G	Min 23:38 34:43 26:41 32:11 34:41 14:26 19:07 05:44 01:37 05:26 01:01 00:45	FG M-A 7-9 9-18 2-8 1-6 7-15 0-0 2-4 1-2 0-0 0-1 0-0 0-0	3P M-A 5-6 5-8 0-3 1-5 0-0 1-2 1-1 0-0 0-0 0-0	8-A 2-4 2-3 3-4 0-0 5-7 1-2 0-0 0-0 0-0 0-0 1-2	0F 0 0 1 0 0 1 1 1 1 1 1 0 0 0 0 1 1 0	2 7 3 5 9 0 3 0 0 1	2 8 3 6 10 1 3 0 0 1 1 1 0	1 0 3 1 1 3 1 2 0 0 0 1 1 0 1	4 3 4 1 4 1 0 0 0 0 1	21 25 7 2 20 1 5 3 0 0 1	AS 2 2 4 1 1 4 0 2 0 0 0 1 1 0 0	TO 0 2 1 0 0 0 0 0 0 0 0 0 4	1 2 1 2 4 0 0 0 0 0 0 0 0 0 0 0 0 0 0 0 0 0 0	Bic 89 1 0 0 0 0 0 0 0 0 0 0 0 0 0 0 0 0 0 0	8A 1 0 3 1 0 0 0 0 0 0	23 28 11 17 33 22 15 -1 -3 -3 -1 -1	1 ^{nt} 2 nd	FON SPTN FON SPTN FTN FON SPTN FTN	18-31 8-14 5-8 11-32 5-14 9-14 29-63 13-28 14-22	58.17 57.17 62.57 34.47 35.77 64.37 46.07 46.47 63.67
NO. 21 2 3 11 23 1 4 55 14 22 10 32 Tear Total	Name Sam Waarden Isaiah Wong Charlie Moore Jordan Miller Kameron McG Anthony Walik Bensley Josep Wooga Poplar Bodney Miller Deng Gak Filippos Gkogl Thomas Coste In Isa	G G G G G G G G G G G G G G G G G G G	Min 23:38 34:43 26:41 32:11 34:41 14:26 19:07 05:44 01:37 05:26 05:26 05:26	FG M-A 7-9 9-18 2-8 1-6 7-15 0-0 2-4 1-2 0-0 0-1 0-0 0-0	3P M-A 5-6 5-8 0-3 1-5 0-0 1-2 1-1 0-0 0-0 0-0	M-A 2-4 2-3 3-4 0-0 5-7 1-2 0-0 0-0 0-0 0-0 1-2	0F 0 0 1 0 0 1 1 1 1 1 1 0 0 0 0 1 1 0	2 7 3 5 9 0 3 0 0 1	TOT 2 8 3 6 10 1 1 3 0 0 1 1 1 0 4 4 39	9F 1 0 3 1 1 3 1 2 0 0 0 1 1 0 1 1 1 3	FD 4 3 4 1 1 0 0 0 0 0 1 1 18	21 25 7 2 20 1 5 3 0 0 0 1 0 0 85	2 2 4 1 1 4 0 0 0 0 1 1 0 0 0 To	TO 0 2 1 0 0 0 0 0 0 0 0 4 echm	ST 1 2 1 2 4 4 0 0 0 0 0 0 0 0 0 0 0 0 0 0 0 0 0	Bid 89 1 0 0 0 0 0 0 0 0 0 0 0 0 0	0 0 0 0 0 0 0 0 0 0 0 0 0 0 0 0 0 0 0	23 28 11 17 33 22 15 -1 -3 -3 -1 -1	1 ^{nt} 2 nd	FON SPTN FON SPTN FTN FON SPTN FTN	18-31 8-14 5-8 11-32 5-14 9-14 29-63 13-28 14-22	58.17 57.17 62.57 34.47 35.77 64.37 46.07 46.47 63.67
NO. 21 2 3 11 23 1 4 4 55 14 22 21 Tear Total	Name Sam Waarden Isaiah Wong Isaiah Wong Charlise Moore Jordan Miller Kameron McC Anthony Walke Bensley Josep Wooga Polar Bodney Miller Deng Gak Filippos Gkogli Thomas Oceten Isa	G G G G G G G G G G G G G G G G G G G	Min 23:38 34:43 26:41 32:11 34:41 14:26 19:07 05:44 01:37 05:26 01:01 00:45	7-9 9-18 2-8 1-6 7-15 0-0 2-4 1-2 0-0 0-1 0-0 0-0	3P M-A 5-6 5-8 0-3 1-5 0-0 1-2 1-1 0-0 0-0 0-0	M-A 2-4 2-3 3-4 0-0 5-7 1-2 0-0 0-0 0-0 0-0 1-2 14-2	0F 0 0 1 0 0 1 1 1 1 1 1 0 0 0 0 1 1 0	2 7 3 5 9 0 0 0 0 1 0	TOT 2 8 3 6 10 1 1 3 0 0 1 1 1 0 4 4 39	PF 1 0 3 1 1 3 1 2 0 0 0 1 1 0 1 1 1 3	FD 4 3 4 1 1 0 0 0 0 0 1 1 18	21 25 7 2 20 1 5 3 0 0 0 1 0 0 85	AS 2 2 4 1 1 4 0 2 0 0 0 1 1 0 0	TO 0 2 1 0 0 0 0 0 0 0 0 0 4 echn	ST 1 2 1 2 4 4 0 0 0 0 0 0 0 0 0 0 0 0 0 0 0 0 0	Bid 89 1 0 0 0 0 0 0 0 0 0 0 0 0 0	9A 1 0 3 1 0 0 0 0 0 0 0 0 0 0	23 28 11 17 33 22 15 -1 -3 -3 -1 -1	1 ^{nt} 2 nd	FON SPTN FON SPTN FTN FON SPTN FTN	18-31 8-14 5-8 11-32 5-14 9-14 29-63 13-28 14-22	58.17 57.17 62.57 34.47 35.77 64.37 46.07 46.47 63.67
NO. 21 2 3 11 23 1 4 4 55 14 22 21 Tear Total	Name Sam Waarden laaiah Wong laaiah Wong Charlise Moore Jordan Millier Kameron McC Anthony Walke Bensley Josep Wooga Poline Rodney Miller Deng Galk Filippos Gkogl Thomas Oostin Its	G G G G G G G G G G G G G G G G G G G	Min 23:38 34:43 26:41 32:11 34:41 14:26 19:07 05:44 01:37 05:26 05:26 05:26	FG M-A 7-9 9-18 2-8 1-6 7-15 0-0 0-1 0-0 0-0 29-63	3P M-A 5-6 5-8 0-3 1-5 0-0 1-2 1-1 0-0 0-0 0-0 13-28	M-A 2-4 2-3 3-4 0-0 5-7 1-2 0-0 0-0 0-0 0-0 1-2 14-2	0F 0 0 1 0 0 1 1 1 1 1 1 0 0 0 0 1 1 0	2 7 3 5 9 0 3 0 0 0 1 0 1 31	TOT 2 8 3 6 10 1 3 0 0 1 1 1 0 4 39	PF 1 0 3 1 1 3 1 1 2 0 0 1 1 0 1 1 1 1 3	FD 4 3 4 1 1 0 0 0 0 1 1 18	21 25 7 2 20 1 5 3 0 0 0 1 0 0 85	AS 2 2 2 4 4 1 4 0 0 0 0 1 1 0 0 0 0 Te	0 2 1 0 0 0 0 0 0 0 0 0 0 0 0 0 0 0 0 0	ST 1 2 1 2 4 0 0 0 0 0 0 0 0 0 0 0 0 0 0 0 0 0 0	Bic 88 1 0 0 0 0 0 0 0 0 0 0 0 0 0 0 0 0 0	9A 1 0 3 1 0 0 0 0 0 0 0 0 0 0	23 28 11 17 33 22 15 -1 -3 -3 -1 -1	1 ^{nt} 2 nd	FON SPTN FON SPTN FTN FON SPTN FTN	18-31 8-14 5-8 11-32 5-14 9-14 29-63 13-28 14-22	58.17 57.17 62.57 34.47 35.77 64.37 46.07 46.47 63.67
NO. 21 2 3 11 23 1 4 55 14 22 10 32 Tear Tota	Name Sam Waarden laaiah Wong laaiah Wong Charlise Moore Jordan Millier Kameron McC Anthony Walke Bensley Josep Wooga Poline Rodney Miller Deng Galk Filippos Gkogl Thomas Oostin Its	G G G G G G G G G G G G G G G G G G G	Min 23:38 34:43 26:41 32:11 14:26 19:07 05:44 01:37 05:45 00:45 MIA 33 (2nd 33)	FG M-A 7-9 9-18 2-8 1-8 7-15 0-0 2-4 1-2 0-0 0-1 0-0 0-0 29-63	3P M-A 5-6 5-8 0-3 1-5 0-0 1-2 1-1 0-0 0-0 0-0 13-28	M-A 2-4 2-3 3-4 0-0 5-7 1-2 0-0 0-0 0-0 0-0 1-2 14-22	0F 0 0 1 1 0 0 0 1 1 1 0 0 0 0 1 0 0 0 0 3 3 8 2 8	2 7 7 3 5 9 0 0 0 0 1 1 0 0 1 31 UNC 5	TOT 2 8 3 6 10 1 1 3 0 0 1 1 1 0 4 39 39	PF 1 0 3 1 1 3 1 1 2 0 0 1 1 1 1 3 1 3 1 1 1 3 1 3 1 1 1 3 1 3	FD 4 3 4 1 1 0 0 0 0 1 1 18	21 25 7 2 20 1 5 3 0 0 0 1 0 0 85	2 2 4 1 1 4 0 0 0 0 1 1 0 0 0 To	0 2 1 0 0 0 0 0 0 0 0 0 0 0 0 0 0 0 0 0	ST 1 2 1 1 2 4 4 0 0 0 0 0 0 0 0 0 0 0 0 0 0 0 0 0	Bid 89 1 0 0 0 0 0 0 0 0 0 0 0 0 0	9A 1 0 3 1 0 0 0 0 0 0 0 0 0 0	23 28 11 17 33 22 15 -1 -3 -3 -1 -1	1 ^{nt} 2 nd	FON SPTN FON SPTN FTN FON SPTN FTN	18-31 8-14 5-8 11-32 5-14 9-14 29-63 13-28 14-22	58.17 57.17 62.57 34.47 35.77 64.37 46.07 46.47 63.67
NO. 21 2 3 11 23 1 4 4 55 14 22 10 32 Tear Tota Bigg Best Lead Time	Name Sam Waarden Isalah Wong Isalah Wong Charlis Moore Jordan Miller Kameron McC Anthony Walik Bensiley Josep Wooga Poplar Rodney Millor Deng Glak Filippos Gloogl Thomas Ocete n jis jest lead	G G G G G G G G G G G G G G G G G G G	Min 23:38 34:43 26:41 32:11 34:41 14:26 19:07 05:44 01:37 05:26 05:26 00:45	FG MA 7-9 9-18 2-8 1-6 7-15 0-0 0-1 0-0 0-0 29-63 1:57)	3P M-A 5-6 5-8 0-3 1-5 0-0 1-2 1-1 0-0 0-0 0-0 0-0 13-28 Points Turno	8-A 2-4 2-3 3-4 0-0 0-0 0-0 0-0 0-0 0-0 1-2 14-22 at from	0F 0 0 1 1 0 0 0 1 1 1 0 0 0 0 1 0 0 0 0 3 3 8 2 8	2 7 7 3 5 9 0 0 0 0 1 1 0 1 31 UNC 5 30	107 2 8 3 6 10 1 1 3 0 0 1 1 1 0 4 39	PF 1 0 3 1 1 3 1 1 2 0 0 1 1 1 1 3 1 1 3 1 1 3 1 1 3 1 1 3 1 1 1 3 1 1 1 3 1 1 1 3 1 1 1 1 3 1 1 1 1 3 1 1 1 1 3 1 1 1 1 3 1	FD 4 3 4 1 1 0 0 0 0 1 1 18	21 25 7 2 20 1 5 3 0 0 0 1 0 0 85	AS 2 2 2 4 4 1 4 0 0 0 0 1 1 0 0 0 0 Te	TO 0 2 1 0 0 0 0 0 0 0 0 0 0 0 0 0 0 0 0 0	ST 1 2 1 2 4 0 0 0 0 0 0 0 0 0 0 0 0 0 0 0 0 0 0	Bic 88 1 0 0 0 0 0 0 0 0 0 0 0 0 0 0 0 0 0	9A 1 0 3 1 0 0 0 0 0 0 0 0 0 0	23 28 11 17 33 22 15 -1 -3 -3 -1 -1	1 ^{nt} 2 nd	FON SPTN FON SPTN FTN FON SPTN FTN	18-31 8-14 5-8 11-32 5-14 9-14 29-63 13-28 14-22	58.17 57.17 62.57 34.47 35.77 64.37 46.07 46.47 63.67





						liam	ni (Fl	L) at	Ge	orgi	a Te	ch							Game Do	dance: 5.12
NCAA							922 M	cCarri	ish Pa	vilon,	Atlan								Attend	sance: 5,12
							Geo	gia Te	sch va	Mar	ni .							Bert Smith, AJ I	Descri Jam	F
Miami (FL) - 73		Re	cord: 16	-5 (8-2	,											Ot	n, addition	seri sellit, Ali	Jensey Jen	
			FG	30	FT	Re	ebou	inds	Fo	uls					Ric	nks		Shooti	na By P	eriod
NO. Name		Min	M-A	M-A	M-A	OR	DR	TOT		FD	TP	AS	то	ST	85	DA	+/-	1 st FG%	10-26	38.5%
21 Sam Waarde	nburg F	23:22	2-4	2-4	2.2	1	3	4	2	4	8	1	0	0	0	0	6	3PT%	5-12	41.79
2 Isaiah Wong	G	34:57	2-10	0.5	4-7	1	5	6	3	3	8	3	4	1	0	1	9	FT%	11-12	91.79
3 Charlie Moore	. G	24:49	5-10	2-4	0.0	1	3	4	5	2	12	3	4	4	0	0	10	2nd FG%	12-27	44.49
11 Jordan Miller	G	34:35	5-8	0.2	3-3	1	7	8	1	3	13	2	0	2	0	0	10	3PT%	3-13	23.19
23 Kameron McI		38:06	5-16	2-7	8-8	2	3	5	2	4	20	2	3	1	0	0	11	FT%	10-13	76.99
1 Anthony Walk		12:59	2-3	1-1	2-2	0	2	2	3	1	7	0	1	0	0	0	4	GM FG%	22-53	41.59
4 Bensley Jose		22:08	1-1	1-1	2-3	0	5	5	0	2	5	2	3	0	0	0	3	3PT%	8-25	32.09
14 Rodney Miller		01:28	0.0	0.0	0.0	0	0	0	0	0	0	0	0	0	0	0	-6	FT%	21-25	84.09
55 Wooga Popla	г	07:36	0-1	0-1	ô	0	0	0	1	0	0	0	0	0	0	0	8	Dead	Ball Reb	ounds: 2,
Team						1	3	4			0		1							
Totals			22-53	8-25	21-25	7	31	38	17	19	73	13	16	8	0	1	11			
												Te	chn	ical	Foul	ls::N	ONE			
			cord: 9-																	
Georgia Tech - 62																				
Georgia Tech - 62		ne	FG	3P	FT	Rel	bour	nds	Fot	ıls .	TO	40	70	ev	Blo			Shooti	ng By P	eriod
NO. Name		Min					DR		PF	го	TΡ	AS		ST		cks BA	+/-	Shooti 1 st FG%	ng By P	
NO. Name 4 Jordan Usher	F	Min 36:42	FG M-A 7-14	3P M-A 1-6	FT M-A 0-1	on 1	on 9	10	pr 2	3	15	6	3	0	0	DA O	-10	1 st FG% 3PT%		36.49
NO. Name 4 Jordan Usher 12 Khalid Moore	F	Min 36:42 35:05	FG M-A 7-14 9-12	3P M-A 1-6 0-0	FT M-A 0-1 1-2	OR 1 2	9 1	10 3	pr 2 4	3 2	15 19	6	3 2	0	0	0 0	-10 -5	1 ⁸¹ FG% 3PT% FT%	12-33	36.49
NO. Name 4 Jordan Usher 12 Khalid Moore 24 Rodney Hows	ard C	Min 36:42 35:05 11:07	FG M-A 7-14 9-12 0-1	3P M-A 1-6 0-0 0-0	FT M-A 0-1 1-2 0-0	0R 1 2 0	9 1 0	10 3 0	2 4 4	3 2 0	15 19 0	6 0 0	3 2 2	0 1 1	0 0	0 0 0	-10 -5 -4	1 st FG% 3PT%	12-33 3-10	36.49 30.09 259
NO. Name 4 Jordan Usher 12 Khalid Moore 24 Rodney How 0 Michael Devo	F and C se G	Min 36:42 36:05 11:07 31:21	FG 8-A 7-14 9-12 0-1 4-11	3P M-A 1-6 0-0 0-0 2-4	FT M-A 0-1 1-2 0-0 2-4	0R 1 2 0	9 1 0 5	10 3 0 5	2 4 4 1	3 2 0 6	15 19 0 12	6 0 0 4	3 2 2 3	0 1 1 2	0 0 0 1	0 0 0 0	-10 -5 -4 -20	1 ⁸¹ FG% 3PT% FT%	12-33 3-10 1-4	36.49 30.09 259 53.89
NO. Name 4 Jordan Ushei 12 Khalid Moore 24 Rodney Howe 0 Michael Devo 1 Kyle Sturdiva	F and C se G	Min 36:42 35:05 11:07 31:21 24:29	FG 8-A 7-14 9-12 0-1 4-11 0-5	3P M-A 1-6 0-0 0-0 2-4 0-1	PT M-A 0-1 1-2 0-0 2-4 0-1	0R 1 2 0 0	9 1 0 5 2	10 3 0 5 2	2 4 4 1 3	3 2 0 6	15 19 0 12 0	6 0 0 4 3	3 2 2 3 2	0 1 1 2 2	0 0 0 1	0 0 0 0 0	-10 -5 -4 -20 -9	1 st FG% 3PT% FT% 2 nd FG% 3PT% FT%	12-33 3-10 1-4 14-26 4-11 2-6	38.4% 30.0% 25% 53.8% 38.4% 33.3%
NO. Name 4 Jordan Usher 12 Khalid Moore 24 Rodney Howo 0 Michael Devo 1 Kyle Sturdiva 5 Deivon Smith	Fard Cone G	Min 36:42 35:05 11:07 31:21 24:29 19:38	FG M-A 7-14 9-12 0-1 4-11 0-5 2-4	3P M-A 1-6 0-0 0-0 2-4 0-1 0-0	FT M-A 0-1 1-2 0-0 2-4 0-1 0-2	0R 1 2 0 0 0	9 1 0 5 2 3	10 3 0 5 2	2 4 4 1 3	3 2 0 6 1	15 19 0 12 0 4	6 0 0 4 3	3 2 2 3 2	0 1 1 2 2 1	0 0 0 1 0	BA 0 0 0 0 0 0 0	-10 -5 -4 -20 -9 -6	1 st FG% 3PT% FT% 2 nd FG% 3PT% FT% GM FG%	12-33 3-10 1-4 14-26 4-11 2-6 26-59	36.4% 30.0% 25% 53.8% 36.4% 33.3% 44.1%
NO. Name 4 Jordan Usher 12 Khalid Moore 24 Rodney How 0 Michael Devo 1 Kyle Sturdiva 5 Delvon Smith 10 Dallan "Deebo	Fard Cone G	Min 36:42 35:05 11:07 31:21 24:29 19:38 26:00	FG N-A 7-14 9-12 0-1 4-11 0-5 2-4 1-6	3P M-A 1-6 0-0 0-0 2-4 0-1 0-0 1-4	FT M-A 0-1 1-2 0-0 2-4 0-1 0-2 0-0	0R 1 2 0 0 0 2 0	9 1 0 5 2 3	10 3 0 5 2 5	2 4 4 1 3 1	3 2 0 6 1 4	15 19 0 12 0 4 3	6 0 0 4 3 3	3 2 2 3 2 1	0 1 1 2 2 1 3	0 0 0 1 0 0	BA 0 0 0 0 0 0 0	-10 -5 -4 -20 -9 -6 -5	1 ⁸¹ FG% 3PT% FT% 2 nd FG% 3PT% FT% GM FG% 3PT%	12-33 3-10 1-4 14-26 4-11 2-6 26-59 7-21	36.4% 30.0% 25% 53.8% 36.4% 33.3% 44.1% 33.3%
NO. Name 4 Jordan Ushei 12 Khalid Moore 24 Rodney How 0 Michael Devo 1 Kyle Sturdiva 5 Deivon Smith 10 Dallan "Deebo 13 Miles Kelly	Fard Cone G	Min 36:42 35:05 11:07 31:21 24:29 19:38	FG M-A 7-14 9-12 0-1 4-11 0-5 2-4	3P M-A 1-6 0-0 0-0 2-4 0-1 0-0	FT M-A 0-1 1-2 0-0 2-4 0-1 0-2	0R 1 2 0 0 0	9 1 0 5 2 3 1	10 3 0 5 2 5	2 4 4 1 3 1	3 2 0 6 1 4	15 19 0 12 0 4 3 9	6 0 0 4 3 3	3 2 2 3 2 1 1	0 1 1 2 2 1	0 0 0 1 0	BA 0 0 0 0 0 0 0	-10 -5 -4 -20 -9 -6	1 st FG% 3PT% FT% 2 nd FG% 3PT% FT% GM FG% 3PT% FT%	12-33 3-10 1-4 14-26 4-11 2-6 26-59 7-21 3-10	36.49 30.09 259 53.89 36.49 33.39 44.19 33.39 30.09
NO. Name 4 Jordan Ushei 12 Khalid Moore 24 Rodney How 0 Michael Devo 1 Kyle Sturdiva 5 Deivon Smith 10 Dallan "Deeb 13 Miles Kelly Team	Fard Cone G	Min 36:42 35:05 11:07 31:21 24:29 19:38 26:00	FG 8-A 7-14 9-12 0-1 4-11 0-5 2-4 1-6 3-6	3P M-A 1-6 0-0 0-0 2-4 0-1 0-0 1-4 3-6	FT M-A 0-1 1-2 0-0 2-4 0-1 0-2 0-0 0-0	0R 1 2 0 0 0 2 0 0	9 1 0 5 2 3 1 0	10 3 0 5 2 5 1 0	2 4 4 1 3 1 2	3 2 0 6 1 4	15 19 0 12 0 4 3 9	6 0 0 4 3 3 1	3 2 2 3 2 1 1 0	0 1 1 2 2 1 3	0 0 0 1 0 0	0 0 0 0 0 0 0	-10 -5 -4 -20 -9 -6 -5 -4	1 st FG% 3PT% FT% 2 nd FG% 3PT% FT% GM FG% 3PT% FT%	12-33 3-10 1-4 14-26 4-11 2-6 26-59 7-21 3-10	36.49 30.09 259 53.89 36.49 33.39 44.19 33.39 30.09
NO. Name 4 Jordan Ushei 12 Khalid Moore 24 Rodney How 0 Michael Devo 1 Kyle Sturdiva 5 Deivon Smith 10 Dallan "Deebo 13 Miles Kelly	Fard Cone G	Min 36:42 35:05 11:07 31:21 24:29 19:38 26:00	FG N-A 7-14 9-12 0-1 4-11 0-5 2-4 1-6	3P M-A 1-6 0-0 0-0 2-4 0-1 0-0 1-4 3-6	FT M-A 0-1 1-2 0-0 2-4 0-1 0-2 0-0 0-0	0R 1 2 0 0 0 2 0 0	9 1 0 5 2 3 1 0	10 3 0 5 2 5	2 4 4 1 3 1 2	3 2 0 6 1 4 1 0	15 19 0 12 0 4 3 9	6 0 0 4 3 3 1 0	3 2 2 3 2 1 1 0	0 1 1 2 2 1 3 1	0 0 0 1 0 0 0 0	0 0 0 0 0 0 0	-10 -5 -4 -20 -9 -6 -5 -4	1 st FG% 3PT% FT% 2 nd FG% 3PT% FT% GM FG% 3PT% FT%	12-33 3-10 1-4 14-26 4-11 2-6 26-59 7-21 3-10	36.4% 30.0% 25% 53.8% 36.4% 33.3% 44.1% 33.3% 30.0%
NO. Name 4 Jordan Ushei 12 Khalid Moore 24 Rodney How 0 Michael Devo 1 Kyle Sturdiva 5 Deivon Smith 10 Dallan "Deeb 13 Miles Kelly Team	Fard Cone G	Min 36:42 35:05 11:07 31:21 24:29 19:38 26:00	FG 8-A 7-14 9-12 0-1 4-11 0-5 2-4 1-6 3-6	3P M-A 1-6 0-0 0-0 2-4 0-1 0-0 1-4 3-6	FT M-A 0-1 1-2 0-0 2-4 0-1 0-2 0-0 0-0	0R 1 2 0 0 0 2 0 0	9 1 0 5 2 3 1 0	10 3 0 5 2 5 1 0	2 4 4 1 3 1 2	3 2 0 6 1 4 1 0	15 19 0 12 0 4 3 9	6 0 0 4 3 3 1	3 2 2 3 2 1 1 0	0 1 1 2 2 1 3 1	0 0 0 1 0 0 0 0	0 0 0 0 0 0 0	-10 -5 -4 -20 -9 -6 -5 -4	1 st FG% 3PT% FT% 2 nd FG% 3PT% FT% GM FG% 3PT% FT%	12-33 3-10 1-4 14-26 4-11 2-6 26-59 7-21 3-10	36.4% 30.0% 25% 53.8% 36.4% 33.3% 44.1% 33.3% 30.0%
NO. Name 4 Jordan Ushei 12 Khalid Moore 24 Rodney How 0 Michael Devo 1 Kyle Sturdiva 5 Deivon Smith 10 Dallan "Deeb 13 Miles Kelly Team	Fard Cone G	Min 36:42 35:05 11:07 31:21 24:29 19:38 26:00	FG M-A 7-14 9-12 0-1 4-11 0-5 2-4 1-6 3-6 26-59	3P M-A 1-6 0-0 0-0 2-4 0-1 0-0 1-4 3-6	FT M-A 0-1 1-2 0-0 2-4 0-1 0-2 0-0 0-0 3-10	0R 1 2 0 0 0 0 2 0 0 1	9 1 0 5 2 3 1 0 4 25	10 3 0 5 2 5 1 0 5	2 4 4 1 3 1 2 2	3 2 0 6 1 4 1 0 To	15 19 0 12 0 4 3 9 0	6 0 0 4 3 3 1 0	3 2 2 3 2 1 1 0 0	0 1 1 2 2 1 3 1	0 0 0 0 1 0 0 0 0 0	0 0 0 0 0 0 0 0 0	-10 -5 -4 -20 -9 -6 -5 -4	1 st FG% 3PT% FT% 2 nd FG% 3PT% FT% GM FG% 3PT% FT%	12-33 3-10 1-4 14-26 4-11 2-6 26-59 7-21 3-10	36.4% 30.0% 25% 53.8% 36.4% 33.3% 44.1% 33.3% 30.0%
NO. Name 4 Jordan Usher 12 Khalid Moore 24 Rodney How 0 Michael Polivor Smith 5 Delvor Smith 10 Dallan Tibeob 13 Miles Kelly Team Totals	ard C se G nt G or Coleman	Min 36:42 35:05 11:07 31:21 24:29 19:38 26:00 15:38	FG M-A 7-14 9-12 0-1 4-11 0-5 2-4 1-6 3-6 26-59	3P M-A 1-6 0-0 0-0 2-4 0-1 0-0 1-4 3-6 7-21	FT M-A 0-1 1-2 0-0 2-4 0-1 0-2 0-0 0-0 3-10	0R 1 2 0 0 0 0 2 0 0 1	9 1 0 5 2 3 1 0 4 25	10 3 0 5 2 5 1 0 5 3	PF 2 4 4 1 3 1 2 2 2 20 GT	3 2 0 6 1 4 1 0 To	15 19 0 12 0 4 3 9 0	6 0 0 4 3 3 1 0	3 2 2 3 2 1 1 0 0 14 Foul	0 1 1 2 2 1 3 1	0 0 0 0 1 0 0 0 0 0	0 0 0 0 0 0 0 0 0 0 0	-10 -5 -4 -20 -9 -6 -5 -4	1 st FG% 3PT% FT% 2 nd FG% 3PT% FT% GM FG% 3PT% FT%	12-33 3-10 1-4 14-26 4-11 2-6 26-59 7-21 3-10	36.49 30.09 259 53.89 36.49 33.39 44.19 33.39 30.09
NO. Name 4 Jordan Ushei 12 Khalid Moore 24 Rodney Howi 26 Michael Beve 1 Kyle Sturdius 5 Deivon Smith 10 Dallan "Deebi 13 Miles Kelly Team Totals Biggest lead	ard C ie G int G io Coleman MIA 19 (2 rd 13:30)	Min 36:42 35:05 11:07 31:21 24:29 19:38 26:00 15:38	FG M-A 7-14 9-12 0-1 4-11 0-5 2-4 1-6 3-6 26-59	3P M-A 1-6 0-0 0-0 2-4 0-1 0-0 1-4 3-6 7-21	FT M-A 0-1 1-2 0-0 2-4 0-1 0-2 0-0 0-0 3-10 ts from	0R 1 2 0 0 0 0 2 0 0 1	9 1 0 5 2 3 1 0 4 25	10 3 0 5 2 5 1 0 5 3	PF 2 4 4 1 3 1 2 2 2 20 GT 12	3 2 0 6 1 4 1 0 To	15 19 0 12 0 4 3 9 0	6 0 0 4 3 3 1 0	3 2 2 3 2 1 1 0 0 14 Foul	0 1 1 2 2 1 3 1	0 0 0 0 1 0 0 0 0 0	0 0 0 0 0 0 0 0 0 0 0	-10 -5 -4 -20 -9 -6 -5 -4	1 st FG% 3PT% FT% 2 nd FG% 3PT% FT% GM FG% 3PT% FT%	12-33 3-10 1-4 14-26 4-11 2-6 26-59 7-21 3-10	36.49 30.09 259 53.89 36.49 33.39 44.19 33.39 30.09
NO. Name 4 Jordan Usher 12 Khalid Moore 24 Rodney How 16 Kiyle Sturdius 5 Delvon Smith 10 Dallan "Deeb 13 Miles Kelly Totals Biggest lead Best Scoring Run	Fard C C S S S S S S S S S S S S S S S S S	Min 36:42 35:05 11:07 31:21 24:29 19:38 26:00 15:38	FG M-A 7-14 9-12 0-1 4-11 0-5 2-4 1-6 3-6 26-59	3P M-A 1-6 0-0 0-0 2-4 0-1 0-0 1-4 3-6 7-21 Point Turn Paint	FT M-A 0-1 1-2 0-0 2-4 0-1 0-2 0-0 0-0 3-10 ts from	OR 1 2 0 0 0 2 0 0 1 6	9 1 0 5 2 3 1 0 4 25 MM	10 3 0 5 2 5 1 0 5 3 1	PF 2 4 4 1 3 1 2 2 2 20 GT 12 34	3 2 0 6 1 4 1 0 To	15 19 0 12 0 4 3 9 0	6 0 0 4 3 3 1 0	3 2 2 3 2 1 1 0 0 14 Foul	0 1 1 2 2 1 3 1	0 0 0 0 1 0 0 0 0 0	0 0 0 0 0 0 0 0 0 0	-10 -5 -4 -20 -9 -6 -5 -4	1 st FG% 3PT% FT% 2 nd FG% 3PT% FT% GM FG% 3PT% FT%	12-33 3-10 1-4 14-26 4-11 2-6 26-59 7-21 3-10	36.49 30.09 259 53.89 36.49 33.39 44.19 33.39 30.09
NO. Name 4 Jordan Ushei 12 Khalid Moore 24 Rodney How 0 Michael Devc 1 Kyle Sturdiva 5 Delvon Smith 10 Dallan "Decb 13 Miles Kelly Team Totals Biggest lead Biggest lead Bast Scoring Run Lead Changes	Fard C C S S S S S S S S S S S S S S S S S	Min 36:42 35:05 11:07 31:21 24:29 19:38 26:00 15:38	FG M-A 7-14 9-12 0-1 4-11 0-5 2-4 1-6 3-6 26-59	3P M-A 1-6 0-0 0-0 2-4 0-1 0-0 1-4 3-6 7-21 Point Turn Paint Seco	FT M-A 0-1 1-2 0-0 2-4 0-1 0-2 0-0 0-0 3-10 ts from overs t mnd Ch	0R 1 2 0 0 0 2 0 0 1 6	9 1 0 5 2 3 1 0 4 25 M 1 2	10 3 0 5 2 5 1 0 5 31 IA 6 8 8 3	2 4 4 1 3 1 2 2 20 GT 12 34 4	3 2 0 6 1 4 1 0 To	15 19 0 12 0 4 3 9 0 62 schr	6 0 0 4 3 3 1 0	3 2 2 3 2 1 1 0 0 14 Foul	0 1 1 2 2 1 3 1 1 1 1 1 5:Co	0 0 0 1 0 0 0 0 1 cach	0 0 0 0 0 0 0 0 0 0	-10 -5 -4 -20 -9 -6 -5 -4	1 st FG% 3PT% FT% 2 nd FG% 3PT% FT% GM FG% 3PT% FT%	12-33 3-10 1-4 14-26 4-11 2-6 26-59 7-21 3-10	36.4% 30.0% 25% 53.8% 36.4% 33.3% 44.1% 33.3% 30.0%
NO. Name 4 Jordan Usher 12 Khalid Moore 24 Rodney How 16 Kiyle Sturdius 5 Delvon Smith 10 Dallan "Deeb 13 Miles Kelly Totals Biggest lead Best Scoring Run	Fard C C S S S S S S S S S S S S S S S S S	Min 36:42 35:05 11:07 31:21 24:29 19:38 26:00 15:38	FG M-A 7-14 9-12 0-1 4-11 0-5 2-4 1-6 3-6 26-59 T 18:56)	3P M-A 1-6 0-0 0-0 2-4 0-1 0-0 1-4 3-6 7-21 Point Turn Paint Seco	FT M-A 0-1 1-2 0-0 2-4 0-1 0-2 0-0 0-0 3-10 ts from overs t med Ch Breake	0R 1 2 0 0 0 2 0 0 1 6	9 1 0 5 2 3 1 0 4 25 M 1 2 2 5 1	10 3 0 5 2 5 1 0 5 31 IA 6 8 8 3 5 5	PF 2 4 4 1 3 1 2 2 2 20 GT 12 34	3 2 0 6 1 4 1 0 Pr	15 19 0 12 0 4 3 9 0 62 schr	6 0 0 4 3 3 1 0	3 2 2 3 2 1 1 0 0 14 Foul	0 1 1 2 2 1 3 1 1 1 1 1 5:Co	0 0 0 1 0 0 0 0 1 cach	0 0 0 0 0 0 0 0 0 0 0 0	-10 -5 -4 -20 -9 -6 -5 -4	1 st FG% 3PT% FT% 2 nd FG% 3PT% FT% GM FG% 3PT% FT%	12-33 3-10 1-4 14-26 4-11 2-6 26-59 7-21 3-10	38.4% 30.0% 25% 53.8% 38.4% 33.3% 44.1% 33.3%

NC	zag					0	No	tre D 2 Web 2021	ame	e at	Mia	mi (FL)			Michel	e: Boo	er Avon	n left		Game Di Attent	me: 7:00 PM ration: 1:40 lance: 6,363 nv Morrisses
Notre	Dame - 68		Rec	ord: 15-	7 (8-3)												a. rug	- 790	ia, 2000	ay Albert	non, rom	9 100-1009
				FG	3P	FT		bour		Fou		TP	ΔS	то	ST		cks	4/-			ng By P	
	Name		Min	M-A	M-A	M-A		DR		PF						BS	BA			FG%	14-32	43.8%
	Nate Laszewsi		27:14	2-5	0-2	0-1	0	5	5		1	4	0	1	0	0	1	8		3PT%	1-15	6.7%
	Paul Atkinson		35:22	11-16	0-0	1-1	5		11		4	23	0	0	1	0	2	7		FT%	1-1	100%
0	Blake Wesley	G	30:07	2-13	0-7	1-2	0	3	3	1	3	5	7	1	1	0	1	5		FG%	15-31	48.4%
3	Prentiss Hubb	G	37:09	6-12	3-8	0-0	0	2			1	15	6	1	2	0	0	2		3PT%	5-11	45.5%
	Dane Goodwin	ı G	34:14	6-10	2-4	0-0	2	2	4	0	2	14	2	1	0	0	0	9		FT%	3-5	60%
	Trey Wertz		14:07	0-1	0-1	0-0	0	4	4		0	0	3	1	0	0	0	-1		FG%	29-63	46.0%
5	Cormac Ryan		21:47	2-6	1-4	2-2	2	5	7	1	1	7	2	1	1	0	0	-10		3PT%	6-26	23.1%
Tear	n						-	1	2			0		0						FT%	4-6	66.7%
Tota	İs			29-63	6-26	46	10	28	38	6	12	68	20	6	5	0	4	4		Dead	Ball Reb	unds: 0, 0
Wiam	i (FL) - 64		Rec	ord: 16-										echi	nica		ıls::N	ONE	_			
				FG	3P	FT		bour		Fou		TP	ΔS	TO	ST	Blo	icks	-			ng By P	
NO.	Name		Min	FG M-A	3P M-A	M-A		DR	тот	PF	FD		AS	то	ST	Blo	icks BA	4/-	112	FG%	13-27	48.1%
NO.	Name Sam Waardeni		Min 26:51	FG M-A	3P M-A 0-1	M-A 0-0	on 1	DR 2	тот	per 1	FD 0	2	AS 2	то	ST 0	Blc ss	EA 0	+/-	1 st	FG% 3PT%	13-27 2-7	48.1% 28.6%
NO. 21 2	Name Sam Waardeni Isaiah Wong	G	Min 26:51 33:21	FG M-A 1-4 7-13	3P M-A 0-1 2-5	M-A 0-0 2-3	on 1 0	DR 2	тот 3 4	1 2	0 2	2	AS 2 2	TO 1 2	ST 0	Blc ss 2	EA 0 0	+/- -12 -7	1 st	FG% 3PT% FT%	13-27 2-7 0-0	48.1% 28.6% 0%
NO. 21 2 3	Name Sam Waardeni Isaiah Wong Charlie Moore	G G	Min 26:51 33:21 36:25	FG M-A 1-4 7-13 5-15	3P M-A 0-1 2-5 2-8	M-A 0-0 2-3 0-0	0R 1 0	DR 2 4 4	3 4 4	pr 1 2 2	0 2 0	2 18 12	AS 2 2 7	10 1 2 2	ST 0 0 3	Blc BS 2 1	BA 0 0	+/- -12 -7 -6	1 st 2nd	FG% 3PT% FT% FG%	13-27 2-7 0-0 13-33	48.1% 28.6% 0% 39.4%
NO. 21 2 3 11	Name Sam Waardeni Isaiah Wong Charlie Moore Jordan Miller	G G	Min 26:51 33:21 36:25 35:26	FG M-A 1-4 7-13 5-15 3-5	3P M-A 0-1 2-5 2-8 0-1	M-A 0-0 2-3 0-0 2-2	0R 1 0 0 2	DR 2 4 4 4	3 4 4 6	1 2 2 3	0 2 0 2	2 18 12 8	2 2 7 2	10 1 2 2	ST 0 0 3	Blc 85 2 1 0	0 0 0 0	+/- -12 -7 -6 -12	1 st 2 nd	FG% SPT% FT% FG% SPT%	13-27 2-7 0-0 13-33 6-18	48.1% 28.6% 0% 39.4% 33.3%
NO. 21 2 3 11 23	Name Sam Waardeni Isaiah Wong Charlie Moore Jordan Miller Kameron McG	G G iusty G	Min 26:51 33:21 36:25 35:26 26:24	FG M-A 1-4 7-13 5-15 3-5 3-12	3P M-A 0-1 2-5 2-8 0-1 1-6	M-A 0-0 2-3 0-0 2-2 0-0	OR 1 0 0 2 0	DR 2 4 4 4 4 2	3 4 4 6	1 2 2 3 0	0 2 0 2 0	2 18 12 8 7	2 2 7 2	1 2 2 0 0	0 0 3 1	Blc 85 2 1 0 0	0 0 0 0 0	+/- -12 -7 -6 -12 -15	1 st 2 nd	FG% 3PT% FT% FG% 3PT% FT%	13-27 2-7 0-0 13-33 6-18 4-6	48.1% 28.6% 0% 39.4% 33.3% 66.7%
NO. 21 2 3 11 23 1	Name Sam Waardeni Isaiah Wong Charlie Moore Jordan Miller Kameron McG Anthony Walke	G G G iusty G	Min 26:51 33:21 36:25 35:26 26:24 16:43	FG M-A 1-4 7-13 5-15 3-5 3-12 5-7	3P M-A 0-1 2-5 2-8 0-1 1-6 2-2	M-A 0-0 2-3 0-0 2-2 0-0 0-1	0 0 0 2 0 2	DR 2 4 4 4 4 2 6	3 4 4 6 2 8	PF 1 2 2 3 0 1	0 2 0 2 0 2	2 18 12 8 7	2 2 7 2 1	1 2 2 0 0 0 0	ST 0 0 3 1 0	88c 2 1 0 0 1	0 0 0 0 0	+/- -12 -7 -6 -12 -15	1 st 2 nd GM	FG% 3PT% FT% FG% 3PT% FT% FG%	13-27 2-7 0-0 13-33 6-18 4-6 26-60	48.1% 28.6% 0% 39.4% 33.3% 66.7% 43.3%
NO. 21 2 3 11 23 1 4	Name Sam Waardeni Isaiah Wong Charlie Moore Jordan Miller Kameron McG Anthony Walke Bensley Josep	G G G iusty G	Min 26:51 33:21 36:25 35:26 26:24 16:43 18:47	FG M-A 1-4 7-13 5-15 3-5 3-12 5-7 2-4	3P M-A 0-1 2-5 2-8 0-1 1-6 2-2 1-2	M-A 0-0 2-3 0-0 2-2 0-0 0-1 0-0	0R 1 0 0 2 0 2 1	DR 2 4 4 4 2 6 1	TOT 3 4 4 6 2 8 2	1 2 2 3 0 1 2	0 2 0 2 0 2 0	2 18 12 8 7 12 5	2 2 7 2 1 0 2	10 2 2 0 0 0	ST 0 0 3 1 0	Blc ns 2 1 0 0 1 0 0	0 0 0 0 0 0	+/- -12 -7 -6 -12 -15 15	1 st 2 nd GM	FG% 3PT% FT% FG% 3PT% FT% FG% 3PT%	13-27 2-7 0-0 13-33 6-18 4-6 26-60 8-25	48.1% 28.6% 0% 39.4% 33.3% 66.7% 43.3% 32.0%
NO. 21 2 3 11 23 1 4 55	Name Sam Waardent Isaiah Wong Charlie Moore Jordan Miller Kameron McG Anthony Walke Bensley Josep Wooga Poplar	G G G iusty G	Min 26:51 33:21 36:25 35:26 26:24 16:43 18:47 04:50	FG M-A 1-4 7-13 5-15 3-5 3-12 5-7 2-4 0-0	3P 8-A 0-1 2-5 2-8 0-1 1-6 2-2 1-2 0-0	M-A 0-0 2-3 0-0 2-2 0-0 0-1 0-0	0 0 0 2 0 2 1 0	2 4 4 4 2 6 1	TOT 3 4 4 6 2 8 2 2 2	PF 1 2 2 3 0 1 2 0	0 2 0 2 0 0 0	2 18 12 8 7 12 5	2 2 7 2 1 0 2	1 2 2 0 0 0 0 1	ST 0 0 3 1 0 1 0	Blc BS 2 1 0 0 1 0 0	0 0 0 0 0 0 0	+/- -12 -7 -6 -12 -15 15 14 0	1 st 2 nd GM	FG% 3PT% FG% 3PT% FG% 3PT% FG% 3PT% FT%	13-27 2-7 0-0 13-33 6-18 4-6 26-60 8-25 4-6	48.1% 28.6% 0% 39.4% 33.3% 66.7% 43.3% 32.0% 66.7%
NO. 21 2 3 11 23 1 4 55 22	Name Sam Waardeni Isalah Wong Charlie Moore Jordan Miller Kameron McG Anthony Walke Bensley Josep Wooga Poplar Deng Gak	G G G iusty G	Min 26:51 33:21 36:25 35:26 26:24 16:43 18:47	FG M-A 1-4 7-13 5-15 3-5 3-12 5-7 2-4	3P M-A 0-1 2-5 2-8 0-1 1-6 2-2 1-2	M-A 0-0 2-3 0-0 2-2 0-0 0-1 0-0	0R 1 0 0 2 0 2 1	DR 2 4 4 4 4 2 6 1	3 4 4 6 2 8 2 2	1 2 2 3 0 1 2	0 2 0 2 0 2 0	2 18 12 8 7 12 5 0	2 2 7 2 1 0 2	1 2 2 0 0 0 0 1 0 0	ST 0 0 3 1 0	Blc ns 2 1 0 0 1 0 0	0 0 0 0 0 0	+/- -12 -7 -6 -12 -15 15	1 st 2 nd GM	FG% 3PT% FG% 3PT% FG% 3PT% FG% 3PT% FT%	13-27 2-7 0-0 13-33 6-18 4-6 26-60 8-25 4-6	48.1% 28.6% 0% 39.4% 33.3% 66.7% 43.3% 32.0%
NO. 21 2 3 11 23 1 4 55 22 Tear	Name Sam Waarderil Isalah Wong Charlie Moore Jordan Miller Kameron McG Anthony Walke Bensley Josep Wooga Poplar Deng Galk	G G G iusty G	Min 26:51 33:21 36:25 35:26 26:24 16:43 18:47 04:50	FG M-A 1-4 7-13 5-15 3-5 3-12 5-7 2-4 0-0 0-0	3P M-A 0-1 2-5 2-8 0-1 1-6 2-2 1-2 0-0 0-0	M-A 0-0 2-3 0-0 2-2 0-0 0-1 0-0 0-0	0R 1 0 0 2 0 2 1 0 0	2 4 4 4 2 6 1 2 0	TOT 3 4 4 6 2 8 2 2 0 2	1 2 2 3 0 1 2 0 1	0 2 0 2 0 0 0 0 0	2 18 12 8 7 12 5 0 0	2 2 7 2 1 0 2 1 0	TO 1 2 2 0 0 0 0 1 0 0 0 0	ST 0 0 3 1 0 1 0 0 0 0	Blc 85 2 1 0 0 1 0 0 0 0	0 0 0 0 0 0 0	+/- -12 -7 -6 -12 -15 15 14 0 3	1 st 2 nd GM	FG% 3PT% FG% 3PT% FG% 3PT% FG% 3PT% FT%	13-27 2-7 0-0 13-33 6-18 4-6 26-60 8-25 4-6	48.1% 28.6% 0% 39.4% 33.3% 66.7% 43.3% 32.0% 66.7%
NO. 21 2 3 11 23 1 4 55 22	Name Sam Waarderil Isalah Wong Charlie Moore Jordan Miller Kameron McG Anthony Walke Bensley Josep Wooga Poplar Deng Galk	G G G iusty G	Min 26:51 33:21 36:25 35:26 26:24 16:43 18:47 04:50	FG M-A 1-4 7-13 5-15 3-5 3-12 5-7 2-4 0-0	3P M-A 0-1 2-5 2-8 0-1 1-6 2-2 1-2 0-0 0-0	M-A 0-0 2-3 0-0 2-2 0-0 0-1 0-0 0-0	0 0 0 2 0 2 1 0	2 4 4 4 2 6 1 2 0	TOT 3 4 4 6 2 8 2 2 0 2	1 2 2 3 0 1 2 0 1	0 2 0 2 0 0 0	2 18 12 8 7 12 5 0	2 2 7 2 1 0 2 1 0	TO 1 2 2 0 0 0 0 1 0 0 0 6	ST 0 0 3 1 0 1 0 0 0 0 5	Blc 85 2 1 0 0 1 0 0 0 0 0 0	0 0 0 0 0 0 0 0	+/- -12 -7 -6 -12 -15 15 14 0 3	1 st 2 nd GM	FG% 3PT% FG% 3PT% FG% 3PT% FG% 3PT% FT%	13-27 2-7 0-0 13-33 6-18 4-6 26-60 8-25 4-6	48.1% 28.6% 0% 39.4% 33.3% 66.7% 43.3% 32.0% 66.7%
NO. 21 2 3 11 23 1 4 55 22 Tear	Name Sam Waarderil Isalah Wong Charlie Moore Jordan Miller Kameron McG Anthony Walke Bensley Josep Wooga Poplar Deng Galk	G G G G siusty G	Min 26:51 33:21 36:25 35:26 26:24 16:43 18:47 04:50 01:13	FG M-A 1-4 7-13 5-15 3-5 3-12 5-7 2-4 0-0 0-0	3P M-A 0-1 2-5 2-8 0-1 1-6 2-2 1-2 0-0 0-0	M-A 0-0 2-3 0-0 2-2 0-0 0-1 0-0 0-0	0R 1 0 0 2 0 2 1 0 0	2 4 4 4 2 6 1 2 0	TOT 3 4 4 6 2 8 2 2 0 2	1 2 2 3 0 1 2 0 1	0 2 0 2 0 0 0 0 0	2 18 12 8 7 12 5 0 0	2 2 7 2 1 0 2 1 0	TO 1 2 2 0 0 0 0 1 0 0 0 6	ST 0 0 3 1 0 1 0 0 0 0 5	Blc 85 2 1 0 0 1 0 0 0 0 0 0	0 0 0 0 0 0 0	+/- -12 -7 -6 -12 -15 15 14 0 3	1 st 2 nd GM	FG% 3PT% FG% 3PT% FG% 3PT% FG% 3PT% FT%	13-27 2-7 0-0 13-33 6-18 4-6 26-60 8-25 4-6	48.1% 28.6% 0% 39.4% 33.3% 66.7% 43.3% 32.0% 66.7%
NO. 21 2 3 11 23 1 4 55 22 Tear	Name Sam Waardeni Isaiah Wong Charie Moore Jordan Miler Kameron McG Anthony Walke Bensley Josep Wooga Poplar Deng Gak	G G G G ser	Min 26:51 33:21 36:25 35:26 26:24 16:43 18:47 04:50 01:13	FG M-A 1-4 7-13 5-15 3-5 3-12 5-7 2-4 0-0 0-0 26-60	3P 8-A 0-1 2-5 2-8 0-1 1-6 2-2 1-2 0-0 0-0 8-25	M-A 0-0 2-3 0-0 2-2 0-0 0-1 0-0 0-0 4-6	0R 1 0 0 2 0 2 1 0 0 1 7	2 4 4 4 4 2 6 1 2 0 1	3 4 4 6 2 8 2 2 0 2	1 2 2 3 0 1 2 0 1 1 12 MIA	0 2 0 2 0 2 0 0 0 0 6	2 18 12 8 7 12 5 0 0 0	2 2 7 2 1 0 2 1 0	10 1 2 2 0 0 0 0 0 1 0 0 6	ST 0 0 3 1 0 0 0 0 0 0 0 0 0 0 0 0 0 0 0 0	Blc 85 2 1 0 0 1 0 0 0 0 0 4	0 0 0 0 0 0 0 0 0 0	+/- -12 -7 -6 -12 -15 15 14 0 3	1 st 2 nd GM	FG% 3PT% FG% 3PT% FG% 3PT% FG% 3PT% FT%	13-27 2-7 0-0 13-33 6-18 4-6 26-60 8-25 4-6	48.1% 28.6% 0% 39.4% 33.3% 66.7% 43.3% 32.0% 66.7%
NO. 21 2 3 11 23 1 4 55 22 Tear	Name Sam Waardeni Isaiah Wong Charie Moore Jordan Miler Kameron McG Anthony Walke Bensley Josep Wooga Poplar Deng Gak n Is	G G G G itusty G if h	Min 26:51 33:21 36:25 35:26 26:24 16:43 18:47 04:50 01:13	FG MA 1-4 7-13 5-15 3-5 3-12 5-7 2-4 0-0 0-0 26-60 A 9:02)	3P 8-A 0-1 2-5 2-8 0-1 1-6 2-2 1-2 0-0 0-0 8-25 Point Turn	M-A 0-0 2-3 0-0 2-2 0-0 0-1 0-0 0-0 0-0	0R 1 0 0 2 0 2 1 0 0 1 7	DR 2 4 4 4 2 6 1 2 0 1 26	TOT 3 4 4 6 2 8 2 2 0 2 33 ND 6	1 2 2 3 0 1 2 0 1 1 12 MIA 8	0 2 0 2 0 2 0 0 0 0 6	2 18 12 8 7 12 5 0 0 0	2 2 7 2 1 0 2 1 0 0 17 17 1 1 1 1 1 1 1 1 1 1 1 1 1 1	1 2 2 0 0 0 0 1 0 0 6 ech	ST 0 0 3 1 0 0 0 0 0 0 0 0 0 0 0 0 0 0 0 0	Blc 85 2 1 0 0 1 0 0 0 0 0 4	0 0 0 0 0 0 0 0 0 0 0	+/- -12 -7 -6 -12 -15 15 14 0 3	1 st 2 nd GM	FG% 3PT% FG% 3PT% FG% 3PT% FG% 3PT% FT%	13-27 2-7 0-0 13-33 6-18 4-6 26-60 8-25 4-6	48.1% 28.6% 0% 39.4% 33.3% 66.7% 43.3% 32.0% 66.7%
NO. 21 2 3 11 23 1 4 55 22 Tear Tota	Name Sam Waardent Isaiah Wong Charie Moore Jordan Miller Kameron McG Anthony Walke Bensley Josep Wooga Poplar Deng Gak Is Is Scoring Run	G G G G G S S S S S S S S S S S S S S S	Min 26:51 33:21 36:25 35:26 26:24 16:43 18:47 04:50 01:13 ML 4 (1st 1 6(2nd 1	FG MA 1-4 7-13 5-15 3-5 3-12 5-7 2-4 0-0 0-0 26-60 A 9:02)	3P 8-A 0-1 2-5 2-8 0-1 1-6 2-2 1-2 0-0 0-0 8-25	M-A 0-0 2-3 0-0 2-2 0-0 0-1 0-0 0-0 0-0 4-6	0R 1 0 0 2 0 2 1 0 0 1 7	DR 2 4 4 4 2 6 1 2 0 1 26	3 4 4 6 2 8 2 2 0 2	1 2 2 3 0 1 2 0 1 1 12 MIA	0 2 0 2 0 2 0 0 0 0 6	2 18 12 8 7 12 5 0 0 0	2 2 7 2 1 0 2 1 0 17 Tod b	1 2 2 0 0 0 0 1 0 0 6 ech	ST 0 0 0 3 1 0 0 0 0 0 0 0 0 0 0 0 0 0 0 0	Blc 85 2 1 0 0 0 1 0 0 0 0 Four To	0 0 0 0 0 0 0 0 0 0 0	+/- -12 -7 -6 -12 -15 15 14 0 3	1 st 2 nd GM	FG% 3PT% FG% 3PT% FG% 3PT% FG% 3PT% FT%	13-27 2-7 0-0 13-33 6-18 4-6 26-60 8-25 4-6	48.1% 28.6% 0% 39.4% 33.3% 66.7% 43.3% 32.0% 66.7%
NO. 21 2 3 11 23 1 4 55 22 Tear Tota Bigg	Name Sam Waardeni Isaiah Wong Charie Moore Jordan Miler Kameron McG Anthony Walke Bensley Josep Wooga Poplar Deng Gak n Is	G G G G itusty G if h	Min 26:51 33:21 36:25 35:26 26:24 16:43 18:47 04:50 01:13 ML 4 (1 st 1 6(2 nd 1	FG MA 1-4 7-13 5-15 3-5 3-12 5-7 2-4 0-0 0-0 26-60 A 9:02)	3P M-A 0-1 2-5 2-8 0-1 1-6 2-2 1-2 0-0 0-0 8-25 Point Turn Paint	M-A 0-0 2-3 0-0 2-2 0-0 0-1 0-0 0-0 0-0 4-6	0R 1 0 0 2 0 2 1 0 0 1 7	2 4 4 4 4 2 6 1 2 0 1 26	707 3 4 4 6 2 8 2 2 2 0 2 33	1 2 2 3 0 1 2 0 1 1 12 MIA 8 26	0 2 0 2 0 2 0 0 0 0 6	2 18 12 8 7 12 5 0 0 0 64	AS 2 2 7 2 1 0 2 1 0 17 T T T T T T T T T T T T T T T T T T	1 2 2 0 0 0 0 1 0 0 6 ech	ST 0 0 3 1 0 0 0 0 5 nical	Bic 85 2 1 0 0 0 1 0 0 0 0 0 Four Four Four Four Four Four Four Four	0 0 0 0 0 0 0 0 0 0 0 0 0 0 0 0 0 0 0	+/- -12 -7 -6 -12 -15 15 14 0 3	1 st 2 nd GM	FG% 3PT% FG% 3PT% FG% 3PT% FG% 3PT% FT%	13-27 2-7 0-0 13-33 6-18 4-6 26-60 8-25 4-6	48.1% 28.6% 0% 39.4% 33.3% 66.7% 43.3% 32.0% 66.7%

NCAA					02	05/22	dal Ba Mian John I da vs f	i (FL	.) a	Vi	rgini , Char	a lottes v	de .						Attend	iration: 1:3 ince: 14,08
Miami (FL) - 58		Po-		6-7 (8-4)												Officia	de: Jam	ie Luckie, Brent	Hampton,	Jerry Heat
anam (FE) - Su		_	FG	3P	FT	Re	bou	nds	Fo	uls	тр	ΔS	TO	ST	Blo	icks	+/-	Shooti	ng By P	eriod
NO. Name		Min	M-A	M-A	M-A	OR	DR	тот	PF	FD	IP	AS	10	81	99	P.A	+/-	1 st FG%	12-27	44.4%
21 Sam Waardi	enburg	F 35:35	3-5	0-2	0-0	0	5	5	2	3	6	2	3	1	1	0	-15	3PT%	2-12	16.7%
2 Isalah Wong		34:54	3-9	0-3	0-0	1	4	5	0	2	6	1	0	0	0	0	-15	FT%	0.0	0%
3 Charlie Moor	e i	35:51	8-13	1-4	0-0	1	0	1	2	0	17	2	4	1	0	1	-7	2nd FG%	15-23	65.2%
11 Jordan Miller		31:11	1-4	0.2	0-0	0	2	2	0	1	2	4	1	7	0	0	-21	3PT%	2-5	40.0%
23 Kameron Mo	Gusty	33:36	9-13	3-5	0-0	0	1	1	3	1	21	0	4	0	2	0	-19	FT%	0.0	0%
1 Anthony Wal	ker	11:38	0-1	0-1	0-0	0	3	3	0	0	0	4	0	2	0	0	2	GM FG%	27-50	54.0%
4 Bensley Jos	eph	11:23	1.2	0-0	0-0	1	0	1	1	1	2	1	1	2	1	0	-2	3PT%	4-17	23.5%
55 Wooga Pople	ar	04:16	1.2	0-0	0-0	0	0	0	0	1	2	0	0	0	0	0	4	FT%	0.0	0.0%
22 Deng Gak		01:36	1-1	0.0	0-0	1	0	1	0	0	2	0	0	0	0	0	8	Dead	Ball Reb	ounds:0,0
Team						0	0	0			0		0							
Totals			27-50	0 4-17	0-0	4	15	19	8	9	58	14	13	13	4	1	-13			
Virginia - 71		Re	FG	4-9 (8-5)	FT		bou	_		uls		_	_	_		ocks	_		na By P	
NO Name		Min	FG MA	M-A	M-A	OP		TOT		ED	TP	AS	то	ST	BIG	DA	+/-	at FC%	15.24	82 F%
Jayden Gard	to an	F 35:59	6.9	0.0	0.0	1	6	7	2	0	12	4	1		0	1	23	1PT%	5.7	71.4%
22 Francisco C		C 22:42	4.4	0.0	0.0	1	4	5	0	2	8	1	1	0	0	0	-2	FT%	0-0	71.4%
0 Kihol Clark		3 37:14	4.8	3-5	0.0	ė.	2	2	4	3	11	3	4	3	0	1	19	and FG%	15-26	57.7%
2 Reene Beek		3 35:15	4.6	1.1	0.0	0	2	2	ò	0	9	10	3	2	1	0	23	307%	3.8	37.5%
4 Armaan Fran		3 34:30	8.16		3.3	2	1	3	1	3	22	4	1	4	i i	1	16	FT%	3.3	100%
21 Kadin Shedri		15:42	3-3	0.0	0.0	ō	4	4	3	0	6	0	0	0	0	0	23	GM FG%	30.50	80.0%
23 Kody Stattm		10:38	1.2	1.1	0.0	0	0	0	1	0	3	1	1	1	0	1	3	3PT%	8.15	53.3%
10 Taine Murray		01:36	0.0	0.0	0-0	0	0	0	1	0	0	0	0	0	0	0	-8	FT%	3-3	100.0%
11 Malachi Poir	dexter	01:36	0-0	0.0	0-0	0	0	0	0	0	0	0	0	0	0	0	-8	Dead	Ball Reb	ounds:0.0
12 Chase Coler	nan	01:36	0.0	0.0	0-0	0	0	0	0	0	0	0	1	0	0	0	-8			
24 Igor Miličić J		01:36	0-1	0-0	0-0	0	0	0	0	0	0	0	0	0	0	0	-8			
33 Carson McC	orkle	01:36	0-1	0-0	0-0	0	0	0	0	0	0	0	1	0	0	0	-8			
Team						1	0	1	Г		0		0	Г						
Totals			30-50	0 8-15	3-3	5	19	24	9	8	71	23	13	11	1	4	13			
												Т	echi	nical	Fou	ds::N	ONE			
	MIA	UVA		Points	from	n	M	A U	VΑ	1 FP	erioc	bv l	Peri	od S	cori	na				
Biggest lead		21 (2 nd 2		Turno	vers		1		12	۱ř		15		nd	TO					
Best Scoring Rui		7(1st 12	54)	Paint			4		36	11	МΙΔ	26	T	2	58					
Lead Changes		3		Secon					8	Ш	mıA	126	Ή.	34	58	١.				
Times Tied		2		Fast B		9	1:		7	J٢	IIVΔ	35		36	71					
Time with Lead	04:53	33.50		Rench					9											

NC	САД					G	eor	gia '	Tech co Cer 22 Mer	at tor, C	Mia	mi (FL)								Game Du	ne: 7:00 i ration: 2 lance: 3,6
0000	gia Tech - 70			cord: 1	1.1979											Om	clais:	BH Co	ingla	n, Mke Ro	berts, Tony	Hender
Georg	gial recn - 70		ne ne	FG I	3P	FT FT	De	hou	nde	En	nis					Blo	cke		г	Shooti	na By Pi	rind
NO.	. Name		Min	M-A	M-A	M-A		DR		PF		TP	AS	то	ST	DS.	DA.	+/-	,=	f FG%	14-30	46.7
4	Jordan Usher	F	28:01	6-10	1-4	3-4	0	3	3	4	3	16	2	6	0	0	0	-12	I.	3PT%	6-15	40.0
12	Khalid Moore	F	21:19	0.2	0.0	0-0	1	1	2	5	0	0	1	0	0	0	0	-18		FT%	2.2	100
24	Rodney Howard	C	02:07	0.0	0.0	0-0	0	0	0	0	0	0	0	0	0	0	0	-4	20	d FG%	12-25	48.0
0	Michael Devoe	G	36:57	6-15	2.7	6-7	1	6	7	3	4	20	3	3	1	0	0	-2	ľ	3PT%	1.9	11.9
1	Kyle Sturdivant	G	25:22	5-11	1-5	1-1	0	3	3	5	2	12	4	3	2	0	0	-2		FT%	9-12	79
5	Deivon Smith		21:45	3-5	0-1	0-0	0	7	7	2	0	6	0	2	1	1	0	-19	G	M FO%	26.55	47.3
10	Dallan "Deebo" Co	oleman	31:28	6-10	3-7	0-0	1	0	1	3	2	15	1	1	3	0	0	3	1	3PT%	7-24	29.2
23	Jordan Meka		15:20	0-1	0.0	0-0	1	4	5	4	2	0	1	1	1	2	1	0		FT%	11-14	78.6
13	Miles Kelly		17:41	0-1	0.0	1-2	0	0	0	1	1	1	2	1	2	0	1	9	_	Dead	Ball Rebo	runds: 3
Tear	m						3	1	4			c		1								
Tota	-1-			26-55	7.24	11.14	7	25	32	27		70	14	18	10	3	2	.Q				
									3£	27			nica	l Fo		Devo	_	1:28				
	ni (FL) - 79		Re	cord: 1	7-7 (9-4)	D			_	1	Tech	_	_	uls:l	_	e 2 ^{no}	1:28		Shooti	nn Rv Pr	rind
Miam			Re					bou	inds	Fo			AS	TO	uls:l	_	_	1:28		Shooti	ng By Pi	
Miam	ni (FL) - 79	F	Min	cord: 1	7-7 (9-4 3P	FT		bou	inds	Fo	uls	Tech	_	_	uls:l	Blo	e 2 ^{nc}		18			50.0
NO.	ni (FL) - 79 . Name		Min 26:03	FG M-A	7-7 (9-4 3P M-A	FT M-A	OR	bou	nds TOT	Fo	uls ro	TP	AS	то	als:	Blo	e 2 nd loks	+/-	18	f FG%	13-26	50.0 20.0
NO.	ni (FL) - 79 Name Anthony Walker		Min 26:03 38:00	FG M-A 6-10	7-7 (9-4 3P M-A	FT M-A	on 4	on 4	nds TOT	Fo pr	uls ro	TP 12	AS 2	то	st 0	Blc as	e 2 nd cks na 0	+/-	ľ	FG% 3PT%	13-26 2-10	50.0 20.0 85.7
NO.	ii (FL) - 79 Name Anthony Walker Sam Waardenbun	g F	Min 26:03 38:00 38:27	FG M-A 6-10 5-8	7-7 (9-4 3P M-A 0-1 3-4	FT M-A 0-0 6-6	0R 4 3	on 4 5	nds tot 8	Fo pr 0 2	uls ro	TP 12 19	AS 2 5	TO 3 1	ST 0	Blo es 1	e 2 ^{ne} ecks ncks	+/- 15 15	ľ	FG% 3PT% FT%	13-26 2-10 6-7	50.0 20.0 85.7 46.7
NO. 1 21 2 3	ni (FL) - 79 Name Anthony Walker Sam Waardenbun Isaiah Wong	g F G	Min 26:03 38:00 38:27	FG M-A 6-10 5-8 5-10	3P M-A 0-1 3-4 0-4	FT M-A 0-0 6-6 4-6	0R 4 3 0	on 4 5 7	nds tot 8 8	Fo pr 0 2 3	uls ro	TP 12 19 14	AS 2 5 1	TO 3 1 3	ST 0 0 2	Blo as 1 1 0	e 2 ^{ne} ecks nA 0 2 0	+/- 15 15 11 7	ľ	FG% SPT% FT% od FG%	13-26 2-10 6-7 14-30	50.0 20.0 85.7 46.7 25.0
NO. 1 21 2 3 23	ni (FL) - 79 Name Anthony Walker Sam Waardenbun Isalah Wong Charlie Moore	g F G	Min 26:03 38:00 38:27 25:19	FG M-A 6-10 5-8 5-10 5-6	7-7 (9-4 3P M-A 0-1 3-4 0-4 1-2	FT M-A 0-0 6-6 4-6 2-3	OR 4 3 0 0	5 7	8 8 7	0 2 3 4	uls ro	TP 12 19 14	AS 2 5 1 5	3 1 3	ST 0 0 2 2 2	Blc es 1 1 0 0	e 2 ^{no} eks nA 0 2 0	+/- 15 15 11 7	2°	FG% SPT% FT% od FG% SPT%	13-26 2-10 6-7 14-30 3-12	50.0 20.0 85.7 46.7 25.0 73.7
NO. 1 21 2 3 23	ni (FL) - 79 Name Arthony Walker Sam Waardenbun Isalah Wong Charlie Moore Kameron McGust	g F G	Min 26:03 38:00 38:27 25:19 30:53	FG M-A 6-10 5-8 5-10 5-6 5-17	7-7 (9-4 3P M-A 0-1 3-4 0-4 1-2 1-8	FT M-A 0-0 6-6 4-6 2-3 6-8	0R 4 3 0 0	5 7 1 0	8 8 7 1	F0 pr 0 2 3 4	uls 10 5 6 5	TP 12 19 14 13	AS 2 5 1 5 2	3 1 3 1 3	ST 0 0 2 2 4	1 1 0 0 0 0	0 2 0 0 1	+/- 15 15 11 7	2°	FG% SPT% FT% od FG% SPT% FT%	13-26 2-10 6-7 14-30 3-12 14-19	50.0 20.0 85.7 46.7 25.0 73.7 48.2
NO. 1 21 2 3 23 55 4	Name Arthony Walker Sam Waardenbun Isalah Wong Charlis Moore Kameron McGust Wooga Poplar	g F G	Min 26:03 38:00 38:27 25:19 30:53 10:50	FG M-A 6-10 5-8 5-10 5-6 5-17 0-0	7-7 (9-4 3P M-A 0-1 3-4 0-4 1-2 1-8 0-0	FT M-A 0-0 6-6 4-6 2-3 6-8 0-1	0R 4 3 0 0 0	5 7 1 0	8 8 7 1 0	Fo pr 0 2 3 4 4 1	uls ro 1 5 6 6 5	TP 12 19 14 13 17	AS 2 5 1 5 2 0	3 1 3 1 3 0	ST 0 0 2 2 4 1	Blc ss 1 1 0 0 0	0 2 0 0 1 0	+/- 15 15 11 7 2 -7	2°	FG% SPT% FT% FG% SPT% FT% M FG%	13-26 2-10 6-7 14-30 3-12 14-19 27-56	50.0 20.0 85.7 46.7 25.0 73.7 48.2 22.7 76.9
NO. 1 21 2 3 23 55 4	Name Arthony Walker Sam Waardenbun Isalah Wong Charlie Moore Kameron McGust Wooga Poplar Berseley Joseph Deng Gak	g F G	Min 26:03 38:00 38:27 25:19 30:53 10:50 28:21	FG M-A 6-10 5-8 5-10 5-6 5-17 0-0 1-5	7-7 (9-4 3P M-A 0-1 3-4 0-4 1-2 1-8 0-0 0-3	FT M-A 0-0 6-6 4-6 2-3 6-8 0-1 2-2	0R 4 3 0 0 0 0	5 7 1 0 1 4	8 8 7 1 0 1 6	F0 2 3 4 4 1 1	uls ro 1 5 6 6 5 1 2	TP 12 19 14 13 17 0 4	AS 2 5 1 5 2 0 4	3 1 3 1 3 0	ST 0 0 2 2 4 1 1	Blc ss 1 1 0 0 0 0	0 2 0 0 1 0 0 0	+/- 15 15 11 7 2 -7 8	2°	FG% 3PT% FT% 4FG% 3PT% FT% MFG% 3PT% FT%	13-26 2-10 6-7 14-30 3-12 14-19 27-56 5-22	50.0 20.0 85.7 46.7 25.0 73.7 48.2 22.7 76.9
NO. 1 21 2 3 23 55 4 22	Name Arthory Waker Sam Waarderbun Isalah Wong Charlie Moore Kameron McGust Wooga Poplar Berisley Joseph Deng Galk	g F G	Min 26:03 38:00 38:27 25:19 30:53 10:50 28:21	FG M-A 6-10 5-8 5-10 5-6 5-17 0-0 1-5	7-7 (9-4 3P M-A 0-1 3-4 0-4 1-2 1-8 0-0 0-3	FT M-A 0-0 6-6 4-6 2-3 6-8 0-1 2-2	0R 3 0 0 0 0 2	5 7 1 0 1 4 0	8 8 7 1 0 1 6	Fo pr 0 2 3 4 4 1 1	uls ro 1 5 6 6 5 1 2	TP 12 19 14 13 17 0 4 0	AS 2 5 1 5 2 0 4	3 1 3 1 3 0 1	ST 0 0 2 2 4 1 1	Blc ss 1 1 0 0 0 0	0 2 0 0 1 0 0 0	+/- 15 15 11 7 2 -7 8	2°	FG% 3PT% FT% 4FG% 3PT% FT% MFG% 3PT% FT%	13-26 2-10 6-7 14-30 3-12 14-19 27-56 5-22 20-26	50.0 20.0 85.7 46.7 25.0 73.7 48.2 22.7 76.9
NO. 1 21 2 3 23 55 4 22 Tear	Name Arthory Waker Sam Waarderbun Isalah Wong Charlie Moore Kameron McGust Wooga Poplar Berisley Joseph Deng Galk	g F G	Min 26:03 38:00 38:27 25:19 30:53 10:50 28:21	FG MA 6-10 5-8 5-10 5-6 5-17 0-0 1-5	7-7 (9-4 3P M-A 0-1 3-4 0-4 1-2 1-8 0-0 0-3 0-0	FT M-A 0-0 6-6 4-6 2-3 6-8 0-1 2-2 0-0	0R 4 3 0 0 0 0 2 0	5 7 1 0 1 4 0 0 22	8 8 7 1 0 1 6 0	Fo pr 0 2 3 4 4 1 1 0	uls 1 5 6 6 5 1 2 0	TP 12 19 14 13 17 0 4 0 79	AS 2 5 1 5 2 0 4 0 19	TO 3 1 3 1 3 0 1 0 1 1 1 1	ST 0 0 2 2 4 1 1 0 10	Blc ss 1 1 0 0 0 0 0 0 0 0 0	0 2 0 0 1 0 0 0 0 3	+/- 15 15 11 7 2 -7 8 -6	2°	FG% 3PT% FT% 4FG% 3PT% FT% MFG% 3PT% FT%	13-26 2-10 6-7 14-30 3-12 14-19 27-56 5-22 20-26	50.0 20.0 85.7 46.7 25.0 73.7 48.2 22.7 76.9
NO. 1 21 2 3 23 55 4 22 Tear	Name Arthory Walker Sam Waarderbun Isalah Worg Charle Moore Kameron McGust Wooga Poplar Bensley Joseph Deng Gak m	g F G G G G	Min 26:03 38:00 38:27 25:19 30:53 10:50 28:21 02:07	eord: 17 FG M-A 6-10 5-8 5-10 5-6 5-17 0-0 1-5 0-0	7-7 (9-4) 3P M-A 0-1 3-4 0-4 1-2 1-8 0-0 0-3 0-0	FT M-A 0-0 6-6 4-6 2-3 6-8 0-1 2-2 0-0	0R 4 3 0 0 0 0 2 0	5 7 1 0 1 4 0 0 22	8 8 7 1 0 1 6 0 0 31 ouls:	Fo pr 0 2 3 4 4 1 1 0	uls FD 1 5 6 6 5 1 2 0 26	TP 12 19 14 13 17 0 4 0 79	AS 2 5 1 5 2 0 4 0 19 9 1 1 1 1 1 1	TO 3 1 3 1 3 0 1 0 1 0 12	ST 0 0 2 2 4 1 1 0 0 0 0 0 0 0 0 0 0 0 0 0 0 0 0 0	Blc ss 1 1 0 0 0 0 0 0 0 0 C	0 2 0 0 1 0 0 0 0 3 2 0 2 0 0 0 0 0 0 0 0 0 0 0 0	+/- 15 15 11 7 2 -7 8 -6	2°	FG% 3PT% FT% 4FG% 3PT% FT% MFG% 3PT% FT%	13-26 2-10 6-7 14-30 3-12 14-19 27-56 5-22 20-26	50.0 20.0 85.7 46.7 25.0 73.7 48.2 22.7 76.9
NO. 1 21 2 3 23 55 4 22 Tear	Name Arthory Walker Sam Waarderbun Isalah Worg Charle Moore Kameron McGust Wooga Poplar Bensley Joseph Deng Gak m	g F G G dy G	Min 26:03 38:00 38:27 25:19 30:53 10:50 28:21 02:07	eord: 17 FG M-A 6-10 5-8 5-10 5-6 5-17 0-0 1-5 0-0	7-7 (9-4) 3P M-A 0-1 3-4 0-4 1-2 1-8 0-0 0-3 0-0	FT M-A 0-0 6-6 4-6 2-3 6-8 0-1 2-2 0-0 20-26 Tecl	0R 4 3 0 0 0 0 2 0	5 7 1 0 1 4 0 0 22	8 8 7 1 0 1 6 0 0 31 ouls:	Fo pr 0 2 3 4 4 1 1 0	uls FD 1 5 6 6 5 1 2 0 26	TP 12 19 14 13 17 0 4 0 79	AS 2 5 1 5 2 0 4 0 19 9 1 11 by F	3 1 3 1 3 0 1 0 0 12 10:10	ST 0 0 2 2 4 1 1 0 0 0 0 0 0 0 0 0 0 0 0 0 0 0 0 0	Blc ss 1 1 0 0 0 0 0 0 0 0 0 0 0 0 0 0 0 0	0 2 0 0 1 0 0 0 0 3 2 0 2 0 0 0 0 0 0 0 0 0 0 0 0	+/- 15 15 11 7 2 -7 8 -6	2°	FG% 3PT% FT% 4FG% 3PT% FT% MFG% 3PT% FT%	13-26 2-10 6-7 14-30 3-12 14-19 27-56 5-22 20-26	50.0 20.0 85.7 46.7 25.0 73.7 48.2 22.7 76.9
NO. 1 21 2 3 23 55 4 22 Tear	Name Anthony Walker Anthony Walker Sam Waardenbun Isalah Wong Charlie Moore Kameron McGust Wooga Poplar Bersley Joseph Deng Galk mals	g F G G G G	Min 26:03 38:00 38:27 25:19 30:53 10:50 28:21 02:07 MIA	eord: 17 FG M-A 6-10 5-8 5-10 5-6 5-17 0-0 1-5 0-0 27-56	7-7 (9-4 3P M-A 0-1 3-4 0-4 1-2 1-8 0-0 0-3 0-0 5-22	FT M-A 0-0 6-6 4-6 2-3 6-8 0-1 2-2 0-0 20-26 Tecl	0R 4 3 0 0 0 0 2 0	5 7 1 0 1 4 0 0 22 Gal Fo	8 8 7 1 0 1 6 0 0 31 pouls:	Fo pr 0 2 3 4 4 1 1 0 Was	uls 1 5 6 6 5 1 2 0 26 arde	TP 12 19 14 13 17 0 4 0 79	AS 2 5 1 5 2 0 4 0 19 9 1 1 1 1 1 1 1 1 1 1 1 1 1 1 1 1 1	TO 3 1 3 1 3 0 1 0 1 0 12 10:10	ST 0 0 2 2 4 1 1 0 0 0 0 0 0 0 0 0 0 0 0 0 0 0 0 0	Blc ss 1 1 0 0 0 0 0 0 0 0 0 0 0 0 0 0 0 0	0 2 0 0 1 0 0 0 0 3 2 0 2 0 0 0 0 0 0 0 0 0 0 0 0	+/- 15 15 11 7 2 -7 8 -6	2°	FG% 3PT% FT% 4FG% 3PT% FT% MFG% 3PT% FT%	13-26 2-10 6-7 14-30 3-12 14-19 27-56 5-22 20-26	50.0 20.0 85.7 46.7 25.0 73.7 48.2 22.7 76.9
NO. 1 21 2 3 23 55 4 22 Total	Name Anthony Walker Anthony Walker Sam Waardenbun Isalah Wong Charlie Moore Kameron McGust Wooga Poplar Bersley Joseph Deng Galk mals	g F G G G G G G G G G G G G G G G G G G	Min 26:03 38:00 38:27 25:19 30:53 10:50 28:21 02:07 MIA	5-8 5-10 5-6 5-17 0-0 1-5 0-0 27-56	7-7 (9-4 3P M-A 0-1 3-4 0-4 1-2 1-8 0-0 0-3 0-0 5-22 Points	FT M-A 0-0 6-6 4-6 2-3 6-8 0-1 2-2 0-0 20-26 Tecl	0R 4 3 0 0 0 0 2 0 0 9	5 7 1 0 1 4 0 0 22 all Fe	nds TOT 8 8 7 1 0 1 6 0 0 31 ouls:	Fo PF 0 2 3 4 4 1 1 0 Was IA 5 5	uls FD 1 5 6 6 5 1 2 0 26	TP 12 19 14 13 17 0 4 0 79	AS 2 5 1 5 2 0 4 0 19 9 1 11 by F	3 1 3 1 3 0 1 0 0 12 10:10	ST 0 0 2 2 4 1 1 0 0 0 0 0 0 0 0 0 0 0 0 0 0 0 0 0	Blc ss 1 1 0 0 0 0 0 0 0 0 0 0 0 0 0 0 0 0	0 2 0 0 1 0 0 0 0 3 2 0 2 0 0 0 0 0 0 0 0 0 0 0 0	+/- 15 15 11 7 2 -7 8 -6	2°	FG% 3PT% FT% 4FG% 3PT% FT% MFG% 3PT% FT%	13-26 2-10 6-7 14-30 3-12 14-19 27-56 5-22 20-26	50.0 20.0 85.7 46.7 25.0 73.7 48.2 22.7 76.9
NO. 1 21 2 3 23 55 4 22 Tear	In (FL) - 79 Name Arthory Waker Sam Waarderbun Isalah Wong Charlis Moore Kameron McGust Wooga Pojas Berssty Joseph Deng Gak m gest lead 14 (1) Sooring Run 9(1)	GaT (1 ⁸¹ 5:56) 1 ⁸¹ 10:10)	Min 26:03 38:00 38:27 25:19 30:53 10:50 28:21 02:07 MIA	FG MA 6-10 5-8 5-10 5-6 5-17 0-0 1-5 0-0 27-56	7-7 (9-4 3P M-A 0-1 3-4 1-2 1-8 0-0 0-3 0-0 5-22 Points Turno Paint Secor	FT MA 0-0 6-6 4-6 2-3 6-8 0-1 2-2 0-0 20-26 Tecl	0R 4 3 0 0 0 0 2 0 0 9	5 7 1 0 1 4 0 0 22 all F	nds 8 8 7 1 0 1 6 0 31 5 1 1 1 3	Fo pr 0 2 3 4 4 1 1 0 Was IA 5 6	uls ro 1 5 6 6 5 1 2 0	TP 12 19 14 13 17 0 4 0 79	AS 2 5 1 5 2 0 4 0 19 9 1 1 1 1 1 1 1 1 1 1 1 1 1 1 1 1 1	TO 3 1 3 1 3 0 1 0 1 0 12 10:10	ST 0 0 2 2 4 1 1 0 0 0 Mc d St d	Blc ss 1 1 0 0 0 0 0 0 0 0 0 0 0 0 0 0 0 0	0 2 0 0 1 0 0 0 0 3 2 0 2 0 0 0 0 0 0 0 0 0 0 0 0	+/- 15 15 11 7 2 -7 8 -6	2°	FG% 3PT% FT% 4FG% 3PT% FT% MFG% 3PT% FT%	13-26 2-10 6-7 14-30 3-12 14-19 27-56 5-22 20-26	50.0 20.0 85.7 46.7 25.0 73.7 48.2 22.7 76.9

SPECIALTY STATS

							J	PEUI	ALII	SIF	110								
Date	Oppon.	W/L	Big	.Lead	Ties	Lead	Lead	Time	Tied	Off	.Turn.	In	.Paint	2nd	.Chan.	Fast	Brk.	Benc	hPts
			UM	OPP		Chng	UM	OPP		UM	OPP	UM	OPP	UM	OPP	UM	OPP	UM	OPP
11/9	Canisius	W	17	N/A	2	0	39:04	0:00	0:56	10	15	42	32	15	8	16	11	22	14
11/13	UCF	L	2	17	0	1	0:35	39:14	0:11	25	8	32	24	12	17	8	7	17	40
11/16	@ FAU	W	16	0	1	0	39:34	0:00	0:26	11	10	26	34	4	9	13	9	26	15
11/21	FAMU	\bigvee	30	0	0	0	38:58	0:00	1:02	13	11	36	32	20	14	11	15	24	7
11/25	v. Dayton	L	4	18	4	3	3:52	31:52	4:16	19	7	30	30	8	3	12	11	31	20
11/26	v. UNT	\bigvee	6	14	5	10	9:49	24:03	6:08	12	5	34	18	6	8	13	4	0	22
11/28	v. 'Bama	L	9	34	2	7	16:47	21:21	1:52	16	25	28	38	4	15	9	17	9	34
12/1	@ PSU	\bigvee	8	5	6	11	26:16	6:54	6:50	8	2	20	32	5	7	7	3	8	7
12/4	Clemson*	W	7	9	3	1	2:55	35:41	1:24	21	10	24	36	3	18	8	3	13	19
12/8	Lipscomb	\bigvee	19	3	3	6	33:11	3:18	3:31	17	13	44	30	5	7	12	18	5	28
12/12	v. Ford	W	14	4	6	11	29:11	6:23	4:26	11	10	34	26	6	9	12	15	14	16
12/20	Stetson	\bigvee	20	0	1	0	38:49	0:00	1:11	14	4	26	24	14	3	16	3	17	16
12/29	NC St.*	W	11	8	5	10	17:08	18:33	4:19	10	8	40	38	10	21	17	24	18	27
1/1	Wake*	\bigvee	15	0	0	0	39:20	0:00	0:40	17	11	38	48	6	14	7	4	12	14
1/5	'Cuse*	W	8	18	2	9	13:27	26:05	0:28	25	11	22	34	12	13	18	3	19	3
1/8	@Duke*	\bigvee	8	8	10	15	18:54	14:18	6:48	17	2	52	38	12	14	8	16	10	12
1/11	@FSU*	L	8	4	5	11	32:03	5:31	2:26	21	15	20	32	8	17	6	2	0	25
1/18	UNC*	\bigvee	33	3	1	1	36:42	2:32	0:46	30	5	24	30	11	11	13	4	10	21
1/22	FSU*	L	0	26	0	0	0:00	38:46	1:14	20	10	26	40	9	8	11	6	4	21
1/26	@VT*	\bigvee	11	6	9	14	23:22	9:40	6:58	23	8	30	20	10	8	16	3	4	23
1/29	@GT*	W	19	1	2	4	38:50	0:44	0:26	16	12	28	34	8	4	15	24	12	16
2/2	ND*	L	4	14	4	3	3:39	33:50	2:31	8	6	26	44	6	8	11	6	17	7
2/5	@UVA*	L	3	21	2	3	4:53	33:52	1:15	17	12	40	36	6	8	13	7	6	9
2/9	GT*	W	11	14	7	6	15:03	20:34	4:23	15	11	36	30	6	6	18	6	4	22
<u>n/a</u>	TOTALS	17-7	Hi 33	Hi 34	80	126	522:22	373:11	64:27	396	231	758	780	206	250	290	221	302	438
<u>n/a</u>	ACC	9-4	Hi 33	Hi 26	50	77	246:16	240:06	33:38	240	121	406	460	107	150	161	108	129	219



2021-22 Miami (FL) Men's Basketball Team Game-by-Game All games

Page 1/1 as of Feb 10, 2022

				Total		3-Pointe	ers	Free thr	ows		Rebo	unds								
Opponent	Date	Score		FG-FGA	PCT	3FG-3FGA	PCT	FT-FTA	PCT	OFF	DEF	тот	AVG	PF	Α	то	BLK	STL	PTS	AVG
Canisius	11/09/2021	77-67	W	29-60	.483	5-17	.294	14-22	.636	11	31	42	42.0	17	20	13	6	10	77	77.0
UCF	11/13/2021	89-95	L	26-57	.456	6-26	.231	31-39	.795	9	14	23	32.5	24	11	9	1	11	89	83.0
at Fla. Atlantic	11/16/2021	68-66	W	18-51	.353	2-10	.200	30-38	.789	9	27	36	33.7	21	4	10	2	2	68	78.0
Florida A&M	11/21/2021	86-59	W	31-62	.500	10-27	.370	14-21	.667	16	33	49	37.5	16	17	13	6	6	86	80.0
vs Dayton	11/25/2021	60-76	L	23-60	.383	4-20	.200	10-12	.833	6	18	24	34.8	14	8	9	0	9	60	76.0
vs North Texas	11/26/2021	69-63	W	26-48	.542	4-12	.333	13-16	.813	2	22	24	33.0	12	8	9	5	6	69	74.8
vs Alabama	11/28/2021	64-96	L	23-50	.460	4-17	.235	14-20	.700	4	19	23	31.6	16	6	13	2	8	64	73.3
at Penn St.	12/01/2021	63-58	W	25-58	.431	9-25	.360	4-5	.800	5	22	27	31.0	15	13	8	1	6	63	72.0
Clemson	12/04/2021	80-75	W	27-55	.491	11-25	.440	15-17	.882	4	17	21	29.9	14	18	8	6	7	80	72.9
Lipscomb	12/08/2021	76-59	W	33-64	.516	6-20	.300	4-5	.800	4	31	35	30.4	12	18	10	8	11	76	73.2
vs Fordham	12/12/2021	72-66	W	26-59	.441	5-16	.313	15-19	.789	10	31	41	31.4	15	8	11	0	4	72	73.1
Stetson	12/20/2021	82-72	W	28-62	.452	14-29	.483	12-20	.600	14	22	36	31.8	9	20	6	2	8	82	73.8
NC State	12/29/2021	91-83	W	31-56	.554	10-19	.526	19-26	.731	6	26	32	31.8	15	15	9	4	7	91	75.2
Wake Forest	01/01/2022	92-84	W	32-52	.615	9-18	.500	19-27	.704	3	21	24	31.2	16	19	9	2	9	92	76.4
Syracuse	01/05/2022	88-87	W	29-65	.446	11-30	.367	19-24	.792	13	21	34	31.4	13	16	10	2	14	88	77.1
at Duke	01/08/2022	76-74	W	32-70	.457	4-16	.250	8-11	.727	10	20	30	31.3	16	8	5	4	15	76	77.1
at Florida St.	01/11/2022	64-65	L	24-52	.462	9-21	.429	7-10	.700	6	19	25	30.9	17	15	11	5	10	64	76.3
North Carolina	01/18/2022	85-57	W	29-63	.460	13-28	.464	14-22	.636	8	31	39	31.4	13	16	4	1	10	85	76.8
Florida St.	01/22/2022	60-61	L	20-54	.370	7-25	.280	13-17	.765	8	19	27	31.2	15	9	10	4	7	60	75.9
at Virginia Tech	01/26/2022	78-75	W	29-53	.547	11-18	.611	9-10	.900	5	17	22	30.7	13	14	10	4	10	78	76.0
at Georgia Tech	01/29/2022	73-62	W	22-53	.415	8-25	.320	21-25	.840	7	31	38	31.0	17	13	16	0	8	73	75.9
Notre Dame	02/02/2022	64-68	L	26-60	.433	8-25	.320	4-6	.667	7	26	33	31.1	12	17	6	4	5	64	75.3
at Virginia	02/05/2022	58-71	L	27-50	.540	4-17	.235	0-0	.000	4	15	19	30.6	8	14	13	4	13	58	74.6
Georgia Tech	02/09/2022	79-70	W	27-56	.482	5-22	.227	20-26	.769	9	22	31	30.6	15	19	12	2	10	79	74.8
Total		1794		643-1370	.469	179-508	.352	329-438	.751	180	555	735	30.6	355	326	234	75	206	1794	74.8
Opponents		1709		640-1392	.460	206-578	.356	223-324	.688	242	598	840	35.0	384	381	331	75	133	1709	71.2

Miami (FL) Averages

Games Played	Points/ game	FG Pct	3FG Pct	FT Pct	Rebounds/ game	Assists/ game	Turnovers/ game	Assist/Turnover ratio	Steals/ game	Blocks/ game
24	74.8	46.9	35.2	75.1	30.6	13.6	9.8	1.4	8.6	3.1



2021-22 Miami (FL) Men's Basketball **Team High/Low Analysis** All games

Page 1/4 as of Feb 10, 2022

Miami (FL) - Game Highs

Miami (FL) - Game Highs			
POINTS	92		Wake Forest (01/01/2022)
	91		NC State (12/29/2021)
	89		UCF (11/13/2021)
	88		Syracuse (01/05/2022)
	86		Florida A&M (11/21/2021)
FIELD GOALS MADE	33		Lipscomb (12/08/2021)
	32		at Duke (01/08/2022)
	32		Wake Forest (01/01/2022)
FIELD GOAL ATTEMPTS	70		at Duke (01/08/2022)
	65		Syracuse (01/05/2022)
FIELD GOAL PERCENTAGE	.615	(32-52)	Wake Forest (01/01/2022)
	.554	(31-56)	NC State (12/29/2021)
3 PT FG MADE	14		Stetson (12/20/2021)
	13		North Carolina (01/18/2022)
3 PT FG ATTEMPTS	30		Syracuse (01/05/2022)
	29		Stetson (12/20/2021)
3 PT FG PERCENTAGE	.611	(11-18)	at Virginia Tech (01/26/2022)
	.526	(10-19)	NC State (12/29/2021)
FREE THROWS MADE	31		UCF (11/13/2021)
	30		at Fla. Atlantic (11/16/2021)
FREE THROW ATTEMPTS	39		UCF (11/13/2021)
	38		at Fla. Atlantic (11/16/2021)
FREE THROW PERCENTAGE	.900	(9-10)	at Virginia Tech (01/26/2022)
	.882	(15-17)	Clemson (12/04/2021)
REBOUNDS	49		Florida A&M (11/21/2021)
	42		Canisius (11/09/2021)
ASSISTS	20		Stetson (12/20/2021)
	20		Canisius (11/09/2021)
STEALS	15		at Duke (01/08/2022)
	14		Syracuse (01/05/2022)
BLOCKED SHOTS	8		Lipscomb (12/08/2021)
	6		Clemson (12/04/2021)
	6		Florida A&M (11/21/2021)
	6		Canisius (11/09/2021)
TURNOVERS	16		at Georgia Tech (01/29/2022)
	13		at Virginia (02/05/2022)
	13		vs Alabama (N) (11/28/2021)
	13		Florida A&M (11/21/2021)
	13		Canisius (11/09/2021)
FOULS	24		UCF (11/13/2021)
	21		at Fla. Atlantic (11/16/2021)



2021-22 Miami (FL) Men's Basketball **Player Highs Analysis** All games

Page 1/4 as of Feb 10, 2022

28	Miami (FL) - Individual Game Highs			
28	POINTS	29		Kameron McGusty vs Lipscomb (12/08/2021)
27		28		
25		27		
25		1		· •
Sisalah Wong vs Wake Forest (01/01/2022) Jordan Miller vs NC State (12/29/2021)		25		
PIELD GOALS MADE		I :		•
FIELD GOAL SMADE				1
1	FIELD GOALS MADE			
FIELD GOAL ATTEMPTS	- 1 CO/1 1	:		
18	FIFLD GOAL ATTEMPTS			
Sialah Wong vs Wake Forest (01/01/2022)	THE COALATIES TO			
SET Care C				•
3 PT FG MADE	FIELD GOAL DERCENTAGE (min 5 made)		(6-7)	
3 PT FG MADE	TILLD GOAL PERCENTAGE (IIIII 5 IIIade)	:		:
STATEMPTS 10 Charlie Moore vs Syracuse (01/07/2021)	2 DT EC MADE		(3-0)	
3 PT FG ATTEMPTS 10	3 FT FG MADE			4
9	2 DT FC ATTEMPTS			÷
3 PT FG PERCENTAGE (min 2 made) 1.000 (3-3) 1.000 (2-2) Anthony Walker vs Notre Dame (02/02/2022) (2-2) Anthony Walker vs Notre Dame (02/02/2022) (2-2) Anthony Walker vs Notre Dame (02/02/2022) (2-2) Sam Waardenburg at Virginia Tech (01/26/2022) (2-2) Sam Waardenburg at Virginia Tech (01/29/2021) Sam Waardenburg vs Clemson (12/04/2021) (3-3) Sam Waardenburg vs Clemson (12/04/2021) Saiah Wong vs Clemson (12/04/2021	3 PI FG ATTEMPTS			
1.000 (2-2) Anthony Walker vs Notre Dame (02/02/2022) Sam Wardenburg at Virginia Tech (01/26/2022)	2 27 50 252051054 (; 2)		(2. 2)	÷
1.000 (2-2) Sam Waardenburg at Virginia Tech (01/26/2022)	3 PT FG PERCENTAGE (min 2 made)	i		i
TREE THROWS MADE		i		i · · · · · · · · · · · · · · · · · · ·
12 Kameron McGusty at Fla. Atlantic (11/16/2021)			(2-2)	
TREE THROW ATTEMPTS	FREE THROWS MADE			
14 Kameron McGusty at Fla. Atlantic (11/16/2021)		-		
1.000 (8-8) 1.000 (6-6) 1.000 (6-6) 1.000 (6-6) 1.000 (6-6) 1.000 (6-6) 1.000 (6-6) 1.000 (6-6) 1.000 (6-6) 1.000 (6-6) 1.000 (6-6) 1.000 (6-6) 1.000 (6-6) 1.000 (6-6) 1.000 (6-6) 1.000 (6-6) 1.000 (6-6) 1.000 (6-6) 1.000 (6-6) 1.000 (4-4	FREE THROW ATTEMPTS			
1.000 (6-6) 1.000 (4-4) 1.000 (4-4) 1.000 1.00				
1.000 (6-6) Isaiah Wong vs Clemson (12/04/2021) Isaiah Wong vs Alabama (N) (11/28/2021) Isaiah Wong vs Alabama (N) (11/28/2021) Isaiah Wong vs UCF (11/13/2021) Isaiah Wong at Duke (01/08/2022) Isaiah Wong at Penn St. (12/01/2021) Isaiah Wong at Virginia Tech (01/26/2022) Isaiah Wong at Virginia Tech (01/26/2021) Isaiah Wong at Virginia Tech (01/26/2022) Isaiah Wong at Virginia Tech (01/26/2022) Isaiah Wong at Virginia Tech (01/26/2021) Isaiah Wong at Virginia Tech (01/26/2022) Isaiah Wong at Virginia Tech (01/26/2021) Isaiah Wong at Virginia (02/02/2021) Isaiah Wong at Virginia (02/02/2022) Isaiah Wong at Virginia (02/05/2022) Isaiah Wong at Virgini	FREE THROW PERCENTAGE (min 3 made)			
1.000 (6-6) Isaiah Wong vs Alabama (N) (11/28/2021) Isaiah Wong vs UCF (11/13/2021) Wooga Poplar vs Florida Vs UCF (11/13/2021) Wooga Poplar vs Florida A&M (11/21/2021) Isaiah Wong vs UCF (11/13/2021) Isaiah Wong vs Vorth Texas (N) (11/26/2021) Isaiah Wong vs Vorth Texas (N		i		
1.000 (5-5) Isaiah Wong vs UCF (11/13/2021) 1.000 (4-4) Jordan Miller at Duke (01/08/2022) 1.000 (4-4) Anthony Walker vs Syracuse (01/05/2022) 1.000 (4-4) Isaiah Wong at Penn St. (12/01/2021) (4-4) Isaiah Wong at Penn St. (12/01/2021) (4-4) Kameron McGusty vs Dayton (N) (11/25/2021) (4-4) Wooga Poplar vs Dayton (N) (11/25/2021) (4-4) Wooga Poplar vs Florida A&M (11/21/2021) (4-4) Bensley Joseph at Fla. Atlantic (11/16/2021) (4-4) Bensley Joseph at Fla. Atlantic (11/16/2021) (4-4) Sam Waardenburg vs UCF (11/13/2021) (4-4) (4-4) Sam Waardenburg vs UCF (11/13/2021) (4-4) (4-4) Sam Waardenburg vs UCF (11/13/2021) (4-4) (4-4) Sam Waardenbu		:		
1.000 (4-4) Jordan Miller at Duke (01/08/2022) 1.000 (4-4) Anthony Walker vs Syracuse (01/05/2022) 1.000 (4-4) Isaiah Wong at Penn St. (12/01/2021) 1.000 (4-4) Kameron McGusty vs Dayton (N) (11/25/2021) 1.000 (4-4) Wooga Poplar vs Dayton (N) (11/25/2021) 1.000 (4-4) Wooga Poplar vs Florida A&M (11/21/2021) 1.000 (4-4) Bensley Joseph at Fla. Atlantic (11/16/2021) 1.000 (4-4) Sam Waardenburg vs UCF (11/13/2021) 1.000 (3-3) Jordan Miller at Georgia Tech (01/29/2022) 1.000 (3-3) Isaiah Wong at Virginia Tech (01/26/2022) 1.000 (3-3) Wooga Poplar at Fla. Atlantic (11/16/2021) Kameron McGusty vs North Texas (N) (11/26/2021) Kameron McGusty vs North Texas (N) (11/26/2021) Jordan Miller vs Stetson (12/20/2021) Jordan Miller vs Stetson (12/20/2021) Charlie Moore vs Stetson (12/20/2021) Charlie Moore vs Notre Dame (02/02/2022) Charlie Moore vs Wake Forest (01/01/2022) STEALS Jordan Miller at Virginia (02/05/2022)				
1.000				
1.000		1.000		Jordan Miller at Duke (01/08/2022)
1.000				
1.000				
1.000				
1.000 (4-4) Bensley Joseph at Fla. Atlantic (11/16/2021) 1.000 (4-4) Sam Waardenburg vs UCF (11/13/2021) 1.000 (3-3) Jordan Miller at Georgia Tech (01/29/2022) 1.000 (3-3) Isaiah Wong at Virginia Tech (01/26/2022) 1.000 (3-3) Kameron McGusty vs Fordham (N) (12/12/2021) (3-3) Wooga Poplar at Fla. Atlantic (11/16/2021) Kameron McGusty vs North Texas (N) (11/26/2021) Kameron McGusty vs North Texas (N) (11/26/2021) Kameron McGusty vs NC State (12/29/2021) Jordan Miller vs Stetson (12/20/2021) Jordan Miller vs Stetson (12/20/2021) Charlie Moore vs Notre Dame (02/02/2022) Charlie Moore vs Wake Forest (01/01/2022) STEALS Jordan Miller at Virginia (02/05/2022)				
1.000		1		
1.000 (3-3) Jordan Miller at Georgia Tech (01/29/2022) 1.000 (3-3) Isaiah Wong at Virginia Tech (01/26/2022) Isaiah Wong at Virginia Tech (01/26/2021) Isaiah Wong at Virginia Tech (01/26/2021) Wooga Poplar at Fla. Atlantic (11/16/2021) Isaiah Wong Poplar at Fla. Atlant		1		
1.000 (3-3) Isaiah Wong at Virginia Tech (01/26/2022) 1.000 (3-3) Kameron McGusty vs Fordham (N) (12/12/2021) 1.000 (3-3) Wooga Poplar at Fla. Atlantic (11/16/2021) 1.000 (3-3) Wooga Poplar at Fla. Atlantic (11/16/2021) 1.000 (3-3) Wooga Poplar at Fla. Atlantic (11/16/2021) 1.000 Kameron McGusty vs North Texas (N) (11/26/2021) 1.000 Kameron McGusty vs Not State (12/29/2021) 1.000 Jordan Miller vs Stetson (12/20/2021) 1.000 State (12/29/2021) 1.000 State ((4-4)	:
1.000 (3-3) Kameron McGusty vs Fordham (N) (12/12/2021)				· : *
1.000 (3-3) Wooga Poplar at Fla. Atlantic (11/16/2021) REBOUNDS		1.000		•
REBOUNDS 12 Kameron McGusty vs North Texas (N) (11/26/2021) 11 Kameron McGusty vs NC State (12/29/2021) 11 Jordan Miller vs Stetson (12/20/2021) ASSISTS 8 Charlie Moore vs Stetson (12/20/2021) 7 Charlie Moore vs Notre Dame (02/02/2022) 7 Charlie Moore vs Wake Forest (01/01/2022) STEALS 7 Jordan Miller at Virginia (02/05/2022)		1.000		
11 Kameron McGusty vs NC State (12/29/2021) Jordan Miller vs Stetson (12/20/2021) ASSISTS 8 Charlie Moore vs Stetson (12/20/2021) Charlie Moore vs Notre Dame (02/02/2022) Charlie Moore vs Wake Forest (01/01/2022) STEALS 7 Jordan Miller at Virginia (02/05/2022)		1.000	(3-3)	Wooga Poplar at Fla. Atlantic (11/16/2021)
11 Jordan Miller vs Stetson (12/20/2021) ASSISTS 8 Charlie Moore vs Stetson (12/20/2021) 7 Charlie Moore vs Notre Dame (02/02/2022) 7 Charlie Moore vs Wake Forest (01/01/2022) STEALS 7 Jordan Miller at Virginia (02/05/2022)	REBOUNDS	12		
ASSISTS 8		11		Kameron McGusty vs NC State (12/29/2021)
7 Charlie Moore vs Notre Dame (02/02/2022) 7 Charlie Moore vs Wake Forest (01/01/2022) STEALS 7 Jordan Miller at Virginia (02/05/2022)		11		Jordan Miller vs Stetson (12/20/2021)
7 Charlie Moore vs Wake Forest (01/01/2022) STEALS 7 Jordan Miller at Virginia (02/05/2022)	ASSISTS	8		Charlie Moore vs Stetson (12/20/2021)
STEALS 7 Jordan Miller at Virginia (02/05/2022)		7		Charlie Moore vs Notre Dame (02/02/2022)
		7		Charlie Moore vs Wake Forest (01/01/2022)
7 Charlie Moore at Duke (01/08/2022)	STEALS	7		Jordan Miller at Virginia (02/05/2022)
		7		Charlie Moore at Duke (01/08/2022)



2021-22 Miami (FL) Men's Basketball Player Highs Analysis All games

Page 2/4 as of Feb 10, 2022

Miami (FL) - Individual Game Highs

	1 :	
BLOCKED SHOTS	3	Sam Waardenburg vs Florida St. (01/22/2022)
	3	Sam Waardenburg at Florida St. (01/11/2022)
	3	Sam Waardenburg at Duke (01/08/2022)
	3	Kameron McGusty vs Lipscomb (12/08/2021)
	3	Jordan Miller vs Lipscomb (12/08/2021)
	3	Anthony Walker vs Canisius (11/09/2021)
	3	Sam Waardenburg vs Canisius (11/09/2021)
TURNOVERS	5	Charlie Moore vs Canisius (11/09/2021)
	4	Charlie Moore at Virginia (02/05/2022)
	4	Kameron McGusty at Virginia (02/05/2022)
	4	Isaiah Wong at Georgia Tech (01/29/2022)
	4	Charlie Moore at Georgia Tech (01/29/2022)
	4	Charlie Moore vs Florida St. (01/22/2022)
	4	Kameron McGusty vs Wake Forest (01/01/2022)
	4	Kameron McGusty vs Alabama (N) (11/28/2021)
FOULS	5	Charlie Moore at Georgia Tech (01/29/2022)
	5	Charlie Moore at Florida St. (01/11/2022)
	5	Anthony Walker vs Wake Forest (01/01/2022)
	5	Charlie Moore vs Stetson (12/20/2021)
	5	Anthony Walker vs UCF (11/13/2021)
	5	Jordan Miller vs UCF (11/13/2021)

Miami Individual Double-Doubles (as of Feb 10, 2022) All games

Kameron McGusty	20 pts, 10 reb; CANISIUS, 11/09/21
Kameron McGusty	18 pts, 12 reb; vs North Texas, 11/26/21
Kameron McGusty	21 pts, 10 reb; vs Alabama, 11/28/21
Kameron McGusty	20 pts, 11 reb; NC STATE, 12/29/21
Kameron McGusty	20 pts, 10 reb; NORTH CAROLINA, 01/18/22



2021-22 Miami (FL) Men's Basketball **Season Schedule/Results & Leaders** All games

Page 1/1 as of Feb 10, 2022

Game Records

Record	Overall	Home	Away	Neutral
ALL GAMES	17-7	10-3	5-2	2-2
CONFERENCE	9-4	6-2	3-2	0-0
NON-CONFERENCE	8-3	4-1	2-0	2-2

Team Results										
Date	Opponent		Score	Att.	High Points	High Rebounds				
11/09/2021	Canisius	W	77-67	3234	(20) MCGUSTY, Kameron	(10) MCGUSTY, Kameron				
11/13/2021	UCF	L	89-95	2950	(28) MCGUSTY, Kameron	(5) WONG, Isaiah				
11/16/2021	at Fla. Atlantic	W	68-66	2772	(18) WONG, Isaiah	(8) MCGUSTY, Kameron				
11/21/2021	Florida A&M	W	86-59	3175	(20) MOORE, Charlie	(8) WAARDENBURG, Sam				
11/25/2021	vs Dayton	L	60-76	3514	(10) WONG, Isaiah	(5) MILLER, Jordan				
11/26/2021	vs North Texas	W	69-63	3859	(21) WONG, Isaiah	(12) MCGUSTY, Kameron				
11/28/2021	vs Alabama	L	64-96	3127	(21) MCGUSTY, Kameron	(10) MCGUSTY, Kameron				
12/01/2021	at Penn St.	W	63-58	8221	(14) WAARDENBURG, Sam	(5) MILLER, Jordan				
						(5) WONG, Isaiah				
12/04/2021	Clemson	W	80-75	3388	(18) WAARDENBURG, Sam	(4) MCGUSTY, Kameron				
12/08/2021	Lipscomb	W	76-59	2753	(29) MCGUSTY, Kameron	(7) MILLER, Jordan				
12/12/2021	vs Fordham	W	72-66	6978	(18) MOORE, Charlie	(9) MILLER, Jordan				
12/20/2021	Stetson	W	82-72	2232	(27) MCGUSTY, Kameron	(11) MILLER, Jordan				
12/29/2021	NC State	W	91-83	3014	(25) MILLER, Jordan	(11) MCGUSTY, Kameron				
01/01/2022	Wake Forest	W	92-84	3376	(25) WONG, Isaiah	(8) MCGUSTY, Kameron				
01/05/2022	Syracuse	W	88-87	4506	(25) MOORE, Charlie	(8) MILLER, Jordan				
01/08/2022	at Duke	W	76-74	9314	(18) MOORE, Charlie	(6) POPLAR, Wooga				
01/11/2022	at Florida St.	L	64-65	10339	(20) MOORE, Charlie	(9) MCGUSTY, Kameron				
01/18/2022	North Carolina	W	85-57	5979	(25) WONG, Isaiah	(10) MCGUSTY, Kameron				
01/22/2022	Florida St.	L	60-61	7972	(22) WONG, Isaiah	(6) MILLER, Jordan				
01/26/2022	at Virginia Tech	W	78-75	7086	(19) MCGUSTY, Kameron	(7) MILLER, Jordan				
						(7) MCGUSTY, Kameron				
01/29/2022	at Georgia Tech	W	73-62	5135	(20) MCGUSTY, Kameron	(8) MILLER, Jordan				
02/02/2022	Notre Dame	L	64-68	6363	(18) WONG, Isaiah	(8) WALKER, Anthony				
02/05/2022	at Virginia	L	58-71	14089	(21) MCGUSTY, Kameron	(5) WAARDENBURG, Sam				
						(5) WONG, Isaiah				
02/09/2022	Georgia Tech	W	79-70	3866	(19) WAARDENBURG, Sam	(8) WAARDENBURG, Sam				
						(8) WALKER, Anthony				

Attendance Summary

	-		
	Games	Attend	Avg/Game
Home	13	52808	4062
Away	7	56956	8137
Neutral	4	17478	4370
Total	24	127242	5302



2021-22 Miami (FL) Men's Basketball **Combined Team Statistics In Conference games**

Page 1/1 as of Feb 10, 2022

Game Records

Record	Overall	Home	Away	Neutral
ALL GAMES	9-4	6-2	3-2	0-0
CONFERENCE	9-4	6-2	3-2	0-0
NON-CONFERENCE	0-0	0-0	0-0	0-0

Score by Periods											
Team	1st	2nd	ОТ	тот							
Miami (FL)	436	552	0	988							
Opponents	448	484	0	932							

Tea	m Box Score																					
Na	Player				Tota	ı	3-Poir	nt	F-Thr	ow		Rebo	ounds									
NO.	ridyei	GP-GS	MIN	AVG	FG-FGA	FG%	3FG-3FGA	3FG%	FT-FTA	FT%	OFF	DEF	TOT	AVG	PF	DQ	Α	то	BLK	STL	PTS	AVG
23	MCGUSTY, Kameron	13-13	456:01	35.1	73-172	.424	18-60	.300	52-62	.839	11	58	69	5.3	27	0	35	26	3	24	216	16.6
2	WONG, Isaiah	13-13	447:32	34.4	71-165	.430	19-59	.322	40-56	.714	5	47	52	4.0	24	0	32	17	4	15	201	15.5
3	MOORE, Charlie	13-13	428:27	33.0	69-140	.493	25-59	.424	19-27	.704	4	31	35	2.7	38	2	59	27	4	32	182	14.0
11	MILLER, Jordan	12-12	397:59	33.2	53-97	.546	16-41	.390	15-19	.789	20	42	62	5.2	18	0	17	8	6	26	137	11.4
21	WAARDENBURG, Sam	11-10	342:21	31.1	38-67	.567	19-37	.514	16-19	.842	9	34	43	3.9	25	0	22	12	18	7	111	10.1
1	WALKER, Anthony	13-1	184:48	14.2	26-45	.578	3-7	.429	12-17	.706	12	24	36	2.8	20	1	9	13	5	11	67	5.2
4	JOSEPH, Bensley	13-0	186:59	14.4	14-30	.467	9-20	.450	7-9	.778	4	17	21	1.6	17	0	14	8	1	7	44	3.4
55	POPLAR, Wooga	12-0	77:53	6.5	7-16	.438	1-6	.167	3-7	.429	2	10	12	1.0	6	0	3	4	0	2	18	1.5
32	OOSTERBROEK, Thomas	1-0	00:45	0.8	0-0	.000	0-0	.000	1-2	.500	0	0	0	0.0	1	0	0	0	0	0	1	1.0
22	GAK, Deng	11-3	66:58	6.1	4-7	.571	0-0	.000	3-3	1.000	3	5	8	0.7	6	0	2	1	1	1	11	1.0
14	MILLER JR., Rodney	4-0	09:16	2.3	0-0	.000	0-0	.000	0-0	.000	1	0	1	0.3	2	0	0	2	0	0	0	0.0
10	GKOGKOS, Filippos	1-0	01:01	1.0	0-0	.000	0-0	.000	0-0	.000	0	1	1	1.0	0	0	0	0	0	0	0	0.0
Tea	m										19	16	35					5				
Tot	al	13	2600		355-739	.480	110-289	.381	168-221	.760	90	285	375	28.8	184	3	193	123	42	125	988	76.0
Op	ponents	13	2600		354-757	.468	106-305	.348	118-163	.724	142	322	464	35.7	207	4	230	185	45	81	932	71.7

Team Statistics

	MIAMI	OPP
Scoring	988	932
Points per game	76.0	71.7
Scoring margin	+4.3	-
Field goals-att	355-739	354-757
Field goal pct	.480	.468
3 point fg-att	110-289	106-305
3-point FG pct	.381	.348
3-pt FG made per game	8.5	8.2
Free throws-att	168-221	118-163
Free throw pct	.760	.724
F-Throws made per game	12.9	9.1
Rebounds	375	464
Rebounds per game	28.8	35.7
Rebounding margin	-6.8	-
Assists	193	230
Assists per game	14.8	17.7
Turnovers	123	185
Turnovers per game	9.5	14.2
Turnover margin	+4.8	-
Assist/turnover ratio	1.6	1.2
Steals	125	81
Steals per game	9.6	6.2
Blocks	42	45
Blocks per game	3.2	3.5
Winning streak	1	
Home win streak	1	-
Attendance	38464	45963
Home games-Avg/Game	8-4808	5-9193
Neutral site-Avg/Game	-	0-0

Team Results

Date	Opponent		Score	Att.
12/04/2021	Clemson	W	80-75	3388
12/29/2021	NC State	W	91-83	3014
01/01/2022	Wake Forest	w	92-84	3376
01/05/2022	Syracuse	W	88-87	4506
01/08/2022	at Duke	W	76-74	9314
01/11/2022	at Florida St.	L	64-65	10339
01/18/2022	North Carolina	w	85-57	5979
01/22/2022	Florida St.	L	60-61	7972
01/26/2022	at Virginia Tech	W	78-75	7086
01/29/2022	at Georgia Tech	W	73-62	5135
02/02/2022	Notre Dame	L	64-68	6363
02/05/2022	at Virginia	L	58-71	14089
02/09/2022	Georgia Tech	W	79-70	3866



2021-22 Miami (FL) Men's Basketball Combined Team Statistics All games

Page 1/1 as of Feb 10, 2022

Game Records

Record	Overall	Home	Away	Neutral
ALL GAMES	17-7	10-3	5-2	2-2
CONFERENCE	9-4	6-2	3-2	0-0
NON-CONFERENCE	8-3	4-1	2-0	2-2

Score by Periods				
Team	1st	2nd	ОТ	тот
Miami (FL)	805	989	0	1794
Opponents	784	925	0	1709

Team	Box	Score	

.	DI				Total		3-Poi	nt	F-Thro	ow		Rebo	unds	;								
NO.	Player	GP-GS	MIN	AVG	FG-FGA	FG%	3FG-3FGA	3FG%	FT-FTA	FT%	OFF	DEF	TOT	AVG	PF	DQ	Α	то	BLK	STL	PTS	AVG
23	MCGUSTY, Kameron	24-24	799:19	33.3	141-302	.467	37-108	.343	103-124	.831	20	111	131	5.5	49	0	53	46	7	38	422	17.6
2	WONG, Isaiah	24-24	814:44	33.9	138-299	.462	32-106	.302	67-94	.713	13	85	98	4.1	38	0	51	33	9	24	375	15.6
3	MOORE, Charlie	24-24	764:47	31.9	115-251	.458	41-107	.383	33-46	.717	6	60	66	2.8	65	3	95	48	5	51	304	12.7
11	MILLER, Jordan	23-20	686:50	29.9	76-153	.497	19-58	.328	30-42	.714	42	89	131	5.7	45	1	26	20	12	40	201	8.7
21	WAARDENBURG, Sam	22-21	635:15	28.9	64-118	.542	26-56	.464	28-38	.737	25	60	85	3.9	48	0	43	23	25	12	182	8.3
1	WALKER, Anthony	24-1	349:33	14.6	49-110	.445	7-23	.304	26-40	.650	19	41	60	2.5	40	2	17	22	13	18	131	5.5
55	POPLAR, Wooga	23-0	215:10	9.4	24-55	.436	4-22	.182	16-21	.762	6	23	29	1.3	13	0	8	11	0	7	68	3.0
4	JOSEPH, Bensley	23-0	315:08	13.7	19-47	.404	13-25	.520	13-16	.813	7	31	38	1.7	28	0	23	16	1	10	64	2.8
14	MILLER JR., Rodney	13-3	73:16	5.6	9-15	.600	0-0	.000	5-7	.714	2	8	10	0.8	12	0	2	3	1	2	23	1.8
22	GAK, Deng	20-3	102:04	5.1	7-12	.583	0-0	.000	7-8	.875	6	9	15	0.8	11	0	3	1	2	2	21	1.1
5	BEVERLY, Harlond	4-0	37:15	9.3	1-7	.143	0-2	.000	0-0	.000	1	6	7	1.8	5	0	5	2	0	2	2	0.5
32	OOSTERBROEK, Thomas	3-0	02:55	1.0	0-0	.000	0-0	.000	1-2	.500	0	0	0	0.0	1	0	0	0	0	0	1	0.3
10	GKOGKOS, Filippos	3-0	03:44	1.2	0-1	.000	0-1	.000	0-0	.000	0	1	1	0.3	0	0	0	0	0	0	0	0.0
Tea	ım										33	31	64					9				
Tot	:al	24	4800		643-1370	.469	179-508	.352	329-438	.751	180	555	735	30.6	355	6	326	234	75	206	1794	74.8
Op	ponents	24	4800		640-1392	.460	206-578	.356	223-324	.688	242	598	840	35.0	384	9	381	331	75	133	1709	71.2

Team Statistics

	MIAMI	OPF
Scoring	1794	1709
Points per game	74.8	71.2
Scoring margin	+3.5	-
Field goals-att	643-1370	640-1392
Field goal pct	.469	.460
3 point fg-att	179-508	206-578
3-point FG pct	.352	.356
3-pt FG made per game	7.5	8.6
Free throws-att	329-438	223-324
Free throw pct	.751	.688
F-Throws made per game	13.7	9.3
Rebounds	735	840
Rebounds per game	30.6	35.0
Rebounding margin	-4.4	-
Assists	326	381
Assists per game	13.6	15.9
Turnovers	234	331
Turnovers per game	9.8	13.8
Turnover margin	+4.0	-
Assist/turnover ratio	1.4	1.2
Steals	206	133
Steals per game	8.6	5.5
Blocks	75	75
Blocks per game	3.1	3.1
Winning streak	1	
Home win streak	1	-
Attendance	52808	56956
Home games-Avg/Game	13-4062	7-8137
Neutral site-Avg/Game	-	4-4370

Team Results

Date	Opponent		Score	Att.
11/09/2021	Canisius	W	77-67	3234
11/13/2021	UCF	L	89-95	2950
11/16/2021	at Fla. Atlantic	w	68-66	2772
11/21/2021	Florida A&M	W	86-59	3175
11/25/2021	vs Dayton	L	60-76	3514
11/26/2021	vs North Texas	W	69-63	3859
11/28/2021	vs Alabama	L	64-96	3127
12/01/2021	at Penn St.	W	63-58	8221
12/04/2021	Clemson	w	80-75	3388
12/08/2021	Lipscomb	W	76-59	2753
12/12/2021	vs Fordham	w	72-66	6978
12/20/2021	Stetson	W	82-72	2232
12/29/2021	NC State	w	91-83	3014
01/01/2022	Wake Forest	W	92-84	3376
01/05/2022	Syracuse	w	88-87	4506
01/08/2022	at Duke	W	76-74	9314
01/11/2022	at Florida St.	L	64-65	10339
01/18/2022	North Carolina	W	85-57	5979
01/22/2022	Florida St.	L	60-61	7972
01/26/2022	at Virginia Tech	W	78-75	7086
01/29/2022	at Georgia Tech	w	73-62	5135
02/02/2022	Notre Dame	L	64-68	6363
02/05/2022	at Virginia	L	58-71	14089
02/09/2022	Georgia Tech	W	79-70	3866