

2022 MIAMI BASEBALL GAME NOTES

Contact: Josh White • Miami Athletic Communications • 5821 San Amaro Drive • Coral Gables, FL 33146

Website: Miamihurricanes.com • Facebook • Twitter • Instagram: @CanesBaseball

Home to Four National Championships (1982, 1985, 1999, 2001) and 47 NCAA Postseason Appearances

GAME INFORMATION

Dates: Wednesday, March 30, 2022 **Game Time (ET):** 6:30 p.m.

Site: Fort Myers, Fla. | Swanson Stadium (1,500)

TV: Youtube Live

Radio: WVUM 90.5 FM | WVUM.org (All games)

Twitter Updates: @CanesBaseball / @MiamiHurricanes

Live Stats: miamihurricanes.com **Postgame Recap:** miamihurricanes.com

Series History: Miami leads, 25-5 Coral Gables: Miami leads, 18-3 Fort Myers: Miami leads, 7-2

First Meeting: April 8, 2008 - Miami won, 4-2 (11) Last Meeting: April 27, 2021 - Miami won, 6-0

Streak: Miami, eight wins

#17 MIAMI 17-6, 7-2 ACC

2021: 33-21, 20-15 ACC (second place, Coastal) **Last Game:** March 27, 2022 (Coral Gables, Fla.)

3-2 win (14), vs No. 13 North Carolina

Head Coach: Gino DiMare (Miami, 1992)
DI Career: 103-51 (fourth season)
at Miami: 103-51 (fourth season)

vs. FGCU: 6-0

Wednesday: So RHP Jake Garland (3-1, 1.48 ERA)

FGCU 18-6. 5-1 ASUN

2021: 28-20, 12-6 ASUN (second place) **Last Game:** March 27, 2022 (Fort Myers, Fla.)

11-3 win, vs Jacksonville

Head Coach: Dave Tollett (Tusculum, 1988)
DI Career: 462-307-1 (15th season)
654-391-3 (20th season)

vs. Miami: 5-25

Wednesday: So LHP Mason Miller (1-3, 6.55 ERA)

Twitter: @FGCU Baseball



GAME 24

Fort Myers, Fla. (Swanson Stadium)



17 MIAMI HURRICANES (17-6, 7-2 ACC)

Head Coach: Gino DiMare (Miami, 1992)

Career Division I Record: 103-51 (fourth season) | Record at Miami: 103-51 (fourth season)

FGCU E

FGCU EAGLES (18-6, 5-1 ASUN)


Head Coach: Dave Tollett (Tusculum, 1988)

Career Division | Record: 462-307-1 (15th season) | Record at FGCU: 654-391-3 (20th season)

MIDWEEK STORYLINES & NEWS

- Riding a four-game winning streak, the No. 17 Miami Hurricanes head to Fort Myers for a midweek matchup with FGCU.
- The Hurricanes lead the all-time series against the Eagles, 25-5, including a 7-2 advantage at Swanson Stadium.
- Miami right-hander **Jake Garland** (3-1, 1.48 ERA) gets the nod opposite FGCU southpaw **Mason Miller** (1-3, 6.55 ERA).
- Garland, who allowed only one unearned run in six innings in his last start, leads the ACC in ERA, among qualified pitchers.
- Sophomore infielder Yohandy Morales paces Miami in doubles (8), home runs (4), total bases (49) and slugging (.557).
- · For the first time in 2022, the Hurricanes are a consensus top-20 team, checking in as high as No. 12 by Collegiate Baseball
- Miami is off to its best 23-game start and ACC start since 2016, when the Hurricanes last reached the College World Series
- The Hurricanes lead the nation with six top-25 victories, highlighted by a sweep of No. 13 North Carolina (March 25-27).
- Miami has won back-to-back series over ranked teams in consecutive weekends for the first time in six seasons.
- The Hurricanes, who posted a 33-21 mark a year ago, added the No. 1 recruiting class in the ACC, according to *Baseball America*, to a group of 15 returning players from a 2021 team that earned the 47th postseason appearance in UM history.
- Miami has qualified for the College World Series **25 times** the second-most of any program nationwide, trailing only Texas (37). The Hurricanes' **four national championships** (1982, 1985, 1999, 2001) are tied for fifth-most all-time.

PROJECTED STARTERS



Miami: RHP **Jake Garland** 3-1, 1.48 ERA, 24.1 IP



FGCU: LHP Mason Miller 1-3, 6.55 ERA, 22.0

| POTENTIAL STARTING LINEUP | | | | | | | | | | | |
|---------------------------|----|---------------------|------|----|----|----|----|----|----|-----|--------|
| Pos. | # | Player | AVG | AB | R | Н | 2B | 3B | HR | RBI | SB-SBA |
| C | 4 | Maxwell Romero Jr. | .232 | 82 | 12 | 19 | 6 | 0 | 3 | 23 | 0-0 |
| 1B | 2 | CJ Kayfus | .319 | 91 | 27 | 29 | 6 | 1 | 2 | 19 | 4-6 |
| 2B | 0 | Dorian Gonzalez Jr. | .294 | 88 | 21 | 26 | 7 | 0 | 2 | 14 | 0-1 |
| SS | 19 | Dominic Pitelli | .279 | 86 | 18 | 24 | 3 | 0 | 3 | 17 | 5-5 |
| 3B | 35 | Yohandy Morales | .307 | 88 | 19 | 27 | 8 | 1 | 4 | 21 | 2-2 |
| LF | 45 | Edgardo Villegas | .368 | 57 | 14 | 21 | 5 | 0 | 1 | 14 | 3-3 |
| CF | 7 | Jacob Burke | .300 | 80 | 22 | 24 | 3 | 1 | 3 | 25 | 2-3 |
| RF | 51 | Renzo Gonzalez | .192 | 26 | 5 | 5 | 1 | 0 | 0 | 1 | 0-0 |
| DH | 9 | Zach Levenson | .241 | 29 | 6 | 7 | 1 | 0 | 2 | 5 | 0-0 |
| C | 34 | JD Jones | .286 | 7 | 3 | 2 | 0 | 0 | 0 | 0 | 0-0 |
| C | 61 | Carlos Perez | .250 | 20 | 2 | 5 | 2 | 0 | 1 | 1 | 0-0 |
| IF | 16 | Henry Wallen | .000 | 4 | 1 | 0 | 0 | 0 | 0 | 1 | 0-0 |
| OF | 13 | Mike Rosario | .205 | 44 | 7 | 9 | 1 | 0 | 0 | 2 | 0-0 |
| OF | 39 | Jacoby Long | .222 | 27 | 9 | 6 | 1 | 0 | 1 | 4 | 2-2 |
| OF | 53 | Gaby Gutierrez | .188 | 16 | 1 | 3 | 0 | 0 | 0 | 1 | 0-0 |
| OF | 99 | Lorenzo Carrier | .250 | 36 | 10 | 9 | 2 | 1 | 2 | 9 | 0-0 |



| FEBRUAR' | | | |
|--------------------|-------------------------------|------------------------------------------------------------------|------------------------------|
| DATE | | OPPONENT | TIME / RESULT |
| FEB. 18 | FRIDAY | TOWSON | W, 10-8 |
| FEB. 19 FEB. 19 | SATURDAY | TOWSON (Game 1) | W, 11-2 |
| | | TOWSON (Game 2) | W, 11-2 W, 13-2 W 11-1 |
| FEB. 20 | SUNDAY | TOWSON | W, 11-1 |
| FEB. 23 | WEDNESDAY | FAU | W, 9-1 |
| FEB. 25 | | HARVARD | L, 6-11 |
| FEB. 26 | SATURDAY | HARVARD | W, 2-1 |
| FEB. 27 | SUNDAY | HARVARD | W, 10-0 |
| MARCH (1 | 0-5) | | |
| | DAY | OPPONENT | TIME / RESULT |
| MAR. 4 | FRIDAY | FLORIDA | W, 5-2 |
| | | FLORIDA | L, 1-8 |
| MAR. 5 MAR. 6 | SUNDAY | FI ORIDA@ | I 3-11 |
| Mar. 8 | Tuesday | at FILL | W 12-5 |
| MAD 44 | FRIDAY | BUSTON COLLEGE* | I 12 11 |
| | | BOSTON COLLEGE @ | L, 12-11 |
| MAR. 12 | SATURDAY | BOSTON COLLEGE @ | W, 11-3 |
| MAR. 13 | SUNDAY | at FIU BOSTON COLLEGE*@ BOSTON COLLEGE*@ BOSTON COLLEGE* at UCF | vv, 12-2 |
| Mar. 16 | | | |
| Mar. 18 Mar. 19 | Friday | at Clemson* | W, 11-4 |
| | | at Clemson* | W, 4-1 |
| Mar. 20 | Sunday | at Clemson* | L, 5-20 |
| Mar. 23 | Wednesday | at FAU NORTH CAROLINA*# NORTH CAROLINA* NORTH CAROLINA* at EGC!! | W, 7-1 |
| MAR. 25 | | NORTH CAROLINA*# | W, 8-5 |
| MAR. 26 | | NORTH CAROLINA* | W, 7-3 |
| MAR. 27 | SUNDAY | NORTH CAROLINA*# | W, 3-2 (14 inn.) |
| Mar. 30 | Wednesday | at FGCU | 6:30 p.m. |
| ADDII (A A | ١ | | |
| APRIL (0-0 DATE |) DAY | OPPONENT | TIME / RESULT |
| Apr. 1 | | at Duke* | _ |
| Apr. 2 | Saturday | | 6 p.m. 3 p.m. |
| Apr. 2 | Saturday Sunday | at Duke* at Duke* | |
| Apr. 3 | TUECDAY | | 12 p.m. |
| APR. 5 | TUESDAY | FGCU | 6 p.m. |
| APR. 6 | WEDNESDAY | | 6 p.m. |
| APR. 8 | FRIDAY | VIRGINIA*@ | 7 p.m. |
| APR. 9 | SATURDAY | VIRGINIA* | 7 p.m. |
| APR. 10 | SUNDAY | VIRGINIA* | 1 p.m. |
| APR. 12 | TUESDAY | FAU | 6 p.m. |
| Apr. 14 | Thursday | at Virginia Tech* at Virginia Tech* at Virginia Tech* | 7 p.m. |
| Apr. 15 | Friday | at Virginia Tech* | 7 p.m. |
| Apr. 15 Apr. 16 | Saturday | at Virginia Tech* | 2 p.m. |
| APR. 19 | TUESDAY | BETHUNE-COOKMAN | |
| APR. 22 | FRIDAY | PITTSBURGH* | 7 p.m. |
| | | | |
| APR. 23 | SATURDAY | PITTSBURGH*@ | 6 p.m. |
| APR. 24 | SUNDAY | PITTSBURGH* | 1 p.m. |
| APR. 26 | TUESDAY | STETSON | 6 p.m. |
| Apr. 29 | Friday | at Georgia Tech* | 6 p.m. |
| Apr. 30 | Saturday | at Georgia Tech*% | 4 p.m. |
| MAY (0-0) | | | |
| DATE | DAY | OPPONENT | TIME / RESULT |
| May 1 | Sunday | at Georgia Tech* | 1 p.m. |
| MAY 6 | FRIDAY | NORTH DAKOTA STATE | 7 p.m. |
| MAY 7 | SATURDAY | NORTH DAKOTA STATE | 7 p.m. |
| MAY 8 | SUNDAY | NORTH DAKOTA STATE | 1 p.m. |
| MAY 11 | WEDNESDAY | UCF | 6 p.m. |
| May 13 | Friday | at Florida State* | 7 p.m. |
| May 14 | Saturday | at Florida State*@ | 7 p.m. |
| May 15 | Sunday | at Florida State*\$ | 12 p.m. |
| MAY 17 | TUESDAY | FGCU | _ ' |
| | | | 6 p.m. 7 p.m |
| MAY 19 | THURSDAY | NOTRE DAME* | 7 p.m. |
| MAY 20 | FRIDAY | NOTRE DAME* | 7 p.m. |
| MAY 21 | SATURDAY Tuosday Sunday | NOTRE DAME* | 1 p.m. |
| way 24-29 | Tuesday-Sunday | ACC Tournament | TBA |
| Home games | in CAPS, played at Mark Li | ght Field in Coral Gables, Fla. | |
| | lantic Coast Conference ga | | |
| | ame will be televised on A | | |
| | ames will be televised on R | | |
| | me will be televised on ES | | |
| 🕽 indicates 🛭 | illie will be televised on L3 | r INZ | |

UNIVERSITY INFORMATION

Location

| Enrollment | 19,096 |
|---------------------|-------------------------------------------------|
| Founded | 1925 |
| Nickname | Hurricanes |
| Colors | Orange (PMS 1665), Green (PMS 3435) and White |
| President | Dr. Julio Frenk |
| Athletics Director | Dan Radakovich |
| Conference | Atlantic Coast Conference |
| Stadium / Capacity | Alex Rodriguez Park at Mark Light Field / 3,552 |
| Ticket Office Phone | 305-284-2263 |

Coral Gables, Fla.

BASEBALL COACHING / SUPPORT STAFF

| Head Coach | Gino DiMare |
|-----------------------|------------------------|
| Record at Miami | 103-51 (fourth season) |
| Career Overall Record | 103-51 (fourth season) |

| Associate Head Coach / Pitching | J.D. Arteaga (Miami '02) |
|--------------------------------------|----------------------------------------|
| Assis. Coach / Recruiting / Catchers | Norberto Lopez (Nova Southeastern '99) |
| Assistant Coach / Infielders | Brandon Brewer (West Florida '11) |

| tclair State '13) |
|-------------------|
| aca College '13') |
| Daniel (FIU '03) |
| rson (Duke '07) |
| 1acias (FIU '93 |
| r |

PROGRAM HISTORY

| First Year of Baseball | 1940 |
|-----------------------------------------|-----------------------------|
| All-Time Program Record | 2,702-1,133-18 (.704) |
| College World Series Appearances / Last | 25 / 2016 |
| College World Series Record | 48-42 (.533) |
| NCAA Regional Appearances / Last | 47 / 2021 |
| NCAA Regional Record | 129-50 (.721) |
| NCAA Super Regional Appearances / Last | 12 / 2016 |
| NCAA Super Regional Record | 18-11 (.621) |
| Last Postseason Opponent | South Alabama / 2021 |
| Cainas illa Danian | al Final (Cainaguilla Fla) |

Gainesville Regional Final (Gainesville, Fla.) Lost, 2-7

POSTSEASON HISTORY

Result

National Championships: 4 (1982, 1985, 1999, 2001)

College World Series Appearances: 25 (1974, 1978, 1979, 1980, 1981, 1982, 1984, 1985, 1986, 1988, 1989, 1992, 1994, 1995, 1996, 1997, 1998, 1999, 2001, 2003, 2004, 2006, 2008, 2015, 2016)

Super Regional Appearances: 12 (1999, 2000, 2001, 2002, 2003, 2004, 2005, 2006, 2008, 2010, 2015, 2016)

Super Regional Titles: 8 (1999, 2001, 2003, 2004, 2006, 2008, 2015, 2016)

NCAA Regional Appearances: 47 (1971, 1973, 1974, 1975, 1976, 1977, 1978, 1979, 1980, 1981, 1982, 1983, 1984, 1985, 1986, 1987, 1988, 1989, 1990, 1991, 1992, 1993, 1994, 1995, 1996, 1997, 1998, 1999, 2000, 2001, 2002, 2003, 2004, 2005, 2006, 2007, 2008, 2009, 2010, 2011, 2012, 2013, 2014, 2015, 2016, 2019, 2021)

NCAA Regional Titles: 29 (1974, 1978, 1979, 1980, 1981, 1982, 1984, 1985, 1986, 1988, 1989, 1992, 1994, 1995, 1996, 1997, 1998, 1999, 2001, 2002, 2003, 2004, 2005, 2006, 2008, 2010, 2015, 2016)




% indicates game will be televised on ESPNU

^ indicates game will be carried on 990 AM WMYM All games carried on WVUM 90.5 FM

All non-linear home games will be televised on ACC Network Extra







2022 UNIVERSITY OF MIAMI BASEBALL ROSTER

| NO | . NAME | POS. | в/т | HT. | WT. | YR. | CL. | HOMETOWN / PREVIOUS SCHOOL |
|----|---------------------|--------|-----|------|-----|-----------------|-------|-----------------------------------------------------------------------|
| 0 | Dorian Gonzalez Jr. | INF | L/R | 5-9 | 188 | <u>YR.</u> 1 | Fr. | Miami, Fla. / Belen Jesuit |
| 2 | CJ Kayfus | INF | L/L | 6-0 | 188 | 2 | So. | Wellington, Fla. / Palm Beach Central |
| 4 | Maxwell Romero Jr. | C | L/R | 6-1 | 218 | 3 | Jr. | Miramar. Fla. / Pembroke Pines Charter // Vanderbilt |
| 7 | Jacob Burke | OF | R/R | 6-1 | 208 | 3 | So. | St. Francisville, La. / University // Southeastern Louisiana |
| 9 | Zach Levenson | OF | R/R | 6-2 | 210 | 2 | Fr. | Oviedo, Fla. / Lake Howell / Seminole State College of Florida |
| 10 | JP Gates | LHP | L/L | 6-2 | 233 | 4 | Jr. | Brooksville, Fla. / Nature Coast |
| 13 | Mike Rosario | OF | L/L | 6-1 | 209 | 4 | Jr. | Newberry, Fla. / Hatcholz // St. Johns River State |
| 14 | Carson Palmquist | LHP | L/L | 6-3 | 185 | 3 | So. | Fort Myers, Fla. / Riverdale |
| 16 | Henry Wallen | INF | L/R | 6-0 | 188 | 3 | Fr. | Miami, Fla. / South Dade // Miami Dade College |
| 17 | Rafe Schlesinger | LHP | L/L | 6-3 | 199 | 1 | Fr. | Holbrook, N.Y. / Sachem East |
| 18 | Alex McFarlane | RHP | R/R | 6-4 | 215 | 3 | So. | St. Thomas, U.S. Virgin Islands / Habersham Central |
| 19 | Dominic Pitelli | INF | L/R | 5-11 | 175 | 2 | So. | Miami, Fla. / Doral Academy |
| 21 | Andrew Walters | RHP | R/R | 6-4 | 220 | 3 | So. | Palm Bay, Fla. / Bayside // Eastern Florida State |
| 22 | Anthony Arguelles | RHP | R/R | 5-10 | 195 | 4 | Jr. | Miami, Fla. / Columbus // Santa Fe College |
| 24 | Alejandro Rosario | RHP | R/R | 6-1 | 184 | 2 | So. | Miami, Fla. / Miami Christian |
| 28 | Ariel Garcia | INF | R/R | 6-2 | 195 | 1 | Fr. | Homestead, Fla. / Columbus |
| 30 | Karson Ligon | RHP | R/R | 6-1 | 208 | 1 | Fr. | Sarasota, Fla. / Riverview |
| 31 | Gage Ziehl | RHP | R/R | 6-0 | 212 | 1 | Fr. | Macedon, N.Y. / Penfield |
| 32 | Ronaldo Gallo | RHP | R/R | 6-6 | 176 | 3 | So. | Miami, Fla. / Miami Southridge // FGCU |
| 34 | JD Jones | С | R/R | 6-0 | 208 | 1 | Fr. | Boulder, Colo. / Fairview |
| 35 | Yohandy Morales | INF | R/R | 6-4 | 208 | 2 | So. | Miami, Fla. / Braddock |
| 36 | David Rossow | RHP | R/R | 6-3 | 210 | 1 | Fr. | Boca Raton, Fla. / Cadrinal Gibbons |
| 39 | Jacoby Long | OF | R/R | 6-1 | 183 | 2 | So. | Palm Beach Gardens, Fla. / Dwyer |
| 44 | Matt Raudelunas | LHP | L/L | 6-2 | 208 | 5 | R-Jr. | Madison, N.J. / Madison // St. John Fisher College |
| 45 | Edgardo Villegas | OF | L/L | 5-8 | 185 | 1 | Fr. | Vega Alta, Puerto Rico / Doral Acaemy |
| 49 | Alejandro Torres | RHP | R/R | 6-1 | 238 | 3 | So. | Miami, Fla. / Belen Jesuit / FIU |
| 51 | Renzo Gonzalez | OF/INF | L/L | 5-11 | 198 | 1 | Fr. | Miami, Fla. / Doral Academy |
| 52 | Jake Garland | RHP | R/R | 6-5 | 236 | 3 | So. | Jupiter, Fla. / Jupiter |
| 53 | Jordan Dubberly | RHP | R/R | 6-1 | 198 | 5 | R-Jr. | Hazlehurst, Ga. / Jefferson Davis // Georgia // St. Johns River State |
| 55 | Gaby Gutierrez | OF | R/R | 5-10 | 212 | 1 | Fr. | Miami, Fla. / Doral Academy |
| 61 | Carlos Perez | С | R/R | 6-1 | 200 | 2 | So. | Miami, Fla. / Florida Christian |
| 99 | Lorenzo Carrier | OF | R/R | 6-5 | 218 | 1 | Fr. | Bear, Del. / Appoquinimink |
| | | | | | | | | |

COACHING STAFF

Head Coach: 6 Gino DiMare (Fourth season, 23rd season at Miami, Miami '92) Associate Head Coach / Pitching: 33 J.D. Arteaga (20th season, Miami '97)

Assistant Coach / Recruiting Coordinator / Catchers / Hitters: 8 Norberto Lopez (Seventh season, Nova Southeastern '99)

Assistant Coach / Infielders: 47 Brandon Brewer (First season, West Florida '11)

SUPPORT STAFF

Director of Baseball Operations: Robert "GM" McDaniel (22nd season, FIU '03)
Director of Player Development: Jonathan Anderson (Third season, Duke, '07)
Strength and Conditioning Coach: H.R. Powell (Seventh season, Montclair State '13)
Athletic Trainer/Physical Therapist: Julian Rivera (Fifth season, Ithaca College '13)

Administrative Assistant: Liliana Macias (Ninth season, FIU '93) Athletic Communications: Josh White (First season, Miami '20)

PRONUNCIATION GUIDE

PLAYERS

0 Dorian Gonzalez Jr. - door-ree-un

2 CJ Kayfus - KAY-fuss 16 Henry Wallen - WALL-in

17 Rafe Schlesinger - Rhymes with Safe SLESS-injure

18 Alex McFarlane - Mick-FAR-Lin 19 Dominic Pitelli - pih-TELL-ee 22 Anthony Arguelles - Arr-GWAY-yez

28 Ariel Garcia - AIR-ee-uhl 30 Karson Ligon - Lig-un 31 Gage Ziehl - Rhymes with Rage Teal

32 Ronaldo Gallo - gah-YO

35 Yohandy Morales - Yo-AHN-dee mor-AH-less

36 David Rossow - Ros-so

44 Matt Raudelunas - RAW-de-lunas

45 Edgardo Villegas - ed-GAHR-do Vee-YAH-gas

53 Jordan Dubberly - DUBB-err-lee 61 Carlos Perez - CAR-los PEHR-ess COACHES

6 Gino DiMare - dih-MARR-ee

8 Norberto Lopez - Nor-BEAR-toe LOW-pez

33 J.D. Arteaga - are-tee-AH-guh









GINO DIMARE

HEAD COACH

THE HURRICANES' SKIPPER

UM Associate Head Coach 2011-2018 UM Assistant Head Coach 2008 UM Assistant Coach 1998-2007 UM Outfielder 1989-92



Gino DiMare became the ninth head baseball coach in University of Miami history, elevating to the helm of the program prior to the 2019 season.

DiMare previously served as associate head coach in charge of hitting, as well as the baseball program's ecruiting coordinator. Overall, 2021 marked DiMare's 22nd year as a member of the Hurricanes baseball staff. DiMare rejoined the University of Miami baseball program after three years away from the program in 2011. Prior to his exit in 2008, DiMare served as the Canes recruiting coordinator and hitting coach over his final nine seasons. He held the title of assistant head coach during the 2008 season – a year the Canes won the Atlantic Coast Conference championship before advancing to the College World Series.

In 2021, the Hurricanes returned to the postseason for the second time under DiMare's leadership. In a year that began with a series victory at preseason No. 1 Florida, Miami finished the regular season second in the ACC Coastal and traveled to the Gainesville Regional.

Lefty Carson Palmquist was a consensus All-American and earned first-team honors from the NCBWA and Perfect Game. Palmquist headlined Miami's four All-ACC selections with a first-team pick, while catcher Adrian Del Castillo, outfielder Christian Del Castillo and infielder Anthony Vilar were picked for the second team. Palmquist and nfielder Yohandy Morales were selected to the ACC All-Freshman team, while Palmquist, Morales and right-hander Alejandro Rosario earned Freshman All-America honors.

After the season, Adrian Del Castillo (2nd round, Arizona), Jake Smith (6th round, LA Angels) and Anthony Vilar 15th round, San Diego) were all selected in the MLB Draft and right-hander Daniel Federman signed a free agent contract with the Baltimore Orioles.

Miami proved to be one of the top teams in the country during a shortened 2020 season. The Canes went 12-4 and finished the season ranked as high as No. 5 by Baseball America and in the top 15 of all six major polls. A preseason pick to win the ACC Coastal, Miami went 3-0 in conference play before the COVID-19 pandemic ended the season prematurely.

The 2020 Hurricanes featured a pair of All-Americans, as standout right-handed pitchers Brian Van Belle and Chris McMahon were both selected to Collegiate Baseball's All-America Second Team.

After the season, three Hurricanes were selected in the MLB First-Year Player Draft. Sophomore right-hander Slade Cecconi was taken with the 33rd overall pick by the Arizona Diamondbacks, becoming the 29th Hurricane to be selected in the first round of an MLB Draft. McMahon, a junior right-hander, went in the second round to the Colorado Rockies and junior shortstop Freddy Zamora was taken in the second round by the Milwaukee Brewers

With three players drafted, Miami tied Mississippi State and Texas A&M with the most selections among the top 60 picks in the 2020 MLB Draft. Van Belle and fellow right-hander Tyler Keysor signed free agent contracts following the shortened five-round MLB Draft, joining the Red Sox and Reds organizations, respectively.

Miami had an impressive first season under his tutelage, winning 41 games and returning to the NCAA postseason for the first time since 2016. The Canes earned the 46th postseason berth in program history and reached the Starkville Regional final before falling to No. 6 Mississippi State. The Hurricanes went 18-12 in ACC play in 2019, winning seven conference series and turning in their best conference record since 2016.

Four Canes were named All-ACC, as redshirt sophomore Michael Amditis, freshman Adrian Del Castillo and redshirt junior Brian Van Belle were selected to the All-ACC Second Team, while sophomore Raymond Gil was named to the All-ACC Third Team. Del Castillo was also one of 12 players picked for the 2019 ACC All-Freshman Team and earned Freshman All-America honors from Baseball America, D1 Baseball, Collegiate Basebali Newspaper and Perfect Game.

The 2019 Canes hit an ACC-best 85 home runs on the season, the most since Miami hit 106 in 2010. First baseman Alex Toral smashed a conference-leading 24 home runs on the season that ranked third in Division I and moved him into a tie with Yonder Alonso for the second-most home runs by a Hurricane in a single season.

Twelve different Hurricanes hit at least one home run in 2019, sparking an explosion of power from the Miami bats that matched the 2018 season home run total of 23 after just 15 games in 2019. The Canes' 85 homers were more than the combined team home run total of 58 from the previous two seasons (35 in 2017 and 23 in 2018).

The Hurricanes qualified for their second straight College World Series berth and 25th in program history in 2016. Under DiMare's guidance as hitting coach, five field players (Zack Collins – first round, Willie Abreu – sixth round, Brandon Lopez – 10th round, Jacob Heyward – 18th round, Johnny Ruiz – 28th round) were selected in the 2016 MLB First-Year Player Draft. Collins was named a first-team All-American by several publications, and became Miami's first first-round draft pick since Yasmani Grandal in 2010 when he was selected by the Chicago White Sox with the No. 10 overall pick.

In 2015, DiMare guided the Hurricanes to the No. 1 national ranking in offense. Miami scored 547 runs over the season, which ranked first nationally at an average of 8.16 runs per game. Miami's offense, which ranked No. 7 nationally in batting average (.307) and No. 2 in on-base percentage (.417), led the way to the team's 24th College World Series appearance in program history and second straight ACC Coastal Division title.



DiMare's impact on the program was felt immediately upon his return in 2012, as the first recruiting class under his watch was ranked among the top 10 by two national publications. Miami's incoming 2012 freshman class was ranked No. 10 by Baseball America, its first top-10 ranking from BA since 2006, and No. 9 by Collegiate Baseball. One of those newcomers, third baseman David Thompson, earned Freshman All-America honors from Perfect Game following the conclusion of the 2013 season.

Previously, DiMare helped recruit and coach players such as Yonder Alonso, Ryan Braun, Jon Jay, Gaby Sanchez, Danny Valencia and Jemile Weeks - all of whom have reached the big leagues in recent years. DiMare's accomplishments on the recruiting scene during his nine years in the capacity of recruiting coordinator are as impressive as the Hurricanes' annual postseason results. His 2001 class was rated among the top five nationally and his 2003 class was ranked among the top 15 nationally.

UM's 2008 recruiting class, which was targeted primarily by DiMare, was ranked second Collegiate Baseball and fifth by Baseball America prior to the 2007 season. That includes raun, the 2005 ACC Player of the Year and Cesar Carrillo, the ACC's Pitcher of the Year that same season. Braun and Carrillo were also Miami's two first-round draft picks in 2005. DiMare has also kept Florida's top talent home, including 2006 first-round pick Chris Perez (Holmes Beach) and second-round pick Jay (Miami).

DiMare's offensive teams also proved to be some of the best in the history of the Hurricanes program. UMiami's offense ranked among the top 10 in school history in eight of DiMare's nine seasons as the club's hitting instructor. The 2005 team hit .321, the seventhbest team batting average in school history and the 2004 squad finished the season with a .330 batting average, which ranks fourth in school history. UM's .310 average in 2006 was only bested by five teams that were not under the guidance of DiMare, dating back 62 years.

The 1999 Hurricanes posted the third-best batting average in school history with a .333 mark, while the 2000 team finished with a .323 batting average that ranks sixth all time. liami batted .315 in 2003 and .314 in 2002 (10th). The 2008 team that advanced to the College World Series and spent much of the season atop the national collegiate baseball polls finished the year hitting at a school eighth-best .320 average, while also ranking tied for second in home runs (106), fourth in slugging percentage (.541), eighth in total bases (1,202) and RBI (517), tied for ninth in doubles (135) and 10th in hits (711).

DiMare has long been associated with the Miami baseball program. First, he was a fan as a kid growing up in South Florida. Then, DiMare was a player for the Hurricanes following a stellar career at Miami Westminster Christian. He was a standout outfielder for the Canes from 1989-92, with a career batting average of .290. He currently ranks among UM's leaders in career games played (243), career stolen bases (93) and total sacrifices (36). In 1991, DiMare led the Hurricanes with a .353 batting average.

Following his career in Coral Gables, he was signed as a free agent by the Boston Red ox. He played the 1992-93 seasons in the Red Sox minor league system in Winter Haven and Ft. Lauderdale. Upon returning to Miami, DiMare spent the 1996 season as an assistant coach at Westminster - the 1996 High School National Champions. DiMare then returned to UM in 1997 and was a volunteer coach for three seasons, in charge of outfielders and

DiMare currently resides in Miami with his wife, Denise, and four daughters: Nicolette, Gianna, Giselle and Gina.







ı U

MIDWEEK NEWS & NOTES

SOARING HURRICANES TRAVEL TO FACE EAGLES

- Following a sweep of No. 13 North Carolina, the 17th-ranked Hurricanes open a four-game road trip, beginning with their first of three meetings against the FGCU Eagles.
- Miami has won eight consecutive games against FGCU and leads the all-time series 25-5. Fourth-year head coach **Gino DiMare** is 6-0 against the Eagles.
- The Hurricanes are 23-6 (.793) in midweek contests under DiMare, including a 3-1 ledger in 2022.
- Miami right-handed pitcher **Jake Garland** (3-1, 1.48 ERA) is slated to start opposite FGCU lefty **Mason Miller** (1-3, 6.55 ERA) Wednesday evening at Swanson Stadium.

MIAMI BREAKS OUT BROOMS AGAINST UNC

- For the first time in six seasons, Miami swept the Tar Heels, tallying its second straight series win over a ranked team.
- The Hurricanes punctuated their sweep over No. 13 North Carolina with a 3-2 walk-off win in 14 innings Sunday.
- Freshman outfielder **Renzo Gonzalez** was the hero, delivering the game-winning hit.
- Meanwhile, Miami's bullpen combined to pitch nine shutout innings, retiring the last 13 batters and yielding just two hits.
- Miami secured the series Saturday with a 7-3 comeback victory, highlighted by a four-run seventh inning.
- Freshman standout **Edgardo Villegas** led the charge, finishing with his first career four-hit performance.
- In the opener, sophomore **Yohandy Morales** registered his first career four-hit game, guiding the Hurricanes to an 8-5 victory.
- Morales reached base in all five plate appearances, singling three times, walking once and smacking a three-run homer, which proved to be the difference.

MOVING ON UP

- For the first time this season, the Hurricanes are a consensus top-20 team.
- Miami ranks as high as No. 12 by *Collegiate Baseball*, jumping 11 spots from its previous mark.
- The Hurricanes are also slotted 13th by Baseball America, 14th by Perfect Game, 16th by NCBWA, 17th by D1 Baseball and 19th in the USA Today Coaches Poll.
- Before sweeping No. 13 North Carolina (March 25-27), the Hurricanes were only listed in two polls.

PARTY LIKE IT'S 2016

- The Miami Hurricanes are off to their best 23-game start and ACC start since 2016.
- The Hurricanes have won back-to-back series over ranked teams in consecutive weekends for the first time in six seasons.
- Miami leads the country with six top-25 wins, highlighted by a sweep of the 13th-ranked North Carolina Tar Heels (March 25-27).
- The Hurricanes qualified for the College World Series in 2016, marking their 25th appearance in school history, which ranks second-most of any program nationwide, trailing only Texas (37).

2022 ACC PRESEASON POLL

Atlantic Division

1. Florida State (8) - 88 2. NC State (1) - 76

3. Notre Dame (3) - 70

4. Louisville (2) - 64

5. Clemson - 43

6. Wake Forest - 35

7. Boston College - 16

Coastal Division

1. Georgia Tech (8) - 91

2. Virginia (5) - 77

3. Miami (1) - 71

4. Duke - 60

5. North Carolina - 44

6. Virginia Tech - 25

7. Pittsburgh - 24

Overall Champion:

Florida State

ACC YEAR-BY-YEAR RECORDS

| 2021 | 20-15 | Second Place, Coastal |
|------|-----------------|--------------------------|
| 2020 | 3-0 | First Place, Coastal* |
| 2019 | 18-12 | Second Place, Coastal |
| 2018 | 16-13 | Third Place, Coastal |
| 2017 | 16-13 | Third Place, Coastal |
| 2016 | 21-7 | First Place, Coastal |
| 2015 | 22-8 | First Place, Coastal |
| 2014 | 24-6 | First Place, Coastal |
| 2013 | 14-16 | Fifth Place, Coastal |
| 2012 | 16-14 | Third Place, Coastal |
| 2011 | 19-10 | Fourth Place, Coastal |
| 2010 | 20-10 | Third Place, Coastal |
| 2009 | 18-12 | Third Place, Coastal |
| 2008 | 23-5 | First Place, Coastal |
| 2007 | 17-13 | Third Place, Coastal |
| 2006 | 17-13 | Fourth Place, Coastal |
| 2005 | 19-10-1 | Third Place, ACC# |
| # no | Atlantic | / Coastal division solit |

no Atlantic / Coastal division split season shortened due to COVID-19

LAST TEN MATCHUPS (Miami, 9-1)

| 4/27/21 | FGCU 0, Miami 6 (Coral Gables) |
|---------|---------------------------------|
| 4/14/21 | FGCU 2, Miami 3 (Coral Gables) |
| 3/17/21 | Miami 15, FGCU 2 (Fort Myers) |
| 4/16/19 | FGCU 4, Miami 13 (Coral Gables) |
| 4/10/19 | Miami 10, FGCU 1 (Fort Myers) |
| 4/9/19 | FGCU 9, Miami 13 (Coral Gables) |
| 5/9/18 | FGCU 1, Miami 7 (Coral Gables) |
| 4/18/18 | FGCU 1, Miami 8 (Coral Gables) |
| 3/28/18 | Miami 0, FGCU 1 (Fort Myers) |
| 5/16/17 | FGCU 1, Miami 5 (Coral Gables) |

HOME RUN TRACKER (24)

| DATE | OPP. | PLAYER | RUNS | INNING |
|------|----------------|--------------|------|--------|
| 2/18 | Towson | Pitelli | solo | B-2 |
| 2/18 | Towson | Burke | solo | B-5 |
| 2/19 | Towson-1 | Gonzalez Jr. | solo | B-2 |
| 2/19 | Towson-1 | Carrier | 2-R | B-6 |
| 2/19 | Towson-1 | Levenson | 2-R | B-8 |
| 2/19 | Towson-2 | Morales | solo | B-5 |
| 2/20 | Towson | Carrier | GS | B-2 |
| 2/20 | Towson | Romero Jr. | 3-R | B-3 |
| 2/23 | FAU | Long | 2-R | B-7 |
| 2/27 | Harvard | Burke | 3-R | B-1 |
| 2/27 | Harvard | Kayfus | solo | B-3 |
| 2/27 | Harvard | Perez | solo | B-6 |
| 3/4 | Florida | Morales | 2-R | B-4 |
| 3/5 | FIU | Romero Jr. | 3-R | T-7 |
| 3/11 | Boston College | Pitelli | solo | B-2 |
| 3/11 | Boston College | Villegas | 2-R | B-7 |
| 3/12 | Boston College | Pitelli | solo | B-3 |
| 3/16 | UCF | Levenson | solo | T-2 |
| 3/16 | UCF | Kayfus | GS | T-9 |
| 3/19 | Clemson | Burke | solo | T-2 |
| 3/20 | Clemson | Morales | 3-R | T-7 |
| 3/23 | FAU | Romero Jr. | 2-R | T-9 |
| 3/25 | North Carolina | Gonzalez Jr. | solo | B-2 |
| 3/25 | North Carolina | Morales | 3-R | B-6 |

GAME-WINNING HIT/RBI

HIT / RBI INNING

DATE OPP

| | | | , | |
|------|----------------|----------------|-------------|------|
| 2/18 | Towson | Carrier | 3B / 1 RBI | B-6 |
| 2/19 | Towson-1 | Morales | 2B / 1 RBI | B-3 |
| 2/19 | Towson-2 | Kayfus scored | on WP | B-3 |
| 2/20 | Towson | Carrier | GS / 4 RBI | B-2 |
| 2/23 | FAU | Romero Jr. | SF / 1 RBI | B-3 |
| 2/26 | Harvard | Romero Jr. | 2B / 1 RBI | B-5 |
| 2/27 | Harvard | Gonzalez Jr. s | cored on WP | B-1 |
| 3/4 | Florida | Morales | 2B / 1 RBI | B-5 |
| 3/5 | FIU | Romero Jr. | HR / 3 RBI | T-7 |
| 3/12 | Boston College | Pitelli | SF / 1 RBI | B-4 |
| 3/13 | Boston College | Kayfus | GO / 1 RBI | B-4 |
| 3/18 | Clemson | Villegas | 2B / 2 RBI | T-4 |
| 3/19 | Clemson | Burke scored | on WP | T-6 |
| 3/23 | FAU | Romero Jr. | SF / 1 RBI | T-7 |
| 3/25 | North Carolina | Morales | HR / 3 RBI | B-6 |
| 3/26 | North Carolina | Romero | 2B / 2 RBI | B-7 |
| 3/27 | North Carolina | Gonzalez | 1B / 1 RBI | B-14 |
| | | | | |



U

MIDWEEK NEWS & NOTES

DIMARE WINS 100TH CAREER GAME

- With a 7-1 victory at FAU Owls on March 23, **Gino DiMare** became the second-fastest head coach to reach 100 wins in Miami Hurricanes baseball history.
- The former standout outfielder and longtime assistant coach reached the triple-digit mark in 151 contests, trailing only **Jim Morris**' impressive 132-game pace.
- DiMare is 103-51 in four seasons, including a 48-29 record in ACC play.

PITCHERS POISED FOR PRODUCTIVE 2022

- A quintet of sophomores anchor the Hurricanes' pitching staff:
 Jake Garland, Alex McFarlane, Carson Palmquist, Alejandro
 Rosario and Andrew Walters.
- Garland made a team-leading 13 starts in his second year in the orange and green. The Jupiter, Fla., native tossed a team-high 68 innings en route to a 6-4 record in 2021.
- McFarlane, who is considered one of the top-pitching prospects in the upcoming MLB First-Year Player Draft, appeared as both a starter and reliever in 2021. The flamethrowing right-hander notched a 2-1 record with a 4.50 ERA in 34 innings pitched last season.
- Palmquist, who finished third in the nation with 14 saves a season ago, made the move into the starting rotation in his third year. The southpaw was tabbed a consensus preseason All-American ahead of the 2022 season after posting a 2.22 ERA and 75 punchouts last year.
- Rosario was a 2021 Perfect Game Freshman All-America second team after totaling 11 starts. In his debut season, the right-hander recorded a 6-4 mark with 55 strikeouts.
- Walters, who is in his first year as the Hurricanes' closer, led Miami with a 1.46 ERA in 2021. The Palm Bay, Fla., native struck out 36 hitters over 24.2 innings and held opponents to a .221 average.

PALMQUIST ON THE BUMP

- Third-year left-handed pitcher **Carson Palmquist** enters the 2022 season as a unanimous preseason All-American and National Player of the Year candidate.
- Palmquist, who led the Hurricanes with 75 strikeouts, was one of only two freshmen among the 10 finalists for the 2021 NCBWA Stopper of the Year award after pacing the ACC and finishing third nationally with 14 saves.
- The southpaw collected first-team All-America recognition from NCBWA and Perfect Game, while he received second-team honors from *Baseball America*, *D1 Baseball* and *Collegiate Baseball*.
- The All-ACC First Team selection went 1-1 with a 2.22 ERA and held opponents to a .143 batting average.
- In the shortened 2020 season, Palmquist made eight appearances as a reliever, finishing with a 2.31 ERA. He tallied 15 strikeouts over 11.2 innings.

2022 MIAMI HURRICANES TEAM LEADERS

OFFENSE

Average: Villegas (.368) Games Played: Six Tied (23) Games Started: Six Tied (23)

At Bats: Kayfus (91) Runs: Kayfus (27) Hits: Kayfus (29) Doubles: Morales (8) Triples: Four Tied (1) Home Runs: Morales (4)

Runs Batted In: Burke (25) Total Bases: Morales (49) Slugging: Morales (.557) Walks: Morales/Romero Jr. (18)

On-Base: Villegas (.507) Steals: Pitelli (5)

PITCHING

ERA: Garland (1.48)
Wins: Palmquist (5)
Losses: Six Tied (1)
Appearances: Ziehl (13)
Starts: Palmquist (6)
Complete Games: --- (0)
Saves: Walters (6)
Innings: Ligon (31.1)
Hits Allowed: Rosario (29)
Runs Allowed: Rosario (25)
Earned Runs Allowed: Rosario (22)
Walks: Palmquist (14)
Strikeouts: Palmquist (44)
Wild Pitches: McFarlane (6)

B/AVG: Garland (.190)

THE LAST TIME A HURRICANE...

Led Off Game with HR...
Back-to-Back Games with Leadoff HR...
Had Six Hits in a Game...

Five Hits...

Two Hits in One Inning... Hit Three HRs in a Game... Hit Two HRs in a Game... Hit Two HRs in One Inning...

Hit Pinch Hit HR... Hit Walk-off HR... Hit Inside the Park HR... Hit Grand Slam... Hit for the Cycle...

Recorded 10 RBI in One Game...

Nine RBI... Eight RBI... Seven RBI... Six RBI...

Threw Complete Game Shutout...
Recorded Back-to-Back CG's...
Recorded CG 1-Hit S/O...
Recorded a Perfect Game...
Recorded a No-Hitter (non-PG)...

Struck Out 10 Batters...
Recorded Three-Pitch Inning...
Recorded Three Pickoffs in a Game...

Jordan Lala (4/27/2021 vs. FGCU)
Charlton Jimerson (6/09/2001, 6/11/2001)
Mark Sobolewski (3/18/2008 vs. Cornell)
Raymond Gil (5/10/2019 at Wake Forest)
Anthony Vilar (5/8/2021 vs. App State)
David Thompson (5/15/2015 vs. Georgia Tech)
Alex Toral (4/16/2021 vs Clemson)
Kevin Brown (3/16/1999 vs. Ohio State)
Carlos Perez (2/27/2022 vs. Harvard)
Alex Toral (3/6/2020 vs. Pittsburgh)
Paco Figueroa (5/8/2005 vs. Jacksonville)
CJ Kayfus (3/16/2022 at UCF)
Gaby Sanchez (5/2/2003 vs. Pace)

Kevin Brown (5/27/2001 vs. Stetson) David Thompson (5/15/2015 vs. Georgia Tech) Danny Valencia (4/9/2005 vs. Virginia) Michael Burns (3/12/2017 vs. Georgia Tech) Alex Toral (3/23/2021 at FAU)

Jeb Bargfeldt (5/17/2018 vs. Boston College) David Gil (5/12/2000, 5/27/2000) Thomas Woodrey (5/14/2015 vs. Georgia Tech) Javi Salas (3/4/2014 vs. Villanova) Alex Fernandez (3/18/1989 vs. Maine)

Carson Palmquist (3/18/2022 at Clemson) Chris Hernandez (6/2/2010 vs. Florida) Brian Walker (3/16/2001 vs. East Carolina)







MIDWEEK NEWS & NOTES

PALMQUIST ON GOLDEN SPIKES LIST

- Left-handed pitcher Carson Palmquist was among the 55 players named to the preseason Golden Spikes Award watch list, as announced by USA Baseball.
- Miami has had 14 different players named to the preseason Golden Spikes Award watch list since 2008.
- Chris Hernandez (2009-10), Zack Collins (2015-16) and Adrian **Del Castillo** (2020-21) each were two time selections, while **Yonder** Alonso (2008), Jemile Weeks (2008), Ryan Jackson (2009), Yasmani Grandal (2010), Harold Martinez (2011), Peter O'Brien (2012), Andrew Suarez (2015), Carl Chester (2017), Chris McMahon (2020) and **Alex Toral** (2021) preceded Palmquist as preseason plav.

WALTERS ON STOPPER OF THE YEAR LIST

- Right-handed pitcher **Andrew Walters** was among the 66 players named to the initial watch list for the 17th Annual National Collegiate Baseball Writers Association Stopper of the Year Award, given to the top relief pitcher in NCAA Division I Baseball.
- Walters notched a 1.46 ERA in his debut season in the orange

green. The Palm Bay, Fla., native racked up 36 strikeouts and held opposing hitters to a .221 batting average over 24.2 innings.

• Bryan Garcia, Miami's all-time saves leader, is the lone Hurricane to win the award, garnering the honor in 2016.

PAIR ON BRAGAN AWARD LIST

- Infielder Yohandy Morales and catcher Maxwell Romero Jr. were among the 44 players named to the Bobby Bragan Collegiate Slugger Award Watch List for the 2022 college baseball season.
- The Bobby Bragan Collegiate Slugger Award (BBCSA) presented by SR Bats is based on performance at the plate, academics and personal integrity. The 44 players on the watch list represent 18 conferences around the country, including all five power conferences.
- The BBCSA originally started out in 2017 as an honor going to the top college hitter in Texas. In 2019, the BBCSA expanded becoming a regional award covering Division I programs in Texas, Arkansas, Louisiana, New Mexico and Oklahoma. Last year's winner was Connor Norby from East Carolina University.

TWO CANES NAMED PRESEASON ALL-AMERICA

- The Hurricanes had two different players selected to a Preseason All-America team in advance of the 2022 season: LHP Carson Palmouist and INF Yohandy Morales.
- Palmquist is the third Hurricane to be named a unanimous preseason All-American in the last 13 years, joining **Zack Collins** and Adrian Del Castillo. Morales looks to build off his stellar Freshman campaign, where he was named a Freshman All-American by Collegiate Baseball.

USA TODAY COACHES POLL (3/28)

- 1) Tennessee
- 2) Arkansas
- 3) Virginia*
- 4) Oregon State
- 5) Vanderbilt
- 6) Texas Tech
- 7) Florida State*
- 8) Texas
- 9) Oklahoma State
- 10) Mississippi
- Texas Christian 11)
- T12) Louisiana State
- T12) Florida*
- 14) Louisville
- 15) Arizona
- 16) Notre Dame*
- 17) Georgia
- North Carolina* 18)
- 19) Miami
- 20) Texas State
- 21) Georgia Tech*
- 22) Oregon
- 23) Maryland
- 24) Gonzaga
- 25) Dallas Baptist

* indicates 2022 opponent

COLLEGIATE BASEBALL TOP 25 (3/28)

- Tennessee
- 2) Virginia*
- 3) Vanderbilt
- 4) Arkansas
- 5) Louisville Texas Tech 6)
- 7) Texas
- Oregon State 8)
- 9) Texas State
- 10) Oklahoma State
- Oregon 11)

12) Miami

- Florida State* 13)
- 14) North Carolina*
- 15) Georgia
- 16) Purdue
- 17) Louisiana State
- 18) Florida*
- 19) Arizona
- 20) Mississippi
- 21) UC Santa Barbara
- 22) NC State
- 23) Louisiana Tech
- 24) Texas Christian
- 25) UCLA

* indicates 2022 opponent

HURRICANES IN THE RANKINGS

- Collegiate Baseball Top 25: #12
- Baseball America Top 25: #13
- Perfect Game Top 25: #14
- NCBWA Top 25: #16
- **D1 Baseball** Top **25:** #17
- USA Today Coaches Poll: #19

BASEBALL AMERICA TOP 25 (3/28)

- Tennessee 1)
- 2) Oregon State
- 3) Virginia*
- 4) Arkansas
- 5) Florida State*
- 6) Oklahoma State
- 7) Texas Tech
- 8) Louisville
- 9) Mississippi
- 10) Texas
- Vanderbilt 11)
- 12) Arizona
- 13) Miami
- 14) Notre Dame*
- 15) North Carolina*
- 16) Florida*
- 17) Gonzaga
- 18) Dallas Baptist
- 19) Texas State
- 20) Oregon
- 21) Louisiana State
- 22) Liberty
- 23) Charlotte
- 24) Stanford
- 25) Maryland
 - * indicates 2022 opponent

D1 BASEBALL TOP 25 (3/28)

- 1) Tennessee
- 2) Arkansas
- 3) Oregon State
- 4) Virginia*
- 5) Florida State*
- Oklahoma State 6)
- 7) Texas Tech
- 8) Texas
- 9) Vanderbilt
- 10) Mississippi
- 11) Louisville
- 12) Texas Christian
- 13) Louisiana State
- 14) Florida*
- 15) Arizona
- 16) Notre Dame*

17) Miami

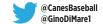
- 18) North Carolina*
- 19) Dallas Baptist
- 20) Texas State
- 21) Oregon
- 22) Georgia Tech*
- 23) Georgia
- 24) Gonzaga
- 25) Connecticut

* indicates 2022 opponent









MIDWEEK NEWS & NOTES

WAY TO GO, YOYO

- Yohandy Morales enters the 2022 season as one of the most prolific hitters in the ACC.
- Morales brings his big bat back to the heart of Miami's lineup after pacing the team with 13 doubles, three triples, 11 home runs, 45 RBI, .532 slugging percentage, 44 runs scored and 13-multi RBI games in his debut campaign.
- The All-ACC Freshman Team and Collegiate Baseball Freshman All-America selection posted a .284 batting average and .874 OPS in 2021, making 53 starts primarily at third base.
- Morales was named to the All-Gainesville Regional team after leading the Hurricanes with a .444 average, a homer and two RBI.

DYNAMIC DUO BEHIND THE DISH

- Carlos Perez and Maxwell Romero Jr. provide the Hurricanes with a pair of elite backstops.
 - Perez, who appeared in 19 games and made 12 starts a year ago, is one of the finest defensive catchers in the country.
- The Miami native had a .422 slugging percentage as a key rookie bat behind now Diamondbacks farmhand Adrian Del Castillo.
- Perez is ranked 14th among 2023 draft-eligible players in the ACC by both D1 Baseball and Perfect Game.
- Romero Jr. comes to his hometown Hurricanes after two years at
- The Miramar, Fla., native hit .300 with four home runs across 21 games as a Commodore. He registered 15 starts and helped Vanderbilt reach the College World Series finals in 2021.
- Romero Jr. is ranked as the fourth-most impactful transfer in the nation by D1 Baseball.

NEW FACES IN NEW PLACES

- Miami has 18 newcomers on the 2022 roster, with 11 freshmen, four transfers, two JUCO transfers and one graduate transfer joining the 15 returning letterwinners from a year ago.
- Freshmen pitchers Gage Ziehl, Karson Ligon and Rafe Schlesinger and hitters Lorenzo Carrier, Dorian Gonzalez Jr. and **Renzo Gonazlez** figure to play key roles early.
- Graduate transfer Matt Raudelunas, as well as transfers Maxwell Romero Jr., Jacob Burke and Alejandro Torres are expected to contribute from the start of the season.
- Miami's talented recruiting class was ranked first in the ACC, according to Baseball America, which marks the third straight year the Hurricanes have brought in the top class in the conference.

O CAPTAIN! MY CAPTAIN!

• The University of Miami players and coaches combined to select third-year right-handed pitcher Jake Garland and sophomore infielder **Yohandy Morales** as 2022 team captains.

NCBWA TOP 25 (3/28)

- Tennessee 1)
- 2) Arkansas
- 3) Virginia*
- 4) Oregon State
- 5) Vanderbilt
- Texas Tech
- 7) Texas
- 8) Oklahoma State
- 9) Florida State*
- Mississippi
- Louisiana State 11)
- 12) Texas Christian
- 13) Florida*
- 14) Arizona
- 15) Louisville

16) Miami

- 17) Georgia
- 18) North Carolina*
- 19) Notre Dame*
- 20) Stanford
- 21) Gonzaga
- 22) Dallas Baptist
- 23) Texas State
- 24) Georgia Tech*
- 25) Oregon
 - * indicates 2022 opponent

PERFECT GAME TOP 25 (3/28)

- 1) Tennessee
- 2) Oklahoma State
- 3) Virginia*
- Texas Tech 4)
- 5) Oregon State
- Arkansas 6)
- 7) Vanderbilt
- 8) Florida State*
- 9) Texas
- 10) Texas Christian
- 11) Mississippi
- 12) Louisville
- 13) Notre Dame*

14) Miami

- 15) Louisiana State
- 16) Oregon
- 17) Dallas Baptist
- 18) Florida*
- 19) Connecticut
- 20) Texas State
- 21) Louisiana Tech
- 22) North Carolina*
- 23) Georgia Tech*
- 24) Arizona
- 25) Gonzaga

* indicates 2022 opponent

2022 ACC STANDINGS thru 3/28

| Atlantic | Overall | ACC |
|-------------------|---------|-----|
| 1. Louisville | 19-5 | 6-0 |
| 2. Florida State | 16-7 | 6-3 |
| 3. NC State | 15-8 | 4-4 |
| 4. Wake Forest | 18-6 | 4-5 |
| 5. Notre Dame | 12-5 | 2-4 |
| 6. Clemson | 16-7 | 1-4 |
| 7. Boston College | e 9-14 | 1-8 |

| COdStal | Overall | ACC |
|-------------------|-------------|-----|
| 1. Virginia | 22-2 | 7-2 |
| 2. Miami | <i>17-6</i> | 7-2 |
| 3. North Carolina | 18-6 | 5-4 |
| 4. Georgia Tech | 16-9 | 4-5 |
| 5. Virginia Tech | 14-6 | 3-4 |
| 6. Pitt | 12-10 | 3-5 |
| 7. Duke | 12-12 | 3-6 |
| | | |

FINAL 2021 ACC STANDINGS

| Atlantic | Overall | ACC |
|-------------------|---------|-------|
| 1. Notre Dame | 34-13 | 25-10 |
| 2. NC State | 37-19 | 19-14 |
| 3. Florida State | 31-24 | 20-16 |
| 4. Louisville | 28-22 | 16-16 |
| 5. Clemson | 25-27 | 16-20 |
| 6. Wake Forest | 20-27 | 10-22 |
| 7. Boston College | e 21-28 | 10-23 |

| Coastal | <u>Overall</u> | <u>ACC</u> |
|-------------------|----------------|------------|
| 1. Georgia Tech | 31-25 | 21-15 |
| 2. MIAMI | 33-21 | 20-15 |
| 3. Virginia | 36-27 | 18-18 |
| 4. North Carolina | 28-27 | 18-18 |
| 5. Duke | 33-22 | 16-17 |
| 6. Pitt | 23-20 | 16-17 |
| 7. Virginia Tech | 27-25 | 16-20 |
| | | |

FROM THE CORNER OF PONCE & SAN AMARO

- For the seventh consecutive season. every single one of the Miami Hurricanes' home baseball games at Mark Light Field will be broadcast and carried live on ACC Network. ACC Network Extra or Regional Sports Network.
- WVUM 90.5 FM, the student radio station at Miami, carries every Hurricanes Baseball game, home and away. They are live on local airwayes and also at WVUM.org.
- 990 AM Unanimo Deportes will carry 10 games in Spanish in 2022, including the Alumni Game.







MIDWEEK NEWS & NOTES

FOUR CANES NAMED TO BASEBALL AMERICA 150

- Miami had four players named to Baseball America's Top 150 College Players: #21 Carson Palmquist, LHP, #75 Alejandro Rosario, RHP, #114 Yohandy Morales, IF, #119 Alex McFarlane, RHP.
 - Miami is tied for the most players on Baseball America's Top 150 College Players among ACC programs:

Miami — 4

Florida State — 4

Georgia Tech — 4

Duke - 3

Virginia — 3

- For the third consecutive year, the Hurricanes have at least four of the top 150 players in college baseball. Miami's 2021 rankings: #2 Adrian Del Castillo, C, #28 Alex Toral, IF, #95 Daniel Federman, RHP, #107 Victor Mederos, RHP, #108 Alejandro Rosario, RHP and #109 Yohandy Morales, IF.
- Baseball America's Top 150 College Players ranks the most valuable players in the country. The list is based on production, countless conversations with coaches around the country and Baseball America's expectations for the 2022 season. It is best to think of it as a watch list for Baseball America's Player of the Year award.

THE DESTINATION IS THE SAME: OMAHA

- Miami made its second straight trip to the **College World Series** in 2016, marking the program's 25th all-time trip to Omaha, Neb.
- Miami's 25 College World Series trips are the second-most of any program in the country. The Hurricanes have won 48 games in the College World Series, the **fourth-most** of any program; Miami's four national championships rank fifth-most.
- Since the NCAA began awarding national seeds prior to 1999, Miami has been among the top eight seven seasons: 1999 (#1), **2001** (#2), **2003** (#8), **2004** (#3), **2008** (#1), **2015** (#5) and **2016** (#3).

FIREBALLERS AMONG BEST IN DRAFT

- Baseball America annually asks major league organizations' scouting departments to vote on preseason all-america teams and to vote on the players with the best tools in the country.
- Third-year sophomores Alex McFarlane and Carson Palmquist, who many consider some of the top pitching prospects in the 2022 MLB Draft class, earned major praise from major league organizations in a category:

Best Fastball Movement

1. Landon Sims, RHP, Mississippi State

2. (4 tied) Alex McFarlane, RHP, Miami; Carson Palmquist, LHP, *Miami*; Hunter Barco, LHP, Florida; Blake Tidwell, RHP, Tennessee

MIAMI IS #MLBU

- **Forty-one** Hurricanes have appeared in the MLB since 2000. the most among all ACC programs.
- No school in the ACC has had more players drafted than Miami, which has seen 301 players picked into the professional ranks - including three in 2021.
- Since 1991, UM has produced **196 draft picks** 20 more than the next-highest ACC total (176, Clemson).

TOP ACC PROSPECTS

BASEBALL AMERICA **Top 20 for 2022**

#3 - Carson Palmquist, LHP

#8 - Alex McFarlane, RHP

Top 10 for 2023

#1 - Yohandy Morales, INF

#7 - Alejandro Rosario, RHP

Top 10 Incoming Prospects

#5 - Lorenzo Carrier, OF

Best Tools

Best Control Carson Palmquist, LHP

D1 BASEBALL 2022

#10 - Carson Palmquist, LHP

#18 - Maxwell Romero Jr., C

#22- Alex McFarlane, RHP

#44- Andrew Walters, RHP

2023

#6 - Yohandy Morales, INF

#7 - Alejandro Rosario, RHP

#14 - Carlos Perez. C

#26 - Jacoby Long, OF

#36 - Dominic Pitelli, INF

Impact Freshman

#6 - Lorenzo Carrier, OF

#18 - Karson Ligon, RHP

#23 - Gage Ziehl, RHP

PERFECT GAME 2022

#4 - Carson Palmquist, LHP

#8 - Alex McFarlane, RHP

#16- Maxwell Romero Jr., C

#37 - Andrew Walters, RHP

2023

#9 - Yohandy Morales, INF

#10 - Alejandro Rosario, RHP

#14 - Carlos Perez, C

#18 - Dominic Pitelli, INF

2024

#5 - Lorenzo Carrier, OF

#15 - Karson Ligon, RHP

#19 - Gage Ziehl, RHP

D1 BASEBALL POSITION RANKINGS

Catcher

#15 - Maxwell Romero Jr.

#30 - Carlos Perez

First Baseman

#28 - CJ Kayfus

Third Baseman

#10 - Yohandy Morales

Outfielders

#100 - Lorenzo Carrier

#129 - Jacoby Long

#143 - Jacob Burke

Starting Pitchers

#9 - Carson Palmquist

#36 - Alejandro Rosario

#90 - Alex McFarlane

Relief Pitchers

#21 - Andrew Walters

TOP TRANSFERS RANKINGS

BASEBALL AMERICA

#26 - Maxwell Romero Jr., C

#74 - Jacob Burke, IF

D1 BASEBALL

#4 - Maxwell Romero Jr., C

#75 - Jacob Burke, UTL

TOP FRESHMEN RANKINGS

PERFECT GAME

#12 - Lorenzo Carrier, OF

#71 - Karson Ligon, RHP

PRESEASON ALL-AMERICANS

Carson Palmquist, LHP

Baseball America, First Team Collegiate Baseball, Second Team D1 Baseball, Second Team Perfect Game, First Team NCBWA, First Team

Yohandy Morales, INF

Collegiate Baseball, Third Team







2022 MIAMI HURRICANES BASEBALL

PITCHER PROFILES

22 • ANTHONY ARGUELLES

5-10 • 195 • JR • Miami, Fla. • Santa Fe College/Columbus

- Competitive middle-inning reliever who will be used in key spots
- Went 4-0 with 1.38 ERA and 54 K in 29 IP in 2020 at Sante Fe
- Finished 2019 with 5-1 record, 3.91 ERA and 78 K in 73.2 IP
- 2018 Miami-Dade Pitcher of the Year, 2017 led Dade in ERA

| ARGUELLES | CAREER STATISTICS |
|-----------|-------------------|
| | |

| YEAR | ERA | W-L | APP | IP | Н | R | ER | BB | SO | SV | B/AVG |
|-------|---------------|-----|-----|------|-----|----|----|----|----|----|-------|
| 2021 | 4.34 | 4-1 | 18 | 18.2 | 19 | 9 | 9 | 9 | 16 | 0 | .264 |
| 2022 | 4.00 | 1-0 | 9 | 9.0 | 5 | 5 | 4 | 7 | 13 | 0 | .152 |
| | | | 07 | 07.0 | 0.4 | | | 10 | 20 | | 222 |
| CAREE | R 4.23 | 5-1 | 2/ | 27.2 | 24 | 14 | 13 | 16 | 29 | 0 | .229 |

ARGUELLES CAREER HIGHS

Innings: 2.0, five times (last vs. UNC, 3/27/22) **Hits:** 3, three times (last at Clemson, 3/18/22) Runs: 3, at Clemson, 3/18/22

Earned Runs: 3, at Clemson, 3/18/22 Strikeouts: 3, twice (last vs. Towson-2, 2/19/22) Walks: 2, four times (last at Clemson, 3/18/22)

ARGUELLES GAME-BY-GAME

JUNIOR (2022)

| DATE | OPPO. | W-L | GS IP | <u>н</u> | R | ER | BB | 50 | SV | <u>NP</u> |
|--------|----------|-----|-------|----------|---|----|----|----|----|-----------|
| 2/19 1 | Towson-2 | | 2.0 | 0 | 0 | 0 | 1 | 3 | | 33 |
| 2/23 | FAU | | 1.0 | 0 | 0 | 0 | 0 | 2 | | 10 |
| 2/25 | Harvard | | 0.1 | 0 | 1 | 0 | 2 | 1 | | 20 |
| 3/5 | Florida | | 1.0 | 1 | 1 | 1 | 1 | 2 | | 21 |
| 3/6 | Florida | | 0.1 | 1 | 0 | 0 | 0 | 0 | | 8 |
| 3/11 | BC | | 1.0 | 0 | 0 | 0 | 1 | 1 | | 21 |
| 3/12 | BC | | 0.1 | 0 | 0 | 0 | 0 | 0 | | 2 |
| 3/18@ | Clemson | | 1.0 | 3 | 3 | 3 | 2 | 2 | | 38 |
| 3/27 | UNC | W | 2.0 | 0 | 0 | 0 | 0 | 2 | | 22 |
| **** | | | | | | | | | | |

SOPHOMORE (2021)

| JUF | HONOKE (| 2021) | | | | | | | | |
|------|-----------|-------|-------|-----|---|----|----|----|----|----|
| DATE | OPPO. | W-L | GS IP | Н | R | ER | BB | SO | SV | NP |
| 2/20 | @Florida | | 1.0 | 1 | 0 | 0 | 0 | 2 | | 20 |
| 2/21 | @Florida | W | 1.0 | 2 | 2 | 2 | 1 | 0 | | 30 |
| 2/28 | Va Tech | | 0.1 | - 1 | 0 | 0 | 1 | 1 | | 21 |
| 3/6 | @NCST | W | 1.0 | 0 | 0 | 0 | 0 | 0 | | 11 |
| 3/7 | @NCST | W | 1.1 | 0 | 0 | 0 | 1 | 2 | | 21 |
| 3/13 | Wake | W | 1.0 | - 1 | 0 | 0 | 0 | 1 | | 22 |
| 3/21 | FSU | | 2.0 | 3 | 1 | 1 | 2 | 0 | | 37 |
| 3/26 | @UVA | | 0.2 | 2 | 2 | 2 | 0 | 0 | | 13 |
| 4/2 | Duke | | 1.0 | 0 | 0 | 0 | 2 | 1 | | 21 |
| 4/4 | Duke | | 2.0 | 0 | 0 | 0 | 0 | 3 | | 25 |
| 4/9 | @Pitt | | 0.2 | 3 | 2 | 2 | 0 | 1 | | 22 |
| 4/11 | @Pitt | | 0.1 | 1 | 0 | 0 | 0 | 1 | | 4 |
| 4/17 | Clemson | | 1.0 | 0 | 0 | 0 | 0 | 1 | | 12 |
| 4/23 | @UNC-2 | | 0.1 | 0 | 0 | 0 | 1 | 0 | | 7 |
| 4/27 | FGCU | | 1.0 | 0 | 0 | 0 | 1 | 1 | | 16 |
| | App State | | 1.0 | 1 | 0 | 0 | 0 | 1 | | 15 |
| 5/18 | FAU | L | 2.0 | 2 | 1 | 1 | 0 | 1 | | 23 |
| 6/5 | USF | | 1.0 | 2 | 1 | 1 | 0 | 0 | | 16 |

53 • JORDAN DUBBERLY RHP

6-1 • 198 • R-JR • Hazlehurst, Ga. • St. Johns River State/Georgia/Jefferson Davis

- Talented right-hander who can start or pitch out of the bullpen
- Did not play in 2020 after going 8-2 with 2.36 ERA and 60 K in 2019
- Redshirted in 2018 at UGA before transferring to St. Johns River

DUBBERLY CAREER STATISTICS

| YEAR | ERA | W-L | APP | IΡ | Н | R | ER | BB | S0 | S۷ | B/AVG |
|------|------|-----|-----|------|----|----|----|----|----|----|-------|
| 2021 | 5.40 | 1-1 | 12 | 36.2 | 41 | 25 | 22 | 11 | 34 | 1 | .283 |
| 2022 | 6.55 | 1-0 | 8 | 11.0 | 11 | 8 | 8 | 4 | 12 | 0 | .250 |
| | | | | | | | | | | | |

CAREER 5.66 2-1 20 47.2 52 33 30 15 46 1 .275

DUBBERLY CAREER HIGHS

Innings: 5.0, vs Duke, 4/4/21 Hits: 7, at Pitt, 4/11/21

Runs: 5, at UNC-2, 4/23/21 Earned Runs: 4, twice (last at UNC-2, 4/23/21)

Strikeouts: 7. vs Duke, 4/4/21 Walks: 3. at UNC-2. 4/23/21

DUBBERLY GAME-BY-GAME

*REDSHIRT JUNIOR (2022)

| DATE | OPPO. | W-L | GS | ΙP | Н | R | ER | BB | SO | SV | NP |
|-------|---------|-----|----|-----|---|---|----|----|----|----|----|
| 2/18 | Towson | W | | 1.0 | 2 | 1 | 1 | 1 | 1 | | 25 |
| 2/27 | Harvard | | | 1.0 | 0 | 0 | 0 | 0 | 2 | | 18 |
| 3/6 | Florida | | | 1.2 | 1 | 0 | 0 | 1 | 2 | | 27 |
| 3/8 | @FIU | | | 1.0 | 1 | 1 | 1 | 1 | 0 | | 23 |
| 3/11 | BC | | | 3.1 | 3 | 2 | 2 | 0 | 2 | | 49 |
| 3/16 | @UCF | | | 1.0 | 2 | 3 | 3 | 0 | 2 | | 22 |
| 3/20(| Clemson | | | 0.1 | 2 | 1 | 1 | 0 | 1 | | 15 |
| 3/27 | UNC | | | 1.2 | 0 | 0 | 0 | 1 | 2 | | 30 |
| | | | | | | | | | | | |

*REDSHIRT SOPHOMORE (2021)

| DATE OPPO | D. W-L | GS IP | Н | R | ER | BB | SO | SV | NP |
|--------------|--------|-------|---|---|----|----|----|----|----|
| 2/20 @Florid | la | 2.1 | 4 | 3 | 3 | 2 | 2 | | 41 |
| 2/28 Va Teo | :h | 1.2 | 2 | 2 | 2 | 0 | 1 | | 22 |
| 3/9 FA | ·U | 1.0 | 2 | 0 | 0 | 0 | 1 | | 17 |
| 3/19 FS | U | 4.0 | 3 | 3 | 3 | 1 | 2 | | 48 |
| 3/23 @FA | ·U | 4.0 | 3 | 1 | 0 | 0 | 4 | 1 | 52 |
| 3/28 @UV | 'A | * 4.2 | 3 | 2 | 1 | 0 | 4 | | 53 |
| 4/4 Dul | ke W | * 5.0 | 4 | 1 | 1 | 2 | 7 | | 77 |
| 4/11 @Pi | tt | * 3.2 | 7 | 4 | 4 | 1 | 4 | | 67 |
| 4/17 Clemso | n | * 4.0 | 4 | 2 | 2 | 1 | 6 | | 83 |
| 4/23 @UNC | | * 4.1 | 5 | 5 | 4 | 3 | 1 | | 71 |
| 5/8 App Sta | te | 1.0 | 2 | 1 | 1 | 0 | 1 | | 23 |
| 5/18 FA | U | 1.0 | 2 | 1 | 1 | 1 | 1 | | 23 |
| | | | | | | | | | |

32 • RONALDO GALLO

6-6 • 176 • SO • Miami, Fla. • FGCU/Miami Southridge

- Tall, athletic RHP with collegiate experience
- Appeared as both starter and reliever in two years at FGCU
- Posted 1-1 mark with 4.15 ERA and 16 strikeouts in 2020
- Three-time all-district at Southridge and also played basketball

GALLO CAREER STATISTICS

| YEAR 2022 | | | | | | | | | | | |
|--------------|---------------|-----|---|-----|---|---|---|---|----|---|------|
| CAREE | R 5.00 | 0-0 | 7 | 9.0 | 4 | 5 | 5 | 8 | 14 | 0 | .129 |

GALLO CAREER HIGHS

Innings: 1.2, twice (last vs UNC, 3/25/22) Hits: 2, at Clemson, 3/18/22 Runs: 3 vs. UNC, 3/25/22 Earned Runs: 3 vs. UNC, 3/25/22

Strikeouts: 4, vs Harvard, 2/25/22 Walks: 4, vs Florida, 3/6/22

GALLO GAME-BY-GAME

SOPHOMORE (2022)

| DATE | OPPO. | W-L | GS | IΡ | Н | R | ER | BB | SO. | SV | NF |
|--------|---------|-----|----|-----|-----|---|----|----|-----|----|----|
| 2/20 | Towson | | | 1.0 | 0 | 0 | 0 | 0 | 1 | | 14 |
| 2/25 | Harvard | | | 1.1 | - 1 | 0 | 0 | 0 | 4 | | 22 |
| 3/6 | Florida | | | 1.1 | 0 | 1 | 1 | 4 | 1 | | 40 |
| 3/11 | BC | | | 1.0 | 0 | 0 | 0 | 0 | 2 | | 14 |
| 3/18 @ | Clemson | | | 1.2 | 2 | 1 | 1 | 2 | 3 | | 39 |
| 3/25 | UNC | | | 1.2 | - 1 | 3 | 3 | 2 | 2 | | 33 |
| 3/27 | UNC | | | 1.0 | 0 | 0 | 0 | 0 | 1 | | 11 |
| | | | | | | | | | | | |

10 • JP GATES

6-2 • 233 • JR • Brooksville, Fla. • Nature Coast

- Late-inning power lefty in Miami's bullpen
- Missed majority of 2021 season due to Tommy John surgery
- Two-way player with a powerful lefty bat that can play 1B & DH

LHP

- 2018 Perfect Game All-American
- Posted 1.05 ERA, nine wins, six CG, 135 K over 14 starts (80 IP)
- Threw a perfect game in HS in which all 15 outs were strikeouts

GATES CAREER PITCHING STATISTICS

| YEAR | ERA | W-L | APP | IΡ | Н | R | ER | BB | SO. | SV | B/AVG |
|------|-------|-----|-----|------|----|----|----|----|-----|----|-------|
| 2019 | 5.82 | 1-1 | 20 | 17.0 | 19 | 13 | 11 | 18 | 18 | 0 | .292 |
| 2020 | 0.82 | 1-0 | 9 | 11.0 | 2 | 1 | 1 | 1 | 13 | 0 | .056 |
| 2021 | 81.00 | 0-0 | 2 | 0.1 | 1 | 4 | 3 | 3 | 0 | 0 | .333 |
| 2022 | 9.82 | 0-0 | 5 | 3.2 | 2 | 4 | 4 | 6 | 4 | 0 | .102 |
| | | | | | | | | | | | |

CAREER 5.34 2-1 36 32.0 24 22 19 28 35 0 .209

GATES CAREER HIGHS

Innings: 3.0. at UCF, 3/11/20

Hits: 4, vs FGCU, 4/9/19 Runs: 3, four times (last at Clemson, 3/18/22) Earned Runs: 3, three times (last at Clemson, 3/18/22)

Strikeouts: 4, at UCF, 3/11/20 Walks: 5, at Pitt, 3/30/19

GATES GAME-BY-GAME

| L GS | IP | Н | R | ER | BB | SO | SV | NP |
|------|------|--------------------------|----------------------------------|------------------------------------------|--------------------------------------------------|------------------------------------------------------------|------------------------------------------------------------------|------------------------------------------------------------------|
| | 1.0 | 0 | 0 | 0 | 0 | 1 | | 11 |
| | 0.2 | 0 | 0 | 0 | 1 | 2 | | 17 |
| | 1.0 | 1 | - 1 | 1 | 2 | 0 | | 24 |
| | 1.0 | 0 | 0 | 0 | 1 | 1 | | 22 |
| | 0.0 | 1 | 3 | 3 | 2 | 0 | | 13 |
| | L GS | 1.0 0.2 1.0 1.0 | 1.0 0 0.2 0 1.0 1 1.0 0 | 1.0 0 0 0.2 0 0 1.0 1 1 1.0 0 0 | 1.0 0 0 0 0.2 0 0 0 1.0 1 1 1 1.0 0 0 0 | 1.0 0 0 0 0 0 0.2 0 0 0 1 1.0 1 1 1 2 1.0 0 0 0 1 | 1.0 0 0 0 0 1 0.2 0 0 0 1 2 1.0 1 1 1 2 0 1.0 0 0 0 1 1 | 1.0 0 0 0 0 1 0.2 0 0 0 1 2 1.0 1 1 1 2 0 1.0 0 0 0 1 1 |

*SOPHOMORE (2021)

| DATE OPPO. | W-L | GS | ΙP | Н | R | ER | BB | SO | SV | NP |
|--------------|-----|----|-----|---|---|----|----|----|----|----|
| 2/21@Florida | | | 0.1 | 1 | 2 | 1 | 1 | 0 | | 24 |
| 2/28 Va Tech | | | 0.0 | 0 | 2 | 2 | 2 | 0 | | 14 |

SOPHOMORE (2020)

| DATE OPPO. W-L | GS IP | Н | R | ER | BB | SO | SV | NP |
|----------------|-------|---|---|----|----|----|----|----|
| 2/14 Rutgers | 0.1 | 0 | 0 | 0 | 0 | 1 | | 4 |
| 2/19Kent State | 1.0 | 0 | 0 | 0 | 0 | 1 | | 8 |
| 2/21 Florida | 2.0 | 0 | 0 | 0 | 0 | 2 | | 26 |
| 2/22 Florida | 0.2 | 0 | 0 | 0 | 0 | 1 | | 8 |
| 3/1 Towson | 0.2 | 1 | 0 | 0 | 0 | 0 | | 16 |
| 3/4 @FAU | 0.1 | 0 | 0 | 0 | 1 | 0 | | 10 |
| 3/6 Pitt W | 1.0 | 0 | 0 | 0 | 0 | 1 | | 9 |
| 3/7 Pitt | 2.0 | 0 | 0 | 0 | 0 | 3 | | 28 |
| 3/11 @UCF | 3.0 | 1 | 1 | 1 | 0 | 4 | | 30 |

FRESHMAN (2019) DATE OPPO. W-L

RHP

| DAIL OFFU. | - TT L | <u> </u> | | <u> </u> | <u>LIV</u> | | | |
|-----------------|--------|--------------|---|----------|------------|---|---|------|
| 2/16 Rutgers | | 1.0 | 1 | 0 | 0 | 0 | 3 | 18 |
| 2/23@Florida | L | 0.0 | 2 | 3 | 3 | 2 | 0 | 19 |
| 3/1 UMBC | | 1.0 | 0 | 0 | 0 | 0 | 2 | 10 |
| 3/6App State | | 1.0 | 0 | 0 | 0 | 0 | 0 | 15 |
| 3/8 Ga Tech | | 1.0 | 0 | 0 | 0 | 2 | 1 | 24 |
| 3/9 Ga Tech | | 0.2 | 1 | 0 | 0 | 1 | 1 | 18 |
| 3/13Jackson St | | 1.0 | 1 | 0 | 0 | 0 | 1 | 11 |
| 3/15 @UNC | | 0.1 | 0 | 0 | 0 | 1 | 0 | 9 |
| 3/17 @UNC | | 2.1 | 2 | 3 | 2 | 3 | 1 | 38 |
| 3/22NC State | | 1.1 | 1 | 0 | 0 | 0 | 0 | 13 |
| 3/27 @FAU | | 0.1 | 1 | 0 | 0 | 0 | 0 | 8 |
| 3/30 @Pitt | | 1.0 | 0 | 1 | 1 | 5 | 1 | 4 |
| 4/9 FGCU | | 0.2 | 4 | 3 | 3 | 1 | 1 | 38 |
| 4/16 FGCU | | 1.0 | 0 | 0 | 0 | 0 | 2 | 12 |
| 4/19@Louisville | W | 1.0 | 0 | 0 | 0 | 0 | 2 | 15 |
| 4/24 FIU | | 1.0 | 3 | 1 | 0 | 0 | 2 | 22 |
| 4/26 VT | | 0.1 | 0 | 0 | 0 | 0 | 1 | 10 |
| 4/28 VT | | 0.2 | 0 | 0 | 0 | 0 | 0 | 5 |
| 5/5 Bethune | | 1.0 | 1 | 0 | 0 | 1 | 0 | 17 |
| 5/8 UCF | | 0.1 | 2 | 2 | 2 | 1 | 0 | 19 |
| | | | | | | | | |





RHP

PLAYER PROFILES

18 • ALEX MCFARLANE

RHP

6-4 • 215 • So • St Thomas, USVI • Habersham Central

- Tall athlete with electric arm and a wipeout slider
- Drafted in 25th round by St. Louis Cardinals in 2019
- Struck out 69 batters in lone season at Habersham Central
- · Hit .479 with 33 runs scored as senior at Habersham

| MCFA | RLANI | CARE | ER STA | TIST | CS | | | | | | |
|------|-------|-------------|--------|------|----|---|----|----|-----|----|-------|
| VEAD | EDA | W/I | ADD | ID | ш | п | ED | DD | co. | cv | D/AVC |

| YEAR | EKA | W-L | APP | IP. | н | ĸ | EK | RR | 20 | 21 | B/AVG |
|--------|------|-----|-----|------|----|----|----|----|----|----|-------|
| 2020 | 5.25 | 2-2 | 6 | 12.0 | 13 | 7 | 7 | 9 | 14 | 0 | .265 |
| 2021 | 4.50 | 2-1 | 16 | 34.0 | 30 | 19 | 17 | 15 | 38 | 0 | .238 |
| 2022 | 5.40 | 2-1 | 9 | 21.2 | 21 | 14 | 13 | 11 | 26 | 0 | .247 |
| CARFFI | 4 92 | 6-4 | 31 | 67.2 | 64 | 40 | 37 | 35 | 78 | Λ | 246 |

MCFARLANE CAREER HIGHS

Innings: 5.0, three times (last vs BC, 3/13/22) **Hits:** 8, vs Georgia Tech, 5/14/21 **Runs:** 7, vs Georgia Tech, 5/14/21 Earned Runs: 7, vs Georgia Tech, 5/14/21 Strikeouts: 6, twice (last vs BC, 3/13/22) Walks: 5, vs App State, 5/7/21

MCFARLANE GAME-BY-GAME

SOPHOMORE (2022)

| DAT | E OPPO. | W-L | GS | IP | Н | R | ER | BB | SO | SV | NP |
|------|----------|-----|----|-----|---|---|----|----|----|----|----|
| 2/2 | O Towson | W | * | 5.0 | 2 | 1 | 0 | 1 | 6 | | 76 |
| 2/2 | Harvard | | | 2.0 | 2 | 0 | 0 | 0 | 2 | | 35 |
| 3/4 | Florida | | | 0.1 | 0 | 2 | 2 | 2 | 1 | | 15 |
| 3/6 | Florida | | | 0.2 | 1 | 2 | 2 | 1 | 1 | | 16 |
| 3/8 | @FIU | | * | 4.0 | 3 | 2 | 2 | 2 | 3 | | 60 |
| 3/13 | BC | W | * | 5.0 | 5 | 2 | 2 | 2 | 6 | | 74 |
| 3/2 | O@Clemso | n L | * | 2.1 | 6 | 5 | 4 | 2 | 3 | | 48 |
| 3/2 | 5 UNC | | | 1.0 | 2 | 0 | 0 | 0 | 3 | | 22 |
| 3/2 | 7 UNC | | | 1.1 | 0 | 0 | 0 | 1 | 1 | | 21 |
| | | | | | | | | | | | |

*EDECUMAN (2021)

| FRESHI'MIN (| 2021) | | | | | | | | | |
|----------------|-------|----|-----|---|---|----|----|----|----|----|
| DATE OPPO. | W-L | GS | IP | Н | R | ER | BB | SO | SV | NP |
| 3/5 @NCST | | | 1.1 | 0 | 0 | 0 | 1 | 2 | | 48 |
| 3/7 @NCST | | | 0.1 | 1 | 1 | 1 | 1 | 0 | | 9 |
| 3/12 Wake | | | 2.0 | 1 | 0 | 0 | 0 | 3 | | 29 |
| 3/20 FSU | | | 3.1 | 7 | 3 | 2 | 1 | 4 | | 59 |
| 3/31 @FIU | | | 1.0 | 1 | 1 | 1 | 1 | 2 | | 22 |
| 4/7 FIU | W | | 2.0 | 2 | 2 | 2 | 0 | 4 | | 34 |
| 4/10 @Pitt | | | 2.0 | 1 | 1 | 1 | 1 | 1 | | 32 |
| 4/16 Clemson | | | 2.0 | 1 | 0 | 0 | 0 | 1 | | 24 |
| 4/23 @UNC-1 | | | 3.0 | 0 | 0 | 0 | 1 | 5 | | 39 |
| 4/27 FGCU | | | 1.0 | 0 | 0 | 0 | 1 | 1 | | 15 |
| 5/1 @BC | W | * | 5.0 | 3 | 0 | 0 | 0 | 5 | | 59 |
| 5/7 App State | | * | 4.2 | 2 | 1 | 1 | 5 | 5 | | 87 |
| 5/14 Ga Tech | L | * | 2.1 | 8 | 7 | 7 | 0 | 0 | | 53 |
| 5/18 FAU | | * | 2.0 | 1 | 0 | 0 | 1 | 2 | | 34 |
| 5/22@Louisvill | le | | 0.1 | 0 | 1 | 1 | 1 | 1 | | 12 |
| 6/5 USF | | | 1.2 | 2 | 2 | 1 | 1 | 2 | | 33 |
| | | | | | | | | | | |

EDECHMAN (2020)

| FRESHMAN (2 | 020) | | | | | | | | | |
|---------------|------|----|-----|---|---|----|----|----|----|----|
| DATE OPPO. | W-L | GS | IP | Н | R | ER | BB | SO | SV | NP |
| 2/15 Rutgers | | | 2.0 | 0 | 0 | 0 | 0 | 3 | | 39 |
| 2/19 Kent St. | W | * | 2.0 | 1 | 0 | 0 | 2 | 3 | | 33 |
| 2/22 Florida | L | | 0.1 | 1 | 3 | 3 | 2 | 0 | | 16 |
| 2/26 USF | | * | 2.0 | 5 | 2 | 2 | 1 | 3 | | 38 |
| 3/4 @FAU | L | * | 2.0 | 4 | 2 | 2 | 0 | 2 | | 35 |
| 3/11 @UCF | W | * | 3.2 | 2 | 0 | 0 | 4 | 3 | | 63 |
| | | | | | | | | | | |

44 • MATT RAUDELUNAS I HP

6-2 • 208 • R-JR • Madison, N.J. • St. John Fisher College/Madison

- One of three left-handers in Miami's bullpen
- Working on Master of Business Administration
- Missed 2021 at St. John Fisher due to Tommy John surgery
- Recorded 2.45 ERA in shortened 2020 season

RAUDELUNAS CAREER STATISTICS

| YEAR | ERA | W-L | APP | IΡ | н | R | ER | BB | SO | SV | B/AVG |
|-------|----------------|-----|-----|-----|---|---|----|----|----|----|-------|
| 2022 | 14.73 | 0-0 | 6 | 3.2 | 4 | 6 | 6 | 6 | 3 | 0 | .267 |
| CAREE | R 14.73 | 0-0 | 6 | 3.2 | 4 | 6 | 6 | 6 | 3 | 0 | .267 |

RAUDELUNAS CAREER HIGHS

Innings: 1.0, twice (last vs. FAU, 2/23/22) Hits: 2, at Clemson, 3/20/22 Runs: 3, at Clemson, 3/20/22 Earned Runs: 3, at Clemson, 3/20/22 Strikeouts: 2, vs FAU, 2/23/22 Walks: 2, twice (last vs Florida, 3/5/22)

RAUDELUNAS GAME-BY-GAME

FRESHMAN (2022)

| DATE | OPPO. | W-L | GS | ΙP | Н | R | ER | BB | SO | SV | NP |
|-------|---------|-----|----|-----|---|---|----|----|----|----|----|
| 2/20 | Towson | | | 1.0 | 1 | 0 | 0 | 0 | 1 | | 14 |
| 2/23 | FAU | | | 1.0 | 0 | 0 | 0 | 1 | 2 | | 18 |
| 2/27 | Harvard | | | 0.2 | 0 | 0 | 0 | 2 | 0 | | 20 |
| 3/5 | Florida | | | 0.1 | 1 | 2 | 2 | 0 | 0 | | 9 |
| 3/6 | Florida | | | 0.1 | 0 | 1 | 1 | 2 | 0 | | 9 |
| 3/20@ | Clemson | | | 0.1 | 2 | 3 | 3 | 1 | 0 | | 14 |

36 • **DAVID ROSSOW**

6-3 • 210 • FR • Boca Raton, Fla. • Cardinal Gibbons

- Rookie RHP who will compete for innings in the bullpen
- Went 5-4 with a 2.65 ERA and 101 K over 84.2 IP in high school

RHP

Led Chiefs to state championship in 2019

ROSSOW CAREER STATISTICS

| | | | | | | | | | | | B/AVG |
|--------|----------------|-----|---|-----|---|---|---|---|---|---|-------|
| 2022 | 10.80 | 0-0 | 2 | 1.2 | 2 | 2 | 2 | 3 | 1 | 0 | .333 |
| CAREER | R 10.80 | 0-0 | 2 | 1.2 | 2 | 2 | 2 | 3 | 1 | 0 | .333 |

ROSSOW CAREER HIGHS

Innings: 1.0, vs Towson, 2/20/22 Hits: 2, vs Boston College, 3/12/22 Runs: 2, vs Boston College, 3/12/22 Earned Runs: 2, vs Boston College, 3/12/22 Strikeouts: 1, vs Boston College, 3/12/22 Walks: 2, vs Boston College, 3/12/22

ROSSOW GAME-BY-GAME

FRESHMAN (2022)

| DATE | OPPO. | W-L | GS | ΙP | Н | R | ER | BB | SO | SV | NP |
|------|--------|-----|----|-----|---|---|----|----|----|----|----|
| 2/20 | Towson | | | 1.0 | 0 | 0 | 0 | 1 | 0 | | 12 |
| 3/12 | BC | | | 0.2 | 2 | 2 | 2 | 2 | 1 | | 30 |

17 • RAFE SCHLESINGER

6-3 • 199 • FR • Holbrook, N.Y. • Sachem East

- Hard-throwing left-handed set-up man
- 2021 Suffolk County Player of the Year, 2021 League I MVP
- Went 4-1 with a 0.70 ERA and 80 K over 40.0 IP as senior
- One of two Empire State natives on roster

SCHLESINGER CAREER STATISTICS

| YEAR 2022 | | | | | | | | | | | |
|--------------|---------------|-----|---|-----|---|---|---|---|---|---|------|
| CAREE | R 3.38 | 0-0 | 8 | 5.1 | 6 | 2 | 2 | 5 | 3 | 0 | .300 |

SCHLESINGER CAREER HIGHS

Innings: 1.0, four times (last at Clemson, 3/20/22) Hits: 2, three times (last vs UNC, 3/25/22) Runs: 1, twice (last vs UNC, 3/25/22) Earned Runs: 1, twice (last vs UNC, 3/25/22)
Strikeouts: 1, three times (last vs Florida, 3/4/22) Walks: 1, five times (last vs UNC, 3/25/22)

SCHI FSINGER GAME-BY-GAME

FRESHMAN (2022)

| DATE | OPPO. | W-L | GS | ΙP | Н | R | ER | BB | SO | SV | NP |
|-------|---------|-----|----|-----|---|---|----|----|----|----|----|
| 2/18 | Towson | | | 0.1 | 0 | 0 | 0 | 0 | 1 | | 5 |
| 2/23 | FAU | | | 1.0 | 0 | 0 | 0 | 1 | 1 | | 16 |
| 2/26 | Harvard | | | 1.0 | 0 | 0 | 0 | 1 | 0 | | 14 |
| 3/4 | Florida | | | 0.1 | 2 | 0 | 0 | 0 | 1 | | 13 |
| 3/6 | Florida | | | 0.2 | 0 | 0 | 0 | 1 | 0 | | 11 |
| 3/8 | @FIU | | | 1.0 | 2 | 1 | 1 | 1 | 0 | | 23 |
| 3/20@ | Clemson | | | 1.0 | 0 | 0 | 0 | 0 | 0 | | 16 |
| 3/25 | UNC | | | 0.0 | 2 | 1 | 1 | 1 | 0 | | 9 |
| | | | | | | | | | | | |

49 • ALEJANDRO TORRES

6-1 • 238 • SO • Miami, Fla. • FIU/Belen Jesuit

- RHP who showcases heavy fastball and slider combination
- Missed 2021 at FIU due to Tommy John surgery
- Pitched 7.0 innings allowing zero runs in debut season at FIU
- Went 16-7 with a 2.23 ERA and 240 K across 160.0 IP in HS

TORRES CAREER STATISTICS

| YEAR | ERA | W-L | APP | IΡ | н | R | ER | BB | SO | SV | B/AVG | |
|------|------|-----|-----|------|---|---|----|----|----|----|-------|--|
| 2022 | 5.06 | 2-0 | 10 | 10.2 | 6 | 6 | 6 | 3 | 15 | 0 | .162 | |
| | | | | 10.0 | _ | _ | _ | - | | _ | 100 | |

CAREER 5.06 2-0 10 10.2 6

TORRES CAREER HIGHS

Innings: 2.0, twice (last vs UNC, 3/27/22) Hits: 3, at Clemson, 3/20/22 **Runs:** 2, twice (last at Clemson, 3/20/22) Earned Runs: 2, twice (last at Clemson, 3/20/22) Strikeouts: 3, twice (last vs UNC, 3/27/22) Walks: 1, twice (last vs Boston College, 3/12/22)

TORRES GAME-BY-GAME

SOPHOMORE (2022)

| DATE 0 | PPO. | W-L | GS | ΙP | Н | R | ER | BB | SO | SV | NP |
|-----------|------|-----|----|-----|---|---|----|----|----|----|----|
| 2/19 Tows | on-2 | | | 1.0 | 0 | 0 | 0 | 0 | 0 | | 12 |
| 2/27 Harv | ard | | | 0.2 | 1 | 0 | 0 | 0 | 2 | | 10 |
| 3/5 Flor | rida | | | 0.2 | 1 | 2 | 2 | 0 | 2 | | 14 |
| 3/6 Flor | rida | | | 0.2 | 0 | 0 | 0 | 0 | 1 | | 8 |
| 3/8 @ | FIU | W | | 1.0 | 0 | 1 | 1 | 1 | 2 | | 14 |
| 3/12 | BC | | | 1.0 | 0 | 0 | 0 | 1 | 1 | | 16 |
| 3/16 @l | JCF | | | 1.0 | 0 | 0 | 0 | 0 | 2 | | 16 |
| 3/20@Cle | mson | | | 0.2 | 3 | 2 | 2 | 0 | 0 | | 22 |
| 3/26 L | JNC | | | 2.0 | 1 | 1 | 1 | 1 | 3 | | 34 |
| 7/27 1 | INIC | | | 2 0 | Λ | Λ | Λ | Λ | 7 | | 22 |

21 • ANDREW WALTERS

6-4 • 220 • SO • Palm Bay, Fla. • Eastern Florida State College/Bayside

- Will be key late-inning reliever after impressive 2021 season
- Posted a 2 00 FRA and 26 K over 18 IP in 2020 at IUCO level
- Recorded a 1.57 ERA and 213 K over 125 IP in high school career
- Nephew of 2001 FB national champion DT Matt Walters
- Father, Kyle, and mother, Angela, both played college sports

WALTERS CAREER STATISTICS

| YEAR | ERA | W-L | APP | IP | Н | R | ER | BB | SO | SV | B/AVG |
|------|------|-----|-----|------|----|---|----|----|----|----|-------|
| 2021 | 1.46 | 0-0 | 19 | 24.2 | 19 | 4 | 4 | 9 | 36 | 0 | .221 |
| 2022 | 0.00 | 0-0 | 9 | 13.0 | 2 | 0 | 0 | 2 | 23 | 6 | .049 |
| | | | | | | | | | | | |

CAREER 0.96 0-0 28 37.2 21 4 4 11 59 6 .165

WALTERS CAREER HIGHS

Innings: 3.0, at Boston College, 5/2/21 Hits: 3, twice (last at Boston College, 5/2/21) Runs: 1, four times (last vs USF, 6/5/21) Earned Runs: 1, four times (last vs USF, 6/5/21) **Strikeouts:** 7, vs FGCU, 4/14/21 Walks: 2, twice (last vs App State, 5/9/21)

WAITERS GAME-BY-GAME

SUBHUMUDE (3033)

| SUPHUMURE (2022) | | | | | | | | | |
|------------------|----|-----|---|---|----|----|----|----|----|
| DATE OPPO. W-L | GS | IP | Н | R | ER | BB | SO | SV | NP |
| 2/18 Towson | | 1.2 | 0 | 0 | 0 | 0 | 4 | 1 | 29 |
| 2/26 Harvard | | 2.0 | 0 | 0 | 0 | 0 | 3 | 2 | 27 |
| 3/4 Florida | | 2.1 | 2 | 0 | 0 | 0 | 3 | 3 | 46 |
| 3/8 @FIU | | 1.0 | 0 | 0 | 0 | 0 | 1 | | 14 |
| 3/13 BC | | 1.0 | 0 | 0 | 0 | 1 | 3 | | 20 |
| 3/19@Clemson | | 2.0 | 0 | 0 | 0 | 0 | 4 | 4 | 27 |
| 3/23 @FAU | | 1.2 | 0 | 0 | 0 | 1 | 3 | 5 | 38 |
| 3/25 UNC | | 0.1 | 0 | 0 | 0 | 0 | 1 | 6 | 6 |
| 3/26 UNC | | 1.0 | 0 | 0 | 0 | 0 | 1 | | 12 |
| | | | | | | | | | |

*FRESHMAN (2021)

| DATE OPPO. W-L | GS | IP | Н | R | ER | BB | SO | SV | NP. |
|-----------------|----|-----|---|---|----|----|----|----|-----|
| 3/5 @NCST | | 1.0 | 1 | 0 | 0 | 2 | 1 | | 33 |
| 3/17 @FGCU | | 1.0 | 2 | 0 | 0 | 0 | 1 | | 17 |
| 3/20 FSU | | 0.2 | 0 | 0 | 0 | 0 | 2 | | 9 |
| 3/31 @FIU | | 1.0 | 0 | 0 | 0 | 0 | 1 | | 11 |
| 4/3 Duke | | 2.0 | 0 | 0 | 0 | 1 | 3 | | 33 |
| 4/7 FIU | * | 2.0 | 1 | 0 | 0 | 0 | 2 | | 26 |
| 4/9 @Pitt | | 1.1 | 2 | 0 | 0 | 0 | 1 | | 13 |
| 4/14 FGCU | | 2.2 | 1 | 1 | 1 | 1 | 7 | | 39 |
| 4/17 Clemson | | 2.0 | 1 | 0 | 0 | 0 | 2 | | 27 |
| 4/23 @UNC-1 | | 1.0 | 3 | 1 | 1 | 1 | 1 | | 22 |
| 4/27 FGCU | | 1.0 | 0 | 0 | 0 | 0 | 1 | | 12 |
| 5/2 @BC | | 3.0 | 3 | 1 | 1 | 1 | 5 | | 46 |
| 5/9App State | | 1.0 | 0 | 0 | 0 | 2 | 2 | | 27 |
| 5/16 Ga. Tech | | 1.2 | 1 | 0 | 0 | 0 | 4 | | 26 |
| 5/21@Louisville | | 1.1 | 1 | 0 | 0 | 0 | 2 | | 20 |
| 5/22@Louisville | | 1.0 | 1 | 0 | 0 | 0 | 1 | | 19 |
| 5/28 FSU | | 0.2 | 1 | 0 | 0 | 0 | 0 | | 14 |
| 6/5 USF | | 0.0 | 1 | 1 | 1 | 1 | 0 | | 9 |
| 6/6S. Alabama | | 0.1 | 0 | 0 | 0 | 0 | 0 | | 4 |
| | | | | | | | | | |

31 • GAGE ZIEHL

RHP

6-0 • 212 • FR • Macedon, N.Y. • Penfield

- Hard-throwing right-handed set-up man
- Selected in 11th round of 2021 MLB Draft by Chicago Cubs
- 2021 Section V Class AA Player of the Year

RHP

Recorded 0.88 ERA and 202 strikeouts in 120 career innings

ZIEHL CAREER STATISTICS

| YEAR | ERA | W-L | APP | IP | Н | R | ER | BB | SO | SV | B/AVG |
|-------|---------------|-----|-----|------|----|---|----|----|----|----|-------|
| 2022 | 1.80 | 0-1 | 13 | 15.0 | 10 | 6 | 3 | 9 | 22 | 0 | .182 |
| CAREE | R 1.80 | 0-1 | 13 | 15.0 | 10 | 6 | 3 | 9 | 22 | 0 | .182 |


ZIEHL CAREER HIGHS

Innings: 3.0, vs. Boston College, 3/13/22 Hits: 2, three times (last vs UNC, 3/27/22) Runs: 5. vs Harvard, 2/25/22 Earned Runs: 3, vs Harvard, 2/25/22 Strikeouts: 3, three times (last at FAU, 3/23/22) Walks: 3, twice (last vs Florida, 3/4/22)

ZIEHL GAME-BY-GAME

FRESHMAN (2022)

| DATE | OPPO. | W-L | GS IP | <u> </u> | R | ER | BB | SO | SV | <u>NP</u> |
|------|---------|-----|-------|----------|---|----|----|----|----|-----------|
| 2/18 | Towson | | 1.0 | 1 | 1 | 0 | 1 | 3 | | 31 |
| 2/23 | FAU | | 1.0 | 0 | 0 | 0 | 0 | 2 | | 11 |
| 2/25 | Harvard | L | 1.1 | 2 | 5 | 3 | 3 | 3 | | 38 |
| 2/26 | Harvard | | 0.2 | . 0 | 0 | 0 | 0 | 1 | | 15 |
| 3/4 | Florida | | 1.0 | 0 | 0 | 0 | 3 | 1 | | 32 |
| 3/8 | @FIU | | 1.0 | 1 | 0 | 0 | 0 | 1 | | 9 |
| 3/12 | BC | | 1.0 | 0 | 0 | 0 | 0 | 2 | | 16 |
| 3/13 | BC | | 2.0 | 0 | 0 | 0 | 0 | 2 | | 21 |
| | Clemson | | 1.2 | 1 | 0 | 0 | 0 | 1 | | 34 |
| 3/23 | @FAU | | 1.1 | | 0 | 0 | 1 | 3 | | 29 |
| 3/25 | UNC | | 1.0 | 2 | 0 | 0 | 0 | 2 | | 17 |
| 3/26 | UNC | | 1.0 | 0 | 0 | 0 | 0 | 1 | | 9 |
| 3/27 | UNC | | 1.0 | 2 | 0 | 0 | 1 | 0 | | 22 |
| | | | | | | | | | | |







PLAYER PROFILES

HITTER PROFILES

7 • JACOB BURKE

6-1 • 208 • SO • St. Francisville, La. • SE Louisiana/University

- Five-tool transfer outfielder expected to make immediate impact
- 2021 Collegiate Baseball Freshman All-America
- Paced Southland with 23 SB and led Lions with nine HR in 2021
- Batted .313 in 16 games in shortened 2020 season
- Two-time All-State selection in both baseball and football

BURKE CAREER STATISTICS

| YEAR | AVG | GP-GS | AB | R | Н | 2B | 3B | HR | RBI | SB-A | |
|--------|------|-------|----|----|----|----|----|----|-----|--------------------|--|
| 2022 | .300 | 23-23 | 80 | 22 | 24 | 3 | 1 | 3 | 25 | SB-A 2-3 | |
| CADEED | 300 | 27_27 | 80 | 22 | 2/ | 7 | 1 | 7 | 25 | 2-3 | |

BURKE CAREER HIGHS

At Bats: 5, four times (last vs UNC, 3/27/22) Runs: 2, six times (last vs UNC, 3/27/22) lits: 2, seven times (last vs UNC, 3/27/22) HR: 1, three times (last at Clemson, 3/19/22)
RBI: 4, twice (last at FIU, 3/8/22)

99 • LORENZO CARRIER

OF

6-5 • 218 • FR • Bear, Del. • Appoquinimink

- Highly-touted freshman who had hardest exit velo on team in fall
- Ranked No. 6 freshman in ACC by D1 Baseball
- Two-time Delaware Gatorade Player of the Year
- · Hit .535 with four home runs and 40 RBI as a senior

CARRIER CAREER STATISTICS

| YEAR | AVG | GP-GS | AB | R | Н | 2B | 3B | HR | RBI | SB-A | _ |
|--------|------|-------|----|----|---|----|----|----|-----|------|---|
| 2022 | .250 | 15-13 | 36 | 10 | 9 | 2 | 1 | 2 | 9 | 0-0 | |
| CAREER | .250 | 15-13 | 36 | 10 | 9 | 2 | 1 | 2 | 9 | 0-0 | |

CARRIER CAREER HIGHS

At Bats: 4, three times (last vs Boston College, 3/12/22) Runs: 2, three times, (last vs Boston College, 3/12/22) Hits: 2, four times (last vs Boston College, 3/12/22) HR: 1, twice (last vs Towson, 2/20/22)

RBI: 5, vs Towson, 2/20/22

28 • ARIEL GARCIA

INF

6-2 • 195 • FR • Homestead, Fla. • Columbus

- Utility infielder with power right-handed bat
- Two-time All-District and 2021 7A-15 Player of the Year as senior
- Batted 327 with 10 HR and 23 RBI in 2021

GARCIA CAREER STATISTICS

| YEAR | AVG | GP-GS | AB | R | Н | 2B | 3B | HR | RBI | SB-A | |
|--------|------|-------|----|---|---|----|----|----|-----|------|--|
| 2022 | .500 | 2-0 | 2 | 0 | 1 | 0 | 0 | 0 | 0 | 0-0 | |
| CAREER | .500 | 2-0 | 2 | 0 | 1 | 0 | 0 | 0 | 0 | 0-0 | |

GARCIA CAREER HIGHS

At Bats: 1, twice (last at Clemson, 3/20/22) Hits: 1, at Clemson, 3/18/22

O • DORIAN GONZALEZ JR.

- 5-9 188 FR Miami, Fla. Belen Jesuit
- · Smooth-hitter with versatility to play three infield positions
- Four-time All-District, batting over .300 in every season
- Also played football at Belen Jesuit
- Dad played baseball at Miami from 1994-96

GONZALEZ JR. CAREER STATISTICS

| YEAR | AVG | GP-GS | AB | R | Н | 2B | 3B | HR | RBI | SB-A |
|--------|------|-------|----|----|----|----|----|----|-----|------|
| 2022 | .295 | 23-23 | 88 | 21 | 26 | 7 | 0 | 2 | 14 | 0-1 |
| CAREER | .295 | 23-23 | 88 | 21 | 26 | 7 | 0 | 2 | 14 | 0-1 |

GONZALEZ JR. CAREER HIGHS

At Bats: 6, vs UNC, 3/27/22 Runs: 3, vs. Boston College, 3/12/22 Hits: 3, twice (last vs Boston College, 3/11/22) **HR:** 1, twice (last vs UNC, 3/25/22) **RBI:** 3, vs Towson-1, 2/19/22

51 • RENZO GONZALEZ OF/INF

5-11 • 198 • FR • Miami, Fla. • Doral Academy

- HS two-way player who will see time at either OF and/or 1B
- One of four Doral Academy alums on roster
- 2021 Miami-Dade 5A-7A Player of the Year after hitting .425
- Spent first three seasons at Alonso HS in Tampa
- Cousin played baseball at William Carey University

| GONZALEZ CAREER STATISTICS | | | | | | | | | | | | | |
|----------------------------|------|-------|----|---|---|----|----|----|-----|------|--|--|--|
| YEAR | AVG | GP-GS | AB | R | Н | 2B | 3B | HR | RBI | SB-A | | | |
| 2022 | .192 | 15-5 | 26 | 5 | 5 | 1 | 0 | 0 | 1 | 0-0 | | | |
| CARFER | 192 | 15-5 | 26 | 5 | 5 | 1 | ٥ | ٥ | 1 | 0-0 | | | |

GONZALEZ CAREER HIGHS

At Bats: 5, vs UNC, 3/27/22 Runs: 2, at Clemson, 3/18/22 Hits: 3. vs UNC. 3/27/22 RBI: 1, vs UNC, 3/27/22

55 • GABY GUTIERREZ

OF

5-10 • 212 • FR • Miami, Fla. • Doral Academy

- Power-hitting corner outfielder who runs very well for his size
- One of four Doral Academy alums on roster
- Played six seasons of varsity baseball at Doral
- Helped lead Doral to six district championships
- Hit .353 with 30 HR and 108 RBI in HS Career

| CIII | riedde7 | CADEED | STATISTICS |
|------|---------|--------|------------|
| | | | |

| YEAR | AVG | GP-GS | AB | R | Н | 2B | 3B | HR | RBI | SB-A | _ |
|--------|------|-------|----|---|---|----|----|----|-----|------|---|
| 2022 | .188 | 15-1 | 16 | 1 | 3 | 0 | 0 | 0 | 1 | 0-0 | |
| CAREER | .188 | 15-1 | 16 | 1 | 3 | 0 | 0 | 0 | 1 | 0-0 | |

GUTIERREZ CAREER HIGHS

At Bats: 3, vs UNC, 3/27/22 Runs: 1, vs Florida, 3/6/22 Hits: 2. vs UNC. 3/27/22 RBI: 1, vs UNC, 3/27/22

34 • JD JONES

6-0 • 208 • FR • Boulder, Colo. • Fairview

- Toolsy catcher who will compete for playing time
- First team All-Conference and first team All-Region as a senior
- Hit .361 with seven HR and 46 RBI in HS career
- Dad played football at Mercyhurst University

JONES CAREER STATISTICS

| YEAR | AVG | GP-GS | AB | R | Н | 2B | 3B | HR | RBI | SB-A |
|--------|------|-------|----|---|---|----|----|----|-----|------|
| 2022 | .286 | 8-1 | 7 | 3 | 2 | 0 | 0 | 0 | 0 | 0-0 |
| CAREER | .286 | 8-1 | 7 | 3 | 2 | 0 | 0 | 0 | 0 | 0-0 |

JONES CAREER HIGHS

At Bats: 2, vs Towson-2, 2/19/22 Runs: 2, vs Towson-2, 2/19/22 Hits: 1, twice (last at Clemson, 3/18/22)

2 • CJ KAYFUS

6-0 • 188 • SO • Wellington, Fla. • Palm Beach Central

- Advanced hitter and premier defender at 1B
- 2021 All-Gainesville Regional selection after hitting .308
- Four-year varsity letterman: Named team MVP as a sophomore
- Selected as all-district first baseman in 2018-19

KAYFUS CAREER STATISTICS

| YEAR | AVG | GP-GS | AB | R | Н | 2B | 3B | HR | RBI | SB-A |
|--------|------|-------|------|----|----|----|----|----|-----|------|
| 2021 | .298 | 40-10 | 57 | 12 | 17 | 3 | 0 | 3 | 6 | 1-1 |
| 2022 | .319 | 23-23 | 91 | 27 | 29 | 6 | 1 | 2 | 19 | 4-6 |
| | | | | | | | | | | |
| CADEED | 711 | 67-77 | 1/10 | 70 | 16 | Ω | 1 | 5 | 25 | 5.7 |

KAYFUS CAREER HIGHS

At Bats: 6, twice (last vs UNC, 3/27/22) Runs: 3, twice (last vs UNC, 3/26/22) Hits: 3, twice (last at Clemson, 3/19/22) HR: 1, five times (last at UCF, 3/16/22) RBI: 4. at UCF. 3/16/22

9 · ZACH LEVENSON

OF

INF

6-2 • 210 • FR • Oviedo, Fla. • Seminole State College of Florida/Lake Howell

- Righty power bat with collegiate experience
- 2021 second team All-Mid-Florida Conference
- Hit .291 with a team-high 12 HR and 39 RBI at Seminole State
- Two-time All-Conference and also played football in HS

LEVENSON CAREER STATISTICS

| YEAR | AVG | GP-GS | AB | R | Н | 2B | 3B | HR | RBI | SB-A |
|--------|------|-------|----|---|---|----|----|----|-----|------|
| 2022 | .241 | 17-7 | 29 | 6 | 7 | 1 | 0 | 2 | 5 | 0-0 |
| CAREER | .241 | 17-7 | 29 | 6 | 7 | 1 | 0 | 2 | 5 | 0-0 |

LEVENSON CAREER HIGHS

RBI: 2, vs Towson-1, 2/19/22

At Bats: 4, twice (last vs UNC, 3/25/22) Runs: 2, at UCF, 3/16/22 Hits: 1, seven times (last vs UNC, 3/27/22) HR: 1, twice (last at UCF, 3/16/22)

39 · JACOBY LONG

OF

6-1 • 183 • SO • Palm Beach Gardens, Fla. • Dwyer

- Oustanding athlete in the outfield with great speed
- Three-year letterman at Dwyer, team captain in 2020
- 2020 Perfect Game Preseason All-American at Dwyer
- Selected to Sun Sentinel All-Palm Beach First Team in 2019
- Named 2019 district hitter of the year after batting .474

LONG CAREER STATISTICS

| YEAR | AVG | GP-GS | AB | R | Н | 2B | 3B | HR | RBI | SB-A |
|--------|------|-------|----|----|---|----|----|----|-----|------|
| 2021 | .333 | 8-0 | 6 | 3 | 2 | 0 | 0 | 0 | 0 | 1-1 |
| 2022 | .222 | 16-6 | 27 | 9 | 6 | 1 | 0 | 1 | 4 | 2-2 |
| CAREER | .242 | 24-6 | 33 | 12 | 8 | 1 | 0 | 1 | 4 | 3-3 |

LONG CAREER HIGHS

At Bats: 4, twice (last vs Harvard, 2/26/22) Runs: 2. twice (last vs Boston College, 3/13/22) Hits: 1, eight times (last vs Boston College, 3/13/22) HR: 1, vs FAU, 2/23/22

RBI: 2. vs FAU. 2/23/22







PLAYER PROFILES

35 • YOHANDY MORALES

INF

6-4 • 208 • SO • Miami, Fla. • Braddock

- Five-tool 3B and enters 2022 as one of the top hitters in the ACC
- Tabbed 2021 Freshman All-America by Collegiate Baseball
- Led Miami with 13 2B, three 3B, 11 HR and 45 RBI as freshman
- 2021 All-Gainesville Regional after hitting team-best .444
- Named 2019 Under Armour and Perfect Game All-American
- · Four-year varsity letterman, three-year captain at Braddock
- Selected to 2019 18U USA National Team
- Hit .359 with 19 2B, three 3B, eight HR and 50 RBI in HS career
- Father, Andy, was a member of Cuban National Team and NYY org

MORALES CAREER STATISTICS

| YEAR | AVG | GP-GS | AB | R | Н | 2B | 3B | HR | RBI | SB-A |
|--------|------|-------|-----|----|----|----|----|----|-----|------|
| 2021 | .284 | 53-53 | 211 | 44 | 60 | 13 | 3 | 11 | 45 | 0-1 |
| 2022 | .307 | 23-23 | 88 | 19 | 27 | 8 | 1 | 4 | 21 | 2-2 |
| | | | | | | | | | | |
| CAREER | .291 | 76-76 | 299 | 63 | 87 | 21 | 4 | 15 | 65 | 2-3 |

MORALES CAREER HIGHS

At Bats: 7, at Florida, 2/20/21 Runs: 3, twice (last vs Clemson, 4/17/21) Hits: 4 vs LINC 3/26/22

HR: 2, at NC State, 3/7/21 RBI: 4, vs App State, 5/9/21

61 • CARLOS PEREZ

- 6-1 200 SO Miami, Fla. Florida Christian
- Elite defensive catcher, strong arm, excellent receiver
- Named to Miami Herald All-Dade First team in 2019
- Helped Florida Christian win consectuive district titles in 2018-19
- Hit .327 with 16 2B, three 3B, four HR and 50 RBI in HS

PEREZ CAREER STATISTICS

| YEAR | AVG | GP-GS | AB | R | Н | 2B | 3B | HR | RBI | SB-A | |
|--------|------|-------|----|----|----|----|----|----|-----|------|--|
| 2021 | .222 | 19-12 | 45 | 8 | 10 | 4 | 1 | 1 | 6 | 0-0 | |
| 2022 | .250 | 6-5 | 20 | 2 | 5 | 2 | 0 | 1 | 1 | 0-0 | |
| | | | | | | | | | | | |
| CAREER | .231 | 25-17 | 65 | 10 | 15 | 6 | 1 | 2 | 7 | 0-0 | |

PEREZ CAREER HIGHS

At Bats: 5, vs Boston College, 3/11/22 Runs: 2, three times (last vs App State, 5/8/21) Hits: 2. twice (last vs FIU. 3/8/22) HR: 1. twice (last vs Harvard, 2/27/22) RBI: 2, at North Carolina, 4/25/21

19 • **DOMINIC PITELLI** INF

5-11 • 175 • SO • Miami, Fla. • Doral Academy

- · One of the top defensive shortstops in the nation
- Four-year letterman at Doral, served as team captain in 2020
- Led Doral to four district titles, two regional titles and a state runner-up.
- Hit .290 with three 2B, a 3B, a HR and seven RBI in 2020

PITELLI CARFER STATISTICS

| YEAR | AVG | GP-GS | AB | R | Н | 2B | 3B | HR | RBI | SB-A |
|--------|------|-------|-----|----|----|----|----|----|-----|------|
| 2021 | .219 | 52-50 | 169 | 23 | 37 | 5 | 0 | 4 | 14 | 4-7 |
| 2022 | .279 | 23-23 | 86 | 18 | 24 | 3 | 0 | 3 | 17 | 5-5 |
| | | | | | | | | | | |
| CAREER | .239 | 75-73 | 255 | 41 | 61 | 8 | 0 | 7 | 31 | 9-12 |

PITELLI CAREER HIGHS

At Bats: 7, at FIU, 3/31/21

Runs: 2, eight times (last vs Boston College, 3/13/22) Hits: 4. vs Towson, 2/18/22

HR: 1, seven times (last vs Boston College, 3/12/22) RBI: 4, three times, (last vs Boston College, 3/12/22)

4 • MAXWELL ROMERO JR.

6-1 • 218 • JR • Miramar, Fla. • Vanderbilt/Pembroke Pines Charter

- Power lefty bat with College World Series experience
- Ranked No. 4 impact transfer in country by D1 Baseball
- Hit .300 with four home runs and 14 RBI in 21 games at Vandy
- Selected in the 38th Round of 2019 MLB Draft by Cincinnati Four-time all-district, hitting .300 in all four seasons
- Father played baseball at Florida Memorial

ROMERO JR. CAREER STATISTICS

| YEAR | AVG | GP-GS | AB | R | Н | 2B | 3B | HR | RBI | SB-A |
|--------|------|-------|----|----|----|----|----|----|-----|------|
| 2022 | .232 | 23-23 | 82 | 12 | 19 | 6 | 0 | 3 | 23 | 0-0 |
| CARFFE | 232 | 23-23 | 82 | 12 | 19 | 6 | 0 | 3 | 23 | 0-0 |

ROMERO JR. CAREER HIGHS

At Bats: 5, five times (last vs UNC, 3/27/22) Runs: 1, 12 times (last vs UNC, 3/26/22) Hits: 3, vs Boston College, 3/11/22 HR: 1, three times (last at FAU, 3/23/22) RBI: 3, four times (last at FAU, 3/23/22)

13 • MIKE ROSARIO

0F

6-1 • 209 • JR • Newberry, Fla. • St. Johns River State/Buchholz

- Versatile athlete that can play corner OF and 1B
- Missed most of 2021 recovering from off-season surgery
- Hit .295 with seven homers, 22 RBI and seven SB in 2020
- Had 4.64 ERA and 23 K over 21.1 inningsin 2020
- Cousin of MLB shortstop Amed Rosario

ROSARIO CAREER STATISTICS

| YEAR | AVG | GP-GS | AB | R | Н | 2B | 3B | HR | RBI | SB-A | |
|--------|------|-------|----|---|---|----|----|----|-----|------|--|
| 2021 | .000 | 2-0 | 2 | 0 | 0 | 0 | 0 | 0 | 0 | 0-0 | |
| 2022 | .205 | 18-14 | 44 | 7 | 9 | 1 | 0 | 0 | 2 | 0-0 | |
| CAREER | .196 | 20-14 | 46 | 7 | 9 | 1 | 0 | 0 | 2 | 0-0 | |

ROSARIO CAREER HIGHS

At Bats: 4, three times (last vs. Harvard, 2/26/22) Runs: 2, vs Boston College, 3/13/22 Hits: 1, eight times (last at Clemson, 3/20/22) RBI: 1, three times (last vs UNC, 3/25/22)

45 • EDGARDO VILLEGAS

OF

5-8 • 185 • FR • Vega Alta, Puerto Rico • Doral Academy

- · Toolsy outfielder that can play all three positions
- Spent final high school season at Doral Academy
- Attended Carlos Beltran Academy in Puerto Rico
- Lettered in baseball and track at Carlos Beltran Academy
- Uncle. José Rosado, was a two-time AL All-Star with Royals

VILLEGAS CAREER STATISTICS

| YEAR | AVG | GP-GS | AB | R | Н | 2B | 3B | HR | RBI | SB-A |
|--------|------|-------|----|----|----|----|----|----|-----|------|
| 2022 | .368 | 21-16 | 57 | 14 | 21 | 5 | 0 | 1 | 14 | 3-3 |
| CAREER | .368 | 21-16 | 57 | 14 | 21 | 5 | 0 | 1 | 14 | 3-3 |

VILLEGAS CAREER HIGHS

At Bats: 5, four times (last vs UNC, 3/27/22) Runs: 2, five times (last vs UNC, 3/26/22) Hits: 4. vs UNC. 3/26/22 HR: 1, vs Boston College, 3/11/22 RBI: 3, three times (last at Clemson, 3/18/22)

16 • HENRY WALLEN

6-0 • 188 • FR • Miami, Fla. • Miami Dade/South Dade

- Verstaile athlete who can play around the infield
- · Hit .289 with three HR and 22 RBI in second year at Miami Dade
- Named team Rookie of the Year after hitting .348 in 2020
- Hit .438 as a senior at South Dade after two years at Southridge


WALLEN CAREER STATISTICS

| YEAR | AVG | GP-GS | AB | R | Н | 2B | 3B | HR | RBI | SB-A | _ |
|--------|------|-------|----|---|---|----|----|----|-----|------|---|
| 2022 | .000 | 10-0 | 4 | 1 | 0 | 0 | 0 | 0 | 1 | 0-0 | |
| CAREER | .000 | 10-0 | 4 | 1 | 0 | 0 | 0 | 0 | 1 | 0-0 | |

WALLEN CAREER HIGHS

At Bats: 1, four times (last vs Boston College, 3/13/22)

RBI: 1, vs Towson-2, 2/19/22









14 CARSON PALMQUIST

LHP

SO

FORT MYERS, FLA.

6-3, 185 LB.



The Palmquist Profile

B/T: L/L

High School: Riverdale

Career Record: 7-2

Career ERA: 2.70

Palmquist Career-Highs

Innings: 6.1, at Clemson, 3/18/22

Hits: 9, vs Boston College, 3/11/22

Runs: 10, vs Boston College, 3/11/22

Earned Runs: 9, vs Boston College, 3/11/22

Strikeouts: 11, at Clemson, 3/18/22

Walks: 4, vs Boston College, 3/11/22

Palmquist Career Statistics

 YEAR
 ERA
 W-L
 APP
 IP
 H
 R
 ER BB SO
 SV B/AVG

 2020
 2.31
 1-0
 8
 11.2
 6
 4
 3
 5
 15
 0
 .146

 2021
 2.22
 1-1
 25
 44.2
 22
 11
 11
 8
 75
 14
 .143

 2022
 3.56
 5-1
 6
 30.1
 26
 13
 12
 14
 44
 0
 .230

 CAREER
 2.70
 7-2
 39
 86.2
 54
 28
 26
 27
 134
 14
 .175

The asterisk next to 2020 and 2021 season bios indicate the NCAA's decision to grant an extra year of eligibility for student-athletes in light of the COVID-19 pandemic; the student-athlete's year of eligibility did not "advance" from 2020 to 2021 due to this NCAA ruling.

2021 NCBWA All-America, First Team, RP 2021 Perfect Game All-America, First Team, RP 2021 Baseball America, Second Team, RP 2021 D1 Baseball All-America. Second Team. RP 2021 Collegiate Baseball All-America, Second Team, RP 2021 ABCA/Rawlings All-America, Third Team, RP 2021 Baseball America Freshman All-America, First Team, RP 2021 NCBWA Freshman All-America, First Team, RP 2021 Collegiate Baseball Freshman All-America, RP 2021 All-ACC, First Team, RP 2021 ACC All-Freshman Team. RP 2021 ABCA/Rawlings Southeast All-Region, First Team, RP 2021 Dick Howser Trophy Seminalist 2021 NCBWA Stopper of the Year Finalist 2021 NCBWA Stopper of the Year Preseason Watch List 2021 USA Baseball Collegiate National Team

*Freshman (2021): Made 25 appearances as All-American closer for the Hurricanes...Led ACC and ranked third nationally with 14 saves...Went 1-1 with a 2.22 ERA over 44.2 innings...Struck out 75 batters while walking just eight...Held opponents to 143 batting average...Was one of only two freshmen among the 10 finalists for the 2021 NCBWA Stopper of the Year...Averaged 15.1 strikeouts per nine innings pitched with a 9.4-to-1 strikeout-to-walk ratio...His 14 saves tie him for 10th place in a single season in Miami history, joining former standouts Robbie Morrison (1996) and George Huguet (2001)...Opened the season with a 14.2-inning scoreless streak...Struck out four batters over three shutout innings in season debut at No. 1 Florida (Feb. 20)...Earned first career save after throwing a scoreless frame to help Miami take series at No. 1 Florida (Feb. 21)...Str -uck out a batter and earned a save after a scoreless inning vs. Virginia Tech (Feb. 27)...Earned a save after striking out three batters over two shutout innings at NC State (Mar. 6)...Picked up his fourth save of the year after fanning three batters over two soreless innings to take series at NC State (Mar. 7)...Struck out four batters over 2.1 shutout innings voer two shutout innings at the year...Fanned four batters over two shutout innings as the vertical state (Mar. 20)...Fanned five over 1 linnings to earn save at Virginia (Mar. 26)...Picked up seventh save of season after scoreless inning to take series at Virginia (Mar. 28)...Earned eighth save after four strikeouts over two scoreless inning vs. Duke (Apr. 2.)...Fanned five over two shutout innings to earn save vs. Duke (Apr. 4)...Struck out four in two innings as earn after scoreless inning vs. Duke (Apr. 2.)...Fanned five over two shutout innings to earn save vs. Duke (Apr. 4)...Struck out four in two innings at Everage the save of the year...Fanned five over two shutout innings to earn save vs. Duke (Apr. 4)...Struck out five batters in two shutout innings vs. App State (May 17), earning Ith save

*True Freshman (2020): Made eight appearances as a reliever out of the Miami bullpen in shortened 2020 college baseball season...Went 1-0 with a 2.31 ERA...Struck out 15 batters while walking five over 11.2 innings pitched...Held opponents to a .146 batting average...Made Miami debut vs. No. 2 Florida (Feb. 23), striking out a career-high five batters over three hitless, shutout innings...Earned first career win after tossing two scoreless innings vs. USF (Feb. 26)...Tossed a scoreless inning in sweep-clinching win over Towson (Mar. 1)...Threw two shutout innings in win over Pitt (Mar. 8)...Struck out two batters in one inning at No. 12 UCF (Mar. 11).

High School: Four-year varsity starter at Riverdale High School, where he was named team captain and led team to regionals in his senior campaign...Did not allow an earned run in his junior and senior years with 106 strikeouts in his senior season... Earned two varsity letters as a basketball player, averaging 10 points and six rebounds per game.

Personal: Parents are Cindy and Chris Palmquist...Has one brother. Cody...Intends to major in criminal justice.

| 2022 Game by Game | <u>2021 Game by Game</u> | 2020 Game by Game |
|-----------------------------------------------------------|--------------------------------------------------------------------------------------------------------------------------------------------------------------------------------------------------------------------------------------------------------------------------------------------------------------------------------------------------------------------------------------------------------------------------------------------------------------------------------------------------------------------------------------------------------------------------------------------------------------------------------------------------------------------------------------------------------------------------------------------------------------------------------------------------------------------------------------------------------------------------------------------------------------------------------------------------------------------------------------------------------------------------------------------------------------------------------------|-----------------------------------------------------------|
| DATE OPPO. W-L GS IP H R ER BB SO SV NP | DATE OPPO. W-L GS IP H R ER BB SO SV NP 2/20 @Florida 3.0 1 0 0 1 4 42 2/27 Wa. Fech 1.0 1 0 0 0 1 12 2/277 Wa. Fech 1.0 1 0 0 0 1 2 7 3/6 @NCST 2.0 0 0 0 1 3 3 35 3/7 @NCST 2.0 1 0 0 0 3 4 22 3/13 Wake 2.1 0 0 0 0 4 5 34 3/21 FSU 2.0 0 0 0 0 4 27 3/28 @UVA 1.0 0 0 0 0 1 7 8 4/2 Duke 2.0 0 0 0 0 4 8 27 4/4 Duke | DATE OPPO. W-L GS IP H R ER BB SO SV NP |
| | 5/1 @BC | |





30 KARSON LIGON FR RHP SARASOTA, FLA. 6-1, 208 LB.



The Ligon Profile

B/T: R/R

High School: Riverview

Career Record: 3-1
Career ERA: 1.72

Ligon Career-Highs

Innings: 7.0, vs Florida, 3/5/22

Hits: 8, vs North Carolina, 3/26/22

Runs: 3, vs Florida, 3/5/22

Earned Runs: 2, vs North Carolina, 3/26/22

Strikeouts: 8, twice

Walks: 4, at Clemson, 3/19/22

Ligon Career Statistics

 YEAR
 ERA
 W-L
 APP
 IP
 H
 R
 ER BB SO
 SV B/AVG

 2022
 1.72
 3-1
 6
 31.1
 23
 9
 6
 9
 34
 0
 .200

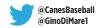
 CAREER
 1.72
 3-1
 6
 31.1
 23
 9
 6
 9
 34
 0
 .200

High School: Three-year letterman at Riverview High School, serving as captain in 2020-21...Went 6-2 with a 1.93 ERA and 61 strikeouts over 57.2 innings pitched as a senior...Tossed 98-pitch no-hitter with 12 strikeouts in final year with Rams.

Personal: Son of Jeff and Page Ligon...Has one older brother, Kendall...Intends to major in accounting.

| | | | | 2022 | Gan | e by | Game | <u>e</u> | | | |
|--------|----------|-----|----|------|-----|------|------|----------|----|----|----|
| DATE | OPPO. | W-L | GS | IP | н | R | ER | BB | SO | SV | NP |
| 2/19 1 | Towson-1 | | | 3.0 | 3 | 1 | 1 | 0 | 2 | | 44 |
| 2/23 | FAU | W | * | 5.0 | 2 | 1 | 1 | 2 | 8 | | 76 |
| 3/5 | Florida | L | * | 7.0 | 3 | 3 | 1 | 0 | 8 | | 94 |
| 3/12 | BC | W | * | 6.0 | 4 | 1 | 1 | 1 | 7 | | 96 |
| 3/19@ | Clemson | W | * | 5.1 | 3 | 1 | 0 | 4 | 3 | | 93 |
| 3/26 | UNC | | * | 5.0 | 8 | 2 | 2 | 2 | 6 | | 97 |

* indicates game started; others are relief appearances





24 ALEJANDRO ROSARIO SO RHP MIAMI, FLA. 6-1, 184 LB.



The Rosario Profile

B/T: R/R

High School: Miami Christian

Career Record: 6-5
Career ERA: 6.35

Rosario Career-Highs

Innings: 7.0, vs Wake Forest, 3/12/21 **Hits:** 12, at Boston College, 4/30/21

Runs: 8, twice

Earned Runs: 7, three times **Strikeouts:** 9. vs Clemson. 4/16/21

Walks: 4, vs Georgia Tech, 5/14/21

Rosario Career Statistics

 YEAR
 ERA
 W-L
 APP
 IP
 H
 R
 ER BB SO
 SV B/AVG

 2021
 5.21
 6-4
 15
 65.2
 75 44 38 28 55
 0
 .283

 2022
 10.24
 0-1
 5
 19.1
 29 25 22 5 20 5 20
 0
 .345

 CAREER
 6.35
 6-5
 20
 85.0 10469 60 33 75
 0
 .298

2021 Perfect Game Freshman All-America, Second Team, SP 2021 All-Gainesville Regional, SP ACC Pitcher of the Week (3/15/21)

Freshman (2021): Made 15 appearances, including 11 starts, as a right-handed pitcher for the Hurricanes...Became first true freshman to start a game on the mound on opening weekend since Bryan Radziewski in 2011...Went 6-4 with a 5.21 ERA over 65.2 innings pitched...Six wins tied for most on team...Struck out 55 batters while walking 28 and helping opponents to a .283 average...Allowed just two earned runs over 4.0 innings in Miami debut at preseason No. 1 Florida (Feb. 20)...Struck out seven over seven shutout innings vs. Virginia Tech (Feb. 27) to earn first collegiate win...Struck out five in five innings at NC State (Mar. 6)...Shutout Wake Forest for 7.0 innings, allowing just one hit and striking out seven to earn second win (Mar. 12)...Held Virginia to two runs over 6.0 innings to pick up third win (Mar. 26)...Struck out a season-high nine batters over six innings in win over Clemson (Apr. 16)...Earned a win after striking out three over 2.1 innings of scoreless relief vs. App State (May 7)...Struck out four while holding Louisville to one run over 4.2 innings (May 20)...Fanned two batters over two scoreless innings of relief vs. Florida State in ACC tournament (May 28)...Had five strikeouts over 6.1 shutout innings in NCAA tournament debut vs. South Alabama (June 4), earning sixth win and a spot on the Gainesville All-Regional team.

High School: Named a 2019 Under Armour and Perfect Game All-American...Selected to 2019 18U USA National Team...Member of the 2019 17U National team development Program...Part of the 2017 USA Baseball 15U National Team that was named co-champions of the COPABE Pan American 'AA' Championships...Helped Miami Christian capture back-to-back state championships in 2018-19...Went 13-3 with a 1.67 ERA and 165 strikeouts over 142.2 innings in a four-year varsity career... In his junior season, had a 6-0 record with a 0.81 ERA and 42 strikeouts in 43.1 innings pitched...As a sophomore, went 3-1 with a 2.35 ERA and 68 strikeouts over 50.2 innings...Was 4-0 with a 2.10 ERA and 43 strikeouts over 40 innings pitched as a freshman in 2017.


Personal: Son of Patricia Ferrando...Has two siblings: brother, Michael Rosario, and sister, Michaelle Mancebo...Has not declared a major.

| 2022 Game by Game | | | | | | | | | |
|-------------------|----------------------|-------------------|--------------------------------------------|----------------------------------------------------|---------------------------------------------------------------------|----------------------------------------------------------------------------|----------------------------------------------------------------------------------------------------------------------------|--------------------------------|----------------------------------------------------------------------------------------------------------------------|
| . W-L | GS | IP | Н | R | ER | ВВ | SO | sv | NP |
| n | | 5.0 | 6 | 6 | 5 | 1 | 5 | | 81 |
| d | | 4.0 | 8 | 5 | 5 | 0 | 3 | | 59 |
| F L | | 2.0 | 4 | 6 | 4 | 1 | 2 | | 42 |
| son | | 3.1 | 6 | 6 | 6 | 2 | 2 | | 57 |
| C W | | 5.0 | 5 | 2 | 2 | 1 | 8 | | 81 |
| | n d F L son | n * d * F L | M-L GS IP n * 5.0 d * 4.0 F L 2.0 son 3.1 | M-L GS IP H 1 5.0 6 1 4.0 8 F L 2.0 4 son 3.1 6 | M-L GS IP H R 5.0 6 6 d 4.0 8 5 F L 2.0 4 6 son 3.1 6 6 | . W-L GS IP H R ER n * 5.0 6 6 5 d * 4.0 8 5 5 F L 2.0 4 6 4 son 3.1 6 6 6 | N. W-L GS IP H R ER BB 1 * 5.0 6 6 5 1 1 * 4.0 8 5 5 0 5 L 2.0 4 6 4 1 5 S S S S S S S S S S S S S S S S S S S | N. W-L GS IP H R ER BB SO 1 | N. W-L GS IP H R ER BB SO SV 1 * 5.0 6 6 5 1 5 1 * 4.0 8 5 5 0 3 5 L 2.0 4 6 4 1 2 5 SON 3.1 6 6 6 6 2 2 |

* indicates game started; others are relief appearances


| 2021 Game by Game | | | | | | | | | | |
|-------------------|--------|--------|---------|---------|--------|---------|----|----|----|----|
| DATE OPPO. V | W-L | GS | IP | н | R | ER | ВВ | so | sv | NP |
| 2/20@Florida | | • | 4.0 | 6 | 5 | 2 | 2 | 4 | | 75 |
| 2/27 Va. Tech | W | | 7.0 | 3 | 0 | 0 | -1 | 7 | | 88 |
| 3/6 @NCST | | • | 5.0 | 5 | 3 | 3 | 2 | 5 | | 93 |
| 3/12 Wake | W | • | 7.0 | -1 | 0 | 0 | 2 | 7 | | 99 |
| 3/19 FSU | L | • | 1.1 | 7 | 8 | 7 | 2 | 0 | | 45 |
| 3/26 @UVA | W | • | 6.0 | 8 | 2 | 2 | 2 | 0 | | 97 |
| 4/11 @Pitt | L | | 1.2 | 6 | 7 | 7 | 1 | 1 | | 36 |
| 4/16 Clemson | W | • | 6.0 | 6 | 3 | 2 | 2 | 9 | | 92 |
| 4/23 @UNC-1 | L | • | 5.0 | 9 | 4 | 4 | 3 | 2 | | 88 |
| 4/30 @BC | L | • | 3.2 | 12 | 8 | 7 | 2 | 5 | | 84 |
| 5/7 App St. | W | | 2.1 | 1 | 0 | 0 | 0 | 3 | | 26 |
| 5/14 Ga Tech | | | 3.2 | 5 | 3 | 3 | 4 | 1 | | 82 |
| 5/20 @Louisville | 5 | • | 4.2 | 2 | 1 | 1 | 2 | 4 | | 76 |
| 5/28 FSU | | | 2.0 | 0 | 0 | 0 | 1 | 2 | | 27 |
| 6/9 S. Alabama | W | • | 6.1 | 4 | 0 | 0 | 2 | 5 | | 90 |
| * indicates game | starte | ed; ot | hers ar | e relie | f appo | earance | es | | | |







52 JAKE GARLAND SO RHP JUPITER, FLA. 6-5, 236 LB.



The Garland Profile

B/T: R/R

High School: Jupiter

Career Record: 10-5

Career ERA: 4.34

Hits: 8, twice (last at BC, 5/2/21) **Runs:** 8, at FAU, 3/23/21 **Earned Runs:** 7, at BC, 5/2/21

Innings: 7.0, at FGCU, 3/17/21

Garland Career-Highs

Walks: 3, at Louisville, 5/22/21

Strikeouts: 8, vs. Towson-2, 2/19/22

Garland Career Statistics

| YEAR | ERA | W-L | APP | IP | Н | R | ER | BB | SO | SV | B/AVG |
|---------------|------|------|-----|-------|----|----|----|----|----|----|--------------|
| 2020 | 1.93 | 1-0 | 6 | 9.1 | 7 | 2 | 2 | 5 | 12 | 0 | .212 |
| 2021 | 5.69 | 6-4 | 16 | 68.0 | 75 | 47 | 43 | 14 | 38 | 0 | .286 |
| 2022 | 1.48 | 3-1 | 5 | 24.1 | 16 | 8 | 4 | 3 | 14 | 0 | .190 |
| CAREER | 4.34 | 10-5 | 27 | 101.2 | 98 | 57 | 49 | 22 | 64 | 0 | .259 |

The asterisk next to 2020 and 2021 season bios indicate the NCAA's decision to grant an extra year of eligibility for student-athletes in light of the COVID-19 pandemic; the student-athlete's year of eligibility did not "advance" from 2020 to 2021 due to this NCAA ruling.

*Freshman (2021): Made 16 appearances, including a team-high 13 starts, as right-handed pitcher...Went 6-4 with a 5.69 ERA over a team-high 68.0 innings pitched... Struck out 38 batters while walking 14 and holing opponents to a .286 batting average...Fanned two batters over 3.2 innings at preseason No. 1 Florida (Feb. 19)... Struck out five batters over three scoreless innings vs. Virginia Tech (Feb. 26)...Allowed just one run over 6.0 innings to earn victory vs. FAU (Mar. 9)...Held FGCU to one run over a season-high 7.0 innings to earn victory (Mar. 17)...Tossed six scoreless innings to win at FIU (Mar. 31)...Had six strikeouts while holding Clemson to one run over six innings (Apr. 18)...Held North Carolina to one run over six innings to earn fifth win of the season (Apr. 25)...Allowed two runs (one earned) in rain-shortened 2.0-inning start vs. App State (May 9)...Held Louisville to one run over 5.0 innings to pick up sixth win (May 22)...Started vs. Florida State in ACC tournament (May 28)...Made NCAA tournament debut vs. South Alabama (June 6).

*True Freshman (2020): Made six appearances out of the Miami bullpen in shortened 2020 college baseball season...Went 1-0 with a 1.93 ERA and 12 strikeouts over 9.1 innings pitched...Tossed a scoreless inning and struck out a career-high three batters in Miami debut vs. Rutgers (Feb. 16)...Fanned two batters over two scoreless innings in win over Kent State (Feb. 19)...Struck out two batters vs. No. 2 Florida (Feb. 23)...Threw career-high 2.2. shutout innings in win over USF (Feb. 26)...Struck out two batters in scoreless inning vs. Towson (Mar. 1)..Struck out two batters over two innings at FAU (Mar. 4).

High School: Two-time FHSAA all-state selection and two-time 9A player of the year...Four-year varsity starter at Jupiter High School, where he racked up a school-record 222 career strikeouts, 1.49 ERA and a 1.13 WHIP in his career...Helped lead team to its first state championship in 2018.

Personal: Parents are Todd and Kim Garland...Has two brothers, Drew and Griffin...Intends to major in communications.

| 2022 Game by Game | 2021 Game by Game | 2020 Game by Game |
|-------------------------------------------------------------------------|-------------------------------------------------------------------|--------------------------------------------------------------|
| DATE OPPO. W-L GS IP H R ER BB SO SV NP | DATE OPPO. W-L GS IP H R ER BB SO SV NP | DATE OPPO. W-L GS IP H R ER BB SO SV NP |
| 2/19 Towson-2 W * 6.0 4 2 0 0 8 86 2/27 Harvard W * 6.0 2 0 0 1 3 63 | 2/19@Florida 3.2 4 3 3 0 2 48 2/26 Va. Tech 3.0 0 0 0 1 5 41 | 2/16 Rutgers 1.0 0 0 0 0 3 11 2/19 Kent St. 2.0 1 0 0 0 2 30 |
| 3/6 Florida L * 2.1 5 4 4 1 1 54 | 3/5 @NCST L 1.2 5 6 5 2 1 48 | 2/23 Florida 0.2 2 1 1 0 2 23 |
| 3/16 @UCF * 4.0 2 1 0 0 2 49 | 3/9 FAU W * 6.0 3 1 1 0 3 64 | 2/26 USF 2.2 1 0 0 2 2 42 |
| 3/23 @FAU W * 6.0 3 1 0 1 0 65 | 3/17 @FGCU W * 7.0 5 1 1 1 2 78 | 3/1 Towson W 1.0 1 0 0 2 1 27 |
| | 2/23 @FAU W * 5.0 8 8 6 1 3 84 3/31 @FIU W * 6.0 5 0 0 0 3 69 | 3/4 @FAU 2.0 2 1 1 1 2 44 |
| * indicates game started; others are relief appearances | 3/31 @FIU W * 6.0 5 0 0 0 3 69 4/9 @Pitt * 3.2 4 3 3 2 1 61 | |
| marcates game started, others are rener appearances | 4/17 Clemson * 6.0 3 1 1 1 6 77 | * indicates game started; others are relief appearances |
| | 4/25 @UNC W * 6.0 7 1 1 1 2 85 | |
| | 5/2 @BC L * 1.2 8 7 7 1 0 45 | |
| | 5/9 App St. * 2.0 3 2 1 0 1 26 5/16 Ga Tech * 4.1 7 4 4 0 3 61 | |
| | 5/10 da lecri 4.1 | |
| | 5/28 FSU L * 4.0 6 5 5 1 3 58 | |
| | 6/4 S. Alabama L * 3.0 4 4 4 0 1 51 | |
| | | |
| | * indicates game started; others are relief appearances | |
| | | |
| | | |
| | | |
| | | |
| | | |
| | | |
| | | |
| | | |
| | | |
| | | |
| | | |









2022 Miami Hurricanes Baseball Overall Statistics for Miami (FL) (as of Mar 29, 2022) (All games Sorted by Batting avg)



Record: 17-6 Home: 13-4 Away: 4-2 ACC: 7-2

| Player | avg | gp-gs | ab | r | h | 2b | 3b | hr | rbi | tb | slg% | bb | hp | so | gdp | ob% | sf | sh | sb-att | ро | а | е | fld% |
|------------------------|------|-------|-----|-----|-----|----|----|----|-----|-----|------|-----|----|-----|-----|------|----|----|--------|-----|-----|----|-------|
| 45 Edgardo Villegas | .368 | 21-16 | 57 | 14 | 21 | 5 | 0 | 1 | 14 | 29 | .509 | 12 | 5 | 13 | 1 | .507 | 1 | 0 | 3-3 | 29 | 0 | 1 | .967 |
| 2 CJ Kayfus | .319 | 23-23 | 91 | 27 | 29 | 6 | 1 | 2 | 19 | 43 | .473 | 15 | 4 | 15 | 0 | .432 | 1 | 0 | 4-6 | 181 | 8 | 1 | .995 |
| 35 Yohandy Morales | .307 | 23-23 | 88 | 19 | 27 | 8 | 1 | 4 | 21 | 49 | .557 | 18 | 2 | 19 | 0 | .427 | 2 | 0 | 2-2 | 11 | 31 | 2 | .955 |
| 7 Jacob Burke | .300 | 23-23 | 80 | 22 | 24 | 3 | 1 | 3 | 25 | 38 | .475 | 14 | 5 | 19 | 3 | .422 | 3 | 0 | 2-3 | 32 | 1 | 1 | .971 |
| 0 Dorian Gonzalez, Jr. | .295 | 23-23 | 88 | 21 | 26 | 7 | 0 | 2 | 14 | 39 | .443 | 11 | 0 | 14 | 1 | .374 | 0 | 0 | 0-1 | 34 | 64 | 3 | .970 |
| 19 Dominic Pitelli | .279 | 23-23 | 86 | 18 | 24 | 3 | 0 | 3 | 17 | 36 | .419 | 10 | 1 | 15 | 1 | .354 | 2 | 0 | 5-5 | 25 | 67 | 5 | .948 |
| 4 Maxwell Romero, Jr. | .232 | 23-23 | 82 | 12 | 19 | 6 | 0 | 3 | 23 | 34 | .415 | 18 | 1 | 29 | 3 | .365 | 3 | 0 | 0-0 | 224 | 5 | 7 | .970 |
| | | | | | | | | | | | | | | | | | | | | | | | |
| 28 Ariel Garcia | .500 | 2-0 | 2 | 0 | 1 | 0 | 0 | 0 | 0 | 1 | .500 | 0 | 0 | 1 | 0 | .500 | 0 | 0 | 0-0 | 1 | 0 | 0 | 1.000 |
| 34 JD Jones | .286 | 8-1 | 7 | 3 | 2 | 0 | 0 | 0 | 0 | 2 | .286 | 2 | 0 | 1 | 0 | .444 | 0 | 0 | 0-0 | 27 | 1 | 0 | 1.000 |
| 99 Lorenzo Carrier | .250 | 15-13 | 36 | 10 | 9 | 2 | 1 | 2 | 9 | 19 | .528 | 9 | 1 | 12 | 1 | .413 | 0 | 0 | 0-0 | 11 | 0 | 1 | .917 |
| 61 Carlos Perez | .250 | 6-5 | 20 | 2 | 5 | 2 | 0 | 1 | 1 | 10 | .500 | 1 | 0 | 7 | 0 | .286 | 0 | 0 | 0-0 | 0 | 0 | 0 | .000 |
| 9 Zach Levenson | .241 | 17-7 | 29 | 6 | 7 | 1 | 0 | 2 | 5 | 14 | .483 | 6 | 1 | 9 | 0 | .389 | 0 | 0 | 0-0 | 4 | 0 | 0 | 1.000 |
| 39 Jacoby Long | .222 | 16-6 | 27 | 9 | 6 | 1 | 0 | 1 | 4 | 10 | .370 | 0 | 1 | 5 | 1 | .241 | 1 | 0 | 2-2 | 13 | 0 | 0 | 1.000 |
| 13 Mike Rosario | .205 | 18-14 | 44 | 7 | 9 | 1 | 0 | 0 | 2 | 10 | .227 | 11 | 1 | 15 | 0 | .375 | 0 | 0 | 0-0 | 11 | 1 | 1 | .923 |
| 51 Renzo Gonzalez | .192 | 15-5 | 26 | 5 | 5 | 1 | 0 | 0 | 1 | 6 | .231 | 3 | 2 | 9 | 2 | .323 | 0 | 1 | 0-0 | 15 | 1 | 3 | .842 |
| 55 Gaby Gutierrez | .188 | 15-1 | 16 | 1 | 3 | 0 | 0 | 0 | 1 | 3 | .188 | 1 | 0 | 5 | 1 | .235 | 0 | 1 | 0-0 | 6 | 0 | 0 | 1.000 |
| 10 JP Gates | .000 | 2-1 | 5 | 0 | 0 | 0 | 0 | 0 | 0 | 0 | .000 | 1 | 0 | 1 | 0 | .167 | 0 | 0 | 0-0 | 0 | 0 | 0 | .000 |
| 16 Henry Wallen | .000 | 10-0 | 4 | 1 | 0 | 0 | 0 | 0 | 1 | 0 | .000 | 2 | 2 | 2 | 0 | .500 | 0 | 0 | 0-0 | 1 | 4 | 0 | 1.000 |
| Totals | .275 | 23 | 788 | 177 | 217 | 46 | 4 | 24 | 157 | 343 | .435 | 134 | 26 | 191 | 14 | .392 | 13 | 2 | 18-22 | 630 | 216 | 28 | .968 |
| Opponents | .215 | 23 | 777 | 115 | 167 | 26 | 1 | 26 | 100 | 273 | .351 | 97 | 19 | 251 | 10 | .315 | 5 | 12 | 8-13 | 598 | 200 | 23 | .972 |

LOB - Team (188), Opp (166). DPs turned - Team (16), Opp (15). CI - Team (1), Romero, M 1.

(All games Sorted by Earned run avg)

| | l | | | | | 1 | | | | | | 1 | | | | 1 | | | | _ | |
|----------------------|-------|------|--------|---|-----|----|-------|----------|-----|-----|-----|-----|-----------|----|----|-------|----|----|------|-------|------------|
| Player | era | w-l | app gs | | sho | sv | ip | <u>h</u> | r | er | bb | so | <u>2b</u> | 3b | hr | b/avg | wp | hp | bk s | sfa s | <u>sha</u> |
| 52 Jake Garland | 1.48 | 3-1 | 5 5 | 0 | 0/1 | 0 | 24.1 | 16 | 8 | 4 | 3 | 14 | 3 | 0 | 0 | .190 | 0 | 3 | 0 | 2 | 2 |
| 30 Karson Ligon | 1.72 | 3-1 | 6 5 | 0 | 0/0 | 0 | 31.1 | 23 | 9 | 6 | 9 | 34 | 2 | 0 | 4 | .200 | 2 | 2 | 0 | 1 | 0 |
| 14 Carson Palmquist | 3.56 | 5-1 | 6 6 | 0 | 0/0 | 0 | 30.1 | 26 | 13 | 12 | 14 | 44 | 8 | 0 | 5 | .230 | 0 | 1 | 0 | 0 | 1 |
| 21 Andrew Walters | 0.00 | 0-0 | 9 0 | 0 | 0/0 | 6 | 13.0 | 2 | 0 | 0 | 2 | 23 | 0 | 0 | 0 | .049 | 0 | 1 | 0 | 0 | 0 |
| 31 Gage Ziehl | 1.80 | 0-1 | 13 0 | 0 | 0/0 | 0 | 15.0 | 10 | 6 | 3 | 9 | 22 | 0 | 0 | 1 | .182 | 0 | 3 | 0 | 0 | 0 |
| 17 Rafe Schlesinger | 3.38 | 0-0 | 8 0 | 0 | 0/0 | 0 | 5.1 | 6 | 2 | 2 | 5 | 3 | 1 | 0 | 0 | .300 | 1 | 0 | 0 | 0 | 1 |
| 22 Anthony Arguelles | 4.00 | 1-0 | 9 0 | 0 | 0/0 | 0 | 9.0 | 5 | 5 | 4 | 7 | 13 | 1 | 0 | 1 | .152 | 1 | 0 | 0 | 1 | 0 |
| 32 Ronaldo Gallo | 5.00 | 0-0 | 7 0 | 0 | 0/0 | 0 | 9.0 | 4 | 5 | 5 | 8 | 14 | 0 | 0 | 2 | .129 | 0 | 1 | 1 | 0 | 0 |
| 49 Alejandro Torres | 5.06 | 2-0 | 10 0 | 0 | 0/1 | 0 | 10.2 | 6 | 6 | 6 | 3 | 15 | 1 | 0 | 2 | .162 | 3 | 1 | 0 | 0 | 2 |
| 18 Alex McFarlane | 5.40 | 2-1 | 9 4 | 0 | 0/0 | 0 | 21.2 | 21 | 14 | 13 | 11 | 26 | 3 | 0 | 3 | .247 | 6 | 1 | 1 | 1 | 2 |
| 53 Jordan Dubberly | 6.55 | 1-0 | 8 0 | 0 | 0/1 | 0 | 11.0 | 11 | 8 | 8 | 4 | 12 | 4 | 0 | 3 | .250 | 2 | 2 | 0 | 0 | 0 |
| 10 JP Gates | 9.82 | 0-0 | 5 0 | 0 | 0/1 | 0 | 3.2 | 2 | 4 | 4 | 6 | 4 | 0 | 0 | 0 | .182 | 1 | 2 | 0 | 0 | 0 |
| 24 Alejandro Rosario | 10.24 | 0-1 | 5 3 | 0 | 0/0 | 0 | 19.1 | 29 | 25 | 22 | 5 | 20 | 3 | 1 | 4 | .345 | 2 | 1 | 0 | 0 | 3 |
| 36 David Rossow | 10.80 | 0-0 | 2 0 | 0 | 0/0 | 0 | 1.2 | 2 | 2 | 2 | 3 | 1 | 0 | 0 | 0 | .333 | 0 | 1 | 0 | 0 | 0 |
| 44 Matt Raudelunas | 14.73 | 0-0 | 6 0 | 0 | 0/1 | 0 | 3.2 | 4 | 6 | 6 | 6 | 3 | 0 | 0 | 1 | .267 | 2 | 0 | 0 | 0 | 1 |
| Fairweather | 18.00 | 0-0 | 2 0 | 0 | 0/0 | 0 | 1.0 | 0 | 2 | 2 | 2 | 3 | 0 | 0 | 0 | .000 | 0 | 0 | 0 | 0 | 0 |
| Totals | 4.24 | 17-6 | 23 23 | 0 | 1/1 | 6 | 210.0 | 167 | 115 | 99 | 97 | 251 | 26 | 1 | 26 | .215 | 20 | 19 | 2 | 5 | 12 |
| Opponents | 7.49 | 6-17 | 23 23 | 0 | 0/0 | 1 | 199.1 | 217 | 177 | 166 | 134 | 191 | 46 | 4 | 24 | .275 | 36 | 26 | 2 | 13 | 2 |

PB - Team (5), Romero, M 3, Jones, J 2, Opp (12). Pickoffs - Team (3), Palmquist, C 3, Opp (2).



2022 Miami Hurricanes Baseball Conference statistics for Miami (FL) (as of Mar 29, 2022) (ACC games only Sorted by Batting avg)



Record: 7-2 Home: 5-1 Away: 2-1 ACC: 7-2

| Player | avg | gp-gs | ab | r | h | 2b | 3b | hr | rbi | tb | slg% | bb | hp | so g | gdp | ob% | sf | sh | sb-att | ро | а | e fld% |
|------------------------|------|-------|-----|----|----|----|----|----|-----|-----|------|----|----|------|-----|------|----|----|--------|-----|----|---------|
| 45 Edgardo Villegas | .351 | 9-9 | 37 | 9 | 13 | 5 | 0 | 1 | 12 | 21 | .568 | 5 | 2 | 9 | 1 | .444 | 1 | 0 | 1-1 | 17 | 0 | 1 .944 |
| 0 Dorian Gonzalez, Jr. | .306 | 9-9 | 36 | 9 | 11 | 4 | 0 | 1 | 4 | 18 | .500 | 4 | 0 | 4 | 0 | .375 | 0 | 0 | 0-0 | 13 | 22 | 2 .946 |
| 19 Dominic Pitelli | .294 | 9-9 | 34 | 5 | 10 | 2 | 0 | 2 | 11 | 18 | .529 | 4 | 0 | 6 | 0 | .350 | 2 | 0 | 2-2 | 11 | 30 | 0 1.000 |
| 7 Jacob Burke | .290 | 9-9 | 31 | 9 | 9 | 1 | 0 | 1 | 6 | 13 | .419 | 5 | 5 | 8 | 1 | .442 | 2 | 0 | 1-1 | 16 | 0 | 0 1.000 |
| 35 Yohandy Morales | .278 | 9-9 | 36 | 8 | 10 | 2 | 0 | 2 | 11 | 18 | .500 | 8 | 0 | 5 | 0 | .400 | 1 | 0 | 1-1 | 7 | 9 | 1 .941 |
| 2 CJ Kayfus | .270 | 9-9 | 37 | 9 | 10 | 2 | 0 | 0 | 6 | 12 | .324 | 7 | 1 | 4 | 0 | .391 | 1 | 0 | 2-3 | 62 | 1 | 0 1.000 |
| 4 Maxwell Romero, Jr. | .200 | 9-9 | 35 | 4 | 7 | 2 | 0 | 0 | 8 | 9 | .257 | 7 | 0 | 11 | 2 | .326 | 1 | 0 | 0-0 | 99 | 1 | 1 .990 |
| | | | ī | | | | | | | | | | | | | | | | | | | |
| 99 Lorenzo Carrier | .500 | 2-1 | 4 | 3 | 2 | 0 | 0 | 0 | 0 | 2 | .500 | 1 | 0 | 2 | 0 | .600 | 0 | 0 | 0-0 | 0 | 0 | 0 .000 |
| 28 Ariel Garcia | .500 | 2-0 | 2 | 0 | 1 | 0 | 0 | 0 | 0 | 1 | .500 | 0 | 0 | 1 | 0 | .500 | 0 | 0 | 0-0 | 1 | 0 | 0 1.000 |
| 34 JD Jones | .500 | 3-0 | 2 | 1 | 1 | 0 | 0 | 0 | 0 | 1 | .500 | 0 | 0 | 0 | 0 | .500 | 0 | 0 | 0-0 | 6 | 0 | 0 1.000 |
| 55 Gaby Gutierrez | .429 | 5-0 | 7 | 0 | 3 | 0 | 0 | 0 | 1 | 3 | .429 | 0 | 0 | 1 | 1 | .429 | 0 | 0 | 0-0 | 1 | 0 | 0 1.000 |
| 9 Zach Levenson | .308 | 8-3 | 13 | 2 | 4 | 1 | 0 | 0 | 2 | 5 | .385 | 3 | 1 | 2 | 0 | .471 | 0 | 0 | 0-0 | 0 | 0 | 0 .000 |
| 51 Renzo Gonzalez | .235 | 7-5 | 17 | 3 | 4 | 0 | 0 | 0 | 1 | 4 | .235 | 3 | 2 | 5 | 2 | .409 | 0 | 1 | 0-0 | 11 | 1 | 3 .800 |
| 13 Mike Rosario | .211 | 8-7 | 19 | 5 | 4 | 1 | 0 | 0 | 0 | 5 | .263 | 5 | 0 | 7 | 0 | .375 | 0 | 0 | 0-0 | 5 | 1 | 1 .857 |
| 39 Jacoby Long | .143 | 6-1 | 7 | 5 | 1 | 0 | 0 | 0 | 1 | 1 | .143 | 0 | 1 | 2 | 0 | .250 | 0 | 0 | 1-1 | 3 | 0 | 0 1.000 |
| 61 Carlos Perez | .000 | 1-1 | 5 | 0 | 0 | 0 | 0 | 0 | 0 | 0 | .000 | 1 | 0 | 3 | 0 | .167 | 0 | 0 | 0-0 | 0 | 0 | 0 .000 |
| 16 Henry Wallen | .000 | 3-0 | 2 | 0 | 0 | 0 | 0 | 0 | 0 | 0 | .000 | 0 | 0 | 1 | 0 | .000 | 0 | 0 | 0-0 | 1 | 0 | 0 1.000 |
| Totals | .278 | 9 | 324 | 72 | 90 | 20 | 0 | 7 | 63 | 131 | .404 | 53 | 12 | 71 | 7 | .390 | 8 | 1 | 8-9 | 255 | 75 | 10 .971 |
| Opponents | .251 | 9 | 335 | 52 | 84 | 9 | 0 | 15 | 46 | 138 | .412 | 42 | 8 | 104 | 4 | .348 | 0 | 1 | 3-3 | 244 | 79 | 11 .967 |

LOB - Team (82), Opp (79). DPs turned - Team (5), Opp (7).

(ACC games only Sorted by Earned run avg)

| Player | era | w-l | app gs | cg | sho | sv | ip | h | r | er | bb | so | 2b | 3b | hr | b/avg | wp | hp | bk s | fa s | sha_ |
|----------------------|-------|-----|--------|----|-----|----|------|----|----|----|----|----|----|----|----|-------|----|----|------|------|------|
| 30 Karson Ligon | 1.65 | 2-0 | 3 3 | 0 | 0/0 | 0 | 16.1 | 15 | 4 | 3 | 7 | 16 | 0 | 0 | 2 | .234 | 1 | 2 | 0 | 0 | 0 |
| 14 Carson Palmquist | 6.00 | 2-1 | 3 3 | 0 | 0/0 | 0 | 15.0 | 18 | 11 | 10 | 8 | 22 | 6 | 0 | 3 | .290 | 0 | 0 | 0 | 0 | 0 |
| 18 Alex McFarlane | 6.52 | 1-1 | 4 2 | 0 | 0/0 | 0 | 9.2 | 13 | 7 | 7 | 5 | 13 | 0 | 0 | 2 | .317 | 4 | 0 | 1 | 0 | 1 |
| 31 Gage Ziehl | 0.00 | 0-0 | 6 0 | 0 | 0/0 | 0 | 7.2 | 5 | 0 | 0 | 1 | 8 | 0 | 0 | 0 | .179 | 0 | 1 | 0 | 0 | 0 |
| 21 Andrew Walters | 0.00 | 0-0 | 4 0 | 0 | 0/0 | 2 | 4.1 | 0 | 0 | 0 | 1 | 9 | 0 | 0 | 0 | .000 | 0 | 1 | 0 | 0 | 0 |
| 49 Alejandro Torres | 4.76 | 1-0 | 4 0 | 0 | 0/0 | 0 | 5.2 | 4 | 3 | 3 | 2 | 6 | 1 | 0 | 1 | .190 | 1 | 0 | 0 | 0 | 0 |
| 53 Jordan Dubberly | 5.06 | 0-0 | 3 0 | 0 | 0/0 | 0 | 5.1 | 5 | 3 | 3 | 1 | 5 | 2 | 0 | 1 | .238 | 1 | 1 | 0 | 0 | 0 |
| 22 Anthony Arguelles | 6.23 | 1-0 | 4 0 | 0 | 0/0 | 0 | 4.1 | 3 | 3 | 3 | 3 | 5 | 0 | 0 | 1 | .188 | 0 | 0 | 0 | 0 | 0 |
| 32 Ronaldo Gallo | 6.75 | 0-0 | 4 0 | 0 | 0/0 | 0 | 5.1 | 3 | 4 | 4 | 4 | 8 | 0 | 0 | 2 | .158 | 0 | 1 | 0 | 0 | 0 |
| 24 Alejandro Rosario | 8.64 | 0-0 | 2 1 | 0 | 0/0 | 0 | 8.1 | 11 | 8 | 8 | 3 | 10 | 0 | 0 | 2 | .324 | 1 | 1 | 0 | 0 | 0 |
| 17 Rafe Schlesinger | 9.00 | 0-0 | 2 0 | 0 | 0/0 | 0 | 1.0 | 2 | 1 | 1 | 1 | 0 | 0 | 0 | 0 | .400 | 0 | 0 | 0 | 0 | 0 |
| 10 JP Gates | 27.00 | 0-0 | 2 0 | 0 | 0/0 | 0 | 1.0 | 1 | 3 | 3 | 3 | 1 | 0 | 0 | 0 | .250 | 1 | 0 | 0 | 0 | 0 |
| 36 David Rossow | 27.00 | 0-0 | 1 0 | 0 | 0/0 | 0 | 0.2 | 2 | 2 | 2 | 2 | 1 | 0 | 0 | 0 | .500 | 0 | 1 | 0 | 0 | 0 |
| 44 Matt Raudelunas | 81.00 | 0-0 | 1 0 | 0 | 0/0 | 0 | 0.1 | 2 | 3 | 3 | 1 | 0 | 0 | 0 | 1 | .667 | 0 | 0 | 0 | 0 | 0 |



2022 Miami Hurricanes Baseball Game Results for Miami (FL) (as of Mar 29, 2022) (All games)



| Date | Opponent | | Score | Inns | Overall | ACC | Pitcher of record | Attend | Time |
|----------------|--------------------|---|-------|------|---------|-------|----------------------|--------|------|
| Feb 18, 2022 | TOWSON | W | 10-8 | 9 | 1-0-0 | 0-0-0 | Dubberly, J (W 1-0) | 3205 | 3:27 |
| Feb 19, 2022 | TOWSON-1 | W | 11-2 | 9 | 2-0-0 | 0-0-0 | Palmquist, C (W 1-0) | 2642 | 2:45 |
| Feb 19, 2022 | TOWSON-2 | W | 13-2 | 9 | 3-0-0 | 0-0-0 | Garland, J (W 1-0) | 2677 | 3:37 |
| Feb 20, 2022 | TOWSON | W | 11-1 | 9 | 4-0-0 | 0-0-0 | McFarlane, A (W 1-0) | 2655 | 2:28 |
| Feb 23, 2022 | FAU | W | 9-1 | 9 | 5-0-0 | 0-0-0 | Ligon, K (W 1-0) | 2759 | 2:45 |
| Feb 25, 2022 | HARVARD | L | 6-11 | 9 | 5-1-0 | 0-0-0 | Ziehl, G (L 0-1) | 3109 | 3:11 |
| Feb 26, 2022 | HARVARD | W | 2-1 | 9 | 6-1-0 | 0-0-0 | Palmquist, C (W 2-0) | 3055 | 2:46 |
| Feb 27, 2022 | HARVARD | W | 10-0 | 9 | 7-1-0 | 0-0-0 | Garland, J (W 2-0) | 2824 | 2:42 |
| Mar 04, 2022 | #14 FLORIDA | W | 5-2 | 9 | 8-1-0 | 0-0-0 | Palmquist, C (W 3-0) | 3482 | 3:10 |
| Mar 05, 2022 | #14 FLORIDA | L | 1-8 | 9 | 8-2-0 | 0-0-0 | Ligon, K (L 1-1) | 3419 | 2:38 |
| Mar 06, 2022 | #14 FLORIDA | L | 3-11 | 9 | 8-3-0 | 0-0-0 | Garland, J (L 2-1) | 3356 | 3:33 |
| Mar 08, 2022 | at FIU | W | 12-5 | 9 | 9-3-0 | 0-0-0 | Torres, A (W 1-0) | 1243 | 3:27 |
| * Mar 11, 2022 | BOSTON COLLEGE | L | 11-12 | 9 | 9-4-0 | 0-1-0 | Palmquist, C (L 3-1) | 3010 | 3:53 |
| * Mar 12, 2022 | BOSTON COLLEGE | W | 11-3 | 9 | 10-4-0 | 1-1-0 | Ligon, K (W 2-1) | 3007 | 3:18 |
| * Mar 13, 2022 | BOSTON COLLEGE | W | 12-2 | 9 | 11-4-0 | 2-1-0 | McFarlane, A (W 2-0) | 3230 | 3:15 |
| Mar 16, 2022 | at UCF | L | 5-10 | 9 | 11-5-0 | 2-1-0 | Rosario, A (L 0-1) | 3347 | 3:10 |
| * Mar 18, 2022 | at #15 Clemson | W | 11-4 | 9 | 12-5-0 | 3-1-0 | Palmquist, C (W 4-1) | 3778 | 3:29 |
| * Mar 19, 2022 | at #15 Clemson | W | 4-1 | 9 | 13-5-0 | 4-1-0 | Ligon, K (W 3-1) | 4404 | 3:10 |
| * Mar 20, 2022 | at #15 Clemson | L | 5-20 | 9 | 13-6-0 | 4-2-0 | McFarlane, A (L 2-1) | 3863 | 3:19 |
| Mar 23, 2022 | at FAU | W | 7-1 | 9 | 14-6-0 | 4-2-0 | Garland, J (W 3-1) | 1742 | 2:49 |
| * Mar 25, 2022 | #13 NORTH CAROLINA | W | 8-5 | 9 | 15-6-0 | 5-2-0 | Palmquist, C (W 5-1) | 3172 | 3:35 |
| * Mar 26, 2022 | #13 NORTH CAROLINA | W | 7-3 | 9 | 16-6-0 | 6-2-0 | Torres, A (W 2-0) | 3193 | 3:13 |
| * Mar 27, 2022 | #13 NORTH CAROLINA | W | 3-2 | (14) | 17-6-0 | 7-2-0 | Arguelles, A (W 1-1) | 2885 | 4:20 |
| | | | | | | | | | |

⁽⁾ extra inning game



2022 Miami Hurricanes Baseball Games Summary for Miami (FL) (as of Mar 29, 2022) (All games)



| Miami (I Oppone | FL) | iliys | 16 14 | 17 | 19 15 | 18 20 | 13 8 | 23 12 | 44 8 | 12 18 | 14 14 | 1 0 | 1, | 177 115 |
|-------------------------------|--------------------------|---------------------------------------------|---------------------------------------------------------------------------|------------------------------------------------|--------------------------------------------------|--------------------------------------|-----------|----------|----------|--------------------------|---------------------------------|-----------------------------------------|----------------------------------|----------------------------------------------------------------|
| | 1 | C Non-C Hor Aw D Nig Vs L | when Over onferen onferen me gam ay gam eutral s ay gam jht gam eft start | all ce ce es es ite es es | 17- 7- 10- 13- 4- 0- 7- 10- | 2 4 4 2 0 2 4 2 | | | | After | t · 7 le t · 8 le t | railir tie eadir railir tie | ng ed ng ng ed ng | 13-1 3-5 1-0 16-0 1-6 0-0 16-0 1-6 0-0 |
| | | 1-R 2-R 5+R | iht start un gam un gam un gam ra innin | es es es gs | 12- 2- 1- 10- 1- | 1 0 5 0 | | | | 2+ 1 | hon nom | ne ru e rur | ın 1s | 5-3 7-1 5-2 |
| | | | Shutou 0-2 ru 3-5 ru | ns | 1- 1- 3- | 1 | | Op | pon | ent 0 l 1 | hon | e rur ne ru + HF | ın | 8-0 8-1 1-5 |
| | 0 | | . 6-9 ru 10+ ru | ns ns | 4- 9- | 1 1 | | | | | 1 | erro L erro erro | or | 8-1 5-0 4-5 |
| | Oţ | | t 0-2 ru . 3-5 ru . 6-9 ru 10+ ru | ns ns | 11- 5- 1- 0- | 0 1 | | | | p. mad | 1 | Lerr | or | 4-3 8-3 5-0 |
| | | pp. scc S | 1st inni ored in 1 cores fi cores fi | .st rst | 7- 3- 11- 6- | 5 1 | | | (Out | Out-hit -hit by Hi | opp | one one re tie | nţ | 16-1 1-4 0-1 |
| Record Runs W-L | when 0 0-0 | 1 0-1 | scores 2 1-0 | 3 1-1 | | 4 -0 | 5 1-2 | 6 0- | 5 -1 | 7 2-0 | | 8 -0 | 9 1-0 | 10+ 9-1 |
| Record Runs W-L | when 0 1-0 | 1 5-0 | n ent sc 2 5-0 | ores: 3 2-0 | | 1 -0 | 5 2-0 | 6 0- | | 7 0-0 | | 8 -1 | 9 0-0 | 10+ 0-5 |
| Record Inn. W-L | whe n 1 6-1 | 2 | 19 afte 3 12-0 | 4 | | 5 0 | 6 13-1 | | 7 -0 | 8 16-0 | | | | |
| Record Inn. W-L | when 1 2-5 | 2 | 3 | r : 4 3-5 | | 5 -5 | 6 3-5 | | 7 -6 | 8 1-6 | | | | |
| Record Inn. W-L | when 1 9-0 | tied a 2 6-1 | fter: 3 4-1 | 4 4-1 | | 5 -1 | 6 1-0 | | 7 -0 | 8 0-0 | | | | |
| Current Longest Longest | winnii | ng strea | ak: 5 | | | | | | | | | | | |

Score by innings 1 2 3 4 5 6 7 8 9 EX Total

Home attendance : 51680 (17 dates avg = 3040) Away attendance : 18377 (6 dates avg = 3062) Total attendance: 70057 (23 dates avg = 3045)



2022 Miami Hurricanes Baseball Miscellaneous Stats for Miami (FL) (as of Mar 29, 2022) (All games)



| Multiple Hit Games | 2 | 3 | 4 | 5+ | Total |
|------------------------|----|---|---|----|-------|
| 2 CJ Kayfus | 5 | 2 | - | - | 7 |
| 0 Dorian Gonzalez, Jr. | 5 | 2 | - | - | 7 |
| 7 Jacob Burke | 7 | - | - | - | 7 |
| 35 Yohandy Morales | 4 | 2 | 1 | - | 7 |
| 19 Dominic Pitelli | 5 | - | 1 | - | 6 |
| 45 Edgardo Villegas | 3 | 1 | 1 | - | 5 |
| 99 Lorenzo Carrier | 4 | - | - | - | 4 |
| 4 Maxwell Romero, Jr. | 2 | 1 | - | - | 3 |
| 55 Gaby Gutierrez | 1 | - | - | - | 1 |
| 51 Renzo Gonzalez | - | 1 | - | - | 1 |
| 61 Carlos Perez | 1 | - | - | - | 1 |
| TEAM | 37 | 9 | 3 | 0 | 49 |

| Multiple RBI Games | 2 | 3 | 4 | 5+ | Total |
|------------------------|----|----|---|----|-------|
| 4 Maxwell Romero, Jr. | 3 | 4 | - | - | 7 |
| 7 Jacob Burke | 3 | 1 | 2 | - | 6 |
| 2 CJ Kayfus | 2 | 2 | 1 | - | 5 |
| 19 Dominic Pitelli | 2 | 1 | 2 | - | 5 |
| 35 Yohandy Morales | 1 | 3 | - | - | 4 |
| 0 Dorian Gonzalez, Jr. | 2 | 1 | - | - | 3 |
| 45 Edgardo Villegas | - | 3 | - | - | 3 |
| 99 Lorenzo Carrier | - | 1 | - | 1 | 2 |
| 39 Jacoby Long | 1 | - | - | - | 1 |
| 9 Zach Levenson | 1 | - | - | - | 1 |
| TEAM | 15 | 16 | 5 | 1 | 37 |

| Hitting Streaks | Longest | Current |
|------------------------|---------|---------|
| 19 Dominic Pitelli | 12 | - |
| 2 CJ Kayfus | 12 | - |
| 35 Yohandy Morales | 9 | - |
| 45 Edgardo Villegas | 9 | - |
| 0 Dorian Gonzalez, Jr. | 8 | - |
| 4 Maxwell Romero, Jr. | 7 | 2 |
| 7 Jacob Burke | 5 | 4 |
| 99 Lorenzo Carrier | 4 | - |
| 9 Zach Levenson | 3 | 1 |
| 13 Mike Rosario | 3 | - |
| 39 Jacoby Long | 3 | - |
| 61 Carlos Perez | 2 | - |
| 34 JD Jones | 1 | 1 |
| 55 Gaby Gutierrez | 1 | 1 |
| 51 Renzo Gonzalez | 1 | 1 |
| 28 Ariel Garcia | 1 | - |

| Reached Base Streaks | Longest | Current |
|------------------------|---------|---------|
| 2 CJ Kayfus | 22 | - |
| 19 Dominic Pitelli | 17 | 2 |
| 0 Dorian Gonzalez, Jr. | 15 | - |
| 45 Edgardo Villegas | 12 | 12 |
| 4 Maxwell Romero, Jr. | 12 | 12 |
| 35 Yohandy Morales | 10 | 8 |
| 7 Jacob Burke | 9 | 6 |
| 99 Lorenzo Carrier | 8 | 3 |
| 13 Mike Rosario | 5 | - |
| 9 Zach Levenson | 5 | 5 |
| 39 Jacoby Long | 5 | - |
| 16 Henry Wallen | 3 | - |
| 61 Carlos Perez | 3 | 3 |
| 51 Renzo Gonzalez | 3 | 1 |
| 10 JP Gates | 1 | 1 |
| 34 JD Jones | 1 | 1 |
| 28 Ariel Garcia | 1 | - |
| 55 Gaby Gutierrez | 1 | 1 |



2022 Miami Hurricanes Baseball Miscellaneous Stats for Miami (FL) (as of Mar 29, 2022) (All games)

I EADOEE:



Starting Lineup By Position (Team W-L record when starter)

PITCHER: 14 Carson Palmquist (5-1)5 5 (3-2) 52 Jake Garland 30 Karson Ligon (4-1)4 18 Alex McFarlane (3-1) 24 Alejandro Rosario 3 (2-1)CATCHER: 22 (16-6) 4 Maxwell Romero, J 34 JD Jones (1-0)FIRST BASE: 2 CJ Kayfus 23 (17-6) SECOND BASE: 0 Dorian Gonzalez, J 23 (17-6) THIRD BASE: 35 Yohandy Morales 23 (17-6) SHORTSTOP: 19 Dominic Pitelli 23 (17-6) LEFT FIELD: 45 Edgardo Villegas (9-4)13 7 Jacob Burke (5-1) 6 (2-1) 99 Lorenzo Carrier 3 55 Gaby Gutierrez (1-0)CENTER FIELD: 7 Jacob Burke 15 (10-5) $(6-0)^{-1}$ 39 Jacoby Long 45 Edgardo Villegas 2 (1-1)RIGHT FIELD: 99 Lorenzo Carrier (6-2)13 Mike Rosario (5-1) 5 2 51 Renzo Gonzalez (4-1) 7 Jacob Burke (2-0) 1 45 Edgardo Villegas (0-1)(0-1)9 Zach Levenson **DESIGNATED HITTER:** 13 Mike Rosario (̀5-1)́ 9 Zach Levenson 6 5 2 (2-3) 61 Carlos Perez (2-0) 99 Lorenzo Carrier 4 Maxwell Romero, J 1 (1-0) 10 JP Gates

Starting Lineup By Lineup Spot (Team W-L record when starter)

| LEADOFF: | | |
|-------------------------------------|----------------------------|----------------|
| 2 CJ Kayfus | 22 | (16-6) |
| 7 Jacob Burke | 1 | (1-0) |
| 2ND SPOT: | | ` , |
| 45 Edgardo Villegas | 9 | (7-2) |
| 7 Jacob Burke | 9 5 4 3 1 | (2-3) |
| 7 Jacob Burke 19 Dominic Pitelli | 4 | (3-1) |
| 13 Mike Rosario | 3 | (3-0) |
| 0 Dorian Gonzalez, J | 1 | (3-0) (1-0) |
| | 1 | (1-0) |
| 2 CJ Kayfus | Т | (1-0) |
| 3RD SPOT: | | (47.6) |
| 35 Yohandy Morales | 23 | (17-6) |
| CLEANUP: | | |
| 4 Maxwell Romero, J | 23 | (17-6) |
| 5TH SPOT: | | |
| 7 Jacob Burke | 15 | (12-3) |
| 61 Carlos Perez | 5 | (2-3) |
| 0 Dorian Gonzalez, J | 5 2 | (2-0) |
| 99 Lorenzo Carrier | 1 | (1-0) |
| 6TH SPOT: | | (10) |
| | 20 | (14 6) |
| 0 Dorian Gonzalez, J | _ | (14-6) |
| 99 Lorenzo Carrier | 1 | (1-0) |
| 10 JP Gates | 1 | (1-0) |
| 7 Jacob Burke | 1 | (1-0) |
| 7TH SPOT: | | |
| 99 Lorenzo Carrier | 9 7 3 2 1 | (7-2) |
| 19 Dominic Pitelli | 7 | (6-1) |
| 45 Edgardo Villegas | 3 | (1-2) |
| 13 Mike Rosario | 2 | (2-0) |
| 7 Jacob Burke | 1 | (1-0) |
| 9 Zach Levenson | $\bar{1}$ | (0-1) |
| 8TH SPOT: | - | (0 -) |
| 19 Dominic Pitelli | 6 | (4-2) |
| | 6 | (4-1) |
| 9 Zach Levenson | 5 | |
| 13 Mike Rosario | 2 | (3-2) |
| 45 Edgardo Villegas | 6 5 2 2 2 1 | (2-0) |
| 51 Renzo Gonzalez | 2 | (1-1) |
| 39 Jacoby Long | 2 | (2-0) |
| 99 Lorenzo Carrier | 1 | (1-0) |
| 9TH SPOT: | | |
| 19 Dominic Pitelli | 6 | (4-2) |
| 39 Jacoby Long | 4 | (4-0) |
| 13 Mike Ŕosario | 4 | (3-1) |
| 51 Renzo Gonzalez | 3 | (3-0) |
| 45 Edgardo Villegas | ž | (0-2) |
| 55 Gaby Gutierrez | 4 4 3 2 1 | (1-0) |
| 99 Lorenzo Carrier | ī | (0-1) |
| 9 Zach Levenson | 1 | (1-0) |
| 34 JD Jones | 1 | (1-0) |
| フチ ブレ ブロロピン | | (T-0) |



2022 Miami Hurricanes Baseball Miscellaneous Stats for Miami (FL) (as of Mar 29, 2022) (All games)



STARTERS SUMMARY

| | ĺ | | | | | Po | sitio | n | | | | | | | 1 | Batti | ng O | rder | | | |
|--------------------|----|---|----|----|----|----|-------|----|----|----|----|----|-----|-----|-----|-------|------|------|-----|-----|------------|
| Player | GS | р | С | 1b | 2b | 3b | SS | lf | cf | rf | of | dh | 1st | 2nd | 3rd | 4th | 5th | 6th | 7th | 8th | <u>9th</u> |
| 0 Dorian Gonzale | 23 | | | | 23 | | | | | | | | | 1 | | | 2 | 20 | | | |
| 7 Jacob Burke | 23 | | | | | | | 6 | 15 | 2 | | | 1 | 5 | | | 15 | 1 | 1 | | |
| 35 Yohandy Moral | 23 | | | | | 23 | | | | | | | | | 23 | | | | | | |
| 4 Maxwell Romer | 23 | | 22 | | | | | | | | | 1 | | | | 23 | | | | | |
| 19 Dominic Pitelli | 23 | | | | | | 23 | | | | | | | 4 | | | | | 7 | 6 | 6 |
| 2 CJ Kayfus | 23 | | | 23 | | | | | | | | | 22 | 1 | | | | | | | |
| 45 Edgardo Villeg | 16 | | | | | | | 13 | 2 | 1 | | | . | 9 | | | | | 3 | 2 | 2 |
| 13 Mike Rosario | 14 | | | | | | | | | 6 | | 8 | | 3 | | | | | 2 | 5 | 4 |
| 99 Lorenzo Carrier | 13 | | | | | | | 3 | | 8 | | 2 | | | | | 1 | 1 | 9 | 1 | 1 |
| 9 Zach Levenson | 7 | | | | | | | | | 1 | | 6 | | | | | | | 1 | 5 | 1 |
| 39 Jacoby Long | 6 | | | | | | | | 6 | | | | . | | | | | | | 2 | 4 |
| 14 Carson Palmqu | 6 | 6 | | | | | | | | | | | | | | | | | | | |
| 51 Renzo Gonzale | 5 | | | | | | | | | 5 | | | | | | | | | | 2 | 3 |
| 61 Carlos Perez | 5 | | | | | | | | | | | 5 | | | | | 5 | | | | |
| 30 Karson Ligon | 5 | 5 | | | | | | | | | | | . | | | | | | | | |
| 52 Jake Garland | 5 | 5 | | | | | | | | | | | | | | | | | | | |
| 18 Alex McFarlane | 4 | 4 | | | | | | | | | | | . | | | | | | | | |
| 24 Alejandro Rosa | 3 | 3 | | | | | | | | | | | | | | | | | | | |
| 10 JP Gates | 1 | | | | | | | | | | | 1 | | | | | | 1 | | | |
| 55 Gaby Gutierrez | 1 | | | | | | | 1 | | | | | | | | | | | | | 1 |
| 34 JD Jones | 1 | | 1 | | | | | | | | | | . | | | | | | | | 1 |

2022 Miami Hurricanes Baseball Team Game-by-Game for Miami (FL) (as of Mar 29, 2022) Batting (All games)

| Date | Opponent | ab | r | h | rbi | 2b | 3b | hr | tb | bb | ibb | sb | cs | hbp | sac | sf | gdp | k | ро | а | е | lob | avg |
|---------|-----------------------|-----|-----|-----|-----|----|----|----|-----|-----|-----|----|----|-----|-----|----|-----|-----|-----|-----|----|-----|------|
| Feb 18 | TOWSON | 34 | 10 | 11 | 10 | 3 | 1 | 2 | 22 | 7 | 0 | 0 | 1 | 2 | 0 | 0 | 1 | 6 | 27 | 6 | 3 | 9 | .324 |
| Feb 19 | TOWSON | 36 | 11 | 12 | 11 | 5 | 0 | 3 | 26 | 5 | 0 | 1 | 0 | 0 | 0 | 0 | 1 | 8 | 27 | 8 | 0 | 6 | .329 |
| Feb 19 | TOWSON | 31 | 13 | 8 | 10 | 0 | 0 | 1 | 11 | 9 | 0 | 2 | 0 | 2 | 0 | 1 | 0 | 7 | 27 | 9 | 2 | 6 | .307 |
| Feb 20 | TOWSON | 35 | 11 | 11 | 11 | 4 | 0 | 2 | 21 | 4 | 0 | 2 | 0 | 2 | 0 | 0 | 0 | 3 | 27 | 16 | 2 | 6 | .309 |
| Feb 23 | FAU | 34 | 9 | 10 | 8 | 1 | 0 | 1 | 14 | 5 | 0 | 0 | 0 | 1 | 0 | 1 | 0 | 12 | 27 | 7 | 0 | 8 | .306 |
| Feb 25 | HARVARD | 32 | 6 | 9 | 4 | 2 | 0 | 0 | 11 | 9 | 0 | 3 | 0 | 0 | 0 | 0 | 1 | 9 | 27 | 12 | 2 | 8 | .302 |
| Feb 26 | HARVARD | 29 | 2 | 6 | 2 | 2 | 2 | 0 | 12 | 6 | 0 | 0 | 1 | 1 | 0 | 0 | 0 | 10 | 27 | 8 | 1 | 10 | .290 |
| Feb 27 | HARVARD | 32 | 10 | 9 | 9 | 0 | 0 | 3 | 18 | 7 | 0 | 0 | 0 | 2 | 0 | 1 | 1 | 4 | 27 | 13 | 0 | 8 | .289 |
| Mar 04 | FLORIDA | 31 | 5 | 8 | 5 | 1 | 0 | 1 | 12 | 1 | 0 | 0 | 0 | 0 | 1 | 0 | 1 | 8 | 27 | 7 | 0 | 4 | .286 |
| Mar 05 | FLORIDA | 33 | 1 | 6 | 1 | 1 | 0 | 0 | 7 | 2 | 0 | 0 | 0 | 0 | 0 | 0 | 0 | 13 | 27 | 11 | 3 | 7 | .275 |
| Mar 06 | FLORIDA | 34 | 3 | 7 | 2 | 0 | 0 | 0 | 7 | 5 | 0 | 0 | 0 | 1 | 0 | 0 | 0 | 12 | 27 | 9 | 0 | 10 | .269 |
| Mar 08 | at FIU | 39 | 12 | 14 | 10 | 6 | 0 | 1 | 23 | 4 | 0 | 0 | 0 | 2 | 0 | 1 | 0 | 10 | 27 | 14 | 1 | 7 | .278 |
| *Mar 11 | BOSTON COLLEGE | 42 | 11 | 16 | 11 | 7 | 0 | 2 | 29 | 6 | 0 | 0 | 0 | 1 | 0 | 1 | 0 | 8 | 27 | 12 | 3 | 12 | .287 |
| *Mar 12 | BOSTON COLLEGE | 34 | 11 | 9 | 8 | 4 | 0 | 1 | 16 | 6 | 0 | 1 | 0 | 3 | 0 | 1 | 1 | 3 | 27 | 8 | 0 | 9 | .286 |
| *Mar 13 | BOSTON COLLEGE | 31 | 12 | 10 | 11 | 3 | 0 | 0 | 13 | 9 | 0 | 2 | 1 | 1 | 1 | 2 | 0 | 5 | 27 | 8 | 1 | 8 | .288 |
| Mar 16 | at UCF | 32 | 5 | 7 | 5 | 1 | 0 | 2 | 14 | 8 | 0 | 0 | 0 | 0 | 0 | 0 | 1 | 11 | 24 | 10 | 3 | 8 | .284 |
| *Mar 18 | at Clemson | 34 | 11 | 10 | 9 | 2 | 0 | 0 | 12 | 9 | 0 | 1 | 0 | 0 | 0 | 4 | 0 | 9 | 27 | 6 | 0 | 9 | .284 |
| *Mar 19 | at Clemson | 34 | 4 | 9 | 3 | 0 | 0 | 1 | 12 | 2 | 1 | 1 | 0 | 2 | 0 | 0 | 1 | 11 | 27 | 6 | 2 | 7 | .283 |
| *Mar 20 | at Clemson | 33 | 5 | 7 | 5 | 0 | 0 | 1 | 10 | 4 | 0 | 0 | 0 | 1 | 0 | 0 | 2 | 5 | 24 | 10 | 3 | 6 | .280 |
| Mar 23 | at FAU | 32 | 7 | 9 | 6 | 0 | 1 | 1 | 14 | 9 | 0 | 2 | 1 | 1 | 0 | 1 | 1 | 7 | 27 | 11 | 1 | 9 | .280 |
| *Mar 25 | NORTH CAROLINA | 37 | 8 | 11 | 7 | 1 | 0 | 2 | 18 | 4 | 1 | 2 | 0 | 1 | 0 | 0 | 0 | 8 | 27 | 3 | 0 | 10 | .281 |
| *Mar 26 | NORTH CAROLINA | 33 | 7 | 10 | 6 | 3 | 0 | 0 | 13 | 6 | 0 | 1 | 0 | 2 | 0 | 0 | 1 | 7 | 27 | 6 | 0 | 10 | .282 |
| *Mar 27 | NORTH CAROLINA | 46 | 3 | 8 | 3 | 0 | 0 | 0 | 8 | 7 | 1 | 0 | 0 | 1 | 0 | 0 | 2 | 15 | 42 | 16 | 1 | 11 | .275 |
| Totals | | 788 | 177 | 217 | 157 | 46 | 4 | 24 | 343 | 134 | 3 | 18 | 4 | 26 | 2 | 13 | 14 | 191 | 630 | 216 | 28 | 188 | .275 |

2022 Miami Hurricanes Baseball Team Game-by-Game for Miami (FL) (as of Mar 29, 2022) Pitching (All games)

| Date | Opponent | ip | h | r | er | bb | so | 2b | 3b | hr | wp | bk | hbp | dp | ibb | score | w-l | sv | era |
|---------|----------------|-------|-----|-----|----|----|-----|----|----|----|----|----|-----|----|-----|---------|------|----|------|
| Feb 18 | TOWSON | 9.0 | 9 | 8 | 6 | 3 | 14 | 2 | 1 | 1 | 0 | 0 | 1 | 0 | 0 | 10-8 | 1-0 | 1 | 6.00 |
| Feb 19 | TOWSON | 9.0 | 4 | 2 | 2 | 3 | 12 | 1 | 0 | 1 | 0 | 0 | 0 | 1 | 0 | 11-2 | 2-0 | 1 | 4.00 |
| Feb 19 | TOWSON | 9.0 | 4 | 2 | 0 | 1 | 11 | 0 | 0 | 0 | 0 | 0 | 2 | 0 | 0 | 13-2 | 3-0 | 1 | 2.67 |
| Feb 20 | TOWSON | 9.0 | 3 | 1 | 0 | 2 | 9 | 1 | 0 | 0 | 1 | 0 | 2 | 2 | 0 | 11-1 | 4-0 | 1 | 2.00 |
| Feb 23 | FAU | 9.0 | 2 | 1 | 1 | 4 | 15 | 0 | 0 | 1 | 0 | 0 | 0 | 0 | 0 | 9-1 | 5-0 | 1 | 1.80 |
| Feb 25 | HARVARD | 9.0 | 13 | 11 | 8 | 5 | 13 | 2 | 0 | 2 | 1 | 1 | 0 | 2 | 0 | 6-11 | 5-1 | 1 | 2.83 |
| Feb 26 | HARVARD | 9.0 | 4 | 1 | 1 | 1 | 13 | 1 | 0 | 1 | 0 | 0 | 0 | 1 | 0 | 2-1 | 6-1 | 2 | 2.57 |
| Feb 27 | HARVARD | 9.0 | 3 | 0 | 0 | 4 | 9 | 1 | 0 | 0 | 0 | 0 | 0 | 0 | 0 | 10-0 | 7-1 | 2 | 2.25 |
| Mar 04 | FLORIDA | 9.0 | 7 | 2 | 2 | 8 | 12 | 1 | 0 | 0 | 1 | 0 | 1 | 1 | 0 | 5-2 | 8-1 | 3 | 2.22 |
| Mar 05 | FLORIDA | 9.0 | 6 | 8 | 6 | 1 | 12 | 1 | 0 | 2 | 1 | 0 | 0 | 1 | 0 | 1-8 | 8-2 | 3 | 2.60 |
| Mar 06 | FLORIDA | 9.0 | 9 | 11 | 11 | 14 | 6 | 2 | 0 | 1 | 3 | 0 | 1 | 1 | 1 | 3-11 | 8-3 | 3 | 3.36 |
| Mar 08 | at FIU | 9.0 | 7 | 5 | 5 | 5 | 7 | 3 | 0 | 0 | 3 | 0 | 1 | 2 | 0 | 12-5 | 9-3 | 3 | 3.50 |
| *Mar 11 | BOSTON COLLEGE | 9.0 | 12 | 12 | 11 | 5 | 7 | 3 | 0 | 4 | 1 | 0 | 2 | 0 | 0 | 11-12 | 9-4 | 3 | 4.08 |
| *Mar 12 | BOSTON COLLEGE | 9.0 | 6 | 3 | 3 | 4 | 11 | 0 | 0 | 1 | 0 | 0 | 2 | 1 | 0 | 11-3 | 10-4 | 3 | 4.00 |
| *Mar 13 | BOSTON COLLEGE | 9.0 | 5 | 2 | 2 | 4 | 12 | 0 | 0 | 1 | 1 | 0 | 2 | 1 | 0 | 12-2 | 11-4 | 3 | 3.87 |
| Mar 16 | at UCF | 8.0 | 8 | 10 | 7 | 1 | 8 | 1 | 0 | 2 | 1 | 0 | 2 | 0 | 0 | 5-10 | 11-5 | 3 | 4.09 |
| *Mar 18 | at Clemson | 9.0 | 8 | 4 | 4 | 6 | 16 | 1 | 0 | 2 | 0 | 0 | 0 | 1 | 0 | 11-4 | 12-5 | 3 | 4.09 |
| *Mar 19 | at Clemson | 9.0 | 4 | 1 | 0 | 4 | 8 | 0 | 0 | 0 | 1 | 0 | 1 | 0 | 1 | 4-1 | 13-5 | 4 | 3.86 |
| *Mar 20 | at Clemson | 8.0 | 20 | 20 | 20 | 7 | 6 | 2 | 0 | 5 | 4 | 0 | 0 | 0 | 0 | 5-20 | 13-6 | 4 | 4.74 |
| Mar 23 | at FAU | 9.0 | 4 | 1 | 0 | 3 | 6 | 1 | 0 | 0 | 0 | 0 | 1 | 0 | 0 | 7-1 | 14-6 | 5 | 4.50 |
| *Mar 25 | NORTH CAROLINA | 9.0 | 13 | 5 | 5 | 5 | 17 | 3 | 0 | 1 | 0 | 1 | 0 | 0 | 0 | 8-5 | 15-6 | 6 | 4.52 |
| *Mar 26 | NORTH CAROLINA | 9.0 | 9 | 3 | 3 | 3 | 11 | 0 | 0 | 1 | 0 | 0 | 0 | 0 | 0 | 7-3 | 16-6 | 6 | 4.45 |
| *Mar 27 | NORTH CAROLINA | 14.0 | 7 | 2 | 2 | 4 | 16 | 0 | 0 | 0 | 2 | 0 | 1 | 2 | 0 | 3-2 | 17-6 | 6 | 4.24 |
| Totals | | 210.0 | 167 | 115 | 99 | 97 | 251 | 26 | 1 | 26 | 20 | 2 | 19 | 16 | 2 | 177-115 | 17-6 | 6 | 4.24 |



2021 Miami Hurricanes Baseball Miami (FL) at FGCU



Mar 17, 2021 at Fort Myers, Fla. (Swanson Stadium)

Miami (FL) 15 (9-4)

FGCU 2 (10-5)

| Player | ab | r | h | rbi | bb | so | ро | а | lob | Player |
|------------------------|----|----|----|-----|----|----|----|----|-----|-------------------------|
| Jordan Lala If | 4 | 1 | 2 | 0 | 0 | 1 | 1 | 0 | 3 | ELLIS, Brian If |
| Tony Jenkins ph/cf | 1 | 0 | 0 | 0 | 1 | 1 | 1 | 0 | 0 | GARCIA, Richie ss |
| Anthony Vilar 2b | 3 | 2 | 1 | 0 | 1 | 2 | 2 | 4 | 0 | LOJEWSKI, Jacob ss |
| Jose Izarra ph/2b | 2 | 1 | 1 | 2 | 0 | 0 | 0 | 0 | 0 | KINKER, Joe 1b |
| Yohandy Morales 3b | 5 | 2 | 2 | 3 | 0 | 1 | 1 | 1 | 0 | COFFERS, Marc cf |
| Raymond Gil 3b | 1 | 0 | 0 | 0 | 0 | 0 | 1 | 1 | 2 | KRZEMINSKI, Cam 2b |
| Adrian Del Castillo dh | 4 | 2 | 2 | 1 | 2 | 0 | 0 | 0 | 0 | RODRIGUEZ, Alejandro 2b |
| C. Del Castillo cf | 4 | 1 | 2 | 3 | 0 | 0 | 1 | 0 | 1 | FIGUEREDO, Alejandro 3b |
| Jacoby Long ph/lf | 2 | 0 | 0 | 0 | 0 | 0 | 0 | 0 | 1 | MACHADO, Kyle ph |
| Alex Toral 1b | 4 | 1 | 0 | 0 | 1 | 3 | 12 | 0 | 0 | WILMER, Stephen dh |
| CJ Kayfus 1b | 1 | 0 | 0 | 0 | 0 | 0 | 1 | 0 | 0 | CALHOON, Zac ph |
| Gabe Rivera rf | 4 | 1 | 2 | 4 | 0 | 1 | 1 | 0 | 2 | LONG, Johnny c |
| Adam Frank rf | 1 | 0 | 0 | 0 | 0 | 0 | 0 | 0 | 0 | MOISE, Mac ph/c |
| Dominic Pitelli ss | 3 | 2 | 1 | 0 | 2 | 2 | 0 | 6 | 0 | FARROW, Ian rf |
| Carlos Perez c | 3 | 1 | 1 | 0 | 0 | 2 | 2 | 0 | 0 | CARTER, Gus p |
| Jared Thomas pr/c | 1 | 1 | 1 | 0 | 0 | 0 | 4 | 0 | 0 | MILLER, Mason p |
| Jake Garland p | 0 | 0 | 0 | 0 | 0 | 0 | 0 | 1 | 0 | MCGARRY, Hunter p |
| Jake Smith p | 0 | 0 | 0 | 0 | 0 | 0 | 0 | 0 | 0 | SHUCK, Tyler p |
| Andrew Walters p | 0 | 0 | 0 | 0 | 0 | 0 | 0 | 0 | 0 | LISTER, Jake p |
| Totals | 43 | 15 | 15 | 13 | 7 | 13 | 27 | 13 | 9 | SHUCK, Levi p |
| | | | | | | | | | | TIPTON, Tyler p |

| Player | ab | r | h | rbi | bb | so | ро | а | lob |
|-------------------------|----|---|---|-----|----|----|----|---|-----|
| ELLIS, Brian If | 4 | 1 | 2 | 0 | 0 | 0 | 3 | 0 | 0 |
| GARCIA, Richie ss | 3 | 0 | 0 | 0 | 0 | 0 | 3 | 1 | 0 |
| LOJEWSKI, Jacob ss | 1 | 0 | 1 | 1 | 0 | 0 | 0 | 0 | 0 |
| KINKER, Joe 1b | 4 | 0 | 1 | 0 | 0 | 1 | 5 | 0 | 2 |
| COFFERS, Marc cf | 4 | 0 | 1 | 0 | 0 | 1 | 1 | 0 | 1 |
| KRZEMINSKI, Cam 2b | 3 | 0 | 0 | 0 | 0 | 0 | 0 | 1 | 0 |
| RODRIGUEZ, Alejandro 2b | 1 | 0 | 0 | 0 | 0 | 1 | 0 | 1 | 1 |
| FIGUEREDO, Alejandro 3b | 3 | 0 | 0 | 0 | 0 | 1 | 0 | 1 | 0 |
| MACHADO, Kyle ph | 1 | 0 | 1 | 0 | 0 | 0 | 0 | 0 | 0 |
| WILMER, Stephen dh | 2 | 1 | 1 | 1 | 0 | 0 | 0 | 0 | 0 |
| CALHOON, Zac ph | 1 | 0 | 1 | 0 | 0 | 0 | 0 | 0 | 0 |
| LONG, Johnny c | 2 | 0 | 0 | 0 | 0 | 1 | 12 | 2 | 0 |
| MOISE, Mac ph/c | 2 | 0 | 1 | 0 | 0 | 0 | 0 | 0 | 0 |
| FARROW, Ian rf | 3 | 0 | 0 | 0 | 1 | 1 | 3 | 0 | 3 |
| CARTER, Gus p | 0 | 0 | 0 | 0 | 0 | 0 | 0 | 0 | 0 |
| MILLER, Mason p | 0 | 0 | 0 | 0 | 0 | 0 | 0 | 0 | 0 |
| MCGARRY, Hunter p | 0 | 0 | 0 | 0 | 0 | 0 | 0 | 0 | 0 |
| SHUCK, Tyler p | 0 | 0 | 0 | 0 | 0 | 0 | 0 | 0 | 0 |
| LISTER, Jake p | 0 | 0 | 0 | 0 | 0 | 0 | 0 | 0 | 0 |
| SHUCK, Levi p | 0 | 0 | 0 | 0 | 0 | 0 | 0 | 0 | 0 |
| TIPTON, Tyler p | 0 | 0 | 0 | 0 | 0 | 0 | 0 | 0 | 0 |
| CHATMAN, Chase p | 0 | 0 | 0 | 0 | 0 | 0 | 0 | 0 | 0 |
| Totals | 34 | 2 | 9 | 2 | 1 | 6 | 27 | 6 | 7 |

| Score by Innings | 1 | 2 | 3 | 4 | 5 | 6 | 7 | 8 | 9 | R | Н | Е |
|------------------|---|---|---|---|---|---|---|---|---|----|----|---|
| Miami (FL) | 0 | 1 | 0 | 0 | 7 | 2 | 3 | 2 | 0 | 15 | 15 | 1 |
| FGCU | 0 | 0 | 0 | 0 | 1 | 0 | 0 | 1 | 0 | 2 | 9 | 3 |

E - Morales, Y.(5); GARCIA, R.(5); KRZEMINSKI 2(2). DP - UM 1. LOB - UM 9; FGCU 7. 2B - Morales, Y. 2(4); LOJEWSKI(1). 3B - Del Castillo(1). HR - Rivera, G.(1); WILMER(1). HBP - Perez, C.; WILMER. SB - ELLIS(2). CS - Lala, J.(2).

| Miami (FL) | ip | h | r | er | bb | so | ab | bf | np |
|----------------|-----|---|---|----|----|----|----|----|----|
| Jake Garland | 7.0 | 5 | 1 | 1 | 1 | 2 | 25 | 27 | 78 |
| Jake Smith | 1.0 | 2 | 1 | 1 | 0 | 3 | 5 | 5 | 20 |
| Andrew Walters | 1.0 | 2 | 0 | 0 | 0 | 1 | 4 | 4 | 17 |

| FGCU | ip | h | r | er | bb | so | ab | bf | np |
|-----------------|-----|---|---|----|----|----|----|----|----|
| CARTER, Gus | 4.1 | 6 | 4 | 4 | 3 | 7 | 18 | 21 | 84 |
| MILLER, Mason | 0.0 | 0 | 3 | 2 | 2 | 0 | 1 | 3 | 14 |
| MCGARRY, Hunter | 0.2 | 1 | 1 | 1 | 0 | 2 | 3 | 3 | 12 |
| SHUCK, Tyler | 1.0 | 3 | 2 | 1 | 0 | 3 | 7 | 7 | 27 |
| LISTER, Jake | 0.0 | 0 | 2 | 0 | 1 | 0 | 0 | 2 | 8 |
| SHUCK, Levi | 1.0 | 2 | 1 | 0 | 0 | 1 | 5 | 5 | 21 |
| TIPTON, Tyler | 1.0 | 3 | 2 | 2 | 1 | 0 | 6 | 7 | 26 |
| CHATMAN, Chase | 1.0 | 0 | 0 | 0 | 0 | 0 | 3 | 3 | 8 |

Win - Garland, J. (2-1). Loss - CARTER (0-1). Save - None.

WP - CARTER(2); TIPTON(3). HBP - by LISTER (Perez, C.); by Garland, J. (WILMER). Pitches/strikes: Garland, J.

78/54; Smith, Jake 20/17; Walters, A. 17/14; CARTER 84/55; MILLER, M. 14/4; MCGARRY 12/8; SHUCK, T. 27/17; LISTER 8/4; SHUCK, L. 21/12; TIPTON 26/16; CHATMAN 8/5.

Umpires - HP: Hank Himmanen 1B: AJ Lostaglio 2B: Matt Schaeffer 3B: Arthur Thigpen

Start: 6:30 pm Time: 3:12 Attendance: 522

 $\mbox{\scriptsize MILLER},$ M. faced 3 batters in the 5th.

LISTER faced 2 batters in the 7th.



2021 Miami Hurricanes Baseball FGCU at Miami (FL)



Apr 14, 2021 at Coral Gables, Fla. (Mark Light Field)

FGCU 2 (19-11)

Miami (FL) 3 (18-11)

| Player | ab | r | h | rbi | bb | so | ро | а | lob | avg | Player | ab | r | h | rbi | bb | so | ро | а | lob | avg |
|------------------------|----|---|---|-----|----|----|----|----|-----|------|------------------------|----|---|----|-----|----|----|----|---|-----|------|
| ELLIS, Brian If | 4 | 1 | 2 | 1 | 0 | 0 | 2 | 0 | 0 | .378 | Jordan Lala If | 4 | 1 | 2 | 0 | 0 | 0 | 3 | 0 | 0 | .226 |
| GARCIA, Richie ss | 4 | 0 | 0 | 0 | 0 | 0 | 2 | 5 | 0 | .348 | Anthony Vilar 2b | 5 | 0 | 1 | 1 | 0 | 0 | 1 | 1 | 0 | .291 |
| KINKER, Joe 1b | 3 | 0 | 0 | 0 | 1 | 1 | 10 | 1 | 0 | .286 | Adrian Del Castillo dh | 3 | 0 | 0 | 0 | 1 | 0 | 0 | 0 | 1 | .312 |
| WILMER, Stephen rf | 4 | 0 | 1 | 0 | 0 | 1 | 2 | 0 | 0 | .322 | C. Del Castillo cf | 4 | 0 | 3 | 1 | 0 | 1 | 5 | 0 | 0 | .364 |
| KRZEMINSKI, Cam 2b | 3 | 0 | 0 | 0 | 0 | 2 | 1 | 2 | 2 | .318 | Raymond Gil 3b | 4 | 0 | 0 | 0 | 0 | 0 | 1 | 1 | 3 | .254 |
| FARROW, Ian dh | 3 | 0 | 2 | 0 | 0 | 1 | 0 | 0 | 0 | .309 | Alex Toral 1b | 3 | 1 | 2 | 1 | 1 | 0 | 7 | 1 | 0 | .264 |
| COFFERS, Marc cf | 3 | 0 | 0 | 0 | 1 | 1 | 2 | 0 | 1 | .270 | Gabe Rivera rf | 4 | 0 | 1 | 0 | 0 | 1 | 2 | 0 | 3 | .314 |
| LONG, Johnny c | 4 | 0 | 0 | 0 | 0 | 1 | 3 | 0 | 3 | .269 | Dominic Pitelli ss | 4 | 0 | 0 | 0 | 0 | 1 | 0 | 2 | 2 | .221 |
| FIGUEREDO, Alejandro 3 | 2 | 1 | 0 | 0 | 1 | 1 | 1 | 3 | 0 | .209 | Carlos Perez c | 3 | 0 | 0 | 0 | 0 | 0 | 8 | 0 | 0 | .190 |
| CLEMENT, Corey 3b | 0 | 0 | 0 | 0 | 0 | 0 | 1 | 1 | 0 | .143 | CJ Kayfus ph | 1 | 1 | 1 | 0 | 0 | 0 | 0 | 0 | 0 | .219 |
| TIPTON, Tyler p | 0 | 0 | 0 | 0 | 0 | 0 | 1 | 0 | 0 | - | Jake Smith p | 0 | 0 | 0 | 0 | 0 | 0 | 0 | 1 | 0 | - |
| MUGAVERO, Joey p | 0 | 0 | 0 | 0 | 0 | 0 | 0 | 0 | 0 | - | Andrew Walters p | 0 | 0 | 0 | 0 | 0 | 0 | 0 | 0 | 0 | - |
| MCGARRY, Hunter p | 0 | 0 | 0 | 0 | 0 | 0 | 0 | 0 | 0 | | Daniel Federman p | 0 | 0 | 0 | 0 | 0 | 0 | 0 | 0 | 0 | |
| Totals | 30 | 2 | 5 | 1 | 3 | 8 | 25 | 12 | 6 | | Totals | 35 | 3 | 10 | 3 | 2 | 3 | 27 | 6 | 10 | |

| Score by Innings | 1 | 2 | 3 | 4 | 5 | 6 | 7_ | 8 | 9 | <u>R</u> | <u> </u> | <u>E</u> |
|------------------|---|---|---|---|---|---|----|---|---|----------|----------|----------|
| FGCU | 0 | 0 | 1 | 0 | 1 | 0 | 0 | 0 | 0 | 2 | 5 | 5 |
| Miami (FL) | 1 | 0 | 0 | 1 | 0 | 0 | 0 | 0 | 1 | 3 | 10 | 0 |

Note: 1 out, 1 runner LOB when the game ended.

E - KINKER(4); KRZEMINSKI 2(4); LONG(3); TIPTON(1). DP - FGCU 2; UM 1. LOB - FGCU 6; UM 10. HR - ELLIS(1); Toral, A.(4). HBP - FARROW. SH - KRZEMINSKI(2); Lala, J.(2).

| FGCU | ip | h | r | er | bb | so | ab | bf | np | era | Miami (FL) | ip | h | r | er | bb | so | ab | bf | np | era |
|-----------------|-----|---|---|----|----|----|----|----|-----|------|-----------------|-----|---|---|----|----|----|----|----|----|------|
| TIPTON, Tyler | 6.2 | 5 | 2 | 2 | 2 | 3 | 27 | 29 | 106 | 2.95 | Jake Smith | 2.1 | 1 | 1 | 1 | 2 | 1 | 8 | 11 | 47 | 4.42 |
| MUGAVERO, Joey | 0.2 | 3 | 0 | 0 | 0 | 0 | 5 | 5 | 19 | 5.40 | Andrew Walters | 2.2 | 1 | 1 | 1 | 1 | 7 | 9 | 10 | 39 | 0.77 |
| MCGARRY, Hunter | 1.0 | 2 | 1 | 1 | 0 | 0 | 3 | 4 | 11 | 5.02 | Daniel Federman | 4.0 | 3 | 0 | 0 | 0 | 0 | 13 | 14 | 48 | 5.74 |

Win - Federman, D. (3-4). Loss - MCGARRY (1-1). Save - None.

WP - Walters, A.(4). HBP - by Smith, Jake (FARROW). BK - Walters, A.(1). Pitches/strikes: TIPTON 106/63; MUGAVERO 19/13; MCGARRY 11/8; Smith, Jake 47/30; Walters, A. 39/29; Federman, D. 48/36.

Umpires - HP: Josh Miller 1B: Gabriel Colon 2B: Jeff Gosney 3B: Joel Parrish

Start: 4:02 pm Time: 2:57 Attendance: 622



2021 Miami Hurricanes Baseball FGCU at Miami (FL)



Apr 27, 2021 at Coral Gables, Fla. (Mark Light Field)

FGCU 0 (22-15)

Miami (FL) 6 (23-13)

| Player | ab | r | h | rbi | bb | so | ро | а | lob | avg | Player | ab | r | h | rbi | bb | so | ро | а | lob | avg |
|------------------------|----|---|---|-----|----|----|----|----|-----|------|------------------------|----|---|----|-----|----|----|----|---|-----|------|
| ELLIS, Brian If | 4 | 0 | 0 | 0 | 0 | 0 | 2 | 0 | 0 | .356 | Jordan Lala If | 4 | 1 | 1 | 1 | 0 | 1 | 5 | 0 | 2 | .248 |
| GARCIA, Richie ss | 4 | 0 | 0 | 0 | 0 | 0 | 2 | 1 | 1 | .297 | Anthony Vilar 2b | 4 | 0 | 0 | 0 | 0 | 1 | 3 | 3 | 0 | .267 |
| KINKER, Joe 1b | 3 | 0 | 2 | 0 | 1 | 0 | 8 | 1 | 0 | .297 | Yohandy Morales 3b | 4 | 1 | 1 | 0 | 0 | 1 | 0 | 1 | 0 | .276 |
| WILMER, Stephen rf | 4 | 0 | 0 | 0 | 0 | 3 | 1 | 0 | 3 | .300 | Adrian Del Castillo rf | 3 | 2 | 2 | 1 | 1 | 0 | 2 | 0 | 0 | .319 |
| FARROW, Ian dh | 3 | 0 | 0 | 0 | 1 | 0 | 0 | 0 | 1 | .318 | C. Del Castillo cf | 3 | 1 | 1 | 1 | 0 | 0 | 4 | 0 | 1 | .367 |
| FIGUEREDO, Alejandro 3 | 3 | 0 | 1 | 0 | 0 | 0 | 0 | 3 | 0 | .248 | Raymond Gil dh | 3 | 1 | 2 | 1 | 1 | 0 | 0 | 0 | 1 | .286 |
| COFFERS, Marc cf | 3 | 0 | 0 | 0 | 0 | 1 | 1 | 0 | 0 | .246 | Alex Toral 1b | 4 | 0 | 1 | 0 | 0 | 1 | 5 | 0 | 1 | .293 |
| LONG, Johnny c | 2 | 0 | 0 | 0 | 0 | 0 | 5 | 1 | 0 | .283 | Carlos Perez c | 4 | 0 | 1 | 1 | 0 | 2 | 5 | 0 | 0 | .219 |
| LOJEWSKI, Jacob c | 0 | 0 | 0 | 0 | 1 | 0 | 1 | 0 | 0 | .157 | Dominic Pitelli ss | 3 | 0 | 1 | 0 | 1 | 1 | 3 | 3 | 1 | .274 |
| RODRIGUEZ, Alejandro 2 | 3 | 0 | 0 | 0 | 0 | 1 | 2 | 3 | 0 | .186 | Jake Smith p | 0 | 0 | 0 | 0 | 0 | 0 | 0 | 0 | 0 | - |
| CARTER, Gus p | 0 | 0 | 0 | 0 | 0 | 0 | 1 | 0 | 0 | - | Victor Mederos p | 0 | 0 | 0 | 0 | 0 | 0 | 0 | 0 | 0 | - |
| MILLER, Mason p | 0 | 0 | 0 | 0 | 0 | 0 | 0 | 0 | 0 | - | Spencer Bodanza p | 0 | 0 | 0 | 0 | 0 | 0 | 0 | 0 | 0 | - |
| SHUCK, Tyler p | 0 | 0 | 0 | 0 | 0 | 0 | 0 | 0 | 0 | - | Anthony Arguelles p | 0 | 0 | 0 | 0 | 0 | 0 | 0 | 0 | 0 | - |
| WOODWARD, Jason p | 0 | 0 | 0 | 0 | 0 | 0 | 0 | 0 | 0 | - | Alex McFarlane p | 0 | 0 | 0 | 0 | 0 | 0 | 0 | 0 | 0 | - |
| VICTOR, Najer p | 0 | 0 | 0 | 0 | 0 | 0 | 1 | 1 | 0 | | _Andrew Walters p | 0 | 0 | 0 | 0 | 0 | 0 | 0 | 0 | 0 | |
| Totals | 29 | 0 | 3 | 0 | 3 | 5 | 24 | 10 | 5 | | Totals | 32 | 6 | 10 | 5 | 3 | 7 | 27 | 7 | 6 | |

| Score by Innings | 1 | 2 | 3 | 4 | 5 | 6 | 7 | 8 | 9 | R | Н | E |
|------------------|---|---|---|---|---|---|---|---|---|---|----|---|
| FGCU | 0 | 0 | 0 | 0 | 0 | 0 | 0 | 0 | 0 | 0 | 3 | 0 |
| Miami (FL) | 3 | 0 | 1 | 0 | 0 | 2 | 0 | 0 | Χ | 6 | 10 | 1 |

E - Morales, Y.(9). DP - FGCU 2; UM 2. LOB - FGCU 5; UM 6. 2B - Morales, Y.(8); Del Castillo(11); Pitelli, D.(5). HR - Lala, J.(4). HBP - DelCastilloC. SB - Del Castillo(1).

| FGCU | ip | h | r | er | bb | so | ab | bf | np | era | Miami (FL) | ip | h | r | er | bb | SO | ab | bf | np | era |
|-----------------|-----|---|---|----|----|----|----|----|----|------|-------------------|-----|---|---|----|----|----|----|----|----|------|
| CARTER, Gus | | | | | | | | | | 5.29 | Jake Smith | 3.0 | 1 | 0 | 0 | 0 | 1 | 10 | 10 | 35 | 3.33 |
| MILLER, Mason | 0.0 | 0 | 2 | 1 | 1 | 0 | 0 | 2 | 7 | 8.53 | Victor Mederos | 2.0 | 2 | 0 | 0 | 0 | 0 | 7 | 7 | 19 | 5.49 |
| SHUCK, Tyler | 1.0 | 1 | 0 | 0 | 1 | 1 | 3 | 4 | 15 | 4.19 | Spencer Bodanza | 1.0 | 0 | 0 | 0 | 1 | 1 | 4 | 5 | 25 | 0.00 |
| WOODWARD, Jason | 1.0 | 0 | 0 | 0 | 1 | 0 | 3 | 4 | 19 | 4.98 | Anthony Arguelles | 1.0 | 0 | 0 | 0 | 1 | 1 | 2 | 3 | 16 | 4.02 |
| VICTOR, Najer | 1.0 | 1 | 0 | 0 | 0 | 1 | 4 | 4 | 12 | 6.61 | Alex McFarlane | 1.0 | 0 | 0 | 0 | 1 | 1 | 3 | 4 | 15 | 3.32 |
| | | | | | | | | | | | Andrew Walters | 1.0 | 0 | 0 | 0 | 0 | 1 | 3 | 3 | 12 | 1.08 |

Win - Smith, Jake (1-0). Loss - CARTER (0-3). Save - None.

WP - CARTER(6); SHUCK, T. 2(10). HBP - by MILLER, M. (DelCastilloC). PB - LONG(6); LOJEWSKI(3). Pitches/strikes: CARTER 93/58; MILLER, M. 7/0; SHUCK, T. 15/7; WOODWARD 19/11; VICTOR 12/8; Smith, Jake 35/27; Mederos, V. 19/11; Bodanza, S. 25/16; Arguelles, A 16/9; McFarlane, A 15/8; Walters, A. 12/8.

Umpires - HP: Jose Esteras 1B: Arthur Thigpen 2B: Derek Mollica 3B: Marcial Santos

Start: 6:03 pm Time: 2:34 Attendance: 622

Weather: 81, Partly Cloudy, E 15 MPH