

2022 MIAMI BASEBALL GAME NOTES

Contact: Josh White • Miami Athletic Communications • 5821 San Amaro Drive • Coral Gables, FL 33146

Website: Miamihurricanes.com • Facebook • Twitter • Instagram: @CanesBaseball

Home to Four National Championships (1982, 1985, 1999, 2001) and 47 NCAA Postseason Appearances

GAME INFORMATION

Dates: Wednesday, March 23, 2022 **Game Times (ET):** 6:30 p.m.

Site: Boca Raton, Fla. | FAU Baseball Stadium (1,700)

TV: CUSA.TV

Radio: WVUM 90.5 FM | WVUM.org (All games)

Twitter Updates: @CanesBaseball / @MiamiHurricanes

Live Stats: miamihurricanes.com **Postgame Recap:** miamihurricanes.com

Series History: Miami leads, 66-20 Coral Gables: Miami leads, 54-15 Boca Raton: Miami leads, 11-5 Neutral Site: Miami leads, 1-0

First Meeting: March 5, 1982 - Miami won, 18-4 Last Meeting: February 23, 2022 - Miami won, 9-1

Streak: Miami, one win

MIAMI 13-6, 4-2 ACC

2021: 33-21, 20-15 ACC (second place, Coastal) **Last Game:** March 23. 2022 (Clemson, S.C.)

20-5 loss, at No. 18 Clemson

Head Coach: Gino DiMare (Miami, 1992)
DI Career: 99-51 (fourth season)
at Miami: 99-51 (fourth season)

vs. FAU: 5-3

Proj. Starter: So RHP **Jake Garland** (2-1, 1.96 ERA)

FAU 14-7, 1-2 C-USA

2021: 32-25, 18-14 C-USA (third place, East) **Last Game:** March 20, 2022 (Hattiesburg, Miss.)

7-3 win, at Southern MIss

 Head Coach:
 John McCormack (Lynn, 1990)

 DI Career:
 455-280-2 (14th season)

 at FAU:
 455-280-2 (14th season)

vs. Miami: 12-25

Proj. Starter: So RHP Nicholas Del Prado (1-1, 7.80 ERA)

Twitter: @FAUBaseball



GAME 20

Boca Raton, Fla. (FAU Baseball Stadium)



Career Division | Record: 99-51 (fourth season) | Record at Miami: 99-51 (fourth season)

FAU OWLS (14-7, 1-2 C-USA)
Head Coach: John McCormack (Lynn, 1990)

Career Division | Record: 455-280-2 (14th season) | Record at FAU: 455-280-2 (14th season)


MIDWEEK STORY LINES & NEWS

- · After taking two-of-three from the 18th-ranked Clemson Tigers, Miami wraps up its five-game road trip with a visit to FAU
- In their last game against the Owls, the Hurricanes thrashed FAU, 9-1, at Alex Rodriguez Park at Mark Light Field on Feb. 23
- The Hurricanes lead the all-time series against FAU, 66-20, and hold a 5-3 advantage under head coach **Gino DiMare**.
- Miami has posted a 22-6 record in midweek contests under DiMare, including a 2-1 ledger in 2022 and a 7-1 mark in 2021.
 Miami righty Jake Garland (2-1, 1.96 ERA) faces Nicholas Del Prado (1-1, 7.80 ERA) in the second of three meetings this year.
- Midmi righty Jake Gariand (2-1, 1.96 ERA) faces Nicholas Dei Prado (1-1, 7.80 ERA) in the second of three meetings this year.
 Sophomore infielder CJ Kayfus paces Miami in average (.351), on-base percentage (.456) and slugging percentage (.541).
- Freshman right-handed pitcher Karson Ligon leads the Hurricanes with a 1.71 ERA across a team-high 26.1 innings.
- A consensus preseason All-American, Carson Palmquist is one of two Hurricanes who were named Preseason All-America.
 Palmquist was joined by sophomore Yohandy Morales, who was tabbed a third-team pick by Collegiate Baseball.
- The Hurricanes, who posted a 33-21 mark a year ago, added the No. 1 recruiting class in the ACC, according to Baseball
 America, to a group of 15 returning players from a 2021 team that earned the 47th postseason appearance in UM history.
- Miami has qualified for the College World Series 25 times the second-most of any program nationwide, trailing only Texas (37). The Hurricanes' four national championships (1982, 1985, 1999, 2001) are tied for fifth-most all-time.

PROJECTED STARTERS



<u>FAU</u>: RHP **Nicholas Del Prado** 1-1, 7.80 ERA, 15.0 IP



Miami: RHP **Jake Garland** 2-1, 1.96 ERA, 18.1 IP

POTENTIAL STARTING LINEUP											
Pos.	#	Player	AVG	AB	R	Н	2B	3B	HR	RBI	SB-SBA
C	4	Maxwell Romero Jr.	.239	67	9	16	5	0	2	18	0-0
1B	2	CJ Kayfus	.351	74	21	26	6	1	2	19	4-6
2B	0	Dorian Gonzalez Jr.	.329	70	19	23	7	0	1	12	0-0
SS	19	Dominic Pitelli	.333	69	18	23	3	0	3	17	4-4
3B	35	Yohandy Morales	.268	71	14	19	7	1	3	15	1-1
LF	45	Edgardo Villegas	.375	40	11	15	4	0	1	12	0-0
CF	7	Jacob Burke	.302	63	19	19	2	0	3	21	2-3
RF	99	Lorenzo Carrier	.250	36	10	9	2	1	2	9	0-0
DH	13	Mike Rosario	.216	37	7	8	1	0	0	2	0-0
C	34	JD Jones	.286	7	3	2	0	0	0	0	0-0
C	61	Carlos Perez	.250	20	2	5	2	0	1	1	0-0
IF	16	Henry Wallen	.000	4	1	0	0	0	0	1	0-0
OF/IF	51	Renzo Gonzalez	.100	20	5	2	1	0	0	0	0-0
OF	39	Jacoby Long	.261	23	8	6	1	0	1	4	1-1
OF	53	Gaby Gutierrez	.083	12	1	1	0	0	0	0	0-0
OF	9	Zach Levenson	.222	18	3	4	1	0	2	4	0-0



		13-6, 4-2 ACC)			
FEBRUAR					
DATE	DAY	OPPONENT	TIME / RESULT		
FEB. 18	FRIDAY	TOWSON	W, 10-8		
FEB. 19	SATURDAY	TOWSON (Game 1)	W, 11-2		
FEB. 19	SATURDAY	TOWSON (Game 2)	W, 13-2		
FEB. 20	SUNDAY	TOWSON	W, 11-1		
FEB. 23	WEDNESDAY	FAU	W, 9-1		
FEB. 25	FRIDAY	HARVARD	L, 6-11		
FEB. 26	SATURDAY	HARVARD	W, 2-1		
FEB. 27	SUNDAY	HARVARD	W, 10-0		
MARCH (6	-5)				
DATE	DAY	OPPONENT	TIME / RESULT		
MAR. 4	FRIDAY	FLORIDA	W, 5-2		
MAR. 5	SATURDAY	FLORIDA	L, 1-8		
MAR. 6	SUNDAY	FLORIDA@	L, 3-11		
Mar. 8	Tuesday	at FIU	W, 12-5		
MAR. 11	FRIDAÝ	BOSTON COLLEGE*	L, 12-11		
MAR. 12	SATURDAY	BOSTON COLLEGE*@	W, 11-3		
MAR. 13	SUNDAY	BOSTON COLLEGE*	W, 12-2		
Mar. 16	Wednesday	at UCF	L, 5-10		
Mar. 18	Friday	at Clemson*	W, 11-4		
Mar. 19	Saturday	at Clemson*	W, 4-1		
Mar. 20	Sunday	at Clemson*	L, 5-20		
Mar. 23	Wednesday	at FAU	6:30 p.m.		
MAR. 25	,				
	FRIDAY	NORTH CAROLINA*#	7 p.m.		
MAR. 26	SATURDAY	NORTH CAROLINA*	7 p.m.		
MAR. 27	SUNDAY	NORTH CAROLINA*#	1 p.m.		
Mar. 30	Wednesday	at FGCU	6:30 p.m.		
APRIL (0-0	,				
<u>DATE</u>	DAY	OPPONENT	TIME / RESULT		
Apr. 1	Friday	at Duke*	6 p.m.		
Apr. 2	Saturday	at Duke*	3 p.m.		
Apr. 3	Sunday	at Duke*	12 p.m.		
APR. 5	TUESDAY	FGCU	6 p.m.		
APR. 6	WEDNESDAY	FIU	6 p.m.		
APR. 8	FRIDAY	VIRGINIA*@	7 p.m.		
APR. 9	SATURDAY	VIRGINIA*	7 p.m.		
APR. 10	SUNDAY	VIRGINIA*	1 p.m.		
APR. 12	TUESDAY	FAU	6 p.m.		
Apr. 14	Thursday	at Virginia Tech*	7 p.m.		
Apr. 15	Friday	at Virginia Tech*	7 p.m.		
Apr. 16	Saturday	at Virginia Tech*	2 p.m.		
APR. 19	TUESDAY	BETHUNE-COOKMAN	. '		
APR. 22			6 p.m.		
	FRIDAY	PITTSBURGH*	7 p.m.		
APR. 23	SATURDAY	PITTSBURGH*@	6 p.m.		
APR. 24	SUNDAY	PITTSBURGH*	1 p.m.		
APR. 26	TUESDAY	STETSON	6 p.m.		
Apr. 29	Friday	at Georgia Tech*	6 p.m.		
Apr. 30	Saturday	at Georgia Tech*%	4 p.m.		
MAY (0-0)					
DATE	DAY	OPPONENT	TIME / RESULT		
May 1	Sunday	at Georgia Tech*	1 p.m.		
MAY 6	FRIDAY	NORTH DAKOTA STATE	7 p.m.		
MAY 7	SATURDAY	NORTH DAKOTA STATE	7 p.m.		
MAY 8	SUNDAY	NORTH DAKOTA STATE	1 p.m.		
MAY 11	WEDNESDAY	UCF	6 p.m.		
May 13	Friday	at Florida State*	7 p.m.		
May 14	Saturday	at Florida State*@	7 p.m.		
May 15	Sunday	at Florida State*\$ FGCU	12 p.m.		
MAY 17	TUESDAY		6 p.m.		
MAY 19	THURSDAY	NOTRE DAME*	7 p.m.		
MAY 20	FRIDAY	NOTRE DAME*	7 p.m.		
MAY 21 May 24-29	SATURDAY Tuesday-Sunday	NOTRE DAME* ACC Tournament	1 p.m. TBA		
viay 24-29	ruesuay-Sunday	ACC TOURNAMENT	IDA		
		ight Field in Coral Gables, Fla.			
	lantic Coast Conference ga				
	game will be televised on A				
	ames will be televised on F				
Sindicates game will be televised on ESPN2					
	ame will be televised on E ame will be carried on 990				
muncuits 9	and win be carried on 390	7.9.1 ** 111111			

All games carried on WVUM 90.5 FM

All non-linear home games will be televised on ACC Network Extra

UNIVERSITY INFORMATION

Location Enrollment	Coral Gables, Fla. 19,096
Founded	1925
Nickname	Hurricanes
Colors	Orange (PMS 1665), Green (PMS 3435) and White
President	Dr. Julio Frenk
Athletics Director	Dan Radakovich
Conference	Atlantic Coast Conference
Stadium / Capacity	Alex Rodriguez Park at Mark Light Field / 3,552
Ticket Office Phone	305-284-2263

BASEBALL COACHING / SUPPORT STAFF

Head Coach	Gino DiMare
Record at Miami	99-51 (fourth season)
Career Overall Record	99-51 (fourth season)

Associate Head Coach / Pitching J.D. Arteaga (Miami '02) Assis. Coach / Recruiting / Catchers Norberto Lopez (Nova Southeastern '99) Assistant Coach / Infielders Brandon Brewer (West Florida '11)

Strength & Conditioning Coach H.R. Powell (Montclair State '13) **Athletic Trainer/Physical Therapist** Julian Rivera (Ithaca College '13) **Director of Baseball Operations / Camps** Robert "G.M." McDaniel (FIU '03) **Director of Player Development** Jonathan Anderson (Duke '07) **Administrative Assistant** Liliana Macias (FIU '93)

PROGRAM HISTORY

First Year of Baseball	1940
All-Time Program Record	2,698-1,133-18 (.703)
College World Series Appearances /	Last 25 / 2016
College World Series Record	48-42 (.533)
NCAA Regional Appearances / Last	47 / 2021
NCAA Regional Record	129-50 (.721)
NCAA Super Regional Appearances	/ Last 12 / 2016
NCAA Super Regional Record	18-11 (.621)
Last Postseason Opponent	South Alabama / 2021
	Gainesville Regional Final (Gainesville, Fla.)
Result	Lost. 2-7

Lost, 2-7

POSTSEASON HISTORY

National Championships: 4 (1982, 1985, 1999, 2001)

College World Series Appearances: 25 (1974, 1978, 1979, 1980, 1981, 1982, 1984, 1985, 1986, 1988, 1989, 1992, 1994, 1995, 1996, 1997, 1998, 1999, 2001, 2003, 2004, 2006, 2008, 2015, 2016)

Super Regional Appearances: 12 (1999, 2000, 2001, 2002, 2003, 2004, 2005, 2006, 2008, 2010, 2015, 2016)

Super Regional Titles: 8 (1999, 2001, 2003, 2004, 2006, 2008, 2015, 2016)

NCAA Regional Appearances: 47 (1971, 1973, 1974, 1975, 1976, 1977, 1978, 1979, 1980, 1981, 1982, 1983, 1984, 1985, 1986, 1987, 1988, 1989, 1990, 1991, 1992, 1993, 1994, 1995, 1996, 1997, 1998, 1999, 2000, 2001, 2002, 2003, 2004, 2005, 2006, 2007, 2008, 2009, 2010, 2011, 2012, 2013, 2014, 2015, 2016, 2019, 2021)

NCAA Regional Titles: 29 (1974, 1978, 1979, 1980, 1981, 1982, 1984, 1985, 1986, 1988, 1989, 1992, 1994, 1995, 1996, 1997, 1998, 1999, 2001, 2002, 2003, 2004, 2005, 2006, 2008, 2010, 2015, 2016)









2022 UNIVERSITY OF MIAMI BASEBALL ROSTER

NO	. NAME	POS.	в/т	HT.	WT.	YR.	CL.	HOMETOWN / PREVIOUS SCHOOL
0	Dorian Gonzalez Jr.	INF	L/R	5-9	188	<u>YR.</u> 1	Fr.	Miami, Fla. / Belen Jesuit
2	CJ Kayfus	INF	L/L	6-0	188	2	So.	Wellington, Fla. / Palm Beach Central
4	Maxwell Romero Jr.	C	L/R	6-1	218	3	Jr.	Miramar. Fla. / Pembroke Pines Charter // Vanderbilt
7	Jacob Burke	OF	R/R	6-1	208	3	So.	St. Francisville, La. / University // Southeastern Louisiana
9	Zach Levenson	OF	R/R	6-2	210	2	Fr.	Oviedo, Fla. / Lake Howell / Seminole State College of Florida
10	JP Gates	LHP	L/L	6-2	233	4	Jr.	Brooksville, Fla. / Nature Coast
13	Mike Rosario	OF	L/L	6-1	209	4	Jr.	Newberry, Fla. / Hatcholz // St. Johns River State
14	Carson Palmquist	LHP	L/L	6-3	185	3	So.	Fort Myers, Fla. / Riverdale
16	Henry Wallen	INF	L/R	6-0	188	3	Fr.	Miami, Fla. / South Dade // Miami Dade College
17	Rafe Schlesinger	LHP	L/L	6-3	199	1	Fr.	Holbrook, N.Y. / Sachem East
18	Alex McFarlane	RHP	R/R	6-4	215	3	So.	St. Thomas, U.S. Virgin Islands / Habersham Central
19	Dominic Pitelli	INF	L/R	5-11	175	2	So.	Miami, Fla. / Doral Academy
21	Andrew Walters	RHP	R/R	6-4	220	3	So.	Palm Bay, Fla. / Bayside // Eastern Florida State
22	Anthony Arguelles	RHP	R/R	5-10	195	4	Jr.	Miami, Fla. / Columbus // Santa Fe College
24	Alejandro Rosario	RHP	R/R	6-1	184	2	So.	Miami, Fla. / Miami Christian
28	Ariel Garcia	INF	R/R	6-2	195	1	Fr.	Homestead, Fla. / Columbus
30	Karson Ligon	RHP	R/R	6-1	208	1	Fr.	Sarasota, Fla. / Riverview
31	Gage Ziehl	RHP	R/R	6-0	212	1	Fr.	Macedon, N.Y. / Penfield
32	Ronaldo Gallo	RHP	R/R	6-6	176	3	So.	Miami, Fla. / Miami Southridge // FGCU
34	JD Jones	С	R/R	6-0	208	1	Fr.	Boulder, Colo. / Fairview
35	Yohandy Morales	INF	R/R	6-4	208	2	So.	Miami, Fla. / Braddock
36	David Rossow	RHP	R/R	6-3	210	1	Fr.	Boca Raton, Fla. / Cadrinal Gibbons
39	Jacoby Long	OF	R/R	6-1	183	2	So.	Palm Beach Gardens, Fla. / Dwyer
44	Matt Raudelunas	LHP	L/L	6-2	208	5	R-Jr.	Madison, N.J. / Madison // St. John Fisher College
45	Edgardo Villegas	OF	L/L	5-8	185	1	Fr.	Vega Alta, Puerto Rico / Doral Acaemy
49	Alejandro Torres	RHP	R/R	6-1	238	3	So.	Miami, Fla. / Belen Jesuit / FIU
51	Renzo Gonzalez	OF/INF	L/L	5-11	198	1	Fr.	Miami, Fla. / Doral Academy
52	Jake Garland	RHP	R/R	6-5	236	3	So.	Jupiter, Fla. / Jupiter
53	Jordan Dubberly	RHP	R/R	6-1	198	5	R-Jr.	Hazlehurst, Ga. / Jefferson Davis // Georgia // St. Johns River State
55	Gaby Gutierrez	OF	R/R	5-10	212	1	Fr.	Miami, Fla. / Doral Academy
61	Carlos Perez	С	R/R	6-1	200	2	So.	Miami, Fla. / Florida Christian
99	Lorenzo Carrier	OF	R/R	6-5	218	1	Fr.	Bear, Del. / Appoquinimink

COACHING STAFF

Head Coach: 6 Gino DiMare (Fourth season, 23rd season at Miami, Miami '92) Associate Head Coach / Pitching: 33 J.D. Arteaga (20th season, Miami '97)

Assistant Coach / Recruiting Coordinator / Catchers / Hitters: 8 Norberto Lopez (Seventh season, Nova Southeastern '99)

Assistant Coach / Infielders: 47 Brandon Brewer (First season, West Florida '11)

SUPPORT STAFF

Director of Baseball Operations: Robert "GM" McDaniel (22nd season, FIU '03)
Director of Player Development: Jonathan Anderson (Third season, Duke, '07)
Strength and Conditioning Coach: H.R. Powell (Seventh season, Montclair State '13)
Athletic Trainer/Physical Therapist: Julian Rivera (Fifth season, Ithaca College '13)

Administrative Assistant: Liliana Macias (Ninth season, FIU '93) Athletic Communications: Josh White (First season, Miami '20)

PRONUNCIATION GUIDE

PLAYERS

0 Dorian Gonzalez Jr. - door-ree-un

2 CJ Kayfus - KAY-fuss 16 Henry Wallen - WALL-in

17 Rafe Schlesinger - Rhymes with Safe SLESS-injure

18 Alex McFarlane - Mick-FAR-Lin 19 Dominic Pitelli - pih-TELL-ee 22 Anthony Arguelles - Arr-GWAY-yez

28 Ariel Garcia - AIR-ee-uhl 30 Karson Ligon - Lig-un 31 Gage Ziehl - Rhymes with Rage Teal

32 Ronaldo Gallo - gah-YO

35 Yohandy Morales - Yo-AHN-dee mor-AH-less

36 David Rossow - Ros-so

44 Matt Raudelunas - RAW-de-lunas

45 Edgardo Villegas - ed-GAHR-do Vee-YAH-gas

53 Jordan Dubberly - DUBB-err-lee 61 Carlos Perez - CAR-los PEHR-ess COACHES

6 Gino DiMare - dih-MARR-ee

8 Norberto Lopez - Nor-BEAR-toe LOW-pez

33 J.D. Arteaga - are-tee-AH-guh









GINO DIMARE

HEAD COACH

THE HURRICANES' SKIPPER

UM Associate Head Coach 2011-2018 UM Assistant Head Coach 2008 UM Assistant Coach 1998-2007 UM Outfielder 1989-92



Gino DiMare became the ninth head baseball coach in University of Miami history, elevating to the helm of the program prior to the 2019 season.

DiMare previously served as associate head coach in charge of hitting, as well as the baseball program's ecruiting coordinator. Overall, 2021 marked DiMare's 22nd year as a member of the Hurricanes baseball staff. DiMare rejoined the University of Miami baseball program after three years away from the program in 2011. Prior to his exit in 2008, DiMare served as the Canes recruiting coordinator and hitting coach over his final nine seasons. He held the title of assistant head coach during the 2008 season – a year the Canes won the Atlantic Coast Conference championship before advancing to the College World Series.

In 2021, the Hurricanes returned to the postseason for the second time under DiMare's leadership. In a year that began with a series victory at preseason No. 1 Florida, Miami finished the regular season second in the ACC Coastal and traveled to the Gainesville Regional.

Lefty Carson Palmquist was a consensus All-American and earned first-team honors from the NCBWA and Perfect Game. Palmquist headlined Miami's four All-ACC selections with a first-team pick, while catcher Adrian Del Castillo, outfielder Christian Del Castillo and infielder Anthony Vilar were picked for the second team. Palmquist and nfielder Yohandy Morales were selected to the ACC All-Freshman team, while Palmquist, Morales and right-hander Alejandro Rosario earned Freshman All-America honors.

After the season, Adrian Del Castillo (2nd round, Arizona), Jake Smith (6th round, LA Angels) and Anthony Vilar 15th round, San Diego) were all selected in the MLB Draft and right-hander Daniel Federman signed a free agent contract with the Baltimore Orioles.

Miami proved to be one of the top teams in the country during a shortened 2020 season. The Canes went 12-4 and finished the season ranked as high as No. 5 by Baseball America and in the top 15 of all six major polls. A preseason pick to win the ACC Coastal, Miami went 3-0 in conference play before the COVID-19 pandemic ended the season prematurely.

The 2020 Hurricanes featured a pair of All-Americans, as standout right-handed pitchers Brian Van Belle and Chris McMahon were both selected to Collegiate Baseball's All-America Second Team.

After the season, three Hurricanes were selected in the MLB First-Year Player Draft. Sophomore right-hander Slade Cecconi was taken with the 33rd overall pick by the Arizona Diamondbacks, becoming the 29th Hurricane to be selected in the first round of an MLB Draft. McMahon, a junior right-hander, went in the second round to the Colorado Rockies and junior shortstop Freddy Zamora was taken in the second round by the Milwaukee Brewers

With three players drafted, Miami tied Mississippi State and Texas A&M with the most selections among the top 60 picks in the 2020 MLB Draft. Van Belle and fellow right-hander Tyler Keysor signed free agent contracts following the shortened five-round MLB Draft, joining the Red Sox and Reds organizations, respectively.

Miami had an impressive first season under his tutelage, winning 41 games and returning to the NCAA postseason for the first time since 2016. The Canes earned the 46th postseason berth in program history and reached the Starkville Regional final before falling to No. 6 Mississippi State. The Hurricanes went 18-12 in ACC play in 2019, winning seven conference series and turning in their best conference record since 2016.

Four Canes were named All-ACC, as redshirt sophomore Michael Amditis, freshman Adrian Del Castillo and redshirt junior Brian Van Belle were selected to the All-ACC Second Team, while sophomore Raymond Gil was named to the All-ACC Third Team. Del Castillo was also one of 12 players picked for the 2019 ACC All-Freshman Team and earned Freshman All-America honors from Baseball America, D1 Baseball, Collegiate Basebali Newspaper and Perfect Game.

The 2019 Canes hit an ACC-best 85 home runs on the season, the most since Miami hit 106 in 2010. First baseman Alex Toral smashed a conference-leading 24 home runs on the season that ranked third in Division I and moved him into a tie with Yonder Alonso for the second-most home runs by a Hurricane in a single season.

Twelve different Hurricanes hit at least one home run in 2019, sparking an explosion of power from the Miami bats that matched the 2018 season home run total of 23 after just 15 games in 2019. The Canes' 85 homers were more than the combined team home run total of 58 from the previous two seasons (35 in 2017 and 23 in 2018).

The Hurricanes qualified for their second straight College World Series berth and 25th in program history in 2016. Under DiMare's guidance as hitting coach, five field players (Zack Collins – first round, Willie Abreu – sixth round, Brandon Lopez – 10th round, Jacob Heyward – 18th round, Johnny Ruiz – 28th round) were selected in the 2016 MLB First-Year Player Draft. Collins was named a first-team All-American by several publications, and became Miami's first first-round draft pick since Yasmani Grandal in 2010 when he was selected by the Chicago White Sox with the No. 10 overall pick.

In 2015, DiMare guided the Hurricanes to the No. 1 national ranking in offense. Miami scored 547 runs over the season, which ranked first nationally at an average of 8.16 runs per game. Miami's offense, which ranked No. 7 nationally in batting average (.307) and No. 2 in on-base percentage (.417), led the way to the team's 24th College World Series appearance in program history and second straight ACC Coastal Division title.



DiMare's impact on the program was felt immediately upon his return in 2012, as the first recruiting class under his watch was ranked among the top 10 by two national publications. Miami's incoming 2012 freshman class was ranked No. 10 by Baseball America, its first top-10 ranking from BA since 2006, and No. 9 by Collegiate Baseball. One of those newcomers, third baseman David Thompson, earned Freshman All-America honors from Perfect Game following the conclusion of the 2013 season.

Previously, DiMare helped recruit and coach players such as Yonder Alonso, Ryan Braun, Jon Jay, Gaby Sanchez, Danny Valencia and Jemile Weeks - all of whom have reached the big leagues in recent years. DiMare's accomplishments on the recruiting scene during his nine years in the capacity of recruiting coordinator are as impressive as the Hurricanes' annual postseason results. His 2001 class was rated among the top five nationally and his 2003 class was ranked among the top 15 nationally.

UM's 2008 recruiting class, which was targeted primarily by DiMare, was ranked second Collegiate Baseball and fifth by Baseball America prior to the 2007 season. That includes raun, the 2005 ACC Player of the Year and Cesar Carrillo, the ACC's Pitcher of the Year that same season. Braun and Carrillo were also Miami's two first-round draft picks in 2005. DiMare has also kept Florida's top talent home, including 2006 first-round pick Chris Perez (Holmes Beach) and second-round pick Jay (Miami).

DiMare's offensive teams also proved to be some of the best in the history of the Hurricanes program. UMiami's offense ranked among the top 10 in school history in eight of DiMare's nine seasons as the club's hitting instructor. The 2005 team hit .321, the seventhbest team batting average in school history and the 2004 squad finished the season with a .330 batting average, which ranks fourth in school history. UM's .310 average in 2006 was only bested by five teams that were not under the guidance of DiMare, dating back 62 years.

The 1999 Hurricanes posted the third-best batting average in school history with a .333 mark, while the 2000 team finished with a .323 batting average that ranks sixth all time. liami batted .315 in 2003 and .314 in 2002 (10th). The 2008 team that advanced to the College World Series and spent much of the season atop the national collegiate baseball polls finished the year hitting at a school eighth-best .320 average, while also ranking tied for second in home runs (106), fourth in slugging percentage (.541), eighth in total bases (1,202) and RBI (517), tied for ninth in doubles (135) and 10th in hits (711).

DiMare has long been associated with the Miami baseball program. First, he was a fan as a kid growing up in South Florida. Then, DiMare was a player for the Hurricanes following a stellar career at Miami Westminster Christian. He was a standout outfielder for the Canes from 1989-92, with a career batting average of .290. He currently ranks among UM's leaders in career games played (243), career stolen bases (93) and total sacrifices (36). In 1991, DiMare led the Hurricanes with a .353 batting average.

Following his career in Coral Gables, he was signed as a free agent by the Boston Red ox. He played the 1992-93 seasons in the Red Sox minor league system in Winter Haven and Ft. Lauderdale. Upon returning to Miami, DiMare spent the 1996 season as an assistant coach at Westminster - the 1996 High School National Champions. DiMare then returned to UM in 1997 and was a volunteer coach for three seasons, in charge of outfielders and

DiMare currently resides in Miami with his wife, Denise, and four daughters: Nicolette, Gianna, Giselle and Gina









MIAMI WRAPS UP ROAD TRIP AT FAU

- After winning the series this past weekend at No. 18 Clemson, the Hurricanes conclude a five-game road trip with their second meeting against the FAU Owls this season.
- Miami crushed FAU, 9-1, on Feb. 23 at Alex Rodriguez Park at Mark Light Field.
- The Hurricanes hold an all-time series lead of 66-20, and an 11-5 advantage in games played in Boca Raton.
- Under fourth-year head coach **Gino DiMare**, Miami is 22-6 in midweek matchups, including a 2-1 mark in 2022.
- Miami right-handed pitcher **Jake Garland** (2-1, 1.96 ERA) gets the ball opposite FAU righty **Nicholas Del Prado** (1-1, 7.80 ERA) Wednesday evening.

HURRICANES TOPPLE NO. 18 TIGERS

- Miami took two-of-three at Clemson, outscoring the Tigers, 15-5 in the first two tilts.
- The Hurricanes totaled eight runs across the first four frames, cruising to an 11-4 win in the series opener, before tallying a 4-1 victory Saturday.
- Third-year left-handed pitcher **Carson Palmquist** recorded a career-high 11 strikeouts over a career-long 6 1/3 innings pitched Friday, becoming the first Hurricane since **Jeb Bargfeldt** on April 1, 2017, to notch double-digit punchouts in ACC action.
- Freshman hurler **Karson Ligon** turned in another strong start, pitching 5 1/3 frames, allowing only one unearned run on three hits.
- Sophomore outfielder **Jacob Burke** blasted his co-team-high third home run in Saturday's series-clinching result.

MIAMI IN THE POLLS

- The Miami Hurricanes are ranked in the top 25 in three polls, checking in at No. 22 Perfect Game, No. 23 by *Collegiate Baseball* and No. 24 by *Baseball America*.
- The Hurricanes have been slotted as high as No. 18 by Perfect Game this season.

KAYFUS IN THE LEADOFF SPOT

- Sophomore CJ Kayfus has provided a spark at the top of Miami's lineup.
- Kayfus has reached base safely in all 19 games this season and 25 consecutive contests, dating back to last year.
- The Wellington, Fla. native leads the Hurricanes in average (.351), on-base percentage (.456), slugging percentage (.541) and total bases (40).
- As a freshman, Kayfus hit .298 with three homers and six RBI, playing in 40 games, including 10 starts.
- The 6-foot, 188-pound first baseman was named to the 2021 All-Gainesville Regional team after hitting .308 in three games.

PITELLI PLAYING PIVOTAL ROLE

- Shortstop **Dominic Pitelli** has been one of the Hurricanes' hottest hitters over the first month of the season.
- Pitelli is batting .333 with a co-team-best three home runs and four stolen bases.
- During the sophomore's 12-game hitting streak, Pitelli is slashing .415/.458/.610 with two homers and 11 RBI.
- In his debut campaign, the Miami native hit .219 with four round-trippers and 14 RBI.

2022 ACC PRESEASON POLL

Atlantic Division

1. Florida State (8) - 88 2. NC State (1) - 76

3. Notre Dame (3) - 70

4. Louisville (2) - 64

5. Clemson - 43

6. Wake Forest - 35

7. Boston College - 16

Coastal Division

1. Georgia Tech (8) - 91 2. Virginia (5) - 77

3. Miami (1) - 71

4. Duke - 60

5. North Carolina - 44

6. Virginia Tech - 25

7. Pittsburgh - 24

Overall Champion:

Florida State

ACC YEAR-BY-YEAR RECORDS

2021	20 1E	Cocond Diaco Coastal			
2021	20-15	Second Place, Coastal			
2020	3-0	First Place, Coastal*			
2019	18-12	Second Place, Coastal			
2018	16-13	Third Place, Coastal			
2017	16-13	Third Place, Coastal			
2016	21-7	First Place, Coastal			
2015	22-8	First Place, Coastal			
2014	24-6	First Place, Coastal			
2013	14-16	Fifth Place, Coastal			
2012	16-14	Third Place, Coastal			
2011	19-10	Fourth Place, Coastal			
2010	20-10	Third Place, Coastal			
2009	18-12	Third Place, Coastal			
2008	23-5	First Place, Coastal			
2007	17-13	Third Place, Coastal			
2006	17-13	Fourth Place, Coastal			
2005	19-10-1	Third Place, ACC#			
# no Atlantic / Coastal division split					
* season shortened due to COVID-19					

LAST TEN MATCHUPS (Tied, 5-5)

2/23/22	FAU 1, Miami 9 (Coral Gables)
5/18/21	FAU 3, Miami 0 (Coral Gables)
3/23/21	Miami 14, FAU 9 (Boca Raton)
3/9/21	FAU 2, Miami 11 (Coral Gables)
3/4/20	Miami 2, FAU 11 (Boca Raton)
4/3/19	FAU 6, Miami 4 (Coral Gables)
3/27/19	Miami 16, FAU 6 (Boca Raton)
2/20/19	FAU 4, Miami 11 (Coral Gables)
4/4/18	FAU 7, Miami 4 (Coral Gables)
3/21/18	FAU 11. Miami 9 (Coral Gables)

HOME RUN TRACKER (20)

DATE	OPP.	PLAYER	RUNS	INNING
2/18	Towson	Pitelli	solo	B-2
2/18	Towson	Burke	solo	B-5
2/19	Towson-1	Gonzalez Jr.	solo	B-2
2/19	Towson-1	Carrier	2-R	B-6
2/19	Towson-1	Levenson	2-R	B-8
2/19	Towson-2	Morales	solo	B-5
2/20	Towson	Carrier	GS	B-2
2/20	Towson	Romero Jr.	3-R	B-3
2/23	FAU	Long	2-R	B-7
2/27	Harvard	Burke	3-R	B-1
2/27	Harvard	Kayfus	solo	B-3
2/27	Harvard	Perez	solo	B-6
3/4	Florida	Morales	2-R	B-4
3/5	FIU	Romero Jr.	3-R	T-7
3/11	Boston College	e Villegas	2-R	B-7
3/12	Boston College	e Pitelli	solo	B-3
3/16	UCF	Levenson	solo	T-2
3/16	UCF	Kayfus	GS	T-9
3/19	Clemson	Burke	solo	T-2
3/20	Clemson	Morales	3-R	T-7

GAME-WINNING HIT/RBI

l	DATE	OPP.	PLAYER	HIT / RBI	INNING
l	2/18	Towson	Carrier	3B / 1 RBI	B-6
l	2/19	Towson-1	Morales	2B / 1 RBI	B-3
l	2/19	Towson-2	Kayfus scored	on WP	B-3
l	2/20	Towson	Carrier	GS / 4 RBI	B-2
l	2/23	FAU	Romero Jr.	SF / 1 RBI	B-3
l	2/26	Harvard	Romero Jr.	2B / 1 RBI	B-5
l	2/27	Harvard	Gonzalez Jr. so	cored on WP	B-1
l	3/4	Florida	Morales	2B / 1 RBI	B-5
l	3/5	FIU	Romero Jr.	HR / 3 RBI	T-7
	3/12	Boston College	Pitelli	SF / 1 RBI	B-4
	3/13	Boston College	Kayfus	GO / 1 RBI	B-4
l	3/18	Clemson	Villegas	2B / 2 RBI	T-4
ı	3/19	Clemson	Burke scored	on WP	T-6



PITCHERS POISED FOR PRODUCTIVE 2022

- A guintet of sophomores anchor the Hurricanes' pitching staff: Jake Garland, Alex McFarlane, Carson Palmquist, Alejandro Rosario and Andrew Walters.
- Garland made a team-leading 13 starts in his second year in the orange and green. The Jupiter, Fla., native tossed a team-high 68 innings en route to a 6-4 record in 2021.
- McFarlane, who is considered one of the top-pitching prospects in the upcoming MLB First-Year Player Draft, appeared as both a starter and reliever in 2021. The flamethrowing right-hander notched a 2-1 record with a 4.50 ERA in 34 innings pitched last season.
- Palmquist, who finished third in the nation with 14 saves a season ago, made the move into the starting rotation in his third year. The southpaw was tabbed a consensus preseason All-American ahead of the 2022 season after posting a 2.22 ERA and 75 punchouts last year.
- Rosario was a 2021 Perfect Game Freshman All-America second team after totaling 11 starts. In his debut season, the right-hander recorded a 6-4 mark with 55 strikeouts.
- Walters, who is in his first year as the Hurricanes' closer, led Miami with a 1.46 ERA in 2021. The Palm Bay, Fla., native struck out 36 hitters over 24.2 innings and held opponents to a .221 average.

PALMQUIST ON THE BUMP

- Third-year left-handed pitcher **Carson Palmquist** enters the 2022 season as a unanimous preseason All-American and National Player of the Year candidate.
- Palmquist, who led the Hurricanes with 75 strikeouts, was one of only two freshmen among the 10 finalists for the 2021 NCBWA Stopper of the Year award after pacing the ACC and finishing third nationally with 14 saves.
- The southpaw collected first-team All-America recognition from NCBWA and Perfect Game, while he received second-team honors from Baseball America. D1 Baseball and Collegiate Baseball.
- The All-ACC First Team selection went 1-1 with a 2.22 ERA and held opponents to a .143 batting average.
- In the shortened 2020 season, Palmquist made eight appearances as a reliever, finishing with a 2.31 ERA. He tallied 15 strikeouts over 11.2 innings.

PALMQUIST ON GOLDEN SPIKES LIST

- Left-handed pitcher Carson Palmquist was among the 55 players named to the preseason Golden Spikes Award watch list, as announced by USA Baseball.
- Miami has had 14 different players named to the preseason Golden Spikes Award watch list since 2008.
- Chris Hernandez (2009-10), Zack Collins (2015-16) and Adrian Del Castillo (2020-21) each were two time selections, while Yonder **Alonso** (2008), **Jemile Weeks** (2008), **Ryan Jackson** (2009), Yasmani Grandal (2010). Harold Martinez (2011). Peter O'Brien (2012), Andrew Suarez (2015), Carl Chester (2017), Chris McMahon (2020) and **Alex Toral** (2021) preceded Palmquist as preseason honorees.

2022 MIAMI HURRICANES TEAM LEADERS

OFFENSE

Average: Kayfus (.351) Games Plaved: Six Tied (19) Games Started: Six Tied (19)

At Bats: Kayfus (74) Runs: Kayfus (21) Hits: Kayfus (26) **Doubles**: Gonzalez Jr./Morales (7)

Triples: Three Tied (1) **Home Runs:** Three Tied (3) Runs Batted In: Burke (21)

Total Bases: Kayfus (40) Slugging: Kayfus (.541) Walks: Morales (15)

On-Base: Kavfus (.456) **Steals**: Kayfus/Pitelli (4)

PITCHING

ERA: Ligon (1.37) Wins: Palmquist (4) Losses: Six Tied (1) Appearances: Ziehl (9) **Starts:** Palmquist (5) Complete Games: --- (0) Saves: Walters (4) Innings: Ligon (26.1) Hits Allowed: Rosario (24) Runs Allowed: Rosario (23) Earned Runs Allowed: Rosario (20) Walks: Palmquist (12) Strikeouts: Palmquist (35)

Wild Pitches: McFarlane (5)

B/AVG: Ligon (.163)

THE LAST TIME A HURRICANE...

Led Off Game with HR... Back-to-Back Games with Leadoff HR...

Had Six Hits in a Game...

Five Hits...

Two Hits in One Inning...

Hit Three HRs in a Game...

Hit Two HRs in a Game...

Hit Two HRs in One Inning...

Hit Pinch Hit HR... Hit Walk-off HR...

Hit Inside the Park HR...

Hit Grand Slam... Hit for the Cycle...

Recorded 10 RBI in One Game...

Nine RBI... Eight RBI... Seven RBI... Six RBI...

Threw Complete Game Shutout... Recorded Back-to-Back CG's... Recorded CG 1-Hit S/O... Recorded a Perfect Game... Recorded a No-Hitter (non-PG)...

Struck Out 10 Batters... Recorded Three-Pitch Inning... Recorded Three Pickoffs in a Game...

Jordan Lala (4/27/2021 vs. FGCU) Charlton Jimerson (6/09/2001, 6/11/2001) Mark Sobolewski (3/18/2008 vs. Cornell) Raymond Gil (5/10/2019 at Wake Forest) Anthony Vilar (5/8/2021 vs. App State) David Thompson (5/15/2015 vs. Georgia Tech) Alex Toral (4/16/2021 vs Clemson) Kevin Brown (3/16/1999 vs. Ohio State) Carlos Perez (2/27/2022 vs. Harvard) Alex Toral (3/6/2020 vs. Pittsburgh) Paco Figueroa (5/8/2005 vs. Jacksonville) CJ Kayfus (3/16/2022 at UCF) Gaby Sanchez (5/2/2003 vs. Pace)

Kevin Brown (5/27/2001 vs. Stetson) David Thompson (5/15/2015 vs. Georgia Tech) Danny Valencia (4/9/2005 vs. Virginia) Michael Burns (3/12/2017 vs. Georgia Tech) Alex Toral (3/23/2021 at FAU)

Jeb Bargfeldt (5/17/2018 vs. Boston College) David Gil (5/12/2000, 5/27/2000) Thomas Woodrey (5/14/2015 vs. Georgia Tech) Javi Salas (3/4/2014 vs. Villanova) Alex Fernandez (3/18/1989 vs. Maine)

Carson Palmquist (3/18/2022 at Clemson) Chris Hernandez (6/2/2010 vs. Florida) Brian Walker (3/16/2001 vs. East Carolina)







WALTERS ON STOPPER OF THE YEAR LIST

- Right-handed pitcher **Andrew Walters** was among the 66 players named to the initial watch list for the 17th Annual National Collegiate Baseball Writers Association Stopper of the Year Award. given to the top relief pitcher in NCAA Division I Baseball.
 - Walters notched a 1.46 ERA in his debut season in the orange

green. The Palm Bay, Fla., native racked up 36 strikeouts and held opposing hitters to a .221 batting average over 24.2 innings.

• Brvan Garcia. Miami's all-time saves leader, is the lone Hurricane to win the award, garnering the honor in 2016.

PAIR ON BRAGAN AWARD LIST

- Infielder Yohandy Morales and catcher Maxwell Romero Jr. were among the 44 players named to the Bobby Bragan Collegiate Slugger Award Watch List for the 2022 college baseball season.
- The Bobby Bragan Collegiate Slugger Award (BBCSA) presented by SR Bats is based on performance at the plate. academics and personal integrity. The 44 players on the watch list represent 18 conferences around the country, including all five power conferences.
- The BBCSA originally started out in 2017 as an honor going to the top college hitter in Texas. In 2019, the BBCSA expanded becoming a regional award covering Division I programs in Texas. Arkansas, Louisiana, New Mexico and Oklahoma. Last year's winner was Connor Norby from East Carolina University.

TWO CANES NAMED PRESEASON ALL-AMERICA

- The Hurricanes had two different players selected to a Preseason All-America team in advance of the 2022 season: LHP Carson Palmquist and INF Yohandv Morales.
- Palmquist is the third Hurricane to be named a unanimous preseason All-American in the last 13 years, joining **Zack Collins** and Adrian Del Castillo. Morales looks to build off his stellar Freshman campaign, where he was named a Freshman All-American by Collegiate Baseball.

WAY TO GO, YOYO

- Yohandy Morales enters the 2022 season as one of the most prolific hitters in the ACC.
- Morales brings his big bat back to the heart of Miami's lineup after pacing the team with 13 doubles, three triples, 11 home runs, 45 RBI, .532 slugging percentage, 44 runs scored and 13-multi RBI games in his debut campaign.
- The All-ACC Freshman Team and Collegiate Baseball Freshman All-America selection posted a .284 batting average and .874 OPS in 2021, making 53 starts primarily at third base.
- Morales was named to the All-Gainesville Regional team after leading the Hurricanes with a .444 average, a homer and two RBI.

DYNAMIC DUO BEHIND THE DISH

- Carlos Perez and Maxwell Romero Jr. provide the Hurricanes with a pair of elite backstops.
- Perez, who appeared in 19 games and made 12 starts a year ago, is one of the finest defensive catchers in the country.
- The Miami native had a .422 slugging percentage as a key rookie bat behind now Diamondbacks farmhand Adrian Del Castillo.

USA TODAY COACHES POLL (3/21)

- 1) Vanderbilt
- 2) Mississippi
- 3) Texas
- 4) Arkansas
- 5) Tennessee
- 6) Oregon State
- 7) Florida*
- Virginia* 8)
- 9) Arizona
- 10) Florida State*
- Texas Tech 11)
- North Carolina* 12)
- 13) Oklahoma State
- 14) Georgia
- 15) Notre Dame*
- 16) Georgia Tech*
- 17) Liberty
- Louisiana State 18)
- 19) Texas Christian
- 20) Maryland
- 21) Texas State
- 22) Louisville
- 23) Clemson*
- 24) Stanford
- 25) Gonzaga

* indicates 2022 opponent

COLLEGIATE BASEBALL TOP 25 (3/21)

- Vanderbilt
- 2) Tennessee
- 3) Virginia*
- 4) Texas
- 5) Arkansas
- 6) North Carolina*
- 7) Georgia
- 8) Mississippi
- 9) Texas State
- 10) Arizona
- 11) Oregon State
- Georgia Tech 12)
- 13) Florida*
- 14) Louisiana State
- 15) Louisville
- 16) Texas Tech
- 17) Purdue
- Old Dominion 18)
- 19) Notre Dame*
- 20) Liberty
- 21) Oregon
- 22) Florida State*

23) Miami

- 24) Gonzaga
- 25) Oklahoma State

* indicates 2022 opponent

HURRICANES IN THE RANKINGS

- Perfect Game Top 25: #22
- Collegiate Baseball Top 25: #23
- Baseball America Top 25: 24
- D1 Baseball Top 25: NR
- NCBWA Top 25: NR
- USA Today Coaches Poll: NR

BASEBALL AMERICA TOP 25 (3/21)

- Mississippi 1)
- 2) Oregon State
- 3) Texas
- 4) Virginia*
- 5) Vanderbilt
- 6) Arkansas
- 7) Tennessee
- 8) Florida State*
- 9) Florida*
- 10) Oklahoma State
- 11) Notre Dame*
- 12) Arizona
- 13) Liberty
- 14) North Carolina*
- 15) Louisville
- 16) Georgia Tech*
- 17) Georgia
- 18) Stanford
- 19) Gonzaga
- 20) Clemson*
- 21) Marvland
- 22) Texas State
- 23) Texas Tech

24) Miami

25) Old Dominion

* indicates 2022 opponent

D1 BASEBALL TOP 25 (3/21)

- 1) Mississippi
- 2) Texas
- 3) Arkansas
- 4) Vanderbilt
- 5) Tennessee
- 6) Oregon State
- 7) Florida State*
- 8) Florida*
- 9) Oklahoma State
- 10) Virginia*
- 11) Arizona
- 12) Notre Dame*
- 13) North Carolina*
- 14) Georgia Tech*
- 15) Liberty
- 16) Texas Tech
- 17) Georgia
- 18) Louisville
- 19) Texas Christian
- 20) Texas State
- 21) Louisiana State
- 22) Maryland
- 23) Gonzaga
- 24) Clemson*

25) UConn * indicates 2022 opponent









- Perez is ranked 14th among 2023 draft-eligible players in the ACC by both D1 Baseball and Perfect Game.
- Romero Jr. comes to his hometown Hurricanes after two years at Vanderbilt.
- The Miramar, Fla., native hit .300 with four home runs across 21 games as a Commodore. He registered 15 starts and helped Vanderbilt reach the College World Series finals in 2021.
- Romero Jr. is ranked as the fourth-most impactful transfer in the nation by D1 Baseball.

NEW FACES IN NEW PLACES

- Miami has 18 newcomers on the 2022 roster, with 11 freshmen, four transfers, two JUCO transfers and one graduate transfer joining the 15 returning letterwinners from a year ago.
- Freshmen pitchers Gage Ziehl, Karson Ligon and Rafe Schlesinger and hitters Lorenzo Carrier, Dorian Gonzalez Jr. and **Renzo Gonazlez** figure to play key roles early.
- Graduate transfer Matt Raudelunas, as well as transfers Maxwell Romero Jr., Jacob Burke and Alejandro Torres are expected to contribute from the start of the season.
- Miami's talented recruiting class was ranked first in the ACC, according to Baseball America, which marks the third straight year the Hurricanes have brought in the top class in the conference.

O CAPTAIN! MY CAPTAIN!

• The University of Miami players and coaches combined to select third-year right-handed pitcher **Jake Garland** and sophomore infielder **Yohandy Morales** as 2022 team captains.

ON THE BIG SCREEN

- This past fall, the DiMare family pledged a \$1.6 million donation to fund a new scoreboard at Mark Light Field.
- The new video display features Daktronics 10mm surface mount device (SMD LED) technology, elevating the fan experience with over 1,167,000 individual pixels. The new system rapices a 12-year old 23mm Daktronics system and increases resolution by 56 percent.
- The massive 20'4' high x 63.6' wide display stretches the full width resulting in a video display that is 70% larger compared to the previous model.
- Daktronics Show Control and scoring system will provide the tools for The U to carve up the video canvas between video shots. scoring, sponsor spots and more to provide a broadcast-like experience for Hurricanes fans.

ARM FARM

- In January, the University of Miami announced that the Ruiz family has committed a \$2 million gift to expand the current facility and fund a cutting-edge strength and conditioning complex at Alex Rodriguez Park at Mark Light Field.
- The Ruiz Family Strength and Conditioning Complex will be an approximately 1,600-square-foot expansion to the current weight room. Through the generosity of the Ruiz family, the strength and conditioning facility will more than double in size and feature state of-the-art equipment to provide Miami's student-athletes with a top-of-the-line training environment
- Construction on the Ruiz Family Strength and Conditioning Complex is schedule to begin following the 2022 baseball season.

NCBWA TOP 25 (3/21)

- Vanderbilt 1)
- 2) Arkansas
- 3) Tennessee
- 4) Texas
- 5) Mississippi
- 6) Oregon State
- 7) Florida*
- 8) Virginia*
- 9) Arizona
- Florida State*
- Texas Tech 11)
- Georgia Tech* 12)
- North Carolina* 13)
- Oklahoma State
- 15) Notre Dame*
- 16) Louisiana State
- 17) Georgia
- 18) Liberty
- 19) Stanford
- 20) Texas Christian
- 21) Texas State
- 22) Maryland
- 23) Gonzaga
- 24) Louisville
- 25) Old Dominion
 - * indicates 2022 opponent

PERFECT GAME TOP 25 (3/21)

- 1) Tennessee
- 2) Vanderbilt
- 3) **Texas**
- 4) Oklahoma State
- 5) Mississippi
- 6) Arkansas
- 7) Oregon State
- 8) Virginia*
- 9) Notre Dame*
- 10) Florida State*
- 11) Texas Tech
- 12) Georgia Tech*
- 13) Texas Christian
- 14) Florida*
- 15) Arizona
- 16) Liberty
- 17) North Carolina*
- 18) UConn
- 19) Louisville
- 20) Texas State
- 21) Louisiana State

22) Miami

- 23) Maryland
- 24) Wake Forest*
- 25) Clemson*
 - * indicates 2022 opponent

2022 ACC STANDINGS thru 3/21

<u>Atlantic</u>	Overall	ACC
1. Louisville	16-4	3-0
2. Florida State	13-6	4-2
3. Wake Forest	16-4	3-3
4. Notre Dame	12-4	2-3
5. Clemson	15-4	1-2
6. NC State	11-8	1-4
7. Boston College	e 7-11	1-5

Coastal	Overall	ACC
1. Virginia	19-1	5-1
2. North Carolina	17-3	5-1
3. Georgia Tech	15-5	4-2
4. Miami	13-6	4-2
5. Virginia Tech	12-6	2-4
6. Duke	11-9	2-4
7. Pitt	10-10	1-5

FINAL 2021 ACC STANDINGS

Atlantic Divisio	n Overall	ACC
1. Notre Dame	34-13	25-10
2. NC State	37-19	19-14
3. Florida State	31-24	20-16
4. Louisville	28-22	16-16
5. Clemson	25-27	16-20
6. Wake Forest	20-27	10-22
7. Boston Colleg	e 21-28	10-23

Coastal Division	Overall	ACC
1. Georgia Tech	31-25	21-15
2. MIAMI	33-21	20-15
3. Virginia	36-27	18-18
4. North Carolina	28-27	18-18
5. Duke	33-22	16-17
6. Pitt	23-20	16-17
7. Virginia Tech	27-25	16-20

FROM THE CORNER OF PONCE & SAN AMARO

- For the seventh consecutive season. every single one of the Miami Hurricanes' home baseball games at Mark Light Field will be broadcast and carried live on ACC Network. ACC Network Extra or Regional Sports Network.
- WVUM 90.5 FM, the student radio station at Miami, carries every Hurricanes Baseball game, home and away. They are live on local airwayes and also at WVUM.org.
- 990 AM Unanimo Deportes will carry 10 games in Spanish in 2022, including the Alumni Game.









FOUR CANES NAMED TO BASEBALL AMERICA 150

- Miami had four players named to Baseball America's Top 150 College Players: #21 Carson Palmquist, LHP, #75 Alejandro Rosario, RHP, #114 Yohandy Morales, IF, #119 Alex McFarlane, RHP.
 - Miami is tied for the most players on Baseball America's Top 150 College Players among ACC programs:

Miami — 4

Florida State — 4

Georgia Tech — 4

Duke - 3

Virginia — 3

- For the third consecutive year, the Hurricanes have at least four of the top 150 players in college baseball. Miami's 2021 rankings: #2 Adrian Del Castillo, C, #28 Alex Toral, IF, #95 Daniel Federman, RHP, #107 Victor Mederos, RHP, #108 Alejandro Rosario, RHP and #109 Yohandy Morales, IF.
- Baseball America's Top 150 College Players ranks the most valuable players in the country. The list is based on production, countless conversations with coaches around the country and Baseball America's expectations for the 2022 season. It is best to think of it as a watch list for Baseball America's Player of the Year award.

THE DESTINATION IS THE SAME: OMAHA

- Miami made its second straight trip to the **College World Series** in 2016, marking the program's 25th all-time trip to Omaha, Neb.
- Miami's 25 College World Series trips are the second-most of any program in the country. The Hurricanes have won 48 games in the College World Series, the **fourth-most** of any program; Miami's four national championships rank fifth-most.
- Since the NCAA began awarding national seeds prior to 1999, Miami has been among the top eight seven seasons: 1999 (#1), **2001** (#2), **2003** (#8), **2004** (#3), **2008** (#1), **2015** (#5) and **2016** (#3).

FIREBALLERS AMONG BEST IN DRAFT

- Baseball America annually asks major league organizations' scouting departments to vote on preseason all-america teams and to vote on the players with the best tools in the country.
- Third-year sophomores Alex McFarlane and Carson Palmquist, who many consider some of the top pitching prospects in the 2022 MLB Draft class, earned major praise from major league organizations in a category:

Best Fastball Movement

1. Landon Sims, RHP, Mississippi State

2. (4 tied) Alex McFarlane, RHP, Miami; Carson Palmquist, LHP, *Miami*; Hunter Barco, LHP, Florida; Blake Tidwell, RHP, Tennessee

MIAMI IS #MLBU

- **Forty-one** Hurricanes have appeared in the MLB since 2000. the most among all ACC programs.
- No school in the ACC has had more players drafted than Miami, which has seen 301 players picked into the professional ranks - including three in 2021.
- Since 1991, UM has produced **196 draft picks** 20 more than the next-highest ACC total (176, Clemson).

TOP ACC PROSPECTS

BASEBALL AMERICA **Top 20 for 2022**

#3 - Carson Palmquist, LHP

#8 - Alex McFarlane, RHP

Top 10 for 2023

#1 - Yohandy Morales, INF

#7 - Alejandro Rosario, RHP

Top 10 Incoming Prospects

#5 - Lorenzo Carrier, OF

Best Tools

Best Control Carson Palmquist, LHP

D1 BASEBALL 2022

#10 - Carson Palmquist, LHP

#18 - Maxwell Romero Jr., C

#22- Alex McFarlane, RHP

#44- Andrew Walters, RHP

2023

#6 - Yohandy Morales, INF

#7 - Alejandro Rosario, RHP

#14 - Carlos Perez. C

#26 - Jacoby Long, OF

#36 - Dominic Pitelli, INF

Impact Freshman

#6 - Lorenzo Carrier, OF

#18 - Karson Ligon, RHP

#23 - Gage Ziehl, RHP

PERFECT GAME 2022

#4 - Carson Palmquist, LHP

#8 - Alex McFarlane, RHP

#16- Maxwell Romero Jr., C

#37 - Andrew Walters, RHP

2023

#9 - Yohandy Morales, INF

#10 - Alejandro Rosario, RHP

#14 - Carlos Perez. C

#18 - Dominic Pitelli, INF

2024

#5 - Lorenzo Carrier, OF

#15 - Karson Ligon, RHP

#19 - Gage Ziehl, RHP

D1 BASEBALL POSITION RANKINGS

Catcher

#15 - Maxwell Romero Jr.

#30 - Carlos Perez

First Baseman

#28 - CJ Kayfus

Third Baseman

#10 - Yohandy Morales

Outfielders

#100 - Lorenzo Carrier

#129 - Jacoby Long

#143 - Jacob Burke

Starting Pitchers

#9 - Carson Palmquist

#36 - Alejandro Rosario

#90 - Alex McFarlane

Relief Pitchers

#21 - Andrew Walters

TOP TRANSFERS RANKINGS

BASEBALL AMERICA

#26 - Maxwell Romero Jr., C

#74 - Jacob Burke, IF

D1 BASEBALL

#4 - Maxwell Romero Jr., C

#75 - Jacob Burke, UTL

TOP FRESHMEN RANKINGS

PERFECT GAME

#12 - Lorenzo Carrier, OF

#71 - Karson Ligon, RHP

PRESEASON ALL-AMERICANS

Carson Palmquist, LHP

Baseball America, First Team Collegiate Baseball, Second Team D1 Baseball, Second Team Perfect Game, First Team NCBWA, First Team

Yohandy Morales, INF

Collegiate Baseball, Third Team







2022 MIAMI HURRICANES BASEBALL

PITCHER PROFILES

22 • ANTHONY ARGUELLES RHP

5-10 • 195 • JR • Miami, Fla. • Santa Fe College/Columbus

- Competitive middle-inning reliever who will be used in key spots
- Went 4-0 with 1.38 ERA and 54 K in 29 IP in 2020 at Sante Fe
- Finished 2019 with 5-1 record, 3.91 ERA and 78 K in 73.2 IP
- 2018 Miami-Dade Pitcher of the Year, 2017 led Dade in ERA

ARGUELLES	CAREER S	TATISTICS
------------------	----------	-----------

YEAR	ERA	W-L	APP	IΡ	Н	R	ER	BB	SO	SV	B/AVG
2021	4.34	4-1	18	18.2	19	9	9	9	16	0	.264
2022	5.14	0-0	8	7.0	5	5	4	7	11	0	.185
CAREE	R 4.56	4-1	26	25.2	24	14	13	16	27	0	.242

ARGUELLES CAREER HIGHS

Innings: 2.0, four times (last vs. Towson-2, 2/19/22) Hits: 3, three times (last at Clemson, 3/18/22)

Runs: 3, at Clemson, 3/18/22 Earned Runs: 3, at Clemson, 3/18/22

Strikeouts: 3. twice (last vs. Towson-2, 2/19/22) Walks: 2, four times (last at Clemson, 3/18/22)

ARGUELLES GAME-BY-GAME

JUNIOR	

DAIL	OPPO.	W-L	GS IP	н	R	ER	BB	SO	SV	NP
2/19	Towson-2		2.0	0	0	0	1	3		33
2/23	FAU		1.0	0	0	0	0	2		10
2/25	Harvard		0.1	0	1	0	2	1		20
3/5	Florida		1.0	1	1	1	1	2		21
3/6	Florida		0.1	1	0	0	0	0		8
3/11	BC		1.0	0	0	0	1	1		21
3/12	BC		0.1	0	0	0	0	0		2
3/18 (@Clemson		1.0	3	3	3	2	2		38

*SOPHOMORE (2021)

DATE	OPPO.	W-L	GS IP	Н	R	ER	BB	SO	SV	N
2/20	@Florida		1.0	1	0	0	0	2		20
2/21	@Florida	W	1.0	2	2	2	1	0		30
2/28	Va Tech		0.1	1	0	0	1	1		2
3/6	@NCST	W	1.0	0	0	0	0	0		1
3/7	@NCST	W	1.1	0	0	0	1	2		2
3/13	Wake	W	1.0	1	0	0	0	1		2
3/21	FSU		2.0	3	1	1	2	0		3
3/26	@UVA		0.2	2	2	2	0	0		13
4/2	Duke		1.0	0	0	0	2	1		2
4/4	Duke		2.0	0	0	0	0	3		2
4/9	@Pitt		0.2	3	2	2	0	1		2
4/11	@Pitt		0.1	1	0	0	0	1		4
4/17	Clemson		1.0	0	0	0	0	1		12
4/23	@UNC-2		0.1	0	0	0	1	0		7
4/27	FGCU		1.0	0	0	0	1	1		16
	App State		1.0	1	0	0	0	1		15
5/18	FAU	L	2.0	2	1	1	0	1		2
6/5	USF		1.0	2	1	1	0	0		16

53 • JORDAN DUBBERLY RHP

6-1 • 198 • R-JR • Hazlehurst, Ga. • St. Johns River State/Georgia/Jefferson Davis

- Talented right-hander who can start or pitch out of the bullpen
- Did not play in 2020 after going 8-2 with 2.36 ERA and 60 K in 2019
- Redshirted in 2018 at UGA before transferring to St. Johns River

DUBBERLY CAREER STATISTICS

YEAR	ERA	W-L	APP	IP	Н	R	ER	BB	SO	SV	B/AVG
2021	5.40	1-1	12	36.2	41	25	22	11	34	1	.283
2022	7.71	1-0	7	9.1	11	8	8	3	10	0	.289

CAREER 5.87 2-1 19 46.0 52 33 30 14 44 1 .284

DUBBERLY CAREER HIGHS

Innings: 5.0, vs Duke, 4/4/21 Hits: 7, at Pitt, 4/11/21 Runs: 5, at UNC-2, 4/23/21

Earned Runs: 4. twice (last at UNC-2, 4/23/21)

Strikeouts: 7, vs Duke, 4/4/21 Walks: 3. at UNC-2, 4/23/21

DUBBERLY GAME-BY-GAME

*REDSHIRT JUNIOR (2022)

DATE	OPPO.	W-L	GS IP	Н	R	ER	BB	SO.	SV	NF
2/18	Towson	W	1.0	2	1	1	1	1		25
2/27	Harvard		1.0	0	0	0	0	2		18
3/6	Florida		1.2	1	0	0	1	2		27
3/8	@FIU		1.0	1	1	1	1	0		23
3/11	BC		3.1	3	2	2	0	2		49
3/16	@UCF		1.0	2	3	3	0	2		22
3/20@	Clemson		0.1	2	1	1	0	1		15

REDSHIRT SOFHOFICKE (2021)												
D/	ATE OPPO.	W-L	GS	ΙP	Н	R	ER	BB	SO	SV	NP	
2/	20 @Florida			2.1	4	3	3	2	2		41	
2/	28 Va Tech			1.2	2	2	2	0	1		22	
3/	9 FAU			1.0	2	0	0	0	1		17	
3/	19 FSU			4.0	3	3	3	1	2		48	
3/	23 @FAU			4.0	3	1	0	0	4	1	52	
3/	28 @UVA		*	4.2	3	2	1	0	4		53	
4/	4 Duke	W	*	5.0	4	1	1	2	7		77	
4/	11 @Pitt		*	3.2	7	4	4	1	4		67	
4/	17 Clemson		*	4.0	4	2	2	1	6		83	
4/	23 @UNC-2	L	*	4.1	5	5	4	3	1		71	
5/	8 App State			1.0	2	1	1	0	1		23	
5/	18 FAU			1.0	2	- 1	1	1	1		23	

32 • RONALDO GALLO

6-6 • 176 • SO • Miami, Fla. • FGCU/Miami Southridge

- · Tall, athletic RHP with collegiate experience
- Appeared as both starter and reliever in two years at FGCU
- Posted 1-1 mark with 4.15 ERA and 16 strikeouts in 2020
- · Three-time all-district at Southridge and also played basketball

GALL	O CARI	EER ST									
YEAR	ERA	W-L	APP	ΙP	Н	R	ER	BB	SO	SV	B/AVG
2022	2.84	0-0	5	6.1	3	2	2	6	11	0	.136
CARE	R 2.84	0-0	5	6.1	3	2	2	6	11	0	.136

GALLO CAREER HIGHS

Innings: 1.2, at Clemson, 3/18/22 Hits: 2, at Clemson, 3/18/22 Runs: 1, twice (last at Clemson, 3/18/22)

Earned Runs: 1, twice (last at Clemson, 3/18/22) Strikeouts: 4, vs Harvard, 2/25/22

Walks: 4, vs Florida, 3/6/22

GALLO GAME-BY-GAME

SOPHOMORE (2022)

DAIL	OPPO.	W-L	GS	IP	н	R	ER	BB	50	SV	NP
2/20	Towson			1.0	0	0	0	0	1		14
2/25	Harvard			1.1	1	0	0	0	4		22
3/6	Florida			1.1	0	1	1	4	1		40
3/11	BC			1.0	0	0	0	0	2		14
3/18@	Clemson			1.2	2	1	1	2	3		39

10 · JP GATES

6-2 • 233 • JR • Brooksville, Fla. • Nature Coast

- Late-inning power lefty in Miami's bullpen
- Missed majority of 2021 season due to Tommy John surgery

LHP

- Two-way player with a powerful lefty bat that can play 1B & DH
- 2018 Perfect Game All-American
- Posted 1.05 ERA, nine wins, six CG, 135 K over 14 starts (80 IP)
- Threw a perfect game in HS in which all 15 outs were strikeouts

JAIES	CARE	EK P	IICHING	SIA	11211	<u>.ა</u>
/FAD	EDA	14/ 1	ADD	ID	- 11	-

YEAR	ERA	W-L	APP	IP	н	ĸ	ЕK	BB	SO	SV	B/AVG
2019	5.82	1-1	20	17.0	19	13	11	18	18	0	.292
2020	0.82	1-0	9	11.0	2	1	1	1	13	0	.056
2021	81.00	0-0	2	0.1	1	4	3	3	0	0	.333
2022	9.82	0-0	5	3.2	2	4	4	6	4	0	.102

CAREER 5.34 2-1 36 32.0 24 22 19 28 35 0 .209

GATES CAREER HIGHS

Innings: 3.0. at UCF. 3/11/20 Hits: 4, vs FGCU, 4/9/19

Runs: 3, four times (last at Clemson, 3/18/22) Earned Runs: 3, three times (last at Clemson, 3/18/22) Strikeouts: 4, at UCF, 3/11/20

Walks: 5, at Pitt, 3/30/19

GATES GAME-BY-GAME

JUNIOR (2022)

JUNIUK (2022	,									
DATE OPPO.	W-L	GS	ΙP	Н	R	ER	BB	SO	SV	NF
2/20 Towson			1.0	0	0	0	0	1		11
2/27 Harvard			0.2	0	0	0	1	2		17
3/5 Florida			1.0	1	1	1	2	0		24
3/13 BC			1.0	0	0	0	1	1		22
3/18@Clemson	1		0.0	1	3	3	2	0		13

*SOPHOMORE (2021)

DATE OPPO.	W-L	GS	IP	Н	R	ER	BB	SO	SV	NP
2/21@Florida			0.1	1	2	1	1	0		24
2/28 Va Tech			0.0	0	2	2	2	0		14

SOPHOMORE (2020)

DATE OPPO.	W-L	GS	IΡ	Н	R	ER	BB	SO	SV	N
2/14 Rutgers			0.1	0	0	0	0	1		4
2/19Kent State			1.0	0	0	0	0	1		8
2/21 Florida			2.0	0	0	0	0	2		26
2/22 Florida			0.2	0	0	0	0	1		8
3/1 Towson			0.2	1	0	0	0	0		16
3/4 @FAU			0.1	0	0	0	1	0		10
3/6 Pitt	W		1.0	0	0	0	0	1		9
3/7 Pitt			2.0	0	0	0	0	3		28
3/11 @UCF			3.0	1	1	1	0	4		30

FRESHMAN (2019)

DATE OPPO. W	/-L	GS	IP	Н	R	ER	BB	SO	SV	NP
2/16 Rutgers			1.0	1	0	0	0	3		18
2/23@Florida	L		0.0	2	3	3	2	0		19
3/1 UMBC			1.0	0	0	0	0	2		10
3/6App State			1.0	0	0	0	0	0		15
3/8 Ga Tech			1.0	0	0	0	2	1		24
3/9 Ga Tech			0.2	1	0	0	1	1		18
3/13Jackson St			1.0	1	0	0	0	1		11
3/15 @UNC			0.1	0	0	0	1	0		9
3/17 @UNC			2.1	2	3	2	3	1		38
3/22NC State			1.1	1	0	0	0	0		13
3/27 @FAU			0.1	1	0	0	0	0		8
3/30 @Pitt			1.0	0	1	1	5	1		41
4/9 FGCU		*	0.2	4	3	3	1	1		38
4/16 FGCU			1.0	0	0	0	0	2		12
4/19@Louisville	W		1.0	0	0	0	0	2		15
4/24 FIU			1.0	3	1	0	0	2		22
4/26 VT			0.1	0	0	0	0	1		10
4/28 VT			0.2	0	0	0	0	0		5
5/5 Bethune			1.0	1	0	0	1	0		17
5/8 LICE			01	2	2	2	1	0		19





RHP

PLAYER PROFILES

44 • MATT RAUDELUNAS

LHP

6-2 • 208 • R-JR • Madison, N.J. • St. John Fisher College/Madison

- One of three left-handers in Miami's bullpen
- Working on Master of Business Administration
- Missed 2021 at St. John Fisher due to Tommy John surgery
- Recorded 2.45 ERA in shortened 2020 season

RAUDELUNAS CAREER STATISTICS

YEAR	ERA	W-L	APP	IΡ	Н	R	ER	BB	SO.	SV	B/AVG
2022	14.73	0-0	6	3.2	4	6	6	6	3	0	.267
CAREE	R 14.73	0-0	6	3.2	4	6	6	6	3	0	.267

RAUDELUNAS CAREER HIGHS

Innings: 1.0, twice (last vs. FAU, 2/23/22) Hits: 2. at Clemson, 3/20/22 Runs: 3, at Clemson, 3/20/22 Earned Runs: 3, at Clemson, 3/20/22 Strikeouts: 2, vs FAU, 2/23/22 Walks: 2, twice (last vs Florida, 3/5/22)

RAUDELUNAS GAME-BY-GAME

FRESHMAN (2022)

DATE	OPPO.	W-L	GS	IP.	_н_	R	ER	BB	SO	SV	NP
2/20	Towson			1.0	1	0	0	0	1		14
2/23	FAU			1.0	0	0	0	1	2		18
2/27	Harvard			0.2	0	0	0	2	0		20
3/5	Florida			0.1	1	2	2	0	0		9
3/6	Florida			0.1	0	1	1	2	0		9
3/20@	Clemson			0.1	2	3	3	1	0		14

24 · ALEJANDRO ROSARIO

6-1 • 184 • So • Miami, Fla. • Miami Christian

- Hard-throwing right-hander who has experience as Miami's ace
- 2021 Perfect Game Freshman All-America, Second Team
- 2019 Under Armour and Perfect Game All-American
- Notched 13-3 record with a 1.67 ERA and 165 K in HS Career

ROSARIO CAREER STATISTICS

YEAR	ERA	W-L	APP	IΡ	н	R	ER	BB	SO	SV	B/AVG
2021	5.21	6-4	15	65.2	75	44	38	28	55	0	.283
2022	12.56	0-1	4	14.1	24	23	20	4	12	0	.364
CAREE	R 6.53	6-5	19	80.0	99	67	58	32	67	0	.299

ROSARIO CAREER HIGHS

Innings: 7.0, vs Wake Forest, 3/12/21 Hits: 12, at Boston College, 4/30/21

Runs: 8, twice (last at Boston College, 4/30/21)
Earned Runs: 7, three times (last at Boston College, 4/30/21)

Strikeouts: 9, vs Clemson, 4/16/21 Walks: 4, vs Georgia Tech, 5/14/21

ROSARIO GAME-BY-GAME

SOPHOMORE (2022)

DATE	OPPO.	W-L	GS	ΙP	Н	R	ER	BB	SO	SV	NP
2/18	Towson			5.0	6	6	5	1	5		81
2/25	Harvard			4.0	8	5	5	0	5		59
3/16	@UCF	L		2.0	4	6	4	1	2		42
3/20@	Clemson			3.1	6	6	6	2	2		57

FRESHMAN (2021)

DATE OPPO.	W-L	GS	IP.	Н_	R	ER	BB	SO	SV	<u>NP</u>
2/20@Florida		*	4.0	6	5	2	2	4		75
2/27 Va. Tech	W	*	7.0	3	0	0	1	7		88
3/6 @NCST		*	5.0	5	3	3	2	5		93
3/12 Wake	W	*	7.0	1	0	0	2	7		99
3/19 FSU	L	*	1.1	7	8	7	2	0		45
3/26 @UVA	W	*	6.0	8	2	2	2	0		97
4/11 @Pitt	L		1.2	6	7	7	1	1		36
4/16 Clemson	W	*	6.0	6	3	2	2	9		92
4/23 @UNC-1	L	*	5.0	9	4	4	3	2		88
4/30 @BC	L	*	3.2	12	8	7	2	5		84
5/7 App St.	W		2.1	1	0	0	0	3		26
5/14 Ga Tech			3.2	5	3	3	4	1		82
5/20 @Louisville	9	*	4.2	2	1	1	2	4		76
5/28 FSU			2.0	0	0	0	1	2		27
6/9 S. Alabama	W	*	6.1	4	0	0	2	5		90

36 • DAVID ROSSOW

6-3 • 210 • FR • Boca Raton, Fla. • Cardinal Gibbons

RHP

LHP

- Rookie RHP who will compete for innings in the bullpen
- Went 5-4 with a 2.65 ERA and 101 K over 84.2 IP in high school
- Posted 2.30 ERA as a senior and 1.85 ERA as a junior
- Led Chiefs to state championship in 2019

ROSSOW CAREER STATISTICS

			APP								
2022	10.80	0-0	2	1.2	2	2	2	3	1	0	.333
CAREE	R 10.80	0-0	2	1.2	2	2	2	3	1	0	.333

ROSSOW CAREER HIGHS

Innings: 1.0, vs Towson, 2/20/22 Hits: 2, vs Boston College, 3/12/22 Runs: 2, vs Boston College, 3/12/22 Earned Runs: 2, vs Boston College, 3/12/22 Strikeouts: 1, vs Boston College, 3/12/22 Walks: 2, vs Boston College, 3/12/22

ROSSOW GAMF-BY-GAMF

FRESHMAN (2022)

DATE	OPPO.	W-L	GS	ΙP	Н	R	ER	BB	SO	SV	NP
2/20	Towson			1.0	0	0	0	1	0		12
3/12	BC			0.2	2	2	2	2	1		30

17 • RAFE SCHLESINGER

6-3 • 199 • FR • Holbrook, N.Y. • Sachem East

- Hard-throwing left-handed set-up man
- 2021 Suffolk County Player of the Year, 2021 League I MVP
- Went 4-1 with a 0.70 ERA and 80 K over 40.0 IP as senior
- One of two Empire State natives on roster

SCHI FSINGER CARFER STATISTICS

YEAR 2022											B/AVG .208
CAREER	1.69	0-0	7	5.1	4	1	1	4	3	0	.208

SCHLESINGER CAREER HIGHS

Innings: 1.0, four times (last at Clemson, 3/20/22) Hits: 2, twice (last at FIU, 3/8/22)

Runs: 1, at FIU, 3/8/22 Earned Runs: 1, at FIU, 3/8/22

Strikeouts: 1, three times (last vs Florida, 3/4/22)
Walks: 1, four times (last at FIU, 3/8/22)

SCHLESINGER GAME-BY-GAME

FRESHMAN (2022)

DATE	OPPO.	W-L	GS	ΙP	Н	R	ER	BB	SO	SV	NP
2/18	Towson			0.1	0	0	0	0	1		5
2/23	FAU			1.0	0	0	0	1	1		16
2/26	Harvard			1.0	0	0	0	1	0		14
3/4	Florida			0.1	2	0	0	0	1		13
3/6	Florida			0.2	0	0	0	1	0		11
3/8	@FIU			1.0	2	1	1	1	0		23
3/20@	Clemson			1.0	0	0	0	0	0		16

49 • ALEJANDRO TORRES RHP

6-1 • 238 • SO • Miami, Fla. • FIU/Belen Jesuit

- RHP who showcases heavy fastball and slider combination
- Missed 2021 at FIU due to Tommy John surgery
- Pitched 7.0 innings allowing zero runs in debut season at FIU
- Went 16-7 with a 2.23 ERA and 240 K across 160.0 IP in HS

TODDES CADEED STATISTICS

YEAR	ERA	W-L	APP	IΡ	Н	R	ER	BB	SO.	SV	B/AVG
2022	6.75	1-0	8	6.2	5	5	5	2	10	0	.208
CAREE	R 6.75	1-0	8	6.2	5	5	5	2	10	0	.208

TORRES CAREER HIGHS

Innings: 1.0, four times (last at UCF, 3/16/22) Hits: 3, at Clemson, 3/20/22 Runs: 2, twice (last at Clemson, 3/20/22)

Earned Runs: 2, twice (last at Clemson, 3/20/22) Strikeouts: 2, four times (last at UCF, 3/16/22) Walks: 1, twice (last vs Boston College, 3/12/22)

TORRES GAME-RY-GAME

SOPHOMORE (2022)

.022)								
W-L	GS IP	Н	R	ER	BB	SO	SV	NP
	1.0	0	0	0	0	0		12
	0.2	1	0	0	0	2		10
	0.2	1	2	2	0	2		14
	0.2	0	0	0	0	1		8
W	1.0	0	1	1	1	2		14
	1.0	0	0	0	1	1		16
	1.0	0	0	0	0	2		16
	0.2	3	2	2	0	0		22
	W-Ĺ	W-L GS IP 1.0 0.2 0.2 0.2 0.2 W 1.0 1.0 1.0	W-L GS IP H 1.0 0 0.2 1 0.2 1 0.2 0 W 1.0 0 1.0 0 1.0 0	W-L GS IP H R 1.0 0 0 0 0 0 0 1 0 1 0 1 0 1 0 1 0 0 0 0 0 0 1 0 </td <td>W-L 6S IP H R ER 1.0 0 0 0 0 0.2 1 0 0 0 0.2 1 2 2 0 0 0 W 1.0 0 0 1</td> <td>W-L GS IP H R ER BB 1.0 0</td> <td>W-L GS IP H R ER BB SO 1.0 1 1 0 1 1 1 2 1 0 0 0 0 0 1 1 1 2 1 0</td> <td>W-L GS IP H R ER BB SO SV 1.0 0 0 0 0 0 0 0 0 0 0 0 0 0 0 0 0 2 0 0 0 0 0 1 0 0 0 0 1 0 0 0 0 0 0 1 1 1 0 <td< td=""></td<></td>	W-L 6S IP H R ER 1.0 0 0 0 0 0.2 1 0 0 0 0.2 1 2 2 0 0 0 W 1.0 0 0 1	W-L GS IP H R ER BB 1.0 0	W-L GS IP H R ER BB SO 1.0 1 1 0 1 1 1 2 1 0 0 0 0 0 1 1 1 2 1 0	W-L GS IP H R ER BB SO SV 1.0 0 0 0 0 0 0 0 0 0 0 0 0 0 0 0 0 2 0 0 0 0 0 1 0 0 0 0 1 0 0 0 0 0 0 1 1 1 0 <td< td=""></td<>

21 • ANDREW WALTERS

6-4 • 220 • SO • Palm Bay, Fla. • Eastern Florida State College/Bayside

- Will be key late-inning reliever after impressive 2021 season
- Posted a 2.00 ERA and 26 K over 18 IP in 2020 at JUCO level
- Recorded a 1.57 ERA and 213 K over 125 IP in high school career Father, Kyle, and mother, Angela, both played college sports
- Nephew of 2001 FB national champion DT Matt Walters

WALTERS CAREER STATISTICS

YEAR	ERA	W-L	APP	IP	Н	R	ER	BB	SO	SV	B/AVG
2021	1.46	0-0	19	24.2	19	4	4	9	36	0	.221
2022	0.00	0-0	6	10.0	2	0	0	1	18	4	.063
CAREE	R 1.04	0-0	25	34.2	21	4	4	10	54	4	.178

WALTERS CAREER HIGHS

Innings: 3.0, at Boston College, 5/2/21 **Hits:** 3, twice (last at Boston College, 5/2/21) Runs: 1 four times (last vs USE 6/5/21) Earned Runs: 1, four times (last vs USF, 6/5/21) Strikeouts: 7, vs FGCU, 4/14/21 Walks: 2, twice (last vs App State, 5/9/21)

WALTERS GAME-BY-GAME

SUBHUMUDE (2022)

DATE OPPO.	W-L	GS	ΙP	Н	R	ER	BB	SO	SV	NP
2/18 Towson			1.2	0	0	0	0	4	1	29
2/26 Harvard			2.0	0	0	0	0	3	2	27
3/4 Florida			2.1	2	0	0	0	3	3	46
3/8 @FIU			1.0	0	0	0	0	1		14
3/13 BC			1.0	0	0	0	1	3		20
7/19@Clemsor	1		2.0	Λ	Ω	Ω	Ω	4	4	27

*FRESHMAN (2021)

DATE OPPO. W-L	GS	IP	Н	R	ER	BB	SO	SV	NP
3/5 @NCST		1.0	1	0	0	2	1		33
3/17 @FGCU		1.0	2	0	0	0	1		17
3/20 FSU		0.2	0	0	0	0	2		9
3/31 @FIU		1.0	0	0	0	0	1		11
4/3 Duke		2.0	0	0	0	1	3		33
4/7 FIU	*	2.0	1	0	0	0	2		26
4/9 @Pitt		1.1	2	0	0	0	1		13
4/14 FGCU		2.2	1	1	1	1	7		39
4/17 Clemson		2.0	1	0	0	0	2		27
4/23 @UNC-1		1.0	3	1	1	1	1		22
4/27 FGCU		1.0	0	0	0	0	1		12
5/2 @BC		3.0	3	1	1	1	5		46
5/9App State		1.0	0	0	0	2	2		27
5/16 Ga. Tech		1.2	1	0	0	0	4		26
5/21@Louisville		1.1	1	0	0	0	2		20
5/22@Louisville		1.0	1	0	0	0	1		19
5/28 FSU		0.2	1	0	0	0	0		14
6/5 USF		0.0	1	1	1	1	0		9
6/6S. Alabama		0.1	0	0	0	0	0		4

31 • GAGE ZIEHL

RHP

6-0 • 212 • FR • Macedon, N.Y. • Penfield

- Hard-throwing right-handed set-up man
- Selected in 11th round of 2021 MLB Draft by Chicago Cubs
- 2021 Section V Class AA Player of the Year
- Recorded 0.88 ERA and 202 strikeouts in 120 career innings

ZIEHL CAREER STATISTICS

YEAR	ERA	W-L	APP	ΙP	Н	R	ER	BB	SO	SV	B/AVG
2022	2.53	0-1	9	10.2	5	6	3	7	16	0	.135
CAREE	R 2.53	0-1	9	10.2	5	6	3	7	16	0	.135

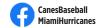
ZIEHL CAREER HIGHS

Innings: 3.0, vs. Boston College, 3/13/22 Hits: 2, vs Harvard, 2/25/22 Runs: 5, vs Harvard, 2/25/22 Earned Runs: 3, vs Harvard, 2/25/22 Strikeouts: 3 twice (last vs. Harvard, 2/25/22) Walks: 3, twice (last vs Florida, 3/4/22)

ZIEHL GAME-BY-GAME

FRESHMAN (2022)

LKESI	II'IAN (20	22)								
DATE	OPPO.	W-L	GS IP	Н	R	ER	BB	SO	SV	NP
2/18	Towson		1.0	1	1	0	1	3		31
2/23	FAU		1.0	0	0	0	0	2		11
2/25	Harvard	L	1.1	2	5	3	3	3		38
2/26	Harvard		0.2	0	0	0	0	1		15
3/4	Florida		1.0	0	0	0	3	1		32
3/8	@FIU		1.0	1	0	0	0	1		9
3/12	BC		1.0	0	0	0	0	2		16
3/13	BC		2.0	0	0	0	0	2		21
3/19@	Clemson		1.2	1	0	0	0	1		34







PLAYER PROFILES

HITTER PROFILES

7 • JACOB BURKE

6-1 • 208 • SO • St. Francisville, La. • SE Louisiana/University

- Five-tool transfer outfielder expected to make immediate impact
- 2021 Collegiate Baseball Freshman All-America
- Paced Southland with 23 SB and led Lions with nine HR in 2021
- Batted .313 in 16 games in shortened 2020 season Two-time All-State selection in both baseball and football

BURKE CAREER STATISTICS

YEAR	AVG	GP-GS	AB	R	Н	2B	3B	HR	RBI	SB-A	
YEAR 2022											
CAREER	.302	19-19	63	19	19	2	0	3	21	2-3	

BURKE CAREER HIGHS

At Bats: 5, twice (last vs Boston College, 3/12/22) Runs: 2, five times (last vs Boston College, 3/13/22) lits: 2, six times (last vs Boston College, 3/13/22) HR: 1, three times (last at Clemson, 3/19/22) **RBI:** 4, twice (last at FIU, 3/8/22)

99 • LORENZO CARRIER

OF

6-5 • 218 • FR • Bear, Del. • Appoquinimink

- Highly-touted freshman who had hardest exit velo on team in fall
- Ranked No. 6 freshman in ACC by D1 Baseball
- Two-time Delaware Gatorade Player of the Year
- · Hit .535 with four home runs and 40 RBI as a senior

CARRIER CAREER STATISTICS

YEAR	AVG	GP-GS	AB	R	Н	2B	3B	HR	RBI	SB-A	_
2022	.250	15-13	36	10	9	2	1	2	9	0-0	
CAREER	.250	15-13	36	10	9	2	1	2	9	0-0	

CARRIER CAREER HIGHS

At Bats: 4, three times (last vs Boston College, 3/12/22) Runs: 2, three times, (last vs Boston College, 3/12/22) Hits: 2, four times (last vs Boston College, 3/12/22) HR: 1, twice (last vs Towson, 2/20/22) **RBI:** 5, vs Towson, 2/20/22

28 • ARIEL GARCIA

6-2 • 195 • FR • Homestead, Fla. • Columbus

- · Utility infielder with power right-handed bat
- Two-time All-District and 2021 7A-15 Player of the Year as senior
- Batted 327 with 10 HR and 23 RBI in 2021

GARCIA CAREER STATISTICS

YEAR	AVG	GP-GS	AB	R	Н	2B	3B	HR	RBI	SB-A	
2022	.500	2-0	2	0	1	0	0	0	0	0-0	
CAREER	.500	2-0	2	0	1	0	0	0	0	0-0	

GARCIA CAREER HIGHS

At Bats: 1, twice (last at Clemson, 3/20/22) Hits: 1, at Clemson, 3/18/22

O • DORIAN GONZALEZ JR.

5-9 • 188 • FR • Miami, Fla. • Belen Jesuit

- · Smooth-hitter with versatility to play three infield positions
- Four-time All-District, batting over .300 in every season
- Also played football at Belen Jesuit
- Dad played baseball at Miami from 1994-96

GONZALEZ JR. CAREER STATISTICS

YEAR	AVG	GP-GS	AB	R	Н	2B	3B	HR	RBI	SB-A
										SB-A 0-0
CAREER	.329	19-19	70	19	23	7	0	1	12	0-0

GONZALEZ JR. CAREER HIGHS

At Bats: 5, twice (last vs Boston College, 3/11/22) Runs: 3, vs. Boston College, 3/12/22 Hits: 3, twice (last vs Boston College, 3/11/22) HR: 1. vs Towson-1, 2/19/22 **RBI:** 3, vs Towson-1, 2/19/22

51 • RENZO GONZALEZ OF/INF

5-11 • 198 • FR • Miami, Fla. • Doral Academy

- HS two-way player who will see time at either OF and/or 1B
- One of four Doral Academy alums on roster
- 2021 Miami-Dade 5A-7A Player of the Year after hitting .425
- Spent first three seasons at Alonso HS in Tampa
- Cousin played baseball at William Carey University

GUNZ	GONZALEZ CAREER STATISTICS													
YEAR	AVG	GP-GS	AB	R	Н	2B	3B	HR	RBI	SB-A				
2022	.100	13-4	20	5	2	1	0	0	0	0-0				
CAREER	.100	13-4	20	5	2	1	0	0	0	0-0				

GONZALEZ CAREER HIGHS

At Bats: 4, twice (last at Clemson, 3/20/22) Runs: 2, at Clemson, 3/18/22 Hits: 1, twice (last at Clemson, 3/18/22)

55 • GABY GUTIERREZ

0F

- 5-10 212 FR Miami, Fla. Doral Academy
- Power-hitting corner outfielder who runs very well for his size
- One of four Doral Academy alums on roster
- Played six seasons of varsity baseball at Doral
- Helped lead Doral to six district championships
- Hit .353 with 30 HR and 108 RBI in HS Career

GUTIERREZ CARFER STATISTICS

YEAR	AVG	GP-GS	AB	R	Н	2B	3B	HR	RBI	SB-A
2022	.083	13-1	12	1	1	0	0	0	0	0-0
CAREER	.083	13-1	12	1	1	0	0	0	0	0-0

GUTIERREZ CAREER HIGHS

At Bats: 2, twice (last vs. Florida, 3/4/22) Hits: 1, vs Boston College, 3/12/22

34 • JD JONES

6-0 • 208 • FR • Boulder, Colo. • Fairview

- Toolsy catcher who will compete for playing time
- First team All-Conference and first team All-Region as a senior
- Hit .361 with seven HR and 46 RBI in HS career
- Dad played football at Mercyhurst University

JONES CAREER STATISTICS

YEAR	AVG	GP-GS	AB	R	Н	2B	3B	HR	RBI	SB-A
2022	.286	8-1	7	3	2	0	0	0	0	0-0
CAREER	.286	8-1	7	3	2	0	0	0	0	0-0

JONES CAREER HIGHS

At Bats: 2, vs Towson-2, 2/19/22 Runs: 2, vs Towson-2, 2/19/22 Hits: 1, twice (last at Clemson, 3/18/22)

2 • CJ KAYFUS

6-0 • 188 • SO • Wellington, Fla. • Palm Beach Central

- Advanced hitter and premier defender at 1B
- 2021 All-Gainesville Regional selection after hitting .308
- Four-year varsity letterman: Named team MVP as a sophomore
- Selected as all-district first baseman in 2018-19

KAYFUS CAREER STATISTICS

YEAR	AVG	GP-GS	AB	R	Н	2B	3B	HR	RBI	SB-A
2021	.298	40-10	57	12	17	3	0	3	6	1-1
2022	.351	19-19	74	21	26	6	1	2	19	4-6
CARFF	328	59-29	131	33	43	9	1	5	25	5-7

KAYFUS CAREER HIGHS

At Bats: 6, vs Boston College, 3/11/22 Runs: 3, vs Towson-2, 2/19/22 Hits: 3, twice (last at Clemson, 3/19/22) HR: 1, five times (last at UCF, 3/16/22) RBI: 4. at UCF. 3/16/22

9 • ZACH LEVENSON

OF

INF

6-2 • 210 • FR • Oviedo, Fla. • Seminole State College of Florida/Lake Howell

- Righty power bat with collegiate experience
- 2021 second team All-Mid-Florida Conference
- Hit .291 with a team-high 12 HR and 39 RBI at Seminole State
- Two-time All-Conference and also played football in HS

LEVENSON CAREER STATISTICS

YEAR	AVG	GP-GS	AB	R	н	2B	3B	HR	RBI	SB-A	
2022	.222	13-3	18	3	4	1	0	2	4	0-0	
CAREER	.222	13-3	18	3	4	1	0	2	4	0-0	

LEVENSON CAREER HIGHS

At Bats: 4, vs FAU, 2/23/22 Runs: 2, at UCF, 3/16/22

Hits: 1, four times (last at Clemson, 3/20/22) HR: 1, twice (last at UCF, 3/16/22) RBI: 2, vs Towson-1, 2/19/22

39 · JACOBY LONG

OF

- 6-1 183 SO Palm Beach Gardens, Fla. Dwyer
- Oustanding athlete in the outfield with great speed
- Three-year letterman at Dwyer, team captain in 2020
- 2020 Perfect Game Preseason All-American at Dwyer
- Selected to Sun Sentinel All-Palm Beach First Team in 2019 Named 2019 district hitter of the year after batting .474

LUNG	LUNG CAKEER STATISTICS													
YEAR	AVG	GP-GS	AB	R	Н	2B	3B	HR	RBI	SB-A				
2021	.333	8-0	6	3	2	0	0	0	0	1-1				
2022	.240	13-6	25	9	6	1	0	1	4	2-2				
CAREE	R .258	21-6	31	12	8	1	0	1	4	3-3				

LONG CAREER HIGHS

At Bats: 4, twice, (last vs. Harvard, 2/26/22) Runs: 2, twice, (last vs Boston College, 3/13/22) Hits: 1, eight times (last vs Boston College, 3/13/22)

HR: 1, vs FAU, 2/23/22 RBI: 2, vs FAU, 2/23/22







PLAYER PROFILES

35 • YOHANDY MORALES

INF

6-4 • 208 • SO • Miami, Fla. • Braddock

- Five-tool 3B and enters 2022 as one of the top hitters in the ACC
- Tabbed 2021 Freshman All-America by Collegiate Baseball
- Led Miami with 13 2B, three 3B, 11 HR and 45 RBI as freshman
- 2021 All-Gainesville Regional after hitting team-best .444
- Named 2019 Under Armour and Perfect Game All-American
- · Four-year varsity letterman, three-year captain at Braddock
- Selected to 2019 18U USA National Team
- Hit .359 with 19 2B, three 3B, eight HR and 50 RBI in HS career

Father, Andy, was a member of Cuban National Team and NYY org

MORALES CAREER STATISTICS

YEAR	AVG	GP-GS	AB	R	Н	2B	3B	HR	RBI	SB-A
2021	.284	53-53	211	44	60	13	3	11	45	0-1
2022	.268	19-19	71	14	19	7	1	3	15	1-1
CAREER	.280	72-72	282	58	79	20	4	14	60	1-2

MORALES CAREER HIGHS

At Bats: 7, at Florida, 2/20/21 Runs: 3, twice (last vs Clemson, 4/17/21) Hits: 3, three times (last vs Harvard, 2/26/22)

HR: 2, at NC State, 3/7/21 RBI: 4, vs App State, 5/9/21

61 • CARLOS PEREZ

6-1 • 200 • SO • Miami, Fla. • Florida Christian

- Elite defensive catcher, strong arm, excellent receiver
- Named to Miami Herald All-Dade First team in 2019
- Helped Florida Christian win consectuive district titles in 2018-19
- Hit .327 with 16 2B, three 3B, four HR and 50 RBI in HS

PEREZ CAREER STATISTICS

YEAR	AVG	GP-GS	AB	R	Н	2B	3B	HR	RBI	SB-A	
2021	.222	19-12	45	8	10	4	1	1	6	0-0	
2022	.250	6-5	20	2	5	2	0	1	1	0-0	
CAREER	.231	25-17	65	10	15	6	1	2	7	0-0	

PEREZ CAREER HIGHS

At Bats: 5, vs Boston College, 3/11/22 Runs: 2, three times (last vs App State, 5/8/21) Hits: 2. twice (last vs FIU. 3/8/22) HR: 1. twice (last vs Harvard, 2/27/22) RBI: 2, at North Carolina, 4/25/21

19 • **DOMINIC PITELLI**

INF

- 5-11 175 SO Miami, Fla. Doral Academy
- One of the top defensive shortstops in the nation
- Four-year letterman at Doral, served as team captain in 2020
- Led Doral to four district titles, two regional titles and a state runner-up.
- Hit .290 with three 2B, a 3B, a HR and seven RBI in 2020

PITELLI CARFER STATISTICS

YEAR	AVG	GP-GS	AB	R	Н	2B	3B	HR	RBI	SB-A
2021	.219	52-50	169	23	37	5	0	4	14	4-7
2022	.333	19-19	69	18	23	3	0	3	17	4-4
CAREER	.252	71-69	238	41	60	8	0	7	31	8-11

PITELLI CAREER HIGHS

At Bats: 7, at FIU, 3/31/21

Runs: 2, eight times (last vs Boston College, 3/13/22)

Hits: 4. vs Towson, 2/18/22

HR: 1, seven times (last vs Boston College, 3/12/22) RBI: 4, three times, (last vs Boston College, 3/12/22)

4 • MAXWELL ROMERO JR.

6-1 • 218 • JR • Miramar, Fla. • Vanderbilt/Pembroke Pines Charter

- Power lefty bat with College World Series experience
- Ranked No. 4 impact transfer in country by D1 Baseball
- Hit .300 with four home runs and 14 RBI in 21 games at Vandy
- Selected in the 38th Round of 2019 MLB Draft by Cincinnati
- Four-time all-district, hitting .300 in all four seasons
- Father played baseball at Florida Memorial

ROMERO JR. CAREER STATISTICS

YEAR	AVG	GP-GS	AB	R	Н	2B	3B	HR	RBI	SB-A	
2022	.239	19-19	67	9	16	5	0	2	18	0-0	
CAREER	.239	19-19	67	9	16	5	0	2	18	0-0	

ROMERO JR. CAREER HIGHS

At Bats: 5, three times (last vs Boston College, 3/11/22)

Runs: 1, nine times (last at Clemson, 3/18/22) Hits: 3, vs Boston College, 3/11/22

HR: 1, twice (last vs FIU, 3/8/22)

RBI: 3, three times (last vs Boston College, 3/11/22)

13 • MIKE ROSARIO

0F

6-1 • 209 • JR • Newberry, Fla. • St. Johns River State/Buchholz

- Versatile athlete that can play corner OF and 1B
- Missed most of 2021 recovering from off-season surgery
- Hit .295 with seven homers, 22 RBI and seven SB in 2020
- Had 4.64 ERA and 23 K over 21.1 inningsin 2020
- Cousin of MLB shortstop Amed Rosario

ROSARIO CAREER STATISTICS

YEAR	AVG	GP-GS	AB	R	Н	2B	3B	HR	RBI	SB-A	
2021	.000	2-0	2	0	0	0	0	0	0	0-0	
2022	.216	15-11	37	7	8	1	0	0	2	0-0	
CAREE	205	17-11	39	7	8	1	0	0	2	0-0	

ROSARIO CAREER HIGHS

At Bats: 4, three times (last vs. Harvard, 2/26/22) Runs: 2, vs Boston College, 3/13/22 Hits: 1, eight times (last at Clemson, 3/20/22) RBI: 1, twice (last vs Harvard, 2/26/22)

45 • EDGARDO VILLEGAS

OF

5-8 • 185 • FR • Vega Alta, Puerto Rico • Doral Academy

- Toolsy outfielder that can play all three positions
- Spent final high school season at Doral Academy
- Attended Carlos Beltran Academy in Puerto Rico
- Lettered in baseball and track at Carlos Beltran Academy
- Uncle. José Rosado, was a two-time AL All-Star with Royals

VILLEGAS CAREER STATISTICS

YEAR	AVG	GP-GS	AB	R	Н	2B	3B	HR	RBI	SB-A	
2022	.375	17-12	40	11	15	4	0	1	12	0-0	
CAREER	.375	17-12	40	11	15	4	0	1	12	0-0	

VILLEGAS CAREER HIGHS

At Bats: 5, twice (last at Clemson, 3/19/22) Runs: 2, four times (last at Clemson, 3/18/22) Hits: 3, vs Boston College, 3/11/22 HR: 1, vs Boston College, 3/11/22 RBI: 3, three times (last at Clemson, 3/18/22)

16 • HENRY WALLEN

6-0 • 188 • FR • Miami, Fla. • Miami Dade/South Dade

- Verstaile athlete who can play around the infield
- · Hit .289 with three HR and 22 RBI in second year at Miami Dade
- Named team Rookie of the Year after hitting .348 in 2020
- Hit .438 as a senior at South Dade after two years at Southridge

WALLEN CAREER STATISTICS

YEAR	AVG	GP-GS	AB	R	Н	2B	3B	HR	RBI	SB-A	
2022	.000	10-0	4	1	0	0	0	0	1	0-0	
CAREER	.000	10-0	4	1	0	0	0	0	1	0-0	

WALLEN CAREER HIGHS

At Bats: 1, four times (last vs Boston College, 3/13/22)

RBI: 1, vs Towson-2, 2/19/22









14 CARSON PALMQUIST

LHP

SO

FORT MYERS, FLA.

6-3, 185 LB.



The Palmquist Profile

B/T: L/L

High School: Riverdale

Career Record: 6-2

Career ERA: 2.76

Palmquist Career-Highs

Innings: 6.1, at Clemson, 3/18/22

Hits: 9, vs Boston College, 3/11/22

Runs: 10, vs Boston College, 3/11/22

Earned Runs: 9, vs Boston College, 3/11/22

Strikeouts: 11, at Clemson, 3/18/22

Walks: 4, vs Boston College, 3/11/22

Palmquist Career Statistics

 YEAR
 ERA
 W-L
 APP
 IP
 H
 R
 ER BB SO
 SV B/AVG

 2020
 2.31
 1-0
 8
 11.2
 6
 4
 3
 5
 15
 0
 .146

 2021
 2.22
 1-1
 25
 44.2
 22
 11
 1
 8
 75
 14
 .143

 2022
 3.91
 4-1
 5
 25.1
 20
 12
 11
 12
 35
 0
 .217

 CAREER
 2.76
 6-2
 38
 81.2
 48
 27
 25
 25
 125
 14
 .167

The asterisk next to 2020 and 2021 season bios indicate the NCAA's decision to grant an extra year of eligibility for student-athletes in light of the COVID-19 pandemic; the student-athlete's year of eligibility did not "advance" from 2020 to 2021 due to this NCAA ruling.

2021 NCBWA All-America, First Team, RP 2021 Perfect Game All-America, First Team, RP 2021 Baseball America, Second Team, RP 2021 D1 Baseball All-America. Second Team. RP 2021 Collegiate Baseball All-America, Second Team, RP 2021 ABCA/Rawlings All-America, Third Team, RP 2021 Baseball America Freshman All-America, First Team, RP 2021 NCBWA Freshman All-America, First Team, RI 2021 Collegiate Baseball Freshman All-America, RP 2021 All-ACC, First Team, RP 2021 ACC All-Freshman Team. RP 2021 ABCA/Rawlings Southeast All-Region, First Team, RP 2021 Dick Howser Trophy Seminalist 2021 NCBWA Stopper of the Year Finalist 2021 NCBWA Stopper of the Year Preseason Watch List 2021 USA Baseball Collegiate National Team

*Freshman (2021): Made 25 appearances as All-American closer for the Hurricanes...Led ACC and ranked third nationally with 14 saves...Went 1-1 with a 2.22 ERA over 44.2 innings...Struck out 75 batters while walking just eight...Held opponents to 143 batting average...Was one of only two freshmen among the 10 finalists for the 2021 NCBWA Stopper of the Year...Averaged 15.1 strikeouts per nine innings pitched with a 9.4-to-1 strikeout-to-walk ratio...His 14 saves tie him for 10th place in a single season in Miami history, joining former standouts Robbie Morrison (1996) and George Huguet (2001)...Opened the season with a 14.2-inning scoreless streak...Struck out four batters over three shutout innings in season debut at No. 1 Florida (Feb. 20)...Earned first career save after throwing a scoreless frame to help Miami take series at No. 1 Florida (Feb. 21)...Struck out a batter and earned a save after a scoreless inning vs. Virginia Tech (Feb. 27)...Earned a save after striking out three batters over two shutout innings at NC State (Mar. 6)...Picked up his fourth save of the year after fanning three batters over two scoreless innings to take series at NC State (Mar. 7)...Struck out four batters over 2.1 shutout innings vs. Wake Forest (Mar. 13) to earn his fifth save of the year...Fanned four batters over two shutout innings against Florida State (Mar. 21)...Struck out season-high six batters over 2.1 innings to earn save at Virginia (Mar. 26)...Picked up seventh save of season after scoreless inning to take series at Virginia (Mar. 28)...Earned eighth save after four strikeouts over two scoreless innings to earn save as Virginia (Mar. 26)...Picked up seventh save of season after scoreless inning as earn save vs. Duke (Apr. 4)...Struck out four in two innings at Pitt (Apr. 11)...Matched season-high six strikeouts over three innings vs. Clemson (Apr. 18)...Struck out three batters over two shutout innings to earn save vs. Duke (Apr. 4)...Struck out four in two innings at Pitt (Apr. 11)...Matched season-high six strik

*True Freshman (2020): Made eight appearances as a reliever out of the Miami bullpen in shortened 2020 college baseball season...Went 1-0 with a 2.31 ERA...Struck out 15 batters while walking five over 11.2 innings pitched...Held opponents to a .146 batting average...Made Miami debut vs. No. 2 Florida (Feb. 23), striking out a career-high five batters over three hitless, shutout innings...Earned first career win after tossing two scoreless innings vs. USF (Feb. 26)...Tossed a scoreless inning in sweep-clinching win over Towson (Mar. 1)...Threw two shutout innings in win over Pitt (Mar. 8)...Struck out two batters in one inning at No. 12 UCF (Mar. 11).

High School: Four-year varsity starter at Riverdale High School, where he was named team captain and led team to regionals in his senior campaign...Did not allow an earned run in his junior and senior years with 106 strikeouts in his senior season... Earned two varsity letters as a basketball player, averaging 10 points and six rebounds per game.


Personal: Parents are Cindy and Chris Palmquist...Has one brother. Cody...Intends to major in criminal justice.

		2	022	Gam	e by	Gam	<u>e</u>						1	2021 (Same	by C	<u>Same</u>									202	0 Ga	me l	oy Ga	<u>me</u>				
DATE OPPO.	W-L	GS	ΙP	н	R	ER	ВВ	SO) SV	NP	DATE OPPO.	W-L	GS	IP	н	R	ER	ВВ	SO	SV	NP	DATE	OPPO.	W-I	L G	S IF	Н		R E	R	ВВ	SO	SV	NP
2/19 Towson-1	W	*	5.0	1	1	1	3	7		79	2/20 @Florida			3.0	1	0	0	1	4		42	2/23	Florida			3.0	0 ((0	0	1	5		37
2/26 Harvard	W	*	5.1	4	1	1	0	9		90	2/21 @Florida			1.0	0	0	0	0	0	1	12	2/26	USF		/	2.0		(0	0	1	1		37
3/4 Florida	W		5.0	3	0	0	3	6		91	2/27 Va. Tech			1.0	1	0	0	0	1	2	7		Towson			0.2				0	0	1		13
3/11 BC	L	*	3.2	9	10	9	4	2		87	3/6 @NCST			2.0	0	0	0	1	3	3	35		Towson			1.0			0	0	0	0		8
3/18@Clemson	W	•	6.1	3	0	0	2	11		107	3/7 @NCST			2.0	1	0	0	0	3	4	22	3/4	@FAU			1.			2	2	2	3		28
											3/13 Wake 3/21 FSU			2.1	0	0	0	0	4	5	34 27	3/6 3/7	Pitt Pitt			0.2				0	0	2		11 31
* indicates gam	e start	ed: ot	ners ar	e relie	f ann	earan	res				3/26 @UVA			2.0	7	2	2	1	6	6	56	3/11	@UCF			1.0			1	1	0	2		18
maicates gam	c stuit	cu, ou	icis ui	c rene	ирр	caran	ccs				3/28 @UVA			1.0	0	0	0	0	1	7	8	3/11	@OCI			1.0	, ,				U			10
											4/2 Duke			2.0	0	0	0	0	4	8	27													
											4/4 Duke			2.0	1	0	0	0	5	9	26	* indic	ates gar	ne sta	rted;	others	are re	lief a	ppeara	ances	5			
											4/11 @Pitt			2.0	1	1	1	0	4		29													
											4/18 Clemson	W		3.0	3	1	1	2	6		57													
											4/23 UNC-2			1.0	0	0	0	0	1		14													
											4/25 UNC			1.2	0	0	0	0	2		20													
											5/1 @BC			2.0	2	1	1	0	3	10 11	28													
											5/7 App. St. 5/15 Ga. Tech			2.0 1.0	0	0	0	0	6 2	Ш	37 11													
											5/16 Ga. Tech			2.0	0	0	0	1	3	12	30													
											5/20 @Louisvil	lle		2.0	1	0	0	0	5	12	29													
											5/21 @Louisvill			1.2	1	0	0	0	2	13	24													
											5/27 Duke	L		1.1	1	1	1	0	1		19													
											5/28 FSU			1.0	1	1	1	0	2		20													
											6/4 S. Alabama			2.0	0	0	0	1	1	14	26													
											6/6 S. Alabama	3		1.1	2	3	3	1	2		23													
											* indicates gam	e start	ed; ot	hers ar	e relief	f appe	earance	S																





30 KARSON LIGON FR RHP SARASOTA, FLA. 6-1, 208 LB.



The Ligon Profile

B/T: R/R

High School: Riverview

Career Record: 3-1
Career ERA: 1.37

Ligon Career-Highs

Innings: 7.0, vs Florida, 3/5/22

Hits: 4, vs Boston College, 3/12/22

Runs: 3, vs Florida, 3/5/22 **Earned Runs:** 1, four times

Strikeouts: 8, twice

Walks: 4, at Clemson, 3/19/22

Ligon Career Statistics

 YEAR
 ERA
 W-L
 APP
 IP
 H
 R
 ER BB SO
 SV B/AVG

 2022
 1.37
 3-1
 5
 26.1
 15
 7
 4
 7
 28
 0
 .163

 CAREER
 1.37
 3-1
 5
 26.1
 15
 7
 4
 7
 28
 0
 .163

High School: Three-year letterman at Riverview High School, serving as captain in 2020-21...Went 6-2 with a 1.93 ERA and 61 strikeouts over 57.2 innings pitched as a senior...Tossed 98-pitch no-hitter with 12 strikeouts in final year with Rams.

Personal: Son of Jeff and Page Ligon...Has one older brother, Kendall...Intends to major in accounting.

			2022	Gan	ne by	Gam	<u>e</u>			
DATE OPPO.	W-L	GS	IP	н	R	ER	ВВ	so	sv	NP
2/19 Towson-	1		3.0	3	1	1	0	2		44
2/23 FAU	l W	*	5.0	2	1	1	2	8		76
3/5 Florida	ı L	*	7.0	3	3	1	0	8		94
3/12 BC	W	*	6.0	4	1	1	1	7		96
3/19@Clemso	on W	*	5.1	3	- 1	0	4	3		93


* indicates game started; others are relief appearances







52 JAKE GARLAND SO RHP JUPITER, FLA. 6-5, 236 LB



The Garland Profile B/T: R/R High School: Jupiter Career Record: 9-5

Career ERA: 4.61

Garland Career-Highs
Innings: 7.0, at FGCU, 3/17/21
Hits: 8, twice (last at BC, 5/2/21)
Runs: 8, at FAU, 3/23/21
Earned Runs: 7, at BC, 5/2/21

Strikeouts: 8, vs. Towson-2, 2/19/22 **Walks**: 3, at Louisville, 5/22/21

Garland Career Statistics

YEAR	ERA	W-L	APP	IP	Н	R	ER	BB	SO	SV	B/AVG
2020	1.93	1-0	6	9.1	7	2	2	5	12	0	.212
2021	5.69	6-4	16	68.0	75	47	43	14	38	0	.286
2022	1.96	2-1	4	18.1	13	7	4	2	14	0	.203
CAREER	4.61	9-5	26	95.2	95	56	49	21	64	0	.265

The asterisk next to 2020 and 2021 season bios indicate the NCAA's decision to grant an extra year of eligibility for student-athletes in light of the COVID-19 pandemic; the student-athlete's year of eligibility did not "advance" from 2020 to 2021 due to this NCAA ruling.

*Freshman (2021): Made 16 appearances, including a team-high 13 starts, as right-handed pitcher...Went 6-4 with a 5.69 ERA over a team-high 68.0 innings pitched... Struck out 38 batters while walking 14 and holing opponents to a .286 batting average...Fanned two batters over 3.2 innings at preseason No. 1 Florida (Feb. 19)... Struck out five batters over three scoreless innings vs. Virginia Tech (Feb. 26)...Allowed just one run over 6.0 innings to earn victory vs. FAU (Mar. 9)...Held FGCU to one run over a season-high 7.0 innings to earn victory (Mar. 17)...Tossed six scoreless innings to win at FIU (Mar. 31)...Had six strikeouts while holding Clemson to one run over six innings (Apr. 18)...Held North Carolina to one run over six innings to earn fifth win of the season (Apr. 25)...Allowed two runs (one earned) in rain-shortened 2.0-inning start vs. App State (May 9)...Held Louisville to one run over 5.0 innings to pick up sixth win (May 22)...Started vs. Florida State in ACC tournament (May 28)...Made NCAA tournament debut vs. South Alabama (June 6).

*True Freshman (2020): Made six appearances out of the Miami bullpen in shortened 2020 college baseball season...Went 1-0 with a 1.93 ERA and 12 strikeouts over 9.1 innings pitched...Tossed a scoreless inning and struck out a career-high three batters in Miami debut vs. Rutgers (Feb. 16)...Fanned two batters over two scoreless innings in win over Kent State (Feb. 19)...Struck out two batters vs. No. 2 Florida (Feb. 23)...Threw career-high 2.2. shutout innings in win over USF (Feb. 26)...Struck out two batters in scoreless inning vs. Towson (Mar. 1)..Struck out two batters over two innings at FAU (Mar. 4).

High School: Two-time FHSAA all-state selection and two-time 9A player of the year...Four-year varsity starter at Jupiter High School, where he racked up a school-record 222 career strikeouts, 1.49 ERA and a 1.13 WHIP in his career...Helped lead team to its first state championship in 2018.

Personal: Parents are Todd and Kim Garland...Has two brothers, Drew and Griffin...Intends to major in communications.

2000 0	2007 5 5	2000 5 1 .5
2022 Game by Game	2021 Game by Game	2020 Game by Game
DATE OPPO. W-L GS IP H R ER BB SO SV NP	DATE OPPO. W-L GS IP H R ER BB SO SV NP	DATE OPPO. W-L GS IP H R ER BB SO SV NP
2/19 Towson-2 W * 6.0 4 2 0 0 8 86 2/27 Harvard W * 6.0 2 0 0 1 3 63	2/19@Florida 3.2 4 3 3 0 2 48 2/26 Va. Tech 3.0 0 0 0 1 5 41	2/16 Rutgers 1.0 0 0 0 0 3 11 2/19 Kent St. 2.0 1 0 0 0 2 30
3/6 Florida L * 2.1 5 4 4 1 1 54	3/5 @NCST L 1.2 5 6 5 2 1 48	2/23 Florida 0.2 2 1 1 0 2 23
3/16 @UCF * 4.0 2 1 0 0 2 49	3/9 FAU W * 6.0 3 1 1 0 3 64	2/26 USF 2.2 1 0 0 2 2 42
	3/17 @FGCU W * 7.0 5 1 1 1 2 78	3/1 Towson W 1.0 1 0 0 2 1 27
* indicates game started; others are relief appearances	2/23 @FAU W * 5.0 8 8 6 1 3 84	3/4 @FAU 2.0 2 1 1 1 2 44
indicates game started; others are relief appearances	3/31 @FIU W * 6.0 5 0 0 0 3 69 4/9 @Pitt * 3.2 4 3 3 2 1 61	
	4/17 Clemson * 6.0 3 1 1 1 6 77	* indicates game started; others are relief appearances
	4/25 @UNC W * 6.0 7 1 1 1 2 85	
	5/2 @BC L * 1.2 8 7 7 1 0 45	
	5/9 App St. * 2.0 3 2 1 0 1 26 5/16 Ga Tech * 4.1 7 4 4 0 3 61	
	5/10 Gd leCri 4.1 7 4 4 0 3 61 5/22@Louisville W * 5.0 3 1 1 3 2 79	
	5/28 FSU L * 4.0 6 5 5 1 3 58	
	6/4 S. Alabama L * 3.0 4 4 4 0 1 51	
	* indicates game started; others are relief appearances	
	marcates game started, others are rener appearances	





18 ALEX McFARLANE SO RHP ST THOMAS, USVI. 6-4, 215 LB.



The McFarlane Profile

B/T: R/R

High School: Habersham Central **Career Record:** 6-4

Career ERA: 5.10

McFarlane Career-Highs
Innings: 5.0, three times
Hits: 8, vs Georgia Tech, 5/14/21
Runs: 7, vs Georgia Tech, 5/14/21

Strikeouts: 6, twice

Walks: 5, vs App State, 5/7/21

Earned Runs: 7, vs Georgia Tech, 5/14/21

Career Statistics

YEAR	ERA	W-L	APP	ΙP	Н	R	ER	BB	SO	SV	B/AVG
2020	5.25	2-2	6	12.0	13	7	7	9	14	0	.265
2021	4.50	2-1	16	34.0	30	19	17	15	38	0	.238
2022	6.05	2-1	7	19.1	19	14	13	10	22	0	.250
CAREER	5.10	6-4	29	65.1	62	40	37	34	74	0	.247

The asterisk next to 2020 and 2021 season bios indicate the NCAA's decision to grant an extra year of eligibility for student-athletes in light of the COVID-19 pandemic; the student-athlete's year of eligibility did not "advance" from 2020 to 2021 due to this NCAA ruling.

*Freshman (2021): Made 16 appearances, including four starts, on the mound for the Hurricanes...Went 2-1 with a 4.50 ERA over 34.0 innings pitched...Struck out 38 batters while walking 15 and holding opponents to a .238 batting average...Struck out two batters in 1.1 scoreless innings at NC State (Mar. 5)...Fanned three batters over two shutout innings in win over Wake Forest (Mar. 12)...Struck out four batters over 3.1 innings vs. Florida State (Mar. 20)...Fanned four batters in two innings to earn win over FIU (Apr. 7)...Had one strikeout over two scoreless innings in win over Clemson (Apr. 16)...Set a season-high with five strikeouts over three shutout innings in first game of doubleheader at North Carolina (Apr. 23)...Tossed a scoreless frame in victory over FGCU (Apr 27)...Had five strikeouts over season-high five scoreless innings to earn win at Boston College (May 1)...Fanned five batters over 4.2 innings in victory over App State (May 7)...Tossed two scoreless innings in midweek start vs. FAU (May 18)...Made NCAA tournament debut vs. USF (June 5).

*True Freshman (2020): Appeared in six games, making four starts on the mound for the Hurricanes in shortened 2020 college baseball season...Went 2-2 with a 5.25 ERA...Struck out 14 batters over 12 innings pitched...Set a career-high with three strikeouts over two scoreless innings in Miami debut vs. Rutgers (Feb. 15)...Made first career start vs. Kent State (Feb. 19), striking out three over two shutout innings to earn first career win...Struck out three batters over two innings in start against USF (Feb. 26)...Earned second win after tying career-high three strikeouts over a career-high 3.2 shutout innings.

High School: Was drafted in the 25th round, 755th overall by the St. Louis Cardinals...Struck out 69 batters as a pitcher and hit .479 with 33 runs scored in lone season playing for Habersham Central High School ...Named team MVP and best hitter in senior season at Habersham Central.

Personal: Parents are Roy McFarlane and Tami Noel...Has two brothers, Griffin and Whitney...Intends to major in sport administration.

2022 Game by Game													
DATE OPPO.	W-L	GS	IP	н	R	ER	ВВ	SO	SV	NP			
2/20 Towson	W	*	5.0	2	- 1	0	1	6		76			
2/25 Harvard			2.0	2	0	0	0	2		35			
3/4 Florida			0.1	0	2	2	2	1		15			
3/6 Florida			0.2	1	2	2	1	- 1		16			
3/8 @FIU		*	4.0	3	2	2	2	3		60			
3/13 BC	W	*	5.0	5	2	2	2	6		74			
3/20@Clemsor	ı L	*	2.1	6	5	4	2	3		48			

* indicates game started; others are re	lief appearances
---	------------------

	2021 Game by Game												
DATE OPPO.	W-L	GS	IP	Н	R	ER	BB	so	SV	NP			
3/5 @NCST			1.1	0	0	0	1	2		48			
3/7 @NCST			0.1	1	1	1	1	0		9			
3/12 Wake			2.0	1	0	0	0	3		29			
3/20 FSU			3.1	7	3	2	1	4		59			
3/31 @FIU			1.0	1	1	1	1	2		22			
4/7 FIU	W		2.0	2	2	2	0	4		34			
4/10 @Pitt			2.0	1	1	1	1	1		32			
4/16 Clemson			2.0	1	0	0	0	1		24			
4/23 @UNC-1			3.0	0	0	0	1	5		39			
4/27 FGCU			1.0	0	0	0	1	1		15			
5/1 @BC	W	*	5.0	3	0	0	0	5		59			
5/7 App State		*	4.2	2	- 1	1	5	5		87			
5/14 Ga Tech	L	*	2.1	8	7	7	0	0		53			
5/18 FAU		*	2.0	1	0	0	1	2		34			
5/22@Louisville	9		0.1	0	- 1	1	1	1		12			
6/5 USF			1.2	2	2	1	1	2		33			
* indicates game started; others are relief appearances													

<u>2020 Game by Game</u>													
DATE OF	PO. W-L	GS	IP	Н	R	ER	BB	SO	SV	NP			
2/15 Rut	gers		2.0	0	0	0	0	3		39			
2/19 Ken	t St. W		2.0	- 1	0	0	2	3		33			
2/22 Flo	rida L		0.1	- 1	3	3	2	0		16			
2/26	USF	•	2.0	5	2	2	1	3		38			
3/4 @	FAU L		2.0	4	2	2	0	2		35			
3/11 @	UCF W		3.2	2	0	0	4	3		63			

^{*} indicates game started; others are relief appearances







2022 Miami Hurricanes Baseball Overall Statistics for Miami (FL) (as of Mar 20, 2022) (All games Sorted by Batting avg)



Record: 13-6 Home: 10-4 Away: 3-2 ACC: 4-2

Player	avg	gp-gs	ab	r	h	2b	3b	hr	rbi	tb	slg%	bb	hp	so	gdp	ob%	sf	sh	sb-att	ро	а	е	fld%
2 CJ Kayfus	.351	19-19	74	21	26	6	1	2	19	40	.541	11	4	14	0	.456	1	0	4-6	154	6	1	.994
19 Dominic Pitelli	.333	19-19	69	18	23	3	0	3	17	35	.507	8	1	11	1	.400	2	0	4-4	16	50	5	.930
0 Dorian Gonzalez Jr.	.329	19-19	70	19	23	7	0	1	12	33	.471	9	0	11	1	.405	0	0	0-0	29	52	2	.976
7 Jacob Burke	.302	19-19	63	19	19	2	0	3	21	30	.476	12	3	14	1	.420	3	0	2-3	28	1	1	.967
35 Yohandy Morales	.268	19-19	71	14	19	7	1	3	15	37	.521	15	1	14	0	.393	2	0	1-1	7	29	2	.947
4 Maxwell Romero Jr.	.239	19-19	67	9	16	5	0	2	18	27	.403	13	1	23	2	.361	2	0	0-0	173	4	7	.962
28 Ariel Garcia	.500	2-0	2	0	1	0	0	0	0	1	.500	0	0	1	0	.500	0	0	0-0	1	0	0	1.000
45 Edgardo Villegas	.375	17-12	40	11	15	4	0	1	12	22	.550	9	4	8	1	.519	1	0	0-0	18	0	0	1.000
34 JD Jones	.286	8-1	7	3	2	0	0	0	0	2	.286	2	0	1	0	.444	0	0	0-0	27	1	0	1.000
99 Lorenzo Carrier	.250	15-13	36	10	9	2	1	2	9	19	.528	9	1	12	1	.413	0	0	0-0	11	0	1	.917
61 Carlos Perez	.250	6-5	20	2	5	2	0	1	1	10	.500	1	0	7	0	.286	0	0	0-0	0	0	0	.000
39 Jacoby Long	.240	13-6	25	9	6	1	0	1	4	10	.400	0	1	3	1	.259	1	0	2-2	11	0	0	1.000
9 Zach Levenson	.222	13-3	18	3	4	1	0	2	4	11	.611	3	0	7	0	.333	0	0	0-0	4	0	0	1.000
13 Mike Rosario	.216	15-11	37	7	8	1	0	0	2	9	.243	10	1	12	0	.396	0	0	0-0	5	1	1	.857
51 Renzo Gonzalez	.100	13-4	20	5	2	1	0	0	0	3	.150	2	2	9	1	.250	0	1	0-0	11	1	3	.800
55 Gaby Gutierrez	.083	13-1	12	1	1	0	0	0	0	1	.083	1	0	4	1	.154	0	1	0-0	6	0	0	1.000
10 JP Gates	.000	2-1	5	0	0	0	0	0	0	0	.000	1	0	1	0	.167	0	0	0-0	0	0	0	.000
16 Henry Wallen	.000	10-0	4	1	0	0	0	0	1	0	.000	2	2	2	0	.500	0	0	0-0	1	4	0	1.000
Totals	.280	19	640	152	179	42	3	21	135	290	.453	108	21	154	10	.394	12	2	13-16	507	180	26	.964
Opponents	.215	19	623	104	134	22	1	24	89	230	.369	82	17	201	8	.320	5	12	6-9	483	164	19	.971

LOB - Team (148), Opp (129). DPs turned - Team (14), Opp (11). CI - Team (1), Romero, M 1.

(All games Sorted by Earned run avg)

Player	era	w-l	app gs	C	, sho	sv	ip	h	r	er	bb	so	2b	3b	hr	b/avg	wp	hp	bk s	sfa s	sha
30 Karson Ligon	1.37	3-1	5 4	. (0/0	0	26.1	15	7	4	7	28	2	0	3	.163	2	2	0	1	0
14 Carson Palmquist	3.91	4-1	5 5	(0/0	0	25.1	20	12	11	12	35	5	0	5	.217	0	1	0	0	1
18 Alex McFarlane	6.05	2-1	7 4	. (0/0	0	19.1	19	14	13	10	22	3	0	3	.250	5	1	0	1	2
21 Andrew Walters	0.00	0-0	6 (. (0/0	4	10.0	2	0	0	1	18	0	0	0	.063	0	1	0	0	0
17 Rafe Schlesinger	1.69	0-0	7 ((0/0	0	5.1	4	1	1	4	3	1	0	0	.222	1	0	0	0	1
52 Jake Garland	1.96	2-1	4 4	. (0/1	. 0	18.1	13	7	4	2	14	2	0	0	.203	0	3	0	2	2
31 Gage Ziehl	2.53	0-1	9 ((0/0	0	10.2	5	6	3	7	16	0	0	1	.135	0	2	0	0	0
32 Ronaldo Gallo	2.84	0-0	5 ((0/0	0	6.1	3	2	2	6	11	0	0	1	.136	0	1	1	0	0
22 Anthony Arguelles	5.14	0-0	8 ((0/0	0	7.0	5	5	4	7	11	1	0	1	.185	1	0	0	1	0
49 Alejandro Torres	6.75	1-0	8 ((0/1	. 0	6.2	5	5	5	2	10	1	0	2	.208	3	1	0	0	2
53 Jordan Dubberly	7.71	1-0	7 ((0/1	. 0	9.1	11	8	8	3	10	4	0	3	.289	2	2	0	0	0
10 JP Gates	9.82	0-0	5 (0/1	. 0	3.2	2	4	4	6	4	0	0	0	.182	1	2	0	0	0
36 David Rossow	10.80	0-0	2 (. (0/0	0	1.2	2	2	2	3	1	0	0	0	.333	0	1	0	0	0
24 Alejandro Rosario	12.56	0-1	4 2	. (0/0	0	14.1	24	23	20	4	12	3	1	4	.364	1	0	0	0	3
44 Matt Raudelunas	14.73	0-0	6 (. (0/1	. 0	3.2	4	6	6	6	3	0	0	1	.267	2	0	0	0	1
40 Jamar Fairweather	18.00	0-0	2 ((0/0	0	1.0	0	2	2	2	3	0	0	0	.000	0	0	0	0	0
Totals	4.74	13-6	19 19	1) 1/:	. 4	169.0	134	104	89	82	201	22	1	24	.215	18	17	1	5	12
Opponents	7.94	6-13	19 19)	0/0	1	161.0	179	152	142	108	154	42	3	21	.280	28	21	2	12	2

PB - Team (5), Romero, M 3, Jones, J 2, Opp (11). Pickoffs - Team (3), Palmquist, C 3, Opp (2).



2022 Miami Hurricanes Baseball Conference statistics for Miami (FL) (as of Mar 20, 2022) (ACC games only Sorted by Batting avg)



Record: 4-2 Home: 2-1 Away: 2-1 ACC: 4-2

Player	avg	gp-gs	ab	r	h	2b	3b	hr	rbi	tb	slg%	bb	hp	so g	gdp	ob%	sf	sh	sb-att	ро	а	e fld%
0 Dorian Gonzalez Jr.	.409	6-6	22	7	9	4	0	0	2	13	.591	3	0	1	0	.480	0	0	0-0	8	13	2 .913
19 Dominic Pitelli	.409	6-6	22	5	9	2	0	2	11	17	.773	2	0	3	0	.423	2	0	1-1	6	17	0 1.000
45 Edgardo Villegas	.391	6-6	23	7	9	4	0	1	11	16	.696	4	1	4	1	.483	1	0	0-0	9	0	0 1.000
2 CJ Kayfus	.375	6-6	24	5	9	2	0	0	6	11	.458	4	1	3	0	.467	1	0	2-3	43	0	0 1.000
7 Jacob Burke	.263	6-6	19	6	5	0	0	1	4	8	.421	3	3	4	0	.407	2	0	1-1	13	0	0 1.000
13 Mike Rosario	.231	6-5	13	5	3	1	0	0	0	4	.308	5	0	4	0	.444	0	0	0-0	2	1	1 .750
4 Maxwell Romero Jr.	.227	6-6	22	2	5	1	0	0	6	6	.273	4	0	5	1	.333	1	0	0-0	54	1	1 .982
35 Yohandy Morales	.136	6-6	22	5	3	1	0	1	5	7	.318	6	0	2	0	.310	1	0	0-0	4	8	1 .923
99 Lorenzo Carrier	.500	2-1	4	3	2	0	0	0	0	2	.500	1	0	2	0	.600	0	0	0-0	0	0	0 .000
34 JD Jones	.500	3-0	2	1	1	0	0	0	0	1	.500	0	0	0	0	.500	0	0	0-0	6	0	0 1.000
28 Ariel Garcia	.500	2-0	2	0	1	0	0	0	0	1	.500	0	0	1	0	.500	0	0	0-0	1	0	0 1.000
9 Zach Levenson	.400	5-0	5	0	2	1	0	0	1	3	.600	1	0	1	0	.500	0	0	0-0	0	0	0 .000
55 Gaby Gutierrez	.250	4-0	4	0	1	0	0	0	0	1	.250	0	0	1	1	.250	0	0	0-0	1	0	0 1.000
39 Jacoby Long	.167	4-1	6	5	1	0	0	0	1	1	.167	0	1	1	0	.286	0	0	1-1	2	0	0 1.000
51 Renzo Gonzalez	.091	5-4	11	3	1	0	0	0	0	1	.091	2	2	5	1	.333	0	1	0-0	7	1	3 .727
61 Carlos Perez	.000	1-1	5	0	0	0	0	0	0	0	.000	1	0	3	0	.167	0	0	0-0	0	0	0 .000
16 Henry Wallen	.000	3-0	2	0	0	0	0	0	0	0	.000	0	0	1	0	.000	0	0	0-0	1	0	0 1.000
Totals	.293	6	208	54	61	16	0	5	47	92	.442	36	8	41	4	.404	8	1	5-6	159	50	9 .959
Opponents	.261	6	211	42	55	6	0	13	36	100	.474	30	7	60	2	.371	0	1	1-1	156	53	9 .959

LOB - Team (51), Opp (48). DPs turned - Team (3), Opp (4).

(ACC games only Sorted by Earned run avg)

Player	era	w-l	арр д	s c	g sh	o sv	ip	h	r	er	bb	so	2b	3b	hr	b/avg	wp	hp	bk s	fa s	<u>ha</u>
30 Karson Ligon	0.79	2-0	2 2	2	0 0/	0 0	11.1	7	2	1	5	10	0	0	1	.171	1	2	0	0	0
14 Carson Palmquist	8.10	1-1	2 2	2	0 0/	0 0	10.0	12	10	9	6	13	3	0	3	.293	0	0	0	0	0
18 Alex McFarlane	8.59	1-1	2 2	<u> </u>	0 0/	0 0	7.1	11	7	7	4	9	0	0	2	.344	3	0	0	0	1
31 Gage Ziehl	0.00	0-0	3 ()	0 0/	0 0	4.2	1	0	0	0	5	0	0	0	.067	0	1	0	0	0
21 Andrew Walters	0.00	0-0	2 ()	0 0/	0 1	3.0	0	0	0	1	7	0	0	0	.000	0	1	0	0	0
17 Rafe Schlesinger	0.00	0-0	1 ()	0 0/	0 0	1.0	0	0	0	0	0	0	0	0	.000	0	0	0	0	0
32 Ronaldo Gallo	3.38	0-0	2 ()	0 0/	0 0	2.2	2	1	1	2	5	0	0	1	.200	0	1	0	0	0
53 Jordan Dubberly	7.36	0-0	2 ()	0 0/	0 0	3.2	5	3	3	0	3	2	0	1	.333	1	1	0	0	0
49 Alejandro Torres	10.80	0-0	2 ()	0 0/	0 0	1.2	3	2	2	1	1	1	0	1	.375	1	0	0	0	0
22 Anthony Arguelles	11.57	0-0	3 ()	0 0/	0 0	2.1	3	3	3	3	3	0	0	1	.300	0	0	0	0	0
24 Alejandro Rosario	16.20	0-0	1 ()	0 0/	0 0	3.1	6	6	6	2	2	0	0	2	.375	0	0	0	0	0
10 JP Gates	27.00	0-0	2 ()	0 0/	0 0	1.0	1	3	3	3	1	0	0	0	.250	1	0	0	0	0
36 David Rossow	27.00	0-0	1 ()	0 0/	0 0	0.2	2	2	2	2	1	0	0	0	.500	0	1	0	0	0
44 Matt Raudelunas	81.00	0-0	1 ()	0 0/	0 0	0.1	2	3	3	1	0	0	0	1	.667	0	0	0	0	0



2022 Miami Hurricanes Baseball Game Results for Miami (FL) (as of Mar 20, 2022) (All games)



Date	Opponent		Score	Inns	Overall	ACC	Pitcher of record	Attend	Time
Feb 18, 2022	TOWSON	W	10-8	9	1-0-0	0-0-0	Dubberly, J (W 1-0)	3205	3:27
Feb 19, 2022	TOWSON-1	W	11-2	9	2-0-0	0-0-0	Palmquist, C (W 1-0)	2642	2:45
Feb 19, 2022	TOWSON-2	W	13-2	9	3-0-0	0-0-0	Garland, J (W 1-0)	2677	3:37
Feb 20, 2022	TOWSON	W	11-1	9	4-0-0	0-0-0	McFarlane, A (W 1-0)	2655	2:28
Feb 23, 2022	FAU	W	9-1	9	5-0-0	0-0-0	Ligon, K (W 1-0)	2759	2:45
Feb 25, 2022	HARVARD	L	6-11	9	5-1-0	0-0-0	Ziehl, G (L 0-1)	3109	3:11
Feb 26, 2022	HARVARD	W	2-1	9	6-1-0	0-0-0	Palmquist, C (W 2-0)	3055	2:46
Feb 27, 2022	HARVARD	W	10-0	9	7-1-0	0-0-0	Garland, J (W 2-0)	2824	2:42
Mar 04, 2022	#14 FLORIDA	W	5-2	9	8-1-0	0-0-0	Palmquist, C (W 3-0)	3482	3:10
Mar 05, 2022	#14 FLORIDA	L	1-8	9	8-2-0	0-0-0	Ligon, K (L 1-1)	3419	2:38
Mar 06, 2022	#14 FLORIDA	L	3-11	9	8-3-0	0-0-0	Garland, J (L 2-1)	3356	3:33
Mar 08, 2022	at FIU	W	12-5	9	9-3-0	0-0-0	Torres, A (W 1-0)	1243	3:27
* Mar 11, 2022	BOSTON COLLEGE	L	11-12	9	9-4-0	0-1-0	Palmquist, C (L 3-1)	3010	3:53
* Mar 12, 2022	BOSTON COLLEGE	W	11-3	9	10-4-0	1-1-0	Ligon, K (W 2-1)	3007	3:18
* Mar 13, 2022	BOSTON COLLEGE	W	12-2	9	11-4-0	2-1-0	McFarlane, A (W 2-0)	3230	3:15
Mar 16, 2022	at UCF	L	5-10	9	11-5-0	2-1-0	Rosario, A (L 0-1)	3347	3:10
* Mar 18, 2022	at #15 Clemson	W	11-4	9	12-5-0	3-1-0	Palmquist, C (W 4-1)	3778	3:29
* Mar 19, 2022	at #15 Clemson	W	4-1	9	13-5-0	4-1-0	Ligon, K (W 3-1)	4404	3:10
* Mar 20, 2022	at #15 Clemson	L	5-20	9	13-6-0	4-2-0	McFarlane, A (L 2-1)	3863	3:19

⁽⁾ extra inning game



2022 Miami Hurricanes Baseball Games Summary for Miami (FL) (as of Mar 20, 2022) (All games)



Score by innings Miami (FL) Opponents	13	16	17	18	5 13 8	19	35	10	11	Total 152 104
Pecord wh	an									

	F	Co Non-Co Hor Aw No D Nig vs Le	when Over, onference onference ay game eutral si ay game ht game	all ce ce es es es es er	13-6 4-2 9-4 10-4 3-2 0-0 6-2 7-4 4-2			After After	6 leadi traili ti 7 leadi traili ti 8 leadi traili ti	ng ed ng ng ed ng	12-1 1-5 0-0 13-0 0-6 0-0 13-0 0-6 0-0
		1-Ri 2-Ri 5+Ri	ht start un game un game un game a inning	es es es gs	9-4 1-1 1-0 9-5 0-0			1 2+ h		un ns	3-3 6-1 4-2
	:	Scoring	Shutou 0-2 ru 3-5 ru	ns	1-0 1-1 2-3			ent 0 h 1 		un	6-0 6-1 1-5
			6-9 rui 10+ rui	ns ns	1-1 9-1			•	e 0 erro 1 err 2+ erro	or	6-1 3-0 4-5
	Op		: 0-2 rui : 3-5 rui : 6-9 rui :10+ rui	ns ns	9-0 3-0 1-1 0-5			p. made 	1 err	or	3-3 6-3 4-0
	0	pp. sco So	1st innir red in 1 cores fir cores fir	st st	5-2 2-5 9-1 4-5			Out-hit -hit by Hit		nt	13-1 0-4 0-1
Record Runs W-L	0 0-0	team 1 0-1	scores 2 1-0	3 0-1	4 1-0	5 1-2	6 0-1	7 0-0	8 0-0	9 1-0	10+ 9-1
Record Runs W-L	0 1-0	oppor 1 4-0	2 4-0	3 1-0	4 1-0	5 1-0	6 0-0	7 0-0	8 1-1	9 0-0	10+ 0-5
Record Inn. W-L	1 5-1	leadin 2 8-1	10-0	· : 4 9-0	5 10-0	6 12-1	7 13-0	8 13-0			
Record Inn. W-L	1 2-5	trailin 2 1-4	g after 3 1-5	4 2-5	5 2-5	6 1-5	7 0-6	8 0-6			
Record Inn. W-L	1 6-0	2	fter: 3 2-1	4 2-1	5 1-1	6 0-0	7 0-0	8 0-0			

Current losing streak: 1 Longest winning streak: 5 Longest losing streak: 2

Home attendance : 42430 (14 dates avg = 3030) Away attendance : 16635 (5 dates avg = 3327) Total attendance: 59065 (19 dates avg = 3108)



2022 Miami Hurricanes Baseball Miscellaneous Stats for Miami (FL) (as of Mar 20, 2022) (All games)



Multiple Hit Games	2	3	4	5+	Total
7 Jacob Burke	6	-	-	-	6
2 CJ Kayfus	4	2	-	-	6
19 Dominic Pitelli	5	-	1	-	6
0 Dorian Gonzalez Jr.	4	2	-	-	6
35 Yohandy Morales	4	1	-	-	5
99 Lorenzo Carrier	4	-	-	-	4
4 Maxwell Romero Jr.	2	1	-	-	3
45 Edgardo Villegas	2	1	-	-	3
61 Carlos Perez	1	-	-	-	1
TEAM	32	7	1	0	40

Multiple RBI Games	2	3	4	5+	Total
4 Maxwell Romero Jr.	2	3	-	-	5
7 Jacob Burke	2	1	2	-	5
2 CJ Kayfus	2	2	1	-	5
19 Dominic Pitelli	2	1	2	-	5
45 Edgardo Villegas	-	3	-	-	3
35 Yohandy Morales	-	2	-	-	2
0 Dorian Gonzalez Jr.	1	1	-	-	2
99 Lorenzo Carrier	-	1	-	1	2
9 Zach Levenson	1	-	-	-	1
39 Jacoby Long	1	-	-	-	1
TEAM	11	14	5	1	31

Hitting Streaks	Longest	Current	Reached Base Streaks	Longest	Current
19 Dominic Pitelli	12	12	2 CJ Kayfus	19	19
2 CJ Kayfus	10	10	19 Dominic Pitelli	17	17
35 Yohandy Morales	9	1	0 Dorian Gonzalez Jr.	12	12
45 Edgardo Villegas	8	8	35 Yohandy Morales	10	4
0 Dorian Gonzalez Jr.	8	3	4 Maxwell Romero Jr.	9	8
4 Maxwell Romero Jr.	7	-	7 Jacob Burke	9	2
7 Jacob Burke	5	-	99 Lorenzo Carrier	8	3
99 Lorenzo Carrier	4	-	45 Edgardo Villegas	8	8
13 Mike Rosario	3	1	13 Mike Rosario	5	1
39 Jacoby Long	3	-	39 Jacoby Long	5	-
9 Zach Levenson	2	1	9 Zach Levenson	3	1
61 Carlos Perez	2	-	61 Carlos Perez	3	3
51 Renzo Gonzalez	1	-	51 Renzo Gonzalez	3	-
34 JD Jones	1	1	16 Henry Wallen	3	-
55 Gaby Gutierrez	1	-	34 JD Jones	1	1
28 Ariel Garcia	1	-	55 Gaby Gutierrez	1	-
			28 Ariel Garcia	1	-
			10 JP Gates	1	1



2022 Miami Hurricanes Baseball Miscellaneous Stats for Miami (FL) (as of Mar 20, 2022) (All games)



Starting Lineup By Position (Team W-L record when starter)

PITCHER: 14 Carson Palmquist (4-1)(̀3-1) 4 18 Alex McFarlane (2-2)4 52 Jake Garland 4 30 Karson Ligon (3-1) 24 Alejandro Rosario (1-1)CATCHER: 18 (12-6) 4 Maxwell Romero Jr 34 JD Jones (1-0)FIRST BASE: 2 CJ Kayfus 19 (13-6) SECOND BASE: 0 Dorian Gonzalez Jr 19 (13-6) THIRD BASE: 35 Yohandy Morales 19 (13-6) SHORTSTOP: 19 Dominic Pitelli (13-6)LEFT FIELD: 45 Edgardo Villegas 9 (5-4)7 Jacob Burke 6 (5-1) 99 Lorenzo Carrier 3 (2-1) 55 Gaby Gutierrez (1-0)CENTER FIELD: 7 Jacob Burke 11 (6-0í 39 Jacoby Long 45 Edgardo Villegas 2 (1-1)RIGHT FIELD: 99 Lorenzo Carrier (6-2)4 51 Renzo Gonzalez (3-1)3 13 Mike Rosario (2-1) 7 Jacob Burke (2-0) 1 45 Edgardo Villegas (0-1) 9 Zach Levenson (0-1)**DESIGNATED HITTER:** 13 Mike Rosario (2-3) 61 Carlos Perez 5 2 2 (1-1) 9 Zach Levenson 99 Lorenzo Carrier (2-0)10 JP Gates 1 (1-0)

4 Maxwell Romero Jr

Starting Lineup By Lineup Spot (Team W-L record when starter)

LEADOFF:		
2 CJ Kayfus 7 Jacob Burke	18	(12-6)
7 Jacob Burke 2ND SPOT:	1	(1-0)
45 Edgardo Villegas	5	(3-2)
7 Jacob Burke	5 4 3 1	(2-3)
19 Dominic Pitelli 13 Mike Rosario	4	(3-1) (3-0)
0 Dorian Gonzalez Jr	1	(1-0)
2 CJ Kayfus	$\bar{1}$	(1-0)
3RD SPOT:	10	(12.6)
35 Yohandy Morales CLEANUP:	19	(13-6)
4 Maxwell Romero Jr	19	(13-6)
5TH SPOT:		` ,
7 Jacob Burke 61 Carlos Perez	11	(8-3) (2-3)
0 Dorian Gonzalez Jr	5 2	(2-3)
99 Lorenzo Carrier	$\bar{1}$	(2-0) (1-0)
6TH SPOT:		
0 Dorian Gonzalez Jr 10 JP Gates	16 1	(10-6) (1-0)
99 Lorenzo Carrier	1	(1-0)
7 Jacob Burke	1	(1-0)
7TH SPOT: 99 Lorenzo Carrier	0	(7.2)
45 Edgardo Villegas	9 3 2 1 1	(7-2) (1-2)
19 Dominic Pitelli	3	(2-1)
13 Mike Rosario	2	(2-0)
7 Jacob Burke 9 Zach Levenson	1	(1-0) (0-1)
8TH SPOT:		(0-1)
19 Dominic Pitelli	6	(4-2)
13 Mike Rosario	6 5 2 2 2 1 1	(3-2)
39 Jacoby Long 51 Renzo Gonzalez	2	(2-0) (1-1)
45 Edgardo Villegas	2	(2-0)
99 Lorenzo Carrier	1	(1-0)
9 Zach Levenson	1	(0-1)
9TH SPOT: 19 Dominic Pitelli	6	(4-2)
39 Jacoby Long	6 4 2 2	(4-0)
51 Renzo Gonzalez	2	(2-0)
45 Edgardo Villegas 34 JD Jones	2 1	(0-2) (1-0)
9 Zach Levenson	1	(1-0)
99 Lorenzo Carrier	1	(0-1)
13 Mike Rosario	1	(0-1)
55 Gaby Gutierrez	1	(1-0)



2022 Miami Hurricanes Baseball Miscellaneous Stats for Miami (FL) (as of Mar 20, 2022) (All games)



STARTERS SUMMARY

						Po	sitior	1							1	Batti	ng O	rder			
Player	GS	р	С	1b	2b	3b	SS	lf	cf	rf	of	dh	1st	2nd	3rd	4th	5th	6th	7th	8th	<u>9th</u>
35 Yohandy Moral	19					19									19						
0 Dorian Gonzale	19				19									1			2	16			
4 Maxwell Romer	19		18									1				19					
7 Jacob Burke	19							6	11	2			1	5			11	1	1		
19 Dominic Pitelli	19						19						١.	4					3	6	6
2 CJ Kayfus	19			19									18	1							
99 Lorenzo Carrier	13							3		8		2					1	1	9	1	1
45 Edgardo Villeg	12							9	2	1				5					3	2	2
13 Mike Rosario	11									3		8		3					2	5	1
39 Jacoby Long	6								6											2	4
61 Carlos Perez	5											5					5				
14 Carson Palmqu	5	5																			
30 Karson Ligon	4	4																			
18 Alex McFarlane	4	4																			
52 Jake Garland	4	4																			
51 Renzo Gonzale	4									4										2	2
9 Zach Levenson	3									1		2							1	1	1
24 Alejandro Rosa	2	2																			
55 Gaby Gutierrez	1							1					١.								1
34 JD Jones	1		1																		1
10 JP Gates	1											1						1			

2022 Miami Hurricanes Baseball Team Game-by-Game for Miami (FL) (as of Mar 20, 2022) Batting (All games)

Date	Opponent	ab	r	h	rbi	2b	3b	hr	tb	bb	ibb	sb	cs	hbp	sac	sf	gdp	k	ро	а	е	lob	avg
Feb 18	TOWSON	34	10	11	10	3	1	2	22	7	0	0	1	2	0	0	1	6	27	6	3	9	.324
Feb 19	TOWSON	36	11	12	11	5	0	3	26	5	0	1	0	0	0	0	1	8	27	8	0	6	.329
Feb 19	TOWSON	31	13	8	10	0	0	1	11	9	0	2	0	2	0	1	0	7	27	9	2	6	.307
Feb 20	TOWSON	35	11	11	11	4	0	2	21	4	0	2	0	2	0	0	0	3	27	16	2	6	.309
Feb 23	FAU	34	9	10	8	1	0	1	14	5	0	0	0	1	0	1	0	12	27	7	0	8	.306
Feb 25	HARVARD	32	6	9	4	2	0	0	11	9	0	3	0	0	0	0	1	9	27	12	2	8	.302
Feb 26	HARVARD	29	2	6	2	2	2	0	12	6	0	0	1	1	0	0	0	10	27	8	1	10	.290
Feb 27	HARVARD	32	10	9	9	0	0	3	18	7	0	0	0	2	0	1	1	4	27	13	0	8	.289
Mar 04	FLORIDA	31	5	8	5	1	0	1	12	1	0	0	0	0	1	0	1	8	27	7	0	4	.286
Mar 05	FLORIDA	33	1	6	1	1	0	0	7	2	0	0	0	0	0	0	0	13	27	11	3	7	.275
Mar 06	FLORIDA	34	3	7	2	0	0	0	7	5	0	0	0	1	0	0	0	12	27	9	0	10	.269
Mar 08	at FIU	39	12	14	10	6	0	1	23	4	0	0	0	2	0	1	0	10	27	14	1	7	.278
*Mar 11	BOSTON COLLEGE	42	11	16	11	7	0	2	29	6	0	0	0	1	0	1	0	8	27	12	3	12	.287
*Mar 12	BOSTON COLLEGE	34	11	9	8	4	0	1	16	6	0	1	0	3	0	1	1	3	27	8	0	9	.286
*Mar 13	BOSTON COLLEGE	31	12	10	11	3	0	0	13	9	0	2	1	1	1	2	0	5	27	8	1	8	.288
Mar 16	at UCF	32	5	7	5	1	0	2	14	8	0	0	0	0	0	0	1	11	24	10	3	8	.284
*Mar 18	at Clemson	34	11	10	9	2	0	0	12	9	0	1	0	0	0	4	0	9	27	6	0	9	.284
*Mar 19	at Clemson	34	4	9	3	0	0	1	12	2	1	1	0	2	0	0	1	11	27	6	2	7	.283
*Mar 20	at Clemson	33	5	7	5	0	0	1	10	4	0	0	0	1	0	0	2	5	24	10	3	6	.280
Totals		640	152	179	135	42	3	21	290	108	1	13	3	21	2	12	10	154	507	180	26	148	.280



2022 Miami Hurricanes Baseball FAU at #24 Miami (FL)



Feb 23, 2022 at Coral Gables, Fla. (Mark Light Field)

FAU 1 (3-2)

Miami (FL) 9 (5-0)

Player	ab	r	h	rbi	bb	so	ро	а	lob	Player	ab	r	h	rbi	bb	so	ро	а	lob
Albert, Armando ss	3	0	0	0	1	1	2	1	0	CJ Kayfus 1b	5	2	2	0	0	0	6	1	0
Rincones, Gabriel If	3	0	0	0	1	2	0	0	0	Dominic Pitelli ss	4	1	0	0	1	3	2	2	1
Schanuel, Nolan 1b	3	1	1	1	1	1	3	0	1	Yohandy Morales 3b	4	0	1	1	1	1	0	0	0
Kelder, Tyler rf	3	0	0	0	0	3	2	1	1	Maxwell Romero Jr. c	2	1	1	1	1	1	13	0	1
Millan, Jake ph	1	0	0	0	0	1	0	0	0	Edgardo Villegas ph	1	0	1	0	0	0	0	0	0
Loden, Steven 2b	3	0	1	0	0	0	1	1	1	JD Jones c	0	0	0	0	0	0	2	0	0
Slattery, Joey ph	1	0	0	0	0	1	0	0	0	Lorenzo Carrier If/rf	2	2	0	0	1	1	0	0	1
Pendleton, Caleb c	1	0	0	0	0	0	2	0	0	Renzo Gonzalez ph/rf	1	0	0	0	0	1	0	0	1
Toney, Nicholas c	2	0	0	0	0	1	11	0	0	Dorian Gonzalez Jr. 2b	4	1	1	1	0	0	1	3	0
Magrann, Shane ph	1	0	0	0	0	0	0	0	0	Henry Wallen 2b	0	0	0	0	0	0	0	0	0
Goldstein, Dylan dh	2	0	0	0	1	1	0	0	0	Jacob Burke cf/lf	4	1	2	3	0	0	1	0	0
Ross, Jackson 3b	3	0	0	0	0	2	0	1	0	Gaby Gutierrez If	0	0	0	0	0	0	0	0	0
DeBose, Jalen cf	3	0	0	0	0	2	3	0	2	Mike Rosario rf	2	0	1	0	1	1	1	0	0
DeGusipe, Marc p	0	0	0	0	0	0	0	0	0	Jacoby Long cf	1	1	1	2	0	0	1	0	0
Compton, Hayden p	0	0	0	0	0	0	0	0	0	Zach Levenson dh	4	0	0	0	0	4	0	0	4
Martzolf, Max p	0	0	0	0	0	0	0	0	0	Karson Ligon p	0	0	0	0	0	0	0	1	0
Wegielnik, Robert p	0	0	0	0	0	0	0	0	0	Rafe Schlesinger p	0	0	0	0	0	0	0	0	0
Helverson, Brock p	0	0	0	0	0	0	0	0	0	Gage Ziehl p	0	0	0	0	0	0	0	0	0
Totals	29	1	2	1	4	15	24	4	5	Matt Raudelunas p	0	0	0	0	0	0	0	0	0
										Anthony Arguelles p	0	0	0	0	0	0	0	0	0
										Totals	34	9	10	8	5	12	27	7	8

Score by Innings	1	2	3	4	5	6	7	8	9	R	Н	E
FAU	0	0	1	0	0	0	0	0	0	1	2	3
Miami (FL)	1	Λ	3	0	Ω	Λ	5	Ω	X	9	10	O

E - Albert(3); DeBose(3); DeGusipe(2). LOB - FAU 5; Miami 8. 2B - Kayfus, C(4). HR - Schanuel(2); Long, J(2). HBP - Carrier, L. SF - Romero, M(2). SB - Schanuel(2).

FAU	ip	h	r	er	bb	so	ab	bf	np	<u>Miami (FL)</u>	ip	h	r	er	bb	so	ab	bf	np
DeGusipe, Marc	2.2	7	4	4	1	2	13	16	50	Karson Ligon	5.0	2	1	1	2	8	17	19	76
Compton, Hayden	1.1	0	0	0	2	3	4	6	29	Rafe Schlesinger	1.0	0	0	0	1	1	3	4	16
Martzolf, Max	2.1	0	3	3	2	3	9	11	50	Gage Ziehl	1.0	0	0	0	0	2	3	3	11
Wegielnik, Robert	0.2	2	2	2	0	1	4	4	18	Matt Raudelunas	1.0	0	0	0	1	2	3	4	18
Helverson, Brock	1.0	1	0	0	0	3	4	4	18	Anthony Arguelles	1.0	0	0	0	0	2	3	3	10

Win - Ligon, K (1-0). Loss - DeGusipe (0-1). Save - None.

WP - Wegielnik(2); Helverson(2). HBP - by DeGusipe (Carrier, L). Pitches/strikes: DeGusipe 50/33; Compton 29/17; Martzolf 50/31; Wegielnik 18/10; Helverson 18/12; Ligon, K 76/51; Schlesinger 16/10; Ziehl, G 11/7; Raudelunas 18/9; Arguelles, A 10/7.