

2021-22 @CANESHOOPS GAME NOTES

Miami Athletics Communications • 5821 San Amaro Drive • Coral Gables, FL 33146 • MiamiHurricanes.com Director of Communications: Alex Schwartz • Email: alexschwartz@miami.edu • Phone: 609-802-3674/305-284-3249 Twitter: @CanesHoops | Instagram: @CanesHoops | Facebook: /CanesHoops

RUN, MIAMI, RUN

.231 Per Synergy Sports, the Hurricanes have the best transition offense in the nation, averaging 1.231 points per possession.

BRACKET BUSTERS

- In three (3) prior 10/11 matchups, No. 10-seeds are 1-2: No. 10 Syracuse def. No. 11 Gonzaga (2016), No. 11 Dayton def. No. 10 Stanford (2014) and No. 11 VCU def. No. 10 Florida State (2011).
- 3

RARE AIR

Four (4) coaches own at least 150 wins at three-plus DI schools: 4 Jim Larrañaga, John Calipari, Lefty Driesell and Cliff Ellis.

ONE OF A KIND

Since 2011, Miami is the only team to log multiple games in the same NCAA Tournament with fewer than five (5) turnovers. 5

DYNAMIC DEFENSE

Miami logged 10 steals in the win over Auburn, its **15**th time in double figures this season and 12th in the last 21 outings. 15

CLOSE CONTESTS

Well over half of Miami's games, **19** of 32, have been decided by one to two possessions, with the Hurricanes going 12-7. 19

ALL ALONE

Jim Larrañaga is the only coach in NCAA history with 100-plus 100 conference wins in three DI leagues and/or at three DI schools.

SIGNIFICANT STRIDES

After going 43-69 (.384) in ACC play from 2004-11, Miami is
 105-96 (.522) in Jim Larrañaga's 11 seasons, good for the fifth-most ACC wins of any team in the league over that span.

WINNING WAYS

Sporting a 695-474 career record, Jim Larrañaga is No. 10 in victories among active DI coaches and No. 34 all-time (min.

2021-22 SCHEDULE

DATE	OPPONENT	TIME/SCORE (TV)
OCT. 20	NOVA SOUTHEASTERN (EXHIB.)	W, 106-95 (ACCNX)
NOV. 9	CANISIUS	Ŵ, 77-67 (ACCNX)
NOV. 13	UCF	L, 95-89 (ACCNX)
Nov. 16	at Florida Atlantic	W, 68-66 (CBSSN)
NOV. 21	FLORIDA A&M	W, 86-59 (ACCN)
Nov. 25		L, 76-60 (ESPN2)
	vs. Dayton^	
Nov. 26	vs. North Texas^	W, 69-63 (ESPN2)
Nov. 28	vs. #10/9 Alabama^	L, 96-64 (ESPNU)
Dec. 1	at Penn State+	W, 63-58 (ESPNU)
DEC. 4	CLEMSON*	W, 80-75 (ACCN)
DEC. 8	LIPSCOMB	W, 76-59 (ACCN)
Dec. 12	vs. Fordham&	W, 72-66 (FloSports)
DEC. 20	STETSON	W, 82-72 (RSN)
DEC, 29	NC STATE*	W, 91-83 (ESPNU)
JAN. 1	RV/RV WAKE FOREST*	W, 92-84 (ESPNU)
JAN. 5	SYRACUSE*	W, 88-87 (ACCN)
Jan. 8	at #2/2 Duke*	W, 76-74 (ACCN)
Jan. 11		
	[RV/RV] at Florida State*	L, 65-64 (ACCN)
JAN. 18	[RV/RV] RV/RV NORTH CAROLINA	
JAN. 22	[RV/RV] FLORIDA STATE*	L, 61-60 (ESPN)
Jan. 26	[RV/RV] at Virginia Tech*	W, 78-75 (ACCN)
Jan. 29	[RV/RV] at Georgia Tech*	W, 73-62 (RSN)
FEB. 2	[RV/RV] RV/RV NOTRE DAME*	L, 68-64 (RSN)
Feb. 5	[RV/RV] at Virginia*	L, 71-58 (ACCN)
FEB. 9	[/RV] GEORĞIA TECH*	Ŵ, 79-7Ò (RSN)
Feb. 12	/RV at RV/#25 Wake Forest*	W, 76-72 (RSN)
Feb. 16	[RV/RV] at Louisville*	W, 70-63 (RSN)
FEB. 19	[RV/RV] RV/ VIRGINIA*	L, 74-71 (ACCN)
Feb. 22	[/RV] at Pittsburgh	W, 85-64 (ACCN)
FEB. 26	[/RV] VIRGINIA TECH*	L, 71-70 (RSN)
March 2	[/RV] at Boston College*	W, 81-70 (ACCN)
March 5	[/RV] at Syracuse*	W, 75-72 (ESPNU)
March 10	vs. Boston College=	W, 71-69 (OT) (ESPN2)
March 11	vs. #7/7 Duke=	L, 80-76 (ESPN)
March 18	vs. #21/22 USC!	W, 68-66 (truTV)
March 20	vs. #8/7 Auburn!	W, 79-61 (truTV)
March 25	vs. Iowa State!!	9:59 p.m. (TBS)
		1 ()
* - ACC game	ome game, played at the Watsco Center in Coral	Gables, Fla.
 ACC game ESPN Events 	Invitational (Kissimmee, Fla.)	
	Challenge Presented by Continental Tire (Univer	sity Park, Pa.)
& - Basketball Ha	II of Fame Invitational (Brooklyn, N.Y.)	,
	ent (Brooklyn, N.Y.)	
	ment (Greenville, S.C.)	
!! - NCAA Tournar	nent (Onicago, III.)	

All times Eastern and subject to change

GAME 36 | MARCH 25, 2022 • 9:59 P.M. ET • CHICAGO, ILL.



[10] MIAMI HURRICANES (25-10, 14-6 ACC) Head Coach: Jim Larrañaga (Providence, 1971)

Record at UM: 225-140 (11th season), Career Record: 695-474 (38th season)



[11] IOWA STATE CYCLONES (22-12, 7-11 B12) Head Coach: T.J. Otzelberger (UW-Whitewater, 2001)

MADNES

Record at IS: 22-12 (first season), Career Record: 121-75 (sixth season)

SERIES HISTORY

All-Time: 0-1 (0-1 since rebirth) | Home: 0-0 | Away: 0-0 | Neutral: 0-1 | Coach L: 0-1 (0-1 at UM) Streak: Lost 1 | Last Meeting: 73-56 neutral-site loss (Nov. 25, 2016) | First Meeting: same

BROADCAST INFORMATION

TBS • Play-by-Play: Kevin Harlan • Color: Dan Bonner • Color: Reggie Miller • Reporter: Dana Jacobson | bit.ly/3w9xoeC Westwood One • Kevin Kugler • Robbie Hummel | Westwood One Sports.com AM 560 WQAM · Joe Zagački | audacy.com/wqam

NEWS & NOTES

DOMINANT DISPLAY

Miami led wire-to-wire in its 79-61 victory over No. 8/7 Auburn, posting the second-largest win by a No. 10-seed over a No. 2-seed in NCAA Tournament history, per ESPN's Chris Fallica, trailing only Nevada's 19-point decision over Gonzaga in 2004. Miami forced 13 turnovers-10 of them via steals-and committed just four, leading to a 30-1 edge in fast-break points and a 17-2 margin in points off giveaways. The Hurricanes held All-American big men Jabari Smith (3-of-16) and Walker Kessler (0-of-6) to a combined 12 points on 3-of-22 shooting.

LOFTY LIST

The Hurricanes are one of 24 teams to reach the Sweet 16 in at least three of the last nine NCAA Tournaments. alongside Arizona, Baylor, Duke, Florida, Florida State, Gonzaga, Houston, Iowa State, Kansas, Kentucky, Louisville (all later vacated), Michigan, Michigan State, North Carolina, Oregon, Purdue, Syracuse, Texas Tech, UCLA, Villanova, Virginia, West Virginia and Wisconsin. Miami is tied for the fourth-most bids among ACC teams.

TERRIFIC TURNAROUNDS

Since the field expanded in 1985, Miami (10) and Iowa State (two) are two of five teams to reach the Sweet 16 one year after winning 10 or fewer games, alongside 1999 Ohio State (eight), 1993 Cal (10) and 1989 Minnesota (10).

TAKING (AND NOT GIVING) IT AWAY

Miami has forced 486 turnovers and committed just 324, good for a +4.63 margin to lead the ACC and rank fifth in the country. Only thrice have the Hurricanes logged more turnovers than their foe and they own a 590-316 edge in points off giveaways, a +7.83 margin. Miami is sixth nationally in offensive turnover percentage (13.6), per KenPom. After logging 14-plus steals twice in its first 296 all-time ACC games, it did so back-to-back versus Syracuse (14) and Duke (15). Then, 13 outings later, Miami tallied 16 steals, a program record in ACC play, against Virginia Tech.

HURRICANE HERO

Jim Larrañaga is first at Miami with 225 victories and third with a .616 winning percentage. His seven 20-win seasons are the most of any Miami coach and over a third of the program's total (19). Coach L has led The U to all four of its 25win campaigns, five of its 11 NCAA Tournament berths, six of its 10 wins in the field and three of its four Sweet 16 trips.

IOWA STATE

The Cyclones, at 22-12 (7-12 B12), are led by senior guard Izaiah Brockington, a First Team All-Big 12 honoree averaging team bests in points (17.1) and rebounds (6.8) per game. Iowa State finished co-seventh in the Big 12.

PROJ	JECTED ST	ARTERS	
ISAIAH WONG 3Yr So. G 6-3 185 Piscataway, N.J. 2021-22: 15.4 ppg, 4.3 rpg, 2.0 apg		CAREER HIGHS Pts: 30 Stl: 3 Reb: 12 Blk: 2 Ast: 6 Min: 42	NOTES UM's fourth two-time All-ACC honoree; 10+ in 44 of last 51 games (15+ 30x, 20+ 16x)
CHARLIE MOORE 6Yr Sr. G 5-11 180 Chicago, Ill. 2021-22: 12.7 ppg, 2.5 rpg, 4.5 apg	25	CAREER HIGHS Pts: 38 Stl: 7 Reb: 9 Blk: 2 Ast: 13 Min: 46	NOTES All-ACC Honorable Mention & All-Defense; One of 10 D1 players with 1600pts & 550ast
JORDAN MILLER 4Yr Jr. G 6-7 195 Middleburg, Va. 2021-22: 10.0 ppg, 6.1 rpg, 1.1 apg		CAREER HIGHS Pts: 30 Stl: 7 Reb: 15 Blk: 3 Ast: 5 Min: 48	NOTES No. 56 in 2P% (64.4; 121-of-188), per KenPom; 15.2 ppg in last six outings
SAM WAARDENBURG 6Yr RJr. F 6-10 225 Auckland, New Zealand 2021-22: 8.5 ppg, 4.2 rpg, 2.2 apg		CAREER HIGHS Pts: 21 Stl: 3 Reb: 11 Blk: 4 Ast: 7 Min: 41	NOTES Top-40 in eFG% and TS%, per KenPom; One of 10 in DI with 2.0a, 1.0b & 40.0 3P%
KAMERON McGUSTY 6Yr RSr. G 6-5 190 Katy, Texas 2021-22: 17.4 ppg, 4.9 rpg, 2.4 apg		CAREER HIGHS Pts: 29 Stl: 5 Reb: 12 Blk: 3 Ast: 7 Min: 44	NOTES Third Cane to make All-ACC First Team; 14+ points in 23 of last 27 games (20+ in 10)

ROSTER BREAKDOWN Numerigal roster

NO.	NAME	POS.	HT.	WT.	YR.	CL.	HOMETOWN / LAST SCHOOL
1	Anthony Walker	F	6-9	215	3Yr	So.	Baltimore, Md. / Brewster Academy (N.H.)
2	Isaiah Wong	G	6-3	185	3Yr	So.	Piscataway, N.J. / Monsignor Bonner (Pa.)
3	Charlie Moore	G	5-11	180	6Yr	RSr.	Chicago, III. / DePaul / Kansas / Cal / Morgan Park
4	Bensley Joseph	G	6-1	195	1Yr.	Fr.	Arlington, Mass. / Putnam Science Academy (Conn.)
5	Harlond Beverly	G	6-5	195	3Yr	So.	Detroit, Mich. / Montverde Academy (Fla.)
10	Filippos Gkogkos	G	6-3	195	3Yr	So.	Athens, Greece / International School of Bucharest (Romania)
11	Jordan Miller	G	6-7	195	4Yr	Jr.	Middleburg, Va. / George Mason / Loudoun Valley
13	Jakai Robinson	G	6-4	200	1Yr	Fr.	Ossining, N.Y. / Rock Creek Christian Academy (Md.)
14	Rodney Miller Jr.	С	7-0	235	6Yr	RSr.	Laurelton, N.Y. / Oak Hill Academy (Va.)
21	Sam Waardenburg	F	6-10	225	6Yr	RSr.	Auckland, New Zealand / Rangitoto College
22	Deng Gak	F	6-11	220	5Yr	RJr.	Sydney, Australia / Blair Academy (N.J.)
23	Kameron McGusty	G	6-5	190	6Yr	RSr.	Katy, Texas / Oklahoma / Sunrise Christian Academy (Kan.)
32	Thomas Oosterbroek	F	6-7	235	1Yr	Fr.	Amsterdam, Netherlands / Brentwood School (Calif.)
55	Wooga Poplar	G	6-5	195	1Yr	Fr.	Philadelphia, Pa. / Math, Civics and Sciences Charter School

ALPHABETICAL ROSTER

NO.	NAME	POS.	HT.	WT.	YR.	CL.	HOMETOWN / LAST SCHOOL
5	Harlond Beverly	G	6-5	195	3Yr	So.	Detroit, Mich. / Montverde Academy (Fla.)
22	Deng Gak	F	6-11	220	5Yr	RJr.	Sydney, Australia / Blair Academy (N.J.)
10	Filippos Gkogkos	G	6-3	195	3Yr	So.	Athens, Greece / International School of Bucharest (Romania)
4	Bensley Joseph	G	6-1	195	1Yr.	Fr.	Arlington, Mass. / Putnam Science Academy (Conn.)
23	Kameron McGusty	G	6-5	190	6Yr	RSr.	Katy, Texas / Oklahoma / Sunrise Christian Academy (Kan.)
11	Jordan Miller	G	6-7	195	4Yr	Jr.	Middleburg, Va. / George Mason / Loudoun Valley
14	Rodney Miller Jr.	С	7-0	235	6Yr	RSr.	Laurelton, N.Y. / Oak Hill Academy (Va.)
3	Charlie Moore	G	5-11	180	6Yr	RSr.	Chicago, III. / DePaul / Kansas / Cal / Morgan Park
32	Thomas Oosterbroek	F	6-7	235	1Yr	Fr.	Amsterdam, Netherlands / Brentwood School (Calif.)
55	Wooga Poplar	G	6-5	195	1Yr	Fr.	Philadelphia, Pa. / Math, Civics and Sciences Charter School
13	Jakai Robinson	G	6-4	200	1Yr	Fr.	Ossining, N.Y. / Rock Creek Christian Academy (Md.)
21	Sam Waardenburg	F	6-10	225	6Yr	RSr.	Auckland, New Zealand / Rangitoto College
1	Anthony Walker	F	6-9	215	3Yr	So.	Baltimore, Md. / Brewster Academy (N.H.)
2	Isaiah Wong	G	6-3	185	3Yr	So.	Piscataway, N.J. / Monsignor Bonner (Pa.)

NOTE: "YR." indicates number of years as a college student and "CL." indicates athletic class without the 2020-21 season counting towards eligibility

COACHING STAFF

Head Coach: Jim Larrañaga (Providence '71, 11th season) Associate Head Coach: Chris Caputo (Westfield State [Mass.] '02, 11th season) Assistant Coach: Bill Courtney (Bucknell '92, third season) Assistant Coach: DJ Irving (Boston University '14, first season) Director of Basketball Operations: Jeff Dyer (Delaware '14, fifth season, first as DOBO) Associate Director of Basketball Operations: Joe Gimbel (Temple '18, first season) Athletic Trainer: Sam Johnson (Grand Valley State [Mich.] '14, first season) Strength & Conditioning Coach: Phil Baier (Springfield [Mass.] '13, third season)

RETURNERS (8)

- No. 1 Anthony Walker*
- No. 2 Isaiah Wong*
- No. 5 Harlond Beverly
- No. 10 Filippos Gkogkos
- No. 14 Rodney Miller, Jr.
- No. 21 Sam Waardenburg
- No. 22 Deng Gak
- No. 23 Kameron McGusty*

* returning starter

NEWCOMERS (6)

- No. 3 Charlie Moore
- No. 4 Bensley Joseph
- No. 11 Jordan Miller
- No. 13 Jakai Robinson

2

- No. 32 Thomas Oosterbroek
- No. 55 Wooga Poplar

FRESHMEN (4)

- No. 4 Bensley Joseph (1st year)
- No. 13 Jakai Robinson (1st year)
- No. 32 Thomas Oosterbroek (1st year)
- No. 55 Wooga Poplar (1st year)

SOPHOMORES(4)

- No. 1 Anthony Walker (3rd year)
- No. 2 Isaiah Wong (3rd year)
- No. 5 Harlond Beverly (3rd year)
- No. 10 Filippos Gkogkos (3rd year)

JUNIORS (2)

- No. 11 Jordan Miller (4th year) No. 22 Deng Gak (*RJr.; 5th year*)
- No. 22 Deng Gak (RJr.; 5th year

SENIORS (4)

- No. 3 Charlie Moore (RSr.; 6th year)
- No. 14 Rodney Miller Jr. (RSr.; 6th year)
- No. 21 Sam Waardenburg (RSr.; 6th year)
- No. 23 Kameron McGusty (*RSr.; 6th year*)

PRONUNCIATION GUIDE

Jim Larrañaga: Lare-Uh-NAY-Guh Chris Caputo: Kuh-PEW-Toe Joe Gimbel: GIMM-Bull Phil Baier: BUY-er Deng Gak: GACK

Thomas **Oosterbroek**: OAST-Uhr-Brook **Wooga Poplar**: WUH-Guh POP-Lurr **Jakai** Robinson: Juh-KYE Sam **Waardenburg**: WAR-Din-Berg

Filippos Gkogkos: Fill-EEP-Ose GO-Gose

BY LOCATION

NEW YORK (2) No. 13 Jakai Robinson No. 14 Rodney Miller Jr.

ILLINOIS (1) No. 3 Charlie Moore

MARYLAND (1) No. 1 Anthony Walker

MASSACHUSETTS (1) No. 4 Bensley Joseph

MICHIGAN (1) No. 5 Harlond Beverly

NEW JERSEY (1) No. 2 Isaiah Wong

PENNSYLVANIA (1) No. 55 Wooga Poplar

TEXAS (1) No. 23 Kameron McGusty

VIRGINIA (1) No. 11 Jordan Miller

AUSTRALIA (1) No. 22 Deng Gak

GREECE (1) No. 10 Filippos Gkogkos

Netherlands (1) No. 32 Thomas Oosterbroek


NEW ZEALAND (1) No. 21 Sam Waardenburg

PLAYER SPOTLIGHTS



#1 ANTHONY WALKER 3Yr So. • F • 6-9 • 215 Baltimore, Md.

		,						
	GP-GS	PPG	RPG	APG	MPG			
2021-22	35-2	5.1	2.4	0.6	14.1			
CAREER	86-18	5.9	3.0	0.6	17.3			




4 BENSLEY JOSEPH 1Yr Fr. • G • 6-1 • 195 Arlington, Mass.

	GP-GS	PPG	RPG	APG	MPG
2021-22	34-0	2.4	1.7	0.8	13.5
CAREER	34-0	2.4	1.7	0.8	13.5



#5 HARLOND BEVERLY 3Yr So. • G • 6-5 • 195 Detroit, Mich.

	GP-GS	PPG	RPG	APG	MPG
2021-22	4-0	0.5	1.8	1.3	9.3
CAREER	54-20	6.6	3.0	2.6	22.2



33.7

3Yr So. • G • 6-3 • 195 Athens, Greece

Allelia, Orecce									
	GP-GS	PPG	RPG	APG	MPG				
2021-22	5-0	0.0	0.2	0.0	0.9				
CAREER	16-0	0.0	0.3	0.0	1.5				



#3 CHARLIE MOORE 6Yr RSr. • G • 5-11 • 180 Chicago, III.

0 ,					
	GP-GS	PPG	RPG	APG	MPG
2021-22	35-35	12.8	2.7	4.6	32.5
CAREER	152-117	11.1	2.4	3.9	27.8



#11 JORDAN MILLER 4Yr Jr. • G • 6-7 • 195 Middleburg, Va.

	GP-GS	PPG	RPG	APG	MPG
2021-22	34-29	10.1	6.0	1.1	31.0
CAREER	103-95	12.0	5.9	1.3	31.5



#13 JAKAI ROBINSON 1Yr Fr. • G • 6-4 • 200 Ossining, N.Y.

J,									
	GP-GS	PPG	RPG	APG	MPG				
2021-22	-	-	-	-	-				
CAREER	-	-	-	-	-				



#22 DENG GAK 5Yr RJr. • F • 6-11 • 220 Sydney, Australia

Syuney, Australia									
	GP-GS	PPG	RPG	APG	MPG				
2021-22	25-4	0.9	0.7	0.2	5.0				
CAREER	65-7	1.7	2.2	0.2	10.4				



#2 ISAIAH WONG

3Yr So. • G • 6-3 • 185

Piscataway, N.J.

PPG RPG APG MPG

15.5

13.4 4.0 1.8 30.1

4.3 2.0

GP-GS

35-34

93-73

2021-22

CAREER

#14 RODNEY MILLER JR. 6Yr RSr. • C • 7-0 • 235 Laurelton, N.Y.

Edurentoni, N. I.						
	GP-GS	PPG	RPG	APG	MPG	
2021-22	17-4	1.6	0.6	0.1	4.5	
CAREER	82-32	3.4	2.4	0.2	11.4	



423 KAMERON McGUST 6Yr RSr. • G • 6-5 • 190

Katy, Texas								
	GP-GS	PPG	RPG	APG	MPG			
2021-22	35-35	17.5	4.9	2.5	33.9			
CAREER	146-99	12.5	3.3	1.5	27.7			



#32 THOMAS OOSTERBROEK 1Yr Fr. • F • 6-7 • 235 Amsterdam, Netherlands

Amotor dam, Notificitatido								
	GP-GS	PPG	RPG	APG	MPG			
2021-22	3-0	0.3	0.0	0.0	1.0			
CAREER	3-0	0.3	0.0	0.0	1.0			



#21 SAM WAARDENBURG 6Yr RSr. • F • 6-10 • 225 Auckland, New Zealand

	GP-GS	PPG	RPG	APG	MPG
2021-22	33-32	8.4	4.2	2.1	30.1
CAREER	116-67	6.0	4.2	1.3	25.4



#55 WOOGA POPLAR 1Yr Fr. • G • 6-5 • 195 Philadelphia, Pa.

	GP-GS	PPG	RPG	APG	MPG			
2021-22	32-0	2.5	1.3	0.3	8.6			
CAREER	32-0	2.5	1.3	0.3	8.6			

HE LAST TIME IT HAPPENED.... Plaver Scored 40+ Points

Darius Rice (43), vs. Connecticut, 1/20/03 Miami Opponent Sean Singletary (41), vs. Virginia, 3/1/08

Player Scored 35+ Points

Miami Jack McClinton (35), vs. North Carolina, 3/15/09 Opponent Xavier Rathan-Mayes (35), vs. Florida State, 2/25/15

Player Scored 30+ PointsMiamiIsaiah Wong (30), vs. Louisville, 1/16/21OpponentBuddy Boeheim (30), at Syracuse, 3/5/22

Two Players Scored 20 Points

Isaiah Wong (21), Kameron McGusty (20), vs. Aubum in NCAA Tournament, 3/20/22 Miami Opponent Buddy Boeheim (23), Joseph Girard III (23), at Syracuse, 1/19/21

Three Players Scored 20+ Points

- Isaiah Wong (25), Sam Waardenburg (21), Kameron McGusty (20), vs. North Carolina, 1/18/22 Miami
- Opponent Joseph Girard III (26), Jesse Edwards (22), Cole Swider (20), Syracuse, 1/5/22

Five (not 5+) Players Scored in Double Figures

 Miami
 Kameron McGusty (15), Isaiah Wong (14), Charlie Moore (12), Anthony Walker (11), Sam Waardenburg (10), vs. Virginia Tech, 2/26/22

 Opponent
 Quinten Post (14), Brevin Galloway (12), Jaden Zackery (11), James Karnik (10), DeMarr Langford Jr. (10), vs. Boston College in ACC Tourn., 3/10/22

Six (not 6+) Players Scored in Double Figures

- Chris Lykes (18), Ja'Quan Newton (15), Dewan Huell (14), Lonnie Walker IV Miami (13), Ebuka Izundu (12), DJ Vasiljevic (10), at North Carolina, 2/27/18 James Karnik (15), Makai Ashton-Langford (13), Frederick Scott (11), Kamari Opponent
- Williams (11), CJ Felder (10), Jay Heath (10), vs. Boston College, 3/5/21

Seven+ Players Scored in Double Figures

Sheldon McClellan (18), Ja'Quan Newton (15), James Palmer (14), Ebuka Izundu (11) Angel Rodriguez (11), Ivan Cruz Uceda (10), Anthony Lawrence II Miami (10), vs. Mississippi State, 11/19/15

Player Grabbed 15+ Rebounds

Nysier Brooks (15), vs. FGCU, 12/8/20 Miami Opponent Jabari Smith (15), vs. Auburn in NCAA Tournament, 3/20/22

Player Grabbed 20+ Rebounds

Miami Reggie Johnson (20), vs. Florida Atlantic, 3/16/11 Opponent Kelly Wise (21), vs. Memphis, 12/21/00

Two Players Grabbed 10+ Rebounds

Nysier Brooks (11) & Elijah Olaniyi (10), vs. Louisville, 1/16/21 Miami Opponent Paolo Banchero (11) & Mark Williams (10), vs. Duke in ACC Tourn., 3/11/22

Three Players Grabbed 10+ Rebounds

Miami Mark Richardson (11), Eric Brown (10), Joe Wylie (10) vs. FIU, 3/6/89 Opponent Matt Harpring (12), Dion Glover (10), Michael Maddox (10), Georgia Tech, 12/27/97

Player Had 10+ Assists

Miami Bruce Brown, Jr. (10), vs. Gardner-Webb, 11/10/17 **Opponent** Reece Beekman (10), at Virginia, 2/5/22

Player Had 10+ Blocks

Miami Anthony King (10), vs. Florida Atlantic, 11/29/04 Opponent Jarvis Varnado (10), Mississippi State, 12/13/07

Player Had a Double-Double

Miami Jordan Miller (17 pts, 13 reb), vs. Duke in ACC Tournament, 3/11/22 Opponent Jabari Smith (10 pts, 15 reb), vs. Auburn in NCAA Tournament, 3/20/22

Player Had a Triple-Double

Bruce Brown, Jr. (10 pts, 11 reb, 11 ast), vs. Gardner-Webb, 11/10/17 Miami Opponent Brendan Haywood (18 pts, 14 reb, 10 blk), North Carolina, 12/4/00

Two Players Had Double-Doubles

Miami	Keith Stone (12 pts, 18 reb) & Isaiah Wong (27 pts, 12 reb), at Virginia Tech, 2/19/20
Opponent	RaiQuan Gray (10 pts, 11 reb) & Malik Osborne (11 pts, 10 reb), at Florida State, 1/27/21

Hit Last-Second Shot to Win

4

Jordan Miller, vs. Boston College in ACC Tournament, fast-break layup at the Miami *Opponent* RayQuan Evans, at Florida State, two free throws with 0.8 seconds remaining to use of a 50-foot pass to win, 71-69 (OT), 3/10/22

to win, 65-64, 1/11/22

Team Scored 100+ Points

102, at Virginia Tech (3OT), 2/19/20 | In regulation: 105, vs. Mississippi State, Miami 11/19/15 Opponent 103, at Florida State (OT), 1/27/18 | In regulation: 105, at North Carolina, 1/3/07

Team Scored 90-99 Points

Miami 92, vs. Wake Forest, 1/1/22 Opponent 96, vs. Alabama in ESPN Events Invitational, 11/28/21

Team Scored 50 Points in a Half Miami 58, second half, vs. Syracuse, 1/5/22 **Opponent** 63, second half, vs. Alabama in ESPN Events Invitational, 11/28/21

Team Shot 50 Percent in Both Halves

Miami .577 (15-26) / .500 (12-24), vs. Boston College in ACC Tournament, 3/10/22 Opponent .519 (14-27) / .564 (13-23), vs. Boston College in ACC Tournament, 3/10/22

Team Shot 60 Percent in a Half Miami .633 (19-30), second half, at Syracuse, 3/5/22 Opponent .696 (16-23), second half, vs. USC in NCAA Tournament, 3/18/22

Team Shot 70 Percent in a Half Miami .720 (18-25), second half, vs. Middle Tennessee in Diamond Head Classic, 12/25/17

Team Shot 60 Percent in a Game *Miami* .615 (32-52), vs. Wake Forest, 1/1/22 *Opponent* .600 (30-50), at Virginia, 2/5/22

Team Shot Under 30 Percent in a Game Miami .279 (17-61), at Louisville, 1/7/20 Opponent .288 (15-52), vs. La Salle in Reading, Pa., 11/22/17

Team Shot 60 Percent on 3-Pointers in a Game *Miami* .611 (11-18), at Virginia Tech, 1/26/22 *Opponent* .600 (12-20), vs. Florida State, 1/27/19

 Team Won by 50+ Points

 Miami
 50, vs. Nova Southeastern (108-58), 11/16/09
 Opponent 53, vs. Notre Dame (126-73), 2/22/86

Team won by 40-49 Points

49, vs. Western Carolina (92-43), 11/11/16 Miami **Opponent** 41, at North Carolina (105-64), 1/31/07

Team Won by 30-39 Points

31, vs. Coppin State (91-60), 12/21/19 Miami Opponent 32, vs. Alabama in ESPN Events Invitational (96-64), 11/28/21

Overtime

Miami won in overtime 71-69 (OT), vs. Boston College in ACC Tournament, 3/10/22 Miami lost in overtime 80-76 (OT), vs. Virginia Tech, 2/6/21

Rankings

Miami lost to a ranked opponent Miami defeated a top-10 opponent Miami lost to a top-10 opponent Miami defeated a top-five opponent Miami lost to a top-five opponent

Comebacks

Miami defeated a ranked opponent 79-61, vs. No. 8/7 Auburn in NCAA Tournament, 3/20/22 80-76, vs. No. 7 Duke in ACC Tournament, 3/11/22 79-61, vs. No. 8/7 Auburn in NCAA Tournament, 3/20/22 80-76, vs. No. 7 Duke in ACC Tournament, 3/11/22 76-74, at No. 2 Duke, 1/8/22 95-62, vs. No. 2 Duke, 1/4/20

ComediacksMiami won when down 10+ points75-72 (down 18), at Syracuse, 3/5/22Miami won when down 15+ points80-76 (up 11), vs. No. 7 Duke in ACC Tourn., 3/11/22Miami won when down 15+ points75-72 (down 18), at Syracuse, 3/5/22Miami won when down 20+ points90-73 (up 15), at Louisville, 1/6/19Miami won when down 20+ points58-54 (down 20), vs. Purdue, 12/8/20Miami won when down at halftime75-72 (down 11), at Syracuse, 3/5/22Miami won when down 10+ at halftime72-72 (down 11), at Syracuse, 3/5/22Miami won when down 10+ at halftime75-72 (down 11), at Syracuse, 3/5/22Miami won when down 10+ at halftime75-72 (down 11), at Syracuse, 3/5/22Miami won when down 10+ at halftime72-73 (up 10), ys. Yale at AmericanAidines Arena 12/1/18 Miami lost when up 10+ at halftime 77-73 (up 10), vs. Yale at AmericanAirlines Arena, 12/1/18

THE LAST TIME A MIAMI FRESHMAN...

Scored 30 Points: Bruce Brown Jr. (30), vs. North Carolina, 1/28/17 Scored 20+ Points: Isaiah Wong (27), at Virginia Tech, 2/19/20 Perfect from Field (5+ att): Reggie Johnson (RS), 8-of-8, vs. Wake Forest, 3/11/10 Perfect from 3-Pt (3+ att): Anthony Lawrence II, 4-of-4, vs. Notre Dame, 2/3/16 Perfect from FT Line (5+ att): Isaiah Wong, 14-of-14, at Virginia Tech, 2/19/20 10+ Rebounds: Isaiah Wong, 12, at Virginia Tech, 2/19/20 10+ Assists: Bruce Brown, Jr., 10, vs. South Carolina State, 12/6/16 5-9 Assists: Earl Timberlake, 5, vs. North Carolina, 1/5/21 5+ Steals: Earl Timberlake, 5, vs. North Carolina, 1/5/21 4+ Blocks: Raphael Akpejiori, 4, McNeese State, 11/24/10 Double-Double: Isaiah Wong (27 pts, 12 reb), at Virginia Tech, 2/19/20 Triple-Double: Bruce Brown Jr. (11 pts, 11 reb, 10 ast), vs. South Carolina State, 12/ Triple-Double: Bruce Brown Jr. (11 pts, 11 reb, 10 ast), vs. South Carolina State, 12/6/16

UPCOMING CAREER MILESTONES

Kameron McGusty is one start from 100 and 18 field-goal attempts from 1,500 ... Jordan Miller is three minutes from 3,250, three free-throw attempts from 300 and 10 points from 1,250 ... Charlie Moore is four steals from 200, 10 points from 1,700 and 13 field-goal attempts from 1,500 ... Sam Waardenburg is seven points from 700 and eight rebounds from 500 ... Anthony Walker is four made free throws from 100 and 11 minutes from 1,500 ... Isaiah Wong is four points from 1,250.

TEAM STREAKS (* = INCLUDES PRIOR SEASON[S])

Won 2 Lost 2 Won 5 Won 2 Won 2 Lost 2	Non-Con Non-Con Hom Non-Con Awa vs. Ranked Overtime Up at Half
Won 5	Down at Half
	Lost 2 Won 5 Won 2 Won 2 Lost 2

Won 2 Won 3 Won 4* Won 2 Won 1 Won 4 If Won 3

Making More 3PsLost 1Making Fewer 3PsWon 3Outrebounding Opp.Won 10stOpp. OutreboundsWon 2Scoring 70-PlusWon 1Allowing 70-PlusLost 14-Plus Score 10-PlusWon 4

2021-22 STARTING LINEUPS (5)

~ McGusty/J. Miller/Moore/Waardenburg/Wong: 26x, 18-8 record, most recent: 3/20/22

- ~ McGusty/R. Miller Jr./Moore/Waardenburg/Wong: 3x, 2-1 record, most recent: 11/25/21
- ~ Gak/McGusty/J. Miller/Moore/Wong: 3x, 3-0 record, most recent: 1/5/22
- ~ McGusty/Moore/Waardenburg/Walker/Wong: 2x, 2-0 record, most recent: 2/12/22
- ~ Gak/McGusty/R. Miller Jr./Moore/Waardenburg: 1x, 0-1 record, most recent: 2/26/22

BEATING THE BLUE BLOODS (MORE ON PAGE 8)

During Jim Larrañaga's 11 seasons, the Hurricanes are 14-18 against Duke (7-8) and North Carolina (7-10), tied for the second-most wins–Virginia is 16-16 and Duke is 14-11–by any school against those two teams since 2011-12. Miami has a win over at least one of them in nine of Coach L's 11 years, including each of the first seven, topping both in 2012-13 (four total), 2016-17 and 2021-22. Before his arrival, Miami was 4-31 all-time (2-20 in its ACC era) against the two. The Hurricanes are the only team with at least seven victories over those schools by double digits since 2011-12 (only Duke [six] and Virginia have five) and one of two teams, alongside Duke, with six road wins against the two since then. Miami is also the only team with at least five triumphs by 15-plus (just Louisville and North Carolina have even three), the only team with three decisions by 20-plus (only Ohio State has even two) and the only team with three wins by 25-plus (no one else has two). Duke's most lopsided loss of the last 11 years is to Miami (90-63 on 1/23/13) and it is the third-largest loss ever for an AP No. 1 team. North Carolina's third- and fifth-most lopsided defeats of that stretch are to the Hurricanes (85-57 on 1/18/22 and 87-61 on 2/9/13). In 2012-13, Miami became the first team to beat both schools by 20-plus since Maryland did so in 1974-75.

QUITE THE COACH

Jim Larrañaga, who passed John Wooden on the all-time wins list on 1/9/21, is one of 20 active coaches with 650 victories, including one of 13 at the DI level. He is the 64th of 71 NCAA coaches all-time to reach 650, including the 39th of 45 with DI experience and the 38th of 44 with at least 10 years at that level. Coach L is No. 13 all-time in total victories while serving as an ACC head coach with 225, co-No. 13 in ACC victories (regular season and ACC Tournament) with 117 and No. 12 in ACC league wins with 105, all fourth-most among active coaches. In addition, Larrañaga, John Calipari, Lefty Driesell and Cliff Ellis are the only four coaches in history with 150-plus wins at three DI schools, while just 21 coaches (six active) have logged even 100-plus victories at three DI schools. Coach L is also among the 16 coaches (seven active) with 200-plus wins at two DI institutions. Larrañaga is tied for No. 20 all-time (co-fifth active) in number of years as a DI head coach, as one of just 27 individuals to reach 38 total seasons. Also among the 26 active DI head coaches to lead a program to the Final Four, Larrañaga's 1,134 games coached entering 2021-22 placed him No. 17 all-time (sixth active).

THE U TO THE LEAGUE

Miami is one of 21 schools–six are in the ACC–with both four-plus NBA Draft choices over the past five years and a player picked in at least three of those five drafts. In 2017, Davon Reed went No. 32 to Phoenix. In 2018–the third time Miami has had two players selected, along with 1968 and 1970–Lonnie Walker IV went No. 18 to San Antonio and Bruce Brown Jr., went No. 42 to Detroit. In 2019, Dewan Hernandez went No. 59 to Toronto, then the reigning NBA champion.

MIAMI'S RECORD WHEN...

Record All games Home Away Neutral November December January February March April	2021-2 All 25-10 10-5 10-2 5-3 4-3 6-0 6-2 4-4 5-1 5-1 -	ACC 14-6 6-4 8-2 - 2-0 6-2 4-4 3-0 -	Larrañ At UM 225-14(125-48 61-64 39-28 49-17 50-15 41-44 49-39 36-24 0-1	ĂCC) 105-96
vs. Top-10 opponents vs. Top-25 (includes top-10) vs. RV opponents vs. Teams over .500 on gameday vs. Teams under .500 on gameday While UM in Top 10 While UM in Top 25 (includes top 10) While UM is RV (only) In Top-25 matchups In Top-10 matchups Note: above rankings records include i	2-2 4-2 2-2 13-9 7-1 5-0 - 9-6 -	1-0 2-0 2-2 8-6 5-0 1-0 - 9-6 -	10-26 24-59 19-14 139-121 56-14 30-5 21-10 58-25 59-24 8-10 0-3	24-12 7-2 9-7 29-17 29-15 6-6 0-2

in either poll, with precedence given to the team's higher ranking

Leading at halftime Trailing at halftime Tied at halftime In overtime games Single overtime Double overtime Triple overtime Leading w/2:00 left in regulation Trailing w/2:00 left in regulation Tried w/2:00 left in regulation	16-3 8-6 1-1 1-0 - 23-2 2-8 -	7-3 6-3 1-0 - - 12-2 2-4 -	167-27 47-102 11-11 12-12 7-11 3-1 1-0 206-16 15-120 4-4	72-21 28-69 5-6 8-7 5-6 2-1 1-0 93-11 10-81 2-4
UM shoots 50% or better from field UM shoots 40-49.9% from field Opp. shoots 50% or better from field Opp. shoots 40-49.9% from field Opp. shoots 40-49.9% from field UM shoots 70% or better from line UM shoots under 70% from line UM makes more 3-point FGs 3-point FGs are even 4+ Canes in double figures 3 Canes in double figures 2 or fewer Canes in double figures	11-2 13-6 5-6 14-4 6-0 19-6 6-4 10-5 13-5 2-0 15-3 10-5 0-2	7-2 7-3 0-1 4-2 8-4 2-0 12-3 2-3 7-4 7-2 - 11-2 3-3 0-1	91-11 110-55 24-74 21-53 99-65 105-22 145-77 80-63 123-49 77-71 25-20 120-38 82-55 23-47	34-6 60-42 11-48 13-33 52-48 39-16 71-56 34-40 58-39 36-50 11-7 53-29 42-34 10-33
Outrebounding opponent Opponent outrebounds UM Tied in rebounds UM records 10 or more steals UM records fewer than 10 steals UM records 15 or more assists UM records fewer than 15 assists UM commits fewer than 15 turnovers UM commits 15 or more turnovers UM commits fewer turnovers than opp UM commits more turnovers than opp. Tied in turnovers		2-0 11-6 1-0 7-3 7-3 9-3 5-3 13-6 1-0 11-4 2-0 1-2	135-39 80-99 10-2 37-18 188-121 85-14 140-126 194-117 31-23 137-61 70-57 18-22	45-68 5-2 16-14 89-82 41-12 64-84 92-77 13-19
Games decided by 3 points or fewer Games decided by 4-9 points Games decided by 10-19 points Games decided by 20-29 points Games decided by 30-39 points Games decided by 40+ points Playing in morning Playing in afternoon (12-4:59 p.m.) Playing in evening (5 p.m. or later) Note: above game times are based off	7-4 9-3 6-2 3-0 0-1 - 2-0 6-4 17-6 i local tim	4-4 6-1 2-0 - 4-2 10-4 e at gam	36-28 68-46 76-46 31-16 12-4 2-0 6-1 76-53 143-86 <i>e location</i>	
UM scores 49 points or fewer UM scores 50-59 points UM scores 60-69 points UM scores 70-79 points UM scores 80-89 points UM scores 90-99 points UM scores 100 or more points Opponent scores 40-49 points Opponent scores 40-49 points Opponent scores 60-69 points Opponent scores 70-79 points Opponent scores 80-89 points Opponent scores 80-89 points Opponent scores 80-99 points Opponent scores 100 or more points	- 0-1 4-5 12-3 7-1 2-0 - - 4-0 10-3 8-4 3-1 0-2 -	- 0-1 0-3 7-2 5-0 2-0 - - 1-0 3-3 7-3 3-0 -	2-8 12-52 52-43 92-30 49-6 16-1 2-0 29-2 66-12 66-39 47-48 13-29 2-9 0-1	1-6 6-35 28-24 43-26 20-4 6-1 1-0 - 14-2 24-9 34-25 24-30 8-23 1-6 0-1

ALL-TIME NCAA TOURNAMENT RESULTS

1959-60*	Mideast Re	gion (First Round)			
3/8/60	VS.	*Western Kentuck		107-84	Lexington, Ky.
*No team seed:			.) _		Lovangton, rty.
1997-98		- South Region	(First Round)		
3/13/98	vs. No. 6	UCLA	L	65-62	Atlanta, Ga.
1998-99	No 2 seed.	— East Region (Se	econd Round)		
3/12/99	vs. No. 15	Lafayette	W	75-54	Boston, Mass.
3/14/99	vs. No. 10	Purdue	L	73-63	Boston, Mass.
					·
1999-2000		- South Region (
3/17/00	vs. No. 11	Arkansas	W	75-71	Nashville, Tenn.
3/19/00	vs. No. 3	Ohio State	W	75-62	Nashville, Tenn.
3/24/00	vs. No. 7	Tulsa	L	80-71	Austin, Texas
2001-02	No. 5 seed	— West Region (F	irst Round)		
3/14/02	vs. No. 12	Missouri	L	93-80	Albuquerque, N.M.
2007-08		— South Region (
3/21/08	vs. No. 10	St. Mary's	W	78-64	Little Rock, Ark.
3/23/08	vs. No. 2	Texas	L	75-72	Little Rock, Ark.
2012-13	No 2 sood	– East Region (Sv	woot 16)		
3/22/13	vs. No. 15	Pacific	W	78-49	Austin, Texas
3/24/13	vs. No. 7	Illinois	Ŵ	63-59	Austin, Texas
3/28/13	vs. No. 3	Marquette	L	71-61	Washington, D.C.
0/20/10			-		
2015-16		- South Region (Sweet 16)		
3/17/16	vs. No. 14	Buffalo	W	79-72	Providence, R.I.
3/19/16	vs. No. 11	Wichita State	W	65-57	Providence, R.I.
3/24/16	vs. No. 2	Villanova	L	92-69	Louisville, Ky.
2016-17	No 8 seed.	— Midwest Regior	(First Round)		
3/17/17	vs. No. 9	Michigan State	L	78-58	Tulsa, Okla.
		Ū			
2017-18		— South Region (I	First Round)		
3/15/18	vs. No. 11	Loyola Chicago	L	64-62	Dallas, Texas
2021-22	No. 10 sood	I — Midwest Regio	N D		
3/18/22	vs. No. 7	USC	W	68-66	Greenville, S.C.
3/20/22	vs. No. 2	Auburn	W	79-61	Greenville, S.C.
3/25/22	vs. No. 11	Iowa State			Chicago, III.
					-
NCAA Appeara	ances: 11 (10-	10 overall record)			
By Round		W	L	Pct.	First Last
First Round		6	5	.545	1998 2022
Second Round		4	2	.667	1999 2022
Sweet 16		0	3	.000	2000 2016
CARE		AA TOURN	JAMENT	STATS	POSTSEA-
NAME	GP GS FC			APG SPG BPG	SON PLAY
D. Gak	1 0 0-0		PG PPG RPG 0+ 0.0 0.0	0.0 0.0 1.0	Miami is 11-12 in the
B. Joseph	2 0 0-			0.5 0.0 0.0	NIT across 12 berths,
K. McGusty			2.7 13.4 4.0	2.7 1.7 0.3	most recently reaching
J. Miller	2 2 8-		1.5 9.0 3.5	1.5 3.0 1.0	the title game in 2015.
R. Miller Jr.	2 0 0-0	0 0-0 0-0 0.	5 0.0 0.5	0.0 0.0 0.0	Between the NCAA
C. Moore		-26 3-10 10-13 23		3.8 2.0 0.0	Tournament and NIT, the
W. Poplar S. Waardonbur	2 0 1-3 a 3 2 5-0		0 1.0 2.0	1.0 0.5 0.0	Hurricanes are 21-22

1-4 1-2 28.0 5.7 3.0 2.7 0.3 2.3

2 0 3-7 0-2 1-2 11.0 3.5 1.5 0.5 0.0 0.0

 $2 \quad 2 \quad 15\text{--}30 \quad 0\text{-}3 \quad 13\text{-}14 \quad 30\text{.}0 \quad 21\text{.}5 \quad 5\text{.}0 \quad 1\text{.}5 \quad 1\text{.}0 \quad 0\text{.}0$

@CANESHOOPS GAME 36

S. Waardenburg 3 2 5-9

A. Walker

6

I. Wong

BREAKDOWN

By Opponent	W	L
Arkansas	1	0
Auburn	1	0
Buffalo	1	0
Illinois	1	0
Lafayette	1	0
Loyola Chicago Marquette Michigan State Missouri	0 0 0 0	1 1 1
Ohio State Pacific Purdue St. Mary's	1 1 0 1 0	0 0 1 0 1
Texas	0	1
Tulsa	0	1
UCLA	1	0
USC	0	1
Villanova Western Kentucky Wichita State	0 0 1	1 0
By Opponent Conference	• W	L
Big 12	0	2
BIG EAST	0	2
Big Ten	2	2
Big West	1	0
MAC	1	0
Missouri Valley	1	1
Ohio Valley	0	1
PAC-12	1	1
Datiit	1	0
Patriot SEC WAC West Coast	1 2 0 1	0 1 0
By Miami's Seed	W	L
No. 2	3	2
No. 3	2	1
No. 5	0	1
No. 6	2	2
No. 7	1	1
No. 8	0	1
No. 10	2	0
No. 11	0	1
By Opponent Seed	W	L
No. 2	1	2
No. 3	1	1
No. 6	0	1
No. 7	2	1
No. 9	0	1
No. 10	1	1
No. 11	2	1
No. 12	0	1
No. 14	1	0
No. 15	2	0
By Coach Bruce Hale Leonard Hamilton Perry Clark Frank Haith	W 0 3 0 1	L 1 3 1
Jim Larrañaga	6	4

in 22 postseason bids,

Larrañaga.

including 11-6 under Jim

		A TO	URN. F	RECORD	S		INDIV. NCAA TO	URN. I	RECORDS	
	MIAMI			OPPONENTS			MIAMI		OPPONENTS	
Points Score			Points Score			Points Sco	ored	Points Score		
80	vs. Missouri	3/14/02	93	Missouri	3/14/02	38	Jack McClinton vs. St. Mary's 3/21/08	26		3/23/08
79	vs. Auburn	3/20/22	92	Villanova	3/24/16	31 28	Johnny Hemsley vs. Lafayette 3/12/99 Angel Rodriguez vs. Wichita St. 3/19/16	26 24	J.R. Henderson, UCLA 3 Patrick Mills, St. Mary's 3	
79	vs. Buffalo	3/17/16	80	Tulsa	3/24/00		5 5	24	Patrick Mills, St. Mary's 3	5/21/00
Field Goals	Made		Field Goals I	Vade		Field Goals	s Made Jack McClinton vs. St. Mary's 3/21/08	Field Goals	Made	
32	vs. Auburn	3/20/22	32	Villanova	3/24/16	10	Kameron McGusty vs. Auburn 3/20/22	11	J.R. Henderson, UCLA 3	
28	vs. St. Mary's	3/21/08	30	Michigan State	3/17/17	10	Johnny Hemsley vs. Lafayette 3/12/99	8 8	Nick Ward, Mich. State 3 Miles Bridges, Mich. State 3	
27	vs. Lafayette	3/12/99	27	Marquette	3/28/13	Field Goals	Attomate	8	Kris Jenkins, Villanova 3	
			Field Goal A	ttemnts		21	Tim James vs. Purdue 3/14/99	8	Brandon Paul, Illinois 3	3/24/13
Field Goal A 76	•	3/14/99	69	Auburn	3/20/22	19	Jack McClinton vs. St. Mary's 3/21/08	8	Patrick Mills, St. Mary's 3	3/21/08
68	vs. Purdue vs. Missouri	3/14/99	61	Illinois	3/24/13	18 18	Kameron McGusty vs. Aubum 3/20/22 Kameron McGusty vs. USC 3/18/22	Field Goal A	ttemnts	
66	vs. Auburn	3/20/22	61	Missouri	3/14/02	10		21	Patrick Mills, St. Mary's 3	3/21/08
00	vo. / abann	0/20/22					Percentage, Min. 6 made	20	Brandon Paul, Illinois 3	3/24/13
Field Goal P	ercentage		Field Goal P .627 (32-51)		3/24/16	.818 (9-11)	Angel Rodriguez vs. Wichita St. 3/19/16 Johnny Hemsley vs. Lafayette 3/12/99	17	J.R. Henderson, UCLA 3	
(/	vs. Wichita State	3/19/16			3/14/99	.750 (9-12)	Mario Bland vs. UCLA 3/13/98	17	Scoonie Penn, Ohio St. 3	3/19/00
.532 (25-47)		3/24/16		Michigan State	3/17/17	.750 (6-8)	John Salmons vs. Arkansas 3/17/00	Field Goal P	ercentage, Min. 5 made	
()	vs. Ohio State	3/19/00					Id Casla Mada	.889 (8-9)	Nick Ward, Mich. State 3	3/17/17
.510 (25-49)	vs. Loyola Chicago	3/13/10		Goals Made	2/20/00	9	Id Goals Made Johnny Hemsley vs. Lafayette 3/12/99	.800 (8-10)		3/24/16
3-Point Field	d Goals Made		13 10	Texas Villanova	3/28/08 3/24/16	5	Sheldon McClellan vs. Villanova 3/24/16	.750 (6-8)	Greg McQuay, Purdue 3	3/14/99
12	vs. Pacific	3/22/13	10	Buffalo	3/17/16	5 5	Rion Brown vs. Illinois 3/24/13	3-Point Field	Goals Made	
10	vs. Villanova	3/24/16				5 5	Durand Scott vs. Pacific 3/22/13 Johnny Hemsley vs. Arkansas 3/17/00	6	Patrick Mills, St. Mary's 3	3/21/08
10	vs. Lafayette	3/12/99		Goal Attempts		Ŭ	continuy homology vs.7 than bas of 17700	6		3/23/08
10	vs. Tulsa	3/24/00	27	Illinois	3/24/13		Id Goals Attempts	6	Travis Fulton, Pacific 3	3/22/13
2 Daint Field			26 26	Auburn Buffalo	3/20/22 3/17/16	12 10	Johnny Hemsley vs. Lafayette 3/12/99 Rion Brown vs. Illinois 3/24/13	3-Point Field	I Goal Attempts	
26	d Goals Attempted vs. Marquette	3/28/13	26	Pacific	3/22/13	10	Johnny Hemsley vs. Arkansas 3/17/00	14	Patrick Mills, St. Mary's 3	3/21/08
25	vs. Illinois	3/24/13	26	Lafayette	3/12/99	10	Jack McClinton vs. Texas 3/23/08	10	D.J. Richardson, Illinois 3	
23	vs. Missouri	3/14/02	26	Arkansas	3/17/00	2 Doint Eig	Id Goal Percentage, Min. 5 made	10	'	3/22/13
			26	Texas	3/23/08	.750 (9-12)	Johnny Hemsley vs. Lafayette 3/12/99	10	A.J. Abrams, Texas 3	3/23/08
	d Goal Percentage		2 Doint Field	Cool Deveenters		.714 (5-7)	Sheldon McClellan vs. Villanova 3/24/16	3-Point Field	l Goal Pct., Min. 4 made	
	vs. Lafayette	3/12/99	.667 (10-15)	Goal Percentage	3/24/16	.625 (5-8)	Durand Scott vs. Pacific 3/22/13	.833 (5-6)	Kris Jenkins, Villanova 3	3/24/16
()	vs. Villanova	3/24/16 3/24/00	.500 (3-6)	Marquette	3/28/13	Free Throw	vs Made	.800 (4-5)		3/14/99
.588 (10-17)	vs. Tuisa	3/24/00			3/23/08	11	Jack McClinton vs. St. Mary's 3/21/08	.667 (4-6) .667 (4-6)		3/24/13 3/17/16
Free Throws	s Made					10 10	Sheldon McClellan vs. Buffalo 3/17/16 Darius Rice vs. Missouri 3/14/02	.667 (4-6)	Clayton Custer, Loy. Chi. 3	
28	vs. Missouri	3/14/02	Free Throws 34	Made Missouri	3/14/02	10	Danus Rice VS. Missouri - 5/14/02			
26	vs. Buffalo	3/17/16	24	Purdue	3/14/02	Free-Throw	v Attempts	Free Throws 10	Made Clarence Gilbert, Missouri 3	2/11/02
22	vs. Arkansas	3/17/00	24	Tulsa	3/24/00	13 11	Sheldon McClellan vs. Buffalo 3/17/16 Angel Rodriguez vs. Buffalo 3/17/16	7		3/13/98
Free Throws	Attempted			• • •		11	Jack McClinton vs. St. Mary's 3/21/08	7	0 /	3/14/99
35	vs. Missouri	3/14/02	Free-Throw	Attempts Missouri	3/14/02	11	Darius Rice vs. Missouri 3/14/02	7	Brandon Kurtz, Tulsa 3	3/24/00
34	vs. Buffalo	3/17/16	43 37	Purdue	3/14/02	Free-Throw	v Percentage, Min. 5 made	Free-Throw	Attempts	
32	vs. Arkansas	3/17/00	37	Tulsa	3/24/00	1.000 (11-11)	Jack McClinton vs. St. Mary's 3/21/08	12		3/24/00
	. .			_			Elton Tyler vs. Ohio St. 3/19/00	11	Clarence Gilbert, Missouri 3	
Free-Throw	•	3/19/00	Free-Throw	•	2/24/40		John Salmons vs. Ohio St. 3/19/00 Isaiah Wong vs. Auburn 3/20/22	10	Alan Eldridge, Purdue 3	3/14/99
.864 (19-22)	vs. Ohio State	3/23/08	.947 (18-19) .857 (12-14)		3/24/16 3/17/17		Shane Larkin vs. Pacific 3/22/13	Free-Throw	Percentage, Min. 6 made	
.857 (18-21)		3/22/13	.857 (6-7)	Illinois	3/24/13	Rebounds		1.000 (6-6)	A.J. Abrams, Texas 3	3/23/08
· · · ·			()			13	Kamari Murphy vs. Buffalo 3/17/16	1.000 (6-6)	Rickey Paulding, Missouri 3	
Rebounds			Rebounds	Maria	0/11/200	12	Davon Reed vs. Buffalo 3/17/16	.909 (10-11)	Clarence Gilbert, Missouri 3	5/14/02
47	vs. Lafayette	3/12/99	48 47	Missouri	3/14/02	11 11	Johnny Hemsley vs. UCLA 3/13/98	Rebounds		
47 45	vs. St. Mary's vs. Purdue	3/21/08 3/14/99	47	Auburn Tulsa	3/20/22 3/24/00	11	Mario Bland vs. Purdue 3/14/99 Mario Bland vs. Ohio St. 3/19/00	16		3/23/08
70		5/14/99	41	Texas	3/23/08			15		3/20/22
Assists						Assists 9	Shane Larkin vs. Pacific 3/22/13	12 12	Nnanna Egwu, Illinois Daimon Simpson, St. Mary's 3	3/24/13
20	vs. Lafayette	3/12/99	Assists		0/45/46	9 8	Charlie Moore vs. Auburn 3/20/22	14	Daimon Oimpoon, OL Marys C	512 1100
19	vs. Auburn	3/20/22	19 18	Loyola Chicago USC	3/15/18 3/18/22	8	Angel Rodriguez vs. Buffalo 3/17/16	Assists		
19	vs. Ohio State	3/19/00	18	Michigan State	3/17/17	8	Vernon Jennings vs. Lafayette 3/12/99	8		3/18/22
Steele			18	Purdue	3/14/99	8	Vernon Jennings vs. Arkansas 3/17/00	8 8	D.J. Augustin, Texas Ben Richardson, Loy. Chi. 3	3/23/08
Steals 12	vs. USC	3/18/22				Steals		Ŭ	Den Nondruson, Loy. Off. C	5/10/10
12	vs. UCLA	3/13/98	Steals		0/10/00	4	Kameron McGusty vs. Auburn 3/20/22	Steals		
10	vs. Auburn	3/20/22	13 12	UCLA Lafavette	3/13/99 3/12/99	4	Jordan Miller vs. USC 3/18/22 Charlie Moore vs. USC 3/18/22	4	Fred VanVleet, Wichita St. 3	
10	vs. Wichita State	3/19/16	12	Lafayette Tulsa	3/12/99	4	Angel Rodriguez vs. Wichita St. 3/19/16	4	Brian Cardinal, Purdue 3 Scoonie Penn, Ohio St. 3	
10	vs. Lafayette	3/12/99	10	Wichita State	3/19/16	4	Kevin Norris vs. UCLA 3/13/98	4		3/24/00
Dia dia del						4	Johnny Hemsley vs. Lafayette 3/12/99	4		3/13/98
Blocked Sho 9	vs. Lafayette	3/12/99	Blocked Sho		2/22/22	Blocked S		Dischard Of		
9 7	vs. Loyola Chicago		8 7	Auburn Texas	3/20/22 3/23/08	4	Sam Waardenburg vs. USC 3/18/22	Blocked Sho	ots Alonzo Lane, Arkansas 3	3/17/00
6	vs. Auburn	3/20/22	6	Arkansas	3/23/08	4 3	Kamari Murphy vs. Buffalo 3/17/16 John Salmons vs. Lafayette 3/12/99	4	Ken Johnson, Ohio St. 3	
6	vs. Buffalo	3/17/16	5	Purdue	3/14/99		Jimmy Graham vs. Texas 3/23/08		seven times	
			-			-		-		_

DOWN GOES DUKE ... AGAIN

Miami notched a 76-74 road victory at second-ranked Duke on 1/8/22. The win continued the Hurricanes' string of success against the Blue Devils under Jim Larrañaga. During his 11-year tenure at The U, since the start of the 2011-12 campaign, the Hurricanes are 7-8 against Duke, including 7-7 in ACC play, 4-3 at home, 3-4 on the road and 0-1 in the ACC Tournament. During that stretch, Miami is...

 \sim one of only two teams with seven-plus wins over the Blue Devils, joining North Carolina (11-14)

~ one of only two teams with at least three road wins at Cameron Indoor Stadium, alongside North Carolina (five)

 \sim one of only two teams with three-plus double-digit wins over Duke, joining North Carolina (four)

 \sim one of only two teams with multiple 15-point victories over the Blue Devils, alongside North Carolina (four)

 \sim one of only two teams with at least a .500 record in ACC play versus Duke, joining Louisville (.500 at 5-5)

With the most recent win over the Blue Devils, Larrañaga became just the fifth coach with multiple road wins over an AP top-five Duke team, per ESPN Stats & Info. He joins Dean Smith (five), Gary Williams (three), Roy Williams (three) and Dave Odom (two) on that list. In his third road win at Duke, the Blue Devils were ranked No. 7 in the AP Poll and No. 5 in the Coaches Poll.

Duke's largest loss of the last 13 seasons, since the start of the 2009-10 campaign, was a 27-point setback, 90-63, at Miami on 1/23/13. It is the third-largest loss ever by an AP No. 1 team and marked the Hurricanes' first win over a top-ranked team in program history.

Before Larrañaga got to Miami, the Hurricanes were just 2-15 (.118) versus Duke, including 0-7 at Cameron Indoor Stadium.

TOP-TWO TRIUMPH

With its win over Duke, Miami became the first team in the country this season to defeat a top-two team on the road. It became just the second to do so against a top-three foe, following only then-No. 23 Wisconsin's 74-69 triumph at then-third-ranked Purdue on 1/3/22.

The win tied for the highest-ranked road victory in program history, matching a 73-71 result at second-ranked Connecticut in Storrs, Conn., on 2/20/99 when Miami was ranked No. 16/21.

Miami now has five AP top-three wins, including three under Coach L and three over Duke. Four of those wins are versus top-two foes, including two under Larrañaga and three against Duke.

The decision marked the second time Miami has ever beat a top-three team while unranked, joining a 71-69 win over second-ranked Duke on 12/21/62.

The victory marked the 21st over an AP top-10 foe in Miami history, nine of which–including eight in ACC play–have come under Jim Larrañaga.

Miami now has seven AP top-five wins in program history, including four under Larrañaga and five over Duke. Miami also won, 78-74 in overtime, at No. 7/5 Duke on 2/5/12, giving the Hurricanes eight top-five wins regardless of poll, including five under Coach L and six versus Duke.

The victory was Miami's first over a top-10 team since a 91-88 triumph at ninth-ranked North Carolina on 2/27/18 and its first over a top-five team since a 64-61 home result against third-ranked Virginia on 2/22/16.

SNATCHING STEALS

Miami recorded 15 steals in the 1/8/22 victory at Duke, tied for its most ever in ACC play and its highest such mark since 1/22/05 at sixth-ranked North Carolina. The Hurricanes logged 11 steals in the first half alone, a program record in any half since joining the ACC (2004-05). Miami finished the night with a 17-2 edge in points off turnovers.

Charlie Moore totaled a career-best seven steals in the win over the Blue Devils. That figure set a school record in ACC play, as well as equaled the second-highest total by a Hurricane in any game and matched the second-highest tally ever by a visiting player at Cameron Indoor Stadium. Under a month later, Jordan Miller matched that seven-steal total at Virginia (2/5/22), tying the John Paul Jones Arena record and setting the top mark by a visitor.

TOPPLING THE TAR HEELS ... AGAIN

The Hurricanes tallied an 85-57 win over North Carolina on 1/18/22. They led by as many as 33 points and held an edge of 22-plus the entire second half. The triumph furthered Miami's strong run versus the Tar Heels under Jim Larrañaga. During his 11-year tenure at The U, since the start of the 2011-12 campaign, Miami is 7-10 versus North Carolina. During that stretch, Miami is...

- \sim one of only three teams with seven-plus wins over North Carolina, joining Duke (14-11) and Virginia (11-7)
- \sim one of three teams with at least four double-digit victories against the Tar Heels, alongside Duke (six) and Virginia (five)
- \sim the only team with three 15-point wins over North Carolina (only Duke, Louisville and Wake Forest have even two)
- \sim the only team with two victories against the Tar Heels by 25-plus or even by 20-plus
- ~ responsible for two of North Carolina's three ACC regular season defeats by 23-plus points (26 and 28)
- \sim responsible for two of the Tar Heels' five overall losses by over 25 points

Miami's 27-point halftime margin, 49-22, tied North Carolina's largest halftime deficit of the last 25 years, per ESPN's Bryan Ives, matching Duke's 53-26 edge on 3/6/10 at Cameron Indoor Stadium.

The loss was North Carolina's first by 25-plus in ACC play since 2/9/13, also at Miami (87-61). It was the Tar Heels' largest loss in ACC play since 1/14/12 at Florida State (90-57).

The Hurricanes had three 20-point scorers in the win, their first time doing so in a regulation game in over 16 years, since 1/7/06 against No. 14/12 Maryland. Miami had a 30-5 edge in points off turnovers and committed just four giveaways, the latter tied for its third-lowest mark ever in ACC play.

Before Larrañaga arrived in Coral Gables, Miami was just 2-16 (.111) against North Carolina, including 1-8 at the Dean E. Smith Center.

ACC LEADERBOARDS (THROUGH 3/21)

SCORING: 4. Kameron McGusty (17.51) | 10. Isaiah Wong (15.54) FIELD GOALS MADE: 5. Kameron McGusty (218) | 10. Isaiah Wong (198) ASSISTS: 3. Charlie Moore (4.60) FIELD GOAL PCT: 13. Kameron McGusty (.475) FREE THROW PCT: 5. Kameron McGusty (.811) | 10. Isaiah Wong (.757) FREE THROWS MADE: 8. Kameron McGusty (120) STEALS: 2. C. Moore (2.06) | 3. J. Miller (1.82) | 4. K. McGusty (1.77) BLOCKED SHOTS: 7. Sam Waardenburg (1.27) ASSIST/TURNOVER RATIO: 4. Charlie Moore (2.27) OFFENSIVE REBOUNDING: 11. Jordan Miller (2.09) MINUTES: 15. Kameron McGusty (33.92)

HAPPY AT HOME

The Hurricanes are 125-48 (.723) at the Watsco Center in Jim Larrañaga's 11 seasons at the helm, including 75-28 (.728) over their last 103 outings. A year-by-year breakdown is below. As a whole, Miami is 220-92 (.705) at the Watsco Center, which opened as the Miami Convocation Center Jan. 4, 2003. Prior to Coach L's arrival, the Hurricanes were 95-44 (.683) there.

Year 2011-12 2012-13 2013-14 2014-15 2015-16 2016-17 2017-18 2018-19 2019-20 2020-21 2021-22	Overall 14-4 (.778) 14-1 (.933) 8-8 (.500) 12-6 (.667) 15-1 (.938) 14-2 (.875) 11-3 (.786) 11-5 (.688) 9-5 (.643) 7-8 (.467) 10-5 (.667)	Non-Conf 8-2 (.800) 6-0 (1.000) 5-2 (.714) 7-2 (.778) 6-1 (.857) 7-0 (1.000) 5-0 (1.000) 6-1 (.857) 4-0 (1.000) 4-1 (.800)	ACC 6-2 (.750) 8-1 (.889) 3-6 (.333) 5-4 (.556) 9-0 (1.000) 7-2 (.778) 6-3 (.667) 5-4 (.556) 5-5 (.500) 3-7 (.300) 6-4 (.600)
2021-22 Totals	10-5 (.667) 125-48 (.723)	4-1 (.800) 62-10 (.862)	6-4 (.600) 63-38 (.624)

CURRENT PRO CANES (25)

NBA (3)

* asterisk indicates the individual played for Jim Larrañaga at Miami

Four former Miami players won league titles in 2020-21, led by Shane Larkin doing so in both Turkey and the prestigous EuroLeague. Trey McKinney Jones claimed playoff MVP in his team's run to a Japanese crown, while Rion Brown (Slovenia) and Julian Gamble (Italy) also earned trophies.

PRIME PROGRAM

During Jim Larrañaga's tenure at Miami (2011-22), the Hurricanes have the fifth-most victories (225) of any team in the ACC for that full stretch. In addition, Miami has the fourth-most road wins (62) and the fourth-most victories away from home (101) of any such program. In conference play only, the Hurricanes own the fifth-most total triumphs (105) and co-fourth-most road wins (42) during that 11-year span. *Numbers are through 3/21/22*

SWEET SWEEP

Miami went 5-0 against the ACC's four North Carolina schools in the regular season, including winning at second-ranked Duke and at RV/No. 25 Wake Forest. This is the first time it has ever beat Duke, North Carolina, NC State and Wake Forest in the same regular season without losing to any of them.

DOWN TO THE WIRE

On Jan. 5, 8 and 11, Miami became just the third ACC team in the last 16 years, including the first since North Carolina in January 2015, to play three consecutive games decided by just four total points, per ESPN Stats & Info.

SHOTS FROM THE STRIPE

In Jim Larrañaga's first 10 seasons, Miami posted 38-plus free-throw attempts in a game just twice and logged 30-plus makes only three times. The Hurricanes met or exceeded those marks in two of their first three outings this year. Miami went 31-of-39 versus UCF (11/13) and 30-of-38 at Florida Atlantic (11/16), good for a 61-of-77 (79.2 percent) ledger over those contests. Individually, Kameron McGusty shot 26-of-31 (83.9 percent) in those games, notching 12-plus makes and 14-plus attempts in each, after never previously reaching either mark in his first 112 games.

SAM'S STRONG SHOWINGS

Through his first 90 outings, Sam Waardenburg never led Miami in scoring, nor did he ever make four 3-pointers in a game. Then, in consecutive victories at Penn State (12/1/21) and versus Clemson (12/4/21), he did both. Waardenburg tallied 14 points and shot 4-of-8 from deep in the Big Ten/ ACC Challenge triumph over the Nittany Lions. Then, in the ACC-opening win against the Tigers, he scored a career-high 18 points and went 4-of-7 beyond the arc, plus tied a career best in made field goals, finishing 6-of-10.

MILLER'S TIME

In the win over Lipscomb (12/8/21), Jordan Miller became the first player to log at least 12pts/7reb/5stl/3blk/2ast with no turnovers in a game against a Division I foe in nearly a decade, dating back to 12/17/11, when Charleston Southern's Kelvin Martin did so versus the College of Charleston.

INJURY ISSUES

In 2020-21, Miami's four returning senior starters totaled only 23–of a possible 108–outings in which they were available start to finish. In addition, five other players combined to miss a total of 32 contests due to injuries. Miami was the only high-major (Power Five + BIG EAST) school with 100-plus missed games due to injury (113), the only one with six players missing eight-plus games (no other had even five) and the only one with four players missing 20-plus games (no other had four with even 15-plus). The lone other high-major programs to have nine players miss a game due to injury were Butler and Washington State, while only Kansas State even hit eight.

2021-22 DUNK COUNTER (80)

Name	Total	Single-Game High
Sam Waardenburg	25	2* (most recent vs. Auburn in NCAAT, 3/20/22)
Jordan Miller	17	2* (most recent at Georgia Tech, 1/29/22)
Anthony Walker	15	3 (vs. Georgia Tech, 2/9/22)
Isaiah Wong	11	2 (at Louisville, 2/16/22)
Kameron McGusty	6	1* (most recent at Wake Forest, 2/12/22)
Deng Gak	3	1* (most recent at Wake Forest, 2/12/22)
Wooga Poplar	2	1* (most recent at Duke, 1/8/22)
Harlond Beverly	1	1 (vs. Dayton in Kissimmee, Fla., 11/25/21)

CARDIAC CANES

The Hurricanes have 13 wins when trailing in the second half this season, all of which are listed below. In nine of those games, Miami, at some point, faced a deficit of seven-plus points, including a deficit of 13-plus in five.

Date	Opponent	Halftime	Top Deficit	Final
11/26/21	vs. North Texas	28-40 (-12)	14 (1H, 0:58)	W, 69-63
12/1/21	at Penn State	29-23 (+6)	5 (2H, 12:14)	W, 63-58
12/4/21	Clemson*	34-40 (-6)	9 (2H, 5:02)	W, 80-75
12/12/21	vs. Fordham	35-37 (-2)	4 (2H, 18:57)	W, 72-66
12/29/21	NC State*	40-41 (-1)	8 (2H, 12:27)	W, 91-83
1/5/22	Syracuse*	30-44 (-14)	18 (1H, 0:59)	W, 88-87
1/8/22	at #2 Duke*	32-32 (0)	8 (1H, 14:49)	W, 76-74
1/26/22	at Virginia Tech*	36-31 (+5)	6 (2H, 6:35)	W, 78-75
2/9/22	Georgia Tech*	34-36 (-2)	14 (1H, 5:56)	W, 79-70
2/12/22	at RV/#25 Wake*	33-40 (-7)	13 (1H, 3:11)	W, 76-72
3/5/22	at Syracuse*	26-37 (-11)	18 (2H, 17:32)	W, 75-72
3/10/22	vs. Boston Coll.	34-32 (+2)	7 (1H, 15:41)	W, 71-69 (OT)
3/18/22	vs. #21/22 USC	31-20 (+11)	4 (2H, 14:42)	W, 68-66

In addition, the Hurricanes trailed Florida State (1/22/22) by 24 at halftime and by 26 in the second half before losing by one, 61-60, to finish just shy of breaking the ACC's largest comeback record (23, thrice).

NO FREEBIES

Miami attempted zero free throws on 2/5/22 at Virginia. It marked just the second time in ACC history a team had no such attempts, including the first in conference play. The Hurricanes, who entered that game averaging 18.7 free-throw attempts per contest, became just the second DI team this season to go without one, joining Merrimack on 11/21/21 at Virginia Tech.

UNFORTUNATE & UNCOMMON

According to ESPN's Bryan Ives, Miami is the fifth team in ACC history to lose two regular season games to the same team (Florida State) by exactly one point. The only other team to do so in the last 45 seasons were the 2016-17 Clemson Tigers, who did so against Virginia Tech.

SCINTILLATING SHOOTING

Miami went 11-of-18 from 3-point range in the win over Virginia Tech, good for a 61.1 percent clip. That is the top mark by the Hurricanes since 2/27/16 (72.7 versus Louisville), the third-best 3-point percentage (min. seven 3PM) in an ACC game in program history and the highest ledger the Hokies have allowed in Mike Young's three years at the helm.

RARE PAIR

Kameron McGusty scored 27 points on 9-of-12 shooting, with an 8-of-9 clip from deep, versus Stetson. He became the second ACC player in the last five years, joining Virginia's Kyle Guy (3/14/19), to log 25-plus points while making at least nine shots and six 3-pointers on 75 percent shooting in each area.

DISHING OUT DIMES

Miami had 20 assists on 29 made field goals in its season-opening win over Canisius (11/29/21) and also logged 20 assists on 28 makes in the victory over Stetson (12/20/21). It has now recorded 20-plus assists on 17 ocasssions in Jim Larrañaga's tenure, owning a 16-1 record in those games.

WELCOME TO THE U

The Hurricanes inked four recruits on 11/9/21, the first day of the early signing period. The group, on that day, took the No. 17 spot in the 247Sports Composite rankings, tops in Florida and sixth-best in the ACC.

- ~ Favour Aire: 6'10, 212, PF/C Ekpoma, Nigeria Bishop McNamara (Md.)
- ~ AJ Casey: 6'8, 205, F Chicago, III. Whitney Young
- ~ Danilo Jovanovich: 6'8, 200, F Milwaukee, Wis. Whitnall

~ Christian Watson: 6'7, 200, G - Lanham, Md. - St. John's Coll. HS (D.C.)

BIG 12 CONNECTION

In 2017-18, Kameron McGusty was a sophomore at Oklahoma and Charlie Moore was a sophmore at Kansas. Their teams met twice, first with McGusty scoring five points in a 85-80 home win on 1/23/18. Later, on 2/19/18, McGusty tallied a then-career-high-tying 22 points on 9-of-15 shooting in a 104-74 road loss. Moore did not play in either game, as he sat out that season in accordance with NCAA transfer rules.

PERFECTION

The Miami men's basketball team posted its first perfect Graduate Success Rate (GSR) in 2018 and then repeated the feat in 2019, 2020 and 2021. The Hurricanes' 100 score was at least 12 points above the national average, regardless of sport, each year. In addition, University of Miami student-athletes as a whole tallied a 91 in 2021, the ninth time in 10 years and sixth in a row the Hurricanes posted a figure of 90-plus.

HURRICANE LEGENDS

After his 2020 UM Sports Hall of Fame induction was delayed, Johnny Hemsley, a two-time All-BIG EAST designee, will officially receive his golden jacket on April 21, 2022. Jack McClinton, a three-time All-ACC selection who twice earned first-team honors, will join Hemsley in the UMSHoF as a class of 2022 inductee, also at the same spring ceremony.

Additionally, Rick Barry earned a spot on the NBA 75th Anniversary Team. A 12-time NBA All-Star and five-time First Team All-NBA pick, Barry scored a Miami record 2,298 points in just three years. He averaged 37.4 points per game in 1964-65, the 12th-best mark in NCAA history, en route to consensus First Team All-America status.

10 COMMITMENTS OF MIAMI BASKETBALL

Prior to each practice, 10 poster boards are placed on the baseline, each featuring one commitment of Miami basketball. The 10 are as follows:

- ~ We will set our defense every time.
- ~ We will pressure the man with the ball.
- ~ We will pack the lane to prevent penetration.
- ~ We will contest all shots, hands high. Without fouling.
- ~ We will block out, rebound and run.
- ~ We will run for layups and open threes.
- ~ We will share the ball.
- ~ We will penetrate the defense.
- ~ We will create good shots both inside and outside.
- ~ We will attack the offensive boards.

NOT MANY LIKE LARRAÑAGA

Jim Larrañaga is among the 11 active DI head coaches with coach of the year honors at three-plus schools. Of those, he is one of seven with at least five total honors. The full list, noted with total honors, is below.

- ~ Dana Altman, Oregon, 7x total
- ~ Cliff Ellis, Coastal Carolina, 5x total ~ Chris Holtmann, Ohio State, 3x total
- ~ Rick Barnes, Tennessee, 6x total
- ~ John Calipari, Kentucky, 10x total ~ Bob Huggins, West Virginia, 5x total
- ~ Mick Cronin, UCLA, 3x total
- ~ Jim Larrañaga, Miami, 5x total ~ Herb Sendek, Santa Clara, 3x total
- ~ Kermit Davis, Ole Miss , 4x total

~ Ed DeChellis, Navy, 4x total

These 11 individuals, plus Georgia's Mike White, are the only 12 active, employed Division I head coaches with recognitions in three leagues.

COACHING CONTINUITY

Miami's three assistant coaches are in their 33rd combined season working for Jim Larrañaga. Associate head coach Chris Caputo is in his 20th year (11 at Miami, nine at George Mason), Bill Courtney is in his 12th (three at Miami, eight at George Mason, one at Bowling Green) and DJ Irving is in his first. That is the second-highest total in the ACC, behind only the 38-year tally from Florida State's three assistants, four years of which came at Miami.

FAMILIAR FACES...

Associate head coach Chris Caputo is in his 20th year on Jim Larrañaga's coaching staff, dating back to 2002-03 at George Mason. Only one assistant in the ACC has worked for his current head coach longer; Florida State's Stan Jones is in his 25th year with Leonard Hamilton, four of which were at Miami (1996-2000).

In addition, Caputo and Larrañaga are both New York natives and graduates of Archbishop Molloy High School, where they played for the legendary Jack Curran. Just four other Division I staffs have two coaches who attended the same high school: Missouri, Rice, Southern Illinois and Wake Forest.

...AND A FRESH FACE

DJ Irving is the fifth-youngest Power Five assistant coach in the country and one of the only five who entered the season under the age of 30.

1.	Brian Steele	South Carolina	11/10/93
2.	Rod Clark	Tennessee	1/6/93
3.	John Andrzejek	Washington State	11/8/92
4.	Shane Southwell	Kansas State	2/12/92
5.	DJ Irving	Miami	1/27/92

COACHING COORDINATORS

Jim Larrañaga's assistant coaching staff is set up in a coordinator system. Associate head coach Chris Captuo, in his 11th year with the Hurricanes, is the defensive coordinator. Bill Courtney, in his third season at Miami, is the offensive coordinator. DJ Irving, in his first year with the Hurricanes, handles the scout for every opponent.

SPECTACULAR STUDENT SHOWINGS

A total of 1,682 students attended Miami's game against Florida State on 1/22/22 to break the record of 1,667 set 12/2/09 versus Minnesota. Then, in the Hurricanes' next home game on 2/2/22 against Notre Dame, the record fell once again, as 1,986 students came to the Watsco Center.

EXCEEDING EXPECTATIONS

Other than an injury-riddled 2020-21 campaign, Miami has never finished more than one spot lower than it was picked in the ACC preseason poll during Jim Larrañaga's tenure, including overachieving in eight of the 11.

Year	Pre	Final	Mar.	Year	Pre	Final	Mar.
2021-22	12th	4th	+8	2015-16	5th	t-2nd	+3
2020-21	7th	13th	-6	2014-15	10th	t-6th	+4
2019-20	9th	t-10th	-1	2013-14	12th	10th	+2
2018-19	10th	t-11th	-1	2012-13	5th	1st	+4
2017-18	4th	t-3rd	+1	2011-12	5th	t-4th	+1
2016-17	9th	t-7th	+2				

VETERAN VIBES

Miami, with four sixth-year players, is the ninth-oldest Division I team in the nation. It was one of just 10 with an average age over 21 to open the year.

1.	Eastern Kentucky	22.02	6.	Penn State	21.61
2.	Drake	21.85	7.	Cincinnati	21.56
3.	Chattanooga	21.69	8.	Ohio State	21.54
4.	Buffalo	21.67	9.	Miami	21.38
5.	Richmond	21.63	10.	Belmont	21.25

TWO OF A KIND

Miami's Rodney Miller Jr., and Kameron McGusty are among the only 20 Division I players who opened 2021-22 while already at least 24 years and two months of age. Just seven of those 20 are at the Power Five level.

Josh Aveni	Chattanooga	3/30/95	26yr, 7mo
		7/15/96	25yr, 3mo
Grant Weatherford	Georgia Southern	8/5/96	25yr, 3mo
Frederick Scott	Boston College	10/7/96	25yr, 1mo
Abdul Mohamed	Montana State	12/3/96	24yr, 11mo
Nysier Brooks	Ole Miss	12/5/96	24yr, 11mo
Bryce Aiken	Seton Hall	12/14/96	24yr, 10mo
Arkel Lamar	UMKC	12/18/96	24yr, 10mo
Rodney Miller Jr.	Miami	12/29/96	24yr, 10mo
Braxton Beverly	Eastern Kentucky	2/18/97	24yr, 8mo
Tremell Murphy	Drake	4/21/97	24yr, 6mo
John Fulkerson	Tennessee	4/29/97	24yr, 6mo
Jordan Bohannon	lowa	6/19/97	24yr, 4mo
Tre Cobbs	Georgia Southern	4/4/97	24yr, 4mo
Iran Bennett	Eastern Kentucky	7/8/97	24yr, 4mo
Jannson Williams	Eastern Kentucky	8/7/97	24yr, 3mo
Jamon Bivens	Buffalo	8/14/97	24yr, 2mo
Roman Penn	Drake	9/1/97	24yr, 2mo
Russhard Cruicksha	Eastern Kentucky	9/2/97	24yr, 2mo
Kameron McGusty	Miami	9/9/97	24yr, 2mo
	Grant Weatherford Frederick Scott Abdul Mohamed Nysier Brooks Bryce Aiken Arkel Lamar Rodney Miller Jr. Braxton Beverly Tremell Murphy John Fulkerson Jordan Bohannon Tre Cobbs Iran Bennett Jannson Williams Jamon Bivens Roman Penn Russhard Cruicksha	Jalen Čoleman-Lands KansasGrant WeatherfordGeorgia SouthernFrederick ScottBoston CollegeAbdul MohamedMontana StateNysier BrooksOle MissBryce AikenSeton HallArkel LamarUMKCRodney Miller Jr.MiamiBraxton BeverlyEastern KentuckyTremell MurphyDrakeJohn FulkersonTennesseeJordan BohannonIowaTre CobbsGeorgia SouthernIran BennettEastern KentuckyJannson WilliamsEastern KentuckyJamon BivensBuffaloRoman PennDrakeRusshard CruickshaEastern Kentucky	Jalen Čoleman-Lands Kansas7/15/96Grant WeatherfordGeorgia Southern8/5/96Frederick ScottBoston College10/7/96Abdul MohamedMontana State12/3/96Nysier BrooksOle Miss12/5/96Bryce AikenSeton Hall12/14/96Arkel LamarUMKC12/18/96Braxton BeverlyEastern Kentucky2/18/97Tremell MurphyDrake4/21/97Jordan BohannonIowa6/19/97Tre CobbsGeorgia Southern4/4/97Iran BennettEastern Kentucky7/8/97Jamon BivensBuffalo8/14/97Roman PennDrake9/1/97Russhard CruickshaEastern Kentucky9/2/97

MIAMI'S FIVE COLLEGE GRADUATES

~ **Deng Gak** earned a bachelor's degree from Miami in May 2021 (sociology major, sport administration minor) and is now pursuing a second bachelor's degree (liberal arts).

~ **Kameron McGusty** earned a bachelor's degree from Miami in May 2021 (sport administration major, sociology minor) and is now pursuing a second bachelor's degree (exploratory arts and sciences).

~ **Rodney Miller Jr.**, earned a bachelor's degree from Miami in May 2020 (sport administration major, sociology minor) and is now pursuing a second bachelor's degree (exploratory arts and sciences).

~ Charlie Moore earned a bachelor's degree from DePaul in May 2021 (communications) and is now pursuing a master's degree (international administration).

~ Sam Waardenburg earned a bachelor's degree in May 2020 (geography major, sociology minor), added a master's degree in August 2021 (sport administration) and is now pursuing a second master's degree (liberal studies).

@CANESHOOPS GAME 36

MIAMI LEADERBOARDS...

SINGLE-SEASON

Scoring				
Rank 1.	Name Rick Barry Don Curnutt	Season 1964-65 1967-68	Games 26 GP 28 GP	Total 973 PTS 635 PTS
6. 7. 8.	Jack McClinton Kameron McGusty	2008-09 2021-22	20 GP 32 GP 35 GP	617 PTS 613 PTS 613 PTS
Field Goals Made Rank	Name	Season	Games	Total
1. T-8. T-8.	Rick Barry Mike Wittman Dick Hickox	1964-65 1966-67 1959-60	26 GP 26 GP 27 GP	340 FGM 219 FGM 219 FGM
10.	Kameron McGusty	2021-22	34 GP	208 FGM
Field-Goal Percentage (mi Rank 1.	Name Ebuka Izundu	Season 2018-19	3PM-3PA 147-225	Pct. .653
7. 8.	Eric Brown Jordan Miller	1987-88 2021-22	193-333 140-253	.580 . 553
3-Point Percentage (min. 3 Rank 1.	80 3PM) Name James Jones	Season 2000-01	3PM-3PA 41-87	Pct. .471
12. 13.	Levertis Williams Sam Waardenburg	1987-88 2021-22	22-52 37-88	.423
Assists Rank	Name	Season	Games	Total
1. 3. 4.	Vernon Jennings Vernon Jennings Shane Larkin	1999-2000 1998-99 2012-13	32 GP 30 GP 36 GP	218 AST 167 AST 164 AST
5.	Charlie Moore	2021-22	35 GP	161 AST
Steals Rank 1.	Name Jerome Scott	Season 1991-92	Games 32 GP	Total 77 STL
2. 3. 4.	Vernon Jennings Charlie Moore Shane Larkin	1999-2000 2021-22 2012-13	32 GP 35 GP 36 GP	75 STL 72 STL 71 STL
5. T-6. T-6 .	Jerome Scott Kameron McGusty Jordan Miller	1990-91 2021-22 2021-22	28 GP 35 GP 34 GP	70 STL 62 STL 62 STL
	Jordan miller	2021-22	34 66	02 37L
Games Started Rank 1.	Name Sheldon McClellan	Season 2015-16	Games 38 GP	Total 38 GS
T-3. T-3. 7-5 .	Kenny Kadji Malcolm Grant Kameron McGusty	2012-13 2010-11 2021-22	36 GP 36 GP 35 GP	36 GS 36 GS 35 GS
T-5. T-5. T-12.	Charlie Moore five other players (most recently recorded by three in	2021-22	35 GP 34 GP	35 GS 34 GS
Minutes Played	Isaiah Wong			
Rank 1. 3.	Name Shane Larkin Guillermo Diaz	Season 2012-13 2005-06	Games 36 GP 34 GP	Total 1,311 MIN 1,196 MIN
4. 5. 6.	Kameron McGusty Durand Scott Isaiah Wong	2021-22 2010-11 2021-22	35 GP 36 GP 34 GP	1,187 MIN 1,182 MIN 1,178 MIN
7. T-8.	Rion Brown Davon Reed	2013-14 2016-17 2010-11	33 GP 33 GP	1,166 MIN 1,165 MIN
T-8. 10. 11.	Malcolm Grant Jordan Miller Sheldon McClellan	2021-22 2015-16	36 GP 34 GP 35 GP	1,165 MIN 1,053 MIN 1,151 MIN
12. 13 .	Durand Scott Charlie Moore	2012-13 2021-22	33 GP 35 GP	1,142 MIN 1,038 MIN
	ACC-ONLY SI		ASON	
	ACC-UNLI SI	NGLL-SL	AJON	
Scoring Rank 1.	Name Jack McClinton	Season 2008-09	PPG 21.8	Total
2. 3.	Guillermo Diaz Kameron McGusty	2004-05 2021-22	20.7 16.8	348 341 335
4. 5.	Isaiah Wong Isaiah Wong	2020-21 2021-22	16.7 15.3	317 306
Rebounding Rank 9.	Name	Season	RPG	Total
	Dwayne Collins	2006-07	7.3	117
10. Field-Goal Percentage (mi	Jordan Miller n. 100 FGA)	2021-22	5.8	111
10. Field-Goal Percentage (mi Rank 1.	Jordan Miller n. 100 FGA) Name Ebuka Izndu Jordan Miller	2021-22 Season 2018-19	5.8 FGM-FGA 80-127 95-157	111 Pct. .630
10. Field-Goal Percentage (mi Rank	Jordan Miller n. 100 FGA) Name	2021-22 Season	5.8 FGM-FGA	111 Pct.
10. Field-Goal Percentage (mi Rank 1. 2. 	Jordan Miller n. 100 FGA) Name Ebuka Zundu Jordan Miller Davon Reid Sam Waardenburg Name	2021-22 Season 2018-19 2021-22 2014-15 2021-22 Season	5.8 FGM-FGA 80-127 95-157 57-104	111 Pct. .630 .605 .548 .539 Total
10. Field-Goal Percentage (m Rank 1. 2. 7. 8. Field Goals Made Rank 1. T-2. T-2.	Jordan Miller n. 106 FGA) Davia Raundu Jordan Miller Davon Reed Sam Waardenburg Name Mameon McGusty Jock McCinton Guillermo Diaz	2021-22 Season 2018-19 2021-22 2014-15 2021-22 2021-22 2021-22 2020-09 2004-05	5.8 FGM-FGA 80-127 95-157 57-104	111 Pct. .630 .505 .548 .539 Total 118 FGM 113 FGM 113 FGM
10. Field-Goal Percentage (m Rank 1. 2. 7. 8. Field Goats Made Rank 1. T-2. T-2. T-2. 5.	Jordan Miller n. 100 FGAJ Name Evordan Miller Davon Red Sam Waardenburg Name Kameroo McGusty Guillerroo Diaz Haiah Wong Isaiah Wong	2021-22 Sason 2018-19 2014-15 2021-22 2014-15 2021-22 2021-22 Sesson 2021-22 2021-24 2021-24 2021-22 2020-21	5.8 FGM-FGA 80-127 95-157 57-104	111 Pct. .630 .605 .548 .539 Total 118 FGM 113 FGM 113 FGM 113 FGM 113 FGM 104 FGM
10. Field-Goal Percentage (m Rank 2. -7. 8. Field Goals Made Rank T-2. T-2. T-2. T-2. 5. F-6. Free-Throw Percentage (n	Jordan Miller Name Ebila izurdu Jordan Miller Davon Red Sam Waardenburg Name Kameron McGusty Jack McClinton Guillermo Diaz Isalah Wong Charlie More Charlie More	2021-22 Season 2021-22 2014-15 2021-22 2014-15 2021-22 2008-09 2004-09 2004-05 2021-22 2028-22 2028-22 2021-22	5.8 FGM-FGA 80:127 95:157 57:104 62:415	111 Pct. 630 548 548 559 701 718 FGM 113 FGM 113 FGM 113 FGM 113 FGM 113 FGM 113 FGM 109 FGM 100 FGM
10. Field-Goal Percentage (m Rank 1. 	Jordan Miller n. 100 FGA) Name Ebula tudu Davon Red Sam Waardenburg Name Kameron McGusty Jack McCinton Guillermo Diaz Isalah Mong Italah Kong Italah Kong	2021-22 Sason 2018-19 2014-15 2021-22 2014-15 2021-22 2021-22 Sesson 2021-22 2021-24 2021-24 2021-22 2020-21	5.8 FGM-FGA 80-127 95-157 57-104	111 Pct. .630 .605 .548 .539 Total 118 FGM 113 FGM 113 FGM 113 FGM 113 FGM 104 FGM
10. Field-Goal Percentage (m) Rank 2. .7. 8. Field Goals Made Rank 4. 5. 7.6. Free-Throw Percentage (n .11. 1. 7.6. Free Throws Made Rank .11. Free Throws Made Rank	Jordan Miller K05 FGA) Name Ebida Lundu Jordan Miller Davon Reed Sam Waardenburg Name Kamreon McGusty Jock McGinton Jock McGinton Jock McGinton Lasiah Wong Isaiah Wong Isaiah Wong Isaiah Wong Isaiah Wong Shalfon McCreation Sheldon McCleation Sheldon McCleation Kame	2021-22 Season 2010-19 2021-22 2011-15 2021-22 2011-15 2021-22 2002-15 2002-15 2021-22 2020-21 2021-22 2020-21 2021-22 2020-21 2021-22 2021-22 2021-22 2021-22 2021-22 2021-22 2021-22 2021-22 2021-23 2021-24 2021-25	5.8 FOM-FGA 80-127 95-187 57-104 62-115 FTM-FTA 86-103	111 Pct. 530 545 545 545 545 545 545 545 54
10. Field-Goal Percentage (m Rank 1. 	Jordan Miller n. 100 FGA) Nome Jordan Miller Davon Red Sam Waardenburg Name Guillermo Diaz Haiah Wong Guillermo Diaz Haiah Wong Charlos Charlos Sam Kong Charlos Sindon More Kameron McGusty Name Guillermo Diaz Kameron McGusty Name Guillermo Diaz Kameron McGusty	2021-22 Season 2011-19 2021-22 2014-15 2021-23 2005-09 2004-05 2005-09 2004-05 2005-09 2004-05 2007-22 2005-01 2021-21 2021-22 2021-21	5.8 FOM-FGA 80-127 95-187 57-104 62-115 FTM-FTA 86-103	111 Pct. 630 6405 5405 5436 5539 Total 113 FGM 113 FGM 113 FGM 113 FGM 114 FGM 104 FGM 104 FGM 104 FGM Pct. 835 .833
10. Field-Goal Percentage (m Rank 2. .7. 8. Field Goals Made Rank .1. 7. 4. 5. 7.6. Free-Throw Percentage (m .1. 1. 7. 4. 5. 7. 8. Free Throws Made Rank .1. 7. 7. 8. 7. 8. 7. 8. 7. 8. 7. 8. 7. 8. 7. 7. 8. 7. 7. 7. 8. 7. 7. 7. 7. 7. 7. 7. 7. 7. 7	Jordan Miller r00 FGA) Name Ebola izurdu Jordan Miller Davon Red Sam Waardenburg Name Kameron McGusty Jack McGinton Guiden Wong Charlie Moore Laiah Wong Charlie Moore Laiah Wong Charlie Moore Sheldon McGulan Kameron McGusty Wanne Guidento Diaz Kameron Diaz Kameron Diaz	2021-22 Season 2011-19 2021-22 2011-15 2021-22 2010-19 2021-22 2000-19 2021-22 2000-19 2021-22 2000-21 2021-22 Season 2015-16 2021-22 Season 2015-16 2021-22	5.8 FOM-FGA 80-127 95-187 57-104 62-115 FTM-FTA 86-103	111 Pct. 530 548 548 548 548 548 548 548 548
10. Field-Goal Percentage (m Rank 1 2 -7. 8. Field Goals Made Rank 7-2. 7-8. 7-8. 7-8. 7-8. 7-8. 7-8. 7-8. 7-8. 7-8. 7-8. 7-8. 7-9	Jordan Miller n. 105 EGA) Name Davon Red Sam Waardenburg Name Kameron McGusty Jack McClinton Guillermo Diaz Isalah Wong Isalah Wong Isalah Wong Shedon McClialan Kameron McGusty Name Charlie Moore Shedon McClialan Kameron McGusty Shedon McClialan Kameron McGusty Shedon McClialan Kameron McGusty Shedon McClialan Kameron McGusty Shedon McClialan Kameron McGusty Shedon McGu	2021-22 Season 2011-19 2021-22 2014-15 2021-22 2008-09 2021-22 2008-09 2021-22 2008-09 2021-22 2008-09 2021-22 2008-01 2021-22 2015-16 2021-22 2015-16 2021-22 2015-16 2021-22 2015-16 2021-22 2015-16 2021-22 2015-10	5.8 FOM-FGA 80-127 95-187 57-104 62-115 FTM-FTA 86-103	111 Pct. 630 .605 .548 .539 Total 113 FGM 113 FGM 113 FGM 113 FGM 113 FGM 113 FGM 113 FGM 100 FGM 100 FGM 9 FtM 68 FTM 68 FTM 68 FTM 68 FTM 58 FTM 58 FTM
10. Field-Goale Percentage (m Rank 1. 2. -7. 8. Field Goals Made Rank 4. -7. 7. 6. Fre-Throw Percentage (m -11. -7. 4. 5. -7. 7. 6. Fre-Throw State Rank -8. 8. 9. Free Throws Attempted Rank	Jordan Miller Norme Name Ebila izurdu Jordan Miller Davon Red Sam Waardenburg Name Kameron McGusty Jack McClinton Guillermo Diaz Isalah Woore Charlie Moore Charlie Moore Steldon McCollan Kameron McGusty Name Guillermo Diaz Steldon McCollan Kameron McGusty Kameron McGusty Kameron McGusty Kameron McGusty Kameron McGusty Kameron McGusty Kameron McGusty	2021-22 Season 2016-19 2021-22 2014-15 2021-22 2010-19 2021-22 2010-19 2021-22 2000-19 2021-22 2000-19 2021-22 2020-21 2021-22 2020-21 2021-22 2020-21 2021-22	5.8 FOM-FGA 80-127 95-187 57-104 62-115 FTM-FTA 86-103	111 Pet. 530 5605 5548 5548 5548 5548 5548 5548 5548 113 FGM 113 FGM 113 FGM 113 FGM 113 FGM 113 FGM 104 FGM 105 FGM 10
10. Field-Goal Percentage (m Rank 2. 	Jordan Miller Name Name Name Name Bavon Red Sam Waardenburg Name Kameron McCusty Jack McClinton Guillermo Diaz Isalah Wong Isalah Wong Isalah Wong Shedon McCustan Charlie Moore Shedon McCustan Kameron McCusty Shedon McCustan Kameron McCusty Same Same Macust Same Macust Same Macust Same Macust Same Macust Same Macust Same Moore Same Macust Same Moore Same Macust Same Moore Same Macust Same Moore Same Macust Same Moore Same Macust Same Moore Same Moore Same Macust Same Moore Same Same Moore Same Moore Mare Moore Mare Moore Mare Moore Mare Moore Mare Moore Mare Moore Mare Moore	2021-22 Season 2021-22 2011-19 2021-22 2011-15 2021-22 2000-09 2004-05 2021-22 2021-22 2021-22 2021-23 Season 2004-05 2021-22 2021-22 Season 2004-05 2021-22 2021-22 Season 2004-05 2021-22	5.8 FOM.FGA 89:127 95:157 57:104 62:115 FTM.FTA 86:103 65:78	111 Pct. 530 5605 5548 5548 5548 5548 5548 113 FGM 113 FGM 113 FGM 113 FGM 113 FGM 113 FGM 104 FGM 104 FGM Pct. 835 .833 Total 66 FTM 66 FTM 68 FTM 58 FTM Total 80 FTA 78 FTA 77 FTA
10. Finic-Goal Percentage (m Rank 2. .7. 8. Field Goals Made Rank 1. 1.2. .7. 8. Field Goals Made Rank 7. 7. 6. Free-Throw Percentage (m .11. 12. .11. 12. .11. 12. .11. 12. .11. 12. .12. .11. 12. .11. 12. .11. 12. .11. 12. .11. 12. .11. 12. .11. 12. .11. 12. .11. 12. .11. .11. .12. .11. .12. .11. .12. .11. .12. .11. .12. .11. .12. .11. .12. .11. .12. .11. .12. .11. .12. .11. .12. .11. .12. .11. .12. .11. .12. .11. .2. .11. .2. .2	Jordan Miller Norme Name Ebila izurdu Jordan Miller Davon Red Sam Waardenburg Name Kameron McCusty Jack McClinton Guillermo Diaz Isalah Wong Charle Moore Charle Moore Steldon McCullan Kameron McCusty Kameron McCusty Kameron McCusty Kameron McCusty Kameron McCusty Kameron McCusty Kameron McCusty Kameron McCusty Kameron McCusty Charle Mong Isalah Wong Steldon McCusty Kameron McCusty Kameron McCusty Kameron McCusty Kameron McCusty Kameron McCusty Kameron McCusty Christ Vens Isalah Wong Steldon McCusty C	2021-22 Season 2021-22 2011-19 2021-22 2014-15 2021-22 2005-09 2014-15 2027-22 2005-09 2014-15 2027-22 2005-09 2014-15 2027-22 2005-09 2014-15 2021-22 2025-22 2055-25 2055-25 2055-25 2055-25 2055-25 2055-25 2055-25 2055-25 2055-25 2055-25 2055	5.8 FOMFGA 80:127 95:137 57:104 62:115 FTM-FTA 65:103 65:78	111 Pct. 630 605 548 558 558 558 558 558 113 FGM 113 FGM 113 FGM 113 FGM 113 FGM 113 FGM 104 FGM 104 FGM 105 FG
10. Field-Goal Percentage (m Field-Goals Made Fank 2. 	Jordan Miller Jordan Miller Name Davon Red Jordan Miller Davon Red Jordan Miller Davon Red Kameron McGusty Lock McGritton Lock McGrit	2021-22 Season 2021-22 2021-15 2021-22 2021-23 2021-22 2020-15 2021-22 2020-21 2021-22 Season 2015-16 2021-22 Season 2015-16 2021-22 Season 2015-16 2021-22 Season 2015-16 2021-22 Season 2015-16 2021-22 Season 2015-16 2021-22 Season 2015-16 2021-22 Season 2015-16 2021-22 Season 2015-16 2021-22 Season 2015-16 2021-22 Season 2015-16 2021-22 Season 2015-16 2021-22 Season 2015-16 2021-22 Season 2015-16 2021-22 Season 2015-16 2021-22 Season 2015-16 2021-22 Season 2015-16 2021-22 Season 2015-16 2021-22 Season 2015-16 2015-	5.8 FGM-FGA 30-127 95-137 57-104 62-115 FTM-FTA 86-103 65-78	111 Pct. 630 605 548 548 548 548 548 548 548 54
10. Field-Goale Percentage (m Rank 1. 2. 7. 8. Field Goals Made Rank 1. 7. 4. 5. 7. 6. 7. 7. 8. Free-Throw Percentage (m 1. 7. 7. 7. 7. 8. 7. 7. 7. 7. 7. 7. 7. 7. 7. 7	Jordan Miller Northe Name Devol Red Sam Waardenburg Sam Waardenburg Name Kameron McCusty Jack McCinton Charle More Isaiah Wong Isaiah Wong Charle More Sam Waardenburg Name Sheldon McClailan Kameron McCusty Name Sheldon McClailan Kameron McCusty Sam Waardenburg Sam Marken Sheldon McCusty Sam Marken Sheldon McCusty Sam Marken Sheldon McCusty Same Sheldon McCusty Sheldon McCusty Sheldon McCusty Chile Likes Same Sheldon McCusty Chile Likes Sheldon McCusty Chile Likes Sheldon McCusty Chile Likes Sheldon McCusty Chile Likes Sheldon McCusty Chile Likes Sheldon McCusty Sheldon McCusty Sheldon McCusty Chile Likes Sheldon McCusty Sheldon M	2021-22 Season 2021-22 2010-19 2021-22 2010-15 2021-22 2000-09 2010-15 2027-22 2000-09 2010-15 2027-22 2000-09 2010-15 2027-22 2000-09 2010-15 2027-22 2000-09 2010-15 2027-22 2000-09 2011-15 2021-22 Season 2011-15 2021-22 2010-19 2011-15 2021-22 2010-19 2011-15 2021-22	5.8 FOMFGA 80:127 95:157 57:104 62:115 FTM-FTA 86:103 65:78 FTM-FTA 23:554 22:457 46:115	111 Pct. 630 605 548 558 558 558 558 718 FGM 113 FGM 113 FGM 110 FGM 100 FGM 1
10. Field-Goal Percentage (m Rank 2. .7. 8. Field Goals Made Rank .11 7. 4. 5. 7.6. Free-Throw Percentage (m .11 12. Free Throws Made Rank .11 12. Free Throws Made Rank .11 12. Free Throws Made Rank .1. 13. 7. 8. 8. 9. 9. 9. 9. 9. 9. 9. 9. 9. 9	Jordan Miller Name Name Name Name Sam Waardenburg Name Kameon ACusty Jack McClinton Guillermo Diaz Isalah Wong Isalah Wong Isalah Wong Isalah Wong Shedon McClatan Kameron McCusty Shedon McClatan Kameron McCusty Shedon McClatan Kameron McCusty Same Same Shedon McClatan Kameron McCusty Same Sam	2021-22 Season 2021-22 2011-19 2021-22 2011-15 2021-22 2005-09 2021-22 2005-09 2021-22 2005-09 2021-22 2021	5.8 FOMFGA 80:127 95:157 57:104 62:115 FTM-FTA 86:103 65:78 FTM-FTA 23:554 22:457 46:115	111 Pct. 530 5605 5548 5548 5548 5548 5548 5548 5548 5548 113 FGM 113 FGM 113 FGM 113 FGM 113 FGM 113 FGM 113 FGM 113 FGM 104 FGM 104 FGM 104 FGM 104 FGM 58 FTM 58 FTM 58 FTM 78 FTA 78 FTA 77 FTA 527 557 557 557 557 557 557 557
10. Field-Goale Percentage (m Rank 1. 2. 7. 8. Field Goals Made Rank 1. 7. 4. 5. 7. 6. Free-Throw Percentage (m 4. 5. 7. 7. 7. 7. 7. 7. 7. 7. 7. 7	Jordan Miller Name Name (Costy Jordan Miller Devon Read Sam Waardenburg Name (Costy Jack McCinton Lack McCinton Lack McCinton Charle More Sam Waardenburg Isaiah Wong Charle More Sheldon McClailan Kameron McCusty Name Sheldon McClailan Kameron McCusty Sam Waardenburg Sam Waardenburg Sam Waardenburg Jack McCinton Diaz Kameron McCusty Same Sheldon McCusty Same Sheldon McCusty Same Sheldon McCusty Same Sheldon McCusty Same Sheldon McCusty Same Sheldon McCusty Same Sheldon McCusty Same Sheldon McCusty Same Same Same Sheldon McCusty Same Same Sheldon McCusty Same Same Sheldon McCusty Same Sheldon McCusty Christ Lokas Same Same Sheldon More Shane Shane Sheldon More Shane Sheldon More Sheldon More Sheldon More Sheldon More Sheldon More Sheldon McCusty Sheldon McCusty Shane Sheldon McCusty Shane Sheldon More Sheldon More Sheldon More Sheldon More Sheldon McCusty Sheldon McCusty Sheldon McCusty Sheldon McCusty Shane Sheldon McCusty Sheldon M	2021-22 Season 2021-22 2021-15 2021-22 2010-19 2021-22 2010-19 2021-22 2010-19 2021-22 2000-19 2021-22 2020-21 2021-22 2020-21 2021-22 2020-22 2020-22 2020-22 2020-22 2021-22 Season 2011-16 Season 2021-22 Season 2011-16 2021-22 Season 2011-16 2021-22 Season 2011-16 2021-22 Season 2011-16 2021-22 Season 2011-16 2021-22 Season 2011-16 2021-22 Season 2011-16 2021-22 Season 2011-16 2021-22 Season 2011-16 2021-22 2001-21 2021-21 2021-21 2021-21 2021-21 2021-22 2021-21 2021	5.8 FOMFGA 80:127 95:157 57:104 62:115 FTM-FTA 86:103 65:78 FTM-FTA 23:554 22:457 46:115	111 Pct. 6-30 6-50 5-548 5-548 5-548 5-548 5-548 5-548 113 FCMM 113 FCMM 104 FGM 104 FGM 105 FGM 104 FGM 105 FGM 104 FGM 104 FGM 104 FGM 104 FGM 104 FGM 105 FGM 105 FGM 104 FGM 104 FGM 104 FGM 105 FGM 104 FGM 105 FGM
10. Field-Goal Percentage (m Rank -7. 8. Field Goals Made Rank -1. -7. 4. 5. -7. 4. 5. Free-Throw Percentage (m -1. -7. 4. 5. -7. 4. 5. -7. 4. 5. -7. -7. -7. -7. -7. -7. -7. -7	Jordan Miller Name Name Kameron McGusty Sam Waardenburg Sam Waardenburg Sam Waardenburg Sam Waardenburg Sam Waardenburg Sam Waardenburg Sam Waardenburg Salah Wong Isalah Wong Isalah Wong Shaldon McCallon Kameron McGusty Name Guillermo Diaz Kameron McGusty Same Shaldon McCallon Kameron McGusty Same Shaldon McCallon Kameron McGusty Same Sam	2021-22 Season 2011-19 2021-22 2011-19 2021-22 2011-15 2021-22 Season 2015-16 2021-22 Season 2015-16 2021-22 Season 2015-16 2021-22 Season 2015-16 2021-22 Season 2015-16 2021-22 Season 2015-16 2021-22 Season 2015-16 2021-22 Season 2015-16 2021-22 Season 2015-16 2021-22 Season 2015-16 2021-22 Season 2012-23 Season 2012-23 Season 2012-23 Season 2012-23 Season 2012-23 Season 2012-23 Season 2012-23 Season 2012-14 Season 2012-14 Season 2012-14 Season 2012-14 Season 2012-14 Season 2012-14 Season 2012-14 Season 2012-14 Season 2012-14 Season 2012-14 Season 2012-14 Season 2014-15 2014-15 2014-15 2014-15 2014-15 2014-15 2014-15 2014-15 2014-15 2014-15 2014-15 2014-15 2	5.8 FOMFGA 80:127 95:157 57:104 62:115 FTM-FTA 86:103 65:78 FTM-FTA 23:554 22:457 46:115	111 Pct Signameter Pct Signameter Pct Pct Signameter Pct
10. Field-Goal Percentage (m Rank 1. 2. 7. 8. Field Goals Made Rank 1. 7. 4. 5. 7. 7. 6. 7. 7. 7. 7. 7. 7. 7. 7. 7. 7	Jordan Miller Northe Name Pobla Izurdu Jordan Miller Davon Red Sam Waardenburg Name Kameron Rocusty Jack McCinton Galiatmo Daz Isalah Wong Charlie Moore Charlie Moore Sam Guitter Diaz Kameron McCusty Samon McCusty Chris Lokas Isalah Wong Samon McCusty Samon McCusty Chris Lokas Samon McCusty Chris Moore Samon McCusty Chris Moore Samon McCusty Chris Moore Samon McCusty Chris Moore Samon McCusty Chris Moore Samon McCusty Samon McCusty Chris Moore Samon McCusty Samon McCusty Samon McCusty Chris Moore Samon McCusty Samon McCusty Chris Moore Samon McCusty Samon M	2021-22 Season 2021-22 2010-19 2021-22 2010-19 2021-22 2010-15 2021-22 2000-19 2021-22 2000-19 2021-22 2000-19 2021-22 2000-19 2021-22 2000-17 2021-22 Season 2015-16 2021-22 2021-22 Season 2015-15 2021-22 Season 2015-16 Season 2015-16 Season 2015-16 Season 2015-16 Season 2015-16 2015-22 2015-2	5.8 FOMFGA 80:127 95:157 57:104 62:115 FTM-FTA 86:103 65:78 FTM-FTA 23:554 22:457 46:115	111 Pct. 630 605 5548 5548 5548 5548 135 135 135 135 135 135 135 135
10. Field-Goal Percentage (m Rank 	Jordan Miller Name Name Kameron McGusty Jordan Miller Davon Read Sam Waardenburg Mame Charle Moore Name Sheldon McCellon Kameron McGusty Sam Waardenburg Name Sheldon McCellon Kameron McGusty Name Sheldon McCellon Kameron McGusty Name Guillermo Diaz Kameron McGusty Sheldon McCellon Kameron McGusty Sheldon McCellon Kameron McGusty Sheldon McCellon Sheldon McCellon Sheldon Sheldon McCellon Sheldo	2021-22 Season 2011-19 2021-22 2011-15 2021-22 2011-15 2021-22 Season 2015-16 2021-22 Season 2015-16 2021-22 Season 2015-16 2021-22 Season 2015-16 2021-22 Season 2015-16 2021-22 Season 2015-16 2021-22 Season 2015-16 2021-22 Season 2015-16 2021-22 Season 2015-16 2021-22 Season 2011-15 2021-22 Season 2011-15 2021-22 Season 2011-15 Season 2011-15 2021-22 2011-15 Season 2011-15 Season 2011-15 2021-22 2011-15 Season 2011-15 2011-15 Season 2011-15 Season 2011-15 2011-15 Season 2011-15 2	5.8 FOMFGA 80:127 95:157 57:104 62:115 FTM-FTA 86:103 65:78 FTM-FTA 23:554 22:457 46:115	111 Pct. 6-30 6-50 5-548 5-548 5-548 5-548 5-548 116 764 116 765 765 705 705 705 705 705 705 705 70
10. Field-Goale Percentage (m Rank 2. .7. 8. Field Goals Made Rank 17. 17. 17. 17. 17. 17. 17. 17.	Jordan Miller North Name Name Davan Red Sam Waardenburg Sam Waardenburg Sam Waardenburg Jordan Miller Davan Red Sam Waardenburg Jack McCusty Jack McCusty Jack McCusty Jack McCusty Sam Marcen Marcen Marcen Marcen Marcen Marcen Sam Marcen Mar	2021-22 Season 2021-22 2010-19 2021-22 2010-19 2021-22 2010-15 2021-22 2000-19 2021-22 2000-10 2021-22 2000-21 2021-22 2000-21 2021-22 2000-21 2021-22 2021-23 2021-21 2021-23 2021-21 2021-23 2021-21 2021-23 2021-25 2021	5.8 FOMFGA 80:127 95:157 57:104 62:115 FTM-FTA 86:103 65:78 FTM-FTA 23:554 22:457 46:115	111 Pct. 6-30 6-50 5-548 5-548 5-548 5-548 113 FGM 113 FGM 110 FGM 100 FG
10. Field-Goal Percentage (m Rank 	Jordan Miller Name Name Name Name Name Sam Waardenburg Sam Waardenburg Sam Waardenburg Sam Waardenburg Sam Waardenburg Sam Waardenburg Salah Wong Isaah Wong Isaah Wong Isaah Wong Isaah Wong Isaah Wong Isaah Wong Sheldon McCellon Kameron McCosty Same Sheldon McCellon Kameron McCosty Salah Wong Salah Wong Sheldon McCellon Kameron McCosty Same Sheldon McCellon Same Sheldon McCellon Same Sheldon McCellon Same Sheldon McCellon Same Same Sheldon McCellon Same Same Sheldon McCellon Same	2021-22 Season 2011-19 2021-22 2011-15 2021-22 2011-15 2021-22 Season 2015-16 2021-22 Season 2015-16 2021-22 Season 2015-16 2021-22 2025-25 2025-22 2025-25	5.8 FGM-FGA 30:127 95:137 57-104 62-115 FTM-FTA 86:103 65-78 FTM-FTA 86:103 65-78 23:44 26:54 23:44 26:54 23:45 23:45 23:45 23:45 23:45 23:55 23:45 23:45 23:55 23:45 23:55 23:45 23:55 23:45 23:55 23:45 23:55 23:45 24:55 23:45 24:55 23:45 24:55 23:45 24:55 25:55 23:45 25:555 25:55 2	111 Pet. 630 605 548 558 558 135 168 135 169 160 109 109 109 109 109 109 109 10
10. Finic-Goal Percentage (mi Rank 2. .7. 8. Field Goals Made Rank 1. 1.2. 7.7. 8. Free-Throw Percentage (mi .1. 1. 7. Free Throws Made Rank 8. Free Throws Attempted Rank 1. 2. .4. 8. Free Throws Attempted Rank 1. 2. 3. .1. 1. .1. 2. .1. .1. .1. .2. .4. 8. Free Throws Attempted Rank 1. .2. .3. .1. .1. .1. .5. Free Throws Attempted Rank 1. .2. .3. .1. .1. .1. .5. .5. .5. .5. .5	Jordan Miller North Name Name Sam Waardenburg Sam Waardenburg Sam Waardenburg Sam Waardenburg Jordan Miller Davin Red Sam Waardenburg Lack McCinton Charle Moore Sam Waardenburg Sam Waardenburg Sam Waardenburg Sam Waardenburg Jordan Kost Sam Waardenburg Jordan Kost Jordan Kost Jord	2021-22 Season 2021-22 2010-19 2021-22 2010-19 2021-22 2010-15 2021-22 2000-09 2021-22 2000-09 2021-22 2000-09 2021-22 2000-09 2021-22 2000-09 2021-22 2000-09 2021-22 2000-09 2021-22 2000-09 2021-22 2000-09 2021-22 2000-09 2021-22 2000-09 2021-22 2000-09 2021-22 2000-09 2021-22 2000-09 2021-22 2000-09 2021-22 2000-09 2021-22 2000-09 2021-22 2010-15 2021-22 2011-15 2021-22 2011-15 Season 2021-22 2011-15 2021-22 2011-15 Season 2021-22 2011-15 Season 2021-22 2011-15 Season 2021-22 2011-15 Season 2021-22 2011-15 Season 2021-22 2011-15 Season 2021-22 2021-22 2011-15 Season 2021-22 2021-22 2011-15 Season 2021-22 2021-22 2021-22 2021-23 2021-23 2021-23 2021-23 2021-23 2021-23 2021-25 2021	5.8 FOMFCA 80:127 95:157 57:104 62:115 FTM-FTA 88:103 65:78 FTM-FTA 29:55 65:78 FTM-FTA 29:54 44:117 39:54 45:17 39:54 45:17 39:54 45:17 39:54 45:17 39:54 45:17 39:54 45:17 39:54 45:17 39:54 39:55 3	111 Pct. 630 605 5548 5599 Total 113 FGM 113 FGM 114 FGM 114 FGM 114 FGM 115 FGM
10. Finit-Goal Percentage (mi Finit-Goals Made Fank 1. 1. 1. 1. 1. 1. 1. 1. 1. 1.	Jordan Miller Northe Name Name Sam Waardenburg Sam Waardenburg Sam Waardenburg Sam Waardenburg Jordan Miller Davon Red Kameron Rocusty Lack McCinton Goldmon Charlie Moore Anti- Sam Waardenburg Sam Waardenburg Name Charlie Moore Sam Waardenburg Name Garlius Adams Kameron McCusty Same Name Garlius Adams Kameron McCusty Same Same Name Charlie Moore Shame Loopting Same Name Charlie Moore Shame Loopting Same Name Charlie Moore Shame Lafoin Name Charlie Moore Shame Lafoin Name Name Charlie Moore Shame Lafoin Name Charlie Moore Shame Lafoin Name Nam	2021-22 Season 2021-22 2010-19 2021-22 2010-19 2021-22 2010-15 2021-22 2000-19 2021-22 2000-19 2021-22 2000-19 2021-22 2000-19 2021-22 2000-17 2021-22 2020-21 2021-22 2021	5.8 FOMPERA 50:127 95:137 57:104 62:115 FTM-FTA 88:103 65:78 FTM-FTA 23:54 23:447 24:415 35:88 MPC 34:4 35:88	111 Pct Scale Scal
10. Field-Goal Percentage (m Rank 1. 2. 7. 8. Field Goals Made Rank 1. 1. 7. 4. 5. 7. 6. Free-Throw Percentage (m Rank 1. 1. Free Throws Made Rank 4. 5. 7. Free Throws Made Rank 4. 5. 7. 7. 7. 7. 7. 7. 7. 7. 7. 7	Jordan Miller Name Name Name Name Sam Wardenburg Sam War	2021-22 Season 2011-19 2021-22 2011-19 2021-22 2011-15 2021-22 Season 2015-16 2021-22 Season 2015-16 2021-22 Season 2015-16 2015-16 2015-22 2015-23 Season 2015-23 2015-23 Season 2015-23 2015-23 Season 2015-23 2015-23 Season 2015-23 2015-23 Season 2015-23 2015-23 Season 2015-23 2015-23 Season 2015-23 2015-23 Season 2015-23 2015-23 Season 2015-23 2015-23 2015-23 Season 2015-23	5.8 FORMERGA 30:127 95:137 57:104 62:115 FTM-FTA 85:103 65-78 FTM-FTA 85:103 65-78 23:44 26:54 23:44 26:57 23:44 26:57 23:44 26:57 23:44 26:57 23:44 26:57 23:44 26:57 23:44 26:57 23:44 26:57 23:45 26:57 23:45 26:57 23:45 26:57 2	111 Pct. 6-30 6-50 5-548 5-548 5-548 5-548 5-548 113 116 116 116 116 116 116 116

CAREER Scoring Rank Name Rick Barry Chris Lykes *Isaiah Wong* Dwayne Collins Mike McCoy *Kameron McGusty* Years 1962-65 2017-21 2019-pres. 2006-10 1960-63 Games 77 GP Total 2,298 PTS 22 1,256 PTS 1,256 PTS 1,246 PTS 1,245 PTS 1,231 PTS 92 GP 93 GP 23. 24. 25. 26. 126 GP 81 GP 83 GP 2019-pres. 1,228 PTS Field-Goal Percentage (min. 4 FGM per game) Rank 1. 2. Name Jordan Miller Eric Brown Years 2021-22 1985-89 FGM-FGA 140-253 Pct. .553 805-1504 .535 Free-Throw Percentage (min. 2 FTM per game) Rank Name 1. Jack McClinton ...13. Dick Hickox 14. Kameron McGusty Years 2006-09 1958-61 2019-pres. FTM-FTA 332-369 409-512 217-272 Pct. .900 .799 .798 ACC-ONLY CAREER Scoring Years 2006-09 2019-pres. 2017-21 2019-pres. Name Jack McClinton Isaiah Wong Chris Lykes Kameron McGusty Total 888 PTS 818 PTS 735 PTS 688 PTS PPG 18.7 13.9 14.4 13.8 Rank 2.5. 6. Rebounding RPG Name Total 319 REB Rank Years 2004-08 ...5. 6. Anthony King Sam Waardenburg 6.5 **4.2** 284 RFB 2017-pres. Field-Goal Percentage (min. 1.5 FGM per game) Rank Name 1. Ebuka Izundu 2. Jordan Miller 44 Under Grader Years 2015-19 **2021-pres.** 2005-09 **2021-pres.** Pct. .628 .605 .4719 .4716 FGM-FGA 155-247 95-157 84-178 100-212 ...11. **12.** Jimmy Graham Charlie Moore Field Goals Made Total 293 FGM 289 FGM 276 FGM 254 FGM 249 FGM Years 2009-13 2006-09 Rank Name Name Durand Scott Jack McClinton Isaiah Wong Davon Reed Kameron McGusty 2 2. 3. 4. 5. 2008-09 2019-pres. 2013-17 2019-pres. Free-Throw Percentage (min. 1 FTM per game) Rank Name 1. Jack McClinton FTM-FTA 170-188 81-89 **120-147 25-31** 82-102 Pct. .904 .827 .816 .8064 .804 .795 Years 2006-09 2004-06 5 Robert Hite Kameron McGusty Jordan Miller Malcolm Grant 2004-06 2019-pres. 2021-pres. 2009-12 2019-pres. 6. 7. . 10. 11. Isaiah Wong 182-229 Free Throws Made Rank Total 182 FTM 170 FTM 170 FTM 125 FTM 118 FTM Name Isaiah Wong Durand Scott Jack McClinton Years **2019-pres.** 2009-13 2006-09 2009-13 **2019-pres.** 1. T-2. T-2. ...9. 10. Reggie Johnson Kameron McGusty Free Throws Attempted Rank Na Total 249 FTA 229 FTA Years 2006-10 **2019-pres.** 2013-17 Name Dwayne Collins Isaiah Wong 1. 2. Davon Reed 159 FTA 147 FTA T-10. Kameron McGusty 2019-pres. Years 2014-17 2017-pres. 2009-12 2019-pres. 3PM-3PA 116-286 59-149 104-285 84-234 Pct. .406 .396 .365 .359 Name Davon Reed Sam Waardenburg Malcolm Grant Isaiah Wong 11. 3-Pointers Made .tai. ...7. 8. Rank Name Rion Brown Years 2010-14 Total 91 3PM 84 3PM Isaiah Wong 2019-pres Assists Rank Total 111 AST 103 AST 98 AST Name Jack McClinton Years 2006-09 APG ..9 2.3 1.8 4.9 10. 11. Isaiah Wong Charlie Moore 2019-pres. 2021-pres. Blocked Shots Name Tonye Jekiri Sam Waardenburg Ebuka Izundu Anthony Walker Years 2012-16 **2017-pres.** 2015-18 **2019-pres.** Rank ...3. 4. ...10. BPG Total 62 BLK 57 BLK 34 BLK 28 BLK 0.9 **0.8** 0.6 **0.5** 11. Steals Rank Years 2009-13 2015-19 SPG Total Name Iotal 91 STL 73 STL 65 STL 53 STL 52 STL 52 STL 46 STL 44 STL Durand Scott 1.4 1.0 **1.3** 0.8 **0.9** 1.5 1.4 **2.2** Durand Scott Anthony Lawrence II Kameron McGusty Brian Asbury Isaiah Wong Angel Rodriguez Robert Hite Charlie Moore 2. 3. 2015-19 2019-pres. 2005-09 2019-pres. 2014-16 2004-06 2021-pres. ...7. **T-8.** ...11. **T-12.** Minutes Rank Years 2009-13 2016-20 MPG Name Total Name Durand Scott DJ Vasiljevic Isaiah Wong Anthony Lawrence II Sam Waardenburg Tonye Jekiri Kameron McGusty 32.7 26.0 2,155 MIN 1.926 MIN 3 2016-20 2019-pres. 2015-19 2017-pres. 2012-16 2019-pres. 1,926 MIN 1,845 MIN 1,835 MIN 1,766 MIN 1,657 MIN 1,624 MIN 20.0 31.3 25.8 26.0 23.0 32.5 **4.** 5. **6.** 7. **T-8.**

QUICK FACTS

UNIVERSITY INFORMATION	
Location	Coral Gables, Fla.
Enrollment	19,096
Founded	1925
Nickname	Hurricanes
Colors	Orange (PMS 1665), Green (PMS 3435) and White
President	Dr. Julio Frenk
Vice President & Director of Athletics	Dan Radakovich
Faculty Athletics Representative	Dr. Marvin Dawkins
Conference	Atlantic Coast Conference (joined in 2004)
Arena / Capacity	Watsco Center / 7,972
Ticket Office Phone	1-800-GO-CANES
Press Row Phone	305 - 284-2111
Website	MiamiHurricanes.com
Mailing Address	5821 San Amaro Drive, Coral Gables, FL 33146
COACHING STAFF	
Head Coach	Jim Larrañaga (Providence, 1971)
Record at Miami	225-140, 105-96 ACC (11th season)
Career Record	692-474 (38th season)
Associate Head Coach	Chris Caputo (Westfield State [Mass.] '02, 11th season)
Assistant Coach	Bill Courtney (Bucknell '92, third season)
Assistant Coach	DJ Irving (Boston University '14, first season)
Director of Basketball Operations	Jeff Dyer (Delaware '14, fifth season, first as DOBO)
Associate Director of Basketball Operation	
	n Johnson (Grand Valley State [Mich.] '14, second season)
Strength & Conditioning Coach	Phil Baier (Springfield [Mass.] '13, third season)

PROGRAM INFORMATION

First Year of Basketball All-Time Record All-Time ACC Record NCAA Tournament Appearances Last NCAA Tournament Opponen NIT Appearances 12 (19 Last NIT Opponent	t	148-165 (. 99, 2000, '02, '0	27 (no team froi 473) 93-64 H (8, '13, '16, '17, ' USC, 2022 (5, '06, '09, '11, '1 Stanford, 201	1,097 592) 55-1 18, '21 10 W, 68-66, F 2, '15 11	-809 (.576) 01 A (.353) 0-10 record) first Round) -12 record)
2020-21 Overall Record Home / Away / Neutral ACC Record / Finish Letter Winners Returning / Lost Starters Returning / Lost Newcomers				7-8 H / 1	10-17 -8 A / 2-1 N 4-15 / 13th 8 / 6 3 / 2 6
RETURNING STARTERS	CL	POS	PPG	RPG	APG
Kameron McGusty	6Yr RSr.	G	13.3	3.8	2.8
Anthony Walker	3Yr So.	G	9.6	4.7	1.0
Isaiah Wong	3Yr So.	G	17.1	4.8	2.4
LOSSES	GP	POS	PPG	RPG	APG
Nysier Brooks (grad transfer)	27	С	7.4	5.8	0.8
Matt Cross (transfer)	14	F	6.9	3.5	1.4
Willie Herenton (graduation)	17	G	1.2	0.5	0.2
Chris Lykes (grad transfer)	2	G	15.5	4.0	5.5
Elijah Olaniyi (grad transfer)	21	G	10.5	5.1	0.9
Earl Timberlake (transfer)	7	F	9.3	5.0	2.4
RETURNING NUMBERS		AVG/NUM		PCT	
Points		43.0		.647	
Rebounds (excludes team rebounds	5)	18.3		.575	
Assists		7.9		.702	
Blocks		2.1		.548	
Steals		4.2		.631	
Starts		77 of 135		.570	
NEWCOMERS	POS	HT	WT		CL
Bensley Joseph	G	6-1	195		1Yr Fr.
Jordan Miller	G	6-7	195		4Yr So.
Charlie Moore	G	5-11	180		6Yr. RSr.
Thomas Oosterbroek	F	6-7	235		1Yr Fr.
Wooga Poplar	G	6-5	195		1Yr Fr.
Jakai Robinson	G	6-4	200		1Yr Fr.

ATHLETICS COMMUNICATIONS

Director of Communications (MBB Primary) Phone Email Twitter Twitter Instagram Facebook

Athletics YouTube

Jim Larrañaga Twitter

Alex Schwartz C: 609-802-3674 / O: 305-284-3249 alexschwartz@miami.edu @AlexJSchwartz @CanesHoops | @MiamiHurricanes /CanesHoops | @Miami Hurricanes /CanesHoops | /MiamiHurricanes /CanesAlAccess @CanesCoachL

WINNINGEST COACHES OF ALL-TIME

Minimum 10 head coaching seasons in Division I All coaches with 600+ career victories are listed; Coaches in bold are still active List includes games played through March 21, 2022 Rank Name Schools Wins Mike Krzyewski Army West Point, Duke 1,200 2. Jim Boeheim Syracuse 998 3. Jim Calhoun Northeastern, UConn, St. Joseph (CT) 920 4. **Bob Huggins** Walsh (OH), Akron, Cincinnati, Kansas St., West Virginia 916 Roy Williams Kansas, North Carolina 903 5. 6. Bob Knight Army West Point, Indiana, Texas Tech North Carolina 902 Dean Smith 879 8. Kentucky (2x) Mount St. Mary's Adolph Rupp 876 9. Jim Phelan 830 10 Rollie Massimino Stony Brook, Villanova, UNLV, Cleveland St., Keiser (FL) 816 South Alabama, Clemson, Auburn, Coastal Carolina 815 11. Cliff Ellis 12 Creighton, Arkansas, Kentucky, Oklahoma St., San Francisco 806 Eddie Sutton Maryville (TN), Lincoln Memorial, Belmont 805 Davidson, Maryland, James Madison, Georgia State 786 13. Rick Byrd Lefty Driesell 14 Long Beach State, Iowa, Arizona Lute Olson 15. 781 16. Hardin-Simmons (TX), New Mexico St. (2x), Illinois Lou Henson 779 17. John Calipari UMass, Memphis, Kentucky 768 Bo Ryan Bill Self 18. Wisconsin-Platteville, Milwaukee, Wisconsin 762 19. Oral Roberts, Tulsa, Illinois, Kansas 759 Western Kentucky Northwest Missouri State, Colorado, Oklahoma State Ed Diddle 759 21 Henry Iba 755 **22** 23 George Mason, Providence, Clemson, Texas, Tennessee **Rick Barnes** 754 John Beilein six schools 753 24 Phog Allen Baker (KS) (2x), Kansas (3x), Haskell (KS), Central Missouri 746 Cheyney (PA), Temple Northern Iowa, Missouri 25. John Chaney 741 26. Norm Stewart 729 Jerry Tarkanian Ray Meyer Long Beach State, UNLV, Fresno State 729 28 724 DePaul Nyack (NY), Geneva (PA), Gannon (PA), Youngstown St. UTEP 29 30 Jerry Slocum 723 719 Don Haskins 31. Dana Altman Marshall, Kansas State, Creighton, Oregon 710 Wittenberg, Ohio, Western Carolina 32 Larry Hunter 33. Kelvin Sampson Montana Tech, Washington St. Oklahoma, Indiana, Houston 698 34. Jim Larrañaga American Int'l (MA), Bowling Green, George Mason, Miami 695 six schools (currently at Iona) 684 35. **Rick Pitino** 36. 37. Mike Montgomery Montana, Stanford, California 677 Denny Crum Louisville 675 38 Lon Kruger UTRGV, Kansas State, Florida, Illinois, UNLV, Oklahoma 674 39. Gary Williams American, Boston College, Ohio State, Maryland 668 40. Tom Izzo **Michigan State** 666 Indiana State, UCLA Oakland John Wooden Greg Kampe 664 41 42. 662 Gonzaga Wichita State, Iowa, Oregon State 43. 658 Mark Few 44 Ralph Miller 657 45 Tom Penders seven schools 649 Gene Bartow 46. six schools 647 Tubby Smith Billy Tubbs Jay Wright 47. seven schools 642 Southwestern (TX), Lamar (2x), Oklahoma. TCU 48. 641 Hofstra, Villanova 49. 640 Bethel (IN), Indiana-South Bend, Valparaiso 640 Homer Drew Pacific Lutheran (WA), Washington St., Washington six schools (currently at Nevada) 51 Marv Harshmar 637 52. Steve Alford 635 53. **Bob McKillop** Davidson 634 Florida State, Georgia, Jacksonville 633 Southern Indiana, Milwaukee, Tennessee, Auburn 628 54 Hugh Durham 55. **Bruce Pearl** Presbyterian, The Citadel, Florida (2x), NC State 624 56. Norm Sloan Stew Morrill 57 Montana, Colorado State, Utah State 620 Siena Heights (MI), Eastern Michigan, California, Rice 615 58 Ben Braun

TERRIFIC TENURE

In his first 11 seasons, Jim Larrañaga has led Miami to 24 more wins (225) than it had in any prior 11-year stretch (201 from 1957-58 to 1967-68 and 201 from 1958-59 to 1969-69). The seven 20-win campaigns in his tenure are well over half of the program's previous total (12) and eclipse the prior mark (six) since the rebirth (1985-86). Miami's five NCAA Tournament trips under Coach L are one shy of its previous total, including matching its prior ledger after the rebirth. The Hurricanes' six postseason trips in their first seven campaigns under Larrañaga match the program record for any seven-year span.

2011-12: 20-13 (9-7 ACC; T4th); NIT Second Round 2012-13: 29-7 (15-3 ACC; 1st), NCAA Tournament Sweet 16 2013-14: 17-16 (7-11 ACC; 10th), no postseason 2014-15: 25-13 (10-8 ACC; T6th), NIT Final 2015-16: 27-8 (13-5 ACC; T2nd), NCAA Tournament Sweet 16 2016-17: 21-12 (10-8; T7th), NCAA Tournament First Round 2017-18: 22-10 (11-7; T3rd), NCAA Tournament First Round 2017-18: 22-10 (11-7; T3rd), NCAA Tournament First Round 2018-19: 14-18 (5-13 ACC; T11th), no postseason 2019-20: 15-16 (7-13 ACC; T10th), postseason play canceled due to COVID-19 2020-21: 10-17 (4-15 ACC, 13th), no postseason 2021-22: 25-10 (14-6 ACC, 4th), NCAA Tournament



HEAD COACH JIM LARRAÑAGA

11TH SEASON AT MIAMI | 38TH SEASON OVERALL

Alma Mater: Providence, 1971 | Hometown: Bronx, N.Y.

LARRAÑAGA'S CAREER

1971-76	Davidson Assistant Coach
1976-77	Geronemo BC Player/Coach
1977-79	American Int'l Head Coach
1979-86	Virginia Assistant Coach
1986-97	Bowling Green Head Coach
1997-2011	George Mason Head Coach
2011-pres.	Miami Head Coach

EDUCATION

Archbishop Molloy High School, 1967 Providence College, 1971 (B.A. Economics)

NCAA APPEARANCES

NIT APPEARANCES

1990 - Bowling Green - First Rou	und
1991 - Bowling Green - First Rou	und
1997 - Bowling Green - First Rou	und
2002 - George Mason - Opening	
2004 - George Mason - Round o	
2009 - George Mason - First Ro	und
2012 - Miami - Round of 16	
2015 - Miami - Final	

CIT APPEARANCES

2010 - George Mason - First Round

PLAYING CAREER

Archbishop Molloy High School, 1963-67 Providence College, 1968-71 1971 NBA Draft sixth-round pick (Detroit) Geronemo BC (Belgium), 1976-77

NATIONAL COACHING HONORS

Associated Press - 2013 Naismith - 2013 Rupp - 2013 USBWA Henry Iba - 2013 Clair Bee - 2006

REGION COACHING HONORS

USBWA District IV - 2016, 2013 (2x) NABC All-District II - 2013

CONFERENCE COACHING HONORS

ACC - 2016, 2013 (2x) CAA - 2011, 1999 (2x) MAC - 1997

TEAM SUCCESS

14

19 postseason appearances (seven at Miami) 10 NCAA Tournament beths (five at Miami) Eight NIT appearances (two at Miami) 13 20-win campaigns (seven at Miami) 22 10-win conference seasons (seven at Miami) In his 11 seasons at the University of Miami, head coach Jim Larrañaga has led the Hurricanes to five NCAA Tournament appearances, including two trips to the Sweet 16, and won the 2013 ACC regular-season and tournament titles. He has been named the Associated Press, Naismith, USBWA and Henry Iba National Coach of the Year, twice was both the ACC and USBWA District Coach of the Year and was the 2013 NABC District Coach of the Year.

LARRAÑAGA'S CAREER RECORDS

Years	Overall	Conf.
1977-79 (2)	27-26	n/a
1986-97 (11)	170-144	101-85
1997-2011 (14)	273-164	165-79
2011-pres. (11)	225-140	105-96
38	695-474	371-260
	1977-79 (2) 1986-97 (11) 1997-2011 (14) 2011-pres. (11)	1977-79 (2) 27-26 1986-97 (11) 170-144 1997-2011 (14) 273-164 2011-pres. (11) 225-140

Larrañaga has posted three 25-win seasons at UM – the only Miami coach to do so – and five in his career. He also has recorded seven 20-win campaigns at Miami and 13 in his career. In conference action, the Canes have won nine or more league games in seven of 11 seasons, while prior to Larrañaga's arrival, Miami had never won more than eight ACC games in a season. Larrañaga has helped the Canes to 21 postseason victories, including four in the NCAA Tournament (four appearances), 12 in the ACC Tournament (11) and five in the NIT (two).

Miami's 62 total road wins in the past 11 seasons are fourth-most among ACC teams during Larrañaga's tenure and its 99 total victories away from home also place fourth. During that same stretch, the Hurricanes are fifth in overall ACC wins (105), as well as tied for fourth in ACC road victories (42) and sixth in home wins (63). In the six years prior to Larrañaga's arrival, when the ACC had only 12 teams, Miami was tied for ninth in ACC victories (36) and won just 10 total ACC road games.

Miami has seen unprecedented fan interest in the program under Larrañaga. In 2017-18, for the third straight season, Miami sold out its season-ticket allotment at the Watsco Center. The 2015-16 season marked the first time in Miami Hurricanes' history that any team sold out of season tickets.

From 2017-19, Miami was one of two ACC programs, alongside Duke, to have a player selected in each NBA Draft. Four total Hurricanes were picked in that span, including Lonnie Walker IV going No. 18 in 2018.

Miami played in its fourth NCAA Tournament in the past six years in 2017-18, claiming a No. 6 seed in the South Region. The Hurricanes tied for third in the ACC and finished the season with a 22-10 mark, including an 11-7 record in conference play. The Canes were nationally ranked for 15 weeks, reaching as high as No. 6 in the polls.

Freshman Lonnie Walker IV was named Honorable Mention All-ACC, becoming the first freshman allconference honoree in program history. He also was named to the ACC All-Freshman Team. Miami earned road wins over then-No. 12 Minnesota and then-No. 9 North Carolina, the fourth straight year and the sixth time in Larrañaga's seven seasons that the Canes defeated two or more top-15 teams.

The 2015-16 Hurricanes played their way into the NCAA Tournament's Sweet 16 for the second time in four

seasons, and just the third time in school history. In 2012-13, Larrañaga helped Miami to a No. 2 national ranking by both the AP and USA TODAY and a No. 2 seed in the NCAA tournament. At the time, he was the 10th coach in the last 10 years to lead two top-10 programs, as Miami was No. 2 on Feb. 18, 2013, and George Mason was No. 8 in

the final Top 25 poll in 2006. Individually, Shane Larkin earned the ACC Player of the Year and Lute Olson National Player of the Year awards, as well as All-American status and finalist nods for the Bob Cousy, John Wooden and James Naismith player of the year honors before declaring early for the 2013 NBA Draft. Larkin was also the ACC Tournament MVP, on the ACC All-Defensive Team and a Defensive All-American. Durand Scott was the ACC Defensive Player of the Year.

Larrañaga came to Miami after serving as the head coach at George Mason for 14 seasons. He guided the program to five NCAA Tournament appearances (1999, 2001, 2006, 2008, 2011), including an unprecedented run to the 2006 Final Four that captured the nation's attention, as the Patriots

WINNINGEST ACTIVE COACHES AT DIVISION I SCHOOLS (600+ VICTORIES)

Rank	Name	School	Wins
1.	Mike Krzyzewski	Duke	1,120
2.	Jim Boeheim	Syracuse	998
3.	Bob Huggins	West Virginia	916
4.	Cliff Ellis	Coastal Carolina	815
5.	John Calipari	Kentucky	768
6.	Bill Self	Kansas	759
7.	Rick Barnes	Tennessee	754
8.	Dana Altman	Oregon	710
9.	Kelvin Sampson	Houston	698
10.	Jim Larrañaga	Miami	695
11.	Rick Pitino	lona	684
12.	Tom Izzo	Michigan State	666
13.	Greg Kampe	Oakland	662
14.	Mark Few	Gonzaga	658
15.	Jay Wright	Villanova	640
16.	Steve Alford	Nevada	635
17.	Bob McKillop	Davidson	634
18.	Brue Pearl	Auburn	628
List inclu	ides games played thr	ough March 21, 2022	

defeated Michigan State, North Carolina, Wichita State and UConn along the way. Following that run, Larrañaga was selected the 2006 Clair Bee National Coach of the Year.

Larrañaga built the George Mason program into a perennial contender in the highlyregarded Colonial Athletic Association, winning more games than any other coach in program and conference history (273) en route to three conference titles (1999, 2001, 2008).

In 2006, Larrañaga became the first coach at a mid-major school to take his team to the Final Four in 27 years and earned the CAA's first NCAA tournament at-large berth in 20 years. Along the way, he led Mason to a school record in wins, its first-ever national ranking, its first-ever appearance in the Top 10 and its first wins over Top 10 teams.

Larrañaga served as the head coach at Bowling Green for 11 seasons (1986-1997) and at Division II American International for two seasons (1977-79).

At Bowling Green, he made an immediate impact in his first season. In 1986-87, the Falcons were the nation's most improved team under a first-year head coach that took over a program with a losing record, posting a 15-14 record for an eight-game improvement over the previous season. Larrañaga went on to record a 170-144 mark in 11 years at Bowling Green, earning 1997 Mid-American Conference Coach of the Year honors after leading Bowling Green to a 22-10 record, a conference regular season co-championship and a berth in the NIT. The 22 victories were the most by a Bowling Green team in 47 years and the 13 conference wins were the second- highest total in BGSU history.

Larrañaga's 170 victories at Bowling Green ranked second all-time on the Falcons' coaching list and he was only the second coach to record consecutive postseason appearances. Larrañaga led his squad to NIT berths in 1990 (18-11) and again in 1991 (17-13), the first time the Falcons enjoyed back-to-back postseason appearances since the early '60s. Bowling Green won better than 60 percent of its games in Larrañaga's last four years, recording a 70-44 mark during that stretch. The Falcons finished fourth or better in the MAC in five of Larrañaga's 11 seasons and he is among the winningest coaches in MAC history.

Larrañaga received his first head coaching position in 1977 when he was named to the post at American International, a Division II program in Springfield, Mass. Taking over a team that had suffered through five consecutive losing seasons prior to his arrival, Larrañaga turned AIC into a winning program in his first year and compiled a 28-25 mark in two seasons.

Larrañaga's first coaching opportunity came at Davidson College from 1971-76, serving as an assistant coach to Terry Holland. Davidson captured three Southern Conference regular-season championships and an NIT berth in his five years there, and he compiled a 47-12 record doubling as the freshman team coach. In 1976, he left Davidson and spent one season as player-coach for the Geronemo Basketball Club in Belgium.

After his two-year stint at American International, Larrañaga was reunited with Holland

at the University of Virginia in April 1979. An assistant coach under Holland at UVA for seven seasons from 1979-86, he helped the Cavaliers reach the NCAA Final Four on two occasions

(1981 and 1984), finish in the top five of the AP and UPI polls and average more than 24 victories per season.

The Cavaliers were 169-62, won three regular-season Atlantic Coast Conference championships and made four NCAA Tournament appearances in that span. Virginia also made a pair of NIT appearances, winning the NIT Championship in 1980. Larrañaga was on the staff during the careers of three-time National Player of the Year Ralph Sampson and NBA first-round draft choice Olden Polynice.

A 1971 graduate of Providence College with a degree in economics, Larrañaga was a four-year letterman for the Friars. As the team captain in his senior season, he led Providence to a 20-8 record and an NIT appearance. He graduated as the school's fifth all-time leading scorer with 1,258 points and was selected in the sixth round of the draft by the Detroit Pistons of the National Basketball Association. He was the team's top scorer as a sophomore and junior and was named New England's Division I Sophomore of the Year in 1969. He was inducted into the Providence College Hall of Fame in 1991.

Larrañaga and his wife, Liz, have two sons and four grandchildren. Their son, Jay, played for his father at Bowling Green, was the head coach of the NBDL's Erie Bayhawks and is now an assistant coach with the Boston Celtics. Jon was a member of his father's George Mason teams from 1999-2003, earning first team Academic All-America honors for NCAA Division I-AAA schools.

LARRAÑAGA YEAR-BY-YEAR Overall Conf.

Post-

Year	School	W-L	W-L	Finish	Season
1977-78	American Int'l	14-13			
1978-79	American Int'l	13-13			
1986-87	Bowling Green	15-14	10-6	3	
1987-88	Bowling Green	12-16	7-9	t-5	
1988-89	Bowling Green	13-15	6-10	t-6	
1989-90	Bowling Green	18-11	9-7	t-3	NIT 0-1
1990-91	Bowling Green	17-13	9-7	t-4	NIT 0-1
1991-92	Bowling Green	14-15	8-8	5	
1992-93	Bowling Green	11-16	8-10	t-6	
1993-94	Bowling Green	18-10	12-6	t-2	
1994-95	Bowling Green	16-11	10-8	t-5	
1995-96	Bowling Green	14-13	9-9	t-6	
1996-97	Bowling Green	22-10	13-5	t-1	NIT 0-1
1997-98	George Mason	9-18	6-10	6	
1998-99	George Mason	19-11	13-3	1	NCAA 0-1
1999-2000	George Mason	19-11	12-4	t-1	
2000-01	George Mason	18-12	11-5	3	NCAA 0-1
2001-02	George Mason	19-10	13-5	2	NIT 0-1
2002-03	George Mason	16-12	11-7	4	
2003-04	George Mason	23-10	12-6	3	NIT 2-1
2004-05	George Mason	16-13	10-8	6	
2005-06	George Mason	27-8	15-3	t-1	NCAA 4-1
2006-07	George Mason	18-15	9-9	5	
2007-08	George Mason	23-11	12-6	2	NCAA 0-1
2008-09	George Mason	22-11	13-5	2	NIT 0-1
2009-10	George Mason	17-15	12-6	4	CIT 0-1
2010-11	George Mason	27-7	16-2	1	NCAA 1-1
2011-12	Miami	20-13	9-7	t-4	NIT 1-1
2012-13	Miami	29-7	15-3	1	NCAA 2-1
2013-14	Miami	17-16	7-11	10	
2014-15	Miami	25-13	10-8	t-6	NIT 4-1
2015-16	Miami	27-8	13-5	t-2	NCAA 2-1
2016-17	Miami	21-12	10-8	t-7	NCAA 0-1
2017-18	Miami	22-10	11-7	t-3	NCAA 0-1
2018-19	Miami	14-18	5-13	t-11	
2019-20	Miami	15-16	7-13	t-10	n/a (COVID)
2020-21	Miami	10-17	4-15	13	
2021-22	Miami	25-10	14-6	4	NCAA 2-0
	Overall	695-474	371-2	60	17-18

NBA PLAYERS/DRAFTEES COACHED Name School Lance Blanks Virginia Frank Booker **Bowling Green** Bruce Brown Jr. Miami **Rick Carlisle** Virginia Antonio Daniels **Bowling Green** Dewan Hernandez Miami **DeQuan Jones** Miami Jeff Jones Virginia Virginia Andrew Kennedy Jeff Lamp Virginia Shane Larkin Miami Lewis Latimore Virginia Sheldon Mac Miami **Trey McKinney Jones** Miami Jason Miskiri George Mason **Olden Polynice** Virginia Lee Raker Virginia Davon Reed Miami Ralph Sampson Virginia Tom Sheehey Virginia **Clinton Venable Bowling Green** Lonnie Walker IV Miami Othell Wilson Virginia

STUDENT-ATHLETE HONORS AT MIAMI

One All-American

One USBWA All-District IV selection One Basketball Times All-District honoree One ACC Player of the Year One ACC Defensive Player of the Year One ACC Skip Prosser Award winner (ACC scholar-athlete of the year) One ACC Tournament MVP Two ACC All-Rookie Team members Four Preseason All-ACC honorees Five NABC Honors Court designees Six ACC-All-Defensive Team members Seven ACC All-Tournament team honorees Eight ACC Rookie of the Week selections Eight ACC Player of the Week choices Eight NBA players (five drafted) 16 All-ACC honorees

PRIOR TO MIAMI

Two All-Americans

Two MAC Freshman of the Year designees Three Dean Ehlers Award winners (CAA player who best meets criteria of academic achievement, leadership and community service) Four MAC All-Freshman Team selections Eight CAA All-Rookie Team honorees Nine CAA All-Defensive Team picks 12 All-MAC honorees 28 All-Colonial Athletic Association selections



HARLOND BEVERLY



THIRD-YEAR SOPHOMORE | GUARD | 6-5 | 195

Detroit, Mich. | Montverde Academy (Fla.)

Opr Cani UCF

at FI

Flori vs. E vs. N

vs. A at Pe Clen

Lips

vs. F Stet: NC \$

Wak Syra at D at Fl

Nort Flori at Vi at G

Notr at Vi Geo

at W at Lo Virgi at Pi

Virgi at Bi at S

vs. E vs. C vs. U vs. A

vs. I

2021-22

- 20-Point Games: One (zero in 2021-22)

- 10-Point Games: 13 (zero in 2021-22)

- Five-Assist Games: Eight (zero in 2021-22) - Double-Doubles: One (zero in 2021-22)

- Size, skill and versatility give Miami the flexibility to play him at multiple

positions on both offense and defense - Brings experience and a genuine, youthful enthusiam to the team; fun for everyone to be around and play basketball with

 Has the capability to develop into an elite defender and defensive rebounder at the guard spot

Logged 20 points on 7-of-12 shooting in 40 minutes of action against NC State (2/5/20), becoming the first Miami freshman to tally 20 points in a game since 1/27/18 when Lonnie Walker IV had 23 versus Florida State - Became the fifth Miami true freshman-then-11th total showing-with a 20-point game in the program's ACC era (2004-05 to present), joining Lonnie Walker IV (three), Bruce Brown, Jr., (three), Durand Scott (three) and Dwavne Collins (one)

 Grabbed eight-plus rebounds in four of the first seven games of 2020-21, including each of the first three, after posting a high of seven in 2019-20
 Connected on multiple 3-pointers in consecutive ACC games, at No. 24/ RV Virginia Tech (12/29/20) and against Clemson (1/2/21), after making one or zero in each of the first 21 league games of his career

 Totaled a career-high nine assists at Wake Forest (1/30/21), good for the top mark by a Hurricane since Chris Lykes logged the same amount on 3/8/19 at Virginia Tech

 After appearing in the first 50 games of his career, announced on 2/20/21 as out indefinitely due to a lingering back injury and then, on 2/27/21, ruled out for the rest of the season, missing the final eight games

 In 2020-21, became the 13th ACC player-14th occurrence-over the last 15 years to average 4.5 points, 3.3 assists and 1.5 steals per game, including the fourth freshman or sophomore, alongside Florida State's Trent Forrest (2017-18), NC State's Dennis Smith Jr. (2016-17) and NC State's Lorenzo Brown (2011-12)

- Ruled out for the remainder of the 2021-22 season on 12/27/21 due to

back surgery for a lingering injury that prematurely ended his 2020-21 campaign and limited him to just four games this season

As a Sophomore (2020-21): Season did not count towards eligibility due to COVID-19 pandemic ... Played in 19 games, starting 15, before missing the final eight contests due to a lingering back injury ... Averaged 6.7 points, 4.5 rebounds, 3.3 assists and 1.5 steals per game ... Paced the Hurricanes in both assists and steals average, as well as ranked fifth in rebounding ... One of four Power Five players in the nation to average 4.5 rebounds, 3.3 assists and 1.5 steals per game, alongside Oklahoma State's Cade Cunningham, Alabama's Herb Jones and Kansas' Marcus Garrett ... Posted the most single-game assists (nine) by a Hurricane since Chris Lykes on 3/8/19 ... If eligible, would have placed sixth in the ACC in steals per game and No. 12 in assists per game ... Finished No. 15 in ACC-only play with 2.93 assists per game ... Tallied double-digit points four times, five-plus rebounds on six occasions, five-plus assists in four outings and multiple steals 10 times, as well as notched one double-double ... Led Miami in assists in a team-best 10 outings, in steals on a co-team-high seven occasions and in both rebounding and blocks thrice ... Recorded Miami's top single-game assist (nine) ... Compiled his first double-double with an 11-point, career-high 11-rebound outing in the season opener against North Florida (11/29), adding three steals ... Grabbed eight bards versus Stetson (12/4) ... Entered the starting lineup for the win over Purdue (12/8), notching nine points, nine rebounds, six assists and two blocks ... Totaled nine points, five rebounds, four assists and two steals against FGOU (12/12) ... Finished with a season-high 14 points, nine rebounds, six assists and two steals, connecting on two 3-pointers, at No. 24/RV Virginia Tech (12/29) ... Scored 10 points and 50/2 -6.5 from deep against Clemson (1/2) ... Posted nine points (1/5) ... Amassed 10 points and five boards at Boston College (1/12) ... Dished out a career-best nine assists at Wake Forest (1/30) ... Scored dieght points in the win over Duke (2/

As a Freshman (2019-20): One of three Hurricanes to play in all 31 games, earning five starts ... Averaged 7.2 points, 2.3 rebounds and 2.3 assists, second on the team, across 19.9 minutes per game ... Seventh of eight Miami freshman (six true) with a 20-point game in the ACC era, including the first since Lonnie Walker IV on 1/27/18 ... Thed for the fifth-most minutes (40) in a contest by a Miami freshman in the ACC era ... First Miami freshman with a five-assist game since Chris Lykes on 1/31/18 ... Amassed three of the team's six, six-assist games and tied for the second-most made free throws (eight) in a contest by a Hurricane ... Logged double-digit points nine times, five-plus rebounds in three appearances and multiple steals on five occasions, while playing 30-plus minutes in four affairs ... Led Miami with four five-assist performances and with 71 total assists ... Paced the Hurricanes twice each in scoring and rebounding ... Scored nine points against fifth-ranked Louisville (11/5) in his college debut ... Notched 14 points and four assists versus Florida Atlantic (11/8), finishing 6-of-9 from the floor and 2-of-3 beyond the arc ... Posted 15 points on 6-of-11 shooting, adding four assists, in his first road game, a win at UCF (11/2) ... Notched 10 points and went 2-of-4 from deep against Quinnipiac (11/16) Scored 12 points and went 6-of-8 at the line versus Alabama A&M (12/14) ... Dished out a season-best via assists versus Coppin State (12/21) ... Limited to three minutes at No. 13/11 Louisville (1/7) due to upper back spasms ... Posted five assists and a season-high two blocks against Pittsburgh (1/12) ... Scored nine points in 35 minutes at No. 13/11 Louisville (1/7) due to upper back spasms ... Posted five assists and a season-best two blocks against Pittsburgh (1/12) ... Scored nine points in 35 minutes at No. 13/11 Louisville (1/7) due to upper back spasms ... Posted five assists and a season-bigh two blocks against Pittsburgh (1/12) ... Scored nine points in 35 minutes in his first start,

position	Р	R	Α		Opposition	Р	R	Α	Opposition	Р	R
nisius	0	4	2		North Florida	11	11	2	Louisville	9	1
F	0	2	1		Stetson	5	8	6	Florida Atlantic	14	3
Iorida Atlantic	-	-	-		Purdue	9	9	6	at UCF	15	1
rida A&M	0	0	2		FGCU	9	5	4	Quinnipiac	10	3
Dayton	2	1	0		Pittsburgh	9	4	3	vs. Missouri State	6	
North Texas	-	-	-		Jacksonville	5	4	3	vs. Florida	2	
Alabama	-	-	-		at Virginia Tech	14	9	6	vs. UConn	7	
Penn State	-	-	-		Clemson	10	3	3	at Illinois	2	0
mson	-	-	-		North Carolina	9	2	2	Alabama A&M	12	
scomb	-	-	-		at NC State	6	4	3	vs. Temple	6	0
Fordham	-	-	-		at Boston College	10	5	2	Coppin State	3	4
tson	-	-	-		Louisville	5	4	2	at Clemson	3	3
State	-	-	-		at Syracuse	3	3	3	Duke	6	1
ke Forest	-	-	-		Notre Dame	0	1	2	at Louisville	2	
acuse	-	-	-		at Florida State	5	3	0	Pittsburgh	6	1
Duke	-	-	-		at Wake Forest	4	3	9	at NC State	6	0
Iorida State	-	-	-		Duke	8	4	2	Florida State	8	3
th Carolina	-	-	-		Virginia Tech	4	1	1	at Duke	0	
rida State	-	-	-		at Notre Dame	2	3	3	at North Carolina	9	
/irginia Tech	-	-	-		Georgia Tech	-	-	-	Virginia Tech	13	
Georgia Tech	-	-	-		Florida State	-	-	-	at Pittsburgh	11	
re Dame	-	-	-		at Clemson	-	-	-	NC State	20	3
/irginia	-	-	-		at Virginia	-	-	-	at Florida State	14	
orgia Tech	-	-	-		Boston College	-	-	-	Boston College	9	7
Vake Forest	-	-	-		vs. Pittsburgh	-	-	-	Wake Forest	2	
ouisville.	-	-	-		vs. Clemson	-	-	-	at Virginia Tech	0	
ginia	-	-	-		vs. Georgia Tech	-	-	-	at Notre Dame	12	
Pittsburgh	-	-	-						at Georgia Tech	6	1
ginia Tech	-	-	-						Virginia	6	2
Boston College	-	-	-						Syracuse	6	2
Syracuse	-	-	-						vs. Clemson	0	1
Boston College	-	-	-								
Duke	-	-	-								
USC	-	-	-								
Auburn	-	-	-								
Iowa State	-	-	-								
				1							

2020-21

2010-20

Field Goals Made
Career: 7, vs. NC State, 2/5/20
Season: 1~, vs. Dayton, 11/25/21
ACC: 7, vs. NC State, 2/5/20
Field Goal Attempts
Career: 14, vs. North Carolina, 1/5/21
Season: 3~, vs. Dayton, 11/25/21
ACC: 14, vs. North Carolina, 1/5/21
3-Point Field Goals Made
Career: 2*, vs. Clemson, 1/2/21
Season: N/A
ACC: 2*, vs. Clemson, 1/2/21
3-Point Field Goal Attempts
Career: 7, at Pittsburgh, 2/2/20
Season: 1~*, vs. Dayton, 11/25/21
ACC: 7, at Pittsburgh, 2/2/20
Free Throws Made
Career: 8, at Florida State, 2/8/20
Season: N/A
ACC: 8, at Florida State, 2/8/20
Free Throw Attempts
Career: 10, at Florida State, 2/8/20
Season: N/A
ACC: 10, at Florida State, 2/8/20
Minutes
Career: 40, vs. NC State, 2/5/20
Season: 12, vs. Canisius, 11/9/21
ACC: 40. vs. NC State. 2/5/20

BEVERLY CAREER / SEASON HIGHS

20, vs. NC State, 2/5/20

20, vs. NC State, 2/5/20

Career: 11, vs. North Florida, 11/29/20

9, at Virginia Tech, 12/29/20

9, at Wake Forest, 1/30/21

3*, vs. Virginia Tech, 1/28/20

Season: 2~, vs. Dayton, 11/25/21

Season: 4, vs. Canisius, 11/9/21

Career: 9, at Wake Forest, 1/30/21

Career: 2*, at Notre Dame, 2/14/21

Season: N/A ACC: 2*, at Notre Dame, 2/14/21 Field Goals Made

Career: 4, vs. Purdue, 12/8/20

Season: 2, vs. UCF, 11/13/21

Season: 2*, vs. Florida A&M, 11/21/21

Points

ACC.

ACC:

ACC

ACC.

Blocked Shots

Steals

Assists

Career:

Rebounds

* Recorded more than once with most recent listed ~ Regular season game at neutral site

against Pittsburgh (*n*/2)... Scored nine points in So finitudes in this lists tait, a load anal at volume Calolina (1/2) ... railed 19 points, including six in the line line 2 seconds, pus led season highs in both assists (six) and steals (three), against Virginia Tech (1/28) in his first home start ... Logged 11 points and five boards in 35 minutes at Pittsburgh (2/2) ... Scored a season-high 20 points against NC State (2/5), finishing 7-of-12 from the floor and 5-of-6 at the line while playing all 40 minutes, also setting season bests in made field goals and minutes ... Scored 14 points at eighth-ranked Florida State (2/8), setting season highs in free throws made (eight) and attempted (10) ... Stuffed the stat sheet with nine points, a season-high seven rebounds, a season-high-tying six assists and two steals against Boston College (2/12), while making all of his shots from the field and the line ... Compiled 12 points on 6-of-12 shooting and a co-season-high six steals at Notre Dame (2/23).

High School: Graduated from Montverde Academy (Fla.) ... Consensus four-star recruit ... Tabbed as the No. 42 prospect nationally by Rivals, including ninth among shooting guards ... Ranked No. 69 in the country by 247Sports and No. 55 by ESPN ... Averaged 14.0 points per game in his lone year at Montverde, aiding the team to a 22-3 record and a No. 4 spot in the USA TODAY Super 25 Expert Rankings ... Scored a team-high 23 points in the GEICO Nationals semifinals against national champion IMG Academy ... Led Southfield Christian (Mich.) to the Class D state championship during his junior season, tallying 23 points, seven rebounds, four assists, eight blocks and six steals in the title game ... Earned Associated Press Class D Player of the Year honors after averaging 16 points, six rebounds, six assists and three steals per game ... Helped his team to the Class D semifinals as a sophomore ... Attended University of Detroit Jesuit as a freshman and socred 51 points in a junior varsity game ... Former Montverde basketball players include Precious Achiuwa, RJ Barrett, Joel Embilid, Luc Richard Mbah a Moute, D'Angelo Russell and Ben Simmons ... Roommate of Achiuwa, now with the Toronto Raptors, during their year together at Montverde.

Personal: Full name is Harlond Terrill Beverly ... Goes by "H" ... Born May 31, 2001 ... Parents are Clayton and Rebecca Holmes ... Father works for an energy company and mother works in a senior citizen community ... Has a younger sister, Madison ... First cousin once removed is Jon Berti of the Miami Marlins ... Majoring in sport administration with a minor in sociology ... Favorite athlete is CJ McCollum ... Best sports memory is playing in the 2019 GEICO Nationals ... Committed to Miami over Georoia. Indiana. Kansas and Michigan State.

CAREER STATISTICS Total				3-Po	3-Point Free Throws						Rebounds								Scoring						
Year	GP	GS	Min	Avg	FG	FGA	Pct	FG	FGA	Pct	FT	FTA	Pct	Off	Def	Tot	Avg	PF	FO	Ast	TO	Blk	Stl	Pts	Avg
2019-20	31	5	617	19.9	85	210	.405	14	64	.219	40	54	.741	11	60	71	2.3	48	0	71	69	6	21	224	7.2
2020-21	19	15	545	28.7	51	154	.331	7	47	.149	19	47	.404	6	80	86	4.5	32	0	62	52	6	29	128	6.7
2021-22	4	0	37	9.3	1	7	.143	0	2	.000	0	0	.000	1	6	7	1.8	5	0	5	2	0	2	2	0.5
TOTAL	54	20	1199	22.2	137	371	.369	21	113	.186	59	101	.584	18	146	164	3.0	85	0	138	123	12	52	354	6.6



DENG GAK



FIFTH-YEAR REDSHIRT JUNIOR | FORWARD | 6-11 | 220

Opposition

Canisius UCF

2021-22

P R Α

Sydney, Australia | Blair Academy (N.J.)

- Height and length are exaftly what the Hurricanes need to protect the rim when the defense breaks down

- Offensive game is steadily improving and has expanded his shooting range

- Played in just 15 games over his first three years at Miami after redshirting in 2017-18 and then suffering early season-ending injuries in each of the next two campaigns

- Missed the final 24 games of 2018-19 due to a left knee injury

- Missed the last 24 contests of 2019-20 due to a right knee injury sustained in practice

- Grabbed five rebounds, the third-most of his career, against Purdue (12/8/20) and earned credit

from Jim Larrañaga as a key cog in Miami's rally to victory after trailing by 20 points

- At Wake Forest (1/30/21), set or tied a career high in minutes for the third straight game, notching a new top mark of 29, while also making his first collegiate 3-pointer

- Made his fourth collegiate start, including his first of 2021-22, against NC State (12/29/21) and played a then-season-high 16 minutes in the win

- Earned a second straight start in the victory over Wake Forest (1/1/22) and set new season highs in points (five), minutes (21) and made field goals (two), while matching his top mark in rebounds (four), as well as logging a block and a steal

- Recorded his seventh collegiate start on Senior Day against Virginia Tech (2/26/22)

- Made his NCAA Tournament debut in the victory over second-seeded Auburn (3/20/22) and blocked a shot

As a Redshirt Junior (2020-21): Season did not count towards eligibility due to COVID-19 pandemic ... Played in 25 of 27 contests, earning two starts ... Averaged 2.2 points and 3.1 rebounds per game ... Logged 14 blocked shots, third-most on the team, and 19 offensive rebounds, good for fifth-most among Hurricanes ... Grabbed five-plus rebounds eight times, including in five of the final eight games ... Paced the team in blocks five times and in steals once ... Pulled down five rebounds to help Miami rally from a 20-point deficit and beat Purdue (12/8) ... Scored a career-high eight points on 4-of-4 shooting, a career best in makes, in his first ACC road game, at No. 24/RV Virginia Tech (12/29) ... Totaled five boards versus North Carolina (1/5) ... Did not play at Boston College (1/12) because of his left knee ... Amassed six points, a co-team-high five rebounds and a career-high three steals in 20 minutes against Notre Dame (1/24) ... Blocked two shots in 25 minutes of action at No. 16 Florida State (1/27) ... Earned the start at Wake Forest (1/30) and played a career-high 29 minutes, scoring seven points on 3-of-4 shooting, including connecting on his first collegiate 3-pointer ... In the victory over Duke (2/1), tallied six points on 3-of-4 shooting, as well as a career-best two assists ... Notched six boards in 27 minutes against Georgia Tech (2/20) Pulled down five rebounds versus No. 11/9 Florida State (2/24) ... Started the regular season finale against Boston College (3/5) and grabbed five boards ... Compiled five rebounds in the first round of the ACC Tournament versus Pittsburgh (3/9) ... Grabbed five rebounds against Georgia Tech (3/11) in the ACC Tournament quarterfinals.

As a Redshirt Sophomore (2019-20): Played in the first seven affairs of the season before suffering a season-ending right knee injury in practice ... Averaged 1.7 points and 2.0 rebounds in 12.0 minutes per game ... Returned to action in the season opener against fifth-ranked Louisville (11/5), recording two rebounds, two blocks and two steals ... Scored four points in the victory at UCF (11/12) ... Notched four points, a season-high four rebounds and two blocks against Quinnipiac (11/16) ... Scored four points in a matchup with his brother, Gorjok, of Florida (11/22) at the Charleston Classic ... Played a career-high 20 minutes against UConn (11/24) at the Charleston Classic in his final outing of the season.

As a Redshirt Freshman (2018-19): Played in eight games, including making one start ... Suffered season-ending left knee injury on Dec. 1 against Yale ... Played at least 11 minutes off the bench in each of his eight games ... Recorded six rebounds and three blocks in 14 minutes of action in his Miami debut against Lehigh (11/9) ... Scored first college points in win over Stephen F. Austin (11/13) ... Made first college start against Yale (12/1), scored five points in season-high 19 minutes

As a Freshman (2017-18): Redshirted and did not compete.

High School: Member of the 2017 Jordan Brand Classic Regional Team ... Ranked No. 91

at Florida Atlantic 0 0 Purdue Florida A&M 0 FGCU vs. Dayton vs. North Texas Pittsburgh Jacksonville 0 vs. Alabama 0 at Virginia Tech at Penn State Clemson C North Carolina Lipscomb 0 at NC State vs. Fordham 0 at Boston College Louisville С 0 Stetson NC State at Syracuse Wake Forest 0 Notre Dame Syracuse at Duke at Florida State 0 at Florida State at Wake Forest Duke 0 0 0 Virginia Tech at Notre Dame Georgia Tech North Carolina 0 Florida State Ō 0 at Virginia Tech at Georgia Tech Notre Dame Florida State 0 0 0 at Clemson at Virginia Georgia Tech at Wake Forest at Virginia Boston College 0 vs. Pittsburgh at Louisville vs. Clemson vs. Georgia Tech 4 5 Virginia at Pittsburgh 0 Virginia Tech at Boston College at Syracuse 0 0 0 0 0 vs. Boston College vs. Duke vs. USC 0 0 0 vs. Auburn vs. Iowa State 2019-20 2018-19 Opposition R Opposition R Α Louisville Lehigh Stephen F. Austin 6 4 Florida Atlantic 0 0 Bethune-Cookman 0 3 7 1 ٥ Quinnipiac vs. Missouri State vs. La Salle vs. Fresno State 0 vs. Florida 3 0 vs. Seton Hall 3 C vs. UConn at Illinois Rutgers vs. Yale 3 6 3 Alabama A&M at Penn vs Temple Houston Bantist Coppin State at Clemson Florida Atlantic Campbell NC State at Louisville at Louisville Pittsburgh at NC State at Florida State Wake Forest Florida State North Carolina at Syracuse Florida State at North Carolina Virginia Tech Virginia Tech at Pittsburgh at Virginia NC State at Florida State Notre Dame at North Carolina Boston College Clemson Wake Forest at Boston College at Virginia Tech Georgia Tech at Wake Forest

at Duke

Pittsburgh

at Virginia Tech

vs. Wake Forest

vs. Virginia Tech

2020-21

R

A

Opposition North Florida

Stetson

GAK CAREER / SEASON HIGHS Points Career: 8, at Virginia Tech, 12/29/20 Season: 5, vs. Wake Forest, 1/1/22 ACC: 8, at Virginia Tech, 12/29/20 Rebounds Career: 7~, vs. La Salle, 11/25/18 Season: 4*, vs. Wake Forest, 1/1/22 ACC: 6, vs. Georgia Tech, 2/20/21 Assists Career: 2, vs. Duke, 2/1/21 Season: 1*, at Pittsburgh, 2/22/22 ACC. 2, vs. Duke, 2/1/21 Steals Career: 3, vs. Notre Dame, 1/24/21 Season: 1*, at Wake Forest, 2/12/22 3, vs. Notre Dame, 1/24/21 ACC. Blocked Shots Career: 3, vs. Lehigh, 11/9/18 Season: 1+*, vs. Auburn, 3/20/22 ACC: 2*, at Florida State, 1/27/21 Field Goals Made Career: 4, at Virginia Tech, 12/29/20 Season: 2, vs. Wake Forest, 1/1/22 4, at Virginia Tech, 12/29/20 ACC Field Goal Attempts Career: 6*, vs. Notre Dame, 1/24/21 Season: 3, vs. Wake Forest, 1/1/22 6, vs. Notre Dame, 1/24/21 ACC 3-Point Field Goals Made Career: 1, at Wake Forest, 1/30/21 Season: N/A ACC: ACC: 1, at Wake Forest, 1/30/21 3-Point Field Goal Attempts Career: 1*, at Wake Forest, 1/30/21 Season: N/A ACC: 1, at Wake Forest, 1/30/21 Free Throws Made Career: 3~, vs. Yale, 12/1/18 Season: 2~*, vs. Fordham, 12/12/21 2, vs. Clemson, 12/4/21 ACC: Free Throw Attempts Career: 4~, vs. Yale, 12/1/18 Season: 2~*, vs. Fordham, 12/12/21 ACC: 2, vs. Clemson, 12/4/21 Minutes Career: 29, at Wake Forest, 1/30/21 Season: 21, vs. Wake Forest, 1/1/22 29, at Wake Forest, 1/30/21 ACC: * Recorded more than once with most recent listed + NCAA Tournament game

~ Regular season game at neutral site

nationally by ESPN, including No. 16 among power

forwards and first in New Jersey ... Joined former Miami teammate Dejan Vasiljevic on the Australian U19 team, averaging 4.0 points, 4.1 rebounds and 0.7 blocks for the Emus at the 2015 FIBA World Championship ... Played high school basketball at Australia's Centre of Excellence before attending Blair Academy in New Jersey ... Other Blair grads include NBA players Luol Deng, Charlie Villanueva and Royal Ivey ... Played on the AAU circuit for the PSA Cardinals ... Pangos All-American Camp Top 30 Cream of the Crop Game ... Committed to Miami over Connecticut, Florida and Kansas.

at Notre Dame

at Georgia Tech

Virginia

Syracuse

vs. Clemson

at LICE

Duke

at Duke

Personal: Born May 12, 1998, in Cairo ... Moved to Australia at three months old ... Of Dinka descent ... Older brother, Gorjok, plays for ERA Nymburk in the Czech Republic after spending one year at California Baptist and four at Florida ... Younger brother, Akoldah, plays for the Illawarra Hawks of the NBL ... Moved to New Jersey in the fall of 2015 to begin his career at Blair Academy ... Earned a bachelor's degree from Miami in May

CAREER STATISTICS Total						3-Point				Free Throws				Rebounds							Scoring						
Year	GP	GS	Min	Avg	FG	FGA	Pct	FG	FGA	Pct	FT	FTA	Pct	Off	Def	Tot	Avg	PF	FO	Ast	ΤO	Blk	Stl	Pts	Avg		
2017-18	DN	P																									
2018-19	8	1	117	14.6	8	24	.333	0	1	.000	4	10	.400	16	17	33	4.1	15	0	5	3	9	1	20	2.5		
2019-20	7	0	84	12.0	5	8	.625	0	0	.000	2	6	.333	4	10	14	2.0	7	0	1	2	4	4	12	1.7		
2020-21	25	2	347	13.9	25	54	.463	1	4	.250	3	7	.429	19	59	78	3.1	25	0	5	12	14	8	54	2.2		
2021-22	25	4	125	5.0	8	14	.571	0	0	.000	7	8	.875	6	11	17	0.7	12	0	5	1	4	2	23	0.9		
TOTAL	65	7	673	10.4	46	100	.460	1	5	.200	16	31	.516	45	97	142	2.2	59	0	16	18	31	15	109	1.7		

@CANESHOOPS GAME 36



FILIPPOS GKOGKOS



GKOGKOS CAREER / SEASON HIGHS

A

Points Career: N/A

ACC: N/A Rebounds

Season: N/A

THIRD-YEAR SOPHOMORE | GUARD | 6-3 | 195

Athens, Greece | International School of Bucharest (Romania)

- A brilliant student who brings an energetic personality to the team

- Solid shooter and ball-handler

- Six of the 11 minutes he played over his first two seasons as a Hurricane came against North Carolina (1/25/20) at the Dean E. Smith Center

- Made his first NCAA Tournament appearance in Miami's Round of 32 win over second-seeded Auburn (3/20/22)

As a Sophomore (2020-21): Season did not count towards eligibility due to COVID-19 pandemic ... Played in four games, all against conference foes ... Finished the year with one rebound in seven minutes of action ... Took classes remotely from Romania during the fall and returned to Miami in January, rejoining the team in advance of its win over No. 16/18

2021-2	2		
Opposition	Γ P	R	Α
Canisius	-	-	-
UCF	-	-	-
at Florida Atlantic	-	-	-
Florida A&M	-	-	-
vs. Dayton	-	-	-
vs. North Texas	-	-	-
vs. Alabama	0	0	0
at Penn State	-	-	-
Clemson	-	-	-
Lipscomb	0	0	0
vs. Fordham	-	-	-
Stetson	-	-	-
NC State	-	-	-
Wake Forest	-	-	-
Syracuse	-	-	-
at Duke	-	-	-
at Florida State	-	-	-
North Carolina	0	1	0
Florida State	-	-	-
at Virginia Tech	-	-	-
at Georgia Tech	-	-	-
Notre Dame	-	-	-
at Virginia	-	-	-
Georgia Tech	-	-	-
at Wake Forest	-	-	-
at Louisville	-	-	-
Virginia	-	-	-
at Pittsburgh	0	0	0
Virginia Tech	-	-	-
at Boston College	-	-	-
at Syracuse	-	-	-
vs. Boston College	-	-	-
vs. Duke	-	-	-
vs. USC	-	-	-
vs. Auburn	0	0	0
vs. Iowa State	-	-	-

Louisville (1/6/21) ... Made his season debut at No. 16 Florida State (1/27) ... Also earned playing time versus Georgia Tech (2/20) and No. 11/9 Florida State (2/24), as well as on the road against the reigning national champion, No. 21/20 Virginia (3/1).

As a Freshman (2019-20): Joined the team as a walk-on ... Appeared in seven games, including five in ACC play ... Totaled three rebounds and one steal in 14 minutes of action ... Made his Miami debut against Quinnipiac (11/16) ... Grabbed two rebounds versus Coppin State (12/21) ... Played a season-high six minutes at North Carolina (1/25) and recorded his first steal ... Pulled down a rebound at eighth-ranked Florida State (2/8).

High School: Graduated from the International School of Bucharest in Romania ... Played for Ka Sam Basketball Club ... Aided his team to a third-place finish in the Romanian Basketball Federation tournament in 2019 ... Ranked as a top-five player in the league after averaging 23 points, 12 rebounds and four assists per game ... Helped his team finish second in 2018 after tallying 20 points, 11 boards and five assists per contest ... Finished in fourth place in Romania in 2017 and took second in 2016 ... Competed in national

	ds
Career:	2, vs. Coppin State, 12/21/19
Season:	1, vs. North Carolina, 1/18/22
ACC:	1*, vs. North Carolina, 1/18/22
Assists	,,
Career:	N/A
Season:	
	N/A
Steals	
	1, at North Carolina, 1/25/20
Season:	
	1, at North Carolina, 1/25/20
Blocked	
	N/A
Season:	
ACC:	N/A
	bals Made
Career:	
Season:	
ACC:	N/A
	bal Attempts
Career:	
	1~, vs. Alabama, 11/28//21
	2, at North Carolina, 1/25/20
3-Point	Field Goals Made
Career:	N/A
Season:	N/A
ACC:	N/A
3-Point	Field Goal Attempts
Career:	1~, vs. Alabama, 11/28//21
Season:	1~, vs. Alabama, 11/28//21
ACC:	N/A
Free Th	rows Made
Career:	N/A
Season:	N/A
	N/A
Free Th	row Attempts
Career:	
Season:	
ACC:	N/A
Minutes	
	, 6, at North Carolina, 1/25/20
	2~, vs. Alabama, 11/28//21
ACC:	6, at North Carolina, 1/25/20
лоо.	0, at Notth Carolina, 1/23/20

and international fencing tournaments, including winning the Romanian U16 title in 2017 and U17 crown in 2018, as well as the Greek U20 championship in 2018 ... High school prefect and high honors receipt for his academic success.

Personal: Full name is Filippos Gkogkos ... Name is pronounced Fill-EEP-Ose GO-Gose ... Goes by Filip ... Born June 16, 2001 ... Parents are Anargyros Gkogkos and Theano Milla ... Father is a business executive and mother owns a company ... Has an older brother, Alexandros ... Double-majoring in business analytics and finance, with a minor in political economy business ... Favorite athlete is LeBron James because of his athletic ability, accomplishments, community involvement and personality ... Best sports memory is winning the Romanian national title in 2015, the year before starting high school ... Chose Miami because of its great business school, receiving an academic scholarship and the opportunities the University provides ... Also considered attending Drexel, Hofstra, North Carolina and San Diego.

CAREER STATISTICS				Total 3-Point						Free Throws				Rebo		Scoring									
Year	GP	GS	Min	Avg	FG	FGA	Pct	FG	FGA	Pct	FT	FTA	Pct	Off	Def	Tot	Avg	PF	FO	Ast	то	Blk	Stl	Pts	Avg
2019-20	7	0	14	2.0	0	3	.000	0	0	.000	0	0	.000	1	2	3	0.4	1	0	0	0	0	1	0	0.0
2020-21	4	0	6	1.5	0	1	.000	0	0	.000	0	0	.000	1	0	1	0.3	0	0	0	0	0	0	0	0.0
2021-22	5	0	4	0.8	0	1	.000	0	1	.000	0	0	.000	0	1	1	0.2	0	0	0	0	0	0	0	0.0
TOTAL	16	0	24	1.5	0	5	.000	0	1	.000	0	0	.000	2	3	5	0.3	1	0	0	0	0	1	0	0.0



BENSLEY JOSEPH



CAREER / SEASON HIGHS

FIRST-YEAR FRESHMAN | GUARD | 6-1 | 195

Arlington, Mass. | Putnam Science Academy (Conn.)

- True point guard with strong knowledge of how to quarterback his team on the offensive end

- Relentless defender who is physically prepared to come in as a freshman because of his strength and athletic ability

- After not playing in Miami's season opener, earned 17 minutes of action against UCF (11/13/21) and hit a big 3-pointer with 25 seconds left for his first collegiate points on his first field-goal attempt

- Scored eight points on 3-of-4 shooting, including a 2-of-3 clip from deep, versus Dayton (11/25/21) in the ESPN Events Invitational

- Tallied seven points in the win over NC State (12/29/21), shooting 2-of-3 from the field, 1-of-2 on 3-pointers and 2-of-2 at the line

- Made a 3-pointer in the victory against Wake Forest (1/1/22), his third straight game doing so, and improved 7-of-9 from deep on the season

- Hit two 3-pointers against Syracuse (1/5/22), including the go-ahead shot, during Miami's 24-4 run that turned an 18-point deficit into a two-point lead - Posted five points, a career-high five rebounds and a career-high-tying two assists in a career-best 22 minutes in the victory at Georgia Tech (1/29/22)

- Scored four points and set career highs in rebounds (six), assists (four) and minutes (28) in the win over Georgia Tech (2/9/22)

- Tallied six points on 2-of-3 shooting from 3-point range in the victory at Pittsburgh (2/22/22)

- Grabbed a career-high-tying six rebounds and notched his second collegiate blocked shot in the win at Boston College (3/2/22), just eight miles away from his hometown of Arlington, Mass. - Notched his first collegiate NCAA Tournament rebound and points in the final minute of the Hurricanes' two-point victory over seventh-seeded USC (3/18/22) in the Round of 64

High School: Graduated from Putnam Science Academy (Conn.) ... Consensus top-150 recruit, unanimously considered the best prospect in Connecticut ... Considered a four-star recruit by ESPN, 247Sports and the 247Sports Composite ... Ranked No. 80 overall and No. 14 among point guards by ESPN ... Placed No. 126 in the 247 rankings, including No. 19 at his position ... Tabbed as the No. 103 recruit, including No. 16 among point guards, by the 247Sports Composite ... Also finished No. 148 in the Rivals rankings, good for No. 27 at his position ... Missed his entire senior season with a left ankle injury sustained in a scrimmage ... Attended Cushing Academy (Mass.) as a junior and served as the team captain ... Averaged 15.4 points, 7.2 rebounds and 6.8 assists per game, en route

2021-22	Р	R	A	JOSEPH CAREER / SEASON HI
sius	<u>Р</u>	<u></u>	<u>A</u>	Points
3103	3	1	1	Career: 8~, vs. Dayton, 11/25/21
orida Atlantic	4		0	Season: 8~, vs. Dayton, 11/25/21
da A&M	0	3	1	ACC: 7, vs. NC State, 12/29/21
ayton	8	1	1	
lorth Texas	0	0	1	Rebounds
labama	0	3	0	Career: 6*, at Boston College, 3/
enn State nson	3	2	0	Season: 6*, at Boston College, 3/
comb	0	4	2	ACC: 6*, at Boston College, 3/
ordham	0	0	1	Assists
son	5	2	1	
State	7	1	1	Career: 4, vs. Georgia Tech, 2/9/
e Forest	4	0	1	Season: 4, vs. Georgia Tech, 2/9/
cuse	6	1	1	ACC: 4, vs. Georgia Tech, 2/9/
uke	0	0	0	Steals
orida State h Carolina	0 5	0 3	0 2	Career: 2*, vs. Virginia Tech, 2/2
da State	3	0	0	
rginia Tech	Ő	Ő	ŏ	Season: 2*, vs. Virginia Tech, 2/2
eorgia Tech	5	5	2	ACC: 2*, vs. Virginia Tech, 2/2
e Dame	5	2	2	Blocked Shots
rginia	2	1	1	Career: 1*, at Boston College, 3/
rgia Tech	4	6	4	Season: 1*, at Boston College, 3/
ake Forest	2	4	2	ACC: 1*, at Boston College, 3/
ouisville nia	0 2	2 2	0	
nia ttsburgh	6	0	0	Field Goals Made
nia Tech	0		0	Career: 3~, vs. Dayton, 11/25/21
oston College	2	6	Ő	Season: 3~, vs. Dayton, 11/25/21
racuse	2	1	0	ACC: 2*, at Pittsburgh, 2/22/22
loston College	0	0	0	Field Goal Attempts
luke	0	1	0	
ISC	2	1	1	Career: 10, vs. Virginia, 2/19/22
uburn owa State	0	2	0	Season: 10, vs. Virginia, 2/19/22
JWd Sidle	-	-	-	ACC: 10, vs. Virginia, 2/19/22
		-		3-Point Field Goals Made

Oppo Canisia UCF at Flo Florid vs. Di vs. Ni vs. Al at Peo Clem Lipsco vs. Fc Clem Lipsco vs. Fc Clem Lipsco vs. Fc Vs. Ni Stetss NC S Wakeo at Du at Flo Stetss NC S Wakeo at Du Vos Ni Vs. Al at Vie At Vie Notre at Vie Virgin at Clem Vos to Virgin at Stetss Notre at Vie Virgin at Stetss Vos vs. Vi Virgin at Stetss Vos vs. Vi Virgin at Vie Virgin at Stetss Vos vs. Vi Virgin at Vie Virgin at Stetss Vos vs. Vi Virgin at Vie Virgin at Stetss Vos vs. Vi Virgin at Vie Virgin at Stetss Vos vs. Virgin Virgin Virgin at Stetss Vos vs. Virgin Vir

Career:	6*, at Boston College, 3/2/22
Season:	6*, at Boston College, 3/2/22
ACC:	6*, at Boston College, 3/2/22
Assists	
Career:	4, vs. Georgia Tech, 2/9/22
Season:	4, vs. Georgia Tech, 2/9/22
ACC:	4, vs. Georgia Tech, 2/9/22
Steals	· • •
Career:	2*, vs. Virginia Tech, 2/26/22 2*, vs. Virginia Tech, 2/26/22
Season:	2*, vs. Virginia Tech, 2/26/22
ACC:	2*, vs. Virginia Tech, 2/26/22
Blocked	Shots
Career:	1*, at Boston College, 3/2/22
Season:	1*, at Boston College, 3/2/22
ACC:	1*, at Boston College, 3/2/22 1*, at Boston College, 3/2/22
Field Go	als Made
Career:	3~, vs. Dayton, 11/25/21
Season:	3~ vs Davton 11/25/21
ACC:	2*, at Pittsburgh, 2/22/22
Field Go	al Attempts
Career:	10, vs. Virginia, 2/19/22 10, vs. Virginia, 2/19/22
Season:	10, vs. Virginia, 2/19/22
ACC:	10, vs. Virginia, 2/19/22
3-Point	Field Goals Made
Career:	2*, at Pittsburgh, 2/22/22
Season:	2*, at Pittsburgh, 2/22/22
ACC:	2*, at Pittsburgh, 2/22/22 2*, at Pittsburgh, 2/22/22
3-Point	Field Goal Attempts
Career:	6, vs. Syracuse, 1/5/22
Season:	6. vs. Svracuse, 1/5/22
ACC:	6, vs. Syracuse, 1/5/22
	rows Made
	4, at Florida Atlantic, 11/16/21
	4, at Florida Atlantic, 11/16/21
	2*, at Georgia Tech, 1/29/22
Free Th	row Attempts
Career:	4, at Florida Atlantic, 11/16/21
Season:	4, at Florida Atlantic, 11/16/21
	3, at Georgia Tech, 1/29/22
Minutes	
	28, vs. Georgia Tech, 2/9/22
	28, vs. Georgia Tech, 2/9/22
ACC:	28, vs. Georgia Tech, 2/9/22

to Class AA All-NEPSAC honors ... Went to his hometown Arlington High School (Mass.) for two years ... Played on the soccer team as a sophomore ... The Detroit Pistons' Hamidou Diallo also graduated from Putnam, while the Milwaukee Bucks' Pat Connaughton also hails from Arlington, Mass.

Personal: Full name is Bensley Ralph Joseph ... Goes by Benz ... Born Feb. 18, 2002, in Miami ... Lived in Miami for the first eight months of his life, before moving to Massachusetts ... Mother is Rachel Lamonge ... Does not have any siblings ... Majoring in entrepreneurship ... Favorite athlete is Damian Lillard because he is a realist on and off the court, as well as a reliable late-game player ... Best sports memory is hitting a buzzer-beating jump-shot against Canterbury School as a junior and getting mobbed by his teammates ... Committed to Miami over Boston College, Georgetown, Marquette and Providence ... Chose Miami because he felt the staff valued his game and showed the most interest.

CAREER	STAT	ISTIC	CS		Tota			3-Po	oint		Free	Throws	5		Rebo	ounds							Sco	ring	
Year	GP	GS	Min	Avg	FG	FGA	Pct	FG	FGA	Pct	FT	FTA	Pct	Off	Def	Tot	Avg	PF	FO	Ast	ΤO	Blk	Stl	Pts	Avg
2021-22	34	0	458	13.5	25	72	.347	15	36	.417	15	18	.833	10	47	57	1.7	36	0	26	22	2	15	80	2.4
TOTAL	34	0	458	13.5	25	72	.347	15	36	.417	15	18	.833	10	47	57	1.7	36	0	26	22	2	15	80	2.4
																								_	



KAMERON MCGUSTY

2021-22

Opposition

at Florida Atlantic Florida A&M vs. Dayton vs. North Texas

vs. Alabama at Penn State

Clemson

Lipscomb

Stetson NC State

Svracuse at Duke at Florida State

vs. Fordham

Wake Forest

North Carolina

Florida State at Virginia Tech

at Georgia Tech Notre Dame

at Virginia Georgia Tech at Wake Forest

at Louisville

Virginia at Pittsburgh

Virginia Tech at Boston College at Syracuse

vs. Boston Colleg vs. Duke vs. USC vs. Auburn

vs. Iowa State

Canisius UCF



SIXTH-YEAR REDSHIRT SENIOR | GUARD | 6-5 | 190

Oppositio

Ball State vs. Arkansas

vs Portland

vs. Oregon North Texas

vs. USC at Wichita State

Northwestern at TCU Oklahoma State

at West Virginia Texas Tech

at Kansas State

at Oklahoma State Kansas at Alabama

Northwestern State

UTSA

TCU

Baylor

Texas

at Texas West Virginia at Iowa State

at Texas Tech

at Kansas Kansas State

at Baylor

Iowa State

vs. Oklahoma State

vs. Rhode Island

Katy, Texas | Oklahoma | Sunrise Christian Academy (Kan.)

- 20-Point Games: 26 (20 at Miami; 13 in 2021-22)

- 10-Point Games: 96 (68 at Miami; 33 in 2021-22)

- 10-Rebound Games: Seven (all at Miami; five in 2021-22) - Five-Assist Games: Seven (all at Miami; four in 2021-22)

- Double-Doubles: Seven (all at Miami; five in 2021-22)

- Experienced. multi-dimensional offensive player who is counted upon as a leader on and off the court

After getting in the best shape of his life, as well as improving his athletic ability. 3-point range and overall game in advance of the 2020-21 season, continued to further that development heading into 2021-22

- Dropped body fat by eight percent (12 to four) between August 2019 and October 2021, while upping his vertical jump by seven inches

- Recorded the first double-digit rebounding output (10) and first double-double of his career in his first road game at Miami, a victory at UCF (11/12/19)

- Earned Co-ACC Player of the Week distinction on 12/23/19 after averaging 20.0 points on 58.3 percent shooting to go along with 7.5 boards in Miami's wins over Temple (12/17/19) and Coppin State (12/23/19)

Averaged 15.6 points in wins and 8.8 points in losses during the 2019-20 season, plus missed three additional defeats due to back spasms

- Scored 15 points of his 18 points in the second half in the win over Purdue (12/8/20) to help Miami rally back from down by 20, including giving the team the lead on a pair of free throws with 1:36 left, notching a three-point play with 42.3 ticks to go and icing the game

with two more free throws with three seconds left

- After missing seven of the prior eight games due to a right hamstring injury, returned to action at Syracuse (1/19/21) and scored nine points to surpass 1.000 total in his career, reaching guadruple

digits in his 97th collegiate outing

- Of his career-high seven assists at Clemson (2/27/21), five came in the first 11 minutes alone, already good for a career best

- Logged 14 points and four assists in the ACC Tournament wins over both Pittsburgh (3/9/21) and Clemson (3/10/21), giving him six outings in a span of seven games with at least four assists after previously reaching that mark only three times as a collegian

- Tallied game highs in points (25) and rebounds (season-high-tying seven) in the ACC Tournament quarterfinals against Georgia Tech (3/11/21), finishing 10-of-16 from the floor to set a career best in makes, as well as tying for the third-most points and second-most made field goals by a Hurricane in ACC Tournament play

- Earned 2021 ACC All-Tournament Second Team honors by averaging 17.7 points (No. 10 overall, third among those who played multiple games) and 36.5 minutes per game (ninth overall, fourth among those who played multiple games) and tying for the second-most made field goals in a game with 10

- According to KenPom, committed just 1.21 fouls per 40 minutes in 2020-21, good for the 11th-fewest of any DI player, trailing only Baylor's MaCio Teague at the Power Five level

- Opened 2021-22 with the third double-double and first 20-point. 10-rebound performance of his career, connecting on his first four 3-pointers in the win over Canisius (11/9/21)

- Notched his fourth 20-point outing in a six-game span (dating back to 2020-21) when he scored a career-high-tying 28 points versus UCF (11/13/21), setting career bests in free throws made (14) and attempted (17) after drawing 10 fouls, with the 17 attempts tied for the third-most by a Hurricane since the program rebirth (1985-86)

- Shot 12-of-14 at the line at Florida Atlantic (11/16/21), making him 26-of-31 from the stripe over a two-game stretch after never previously surpassing eight FTM or 10 FTA in an outing

- Posted an 18-point, career-high 12-rebound double-double in the ESPN Events Invitational win over

North Texas (11/26/21), finishing 10-of-11 from the line, marking his third time in the first six games of 2021-22 he made double-digit free throws

- After logging three double-doubles in 111 games through his first four active collegiate seasons, notched his third in the first seven games of 2021-22, including his

second in a row, by recording 21 points and 10 rebounds versus No. 10/9 Alabama (11/28/21) in the ESPN Events Invitational

- Set career highs in points (29), made field goals (12) and blocked shots (three) in the win over Lipscomb (12/8/21), finishing 12-of-19 from the floor and 4-of-7 on 3-pointers in just 31 minutes

- Scored 27 points on 9-of-12 shooting, including a 6-of-8 clip from deep that featured a 6-of-6 mark to start, in the win over Stetson (12/20/21), becoming the first Hurricane in Jim Larrañaga's tenure to make six 3-pointers on just eight attempts and the first Miami player to do so since Rion Brown (3/2/11 vs. Maryland)

- One of two ACC players in the last five years, alongside Virginia's Kyle Guy on 3/14/19 versus NC State, to score 25-plus points in a game while making nine-plus field goals and six-plus 3-pointers, and shooting over 75 percent in both categories, while only one other ACC player during that stretch, Duke's Matthew Hurt on 12/4/20 against Bellarmine, has achieved even the shooting numbers

- Notched his fourth double-double of the season with a 20-point, 11-rebound performance versus NC State (12/29/21), adding a season-high five assists in the win

- Shot 10-of-11 from the line against Wake Forest (1/1/22), becoming the first DI player this season to make 10 free throws in a game on four occasions and the second to attempt 11 free throws in four outings

- Averaged 17.5 points, 9.5 rebounds, 4.0 assists and 2.0 steals per game in wins over NC State (12/29/21) and Wake Forest (1/1/22) to win ACC Player of the Week (1/3/22) and become the third Hurricane to win the award multiple times, joining Jack McClinton (thrice) and Durand Scott (twice), with McClinton the only other one to do so in multiple seasons

- With Miami trailing by one at second-ranked Duke (1/8/22), converted a contested driving layup with 20 seconds left to put the Hurricanes up for good in the upset victory

- Eclipsed 1,500 collegiate points on a fast-break basket with 13:44 left on the first-half clock at Florida State (1/11/22) in his 128th collegiate appearance

- Posted his fifth double-double of the season with a 20-point, 10-rebound outing in the 28-point victory over North Carolina (1/18/22), adding four assists and a season-best four steals

- Totaled 19 points, including 17 in the final 15 minutes, in the win at Virginia Tech (1/26/22), adding seven rebounds and a season-high-tving five assists - Scored 21 points on 9-of-13 shooting, tying his top mark for made field goals in ACC play, at Virginia (2/5/22) and became the 43rd Hurricane to eclipse 1,000 points, including the 28th in three or fewer seasons and the 12th to do so under Jim Larrañaga

- Tallied 19 points on 8-of-16 shooting, including 15 on a 7-of-10 clip in the second half, in the win at Syracuse (3/5/22) to finish with 118 made field goals in ACC play this season, setting a new program record

- First player in program history named a finalist for the prestigious Senior CLASS Award and the lone ACC player to make the cut in 2021-22

- Third player in program history to earn First Team All-ACC honors, joining Jack McClinton (2007-08 and 2008-09) and Shane Larkin (2012-13)

@CANESHOOPS GAME 36 20

	20	10	4		North Florida	10	7	4		Louisville	12
	28	3	1		Stetson	11	2	3		Florida Atlantic	8
:	14	8	1		Purdue	18	5	2		at UCF	17
	14	4	3		FGCU	3	0	1		Quinnipiac	22
	8	3	0		Pittsburgh	-	-	-		vs. Missouri State	19
	18	12	1		Jacksonville	-	-	-		vs. Florida	10
	21	10	1		at Virginia Tech	-	-	-		vs. UConn	5
	12	2	3		Clemson	9	1	0		at Illinois	13
	15	4	3		North Carolina	-	-	-		Alabama A&M	21
	29	2	3		at NC State	-	-	-		vs. Temple	12
	15	4	1		at Boston College	-	-	-		Coppin State	28
	27	4	0		Louisville	-	-	-		at Clemson	15
	20	11	5		at Syracuse	9	0	1		Duke	12
	15	8	3		Notre Dame	20	3	3		at Louisville	18
	19	5	5		at Florida State	13	4	3		Pittsburgh	19
	14	2	0		at Wake Forest	17	5	2		at NC State	2
	17	9	1		Duke	6	3	2		Florida State	15
	20	10	4		Virginia Tech	18	4	2		at Duke	13
	12	5	4		at Notre Dame	12	5	3		at North Carolina	-
	19	7	5		Georgia Tech	8	5	4		Virginia Tech	3
	20	5	2		Florida State	12	4	4		at Pittsburgh	-
	7	2	1		at Clemson	6	4	7		NC State	-
	21	1	0		at Virginia	14	5	1		at Florida State	0
	17	0	2		Boston College	27	6	5		Boston College	12
	22	2	2		vs. Pittsburgh	14	4	4		Wake Forest	11
	14	3	6		vs. Clemson	14	1	4		at Virginia Tech	21
	20	3	4		vs. Georgia Tech	25	7	1		at Notre Dame	5
	19	4	4							at Georgia Tech	11
	15	3	3							Virginia	0
Э	10	0	4							Syracuse	13
	19	4	3							vs. Clemson	12
je	16	3	1						JI		
	24	7	1								
	12	5	2								
	20	6	4		2017-18 (at O	klahom	a)			2016-17 (at Ok	lahor
	-	-	-		Opposition	<u>P</u>	R	<u>A</u>		Opposition	<u>P</u> 3
				l	Omaha	9	3	0		Northwestern State	3

2020-21

2019-20

Oppositio

R

3 10

ь 10

4

2

2 1

52

4

om P	a) R	A	2016-17 (at Ok Opposition	lahoma P	a) R	A
9	3	0	Northwestern State	3	1	0
8	3	1	vs. Tulane	4	2	2
7	2	1	vs. Northern Iowa	3	1	0
7	2	2	vs. Clemson	14	1	0
5	0	0	Abilene Christian	6	2	3
6	2	1	Northern Colorado	6	3	1
3	4	0	at Wisconsin	11	1	0
8	1	1	Oral Roberts	8	3	2
13	1	0	Wichita State	0	0	0
15	6	0	Memphis	0	0	1
11	2	0	vs. Auburn	4	2	1
22	2	0	Baylor	9	2	0
15	2	1	at TCU	11	3	3
10	4	1	at Kansas State	20	1	0
5	4	0	Kansas	13	1	1
3	0	0	Texas Tech	10	2	1
0	1	0	at West Virginia	17	5	1
5	2	0	Iowa State	19	2	0
5	1	0	at Texas	21	1	1
3	2	0	Florida	10	2	0
5	2	0	Oklahoma State	22	4	2
4	1	0	at Texas Tech	16	3	1
0	0	0	West Virginia	11	3	1
0	0	0	at Iowa State	13	3	0
13	1	0	Texas	11	2	1
9	0	0	at Oklahoma State	10	2	1
22	3	0	at Baylor	13	1	2
4	2	0	Kansas State	7	4	0
6	4	1	at Kansas	14	2	0
18	2	0	TCU	22	1	0
6	2	0	vs. TCU	9	7	1
9	1	2				
				_		_

(Includes	TY CAREER / SEASON HIGHS two years at University of Oklahom
Points	00
Career:	
	29, vs. Lipscomb, 12/8/21
ACC:	27, vs. Boston College, 3/5/21
Reboun	
	12~, vs. North Texas, 11/26/21
	12~, vs. North Texas, 11/26/21
ACC:	11, vs. NC State, 12/29/21
Assists	
Career:	7, at Clemson, 2/27/21
Season:	
ACC:	7, at Clemson, 2/27/21
Steals	
Career:	
Season:	4+*, vs. Auburn, 3/20/22
ACC:	4*, vs. Virginia Tech, 2/26/22
Blocked	
Career:	3, vs. Lipscomb, 12/8/21
Season:	
ACC:	2, at Virginia, 2/5/22
Field Go	oals Made
Career:	
Season:	12, vs. Lipscomb, 12/8/21
ACC:	9*, at Virginia, 2/5/22
	al Attempts
Career:	19^*, vs. Duke, 3/11/22
Season:	19^*, vs. Duke, 3/11/22
ACC:	18, at Clemson, 12/31/19
	Field Goals Made
Career:	6, vs. Stetson, 12/20/21
Season:	6, vs. Stetson, 12/20/21
	4, vs. Boston College, 3/5/21
3-Point	Field Goal Attempts
Career:	9^, vs. Clemson, 3/11/20
Season:	8*, vs. Georgia Tech, 2/9/22
ACC:	8, vs. Georgia Tech, 2/9/22
Free Th	rows Made
Career:	14, vs. UCF, 11/13/21
Season:	14, vs. UCF, 11/13/21
ACC:	10, vs. Wake Forest, 1/1/22
	row Attempts
Career:	17, vs. UCF, 11/13/21
	17, vs. UCF, 11/13/21
ACC:	11, vs. Wake Forest, 1/1/22
Minutes	
	44*, at Virginia Tech, 2/19/20
	43 ⁴ , VS. Boston College. 3/10/22
	43 [^] , vs. Boston College, 3/10/22 44, at Virginia Tech, 2/19/20

MACHETY CADEED / SEASON HIGHS

Recorded more than once with most recent listed + NCAA Tournament

^ ACC Tournament

~ Regular season game at neutral site

KAMERON MCGUSTY



- Finished the regular season top-five in the ACC in steals (1.8; third), made free throws (116; co-third), scoring (17.5; fourth) and free-throw percentage (82.9; fifth)

- Scored 24 points on 11-of-19 shooting against seventh-ranked Duke (3/11/22) in the conference semifinals, good for the second-most makes in an ACC Tournament game in program history and one shy of his career high - Earned ACC All-Tournament First Team honors after tying for fourth in scoring (20.0), placing second in minutes (40.4) and ranking No. 14 in field-goal percentage (54.8), making him the second two-time ACC All-Tournament designee in program history, alongside Durand Scott (2010 & 2013), as well as the third Hurricane to tally first-team distinction (Scott in 2010 & 2013 and Shane Larkin in 2013)

- First Hurricane to earn NABC All-District honors since Sheldon McClellan in 2016 and first to garner first-team status since Kenny Kadji and Shane Larkin in 2013
 - Posted 20 points, six rebounds, four assists and four steals in the NCAA Tournament win over second-seeded Auburn (3/20/22), tying the program's single-game NCAA Tournament mark in the latter category, while also shooting

10-of-18 from the floor to become the third Hurricane with double-digit made field goals in an NCAA Tournament contest

As a Sixth-Year Redshirt Senior (2021-22): First Team All-ACC ... Associated Press First Team All-ACC ... NABC First Team All-District 2 ... ACC All-Tournament First Team ... Senior CLASS Award Finalist ... ACC Player of the Week (1/3)

As a Redshirt Senior (2020-21): ACC All-Tournament Second Team

Season did not count towards eligibility due to COVID-19 pandemic ... Appeared in 20 games, missing seven due to injury, and made 18 starts ... Averaged 13.3 points, 3.8 rebounds, 2.8 assists and 1.3 steals per outing ... Ranked second on the team in points, assists, steals and minutes (33.2) per game ... One of 15 ACC players with multiple 25-point performances ... Tred for the third-most points (25) and second-most made field goals (10) by a Hurricane in an ACC Tournament game ... Scored double-digit points in 14 contests, with 15-plus in six, 20-plus in two, both within the last four games ... Grabbed five-plus rebounds eight times ... Dished out four-plus assists on seven occasions, with a high of seven ... Played at least 30 minutes 16 times, with 35-plus in his final 13 outings and 39-plus twice ... Led Miami nassists nine times and scoring six times, both second-most on the team, as well as in steals six times and rebounds once ... Totaled 10 points, seven rebounds and four assists in the season opener against North Florida (11/29) ... Helped Miami overcome a 20-point deficit in the win over Purdue (12/8), notching 18 points and five boards ... Suffered a hamstring injury just 4.33 into the game against FGCU (12/12), keeping him out for the remainder of the contest and seven of the eight ensuing affairs ... Scored 20 points on 8-of-15 shooting versus Notre Dame (1/24) ... Totaled 13 points, going 3-of-6 from deep, and notching three steals at No. 16 Florida State (1/27) ... Posted 17 points, finishing 7-of-12 overall and 3-of-4 on 3-pointers, at Wake Forest (1/30), adding five rebounds ... Registered 18 points in a season-high 41 minutes against No. 16 Virginia Tech (2/6) ... Compiled 12 points, five rebounds, three assists and a season-high three steals at Norte Dame (2/14) ... Distributed a career-best seven assists at Clemson (2/27) ... Scored 14 points on 6-of-11 shooting at No. 21/20 Virginia (3/1) ... Poured in 25 points—shooting 9-of-12 overall, 4-of-7 from deep and 5-of-5 at the line—in 39 minute

As a Redshirt Junior (2019-20): Co-ACC Player of the Week (12/23)

Played in 28 games, missing three due to injury, and earned 21 starts, including in each of the first 18 affairs before getting hurt ... Averaged 12.5 points, third on the team, 4.0 rebounds and 1.6 assists over 29.4 minutes, also third-best on the roster, per game ... Shot 43.5 percent from the floor, second among Hurricanes ... Tenth Hurricane—13th honor—to win ACC Player of the Week, including the first since Tonye Jekin on 11/23/15 ... Tied for the most points (28) and assists (six) in a game by a Hurricane, as well as posted the second-highest minute total (44) ... Scored in double figures 21 times, with 15-plus in 10 appearances and 20-plus in four ... Grabbed five-plus rebounds 10 times, including doing so in six of the first 11 games, and notched 10 twice ... Played 30-plus minutes 15 times, 35-plus 10 times and 40-plus thrice ... Paced Miami in scoring on eight occasions and in rebounding twice ... Lone Hurricane with two double-doubles ... Scored 12 points against fifth-ranked Louisville (11/5) in his Miami debut ... Notched a double-double with 17 points and a career-high 10 boards in 35 minutes at UCF (11/12) ... Scored 22 points on 7-of-11 shooting from the floor, including 9-of-15 from the floor ... Talied his second double-double in the win over Temple (12/17) at the Barclays Center, posting 12 points and a career-high sin points. more field goals and made 3-pointers, as well as a season high in steals (three) ... Notched 15 points in 41 minutes in the overtime win at Clemson (12/31) ... Compiled 18 points and seven boards at No. 13/11 Louisville (1/7) ... Scored 19 points on 8-of-12 shooting versus Plitsburgh (1/12) ... Registered 15 points and a career-high six assists against ninth-ranked Florida State (1/18) ... Scored 13 points at eighth-ranked Duke and went 6-of-6 from the fine ... Did not play at North Carolina (1/25) or, after returning for one game, at Plitsburgh (2/2) and against NC State (2/5) due to back spasms ... Amassed 21 points an eighth-ranked Duke and went 6-of-6 from the line

As a Junior (2018-19): Transferred from the University of Oklahoma ... Sat out season in accordance with NCAA transfer rules

As a Sophomore at Oklahoma (2017-18): Preseason All-Big 12 Team Honorable Mention

Played in 32 games, making eight starts ... Averaged 8.0 points per game in 18.5 minutes per game ... Shot 42.3 percent from field, 33.3 percent from 3-point range and 75.0 percent from free-throw line ... Averaged 8.1 points and shot 40.0 percent (20-50) from 3-point range in Big 12 play ... Had nine games of double-digit scoring, including two games with 20-plus points ... Shot 4-of-6 from the field to score nine points against Omaha (11/12) ... Sunk a pair of 3-pointers and scored eight points against USC (12/6) ... Led Oklahoma reserves with a then-season-high 13 points at Wichita State (12/16), making 3-of-6 attempts from behind the arc ... Produced a career-high-tying 22 points against TCU (12/30) ... Came off bench to shoot 3-of-3 from deep and score 13 points are the (3/2) ... Tied his career high with 22 points at Kansas (2/19) ... Scored 18 points with 4-of-7 3-point shooting against lowa State (3/2) ... Started and scored nine points in the NCAA Tournament Round of 64 against Rhode Island (3/15).

As a Freshman at Oklahoma (2016-17): All Big-12 Team Honorable Mention ... Big 12 All-Newcomer Team ... Big 12 Newcomer of the Week (3/5)

Played in all 31 games with 17 starts ... Averaged 10.9 points and 2.2 rebounds in 24.9 minutes ... Shot 43.0 percent from the field, 35.2 percent from 3-point range and 77.8 percent from the line ... During conference play, led the Sooners with 14.4 points (No. 12 in Big 12), 2.3 rebounds and 1.0 steal in 30.7 minutes per game ... Shot 30-of-79 (38.0 percent) from 3-point range in Big 12 games (No. 11 in Big 12) ... First Oklahoma freshman to earn All-Big 12 honors and All-Newcomer status since Tommy Mason-Criffin in 2009-10 ... Finished third in conference scoring among freshmen ... Had a double-figure scoring streak of 15 consecutive outings (Jan. 3-Feb. 21), the longest streak by a Sooner freshman since Jeff Webster (22) in 1990-91 and longest by any Big 12 freshman on the season ... Shot 4-of-4 from the field to score 11 points in first true road game at Wisconsin (12/3) ... Logged 20 points, shooting 5-of-9 from the field and 2-of-3 from 3-point range while making 8-of-9 foul shots, against Kansas State (1/7) ... Made his starting debut versus Kansas (1/10), scoring a team-best 13 points ... Notched 17 points at seventh-ranked West Virginia (1/18) ... Tallied 21 points at Texas (1/23) ... Posted 19 points against lowa State (1/21) ... Recorded a career-high 22 points against Oklahoma State (1/30) ... Scored 14 points against Kansas (2/27) ... Tied a career best with 22 points versus TCU (3/4).

High School: Graduated from Sunrise Christian Academy (Kan.) ... Consensus four-star, top-55 recruit ... Ranked as the No. 46 prospect, including the No. 10 shooting guard, by ESPN ... Tabbed as the No. 47 overall player, including seventh among shooting guards, by 247Sports, which placed him No. 41 on its composite list ... Listed as the nation's No. 51 recruit by Rivals ... Attended Seven Lakes High School (Texas) the first three years of his prep tenure ... Averaging 22 points, five rebounds and three rebounds as a junior, winning district offensive player of the year honors and helping team reach the third round of the state playoffs ... Became the first player in his district to win MVP as a sophomore after leading Seven Lakes to a perfect 14-0 mark in district play ... NBA standout Buddy Hield and former Miami basketball player Raphael Akpjeiori also attended Sunrise Christian Academy.

Personal: Full name is Kameron Alexander McGusty ... Goes by Kam ... Born Sept. 9, 1997 ... Parents are Kerol McGusty and Julie Winn ... Father played basketball at Stephen F. Austin ... Mother is a talent acquisition manager ... Has a younger half-sister, Kylie, a younger stepsister, Jayden, and a younger stepbrother, Jackson ... Graduated from Miami in May 2021 after majoring in sport administration with a minor in sociology ... Currently pursuing a second bachelor's degree as an exploratory arts and sciences major ... Favorite athlete is LeBron James because of his influence ... Chose Miami because of the opportunity to play and accomplish his goals ... Committed to Miami over Houston and Virginia Tech.

CAREER	STAT	ISTIC	cs		Total			3-Po	int		Free	Throws	5		Rebo	ounds							Scor	ing	
Year	GP	GS	Min	Avg	FG	FGA	Pct	FG	FGA	Pct	FT	FTA	Pct	Off	Def	Tot	Avg	PF	FO	Ast	ΤO	Blk	Stl	Pts	Avg
2016-17*	31	17	771	24.9	125	291	.430	38	108	.352	49	63	.778	12	55	67	2.2	41	0	27	48	8	24	337	10.9
2017-18*	32	8	592	18.5	90	213	.423	34	102	.333	42	56	.750	12	50	62	1.9	34	0	11	26	1	11	256	8.0
2018-19	DN	C																							
2019-20	28	21	824	29.4	130	299	.435	38	116	.328	51	68	.750	13	98	111	4.0	35	0	44	64	5	19	349	12.5
2020-21	20	18	664	33.2	98	220	.445	24	75	.320	46	56	.821	10	65	75	3.8	20	0	56	49	1	25	266	13.3
2021-22	35	35	1189	34.0	218	459	.475	57	161	.354	120	148	.811	24	147	171	4.9	76	0	87	64	9	62	613	17.5
OKLA.	63	25	1363	21.6	215	504	.427	72	210	.343	91	119	.765	24	105	129	2.0	75	0	38	74	9	35	593	9.4
MIAMI	83	74	2677	32.3	446	978	.456	119	352	.338	217	272	.798	47	310	357	4.3	131	0	187	177	15	106	1228	14.8
TOTAL	146	99	4040	27.7	661	1482	.446	191	562	.340	308	391	.788	71	415	486	3.3	206	0	225	251	24	141	1821	12.5
* - at Uni	versit	y of (Oklahoi	na																					



JORDAN MILLER



FOURTH-YEAR JUNIOR | GUARD | 6-7 | 195

vs. Daytor

Lipscomb

at Louisville

vs. Duke vs. USC

vs. Auburn

Longwood

at Maryland

American UMBC

at TCU

St. Bonaventure

at George Washington Richmond

at La Salle

UMass

at VCU

Davton

at Duquesne

Saint Louis

at Fordham

vs St Josenh's

at Davidson

Rhode Island

at St. Bonaventure at UMass

George Washington at Richmond St. Joseph's

11

8 13

12 6

12

15 12

11 4 2

11 11 2

10 6

19 13

17

19 7 2

VCU

цŪ,

Middleburg, Va. | George Mason | Loudoun Valley

- 20-Point Games: Eight (two in 2021-22)

- 10-Point Games: 66 (16 in 2021-22)
- 10-Rebound Games: 12 (three in 2021-22)
- Five-Assist Games: Two (zero in 2021-22)
- Double-Doubles: Nine (two in 2021-22)

- Extremely confident player who can hit open shots and is an outstanding offensive rebounder

- Fun person to play with because of his high basketball IQ, as he makes good decisions on both ends of the court and is an ideal fit for what Miami needs

- In his first ACC game, scored a season-high 13 points against Clemson (12/4/21), shooting 3-of-5 from 3-point range after making two prior longrange shots all season, including hitting the go-ahead 3-pointer with 2:55 left - Against Lipscomb (12/8/21), became the second DI player this season to tally 12pts/7reb/5stl/3blk/2ast in a game, joining Utah Valley's Fardaws Aimag (12/1/21 vs. BYU)

- Also became the first DI player to reach each of those figures without recording a turnover in over eight years, dating back to 11/8/13 when Utah's Delon Wright did so against non-DI Evergreen State, as well as the first to do so versus a DI program since Charleston Southern's Kelvin Martin on 12/17/11 against the College of Charleston

- Grabbed a season-high 11 rebounds versus Stetson (12/20/21), marking the second time a Hurricane eclipsed 10 boards this year

- Scored a season- and game-high 25 points, tied for the third-most of his career, in the win over NC State (12/29/21), finishing 9-of-16 from the floor, one shy of his career best in makes, and 4-of-6 on 3-pointers, a season high in makes

- Posted 17 points on 7-of-9 shooting, including a 3-of-5 clip from deep, in the victory against Wake Forest (1/1/22) and, with his first basket of the game, eclipsed 1,000 points as a collegian in his 83rd appearance

- Tabbed by ESPN's Seth Greenberg on 1/3/22 as a Co-National Player of the Week after averaging 21.0 points per game in the triumphs over NC State and Wake Forest

- Totaled 11 points, eight rebounds and a career-high six steals in the win over Syracuse (1/5/22), the latter mark then then tying for the most ever by a Miami player in an ACC game and third-most in any game, as well as the top figure by a Hurricane in over six years, dating back to 1/2/16 when Angel Rodriguez had six versus Syracuse

- Scored 17 points in the victory at second-ranked Duke (1/8/22) and grabbed an offensive rebound with 34 seconds left that led to the gamewinning basket with 20 ticks remaining

- Posted 18 points, including 14 in the first half, on 7-of-9 shooting in the win at Virginia Tech (1/26/22), adding seven rebounds, two assists and two blocks

- Notched a season-high four assists and a career-best seven steals at Virginia (2/5/22), the latter figure tying for the most ever by a Hurricane in ACC play, matching the second-highest total in any game in program history,

2021-22 2020-21 (at George Mason) Opposition Canisius UCF Opposition vs. Queens (NC) PR 11 4 9 0 vs. Belmont 19 at Florida Atlantic vs. Howard 30 8 VMI Florida A&M Towson Norfolk State vs. North Texas 6 2 vs. Alabama at Penn State Clemson at LIMass 26 8 0 at Dayton VCU 15 13 12 2 Richmond 8 vs. Fordham Stetson NC State 8 La Salle at Rhode Island 8 11 22 17 5 6 0 St. Joseph's 25 5 Wake Forest 17 2 at St. Joseph's 18 5 Syracuse at Duke at Florida State at St. Bonaventure 11 17 19 16 5 3 0 at Dayton 9 2 Fordham 16 North Carolina at VCU 15 6 George Washington La Salle Florida State at Virginia Tech 2 18 13 15 5 10 14 13 vs. George Washington 19 at Georgia Tech 8 2 2 4 Notre Dame at Virginia Georgia Tech 6 vs David 15 8 2 2 8 at Wake Forest 6 10 15 12 0 2 0 1 Virginia at Pittsburgh 5 Virginia Tech at Boston College at Syracuse 6 18 6 13 25 13 vs. Boston College 3 0 13 4 3 17 1 12 vs. Iowa State 2019-20 (at George Mason) 2018-19 (at George Mas Opposition Navy R Penn 8 3 Americar 0 at Georgia Southern Southern 25 12 5 James Madisor Loyola (MD) Southern NC Central 23 8 0 6 vs. Cincinnati vs. Old Dominion vs. Nebraska vs. New Mexico State vs. Baylor Morgan Sta 20 8 at William & Marv Jacksonville State 19 5 0 Vermont 8 17 James Madison Navy 15 0 at Kansas State

at St. Joseph's St. Bonaventure

at Rhode Island

George Washington

at St. Bonaventure

at George Washington 17

vs. George Washington 4 vs. St. Bonaventure 13

14 1

. 14 14 13

10 6

9

13 10

15 11

8 6

5 11 10

10

10

Davidson

at UMass

Fordham

at Davton

at VCU at Richmond

La Salle

Duquesne

Richmond

VCU

at Saint Louis

UMass

0

2

5

2 5 2

Career: Season: ACC:	25*, at Syracuse, 3/5/22
Reboun	
Career: Season:	15, vs. George Washington, 2/24/2 13 [*] , vs. Duke, 3/11/22
ACC:	13, at Syracuse, 3/5/22
Assists	15, at Sylacuse, 5/5/22
Career:	5*, vs. La Salle, 2/27/21
	4, at Virginia, 2/5/22
ACC:	4, at Virginia, 2/5/22
Steals	
Career:	7, at Virginia, 2/5/22
Season:	
ACC:	7, at Virginia, 2/5/22
Blocked	
Career:	
Season:	3, vs. Lipscomb, 12/8/21
ACC:	2*, at Virginia Tech, 1/26/22 Dals Made
Caroor	10*, at Syracuse, 3/5/22
Season.	10, at Syracuse, 3/5/22
ACC:	10, at Syracuse, 3/5/22
	pal Attempts
Career:	
Season:	16. vs. NC State, 12/29/21
ACC:	16, vs. NC State, 12/29/21
3-Point	Field Goals Made
Career:	8~, vs. Howard, 11/28/20
Season:	4, vs. NC State, 12/29/21
ACC:	4, vs. NC State, 12/29/21
	Field Goal Attempts
Career:	10~, vs. Howard, 11/28/20
Season:	6, vs. NC State, 12/29/21 6, vs. NC State, 12/29/21
ACC:	6, VS. NC State, 12/29/21
Career:	rows Made 11, vs. Loyola (MD), 11/19/19
	5, at Syracuse, 3/5/22
ACC:	5, at Syracuse, 3/5/22
	row Attempts
Career:	
Season:	
ACC:	5*, at Syracuse, 3/5/22
Minutes	
Career:	
Season:	
ACC:	37, vs. NC State, 12/29/21
^ Rocordo	ed more than once with most recent listed

tying the John Paul Jones Arena record and setting the top mark for a visitor at the venue - After appearing in each of the first 23 games of the season and starting 20 of them, missed Miami's win over Georgia Tech (2/9/22) due to a right knee injury

- Totaled 15 points and six rebounds against Virginia (2/19/22), finishing 7-of-11 from the floor

- Scored 18 points on 8-of-10 shooting in the win at Boston College (3/2/22), finishing one shy of his then-season high for made field goals

- Tallied a season-high-tying 25 points on 10-of-13 shooting, equaling a career best in makes, and grabbed a season-high 13 rebounds at Syracuse (3/5/22) to notch his first double-double as a Hurricane, as well as scored the final six points in the last 25 seconds of the game to lead Miami to victory

- Scored 13 points on 6-of-8 shooting, the second-best field-goal clip in an ACC Tournament contest in program history, against Boston College (3/10/22) and scored the game-winning basket on a run-out layup to beat the buzzer in overtime

- Posted a 17-point, 13-rebound double-double against seventh-ranked Duke (3/11/22) in the ACC Tournament semifinals, matching his season high in boards and placing second on the program's single-game ACC Tournament leaderboard

- Finished the ACC Tournament co-fifth in offensive rebounding (3.0), seventh in field-goal percentage (60.9), seventh in steals (2.5), seventh in minutes (38.1), co-ninth in rebounding (8.0), co-No. 18 in scoring (15.0)

JORDAN MILLER



Logged a co-game high four steals in the victory over seventh-seeded USC (3/18/22) to match the program record in an NCAA Tournament outing
 Posted 12 points, three rebounds, two assists, two steals and two blocks in the NCAA Tournament win over second-seeded Auburn (3/20/22), while holding Jabari Smith, a Second Team All-American, to 3-of-16 shooting

As a Junior at George Mason (2020-21): Third Team All-Atlantic 10 ... DC Paradise Jam All-Tournament Team

Played in 20 of 22 games, logging 18 starts ... Led the team in points (15.8), rebounds (6.1) and minutes (32.9) per outing, while placing third in both assists (2.0) and steals (1.0) ... Finished sixth in the A-10 in offensive rebounds per game (2.4), as well as No. 10 in scoring and No. 11 in field goal percentage (46.3) ... Scored in double figures 17 times, with 15-plus on 13 occasions and 20-plus thrice ... Grabbed five boards in 13 games, with eight-plus in seven of them, reaching double digits twice ... Played 30-plus minutes 16 times, with 35-plus in nine games and over 40 twice ... Compiled two double-doubles ... Posted 19 points, nine rebounds and a career-high-tying nine steals against Belmont (11/27), shooting 8-of-15 ... Set career highs in points (30) and made 3-pointers, while tying a career best in made field goals, against Howard (11/27), finishing 8-of-10 from deep after making his first six attempts and going 10-of-15 overall, as well as logging eight rebounds ... Notched 26 points, eight rebounds and a career-best five assists in a then-career-high 41 minutes at UMass (12/30), finishing 10-of-15 at the line to set a career high in attempts ... Scored 15 points at Dayton (1/2) ... Logged 10 points and eight boards against La Salle (1/13) ... Recorded 22 points at Rhode Island (1/16), shooting 9-of-17 overall and 4-of-8 on 3-pointers ... Tallied 17 points and six boards in a career-best 48 minutes against St. Joseph's (1/20) ... Notched 18 points in 38 minutes at St. Joseph's (1/23) ... Scored 19 points in 13 minutes at St. Bonaventure (1/30) ... Put up 16 points at Dayton (2/5) Compiled 16 points on 7-of-11 shooting against Fordham (2/10) ... Registered 15 points, nine rebounds and three steals in 36 minutes during an overtime win at VCU (2/20) Logged a double-double with 14 points and a career-best 15 rebounds versus George Washington (2/24) Notched 13 points, a career-high-tying five assists and three steals against La Salle (2/27) to end the regular season Tallied a 19-

As a Sophomore at George Mason (2019-20): Cayman Islands Classic All-Tournament Team

Lone player to start all 32 games for the Patriots ... Led the team in minutes (32.4), while placing second in scoring (12.7) and third in both rebounding (5.3) and steals (1.1), as well as fourth in assists (1.4) ... Scored double-digit points in 23 games, with 15-plus in 10 and 20-plus in three ... Pulled down five-plus boards 18 times, with eight-plus in seven appearances and double figures twice ... Played at least 30 minutes in 24 games, reaching 35 in 16 of them and 38 in four ... Amassed two double-doubles ... Logged a then-career-best 25 points, shooting 10-of-18 to set a career high in makes, five rebounds and two blocks against LIU (11/13) ... Recorded 23 points and eight rebounds in 35 minutes versus Loyola (MD) (11/19), shooting 11-of-13 from the stripe to set a career best in makes and then-career-best in attempts ... Scored 20 points on 7-of-11 shooting against Nebraska (11/26), adding eight boards ... Tallied 19 points on 8-of-13 shooting, including a 3-of-4 clip from deep, versus Jacksonville State (12/3) ... Put up 17 points on 7-of-11 shooting against UMBC (12/21), adding three steals in 35 minutes ... Scored 15 points at TCU (12/30) ... Posted 13 points at La Salle (1/11) ... Recorded 12 points and six boards in 36 minutes at George Washington (1/15) ... Notched 11 points and seven rebounds against Rhode Island (1/28), the first of 12 straight double-digit showings to end the year ... Registered 15 points, eight rebounds and a co-season-best four assists versus St. Joseph's (2/22) ... Tallied a 13-point, 10-rebound double-double against fourth-ranked Dayton (2/25) ... Followed that with another double-double at Duquesne (2/29), totaling 19 points and a then-career-high 11 rebounds in a then-career-best 39 minutes ... Notched 13 points and five boards against Saint Louis (3/4) ... Scored 17 points on 6-of-10 shooting in a then-career-high 139 minutes at Fordham (3/7) to cap the regular season ... Totaled 19 points and seven rebounds against St. Joseph's (3/11) in the A-10 Tournament opener, sh

As a Freshman at George Mason (2018-19): Appeared the final 17 games of the season, starting the last 16 ... Did not play in the first 16 contests due to an initial redshirt plan ... Led the team in rebounding (7.1), offensive rebounding (3.8) and field goal percentage (61.2), while placing third in scoring (10.4) ... Tallied double-digit points 10 times, with 15-plus twice ... Grabbed five-plus rebounds on 13 occasions, with eight-plus nine times and double digits five times ... Played 30-plus minutes in nine games, reaching 35 twice ... Amassed three double-doubles ... Debuted with a 14-point showing at Rhode Island (1/13), shooting 6-of-8 ... Earned his first start at UMass (1/16) and scored seven points ... Posted his first double-double with 14 points and a season-high 13 rebounds at VCU (2/2), shooting 6-of-8 ... Tallied 14 points on 7-of-8 shooting at Richmond (2/6), adding eight boards ... Recorded 10 points and six boards in a season-high 36 minutes against UMass (2/13) ... Had 10 points and five rebounds in 35 minutes at St. Bonaventure (2/17) ... Compiled nine points and 11 rebounds against Duquesne (2/23) ... Notched a 13-point, 10-rebound double-double against Richmond (2/27), shooting 7-of-10 at the line to set season highs in both areas ... Registered an 11-point, 10-rebound double-double against VCU (3/5) ... Scored 17 points on 6-of-6 shooting at George Washington (3/9) in the regular season finale, adding nine boards ... Pulled down 10 rebounds in an A-10 Tournament first-round matchup with George Washington (3/14) ... Ended the year with a 13-point, eight-rebound showing against St. Bonaventure (3/15) in the A-10 Tournament quarterfinals.

High School: Graduated from Loudoun Valley High School ... Competed in the prestigious Capital Classic in 2018 ... Set his school's scoring record with over 1,700 career points ... Two-time VHSL all-state honoree ... Selected to *The Washington Post* First Team All-Met as a senior after helping his team to the state semifinals ... Named the VHSL 4A Player of the Year and a WaPo Second Team All-Met designee as a junior ... Led his team to a 30-1 record and the first state title in school history, notching a game-high 26 points in the championship ... Competed on the track & field team in the high jump and 200m ... Played on the AAU circuit with the D1SA Spartans.

Personal: Full name is Jordan Tyler Miller ... Born Jan. 23, 2000 in Anaheim, Calif., and moved to Virginia at age six ... Parents are Jeffery and Donna ... Has three older brothers: Jeffery Jr., Justyn and Jovon, the latter of whom played basketball at Ferrum College ... Majoring in communications studies with a minor in sport administration ... Favorite athlete is Kobe Bryant ... Best sports memory is winning a high school state title ... Chose Miami because he felt it was his best option and the staff showed him they really cared

CAREER	STAT	ISTIC	s		Total			3-Po	int		Free	Throws	s		Rebo	ounds							Scor	ing	
Year	GP	GS	Min	Avg	FG	FGA	Pct	FG	FGA	Pct	FT	FTA	Pct	Off	Def	Tot	Avg	PF	FO	Ast	TO	Blk	Stl	Pts	Avg
2018-19*	17	16	502	29.5	71	116	.612	6	18	.333	29	47	.617	64	56	110	7.1	41	1	11	19	13	14	177	10.4
2019-20*	32	32	1037	32.4	145	324	.448	33	100	.330	82	117	.701	70	98	168	5.3	71	2	46	59	5	34	405	12.7
2020-21*	20	18	660	33.0	118	255	.463	24	72	.333	55	71	.775	48	73	121	6.1	32	0	40	38	7	19	315	15.8
2021-22	34	29	1048	30.8	140	253	.553	19	65	.292	44	62	.710	71	132	203	6.0	67	1	38	28	18	62	343	10.1
GMU	69	66	2199	31.9	334	695	.481	63	190	.332	166	235	.706	182	227	409	5.9	144	3	97	116	25	67	897	13.0
TOTAL	103	95	3247	31.5	474	948	.500	82	255	.322	210	297	.707	253	359	612	5.9	211	4	135	144	43	129	1240	12.0
* - at Geo	orae A	laso	n I Inive	rsitv																					



RODNEY MILLER JR.



MILLER JR. CAREER / SEASON HIGHS

SIXTH-YEAR REDSHIRT SENIOR | CENTER | 7-0 | 235

Laurelton, N.Y. | Oak Hill Academy (Va.)

Opposition Canisius UCF

Florida A&M

at Florida Atlantic

vs. Dayton vs. North Texas

vs. Alabama at Penn State

vs. Fordham

Wake Forest

at Duke at Florida State

North Carolina Florida State at Virginia Tech at Georgia Tech

Notre Dame at Virginia Georgia Tech

at Wake Forest at Louisville Virginia at Pittsburgh

Virginia Tech at Boston College

at Boston College at Syracuse vs. Boston College vs. Duke vs. USC vs. Auburn vs. Iowa State

Clemson

Lipscomb

Stetson NC State

2021-2

- 10-Point Games: 10 (zero in 2021-22)
- 10-Rebound Games: Two (zero in 2021-22)
- Double-Doubles: One (zero in 2021-22)
- When healthy, his back-to-the-basket game is extremely fundamental, while his left and right jump hooks are both very difficult to guard
- Counted upon to serve as Miami's most reliable inside offensive threat

- Worked hard to rehab his injured knee and reduced his body weight to enter 2021-22 in the best shape of his life

- Dropped over 40 pounds, cut body fat by

13 percent (22 to 9) and improved vertical jump by six inches between August 2019 and October 2021

- Missed the final 21 contests of the 2020-

21 season with a right knee injury

- Ninth-oldest DI player in the nation,
- including fourth at the Power Five level

- Did not start in his first three years at

Miami, one of which he redshirted, before starting 28 time in 2019-20, beginning on opening night against fifth-rank Louisville (11/5/19)

- Placed ninth in field goal percentage at the 2019 Charle Classic with a 55.0 percent clip (11-of-20)

- After notching double-digit points three previous times in career, did so five times in a six-game span from 1/15/20 2/2/20, including hitting that mark in four consecutive out - Averaged 10.7 points and a team-high 6.9 rebounds pe over a 10-outing stretch from 1/15/20 to 2/19/20, while sh a team-best 63.2 percent (43-of-68) from the floor and 70 percent (21-of-30) at the line

- After missing the final 21 games of last season due to injury, returned to action in the 2021-22 season opener and scored eight points on 4-of-5 shooting in 12 minutes against Canisius (11/9/21)

22		
<u>P</u>	R	A
8 0	2 0	1
2	0	0 0
6	3	Ö
5	2	1
0	0	0
2	0	0
0	2	0
0 0	1 0	0 0
U	U	-
2		-
0	0	0
2	-	-
-	-	-
-	-	-
-	-	-
0	0	0
-	-	-
0	0	0
-	-	-
-	-	-
-	-	-
-	-	-
-	-	-
2	-0	-0
2	0	0
0	0	0
-	-	-
-	-	-
-	-	-
-0	-0	-0
-	-	-
S		
ed		
oto	'n	
stc	Л	
۱ hi	ic	
	0	
to		
ng	s	
qa	am	е
0	tin	g
		0
0		
jur	у,	
red		

Points 16*, at Pittsburgh, 2/2/20 Career: Season: 8, vs. Canisius, 11/9/21 ACC: 16*, at Pittsburgh, 2/2/20 Rebounds Career: 13, at Duke, 1/21/20 Season: 3, vs. Florida A&M, 11/21/21 ACC: 13, at Duke, 1/21/20 Assists Career: 2*, at Georgia Tech, 2/29/20 Season: 1~*, vs. Dayton, 11/25/21 2, at Georgia Tech, 2/29/20 ACC Steals Career: 4, at Georgia Tech, 2/29/20 Season: 1~*, vs. Alabama, 11/28/21 4, at Georgia Tech, 2/29/20 ACC. Blocked Shots Career: 2*, at Virginia Tech, 2/19/20 Season: 1, vs. Florida A&M, 11/21/21 ACC: 2*, at Virginia Tech, 2/19/20 Field Goals Made Career: 6*, at Pittsburgh, 2/2/20 Season: 4, vs. Canisius, 11/9/21 ACC: 6*, at Pittsburgh, 2/2/20 Field Goal Attempts Career: 10, Virginia Tech, 2/19/20 Season: 5, vs. Canisius, 11/9/21 A 0 0 0 10, Virginia Tech, 2/19/20 ACC. 3-Point Field Goals Made Career: N/A Season: N/A ACC: 0 0 N/A 3-Point Field Goal Attempts Career: 1, Virginia Tech, 2/19/20 0 Season: N/A ACC: 1, Virginia Tech, 2/19/20 Free Throws Made 0 0 Career: 5, at Duke, 1/21/20 Season: 2*, at Pittsburgh, 2/22/22 0 0 5, at Duke, 1/21/20 ACC: Free Throw Attempts 0

0

0

Career: 6*, at Duke, 1/21/20 Season: 2*, at Pittsburgh, 2/22/22 ACC: 6, at Duke, 1/21/20 Minutes Career: 36, vs. Pittsburgh, 1/12/20 Season: 12, vs. Canisius, 11/9/21 36, vs. Pittsburgh, 1/12/20 ACC:

* Recorded more than once with most recent listed ~ Regular season game at neutral site

- At Florida Atlantic (11/16/21), earned his first starting nod since the 2019-20 regular season finale against Syracuse on 3/7/20, 619 days prior - Suffered a left groin injury against Lipscomb (12/8/21) that kept him out of action for three weeks until returning to the court versus NC State (12/29/21)

As a Redshirt Senior (2020-21): Season did not count towards eligibility due to COVID-19 pandemic ... Appeared in five games, missing the other 22 due to injuries ... Grabbed a rebound in the season opener against North Florida (11/29) ... Posted two steals and a block in a seasonhigh 10 minutes versus Stetson (12/4) ... Helped Miami rally from a 20-point deficit to beat Purdue (12/8) in the ACC/Big Ten Challenge ... Injured his left groin early against FGCU (12/12) and missed the final 30-plus minutes, as well as the ensuing contest versus Pittsburgh (12/16) ... Returned to the court against Jacksonville (12/19), but departed after 33 seconds of action due to a season-ending right knee injury.

As a Redshirt Junior (2019-20): All-ACC Academic Team

Played in 30 of 31 games, missing one due to injury, and earned 28 starts ... Averaged 7.2 points and 5.5 rebounds, second on the team, over

RODNEY MILLER JR.



24.1 minutes per game, while shooting a team-high 57.5 percent from the floor ... Tied for No. 15 in ACC-only offensive rebounding (2.0) and tied for No. 20 in ACC-only total rebounding (6.0) ... Registered the fifth-best single-season ACC-only field goal percentage (56.9) in program history ... Recorded two of the four-best single-game field goal marks (5-of-6) and tied for the second-most steals (four) in a game by a Hurricane ... Scored in double figures 10 times and grabbed seven-plus boards 11 times, including 10-plus twice with a high of 13, the secondmost by a Hurricane all season ... Blocked multiple shots five times and played 30-plus minutes in eight outings ... Led Miami in scoring twice and in rebounding eight times ... Grabbed nine boards against fifth-ranked Louisville (11/5) in the season opener in his first collegiate start ... Totaled 12 points, his first double-digit performance, on 5-of-6 shooting in 32 minutes against Florida Atlantic (11/8) ... Notched eight points and eight boards versus Missouri State (11/21) in the Charleston Classic ... Scored 10 points against UConn (11/24), also in the Charleston Classic ... In a return to New York, posted 11 points and nine rebounds versus Temple (12/17) at the Barclays Center ... Scored a career-high 16 points at NC State (1/15), shooting 6-of-8 from the floor and 4-of-5 at the line, while adding seven boards ... Logged his first-career double-double with 13 points and a career-best 13 rebounds at eighth-ranked Duke (1/21) ... Notched 13 points on 6-of-8 shooting at North Carolina (1/25) ... Posted 11 points on 5-of-6 shooting, adding eight rebounds, against Virginia Tech (1/28) ... Recorded a fourth consecutive double-digit scoring total with a career-high-tying 16 points at Pittsburgh (2/2), finishing 6-of-9 from the floor and 4-of-4 at the stripe in 33 minutes ... Did not play at eighth-ranked Florida State (2/8) due to a left ankle injury sustained against NC State (2/5) ... Scored 11 points, made all four of his field goals and grabbed seven boards against Boston College (2/12) ... Compiled eight points and 10 rebounds against Wake Forest (2/15) ... Put up 10 points in a career-high 35 minutes in the triple-overtime win at Virginia Tech (2/19), his seventh double-digit scoring total in a 10-outing stretch during which he averaged 10.7 points per game.

As a Junior (2018-19): Redshirted and did not compete.

As a Sophomore (2017-18): Played in 15 games off bench, including seven in ACC play ... Averaged 1.1 points and 0.5 rebounds per game ... Scored four points in five minutes of action against Navy (11/12) ... Played season-high six minutes against Middle Tennessee (12/25) ... Scored two points and matched career high with three rebounds at Virginia Tech (2/3) ... Recorded three points in five minutes of action in ACC tournament against North Carolina (3/8).

As a Freshman (2016-17): Played 15 games ... Averaged 0.9 points, 0.6 rebounds, 0.1 blocks in 3.8 minutes per game ... Totaled 14 points, nine rebounds and one block in 57 minutes ... Hit 45.5 percent (5-of-11) from the field, and 44.4 percent (4-of-9) at the line ... Season highs: 5 points vs. Western Carolina (11/11); 3 rebounds at North Florida (11/16); 1 blocked shot vs. NC State (12/31); 11 minutes at North Florida (11/16) ... Played in six ACC games ... In ACC play, totaled one point in 10 minutes.

High School: Graduated from Oak Hill Academy (Va.) ... Consensus four-star recruit, ranked No. 90 overall by Scout and No. 96 by 247Sports ... As a center, tabbed No. 15 by ESPN and No. 17 by Scout ... In 2014 participated in the Nike Elite 100 ... Played AAU ball for the NY Lightning ... Played freshman season at St. Benedict's (N.J.) ... On Oak Hill's Honor Court, a leadership committee where student members are chosen by the administration for their citizenship and sound ethical and moral judgment ... Former Oak Hill standouts include Carmelo Anthony, Dwayne Bacon, Michael Beasley, Steve Blake, Quinn Cook, Kevin Durant, Stephen Jackson, Brandon Jennings, Ty Lawson, Ben McLemore, Ron Mercer, Rajon Rondo, Josh Smith, Nolan Smith, Jerry Stackhouse, Rod Strickland and many others.

Personal: Born Dec. 29, 1996 ... Parents are Rodney Sr., and Maria ... Has a sister, Sasha ... Graduated from Miami in May 2020 after majoring in sport administration with a minor in sociology ... Currently pursuing a second bachelor's degree as an exploratory arts and sciences major ... Started playing basketball at age 11 and first dunk was at age 12, in the Rucker League ... While attending Eaglebrook School (Mass.) in seventh and eighth grade, also competed in middle school baseball and water polo.

CAREER	STAT	ISTIC	cs		Total			3-Po	oint		Free	Throws	3		Rebo	unds							Scor	ring	
Year	GP	GS	Min	Avg	FG	FGA	Pct	FG	FGA	Pct	FT	FTA	Pct	Off	Def	Tot	Avg	PF	FO	Ast	TO	Blk	Stl	Pts	Avg
2016-17	15	0	57	3.8	5	11	.455	0	0	.000	4	9	.444	4	5	9	0.6	6	0	0	1	1	0	14	0.9
2017-18	15	0	52	3.5	8	14	.571	0	0	.000	2	12	.167	3	4	7	0.5	7	0	0	3	1	0	18	1.2
2018-19	DNF	D																							
2019-20	30	28	723	24.1	92	160	.575	0	1	.000	32	53	.604	57	108	165	5.5	68	0	14	21	22	19	216	7.2
2020-21	5	0	23	4.6	0	2	.000	0	0	.000	2	4	.500	2	0	2	0.4	4	0	0	2	1	2	2	0.4
2021-22	17	4	76	4.5	10	16	.625	0	0	.000	7	9	.778	2	8	10	0.6	13	0	2	3	1	2	27	1.6
TOTAL	82	32	931	11.4	115	203	.567	0	1	.000	47	87	.540	68	125	193	2.4	98	0	16	30	26	23	277	3.4



Charlie Moore



SIXTH-YEAR REDSHIRT SENIOR | GUARD | 5-11 | 180

Chicago, III. | DePaul | Kansas | Cal | Morgan Park

- 20-Point Games: 23 (three in 2021-22)

- 10-Point Games: 82 (25 in 2021-22)
- 10-Assist Games: Five (zero in 2021-22)
- Five-Assist Games: 54 (17 in 2021-22)
- Double-Doubles: Four (zero in 2021-22)
- True point guard and natural leader with very good offensive skills, but also serves as a defensive catalyst
- Outstanding passer with excellent shooting ability, possessing
- Outstanding passer with excellent shooting ability, possessing range well beyond the 3-point line

- Entered 2021-22 as one of 15 returning DI players with at least 1,200 points and 425 assists, including one of eight in a highmajor league (Power Five + BIG EAST)

- Tied for No. 19 among active DI players in assists (through 3/21/22), including placing sixth among players in a high-major league and first in the ACC

- Two of his three transfer decisions (Cal to Kansas and DePaul to Miami) followed coaching changes, while the other (Kansas to DePaul) was to be closer to home for family reasons

 Initially committed to DePaul when current Miami assistant coach Bill Courtney was there, but Courtney departed for Miami before Moore enrolled at DePaul

- Turned in his first 20-point performance as a Hurricane versus Florida A&M (11/21/21), shooting 5-of-7 from deep to become the first Miami player with five made 3-pointers since the final game of the 2019-20 season (3/11/20)

 Named the Basketball Hall of Fame Invitiational game MVP after leading Miami to a win over Fordham (12/12/21) at the Barclays Center, scoring 18 points and setting or matching then-season highs in field goals made (seven), rebounds (seven), steals (three) and minutes (38)

- Dished out a season-best eight assists in the win over Stetson

(12/20/21), including seven in the first half, the highest number in a frame by a Miami player since Bruce Brown Jr., notched seven in the second half on 1/21/18 at NC State

- Registered 18 points, seven assists and one turnover in the win over Wake Forest (1/1/22), shooting 6-of-7 overall and making all three of his 3-pointers

- Tallied a season-high 25 points, six assists and five rebounds, with just one turnover, in the win over Syracuse (1/5/22), shooting 6-of-10 from 3-point range to tie a career high in long-range makes

- First player this season with 25 points, six assists, five rebounds and six made 3-pointers against a DI foe, as well as the second-alongside Duke's Paolo Banchero (11/22/21 versus The Citadel)– with 25 points, six assists, five rebounds, one steal and one block without multiple giveaways - Recorded 18 points and a career-high seven steals in the win at second-ranked Duke (1/8/22), the latter mark a program record in ACC play, tied for the second-most ever by a Hurricane in any game and tied for the second-most all-time by a visiting player at Cameron Indoor Stadium - Posted 20 points, six assists, three steals and just two turnovers at Florida State (1/11/22), finishing 8-of-12 from the floor and 4-of-5 from deep, including hitting a go-ahead 3-pointer with seven seconds remaining

- Tallied 13 points, six assists and five steals in a season-high-tying 38 minutes at Virginia Tech (1/26/22) and hit a half-court buzzer-beater to win the game, the No. 2 play on SportsCenter that night, as well as eclipsed 500 collegiate assists in the outing

- Šurpassed 1,500 career points in the win at Georgia Tech (1/29/22), becoming the 12th active Division I player to reach both that number and the 500-assist mark

- In the 15th ACC game of the year, a win at Louisville (2/16/22), broke the program record for single-season steals in ACC play, passing the mark of 34 set by Guillermo Diaz in Miami's inaugural campaign in the league in 2004-05

- Recorded 19 points on 7-of-10 shooting in the victory at Pittsburgh (2/22/22), adding a game-

high five assists for his 10th five-assist showing of the season - Notched a season-best nine assists against Virginia Tech (2/26/22), the most by a Hurricane

since Harlond Beverly had the same number on 1/30/21 at Wake Forest

- Posted five assists in the win at Boston College (3/2/22) and with his fifth of the night, broke Shane Larkin's ACC-only single-season program record of 87 assists, set in 2012-13

- Seventh Hurricane-eighth occurrence-to earn ACC All-Defensive Team status, including the first since Davon Reed in 2016-17, and the fifth to do so while also gamering at least Honorable Mention All-ACC recognition - Capped the regular season second in the ACC in steals (2.03), fourth in assists (4.3) and sixth in assist-to-turnover ratio (2.13)

- Posted 15 points in the ACC Tournament quarterfinals versus Boston College (3/10/22), adding a co-game-high six assists, the last of which led to a buzzer-beating layup by Jordan Miller to win in overtime

vs. Auburn

0 3 3

- Totaled 15 points and eight assists in the ACC Tournament semifinals against seventh-ranked Duke (3/11/22), good for the second-most assists in an ACC Tournament game in program history, in the 150th outing of his college career (93rd player all-time to reach that figure, including 80th this season)

- Ended the ACC Tournament co-third in assists (7.0), co-ninth in assist-to-turnover ratio (3.50), No. 12 in minutes (37.6), co-No. 13 in 3-pointers (2.0) and co-No. 18 in scoring (15.0)

- Posted 16 points, a team-high five assists and a co-game high four steals, tying Miami' single-game NCAA Tournament record, in the Round of 64 win over seventh-seeded USC (3/18/22) and made the game-winning free throws with 3.0 seconds left

- Stuffed the stat sheet with 15 points, a career-high nine rebounds, eight assists, three steals and just two turnovers in the NCAA Tournament Round of 32 victory against second-seeded Auburn (3/20/22)

As a Sixth-Year Redshirt Senior (2021-22): Honorable Mention All-ACC ... ACC All-Defensive Team ... Basketball HOF Invitational Game MVP (12/12)

As a Redshirt Senior at DePaul (2020-21): Preseason First Team All-BIG EAST ... BIG EAST Player of the Week (2/22)

@CANESHOOPS GAME 36

26

Appeared in 16 of 19 games, earning 15 starts ... Missed three contests due to injuries ... Paced the Blue Demons in assists (4.2), steals (1.5) and minutes (32.3) per game, while co-leading the team in scoring (14.4) ... Finished seventh in the BIG EAST in assists, No. 10 in scoring, No. 11 in assist-to-turnover ratio (1.26:1), No. 12 in free-throw percentage (76.2), No. 13 in 3-pointers per game (1.8) and No. 14 in minutes ... In league-only

Opposition	-		
	Р	R	A
Canisius	13	4	4
UCF	4	1	3
at Florida Atlantic	8	2	1
Florida A&M	20	1	4
vs. Dayton	2	2	2
vs. North Texas	16	1	3
vs. Alabama	12	1	1
at Penn State	12	2	4
Clemson	8	2	5
Lipscomb	8	6	4
vs. Fordham	18	7	2
Stetson	9	4	8
NC State	7	1	4
Wake Forest	18	3	7
Syracuse	25	5	6
at Duke	18	3	2
at Florida State	20	3	6
North Carolina	7	3	4
Florida State	12	3	2
at Virginia Tech	13	2	6
at Georgia Tech	12	4	3
Notre Dame	12	4	7
at Virginia	17	1	2
Georgia Tech	13	1	5
at Wake Forest	3	1	3
at Louisville	15	2	5
Virginia	14	1	4
at Pittsburgh	19	3	5
Virginia Tech	12	2	9
at Boston College	8	1	5
at Syracuse	11	3	8
vs. Boston College	15	4	6
vs. Duke	15	1	8
vs. USC	16	3	5
vs. Auburn	15	9	8
vs. Iowa State	-	-	-

	2020-21 (at D	ePaul)			2019-	20 (at DePaul		
<u>A</u>	Opposition	P	R	Α	Opposition		R	Α
4	Western Illinois	22	4	4	Alcorn State	14	3	5
3	at Providence	19	5	8	Chicago	17	3	6
1	at UConn	8	2	4	Farleigh Dick		1	4
4	Seton Hall	7		5		8	1	3
			2		at Iowa	-		
2	UConn	9	4	3	Cornell	8	3	2
3	Valparaiso	14	3	5	at Boston Col	lege 24	4	8
1	Butler	11	2	2	Central Michi	gan 18	4	13
4	at Marquette	21	3	3	at Minnesota	21	3	12
5	St. John's	21	3	4	Texas Tech	6	5	10
4	Creighton		-		Buffalo	8	1	6
2		5	3	3	UIC	26	1	5
	at Butler	э						
8	Providence	-	-	-	at Cleveland		3	3
4	at Seton Hall	-	-	-	Northwestern		3	10
7	at St. John's	24	6	8	Seton Hall	13	2	4
6	at Creighton	9	3	3	Providence	11	3	5
2	Georgetown	22	2	4	at St. John's	14	8	12
6	Marquette	9	3	6	at Villanova	29	Ō	6
4	vs. Providence	21	7	3	Butler	9	6	8
2	vs. UConn	8	6	2	Creighton	13	3	7
6					St. John's	20	7	5
3					at Seton Hall	14	4	4
7					at Marquette	21	6	8
2					Xavier	10	5	8
5					at Georgetow		5	9
3						20	1	5
					at Creighton			
5					Villanova	8	4	2
4					Georgetown	20	3	7
5					at Xavier	12	3	1
9					at Butler	8	3	0
5					Marquette	15	3	3
8					at Providence		3	6
6					vs. Xavier		2	9
8					vs. Advici	10	2	5
- 1								
5								
8								
-	2018-19 (at Ka	ansas)		201	6-17 (at Cal)		
8 -	2018-19 (at Ka Opposition	ansas P	R	A	201 Opposition	6-17 (at Cal) P	R	A
8 -	<u>Opposition</u>	Р	R		Opposition	. P		
8 -	Opposition vs. Michigan State	<u>Р</u> 1	<u>R</u> 3	0	Opposition South Dakota	State 6	3	1
-	Opposition vs. Michigan State Vermont	<u>Р</u> 1 7	8 3 1	0 2	Opposition South Dakota UC Irvine	State 6 38	3 2	1 1
-	Opposition vs. Michigan State Vermont Louisiana	P 1 7 0	8 3 1 4	0 2 3	Opposition South Dakota UC Irvine vs. San Diego	State 6 38 State 17	3 2 1	1 1 2
-	Opposition vs. Michigan State Vermont Louisiana vs. Marquette	P 1 7 0 0	R 3 1 4 1	0 2 3 0	Opposition South Dakota UC Irvine vs. San Diego Wyoming	P State 6 38 State 17 18	3 2 1 0	1 1 2 6
-	Opposition vs. Michigan State Vermont Louisiana vs. Marquette vs. Tennessee	P 1 7 0 0 9	R 3 1 4 1 1	0 2 3 0 2	Opposition South Dakota UC Irvine vs. San Diego Wyoming Southeastn L	p State 6 38 State 17 18 ouisiana 22	3 2 1 0 2	1 1 2 6 4
-	Opposition vs. Michigan State Vermont Louisiana vs. Marquette vs. Tennessee Stanford	P 1 7 0 0	R 3 1 4 1	0 2 3 0	Opposition South Dakota UC Irvine vs. San Diego Wyoming	p State 6 38 State 17 18 ouisiana 22	3 2 1 0 2 3	1 1 2 6
8 -	Opposition vs. Michigan State Vermont Louisiana vs. Marquette vs. Tennessee	P 1 7 0 0 9	R 3 1 4 1 1	0 2 3 0 2	Opposition South Dakota UC Irvine vs. San Diego Wyoming Southeastn L	p State 6 38 State 17 18 ouisiana 22	3 2 1 0 2	1 1 2 6 4
-	Opposition vs. Michigan State Vermont Louisiana vs. Marquette vs. Tennessee Stanford Wofford	P 1 7 0 9 3 4	R 3 1 4 1 1 0 0	0 2 3 0 2 3 0	Opposition South Dakota UC Irvine vs. San Diego Wyoming Southeastn L Lousiana Tec	P a State 6 38 b State 17 18 ouisiana 22 h 19 7	3 2 1 0 2 3 2	1 2 6 4 3 4
-	Opposition vs. Michigan State Vermont Louisiana vs. Marquette vs. Tennessee Stanford Wofford New Mexico State	P 1 7 0 9 3 4 5	R 3 1 4 1 1 0 0 1	0 2 3 0 2 3 0 1	Opposition South Dakota UC Irvine vs. San Diego Wyoming Southeastn L Lousiana Tec Alcorn State vs. Princeton	p 1 State 6 38 5 State 17 18 ouisiana 22 h 19 7 15	3 2 1 0 2 3 2 3	1 2 6 4 3 4 2
-	Opposition vs. Michigan State Vermont Louisiana vs. Marquette vs. Tennessee Stanford Wofford New Mexico State Villanova	P 1 7 0 9 3 4 5 2	R 3 1 4 1 1 0 0 1 1	0 2 3 0 2 3 0 1 0	Opposition South Dakota UC Irvine vs. San Diege Wyoming Southeastn L Lousiana Tec Alcorn State vs. Princeton vs. Seton Hal	p State 6 38 o State 17 18 ouisiana 22 h 19 7 15 I 12	3 2 1 0 2 3 2 3 2 3	1 2 6 4 3 4 2 3
-	Opposition vs. Michigan State Vermont Louisiana vs. Marquette vs. Tennessee Stanford Wofford New Mexico State Villanova South Dakota	P 1 7 0 9 3 4 5 2 18	R 3 1 4 1 1 0 0 1 1 0	0 2 3 0 2 3 0 1 0 4	Opposition South Dakota UC Irvine vs. San Diego Wyoming Southeastn L Lousiana Tec Alcorn State vs. Princeton vs. Seton Hal UC Davis	p State 6 38 0 State 17 18 ouisiana 22 h 19 7 15 I 12 22	3 2 1 0 2 3 2 3 2 1	1 2 6 4 3 4 2 3 4
-	Opposition vs. Michigan State Vermont Louisiana vs. Marquette vs. Tennessee Stanford Wofford New Mexico State Villanova South Dakota al Arizona State	P 1 7 0 9 3 4 5 2 18 3	R 3 1 4 1 0 1 1 0 1	0 2 3 0 2 3 0 1 0 4 0	Opposition South Dakota UC Irvine vs. San Diego Wyoming Southeastn L Lousiana Tec Alcorn State vs. Princeton vs. Seton Hal UC Davis Cal Poly	p State 6 38 0 State 17 18 ouisiana 22 h 19 7 7 15 1 12 22 10	3 2 1 0 2 3 2 3 2 1 2	1 2 6 4 3 4 2 3 4 5
-	Opposition vs. Michigan State Vermont Louisiana vs. Marquette vs. Tennessee Stanford Wolford New Mexico State Villanova South Dakota at Arizona State Eastern Michigan	P 1 7 0 9 3 4 5 2 18 3 6	R 3 1 4 1 1 0 0 1 1 0 1 0	0 2 3 0 2 3 0 1 0 4 0 1	Opposition South Dakota UC Irvine vs. San Diegr Wyoming Southeastn L Lousiana Tec Alcorn State vs. Princeton vs. Seton Hal UC Davis Cal Poly Virginia	p I State 6 38 38 D State 17 18 19 7 15 I 12 22 10 7 7	3 2 1 0 2 3 2 3 2 3 2 1 2 2	1 2 6 4 3 4 2 3 4 5 4
- e	Opposition vs. Michigan State Vermont Louisiana vs. Marquette vs. Tennessee Stanford Wofford New Mexico State Villanova South Dakota at Arizona State Eastern Michigan Oklahoma	P 1 7 0 9 3 4 5 2 18 3 6 2	R 3 1 4 1 1 0 0 1 1 0 1 0 3	0 2 3 0 2 3 0 1 0 4 0 1	Opposition South Dakota UC Irvine vs. San Diege Wyoming Southeastn L Lousiana Tec Alcorn State vs. Princeton vs. Seton Hal UC Davis Cal Poly Virginia Arizona	p state 6 38 5 State 17 18 ouisiana 22 h 19 7 15 1 12 10 7 12	3 2 1 0 2 3 2 3 2 1 2 2 1 2 2 1	1 2 6 4 3 4 2 3 4 5 4 4 5 4 4
- e	Opposition vs. Michigan State Vermont Louisiana vs. Marquette vs. Tennessee Stanford Wolford New Mexico State Villanova South Dakota at Arizona State Eastern Michigan	P 1 7 0 9 3 4 5 2 18 3 6	R 3 1 4 1 1 0 0 1 1 0 1 0	0 2 3 0 2 3 0 1 0 4 0 1 1 2	Opposition South Dakota UC Irvine vs. San Diegr Wyoming Southeastn L Lousiana Tec Alcorn State vs. Princeton vs. Seton Hal UC Davis Cal Poly Virginia	p state 6 38 5 State 17 18 ouisiana 22 h 19 7 15 1 12 10 7 12	3 2 1 0 2 3 2 3 2 3 2 1 2 2	1 2 6 4 3 4 2 3 4 5 4
- e	Opposition vs. Michigan State Vermont Louisiana vs. Marquette vs. Tennessee Stanford Wofford New Mexico State Villanova South Dakota at Arizona State Eastern Michigan Oklahoma	P 1 7 0 9 3 4 5 2 18 3 6 2	R 3 1 4 1 1 0 0 1 1 0 1 0 3	0 2 3 0 2 3 0 1 0 4 0 1	Opposition South Dakota UC Irvine vs. San Diege Wyoming Southeastn L Lousiana Tec Alcorn State vs. Princeton vs. Seton Hal UC Davis Cal Poly Virginia Arizona	p state 6 38 5 State 17 18 ouisiana 22 h 19 7 15 1 12 10 7 12	3 2 1 0 2 3 2 3 2 1 2 2 1 2 2 1	1 2 6 4 3 4 2 3 4 5 4 4 5 4 4
- e	<u>Opposition</u> vs. Michigan State Vermont Louisiana vs. Marquette vs. Tennessee Stanford Wolford New Mexico State Villanova South Dakota at Arizona State Eastern Michigan Oklahoma at Iowa State TCU	P 1 7 0 9 3 4 5 2 18 3 6 2 2 0	R 3 1 4 1 1 0 0 1 1 0 3 3 0	0 2 3 0 2 3 0 2 3 0 1 0 4 0 1 1 2 1	Opposition South Dakota UC Irvine vs. San Diego Wyoming Southeasth L Lousiana Tec Alcorn State vs. Princeton vs. Seton Hal UC Davis Cal Poly Virginia Arizona State at UCLA	p i State 6 38 38 o State 17 18 19 n 19 1 12 1 12 1 12 10 7 12 10 7 12 10 7 12 10 7 12 13 13	3 2 1 0 2 3 2 3 2 3 2 1 2 2 1 3 1 3 1	1 2 6 4 3 4 2 3 4 5 4 4 6 2
- ie	<u>Opposition</u> vs. Michigan State Vermont Louisiana vs. Marquette vs. Tennessee Stanford Wofford New Mexico State Villanova South Dakota at Arizona State Eastern Michigan Oklahoma at Iowa State TCU at Baylor	P 1 7 0 9 3 4 5 2 18 3 6 2 2 0 0	R 3 1 4 1 0 0 1 1 0 3 3 0 0	0 2 3 0 2 3 0 1 0 4 0 1 1 2 1 0	Opposition South Dakota UC Irvine vs. San Diegy Wyoming Southeastn L Lousiana Tec Alcorn State vs. Princeton vs. Seton Hal UC Davis Cal Poly Virginia Arizona Arizona State at UCLA at USC	P I State 6 38 38 o State 17 18 22 1 12 1 22 10 7 12 9 13 16	3 2 1 0 2 3 2 3 2 1 2 2 1 3 1 1 1	1 2 6 4 3 4 2 3 4 5 4 4 6 2 3
- ie	<u>Opposition</u> vs. Michigan State Vermont Louisiana vs. Marquette vs. Tennessee Stanford Wofford New Mexico State Villanova South Dakota at Arizona State Eastern Michigan Oklahoma at Iowa State TCU at Baylor Texas	P 1 7 0 9 3 4 5 2 18 3 6 2 0 0 0 0 0 0 0 0	R 3 1 4 1 0 0 1 1 0 3 3 0 0 0	0 2 3 0 2 3 0 1 0 4 0 1 1 2 1 0 0	Opposition South Dakota UC Irvine vs. San Diego Wyoming Southeasth L Lousiana Tee Alcorn State Alcorn State vs. Princeton vs. Seton Hal UC Davis Cal Poly Virginia Arizona State at UCLA at USC Washington	p p 38a 6 38a 38a ouisiana 22 h 15 1 12 10 7 12 10 7 12 10 7 12 10 7 12 10 7 12 9 13 16 8 8	$\begin{array}{c} 3\\ 2\\ 1\\ 0\\ 2\\ 3\\ 2\\ 3\\ 2\\ 1\\ 2\\ 2\\ 1\\ 3\\ 1\\ 1\\ 3\end{array}$	1 1 2 6 4 3 4 2 3 4 5 4 4 5 4 4 6 2 3 1
- ie	Opposition vs. Michigan State Vermont Louisiana vs. Marquette vs. Tannessee Stanford Wofford New Mexico State Villanova South Dakota at Arizona State Eastern Michigan Oklahoma at Iowa State TCU at Baylor Texas at West Virginia	P 1 7 0 9 3 4 5 2 18 3 6 2 0 0 0 0 0 0 0 0 0	R 3 1 4 1 0 0 1 0 1 0 3 0 0 1 0	0 2 3 0 2 3 0 2 3 0 1 0 4 0 1 1 2 1 0 0 0 0	Opposition South Dakota UC Irvine vs. San Diegy Wyoming Southeastn L Lousiana Tec Alcorn State vs. Princeton vs. Seton Hal UC Davis Cal Poly Virginia Arizona State at UCLA at USC Washington Washington S	P P is State 6 38 35 o State 17 18 18 ousisiana 22 h 7 12 10 7 12 9 13 16 8 8 8	$\begin{array}{c} 3\\ 2\\ 1\\ 0\\ 2\\ 3\\ 2\\ 3\\ 2\\ 1\\ 2\\ 2\\ 1\\ 3\\ 1\\ 1\\ 3\\ 1\end{array}$	1 1 2 6 4 3 4 2 3 4 5 4 4 6 2 3 1 1
-	<u>Opposition</u> vs. Michigan State Vermont Louisiana vs. Marquette vs. Tennessee Stanford Wofford Wofford Wofford Wekvico State Eastern Michigan Oklahoma at lowa State TCU at Baytor Texas at West Virginia Iowa State	P 1 7 0 9 3 4 5 2 18 3 6 2 0 0 0 0 0 0 0 0	R 3 1 4 1 0 0 1 1 0 3 3 0 0 0	0 2 3 0 2 3 0 1 0 4 0 1 1 2 1 0 0	Opposition South Dakota UC Irvine vs. San Diegy Wyoming Southeasth L Lousiana Tec Alcorn State vs. Princeton vs. Seton Hal UC Davis Cal Poly Virginia Arizona State at UCLA at USC Washington S at Oregon	p p v State 6 s State 17 nouisiana 22 h 19 7 15 i 12 22 22 10 7 12 10 7 12 10 7 12 22 12 10 7 12 13 16 8 3tate 11 10	$\begin{array}{c} 3\\ 2\\ 1\\ 0\\ 2\\ 3\\ 2\\ 3\\ 2\\ 1\\ 2\\ 2\\ 1\\ 3\\ 1\\ 1\\ 3\\ 1\\ 6\end{array}$	1 1 2 6 4 3 4 2 3 4 5 4 4 6 2 3 1 1 5
- ie	Opposition vs. Michigan State Vermont Louisiana vs. Marquette vs. Tennessee Stanford Wofford New Mexico State Villanova South Dakota at Arizona State Eastern Michigan Oklahoma at lowa State TCU at Baylor Tevas at Kentucky	P 1 7 0 9 3 4 5 2 18 3 6 2 2 0 0 0 0 0 0 0 0 0	R 3 1 4 1 1 0 0 1 0 3 3 0 0 0 1 0 -	0 2 3 0 2 3 0 1 0 4 0 1 1 2 1 0 0 0 0 0 -	Opposition South Dakota UC Irvine Wyoming Southeastin L Lousiana Tec Alcorn State Alcorn State Alcorn State Alcorn State Alcorn State at UCLA virginia Alizona State at UCLA washington State at Oregon at Oregon Sta Oregon	p p p p ol State 18 ouisiana 22 h 19 1 12 10 7 13 16 State 11 10 10 ate 15	$\begin{array}{cccccccccccccccccccccccccccccccccccc$	$\begin{array}{cccccccccccccccccccccccccccccccccccc$
- ie	<u>Opposition</u> vs. Michigan State Vermont Louisiana vs. Marquette vs. Tennessee Stanford Wofford Wofford Wofford Wekvico State Eastern Michigan Oklahoma at lowa State TCU at Baytor Texas at West Virginia Iowa State	P 1 7 0 9 3 4 5 2 18 3 6 2 0 0 0 0 0 0 0 0 0	R 3 1 4 1 0 0 1 0 1 0 3 0 0 1 0	0 2 3 0 2 3 0 2 3 0 1 0 4 0 1 1 2 1 0 0 0 0	Opposition South Dakota UC Irvine vs. San Diegy Wyoming Southeasth L Lousiana Tec Alcorn State vs. Princeton vs. Seton Hal UC Davis Cal Poly Virginia Arizona State at UCLA at USC Washington S at Oregon	p p v State 6 s State 17 nouisiana 22 h 19 7 15 i 12 22 22 10 7 12 10 7 12 10 7 12 22 12 10 7 12 13 16 8 3tate 11 10	$\begin{array}{c} 3\\ 2\\ 1\\ 0\\ 2\\ 3\\ 2\\ 3\\ 2\\ 1\\ 2\\ 2\\ 1\\ 3\\ 1\\ 1\\ 3\\ 1\\ 6\end{array}$	1 1 2 6 4 3 4 2 3 4 5 4 4 6 2 3 1 1 5
- ie	Opposition vs. Michigan State Vermont Louisiana vs. Marquette vs. Tennessee Stanford Wofford New Mexico State Villanova South Dakota at Arizona State Eastern Michigan Oklahoma at lowa State TCU at Baylor Tevas at Kentucky	P 1 7 0 9 3 4 5 2 18 3 6 2 2 0 0 0 0 0 0 0 0 0	R 3 1 4 1 1 0 0 1 0 3 3 0 0 0 1 0 -	0 2 3 0 2 3 0 1 0 4 0 1 1 2 1 0 0 0 0 0 -	Opposition South Dakota UC Irvine Wyoming Southeastin L Lousiana Tec Alcorn State Alcorn State Alcorn State Alcorn State Alcorn State at UCLA virginia Alizona State at UCLA washington State at Oregon at Oregon Sta Oregon	p p p p ol State 18 ouisiana 22 h 19 1 12 10 7 13 16 State 11 10 10 ate 15	$\begin{array}{cccccccccccccccccccccccccccccccccccc$	$\begin{array}{cccccccccccccccccccccccccccccccccccc$
- ie	<u>Opposition</u> vs. Michigan State Vermont Louisiana vs. Marquette vs. Tennessee Stanford Wofford Wofford Wekzico State South Dakota at Arizona State Eastern Michigan Oklahoma at Iowa State TCU at Baylor Texas at West Virginia Iowa State at Kentucky at Texas Texas Texas	P 1 7 0 9 3 4 5 2 18 3 6 2 0 0 0 0 0 0 0 0 0 0 0 0 0 2	R 3 4 1 0 1 0 1 0 3 0 1 0 1 0 1 0 1 0 1 0 1 0 1 0 1	0 2 3 0 2 3 0 1 0 4 0 1 1 2 1 0 0 0 0 0 0 0 0 0 0	Opposition South Dakote UC Irvine South Dakote Wyoming Southeasth L Lousiana Tech Acrom State Acrom State Acrom State Acrom State Acrom State Cal Poly Virginia Arizon	p p p p 0 State 38 State 38 State 17 17 18 17 19 15 1 12 10 10 11 12 10 10 13 16 State 11 10 10 12 12 13 16 State 15 4 15	$\begin{array}{c} 3\\ 2\\ 1\\ 0\\ 2\\ 3\\ 2\\ 3\\ 2\\ 1\\ 2\\ 2\\ 1\\ 3\\ 1\\ 1\\ 3\\ 1\\ 6\\ 2\\ 1\\ 3\end{array}$	$\begin{array}{c}1\\1\\2\\6\\4\\3\\4\\2\\3\\4\\5\\4\\4\\6\\2\\3\\1\\1\\5\\4\\8\\7\end{array}$
- ie	<u>Opposition</u> vs. Michigan State Vermont Louisiana vs. Marquette vs. Tennessee Stanford Wolford New Mexico State Villanova South Dakota at Arizona State Eastern Michigan Oklahoma at Baylor TeXas at Baylor TeXas at West Virginia Iowa State at Kentucky at Texas Tech at Kansa State	P 1 7 0 9 3 4 5 2 18 3 6 2 0 0 0 0 0 0 0 0 0 2 8	R 3 4 1 0 1 0 1 0 3 0 1 0 1 0 1 0 1 0 1 3 0 1 3	$\begin{array}{c} 0 \\ 2 \\ 3 \\ 0 \\ 2 \\ 3 \\ 0 \\ 1 \\ 0 \\ 4 \\ 0 \\ 1 \\ 1 \\ 2 \\ 1 \\ 0 \\ 0 \\ 0 \\ 0 \\ 0 \\ 0 \\ 0 \\ 0 \\ 2 \end{array}$	Opposition South Dakots UC Irvine ws. san Diege Wyoming Southeasth L Lousiana Tec Alcom State vs. Princeton vs. Princeton vs. Seton Hal UC Davis Cal Poly Virginia Arizona State at UCLA Washington Stanford Washington Stanford Stanford Utah	p p p p p state 18 38 state 17 18 19 7 15 1 12 10 7 12 22 10 7 12 12 13 16 8 8 state 11 10 10 ate 15 4 17 17 17	$\begin{array}{c} 3\\ 2\\ 1\\ 0\\ 2\\ 3\\ 2\\ 3\\ 2\\ 1\\ 2\\ 2\\ 1\\ 3\\ 1\\ 1\\ 3\\ 1\\ 6\\ 2\\ 1\\ 3\\ 2\end{array}$	1 1 2 6 4 3 4 2 3 4 5 4 4 6 2 3 1 1 5 4 8 7 8
- ie	<u>Opposition</u> vs. Michigan State Vermont Louisiana vs. Marquette vs. Tennessee Stanford Wofford Wofford Wekxico State Eastern Michigan Okiahoma at Arizona State Eastern Michigan Okiahoma State TCU at Baytor Texas at West Virginia Iowa State at Kentucky at Texas Texas Tech at Kansas State Okiahoma State	P 1 7 0 9 3 4 5 2 18 3 6 2 0 0 0 0 0 0 0 0 0 0 0 0 0 0 2 8 4	R 3 4 1 0 1 0 1 0 3 0 1 0 1 0 1 0 1 0 1 0 1 0 1 0 1 0	$\begin{array}{c} 0 \\ 2 \\ 3 \\ 0 \\ 2 \\ 3 \\ 0 \\ 1 \\ 0 \\ 4 \\ 0 \\ 1 \\ 1 \\ 2 \\ 1 \\ 0 \\ 0 \\ 0 \\ 0 \\ 0 \\ 0 \\ 0 \\ 1 \\ 1$	Opposition South Dakots UC Irvine vs. San Digg Wyoning Southeasth L Lousiana Teo Alcorn State vs. Princeton vs. Seton Hal UC Davis Cal Poly Virginia Arizona State at USC Washington at Oregon St Stanford Utah Colorado at Arizona State	p p p P P state 38 38 17 state 17 17 15 p 15 1 22 h 15 1 22 10 7 7 12 12 10 13 16 state 11 10 13 16 state 15 14 12 10 state 11 10 10 10 10 state 11 10 11 10 10 11 10 10 10 11	$\begin{array}{c} 3 \\ 2 \\ 1 \\ 0 \\ 2 \\ 3 \\ 2 \\ 3 \\ 2 \\ 1 \\ 2 \\ 2 \\ 1 \\ 3 \\ 1 \\ 1 \\ 3 \\ 1 \\ 6 \\ 2 \\ 1 \\ 3 \\ 2 \\ 2 \\ 2 \\ 2 \\ 2 \\ 2 \\ 2 \\ 2 \\ 2$	1 1 2 6 4 3 4 2 3 4 5 4 4 6 2 3 1 1 5 4 8 7 8 3
- ie	<u>Opposition</u> vs. Michigan State Vermont Louisiana vs. Marquette vs. Tannessee Stanford Wofford New Mexico State Villanova South Dakota at Arizona State Eastern Michigan Oklahoma at Baylor Texas at West Virginia Iowa State at Kentucky at Texas Texas Tech at Kansa State I Kansa State at Kansa State	P 1 7 0 9 3 4 5 2 18 3 6 2 0 0 0 0 0 0 0 0 0 0 0 0 0 0 2 8 4 0	R 3 1 4 1 0 0 1 0 0 1 0 0 1 0 0 1 0 0 1 0 0 1 0 1 0 1 0 1 0 1 0 1 0 1 0 1 0 1 0 1 0 1 0 1 0 1 0 1 0 1 0 1 3 0 1 1 0 1 3 0 1 1 0 1 3 0 1 1 0 1 3 0 1 1 0 1 3 0 1 1 0 1	$\begin{array}{c} 0 \\ 2 \\ 3 \\ 0 \\ 2 \\ 3 \\ 0 \\ 1 \\ 0 \\ 4 \\ 0 \\ 1 \\ 1 \\ 2 \\ 1 \\ 0 \\ 0 \\ 0 \\ 0 \\ 0 \\ 0 \\ 0 \\ 1 \\ 1$	Opposition South Dakots Worning Southeasth L Lousiana Tec Alcom State vs. Princeton vs. Seton Hal UC Davis Cal Poly Virginia Arizona State at USC Washington Washington Calorado at Oregon at Oregon at Arcena Colorado at Arizona State at Arizona	P P P P State 18 State 17 Nousiana 22 Ph 7 12 10 10 7 12 10 13 36 State 11 ate 15	$\begin{array}{c} 3 \\ 2 \\ 1 \\ 0 \\ 2 \\ 3 \\ 2 \\ 3 \\ 2 \\ 1 \\ 2 \\ 2 \\ 1 \\ 3 \\ 1 \\ 1 \\ 3 \\ 1 \\ 6 \\ 2 \\ 1 \\ 3 \\ 2 \\ 2 \\ 1 \\ 3 \\ 2 \\ 1 \\ 3 \\ 2 \\ 1 \\ 3 \\ 2 \\ 1 \\ 3 \\ 2 \\ 1 \\ 3 \\ 2 \\ 1 \\ 3 \\ 2 \\ 1 \\ 3 \\ 2 \\ 1 \\ 3 \\ 2 \\ 1 \\ 3 \\ 2 \\ 1 \\ 3 \\ 2 \\ 1 \\ 3 \\ 2 \\ 1 \\ 3 \\ 2 \\ 1 \\ 3 \\ 2 \\ 1 \\ 3 \\ 2 \\ 1 \\ 3 \\ 2 \\ 1 \\ 3 \\ 2 \\ 1 \\ 3 \\ 1 \\ 3 \\ 1 \\ 1 \\ 3 \\ 1 \\ 1 \\ 3 \\ 1 \\ 1$	$\begin{array}{c}1\\1\\2\\6\\4\\3\\4\\2\\3\\4\\5\\4\\4\\6\\2\\3\\1\\1\\5\\4\\8\\7\\8\\3\\2\end{array}$
- ie	<u>Opposition</u> vs. Michigan State Vermont Louisiana vs. Marquette vs. Tennessee Stanford New Mexico State Villanova South Dakota at Arizona State Eastern Michigan Oklahoma at Iowa State TCU at Baylor Texas at Baylor Texas at Baylor Texas at Baylor Texas at Ress Tech at Texas Texas Tech at Kansas State Oklahoma State at Kansas State Oklahoma State at Kansas State Oklahoma State at Kansas State	P 1 7 0 9 3 4 5 2 18 3 6 2 0 0 0 0 0 0 0 0 0 2 0 0 2 8 4 0 2	R 3 1 4 1 0 0 1 0 0 1 0 0 1 0 0 1	$\begin{array}{c} 0 \\ 2 \\ 3 \\ 0 \\ 2 \\ 3 \\ 0 \\ 1 \\ 0 \\ 4 \\ 0 \\ 1 \\ 1 \\ 2 \\ 1 \\ 0 \\ 0 \\ 0 \\ 0 \\ 0 \\ 0 \\ 0 \\ 1 \\ 1$	Opposition South Dakots UC Irvine vs. San Diege Wyoming Southeasth L Lousiana Teo Acom State vs. Princeton Virginia Arizona State at USC Cal Poly Virginia Arizona State at USC Washington Stanford UCLA at Oregon St Stanford Utah Colorado at Arizona St at Arizona St at Arizona St at Stanford	p p p P P 0 State 38 38 0 State 17 38 vouisiana 22 10 15 1 12 10 12 10 7 7 12 9 13 16 8 State 11 10 15 10 ate 15 10 ate 11 17 7 7 17 10 12 10 10 15 14 10 15 14 11 2 10	$\begin{array}{c} 3 \\ 2 \\ 1 \\ 0 \\ 2 \\ 3 \\ 2 \\ 3 \\ 2 \\ 1 \\ 2 \\ 2 \\ 1 \\ 3 \\ 1 \\ 1 \\ 3 \\ 1 \\ 6 \\ 2 \\ 1 \\ 3 \\ 2 \\ 2 \\ 1 \\ 3 \\ 2 \\ 1 \\ 3 \\ 2 \\ 1 \\ 3 \\ 2 \\ 1 \\ 3 \\ 2 \\ 1 \\ 3 \\ 2 \\ 1 \\ 3 \\ 2 \\ 1 \\ 3 \\ 2 \\ 1 \\ 3 \\ 2 \\ 1 \\ 3 \\ 2 \\ 1 \\ 3 \\ 2 \\ 1 \\ 3 \\ 2 \\ 1 \\ 3 \\ 2 \\ 1 \\ 3 \\ 2 \\ 1 \\ 3 \\ 2 \\ 1 \\ 3 \\ 2 \\ 1 \\ 3 \\ 2 \\ 1 \\ 3 \\ 1 \\ 3 \\ 1 \\ 1 \\ 3 \\ 1 \\ 1 \\ 3 \\ 1 \\ 1$	$\begin{array}{c}1\\1\\2\\6\\4\\3\\4\\2\\3\\4\\5\\4\\4\\6\\2\\3\\1\\1\\5\\4\\8\\7\\8\\3\\2\\6\end{array}$
- ie	Opposition vs. Michigan State Vermont Louisiana vs. Marquette vs. Tennessee Stanford Wofford New Mexico State Villanova South Dakota at Anizona State Eastern Michigan Oklahoma at lowa State at West Virginia Iowa State at Kentucky at Kentucky at Kentucky at Kensas State Oklahoma State at Kentucky at Texas Texas Tech at Tou West Virginia at Tous Tech at Texas	P 1 7 0 9 3 4 5 2 18 3 6 2 0 0 0 0 0 0 0 0 0 0 0 0 0 2 8 0 2 9	R 3 1 4 1 0 0 1 0 0 1 0 0 1 0 0 1 0 0 1 0 0 1 0 0 1 0 0 1 0 0 1 0	$\begin{array}{c} 0 \\ 2 \\ 3 \\ 0 \\ 2 \\ 3 \\ 0 \\ 1 \\ 0 \\ 4 \\ 0 \\ 1 \\ 1 \\ 2 \\ 1 \\ 0 \\ 0 \\ 0 \\ 0 \\ 0 \\ 0 \\ 0 \\ 1 \\ 2 \\ 1 \\ 1 \\ 2 \\ 1 \\ 1 \\ 2 \\ 1 \\ 1$	Opposition South Dakote UC Irvine South Dakote Wyoming Southeastin L Lousiana Teo Alcorn State vs. Princeton vs. Seton Hall UC Davis Cal Poly Virginia Arizona State at UCLA at USC Washington fa Arizona Statington at Oregon St Stanford Ultah Colorado at Arizona St Arizona Stanford Oregon	P P P P P P P P P P P P P P P P P P P P	$\begin{array}{c} 3 \\ 2 \\ 1 \\ 0 \\ 2 \\ 3 \\ 2 \\ 3 \\ 2 \\ 1 \\ 2 \\ 2 \\ 1 \\ 3 \\ 1 \\ 1 \\ 3 \\ 1 \\ 6 \\ 2 \\ 1 \\ 3 \\ 2 \\ 2 \\ 1 \\ 3 \\ 2 \\ 1 \\ 3 \\ 3 \\ 3 \\ 3 \\ 3 \\ 3 \\ 3 \\ 3 \\ 3$	1 1 2 6 4 3 4 2 3 4 5 4 4 6 2 3 1 1 5 4 8 7 8 3 2 6 4
- ie	<u>Opposition</u> vs. Michigan State Vermont Louisiana vs. Marquette vs. Tennessee Stanford New Mexico State Villanova South Dakota at Arizona State Eastern Michigan Oklahoma at Iowa State TCU at Baylor Texas at Baylor Texas at Baylor Texas at Baylor Texas at Ress Tech at Texas Texas Tech at Kansas State Oklahoma State at Kansas State Oklahoma State at Kansas State Oklahoma State at Kansas State	P 1 7 0 9 3 4 5 2 18 3 6 2 0 0 0 0 0 0 0 0 0 2 0 0 2 8 4 0 2	R 3 1 4 1 0 0 1 0 0 1 0 0 1 0 0 1	$\begin{array}{c} 0 \\ 2 \\ 3 \\ 0 \\ 2 \\ 3 \\ 0 \\ 1 \\ 0 \\ 4 \\ 0 \\ 1 \\ 1 \\ 2 \\ 1 \\ 0 \\ 0 \\ 0 \\ 0 \\ 0 \\ 0 \\ 0 \\ 1 \\ 1$	Opposition South Dakots UC Irvine vs. San Diege Wyoming Southeasth L Lousiana Teo Acom State vs. Princeton Virginia Arizona State at USC Cal Poly Virginia Arizona State at USC Washington Stanford UCLA at Oregon St Stanford Utah Colorado at Arizona St at Arizona St at Arizona St at Stanford	P P P P P P P P P P P P P P P P P P P P	$\begin{array}{c} 3 \\ 2 \\ 1 \\ 0 \\ 2 \\ 3 \\ 2 \\ 3 \\ 2 \\ 1 \\ 2 \\ 2 \\ 1 \\ 3 \\ 1 \\ 1 \\ 3 \\ 1 \\ 6 \\ 2 \\ 1 \\ 3 \\ 2 \\ 2 \\ 1 \\ 3 \\ 2 \\ 1 \\ 3 \\ 2 \\ 1 \\ 3 \\ 2 \\ 1 \\ 3 \\ 2 \\ 1 \\ 3 \\ 2 \\ 1 \\ 3 \\ 2 \\ 1 \\ 3 \\ 2 \\ 1 \\ 3 \\ 2 \\ 1 \\ 3 \\ 2 \\ 1 \\ 3 \\ 2 \\ 1 \\ 3 \\ 2 \\ 1 \\ 3 \\ 2 \\ 1 \\ 3 \\ 2 \\ 1 \\ 3 \\ 2 \\ 1 \\ 3 \\ 2 \\ 1 \\ 3 \\ 2 \\ 1 \\ 3 \\ 1 \\ 3 \\ 1 \\ 1 \\ 3 \\ 1 \\ 1 \\ 3 \\ 1 \\ 1$	$\begin{array}{c}1\\1\\2\\6\\4\\3\\4\\2\\3\\4\\5\\4\\4\\6\\2\\3\\1\\1\\5\\4\\8\\7\\8\\3\\2\\6\end{array}$
- ie	Opposition vs. Michigan State Vermont Louisiana vs. Marquette vs. Tennessee Stanford Wofford New Mexico State Villanova South Dakota at Anizona State Eastern Michigan Oklahoma at lowa State at West Virginia Iowa State at Kentucky at Kentucky at Kentucky at Kensas State Oklahoma State at Kentucky at Texas Texas Tech at Tou West Virginia at Tous Tech at Texas	P 1 7 0 9 3 4 5 2 18 3 6 2 0 0 0 0 0 0 0 0 0 0 0 0 0 2 8 0 2 9	R 3 1 4 1 0 0 1 0 0 1 0 0 1 0 0 1 0 0 1 0 0 1 0 0 1 0 0 1 0 0 1 0	$\begin{array}{c} 0 \\ 2 \\ 3 \\ 0 \\ 2 \\ 3 \\ 0 \\ 1 \\ 0 \\ 4 \\ 0 \\ 1 \\ 1 \\ 2 \\ 1 \\ 0 \\ 0 \\ 0 \\ 0 \\ 0 \\ 0 \\ 0 \\ 1 \\ 2 \\ 1 \\ 1 \\ 2 \\ 1 \\ 1 \\ 2 \\ 1 \\ 1$	Opposition South Dakote UC Irvine South Dakote Wyoming Southeastin L Lousiana Teo Alcorn State vs. Princeton vs. Seton Hall UC Davis Cal Poly Virginia Arizona State at UCLA at USC Washington fa Arizona Statington at Oregon St Stanford Ultah Colorado at Arizona St Arizona Stanford Oregon	P P P P P P P P P P P P P P P P P P P P	$\begin{array}{c} 3 \\ 2 \\ 1 \\ 0 \\ 2 \\ 3 \\ 2 \\ 3 \\ 2 \\ 1 \\ 2 \\ 2 \\ 1 \\ 3 \\ 1 \\ 1 \\ 3 \\ 1 \\ 6 \\ 2 \\ 1 \\ 3 \\ 2 \\ 2 \\ 1 \\ 3 \\ 2 \\ 1 \\ 3 \\ 3 \\ 3 \\ 3 \\ 3 \\ 3 \\ 3 \\ 3 \\ 3$	1 1 2 6 4 3 4 2 3 4 5 4 4 6 2 3 1 1 5 4 8 7 8 3 2 6 4
- ie	<u>Opposition</u> vs. Michigan State Vermont Louisiana vs. Marquette vs. Tennessee Stanford Wofford Wofford Wofford Wofford Wexico State Eastern Michigan Oklahoma at lowa State TCU at Baytor Texas at West Virginia Iowa State at Rest Virginia Iowa State at Texas Texas Tech at Texas State at Texas Texas State at Texas Texas Tech Kansas State at Oklahoma State at Oklahoma State at Oklahoma State at Oklahoma State at Oklahoma State	P 1 7 0 9 3 5 2 18 3 6 2 0 0 0 0 0 0 0 0 0 0 0 0 0 2 8 4 0 2 3 0	R 3 1 4 1 1 0 1 1 0 3 3 0 0 1 0 3 3 0 1 0 1 1 1 1 1	$\begin{array}{c} 0 \\ 2 \\ 3 \\ 0 \\ 2 \\ 3 \\ 0 \\ 1 \\ 0 \\ 4 \\ 0 \\ 1 \\ 1 \\ 2 \\ 1 \\ 0 \\ 0 \\ 0 \\ 0 \\ 0 \\ 0 \\ 0 \\ 0 \\ 1 \\ 1$	Opposition South Dakots UC Irvine vs. San Digg Wyoning Southeasth L Lousiana Teo Alcorn State vs. Princeton vs. Seton Hal UC Davis Cal Poly Virginia Arizona State at USC Washington At Oregon State at Arizona State at Arizona State at Cregon at Oregon State at Atarizona at Stanford Vitah Colorado at Stanford Vitah Colorado at Stanford Oregon State at USL	p p p P P 0 State 38 38 0 State 17 17 10 15 1 22 10 12 10 12 10 7 7 12 10 12 13 16 11 12 10 12 10 12 13 16 11 10 17 17 12 10 17 17 ate 11 2 6 11 2 6 8 11 5 5 11	$\begin{array}{c} 3 \\ 2 \\ 1 \\ 0 \\ 2 \\ 3 \\ 2 \\ 3 \\ 2 \\ 1 \\ 2 \\ 2 \\ 1 \\ 3 \\ 1 \\ 1 \\ 3 \\ 1 \\ 6 \\ 2 \\ 1 \\ 3 \\ 2 \\ 2 \\ 1 \\ 3 \\ 2 \\ 1 \\ 3 \\ 6 \\ 1 \end{array}$	1 1 2 6 4 3 4 2 3 4 5 4 4 6 2 3 1 1 5 4 8 7 8 3 2 6 4 5 1
- ie	<u>Opposition</u> vs. Michigan State Vermont Louisiana vs. Marquette vs. Tennessee Stanford Wolford New Mexico State Villanova South Dakota at Arizona State Eastern Michigan Oklahoma at Gaylor Texas at Baylor Texas at West Virginia Iowa State at Kentucky at Texas Tech at Kansas State Oklahoma State at ToU West Virginia at Texas Tech at Texas State at Tex at Tex as Tech at Tex as State at Tex as State at Tex as State at Tex as State at Tex as State at Coliahoma State at Oklahoma State at Oklahoma State at Oklahoma State at Oklahoma State at Oklahoma State	P 1 7 0 9 3 5 2 18 3 6 2 0 0 0 0 0 0 0 0 0 0 0 0 0 0 3 0 3	R 3 1 4 1 0 0 1 0 0 1 0 1 0 1 0 1 0 1 0 1 0 1 0 1 0 1 0 1 1 0 1 1 0 1 1 1 0 1 1 1	$\begin{array}{c} 0 \\ 2 \\ 3 \\ 0 \\ 2 \\ 3 \\ 0 \\ 1 \\ 0 \\ 4 \\ 0 \\ 1 \\ 1 \\ 2 \\ 1 \\ 0 \\ 0 \\ 0 \\ 0 \\ 0 \\ 0 \\ 0 \\ 0 \\ 0$	Opposition South Dakots Worning Southash Lousian Tec Alcon State vs. San Diege Worning Southeasth L Lousiana Tec Alcon State vs. Princeton vs. Seton Hall UC Davis Cal Poly Virginia Arizona State at UCLA Washington State Stanford Ulah Colorado at Arczona State Stanford Oregon State Arizona of State Stanford Oregon State at Colorado	p p p p p State 17 38 o State 17 17 woulsiana 22 10 p 1 12 10 7 7 12 10 7 14 10 16 State 11 10 state 11 10 state 11 2 6 8 8 11 2 6 8 8 11 5 0 0	$\begin{smallmatrix} 3 & 2 & 1 \\ 0 & 2 & 3 & 2 \\ 3 & 2 & 1 & 2 & 2 \\ 1 & 2 & 1 & 3 & 1 & 1 \\ 3 & 1 & 1 & 3 & 1 & 6 & 2 \\ 1 & 3 & 2 & 2 & 1 & 3 & 3 & 6 & 1 \\ 0 & 1 & 0 & 0 & 0 \\ 0 & 1 $	1 1 2 6 4 3 4 2 3 4 5 4 4 6 2 3 1 1 5 4 8 7 8 3 2 6 4 5 1 1
- ie	<u>Opposition</u> vs. Michigan State Vermont Louisiana vs. Marquette vs. Tennessee Stanford New Mexico State Villanova South Dakota at Arizona State Eastern Michigan Oklahoma at Iowa State TCU at Baylor Texas at West Virginia Iowa State at Renucky at Texas Texas Tech at Kansas State at Kansas State at CU West Virginia at Texas Tech Kansas State at Oklahoma State	P 1 7 0 9 3 4 5 2 18 6 2 0 0 0 0 0 0 0 0 0 0 0 0 0 0 0 0 0 0 1 1 1 1 0 0 0 0 0 0 0 0 0 1 1 1 1 1 2 2 3 1 2 2	R 3 1 4 1 0 0 1 0 0 1 0 1 0 1 0 1 0 1 0 1 0 1 0 1 1 0 1 1 0 1 1 1 0 1 1 1 0 0 1 1 1 0 0 1 1 1 0 0 1 1 0 0 1 1 0 0 1 1 0 0 1 1 0 0 1 1 0 0 1 1 0 0 1 1 0 0 1 1 0 0 1 1 0 1 1 0 0 1 1 0 1 1 0 1 1 0 1 1 0 1 1 0 1 1 1 1	$\begin{array}{c} 0 \\ 2 \\ 3 \\ 0 \\ 2 \\ 3 \\ 0 \\ 1 \\ 0 \\ 4 \\ 0 \\ 1 \\ 1 \\ 2 \\ 1 \\ 0 \\ 0 \\ 0 \\ 0 \\ 0 \\ 0 \\ 0 \\ 0 \\ 0$	Opposition South Dakots UC Irvine vs. San Diege Wyoming Southeasth L Lousiana Teo Accorn State vs. Princeton vs. Seton Mitte Arizona State at USC Cal Poly Virginia Arizona State at USCA at USC Washington State at Oregon St Stanford Utah at Stanford Utah at Stanford Oregon State at Arizona State at Stanford Oregon State at Utah	P P 2 P State 38 0 State 38 38 17 38 State 17 12 10 12 10 7 1 12 10 13 16 8 8 11 10 15 4 8 11 12 6 8 110 12 6 8 111 2 6 8 111 5 0 0 120 11 5 0	$\begin{smallmatrix} 3 & 2 & 1 \\ 0 & 2 & 3 & 2 \\ 3 & 2 & 1 & 2 & 2 \\ 1 & 2 & 1 & 3 & 1 & 1 \\ 3 & 1 & 1 & 3 & 1 & 6 & 2 \\ 1 & 3 & 2 & 2 & 1 & 3 & 3 & 6 & 1 & 0 \\ 0 & 0 & 0 & 0 & 0 & 0 \\ \end{split}$	1 1 2 6 4 3 4 2 3 4 5 4 4 6 2 3 1 1 5 4 8 7 8 3 2 6 4 5 1 1 4
- ie	Opposition vs. Michigan State Vermont Louisiana vs. Marquette vs. Tennessee Stanford Wofford New Mexico State Villanova South Dakota at Arizona State Eastern Michigan Oklahoma at lowa State at West Virginia at West Virginia at Kentucky at Kentucky at Kensa State at Kansas State at Tou West Virginia at Texas Tech ta Texas Tech da Texas State at Oklahoma State at Collahoma State at Collahoma State at Oklahoma State	P 1 7 0 9 3 4 5 2 0 0 0 18 3 6 2 0 0 0 0 0 0 2 8 4 0 3 0 3 0	R 3 1 4 1 0 0 1 0 0 1 0 1 1 0 0 1 0 1 1 0 1 1 0 1 1 1 0 1 1 1 0 1 1 1 0 1 1 1 0 1 1 1 0 1 1 1 0 1 1 1 0 1 1 1 0 1 1 1 0 1 1 1 0 1 1 1 0 1 1 1 0 1 1 1 0 1 1 1 0 1	$\begin{array}{c} 0 \\ 2 \\ 3 \\ 0 \\ 2 \\ 3 \\ 0 \\ 1 \\ 0 \\ 4 \\ 0 \\ 1 \\ 1 \\ 2 \\ 1 \\ 0 \\ 0 \\ 0 \\ 0 \\ 0 \\ 0 \\ 0 \\ 0 \\ 0$	Opposition South Dakots Worning Southaean Libra Lousiana Teo Alcon State vs. Princeton vs. Seton Hal UC Davis Cal Poly Virginia Arizona State u UCL at USC Washington Washington Washington Colorado at Arczona State at Oregon at Arczona State at Oregon at Arczona State at Oregon at Arczona State at Oregon at Arczona State at Arczona State at Arczona State at Arczona State at Arczona State at Arczona State at Arczona State at Arczona State at Clar Arczona State at Arczona State at Arczona State at Arczona State at Arczona State at Arczona State at Arczona State at Clar Arczona State at Clar Arczona State at Clar Arczona At Arczona State at Clar Arczona State at Clar Arczona Arczona State at Clar Arczona State at Clar Arczona State at Clar Arczona Arczona State at Clar Arczona State at Clar Arczona State at Clar Arczona State at Clar Arczona State at Clar Arczona State at Clar Arczona State at Clar Arczona State at Clar Arczona State at Clar Arczona State Arczona State Arczona State Arczona State Arczona State Arczona State Arczona State Arczona Arcz	P P 2 P 38 State 38 State 17 17 9 10 10 7 12 22 10 7 12 10 14 10 15 1 10 4 17 11 2 6 8 11 2 6 8 11 2 10 12 10 13 10 14 11 2 6 8 11 2 10 10 10	$\begin{smallmatrix} 3 & 2 & 1 \\ 0 & 2 & 3 & 2 \\ 3 & 2 & 1 & 2 & 2 \\ 1 & 2 & 1 & 3 & 1 & 1 \\ 3 & 1 & 6 & 2 & 1 & 3 & 2 & 2 & 1 \\ 3 & 3 & 6 & 1 & 0 & 0 & 1 \\ \end{smallmatrix}$	1 1 2 6 4 3 4 2 3 4 5 4 4 6 2 3 1 1 5 4 8 7 8 3 2 6 4 5 1 1 4 2
- ie	<u>Opposition</u> vs. Michigan State Vermont Louisiana vs. Marquette vs. Tennessee Stanford New Mexico State Villanova South Dakota at Arizona State Eastern Michigan Oklahoma at Iowa State TCU at Baylor Texas at Kentucky at Texas Texas Tech at Kansas State at Kansas State at Collahoma State at Collahoma State at Collahoma State at Oklahoma State yo Kest Virginia	P 1 7 0 9 3 5 2 18 3 6 2 0 0 0 0 0 0 0 0 2 8 4 0 2 3 0 2 3 0 2 3 0 2 3 0 2	R 3 1 4 1 0 0 1 0 0 1 0 1 1 0 0 1 0 1 1 0 1 1 0 1 1 1 0 1 1 1 0 1 1 1 0 1 1 1 0 1 1 1 0 1 1 1 0 1	$\begin{array}{c} 0 \\ 2 \\ 3 \\ 0 \\ 2 \\ 3 \\ 0 \\ 1 \\ 0 \\ 4 \\ 0 \\ 1 \\ 1 \\ 2 \\ 1 \\ 0 \\ 0 \\ 0 \\ 0 \\ 0 \\ 0 \\ 0 \\ 0 \\ 1 \\ 1$	Opposition South Dakots UC Irvine vs. San Diege Wyoming Southeasth L Lousiana Teo Acom State vs. Princeton vs. Seton Hall UC Davis Cal Poly Virginia Arizona Arizona State at USC Washington Washington Stanford Utah at Stanford Utah at Stanford Utah at Stanford Virginia Arizona State at Colegon State at Arizona State at Stanford Virginia Arizona State at Stanford Utah at Stanford Oregon State at Colegon State at	p p p P P 0 State 38 38 0 State 17 38 subuisiana 22 10 12 12 10 1 12 10 1 12 10 1 12 10 1 12 10 1 12 10 1 12 6 8 11 17 14e 11 15 1 5 0 0 0 21 5 0 0 15 10 21	$\begin{array}{c} 3 \\ 2 \\ 1 \\ 0 \\ 2 \\ 3 \\ 2 \\ 3 \\ 2 \\ 1 \\ 2 \\ 2 \\ 1 \\ 2 \\ 1 \\ 3 \\ 1 \\ 1 \\ 3 \\ 1 \\ 6 \\ 2 \\ 1 \\ 3 \\ 2 \\ 2 \\ 1 \\ 3 \\ 2 \\ 2 \\ 1 \\ 3 \\ 3 \\ 6 \\ 1 \\ 0 \\ 0 \\ 1 \\ 2 \\ 2 \\ 1 \\ 3 \\ 3 \\ 6 \\ 1 \\ 0 \\ 0 \\ 1 \\ 2 \\ 2 \\ 1 \\ 3 \\ 2 \\ 2 \\ 1 \\ 3 \\ 3 \\ 6 \\ 1 \\ 0 \\ 0 \\ 1 \\ 2 \\ 2 \\ 1 \\ 3 \\ 2 \\ 2 \\ 1 \\ 3 \\ 3 \\ 6 \\ 1 \\ 0 \\ 0 \\ 1 \\ 2 \\ 2 \\ 1 \\ 3 \\ 2 \\ 2 \\ 1 \\ 3 \\ 3 \\ 6 \\ 1 \\ 0 \\ 0 \\ 1 \\ 2 \\ 2 \\ 1 \\ 3 \\ 2 \\ 2 \\ 1 \\ 3 \\ 3 \\ 6 \\ 1 \\ 0 \\ 0 \\ 1 \\ 2 \\ 2 \\ 1 \\ 3 \\ 2 \\ 2 \\ 1 \\ 3 \\ 3 \\ 6 \\ 1 \\ 0 \\ 0 \\ 1 \\ 2 \\ 2 \\ 1 \\ 3 \\ 2 \\ 2 \\ 1 \\ 3 \\ 3 \\ 6 \\ 1 \\ 0 \\ 0 \\ 1 \\ 2 \\ 2 \\ 1 \\ 3 \\ 3 \\ 6 \\ 1 \\ 0 \\ 0 \\ 1 \\ 2 \\ 2 \\ 1 \\ 3 \\ 2 \\ 2 \\ 1 \\ 3 \\ 3 \\ 6 \\ 1 \\ 0 \\ 0 \\ 1 \\ 2 \\ 2 \\ 1 \\ 3 \\ 3 \\ 6 \\ 1 \\ 0 \\ 0 \\ 1 \\ 2 \\ 2 \\ 1 \\ 3 \\ 3 \\ 6 \\ 1 \\ 0 \\ 1 \\ 2 \\ 1 \\ 3 \\ 2 \\ 1 \\ 3 \\ 3 \\ 6 \\ 1 \\ 0 \\ 1 \\ 2 \\ 1 \\ 3 \\ 2 \\ 1 \\ 3 \\ 3 \\ 6 \\ 1 \\ 0 \\ 1 \\ 2 \\ 1 \\ 2 \\ 1 \\ 3 \\ 3 \\ 6 \\ 1 \\ 0 \\ 1 \\ 2 \\ 1 \\ 2 \\ 1 \\ 3 \\ 1 \\ 1 \\ 1 \\ 1 \\ 1 \\ 1 \\ 1 \\ 1$	1 1 2 6 4 3 4 2 3 4 5 4 4 6 2 3 1 1 5 4 8 7 8 3 2 6 4 5 1 1 4 2 3
- ie	Opposition vs. Michigan State Vermont Louisiana vs. Marquette vs. Tennessee Stanford Wofford New Mexico State Villanova South Dakota at Arizona State Eastern Michigan Oklahoma at lowa State at West Virginia at West Virginia at Kentucky at Kentucky at Kensa State at Kansas State at Tou West Virginia at Texas Tech ta Texas Tech da Texas State at Oklahoma State at Collahoma State at Collahoma State at Oklahoma State	P 1 7 0 9 3 4 5 2 0 0 0 18 3 6 2 0 0 0 0 0 0 2 8 4 0 3 0 3 0	R 3 1 4 1 0 0 1 0 0 1 0 1 1 0 0 1 0 1 1 0 1 1 0 1 1 1 0 1 1 1 0 1 1 1 0 1 1 1 0 1 1 1 0 1 1 1 0 1 1 1 0 1 1 1 0 1 1 1 0 1 1 1 0 1 1 1 0 1 1 1 0 1 1 1 0 1 1 1 0 1	$\begin{array}{c} 0 \\ 2 \\ 3 \\ 0 \\ 2 \\ 3 \\ 0 \\ 1 \\ 0 \\ 4 \\ 0 \\ 1 \\ 1 \\ 2 \\ 1 \\ 0 \\ 0 \\ 0 \\ 0 \\ 0 \\ 0 \\ 0 \\ 0 \\ 0$	Opposition South Dakots Worning Southaean Libra Lousiana Teo Alcon State vs. Princeton vs. Seton Hal UC Davis Cal Poly Virginia Arizona State u UCL at USC Washington Washington Washington Colorado at Arczona State at Oregon at Arczona State at Oregon at Arczona State at Oregon at Arczona State at Oregon at Arczona State at Arczona State at Arczona State at Arczona State at Arczona State at Arczona State at Arczona State at Arczona State at Clar Arczona State at Arczona State at Arczona State at Arczona State at Arczona State at Arczona State at Arczona State at Clar Arczona State at Clar Arczona State at Clar Arczona At Arczona State at Clar Arczona State at Clar Arczona Arczona State at Clar Arczona State at Clar Arczona State at Clar Arczona Arczona State at Clar Arczona State at Clar Arczona State at Clar Arczona State at Clar Arczona State at Clar Arczona State at Clar Arczona State at Clar Arczona State at Clar Arczona State at Clar Arczona State Arczona State Arczona State Arczona State Arczona State Arczona State Arczona State Arczona Arcz	p p p P P 0 State 38 38 0 State 17 38 subuisiana 22 10 12 12 10 1 12 10 1 12 10 1 12 10 1 12 10 1 12 10 1 12 6 8 11 17 14e 11 15 1 5 0 0 0 21 5 0 0 15 10 21	$\begin{smallmatrix} 3 & 2 & 1 \\ 0 & 2 & 3 & 2 \\ 3 & 2 & 1 & 2 & 2 \\ 1 & 2 & 1 & 3 & 1 & 1 \\ 3 & 1 & 6 & 2 & 1 & 3 & 2 & 2 & 1 \\ 3 & 3 & 6 & 1 & 0 & 0 & 1 \\ \end{smallmatrix}$	1 1 2 6 4 3 4 2 3 4 5 4 4 6 2 3 1 1 5 4 8 7 8 3 2 6 4 5 1 1 4 2

MOORE CAREER / SEASON HIGHS (includes one year at Cal, one year at Kansas and two years at DePaul) Points 38, vs. UC Irvine, 11/16/16 Career: Season: 25, vs. Syracuse, 1/5/22 25, vs. Syracuse, 1/5/22 ACC: Rebounds Career: 9+, vs. Auburn, 3/20/22 Season: 9+, vs. Auburn, 3/20/22 ACC. 5, vs. Syracuse, 1/5/22 Assists Career: 13, vs. Central Michigan, 11/26/19 Season: 9, vs. Virginia Tech, 2/26/22 9, vs. Virginia Tech, 2/26/22 ACC. Steals Career: 7, at Duke, 1/8/22 Season: 7, at Duke, 1/8/22 ACC: 7, at Duke, 1/8/22 Blocked Shots Career: 2, vs. Clemson, 12/4/21 Season: 2, vs. Clemson, 12/4/21 ACC: 2, vs. Clemson, 12/4/21 Field Goals Made Career: 10*, vs. Villanova, 1/4/20 Season: 8*, at Virginia, 2/5/22 ACC: 8*, at Virginia, 2/5/22 Field Goal Attempts Career: 21*, at Minnesota, 11/29/19 Season: 15, vs. Notre Dame, 2/2/22 15, vs. Notre Dame, 2/2/22 ACC 3-Point Field Goals Made Career: 6*, vs. Syracuse, 1/5/22 Season: 6, vs. Syracuse, 1/5/22 ACC: 6, vs. Syracuse, 1/5/22 3-Point Field Goal Attempts Career: 10*, vs. Syracuse, 1/5/22 Season: 10, vs. Syracuse, 1/5/22 10, vs. Syracuse, 1/5/22 ACC: Free Throws Made Career: 15, vs. UC Irvine, 11/16/16 Season: 5+*, vs. Auburn, 3/20/22 3*, vs. Virginia Tech, 2/26/22 ACC: Free Throw Attempts Career: 17, vs. UC Irvine, 11/16/16 Season: 7+, vs. Auburn, 3/20/22 ACC: 4*, vs. Virginia Tech, 2/26/22 Minutes Career: 46, at Providence, 12/27/20 Season: 39[^], vs. Duke, 3/11/22 ACC. 38, at Virginia Tech, 1/26/22 * Recorded more than once with most recent listed ^ ACC Tournament + NCAA Tournament

~ Regular season game at neutral site

CHARLIE MOORE



competition, placed fourth in assists (4.4), ninth in free-throw percentage (80.0), No. 12 in scoring (13.8), No. 12 in assist-to-turnover ratio (1.26:1) and No. 14 in 3-pointers per game (1.6) ... Logged the most made free throws in a game without a miss (10) by any BIG EAST player all season ... Tied for the most made free throws (10) by a player in any BIG EAST game ... Scored in double figures nine times, eclipsing 15 in seven outings and surpassing 20 in six of them ... Pulled down at least five rebounds on four occasions ... Dished out five-plus assists five times, posting a high of eight ... Played 30-plus minutes 10 times, with 35-plus in seven games and over 40 once ... Tallied 22 points on 8-of-15 shooting, including a 4-of-7 clip from deep, in 35 minutes versus Western Illinois (12/23) to open the season ... Recorded 19 points, five rebounds and a season-best eight assists in a career-high 46 minutes at Providence (12/27) ... Notched 14 points and five assists against Valparaiso (1/16) ... Dropped 21 points and shot 10-of-10 at the line in a win at Marquette (1/23) ... Scored 21 points in 35 minutes versus St. John's (1/27) ... Did not play against No. 17/14 Creighton (1/30) due to a right elbow injury ... Missed the games against Providence (2/13) and at Seton Hall (2/17) because of a left knee injury ... Returned to action at St. John's (2/20) with a 24-point, six-rebound, eight-assist performance, finishing 8-of-13 from the floor ... Put up 22 points on 8-of-19 shooting, good for a season-best in makes, against Georgetown (2/27) ... Logged 21 points on 8-of-13 shooting, adding a season-high seven rebounds, in a BIG EAST Tournament first-round win over Providence (3/10).

As a Redshirt Junior at DePaul (2019-20): Started all 32 games for the Blue Demons ... Led the team in points (15.5) and assists (6.1) per game, while placing second in steals (1.5) and free-throw percentage (81.1) Led the BIG EAST in assist average, while placing third in minutes (35.6), sixth in steals, eighth in scoring, ninth in assist-to-turnover ratio (1.75.1), No. 10 in free-throw percentage and No. 15 in 3-pointers per game (1.7) .. Lone player to place top-10 in points, assists and steals ... In conference-only action, finished second in assists (5.6), fourth in minutes (36.4), eighth in scoring (14.7), No. 12 in assist-to-turnover ratio (1.44:1), No. 13 in free-throw percentage (80.5) and tied for No. 13 in steals (1.2) ... Placed fourth on DePaul's single-season assists list (196) ... Was on pace to be the second Blue Demon, alongside Rod Strickland (1987-88), with 400 points and 200 assists in a season before the cancelation of the BIG EAST Tournament ... Scored at least eight points in all but one game, reaching double figures in 25 of them, with 15-plus 14 times, 20-plus 10 times and 25-plus four times ... Grabbed at least five rebounds in seven appearances ... Logged five-plus assists in 22 outings, with eight-plus in 11 and 10-plus in five, including three straight with double figures ... Totaled at least three steals seven times, twice notching five ... Played 30-plus minutes on 29 occasions, with 35-plus 21 times, 38-plus 14 times and 40-plus five times ... Registered four double-doubles ... Made his DePaul debut against Alcorn State (11/5), totaling 14 points and five assists while making all three of his 3-pointers ... Posted 17 points and six assists, hitting all seven free-throw attempts, versus Chicago (11/6) ... Scored 27 points on 10-of-17 overall shooting, tying a career high in makes, with a 5-of-9 clip from deep against Farleigh Dickinson (11/8) ... Tallied 24 points and eight assists, finishing 7-of-7 at the line, at Boston College (11/23) ... Played all 40 minutes and logged his first double-double with 18 points and a career-best 13 assists against Central Michigan (11/26), also logging four steals ... Recorded a second consecutive double-double with 21 points and 12 assists in 39 minutes during a win at Minnesota (11/29), adding a career-best five steals ... Recorded six points, five rebounds, 10 assists and a career-high-tying five steals in a then-career-high 43 minutes during an overtime win at reigning NCAA runner-up Texas Tech (12/4) ... Scored 26 points and went 9-of-11 at the line against UIC (12/14) ... Registered a 25-point, 10-assist double-double in 39 minutes versus Northwestern (12/21) ... Compiled his fourth double-double with 14 points and 12 assists at St. John's (1/11), also grabbing a career-high eight rebounds in nearly 40 minutes of action ... Dropped a season-high 29 points in 42 minutes at No. 14/15 Villanova (1/14), shooting 10-of-17 from the floor to tie a career high in makes and going 5-of-7 from deep, while adding six assists and three steals ... Totaled nine points, six rebounds and eight assists in a win over fifth-ranked Butler (1/18) ... Posted 13 points and seven assists, while making all seven of his free throws, versus Creighton (1/22) ... Finished with 20 points, seven rebounds and five assists, while playing all 40 minutes, against St. John's (1/25), shooting 9-of-10 at the line ... Scored 14 points in 39 minutes at No. 10 Seton Hall (1/29) ... Poured in 20 points, shooting 4-of-6 from deep, at No. 23/21 Creighton (2/15) ... Tallied 20 points and seven assists against Georgetown (2/22), going 8-of-10 at the stripe ... Scored 15 points in a win over Marquette (3/3) ... Ended the regular season with 14 points and six assists at Providence (3/7) ... Amassed 18 points and nine assists versus Xavier (3/11) in the BIG EAST Tournament opener, shooting 4-of-8 from long range.

As a Redshirt Sophomore at Kansas (2018-19): Played in 35 of 36 games, earning one start ... Averaged 2.9 points, 1.0 rebound and 1.3 assists per contest ... Scored seven-plus points five times with a high of 18 ... Dished out at least three assists on five occasions with a high of six ... Played 20-plus minutes in six games with a high of 32 ... Debut as a Jayhawk versus No. 10 Michigan State (11/6) in the State Farm Champions Classic at Bankers Life Fieldhouse ... Logged seven points and two assists in 21 minutes against Vermont (11/12) ... Tallied nine points and two assists in a season-high 32 minutes in an overtime win against fifth-ranked Tennessee (11/23) in the NIT Season Tip-Off final at the Barclays Center ... Started and played 24 minutes against New Mexico State (12/8), recording a season-best three steals ... Posted a season-high 18 points, four assists and two steals versus South Dakota (12/18), shooting 6-of-9 from 3-point range, good for a career best in makes, in 21 minutes ... Registered a season-best six assists in a win over No. 16 Texas Tech (2/2) ... Notched eight points, three rebounds, three assists and two steals in 20 minutes at Kansas State (2/5) ... Scored nine points at No. 14 Texas Tech (2/23) ... Made his NCAA Tournament debut with 16 minutes of action in the Round of 64 win against Northeastern (3/21).

As a Sophomore at Kansas (2017-18): Transferred from the University of California, Berkeley ... Sat out season in accordance with NCAA rules ... Jayhawks finished 31-8, swept the Big 12 titles and reached the NCAA Final Four.

As a Freshman at Cal (2016-17): Pac-12 All-Freshman Honorable Mention ... Pac-12 Player of the Week (11/21)

Lone player to start all 34 games ... Led the team in assists (3.1) and steals (1.1) per game, while ranking third in scoring (12.2) and minutes (28.8) ... Set the Cal single-game freshman scoring record with 38 points, the fourth-most by a freshman in Pac-12 history ... Tied for the eighth-most points in a game by a Golden Bear, recording the top total since Jerome Randle on 1/14/10 ... Finished fifth all-time among Cal freshmen in assists (120), as well as sixth in points (414) and seventh in made free throws (99) ... Scored in double figures 22 times, with 15-plus in 13 outings and 20-plus in four ... Reached five assists in nine appearances, notching eight twice ... Played at least 30 minutes on 17 occasions, with 35-plus seven times and 40-plus three. ... Scored six points against South Dakota State (11/11) in his collegiate debut ... Dropped 38 points, against UC Irvine (11/16), in his second-career outing, finishing 10-of-20 from the floor, 3-of-7 on 3-pointers and 15-of-17 at the stripe, while playing all 40 minutes ... Scored 17 points versus San Diego State (11/21) at the Golden 1 Center ... Totaled 18 points, six assists and three steals against Wyoming (11/25) and made all seven of his free throws ... Notched 22 points, four assists and three steals versus Southeastern Louisiana (11/27), finishing 4-of-6 on 3-pointers ... Scored 19 points and played all 40 minutes and a season-best four steals ... Tallied 12 points on 6-of-9 shooting versus Princeton (12/6) in Honolulu ... Poured in 22 points, shooting 7-of-9 overall and 4-of-5 from deep, against UC Davis (12/10), adding four assists and a season-best four steals ... Tallied 12 points at fourth-ranked UCLA (1/5) ... Recorded 16 points on 6-of-8 shooting, including a 3-of-4 clip from deep, at No. 25 USC (1/8) ... Compiled 10 points, a season-best six rebounds and five assists at No. 10 regon (1/19) ... Finished with 15 points, four assists and three steals at Oregon State (1/21) ... Dished out a season-high eight assists against Stanford (1/29) ... L

High School: Graduated from Morgan Park High School where he played for Nick Irvin, now an assistant coach at Western Illinois ... Consensus four-star, top-105 recruit ... Tabbed the top player in Illinois by all three major outlets ... Listed as the No. 55 player nationally, including No. 14 among point guards, by Rivals ... Ranked No. 62 overall, including No. 14 at his position, by ESPN ... Slotted at No. 105 nationally and No. 21 among point guards by 247Sports ... Finished No. 71 in the 247Sports Composite rankings, No. 16 at his position ... Averaged 28.0 points, 7.0 assists and 4.0 per game steals as a senior, guiding his team to a 32-4 record ... Named Illinois Mr. Basketball, Illinois Gatorade Player of the Year and Chicago Sun-Times Player of the Year ... Garnered third team all-state accolades as a junior after tallying 25.0 points per contest ... Two-time 3A state champion, as a freshman and sophomore ... Notable Morgan Park alumni include Ayo Dosunnu, recording artist Jeremih and NASA astronaut Mae Jemison, the first black woman to travel into space.

Personal: Full name is Charles Edward Moore ... Goes by Charlie and nickname is "CMo" ... Born Feb. 3, 1998 ... Parents are Curtis Moore and Tanya Casey ... Has two older brothers, Paris "Moonie" Paramore and Michael Pouncey ... Graduated from DePaul University with a degree in communications ... Enrolled in the international administration master's program at Miami ... Favorite athlete is Kevin Durant because of his combination of size, handles, shooting ability and defensive skill ... Best sports memory is winning the state title as a sophomore ... Chose Miami because of the family-like atmosphere.

CAREER	STAT	ISTIC	s		Total			3-Po	int		Free	Throws	5		Rebo	unds							Scor	ing	
Year	GP	GS	Min	Avg	FG	FGA	Pct	FG	FGA	Pct	FT	FTA	Pct	Off	Def	Tot	Avg	PF	FO	Ast	TO	Blk	Stl	Pts	Avg
2016-17*	34	34	980	28.8	135	438	.388	45	128	.352	99	131	.756	12	55	67	2.0	87	0	120	99	0	37	414	12.2
2017-18^	DN	כ																							
2018-19^	35	1	457	13.1	36	126	.286	20	75	.267	10	14	.714	8	27	35	1.0	37	0	44	31	2	21	102	2.9
2019-20!	32	32	1136	35.5	164	436	.376	53	167	.317	116	143	.811	15	91	106	3.3	81	3	196	112	2	49	497	15.5
2020-21!	16	15	515	32.2	85	209	.407	28	81	.346	32	42	.762	12	46	58	3.6	37	0	67	53	0	17	230	14.4
2021-22	35	35	1138	32.5	168	368	.457	58	154	.377	53	72	.736	11	84	95	2.7	95	3	161	71	5	72	447	12.8
TOTAL	152	117	4226	27.8	588	1487	.395	204	605	.337	310	402	.771	58	305	362	2.4	337	6	588	366	9	196	1690	11.1
* - at Univ	/ersit	v of (Californ	ia Berk	kelev		^ - at i	Univer	sitv of K	ansas		I-at	DePaul	Univer	sitv										



THOMAS OOSTERBROEK



FIRST-YEAR FRESHMAN | FORWARD | 6-7 | 235

2021-22

RA

Opposition Canisius UCF

vs. Alabama

at Penn State Clemson

Lipscomb vs. Fordham Stetson NC State

Wake Forest Syracuse at Duke at Florida State

North Carolina Florida State at Virginia Tech at Georgia Tech

Notre Dame at Virginia Georgia Tech

at Wake Fore at Louisville

Virginia at Pittsburgh Virginia Tech at Boston Col

at Syracuse

vs. Iowa State

vs. Boston College vs. Duke vs. USC vs. Auburn

at Florida Atlantic Florida A&M vs. Dayton vs. North Texas

Amsterdam, Netherlands | Brentwood School (Calif.)

- Walk-on with size, strength and shooting ability is a great addition to the program

 Really helpful in practice and very popular amongst his teammates
 Earned four Division I scholarship offers, but elected to attend Miami and walk on to the basketball team

- Scored the first point of his career on a free throw in the final minute of the win over North Carolina (1/18/22) in his first action in ACC play

High School: Graduated from Brentwood School (Calif.) ... Averaged 21.0 points, 13.0 rebounds, 4.0 assists and 1.5 blocks per game as a senior ... Earned First Team All-Gold Coast League and team MVP recognition ... Led his team to the state playoffs ... Posted 9.3 points, 5.5 rebounds and 1.0 assist per game as a junior, helping his team reach the second round of the state playoffs ... Tra Holder, a former First Team All-Pac-12 guard at Arizona State, also attended Brentwood, as did Jonah Hill and Adam Levine ... Honor Roll student as both a junior and senior.

Personal: Full name is Thomas Jan Enoma William Oosterbroek ... Last

name is pronounced OAST-Uhr-Brook ... Born Jan. 2, 2003, in Amsterdam and lived there until 2009 ... Lived in New York from 2009-13 and in Miami from 2013-15 before moving to Los Angeles ... Parents are April McDaniel and the late Norman Oosterbroek ... Mother is the founder of an events and corporate parties company ... Has an older brother, Brian, and a younger brother, Knox ... Intends to major within Miami's business school ... Favorite athlete is LeBron James because he is a great role model and a dominant player who makes others better ... Best sports memory is, as a senior, hitting a step-back corner 3-pointer to force overtime in an eventual win against Beverly Hills High School ... Received scholarship offers from UC Santa Barbara, Cal State Fullerton, Eastern Washington and Loyola Chicago, as well as interest from Montana State, Rutgers and Utah ... Chose to attend Miami because he previously lived in the area, he loved the campus and location and he wanted to part of a quality basketball program with excellent coaches.

	OOSTERBROEK CAREER / SEASON HIGHS
	Points
	Career: 1, vs. North Carolina, 1/18/22
	Season: 1, vs. North Carolina, 1/18/22
	ACC: 1, vs. North Carolina, 1/18/22
	Rebounds
	Career: N/A
	Season: N/A
	ACC: N/A
	Assists
	Career: N/A
	Season: N/A
	ACC: N/A
	Steals
	Career: N/A
	Season: N/A
	ACC: N/A
	Blocked Shots
	Career: N/A
	Season: N/A
	ACC: N/A
	Field Goals Made
	Career: N/A
	Season: N/A
	ACC: N/A
	Field Goal Attempts
	Career: N/A
	Season: N/A
	ACC: N/A
	3-Point Field Goals Made
	Career: N/A
	Season: N/A
Э	ACC: N/A
	3-Point Field Goal Attempts
g	Career: N/A
	Season: N/A
r	ACC: N/A
	Free Throws Made
,	Career: 1, vs. North Carolina, 1/18/22
Э	Season: 1, vs. North Carolina, 1/18/22
	ACC: 1, vs. North Carolina, 1/18/22
S	Free Throw Attempts
_	Career: 2, vs. North Carolina, 1/18/22
D	Season: 2, vs. North Carolina, 1/18/22
_	ACC: 2, vs. North Carolina, 1/18/22
0	Minutes
	Career: 2~, vs. Alabama, 11/28/21
,	Season: 2~, vs. Alabama, 11/28/21
Э	ACC: 1, vs. North Carolina, 1/18/22
a	* Recorded more than once with most recent listed

Recorded more than once with most recent liste Regular season game at neutral site

CAREER STATISTICS Total 3-Point Rebounds Scoring Free Throws GP GS Min Avg FG FGA Pct FG FGA Pct FT FTA Pct Off Def Tot FO то Blk Year Avg Stl Ava 2021-22 .000 .000 .500 0.0 .000 .000 .500 TOTAL 1.30 0.0 0



WOOGA POPLAR



FIRST-YEAR FRESHMAN | GUARD | 6-5 | 195

Philadelphia, Pa. | Math, Civics and Sciences Charter School

- 10-Point Games: One (one in 2021-22)

- Possesses a tremendous offensive arsenal with a variety of ways to score - Has deep shooting range, as well as a knack for getting to the basket and finishing with acrobatic layups

- Unlimited potential as a player if his defense catches up to his offense

- Legal first name is Nisine, but wishes to be referred to by his nickname, Wooga

- Got his nickname from his aunt when he was a baby

- After playing four total minutes in Miami's first two games, tallied 12 points in 18 minutes at Florida Atlantic (11/16/21), finishing 4-of-5 from the field, 3-of-3 at the line and making his lone 3-pointer

- Unavailable for the Hurricanes' game against NC State (12/29/21) due to COVID protocols

- Led Miami with a career-best six rebounds in the victory at second-ranked Duke (1/8/22)

- Played 16 minutes at Pittsburgh (2/22/22), his most in ACC action, finishing with four points and five rebounds in the win

High School: Graduated from Math, Civics and Sciences Charter School (MCSCS) ... Labeled a four-star recruit by 247Sports and Rivals ... Considered the fifth-best recruit in Pennsylvania by Rivals and sixth-best by 247Sports ... Ranked No. 78 overall, including No. 18 among shooting guards, by Rivals ... Listed as the nation's No. 121 player by 247Sports, while finishing No. 123 the 247Sports Composite rankings ... Three-star prospect according to ESPN ... Threetime all-state pick ... Garnered 3A First Team All-State recognition and led MCSCS to the state semifinals as a senior ... Averaged 22.0 points and 5.0 rebounds per game as a junior, nabbing PIAA 2A Player of the Year and First Team All-Philadelphia Public League accolades ... Helped his team reach the 2A state guarterfinals before the remainder of the season was canceled ... Also led MCSCS to both its first Philadelphia Public League title game appearance and championship, tallying 23 points, six rebounds, three assists and two steals in the league final to earn MVP honors ... Averaged 14.5 points per game as a sophomore, receiving 2A Second Team All-State honors ... Guided his school to the state title, its first crown in eight years ... Started playing high school basketball as a sophomore and scored over 1,000 points before the

2021-22	2			POPLAR CAREER / SEASON HIGHS
Opposition	Р			Points
Canisius	0	0	0	
UCF	0	0	0	Career: 12, at Florida Atlantic, 11/16/2
at Florida Atlantic	12		1	Season: 12, at Florida Atlantic, 11/16/2
Florida A&M	6	5	0	ACC: 6, vs. Clemson, 12/4/21
vs. Dayton	8		0	Rebounds
vs. North Texas	0	0	0	
vs. Alabama	3 4	0	0	Career: 6, at Duke, 1/8/22
at Penn State	4	3	2	Season: 6, at Duke, 1/8/22
Clemson Lipscomb	5	5	4	ACC: 6, at Duke, 1/8/22
vs. Fordham	э 4	5 1	4	
Stetson	8	1	0	Assists
NC State	-	-	0	Career: 4, vs. Lipscomb, 12/8/21
Wake Forest	0		0	Season: 4, vs. Lipscomb, 12/8/21
Svracuse	2		Ő	ACC: 2, vs. Clemson, 12/4/21
at Duke	4	6	0	,
at Florida State	0	0	0	Steals
North Carolina	3		0	Career: 2+*, vs. Auburn, 3/20/22
Florida State	1		0	Season: 2+*, vs. Auburn, 3/20/22
at Virginia Tech	0		0	
at Georgia Tech	0		0	ACC: 1*, at Pittsburgh, 2/22/22
Notre Dame	0	2	1	Blocked Shots
at Virginia	2	0	0	Career: N/A
Georgia Tech	0		0	Season: N/A
at Wake Forest	3		1	ACC: N/A
at Louisville	2	2	0	
Virginia	0		0	Field Goals Made
at Pittsburgh Virginia Tech		5	0	Career: 4, at Florida Atlantic, 11/16/21
at Boston College	-0	0	0	Season: 4, at Florida Atlantic, 11/16/21
at Syracuse	0		0	
vs. Boston College	-	-	0	ACC: 3, vs. Clemson, 12/4/21
vs. Duke	0		0	Field Goal Attempts
vs. USC	2			Career: 7~, vs. Dayton, 11/25/21
vs. Auburn	0		Ő	Season: 7~, vs. Dayton, 11/25/21
vs. Iowa State	-	-	-	
				ACC: 5, vs. Clemson, 12/4/21
		-		3-Point Field Goals Made

Caroor	12 at Elorida Atlantia 11/16/01
Career:	12, at Florida Atlantic, 11/16/21
Season:	
ACC:	6, vs. Clemson, 12/4/21
Reboun	
Career:	
Season:	6, at Duke, 1/8/22
ACC:	6, at Duke, 1/8/22
Assists	4 1: 1 40/0/04
Career:	4, vs. Lipscomb, 12/8/21
Season:	
ACC:	2, vs. Clemson, 12/4/21
Steals	
Career:	2+*, vs. Auburn, 3/20/22 2+*, vs. Auburn, 3/20/22
Season:	2+^, vs. Auburn, 3/20/22
ACC:	1*, at Pittsburgh, 2/22/22
Blocked	
Career:	N/A
Season:	
ACC:	N/A
	oals Made
Career:	
	4, at Florida Atlantic, 11/16/21
ACC:	3, vs. Clemson, 12/4/21
	oal Attempts
Career:	
	7~, vs. Dayton, 11/25/21
ACC:	5, vs. Clemson, 12/4/21
	Field Goals Made
Career:	1*, at Pittsburgh, 2/22/22
Season:	1*, at Pittsburgh, 2/22/22 1*, at Pittsburgh, 2/22/22
ACC:	1°, at Pittsburgh, 2/22/22
3-Point	Field Goal Attempts
Career:	3*, at Penn State, 12/1/21
Season:	3*, at Penn State, 12/1/21
ACC:	2, vs. Clemson, 12/4/21
Free In	rows Made
Career:	4~*, vs. Dayton, 11/25/21
	4~*, vs. Dayton, 11/25/21
ACC:	2, vs. Syracuse, 1/5/22
Free Ih	row Attempts
Career:	4*, vs. Syracuse, 1/5/22 4*, vs. Syracuse, 1/5/22
Season:	4", vs. Syracuse, 1/5/22
ACC:	4, vs. Syracuse, 1/5/22
Minutes	
Career:	20, at Penn State, 12/1/21
Season:	20, at Penn State, 12/1/21
ACC:	16, at Pittsburgh, 2/22/22

end of his junior season ... Samir Doughty, a 2020 First Team All-SEC performer at Auburn, also attended MCSCS.

Personal: Full name is Nisine Hamir Poplar, but goes by Wooga ... Nickname is pronounced WUH-Guh, legal name is pronounced NIYE-Seen and last name is pronounced POP-Lurr ... Born Jan. 5, 2003 ... Parents are Hisine Poplar and Monica Solomon ... Has a younger brother, Niare ... Majoring in exploratory arts and sciences ... Enjoys riding dirt bikes ... Favorite athlete is LeBron James because he is a leader on and off the court ... Best sports memory is winning a state championship ... Committed to Miami over offers from schools such as Auburn, Georgetown, Georgia, LSU, Marquette, Maryland, Penn State, Seton Hall, VCU, Virginia Tech and Wichita State, among others.

CAREER STATISTICS Total 3-Point Free Throws Rebounds Scoring GP GS Min Avg FG FGA Pct FG FGA Pct FT FTA Pct Off Def Tot PF FO TO Blk Pts Avg Year Avg Stl 2.5 **2.5** 2021-22 43 .231 **.231** 24 708 43 28 26 20 20 .708 17 43 TOTAL 32 278 8.7 28 65 .431 26 24 35



JAKAI ROBINSON

First-Year Freshman | Guard | 6-4 | 200

#13

ROBINSON CAREER / SEASON HIGHS

Points Career: N/A

Season: N/A

Ossining, N.Y. | Rock Creek Christian Academy (Md.)

- Warrior on the court is a tough, hard-nosed defender

- True competitor at both ends of the court who gives extreme effort every day in practice

- Owns an oustanding midrange pull-up jump-shot and is working to expand his shooting abilities to 3-point range

- Practicing quite hard and very well, while coaching staff considers redshirting him in a decision that will not be finalized for some time

High School: Graduated from Rock Creek Christian Academy (Md.) ... Consensus four-star, top-100 prospect ... Labeled the third-best recruit in Maryland by 247Sports and Rivals, as well as fourth-best by ESPN ... Ranked No. 81 nationally, including No. 15 at the small forward spot, by 247Sports ... Tabbed No. 85 overall and No. 20 at his position by ESPN ... Listed as the No. 96 recruit, including No. 19 among small forwards, by Rivals ... Finished No. 84 overall in the 247Sports Composite rankings, good for No. 16 at his position ... Averaged 19.0 points and 8.0 rebounds per game as a senior ... Attended National Christian Academy (Md.),

where Kevin Durant opened his high school career, for his first three seasons ... Capital Beltway League Player of the Year and scoring leader as both a sophomore and junior ... Named to *The Washington Post* Third Team All-Met as a junior after averaging 20.0 points, 7.0 rebounds and 3.0 assists per game and helping his team to a 24-7 record ... Eclipsed 1,600 career points by his junior year ... Garnered all-tournament accolades at the elite Saint James Invitational Tournament in 2020, alongside players such as Cade Cunningham, Scottie Barnes, Day'Ron Sharpe and Mark Williams ... Played for Team Takeover on the AAU circuit and helped his team reach the 2019 Nike EYBL Peach Jam U16 title game, scoring 28 points in a double-overtime loss ... Graduated as his class salutatorian with a 4.0 GPA.

Personal: Full name is Jakai Nigel Robinson ... First name is pronounced Juh-KYE ... Born April 29, 2002 ... Parents are Sheldon Sealy and Junice Robinson ... Father is originally from St. Lucia ... Has an older sister, Jasmine Mason, a younger sister, Jordyn Robinson, and

a younger brother, Michael Sealy ... Majoring in community and applied psychological studies ... Favorite athlete is Kevin Durant because of his demeanor and skill set ... Best sports memory is playing in the Peach Jam championship game ... Committed to Miami over Clemson, UConn, Georgetown, NC State and Seton Hall ... Chose Miami because he felt like a priority.

CAREER Year			:S Min	Ανα	Total FG	FGA	Pct	3-Po FG	oint FGA	Pct	Free FT	Throw FTA	Off	 ounds Tot	Ava	PF	FO	Ast	то	Blk	Scor Stl		Ava
2021-22 TOTAL	- -																					113	
30	@	CA	NE	SH	001	ps o	SAM	IE 3	6 -							@CA	NESH	100P	S M	IAMIH	URR	ICAN	ES.COM

2021-22			
Opposition	Р	R	A
Canisius	-	-	-
UCF	-	-	-
at Florida Atlantic	-	-	-
Florida A&M	-	-	-
vs. Dayton	-	-	-
vs. North Texas	-	-	-
vs. Alabama	-	-	-
at Penn State	-	-	-
Clemson	-	-	-
Lipscomb	-	-	-
vs. Fordham	-	-	-
Stetson	-	-	-
NC State	-	-	-
Wake Forest	-	-	-
Syracuse	-	-	-
at Duke	-	-	-
at Florida State	-	-	-
North Carolina	-	-	-
Florida State	-	-	-
at Virginia Tech	-	-	-
at Georgia Tech	-	-	-
Notre Dame	-	-	-
at Virginia	-	-	-
Georgia Tech	-	-	-
at Wake Forest	-	-	-
at Louisville	-	-	-
Virginia	-	-	-
at Pittsburgh	-	-	-
Virginia Tech	-	-	-
at Boston College	-	-	-
at Syracuse	-	-	-
vs. Boston College	-	-	-
vs. Duke	-	-	-
vs. USC	-	-	-

ACC:	N/A
Reboun	ds
Career:	N/A
Season:	N/A
ACC:	N/A
Assists	
Career:	N/A
Season:	N/A
ACC:	N/A
Steals	
Career:	N/A
Season:	N/A
ACC:	N/A
Blocked	
Career:	
Season:	N/A
ACC:	N/A
	bals Made
Career:	N/A
Season:	
ACC:	N/A
	oal Attempts
Career:	N/A
Season:	N/A
ACC:	N/A
	Field Goals Made
Career:	N/A
Season:	
ACC:	N/A
	Field Goal Attempts
Career:	
Season:	
ACC:	N/A
	rows Made
Career:	N/A
Season:	
ACC:	N/A
	row Attempts
Career:	N/A
Season:	
ACC:	N/A
Minutes	
Career:	
Season:	N/A N/A
ACC:	



SAM WAARDENBURG



WAARDENBURG CAREER / SEASON HIGHS

SIXTH-YEAR REDSHIRT SENIOR | FORWARD | 6-10 | 225

Opposition Canisius UCF

at Florida Atl

Florida A&M

vs. Dayton vs. North Tex

vs. Alabama at Penn State Clemson

Lipscomb

Stetson NC State

vs. Fordhan

Wake Forest Syracuse at Duke at Florida Sta

North Carolin Florida State at Virginia Te

at Georgia Te Notre Dame at Virginia Georgia Tech at Wake Fore

at Louisville Virginia at Pittsburgh

Virginia Tech at Boston Co at Syracuse

vs. Boston Co vs. Duke vs. USC vs. Auburn vs. Iowa State

Opposition Lehigh Stephen F. Ar

Bethune-Coo vs. La Salle

vs. Fresno S

vs. Seton Ha

Houston Bap Florida Atlant Campbell NC State

at Louisville at Florida State Wake Forest

North Carolina

at Syracuse Florida State

Virginia Tech

Clemson

at Duke

at Virginia Notre Dame at North Carolina

at Boston College

Georgia Tech at Wake Forest

Pittsburgh at Virginia Tech

vs. Wake Forest

vs. Virginia Tech

Rutgers vs. Yale

at Penn

Auckland, New Zealand | Rangitoto College

- 20-Point Games: One (in 2021-22)
- 10-Point Games: 24 (12 in 2021-22)
- 10-Rebound Games: Five (zero in 2021-22)
- Five-Assist Games: Four (three in 2021-22)
- Double-Doubles: One (zero in 2021-22)

- Miami's most experienced frontcourt player, as well as its best returning frontcourt defender and rebounder

- Quality 3-point shooter who can also drive to the rim and finish strong

- Added 11 pounds while reducing body fat by eight percent (12 to four) between August 2019 and October 2021, as well as improved his max vert by four inches

- Played just three seasons in his first five years at Miami, as he redshirted in 2016-17 as a midyear enrollee and did not take the court in 2020-21 because of a preseason injury

- Started the first 23 contests of the 2019-20 campaign, then missed a game due to injury and came off the bench in all but one game the rest of the year

- One of three New Zealand natives in a high-major league (Power Five and BIG EAST), along with Virginia's Taine Murray and TCU walk-on Harrison Young, both of whom also hail from Auckland

- After missing the entire 2021-22 season with an injury, started against Canisius (11/9/21) to open this season, posting 10 points, six rebounds, four assists, three blocks and two steals

- Scored a career-high 16 points versus UCF (11/13/21), giving him backto-back double-digit point totals for the second time as a collegian

- After reaching four-plus assists just three times in 83 outings over his first three active collegiate seasons, did so twice in the first four games of 2021-22

- Led Miami in scoring for the first time as a collegian with a 14-point showing in the win at Penn State (12/1/21), as well as set a career high with four made 3-pointers, including hitting three in the first five minutes - For the second time in a row, in a win over Clemson (12/4/21) led Miami in scoring and hit four 3-pointers after never previously doing so, as well as scored a career-high 18 points and tied a career high with six made field goals

- After starting the first 12 games of the year, was unavailable versus NC State (12/29/21) and Wake Forest (1/1/22) due to COVID protocols

- Tied career highs in both assists (five) and blocked shots (three) in the victory at second-ranked Duke (1/8/22)

- Set career bests in points (21), made field goals (seven) and made 3-pointers (five) in the win over North Carolina (1/18/22), finishing 7-of-9 from the floor and 5-of-6 from deep after making his first five long-range shots and scoring 17 first-half points, one shy of his then-career high in - Third player this season to score 20-plus points against a Power Five

2021-22					2019-20			
1	Р	R	A		<u>Opposition</u>	Ρ	R	Α
	10	6	4		Louisville	2	4	1
	16	4	1		Florida Atlantic	9	11	2
antic	0	5	0		at UCF	2	2	1
	3	8	4		Quinnipiac	4	5	1
	4	1	0		vs. Missouri State	0	5	1
as	8	3	2		vs. Florida	5	5	1
	2	0	1		vs. UConn	6	5	Ó
е	14	4	3		at Illinois	12	8	1
	18	3	3		Alabama A&M	11	9	1
	2	4	1		vs. Temple	8	5	1
	0	5	1			15	11	1
	12	2	4		Coppin State	7	6	2
			4		at Clemson		-	
	-	-	-		Duke	11	6	0
	-	-	-		at Louisville	5	10	2
	7	5	0		Pittsburgh	7	10	3
	2	4	5		at NC State	1	3	0
ate	8	3	2		Florida State	7	11	1
na	21	2	2		at Duke	0	5	2
	8	2	0		at North Carolina	2	2	2
ch	12	4	0		Virginia Tech	9	6	0
ech	8	4	1		at Pittsburgh	5	5	2
	2	3	2		NC State	5	7	0
	6	5	2		at Florida State	15	3	1
ı	19	8	5		Boston College	-	-	1
est	12	2	1		Wake Forest	9	7	0
551	8	9	1			3	1	0
	6	9	1		at Virginia Tech	3 3		0
					at Notre Dame		4	
	12	3	1		at Georgia Tech	5	3	0
	10	3	3		Virginia	2	5	1
llege	16	5	4		Syracuse	6	9	3
	3	5	4		vs. Clemson	0	8	0
ollege	9	9	1					
	8	3	7					
	5	3	3					
	7	5	1					
e	-	-	-					
				1				
2018-19					2017-18			
1	Р	R	<u>A</u>		Opposition	Р	R	Α
	11	5	2		Gardner-Webb	-	-	-
ustin	2	4	5		Navy	-	-	-
okman	8	4	1		Florida A&M	-	-	-
	10	4	2		vs. La Salle	7	2	0
tate	6	4	0		North Florida	9	6	1
	5	5	Ő		at Minnesota	õ	1	ò
	2	3	0		vs. Princeton	0	4	0
	0	0	0		Boston University	0	2	0
	14	3	0					U
					at George Washington	-	-	-
tist	6	3	1		at Hawai'i	-	-	-
tic	4	2	1		vs. New Mexico State	0	0	0
	2	4	1		vs. Middle Tennessee	-	-	-
	0	0	0		at Pittsburgh	-	-	-

at Georgia Tech Florida State

at Clemson

at NC State

Louisville at Florida State

Pittsburgh at Virginia Tech Wake Forest

at Boston College

Virginia Syracuse at Notre Dame

Boston College

Virginia Tech

at North Carolina

vs. North Carolina

vs. Lovola Chicago

0 0 7 1 0

12

6 0

0

0

4

6 2 5

2

0

8 0 9

3

6

5 3 2

3 2

5 2

6

5 3 3 Duke

13

10 0

10 5 2 2

3

3

0

0

2

Points Career: 21, vs. North Carolina, 1/18/22 Season: 21, vs. North Carolina, 1/18/22 21, vs. North Carolina, 1/18/22 ACC: Rebounds Career: 11*, vs. Florida State, 1/18/20 Season: 9^{*}, vs. Boston College, 3/10/22 ACC: 11, vs. Florida State, 1/18/20 Assists Career: 7[^], vs. Duke, 3/11/22 Season: 7^, vs. Duke, 3/11/22 5*, vs. Georgia Tech, 2/9/22 ACC Steals Career: 3*, vs. Virginia Tech, 2/26/22 Season: 3*, vs. Virginia Tech, 2/26/22 3*, vs. Virginia Tech, 2/26/22 ACC. Blocked Shots Career: 4+, vs. USC, 3/18/22 Season: 4+, vs. USC, 3/18/22 ACC: 3*, at Louisville, 2/16/22 Field Goals Made Career: 7, vs. North Carolina, 1/18/22 Season: 7, vs. North Carolina, 1/18/22 ACC: 7, vs. North Carolina, 1/18/22 Field Goal Attempts Career: 11*, at Wake Forest, 2/12/22 Season: 11*, at Wake Forest, 2/12/22 ACC 11, at Wake Forest, 2/12/22 3-Point Field Goals Made Career: 5, vs. North Carolina, 1/18/22 Season: 5, vs. North Carolina, 1/18/22 ACC: 5, vs. North Carolina, 1/18/22 3-Point Field Goal Attempts Career: 8, at Penn State, 12/1/21 Season: 8, at Penn State, 12/1/21 ACC: 7, vs. Clemson, 12/4/21 Free Throws Made Career: 6*, vs. Georgia Tech, 2/9/22 Season: 6, vs. Georgia Tech, 2/9/22 ACC: 6*, vs. Georgia Tech, 2/9/22 Free Throw Attempts Career: 9, vs. Alabama A&M, 12/14/19 Season: 6*, at Wake Forest, 2/12/22 ACC: 6*, at Wake Forest, 2/12/22 Minutes Career: 41, vs. Florida State, 1/18/20 Season: 39[^], vs. Boston College, 3/10/22 41, vs. Florida State, 1/18/20 ACC: * Recorded more than once with most recent listed ^ ACC Tournament + NCAA Tournament

a dame foe while making five-plus 3-pointers and

seven-plus field goals on 77 percent shooting in both areas, following Lipscomb's Jacob Ognacevic (12/15/21 at Florida State) and Ole Miss' Matthew Murrell (1/8/22 vs. Mississippi State)

- Made all of his field goals (four), 3-pointers (two) and free throws (two) at Virginia Tech (1/26/22), finishing with 12 points in the road victory

- Tallied 19 points, a season-high-tying eight rebounds and a career-high-tying five assists in a season-best 38 minutes in the victory over Georgia Tech (2/9/22), finishing 5-of-8 from the floor, 3-of-4 from deep and 6-of-6 at the line to tie a career high in makes

- Logged eight points, a season-high nine rebounds and, for the fifth time in 2021-22, a career-high-tying three blocks in the win at Louisville (2/16/22)

- Stuffed the stat sheet at Boston College (3/2/22), finishing with 16 points, five rebounds, four assists and two steals, while shooting 5-of-7 from the floor, 3-of-5 beyond the arc and 3-of-3 at the line

- Totaled a caeer-high seven assists against seventh-ranked Duke (3/11/22) in the ACC Tournament semifinals, including tallying five in the first half alone to match his prior career best

- Notched a career-best four blocked shots, tying the program's NCAA Tournament single-game record, in the Round of 64 win over seventh-seeded USC (3/18/22)

- Limited Walker Kessler, a Third Team All-American, to two points on 0-of-6 shooting in the NCAA Tournament victory against second-seeded Auburn (3/20/22)

SAM WAARDENBURG



As a Redshirt Senior (2020-21): Season did not count towards eligibility due to COVID-19 pandemic ... Missed the entire campaign due to a left foot injury sustained in October during preseason practice.

As a Redshirt Junior (2019-20): Played in 30 of 31 games, missing one due to injury, and earned 24 starts, including in each of the first 23 contests ... Averaged 5.9 points, a team-high 6.0 rebounds and a team-best 1.1 blocks in 28.3 minutes per game ... Placed No. 12 in the ACC in blocked shots per game and No. 11 in league-only play, also with 1.1 per contest ... Tied for No. 10 on Miami's ACC-only single-season blocks list (20) ... Moved into the top 10 on the Hurricanes' ACC-only career blocks list (33) ... Scored in double figures five times, registered multiple blocked shots in nine appearances and played at least 30 minutes 10 times, including 40-plus thrice ... Grabbed seven-plus rebounds 11 times, including reaching double figures in five appearances to lead the team ... Paced Miami in rebounding in a team-best 13 outings, including doing so 10 times in the first 17 games ... Put up nine points and a career-high 11 rebounds versus Florida Atlantic (11/8) ... Notched 12 points on 4-of-7 shooting to go along with eight rebounds in 34 minutes in the win at Illinois (12/2) ... Tallied 11 points and nine boards against Alabama A&M (12/14) ... Set a career high with three blocked shots in 35 minutes in the victory over Temple (12/17) at the Barclays Center ... Registered his first double-double with a 15-point, 11-rebound performance, both career highs, against Coppin State (12/21), finishing 6-of-8 from the floor and 3-of-5 from deep to set a new top mark in made field goals and there assists, playing all 40 minutes, against Pittsburgh (1/12) ... Tied his career high with 11 boards in a career-best 41 minutes against ninth-ranked Florida State (1/18) ... Tied his career high with 15 points at eighth-ranked Florida State (2/8), finishing 4-of-4 from the floor and 6-of-6 at the line ... Missed the game against Boston College (2/12) due to an injury sustained from getting elbowed in the face in practice the day prior ... Tallied nine rebounds, a season-high-tying three assists and career-high tying three bloc

As a Redshirt Sophomore (2018-19): Played in all 32 games, with 11 starts ... Scored 10 points on perfect shooting (3-3 FG, 2-2 3FG, 2-2 FT) at Boston College (2/17) ... Scored 10 points in 36 minutes at Virginia (2/2) ... Recorded nine points in 30 minutes against Virginia Tech (1/30) ... Scored 13 points on 4-for-4 shooting against Florida State (1/27) ... Grabbed career-high nine rebounds and added six points and three assists in 26 minutes against Wake Forest (1/12) ... Recorded eight rebounds at Louisville (1/6) ... Scored career-high 14 points in 37 minutes at Penn (12/4) ... Averaged 7.0 ppg and 4.3 rpg in three games at Wooden Legacy ... Made first-career start and scored 11 points with career-high five rebounds in career-high 28 minutes in season opener against Lehigh (11/9).

As a Redshirt Freshman (2017-18): Played in 21 games off bench, including each of last 15 contests ... Averaged 3.3 points and 2.8 rebounds per game ... Shot 43.8 percent (14-32) from 3-point range ... Averaged 16.7 minutes per game in conference play ... Did not play in first three games of season (back) ... Made solid Miami debut with seven points and two rebounds in 12 minutes of action vs. La Salle (11/22) ... Scored nine points and added six rebounds against North Florida (11/25) ... Saw first action in ACC play in final minute of first half at NC State (1/21) ... Played 13 minutes off bench against Louisville and recorded career-high seven rebounds (1/24) ... Hit three straight 3-pointers in second half and scored career-high 12 points in win over Wake Forest (2/7) ... Nailed pair of 3-pointers and racked up three steals at Boston College (2/10) ... Played season-high 23 minutes and pulled down six rebounds in comeback win over Boston College (2/24).

As a Freshman (2016-17): Enrolled at Miami at the semester break ... Did not compete and redshirted.

High School: Won tournament MVP honors when he helped Rangitoto College win the SAS Secondary Schools National Championship, tallying 18 points, eight rebounds and four blocks in the final game ... Internationally, represented New Zealand in the FIBA 3x3 U18 World Championship in Kazakhstan ... On the U17 team that won silver at the age-groups FIBA Oceania Championships ... Member of the U16 team that won bronze at the Australian State Championships ... Played in adidas Nations Tournament in Los Angeles, averaging 13.4 points and 6.4 rebounds in five outings, finishing 7-of-11 from long range in the event and to be named one of the top 10 players of the camp ... Participated in the NBPA Top 100 Camp in Charlottesville, Va. ... Named the most outstanding player at both the Nike All Asia Camp in Beijing and the Basketball Without Borders Camp in Australia ... Spent time with the Supercity Rangers and the Breakers Academy, which led him to a role as a development player for the SKYCITY Breakers ... Played games in the United States with Harbour Basketball.

Personal: Born Feb. 21, 1999 ... Spent three seasons (2017-20) as one of of three Hurricanes from the Australasia region of the South Pacific, alongside Dejan Vasiljevic and current teammate Deng Gak, both of Australia ... Earned a bachelor's degree from Miami in May 2020 after majoring in geography with a minor in sociology ... Added a master's degree in sport administration from Miami in August 2021 ... Now enrolled in Miami's graduate liberal studies program, pursuing a second master's degree ... Committed to Miami over offers from Virginia, SMU and Utah.

CAREER	STAT	ISTIC	s		Tota			3-Po	int		Free	Throws	6		Rebo	unds							Sco	ring	
Year	GP	GS	Min	Avg	FG	FGA	Pct	FG	FGA	Pct	FT	FTA	Pct	Off	Def	Tot	Avg	PF	FO	Ast	TO	Blk	Stl	Pts	Avg
2016-17	DNF)																							
2017-18	21	0	310	14.8	24	58	.414	14	32	.438	7	8	.875	26	33	59	2.8	31	0	17	14	9	10	69	3.3
2018-19	32	11	798	24.9	56	134	.418	19	54	.352	39	52	.750	35	78	113	3.5	71	0	38	37	11	16	170	5.3
2019-20	30	24	848	28.3	61	148	.412	13	52	.250	41	60	.683	49	132	181	6.0	53	1	31	34	33	23	176	5.9
2020-21	DNF)																							
2021-22	33	32	994	30.1	99	187	.529	37	88	.420	43	62	.694	34	105	139	4.2	72	0	70	33	42	26	278	8.4
ΤΟΤΔΙ	116	67	2950	25.4	240	527	455	83	226	367	130	182	714	144	348	492	42	227	1	156	118	95	75	693	6.0



ANTHONY WALKER



THIRD-YEAR SOPHOMORE | FORWARD | 6-9 | 215

Baltimore, Md. | Brewster Academy (N.H.)

- 10-Point Games: 21 (six in 2021-22)

- 10-Rebound Games: Five (zero in 2021-22)

- Double-Doubles: Four (zero in 2021-22) - Shown signs of tremendous long-term potential and improved dramatically from 2019-20 to 2020-21

- Now looking to build on his 2020-21 season and has the potential to be a consistent double-double producer

- Extremely gifted athlete working to use that ability every day in practice and games - Wore No. 11 as a freshman in 2019-20

- As a freshman, set season highs in points (14), field goals made (four) and attempted (eight), free throws made (five) and attempted (five), 3-point attempts (four) and minutes (25) at North Carolina (1/25/20) in the Dean E. Smith Center

- Missed four weeks of 2020-21 preseason practice due to a right knee injury

- Amassed five double-doubles in 2020-21, including one in his first collegiate start and later three in a five-game span, after never eclipsing seven rebounds as a freshman and only logging 10-plus points once - Served as the primary defender on 2020-21 First Team All-ACC honoree Justin Champagnie in Miami's first-round ACC Tournament win over Pittsburgh (3/9/21) and, while playing 39 minutes, held him to a season-low 25.0 percent mark (5-of-20) from the floor

- Scored in double digits 11 times in a 13-outing stretch from 1/19/21 to 3/10/21, the second-to-last game of 2020-21, after previously doing so on just four occasions

- Logged double-figure points in the first two games of 2021-22, giving him 10-plus points in 13 of 16 games, dating back to the middle of last season

- Registered 11 points, all in the second half, on 4-of-4 shooting in Miami's win over NC State (12/29/21) after averaging 3.1 points per game in the prior eight contests

- Notched three steals at Virginia Tech (1/26/22) to tie his career high, matching the mark he set on 3/10/21 versus Clemson in the second round of the ACC Tournament in Greensboro, N.C.

- Scored 12 points on 5-of-7 shooting, including a 2-of-2 clip from deep, against Notre Dame (2/2/22) to match his point total from the prior five games combined, adding a season-best eight rebounds to equal his total from the previous seven games combined

- Dished out a career-high-tying four assists in just 12 minutes of action at Virginia (2/5/22), matching a mark he posted twice before, on 3/5/21 versus Boston College and on 3/9/21 against Pittsburgh in the ACC Tournament in Greensboro, N.C.

- Earned his first start of the season versus Georgia Tech (2/9/22) and, on his 21st birthday, posted 12 points and a season-high-tying eight rebounds, while shooting 6-of-10 from the floor to tie a career high in makes in a co-season-best 26 minutes

- Recorded 11 points on 5-of-8 shooting, adding a career-high-tying three steals, in just 14 minutes of action against Virginia Tech (2/26/22)

- Tied for second in 2021-22 ACC Sixth Man of the Year balloting, earning six votes

As a Sophomore (2020-21): Season did not count towards eligibility due to COVID-19 pandemic ... Appeared in 26 contests, missing one due to injury, and made 16 starts ... Averaged 9.6 points, 4.7 rebounds and 1.0 assist per game ... Ranked second on the team in blocked shots (22), as well as fourth in both scoring and rebounding ... Tied for ninth in the ACC in 10-rebound games (five) and double doubles (four) ... In ACC-only action, tied for sixth in the league in 10-rebound games (four) for eighth in double-doubles (three) ... Scored double-digit points 14 times, including in 12 of his final 15 appearances, with 15-plus on five occasions ... Pulled down five-plus rebounds 10 times, including in six

2021-22 Opposition	Р	R	Α	2020-21 Opposition	Р	R	Α	2019-20 Opposition	Р	R	Α
Canisius	14	4	2	North Florida	8	3	2	Louisville	9	5	0
UCF	12	1	1	Stetson	6	4	1	Florida Atlantic	4	2	1
at Florida Atlantic	8	3	0	Purdue	4	2	0	at UCF	6	2	1
Florida A&M	7	4	0	FGCU	12	4	0	Quinnipiac	4	3	1
vs. Davton	5	4	2	Pittsburgh	12	10	0	vs. Missouri State	0	1	0
vs. North Texas	0	0	0	Jacksonville	18	10	1	vs. Florida	4	1	0
vs. Alabama	2	0	0	at Virginia Tech	2	0	2	vs. UConn	2	2	0
at Penn State	4	1	0	Clemson	1	ő	1	at Illinois	0	0	0
Clemson	2	0	0	North Carolina	9	3	0	Alabama A&M	0	0	0
Lipscomb	0	1	2	at NC State	0	ő	0	vs. Temple			
vs. Fordham	8	2	0	at Boston College	6	2	0	Coppin State	3	2	0
Stetson	4	4	1	Louisville	2	0	1	at Clemson		-	
NC State	11	4	0	at Svracuse	13	5	0	Duke	0	0	0
Wake Forest	8	5	2	Notre Dame	-			at Louisville	0	0	0
Syracuse	4	2	0	at Florida State	13	2	1	Pittsburgh			
at Duke	6	3	0	at Wake Forest	12	7	1	at NC State	_	÷.	
at Florida State	õ	ő	õ	Duke	16	3	2	Florida State	2	3	0
North Carolina	1	1	õ	Virginia Tech	4	3	1	at Duke	4	4	0
Florida State	0	0	õ	at Notre Dame	14	10	o I	at North Carolina	. 14	3	0
at Virginia Tech	4	ő	1	Georgia Tech	16	1	õ	Virginia Tech	7	4	0
at Georgia Tech	7	2	0	Florida State	12	7	1	at Pittsburgh	0	2	0
Notre Dame	12	8	õ	at Clemson	13	10	1	NC State	6	7	0
at Virginia	0	3	4	at Virginia	8	10	1	at Florida State	õ	5	2
Georgia Tech	12	8	2	Boston College	17	7	4	Boston College	9	3	0
at Wake Forest	4	2	0	vs. Pittsburgh	14	9	4	Wake Forest	2	1	0
at Louisville	6	2	1	vs. Clemson	15	6	2	at Virginia Tech	0	1	0
Virginia	4	4	1	vs. Georgia Tech	2	4	2	at Notre Dame	4	1	0
at Pittsburgh	7	6	1				-	at Georgia Tech	2	1	-
Virginia Tech	11	4	Ó					Virginia	-	-	
at Boston College	0	0	0					Svracuse	2	1	0
at Syracuse	0	1	1					vs. Clemson	0	0	0
vs. Boston College	4	1	0								
vs. Duke	5	0	0								
vs. USC	3	2	1								
vs. Auburn	4	1	0								
vs. Iowa State	-	-	-								
			_							_	

ACC:	4*, at Virginia, 2/5/22
Steals	
Career:	3*, at Virginia Tech, 1/26/22
Season:	3, at Virginia Tech, 1/26/22
ACC:	3, at Virginia Tech, 1/26/22
Blocked	Shots
Career:	3*, vs. Canisius, 11/9/21
Season:	3, vs. Canisius, 11/9/21
ACC:	3, vs. Canisius, 11/9/21 2*, vs. NC State, 12/29/21
Field Go	ais Made
Career:	6*, vs. Georgia Tech, 2/9/22
Season:	6, vs. Georgia Tech, 2/9/22
ACC:	6*, vs. Georgia Tech, 2/9/22
Field Go	al Attempts
Career:	15, at Notre Dame, 2/14/21
Season:	10*, vs. Georgia Tech, 2/9/22
ACC:	15, at Notre Dame, 2/14/21 10*, vs. Georgia Tech, 2/9/22 15, at Notre Dame, 2/14/21
3-Point	Field Goals Made
Career:	2*, vs. Notre Dame, 2/2/22
Season:	2, vs. Notre Dame, 2/2/22
ACC:	
3-Point	Field Goal Attempts
Career:	6, vs. Pittsburgh, 12/16/20 4, vs. Dayton, 11/25/21
Season:	4, vs. Dayton, 11/25/21
ACC:	6, vs. Pittsburgh, 12/16/20
	rows Made
	8, vs. Jacksonville, 12/19/20
	5, vs. Canisius, 11/9/21
ACC:	6, vs. Boston College, 3/5/21
Free Th	row Attempts
Career:	8*, vs. Jacksonville, 12/19/20 7*, vs. UCF, 11/13/21
Season:	7*, vs. UCF, 11/13/21
ACC:	8, vs. Pittsburgh, 12/16/20
Minutes	
Career:	
	26*, vs. Georgia Tech, 2/9/22
ACC:	38, vs. Virginia Tech, 2/6/21
* Recorde ^ ACC Tou	d more than once with most recent listed rnament

WALKER CAREER / SEASON HIGHS

Career: 18, vs. Jacksonville, 12/19/20

ACC: 17, vs. Boston College, 3/5/21

Season: 8*, vs. Georgia Tech, 2/9/22

10*, at Virginia, 3/1/21

Season 14, vs. Canisius, 11/9/21

Career: 10*, at Virginia, 3/1/21

Career: 4*, at Virginia, 2/5/22

Season: 4, at Virginia, 2/5/22

Points

Rebounds

ACC:

Assists

ANTHONY WALKER



of the last seven games ... Blocked multiple shots in five outings ... Eclipsed 30 minutes 12 times, including in six of the last seven contests, with 35-plus seven times ... Led Miami in rebounding in a team-best nine outings, as well as in blocks nine times to rank second, plus in steals five times and assists once ... Posted the most single-game made free throws without a miss (eight) by a Hurricane ... Logged 12 points and a career-best three blocks versus FGCU (12/12) ... In his first collegiate start, posted a 12-point, career-best 10-rebound double-double against Pittsburgh (12/16), adding two blocks in 35 minutes ... Scored a career-high 18 points, made a career-best eight free throws and tied career bests in rebounds (10), blocks (three) and free-throw attempts (eight) versus Jacksonville (12/19) ... Tallied 13 points and five boards at Syracuse (1/19) ... Did not play against Notre Dame (1/24) due to a right foot injury sustained in practice ... Scored 13 points and went 2-of-3 from deep in 36 minutes at No. 16 Florida State (1/27) ... Amassed 12 points, seven rebounds and two blocks at Wake Forest (1/30) ... Scored 16 points on 6-of-9 shooting in the victory over Duke, setting a career best in made field goals ... Recorded a 14-point, 10-rebound double-double at Notre Dame (2/14) ... Notched 16 points, shooting 6-of-11, against Georgia Tech (2/20) ... Totaled 12 points and seven rebounds versus No. 11/9 Florida State (2/24) ... Registered a 13-point, 10-rebound double-double in 38 minutes of action at Clemson (2/27) ... Posted eight points and 10 boards in 36 minutes at No. 21/20 Virginia (3/1) ... Stuffed the stat sheet with 17 points, seven rebounds, a career-high four assists, two steals and two blocks in 36 minutes in the regular season finale versus Boston College (3/5) ... Logged 14 points, nine rebounds and a career-high-tying four assists, while limiting Justin Champagnie to 5-of-20 shooting, in a career-best 39 minutes during the ACC Tournament opening round win over Pittsburgh (3/9) ... Posted 15 points, six rebounds and a career-high three steals in the victory against Clemson (3/10) in the ACC Tournament second round.

As a Freshman (2019-20): Played in 25 contests, averaging 3.3 points and 2.1 rebounds over 12.3 minutes per game ... Scored in double figures once, grabbed five-plus boards in three appearances, blocked multiple shots on three occasions and played 20-plus minutes five times ... Twice paced Miami in rebounding ... Opened his collegiate career by notching nine points and five rebounds against fifth-ranked Louisville (11/5), finishing 3-of-6 from the floor and hitting a 3-pointer ... Registered six points, two blocks and a season-high two steals in the road win at UCF (11/12) ... Set a season best with three blocked shots in 20 minutes of action against UConn (11/24) in the Charleston Classic ... Played 24 minutes at eighth-ranked Duke (1/21), notching four points and four boards ... Set season highs in points (14), field goals made (four) and attempted (eight), free throws made (five) and attempted (five), and minutes played (25) at North Carolina (1/25) ... Posted seven points and two blocks in the win over Virginia Tech (1/28) ... Recorded six points and a season-best seven rebounds in 21 minutes versus NC State (2/5) ... Grabbed five boards and dished out a season-high two assists in 21 minutes at eighth-ranked Florida State (2/8) ... Scored nine points on 4-of-7 shooting in the victory against Boston College (2/12).

High School: Graduated from Brewster Academy (N.H.) ... Listed as a four-star prospect by ESPN, as well as a three-star recruit by 247Sports and Rivals ... Tabbed as the No. 33 power forward in the country by both 247Sports and Rivals ... McDonald's All-American Game nominee ... Helped Brewster win the National Prep Championships and a region championship, as well as reach the NEPSAC AAA title game, during his lone year with the team ... Led Perry Hall (Md.) to 4A state crowns, the first two in school history, as a junior and sophomore ... Attended Hope Academy (Ga.) as a freshman and did not play basketball ... Member of multiple high schools honor rolls ... Numerous NBA players have attended Brewster, including Will Barton, Donovan Mitchell, Thomas Robinson and TJ Warren.

Personal: Full name is Anthony Edward Walker III ... Born Feb. 9, 2001 ... Parents are Anthony Walker Jr., and Towanda Hayes ... Has a younger brother, Darius ... Majoring in criminology with a minor in sociology ... Started playing competitive basketball as a 15-year-old sophomore ... Favorite athlete is Giannis Antetokounmpo ... Best sports memory is making a game-winning shot in the state playoffs as a junior ... Chose Miami because he felt was a great fit both basketball-wise and academically ... Committed to Miami over Kansas, Maryland, Pittsburgh, Seton Hall and VCU.

CAREER STATISTICS					Total				3-Point			Free Throws				Rebounds							Scoring				
Year	GP	GS	Min	Avg	FG	FGA	Pct	FG	FGA	Pct	FT	FTA	Pct	Off	Def	Tot	Avg	PF	FO	Ast	ΤO	Blk	Stl	Pts	Avg		
2019-20	25	0	308	12.3	32	79	.405	3	19	.158	15	23	.652	23	30	53	2.1	31	0	5	15	17	13	82	3.3		
2020-21	26	16	686	26.4	91	214	.425	15	64	.234	52	73	.712	29	93	122	4.7	52	0	27	47	22	19	249	9.6		
2021-22	35	2	495	14.1	71	150	.473	8	31	.258	29	48	.604	26	57	83	2.4	59	2	22	26	15	26	179	5.1		
TOTAL	86	18	1489	17.3	194	443	.438	26	114	.228	96	144	.667	78	180	258	3.0	142	2	54	88	54	58	510	5.9		



ISAIAH WONG



THIRD-YEAR SOPHOMORE | GUARD | 6-3 | 185

Piscataway, N.J. | Monsignor Bonner (Pa.)

- 20-Point Games: 24 (10 in 2021-22)

- 10-Point Games: 63 (30 in 2021-22)

- 10-Rebound Games: Two (zero in 2021-22)

- Five-Assist Games: Five (two in 2021-22)

- Double-Doubles: Two (zero in 2021-22)

- An aggressive player and high-octane scorer consistentl attack mode, he is a relentless worker and a joy to coach

- Quite capable of impacting the game at both ends of the and striving to become a lockdown defender and a top-le defensive rebounder among ACC guards

- Added 23 pounds between August 2019 and October 20 while maintaining four percent body fat and increasing vertical jump by three inches

- Scored in double figures in each of his first nine starts, beginn with a 19-point performance at North Carolina (1/25/20) in pl of the injured Kameron McGusty, after not tallying even r points in any of his first 18 appearances

- Averaged 3.1 points, 1.7 rebounds and 0.6 assists in minutes per game through his first 18 outings, shooting 29 overall, 30.8% from deep and 60.9% at the line

- In his next 40 outings (rest of 2019-20 and all of 2020-21), averaged 16.2 points, 4.8 rebounds and 2.1 assists in 34.6 minutes per game, shooting 44.2% from the floor, 35.7% on 3-pointers and 83.9% at the stripe

- With 23 points at eighth-ranked Florida State (2/8/20), became the eighth Miami freshman (sixth true) with a 20-point performance in the ACC era (2004-05) and the third of that group to do so on the road

- His 27 points at Virginia Tech (2/19/20) are the 10th-most by

a Miami freshman-ninth-most by a true freshman-since the

program rebirth (1985-86) and he is the ninth freshman (eighth true) since then to log a 25-point outing, including the fifth freshman (fourth true) to do so on the road

15 10

4 14

27 15 14

22 21 4

8 7 0

6 2 6

2

2

at Louisville

Virginia at Pittsburgh

at Syracuse

vs. Duke vs. USC vs. Auburn

vs. Iowa State

Virginia Tech at Boston College

vs. Boston College

- The lone five DI players from 2010-11 to 2019-20-a full decade-to post 27-plus points, 12-plus rebounds and 14-plus made free throws in a game without a miss were Wong (2/19/20 at Virginia Tech), Coastal Carolina's DeVante' Jones (3/7/20 at UT Arlington), South Dakota State's Mike Daum (1/3/18 at North Dakota State), High Point's John Brown (2/15/14 at Radford) and USC's Nikola Vucevic (12/29/10 vs. Washington)

- Claimed two straight ACC Freshman of the Week accolades-only six prior Miami players won the award even once-in 2019-20, becoming the third Hurricane to win back-to-back weekly conference rookie accolades, joining Lonnie Walker (2017-18) and Tim James (1995-96 in the BIG EAST), as well as just the 14th individual from any school to do so since 2010-11, with eight of the prior 13 going top-10 in the NBA Draft and all making the NBA

- Connected on 32 consecutive free throws over the course of two seasons, from his second attempt on 2/12/20 against Boston College through his second attempt on 12/4/20 versus Stetson

- Tallied career highs in points (30), assists (six) and made field goals (12) in the win over No. 16/18 Louisville (1/16/21), while tying a career best in made 3-pointers (three), grabbing seven rebounds and committing zero turnovers in 39 minutes, becoming the first Miami player in 25 seasons to log at least 30p/5r/5a, per ESPN Stats & Info Group

- One of five Hurricanes to score 30-plus points in a game under Jim Larrañaga, joining Bruce Brown Jr. (30 on 1/28/17 vs. No. 9/6 North Carolina), Sheldon McClellan (31 on 11/25/14 at Charlotte), Durand Scott (32 on 3/16/13 vs. NC State in ACCT) and Kenny Kadji (30 on 1/2/12 vs. UNCG)

- Over the course of a decade (2011-12 to 2020-21), was one of 14 ACC players-19 total instances-to record 30p/5r/5a in a game, with North Carolina's Marcus Paige (1/4/16 at Florida State) the only other to do so with zero turnovers

- One of five players to record 30p/5r/5a/0t against a Division I opponent in 2020-21, alongside Jason Preston of Ohio, Tommy Kuhse of St. Mary's, Tavin Lovan of UAB and Miles McBride of West Virginia

- Fifth ACC player in a decade (2011-12 to 2020-21) to register 30p/7r/6a in a contest, joining Duke's RJ Barrett, Boston College's Ky Bowman, NC State's Dennis Smith and NC State's Anthony Barber, with Wong the only one to tally zero turnovers

- Among the 13 players to post 30p/7r/6a versus a Division I foe in 2020-21, including one of just three for or against a Power Five team, alongside Washington State's Noah Williams (2/18/21 vs. Cal) and Nebraska's Teddy Allen (2/23/21 vs. Penn State)

- Owns two of the three 19p/7r/6a games by a Hurricane during Jim Larrañaga's tenure–Durand Scott (24p/8r/7a) posted the other on 2/1/12 vs. Maryland–and one of 10 ACC players in that same span (since 2011-12) with multiple such games in a season, alongside Anthony Barber, RJ Barrett, Ky Bowman, Elijah Hughes, Tre Jones, Lamar Patterson, Dennis Smith Jr., Coby White and Michael Young - Co-led the ACC with 11 20-point performances in 2020-21 and finished as one of four ACC players-joining Syracuse's Buddy Boeheim (six), Georgia Tech's Jose Alvarado (four) and Georgia Tech's Moses Wright

(four)-to log four 25-point showings in 2020-21, as well as the first of three-alongside Boeheim and Wright-to reach 28 points three times

- Placed No. 12 in the 2020-21 All-ACC balloting with 102 points to earn Third Team All-ACC status and become the first Hurricane to make an all-conference team since Davon Reed in 2016-17

- Finished as the runner-up for 2020-21 ACC Most Improved Player, logging 13 votes to the 17 earned by Duke's Matthew Hurt, becoming the second Hurricane to place second for the honor, alongside Tonye Jekiri in 2014-15

- Garnered 2021 ACC All-Tournament Second Team status after averaging 17.3 points (No. 11 overall, fourth among those who played multiple games) and 38.6 minutes per game (fourth overall, first among those who played multiple games), as well as notching the second-most made free throws (nine) and tying for the second-most attempts (10) by any player in a game

- Ranked by CBSSports.com as the No. 55 player in the nation entering the season, as well as tabbed as the hardest player in the ACC to guard by his peers an an anonymous poll conducted by The Athletic, marking the second year a in a row a Hurricane led the way in that category

- Scored the game-winning basket at Florida Atlantic (11/16/21) on a contested driving layup with 0.7 seconds remaining

- Tallied 14 of his 19 points in the final 10:09 of Miami's win over NC State (12/29/21), helping the Hurricanes rally back from an eight-point deficit to earn a sixth straight win

- Registered a season-best 25 points on 11-of-18 shooting, adding a co-season-high four assists, to lead the Hurricanes past Wake Forest (1/1/22)

- Logged a season-high-tying 25 points and season-best eight rebounds in the win over North Carolina (1/18/22), finishing 5-of-8 from 3-point range to set a career high in makes

- Scored 22 points, including 18 in the second half, versus Florida State (1/22/22) and, with his second basket, became Miami's 42nd 1,000-point scorer, including the 27th to reach quadruple figures in three or fewer seasons and the 11th to do so under Jim Larrañaga

- Posted 20 points and a co-game-high seven rebounds at RV/No. 25 Wake Forest (2/12/22), icing the win with a contested, banked-in jump-shot with 11.2 ticks left that doubled the lead from two to four

- Made three free throws in the win at Louisville (2/16/22) to reach 171 in his career in ACC play, breaking the program record of 170 previously held by Durand Scott (2009-13) and Jack McClinton (2006-09)

	2021-22					2020-21				2019-
	Opposition	Р	R	Α		Opposition	Р	R	Α	Opposition
	Canisius	7	2	2		North Florida	20	7	2	Louisville
	UCF	20	5	3		Stetson	17	12	3	Florida Atlantic
	at Florida Atlantic	18	4	0		Purdue	11	3	1	at UCF
	Florida A&M	19	5	2		FGCU	20	3	1	Quinnipiac
ly in	vs. Dayton	10 4		1		Pittsburgh	21 3		1	vs. Missouri State
	vs. vs. North Texas	21	2 1			Jacksonville	25	9	1	vs. Florida
	vs. Alabama	14	14 3 3			at Virginia Tech	16	5	3	vs. UConn
floor	at Penn State	12	5	1		Clemson	13	5	4	at Illinois
level	Clemson	13	3	4		North Carolina	8	4	0	Alabama A&M
10101	Lipscomb	20	3	0		at NC State	24	9	2	vs. Temple
021, L his	vs. Fordham	17	7	2		at Boston College	6	5	3	Coppin State
	Stetson	16	6	4		Louisville	30	7	6	at Clemson
	NC State	19	5	4		at Syracuse	16	4	0	Duke
1115	Wake Forest	25	2	4		Notre Dame	16	4	3	at Louisville
	Syracuse	14	2	3		at Florida State	21	1	3	Pittsburgh
ning	at Duke	15	4	1		at Wake Forest	14	7	1	at NC State
0	at Florida State	10	1	5		Duke	16	3	3	Florida State
lace	North Carolina	25	8	2		Virginia Tech	19	8	6	at Duke
nine	Florida State	22	4	2		at Notre Dame	17	3	1	at North Carolina
	at Virginia Tech	12	1	0		Georgia Tech	4	3	1	Virginia Tech
	at Georgia Tech	8	6	3		Florida State	29	4	1	at Pittsburgh
12.9	Notre Dame	18	4	2		at Clemson	28	3	1	NC State
9.7%	at Virginia	6	5	1		at Virginia	10	6	2	at Florida State
	Georgia Tech		7	1		Boston College	9	1	5	Boston College
	at Wake Forest	20	7	1	1	vs Pittsburgh	20	2	4	Wake Forest

vs. Clemson vs. Georgia Tech

20 12 6 2

2019-20)		
A Opposition	Р	R	Α
2 Louisville	2	2	0
3 Florida Atlantic	4	1	0
1 at UCF	0	1	0
1 Quinnipiac	7	1	2
1 vs. Missouri State 1 vs. Florida	5 5	0 3	2
3 vs. UConn	5 7	3	3
4 at Illinois	2	2	0
0 Alabama A&M	4	2	1
2 vs. Temple	0	0	0
3 Coppin State	3	2	2
6 at Clemson	Ő	1	0
0 Duke	2	1	0
3 at Louisville	3	2	0
3 Pittsburgh	2	3	0
1 at NC State	2	6	0
3 Florida State	0	0	0
6 at Duke	8	1	0
1 at North Carolina	19	2	3
1 Virginia Tech 1 at Pittsburgh	10 15	1 2	1 0
1 at Pittsburgh 1 NC State		7	2
2 at Florida State		1	1
5 Boston College		5	3
4 Wake Forest		4	3
2 at Virginia Tech		12	1
4 at Notre Dame	12	3	0
at Georgia Tech			0
Virginia		3	0
Syracuse		9	4
vs. Clemson	8	6	3
	_		

Career: 30, vs. Louisville, 1/16/21 Season: 27, at Boston College, 3/2/22 ACC: 30, vs. Louisville, 1/16/21 Rebounds Career: 12*, vs. Stetson, 12/4/20 Season: 8*, at Louisville, 2/16/22 ACC: 12, at Virginia Tech, 2/19/20 Assists Career: 6^{*}, vs. Boston College, 3/10/22 Season: 6[^], vs. Boston College, 3/10/22 6*, vs. Virginia Tech, 2/6/21 ACC Steals Career: 3*, at Florida State, 1/11/22 Season: 3, at Florida State, 1/11/22 3*, at Florida State, 1/11/22 ACC Blocked Shots Career: 2*, at Syracuse, 3/5/22 Season: 2, at Syracuse, 3/5/22 ACC: 2*, at Syracuse, 3/5/22 Field Goals Made Career: 12, vs. Louisville, 1/16/21 Season: 11, vs. Wake Forest, 1/1/22 ACC: 12, vs. Louisville, 1/16/21 Field Goal Attempts Career: 20, vs. Louisville, 1/16/21 Season: 18+*, vs. Auburn, 3/20/22 ACC: 20, vs. Louisville, 1/16/21 3-Point Field Goals Made Career: 5*, at Boston College, 3/2/22 Season: 5*, at Boston College, 3/2/22 ACC: 5*, at Boston College, 3/2/22 3-Point Field Goal Attempts Career: 12, at Syracuse, 1/19/21 Season: 9*, at Boston College, 3/2/22 ACC: 12, at Syracuse, 1/19/21 Free Throws Made Career: 14, at Virginia Tech, 2/19/20 Season: 8+*, vs. USC, 3/18/22 14, at Virginia Tech, 2/19/20 ACC: Free Throw Attempts Career: 14, at Virginia Tech, 2/19/20 Season: 9+*, vs. USC, 3/18/22 14, at Virginia Tech, 2/19/20 ACC: Minutes Career: 42^{*}, vs. Boston College, 3/10/22 Season: 42[^], vs. Boston College, 3/10/22 42, at Virginia Tech, 2/19/20 ACC: * Recorded more than once with most recent listed

+ NCAA Tournament

~ Regular season game at neutral site

ISAIAH WONG



- Scored a season-high 27 points at Boston College (3/2/22), finishing 9-of-16 from the floor, 5-of-9 on 3-pointers to tie a career high in makes and 4-of-4 at the line

- Fourth player in program history to earn multiple All-ACC honors, alongside Jack McClinton (2006-07, 2007-08 and 2008-09), Guillermo Diaz (2004-05 and 2005-06) and Kenny Kadji (2011-12 and 2012-13) - Registered 22 points, including the team's first 13, in the NCAA Tournament Round of 64 victory over seventh-seeded USC (3/18/22)
- Scored 21 points in the second-round triumph over second-seeded Auburn (3/20/22), becoming the first Hurricane with 20-point showings in his first two NCAA Tournament games, per ESPN Stats & Info

As a Third-Year Sophomore (2021-22): Third Team All-ACC ... Preseason First Team All-ACC ... Jerry West Award Watch List

As a Sophomore (2020-21): Third Team All-ACC ... ACC All-Tournament Second Team

Season did not count towards eligibility due to COVID-19 pandemic ... One of two Hurricanes to appear in all 27 games, leading the team with 26 starts ... Averaged 17.1 points, 4.8 rebounds, 2.4 assists and 1.1 steals per game ... Paced Miami in scoring and minutes (35.5) averages, while finishing third in rebounds, assists and steals per contest ... Second Hurricane-third occurrence-since the program rebirth (1985-86) to average at least 16.0 points 4.5 rebounds and 2.0 assists per game, alongside Eric Brown (twice) ... Seventh Miami player since the rebirth to average 35-plus minutes per game, tying for fifth place at 35.5 ... Finished top-10 on Miami's single-season ACC-only leaderboards in six categories: tied for second in made free throws (69), third in made field goals (104), third in free-throw attempts (84), tied for fourth in minutes per game (35.1), fifth in scoring (16.1) and tied for ninth in made 3-pointers (40) ... Tallied the most single-season 20-point games by a Hurricane in the Jim Larrañaga era and tied for the most 25-point showings ... Tied for the second-most made field goals by a Hurricane in an ACC game (12), becoming the third-fourth occurrence-to reach that number, including the first since Jack McClinton on 2/7/09 ... Fifth Hurricane to score 30 points in a game under Jim Larrañaga and first since Bruce Brown Jr., on 1/28/17 ... Just the third Hurricane with back-to-back 20-point games in the ACC Tournament, including the second, alongside Shane Larkin, to do so in the same year ... Runner-up in ACC Most Improved Player voting ... One of three ACC players with a trio of 28-point outings and one of four with at least four 25-point games ... Co-led the ACC with 11 20-point performances ... Led the ACC in total points (462; No. 47 in NCAA), made free throws (102; No. 61 in NCAA) and free throws attempted (127; No. 75 in NCAA) ... Placed fourth in the ACC in free-throw percentage (80.3), made field goals (155; No. 86 in NCAA) and total minutes (958; No. 54 in NCAA) ... Ranked fifth in the ACC in points per game (17.1) and minutes per game (35.5), plus ninth in made 3-pointers (50), No. 12 in field goal percentage (43.1) and No. 16 in total steals (30) ... In league-only action, led the ACC in free throws made (69) and attempted (84), as well as placed second in total points (317) and total minutes (666), plus tied for second in 20-point games (six) ... Also finished fourth in made field goals (104), sixth in points per game (16.7), sixth in free-throw percentage (82.1), seventh in made 3-pointers (40), eighth in minutes per game (35.1) and No. 14 in field-goal percentage (41.8) ... Tied for the fourth-most made field goals in a game by an ACC player, notching one of the only six instances of someone reaching 12-plus ... Posted a plus-9.4 scoring increase from 2019-20, the seventh-best improvement of any Power Five player—just eight reached 9.0—and tops in the ACC ... One of four Power Five players to average at least 17.1 points, 4.7 rebounds, 2.3 assists and 1.0 steal per game ... Scored double-figure points 23 times, with 15-plus 18 times, 20-plus 11 times, 25-plus four times and 30 once ... Notched Tive-plus rebounds 12 times, including in eight of the first 12 games, with eight-plus four times ... Dished out four assists six times, including in three of the last four outings ... Logged multiple steals nine times, including in four of the first five contests ... Tallied one double-double ... Played 30-plus minutes 24 times, 35-plus 20 times and all 40 twice ... Committed three-plus turnovers just seven times, with four only twice . Led Miami in scoring a team-best 16 times, as well in assists nine times to rank second, plus placed first in steals six times, in blocks six times and in rebounding four times ... Logged the highest single-game totals by a Hurricane in points (30), field goals made (12) and attempted (20), 3-pointers made (four, tied) and attempted (12), free throws made (nine) and attempted (11) ... Posted 20 points, on 9-of-14 shooting, and seven boards against North Florida (11/29) in the season opener ... Recorded a double-double against Stetson (12/4) with 17 points and a career-best 12 rebounds ... Notched 20 points and three steals versus FGCU (12/12), playing all 40 minutes ... Scored 21 points and went 3-of-5 on 3-pointers against Pittsburgh (12/16) ... Poured in 25 points on 9-of-18 shooting, adding nine boards, versus Jacksonville (12/19) ... Registered 24 points, nine rebounds and three steals in the win at NC State (1/9) ... Set career highs in points (30) and assists (six), as well as field goals made (12) and attempted (20), in the victory over No. 16/18 Louisville (1/16), adding seven rebounds, committing no turnovers and shooting 3-of-5 from deep ... Put up 21 points, hitting all six of his free throws, and three steals at No. 16 Florida State (1/24) ... Finished with 19 points, eight rebounds and a career-high-tying six assists against No. 16 Virginia Tech (2/6), posting an 8-of-9 clip at the line ... Suffered a right ankle injury against Georgia Tech (2/20) that kept him out for the entire second half ... Returned against No. 11/9 Florida State (2/24) and dropped 29 points, shooting 9-of-16 overall, 4-of-5 from deep to tie a career best in made 3-pointers and 7-of-8 at the stripe ... Eclipsed 25 points for the second straight game with a 28-point showing at Clemson (2/27), finishing 10-of-18 from the floor, 3-of-6 beyond the arc and 5-of-5 at the line ... Logged 20 points and four assists in the ACC Tournament first-round win over Pittsburgh (3/9), finishing 9-of-10 on free throws ... Amassed 20 points and six boards in the victory over Clemson (3/10) in the second round of the ACC Tournament, shooting 8-of-14 overall.

As a Freshman (2019-20): Two-time ACC Freshman of the Week (2/17, 2/24) ... College Sports Madness ACC Player of the Week (2/17)

One of three Hurricanes to appear in all 31 games, earning starts in the final 13 ... Averaged 7.7 points, 3.0 rebounds and 1.0 assist in 21.2 minutes per contest ... Shot 82.9 percent from the free-throw line and 37.3 percent from 3-point range, both second-best on the team ... Fourth Hurricane to win multiple ACC Freshman of the Week honors and the second to do so back-to-back, joining Lonnie Walker IV (February 2018) ... Lone player to claim the accolade consecutively in 2019-20 and just the 14th in the nine seasons since Jim Larrañaga got to Miami ... Tied for seventh in ACC-only free-throw percentage with an 80.9 clip ... Fied for the most made free throws in a game (14) without a miss by an ACC player—the second-best mark at Miami since the program rebirth in 1985-96—and tied for the third-most made free throws ... Fourth of five DI players in the last 10 years to record a 27-point, 12-rebound game while hitting 14 free throws without a miss and the first high-major player to do so since USC junior Nikola Vucevic on 12/29/10 ... First DI freshman in the last decade to notch a 25-point, 10-rebound game while making 10 free throws without a miss and one of just three players nationally to do so in 2019-20, joining Washington State sophomore CJ Elleby and Coastal Carolina sophomore DeVante' Jones ... First Miami freshman with a double-double since Brown Jr., on 12/22/16, first to do so in league play since Dwayne Collins on 2/21/07 and first to do so on the road since Collins on 1/16/07 ... Sixth Miami freshman (fifth true) since the program rebirth to notch back-to-back 20-point games, including the second in the ACC era and fourth in league play ... Fifth Miami freshman (fourth true) since the program rebirth with multiple 20-point road games and the second to do so in conference action, joining Darius Rice (2000-01 in the BIG EAST) ... One of 13 Miami freshmen (11 true) since the program rebirth with at least three 20-point showings, including the fourth of the ACC era, alongside Lonnie Walker IV (2017-18), Bruce Brown Jr. (2016-17) and Durand Scott (2009-10) ... Ninth freshman (eighth true) since the program rebirth to tally a 25-point performance, including the fifth (fourth true) to do so on the road ... Logged the second-best single-season free-throw percentage and third-most made free throws (63) by a Miami freshman in the ACC era, as well as played the second-most minutes (42) in a game by a Miami freshman in that time ... Shot 49-of-53 (92.5 percent) from the line in the last 13 games, making his final 28 attempts ... Posted the most (14) and tied for the second-most (eight) made free throws in a game by a Hurricane, as well as tied for the best single-game field goal clip (5-of-6), tallied three of the four perfect 3-point marks on multiple attempts and tied for the third-most points (27) in an outing ... Scored 10-plus points 10 times, all in the final 13 games, notching 15-plus in six outings and 20-plus thrice ... Logged five-plus assists on seven occasions, reaching double figures once, and played 30-plus minutes eight times, all in the last 13 games ... Led the Hurricanes in scoring in seven outings and in rebounding three times ... Made his collegiate debut with 17 minutes in the season opener against fifth-ranked Louisville (11/5) ... Made his first start at North Carolina (1/25) and finished with 19 points and three assists, shooting 6-of-11 from the floor and 5-of-5 at the line in 35 minutes ... Tallied 15 points in 39 minutes at Pittsburgh (2/2), finishing 5-of-6 from the floor, including his first 2-of-2 3-point clip in a four-game span

... Compiled 12 points, seven rebounds and a season-high three steals in 39 minutes against NC State (2/5) ... Put up 23 points on 8-of-12 shooting, both marks season highs, at eighth-ranked Florida State (2/8) ... Notched 21 points on 7-of-10 shooting, adding five rebounds and three assists, versus Boston College (2/12) ... Set season highs in points (27), free throws made (14) and attempted (14), rebounds (12), and minutes played (42) in the triple-overtime win at Virginia Tech (2/19), hitting game-tying jump-shots in the final 20 seconds of the first two extra sessions ... Scored 12 points at Notre Dame (2/23) to conclude a nine-game double-digit scoring streak ... Posted 18 points, nine boards, a season-high four assists and a season-high-tying three steals in 37 minutes in the overtime triumph versus Syracuse (3/7) to cap the regular season.

High School: Graduated from Monsignor Bonner (Pa.) ... Consensus top-90, four-star recruit ... Ranked No. 78 nationally, including No. 12 among point guards, by Rivals ... Tabbed No. 83 in the country and No. 16 among shooting guards by ESPN ... Listed No. 87 overall, including No. 13 among combo guards, by 247Sports, as well as No. 79 nationally in its composite rankings ... McDonald's All-American Game nominee ... Helped Bonner go 22-6 and reach the 4A state finals his senior season, logging 29 points and eight rebounds in the title game ... Averaged 22.0 points and 7.4 rebounds per game, claiming a second straight Philadelphia Catholic League MVP distinction ... Posted 22.3 points and 6.9 boards per game as a junior, winning his first PCL MVP award ... Attended Notre Dame (N.J.) the first two years of his high school tenure ... Won the Mercer County Tournament title as a freshman ... Notable Bonner alums include former NBA general managers John Nash and Ed Stafanski, La Salle head men's basketball coach Harry Perretta, 1973 Heisman Trophy winner John Cappelletti and 12-year NFL veteran Anthony Becht.

Personal: Full name is Isaiah Robert-Johan Wong ... Nickname is Zay ... Born Jan. 28, 2001 ... Parents are Terrence and Lachelle Wong ... Has two older brothers, Brian and Tyler, and a younger brother, Elijah ... Majoring in criminology with a minor in sociology ... Favorite athlete is Kobe Bryant ... Best sports memory is making a game-winning shot against Roman Catholic in a league game as a senior ... Chose Miami because he felt it was a great opportunity and he could have a big role ... Committed to Miami over Clemson, Connecticut, Pittsburgh and Villanova.

CAREER STATISTICS				Total				3-Point			Free Throws				Rebounds								Scoring				
Year	GP	GS	Min	Avg	FG	FGA	Pct	FG	FGA	Pct	FT	FTA	Pct	Off	Def	Tot	Avg	PF	FO	Ast	TO	Blk	Stl	Pts	Avg		
2019-20	31	13	657	21.2	79	190	.416	19	51	.373	63	76	.829	33	59	92	3.0	43	0	32	52	11	15	240	7.7		
2020-21	27	26	960	35.6	155	360	.431	50	144	.347	102	127	.803	22	107	129	4.8	44	0	64	48	13	30	462	17.1		
2102-22	35	34	1179	33.7	198	433	.457	45	148	.304	103	136	.757	20	131	151	4.3	62	2	69	48	11	32	544	15.5		
TOTAL	93	73	2796	30.1	432	983	.439	114	343	.332	268	339	.791	75	297	372	4.0	149	2	165	148	35	77	1246	13.4		

BOX SCORES

						c			ketal					_		_		_			100:7:307
									ius a												uration: 2: dence: 1.2
NC	24					11.0	921		co Cer				s, Fia.							Autom	
	-							2021	-zz Me	ns D	asxet	COM.						e ALD	esai. Tommy Mc	erienne de	arros Dane
Canis	ius - 67		Be	cord:	0-1														usa, runny in		
			1	FG	3P	FT	Be	bou	inds	Fo	uls	_				Blo	cks		Shooti	na By P	eriod
NO.	Name		Min	M-A	M-A	M-A	oR	DR	тот	PF	FD	TP	AS	то	ST	85	DA	+/•	1 st FG%	13-31	41.95
2	Malek Green	F	34:49	7-11	0.2	7-11	1	7	8	3	8	21	3	2	0	1	0	-11	3PT%	2.12	16.75
10	Jacco Fritz	F		3-5	0.0	0.0	0	2	2	2	0	6	0	1	0	0	1	-9	FT%	3-5	601
1	Ahamadou Fo	ofana G	28:40	3-8	0-3	0.0	1	4	5	3	1	6	2	1	3	0	0	-10	and FG%	11-27	40.75
3	Jordan Hende	arson G	32:44	3-8	2.4	1.2	1	0	1	3	1	9	1	2	2	1	0	-10	3PT%	3-9	33.31
11	Armon Harrie	d G	29:51	4-12	1-5	2.7	0	1	1	2	4	11	2	1	1	0	3	-6	ET%	11-19	57.95
0	Akrum Ahem	ed	28:45	3-8	2.5	2.2	0	1	1	2	1	10	3	2	3	0	1	-4	GM FG%	24-58	41.43
22	George Mask	ennikov	03:44	0-1	0-1	0-0	0	1	1	0	0	0	1	1	0	0	0	-3	3PT%	5-21	23.85
25	Xzavier Long		11:31	0.2	0.0	2.2	1	4	5	0	2	2	0	2	1	1	1	4	FT%	14-24	58.31
21	Scott Hitchon		08:59	1-3	0-1	0.0	1	0	1	2	0	2	2	1	0	0	0	-1	Dead	Ball Reb	ounds: 6.
Tean	n						2	4	6			0		0							
Tota	la l			24-5	B 5-21	14-24	7	24	31	17	17	67	14	13	10	3	6	-10			
					-		-			_		-	т	scho	ical	Eoui	روها	ONE			
Minmi	i (FL) - 77		Ro	cord:	1.0										-cu			One			
	0.67-11		1	EG.	3P	FT	B	ebor	inds	Ec	auls	r	r	r	r	Ble	icks		Shooti	na By P	eriod
NO.	Name		Min	M-A	M-A	M-A	on	DR	тот	PF	FD	TP	AS	то	ST	DS.	DA	+/-	1 st FG%	17-32	53.19
21	Sam Waarder	nbura P	25:13	3.4	0-0	4-6	4	2	6	1	4	10	4	0	2	3	0	6	3PT%	3-7	42.95
2	Isaiah Wong	0	34:58	3-11	0-3	1.2	0	2	2	3	2	7	2	3	2	0	1	7	FT%	0-2	01
3	Charlie Moore		36:10	5-11	0-3	3-4	1	3	4	2	4	13	4	5	3	0	0	11	2nd FG%	12-28	42.95
11	Jordan Miller	G	19:15	2.4	0-1	1.2	2	2	4	4	1	5	1	2	0	0	1	-1	397%	2,10	20.05
23	Kameron McG	Gusty G	35:52	8-14	4.7	0.0	2	8	10	2	1	20	4	1	2	0	0	3	ET%	14-20	705
1	Anthony Walk	er	22:15	4.9	1-3	5.7	1	3	4	3	4	14	2	2	0	3	1	6	GM FG%	29-60	48.31
5	Harlond Beve	rly	12:15	0.2	0.0	0.0	0	4	4	0	0	0	2	0	0	0	0	10	3PT%	5-17	29.45
14	Rodney Miller	Jr.	12:02	4-5	0.0	0-1	0	2	2	2	1	8	1	0	1	0	0	8	FT%	14-22	63.65
55	Wooga Poplar	r	02:00	0-0	0.0	0-0	0	0	0	0	0	0	0	0	0	0	0	0	Dead	Ball Reb	ounds: 4
Теал	n						1	5	6			0		0		· · ·					
Tota	la l			29-6	0 5-17	14-22	11	31	42	17	17	77	20	13	10	6	3	10			
													Te	chn	ical	Foul	IS::N	ONE			
		CAN	MIA							_											
Pigg	est lead		17 (2nd)			s from		CA			Pe	riod	by F	Perio	d Si	orin	g				
					Turno	wers		15					15	2r	nd	TOT	r i				
	Scoring Run		8(2 nd 8	:01)	Paint	od Char		32			C	AN	31	3	6	67					
								8	1					1	-						
Lead	I Changes	0					lice														
Lead	I Changes is Tied with Lead	200:00				Breaks	nce	11	1	6	N		37	4	0	77					

NC	744						13/21	JCF	at N to Cen 22 Mer	llan ter, C	ni (F	lables						fficial	a Ron Groover	Game Di Atten	tas: 1 30 PR unition: 2:34 dance: 2,950 h. Rat Lerox
UCF -	- 95		Re	cord: 2-																	
NO	Name		Min	FG	3P	FT		ebou	Inds		co co	ΤР	AS	то	ST	Bk	PA	+/-	Shooti	ng By P	eriod 45.5%
	C.I. Walker	F	30:34	6.8	1.2	1.2	3	8	11	3	3	14	1	1	0	0	0	4	107%	6.16	37.5%
34	Cheikh Mback	e Diona E	17:59	3.4	0.0	1.2	3	3	6	4	3	7	3	3	ō	1	0	16	ETS.	5.6	83.3%
	Darius Johnso		19:59	0.3	0-1	2.2	2	2	4	5	2	2	ō	2	ō	ò	1	1	2 nd FG%	14.77	51.9%
2	Darius Perry	G	24:05	3-4	1.2	2.2	0	5	5	5	3	9	6	4	1	0	0	18	1PT%	5.11	45.5%
22	Darin Green Jr	. G	32:23	9-16	5.9	0-0	1	1	2	3	0	23	0	0	0	0	0	5	FTS	19-21	90.5%
3	Isaiah Adams		28:15	4-11	2.5	2.3	0	4	4	1	3	12	2	1	0	0	0	-9	GM FG%	30-60	50.0%
	Brandon Maha		26:36	2.7	1-6	10-10		2	3	3	6	15	5	4	2	0	0	7	3PT%	11-27	40.7%
	Tyern Freeman		09:37	3-4	1-1	0-0	2	1	3	2	1	7	0	0	0	0	0	-3	FT%	24-27	85.9%
	Jamille Reynol	lds	02:00	0-0	0-0	0.0	0	0	0	0	0	0	0	0	0	0	0	-1	Dead	Ball Reb	ounds:2,0
	Dre Fuller Jr.		07:40	0.2	0-1	6-6	1	1	2	1	3	6	1	1	0	0	0	-9			
	Tony Johnson	Jr.	00:52	0-1	0-0	0-0	1	0	1	0	0	0	0	0	0	0	0	1			
Tear							2	0	2			0		0							
Tota	uls .			30-60	11-27	24-27	16	27	43	27	24	95	18	16	3	1	1	6			
Miam	ii (FL) - 89		Re	FG	1 3P	FT	Re	hou	wis.	Fo	uls	-	_	_	_	Foul	ls::N0	_	Shooti	ng By P	eriod
NO.	Name		Min	FG M-A	3P M-A	M-A	OR	DR	тот	PF	FD	TP	AS	то	ST	Blo	cks BA	+/-	1 st FG%	ng By P 7-25	28.0%
NO. 21	Name Sam Waarden		Min 25:38	FG M-A 5-7	3P M-A 2-4	M-A	OR 2	DR 2	тот 4	рғ 4	FD 2	16	AS 1	то 1	ST 1	Blo BS	cks BA 0	*/* ·2	1 ⁴¹ FG% 3PT%	7-25 2-15	28.0% 13.3%
NO. 21 2	Name Sam Waarden Isaiah Wong	G	Min 25.38 31:05	FG M-A 5-7 7-10	3P M-A 2-4 1-3	M-A 4-4 5-5	0R 2 1	DR 2 4	тот 4 5	PF 4 2	FD 2 6	16 20	AS 1 3	1 0	ST 1	Blo es 0	Cks BA 0 0	+/- -2 0	1 ⁴¹ FGN 3PT% FT%	7-25 2-15 19-23	28.0% 13.3% 82.6%
NO. 21 2 3	Name Sam Waarden Isalah Wong Charlie Moore	G	Min 25.38 31:05 26:59	FG M-A 5-7 7-10 1-8	3P M-A 2-4 1-3 1-6	M-A 4-4 5-5 1-2	0R 2 1 0	DR 2 4 1	4 5 1	¥ 4 2 3	FD 2 6 1	16 20 4	AS 1 3	1 0 2	ST 1 1 0	Blo 85 0 0 0	cks 8A 0 0	*/* ·2 0	1 ⁴⁶ FG% 3PT% FT% 2 nd FG%	7-25 2-15 19-23 19-32	28.0% 13.3% 82.6% 59.4%
NO. 21 2 3 11	Name Sam Waarden Isaiah Wong Charlie Moore Jordan Miller	G	Min 25:38 31:05 26:59 19:14	FG M-A 5-7 7-10 1-8 1-7	3P M-A 2-4 1-3 1-6 0-3	M-A 4-4 5-5 1-2 2-2	0R 2 1 0 3	DR 2 4 1	4 5 1 4	PF 4 2 3 5	FD 2 6 1 1	16 20 4 4	AS 1 3 0	1 0 2 3	ST 1 1 0 2	Blo 85 0 0 0 0	cks BA 0 0 1	*/* -2 0 -8 -12	1 ⁴⁴ FG% 3PT% FT% 2 nd FG% 3PT%	7-25 2-15 19-23 19-32 4-11	28.0% 13.3% 82.6% 59.4% 35.4%
NO. 21 2 3 11	Name Sam Waarden Isaiah Wong Charlie Moore Jordan Miller Kameron McG	G G Busty G	Min 25.38 31:05 26:59	FG M-A 5-7 7-10 1-8	3P M-A 2-4 1-3 1-6	M-A 4-4 5-5 1-2	0R 2 1 0	DR 2 4 1	4 5 1	PF 4 2 3 5 0	FD 2 6 1 1	16 20 4 4 28	AS 1 3	1 0 2 3 0	ST 1 1 2 2	Blo 85 0 0 0	cks 8A 0 0	*/* ·2 0	1 ⁴⁴ FGS 3PTS FTS 2 ⁶⁴ FGS 3PTS FTS	7-25 2-15 19-23 19-32 4-11 12-16	28.0% 13.3% 82.6% 59.4% 35.4% 75%
NO. 21 2 3 11 23 1	Name Sam Waarden Isaiah Wong Charlie Moore Jordan Miller Kameron McG	G G Busty G ar	Min 25.38 31:05 26:59 19:14 36:49	FG 8-A 5-7 7-10 1-8 1-7 7-14	3P M-A 2-4 1-3 1-6 0-3 0-5	M-A 4-4 5-5 1-2 2-2 14-17	0R 2 1 0 3 0	DR 2 4 1 3	4 5 1 4 3	PF 4 2 3 5	FD 2 6 1 1	16 20 4 4	AS 1 3 0 1	1 0 2 3	ST 1 1 0 2	Blo es 0 0 0 0	cks 8A 0 0 0 1 0	+/+ -2 0 -8 -12 -7	1 ⁴⁴ FG% 3PT% FT% 2 nd FG% 3PT%	7-25 2-15 19-23 19-32 4-11	28.0% 13.3% 82.6% 59.4% 35.4%
NO. 21 2 3 11 23 1 5	Name Sam Waarden Isalah Wong Charlie Moore Jordan Miller Kameron McG Anthony Walke	G G iusty G ar ly	Min 25.38 31:05 26:59 19:14 36:49 25:47	FG M-A 5-7 7-10 1-8 1-7 7-14 4-8	3P M-A 2-4 1-3 1-6 0-3 0-5 1-3	M-A 4-4 5-5 1-2 2-2 14-17 3-7	0R 2 1 0 3 0 0	DR 2 4 1 1 3 1	TOT 4 5 1 4 3 1	PF 4 2 3 5 0 5	FD 2 6 1 1 10 4	16 20 4 4 28 12	AS 1 3 0 1	1 0 2 3 0 2	ST 1 1 2 2 2	Blo 85 0 0 0 0 0 1	cks RA 0 0 0 1 0 0 0	*/* -2 0 -8 -12 -7 1	1 ⁴⁴ FG% 3PT% FT% 2 nd FG% 3PT% FT% GM FG%	7-25 2-15 19-23 19-32 4-11 12-16 26-57	28.0% 13.3% 82.6% 59.4% 35.4% 75% 45.6%
NO. 21 2 3 11 23 1 5 14	Name Sam Waarden Isalah Wong Charlie Moore Jordan Miller Kameron McG Anthony Walk Harlond Bever	G G iusty G ar ly	Min 25:38 31:05 26:59 19:14 36:49 25:47 06:40	FG H-A 5-7 7-10 1-8 1-7 7-14 4-8 0-2	3P M-A 2-4 1-3 1-6 0-3 0-5 1-3 0-1	M-A 4-4 5-5 1-2 2-2 14-17 3-7 0-0	0R 2 1 0 3 0 0 1	DR 2 4 1 1 3 1 1	TOT 4 5 1 4 3 1 2	RF 4 2 3 5 0 5 0	FD 2 6 1 1 10 4 2	16 20 4 4 28 12 0	AS 1 3 3 0 1 1 1	TO 1 2 3 0 2 1	ST 1 1 2 2 2 2	Blo es 0 0 0 0 0 1 0	cks BA 0 0 0 1 0 0 0 0	** 20 -8 12 -7 1 -9	1 ⁴¹ FGS 3PTIS FTS 2 ⁴⁴ FGS 3PTIS FTS GM FGS 3PTIS FTS	7-25 2-15 19-23 19-32 4-11 12-16 26-57 6-26 31-39	28.0% 13.3% 82.6% 59.4% 36.4% 75% 45.6% 23.1%
NO. 21 2 3 11 23 1 5 14	Name Sam Waarden Isalah Wong Charlie Moore Jordan Miller Kameron McG Anthony Walka Harlond Bever Rodney Miller	G G Busty G ar ty Jr.	Min 25:38 31:05 26:59 19:14 36:49 25:47 06:40 02:38	FG M-A 5-7 7-10 1-8 1-7 7-14 4-8 0-2 0-0	3P 1-3 1-6 0-3 0-5 1-3 0-1 0-0	M-A 4-4 5-5 1-2 2-2 14-17 3-7 0-0 0-0	0R 2 1 0 3 0 0 1 0	DR 2 4 1 1 3 1 1 0	TOT 4 5 1 4 3 1 2 0	F 4 2 3 5 0 5 0 0	FD 2 6 1 1 10 4 2 0	16 20 4 4 28 12 0 0	AS 1 3 3 0 1 1 1 0	TO 1 2 3 0 2 1 0	ST 1 1 2 2 2 2 2 0	Blo 85 0 0 0 0 0 1 0 0 0	cks 8A 0 0 0 1 0 0 0 0 0 0	*/* -2 0 -8 -12 -7 1 -9 3	1 ⁴¹ FGS 3PTIS FTS 2 ⁴⁴ FGS 3PTIS FTS GM FGS 3PTIS FTS	7-25 2-15 19-23 19-32 4-11 12-16 26-57 6-26 31-39	28.0% 13.3% 82.6% 39.4% 36.4% 75% 45.6% 23.1% 79.5%
NO. 21 2 3 11 23 1 5 14 55 4 22	Name Sam Waarden Isalah Wong Charlie Moore Jordan Miller Kameron McG Anthony Walki Harlond Bever Rodney Miller Wooga Poplar Bensley Josej Deng Gak	G G Busty G ar ty Jr.	Min 25:38 31:05 26:59 19:14 36:49 25:47 06:40 02:38 01:58	FG H-A 5-7 7-10 1-8 1-7 7-14 4-8 0-2 0-0 0-0	3P 44 1-3 1-6 0-3 0-5 1-3 0-1 0-0 0-0	M-A 4-4 5-5 1-2 2-2 14-17 3-7 0-0 0-0 0-0 0-0	0R 2 1 0 3 0 0 1 0 0 0 0 0 0 0 0 0 0 0 0 0	DR 2 4 1 1 3 1 1 0 0 1 0	TOT 4 5 1 4 3 1 2 0 0 1 0	F 4 2 3 5 0 5 0 0 0	FD 2 6 1 1 10 4 2 0 0	16 20 4 4 28 12 0 0 0 3 2	AS 1 3 0 1 1 1 0 0	TO 1 0 2 3 0 2 1 0 0 0 0 0 0 0 0 0 0 0 0 0	ST 1 1 2 2 2 2 0 0	Blo 85 0 0 0 0 0 1 0 0 0 0 0 0 0	cks BA 0 0 0 1 0 0 0 0 0 0 0 0 0 0 0 0 0	*** -2 0 -8 12 -7 1 -9 3 -5	1 ⁴¹ FGS 3PTIS FTS 2 ⁴⁴ FGS 3PTIS FTS GM FGS 3PTIS FTS	7-25 2-15 19-23 19-32 4-11 12-16 26-57 6-26 31-39	28.0% 13.3% 82.6% 39.4% 36.4% 75% 45.6% 23.1% 79.5%
NO. 21 2 3 11 23 1 23 1 5 14 55 4	Name Sam Waarden Isalah Wong Charlie Moore Jordan Miller Kameron McG Anthony Walki Harlond Bever Rodney Miller Wooga Poplar Bensley Josej Deng Gak	G G Busty G ar ty Jr.	Min 25:38 31:05 26:59 19:14 36:49 25:47 06:40 02:38 01:58 17:01	FG H-A 5-7 7-10 1-8 1-7 7-14 4-8 0-2 0-0 0-0 1-1	3P 44 1-3 1-6 0-3 0-5 1-3 0-1 0-0 0-0 1-1	M-A 4-4 5-5 1-2 2-2 14-17 3-7 0-0 0-0 0-0 0-0 0-0 0-0	0R 2 1 0 3 0 0 1 0 0 0 0 0	2 4 1 3 1 1 0 0	TOT 4 5 1 4 3 1 2 0 0 1	PF 4 2 3 5 0 5 0 0 0 2	FD 2 6 1 1 10 4 2 0 0 0	16 20 4 4 28 12 0 0 0 3	AS 1 3 3 0 1 1 1 0 0 1	TO 1 2 3 0 2 1 0 0 0	ST 1 1 2 2 2 2 2 0 0 1	Blo es 0 0 0 0 0 1 0 0 0 0 0 0 0 0 0 0 0 0 0	cks BA 0 0 0 1 0 0 0 0 0 0 0 0 0 0 0 0 0	*** -2 0 -8 -12 -7 1 -9 3 -5 10	1 ⁴¹ FGS 3PTIS FTS 2 ⁴⁴ FGS 3PTIS FTS GM FGS 3PTIS FTS	7-25 2-15 19-23 19-32 4-11 12-16 26-57 6-26 31-39	28.0% 13.3% 82.6% 39.4% 36.4% 75% 45.6% 23.1% 79.5%
NO. 21 2 3 11 23 1 5 14 55 4 22	Name Sam Waardan Laalah Wong Charlie Moore Jordan Miller Kameron McG Anthony Walki Harlond Bevee Rodney Miller Wooga Poplar Bensley Josep Deng Gak m	G G Busty G ar ty Jr.	Min 25:38 31:05 26:59 19:14 36:49 25:47 06:40 02:38 01:58 17:01	FG M-A 5-7 7-10 1-8 1-7 7-14 4-8 0-2 0-0 0-0 1-1 0-0	3P M-A 2-4 1-3 1-6 0-3 0-5 1-3 0-1 0-0 0-0 1-1 0-0	M-A 4-4 5-5 1-2 2-2 14-17 3-7 0-0 0-0 0-0 0-0 0-0 0-0	0R 2 1 0 3 0 0 1 0 0 0 0 0 0 0 0 0 0 0 0 0	DR 2 4 1 1 3 1 1 0 0 1 0	TOT 4 5 1 4 3 1 2 0 0 1 0	PF 4 2 3 5 0 5 0 0 0 2	FD 2 6 1 1 10 4 2 0 0 1 1	16 20 4 4 28 12 0 0 0 3 2	AS 1 3 3 0 1 1 1 0 0 1	TO 1 0 2 3 0 2 1 0 0 0 0 0 0 0 0 0 0 0 0 0	ST 1 1 2 2 2 2 2 0 0 1	Blo es 0 0 0 0 0 1 0 0 0 0 0 0 0 0 0 0 0 0 0	cks BA 0 0 0 1 0 0 0 0 0 0 0 0 0 0 0 0 0	*** -2 0 -8 -12 -7 1 -9 3 -5 10	1 ⁴¹ FGS 3PTIS FTS 2 ⁴⁴ FGS 3PTIS FTS GM FGS 3PTIS FTS	7-25 2-15 19-23 19-32 4-11 12-16 26-57 6-26 31-39	28.0% 13.3% 82.6% 39.4% 36.4% 75% 45.6% 23.1% 79.5%
NO. 21 2 3 11 23 1 23 1 5 14 55 4 22 Tear	Name Sam Waardan Laalah Wong Charlie Moore Jordan Miller Kameron McG Anthony Walki Harlond Bevee Rodney Miller Wooga Poplar Bensley Josep Deng Gak m	G G iusty G ar ty Jr.	Min 25:38 31:05 26:59 19:14 36:49 25:47 06:40 02:38 01:58 17:01 06:11	FG 88-A 5-7 7-10 1-8 1-7 7-14 4-8 0-2 0-0 0-0 1-1 0-0 1-1 0-0 28-57	3P M-A 2-4 1-3 1-6 0-3 0-5 1-3 0-1 0-0 0-0 1-1 0-0	N-A 4-4 5-5 1-2 2-2 14-17 3-7 0-0 0-0 0-0 0-0 0-0 2-2	0R 2 1 0 3 0 0 1 0 0 0 2	DR 2 4 1 1 3 1 1 0 0 1 0 0	TOT 4 5 1 4 3 1 2 0 0 1 0 1 0 2	¥ 4 2 3 5 0 5 0 0 2 3	FD 2 6 1 1 10 4 2 0 0 1 1	16 20 4 4 28 12 0 0 3 2 0	AS 1 3 0 1 1 0 0 1 0 1 1 0 1 1 0 1 1 1 0 1 1 1 1 1 1 1 1 1 1 1 1 1	TO 1 0 2 3 0 2 1 0 0 0 0 0 9	ST 1 1 0 2 2 2 0 0 1 0 1 0 1 1 0 2 2 2 0 0 1 1 0 2 2 2 0 0 1 1 0 1 1 1 1 1 1 1 1 1 1 1 1 1	Blo BS 0 0 0 0 0 0 0 0 0 0 0 0 1 0 0 0 1 0 0 1 0 0 1 0 0 1 0 0 1 0 0 1 0 0 1 0 0 0 1 0 0 0 0 0 1 0 0 0 0 0 0 0 0 0 0 0 0 0	cks 8A 0 0 0 1 0 0 0 0 0 0 0 0 0 0 0 0 0	+/- -2 0 -8 -12 -7 1 -9 3 -5 10 -1 -6	1 ⁴¹ FGS 3PTIS FTS 2 ⁴⁴ FGS 3PTIS FTS GM FGS 3PTIS FTS	7-25 2-15 19-23 19-32 4-11 12-16 26-57 6-26 31-39	28.0% 13.3% 82.6% 39.4% 36.4% 75% 45.6% 23.1% 79.5%
NO. 21 2 3 11 23 1 5 14 55 4 22 Tear Tota	Name Sam Waarden Isalah Wong Charlie Moore Jordan Miller Kameron McG Anthony Walk Hartond Bever Rodney Miller Wooga Poplar Bensley Josep Deng Gak m Ma	G G iusty G er ły Jr. ah UCF	Min 25:38 31:05 26:59 19:14 36:49 25:47 06:40 02:38 01:58 17:01 06:11	FG 88-A 5-7 7-10 1-8 1-7 7-14 4-8 0-2 0-0 0-0 1-1 0-0 1-1 0-0 26-57 A	3P MA 2-4 1-3 1-6 0-3 0-5 1-3 0-1 0-0 1-1 0-0 1-1 0-0 6-26 Poin	4-4 5-5 1-2 2-2 14-17 3-7 0-0 0-0 0-0 0-0 0-0 0-0 2-2 31-39 ts from	0R 2 1 0 3 0 0 1 0 0 0 0 0 0 0 0 0 0 0 0 0 0	DR 2 4 1 1 3 1 1 0 0 0 1 0 0 14	Tor 4 5 1 4 3 1 2 0 0 1 0 2 23 F N	PF 4 2 3 5 0 5 0 0 2 3 24	FD 2 6 1 1 10 4 2 0 0 1 1 27	16 20 4 4 28 12 0 0 0 3 2 0 89	AS 1 3 0 1 1 0 0 1 0 1 1 0 1 1 0 1 1 1 0 1 1 1 1 1 1 1 1 1 1 1 1 1	TO 1 0 2 3 0 2 1 0 0 0 0 0 0 9 chni	ST 1 1 2 2 2 2 2 0 0 1 0 1 0 1 0 1 0 1 0 2 2 2 2 0 0 1 0 1 0 2 2 2 2 0 0 1 0 1 0 1 0 1 0 1 0 1 0 0 1 0 1 0 0 1 0 0 1 0 0 1 0 0 1 0 0 0 0 1 0 0 0 0 0 0 0 0 0 0 0 0 0	Blo BS 0 0 0 0 0 0 0 0 0 0 0 0 0	cks RA 0 0 0 0 0 0 0 0 0 0 0 0 0	+/- -2 0 -8 -12 -7 1 -9 3 -5 10 -1 -6	1 ⁴¹ FGS 3PTIS FTS 2 ⁴⁴ FGS 3PTIS FTS GM FGS 3PTIS FTS	7-25 2-15 19-23 19-32 4-11 12-16 26-57 6-26 31-39	28.0% 13.3% 82.6% 39.4% 36.4% 75% 45.6% 23.1% 79.5%
NO. 21 2 3 11 23 1 5 5 14 55 4 22 Tear Tota Bigg	Name Sam Waarden Isalah Wong Charlie Moore Charlie Moore Xardan Miller Kameron McG Anthony Walk Harlond Bever Rodney Miller Wooga Poplar Bensley Josep Deng Gak m ats sest lead	G G G ar Jr Jr. 3h UCF 17 (2 nd 17:30)	Min 25:38 31:05 26:59 19:14 36:49 25:47 06:40 02:38 01:58 17:01 06:11 06:11 2:(1 st)	FG 84-A 5-7 7-10 1-8 1-7 7-14 4-8 0-2 0-0 0-0 1-1 0-0 26-57 A 19:49)	3P MA 2-4 1-3 1-6 0-3 0-5 1-3 0-1 0-0 1-1 0-0 1-1 0-0 1-1 0-0 1-1 0-0 1-1 0-0 1-1 0-0 1-1 0-1 0	M-A 4-4 5-5 1-2 2-2 14-17 3-7 0-0 0-0 0-0 0-0 0-0 0-0 0-0 2-2 31-39 31-39	0R 2 1 0 3 0 0 1 0 0 0 0 0 0 0 0 0 0 0 0 0 0	DR 2 4 1 1 3 1 1 0 0 0 1 0 0 1 4 1 2 8	4 5 1 4 3 1 2 0 0 1 0 2 23	PF 4 2 3 5 0 5 0 0 2 3 24	FD 2 6 1 1 10 4 2 0 0 1 1 27	16 20 4 4 28 12 0 0 0 3 2 0 89	AS 1 3 0 1 1 1 0 0 1 1 1 0 1 1 1 0 1 1 1 0 1 1 1 1 0 1 1 1 1 0 1 1 1 1 1 1 1 1 1 1 1 1 1	TO 1 0 2 3 0 2 1 0 0 0 0 0 0 0 0 0 0 0 0 0	ST 1 1 2 2 2 2 2 0 0 1 0 1 0 1 0 1 0 1 0 2 2 2 2 0 0 1 0 1 0 2 2 2 2 0 0 1 0 1 0 1 0 1 0 1 0 1 0 0 1 0 1 0 0 1 0 0 1 0 0 1 0 0 1 0 0 0 0 1 0 0 0 0 0 0 0 0 0 0 0 0 0	Blo BS 0 0 0 0 0 0 0 0 0 0 0 0 0	cks 8A 0 0 0 0 0 0 0 0 0 0 0 0 0	+/- -2 0 -8 -12 -7 1 -9 3 -5 10 -1 -6	1 ⁴¹ FGS 3PTIS FTS 2 ⁴⁴ FGS 3PTIS FTS GM FGS 3PTIS FTS	7-25 2-15 19-23 19-32 4-11 12-16 26-57 6-26 31-39	28.0% 13.3% 82.6% 39.4% 36.4% 75% 45.6% 23.1% 79.5%
NO. 21 2 3 11 23 1 5 55 4 22 Tear Tota Bigg Best	Name Sam Waardon Isalah Wong Charlse Moord Kameron McG Anthony Walkk Harlond Bevee Rodney Miller Wooga Poplar Bensley Jose Deng Gak m ats esst lead Scoring Run	G G G ar fy Jr. 3h UCF 17 (2 nd 17:30) 9(2 nd 17:30)	Min 25:38 31:05 26:59 19:14 36:49 25:47 06:40 02:38 01:58 17:01 06:11	FG 84-A 5-7 7-10 1-8 1-7 7-14 4-8 0-2 0-0 0-0 1-1 0-0 26-57 A 19:49)	3P MA 2-4 1-3 1-6 0-3 0-5 1-3 0-1 0-0 0-0 0-0 1-1 0-0 6-26 Poin Turm Pain	4-4 5-5 1-2 2-2 14-17 3-7 0-0 0-0 0-0 0-0 2-2 31-39 ts from	OR 2 1 0 3 0 0 1 0 0 0 2 9	DR 2 4 1 1 3 1 1 0 0 1 1 0 0 14 UC	4 5 1 4 3 1 2 0 0 1 0 2 23	PF 4 2 3 5 0 5 0 0 2 3 24 11A 25 32	F0 2 6 1 1 10 4 2 0 0 1 27 P	16 20 4 4 28 12 0 0 0 3 2 0 89	AS 1 3 0 1 1 0 0 1 0 1 1 1 0 1 1 1 0 1 1 1 1 1 1 1 1 1 1 1 1 1	TO 1 0 2 3 0 2 1 0 0 0 0 0 0 9 chni t 2 2 3 0 2 1 0 0 0 0 0 0 0 0 0 0 0 0 0	ST 1 1 2 2 2 2 2 2 0 0 1 0 1 0 1 0 1 0 1 0	Blo 85 0 0 0 0 0 0 0 0 0 0 0 0 0	cks RA 0 0 0 0 0 0 0 0 0 0 0 0 0	+/- -2 0 -8 -12 -7 1 -9 3 -5 10 -1 -6	1 ⁴¹ FGS 3PTIS FTS 2 ⁴⁴ FGS 3PTIS FTS GM FGS 3PTIS FTS	7-25 2-15 19-23 19-32 4-11 12-16 26-57 6-26 31-39	28.0% 13.3% 82.6% 39.4% 36.4% 75% 45.6% 23.1% 79.5%
NO. 21 2 3 11 23 1 5 5 4 22 Tear Tota Bigg Best	Name Sam Waarden Isalah Wong Charlie Moore Charlie Moore Xardan Miller Kameron McG Anthony Walk Harlond Bever Rodney Miller Wooga Poplar Bensley Josep Deng Gak m ats sest lead	G G G ar Jr Jr. 3h UCF 17 (2 nd 17:30)	Min 25:38 31:05 26:59 19:14 36:49 25:47 06:40 02:38 01:58 17:01 06:11 06:11 MI 2(1 st 8(2 st)	FG 84-A 5-7 7-10 1-8 1-7 7-14 4-8 0-2 0-0 0-0 1-1 0-0 26-57 A 19:49)	3P MA 2:4 1:3 1:6 0:3 0:1 0:0 0:0 0:0 1:3 0:0 0:0 0:0 1:3 0:0 0:0 0:0 0:0 0:0 0:0 1:3 0:0 0:0 0:0 0:0 0:0 0:0 0:0 0	M-A 4-4 5-5 1-2 2-2 14-17 3-7 0-0 0-0 0-0 0-0 0-0 0-0 0-0 2-2 31-39 31-39	0R 2 1 0 3 0 0 1 0 0 0 0 0 2 9	DR 2 4 1 1 3 1 1 0 0 1 1 0 0 14 UC	Tor 4 5 1 4 3 1 2 0 0 1 0 2 23 F N 7	PF 4 2 3 5 0 5 0 0 2 3 24	F0 2 6 1 1 1 1 0 4 2 0 0 1 2 7 P	16 20 4 4 28 12 0 0 0 3 2 0 89 89	AS 1 3 0 1 1 1 0 0 1 1 1 1 0 1 1 1 1 1 1 1 1 1 1 1 1 1	TO 1 0 2 3 0 2 1 0 0 0 0 0 0 0 0 0 0 0 0 0	ST 1 1 2 2 2 2 2 0 0 1 0 1 0 1 0 1 0 1 0 1 0 1 0 1 0 1 0 1 0 1 0 1 0 1 0 1 0 1 0 0 0 0 0 0 0 0 0 0 0 0 0	Blo BS 0 0 0 0 0 0 0 0 0 0 0 0 0	cks a.A 0 0 0 0 0 0 0 0 0 0 0 0 0	+/- -2 0 -8 -12 -7 1 -9 3 -5 10 -1 -6	1 ⁴¹ FGS 3PTIS FTS 2 ⁴⁴ FGS 3PTIS FTS GM FGS 3PTIS FTS	7-25 2-15 19-23 19-32 4-11 12-16 26-57 6-26 31-39	28.0% 13.3% 82.6% 39.4% 36.4% 75% 45.6% 23.1% 79.5%

21 Submatrixen 26 0 <th0< th=""> <th0< th=""> 0 <th< th=""><th></th><th></th><th></th><th></th><th></th><th></th><th></th><th></th><th>ketbal</th><th></th><th></th><th></th><th></th><th></th><th></th><th></th><th></th><th></th><th></th><th></th><th>Game Ta Game Du</th><th>ration: 2</th></th<></th0<></th0<>									ketbal												Game Ta Game Du	ration: 2
The state of the state	A LOT DI DI					11/16/2	ALC:	mı (F	-L) a	CFR 2015/	L A	uan'	CIC Carlor									
Image: 1 Image: 2	WCAA																					
$ \begin{array}{ c c c c c c c c c c c c c c c c c c c$																	Offi	cials: I	Les Jo	ses, Roger	Ayers, Te	nry Ogle
Nome Point	liami (FL) - 68		Re			FT	B	ahou	inds	Fo	uls					Bk	nks	1		Shootin	o By Pr	riod
$ \begin{array}{c c c c c c c c c c c c c c c c c c c $	NO. Name		Min	M-A	M-A	M-A	OR	DR	TOT	PF	FD	TP	AS	то	ST			+/-	100	FG%	10-25	40.0
$ \begin{array}{c c c c c c c c c c c c c c c c c c c $							1													3PT%	1-5	20.01
$ \begin{array}{c c c c c c c c c c c c c c c c c c c $																						
Display <																			214			
$ \begin{array}{ $																						
$ \begin{array}{ c c c c c c c c c c c c c$							2															
$ \begin{array}{c c c c c c c c c c c c c c c c c c c $							1												GA			
$\begin{array}{ $																						
$ \begin{array}{ c c c c c c c c c $		1																				
$ \begin{array}{ c $																				Dead	lali Rebo	unds: 4
$ \begin{array}{ c c c c c c c c c c c c c c c c c c c$			00:01	0-0	0-0	0-0				0	0		0		U	0	0	0				
$\begin{tabular}{ c c c c c c c c c c c c c c c c c c c$	Totals		-	10.01	2.10	20.28				21	26				2	2	2	2				
A. Monic The product of t	Totala			10-51	10	30-30	-	-	50		A .J	00										
$ \begin{array}{ c c c c c c c c c c c c c c c c c c c$	the Advention of													cnn	cai	rou	ac in	UNE				
$ \begin{array}{ c $	ta. Auanut, - to					FT	B	apon	ehn	Eo	uls			1	<u> </u>	B/	nka	1		Shootin	o By Pr	riod
2 Source for example of a set of a	NO. Name		Min	M-A	M-A	M-A	OR		TOT	PF	FD	112	AS	10	81	85	RA		100	FG%	9-21	42.9
$ \begin{array}{ c c c c c c c c c $																				3PT%	1-7	14.3
Si Alga Marin C Book Si Alga Marin C Book Si Alga Marin																						
20 Biological Bould 10 04 12 10 12																			214			
$ \begin{array}{ c c c c c c c c c c c c c c c c c c $																						
4 Byan Conserie 2012 4 0 1 2 2 3 0 1 0 0 1 0 0 1 0 0 1 0 0 1 0 0 1 0 0 1 0 0 1 0 0 1 0 0 1 0 0 1 0 0 1 0 0 1 0 0 1 0 0 1 0 0 1 0		G																				
Structure Structure <t< td=""><td></td><td></td><td></td><td></td><td></td><td></td><td></td><td></td><td></td><td></td><td></td><td></td><td></td><td></td><td></td><td></td><td></td><td></td><td>GA</td><td></td><td></td><td></td></t<>																			GA			
00								1														
21 Asymptote Raid: Orisid: 0								1														
Strate Control GCO C C 0 0 1 1 0 <th0< th=""> 0 0</th0<>																				Dead	aan Aebo	unds: 4
$ \begin{array}{c c c c c c c c c c c c c c c c c c c $		ersooon																				
State concentration Bits 1 0 0 0 1 1 2 0 1 1 2 1 1 1 2 1 1 1 2 1 1 1 2 1 1 1 2 1 1 1 2 1 <td></td>																						
Using Sets [b: 11] (Set [b: 20] [b: 20		do	08:15	1-3		0-1																
UNI FAU Priorite from UNI FAU Togenet war 11 10 Facility for the factor of t	Team				* *		0	0	0	1		0		1				•				
UNI FAU Points from UMI FAU Period Strong Bigget Inad 16 (1 ⁻⁰ CS3) (0) (1 ⁻⁰ C300) Tumovers 11 10 11 Md TOT Seat Scoring Run, (1 ⁻⁰ (S32) (0) (1 ⁻⁰ T300) Second Rham, (1 ⁻⁰ S30) Second Rham, (1 ⁻⁰ S30) 10 10 34 40 Two Times Tod 1 Fase Reaka 31 9 10 5 54 50	Totals			25-51	6-18	10-24	9	28	37	26	21	66	6	14	4	2	2	-2				
UNI FAU Points from UMI FAU Period Strong Bigget Inad 16 (1 ⁻⁰ CS3) (0) (1 ⁻⁰ C300) Tumovers 11 10 11 Md TOT Seat Scoring Run, (1 ⁻⁰ (S32) (0) (1 ⁻⁰ T300) Second Rham, (1 ⁻⁰ S30) Second Rham, (1 ⁻⁰ S30) 10 10 34 40 Two Times Tod 1 Fase Reaka 31 9 10 5 54 50											Te	chr	ical	Fou	la:G	oldir	2nd	16:34				
Uggest task 16 (11 ± 5.20) 0 ± 1.40 Point task Poin		UM	FAI							_												
Best Scoring Run 101 ⁽¹¹ 333)02 ⁽²⁴ 17:00) Paint 11 10 1st 2nd TOT and Changes 0 Becond Chancel 4 0 UM 34 36 68 Times Tied 1 Fast Revails 3 9 Full 56 68	Biggest lead 1										Per	iod										
ead Changes 0 Second Chance 4 9 UM 34 34 68 Times Tied 1 Fast Breaks 13 9 Table 0 40 00						wers							1st	21	d	TO	r i					
Times Tied 1 Fast Breaks 13 9 TAU 00 10			M2 ⁻⁰ 1	/:08)							U	м	34	3	4	68						
		0		_			xce				L -			Ļ		~						
ime with Lead 39/34 00:00 Bench 26 15		1									E/	λU Ι	20	4	6	66						
	Time with Lead	39:34	00:0	10	Bench	h		26	1:	5	Ľ.			1.7	-							

		_					
	Official Basketball Box Score - Final Game Fu Florida A&M at Miami (FL) Game Fu	en: 200	Oficial Baskeball Box Score - Final Dayton at Miami (FL)	Game Duration: 1:53		Oficial Baskeball Box Score - Final	Game Time: 10:00 AM Game Duration: 1:59
	FIORIDA A&M at Miami (FL) Attend 11/21/21 Watson Center, Coral Gables, Fis.		112521 HP Feld House, Lake Baena Vitta, Fia.	Attendance: 3,514		Miami (FL) at North Texas	Attendance: 3.059
NCAA	110101 Watco Carter, Contra Cables, Ha. 2021-22 Merts Basketball	NC44	1105/21 Her Held House, Lake Austral Vela, Ha. 2021-22 Merin Basketball		NCAA.	11/25/21 HP Field House, Lake Buena Vista, Fla.	
	Officialis: Tony Henderson, Mice Roberts.	v Strons		lick Crawford, Todd Austin, Shane Staggs		2021-22 Men's Baskebal	
Florida A&M - 59	Record: 1-2	Dayton - 76	Record: 2-3				mes Breeding, Amy Bonner, Tyler Kumpf
1	FG 3P FT Rebounds Fouls Blocks Shooting By Pe	a 1	FG 3P FT Rebounds Fouls Blocks	Shooting By Period	Miami (FL) - 69	Record: 4-2	
NO. Name		IS.0% NO. Name	Min MA MA OR DR TOT PE ED TP AS TO ST BS BA +4	14 FG% 14-25 53.8%		FG 3P FT Rebounds Fouls TP AS TO ST Blocks +/-	Shooting By Period
10 Chase Barrs	F 15:05 0-3 0-0 0-0 1 3 4 3 1 0 0 1 0 1 1 -8 3PT% 2-9	2 Toumani Car	ara F 16:10 2-6 0-0 3-4 0 6 6 3 3 7 0 1 2 1 0 1	3PT% 4-9 44.4%	NO. Name	Min M-A M-A M-A OR DR TOT PF FD IF AD 10 DI BS BA ***	1# FG% 10-20 50.0%
25 D.J. Jones	F 3201 11-19 0-1 2-3 6 2 8 2 3 24 0 2 1 0 0 -15 FT% 1-4	25% 15 DaBon Holm	all F3214 56 00 59 0 3 3 0 5 15 2 1 0 2 0 9	FTS 4-7 57.1%	21 Sam Waardenburg	F 33:12 45 0-1 0-1 1 2 3 1 3 8 2 0 0 2 0 15	3PT% 1-4 25.0%
1 Jalen Speer	G 3629 7-17 4-8 1-2 0 4 4 4 4 19 2 3 2 0 1 -20 and FG% 15-32	23 R.J. Blakney	F 2357 25 24 00 1 0 1 1 0 6 1 3 1 0 0 13	204 FG% 13-20 65.0%	2 Isaiah Wong	G 37:33 9-17 2-7 1-2 0 2 2 1 2 21 1 0 1 1 1 7	FT% 7-8 87.5%
2 Kamron Beaves	G 2634 0.5 0.2 0.0 0 1 1 3 1 0 1 0 0 0 0 -22 3PT% 2A	0 Eliah Weave	G 25:18 5-6 4-5 0-0 0 1 1 0 0 14 2 6 1 0 0 0	3PT% 7-10 70.0%	3 Charlie Moore	G 3428 69 23 22 0 1 1 3 1 16 3 3 1 1 0 9	and FOR 18.28 57 1%
3 M.J. Randolph	G 3828 3-13 0-1 3-6 1 3 4 0 5 9 3 0 3 0 2 -26 FTS 59	11 Malachi Smit		FT% 7-9 77.8%	11 Jordan Miller	G 31:48 3-5 0-0 0-0 1 4 5 3 1 6 0 3 1 1 0 18	
44 Legend Stamps	14:18 0-1 0-0 0-0 1 1 2 1 0 0 0 0 0 0 0 -21 GM FG% 24-50	12 Zimi Nwokeji	07:43 0-1 0-0 0-0 0 1 1 1 0 0 0 1 0 0 0 0	GM FG% 27-46 58.7%	23 Kameron McGusty		
13 Jamir Williams	21:46 2-5 0-0 0-0 4 1 5 3 1 4 1 3 0 1 0 -13 3PT% 4-14	22 Mustapha An		3PT% 11-19 57.9%	23 Kameron McGusty 4 Bensley Joseph		
0 Dimingus Stevens	02:56 0-4 0-2 1-2 0 0 0 0 1 1 0 0 0 0 2 -6 FT% 7-13		16:18 2-3 1-2 0-0 0 4 4 3 1 5 1 0 0 1 0 12	FT% 11-16 68.8%			GM FG% 28-48 54.2%
5 Keith Littles	09:36 1-1 0-0 0-0 1 2 3 0 0 2 0 0 0 0 0 -2 Dead Ball Rebs		03:13 0-0 0-0 0 1 1 0 0 0 0 0 0 0 0 0 0	Dead Ball Rebounds: 3, 2	1 Anthony Walker	06:51 0-2 0-0 0-0 0 0 0 0 0 0 0 0 0 0 0 0 0 0	3PT% 4-12 33.3%
34 Richard Mathews	01:30 0-0 0-0 0-0 0 0 0 0 0 0 0 0 0 0 0 -1	3 Lynn Greer II			55 Wooga Poplar	07:48 0-0 0-0 0-0 0 0 0 1 0 0 0 0 0 0 -13	FT% 13-16 81.3%
55 Hnric Murray	01:17 00 00 00 0 0 0 0 0 0 0 0 0 0 0 1	14 Moulaye Siss			14 Rodney Miller Jr.	01:22 00 00 00 0 0 0 0 0 0 0 0 0 0 0 0 1	Dead Ball Rebounds: 4, 2
Team		Team	0 0 0 0	T I	22 Deng Gak	02:10 0-0 0-0 0-0 1 1 0 0 0 0 0 0 0 0 -6	
Totals	24-68 4-14 7-13 15 18 33 16 16 59 7 10 6 2 6 -27	Totals	27-46 11-19 11-16 2 27 29 9 14 76 14 16 7 4 0 16	3	Team	0 0 0 0 0	1
	Technical Fouls::NONE		Technical Fouls: NON	E	Totals	26-48 4-12 13-16 2 22 24 12 17 69 8 9 6 5 3 6	
Miami (FL) - 85	Record: 3-1	Miami (FL) - 60	Record: 3-2		Totals		1
Mami (FL) - 05	FG 3P FT Rebounds Fouls Blocks Shooting By Pe		FG 3P FT Rebounds Fouls TO AC TO CT Blocks	Shooting By Period		Technical Fouls: NONE	
NO. Name	Min M-A M-A OR DR TOT PF FD TP AS TO ST BS BA +/-	NO. Name	Min NA MA OR DR TOT PF FD TP AS TO ST BS BA +/-	1 ⁴⁶ FG% 9-30 30.0%	North Texas - 63	Record: 2-3	
21 Sam Waardenburg	F 2328 1-3 0-1 1-4 3 5 8 4 3 3 4 1 0 1 1 19 3PT% 5-13	21 Sam Waarde	nburg F 23:11 2-3 0-1 0-0 0 1 1 1 2 4 0 0 0 0 -12	3PT% 1-11 8.1%	1	FG 3P FT Rebounds Fouls TP AS TO ST Blocks	Shooting By Period
14 Bodney Miller Jr.	C 0849 23 00 22 1 2 3 0 1 6 0 0 0 1 0 5 FT% 510	sco. 14 Bodney Mille	Jr. C 1027 23 00 12 0 2 2 2 1 5 1 1 0 0 1 1	FT% 6-8 75%	NO, Name	Min M-A M-A M-A OR DR TOT PF FD IP AS IO SI BS BA +1"	1# FG% 15-28 53.6%
2 Isaiah Wong	G 3121 8-11 3-6 0-1 2 3 5 0 1 19 2 3 0 1 0 24 and FOS 15-31	8.4% 2 Isaiah Wong	G 30:17 49 1-2 1-2 1 3 4 1 1 10 1 0 0 0 0 -10	204 FG% 14-30 46.7%	4 Thomas Bell	F 37:52 7-13 3-8 1-1 1 4 5 0 3 18 2 5 0 2 1 -7	3PT% 9-18 50.0%
3 Charlie Moore	G 29:08 6-10 5-7 3-4 0 1 1 2 3 20 4 2 3 0 0 28 1975 5.14	3 Charlie Moor		3PT% 3-9 33.2%	33 Abou Ousmane	F 19:14 3-8 0-0 0-0 3 3 6 3 0 6 1 1 0 1 0 1	ET% 1-1 100%
23 Kameron McGusty	G 2623 6-11 1-4 1-2 0 4 4 2 3 14 3 3 1 1 0 12 FTS 9-11	23 Kameron Mc		FT% 4-4 100%	1 Mardrez McBride	G 3857 29 26 00 0 2 2 0 1 6 7 0 1 0 1 4	2nd FG% 8-25 32.0%
1 Anthony Walker	1732 3-8 0-2 1-1 0 4 4 0 1 7 0 0 0 1 0 7 CM FOX 31.62	1 Anthony Wal		GM FG% 23-60 38.3%	11 JJ Murray	G 3420 04 03 00 0 3 3 4 0 0 1 0 0 0 -6	
11 Jordan Miller	27.54 3.9 1.5 2.3 2 5 7 3 2 9 1 0 1 1 0 20 3075 1927	11 Jordan Miller	22:36 3-4 0-0 0-0 3 2 5 1 0 6 1 0 2 0 0 -11	3PT% 4-20 20.0%	15 Rubin Jones	G 2259 4-5 3-4 0-0 0 2 2 5 2 11 2 4 1 0 0 -4	3PT% 4-10 40.0%
5 Harlond Beverly	10.54 0.0 0.0 0.0 0 0 0 3 0 0 2 1 0 0 0 10 FT% 14-21			FT% 10-12 83.3%			FT% 3-7 42.9%
55 Wooga Poplar	14:34 1-3 0-2 4-4 1 4 5 2 2 6 0 0 1 0 0 12 Dead Ball Rebo	ds: 4.0 4 Bensley Jose	ph 12:55 3-4 2-3 0-0 0 1 1 2 0 8 1 1 1 0 0 -10	Dead Ball Rebounds: 4, 1	2 Aaron Scott		GM FG% 23-53 43.4%
4 Bensley Joseph	0827 0.3 0.0 0.0 0 3 3 0 0 0 1 1 0 0 1 .3	5 Harlond Beve			5 Tylor Perry	27:42 4-8 4-6 2-5 0 1 1 3 3 14 1 1 0 0 2 -4	3PT% 13-28 46.4%
22 Deng Gak	01:30 1-1 0-0 0-0 1 0 1 0 0 2 0 0 0 0 1	22 Deng Gak	04:42 1-2 0-0 0-0 0 0 0 0 2 0 0 0 1 -2	-	Team	0 0 0 1	FT% 4-8 50.0%
Team	6 2 8 0 2	Team	0 0 0 1		Totals	23-53 13-28 4-8 7 19 26 17 12 63 14 12 2 3 5 -6	Dead Ball Rebounds: 3, 0
Totals	31-62 10-27 14-21 16 33 49 16 16 86 17 13 6 6 2 27	Totals	23-60 4-20 10-12 6 18 24 14 9 60 8 9 9 0 4 -16	8	-	Technical Fouls::NONE	
	Technical Fouls::NONE	11	Technical Fouls: NON	E			-
		11	DAY MIA		M		
	Points from FAM MIA Period by Period Scoring	Biggest lead	Points from DAY MIA Period by Period Scoring		Biggest lead 6 (2 rd		
	⁴ 20:00) 30 (2 nd 0:32) Turnovers 11 13 1st 2nd TOT				Best Scoring Run 9(2rd 1	1221) 14 (1~038) Turnovers 12 5 1st 2nd TOT 1:39) 11(1 st 9:12) Paint 34 18	
	^{1d} 10.21) 8(1 st 4:40) Paint 32 36 FAM 21 38 59						
Lead Changes	0 Second Chance 14 20	Lead Changes	3 Second Chance 3 8		Lead Changes	10 Second Chance 6 8	
Times Tied	0 Fast Breaks 15 11 MIA 42 44 86	Times Tied	4 Fast Breaks 11 12 MIA 25 35 60		Times Tied	5 Fast Breaks 13 4 UNT 40 23 63	
Time with Lead 00	0.00 3858 Bench 7 24 MIA 42 44 86	Time with Lead	31:52 03:52 Bench 20 31 MIA 25 35 60		Time with Lead 09>	19 24:03 Bench 0 22 011 40 23 63	
-							

							18.645														e Dar	
							Mia	ami	(FL)	at /	Alat	am	a .									nce: 3,12
NС	244					11.548			22 Me				64, F	-								
_																01	Ticiale	i Rick	Crawford, DJ	Carsten	seo, 1	yler Kump
Wam	si (FL) - 64		Re	cord: 4-	a																	
				FG	3P	FT		bou		Fo		тр	AS	то	ST	Blo		+/-		iting Dy		
NO.	Name		Min	M-A	M-A	M-A			TOT	PF.	FD		~ 3		5.	83	RA.		1 ⁶¹ FG%	11-2	27	40.7%
21	Sam Waardenburg	F		1.2	0-0	0-0	0	0	0	2	0	2	1	1	1	1	1	-20	3PT1	6 14	0	12.5%
2	Isaiah Wong	G	30:58	4-7	0-2	6-6	0	3	3	0	3	14	3	1	0	0	0	-30	FT%	7-6	9	77.8%
3	Charlie Moore	G	28:36	5-11	2-4	0-0	0	1	1	4	0	12	1	3	1	0	1	-19	and FG%	12-2	22	52.2%
11	Jordan Miller	G	24:04	2.4	0-2	2.4	1	4	5	2	3	6	0	1	2	1	0	-14	aPT1	6 36	9	22,2%
23	Kameron McGusty	G	33:42	8-13	2-4	3-4	3	7	10	4	2	21	1	4	2	0	1	-15	FT%	7-1	11	63.6%
4	Benaley Joseph		15:26	0-1	0-0	0-1	0	3	3	2	3	0	0	2	0	0	0	-22	GM FG%	22.5	50	46.0%
1	Anthony Walker		10:12	0-2	0-1	2.2	0	0	0	0	2	2	0	0	1	0	0	-8	3PT1	6 4-1	17	23.5%
55	Wooga Poplar		15:21	1-6	0-3	1-2	0	0	0	0	2	3	0	1	0	0	0	-14	FT%	14-2	20	70.0%
14	Rodney Miller Jr.		12:28	1-2	0-0	0-0	0	0	0	2	0	2	0	0	1	0	0	0	Dea	d Ball P		inds: 1, 1
22	Deng Gak		05:38	1-1	0-0	0-1	0	1	1	0	1	2	0	0	0	0	0	-12				
10	Filippos Gkogkos		02:11	0-1	0-1	0-0	0	0	0	0	0	0	0	0	0	0	0	-4				
32	Thomas Oosterbroek		01:38	0-0	0-0	0-0	0	0	0	0	0	0	0	0	0	0	0	-4				
Tear	m						0	Ó	Ó		-	Ô		Ô	_	-	-	-				
Tota	ala i			23-50	4-17	14-20	4	12	23	16	16	64	6	13	8	2	3	-32				
						-	_	-	-	***	h al l			Wiki								
										rec								13:28				
Vaba	ama - 95		Re	cord: 6-								_	_		_		· .	13.28				
	ama - 96 Name		Re	FG	3P	FT		ibou			uls	тр	AS	то	ST	Blo	· .	+/-		iting Dy		
NO.	Name		Min	FG M-A	3P M-A	M-A	OR	DR	nds TOT	Fo	uls FD	тр		то		Blo	CKS RA	+/-	1 st FG%	14-3	33	42.4%
NO.	Name Juwan Gary	F	Min 16:54	FG M-A 5-7	3P M-A 0-1	M-A 3-4	OR 3	DR 2	nds TOT 5	Fo PF	uls FD 2	TP	1	TO	1	Blo ss	cks BA	*,6 20	1 ⁴¹ FG%	14-3	33 13	42.4%
NO. 4 10	Name Juwan Gary Charles Bediako	C	Min 16:54 15:15	FG M-A 5-7 2-4	3P MA 0-1 0-0	M-A 3-4 1-2	0R 3 5	DR 2 3	nds tot 5 8	Fc 195 2 4	uls FD 2 2	TP 13 5	1 3	TO	1	Blo RS 0 0	cks 8A 1	+,6 20 18	1 ⁴¹ FG% 3PT1 FT%	14-3 6 3-1 2-5	33 13 5	42.4% 23.1% 40%
NO. 4 10 5	Name Juwan Gary Charles Bediako Jaden Shackelford	G	Min 16:54 15:15 25:52	FG M-A 5-7 2-4 5-11	3P M-A 0-1 0-0 5-9	M-A 3-4 1-2 0-0	OR 3	DR 2 3 3	nds TOT 5 8 3	Fc PF 2 4 0	uls FD 2 2 5	TP 13 5 15	1 3 0	2 0 1	1 0 0	Blo ass 0 0 0	cks 8A 1 0 0	+,4 20 18 22	1 ⁴¹ FG% 3PT1 FT% 2 ⁴⁴ FG%	14-3 6 3-1 2-6 23-3	33 13 5	42.4% 23.1% 40% 63.9%
NO. 4 10 5 13	Name Juwan Gary Charles Bediako Jaden Shackelford Jahvon Quinerly	G	Min 16:54 15:15 25:52 24:22	FG M-A 5-7 2-4 5-11 3-9	3P M-A 0-1 0-0 5-9 1-4	M-A 3-4 1-2 0-0 0-1	0R 3 5 0 1	2 3 3 3	nds ToT 5 8 3 4	Fc PF 2 4 0	uls FD 2 2 5 3	TP 13 5 15 7	1 3 0 2	2 0 1	1 0 0	Blo 88 0 0 0	Cks RA 1 0 0 0	+ ⁴ 20 18 22 13	1 ⁴¹ FG% 3PT1 FT% 2 ⁸⁴ FG% 3PT1	14-3 6 3-1 2-3 23-3 6 13-1	33 13 5 36 17	42.4% 23.1% 40% 63.9% 76.5%
NO. 4 10 5 13 14	Name Juwan Gary Charles Bediako Jaden Shackelford Jativon Quinetly Keon Ellia	G	Min 16:54 15:15 25:52 24:22 29:02	FG M-A 5-7 2-4 5-11 3-9 8-11	3P MA 0-1 0-0 5-9 1-4 5-6	M-A 3-4 1-2 0-0 0-1 1-1	0R 3 5 0 1 0	DR 2 3 3 3 4	nds ToT 5 8 3 4 4	Fc 24 0 0 3	uls FD 2 2 5 3 1	TP 13 5 15 7 22	1 3 0 2 2	2 0 1 1 2	1 0 0 0 0	Blo 85 0 0 0 1	cks RA 1 0 0 0 1	+ ⁴ 20 18 22 13 20	1 ⁴¹ FG% 3PT1 FT% 2 ⁶⁴ FG% 3PT1 FT%	14-3 - 3-1 - 2-3 - 23-3 - 13-1 - 44	33 13 5 36 17 6	42.4% 23.1% 40% 63.9% 76.5% 66.7%
NO. 4 10 5 13 14 3	Name Juwan Gary Charles Bediako Jaden Shackelford Jadron Quinerly Keon Ellia JD Davision	G	Min 16:54 15:15 25:52 24:22 29:02 29:44	FG M-A 5-7 2-4 5-11 3-9 8-11 6-8	3P MA 0-1 0-0 5-9 1-4 5-6 1-2	M-A 3-4 1-2 0-0 0-1 1-1 0-0	0R 3 5 0 1 0 2	DR 2 3 3 3 4 4	nds TOT 5 8 3 4 4 6	Fc PF 2 4 0 3 1	uls FD 2 2 5 3 1 0	TP 13 5 15 7 22 13	1 3 0 2 2 10	2 0 1 2 3	1 0 0 0 1	Blo 85 0 0 0 1 0 0	cks RA 1 0 0 0 1 0	* 20 18 21 29 20	1 ⁴¹ FG% 3PT1 FT% 2 ⁴⁴ FG% 3PT1 FT% GM FG%	14-3 - 3-1 - 2-3 - 23-3 - 13-1 - 4-4 - 37-4	33 13 5 36 17 6	42.4% 23.1% 40% 63.9% 76.5% 66.7% 53.6%
NO. 4 10 5 13 14 3 0	Name Juwan Gary Charles Bediako Jadven Shackelford Jahven Quinerly Keen Ellis JD Davison Neah Gurley	G	Min 16:54 15:15 25:52 24:22 29:02 29:44 13:34	FG M-A 5-7 2-4 5-11 3-9 8-11 6-8 2-5	3P MA 0-1 0-0 5-9 1-4 5-6 1-2 1-2	M-A 3-4 1-2 0-0 0-1 1-1 1-1 0-0 0-0	0R 3 5 0 1 0 2 0	DR 2 3 3 3 4	nds TOT 5 8 3 4 4 6 1	Fc 24 0 3 1 3	uls FD 2 2 5 3 1 0 0	TP 13 5 15 7 22 13 5	1 3 0 2 2 10 0	TO 2 0 1 1 2 3 1	1 0 0 0 1 1	Blo 88 0 0 0 1 0 0 0	cks RA 1 0 0 1 0 1 0 0 0 0	+ ¹ 20 18 21 20 20 0	1 ⁴¹ FG% 3PT1 FT% 2 ⁴⁴ FG% 3PT1 FT% GM FG% 3PT1	14-3 -1 -2-3 	33 13 5 36 17 6 5 30	42.4% 23.1% 40% 63.9% 76.5% 66.7% 53.6% 53.2%
NO. 4 10 5 13 14 3	Name Juwan Gary Charles Bediako Jaden Shackelford Jadron Quinerly Keon Ellia JD Davision	G	Min 16:54 15:15 25:52 24:22 29:02 29:44	FG M-A 5-7 2-4 5-11 3-9 8-11 6-8	3P MA 0-1 0-0 5-9 1-4 5-6 1-2	M-A 3-4 1-2 0-0 0-1 1-1 0-0	0R 3 5 0 1 0 2	DR 2 3 3 4 4 1	nds TOT 5 8 3 4 4 6	Fc PF 2 4 0 3 1	uls FD 2 2 5 3 1 0	TP 13 5 15 7 22 13 5 3	1 3 0 2 2 10 0 0	TO 2 0 1 1 2 3 1 0	1 0 0 0 1 1 0	Blo 858 0 0 0 1 0 0 0 0 0	cks RA 1 0 0 0 1 0	* 20 18 21 29 20	1 ⁴⁴ FGN 3PT1 2 ⁴⁴ FGN 3PT1 FTN GM FGN 3PT1 FTN	14-3 -1 -2-3 	33 5 36 17 6 30 30	42.4% 23.1% 40% 63.9% 65.5% 53.6% 53.6% 53.2%
NO. 4 10 5 13 14 3 0 1 2	Name Juwin Gary Charles Beckiko Jaden Shackeford Jahvon Quinerly Keon Elis JD Davison Noah Gurley Jusiaun Hot Darius Mites	G	Min 16:54 15:15 25:52 29:02 29:44 13:34 09:50 17:43	FG M-A 5-7 2-4 5-11 3-9 8-11 6-8 2-5 1-2	3P MA 0-1 0-0 5-9 1-4 5-6 1-2 1-2 1-2 1-1	M-A 3-4 1-2 0-0 0-1 1-1 1-1 0-0 0-0 0-0 0-0 0-0	0R 3 5 0 1 0 2 0 0 1	DR 2 3 3 4 4 1 1 4	nds TOT 5 8 3 4 4 6 1 5 5	Fc # 2 4 0 0 3 1 3 1 2	uls FD 2 2 5 3 1 0 0 0	TP 13 5 15 7 22 13 5 3 5	1 3 0 2 2 10 0	TO 2 0 1 1 2 3 1 0 1	1 0 0 0 1 1 0 1	Blo 88 0 0 0 1 0 0 0 2	Cks RA 1 0 0 0 1 0 0 0 0 0 0 0	+ 20 18 21 12 20 20 as	1 ⁴⁴ FGN 3PT1 2 ⁴⁴ FGN 3PT1 FTN GM FGN 3PT1 FTN	14-3 -1 -2-3 	33 5 36 17 6 30 30	42.4% 23.1% 40% 63.9% 76.5% 66.7% 53.6% 53.2%
NO. 4 10 5 13 14 3 0 1 2 22	Name Juwan Cary Charles Bediako Jaden Shackeford Jahron Quinerly Keon Elia JD Davison Noah Curlay Jusiaun Hot Darius Miles Keon Ambesise-Hyton	G	Min 16:54 15:15 25:52 29:02 29:44 13:34 09:50 17:43 09:00	FG M-A 5-7 2-4 5-11 3-9 8-11 6-8 2-5 1-2 2-5 2-2	3P M-A 0-1 0-0 5-9 1-4 5-6 1-2 1-2 1-2 1-1 1-3 0-0	M-A 3-4 1-2 0-0 0-1 1-1 1-1 0-0 0-0 0-0 0-0 1-3	0R 3 5 0 1 0 2 0 0 1 0	DR 2 3 3 3 4 4 1 1 4 0	nds 101 5 8 3 4 4 6 1 5 0	Fc ## 2 4 0 0 3 1 3 1 2 0	uls FD 2 2 5 3 1 0 0 0 2	TP 13 5 15 7 22 13 5 3 5 5 5	1 3 0 2 2 10 0 2 0 2 0 2 0	TO 2 0 1 1 2 3 1 0 1 0	1 0 0 0 1 1 0 1 0	Blo 88 0 0 0 1 0 0 0 0 2 0	Cks RA 1 0 0 0 1 0 0 0 0 0 0 0 0 0	+ 20 18 20 13 20 20 0 8 13 10	1 ⁴⁴ FGN 3PT1 2 ⁴⁴ FGN 3PT1 FTN GM FGN 3PT1 FTN	14-3 -1 -2-3 	33 5 36 17 6 30 30	42.4% 23.1% 40% 63.9% 65.5% 53.6% 53.6% 53.2%
NO. 4 10 5 13 14 3 0 1 2 22 15	Name Juwan Gary Charles Beciako Jaden Shackelond Jahvon Quinerly Keon Elia JD Davison Noah Gurley Jusaaun Holt Darius Mites Keon Ambrose-Hybon Tyler Barnes	G	Min 16:54 15:15 25:52 29:02 29:44 13:34 09:50 17:43 09:00 02:11	FG M-A 5-7 2-4 5-11 3-9 8-11 6-8 2-5 1-2 2-5 2-2 0-1	3P M-A 0-1 0-0 5-9 1-4 5-6 1-2 1-2 1-2 1-1 1-3 0-0 0-1	M-A 3-4 1-2 0-0 0-1 1-1 1-1 0-0 0-0 0-0 0-0 1-3 0-0	0R 3 5 0 1 0 2 0 0 1 0 0	DR 2 3 3 4 4 1 1 4 0 0	nds ToT 5 8 3 4 4 6 1 1 5 0 0	Fc PF 2 4 0 0 3 1 3 1 2 0 0	FD 2 2 5 3 1 0 0 0 0 2 0	TP 13 5 15 7 22 13 5 3 5 5 0	1 3 0 2 2 10 0 2 0 1	TO 2 0 1 1 2 3 1 0 1 0 1 0	1 0 0 0 0 1 1 0 1 0 0	Bio 00 0 1 0 0 0 0 2 0 0 0 0 0 0 0 0 0 0 0	Cks RA 1 0 0 0 1 0 0 0 0 0 0 0 0 0 0 0 0 0	+ 20 18 21 20 20 0 8 13 10 4	1 ⁴⁴ FGN 3PT1 2 ⁴⁴ FGN 3PT1 FTN GM FGN 3PT1 FTN	14-3 -1 -2-3 	33 5 36 17 6 30 30	42.4% 23.1% 40% 63.9% 65.5% 53.6% 53.6% 53.2%
NO. 4 10 5 13 14 3 0 1 2 22 15 21	Name Juwan Cary Churies Bediako Jaden Shackkford Jahron Guinetry Keon Elis JD Davison Noah Qurahy JD Davison Noah Qurahy JD Davison Holt Darius Miles Keon Ambrose-Hylton Tyler Barnes Britton Johnson	G	Min 16:54 15:15 25:52 29:02 29:44 13:34 09:50 17:43 09:00 02:11 02:11	FG MA 5-7 2-4 5-11 3-9 8-11 6-8 2-5 1-2 2-5 2-2 0-1 1-1	3P M-A 0-1 0-0 5-9 1-4 5-6 1-2 1-2 1-2 1-2 1-1 1-3 0-0 0-1 1-1	M-A 3-4 1-2 0-0 0-1 1-1 0-0 0-0 0-0 0-0 0-0 1-3 0-0 0-0	0R 3 5 0 1 0 2 0 0 1 0 0 0	DR 2 3 3 3 4 4 1 1 4 0 0 0	nds ToT 5 8 3 4 4 6 1 1 5 0 0 0	Fe PF 2 4 0 0 3 1 3 1 2 0 0 0	ula FD 2 2 5 3 1 0 0 0 0 2 0 0	TP 13 5 15 7 22 13 5 3 5 5 0 3	1 3 0 2 2 10 0 2 0 1 0	TO 2 0 1 2 3 1 0 1 0 0 0 0	10000110000	Bio 00 0 1 0 0 0 0 0 0 0 0 0 0 0 0 0 0 0 0	cks 8A 1 0 0 0 1 0 0 0 0 0 0 0 0 0 0 0 0 0	+ 2 2 2 2 2 2 2 4 4 4 4 4 4 4 4 4 4 4 4	1 ⁴⁴ FGN 3PT1 2 ⁴⁴ FGN 3PT1 FTN GM FGN 3PT1 FTN	14-3 -1 -2-3 	33 5 36 17 6 30 30	42.4% 23.1% 40% 63.9% 65.5% 53.6% 53.6% 53.2%
NO. 4 10 5 13 14 3 0 1 2 22 15 21 24	Name Juman Gary Charles Badiako Jahron Duhathof Jahron Duhathy Keon Elis JD Davison Noah Cunley Jusiaun Holt Darius Miles Keon Ambrose-Hython Tyler Barnes Britton Johnson Jaden Quirenty	G	Min 16:54 15:15 25:52 29:02 29:44 13:34 09:50 17:43 09:00 02:11 02:11 02:11	FG MA 5-7 2-4 5-11 3-9 8-11 6-8 2-5 1-2 2-5 2-2 0-1 1-1 0-2	3P MA 0-1 0-0 5-9 1-4 5-6 1-2 1-2 1-2 1-1 1-3 0-0 0-1 1-1 1-1 0-0	M-A 3-4 1-2 0-0 0-1 1-1 0-0 0-0 0-0 0-0 1-3 0-0 0-0 0-0 0-0	08 3 5 0 1 0 2 0 0 1 0 0 1 0 0 1 0 0 1	DR 2 3 3 4 4 4 1 1 4 0 0 0 1	nds ToT 5 8 3 4 4 6 1 1 5 0 0 2	Fc PF 2 4 0 0 3 1 3 1 2 0 0 0 1	uls FD 2 2 5 3 1 0 0 0 0 0 0 0 0 0 0 0 0 0	TP 13 5 15 7 22 13 5 5 5 5 0 3 0 0	1 3 0 2 2 10 0 2 0 1 0 1	TO 2 0 1 2 3 1 2 3 1 0 1 0 0 0 0	1000011010000	Bio 88 0 0 0 1 0 0 0 0 0 0 0 0 0 0 0 0 0 0	cks 8A 1 0 0 0 1 0 0 0 0 0 0 0 0 0 0 0 0 0	+ 2 2 2 2 2 2 2 2 4 4 4 4	1 ⁴⁴ FGN 3PT1 2 ⁴⁴ FGN 3PT1 FTN GM FGN 3PT1 FTN	14-3 -1 -2-3 	33 5 36 17 6 59 30	42.4% 23.1% 40% 63.9% 65.5% 53.6% 53.6% 53.2%
NO. 4 10 5 13 14 3 0 1 2 22 15 12 24 35	Name Juman Gary Charles Bediako Jaden Shackeford Jaden Shackeford Jahvon Quinarhy Keon Elis JD Davison Nosh Gurley Jasaan Holt Darius Mies Keon Ambrose-Hyton Tyler Barnes Britton Johnson Jaden Quinarhy Aks Tchikou	G	Min 16:54 15:15 25:52 29:02 29:44 13:34 09:50 17:43 09:00 02:11 02:11	FG MA 5-7 2-4 5-11 3-9 8-11 6-8 2-5 1-2 2-5 2-2 0-1 1-1	3P M-A 0-1 0-0 5-9 1-4 5-6 1-2 1-2 1-2 1-2 1-1 1-3 0-0 0-1 1-1	M-A 3-4 1-2 0-0 0-1 1-1 0-0 0-0 0-0 0-0 0-0 1-3 0-0 0-0	0R 3 5 0 1 0 2 0 0 1 0 2 0 0 1 0 0 1 1 0 2 0 0 1 0 1	DR 2 3 3 3 4 4 1 1 4 0 0 0 1 2	nds TOT 5 8 3 4 4 6 1 1 5 0 0 0 2 3	Fe PF 2 4 0 0 3 1 3 1 2 0 0 0	ula FD 2 2 5 3 1 0 0 0 0 2 0 0	TP 13 5 15 7 22 13 5 3 5 5 0 3 0 0	1 3 0 2 2 10 0 2 0 1 0	TO 2 0 1 1 2 3 1 0 1 0 1 0 0 0 0 0 0 0	10000110000	Bio 00 0 1 0 0 0 0 0 0 0 0 0 0 0 0 0 0 0 0	cks 8A 1 0 0 0 1 0 0 0 0 0 0 0 0 0 0 0 0 0	+ 2 2 2 2 2 2 2 4 4 4 4 4 4 4 4 4 4 4 4	1 ⁴⁴ FGN 3PT1 2 ⁴⁴ FGN 3PT1 FTN GM FGN 3PT1 FTN	14-3 -1 -2-3 	33 5 36 17 6 59 30	42.4% 23.1% 40% 63.9% 65.5% 53.6% 53.6% 53.2%
NO. 4 10 5 13 14 3 0 1 2 22 15 21 24 35 Team	Name Jurain Gary Charles Bediako Jaden Shackeford Jahon Shackeford Jahon Shackeford Jahon Curshy Noah Curshy Noah Curshy Noah Curshy Noah Curshy Noah Curshy Name Mena Ambrosse-Hyton Brition Johnson Jaden Cuirenty Alex Tchikou m	G	Min 16:54 15:15 25:52 29:02 29:44 13:34 09:50 17:43 09:00 02:11 02:11 02:11	FG MA 5-7 2-4 5-11 3-9 8-11 6-8 2-5 2-2 2-5 2-2 0-1 1-1 0-2 0-1	3P MA 0-1 0-0 5-9 1-4 5-6 1-2 1-2 1-2 1-1 1-3 0-0 0-1 1-1 0-0 0-0 0-0 0-0 0-0	3.4 1.2 0.0 0.1 1.1 0.0 0.0 0.0 1.3 0.0 0.0 0.0 0.0 0.0 0.0 0.0	0R 3 5 0 1 0 2 0 0 1 0 0 0 1 0 0 0 1 1 0 0 0 1 0 0 0	DR 2 3 3 3 4 4 4 1 1 4 0 0 0 1 2 0	nds TOT 5 8 3 4 4 6 1 1 5 0 0 0 2 3 0 0	Fc 24 0 0 3 1 3 1 2 0 0 0 1 0	PD 2 2 5 3 1 0 0 0 0 0 0 0 0 0 0 0 0 0 0 0 0 0 0	TP 13 5 15 7 22 13 5 3 5 5 0 3 0 0 0	1 3 0 2 2 10 0 0 2 0 1 0 1 0	TO 2 0 1 1 2 3 1 0 1 0 1 0 0 0 0 0 0 0 2	1 0 0 0 1 1 0 1 0 0 0 0	Blo 83 0 0 1 0 0 0 0 0 0 0 0 0 0 0 0 0 0 0 0	cks RA 1 0 0 0 1 0 0 0 0 0 0 0 0 0 0 0 0 0	* ⁴ 20 18 21 20 20 8 31 30 8 31 31 4 4 4 4 4	1 ⁴⁴ FGN 3PT1 2 ⁴⁴ FGN 3PT1 FTN GM FGN 3PT1 FTN	14-3 -1 -2-3 	33 5 36 17 6 59 30	42.4% 23.1% 40% 63.9% 65.5% 53.6% 53.6% 53.2%
NO. 4 10 5 13 14 3 0 1 2 2 15 2 2 3 5	Name Jurain Gary Charles Bediako Jaden Shackeford Jahon Shackeford Jahon Shackeford Jahon Curshy Noah Curshy Noah Curshy Noah Curshy Noah Curshy Noah Curshy Name Mena Ambrosse-Hyton Brition Johnson Jaden Cuirenty Alex Tchikou m	G	Min 16:54 15:15 25:52 29:02 29:44 13:34 09:50 17:43 09:00 02:11 02:11 02:11	FG MA 5-7 2-4 5-11 3-9 8-11 6-8 2-5 1-2 2-5 2-2 0-1 1-1 0-2	3P MA 0-1 0-0 5-9 1-4 5-6 1-2 1-2 1-2 1-1 1-3 0-0 0-1 1-1 0-0 0-0 0-0 0-0 0-0	M-A 3-4 1-2 0-0 0-1 1-1 0-0 0-0 0-0 0-0 1-3 0-0 0-0 0-0 0-0	0R 3 5 0 1 0 2 0 0 1 0 2 0 0 1 0 0 1 1 0 2 0 0 1 0 1	DR 2 3 3 4 4 4 1 1 4 0 0 0 1 2 28	nds TOT 5 8 3 4 4 6 1 1 5 0 0 2 3 0 42	Fc 24 0 0 3 1 3 1 2 0 0 1 1 0 18	PD 2 2 5 3 1 0 0 0 2 0 0 0 0 15	TP 13 5 15 7 21 3 5 5 5 0 3 0 0 0 96	1 3 0 2 2 10 0 2 0 1 0 1 0 22	TO 2 0 1 1 2 3 1 0 1 0 0 0 0 0 0 0 2 13	1 0 0 0 0 1 1 0 1 0 0 0 0 0 4	Blo 0 0 0 1 0 0 0 0 0 0 0 0 0 0 0 0 0	cks RA 1 0 0 0 1 0 0 0 0 0 0 0 0 0 0 0 0 0	* ⁴ 20 18 20 13 20 20 0 18 13 10 4 4 4 4 4 32	1 ⁴⁴ FGN 3PT1 2 ⁴⁴ FGN 3PT1 FTN GM FGN 3PT1 FTN	14-3 -1 -2-3 -12-1 	33 5 36 17 6 30 30	42.4% 23.1% 40% 63.9% 65.5% 53.6% 53.6% 53.2%
NO. 4 10 5 13 14 3 0 1 2 22 15 21 24 35 Team	Name Jumin Gary Churies Bediko Jaden Shackeford Jahron Quinenfy Keon Elis Juhron Quinenfy Jusiam Holt Darius Miss Keon Ambrose-Hyton Darius Miss Brition Johnson Jaken Quinenfy Alex Tchikou m	G	Min 16:54 15:15 25:52 24:22 29:44 13:34 09:50 17:43 09:50 17:43 09:21 102:11 02:11 02:11	FG MA 5-7 2-4 5-11 3-9 8-11 6-8 2-5 2-2 2-5 2-2 0-1 1-1 0-2 0-1	3P MA 0-1 0-0 5-9 1-4 5-6 1-2 1-2 1-2 1-1 1-3 0-0 0-1 1-1 0-0 0-0 0-0 0-0 0-0	3.4 1.2 0.0 0.1 1.1 0.0 0.0 0.0 1.3 0.0 0.0 0.0 0.0 0.0 0.0 0.0	0R 3 5 0 1 0 2 0 0 1 0 0 0 1 0 0 0 1 1 0 0 0 1 0 0 0	DR 2 3 3 4 4 4 1 1 4 0 0 0 1 2 28	nds TOT 5 8 3 4 4 6 1 1 5 0 0 2 3 0 42	Fc 24 0 0 3 1 3 1 2 0 0 1 1 0 18	PD 2 2 5 3 1 0 0 0 2 0 0 0 0 15	TP 13 5 15 7 21 3 5 5 5 0 3 0 0 0 96	1 3 0 2 2 10 0 2 0 1 0 1 0 22	TO 2 0 1 1 2 3 1 0 1 0 1 0 0 0 0 0 0 0 2	1 0 0 0 0 1 1 0 1 0 0 0 0 0 4	Blo 0 0 0 1 0 0 0 0 0 0 0 0 0 0 0 0 0	cks RA 1 0 0 0 1 0 0 0 0 0 0 0 0 0 0 0 0 0	* ⁴ 20 18 20 13 20 20 0 18 13 10 4 4 4 4 4 32	1 ⁴⁴ FGN 3PT1 2 ⁴⁴ FGN 3PT1 FTN GM FGN 3PT1 FTN	14-3 -1 -2-3 -12-1 	33 5 36 17 6 30 30	42.4% 23.1% 40% 63.9% 65.5% 53.6% 53.6% 53.2%
NO. 4 10 5 13 14 3 0 1 2 22 15 21 24 35 Team	Name Jurain Gary Charles Bediako Jaden Shackeford Jahon Shackeford Jahon Shackeford Jahon Curiky Noah Curiky Diavision Noah Curiky Diavision Noah Curiky Mena Mena Mena Mena Mena Mena Mena Mena	G	Min 16:54 15:15 25:52 29:02 29:44 13:34 09:50 17:43 09:00 02:11 02:11 02:11	FG M-A 5-7 2-4 5-11 3-9 8-11 6-8 2-5 1-2 2-5 2-2 2-5 2-2 0-1 1-1 0-2 0-1 37-69	39 M-A 0-1 0-0 5-9 1-4 5-6 1-2 1-2 1-1 1-3 0-0 0-1 1-1 1-3 0-0 0-1 1-1 1-3 0-0 0-1 1-4 1-2 1-2 1-2 1-1 1-3 0-0 0-1 1-4 1-2 1-2 1-2 1-1 1-3 0-0 0-1 1-4 1-2 1-2 1-2 1-1 1-3 0-0 0-1 1-4 1-2 1-2 1-2 1-2 1-1 1-3 0-0 0-1 1-4 1-2 1-2 1-2 1-2 1-1 1-3 0-0 0-1 1-4 1-3 0-0 0-1 1-4 1-3 0-0 0-1 1-4 1-3 0-0 0-1 1-4 1-3 0-0 0-1 1-4 1-3 0-0 0-1 1-4 1-3 0-0 0-1 1-1 1-1 1-3 0-0 0-1 1-1 1-1 1-3 0-0 0-1 1-1 1-1 1-3 0-0 0-1 1-1 1-1 1-1 0-0 0-1 1-1 1	M-A 3-4 1-2 0-0 0-1 1-1 0-0 0-0 0-0 0-0 1-3 0-0 0-0 0-0 0-0 0-0 0-0 0-0 0-0 0-0 0	0R 3 5 0 1 0 2 0 0 1 0 0 1 1 0 0 1 1 1 1 4	DR 2 3 3 3 4 4 4 1 1 1 4 0 0 0 1 2 28 Te	nds 107 5 8 3 4 4 6 1 1 5 0 0 2 3 0 42 chni	Fc PF 2 4 0 0 3 1 2 0 0 0 1 0 1 1 1 2 0 0 1 1 2 0 0 1 1 2 0 0 1 1 2 0 0 1 1 1 2 0 0 0 1 1 1 2 0 0 0 1 1 1 2 0 0 0 1 1 1 2 0 0 0 1 1 1 1 2 0 0 0 1 1 1 1 1 1 1 1 1 1 1 1 1	uls FD 2 2 5 3 1 0 0 0 0 0 0 0 0 0 0 15 Fou	TP 13 5 15 7 22 13 5 5 5 0 3 0 0 0 96 8:G	1 3 0 2 2 10 0 2 2 10 0 2 0 1 0 1 0 22 urley	TO 2 0 1 1 2 3 1 0 0 0 0 0 0 0 2 13 1 ^{df} 1	1 0 0 1 1 0 0 0 0 0 0 0 0 0 0 0 0 0 0	Blo Blo Blo Blo Blo Blo Blo Blo	cks 8A 1 0 0 0 0 0 0 0 0 0 0 0 0 0	* ⁴ 20 18 20 13 20 20 0 18 13 10 4 4 4 4 4 32	1 ⁴⁴ FGN 3PT1 2 ⁴⁴ FGN 3PT1 FTN GM FGN 3PT1 FTN	14-3 -1 -2-3 -12-1 	33 5 36 17 6 30 30	42.4% 23.1% 40% 63.9% 65.5% 53.6% 53.6% 53.2%
NO. 4 10 5 13 14 3 0 1 2 22 5 21 24 35 Tear Tota	Name Juman Gary Churles Bedako Jaban Daskeford Jaban Daskeford Jaban Daskeford Jaban Daskeford Jaban Daskeford Jaban Mathemathytion Darius Measa-Hytion Darius Measa-Hytion Jaban Culmeny Akes Tehkou m tai Mak	GGGG	Min 16:54 15:15 25:52 24:22 29:44 13:34 09:50 02:11 02:11 02:11 02:11 02:11	FG M-A 5-7 2-4 5-11 3-9 8-11 6-8 2-5 1-2 2-5 2-2 2-2 0-1 1-1 0-2 0-1 37-69	3P M-A 0-1 0-0 5-8 1-2 1-2 1-2 1-2 1-2 1-2 1-1 1-3 0-0 0-1 1-1 0-0 0-1 1-4 5-8 1-2 1-2 1-2 1-1 1-2 1-2 1-1 1-2 1-2	M-A 3-4 1-2 0-0 0-1 1-1 0-0 0-0 0-0 0-0 0-0 1-3 0-0 0-0 0-0 0-0 0-0 0-0 0-0 0-0 0-0 0	0R 3 5 0 1 0 2 0 0 1 0 0 1 1 0 0 1 1 1 1 4	DR 2 3 3 3 4 4 4 1 1 4 0 0 0 1 2 28 28 Te MIA	nds 107 5 8 3 4 4 6 1 1 5 0 0 2 3 0 42 chni AL	Fc PF 2 4 0 3 1 2 0 0 0 1 0 1 1 2 0 0 0 1 1 2 0 0 1 1 2 0 0 1 1 2 0 0 1 1 2 0 0 1 1 2 0 0 0 1 1 2 0 0 0 1 1 2 0 0 0 1 1 2 0 0 0 0 1 1 2 0 0 0 0 0 0 0 0 0 0 0 0 0	uls FD 2 2 5 3 1 0 0 0 0 0 0 0 0 0 0 0 15 Fou	TP 13 5 15 7 22 13 5 5 5 0 3 0 0 0 96 8:G	1 3 0 2 2 10 0 2 2 10 0 2 2 0 1 0 1 0 1 0 1	TO 2 0 1 1 2 3 1 0 0 0 0 0 0 0 0 0 0 0 0 0	1 0 0 1 1 0 0 0 0 0 0 0 0 0 0 0 0 0 0 0	Blo es 0 0 0 0 0 0 0 0 0 0 0 0 0 0 0 0 0 0	cks 8A 1 0 0 0 0 0 0 0 0 0 0 0 0 0	* ⁴ 20 18 20 13 20 20 0 18 13 10 4 4 4 4 4 32	1 ⁴⁴ FGN 3PT1 2 ⁴⁴ FGN 3PT1 FTN GM FGN 3PT1 FTN	14-3 -1 -2-3 -12-1 	33 5 36 17 6 30 30	42.4% 23.1% 40% 63.9% 65.5% 53.6% 53.6% 53.2%
NO. 4 10 5 13 14 3 0 1 2 22 5 12 14 35 21 24 35 Tear Tota Bigg	Name Jowan Clary Charlas Baddiko Jados Dakosto Bakosto Jados Dakosto Bakosto Jados Dakosto Bakosto Dakos Mes Dakosto Bakosto Dakos Mes Dakos Mes Dakosto Dakos Mes Dakosto Dak	C G G G G G	Min 16:54 15:15 25:52 24:22 29:44 09:50 17:43 09:50 17:43 09:50 02:11 02:11 02:11 02:11 02:11 02:11 02:11 02:11 02:11 02:11 02:11 02:11	FG MAA 5-7 2-4 5-11 3-9 8-11 8-8 2-5 2-2 2-5 2-2 0-1 1-1 0-2 0-1 37-69	3P MA 0-1 0-0 5-9 1-4 5-6 1-2 1-2 1-1 1-3 0-0 0-1 1-1 1-3 0-0 0-0 1-4 1-2 1-2 1-2 1-2 1-2 1-2 1-2 1-2	M-A 3-4 1-2 0-0 0-1 1-1 0-0 0-0 0-0 0-0 0-0 1-3 0-0 0-0 0-0 0-0 0-0 0-0 0-0 0-0 0-0 0	0R 3 5 0 1 0 2 0 0 1 0 0 1 1 0 0 1 1 1 1 4	DR 2 3 3 3 4 4 1 1 4 0 0 0 1 2 28 Te MIA 16	nds 107 5 8 3 4 4 6 1 1 5 0 0 2 3 0 42 chni 42 2 2	Fo PF 2 4 0 0 3 1 3 1 2 0 0 0 1 0 1 8 cal	uls FD 2 2 5 3 1 0 0 0 0 0 0 0 0 0 0 0 15 Fou	TP 13 5 15 7 22 13 5 5 5 0 3 0 0 0 96 8:G	1 3 0 2 2 10 0 2 2 10 0 2 0 1 0 1 0 22 urley	TO 2 0 1 1 2 3 1 0 0 0 0 0 0 0 2 13 1 ^{df} 1	1 0 0 1 1 0 0 0 0 0 0 0 0 0 0 0 0 0 0 0	Blo Blo Blo Blo Blo Blo Blo Blo	cks 8A 1 0 0 0 0 0 0 0 0 0 0 0 0 0	* ⁴ 20 18 20 13 20 20 0 18 13 10 4 4 4 4 4 32	1 ⁴⁴ FGN 3PT1 2 ⁴⁴ FGN 3PT1 FTN GM FGN 3PT1 FTN	14-3 -1 -2-3 -12-1 	33 5 36 17 6 30 30	42.4% 23.1% 40% 63.9% 65.5% 53.6% 53.6% 53.2%
NO. 4 10 5 13 14 3 0 1 2 22 15 21 24 35 Team Bigg Best	Name Jowan Gary Graning Beaking Jowan Gary Charling Beaking Jathron Quarinty Keon Elia JD Davison Noah Carlay JD Davison Noah Carlay JD Davison Noah Carlay JD Davison Net Exten Johnson Jadem Quirely Aakar Tehkeu m m fat Second Ban Gary B	C G G G G G G G G G G G G G G G G G G G	Min 16:54 15:15 25:52 24:22 29:44 13:34 09:50 02:11 02:11 02:11 02:11 02:11	FG MAA 5-7 2-4 5-11 3-9 8-11 8-8 2-5 2-5 2-5 2-5 2-5 2-5 2-5 2-5 2-1 1-1 0-2 0-1 37-69 37-69	3P MA 0-1 0-0 5-9 1-4 5-6 1-2 1-2 1-2 1-2 1-3 0-0 0-1 1-1 1-3 0-0 0-0 1-4 1-3 0-0 0-1 1-4 1-3 0-0 0-1 1-4 1-3 0-0 0-1 1-4 1-3 0-0 0-1 1-4 1-3 1-4 1-3 1-4 1-3 1-4 1-3 1-4 1-4 1-4 1-4 1-4 1-4 1-4 1-4	M-A 3-4 1-2 0-0 0-1 1-1 0-0 0-0 0-0 0-0 0-0 0-0 0-0	0R 3 5 0 1 0 2 0 0 1 0 0 0 1 1 1 0 1 1 1 1 4	DR 2 3 3 3 4 4 1 1 4 0 0 0 1 2 28 Te MIA 16 28	nds 5 8 3 4 4 6 1 1 5 0 0 2 3 0 42 chni 2 3 2 3 4 2 2 3 2 4 2 3 4 4 5 5 5 8 3 4 4 6 1 5 5 8 3 4 4 6 1 5 6 6 6 7 7 8 8 8 7 8 8 8 8 8 8 8 8 8 8 8 8 8	Fe PF 2 4 0 0 3 1 3 1 2 0 0 0 1 0 18 cal	uls FD 2 2 5 3 1 0 0 0 0 2 0 0 0 0 0 0 15 Fou	TP 13 5 15 7 22 13 5 5 5 0 3 0 0 96 s:G	1 3 0 2 2 10 0 2 0 1 0 2 0 1 0 1 0 1 0 1 0	TO 2 0 1 1 2 3 1 0 0 0 0 0 0 0 0 2 13 1 ⁴¹ 1 2 2 1 1 1 2 2 1 1 1 2 2 1 1 1 2 2 1 1 1 2 2 1 1 1 2 2 1 1 1 1 2 1 1 1 1 1 2 1 1 1 1 1 1 1 1 1 1 1 1 1	1 0 0 1 1 0 0 0 0 0 0 0 0 0 0 0 0 0 0 0	Bio 858 0 0 1 0 0 0 0 0 0 0 0 0 0 0 0 0 0 0 0	cks 8A 1 0 0 0 0 0 0 0 0 0 0 0 0 0	* ⁴ 20 18 20 13 20 20 0 18 13 10 4 4 4 4 4 32	1 ⁴⁴ FGN 3PT1 2 ⁴⁴ FGN 3PT1 FTN GM FGN 3PT1 FTN	14-3 -1 -2-3 -12-1 	33 5 36 17 6 30 30	42.4% 23.1% 40% 63.9% 65.5% 53.6% 53.6% 53.2%
NO. 4 10 5 13 14 3 0 1 2 22 15 21 24 5 15 21 24 5 15 21 24 5 15 21 24 5 15 21 24 5 15 21 24 5 15 21 24 5 15 21 24 5 15 21 24 5 15 21 24 5 15 21 24 5 15 21 24 5 15 21 24 5 15 21 24 5 15 21 24 5 15 21 24 5 15 21 24 5 15 21 24 5 15 21 24 5 15 15 15 15 15 15 15 15 15	Name Jonin Gardino Jonin Ghadino Dakano Dhaketlord Jalvon Ourienty Kone Elis JD Davison JD Davison Main Cuchin JD Davison Maine Davison Mission Tyler Barrinse Britisha Johnson Maine Bartisha Johnson Maine Maine Statistica Johnson Maine Maine Statistica Johnson Statistica Johnson Statistica Johnson Maine Statistica Johnson Statistica Johnson Statistica Johnson Statistica Johnson Statistica Johnson Maine Statistica Johnson Maine Statistica Johnson Maine Statistica Johnson Maine Statistica Johnson Maine Maine Statistica Johnson Maine Mai	2) 34 7	Min 16:54 15:15 25:52 24:22 29:44 09:50 17:43 09:50 17:43 09:50 02:11 02:11 02:11 02:11 02:11 02:11 02:11 02:11 02:11 02:11 02:11 02:11	FG MAA 5-7 2-4 5-11 3-9 8-11 3-19 8-11 3-11 3-11 3-11 3-11 3-11 3-11 3-11	3P MA 0-1 0-0 5-9 1-4 5-6 1-2 1-2 1-1 1-3 0-0 0-1 1-1 1-3 0-0 0-0 16-31 Pointai Pointai Secon	8-A 3-4 1-2 0-0 0-1 1-1 0-0 0-0 0-0 0-0 0-0 0-0 0-0	0R 3 5 0 1 0 2 0 0 1 0 0 0 1 1 1 0 1 1 1 1 4	DR 2 3 3 3 4 4 4 1 1 1 4 0 0 0 1 2 28 Te MIA 16 28 4	nds 5 8 3 4 4 6 1 5 0 0 0 2 3 0 4 2 2 3 1 5 1 1 5 1 5 1 5 1 5 1 5 1 5 1 5 1 5 1 5 1 5 1 5 1 1 1 1 1 1 1 1 1 1 1 1 1	Fe PF 2 4 0 0 3 1 3 1 2 0 0 0 1 0 18 cal	uls FD 2 2 5 3 1 0 0 0 0 0 0 0 0 0 0 15 Fou	TP 13 5 15 7 22 13 5 5 5 0 3 0 0 96 s:G	1 3 0 2 2 10 0 2 2 10 0 2 2 0 1 0 1 0 1 0 1	TO 2 0 1 1 2 3 1 0 0 0 0 0 0 0 0 0 0 0 0 0	1 0 0 1 1 0 0 0 0 0 0 0 0 0 0 0 0 0 0 0	Blo es 0 0 0 1 0 0 0 0 0 0 0 0 0 0 0 0 0 0 0	cks 8A 1 0 0 0 0 0 0 0 0 0 0 0 0 0	* ⁴ 20 18 20 13 20 20 0 18 13 10 4 4 4 4 4 32	1 ⁴⁴ FGN 3PT1 2 ⁴⁴ FGN 3PT1 FTN GM FGN 3PT1 FTN	14-3 -1 -2-3 	33 5 36 17 6 59 30	42.4% 23.1% 40% 63.9% 65.5% 53.6% 53.6% 53.2%
NO. 4 10 5 13 14 3 0 1 2 22 15 21 24 35 Tear Tota Bigg Best Leac Time	Name Jowan Gary Graning Beaking Jowan Gary Charling Beaking Jathron Quarinty Keon Elia JD Davison Noah Carlay JD Davison Noah Carlay JD Davison Noah Carlay JD Davison Net Exten Johnson Jadem Quirely Aakar Tehkeu m m fat Second Ban Gary B	C G G G G G G G G G G G G G G G G G G G	Min 16:54 15:15 25:52 24:22 29:44 09:50 17:43 09:50 17:43 09:50 02:11 02:11 02:11 02:11 02:11 02:11 02:11 02:11 02:11 02:11 02:11 02:11	FG MA 5-77 5-7 4 5-11 3-9 8-11 3-8 4 2-5 1-2 2-5 1-2 2-5 5 1-2 2-2 0-1 1-1 0-2 2-2 0-1 1-1 0-1 0-1 0-1 0-1 0-1 0-1 0-1 0-1	3P MA 0-1 0-0 5-9 1-4 5-6 1-2 1-2 1-2 1-2 1-3 0-0 0-1 1-1 1-3 0-0 0-0 1-4 1-3 0-0 0-1 1-4 1-3 0-0 0-1 1-4 1-3 0-0 0-1 1-4 1-3 0-0 0-1 1-4 1-3 1-4 1-3 1-4 1-3 1-4 1-3 1-4 1-4 1-4 1-4 1-4 1-4 1-4 1-4	8-A 3-4 1-2 0-0 0-1 1-1 0-0 0-0 0-0 0-0 0-0 0-0 0-0	0R 3 5 0 1 0 2 0 0 1 0 0 0 1 1 1 0 1 1 1 1 4	DR 2 3 3 3 4 4 1 1 4 0 0 0 1 2 28 Te MIA 16 28	nds 5 8 3 4 4 6 1 1 5 0 0 2 3 0 42 chni 2 3 2 3 4 2 2 3 2 4 2 3 4 4 5 5 5 8 3 4 4 6 1 5 5 8 3 4 4 6 1 5 6 7 6 7 7 8 8 7 8 8 7 8 7 8 7 8 7 8 8 7 8 8 7 8 7 8 8 8 8 8 8 8 8 8 8 8 8 8	For PF 2 4 0 0 3 1 3 1 2 0 0 0 1 1 0 18 call	uls FD 2 2 5 3 1 0 0 0 0 0 0 0 0 0 0 0 0 0 0 0 0 0 0 0	TP 13 5 15 7 22 13 5 5 5 0 3 0 0 0 96 s:G add	1 3 0 2 2 10 0 2 0 1 0 2 0 1 0 1 0 1 0 1 0	TO 2 0 1 1 2 3 1 0 0 0 0 0 0 0 0 2 13 1 ⁴¹ 1 2 2 1 1 1 2 2 1 1 1 2 2 1 1 1 2 2 1 1 1 2 2 1 1 1 2 2 1 1 1 1 2 1 1 1 1 1 2 1 1 1 1 1 1 1 1 1 1 1 1 1	1 0 0 1 1 1 0 0 0 0 0 0 0 0 0 0 0 0 0 0	Bio 858 0 0 1 0 0 0 0 0 0 0 0 0 0 0 0 0 0 0 0	cks 8A 1 0 0 0 0 0 0 0 0 0 0 0 0 0	+ ⁴ 20 18 20 13 20 20 0 18 13 10 4 4 4 4 4 32	1 ⁴⁴ FGN 3PT1 2 ⁴⁴ FGN 3PT1 FTN GM FGN 3PT1 FTN	14-3 -1 -2-3 	33 5 36 17 6 59 30	42.4% 23.1% 40% 63.9% 65.5% 53.6% 53.6% 53.2%

											core -								Game D	antion: 1.52
								Aiami Irvon Jo												dance: 0,221
NС	'AA					120	szt i			enter, 4 n's Bas		y Park	, P3.							
															0	Hiclah	i: Kally	Pleter, Donnie	Eppley, Ro	sb Kueneman
tiam	i (FL) - 63		Rei	cord: 5-3	8															I
NO.	Name		Min	FG	3P M-A	FT M-A		boun pr 1		Foul:		AS	то	ST	Blo	icks BA	+/-	Shooti 1# FG%	ing By P 11-32	eriod 34.4%
21	Sam Waarden	ibura F	33:14	5-11	4.8	0-0	0	4	4	2 4	14	3	1	0	0	0	8	397%	4-11	36.4%
2	Isaiah Wong	G	33:42	4.12	0.4	4.4	1	4	5	1 3	12	1	3	2	1	2	0	FT%	3-3	100%
3	Charlie Moore	G	29:43	5-10	2-4	0-0	0	2	2	3 0	12	4	0	1	0	0	9	and FG%	14-26	53.8%
11	Jordan Miller	G	28:52	2.2	1-1	0-0	1	4	5	3 1	5	1	0	1	0	0	4	3PT%	5-14	35.7%
	Kameron McG		25:40	5-10	2-4	0-1	0			2 2		3	1	1	0	0	0	FT%	1-2	50%
	Wooga Poplar		20:17	2.6	0.3	0.0	1			1 2		0	2	0	0	0	10	GM FG%	25-58	43.1%
	Rodney Miller		06:46	0-2	0.0	0-0	0			0 0	0	0	0	0	0	0	-3	3PT%	9-25	36.0%
	Anthony Walki		11:08	2.4	0-1	0-0				1 0		0	1	0	0	0	1	FT%	4-5	80.0%
	Bensley Josep	b	10:38	0-1	0.0	0-0	0			2 (1	0	1	0	0	-4	Dead	Ball Reb	ounds:0,0
fear							1	0	1		0		0							I
				25-58	9-25	4-5	5	22	27	15 1:	2 63	13	8	6	1	2	5			
	15 St - 58		Rec	cord: 4-3	3P	ET		boun		Fouls		-				is:N		Short	na By P	eriod
enn			Ber				Re	boun	ds I			1 AS		nical ST	Blo	alar	•/•	Shooti 1#1 F0%	ing By P 10-26	eriod 38.5%
enn	St - 58	F		FG	3P	FT	Re	DR T	ds I ot s	Fouls		-			Blo	cks				
enn NO.	St 58 Name	F	Min	FG M-A	3P M-A	FT M-A	Re	DR T	ds I ot s 8	Fouls	TP	AS	то	ST	Blo	cks DA	+/-	1 st FG%	10-26	38.5%
enn NO. 1 21	St - 58 Name Seth Lundy	F	Min 36:11	FG M-A 6-14	3P M-A 2-9	FT M-A 0-0	Re on 2	ря т 6 9	ds ot 8	Fouls	14	AS 0	TO	ST 0	Blo as	cks BA	+/• •5	1 st FG% 3PT%	10-26 2-12	38.5% 16.7%
enn NO. 1 21 2 3	St - 58 Name Seth Lundy John Harrar Myles Dread Sam Sessoms	s G	Min 36:11 27:44 33:25 33:06	FG M-A 6-14 6-6 3-9 4-12	3P M-A 2-9 0-0 3-8 0-2	FT 8-A 0-0 4-5 0-0 0-0	Re on 2 3 1	DR T 6 9 3 2	ds ot 8 12 4 3	Fouls PF FC 2 1 3 7 0 0 0 4	TP 14 16 9 8	AS 0 1 2 3	TO 2 3 3 2	0 1 2	Blo as 1 0 0	cks 8A 0 0 0	+/- -5 4 -5 1	1 st FG% 3PT% FT%	10-26 2-12 1-2	38.5% 16.7% 50%
NO. 1 21 2 3 22	St - 58 Name Seth Lundy John Harrar Myles Dread Sam Sessoms Jalen Pickett	s G G	Min 36:11 27:44 33:25 33:06 35:10	FG M-A 6-14 6-6 3-9 4-12 2-8	3P M-A 2·9 0·0 3·8 0·2 0·3	FT 8-A 0-0 4-5 0-0 0-0 0-1	Re on 2 3 1 1 2	DR T 6 9 3 2 6	ds ot 8 12 4 3	Fouls PF F0 2 1 3 7 0 0 0 4 3 1	14 16 9 8 4	AS 0 1 2 3 4	TO 2 3 3 2 2	0 1 2 1 0	Blo 10 0 0 0	cks BA 0 0 0 1	+/* -5 4 -5 1 2	1 st FO% 3PT% FT% 2 nd FO%	10-26 2-12 1-2 13-27	38.5% 16.7% 50% 48.1%
NO. 1 21 2 3 22 11	St 58 Name Seth Lundy John Harrar Myles Dread Sam Sessoms Jalen Pickett Jaheam Corrs	s G G	Min 36:11 27:44 33:25 33:06 35:10 16:44	FG M-A 6-14 6-6 3-9 4-12 2-8 1-2	3P M-A 2:9 0:0 3:8 0:2 0:3 1:2	FT 8-A 0-0 4-5 0-0 0-0 0-1 2-3	Re on 2 3 1 1 2 0	DR T 6 9 3 2 6 1	ds 1 ot 1 8 12 4 3 1 3 1	Fouls PF F0 2 1 3 7 0 0 0 4 3 1 2 2	TP 14 16 9 8 4 5	AS 0 1 2 3 4 0	TO 2 3 2 2 2 0	0 1 2 1 0 0	Blo as 1 0 0 0 0 0 0	cks BA 0 0 0 0 1 0	+/* -5 4 -5 1 2 -10	1 st F0% 3PT% FT% 2 nd F0% 3PT% FT% GM F0%	10-26 2-12 1-2 13-27 4-12 5-7 23-53	38.5% 16.7% 50% 48.1% 33.3% 71.4% 43.4%
NO. 1 21 2 3 22 11 14	St - 58 Name Seth Lundy John Harrar Myles Dread Sam Sessoms Jalen Pickett Jaheam Coms Jaham Coms	s G G wall	Min 36:11 27:44 33:25 33:06 35:10 16:44 12:20	FG M-A 6-14 6-6 3-9 4-12 2-8 1-2 1-1	3P M-A 2·9 0·0 3·8 0·2 0·3 1·2 0·0	FT 8-A 0-0 4-5 0-0 0-0 0-1 2-3 0-0	Re 0R 2 3 1 1 2 0 0	DR T 6 9 3 2 6 1 2	ds ot 8 12 4 3 1 2	Fouls PF F0 2 1 3 7 0 0 4 3 1 2 2 2 0	TP 14 16 9 8 4 5 2	AS 0 1 2 3 4 0 0	TO 2 3 2 2 0 1	ST 0 1 2 1 0 0 0	Blo ss 1 0 0 0 0 1 1	cks BA 0 0 0 0 1 0 0 0 0 0 0 0 0 0 0 0 0 0	+/- -5 4 -5 1 2 -10 -9	1** F0% 3PT% FT% 2** F0% 3PT% FT% GM F0% 3PT%	10-26 2-12 1-2 13-27 4-12 5-7 23-53 6-24	38.5% 16.7% 50% 48.1% 33.3% 71.4% 43.4% 25.0%
nno. 1 21 2 3 22 11 14 23	St - 58 Name Seth Lundy John Harrar Myles Dread Sam Sessom: Jalen Pickett Jahani White Dallion Johnso	s G G wall	Min 36:11 27:44 33:25 33:06 35:10 16:44	FG M-A 6-14 6-6 3-9 4-12 2-8 1-2	3P M-A 2:9 0:0 3:8 0:2 0:3 1:2	FT 8-A 0-0 4-5 0-0 0-0 0-1 2-3	Re or 2 3 1 1 2 0 0 0 0	DR T 6 3 2 6 1 2 0	ds ot 8 12 4 3 1 2 2 0	Fouls PF F0 2 1 3 7 0 0 0 4 3 1 2 2	TP 14 16 9 8 4 5 2 0	AS 0 1 2 3 4 0	TO 2 3 2 2 2 0 1 0	0 1 2 1 0 0	Blo as 1 0 0 0 0 0 0	cks BA 0 0 0 0 1 0	+/* -5 4 -5 1 2 -10	1 st FO% 3PT% FT% 2 nd FO% 3PT% FT% OM FO% 3PT% FT%	10-26 2-12 1-2 13-27 4-12 5-7 23-53 6-24 6-9	38.5% 16.7% 50% 48.1% 33.3% 71.4% 43.4% 25.0% 66.7%
enn 1 21 2 3 22 11 14 23	St - 58 Name Seth Lundy John Harrar Myles Dread Sam Sessoms Jalen Pickett Jaheam Coms Jalenn White Dallion Johnson	s G G wall	Min 36:11 27:44 33:25 33:06 35:10 16:44 12:20	FG M-A 6-14 6-6 3-9 4-12 2-8 1-2 1-1 0-1	3P M-A 2·9 0·0 3·8 0·2 0·3 1·2 0·0 0·0 0·0	FT M-A 0-0 4-5 0-0 0-1 2-3 0-0 0-0	Re or 2 3 1 1 2 0 0 0 0 0	08 T 6 9 3 2 6 1 2 0 0	ds 1 ot 1 8 12 4 3 1 2 0	Fouls Pr ro 2 1 3 7 0 0 4 3 1 2 2 2 0 0 0	TP 14 16 9 8 4 5 2 0 0	AS 0 1 2 3 4 0 0 1	TO 2 3 2 2 0 1 0	ST 0 1 2 1 0 0 0 0	Blo 55 1 0 0 0 0 1 0 1 0	cks BA 0 0 0 0 1 0 0 0 0 0 0 0 0 0 0 0 0 0	+/- -5 4 -5 1 2 -10 -9 -3	1 st FO% 3PT% FT% 2 nd FO% 3PT% FT% OM FO% 3PT% FT%	10-26 2-12 1-2 13-27 4-12 5-7 23-53 6-24 6-9	38.5% 16.7% 50% 48.1% 33.3% 71.4% 43.4% 25.0%
NO. 1 21 22 11 14 23 7 22 11	St - 58 Name Seth Lundy John Harrar Myles Dread Sam Sessoms Jalen Pickett Jaheam Coms Jalenn White Dallion Johnson	s G G wall	Min 36:11 27:44 33:25 33:06 35:10 16:44 12:20	FG M-A 6-14 6-6 3-9 4-12 2-8 1-2 1-1	3P M-A 2·9 0·0 3·8 0·2 0·3 1·2 0·0 0·0 0·0	FT M-A 0-0 4-5 0-0 0-1 2-3 0-0 0-0	Re or 2 3 1 1 2 0 0 0 0 0	08 T 6 9 3 2 6 1 2 0 0	ds 1 ot 1 8 12 4 3 1 2 0	Fouls PF F0 2 1 3 7 0 0 4 3 1 2 2 2 0	TP 14 16 9 8 4 5 2 0 0	AS 0 1 2 3 4 0 1 1	TO 2 3 2 2 0 1 0 1 1 1 4	ST 0 1 2 1 0 0 0 0 0 4	Blo 1 0 0 0 0 1 0 2	cks BA 0 0 0 0 1 0 0 1 0 1 0 1	+/- -5 4 -5 1 2 -10 -9 -3 -5	1 st FO% 3PT% FT% 2 nd FO% 3PT% FT% OM FO% 3PT% FT%	10-26 2-12 1-2 13-27 4-12 5-7 23-53 6-24 6-9	38.5% 16.7% 50% 48.1% 33.3% 71.4% 43.4% 25.0% 66.7%
NO. 1 21 22 11 14 23 7 22 11	St - 58 Name Seth Lundy John Harrar Myles Dread Sam Sessoms Jalen Pickett Jaheam Coms Jalenn White Dallion Johnson	s G kvall	Min 36:11 27:44 33:25 33:06 35:10 16:44 12:20 05:20	FG M-A 6-14 6-6 3-9 4-12 2-8 1-2 1-1 0-1 23-53	3P M-A 2·9 0·0 3·8 0·2 0·3 1·2 0·0 0·0 0·0	FT M-A 0-0 4-5 0-0 0-1 2-3 0-0 0-0	Re or 2 3 1 1 2 0 0 0 0 0	08 T 6 9 3 2 6 1 2 0 0	ds 1 ot 1 8 12 4 3 1 2 0	Fouls Pr ro 2 1 3 7 0 0 4 3 1 2 2 2 0 0 0	TP 14 16 9 8 4 5 2 0 0	AS 0 1 2 3 4 0 1 1	TO 2 3 2 2 0 1 0 1 1 14	ST 0 1 2 1 0 0 0 0 0 4	Blo 1 0 0 0 0 1 0 2	cks BA 0 0 0 0 1 0 0 0 0 0 0 0 0 0 0 0 0 0	+/- -5 4 -5 1 2 -10 -9 -3 -5	1 st FO% 3PT% FT% 2 nd FO% 3PT% FT% OM FO% 3PT% FT%	10-26 2-12 1-2 13-27 4-12 5-7 23-53 6-24 6-9	38.5% 16.7% 50% 48.1% 33.3% 71.4% 43.4% 25.0% 66.7%
NO. 1 21 2 3 22 11 14 23 Tean Tota	St 58 Name Seth Lundy John Harrar Myles Dread Sam Sessoms Jalen Pickett Jalen Pickett Jalanni White Dallion Johnso n Is	s G wall m MIAMI	Min 36:11 27:44 33:25 33:06 35:10 16:44 12:20 05:20 PS	FG M-A 6-14 6-6 3-9 4-12 2-8 1-2 1-1 0-1 23-53 U	3P M-A 2·9 0·0 3·8 0·2 0·3 1·2 0·0 0·0 0·0	FT M-A 0-0 4-5 0-0 0-1 2-3 0-0 0-0 0-0 0-0	Re 0R 2 3 1 2 0 0 0 0 9	08 T 6 9 3 2 6 1 2 0 0 29 3	ds 1 8 12 4 3 8 1 2 0 0 0 3 8 1 1 2 0 0 0 3 8 1 2 1 2 0 0 0 1 1 1 1 1 1 1 1 1 1 1 1 1	Fouls Pr ro 2 1 3 7 0 0 4 3 1 2 2 2 0 0 0	TP 14 16 9 8 4 5 2 0 0 58	AS 0 1 2 3 4 0 1 1 11 11 11	TO 2 3 3 2 2 0 1 1 1 14	ST 0 1 2 1 0 0 0 0 0 4	Bio 1 0 0 0 0 1 0 1 0 1 0 1 0 1 0 1 0 1 0 0 0 1 0 0 0 0 0 1 0 0 0 0 0 0 0 0 0 0 0 0 0	cks BA 0 0 0 0 1 0 0 1 1 1 1 1 1 1 1	+/- -5 4 -5 1 2 -10 -9 -3 -5	1 st FO% 3PT% FT% 2 nd FO% 3PT% FT% OM FO% 3PT% FT%	10-26 2-12 1-2 13-27 4-12 5-7 23-53 6-24 6-9	38.5% 16.7% 50% 48.1% 33.3% 71.4% 43.4% 25.0% 66.7%
NO. 1 21 2 3 22 11 14 23 Tean Tota Bigg	St 58 Name Seth Lundy John Harrar Myles Dread Sam Sessoms Jalen Pickett Jaheam Corns Jalanni White Dahni Uhite Dahni Uhite Mis Issue	s G G wall an <u>MIAMI</u> 8 (2 rd 17:19)	Min 36:11 27:44 33:25 33:06 35:10 16:44 12:20 05:20 95:20 PSI 5 (2 nd 1	FG M-A 6-14 6-6 3-9 4-12 2-8 1-2 1-1 0-1 23-53 U 22:14)	3P M-A 2·9 0·0 3·8 0·2 0·3 1·2 0·0 0·0 6·24	FT 8-A 0-0 4-5 0-0 0-1 2-3 0-0 0-0 0-0 0-0 0-0	Re or 2 3 1 1 2 0 0 0 0 0 0 9	DR T 6 9 3 2 6 1 2 0 0 29 3 MI	ds 1 8 12 4 3 8 1 2 0 0 0 3 8 1 1 2 0 0 0 3 8 1 2 1 2 0 0 0 1 1 1 1 1 1 1 1 1 1 1 1 1	Fouls pr rc 2 1 3 7 0 0 0 4 3 1 2 2 2 0 0 0 12 1!	TP 14 16 9 8 4 5 2 0 0 58	AS 0 1 2 3 4 0 1 1 11 11 11	TO 2 3 2 2 0 1 0 1 14 echn	ST 0 1 2 1 0 0 0 0 0 4	Blo 0 0 0 1 0 0 1 0 1 0 1 0 1 0 1 0 1 0 0 0 1 0 0 0 1 0 0 0 0 1 0 0 0 0 1 0 0 0 0 0 0 0 0 0 0 0 0 0	cks BA 0 0 0 0 1 0 0 1 1 1 1 1 1 1 1	+/- -5 4 -5 1 2 -10 -9 -3 -5	1 st FO% 3PT% FT% 2 nd FO% 3PT% FT% OM FO% 3PT% FT%	10-26 2-12 1-2 13-27 4-12 5-7 23-53 6-24 6-9	38.5% 16.7% 50% 48.1% 33.3% 71.4% 43.4% 25.0% 66.7%
NO. 1 21 2 11 14 23 Tean Tota Bigg	St 58 Name Seth Lundy John Harrar Myles Dread Sam Sessoms Jalen Pickett Jalen Pickett Jalanni White Dallion Johnso n Is	s G G wall an <u>MIAMI</u> 8 (2 rd 17:19)	Min 36:11 27:44 33:25 33:06 35:10 16:44 12:20 05:20 PS	FG M-A 6-14 6-6 3-9 4-12 2-8 1-2 1-1 0-1 23-53 U 22:14)	3P M-A 2·9 0·0 3·8 0·2 0·3 1·2 0·0 0·0 6·24 Point	FT M-A 0-0 4-5 0-0 0-1 2-3 0-0 0-0 0-0 0-0 0-0 0-0 0-0 0-0 0-0 0	Re or 2 3 1 1 2 0 0 0 0 0 0 9	DR T 6 9 3 2 6 1 2 0 0 2 9 3 2 6 1 2 0 0 2 9 3 8 4 8 4 8 4 9 8 4 8 9 8 7 8 8 9 8 8 8 9 8 9 8 8 9 8 9 8 9	ds 1 or 8 12 4 3 8 1 2 0 0 0 38 1 8 1 2 0 0 0 38 1 1 8 8 1 1 1 1 1 1 1 1 1 1 1 1 1 1	Fouls pr rc 2 1 3 7 0 0 0 4 3 1 2 2 2 0 0 0 12 1 PSU	TP 14 16 9 8 4 5 2 0 0 0 5 8 7 8 9 8 4 5 2 0 0 0 5 8 8 9 9 8 8 4 5 9 9 8 8 4 9 9 8 8 4 9 9 9 8 8 4 9 9 9 9	AS 0 1 2 3 4 0 1 1 1 1 1 1 1 1	TO 2 3 2 2 0 1 0 1 14 echn by Ph 1s	ST 0 1 2 1 0 0 0 0 0 4 t 2 riocal t 2 t 2 t 2 t 2 t 2 t 2 t 2 t 2	Blo ps 1 0 0 0 1 0 1 0 1 0 1 0 1 0 1 0 1 0 1 0 0 0 1 0 1 0 0 0 1 0 0 0 1 0 0 0 0 1 0 0 0 0 0 1 0 0 0 0 1 0 0 0 0 0 0 1 0 0 0 0 0 1 0 0 0 0 0 0 0 0 0 0 0 0 0	cks BA 0 0 0 0 1 0 0 1 1 1 s:N oring	+/- -5 4 -5 1 2 -10 -9 -3 -5	1 st FO% 3PT% FT% 2 nd FO% 3PT% FT% OM FO% 3PT% FT%	10-26 2-12 1-2 13-27 4-12 5-7 23-53 6-24 6-9	38.5% 16.7% 50% 48.1% 33.3% 71.4% 43.4% 25.0% 66.7%
NO. 1 21 2 12 12 12 12 12 12 12	St 58 Name Seth Lundy John Harrar Myles Dread Sam Sessoms Jalen Pickett Jaheam Corns Jalanni White Dahni Uhite Dahni Uhite Mis Issue	s G G wall an <u>MIAMI</u> 8 (2 rd 17:19)	Min 36:11 27:44 33:25 33:06 35:10 16:44 12:20 05:20 05:20 95:0 5:0 ²¹ 10:0 ²¹	FG M-A 6-14 6-6 3-9 4-12 2-8 1-2 1-1 0-1 23-53 U 22:14)	3P M-A 2·9 0·0 3·8 0·2 0·3 1·2 0·0 0·0 6·24 Point Turn	FT M-A 0-0 4-5 0-0 0-1 2-3 0-0 0-0 0-0 0-0 0-0 0-0 0-0 0-0 0-0 0	Re or 2 3 1 2 0 0 0 0 9 s	DR T 6 9 3 2 6 1 2 0 0 2 9 3 2 6 1 2 0 0 2 9 3 2 6 1 2 0 0 2 9 3 2 6 1 2 6 1 2 6 1 2 6 1 2 6 1 2 6 1 2 6 1 1 2 1 2 1 1 1 2 1 1 2 1 1 2 1 1 2 1 1 1 1 2 1	ds 1 ot 1 8 12 4 3 8 1 2 0 0 0 338 1 8 4 3 8 1 2 0 0 8 8 1 2 0 0 8 1 2 4 3 8 1 2 1 1 1 1 1 1 1 1 1 1 1 1 1	Fouls PF rc 2 1 3 7 0 0 0 4 3 1 2 2 2 0 0 0 0 12 15 PSU 2	TP 14 16 9 8 4 5 2 0 0 0 5 8 7 8 9 8 4 5 2 0 0 0 5 8 8 9 9 8 8 4 5 9 9 8 8 4 9 9 8 8 4 9 9 9 8 8 4 9 9 9 9	AS 0 1 2 3 4 0 1 1 11 11 11	TO 2 3 2 2 0 1 0 1 14 echn	ST 0 1 2 1 0 0 0 0 0 4 t 2 riocal t 2 t 2 t 2 t 2 t 2 t 2 t 2 t 2	Blo ps 1 0 0 0 1 0 1 0 1 0 1 0 1 0 1 0 1 0 1 0 0 0 1 0 1 0 0 0 1 0 0 0 1 0 0 0 0 1 0 0 0 0 0 1 0 0 0 0 1 0 0 0 0 0 0 1 0 0 0 0 0 1 0 0 0 0 0 0 0 0 0 0 0 0 0	cks BA 0 0 0 0 1 0 0 1 1 1 1 1 0 0 0 0 0 0 0 0 0 0 0 0 0	+/- -5 4 -5 1 2 -10 -9 -3 -5	1 st FO% 3PT% FT% 2 nd FO% 3PT% FT% OM FO% 3PT% FT%	10-26 2-12 1-2 13-27 4-12 5-7 23-53 6-24 6-9	38.5% 16.7% 50% 48.1% 33.3% 71.4% 43.4% 25.0% 66.7%
NO. 1 21 2 3 22 11 14 23 Team Tota Bigg Best Lead	St 58 Name Seth Lundy John Harrar Myles Dread Sam Sessom Jalen Pickett Jalen Pickett Jalen Dinhosc n Is set lead (Scoring Run	s G G wall an 8(2 ^{ed} 17:19) 7(1 st 2:09)	Min 36:11 27:44 33:25 33:06 35:10 16:44 12:20 05:20 PSI 5 (2 nd 1 10(2 nd 1	FG M-A 6-14 6-6 3-9 4-12 2-8 1-2 1-1 0-1 23-53 U 22:14)	3P M-A 2·9 0·0 3·8 0·2 0·3 1·2 0·0 0·0 6·24 Point Turn Paint	FT 84.4 0-0 4-5 0-0 0-1 2-3 0-0 0-1 2-3 0-0 0-0 0-0 0-0 0-0 0-0 0-0 0-0 0-0 0	Re or 2 3 1 1 2 0 0 0 0 0 9 sm s	DR T 6 9 3 2 6 1 2 0 0 2 9 3 2 6 1 2 0 0 2 9 3 8 6 1 2 0 0 2 9 3 8 6 1 2 0 0 0 2 9 5 7 8 7 8 9 7 8 7 8 9 7 8 7 8 9 7 8 7 8 9 7 8 7 8	ds I or i 8 12 4 3 12 0 0 0 38 1 8 1 9 0 38 1 8 1 8 2	Fouls PF rd 2 1 3 7 0 0 0 4 3 1 2 2 2 0 0 0 12 15 PSU 2 32	TP 14 16 9 8 4 5 2 0 0 0 5 8 5 8 9 8 4 5 2 0 0 0 8 8 8 8 8 8 8 8 8 8 8 8 8 8 8 8	AS 0 1 2 3 4 0 1 1 1 1 1 1 1 1	TO 2 3 2 2 0 1 0 1 14 echn by Ph 1s	ST 0 1 2 1 0 0 0 0 0 0 0 4 4 1 2 1 0 0 0 0 0 0 0 1 2 1 3	Blo cs 1 0 0 0 0 1 0 1 0 1 0 1 0 1 0 1 0 0 1 0 0 1 0 0 1 0 1 0 0 1 0 0 1 0 0 0 1 0 0 0 1 0 0 0 0 0 0 0 1 0 0 0 0 0 0 1 0 0 0 0 0 1 0 0 0 0 0 0 0 0 0 0 0 0 0	cks BA 0 0 0 0 1 0 0 1 1 1 1 1 1 1 1 1 1 1 1 1	+/- -5 4 -5 1 2 -10 -9 -3 -5	1 st FO% 3PT% FT% 2 nd FO% 3PT% FT% OM FO% 3PT% FT%	10-26 2-12 1-2 13-27 4-12 5-7 23-53 6-24 6-9	38.5% 16.7% 50% 48.1% 33.3% 71.4% 43.4% 25.0% 66.7%

														on	cials:	BE Co	rington	Jr., Mke Rober	ts, Clarenc	a Anneb
Clemson - 75		Re	cord: 5	i-4 (0-1)																
			FG	3P	FT	Re	bou	nds	For	uls	TP	AS	то	CT.	Blo	cks	+/+	Shooti	ng By P	eriod
NO. Name		Min	M-A	M-A	M-A	OR	DR	тот	PF	FD		×5	10	01	DS.	DA.	+/*	1 st FG%	14-29	48.3
5 Hunter Tyson	F	25:33	3.6	2.4	2.2	1	3	4	4	1	10	0	1	1	0	0	-5	3PT%	7-12	58.3
24 PJ Hall	F	35:54	6-14	0-4	6-6	1	6	7	2	5	18	2	2	1	0	1	-5	FT%	5-6	83.3
2 Al-Amir Dawes	G		2.5	2-4	0-0	0	1	1	2	0	6	4	3	0	0	0	4	2 nd FG%	13-27	48.1
4 Nick Honor	G	32:33	3.9	1-4	0-0	1	4	5	1	1	7	1	3	2	0	1	-3	3PT%	2.9	22.2
13 David Collins	G		6-11	1-1	2.4	2	7	9	3	6	15	5	5	1	0	3	0	FT%	7-8	87.5
10 Ben Middlebrooks		02:11	0.0	0.0	0-0	1	0	1	1	0	0	0	1	0	0	0	0	GM FG%	27-56	48.2
3 Chase Hunter		23:17	5-7	3-4	2.2	0	2	2	4	1	15	0	0	0	0	0	-11	3PT%	9-21	42.9
33 Naz Bohannon		19:49	2.4	0-0	0.0	4	2	6	0	0	4	4	1	0	0	1	-4	FT%	12-14	85.7
12 Alex Hemenway		03:20	0.0	0-0	0-0	0	0	0	1	0	0	0	0	0	0	0	-1	Dead	Ball Reb	ounds:
Team						3	1	4			0		2							
Totals			27-56	5 9-21	12-14	13	26	39	18	14	75	16	18	5	0	6	-5			
						-						т	echn	Ical	Eou	1e33	ONE			
Miami (FL) - 80				1.3 (1.0)									seriii	~			One			
arami (PL) - 60	-	- 14	FG	3(1-0) 3P	FT	1.0	leho		5	nuls	<u> </u>	1	1	T_	DI	ocks		Phone	na By P	a lad
NO Name		Min	M-A	M-A	MA		R DR			FD	TF	AS	TO	ST	DI DI	DA DA	+/-	1#1 FG%	12-30	40 0
21 Sam Waardenburg	F	30:03	6-10	4-7	2.2	1	2	3	4	5	18	3	1		2	0	11	3PT%	5.12	40.0
2 Isaiah Wong	G		3.9	1.4	66	L i		3	2		13		1	1	0	0	0	ET%	5.5	100
3 Charlie Moore	G	34:40	3.9	1.3	1.2	0		2	2	*	8	5	2	1	2	0	10	and FO%	15.25	60.0
	G	34.40	5.7	3.5	0.0	0		2	0	1	13		6	2	1	0	4	397%	6.13	46.2
4.4 London Miller								4			15		2	2	0	0	1	SPT% ET%	6-13	46.2
11 Jordan Miller																				
23 Kameron McGusty	G		5-12	1-3	4-5	0			3											
23 Kameron McGusty 14 Rodney Miller Jr.	G	02:48	0-0	0-0	0-0	1	0	1	1	0	0	0	2	0	0	0	-4	GM FG%	27-55	
23 Kameron McGusty 14 Rodney Miller Jr. 4 Bensley Joseph	G	02:48 07:38	0-0	0-0	0-0	1	0	1	1	0	0	0	2 0	0	0	0	-1	3PT%	11-25	44.0
23 Kameron McGusty 14 Rodney Miller Jr. 4 Bensley Joseph 1 Anthony Walker	G	02:48 07:38 08:42	0-0 1-1 1-2	0-0 1-1 0-0	0-0 0-0 0-0	1 0	0 2 0	1 2 0	1 1 0	0	032	0	2 0 0	0000	0	0	-1 2	3PT% FT%	11-25 15-17	44.0 88.2
23 Kameron McGusty 14 Rodney Miller Jr. 4 Bensley Joseph 1 Anthony Walker 55 Wooga Poplar	G	02:48 07:38 08:42 09:12	0-0 1-1 1-2 3-5	0-0 1-1 0-0 0-2	0-0 0-0 0-0	1 0 0	0 2 0 1	1 2 0	1 1 0 1	0 0 0 0 0	0326	0 0 2	2 0 0	0000	010	0	-1 2 5	3PT% FT%	11-25	44.0 88.2
23 Kameron McGusty 14 Rodney Miller Jr. 4 Bensley Joseph 1 Anthony Walker 55 Wooga Poplar 22 Deng Gak	Ğ	02:48 07:38 08:42	0-0 1-1 1-2	0-0 1-1 0-0	0-0 0-0 0-0	1 0 0 0 0	0 2 0 1 0 1 0	1 2 0 1 0	1 1 0	0 0 0 0 0	0 3 2 6 2	0	2 0 0 0 0	0000	0	0	-1 2	3PT% FT%	11-25 15-17	44.0 88.2
23 Kameron McGusty 14 Rodney Miller Jr. 4 Bensley Joseph 1 Anthony Walker 55 Wooga Poplar 22 Dang Gak Team	Ğ	02:48 07:38 08:42 09:12	0-0 1-1 1-2 3-5 0-0	0-0 1-1 0-0 0-2 0-0	0-0 0-0 0-0 2-2	1 0 0 0 0 0 0 1	0 2 0 1 0 1 2 2 2 2	1 2 0 1 0 3	1 1 0 1 0	0 0 0 0 1	0 3 2 6 2 0	00020	2 0 0 0 0 0	0000	0 1 0 0	0 0 0	1 2 5 3	3PT% FT%	11-25 15-17	49.1 44.0 88.2 ounds: 0
23 Kameron McGusty 14 Rodney Miller Jr. 4 Bensley Joseph 1 Anthony Walker 55 Wooga Poplar 22 Deng Gak	G	02:48 07:38 08:42 09:12	0-0 1-1 1-2 3-5 0-0	0-0 1-1 0-0 0-2	0-0 0-0 0-0 2-2	1 0 0 0 0 0 0 1	0 2 0 1 0 1 2 2 2 2	1 2 0 1 0	1 1 0 1 0	0 0 0 0 0	0 3 2 6 2	0 0 2 0 18	2 0 0 0 0 0 8	0 0 0 0 7	0 1 0 0 6	0 0 0	-1 2 5 -3 5	3PT% FT%	11-25 15-17	44.0 88.2
23 Kameron McGusty 14 Rodney Miller Jr. 4 Bensley Joseph 1 Anthony Walker 55 Wooga Poplar 22 Dang Gak Team	G	02:48 07:38 08:42 09:12	0-0 1-1 1-2 3-5 0-0	0-0 1-1 0-0 0-2 0-0	0-0 0-0 0-0 2-2	1 0 0 0 0 0 0 1	0 2 0 1 0 1 2 2 2 2	1 2 0 1 0 3	1 1 0 1 0	0 0 0 0 1	0 3 2 6 2 0	0 0 2 0 18	2 0 0 0 0 0	0 0 0 0 7	0 1 0 0 6	0 0 0	-1 2 5 -3 5	3PT% FT%	11-25 15-17	44.0 88.2
23 Kameron McGusty 14 Rodney Miller Jr. 4 Bensley Joseph 1 Anthony Walker 55 Wooga Poplar 22 Dang Gak Team		02:48 07:38 08:42 09:12	0-0 1-1 1-2 3-5 0-0 27-55	0-0 1-1 0-0 0-2 0-0	0-0 0-0 0-0 2-2 15-17	1 0 0 0 0 1 4	0 2 0 1 1 0 2 1 7	1 2 0 1 0 3 21	1 1 0 1 0	0 0 0 1 18	032620	0 0 2 0 18	2 0 0 0 0 0 8 echn	0 0 0 0 7 kcal	0 1 0 0 6 Fou	0 0 0 0	-1 2 5 -3 5	3PT% FT%	11-25 15-17	44.0 88.2
23 Kameron McGusty 14 Rodney Miller Jr. 4 Bensley Joseph 1 Anthony Walker 55 Wooga Poplar 22 Deng Gak Team Totals CLI		02:48 07:38 08:42 09:12 03:28 MIA	0-0 1-1 1-2 3-5 0-0 27-55	0-0 1-1 0-0 0-2 0-0 11-25 Points 1	0-0 0-0 0-0 2-2 15-17	1 0 0 0 0 1 4	0 1 2 1 0 1 1 2 1 0 2 1 17	1 2 0 1 0 3 21 MIA	1 1 0 1 0	0 0 0 1 18	0 3 2 6 2 0 80	0 0 2 0 18 T	2 0 0 0 0 0 8 echn	0 0 0 0 7 kcal	0 1 0 6 Fou	0 0 0 0	-1 2 5 -3 5	3PT% FT%	11-25 15-17	44.0 88.2
23 Kameron McGuaty 14 Rodney Miller Jr. 4 Bensley Joseph 1 Anthony Walker 55 Wooga Poplar 22 Deng Gak Totals Totals CLI Biggest lead 9 (2 rd s	E 5:02) 7	02:48 07:38 08:42 09:12 03:28 MIA	0-0 1-1 1-2 3-5 0-0 27-55 27-55	0-0 1-1 0-0 0-2 0-0 i 11-25 Points I Turnov	0-0 0-0 0-0 2-2 15-17	1 0 0 0 0 1 4	0 2 0 1 0 1 0 1 0 2 17 0 17 0 17 0 0 1 1 0 0 1 1 0 0 1 1 0 0 1 1 0 0 1 2 0 0 1 1 0 0 0 1 1 0 0 0 1 0 0 0 1 0	1 2 0 1 0 3 21 MIA 21	1 1 0 1 0	0 0 0 1 18	0 3 2 6 2 0 80	0 0 2 0 18	2 0 0 0 0 0 8 echn	0 0 0 0 7 kcal	0 1 0 0 6 Fou	0 0 0 0	-1 2 5 -3 5	3PT% FT%	11-25 15-17	44.0 88.2
23 Kamaron McGusky 14 Rodney Miller Jr. 4 Bansky Joseph 1 Anthony Walker 55 Wooga Poplar 22 Dang Gak Team Totals Biggest lead 9 (2 rd 2) Best Scoring Run (q rd 1)	E 5:02) 7	02:48 07:38 08:42 09:12 03:28 MIA	0-0 1-1 1-2 3-5 0-0 27-55 27-55 05) 29)	0-0 1-1 0-0 0-2 0-0 11-25 Points I Turnow Paint	0-0 0-0 0-0 2-2 15-17	1 0 0 0 1 1	0 2 0 1 1 0 2 1 0 2 1 7 17 0 2 17 0 2 17 0 17 0	1 2 0 1 0 3 21 21 21 24	1 1 0 1 0	0 0 0 1 18	0 3 2 6 2 0 80	0 0 2 0 18 T	2 0 0 0 0 0 8 echn	0 0 0 0 7 kcal	0 1 0 6 Fou	0 0 0 0	-1 2 5 -3 5	3PT% FT%	11-25 15-17	44.0 88.2
23 Kameron McGusty 14 Rodrey Miller Jr. 4 Bensky Joseph 1 Anthony Walker 55 Wooga Poplar 22 Deng Gak Tearn Totals Biggest lead 9 (2 rd) Lead Changes Integendent	E 5:02) 7 5:58) 1	02:48 07:38 08:42 09:12 03:28 MIA	0-0 1-1 1-2 3-5 0-0 27-55 00 27-55 00 1 1 1 27-55 0 0 1 1 1 27-55 0 0 1 1 1 2 1 1 2 1 1 1 2 1 1 2 1 2 1 2 1 2 1 2 1 2 1 2 1 2 1 2 1 2 1 2 1 2 1 2 1 2 1 1 1 2 1 1 1 1 2 1 1 1 1 1 1 1 1 1 1 1 1 1	0-0 1-1 0-0 0-2 0-0 11-25 Points I Turnow Paint Second	0-0 0-0 0-0 2-2 15-17 from ers	1 0 0 0 1 1	0 2 0 1 0 1 0 1 0 2 17 0 2 17 0 17 0 17	1 2 0 1 0 3 21 21 21 24 3	1 1 0 1 0	0 0 0 1 1 8	0 3 2 6 2 0 80	0 0 2 0 18 T	2 0 0 0 0 8 echn erioc	0 0 0 0 7 kcal	0 1 0 0 Fou	0 0 0 0	-1 2 5 -3 5	3PT% FT%	11-25 15-17	44.0
23 Kamaron McGusky 14 Rodney Miller Jr. 4 Bansky Joseph 1 Anthony Walker 55 Wooga Poplar 22 Dang Gak Team Totals Biggest lead 9 (2 rd 2) Best Scoring Run (q rd 1)	E 5:02) 7 3:58) 1 1 3	02:48 07:38 08:42 09:12 03:28 MIA	0-0 1-1 1-2 3-5 0-0 27-55 05) 29)	0-0 1-1 0-0 0-2 0-0 11-25 Points I Turnow Paint	0-0 0-0 0-0 2-2 15-17 from ers	1 0 0 0 1 1	0 2 0 1 1 0 2 1 0 2 1 7 17 0 2 17 0 2 17 0 17 0	1 2 0 1 0 3 21 21 21 24	1 1 0 1 0	0 0 0 1 1 8 18	0 3 2 6 2 0 80	0 0 2 0 18 T	2 0 0 0 0 8 echn erioc	0 0 0 0 7 1 5 6	0 1 0 0 Fou	0 0 0 0	-1 2 5 -3 5	3PT% FT%	11-25 15-17	44.0 88.2

Oficial Basketball Box Score - Fin Clemson at Miami (FI.)

		_	-			-	-		ial Ba						-	-	-	-	_	_		NR: 7 SU P
									psco													ration: 11 ance: 2.71
NC	22							120	621 W	hisco .00 M				ables								
-									2021	-22 M	Ners	LISTA	(East					Alicial	in land	e Luckie. Ted V	entine D	an Garra
Linso	omb - 59			Ber	cord: 5-															0 LUCKIE, 160 V.	aecure, re	a: 2455.0
Cipic	2010 - 33		-		FG	3P	FT	D/	hour	de	Eo	ule	-			-	Blo	oke	<u> </u>	Shooti	no By Pr	riod
NO	Name			Min	M-A	M-A	M-A			TOT	PF		TP	AS	то	ST	RS	BA	+/-	1 st FG%	10.29	34.5%
13	Parker Hazer		F	28:28	2-4	0-1	2.2	3	4	7	1	1	6	1	2	0	0	0	-18	3PT%	3-12	25.0%
41	Jacob Ognac	evic	F	24:52	3-11	1-3	1.2	1	5	6	0	2	8	1	2	0	0	2	-13	FTS	3-3	100%
00	KJ Johnson		G	23:15	3.9	0.2	3-3	0	2	2	2	1	9	5	3	0	0	2	-3	and FG%	13-33	39.4%
1	Greg Jones		G	27:01	2.7	2.5	0-0	0	4	4	1	1	6	0	1	0	0	1	-16	3PT%	4-16	25.0%
2	Wil Pruitt		G	25:48	1.7	0-4	0-0	1	3	4	0	4	2	2	0	3	0	1	-8	FT%	3-6	50%
11	Quincy Clark			19:34	4-10	1-5	0-0	1	1	2	1	1	9	3	2	2	1	1	-11	GM FG%	23-62	37.12
	Grant Asman			12:51	2-3	0-1	0-0	0	2	2	0	0	4	1	2	0	2	0	-6	3PT%	7-28	25.07
5	Kaleb Colema			19:26	5.9	2-5	0.2	2	0	2	1	1	12	0	2	0	0	1	-7	FT%	6-9	68.75
4	Tanner Shulm	ian		18:45	1.2	1-2	0-0	0	2	2	0	1	3	0	0	0	0	0	-3	Dead	Ball Rebo	unds: 2,
Tean	1							1	2	3			0		1							
Tota	Is				23-62	7-28	6-9	9	25	34	6	12	59	13	15	5	3	8	-17			
														T	echr	nical	Fou	bc:N	IONE			
Mami	(FL) - 76			Rec	cord: 7-	3																
					FG	3P	FT	B	bour	nds	Fo	uls	TP	48	то	I	Bk	cks	. I	Shooti	ng By Pe	riod
NO.	Name			Min	M-A	M-A	M-A	OR	DR	тот	PF	FD		AS	10	ST	88	DA.	+/-	1 st FG%	16-30	53.3%
21	Sam Waarder	nburg	F	24:02	1-4	0-2	0-0	1	3	4	0	1	2	1	2	1	0	0	8	3PT%	2.9	22.27
2	Isaiah Wong		G	32:34	9-13	1-4	1.2	0	3	3	3	1	20	0	1	2	1	1	15	FT%	1-1	1007
3	Charlie Moore	2	G	29:08	4-12	0-3	0-0	0	6	6	1	2	8	4	2	0	0	1	13	2nd FG%	17-34	50.07
11	Jordan Miller		G	34:14	5.9	0-2	2.2	0	7	7	1	0	12	2	0	5	3	0	20	3PT%	4-11	36.47
23	Kameron Mcl		G	31:02	12-19	4.7	1-1	0	2	2	1	2	29	3	2	0	3	0	13	FT%	3-4	757
1	Anthony Walk			09:00	0-0	0-0	0-0	0	1	1	3	0	0	2	1	1	0	0	3	GM FG%	33-64	51.67
14	Rodney Miller	Jr.		00:49	0-0	0-0	0-0	0	0	0	0	0	0	0	0	0	0	0	1	3PT%	6-20	30.07
22	Deng Gak			03:46	0-0	0-0	0-0	0	0	0	0	0	0	0	0	1	1	0	-3	FT%	4-5	80.05
55	Wooga Popla			15:23	2-5	1-2	0-0	2	3	5	1	0	5	4	1	1	0	1	-2	Dead	Ball Rebo	unds: 2,
4	Bensley Jose			18:58	0.2	0-0	0-0	1	3	4	2	0	0	2	1	0	0	0	16			
10	Filippos Gkog			00:32	0.0	0-0	0-0	0	0	0	0	0	0	0	0	0	0	0	1			
	Thomas Oost	RUDLOBK		00:32	0.0	0-0	0-0	0	0		U	0	0	U	0	0	0	0	0			
Tean						_	-	0	3	3	_		0		0		-		_			
Tota	la i				33-64	6-20	4-5	4	31	35	12	6	76	18	10	11	8	3	17			
														т	echr	nical	Fou	Is::N	IONE			
		LIP	Γ	MIA	16	oints		_	LIP	1	IA	-						-				
Bigg	est lead	3 (1*16:39)	19	(2 nd 6)		oints		-	13	1		Pe	riod	by P				3				
Rest	Scoring Run	5(2nd 5-35)		£/1≓1·1		aint	ers		13		4	L		1st	2n	4	TOT	4				
	Changes	5(2*** 5.35)	6	•(1~1.1		econd	0.		30		** 5	L	IP	26	33		59					
	s Tied		3			econd ast Br			18		2	⊢		_	-	_	_	-				
	with Lead	03:18	ř	33:11		ench			28		2 5	N N	IIA	35	41		76	1				
me	www.cead	vy.10	L	99611		wing H			40	1.5		L			L							

							0			ketbal												ration: 1.54
Ξ.										(FL)												lance: 6,978
10	CAA									ational					_							
<							2104.1	arton		anna			.,				01	licials	Ron G	noover, Clanenc	e Armstror	na. Sean Hull
Aian	ni (FL) - 72			Re	cord: 8-	3																
					FG	3P	FT			inds	Fo		TP	AS	то	ST	Blo		+/-		ng By Pe	
	. Name			Min	M-A	M-A	M-A		DR			FD		-	-	-	85	DA.		1 st FG%	13-28	46.4%
21		nburg		27:06	0.2	0.0	0.0	4	1	5	3	3	0	1	2	0	0	1	6	3PT%	4-8	50.0%
2	Isaiah Wong		G	37:28	6-15	2.5	3-5	0	7	7	1	3	17	2	2	0	0	3	12	FT%	5-8	62.5%
3	Charlie Moore	0	G	37:42	7-13	2.6	2.2	0	7	7	1	3	18	2	0	3	0	0	14	2 nd FG%	13-31	41.9%
11			G	35:47	2.6	1-1	3-4	2	7	9	1	2	8	1	1	0	0	1	13	3PT%	1-8	12.5%
23		Gusty	G	28:10	6-12	0-3	3-3	0	4	4	4	2	15	1	3	0	0	0	2	FT%	10-11	90.9%
	Deng Gak			05:58	0.1	0-0	2.2	2	2	4	2		2	0	0	0	0	0	6	GM FG%	26-59	44.1%
1	Anthony Walk			08:53	3-7	0-0	2-3	1	1	2	3	2	8	0	2	1	0	2	-10	3PT%	5-16	31.3%
4	Bensley Jose			06:06	0-0	0.0	0.0	0	0	0	0	0	0	1	1	0	0	0	-6	FT%	15-19	78.9%
55		1		12:50	2-3	0-1	0-0		1		U	1		U		0	U	0	-1	Dead	Ball Rebo	ounds: 1, 0
Tea								1	1	2			0		0	_	_		_			
Tot	als				26-59	5-16	15-19	10	31	41	15	17	72	8	11	4	0	7	6			
	h			Ro									Tecl			u.a.			0.01			
	ham - 66				FG	3P	FT			inds	Fo		_			_	Blo	cks			ng By Pv	
NO	. Name			Min	FG M-A	3P M-A	M-A	OR	DR	тот	PF	FD	тр	AS	то	ST	85	cks BA	+/*	1 st FG%	14-29	48.3%
NO 1	. Name Chuba Oham		F	Min 29:27	FG M-A 6-6	3P M-A 0-0	M-A 3-4	OR 2	DR 4	тот	PF 3	FD 3	TP	AS 0	TO 3	ST 0	85 3	cks BA 0	+/+	1 st FG% 3PT%	14-29 4-17	48.3%
NO 1 3	Name Chuba Oham Darius Quise	nberry	G	Min 29:27 36:40	FG M-A 6-6 4-15	3P M-A 0-0 2-11	M-A 3-4 2-3	0R 2 0	DR 4 5	тот 6 5	PF 3 2	FD 3	TP 15 12	AS 0 0	TO 3 0	ST 0 1	85 3 0	cks BA 0	+/+ -2 -6	1 st FG% 3PT% FT%	14-29 4-17 5-7	48.3% 23.5% 71.4%
NO 1 3 5	Name Chuba Oham Darius Quise Antonio Daye	nberry	G	Min 29:27 36:40 37:46	FG M-A 6-6 4-15 4-11	3P M-A 0-0 2-11 1-6	M-A 3-4 2-3 4-4	0R 2 0 1	DR 4 5 4	тот 6 5 5	2 2 2	FD 3 2 7	TP 15 12 13	AS 0 6	TO 3 0 4	ST 0 1 0	85 3 0 1	oks BA 0 0	*/* -2 -6	1 st FG% 3PT% FT% 2 nd FG%	14-29 4-17 5-7 9-31	48.3% 23.5% 71.4% 29.0%
NO 1 3 5 10	Name Chuba Oham Darius Quise Antonio Daye Kyle Rose	nberry a, Jr.	GG	Min 29:27 36:40 37:46 17:50	FG M-A 6-6 4-15 4-11 1-6	3P M-A 0-0 2-11 1-6 1-5	M-A 3-4 2-3 4-4 0-0	0R 2 0 1 0	DR 4 5 4	тот 6 5 5	PF 3 2 2 4	FD 3 2 7 0	TP 15 12 13 3	AS 0 6 1	TO 3 0 4 0	0 1 0	85 3 0 1 0	0ks 0A 0 0 0	+/+ -2 -6 -1	1 ⁴¹ FG% 3PT% FT% 2 nd FG% 3PT%	14-29 4-17 5-7 9-31 4-21	48.3% 23.5% 71.4% 29.0%
NO 1 3 5 10 24	Name Chuba Oham Darlus Quise Antonio Daye Kyle Rose Antrell Charlts	nberry a, Jr.	G	Min 29:27 36:40 37:46 17:50 37:12	FG M-A 6-6 4-15 4-11 1-6 3-12	3P M-A 0-0 2-11 1-6 1-5 1-8	M-A 3-4 2-3 4-4 0-0 0-0	0R 2 0 1 0 2	DR 4 5 4 1 7	TOT 6 5 5 1 9	PF 3 2 2 4 4	FD 3 2 7 0 0	TP 15 12 13 3 7	AS 0 6 1 3	TO 3 0 4 0	0 1 0 1	85 3 0 1 0 0	0 0 0 0 0 0 0 0 0 0 0 0 0 0 0 0 0 0 0	*/* -2 -6 -6 -1 -14	1 st FG% 3PT% FT% 2 nd FG% 3PT% FT%	14-29 4-17 5-7 9-31 4-21 7-7	48.3% 23.5% 71.4% 29.0% 19.0%
NO 1 3 5 10 24 21	Chuba Oham Darlus Quise Antonio Daye Kyle Rose Antrell Charlt Josh Colon-N	nberry b, Jr. on lavarro	GG	Min 29:27 36:40 37:46 17:50 37:12 12:28	FG M-A 6-6 4-15 4-11 1-6 3-12 2-4	3P 8-A 2-11 1-6 1-5 1-8 0-2	M-A 3-4 2-3 4-4 0-0 0-0 3-3	0R 2 0 1 0 2 1	DR 4 5 4 1 7 1	TOT 6 5 5 1 9 2	PF 3 2 2 4 4 0	FD 3 2 7 0 0 2	TP 15 12 13 3 7 7	AS 0 6 1 3	TO 3 0 4 0 0 0	ST 0 1 0 1 0	85 3 0 1 0 0 0 0	0ks 8A 0 0 0 0 0 0	+/* -2 -6 -6 -1 -14 -2	1 ⁴¹ FG% 3PT% FT% 2 ⁶⁰ FG% 3PT% FT% GM FG%	14-29 4-17 5-7 9-31 4-21 7-7 23-60	48.3% 23.5% 71.4% 29.0% 19.0% 100% 38.3%
NO 1 3 5 10 24 21 30	Name Chuba Oham Darlus Quise Antonio Daye Kyle Rose Antrell Charlti Josh Colon-N Abdou Tsimb	nberry b, Jr. on Javarro ila	GG	Min 29:27 36:40 37:46 17:50 37:12 12:28 05:50	FG M-A 6-6 4-15 4-11 1-6 3-12 2-4 0-0	3P 8-A 0-0 2-11 1-6 1-5 1-8 0-2 0-0	M-A 3-4 2-3 4-4 0-0 0-0 3-3 0-0	0R 2 0 1 0 2 1 0 2 1 0	DR 4 5 4 1 7 1	TOT 6 5 5 1 9 2 1	PF 3 2 2 4 4 0 1	FD 3 2 7 0 0 2 0	TP 15 12 13 3 7 7 0	AS 0 6 1 3 1 0	TO 3 0 4 0 0 1	ST 0 1 0 1 0	85 3 0 1 0 0 0 2	0ks 0 0 0 0 0 0 0 0	+/+ -2 -6 -6 -1 -14 -2 -6	1 ⁸¹ FG% 3PT% FT% 2 ⁸⁰ FG% 3PT% FT% GM FG% 3PT%	14-29 4-17 5-7 9-31 4-21 7-7 23-80 8-38	48.3% 23.5% 71.4% 29.0% 19.0% 100% 38.3% 21.1%
NO 1 3 5 10 24 21 30 0	Chuba Oham Darius Quise Antonio Daye Kyle Rose Antrell Charlt Josh Colon-N Abdou Tsimb Kam'Ron Cui	nberry b, Jr. on Javarro ila	GG	Min 29:27 36:40 37:46 17:50 37:12 12:28 05:50 13:25	FG M-A 6-6 4-15 4-11 1-6 3-12 2-4 0-0 3-5	3P M-A 0-0 2-11 1-6 1-5 1-8 0-2 0-0 3-5	MA 34 23 44 00 00 33 00 00	0R 2 0 1 0 2 1 0 2 1 0 0	DR 4 5 4 1 7 1 1 1	TOT 6 5 5 1 9 2 1 1	PF 3 2 2 4 4 0 1 0	FD 3 2 7 0 0 2 0 0 0	TP 15 12 13 3 7 7 0 9	AS 0 6 1 3 1 0	TO 3 0 4 0 0 1 0	ST 0 1 0 1 0 1 0	85 3 0 1 0 0 0 2 0	cks BA 0 0 0 0 0 0 0 0 0 0 0 0 0	*** 2 6 6 1 1 2 6 4	1 ⁴¹ FO% 3PT% FT% 2 nd FO% 3PT% FT% GM FO% 3PT% FT%	14-29 4-17 5-7 9-31 4-21 7-7 23-80 8-38 12-14	48.3% 23.5% 71.4% 29.0% 19.0% 100% 38.3% 21.1% 85.7%
NO 1 3 5 10 24 21 30 0 23	Name Chuba Oham Darlus Quise Antonio Daye Kyle Rose Antrell Charlts Josh Colon-N Abdou Tsimb Kam'Ron Cu Patrick Kelly	nberry a, Jr. on Javarro ila nningham	GG	Min 29:27 36:40 37:46 17:50 37:12 12:28 05:50 13:25 04:47	FG M-A 6-6 4-15 4-11 1-6 3-12 2-4 0-0 3-5 0-1	3P M-A 0-0 2-11 1-6 1-5 1-8 0-2 0-0 3-5 0-1	MA 34 23 44 00 00 33 00 00 00 00	0R 2 0 1 0 2 1 0 0 0 0 0 0	DR 4 5 4 1 7 1 1 1 1	TOT 6 5 5 1 9 2 1 1 1	PF 3 2 2 4 4 0 1 0 0	FD 3 2 7 0 0 2 0 0 0 0	TP 15 12 13 3 7 7 0 9 0	AS 0 0 6 1 3 1 0 0 0	TO 3 0 4 0 0 1 0 1 0 0	ST 0 1 0 1 0 1 0	85 3 0 1 0 0 0 2	0ks 0 0 0 0 0 0 0 0 0 0 0 0 0 0 0 0 0 0	+/* -2 -6 -5 -1 -1 -2 -6 -4 -6	1 ⁴¹ FO% 3PT% FT% 2 nd FO% 3PT% FT% GM FO% 3PT% FT%	14-29 4-17 5-7 9-31 4-21 7-7 23-80 8-38 12-14	48.3% 23.5% 71.4% 29.0% 19.0% 100% 38.3% 21.1%
NO 1 3 5 10 24 21 30 0 23 50	Name Chuba Oham Darlus Quise Antonio Daye Kyle Rose Antrell Charlt Josh Colon-N Abdou Tsimb Kam'Ron Cuu Patrick Kelly Ahmad Harris	nberry a, Jr. on Javarro ila nningham	GG	Min 29:27 36:40 37:46 17:50 37:12 12:28 05:50 13:25	FG M-A 6-6 4-15 4-11 1-6 3-12 2-4 0-0 3-5	3P M-A 0-0 2-11 1-6 1-5 1-8 0-2 0-0 3-5	MA 34 23 44 00 00 33 00 00	0R 2 0 1 0 2 1 0 2 1 0 0 0 0 0	DR 4 5 4 1 7 1 1 1 1 1 1	TOT 6 5 5 1 9 2 1 1 1 1 1	PF 3 2 2 4 4 0 1 0	FD 3 2 7 0 0 2 0 0 0	TP 15 12 13 3 7 7 0 9 0	AS 0 6 1 3 1 0	TO 3 0 4 0 0 1 0 1 0 1	ST 0 1 0 1 0 1 0	85 3 0 1 0 0 0 2 0	cks BA 0 0 0 0 0 0 0 0 0 0 0 0 0	*** 2 6 6 1 1 2 6 4	1 ⁴¹ FO% 3PT% FT% 2 nd FO% 3PT% FT% GM FO% 3PT% FT%	14-29 4-17 5-7 9-31 4-21 7-7 23-80 8-38 12-14	48.3% 23.5% 71.4% 29.0% 19.0% 100% 38.3% 21.1% 85.7%
NO 1 3 5 10 24 21 30 0 23 50 Tea	Name Chuba Oham Darlus Quise Antonio Dayo Kyle Rose Antrell Charlt Josh Colon-N Abdou Tsimb Kam'Ron Cu Patrick Kelly Ahmad Harris m	nberry a, Jr. on Javarro ila nningham	GG	Min 29:27 36:40 37:46 17:50 37:12 12:28 05:50 13:25 04:47	FG M-A 6-6 4-15 4-11 1-6 3-12 2-4 0-0 3-5 0-1 0-0	3P M-A 0-0 2-11 1-6 1-5 1-8 0-2 0-0 3-5 0-1 0-0	MA 34 23 44 00 00 33 00 00 00 00 00 00	08 2 0 1 0 2 1 0 0 0 0 0 0 0 0	DR 4 5 4 1 7 1 1 1 1 1 1 0	TOT 6 5 5 1 9 2 1 1 1 1 1 0	PF 3 2 2 4 4 0 1 0 1	FD 3 2 7 0 0 2 0 0 0 0 0 0 0 0 0 0 0 0 0 0 0	TP 15 12 13 3 7 7 0 9 0 0 0	AS 0 6 1 3 1 0 0 0	TO 3 0 4 0 0 1 0 1 0 0	ST 0 1 0 0 1 0 0 1 0 1	85 3 0 1 0 0 0 2 0	cks BA 0 0 0 0 0 0 0 0 0 0 0 0 0 0 0 0 0 0	+/- 2 -6 -6 -1 -1 -1 -2 -6 -4 -6 -5	1 ⁴¹ FO% 3PT% FT% 2 nd FO% 3PT% FT% GM FO% 3PT% FT%	14-29 4-17 5-7 9-31 4-21 7-7 23-80 8-38 12-14	48.3% 23.5% 71.4% 29.0% 19.0% 100% 38.3% 21.1% 85.7%
NO 1 3 5 10 24 21 30 0 23 50 Tea	Name Chuba Oham Darlus Quise Antonio Dayo Kyle Rose Antrell Charlt Josh Colon-N Abdou Tsimb Kam'Ron Cu Patrick Kelly Ahmad Harris m	nberry a, Jr. on Javarro ila nningham	GG	Min 29:27 36:40 37:46 17:50 37:12 12:28 05:50 13:25 04:47	FG M-A 6-6 4-15 4-11 1-6 3-12 2-4 0-0 3-5 0-1	3P M-A 0-0 2-11 1-6 1-5 1-8 0-2 0-0 3-5 0-1 0-0	MA 34 23 44 00 00 33 00 00 00 00 00	0R 2 0 1 0 2 1 0 2 1 0 0 0 0 0 0	DR 4 5 4 1 7 1 1 1 1 1 1	TOT 6 5 5 1 9 2 1 1 1 1 1	PF 3 2 2 4 4 0 1 0 0	FD 3 2 7 0 0 2 0 0 0 0	TP 15 12 13 3 7 7 0 9 0	AS 0 6 1 3 1 0 0 0 0	TO 3 0 4 0 1 0 1 2 11	ST 0 1 0 1 0 1 0 1 0 1 0	85 3 0 1 0 0 2 0 0 1 7	cks BA 0 0 0 0 0 0 0 0 0 0 0 0 0	+/- -2 -6 -6 -1 -1 -1 -2 -6 -6 -5 -6 -5 -6 -5 -6 -5 -6 -5 -6 -5 -6 -5 -6 -5 -6 -5 -6 -5 -6 -5 -6 -6 -5 -6 -6 -5 -6 -6 -5 -6 -6 -6 -6 -6 -6 -6 -6 -6 -6 -6 -6 -6	1 ⁴¹ FO% 3PT% FT% 2 nd FO% 3PT% FT% GM FO% 3PT% FT%	14-29 4-17 5-7 9-31 4-21 7-7 23-80 8-38 12-14	48.3% 23.5% 71.4% 29.0% 19.0% 100% 38.3% 21.1% 85.7%
NO 1 3 5 10 24 21 30 0 23 50	Name Chuba Oham Darlus Quise Antonio Dayo Kyle Rose Antrell Charlt Josh Colon-N Abdou Tsimb Kam'Ron Cu Patrick Kelly Ahmad Harris m	nbeny b, Jr. on lavarro ila nningham son	GG	Min 29:27 36:40 37:46 17:50 37:12 12:28 05:50 13:25 04:47 04:35	FG M-A 6-6 4-15 4-11 1-6 3-12 2-4 0-0 3-5 0-1 0-0 23-60	3P M-A 0-0 2-11 1-6 1-5 1-8 0-2 0-0 3-5 0-1 0-0	MA 34 23 44 00 00 33 00 00 00 00 00 00	08 2 0 1 0 2 1 0 0 0 0 0 0 0 0	DR 4 5 4 1 7 1 1 1 1 1 1 0	TOT 6 5 5 1 9 2 1 1 1 1 1 0	PF 3 2 2 4 4 0 1 0 1	FD 3 2 7 0 0 2 0 0 0 0 0 0 0 0 0 0 0 0 0 0 0	TP 15 12 13 3 7 7 0 9 0 0 0	AS 0 6 1 3 1 0 0 0 0	TO 3 0 4 0 0 1 0 1 0 1	ST 0 1 0 1 0 1 0 1 0 1 0	85 3 0 1 0 0 2 0 0 1 7	cks BA 0 0 0 0 0 0 0 0 0 0 0 0 0	+/- -2 -6 -6 -1 -1 -1 -2 -6 -6 -5 -6 -5 -6 -5 -6 -5 -6 -5 -6 -5 -6 -5 -6 -5 -6 -5 -6 -5 -6 -5 -6 -6 -5 -6 -6 -5 -6 -6 -5 -6 -6 -6 -6 -6 -6 -6 -6 -6 -6 -6 -6 -6	1 ⁴¹ FO% 3PT% FT% 2 nd FO% 3PT% FT% GM FO% 3PT% FT%	14-29 4-17 5-7 9-31 4-21 7-7 23-80 8-38 12-14	48.3% 23.5% 71.4% 29.0% 19.0% 100% 38.3% 21.1% 85.7%
NO 1 3 5 10 24 21 30 0 23 50 Tea Tot	L Name Chuba Oham Dafus Quise Antonio Daye Kyle Rose Antrell Charlt Josh Colon-N Abdou Tsimb Kam'Ron Cu Patrick Kelly Ahmad Harris m als	nibeny b, Jr. on lavarro ila nningham son MIA	GGGG	Min 29:27 36:40 37:46 17:50 37:12 12:28 05:50 13:25 04:47 04:35	FG M-A 6-6 4-15 4-11 1-6 3-12 2-4 0-0 3-5 0-1 0-0 23-60 RD	3P M-A 0-0 2-11 1-6 1-5 1-8 0-2 0-0 3-5 0-1 0-0 8-38	MA 34 23 44 00 00 33 00 00 00 00 00 00	08 2 0 1 0 2 1 0 0 0 0 0 0 0 0 6	DR 4 5 4 1 7 1 1 1 1 1 1 1 26	TOT 6 5 5 1 9 2 1 1 1 1 1 1 32	PF 3 2 2 4 4 0 1 0 1	FD 3 2 7 0 0 2 0 0 0 0 0 14	TP 15 12 13 3 7 7 0 9 0 0 0 66	AS 0 6 1 3 1 0 0 0 0 1 1 1 1 1 1	TO 3 0 4 0 1 0 1 2 11 12 11 12 11	ST 0 1 0 1 0 1 0 1 0 1 0 1 4 4	85 3 0 1 0 0 0 2 0 0 1 7 Foul	cks nA 0 0 0 0 0 0 0 0 0 0 0 0 0	+/- -2 -6 -6 -1 -14 -2 -6 -6 -4 -6 5 -6 -6 -5 -6 -6 -6 -6 -6 -6 -6 -6 -6 -6 -6 -6 -6	1 ⁴¹ FO% 3PT% FT% 2 nd FO% 3PT% FT% GM FO% 3PT% FT%	14-29 4-17 5-7 9-31 4-21 7-7 23-80 8-38 12-14	48.3% 23.5% 71.4% 29.0% 19.0% 100% 38.3% 21.1% 85.7%
NO 1 3 5 10 24 21 30 0 23 50 Tea Tot Big	Name Chuba Oham Darlus Quise Antonio Daye Kyle Rose Antrell Charlt Josh Colon-N Abdou Tsimb Kam'Ron Cu Patrick Kelly Ahmad Harris m als gest lead	nibeny b, Jr. on lavarro ila nningham son <u>MIA</u> 14 (2 nd 11:	G G G G S S S S S S S	Min 29:27 36:40 37:46 17:50 37:12 12:28 05:50 13:25 04:47 04:35 FO 4 (2 rd	FG M-A 6-6 4-15 4-11 1-6 3-12 2-4 0-0 3-5 0-1 0-0 23-60 RD 18:57)	3P M-A 0-0 2-11 1-6 1-5 1-8 0-2 0-0 3-5 0-1 0-0 8-38 Poli	MA 3-4 2-3 4-4 0-0 0-0 3-3 0-0 0-0 0-0 0-0 0-0 12-14	0R 2 0 1 0 2 1 0 0 0 0 0 0 0 0 0 0 0	DR 4 5 4 1 7 1 1 1 1 1 1 1 26	TOT 6 5 5 1 9 2 1 1 1 1 1 1 32	PF 3 2 2 4 4 0 1 0 1 17 17	FD 3 2 7 0 0 2 0 0 0 0 0 0 0 14	TP 15 12 13 3 7 7 0 9 0 0 0 66	AS 0 6 1 3 1 0 0 0 0 1 1 1 1 1 1	TO 3 0 4 0 1 0 1 2 11	ST 0 1 0 1 0 1 0 1 0 1 0 1 4 4	85 3 0 1 0 0 0 2 0 0 0 1 7 Foul	cks nA 0 0 0 0 0 0 0 0 0 0 0 0 0	+/- -2 -6 -6 -1 -14 -2 -6 -6 -4 -6 5 -6 -6 -5 -6 -6 -6 -6 -6 -6 -6 -6 -6 -6 -6 -6 -6	1 ⁴¹ FO% 3PT% FT% 2 nd FO% 3PT% FT% GM FO% 3PT% FT%	14-29 4-17 5-7 9-31 4-21 7-7 23-80 8-38 12-14	48.3% 23.5% 71.4% 29.0% 19.0% 100% 38.3% 21.1% 85.7%
NO 1 3 5 10 24 21 30 0 23 50 7 0 23 50 7 0 8 10 8 10 8 10 10 24 21 30 0 23 50 7 0 8 8 8 8 8 8 8 8 8 8 8 8 8 8 8 8 8	Name Chuba Oham Dahus Outee Antonio Daye Kyle Rose Antonio Calon- Abdou Tsimb Kam'Ron Cui Patrick Kelly Ahmad Harris m als gest lead it Scoring Run	nibeny b, Jr. on lavarro ila nningham son <u>MIA</u> 14 (2 nd 11:	G G G G S S S S S S S	Min 29:27 36:40 37:46 17:50 37:12 12:28 05:50 13:25 04:47 04:35	FG M-A 6-6 4-15 4-11 1-6 3-12 2-4 0-0 3-5 0-1 0-0 23-60 RD 18:57)	3P 8-A 0-0 2-11 1-6 1-5 1-8 0-2 0-0 3-5 0-1 0-0 8-38 8-38 Poin Tur Pain	M-A 3-4 2-3 4-4 0-0 0-0 3-3 0-0 0-0 0-0 12-14 nts from novers	0R 2 0 1 0 2 1 0 0 0 0 0 0 0 0 0 0 0 0	DR 4 5 4 1 7 1 1 1 1 1 1 1 1 1 26	TOT 6 5 5 1 9 2 1 1 1 1 1 1 1 32 32	PF 3 2 2 4 4 4 0 1 0 1 0 1 1 7 7 0 8 0 8 0 1 2 5 0 8 0 1 2 0 1 0 1 2 2 2 4 4 4 0 1 0 0 1 1 1 0 0 1 1 1 1 1 1 1 1	FD 3 2 7 0 0 2 0 0 0 0 0 0 0 14	TP 15 12 13 3 7 7 0 9 0 0 0 0 0 66 Peri	AS 0 6 1 3 1 0 0 0 0 0 111 To bod b	TO 3 0 4 0 1 0 1 2 11 2 11 1 1 1 1 1 1 1 1 1 1 1 1	ST 0 1 0 1 0 1 0 1 0 1 0 1 0 1 0 1 0 1 0	85 3 0 1 0 0 0 2 0 0 1 7 Foul	cks BA 0 0 0 0 0 0 0 0 0 0 0 0 0	+/- -2 -6 -6 -1 -14 -2 -6 -6 -4 -6 5 -6 -6 -5 -6 -6 -6 -6 -6 -6 -6 -6 -6 -6 -6 -6 -6	1 ⁴¹ FO% 3PT% FT% 2 nd FO% 3PT% FT% GM FO% 3PT% FT%	14-29 4-17 5-7 9-31 4-21 7-7 23-80 8-38 12-14	48.3% 23.5% 71.4% 29.0% 19.0% 100% 38.3% 21.1% 85.7%
NO 1 3 5 10 24 21 30 0 23 50 70a Tot Big Bes	Chuba Cham Chuba Cham Darlus Ouise Antorio Dayo Kylis Rose Antrali Charitt Josh Colon-M Abdou Tsimb Abdou Tsimb Kam Ron Cu Patrick Kolly Ahmad Harris m als gest lead t Scoring Run d Changes	nibeny b, Jr. on lavarro ila nningham son <u>MIA</u> 14 (2 nd 11:	G G G G 52) 58)	Min 29:27 36:40 37:46 17:50 37:12 12:28 05:50 13:25 04:47 04:35 04:47 04:35	FG M-A 6-6 4-15 4-11 1-6 3-12 2-4 0-0 3-5 0-1 0-0 23-60 RD 18:57)	3P 8-A 0-0 2-11 1-6 1-5 1-8 0-2 0-0 3-5 0-1 0-0 8-38 8-38 Polit Tur Palit Sec	M-A 3-4 2-3 4-4 0-0 3-3 0-0 0-0 0-0 12-14 Its from novers It	0R 2 0 1 0 2 1 0 0 0 0 0 0 0 0 0 0 0 0 0 0	DR 4 5 4 1 7 1 1 1 1 1 1 1 1 1 1 1 26	TOT 6 5 5 1 9 2 1 1 1 1 1 1 32 32 4 6	PF 3 2 2 4 4 0 1 0 1 17 0 0 1 17 0 0 10 25 9	FD 3 2 7 0 0 2 0 0 0 0 14	TP 15 12 13 3 7 7 0 9 0 0 0 66	AS 0 6 1 3 1 0 0 0 0 0 111 To bod b	TO 3 0 4 0 0 1 0 1 2 11 2 11 2 2 11 2 2 11 2 2 11 2 2 11 1 2 2 11 1 2 11 11	ST 0 1 0 1 0 1 0 1 0 1 4 1 cal	85 3 0 1 0 0 0 2 0 0 1 7 Foul	cks BA 0 0 0 0 0 0 0 0 0 0 0 0 0	+/- -2 -6 -6 -1 -14 -2 -6 -6 -4 -6 5 -6 -6 -0 NE	1 ⁴¹ FO% 3PT% FT% 2 nd FO% 3PT% FT% GM FO% 3PT% FT%	14-29 4-17 5-7 9-31 4-21 7-7 23-80 8-38 12-14	48.3% 23.5% 71.4% 29.0% 19.0% 100% 38.3% 21.1% 85.7%
NO 1 3 5 10 24 21 30 0 23 50 Tea Tot Big Bes	Name Chuba Oham Dahus Outee Antonio Daye Kyle Rose Antonio Calon- Abdou Tsimb Kam'Ron Cui Patrick Kelly Ahmad Harris m als gest lead it Scoring Run	nibeny b, Jr. on lavarro ila nningham son <u>MIA</u> 14 (2 nd 11:	G G G G 52) 58)	Min 29:27 36:40 37:46 17:50 37:12 12:28 05:50 13:25 04:47 04:35 04:47 04:35	FG 8-4 6-6 4-15 4-11 1-6 3-12 2-4 0-0 3-5 0-1 0-0 23-60 RD 18:57) 7:53)	3P 8-A 0-0 2-11 1-6 1-5 1-8 0-2 0-0 3-5 0-1 0-0 8-38 8-38 Polit Tur Palit Sec	MA 3-4 2-3 4-4 0-0 0-0 0-0 0-0 0-0 12-14 12-14 movers 18 ond Clit Break	0R 2 0 1 0 2 1 0 0 0 0 0 0 0 0 0 0 0 0 0 0	DR 4 5 4 1 7 1 1 1 1 1 1 1 1 1 1 1 26	TOT 6 5 5 1 9 2 1 1 1 1 1 1 1 32 32	PF 3 2 2 4 4 4 0 1 0 1 0 1 1 7 7 0 8 0 8 0 1 2 5 0 8 0 1 2 0 1 0 1 2 2 2 4 4 4 0 1 0 0 1 1 1 0 0 1 1 1 1 1 1 1 1	FD 3 2 7 0 0 2 0 0 0 0 0 14	TP 15 12 13 3 7 7 0 9 0 0 0 0 0 66 Peri	AS 0 6 1 3 1 0 0 0 0 0 11 Te IA	TO 3 0 4 0 1 0 1 2 11 2 11 1 1 1 1 1 1 1 1 1 1 1 1	ST 0 1 0 1 0 1 0 1 0 1 0 1 0 1 0 1 0 1 0	85 3 0 1 0 0 2 0 0 1 7 Foul 1 Sec 7 7	cks BA 0 0 0 0 0 0 0 0 0 0 0 0 0	+/- -2 -6 -6 -1 -14 -2 -6 -6 -4 -6 5 -6 -6 -0 NE	1 ⁴¹ FO% 3PT% FT% 2 nd FO% 3PT% FT% GM FO% 3PT% FT%	14-29 4-17 5-7 9-31 4-21 7-7 23-80 8-38 12-14	48.3% 23.5% 71.4% 29.0% 19.0% 100% 38.3% 21.1% 85.7%

								etson													ration: 12
	70.0							www.co.													lance: 2,23
NC	244					14		2021-221				6, F46									
															0	Micia	ls: Ron	Groover	, Pat Dr	iscol, Bill (Covington J
Steta	on - 72		Be	cord: 4-	7																
				FG	3P	FT		oounds		uls	TP	45	то	ST	Blo		+/+			ng By Pi	riod
	Name		Min	M-A	M-A	M-A	OR	OR TOT		FD					89	84		1.45 F		11-29	37.9%
15	Mahamadou I		20:02	2.3	0.0	0-0	1	56	2	1	4	2	2	0	0	0	ģ		IPT%	4-13	30.8%
0	Christiaan Jor		31:48	5-10	2.4	0-0		6 7	3	1	12	1	1	1	0	1	-13		T%	0-0	0%
2	Rob Perry	G	33:34	5-12	2-4	4-4	1	5 6	2	4	16	3	1	0	0	1	-7	2nd F	G%	16-25	61.5%
11	Chase Johnst	ton G	36:22	6-11	6-11	0-0	2	2 4	1	0	18	2	1	0	0	0	-8	3	PTS.	9-13	69.2%
30	Stephan Swer	nson G	25:50	2-5	1.2	1.2		2 2	3	2	6	8	3	2	0	0	-1		75	5-6	83.3%
12	Josh Smith		19:14	4-5	0-1	0-0	0	3 3	2	1	8	1	2	0	0	0	-6	GMF	G%	27-55	49,1%
5	GianCarlo Val	ldez	06:05	0-1	0-0	0-0	0	0 0	0	0	0	2	0	0	0	0	-8	3	PTS.	13-26	50.0%
35	Alvin Tumblin		13:01	3-5	2.2	0-0	0	1 1	0	0	8	2	0	0	0	0	-7		75	5-6	83.3%
3	Tasos Cook		02:38	0-0	0.0	0-0		0 0	0	0	0	0	1	0	0	0	1		Dead	Ball Rebo	ounds: 1.0
1	Wheza Panzo	2	05:19	0-3	0.2	0.0	0	1 1	0	0	0	0	1	0	0	0	2				
24	Alex Crawford	1	05:23	0.0	0.0	0-0	0	0 0	0	0	0	0	0	0	0	0	1				
4	Keith Lamar		00:44	0.0	0.0	0.0	0	0 0	0	0	0	0	0	0	0	0	4				
Tear						_	4	0 1	-	-	0	-	0		-	-	-				
Tota			Re	27-55		5-6		25 31	13	9	72	21 Te	12 chr	3 lical	0 Fou	2 ls::N	-10 ONE				
Tota	als		Be	cord: 9-	3		6	25 31			72	те	chr	ical	Fou	ls::N	ONE		thooti	na By D	riod
Tota	als		Be			5-6 FT	6 R		ds F	9 ouls	72	те		ical	Fou			14 8		ng By Pr 13-25	ariod 46.4%
Tota	ni (FL) - 82 . Name	nhum F	Min	cord: 9- FG	3 3P	FT	6 R OF	eboun	ds F	ouls	72	AS	TO	ST	Fou	ls::N	ONE +/*	1# F			
fiam NO. 21	ni (FL) - 82 . Name Sam Waarder		Min 32:13	FG M-A	3 3P M-A	FT M-A	6 8 06	25 31 eboun 2 DR T 2	ds F ot P	ouls F FG	72 TF	AS 4	TO 2	ical	Ble	IS::N DCKS	ONE	1 ⁴⁶ F	G%	13-28	45.4%
Tota iliam NO.	ni (FL) - 82 . Name	G	Min 32:13 32:39	FG N-A 4-8	3 3P N-A 1-2	FT M-A 3-4	6 0 0 3	eboun 25 31 eboun 2 3	ds F ot P 2 1	iouls F FG 3	72 TF	AS 4	TO	ST 0	Ble BS 0	Docks BA 0	+/4 -2	1 ⁴⁶ F	G% PT% T%	13-28 6-13	46.4%
Tota iliam 21 2 3	als ii (FL) - 82 Name Sam Waarder Isalah Wong	G	Min 32:13 32:39 30:35	FG FG M-A 4-8 6-14	3 3P M-A 1-2 3-9	FT M-A 3-4 1-4	6 04 03	eboun 8 pR T 2 3 3	ds F ot P 2 1 6 0	ouls F FG 3 2 5 1	72 TF 12 16	4 4	TC 2 1 0	ST 0 1	Ble as 0 0	ls:N BA 0 0 0	ONE +/* -2 14 5	1 st F 3 2 nd F	G% PT% T%	13-28 6-13 7-12 15-34	46.4% 46.2% 58.3% 44.1%
NO.	il (FL) - 82 Name Sam Waarder Isalah Wong Charlie Moore Jordan Miller	G	Min 32:13 32:39 30:35 25:23	FG M-A 4-8 6-14 3-10	3 M-A 1-2 3-9 2-6	FT M-A 3-4 1-2	6 04 04	eboun 25 31 2 3 3 3 7 1	ds F ot P 2 1 6 0 4 5	ouls F FG 3 0 2 5 1	72 TF 12 16 9	Te AS 4 4 8	TO 2 1	0 5T 0 1 3 0	Ble as 0 0	ocks BA 0 0	+/4 -2 14	1 st F 3 F 2 ^{nd F} 3	G% PT% T%	13-28 6-13 7-12	46.4% 46.2% 58.3% 44.1% 50.0%
Tota NO. 21 2 3 11 23	il (FL) - 82 Name Sam Waarder Isalah Wong Charlie Moore Jordan Miler Kameron McC	G	Min 32:13 32:39 30:35 25:23	FG N-A 4-8 6-14 3-10 0-3	3 M-A 1-2 3-9 2-6 0-1	FT 84-A 3-4 1-4 1-2 1-2	6 0 3 1 4	eboun 8 pR T 2 3 3 7 3	ds F ot P 2 1 6 (4 5 11 1 4 1	ouls F F0 3 1 1 2	72 TF 12 16 9 1	AS	TC 2 1 0 1 0	0 1 3 0 2	Bli 0 0 0 0 0 0 0 0	0 0 0 0 0 0 0	ONE +/* -2 14 5 -2	1# F 3 F 2 ^{nd F} 3	IGN IPTN ITN IGN IPTN IPTN	13-28 6-13 7-12 15-34 8-16 5-8	46.4% 46.2% 58.3% 44.1% 50.0% 62.5%
Tota #Lam 21 2 3 11 23 22	i (FL) - 82 Name Sam Waarder Isalah Wong Charlie Moore Jordan Miller Kameron McC Deng Gak	G G Gusty G	Min 32:13 32:39 30:35 25:23 32:24	FG M-A 4-8 6-14 3-10 0-3 9-12	3 M-A 1-2 3-9 2-6 0-1 6-8	FT M-A 3-4 1-4 1-2 3-5	6 08 01 1 4 1 0	eboun 8 DR T 2 3 3 7 3 0	ds F ot P 2 1 6 (4 5 11 1 4 1	ouls F FG 3 1 1 2 0 0 0	72 TF 12 16 9 1 27	Te AS 4 4 8 1 0	TC 2 1 0	0 5T 0 1 3 0	Ble es 0 0 0 0 0 0	0 0 0 0 0	ONE +/- -2 14 5 -2 7	1 st F 2 nd F 3 5 6 M F	GN PTS TS GN PTS TS OS	13-28 6-13 7-12 15-34 8-16 5-8 28-62	46.4% 46.2% 58.3% 44.1% 50.0% 62.5% 45.2%
Tota NO. 21 2 3 11 23	Is Name Sam Waarden Isalah Wong Charlie Moore Jordan Miller Kameron McC Deng Gak Anthony Walk	G G G Gusty G	Min 32:13 32:39 30:35 25:23 32:24 05:09	FG M-A 4-8 6-14 3-10 0-3 9-12 0-0	3 3P M-A 1-2 3-9 2-6 0-1 6-8 0-0	FT M-A 3-4 1-4 1-2 3-5 0-0	6 0 3 1 4 1 2	eboun E DR T 2 3 3 7 3 0 2	ds F ot P 2 1 6 0 4 5 11 1 4 1 0 0	ouls F FG 3 1 1 2 0 0 0	72 TF 12 16 9 1 27 0	AS 4 4 8 1 0 1	TC 2 1 0 1 0 0 0	0 1 3 0 2 0 0	Bli as 0 0 0 0 0 0 2	8:N 8A 0 0 0 0 0 0 0 0	ONE +/- 14 5 -2 7 9	1 st F 2 nd F 3 F 3 F 3 F 3 7 5 5 7 5 7 5 7 5 7 5 7 7 7 7 7 7 7 7	IGN IPTN ITN IGN IPTN IPTN	13-28 6-13 7-12 15-34 8-16 5-8	46.4% 46.2% 58.3% 44.1% 50.0% 62.5%
NO. 21 2 3 11 23 22 1 4	is (FL) - 82 Name Sam Waarder Isalah Wong Charle Moore Jordan Miller Kameron McC Deng Gak Anthony Walk Bensley Jose	G G G Gusty G er ph	Min 32:13 32:39 30:35 25:23 32:24 05:09 13:58	FG M-A 4-8 6-14 3-10 0-3 9-12 0-0 2-8	3 3P M-A 1-2 3-9 2-6 0-1 6-8 0-0 0-0 0-0	FT M-A 3-4 1-2 1-2 3-5 0-0 0-0	6 0 3 1 4 1 2 2	eboun 25 31 eboun 2 0 3 3 0 2 0 2 0	ds F ot P 2 1 6 0 4 5 11 1 4 1 0 0 4 0	F F0 3 1 1 2 0 0 0 1 0 0	72 TF 12 16 9 1 27 0 4 5	Te AS	TC 2 1 0 1 0	0 1 3 0 2 0	Ble es 0 0 0 0 0 0	8::N 8A 0 0 0 0 0 0	ONE +/- -2 14 5 -2 7 9 9	1 st F 2 nd F 3 F 3 F 3 F 3 7 5 5 7 5 7 5 7 5 7 5 7 7 7 7 7 7 7 7	IGS IPTS IGS IPTS IGS IPTS IGS IPTS ITS	13-28 6-13 7-12 15-34 8-16 5-8 28-62 14-29 12-20	46.4% 46.2% 58.3% 44.1% 50.0% 62.5% 45.2% 48.3% 60.0%
Tota Miam 21 2 3 11 23 22 1 4 55	Is Is (FL) - 82 Name Sam Waarder Isaiah Wong Charife Moore Jordan Miller Jordan Miller Jordan Miller Jordan Miller Margon McC Deng Gak Anthony Wak Bensley Jose Wooga Poplar	G G G Gusty G er ph	Min 32:13 32:39 30:35 25:23 32:24 05:09 13:58 16:46	FG M-A 4-8 6-14 3-10 0-3 9-12 0-0 2-8 1-3	3 3P M-A 1-2 3-9 2-6 0-1 6-8 0-0 0-0 1-1	FT 85-A 1-4 1-2 1-2 3-5 0-0 0-0 2-2	6 0 3 1 4 1 0 2 2	eboun 25 31 2 3 3 7 3 0 2 0 1	ds F 2 1 6 0 4 5 11 1 4 1 0 0 4 0 2 1	F F0 3 1 1 2 0 0 0 1 0 0	72 TF 12 16 9 1 27 0 4 5	Te AS 4 4 1 0 1 1 1	TC 2 1 0 1 0 0 1	0 1 3 0 2 0 0 0	Bli as 0 0 0 0 0 0 0 0 0 0 0 0 0	8:N 8A 0 0 0 0 0 0 0 0 0 0 0 0 0	ONE +- -2 14 5 -2 7 9 9 1	1 st F 2 nd F 3 F 3 F 3 F 3 7 5 5 7 5 7 5 7 5 7 5 7 7 7 7 7 7 7 7	IGS IPTS IGS IPTS IGS IPTS IGS IPTS ITS	13-28 6-13 7-12 15-34 8-16 5-8 28-62 14-29 12-20	46.4% 46.2% 58.3% 44.1% 50.0% 62.5% 45.2% 48.3% 60.0%
Tota NO. 21 2 3 11 23 22 1 4 55 Tea	its it (FL) - 82 Name Sam Waarder Isalah Wong Charlie Moore Jordan Miller Kameron McC Deng Gak Anthony Walk Bensley Josej Wooga Poplar m	G G G Gusty G er ph	Min 32:13 32:39 30:35 25:23 32:24 05:09 13:58 16:46	FG M-A 4-8 6-14 3-10 0-3 9-12 0-0 2-8 1-3 3-4	3 3P M-A 1-2 3-9 2-6 0-1 6-8 0-0 0-0 1-1 1-2 1-2	FT 8-A 3-4 1-4 1-2 1-2 3-5 0-0 0-0 2-2 1-1	6 8 0 1 1 1 1 0 1 2 2 0 0 1	eboun 25 31 eboun 2 3 3 7 3 0 2 0 1 1	ds P 2 1 6 0 4 5 11 1 4 1 0 0 2 1 1 0 2 1 1 0 2 1 1 0 2 1 1 1 1 1 1 0 2 1 1 0 0 0 0 0 0 0 0 0 0 0 0 0 0	Couls F F0 3 3 2 5 1 1 2 0 0 0 0 0 0 0 0 1 0 3	72 TF 12 16 9 1 1 27 0 4 5 8 0	AS 4 4 8 1 0 1 1 1 1 0	TC 2 1 0 1 0 0 1 1 0 0 1 1 0 0	0 ST 0 1 3 0 2 0 0 0 2	Bli Bli Bli Bli Bli Bli Bli Bli	IS: N DA 0 0 0 0 0 0 0 0 0 0 0 0 0 0 0 0 0 0	ONE +/- -2 14 5 -2 7 9 9 1 9	1 st F 2 nd F 3 F 3 F 3 F 3 7 5 5 7 5 7 5 7 5 7 5 7 7 7 7 7 7 7 7	IGS IPTS IGS IPTS IGS IPTS IGS IPTS ITS	13-28 6-13 7-12 15-34 8-16 5-8 28-62 14-29 12-20	46.4% 46.2% 58.3% 44.1% 50.0% 62.5% 45.2% 48.3%
Tota Miam 21 2 3 11 23 22 1 4 55	its it (FL) - 82 Name Sam Waarder Isalah Wong Charlie Moore Jordan Miller Kameron McC Deng Gak Anthony Walk Bensley Josej Wooga Poplar m	G G G Gusty G er ph	Min 32:13 32:39 30:35 25:23 32:24 05:09 13:58 16:46	FG M-A 4-8 6-14 3-10 0-3 9-12 0-0 2-8 1-3	3 3P M-A 1-2 3-9 2-6 0-1 6-8 0-0 0-0 1-1	FT 85-A 1-4 1-2 1-2 3-5 0-0 0-0 2-2	6 8 0 1 1 1 1 0 1 2 2 0 0 1	eboun 25 31 eboun 2 3 3 7 3 0 2 0 1 1	ds F or P 2 1 6 0 4 5 11 1 4 1 0 0 4 0 2 1 1 0	Couls F F0 3 3 2 5 1 1 2 0 0 0 0 0 0 0 0 1 0 3	72 TF 12 16 9 1 1 27 0 4 5 8 0	Te AS 4 4 4 8 1 1 1 1 1 20	TC 2 1 0 1 0 0 0 1 1 1 0 0 0 0 0 1 1 1 0 0 0 0 0 0 0 1 1 0 0 0 0 0 0 1 0	0 1 3 0 0 2 0 0 0 2 8	Fou Bli 0 0 0 0 0 0 0 0 0 0 0 0 0	Is::N BA 0 0 0 0 0 0 0 0 0 0 0 0 0 0 0 0 0 0	ONE +- -2 14 5 -2 7 9 9 1 9 10	1 st F 2 nd F 3 F 3 F 3 F 3 7 5 5 7 5 7 5 7 5 7 5 7 7 7 7 7 7 7 7	IGS IPTS IGS IPTS IGS IPTS IGS IPTS ITS	13-28 6-13 7-12 15-34 8-16 5-8 28-62 14-29 12-20	46.4% 46.2% 58.3% 44.1% 50.0% 62.5% 45.2% 48.3% 60.0%
Tota NO. 21 2 3 11 23 22 1 4 55 Tea	its it (FL) - 82 Name Sam Waarder Isalah Wong Charlie Moore Jordan Miller Kameron McC Deng Gak Anthony Walk Bensley Josej Wooga Poplar m	G Gusty G ph	Min 32:13 32:39 30:35 25:23 32:24 05:09 13:58 16:46 10:53	Cord: 9 FG M-A 6-14 3-10 0-3 9-12 0-0 2-8 1-3 3-4 28-62	3 3P M-A 1-2 3-9 2-6 0-1 6-8 0-0 0-0 1-1 1-2 1-2	FT 8-A 3-4 1-4 1-2 1-2 3-5 0-0 0-0 2-2 1-1	6 8 0 1 1 1 1 0 1 2 2 0 0 1	eboun 25 31 eboun 2 3 3 7 3 0 2 0 1 1	ds P 2 1 6 0 4 5 11 1 4 1 0 0 2 1 1 0 2 1 1 0 2 1 1 0 2 1 1 1 1 1 1 0 2 1 1 0 0 0 0 0 0 0 0 0 0 0 0 0 0	Couls F F0 3 3 2 5 1 1 2 0 0 0 0 0 0 0 0 1 0 3	72 TF 12 16 9 1 1 27 0 4 5 8 0	Te AS 4 4 4 8 1 1 1 1 1 20	TC 2 1 0 1 0 0 0 1 1 1 0 0 0 0 0 1 1 1 0 0 0 0 0 0 0 1 1 0 0 0 0 0 0 1 0	0 1 3 0 0 2 0 0 0 2 8	Fou Bli 0 0 0 0 0 0 0 0 0 0 0 0 0	Is::N BA 0 0 0 0 0 0 0 0 0 0 0 0 0 0 0 0 0 0	ONE +/- -2 14 5 -2 7 9 9 1 9	1 st F 2 nd F 3 F 3 F 3 F 3 7 5 5 7 5 7 5 7 5 7 5 7 7 7 7 7 7 7 7	IGS IPTS IGS IPTS IGS IPTS IGS IPTS ITS	13-28 6-13 7-12 15-34 8-16 5-8 28-62 14-29 12-20	46.4% 46.2% 58.3% 44.1% 50.0% 62.5% 45.2% 48.3% 60.0%
NO. 21 23 11 23 22 1 4 55 Teal	Is I (FL) - 82 Name Sam Waarder Isalah Wong Charle Moore Jordan Miller Kameron McC Deng Gak Anthony Walk Bensley Josey Wooga Poplar m Is	G G G G G G G G G G G G G G G G G G G	Min 32:13 32:39 30:35 25:23 32:24 05:09 13:58 16:46 10:53 ML	Cord: 9 FG M-A 6-14 3-10 0-3 9-12 0-0 2-8 1-3 3-4 28-62	3 3P M-A 1-2 3-9 2-6 0-1 6-8 0-0 0-0 1-1 1-2 14-29 Points	FT H-A 3-4 1-2 1-2 3-5 0-0 0-0 2-2 1-1 12-2 from	6 000 000 000 000 000 000 000 000 000 0	eboun 25 31 2 08 T 2 3 3 7 3 0 2 0 1 1 1 2 2 3 3 7 7 3 0 2 0 1 1 1 2 2 3 3 7 7 3 0 2 8 7 7 8 7 8 7 7 8 7 8 7 8 7 8 7 8 7 8	ds F 2 1 6 () 4 5 11 1 4 1 0 () 4 () 2 1 1 () 2 1 1 () 2 1 1 () 3 () 4 () 4 () 1 () 4 () 1 () 4 () 5 () 1 ()	F FD 3 2 5 1 1 2 0 0 1 0 1 1 2 3 0 0 1 0 1 3	72 72 12 16 9 1 27 0 4 5 8 0 3 82	Te AS 4 4 4 8 1 1 1 1 1 20	TC 2 1 0 1 0 0 1 1 1 0 0 0 0 0 1 1 1 0	0 5 1 3 0 2 0 0 0 2 8 8 1 1 3 1 3 0 2 0 0 0 2 2 8 8 1 1 1 3 1 1 3 1 1 2 1 1 1 1 1 1 1 1 1 1	Bill BS 0 0 0 0 0 0 0 0 2 0 0 0 2 5 0 0 0 0 0 0 0 0 0 0 0 0 0	Is::N BA 0 0 0 0 0 0 0 0 0 0 0 0 0	ONE +- -2 14 5 -2 7 9 9 1 9 10	1 st F 2 nd F 3 F 3 F 3 F 3 7 5 5 7 5 7 5 7 5 7 5 7 7 7 7 7 7 7 7	IGS IPTS IGS IPTS IGS IPTS IGS IPTS ITS	13-28 6-13 7-12 15-34 8-16 5-8 28-62 14-29 12-20	46.4% 46.2% 58.3% 44.1% 50.0% 62.5% 45.2% 48.3% 60.0%
NO. 21 23 11 23 22 1 1 4 55 Teal Tota Bigg	als Name Sam Waarder Isalah Wong Charlie Moore Jordan Miller Kameron McC Deng Gak Anthory Wals Bensiley Jose Wooga Poplar m als gest lead	G G G G G G G G G G G G G G G G G G G	Min 32:13 32:39 30:35 25:23 32:24 05:09 13:58 16:46 10:53 Mi/ 20 (2 nd	FG N-A 4-8 6-14 3-10 0-3 9-12 0-0 2-8 1-3 3-4 28-62 4:49)	3 3P M-A 1-2 3-9 2-6 0-1 6-8 0-0 0-0 1-1 1-2 14-29 Points Turnov	FT H-A 3-4 1-2 1-2 3-5 0-0 0-0 2-2 1-1 12-2 from	6 000 000 000 000 000 000 000 000 000 0	eboun a DR T 2 3 3 7 3 0 2 0 1 1 2 3 3 3 0 2 0 1 1 2 3 3 4 5 TE 4	ds F 2 1 6 (4 5 11 1 1 0 2 1 1 1 0 (4 2 1 1 0 (2 1 1 1 0 (2 1 1 1 0 (2 1 1 1 1 1 1 1 1 1 1 1 1 1 1 1	F FD 3 2 5 1 1 2 0 0 1 0 1 1 2 3 0 0 1 0 1 3	72 72 12 16 9 1 27 0 4 5 8 0 3 82	Te AS 4 4 4 8 1 1 1 1 1 1 20 Te	TC 2 1 0 1 0 0 1 1 1 0 0 0 0 0 1 1 1 0	0 ST 0 1 3 0 2 0 0 0 2 2 8 8 8 8 8 8 8 8 8 8 8 8 8 8 8 8 8 8	Bill BS 0 0 0 0 0 0 0 0 2 0 0 0 2 5 0 0 0 0 0 0 0 0 0 0 0 0 0	scks aA 0 0 0 0 0 0 0 0 0 0 0 0 0	ONE +- -2 14 5 -2 7 9 9 1 9 10	1 st F 2 nd F 3 F 3 F 3 F 3 7 5 5 7 5 7 5 7 5 7 5 7 7 7 7 7 7 7 7	IGS IPTS IGS IPTS IGS IPTS IGS IPTS ITS	13-28 6-13 7-12 15-34 8-16 5-8 28-62 14-29 12-20	46.4% 46.2% 58.3% 44.1% 50.0% 62.5% 45.2% 48.3% 60.0%
NO. 21 2 3 11 23 22 1 4 55 Teal Tota Bigg Best	is (FL) - 62 Name Sam Waarder Isaiah Wang Charle Morog Jordan Miller Charle Morog Jordan Miller Charle Morog Bensky Joeg Wooga Poplar m Is set lead t Scoring Run	G G G G G G G G G G G G G G G G G G G	Min 32:13 32:39 30:35 25:23 32:24 05:09 13:58 16:46 10:53 16:46 10:53 20:(2 nd 7(1 st 12	FG N-A 4-8 6-14 3-10 0-3 9-12 0-0 2-8 1-3 3-4 28-62 4-49 (25)	3 3P M-A 1-2 3-9 2-6 0-1 6-8 0-0 0-0 1-1 1-2 14-29 Points Turnov Paint	FT #4A 3-4 1-2 1-2 3-5 0-0 0-0 0-0 2-2 1-1 12-2 12-2 from	6 000 14	eboun a part 1 2 3 3 7 2 3 0 2 0 1 1 2 3 3 0 2 0 1 1 2 3 3 7 3 0 2 0 1 5 5 1 1 5 1 1 1 1 1 1 1 1 1 1 1 1 1	ds F 2 1 6 0 4 5 11 1 4 1 0 0 4 0 2 1 1 1 0 0 2 1 1 1 0 0 2 1 1 1 1 1 1 1 2 1 1 1 1 1 1 1	ouls F F0 3 2 5 1 1 2 0 0 1 0 1 3 9 13	72 72 12 16 9 1 27 0 4 5 8 0 0 3 82	Te AS 4 4 4 1 1 1 1 1 0 20 Te by F	TQ 2 1 0 1 0 0 1 1 0 0 0 1 1 1 0 6 schr 2 r	ST 0 1 3 0 2 0 0 0 2 0 0 0 2 2 0 0 0 2 2 0 0 0 2 2 0 0 0 2 2 0 0 0 2 0 0 0 0 2 0	Fou Blin Bli	s:N scks a.A 0 0 0 0 0 0 0 0 0 0 0 0 0 0 0 0 0 0 0	ONE +- -2 14 5 -2 7 9 9 1 9 10	1 st F 2 nd F 3 F 3 F 3 F 3 7 5 5 7 5 7 5 7 5 7 5 7 7 7 7 7 7 7 7	IGS IPTS IGS IPTS IGS IPTS IGS IPTS ITS	13-28 6-13 7-12 15-34 8-16 5-8 28-62 14-29 12-20	46.4% 46.2% 58.3% 44.1% 50.0% 62.5% 45.2% 48.3% 60.0%
NO. 21 2 3 11 23 22 1 4 55 Teal Bigg Besl	is is (FL) - 52 Name Sam Waarder Isalah Wong Charlis Mong Charlis Mong Charlis Mong Bensky Josej Wooga Poplar m ats pest lead t Scoring Run 9 Changes	G G G G G G G G G G G G G G G G G G G	Min 32:13 32:39 30:35 25:23 32:24 05:09 13:58 16:46 10:53 16:46 10:53 20:(2 nd 7(1 st 12	FG N-A 4-8 6-14 3-10 0-3 9-12 0-0 2-8 1-3 3-4 28-62 4-49 (25)	3 3P M-A 1-2 3-9 2-6 0-1 6-8 0-0 0-0 1-1 1-2 14-29 Points Turnos Paint Secons	FT M-A 3-4 1-2 1-2 1-2 1-2 1-2 1-2 1-2 1-2	6 0 0 1 1 4 1 1 2 2 0 1 1 2 2 0 1 1 2 2 0 1 1 2 2 0 1 1 2 2 0 1 1 2 2 0 1 1 2 2 0 1 1 2 1 2 1 1 2 2 1 1 1 1 1 1 1 1 1 1 1 1 1	eboun eboun e per 1 2 3 3 7 3 0 2 0 1 1 2 3 3 7 3 0 2 0 1 1 5 5 5 5 5 5 5 5 5 5 5 5 5	ds F P 2 1 6 0 4 5 14 11 0 0 2 1 1 0 0 2 1 1 4 5 1 1 1 1 0 0 2 1 1 0 0 2 1 1 0 0 0 4 1 1 1 1 0 0 0 1 1 0 0 0 0 0 0 0 0 0 0 0 0 0	ouls F F0 3 2 5 1 1 2 0 0 1 0 1 3 9 13	72 72 12 16 9 1 27 0 4 5 8 0 8 2 7 0 4 5 8 8 2	Te AS 4 4 8 1 1 1 1 1 1 20 Te	TC 2 1 0 1 0 0 0 1 1 0 0 0 0 1 1 0 0 0 0 0	ST 0 1 3 0 2 0 0 0 2 0 0 0 2 2 0 0 0 2 2 0 0 0 2 2 0 0 0 2 2 0 0 0 2 0 0 0 0 2 0	Eou Bli Bli Bli Bli Bli Bli Bli Bli	s:N scks a.A 0 0 0 0 0 0 0 0 0 0 0 0 0 0 0 0 0 0 0	ONE +- -2 14 5 -2 7 9 9 1 9 10	1 st F 2 nd F 3 F 3 F 3 F 3 7 5 5 7 5 7 5 7 5 7 5 7 7 7 7 7 7 7 7	IGS IPTS IGS IPTS IGS IPTS IGS IPTS ITS	13-28 6-13 7-12 15-34 8-16 5-8 28-62 14-29 12-20	46.4% 46.2% 58.3% 44.1% 50.0% 62.5% 45.2% 48.3% 60.0%
NO. 21 2 3 11 23 22 1 4 55 Teal Tota Bigg Besi Lead Time	is (FL) - 62 Name Sam Waarder Isaiah Wang Charle Morog Jordan Miller Charle Morog Jordan Miller Charle Morog Bensky Joeg Wooga Poplar m Is set lead t Scoring Run	G G G G G G G G G G G G G G G G G G G	Min 32:13 32:39 30:35 25:23 32:24 05:09 13:58 16:46 10:53 16:46 10:53 20:(2 nd 7(1 st 12	cord: 9 FG M-A 4-8 6-14 3-10 0.3 9-12 0.0 2.8 1.3 3.4 28-62 4.49) (25)	3 3P M-A 1-2 3-9 2-6 0-1 6-8 0-0 0-0 1-1 1-2 14-29 Points Turnov Paint	FT M-A 3-4 1-2 1-2 1-2 1-2 1-2 1-2 1-2 1-2	6 0 0 1 1 4 1 1 2 2 0 1 1 2 2 0 1 1 2 2 0 1 1 2 2 0 1 1 2 2 0 1 1 2 2 0 1 1 2 2 0 1 1 2 1 2 1 1 2 2 1 1 1 1 1 1 1 1 1 1 1 1 1	eboun a part 1 2 3 3 7 2 3 0 2 0 1 1 2 3 3 0 2 0 1 1 2 3 3 7 3 0 2 0 1 5 5 1 1 5 1 1 1 1 1 1 1 1 1 1 1 1 1	ds F 2 1 6 0 4 5 11 1 4 1 0 0 4 0 2 1 1 1 0 0 2 1 1 1 0 0 2 1 1 1 1 1 1 1 2 1 1 1 1 1 1 1	ouls F F0 3 2 5 1 1 2 0 0 0 0 1 3 9 13	72 72 12 16 9 1 27 0 4 5 8 0 0 3 82	Te AS 4 4 4 1 1 1 1 1 0 20 Te by F	TQ 2 1 0 1 0 0 1 1 0 0 0 1 1 1 0 6 schr 2 r	ST 0 1 3 0 2 0 0 0 2 0 0 0 2 8 8 8 8 8 8 8 8 8 8	Fou Blin Bli	s:N scks a.A 0 0 0 0 0 0 0 0 0 0 0 0 0 0 0 0 0 0 0	ONE +- -2 14 5 -2 7 9 9 1 9 10	1 st F 2 nd F 3 F 3 F 3 F 3 7 5 5 7 5 7 5 7 5 7 5 7 7 7 7 7 7 7 7	IGS IPTS IGS IPTS IGS IPTS IGS IPTS ITS	13-28 6-13 7-12 15-34 8-16 5-8 28-62 14-29 12-20	46.4% 46.2% 58.3% 44.1% 50.0% 62.5% 45.2% 45.2% 60.0%

BOX SCORES

												na - Fi									Game II	
									te at												Game Do Attend	instition: 2 lance: 3.1
NC	44					12/2			o Ceri				r, Fia.									
-							-	2221-2	22 Mer	is Be	iskett	lac										
-	ate - 83		De.	cord: 7-	6.00.70												Official	ic Jan	le Luckle,	Raymi	e Styona,	Jerry Hea
10.01	## - UJ		1	FG	3P	FT	Rel	bour	she	Fo	uls					Bk	cks		SI	hootin	10 By P	ariod
NO	Name		Min	M-A	M-A			DR		PF		TP	AS	то	ST	DS.	DA	+/-	at Fr		15.98	39.55
4	Jericole Heller	ms F	36:36	9.17	2.6	4-4	3	3	6	4	3	24	1	0	2	0	0	1	36	PT%	3.14	21.4%
21	Ebenezer Dov	vuona F	17:18	0.2	0-0	4-4	0	3	3	1	2	4	0	0	0	2	0	8	E	Т%	8-9	88.9%
0	Terguavion Sr	nith G	25:09	5-17	3-9	1-3	2	2	4	2	2	14	1	2	3	0	2	-10	and pr	0%	15.94	44 1%
1	Dereon Seabr	on G	30:48	6-9	0-0	2.2	7	4	11	2	4	14	6	3	0	0	1	-11	36	PT%	5.13	38.5%
3	Cam Haves	G	24:38	0.6	0-4	0.0	1	2	3	3	1	0	4	1	1	0	1	-17	E	Т%	7-10	70%
5	Thomas Allen		27:27	6-10	1.4	0.0	0	7	7	3	0	13	3	1	1	0	0	-4	GM FO	0%	30.72	41.7%
10	Breon Pass		11:38	1-3	1.2	2.2	0	2	2	3	1	5	2	0	0	0	0	6		PT%	8-27	29.6%
14	Casey Morsel		14:41	1-5	1.2	1.2	0	0	0	0	1	4	1	0	0	0	0	-13	E	Т%	15-19	78.9%
24	Ernest Ross		11:45	2.3	0-0	1.2	0	0	0	1	1	5	0	0	1	1	0	0	-	Dead	Rall Reb	under 1
Tear	n						5	0	5			0		0								
	ls.			30-72	8-27	15-19	18	23	41	19	15	83	18	7	8	3	4	-8				
Tota																						
Tota																						
	(61).01												Те	chn	ical	Fou	ls::N	ONE				
	i (FL) - 91		Re	cord: 1			P	hor	inde	E.	ude	1			1			ONE	8	hoofi	n Ry P	nind
Niam	()		Re	FG	0-3 (2-0) 3P M-A	FT N-A			unds TOT		ouls rp	тр		TO	1		ocks	+/•		hootin G%	19 By P	
Miam	Name	F		FG	3P	FT									1	Bb	ocks	+/•	1 st F0			46.4%
NO.	()	F	Min 15:56	FG M-A	3P M-A	FT M-A	OR	DR	тот	PI	70	TP 2 19	AS	то	ST	Bà	DCKS		1 ⁸¹ FC 3F	G%	13-28	46.4%
NO.	Name Deng Gak	G	Min 15:56	FG M-A 1-1	3P M-A 0-0	FT M-A 0-0	08	DR 1	тот 1	ря 1	0	2	AS 1	то 0	ST 0	Bb ss 0	DCKS BA 0	*/• 2	1 st FC 3F	G% РТ% Т%	13-28 7-13	46.4% 53.8%
NO. 22 2 3	Name Deng Gak Isaiah Wong	G	Min 15:56 36:25	FG M-A 1-1 7-13 2-8	3P M-A 0-0 2-4	FT M-A 0-0 3-6	0R	DR 1 4	тот 1 5	P#	0	2 19	AS	0 1	ST 0	Bb ss 0	DCKS BA 0 1	*/* 2 1	1 st F0 3F F1 2 nd F0	G% РТ% Т%	13-28 7-13 7-10	46.4% 53.8% 70%
NO. 22 2 3 11	Name Deng Gak Isaiah Wong Charlie Moore	G	Min 15:56 36:25 28:58	FG M-A 1-1 7-13 2-8	3P M-A 0-0 2-4 1-4	FT N-A 0-0 3-6 2-2	0R 0 1 0	DR 1 4 1	тот 1 5 1	PF 1 2 1	0 3 5	2 19 7	AS 1 4 4	0 1 2	ST 0 3	Bb 85 0 0	Docks BA 0 1 2	+/* 2 1 ·2	1 st F(3F 2 nd F(3F	G% PT% T% G%	13-28 7-13 7-10 18-28	46.4% 53.8% 70% 64.3%
NO. 22 2 3 11 23	Name Deng Gak Isalah Wong Charlie Moore Jordan Miller	G G Gusty G	Min 15:56 36:25 28:58 36:49	FG M-A 1-1 7-13 2-8 9-16	3P M-A 0-0 2-4 1-4 4-6	FT M-A 0-0 3-6 2-2 3-5	0R 0 1 0 2	DR 1 4 1 3	тот 1 5 1 5	P# 1 2 1 3	0 3 5 3	2 19 7 25	AS 1 4 4 0	0 1 2 3	ST 0 3 0	Bb 85 0 0 2	0 0 1 2 0	+/- 2 1 -2 4	1 st F(3F 2 nd F(3F	G% PT% T% G% PT% T%	13-28 7-13 7-10 18-28 3-6	46.4% 53.8% 70% 64.3% 50.0% 75%
NO. 22 2 3 11 23	Name Deng Gak Isalah Wong Charlie Moore Jordan Miller Kameron McG	G G G Gusty G er	Min 15:56 36:25 28:58 36:49 36:33	FG M-A 1-1 7-13 2-8 9-16 6-11	3P M-A 0-0 2-4 1-4 4-6 2-3	FT N-A 0-0 3-6 2-2 3-5 6-7	0R 0 1 0 2 0	DR 1 4 1 3 11	тот 1 5 1 5 1	PF 1 2 1 3 1	0 3 5 3 4	2 19 7 25 20	AS 1 4 4 0 5	0 1 2 3 2	ST 0 3 0 2	Bb 85 0 0 2 0	0 1 2 0	*/* 2 1 ·2 4 8	1 ^{#1} F(3F F1 2 nd F0 3F F1 GM F0	G% PT% T% G% PT% T%	13-28 7-13 7-10 18-28 3-8 12-16	46.4% 53.8% 70% 64.3% 50.0%
NO. 22 2 3 11 23 1 4	Name Deng Gak Isalah Wong Charle Moore Jordan Miller Kameron McG Anthony Walk	G G Gusty G er ph	Min 15:56 36:25 28:58 36:49 36:33 23:15	FG M-A 1-1 7-13 2-8 9-16 6-11 4-4	3P M-A 0-0 2-4 1-4 4-6 2-3 0-0	FT M-A 0-0 3-6 2-2 3-5 6-7 3-4	08 0 1 0 2 0 1	DR 1 4 1 3 11 3	тот 1 5 1 5 11 4	PF 1 2 1 3 1 3	0 3 5 3 4 2	2 19 7 25 20 11	AS 1 4 4 0 5	0 1 2 3 2 0	ST 0 3 0 2 1	Bb 85 0 0 0 2 0 2	0 0 1 2 0 0 0 0	+/* 2 1 ·2 4 8 12	1 ^{#1} F(3F 2 nd F(3F F(GM F(3F	0% PT% T% 0% PT% T% 0%	13-28 7-13 7-10 18-28 3-6 12-16 31-56	46.4% 53.8% 70% 64.3% 50.0% 75%
NO. 22 2 3 11 23 1 4	Name Deng Gak Isaiah Wong Charle Moore Jordan Miller Kameron McG Anthony Walk Bensley Josep Rodney Miller	G G Gusty G er ph	Min 15:56 36:25 28:58 36:49 36:33 23:15 18:41	FG M-A 1-1 7-13 2-8 9-16 6-11 4-4 2-3	3P M-A 0-0 2-4 1-4 4-6 2-3 0-0 1-2	FT M-A 0-0 3-6 2-2 3-5 6-7 3-4 2-2	0R 0 1 0 2 0 1 0	DR 1 4 1 3 11 3 1	тот 1 5 1 5 11 4 1	PF 1 2 1 3 1 3 3	0 3 5 3 4 2 2	2 19 7 25 20 11 7	AS 1 4 0 5 0	0 1 2 3 2 0 0	ST 0 3 0 2 1	Bb 85 0 0 2 0 2 0 2 0	0 0 1 2 0 0 0 0 0	+/- 2 1 -2 4 8 12 18	1 ^{#1} F0 3F 2 nd F0 3F GM F0 3F GM F0 3F	0% PT% T% 0% PT% T% 0% PT%	13-28 7-13 7-10 18-28 3-6 12-16 31-56 10-19 19-26	46.4% 53.8% 70% 64.3% 50.0% 75% 55.4% 52.6%
NO. 22 2 3 11 23 1 4 14	Name Deng Gak Isalah Wong Charlie Moore Jordan Miller Kameron McG Anthony Walk Bensley Josep Rodney Miller n	G G Gusty G er ph	Min 15:56 36:25 28:58 36:49 36:33 23:15 18:41	FG MA 1-1 7-13 2-8 9-16 6-11 4-4 2-3 0-0	3P M-A 0-0 2-4 1-4 4-6 2-3 0-0 1-2 0-0	FT M-A 0-0 3-6 2-2 3-5 6-7 3-4 2-2 0-0	0R 0 1 0 2 0 1 0 0 2 2 0 1 0 0 2	DR 1 4 1 3 11 3 1 1 0	TOT 1 5 1 5 11 4 1 0 4	PF 1 2 1 3 1 3 3 1	0 3 5 3 4 2 2	2 19 7 25 20 11 7 0	AS 1 4 0 5 0	TO 0 1 2 3 2 0 0 0 0	ST 0 3 0 2 1	Bb 85 0 0 2 0 2 0 2 0	0 0 1 2 0 0 0 0 0	+/- 2 1 -2 4 8 12 18	1 ^{#1} F0 3F 2 nd F0 3F GM F0 3F GM F0 3F	0% PT% T% 0% PT% T% 0% PT%	13-28 7-13 7-10 18-28 3-6 12-16 31-56 10-19 19-26	46.4% 53.8% 70% 64.3% 50.0% 75% 55.4% 52.6% 73.1%
NO. 22 2 3 11 23 1 4 14 Tear	Name Deng Gak Isalah Wong Charlie Moore Jordan Miller Kameron McG Anthony Walk Bensley Josep Rodney Miller n	G G Gusty G er ph	Min 15:56 36:25 28:58 36:49 36:33 23:15 18:41	FG MA 1-1 7-13 2-8 9-16 6-11 4-4 2-3 0-0	3P M-A 0-0 2-4 1-4 4-6 2-3 0-0 1-2 0-0	FT M-A 0-0 3-6 2-2 3-5 6-7 3-4 2-2 0-0	0R 0 1 0 2 0 1 0 0 2 2 0 1 0 0 2	DR 1 4 1 3 11 3 1 0 2	TOT 1 5 1 5 11 4 1 0 4	PF 1 2 1 3 1 3 3 1	0 3 5 3 4 2 2 0	2 19 7 25 20 11 7 0 0	AS 1 4 4 0 5 0 1 0 1 0	TO 0 1 2 3 2 0 0 0 0 1 9	ST 0 3 0 2 1 1 1 0 7	Bb ts 0 0 0 2 0 2 0 2 0 4	0 0 1 2 0 0 0 0 0 0 0 0	+ ¹ 2 1 2 4 8 12 18 3 8	1 ^{#1} F0 3F 2 nd F0 3F GM F0 3F GM F0 3F	0% PT% T% 0% PT% T% 0% PT%	13-28 7-13 7-10 18-28 3-6 12-16 31-56 10-19 19-26	46.4% 53.8% 70% 64.3% 50.0% 75% 55.4% 52.6% 73.1%
NO. 22 2 3 11 23 1 4 14 Tear	Name Deng Gak Isalah Wong Charlie Moore Jordan Miller Kameron McG Anthony Walk Bensley Josep Rodney Miller n	G G Gusty G er ph Jr.	Min 15:56 36:25 28:58 36:49 36:33 23:15 18:41 03:23	FG M-A 1-1 7-13 2-8 9-16 6-11 4-4 2-3 0-0 31-56	3P M-A 0-0 2-4 1-4 4-6 2-3 0-0 1-2 0-0	FT M-A 0-0 3-6 2-2 3-5 6-7 3-4 2-2 0-0	0R 0 1 0 2 0 1 0 0 2 2 0 1 0 0 2	DR 1 4 1 3 11 3 1 0 2	TOT 1 5 1 5 11 4 1 0 4	PF 1 2 1 3 1 3 3 1	0 3 5 3 4 2 2 0	2 19 7 25 20 11 7 0 0	AS 1 4 4 0 5 0 1 0 1 0	TO 0 1 2 3 2 0 0 0 0 1 9	ST 0 3 0 2 1 1 1 0 7	Bb ts 0 0 0 2 0 2 0 2 0 4	0 0 1 2 0 0 0 0 0 0 0 3	+ ¹ 2 1 2 4 8 12 18 3 8	1 ^{#1} F0 3F 2 nd F0 3F GM F0 3F GM F0 3F	0% PT% T% 0% PT% T% 0% PT%	13-28 7-13 7-10 18-28 3-6 12-16 31-56 10-19 19-26	46.49 53.89 709 64.39 50.09 759 55.49 52.69 73.19
NO. 22 2 3 11 23 1 1 4 14 7 car Tota	Name Deng Gak Isaiah Wong Charlie Moore Jordan Miller Kameron McG Anthony Walk Bensley Josep Rodney Miller n Is	G G Susty G ar Jr. NCS	Min 15:56 36:25 28:58 36:49 36:33 23:15 18:41 03:23 ML	FG M-A 1-1 7-13 2-8 9-16 6-11 4-4 2-3 0-0 31-56 A	3P MA 0-0 2-4 1-4 46 2-3 0-0 1-2 0-0 1-2 0-0	FT M-A 0-0 3-6 2-2 3-5 6-7 3-4 2-2 0-0	0R 0 1 0 2 0 1 0 0 2 2 0 1 0 0 2	DR 1 4 1 3 11 3 1 0 2	TOT 1 5 1 5 11 4 1 0 4 32	Pr 1 2 1 3 1 3 3 1 1 5	0 3 5 3 4 2 2 0	2 19 7 25 20 11 7 0 0 91	AS 1 4 4 0 5 0 1 0 1 0	TO 1 2 3 2 0 0 0 1 9 schn	ST 0 3 0 2 1 1 0 7 7	Bib 0 0 2 0 2 0 0 4 Fou	000ks 00 1 2 0 0 0 0 0 0 0 0 0 0 0 0 0 0 0 0	+ ¹ 2 1 2 4 8 12 18 3 8	1 ^{#1} F0 3F 2 nd F0 3F GM F0 3F GM F0 3F	0% PT% T% 0% PT% T% 0% PT%	13-28 7-13 7-10 18-28 3-6 12-16 31-56 10-19 19-26	46.4% 53.8% 70% 64.3% 50.0% 75% 55.4% 52.6% 73.1%
NO. 22 2 3 11 23 1 23 1 4 14 14 Tear Tota Bigg	Name Deng Gak Isalah Wong Charlie Moore Jordan Miller Kameron McCo Anthony Walk Bensley Josep Rodney Miller n Is	G G Susty G er Jr. NCS 8 (2 nd 12:27)	Min 15:56 36:25 28:58 36:49 36:33 23:15 18:41 03:23 Min 11 (2 rd	FG M-A 1-1 7-13 2-8 9-16 6-11 4-4 2-3 0-0 31-56 A 1:45)	3P MA 0-0 2-4 1-4 46 2-3 0-0 1-2 0-0 1-2 0-0	FT M-A 0-0 3-6 2-2 3-5 6-7 3-4 2-2 0-0 19-26	0R 0 1 0 2 0 1 0 0 2 2 0 1 0 0 2	DR 1 4 1 3 11 3 1 1 0 2 26	тот 1 5 1 5 11 4 1 0 4 32 S M	Pr 1 2 1 3 1 3 3 1 1 5	0 3 5 3 4 2 2 0	2 19 7 25 20 11 7 0 0 91	AS 1 4 4 0 5 0 1 0 15 Te	0 1 2 3 2 0 0 0 1 9 eni	ST 0 3 0 2 1 1 0 7 7	Bib 0 0 2 0 2 0 0 4 Fou	000ks 8A 0 1 2 0 0 0 0 0 0 0 0 0 0 0 0 0 0 0 0 0	+ ¹ 2 1 2 4 8 12 18 3 8	1 ^{#1} F0 3F 2 nd F0 3F GM F0 3F GM F0 3F	0% PT% T% 0% PT% T% 0% PT%	13-28 7-13 7-10 18-28 3-6 12-16 31-56 10-19 19-26	46.49 53.89 709 64.39 50.09 759 55.49 52.69 73.19
NO. 22 2 3 11 23 1 23 1 1 4 14 14 Tear Tota Bigg	Name Deng Gak Isalah Wong Charlie Moore Jordan Miller Kameron McC Anthony Walk Bensley Josep Rodney Miller n Is Is Is Socring Run	G G Susty G er Jr. NCS 8 (2 nd 12:27)	Min 15:56 36:25 28:58 36:49 36:33 23:15 18:41 03:23 ML	FG M-A 1-1 7-13 2-8 9-16 6-11 4-4 2-3 0-0 31-56 A 1:45)	3P M-A 0-0 2-4 1-4 4-6 2-3 0-0 1-2 0-0 10-19 Point: Turno Paint	FT M-A 0-0 3-6 2-2 3-5 6-7 3-4 2-2 0-0 19-26 s from	000 0 1 0 2 0 1 0 0 0 0 2 6	DR 1 4 1 3 11 3 1 0 2 26 NC 8 38	TOT 1 5 1 5 11 4 1 0 4 32 S M 1 1 4 1 32	PF 1 2 1 3 1 3 3 1 1 5 1 5 1 5 1 5 1 5 1 5 1 5	0 3 5 3 4 2 2 0 19	2 19 7 25 20 11 7 0 91	AS 1 4 4 0 5 0 1 1 5 7 c by I	TO 0 1 2 3 2 0 0 1 9 echn	ST 0 3 0 2 1 1 1 0 7 ical	Bill to 5 0 0 0 2 0 0 2 0 0 0 0 0 0 0 0 0 0 0 0 0	000ks 00 1 2 0 0 0 0 0 0 0 0 0 0 0 0 0 0 0 0	+ ¹ 2 1 2 4 8 12 18 3 8	1 ^{#1} F0 3F 2 nd F0 3F GM F0 3F GM F0 3F	0% PT% T% 0% PT% T% 0% PT%	13-28 7-13 7-10 18-28 3-6 12-16 31-56 10-19 19-26	46.4% 53.8% 70% 64.3% 50.0% 75% 55.4% 52.6% 73.1%
NO. 22 2 3 11 23 1 23 1 1 4 14 14 Tear Tota Bigg	Name Deng Gak Isalah Wong Charlie Moore Jordan Miller Kameron McCo Anthony Walk Bensley Josep Rodney Miller n Is	G G Susty G er Jr. NCS 8 (2 nd 12:27)	Min 15:56 36:25 28:58 36:49 36:33 23:15 18:41 03:23 Min 11:(2 rd 10(2 rd	FG M-A 1-1 7-13 2-8 9-16 6-11 4-4 2-3 0-0 31-56 A 1:45)	3P M-A 0-0 2-4 1-4 4-6 2-3 0-0 1-2 0-0 10-19 Point: Turno Paint	FT M-A 0-0 3-6 2-2 3-5 6-7 3-4 2-2 0-0 19-26	000 0 1 0 2 0 1 0 0 0 0 2 6	DR 1 4 1 3 11 3 11 3 1 0 2 26 NC 8	TOT 1 5 1 5 11 4 1 0 4 32 S M 1 1 4 1 32	Pr 1 2 1 3 1 3 3 1 1 1 1 1 1 1 1 1 1 1 1 1	0 3 5 3 4 2 2 0 19	2 19 7 25 20 11 7 0 0 91	AS 1 4 4 0 5 0 1 0 15 Te	TO 0 1 2 3 2 0 0 1 9 echn	ST 0 3 0 2 1 1 1 0 7 7 ical	Bile 0 0 2 0 2 0 2 0 0 4 Four	000ks 00 1 2 0 0 0 0 0 0 0 0 0 0 0 0 0 0 0 0	+ ¹ 2 1 2 4 8 12 18 3 8	1 ^{#1} F0 3F 2 nd F0 3F GM F0 3F GM F0 3F	0% PT% T% 0% PT% T% 0% PT%	13-28 7-13 7-10 18-28 3-6 12-16 31-56 10-19 19-26	46.4% 53.8% 70% 64.3% 50.0% 75% 55.4% 52.6% 73.1%
NO. 22 2 3 11 23 1 23 1 4 14 14 Tear Tota Bigg Best	Name Deng Gak Isalah Wong Charlie Moore Jordan Miller Kameron McC Anthony Walk Bensley Josep Rodney Miller n Is Is Is Socring Run	G G G G G G G G G G G G G G G G G G G	Min 15:56 36:25 28:58 36:49 36:33 23:15 18:41 03:23 Min 11 (2 rd 10(2 rd)	FG M-A 1-1 7-13 2-8 9-16 6-11 4-4 2-3 0-0 31-56 A 1:45)	3P M-A 0-0 2-4 1-4 4-6 2-3 0-0 1-2 0-0 1-2 0-0 10-19 Point: Turno Paint Secon	FT M-A 0-0 3-6 2-2 3-5 6-7 3-4 2-2 0-0 19-26 s from	00000000000000000000000000000000000000	DR 1 4 1 3 11 3 1 0 2 26 NC 8 38	TOT 1 5 1 5 11 4 1 4 1 32 S M 1 4 1 1 4 1 1 5 1 1 5 1 1 5 1 1 5 1 1 5 1 1 5 1 1 5 1 1 5 1 1 5 1 1 5 1 1 5 1 1 1 5 1 1 1 5 1 1 1 1 1 5 1 1 1 1 1 1 1 1 1 1 1 1 1	PF 1 2 1 3 1 3 3 1 1 1 1 1 1 1 1 1 1 1 1 1	Pe N	2 19 7 25 20 11 7 0 91	AS 1 4 4 0 5 0 1 1 5 7 c by I	TO 0 1 2 3 2 0 0 0 1 9 9 chn Perii	ST 0 3 0 2 1 1 1 0 7 ical	Bill to 5 0 0 0 2 0 0 2 0 0 0 0 0 0 0 0 0 0 0 0 0	0 0 1 2 0 0 0 0 0 0 0 1 5 N 1 3 1 3	+ ¹ 2 1 2 4 8 12 18 3 8	1 ^{#1} F0 3F 2 nd F0 3F GM F0 3F GM F0 3F	0% PT% T% 0% PT% T% 0% PT%	13-28 7-13 7-10 18-28 3-6 12-16 31-56 10-19 19-26	46.4% 53.8% 70% 64.3% 50.0% 75% 55.4% 52.6% 73.1%

						Vake														
NCAA						01/221	Nataco	o Cente									Atten	dance: 3,37	NCA	17
						2	1021-23	2 Menis	Baske	Dal				00000		Desal, Brett Har	and the second second	te Berlesfel		
Wake Forest - 84		Rec	cord: 11	-3 (1-2)										Children	a. n.s.	Deca, anni ria	ipani, sua		Syracus	w - 87
			FG	3P	FT		ound		ouls	70	40	то в		Blocks	+/-		ng By P	eriod		
NO. Name		Min	M-A	M-A		OR D			7 70					IS BA		1 st FG%	18-33	54.5%	NO. N	lame
1 Isaiah Mucius		37:29	6-10	5.9	0.0			4 3		17	2			0 0	-2	3PT%	2-10	20.0%	0 J	immy Boeh
13 Dallas Walton		27:58	5-6	1-1	2.2			4 2		13	1			0 1	0	FT%	0-0	0%	21 C	cole Swider
0 Jake LaRavia		40:00	9-13	0-3	1-3			7 3		19	6			0 0	-8	2 nd FG%	17-31	54.8%	14 J	esse Edwar
4 Daivien Williamson		27:16	2-10	2.7	0.0		1	1 2		6	3			0 0	-7	3PT%	8-20	40.0%	11 J	oseph Girar
31 Alondes Williams		29:31	6-14	2.6	1-3			6 3		15	7		2	1 0	-18	FT%	4-8	50%	35 B	luddy Boehe
20 Khadim Sy		11:43	5-6	0-1	0-0			5 3		10	0			0 0	-3	GM FG%	35-84	54.7%		lenny William
2 Cameron Hildreth		13:19	1.2	0-1	0-0			2 3		2	2	2		0 0	-1	3PT%	10-30	33.3%		wmir Torren
23 Lucas Taylor		02:09	0-0	0.0	0.0			0 0		0	0			0 0	-5	FT%	4-8	50.0%	Team	
11 Carter Whitt		10:35	1-3	0.2	0.0			0 1	0	2	2	2	1	0 1	4	Dead	Ball Reb	ounds:3,0	Totals	
Team						1	0	1		0		0							Totals	
Totals			35-64	10-30	48	9 2	21 3	30 2	0 16	84	23	13	5	1 2	ġ					
											Te	chnii	al F	ouls: N	ONE				Miami (12/100
		Rec	FG	-3 (3-0) 3P	FT	Be	bour	nds II	Fouls				_	Blocks		Shooti	ng By P	eriod	NO. N	lame
		Be:			FT B-A		boun		Fouls			chnii TO	ст			Shooti 1 st FG%	ng By P 16-27	eriod 59.3%	NO. N 22 D	lame Deng Gak
Miami (FL) - 92	F		FG	3P			DR 1						ст	Blocks					NO. N 22 D 2 k	lame Deng Gak salah Wong
Miami (FL) - 92 NO. Name 22 Deng Gak 2 Isaiah Wong	G	Min 20:32 35:40	FG M-A 2-3 11-18	3P M-A 0-0 1-5	M-A 1-1 2-5		DR 1 3 2	4 2	1 1	5 25	AS 0 4	то	ст	Blocks ss sa 1 0 0 1	+/• 9 6	1 st FG%	16-27	59.3%	NO. N 22 D 2 k 3 C	lame Deng Gak saiah Wong Charlie Moor
Miami (FL) - 92 NO. Name 22 Deng Gak 2 Isalah Wong 3 Charle Moore	G	Min 20:32 35:40 33:17	FG M-A 2-3 11-18 6-7	3P 8-A 0-0 1-5 3-3	M-A 1-1 2-5 3-4	оя 1	DR 1 3 2 3	4 2	η στ 1 1	5 25 18	AS 0 4 7	TO	ST 1 0 1	Blocks as aA 1 0 0 1 0 0	+/• 9 6 13	1 st FG% 3PT%	16-27 7-11	59.3% 63.6%	NO. N 22 C 2 k 3 C 11 J	lame Deng Gak saiah Wong Charlie Moor Iordan Miller
Miami (FL) - 92 NO. Name 22 Dang Gak 2 Isalah Wong 3 Charlie Moore 11 Jordan Miller	G G G	Min 20:32 35:40 33:17 35:48	FG M-A 2-3 11-18 6-7 7-9	3P M-A 0-0 1-5	M-A 1-1 2-5 3-4 0-0	0R 1 0	DR 3 2 3 0	4 2 3 1	1 1 1 3 1 4 0 1	5 25 18 17	AS 0 4 7 2	TO 0	ST 1 0 1 2	Blocks ss sa 1 0 0 1	+/* 9 6 13 4	1 st FG% 3PT% FT%	16-27 7-11 4-8	59.3% 63.6% 50%	NO. N 22 D 2 k 3 C 11 J 23 K	lame Deng Gak salah Wong Charlie Moor ordan Miller Gameron Mo
Miami (FL) - 92 NO. Name 22 Deng Gak 2 Isalah Wong 3 Charlie Moore 11 Jordan Miller 23 Kameron McGusty	G G G	Min 20:32 35:40 33:17	FG M-A 2-3 11-18 6-7	3P 8-A 0-0 1-5 3-3	M-A 1-1 2-5 3-4	0R 1 0 0	DR 3 2 3 0 7	4 2 3 1 8	7 FC 1 1 1 3 1 4 0 1 2 7	5 25 18	AS 0 4 7	0 0 1	ST 1 0 1	Blocks as aA 1 0 0 1 0 0	+/• 9 6 13	1 st FG% 3PT% FT% 2 nd FG%	16-27 7-11 4-8 16-25	59.3% 63.6% 50% 64.0%	NO. N 22 D 2 k 3 C 11 J 23 K 1 A	lame Deng Gak salah Wong Charlie Moor lordan Miller Cameron Mc inthony Wal
Miami (FL) - 92 NO. Name 22 Deng Gak 22 Isalah Wong 3 Charle Moore 11 Jordan Miller 23 Kameron McGusty 1 Anthony Walker	G G G	Min 20:32 35:40 33:17 35:48	FG M-A 2-3 11-18 6-7 7-9	3P 8-A 0-0 1-5 3-3 3-5	M-A 1-1 2-5 3-4 0-0	0R 1 0 1	DR 3 2 3 0	4 2 3 1 8	1 1 1 3 1 4 0 1	5 25 18 17	AS 0 4 7 2	0 0 1 0	ST 1 0 1 2	Blocks s BA 1 0 0 1 0 0 0 0	+/* 9 6 13 4	1 ^{at} FG% 3PT% FT% 2 nd FG% 3PT%	16-27 7-11 4-8 16-25 2-7	59.3% 63.6% 50% 64.0% 28.6%	NO. N 22 D 2 k 3 C 11 J 23 k 1 A 21 S	lame Deng Gak saiah Wong Charlie Moor lordan Miller (ameron Mc lameron Mc lam Waarde
Miami (FL) - 92 NO. Name 22 Deng Gak 2 Isalah Wong 3 Charlie Moore 11 Jordan Miller 23 Kameron McGusty 1 Anthony Walker 4 Bensley Joseph	G G G	Min 20:32 35:40 33:17 35:48 37:03 22:52 11:34	FG 8-A 2-3 11-18 6-7 7-9 2-8 3-6 1-1	3P M-A 0-0 1-5 3-3 3-5 1-4	N-A 1-1 2-5 3-4 0-0 10-11 2-4 1-2	08 1 0 1 1 1 0 0	DR 3 2 3 0 7 5 0	4 2 3 1 8 5 0	7 FE 1 1 1 3 1 4 0 1 2 7 5 3 4 1	5 25 18 17 15 8 4	AS 0 4 7 2 3 2 1	0 0 1 4	ST 1 0 1 2 2 2 1	Blocks as ax 1 0 0 1 0 0 0 0 0 0 1 0 0 0 1 0 0 0	+/* 9 6 13 4 0	1 st FO% 3PT% FT% 2 nd FO% 3PT% FT%	16-27 7-11 4-8 16-25 2-7 15-19	59.3% 63.6% 50% 64.0% 28.6% 78.9%	NO. N 22 D 2 H 3 C 11 J 23 K 1 A 21 S 4 B	lame Deng Gak saiah Wong Charlie Moor ordan Miller (ameron Mc (ameron Mc (anthony Wal Gam Waarde Jensley Jose
Miami (FL) - 92 NO. Name 22 Deng Gak 2 Isaiah Wong 3 Charlie Moore 11 Jordan Miller 23 Kameron McGusty 1 Anthony Walker 4 Bensiky Joseph 55 Wooga Poplar	G G G	Min 20:32 35:40 33:17 35:48 37:03 22:52	FG M-A 2-3 11-18 6-7 7-9 2-8 3-6	3P M-A 0-0 1-5 3-3 3-5 1-4 0-0	8-A 1-1 2-5 3-4 0-0 10-11 2-4	08 1 0 1 1 0 0 0 0 0	DR 3 2 3 0 7 5 0	4 2 3 1 8 5 0	7 FE 1 1 1 3 1 4 0 1 2 7 5 3	5 25 18 17 15 8 4 0	AS 0 4 7 2 3	TO 0 0 1 0 4 3 0 1	ST 1 0 1 2 2	Blocks as aa 1 0 0 1 0 0 0 0 0 0 1 0	+/* 9 6 13 4 0 2	1 st FG% 3PT% FT% 2 nd FG% 3PT% FT% GM FG%	16-27 7-11 4-8 16-25 2-7 15-19 32-52	59.3% 63.6% 50% 64.0% 28.6% 78.9% 61.5%	NO. N 22 C 2 k 3 C 111 J 23 k 1 A 21 S 4 B 55 V	lame Deng Gak saiah Wong Charlie Moor ordan Miller (ameron Mc (ameron Mc (anthony Wal Gam Waarde Jensley Jose
Miami (FL) - 92 NO. Name 22 Deng Gak 2 Isalah Wong 3 Charle Moore 11 Jordan Miller 23 Kameron McGuaty 1 Anthony Walker 4 Bensley Joseph 55 Wooga Poplar Team	G G G	Min 20:32 35:40 33:17 35:48 37:03 22:52 11:34	FG 8-A 2-3 11-18 6-7 7-9 2-8 3-6 1-1 0-0	3P 84A 0-0 1-5 3-3 3-5 1-4 0-0 1-1 0-0	M-A 1-1 2-5 3-4 0-0 10-11 2-4 1-2 0-0	08 1 0 1 1 1 0 0	DR 3 2 3 0 7 5 0	4 2 3 1 8 5 0 0 1	7 FC 1 1 1 3 1 4 0 1 2 7 5 3 4 1 2 0	TP 5 25 18 17 15 8 4 0 0	AS 0 4 7 2 3 2 1	TO 0 1 0 4 3 0	ST 1 0 1 2 2 2 1	Blocks as ax 1 0 0 1 0 0 0 0 0 0 1 0 0 0 1 0 0 0	+/* 9 6 13 4 0 2 6	1 ⁴¹ F0% 3PT% FT% 2 nd F0% 3PT% FT% GM F0% 3PT% FT%	16-27 7-11 4-8 16-25 2-7 15-19 32-52 9-18 19-27	59.3% 63.6% 50% 64.0% 28.6% 78.9% 61.5% 50.0%	NO. N 22 D 2 k 3 C 11 J 23 K 11 A 21 S 4 B 55 V Team	lame Deng Gak salah Wong Charlie Moor ordan Miller Cameron Mo inthony Wal Sam Waarde Iensley Jos Vooga Popla
Miami (FL) - 92 NO. Name 22 Deng Gak 2 Isaiah Wong 3 Charlie Moore 11 Jordan Miller 23 Kameron McGusty 1 Anthony Walker 4 Bensley Joseph 55 Wooga Peoplar	G G G	Min 20:32 35:40 33:17 35:48 37:03 22:52 11:34	FG 8-A 2-3 11-18 6-7 7-9 2-8 3-6 1-1 0-0	3P 84A 0-0 1-5 3-3 3-5 1-4 0-0 1-1 0-0	N-A 1-1 2-5 3-4 0-0 10-11 2-4 1-2	08 1 0 1 1 0 0 0 0 0	DR 3 2 3 0 7 5 0 0 0	4 2 3 1 8 5 0 0 1	7 FE 1 1 1 3 1 4 0 1 2 7 5 3 4 1	TP 5 25 18 17 15 8 4 0 0	AS 0 4 7 2 3 2 1 0	TO 0 0 1 0 4 3 0 1	ST 1 0 1 2 2 2 1 0	Blocks as ax 1 0 0 1 0 0 0 0 0 0 1 0 0 0 1 0 0 0	+/* 9 6 13 4 0 2 6	1 ⁴¹ F0% 3PT% FT% 2 nd F0% 3PT% FT% GM F0% 3PT% FT%	16-27 7-11 4-8 16-25 2-7 15-19 32-52 9-18 19-27	59.3% 63.6% 50% 64.0% 28.6% 78.9% 61.5% 50.0% 70.4%	NO. N 22 C 2 k 3 C 111 J 23 k 1 A 21 S 4 B 55 V	lame Deng Gak salah Wong Charlie Moor ordan Miller Kameron Mc inthony Wal am Waarde Iensley Jose Vooga Popla
Miami (FL) - 92 NO. Name 22 Deng Gak 2 Isalah Wong 3 Charle Moore 11 Jordan Miller 23 Kameron McGuaty 4 Bensley Joseph 55 Wooga Poplar Team	G G G	Min 20:32 35:40 33:17 35:48 37:03 22:52 11:34	FG 8-A 2-3 11-18 6-7 7-9 2-8 3-6 1-1 0-0	3P 84A 0-0 1-5 3-3 3-5 1-4 0-0 1-1 0-0	M-A 1-1 2-5 3-4 0-0 10-11 2-4 1-2 0-0	08 1 0 1 1 0 0 0 0 0	DR 3 2 3 0 7 5 0 0 0	4 2 3 1 8 5 0 0 1	7 FC 1 1 1 3 1 4 0 1 2 7 5 3 4 1 2 0	TP 5 25 18 17 15 8 4 0 0	AS 0 4 7 2 3 2 1 0	TO 0 1 0 4 3 0 1 0 9	ST 1 0 1 2 2 2 1 0 9	Blocks ns bA 1 0 0 1 0 0 0 0 1 0 0 0 1 0 0 0 0	+/* 9 6 13 4 0 2 6 0	1 ⁴¹ F0% 3PT% FT% 2 nd F0% 3PT% FT% GM F0% 3PT% FT%	16-27 7-11 4-8 16-25 2-7 15-19 32-52 9-18 19-27	59.3% 63.6% 50% 64.0% 28.6% 78.9% 61.5% 50.0% 70.4%	NO. N 22 D 2 k 3 C 11 J 23 K 11 A 21 S 4 B 55 V Team	lame Deng Gak salah Wong Charlie Moor ordan Miller Kameron Mc inthony Wal am Waarde Iensley Jose Vooga Popla
Miami (FL) - 92 NO. Name 22 Deng Gak 2 Isalah Wong 3 Charle Moore 11 Jordan Miller 23 Kameron McGuaty 4 Bensley Joseph 55 Wooga Poplar Team	G G G	Min 20:32 35:40 33:17 35:48 37:03 22:52 11:34	FG M-A 2-3 11-18 6-7 7-9 2-8 3-6 1-1 0-0 32-52	3P M-A 0-0 1-5 3-3 3-5 1-4 0-0 1-1 0-0 9-18	M-A 1-1 2-5 3-4 0-0 10-11 2-4 1-2 0-0 19-27	on 1 0 1 1 0 0 0 0 3	DR 3 2 3 0 7 5 0 0 1 21	TOT 1 4 2 3 1 8 5 0 0 1 24	7 FC 1 1 1 3 1 4 0 1 2 7 5 3 4 1 2 0 16 20	5 25 18 17 15 8 4 0 0 92	AS 0 4 7 2 3 2 1 0 19 19	TO 0 1 0 4 3 0 1 0 9 9 9 chnie	ST 1 0 1 2 2 1 0 9 Sal F	Blocks ns nA 1 0 0 1 0 0 0 0 0 0 1 0 0 0 1 0 0 0 2 1 ouls: N	+/* 9 6 13 4 0 2 6 0	1 ⁴¹ F0% 3PT% FT% 2 nd F0% 3PT% FT% GM F0% 3PT% FT%	16-27 7-11 4-8 16-25 2-7 15-19 32-52 9-18 19-27	59.3% 63.6% 50% 64.0% 28.6% 78.9% 61.5% 50.0% 70.4%	NO. N 22 D 2 k 3 C 11 J 23 K 11 A 21 S 4 B 55 V Team	lame Deng Gak salah Wong Charlie Moor ordan Miller Cameron Mo inthony Wal Sam Waarde Iensley Jos Vooga Popla
Miami (FL) - 92 NO. Name 22 Deng Gak 2 Isaish Wong 3 Charle Moore 11 Jordan Miler 23 Kameron McGuaty 1 Arthony Walker 4 Bensley Joseph 55 Wooga Poplar Team Totals WAK	G G G	Min 20:32 35:40 33:17 35:48 37:03 22:52 11:34 03:14	FG M-A 2-3 11-18 6-7 7-9 2-8 3-6 1-1 0-0 32-52	3P M-A 0-0 1-5 3-3 3-5 1-4 0-0 1-1 0-0 9-18 Points	M-A 1-1 2-5 3-4 0-0 10-11 2-4 1-2 0-0 19-27 from	on 1 0 1 1 0 0 0 0 3	DR 1 3 2 3 0 7 5 0 0 1 21	TOT 1 4 2 3 1 8 5 0 0 1 24 1 24	7 FC 1 1 1 3 1 4 0 1 2 7 5 3 4 1 2 0 16 20	TP 5 25 18 17 15 8 4 0 0	AS 0 4 7 2 3 2 1 0 19 Te	TO 0 1 0 4 3 0 1 0 9 9 9 9 9	ST 1 0 1 2 2 2 1 0 9 cal F	Blocks s bA 1 0 0 1 0 0 0 0 0 0 1 0 0 0 1 0 0 0 2 1 ouls: N oring	+/* 9 6 13 4 0 2 6 0	1 ⁴¹ F0% 3PT% FT% 2 nd F0% 3PT% FT% GM F0% 3PT% FT%	16-27 7-11 4-8 16-25 2-7 15-19 32-52 9-18 19-27	59.3% 63.6% 50% 64.0% 28.6% 78.9% 61.5% 50.0% 70.4%	NO. N 22 D 2 k 3 C 11 J 23 K 11 A 21 S 4 B 55 V Team	lame Jeng Gak saiah Wong Charlie Moor ordan Millei fameron Mc inthony Wal sam Waarde kensley Jos Vooga Popla
Minni (FL) - 92 NO. Name 122 Dang Gak 23 Easia Wong 3 Charle Moore 11 Jorden Miller 23 Kameron McGuaty 24 Rensky Joseph 55 Wooga Poplar Team Team Watke Biggest lead 0 (1 ⁴² 20	G G G 3 3 3 3 3 3 3 3 3 3 3 3 3 3 3 3 3	Min 20:32 35:40 33:17 35:48 37:03 22:52 11:34 03:14 MIA	FG M-A 2-3 11-18 6-7 7-9 2-8 3-6 1-1 0-0 32-52 (22)	3P M-A 0-0 1-5 3-3 3-5 1-4 0-0 1-1 0-0 9-18	M-A 1-1 2-5 3-4 0-0 10-11 2-4 1-2 0-0 19-27 from	on 1 0 1 1 0 0 0 0 3	DR 3 2 3 0 7 5 0 0 1 21	TOT 1 4 2 3 1 8 5 0 0 1 24	pr rc 1 1 1 3 1 4 0 1 2 7 5 3 4 1 2 0 16 20	TP 5 25 18 17 15 8 4 0 0 92	AS 0 4 7 2 3 2 1 0 19 19 Te by P	TO 0 1 0 4 3 0 1 0 9 9 schnie erioc 2n	ST 1 0 1 2 2 2 1 0 9 1 Scott H 1 1 0 1 2 2 2 1 0 1 1 2 2 2 1 0 1 1 2 2 2 1 0 1 1 1 1 1 1 2 2 2 1 1 0 1 1 1 1 1 1 1 1 1 1 1 1 1	Blocks BS BA 1 0 0 1 0 0 0 0 0 0 1 0 0 0 1 0 0 0 2 1 ouls: N oring	+/* 9 6 13 4 0 2 6 0	1 ⁴¹ F0% 3PT% FT% 2 nd F0% 3PT% FT% GM F0% 3PT% FT%	16-27 7-11 4-8 16-25 2-7 15-19 32-52 9-18 19-27	59.3% 63.6% 50% 64.0% 28.6% 78.9% 61.5% 50.0% 70.4%	NO. N 22 C 3 C 11 J 23 K 1 A 21 S 4 B 55 V Team Totals	lame beng Gak saiah Wong Crordan Miller fameron Mc Inthony Wal fam Waarde kensley Joss Vooga Pople s st lead
Manni (FL) - 92 NO. Name 122 Deng Gak 23 Lisalah Wong 3 Charlis Moore 11 Jordan Miller 23 Kameron McGazty 13 Anthony Waiher 4 Bensky Joseph 55 Wooga Poplar Team Waike Biggest lead 0 (1 ^{er} 20	G G G 3 3 3 3 3 3 3 3 3 3 3 3 3 3 3 3 3	Min 20:32 35:40 33:17 35:48 37:03 22:52 11:34 03:14 03:14 MIA 5 (1 ¹¹ 8	FG 88-A 2-3 11-18 6-7 7-9 2-8 3-6 1-1 0-0 32-52 32-52 32-52	3P 84-A 0-0 1-5 3-3 3-5 1-4 0-0 1-1 0-0 9-18 9-18	M-A 1-1 2-5 3-4 0-0 10-11 2-4 1-2 0-0 19-27 from rers	08 1 0 1 1 0 0 0 0 3	08 1 3 2 3 0 7 5 0 0 1 21	TOT 1 4 2 3 1 8 5 0 0 1 24 1 7	pr rc 1 1 1 3 1 4 0 1 2 7 5 3 4 1 2 0 16 20	5 25 18 17 15 8 4 0 0 92	AS 0 4 7 2 3 2 1 0 19 Te	TO 0 1 0 4 3 0 1 0 9 9 9 9 9	ST 1 0 1 2 2 2 1 0 9 1 Scott H 1 1 0 1 2 2 2 1 0 1 1 2 2 2 1 0 1 1 2 2 2 1 0 1 1 1 1 1 1 2 2 2 1 1 0 1 1 1 1 1 1 1 1 1 1 1 1 1	Blocks s bA 1 0 0 1 0 0 0 0 0 0 1 0 0 0 1 0 0 0 2 1 ouls: N oring	+/* 9 6 13 4 0 2 6 0	1 ⁴¹ F0% 3PT% FT% 2 nd F0% 3PT% FT% GM F0% 3PT% FT%	16-27 7-11 4-8 16-25 2-7 15-19 32-52 9-18 19-27	59.3% 63.6% 50% 64.0% 28.6% 78.9% 61.5% 50.0% 70.4%	NO. N 22 C 22 C 3 C 11 J 23 K 1 A 21 S 4 B 55 V Tearm Totals Bigger Best S	lame Jeng Gak salah Wong Charlie Moor ordan Miller fameron Mc inthony Wal Sam Waarde kensley Josi Vooga Popla
NO. Name 22 Deng Gak 22 Leang Vong 3 Charle Moore 11 Jordan McGuaty 23 Kameron McGuaty 24 Rentey Joseph 4 Benstey Joseph 50 Wooga Poplar Totals Biggest lead (WAR Biggest lead 1/1*12	G G G (1) (1) (1) (1) (1) (1) (1) (1) (1) (1)	Min 20:32 35:40 33:17 35:48 37:03 22:52 11:34 03:14 03:14 MIA 5 (1 ¹¹ 8	FG B-A 2-3 11-18 6-7 7-9 2-8 3-6 1-1 0-0 32-52 (22) (22)	3P 8-A 0-0 1-5 3-3 3-5 1-4 0-0 1-1 0-0 9-18 Points Furnor Paint	1-1 2-5 3-4 0-0 10-11 2-4 1-2 0-0 19-27 from rers	08 1 0 1 1 0 0 0 0 3	00 1 3 2 3 0 7 5 0 0 1 21 WAK 11 48	Tot I 4 2 3 1 8 5 0 1 24 1 17 38	Pr PC 1 1 1 1 3 1 4 0 1 2 7 5 3 4 1 2 0 16 20 16 20 1 1 1 1 1 1 1 1 1 1 1 1 1	TP 5 25 18 17 15 8 4 0 0 92	AS 0 4 7 2 3 2 1 0 19 19 Te by P	TO 0 1 0 4 3 0 1 0 9 9 schnie erioc 2n	ST 1 0 1 2 2 2 1 0 9 9 1 Scot d 1 1 2 2 2 1 0 1 2 2 2 1 0 1 2 2 2 1 0 1 2 2 2 1 0 1 2 2 2 1 0 1 2 2 2 1 0 1 1 2 2 2 1 0 1 1 2 2 2 1 0 1 1 2 2 2 1 0 1 1 1 2 2 2 1 0 1 1 1 1 1 1 1 1 1 1 1 1 1	Blocks BS BA 1 0 0 1 0 0 0 0 0 0 1 0 0 0 1 0 0 0 2 1 ouls: N oring	+/* 9 6 13 4 0 2 6 0	1 ⁴¹ F0% 3PT% FT% 2 nd F0% 3PT% FT% GM F0% 3PT% FT%	16-27 7-11 4-8 16-25 2-7 15-19 32-52 9-18 19-27	59.3% 63.6% 50% 64.0% 28.6% 78.9% 61.5% 50.0% 70.4%	NO. N 22 C 22 C 3 C 11 J 23 K 1 A 21 S 4 B 55 V Tearm Totals Bigger Best S	lame Deng Gak saiah Wong charlie Moon ordan Miller fameron Mc lensley Jos Vooga Popla stor in the state stor in the stor in the stor stor in the stor in the stor in the stor stor in the stor in the stor in the stor stor in the stor in the stor in the stor in the stor stor in the stor in the stor in the stor in the stor stor in the stor in the stor in the stor stor in the stor in the stor in the stor in the stor in the stor stor in the stor in th

-									Baske					18ľ									HAC BOUPS
								Svr	cus	e at	Mia	mi	(FL)) – I									unation: 2:00
110	2	'AA					010	5/221	Valaco	Cent	r. Co	ral G	ables.	78.								Atten	dance: 4,500
	-							2	021-22	Men	s Dan	kette	4										
																	0	Itticial	a: Rop	er Aye	rs, Bert Sr	nith, Tom	ny Morrissey
Syrac	cu	use - 87			ecord: 7					_		_	_							-			
					FG	3P	FT		boun		Fou		TP	AS	то	ст		cks	+/-			ng By P	
		Name		Mir	M-A	M-A	M-A		DR 1			FD		-	-		85	BA		181	FG%	17-31	54.8%
0		Jimmy Boehe		32:1		1-2	2.5	3	4	7			7	3	3	1	0	0	-10		3PT%	9-15	60.0%
		Cole Swider		34:5		6-9	2.2	2	5	7			20	2	3	0	0	0	2		FT%	1-4	25%
		Jesse Edward				0-0	2-3	2		9			22	2	6	2	7	1	-3	270	FG%	12-27	44.4%
		Joseph Girard		36:3	8-15	7-12	3-4	0	1	1			26	2	1	1	1	1	2		3PT%	8-17	47.1%
		Buddy Boehei		35:2	2.7	2.6	3-4	1	4	5			9	6	5	1	0	0	-5		FT%	11-14	78.6%
		Benny William		09:1		1-2	0-0	1		1			3	1	0	0	0	0	9	GA	FG%	29-58	50.0%
10	5	Symir Torreno	ce .	13:3	0-3	0-1	0-0	1	1	2	2	1	0	6	1	0	0	0	0		3PT%	17-32	53.1%
Tear	m	n						2	2	4			0		0						FT%	12-18	66.7%
Tota	al:	ls			29-58	17-32	12-18	12	24 :	36	19	13	87	22	19	5	8	2	-1	_	Dead	Ball Reb	ounds: 2,0
										-	-			Te	chn	inal	Eou	للاحصا	ONE				
																~~~			One				
		0.001																					
liam	ni -	i (FL) - 88		-	ecord: 1		ET	D.		de	East	de	_			_	DI.	ko	1		Choot		adad
					FG	3P	FT		bour		For		TP	AS	то	ST		ocks	<b>+/-</b>			ng By P	
NO.	. 1	Name		Mir	FG M-A	3P M-A	M-A	OR	DR	тот	Pf	FD					85	BA		111	FG%	12-35	34.3%
NO. 22	. 1	Name Deng Gak		Mir 06:1	FG M-A 0-0	3P M-A 0-0	M-A 0-0	0	DR 0	тот	PF 0	0	0	0	0	0	85 0	8A 0	-2	100	FG% 3PT%	12-35 4-14	34.3% 28.6%
NO. 22 2	. 1	Name Deng Gak Isaiah Wong		Mir 06:1 29:3	FG M-A 0-0 4 3-9	3P M-A 0-0 0-3	M-A 0-0 8-9	0 0 0	0 2	тот 0 2	рғ 0 3	70 0 6	0 14	03	0	0	85 0 0	8A 0 2	-2 -4		FG% 3PT% FT%	12-35 4-14 2-4	34.3% 28.6% 50%
NO. 22 2 3	. R 1	Name Deng Gak Isaiah Wong Charlie Moore		Mir 06:1 29:3 36:3	FG M-A 0-0 4 3-9 8-14	3P M-A 0-0 0-3 6-10	M-A 0-0 8-9 3-4	0 0 0	0 2 5	0 2 5	рғ 0 3 4	0 6 3	0 14 25	0 3 6	0 0 1	0 1 1	85 0 0 1	8A 0 2 0	-2 -4 7		FG% 3PT% FT% FG%	12-35 4-14 2-4 17-30	34.3% 28.6% 50% 56.7%
NO. 22 2 3 11		Name Deng Gak Isaiah Wong Charlie Moore Jordan Miller		Mir 06:1 29:3 36:3 36:3	FG M-A 7 0-0 4 3-9 5 8-14 8 5-11	3P M-A 0-0 0-3 6-10 0-3	M-A 0-0 8-9 3-4 1-2	0 0 0 4	0 2 5 4	0 2 5 8	0 3 4 0	0 6 3 3	0 14 25 11	0 3 6 1	0 1 1	0 1 1 6	0 0 1 0	8A 0 2 0	-2 -4 7 -3		FG% 3PT% FT% FG% 3PT%	12-35 4-14 2-4 17-30 7-16	34.3% 28.6% 50% 56.7% 43.8%
NO. 22 2 3 11 23		Name Deng Gak Isaiah Wong Charlie Moore Jordan Miller Kameron McO	e i Gusty i	Mir 06:1 29:3 36:3 36:3 32:4 36:1	FG M-A 7 0-0 4 3-9 5 8-14 8 5-11 4 8-15	3P M-A 0-0 0-3 6-10 0-3 2-5	M-A 0-0 8-9 3-4 1-2 1-1	000 00 4 3	DR 0 2 5 4 2	0 2 5 8 5	PF 0 3 4 0 3	PD 0 6 3 3 2	0 14 25 11	03615	0 0 1 1 3	0 1 1 6 3	85 0 1 0 0	8A 0 2 0 1 3	-2 -4 7 -3 8	2**	FG% 3PT% FT% FG% 3PT% FT%	12-35 4-14 2-4 17-30 7-16 17-20	34.3% 28.6% 50% 56.7% 43.8% 85%
NO. 22 2 3 11 23 1		Name Deng Gak Isaiah Wong Charlie Moore Jordan Miller Kameron McC Anthony Walk	a di Gusty di Xar	Min 06:1 29:3 36:3 36:1 12:0	FG M-A 7 0-0 4 3-9 5 8-14 8 5-11 8 5-11 8 -15 5 0-2	3P M-A 0-0 0-3 6-10 0-3 2-5 0-0	M-A 0-0 8-9 3-4 1-2 1-1 4-4	000 00 4 3 1	DR 0 2 5 4 2 1	0 2 5 8 5 2	PF 0 3 4 0 3 1	FD 0 6 3 2 2	0 14 25 11 19 4	0 3 6 1 5 0	0 0 1 1 3 1	0 1 1 6 3 1	0 0 1 0 0 0	8A 0 2 0 1 3 1	-2 -4 7 -3 8 8	2**	FG% 3PT% FT% FG% 3PT% FT% FG%	12-35 4-14 2-4 17-30 7-16 17-20 29-65	34.3% 28.6% 50% 56.7% 43.8% 85% 44.6%
NO. 22 2 3 11 23 1 21		Name Deng Gak Isaiah Wong Charlie Moore Jordan Miller Kameron McC Anthony Walk Sam Waarder	s i Gusty i ter tburg	Mir 06:1 29:3 36:3 32:4 36:1 12:0 28:5	FG M-A 7 0-0 4 3-9 5 8-14 8 5-11 4 8-15 5 0-2 4 3-7	3P M-A 0-0 0-3 6-10 0-3 2-5 0-0 1-2	M-A 0-0 8-9 3-4 1-2 1-1 4-4 0-0	0 0 0 4 3 1 1	0 2 5 4 2 1 4	0 2 5 8 5 2 5	PF 0 3 4 0 3 1 2	0 6 3 2 2 1	0 14 25 11 19 4 7	0 3 6 1 5 0 0	0 0 1 1 3 1 1	0 1 1 6 3 1 1	85 0 1 0 0 0 1	BA 0 2 0 1 3 1 1	-2 -4 7 -3 8 8 -1	2**	FG% 3PT% FT% FG% 3PT% FT% FG% 3PT%	12-35 4-14 2-4 17-30 7-16 17-20 29-65 11-30	34.3% 28.6% 50% 56.7% 43.8% 85% 44.6% 36.7%
NO. 22 2 3 11 23 1 21 4		Name Deng Gak Isaiah Wong Charlie Moore Jordan Miller Kameron McC Anthony Walk Sam Waarder Bensley Jose	s i Gusty i zer nburg ph	Mir 06:1 29:3 36:3 32:4 36:1 12:0 28:5 12:3	FG M-A 7 0-0 4 3-9 5 8-14 8 5-11 4 8-15 5 0-2 4 3-7 5 2-6	3P MA 0-0 0-3 6-10 0-3 2-5 0-0 1-2 2-6	MA 0-0 8-9 3-4 1-2 1-1 4-4 0-0 0-0	0 0 0 4 3 1 1 0	DR 0 2 5 4 2 1 4 1 4	0 2 5 8 5 2 5 1	PF 0 3 4 0 3 1 2 0	FD 0 6 3 2 2 1 0	0 14 25 11 19 4 7 6	0 3 6 1 5 0 0	0 0 1 1 3 1 1 1	0 1 1 6 3 1 1 1	85 0 1 0 0 0 1 0	BA 0 2 0 1 3 1 1 1 0	-2 -4 7 -3 8 8 -1 -1	2**	FG% 3PT% FT% FG% 3PT% FG% 3PT% FT%	12:35 4:14 2:4 17:30 7:16 17:20 29:65 11:30 19:24	34.3% 28.6% 50% 56.7% 43.8% 85% 44.6% 36.7% 79.2%
NO. 22 2 3 11 23 1 21 4 55		Name Deng Gak Isaiah Wong Charlie Moore Jordan Miller Kameron McG Anthony Walk Sam Waarder Bensley Jose Wooga Poplat	s i Gusty i zer nburg ph	Mir 06:1 29:3 36:3 32:4 36:1 12:0 28:5	FG M-A 7 0-0 4 3-9 5 8-14 8 5-11 4 8-15 5 0-2 4 3-7	3P M-A 0-0 0-3 6-10 0-3 2-5 0-0 1-2	M-A 0-0 8-9 3-4 1-2 1-1 4-4 0-0	00000000000000000000000000000000000000	DR 0 2 5 4 2 1 4 1 0	0 2 5 8 5 2 5 1 0	PF 0 3 4 0 3 1 2	0 6 3 2 2 1	0 14 25 11 19 4 7 6 2	0 3 6 1 5 0 0	0 0 1 1 3 1 1 1 1 0	0 1 1 6 3 1 1	85 0 1 0 0 0 1	BA 0 2 0 1 3 1 1	-2 -4 7 -3 8 8 -1	2**	FG% 3PT% FT% FG% 3PT% FG% 3PT% FT%	12:35 4:14 2:4 17:30 7:16 17:20 29:65 11:30 19:24	34.3% 28.6% 50% 56.7% 43.8% 85% 44.6% 36.7%
NO. 22 2 3 11 23 1 21 4 55 Tear		Name Deng Gak Isaiah Wong Charlie Moore Jordan Miller Kameron McG Anthony Walk Sam Waarder Bensley Jose Wooga Poplan n	s i Gusty i zer nburg ph	Mir 06:1 29:3 36:3 32:4 36:1 12:0 28:5 12:3	FG M-A 7 0-0 4 3-9 5 8-14 8 5-11 4 8-15 5 0-2 4 3-7 5 2-6 0-1	3P M-A 0-0 0-3 6-10 0-3 2-5 0-0 1-2 2-6 0-1	MA 0-0 8-9 3-4 1-2 1-1 4-4 0-0 0-0 2-4	00000000000000000000000000000000000000	DR 0 2 5 4 2 1 4 1 4 1 0 2	107 0 2 5 8 5 2 5 1 0 6	PF 0 3 4 0 3 1 2 0 0	PD 0 6 3 3 2 2 1 0 2	0 14 25 11 19 4 7 6 2 0	0 3 6 1 5 0 0 1 0	0 0 1 1 3 1 1 1 0 2	0 1 1 6 3 1 1 1 0	0 0 1 0 0 0 1 0 0 0	BA 0 2 0 1 3 1 1 0 0 0	-2 -4 7 -3 8 8 -1 -1 -7	2**	FG% 3PT% FT% FG% 3PT% FG% 3PT% FT%	12:35 4:14 2:4 17:30 7:16 17:20 29:65 11:30 19:24	34.3% 28.6% 50% 56.7% 43.8% 85% 44.6% 36.7% 79.2%
NO. 22 2 3 11 23 1 21 4 55		Name Deng Gak Isaiah Wong Charlie Moore Jordan Miller Kameron McG Anthony Walk Sam Waarder Bensley Jose Wooga Poplan n	s i Gusty i zer nburg ph	Mir 06:1 29:3 36:3 32:4 36:1 12:0 28:5 12:3	FG M-A 7 0-0 4 3-9 5 8-14 8 5-11 4 8-15 5 0-2 4 3-7 5 2-6 0-1	3P MA 0-0 0-3 6-10 0-3 2-5 0-0 1-2 2-6	MA 0-0 8-9 3-4 1-2 1-1 4-4 0-0 0-0 2-4	00000000000000000000000000000000000000	DR 0 2 5 4 2 1 4 1 4 1 0 2	0 2 5 8 5 2 5 1 0	PF 0 3 4 0 3 1 2 0	PD 0 6 3 3 2 2 1 0 2	0 14 25 11 19 4 7 6 2	0 3 6 1 5 0 0 1 0 1 0	0 0 1 1 3 1 1 1 1 0 2	0 1 1 6 3 1 1 1 1 0 14	85 0 0 1 0 0 0 1 0 0 0 2	BA 0 2 0 1 3 1 1 0 0 8	-2 -4 7 -3 8 8 -1 -1 -7	2**	FG% 3PT% FT% FG% 3PT% FG% 3PT% FT%	12:35 4:14 2:4 17:30 7:16 17:20 29:65 11:30 19:24	34.3% 28.6% 50% 56.7% 43.8% 85% 44.6% 36.7% 79.2%
NO. 22 2 3 11 23 1 21 4 55 Tear		Name Deng Gak Isaiah Wong Charlie Moore Jordan Miller Kameron McG Anthony Walk Sam Waarder Bensley Jose Wooga Poplan n	s i Gusty i zer nburg ph	Mir 06:1 29:3 36:3 32:4 36:1 12:0 28:5 12:3	FG M-A 7 0-0 4 3-9 5 8-14 8 5-11 4 8-15 5 0-2 4 3-7 5 2-6 0-1	3P M-A 0-0 0-3 6-10 0-3 2-5 0-0 1-2 2-6 0-1	MA 0-0 8-9 3-4 1-2 1-1 4-4 0-0 0-0 2-4	00000000000000000000000000000000000000	DR 0 2 5 4 2 1 4 1 4 1 0 2	107 0 2 5 8 5 2 5 1 0 6	PF 0 3 4 0 3 1 2 0 0	PD 0 6 3 3 2 2 1 0 2	0 14 25 11 19 4 7 6 2 0	0 3 6 1 5 0 0 1 0 1 0	0 0 1 1 3 1 1 1 1 0 2	0 1 1 6 3 1 1 1 1 0 14	85 0 0 1 0 0 0 1 0 0 0 2	BA 0 2 0 1 3 1 1 0 0 8	-2 -4 7 -3 8 8 -1 -1 -7	2**	FG% 3PT% FT% FG% 3PT% FG% 3PT% FT%	12:35 4:14 2:4 17:30 7:16 17:20 29:65 11:30 19:24	34.3% 28.6% 50% 56.7% 43.8% 85% 44.6% 36.7% 79.2%
NO. 22 2 3 11 23 1 21 4 55 Tear		Name Deng Gak Isaiah Wong Charlie Moore Jordan Miller Kameron McG Anthony Walk Sam Waarder Bensley Jose Wooga Poplan n	s i Gusty i zer nburg ph	Mir 06:1 29:3 36:3 36:4 36:1 12:0 28:5 12:3 05:0	FG M-A 7 0-0 4 3-9 5 8-14 8 5-11 4 8-15 5 0-2 4 3-7 5 2-6 0-1	3P M-A 0-0 0-3 6-10 0-3 2-5 0-0 1-2 2-6 0-1 11-30	MA 0-0 8-9 3-4 1-2 1-1 4-4 0-0 0-0 2-4 19-24	00000000000000000000000000000000000000	0 2 5 4 2 1 4 1 0 2 21	0 2 5 8 5 2 5 1 0 6 34	PF 0 3 4 0 3 1 2 0 0 0	no 6 3 2 2 1 0 2 19	0 14 25 11 19 4 7 6 2 0 88	0 3 6 1 5 0 0 1 0 1 0 1 6 Te	0 0 1 1 3 1 1 1 1 0 2 10 chn	0 1 1 6 3 1 1 1 1 0 14 cal	0 0 1 0 0 1 0 0 1 0 0 2 Fou	84 0 2 0 1 3 1 1 0 0 0 8 8 8 8	-2 -4 7 -3 8 8 -1 -1 -7	2**	FG% 3PT% FT% FG% 3PT% FG% 3PT% FT%	12:35 4:14 2:4 17:30 7:16 17:20 29:65 11:30 19:24	34.3% 28.6% 50% 56.7% 43.8% 85% 44.6% 36.7% 79.2%
NO. 22 2 3 11 23 1 21 4 55 Tear Totz	E C C C C C C C C C C C C C C C C C C C	Name Deng Gak Isaiah Wong Charlie Moore Jordan Miller Kameron McC Anthony Walk Sam Waarder Bensley Jose Wooga Poplar n Is	Susty i Susty i oburg ph r	Min 293 363 324 361 120 285 123 050	FG M-A 7 0-0 3-9 8-14 8 5-11 8 -15 6 0-2 4 3-7 6 2-6 0-1 29-65 IA	3P M-A 0-0 0-3 6-10 0-3 2-5 0-0 1-2 2-6 0-1 11-30 Point	5 from	0R 0 0 4 3 1 1 0 0 4	07 0 2 5 4 2 1 4 1 0 2 21 SYF	0 2 5 8 5 2 5 1 0 6 34	PF 0 3 4 0 3 1 2 0 0 0 13	no 6 3 2 2 1 0 2	0 14 25 11 19 4 7 6 2 0 88	0 3 6 1 5 0 0 1 0 1 0 1 0 1 6 Te	0 0 1 1 3 1 1 1 1 0 2 10 chn	0 1 1 6 3 1 1 1 1 0 14 ical	85 0 1 0 0 1 0 0 1 0 0 1 0 0 2 Fou	8 ls::N	-2 -4 7 -3 8 8 -1 -1 -7	2**	FG% 3PT% FT% FG% 3PT% FG% 3PT% FT%	12:35 4:14 2:4 17:30 7:16 17:20 29:65 11:30 19:24	34.3% 28.6% 50% 56.7% 43.8% 85% 44.6% 36.7% 79.2%
NO. 22 2 3 11 23 1 21 4 55 Teau Tota Bigg	H I I I I I I I I I I I I I I I I I I I	Name Deng Gak Isaiah Wong Charlie Moore Jordan Miller Kameron McC Anthony Walk Sam Waarder Bensley Jose Wooga Poplar n Is	Susty i Gusty i nburg ph r	Min 06:1 29:3 36:3 32:4 36:1 12:0 28:5 12:3 05:0	FG M-A 7 0-0 4 3-9 5 8-14 8 5-11 4 8-15 5 0-2 4 3-7 5 2-6 0-1 29-65 14 29-65 14 4 9:51)	3P M-A 0-0 0-3 6-10 0-3 2-5 0-0 1-2 2-6 0-1 11-30 Point Turne	MA 0-0 8-9 3-4 1-2 1-1 4-4 0-0 0-0 2-4 19-24	0R 0 0 4 3 1 1 0 0 4	DR 0 2 5 4 2 1 4 1 2 2 1 2 2 1 2 1 2 1 1 5 5 5 4 2 2 1 2 1 2 1 1 2 1 1 1 2 1 2 1 2 1 2	0 2 5 8 5 2 5 1 0 6 34	PF 0 3 4 0 3 1 2 0 0 0 13	no 6 3 2 2 1 0 2	0 14 25 11 19 4 7 6 2 0 88	0 3 6 1 5 0 0 1 0 1 0 1 6 Te	0 0 1 1 3 1 1 1 1 0 2 10 chn	0 1 1 6 3 1 1 1 1 0 14 cal	0 0 1 0 0 1 0 0 1 0 0 2 Fou	8 ls::N	-2 -4 7 -3 8 8 -1 -1 -7	2**	FG% 3PT% FT% FG% 3PT% FG% 3PT% FT%	12:35 4:14 2:4 17:30 7:16 17:20 29:65 11:30 19:24	34.3% 28.6% 50% 56.7% 43.8% 85% 44.6% 36.7% 79.2%
NO. 22 2 3 11 23 1 21 4 55 Tear Tota Bigg		Name Deng Gak Isaiah Wong Charlie Moore Jardan Miller Kameron McC Anthony Walk Sam Waarder Bensley Jose Wooga Poplar n Is sest lead Scoring Run	Susty i Gusty i nburg ph r	Min 06:1 29:3 36:3 32:4 36:1 12:0 28:5 12:3 05:0 8 (2' 10(2')	FG M-A 7 0-0 3-9 8 8-14 8 5-11 8 -15 6 0-2 4 3-7 6 2-6 0-1 29-65 IA	3P M-A 0-0 0-3 6-10 0-3 2-5 0-0 1-2 2-6 0-1 11-30 Point Turne Paint	MA 0-0 8-9 3-4 1-2 1-1 4-4 0-0 0-0 2-4 19-24 s from	000 00 4 3 1 1 0 0 0 4 13	DR 0 2 5 4 2 1 4 1 2 2 21 21 SYF 11 22	0 2 5 8 5 2 5 1 0 6 34 2 34	PF 0 3 4 0 3 1 2 0 0 0 1 3 1 2 0 0 0 1 3	ro 0 6 3 2 2 1 0 2 19 Pe	0 14 25 11 19 4 7 6 2 0 88	0 3 6 1 5 0 0 1 0 1 0 1 6 7 6 1 5 0 0 1 1 0 1 1 6 1 5 1 5 0 0 1 1 1 0 1 1 1 1 1 1 1 1 1 1	0 0 1 1 1 1 1 1 1 1 1 1 1 1 1	0 1 1 6 3 1 1 1 1 0 14 ical	0 0 1 0 0 1 0 0 1 0 0 0 1 0 0 0 1 0 0 0 1 0 0 0 1 0 0 0 1 0 0 0 1 0 0 0 0 1 0 0 0 0 1 0 0 0 0 1 0 0 0 0 0 0 0 0 0 0 0 0 0 0 0 0 0 0 0 0	8 A 0 2 0 1 1 3 1 1 1 0 0 0 1 1 1 1 1 1 1 1 1 1	-2 -4 7 -3 8 8 -1 -1 -7	2**	FG% 3PT% FT% FG% 3PT% FG% 3PT% FT%	12:35 4:14 2:4 17:30 7:16 17:20 29:65 11:30 19:24	34.3% 28.6% 50% 56.7% 43.8% 85% 44.6% 36.7% 79.2%
NO. 22 2 3 11 23 1 21 4 55 Tear Totz Bigg Best		Name Deng Gak Isaiah Wong Charlie Moore Jordan Miller Kameron McC Anthony Walk Sam Waarde Bensley Jose Wooga Poplatin Is est lead Scoring Run I Changes	Susty i Gusty i nburg ph r	Min 293 363 324 361 120 285 123 050	FG M-A 7 0-0 4 3-9 5 8-14 8 5-11 4 8-15 5 0-2 4 3-7 5 2-6 0-1 29-65 14 29-65 14 4 9:51)	3P M-A 0-0 0-3 6-10 0-3 2-5 0-0 1-2 2-6 0-1 11-30 Point Turne Paint Seco	M-A 0-0 8-9 3-4 1-2 1-1 4-4 0-0 0-0 2-4 19-24 s from overs	000 00 4 3 1 1 0 0 0 4 13	0 2 5 4 2 1 4 1 2 21 SYF 11 22 13	0 2 5 8 5 2 5 1 0 6 34 2 3 1 1 1 1 1 1 1 1 1 1 1 1 1 1 1 1 1 1	PF 0 3 4 0 3 1 2 0 0 0 1 3 1 2 0 0 0 1 3	ro 0 6 3 2 2 1 0 2 19 Pe	0 14 25 11 19 4 7 6 2 0 88	0 3 6 1 5 0 0 1 0 1 0 1 0 1 6 Te	0 0 1 1 1 1 1 1 1 1 1 1 1 1 1	0 1 1 6 3 1 1 1 1 0 14 ical	85 0 1 0 0 1 0 0 1 0 0 1 0 0 2 Fou	8 A 0 2 0 1 1 3 1 1 1 0 0 0 1 1 1 1 1 1 1 1 1 1	-2 -4 7 -3 8 8 -1 -1 -7	2**	FG% 3PT% FT% FG% 3PT% FG% 3PT% FT%	12:35 4:14 2:4 17:30 7:16 17:20 29:65 11:30 19:24	34.3% 28.6% 50% 56.7% 43.8% 85% 44.6% 36.7% 79.2%
NO. 22 2 3 11 23 1 21 4 55 Tear Tota Blags Bess Leas Time		Name Deng Gak Isaiah Wong Charlie Moore Jardan Miller Kameron McC Anthony Walk Sam Waarder Bensley Jose Wooga Poplar n Is sest lead Scoring Run	Susty i Gusty i nburg ph r	Min 293 361 293 324 361 120 285 123 050 8 (2' 10(2' 9 2	FG M-A 7 0-0 4 3-9 5 8-14 8 5-11 4 8-15 5 0-2 4 3-7 5 2-6 0-1 29-65 14 29-65	3P M-A 0-0 0-3 6-10 0-3 2-5 0-0 1-2 2-6 0-1 11-30 Point Turne Paint Seco	5 from 5 from	000 00 4 3 1 1 0 0 0 4 13	DR 0 2 5 4 2 1 4 1 2 2 21 21 SYF 11 22	0 2 5 8 5 2 5 1 0 6 34 2 34	PF 0 3 4 0 3 1 2 0 0 1 3 1 1 1 1 1 1 1 1 1 1 1 1 1 1 1 1	Pe S	0 14 25 11 19 4 7 6 2 0 88	0 3 6 1 5 0 0 1 0 1 0 1 6 7 6 1 5 0 0 1 1 0 1 1 6 1 5 1 5 0 0 1 1 1 0 1 1 1 1 1 1 1 1 1 1	0 0 1 1 1 1 1 1 1 1 1 1 1 1 1	0 1 1 6 3 1 1 1 1 0 14 ical	0 0 1 0 0 1 0 0 1 0 0 0 1 0 0 0 1 2 Fou	8A 0 2 0 1 3 1 1 0 0 0 8 8 1 5 : N	-2 -4 7 -3 8 8 -1 -1 -7	2**	FG% 3PT% FT% FG% 3PT% FG% 3PT% FT%	12:35 4:14 2:4 17:30 7:16 17:20 29:65 11:30 19:24	34.3% 28.6% 50% 56.7% 43.8% 85% 44.6% 36.7% 79.2%

Official Baskefoul Box Score - Final Game Time: 11:00 PM Game Duration: 12:00 PM	Oficial Baskeball Box Score - Final Game Time: 1 Minute (CE) baskeball Box Score - Final Game Durate Game Durate	Oficial Baseball Bio Score - Final Cante David State - 100-00
Mami at #2 Duke Attendence: 9.114		
0106022 Cameron Indoor Stadium, Durham, N.C.	NC44, 01/11/22 Donald L. Tucker Center, Talahassee	1329 On 1922 Waters Executed and Contract an
2021-22 Dake Baskeball Officials: Clarence Amstrong, Pat Driscoll, Jerry Heater	Difficials: Jeffey Anderson, Jeb Hartness, Ear	Officials: Roger Ayers, Pat Driscoil, Tony Henderson
	Miami (FI ) - 64 Becord: 13d (5d)	North Carolina - 57 Record: 12-5 (4-2)
Miami - 76 Record: 13-3 (5-0)	FG 3P FT Rebounds Fouls Blocks Shooting By Perior	FG 3P FT Rebounds Fouls TO AD TO AT Blocks Shooting By Period
FG 3P FT Rebounds Fouls TP AS TO ST Blocks 4/r Shooling By Period	NO. Name Min M-A M-A M-A OR DR TOT PF FD TP AS TO ST BS BA +/* 1 st F0% 12-27 4	NO. Name Min M-A M-A M-A OR DR TOT PF F0 IP AS IO SI BS BA +** 1** F055 7-31 22.05
NO. Name Min M-A M-A M-A OR DR TOT PF FD IF AD IO DI BS BA *** 1# F0% 13-37 35.1%	21 Sam Waardenburg F 34:05 3-5 0-1 2-3 0 3 3 4 2 8 2 1 2 3 0 5 3PT% 38 3	
21 Sam Waardenburg F 29:23 1-4 0-2 0-0 1 3 4 4 2 2 5 1 0 3 0 9 3PT% 1-9 11.1%	21 Sam Waardenburg F 3405 3-5 0-1 2-3 0 3 3 4 2 8 2 1 2 3 0 5 397% 38 3 2 Isajah Wong G 3354 4-12 2-5 0-0 0 1 1 2 2 10 5 2 3 1 1 6 FT% 2-3 6	
2 Isaiah Wong G 31:15 6-17 2-3 1-2 0 4 4 2 3 15 1 0 2 1 3 8 FT% 55 100%		
3 Charlie Moore G 34:02 7-13 1-4 3-4 0 3 3 4 3 18 2 1 7 0 1 8 and F0% 19:33 57.8%		
11 Jordan Miller G 33:48 6-11 1-4 4-4 3 2 5 1 2 17 0 0 2 0 1 10 3PT% 3-7 42.9%		
23 Kameron McGusty G 38:19 7-15 0-1 0-1 0 2 2 2 2 14 0 0 2 0 2 0 FT% 3-6 50%		
4 Bensley Joseph 05:32 0.0 0-0 0-0 0 0 0 1 0 0 0 1 1 0 0 -13 0MF6% 32-70 45.75		
22 Denny Gate 00 00 00 00 0 0 0 0 0 0 0 0 0 0 0 0 0	1 Anthony Walker 06:27 0-0 0-0 0-0 0 0 0 2 0 0 0 1 1 0 0 -6 3PT% 9-21 4	
1 Anthony Waker 11:58 3-7 0-2 0-0 3 0 3 1 0 6 0 0 0 0 1 155 FT% 8-11 72.7%	22 Deng Gak 01:50 0-0 0-0 0-0 0 0 0 1 0 0 0 0 0 0 -7 FT% 7-10 7	11 Dilama Duna 0917 22 01 00 0 2 2 1 0 4 1 0 0 0 1
	55 Wooga Poplar 02:07 0-1 0-0 0-0 0 0 0 0 0 0 1 0 0 0 -6 Dead Ball Rebound	1.0 14 Puff Johnson 05:00 0-3 0-1 0-1 2 2 4 1 1 0 0 1 0 0 0 -2
	Team 1 2 3 0 0	Team 2 2 4 0 0
	Totals 24-52 9-21 7-10 6 19 25 17 13 64 15 11 10 5 3 -1	Totals 22-65 6-30 7-11 15 30 45 18 13 57 13 14 1 5 1 -28
Totals 32-70 4-16 8-11 10 20 30 16 14 76 8 5 15 4 9 2	Technical Fouls: NONE	Technical Fouls: NONE
Technical Fouls::NONE	Florida State - 65 Record: 9-5 (3-2)	Miami (FL) - 65 Record: 14-4 (5-1)
#2 Duke - 74 Becord: 12-2 (2-1)	FG 3P FT Rebounds Fouls	FG 3P FT Rebounds Fouls Blocks Shooting By Period
FG 3P FT Rebounds Fouls Blocks Steering By Period	NO. Name Min MA MA MA MA OR DR TOT PF FD TP AS TO ST B5 BA +1 1 1 F0% 13:31 4	
NO. Name Min MA HA HA HA OR DETTO TO TO TO ST DE DA +/- HI FOX 10.29 34.55	10 Malk Osborne F 31:39 27 1-3 2-2 2 6 8 1 1 7 2 1 1 0 1 2 3PT% 1-10 1	21 Sem Waardenburg F 2338 7-9 5-6 2-4 0 2 2 1 4 21 2 0 1 1 1 1 23 3PT% 5-14 57.1%
0 Wendel Moore Jr. F 37:14 5 12 0 4 2 2 4 8 12 2 2 12 7 6 1 1 2 4 3PT% 412 33.3%		2 Isaiah Wong G 34:43 9-18 5-8 2-3 1 7 8 0 3 25 2 2 2 0 0 28 FT% 5-8 62.5%
5 Pado Banchero F 35:18 6-10 2-4 6-7 1 6 7 1 5 20 2 3 1 2 0 -7 FT% 8-8 100%	0 BayQuan Evans G 28:04 48 1-3 2-2 1 3 4 0 3 11 2 2 2 0 1 11 204 F05 10-23 4	3 Charlie Moore G 26:41 2-8 0-3 3-4 0 3 3 3 4 7 4 1 1 0 3 11 2*** FG5 11-32 34.45
	2 Anthony Polite G 29:44 4-6 0.0 4-4 4-4 8 2 3 12 2 2 0 1 1 2 3PT% 5-10 5	11 Jordan Miller G 32:11 1-6 0-3 0-0 1 5 6 1 1 2 1 0 2 0 1 17 3PT% 5-14 35.7%
		23 Kameron McGusty G 34:41 7-15 1-5 5-7 1 9 10 3 4 20 4 0 4 0 0 33 FT% 9-14 64.3%
1 Trevor Keels G 36:16 2-11 1-6 4-4 3 3 6 1 5 9 4 0 0 0 1 -10 3PT% 2.9 22.2%	1 Jalen Warley 11:56 0.4 0.0 0.2 2 2 4 3 1 0 1 0 2 0 0 -10 GM FG% 23:54 4	1 Anthony Walker 1426 0-0 0-0 1-2 1 0 1 1 1 1 0 1 0 0 0 22 GM FCh. 29-63 46.0%
3 Jeremy Roach G 31:57 3-8 1-2 2-2 0 1 1 3 1 9 4 3 0 0 0 -3 FT% 6-9 66.7%	24 Naheem McLeod 08:20 23 0.0 0.0 2 0 2 2 1 4 0 1 0 0 0 1 3PT% 6:20 3	
12 Theo John 02:29 1-1 0-0 0-0 0 1 1 0 0 2 0 1 0 0 0 2 0 0 5 0 45.8%	31 Wyatt Wikes 11:02 1.4 1.4 0.0 0 0 0 0 3 0 0 1 0 0 2 FT% 13-16 8	
21 AJ Griffin 24:14 4-9 2-5 0-1 1 5 6 3 2 10 0 1 0 0 1 3 3PT% 6-21 28.6%	35 Matthew Cleveland 22:19 57 1-2 4-5 1 3 4 1 3 15 0 2 0 0 1 5 Dead Ball Rebound	
13 Joey Baker 05:59 0.0 0.0 0.0 0 1 1 1 0 0 0 0 0 0 1 FT% 14:17 82.4%	21 CamBon Fletcher 10:38 1:3 0-1 1:1 1 0 1 1 3 0 1 0 0 0 3	1 D Filoso Glookos 0101 0-0 0-0 0 1 1 0 0 0 0 0 0 0 -1
Team 2 1 3 0 0 Dead Ball Rebounds: 1.0	Team 1 1 2 0 0	32 Thomas Ocsterbroek 0045 0-0 0-0 1-2 0 0 0 1 1 1 0 0 0 0 0 0 -1
Totals 27-59 6-21 14-17 13 31 44 14 16 74 19 17 2 9 4 -2	Totals 23-54 6-20 13-16 14 23 37 13 17 65 11 15 8 3 5 1	Team 3 1 4 0 0
Technical Fouls::NONE		Totala 29-63 13-28 14-22 8 31 39 13 18 85 16 4 10 1 5 28
	Technical Fouls::NONE	Technical Fouls: NONE
MIAMI DUKE Points from MIAMI DUKE Period by Period Scoring	UM FSU Points from UM FSU Period by Period Scoring	1000
Biggest lead 8 (1 st 14:49) 8 (1 st 7:02) Turnovers 17 2 1st 2nd TOT		Points from UNC MIA Period by Period Scoring
Best Scoring Run 10(1 ⁴¹ 2-52) 13(1 ⁴¹ 952) Paint 52 38	Best Scoring Run 9(1 st 5:16) 11(1 st 9:11) Paint 20 32	
		Best Scoring Run 6(2 nd 15:45) 14(1 st 14:10) Paint 30 24 UNC 22 35 57
Lead Changes 15 Second Change 12 14		Lead Changes 1 Second Chance 11 11
Times Tied 10 Fast Breaks 8 16 DUKE 32 42 74		Times Tied 1 Fast Breaks 4 13 Direct H and 0000 000 000 000 000 000 000 000 000
Time with Lead 18:54 14:18 Bench 10 12 Doke 32 42 74	Time with Lead 32:03 05:31 Bench 0 25 PB0 28 37 65	Time with Lead 02:32 36:42 Bench 21 10 MLA 49 36 85

NC	YAA						Flo	rida	St. i St. i co Cei -22 Me	at M	am oral 0	Gable	_)			Officia	ág: Dri	an Dor	sey, Raymie Sty	Game Di Atteni	me: 200 PH aration: 2:1 fance: 7,97 ny Morrisse
lori	da St 61		Re	cord: 12		_										_		_			
				FG	3P	FT		bou		For		TP	48	то	ST		cks	+/+		ng By P	
	Name		Min	M-A	M-A	M-A			TOT	PF						89	84		1 st FG%	18-32	56.3%
22	John Butler	F		1-4	0-2	0-2	1	3	4		2	2	1	1	0	1	1	1	3PT%	3-6	50.0%
	Naheem McLe			0-0	0.0	0.0	0	1	1		0	0	0	0	0	1	0	7	FT%	4.5	80%
0	RayQuan Eva			3-4	1-1	0-0	0	2	2	2	0	7	4	2	1	0	1	-7	2 nd FG%	7-20	35.0%
2	Anthony Polite		34:36	6-9	1-3	2-4	2	5	7	1	5	15	2	2	0	1	0	-4	3PT%	8-0	0.0%
4	Caleb Mills	G		7.9	0-1	2.2	0	3	3	1	4	16	1	7	1	2	0	-8	FT%	4-7	57.1%
1	Jalen Warley		12:37	2.4	0-0	0-0	0	1	1	0	1	4	4	0	2	0	0	8	GM FG%	25-52	48.1%
	Malik Osborne	0	22:51	1-10	0.2	2.2	4	4	8	4	2	4	0	0	2	0	1	-7	3PT%	3-12	25.0%
31			13:50	1-4	1-3	0-0	0	0	0	0	0	3	0	0	2	0	0	11	FT%	8-12	68.7%
35	Matthew Cleve	eland	21:55	2-5	0-0	0-0	2	5	7	2	0	4	1	1	0	0	0	-4	Dead	Ball Reb	ounds: 1, 0
11	Tanor Ngom		06:55	2.2	0.0	2.2	0	2	2	2	1	6	0	0	0	0	0	4			
21	Cam'Ron Flet		05:59	0-1	0-0	0-0	0	1	1	1	0	0	1	0	0	0	1	4			
30	Harrison Priet	10	03:15	0-0	0-0	0-0	0	0	0	1	0	0	0	0	0	0	0	0			
Tear	n						2	1	3			0		4							
												61	14	17	8	5					
				25-52	10.00	8-12	11	28	39	16	15	61		chn			4 Is::N	ONE			
	ils i (FL) - 60		Re	25-52	10.00	8-12 FT		28		16 For			Т	schn	ical		ls::N		Shoot	ng By P	eriod
Narr			Re Min	cord: 14	1-5 (6-2)		Re		inds	Fou		61 TP		schn		Foul	ls::N	1 ONE +/•	Shooti 1 st FG%	ng By Pi 6-23	eriod 26.1%
liarr	i (FL) - 60	iburg F		FG	-5 (6-2 3P	FT	Re	bou	inds	For PF	ıls		AS 0	schn	ical	Foul	ls::N		1 ⁴¹ FG% 3PT%		26.1% 8.3%
NO.	i (FL) - 60 Name	iburg F	Min	FG M-A	-5 (6-2 3P M-A	FT M-A	Re	bou	inds TOT	Fou	uls FD	тр	Ti AS	to TO	ical ST	Foul Blo BS	cks DA	+/-	1 st FG%	6-23	26.1%
NO.	i (FL) - 60 Name Sam Waarden	G	Min 36:44	FG M-A 3-7	5 (6-2 3P M-A 2-6	FT M-A 0-0	Re or	bou DR 2	inds TOT 2	For PF	JIS FD 2	TP 8	AS 0	TO 2	ICAI ST	Blo as 3	cks BA 0	*/* 3	1 ⁴¹ FG% 3PT%	6-23 1-12	26.1% 8.3%
NO. 21 2	i (FL) - 60 Name Sam Waarden Isalah Wong	G	Min 36:44 39:04	FG M-A 3-7 7-17	5 (6-2 3P M-A 2-6 3-8	FT M-A 0-0 5-6	Re or	bou DR 2 4	Inds TOT 2 4	Foi PF 2 3	IIS FD 2 4	TP 8 22 12 2	AS 0 2	2 0	ST 1 2	Blo as 3 0	oks BA 0 1	*/* 3 -1	1 ⁴⁴ FG% 3PT% FT%	6-23 1-12 6-9	26.1% 8.3% 66.7%
NO. 21 2 3 11	i (FL) - 60 Name Sam Waarden Isalah Wong Charlie Moore	G	Min 36:44 39:04 37:27	FG M-A 3-7 7-17 5-13	3P M-A 2-6 3-8 0-3	FT M-A 0-0 5-6 2-3	Re or 0 0	bou DR 2 4 2	Indis TOT 2 4 3	Fox PF 2 3 2 4	115 FD 2 4 2	TP 8 22 12 2 12	AS 0 2 2	TO 2 0 4	<b>ST</b> 1 2 0	Blo as 3 0	oks BA 0 1	+/• 3 •1 1	1 st FG% 3PT% FT% 2 nd FG%	6-23 1-12 6-9 14-31	26.1% 8.3% 66.7% 45.2%
NO. 21 2 3 11	i (FL) - 60 Name Sam Waarden Isalah Wong Charlie Moore Jordan Miler	G G G Gusty G	Min 36:44 39:04 37:27 23:01	FG M-A 3-7 7-17 5-13 1-4	5 (6-2 3P 2-6 3-8 0-3 0-1	FT M-A 0-0 5-6 2-3 0-0	Re 0R 0 1 2	2 4 2 4	1005 101 2 4 3 6	Foi PF 2 3 2 4	11s FD 2 4 2 2	TP 8 22 12 2	AS 0 2 1	TO 2 0 4 2	<b>ST</b> 1 2 0 2	Blo as 3 0 1 0	oks BA 0 1 2	*/* 3 -1 1	1 st FG% 3PT% FT% 2 nd FG% 3PT%	6-23 1-12 6-9 14-31 6-13	26.1% 8.3% 66.7% 45.2% 46.2%
NO. 21 2 3 11 23	i (FL) - 60 Name Sam Waarden Isalah Wong Charlie Moore Jordan Miller Kameron McG	G G G G G G Susty G er	Min 36:44 39:04 37:27 23:01 38:10	FG M-A 3-7 7-17 5-13 1-4 3-10	3P 3-5 (6-2 3-8 0-3 0-1 1-5	FT M-A 0-0 5-6 2-3 0-0 5-6	Re 0R 0 1 2	2 4 2 4 4	100 100 100 100 100 100 100 100 100 100	Fox PF 2 3 2 4	11s FD 2 4 2 2 5	TP 8 22 12 2 12	AS 0 2 1 4	2 0 4 2 0	<b>ST</b> 1 2 0 2	Blo as 3 0 1 0 0	cks BA 0 1 1 2 1	+/+ 3 -1 1 14 -5	1 ⁴¹ FGS 3PTS FTS 2 nd FGS 3PTS FTS	6-23 1-12 6-9 14-31 6-13 7-8	26.1% 8.3% 66.7% 45.2% 46.2% 87.5%
NO. 21 2 3 11 23 1 4	i (FL) - 60 Name Sam Waarden Isalah Wong Charlie Moore Jordan Miler Kameron McG Anthony Walki	G G G G Justy G er ph	Min 36:44 39:04 37:27 23:01 38:10 03:14	FG M-A 3-7 7-17 5-13 1-4 3-10 0-0	3P 3P 3-6 3-8 0-3 0-1 1-5 0-0	FT N-A 0-0 5-6 2-3 0-0 5-6 0-0	Re 0R 0 1 2 1 0	2 2 4 2 4 4 2 4 0	100 100 2 4 3 6 5 0	Fox PF 2 3 2 4 1 1	19 FD 2 4 2 2 5 0	TP 8 22 12 12 2 12 0	AS 0 2 1 4 0	TO 2 0 4 2 0 1	ST 1 2 0 2 2 0	Blo es 3 0 1 0 0 0	cks BA 0 1 1 2 1 0	*/* 3 -1 1 14 -5 -6	1 ⁴¹ FOS 3PTS FTS 2 nd FOS 3PTS FTS GM FOS	6-23 1-12 6-9 14-31 6-13 7-8 20-54	26.1% 8.3% 66.7% 45.2% 46.2% 87.5% 37.0%
NO. 21 2 3 11 23 1 23 1 4 55	i (FL) - 60 Name Sam Waarden Isalah Wong Charlie Moore Jordan Miller Kameron McG Anthony Walk Bersley Josep	G G G G Justy G er ph	Min 36:44 39:04 37:27 23:01 38:10 03:14 06:32	FG M-A 3-7 7-17 5-13 1-4 3-10 0-0 1-1	5 (6-2 3P 2-6 3-8 0-3 0-1 1-5 0-0 1-1	FT M-A 0-0 5-6 2-3 0-0 5-6 0-0 0-0 0-0	R4 0R 0 1 2 1 0 0	2 4 2 4 4 0 0	100 100 2 4 3 6 5 0 0 0	Fox PF 2 3 2 4 1 1	15 FP 2 4 2 2 5 0 0	TP 8 22 12 12 2 12 3	AS 0 2 2 1 4 0 0	TO 2 0 4 2 0 1 0	ST 1 2 0 2 2 0 0	Blo es 3 0 1 0 0 0 0 0	0ks 0ks 0 1 1 2 1 0 0 0	*/* 3 -1 1 14 -5 -6 5	1 st FG% 3PT% FT% 2 nd FG% 3PT% FT% GM FG% 3PT% FT%	6-23 1-12 6-9 14-31 6-13 7-8 20-54 7-25 13-17	26.1% 8.3% 66.7% 46.2% 87.5% 37.0% 28.0% 76.5%
NO. 21 2 3 11 23 1 23 1 4 55 22	Arme Sam Waarden Isalah Wong Charlie Moore Jordan Miler Kameron McC Anthony Walks Bersley Josep Wooga Poplar Wooga Poplar	G G G G Justy G er ph	Min 36:44 39:04 37:27 23:01 38:10 03:14 06:32 12:06	FG MA 3-7 7-17 5-13 1-4 3-10 0-0 1-1 0-1	-5 (6-2 3P 2-6 3-8 0-3 0-1 1-5 0-0 1-1 0-1	FT M-A 0-0 5-6 2-3 0-0 5-6 0-0 0-0 0-0 1-2	Re 08 0 1 2 1 0 0 0	2 2 4 2 4 4 0 0 2	1005 1007 2 4 3 6 5 0 0 0 2	Fox PF 2 3 2 4 1 1 0	als FD 2 4 2 2 5 0 0 1	TP 8 22 12 2 12 12 0 3 1	AS 0 2 2 1 4 0 0 0	TO 2 0 4 2 0 1 0 0	ST 1 2 0 2 2 0 0 0	Blo as 3 0 1 0 0 0 0 0 0 0	cks BA 0 1 1 2 1 0 0 0 0 0	*/* 3 -1 1 14 -5 -6 5 -11	1 st FG% 3PT% FT% 2 nd FG% 3PT% FT% GM FG% 3PT% FT%	6-23 1-12 6-9 14-31 6-13 7-8 20-54 7-25 13-17	26.1% 8.3% 66.7% 46.2% 87.5% 37.0% 28.0% 76.5%
NO. 21 2 3 11 23 1 23 1 4 55 22 Tea	i (FL) - 60 Name Sam Waarden Isalah Wong Charlie Moore Charlie Moore Charlie Moore Anthony Walk Bensley Josep Wooga Poplar Deng Gak Ti	G G G G Justy G er ph	Min 36:44 39:04 37:27 23:01 38:10 03:14 06:32 12:06	FG MA 3-7 7-17 5-13 1-4 3-10 0-0 1-1 0-1	-5 (6-2 3P 2-6 3-8 0-3 0-1 1-5 0-0 1-1 0-1	FT M-A 0-0 5-6 2-3 0-0 5-6 0-0 0-0 0-0 1-2	Re 0R 0 1 2 1 0 0 0 0 0 0	DR 2 4 2 4 4 2 4 0 0 2 1	1000 1000 1000 1000 1000 1000 1000 100	For pr 2 3 2 4 1 1 1 1 0 1	als FD 2 4 2 2 5 0 0 1	TP 8 22 12 2 12 0 3 1 0	AS 0 2 2 1 4 0 0 0	TO 2 0 4 2 0 1 0 0 0 0	ST 1 2 0 2 2 0 0 0	Blo as 3 0 1 0 0 0 0 0 0 0	cks BA 0 1 1 2 1 0 0 0 0 0	*/* 3 -1 1 14 -5 -6 5 -11	1 st FG% 3PT% FT% 2 nd FG% 3PT% FT% GM FG% 3PT% FT%	6-23 1-12 6-9 14-31 6-13 7-8 20-54 7-25 13-17	26.1% 8.3% 66.7% 46.2% 87.5% 37.0% 28.0%
NO. 21 2 3 11 23 1 4 55	i (FL) - 60 Name Sam Waarden Isalah Wong Charlie Moore Charlie Moore Charlie Moore Anthony Walk Bensley Josep Wooga Poplar Deng Gak Ti	G G G G Justy G er ph	Min 36:44 39:04 37:27 23:01 38:10 03:14 06:32 12:06	FG MA 3.7 7.17 5.13 1.4 3.10 0.0 1.1 0.1 0.1	5 (8-2 3P 3-4 3-8 0-3 0-1 1-5 0-0 1-1 0-1 0-0	FT N-A 0-0 5-6 2-3 0-0 5-6 0-0 0-0 1-2 0-0	Re 0R 0 1 2 1 0 0 0 0 4	bbou <u>DR</u> 2 4 2 4 2 4 4 0 0 2 1 0	1 1 1 1 1 1 1 1 1 1 1 1 1 1 1 1 1 1 1	For pr 2 3 2 4 1 1 1 1 0 1	11s FD 2 4 2 2 5 0 0 1 0	TP 8 22 12 2 12 0 3 1 0 0	AS 0 2 2 1 4 0 0 0 0 0 9	TO 2 0 4 2 0 1 0 0 1 0 0 0 1 1 0 0	ST 1 2 0 2 2 0 0 0 0 0 0 7	Foul Blo Blo 1 0 0 0 0 0 0 0 0 0 0 0 0 0	cks n cks n 0 1 1 2 1 0 0 0 0 0 0 0 0 0 0 0 0 0	+/- 3 -1 14 -5 -6 5 -11 -5	1 st FG% 3PT% FT% 2 nd FG% 3PT% FT% GM FG% 3PT% FT%	6-23 1-12 6-9 14-31 6-13 7-8 20-54 7-25 13-17	26.1% 8.3% 66.7% 46.2% 87.5% 37.0% 28.0% 76.5%
NO. 21 2 3 11 23 1 23 1 4 55 22 Tea	i (FL) - 60 Name Sam Waarden Isalah Wong Charlie Moore Charlie Moore Charlie Moore Anthony Walk Bensley Josep Wooga Poplar Deng Gak Ti	G G G G Justy G er ph	Min 36:44 39:04 37:27 23:01 38:10 03:14 06:32 12:06	FG FG 3-7 7-17 5-13 1-4 3-10 0-0 1-1 0-1 0-1 0-1 20-54	3P N-A 2-6 3-8 0-3 0-1 1-5 0-0 1-1 0-1 0-1 0-1 0-1 0-1 0-1	FT M-A 0-0 5-6 2-3 0-0 5-6 0-0 0-0 1-2 0-0 1-2 0-0 1-2 0-0	Re 0R 0 1 2 1 0 0 0 0 4 8	2 4 2 4 4 0 2 1 0 19	1000 1000 1000 1000 1000 1000 1000 100	For pr 2 3 2 4 1 1 1 1 0 1 15	als FD 2 4 2 5 0 0 1 0 16	TP 8 22 12 2 12 0 3 1 0 0 60	AS 0 2 2 1 4 0 0 0 0 0 9 T	TO 2 0 4 2 0 1 0 0 0 1 1 0 0 0 1 1 0 0 0 0 0 0 0	I 2 0 2 2 0 0 0 0 0 0 0 0 0 0 0 0 0 0 0	Foul Blo as 3 0 1 0 0 0 0 0 0 0 0 0 0 0 0 0	cks BA 0 1 1 2 1 0 0 0 0 0 0 5 5 5	+/- 3 -1 1 14 -5 -6 5 -11 -5 -1	1 st FG% 3PT% FT% 2 nd FG% 3PT% FT% GM FG% 3PT% FT%	6-23 1-12 6-9 14-31 6-13 7-8 20-54 7-25 13-17	26.1% 8.3% 66.7% 46.2% 87.5% 37.0% 28.0% 76.5%
NO. 21 2 3 11 23 1 1 4 55 22 Teal	i (FL) - 60 Name Sam Waarden Isalah Wong Charlie Moore Jordan Miler Kameron McG Anthory Walk Bersley Josep Wooga Poplar Deng Gak Deng Gak n Is	G G Gusty G er ph	Min 36:44 39:04 37:27 23:01 38:10 03:14 06:32 12:06 03:42 03:42	Cond: 14 FG MAA 3-7 7-17 5-13 1-4 3-10 0-0 1-1 0-1 0-1 0-1 20-54 A	+5 (6-2 3P 1-4 2-6 3-8 0-3 0-1 1-5 0-0 1-1 0-1 0-1 0-1 0-1 0-1 0-1 0-1 0-1	FT N-A 0-0 5-6 2-3 0-0 5-6 0-0 0-0 1-2 0-0	Re 0R 0 1 2 1 0 0 0 0 4 8	2 4 2 4 4 0 2 1 0 19	nds TOT 2 4 3 6 5 0 0 2 1 4 27 SU 1	For pr 2 3 2 4 1 1 1 1 0 1	als FD 2 4 2 5 0 0 1 0 16	TP 8 22 12 2 12 0 3 1 0 0 60	AS 0 2 2 2 1 4 0 0 0 0 0 0 0 0 0 0 0 0 0 0 0 0 0 0	TO 2 0 4 2 0 1 0 0 0 1 10 2 0 0 1 10 2 0 0 0 0 1 10 2 0 0 0 0	1 2 0 2 2 0 0 0 0 0 0 0 0 0 0 0 0 0 0 0	Foul Blo as 3 0 1 0 0 0 0 0 0 0 0 0 0 0 0 0	cks BA 0 1 1 2 1 0 0 0 0 0 0 0 0 0 0 0 0 0	+/- 3 -1 1 14 -5 -6 5 -11 -5 -1	1 st FG% 3PT% FT% 2 nd FG% 3PT% FT% GM FG% 3PT% FT%	6-23 1-12 6-9 14-31 6-13 7-8 20-54 7-25 13-17	26.1% 8.3% 66.7% 46.2% 87.5% 37.0% 28.0% 76.5%
NO. 21 2 3 11 23 1 23 1 23 1 23 1 23 1 23	i (FL) - 60 Name Sam Waarden Isalah Wong Charlie Moore Jordan Miler Kameron McG Anthory Walk Bersley Josep Wooga Poplar Deng Gak Deng Gak n Is	G B G G G G G G G G G G G G G G G G G G	Min 36:44 39:04 37:27 23:01 38:10 03:14 06:32 12:06 03:42 03:42	Example 2015	+5 (6-2 3P 1-4 2-6 3-8 0-3 0-1 1-5 0-0 1-1 0-1 0-1 0-1 0-1 0-1 0-1 0-1 0-1	FT 0-0 5-6 2-3 0-0 5-6 0-0 0-0 1-2 0-0 13-17 13-17 0vers	Re 0R 0 1 2 1 0 0 0 0 4 8	DR 2 4 2 4 4 4 0 2 1 0 19	nds TOT 2 4 3 6 5 0 0 2 1 4 27 5 0 0 2 1 4 27 5 0 0 0 2 1 4 2 1 1 1 1 1 1 1 1 1 1 1 1 1	For PF 2 3 2 4 1 1 1 1 1 1 1 1 1 1 1 1 1	15 FD 2 4 2 2 5 0 0 1 0 16 P	P 8 22 12 2 12 2 12 0 3 1 0 0 60	AS 0 2 2 1 4 0 0 0 0 0 0 1 1 1 1 1 1	TO 2 0 4 2 0 1 1 0 0 0 1 10 achin Peri	ST 1 2 2 0 0 0 0 0 0 0 0 0 0 0 0 0 0 0 0 0	Foul Blo as 3 0 1 0 0 0 0 0 0 0 0 0 0 0 0 0	cks n 0 1 1 2 1 0 0 0 0 0 0 0 0 0 0 0 0 0	+/- 3 -1 1 14 -5 -6 5 -11 -5 -1	1 st FG% 3PT% FT% 2 nd FG% 3PT% FT% GM FG% 3PT% FT%	6-23 1-12 6-9 14-31 6-13 7-8 20-54 7-25 13-17	26.1% 8.3% 66.7% 46.2% 87.5% 37.0% 28.0% 76.5%
NO. 21 2 3 11 23 1 23 1 23 1 23 1 23 1 23	4 (PL) - 60 Name Sam Waarden Isalah Wong Charlie Moore Kameron McC Anthony Wake Bersley Joog Wooga Poplar Densley Joog Wooga Poplar Densley Joog Wooga Poplar Densley Joog Mooga Poplar Densley Joog Bersley Joog Scoring Run I Scoring Run	G G G G G G G G G G G G G G	Min 36:44 39:04 37:27 23:01 38:10 03:14 06:32 12:06 03:42 00:14 0(14 2 12(2 rd )	Example 2015	38 (6-2 39 2-6 3-8 0-1 1-5 0-0 1-1 0-1 0-1 0-1 7-25 Point Paint Secc	FT 84.4 0.0 5-6 2.3 0.0 5-6 0.0 0.0 0.0 0.0 1.2 0.0 13-17 13-17 13-17 13-17 13-17 13-17	Re 0R 0 0 0 1 2 1 0 0 0 0 4 8 8 1 1 1 1 1 1 1 1 1 1 1 1 1 1 1 1 1	2 2 4 2 4 4 0 0 2 1 0 19	Inds TOT 2 4 3 6 5 0 2 1 4 27 5 0 0 2 1 4 27 5 0 0 2 1 1 0 0 2 1 0 0 2 1 0 0 0 0 0 0 0 0 0 0 0 0 0	Fox PF 2 3 2 4 1 1 1 1 1 1 1 1 1 1 2 2 4 1 1 1 2 2 4 1 1 1 2 2 4 1 1 1 2 2 4 1 1 1 1 1 1 1 1 1 1 1 1 1	15 FD 2 4 2 2 5 0 0 1 0 16 P	TP 8 22 12 2 12 0 3 1 0 0 60	AS 0 2 2 2 1 4 0 0 0 0 0 0 0 0 0 0 0 0 0 0 0 0 0 0	TO 2 0 4 2 0 1 1 0 0 0 1 10 achin Peri	1 2 0 2 2 0 0 0 0 0 0 0 0 0 0 0 0 0 0 0	Foul Blo as 3 0 1 0 0 0 0 0 0 0 0 0 0 0 0 0	cks n 0 1 1 2 1 0 0 0 0 0 0 0 0 0 0 0 0 0	+/- 3 -1 1 14 -5 -6 5 -11 -5 -1	1 st FG% 3PT% FT% 2 nd FG% 3PT% FT% GM FG% 3PT% FT%	6-23 1-12 6-9 14-31 6-13 7-8 20-54 7-25 13-17	26.1% 8.3% 66.7% 46.2% 87.5% 37.0% 28.0% 76.5%
NO. 21 2 3 11 23 1 23 1 23 1 23 1 23 1 23	4 (FL) - 60 Name Sam Waarden Lealah Wong Charlie Moore Jordan Miller Kameron McG Anthony Walk Bensley Josep Wooga Poplar Deng Gak n Je Jest lead I Scoring Run	G G G G G G G G G G FSU 26 (2 nd 19:33) 8(1 st 12:04)	Min 36:44 39:04 37:27 23:01 38:10 03:14 06:32 12:06 03:42 00:14 0(14 2 12(2 rd )	Example 2015	38 (6-2 39 2-6 3-8 0-1 1-5 0-0 1-1 0-1 0-1 0-1 7-25 Point Paint Secc	FT NA 0.0 5.6 0.0 5.6 0.0 0.0 1.2 0.0 13.17 13.17 vvers	Re 0R 0 0 0 1 2 1 0 0 0 0 4 8 8 1 1 1 1 1 1 1 1 1 1 1 1 1 1 1 1 1	2 2 4 2 4 4 0 0 2 1 0 19	100 100 100 100 100 100 100 100	Fox pr 2 3 2 4 1 1 1 1 1 1 1 1 1 1 20 26	IIS FD 2 4 2 2 5 0 0 1 0 16 F	P 8 22 12 2 12 2 12 0 3 1 0 0 60	AS 0 2 2 1 4 0 0 0 0 0 0 1 1 1 1 1 1	TO 2 0 4 2 0 4 2 0 1 0 0 1 10 10 Peri 3	ST 1 2 2 0 0 0 0 0 0 0 0 0 0 0 0 0 0 0 0 0	Foul Blo as 3 0 1 0 0 0 0 0 0 0 0 0 0 0 0 0	s::N cks 0 1 1 2 1 0 0 0 0 0 5 5 5 1 1 1 1 2 1 0 0 0 0 1 1 1 2 1 1 2 1 0 0 0 0	+/- 3 -1 1 14 -5 -6 5 -11 -5 -1	1 st FG% 3PT% FT% 2 nd FG% 3PT% FT% GM FG% 3PT% FT%	6-23 1-12 6-9 14-31 6-13 7-8 20-54 7-25 13-17	26.1% 8.3% 66.7% 46.2% 87.5% 37.0% 28.0% 76.5%

NCAA						Mia	Baske mi at Cassel 1021-22	t Vir Colse	ginia sum, Da	Tech	1						Game Du	ination: 1:5 lance: 7,00	N	CAA
Miami - 78				5-5 (7-2)										Official	: Ted	Valentine, Brian C	Connell, J	leb Hartnes	Hinn	ni (FL) - 73
Miami - 70	-	rve	FG	3P	FT	Re	boun	de	Fould				1	Blocks	1	Shorti	na By Pr	hoing		1067-75
NO. Name		Min	M-A	M-A	M-A		DR T		PF FG		AS	то		IS BA	+/-	1#1 FG%	14-27	51.9%	NO.	. Name
21 Sam Waardenburg	E 3	35:46	4.4	2.2	2.2	1	3	4	1 2	12	0	1	0	1 0	9	3PT%	4.9	44.4%		Sam Waardenburg
2 Isaiah Wong	G	34:44	4-10	1.2	3-3	0	1	1	1 1	12	0	2	1	1 2	6	FT%	4.4	100%		Isaiah Wong
3 Charlie Moore	G	37:30	5-12	3-6	0.0	0	2	2	3 1	13	6	2	5	0 0	1	and EQS	15.28	57.7%		Charlie Moore
11 Jordan Miller	G	31:50	7-9	2.4	2.3	2	5	7	3 2	18	2	0	0	2 0	4	397%	7.9	77.8%		Jordan Miller
23 Kameron McGusty	G	32-14	7-14	3.4	2.2	1	6	7	2 2	19	5	3	1	0 3	10	FT%	5.6	83.3%		Kameron McGusty
1 Anthony Walker		12:24	2.3	0-0	0-0	0	0	0	2 1	4	1	2		0 0	-7	GM EQ%	29.53	54.7%		Anthony Walker
4 Bensley Joseph		13:27	0-1	0-0	0.0	0	0		1 0	0	0	0		0 1	-8	397%	11.18	61.1%	4	Bensley Joseph
55 Wooga Poplar		12:05	0-0	0-0	0-0	0	0	0	0 0	0	0	0		0 0	0	FT%	9.10	90.0%		Rodney Miller Jr.
Team						1	0	1		0	-	0	- 1		12	Dead	Rell Reby	wands 1 0		Wooga Poplar
Totals			29-53	11-18	0.10	5	17 3	22	13 9	78	14	10	10	4 6	3				Tear	
100ana			20.00								Te	chni	cal F	ouls: )	IONE				Tota	als
Virginia Tech - 75		Re	cord: 10	0-10 (2-7							Те	chni			IONE					
Virginia Tech - 75			cord: 10 FG	3P	FT		boun				Te AS	_	er	Blocks	+/*	Shooti	ng By P		Geory	gia Tech - 62
Virginia Tech - 75 NO. Name		Min	FG M-A	3P M-A	FT M-A	OR	DR T	тот	PF FC	TP	AS	то	ST	Blocks	+/-	Shooti 1 st FG%	10-25	40.0%	Geory NO.	gia Tech - 62 . Name
Virginia Tech - 75 NO. Name 22 Keve Aluma	F	Min 32:25	FG M-A 5-8	3P M-A 1-2	FT M-A 3-3	on 1	DR 1	тот 3	1 2	<b>TP</b> 14	AS 3	<b>TO</b>	ST 1	Blocks IS BA	+/-	Shooti 1 st FG% 3PT%	10-25 7-16	40.0%	Geory NO.	gia Tech - 62 . Name Jordan Usher
Virginia Tech - 75 NO. Name 22 Keve Aluma 25 Justyn Mutts	F 2	Min 32:25 29:21	FG M-A 5-8 4-7	3P M-A 1-2 1-1	FT M-A 3-3 0-0	on 1 5	DR 1 2 5	тот 3 10	PF FE	14 9	<b>AS</b> 3 8	<b>TO</b>	ST 1	Blocks IS BA 3 1 1 2	+/- -11 8	Shooti 1 st FG% 3PT% FT%	10-25 7-16 4-6	40.0% 43.8% 66.7%	Geory NO. 4 12	gia Tech - 62 . Name Jordan Usher Khalid Moore
Virginia Tech - 75 NO. Name 22 Kerve Aluma 25 Justyn Mutts 0 Hunter Cattoor	F 2 F 2 G 3	Min 32:25 29:21 36:34	FG M-A 5-8 4-7 4-9	3P M-A 1-2 1-1 4-8	FT M-A 3-3 0-0 1-1	on 1	DR T 2 5 2	тот 3 10 2	PF FC 1 2 4 2 1 2	14 9 13	AS 3 8 2	<b>TO</b> 1 4 1	ST 1 0 1	Blocks IS BA 3 1 1 2 0 0	+/- -11 8 -6	Shooti 1 st FG% 3PT% FT% 2 nd FG%	10-25 7-16 4-6 15-25	40.0% 43.8% 66.7% 60.0%	Geory NO. 4 12 24	gia Tech - 62 . Name Jordan Usher Khalid Moore Rodney Howard
Arginia Tech - 75 NO. Name 22 Keve Aluma 25 Justyn Mutts 0 Hunter Cattoor 4 Nahiem Alleyne	F G G G	Min 32:25 29:21 36:34 28:17	FG M-A 5-8 4-7 4-9 4-9	3P M-A 1-2 1-1 4-8 3-5	FT N-A 3-3 0-0 1-1 2-2	0R 1 5 0 1	DR 1 2 5 2	тот 3 10 2 2	PF FE 1 2 4 2 1 2 1 1	14 9 13 13	<b>AS</b> 3 8	1 4 1	ST 1 0 1 0	Blocks IS BA 3 1 1 2 0 0 0 0	+/- -11 8 -6 -12	Shooli 1 ^{at} FG% 3PT% FT% 2 nd FG% 3PT%	10-25 7-16 4-6 15-25 6-10	40.0% 43.8% 66.7% 60.0% 60.0%	Geory NO. 4 12 24 0	gia Tech - 62 . Name Jordan Usher Khalid Moore Rodney Howard Michael Devoe
Virginia Tech - 75 NO. Name 22 Keve Aluma 25 Justyn Mutts 0 Hunter Cattoor 4 Nahiem Alleyne 5 Storm Murphy	F F G G G G	Min 32:25 29:21 36:34 28:17 25:43	5-8 4-7 4-9 1-4	3P N-A 1-2 1-1 4-8 3-5 1-4	FT M-A 3-3 0-0 1-1 2-2 0-0	0R 1 5 0 1 0	DR 1 2 2 1 3	3 10 2 2 3	PF FE 4 2 1 2 1 1 0 2	14 9 13 13 3	AS 3 8 2	TO 1 4 1 1 3	ST 1 0 1 0	Blocks is BA 3 1 1 2 0 0 0 0 0 0	+/- -11 8 -6 -12 -5	Shooti 1 st FO% 3PT% FT% 2 nd FO% 3PT% FT%	10-25 7-16 4-6 15-25 6-10 8-9	40.0% 43.8% 66.7% 60.0% 60.0% 88.9%	Geory NO. 4 12 24 0 1	gia Tech - 62 Jordan Usher Khalid Moore Rodney Howard Michael Devoe Kyle Sturdivant
Virginia Tech - 75 NO. Name 22 Keve Aluma 25 Justyn Mutts 0 Hunter Cattoor 4 Nahiem Alleyne 5 Storm Murphy 1 David NGuessan	F 2 G 2 G 2 I	Min 32:25 29:21 36:34 28:17 25:43 18:14	FG M-A 5-8 4-7 4-9 4-9 1-4 2-3	3P M-A 1-2 1-1 4-8 3-5 1-4 0-1	FT M-A 3-3 0-0 1-1 2-2 0-0 2-4	on 1 5 0 1 0 0 0	DR T 2 5 1 3 2	3 10 2 2 3 2	PF FC 1 2 4 2 1 2 1 1 0 2 1 2	TP 14 9 13 13 3 6	AS 3 8 2	TO 1 4 1 1 3 0	ST 1 0 1 0 0 0 0	Blocks is BA 3 1 1 2 0 0 0 0 0 0 0 0 0 0	+/- -11 8 -6 -12 -5 -3	Shool 1 st FG% 3PT% FT% 2 nd FG% 3PT% FT% GM FG%	10-25 7-16 4-6 15-25 6-10 8-9 25-50	40.0% 43.8% 66.7% 60.0% 60.0% 88.9% 50.0%	Geory NO. 4 12 24 0 1 5	gia Tech - 62 . Name Jordan Usher Khalid Moore Rodney Howard Michael Devoe Kyle Sturdivant Deivon Smith
Virginia Tech - 75 NO. Name 22 Keve Aluma 25 Justyn Mutts 0 Hunter Cattoor 4 Nahiem Alleyne 5 Storm Murphy 1 David N'Guessan 3 Sean Podula	F 2 G 2 G 2 I 1	Min 32:25 29:21 36:34 28:17 25:43 18:14 14:17	FG M-A 5-8 4-7 4-9 1-4 2-3 1-4	3P M-A 1-2 1-1 4-8 3-5 1-4 0-1 1-1	FT M-A 3-3 0-0 1-1 2-2 0-0 2-4 1-2	0R 1 5 0 1 0	DR 1 2 5 1 3 2 2 2	10 2 2 3 2 2 2 2 2	PF FE 1 2 4 2 1 2 1 1 0 2 1 2 1 1 0 2 1 2 1 1	TP 14 9 13 13 3 6 4	AS 3 8 2 0 1 1 1	TO 1 4 1 1 3 0 4	ST 1 0 1 0 0 0 0	Blocks 15 BA 3 1 1 2 0 0 0 0 0 0 0 0 0 0 0 0 0 1	+/- -11 8 -6 -12 -5 -3 2	Shooti 1 ⁴⁴ FG% 3PT% FT% 2 nd FG% 3PT% FT% GM FG% 3PT%	10.25 7.16 4.6 15.25 6.10 8.9 25.50 13.26	40.0% 43.8% 66.7% 60.0% 88.9% 50.0%	0eon NO. 4 12 24 0 1 5 10	gia Tech - 62 Jordan Usher Khalid Moore Rodney Howard Michael Devoe Kyle Sturdivant Deivon Smith Dallan "Deebo" Co
Virginia Tech - 75 NO. Name 22 Kerve Aluma 25 Justyn Mutis 0 Hunter Catioor 4 Nahiem Alleyne 5 Storm Muophy 1 David N'Guessan 3 Sean Pedulla 13 Darius Maddox	F 2 G 2 G 2 I 1	Min 32:25 29:21 36:34 28:17 25:43 18:14	FG M-A 5-8 4-7 4-9 4-9 1-4 2-3	3P M-A 1-2 1-1 4-8 3-5 1-4 0-1	FT M-A 3-3 0-0 1-1 2-2 0-0 2-4	on 1 5 0 1 0 0 0	DR 1 2 5 1 3 2 2 2 2	10 2 2 3 2 2 2 2 2	PF FC 1 2 4 2 1 2 1 1 0 2 1 2	TP 14 9 13 13 3 6 4 13	AS 3 8 2	TO 1 4 1 3 0 4 0	ST 1 0 1 0 0 0 0	Blocks is BA 3 1 1 2 0 0 0 0 0 0 0 0 0 0	+/- -11 8 -6 -12 -5 -3	Shooti 1 ⁴⁴ FG% 3PT% FT% 2 nd FG% 3PT% FT% GM FG% 3PT% FT%	10.25 7.16 4.6 15.25 6.10 8.9 25.50 13.26 12.15	40.0% 43.8% 66.7% 60.0% 88.9% 50.0% 50.0% 80.0%	Geon NO. 4 12 24 0 1 5 10 13	gia Tech - 62 Jordan Usher Khalid Moore Rodney Howard Michael Devoe Kyle Stardivant Deivon Smith Dallan "Deebo" Co Miles Kelly
Virginia Tech - 75 NO. Name 22 Kervo Aluma 25 Justyn Mutts 0 Hunter Cattoor 4 Nahilem Alleyne 5 Storm Murphy 1 David Nicessan 3 Sean Pedulla 13 Darius Maddox Team	F 2 G 2 G 2 I 1	Min 32:25 29:21 36:34 28:17 25:43 18:14 14:17 15:09	<b>FG</b> <b>M-A</b> 5-8 4-7 4-9 4-9 1-4 2-3 1-4 4-6	3P N-A 1-2 1-1 4-8 3-5 1-4 0-1 1-1 2-4	FT M-A 3-3 0-0 1-1 2-2 0-0 2-4 1-2 3-3	om 1 5 0 1 0 0 0 1 1	DR 1 2 5 2 1 3 2 2 2 2 0	10 2 2 3 2 2 3 1 1	PF FC 1 2 4 2 1 2 1 1 0 2 1 2 1 1 0 1	TP 14 9 13 13 3 6 4 13 0	AS 3 8 2 0 1 1 1 4	TO 1 4 1 3 0 4 0 0	ST 1 0 1 0 0 0 0 0	Blocks is BA 3 1 1 2 0 0 0 0 0 0 0 0 0 0 0 1 2 0	+/- -11 8 -6 -12 -5 -3 2 12	Shooti 1 ⁴⁴ FG% 3PT% FT% 2 nd FG% 3PT% FT% GM FG% 3PT% FT%	10.25 7.16 4.6 15.25 6.10 8.9 25.50 13.26 12.15	40.0% 43.8% 66.7% 60.0% 88.9% 50.0%	Geory NO. 4 12 24 0 1 5 100 13 Teal	gia Tech - 62 Jordan Usher Khalid Moore Rodney Howard Michael Devoe Kyle Sturdivant Deivon Smith Dallan "Deebo" Co Miles Kelly m
Virginia Tech - 75 NO. Name 22 Kere Aluma 25 Justyn Witts 0 Hunter Caticor 4 Nahiem Alleyne 5 Storm Muophy 1 David N'Guessan 3 Sean Pedulla 13 Darius Maddox	F 2 G 2 G 2 I 1	Min 32:25 29:21 36:34 28:17 25:43 18:14 14:17 15:09	<b>FG</b> <b>M-A</b> 5-8 4-7 4-9 4-9 1-4 2-3 1-4 4-6	3P N-A 1-2 1-1 4-8 3-5 1-4 0-1 1-1 2-4	FT M-A 3-3 0-0 1-1 2-2 0-0 2-4 1-2 3-3	om 1 5 0 1 0 0 0 1 1	DR 1 2 5 2 1 3 2 2 2 2 0	10 2 2 3 2 2 3 1 1	PF FE 1 2 4 2 1 2 1 1 0 2 1 2 1 1 0 2 1 2 1 1	TP 14 9 13 13 3 6 4 13 0	AS 3 8 2 0 1 1 1 4 20	TO 1 4 1 3 0 4 0 0 14	ST 1 0 1 0 0 0 0 0 2	Blocks IS BA 3 1 1 2 0 0 0 0 0 0 0 0 0 0 0 0 0 1 2 0 5 4	+/- -11 8 -6 -12 -5 -3 2 12 -3	Shooli 1 ⁴⁴ FG% 3PT% FT% 2nd FG% 3PT% FT% GM FG% 3PT% FT% Dead	10.25 7.16 4.6 15.25 6.10 8.9 25.50 13.26 12.15	40.0% 43.8% 66.7% 60.0% 88.9% 50.0% 50.0% 80.0%	Geon NO. 4 12 24 0 1 5 10 13	gia Tech - 62 Jordan Usher Khalid Moore Rodney Howard Michael Devoe Kyle Sturdivant Deivon Smith Dallan "Deebo" Co Miles Kelly m
Virginia Tech - 75 NO. Name 22 Kere Aluma 25 Justyn Mutts 0 Hunter Cattoor 4 Nahiem Aleyne 5 Storm Murphy 1 David Neussan 3 Sean Podulla 13 Darius Maddox Team Totals	F 2 2 6 2 2 6 1 1 1 1 1 1 1 1 1 1 1 1 1 1	Min 32:25 29:21 36:34 28:17 25:43 18:14 14:17 15:09	5-8 5-8 4-7 4-9 1-4 2-3 1-4 4-6	3P N-A 1-2 1-1 4-8 3-5 1-4 0-1 1-1 2-4	FT M-A 3-3 0-0 1-1 2-2 0-0 2-4 1-2 3-3	om 1 5 0 1 0 0 0 1 1	DR 1 2 5 2 1 3 2 2 2 2 0	10 2 2 3 2 2 3 1 1	PF FC 1 2 4 2 1 2 1 1 0 2 1 2 1 1 0 1	TP 14 9 13 13 3 6 4 13 0	AS 3 8 2 0 1 1 1 4 20	TO 1 4 1 3 0 4 0 0 14	ST 1 0 1 0 0 0 0 0 2	Blocks is BA 3 1 1 2 0 0 0 0 0 0 0 0 0 0 0 1 2 0	+/- -11 8 -6 -12 -5 -3 2 12 -3	Shooli 1 ⁴⁴ FG% 3PT% FT% 2nd FG% 3PT% FT% GM FG% 3PT% FT% Dead	10.25 7.16 4.6 15.25 6.10 8.9 25.50 13.26 12.15	40.0% 43.8% 66.7% 60.0% 88.9% 50.0% 50.0% 80.0%	Geory NO. 4 12 24 0 1 5 100 13 Teal	gia Tech - 62 Jordan Usher Khalid Moore Rodney Howard Michael Devoe Kyle Sturdivant Deivon Smith Dallan "Deebo" Co Miles Kelly m
Virginia Tech - 75 NO. Name 22 Kere Aluma 25 Justyn Mutts 0 Hunter Cathoor 4 Nahiem Alleyne 5 Storm Muophy 1 David N'Guetsan 3 Sean Peckila 13 Darius Maddax Team Totals Can	F 2 G 2 G 2 I 1 1	Min 32:25 29:21 36:34 28:17 25:43 18:14 14:17 15:09 Hoki	Cord: 10 FG 5-8 4-7 4-9 1-4 2-3 1-4 4-6 25-50 es	3P M-A 1-2 1-1 4-8 3-5 1-4 0-1 1-1 2-4 13-26	FT M-A 3-3 0-0 1-1 2-2 0-0 2-4 1-2 3-3 12-15	om 1 5 0 1 0 0 0 1 1	DR T 2 5 2 1 3 2 2 2 2 0 19	10 2 2 2 3 2 2 3 1 2 2 3 1 2 2 3 1 2 2 3 1 2 2 3 2 2 3 1 2 2 3 2 2 3 2 2 2 3 2 2 3 2 2 3 2 2 3 2 2 3 2 2 3 2 2 3 2 2 3 2 2 3 2 2 3 3 2 2 3 2 2 3 2 2 3 2 2 3 3 2 2 2 3 3 2 2 3 3 2 2 3 3 2 2 3 3 2 2 3 3 2 2 3 3 2 2 3 3 2 2 2 3 3 2 2 3 3 2 2 3 3 2 2 3 3 2 2 3 3 2 2 3 3 2 2 3 3 2 2 3 3 2 2 3 3 2 2 2 3 3 2 2 3 3 2 2 2 3 3 2 2 2 3 2 2 3 2 2 2 2 3 2 2 2 2 3 2 2 2 2 2 2 2 2 2 2 2 2 2 2 2 2 2 2 2 2	PF FE 1 2 4 2 1 2 1 1 0 2 1 2 1 2 1 1 0 2 1 1 0 1 9 13	TP 14 9 13 13 3 6 4 13 0 75	AS 3 8 2 0 1 1 1 1 4 20 Te	TO 1 4 1 3 0 4 0 14 chni	ST 1 1 0 1 0 0 0 0 0 0 0 0 0 0 0 0 0	Blocks IS BA 3 1 1 2 0 0 0 0 0 0 0 0 0 0 0 0 0 1 2 0 6 4 ouls: 1	+/- -11 8 -6 -12 -5 -3 2 12 -3 ONE	Shooli 1 ⁴⁴ FG% 3PT% FT% 2nd FG% 3PT% FT% GM FG% 3PT% FT% Dead	10.25 7.16 4.6 15.25 6.10 8.9 25.50 13.26 12.15	40.0% 43.8% 66.7% 60.0% 88.9% 50.0% 50.0% 80.0%	Geory NO. 4 12 24 0 1 5 100 13 Teal	gia Tech - 62 . Name Jordan Usher Khalid Moore Rodney Howard Michael Devoe Kyle Skurdwant Deivon Smith Delvon Smith Del
Virginia Tech - 75 NO. Name 22 Kere Aluma 25 Justyn Mutts 0 Hunter Cathoor 4 Nahiem Alleyne 5 Storm Muophy 1 David N'Guetsan 3 Sean Peckila 13 Darius Maddax Team Totals Can	F 2 2 6 2 2 6 1 1 1 1 1 1 1 1 1 1 1 1 1 1	Min 32:25 29:21 36:34 28:17 25:43 18:14 14:17 15:09 Hoki	Cord: 10 FG 5-8 4-7 4-9 1-4 2-3 1-4 4-6 25-50 es	3P N-A 1-2 1-1 4-8 3-5 1-4 0-1 1-1 2-4	FT M-A 3-3 0-0 1-1 2-2 0-0 2-4 1-2 3-3 12-15	om 1 5 0 1 0 0 0 1 1	DR 1 2 5 2 1 3 2 2 2 2 0	10 2 2 2 3 2 2 3 1 2 2 3 1 2 2 3 1 2 2 3 1 2 2 3 2 2 3 1 2 2 3 2 2 3 2 2 2 3 2 2 3 2 2 3 2 2 3 2 2 3 2 2 3 2 2 3 2 2 3 2 2 3 2 2 3 3 2 2 3 2 2 3 2 2 3 2 2 3 3 2 2 2 3 3 2 2 3 3 2 2 3 3 2 2 3 3 2 2 3 3 2 2 3 3 2 2 3 3 2 2 2 3 3 2 2 3 3 2 2 3 3 2 2 3 3 2 2 3 3 2 2 3 3 2 2 3 3 2 2 3 3 2 2 3 3 2 2 2 3 3 2 2 3 3 2 2 2 3 3 2 2 2 3 2 2 3 2 2 2 2 3 2 2 2 2 3 2 2 2 2 2 2 2 2 2 2 2 2 2 2 2 2 2 2 2 2	PF FE 1 2 4 2 1 2 1 1 0 2 1 2 1 2 1 1 0 2 1 1 0 1 9 13	TP 14 9 13 13 3 6 4 13 0 75	AS 3 8 2 0 1 1 1 1 4 20 Te	TO 1 4 1 1 3 0 4 0 14 chni	ST 1 1 0 1 0 0 0 0 0 0 0 0 0 0 0 0 0 0 0 0	Blocks IS BA 3 1 1 2 0 0 0 0 0 0 0 0 0 0 0 0 0 0 0	+/- -11 8 -6 -12 -5 -3 2 12 -3 ONE 9	Shooli 1 ⁴⁴ FG% 3PT% FT% 2nd FG% 3PT% FT% GM FG% 3PT% FT% Dead	10.25 7.16 4.6 15.25 6.10 8.9 25.50 13.26 12.15	40.0% 43.8% 66.7% 60.0% 88.9% 50.0% 50.0% 80.0%	Geon NO. 4 12 24 0 1 5 10 15 5 10 15 5 10 15 5 10 15 5	gia Tech - 62 . Name Jordan Ukher Khalid Moore Rodney Howard Michael Devoe Kyls Sturdwant Dailan "Deebe" Co Mies Kelly m als
Vinginia Tech - 75 NO, Name 22 Koop Munia 25 Koop Munia 25 Honder Calloor 4 Nahiem Alloyne 5 Stern Murphy 1 David Nicensan 3 Saan Pedula 13 Darius Maddox Team Tetals Biggest lead 11 (1 st	F 2 G 2 G 2 I 1 1	Min 12:25 29:21 36:34 25:43 18:14 14:17 15:09 Hoki 6 (2 rd	cord: 10 FG 5-8 4-7 4-9 1-4 2-3 1-4 2-3 1-4 4-6 25-50 6:35)	3P M-A 1-2 1-1 4-8 3-5 1-4 0-1 1-1 2-4 13-26 Points	FT M-A 3-3 0-0 1-1 2-2 0-0 2-4 1-2 3-3 12-15	om 1 5 0 1 0 0 0 1 1	DR 1 2 5 2 1 3 2 2 2 0 19 3 Cane	10 10 2 2 3 2 2 3 1 28 1 28	PF FC 1 2 4 2 1 2 1 2 1 1 0 2 1 2 1 2 1 1 0 1 9 13 okies	TP 14 9 13 13 3 6 4 13 0 75	AS 3 8 2 0 1 1 1 4 20 Te iod b	TO 1 4 1 3 0 4 0 0 14 chni w Pe	ST   1 1 1 0 1 0 0 0 0 0 0 0 0 0 0 0 0 0	Blocks is BA 3 1 1 2 0 0 0 0 0 0 0 0 0 0 0 0 0 0 0	+/- -11 8 -6 -12 -5 -3 2 12 -3 ONE 9	Shooli 1 ⁴⁴ FG% 3PT% FT% 2nd FG% 3PT% FT% GM FG% 3PT% FT% Dead	10.25 7.16 4.6 15.25 6.10 8.9 25.50 13.26 12.15	40.0% 43.8% 66.7% 60.0% 88.9% 50.0% 50.0% 80.0%	0eem NO. 4 12 24 0 1 1 5 5 10 13 3 Tean Totz Bigg	gia Tech - 62 Name Jordan Usher Khalid Moore Rodney Howard Michael Devard Michael Devard Michael Studiyant Dailan "Deebo" Co Miles Kelly m als gest lead 19 (19 19 19 19 19 19 19 19 19 19 19 19 19 1
Virgisla Tech - 75           NO. Name           25 Kere Aluma           25 Jusp Nuts           25 Jusp Nuts           26 Jusp Nuts           5 Storm Morphy           1 David VGuessan           3 Seate Pedula           13 Derics Maddor           Team           Totals           Biggest lead         11 (1**	F 2 G 2 G 2 G 2 1 1 1 1 1 1 1 3:18) 6	Min 12:25 29:21 36:34 25:43 18:14 14:17 15:09 Hoki 6 (2 rd	cord: 10 FG 5-8 4-7 4-9 1-4 2-3 1-4 2-3 1-4 4-6 25-50 6:35)	3P 3A 1-2 1-1 4-8 3-5 1-4 0-1 1-1 2-4 13-26 Points Turno	FT M-A 3-3 0-0 1-1 2-2 0-0 2-4 1-2 3-3 12-15 ifrom vers	om 1 5 0 1 0 0 1 1 0 0 1 1 1 9	2 5 2 1 3 2 2 2 2 0 19 5 7 2 2 2 0 19 5 2 2 0 19 5 2 2 2 0 19 5 2 2 2 2 0 19 5 2 2 2 2 2 2 2 2 2 2 2 2 2 2 2 3 2 2 2 2 3 2 2 2 3 2 2 2 3 2 2 3 2 2 3 2 2 3 2 2 3 2 3 2 2 3 3 2 2 3 2 3 2 3 2 3 2 3 3 2 3 2 3 2 3 2 3 2 3 3 2 3 3 2 3 3 2 3 3 2 3 3 2 3 3 2 3 3 2 3 3 2 3 3 3 3 3 2 3 3 3 3 3 3 2 3 3 3 3 3 3 3 3 3 3 3 3 3 3 3 3 3 3 3 3	10 10 2 2 3 2 2 3 1 28 1 28	PF FC 1 2 4 2 1 2 1 2 1 2 1 1 0 2 1 1 0 1 9 13 okies 8	TP 14 9 13 13 3 6 4 13 0 75	AS 3 8 2 0 1 1 1 1 4 20 Te	TO 1 4 1 1 3 0 4 0 14 chni	ST   1 1 1 0 1 0 0 0 0 0 0 0 0 0 0 0 0 0	Blocks is BA 3 1 1 2 0 0 0 0 0 0 0 0 0 0 0 0 0 0 0	+/- -11 8 -6 -12 -5 -3 2 12 -3 ONE 9	Shooli 1 ⁴⁴ FG% 3PT% FT% 2nd FG% 3PT% FT% GM FG% 3PT% FT% Dead	10.25 7.16 4.6 15.25 6.10 8.9 25.50 13.26 12.15	40.0% 43.8% 66.7% 60.0% 88.9% 50.0% 50.0% 80.0%	0400 NO. 4 12 24 0 1 5 10 13 10 13 10 13 10 13 10 13 10 10 13 10 13 10 10 10 10 10 10 10 10 10 10	gia Tech - 62 Name Jordan Usher Khalid Moore Rodray Howard Michael Devoe Kyla Skudivant Delvon Smith Dallan "Deebo" Co Miles Koly m als gest lead 19 (; 4 Scoring Run   8
Vinginia Tech - 75 NO, Name 22 Koop Munia 25 Koop Munia 25 Honder Calloor 4 Nahiem Alloyne 5 Stern Murphy 1 David Nicensan 3 Saan Pedula 13 Darius Maddox Team Tetals Biggest lead 11 (1 st	F 2 G 2 G 2 G 2 I 1 1 1 1 1 1 1 1 1 1 1 1 1 1 1 1 1 1	Min 12:25 29:21 36:34 25:43 18:14 14:17 15:09 Hoki 6 (2 rd	cord: 1/1 FG 5-8 4-7 4-9 1-4 2-3 1-4 2-3 1-4 4-6 25-50 8-58) 8-58)	3P M-A 1-2 1-1 4-8 3-5 1-4 0-1 1-1 2-4 13-26 Points Turno Paint	FT M-A 3-3 0-0 1-1 2-2 0-0 2-4 1-2 3-3 12-15 ifrom vers	on 1 5 0 1 1 0 0 0 1 1 1 9 0 0 0 1 1 1 1 9 0 0 0 0	001 1 2 5 2 1 3 2 2 2 2 2 2 0 19 3 0 19 3 0 0 19 3 0	100 100 2 2 3 2 2 3 1 28 Hereit	PF FC 1 2 4 2 1 2 1 2 1 2 1 2 1 1 0 2 1 2 1 2 1 2 1 2 1 2 1 2 1 2 1	TP 14 9 13 13 3 6 4 13 3 6 4 13 0 75 Per C:	AS 3 8 2 0 1 1 1 4 20 Te iod b	TO 1 4 1 3 0 4 0 0 14 chni w Pe	ST   1 1 0 1 0 0 0 0 0 0 0 0 0 0 0 0 0	Blocks         BA           IS         I           I         I           I         I           I         I           I         I           I         I           I         I           I         I           I         I           I         I           I         I           I         I           I         I           I         I           I         I           I         I	+/- -11 8 -6 -12 -5 -3 2 12 -3 ONE 9	Shooli 1 ⁴⁴ FG% 3PT% FT% 2nd FG% 3PT% FT% GM FG% 3PT% FT% Dead	10.25 7.16 4.6 15.25 6.10 8.9 25.50 13.26 12.15	40.0% 43.8% 66.7% 60.0% 88.9% 50.0% 50.0% 80.0%	0 con NO. 4 12 24 4 0 1 5 10 10 13 10 10 10 10 10 10 10 10 10 10	gia Tech - 62 Name Jordan Usher Khalid Moore Rodney Howard Michael Devard Michael Devard Michael Studiyant Dailan "Deebo" Co Miles Kelly m als gest lead 19 (19 19 19 19 19 19 19 19 19 19 19 19 19 1

											ne - h									Carrie Ta	unation: 2
						Mian	ni (F	L) at	Ge	orgi	a Te	ech									uration: 2 dance: 5
NCAA						01/2		АсСаті				ta.								Allan	
							Geo	ingla Te	sch va	Mar	-					~		Read 1	-	Dennel Law	nel Spearr
Miami (FL) - 73			cord: 1													Off	iciaia:	Den: :	Smen, AJ	Deess, Jee	nei opean
Miami (FL) - 73		He	FG	3P	) FT			inds	1.0	als	r –	<u> </u>	_	r –		inks			01	na By F	and a d
NO. Name		Min	FG	M-A	P1			TOT		m	TP	AS	то	ST	BIC	RA	+/-		FON	10-26	-enico 38 5
21 Sam Waarde	nhum P		2-4	2-4	2-2	00	3	4	2	4	8	1	0	0	0	0	6	1*	SPT%	5.12	41.7
21 Sam Waarde 2 Isaiah Wong	nourg F		2.4	0.5	4.7	1	5	4	3	3	8	1	4	1	0	1	9		3P1%	5-12	41.73 91.75
<ol> <li>Isaian wong</li> <li>Charlie Moore</li> </ol>			2-10	2-4	4-7	1	3	4	3	2	12	3	4	1	0	1	9		d FON	12.27	44.4
3 Charlie Moore	e (		5-10	0.2	3.3	1	7	4	1	2	12	2	4	4	0	0	10	20	SPT%	3,13	23.14
23 Kameron Mol		38:05	5-16	2.7	8.8	2	3	5	2	4	20	2	3	1	0	0	11		SP1%	3-13	23.15
1 Anthony Walk		12-59	2.3	1.1	2.2	0	2	2	3	1	7	0	1	0	0	0	4		A FON	22,53	41.5
4 Bensley Jose		22:08	1.1	1-1	2.3	0	5	5	0	2	5	2	3	0	0	0	*	G	SPT%	8.25	41.55
14 Bodney Miller		01:28	0.0	0.0	0.0	0		0	0	0	0	0	0	0	0	0	-6	1	ET%	21.25	84.05
55 Wooda Popla		07:36	0.1	0.1	0.0	0	0	0	1	0	0	0	0	0	0	0	8	L			04.01
55 Wooga Popia Team		107:36	01	0.1	0.0	1	3	4	1	J	0	0	1	0	10	U	6		Dead	Ball Reb	ounds: 2
Totals			22-53	le er	21-25		31	38	17	19	73						11				
												13	16	8	0						
Georgia Tech - 62		Re	cord: 9	-			bou		For			Те		_		ls::Ni	ONE	_	Shoot	na By F	eriod
		Re	cord: 9	11 (2-7	2		bou		1	ıls .		Те		ical ST	Blo				Shoot	ng By F	
	r f	Min	cord: 9-	11 (2-7 3P	FT	Re	bou	nds	Fou	ils ro		Те		_	Blo	cks	ONE	1*			38.4
NO. Name		Min 36:42	FG M-A	11 (2-7 3P M-A	FT M-A	Re	bou	nds TOT	Fou	als ro 3	тр	Te AS	то	ST	Blo	cks BA	3NC	14	FG%	12-33	36.4 ⁴ 30.0 ⁴
NO. Name 4 Jordan Usher	F	Min 36:42 35:05	Cord: 9- FG M-A 7-14	11 (2-7 3P M-A 1-6	FT M-A 0-1	Re on	bou pr 9	nds TOT 10	For pr 2	als ro 3	<b>TP</b>	AS 6	<b>TO</b> 3	ST 0	Blo ss	cks BA 0	+/+ +/-	ľ	FG% 3PT%	12-33 3-10	38.4 30.0 25
NO. Name 4 Jordan Usher 12 Khalid Moore	ard C	Min 36:42 35:05 11:07	FG M-A 7-14 9-12	11 (2-7 3P M-A 1-6 0-0	FT M-A 0-1 1-2	Re oR 1 2	bou pr 9	nds ToT 10 3	Fou pr 2 4	als ro 3 2 0	<b>TP</b> 15 19	To AS 6 0	<b>TO</b> 3 2	ST 0 1	Blo BS 0 0	oks BA 0 0	+/+ -10 -5	ľ	FG% 3PT% FT%	12-33 3-10 1-4	38.4 30.0 25 53.8
NO. Name 4 Jordan Usher 12 Khalid Moore 24 Rodney How	ard C	Min 36:42 35:05 11:07	FG M-A 7-14 9-12 0-1	11 (2-7 3P M-A 1-6 0-0 0-0	FT N-A 0-1 1-2 0-0	Re on 1 2 0	bou pr 9 1 0	nds TOT 10 3 0	Fot pr 2 4 4	als ro 3 2 0	<b>TP</b> 15 19	To AS 6 0 0	<b>TO</b> 3 2 2	0 1	Blo as 0 0	oks BA 0 0 0	+/+ -10 -5 -4	ľ	FG% 3PT% FT% FG%	12-33 3-10 1-4 14-26	36.4 30.0 25 53.8 36.4
NO. Name 4 Jordan Usher 12 Khalid Moore 24 Rodney How 0 Michael Devo	ard C se G nt G	Min 36:42 35:05 11:07 31:21	FG M-A 7-14 9-12 0-1 4-11	11 (2-7 3P M-A 1-6 0-0 0-0 2-4	FT M-A 0-1 1-2 0-0 2-4	Re oR 1 2 0 0	bou pr 9 1 0 5	nds ToT 10 3 0 5	Fot pr 2 4 4 1	als 70 3 2 0 6	TP 15 19 0 12	AS 6 0 4	TO 3 2 2 3	0 1 1 2	Blo 85 0 0 1	0 0 0 0	+/+ -10 -5 -4 -20	2 ⁿ	FG% 3PT% FT% FG% 3PT%	12-33 3-10 1-4 14-26 4-11	38.4 30.0 25 53.8 36.4 33.3
NO. Name 4 Jordan Usher 12 Khalid Moore 24 Rodney How 0 Michael Devo 1 Kyle Sturdiva	and C ard C nt G	Min 36:42 35:05 11:07 31:21 24:29	FG M-A 7-14 9-12 0-1 4-11 0-5	11 (2-7 3P M-A 1-6 0-0 0-0 2-4 0-1	FT M-A 0-1 1-2 0-0 2-4 0-1	Re on 1 2 0 0	bou pr 9 1 0 5 2	nds ToT 10 3 0 5 2	Fot pr 2 4 4 1 3	als 70 3 2 0 6	TP 15 19 0 12 0	AS 6 0 4 3	TO 3 2 2 3 2	0 1 2 2	Blo 0 0 0 1 0	0 0 0 0 0 0	+/- -10 -5 -4 -20 -9	2 ⁿ	FG% SPT% FT% FG% SPT% FT%	12-33 3-10 1-4 14-28 4-11 2-6	36.4 30.0 25 53.8 36.4 33.3 44.1
NO. Name 4 Jordan Usher 12 Khalid Moore 24 Rodney How 0 Michael Devo 1 Kyle Sturdiva 5 Deivon Smith	and C ard C nt G	Min 36:42 35:05 11:07 31:21 24:29 19:38	FG H-A 7-14 9-12 0-1 4-11 0-5 2-4	11 (2-7 3P M-A 1-6 0-0 0-0 2-4 0-1 0-0	FT M-A 0-1 1-2 0-0 2-4 0-1 0-2	Re on 1 2 0 0 2	bou pr 9 1 0 5 2 3	nds tot 10 3 0 5 2 5	Fot pr 2 4 4 1 3 1 2	als 70 3 2 0 6 1 4 1	TP 15 19 0 12 0 4	AS 6 0 4 3 3	TO 3 2 2 3 2 1	ST 0 1 2 2 1	Blo 0 0 1 0 0	cks BA 0 0 0 0 0 0	+/+ -10 -5 -4 -20 -9 -6	2 ⁿ	FG% SPT% FT% FG% SPT% FT% FG%	12-33 3-10 1-4 14-26 4-11 2-6 26-59	36.4 30.0 25 53.8 36.4 33.3 44.1 33.3
NO. Name 4 Jordan Ushen 12 Khalid Moore 24 Rodney How 0 Michael Devo 1 Kyle Stardiva 5 Deivon Smith 10 Dallan "Deebr	and C ard C nt G	Min 36:42 35:05 11:07 31:21 24:29 19:38 26:00	FG 8-A 7-14 9-12 0-1 4-11 0-5 2-4 1-6	11 (2-7 3P M-A 1-6 0-0 0-0 2-4 0-1 0-0 1-4	FT M-A 0-1 1-2 0-0 2-4 0-1 0-2 0-0	Re or 1 2 0 0 2 0	bou pr 9 1 0 5 2 3 1	nds tot 10 3 0 5 2 5 1	Fot pr 2 4 4 1 3 1 2	als 70 3 2 0 6 1 4 1	TP 15 19 0 12 0 4 3	AS 6 0 4 3 3 1	TO 3 2 2 3 2 1 1	0 1 2 2 1 3	Blo 0 0 0 1 0 0 0 0 0 0 0 0 0 0 0 0 0	0 0 0 0 0 0 0 0 0 0	+/+ -10 -5 -4 -9 -6 -5	2 ⁿ	F0% 3PT% FT% 4F0% 3PT% FT% 3PT% FT%	12-33 3-10 1-4 14-28 4-11 2-6 26-59 7-21 3-10	36.4 30.0 25 53.8 36.4 33.3 44.1 33.3 33.0
12 Khalid Moore 24 Rodney How 0 Michael Devo 1 Kyle Sturdiva 5 Deivon Smith 10 Dallan "Deebi 13 Miles Kelly	and C ard C nt G	Min 36:42 35:05 11:07 31:21 24:29 19:38 26:00	FG 8-A 7-14 9-12 0-1 4-11 0-5 2-4 1-6	11 (2-7 3P M-A 1-6 0-0 0-0 2-4 0-1 0-0 1-4 3-6	FT M-A 0-1 1-2 0-0 2-4 0-1 0-2 0-0 0-0 0-0	Re on 1 2 0 0 2 0 0	bou pr 9 1 0 5 2 3 1 0	nds TOT 10 3 0 5 2 5 1 0	Fot pr 2 4 4 1 3 1 2	als ro 3 2 0 6 1 4 1 0	TP 15 19 0 12 0 4 3 9	AS 6 0 4 3 3 1	TO 3 2 3 2 1 1 0 0	0 1 2 2 1 3	Blo 0 0 0 1 0 0 0 0 0 0 0 0 0 0 0 0 0	0 0 0 0 0 0 0 0 0 0 0	+/+ -10 -5 -4 -9 -6 -5	2 ⁿ	F0% 3PT% FT% 4F0% 3PT% FT% 3PT% FT%	12-33 3-10 1-4 14-28 4-11 2-6 26-59 7-21 3-10	Veriod 38.4 30.0 25 53.8 36.4 33.3 44.1 33.3 30.0 ounds: 3
NO. Name 4 Jordan Ushei 12 Khalid Moore 24 Rodney How 0 Michael Devo 1 Kyle Stardiva 5 Deivon Smith 10 Dallan 'Deebi 13 Miles Kelly Team	and C ard C nt G	Min 36:42 35:05 11:07 31:21 24:29 19:38 26:00	FG H-A 7-14 9-12 0-1 4-11 0-5 2-4 1-6 3-6	11 (2-7 3P M-A 1-6 0-0 0-0 2-4 0-1 0-0 1-4 3-6	FT M-A 0-1 1-2 0-0 2-4 0-1 0-2 0-0 0-0 0-0	Re on 1 2 0 0 2 0 0 0 1	bou pr 9 1 0 5 2 3 1 0 4	nds TOT 10 3 0 5 2 5 1 0 5	Fot pr 2 4 4 1 3 1 2 2	als ro 3 2 0 6 1 4 1 0 17	TP 15 19 0 12 0 4 3 9 0 62	AS 6 0 4 3 1 0 17	<b>TO</b> 3 2 2 3 2 1 1 1 0 0 14	ST 0 1 2 2 1 3 1	Blo 0 0 1 0 0 0 0 1 1 0 0 0 1 1 1 1 1 1 1 1 1 1 1 1 1	Cks EA 0 0 0 0 0 0 0 0 0 0 0 0 0	+/- -10 -5 -4 -9 -6 -5 4 -11	2 ⁿ	F0% 3PT% FT% 4F0% 3PT% FT% 3PT% FT%	12-33 3-10 1-4 14-28 4-11 2-6 26-59 7-21 3-10	36.4 30.0 25 53.8 36.4 33.3 44.1 33.3 33.0
NO. Name 4 Jordan Ushei 12 Khalid Moore 24 Rodney How 0 Michael Devo 1 Kyle Stardiva 5 Deivon Smith 10 Dallan 'Deebi 13 Miles Kelly Team	F ard C be G nt G i o" Coleman	Min 36:42 35:05 11:07 31:21 24:29 19:38 26:00 15:38	eord: 9- FG 8-A 7-14 9-12 0-1 4-11 0-5 2-4 1-6 3-6 26-59	11 (2-7 3P M-A 1-6 0-0 0-0 2-4 0-1 0-0 1-4 3-6	FT M-A 0-1 1-2 0-0 2-4 0-1 0-2 0-0 0-0 0-0	Re on 1 2 0 0 2 0 0 0 1	bou pr 9 1 0 5 2 3 1 0 4	nds TOT 10 3 0 5 2 5 1 0 5	Fot pr 2 4 4 1 3 1 2 2	als ro 3 2 0 6 1 4 1 0 17	TP 15 19 0 12 0 4 3 9 0 62	AS 6 0 4 3 1 0 17	<b>TO</b> 3 2 2 3 2 1 1 1 0 0 14	ST 0 1 2 2 1 3 1	Blo 0 0 1 0 0 0 0 1 1 0 0 0 1 1 1 1 1 1 1 1 1 1 1 1 1	0 0 0 0 0 0 0 0 0 0 0	+/- -10 -5 -4 -9 -6 -5 4 -11	2 ⁿ	F0% 3PT% FT% 4F0% 3PT% FT% 3PT% FT%	12-33 3-10 1-4 14-28 4-11 2-6 26-59 7-21 3-10	36.4 30.0 25 53.8 36.4 33.3 44.1 33.3 33.0
NO. Name 4 Jordan Ushei 12 Khalid Moore 24 Rodrey How 0 Michael Dewo 0 Michael Dewo 1 Kyle Sturdiva 5 Deivon Smith 10 Dallan "Deeb 13 Miles Kelly Team Totals	Fard C xe G nt G "Coleman MIA	Min 36:42 35:05 11:07 31:21 9:24:29 19:38 26:00 15:38	Cord: 9- FG 9-12 0-1 4-11 0-5 2-4 1-6 3-6 26-59	11 (2-7 3P M-A 1-6 0-0 0-0 2-4 0-1 0-0 1-4 3-6 7-21	FT M-A 0-1 1-2 0-0 2-4 0-1 0-2 0-0 0-0 0-0	Re on 1 2 0 0 2 0 0 1 6	bou pr 9 1 0 5 2 3 1 0 4 25	nds TOT 10 3 0 5 2 5 1 0 5 31	Fot pr 2 4 4 1 3 1 2 2	als ro 3 2 0 6 1 4 1 0 17 Te	TP 15 19 0 12 0 4 3 9 0 62 schr	AS 6 0 4 3 1 0 17 hical	TO 3 2 3 2 1 1 0 0 14 Fou	ST 0 1 2 2 1 3 1 1 1 1 5:C	Blo 0 0 1 0 0 0 0 1 0 0 0 1 0 0 1 0 0 0 1 0 0 0 1 0 0 0 0 0 1 0 0 0 0 0 0 0 0 0 0 0 0 0	cks BA 0 0 0 0 0 0 0 0 0 0 0 0 0	+/- -10 -5 -4 -9 -6 -5 4 -11	2 ⁿ	F0% 3PT% FT% 4F0% 3PT% FT% 3PT% FT%	12-33 3-10 1-4 14-28 4-11 2-6 26-59 7-21 3-10	36.4 30.0 25 53.8 36.4 33.3 44.1 33.3 33.0
NO. Name 4 Jordan Ushei 12 Khalid Moore 24 Rodney How 0 Michael Devc 1 Kyle Sturdiva 5 Deivon Smith 10 Dalan 'Deeb 13 Miles Kelly Team Totals Biggest lead	MIA 19 (2 rd 13:30	Min 36:42 35:05 11:07 31:21 24:29 19:38 26:00 15:38	cord: 9- FG 9-12 0-1 4-11 0-5 2-4 1-6 3-6 26-59 7 18:56)	11 (2-7 3P M-A 1-6 0-0 0-0 2-4 0-1 0-0 1-4 3-6 7-21 Poin	FT M-A 0-1 1-2 0-0 2-4 0-1 0-2 0-0 0-0 0-0 3-10	Re on 1 2 0 0 2 0 1 6 m	bou pr 9 1 0 5 2 3 1 0 4 25	nds tot 10 5 2 5 1 0 5 31 IIA	For pr 2 4 4 1 3 1 2 2 20	als ro 3 2 0 6 1 4 1 0 17 Te	TP 15 19 0 12 0 4 3 9 0 62 schr	AS 6 0 4 3 1 0 17	TO 3 2 3 2 1 1 0 0 14 Fou	ST 0 1 2 2 1 3 1 1 1 1 5:C	Blo 0 0 1 0 0 0 0 1 0 0 0 1 0 0 1 0 0 0 1 0 0 0 1 0 0 0 0 0 1 0 0 0 0 0 0 0 0 0 0 0 0 0	cks BA 0 0 0 0 0 0 0 0 0 0 0 0 0	+/- -10 -5 -4 -9 -6 -5 4 -11	2 ⁿ	F0% 3PT% FT% 4F0% 3PT% FT% 3PT% FT%	12-33 3-10 1-4 14-28 4-11 2-6 26-59 7-21 3-10	36.4 30.0 25 53.8 36.4 33.3 44.1 33.3 33.0
NO. Name 4 Jordan Ushei 12 Khalid Moore 24 Rodrey How 0 Michael Dewo 0 Michael Dewo 1 Kyle Sturdiva 5 Deivon Smith 10 Dallan "Deeb 13 Miles Kelly Team Totals	MIA 19 (2 rd 13:30	Min 36:42 35:05 11:07 31:21 9:24:29 19:38 26:00 15:38	cord: 9- FG 9-12 0-1 4-11 0-5 2-4 1-6 3-6 26-59 7 18:56)	11 (2-7 3P M-A 1-6 0-0 0-0 2-4 0-1 0-0 1-4 3-6 7-21 Poin	FT M-A 0-1 1-2 0-0 2-4 0-1 0-2 0-0 0-0 0-0 3-10 3-10	Re on 1 2 0 0 2 0 1 6 m	bou pn 9 1 0 5 2 3 1 0 4 25 N	nds tot 10 3 0 5 2 5 1 0 5 31 IA	For pr 2 4 4 1 3 1 2 2 20 GT	als ro 3 2 0 6 1 4 1 0 17 Te	TP 15 19 0 12 0 4 3 9 0 62 echr	To AS 6 0 4 3 3 1 0 17 hical d by 1s	TO 3 2 3 2 1 1 0 0 14 Fou Peri t 2	ST 0 1 2 2 1 3 1 1 1 1 1 1 1 1 1 1 1 1 1 1 1	Blo 0 0 1 0 0 0 0 1 0 0 0 1 0 0 0 1 0 0 0 1 0 0 0 1 0 0 0 1 0 0 0 1 0 0 0 0 0 0 0 0 0 0 0 0 0	cks BA 0 0 0 0 0 0 0 0 0 0 0 0 0	+/- -10 -5 -4 -9 -6 -5 4 -11	2 ⁿ	F0% 3PT% FT% 4F0% 3PT% FT% 3PT% FT%	12-33 3-10 1-4 14-28 4-11 2-6 26-59 7-21 3-10	36.4 30.0 25 53.8 36.4 33.3 44.1 33.3 33.0
NO. Name 4 Jordan Ushei 12 Khalid Moore 24 Rodney How 0 Michael Devc 1 Kyle Sturdiva 5 Deivon Smith 10 Dalan 'Deeb 13 Miles Kelly Team Totals Biggest lead	MIA 19 (2 rd 13:30 8 (1 st 8:12)	Min 36:42 35:05 11:07 31:21 24:29 19:38 26:00 15:38	cord: 9- FG 9-12 0-1 4-11 0-5 2-4 1-6 3-6 26-59 7 18:56)	11 (2-7 3P M-A 1-6 0-0 0-0 2-4 0-1 0-0 1-4 3-6 7-21 Poin Turn Pain	FT M-A 0-1 1-2 0-0 2-4 0-1 0-2 0-0 0-0 0-0 3-10 3-10	Re or 0 0 0 0 1 6 m	bou DR 9 1 0 5 2 3 1 0 4 25 N	nds tot 10 3 0 5 2 5 1 0 5 31 IA	For pr 2 4 4 1 2 2 20 GT 12	als ro 3 2 0 6 1 4 1 0 17 Te	TP 15 19 0 12 0 4 3 9 0 62 echr	AS 6 0 4 3 1 0 17 nical d by	TO 3 2 3 2 1 1 0 0 14 Fou Peri t 2	ST 0 1 2 2 1 3 1 1 1 1 5:C	Blo 0 0 1 0 0 0 0 0 0 1 0 0 0 0 0 0 0 0 0 0 0 0 0	cks BA 0 0 0 0 0 0 0 0 0 0 0 0 0	+/- -10 -5 -4 -9 -6 -5 4 -11	2 ⁿ	F0% 3PT% FT% 4F0% 3PT% FT% 3PT% FT%	12-33 3-10 1-4 14-28 4-11 2-6 26-59 7-21 3-10	36.4 30.0 25 53.8 36.4 33.3 44.1 33.3 33.0
NO. Name 4 Jordan Ushei 12 Khalid Moore 24 Rodney Hom 0 Michael Deve 1 Kyle Stardba 5 Deivon Smith 10 Dallan "Deeb 13 Miles Kolly Team Totals Biggest lead Best Scoring Run	MIA 19 (2 rd 13:30 8(1 st 8:12)	Min 36:42 35:05 11:07 31:21 24:29 19:38 26:00 15:38 0 15:38	cord: 9- FG 9-12 0-1 4-11 0-5 2-4 1-6 3-6 26-59 7 18:56)	11 (2-7 3P M-A 1-6 0-0 2-4 0-1 0-0 1-4 3-6 7-21 Poin Turn Pain Seco	FT M-A 0-1 1-2 0-0 2-4 0-1 0-2 0-0 0-0 0-0 3-10 0-0 1 3-10 0-0 1 5-10 0-0 0-0 0-0 0-0 0-0 0-0 0-0 0-0 0-0	Re or 0 0 0 0 0 1 6 m	bou pr 9 1 0 5 2 3 1 0 4 25 N 2 2 3 1 0 4 25 N	nds TOT 10 3 0 5 2 5 1 0 5 31 IIA 16 28 8	Fox pr 2 4 4 1 3 1 2 2 20 GT 12 34	als ro 3 2 0 6 1 4 1 0 17 Te	TP 15 19 0 12 0 4 3 9 0 62 echr	To AS 6 0 4 3 3 1 0 17 hical d by 1s	TO 3 2 2 3 2 1 1 0 0 14 Fou Peri t 2 3 2 1 1 2 3 2 1 1 0 0 1 4 Fou	ST 0 1 2 2 1 3 1 1 1 1 1 1 1 1 1 1 1 1 1 1 1	Blo 0 0 1 0 0 0 0 1 0 0 0 1 0 0 0 1 0 0 0 1 0 0 0 1 0 0 0 1 0 0 0 1 0 0 0 0 0 0 0 0 0 0 0 0 0	cks a.A 0 0 0 0 0 0 0 0 0 0 0 0 0	+/- -10 -5 -4 -9 -6 -5 4 -11	2 ⁿ	F0% 3PT% FT% 4F0% 3PT% FT% 3PT% FT%	12-33 3-10 1-4 14-28 4-11 2-6 26-59 7-21 3-10	36.4 30.0 25 53.8 36.4 33.3 44.1 33.3 33.0

NC	aa						No	tre l	aske b Dam Itsco G	e at	Mis	ami (	FL)							Game De	me: 7:00 PM antion: 1:40 dance: 6,363
								200	21-22 M	ien's I	Bask	etal			0	micial	s: Pop	per Ayer	s, Jellney Ander	son, Tomr	ny Marrissey
Notre	Dame - 68		Re	cord: 15	7 (8-3)																
				FG	3P	FT			inds	For		TP	AS	то	ST	Blo		+/-		ng By P	eriod
	Name		Min	M-A	M-A	M-A	OR		TOT	PF				2	-	85	BA		1 st FG%	14-32	43.8%
	Nate Laszew:		27:14	2-5	0-2	0-1	0	5	5	0	1	4	0	1	0	0	1	8	3PT%	1-15	6.7%
	Paul Atkinson		35:22	11-16	0-0	1-1	5	6	11	1	4	23	0	0	1	0	2	7	FT%	1-1	100%
	Blake Wesley		30:07	2-13	0-7	1-2	0	3	3	1	3	5	7	1	1	0	1	5	2 nd FG%	15-31	48.4%
	Prentiss Hubb		37:09	6-12	3-8	0-0	0	2	2	3	1	15	6	1	2	0	0	2	3PT%	5-11	45.5%
	Dane Goodwi	n G	34:14	6-10	2-4	0-0	2	2	4	0	2	14	2	1	0	0	0	9	FT%	3-5	60%
	Trey Wertz		14:07	0-1	0-1	0-0	0	4	4	0	0	0	3	1	0	0	0	-1	GM FG%	29-63	46.0%
5	Cormac Ryar	1	21:47	2-6	1-4	2-2	2	5	7	1	1	7	2	1	1	0	0	-10	3PT%	6-26	23.1%
Теал	1						1	1	2			0		0					FT%	4-6	68.7%
Total	ls			29-63	6-26	4.6	10	28	38	6	12	68	20	6	5	0	4	4	Dead	Ball Reb	ounds: 0, 0
													1	(ech	nical	For	de: N	IONE			
	(FL) - 64			cord: 16																	
No. arrest	(FL) - 04		ne	FG	3P	FT	D,	hou	inds	For	ule	1		1	1	Ble	cks		Chooti	na By P	wind
NO	Name		Min	M-A	M-A	M-A			TOT		10	TP	AS	то	ST	85	na.	+/-	at FO%	13.27	48 1%
	Sam Waarder	abura F	26-51	1.4	0-1	0-0	1	2	3	1	0	2	2	1	0	2	0	-12	397%	2.7	28.6%
	Isaiah Wong	G	33:21	7-13	2.5	2-3	0	4	4	2	2	18	2	2	0	1	0	-7	ET%	0.0	0%
	Charlie Moore		36-25	5-15	2.8	0-0	0	4	4	2	0	12	7	2	3	0	0	-6	and FG%	13,33	39.4%
	Jordan Miller	G		3.5	0-1	2.2	2	4	6	3	2	8	2	0	1	0	0	-12	3PT%	6.18	33.3%
	Kameron Mcl			3.12	1-6	0-0	0	2	2	0	0	7	1	0	0	1	0	-15	ET%	4.6	68.7%
	Anthony Walk		16:43	5.7	2.2	0-1	2	6	8	1	2	12	0	0	1	0	0	15	GM EQ%	26.60	43.3%
	Bensley Jose		18:47	2.4	1.2	0-0	1	1	2	2	0	5	2	0	0	0	0	14	3PT%	8.25	43.3%
	Wooga Popla		04-50	0-0	0-0	0-0	0	2	2	0	0	0	1	1	0	0	0	0	ET%	4.6	66.7%
	Deng Gak		01:13	0-0	0-0	0-0	0	0	õ	1	0	0	0	0	0	0	0	3			words: 1.0
Team			01.10	0.0	0.0	0.0	1	1	2	-	-	0		0	Ŭ				Dead	Dai Neb	pendik 1,0
Total	le		_	26-60	8-25	4.6	7	26	33	12	6	64	17	6	5	4	0	-4			
TOTAL				20.00	0.00	40		10	- 00	14								IONE			
														ecni	nicai	FOU	115:::0	UNE			
		UND	M	A	Point	a fre	1	П	IND	MIA		Peri									
Bigg	est lead	14 (2 nd 10:01)	4 (1 st 1	19:02)	Turn			-	6	8	•	Peri			2nd	T					
Best	Scoring Run	10(1#15:35)	6(2 nd 1	(7:54)	Paint		-		44	26			_	-	-	-	-				
	Changes	3			Seco	nd C	han	ce	8	6	1	UN	D	30	38	6	8				
Time	s Tied	4			Fast	Brea	iks		6	11		MU		28	36		4				
	with Lead	33:50	03		Benc			T	7	17											

38

					_			ial Bask Alami	(FL) :	at V	irgini	a								ration: 1:39 ince: 14.099
N	244					021		John Pa ia vs Mi					de .						10000	
										.,	16 8455					Officia	la: Jam	ie Luckie, Brent	Hampton, -	Jerry Heater
Mian	ni (FL) - 58		Rec	ord: 16-	7 (8-4)															
		-		FG	3P	FT	Re	bound	is F	ouls	TP	48	то		Blo	cks	+/-	Shooti	ng By Pe	riod
NO	. Name		Min	M-A	M-A	M-A	OR	DR T	OT PP	F FD		~0	10	51	85	DA.	+/*	1# FG%	12-27	44.4%
21	Sam Waardenburg	F	35:35	3-5	0.2	0-0	0	5 1	5 2	: 3	6	2	3	1	1	0	-15	3PT%	2-12	16.7%
2	Isaiah Wong	G	34:54	3-9	0-3	0-0	1	4 3	5 0	2	6	1	0	0	0	0	-15	FT%	0-0	0%
3	Charlie Moore	G	35:51	8-13	1-4	0-0	1		1 2		17	2	4	1	0	1	-7	2 nd FG%	15-23	65.2%
11	Jordan Miller	G	31:11	1-4	0-2	0-0	0		2 0		2	4	1	7	0	0	-21	3PT%	2.5	40.0%
23	Kameron McGusty	G	33:36	9-13	3-5	0-0	0		1 3		21	0	4	0	2	0	-19	FT%	0-0	0%
1	Anthony Walker		11:38	0-1	0-1	0-0	0		3 0		0	4	0	2	0	0	2	GM FG%	27-50	54.0%
4	Bensley Joseph		11:23	1-2	0-0	0-0	1		1 1	1	2	1	1	2	1	0	-2	3PT%	4-17	23.5%
55	Wooga Poplar		04:16	1.2	0-0	0-0	0		0 0		2	0	0	0	0	0	4	FT%	0-0	0.0%
22	Deng Gak		01:36	1-1	0-0	0-0	1	0	1 0	0	2	0	0	0	0	0	8	Dead	Ball Rebo	ounds:0,0
Tea	m						0	0 1	0		0		0							
Tot	als			27-50	4-17	0-0	4	15 1	9 8	9	58	14	13	13	4	1	-13			
												1	echr	nical	Fou	IS: N	ONE			
Virai	nia - 71		Rec	ord: 14-	9 (8-5)															
- Č		_		FG	3P	FT	Re	bound	is F	oul	тр	45		ST	Blo	cks.		Shooti	ng By Pe	ariod
NO	. Name		Min	M-A	M-A	M-A	OR	DR T	OT PI	F FD	TP	AS	то	ST	BS.	RA	+/-	1 st FG%	15-24	62.5%
1	Javden Gardner	F	35:59	6-9	0-0	0-0	1	6	7 2	2 0	12	4	1	1	0	1	23	3PT%	5-7	71.4%
22	Francisco Caffaro	C	22.42	4.4	0.0	0-0	1	4	5 0	) 2	8	1	1	0	0	0	-2	FTS	0.0	0%
0	Kihel Clark	G	37.14	4.8	3.5	0.0	0	2	2 1	3	11	3	4	3	0	1	19	and EChic	15.25	67.7%
2	Reece Beekman	G	35:15	4-6	1-1	0.0	0	2	2 0	0 0	9	10	3	2	1	0	23	307%	3.8	37.5%
4	Armaan Franklin	G	34:30	8-16	3-8	3-3	2	1	3 1	1 3	22	4	1	4	0	1	16	FTS	3-3	100%
	Karlin Sherkick											0		0	0	0	23	OM EQ15	30.50	60.0%
21			15:42	3-3	0-0	0-0	0	4 .	4 3	3 0	6		0							
			15:42	3-3	0-0	0-0	0		4 3		6	1	1	1	0	1	3	3PT%	8-15	53.3%
23	Kody Stattmann Taine Murray							0		0	3									53.3%
23	Kody Stattmann		10:38	1.2	1-1	0.0	0	0	0 1		3	1	1	1	0	1	3	3PT% FT%	8-15 3-3	
23 10 11	Kody Stattmann Taine Murray		10:38 01:36	1.2	1-1	0-0	0	0	0 1		3	1	1 0	1 0	0	1	3 -8	3PT% FT%	8-15 3-3	100.0%
23 10 11	Kody Stattmann Taine Murray Malachi Poindexter Chase Coleman		10:38 01:36 01:36	1-2 0-0 0-0	1-1 0-0 0-0	0-0	0	0	0 1		3 0 0	1 0 0	1 0 0	1 0 0	0 0 0	1 0 0	3 0 0	3PT% FT%	8-15 3-3	100.0%
23 10 11 12 24	Kody Stattmann Taine Murray Malachi Poindexter Chase Coleman		10:38 01:36 01:36 01:36	1-2 0-0 0-0 0-0	1-1 0-0 0-0 0-0	0.0	0000	0 0 0 0 0 0 0	0 1 0 0 0 0 0 0 0 0 0 0 0 0 0 0 0 0 0 0		3 0 0 0	1 0 0	1 0 0	1 0 0	00000	1 0 0	00 00 00 00	3PT% FT%	8-15 3-3	100.0%
23 10 11 12 24	Kody Stattmann Taine Murray Malachi Poindexter Chase Coleman Igor Miličić Jr. Garson McCorkle		10:38 01:36 01:36 01:36 01:36	1-2 0-0 0-0 0-0 0-1	1-1 0-0 0-0 0-0 0-0	0-0 0-0 0-0 0-0			0 1 0 1 0 0 0 0		3 0 0 0	1 0 0 0	1 0 1 0	1 0 0 0	00000	1 0 0 0	ώ ở ở ở ά	3PT% FT%	8-15 3-3	100.0%
23 10 11 12 24 33	Kody Stattmann Taine Murray Malachi Poindexter Chase Coleman Igor Milčić Jr. Carson McCorkle m		10:38 01:36 01:36 01:36 01:36	1-2 0-0 0-0 0-0 0-1	1-1 0-0 0-0 0-0 0-0	0-0 0-0 0-0 0-0					3 0 0 0 0 0	1 0 0 0	1 0 1 0 1	1 0 0 0	00000	1 0 0 0	ώ ở ở ở ά	3PT% FT%	8-15 3-3	100.0%
23 10 11 12 24 33 Tea	Kody Stattmann Taine Murray Malachi Poindexter Chase Coleman Igor Milčić Jr. Carson McCorkle m		10:38 01:36 01:36 01:36 01:36	1-2 0-0 0-0 0-0 0-1 0-1	1-1 0-0 0-0 0-0 0-0 0-0	0.0	0 0 0 0 0				3 0 0 0 0 0	1 0 0 0 0 23	1 0 1 0 1 0	1 0 0 0 0	0 0 0 0 0	1 0 0 0 0 0	3 8 8 8 8 8 8 13	3PT% FT%	8-15 3-3	100.0%
23 10 11 12 24 33 Tea	Kody Stattmann Taine Murray Malachi Poindexter Chase Coleman Igor Milölö Jr. Carson McCorkle m als		10:38 01:36 01:36 01:36 01:36 01:36	1-2 0-0 0-0 0-0 0-1 0-1	1-1 0-0 0-0 0-0 0-0 0-0	0.0	0 0 0 0 0				3 0 0 0 0 0	1 0 0 0 0 23	1 0 1 0 1 0 13	1 0 0 0 0	0 0 0 0 0	1 0 0 0 0 0	3 8 8 8 8 8 8 13	3PT% FT%	8-15 3-3	100.0%
23 10 11 12 24 33 Tea Tot	Kody Stattmann Taine Murray Malach Poindexter Chase Coleman Igor Milclé Jr. Carson McCorkle m als MIA	_	10:38 01:36 01:36 01:36 01:36 01:36	1.2 0.0 0.0 0.1 0.1 30.50	1-1 0-0 0-0 0-0 0-0 8-15	0-0 0-0 0-0 0-0 0-0 3-3	0 0 0 0 1 5	0 0 0 0 0 19 2 MIA	0 1 0 1 0 0 0 0 0 0 1 84 9		3 0 0 0 0 0	1 0 0 0 0 23	1 0 1 0 1 1 3 echr	1 0 0 0 11	0 0 0 0 1 Fou	1 0 0 0 0 4 4	3 8 8 8 8 8 8 13	3PT% FT%	8-15 3-3	100.0%
23 10 11 12 24 33 Tea Tot	Kody Stattmann Taine Murray Malachi Poindexter Chase Coleman Igor Milélé Jr. Carson McCorkle m ats MIA gest lead 3 (1#14:5		10:38 01:36 01:36 01:36 01:36 01:36 01:36	1.2 0.0 0.0 0.1 0.1 30.50	1-1 0-0 0-0 0-0 0-0 8-15 8-15	0-0 0-0 0-0 0-0 0-0 3-3	0 0 0 0 1 5	0 0 0 0 0 19 19 17	0 1 0 1 0 0 0 0 0 0 1 2 4 9		3 0 0 0 0 0 71	1 0 0 0 0 23	1 0 1 0 13 Techr	1 0 0 0 11	0 0 0 0 1 Fou	1 0 0 0 0 4 4 4 5: N	3 8 8 8 8 8 8 13	3PT% FT%	8-15 3-3	100.0%
23 10 11 12 24 33 Tea Tot	Kody Stattmann Taine Murray Malach Poindexter Chase Coleman Igor Milclé Jr. Carson McCorkle m als MIA	5) 7	10:38 01:36 01:36 01:36 01:36 01:36	1.2 0.0 0.0 0.1 0.1 30.50	1-1 0-0 0-0 0-0 0-0 8-15 8-15 Points Furno Paint	0-0 0-0 0-0 0-0 0-0 3-3	000000	0 0 0 0 0 19 19 17 40	0 1 0 1 0 0 0 0 0 0 1 0 24 9 12 36		3 0 0 0 0 0 71	1 0 0 0 23 1 23	1 0 1 0 13 fechr Peric t 2	1 0 0 0 11 11 nical	0 0 0 0 1 Fou TO	1 0 0 0 0 4 4 19: N	3 8 8 8 8 8 8 13	3PT% FT%	8-15 3-3	100.0%
23 10 11 12 24 33 Tea Tot Big Bes	Kody Stathmann Taihe Muray Malachi Poindoxter Chase Coleman Igor Milčá Jr. Carson McCorkle m ats social State Stat	5) 7 3	10:38 01:36 01:36 01:36 01:36 01:36 01:36	1.2 0.0 0.0 0.1 0.1 30.50	1-1 0-0 0-0 0-0 0-0 0-0 8-15 8-15 Points Furno Paint Secon	0-0 0-0 0-0 0-0 0-0 3-3 s from vers	0 0 0 0 1 5	0 0 0 0 0 19 19 19 17 40 2 6	0 1 0 1 0 0 0 0 0 0 0 0 1 1 24 9 12 36 8		3 0 0 0 0 0 71	1 0 0 0 23 1 by	1 0 1 0 13 fechr Peric t 2	1 0 0 0 11	0 0 0 0 1 Fou	1 0 0 0 0 4 4 19: N	3 8 8 8 8 8 8 13	3PT% FT%	8-15 3-3	100.0%
23 10 11 12 24 33 Tea Tot Big Bes	Kody Stattmann Taine Murray Malach Pondoxter Chase Coleman Igor Milkö <i>Ur.</i> Carson McCorkle m ata MIA gest lead 3 (1 ^e 14-5 t Scoring Run 8(2 ^{erd} 0.00	5) 7	10:38 01:36 01:36 01:36 01:36 01:36 01:36	1.2 0.0 0.0 0.1 0.1 30.50 30.50	1-1 0-0 0-0 0-0 0-0 8-15 8-15 Points Furno Paint	0-0 0-0 0-0 0-0 0-0 0-0 0-0 0-0 0-0 0-0	0 0 0 0 1 5	0 0 0 0 0 19 19 17 40	0 1 0 1 0 0 0 0 0 0 1 0 24 9 12 36		3 0 0 0 0 0 71	1 0 0 0 23 1 23	1 0 1 0 13 fechr Peric t 2 3 3	1 0 0 0 11 11 nical	0 0 0 0 1 Fou TO	1 0 0 0 0 4 4 19: N	3 8 8 8 8 8 8 13	3PT% FT%	8-15 3-3	100.0%

NC	744					G	eor	gia	Ketbal Tech co Cer -22 Mer	at ter, C	Mia	mi (	FL)								Game Da	me: 7.00 P antion: 2.0 fance: 3,00
	sia Tech - 70		8.	cord: 10	1.19.09											om	cials:	BH Co	vington	Mke Ro	berts, Ton	y Henderez
	Name		Min	FG M-A	3P M-A	FT			nds TOT	Fo		TP	AS	то	ST	Blo	cks BA	+/•	, st	Shooti	ng By P 14-30	ariod 46.7%
4	Jordan Usher	F	28:01	6-10	1.4	3.4	0	3	3	4	3	16	2	6	0	0	0	-12		SPT%	6.15	40.0%
12	Khalid Moore	F	21:19	0.2	0-0	0-0	1	1	2	5	0	0	1	0	0	0	0	-18		ET%	2.2	100%
24	Rodney Howard	I C	02:07	0.0	0.0	0-0	0	0	0	0	0	0	0	0	0	0	0	-4	200	FG%	12-25	48.0%
0	Michael Devoe	G	36:57	6-15	2.7	6-7	1	6	7	3	4	20	3	3	1	0	0	-2	-	SPT%	1.9	11.1%
1	Kyle Sturdivant	G	25:22	5-11	1-5	1-1	0	3	3	5	2	12	4	3	2	0	0	-2		ET%	9-12	75%
5	Deivon Smith		21:45	3-5	0-1	0-0	0	7	7	2	0	6	0	2	1	1	0	-19	GN	EQ16	26.55	47.3%
10	Dallan "Deebo" C	Coleman	31:28	6-10	3.7	0-0	1	0	1	3	2	15	1	1	3	0	0	3		3PT%	7-24	29.2%
23	Jordan Meka		15:20	0-1	0.0	0-0	1	4	5	4	2	0	1	1	1	2	1	0		FT%	11-14	78.6%
13	Miles Kelly		17:41	0-1	0.0	1.2	0	0	0	1	1	1	2	1	2	0	1	9	-	Dead	Ball Reb	ounds: 3.4
Tear	n						3	1	4			0		1								
Tota	le .			26-55	7.24	11.14	7	25	32	27	14	70	14	18	10	3	2	.Q				
	i (FL) - 79		Re	cord: 17			,			21		Tech	nnica	I For	als:I			1:28				
Miam	i (FL) - 79			cord: 17	7-7 (9-4 3P	FT	Re	abou	inds	Fo	uls	Tech	AS	I For	als:	Blo	e 2ª	1:28			ng By P	
Miam	i (FL) - 79 Name		Min	FG M-A	3P M-A	FT M-A	Re	abou pa	inds TOT	Fo	uls ro	TP	AS	то	ST	Blc	e 2 ⁿ icks BA	+/-	1 ^{at}	FG%	13-26	50.0%
NO.	i (FL) - 79 Name Anthony Walker	F	Min 26:03	FG M-A 6-10	3P M-A 0-1	FT M-A 0-0	Re on	on 4	inds TOT 8	Fo pr 0	ro 1	<b>TP</b>	<b>AS</b> 2	то 3	<b>ST</b> 0	Blc ss	e 2 ⁿ icks BA 0	+/- 15	7 ⁴¹			
NO. 1 21	i (FL) - 79 Name Anthony Walker Sam Waardenbu	urg F	Min 26:03 38:00	FG M-A 6-10 5-8	3P M-A 0-1 3-4	FT M-A 0-0 6-6	Re on 4 3	ebou on 4 5	inds TOT	Fo pr 0 2	ro 1 5	<b>TP</b> 12 19	<b>AS</b> 2 5	<b>TO</b> 3 1	ST 0 0	Blc ss 1	e 2 ⁿ icks BA 0 2	+/- 15 15	Ċ	FG% 3PT% FT%	13-26 2-10 6-7	50.0% 20.0% 85.7%
NO. 1 21 2	i (FL) - 79 Name Anthony Walker		Min 26:03 38:00 38:27	FG M-A 6-10	3P M-A 0-1	FT M-A 0-0	Re on 4 3 0	on 4	Inds TOT 8 8	Fo pr 0	ro 1 5 6	TP 12 19 14	AS 2 5 1	то 3	0 0 2	Blc ss 1 1 0	e 2 ⁿ icks BA 0 2 0	+/+ 15 15 11	Ċ	FG% 3PT% FT% FG%	13-26 2-10 6-7 14-30	50.0% 20.0% 85.7% 46.7%
NO. 1 21 2 3	I (FL) - 79 Name Anthony Walker Sam Waardenbu Isaiah Wong Charlie Moore	ung F G G	Min 26:03 38:00 38:27	FG M-A 6-10 5-8 5-10	7-7 (9-4 3P M-A 0-1 3-4 0-4	FT M-A 0-0 6-6 4-6	Re 0R 4 3 0	2000 4 5 7	Inds TOT 8 8 7	Fo pr 0 2 3	ro 1 5	<b>TP</b> 12 19	AS 2 5 1 5	<b>TO</b> 3 1 3 1	0 0 2 2	Blc ss 1	e 2 ⁿ icks BA 0 2	+/+ 15 15 11 7	Ċ	FG% 3PT% FT%	13-26 2-10 6-7	50.0% 20.0% 85.7% 48.7% 25.0%
NO. 1 21 2 3 23	i (FL) - 79 Name Anthony Walker Sam Waardenbu Isalah Wong	ung F G G	Min 26:03 38:00 38:27 25:19	FG M-A 6-10 5-8 5-10 5-6	7-7 (9-4 3P M-A 0-1 3-4 0-4 1-2	FT M-A 0-0 6-6 4-6 2-3	Re on 4 3 0	2000 4 5 7 1	ands tot 8 8 7 1	F0 PF 0 2 3 4	ro 1 5 6	TP 12 19 14	AS 2 5 1	<b>TO</b> 3 1 3	0 0 2	Blc ss 1 0 0	e 2 ⁿ icks BA 0 2 0 0	+/+ 15 15 11	200	FG% 3PT% FT% FG% 3PT%	13-26 2-10 6-7 14-30 3-12	50.0% 20.0% 85.7% 46.7%
NO. 1 21 2 3 23 55	i (FL) - 79 Name Anthony Walker Sam Waardenbu Isalah Wong Charlie Moore Kameron McGus	ung F G Sty G	Min 26:03 38:00 38:27 25:19 30:53	Cord: 17 FG MA 6-10 5-8 5-10 5-6 5-17	7-7 (9-4 3P M-A 0-1 3-4 0-4 1-2 1-8	FT M-A 0-0 6-6 4-6 2-3 6-8	Re on 4 3 0 0	2000 000 4 5 7 1 0	ands TOT 8 8 7 1 0	F0 PF 0 2 3 4 4	ro 1 5 6 5	TP 12 19 14 13 17	AS 2 5 1 5 2	<b>TO</b> 3 1 3 1 3	ST 0 2 2 4	Blc ss 1 1 0 0	e 2 ⁿ icks 0 2 0 0 1	+/- 15 11 7 2	200	FG% 3PT% FT% FG% 3PT% FT%	13-26 2-10 6-7 14-30 3-12 14-19	50.0% 20.0% 85.7% 46.7% 25.0% 73.7%
NO. 1 21 2 3 23 55 4	i (FL) - 79 Name Anthony Walker Sam Waardenbu Isalah Wong Charlie Moore Kameron McGus Wooga Poplar	ung F G Sty G	Min 26:03 38:00 38:27 25:19 30:53 10:50	Cord: 17 FG M-A 6-10 5-8 5-10 5-6 5-17 0-0	7-7 (9-4 3P M-A 0-1 3-4 0-4 1-2 1-8 0-0	FT M-A 0-0 6-6 4-6 2-3 6-8 0-1	Re on 4 3 0 0 0 0	abou 98 4 5 7 1 0 1	ands tot 8 8 7 1 0 1	F0 23 4 4	ro 1 5 6 5 1	TP 12 19 14 13 17 0	AS 2 5 1 5 2 0	<b>TO</b> 3 1 3 1 3 0	0 0 2 4 1	Blc ss 1 1 0 0 0	e 2 ⁿ eks 0 2 0 1 0	+/- 15 15 11 7 2 -7	200	FG% 3PT% FT% FG% 3PT% FT% FT%	13-26 2-10 6-7 14-30 3-12 14-19 27-56	50.0% 20.0% 85.7% 46.7% 25.0% 73.7% 48.2%
NO. 1 21 2 3 23 55 4	i (FL) - 79 Name Arthory Walker Sam Waardenbu Isaiah Worg Charlie Moore Kameron McGus Wooga Poplar Bensley Joseph Deng Gak	ung F G Sty G	Min 26:03 38:00 38:27 25:19 30:53 10:50 28:21	Cord: 17 FG M-A 6-10 5-8 5-10 5-6 5-17 0-0 1-5	-7 (9-4 3P M-A 0-1 3-4 0-4 1-2 1-8 0-0 0-3	FT M-A 0-0 6-6 4-6 2-3 6-8 0-1 2-2	Re on 4 3 0 0 0 0 2	2 DR 4 5 7 1 0 1 4	ands tot 8 8 7 1 0 1 6	F0 2 3 4 4 1 1	1 5 6 5 1 2	TP 12 19 14 13 17 0 4	AS 2 5 1 5 2 0 4	TO 3 1 3 1 3 0 1	ST 0 2 2 4 1	Blc ss 1 1 0 0 0 0 0 0	e 2 ⁿ cks 0 2 0 1 0 1 0 0	+/- 15 15 11 7 2 -7 8	200	FG% 3PT% FT% FG% 3PT% FG% 3PT% FT%	13-26 2-10 6-7 14-30 3-12 14-19 27-56 5-22 20-26	50.0% 20.0% 85.7% 48.7% 25.0% 73.7% 48.2% 22.7% 78.9%
NO. 1 21 2 3 23 55 4 22	I (FL) - 79 Name Anthony Walker Sam Waardenbu Isalah Wong Charlie Moore Kameron McGus Wooga Poplar Bensley Joseph Deng Gak n	ung F G Sty G	Min 26:03 38:00 38:27 25:19 30:53 10:50 28:21	Cord: 17 FG MA 6-10 5-8 5-10 5-6 5-17 0-0 1-5 0-0	3P M-A 0-1 3-4 0-4 1-2 1-8 0-0 0-3 0-0	FT M-A 0-0 6-6 4-6 2-3 6-8 0-1 2-2 0-0	Re on 4 3 0 0 0 0 2 0	2000 08 4 5 7 1 0 1 4 0	ands tot 8 8 7 1 0 1 6 0	Fa pr 0 2 3 4 4 1 1 0	1 5 6 5 1 2	TP 12 19 14 13 17 0 4 0	AS 2 5 1 5 2 0 4	TO 3 1 3 1 3 0 1 0	ST 0 2 2 4 1	Blc ss 1 1 0 0 0 0 0 0	e 2 ⁿ cks 0 2 0 1 0 1 0 0	+/- 15 15 11 7 2 -7 8	200	FG% 3PT% FT% FG% 3PT% FG% 3PT% FT%	13-26 2-10 6-7 14-30 3-12 14-19 27-56 5-22 20-26	50.0% 20.0% 85.7% 46.7% 25.0% 73.7% 48.2% 22.7%
NO. 1 21 2 3 23 55 4 22 Tear	I (FL) - 79 Name Anthony Walker Sam Waardenbu Isalah Wong Charlie Moore Kameron McGus Wooga Poplar Bensley Joseph Deng Gak n	ung F G Sty G	Min 26:03 38:00 38:27 25:19 30:53 10:50 28:21	Cord: 17 FG MA 6-10 5-8 5-10 5-6 5-17 0-0 1-5 0-0	3P M-A 0-1 3-4 0-4 1-2 1-8 0-0 0-3 0-0	FT M-A 0-0 6-6 4-6 2-3 6-8 0-1 2-2 0-0 20-26	Rd 0R 4 3 0 0 0 2 0 0 2 0 9	222	ands <u>tot</u> 8 8 7 1 0 1 6 0 0	F0 pr 0 2 3 4 4 1 1 0 15	ro 1 5 6 5 1 2 0	TP 12 19 14 13 17 0 4 0 79	AS 2 5 1 5 2 0 4 0 19	TO 3 1 3 1 3 0 1 0 1 0 12	ST 0 2 2 4 1 1 0	Bic ss 1 1 0 0 0 0 0 0 2	e 2 ⁿ eks 0 2 0 1 0 0 1 0 0 3	+/- 15 15 11 7 2 -7 8 -6 9	2 ²⁴⁶ GM	FG% 3PT% FT% FG% 3PT% FG% 3PT% FT%	13-26 2-10 6-7 14-30 3-12 14-19 27-56 5-22 20-26	50.0% 20.0% 85.7% 48.7% 25.0% 73.7% 48.2% 22.7% 78.9%
NO. 1 21 2 3 23 55 4 22 Tear Tota	i (FL) - 79 Name Anthony Walker Sam Waardenbu Isalah Wong Charlie Moore Charlie Moore Kameron McG Kameron McG Rensley Joseph Deng Gak n Is	ang F G G sty G GaT	Min 26:03 38:00 38:27 25:19 30:53 10:50 28:21 02:07 MIA	cord: 17 FG M-A 6-10 5-8 5-10 5-6 5-17 0-0 1-5 0-0 27-56	-7 (9-4 3P M-A 0-1 3-4 0-4 1-2 1-8 0-0 0-3 0-0 5-22	FT M-A 0-0 6-6 4-6 2-3 6-8 0-1 2-2 0-0 20-26	Rd 0R 4 3 0 0 0 2 0 0 2 0 9	222	ands TOT 8 8 7 1 0 1 6 0 0 31 ouls:	Fo pr 0 2 3 4 4 1 1 0 15	1 5 6 5 1 2 0 26 arde	TP 12 19 14 13 17 0 4 0 79 mbut	AS 2 5 1 5 2 0 4 0 19 19	TO 3 1 3 1 3 0 1 0 1 0 12 10:11	ST 0 2 2 4 1 1 0 10	Blc ss 1 1 0 0 0 0 0 0 0 0 0 0 0 0 0	e 2 ⁿ eks 0 2 0 0 1 0 0 1 0 0 1 0 0 2 3 y 2 ⁿ	+/- 15 15 11 7 2 -7 8 -6 9	2 ²⁴⁶ GM	FG% 3PT% FT% FG% 3PT% FG% 3PT% FT%	13-26 2-10 6-7 14-30 3-12 14-19 27-56 5-22 20-26	50.0% 20.0% 85.7% 48.7% 25.0% 73.7% 48.2% 22.7% 78.9%
Miam NO. 1 21 23 323 55 4 22 Tear Tota Bigg	i (FL) - 79 Name Anthony Walker Sam Waardenbu Isalah Wong Charlie Moore Charlie Moore Sameron McG Wooga Poplar Bensley Joseph Destlegad n Is est lead 14	ang F G G sty G <b>GaT</b> 4 (1 st 5:56) 1	Min 26:03 38:00 38:27 25:19 30:53 10:50 28:21 02:07 MIA 1 (2 nd	cord: 17 FG M-A 6-10 5-8 5-10 5-6 5-17 0-0 1-5 0-0 27-56 3:12	-7 (9-4 3P M-A 0-1 3-4 0-4 1-2 1-8 0-0 0-3 0-0 5-22	FT M-A 0-0 6-6 4-6 2-3 6-8 0-1 2-2 0-0 20-26 Tecl s from	Rd 0R 4 3 0 0 0 2 0 0 2 0 9	abou pr 4 5 7 1 0 1 4 0 22 cal F	ands TOT 8 8 7 1 0 1 6 0 0 31 ouls:	Fo pr 0 2 3 4 4 1 1 0 15 Was	1 5 6 5 1 2 0 26 arde	TP 12 19 14 13 17 0 4 0 79 mbut	AS 2 5 1 5 2 0 4 0 19 19	TO 3 1 3 1 3 0 1 0 12 10:11 Perio	ST 0 2 2 4 1 1 0 10 0Mc	Blc ss 1 1 0 0 0 0 0 0 0 0 0 0 0 0 0	e 2 ⁿ eks 0 2 0 0 1 0 0 1 0 0 1 0 0 2 3 y 2 ⁿ	+/- 15 15 11 7 2 -7 8 -6 9	2 ²⁴⁶ GM	FG% 3PT% FT% FG% 3PT% FG% 3PT% FT%	13-26 2-10 6-7 14-30 3-12 14-19 27-56 5-22 20-26	50.0% 20.0% 85.7% 48.7% 25.0% 73.7% 48.2% 22.7% 78.9%
NO. 1 21 23 55 4 22 Tear Tota Bigg	I (FL) - 79 Name Arthory Walker Sam Waardenbu Isaiah Wong Charlie Moore Kameron McGus Wooga Poplar Bensky Joseph Deng Gak n Is set lead 14 Scoring Run 9 (	ang F G G sty G <b>GaT</b> 4 (1 st 5:56) 1	Min 26:03 38:00 38:27 25:19 30:53 10:50 28:21 02:07 MIA	cord: 17 FG M-A 6-10 5-8 5-10 5-6 5-17 0-0 1-5 0-0 27-56 27-56	7-7 (9-4 3P M-A 0-1 3-4 0-4 1-2 1-8 0-0 0-3 0-0 5-22 Point Turno Paint	FT M-A 0-0 6-6 4-6 2-3 6-8 0-1 2-2 0-0 20-26 Tecl s from	Re or 4 3 0 0 0 2 0 0 2 0 0 9 9 1	ebox or 4 5 7 1 0 1 4 0 0 22 cal F Ga 11 30	ands TOT 8 8 7 1 0 1 6 0 0 31 ouls: T MI	Fo PF 0 2 3 4 4 1 1 0 15 Was 6	Po 1 5 6 5 1 2 0 26 arde	TP 12 19 14 13 17 0 4 0 79 mbu	AS 2 5 1 5 2 0 4 0 19 19 9 1 st	TO 3 1 3 1 3 0 1 0 12 10:10 Perio	ST 0 2 2 4 1 1 0 10 0 Mc d Se d	Bic ss 1 1 0 0 0 0 0 0 0 0 0 0 0 0 0	e 2 ⁿ eks 0 2 0 0 1 0 0 1 0 0 1 0 0 2 3 y 2 ⁿ	+/- 15 15 11 7 2 -7 8 -6 9	2 ²⁴⁶ GM	FG% 3PT% FT% FG% 3PT% FG% 3PT% FT%	13-26 2-10 6-7 14-30 3-12 14-19 27-56 5-22 20-26	50.0% 20.0% 85.7% 48.7% 25.0% 73.7% 48.2% 22.7% 78.9%
NO. 1 21 23 55 4 22 Tear Tota Bigg Best Lead	i (FL) - 79 Name Anthony Walker Sam Waardenbu Isaiah Wong Charlis Moore Kameron McGus Wooga Poplar Bensley Joseph Deng Gak n Is social sectors Is social sectors (Changes 1)	ang F G G sty G <b>GaT</b> 4 (1 st 5:56) 1	Min 26:03 38:00 38:27 25:19 30:53 10:50 28:21 02:07 MIA 1 (2 nd	Cord: 17 FG MA 6-10 5-8 5-10 5-6 5-17 0-0 1-5 0-0 27-56 3:12 3:12	7-7 (9-4 3P N-A 0-1 3-4 0-4 1-2 1-8 0-0 0-3 0-0 5-22 Point Turno Paint Secon	0 FT M-A 0-0 6-6 4-6 2-3 6-8 0-1 2-2 0-0 20-26 Teol s from wers and Char	Re or 4 3 0 0 0 2 0 0 2 0 0 9 9 1	ebox or 4 5 7 1 0 1 4 0 0 22 cal F Ga 11 30 6	ands TOT 8 8 7 1 0 1 6 0 0 31 ouls: T MI 1 1 3 6 0 0 0 31 0 0 0 0 0 0 0 0 0 0 0 0 0	Fo PF 0 2 3 4 4 1 1 0 15 6 5 6 5 6	Po 1 5 6 5 1 2 0 26 arde	TP 12 19 14 13 17 0 4 0 79 mbut	AS 2 5 1 5 2 0 4 0 19 19 9 1 st	TO 3 1 3 1 3 0 1 0 12 10:11 Perio	ST 0 2 2 4 1 1 0 10 0 Mc d Se d	Bic ss 1 1 0 0 0 0 0 0 0 0 0 0 0 0 0	e 2 ⁿ eks 0 2 0 0 1 0 0 1 0 0 1 0 0 2 3 y 2 ⁿ	+/- 15 15 11 7 2 -7 8 -6 9	2 ²⁴⁶ GM	FG% 3PT% FT% FG% 3PT% FG% 3PT% FT%	13-26 2-10 6-7 14-30 3-12 14-19 27-56 5-22 20-26	50.0% 20.0% 85.7% 48.7% 25.0% 73.7% 48.2% 22.7% 78.9%
NO. 1 21 23 23 55 4 22 Tear Tota Bigg Best Leac	I (FL) - 79 Name Arthory Walker Sam Waardenbu Isaiah Wong Charlie Moore Kameron McGus Wooga Poplar Bensky Joseph Deng Gak n Is set lead 14 Scoring Run 9 (	ang F G G Sty G <u>GaT</u> <u>4 (1⁸¹ 5:56) 1</u> (1 ⁸¹ 10:10)	Min 26:03 38:00 38:27 25:19 30:53 10:50 28:21 02:07 MIA 1 (2 nd	eord: 17 FG MA 6-10 5-8 5-10 5-6 5-17 0-0 1-5 0-0 27-56 3:12) 3:07	7-7 (9-4 3P N-A 0-1 3-4 0-4 1-2 1-8 0-0 0-3 0-0 5-22 Point Turno Paint Secon	FT 8-A 0-0 6-6 4-6 2-3 6-8 0-1 2-2 0-0 20-26 Teol 20-26 Teol s from wers ad Chai Breaks	Re or 4 3 0 0 0 2 0 0 2 0 0 9 9 1	ebox or 4 5 7 1 0 1 4 0 0 22 cal F Ga 11 30	ands TOT 8 8 7 1 0 1 6 0 0 31 ouls: T MI 1 3 6 1 1 1 1 1 1 1 1 1 1 1 1 1	Fo pr 0 2 3 4 4 1 1 0 15 6 5 6 8	ro 1 5 6 5 1 2 0 26 arde <b>Pe</b>	TP 12 19 14 13 17 0 4 0 79 mbu	AS 2 5 1 5 2 0 4 0 19 19 9 1 st	TO 3 1 3 1 3 0 1 0 12 10:10 Perio	ST 0 2 2 4 1 1 10 0 Mc d Si d	Bic ss 1 1 0 0 0 0 0 0 0 0 0 0 0 0 0	e 2 ⁿ eks 0 2 0 0 1 0 0 1 0 0 1 0 0 2 3 y 2 ⁿ	+/- 15 15 11 7 2 -7 8 -6 9	2 ²⁴⁶ GM	FG% 3PT% FT% FG% 3PT% FG% 3PT% FT%	13-26 2-10 6-7 14-30 3-12 14-19 27-56 5-22 20-26	50.0% 20.0% 85.7% 48.7% 25.0% 73.7% 48.2% 22.7% 78.9%

# **BOX SCORES**

NC	744						Miar	ni (FL	) at V Coleeu	ake m, W	e For	est								anation: 1: dance: 7,6
								2021-22	Men's	Daska	etal				Officia	de: Ro	n Groo	iver, Brian O'Cor	nell, Tom	ny Morrissi
Miami	i (FL) - 76		Re	cord: 18					1.		<u> </u>	-	·	-			-			
-	Name		Min	FG	3P	FT		bound		ouls		AS	то	ST	Blo	nA	+/-	shooti	ng By Pi 14-29	48 3%
1	Anthony Walk	er F	12:19	2.3	0-1	0.0	08	2 3				0	1	1	1	0	0	3PT%	4.0	40.3%
	Sam Waarder		30:32	4.11	2.5	2.6	0	2 3		6		1	0	3	1	1	2	ET%	1.3	33.3%
2	Isaiah Wong	G	37:26	8.14	0.2	4.4	0	7 3		4		1	1	0	0	0	7	and FG%	16.29	55.2%
3	Charle Moore			1.6	1.2	0.0	0	1 1				3	1	2	0	2	4	397%	3.0	33.3%
	Kameron McC			8-14	3-5	3.4	0	2 3				2	1	3	0	0	7	SPT% FT%	3-9	33.3%
	Bensley Jose		13:47	1.2	0.1	0.0	0	4 4				2	1	0	0	0	0	GM EQ%	30,58	51.7%
	Jordan Miller	hu	27:09	4.6	0.1	0.0	3	3 6				1	1	2	0	1	-1	SPT%	7,18	38.9%
	Wooga Poplar		06:52	1-1	1-1	0.0	1	1 1		0		1	1	0	0	0	-6	ET%	2-10 9-14	64.3%
	Deng Gak		10:00	1.1	0.0	0.0	0	1.1				1	0	0	0	0	7			04.3%
Tean			10.00	1.1	0.0	0.0	0	0 1			0		0	Ŭ	v		'	Detad	Dai Neb	oundik 2, i
				30-58	7.10	0.14	4	23 2		7 14		12	7	11	2	4	4			
				30.09	7+10	5 14	*	20 2	2 1.	/ 14	+ /0									
Tota																le…N				
	Forest - 72		Re	cord: 20								т	echr	ical			ONE			
Wake	Forest - 72			FG	3P	FT		bound		ouls		AS		ST	Blo	cks	ONE +/*		ng By P	
Wake	Forest - 72 Name		Min	FG M-A	3P M-A	FT M-A	OR	DR TO	IT PF	FD	I IP	AS	то	ST	Blo	cks BA	+/•	1 st FG%	15-27	55.6%
Wake NO.	Forest - 72 Name Isaiah Mucius		Min 35:28	FG M-A 3-6	3P M-A 2-5	FT M-A 0-1	OR 0	DR TO	T PT	гр 1	8	AS 1	то 1	ST 1	Blo ss	cks BA 0	*/* -2	1#1 FG% 3PT%	15-27 7-13	55.6% 53.8%
Wake NO. 1 13	Forest - 72 Name Isaiah Mucius Dallas Walton	C	Min 35:28 29:19	FG M-A 3-6 3-7	3P M-A 2-5 0-0	FT M-A 0-1 1-1	0R 0 2	DR TO	1 PF	1 1	8 7	AS 1 2	<b>TO</b> 1 0	ST 1 0	Blo 85 1 2	cks BA 0 0	*/* -2 -10	1# FG% 3PT% FT%	15-27 7-13 3-7	55.6% 53.8% 42.9%
NO. 1 13 0	Forest - 72 Name Isalah Muclus Dalas Walton Jake LaRavia	C	Min 35:28 29:19 21:45	FG M-A 3-6 3-7 3-6	3P M-A 2-5 0-0 1-1	FT N-A 0-1 1-1 0-0	0R 0 2 1	DR TO 5 5 2 4 5 6	1 PF	1 1 4	8 7 7	AS 1 2 3	<b>TO</b> 1 0 2	ST 1 2	Blo 85 1 2 1	cks 8A 0 0 0	*/* -2 -10 9	1 st FG% 3PT% FT% 2 nd FG%	15-27 7-13 3-7 13-24	55.6% 53.8% 42.9% 54.2%
Wake NO. 1 13 0 4	Forest - 72 Name Isalah Mucius Dallas Walton Jake LaRavia Daivien Williar	G mson G	Min 35:28 29:19 21:45 35:23	FG M-A 3-6 3-7 3-6 5-9	3P M-A 2-5 0-0 1-1 1-4	FT M-A 0-1 1-1 0-0 1-1	0R 2 1 0	DR TO 5 5 2 4 5 6 4 4	1 PF	1 1 4 3	8 7 7 12	AS 1 2 3 1	TO 1 2 1	ST 1 2 0	Blo 85 1 2 1 0	cks BA 0 0 0 0	* ⁴ -2 -10 9 -3	1#1 FG% 3PT% FT% 2nd FG% 3PT%	15-27 7-13 3-7 13-24 2-8	55.6% 53.8% 42.9% 54.2% 25.0%
NO. 1 13 0 4 31	Forest - 72 Name Dalas Walton Jake LaRavia Dalvien Willar Alondes Willa	G mson G	Min 35:28 29:19 21:45 35:23 36:41	FG M-A 3-6 3-7 3-6 5-9 9-15	3P M-A 2-5 0-0 1-1 1-4 3-6	FT M-A 0-1 1-1 0-0 1-1 4-7	0R 0 2 1 0 0	DR TO 5 5 2 4 5 6 4 4 3 3	1 PF	1 1 4 3 7	8 7 7 12 25	AS 1 2 3 1 4	TO 1 2 1 7	1 0 2 0	Blo 1 2 1 0 0	Cks 0 0 0 0 2	* ⁴ 2 10 9 3 9	1 ⁴¹ FG% 3PT% FT% 2 nd FG% 3PT% FT%	15-27 7-13 3-7 13-24 2-8 4-5	55.6% 53.8% 42.9% 54.2% 25.0% 80%
Wake NO. 1 13 0 4 31 20	Forest - 72 Name Isalah Mucius Dalas Walton Jake LaRavia Daivien Willa Khadim Sy	C G mson G ms G	Min 35:28 29:19 21:45 35:23 36:41 20:32	FG M-A 3-6 3-7 3-6 5-9 9-15 3-3	3P M-A 2-5 0-0 1-1 1-4 3-6 0-0	FT M-A 0-1 1-1 0-0 1-1 4-7 1-2	0R 0 2 1 0 0 1	DR TO 5 5 2 4 5 6 4 4 3 3 6 7	17 PF 5 2 5 2 5 5 5 5 1 0 1 1 3	1 1 4 3 7 1	8 7 7 12 25 7	AS 1 2 3 1 4 0	TO 1 2 1 7 3	ST 1 2 0 1	Blo 1 2 1 0 0 0 0	0 0 0 0 0 0 0 0 0 0 0 0 0 0 0 0 0 0 0	* · · · · · · · · · · · · · · · · · · ·	1** FG% 3PT% FT% 2*** FG% 3PT% FT% GM FG%	15-27 7-13 3-7 13-24 2-8 4-5 28-51	55.6% 53.8% 42.9% 54.2% 25.0% 80% 54.9%
NO. 1 13 0 4 31 20 30	Forest - 72 Name Isaiah Mucius Dalias Walton Jake LaRavia Daivien Willar Alondes Willa Alondes Willa Khadim Sy Damari Monse	C G mson G ms G anto	Min 35:28 29:19 21:45 35:23 36:41 20:32 17:24	FG M-A 3-6 3-7 3-6 5-9 9-15 3-3 2-5	3P M-A 2-5 0-0 1-1 1-4 3-6 0-0 2-5	FT M-A 0-1 1-1 0-0 1-1 4-7 1-2 0-0	0R 0 2 1 0 0 1 0	DR TO 5 5 2 4 5 6 4 4 3 3 6 7 1 1	11 PT 5 2 1 2 5 5 1 0 1 1 3 1	1 1 4 3 7 1 0	8 7 7 12 25 7 6	AS 1 2 3 1 4 0 2	TO 1 2 1 7 3 2	ST 1 2 0 0 1 1	Blo ss 1 2 1 0 0 0 0 0	Cks 0 0 0 0 0 0 0 0 0 0 0 0 0	¥ 2 1 9 3 9 0 5	1** FG% 3PT% FT% 2nd FG% 3PT% FT% GM FG% 3PT%	15-27 7-13 3-7 13-24 2-8 4-5 28-51 9-21	55.6% 53.8% 42.9% 54.2% 25.0% 80% 54.9% 42.9%
NO. 1 13 0 4 31 20 30 2	Forest - 72 Name Isalah Mucius Dalias Walton Jake LaRavia Daivien Williar Alondes Willia Khadim Sy Damari Monsi Cameron Hild	C G mson G ms G anto	Min 35:28 29:19 21:45 35:23 36:41 20:32 17:24 01:51	FG M-A 3-6 3-7 3-6 5-9 9-15 3-3 2-5 0-0	3P M-A 2-5 0-0 1-1 1-4 3-6 0-0 2-5 0-0	FT M-A 0-1 1-1 0-0 1-1 4-7 1-2 0-0 0-0	0R 0 2 1 0 0 1 0 0	DR TO 5 5 2 4 5 6 4 4 3 3 6 7 1 1 0 0	er pr 5 2 4 2 5 5 4 0 1 1 7 3 1 0 0 0	1 1 4 3 7 1 0 0	8 7 7 12 25 7 6 0	AS 1 2 3 1 4 0 2 0	TO 1 2 1 7 3 2 0	ST 1 0 2 0 0 1 1 0	Blo ss 1 2 1 0 0 0 0 0 0 0	Cks 0 0 0 0 0 0 0 0 0 0 0 0 0	* 2 10 9 3 9 0 5 7	1 st FGN 3PT% FT% 2 nd FG% 3PT% FT% GM FGN 3PT% FT%	15-27 7-13 3-7 13-24 2-8 4-5 28-51 9-21 7-12	55.6% 53.8% 42.9% 54.2% 25.0% 80% 54.9% 54.9% 58.3%
NO. 1 13 0 4 31 20 30 2 11	Forest - 72 Name Isalah Mucius Dalias Walton Jake LaRavia Daivien Williar Alondes Willia Khadim Sy Damari Monsis Cameron Hild Carter Whit	C G mson G ms G anto	Min 35:28 29:19 21:45 35:23 36:41 20:32 17:24	FG M-A 3-6 3-7 3-6 5-9 9-15 3-3 2-5	3P M-A 2-5 0-0 1-1 1-4 3-6 0-0 2-5	FT M-A 0-1 1-1 0-0 1-1 4-7 1-2 0-0	0R 0 2 1 0 0 1 0 0 0 0 0	DR TC 5 5 2 4 5 6 4 4 3 3 6 7 1 1 0 0 0 0	er pr 5 2 4 2 5 5 4 0 1 1 7 3 1 0 0 0	1 1 4 3 7 1 0 0	8 7 7 12 25 7 6 0 0	AS 1 2 3 1 4 0 2	1 0 2 1 7 3 2 0 1	ST 1 2 0 0 1 1	Blo ss 1 2 1 0 0 0 0 0	Cks 0 0 0 0 0 0 0 0 0 0 0 0 0	¥ 2 1 9 3 9 0 5	1 st FGN 3PT% FT% 2 nd FG% 3PT% FT% GM FGN 3PT% FT%	15-27 7-13 3-7 13-24 2-8 4-5 28-51 9-21 7-12	55.6% 53.8% 42.9% 54.2% 25.0% 80% 54.9% 54.9% 58.3%
Wake NO. 1 13 0 4 31 20 30 2 11 Tean	Forest - 72 Name Isalah Mucius Dalas Walton Jake LaRavia Daivien Willar Alondes Willar Khadim Sy Damari Monss Cameron Hild Carter Whitt n	C G mson G ms G anto	Min 35:28 29:19 21:45 35:23 36:41 20:32 17:24 01:51	FG M-A 3-6 3-7 3-6 5-9 9-15 3-3 2-5 0-0 0-0 0-0	3P M-A 2-5 0-0 1-1 1-4 3-6 0-0 2-5 0-0 0-0 0-0	FT M-A 0-1 1-1 0-0 1-1 4-7 1-2 0-0 0-0 0-0 0-0	0R 02 1 0 0 1 0 0 0 0 0 0	DR TC 5 5 2 4 5 6 4 4 3 3 6 7 1 1 0 0 0 0 1 1	ET PF 5 2 5 5 5 5 6 0 1 1 7 3 1 1 7 0 0 0	1 1 4 3 7 1 0 0 0	8 7 12 25 7 6 0 0 0	AS 1 2 3 1 4 0 2 0	TO 1 2 1 7 3 2 0 1 0	ST 1 0 2 0 1 1 0 0 1 1 0 0	Blo 1 2 1 0 0 0 0 0 0 0 0 0	0 0 0 0 0 0 0 0 0 0 0 0 0 0 0 0 0 0 0	* 2 10 9 3 9 0 5 7 3	1 st FGN 3PT% FT% 2 nd FG% 3PT% FT% GM FGN 3PT% FT%	15-27 7-13 3-7 13-24 2-8 4-5 28-51 9-21 7-12	55.6% 53.8% 42.9% 54.2% 25.0% 80% 54.9% 42.9% 58.3%
NO. 1 13 0 4 31 20 30 2 11	Forest - 72 Name Isalah Mucius Dalas Walton Jake LaRavia Daivien Willar Alondes Willar Khadim Sy Damari Monss Cameron Hild Carter Whitt n	C G mson G ms G anto	Min 35:28 29:19 21:45 35:23 36:41 20:32 17:24 01:51	FG M-A 3-6 3-7 3-6 5-9 9-15 3-3 2-5 0-0 0-0 0-0	3P M-A 2-5 0-0 1-1 1-4 3-6 0-0 2-5 0-0	FT M-A 0-1 1-1 0-0 1-1 4-7 1-2 0-0 0-0 0-0 0-0	0R 0 2 1 0 0 1 0 0 0 0 0	DR TC 5 5 2 4 5 6 4 4 3 3 6 7 1 1 0 0 0 0	ET PF 5 2 5 5 5 5 6 0 1 1 7 3 1 1 7 0 0 0	1 1 4 3 7 1 0 0	8 7 12 25 7 6 0 0 0	AS 1 2 3 1 4 0 2 0 0	TO 1 2 1 7 3 2 0 1 0 17	ST 1 0 2 0 0 1 1 0 0 5	Blo as 1 2 1 0 0 0 0 0 0 0 0 0 0 0 0 0	cks BA 0 0 0 0 2 0 0 0 0 0 0 0	* 2 10 9 3 9 0 5 7 3 4	1 st FGN 3PT% FT% 2 nd FG% 3PT% FT% GM FGN 3PT% FT%	15-27 7-13 3-7 13-24 2-8 4-5 28-51 9-21 7-12	55.6% 53.8% 42.9% 54.2% 25.0% 80% 54.9% 42.9% 58.3%
Wake NO. 1 13 0 4 31 20 30 2 11 Tean	Forest - 72 Name Isalah Mucius Dalas Walton Jake LaRavia Daivien Willar Alondes Willar Khadim Sy Damari Monss Cameron Hild Carter Whitt n	C G mson G ms G anto reth	Min 35:28 29:19 21:45 35:23 36:41 20:32 17:24 01:51 01:37	FG M-A 3-6 3-7 3-6 5-9 9-15 3-3 2-5 0-0 0-0 28-51	3P M-A 2-5 0-0 1-1 1-4 3-6 0-0 2-5 0-0 0-0 0-0	FT M-A 0-1 1-1 0-0 1-1 4-7 1-2 0-0 0-0 0-0 0-0	0R 02 1 0 0 1 0 0 0 0 0 0	DR TC 5 5 2 4 5 6 4 4 3 3 6 7 1 1 0 0 0 0 1 1	ET PF 5 2 5 5 5 5 6 0 1 1 7 3 1 1 7 0 0 0	1 1 4 3 7 1 0 0 0	8 7 12 25 7 6 0 0 0	AS 1 2 3 1 4 0 2 0 0	TO 1 2 1 7 3 2 0 1 0 1 7	ST 1 0 2 0 0 1 1 0 0 5	Blo as 1 2 1 0 0 0 0 0 0 0 0 0 0 0 0 0	0 0 0 0 0 0 0 0 0 0 0 0 0 0 0 0 0 0 0	* 2 10 9 3 9 0 5 7 3 4	1 st FGN 3PT% FT% 2 nd FG% 3PT% FT% GM FGN 3PT% FT%	15-27 7-13 3-7 13-24 2-8 4-5 28-51 9-21 7-12	55.6% 53.8% 42.9% 54.2% 25.0% 80% 54.9% 54.9% 58.3%
Wake NO. 1 13 0 4 31 20 30 2 11 Tean Tota	Forest - 72 Name Isalah Muckas Dalas Walton Jake LaRavia Dalvien Willar Alondes Willa Alondes Willa Khadim Sy Damari Monss Cameron Hild Cameron Hild Cameron Hild Is	C G mson G ms G anto reth MIA	Min 35:28 29:19 21:45 35:23 36:41 20:32 17:24 01:51 01:37 WF	FG M-A 3-6 3-7 3-6 5-9 9-15 3-3 2-5 0-0 0-0 28-51	3P M-A 2-5 0-0 1-1 1-4 3-6 0-0 2-5 0-0 0-0 9-21	FT M-A 0-1 1-1 0-0 1-1 4-7 1-2 0-0 0-0 0-0 0-0 7-12	0R 0 2 1 0 0 0 1 0 0 0 0 0 4	DR TO 5 5 4 4 3 3 6 7 1 1 0 0 0 0 1 1 27 3	IT         PT           5         2           4         2           5         5           4         0           1         1           1         14	FD 1 1 4 3 7 1 0 0 0 0	8 7 12 25 7 6 0 0 0 7 7 25 7 6 0 0 7 7 2	AS 1 2 3 1 4 0 2 0 0 13 Televices	TO 1 2 1 7 3 2 0 1 0 17 17 echr	ST 1 0 2 0 1 1 0 0 1 1 0 0 5 sical	Blo s 1 2 1 0 0 0 0 0 0 0 0 0 Foul	cks BA 0 0 0 0 0 0 0 0 0 0 0 0 0	* 2 10 9 3 9 0 5 7 3 4	1 st FGN 3PT% FT% 2 nd FG% 3PT% FT% GM FGN 3PT% FT%	15-27 7-13 3-7 13-24 2-8 4-5 28-51 9-21 7-12	55.6% 53.8% 42.9% 54.2% 25.0% 80% 54.9% 54.9% 58.3%
Wake NO. 1 13 0 4 31 20 30 2 11 Tean Tota	Forest - 72 Name Isalah Mucius Dalas Walton Jake LaRavia Daivien Willar Alondes Willar Khadim Sy Damari Monss Cameron Hild Carter Whitt n	C G mson G ms G anto reth MIA	Min 35:28 29:19 21:45 35:23 36:41 20:32 17:24 01:51 01:37	FG M-A 3-6 3-7 3-6 5-9 9-15 3-3 2-5 0-0 0-0 28-51 U	3P M-A 2-5 0-0 1-1 1-4 3-6 0-0 2-5 0-0 0-0 9-21 Point	FT N-A 0-1 1-1 0-0 1-1 4-7 1-2 0-0 0-0 0-0 7-12 s from	0R 0 2 1 0 0 0 1 0 0 0 0 0 4	DR TO 5 5 5 2 4 5 6 4 4 3 3 6 7 1 1 0 0 0 0 1 1 27 3	NT PF 5 2 5 5 5 5 5 5 1 0 1 1 7 3 1 1 0 0 0 0 1 1 1 14	FD 1 1 4 3 7 1 0 0 0 0	8 7 12 25 7 6 0 0 0	AS 1 2 3 1 4 0 0 0 13 To 10 10 10 10 10 10 10 10 10 10	TO 1 0 2 1 7 3 2 0 1 0 1 7 9 echr	ST 1 0 2 0 0 1 1 0 0 1 5 nical od S	Blo ss 1 2 1 0 0 0 0 0 0 0 0 0 0 0 0 0	cks BA 0 0 0 0 0 0 0 0 0 0 0 0 0	* 2 10 9 3 9 0 5 7 3 4	1 st FGN 3PT% FT% 2 nd FG% 3PT% FT% GM FGN 3PT% FT%	15-27 7-13 3-7 13-24 2-8 4-5 28-51 9-21 7-12	55.6% 53.8% 42.9% 54.2% 25.0% 80% 54.9% 54.9% 58.3%
Wake NO. 1 13 0 4 31 20 2 11 Tean Tota Bigg	Forest - 72 Name Isaiah Muclus Dallas Walton Dalvien Willa Dalvien Willa Alondes Willa Khadin Sy Damari Monsi Cameron Hild Carter Whit n Is est lead	C G mson G ms G anto reth MIA 5 (2 nd 1:30)	Min 35:28 29:19 21:45 35:23 36:41 20:32 17:24 01:51 01:37 WF 13 (1 st	FG M-A 3-6 5-9 9-15 3-3 2-5 0-0 0-0 28-51 U 3:11)	3P M-A 2-5 0-0 1-1 1-4 3-6 0-0 2-5 0-0 0-0 9-21	FT M-A 0-1 1-1 0-0 1-1 4-7 1-2 0-0 0-0 0-0 0-0 7-12 s from	0R 0 2 1 0 0 0 1 0 0 0 0 0 4	DR TO 5 5 2 4 5 6 4 4 3 3 6 7 1 1 0 0 0 0 1 1 27 3 MIA 19	WFL           0	FD 1 1 4 3 7 1 0 0 0 0	8 7 7 12 25 7 6 0 0 0 0 0 7 72 Perior	AS 1 2 3 1 4 0 2 0 0 13 To 15	TO 1 0 2 1 7 3 2 0 1 1 7 3 2 0 1 1 7 3 2 0 1 1 7 3 2 0 1 1 7 8 9 1 1 7 9 1 7 9 1 7 9 1 9 1 1 7 1 9 1 1 7 1 1 7 1 1 7 1 1 7 1 1 7 1 1 7 1 1 7 1 1 7 1 1 7 1 7 1 7 1 7 1 7 1 7 1 7 1 7 1 7 1 7 1 7 1 7 1 7 1 7 1 7 1 7 1 7 1 7 1 7 1 7 1 7 1 7 1 7 1 7 1 7 1 7 1 7 1 7 1 7 1 7 1 7 1 7 1 7 1 7 1 7 1 7 1 7 1 7 1 7 1 7 1 7 1 7 1 7 1 7 1 7 1 7 1 7 1 7 1 7 1 7 1 7 1 7 1 7 1 7 1 7 1 7 1 7 1 7 1 7 1 7 1 7 1 7 1 7 1 7 1 7 1 7 1 7 1 7 1 7 1 7 1 7 1 7 1 7 1 7 1 7 1 7 1 7 1 7 1 7 1 7 1 7 1 7 1 7 1 7 1 7 1 7 1 7 1 7 1 7 1 7 1 7 1 7 1 7 1 7 1 7 1 7 1 7 1 7 1 7 1 7 1 7 1 7 1 7 1 7 1 7 1 7 1 7 1 7 1 7 1 7 1 7 1 7 1 7 1 7 1 7 1 7 1 7 1 7 1 7 1 7 1 7 1 7 1 7 1 7 1 7 1 7 1 7 1 7 1 7 1 7 1 7 1 7 1 7 1 7 1 7 1 7 1 7 1 7 1 7 1 7 1 7 1 7 1 7 1 7 1 7 1 7 1 7 1 7 1 7 1 7 1 1 1 7 1 1 1 1 1 1 1 1 1 1 1 1 1	ST 1 0 2 0 0 1 1 0 0 1 1 0 0 5 ilcal od S	Blo ss 1 2 1 0 0 0 0 0 0 0 0 0 0 0 0 0	cks BA 0 0 0 0 0 0 0 0 0 0 0 0 0	* 2 10 9 3 9 0 5 7 3 4	1 st FGN 3PT% FT% 2 nd FG% 3PT% FT% GM FGN 3PT% FT%	15-27 7-13 3-7 13-24 2-8 4-5 28-51 9-21 7-12	55.6% 53.8% 42.9% 54.2% 25.0% 80% 54.9% 54.9% 58.3%
NO. 1 13 0 4 31 20 30 2 11 Tean Tota Bigg	Forest - 72 Name Isaiah Muclus Dallas Walton Dalvien Willa Dalvien Willa Alondes Willa Khadin Sy Damari Monsi Cameron Hild Carter Whit n Is est lead	C G mson G ms G anto reth MIA 5 (2 nd 1:30)	Min 35:28 29:19 21:45 35:23 36:41 20:32 17:24 01:51 01:37 WF	FG M-A 3-6 5-9 9-15 3-3 2-5 0-0 0-0 28-51 U 3:11) 6:52)	3P M-A 2-5 0-0 1-1 1-4 3-6 0-0 2-5 0-0 0-0 9-21 Point Turno	FT M-A 0-1 1-1 1-1 1-1 1-2 0-0 0-0 0-0 0-0 7-12 5 from	on 0 2 1 0 0 0 1 0 0 0 0 0 0 4	DR TO 5 5 2 4 5 6 4 4 3 3 6 7 1 1 0 0 0 0 1 1 27 3 MIA 19 36	NT PF 5 2 5 5 5 5 5 5 1 0 1 1 7 3 1 1 0 0 0 0 1 1 1 14	FD 1 1 4 3 7 1 0 0 0 0	8 7 12 25 7 6 0 0 0 7 7 25 7 6 0 0 7 7 2	AS 1 2 3 1 4 0 0 0 13 To 10 10 10 10 10 10 10 10 10 10	TO 1 0 2 1 7 3 2 0 1 1 7 3 2 0 1 1 7 3 2 0 1 1 7 3 2 0 1 1 7 8 9 1 1 7 9 1 7 9 1 7 9 1 9 1 1 7 1 9 1 1 7 1 1 7 1 1 7 1 1 7 1 1 7 1 1 7 1 1 7 1 1 7 1 1 7 1 7 1 7 1 7 1 7 1 7 1 7 1 7 1 7 1 7 1 7 1 7 1 7 1 7 1 7 1 7 1 7 1 7 1 7 1 7 1 7 1 7 1 7 1 7 1 7 1 7 1 7 1 7 1 7 1 7 1 7 1 7 1 7 1 7 1 7 1 7 1 7 1 7 1 7 1 7 1 7 1 7 1 7 1 7 1 7 1 7 1 7 1 7 1 7 1 7 1 7 1 7 1 7 1 7 1 7 1 7 1 7 1 7 1 7 1 7 1 7 1 7 1 7 1 7 1 7 1 7 1 7 1 7 1 7 1 7 1 7 1 7 1 7 1 7 1 7 1 7 1 7 1 7 1 7 1 7 1 7 1 7 1 7 1 7 1 7 1 7 1 7 1 7 1 7 1 7 1 7 1 7 1 7 1 7 1 7 1 7 1 7 1 7 1 7 1 7 1 7 1 7 1 7 1 7 1 7 1 7 1 7 1 7 1 7 1 7 1 7 1 7 1 7 1 7 1 7 1 7 1 7 1 7 1 7 1 7 1 7 1 7 1 7 1 7 1 7 1 7 1 7 1 7 1 7 1 7 1 7 1 7 1 7 1 7 1 7 1 7 1 7 1 7 1 7 1 7 1 7 1 7 1 7 1 7 1 7 1 7 1 7 1 7 1 7 1 7 1 1 1 7 1 1 1 1 1 1 1 1 1 1 1 1 1	ST 1 0 2 0 0 1 1 0 0 1 5 nical od S	Blo ss 1 2 1 0 0 0 0 0 0 0 0 0 0 0 0 0	cks BA 0 0 0 0 0 0 0 0 0 0 0 0 0	* 2 10 9 3 9 0 5 7 3 4	1 st FGN 3PT% FT% 2 nd FG% 3PT% FT% GM FGN 3PT% FT%	15-27 7-13 3-7 13-24 2-8 4-5 28-51 9-21 7-12	55.6% 53.8% 42.9% 54.2% 25.0% 80% 54.9% 54.9% 58.3%
NO. 1 13 0 4 31 20 30 2 11 Tean Tota Bigg Best Lead	Forest - 72 Name Isaiah Muclus Dalus Walton Jake LaRavia Dalvier Millar Alondes Wills Khadin Sy Damari Mons; Carter Whitt n Is Is Is Scoring Run	C G mson G ms G anto reth 5 (2 nd 1:30) 10(2 nd 10:03)	Min 35:28 29:19 21:45 35:23 36:41 20:32 17:24 01:51 01:37 WF 13 (1 st	FG M-A 3-6 5-9 9-15 3-3 2-5 0-0 0-0 28-51 U 3:11) 6:52)	3P MA 2:5 0:0 1:1 1:4 3:6 0:0 2:5 0:0 0:0 0:0 9:21 9:21 Point Turno Paint Secon	FT M-A 0-1 1-1 1-1 1-1 1-2 0-0 0-0 0-0 0-0 7-12 5 from	on 0 2 1 0 0 1 0 0 0 0 4 ano	DR TO 5 5 2 4 5 6 4 4 3 3 6 7 1 1 0 0 0 0 1 1 27 3 MIA 19 36	WFL 0 36 36 36 36	1 1 4 3 7 1 0 0 0 0	8 7 7 12 25 7 6 0 0 0 0 0 7 72 Perior	AS 1 2 3 1 4 0 2 0 0 13 To 15 33	TO 1 2 1 7 3 2 0 1 7 3 2 0 1 1 7 3 2 0 1 1 7 3 2 0 1 1 7 3 2 0 1 1 7 3 2 0 1 1 7 3 2 0 1 1 7 3 2 0 1 1 7 3 2 0 1 1 7 3 2 0 1 1 7 3 2 0 1 1 7 1 7 1 7 1 7 1 7 1 7 1 7 1 7 1 7 1 7 1 7 1 7 1 7 1 7 1 7 1 7 1 7 1 7 1 7 1 7 1 7 1 7 1 7 1 7 1 7 1 7 1 7 1 7 1 7 1 7 1 7 1 7 1 7 1 7 1 7 1 7 1 7 1 7 1 7 1 7 1 7 1 7 1 7 1 7 1 7 1 7 1 7 1 7 1 7 1 7 1 7 1 7 1 7 1 7 1 7 1 7 1 7 1 7 1 7 1 7 1 7 1 7 1 7 1 7 1 7 1 7 1 7 1 7 1 7 1 7 1 7 1 7 1 7 1 7 1 7 1 7 1 7 1 7 1 7 1 7 1 7 1 7 1 7 1 7 1 7 1 7 1 7 1 7 1 7 1 7 1 7 1 7 1 7 1 7 1 7 1 7 1 7 1 7 1 7 1 7 1 7 1 7 1 7 1 7 1 7 1 7 1 7 1 7 1 7 1 7 1 7 1 7 1 7 1 7 1 7 1 7 1 7 1 7 1 7 1 7 1 7 1 7 1 7 1 7 1 7 1 7 1 7 1 7 1 7 1 7 1 7 1 7 1 7 1 7 1 7 1 7 1 7 1 7 1 7 1 7 1 7 1 7 1 7 1 7 1 7 1 7 1 7 1 7 1 7 1 7 1 7 1 7 1 7 1 7 1 7 1 7 1 7 1 7 1 7 1 7 1 7 1 7 1 7 1 7 1 7 1 7 1 1 1 1 1 1 1 1 1 1 1 1 1	ST 1 0 2 0 0 1 1 0 0 1 1 0 0 5 ilcal od S	Blo ss 1 2 1 0 0 0 0 0 0 0 0 0 0 0 0 0	cks BA 0 0 0 0 0 0 0 0 0 0 0 0 0	* 2 10 9 3 9 0 5 7 3 4	1 st FGN 3PT% FT% 2 nd FG% 3PT% FT% GM FGN 3PT% FT%	15-27 7-13 3-7 13-24 2-8 4-5 28-51 9-21 7-12	55.6% 53.8% 42.9% 54.2% 25.0% 80% 54.9% 42.9%

							м	iami (	(FL)	at L	Lou	isvil	le								nce: 12.065
N	244						021	6/22 KI 2021-					vile								100. 12,000
								2041	2.4.104								011	cials: I	loger Ayers, Ja	mie Luckie	Pat Driscoll
Miarr	ii (FL) - 70		Re	cord: 15	-7 (11-	4)															
				FG	3P	FT	Re	boun	Ş,	For		TP	٨c	то	ст	Blo		+/-		ng By Pi	
	. Name		Min	M-A	M-A	M-A	0R		TOT	PF			2	2	5.		DA		1 st FG%	15-33	45.5%
21	Sam Waardenburg		31:21	3.7	0.2	2-2	3		9	2	4	8	1	1	1	3	0	-9	3PT%	5-15	33.3%
2	Isaiah Wong	G	34:43	5.13	2.6	3-4	1		8	0	4	15	1	2	0	0	0	13	FT%	0-1	0%
3	Charlie Moore	G	36:07	5.13	3-7	2-2	0	2	2	1	2	15	5	3	3	0	0	2	2nd FG%	13-28	46.4%
11			31:51	56	0-1	0-0	2		7	1	0	10	2	0	1	0	0	15	3PT%	2-10	20.0%
	Kameron McGusty	G	32:23	6-13	2.6	0-0	0		3	4	1	14	6	2	1	0	0	9	FT%	7-8	87.5%
1	Anthony Walker		16:48	3-5	0-1	0-0	0		2	2	0	6	1	0	0	0	1	8	GM FG%	28-61	45.9%
4	Bensley Joseph		12:15	0-1	0-1	0-0	1		2	0	0	0	0	2	0	0	0	-5	3PT%	7-25	28.0%
	Wooga Poplar		04:32	1-3	0-1	0-1	0		2	0	2	2	0	0	0	0	0	2	FT%	7-9	77.8%
Tea							1		3			0		0				_	Dead	Ball Rebo	unds: 0, 0
Tota	uls			28-61	7:25	7-9	8	30	38	10	13	70	16		6	3 Foul	1	7			
Louis	wille - 63		Re	FG	-14 (5- 3P	10) FT	B	bour	nds	Fo	uls	TP		то		Blo	cks		Shooti	ng By Pi	riod
NO.	Name		Min	M-A	M-A	M-A	OR	DR 1	тот	PF	FD	IP	AS	10	51	85	BA	+/-	1 st FG%	11-32	34.4%
12	JJ Traynor	F	28:05	1-6	0-1	0.0	1	6	7	2	0	2	1	0	1	0	1	-4	3PT%	1-6	16.7%
	Dre Davis	F	34:40	7-13	0-1	4-6	2	4	6	0	4	18	1	0	0	0	0	-6	FT%	2.5	40%
	Jae Lyn Withers	F	24:56	4-11	1-3	0-1	2	4	6	4	1	9	0	2	з	1	2	-14	2nd FG%	16-31	51.6%
з	El Ellis		32:58	8-15	0-4	1-1	0	3	3	2	2	17	1	3	0	0	0	-5	3PT%	1-7	14.3%
	Jarrod West	G	28:04	1-5	0-1	0.0	0	3	3	0	0	2	1	1	1	0	0	-6	FT%	5-7	71.4%
	Mason Faukner		04:50	0.0	0.0	0.0	0	1	1	0	0	0	0	0	0	0	0	-3	GM FG%	27-63	42.9%
0	Noah Locke	_	21:04	5-9	1-3	0.0	0	2	2	0	0	11	1	1	0	0	0	6	3PT%	2-13	15.4%
4	Roosevelt Wheeler Matt Cross		08:29	0-1	0.0	1.2	1	0	1	1	1	1	1	1	0	0	0	5	FT%	7-12	58.3%
	Sydney Curry	_	07:05	1.3	0-0	1.2	0	3	7	0	2	0	0	1	0	0	0	-5	Dead	Ball Rebo	unds: 1, 1
Tea		-	09.49	15	0.0	112	-	0	0	4	4	0	0	0	0	U	0	-0			
Tota									36	13		63	6	10	5		3	.7			
106				27-63	2-13	7-12	10	26	35	13	10										
106	als				2-13	7-12	10	26	35	13	10		T	echr	nical	Foul	ls::N	ONE			
	als MIA		LOL															ONE			
	als	B) 3			2-13 Points	from		26 MIA 6		0		riod	by	Perio	od Se	corin	a	ONE			
Bigg	als MIA			:30)	Points	from		MIA	1	50	Pe		by I	Perio	nd Se	TOT	a	ONE			
Bigg	MIA gest lead 12 (1 st 8:28		B (1 st 16	:30)	Points	from		MI4 6 38	1	0	Pe	riod	by	Perio	od Se	corin	a	ONE			
Big Bes Lea	est lead 12 (1st 8-28 t Scoring Run 13(1st 13-3	9)	B (1 st 16	:30)	Points Furno Paint	from vers d Ch	ance	MI4 6 38	A L0	DU 10	Po	AIA	iby i 1s 35	Peric 2	nd Se nd	TOT 70	a	ONE			
Big Bes Lear Tim	est lead 12 (1#18-22 t Scoring Run 13(1#13-3 d Changes	9) 3	B (1 st 16	:30) :10)	Points Furno Paint Secon	from vers d Ch	ance	MIA 6 38 10	4	DU 10 16 9	Po		by I	Peric 2	nd Se	TOT	a	ONE			

Game Time: 704 PM Game Duration: 1:52

NC	<b>2</b> 44					0	٧	irgin 2 Wate	sketba nia a sco Ce 1-22 Me	t Mis	mi	Gable	)								Game D Atten	unition: 1.57 dance: 5,596
Virgin	nia - 74		Be	cord: 17	-10 (11	-6)											Otti	clais:	Ted Val	lentine, Je	flery Clark	<, Earl Walton
Ľ				FG	3P	FT			unds	For		TP	AS	то	ст		cks	+/-			ng By P	
	Name		Min	M-A	M-A	M-A			TOT	PF						85	BA		181	FG%	10-27	37.0%
	Jayden Gardr		36:33	9-14	0.0	5-6	2		7	2	4	23	2	2	0	3	0	2		3PT%	1-8	12.5%
	Francisco Ca		09:37	1-3	0-0	0-0	2		3	1	0	2	0	0	0	0	0	-11		FT%	9-10	90%
	Kihei Clark	G	38:39	5-13	3-8	4-6	0		2	2	3	17	5	3	0	0	0	1	270	FG%	15-24	62.5%
	Reece Beekm			2.5	0-1	2.2	0	- 4	4	1	3	6	7	4	0	0	1	3		3PT%	4-8	50.0%
	Armaan Frank		16:08	2.5	1-3	0-0	0	0	0	3	1	5	0	1	0	0	0	2		FT%	10-15	68.7%
	Kadin Shedric		30:23	3-5	0.0	7-9	2	11	13	4	9	13	2	1	1	1	1	14	GN	FG%	25-51	49.0%
	Kody Stattma		26:44	3-5	1-3	1-2	0	4	- 4	0	1	8	1	0	0	2	0	9		3PT%	5-16	31.3%
	Malachi Poind		01:26	0.0	0-0	0-0	0		1	1	0	0	0	0	0	0	0	2		FT%	19-25	78.0%
33	Carson McCo	rkle	02:45	0-1	0-1	0-0	0	0	0	1	0	0	0	0	0	0	0	-7	_	Dead	Ball Reb	ounds: 2,0
Tean							2		2			0		0								
Total	ıls			25-51	5-16	19-2	5 8	28	- 36	15	21	74	17	11	1	6	2	3				
Miami	i (FL) - 71		Be	cord: 15	-8 (11-	5)							т	echr	ical	Fou	ils::N	ONE				
				FG	3P	FT		bour		Fou		тр			_	Blo	cks				ng By P	
NO.	Name		Min	FG M-A	3P M-A	FT M-A		DR 1	тот	PF 1	D		AS	то	ST		cks BA	+/-	1 st	FG%	14-31	45.2%
NO. 21	Name Sam Waarder		Min 34:04	FG M-A 3-5	3P M-A 0-0	FT M-A 0-0	оя 1	6	тот 7	PF 1	10 2	6	AS 1	<b>TO</b>	ST 0	Blo ps	cks BA 0	+/* -5	1=1	FG% 3PT%	14-31 3-7	45.2% 42.9%
NO. 21 2	Name Sam Waarder Isaiah Wong	G	Min 34:04 34:53	FG M-A 3-5 4-11	3P M-A 0-0 1-3	FT M-A 0-0 1-1	0R 1 1	6 6	тот 7 7	4 . 1	2	6 10	AS 1 3	TO 1	ST 0 0	Blo as 1 0	cks BA 0 1	+/+ -5 -11		FG% 3PT% FT%	14-31 3-7 7-7	45.2% 42.9% 100%
NO. 21 2 3	Name Sam Waarder Isaiah Wong Charlie Moore	G	Min 34:04 34:53 24:40	FG M-A 3-5 4-11 5-11	3P M-A 0-0 1-3 2-5	FT M-A 0-0 1-1 2-2	0R 1 1	6 6 0	тот 7 7 1	4 1 4	2 2 1	6 10 14	AS 1 3 4	<b>TO</b> 1 1 2	ST 0 0	Blo ps	cks 8A 0 1	+/- -5 -11 0		FG% 3PT% FT% FG%	14-31 3-7 7-7 14-38	45.2% 42.9% 100% 38.9%
NO. 21 2 3 11	Name Sam Waarder Isaiah Wong Charlie Moore Jordan Miller	G	Min 34:04 34:53 24:40 33:32	FG M-A 3-5 4-11 5-11 7-11	3P M-A 0-0 1-3 2-5 0-0	FT M-A 0-0 1-1 2-2 1-1	0R 1 1 3	6 6 0 3	тот 7 7 1 6	4 1 4 3	2 2 1 4	6 10 14 15	AS 1 3 4 0	1 1 2 0	0 0 1	Blc 85 1 0 0	cks BA 0 1 0 2	+/- -5 -11 0 -6		FG% 3PT% FT% FG% 3PT%	14-31 3-7 7-7 14-38 3-10	45.2% 42.9% 100% 38.9% 30.0%
NO. 21 2 3 11 23	Name Sam Waarder Isaiah Wong Charlie Moore Jordan Miller Kameron Mol	G G Gusty G	Min 34:04 34:53 24:40 33:32 37:36	FG M-A 3-5 4-11 5-11 7-11 6-13	3P M-A 0-0 1-3 2-5 0-0 3-6	FT M-A 0-0 1-1 2-2 1-1 5-5	0R 1 1 1 3 0	6 6 3 3	тот 7 1 6 3	4 1 4 3	2 2 1 4 4	6 10 14 15 20	AS 1 3 4 0 4	TO 1 2 0 2	ST 0 0	Blc ns 1 0 0 1 0	cks BA 0 1 0 2 1	+/- -5 -11 0 -6 -2	2 nd	FG% 3PT% FT% FG% 3PT% FT%	14-31 3-7 7-7 14-38 3-10 2-2	45.2% 42.9% 100% 38.9% 30.0% 100%
NO. 21 2 3 11 23 1	Name Sam Waarder Isaiah Wong Charlie Moore Jordan Miller Kameron Mot Anthony Walk	G G G Gusty G ær	Min 34:04 34:53 24:40 33:32 37:36 12:34	FG M-A 3-5 4-11 5-11 7-11 6-13 2-5	3P M-A 0-0 1-3 2-5 0-0 3-6 0-1	FT M-A 0-0 1-1 2-2 1-1 5-5 0-0	0R 1 1 3 0 1	6 6 0 3 3 3	тот 7 7 1 6 3 4	4 1 4 3 1 4	2 2 1 4 4	6 10 14 15 20 4	AS 1 3 4 0 4 1	1 1 2 0 2 0	0 0 1 4	Blo BS 1 0 1 0 1 0 0 0 0	cks BA 0 1 0 2 1 0	+/- -5 -11 0 -6 -2 4	2 nd	FG% 3PT% FT% FG% 3PT% FT% FG%	14-31 3-7 7-7 14-38 3-10 2-2 28-67	45.2% 42.9% 100% 38.9% 30.0% 100% 41.8%
NO. 21 2 3 11 23 1 4	Name Sam Waarder Isaiah Wong Charlie Moore Jordan Miller Kameron Mot Anthony Walk Bensley Jose	G G G Gusty G zer ph	Min 34:04 34:53 24:40 33:32 37:36 12:34 18:05	FG M-A 3-5 4-11 5-11 7-11 6-13 2-5 1-10	3P M-A 0-0 1-3 2-5 0-0 3-6 0-1 0-2	FT M-A 0-0 1-1 2-2 1-1 5-5 0-0 0-0	OR 1 1 3 0 1 2	6 6 3 3 3 0	7 7 1 6 3 4 2	4 1 4 3 1 4 2	2 2 1 4 1 0	6 10 14 15 20 4 2	AS 1 3 4 0 4 1 0	TO 1 2 0 2 0	ST 0 0 1 4 1	Blc ns 1 0 0 1 0 0 0 0	cks BA 0 1 0 2 1	+/- -5 -11 0 -6 -2 4 8	2 nd	FG% 3PT% FT% FG% 3PT% FG% 3PT%	14-31 3-7 7-7 14-38 3-10 2-2 28-67 6-17	45.2% 42.9% 100% 38.9% 30.0% 100% 41.8% 35.3%
NO. 21 2 3 11 23 1 4 55	Name Sam Waarder Isalah Wong Charlie Moore Jordan Miller Kameron Mot Anthony Walk Bensley Jose Wooga Popla	G G G Gusty G zer ph	Min 34:04 34:53 24:40 33:32 37:36 12:34	FG M-A 3-5 4-11 5-11 7-11 6-13 2-5	3P M-A 0-0 1-3 2-5 0-0 3-6 0-1	FT M-A 0-0 1-1 2-2 1-1 5-5 0-0	OR 1 1 1 3 0 1 2 0	6 6 0 3 3 3	TOT 7 7 1 6 3 4 2 0	4 1 4 3 1 4 2	2 2 1 4 4	6 10 14 15 20 4 2 0	AS 1 3 4 0 4 1	TO 1 2 0 2 0 0 0	0 0 1 4	Blo BS 1 0 1 0 1 0 0 0 0	cks BA 0 1 0 2 1 0	+/- -5 -11 0 -6 -2 4	2 nd	FG% 3PT% FG% 3PT% FG% 5PT% FG% 3PT% FT%	14-31 3-7 7-7 14-38 3-10 2-2 28-67 6-17 9-9	45.2% 42.9% 100% 38.9% 30.0% 100% 41.8% 35.3% 100.0%
NO. 21 2 3 11 23 1 23 1 4 55 Tean	Name Sam Waarder Isaiah Wong Charlie Moore Jordan Miller Kameron Moli Anthony Walk Bensley Jose Wooga Poplar n	G G G Gusty G zer ph	Min 34:04 34:53 24:40 33:32 37:36 12:34 18:05	FG M-A 3-5 4-11 5-11 7-11 6-13 2-5 1-10 0-1	3P M-A 0-0 1-3 2-5 0-0 3-6 0-1 0-2 0-0	FT M-A 0-0 1-1 2-2 1-1 5-5 0-0 0-0 0-0 0-0	OR 1 1 1 3 0 1 2 0 2	6 6 3 3 3 0 0	TOT 7 7 1 6 3 4 2 0 3	PF 1 4 3 4 4 2 2 2	10 22 22 22 22 22 22 22 22 21 44 44 11 00 11	6 10 14 15 20 4 2 0 0	AS 1 3 4 0 4 1 0 0 0	TO 1 2 0 2 0 0 0 0	ST 0 0 1 4 1	Bic ps 1 0 1 0 0 0 0 0 0 0	cks 8A 0 1 0 2 1 0 1 1 1	+/- -5 -11 0 -6 -2 4 8 -3	2 nd	FG% 3PT% FG% 3PT% FG% 5PT% FG% 3PT% FT%	14-31 3-7 7-7 14-38 3-10 2-2 28-67 6-17 9-9	45.2% 42.9% 100% 38.9% 30.0% 100% 41.8% 35.3%
NO. 21 2 3 11 23 1 4 55	Name Sam Waarder Isaiah Wong Charlie Moore Jordan Miller Kameron Moli Anthony Walk Bensley Jose Wooga Poplar n	G G G Gusty G zer ph	Min 34:04 34:53 24:40 33:32 37:36 12:34 18:05	FG M-A 3-5 4-11 5-11 7-11 6-13 2-5 1-10	3P M-A 0-0 1-3 2-5 0-0 3-6 0-1 0-2 0-0	FT M-A 0-0 1-1 2-2 1-1 5-5 0-0 0-0	OR 1 1 1 3 0 1 2 0 2	6 6 3 3 3 0 0	TOT 7 7 1 6 3 4 2 0 3	4 1 4 3 1 4 2	10 22 22 22 22 22 22 22 22 21 44 44 11 00 11	6 10 14 15 20 4 2 0 0	AS 1 3 4 0 4 1 0 0 1 3	TO 1 1 2 0 2 0 0 0 0 0 0 0 0 0 0 0 0 0	ST 0 0 1 4 1 1 0 7	Blc ns 1 0 0 1 0 0 0 0 0 0 2	cks BA 0 1 0 2 1 0 1 1 1 6	+/- -5 -11 0 -6 -2 4 8 -3 -3	2 nd	FG% 3PT% FG% 3PT% FG% 5PT% FG% 3PT% FT%	14-31 3-7 7-7 14-38 3-10 2-2 28-67 6-17 9-9	45.2% 42.9% 100% 38.9% 30.0% 100% 41.8% 35.3% 100.0%
NO. 21 2 3 11 23 1 23 1 4 55 Tean	Name Sam Waarder Isaiah Wong Charlie Moore Jordan Miller Kameron Moli Anthony Walk Bensley Jose Wooga Poplar n	G G Gusty G ph r	Min 34:53 24:40 33:32 37:36 12:34 18:05 04:36	FG M-A 3-5 4-11 5-11 7-11 6-13 2-5 1-10 0-1 28-67	3P M-A 0-0 1-3 2-5 0-0 3-6 0-1 0-2 0-0	FT M-A 0-0 1-1 2-2 1-1 5-5 0-0 0-0 0-0 0-0	OR 1 1 1 3 0 1 2 0 2	6 6 3 3 3 0 0	TOT 7 7 1 6 3 4 2 0 3	PF 1 4 3 4 4 2 2 2	10 22 22 22 22 22 22 22 22 21 44 44 11 00 11	6 10 14 15 20 4 2 0 0	AS 1 3 4 0 4 1 0 0 1 3	TO 1 2 0 2 0 0 0 0	ST 0 0 1 4 1 1 0 7	Blc ns 1 0 0 1 0 0 0 0 0 0 2	cks BA 0 1 0 2 1 0 1 1 1 6	+/- -5 -11 0 -6 -2 4 8 -3 -3	2 nd	FG% 3PT% FG% 3PT% FG% 5PT% FG% 3PT% FT%	14-31 3-7 7-7 14-38 3-10 2-2 28-67 6-17 9-9	45.2% 42.9% 100% 38.9% 30.0% 100% 41.8% 35.3% 100.0%
NO. 21 2 3 11 23 1 4 55 Tean Tota	Name Sam Waardet Isaiah Wong Charlie Moore Jordan Miller Kameron Mol Anthony Walk Bensley Jose Wooga Poplar n Is	G G Gusty G er ph	Min 34:53 24:40 33:32 37:36 12:34 18:05 04:36 M	FG M-A 3-5 4-11 5-11 7-11 6-13 2-5 1-10 0-1 28-67 A	3P M-A 0-0 1-3 2-5 0-0 3-6 0-1 0-2 0-0 6-17	FT M-A 0-0 1-1 2-2 1-1 5-5 0-0 0-0 0-0 0-0	0R 1 1 1 3 0 1 2 0 2 11	6 6 3 3 3 0 1 22	TOT 7 7 1 6 3 4 2 0 3	PF 1 4 3 4 2 2 21 1	22 22 11 44 11 00 11	6 10 14 15 20 4 2 0 0 71	AS 1 3 4 0 4 1 0 0 1 1 3 T	TO 1 1 2 0 2 0 0 0 0 0 6 echr	ST 0 0 1 4 1 1 0 7	Blo 0 1 0 1 0 0 0 0 0 0 2 Fou	cks BA 0 1 0 2 1 0 1 1 1 6 ds::N	+/- -5 -11 0 -6 -2 4 8 -3 -3	2 nd	FG% 3PT% FG% 3PT% FG% 5PT% FG% 3PT% FT%	14-31 3-7 7-7 14-38 3-10 2-2 28-67 6-17 9-9	45.2% 42.9% 100% 38.9% 30.0% 100% 41.8% 35.3% 100.0%
NO. 21 2 3 11 23 1 4 55 Tean Tota Bigg	Name Sam Waardee Leaiah Wong Charlie Moore Jordan Miller Kameron Mot Anthony Walk Bensley Jose Wooga Poplar n Is	G G Gusty G Ph 9 (2 nd 12:13)	Min 34:04 34:53 24:40 33:32 37:36 12:34 18:05 04:36 MI 10 (2 rd	FG M-A 3-5 4-11 5-11 7-11 6-13 2-5 1-10 0-1 28-67 A 19:36)	3P M-A 0-0 1-3 2-5 0-0 3-6 0-1 0-2 0-0 6-17 Poin	FT M-A 0-0 1-1 2-2 1-1 5-5 0-0 0-0 0-0 0-0 9-9	on 1 1 1 1 3 0 1 2 0 2 11 0 2 11 0 0 2 0 0 0 0 0 0 0 0 0 0 0 0 0	6 6 3 3 3 0 1 22	TOT 7 7 1 6 3 4 2 0 3 3 3 3 3	PF 1 4 3 4 2 2 21 1	22 22 11 44 11 00 11	6 10 14 15 20 4 2 0 0 71	AS 1 3 4 0 4 1 0 0 13 T od b	TO 1 1 2 0 2 0 0 0 0 0 0 0 0 0 0 0 0 0	ST 0 0 1 4 1 1 0 7	Blo as 1 0 1 0 1 0 0 0 0 0 0 0 0 0 0 0 0 0	cks BA 0 1 0 2 1 0 1 1 1 6 ds::N	+/- -5 -11 0 -6 -2 4 8 -3 -3	2 nd	FG% 3PT% FG% 3PT% FG% 5PT% FG% 3PT% FT%	14-31 3-7 7-7 14-38 3-10 2-2 28-67 6-17 9-9	45.2% 42.9% 100% 38.9% 30.0% 100% 41.8% 35.3% 100.0%
NO. 21 2 3 11 23 1 4 55 Tean Tota Bigg	Name Sam Waardet Isaiah Wong Charlie Moore Jordan Miller Kameron Mol Anthony Walk Bensley Jose Wooga Poplar n Is	G G Gusty G er ph	Min 34:04 34:53 24:40 33:32 37:36 12:34 18:05 04:36 MI 10 (2 rd	FG M-A 3-5 4-11 5-11 7-11 6-13 2-5 1-10 0-1 28-67 A 19:36)	3P M-A 0-0 1-3 2-5 0-0 3-6 0-1 0-2 0-0 6-17 Poin	FT M-A 0-0 1-1 2-2 1-1 5-5 0-0 0-0 0-0 0-0 0-0 0-0 0-0 0-0 0-0	on 1 1 1 1 3 0 1 2 0 2 11 0 2 11 0 0 2 0 0 0 0 0 0 0 0 0 0 0 0 0	6 6 3 3 3 0 1 22	TOT 7 7 1 6 3 4 2 0 3 3 3 3 3 3	PF F 4 1 4 3 1 4 2 2 2 2 1 1 4 2 2 2 1 1 1 4 3 4 2 2 2 1 1 1 4 4 3 1 1 4 4 2 2 2 1 1 1 1 1 1 1 1 1 1 1 1 1	22 22 11 44 11 00 11	6 10 14 15 20 4 2 0 0 71 Peri	AS 1 3 4 0 4 1 0 0 13 T od b	TO 1 1 2 0 2 0 0 0 0 0 6 echr y Pe	ST 0 0 1 4 1 1 0 7 1 1 0 7 1 1 0 7 1 1 2 10 2 10	Blo ns 1 0 1 0 1 0 0 0 0 0 0 0 0 0 0 0 0 0	cks BA 0 1 0 2 1 0 1 1 1 6 sring OT	+/- -5 -11 0 -6 -2 4 8 -3 -3	2 nd	FG% 3PT% FG% 3PT% FG% 5PT% FG% 3PT% FT%	14-31 3-7 7-7 14-38 3-10 2-2 28-67 6-17 9-9	45.2% 42.9% 100% 38.9% 30.0% 100% 41.8% 35.3% 100.0%
NO. 21 2 3 11 23 1 4 55 Tean Tota Bigg Best	Name Sam Waardee Leaiah Wong Charlie Moore Jordan Miller Kameron Mot Anthony Walk Bensley Jose Wooga Poplar n Is	G G G G G G G G G G G G G G G G C G G C G C G C G C G C G C C G C C C C C C C C C C C C C C C C C C C C	Min 34:04 34:53 24:40 33:32 37:36 12:34 18:05 04:36 MI 10 (2 rd	FG M-A 3-5 4-11 5-11 7-11 6-13 2-5 1-10 0-1 28-67 A 19:36)	3P M-A 0-0 1-3 2-5 0-0 3-6 0-1 0-2 0-0 6-17 Foit Tur Pair	FT M-A 0-0 1-1 2-2 1-1 5-5 0-0 0-0 0-0 0-0 0-0 0-0 0-0 0-0 0-0	on 1 1 1 1 1 1 1 1 2 0 2 11 1 0 2 11 1 2 0 2 11 1 1 2 0 2 11 1 1 1 2 0 1 1 1 1 1 1 1 1 1 1 1 1 1	000 000 000 000 000 000 000 000 000 00	TOT 7 7 1 6 3 4 2 0 3 3 3 3 3 3 3 3 3 3 3 3 3 3 3 3 3	PF F 4 1 4 3 1 4 2 2 2 1 1 4 2 2 2 1 1 1 4 2 2 1 1 1 4 3 1 1 4 1 2 2 1 1 1 1 4 1 2 1 1 1 1 1 1 1	22 22 11 44 11 00 11	6 10 14 15 20 4 2 0 0 71	AS 1 3 4 0 4 1 0 0 13 T od b	TO 1 1 2 0 2 0 0 0 0 0 6 echr	ST 0 0 1 4 1 1 0 7 rical	Blo ns 1 0 1 0 1 0 0 0 0 0 0 0 0 0 0 0 0 0	cks BA 0 1 0 2 1 0 1 1 6 ds::N	+/- -5 -11 0 -6 -2 4 8 -3 -3	2 nd	FG% 3PT% FG% 3PT% FG% 5PT% FG% 3PT% FT%	14-31 3-7 7-7 14-38 3-10 2-2 28-67 6-17 9-9	45.2% 42.9% 100% 38.9% 30.0% 100% 41.8% 35.3% 100.0%
NO. 21 2 3 11 23 1 4 55 Tean Tota Bigg Best Lead	Name Sam Waardet Isaiah Wong Charlie Moore Jordan Miller Kameron Mot Anthony Walk Beneley Jose Wooga Poplar n ils pest lead	G G G G G G G G G G G G G G G G G G G	Min 34:04 34:53 24:40 33:32 37:36 12:34 18:05 04:36 04:36 Min 10 (2 rd 11(2 rd	FG M-A 3-5 4-11 5-11 7-11 6-13 2-5 1-10 0-1 28-67 A 19:36)	3P M-A 0-0 1-3 2-5 0-0 3-6 0-1 0-2 0-0 6-17 Tur Pain Sec	FT M-A 0-0 1-1 2-2 1-1 5-5 0-0 0-0 0-0 0-0 0-0 0-0 0-0 0-0 0-0	on 1 1 1 1 1 1 1 1 1 1 1 1 1	000 000 000 000 000 000 000 000 000 00	TOT 7 7 1 6 3 4 2 0 3 3 3 3 3 3 3 3 3 3 3 3 3 3	PF 1 4 1 4 3 1 4 2 2 2 1 1 1 1 1 1 1 1 1 1 1 1 1 1 1	22 22 11 44 11 00 11	6 10 14 15 20 4 2 0 0 71 Peri	AS 1 3 4 0 4 1 0 0 13 T od t	TO 1 1 2 0 2 0 0 0 0 0 6 echr y Pe	ST 0 0 1 4 1 1 0 7 1 1 0 7 1 1 0 7 1 1 2 10 2 10	Blo 0 1 0 0 0 0 0 0 0 0 0 0 0 0 0	cks BA 0 1 0 2 1 0 1 1 1 6 sring OT	+/- -5 -11 0 -6 -2 4 8 -3 -3	2 nd	FG% 3PT% FG% 3PT% FG% 5PT% FG% 3PT% FT%	14-31 3-7 7-7 14-38 3-10 2-2 28-67 6-17 9-9	45.2% 42.9% 100% 38.9% 30.0% 100% 41.8% 35.3% 100.0%

Game Time: 90 Game Duration: Attendance: 4

 Shooting By Period

 pt
 FG%
 15-27
 55.6%

 3PT%
 5.11
 45.5%
 FG%

 PF0%
 5.8
 62.5%

 pt
 FG%
 16-28
 57.1%

 SPT%
 5.10
 50.0%
 FT%

 SPT%
 5.10
 50.0%
 FT%

 MFG%
 15-55
 54.4%
 100%

 SPT%
 10-21
 47.6%
 FT%

 SPT%
 10-21
 47.6%
 FT%

 Drad Brill Rebords: 2.7
 57.0%
 Drad Brill Rebords: 2.6%

 Shooting By Period

 1# F03%
 10.28
 38.5%

 SPT%
 1.0
 11.1%

 FT%
 4.8
 60.0%

 2* F03%
 18.30
 60.0%

 SPT%
 4.8
 60.7%

 GM F0%
 2.85.6
 50.0%

 SPT%
 6.17
 35.3%

 P1%
 6.17
 35.3%

 P1%
 6.17
 35.3%

 P1%
 6.17
 35.3%

 P1%
 6.14
 57.1%

 Dard Bull Retornstr.10
 1.14
 Retornstr.10

	Official Basketball Box Score - Final Game Tene: 100 PM		Official Basketball Box Score - Final	Game Time: 3:00 PM Game Duration: 1:57		Official Basketball Box Score - Final
			Virginia Tech at Miami (FL)	Attendance: 5.979		Miami (FL) at Boston College
NCAA	00/22/22 Petersen Events Center, Pitsburgh, PA 2021-02 Mente Easterball	NCAA	02/26/22 Watsco Center, Coral Gables, Fis.		NCAA	03/02/02 Silvio O. Conte Forum, Chestnut Hill, Mass.
	2021-32 Nette Makketaal Officials: Bert Smith, Doub Shows, Keith Kimble		2021-22 Meris Baskeball			2021-22 Men's Basketball
Miami - 85	Record: 20-6 (12-5)			Ron Groover, Matt Potter, Tony Chiazza		Officials: Ted Vale
Miami - do		Virginia Tech - 71	Record: 18-11 (10-8)		Miami (FL) - 81	Record: 21-9 (13-6)
			FG 3P FT Rebounds Fouls Blocks	Shooting By Period		FG 3P FT Rebounds Fouls Blocks
NO. Name		NO, Name	Min M-A M-A M-A OR DR TOT PF FD TP AS TO ST BS BA +/-	1 st F0% 14-23 60.9%	NO, Name	Min MA MA MA OR OR TOT PT FD TP AS TO ST BS BA +/-
21 Sam Waardenburg	F 19:14 4-5 1-1 3-3 0 3 3 3 3 12 1 2 1 0 0 8 3PT% 4-0 44.4%	22 Keye Aluma	F 36:02 8-9 0-0 2-2 2 8 10 2 2 18 1 4 0 0 0 3	3PT% 2-10 20.0%	21 Sam Waardenburg	F 33:17 5-7 3-5 3-3 0 5 5 2 2 16 4 1 2 0 0 14
2 Isaiah Wong	G 24:33 2-10 0-4 0-0 0 0 0 3 0 4 1 2 1 0 1 12 FT% 5-7 71.4%	25 Justyn Mutts	F 34:45 47 0.0 1-1 2 6 8 3 3 9 6 6 0 4 1 9	FT% 3.3 100%	2 Isaiah Wong	G 34:26 9:16 59 44 2 5 7 1 2 27 1 1 2 0 2 9
3 Charlie Moore	G 32:00 7-10 2-5 3-4 1 2 3 2 2 19 5 1 1 0 0 28 2nd FG% 13-26 50.0%					
11 Jordan Miller	G 30:47 6-8 0-1 0-0 2 3 5 1 2 12 2 0 3 1 0 23 SPT% 5-11 45.5%	0 Hunter Cattoor	G 37:03 3-7 2-6 2-2 0 4 4 2 4 10 6 1 2 0 0 2	2nd FG% 15-27 55.6%	3 Charlie Moore	G 34:15 4-8 0-1 0-0 1 0 1 1 2 8 5 3 1 0 0 5 2
23 Kameron McGusty	G 33:42 7-13 3-5 2-3 0 4 4 3 2 19 4 3 3 0 1 16 FT% 7.0 77.8%	4 Nahiem Alleyne	G 23:07 1-3 0-2 0-0 1 1 2 3 0 2 2 1 0 0 0 -6	3PT% 5-13 38.5%	11 Jordan Miller	G 31:35 8-10 0-0 2-3 3 3 6 2 2 18 1 0 1 0 0 6
1 Anthony Walker	19:50 3-7 0-1 1-2 2 4 6 1 1 7 1 1 2 0 1 8 GM FG% 32-58 55.2%	5 Storm Murphy	G 17:35 1-3 0-2 0-0 1 1 2 0 0 2 2 2 0 0 0 0	FT% 3-3 100%	23 Kameron McGusty	G 26:45 4-9 2-5 0-0 0 0 0 4 0 10 4 2 2 0 0 15
4 Bensley Joseph	13:55 2-3 2-2 0-0 0 0 0 2 0 6 0 0 0 1 2 3PT% 9-20 46.0%	3 Sean Pedulla	22:25 7-14 2-8 1-1 0 1 1 3 2 17 2 3 1 0 0 1	GM FG% 29-50 58.0%	1 Anthony Walker	14:21 0-0 0-0 0-2 0 0 0 1 1 0 0 1 1 0 0 3 0
22 Deng Gak	08:06 0-1 0-0 0-0 0 0 0 1 1 0 1 0 0 1 0 -2 FT% 12-16 75.0%	13 Darius Maddox	21:08 5-7 3-5 0-0 1 1 2 2 0 13 0 2 0 0 0 6	3PT% 7-23 30.4%	4 Bensley Joseph	19:40 1-4 0-1 0-0 0 6 6 1 0 2 0 2 0 1 0 -2
55 Wooga Poplar	16:10 1-1 1-1 1-2 0 5 5 1 1 4 0 3 1 0 0 7 Dead Ball Rebounds: 1,0	1 David N'Guessan	07:55 0-0 0-0 0-0 1 0 1 0 0 0 2 0 1 0 0 -10	FT% 6-6 100.0%	55 Wooga Poplar	04:54 0-1 0-0 0-0 0 0 0 0 0 0 0 0 0 0 0 0 0
14 Rodney Miller Jr.	01:20 0-0 0-0 2-2 0 0 0 1 2 0 0 0 0 3	Team		Dead Ball Rebounds: 0.0	14 Bodney Miller Jr	
10 Filippos Gkogkos	0023 0-0 0-0 0-0 0 0 0 0 0 0 0 0 0 0 0 0 0					
Team	1 3 4 0 0	Totals	29-50 7-23 6-6 8 23 31 15 11 71 21 19 4 4 1 1	1 1	Team	1 2 3 0 0
Totals	32-58 9-20 12-16 6 24 30 17 13 85 15 12 12 2 4 21		Technical Fouls:Cattoor 2 nd 0.5	2	Totals	31-55 10-21 9-12 7 21 28 12 9 81 15 10 9 1 2 11
	Technical Fouls::NONE	Miami (FL) - 70	Record: 20-9 (12-6)		1	Technical Fouls::NONE
Pitt - 64	Record: 11-18 (6-12)		FG 3P FT Rebounds Fouls Blocks	Shooting By Period	Boston College - 70	Record: 11-18 (6-13)
1	FG 3P FT Rebounds Fouls Blocks Shooting By Period	NO. Name	Min M-A M-A M-A OR DR TOT PF FD TP AS TO ST BS BA +/	1 st F0% 14-29 48.3%	1	FG 3P FT Rebounds Fouls Blocks
NO. Name	Min MA MA MA OR DR TOT PF FD TP AS TO ST BS DA +1 14 FQ'S 12-25 45.25	21 Sam Waardenburg	F 3427 49 15 12 0 3 3 2 1 10 3 0 3 0 0 2	3PT% 48 50.0%	NO, Name	Min M-A M-A OR DR TOT PF FD TP AS TO ST BS BA +/- 14
15 Mouhamadou Gueve	F 2023 45 23 12 2 3 5 3 1 11 1 2 2 1 0 13 3PT% 27 28.0%	22 Deng Gak	F01:05 00 00 00 0 0 0 0 0 0 0 0 0 0 0 0 0 0	FT% 3.4 75%	12 Quinten Post	F 25:02 5-6 0-1 0-0 2 4 6 2 0 10 1 2 0 1 0 -11
23 John Hugley	F 31:46 7.9 0.0 6.9 3 4 7 3 6 20 1 1 0 0 1 -19 PT% 1.4 25%	14 Rodney Miller Jr.	C 01:05 1-1 0-0 0-0 0 0 0 1 0 2 0 0 0 0 0 0	and EQ5. 14.27 51.9%	33 James Karnik	C 32:03 56 01 34 4 3 7 1 4 13 3 1 0 0 0 16
2 Femi Odukale	G 29:50 5-11 0-2 0-3 1 1 2 1 3 10 3 3 2 2 0 -20 and F075 13-25 50.05				3 Jaeden Zackery	
11 Jamarius Burton	G 35:15 4-11 2-5 2-2 0 4 4 3 3 12 2 4 2 1 0 -14 3PT% 3-10 30.0%	3 Charlie Moore	G 36:38 4·10 1·3 3·4 0 1 1 4 4 12 9 4 3 0 0 5	3PT% 2-8 25.0%		
12 Ithiel Horton	G 31:27 3-12 0-5 0-0 0 5 5 0 2 6 1 4 0 0 0 -23 FTN 8-13 61.5%	23 Kameron McGusty	G 35:14 6-12 2-4 1-2 0 3 3 0 3 15 3 2 4 0 0 7	FT% 5-9 55.6%	5 DeMarr Langford	G 31:54 2.7 0.0 2.4 2 2 4 0 3 6 4 3 0 0 0 -11
24 William Jeffress	27:59 2-2 1-1 0-0 2 2 4 1 1 5 1 3 1 0 0 -8 GM FG% 25-52 48.1%	2 Isaiah Wong	33:07 6-9 2-3 0-0 0 3 3 3 1 14 0 2 0 0 1 -6	GM FG% 28-56 50.0%	11 Makai Ashton-Langfor	
3 Noah Collier	0654 0.0 0.0 0.0 0 1 1 1 0 0 0 0 0 0 0 1 3975 517 29.45	11 Jordan Miller	30:57 2.6 0.0 2.3 4 2 6 1 2 6 1 0 1 1 3 .3	3PT% 6-16 37.5%	51 Brevin Galloway	26:48 4-9 2-5 1-2 0 1 1 1 1 11 3 1 0 0 0 -6 0
31 Onvebuchi Ezeakudo	09:16 0-1 0-0 0-1 0 1 1 0 1 0 0 2 1 0 1 -10 FTs 9:17 52.95	1 Anthony Walker	13:31 5-8 0-0 1-2 3 1 4 1 2 11 0 1 3 0 0 -1	FT% 8-13 61.5%	4 Kanye Jones	07:41 0-1 0-0 0-0 0 1 1 0 0 0 0 1 0 0 0 -4
5 Nate Santos	05:50 0-1 0-1 0-0 0 1 1 0 0 0 1 1 1 0 0 4 Dead Ball Rebounds: 1.0	4 Bensley Joseph	13.56 0-1 0-1 0-0 0 0 0 0 1 0 0 2 0 0 -9	Dead Ball Rebounds: 2.0	24 Gianni Thompson	11:19 1-4 0-2 0-0 1 0 1 0 0 2 0 1 0 1 0 5
35 Max Amadasun		Team		Dead Darriebounds. 2, 0	Team	
Team		Totals	28-56 6-16 8-13 8 13 21 12 14 70 16 9 16 1 4 1	+ 1	Totals	28-56 6-17 8-14 10 18 28 9 12 70 14 12 4 2 1 -11
Totals	2552 517 917 10 23 33 13 17 64 10 20 9 4 2 21	Totals			Tours	Technical Fouls::NONE
	Technical Fouls::NONE		Technical Fouls:Moore 2 nd 0:5	2		
Miam	- 014	VaT	MIA Points from VaT MIA Period by Period Scoring		ML	
	Points from Miami Pitt Period by Period Scoring	Biggest lead 9 (1 st 5			Biggest lead 19 (2 rd	
	458) 0 (1 st 20:00) Turnovers 30 13 1st 2nd TOT	Best Scoring Run 9(1st 5)			Best Scoring Run 9(1st 1	
Best Scoring Run 9(1 st 16)						
Lead Changes	0 Second Chance 3 13 Miami 47 38 85	Lead Changes	5 Second Chance 11 5		Lead Changes	1 Second Chance 8 12
Times Tied	0 Fast Breaks 10 9 Pitt 27 37 64	Times Tied	7 Fast Breaks 0 10 MIA 35 35 70		Times Tied	1 Fast Breaks 12 6 BC 25 45 70
Time with Lead 39:31	1 00:00 Bench 19 5 Pitt 27 37 64	Time with Lead 10:28	3 24:24 Bench 30 31 Mile 30 35 70		Time with Lead 37:	10 01:40 Bench 2 13 BC 25 45 70
					L	

												i - Fi								Came II	
							Mia	mi (	FL) :	at Sy	rac	use									anation: 2:10
1.1	700								anter											Attends	ance: 23,108
							2	2021-	22 Mer	is Bas	ebe	d i									
																Off	idals:	Bil Cor	rington, Mike Ro	berts, Just	tin Porterfield
Warr	ni (FL) - 75		Re	cord: 22														_	_		
				FG	3P	FT			nds	Fou		тр	AS	то	ST		cks	+/-		ng By Pe	
	. Name		Min	M-A	M-A	M-A		DR		PF	D		-		i.	85	BA		1 st FG%	10-26	38.5%
21	Sam Waarder			1-4	0-2	1-2	0	5	5	1	1	3	4	2	1	1	0	5	3PT%	1-11	9.1%
2	Isaiah Wong	G		4-8	1-5	6-8	1	2	3			15	2	0	1	2	0	9	FT%	5-7	71.4%
3	Charlie Moore			5-14	1-6	0-1	0	3	3			11	8	1	2	0	1	8	2 nd FG%	19-30	63.3%
11	Jordan Miller	G	34:16	10-13	0-0	5-5	4	9	13	2	5	25	1	4	2	1	0	6	3PT%	2.7	28.6%
23	Kameron Mc0	Gusty G	31:12	8-16	1-5	2-2	0	4	4	4	1	19	3	2	0	1	0	-6	FT%	9-11	81.8%
1	Anthony Walk	er	12:22	0-0	0-0	0-0	0	1	1	2	1	0	1	0	0	1	0	1	GM FG%	29-56	51.8%
4	Bensley Jose	ph	13:11	1-1	0-0	0-0	0	1	1	0	0	2	0	1	1	0	0	1	3PT%	3-18	16.7%
22	Deng Gak		03:16	0-0	0-0	0-0	0	1	1	0	0	0	0	0	0	0	0	-3	FT%	14-18	77.8%
55	Wooga Poplar	r	05:00	0-0	0-0	0-0	0	1	1	0	0	0	0	0	0	0	0	-6	Dead	Ball Rebo	ounds: 3.0
Tear	m						1	1	2			0		0							
	nis			29-56	3-18	14-18	6	28	34	15	6	76	19	10	7	6	1	3			
Tota													Te				الأسعا	ONIC			
													Te	chn	ical	Foul	Is::N	ONE			
	cuse - 72		Re	cord: 15			0.0			Ee	12		Те	chn	ical			ONE	Churt	0- 0	
Syrac				FG	3P	FT			unds	For		TP	Te		ical ST	Blo	cks	3NE		ng By Pr	
NO.	. Name		Min	FG M-A	3P 18-A	FT M-A	OR	DR	тот	PT	FD		AS	то	ST	Blo	cks BA	<b>+/-</b>	1 st FG%	11-28	39.3%
NO.	Name Jimmy Boehe		Min 40:00	FG 8-A 4-16	3P M-A 0-2	FT M-A 6-6	0R	5	тот 9	<b>PF</b>	4	14	<b>AS</b>	<b>то</b> 0	ST 1	Blo ss 0	BA 3	*/• •3	1 ^{#1} FG% 3PT%	11-28 6-12	39.3% 50.0%
NO. 21	Name Jimmy Boehe Cole Swider	F	Min 40:00 38:44	FG M-A 4-16 2-9	3P M-A 0-2 2-5	FT M-A 6-6 0-0	0R 4 1	5	тот 9 7	рт 3 1	4	14	AS 2 3	<b>TO</b> 0 4	ST 1 0	Blo as 0	BA 3 2	+/• •3 •4	1 st FG% 3PT% FT%	11-28 6-12 9-9	39.3% 50.0% 100%
NO. 0 21 34	Name Jimmy Boehe Cole Swider Bourama Sidi	F be F	Min 40:00 38:44 14:29	FG 8-A 4-16 2-9 2-3	3P M-A 0-2 2-5 0-0	FT M-A 6-6 0-0 0-0	0R 4 1 2	5 6 4	тот 9 7 6	PF 3 1 3	4 1 0	14 6 4	AS 2 3 0	0 4 1	ST 1 0 1	Blc 85 0 0 0	BA 3 2 0	+/- -3 -4 1	1 ^{#1} FG% 3PT% FT% 2 nd FG%	11-28 6-12 9-9 9-32	39.3% 50.0% 100% 28.1%
NO. 21 34 11	Name Jimmy Boehe Cole Swider Bourama Sidil Joseph Girard	F be F ill G	Min 40:00 38:44 14:29 40:00	FG 84.4 4-16 2-9 2-3 4-14	3P 8-A 0-2 2-5 0-0 4-9	FT M-A 6-6 0-0 0-0 5-6	0R 4 1 2 0	5 6 4 3	тот 9 7 6 3	PF 3 1 3 1	4 1 5	14 6 4 17	AS 2 3 0 6	0 4 1 2	ST 1 0 1 2	Blo 85 0 0 0 0	BA 3 2	+/- -3 -4 1 -3	1 st FG% 3PT% FT% 2 nd FG% 3PT%	11-28 6-12 9-9 9-32 5-13	39.3% 50.0% 100% 28.1% 38.5%
NO. 0 21 34 11 35	Name Jimmy Boehe Cole Swider Bourama Sidil Joseph Girard Buddy Boehei	F be F d III G	Min 40:00 38:44 14:29 40:00 40:00	FG 8-A 4-16 2-9 2-3 4-14 8-17	3P M-A 0-2 2-5 0-0 4-9 5-9	FT M-A 6-6 0-0 0-0 5-6 9-9	0R 4 1 2 0 0	5 6 4 3	тот 9 7 6 3 1	PF 3 1 3 1 2	4 1 0 5 4	14 6 4 17 30	AS 2 3 0 6 0	0 4 1 2 0	ST 1 1 2 2	Blc 85 0 0 0 0 0	3 2 0 1	+/- -3 -4 1 -3 -3	1 ⁴¹ FG% 3PT% FT% 2 nd FG% 3PT% FT%	11-28 6-12 9-9 9-32 5-13 12-14	39.3% 50.0% 100% 28.1% 38.5% 85.7%
NO. 0 21 34 11 35 2	Name Jimmy Boehe Cole Swider Bourama Sidl Joseph Giraro Buddy Boehei John Bol Ajak	F be F d III G im G	Min 40:00 38:44 14:29 40:00 40:00 01:37	FG M-A 4-16 2-9 2-3 4-14 8-17 0-1	3P 84A 0-2 2-5 0-0 4-9 5-9 0-0	FT M-A 6-6 0-0 0-0 5-6 9-9 0-0	08 4 1 2 0 0 0 0	5 6 4 3 1 0	тот 9 7 6 3 1 0	PF 3 1 3 1 2 2 2	4 1 5 4 0	14 6 4 17 30 0	AS 2 3 0 6 0	0 4 1 2 0 1	ST 1 0 1 2 2 0	Blo 85 0 0 0 0	2 0 0 1 0	+/- -3 -4 1 -3 -3 -1	1 ⁴¹ FG% 3PT% FT% 2 nd FG% 3PT% FT% GM FG%	11-28 6-12 9-9 9-32 5-13 12-14 20-60	39.3% 50.0% 100% 28.1% 38.5% 85.7% 33.3%
NO. 0 21 34 11 35 2 5	Name Jimmy Boehe Cole Swider Bourama Sidil Joseph Giraro Buddy Boehei John Bol Ajak Frank Anseler	F be F d III G im G	Min 40:00 38:44 14:29 40:00 40:00	FG 8-A 4-16 2-9 2-3 4-14 8-17	3P M-A 0-2 2-5 0-0 4-9 5-9	FT M-A 6-6 0-0 0-0 5-6 9-9	0m 4 1 2 0 0 0 4	5 6 4 3 1 0	TOT 9 7 6 3 1 0 5	PF 3 1 3 1 2	4 1 0 5 4	14 6 4 17 30 0 1	AS 2 3 0 6 0	0 4 1 2 0	ST 1 1 2 2	Blc 85 0 0 0 0 0	3 2 0 1	+/- -3 -4 1 -3 -3	1 ⁴¹ FG% 3PT% FT% 2 nd FG% 3PT% FT% GM FG% 3PT%	11-28 6-12 9-9 9-32 5-13 12-14 20-60 11-25	39.3% 50.0% 100% 28.1% 38.5% 85.7% 33.3% 44.0%
NO. 0 21 34 11 35 2 5 Tear	Name Jimmy Boehe Cole Swider Bourama Sidil Joseph Giraro Buddy Boehei John Bol Ajak Frank Anseler m	F be F d III G im G	Min 40:00 38:44 14:29 40:00 40:00 01:37	FG 8-A 4-16 2-9 2-3 4-14 8-17 0-1 0-0	3P M-A 0-2 2-5 0-0 4-9 5-9 0-0 0-0	FT M-A 6-6 0-0 5-6 9-9 0-0 1-2	0R 4 1 2 0 0 0 4 3	5 6 4 3 1 0 1 2	TOT 9 7 6 3 1 0 5 5	PF 3 1 3 1 2 2 4	4 1 0 5 4 0	14 6 4 17 30 0 1 0	AS 2 3 0 6 0 1	TO 0 4 1 2 0 1 2 1	ST 1 2 2 0 0	Blc 85 0 0 0 0 0	2 0 0 1 0 0	+/- -3 -4 1 -3 -3 -1 -2	1 ⁴¹ FGN 3PTN FTN 2 nd FGN 3PTN FTN GM FGN 3PTN FTN	11-28 6-12 9-9 9-32 5-13 12-14 20-60 11-25 21-23	39.3% 50.0% 100% 28.1% 38.5% 85.7% 33.3% 44.0% 91.3%
NO. 0 21 34 11 35 2 5	Name Jimmy Boehe Cole Swider Bourama Sidil Joseph Giraro Buddy Boehei John Bol Ajak Frank Anseler m	F be F d III G im G	Min 40:00 38:44 14:29 40:00 40:00 01:37	FG 8-A 4-16 2-9 2-3 4-14 8-17 0-1 0-0	3P M-A 0-2 2-5 0-0 4-9 5-9 0-0 0-0	FT M-A 6-6 0-0 0-0 5-6 9-9 0-0	0R 4 1 2 0 0 0 4 3	5 6 4 3 1 0 1 2	TOT 9 7 6 3 1 0 5	PF 3 1 3 1 2 2 4	4 1 0 5 4 0	14 6 4 17 30 0 1	AS 2 3 0 6 0	0 4 1 2 0 1	ST 1 0 1 2 2 0	Blc 85 0 0 0 0 0	2 0 0 1 0	+/- -3 -4 1 -3 -3 -1	1 ⁴¹ FGN 3PTN FTN 2 nd FGN 3PTN FTN GM FGN 3PTN FTN	11-28 6-12 9-9 9-32 5-13 12-14 20-60 11-25 21-23	39.3% 50.0% 100% 28.1% 38.5% 85.7% 33.3% 44.0%
NO. 0 21 34 11 35 2 5 Tear	Name Jimmy Boehe Cole Swider Bourama Sidil Joseph Giraro Buddy Boehei John Bol Ajak Frank Anseler m	F be F d III G im G	Min 40:00 38:44 14:29 40:00 40:00 01:37	FG 8-A 4-16 2-9 2-3 4-14 8-17 0-1 0-0	3P M-A 0-2 2-5 0-0 4-9 5-9 0-0 0-0	FT M-A 6-6 0-0 5-6 9-9 0-0 1-2	0R 4 1 2 0 0 0 4 3	5 6 4 3 1 0 1 2	TOT 9 7 6 3 1 0 5 5	PF 3 1 3 1 2 2 4	4 1 0 5 4 0	14 6 4 17 30 0 1 0	AS 2 3 0 6 0 1 12	TO 0 4 1 2 0 1 2 1 11	ST 1 2 2 0 0	Blc 0 0 0 0 0 1 1	2 0 0 1 0 0	+/- -3 -4 1 -3 -3 -1 -2 -3	1 ⁴¹ FGN 3PTN FTN 2 nd FGN 3PTN FTN GM FGN 3PTN FTN	11-28 6-12 9-9 9-32 5-13 12-14 20-60 11-25 21-23	39.3% 50.0% 100% 28.1% 38.5% 85.7% 33.3% 44.0% 91.3%
NO. 0 21 34 11 35 2 5 Tear	Name Jimmy Boehe Cole Swider Bourama Sidil Joseph Giraro Buddy Boehei John Bol Ajak Frank Anseler m	F be F jill G im G	Min 40:00 38:44 14:29 40:00 40:00 01:37 25:10	FG 8-A 4-16 2-9 2-3 4-14 8-17 0-1 0-0 20-60	3P M-A 0-2 2-5 0-0 4-9 5-9 0-0 0-0 11-25	FT M-A 6-6 0-0 0-0 5-6 9-9 0-0 1-2 21-23	08 4 1 2 0 0 0 4 3 8 14	5 6 4 3 1 0 1 2 22	TOT 9 7 6 3 1 0 5 5 36	PF 3 1 3 1 2 2 4 16	4 1 0 5 4 0	14 6 4 17 30 0 1 0	AS 2 3 0 6 0 1 12	TO 0 4 1 2 0 1 2 1 11	ST 1 2 2 0 0	Blc 0 0 0 0 0 1 1	2 0 0 1 0 0 6	+/- -3 -4 1 -3 -3 -1 -2 -3	1 ⁴¹ FGN 3PTN FTN 2 nd FGN 3PTN FTN GM FGN 3PTN FTN	11-28 6-12 9-9 9-32 5-13 12-14 20-60 11-25 21-23	39.3% 50.0% 100% 28.1% 38.5% 85.7% 33.3% 44.0% 91.3%
NO. 0 21 34 11 35 2 5 Tear Totz	Name Jimmy Boehe Cole Swider Bourama Sidi Joseph Girarc Buddy Boehe John Bol Ajak Frank Anseler m als	be F HIII G im G MIA	Min 40:00 38:44 14:29 40:00 40:00 01:37 25:10 \$	FG M-A 4-16 2-9 2-3 4-14 8-17 0-1 0-0 20-60 /R	3P M-A 0-2 2-5 0-0 4-9 5-9 0-0 0-0 11-25 Poi	FT M-A 6-6 0-0 5-6 9-9 0-0 1-2 21-23 5 21-23	on 4 1 2 0 0 0 4 3 8 14	5 6 4 3 1 0 1 2 22	TOT 9 7 6 3 1 0 5 5 36	PF 3 1 3 1 2 2 4 16 SYR	4 1 0 5 4 0 1	14 6 4 17 30 0 1 0 72	AS 2 3 0 6 0 1 1 12 Te	TO 0 4 1 2 0 1 2 1 11 11 11 v Per	ST 1 1 2 0 0 6 ical	Blc 0 0 0 0 0 1 Four Sco	000ks BA 3 2 0 0 1 0 0 1 0 0 6 ls::N	+/- -3 -4 1 -3 -3 -1 -2 -3	1 ⁴¹ FGN 3PTN FTN 2 nd FGN 3PTN FTN GM FGN 3PTN FTN	11-28 6-12 9-9 9-32 5-13 12-14 20-60 11-25 21-23	39.3% 50.0% 100% 28.1% 38.5% 85.7% 33.3% 44.0% 91.3%
NO. 0 21 34 11 35 2 5 Tear Totz Bigg	Name Jimmy Boehe Cale Swider Bourama Sidi Joseph Girane Buddy Boehe Buddy Boehe John Bol Ajak Frank Anseler m als	F be F d III G im G m 5 (1#18:17)	Min 40:00 38:44 14:29 40:00 01:37 25:10 \$ 18 (2 ^{nc}	FG 8-A 4-16 2-9 2-3 4-14 8-17 0-1 0-0 20-60 (R 17:32)	3P 8-A 0-2 2-5 0-0 4-9 5-9 0-0 0-0 11-25 Poin Tur	FT M-A 6-6 0-0 5-6 9-9 0-0 1-2 21-23 x1-23 x1-23 x1-23 x1-23 x1-23 x1-23 x1-23 x1-23 x1-23 x1-23 x1-23 x1-23 x1-23 x1-23 x1-23 x1-23 x1-23 x1-23 x1-23 x1-23 x1-23 x1-23 x1-23 x1-23 x1-23 x1-23 x1-23 x1-23 x1-23 x1-23 x1-23 x1-23 x1-23 x1-23 x1-23 x1-23 x1-23 x1-23 x1-23 x1-23 x1-23 x1-23 x1-23 x1-23 x1-23 x1-23 x1-23 x1-23 x1-23 x1-23 x1-23 x1-23 x1-23 x1-23 x1-23 x1-23 x1-23 x1-23 x1-23 x1-23 x1-23 x1-23 x1-23 x1-23 x1-23 x1-23 x1-23 x1-23 x1-23 x1-23 x1-23 x1-23 x1-23 x1-23 x1-23 x1-23 x1-23 x1-23 x1-23 x1-23 x1-23 x1-23 x1-23 x1-23 x1-23 x1-23 x1-23 x1-23 x1-23 x1-23 x1-23 x1-23 x1-23 x1-23 x1-23 x1-23 x1-23 x1-23 x1-23 x1-23 x1-23 x1-23 x1-23 x1-23 x1-23 x1-23 x1-23 x1-23 x1-23 x1-23 x1-23 x1-23 x1-23 x1-23 x1-23 x1-23 x1-23 x1-23 x1-23 x1-23 x1-23 x1-23 x1-23 x1-23 x1-23 x1-23 x1-23 x1-23 x1-23 x1-23 x1-23 x1-23 x1-23 x1-23 x1-23 x1-23 x1-23 x1-23 x1-23 x1-23 x1-23 x1-23 x1-23 x1-23 x1-23 x1-23 x1-23 x1-23 x1-23 x1-23 x1-23 x1-23 x1-23 x1-23 x1-23 x1-23 x1-23 x1-23 x1-23 x1-23 x1-23 x1-23 x1-23 x1-23 x1-23 x1-23 x1-23 x1-23 x1-23 x1-23 x1-23 x1-23 x1-23 x1-23 x1-23 x1-23 x1-23 x1-23 x1-23 x1-23 x1-23 x1-23 x1-23 x1-23 x1-23 x1-23 x1-23 x1-23 x1-23 x1-23 x1-23 x1-23 x1-23 x1-23 x1-23 x1-23 x1-23 x1-23 x1-23 x1-23 x1-23 x1-23 x1-23 x1-23 x1-23 x1-23 x1-23 x1-23 x1-23 x1-23 x1-23 x1-23 x1-23 x1-23 x1-23 x1-23 x1-23 x1-23 x1-23 x1-23 x1-23 x1-23 x1-23 x1-23 x1-23 x1-23 x1-23 x1-23 x1-23 x1-23 x1-23 x1-23 x1-23 x1-23 x1-23 x1-23 x1-23 x1-23 x1-23 x1-23 x1-23 x1-23 x1-23 x1-23 x1-23 x1-23 x1-23 x1-23 x1-23 x1-23 x1-23 x1-23 x1-23 x1-23 x1-23 x1-23 x1-23 x1-23 x1-23 x1-23 x1-23 x1-23 x1-23 x1-23 x1-23 x1-23 x1-23 x1-23 x1-23 x1-23 x1-23 x1-23 x1-23 x1-23 x1-23 x1-23 x1-23 x1-23 x1-23 x1-23 x1-23 x1-23 x1-23 x1-23 x1-23 x1-23 x1-23 x1-23 x1-23 x1-23 x1-23 x1-23 x1-23 x1-23 x1-23 x1-23 x1-23 x1-23 x1-23 x1-23 x1-23 x1-23 x1-23 x1-23 x1-23 x1-23 x1-23 x1-23 x1-23 x1-23 x1-23 x1-23 x1-23 x1-23 x1-23 x1-23 x1-23 x1-23 x1-23 x1-23 x1-23 x1-23 x1-23 x1-23 x1-23 x1-23 x1-23 x1-23 x12 x1-23 x1-23 x1-23 x1-23 x1-23 x1-23 x	on 4 1 2 0 0 0 4 3 8 14	5 6 4 3 1 0 1 2 22	TOT 9 7 6 3 1 0 5 5 36	PF 3 1 3 1 2 2 4 16 SYR 10	4 1 0 5 4 0 1	14 6 4 17 30 0 1 0 72	AS 2 3 0 6 0 1 1 12 Te	TO 0 4 1 2 0 1 2 1 11 11 11 v Per	ST 1 2 2 0 0 6	Blc 0 0 0 0 0 1 Four Sco	6	+/- -3 -4 1 -3 -3 -1 -2 -3	1 ⁴¹ FGN 3PTN FTN 2 nd FGN 3PTN FTN GM FGN 3PTN FTN	11-28 6-12 9-9 9-32 5-13 12-14 20-60 11-25 21-23	39.3% 50.0% 100% 28.1% 38.5% 85.7% 33.3% 44.0% 91.3%
NO. 0 21 34 11 35 2 5 Tear Totz Bigg Bes	Name Jimmy Boehe Cale Swider Bourama Sidi Joseph Girane Buddy Boehe Buddy Boehe John Bol Ajak Frank Anseler m als	F be F d III G im G m 5 (1 st 18:17) 13(2 nd 14:11)	Min 40:00 38:44 14:29 40:00 40:00 01:37 25:10 \$	FG 8-A 4-16 2-9 2-3 4-14 8-17 0-1 0-0 20-60 (R 17:32)	3P M-A 0-2 2-5 0-0 4-9 5-9 0-0 0-0 11-25 Poin Tur Pain	FT M-A 6-6 0-0 5-6 9-9 0-0 1-2 21-23 x1-23 x1-23 x1-23 x1-23 x1-23 x1-23 x1-23 x1-23 x1-23 x1-23 x1-23 x1-23 x1-23 x1-23 x1-23 x1-23 x1-23 x1-23 x1-23 x1-23 x1-23 x1-23 x1-23 x1-23 x1-23 x1-23 x1-23 x1-23 x1-23 x1-23 x1-23 x1-23 x1-23 x1-23 x1-23 x1-23 x1-23 x1-23 x1-23 x1-23 x1-23 x1-23 x1-23 x1-23 x1-23 x1-23 x1-23 x1-23 x1-23 x1-23 x1-23 x1-23 x1-23 x1-23 x1-23 x1-23 x1-23 x1-23 x1-23 x1-23 x1-23 x1-23 x1-23 x1-23 x1-23 x1-23 x1-23 x1-23 x1-23 x1-23 x1-23 x1-23 x1-23 x1-23 x1-23 x1-23 x1-23 x1-23 x1-23 x1-23 x1-23 x1-23 x1-23 x1-23 x1-23 x1-23 x1-23 x1-23 x1-23 x1-23 x1-23 x1-23 x1-23 x1-23 x1-23 x1-23 x1-23 x1-23 x1-23 x1-23 x1-23 x1-23 x1-23 x1-23 x1-23 x1-23 x1-23 x1-23 x1-23 x1-23 x1-23 x1-23 x1-23 x1-23 x1-23 x1-23 x1-23 x1-23 x1-23 x1-23 x1-23 x1-23 x1-23 x1-23 x1-23 x1-23 x1-23 x1-23 x1-23 x1-23 x1-23 x1-23 x1-23 x1-23 x1-23 x1-23 x1-23 x1-23 x1-23 x1-23 x1-23 x1-23 x1-23 x1-23 x1-23 x1-23 x1-23 x1-23 x1-23 x1-23 x1-23 x1-23 x1-23 x1-23 x1-23 x1-23 x1-23 x1-23 x1-23 x1-23 x1-23 x1-23 x1-23 x1-23 x1-23 x1-23 x1-23 x1-23 x1-23 x1-23 x1-23 x1-23 x1-23 x1-23 x1-23 x1-23 x1-23 x1-23 x1-23 x1-23 x1-23 x1-23 x1-23 x1-23 x1-23 x1-23 x1-23 x1-23 x1-23 x1-23 x1-23 x1-23 x1-23 x1-23 x1-23 x1-23 x1-23 x1-23 x1-23 x1-23 x1-23 x1-23 x1-23 x1-23 x1-23 x1-23 x1-23 x1-23 x1-23 x1-23 x1-23 x1-23 x1-23 x1-23 x1-23 x1-23 x1-23 x1-23 x1-23 x1-23 x1-23 x1-23 x1-23 x1-23 x1-23 x1-23 x1-23 x1-23 x1-23 x1-23 x1-23 x1-23 x1-23 x1-23 x1-23 x1-23 x1-23 x1-23 x1-23 x1-23 x1-23 x1-23 x1-23 x1-23 x1-23 x1-23 x1-23 x1-23 x1-23 x1-23 x1-23 x1-23 x1-23 x1-23 x1-23 x1-23 x1-23 x1-23 x1-23 x1-23 x1-23 x1-23 x1-23 x1-23 x1-23 x1-23 x1-23 x1-23 x1-23 x1-23 x1-23 x1-23 x1-23 x1-23 x1-23 x1-23 x1-23 x1-23 x1-23 x1-23 x1-23 x1-23 x1-23 x1-23 x1-23 x1-23 x1-23 x1-23 x1-23 x1-23 x1-23 x1-23 x1-23 x1-23 x1-23 x1-23 x1-23 x1-23 x1-23 x1-23 x1-23 x1-23 x1-23 x1-23 x1-23 x1-23 x1-23 x1-23 x1-23 x1-23 x1-23 x1-23 x1-23 x1-23 x1-23 x1-23 x1-23 x1-23 x1-23 x1-23 x1-23 x1-23 x1-23 x1-23 x1-23 x1-23 x1-23 x1-23 x12 x1-23 x1-23 x1-23 x1-23 x1-23 x1-23 x	on 4 1 2 0 0 0 4 3 3 8 14	5 6 4 3 1 0 1 2 22	TOT 9 7 6 3 1 0 5 5 36	PF 3 1 3 1 2 2 4 16 SYR	4 1 0 5 4 0 1	14 6 4 17 30 0 1 0 72	AS 2 3 0 6 0 1 12 Te d by	TO 0 4 1 2 0 1 2 1 11 11 11 v Per	ST 1 1 2 0 0 6 ical	Blc 85 0 0 0 0 0 0 1 Foul Scool T	000ks BA 3 2 0 0 1 0 0 1 0 0 6 ls::N	+/- -3 -4 1 -3 -3 -1 -2 -3	1 ⁴¹ FGN 3PTN FTN 2 nd FGN 3PTN FTN GM FGN 3PTN FTN	11-28 6-12 9-9 9-32 5-13 12-14 20-60 11-25 21-23	39.3% 50.0% 100% 28.1% 38.5% 85.7% 33.3% 44.0% 91.3%
NO. 0 21 34 11 35 2 5 Tear Totz Bigg Bes	Name Jimmy Boehe Cole Swider Bourama Sidi Joseph Girarc Buddy Boehei John Bol Ajak Frank Anseler m als gest lead t Scoring Run	F be F f III G im G m 5 (1#18:17) 13(2 nd 14:11)	Min 40:00 38:44 14:29 40:00 01:37 25:10 18 (2 ^{nc} 18 (2 ^{nc} 11 (1 st	FG 8-A 4-16 2-9 2-3 4-14 8-17 0-1 0-0 20-60 (R 17:32)	3P M-A 0-2 2-5 0-0 4-9 5-9 0-0 0-0 11-25 Poli Tur Pair Sec	FT M-A 6-6 0-0 5-6 9-9 0-0 1-2 21-23 5 21-23 5 21-23 5 21-23 5 21-23 5 21-23	on 4 1 2 0 0 0 4 3 8 14	5 6 4 3 1 0 1 2 22	10 9 7 6 3 1 0 5 36 115 15 42	PF 3 1 3 1 2 2 4 16 SYR 10 16	4 1 0 5 4 0 1 15	14 6 4 17 30 0 1 0 72	AS 2 3 0 6 0 1 12 Te d by 1 2 2	TO 0 4 1 2 0 1 2 1 11 11 11 11 11 11 11 1	ST 1 2 2 0 0 6 ical ical 49	Blc ss 0 0 0 0 0 0 1 Four Scooler T	cks BA 3 2 0 0 1 0 0 1 0 0 6 is::N ring OT 75	+/- -3 -4 1 -3 -3 -1 -2 -3	1 ⁴¹ FGN 3PTN FTN 2 nd FGN 3PTN FTN GM FGN 3PTN FTN	11-28 6-12 9-9 9-32 5-13 12-14 20-60 11-25 21-23	39.3% 50.0% 100% 28.1% 38.5% 85.7% 33.3% 44.0% 91.3%
NO. 0 21 34 11 35 2 5 Tear Totz Bigg Bes	Name Jimmy Boehe Cole Swider Bourama Sidi Joseph Giraro Buddy Boehei John Bol Ajak Frank Anseler m als gest lead t Scoring Run d Changes	F be F f III G im G m 5 (1#18:17) 13(2 nd 14:11)	Min 40:00 38:44 14:29 40:00 01:37 25:10 18:(2 ^{nc} 11(1 st 2	FG M-A 4-16 2-9 2-3 4-14 8-17 0-1 0-0 20-60 (R 17:32) 16:37)	3P M-A 0-2 2-5 0-0 4-9 5-9 0-0 0-0 11-25 Poli Tur Pair Sec	FT M-A 6-6 0-0 5-6 9-9 0-0 1-2 21-23 i 21-23 i 21-23 i 21-23 i 21-23 i 21-23 i 21-23	on 4 1 2 0 0 0 4 3 8 14	5 6 4 3 1 0 1 2 22	TOT 9 7 6 3 1 0 5 5 5 36 8 11 8 15 12 11 12 11 10	PF 3 1 3 1 2 2 4 16 16 15	4 1 0 5 4 0 1 15	14 6 4 17 30 0 1 0 72	AS 2 3 0 6 0 1 12 Te d by 1 2 2	TO 0 4 1 2 0 1 2 1 11 11 11 11 11 11 11 1	ST 1 2 2 0 0 6 ical	Blc ss 0 0 0 0 0 0 1 Four Scooler T	2 0 0 1 0 0 0 1 0 0 0 1 0 0 0 0 0 0 0 0	+/- -3 -4 1 -3 -3 -1 -2 -3	1 ⁴¹ FGN 3PTN FTN 2 nd FGN 3PTN FTN GM FGN 3PTN FTN	11-28 6-12 9-9 9-32 5-13 12-14 20-60 11-25 21-23	39.3% 50.0% 100% 28.1% 38.5% 85.7% 33.3% 44.0% 91.3%

Boston College - 69		Rec	FG	-20 3P				inds	le.			-		_	DI		_	<b></b>		
NO. Name		Min	FG M-A	3P M-A	FT M-A			TOT		ro ro	TP	AS	то	ST	Blo	DA	+/-	1# FG%	ing By Pr 14-27	51.9%
12 Quinten Post	6	27.11	6-10	2.2	0.0	1	4	5	1	2	14	1	0	0	1	2	3	39T%	4.11	36.4%
33 James Karnik	Ċ	26:24	5.7	0-1	0-0	1	1	2	3	1	10	1	2	0	0	0	5	ET%	0-0	0%
3 Jaeden Zackery	G	42:24	4.4	2.2	1-3	0	3	3	0	2	11	3	1	2	0	0	0	and FG%	13-23	56.5%
5 DeMarr Lanoford	G	40:00	4-8	0-1	2.4	4	3	7	1	4	10	3	2	1	0	0	6	3PT%	2.4	50.0%
11 Makai Ashton-Langford	G	39:13	4.15	1-4	0-0	1	1	2	3	1	9	4	5	1	1	1	2	FT%	5-10	50%
1 T.J. Bickerstaff		20:32	1-3	0-0	1-2	2	4	6	1	1	3	2	0	0	0	0	-11	OT FG%	2.7	28.6%
51 Brevin Galloway		26:40	5.9	1-4	1-2	0	1	1	1	2	12	3	2	1	1	0	-13	3PT%	0-0	0.0%
4 Kanye Jones		02:36	0-1	0-1	0-0	0	0	0	0	0	0	0	1	0	0	0	-2	FT%	0-1	0%
Team						1	1	2			0		1					GM FG%	29-57	50.9%
Totals			29-57	6-15	5-11	10	18	28	10	13	69	17	14	5	3	3	-2	3PT% FT%	6-15 5-11	40.0%
liami (FL) - 71	_	Rec	cord: 23		ET	Po	how	nde	Eo	ule		_		_	Bir	cke		Shorti	ing By P	bois
			FG	3P	FT		bou		Fo		тр	AS	то	ST		cks	+/-		ing By P	
NO. Name	-	Min	FG M-A	3P M-A	M-A	OR	DR	тот	PT	FD					85	BA		1 st FG%	15-26	57.7%
NO. Name 21 Sam Waardenburg	F	Min 39:24	FG	3P M-A 1-3					PF 3		<b>TP</b> 9	1	3	1	<b>85</b> 3	8A 0	-8			
NO. Name 21 Sam Waardenburg		Min 39:24 42:20	FG M-A 3-6	3P M-A	M-A 2-2	0R 4	DR 5	тот 9	PT	FD 4	9				85	BA		1 st FG% 3PT%	15-26 4-10	57.7% 40.0% 0%
NO. Name 21 Sam Waardenburg 2 Isaiah Wong	G	Min 39:24 42:20 36:36	FG M-A 3-6 6-12	3P M-A 1-3 2-4	M-A 2-2 0-0	0R 4 0	DR 5 6	тот 9 6	PF 3 2	<b>FD</b>	9 14	1 6	3 4	1 2	85 3 0	8A 0 2	-8 7	1 st FG% 3PT% FT%	15-26 4-10 0-0	57.7% 40.0%
NO. Name 21 Sam Waardenburg 2 Isaiah Wong 3 Charlie Moore 11 Jordan Miller 23 Kameron McGusty	G G	Min 39:24 42:20 36:36	FG M-A 3-6 6-12 7-14	3P M-A 1-3 2-4 1-5	M-A 2-2 0-0 0-0	0R 4 0 1	DR 5 6 3	тот 9 6 4	PT 3 2 4 2 2	4 1	9 14 15	1 6 6	3 4 3	1 2 1	85 3 0 0	0 2 0	-8 7 1 7 1	1 st FG% 3PT% FT% 2 nd FG%	15-26 4-10 0-0 12-24	57.7% 40.0% 0% 50.0%
NO. Name 21 Sam Waardenburg 21 Isaiah Wong 3 Charlie Moore 11 Jordan Miler 23 Kameron McGusty 1 Anthony Walker	G G	Min 39:24 42:20 36:36 39:15 43:00 11:21	FG M-A 3-6 6-12 7-14 6-8 6-12 2-2	3P M-A 1-3 2-4 1-5 0-1 2-4 0-0	MA 2·2 0·0 1·2 2·4 0·0	0R 4 0 1 1 0 1	DR 5 6 3 2 3 0	тот 9 6 4 3 3 1	PF 3 2 4 2 2 0	FD 4 1 1 2 2 0	9 14 15 13 16 4	1 6 0 1 0	3 4 3 1 1 0	1 2 1 2 2 0	85 0 0 0 0 0 0	BA 0 2 0 1 0 0	-8 7 1 7 1 5	1 st FO% 3PT% FT% 2 nd FO% 3PT%	15-26 4-10 0-0 12-24 2-8	57.7% 40.0% 0% 50.0% 25.0%
NO. Name 21 Sam Waardenburg 2 Isaiah Wong 3 Charlie Moore 11 Jordan Miller 23 Kameron McGusty	G G	Min 39:24 42:20 36:36 39:15 43:00	FG M-A 3-6 6-12 7-14 6-8 6-12	3P M-A 1-3 2-4 1-5 0-1 2-4	M-A 2-2 0-0 0-0 1-2 2-4	0R 4 0 1 1 0	DR 5 6 3 2 3	TOT 9 6 4 3 3 1 0	PT 3 2 4 2 2	FD 4 1 1 2 2	9 14 15 13 16	1 6 0 1	3 4 3 1	1 2 1 2 2	85 0 0 0 0	BA 0 2 0 1	-8 7 1 7 1	1 ⁴⁴ FG% 3PT% FT% 2 nd FG% 3PT% FT% 30T FG% 3PT%	15-26 4-10 0-0 12-24 2-8 5-8 3-6 0-1	57.7% 40.0% 0% 50.0% 25.0% 62.5% 50.0% 0.0%
NO. Name 21 Sam Waardenburg 2 Isaiah Wong 3 Charlie Moore 11 Jordan Miler 23 Kameron McGusty 1 Anthory Waker 4 Bensley Joseph	G G	Min 39:24 42:20 36:36 39:15 43:00 11:21	FG M-A 3-6 6-12 7-14 6-8 6-12 2-2 0-2	3P M-A 1-3 2-4 1-5 0-1 2-4 0-0 0-2	MA 2-2 0-0 1-2 2-4 0-0 0-0	0R 4 0 1 1 0 1	DR 5 6 3 2 3 0 0 0 2	TOT 9 6 4 3 3 1 0 2	PF 3 2 4 2 2 0 0	FD 4 1 1 2 2 0	9 14 15 13 16 4 0	1 6 0 1 0	3 4 3 1 1 0	1 2 1 2 2 0	85 3 0 0 0 0 0 0	BA 0 2 0 1 0 0	-8 7 1 7 1 5 -3	1 ⁴¹ F0% 3PT% FT% 2 nd F0% 3PT% FT% 3PT% 50T F0% 3PT% FT%	15-26 4-10 0-0 12-24 2-8 5-8 3-6 0-1 0-0	57.7% 40.0% 0% 50.0% 25.0% 62.5% 50.0% 0.0%
NO. Name 21 Sam Waardenburg 2 Isaiah Wong 3 Charlie Moore 11 Jordan Miler 23 Kameron McGusty 1 Arthony Walker 4 Bensley Joseph Team	G G	Min 39:24 42:20 36:36 39:15 43:00 11:21	FG M-A 3-6 6-12 7-14 6-8 6-12 2-2 0-2	3P M-A 1-3 2-4 1-5 0-1 2-4 0-0 0-2	MA 2-2 0-0 1-2 2-4 0-0 0-0	0R 4 0 1 1 0 1 0 1 0	DR 5 6 3 2 3 0 0	TOT 9 6 4 3 3 1 0	PF 3 2 4 2 2 0	FD 4 1 1 2 2 0	9 14 15 13 16 4 0	1 6 0 1 0	3 4 3 1 1 0	1 2 1 2 2 0	85 3 0 0 0 0 0 0	BA 0 2 0 1 0 0	-8 7 1 7 1 5	1 ⁴⁵ FO% 3PT% FT% 2 nd FO% 3PT% 50T FO% 3PT% 57% GM FO%	15-26 4-10 0-0 12-24 2-8 5-8 3-6 0-1 0-0 30-56	57.7% 40.0% 0% 50.0% 25.0% 62.5% 50.0% 0.0% 0% 53.6%
NO. Name 21 Sam Waardenburg 2 Isaiah Wong 3 Charlie Moore 11 Jordan Miller 23 Kameron McGusty 1 Anthony Walker 4 Anthony Walker 6 am	G G	Min 39:24 42:20 36:36 39:15 43:00 11:21	FG M-A 3-6 6-12 7-14 6-8 6-12 2-2 0-2	3P M-A 1-3 2-4 1-5 0-1 2-4 0-0 0-2	MA 2-2 0-0 1-2 2-4 0-0 0-0	0R 4 0 1 1 0 1 0 0	DR 5 6 3 2 3 0 0 0 2	TOT 9 6 4 3 3 1 0 2	PF 3 2 4 2 2 0 0	<b>FD</b> 4 1 1 2 2 0 0 0	9 14 15 13 16 4 0	1 6 0 1 0 0	3 4 3 1 1 0 0 1 13	1 2 1 2 0 0	85 0 0 0 0 0 0 0 3	EA 0 2 0 1 0 0 0 0 0 0 0 0 0 0 0 0 0 0 0 0	-8 7 1 7 1 5 -3	1 ⁴⁵ F0% SPT% FT% 2 nd F0% SPT% SPT% SPT% SPT% OM F0% SPT%	15-26 4-10 0-0 12-24 2-8 5-8 3-6 0-1 0-0 30-56 6-19	57.7% 40.0% 9% 50.0% 25.0% 62.5% 50.0% 0.0% 0% 53.6% 31.6%
NO. Name 21 Sam Waardenburg 2 Isaiah Wong 3 Charlie Moore 11 Jordan Miler 23 Kameron McGusty 1 Arthony Walker 4 Bensley Joseph Team	G G	Min 39:24 42:20 36:36 39:15 43:00 11:21	FG M-A 3-6 6-12 7-14 6-8 6-12 2-2 0-2	3P M-A 1-3 2-4 1-5 0-1 2-4 0-0 0-2	MA 2-2 0-0 1-2 2-4 0-0 0-0	0R 4 0 1 1 0 1 0 0	DR 5 6 3 2 3 0 0 0 2	TOT 9 6 4 3 3 1 0 2	PF 3 2 4 2 2 0 0	<b>FD</b> 4 1 1 2 2 0 0 0	9 14 15 13 16 4 0	1 6 0 1 0 0	3 4 3 1 1 0 0 1 13	1 2 1 2 0 0 8	85 0 0 0 0 0 0 0 3	EA 0 2 0 1 0 0 0 0 0 0 0 0 0 0 0 0 0 0 0 0	-8 7 1 7 1 5 -3 2	1 ⁴¹ FG% 3PT% FT% 2 nd FG% 3PT% FT% 3PT% FT% GM FG% 3PT% FT%	15-26 4-10 0-0 12-24 2.8 5-8 3-6 0-1 0-0 30-56 6-19 5-8	57.7% 40.0% 0% 50.0% 62.5% 50.0% 0.0% 0.0% 0% 53.6% 31.6% 62.5%
NO. Name 21 Sam Waardenburg 2 Isaah Wong 3 Charle Mocoe 11 Jordan Mike 23 Kameron AcGusty 1 Arthony Waker 4 Bensley Joseph feam Totals	G G	Min 39:24 42:20 36:36 39:15 43:00 11:21 13:04	FG M-A 3-6 6-12 7-14 6-8 6-12 2-2 0-2 30-56	3P M-A 1-3 2-4 1-5 0-1 2-4 0-0 0-2	MA 2-2 0-0 1-2 2-4 0-0 0-0	0R 4 0 1 1 0 1 0 0	DR 5 6 3 2 3 0 0 0 2	TOT 9 6 4 3 3 1 0 2	PF 3 2 4 2 2 0 0	<b>FD</b> 4 1 1 2 2 0 0 0	9 14 15 13 16 4 0	1 6 0 1 0 0	3 4 3 1 1 0 0 1 13	1 2 1 2 0 0 8	85 0 0 0 0 0 0 0 3	EA 0 2 0 1 0 0 0 0 0 0 0 0 0 0 0 0 0 0 0 0	-8 7 1 7 1 5 -3 2	1 ⁴¹ FG% 3PT% FT% 2 nd FG% 3PT% FT% 3PT% FT% GM FG% 3PT% FT%	15-26 4-10 0-0 12-24 2.8 5-8 3-6 0-1 0-0 30-56 6-19 5-8	57.7% 40.0% 9% 50.0% 25.0% 62.5% 50.0% 0.0% 0% 53.6% 31.6%
NO. Name 21 Sami Waardenburg 2 Isaini Waardenburg 3 Charle Moore 11 Jordan Miller 23 Kameon McGusty 1 Arthony Waker 4 Bensley Joseph Team Totals BC	GGG	Min 39:24 42:20 36:36 39:15 43:00 11:21 13:04 MIA	FG H-A 3-6 6-12 7-14 6-8 6-12 2-2 0-2 30-56	3P M-A 1-3 2-4 1-5 0-1 2-4 0-0 0-2	2-2 0-0 1-2 2-4 0-0 0-0 5-8	0R 4 0 1 1 0 1 0 7	DR 5 6 3 2 3 0 0 0 2	TOT 9 6 4 3 3 1 0 2 28	PF 3 2 4 2 2 0 0	<b>FD</b> 4 1 2 2 0 0 10	9 14 15 13 16 4 0 71	1 6 0 1 0 0 14	3 4 3 1 1 0 0 1 13	1 2 1 2 0 0 0 8	85 3 0 0 0 0 0 0 0 0 0 0 0 0 0 0 0 0 0 0	84 0 2 0 1 0 0 0 0 0 3	-8 7 1 7 1 5 -3 2	1 ⁴¹ FG% 3PT% FT% 2 nd FG% 3PT% FT% 3PT% FT% GM FG% 3PT% FT%	15-26 4-10 0-0 12-24 2.8 5-8 3-6 0-1 0-0 30-56 6-19 5-8	57.7% 40.0% 0% 50.0% 62.5% 50.0% 0.0% 0.0% 0% 53.6% 31.6% 62.5%
NO. Name 2 Isam Waardenburg 2 Isah Wong 3 Charle Moore 11 Jordan Mile 28 Kameron McGusty 1 Arthony Waker 4 Barsky Joseph Team Totals Biggest lead 7 (1 st 15)	G G G G	Min 39:24 42:20 36:36 39:15 43:00 11:21 13:04 MIA (2 nd 1)	FG 8-A 3-6 6-12 7-14 6-8 6-12 2-2 0-2 30-56 30-56	3P M-A 1-3 2-4 1-5 0-1 2-4 0-0 0-2 6-19	MA 2·2 0·0 1·2 2·4 0·0 0·0 5·8	0R 4 0 1 1 0 1 0 7	DR 5 6 3 2 3 0 0 0 2 21	TOT 9 6 4 3 3 1 0 2 28	3 2 4 2 2 0 0	<b>FD</b> 4 1 2 2 0 0 10	9 14 15 13 16 4 0 71	1 6 6 1 0 0 1 1 4 T	3 4 3 1 1 0 0 1 13 echt	1 2 1 2 0 0 0 8	3 0 0 0 0 0 0 0 0 0 0 0 0 0 0 0 0 0 0 0	84 0 2 0 1 0 0 0 0 0 3 1 5 : N	-8 7 1 7 1 5 -3 2	1 ⁴¹ FG% 3PT% FT% 2 nd FG% 3PT% FT% 3PT% FT% GM FG% 3PT% FT%	15-26 4-10 0-0 12-24 2.8 5-8 3-6 0-1 0-0 30-56 6-19 5-8	57.7% 40.0% 0% 50.0% 62.5% 50.0% 0.0% 53.6% 31.6% 62.5%
NO. Name 2 Isam Waardenburg 2 Isah Wong 3 Charle Moore 11 Jordan Mile 28 Kameron McGusty 1 Arthony Waker 4 Barsky Joseph Team Totals Biggest lead 7 (1 st 15)	G G G G	Min 39:24 42:20 36:36 39:15 43:00 11:21 13:04 MIA	FG 8-A 3-6 6-12 7-14 6-8 6-12 2-2 0-2 30-56 30-56	3P M-A 1-3 2-4 1-5 0-1 2-4 0-0 0-2 6-19 6-19	MA 2·2 0·0 1·2 2·4 0·0 0·0 5·8	0R 4 0 1 1 0 1 0 7	DR 5 6 3 2 3 0 0 2 21	TOT 9 6 4 3 3 1 0 2 28 C	PF 3 2 4 2 2 0 0 13 MIA	FD 4 1 2 2 0 0 10 Pe	9 14 15 13 16 4 0 71	1 6 6 0 1 0 0 14 T	3 4 3 1 1 0 0 1 13 echt	1 2 1 2 2 0 0 0 8 8 0 1 2 2 0 0 0 8 8 0 0 0 1	85 3 0 0 0 0 0 0 0 0 0 0 0 0 0 0 0 0 0 0	84 0 2 0 1 0 0 0 0 0 0 0 0 1 5 ::N	-8 7 1 7 1 5 -3 2	1 ⁴¹ FG% 3PT% FT% 2 nd FG% 3PT% FT% 3PT% FT% GM FG% 3PT% FT%	15-26 4-10 0-0 12-24 2.8 5-8 3-6 0-1 0-0 30-56 6-19 5-8	57.7% 40.0% 0% 50.0% 62.5% 50.0% 0.0% 53.6% 31.6% 62.5%
2 Isaih Wang 3 Charle Moore 11 Jordan Miller 23 Kameron McGusty 1 Anthony Waker 4 Bensley Joseph Team Totals Biggest lead 7 (1 ⁴¹ 15	G G G G	Min 39:24 42:20 36:36 39:15 43:00 11:21 13:04 MIA (2 nd 1)	FG 8-A 3-6 6-12 7-14 6-8 6-12 2-2 0-2 30-56 30-56	3P M-A 1-3 2-4 1-5 0-1 2-4 0-0 0-2 6-19 6-19 Points Turno	M-A 2-2 0-0 0-0 1-2 2-4 0-0 0-0 0-0 0-0 5-8	0R 4 0 1 1 0 1 0 7 7	DR 5 6 3 2 3 0 0 2 21 21	TOT 9 6 4 3 3 1 0 2 28 28 0 2 8 0	13 2 4 2 2 0 0 13	<b>FD</b> 4 1 2 2 0 0 10	9 14 15 13 16 4 0 71	1 6 6 0 1 0 0 14 T	3 4 3 1 1 0 0 1 13 echt	1 2 1 2 2 0 0 0 8 8	3 0 0 0 0 0 0 0 0 0 0 0 0 0 0 0 0 0 0 0	84 0 2 0 1 0 0 0 0 0 0 0 0 1 5 ::N	-8 7 1 7 1 5 -3 2	1 ⁴¹ FG% 3PT% FT% 2 nd FG% 3PT% FT% 3PT% FT% GM FG% 3PT% FT%	15-26 4-10 0-0 12-24 2.8 5-8 3-6 0-1 0-0 30-56 6-19 5-8	57.7% 40.0% 0% 50.0% 62.5% 50.0% 0.0% 0.0% 0% 53.6% 31.6% 62.5%
Norm         Name           21 Sami Waardenburg         2 Isain Wong           3 Charle Moore         11 Jordan Miller           23 Kameron McGusty         23 Kameron McGusty           23 Kameron McGusty         Joseph           1 Jordan Miller         23 Kameron McGusty           23 Kameron McGusty         Joseph           Team         Team           Biggest lead         7 (11 15- 26 Karting Run 7) (2 ⁻⁴ 13)	G G G G 3 3 3 3 3 3 3 3 3 3 3 3 3 3 3 3	Min 39:24 42:20 36:36 39:15 43:00 11:21 13:04 MIA (2 nd 1)	FG 8-A 3-6 6-12 7-14 6-8 6-12 2-2 0-2 30-56 30-56 30-56	3P MA 1-3 2-4 1-5 0-1 2-4 0-0 0-2 6-19 Points Turno Paint	4 A 2-2 0-0 0-0 1-2 2-4 0-0 0-0 0-0 5-8 5-8 4 from	0R 4 0 1 1 0 1 0 7 ano	DR 5 6 3 2 3 0 0 2 21 21	TOT 9 6 4 3 3 1 0 2 28 28 0 0 1	13 2 4 2 2 0 0 13 13	FD 4 1 1 2 2 0 0 0 10 10 10 10 10 10 10 10 10 10 10	9 14 15 13 16 4 0 71 rioc	1 6 6 0 1 0 0 1 1 0 0 1 1 1 4 7 7 1 1 5 7 7 1 1 32	3 4 3 1 1 0 0 1 13 echt	1 2 1 2 2 0 0 0 8 8 0 1 2 2 0 0 0 8 8 0 0 0 1	85 3 0 0 0 0 0 0 0 0 0 0 0 0 0 0 0 0 0 0	84 0 2 0 1 0 0 0 0 0 3 1 5 :: N	-8 7 1 7 1 5 -3 2	1 ⁴¹ FG% 3PT% FT% 2 nd FG% 3PT% FT% 3PT% FT% GM FG% 3PT% FT%	15-26 4-10 0-0 12-24 2.8 5-8 3-6 0-1 0-0 30-56 6-19 5-8	57.7% 40.0% 0% 50.0% 62.5% 50.0% 0.0% 0.0% 0% 53.6% 31.6% 62.5%

								Miar	ni (F	L) a	t Du											uration: 15
N	CAA)					0002 Ne			clays I ACC 8													
																	Officia	ils: Der	t Smith	, Jamie L	uckie, Tor	ny Hender
Miam	ni (FL) - 76		Re	cord: 23															_			
				FG	3P	FT	Re	:bou		Fo	ık	TP	۵S	то	ST	Blo		+/-		Shooti	ng By F	eriod
	. Name		Min	M-A	M-A	M-A	OR		тот	Pf	FD.		40	10	-		BA	+1*	181	FG%	15-33	45.5
21	Sam Waardenbu		34:30	3.6	2.5	0.2	1	2	3	4	2	8	7	0	2	2	0	3		3PT%	5-11	45.5
2	Isaiah Wong	G	29:58	1-11	0-3	5-7	2	0	2	5	4	7	0	1	0	0	3	11		FT%	1-5	205
3	Charlie Moore	G	38:35	6-12	3-6	0-0	0	1	1	3		15	8	1	1	0	1	-3	2**	FG%	16-33	48.5
	Jordan Miller	G		8-15	0-0	1-2	5	8	13	4		17	1	1	3	0	3	-1		3PT%	3-10	30.05
23	Kameron McGus	sty G		11-19	2.5	0-1	1	6	7	3		24	1	2	0	0	1	-2		FT%	5-7	71.45
1	Anthony Walker		09:11	2.3	1-2	0-0	0	0	0	1	0	5	0	0	0	0	0	-12	GA	FG%	31-66	47.05
4	Bensley Joseph		07:53	0.0	0-0	0-0	0	1	1	1	0	0	0	0	0	0	0	-11	1	3PT%	8-21	38.19
55	Wooga Poplar		05:06	0-0	0.0	0.0	0	0	0	0	1	0	0	0	0	0	0	-5		FT%	6-12	50.05
Tear	m						2	2	4			0		1					_	Dead	Ball Ret	ounds: 2
Tota	als			31-66	8-21	6-12	11	20	31	21	12	76	17	6	6	2	8	-4				
Duke	1 - 80		Re	cord: 28	1-5								Te	chn	ical		ls::N	ONE	_	_		
				cord: 28 FG	-5 3P	FT	8		unds	F	uls	TP		tO	ical ST	Blc	icks	ONE +/-			ng By F	
NO.	. Name		Min	FG M-A	-5 3P M-A	M-A	R	RDR	unds TOT	Fi	uls ro		AS	то		Blo	ICKS BA	+/-	111	FG%	15-31	48.4
NO. 0	Name Wendell Moore J		Min 36:03	FG M-A 6-12	-5 3P M-A 1-4	M-A 4-4	R 01	n DR	ands TOT 6	Fi pr	ro 3	17	<b>AS</b> 2	<b>TO</b> 4	ST 1	Blc ss 3	BA 0	*/*	1 ⁴¹	FG% 3PT%	15-31 3-9	48.49
NO. 0 5	Name Wendell Moore J Paolo Banchero	F	Min 36:03 38:07	FG M-A 6-12 8-10	-5 3P M-A 1-4 0-1	M-A 4-4 2-4	R 01 4	1 DR	ands tot 6 11	Fi pr	ro 3 5	17 18	AS 2 4	<b>TO</b> 4 0	ST 1	Blc ss 3 1	0 0	+/- 3 10	Ĺ	FG% 3PT% FT%	15-31 3-9 3-3	48.4 33.3 100
NO. 0 5 21	Name Wendell Moore J Paolo Banchero AJ Griffin	F	Min 36:03 38:07 30:04	FG M-A 6-12 8-10 7-12	-5 3P M-A 1-4 0-1 4-6	M-A 4-4 2-4 3-4	H 01	R DR 2 7	ands TOT 6 11 7	Fr pr 2 3 3	ro 3 5 4	17 18 21	AS 2 4 0	<b>TO</b> 4	ST 1 1 0	Blc 85 3 1 0	BA 0 0 0	+/- 3 10 1	Ĺ	FG% 3PT% FT% FG%	15-31 3-9 3-3 14-27	48.49 33.39 1009 51.99
NO. 0 5 21 15	Name Wendell Moore J Paolo Banchero AJ Griffin Mark Williams	F	Min 36:03 38:07 30:04 31:55	FG M-A 6-12 8-10 7-12 4-8	3P M-A 1-4 0-1 4-6 0-0	M-A 4-4 2-4 3-4 1-2	H 01 4 0 2	1 2 7 7	ands TOT 6 11 7 10	Fi pr	1 suls 1 so 1 so 1 so 1 so 1 so 1 so 1 so 1 s	17 18 21 9	AS 2 4 0	<b>TO</b> 4 0 1	1 1 0 0	Blc 85 3 1 0 3	0 0 0 1	*** 3 10 1 4	Ĺ	FG% 3PT% FT% FG% 3PT%	15-31 3-9 3-3 14-27 2-10	48.4 33.3 100 51.9 20.0
NO. 0 5 21 15 1	Name Wendell Moore J Paolo Banchero AJ Griffin Mark Williams Trevor Keels	F	Min 36:03 38:07 30:04 31:55 32:59	FG M-A 6-12 8-10 7-12 4-8 1-7	3P M-A 1-4 0-1 4-6 0-0 0-4	M-A 4-4 2-4 3-4 1-2 2-2	H 01 4 4 0 2 0	R DR 2 7 7 8	ands tot 6 11 7 10 1	Fo pr 2 3 3 1 1	1 3 3	17 18 21 9 4	AS 2 4 0 3	<b>TO</b> 4 0 1 2	ST 1 1 0 1	Blc 85 3 1 0 3 0	0 0 0 1 0	*/* 3 10 1 4 0	274	FG% 3PT% FT% FG% 3PT% FT%	15-31 3-9 3-3 14-27 2-10 14-19	48.4 33.3 100 51.9 20.0 73.7
NO. 0 5 21 15 1 3	Name Wendell Moore J Paolo Banchero AJ Griffin Mark Williams Trevor Keels Jeremy Roach	F	Min 36:03 38:07 30:04 31:55 32:59 22:18	FG M-A 6-12 8-10 7-12 4-8 1-7 3-8	3P M-A 1-4 0-1 4-6 0-0 0-4 0-3	M-A 4-4 2-4 3-4 1-2 2-2 3-4	R 01 4 4 0 2 0 1	R DR 2 7 7 8 1 7	ands ToT 6 11 7 10 1 3	Fr pr 2 3 3 1 1 0	1 3 4 4	17 18 21 9 4 9	AS 2 4 0 3 0	<b>TO</b> 4 0 1 2 2	ST 1 1 0 1 1 0	Blc 85 3 1 0 3 0 0 0	0 0 0 1 0 1	* 3 10 1 4 0 4	274	FG% 3PT% FT% FG% 3PT% FT% FG%	15-31 3-9 3-3 14-27 2-10 14-19 29-58	48.4 33.3 100 51.9 20.0 73.7 50.0
NO. 0 5 21 15 1 3 12	Name Wendell Moore J Paolo Banchero AJ Griffin Mark Williams Trevor Keels Jeremy Roach Theo John	F	Min 36:03 38:07 30:04 31:55 32:59 22:18 05:37	FG M-A 6-12 8-10 7-12 4-8 1-7 3-8 0-0	3P M-A 1-4 0-1 4-6 0-0 0-4 0-3 0-0	M-A 4-4 2-4 3-4 1-2 2-2 3-4 2-2	R 4 4 0 2 0 1 0	R DR 2 7 7 8 1 7 8 1 7 8 1 7 8 1 1 2 0	ands ToT 6 11 7 10 1 3 0	Fr 2 3 3 1 1 0 2	3 5 4 1 3 4	17 18 21 9 4 9 2	AS 2 4 0 3 0 0	<b>TO</b> 4 0 1 2 2 0	ST 1 1 0 1 0 1 0	Blc 85 3 1 0 3 0 0 1	0 0 0 1 0 1 0	** 3 10 1 4 0 4 3	274	FG% 3PT% FT% FG% 3PT% FG% 3PT%	15-31 3-9 3-3 14-27 2-10 14-19 29-58 5-19	48.4 33.3 100 51.9 20.0 73.7 50.0 26.3
NO. 0 5 21 15 1 3 12 13	Name Wendell Moore J Paolo Banchero AJ Griffin Mark Williams Trevor Keels Jeremy Roach Theo John Joey Baker	F	Min 36:03 38:07 30:04 31:55 32:59 22:18	FG M-A 6-12 8-10 7-12 4-8 1-7 3-8	3P M-A 1-4 0-1 4-6 0-0 0-4 0-3	M-A 4-4 2-4 3-4 1-2 2-2 3-4	R 01 4 4 0 2 0 1	R DR 2 7 7 8 1 7 8 1 7 8 1 7 8 1 1 2 0	ands tot 6 11 7 10 1 3 0 0	Fr pr 2 3 3 1 1 0	1 3 4 4	17 18 21 9 4 9 2 0	AS 2 4 0 3 0	<b>TO</b> 4 0 1 2 2	ST 1 1 0 1 1 0	Blc 85 3 1 0 3 0 0 0	0 0 0 1 0 1	* 3 10 1 4 0 4	274	FG% 3PT% FT% FG% 3PT% FG% 3PT% FT%	15-31 3-9 3-3 14-27 2-10 14-19 29-58 5-19 17-22	48.4 33.3 100 51.9 20.0 73.7 50.0 26.3 77.3
NO. 0 5 21 15 1 3 12	Name Wendell Moore J Paolo Banchero AJ Griffin Mark Williams Trevor Keels Jeremy Roach Theo John Joey Baker m	F	Min 36:03 38:07 30:04 31:55 32:59 22:18 05:37	FG M-A 6-12 8-10 7-12 4-8 1-7 3-8 0-0 0-1	3P M-A 1-4 0-1 4-6 0-0 0-4 0-3 0-0 0-1	M-A 4-4 2-4 3-4 1-2 2-2 3-4 2-2 0-0	H 4 4 0 2 0 1 0 0 1 0 0	R DR 2 7 7 8 1 7 8 1 7 8 1 7 8 1 1 2 0 1 0 1 0	ands tot 6 11 7 10 1 3 0 0 2	Fr pr 2 3 3 1 1 0 2 0	ro 3 5 4 1 3 4 1 0	17 18 21 9 4 9 2 0 0	AS 2 4 0 3 0 0 0	<b>TO</b> 4 0 1 2 2 0	ST 1 1 0 1 0 1 0	Blc 85 3 1 0 3 0 0 1 0	0 0 0 1 0 1 0	** 3 10 1 4 0 4 3	274	FG% 3PT% FT% FG% 3PT% FG% 3PT% FT%	15-31 3-9 3-3 14-27 2-10 14-19 29-58 5-19 17-22	48.4 33.3 100 51.9 20.0 73.7 50.0 26.3 77.3
NO. 0 5 21 15 1 3 12 13 Tear	Name Wendell Moore J Paolo Banchero AJ Griffin Mark Williams Trevor Keels Jeremy Roach Theo John Joey Baker m	F	Min 36:03 38:07 30:04 31:55 32:59 22:18 05:37	FG M-A 6-12 8-10 7-12 4-8 1-7 3-8 0-0	3P M-A 1-4 0-1 4-6 0-0 0-4 0-3 0-0 0-1	M-A 4-4 2-4 3-4 1-2 2-2 3-4 2-2 0-0	H 4 4 0 2 0 1 0 0 1 0 0	R DR 2 7 7 8 1 7 8 1 7 8 1 7 8 1 1 2 0	ands tot 6 11 7 10 1 3 0 0 2	Fr 2 3 3 1 1 0 2	ro 3 5 4 1 3 4 1 0	17 18 21 9 4 9 2 0	AS 2 4 0 3 0 3 0 0 0 9	<b>TO</b> 4 0 1 2 2 0 0 1 1 10	ST 1 1 0 0 1 0 0 0 3	Blc 83 1 0 3 0 0 1 0 8	0 0 0 1 0 1 0 2	+ 3 10 1 4 0 4 3 3 4	274	FG% 3PT% FT% FG% 3PT% FG% 3PT% FT%	15-31 3-9 3-3 14-27 2-10 14-19 29-58 5-19 17-22	48.4 33.3 100 51.9 20.0 73.7 50.0 26.3 77.3
NO. 0 5 21 15 1 3 12 13 Tear	Name Wendell Moore J Paolo Banchero AJ Griffin Mark Williams Trevor Keels Jeremy Roach Theo John Joey Baker m	F	Min 36:03 38:07 30:04 31:55 32:59 22:18 05:37 02:57	eord: 28 FG M-A 6-12 8-10 7-12 4-8 1-7 3-8 0-0 0-1 29-58	3P M-A 1-4 0-1 4-6 0-0 0-4 0-3 0-0 0-1	M-A 4-4 2-4 3-4 1-2 2-2 3-4 2-2 0-0	H 4 4 0 2 0 1 0 0 1 0 0	R DR 2 7 7 8 1 7 8 1 7 8 1 7 8 1 1 2 0 1 0 1 0	ands tot 6 11 7 10 1 3 0 0 2	Fr pr 2 3 3 1 1 0 2 0	ro 3 5 4 1 3 4 1 0	17 18 21 9 4 9 2 0 0	AS 2 4 0 3 0 3 0 0 0 9	<b>TO</b> 4 0 1 2 2 0 0 1 1 10	ST 1 1 0 0 1 0 0 0 3	Blc 83 1 0 3 0 0 1 0 8	0 0 0 1 0 1 0 0	+ 3 10 1 4 0 4 3 3 4	274	FG% 3PT% FT% FG% 3PT% FG% 3PT% FT%	15-31 3-9 3-3 14-27 2-10 14-19 29-58 5-19 17-22	48.4 33.3 100 51.9 20.0 73.7 50.0 26.3 77.3
NO. 0 5 21 15 1 3 12 13 Tear Totz	Name Wandel Moore J Paolo Banchero AJ Griffin Mark Williams Trevor Keels Jeremy Roach Theo John Joey Baker m als	F C G Miami	Min 36:03 38:07 30:04 31:55 32:59 22:18 05:37 02:57 Du	Cond: 28 FG M-A 6-12 8-10 7-12 4-8 1-7 3-8 0-0 0-1 29-58 ke	3P M-A 1-4 0-1 4-6 0-0 0-4 0-3 0-0 0-1 5-19	M-A 4-4 2-4 3-4 1-2 2-2 3-4 2-2 0-0	R 4 4 0 2 0 1 0 0 1 1 0 0 0 1	R DR 2 7 7 8 1 7 8 1 7 8 1 7 8 1 7 8 1 7 1 7 8 1 7 1 7	ands tor 6 11 7 10 1 3 0 0 2 40	Fr pr 2 3 3 1 1 0 2 0	nuls no 3 5 4 1 3 4 1 0 21	17 18 21 9 4 9 2 0 0 80	AS 2 4 0 3 0 3 0 0 0 9	<b>TO</b> 4 0 1 2 2 0 0 1 1 10	ST 1 1 0 1 0 0 0 3 ical	Blc ns 3 1 0 3 0 0 1 0 1 0 8 Foul	ecks BA 0 0 0 1 0 1 0 0 2 1 s::N	+ 3 10 1 4 0 4 3 3 4	274	FG% 3PT% FT% FG% 3PT% FG% 3PT% FT%	15-31 3-9 3-3 14-27 2-10 14-19 29-58 5-19 17-22	48.4 33.3 100 51.9 20.0 73.7 50.0 26.3 77.3
NO. 0 5 21 15 1 3 12 13 12 13 Tear Totz	Name Wendell Moore J Paolo Banchero AJ Grifin Mark Williams Trevor Keels Jeremy Roach Theo John Joey Baker m als gest lead 11	Miami (1 st 13:56)	Min 36:03 38:07 30:04 31:55 32:59 22:18 05:37 02:57 Du Du	Cord: 28 FG MA 6-12 8-10 7-12 4-8 1-7 3-8 0-0 0-1 29-58 ke 11:31)	3P M-A 1-4 0-1 4-6 0-0 0-4 0-3 0-0 0-1 5-19 Point Turn	M-A 4-4 2-4 3-4 1-2 2-2 3-4 2-2 3-4 2-2 0-0 17-22 ts from overs	R 4 4 0 2 0 1 0 0 1 1 0 0 0 1	R DR 2 2 7 7 8 0 7 8 0 7 8 0 7 8 0 7 8 0 7 8 0 1 2 8 0 0 0 1 2 2 8 0 0 1 2 8 0 0 1 2 8 0 0 1 1 2 8 0 0 1 1 2 1 2 8 0 0 1 1 2 1 1 2 1 1 2 1 1 2 1 1 2 1 1 1 1	ands tot 6 11 7 10 1 3 0 0 2 40 iami 11	Fr pr 2 3 3 1 1 0 2 0 12 Duk	21 21 21	17 18 21 9 4 9 2 0 0 80	AS 2 4 0 3 0 0 0 0 9 T	<b>TO</b> 4 0 1 2 2 0 0 1 1 10	ST 1 1 0 0 1 0 0 0 3 ical	Blc ss 3 1 0 3 0 0 1 0 1 0 8 Foul Sco	ecks BA 0 0 0 1 0 1 0 0 2 1 s::N	+ 3 10 1 4 0 4 3 3 4	274	FG% 3PT% FT% FG% 3PT% FG% 3PT% FT%	15-31 3-9 3-3 14-27 2-10 14-19 29-58 5-19 17-22	48.4 33.3 100 51.9 20.0 73.7 50.0 26.3 77.3
NO. 0 5 21 15 1 3 12 13 12 13 Tear Totz Bigg	Name Wandell Moore J Paolo Banchero AJ Griffin Mark Williams Trevor Keels Jeremy Roach Theo John Joey Baker m als gest lead 11 t Scoring Run 8	F F C G Miami (1 ⁴¹ 13:56) (1 ⁴¹ 16:35)	Min 36:03 38:07 30:04 31:55 32:59 22:18 05:37 02:57 Du 7 (2 nd 8(1 st )	Cord: 28 FG MA 6-12 8-10 7-12 4-8 1-7 3-8 0-0 0-1 29-58 ke 11:31)	3P M-A 1-4 0-1 4-6 0-0 0-4 0-3 0-0 0-1 5-19 Point Turn Paint	M-A 4-4 2-4 3-4 1-2 2-2 3-4 2-2 3-4 2-2 0-0 17-22 ts from overs	R 4 4 0 2 0 1 0 0 1 1 2 12	R DR 2 2 7 7 7 8 0 7 8 0 7 8 0 7 8 0 7 8 0 7 8 0 7 8 0 7 8 0 7 8 0 7 8 0 1 2 8 0 0 1 2 8 0 0 1 0 0 1 0 0 1 0 0 1 0 0 1 0 0 0 0	ands tor 6 11 7 10 1 3 0 0 2 40 iami 11 34	Fr pr 2 3 3 1 1 0 2 0 12 Duli 6 44	21 21 21	17 18 21 9 4 9 2 0 0 80 Peri	AS 2 4 0 3 0 0 0 9 Tr od b	TO 4 0 1 2 2 0 0 1 10 schn y Per 1st	ST 1 1 0 0 1 0 0 0 3 ical	Blc ss 3 1 0 3 0 0 1 0 1 0 Foul Scool 1 T	0 0 0 1 0 1 0 0 2 1 5::N	+ 3 10 1 4 0 4 3 3 4	274	FG% 3PT% FT% FG% 3PT% FG% 3PT% FT%	15-31 3-9 3-3 14-27 2-10 14-19 29-58 5-19 17-22	48.4 33.3 100 51.9 20.0 73.7 50.0 26.3 77.3
NO. 0 5 21 15 1 3 12 13 Tear Totz Bigg Besi Lease	Name Vandell Moore J Paolo Banchero AJ Griffin Mark Williams Trevor Keels Jeremy Roach Theo John Joey Baker m als gest lead 11 tt Scoring Run 8 d Changes	Miami (1 st 13:56)	Min 36:03 38:07 30:04 31:55 32:59 22:18 05:37 02:57 Du 7 (2 nd 8(1 st )	Cord: 28 FG MA 6-12 8-10 7-12 4-8 1-7 3-8 0-0 0-1 29-58 ke 11:31)	5 3P 1-4 0-1 1-4 0-0 0-4 0-3 0-0 0-1 5-19 Point Turn Paint Seco	N-A 4-4 2-4 3-4 1-2 2-2 3-4 2-2 0-0 17-22 ts from overs t	R 01 4 4 0 2 0 1 0 0 0 0 1 1 1 1 1 1 1 1 1 1 1 1	R DR 2 7 7 8 1 7 8 1 1 2 8 0 0 1 1 2 2 8 0 0 1 1 2 2 8 0 1 1 2 2 8 0 0 1 1 2 2 8 0 0 1 1 2 2 8 0 0 1 0 0 0 0 1 0 0 0 0 0 0 0 0 0 0 0	unds tor 6 11 7 10 1 3 0 0 2 40 iami 11 34 8	Fr 2 3 3 1 1 0 2 0 12 Dul 6 44 13	21 21 21	17 18 21 9 4 9 2 0 0 80	AS 2 4 0 3 0 0 0 9 Tr od b	TO 4 0 1 2 2 0 0 1 10 schn	ST 1 1 0 0 1 0 0 0 3 ical	Blc ss 3 1 0 3 0 0 1 0 1 0 Foul Scool 1 T	ecks BA 0 0 0 1 0 1 0 1 0 2 s::N ring	+ 3 10 1 4 0 4 3 3 4	274	FG% 3PT% FT% FG% 3PT% FG% 3PT% FT%	15-31 3-9 3-3 14-27 2-10 14-19 29-58 5-19 17-22	48.4 33.3 100 51.9 20.0 73.7 50.0 26.3 77.3
NO. 0 5 21 15 1 3 12 13 12 13 Tear Tota Bigg Besi Lear Time	Name Wandell Moore J Paolo Banchero AJ Griffin Mark Williams Trevor Keels Jeremy Roach Theo John Joey Baker m als gest lead 11 t Scoring Run 8	F F C G Miami (1 ⁴¹ 13:56) (1 ⁴¹ 16:35)	Min 36:03 38:07 30:04 31:55 32:59 22:18 05:37 02:57 Du 7 (2 nd 8(1 st )	Coord: 288 FG M-A 6-12 8-10 7-12 4-8 1-7 3-8 0-0 0-1 29-58 ke 11:31) 1:28)	5 3P 1-4 0-1 1-4 0-0 0-4 0-3 0-0 0-1 5-19 Point Turn Paint Seco	M-A 4-4 2-4 3-4 1-2 2-2 3-4 2-2 3-4 2-2 0-0 17-22 ts from overs	R 01 4 4 0 2 0 1 0 0 0 0 1 1 1 1 1 1 1 1 1 1 1 1	R DR 4 2 4 7 7 7 8 1 1 2 0 0 1 2 2 28 M	ands tor 6 11 7 10 1 3 0 0 2 40 iami 11 34	Fr pr 2 3 3 1 1 0 2 0 12 Duli 6 44	21 21 21	17 18 21 9 4 9 2 0 0 80 Peri	AS 2 4 0 3 0 0 0 0 7 0 0 0 7 1 0 0 0 0 0 0 0 0 0 0	TO 4 0 1 2 2 0 0 1 10 schn y Per 1st	ST 1 1 0 0 1 0 0 0 3 ical	Blc ss 3 1 0 3 0 1 0 1 0 1 0 Foul Scoold T	0 0 0 1 0 1 0 0 2 1 5::N	+ 3 10 1 4 0 4 3 3 4	274	FG% 3PT% FT% FG% 3PT% FG% 3PT% FT%	15-31 3-9 3-3 14-27 2-10 14-19 29-58 5-19 17-22	48.4 33.3 100 51.9 20.0 7 3.7 3 6 .0 9 26.3 77.3 9 70.0 9 26.3 77.3 9 70.0 9 26.3 77.3 9

MARCH	!				Miar	ni (F	Elaska L) at Secon	Sout	her	n Ca	alifo	mia							Game I	uration: 3 dance: 14,
MAUNESS							2021-22	Marís	Bask	liste					œ	ficials	: Bo B	loroski, A	J. Desai,	Chance M
fiami (FL) - 68		R	ecord: 2														_			
			FG	3P	FT		bound		uls	TP	45	то	sт		ocks	+1-		Shooti		
NO. Name		Min	M-A	M-A	M-A		DR TO		FD					88	BA	.,.	150	FG%	14-31	45.29
21 Sam Waardent		34:00	2-5	0-2	1-2	0	3 3		1	5	3	0	0	4	1	-1		3PT%	0-8	0.05
2 Isaiah Wong	G			0-2	8-9	0	4 4		4	22	1	1	1	0	1	-3		FT%	3-4	755
3 Charlie Moore	G	36:19	5-11	1-4	5-6	0	3 3		4	16	5	2	4	0	0	2	2 ^m	FG%	10-25	40.05
11 Jordan Miller	G	35:22	3-4	0-0	0.2	1	3 4		2	6	1	0	4	0	0	-4		3PT%	1-6	16.7
23 Kameron McGu	usty G	37:40	5-18	0-3	2-2	1	4 5		2	12	2	0	1	0	1	6		FT%	16-21	76.2
55 Wooga Poplar		07:16	1-2	0-1	0-0	1	1 2		0	2	0	0	1	0	0	-1	GN	AFG%	24-56	42.9
1 Anthony Walke	r	10:38	1-3	0-1	1-2	0	2 2	2	1	3	1	0	0	0	0	9		3PT%	1-14 19-25	7.1
4 Bensley Joseph	h	14:56	0-1	0-1	2-2	0	1 1	0	2	2	1	0	1	0	0	2		FT%		
Team						0	2 2			0		0						Dead E	sall Rebo	ounds: 3
Totals			24-58	1-14	19-25	3	23 24	3 14	16	68	14	3	12	4	3	2				
																ONE				
iouthern California -	66	R	ecord: 2		ET	Pal	ounde	Ea	ule			_		Blo	cke		-	Chooti	on Dy D	orlod
	66	Rin	FG	3P M-A	FT M-A	Rel	counds		uls FD	тр	AS	то	ST	Blo	cks BA	+/-		Shooti	ng By P 8-27	
		Min	FG	3P					FD	<b>TP</b>	AS	то 4	ST							29.6
NO. Name 1 Chevez Goodw			FG M-A	3P M-A	M-A	OR 1	DR TOT	PF				4		BS	BA	+/-		FG%	8-27	29.6 22.2
NO. Name 1 Chevez Goodw 3 Isaiah Mobley	in F F	Min 27:22	FG M-A 4-7	3P M-A 0-0	M-A 2-4	OR 1	<b>DR TOT</b> 5 6	PF 4	FD 2	10	0		0	<b>BS</b>	<b>BA</b>	*/- 8 -5	150	FG% 3PT%	8-27 2-9	29.6 22.2 50
NO. Name 1 Chevez Goodw 3 Isaiah Mobley 23 Max Agbonkpol	in F F	Min 27:22 37:25	FG M-A 4-7 3-11	3P M-A 0-0 2-6	M-A 2-4 3-6	0R 1 2	5 6 3 5 4 5	9F 4 2	FD 2 4	10 11 3	0	4 2 4	0 0 0	88 2 0	BA 2	<b>*/-</b>	150	FG% 3PT% FT%	8-27 2-9 2-4	29.6 22.2 50 69.6
NO. Name 1 Chevez Goodw 3 Isaiah Mobley 23 Max Agbonkpol	in F o F G	Min 27:22 37:25 12:59	FG M-A 4-7 3-11 1-2	3P M-A 0-0 2-6 1-1	M-A 2-4 3-6 0-0	0R 1 2 1	5 6 3 5 4 5	9F 4 2 0	PD 2 4 0	10 11	0	4 2	0	88 2 0	BA 2 1 0	+/+ 8 -5 -12	1 st 2 ^{nc}	FG% 3PT% FT% FG% 3PT% FT%	8-27 2-9 2-4 16-23	29.6 22.2 50 69.6 63.6
NO. Name 1 Chevez Goodw 3 Isaiah Mobley 23 Max Agbonipol 0 Boogie Ellis 13 Drew Peterson	in F o F G	Min 27:22 37:25 12:59 13:24	FG M-A 4-7 3-11 1-2 1-6	3P M-A 0-0 2-6 1-1 1-4	M-A 2-4 3-6 0-0 0-0	0R 1 2 1	5 6 3 5 4 5 2 3	PF 4 2 0 0	FD 2 4 0 0 4	10 11 3 3 17	0 8 0 1	4 2 4 3	0 0 0 1	88 0 0 0 0	BA 2 1 0 1	+/+ 8 -5 -12 -7 0	1 st 2 ^{nc}	FG% 3PT% FT% FG% 3PT% FT% FT%	8-27 2-9 2-4 16-23 7-11 7-11 24-50	29.6 22.2 50 69.6 63.6 63.6 48.0
NO. Name 1 Chevez Goodw 3 Isaiah Mobley 23 Max Agbonkpol 0 Boogie Ellis 13 Drew Peterson	in F P G I G	Min 27:22 37:25 12:59 13:24 34:27	FG M-A 4-7 3-11 1-2 1-6 7-15	3P M-A 0-0 2-6 1-1 1-4 3-7	M-A 2-4 3-6 0-0 0-0 0-0	0R 1 2 1 1 0	5 6 3 5 4 5 2 3 5 5	PF 4 2 0 0 4	FD 2 4 0 0	10 11 3 3	0 8 0 1 3	4 2 4 3 1	0 0 0 1	88 2 0 0 0	BA 2 1 0 1 0 1 0	+/- 8 -5 -12 -7	1 st 2 ^{nc}	FG% 3PT% FT% 3PT% FT% FT% AFG% 3PT%	8-27 2-9 2-4 16-23 7-11 7-11 24-50 9-20	29.6 22.2 50 69.6 63.6 63.6 48.0 45.0
NO. Name 1 Chevez Goodw 3 Isaiah Mobley 23 Max Agbonipol 0 Boogie Ellis 13 Drew Peterson 24 Joshua Morgan	nin F o F G I G I	Min 27:22 37:25 12:59 13:24 34:27 11:34	FG M-A 4-7 3-11 1-2 1-6 7-15 1-1	3P M-A 0-0 2-6 1-1 1-4 3-7 0-0	M-A 2-4 3-6 0-0 0-0 0-0 0-0	0R 1 2 1 1 0 1	5 6 3 5 4 5 2 3 5 5 3 4	PF 4 2 0 4 0 4 0	FD 2 4 0 0 4 0	10 11 3 17 2	0 8 0 1 3 0	4 2 4 3 1	0 0 0 1 0	88 2 0 0 0 0 0 0	BA 2 1 0 1 0 0 0	*/* 8 -5 -12 -7 0 -8	1 st 2 ^{nc}	FG% 3PT% FT% 3PT% FT% FT% 3PT% FT% FT%	8-27 2-9 2-4 16-23 7-11 7-11 24-50 9-20 9-15	29.6 22.2 50 63.6 63.6 48.0 45.0 60.0
NO. Name 1 Chevez Goodw 3 Isaiah Mobley 23 Max Agbonipol 0 Boogie Ellis 13 Drew Peterson 24 Joshua Morgan 20 Ethan Anderson	nin F o F G I G I	Min 27:22 37:25 12:59 13:24 34:27 11:34 30:49	FG M-A 4-7 3-11 1-2 1-6 7-15 1-1 2-2	3P M-A 0-0 2-6 1-1 1-4 3-7 0-0 0-0	M-A 2-4 3-6 0-0 0-0 0-0 0-0 0-0 0-0	0R 1 2 1 1 0 1 0 0	DR TOT 5 6 3 5 4 5 2 3 5 5 3 4 5 5	PF 4 2 0 4 0 4 0 4	PD 2 4 0 0 4 0 1	10 11 3 3 17 2 4	0 8 0 1 3 0	4 2 4 3 1 1 0	0 0 1 0 0	88 2 0 0 0 0 0 0 0	BA 2 1 0 1 0 0 0 0	*/- 8 -5 -12 -7 0 -8 10	1 st 2 ^{nc}	FG% 3PT% FT% 3PT% FT% FT% 3PT% FT% FT%	8-27 2-9 2-4 16-23 7-11 7-11 24-50 9-20	29.6 22.2 50 63.6 63.6 48.0 45.0 60.0
NO. Name 1 Chevez Goodk 3 Isaiah Mobley 23 Max Agbonipol 0 Boogie Ellis 13 Drew Peterson 24 Joshua Morgan 20 Ethan Anderson 21 Rese Dixon-V 2 Kobe Johnson	nin F o F G I G I	Min 27:22 37:25 12:59 13:24 34:27 11:34 30:49 27:43	FG M-A 4-7 3-11 1-2 1-6 7-15 1-1 2-2 5-6	3P M-A 0-0 2-6 1-1 1-4 3-7 0-0 0-0 2-2	M-A 2-4 3-6 0-0 0-0 0-0 0-0 0-0 0-0 0-0 4-5	0R 1 2 1 1 0 1 0 0	DR TOT 5 6 3 5 4 5 2 3 5 5 3 4 5 5 2 2 2 2	PF 4 2 0 4 0 4 0 4 2	FD 2 4 0 0 4 0 1 3	10 11 3 17 2 4 16	0 8 0 1 3 0 5	4 2 4 3 1 1 0 2	0 0 1 0 0 0 0 0	88 2 0 0 0 0 0 0 0 1	BA 2 1 0 1 0 0 0 0 0 0	*/* 8 -5 -12 -7 0 -8 10 6	1 st 2 ^{nc}	FG% 3PT% FT% 3PT% FT% FT% 3PT% FT% FT%	8-27 2-9 2-4 16-23 7-11 7-11 24-50 9-20 9-15	29.61 22.21 501 63.61 63.61 48.01 48.01 60.01
NO. Name 1 Chevez Goodw 3 Isaiah Mobley 23 Max Agbonkpol 0 Boogle Ellis 13 Drew Peterson 24 Joshua Morgan 20 Ethan Anderso 21 Reese Dixon-W 2 Kobe Johnson Team	nin F o F G I G I	Min 27:22 37:25 12:59 13:24 34:27 11:34 30:49 27:43	FG M-A 4-7 3-11 1-2 1-6 7-15 1-1 2-2 5-6	3P M-A 0-0 2-6 1-1 1-4 3-7 0-0 0-0 2-2 0-0	M-A 2-4 3-6 0-0 0-0 0-0 0-0 0-0 0-0 0-0 0-0 4-5 0-0	0R 1 2 1 1 0 1 0 0 0 0	DR TOT 5 6 3 5 4 5 2 3 5 5 3 4 5 5 2 2 2 2 0 0	PF 4 2 0 4 0 4 2 0 4 2 0	FD 2 4 0 0 4 0 1 3 0	10 11 3 3 17 2 4 16 0 0	0 8 0 1 3 0 5 1 0	4 2 4 3 1 1 0 2	0 0 1 0 0 0 0 0	88 2 0 0 0 0 0 0 0 1	BA 2 1 0 1 0 0 0 0 0 0	*/* 8 -5 -12 -7 0 -8 10 6	1 st 2 ^{nc}	FG% 3PT% FT% 3PT% FT% FT% 3PT% FT% FT%	8-27 2-9 2-4 16-23 7-11 7-11 24-50 9-20 9-15	29.61 22.21 501 63.61 63.61 48.01 48.01 60.01
3 Isaiah Mobley 23 Max Agbonipol 0 Boogie Ellis 13 Drew Peterson 24 Joshua Morgan 20 Ethan Anderson 21 Reese Dixon-W	nin F o F G I G I	Min 27:22 37:25 12:59 13:24 34:27 11:34 30:49 27:43	FG MA 4-7 3-11 1-2 1-6 7-15 1-1 2-2 5-6 0-0	3P M-A 0-0 2-6 1-1 1-4 3-7 0-0 0-0 2-2 0-0	M-A 2-4 3-6 0-0 0-0 0-0 0-0 0-0 0-0 0-0 0-0 4-5 0-0	0R 1 2 1 1 0 1 0 0 0 0	DR T01 5 6 3 5 4 5 2 3 5 5 3 4 5 5 2 2 0 0 3 3	PF 4 2 0 4 0 4 2 0 4 2 0	FD 2 4 0 0 4 0 1 3 0	10 11 3 3 17 2 4 16 0 0	0 8 0 1 3 0 5 1 0 5	4 2 4 3 1 1 0 2 1 0 18	0 0 1 0 0 0 0 0 0	88 2 0 0 0 0 0 0 1 0 3	BA 2 1 0 1 0 0 0 0 0 0 0 0	+/- 8 -5 -12 -7 0 -8 10 6 -2 -2	1 st 2 ^{nc}	FG% 3PT% FT% 3PT% FT% FT% 3PT% FT% FT%	8-27 2-9 2-4 16-23 7-11 7-11 24-50 9-20 9-15	29.61 22.21 501 63.61 63.61 48.01 48.01 60.01
NO. Name 1 Chevez Goodw 3 Isaiah Mobley 23 Max Agbonkpol 0 Boogle Ellis 13 Drew Peterson 24 Joshua Morgan 20 Ethan Anderso 21 Reese Dixon-W 2 Kobe Johnson Team	nin F o F G I G I	Min 27:22 37:25 12:59 13:24 34:27 11:34 30:49 27:43 04:17	FG MA 4-7 3-11 1-2 1-6 7-15 1-1 2-2 5-6 0-0	3P M-A 0-0 2-6 1-1 1-4 3-7 0-0 0-0 2-2 0-0 9-20	M-A 2-4 3-6 0-0 0-0 0-0 0-0 4-5 0-0 9-15	0R 1 2 1 1 0 1 0 0 0 0 0 0 6	DR TOT 5 6 3 5 4 5 2 3 5 5 3 4 5 5 2 2 0 0 3 3 32 38	PF 4 2 0 4 0 4 2 0 4 2 0 16	FD 2 4 0 4 0 1 3 0 14	10 11 3 17 2 4 16 0 0 66	0 8 0 1 3 0 5 1 0 5 1 0 18 18	4 2 4 3 1 1 0 2 1 0 18 chn	0 0 1 0 0 0 0 0 0 0	88 2 0 0 0 0 0 0 1 0 3 Fou	BA 2 1 0 1 0 0 0 0 0 0 0 1 5: N	*/* 8 -5 -12 -7 0 -8 10 6 -2 -2 DNE	1 ³⁰ 2 ⁿ⁰ GM	FG% 3PT% FT% 3PT% FT% FT% 3PT% FT% FT%	8-27 2-9 2-4 16-23 7-11 7-11 24-50 9-20 9-15	29.61 22.21 501 63.61 63.61 48.01 48.01 60.01
NO. Name 1 Chevez Goodw 3 Isaiah Mobley 23 Max Agboritopi 0 Boogle Ells 13 Drew Peterson 24 Joshua Morgan 20 Ethan Anderson 21 Reese Dixon-W 2 Kobe Johnson Team Totals	vin F o F G G I G I Vaters	Min 27:22 37:25 12:59 13:24 34:27 11:34 30:49 27:43 04:17	FG M-A 4-7 3-11 1-2 1-6 7-15 1-1 2-2 5-6 0-0 24-50	3P M-A 0-0 2-6 1-1 1-4 3-7 0-0 0-0 2-2 0-0 9-20	M-A 2-4 3-6 0-0 0-0 0-0 0-0 0-0 4-5 0-0 9-15 Points	0R 1 2 1 1 0 0 0 0 0 6	DR TOT 5 6 3 5 4 5 2 3 5 5 3 4 5 5 2 2 0 0 3 3 32 38 m	PF 4 2 0 4 0 4 2 0 4 2 0 16	PD 2 4 0 0 4 0 1 3 0 14 14 14 14	10 11 3 3 17 2 4 16 0 0 66	0 8 0 1 3 0 5 1 0 5 1 0 18 18	4 2 4 3 1 1 0 2 1 0 18 chn	0 0 0 1 0 0 0 0 0 0 0 0 0 0 1 1 0 0 0 0	88 2 0 0 0 0 0 0 0 0 0 1 0 0 3 Fou	BA 2 1 0 1 1 0 0 0 0 0 0 0 0 0 0 0 0 0 0 0	+/- 8 -5 -12 -7 0 -8 10 6 -2 -2 -2 ONE	1 ¹⁰ 2 ^{nc} GN	FG% 3PT% FT% 3PT% FT% FT% 3PT% FT% FT%	8-27 2-9 2-4 16-23 7-11 7-11 24-50 9-20 9-15	29.61 22.21 501 63.61 63.61 48.01 48.01 60.01
NO. Name 1 Chevez Goodw 3 Isain Möbley 23 Max Agtoniqod 0 Boogle Elis 13 Drew Peterson 24 Joshua Mergan 20 Ethan Anderson 21 Reese Dixon-W 2 Kobe Johnson Team Totals Biggest lead	vin F F G G G V S Vaters Miami	Min 27:22 37:25 12:59 13:24 34:27 11:34 30:49 27:43 04:17 04:17	FG MA 4-7 3-11 1-2 1-6 7-15 1-1 2-2 5-6 0-0 24-50 USC nd 14:4	3P M-A 0-0 2-6 1-1 1-4 3-7 0-0 0-0 2-2 0-0 9-20 9-20 2)	M-A 2-4 3-6 0-0 0-0 0-0 0-0 4-5 0-0 9-15	0R 1 2 1 1 0 0 0 0 0 6	DR TOT 5 6 3 5 4 5 2 3 5 5 3 4 5 5 2 2 0 0 3 3 32 38 m	PF 4 2 0 4 0 4 2 0 4 2 0 16	PD 2 4 0 0 4 0 1 3 0 14 14 14	10 11 3 3 17 2 4 16 0 0 66	0 8 0 1 3 0 5 1 0 5 1 0 18 18	4 2 4 3 1 1 0 2 1 0 18 chn	0 0 1 0 0 0 0 0 0 0 0 0 0 1 1 0 0 0 0 0	83 2 0 0 0 0 0 0 0 1 0 0 3 Fou St	BA 2 1 0 1 0 0 0 0 0 0 0 0 0 0 0 0 0 0 0 0 0	+/- 8 -5 -12 -7 0 -8 10 6 -2 -2 -2 ONE Scori	1 ⁴⁰ 2 ^{nx} GN	FG% 3PT% FT% 3PT% FT% FT% 3PT% FT% FT%	8-27 2-9 2-4 16-23 7-11 7-11 24-50 9-20 9-15	29.61 22.21 501 63.61 63.61 48.01 48.01 60.01
NO. Name 1 Chevez Goodw 3 Isain Möbley 23 Max Agtoniqod 0 Boogle Elis 13 Drew Peterson 24 Joshua Mergan 20 Ethan Anderson 21 Reese Dixon-W 2 Kobe Johnson Team Totals Biggest lead	vin F o F G G U Vaters Miami 13 (1 ^{\$1} 3:03	Min 27:22 37:25 12:59 13:24 34:27 11:34 30:49 27:43 04:17 04:17	FG M-A 4-7 3-11 1-2 1-6 7-15 1-1 2-2 5-6 0-0 24-50 USC	3P MA 0-0 2-6 1-1 1-4 3-7 0-0 0-0 2-2 0-0 9-20 9-20 2) (2)	M-A 2-4 3-6 0-0 0-0 0-0 0-0 0-0 4-5 0-0 9-15 Points Turno	0R 1 2 1 1 0 1 0 0 0 0 6 stro	DR TOT 5 6 3 5 4 5 2 3 5 5 4 5 2 3 5 5 4 5 2 3 3 4 5 5 2 2 0 0 3 3 3 3 3 3 3 3 3 3 3 3 3 5 4 5 5 4 5 4 5 4 5 5 4 5 5 4 5 5 6 3 5 4 5 5 6 5 7 4 5 5 6 7 7 4 7 5 7 5 7 5 7 7 7 7 7 7 7 7 7 7	PF 4 2 0 4 0 4 2 0 16 Miar	FD 2 4 0 4 0 1 3 0 14 14 14 14 14 14 14 14 14 14 14 14 14	10 11 3 3 17 2 4 16 0 0 66	0 8 0 1 3 0 5 1 0 8 7 8 7 8 7 8	4 2 4 3 1 1 0 2 1 0 18 chn	0 0 1 0 0 0 0 0 0 0 0 0 0 1 1 0 0 0 0 0	88 2 0 0 0 0 0 0 0 0 0 1 0 0 3 Fou	BA 2 1 0 1 1 0 0 0 0 0 0 0 0 0 0 0 0 0 0 0	+/- 8 -5 -12 -7 0 -8 10 6 -2 -2 -2 ONE	1 ⁴⁰ 2 ^{nx} GN	FG% 3PT% FT% 3PT% FT% FT% 3PT% FT% FT%	8-27 2-9 2-4 16-23 7-11 7-11 24-50 9-20 9-15	29.61 22.21 501 63.61 63.61 48.01 48.01 60.01
NO. Name 1 Chevez Goodw 3 Isain Möbley 23 Max Agbonipol 0 Boogle Ellis 13 Drew Peterson 24 Joshua Morgan 20 Ethan Anderson 21 Rese Discon-V 2 Kobe Johnson Team Totals Biggest lead Best Scoring Run	vin F o F G G U Vaters Miami 13 (1 ^{\$1} 3:03	Min 27:22 37:25 12:59 13:24 34:27 11:34 30:49 27:43 04:17 04:17 04:12 04:2 12:22 12:59 13:24 13:24 13:24 13:24 13:24 14:25 12:59 13:24 14:25 12:59 13:24 14:25 14:25 14:25 14:25 14:25 14:25 14:25 14:25 14:25 14:25 14:25 14:25 14:25 14:25 14:25 14:25 14:25 14:25 14:25 14:25 14:25 14:25 14:25 14:25 14:25 14:25 14:25 14:25 14:25 14:25 14:25 14:25 14:25 14:25 14:25 14:25 14:25 14:25 14:25 14:25 14:25 14:25 14:25 14:25 14:25 14:25 14:25 14:25 14:25 14:25 14:25 14:25 14:25 14:25 14:25 14:25 14:25 14:25 14:25 14:25 14:25 14:25 14:25 14:25 14:25 14:25 14:25 14:25 14:25 14:25 14:25 14:25 14:25 14:25 14:25 14:25 14:25 14:25 14:25 14:25 14:25 14:25 14:25 14:25 14:25 14:25 14:25 14:25 14:25 14:25 14:25 14:25 14:25 14:25 14:25 14:25 14:25 14:25 14:25 14:25 14:25 14:25 14:25 14:25 14:25 14:25 14:25 14:25 14:25 14:25 14:25 14:25 14:25 14:25 14:25 14:25 14:25 14:25 14:25 14:25 14:25 14:25 14:25 14:25 14:25 14:25 14:25 14:25 14:25 14:25 14:25 14:25 14:25 14:25 14:25 14:25 14:25 14:25 14:25 14:25 14:25 14:25 14:25 14:25 14:25 14:25 14:25 14:25 14:25 14:25 14:25 14:25 14:25 14:25 14:25 14:25 14:25 14:25 14:25 14:25 14:25 14:25 14:25 14:25 14:25 14:25 14:25 14:25 14:25 14:25 14:25 14:25 14:25 14:25 14:25 14:25 14:25 14:25 14:25 14:25 14:25 14:25 14:25 14:25 14:25 14:25 14:25 14:25 14:25 14:25 14:25 14:25 14:25 14:25 14:25 14:25 14:25 14:25 14:25 14:25 14:25 14:25 14:25 14:25 14:25 14:25 14:25 14:25 14:25 14:25 14:25 14:25 14:25 14:25 14:25 14:25 14:25 14:25 14:25 14:25 14:25 14:25 14:25 14:25 14:25 14:25 14:25 14:25 14:25 14:25 14:25 14:25 14:25 14:25 14:25 14:25 14:25 14:25 14:25 14:25 14:25 14:25 14:25 14:25 14:25 14:25 14:25 14:25 14:25 14:25 14:25 14:25 14:25 14:25 14:25 14:25 14:25 14:25 14:25 14:25 14:25 14:25 14:25 14:25 14:25 14:25 14:25	FG MA 4-7 3-11 1-2 1-6 7-15 1-1 2-2 5-6 0-0 24-50 USC nd 14:4	3P MA 0-0 2-6 1-1 1-4 3-7 0-0 0-0 2-2 0-0 9-20 9-20 2) (2)	M-A 2-4 3-6 0-0 0-0 0-0 0-0 4-5 0-0 9-15 Points Turno Paint	0R 1 2 1 1 0 1 0 0 0 0 0 0 6 stro were ad C	DR TOT 5 6 3 5 4 5 2 3 4 5 5 3 4 5 5 2 2 0 0 3 3 32 38 m s	PF 4 2 0 4 0 4 2 0 16 Mian 22 28	FD 2 4 0 0 4 0 1 3 0 14 14 14 14	10 11 3 17 2 4 16 0 0 66 85C 4 26	0 8 0 1 3 0 5 1 0 18 Te	4 2 4 3 1 1 0 2 1 0 18 chni	0 0 1 0 0 0 0 0 0 0 0 0 0 0 0 0 0 0 0 0	83 2 0 0 0 0 0 0 0 1 0 0 3 Fou St	BA 2 1 0 1 0 0 0 0 0 0 0 0 0 0 0 0 0 0 0 0 0	+/- 8 -5 -12 -7 0 -8 10 6 -2 -2 -2 ONE Scori	145 270 GM	FG% 3PT% FT% 3PT% FT% FT% 3PT% FT% FT%	8-27 2-9 2-4 16-23 7-11 7-11 24-50 9-20 9-15	29.61 22.21 501 63.61 63.61 48.01 48.01 60.01

					0						270 - P									Carrie I	antion: 21
								(FL)												Game D Attend	antion: 21 ance: 14.3
NC44					03/203			ouns W 22 Mei				2reers	ão -								
								2.2 680			2.00					00	inter .	inten G	attrac Pr	Discol	Ryron Jam
Alami (FL) - 79		B	cord: 25	5-10																	
		1	FG	3P	FT	R	ibou	nds	Fo	uls	T	1		r –	Blo	cika:	r –	· –	Shoot	ng By P	eriod
NO. Name		Min	M-A	M-A	M-A	OR	DR	тот	PF	FD	TP	AS	то	ST	89	84	+/-	1.00	FG%	14-34	41.2%
21 Sam Wai	rdenburg	F 34:50	3-4	1.2	0-0	0	5	5	1	1	7	1	0	0	2	0	17		3PT%	1-7	14.3%
2 Isaiah Wr	ng	G 35:55	8-18	0-1	5-5	0	6	6	0	7	21	2	0	1	0	5	16		FT%	4-4	100%
3 Charlie M		G 36:03	4-8	2-3	5.7	1	8	9	2	7	15	8	2	3	0	0	18	20	FG%	18-32	56.3%
11 Jordan M		G 33:59	5-13	0-3	2.2	1	2	3	2	2	12	2	1	2	2	2	19		3PT%	2-8	25.0%
23 Kameron		G 36:52	10-18	0-5	0-1	2	4	6	1	1	20	4	1	4	1	1	13		FT%	8-11	72.7%
55 Wooga P		06:52	0-1	0-0	0-0	0	2	2	3	0	0	2	0	0	0	0	6	GI	FG%	32-66	48.5%
1 Anthony 1		10:32	2-4	0-1	0-0	0	1	1	2	0	4	0	0	0	0	0	-2		3PT%	3-15	20.0%
4 Bensley		03:57	0-0	0-0	0-0	0	2	2	0	1	0	0	0	0	0	0	0		FT%	12-15	80.0%
10 Filippos C		00:20	0-0	0-0	0-0	0	0	0	0	0	0	0	0	0	0	0	1	_	Dead	Ball Reb	ounds: 1,
14 Rodney M		00:20	0-0	0-0	0-0	0	0	0	0	0	0	0	0	0	0	0	1				
22 Deng Gal		00:20	0-0	0-0	0-0	0	0	0	0	0	0	0	0	0	1	0	1				
Team						2	3	5			0		0								
			32-66	3-15	12-15	6	33	39		19	79	19	4	10	6	8	18				
Auburn - 61		1	cord: 20 FG	3-6 3P	FT	Re	bou	nds	Foi	als			chn	ical	Foul	ls::N				ng By P	
Auburn - 61		Bin	cord: 20	1-6		Re	bou			als	тр	T	chn		Foul	ls::N		14	Shoot FG%	ng By P	eriod 38.7%
NO. Name 10 Jabari Sr		Min F 34:43	FG M-A 3-16	3P MFA 1-8	FT M-A 3-6	Re or	bou DR 11	nds TOT 15	Foi PF	als FD 4	<b>TP</b> 10		chn	ical ST 0	Blo Blo Blo	cks RA 3	+/+ -20	141	FG% 3PT%	12-31 2-10	38.7%
NO. Name 10 Jabari Sr 13 Walker K	ssler	Min F 34:43 F 13:21	FG N-A 3-16 0-6	3P M-A 1-8 0-0	FT M-A 3-6 2-2	Re OR 4 2	bou DR 11 0	nds TOT 15 2	Foi PF 4 2	als FD 4 1	TP 10 2	<b>AS</b> 4 0	TO 2 1	ST 0	Blo Blo Blo 2	cks RA 3	+/+ -20 -15		FGN 3PTN FTN	12-31 2-10 6-7	38.7% 20.0% 85.7%
NO. Name 10 Jabari Sr 13 Walker K 0 K.D. Johr	ssler	Min F 34:43 F 13:21 G 33:36	FG M-A 3-16 0-6 4-10	3P M-A 1-8 0-0 1-6	FT M-A 3-6 2-2 3-4	Re 0R 4 2 0	bou pR 11 0 3	nds ToT 15 2 3	Foi PF 4 2	als FD 4 1 2	TP 10 2 12	AS 4 0 1	TO 2 1 4	ST 0 1	Blo Blo Blo Blo Blo Blo Blo Blo Blo Blo	cks RA 3 1	+/- -20 -15 -19		FGN 3PTN FTN FGN	12-31 2-10 6-7 9-38	38.7% 20.0% 85.7% 23.7%
NO. Name 10 Jabari Sr 13 Walker K 0 K.D. Johr 12 Zep Jasp	ssier son ar	Min F 34:43 F 13:21 G 33:36 G 17:16	FG M-A 3-16 0-6 4-10 1-4	3P M-A 1-8 0-0 1-6 0-2	FT M-A 3-6 2-2 3-4 2-2	Re 0R 4 2 0	bou pR 11 0 3 0	nds ToT 15 2 3 1	Foi PF 4 2 2 0	4 1 2	TP 10 2 12 4	AS 4 0 1 0	TO 2 1 4 1	ST 0 1 0	Blo 89 3 2 1 0	cks 8A 3 1 0 0	+/4 -20 -15 -19 -18		FGN SPTN FTN FGN SPTN	12-31 2-10 6-7 9-38 3-16	38.7% 20.0% 85.7% 23.7% 18.8%
NO. Name 10 Jabari Sn 13 Walker K 0 K.D. John 12 Zep Jasp 22 Allen Flar	issler son ar igan	Min F 34:43 F 13:21 G 33:36 G 17:16 G 27:41	FG M-A 3-16 0-6 4-10 1-4 2-7	3P M-A 1-8 0-0 1-6 0-2 0-0	FT M-A 3-6 2-2 3-4 2-2 1-1	Re 0R 4 2 0 1 3	bou DR 11 0 3 0 5	nds ToT 15 2 3 1 8	Foi PF 4 2 0 2	4 1 2 1	TP 10 2 12 4 5	AS 4 0 1 0	2 1 4 1 2	ST 0 1 0	Blo 85 3 2 1 0 0	cks RA 3 1 0 0	+/4 -20 -15 -19 -18 -16	20	FGN JPTN FTN FGN JPTN FTN	12-31 2-10 6-7 9-38 3-16 8-12	38.7% 20.0% 85.7% 23.7% 18.8% 66.7%
No. Name 10 Jabari Sr 13 Walker K 0 K.D. John 12 Zep Jasp 22 Alen Flar 1 Wendel 0	issler son igan Ireen Jr.	Min F 34:43 F 13:21 3 33:36 3 17:16 3 27:41 28:31	FG M-A 3-16 0-6 4-10 1-4 2-7 4-14	3P 8-A 1-8 0-0 1-6 0-2 0-0 1-6	FT M-A 3-6 2-2 3-4 2-2 1-1 2-2	Re 0R 4 2 0 1 3 1	bou pR 11 0 3 0 5 4	nds 15 2 3 1 8 5	For PF 4 2 0 2 3	4 1 2 1 1	TP 10 2 12 4 5 11	AS 4 0 1 0 1 5	TO 2 1 4 1 2 3	ST 0 1 0 0	Blo 83 2 1 0 0 0	cks RA 3 1 0 0 2	+/- -20 -15 -19 -18 -16 -8	20	FON JPTN FTN FON JPTN FTN FTN FTN	12-31 2-10 6-7 9-38 3-16 8-12 21-69	38.7% 20.0% 85.7% 23.7% 18.8% 66.7% 30.4%
NO. Name 10 Jabari Sri 13 Walker K 0 K.D. John 12 Zep Jasp 22 Allen Flar 1 Wendel 0 35 Devan C	issler son igan Ireen Jr. mbridge	Min F 34:43 F 13:21 G 33:36 G 17:16 G 27:41 28:31 13:47	FG M-A 3-16 0-6 4-10 1-4 2-7 4-14 2-3	3P M-A 1-8 0-0 1-6 0-2 0-0 1-6 0-1	FT MA 3-6 2-2 3-4 2-2 1-1 2-2 1-2	Re 0R 4 2 0 1 3 1	bou pR 11 0 3 0 5 4 3	nds 15 2 3 1 8 5 4	Foi PF 4 2 2 0 2 3 1	4 1 2 1 1 1 1 1	TP 10 2 12 4 5 11 5	AS 4 0 1 0 1 5 0	TO 2 1 4 1 2 3 0	ST 0 1 0 0 0	Foul Blo Blo Blo Blo Blo Blo Blo Bl	cks RA 3 1 0 0 2 0	+/4 -20 -15 -19 -18 -16 -8 0	20	FGN JPTN FTN JPTN FTN FTN JPTN JPTN	12-31 2-10 6-7 9-38 3-16 8-12 21-69 5-26	38.7% 20.0% 85.7% 23.7% 18.8% 66.7% 30.4% 19.2%
NO. Name           10         Jabari Sn           13         Walker K           0         K.D. John           12         Zep Jasp           22         Allen Flar           1         Wendell C           35         Devan C           35         Devan C	ssler son igan Ireen Jr. mbridge dwell	Min F 34:43 F 13:21 G 33:36 G 17:16 G 27:41 28:31 13:47 11:40	FG M-A 3-16 0-6 4-10 1-4 2-7 4-14 2-3 0-0	3P M-A 1-8 0-0 1-6 0-2 0-0 1-6 0-1 0-0	FT MA 3-6 2-2 3-4 2-2 1-1 2-2 1-2 0-0	Re 0R 4 2 0 1 3 1 1 0	bou DR 11 0 3 0 5 4 3 1	nds ToT 15 2 3 1 8 5 4 1	PF 4 2 2 2 3 1 0	#15 FD 4 1 2 1 1 1 1 0	TP 10 2 12 4 5 11 5 0	AS 4 0 1 0 1 5 0 0	TO 2 1 4 1 2 3 0 0	ST 0 0 1 0 0 0 0 0 0 0	Blo 83 2 1 0 0 0 0 2	cks RA 3 1 0 0 2 0 0 0	+/4 -20 -15 -19 -18 -16 -8 0 2	20	FGN JPTN FTN FGN JPTN FTN JPTN FTN	12-31 2-10 6-7 9-38 3-16 8-12 21-69 5-26 14-19	38.7% 20.0% 85.7% 23.7% 18.8% 66.7% 30.4% 19.2% 73.7%
NO. Name 10 Jabari Sr 13 Waker K 0 K.D. John 12 Zep Jasp 22 Alen Flar 1 Wendell ( 35 Devan C 44 Dylan Ca 2 Jaylin Wi	ssler son igan ireen Jr. mbridge dwell iams	Min F 34:43 F 13:21 G 33:36 G 17:16 G 27:41 28:31 13:47 11:40 18:25	FG M-A 3-16 0-6 4-10 1-4 2-7 4-14 2-3	3P H-A 1-8 0-0 1-6 0-2 0-0 1-6 0-1 0-0 2-3	FT M-A 3-6 2-2 3-4 2-2 1-1 2-2 1-2 0-0 0-0	Re 0R 4 2 0 1 3 1 1 0 2	bou DR 11 0 3 0 5 4 3 1 2	nds ToT 15 2 3 1 8 5 4 1 4	For PF 4 2 2 0 2 3 1 0 5	4 1 2 1 1 1 1 0 0	TP 10 2 12 4 5 11 5 0 12	AS 4 0 1 0 1 5 0 0 0	TO 2 1 4 1 2 3 0 0 0	ST 0 0 1 0 0 0 0 0 0 0 0 0	Blo Blo Blo Blo Blo Blo Blo Blo	cks RA 3 1 0 0 2 0 0 0 0 0 0 0 0 0 0 0 0 0	+/- -15 -19 -18 -16 -8 0 2 4	20	FGN JPTN FTN FGN JPTN FTN JPTN FTN	12-31 2-10 6-7 9-38 3-16 8-12 21-69 5-26 14-19	38.7% 20.0% 85.7% 23.7% 18.8% 66.7% 30.4% 19.2% 73.7%
NO. Name           10         Jabari Sn           13         Walker K           0         K.D. John           12         Zep Jasp           22         Allen Flar           1         Wendell C           35         Devan C           35         Devan C	issler son ar igan Ireen Jr. mbridge dwell iams pre	Min F 34:43 F 13:21 G 33:36 G 17:16 G 27:41 28:31 13:47 11:40	FG M-A 3-16 0-6 4-10 1-4 2-7 4-14 2-3 0-0 5-8	3P M-A 1-8 0-0 1-6 0-2 0-0 1-6 0-1 0-0	FT MA 3-6 2-2 3-4 2-2 1-1 2-2 1-2 0-0	Re 0R 4 2 0 1 3 1 1 0	bou DR 11 0 3 0 5 4 3 1	nds ToT 15 2 3 1 8 5 4 1	PF 4 2 2 2 3 1 0	#15 FD 4 1 2 1 1 1 1 0	TP 10 2 12 4 5 11 5 0	AS 4 0 1 0 1 5 0 0	TO 2 1 4 1 2 3 0 0	ST 0 0 1 0 0 0 0 0 0 0	Blo 83 2 1 0 0 0 0 2	cks RA 3 1 0 0 2 0 0 0	+/4 -20 -15 -19 -18 -16 -8 0 2	20	FGN JPTN FTN FGN JPTN FTN JPTN FTN	12-31 2-10 6-7 9-38 3-16 8-12 21-69 5-26 14-19	38.7% 20.0% 85.7% 23.7% 18.8% 66.7% 30.4% 19.2% 73.7%
NO. Name 10 Jabari Sn 13 Walker K 0 K.D. John 12 Zep Jasp 22 Alien Flar 1 Wendell O 35 Devan C 35 Devan C 44 Dylan Ca 2 Jayin Wi 5 Chris Mo 14 Preston C	issler son igan Ireen Jr. mbridge dwell lams sre sok	Min F 34:43 F 13:21 G 33:36 G 17:16 G 27:41 13:47 11:40 18:25 00:20 00:20	FG M-A 3-16 0-8 4-10 1-4 2-7 4-14 2-3 0-0 5-8 0-0	3P H-A 1-8 0-0 1-6 0-2 0-0 1-6 0-1 0-0 2-3 0-0 0-0 0-0 0-0	FT M-A 3-6 2-2 3-4 2-2 1-1 2-2 1-2 1-2 0-0 0-0 0-0 0-0 0-0	Re 0R 4 2 0 1 3 1 1 0 2 0 0	bou <u>pR</u> 11 0 3 0 5 4 3 1 2 0 0	nds 15 2 3 1 8 5 4 1 4 0 0	For PF 4 2 2 3 1 0 5 0	FP 4 1 2 1 1 1 1 0 0 0 0 0	TP 10 2 12 4 5 11 5 0 12 0 0	AS 4 0 1 0 1 5 0 0 0 0 0 0	TO 2 1 4 1 2 3 0 0 0 0 0 0 0	ST 0 0 0 0 0 0 0 0 0 0 0	Bio 83 2 1 0 0 0 0 2 0 0 0 0 0 0 0 0	cks RA 3 1 0 0 0 0 0 0 0 0 0 0 0 0 0	+4 -20 -15 -19 -18 -16 -8 0 2 4 0 0	20	FGN JPTN FTN FGN JPTN FTN JPTN FTN	12-31 2-10 6-7 9-38 3-16 8-12 21-69 5-26 14-19	38.7% 20.0% 85.7% 23.7% 18.8% 66.7% 30.4% 19.2% 73.7%
NO. Name 10 Jabari Sr 13 Waker K 0 K.D. John 12 Zep Jasp 22 Alen Flat 1 Wendell ( 35 Devan C 44 Dylan Ca 2 Jayin W 5 Chris Mo 14 Preston ( 24 Lior Bern	issler son igan Ireen Jr. mbridge dwell lams sre sok	Min F 34:43 F 13:21 G 33:36 G 17:16 G 27:41 28:31 13:47 11:40 18:25 00:20	FG M-A 3-16 0-8 4-10 1-4 2-7 4-14 2-3 0-0 5-8 0-0 5-8 0-0 0-1	3P N-A 1-8 0-0 1-6 0-2 0-0 1-6 0-1 0-0 2-3 0-0	FT M-A 3-6 2-2 3-4 2-2 1-1 2-2 1-2 0-0 0-0 0-0 0-0	Re 0R 4 2 0 1 3 1 1 0 2 0	bou DR 11 0 3 0 5 4 3 1 2 0	nds 15 2 3 1 8 5 4 1 4 0	For PF 4 2 2 3 1 0 5 0 0 0	4 1 2 1 1 1 1 0 0 0	TP 10 2 12 4 5 11 5 0 12 0	AS 4 0 1 0 1 5 0 0 0 0 0	TO 2 1 4 1 2 3 0 0 0 0	ST 0 0 1 0 0 0 0 0 0 0 0 0 0 0 0 0 0 0 0	Blo 83 3 2 1 0 0 0 0 2 0 0 0 0 0 0 0 0 0 0 0 0 0	cks RA 3 1 0 0 2 0 0 0 0 0 0 0 0 0 0 0 0 0	+/- -20 -15 -19 -18 -16 -8 0 2 4 0	20	FGN JPTN FTN FGN JPTN FTN JPTN FTN	12-31 2-10 6-7 9-38 3-16 8-12 21-69 5-26 14-19	38.7% 20.0% 85.7% 23.7% 18.8% 66.7% 30.4% 19.2% 73.7%
NO. Name 10 Jabari Sn 13 Waker K 0 K.D. John 12 Zep Jasp 22 Alen Flar 1 Wendel ( 35 Devan C, 44 Dylan Ca 2 Jaylin W 5 Chris Mo 14 Preston ( 24 Lior Bern Team	issler son igan Ireen Jr. mbridge dwell lams sre sok	Min F 34:43 F 13:21 G 33:36 G 17:16 G 27:41 13:47 11:40 18:25 00:20 00:20	<b>FG</b> <b>M-A</b> 3-16 0-8 4-10 1-4 2-7 4-14 2-3 0-0 5-8 0-0 0-1 0-0	3P 8-A 1-8 0-0 1-6 0-2 0-0 1-6 0-1 0-0 2-3 0-0 0-0 0-0 0-0	FT MA 3-6 2-2 3-4 2-2 1-1 2-2 1-2 1-2 0-0 0-0 0-0 0-0 0-0 0-0	Re 0R 4 2 0 1 3 1 1 0 2 0 0 0 0	bou DR 11 0 3 0 5 4 3 1 2 0 0 0 0 0 0 0 0 0 0 0 0 0	nds 15 2 3 1 8 5 4 1 4 0 0 0	For PF 4 2 2 3 1 0 5 0 0 0	FP 4 1 2 1 1 1 1 0 0 0 0 0 0	TP 10 2 12 4 5 11 5 0 12 0 0 0 0 0	AS 4 0 1 0 1 5 0 0 0 0 0 0	TO 2 1 4 1 2 3 0 0 0 0 0 0 0 0 0	ST 0 0 1 0 0 0 0 0 0 0 0 0 0 0 0 0 0 0 0	Bio 83 2 1 0 0 0 0 2 0 0 0 0 0 0 0 0	cks RA 3 1 0 0 0 0 0 0 0 0 0 0 0 0 0	+/- -20 -15 -19 -18 -16 -8 0 2 4 0 0 0	20	FGN JPTN FTN FGN JPTN FTN JPTN FTN	12-31 2-10 6-7 9-38 3-16 8-12 21-69 5-26 14-19	38.7% 20.0% 85.7% 23.7% 18.8% 66.7% 30.4% 19.2% 73.7%
NO. Name 10 Jabari Sn 13 Waker K 0 K.D. John 12 Zep Jasp 22 Alen Flar 1 Wendel ( 35 Devan C, 44 Dylan Ca 2 Jaylin W 5 Chris Mo 14 Preston ( 24 Lior Bern Team	issler son igan Ireen Jr. mbridge dwell lams sre sok	Min F 34:43 F 13:21 G 33:36 G 17:16 G 27:41 13:47 11:40 18:25 00:20 00:20	<b>FG</b> <b>M-A</b> 3-16 0-8 4-10 1-4 2-7 4-14 2-3 0-0 5-8 0-0 0-1 0-0	3P 8-A 1-8 0-0 1-6 0-2 0-0 1-6 0-1 0-0 2-3 0-0 0-0 0-0 0-0	FT M-A 3-6 2-2 3-4 2-2 1-1 2-2 1-2 1-2 0-0 0-0 0-0 0-0 0-0	Re 0R 4 2 0 1 3 1 1 0 2 0 0 0 3 3 3 1 1 0 2 0 0 3 1 1 1 0 2 0 0 0 0 0 0 0 0 0 0 0 0 0	bou DR 11 0 3 0 5 4 3 1 2 0 0 0 1 1	nds TOT 15 2 3 1 8 5 4 1 4 0 0 0 0 4	For PF 4 2 2 0 2 3 1 0 5 0 0 0 0	FP 4 1 2 1 1 1 1 0 0 0 0 0 0	TP 10 2 12 4 5 11 5 0 12 0 0 0 0 0	AS 4 0 1 5 0 0 0 0 0 0 1 1 1 5 0 0 0 0 0 0 0 0 1 1 1 1 1 5 0 0 0 0 0 0 1 1 1 5 0 0 0 0 0 0 1 1 1 5 0 0 0 0 0 0 0 0 0 0 0 0 0	TO 2 1 4 1 2 3 0 0 0 0 0 0 0 0 0 1 1 3	ST 0 0 0 0 0 0 0 0 0 0 0 0 0 0 0 0 0 0 0	Blo Blo Blo Blo Blo Blo Blo Blo	6 (ks)	+/- -20 -15 -19 -18 -16 -8 0 2 4 0 0 0 -18	20	FGN JPTN FTN FGN JPTN FTN JPTN FTN	12-31 2-10 6-7 9-38 3-16 8-12 21-69 5-26 14-19	38.7% 20.0% 85.7% 23.7% 18.8% 66.7% 30.4% 19.2% 73.7%
NO. Name 10 Jabari Sn 13 Waker K 0 K.D. John 12 Zep Jasp 22 Alen Flar 1 Wendel ( 35 Devan C, 44 Dylan Ca 2 Jaylin W 5 Chris Mo 14 Preston ( 24 Lior Bern Team	issker son ir igan irren Jr. mbridge dwell iams se icok an	Min F 34:43 F 13:21 G 37:41 28:31 13:47 11:40 18:25 00:20 00:20	FG M-A 3-16 0-6 4-10 1-4 2-7 4-14 2-3 0-0 5-8 0-0 0-1 0-0 21-69	3P 8-A 1-8 0-0 1-6 0-2 0-0 1-6 0-1 0-0 2-3 0-0 0-0 0-0 0-0	FT MA 3-6 2-2 3-4 2-2 1-1 2-2 1-2 1-2 0-0 0-0 0-0 0-0 0-0 0-0	Re 0R 4 2 0 1 3 1 1 0 2 0 0 0 3 3 3 1 1 0 2 0 0 3 1 1 1 0 2 0 0 0 0 0 0 0 0 0 0 0 0 0	bou DR 11 0 3 0 5 4 3 1 2 0 0 0 1 1	nds TOT 15 2 3 1 8 5 4 1 4 0 0 0 0 4	For PF 4 2 2 0 2 3 1 0 5 0 0 0 0	FP 4 1 2 1 1 1 1 0 0 0 0 0 0	TP 10 2 12 4 5 11 5 0 12 0 0 0 0 0	AS 4 0 1 5 0 0 0 0 0 0 1 1 1 5 0 0 0 0 0 0 0 0 1 1 1 1 1 5 0 0 0 0 0 0 1 1 1 5 0 0 0 0 0 0 1 1 1 5 0 0 0 0 0 0 0 0 0 0 0 0 0	TO 2 1 4 1 2 3 0 0 0 0 0 0 0 0 0 1 1 3	ST 0 0 0 0 0 0 0 0 0 0 0 0 0 0 0 0 0 0 0	Blo Blo Blo Blo Blo Blo Blo Blo	cks RA 3 1 0 0 0 0 0 0 0 0 0 0 0 0 0	+/- -20 -15 -19 -18 -16 -8 0 2 4 0 0 0 -18	20	FGN JPTN FTN FGN JPTN FTN JPTN FTN	12-31 2-10 6-7 9-38 3-16 8-12 21-69 5-26 14-19	38.7% 20.0% 85.7% 23.7% 18.8% 66.7% 30.4% 19.2% 73.7%
NO. Name 10 Jabari Sn 13 Waker K 0 K.D. John 12 Zep Jasp 22 Alen Flat 1 Wendell ( 35 Devan C. 44 Dylan Ca 2 Jayin W 5 Chris Mo 14 Preston ( 24 Lior Bern Team Totals	issker son ar igan ireen Jr. mbridge dwell iams xe cok an MIA	Min F 34:43 F 13:21 G 33:36 G 17:16 G 27:41 13:47 11:40 18:25 00:20 00:20 00:20	FG M-A 3-16 0-6 4-10 1-4 2-7 4-14 2-3 0-0 5-8 0-0 5-8 0-0 0-1 0-0 21-69 arn	3P 84 1.8 0.0 1.6 0.2 0.0 1.6 0.1 0.0 2.3 0.0 0.0 0.0 0.0 5.26 Point:	FT MA 3-6 2-2 3-4 2-2 1-1 2-2 1-2 0-0 0-0 0-0 0-0 0-0 14-19 a from	Re 0R 4 2 0 1 3 1 1 0 2 0 0 0 3 3 3 1 1 0 2 0 0 3 1 1 1 0 2 0 0 0 0 0 0 0 0 0 0 0 0 0	bou pR 11 0 3 0 5 4 3 1 2 0 0 0 1 30 MI	nds <u>TOT</u> 15 2 3 1 8 5 4 1 4 0 0 0 4 47	For PF 4 2 2 3 1 0 5 0 0 1 1 9 burn	FP 4 1 2 1 1 1 1 1 0 0 0 0 0 11	TP 10 2 12 4 5 11 5 0 12 0 0 0 0 61	AS 4 0 1 5 0 0 0 0 0 0 1 1 1 5 0 0 0 0 0 0 0 0 1 1 1 1 1 5 0 0 0 0 0 0 1 1 1 5 0 0 0 0 0 0 1 1 1 5 0 0 0 0 0 0 0 0 0 0 0 0 0	TO 2 1 4 1 2 3 0 0 0 0 0 0 0 0 0 0 0 0 0	ST 0 0 1 0 0 0 0 0 0 0 0 0 0 0 0 0 0 0 0	Blo 83 2 1 0 0 0 0 0 0 0 0 0 0 0 0 0	s::N cks ax 3 1 0 0 0 0 0 0 0 0 0 0 0 0 0	+/- -20 -15 -19 -18 -16 -8 0 2 4 0 0 0 -18	20	FGN JPTN FTN FGN JPTN FTN JPTN FTN	12-31 2-10 6-7 9-38 3-16 8-12 21-69 5-26 14-19	38.7% 20.0% 85.7% 23.7% 18.8% 66.7% 30.4% 19.2% 73.7%
Auburn - 61 ND. Name 10 Jabari S 13 Walker K 0 K.D. John 12 Zep Jabar 22 Alan Flar 12 Kep Jabar 23 Devan C 44 Dylan Ca 24 Lion Berr Totals Biggest lead	issker son ir igan ireen Jr. mbridge dwell iams iree cok an 18 (2 nd 0:15	Min F 34:43 F 13:21 G 33:36 G 17:16 G 27:41 13:47 11:40 18:25 00:20 00:20 00:20 00:20 00:20 00:20 00:20 00:20 00:20 00:20 00:20 00:20 00:20 00:20 00:20 00:20 00:20 00:20 00:20 00:20 00:20 00:20 00:20 00:20 00:20 00:20 00:20 00:20 00:20 00:20 00:20 00:20 00:20 00:20 00:20 00:20 00:20 00:20 00:20 00:20 00:20 00:20 00:20 00:20 00:20 00:20 00:20 00:20 00:20 00:20 00:20 00:20 00:20 00:20 00:20 00:20 00:20 00:20 00:20 00:20 00:20 00:20 00:20 00:20 00:20 00:20 00:20 00:20 00:20 00:20 00:20 00:20 00:20 00:20 00:20 00:20 00:20 00:20 00:20 00:20 00:20 00:20 00:20 00:20 00:20 00:20 00:20 00:20 00:20 00:20 00:20 00:20 00:20 00:20 00:20 00:20 00:20 00:20 00:20 00:20 00:20 00:20 00:20 00:20 00:20 00:20 00:20 00:20 00:20 00:20 00:20 00:20 00:20 00:20 00:20 00:20 00:20 00:20 00:20 00:20 00:20 00:20 00:20 00:20 00:20 00:20 00:20 00:20 00:20 00:20 00:20 00:20 00:20 00:20 00:20 00:20 00:20 00:20 00:20 00:20 00:20 00:20 00:20 00:20 00:20 00:20 00:20 00:20 00:20 00:20 00:20 00:20 00:20 00:20 00:20 00:20 00:20 00:20 00:20 00:20 00:20 00:20 00:20 00:20 00:20 00:20 00:20 00:20 00:20 00:20 00:20 00:20 00:20 00:20 00:20 00:20 00:20 00:20 00:20 00:20 00:20 00:20 00:20 00:20 00:20 00:20 00:20 00:20 00:20 00:20 00:20 00:20 00:20 00:20 00:20 00:20 00:20 00:20 00:20 00:20 00:20 00:20 00:20 00:20 00:20 00:20 00:20 00:20 00:20 00:20 00:20 00:20 00:20 00:20 00:20 00:20 00:20 00:20 00:20 00:20 00:20 00:20 00:20 00:20 00:20 00:20 00:20 00:20 00:20 00:20 00:20 00:20 00:20 00:20 00:20 00:20 00:20 00:20 00:20 00:20 00:20 00:20 00:20 00:20 00:20 00:20 00:20 00:20 00:20 00:20 00:20 00:20 00:20 00:20 00:20 00:20 00:20 00:20 00:20 00:20 00:20 00:20 00:20 00:20 00:20 00:20 00:20 00:20 00:20 00:20 00:20 00:20 00:20 00:20 00:20 00:20 00:20 00:20 00:20 00:20 00:20 00:20 0	FG M-A 3-16 0-6 4-10 1-4 2-7 4-14 2-3 0-0 5-8 0-0 0-1 0-0 21-69 mn 0-0 0-1 0-0	3P H-A 1-8 0-0 1-6 0-1 0-0 0-0 0-0 5-26 Points Turno	FT MA 3-6 2-2 3-4 2-2 1-1 2-2 1-2 0-0 0-0 0-0 0-0 0-0 14-19 a from	Re 0R 4 2 0 1 3 1 1 0 2 0 0 0 3 3 3 1 1 0 2 0 0 3 1 1 1 0 2 0 0 0 0 0 0 0 0 0 0 0 0 0	bou DR 11 0 3 0 5 4 3 1 2 0 0 1 30 1 30 1 30 1 1 1 1 1 1 1 1 1 1 1 1 1	nds ToT 15 2 3 1 8 5 4 1 4 0 0 0 4 47 47	For PF 4 2 2 3 1 0 5 0 0 0 1 1 9 1 9 1 9 1 9 1 1 1 1 1 1 1 1 1 1 1 1 1	FP 4 1 2 1 1 1 1 1 0 0 0 0 0 11	TP 10 2 12 4 5 11 5 0 12 0 0 0 0 61	AS 4 0 1 5 0 0 0 0 0 0 0 0 1 1 5 0 0 0 0 0 0 0 0 0 0 0 0 0	TO 2 1 4 1 2 3 0 0 0 0 0 0 0 0 0 0 0 0 0	ST 0 0 1 0 0 0 0 0 0 0 0 0 0 0 0 0 0 0 0	Foul Blo ps 3 2 1 0 0 0 0 0 0 0 0 0 0 0 0 0	s::N cks ax 3 1 0 0 0 0 0 0 0 0 0 0 0 0 0	+/- -20 -15 -19 -18 -16 -8 0 2 4 0 0 0 -18	20	FGN JPTN FTN FGN JPTN FTN JPTN FTN	12-31 2-10 6-7 9-38 3-16 8-12 21-69 5-26 14-19	38.7% 20.0% 85.7% 23.7% 18.8% 66.7% 30.4% 19.2% 73.7%
Auburn - 61 NO. Name 10 Jabari S 13 Waker K 0 K.D. John 12 Zep Jasp 22 Alen Flaz 2 Alen Flaz 2 Alen Flaz 2 Jan Flaz 2 Alen Flaz 2 Alen Flaz 2 Jan Flaz 35 Devan C 4 Dylan C 5 Chris Mor 14 Preaton C 24 Lior Bern Teatn Totals Biggest lead Best Scoring	issker son ir igan ireen Jr. mbridge dwell iams iree cok an 18 (2 nd 0:15	Min F 34:43 F 13:21 G 33:36 G 17:16 G 27:41 13:47 11:40 18:25 00:20 00:20 00:20 00:20 00:20 00:20 00:20 00:20 00:20 00:20 00:20 00:20 00:20 00:20 00:20 00:20 00:20 00:20 00:20 00:20 00:20 00:20 00:20 00:20 00:20 00:20 00:20 00:20 00:20 00:20 00:20 00:20 00:20 00:20 00:20 00:20 00:20 00:20 00:20 00:20 00:20 00:20 00:20 00:20 00:20 00:20 00:20 00:20 00:20 00:20 00:20 00:20 00:20 00:20 00:20 00:20 00:20 00:20 00:20 00:20 00:20 00:20 00:20 00:20 00:20 00:20 00:20 00:20 00:20 00:20 00:20 00:20 00:20 00:20 00:20 00:20 00:20 00:20 00:20 00:20 00:20 00:20 00:20 00:20 00:20 00:20 00:20 00:20 00:20 00:20 00:20 00:20 00:20 00:20 00:20 00:20 00:20 00:20 00:20 00:20 00:20 00:20 00:20 00:20 00:20 00:20 00:20 00:20 00:20 00:20 00:20 00:20 00:20 00:20 00:20 00:20 00:20 00:20 00:20 00:20 00:20 00:20 00:20 00:20 00:20 00:20 00:20 00:20 00:20 00:20 00:20 00:20 00:20 00:20 00:20 00:20 00:20 00:20 00:20 00:20 00:20 00:20 00:20 00:20 00:20 00:20 00:20 00:20 00:20 00:20 00:20 00:20 00:20 00:20 00:20 00:20 00:20 00:20 00:20 00:20 00:20 00:20 00:20 00:20 00:20 00:20 00:20 00:20 00:20 00:20 00:20 00:20 00:20 00:20 00:20 00:20 00:20 00:20 00:20 00:20 00:20 00:20 00:20 00:20 00:20 00:20 00:20 00:20 00:20 00:20 00:20 00:20 00:20 00:20 00:20 00:20 00:20 00:20 00:20 00:20 00:20 00:20 00:20 00:20 00:20 00:20 00:20 00:20 00:20 00:20 00:20 00:20 00:20 00:20 00:20 00:20 00:20 00:20 00:20 00:20 00:20 00:20 00:20 00:20 00:20 00:20 00:20 00:20 00:20 00:20 00:20 00:20 00:20 00:20 00:20 00:20 00:20 00:20 00:20 00:20 00:20 00:20 00:20 00:20 00:20 00:20 00:20 00:20 00:20 00:20 00:20 00:20 00:20 00:20 00:20 00:20 00:20 00:20 00:20 00:20 00:20 00:20 00:20 00:20 00:20 00:20 00:20 00:20 00:20 00:20 00:20 00:20 00:20 00:20 00:20 00:20 00:20 00:20 00:20 00:20 00:20 00:20 0	eord: 20 FG M-A 3-16 0-6 4-10 1-4 2-3 0-0 5-8 0-0 0-1 0-0 21-69 arn 0:00) :57)	3P H-A 1-8 0-0 1-8 0-1 0-0 0-0 0-0 0-0 0-0 0-0 5-26 Points Turno Paint	FT M-A 3-6 2-2 3-4 2-2 1-2 1-2 0-0 0-0 0-0 0-0 0-0 0-0 14-19 a from wers	Re 0R 4 2 0 1 3 1 1 0 2 0 0 0 3 17	bou pR 11 0 3 0 5 4 3 1 2 0 0 0 1 30 MI	nds ToT 15 2 3 1 8 5 4 1 4 0 0 0 4 47 47	For PF 4 2 2 3 1 0 5 0 0 1 1 9 burn	FP 4 1 2 1 1 1 1 1 0 0 0 0 0 11	TP 10 2 12 4 5 11 5 0 12 0 0 0 0 61 Peri	AS 4 0 1 5 0 0 0 0 0 0 0 0 11 Te od b	TO 2 1 4 1 2 3 0 0 0 0 0 0 0 13 mchn 19 19 19 19 19 19 19 19 19 19 19 19 19	ST 0 0 0 0 0 0 0 0 0 0 0 0 0 0 0 0 0 0 0	Blo Blo Blo Blo Blo Blo Blo Blo	(ks:N (ks) (ks) (ks) (ks) (ks) (ks) (ks) (ks) (ks) (ks) (ks) (ks) (ks) (ks) (ks) (ks) (ks) (ks) (ks) (ks) (ks) (ks) (ks) (ks) (ks) (ks) (ks) (ks) (ks) (ks) (ks) (ks) (ks) (ks) (ks) (ks) (ks) (ks) (ks) (ks) (ks) (ks) (ks) (ks) (ks) (ks) (ks) (ks) (ks) (ks) (ks) (ks) (ks) (ks) (ks) (ks) (ks) (ks) (ks) (ks) (ks) (ks) (ks) (ks) (ks) (ks) (ks) (ks) (ks) (ks) (ks) (ks) (ks) (ks) (ks) (ks) (ks) (ks) (ks) (ks) (ks) (ks) (ks) (ks) (ks) (ks) (ks) (ks) (ks) (ks) (ks) (ks) (ks) (ks) (ks) (ks) (ks) (ks) (ks) (ks) (ks) (ks) (ks) (ks) (ks) (ks) (ks) (ks) (ks) (ks) (ks) (ks) (ks) (ks) (ks) (ks) (ks) (ks) (ks) (ks) (ks) (ks) (ks) (ks) (ks) (ks) (ks) (ks) (ks) (ks) (ks) (ks) (ks) (ks) (ks) (ks) (ks) (ks) (ks) (ks) (ks) (ks) (ks) (ks) (ks) (ks) (ks) (ks) (ks) (ks) (ks) (ks) (ks) (ks) (ks) (ks) (ks) (ks)	+/- -20 -15 -19 -18 -16 -8 0 2 4 0 0 0 -18	20	FGN JPTN FTN FGN JPTN FTN JPTN FTN	12-31 2-10 6-7 9-38 3-16 8-12 21-69 5-26 14-19	38.7% 20.0% 85.7% 23.7% 18.8% 66.7% 30.4% 19.2% 73.7%
Auburn - 61 NO. Name 10 Jabari Sn 13 Walker K 0 K.D. John 12 Zep Jasp 22 Alten Fla 13 Wendell ( 35 Devan C 35 Devan C 24 Liprian Ca 22 Jayin W 5 Chris Mo 24 Lipris Mo 25 Lipris Mo 26 Lipr	sssler son ir igan irreen Jr. mbridge dwell iams ve cook an 18 (2 nd 0.15 Run 8(2 nd 17.35	Min F 34:43 F 13:21 G 33:36 G 17:16 G 27:41 13:47 11:40 18:25 00:20 00:20 00:20 00:20 00:20 00:20 00:20 00:20 00:20 00:20 00:20 00:20 00:20 00:20 00:20 00:20 00:20 00:20 00:20 00:20 00:20 00:20 00:20 00:20 00:20 00:20 00:20 00:20 00:20 00:20 00:20 00:20 00:20 00:20 00:20 00:20 00:20 00:20 00:20 00:20 00:20 00:20 00:20 00:20 00:20 00:20 00:20 00:20 00:20 00:20 00:20 00:20 00:20 00:20 00:20 00:20 00:20 00:20 00:20 00:20 00:20 00:20 00:20 00:20 00:20 00:20 00:20 00:20 00:20 00:20 00:20 00:20 00:20 00:20 00:20 00:20 00:20 00:20 00:20 00:20 00:20 00:20 00:20 00:20 00:20 00:20 00:20 00:20 00:20 00:20 00:20 00:20 00:20 00:20 00:20 00:20 00:20 00:20 00:20 00:20 00:20 00:20 00:20 00:20 00:20 00:20 00:20 00:20 00:20 00:20 00:20 00:20 00:20 00:20 00:20 00:20 00:20 00:20 00:20 00:20 00:20 00:20 00:20 00:20 00:20 00:20 00:20 00:20 00:20 00:20 00:20 00:20 00:20 00:20 00:20 00:20 00:20 00:20 00:20 00:20 00:20 00:20 00:20 00:20 00:20 00:20 00:20 00:20 00:20 00:20 00:20 00:20 00:20 00:20 00:20 00:20 00:20 00:20 00:20 00:20 00:20 00:20 00:20 00:20 00:20 00:20 00:20 00:20 00:20 00:20 00:20 00:20 00:20 00:20 00:20 00:20 00:20 00:20 00:20 00:20 00:20 00:20 00:20 00:20 00:20 00:20 00:20 00:20 00:20 00:20 00:20 00:20 00:20 00:20 00:20 00:20 00:20 00:20 00:20 00:20 00:20 00:20 00:20 00:20 00:20 00:20 00:20 00:20 00:20 00:20 00:20 00:20 00:20 00:20 00:20 00:20 00:20 00:20 00:20 00:20 00:20 00:20 00:20 00:20 00:20 00:20 00:20 00:20 00:20 00:20 00:20 00:20 00:20 00:20 00:20 00:20 00:20 00:20 00:20 00:20 00:20 00:20 00:20 00:20 00:20 00:20 00:20 00:20 00:20 00:20 00:20 00:20 00:20 00:20 00:20 00:20 00:20 00:20 00:20 00:20 00:20 00:20 00:20 00:20 00:20 00:20 00:20 00:20 00:20 00:20 00:20 00:20 00:20 00:20 00:20 00:20 00:20 00:20 00:20 00:20 00:20 00:20 0	eord: 20 FG M-A 3-16 0-6 4-10 1-4 2-3 0-0 5-8 0-0 0-1 0-0 21-69 arn 0:00) :57)	3P H-A 1-8 0-0 1-8 0-1 0-0 0-0 0-0 0-0 0-0 0-0 5-26 Points Turno Paint	FT MA 3-6 2-2 3-4 2-2 1-1 2-2 1-2 0-0 0-0 0-0 0-0 0-0 14-19 a from	Re 0R 4 2 0 1 3 1 1 0 2 0 0 0 3 17	bou pR 11 0 3 0 5 4 3 0 5 4 3 0 0 1 30 1 30 1 1 30 1 1 30 1 1 30 1 1 1 30 1 1 1 1 1 1 1 1 1 1 1 1 1	nds TOT 15 2 3 1 8 5 4 1 4 0 0 0 4 47 47	For PF 4 2 2 3 1 0 5 0 0 0 1 1 9 1 9 1 9 1 9 1 1 1 1 1 1 1 1 1 1 1 1 1	FP 4 1 2 1 1 1 1 1 0 0 0 0 0 11	TP 10 2 12 4 5 11 5 0 12 0 0 0 0 61 Peri	AS 4 0 1 5 0 0 0 0 0 0 0 0 1 1 5 0 0 0 0 0 0 0 0 0 0 0 0 0	TO 2 1 4 1 2 3 0 0 0 0 0 0 0 0 0 0 0 0 0	ST 0 0 0 0 0 0 0 0 0 0 0 0 0 0 0 0 0 0 0	Blo Blo Blo Blo Blo Blo Blo Blo	(ks: N (ks) (ks) (ks) (ks) (ks) (ks) (ks) (ks) (ks) (ks) (ks) (ks) (ks) (ks) (ks) (ks) (ks) (ks) (ks) (ks) (ks) (ks) (ks) (ks) (ks) (ks) (ks) (ks) (ks) (ks) (ks) (ks) (ks) (ks) (ks) (ks) (ks) (ks) (ks) (ks) (ks) (ks) (ks) (ks) (ks) (ks) (ks) (ks) (ks) (ks) (ks) (ks) (ks) (ks) (ks) (ks) (ks) (ks) (ks) (ks) (ks) (ks) (ks) (ks) (ks) (ks) (ks) (ks) (ks) (ks) (ks) (ks) (ks) (ks) (ks) (ks) (ks) (ks) (ks) (ks) (ks) (ks) (ks) (ks) (ks) (ks) (ks) (ks) (ks) (ks) (ks) (ks) (ks) (ks) (ks) (ks) (ks) (ks) (ks) (ks) (ks) (ks) (ks) (ks) (ks) (ks) (ks) (ks) (ks) (ks) (ks) (ks) (ks) (ks) (ks) (ks) (ks) (ks) (ks) (ks) (ks) (ks) (ks) (ks) (ks) (ks) (ks) (ks) (ks) (ks) (ks) (ks) (ks) (ks) (ks) (ks) (ks) (ks) (ks) (ks) (ks) (ks) (ks) (ks) (ks) (ks) (ks) (ks) (ks) (ks) (ks) (ks) (ks) (ks) (ks) (ks) (ks) (ks)	+/- -20 -15 -19 -18 -16 -8 0 2 4 0 0 0 -18	20	FGN JPTN FTN FGN JPTN FTN JPTN FTN	12-31 2-10 6-7 9-38 3-16 8-12 21-69 5-26 14-19	38.7% 20.0% 85.7% 23.7% 18.8% 66.7% 30.4% 19.2% 73.7%
Auburn - 61 NO. Name 10 Jabari S 13 Waker K 0 K.D. John 12 Zep Jasp 22 Alen Flaz 2 Alen Flaz 2 Alen Flaz 2 Jan Flaz 2 Alen Flaz 2 Alen Flaz 2 Jan Flaz 35 Devan C 4 Dylan C 5 Chris Mor 14 Preaton C 24 Lior Bern Teatn Totals Biggest lead Best Scoring	issker son ir igan irreen Jr. mbridge dwell iams irre cok an 18 (2 nd 0.19 Run 8(2 nd 17:35	Min F 34:43 F 13:21 G 33:36 G 17:16 G 27:41 13:47 11:40 18:25 00:20 00:20 00:20 00:20 00:20 00:20 00:20 00:20 00:20 00:20 00:20 00:20 00:20 00:20 00:20 00:20 00:20 00:20 00:20 00:20 00:20 00:20 00:20 00:20 00:20 00:20 00:20 00:20 00:20 00:20 00:20 00:20 00:20 00:20 00:20 00:20 00:20 00:20 00:20 00:20 00:20 00:20 00:20 00:20 00:20 00:20 00:20 00:20 00:20 00:20 00:20 00:20 00:20 00:20 00:20 00:20 00:20 00:20 00:20 00:20 00:20 00:20 00:20 00:20 00:20 00:20 00:20 00:20 00:20 00:20 00:20 00:20 00:20 00:20 00:20 00:20 00:20 00:20 00:20 00:20 00:20 00:20 00:20 00:20 00:20 00:20 00:20 00:20 00:20 00:20 00:20 00:20 00:20 00:20 00:20 00:20 00:20 00:20 00:20 00:20 00:20 00:20 00:20 00:20 00:20 00:20 00:20 00:20 00:20 00:20 00:20 00:20 00:20 00:20 00:20 00:20 00:20 00:20 00:20 00:20 00:20 00:20 00:20 00:20 00:20 00:20 00:20 00:20 00:20 00:20 00:20 00:20 00:20 00:20 00:20 00:20 00:20 00:20 00:20 00:20 00:20 00:20 00:20 00:20 00:20 00:20 00:20 00:20 00:20 00:20 00:20 00:20 00:20 00:20 00:20 00:20 00:20 00:20 00:20 00:20 00:20 00:20 00:20 00:20 00:20 00:20 00:20 00:20 00:20 00:20 00:20 00:20 00:20 00:20 00:20 00:20 00:20 00:20 00:20 00:20 00:20 00:20 00:20 00:20 00:20 00:20 00:20 00:20 00:20 00:20 00:20 00:20 00:20 00:20 00:20 00:20 00:20 00:20 00:20 00:20 00:20 00:20 00:20 00:20 00:20 00:20 00:20 00:20 00:20 00:20 00:20 00:20 00:20 00:20 00:20 00:20 00:20 00:20 00:20 00:20 00:20 00:20 00:20 00:20 00:20 00:20 00:20 00:20 00:20 00:20 00:20 00:20 00:20 00:20 00:20 00:20 00:20 00:20 00:20 00:20 00:20 00:20 00:20 00:20 00:20 00:20 00:20 00:20 00:20 00:20 00:20 00:20 00:20 00:20 00:20 00:20 00:20 00:20 00:20 00:20 00:20 00:20 00:20 00:20 00:20 00:20 00:20 00:20 00:20 00:20 00:20 00:20 00:20 00:20 00:20 00:20 00:20 00:20 00:20 00:20 00:20 00:20 0	cord: 20 FG M-A 3.16 0.6 4.10 1.4 2.7 4.14 2.7 4.14 2.7 4.14 2.7 4.14 2.7 4.14 2.7 4.10 0.0 0.1 5.8 0.0 0.1 0.0 1.4 2.7 1.6 0.0 0.0 0.1 0.0 0.0 0.0 0.0 0.0	3P 8-A 1-8 0-0 1-6 0-2 0-0 1-6 0-2 0-0 1-6 0-2 0-0 0-0 5-26 Point: Secon Paint	FT WA 3.6 2.2 3.4 2.2 1.1 2.2 1.2 1.2 1.2 0.0 0.0 0.0 0.0 0.0 0.0 0.0 0.0 14.19 s from wers d Chaias	Re 0R 4 2 0 1 3 1 1 0 2 0 0 0 3 17	bou DR 11 0 3 0 5 4 3 1 2 0 0 0 1 30 1 30 1 30 1 4 30 1 1 2 0 0 1 1 30 0 5 4 3 1 1 2 0 0 5 4 3 1 1 2 0 0 1 1 1 2 0 0 1 1 1 2 0 0 1 1 1 2 0 1 1 1 1 1 1 1 1 1 1 1 1 1	nds ToT 15 2 3 1 8 5 4 1 4 0 0 4 4 4 0 0 4 4 4 7 4 4 0 0 0 4 4 4 7 4 4 7 4 4 7 7 7 7 7 7 7 7 7 7 7 7 7	For PF 4 2 2 3 1 0 5 0 0 0 0 19 19 19	FP 4 1 2 1 1 1 1 1 0 0 0 0 0 11	TP 10 2 12 4 5 11 5 0 12 0 0 0 0 61 Peri	AS 4 0 1 5 0 0 0 0 0 0 0 0 11 Te od b	TO 2 1 4 1 2 3 0 0 0 0 0 0 0 13 mchn 19 19 19 19 19 19 19 19 19 19 19 19 19	ST 0 0 0 0 0 0 0 0 0 0 0 0 0 0 0 0 0 0 0	Blo Blo Blo Blo Blo Blo Blo Blo	(ks:N (ks) (ks) (ks) (ks) (ks) (ks) (ks) (ks) (ks) (ks) (ks) (ks) (ks) (ks) (ks) (ks) (ks) (ks) (ks) (ks) (ks) (ks) (ks) (ks) (ks) (ks) (ks) (ks) (ks) (ks) (ks) (ks) (ks) (ks) (ks) (ks) (ks) (ks) (ks) (ks) (ks) (ks) (ks) (ks) (ks) (ks) (ks) (ks) (ks) (ks) (ks) (ks) (ks) (ks) (ks) (ks) (ks) (ks) (ks) (ks) (ks) (ks) (ks) (ks) (ks) (ks) (ks) (ks) (ks) (ks) (ks) (ks) (ks) (ks) (ks) (ks) (ks) (ks) (ks) (ks) (ks) (ks) (ks) (ks) (ks) (ks) (ks) (ks) (ks) (ks) (ks) (ks) (ks) (ks) (ks) (ks) (ks) (ks) (ks) (ks) (ks) (ks) (ks) (ks) (ks) (ks) (ks) (ks) (ks) (ks) (ks) (ks) (ks) (ks) (ks) (ks) (ks) (ks) (ks) (ks) (ks) (ks) (ks) (ks) (ks) (ks) (ks) (ks) (ks) (ks) (ks) (ks) (ks) (ks) (ks) (ks) (ks) (ks) (ks) (ks) (ks) (ks) (ks) (ks) (ks) (ks) (ks) (ks) (ks) (ks) (ks) (ks) (ks) (ks) (ks) (ks) (ks) (ks)	+/- -20 -15 -19 -18 -16 -8 0 2 4 0 0 0 -18	20	FGN JPTN FTN FGN JPTN FTN JPTN FTN	12-31 2-10 6-7 9-38 3-16 8-12 21-69 5-26 14-19	38.7% 20.0% 85.7% 18.8% 66.7% 30.4% 19.2%

								_ 1											
							S	PECI		STA	TS								
Date	Oppon.	W/L	Bia	Lead	Ties	Lead	Lead		Tied		Turn.	In	.Paint	2nd	.Chan.	Fast.	Brk.	Benc	hPts
			UM	OPP		Chng	UM	OPP		UM	OPP	UM	OPP	UM	OPP	UM	OPP	UM	OPP
11/9	Canisius	W	17	N/A	2	0	39:04	0:00	0:56	10	15	42	32	15	8	16	11	22	14
11/13	UCF	L	2	17	0	1	0:35	39:14	0:11	25	8	32	24	12	17	8	7	17	40
11/16	@ FAU	W	16	0	1	0	39:34	0:00	0:26	11	10	26	34	4	9	13	9	26	15
11/21	FAMU	W	30	0	0	0	38:58	0:00	1:02	13	11	36	32	20	14	11	15	24	7
11/25	v. Dayton	L	4	18	4	3	3:52	31:52	4:16	19	7	30	30	8	3	12	11	31	20
11/26	v. UNT	W	6	14	5	10	9:49	24:03	6:08	12	5	34	18	6	8	13	4	0	22
11/28	v. 'Bama	L	9	34	2	7	16:47	21:21	1:52	16	25	28	38	4	15	9	17	9	34
12/1	@ PSU	W	8	5	6	11	26:16	6:54	6:50	8	2	20	32	5	7	7	3	8	7
12/4	Clemson*	W	7	9	3	1	2:55	35:41	1:24	21	10	24	36	3	18	8	3	13	19
12/8	Lipscomb	W	19	3	3	6	33:11	3:18	3:31	17	13	44	30	5	7	12	18	5	28
12/12	v. Ford	W	14	4	6	11	29:11	6:23	4:26	11	10	34	26	6	9	12	15	14	16
12/20	Stetson	W	20	0	1	0	38:49	0:00	1:11	14	4	26	24	14	3	16	3	17	16
12/29	NC St.*	W	11	8	5	10	17:08	18:33	4:19	10	8	40	38	10	21	17	24	18	27
1/1	Wake*	W	15	0	0	0	39:20	0:00	0:40	17	11	38	48	6	14	7	4	12	14
1/5	'Cuse*	W	8	18	2	9	13:27	26:05	0:28	25	11	22	34	12	13	18	3	19	3
1/8	@Duke*	W	8	8	10	15	18:54	14:18	6:48	17	2	52	38	12	14	8	16	10	12
1/11	@FSU*	L	8	4	5	11	32:03	5:31	2:26	21	15	20	32	8	17	6	2	0	25
1/18	UNC*	W	33	3	1	1	36:42	2:32	0:46	30	5	24	30	11	11	13	4	10	21
1/22	FSU*	L	0	26	0	0	0:00	38:46	1:14	20	10	26	40	9	8	11	6	4	21
1/26	@VT*	W	11	6	9	14	23:22	9:40	6:58	23	8	30	20	10	8	16	3	4	23
1/29	@GT*	W	19	1	2	4	38:50	0:44	0:26	16	12	28	34	8	4	15	24	12	16
2/2	ND*	L	4	14	4	3	3:39	33:50	2:31	8	6	26	44	6	8	11	6	17	7
2/5	@UVA*	L	3	21	2	3	4:53	33:52	1:15	17	12	40	36	6	8	13	7	6	9
2/9	GT*	W	11	14	7	6	15:03	20:34	4:23	15	11	36	30	6	6	18	6	4	22
2/12	@Wake*	W	5	13	8	6	9:49	26:12	3:59	19	0	36	36	5	5	13	8	15	13
2/16	@UofL*	W	12	3	0	3	36:29	2:12	1:19	6	10	38	46	10	9	10	4	8	15
2/19	UVA*	L	10	9	6	5	19:32	16:36	3:52	10	3	42	24	6	7	15	1	6	21
2/22	@Pitt*	W	30	0	0	0	39:31	0:00	0:29	30	13	44	30	3	13	10	9	19	5
2/26	VT*	L	8	9	7	5	24:24	10:28	5:08	25	15	36	36	5	11	10	0	31	30
3/2	@BC*	W	19	2	1	1	37:10	1:40	1:10	21	12	36	36	8	12	12	6	2	13
3/5	@'Cuse*	W	5	18	1	2	1:31	36:58	1:31	15	10	42	16	10	15	9	8	2	1
3/10	v. BC	VV	5	7	8	7	21:05	16:57	6:58	18	9	44	40	8	11	18	8	4	15
3/11	v. Duke	L	11	7	7	4	15:34	18:36	5:50	11	6	34	44	8	13	8	11	5	11
3/18	v. USC	W	13	4	5	12	30:22	4:51	4:47	22	4	28	26	3	7	12	4	7	22
<u>3/20</u>	v. Auburn	W	18	0	0	0	39:28	0:00	0:32	17	2	48	28	6	11	30	1	4	28
<u>n/a</u>	TOTALS	25-10	<u>Hi 33</u>	<u>Hi 34</u>	123	171	797:17	507:41	100:02	590	315	1,186	1,142	278	364	417	281	405	612
<u>n/a</u>	ACC	14-6	<u>Hi 33</u>	<u>Hi 26</u>	73	99	414:42	334:12	51:06	366	184	680	684	154	222	240	144	212	317



## 2021-22 Miami (FL) Men's Basketball Team Game-by-Game All games

Page 1/1 as of Mar 21, 2022

				<b></b>				<b>-</b>		1	<b>D</b> . I									
		-		Total		3-Pointe	-	Free th				ounds			•					
Opponent	Date	Score		FG-FGA	-	3FG-3FGA	PCT	FT-FTA	PCT	OFF	DEF	тот	AVG		Α	TO	BLK		PTS	AVG
Canisius	11/09/2021			29-60	.483	5-17	.294	14-22	.636	11	31	42	42.0	17	20	13	6	10	77	77.0
UCF		89-95	L	26-57	.456	6-26	.231	31-39	.795	9	14	23	32.5	24	11	9	1	11	89	83.0
at Fla. Atlantic	11/16/2021	68-66	W	18-51	.353	2-10	.200	30-38	.789	9	27	36	33.7	21	4	10	2	2	68	78.0
Florida A&M	11/21/2021	86-59	W	31-62	.500	10-27	.370	14-21	.667	16	33	49	37.5	16	17	13	6	6	86	80.0
vs Dayton	11/25/2021	60-76	L	23-60	.383	4-20	.200	10-12	.833	6	18	24	34.8	14	8	9	0	9	60	76.0
vs North Texas	11/26/2021	69-63	W	26-48	.542	4-12	.333	13-16	.813	2	22	24	33.0	12	8	9	5	6	69	74.8
vs Alabama	11/28/2021	64-96	L	23-50	.460	4-17	.235	14-20	.700	4	19	23	31.6	16	6	13	2	8	64	73.3
at Penn St.	12/01/2021	63-58	W	25-58	.431	9-25	.360	4-5	.800	5	22	27	31.0	15	13	8	1	6	63	72.0
Clemson	12/04/2021	80-75	W	27-55	.491	11-25	.440	15-17	.882	4	17	21	29.9	14	18	8	6	7	80	72.9
Lipscomb	12/08/2021	76-59	W	33-64	.516	6-20	.300	4-5	.800	4	31	35	30.4	12	18	10	8	11	76	73.2
vs Fordham	12/12/2021	72-66	W	26-59	.441	5-16	.313	15-19	.789	10	31	41	31.4	15	8	11	0	4	72	73.1
Stetson	12/20/2021	82-72	W	28-62	.452	14-29	.483	12-20	.600	14	22	36	31.8	9	20	6	2	8	82	73.8
NC State	12/29/2021	91-83	W	31-56	.554	10-19	.526	19-26	.731	6	26	32	31.8	15	15	9	4	7	91	75.2
Wake Forest	01/01/2022	92-84	W	32-52	.615	9-18	.500	19-27	.704	3	21	24	31.2	16	19	9	2	9	92	76.4
Syracuse	01/05/2022	88-87	W	29-65	.446	11-30	.367	19-24	.792	13	21	34	31.4	13	16	10	2	14	88	77.1
at Duke	01/08/2022	76-74	W	32-70	.457	4-16	.250	8-11	.727	10	20	30	31.3	16	8	5	4	15	76	77.1
at Florida St.	01/11/2022	64-65	L	24-52	.462	9-21	.429	7-10	.700	6	19	25	30.9	17	15	11	5	10	64	76.3
North Carolina	01/18/2022	85-57	W	29-63	.460	13-28	.464	14-22	.636	8	31	39	31.4	13	16	4	1	10	85	76.8
Florida St.	01/22/2022	60-61	L	20-54	.370	7-25	.280	13-17	.765	8	19	27	31.2	15	9	10	4	7	60	75.9
at Virginia Tech	01/26/2022	78-75	W	29-53	.547	11-18	.611	9-10	.900	5	17	22	30.7	13	14	10	4	10	78	76.0
at Georgia Tech	01/29/2022	73-62	W	22-53	.415	8-25	.320	21-25	.840	7	31	38	31.0	17	13	16	0	8	73	75.9
Notre Dame	02/02/2022	64-68	L	26-60	.433	8-25	.320	4-6	.667	7	26	33	31.1	12	17	6	4	5	64	75.3
at Virginia	02/05/2022	58-71	L	27-50	.540	4-17	.235	0-0	.000	4	15	19	30.6	8	14	13	4	13	58	74.6
Georgia Tech	02/09/2022	79-70	W	27-56	.482	5-22	.227	20-26	.769	9	22	31	30.6	15	19	12	2	10	79	74.8
at Wake Forest	02/12/2022	76-72	W	30-58	.517	7-18	.389	9-14	.643	4	23	27	30.5	17	12	7	2	11	76	74.8
at Louisville	02/16/2022		W	28-61	.459	7-25	.280	7-9	.778	8	30	38	30.8	10	16	10	3	6	70	74.6
Virginia	02/19/2022	71-74	L	28-67	.418	6-17	.353	9-9	1.000	11	22	33	30.9	21	13	6	2	7	71	74.5
at Pittsburgh	02/22/2022		W	32-58	.552	9-20	.450	12-16	.750	6	24	30	30.8	17	15	12	2	12	85	74.9
Virginia Tech	02/26/2022		L	28-56	.500	6-16	.375	8-13	.615	8	13	21	30.5	12	16	9	1	16	70	74.7
at Boston College	03/02/2022	81-70	W	31-55	.564	10-21	.476	9-12	.750	7	21	28	30.4	12	15	10	1	9	81	74.9
at Syracuse	03/05/2022		W	29-56	.518	3-18	.167	14-18	.778	6	28	34	30.5	15	19	10	6	7	75	74.9
vs Boston College	03/10/2022			30-56	.536	6-19	.316	5-8	.625	7	21	28	30.4	13	14	13	3	8	71	74.8
vs Duke	03/11/2022		L	31-66	.470	8-21	.381	6-12	.500	11	20	31	30.5	21	17	6	2	6	76	74.8
vs Southern California	03/18/2022	68-66	w	24-56	.429	1-14	.071	19-25	.760	3	23	26	30.3	14	14	3	4	12	68	74.6
vs Auburn	03/20/2022		w	32-66	.485	3-15	.200	12-15	.800	6	33	39	30.6	11	19	4	6	10	79	74.7
Total		2616		966-2025	.477	245-712	.344	439-589	.745	257	813	1070	30.6	518	496	324	107	310	2616	74.7
Opponents		2471		925-2009	.460	276-790	.349	345-500	.690	351	873	1224	35.0	536	529	486		177	2471	70.6
opponents		27/1		525 2005	.+00	210150	.549	545 500	.050	551	075	1227	55.0	550	525	+00	119		27/1	70.0

### Miami (FL) Averages

Games Played	Points/ game	FG Pct	3FG Pct	FT Pct	Rebounds/ game	Assists/ game	Turnovers/ game	Assist/Turnover ratio	Steals/ game	Blocks/ game
35	74.7	47.7	34.4	74.5	30.6	14.2	9.3	1.5	8.9	3.1



## 2021-22 Miami (FL) Men's Basketball Team High/Low Analysis All games

Page 1/4 as of Mar 21, 2022

# Miami (FL) - Game Highs

Miami (FL) - Game righs			
POINTS	92		Wake Forest (01/01/2022)
	91		NC State (12/29/2021)
	89		UCF (11/13/2021)
	88		Syracuse (01/05/2022)
	86		Florida A&M (11/21/2021)
FIELD GOALS MADE	33		Lipscomb (12/08/2021)
	32		vs Auburn (N) (03/20/2022)
	32		at Pittsburgh (02/22/2022)
	32		at Duke (01/08/2022)
	32		Wake Forest (01/01/2022)
FIELD GOAL ATTEMPTS	70		at Duke (01/08/2022)
	67		Virginia (02/19/2022)
FIELD GOAL PERCENTAGE	.615	(32-52)	Wake Forest (01/01/2022)
	.564	(31-55)	at Boston College (03/02/2022)
3 PT FG MADE	14		Stetson (12/20/2021)
	13		North Carolina (01/18/2022)
3 PT FG ATTEMPTS	30		Syracuse (01/05/2022)
	29		Stetson (12/20/2021)
3 PT FG PERCENTAGE	.611	(11-18)	at Virginia Tech (01/26/2022)
	.526	(10-19)	NC State (12/29/2021)
FREE THROWS MADE	31		UCF (11/13/2021)
	30		at Fla. Atlantic (11/16/2021)
FREE THROW ATTEMPTS	39		UCF (11/13/2021)
	38		at Fla. Atlantic (11/16/2021)
FREE THROW PERCENTAGE	1.000	(9-9)	Virginia (02/19/2022)
	.900	(9-10)	at Virginia Tech (01/26/2022)
REBOUNDS	49		Florida A&M (11/21/2021)
	42		Canisius (11/09/2021)
ASSISTS	20		Stetson (12/20/2021)
	20		Canisius (11/09/2021)
STEALS	16		Virginia Tech (02/26/2022)
	15		at Duke (01/08/2022)
BLOCKED SHOTS	8		Lipscomb (12/08/2021)
	6		vs Auburn (N) (03/20/2022)
	6		at Syracuse (03/05/2022)
	6		Clemson (12/04/2021)
	6		Florida A&M (11/21/2021)
	6		Canisius (11/09/2021)
TURNOVERS	16		at Georgia Tech (01/29/2022)
	13		vs Boston College (N) (03/10/2022)
	13		at Virginia (02/05/2022)
	13		vs Alabama (N) (11/28/2021)
	13		Florida A&M (11/21/2021)
	13		Canisius (11/09/2021)
FOULS	24		UCF (11/13/2021)
	21		vs Duke (N) (03/11/2022)
	21		Virginia (02/19/2022)
	21		at Fla. Atlantic (11/16/2021)



### 2021-22 Miami (FL) Men's Basketball **Player Highs Analysis** All games

### Miami (FL) - Individual Game Highs

POINTS29Kameron McGusty vs Lip (ameron McGusty vs UC) (ameron McGusty vs UC) (ameron McGusty vs Str. 2727Isaiah Wong at Boston C) (ameron McGusty vs Str. 2527Kameron McGusty vs Str. (2528Jordan Miller at Syracuse (2525Isaiah Wong vs North Ca (2525Isaiah Wong vs Wake For (2525Jordan Miller vs NC State (2526Jordan Miller vs NC State (2527Kameron McGusty vs Lip (11)28Kameron McGusty vs Lip (11)29Kameron McGusty vs Du (11)20Kameron McGusty vs Du (11)21Kameron McGusty vs Du (11)22Isaiah Wong vs Wake For (11)23FIELD GOAL ATTEMPTS241925Isaiah Wong vs Wake For (11)261927Kameron McGusty vs Lip (11)281929Kameron McGusty vs Lip (11)201921Kameron McGusty vs Lip (11)2210231024Kameron McGusty vs Lip (11)251026102710281029112011201120112111221123112411251125112611271128112	CF (11/13/2021) College (03/02/2022) eetson (12/20/2021) e (03/05/2022) arolina (01/18/2022) use (01/05/2022) prest (01/01/2022) e (12/29/2021) pscomb (12/08/2021) uke (N) (03/11/2022)
Pield GOAL ATTEMPTS1383 madeFIELD GOAL ATTEMPTS19FIELD GOAL PERCENTAGE (min 5 made).857Goal Contable.857Goal Contable.857Goal Contable.857Jordan Miller at SyracusJordan Miller vs NC StateJordan Miller vs	College (03/02/2022) etson (12/20/2021) e (03/05/2022) arolina (01/18/2022) use (01/05/2022) prest (01/01/2022) e (12/29/2021) pscomb (12/08/2021) uke (N) (03/11/2022)
27Kameron McGusty vs St25Jordan Miller at Syracus25Isaiah Wong vs North Ca25Charlie Moore vs Syracu25Isaiah Wong vs Wake For25Jordan Miller vs NC State7117Kameron McGusty vs Du11Kameron McGusty vs Du11Isaiah Wong vs Wake For111Kameron McGusty vs Du111Kameron McGusty vs Du112Kameron McGusty vs Du113Kameron McGusty vs Du114Kameron McGusty vs Du115Kameron McGusty vs Du116Kameron McGusty vs Du117Kameron McGusty vs Du118Kameron McGusty vs Du119Kameron McGusty vs Du119Kameron McGusty vs Du110State111State111State111Kameron McGusty vs Du111Kameron McGusty vs Du111Kameron McGusty vs Du111Kameron McGusty vs Du111	etson (12/20/2021) e (03/05/2022) arolina (01/18/2022) use (01/05/2022) prest (01/01/2022) e (12/29/2021) pscomb (12/08/2021) uke (N) (03/11/2022)
25Jordan Miller at Syracuse25Isaiah Wong vs North Ca25Charlie Moore vs Syracu25Isaiah Wong vs Wake For25Jordan Miller vs NC StateFIELD GOALS MADE12FIELD GOAL ATTEMPTS11FIELD GOAL ATTEMPTS19FIELD GOAL PERCENTAGE (min 5 made).8576.667)100Isaiah Wong vs Wake For.833.660)Jordan Miller at Louisville	e (03/05/2022) arolina (01/18/2022) use (01/05/2022) prest (01/01/2022) e (12/29/2021) pscomb (12/08/2021) uke (N) (03/11/2022)
FIELD GOAL ATTEMPTS138138Wong vs North Cat Charlie Moore vs Syracu Isaiah Wong vs Wake For Jordan Miller vs NC StateFIELD GOAL ATTEMPTS11Kameron McGusty vs Du Isaiah Wong vs Wake For Jordan Miller vs NC StateFIELD GOAL PERCENTAGE (min 5 made).857(6-7)Charlie Moore vs Wake For Jordan Miller vs NC StateState State	arolina (01/18/2022) use (01/05/2022) prest (01/01/2022) e (12/29/2021) pscomb (12/08/2021) uke (N) (03/11/2022)
25Charlie Moore vs Syracu Isaiah Wong vs Wake For Jordan Miller vs NC StateFIELD GOALS MADE12Kameron McGusty vs Lip IntFIELD GOAL ATTEMPTS11Kameron McGusty vs Du Isaiah Wong vs Wake For IntFIELD GOAL PERCENTAGE (min 5 made).857(6-7)FIELD GOAL PERCENTAGE (min 5 made).857(5-6)Jordan Miller at LouisvilleJordan Miller at Louisville	use (01/05/2022) prest (01/01/2022) e (12/29/2021) pscomb (12/08/2021) uke (N) (03/11/2022)
25Isaiah Wong vs Wake For Jordan Miller vs NC StateFIELD GOALS MADE12Kameron McGusty vs Lip (11)FIELD GOAL ATTEMPTS11Kameron McGusty vs Du Isaiah Wong vs Wake For (11)FIELD GOAL PERCENTAGE (min 5 made).857(6-7)FIELD GOAL PERCENTAGE (min 5 made).833(5-6)	orest (01/01/2022) e (12/29/2021) pscomb (12/08/2021) uke (N) (03/11/2022)
FIELD GOALS MADE25Jordan Miller vs NC StateFIELD GOALS MADE12Kameron McGusty vs Lip11Kameron McGusty vs Du1111Isaiah Wong vs Wake ForFIELD GOAL ATTEMPTS19Kameron McGusty vs DuFIELD GOAL PERCENTAGE (min 5 made).857(6-7)Charlie Moore vs Wake For.833(5-6)Jordan Miller at Louisville	e (12/29/2021) pscomb (12/08/2021) uke (N) (03/11/2022)
FIELD GOALS MADE       12       Kameron McGusty vs Lip         11       11       Kameron McGusty vs Du         11       Isaiah Wong vs Wake For         FIELD GOAL ATTEMPTS       19       Kameron McGusty vs Du         FIELD GOAL PERCENTAGE (min 5 made)       .857       (6-7)       Charlie Moore vs Wake For         .833       (5-6)       Jordan Miller at Louisville	pscomb (12/08/2021) uke (N) (03/11/2022)
11       Kameron McGusty vs Du         11       Isaiah Wong vs Wake For         FIELD GOAL ATTEMPTS       19         FIELD GOAL PERCENTAGE (min 5 made)       .857         .833       (5-6)         Jordan Miller at Louisville	uke (N) (03/11/2022)
11       Isaiah Wong vs Wake For         FIELD GOAL ATTEMPTS       19         FIELD GOAL PERCENTAGE (min 5 made)       .857         .833       (5-6)         Jordan Miller at Louisville	
FIELD GOAL ATTEMPTS       19       Kameron McGusty vs Du         19       19       Kameron McGusty vs Du         FIELD GOAL PERCENTAGE (min 5 made)       .857       (6-7)         .833       (5-6)       Jordan Miller at Louisville	prest (01/01/2022)
19     Kameron McGusty vs Lip       FIELD GOAL PERCENTAGE (min 5 made)     .857     (6-7)     Charlie Moore vs Wake F       .833     (5-6)     Jordan Miller at Louisville	
19     Kameron McGusty vs Lip       FIELD GOAL PERCENTAGE (min 5 made)     .857     (6-7)     Charlie Moore vs Wake F       .833     (5-6)     Jordan Miller at Louisville	uke (N) (03/11/2022)
FIELD GOAL PERCENTAGE (min 5 made)       .857       (6-7)       Charlie Moore vs Wake F         .833       (5-6)       Jordan Miller at Louisville	
.833 (5-6) Jordan Miller at Louisville	
.833 (5-6) Charlie Moore vs Georgi	ia Tech (02/09/2022)
<b>3 PT FG MADE</b> 6 Charlie Moore vs Syracu	
6 Kameron McGusty vs St	
<b>3 PT FG ATTEMPTS</b> 10 Charlie Moore vs Syracu	
9 Isaiah Wong at Boston C	
9 Isaiah Wong vs Stetson	-
<b>3 PT FG PERCENTAGE (min 2 made)</b> 1.000 (3-3) Charlie Moore vs Wake F	
1.000 (2-2) Bensley Joseph at Pittsb	
1.000 (2-2) Anthony Walker vs Notro	-
	rginia Tech (01/26/2022)
FREE THROWS MADE     14     Kameron McGusty vs UC	
12 Kameron McGusty at Fla	
FREE THROW ATTEMPTS   17   Kameron McGusty vs UC	
14 Kameron McGusty at Fla	
	eorgia Tech (01/29/2022)
	eorgia Tech (02/09/2022)
1.000 (6-6) Isaiah Wong vs Clemson	-
1.000 (6-6) Isaiah Wong vs Alabama	
1.000 (5-5) Isaiah Wong vs Auburn (	
1.000 (5-5) Jordan Miller at Syracuse	
1.000 (5-5) Kameron McGusty vs Vi	
1.000 (5-5) Isaiah Wong vs UCF (11/	
1.000 (4-4) Isaiah Wong at Boston C	
1.000 (4-4) Isaiah Wong at Wake Fo	-
1.000 (4-4) Jordan Miller at Duke (0.	
1.000 (4-4) Anthony Walker vs Syra	
1.000 (4-4) Isaiah Wong at Penn St.	
1.000 (4-4) Kameron McGusty vs Da	
1.000 (4-4) Wooga Poplar vs Daytor	
1.000 (4-4) Wooga Poplar vs Florida	
1.000 (4-4) Bensley Joseph at Fla. A	
1.000 (4-4) Sam Waardenburg vs U	
	oston College (03/02/2022)
	-
1.000     (3-3)     Sam Waardenburg at De       1.000     (3-3)     Sam Waardenburg at De       REBOUNDS     13     Jordan Miller vs Duke (N	-



### 2021-22 Miami (FL) Men's Basketball Player Highs Analysis All games

#### Miami (FL) - Individual Game Highs

7Charlie Moore at Duke (01/08/2022)BLOCKED SHOTS4Sam Waardenburg vs Southern California (N) (03/18/2022)3Sam Waardenburg vs Boston College (N) (03/10/2022)3Sam Waardenburg at Louisville (02/16/2022)3Sam Waardenburg at Louisville (02/16/2022)3Sam Waardenburg vs Florida St. (01/22/2022)3Sam Waardenburg at Florida St. (01/11/2022)3Sam Waardenburg at Duke (01/08/2022)3Sam Waardenburg at Duke (01/08/2022)3Sam Waardenburg at Duke (01/08/2021)3Jordan Miller vs Lipscomb (12/08/2021)3Anthony Walker vs Canisius (11/09/2021)3Sam Waardenburg vs Canisius (11/09/2021)	Manni (FL) - muividual Game righs		
8         Charlie Moore vs Duke (N) (03/11/2022)           8         Charlie Moore vs Steken (12/20/2021)           STEALS         7           Jordan Miller at Virginia (02/05/2022)           7         Charlie Moore vs Stetsen (12/20/2021)           BLOCKED SHOTS         4           8         Sam Waardenburg vs Southern California (N) (03/18/2022)           3         Sam Waardenburg vs Boston College (N) (03/10/2022)           3         Sam Waardenburg vs Boston College (N) (03/10/2022)           3         Sam Waardenburg at Louisville (02/16/2022)           4         Sam Waardenburg vs Elorida St. (01/12/2022)           5         Sam Waardenburg vs Canisius (11/09/2021)           4         Jordan Miller vs Lipscomb (12/08/2021)           5         Charlie Moore vs Canisius (11/09/2021)           6         Sam Waardenburg vs Canisius (11/09/2021)           6         Lonitie Moore vs Canisius (11/09/2021)           6         Charlie Moore vs Canisius (11/09/2021)           6         Charlie Moore at Virginia (02/05/2022)<	ASSISTS	9	Charlie Moore vs Virginia Tech (02/26/2022)
8         Charlie Moore at Syracuse (03/05/2022) Charlie Moore vs Stetson (12/20/2021)           STEALS         7           Jordan Miller at Virginia (02/05/2022)           BLOCKED SHOTS         4           Sam Waardenburg vs Southern California (N) (03/18/2022)           BLOCKED SHOTS         4           Sam Waardenburg vs Southern California (N) (03/18/2022)           3         Sam Waardenburg vs Southern California (N) (03/18/2022)           3         Sam Waardenburg vs Southern California (N) (03/18/2022)           3         Sam Waardenburg vs Florida St. (01/12/2022)           3         Sam Waardenburg vs Florida St. (01/11/2022)           3         Sam Waardenburg vs Florida St. (01/11/2022)           3         Sam Waardenburg vs Canisius (11/09/2021)           3         Sam Waardenburg vs Canisius (11/09/2021)           4         Ipordan Miller vs Lipscomb (12/08/2021)           5         Charlie Moore vs Virginia (02/05/2022)           4         Ipordan Miller vs Lipscomb (12/08/2021)           5         Charlie Moore vs Virginia (02/05/2022)           6         Jordan Miller vs Lipscomb (12/08/2021)           6         Ipordan Miller vs Lipscomb (12/08/2021)           7         Charlie Moore vs Virginia (02/05/2022)           6         Ipordan Miller vs Lipscomb (12/08/2022) </th <th></th> <th>8</th> <th>Charlie Moore vs Auburn (N) (03/20/2022)</th>		8	Charlie Moore vs Auburn (N) (03/20/2022)
8Charlie Moore vs Stetson (12/20/2021)STEALS7Jordan Miller at Virginia (02/05/2022)BLOCKED SHOTS4Sam Waardenburg vs Southern California (N) (03/18/2022)BLOCKED SHOTS3Sam Waardenburg vs Boston College (N) (03/10/2022)3Sam Waardenburg vs Boston College (N) (03/10/2022)33Sam Waardenburg vs Boston College (N) (03/10/2022)33Sam Waardenburg vs Florida St. (01/21/2022)33Sam Waardenburg at Louisville (02/08/2021)33Sam Waardenburg vs Louisville (02/08/2021)33Sam Waardenburg vs Canisius (11/09/2021)33Sam Waardenburg vs Canisius (11/09/2021)34Jordan Miller vs Lipscomb (12/08/2021)35Charlie Moore vs Canisius (11/09/2021)74Saiah Wong vs Boston College (N) (03/10/2022)4Jordan Miller at Syracuse (03/05/2022)4Charlie Moore vs Virginia Tech (02/26/2022)4Charlie Moore vs Virginia (02/05/2022)4Charlie Moore vs Virginia (02/05/2022)4Charlie Moore vs Virginia (02/05/2022)4Charlie Moore vs Virginia (01/02/2022)5Charlie Moore vs Suder (01/01/2022)6Charlie Moore vs Suder (01/01/2022)747Saiah Wong vs Southern California (N) (03/18/2021)75Isaiah Wong vs Southern California (N) (03/18/2022)747Kameron McGusty vs Wake Forest (01/01/2022)747Saiah Wong vs South		8	Charlie Moore vs Duke (N) (03/11/2022)
STEALS       7       jordan Miller at Virginia (02/05/2022)         Charlie Moore at Duke (01/08/2022)       Sam Waardenburg vs Southern California (N) (03/18/2022)         BLOCKED SHOTS       4       Sam Waardenburg vs Boston College (N) (03/10/2022)         3       Sam Waardenburg vs Boston College (N) (03/10/2022)         3       Sam Waardenburg vs Boston College (N) (03/10/2022)         3       Sam Waardenburg vs Elorida St. (01/12/2022)         3       Sam Waardenburg at Florida St. (01/12/2022)         3       Sam Waardenburg vs Louisville (02/16/2022)         3       Sam Waardenburg at Duke (01/08/2021)         3       Sam Waardenburg vs Consisus (11/09/2021)         3       Kameron MCGusty vs Lipscomb (12/08/2021)         3       Sam Waardenburg vs Canisius (11/09/2021)         3       Sam Waardenburg vs Canisius (11/09/2021)         4       Isaiah Wong vs Boston College (N) (03/10/2022)         5       Charlie Moore vs Consisus (11/09/2021)         4       Isaiah Wong vs Boston College (N) (03/10/2022)         4       Kameron MCGusty vs Wake Forest (01/01/2022)         4       Charlie Moore vs Virginia (02/05/2022)         5       Isaiah Wong vs Southern California (N) (03/18/2022)         6       Isaiah Wong vs Southern California (N) (03/18/2022)         6		8	Charlie Moore at Syracuse (03/05/2022)
7       Charlie Moore at Duke (01/08/2022)         BLOCKED SHOTS       4       Sam Waardenburg vs Southern California (N) (03/18/2022)         3       Sam Waardenburg vs Boston College (N) (03/10/2022)         3       Sam Waardenburg vs Boston College (N) (03/10/2022)         3       Sam Waardenburg at Louisville (02/16/2022)         3       Sam Waardenburg at Florida St. (01/21/2022)         3       Sam Waardenburg at Duke (01/08/2021)         3       Sam Waardenburg at Duke (01/08/2021)         3       Sam Waardenburg at Duke (01/08/2021)         3       Sam Waardenburg vs Lipscomb (12/08/2021)         3       Kameron McGusty vs Lipscomb (12/08/2021)         3       Jordan Miller vs Lipscomb (12/08/2021)         3       Anthony Walker vs Canisius (11/09/2021)         3       Sam Waardenburg vs Canisius (11/09/2021)         4       Isaiah Wong vs Boston College (N) (03/10/2022)         4       Isaiah Wong vs Boston College (N) (03/10/2022)         4       Charlie Moore at Virginia (02/05/2022)         4       Charlie Moore at Virginia (02/05/2022)         4       Charlie Moore at Stroingia Tech (01/29/2022)         4       Charlie Moore vs Florida St. (01/22/2022)         4       Charlie Moore vs Storigia Tech (01/29/2022)         4       Ch		8	Charlie Moore vs Stetson (12/20/2021)
BLOCKED SHOTS       4       Sam Waardenburg vs Southern California (N) (03/18/2022)         3       Sam Waardenburg vs Boston College (N) (03/10/2022)         3       Sam Waardenburg vs Boston College (N) (03/10/2022)         3       Sam Waardenburg vs Boston College (N) (03/10/2022)         3       Sam Waardenburg vs Florida St. (01/27/2022)         3       Sam Waardenburg at Louisville (02/16/2022)         3       Sam Waardenburg at Duke (01/08/2022)         3       Kameron McGusty vs Lipscomb (12/08/2021)         3       Jordan Miller vs Lipscomb (12/08/2021)         3       Sam Waardenburg vs Canisius (11/09/2021)         3       Sam Waardenburg vs Canisius (11/09/2021)         3       Sam Waardenburg vs Canisius (11/09/2021)         4       Isaiah Wong vs Boston College (N) (03/10/2022)         4       Jordan Miller at Syracuse (03/05/2022)         4       Charlie Moore vs Cinisius (11/09/2021)         5       Charlie Moore vs Virginia (02/05/2022)         4       Kameron McGusty vtirginia (02/05/2022)         4       Kameron McGusty vs Virginia (02/05/2022)         4       Kameron McGusty vs Virginia (01/12/2022)         4       Kameron McGusty vs Alabama (N) (11/28/2021)         5       Isaiah Wong vs Southern Califorina (N) (03/18/2022) <t< th=""><th>STEALS</th><th>7</th><th>Jordan Miller at Virginia (02/05/2022)</th></t<>	STEALS	7	Jordan Miller at Virginia (02/05/2022)
3Sam Waardenburg vs Boston College (N) (03/10/2022)3Sam Waardenburg at Louisville (02/16/2022)3Sam Waardenburg at Louisville (02/16/2022)3Sam Waardenburg at Florida St. (01/12/2022)3Sam Waardenburg at Florida St. (01/12/2022)3Sam Waardenburg at Florida St. (01/12/2022)3Sam Waardenburg at Duke (01/08/2021)3Jordan Miller vs Lipscomb (12/08/2021)3Anthony Walker vs Canisius (11/09/2021)3Sam Waardenburg vs Canisius (11/09/2021)4Isaiah Wong vs Boston College (N) (03/10/2022)4Isaiah Wong vs Boston College (N) (03/10/2022)4Charlie Moore at Virginia (02/05/2022)4Charlie Moore at Virginia (02/05/2022)4Isaiah Wong at Georgia Tech (01/29/2022)4Charlie Moore at Georgia Tech (01/29/2022)5Isaiah Wong vs Southern California (N) (03/118/2022)5Isaiah Wong vs Southern California (N) (03/118/2022)5Isaiah Wong vs Duke (N) (03/11/2022)5Charlie Moore at Georgia Tech (01/29/2022)6Charlie Moore at Georgia Tech (01/29/2022)7Saiah Wong vs Duke (N) (03/11/2022)8Isaiah Wong vs Duke (N) (03/118/202		7	Charlie Moore at Duke (01/08/2022)
3Sam Waardenburg at Louisville (02/16/2022)3Sam Waardenburg vs Florida St. (01/22/2022)3Sam Waardenburg at Florida St. (01/11/2022)3Sam Waardenburg at Duke (01/08/2022)3Sam Waardenburg at Duke (01/08/2022)3Kameron McGusty vs Lipscomb (12/08/2021)3Jordan Miller vs Lipscomb (12/08/2021)3Anthony Walker vs Canisius (11/09/2021)3Sam Waardenburg vs Canisius (11/09/2021)3Sam Waardenburg vs Canisius (11/09/2021)4Isaiah Wong vs Boston College (N) (03/10/2022)4Jordan Miller at Syracuse (03/05/2022)4Charlie Moore vs Virginia Tech (02/26/2022)4Charlie Moore vs Virginia (02/05/2022)4Kameron McGusty at Virginia (02/05/2022)4Kameron McGusty at Virginia (02/05/2022)4Charlie Moore at Georgia Tech (01/29/2022)4Charlie Moore vs Florida St. (01/22/2022)4Kameron McGusty vs Wake Forest (01/01/2022)5Isaiah Wong vs Souther California (N) (03/18/2022)6Kameron McGusty vs Alabama (N) (11/28/2021)7S70S5Isaiah Wong vs Duke (N) (03/11/2022)6Charlie Moore at Georgia Tech (01/29/2022)6Charlie Moore at Georgia Tech (01/29/2022)7S7S8Isaiah Wong vs Duke (N) (03/11/2022)9S9Southern California (N) (03/18/2022)9S9Charlie Moore at Florida St. (01/1/2022)9	BLOCKED SHOTS	4	Sam Waardenburg vs Southern California (N) (03/18/2022)
3Sam Waardenburg vs Florida St. (01/22/2022)3Sam Waardenburg at Florida St. (01/11/2022)3Sam Waardenburg at Duke (01/08/2022)3Kameron McGusty vs Lipscomb (12/08/2021)3Jordan Miller vs Lipscomb (12/08/2021)3Anthony Walker vs Canisius (11/09/2021)3Sam Waardenburg vs Canisius (11/09/2021)3Sam Waardenburg vs Canisius (11/09/2021)4Isaiah Wong vs Boston College (N) (03/10/2022)4Jordan Miller vs Virginia Tech (02/26/2022)4Charlie Moore vs Virginia Tech (02/26/2022)4Charlie Moore at Virginia (02/05/2022)4Kameron McGusty at Virginia (02/05/2022)4Kameron McGusty at Virginia (02/05/2022)4Charlie Moore at Georgia Tech (01/29/2022)4Charlie Moore vs Florida St. (01/01/2022)4Kameron McGusty vs Wake Forest (01/01/2022)4Kameron McGusty vs Wake Forest (01/01/2022)5Isaiah Wong vs Southern California (N) (03/18/2022)4Isaiah Wong vs Duke (N) (03/11/2022)5Charlie Moore at Georgia Tech (01/29/2022)6Saiah Wong vs Duke (N) (03/11/2022)7Saiah Wong vs Duke (N) (03/11/2022)8Saiah Wong vs Duke (N) (03/11/2022)9Charlie Moore at Georgia Tech (01/29/2022)9Charlie Moore at Georgia Tech (01/29/2022)9Saiah Wong vs Duke (N) (03/11/2022)9Saiah Wong vs Duke (N) (03/11/2022)9Charlie Moore at Florida St. (01/01/2022)9Charlie Moore at Florida St. (01/01/2022)		3	Sam Waardenburg vs Boston College (N) (03/10/2022)
3Sam Waardenburg at Florida St. (01/11/2022)3Sam Waardenburg at Duke (01/08/2022)3Kameron McGusty vs Lipscomb (12/08/2021)3Jordan Miller vs Lipscomb (12/08/2021)3Anthony Walker vs Canisius (11/09/2021)3Sam Waardenburg vs Canisius (11/09/2021)3Sam Waardenburg vs Canisius (11/09/2021)4Isaiah Wong vs Boston College (N) (03/10/2022)4Jordan Miller at Syracuse (03/05/2022)4Charlie Moore vs Virginia Tech (02/26/2022)4Charlie Moore at Virginia (02/05/2022)4Charlie Moore at Virginia (02/05/2022)4Kameron McGusty at Virginia (02/05/2022)4Charlie Moore at Georgia Tech (01/29/2022)4Charlie Moore at Georgia Tech (01/29/2022)4Charlie Moore at St. (01/12/2022)4Kameron McGusty vs Alabama (N) (11/28/2021)5Isaiah Wong vs Duke (N) (03/11/2022)6Saiah Wong vs Duke (N) (03/11/2022)7Saiah Wong vs Duke (N) (03/11/2022)5Charlie Moore at Florida St. (01/29/2022)6Charlie Moore at Georgia Tech (01/29/2022)7Saiah Wong vs Duke (N) (03/11/2022)8Saiah Wong vs Duke (N) (03/11/2022)9Charlie Moore at Georgia Tech (01/29/2022)9Charlie Moore at Florida St. (01/01/2022)9Charlie Moore at Florida St. (01/11/2022)9Charlie Moore at Florida St. (01/11/2022)9Charlie Moore at Stetson (12/20/2021)9Charlie Moore at Florida St. (01/11/2022)9 <td< th=""><th></th><th>3</th><th>Sam Waardenburg at Louisville (02/16/2022)</th></td<>		3	Sam Waardenburg at Louisville (02/16/2022)
3Sam Waardenburg at Duke (01/08/2022)3Kameron McGusty vs Lipscomb (12/08/2021)3Jordan Miller vs Lipscomb (12/08/2021)3Anthony Walker vs Canisius (11/09/2021)3Sam Waardenburg vs Canisius (11/09/2021)4Isaiah Wong vs Boston College (N) (03/10/2022)4Jordan Miller at Syracuse (03/05/2022)4Jordan Miller at Syracuse (03/05/2022)4Charlie Moore vs Virginia Tech (02/26/2022)4Charlie Moore at Virginia (02/05/2022)4Kameron McGusty at Virginia (02/05/2022)4Saiah Wong at Georgia Tech (01/29/2022)4Charlie Moore at Georgia Tech (01/29/2022)4Charlie Moore vs Florida St. (01/2/2022)4Kameron McGusty vs Vake Forest (01/01/2022)5Isaiah Wong vs Southern California (N) (03/18/2022)5Saiah Wong vs Wake Forest (01/01/2022)5Charlie Moore vs UCF (11/13/2021)		3	Sam Waardenburg vs Florida St. (01/22/2022)
3Kameron McGusty vs Lipscomb (12/08/2021)3Jordan Miller vs Lipscomb (12/08/2021)3Anthony Walker vs Canisius (11/09/2021)3Sam Waardenburg vs Canisius (11/09/2021)5Charlie Moore vs Canisius (11/09/2021)4Isaiah Wong vs Boston College (N) (03/10/2022)4Jordan Miller at Syracuse (03/05/2022)4Charlie Moore vs Virginia Tech (02/26/2022)4Charlie Moore vs Virginia Tech (02/26/2022)4Charlie Moore at Virginia (02/05/2022)4Kameron McGusty at Virginia (02/05/2022)4Kameron McGusty at Virginia (02/05/2022)4Charlie Moore vs Florida St. (01/29/2022)4Charlie Moore vs Florida St. (01/29/2022)4Kameron McGusty vs Alabama (N) (11/28/2021)5Isaiah Wong vs Southern California (N) (03/18/2022)5Isaiah Wong vs Duke (N) (03/11/2022)6Charlie Moore at Florida St. (01/12/2022)5Charlie Moore at Florida St. (01/12/022)6Charlie Moore vs Suttern California (N) (03/18/2022)5Siaiah Wong vs Duke (N) (03/11/2022)6Charlie Moore at Florida St. (01/12/2022)7Siaiah Wong vs Nake Forest (01/01/2022)8Charlie Moore at Florida St. (01/12/2022)9Charlie Moore vs Stetson (12/20/2021)9Anthony Walker vs UCF (11/13/2021)		3	· · · · · · · · · · · · · · · · · · ·
3Jordan Miller vs Lipscomb (12/08/2021)3Anthony Walker vs Canisius (11/09/2021)3Sam Waardenburg vs Canisius (11/09/2021)TURNOVERS5Charlie Moore vs Canisius (11/09/2021)4Isaiah Wong vs Boston College (N) (03/10/2022)4Jordan Miller at Syracuse (03/05/2022)4Charlie Moore vs Virginia Tech (02/26/2022)4Charlie Moore vs Virginia (02/05/2022)4Charlie Moore at Virginia (02/05/2022)4Kameron McGusty at Virginia (02/05/2022)4Isaiah Wong at Georgia Tech (01/29/2022)4Charlie Moore vs Florida St. (01/29/2022)4Charlie Moore vs Florida St. (01/20/2022)4Kameron McGusty vs Wake Forest (01/01/2022)4Kameron McGusty vs Wake Forest (01/01/2022)5Isaiah Wong vs Southern California (N) (03/18/2022)5Staiah Wong vs Duke (N) (03/11/2022)6Charlie Moore at Georgia Tech (01/29/2022)757Isaiah Wong vs Southern California (N) (03/18/2022)859Isaiah Wong vs Duke (N) (03/11/2022)959Charlie Moore at Georgia Tech (01/29/2022)959Charlie Moore at Georgia Tech (01/29/2022)959Saiah Wong vs Duke (N) (03/11/2022)959Charlie Moore at Georgia Tech (01/29/2022)959Charlie Moore vs Stetson (12/20/2021)969Charlie Moore vs Wake Forest (01/01/2022) <th></th> <th>3</th> <th>Sam Waardenburg at Duke (01/08/2022)</th>		3	Sam Waardenburg at Duke (01/08/2022)
3Anthony Walker vs Canisius (11/09/2021) Sam Waardenburg vs Canisius (11/09/2021)TURNOVERS5Charlie Moore vs Canisius (11/09/2021)4Isaiah Wong vs Boston College (N) (03/10/2022)4Jordan Miller at Syracuse (03/05/2022)4Charlie Moore vs Virginia Tech (02/26/2022)4Charlie Moore vs Virginia (02/05/2022)4Charlie Moore at Virginia (02/05/2022)4Kameron McGusty at Virginia (02/05/2022)4Isaiah Wong at Georgia Tech (01/29/2022)4Charlie Moore at Georgia Tech (01/29/2022)4Charlie Moore vs Florida St. (01/22/2022)4Kameron McGusty vs Wake Forest (01/01/2022)4Kameron McGusty vs Alabama (N) (11/28/2021)5Isaiah Wong vs Southern California (N) (03/18/2022)6Saiah Wong vs Southern California (N) (03/18/2022)5Charlie Moore at Florida St. (01/12/2022)6Charlie Moore at Florida St. (01/12/2022)7Saiah Wong vs Southern California (N) (03/18/2022)5Charlie Moore at Florida St. (01/12/2022)6Charlie Moore at Florida St. (01/12/2022)7Saiah Wong vs Sutkern California (N) (03/18/2022)8Charlie Moore at Florida St. (01/12/2022)9Saiah Wong vs Stetson (12/20/2021)9Charlie Moore vs UCF (11/13/2021)		3	Kameron McGusty vs Lipscomb (12/08/2021)
3Sam Waardenburg vs Canisius (11/09/2021)TURNOVERS5Charlie Moore vs Canisius (11/09/2021)4Isaiah Wong vs Boston College (N) (03/10/2022)4Jordan Miller at Syracuse (03/05/2022)4Charlie Moore vs Virginia Tech (02/26/2022)4Charlie Moore at Virginia (02/05/2022)4Kameron McGusty at Virginia (02/05/2022)4Isaiah Wong at Georgia Tech (01/29/2022)4Charlie Moore at Georgia Tech (01/29/2022)4Charlie Moore vs Florida St. (01/22/2022)4Kameron McGusty vs Wake Forest (01/01/2022)4Kameron McGusty vs Alabama (N) (11/28/2021)5Isaiah Wong vs Duke (N) (03/11/2022)6Charlie Moore at Georgia Tech (01/29/2022)746Saiah Wong vs Southern California (N) (03/18/2022)757Isaiah Wong vs Duke (N) (03/11/2022)6Charlie Moore at Georgia Tech (01/29/2022)757Isaiah Wong vs Duke (N) (03/11/2022)757Saiah Wong vs Duke (N) (03/11/2022)757Charlie Moore at Florida St. (01/01/2022)757Charlie Moore vs Stetson (12/20/2021)757Anthony Walker vs UCF (11/13/2021)		3	Jordan Miller vs Lipscomb (12/08/2021)
TURNOVERS5Charlie Moore vs Canisius (11/09/2021) Isaiah Wong vs Boston College (N) (03/10/2022) Jordan Miller at Syracuse (03/05/2022) Charlie Moore at Virginia Tech (02/26/2022) Charlie Moore at Virginia (02/05/2022) 4 4 Kameron McGusty at Virginia (02/05/2022) 4 4 Kameron McGusty at Virginia (02/05/2022) 4 4 Charlie Moore at Georgia Tech (01/29/2022) 4 Charlie Moore vs Florida St. (01/22/2022) 4 Kameron McGusty vs Wake Forest (01/01/2022) 4 Kameron McGusty vs Wake Forest (01/01/2022) 4 Kameron McGusty vs Valabama (N) (03/18/2021)FOULS5Isaiah Wong vs Duke (N) (03/11/2022) Charlie Moore at Florida St. (01/12/2022) Charlie Moore at Florida St. (01/12/2022) S Charlie Moore at Florida St. (01/12/2022) Charlie Moore at Florida St. (01/12/2022) Charlie Moore at Florida St. (01/12/2022) S Charlie Moore at Florida St. (01/12/2022) Charlie Moore at Florida St. (01/12/2022) S Charlie Moore at Florida St. (01/11/2022) S Charlie Moore at Florida St. (01/11/2022) S Anthony Walker vs Wake Forest (01/01/2022) Charlie Moore at Stetson (12/20/2021) S Anthony Walker vs UCF (11/13/2021)		3	
4Isaiah Wong vs Boston College (N) (03/10/2022)4Jordan Miller at Syracuse (03/05/2022)4Charlie Moore vs Virginia Tech (02/26/2022)4Charlie Moore at Virginia (02/05/2022)4Kameron McGusty at Virginia (02/05/2022)4Isaiah Wong at Georgia Tech (01/29/2022)4Charlie Moore vs Florida St. (01/22/2022)4Kameron McGusty vs Wake Forest (01/01/2022)4Kameron McGusty vs Vake Forest (01/01/2022)4Isaiah Wong vs Southern California (N) (03/18/2022)5Isaiah Wong vs Duke (N) (03/11/2022)6Charlie Moore at Georgia Tech (01/29/2022)7S6Isaiah Wong vs Southern California (N) (03/18/2022)8Isaiah Wong vs Duke (N) (03/11/2022)9Charlie Moore at Florida St. (01/11/2022)9Charlie Moore at Florida St. (01/01/2022)9Charlie Moore vs Stetson (12/20/2021)9Anthony Walker vs Wake Forest (01/01/2022)9Charlie Moore vs Stetson (12/20/2021)9Anthony Walker vs UCF (11/13/2021)		3	Sam Waardenburg vs Canisius (11/09/2021)
4Jordan Miller at Syracuse (03/05/2022)4Charlie Moore vs Virginia Tech (02/26/2022)4Charlie Moore at Virginia (02/05/2022)4Kameron McGusty at Virginia (02/05/2022)4Isaiah Wong at Georgia Tech (01/29/2022)4Charlie Moore at Georgia Tech (01/29/2022)4Charlie Moore vs Florida St. (01/22/2022)4Charlie Moore vs Florida St. (01/22/2022)4Kameron McGusty vs Wake Forest (01/01/2022)4Kameron McGusty vs Vake Forest (01/01/2022)4Kameron McGusty vs Alabama (N) (11/28/2021)5Isaiah Wong vs Southern California (N) (03/18/2022)6Isaiah Wong vs Southern California (N) (03/18/2022)5Charlie Moore at Georgia Tech (01/29/2022)6Charlie Moore at Georgia Tech (01/29/2022)7S8Isaiah Wong vs Southern California (N) (03/18/2022)9S9Charlie Moore at Georgia Tech (01/29/2022)9Charlie Moore at Florida St. (01/11/2022)9Anthony Walker vs Wake Forest (01/01/2022)9Charlie Moore vs Stetson (12/20/2021)9Anthony Walker vs UCF (11/13/2021)	TURNOVERS	5	Charlie Moore vs Canisius (11/09/2021)
4Charlie Moore vs Virginia Tech (02/26/2022)4Charlie Moore at Virginia (02/05/2022)4Kameron McGusty at Virginia (02/05/2022)4Isaiah Wong at Georgia Tech (01/29/2022)4Charlie Moore at Georgia Tech (01/29/2022)4Charlie Moore vs Florida St. (01/22/2022)4Charlie Moore vs Florida St. (01/22/2022)4Kameron McGusty vs Wake Forest (01/01/2022)4Kameron McGusty vs Wake Forest (01/01/2022)4Kameron McGusty vs Alabama (N) (11/28/2021)5Isaiah Wong vs Southern California (N) (03/18/2022)5Charlie Moore at Georgia Tech (01/29/2022)5Charlie Moore at Georgia Tech (01/29/2022)5Charlie Moore at Florida St. (01/11/2022)5Charlie Moore at Georgia Tech (01/2022)5Charlie Moore at Florida St. (01/11/2022)5Charlie Moore at Florida St. (01/01/2022)5Charlie Moore vs Stetson (12/20/2021)5Charlie Moore vs Stetson (12/20/2021)5Anthony Walker vs UCF (11/13/2021)		4	
4Charlie Moore at Virginia (02/05/2022)4Kameron McGusty at Virginia (02/05/2022)4Isaiah Wong at Georgia Tech (01/29/2022)4Charlie Moore at Georgia Tech (01/29/2022)4Charlie Moore vs Florida St. (01/22/2022)4Kameron McGusty vs Wake Forest (01/01/2022)4Kameron McGusty vs Wake Forest (01/01/2022)4Kameron McGusty vs Alabama (N) (11/28/2021)5Isaiah Wong vs Southern California (N) (03/18/2022)5Isaiah Wong vs Southern California (N) (03/18/2022)5Charlie Moore at Georgia Tech (01/29/2022)5Charlie Moore at Florida St. (01/11/2022)5Charlie Moore at Florida St. (01/01/2022)5Anthony Walker vs Wake Forest (01/01/2022)5Charlie Moore vs Stetson (12/20/2021)5Anthony Walker vs UCF (11/13/2021)		4	
4Kameron McGusty at Virginia (02/05/2022)4Isaiah Wong at Georgia Tech (01/29/2022)4Charlie Moore at Georgia Tech (01/29/2022)4Charlie Moore vs Florida St. (01/22/2022)4Kameron McGusty vs Wake Forest (01/01/2022)4Kameron McGusty vs Wake Forest (01/01/2022)4Kameron McGusty vs Alabama (N) (11/28/2021)FOULS55Isaiah Wong vs Southern California (N) (03/18/2022)5Isaiah Wong vs Duke (N) (03/11/2022)6Charlie Moore at Georgia Tech (01/29/2022)6Charlie Moore at Florida St. (01/11/2022)5Anthony Walker vs Wake Forest (01/01/2022)5Anthony Walker vs UCF (11/13/2021)		4	Charlie Moore vs Virginia Tech (02/26/2022)
4Isaiah Wong at Georgia Tech (01/29/2022)4Charlie Moore at Georgia Tech (01/29/2022)4Charlie Moore vs Florida St. (01/22/2022)4Kameron McGusty vs Wake Forest (01/01/2022)4Kameron McGusty vs Wake Forest (01/01/2022)4Isaiah Wong vs Southern California (N) (03/18/2022)5Isaiah Wong vs Southern California (N) (03/18/2022)5Isaiah Wong vs Duke (N) (03/11/2022)5Charlie Moore at Georgia Tech (01/29/2022)5Charlie Moore at Florida St. (01/11/2022)5Anthony Walker vs Wake Forest (01/01/2022)5Charlie Moore vs Stetson (12/20/2021)5Anthony Walker vs UCF (11/13/2021)		4	Charlie Moore at Virginia (02/05/2022)
4Charlie Moore at Georgia Tech (01/29/2022)4Charlie Moore vs Florida St. (01/22/2022)4Kameron McGusty vs Wake Forest (01/01/2022)4Kameron McGusty vs Wake Forest (01/01/2022)4Saiah Wong vs Southern California (N) (03/18/2022)5Isaiah Wong vs Southern California (N) (03/18/2022)5Charlie Moore at Georgia Tech (01/29/2022)5Charlie Moore at Georgia Tech (01/29/2022)5Charlie Moore at Florida St. (01/11/2022)5Anthony Walker vs Wake Forest (01/01/2022)5Charlie Moore vs Stetson (12/20/2021)5Anthony Walker vs UCF (11/13/2021)		4	
4Charlie Moore vs Florida St. (01/22/2022)4Kameron McGusty vs Wake Forest (01/01/2022)4Kameron McGusty vs Wake Forest (01/01/2022)5Isaiah Wong vs Southern California (N) (03/18/2022)5Isaiah Wong vs Duke (N) (03/11/2022)5Charlie Moore at Georgia Tech (01/29/2022)5Charlie Moore at Florida St. (01/11/2022)5Anthony Walker vs Wake Forest (01/01/2022)5Charlie Moore vs Stetson (12/20/2021)5Anthony Walker vs UCF (11/13/2021)		4	Isaiah Wong at Georgia Tech (01/29/2022)
4Kameron McGusty vs Wake Forest (01/01/2022) Kameron McGusty vs Alabama (N) (11/28/2021)FOULS5Isaiah Wong vs Southern California (N) (03/18/2022)5Isaiah Wong vs Duke (N) (03/11/2022)5Charlie Moore at Georgia Tech (01/29/2022)5Charlie Moore at Florida St. (01/11/2022)5Anthony Walker vs Wake Forest (01/01/2022)5Charlie Moore vs Stetson (12/20/2021)5Anthony Walker vs UCF (11/13/2021)		4	5
4Kameron McGusty vs Alabama (N) (11/28/2021)FOULS5Isaiah Wong vs Southern California (N) (03/18/2022)5Isaiah Wong vs Duke (N) (03/11/2022)5Charlie Moore at Georgia Tech (01/29/2022)5Charlie Moore at Florida St. (01/11/2022)5Anthony Walker vs Wake Forest (01/01/2022)5Charlie Moore vs Stetson (12/20/2021)5Anthony Walker vs UCF (11/13/2021)		4	Charlie Moore vs Florida St. (01/22/2022)
FOULS5Isaiah Wong vs Southern California (N) (03/18/2022)5Isaiah Wong vs Duke (N) (03/11/2022)5Charlie Moore at Georgia Tech (01/29/2022)5Charlie Moore at Florida St. (01/11/2022)5Anthony Walker vs Wake Forest (01/01/2022)5Charlie Moore vs Stetson (12/20/2021)5Anthony Walker vs UCF (11/13/2021)		4	
5Isaiah Wong vs Duke (N) (03/11/2022)5Charlie Moore at Georgia Tech (01/29/2022)5Charlie Moore at Florida St. (01/11/2022)5Anthony Walker vs Wake Forest (01/01/2022)5Charlie Moore vs Stetson (12/20/2021)5Anthony Walker vs UCF (11/13/2021)			
5Charlie Moore at Georgia Tech (01/29/2022)5Charlie Moore at Florida St. (01/11/2022)5Anthony Walker vs Wake Forest (01/01/2022)5Charlie Moore vs Stetson (12/20/2021)5Anthony Walker vs UCF (11/13/2021)	FOULS	5	Isaiah Wong vs Southern California (N) (03/18/2022)
5Charlie Moore at Florida St. (01/11/2022)5Anthony Walker vs Wake Forest (01/01/2022)5Charlie Moore vs Stetson (12/20/2021)5Anthony Walker vs UCF (11/13/2021)		5	Isaiah Wong vs Duke (N) (03/11/2022)
5Anthony Walker vs Wake Forest (01/01/2022)5Charlie Moore vs Stetson (12/20/2021)5Anthony Walker vs UCF (11/13/2021)		5	-
5Charlie Moore vs Stetson (12/20/2021)5Anthony Walker vs UCF (11/13/2021)		5	
5 Anthony Walker vs UCF (11/13/2021)		5	Anthony Walker vs Wake Forest (01/01/2022)
		5	· · · · · /
5 Jordan Miller vs UCF (11/13/2021)		5	
		5	Jordan Miller vs UCF (11/13/2021)

## Individual Double-Doubles (as of Mar 21, 2022) All games

Kameron McGusty	20 pts, 10 reb; CANISIUS, 11/09/21
Kameron McGusty	18 pts, 12 reb; vs North Texas, 11/26/21
Kameron McGusty	21 pts, 10 reb; vs Alabama, 11/28/21
Kameron McGusty	20 pts, 11 reb; NC STATE, 12/29/21
Kameron McGusty	20 pts, 10 reb; NORTH CAROLINA, 01/18/22
Jordan Miller	25 pts, 13 reb; at Syracuse, 03/05/22
Jordan Miller	17 pts, 13 reb; vs Duke, 03/11/22

44



#### 2021-22 Miami (FL) Men's Basketball Season Schedule/Results & Leaders All games

# **Game Records**

Record	Overall	Home	Away	Neutral
ALL GAMES	25-10	10-5	10-2	5-3
CONFERENCE	14-6	6-4	8-2	0-0
NON-CONFERENCE	11-4	4-1	2-0	5-3

Team Result	S					
Date	Opponent		Score	Att.	High Points	High Rebounds
11/09/2021	Canisius	W	77-67	3234	(20) MCGUSTY, Kameron	(10) MCGUSTY, Kameron
11/13/2021	UCF	L	89-95	2950	(28) MCGUSTY, Kameron	(5) WONG, Isaiah
11/16/2021	at Fla. Atlantic	W	68-66	2772	(18) WONG, Isaiah	(8) MCGUSTY, Kameron
11/21/2021	Florida A&M	W	86-59	3175	(20) MOORE, Charlie	(8) WAARDENBURG, Sam
11/25/2021	vs Dayton	L	60-76	3514	(10) WONG, Isaiah	(5) MILLER, Jordan
11/26/2021	vs North Texas	W	69-63	3859	(21) WONG, Isaiah	(12) MCGUSTY, Kameron
11/28/2021	vs Alabama	L	64-96	3127	(21) MCGUSTY, Kameron	(10) MCGUSTY, Kameron
12/01/2021	at Penn St.	W	63-58	8221	(14) WAARDENBURG, Sam	(5) MILLER, Jordan
						(5) WONG, Isaiah
12/04/2021	Clemson	W	80-75	3388	(18) WAARDENBURG, Sam	(4) MCGUSTY, Kameron
12/08/2021	Lipscomb	W	76-59	2753	(29) MCGUSTY, Kameron	(7) MILLER, Jordan
12/12/2021	vs Fordham	W	72-66	6978	(18) MOORE, Charlie	(9) MILLER, Jordan
12/20/2021	Stetson	W	82-72	2232	(27) MCGUSTY, Kameron	(11) MILLER, Jordan
12/29/2021	NC State	W	91-83	3014	(25) MILLER, Jordan	(11) MCGUSTY, Kameron
01/01/2022	Wake Forest	W	92-84	3376	(25) WONG, Isaiah	(8) MCGUSTY, Kameron
01/05/2022	Syracuse	W	88-87	4506	(25) MOORE, Charlie	(8) MILLER, Jordan
01/08/2022	at Duke	W	76-74	9314	(18) MOORE, Charlie	(6) POPLAR, Wooga
01/11/2022	at Florida St.	L	64-65	10339	(20) MOORE, Charlie	(9) MCGUSTY, Kameron
01/18/2022	North Carolina	W	85-57	5979	(25) WONG, Isaiah	(10) MCGUSTY, Kameron
01/22/2022	Florida St.	L	60-61	7972	(22) WONG, Isaiah	(6) MILLER, Jordan
01/26/2022	at Virginia Tech	W	78-75	7086	(19) MCGUSTY, Kameron	(7) MILLER, Jordan
						(7) MCGUSTY, Kameron
01/29/2022	at Georgia Tech	W	73-62	5135	(20) MCGUSTY, Kameron	(8) MILLER, Jordan
02/02/2022	Notre Dame	L	64-68	6363	(18) WONG, Isaiah	(8) WALKER, Anthony
02/05/2022	at Virginia	L	58-71	14089	(21) MCGUSTY, Kameron	(5) WAARDENBURG, Sam
						(5) WONG, Isaiah
02/09/2022	Georgia Tech	W	79-70	3866	(19) WAARDENBURG, Sam	(8) WAARDENBURG, Sam
						(8) WALKER, Anthony
02/12/2022	at Wake Forest	W	76-72	7698	(22) MCGUSTY, Kameron	(7) WONG, Isaiah
02/16/2022	at Louisville	W	70-63	12065	(15) MOORE, Charlie	(9) WAARDENBURG, Sam
					(15) WONG, Isaiah	
02/19/2022	Virginia	L	71-74	5596	(20) MCGUSTY, Kameron	(7) WAARDENBURG, Sam
						(7) WONG, Isaiah
02/22/2022	at Pittsburgh	W	85-64	7360	(19) MOORE, Charlie	(6) WALKER, Anthony
					(19) MCGUSTY, Kameron	
02/26/2022	Virginia Tech	L	70-71	5979	(15) MCGUSTY, Kameron	(6) MILLER, Jordan
03/02/2022	at Boston College	W	81-70		(27) WONG, Isaiah	(7) WONG, Isaiah
03/05/2022	at Syracuse	W	75-72	23108	(25) MILLER, Jordan	(13) MILLER, Jordan
03/10/2022	vs Boston College	Wot	71-69	11511	(16) MCGUSTY, Kameron	(9) WAARDENBURG, Sam
03/11/2022	vs Duke	L	76-80	15994	(24) MCGUSTY, Kameron	(13) MILLER, Jordan
03/18/2022	vs Southern California	w	68-66	14255	(22) WONG, Isaiah	(5) MCGUSTY, Kameron
03/20/2022	vs Auburn	W	79-61	14316	(21) WONG, Isaiah	(9) MOORE, Charlie
03/20/2022	v5 Auburn		10-01	14210		

#### **Attendance Summary**

	Games	Attend	Avg/Game
Home	15	64383	4292
Away	12	111232	9269
Neutral	8	73554	9194
Total	35	249169	7119



### 2021-22 Miami (FL) Men's Basketball Combined Team Statistics In Conference games

Page 1/1 as of Mar 06, 2022

Game Records				_ Score by Periods						
Record	Overall	Home	Away	Neutral	Team	1st	2nd	ОТ	тот	
ALL GAMES	14-6	6-4	8-2	0-0	Miami (FL)	690	826	0	1516	
CONFERENCE	14-6	6-4	8-2	0-0	Midilii (FL)				1516	
NON-CONFERENCE	0-0	0-0	0-0	0-0	Opponents	665	753	0	1418	

#### Team Box Score

	-				Tota	I	3-Poir	nt	F-Thr	ow		Rebo	ounds									
No.	Player	GP-GS	MIN	AVG	FG-FGA	FG%	3FG-3FGA	3FG%	FT-FTA	FT%	OFF	DEF	тот	AVG	PF	DQ	A	то	BLK	STL	PTS	AVG
23	MCGUSTY, Kameron	20-20	688:32	34.4	118-262	.450	34-96	.354	65-78	.833	11	77	88	4.4	46	0	61	40	4	41	335	16.8
2	WONG, Isaiah	20-19	678:44	33.9	109-246	.443	30-91	.330	58-77	.753	10	77	87	4.4	36	0	41	26	6	19	306	15.3
3	MOORE, Charlie	20-20	654:19	32.7	100-212	.472	35-88	.398	29-40	.725	7	40	47	2.4	56	2	98	42	4	44	264	13.2
11	MILLER, Jordan	19-17	618:06	32.5	95-157	.605	16-44	.364	25-31	.806	41	70	111	5.8	31	0	25	13	10	37	231	12.2
21	WAARDENBURG, Sam	18-17	557:60	31.0	62-115	.539	26-57	.456	28-37	.757	13	64	77	4.3	40	0	37	19	24	18	178	9.9
1	WALKER, Anthony	20-2	286:32	14.3	41-73	.562	3-11	.273	14-23	.609	18	37	55	2.8	34	1	13	17	7	19	99	5.0
4	JOSEPH, Bensley	20-0	291:48	14.6	20-52	.385	11-28	.393	7-9	.778	7	29	36	1.8	24	0	16	14	2	11	58	2.9
55	POPLAR, Wooga	18-0	119:57	6.7	10-23	.435	3-9	.333	4-10	.400	3	19	22	1.2	10	0	4	8	0	3	27	1.5
32	OOSTERBROEK, Thomas	1-0	00:45	0.8	0-0	.000	0-0	.000	1-2	.500	0	0	0	0.0	1	0	0	0	0	0	1	1.0
22	GAK, Deng	15-4	89:25	6.0	5-9	.556	0-0	.000	3-3	1.000	3	7	10	0.7	7	0	4	1	2	1	13	0.9
14	MILLER JR., Rodney	7-1	12:28	1.8	1-1	1.000	0-0	.000	2-2	1.000	1	0	1	0.1	3	0	0	2	0	0	4	0.6
10	GKOGKOS, Filippos	2-0	01:24	0.7	0-0	.000	0-0	.000	0-0	.000	0	1	1	0.5	0	0	0	0	0	0	0	0.0
Теа	im										26	25	51					5				
Tot	al	20	4000		561-1150	.488	158-424	.373	236-312	.756	140	446	586	29.3	288	3	299	187	59	193	1516	75.8
Ор	ponents	20	4000		536-1140	.470	151-437	.346	195-272	.717	206	489	695	34.8	302	5	323	285	67	115	1418	70.9

#### **Team Statistics**

	MIAMI	OPP
Scoring	1516	1418
Points per game	75.8	70.9
Scoring margin	+4.9	-
Field goals-att	561-1150	536-1140
Field goal pct	.488	.470
3 point fg-att	158-424	151-437
3-point FG pct	.373	.346
3-pt FG made per game	7.9	7.6
Free throws-att	236-312	195-272
Free throw pct	.756	.717
F-Throws made per game	11.8	9.8
Rebounds	586	695
Rebounds per game	29.3	34.8
Rebounding margin	-5.5	-
Assists	299	323
Assists per game	15.0	16.2
Turnovers	187	285
Turnovers per game	9.4	14.3
Turnover margin	+4.9	-
Assist/turnover ratio	1.6	1.1
Steals	193	115
Steals per game	9.7	5.8
Blocks	59	67
Blocks per game	3.0	3.4
Winning streak	2	-
Home win streak	0	-
Attendance	50039	100239
Home games-Avg/Game	10-5004	10-10024
Neutral site-Avg/Game	-	0-0

Date	Opponent		Score	Att.
12/04/2021	Clemson	W	80-75	3388
12/29/2021	NC State	w	91-83	3014
01/01/2022	Wake Forest	W	92-84	3376
01/05/2022	Syracuse	W	88-87	4506
01/08/2022	at Duke	W	76-74	9314
01/11/2022	at Florida St.	L	64-65	10339
01/18/2022	North Carolina	W	85-57	5979
01/22/2022	Florida St.	L	60-61	7972
01/26/2022	at Virginia Tech	W	78-75	7086
01/29/2022	at Georgia Tech	W	73-62	5135
02/02/2022	Notre Dame	L	64-68	6363
02/05/2022	at Virginia	L	58-71	14089
02/09/2022	Georgia Tech	w	79-70	3866
02/12/2022	at Wake Forest	W	76-72	7698
02/16/2022	at Louisville	W	70-63	12065
02/19/2022	Virginia	L	71-74	5596
02/22/2022	at Pittsburgh	W	85-64	7360
02/26/2022	Virginia Tech	L	70-71	5979
03/02/2022	at Boston College	W	81-70	4045
03/05/2022	at Syracuse	W	75-72	23108



### 2021-22 Miami (FL) Men's Basketball Combined Team Statistics All games

#### Page 1/1 as of Mar 21, 2022

Game Records					Score by Periods				
Record	Overall	Home	Away	Neutral	Team	1st	2nd	ОТ	тот
ALL GAMES	25-10	10-5	10-2	5-3	Miami (FL)	1193	1417		2616
CONFERENCE	14-6	6-4	8-2	0-0				6	
NON-CONFERENCE	11-4	4-1	2-0	5-3	Opponents	1121	1346	4	2471

#### Team Box Score

icu	III BOX SCOLE																					
No	Player				Total		3-Poir	nt	F-Thre	w		Reb	ounds									
NO.	riayei	GP-GS	MIN	AVG	FG-FGA	FG%	3FG-3FGA	3FG%	FT-FTA	FT%	OFF	DEF	тот	AVG	PF	DQ	Α	то	BLK	STL	PTS	AVG
23	MCGUSTY, Kameron	35-35	1187:13	33.9	218-459	.475	57-161	.354	120-148	.811	24	147	171	4.9	76	0	87	64	9	62	613	17.5
2	WONG, Isaiah	35-34	1177:58	33.7	198-433	.457	45-148	.304	103-136	.757	20	131	151	4.3	62	2	69	48	11	32	544	15.5
3	MOORE, Charlie	35-35	1138:13	32.5	168-368	.457	58-154	.377	53-72	.736	11	84	95	2.7	95	3	161	71	5	72	447	12.8
11	MILLER, Jordan	34-29	1052:30	31.0	140-253	.553	19-65	.292	44-62	.710	71	132	203	6.0	67	1	38	28	18	62	343	10.1
21	WAARDENBURG, Sam	33-32	993:38	30.1	99-187	.529	37-88	.420	43-62	.694	34	105	139	4.2	72	0	70	33	42	26	278	8.4
1	WALKER, Anthony	35-2	492:59	14.1	71-150	.473	8-31	.258	29-48	.604	26	57	83	2.4	59	2	22	26	15	26	179	5.1
55	POPLAR, Wooga	32-0	276:28	8.6	28-65	.431	6-26	.231	17-24	.708	8	35	43	1.3	20	0	11	15	0	9	79	2.5
4	JOSEPH, Bensley	34-0	459:46	13.5	25-72	.347	15-36	.417	15-18	.833	10	47	57	1.7	36	0	26	22	2	15	80	2.4
14	MILLER JR., Rodney	17-4	76:47	4.5	10-16	.625	0-0	.000	7-9	.778	2	8	10	0.6	13	0	2	3	1	2	27	1.6
22	GAK, Deng	25-4	124:50	5.0	8-14	.571	0-0	.000	7-8	.875	6	11	17	0.7	12	0	5	1	4	2	23	0.9
5	BEVERLY, Harlond	4-0	37:15	9.3	1-7	.143	0-2	.000	0-0	.000	1	6	7	1.8	5	0	5	2	0	2	2	0.5
32	OOSTERBROEK, Thomas	3-0	02:55	1.0	0-0	.000	0-0	.000	1-2	.500	0	0	0	0.0	1	0	0	0	0	0	1	0.3
10	GKOGKOS, Filippos	5-0	04:27	0.9	0-1	.000	0-1	.000	0-0	.000	0	1	1	0.2	0	0	0	0	0	0	0	0.0
Теа	m										44	49	93					11				
Tot	al	35	7025		966-2025	.477	245-712	.344	439-589	.745	257	813	1070	30.6	518	8	496	324	107	310	2616	74.7
Ор	ponents	35	7025		925-2009	.460	276-790	.349	345-500	.690	351	873	1224	35.0	536	11	529	486	119	177	2471	70.6

	MIAMI	OPP	Date	Opponent		Score	Att
Scoring	2616	2471	11/09/2021	Canisius	W	77-67	3234
Points per game	74.7	70.6	11/13/2021	UCF	L	89-95	2950
Scoring margin	+4.1	-	11/16/2021	at Fla. Atlantic	w	68-66	2772
Field goals-att	966-2025	925-2009	11/21/2021	Florida A&M	W	86-59	3175
Field goal pct	.477	.460	11/25/2021	vs Dayton	L	60-76	3514
3 point fg-att	245-712	276-790	11/26/2021	vs North Texas	W	69-63	3859
3-point FG pct	.344	.349	11/28/2021	vs Alabama	L	64-96	3127
3-pt FG made per game	7.0	7.9	12/01/2021	at Penn St.	W	63-58	8221
Free throws-att	439-589	345-500	12/04/2021	Clemson	w	80-75	3388
Free throw pct	.745	.690	12/08/2021	Lipscomb	w	76-59	2753
F-Throws made per game	12.5	9.9	12/12/2021	vs Fordham	w	72-66	6978
Rebounds	1070	1224	12/20/2021	Stetson	w	82-72	2232
Rebounds per game	30.6	35.0	12/29/2021	NC State	w	91-83	3014
Rebounding margin	-4.4	-	01/01/2022	Wake Forest	w	92-84	3376
Assists	496	529	01/05/2022	Syracuse	w	88-87	4506
Assists per game	14.2	15.1	01/08/2022	at Duke	W	76-74	9314
Turnovers	324	486	01/11/2022	at Florida St.	L	64-65	10339
Turnovers per game	9.3	13.9	01/18/2022	North Carolina	w	85-57	5979
Turnover margin	+4.6	15.5	01/22/2022	Florida St.	L	60-61	7972
Assist/turnover ratio	1.5	1.1	01/26/2022	at Virginia Tech	w	78-75	7086
Steals	310	177	01/29/2022	at Georgia Tech	w	73-62	5135
Steals per game	8.9	5.1	02/02/2022	Notre Dame	L	64-68	6363
Blocks	107	119	02/05/2022	at Virginia	L	58-71	14089
		3.4	02/09/2022	Georgia Tech	w	79-70	3866
Blocks per game	3.1	3.4	02/12/2022	at Wake Forest	w	76-72	7698
Winning streak	2	-	02/16/2022	at Louisville	W	70-63	12065
Home win streak	0	-	02/19/2022	Virginia	L	71-74	5596
Attendance	64383	111232	02/22/2022	at Pittsburgh	W	85-64	7360
Home games-Avg/Game	15-4292	12-9269	02/26/2022	Virginia Tech	L	70-71	5979
Neutral site-Avg/Game	-	8-9194	03/02/2022	at Boston College	W	81-70	4045
			03/05/2022	at Syracuse	W	75-72	23108

03/10/2022

03/11/2022

03/18/2022

03/20/2022

vs Boston College

vs Southern California

vs Duke

vs Auburn

71-69

76-80

68-66

79-61

11511

15994

14255

14316

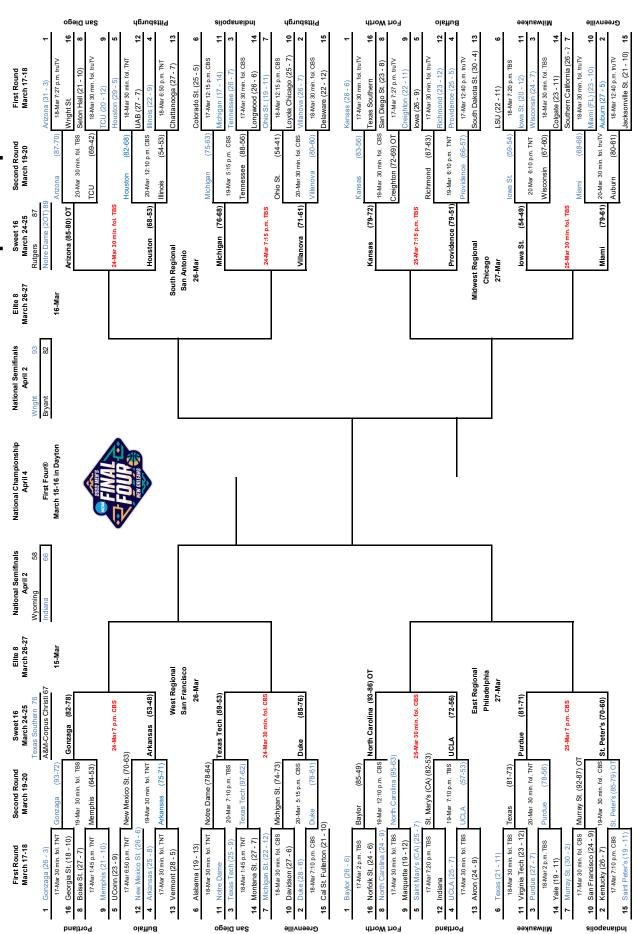
Wot

L

w

W

2022 NCAA Division I Men's Basketball Championship



First- and second-round sites for March 17 and 19 include Buffalo, Indianapolis, FL Worth and Portland. First- and second-round sites for March 18 and 20 include Greenville, Milwaukee, Pittsburgh and San Diego. Regional sites for March 24 and 26 are San Antonio and San Francisco. Regional sites for March 25 and 27 are Chicago and Philadelphia.