

2022 MIAMI BASEBALL GAME NOTES

Contact: Josh White • Miami Athletic Communications • 5821 San Amaro Drive • Coral Gables, FL 33146

Website: Miamihurricanes.com • Facebook • Twitter • Instagram: @CanesBaseball

Home to Four National Championships (1982, 1985, 1999, 2001) and 47 NCAA Postseason Appearances

SERIES INFORMATION

Dates: Friday, March 18, 2022 - Sunday, March 20, 2022 **Game Times (ET):** 6:00 p.m. | 3:00 p.m. | 1:00 p.m. **Site:** Clemson, S.C. | Doug Kingsmore Stadium (6,272)

TV: ACC Network Extra

Radio: WVUM 90.5 FM | WVUM.org (All games)

Twitter Updates: @CanesBaseball / @MiamiHurricanes

Live Stats: miamihurricanes.com **Postgame Recap:** miamihurricanes.com

Series History: Miami leads, 44-30-1 Coral Gables: Miami leads, 22-10-1 Clemson/Greenville: Clemson leads, 14-13

Neutral Site: Miami leads, 8-6

First Meeting: May 22, 1977 - Miami won, 10-3 **Last Meeting:** April 18, 2021 - Miami won, 3-2

Streak: Miami, three wins

MIAMI 11-5, 2-1 ACC

2021: 33-21, 20-15 ACC (second place, Coastal) **Last Game:** March 16, 2022 (Orlando, Fla.)

10-5 loss, at UCF

Head Coach: Gino DiMare (Miami, 1992)
DI Career: 97-50 (fourth season)
at Miami: 97-50 (fourth season)

vs. Clemson: 3-0

Friday: So LHP Carson Palmquist (3-1, 5.21 ERA)
Saturday: Fr RHP Karson Ligon (2-1, 1.71 ERA)

Sunday: TBA

#18 CLEMSON 14-2, 0-0 ACC

2021: 25-27, 16-20 ACC (fifth place, Atlantic) **Last Game:** March 15, 2022 (Jacksonville, Fla.)

6-1 loss, vs. Georgia State

Head Coach: Monte Lee (College of Charleston, 2000)

DI Career: 497-260 (14th season) **at Clemson:** 221-115 (seventh season)

vs. Miami: 2-8

 Friday:
 So RHP Mack Anglin (3-0, 1.71 ERA)

 Saturday:
 So RHP Nick Hoffmann (3-0, 3.60 ERA)

 Sunday:
 So RHP Nick Clayton (0-1, 6.14 ERA)

Twitter: @ClemsonBaseball



GAMES 17-19

Clemson, S.C. (Doug Kingsmore Stadium)



MIAMI HURRICANES (11-5, 2-1 ACC)

Head Coach: Gino DiMare (Miami, 1992)

Career Division I Record: 97-50 (fourth season) | Record at Miami: 97-50 (fourth season)



at

18 **CLEMSON** TIGERS (14-2, 0-0 ACC)

Head Coach: Monte Lee (College of Charleston, 2000)

Career Division I Record: 497-260 (14th season) | Record at Clemson: 221-115 (seventh season)


WEEKEND STORY LINES & NEWS

- Miami travels to Clemson for its first ACC road series of the year. The Hurricanes lead the all-time series, 44-30-1.
- The Hurricanes swept the Tigers at Alex Rodriguez Park at Mark Light Field last season, outscoring Clemson, 25-8.
- Miami's Carson Palmquist (3-1, 5.21 ERA) faces Clemson's Mack Anglin (3-0, 1.71 ERA) to begin the three-game set Friday.
- The Hurricanes are 43-28 (.606) in ACC play under fourth-year head coach Gino DiMare, including a 20-15 ledger in 2021.
- Sophomore CJ Kayfus paces UM in average (.339), RBI (19), on-base percentage (.447) and slugging percentage (.565).
- Freshman right-hander Karson Ligon leads the Hurricanes with 21 innings pitched, 25 strikeouts and a 1.71 ERA.
 Heading into its fifth week of the season, Miami is ranked 23rd by Collegiate Baseball and 24th by Perfect Game.
- A consensus preseason All-American, Palmquist is one of two Hurricanes that were named Preseason All-America.
 Palmquist was joined by sophomore infielder **Yohandy Morales**, who was tabbed a third-team pick by *Collegiate Baseball*.
- The Hurricanes, who posted a 33-21 mark a year ago, added the No. 1 recruiting class in the ACC, according to Baseball
- America, to a group of 15 returning players from a 2021 team that earned the 47th postseason appearance in UM history.
 Miami has qualified for the College World Series 25 times the second-most of any program nationwide, trailing only Texas (37). The Hurricanes' four national championships (1982, 1985, 1999, 2001) are tied for fifth-most all-time.

PROJECTED STARTERS







Saturday: RHP **Karson Ligon** 2-1. 1.71 ERA



Sunday: TBA

POTENTIAL STARTING LINEUP											
Pos.	#	Player	AVG	AB	R	Н	2B	3B	HR	RBI	SB-SBA
С	4	Maxwell Romero Jr.	.246	57	8	14	5	0	2	15	0-0
1B	2	CJ Kayfus	.339	62	18	21	6	1	2	19	3-5
2B	0	Dorian Gonzalez Jr.	.328	58	19	19	6	0	1	12	0-0
SS	19	Dominic Pitelli	.328	58	18	19	3	0	3	14	4-4
3B	35	Yohandy Morales	.281	64	10	18	7	1	2	11	1-1
LF	45	Edgardo Villegas	.423	26	8	11	3	0	1	8	0-0
CF	7	Jacob Burke	.321	56	16	18	2	0	2	18	2-3
RF	99	Lorenzo Carrier	.250	36	10	9	2	1	2	9	0-0
DH	13	Mike Rosario	.233	30	5	7	1	0	0	2	0-0
С	34	JD Jones	.167	6	2	1	0	0	0	0	0-0
C	61	Carlos Perez	.250	20	2	5	2	0	1	1	0-0
IF	16	Henry Wallen	.000	4	1	0	0	0	0	1	0-0
OF/IF	51	Renzo Gonzalez	.100	10	3	1	1	0	0	0	0-0
OF	39	Jacoby Long	.261	23	8	6	1	0	1	4	1-1
OF	53	Gaby Gutierrez	.100	10	1	1	0	0	0	0	0-0
OF	9	Zach Levenson	.214	14	3	3	1	0	2	4	0-0



2022	SCHEDULE (11-5, 2-1 ACC)	
FEBRUARY	′ (7-1)		
DATE	DAY	OPPONENT	TIME / RESULT
FEB. 18	FRIDAY	TOWSON	W, 10-8
FEB. 19	SATURDAY	TOWSON (Game 1)	W, 11-2
FEB. 19	SATURDAY	TOWSON (Game 2)	W, 13-2
FEB. 20	SUNDAY	TOWSON	W, 11-1
FEB. 23	WEDNESDAY	FAU	W, 9-1
	FRIDAY	HARVARD	L, 6-11
FEB. 26	SATURDAY	HARVARD	W, 2-1
FEB. 27	SUNDAY	HARVARD	W, 10-0
MARCH (4-	4)		
DATE `	DAY	OPPONENT	TIME / RESULT
MAR. 4	FRIDAY	FLORIDA	W, 5-2
MAR. 5	SATURDAY	FLORIDA	L, 1-8
MAR. 6	SUNDAY	FLORIDA@	L, 3-11
Mar. 8	Tuesday	at FIU	W, 12-5
MAR. 11	FRIDAY	BOSTON COLLEGE*	L, 12-11
MAR. 12	SATURDAY	BOSTON COLLEGE*@	W, 11-3
MAR. 13	SUNDAY	BOSTON COLLEGE*	W, 12-2
Mar. 16	Wednesday	at UCF	L, 5-10
Mar. 18	Friday	at Clemson*	6 p.m.
Mar. 19	Saturday	at Clemson*	3 p.m.
Mar. 20	Sunday	at Clemson*	1 p.m.
Mar. 23	Wednesday	at FAU	6:30 p.m.
MAR. 25	FRIDAY	NORTH CAROLINA*#	<u>7</u> p.m.
MAR. 26	SATURDAY	NORTH CAROLINA*	7 p.m.
MAR. 27	SUNDAY	NORTH CAROLINA*#	1 p.m.
Mar. 30	Wednesday	at FGCU	6:30 p.m.
APRIL (0-0)			
DATE `´	DAY	OPPONENT	TIME / RESULT
Apr. 1	Friday	at Duke*	6 p.m.
Apr. 2	Saturday	at Duke*	3 p.m.
Apr. 3	Sunday	at Duke*	12 p.m.
APR. 5	TUESĎAY	FGCU	6 p.m.
APR. 6	WEDNESDAY	FIU	6 p.m.
APR. 8	FRIDAY	VIRGINIA*@	7 p.m.
APR. 9	SATURDAY	VIRGINIA*	7 p.m.
APR. 10	SUNDAY	VIRGINIA*	1 p.m.
APR. 12	TUESDAY	FAU	6 p.m.
Apr. 14	Thursday	at Virginia Tech*	7 p.m.
Apr. 15	Friday	at Virginia Tech*	7 p.m.
Apr. 16	Saturday	at Virginia Tech*	2 p.m.
APR. 19	TUESDAY	BETHUNE-COOKMAN	6 p.m.
APR. 22	FRIDAY	PITTSBURGH*	7 p.m.
APR. 23	SATURDAY	PITTSBURGH*@	6 p.m.
APR. 24	SUNDAY	PITTSBURGH*	1 p.m.
APR. 26	TUESDAY	STETSON	6 p.m.
Apr. 29	Friday	at Georgia Tech*	6 p.m.
Apr. 30	Saturday	at Georgia Tech*%	4 p.m.
MAY (0-0)			
DATE	DAY	OPPONENT	TIME / RESULT
May 1	Sunday	at Georgia Tech*	1 p.m.
MAY 6	FRIDAY	NORTH DAKOTA STATE	7 p.m.
MAY 7	SATURDAY	NORTH DAKOTA STATE	7 p.m.
MAY 8	SUNDAY	NORTH DAKOTA STATE	1 p.m.
MAY 11	WEDNESDAY	UCF	6 p.m.
May 13	Friday	at Florida State*	7 p.m.
May 14	Saturday	at Florida State*@	7 p.m.
May 15	Sunday	at Florida State*\$	12 p.m.
MAY 17	TUESDAY	FGCU	6 p.m.
MAY 19	THURSDAY	NOTRE DAME*	7 p.m.
MAY 20	FRIDAY	NOTRE DAME*	7 p.m.
MAY 21	SATURDAY	NOTRE DAME*	1 p.m.
May 24-29	Tuesday-Sunday	ACC Tournament	TBA
* indicates Atl @ indicates ga # indicates ga	in CAPS, played at Mark L antic Coast Conference ga ame will be televised on A mes will be televised on Es me will be televised on Es	ACC Network Regional Sports Network	



Location	Coral Gables, Fla.
Enrollment	19,096
Founded	1925
Nickname	Hurricanes
Colors	Orange (PMS 1665), Green (PMS 3435) and White
President	Dr. Julio Frenk
Athletics Director	Dan Radakovich
Conference	Atlantic Coast Conference
Stadium / Capacity	Alex Rodriguez Park at Mark Light Field / 3,552
Ticket Office Phone	305-284-2263

BASEBALL COACHING / SUPPORT STAFF

Head Coach	Gino DiMare
Record at Miami	97-50 (fourth season)
Career Overall Record	97-50 (fourth season)

Associate Head Coach / Pitching

Assis. Coach / Recruiting / Catchers

Assistant Coach / Infielders

J.D. Arteaga (Miami '02)

Norberto Lopez (Nova Southeastern '99)

Brandon Brewer (West Florida '11)

Strength & Conditioning Coach
Athletic Trainer/Physical Therapist
Director of Baseball Operations / Camps
Director of Player Development
Administrative Assistant

H.R. Powell (Montclair State '13)
Julian Rivera (Ithaca College '13)
Robert "G.M." McDaniel (FIU '03)
Jonathan Anderson (Duke '07)
Liliana Macias (FIU '93)

PROGRAM HISTORY

First Year of Baseball	1940
All-Time Program Record	2,696-1,132-18 (.704)
College World Series Appearances / La	st 25 / 2016
College World Series Record	48-42 (.533)
NCAA Regional Appearances / Last	47 / 2021
NCAA Regional Record	129-50 (.721)
NCAA Super Regional Appearances / La	ast 12 / 2016
NCAA Super Regional Record	18-11 (.621)
Last Postseason Opponent	South Alabama / 2021
	Gainesville Regional Final (Gainesville, Fla.)
Result	Lost, 2-7

POSTSEASON HISTORY

National Championships: 4 (1982, 1985, 1999, 2001)

College World Series Appearances: 25 (1974, 1978, 1979, 1980, 1981, 1982, 1984, 1985, 1986, 1988, 1989, 1992, 1994, 1995, 1996, 1997, 1998, 1999, 2001, 2003, 2004, 2006, 2008, 2015, 2016)

Super Regional Appearances: 12 (1999, 2000, 2001, 2002, 2003, 2004, 2005, 2006, 2008, 2010, 2015, 2016)

Super Regional Titles: 8 (1999, 2001, 2003, 2004, 2006, 2008, 2015, 2016)

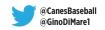
NCAA Regional Appearances: 47 (1971, 1973, 1974, 1975, 1976, 1977, 1978, 1979, 1980, 1981, 1982, 1983, 1984, 1985, 1986, 1987, 1988, 1989, 1990, 1991, 1992, 1993, 1994, 1995, 1996, 1997, 1998, 1999, 2000, 2001, 2002, 2003, 2004, 2005, 2006, 2007, 2008, 2009, 2010, 2011, 2012, 2013, 2014, 2015, 2016, 2019, 2021)

NCAA Regional Titles: 29 (1974, 1978, 1979, 1980, 1981, 1982, 1984, 1985, 1986, 1988, 1989, 1992, 1994, 1995, 1996, 1997, 1998, 1999, 2001, 2002, 2003, 2004, 2005, 2006, 2008, 2010, 2015, 2016)



All games carried on WVUM 90.5 FM

All non-linear home games will be televised on ACC Network Extra







2022 UNIVERSITY OF MIAMI BASEBALL ROSTER

NO	. NAME	POS.	в/т	HT.	WT.	YR.	CL.	HOMETOWN / PREVIOUS SCHOOL
0	Dorian Gonzalez Jr.	INF	L/R	5-9	188	<u>YR.</u> 1	Fr.	Miami, Fla. / Belen Jesuit
2	CJ Kayfus	INF	L/L	6-0	188	2	So.	Wellington, Fla. / Palm Beach Central
4	Maxwell Romero Jr.	C	L/R	6-1	218	3	Jr.	Miramar. Fla. / Pembroke Pines Charter // Vanderbilt
7	Jacob Burke	OF	R/R	6-1	208	3	So.	St. Francisville, La. / University // Southeastern Louisiana
9	Zach Levenson	OF	R/R	6-2	210	2	Fr.	Oviedo, Fla. / Lake Howell / Seminole State College of Florida
10	JP Gates	LHP	L/L	6-2	233	4	Jr.	Brooksville, Fla. / Nature Coast
13	Mike Rosario	OF	L/L	6-1	209	4	Jr.	Newberry, Fla. / Hatcholz // St. Johns River State
14	Carson Palmquist	LHP	L/L	6-3	185	3	So.	Fort Myers, Fla. / Riverdale
16	Henry Wallen	INF	L/R	6-0	188	3	Fr.	Miami, Fla. / South Dade // Miami Dade College
17	Rafe Schlesinger	LHP	L/L	6-3	199	1	Fr.	Holbrook, N.Y. / Sachem East
18	Alex McFarlane	RHP	R/R	6-4	215	3	So.	St. Thomas, U.S. Virgin Islands / Habersham Central
19	Dominic Pitelli	INF	L/R	5-11	175	2	So.	Miami, Fla. / Doral Academy
21	Andrew Walters	RHP	R/R	6-4	220	3	So.	Palm Bay, Fla. / Bayside // Eastern Florida State
22	Anthony Arguelles	RHP	R/R	5-10	195	4	Jr.	Miami, Fla. / Columbus // Santa Fe College
24	Alejandro Rosario	RHP	R/R	6-1	184	2	So.	Miami, Fla. / Miami Christian
28	Ariel Garcia	INF	R/R	6-2	195	1	Fr.	Homestead, Fla. / Columbus
30	Karson Ligon	RHP	R/R	6-1	208	1	Fr.	Sarasota, Fla. / Riverview
31	Gage Ziehl	RHP	R/R	6-0	212	1	Fr.	Macedon, N.Y. / Penfield
32	Ronaldo Gallo	RHP	R/R	6-6	176	3	So.	Miami, Fla. / Miami Southridge // FGCU
34	JD Jones	С	R/R	6-0	208	1	Fr.	Boulder, Colo. / Fairview
35	Yohandy Morales	INF	R/R	6-4	208	2	So.	Miami, Fla. / Braddock
36	David Rossow	RHP	R/R	6-3	210	1	Fr.	Boca Raton, Fla. / Cadrinal Gibbons
39	Jacoby Long	OF	R/R	6-1	183	2	So.	Palm Beach Gardens, Fla. / Dwyer
44	Matt Raudelunas	LHP	L/L	6-2	208	5	R-Jr.	Madison, N.J. / Madison // St. John Fisher College
45	Edgardo Villegas	OF	L/L	5-8	185	1	Fr.	Vega Alta, Puerto Rico / Doral Acaemy
49	Alejandro Torres	RHP	R/R	6-1	238	3	So.	Miami, Fla. / Belen Jesuit / FIU
51	Renzo Gonzalez	OF/INF	L/L	5-11	198	1	Fr.	Miami, Fla. / Doral Academy
52	Jake Garland	RHP	R/R	6-5	236	3	So.	Jupiter, Fla. / Jupiter
53	Jordan Dubberly	RHP	R/R	6-1	198	5	R-Jr.	Hazlehurst, Ga. / Jefferson Davis // Georgia // St. Johns River State
55	Gaby Gutierrez	OF	R/R	5-10	212	1	Fr.	Miami, Fla. / Doral Academy
61	Carlos Perez	С	R/R	6-1	200	2	So.	Miami, Fla. / Florida Christian
99	Lorenzo Carrier	OF	R/R	6-5	218	1	Fr.	Bear, Del. / Appoquinimink

COACHING STAFF

Head Coach: 6 Gino DiMare (Fourth season, 23rd season at Miami, Miami '92) Associate Head Coach / Pitching: 33 J.D. Arteaga (20th season, Miami '97)

Assistant Coach / Recruiting Coordinator / Catchers / Hitters: 8 Norberto Lopez (Seventh season, Nova Southeastern '99)

Assistant Coach / Infielders: 47 Brandon Brewer (First season, West Florida '11)

SUPPORT STAFF

Director of Baseball Operations: Robert "GM" McDaniel (22nd season, FIU '03)
Director of Player Development: Jonathan Anderson (Third season, Duke, '07)
Strength and Conditioning Coach: H.R. Powell (Seventh season, Montclair State '13)
Athletic Trainer/Physical Therapist: Julian Rivera (Fifth season, Ithaca College '13)

Administrative Assistant: Liliana Macias (Ninth season, FIU '93) Athletic Communications: Josh White (First season, Miami '20)

PRONUNCIATION GUIDE

PLAYERS

0 Dorian Gonzalez Jr. - door-ree-un

2 CJ Kayfus - KAY-fuss 16 Henry Wallen - WALL-in

17 Rafe Schlesinger - Rhymes with Safe SLESS-injure

18 Alex McFarlane - Mick-FAR-Lin 19 Dominic Pitelli - pih-TELL-ee 22 Anthony Arguelles - Arr-GWAY-yez

28 Ariel Garcia - AIR-ee-uhl 30 Karson Ligon - Lig-un 31 Gage Ziehl - Rhymes with Rage Teal

32 Ronaldo Gallo - gah-YO

35 Yohandy Morales - Yo-AHN-dee mor-AH-less

36 David Rossow - Ros-so

44 Matt Raudelunas - RAW-de-lunas

45 Edgardo Villegas - ed-GAHR-do Vee-YAH-gas

53 Jordan Dubberly - DUBB-err-lee 61 Carlos Perez - CAR-los PEHR-ess COACHES

6 Gino DiMare - dih-MARR-ee

8 Norberto Lopez - Nor-BEAR-toe LOW-pez

33 J.D. Arteaga - are-tee-AH-guh









GINO DIMARE

HEAD COACH

THE HURRICANES' SKIPPER

UM Associate Head Coach 2011-2018 UM Assistant Head Coach 2008 UM Assistant Coach 1998-2007 UM Outfielder 1989-92



Gino DiMare became the ninth head baseball coach in University of Miami history, elevating to the helm of the program prior to the 2019 season.

DiMare previously served as associate head coach in charge of hitting, as well as the baseball program's ecruiting coordinator. Overall, 2021 marked DiMare's 22nd year as a member of the Hurricanes baseball staff. DiMare rejoined the University of Miami baseball program after three years away from the program in 2011. Prior to his exit in 2008, DiMare served as the Canes recruiting coordinator and hitting coach over his final nine seasons. He held the title of assistant head coach during the 2008 season – a year the Canes won the Atlantic Coast Conference championship before advancing to the College World Series.

In 2021, the Hurricanes returned to the postseason for the second time under DiMare's leadership. In a year that began with a series victory at preseason No. 1 Florida, Miami finished the regular season second in the ACC Coastal and traveled to the Gainesville Regional.

Lefty Carson Palmquist was a consensus All-American and earned first-team honors from the NCBWA and Perfect Game. Palmquist headlined Miami's four All-ACC selections with a first-team pick, while catcher Adrian Del Castillo, outfielder Christian Del Castillo and infielder Anthony Vilar were picked for the second team. Palmquist and nfielder Yohandy Morales were selected to the ACC All-Freshman team, while Palmquist, Morales and right-hander Alejandro Rosario earned Freshman All-America honors.

After the season, Adrian Del Castillo (2nd round, Arizona), Jake Smith (6th round, LA Angels) and Anthony Vilar 15th round, San Diego) were all selected in the MLB Draft and right-hander Daniel Federman signed a free agent contract with the Baltimore Orioles.

Miami proved to be one of the top teams in the country during a shortened 2020 season. The Canes went 12-4 and finished the season ranked as high as No. 5 by Baseball America and in the top 15 of all six major polls. A preseason pick to win the ACC Coastal, Miami went 3-0 in conference play before the COVID-19 pandemic ended the season prematurely.

The 2020 Hurricanes featured a pair of All-Americans, as standout right-handed pitchers Brian Van Belle and Chris McMahon were both selected to Collegiate Baseball's All-America Second Team.

After the season, three Hurricanes were selected in the MLB First-Year Player Draft. Sophomore right-hander Slade Cecconi was taken with the 33rd overall pick by the Arizona Diamondbacks, becoming the 29th Hurricane to be selected in the first round of an MLB Draft. McMahon, a junior right-hander, went in the second round to the Colorado Rockies and junior shortstop Freddy Zamora was taken in the second round by the Milwaukee Brewers

With three players drafted, Miami tied Mississippi State and Texas A&M with the most selections among the top 60 picks in the 2020 MLB Draft. Van Belle and fellow right-hander Tyler Keysor signed free agent contracts following the shortened five-round MLB Draft, joining the Red Sox and Reds organizations, respectively.

Miami had an impressive first season under his tutelage, winning 41 games and returning to the NCAA postseason for the first time since 2016. The Canes earned the 46th postseason berth in program history and reached the Starkville Regional final before falling to No. 6 Mississippi State. The Hurricanes went 18-12 in ACC play in 2019, winning seven conference series and turning in their best conference record since 2016.

Four Canes were named All-ACC, as redshirt sophomore Michael Amditis, freshman Adrian Del Castillo and redshirt junior Brian Van Belle were selected to the All-ACC Second Team, while sophomore Raymond Gil was named to the All-ACC Third Team. Del Castillo was also one of 12 players picked for the 2019 ACC All-Freshman Team and earned Freshman All-America honors from Baseball America, D1 Baseball, Collegiate Basebali Newspaper and Perfect Game.

The 2019 Canes hit an ACC-best 85 home runs on the season, the most since Miami hit 106 in 2010. First baseman Alex Toral smashed a conference-leading 24 home runs on the season that ranked third in Division I and moved him into a tie with Yonder Alonso for the second-most home runs by a Hurricane in a single season.

Twelve different Hurricanes hit at least one home run in 2019, sparking an explosion of power from the Miami bats that matched the 2018 season home run total of 23 after just 15 games in 2019. The Canes' 85 homers were more than the combined team home run total of 58 from the previous two seasons (35 in 2017 and 23 in 2018).

The Hurricanes qualified for their second straight College World Series berth and 25th in program history in 2016. Under DiMare's guidance as hitting coach, five field players (Zack Collins – first round, Willie Abreu – sixth round, Brandon Lopez – 10th round, Jacob Heyward – 18th round, Johnny Ruiz – 28th round) were selected in the 2016 MLB First-Year Player Draft. Collins was named a first-team All-American by several publications, and became Miami's first first-round draft pick since Yasmani Grandal in 2010 when he was selected by the Chicago White Sox with the No. 10 overall pick.

In 2015, DiMare guided the Hurricanes to the No. 1 national ranking in offense. Miami scored 547 runs over the season, which ranked first nationally at an average of 8.16 runs per game. Miami's offense, which ranked No. 7 nationally in batting average (.307) and No. 2 in on-base percentage (.417), led the way to the team's 24th College World Series appearance in program history and second straight ACC Coastal Division title.



DiMare's impact on the program was felt immediately upon his return in 2012, as the first recruiting class under his watch was ranked among the top 10 by two national publications. Miami's incoming 2012 freshman class was ranked No. 10 by Baseball America, its first top-10 ranking from BA since 2006, and No. 9 by Collegiate Baseball. One of those newcomers, third baseman David Thompson, earned Freshman All-America honors from Perfect Game following the conclusion of the 2013 season.

Previously, DiMare helped recruit and coach players such as Yonder Alonso, Ryan Braun, Jon Jay, Gaby Sanchez, Danny Valencia and Jemile Weeks - all of whom have reached the big leagues in recent years. DiMare's accomplishments on the recruiting scene during his nine years in the capacity of recruiting coordinator are as impressive as the Hurricanes' annual postseason results. His 2001 class was rated among the top five nationally and his 2003 class was ranked among the top 15 nationally.

UM's 2008 recruiting class, which was targeted primarily by DiMare, was ranked second Collegiate Baseball and fifth by Baseball America prior to the 2007 season. That includes raun, the 2005 ACC Player of the Year and Cesar Carrillo, the ACC's Pitcher of the Year that same season. Braun and Carrillo were also Miami's two first-round draft picks in 2005. DiMare has also kept Florida's top talent home, including 2006 first-round pick Chris Perez (Holmes Beach) and second-round pick Jay (Miami).

DiMare's offensive teams also proved to be some of the best in the history of the Hurricanes program. UMiami's offense ranked among the top 10 in school history in eight of DiMare's nine seasons as the club's hitting instructor. The 2005 team hit .321, the seventhbest team batting average in school history and the 2004 squad finished the season with a .330 batting average, which ranks fourth in school history. UM's .310 average in 2006 was only bested by five teams that were not under the guidance of DiMare, dating back 62 years.

The 1999 Hurricanes posted the third-best batting average in school history with a .333 mark, while the 2000 team finished with a .323 batting average that ranks sixth all time. liami batted .315 in 2003 and .314 in 2002 (10th). The 2008 team that advanced to the College World Series and spent much of the season atop the national collegiate baseball polls finished the year hitting at a school eighth-best .320 average, while also ranking tied for second in home runs (106), fourth in slugging percentage (.541), eighth in total bases (1,202) and RBI (517), tied for ninth in doubles (135) and 10th in hits (711).

DiMare has long been associated with the Miami baseball program. First, he was a fan as a kid growing up in South Florida. Then, DiMare was a player for the Hurricanes following a stellar career at Miami Westminster Christian. He was a standout outfielder for the Canes from 1989-92, with a career batting average of .290. He currently ranks among UM's leaders in career games played (243), career stolen bases (93) and total sacrifices (36). In 1991, DiMare led the Hurricanes with a .353 batting average.

Following his career in Coral Gables, he was signed as a free agent by the Boston Red ox. He played the 1992-93 seasons in the Red Sox minor league system in Winter Haven and Ft. Lauderdale. Upon returning to Miami, DiMare spent the 1996 season as an assistant coach at Westminster - the 1996 High School National Champions. DiMare then returned to UM in 1997 and was a volunteer coach for three seasons, in charge of outfielders and

DiMare currently resides in Miami with his wife, Denise, and four daughters: Nicolette, Gianna, Giselle and Gina







MIAMI CONTINUES ROAD TRIP AT CLEMSON

- After a midweek meeting at UCF, the Hurricanes head to Clemson for their first ACC road series of the year.
- Miami leads the all-time series against the Tigers, 44-30-1, after sweeping the Tigers at Mark Light Field last season.
- The Hurricanes are 43-28 (.606) in ACC action under fourth-year head coach **Gino DiMare**, including a 20-15 mark in 2021.
- Left-handed pitcher **Carson Palmquist** (3-1, 5.21 ERA) draws the start opposite righty **Mack Anglin** (3-0, 1.71 ERA) Friday evening to begin the three-game set.

HURRICANES DROP FIRST MIDWEEK CONTEST

- Despite hitting two home runs, Miami fell to the UCF Knights, 10-5, Wednesday evening at John Euliano Park.
- Outfielder **Zach Levenson** rocketed a solo shot over the center field fence to tie the game, 1-1, and first baseman **CJ Kayfus** blasted his first career grand slam in the ninth.
- Third-year right-handed pitcher **Jake Garland** tossed four frames, holding UCF to one unearned run on just two hits.
- The Knights capitalized on three defensive miscues to pick up their first win against the Hurricanes in Orlando.

MIAMI IN THE POLLS

- The Miami Hurricanes are ranked in the top 25 in two polls, checking in at No. 23 by *Collegiate Baseball* and No. 24 by Perfect Game.
- The Hurricanes have been slotted as high as No. 18 by Perfect Game this season.

KAYFUS IN THE LEADOFF SPOT

- Sophomore **CJ Kayfus** has provided a spark at the top of Miami's lineup.
- Kayfus has reached base safely in all 16 games this season and 22 consecutive contests, dating back to last year.
- The Wellington, Fla. native leads the Hurricanes in average (.339), RBI (19), on-base percentage (.447), slugging percentage (.565) and total bases (35).
- As a freshman, Kayfus hit .298 with three homers and six RBI, playing in 40 games, including 10 starts.
- The 6-foot, 188-pound first baseman was named to the 2021 All-Gainesville Regional team after hitting .308 in three games.

PITELLI PLAYING PIVOTAL ROLE

- Shortstop **Dominic Pitelli** has been one of the Hurricanes' hottest hitters over the first month of the season.
- Pitelli is batting .328 with a team-high three home runs and four stolen bases.
- During the sophomore's nine-game hitting streak, Pitelli is slashing .433/.486/.700 with two homers and eight RBI.
- In his debut campaign, the Miami native hit .219 with four round-trippers and 14 RBI.
- Pitelli has appeared in 68 games, making 66 starts, since arriving at The U.

2022 ACC PRESEASON POLL

Atlantic Division

1. Florida State (8) - 88 2. NC State (1) - 76

3. Notre Dame (3) - 70

4. Louisville (2) - 64

5. Clemson - 43

6. Wake Forest - 35

7. Boston College - 16

Coastal Division

1. Georgia Tech (8) - 91 2. Virginia (5) - 77

3. Miami (1) - 71

4. Duke - 60

5. North Carolina - 44

6. Virginia Tech - 25

7. Pittsburgh - 24

Overall Champion:

Florida State

HOME RUN TRACKER (18)

2/18 Towson Pitelli so	olo B-2
2/18 Towson Burke so	olo B-5
2/19 Towson-1 Gonzalez Jr. so	olo B-2
2/19 Towson-1 Carrier 2-	-R B-6
2/19 Towson-1 Levenson 2-	-R B-8
2/19 Towson-2 Morales so	olo B-5
2/20 Towson Carrier G	iS B-2
2/20 Towson Romero Jr. 3-	-R B-3
2/23 FAU Long 2-	-R B-7
2/27 Harvard Burke 3-	-R B-1
2/27 Harvard Kayfus so	olo B-3
2/27 Harvard Perez so	olo B-6
3/4 Florida Morales 2-	-R B-4
3/5 FIU Romero Jr. 3-	-R T-7
3/11 Boston College Villegas 2-	-R B-7
3/12 Boston College Pitelli so	olo B-3
3/16 UCF Levenson so	olo T-2
3/16 UCF Kayfus G	iS T-9

GAME-WINNING HIT/RBI

	UAITL	MINIMINE	IIIII/KL	4
DATE	OPP.	PLAYER	HIT / RBI	INNING
2/18	Towson	Carrier	3B / 1 RBI	B-6
2/19	Towson-1	Morales	2B / 1 RBI	B-3
2/19	Towson-2	Kayfus score	d on WP	B-3
2/20	Towson	Carrier	GS / 4 RBI	B-2
2/23	FAU	Romero Jr.	SF / 1 RBI	B-3
2/26	Harvard	Romero Jr.	2B / 1 RBI	B-5
2/27	Harvard	Gonzalez Jr.	scored on WP	B-1
3/4	Florida	Morales	2B / 1 RBI	B-5
3/5	FIU	Romero Jr.	HR / 3 RBI	T-7
3/12	Boston Coll	lege Pitelli	SF / 1 RBI	B-4
3/13	Boston Coll	lege Kayfus	GO / 1 RBI	B-4

ACC YEAR-BY-YEAR RECORDS

2021	20-15	Second Place, Coastal			
2020	3-0	First Place, Coastal*			
2019	18-12	Second Place, Coastal			
2018	16-13	Third Place, Coastal			
2017	16-13	Third Place, Coastal			
2016	21-7	First Place, Coastal			
2015	22-8	First Place, Coastal			
2014	24-6	First Place, Coastal			
2013	14-16	Fifth Place, Coastal			
2012	16-14	Third Place, Coastal			
2011	19-10	Fourth Place, Coastal			
2010	20-10	Third Place, Coastal			
2009	18-12	Third Place, Coastal			
2008	23-5	First Place, Coastal			
2007	17-13	Third Place, Coastal			
2006	17-13	Fourth Place, Coastal			
2005	19-10-1	Third Place, ACC#			
		/ Coastal division split			
* season shortened due to COVID-19					

LAST TEN MATCHUPS (Miami, 8-2)

4/18/21	Clemson 2, Miami 3 (Coral Gables)
4/17/21	Clemson 2, Miami 10 (Coral Gables)
4/16/21	Clemson 3, Miami 12 (Coral Gables)
5/24/18	Miami 1, Clemson 7 (Durham)
4/14/18	Miami 3, Clemson 8 (Clemson)
4/14/18	Miami 6, Clemson 1 (Clemson)
4/13/18	Miami 12, Clemson 11 [12] (Clemson)
3/27/16	Clemson 5, Miami 10 (Coral Gables)
3/26/160	Clemson 4, Miami 5 [11] (Coral Gables)
3/25/16	Clemson 8, Miami 9 (Coral Gables)





PITCHERS POISED FOR PRODUCTIVE 2022

- A guintet of sophomores anchor the Hurricanes' pitching staff: Jake Garland, Alex McFarlane, Carson Palmquist, Alejandro Rosario and Andrew Walters.
- Garland made a team-leading 13 starts in his second year in the orange and green. The Jupiter, Fla., native tossed a team-high 68 innings en route to a 6-4 record in 2021.
- McFarlane, who is considered one of the top-pitching prospects in the upcoming MLB First-Year Player Draft, appeared as both a starter and reliever in 2021. The flamethrowing right-hander notched a 2-1 record with a 4.50 ERA in 34 innings pitched last season.
- Palmquist, who finished third in the nation with 14 saves a season ago, made the move into the starting rotation in his third year. The southpaw was tabbed a consensus preseason All-American ahead of the 2022 season after posting a 2.22 ERA and 75 punchouts last year.
- Rosario was a 2021 Perfect Game Freshman All-America second team after totaling 11 starts. In his debut season, the right-hander recorded a 6-4 mark with 55 strikeouts.
- Walters, who is in his first year as the Hurricanes' closer, led Miami with a 1.46 ERA in 2021. The Palm Bay, Fla., native struck out 36 hitters over 24.2 innings and held opponents to a .221 average.

PALMQUIST ON THE BUMP

- Third-year left-handed pitcher **Carson Palmquist** enters the 2022 season as a unanimous preseason All-American and National Player of the Year candidate.
- Palmquist, who led the Hurricanes with 75 strikeouts, was one of only two freshmen among the 10 finalists for the 2021 NCBWA Stopper of the Year award after pacing the ACC and finishing third nationally with 14 saves.
- The southpaw collected first-team All-America recognition from NCBWA and Perfect Game, while he received second-team honors from Baseball America. D1 Baseball and Collegiate Baseball.
- The All-ACC First Team selection went 1-1 with a 2.22 ERA and held opponents to a .143 batting average.
- In the shortened 2020 season, Palmquist made eight appearances as a reliever, finishing with a 2.31 ERA. He tallied 15 strikeouts over 11.2 innings.

PALMQUIST ON GOLDEN SPIKES LIST

- Left-handed pitcher Carson Palmquist was among the 55 players named to the preseason Golden Spikes Award watch list, as announced by USA Baseball.
- Miami has had 14 different players named to the preseason Golden Spikes Award watch list since 2008.
- Chris Hernandez (2009-10), Zack Collins (2015-16) and Adrian Del Castillo (2020-21) each were two time selections, while Yonder **Alonso** (2008), **Jemile Weeks** (2008), **Ryan Jackson** (2009), Yasmani Grandal (2010). Harold Martinez (2011). Peter O'Brien (2012), Andrew Suarez (2015), Carl Chester (2017), Chris McMahon (2020) and **Alex Toral** (2021) preceded Palmquist as preseason honorees.

2022 MIAMI HURRICANES TEAM LEADERS

OFFENSE

Average: Kayfus (.339) Games Plaved: Six Tied (16) Games Started: Six Tied (16)

At Bats: Morales (64) Runs: Gonzalez Jr. (19)

Hits: Kayfus (21) **Doubles**: Morales (7)

Triples: Three Tied (1)

Home Runs: Pitelli (3)

Runs Batted In: Kavfus (19) Total Bases: Kayfus (35)

Slugging: Kayfus (.565)

Walks: Burke/Romero Jr. (11) On-Base: Kavfus (.447)

Steals: Pitelli (4)

PITCHING

ERA: Ligon (1.71) Wins: Palmquist (3) Losses: Five Tied (1) Appearances: Ziehl (8) **Starts:** Garland/Palmquist (4) Complete Games: --- (0) Saves: Walters (3) **Innings**: Ligon (21.0) Hits Allowed: Rosario (18) Runs Allowed: Rosario (17) Earned Runs Allowed: Rosario (14)

Walks: Palmquist (10) Strikeouts: Ligon (25) Wild Pitches: McFarlane (3) **B/AVG**: Ligon (.167)

THE LAST TIME A HURRICANE...

Led Off Game with HR...

Back-to-Back Games with Leadoff HR...

Had Six Hits in a Game...

Five Hits...

Two Hits in One Inning...

Hit Three HRs in a Game...

Hit Two HRs in a Game...

Hit Two HRs in One Inning...

Hit Pinch Hit HR...

Hit Walk-off HR...

Hit Inside the Park HR...

Hit Grand Slam...

Hit for the Cycle...

Recorded 10 RBI in One Game...

Nine RBI... Eight RBI...

Seven RBI...

Six RBI...

Threw Complete Game Shutout... Recorded Back-to-Back CG's... Recorded CG 1-Hit S/O... Recorded a Perfect Game... Recorded a No-Hitter (non-PG)...

Struck Out 10 Batters... Recorded Three-Pitch Inning... Recorded Three Pickoffs in a Game...

Jordan Lala (4/27/2021 vs. FGCU) Charlton Jimerson (6/09/2001, 6/11/2001) Mark Sobolewski (3/18/2008 vs. Cornell) Raymond Gil (5/10/2019 at Wake Forest) Anthony Vilar (5/8/2021 vs. App State) David Thompson (5/15/2015 vs. Georgia Tech) Alex Toral (4/16/2021 vs Clemson) Kevin Brown (3/16/1999 vs. Ohio State) Carlos Perez (2/27/2022 vs. Harvard) Alex Toral (3/6/2020 vs. Pittsburgh) Paco Figueroa (5/8/2005 vs. Jacksonville) CJ Kayfus (3/16/2022 at UCF) Gaby Sanchez (5/2/2003 vs. Pace)

Kevin Brown (5/27/2001 vs. Stetson) David Thompson (5/15/2015 vs. Georgia Tech) Danny Valencia (4/9/2005 vs. Virginia) Michael Burns (3/12/2017 vs. Georgia Tech) Alex Toral (3/23/2021 at FAU)

Jeb Bargfeldt (5/17/2018 vs. Boston College) David Gil (5/12/2000, 5/27/2000) Thomas Woodrey (5/14/2015 vs. Georgia Tech) Javi Salas (3/4/2014 vs. Villanova) Alex Fernandez (3/18/1989 vs. Maine)

Chris McMahon (2/29/2020 vs. Towson) Chris Hernandez (6/2/2010 vs. Florida) Brian Walker (3/16/2001 vs. East Carolina)







WALTERS ON STOPPER OF THE YEAR LIST

- Right-handed pitcher **Andrew Walters** was among the 66 players named to the initial watch list for the 17th Annual National Collegiate Baseball Writers Association Stopper of the Year Award. given to the top relief pitcher in NCAA Division I Baseball.
 - Walters notched a 1.46 ERA in his debut season in the orange

green. The Palm Bay, Fla., native racked up 36 strikeouts and held opposing hitters to a .221 batting average over 24.2 innings.

• Brvan Garcia. Miami's all-time saves leader, is the lone Hurricane to win the award, garnering the honor in 2016.

PAIR ON BRAGAN AWARD LIST

- Infielder Yohandy Morales and catcher Maxwell Romero Jr. were among the 44 players named to the Bobby Bragan Collegiate Slugger Award Watch List for the 2022 college baseball season.
- The Bobby Bragan Collegiate Slugger Award (BBCSA) presented by SR Bats is based on performance at the plate. academics and personal integrity. The 44 players on the watch list represent 18 conferences around the country, including all five power conferences.
- The BBCSA originally started out in 2017 as an honor going to the top college hitter in Texas. In 2019, the BBCSA expanded becoming a regional award covering Division I programs in Texas. Arkansas, Louisiana, New Mexico and Oklahoma. Last year's winner was Connor Norby from East Carolina University.

TWO CANES NAMED PRESEASON ALL-AMERICA

- The Hurricanes had two different players selected to a Preseason All-America team in advance of the 2022 season: LHP Carson Palmquist and INF Yohandv Morales.
- Palmquist is the third Hurricane to be named a unanimous preseason All-American in the last 13 years, joining **Zack Collins** and Adrian Del Castillo. Morales looks to build off his stellar Freshman campaign, where he was named a Freshman All-American by Collegiate Baseball.

WAY TO GO, YOYO

- Yohandy Morales enters the 2022 season as one of the most prolific hitters in the ACC.
- Morales brings his big bat back to the heart of Miami's lineup after pacing the team with 13 doubles, three triples, 11 home runs, 45 RBI, .532 slugging percentage, 44 runs scored and 13-multi RBI games in his debut campaign.
- The All-ACC Freshman Team and Collegiate Baseball Freshman All-America selection posted a .284 batting average and .874 OPS in 2021, making 53 starts primarily at third base.
- Morales was named to the All-Gainesville Regional team after leading the Hurricanes with a .444 average, a homer and two RBI.

DYNAMIC DUO BEHIND THE DISH

- Carlos Perez and Maxwell Romero Jr. provide the Hurricanes with a pair of elite backstops.
- Perez, who appeared in 19 games and made 12 starts a year ago, is one of the finest defensive catchers in the country.
- The Miami native had a .422 slugging percentage as a key rookie bat behind now Diamondbacks farmhand Adrian Del Castillo.

USA TODAY COACHES POLL (3/14)

- 1) Mississippi
- 2) Texas
- 3) Vanderbilt
- 4) Arkansas
- 5) Tennessee
- 6) Oregon State
- 7) Notre Dame*
- 8) Louisiana State
- 9) Florida*
- 10) Georgia Tech*
- Stanford 11)
- Florida State* 12)
- 13) Texas Tech
- 14) Liberty
- 15) Oklahoma State
- 16) Arizona
- T17) Virginia*
- T17) North Carolina*
- 19) Clemson*
- 20) Georgia
- 21) Texas Christian
- 22) Maryland
- 23) Texas State
- 24) Mississippi State
- 25) Gonzaga

COLLEGIATE BASEBALL TOP 25 (3/14)

- Vanderbilt
- 2) Tennessee
- 3) Oregon State
- 4) Louisiana State
- 5) Virginia*
- 6) Texas
- 7) Notre Dame*
- 8) Georgia Tech*
- 9) Mississippi
- 10) Georgia
- 11) North Carolina*
- 12) Liberty
- 13) Florida*
- 14) Stanford
- 15) Texas State
- 16) Arizona
- 17) Texas Tech
- 18) Arkansas
- 19) Purdue
- 20) Clemson*
- 21) Old Dominion
- 22) Florida State*

23) Miami

- 24) Gonzaga
- 25) Southern California

HURRICANES IN THE RANKINGS

- Collegiate Baseball Top 25: #23
- Baseball America Top 25: NR
- D1 Baseball Top 25: NR
- NCBWA Top 25: NR
- Perfect Game Top 25: #24
- USA Today Coaches Poll: NR

BASEBALL AMERICA TOP 25 (3/14)

- 1) Notre Dame*
- 2) Mississippi
- 3) Oregon State
- 4) Texas
- 5) Virginia*
- 6) Vanderbilt
- 7) Arkansas
- 8) Florida State*
- 9) Tennessee
- 10) Stanford
- 11) Oklahoma State
- 12) Liberty
- 13) Florida*
- 14) Georgia Tech*
- 15) Clemson*
- 16) Louisiana State
- 17) Arizona
- 18) Georgia
- 19) North Carolina*
- 20) Gonzaga
- 21) Maryland
- 22) Texas State 23) Texas Tech
- 24) Old Dominion
- 25) Southern California

D1 BASEBALL TOP 25 (3/14)

- 1) Mississippi
- 2) Texas
- 3) Arkansas
- 4) Vanderbilt
- 5) Oregon State
- 6) Notre Dame*
- 7) Tennessee
- 8) Florida State*

9)

- Florida* 10) Georgia Tech*
- 11) Oklahoma State
- 12) Stanford 13) Louisiana State
- 14) Liberty
- 15) North Carolina*
- 16) Arizona
- 17) Texas Tech
- 18) Clemson*
- 19) Virginia*
- 20) Georgia
- 21) Texas Christian
- 22) Texas State
- 23) Mississippi State
- 24) Maryland
- 25) Gonzaga * indicates 2022 opponent







^{*} indicates 2022 opponent

^{*} indicates 2022 opponent

^{*} indicates 2022 opponent

- Perez is ranked 14th among 2023 draft-eligible players in the ACC by both D1 Baseball and Perfect Game.
- Romero Jr. comes to his hometown Hurricanes after two years at Vanderbilt.
- The Miramar, Fla., native hit .300 with four home runs across 21 games as a Commodore. He registered 15 starts and helped Vanderbilt reach the College World Series finals in 2021.
- Romero Jr. is ranked as the fourth-most impactful transfer in the nation by D1 Baseball.

NEW FACES IN NEW PLACES

- Miami has 18 newcomers on the 2022 roster, with 11 freshmen, four transfers, two JUCO transfers and one graduate transfer joining the 15 returning letterwinners from a year ago.
- Freshmen pitchers Gage Ziehl, Karson Ligon and Rafe Schlesinger and hitters Lorenzo Carrier, Dorian Gonzalez Jr. and **Renzo Gonazlez** figure to play key roles early.
- Graduate transfer Matt Raudelunas, as well as transfers Maxwell Romero Jr., Jacob Burke and Alejandro Torres are expected to contribute from the start of the season.
- Miami's talented recruiting class was ranked first in the ACC, according to Baseball America, which marks the third straight year the Hurricanes have brought in the top class in the conference.

O CAPTAIN! MY CAPTAIN!

• The University of Miami players and coaches combined to select third-year right-handed pitcher **Jake Garland** and sophomore infielder **Yohandy Morales** as 2022 team captains.

ON THE BIG SCREEN

- This past fall, the DiMare family pledged a \$1.6 million donation to fund a new scoreboard at Mark Light Field.
- The new video display features Daktronics 10mm surface mount device (SMD LED) technology, elevating the fan experience with over 1,167,000 individual pixels. The new system rapices a 12-year old 23mm Daktronics system and increases resolution by 56 percent.
- The massive 20'4' high x 63.6' wide display stretches the full width resulting in a video display that is 70% larger compared to the previous model.
- Daktronics Show Control and scoring system will provide the tools for The U to carve up the video canvas between video shots. scoring, sponsor spots and more to provide a broadcast-like experience for Hurricanes fans.

ARM FARM

- In January, the University of Miami announced that the Ruiz family has committed a \$2 million gift to expand the current facility and fund a cutting-edge strength and conditioning complex at Alex Rodriguez Park at Mark Light Field.
- The Ruiz Family Strength and Conditioning Complex will be an approximately 1,600-square-foot expansion to the current weight room. Through the generosity of the Ruiz family, the strength and conditioning facility will more than double in size and feature state of-the-art equipment to provide Miami's student-athletes with a top-of-the-line training environment
- Construction on the Ruiz Family Strength and Conditioning Complex is schedule to begin following the 2022 baseball season.

NCBWA TOP 25 (3/14) Vanderbilt

- 1)
- 2) Mississippi
- 3) Texas
- 4) Arkansas
- T5) Oregon State
- T5) Notre Dame*
- Tennessee 7)
- 8) Georgia Tech*
- 9) Louisiana State
- 10) Florida*
- Stanford 11)
- 12) Texas Tech
- 13) Florida State*
- 14) Arizona
- 15) North Carolina*
- 16) Virginia*
- 17) Liberty
- 18) Oklahoma State
- 19) Georgia
- 20) Clemson*
- 21) Texas Christian
- 22) Maryland
- 23) Mississippi State
- 24) Gonzaga
- 25) Old Dominion
 - * indicates 2022 opponent

PERFECT GAME TOP 25 (3/14)

- 1) Notre Dame*
- 2) Vanderbilt
- 3) Texas
- 4) Mississippi
- 5) **Tennessee**
- Georgia Tech* 6)
- 7) Oklahoma State
- 8) Oregon State
- 9) Louisiana State
- 10) Arkansas
- 11) Stanford 12) Liberty
- 13) Florida State*
- 14) Texas Tech
- 15) Texas Christian
- 16) Clemson*
- 17) Florida*
- 18) North Carolina*
- 19) Virginia*
- 20) Arizona
- 21) Texas State
- 22) Maryland
- 23) UConn

24) Miami

25) UCLA

* indicates 2022 opponen

2022 ACC STANDINGS thru 3/17

Atlantic	Overall	ACC
1. Notre Dame	12-1	2-0
2. Florida State	11-5	2-1
3. Wake Forest	14-3	1-2
4. Boston College	27-8	1-2
5. Clemson	14-2	0-0
6. Louisville	13-4	0-0
7. NC State	10-6	0-0
Coastal	Overall	ACC
1. North Carolina	15-2	3-0
2. Georgia Tech	14-3	3-0
3. Virginia	16-1	2-1
4. Miami	11-5	2-1
5. Duke	10-7	1-2
6. Virginia Tech	10-5	0-3
7. Pitt	9-8	0-3

FINAL 2021 ACC STANDINGS

Atlantic Division	n Overall	ACC
1. Notre Dame	34-13	25-10
2. NC State	37-19	19-14
3. Florida State	31-24	20-16
4. Louisville	28-22	16-16
5. Clemson	25-27	16-20
6. Wake Forest	20-27	10-22
7. Boston College	e 21-28	10-23
1		

Coastal Division	Overall	ACC
1. Georgia Tech	31-25	21-15
2. MIAMI	33-21	20-15
3. Virginia	36-27	18-18
4. North Carolina	28-27	18-18
5. Duke	33-22	16-17
6. Pitt	23-20	16-17
7. Virginia Tech	27-25	16-20

FROM THE CORNER OF PONCE & SAN AMARO

- For the seventh consecutive season. every single one of the Miami Hurricanes' home baseball games at Mark Light Field will be broadcast and carried live on ACC Network. ACC Network Extra or Regional Sports Network.
- WVUM 90.5 FM, the student radio station at Miami, carries every Hurricanes Baseball game, home and away. They are live on local airwayes and also at WVUM.org.
- 990 AM Unanimo Deportes will carry 10 games in Spanish in 2022, including the Alumni Game.







FOUR CANES NAMED TO BASEBALL AMERICA 150

- Miami had four players named to Baseball America's Top 150 College Players: #21 Carson Palmquist, LHP, #75 Alejandro Rosario, RHP, #114 Yohandy Morales, IF, #119 Alex McFarlane, RHP.
 - Miami is tied for the most players on Baseball America's Top 150 College Players among ACC programs:

Miami — 4

Florida State — 4

Georgia Tech — 4

Duke - 3

Virginia — 3

- For the third consecutive year, the Hurricanes have at least four of the top 150 players in college baseball. Miami's 2021 rankings: #2 Adrian Del Castillo, C, #28 Alex Toral, IF, #95 Daniel Federman, RHP, #107 Victor Mederos, RHP, #108 Alejandro Rosario, RHP and #109 Yohandy Morales, IF.
- Baseball America's Top 150 College Players ranks the most valuable players in the country. The list is based on production, countless conversations with coaches around the country and Baseball America's expectations for the 2022 season. It is best to think of it as a watch list for Baseball America's Player of the Year award.

THE DESTINATION IS THE SAME: OMAHA

- Miami made its second straight trip to the **College World Series** in 2016, marking the program's 25th all-time trip to Omaha, Neb.
- Miami's 25 College World Series trips are the second-most of any program in the country. The Hurricanes have won 48 games in the College World Series, the **fourth-most** of any program; Miami's four national championships rank fifth-most.
- Since the NCAA began awarding national seeds prior to 1999, Miami has been among the top eight seven seasons: 1999 (#1), **2001** (#2), **2003** (#8), **2004** (#3), **2008** (#1), **2015** (#5) and **2016** (#3).

FIREBALLERS AMONG BEST IN DRAFT

- Baseball America annually asks major league organizations' scouting departments to vote on preseason all-america teams and to vote on the players with the best tools in the country.
- Third-year sophomores Alex McFarlane and Carson Palmquist, who many consider some of the top pitching prospects in the 2022 MLB Draft class, earned major praise from major league organizations in a category:

Best Fastball Movement

1. Landon Sims, RHP, Mississippi State

2. (4 tied) Alex McFarlane, RHP, Miami; Carson Palmquist, LHP, *Miami*; Hunter Barco, LHP, Florida; Blake Tidwell, RHP, Tennessee

MIAMI IS #MLBU

- **Forty-one** Hurricanes have appeared in the MLB since 2000. the most among all ACC programs.
- No school in the ACC has had more players drafted than Miami, which has seen 301 players picked into the professional ranks - including three in 2021.
- Since 1991, UM has produced **196 draft picks** 20 more than the next-highest ACC total (176, Clemson).

TOP ACC PROSPECTS

BASEBALL AMERICA **Top 20 for 2022**

#3 - Carson Palmquist, LHP

#8 - Alex McFarlane, RHP

Top 10 for 2023

#1 - Yohandy Morales, INF

#7 - Alejandro Rosario, RHP

Top 10 Incoming Prospects

#5 - Lorenzo Carrier, OF

Best Tools

Best Control Carson Palmquist, LHP

D1 BASEBALL 2022

#10 - Carson Palmquist, LHP

#18 - Maxwell Romero Jr., C

#22- Alex McFarlane, RHP

#44- Andrew Walters, RHP

2023

#6 - Yohandy Morales, INF

#7 - Alejandro Rosario, RHP

#14 - Carlos Perez. C

#26 - Jacoby Long, OF

#36 - Dominic Pitelli, INF

Impact Freshman

#6 - Lorenzo Carrier, OF

#18 - Karson Ligon, RHP

#23 - Gage Ziehl, RHP

PERFECT GAME 2022

#4 - Carson Palmquist, LHP

#8 - Alex McFarlane, RHP

#16- Maxwell Romero Jr., C

#37 - Andrew Walters, RHP

2023

#9 - Yohandy Morales, INF

#10 - Alejandro Rosario, RHP

#14 - Carlos Perez, C

#18 - Dominic Pitelli, INF

2024

#5 - Lorenzo Carrier, OF

#15 - Karson Ligon, RHP

#19 - Gage Ziehl, RHP

D1 BASEBALL POSITION RANKINGS

Catcher

#15 - Maxwell Romero Jr.

#30 - Carlos Perez

First Baseman

#28 - CJ Kayfus

Third Baseman

#10 - Yohandy Morales

Outfielders

#100 - Lorenzo Carrier

#129 - Jacoby Long

#143 - Jacob Burke

Starting Pitchers

#9 - Carson Palmquist

#36 - Alejandro Rosario

#90 - Alex McFarlane

Relief Pitchers

#21 - Andrew Walters

TOP TRANSFERS RANKINGS

BASEBALL AMERICA

#26 - Maxwell Romero Jr., C

#74 - Jacob Burke, IF

D1 BASEBALL

#4 - Maxwell Romero Jr., C

#75 - Jacob Burke, UTL

TOP FRESHMEN RANKINGS

PERFECT GAME

#12 - Lorenzo Carrier, OF

#71 - Karson Ligon, RHP

PRESEASON ALL-AMERICANS

Carson Palmquist, LHP

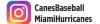
Baseball America, First Team Collegiate Baseball, Second Team D1 Baseball, Second Team Perfect Game, First Team NCBWA, First Team

Yohandy Morales, INF

Collegiate Baseball, Third Team







U

2022 MIAMI HURRICANES BASEBALL

PITCHER PROFILES

22 • ANTHONY ARGUELLES RHP

5-10 • 195 • JR • Miami, Fla. • Santa Fe College/Columbus

- Competitive middle-inning reliever who will be used in key spots
- Went 4-0 with 1.38 ERA and 54 K in 29 IP in 2020 at Sante Fe
- Finished 2019 with 5-1 record, 3.91 ERA and 78 K in 73.2 IP
- 2018 Miami-Dade Pitcher of the Year, 2017 led Dade in ERA

ARGUELLES CAREER STATISTICS

YEAR	ERA	W-L	APP	IΡ	Н	R	ER	BB	SO.	SV	B/AVG
2021	4.34	4-1	18	18.2	19	9	9	9	16	0	.264
2022	1.50	0-0	7	6.0	2	2	1	5	9	0	.095
CADEE	7.00	4.1	ar.	242	21	11	10	14	ar.	0	າາຕ

ARGUELLES CAREER HIGHS

Innings: 2.0, four times (last vs. Towson-2, 2/19/22)
Hits: 3, twice (last at Pittsburgh, 4/9/21)
Runs: 2, three times (last at Pittsburgh, 4/9/21)
Earned Runs: 2, three times (last at Pittsburgh, 4/9/21)
Strikeouts: 3, twice (last vs. Towson-2, 2/19/22)
Walks: 2, three times (last vs. Harvard, 2/25/22)

ARGUELLES GAME-BY-GAME

ш	INI	NR	(2022)	

DATE	OPPO.	W-L	GS	ΙP	Н	R	ER	BB	SO	SV	NP
2/19	Towson-2			2.0	0	0	0	1	3		33
2/23	FAU			1.0	0	0	0	0	2		10
2/25	Harvard			0.1	0	1	0	2	1		20
3/5	Florida			1.0	1	1	1	1	2		21
3/6	Florida			0.1	1	0	0	0	0		8
3/11	BC			1.0	0	0	0	1	1		21
3/12	BC			0.1	0	0	0	0	0		2

*SOPHOMORE (2021)

DATE	OPPO.	W-L	GS	ΡН	R	ER	BB	SO	SV	NP
2/20	@Florida		1	0 1	0	0	0	2		20
2/21	@Florida	W	1	0 2	2	2	1	0		30
2/28	Va Tech		(.1 1	0	0	1	1		21
3/6	@NCST	W	1	0 0	0	0	0	0		11
3/7	@NCST	W		.1 0	0	0	1	2		21
3/13	Wake	W	1	0 1	0	0	0	1		22
3/21	FSU		2	0 3	- 1	1	2	0		37
3/26	@UVA		0		2	2	0	0		13
4/2	Duke		1	0 0	0	0	2	1		21
4/4	Duke		2		0	0	0	3		25
4/9	@Pitt		0		2	2	0	1		22
4/11	@Pitt			.1 1	0	0	0	1		4
4/17	Clemson		1	0 0	0	0	0	1		12
4/23	@UNC-2			.1 0	0	0	1	0		7
4/27	FGCU			0 0	0	0	1	1		16
5/8	App State		1	0 1	0	0	0	1		15
5/18	FAU	L	2		1	1	0	1		23
6/5	USF		1	0 2	- 1	1	0	0		16

53 • JORDAN DUBBERLY

6-1 • 198 • R-JR • Hazlehurst, Ga. • St. Johns River State/Georgia/Jefferson Davis

- Talented right-hander who can start or pitch out of the bullpen
- Did not play in 2020 after going 8-2 with 2.36 ERA and 60 K in 2019
- · Redshirted in 2018 at UGA before transferring to St. Johns River

DUBBERLY CAREER STATISTICS

YEAR	ERA	W-L	APP	IP	Н	R	ER	BB	SO	SV	B/AVG
2021											
2022	7.00	1-0	6	9.0	9	7	7	3	9	0	.257

CAREER 5.72 2-1 18 45.2 50 32 29 14 43 1 .278

DUBBERLY CAREER HIGHS

Innings: 5.0, vs Duke, 4/4/2021 Hits: 7, at Pitt, 4/11/2021 Runs: 5, at UNC-2, 4/23/2021

Earned Runs: 4, twice (last at UNC-2, 4/23/2021)

Strikeouts: 7, vs Duke, 4/4/2021 **Walks:** 3, at UNC-2, 4/23/2021

DUBBERLY GAME-BY-GAME

*REDSHIRT JUNIOR (2022)

DATE	OPPO.	W-L	GS I	РН	R	ER	BB	SO	SV	NP
2/18	Towson	W	1.	0 2	1	1	1	1		25
2/27	Harvard		1.	0 0	0	0	0	2		18
3/6	Florida		1.	2 1	0	0	1	2		27
3/8	@FIU		1.	0 1	1	1	1	0		23
3/11	BC		3	.1 3	2	2	0	2		49
3/16	@UCF		1.	0 2	3	3	0	2		22

*REDSHIRT SOPHOMORE (2021)

KLD	JIIIK I JOF	HONG	WE (2021	,						
DATE	OPPO.	W-L	GS	ΙP	Н	R	ER	BB	SO	SV	NP
2/20	@Florida			2.1	4	3	3	2	2		41
2/28	Va Tech			1.2	2	2	2	0	1		22
3/9	FAU			1.0	2	0	0	0	1		17
3/19	FSU			4.0	3	3	3	1	2		48
3/23	@FAU			4.0	3	1	0	0	4	1	52
3/28	@UVA		*	4.2	3	2	1	0	4		53
4/4	Duke	W	*	5.0	4	1	1	2	7		77
4/11	@Pitt		*	3.2	7	4	4	1	4		67
4/17	Clemson		*	4.0	4	2	2	1	6		83
4/23	@UNC-2	L	*	4.1	5	5	4	3	1		71
5/8	App State			1.0	2	1	1	0	1		23
5/18	FAU			1.0	2	1	1	1	1		23

32 • RONALDO GALLO RHP

6-6 • 176 • SO • Miami, Fla. • FGCU/Miami Southridge

- Tall, athletic RHP with collegiate experience
- Appeared as both starter and reliever in two years at FGCU
- Posted 1-1 mark with 4.15 ERA and 16 strikeouts in 2020
- Three-time all-district at Southridge and also played basketball

GALLO CAREER STATISTICS

YEAR	ERA	W-L	APP	IΡ	Н	R	ER	BB	SO.	S۷	B/AV
2022	1.93	0-0	4	4.2	1	1	1	4	8	0	.067
CARFER	193	0-0	4	42	1	1	1	4	8	0	067

GALLO CAREER HIGHS

Innings: 1.1, twice (Last vs Florida, 3/6/22) Hits: 1, vs Harvard, 2/25/22 Runs: 1 vs Florida, 3/6/22 Earned Runs: 1 vs Florida, 3/6/22 Strikeouts: 4, vs Harvard, 2/25/22 Walks: 4, vs Florida, 3/6/22

GALLO GAME-BY-GAME

SOPHOMORE (2022)

DATE	OPPO.	W-L	GS	ΙP	Н	R	ER	BB	SO	SV	NP
2/20	Towson			1.0	0	0	0	0	1		14
2/25	Harvard			1.1	1	0	0	0	4		22
3/6	Florida			1.1	0	1	1	4	1		40
3/11	BC			1.0	0	0	0	0	2		14

10 • JP GATES

RHP

6-2 • 233 • JR • Brooksville, Fla. • Nature Coast

- Late-inning power lefty in Miami's bullpen
- Missed majority of 2021 season due to Tommy John surgery

LHP

- Two-way player with a powerful lefty bat that can play 1B & DH
- 2018 Perfect Game All-American
- Posted 1.05 ERA, nine wins, six CG, 135 K over 14 starts (80 IP)
- · Threw a perfect game in HS in which all 15 outs were strikeouts

GATES CAREER PITCHING STATISTICS

YEAR	EKA	W-L	APP	IP	н	ĸ	EK	BB	20	21	B/AVG
2019	5.82	1-1	20	17.0	19	13	11	18	18	0	.292
2020	0.82	1-0	9	11.0	2	1	1	1	13	0	.056
2021	81.00	0-0	2	0.1	1	4	3	3	0	0	.333
2022	2.45	0-0	4	3.2	1	1	1	4	4	0	.100

CAREER 4.50 2-1 35 32.0 23 19 16 26 35 0 .202

GATES CAREER HIGHS

Innings: 3.0, at UCF, 3/11/20 Hits: 4, vs FGCU, 4/9/19

Runs: 3, three times (last vs FGCU, 4/9/19) Earned Runs: 3, twice (last vs FGCU, 4/9/19) Strikeouts: 4, at UCF, 3/11/20

Walks: 5, at Pitt, 3/30/19 GATES GAME-BY-GAME

IIINIOR (2022)

JUNION (2022)										
DATE OPPO.	W-L	GS	IP	Н	R	ER	BB	SO	SV	NP
2/20 Towson			1.0	0	0	0	0	1		11
2/27 Harvard			0.2	0	0	0	1	2		17
3/5 Florida			1.0	1	1	1	2	0		24
3/13 BC			1.0	0	0	0	1	1		22

5, 15	50			•	•	•		•		
*SOPHOM	ORE (202	1)								
DATE OP	PO. W-L	GS	IΡ	Н	R	ER	BB	SO	SV	NP
2/21@Flor	ida		0.1	1	2	1	1	0		24
2/28 Va Te	ech		0.0	0	2	2	2	0		14

SOPHOMORE (2020)

DATE OPPO. V	V-L GS	IP	Н	R	ER	BB	SO	SV	NP
2/14 Rutgers		0.1	0	0	0	0	1		4
2/19Kent State		1.0	0	0	0	0	1		8
2/21 Florida		2.0	0	0	0	0	2		26
2/22 Florida		0.2	0	0	0	0	1		8
3/1 Towson		0.2	1	0	0	0	0		16
3/4 @FAU		0.1	0	0	0	1	0		10
3/6 Pitt	W	1.0	0	0	0	0	1		9
3/7 Pitt		2.0	0	0	0	0	3		28
3/11 @UCF		3.0	1	1	1	0	4		30

FRESHMAN (2019)

DATE OPPO.	W-L	GS	IP	Н	R	ER	BB	SO	SV	N
2/16 Rutgers			1.0	1	0	0	0	3		18
2/23@Florida	L		0.0	2	3	3	2	0		19
3/1 UMBC			1.0	0	0	0	0	2		10
3/6App State			1.0	0	0	0	0	0		15
3/8 Ga Tech			1.0	0	0	0	2	1		24
3/9 Ga Tech			0.2	1	0	0	1	1		18
3/13Jackson St			1.0	1	0	0	0	1		11
3/15 @UNC			0.1	0	0	0	1	0		9
3/17 @UNC			2.1	2	3	2	3	1		38
3/22NC State			1.1	1	0	0	0	0		13
3/27 @FAU			0.1	1	0	0	0	0		8
3/30 @Pitt			1.0	0	1	1	5	1		4
4/9 FGCU			0.2	4	3	3	1	1		38
4/16 FGCU			1.0	0	0	0	0	2		12
4/19@Louisville	W		1.0	0	0	0	0	2		15
4/24 FIU			1.0	3	1	0	0	2		22
4/26 VT			0.1	0	0	0	0	1		10
4/28 VT			0.2	0	0	0	0	0		5
5/5 Bethune			1.0	1	0	0	1	0		17
5/8 UCF			0.1	2	2	2	1	0		19





RHP

RHP

PLAYER PROFILES

44 • MATT RAUDELUNAS

LHP

6-2 • 208 • R-JR • Madison, N.J. • St. John Fisher College/Madison

- One of three left-handers in Miami's bullpen
- Working on Master of Business Administration
- Missed 2021 at St. John Fisher due to Tommy John surgery
- Recorded 2.45 ERA in shortened 2020 season

RAUDELUNAS CAREER STATISTICS

YEAR	ERA	W-L	APP	IΡ	Н	R	ER	BB	SO.	SV	B/AVG
2022	8.10	0-0	5	3.1	2	3	3	5	3	0	.167
CAREER	8.10	0-0	5	3.1	2	3	3	5	3	0	.167

RAUDELUNAS CAREER HIGHS

Innings: 1.0, twice (last vs. FAU, 2/23/22) Hits: 1. twice (last vs Florida, 3/5/22) Runs: 2 vs Florida, 3/5/22 Earned Runs: 2 vs Florida, 3/5/22 Strikeouts: 2, vs FAU, 2/23/22 Walks: 2, twice (last vs Florida, 3/5/22)

RAUDELUNAS GAME-BY-GAME

FRESHMAN (2022)

DATE	OPPO.	W-L	GS	ΙP	н	R	ER	BB	SO	SV	NP
2/20	Towson			1.0	1	0	0	0	1		14
2/23	FAU			1.0	0	0	0	1	2		18
2/27	Harvard			0.2	0	0	0	2	0		20
3/5	Florida			0.1	1	2	2	0	0		9
3/6	Florida			0.1	0	1	1	2	0		9

24 • ALEJANDRO ROSARIO RHP

6-1 • 184 • So • Miami, Fla. • Miami Christian

- Hard-throwing right-hander who has experience as Miami's ace
- 2021 Perfect Game Freshman All-America, Second Team
- 2019 Under Armour and Perfect Game All-American
- Notched 13-3 record with a 1.67 ERA and 165 K in HS Career

ROSARIO CAREER STATISTICS

YEAR	ERA	W-L	APP	IP	Н	R	ER	BB	SO	SV	B/AVG
2021	5.21	6-4	15	65.2	75	44	38	28	55	0	.283
2022	11.45	0-1	3	11.0	18	17	14	2	10	0	.360
CARFE	R 610	6-5	18	76.2	93	61	52	30	65	Λ	295

ROSARIO CAREER HIGHS

Innings: 7.0. vs Wake Forest, 3/12/21 Hits: 12, at Boston College, 4/30/21 Runs: 8, twice (last at Boston College, 4/30/21)

Earned Runs: 7, three times (last at Boston College, 4/30/21) Strikeouts: 9, vs Clemson, 4/16/21

Walks: 4, vs Georgia Tech, 5/4/21

ROSARIO GAME-BY-GAME

SOPHOMORE (2022)

DAIL	OPPO.	W-L	GS IP	н	R	ER	BB	50	SV	NP
2/18	Towson		* 5.0	6	6	5	1	5		81
2/25	Harvard		* 4.0	8	5	5	0	5		59
3/16	@UCF	L	2.0	4	6	4	1	2		42

FRESHMAN (2021)

DATE OPPO.	W-L	65	_IP_	_ н_	ĸ	EK	RR	30	21	NP
2/20@Florida		*	4.0	6	5	2	2	4		75
2/27 Va. Tech	W	*	7.0	3	0	0	1	7		88
3/6 @NCST		*	5.0	5	3	3	2	5		93
3/12 Wake	W	*	7.0	1	0	0	2	7		99
3/19 FSU	L	*	1.1	7	8	7	2	0		45
3/26 @UVA	W	*	6.0	8	2	2	2	0		97
4/11 @Pitt	L		1.2	6	7	7	1	1		36
4/16 Clemson	W	*	6.0	6	3	2	2	9		92
4/23 @UNC-1	L	*	5.0	9	4	4	3	2		88
4/30 @BC	L	*	3.2	12	8	7	2	5		84
5/7 App St.	W		2.1	1	0	0	0	3		26
5/14 Ga Tech			3.2	5	3	3	4	1		82
5/20 @Louisvill	e	*	4.2	2	1	1	2	4		76
5/28 FSU			2.0	0	0	0	1	2		27
6/9 S. Alabama	W	*	6.1	4	0	0	2	5		90

36 • DAVID ROSSOW

6-3 • 210 • FR • Boca Raton, Fla. • Cardinal Gibbons

- Rookie RHP who will compete for innings in the bullpen
- Went 5-4 with a 2.65 ERA and 101 K over 84.2 IP in high school

RHP

LHP

RHP

- Posted 2.30 ERA as a senior and 1.85 ERA as a junior
- Led Chiefs to state championship in 2019

ROSSOW CAREER STATISTICS

YEAR	ERA	W-L	APP	ΙP	Н	R	ER	BB	SO	SV	B/AVG
2022	10.80	0-0	2	1.2	2	2	2	3	1	0	.333
CARE	R 10.80	0-0	2	1.2	2	2	2	3	1	0	.333

ROSSOW CAREER HIGHS

Innings: 1.0, vs Towson, 2/20/22 Hits: 2, vs Boston College, 3/12/22 Runs: 2, vs Boston College, 3/12/22 Earned Runs: 2, vs Boston College, 3/12/22 Strikeouts: 1, vs Boston College, 3/12/22 Walks: 2, vs Boston College, 3/12/22

ROSSOW GAMF-BY-GAMF

FRESHMAN (2022)

DATE	OPPO.	W-L	GS	ΙP	Н	R	ER	BB	SO	SV	NP
2/20	Towson			1.0	0	0	0	1	0		12
3/12	BC			0.2	2	2	2	2	1		30

17 • RAFE SCHLESINGER

6-3 • 199 • FR • Holbrook, N.Y. • Sachem East

- Hard-throwing left-handed set-up man
- 2021 Suffolk County Player of the Year, 2021 League I MVP
- Went 4-1 with a 0.70 ERA and 80 K over 40.0 IP as senior
- One of two Empire State natives on roster

SCHI FSINGER CARFER STATISTICS

YEAR 2022											
CAREE	2.08	0-0	6	4.1	4	1	1	4	3	0	.267

SCHLESINGER CAREER HIGHS

Innings: 1.0, three times (last at FIU, 3/8/22) Hits: 2. twice (last at FIU, 3/8/22)

Runs: 1, at FIU, 3/8/22 Earned Runs: 1, at FIU, 3/8/22

Strikeouts: 1, three times (last vs Florida, 3/4/22)
Walks: 1, four times (last at FIU, 3/8/22)

SCHLESINGER GAME-BY-GAME

FRESHMAN (2022)

DATE	OPPO.	W-L	GS	ΙP	Н	R	ER	BB	SO	SV	NP
2/18	Towson			0.1	0	0	0	0	1		5
2/23	FAU			1.0	0	0	0	1	1		16
2/26	Harvard			1.0	0	0	0	1	0		14
3/4	Florida			0.1	2	0	0	0	1		13
3/6	Florida			0.2	0	0	0	1	0		11
3/8	@FIU			1.0	2	1	1	1	0		23

49 • ALEJANDRO TORRES

6-1 • 238 • SO • Miami, Fla. • FIU/Belen Jesuit

- RHP who showcases heavy fastball and slider combination
- Missed 2021 at FIU due to Tommy John surgery
- Pitched 7.0 innings allowing zero runs in debut season at FIU
- Went 16-7 with a 2.23 ERA and 240 K across 160.0 IP in HS

TORRES CAREER STATISTICS

YEAR 2022											
CAREE	R 4.50	1-0	7	6.0	2	3	3	2	10	0	.105

TORRES CAREER HIGHS

Innings: 1.0, four times (last at UCF, 3/16/22) Hits: 1, twice (last vs Florida, 3/5/22)

Runs: 2, vs Florida, 3/5/22 Earned Runs: 2, vs Florida, 3/5/22 Strikeouts: 2, four times (last at UCF, 3/16/22) Walks: 1, twice (last vs Boston College, 3/12/22)

TORRES GAME-BY-GAME

SUDHUMUDE (2022)

DATE	OPPO.	W-L	GS	ΙP	Н	R	ER	BB	SO	SV	NP
2/19	Towson-2			1.0	0	0	0	0	0		12
2/27	Harvard			0.2	1	0	0	0	2		10
3/5	Florida			0.2	1	2	2	0	2		14
3/6	Florida			0.2	0	0	0	0	1		8
3/8	@FIU	W		1.0	0	1	1	1	2		14
3/12	BC			1.0	0	0	0	1	1		16
3/16	@UCF			1.0	0	0	0	0	2		16

21 • ANDREW WALTERS

6-4 • 220 • SO • Palm Bay, Fla. • Eastern Florida State College/Bayside

- Will be key late-inning reliever after impressive 2021 season
- Posted a 2.00 ERA and 26 K over 18 IP in 2020 at JUCO level
- Recorded a 1.57 ERA and 213 K over 125 IP in high school career
- Nephew of 2001 FB national champion DT Matt Walters
- Father, Kyle, and mother, Angela, both played college sports

WALTERS CAREER STATISTICS

YEAR	ERA	W-L	APP	IP	Н	R	ER	BB	SO.	SV	B/AVG
2021	1.46	0-0	19	24.2	19	4	4	9	36	0	.221
2022	0.00	0-0	5	8.0	2	0	0	1	14	3	.077

CAREER 1.10 0-0 24 32.2 21 4 4 10 50 3

WALTERS CAREER HIGHS

Innings: 3.0, at Boston College, 5/2/21 **Hits:** 3, twice (last at Boston College, 5/2/21) Runs: 1 four times (last vs USE 6/5/21) Earned Runs: 1, four times (last vs USF, 6/5/21) Strikeouts: 7, vs FGCU, 4/14/21

Walks: 2, twice (last vs App State, 5/9/21)

WALTERS GAME-BY-GAME

SOPHOMORE (2022)

DATE	OPPO.	W-L	GS	ΙP	Н	R	ER	BB	SO	SV	NP
2/18	Towson			1.2	0	0	0	0	4	1	29
2/26	Harvard			2.0	0	0	0	0	3	2	27
3/4	Florida			2.1	2	0	0	0	3	3	46
3/8	@FIU			1.0	0	0	0	0	1		14
7/17	RC.			10	Λ	Λ	Λ	1	7		20

*EDECUMAN (2021)

TRESHMAN (2021)									
DATE OPPO. W-L	GS	ΙP	Н	R	ER	BB	SO	SV	NP
3/5 @NCST		1.0	1	0	0	2	1		33
3/17 @FGCU		1.0	2	0	0	0	1		17
3/20 FSU		0.2	0	0	0	0	2		9
3/31 @FIU		1.0	0	0	0	0	1		11
4/3 Duke		2.0	0	0	0	1	3		33
4/7 FIU	*	2.0	1	0	0	0	2		26
4/9 @Pitt		1.1	2	0	0	0	1		13
4/14 FGCU		2.2	1	1	1	1	7		39
4/17 Clemson		2.0	1	0	0	0	2		27
4/23 @UNC-1		1.0	3	1	1	1	1		22
4/27 FGCU		1.0	0	0	0	0	1		12
5/2 @BC		3.0	3	1	1	1	5		46
5/9App State		1.0	0	0	0	2	2		27
5/16 Ga. Tech		1.2	1	0	0	0	4		26
5/21@Louisville		1.1	1	0	0	0	2		20
5/22@Louisville		1.0	1	0	0	0	1		19
5/28 FSU		0.2	1	0	0	0	0		14
6/5 USF		0.0	1	1	1	1	0		9
6/6S. Alabama		0.1	0	0	0	0	0		4

31 • GAGE ZIEHL

6-0 • 212 • FR • Macedon, N.Y. • Penfield Hard-throwing right-handed set-up man

- Selected in 11th round of 2021 MLB Draft by Chicago Cubs
- 2021 Section V Class AA Player of the Year Recorded 0.88 ERA and 202 strikeouts in 120 career innings

ZIEHL CAREER STATISTICS

YEAR	ERA	W-L	APP	IΡ	Н	R	ER	BB	SO	SV	B/AVG
2022	3.00	0-1	8	9.0	4	6	3	7	15	0	.129
CADEE	D 3 00	0-1	Ω	٩n	1	6	7	7	15	Λ	120

ZIEHL CAREER HIGHS

Innings: 3.0, vs. Boston College, 3/13/22 Hits: 2, vs Harvard, 2/25/22 Runs: 5, vs Harvard, 2/25/22 Earned Runs: 3, vs Harvard, 2/25/22 Strikeouts: 3, twice (last vs. Harvard, 2/25/22) Walks: 3, twice (last vs Florida, 3/4/22)

ZIEHL GAME-BY-GAME

FRESHMAN (2022)

I KESIII IAN (2022)												
DATE	OPPO.	W-L	GS	ΙP	Н	R	ER	BB	SO	SV	NP	
2/18	Towson			1.0	1	1	0	1	3		31	
2/23	FAU			1.0	0	0	0	0	2		11	
2/25	Harvard	L		1.1	2	5	3	3	3		38	
2/26	Harvard			0.2	0	0	0	0	1		15	
3/4	Florida			1.0	0	0	0	3	1		32	
3/8	@FIU			1.0	1	0	0	0	1		9	
3/12	BC			1.0	0	0	0	0	2		16	
3/13	BC			2.0	0	0	0	0	2		21	





PLAYER PROFILES

HITTER PROFILES

7 • JACOB BURKE

6-1 • 208 • SO • St. Francisville, La. • SE Louisiana/University

- Five-tool transfer outfielder expected to make immediate impact
- 2021 Collegiate Baseball Freshman All-America
- Paced Southland with 23 SB and led Lions with nine HR in 2021
- Batted .313 in 16 games in shortened 2020 season Two-time All-State selection in both baseball and football

BURKE CAREER STATISTICS

YEAR	AVG	GP-GS	AB	R	Н	2B	3B	HR	RBI	SB-A	
2022	.321	16-16	56	16	18	2	0	2	18	2-3	
CVDEED	721	16-16	56	16	10	2	٥	2	18	2=3	

BURKE CAREER HIGHS

RBI: 4, twice (last vs. FIU, 3/8/22)

At Bats: 5, twice (last vs Boston College, 3/12/22) Runs: 2, four times (last vs Boston College, 3/13/22) its: 2, five times (last vs Boston College, 3/13/22) HR: 1, twice (last vs. Harvard, 2/27/22)

99 • LORENZO CARRIER

OF

6-5 • 218 • FR • Bear, Del. • Appoquinimink

- Highly-touted freshman who had hardest exit velo on team in fall
- Ranked No. 6 freshman in ACC by D1 Baseball
- Two-time Delaware Gatorade Player of the Year
- Hit .535 with four home runs and 40 RBI as a senior

CARRIER CAREER STATISTICS

YEAR	AVG	GP-GS	AB	R	Н	2B	3B	HR	RBI	SB-A
2022	.250	15-13	36	10	9	2	1	2	9	0-0
CAREER	.250	15-13	36	10	9	2	1	2	9	0-0

CARRIER CAREER HIGHS

At Bats: 4, three times (last vs Boston College, 3/12/22) Runs: 2, three times, (last vs Boston College, 3/12/22) Hits: 2, four times (last vs Boston College, 3/12/22) HR: 1, twice (last vs Towson, 2/20/22) **RBI:** 5, vs Towson, 2/20/22

28 • ARIEL GARCIA

- 6-2 195 FR Homestead, Fla. Columbus
- · Utility infielder with power right-handed bat
- Two-time All-District and 2021 7A-15 Player of the Year as senior
- Batted 327 with 10 HR and 23 RBI in 2021

0 • DORIAN GONZALEZ JR. INF

5-9 • 188 • FR • Miami, Fla. • Belen Jesuit

- Smooth-hitter with versatility to play three infield positions
- Four-time All-District, batting over .300 in every season
- Also played football at Belen Jesuit
- Dad played baseball at Miami from 1994-96

GONZALEZ ID CAPEED STATISTICS

YEAR	AVG	GP-GS	AB	R	Н	2B	3B	HR	RBI	SB-A
2022	.328	16-16	58	19	19	6	0	1	12	0-0
CAREER	.328	16-16	58	19	19	6	0	1	12	0-0

GONZALEZ JR. CAREER HIGHS

At Bats: 5, twice (last vs Boston College, 3/11/22) Runs: 3, vs. Boston College, 3/12/22 Hits: 3, twice (last vs Boston College, 3/11/22) HR: 1. vs Towson-1, 2/19/22 RBI: 3, vs Towson-1, 2/19/22

51 • RENZO GONZALEZ

5-11 • 198 • FR • Miami, Fla. • Doral Academy

- HS two-way player who will see time at either OF and/or 1B
- One of four Doral Academy alums on roster
- 2021 Miami-Dade 5A-7A Player of the Year after hitting .425
- Spent first three seasons at Alonso HS in Tampa
- Cousin played baseball at William Carey University

YEAR		GP-GS				2B	3B	HR	RBI	SB-A	
2022										0-0	
CAREER	.100	10-1	10	3	1	1	0	0	0	0-0	

GONZALEZ CAREER HIGHS

At Bats: 2, twice (last vs Florida, 3/5/22) Runs: 1, three times (last vs Boston College, 3/13/22) Hits: 1. vs Towson, 2/20/22

55 • GABY GUTIERREZ

0F

OF/INF

5-10 • 212 • FR • Miami, Fla. • Doral Academy

- · Power-hitting corner outfielder who runs very well for his size
- One of four Doral Academy alums on roster
- Played six seasons of varsity baseball at Doral
- Helped lead Doral to six district championships
- Hit .353 with 30 HR and 108 RBI in HS Career

GUTIERREZ CAREER STATISTICS

YEAR	AVG	GP-GS	AB	R	Н	2B	3B	HR	RBI	SB-A
2022	.100	11-1	10	1	1	0	0	0	0	0-0
CAREER	.100	11-1	10	1	1	0	0	0	0	0-0

GUTIERREZ CAREER HIGHS

At Bats: 2, twice (last vs. Florida, 3/4/22) Hits: 1, vs Boston College, 3/12/22

34 • JD JONES

6-0 • 208 • FR • Boulder, Colo. • Fairview

- Toolsy catcher who will compete for playing time
- First team All-Conference and first team All-Region as a senior
- Hit .361 with seven HR and 46 RBI in HS career
- Dad played football at Mercyhurst University

JONES CAREER STATISTICS

YEAR	AVG	GP-GS	AB	R	Н	2B	3B	HR	RBI	SB-A
2022	.167	7-1	6	2	1	0	0	0	0	0-0
CAREER	.167	7-1	6	2	1	0	0	0	0	0-0

JONES CAREER HIGHS

At Bats: 2, vs Towson-2, 2/19/22 Runs: 2, vs Towson-2, 2/19/22 Hits: 1, vs Towson-2, 2/19/22

2 • CJ KAYFUS

6-0 • 188 • SO • Wellington, Fla. • Palm Beach Central

- Advanced hitter and premier defender at 1B
- 2021 All-Gainesville Regional selection after hitting .308
- Four-year varsity letterman: Named team MVP as a sophomore
- Selected as all-district first baseman in 2018-19

KAVEUS CAPEED STATISTICS

YEAR	AVG	GP-GS	AB	R	Н	2B	3B	HR	RBI	SB-A
2021	.298	40-10	57	12	17	3	0	3	6	1-1
2022	.339	16-16	62	18	21	6	1	2	19	3-5
CARFFE	319	56-26	119	30	38	9	1	5	25	4-6

KAYFUS CAREER HIGHS

At Bats: 6, vs Boston College, 3/11/22 Runs: 3, vs Towson-2, 2/19/22 Hits: 3, vs Towson-1, 2/19/22 HR: 1. five times (last at UCF, 3/16/22) RBI: 4, at UCF, 3/16/22

9 • ZACH LEVENSON

OF

INF

6-2 • 210 • FR • Oviedo, Fla. • Seminole State College of Florida/Lake Howell

- Righty power bat with collegiate experience
- 2021 second team All-Mid-Florida Conference
- Hit .291 with a team-high 12 HR and 39 RBI at Seminole State
- Two-time All-Conference and also played football in HS

LEVENSON CAREER STATISTICS

YEAR	AVG	GP-GS	AB	R	н	2B	3B	HR	RBI	SB-A
2022	.214	10-3	14	3	3	1	0	2	4	0-0
	21.4	10.7		-	-			•		

LEVENSON CAREER HIGHS

At Bats: 4, vs FAU, 2/23/22 Runs: 2, at UCF, 3/16/22

Hits: 1, three times (last at UCF, 3/16/22) HR: 1, twice (last at UCF, 3/16/22) RBI: 2, vs Towson-1, 2/19/22

39 · JACOBY LONG

OF

6-1 • 183 • SO • Palm Beach Gardens, Fla. • Dwyer

- Oustanding athlete in the outfield with great speed
- Three-year letterman at Dwyer, team captain in 2020
- 2020 Perfect Game Preseason All-American at Dwyer
- Selected to Sun Sentinel All-Palm Beach First Team in 2019
- Named 2019 district hitter of the year after batting .474

LONG CAREER STATISTICS

YEAR /	AVG	GP-GS	AB	R	Н	2B	3B	HR	RBI	SB-A
2021	.333	8-0	6	3	2	0	0	0	0	1-1
2022	.261	11-6	23	8	6	1	0	1	4	1-1
CAREER	.276	19-6	29	11	8	1	0	1	4	2-2

LONG CAREER HIGHS

At Bats: 4, twice, (last vs. Harvard, 2/26/22 Runs: 2, vs Boston College, 3/12/22 Hits: 1, seven times (last vs Florida, 3/6/22)

HR: 1, vs FAU, 2/23/22 RBI: 2, vs FAU, 2/23/22







PLAYER PROFILES

35 • YOHANDY MORALES

INF

6-4 • 208 • SO • Miami, Fla. • Braddock

- Five-tool 3B and enters 2022 as one of the top hitters in the ACC
- Tabbed 2021 Freshman All-America by Collegiate Baseball
- Led Miami with 13 2B, three 3B, 11 HR and 45 RBI as freshman
- 2021 All-Gainesville Regional after hitting team-best .444
- Named 2019 Under Armour and Perfect Game All-American
- · Four-year varsity letterman, three-year captain at Braddock
- Selected to 2019 18U USA National Team
- Hit .359 with 19 2B, three 3B, eight HR and 50 RBI in HS career
- Father, Andy, was a member of Cuban National Team and NYY org

MORALES CAREER STATISTICS

YEAR	AVG	GP-GS	AB	R	Н	2B	3B	HR	RBI	SB-A	
2021	.284	53-53	211	44	60	13	3	11	45	0-1	
2022	.281	16-16	64	10	18	7	1	2	11	1-1	
CAREER	.284	69-69	275	54	78	20	4	13	56	1-2	

MORALES CAREER HIGHS

At Bats: 7, at Florida, 2/20/21 Runs: 3, twice (last vs Clemson, 4/17/21) Hits: 3, three times (last vs Harvard, 2/26/22)

HR: 2, at NCST, 3/7/21 **RBI:** 4, vs App State, 5/9/21

61 • CARLOS PEREZ

6-1 • 200 • SO • Miami, Fla. • Florida Christian

- Elite defensive catcher, strong arm, excellent receiver
- Named to Miami Herald All-Dade First team in 2019
- Helped Florida Christian win consectuive district titles in 2018-19
- Hit .327 with 16 2B, three 3B, four HR and 50 RBI in HS

PEREZ CAREER STATISTICS

YEAR	AVG	GP-GS	AB	R	Н	2B	3B	HR	RBI	SB-A
2021	.222	19-12	45	8	10	4	1	1	6	0-0
2022	.250	6-5	20	2	5	2	0	1	1	0-0
CAREER	.231	25-17	65	10	15	6	1	2	7	0-0

PEREZ CAREER HIGHS

At Bats: 5, vs Boston College, 3/11/22 Runs: 2, three times (last vs App State, 5/8/21) Hits: 2. twice (last vs FIU. 3/8/22) HR: 1. twice (last vs Harvard, 2/27/22) RBI: 2, at North Carolina, 4/25/21

19 • **DOMINIC PITELLI**

5-11 • 175 • SO • Miami, Fla. • Doral Academy

- One of the top defensive shortstops in the nation
- Four-year letterman at Doral, served as team captain in 2020
- Led Doral to four district titles, two regional titles and a state runner-up.
- Hit .290 with three 2B, a 3B, a HR and seven RBI in 2020

PITELLI CARFER STATISTICS

YEAR	AVG	GP-GS	AB	R	Н	2B	3B	HR	RBI	SB-A
2021	.219	52-50	169	23	37	5	0	4	14	4-7
2022	.328	16-16	58	18	19	3	0	3	14	4-4
CAREER	.247	68-66	227	41	56	8	0	7	28	8-11

PITELLI CAREER HIGHS

At Bats: 7, at FIU, 3/31/21

Runs: 3, five times (last vs Florida, 3/4/22) Hits: 4. vs Towson, 2/18/22

HR: 1, six times (last vs Boston College, 3/12/22) RBI: 4, three times, (last vs Boston College, 3/12/22)

4 • MAXWELL ROMERO JR.

6-1 • 218 • JR • Miramar, Fla. • Vanderbilt/Pembroke Pines Charter

- Power lefty bat with College World Series experience
- Ranked No. 4 impact transfer in country by D1 Baseball
- Hit .300 with four home runs and 14 RBI in 21 games at Vandy
- Selected in the 38th Round of 2019 MLB Draft by Cincinnati
- Four-time all-district, hitting .300 in all four seasons Father played baseball at Florida Memorial

ROMERO JR. CAREER STATISTICS

YEAR	AVG	GP-GS	AB	R	Н	2B	3B	HR	RBI	SB-A
2022	.246	16-16	57	8	14	5	0	2	15	0-0
CAREER	.246	16-16	57	8	14	5	0	2	15	0-0

ROMERO JR. CAREER HIGHS

At Bats: 5, twice (last vs Boston College, 3/11/22) Runs: 1, seven times (last vs Boston College, 3/11/22) Hits: 3, vs Boston College, 3/11/22

HR: 1, twice (last vs FIU, 3/8/22)

RBI: 3, three times (last vs Boston College, 3/11/22)

13 • MIKE ROSARIO

0F

6-1 • 209 • JR • Newberry, Fla. •St. Johns River State/Buchholz

- Versatile athlete that can play corner OF and 1B
- Missed most of 2021 recovering from off-season surgery
- Hit .295 with seven homers, 22 RBI and seven SB in 2020
- Had 4.64 ERA and 23 K over 21.1 inningsin 2020
- Cousin of MLB shortstop Amed Rosario

ROSARIO CAREER STATISTICS

YEAR	AVG	GP-GS	AB	R	Н	2B	3B	HR	RBI	SB-A
2021	.000	2-0	2	0	0	0	0	0	0	0-0
2022	.233	12-8	30	5	7	1	0	0	2	0-0
CAREER	.219	14-8	32	5	7	1	0	0	2	0-0

ROSARIO CAREER HIGHS

At Bats: 4, vs Towson-1, 2/19/22 Runs: 2, vs Boston College, 3/13/22 Hits: 1, six times (last vs Boston College, 3/13/22) RBI: 1, twice (last vs Harvard, 2/26/22)

45 • EDGARDO VILLEGAS

5-8 • 185 • FR • Vega Alta, Puerto Rico • Doral Academy

- Toolsy outfielder that can play all three positions
- Spent final high school season at Doral Academy
- Attended Carlos Beltran Academy in Puerto Rico
- Lettered in baseball and track at Carlos Beltran Academy
- Uncle, José Rosado, was a two-time AL All-Star with Royals

VILLEGAS CADEED STATISTICS

VILLE.	,,,,,,,,,,,,,,,,,,,,,,,,,,,,,,,,,,,,,,,	IIILEII O	171110								_
YEAR	AVG	GP-GS	AB	R	Н	2B	3B	HR	RBI	SB-A	
2022	.423	14-9	26	8	11	3	0	1	8	0-0	
CAREER	.423	14-9	26	8	11	3	0	1	8	0-0	

VILLEGAS CAREER HIGHS

At Bats: 4, twice (last at UCF, 3/16/22)

Runs: 2, three times (last vs Boston College, 3/12/22)

Hits: 3, vs Boston College, 3/11/22 HR: 1, vs Boston College, 3/11/22 RBI: 3, twice (last vs Boston College, 3/13/22)

16 • HENRY WALLEN

- 6-0 188 FR Miami, Fla. Miami Dade/South Dade Verstaile athlete who can play around the infield
- Hit .289 with three HR and 22 RBI in second year at Miami Dade
- Named team Rookie of the Year after hitting .348 in 2020
- Hit .438 as a senior at South Dade after two years at Southridge

WALLEN CAREER STATISTICS

YEAR	AVG	GP-GS	AB	R	Н	2B	3B	HR	RBI	SB-A
2022	.000	9-0	4	1	0	0	0	0	1	0-0
CAREER	.000	9-0	4	1	0	0	0	0	1	0-0

WALLEN CAREER HIGHS

At Bats: 1, four times (last vs. Boston College, 3/13/22)

RBI: 1, vs Towson-2, 2/19/22









14 CARSON PALMQUIST

LHP

SO

FORT MYERS, FLA.

6-3, 185 LB.



The Palmquist Profile

B/T: L/L

High School: Riverdale

Career Record: 5-2

Career ERA: 2.99

Palmquist Career-Highs

Innings: 5.1, vs Harvard, 2/26/22

Hits: 9, vs. Boston College, 3/11/22

Runs: 10, vs. Boston College, 3/11/221

Earned Runs: 9, vs. Boston College, 3/11/22

Strikeouts: 9, vs Harvard, 2/26/22
Walks: 4, vs. Boston College, 3/11/22

Palmquist Career Statistics

 YEAR
 ERA
 W-L
 APP
 IP
 H
 R
 ER BB SO
 SV B/AVG

 2020
 2.31
 1-0
 8
 11.2
 6
 4
 3
 5
 15
 0
 .146

 2021
 2.22
 1-1
 25
 44.2
 22
 11
 11
 8
 75
 14
 .143

 2022
 5.21
 3-1
 4
 19.0
 17
 12
 11
 10
 24
 0
 .239

 CAREER
 2.99
 5-2
 37
 75.1
 45
 27
 25
 23
 114
 14
 .169

The asterisk next to 2020 and 2021 season bios indicate the NCAA's decision to grant an extra year of eligibility for student-athletes in light of the COVID-19 pandemic; the student-athlete's year of eligibility did not "advance" from 2020 to 2021 due to this NCAA ruling.

2021 NCBWA All-America, First Team, RP 2021 Perfect Game All-America, First Team, RP 2021 Baseball America, Second Team, RP 2021 D1 Baseball All-America. Second Team. RP 2021 Collegiate Baseball All-America, Second Team, RP 2021 ABCA/Rawlings All-America, Third Team, RP 2021 Baseball America Freshman All-America, First Team, RP 2021 NCBWA Freshman All-America, First Team, RI 2021 Collegiate Baseball Freshman All-America, RP 2021 All-ACC, First Team, RP 2021 ACC All-Freshman Team. RP 2021 ABCA/Rawlings Southeast All-Region, First Team, RP 2021 Dick Howser Trophy Seminalist 2021 NCBWA Stopper of the Year Finalist 2021 NCBWA Stopper of the Year Preseason Watch List 2021 USA Baseball Collegiate National Team

*Freshman (2021): Made 25 appearances as All-American closer for the Hurricanes...Led ACC and ranked third nationally with 14 saves...Went 1-1 with a 2.22 ERA over 44.2 innings...Struck out 75 batters while walking just eight...Held opponents to 143 batting average...Was one of only two freshmen among the 10 finalists for the 2021 NCBWA Stopper of the Year...Averaged 15.1 strikeouts per nine innings pitched with a 9.4-to-1 strikeout-to-walk ratio...His 14 saves tie him for 10th place in a single season in Miami history, joining former standouts Robbie Morrison (1996) and George Huguet (2001)...Opened the season with a 14.2-inning scoreless streak...Struck out four batters over three shutout innings in season debut at No. 1 Florida (Feb. 20)...Earned first career save after throwing a scoreless frame to help Miami take series at No. 1 Florida (Feb. 21)...Struck out a batter and earned a save after a scoreless inning vs. Virginia Tech (Feb. 27)...Earned a save after striking out three batters over two shutout innings at NC State (Mar. 6)...Picked up his fourth save of the year after fanning three batters over two scoreless innings to take series at NC State (Mar. 7)...Struck out four batters over 2.1 shutout innings vs. Wake Forest (Mar. 13) to earn his fifth save of the year...Fanned four batters over two shutout innings against Florida State (Mar. 21)...Struck out season-high six batters over 2.1 innings to earn save at Virginia (Mar. 26)...Picked up seventh save of season after scoreless inning to take series at Virginia (Mar. 28)...Earned eighth save after four strikeouts over two scoreless innings to earn save as Virginia (Mar. 26)...Picked up seventh save of season after scoreless inning as earn save vs. Duke (Apr. 4)...Struck out four in two innings at Pitt (Apr. 11)...Matched season-high six strikeouts over three innings vs. Clemson (Apr. 18)...Struck out three batters over two shutout innings to earn save vs. Duke (Apr. 4)...Struck out four in two innings at Pitt (Apr. 11)...Matched season-high six strik

*True Freshman (2020): Made eight appearances as a reliever out of the Miami bullpen in shortened 2020 college baseball season...Went 1-0 with a 2.31 ERA...Struck out 15 batters while walking five over 11.2 innings pitched...Held opponents to a .146 batting average...Made Miami debut vs. No. 2 Florida (Feb. 23), striking out a career-high five batters over three hitless, shutout innings...Earned first career win after tossing two scoreless innings vs. USF (Feb. 26)...Tossed a scoreless inning in sweep-clinching win over Towson (Mar. 1)...Threw two shutout innings in win over Pitt (Mar. 8)...Struck out two batters in one inning at No. 12 UCF (Mar. 11).

High School: Four-year varsity starter at Riverdale High School, where he was named team captain and led team to regionals in his senior campaign...Did not allow an earned run in his junior and senior years with 106 strikeouts in his senior season... Earned two varsity letters as a basketball player, averaging 10 points and six rebounds per game.

Personal: Parents are Cindy and Chris Palmquist...Has one brother, Cody...Intends to major in criminal justice.


2022 Game by Game	2021 Game by Game	2020 Game by Game
DATE OPPO. W-L GS IP H R ER BB SO SV NP 2/19 Towson-1 W * 5.0 1 1 1 3 7 79 2/26 Harvard W * 5.1 4 1 1 0 9 90 3/4 Florida W * 5.0 3 0 0 3 6 91 3/11 BC L * 3.2 9 10 9 4 2 87 ** *indicates game started; others are relief appearances**	DATE OPPO. W-L GS IP H R ER BB SO SV NP 2/20 @Florida 3.0 1 0 0 1 4 42 2/21 @Florida 1.0 0 0 0 0 0 1 12 2/21 @Florida 1.0 0 0 0 0 0 0 1 12 2/31 Acech 1.0 1 0 0 0 0 1 3 3 3 35 3/7 @NCST 2.0 1 0 0 0 0 3 4 22 3/31 Wake 2.1 0 0 0 0 0 4 5 34 3/31 Wake 2.1 0 0 0 0 0 4 5 34 3/31 FSU 2.0 0 0 0 0 0 4 5 34 3/31 Wake 2.1 3 2 2 1 6 6 56 56 56 3/32 @UVA 1.0 0 0 0 0 0 4 8 27 3/26 @UVA 2.1 3 2 2 1 6 6 6 56 56 3/32 @UVA 1.0 0 0 0 0 0 1 7 8 4/2 Duke 2.0 0 0 0 0 0 1 7 8 2/4 Duke 2.0 1 0 0 0 5 9 26 4/1 Uke 2.0 1 0 0 0 5 9 26 4/1 Uke 2.0 1 0 0 0 5 9 26 4/1 Uke 2.0 1 0 0 0 5 9 26 5/1 Wake 2.0 1 0 0 0 5 9 26 5/1 Wake 2.0 1 1 1 0 4 29 4/18 Clemson W 3.0 3 1 1 2 6 57 4/23 UNC-2 1.0 0 0 0 0 1 1 14 4/25 UNC 1.2 0 0 0 0 0 1 1 14 4/25 UNC 1.2 0 0 0 0 0 2 20 5/1 Wake 2.0 2 1 1 0 3 10 28 5/7 App. St. 2.0 3 1 1 0 6 11 37 5/15 Ga. Tech 1.0 0 0 0 0 2 2 11 5/16 Ga. Tech 1.0 0 0 0 0 5 29 5/16 Ga. Tech 1.0 0 0 0 0 5 29 5/16 Ga. Tech 1.0 0 0 0 0 5 29 5/21 @Louisville 2.0 1 0 0 0 2 2 13 24 5/27 Duke L 1.1 1 1 0 1 19 5/28 FSU 1.0 1 1 1 0 2 20 6/4 S. Alabama 2.0 0 0 0 0 1 1 14 26 6/6 S. Alabama 2.0 0 0 0 0 1 1 14 26 6/6 S. Alabama 1.1 2 3 3 1 2 23	DATE OPPO. W-L GS IP H R ER BB SO SV NP 2/26 USF W 2.0 1 0 0 1 5 37 2/26 USF W 2.0 1 0 0 1 1 37 2/28 Towson 0.2 1 1 0 0 0 0 8 3/4 @FAU 1.1 0 2 2 3 28 3/6 Pitt 0.2 0 0 0 1 11 3/7 Pitt 0.2 0 0 0 2 31 3/1 @UCF 1.0 2 1 1 0 2 18 * indicates game started; others are relief appearances







30 KARSON LIGON FR RHP SARASOTA, FLA. 6-1, 208 LB.



The Ligon Profile

B/T: R/R

High School: Riverview

Career Record: 2-1

Career ERA: 1.71

Ligon Career-Highs

Innings: 7.0, vs Florida, 3/5/22

Hits: 3, twice

Runs: 3, vs Florida, 3/5/22

Earned Runs: 1, three times

Strikeouts: 8, twice **Walks**: 2, vs FAU, 2/23/22

Ligon Career Statistics

 YEAR
 ERA
 W-L
 APP
 IP
 H
 R
 ER BB SO
 SV B/AVG

 2022
 1.71
 2-1
 4
 21.0
 12
 6
 4
 3
 25
 0
 .167

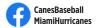
 CAREER
 1.71
 2-1
 4
 21.0
 12
 6
 4
 3
 25
 0
 .167

High School: Three-year letterman at Riverview High School, serving as captain in 2020-21...Went 6-2 with a 1.93 ERA and 61 strikeouts over 57.2 innings pitched as a senior...Tossed 98-pitch no-hitter with 12 strikeouts in final year with Rams.

Personal: Son of Jeff and Page Ligon...Has one older brother, Kendall...Intends to major in accounting.

				2022	Gam	ne by	Gam	<u>e</u>			
DATE	OPPO.	W-L	GS	IP	Н	R	ER	BB	SO	SV	NP
2/19 T	Towson-1			3.0	3	1	1	0	2		44
2/23	FAU	W	*	5.0	2	1	1	2	8		76
3/5	Florida	L	*	7.0	3	3	1	0	8		94
3/12	BC	W	*	6.0	4	1	1	1	7		96

* indicates game started; others are relief appearances









52 JAKE GARLAND SO RHP JUPITER, FLA. 6-5, 236 LB



The Garland Profile B/T: R/R High School: Jupiter Career Record: 9-5

Career ERA: 4.61

Garland Career-Highs
Innings: 7.0, at FGCU, 3/17/21
Hits: 8, twice (last at BC, 5/2/21)
Runs: 8, at FAU, 3/23/21
Earned Runs: 7, at BC, 5/2/21

Strikeouts: 8, vs. Towson-2, 2/19/22 **Walks**: 3, at Louisville, 5/22/21

Garland Career Statistics

YEAR	ERA	W-L	APP	IP	Н	R	ER	BB	SO	SV	B/AVG
2020	1.93	1-0	6	9.1	7	2	2	5	12	0	.212
2021	5.69	6-4	16	68.0	75	47	43	14	38	0	.286
2022	1.96	2-1	4	18.1	13	7	4	2	14	0	.203
CAREER	4.61	9-5	26	95.2	95	56	49	21	64	0	.265

The asterisk next to 2020 and 2021 season bios indicate the NCAA's decision to grant an extra year of eligibility for student-athletes in light of the COVID-19 pandemic; the student-athlete's year of eligibility did not "advance" from 2020 to 2021 due to this NCAA ruling.

*Freshman (2021): Made 16 appearances, including a team-high 13 starts, as right-handed pitcher...Went 6-4 with a 5.69 ERA over a team-high 68.0 innings pitched... Struck out 38 batters while walking 14 and holing opponents to a .286 batting average...Fanned two batters over 3.2 innings at preseason No. 1 Florida (Feb. 19)... Struck out five batters over three scoreless innings vs. Virginia Tech (Feb. 26)...Allowed just one run over 6.0 innings to earn victory vs. FAU (Mar. 9)...Held FGCU to one run over a season-high 7.0 innings to earn victory (Mar. 17)...Tossed six scoreless innings to win at FIU (Mar. 31)...Had six strikeouts while holding Clemson to one run over six innings (Apr. 18)...Held North Carolina to one run over six innings to earn fifth win of the season (Apr. 25)...Allowed two runs (one earned) in rain-shortened 2.0-inning start vs. App State (May 9)...Held Louisville to one run over 5.0 innings to pick up sixth win (May 22)...Started vs. Florida State in ACC tournament (May 28)...Made NCAA tournament debut vs. South Alabama (June 6).

*True Freshman (2020): Made six appearances out of the Miami bullpen in shortened 2020 college baseball season...Went 1-0 with a 1.93 ERA and 12 strikeouts over 9.1 innings pitched...Tossed a scoreless inning and struck out a career-high three batters in Miami debut vs. Rutgers (Feb. 16)...Fanned two batters over two scoreless innings in win over Kent State (Feb. 19)...Struck out two batters vs. No. 2 Florida (Feb. 23)...Threw career-high 2.2. shutout innings in win over USF (Feb. 26)...Struck out two batters in scoreless inning vs. Towson (Mar. 1)..Struck out two batters over two innings at FAU (Mar. 4).

High School: Two-time FHSAA all-state selection and two-time 9A player of the year...Four-year varsity starter at Jupiter High School, where he racked up a school-record 222 career strikeouts, 1.49 ERA and a 1.13 WHIP in his career...Helped lead team to its first state championship in 2018.

Personal: Parents are Todd and Kim Garland...Has two brothers, Drew and Griffin...Intends to major in communications.

2022 Game by Game	2021 Game by Game	2020 Game by Game
DATE OPPO. W-L GS IP H R ER BB SO SV NP	DATE OPPO. W-L GS	### DATE OPPO. W-L GS IP H R ER BB SO SV NP 2/16 Rutgers 1.0 0 0 0 0 3 11 2/19 Kent St. 2.0 1 0 0 0 2 30 2/23 Florida 0.2 2 1 1 0 2 23 2/26 USF 2.2 1 0 0 2 2 42 3/1 Towson W 1.0 1 0 0 0 2 1 27 3/4 @FAU 2.0 2 1 1 1 2 44 * indicates game started; others are relief appearances





18 ALEX McFARLANE SO RHP ST THOMAS, USVI. 6-4, 215 LB.



The McFarlane Profile

B/T: R/R

High School: Habersham Central

Career Record: 6-3 Career ERA: 4.57 McFarlane Career-Highs **Career Statistics** Innings: 5.0, three times (last vs BC, 3/13/22)**YEAR** ERA W-L APP IP H R ER BB SO SV B/AVG 6 12.0 13 7 7 9 14 0 2020 5.25 2-2 .265 Hits: 8, vs Georgia Tech, 5/14/21 16 34.0 30 19 17 15 38 0 .238 2021 4.50 2-1 Runs: 7, vs Georgia Tech, 5/14/21 2-0 2022 4.24 6 17.0 13 9 8 8 19 0 .206 Earned Runs: 7, vs Georgia Tech, 5/14/21 **CAREER** 4.57 6-3 28 63.0 56 35 32 32 71 0 .235 Strikeouts: 6, twice (last vs BC, 3/13/22)

Walks: 5, vs App State, 5/7/21

The asterisk next to 2020 and 2021 season bios indicate the NCAA's decision to grant an extra year of eligibility for student-athletes in light of the COVID-19 pandemic; the student-athlete's year of eligibility did not "advance" from 2020 to 2021 due to this NCAA ruling.

*Freshman (2021): Made 16 appearances, including four starts, on the mound for the Hurricanes...Went 2-1 with a 4.50 ERA over 34.0 innings pitched...Struck out 38 batters while walking 15 and holding opponents to a .238 batting average...Struck out two batters in 1.1 scoreless innings at NC State (Mar. 5)...Fanned three batters over two shutout innings in win over Wake Forest (Mar. 12)...Struck out four batters over 3.1 innings vs. Florida State (Mar. 20)...Fanned four batters in two innings to earn win over FIU (Apr. 7)...Had one strikeout over two scoreless innings in win over Clemson (Apr. 16)...Set a season-high with five strikeouts over three shutout innings in first game of doubleheader at North Carolina (Apr. 23)...Tossed a scoreless frame in victory over FGCU (Apr 27)...Had five strikeouts over season-high five scoreless innings to earn win at Boston College (May 1)...Fanned five batters over 4.2 innings in victory over App State (May 7)...Tossed two scoreless innings in midweek start vs. FAU (May 18)...Made NCAA tournament debut vs. USF (June 5).

*True Freshman (2020): Appeared in six games, making four starts on the mound for the Hurricanes in shortened 2020 college baseball season...Went 2-2 with a 5.25 ERA...Struck out 14 batters over 12 innings pitched...Set a career-high with three strikeouts over two scoreless innings in Miami debut vs. Rutgers (Feb. 15)...Made first career start vs. Kent State (Feb. 19), striking out three over two shutout innings to earn first career win...Struck out three batters over two innings in start against USF (Feb. 26)...Earned second win after tying career-high three strikeouts over a career-high 3.2 shutout innings.

High School: Was drafted in the 25th round, 755th overall by the St. Louis Cardinals...Struck out 69 batters as a pitcher and hit .479 with 33 runs scored in lone season playing for Habersham Central High School ...Named team MVP and best hitter in senior season at Habersham Central.

Personal: Parents are Roy McFarlane and Tami Noel...Has two brothers, Griffin and Whitney...Intends to major in sport administration.

			2	2022	Gam	e by	Game				
DATE	OPPO.	W-L	GS	IP	н	R	ER	ВВ	SO	SV	NP
2/20	Towson	W	*	5.0	2	1	0	1	6		76
2/25	Harvard			2.0	2	0	0	0	2		35
3/4	Florida			0.1	0	2	2	2	1		15
3/6	Florida			0.2	1	2	2	1	- 1		16
3/8	@FIU		*	4.0	3	2	2	2	3		60
3/13	BC	W	*	5.0	5	2	2	2	6		74

* indicates game started; others are relief appearances

		į	2021	Gam	e by	<u>Game</u>				
DATE OPPO.	W-L	GS	IP	Н	R	ER	ВВ	SO	sv	NP
3/5 @NCST			1.1	0	0	0	1	2		48
3/7 @NCST			0.1	1	- 1	1	- 1	0		9
3/12 Wake			2.0	1	0	0	0	3		29
3/20 FSU			3.1	7	3	2	1	4		59
3/31 @FIU			1.0	1	1	1	- 1	2		22
4/7 FIU	W		2.0	2	2	2	0	4		34
4/10 @Pitt			2.0	1	1	1	- 1	1		32
4/16 Clemson			2.0	1	0	0	0	1		24
4/23 @UNC-1			3.0	0	0	0	1	5		39
4/27 FGCU			1.0	0	0	0	- 1	1		15
5/1 @BC	W	*	5.0	3	0	0	0	5		59
5/7 App State		*	4.2	2	1	1	5	5		87
5/14 Ga Tech	L	*	2.1	8	7	7	0	0		53
5/18 FAU		*	2.0	1	0	0	1	2		34
5/22@Louisville			0.1	0	1	1	1	1		12
6/5 USF			1.2	2	2	1	- 1	2		33

* indicates game started; others are relief appearances

			4	020	Game	e by (<u>same</u>				
DATE	OPPO.	W-L	GS	IP	н	R	ER	BB	SO	SV	NP
2/15	Rutgers			2.0	0	0	0	0	3		39
2/19	Kent St.	W	•	2.0	1	0	0	2	3		33
2/22	Florida	L		0.1	1	3	3	2	0		16
2/26	USF			2.0	5	2	2	1	3		38
3/4	@FAU	L		2.0	4	2	2	0	2		35
3/11	@UCF	W		3.2	2	0	0	4	3		63

* indicates game started; others are relief appearances









2022 Miami Hurricanes Baseball Overall Statistics for Miami (FL) (as of Mar 16, 2022) (All games Sorted by Batting avg)



Record: 11-5 ACC: 2-1

Player	avg	gp-gs	ab	r	h	2b	3b	hr	rbi	tb	slg%	bb	hp	so (gdp	ob%	sf	sh	sb-att	ро	а	е	fld%
2 CJ Kayfus	.339	16-16	62	18	21	6	1	2	19	35	.565	9	4	12	0	.447	1	0	3-5	134	6	1	.993
0 Dorian Gonzalez Jr.	.328	16-16	58	19	19	6	0	1	12	28	.483	9	0	10	1	.418	0	0	0-0	26	43	1	.986
19 Dominic Pitelli	.328	16-16	58	18	19	3	0	3	14	31	.534	7	1	9	1	.403	1	0	4-4	11	44	5	.917
7 Jacob Burke	.321	16-16	56	16	18	2	0	2	18	26	.464	11	1	12	1	.435	1	0	2-3	22	1	1	.958
35 Yohandy Morales	.281	16-16	64	10	18	7	1	2	11	33	.516	10	1	13	0	.382	1	0	1-1	7	27	2	.944
4 Maxwell Romero Jr.	.246	16-16	57	8	14	5	0	2	15	25	.439	11	1	20	2	.366	2	0	0-0	146	4	6	.962
45 Edgardo Villegas	.423	14-9	26	8	11	3	0	1	8	17	.654	8	4	5	0	.590	1	0	0-0	12	0	0	1.000
39 Jacoby Long	.261	11-6	23	8	6	1	0	1	4	10	.435	0	1	2	1	.280	1	0	1-1	10	0	0	1.000
99 Lorenzo Carrier	.250	15-13	36	10	9	2	1	2	9	19	.528	9	1	12	1	.413	0	0	0-0	11	0	1	.917
61 Carlos Perez	.250	6-5	20	2	5	2	0	1	1	10	.500	1	0	7	0	.286	0	0	0-0	0	0	0	.000
13 Mike Rosario	.233	12-8	30	5	7	1	0	0	2	8	.267	8	1	10	0	.410	0	0	0-0	5	1	1	.857
9 Zach Levenson	.214	10-3	14	3	3	1	0	2	4	10	.714	3	0	6	0	.353	0	0	0-0	4	0	0	1.000
34 JD Jones	.167	7-1	6	2	1	0	0	0	0	1	.167	2	0	1	0	.375	0	0	0-0	23	1	0	1.000
51 Renzo Gonzalez	.100	10-1	10	3	1	1	0	0	0	2	.200	1	1	4	0	.250	0	1	0-0	7	1	0	1.000
55 Gaby Gutierrez	.100	11-1	10	1	1	0	0	0	0	1	.100	1	0	3	0	.182	0	1	0-0	6	0	0	1.000
10 JP Gates	.000	2-1	5	0	0	0	0	0	0	0	.000	1	0	1	0	.167	0	0	0-0	0	0	0	.000
16 Henry Wallen	.000	9-0	4	1	0	0	0	0	1	0	.000	2	2	2	0	.500	0	0	0-0	1	4	0	1.000
Totals	.284	16	539	132	153	40	3 :	19	118	256	.475	93	18	129	7	.401	8	2	11-14	429	158	21	.965
Opponents	.199	16	513	79	102	19	1	17	68	174	.339	65	16	171	7	.306	5	12	5-8	402	136	16	.971

LOB - Team (123), Opp (104). DPs turned - Team (13), Opp (8). CI - Team (1), Romero, M 1.

(All games Sorted by Earned run avg)

Player	era	w-l	app gs	cg	sho	sv	ip	h	r	er	bb	so	2b	3b	hr	b/avg	wp	hp	bk s	fa s	sha_
30 Karson Ligon	1.71	2-1	4 3	0	0/0	0	21.0	12	6	4	3	25	2	0	3	.167	1	1	0	1	0
52 Jake Garland	1.96	2-1	4 4	0	0/1	0	18.1	13	7	4	2	14	2	0	0	.203	0	3	0	2	2
18 Alex McFarlane	4.24	2-0	6 3	0	0/0	0	17.0	13	9	8	8	19	3	0	2	.206	3	1	0	1	2
14 Carson Palmquist	5.21	3-1	4 4	0	0/0	0	19.0	17	12	11	10	24	4	0	5	.239	0	1	0	0	1
21 Andrew Walters	0.00	0-0	5 0	0	0/0	3	8.0	2	0	0	1	14	0	0	0	.077	0	1	0	0	0
22 Anthony Arguelles	1.50	0-0	7 0	0	0/0	0	6.0	2	2	1	5	9	1	0	0	.095	1	0	0	1	0
32 Ronaldo Gallo	1.93	0-0	4 0	0	0/0	0	4.2	1	1	1	4	8	0	0	0	.067	0	1	1	0	0
17 Rafe Schlesinger	2.08	0-0	6 0	0	0/0	0	4.1	4	1	1	4	3	1	0	0	.267	1	0	0	0	1
10 JP Gates	2.45	0-0	4 0	0	0/1	0	3.2	1	1	1	4	4	0	0	0	.100	0	2	0	0	0
31 Gage Ziehl	3.00	0-1	8 0	0	0/0	0	9.0	4	6	3	7	15	0	0	1	.129	0	2	0	0	0
49 Alejandro Torres	4.50	1-0	7 0	0	0/1	0	6.0	2	3	3	2	10	0	0	1	.105	2	1	0	0	2
53 Jordan Dubberly	7.00	1-0	6 0	0	0/1	0	9.0	9	7	7	3	9	3	0	3	.257	2	2	0	0	0
44 Matt Raudelunas	8.10	0-0	5 0	0	0/1	0	3.1	2	3	3	5	3	0	0	0	.167	2	0	0	0	1
36 David Rossow	10.80	0-0	2 0	0	0/0	0	1.2	2	2	2	3	1	0	0	0	.333	0	1	0	0	0
24 Alejandro Rosario	11.45	0-1	3 2	0	0/0	0	11.0	18	17	14	2	10	3	1	2	.360	1	0	0	0	3
40 Jamar Fairweather	18.00	0-0	2 0	0	0/0	0	1.0	0	2	2	2	3	0	0	0	.000	0	0	0	0	0
Totals	4.09	11-5	16 16	0	1/1	3	143.0	102	79	65	65	171	19	1	17	.199	13	16	1	5	12
Opponents	8.46	5-11	16 16	0	0/0	1	134.0	153	132	126	93	129	40	3	19	.284	24	18	2	8	2

PB - Team (4), Jones, J 2, Romero, M 2, Opp (11). Pickoffs - Team (3), Palmquist, C 3, Opp (2).



2022 Miami Hurricanes Baseball Conference statistics for Miami (FL) (as of Mar 14, 2022) (ACC games only Sorted by Batting avg)



Record: 2-1 Home: 2-1 Away: 0-0 ACC: 2-1

Player	avg	gp-gs	ab	r	h	2b	3b	hr	rbi	tb	slg%	bb	hp	so g	gdp	ob%	sf	sh	sb-att	ро	а	e fld%
45 Edgardo Villegas	.556	3-3	9	4	5	3	0	1	7	11	1.222	3	1	1	0	.643	1	0	0-0	3	0	0 1.000
0 Dorian Gonzalez Jr.	.500	3-3	10	7	5	3	0	0	2	8	.800	3	0	0	0	.615	0	0	0-0	5	4	1 .900
19 Dominic Pitelli	.455	3-3	11	5	5	2	0	2	8	13	1.182	1	0	1	0	.462	1	0	1-1	1	11	0 1.000
7 Jacob Burke	.333	3-3	12	3	4	0	0	0	1	4	.333	2	1	2	0	.467	0	0	1-1	7	0	0 1.000
2 CJ Kayfus	.333	3-3	12	2	4	2	0	0	6	6	.500	2	1	1	0	.438	1	0	1-2	23	0	0 1.000
13 Mike Rosario	.333	3-2	6	3	2	1	0	0	0	3	.500	3	0	2	0	.556	0	0	0-0	2	1	1 .750
4 Maxwell Romero Jr.	.250	3-3	12	1	3	1	0	0	3	4	.333	2	0	2	1	.333	1	0	0-0	27	1	0 1.000
35 Yohandy Morales	.133	3-3	15	1	2	1	0	0	1	3	.200	1	0	1	0	.188	0	0	0-0	4	6	1 .909
9 Zach Levenson	1.000	2-0	1	0	1	1	0	0	1	2	2.000	1	0	0	0	1.000	0	0	0-0	0	0	0 .000
99 Lorenzo Carrier	.500	2-1	4	3	2	0	0	0	0	2	.500	1	0	2	0	.600	0	0	0-0	0	0	0 .000
55 Gaby Gutierrez	.500	2-0	2	0	1	0	0	0	0	1	.500	0	0	0	0	.500	0	0	0-0	1	0	0 1.000
39 Jacoby Long	.250	2-1	4	4	1	0	0	0	1	1	.250	0	1	0	0	.400	0	0	0-0	1	0	0 1.000
61 Carlos Perez	.000	1-1	5	0	0	0	0	0	0	0	.000	1	0	3	0	.167	0	0	0-0	0	0	0 .000
16 Henry Wallen	.000	2-0	2	0	0	0	0	0	0	0	.000	0	0	1	0	.000	0	0	0-0	1	0	0 1.000
51 Renzo Gonzalez	.000	2-1	1	1	0	0	0	0	0	0	.000	1	1	0	0	.667	0	1	0-0	3	1	0 1.000
34 JD Jones	.000	2-0	1	0	0	0	0	0	0	0	.000	0	0	0	0	.000	0	0	0-0	2	0	0 1.000
Totals	.327	3	107	34	35	14	0	3	30	58	.542	21	5	16	1	.445	4	1	3-4	81	28	4 .965
Opponents	.228	3	101	17	23	3	0	6	15	44	.436	13	6	30	1	.350	0	1	0-0	75	25	6 .943

LOB - Team (29), Opp (23). DPs turned - Team (2), Opp (1).

(ACC games only Sorted by Earned run avg)

Player	era	w-l	app gs	c	sho	sv	ip	h	r	er	bb	so	2b	3b	hr	b/avg	wp	hp	bk s	sfa s	sha_
31 Gage Ziehl	0.00	0-0	2 ((0/0	0	3.0	0	0	0	0	4	0	0	0	.000	0	1	0	0	0
30 Karson Ligon	1.50	1-0	1 1	. (0/0	0	6.0	4	1	1	1	7	0	0	1	.190	0	1	0	0	0
18 Alex McFarlane	3.60	1-0	1 1	. (0/0	0	5.0	5	2	2	2	6	0	0	1	.263	1	0	0	0	1
53 Jordan Dubberly	5.40	0-0	1 ((0/0	0	3.1	3	2	2	0	2	1	0	1	.250	1	1	0	0	0
14 Carson Palmquist	22.09	0-1	1 1	. (0/0	0	3.2	9	10	9	4	2	2	0	3	.450	0	0	0	0	0
22 Anthony Arguelles	0.00	0-0	2 ((0/0	0	1.1	0	0	0	1	1	0	0	0	.000	0	0	0	0	0
49 Alejandro Torres	0.00	0-0	1 ((0/0	0	1.0	0	0	0	1	1	0	0	0	.000	0	0	0	0	0
10 JP Gates	0.00	0-0	1 ((0/0	0	1.0	0	0	0	1	1	0	0	0	.000	0	0	0	0	0
32 Ronaldo Gallo	0.00	0-0	1 ((0/0	0	1.0	0	0	0	0	2	0	0	0	.000	0	1	0	0	0
21 Andrew Walters	0.00	0-0	1 ((0/0	0	1.0	0	0	0	1	3	0	0	0	.000	0	1	0	0	0
36 David Rossow	27.00	0-0	1 ((0/0	0	0.2	2	2	2	2	1	0	0	0	.500	0	1	0	0	0
Totals	5.33	2-1	3 3	(0/0	0	27.0	23	17	16	13	30	3	0	6	.228	2	6	0	0	1
Opponents	11.16	1-2	3 3	. (0/0	0	25.0	35	34	31	21	16	14	0	3	.327	3	5	1	4	1

PB - Team (2), Jones, J 1, Romero, M 1. Pickoffs - Team (1), Palmquist, C 1.



2022 Miami Hurricanes Baseball Game Results for Miami (FL) (as of Mar 16, 2022) (All games)



Date	Opponent		Score	Inns	Overall	ACC	Pitcher of record	Attend	Time
Feb 18, 2022	TOWSON	W	10-8	9	1-0-0	0-0-0	Dubberly, J (W 1-0)	3205	3:27
Feb 19, 2022	TOWSON-1	W	11-2	9	2-0-0	0-0-0	Palmquist, C (W 1-0)	2642	2:45
Feb 19, 2022	TOWSON-2	W	13-2	9	3-0-0	0-0-0	Garland, J (W 1-0)	2677	3:37
Feb 20, 2022	TOWSON	W	11-1	9	4-0-0	0-0-0	McFarlane, A (W 1-0)	2655	2:28
Feb 23, 2022	FAU	W	9-1	9	5-0-0	0-0-0	Ligon, K (W 1-0)	2759	2:45
Feb 25, 2022	HARVARD	L	6-11	9	5-1-0	0-0-0	Ziehl, G (L 0-1)	3109	3:11
Feb 26, 2022	HARVARD	W	2-1	9	6-1-0	0-0-0	Palmquist, C (W 2-0)	3055	2:46
Feb 27, 2022	HARVARD	W	10-0	9	7-1-0	0-0-0	Garland, J (W 2-0)	2824	2:42
Mar 04, 2022	#14 FLORIDA	W	5-2	9	8-1-0	0-0-0	Palmquist, C (W 3-0)	3482	3:10
Mar 05, 2022	#14 FLORIDA	L	1-8	9	8-2-0	0-0-0	Ligon, K (L 1-1)	3419	2:38
Mar 06, 2022	#14 FLORIDA	L	3-11	9	8-3-0	0-0-0	Garland, J (L 2-1)	3356	3:33
Mar 08, 2022	at FIU	W	12-5	9	9-3-0	0-0-0	Torres, A (W 1-0)	1243	3:27
* Mar 11, 2022	BOSTON COLLEGE	L	11-12	9	9-4-0	0-1-0	Palmquist, C (L 3-1)	3010	3:53
* Mar 12, 2022	BOSTON COLLEGE	W	11-3	9	10-4-0	1-1-0	Ligon, K (W 2-1)	3007	3:18
* Mar 13, 2022	BOSTON COLLEGE	W	12-2	9	11-4-0	2-1-0	McFarlane, A (W 2-0)	3230	3:15
Mar 16, 2022	at UCF	L	5-10	9	11-5-0	2-1-0	Rosario, A (L 0-1)	3347	3:10

⁽⁾ extra inning game



2022 Miami Hurricanes Baseball Games Summary for Miami (FL) (as of Mar 16, 2022) (All games)



Score by innings	1	2	3	4	5	6	7	8	9	Total
Miami (FL)	11	13	17	13	12	16	30	9	11	132
Opponents	11	5	9	13	6	11	8	6	10	79

		Record	when								
	r	Co Non-Co Hon Awa Ne Da Nig vs Le	Overa onference onference ne game ay game eutral si ay game ht game eft start	all ce ce es es es es er	11-5 2-1 9-4 10-4 1-1 0-0 5-1 6-4 4-2			After 	6 leadi traili ti 7 leadi traili ti 8 leadi traili	ng ed ng ng ed ng	10-1 1-4 0-0 11-0 0-5 0-0 11-0 0-5 0-0
		1-Ri 2-Ri 5+Ri	ht start un game un game un game a inning	es es es	7-3 1-1 1-0 8-4 0-0			Hit 0 h 1 l 2+ h	nome r	un	2-3 5-0 4-2
	:	Scoring	Shutou 0-2 rui	ts ns	1-0 1-1			ent 0 h		un	5-0 6-1 0-4
			3-5 rui 6-9 rui 10+ rui	ns ns	1-2 1-1 8-1				e 0 erro 1 err 2+ erro	or	5-1 3-0 3-4
	Ор		0-2 rui 3-5 rui 6-9 rui 10+ rui	ns ns	8-0 2-0 1-1 0-4			p. made	1 err	or	2-3 6-2 3-0
	0	pp. sco Sc	Ist innir red in 1 cores fir cores fir	st st	4-2 2-4 7-1 4-4			Out-hit -hit by Hit		nt	11-1 0-3 0-1
Record Runs W-L	0 0-0	team : 0-1	scores: 2 1-0	3 0-1	4 0-0	5 1-1	6 0-1	7 0-0	8 0-0	9 1-0	10+ 8-1
Record Runs W-L	0 1-0	oppon 1 3-0	ent sc 2 4-0	ores: 3 1-0	4 0-0	5 1-0	6 0-0	7 0-0	8 1-1	9 0-0	10+ 0-4
Record Inn. W-L	1 4-1	leadin 2 6-1	g after 3 8-0	4 8-0	5 9-0	6 10-1	7 11-0	8 11-0			
Record Inn. W-L	1 2-4	trailin 2 1-3	g after 3 1-4	4	5 2-4	6 1-4	7 0-5	8 0-5			
Record Inn. W-L	1 5-0	2	f ter: 3 2-1	4 1-1	5 0-1	6 0-0	7 0-0	8 0-0			
Current	locina	ctroak	1								

Current losing streak: 1 Longest winning streak: 5 Longest losing streak: 2

Home attendance : 42430 (14 dates avg = 3030) Away attendance : 4590 (2 dates avg = 2295) Total attendance: 47020 (16 dates avg = 2938)



2022 Miami Hurricanes Baseball Miscellaneous Stats for Miami (FL) (as of Mar 16, 2022) (All games)



Multiple Hit Games	2	3	4	5+	Total
7 Jacob Burke	6	-	-	-	6
2 CJ Kayfus	4	1	-	-	5
35 Yohandy Morales	4	1	-	-	5
0 Dorian Gonzalez Jr.	3	2	-	-	5
19 Dominic Pitelli	4	-	1	-	5
99 Lorenzo Carrier	4	-	-	-	4
4 Maxwell Romero Jr.	2	1	-	-	3
45 Edgardo Villegas	1	1	-	-	2
61 Carlos Perez	1	-	-	-	1
TEAM	29	6	1	0	36

Multiple RBI Games	2	3	4	5+	Total
2 CJ Kayfus	2	2	1	-	5
7 Jacob Burke	1	1	2	-	4
4 Maxwell Romero Jr.	1	3	-	-	4
19 Dominic Pitelli	1	1	2	-	4
99 Lorenzo Carrier	-	1	-	1	2
45 Edgardo Villegas	-	2	-	-	2
0 Dorian Gonzalez Jr.	1	1	-	-	2
39 Jacoby Long	1	-	-	-	1
9 Zach Levenson	1	-	-	-	1
35 Yohandy Morales	-	1	-	-	1
TEAM	8	12	5	1	26

Hitting Streaks	Longest	Current	
35 Yohandy Morales	9	1	
19 Dominic Pitelli	9	9	
2 CJ Kayfus	8	7	
0 Dorian Gonzalez Jr.	8	-	
4 Maxwell Romero Jr.	7	-	
45 Edgardo Villegas	5	5	
7 Jacob Burke	5	-	
99 Lorenzo Carrier	4	-	
13 Mike Rosario	3	-	
39 Jacoby Long	3	1	
61 Carlos Perez	2	-	
9 Zach Levenson	2	2	
51 Renzo Gonzalez	1	-	
34 JD Jones	1	-	
55 Gaby Gutierrez	1	-	

Reached Base Streaks	Longest	Current
2 CJ Kayfus	16	16
19 Dominic Pitelli	14	14
35 Yohandy Morales	10	1
7 Jacob Burke	9	-
4 Maxwell Romero Jr.	9	5
0 Dorian Gonzalez Jr.	9	9
99 Lorenzo Carrier	8	3
39 Jacoby Long	5	5
13 Mike Rosario	5	-
45 Edgardo Villegas	5	5
61 Carlos Perez	3	3
9 Zach Levenson	3	3
16 Henry Wallen	3	-
51 Renzo Gonzalez	1	1
34 JD Jones	1	-
55 Gaby Gutierrez	1	-
10 JP Gates	1	1



2022 Miami Hurricanes Baseball Miscellaneous Stats for Miami (FL) (as of Mar 16, 2022) (All games)



Starting Lineup By Position (Team W-L record when starter)

PITCHER: 14 Carson Palmquist (3-1) (2-2) 52 Jake Garland 3 18 Alex McFarlane (3-0) 30 Karson Ligon 24 Alejandro Rosario (1-1)CATCHER: 4 Maxwell Romero Jr 15 (10-5) 34 JD Jones (1-0)FIRST BASE: 2 CJ Kayfus 16 (11-5) SECOND BASE: 0 Dorian Gonzalez Jr 16 (11-5)

THIRD BASE: 35 Yohandy Morales 16 (11-5) SHORTSTOP: 19 Dominic Pitelli 16 (11-5) LEFT FIELD: 45 Edgardo Villegas (3-3) (5-1)

7 Jacob Burke	6	(5-1)
99 Lorenzo Carrier	3	(2-1)
55 Gaby Gutierrez	1	(1-0)
CENTER FIELD:		
7 Jacob Burke	8	(4-4)
39 Jacoby Long	6	(6-0)
45 Edgardo Villegas	2	(1-1)

RIGHT FIELD:

99 Lorenzo Carrier	8	(6-2)
13 Mike Rosario	3	(2-1)
7 Jacob Burke	2	(2-0)
51 Renzo Gonzalez	1	(1-0)
9 Zach Levenson	1	(0-1)
45 Edgardo Villegas	1	(0-1)
DESIGNATED HITTER:		. ,

DESIGNATED HITTEN.		
61 Carlos Perez	5	(2-3)
13 Mike Rosario	5	(4-1)
9 Zach Levenson	2	(1-1)
99 Lorenzo Carrier	2	(2-0)
4 Maxwell Romero Jr	1	(1-0)

10 JP Gates	1	(1-0)

Starting Lineup By Lineup Spot (Team W-L record when starter)

LEADOFF: 2 CJ Kayfus 7 Jacob Burke	15 1	(10-5) (1-0)
2ND SPOT: 7 Jacob Burke 19 Dominic Pitelli	5 4	(2-3) (3-1)
13 Mike Rosario 45 Edgardo Villegas	5 4 3 2 1	(3-0) (1-1)
2 CJ Kayfus 0 Dorian Gonzalez Jr 3RD SPOT:	1 1	(1-0) (1-0)
35 Yohandy Morales CLEANUP:	16	(11-5)
4 Maxwell Romero Jr 5TH SPOT:	16	(11-5)
7 Jacob Burke 61 Carlos Perez 0 Dorian Gonzalez Jr 99 Lorenzo Carrier	8 5 2 1	(6-2) (2-3) (2-0) (1-0)
6TH SPOT: 0 Dorian Gonzalez Jr 7 Jacob Burke 10 JP Gates 99 Lorenzo Carrier	13 1 1 1	(8-5) (1-0) (1-0) (1-0)
7TH SPOT: 99 Lorenzo Carrier 45 Edgardo Villegas 13 Mike Rosario 7 Jacob Burke 9 Zach Levenson	9 3 2 1 1	(7-2) (1-2) (2-0) (1-0) (0-1)
8TH SPOT: 19 Dominic Pitelli 13 Mike Rosario 45 Edgardo Villegas 39 Jacoby Long 9 Zach Levenson 51 Renzo Gonzalez 99 Lorenzo Carrier 9TH SPOT:	6 3 2 2 1 1 1	(4-2) (1-2) (2-0) (2-0) (0-1) (1-0) (1-0)
19 Dominic Pitelli 39 Jacoby Long 45 Edgardo Villegas 99 Lorenzo Carrier 55 Gaby Gutierrez 9 Zach Levenson 34 JD Jones	6 4 2 1 1 1	(4-2) (4-0) (0-2) (0-1) (1-0) (1-0) (1-0)



2022 Miami Hurricanes Baseball Miscellaneous Stats for Miami (FL) (as of Mar 16, 2022) (All games)



STARTERS SUMMARY

	ĺ					Po	sitior	1					Batting Order									
Player	GS	р	С	1b	2b	3b	SS	lf	cf	rf	of	dh	1st	2nd	3rd	4th	5th	6th	7th	8th	9th	
19 Dominic Pitelli	16						16							4						6	6	
7 Jacob Burke	16							6	8	2			1	5			8	1	1			
35 Yohandy Moral	16					16									16							
4 Maxwell Romer	16		15									1				16						
0 Dorian Gonzale	16				16									1			2	13				
2 CJ Kayfus	16			16									15	1								
99 Lorenzo Carrier	13							3		8		2	.				1	1	9	1	1	
45 Edgardo Villeg	9							6	2	1				2					3	2	2	
13 Mike Rosario	8									3		5		3					2	3		
39 Jacoby Long	6								6											2	4	
61 Carlos Perez	5											5					5					
14 Carson Palmqu	4	4																				
52 Jake Garland	4	4																				
30 Karson Ligon	3	3																				
9 Zach Levenson	3									1		2							1	1	1	
18 Alex McFarlane	3	3																				
24 Alejandro Rosa	2	2																				
10 JP Gates	1											1						1				
51 Renzo Gonzale	1									1										1		
34 JD Jones	1		1																		1	
55 Gaby Gutierrez	1							1													1	

2022 Miami Hurricanes Baseball Team Game-by-Game for Miami (FL) (as of Mar 16, 2022) Batting (All games)

Date	Opponent	ab	r	h	rbi	2b	3b	hr	tb	bb	ibb	sb	cs	hbp	sac	sf	gdp	k	ро	а	е	lob	avg
Feb 18	TOWSON	34	10	11	10	3	1	2	22	7	0	0	1	2	0	0	1	6	27	6	3	9	.324
Feb 19	TOWSON	36	11	12	11	5	0	3	26	5	0	1	0	0	0	0	1	8	27	8	0	6	.329
Feb 19	TOWSON	31	13	8	10	0	0	1	11	9	0	2	0	2	0	1	0	7	27	9	2	6	.307
Feb 20	TOWSON	35	11	11	11	4	0	2	21	4	0	2	0	2	0	0	0	3	27	16	2	6	.309
Feb 23	FAU	34	9	10	8	1	0	1	14	5	0	0	0	1	0	1	0	12	27	7	0	8	.306
Feb 25	HARVARD	32	6	9	4	2	0	0	11	9	0	3	0	0	0	0	1	9	27	12	2	8	.302
Feb 26	HARVARD	29	2	6	2	2	2	0	12	6	0	0	1	1	0	0	0	10	27	8	1	10	.290
Feb 27	HARVARD	32	10	9	9	0	0	3	18	7	0	0	0	2	0	1	1	4	27	13	0	8	.289
Mar 04	FLORIDA	31	5	8	5	1	0	1	12	1	0	0	0	0	1	0	1	8	27	7	0	4	.286
Mar 05	FLORIDA	33	1	6	1	1	0	0	7	2	0	0	0	0	0	0	0	13	27	11	3	7	.275
Mar 06	FLORIDA	34	3	7	2	0	0	0	7	5	0	0	0	1	0	0	0	12	27	9	0	10	.269
Mar 08	at FIU	39	12	14	10	6	0	1	23	4	0	0	0	2	0	1	0	10	27	14	1	7	.278
*Mar 11	BOSTON COLLEGE	42	11	16	11	7	0	2	29	6	0	0	0	1	0	1	0	8	27	12	3	12	.287
*Mar 12	BOSTON COLLEGE	34	11	9	8	4	0	1	16	6	0	1	0	3	0	1	1	3	27	8	0	9	.286
*Mar 13	BOSTON COLLEGE	31	12	10	11	3	0	0	13	9	0	2	1	1	1	2	0	5	27	8	1	8	.288
Mar 16	at UCF	32	5	7	5	1	0	2	14	8	0	0	0	0	0	0	1	11	24	10	3	8	.284
Totals		539	132	153	118	40	3	19	256	93	0	11	3	18	2	8	7	129	429	158	21	126	.284

2022 Miami Hurricanes Baseball Team Game-by-Game for Miami (FL) (as of Mar 16, 2022) Pitching (All games)

Date	Opponent	ip	h	r	er	bb	SO	2b	3b	hr	wp	bk	hbp	dp	ibb	score	w-l	sv	era
Feb 18	TOWSON	9.0	9	8	6	3	14	2	1	1	0	0	1	0	0	10-8	1-0	1	6.00
Feb 19	TOWSON	9.0	4	2	2	3	12	1	0	1	0	0	0	1	0	11-2	2-0	1	4.00
Feb 19	TOWSON	9.0	4	2	0	1	11	0	0	0	0	0	2	0	0	13-2	3-0	1	2.67
Feb 20	TOWSON	9.0	3	1	0	2	9	1	0	0	1	0	2	2	0	11-1	4-0	1	2.00
Feb 23	FAU	9.0	2	1	1	4	15	0	0	1	0	0	0	0	0	9-1	5-0	1	1.80
Feb 25	HARVARD	9.0	13	11	8	5	13	2	0	2	1	1	0	2	0	6-11	5-1	1	2.83
Feb 26	HARVARD	9.0	4	1	1	1	13	1	0	1	0	0	0	1	0	2-1	6-1	2	2.57
Feb 27	HARVARD	9.0	3	0	0	4	9	1	0	0	0	0	0	0	0	10-0	7-1	2	2.25
Mar 04	FLORIDA	9.0	7	2	2	8	12	1	0	0	1	0	1	1	0	5-2	8-1	3	2.22
Mar 05	FLORIDA	9.0	6	8	6	1	12	1	0	2	1	0	0	1	0	1-8	8-2	3	2.60
Mar 06	FLORIDA	9.0	9	11	11	14	6	2	0	1	3	0	1	1	1	3-11	8-3	3	3.36
Mar 08	at FIU	9.0	7	5	5	5	7	3	0	0	3	0	1	2	0	12-5	9-3	3	3.50
*Mar 11	BOSTON COLLEGE	9.0	12	12	11	5	7	3	0	4	1	0	2	0	0	11-12	9-4	3	4.08
*Mar 12	BOSTON COLLEGE	9.0	6	3	3	4	11	0	0	1	0	0	2	1	0	11-3	10-4	3	4.00
*Mar 13	BOSTON COLLEGE	9.0	5	2	2	4	12	0	0	1	1	0	2	1	0	12-2	11-4	3	3.87
Mar 16	at UCF	8.0	8	10	7	1	8	1	0	2	1	0	2	0	0	5-10	11-5	3	4.09
Totals		143.0	102	79	65	65	171	19	1	17	13	1	16	13	1	132-79	11-5	3	4.09



2021 Miami Hurricanes Baseball Clemson at Miami (FL)



Apr 16, 2021 at Coral Gables, Fla. (Mark Light Field)

Clemson 3 (15-15,9-10)

Miami (FL) 12 (19-11,11-10)

Player	ab	r	h	rbi	bb	so	ро	a l	ob	avg
Kier Meredith If	4	0	1	0	0	3	0	0	0	.255
Blake Wright ph	1	0	0	0	0	0	0	0	0	.120
Dylan Brewer rf	4	0	0	1	1	2	1	0	1	.209
James Parker ss	2	0	0	0	2	2	3	0	2	.347
Caden Grice 1b	4	0	0	0	0	2	7	0	3	.327
Adam Hackenberg c	4	1	2	0	0	0	7	2	0	.234
Alex Urban dh	4	0	0	0	0	0	0	0	0	.220
Sam Hall 2b	4	1	2	1	0	1	1	1	0	.571
Max Wagner 3b	3	1	1	0	0	2	0	2	2	.242
Bryar Hawkins ph	1	0	0	0	0	0	0	0	0	.273
Bryce Teodosio cf	4	0	1	1	0	0	4	0	0	.253
Mack Anglin p	0	0	0	0	0	0	0	1	0	-
Evan Estridge p	0	0	0	0	0	0	1	0	0	-
Ryan Ammons p	0	0	0	0	0	0	0	0	0	-
Rasesh Pandya p	0	0	0	0	0	0	0	0	0	-
Alex Edmondson p	0	0	0	0	0	0	0	0	0	
Totals	35	3	7	3	3	12	24	6	8	

			_							
Player	<u>ab</u>	r	h	rbi	bb	so	ро	a	lob	avg
Jordan Lala If	4	1	1	0	0	1	0	0	0	.227
Anthony Vilar 2b	3	0	0	1	2	1	0	3	1	.283
Yohandy Morales 3b	2	1	0	1	2	0	0	1	0	.279
Adrian Del Castillo c	4	0	1	1	1	0	11	2	3	.310
C. Del Castillo cf	4	1	2	0	1	1	4	0	0	.368
Alex Toral 1b	3	3	2	2	2	1	9	2	0	.278
Raymond Gil dh	4	2	1	3	1	1	0	0	3	.254
Dominic Pitelli ss	5	2	3	2	0	1	2	4	0	.242
Gabe Rivera rf	3	2	1	1	1	2	0	0	0	.315
Alejandro Rosario p	0	0	0	0	0	0	1	0	0	-
Spencer Bodanza p	0	0	0	0	0	0	0	0	0	-
Alex McFarlane p	0	0	0	0	0	0	0	0	0	
Totals	32	12	11	11	10	8	27	12	8	

 Score by Innings
 1
 2
 3
 4
 5
 6
 7
 8
 9
 R
 H
 E

 Clemson
 0
 0
 0
 1
 0
 0
 2
 0
 0
 3
 7
 0

 Miami (FL)
 0
 0
 3
 3
 0
 0
 3
 X
 12
 11
 1

E - Pitelli, D.(6). DP - CU 1. LOB - CU 8; UM 8. 2B - HACKENBERG(4); HALL(1); Del Castillo(8); DelCastilloC(6); Pitelli, D.(2). HR - Toral, A. 2(6); Gil, R.(5); Pitelli, D.(3); Rivera, G.(5). HBP - Lala, J.. SF - Morales, Y.(4). SB - Lala, J.(9). CS - DelCastilloC(2).

Clemson	ip	h	r	er	bb	so	ab	bf	np	era
Mack Anglin	3.2	5	6	6	6	3	13	21	90	4.07
Evan Estridge	1.2	3	3	3	1	0	8	9	29	9.00
Ryan Ammons	0.2	0	0	0	2	2	2	4	21	5.40
Rasesh Pandya	1.1	1	0	0	0	2	5	5	14	2.25
Alex Edmondson	0.2	2	3	3	1	1	4	5	18	16.20

Miami (FL)	ip	h	r	er	bb	so	ab	bf	np	era
Alejandro Rosario	6.0	6	3	2	2	9	25	27	92	5.45
Spencer Bodanza	1.0	0	0	0	1	2	3	4	17	0.00
Alex McFarlane	2.0	1	0	0	0	1	7	7	24	4.50

Win - Rosario, A. (4-2). Loss - ANGLIN (1-2). Save - None. WP - ANGLIN(3); Bodanza, S.(1). HBP - by ANGLIN (Lala, J.). PB - HACKENBERG(3). Pitches/strikes: ANGLIN 90/51; ESTRIDGE 29/15; AMMONS 21/10; PANDYA 14/11; EDMONDSON 18/11; Rosario, A. 92/61; Bodanza, S. 17/10; McFarlane, A 24/17.

Umpires - HP: Gregory Street 1B: Thomas Newsom 2B: Dave Soucy 3B: Ken Fitts

Start: 7:02 pm Time: 2:57 Attendance: 651

Weather: 84, Sunny, S/SE 7 MPH



2021 Miami Hurricanes Baseball Clemson at Miami (FL)



Apr 17, 2021 at Coral Gables, Fla. (Mark Light Field)

Clemson 2 (15-16,9-11)

Miami (FL) 10 (20-11,12-10)

Player	ab	r	h	rbi	bb	so	ро	а	lob	avg	g <u>Player</u>		r	h	rbi	bb	so	ро	a l	lob	avg
Sam Hall 2b	4	1	1	1	0	1	1	1	0	.455	Jordan Lala If	5	0	1	1	0	2	2	0	0	.226
Kier Meredith If	4	0	2	0	0	0	0	0	0	.265	Anthony Vilar 2b	5	3	4	1	0	1	1	1	0	.304
James Parker ss	4	0	0	0	0	2	3	2	1	.336	Yohandy Morales 3b	5	3	2	2	0	1	1	5	1	.283
Caden Grice 1b	3	0	1	0	1	1	5	2	1	.327	Adrian Del Castillo c	3	1	1	1	1	1	11	0	1	.310
Adam Hackenberg dh	3	0	0	0	1	3	0	0	1	.224	Jared Thomas c	0	0	0	0	0	0	1	0	0	.214
Jonathan French c	4	0	0	0	0	2	12	1	0	.243	C. Del Castillo cf	3	1	2	3	0	0	2	0	0	.376
Dylan Brewer rf	4	1	1	1	0	1	3	0	1	.211	Raymond Gil dh	3	0	0	1	0	1	0	0	0	.242
Max Wagner 3b	4	0	0	0	0	0	0	1	2	.229	Alex Toral 1b	4	0	2	1	0	2	6	1	2	.287
Bryce Teodosio cf	3	0	1	0	0	1	0	0	0	.255	Gabe Rivera rf	4	1	0	0	0	3	2	0	1	.293
Keyshawn Askew p	0	0	0	0	0	0	0	2	0	-	Dominic Pitelli ss	2	1	1	0	2	1	1	1	0	.247
Nick Clayton p	0	0	0	0	0	0	0	1	0	-	Jordan Dubberly p	0	0	0	0	0	0	0	0	0	-
Rasesh Pandya p	0	0	0	0	0	0	0	0	0	-	Daniel Federman p	0	0	0	0	0	0	0	0	0	-
Rob Hughes p	0	0	0	0	0	0	0	0	0		Spencer Bodanza p	0	0	0	0	0	0	0	0	0	-
Totals	33	2	6	2	2	11	24	10	6		Andrew Walters p	0	0	0	0	0	0	0	0	0	-
											Anthony Arguelles p	0	0	0	0	0	0	0	0	0	
											Totals	34	10	13	10	3	12	27	8	5	

Score by Innings	1	2	3	4	5	6	7	8	9	R	Н	E
Clemson	0	1	1	0	0	0	0	0	0	2	6	2
Miami (FL)	0	1	3	0	2	1	3	0	Χ	10	13	0

E - HALL(1); WAGNER(3). LOB - CU 6; UM 5. 2B - Vilar, A.(4). HR - HALL(1); BREWER(6); Morales, Y.(8); DelCastilloC(2). SF - DelCastilloC(2); Gil, R.(3). SB - DelCastilloC(5); Pitelli, D.(3). CS - Lala, J.(3); Pitelli, D.(2).

Clemson	ip	h	r	er	bb	so	ab	bf	np	era	Miami (FL)	ip	h	r	er	bb	so	ab	bf	np	era
Keyshawn Askew	5.0	9	7	5	1	7	24	25	100	3.86	Jordan Dubberly	4.0	4	2	2	1	6	16	17	83	4.75
Nick Clayton	1.0	1	0	0	0	1	3	3	17	2.31	Daniel Federman	1.2	1	0	0	1	1	6	7	28	5.45
Rasesh Pandya	1.0	3	3	2	1	1	4	7	20	3.18	Spencer Bodanza	0.1	0	0	0	0	1	1	1	6	0.00
Rob Hughes	1.0	0	0	0	1	3	3	4	18	3.63	Andrew Walters	2.0	1	0	0	0	2	7	7	27	0.66
											Anthony Arguelles	1.0	0	0	0	0	1	3	3	12	4.73

Win - Federman, D. (4-4). Loss - ASKEW (1-1). Save - None.

PB - FRENCH(8); Del Castillo(6). Pitches/strikes: ASKEW 100/65; CLAYTON 17/10; PANDYA 20/11; HUGHES 18/11; Dubberly, J. 83/52; Federman, D. 28/18; Bodanza, S. 6/4; Walters, A. 27/16; Arguelles, A 12/8.

Umpires - HP: Thomas Newsom 1B: Dave Soucy 2B: Ken Fitts 3B: Gregory Street

Start: 6:02 pm Time: 3:08 Attendance: 646

Weather: 87, Clear Skies, W/SW 8MPH



2021 Miami Hurricanes Baseball Clemson at Miami (FL)



Apr 18, 2021 at Coral Gables, Fla. (Mark Light Field)

Clemson 2 (15-17,9-12)

Miami (FL) 3 (21-11,13-10)

Player	ab	r	h	rbi	bb	so	ро	а	lob	avg	Player	ab	r	h	rbi	bb	so	ро	а	lob	avg
Sam Hall 2b	3	0	0	0	1	2	2	1	0	.357	Jordan Lala If	4	1	1	1	0	0	1	0	0	.227
Kier Meredith If	3	0	1	1	1	1	2	0	0	.267	Anthony Vilar 2b	3	0	0	0	0	1	4	4	1	.297
James Parker ss	4	0	0	0	0	2	1	2	3	.326	Yohandy Morales 3b	4	1	2	1	0	0	0	1	0	.290
Caden Grice 1b	4	0	1	0	0	2	9	0	0	.324	Adrian Del Castillo c	3	0	0	0	1	2	12	0	0	.303
Adam Hackenberg c	4	1	1	0	0	0	6	0	0	.225	C. Del Castillo cf	4	0	0	0	0	2	3	0	3	.364
Alex Urban dh	2	0	0	0	0	0	0	0	0	.212	Alex Toral 1b	3	0	1	0	0	0	6	0	0	.289
Bryar Hawkins ph	1	0	1	0	1	0	0	0	0	.289	CJ Kayfus pr	1	1	1	0	0	0	0	0	0	.242
Dylan Brewer rf	4	1	2	1	0	1	1	0	0	.220	Raymond Gil dh	4	0	0	0	0	1	0	0	2	.229
Max Wagner 3b	4	0	0	0	0	2	1	3	3	.216	Dominic Pitelli ss	4	0	2	0	0	0	0	3	0	.258
Bryce Teodosio cf	3	0	0	0	0	2	4	0	0	.247	Gabe Rivera rf	2	0	0	0	0	0	0	0	0	.283
Nick Hoffmann p	0	0	0	0	0	0	0	0	0	-	Tony Jenkins cf	0	0	0	1	0	0	0	0	0	.111
Mat Clark p	0	0	0	0	0	0	0	1	0	-	Jake Garland p	0	0	0	0	0	0	1	1	0	-
Geoffrey Gilbert p	0	0	0	0	0	0	0	0	0		Carson Palmquist p	0	0	0	0	0	0	0	0	0	
Totals	32	2	6	2	3	12	26	7	6		Totals	32	3	7	3	1	6	27	9	7	

Score by Innings	1	2	3	4	5	6	7	8	9	R	Н	<u>E</u>
Clemson	0	0	1	0	0	0	1	0	0	2	6	2
Miami (FL)	1	0	1	0	0	0	0	0	1	3	7	0

Note: 2 outs, 1 runner LOB when the game ended.

E - HALL 2(3). DP - UM 1. LOB - CU 6; UM 7. 2B - Pitelli, D.(3). HR - Lala, J.(3); Morales, Y.(9). HBP - Vilar, A.. SH - Jenkins, T.(1). SF - Jenkins, T.(2). SB - BREWER(5).

Clemson	ip h r er bb so ab bf np era Miami (FL)	ip h r er bb so ab bf np era
Nick Hoffmann	5.0 3 2 2 1 1 18 20 74 4.65 Jake Garland	6.0 3 1 1 1 6 20 21 77 4.29
Mat Clark	3.0 3 1 1 0 4 12 13 47 3.25 Carson Palmquist	3.0 3 1 1 2 6 12 14 57 1.40
Geoffrey Gilbert	$0.2 \ 1 \ 0 \ 0 \ 1 \ 2 \ 3 \ 11 \ 133$	

Win - Palmquist, C (1-0). Loss - CLARK (1-1). Save - None.

WP - Garland, J.(3). HBP - by HOFFMANN (Vilar, A.). Pitches/strikes: HOFFMANN 74/46; CLARK 47/31; GILBERT 11/6; Garland, J. 77/50; Palmquist, C 57/36.

Umpires - HP: Dave Soucy 1B: Ken Fitts 2B: Gregory Street 3B: Thomas Newsom

Start: 12:02 pm Time: 2:35 Attendance: 629

Weather: 83, Partly Cloudy, SE 7MPH