

### 2021-22 @CANESHOOPS GAME NOTES

Miami Athletics Communications • 5821 San Amaro Drive • Coral Gables, FL 33146 • MiamiHurricanes.com Director of Communications: Alex Schwartz • Email: alexschwartz@miami.edu • Phone: 609-802-3674/305-284-3249 Twitter: @CanesHoops | Instagram: @CanesHoops | Facebook: /CanesHoops

#### **RUN, MIAMI, RUN**

1.216 Per Synergy Sports, the Hurricanes have the best transition offense in the nation, averaging 1.216 points per possession.

#### MAN OF MARCH

Per ESPN Stats & Info, Jim Larrañaga is the first coach to lead two (2) different schools to the Elite Eight as a double-digit seed, as he took No. 11 George Mason to the 2006 Final Four.

Four (4) coaches own at least 150 wins at three-plus DI schools: Jim Larrañaga, John Calipari, Lefty Driesell and Cliff Ellis.

#### **CANES IN CONTROL**

In its last two NCAA Tournament wins, Miami has led for 68 minutes and five seconds, while trailing for only 16 seconds.

#### **DYNAMIC DEFENSE**

Miami had 11 steals in the win over lowa State, its 16th time in double figures this season and 13th in the last 22 outings.

#### **CLOSE CONTESTS**

Over half of Miami's games, 19 of 36, have been decided by one to two possessions, with the Hurricanes going 12-7.

Jim Larrañaga is the only coach in NCAA history with 100-plus conference wins in three DI leagues and/or at three DI schools.

#### SIGNIFICANT STRIDES

After going 43-69 (.384) in ACC play from 2004-11, Miami is 105-96 (.522) in Jim Larrañaga's 11 seasons, good for the fifth-most ACC wins of any team in the league over that span.

#### WINNING WAYS

Sporting a **696**-474 career record, Jim Larrañaga is No. 10 in victories among active DI coaches and No. 34 all-time (min. 10 years at DI school). More on pages 13-14

#### 2021-22 SCHEDULE

DATE	OPPONENT	TIME/SCORE (TV)
OCT. 20	NOVA SOUTHEASTERN (EXHIB.)	W, 106-95 (ACCNX)
NOV. 9	CANISIUS	W, 77-67 (ACCNX)
NOV. 13	UCF	L, 95-89 (ACCNX)
Nov. 16	at Florida Atlantic	W, 68-66 (CBSSN)
NOV. 21	FLORIDA A&M	W, 86-59 (ACCN)
Nov. 25	vs. Dayton^	L, 76-60 (ESPN2)
Nov. 26	vs. North Texas <sup>^</sup>	W, 69-63 (ESPN2)
Nov. 28	vs. #10/9 Alabama^	L, 96-64 (ESPNU)
Dec. 1	at Penn State+	W, 63-58 (ESPNU)
DEC. 4	CLEMSON*	W, 80-75 (ACCN)
DEC. 8	LIPSCOMB	W, 76-59 (ACCN)
Dec. 12	vs. Fordham&	W, 72-66 (FloSports)
DEC. 20	STETSON	W, 82-72 (RSN)
DEC. 29	NC STATE*	W, 91-83 (ESPNU)
JAN. 1	RV/RV WAKE FOREST*	W, 92-84 (ESPNU)
JAN. 5	SYRACUSE*	W, 88-87 (ACCN)
Jan. 8	at #2/2 Duke*	W, 76-74 (ACCN)
Jan. 11	[RV/RV] at Florida State*	L, 65-64 (ACCN)
JAN. 18 JAN. 22	[RV/RV] RV/RV NORTH CAROLINA*	
Jan. 26	[RV/RV] FLORIDA STATE* [RV/RV] at Virginia Tech*	<b>L, 61-60 (ESPN)</b> W, 78-75 (ACCN)
Jan. 20 Jan. 29	[RV/RV] at Virginia Tech*	W, 76-75 (ACCN)
FEB. 2	[RV/RV] RV/RV NOTRE DAME*	L, 68-64 (RSN)
Feb. 5	[RV/RV] at Virginia*	L, 71-58 (ACCN)
FEB. 9	[/RV] GEORGIA TECH*	W, 79-70 (RSN)
Feb. 12	[/RV] at RV/#25 Wake Forest*	W, 76-72 (RSN)
Feb. 16	[RV/RV] at Louisville*	W, 70-63 (RSN)
FEB. 19	[RV/RV] RV/ VIRGINIA*	L, 74-71 (ACCN)
Feb. 22	[/RV] at Pittsburgh	W, 85-64 (ACCN)
FEB. 26	[/RV] VIRGINIA TECH*	L, 71-70 (RSN)
March 2	[/RV] at Boston College*	W, 81-70 (ACCN)
March 5	[/RV] at Syracuse*	W, 75-72 (ESPNU)
March 10	vs. Boston College=	W, 71-69 (OT) (ESPN2)
March 11	vs. #7/7 Duke=	L, 80-76 (ESPN)
March 18	vs. #21/22 USC!	W, 68-66 (truTV)
March 20	vs. #8/7 Auburn!	W, 79-61 (truTV)
March 25	vs. Iowa State!!	W, 70-56 (TBS)
March 27	vs. #3 Kansas!!	2:20 p.m. (CBS)
BOLD CAPS - h	ome game, played at the Watsco Center in Coral Gables, Fla	. , ,

ACC game
ESPN Events Invitational (Kissimmee, Fla.)
Big Ten/ACC Challenge Presented by Continental Tire (University Park, Pa.)
Basketball Hall of Fame Invitational (Brooklyn, N.Y.)
ACC Tournament (Brooklyn, N.Y.)
NCAA Tournament (Tokaya, N.Y.)
NCAA Tournament (Cheago, Ill.)
times Eastern and subject to change

### GAME 37 | MARCH 27, 2022 • 2:20 P.M. ET • CHICAGO, ILL.



#### **[10] MIAMI HURRICANES** (26-10, 14-6 ACC)

Head Coach: Jim Larrañaga (Providence, 1971)

Record at UM: 226-140 (11th season), Career Record: 696-474 (38th season)





#### **#3 [1] KANSAS JAYHAWKS** (31-6, 14-4 B12)

Head Coach: Bill Self (Oklahoma State, 1985)

Record at KU: 553-124 (19th season), Career Record: 760-229 (29th season)

All-Time: 1-3 (1-3 since rebirth) | Home: 1-1 | Away: 0-2 | Neutral: 0-0 | Coach L: 0-0 (0-0 at UM) Streak: Lost 2 | Last Meeting: 73-60 road loss (Jan. 16, 1991) | First Meeting: 82-47 road loss (Jan. 17, 1987)

#### **BROADCAST INFORMATION**

CBS • Play-by-Play: Kevin Harlan • Color: Dan Bonner • Color: Reggie Miller • Reporter: Dana Jacobson | bit.ly/3w9xoeC Westwood One • Kevin Kugler • Robbie Hummel | WestwoodOneSports.com AM 560 WQAM • Joe Zagacki | audacy.com/wqam

#### **NEWS & NOTES**

The Hurricanes made history Friday night with a 70-56 win over lowa State, clinching the first Elite Eight bid in program history. Kameron McGusty scored 27 points, the fourth-most ever by a Miami player in the NCAA Tournament, and notched a game-high four of the team's 11 steals. The Hurricanes held lowa State to 36.8 percent shooting, including 18.2 percent from deep. The 56 points marked the lowest total by a Miami foe this year.

#### **EXCELLING AT BOTH ENDS**

Through three NCAA Tournament games, Miami is shooting 46.1 percent (82-of-178) from the floor and limiting opponents to a 37.4 percent clip (70-of-187). The Hurricanes have forced 49 turnovers and logged 33 steals, while committing just 21 giveaways and conceding eight steals. Miami has outscored its foes by 11.3 points per game.

#### **HOMECOMING & MORE FOR MOORE**

In addition to playing in his hometown, Charlie Moore is set to face his former team, as Moore was at Kansas in 2017-18 (redshirt) and 2018-19. The Jayhawks went 57-18 during that stretch and reached the NCAA Final Four in 2018. In addition, Moore and Kansas guard Jalen Coleman-Lands were teammates at DePaul in 2019-20.

#### TAKING (AND NOT GIVING) IT AWAY

Miami has forced 504 turnovers and committed just 338, good for a +4.61 margin to lead the ACC and rank fifth in the country. Only thrice have the Hurricanes logged more turnovers than their foe and they own a 604-324 edge in points off giveaways, a +7.78 margin. Miami is sixth nationally in offensive turnover percentage (13.8), per KenPom. After logging 14-plus steals twice in its first 296 all-time ACC games, it did so back-to-back versus Syracuse (14) and Duke (15). Then, 13 outings later, Miami tallied 16 steals, a program record in ACC play, against Virginia Tech.

#### **HURRICANE HERO**

Jim Larrañaga is first at Miami with 226 victories and third with a .617 winning percentage. His seven 20-win seasons are the most of any Miami coach and over a third of the program's total (19). Coach L has led The U to all four of its 25-win campaigns, all three of its 26-win seasons, five of its 11 NCAA Tournament berths, seven of its 11 wins in the NCAA field, three of its four Sweet 16 trips, its lone Elite Eight bid and a sweep of the 2013 ACC titles.

The Jayhawks, at 31-6 (14-4 B12), are led by senior guard Ochai Agbaji, a First Team All-American averaging 18.9 points per game. Kansas earned a share of the Big 12 regular season title and won the Big 12 Tournament.

#### PROJECTED STARTERS

**ISAIAH WONG** 3Yr So. | G | 6-3 | 185 Piscataway, N.J. 2021-22: 15.3 ppg, 4.3 rpg, 2.0 apg

**CHARLIE MOORE** 6Yr Sr. | G | 5-11 | 180

2021-22: 12.6 ppg, 2.7 rpg, 4.7 apg **JORDAN MILLER** 

4Yr Jr. | G | 6-7 | 195 Middleburg, Va. 2021-22: 10.3 ppg, 6.0 rpg, 1.1 apg

SAM WAARDENBURG 6Yr RJr. | F | 6-10 | 225 Auckland, New Zealand 2021-22: 8.6 ppg, 4.3 rpg, 2.2 apg

KAMERON McGUSTY 6Yr RSr. | G | 6-5 | 190 Katy, Texas 2021-22: 17.8 ppg, 4.9 rpg, 2.4 apg



**CAREER HIGHS** Ast: 6

NOTES UM's fourth two-time Pts: 30 Stl: 3 All-ACC honoree; 10+ Reb: 12 Blk: 2 in 44 of last 52 games Min: 42 (15+ 30x, 20+ 16x)



**CAREER HIGHS** Pts: 38 Stl: 7 Reb: 9 Blk: 2 Ast: 13 Min: 46

All-ACC Honorable Mention & All-Defense; One of 10 D1 players with 1600pts & 550ast



**CAREER HIGHS** Pts: 30 Stl: 7 Reb: 15 Blk: 3 Ast: 5 Min: 48

**CAREER HIGHS** 

No. 47 in 2P% (65.5; 127-of-194), per KenPom; 15.3 ppg in last seven contests

Top-35 in eFG% and

TS%, per KenPom;

One of six in DI with

NOTES



Pts: 21 Stl: 3 Blk: 4 Reb: 11 Ast: 7 Min: 41 **CAREER HIGHS** 

2.0a, 1.0b & 42.0 3P% **NOTES** 

Pts: 29 Stl: 5 Reb: 12 Blk: 3 Ast: 7

Third Cane to make All-ACC First Team;

14+ points in 24 of last Min: 44 28 games (20+ in 11)

### OSTER BREAKDOWN

#### **JMERICAL ROSTER**

NO.	NAME	POS.	HT.	WT.	YR.	CL.	HOMETOWN / LAST SCHOOL
1	Anthony Walker	F	6-9	215	3Yr	So.	Baltimore, Md. / Brewster Academy (N.H.)
2	Isaiah Wong	G	6-3	185	3Yr	So.	Piscataway, N.J. / Monsignor Bonner (Pa.)
3	Charlie Moore	G	5-11	180	6Yr	RSr.	Chicago, III. / DePaul / Kansas / Cal / Morgan Park
4	Bensley Joseph	G	6-1	195	1Yr.	Fr.	Arlington, Mass. / Putnam Science Academy (Conn.)
5	Harlond Beverly	G	6-5	195	3Yr	So.	Detroit, Mich. / Montverde Academy (Fla.)
10	Filippos Gkogkos	G	6-3	195	3Yr	So.	Athens, Greece / International School of Bucharest (Romania)
11	Jordan Miller	G	6-7	195	4Yr	Jr.	Middleburg, Va. / George Mason / Loudoun Valley
13	Jakai Robinson	G	6-4	200	1Yr	Fr.	Ossining, N.Y. / Rock Creek Christian Academy (Md.)
14	Rodney Miller Jr.	С	7-0	235	6Yr	RSr.	Laurelton, N.Y. / Oak Hill Academy (Va.)
21	Sam Waardenburg	F	6-10	225	6Yr	RSr.	Auckland, New Zealand / Rangitoto College
22	Deng Gak	F	6-11	220	5Yr	RJr.	Sydney, Australia / Blair Academy (N.J.)
23	Kameron McGusty	G	6-5	190	6Yr	RSr.	Katy, Texas / Oklahoma / Sunrise Christian Academy (Kan.)
32	Thomas Oosterbroek	F	6-7	235	1Yr	Fr.	Amsterdam, Netherlands / Brentwood School (Calif.)
55	Wooga Poplar	G	6-5	195	1Yr	Fr.	Philadelphia, Pa. / Math, Civics and Sciences Charter School

#### **ALPHABETICAL ROSTER**

NO.	NAME	POS.	HT.	WT.	YR.	CL.	HOMETOWN / LAST SCHOOL
5	Harlond Beverly	G	6-5	195	3Yr	So.	Detroit, Mich. / Montverde Academy (Fla.)
22	Deng Gak	F	6-11	220	5Yr	RJr.	Sydney, Australia / Blair Academy (N.J.)
10	Filippos Gkogkos	G	6-3	195	3Yr	So.	Athens, Greece / International School of Bucharest (Romania)
4	Bensley Joseph	G	6-1	195	1Yr.	Fr.	Arlington, Mass. / Putnam Science Academy (Conn.)
23	Kameron McGusty	G	6-5	190	6Yr	RSr.	Katy, Texas / Oklahoma / Sunrise Christian Academy (Kan.)
11	Jordan Miller	G	6-7	195	4Yr	Jr.	Middleburg, Va. / George Mason / Loudoun Valley
14	Rodney Miller Jr.	С	7-0	235	6Yr	RSr.	Laurelton, N.Y. / Oak Hill Academy (Va.)
3	Charlie Moore	G	5-11	180	6Yr	RSr.	Chicago, III. / DePaul / Kansas / Cal / Morgan Park
32	Thomas Oosterbroek	F	6-7	235	1Yr	Fr.	Amsterdam, Netherlands / Brentwood School (Calif.)
55	Wooga Poplar	G	6-5	195	1Yr	Fr.	Philadelphia, Pa. / Math, Civics and Sciences Charter School
13	Jakai Robinson	G	6-4	200	1Yr	Fr.	Ossining, N.Y. / Rock Creek Christian Academy (Md.)
21	Sam Waardenburg	F	6-10	225	6Yr	RSr.	Auckland, New Zealand / Rangitoto College
1	Anthony Walker	F	6-9	215	3Yr	So.	Baltimore, Md. / Brewster Academy (N.H.)
2	Isaiah Wong	G	6-3	185	3Yr	So.	Piscataway, N.J. / Monsignor Bonner (Pa.)

NOTE: "YR." indicates number of years as a college student and "CL." indicates athletic class without the 2020-21 season counting towards eligibility

#### **COACHING STAFF**

Head Coach: Jim Larrañaga (Providence '71, 11th season) Associate Head Coach: Chris Caputo (Westfield State [Mass.] '02, 11th season) Assistant Coach: Bill Courtney (Bucknell '92, third season)

Assistant Coach: DJ Irving (Boston University '14, first season) Director of Basketball Operations: Jeff Dyer (Delaware '14, fifth season, first as DOBO) Associate Director of Basketball Operations: Joe Gimbel (Temple '18, first season) Athletic Trainer: Sam Johnson (Grand Valley State [Mich.] '14, first season) Strength & Conditioning Coach: Phil Baier (Springfield [Mass.] '13, third season)

#### PRONUNCIATION GUIDE

Jim Larrañaga: Lare-Uh-NAY-Guh Chris Caputo: Kuh-PEW-Toe Joe Gimbel: GIMM-Bull Phil Baier: BUY-er Deng Gak: GACK

Filippos Gkogkos: Fill-EEP-Ose GO-Gose Thomas Oosterbroek: OAST-Uhr-Brook Wooga Poplar: WUH-Guh POP-Lurr Jakai Robinson: Juh-KYE Sam Waardenburg: WAR-Din-Berg

#### **RETURNERS (8)**

No. 1	Anthony Walker*
No. 2	Isaiah Wong*
No. 5	Harlond Beverly
No. 10	Filippos Gkogkos
No. 14	Rodney Miller, Jr.
No. 21	Sam Waardenburg
No. 22	Deng Gak
No. 23	Kameron McGustv*

<sup>\*</sup> returning starter

#### FRESHMEN (4)

No. 4	Bensley Joseph (1st year)
No. 13	Jakai Robinson (1st year)
No. 32	Thomas Oosterbroek (1st year)
No. 55	Wooga Poplar (1st year)

### SOPHOMORES (4)

No. 1	Anthony Walker (3rd year)
No. 2	Isaiah Wong (3rd year)
No. 5	Harlond Beverly (3rd year)
No. 10	Filippos Gkogkos (3rd year)

#### **JUNIORS (2)**

No. 11	Jordan Miller (4th year)
No. 22	Deng Gak (RJr.; 5th year)

#### **NEWCOMERS (6)**

No. 3	Charlie Moore
No. 4	Bensley Joseph
No. 11	Jordan Miller
No. 13	Jakai Robinson
No. 32	Thomas Oosterbroek
No. 55	Wooda Poplar

NO. 3	Charlie Moore (RSr.; btn year)
No. 14	Rodney Miller Jr. (RSr.; 6th year)
No. 21	Sam Waardenburg (RSr.; 6th year)
No 23	Kameron McGusty (RSr : 6th year)

#### BY LOCATION

NEW Y	ORK (2) Jakai Robinson
No. 13	Jakai Robinson
No. 14	Rodney Miller Jr.

ILLINOIS (1) No. 3 Charlie Moore

MARYLAND (1) No. 1 Anthony Walker

MASSACHUSETTS (1) No. 4 Bensley Joseph

MICHIGAN (1) No. 5 Harlond Beverly

NEW JERSEY (1) No. 2 Isaiah Wong

PENNSYLVANIA (1) No. 55 Wooga Poplar

TEXAS (1) No. 23 Kameron McGusty

VIRGINIA (1) No. 11 Jordan Miller

AUSTRALIA (1) No. 22 Deng Gak

**GREECE (1)** No. 10 Filippos Gkogkos

NETHERLANDS (1) No. 32 Thomas Oosterbroek

**NEW ZEALAND (1)** No. 21 Sam Waardenburg

### **PLAYER SPOTLIGHTS**



**#1 ANTHONY WALKER** 3Yr So. • F • 6-9 • 215 Baltimore, Md.

	GP-GS	PPG	RPG	APG	MPG
2021-22	36-2	5.0	2.4	0.6	14.0
CAREER	87-18	5.9	3.0	0.6	17.2



3Yr So. • G • 6-5 • 195

	96	3	
1			
#5 HAI	RI OND	BEVE	RIY

Detroit, Mich.							
	GP-GS	PPG	RPG	APG	MPG		
2021-22	4-0	0.5	1.8	1.3	9.3		
CADEED	54.20	6.6	3.0	26	22.2		



**#10 FILIPPOS GKOGKOS** 3Yr So. • G • 6-3 • 195 Athens, Greece

	GP-GS	PPG	RPG	APG	MPG
2021-22	5-0	0.0	0.2	0.0	0.9
CAREER	16-0	0.0	0.3	0.0	1.5



**#3 CHARLIE MOORE** 6Yr RSr. • G • 5-11 • 180 Chicago, III.

		_			
	GP-GS	PPG	RPG	APG	MPG
2021-22	36-36	12.6	2.7	4.7	32.7
CAREER	153-118	11.1	2.4	3.9	27.9



**#11 JORDAN MILLER** 4Yr Jr. • G • 6-7 • 195 Middleburg, Va.

	GP-GS	PPG	RPG	APG	MPG
2021-22	35-30	10.3	6.0	1.1	31.1
CAREER	104-96	12.1	6.0	1.3	31.5



**#4 BENSLEY JOSEPH** 

1Yr Fr. • G • 6-1 • 195

Arlington, Mass.

PPG RPG APG MPG

2.3 1.6 0.8 13.3

2.3 1.6

13.3 8.0

35-0

35-0

2021-22

CAREER

**#13 JAKAI ROBINSON** 1Yr Fr. • G • 6-4 • 200 Ossining, N.Y.

		_			
	GP-GS	PPG	RPG	APG	MPG
2021-22	-	-	-	-	-
CAREER	-	-	-	-	-



#2 ISAIAH WONG

3Yr So. • G • 6-3 • 185

Piscataway, N.J.

PPG RPG APG MPG

15.3

13.3 4.0 1.8 30.2

4.3

2.0 33.8

GP-GS

36-35

2021-22

#14 RODNEY MILLER JR. 6Yr RSr. • C • 7-0 • 235 Laurelton, N.Y.

	GP-GS	PPG	RPG	APG	MPG
2021-22	17-4	1.6	0.6	0.1	4.5
CAREER	82-32	3.4	2.4	0.2	11.4



#21 SAM WAARDENBURG 6Yr RSr. • F • 6-10 • 225 Auckland, New Zealand

	GP-GS	PPG	RPG	APG	MPG
2021-22	34-33	8.6	4.3	2.2	30.3
CAREER	117-68	6.0	4.3	1.4	25.5



**#22 DENG GAK** 5Yr RJr. • F • 6-11 • 220 Sydney, Australia

	GP-GS	PPG	RPG	APG	MPG
2021-22	25-4	0.9	0.7	0.2	5.0
CAREER	65-7	1.7	2.2	0.2	10.4



#23 KAMERON McGUSTY 6Yr RSr. • G • 6-5 • 190 Katy, Texas

	GP-GS	PPG	RPG	APG	MPG
2021-22	36-36	17.8	4.9	2.4	34.0
CAREER	147-100	12.6	3.3	1.5	27.7



**#32 THOMAS OOSTERBROEK** 1Yr Fr. • F • 6-7 • 235 Amsterdam, Netherlands

		- ,			
	GP-GS	PPG	RPG	APG	MPG
2021-22	3-0	0.3	0.0	0.0	1.0
CAREER	3-0	0.3	0.0	0.0	1.0



**#55 WOOGA POPLAR** 1Yr Fr. • G • 6-5 • 195 Philadelphia, Pa.

	GP-GS	PPG	RPG	APG	MPG
2021-22	32-0	2.5	1.3	0.3	8.6
CAREER	32-0	2.5	1.3	0.3	8.6

### HE LAST TIME IT HAPPENED...

Darius Rice (43), vs. Connecticut, 1/20/03 Miami Opponent Sean Singletary (41), vs. Virginia, 3/1/08

Player Scored 35+ Points

Jack McClinton (35), vs. North Carolina, 3/15/09 Miami Opponent Xavier Rathan-Mayes (35), vs. Florida State, 2/25/15

Player Scored 30+ Points
Miami Isaiah Wong (30), vs. Louisville, 1/16/21
Opponent Buddy Boeheim (30), at Syracuse, 3/5/22

Two Players Scored 20 Points

Isaiah Wong (21), Kameron McGusty (20), vs. Aubum in NCAA Tournament, 3/20/22 Opponent Buddy Boeheim (23), Joseph Girard III (23), at Syracuse, 1/19/21

Three Players Scored 20+ Points

Isaiah Wong (25), Sam Waardenburg (21), Kameron McGusty (20), vs. North Carolina, 1/18/22 Miami

Opponent Joseph Girard III (26), Jesse Edwards (22), Cole Swider (20), Syracuse,

Five (not 5+) Players Scored in Double Figures

Kameron McGusty (15), Isaiah Wong (14), Charlie Moore (12), Anthony Walker (11), Sam Waardenburg (10), vs. Virginia Tech, 2/26/22 Miami

Opponent Quinten Post (14), Brevin Galloway (12), Jaden Zackery (11), James Karnik (10), DeMarr Langford Jr. (10), vs. Boston College in ACC Tourn., 3/10/22

Six (not 6+) Players Scored in Double Figures

Chris Lykes (18), Ja'Quan Newton (15), Dewan Huell (14), Lonnie Walker IV Miami

(13), Ebuka Izundu (12), DJ Vasiljevic (10), at North Carolina, 2/27/18 James Karnik (15), Makai Ashton-Langford (13), Frederick Scott (11), Kamari Opponent Williams (11), CJ Felder (10), Jay Heath (10), vs. Boston College, 3/5/21

Seven+ Players Scored in Double Figures

Sheldon McClellan (18), Ja'Quan Newton (15), James Palmer (14), Ebuka Izundu (11) Angel Rodriguez (11), Ivan Cruz Uceda (10), Anthony Lawrence II Miami

(10), vs. Mississippi State, 11/19/15

Player Grabbed 15+ Rebounds

Nysier Brooks (15), vs. FGCU, 12/8/20 Miami

Opponent Jabari Smith (15), vs. Auburn in NCAA Tournament, 3/20/22

Player Grabbed 20+ Rebounds

Miami Reggie Johnson (20), vs. Florida Atlantic, 3/16/11 Opponent Kelly Wise (21), vs. Memphis, 12/21/00

Two Players Grabbed 10+ Rebounds

Nysier Brooks (11) & Elijah Olaniyi (10), vs. Louisville, 1/16/21 Miami

Opponent Paolo Banchero (11) & Mark Williams (10), vs. Duke in ACC Tourn., 3/11/22

Three Players Grabbed 10+ Rebounds

Miami Mark Richardson (11), Eric Brown (10), Joe Wylie (10) vs. FIU, 3/6/89
Opponent Matt Harpring (12), Dion Glover (10), Michael Maddox (10), Georgia Tech, 12/27/97

Player Had 10+ Assists

Miami Bruce Brown, Jr. (10), vs. Gardner-Webb, 11/10/17

Opponent Reece Beekman (10), at Virginia, 2/5/22

Player Had 10+ Blocks

Miami Anthony King (10), vs. Florida Atlantic, 11/29/04 Opponent Jarvis Varnado (10), Mississippi State, 12/13/07

Player Had a Double-Double

Miami Jordan Miller (17 pts, 13 reb), vs. Duke in ACC Tournament, 3/11/22 Opponent Jabari Smith (10 pts, 15 reb), vs. Auburn in NCAA Tournament, 3/20/22

Player Had a Triple-Double

Bruce Brown, Jr. (10 pts, 11 reb, 11 ast), vs. Gardner-Webb, 11/10/17 Opponent Brendan Haywood (18 pts, 14 reb, 10 blk), North Carolina, 12/4/00

Two Players Had Double-Doubles

Keith Stone (12 pts, 18 reb) & Isaiah Wong (27 pts, 12 reb), at Virginia Tech, Miami

Opponent RaiQuan Gray (10 pts, 11 reb) & Malik Osborne (11 pts, 10 reb), at Florida

State, 1/27/21

Hit Last-Second Shot to Win

Jordan Miller, vs. Boston College in ACC Tournament, fast-break layup at the Miami

buzzer off a 50-foot pass to win, 71-69 (OT), 3/10/22

Opponent
RayQuan Evans, at Florida State, two free throws with 0.8 seconds remaining

to win, 65-64, 1/11/22

Team Scored 100+ Points

102, at Virginia Tech (3OT), 2/19/20 | In regulation: 105, vs. Mississippi State,

11/19/15

Opponent 103, at Florida State (OT), 1/27/18 | In regulation: 105, at North Carolina,

Team Scored 90-99 Points

Miami 92, vs. Wake Forest, 1/1/22
Opponent 96, vs. Alabama in ESPN Events Invitational, 11/28/21

Team Scored 50 Points in a Half

Miami 58, second half, vs. Syracuse, 1/5/22

Opponent 63, second half, vs. Alabama in ESPN Events Invitational, 11/28/21

Team Shot 50 Percent in Both Halves

Miami 5.77 (15-26) / .500 (12-24), vs. Boston College in ACC Tournament, 3/10/22 Opponent 5.19 (14-27) / .564 (13-23), vs. Boston College in ACC Tournament, 3/10/22

Team Shot 60 Percent in a Half

Miami .633 (19-30), second half, at Syracuse, 3/5/22
Opponent .696 (16-23), second half, vs. USC in NCAA Tournament, 3/18/22

Team Shot 70 Percent in a Half
Miami .720 (18-25), second half, vs. Middle Tennessee in Diamond Head Classic, 12/25/17

Team Shot 60 Percent in a Game

Miami .615 (32-52), vs. Wake Forest, 1/1/22 Opponent .600 (30-50), at Virginia, 2/5/22

Team Shot Under 30 Percent in a Game

Miami .279 (17-61), at Louisville, 1/7/20 Opponent .288 (15-52), vs. La Salle in Reading, Pa., 11/22/17

Team Shot 60 Percent on 3-Pointers in a Game *Miami* .611 (11-18), at Virginia Tech, 1/26/22 *Opponent* .600 (12-20), vs. Florida State, 1/27/19

**Team Won by 50+ Points Miami** 50, vs. Nova Southeastern (108-58), 11/16/09 **Opponent** 53, vs. Notre Dame (126-73), 2/22/86

Team won by 40-49 Points

49, vs. Western Carolina (92-43), 11/11/16 **Opponent** 41, at North Carolina (105-64), 1/31/07

Team Won by 30-39 Points

31, vs. Coppin State (91-60), 12/21/19

Opponent 32, vs. Alabama in ESPN Events Invitational (96-64), 11/28/21

Miami won in overtime Miami won in overtime 471-69 (OT), vs. Boston College in ACC Tournament, 3/10/22 80-76 (OT), vs. Virginia Tech, 2/6/21

Rankings

Miami defeated a ranked opponent 79-61, vs. No. 8/7 Aubum in NCAA Tournament, 3/20/22 Miami lost to a ranked opponent 80-76, vs. No. 7 Duke in ACC Tournament, 3/11/22 Miami defeated a top-10 opponent 79-61, vs. No. 8/7 Auburn in NCAA Tournament, 3/20/22 Miami lost to a top-10 opponent 80-76, vs. No. 7 Duke in ACC Tournament, 3/11/22 Miami defeated a top-five opponent 76-74, at No. 2 Duke, 1/8/22

Miami lost to a top-five opponent 95-62, vs. No. 2 Duke, 1/4/20

Comebacks

Miami won when down 10+ points
Miami won when down 15+ points
Miami lost when up 15+ points
Miami won when down 20+ points
Miami won when down 20+ points
Miami won when down at halftime
Miami won when up 15+ points
Miami won when down 20+ points
Miami won when down at halftime
Miami lost when up at halftime
Miami lost when up 10+ points
Miami lost when up 15+ points
Miami lost when up 15+ points
Miami won when down 20+ points
Miami won w

Miami lost when up 10+ at halftime 77-73 (up 10), vs. Yale at American Airlines Arena, 12/1/18

THE LAST TIME A MIAMI FRESHMAN...

Scored 30 Points: Bruce Brown Jr. (30), vs. North Carolina, 1/28/17 Scored 20+ Points: Isaiah Wong (27), at Virginia Tech, 2/19/20 Perfect from Field (5+ att): Reggie Johnson (RS), 8-of-8, vs. Wake Forest, 3/11/10 Perfect from 3-Pt (3+ att): Anthony Lawrence II, 4-of-4, vs. Notre Dame, 2/3/16 Perfect from FT Line (5+ att): Isaiah Wong, 14-of-14, at Virginia Tech, 2/19/20 10+ Rebounds: Isaiah Wong, 12, at Virginia Tech, 2/19/20 10+ Assists: Bruce Brown, Jr., 10, vs. South Carolina State, 12/6/16 5-9 Assists: Earl Timberlake, 5, vs. North Carolina, 1/5/21 5+ Steals: Earl Timberlake, 5, vs. North Carolina, 1/5/21 4+ Blocks: Raphael Akpejiori, 4, McNeese State, 11/24/10 Double-Double: Isaiah Wong (27 pts, 12 reb), at Virginia Tech, 2/19/20 Triple-Double: Bruce Brown Jr. (11 pts, 11 reb, 10 ast), vs. South Carolina State, 12/

Triple-Double: Bruce Brown Jr. (11 pts, 11 reb, 10 ast), vs. South Carolina State, 12/6/16

#### **UPCOMING CAREER MILESTONES**

**Kameron McGusty** is two points away from 1,850, five steals from 150, five made 3-pointers from 200, five free-throw attempts from 400 and eight rebounds from 500 ... **Charlie Moore** is three points away from 1,700, three assists from 600, three steals from 200 and five field-goal attempts from 1,500 ... **Sam Waardenburg** is two blocks away from 100 and 15 minutes from 3,000 ... **Anthony Walker** is one minute away from 1,500 and four made free throws from 100.

#### TEAM STREAKS (\* = INCLUDES PRIOR SEASON[S])

Overall	Won 3	Non-Con	Won 3	Making More 3Ps	Won 1
Home	Lost 2	Non-Con Home	Won 3	Making Fewer 3Ps	Won 3
Away	Won 5	Non-Con Away	Won 4*	Outrebounding Opp.	Won 10*
Neutral	Won 3	vs. Ranked	Won 2	Opp. Outrebounds	Won 3
ACC	Won 2	Overtime	Won 1	Scoring 70-Plus	Won 2
ACC Home	Lost 2	Up at Half	Won 5	Allowing 70-Plus	Lost 1
ACC Away	Won 5	Down at Half	Won 3	4-Plus Score 10-Plus	Won 4

#### 2021-22 STARTING LINEUPS (5)

- ~ McGusty/J. Miller/Moore/Waardenburg/Wong: 27x, 19-8 record, most recent: 3/25/22
- ~ McGusty/R. Miller Jr./Moore/Waardenburg/Wong: 3x, 2-1 record, most recent: 11/25/21
- ~ Gak/McGusty/J. Miller/Moore/Wong: 3x, 3-0 record, most recent: 1/5/22
- ~ McGusty/Moore/Waardenburg/Walker/Wong: 2x, 2-0 record, most recent: 2/12/22
- ~ Gak/McGusty/R. Miller Jr./Moore/Waardenburg: 1x, 0-1 record, most recent: 2/26/22

#### BEATING THE BLUE BLOODS (MORE ON PAGE 8)

During Jim Larrañaga's 11 seasons, the Hurricanes are 14-18 against Duke (7-8) and North Carolina (7-10), tied for the second-most wins–Virginia is 16-16 and Duke is 14-11–by any school against those two teams since 2011-12. Miami has a win over at least one of them in nine of Coach L's 11 years, including each of the first seven, topping both in 2012-13 (four total), 2016-17 and 2021-22. Before his arrival, Miami was 4-31 all-time (2-20 in its ACC era) against the two. The Hurricanes are the only team with at least seven victories over those schools by double digits since 2011-12 (only Duke [six] and Virginia have five) and one of two teams, alongside Duke, with six road wins against the two since then. Miami is also the only team with at least five triumphs by 15-plus (just Louisville and North Carolina have even three), the only team with three decisions by 20-plus (only Ohio State has even two) and the only team with three wins by 25-plus (no one else has two). Duke's most lopsided loss of the last 11 years is to Miami (90-63 on 1/23/13) and it is the third-largest loss ever for an AP No. 1 team. North Carolina's third- and fifth-most lopsided defeats of that stretch are to the Hurricanes (85-57 on 1/18/22 and 87-61 on 2/9/13). In 2012-13, Miami became the first team to beat both schools by 20-plus since Maryland did so in 1974-75.

#### QUITE THE COACH

Jim Larrañaga, who passed John Wooden on the all-time wins list on 1/9/21, is one of 20 active coaches with 650 victories, including one of 13 at the DI level. He is the 64th of 71 NCAA coaches all-time to reach 650, including the 39th of 45 with DI experience and the 38th of 44 with at least 10 years at that level. Coach L is No. 13 all-time in total victories while serving as an ACC head coach with 226, co-No. 13 in ACC victories (regular season and ACC Tournament) with 117 and No. 12 in ACC league wins with 105, all fourth-most among active coaches. In addition, Larrañaga, John Calipari, Lefty Driesell and Cliff Ellis are the only four coaches in history with 150-plus wins at three DI schools, while just 21 coaches (six active) have logged even 100-plus victories at three DI schools. Coach L is also among the 16 coaches (seven active) with 200-plus wins at two DI institutions. Larrañaga is tied for No. 20 all-time (co-fifth active) in number of years as a DI head coach, as one of just 27 individuals to reach 38 total seasons. Also among the 26 active DI head coaches to lead a program to the Final Four, Larrañaga's 1,134 games coached entering 2021-22 placed him No. 17 all-time (sixth active).

#### THE U TO THE LEAGUE

Miami is one of 21 schools—six are in the ACC—with both four-plus NBA Draft choices over the past five years and a player picked in at least three of those five drafts. In 2017, Davon Reed went No. 32 to Phoenix. In 2018—the third time Miami has had two players selected, along with 1968 and 1970—Lonnie Walker IV went No. 18 to San Antonio and Bruce Brown Jr., went No. 42 to Detroit. In 2019, Dewan Hernandez went No. 59 to Toronto, then the reigning NBA champion.

#### **MIAMI'S RECORD WHEN...**

	2021-2	2	Larrañaga
Record All games Home Away Neutral November December January February March April	All 26-10 10-5 10-2 6-3 4-3 6-0 6-2 4-4 6-1	ACC 14-6 6-4 8-2 - 2-0 6-2 4-4 3-0	At UM ACC 226-140 105-96 125-48 63-38 61-64 42-58 40-28 - 49-17 0-1 50-15 5-3 41-44 39-44 49-39 48-39 37-24 13-9 0-1 0-0
vs. Top-10 opponents vs. Top-25 (includes top-10) vs. RV opponents vs. Teams over .500 on gameday vs. Teams under .500 on gameday vs. Teams at .500 on gameday while UM in Top 10 While UM in Top 25 (includes top 10) While UM is RV (only) In Top-25 matchups In Top-10 matchups Note: above rankings records include in either poll, with precedence given to			10-26 8-20 24-59 16-46 19-14 11-8 140-121 74-82 56-14 24-12 30-5 7-2 21-10 9-7 58-25 29-17 59-24 29-15 8-10 6-6 0-3 0-2 op-25/top-10/RV
Leading at halftime Trailing at halftime Tied at halftime In overtime games Single overtime Double overtime Triple overtime Leading w/2:00 left in regulation Trailing w/2:00 left in regulation Tied w/2:00 left in regulation	17-3 8-6 1-1 1-0 - - 24-2 2-8	7-3 6-3 1-0 - - - 12-2 2-4	168-27 72-21 47-102 28-69 11-11 5-6 12-12 8-7 7-11 5-6 3-1 2-1 1-0 1-0 207-16 93-11 15-120 10-81 4-4 2-4
UM shoots 50% or better from field UM shoots 40-49.9% from field UM shoots under 40% from field Opp. shoots 50% or better from field Opp. shoots 40-49.9% from field Opp. shoots under 40% from field UM shoots 70% or better from line UM shoots under 70% from line UM makes more 3-point FGs UM makes fewer 3-point FGs 3-point FGs are even 4+ Canes in double figures 2 or fewer Canes in double figures	11-2 14-6 1-2 5-6 14-4 7-0 19-6 7-4 11-5 13-5 2-0 15-3 11-5 0-2	7-2 7-3 0-1 4-2 8-4 2-0 12-3 2-3 7-4 7-2 11-2 3-3 0-1	91-11 34-6 111-55 60-42 24-74 11-48 21-53 13-38 99-65 52-48 106-22 39-16 145-77 71-56 81-63 34-40 124-49 58-39 77-71 36-50 25-20 11-7 120-38 53-29 23-47 10-33
Outrebounding opponent Opponent outrebounds UM Tied in rebounds UM records 10 or more steals UM records fewer than 10 steals UM records 15 or more assists UM records fewer than 15 assists UM commits fewer than 15 turnovers UM commits 15 or more turnovers UM commits fewer turnovers than opp UM commits more turnovers than opp. Tied in turnovers		2-0 11-6 1-0 7-3 7-3 9-3 5-3 13-6 1-0 11-4 2-0 1-2	135-39 55-26 81-99 45-68 10-2 5-2 38-18 16-14 188-121 89-82 86-14 41-12 140-126 64-84 195-117 92-77 31-23 13-19 138-61 61-41 70-57 34-40 18-22 10-15
Games decided by 3 points or fewer Games decided by 4-9 points Games decided by 10-19 points Games decided by 20-29 points Games decided by 30-39 points Games decided by 40+ points Playing in morning Playing in afternoon (12-4:59 p.m.) Playing in evening (5 p.m. or later) Note: above game times are based off	7-4 9-3 7-2 3-0 0-1 - 2-0 6-4 18-6	4-4 6-1 2-1 2-0 - - 4-2 10-4 ne at gam	36-28 20-20 68-46 41-33 77-46 31-30 31-16 13-10 12-4 0-3 22-0 - 6-1 - 76-53 41-36 144-86 64-60 ve location
UM scores 49 points or fewer UM scores 50-59 points UM scores 60-69 points UM scores 70-79 points UM scores 80-89 points UM scores 80-89 points UM scores 90-99 points UM scores 100 or more points Opponent scores 39 points or fewer Opponent scores 40-49 points Opponent scores 50-59 points Opponent scores 60-69 points Opponent scores 70-79 points Opponent scores 80-89 points Opponent scores 90-99 points Opponent scores 90-99 points Opponent scores 100 or more points	-0-1 4-5 13-3 7-1 2-0 - 5-0 10-3 8-4 3-1 0-2		2-8 1-6 1-35 2-43 28-24 29-2 1-0 1-0 2-0 2-0 2-13-29 8-23 2-9 1-6 0-1 0-1 1-0 1-0 1-0 1-0 1-0 1-0 1-0 1-0



	ALL-TIN	ME NCAA T	OURNAM	<b>ENT RES</b>	ULTS	
1959-60*	Mideast Re	gion (First Round)				
3/8/60	VS.	*Western Kentuck		107-84	Lexington, Ky.	
*No team seeds	s in 1959-60		,		, J., ,	
1997-98	No. 11 seed	I — South Region (	First Round)			
3/13/98	vs. No. 6	UCLA	L	65-62	Atlanta, Ga.	
1998-99		— East Region (Se	cond Round)			
3/12/99	vs. No. 15	Lafayette	W	75-54	Boston, Mass.	
3/14/99	vs. No. 10	Purdue	L	73-63	Boston, Mass.	
1999-2000		— South Region (S	Sweet 16)			
3/17/00	vs. No. 11	Arkansas	W	75-71	Nashville, Tenn	١.
3/19/00	vs. No. 3	Ohio State	W	75-62	Nashville, Tenn	١.
3/24/00	vs. No. 7	Tulsa	L	80-71	Austin, Texas	
2001-02	No. 5 seed	— West Region (Fi	rst Round)			
3/14/02	vs. No. 12	Missouri	L	93-80	Albuquerque, N	۱.M.
2007-08	No. 7 seed	— South Region (S	Second Round)			
3/21/08	vs. No. 10	St. Mary's	W	78-64	Little Rock, Ark	
3/23/08	vs. No. 2	Texas	L	75-72	Little Rock, Ark	
2012-13	No. 2 seed	— East Region (Sv	veet 16)			
3/22/13	vs. No. 15	Pacific	W	78-49	Austin, Texas	
3/24/13	vs. No. 7	Illinois	W	63-59	Austin, Texas	
3/28/13	vs. No. 3	Marquette	L	71-61	Washington, D.	.C.
2015-16	No. 3 seed	— South Region (S	Sweet 16)			
3/17/16	vs. No. 14	Buffalo	W	79-72	Providence, R.	Ī.
3/19/16	vs. No. 11	Wichita State	W	65-57	Providence, R.I	l.
3/24/16	vs. No. 2	Villanova	L	92-69	Louisville, Ky.	
2016-17	No. 8 seed	— Midwest Region	(First Round)			
3/17/17	vs. No. 9	Michigan State	L	78-58	Tulsa, Okla.	
2017-18	No. 6 seed	— South Region (F	rirst Round)			
3/15/18	vs. No. 11	Loyola Chicago	L	64-62	Dallas, Texas	
2021-22	No. 10 seed	d — Midwest Regio	n			
3/18/22	vs. No. 7	USC	W	68-66	Greenville, S.C	;
3/20/22	vs. No. 2	Auburn	W	79-61	Greenville, S.C	<i>.</i>
3/25/22	vs. No. 11	Iowa State	W	70-56	Chicago, III.	
3/27/22	vs. No. 1	Kansas			Chicago, III.	
NCAA Appeara	nces: 11 (11-	10 overall record)				
By Round		W	L	Pct.	First L	_ast
First Round		6		.545		2022
Second Round		4	5 2	.667		2022
Sweet 16		1	3	.250		2022
Elite Eight		0	0	.000		ame

CARFF		1646	
		4 I S I	

NAME	GP	GS	FG	3P	FT	MPG	PPG	RPG	APG	SPG	BPG
D. Gak	1	0	0-0	0-0	0-0	0.0 +	0.0	0.0	0.0	0.0	1.0
B. Joseph	3	0	0-2	0-2	2-2	8.0	0.7	1.0	0.7	0.3	0.3
K. McGusty	4	4	29-63	4-19	6-9	33.8	16.8	4.5	2.3	2.3	0.3
J. Miller	3	3	14-23	0-3	6-10	34.7	11.3	4.7	1.7	2.3	1.3
R. Miller Jr.	2	0	0-0	0-0	0-0	0.5	0.0	0.5	0.0	0.0	0.0
C. Moore	5	3	12-34	4-15	12-15	26.6	8.0	3.6	4.8	1.8	0.0
W. Poplar	3	0	1-4	0-1	0-0	5.3	0.7	1.3	0.7	0.3	0.0
S. Waardenburg	4	3	10-18	4-11	1-2	30.0	7.5	4.3	3.3	0.5	2.5
A. Walker	3	0	3-9	0-3	1-2	10.7	2.3	2.0	0.3	0.7	0.3
I. Wong	3	3	18-41	1-8	13-16	33.0	16.7	4.7	2.0	1.0	0.0

### POSTSEA-SON PLAY

Miami is 11-12 in the NIT across 12 berths, most recently reaching the title game in 2015. Between the NCAA Tournament and NIT, the Hurricanes are 22-22 in 22 postseason bids, including 12-6 under Jim Larrañaga.

#### **BREAKDOWN**

BREAKDO	WN	
By Opponent Arkansas Auburn Buffalo Illinois Iowa State Lafayette Loyola Chicago Marquette Michigan State Missouri Ohio State Pacific Purdue St. Mary's Texas Tulsa UCLA USC Villanova Western Kentucky Wichita State	W 1 1 1 1 1 0 0 0 1 1 0 0 1 1 0 1 0 1 1 0 1 0 1 0 1 0 1 0 1 0 1 0 0 1 0 0 1 0 0 0 1 0 0 0 0 1 0	L 0 0 0 0 0 0 1 1 1 1 0 0 1 1 1 1 0 0 1 1 1 0 0 1 1 1 0 0 1 1 1 0 0 1 1 1 0 0 1 1 1 0 0 1 1 1 0 0 1 1 1 0 0 1 1 1 0 0 1 1 1 0 0 1 1 1 1 0 0 1 1 1 1 0 0 1 1 1 1 0 0 1 1 1 1 0 0 1 1 1 1 0 0 1 1 1 1 0 0 1 1 1 1 0 0 1 1 1 1 0 0 1 1 1 1 0 0 1 1 1 1 0 0 1 1 1 1 0 0 1 1 1 1 0 0 1 1 1 1 0 0 1 1 1 1 0 0 1 1 1 1 0 0 1 1 1 1 0 0 1 1 1 1 1 1 0 0 1 1 1 1 1 1 0 0 1 1 1 1 1 1 0 0 1 1 1 1 1 1 0 0 1 1 1 1 1 1 0 0 1 1 1 1 1 1 0 0 1 1 1 1 1 1 0 0 1 1 1 1 1 1 1 0 0 1
By Opponent Conference Big 12 BIG EAST Big Ten Big West MAC Missouri Valley Ohio Valley PAC-12 Patriot SEC WAC West Coast	W 1 0 2 1 1 1 0 1 1 2 0 0 1	L 2 2 2 0 0 1 1 1 0 0 1 0
By Miami's Seed No. 2 No. 3 No. 5 No. 6 No. 7 No. 8 No. 10 No. 11	<b>W</b> 3 2 0 2 1 0 3 0	L 2 1 1 2 1 1 0 1
By Opponent Seed No. 2 No. 3 No. 6 No. 7 No. 9 No. 10 No. 11 No. 12 No. 14 No. 15	<b>W</b> 1 1 0 2 0 1 3 0 1 2	L 2 1 1 1 1 1 1 0 0
By Coach Bruce Hale Leonard Hamilton Perry Clark Frank Haith	<b>W</b> 0 3 0 1	L 1 3 1

Jim Larrañaga

### **TEAM NCAA TOURN. RECORDS**

	AW NCA	1 I O			,		INDIV. NCAA 10	OINN. I		
Daluta Coo	MIAMI		Doints C	<u>OPPONENTS</u>		Points Sco	MIAMI ored	Dointe See	OPPONENTS	
Points Score 80	vs. Missouri	3/14/02	Points Score	ed Missouri	3/14/02	38	Jack McClinton vs. St. Mary's 3/21/08	Points Score	ed A.J. Abrams. Texas	3/23/08
79	vs. Auburn	3/20/22	92	Villanova	3/24/16	31	Johnny Hemsley vs. Lafayette 3/12/99	26	J.R. Henderson, UCLA	
9	vs. Buffalo	3/17/16	80	Tulsa	3/24/00	28	Angel Rodriguez vs. Wichita St. 3/19/16	24	Patrick Mills, St. Mary's	
-	= 2	2				Field Goals		Field Goals I	Mada	
ield Goals N	<b>Made</b>		Field Goals N		2/24/46	12 10	Jack McClinton vs. St. Mary's 3/21/08 Kameron McGusty vs. Iowa St.3/25/22	11	J.R. Henderson, UCLA	3/13/98
32	vs. Auburn	3/20/22	32 30	Villanova Michigan State	3/24/16 3/17/17	10	Kameron McGusty vs. Aubum 3/20/22	8	Nick Ward, Mich. State	
28	vs. St. Mary's	3/21/08	27	Marquette	3/28/13	10	Johnny Hemsley vs. Lafayette 3/12/99	~	Miles Bridges, Mich. State	
7	vs. Lafayette	3/12/99		•		Field Goals		8	Kris Jenkins, Villanova Brandon Paul, Illinois	3/24/16
ield Goal At	temnts		Field Goal At	•	0.100.100	21 19	Tim James vs. Purdue 3/14/99	8	Patrick Mills, St. Mary's	
6	vs. Purdue	3/14/99	69 68	Auburn	3/20/22	18	Jack McClinton vs. St. Mary's 3/21/08 Kameron McGusty vs. Iowa St.3/25/22		,,,	
8	vs. Missouri	3/14/02	61	Iowa State Illinois	3/25/22 3/24/13	18	Kameron McGusty vs. Aubum 3/20/22	Field Goal At		0.10.4.10.6
6	vs. Auburn	3/20/22	61	Missouri	3/14/02	18	Kameron McGusty vs. USC 3/18/22	21 20	Patrick Mills, St. Mary's Brandon Paul, Illinois	3/21/08
							Percentage, Min. 6 made	17	J.R. Henderson, UCLA	
ield Goal Pe	•	0/40/40	Field Goal Pe	•	0/04/40	1.000 (6-6) .818 (9-11)	Jordan Miller vs. Iowa St. 3/25/22 Angel Rodriguez vs. Wichita St. 3/19/16	17	Scoonie Penn, Ohio St.	
,	vs. Wichita State	3/19/16 3/24/16	.627 (32-51)		3/24/16	.750 (9-12)	Johnny Hemsley vs. Lafayette 3/12/99			
	vs. Villanova vs. Ohio State	3/19/00	.579 (22-38)	Michigan State	3/14/99 3/17/17	.750 (6-8)	Mario Bland vs. UCLA 3/13/98		ercentage, Min. 5 made	
, ,	vs. Loyola Chicago	3/15/18	.500 (50-55)	Wildrigan State	3/11/11	.750 (6-8)	John Salmons vs. Arkansas 3/17/00	.889 (8-9) .800 (8-10)	Nick Ward, Mich. State Kris Jenkins, Villanova	
10 (20-40)	.s. Loyola Officago	0, 10, 10	3-Point Field	Goals Made		3-Point Fie	ld Goals Made	.750 (6-8)	Greg McQuay, Purdue	
Point Field	Goals Made		13	Texas	3/28/08	9 5	Johnny Hemsley vs. Lafayette 3/12/99 Sheldon McClellan vs. Villanova 3/24/16	( )	,	
2	vs. Pacific	3/22/13	10	Villanova	3/24/16	5 5 5	Rion Brown vs. Illinois 3/24/13	3-Point Field		2/04/00
)	vs. Villanova	3/24/16	10	Buffalo	3/17/16		Durand Scott vs. Pacific 3/22/13	6	Patrick Mills, St. Mary's A.J. Abrams, Texas	3/21/08
)	vs. Lafayette	3/12/99	3-Point Field	Goal Attempts		5	Johnny Hemsley vs. Arkansas 3/17/00	6	Travis Fulton, Pacific	3/22/13
)	vs. Tulsa	3/24/00	27	Illinois	3/24/13		ld Goals Attempts			
Doint Eigld	Goale Attompted		26	Auburn	3/20/22	12 10	Johnny Hemsley vs. Lafayette 3/12/99 Rion Brown vs. Illinois 3/24/13		Goal Attempts	0.10.4.10
	Goals Attempted vs. lowa State	3/25/22	26	Buffalo	3/17/16	10	Johnny Hemsley vs. Arkansas 3/17/00	14	Patrick Mills, St. Mary's	
6 6	vs. Marquette	3/28/13	26	Pacific Lefovetto	3/22/13	10	Jack McClinton vs. Texas 3/23/08	10 10	D.J. Richardson, Illinois Travis Fulton, Pacific	3/24/13
;	vs. Illinois	3/24/13	26 26	Lafayette Arkansas	3/12/99 3/17/00	3-Point Fie	ld Goal Percentage, Min. 5 made	10	A.J. Abrams, Texas	3/23/0
3	vs. Missouri	3/14/02	26	Texas	3/17/00	.750 (9-12)	Johnny Hemsley vs. Lafayette 3/12/99			
					0,20,00	.714 (5-7)	Sheldon McClellan vs. Villanova 3/24/16		Goal Pct., Min. 4 made	
	Goal Percentage		3-Point Field	Goal Percentage		.625 (5-8)	Durand Scott vs. Pacific 3/22/13	.833 (5-6) .800 (4-5)	Kris Jenkins, Villanova Brian Cardinal, Purdue	
,	vs. Lafayette	3/12/99	.667 (10-15)		3/24/16	Free Throv		.667 (4-6)	Tyler Griffey, Illinois	3/24/13
٠,	vs. Villanova	3/24/16	.500 (3-6)	Marquette	3/28/13	11 10	Jack McClinton vs. St. Mary's 3/21/08 Sheldon McClellan vs. Buffalo 3/17/16	.667 (4-6)	Nick Perkins, Buffalo	3/17/1
88 (10-17)	vs. Tuisa	3/24/00	.500 (13-26)	Texas	3/23/08	10	Darius Rice vs. Missouri 3/14/02	.667 (4-6)	Clayton Custer, Loy. Chi.	. 3/15/18
ee Throws	Made		Free Throws	Made		Eron Theor	v Attomata	Free Throws	Mada	
ee illiows	vs. Missouri	3/14/02	34	Missouri	3/14/02	Free-Throv 13	Sheldon McClellan vs. Buffalo 3/17/16	10	Clarence Gilbert, Missouri	i 3/14/0:
6	vs. Buffalo	3/17/16	24	Purdue	3/14/99	11	Angel Rodriguez vs. Buffalo 3/17/16	7	Toby Bailey, UCLA	3/13/98
2	vs. Arkansas	3/17/00	24	Tulsa	3/24/00	11 11	Jack McClinton vs. St. Mary's 3/21/08 Darius Rice vs. Missouri 3/14/02	7	Alan Eldridge, Purdue	3/14/99
			Free-Throw A	Attemnte				17	Brandon Kurtz, Tulsa	3/24/0
	Attempted	0/4/:55	43	Attempts Missouri	3/14/02	Free-Throv	v Percentage, Min. 5 made Jack McClinton vs. St. Mary's 3/21/08	Free-Throw	Attempts	
5	vs. Missouri	3/14/02	37	Purdue		1.000 (6-6)	Elton Tyler vs. Ohio St. 3/19/00	12	Brandon Kurtz, Tulsa	3/24/00
4 2	vs. Buffalo vs. Arkansas	3/17/16 3/17/00	37	Tulsa	3/24/00	1.000 (6-6)	John Salmons vs. Ohio St. 3/19/00	11	Clarence Gilbert, Missouri	i 3/14/02
-	vo. Airaiibab	3/17/00	F	D		1.000 (5-5) 1.000 (5-5)	Isaiah Wong vs. Auburn 3/20/22 Shane Larkin vs. Pacific 3/22/13		Alan Eldridge, Purdue	3/14/99
ee-Throw F	Percentage		Free-Throw F	•	3/2//16	` '	O.L. Como		Percentage, Min. 6 made	e
	vs. Ohio State	3/19/00	.947 (18-19) 857 (12-14)	Michigan State	3/24/16 3/17/17	Rebounds 13	Kamari Murphy vs. Buffalo 3/17/16	4 000 (0 0)	A.J. Abrams, Texas	3/23/08
64 (19-22)		3/23/08	.857 (6-7)	Illinois	3/24/13	12	Davon Reed vs. Buffalo 3/17/16	1.000 (6-6)	Rickey Paulding, Missouri	i 3/14/0
57 (18-21)	vs. Pacific	3/22/13	` ′		-	11	Johnny Hemsley vs. UCLA 3/13/98		Clarence Gilbert, Missouri	i 3/14/0
			Rebounds		011	11 11	Mario Bland vs. Purdue 3/14/99 Mario Bland vs. Ohio St. 3/19/00	Rebounds		
ebounds	. 1 . 6 11	0/40/00	48	Missouri	3/14/02		5.6 0110 01. 0/10/00	16	Damion James, Texas	3/23/08
,	vs. Lafayette	3/12/99	47 42	Auburn Iowa State	3/20/22 3/25/22	<b>Assists</b> 9	Charlie Moore vs. Iowa St. 3/25/22	15	Jabari Smith, Auburn	3/20/22
;	vs. St. Mary's vs. Purdue	3/21/08 3/14/99	174	iowa olale	JIZJIZZ	9	Shane Larkin vs. Pacific 3/22/13	12	• ,	3/24/1
	va. Fuluu <del>t</del>	3/ 14/99	Assists			8	Charlie Moore vs. Auburn 3/20/22	12	Daimon Simpson, St. Mary's	s 3/21/0
ssists			19	Loyola Chicago	3/15/18	8	Angel Rodriguez vs. Buffalo 3/17/16 Vemon Jennings vs. Lafayette 3/12/99	Assists		
	vs. Iowa State	3/25/22	18	USC	3/18/22	8	Vernon Jennings vs. Arkansas 3/17/00	8	Isaiah Mobley, USC	3/18/2
) )	vs. Lafayette	3/12/99	18	Michigan State	3/17/17	Stoole	-	8	D.J. Augustin, Texas	3/23/0
9	vs. Auburn	3/20/22	18	Purdue	3/14/99	Steals 4	Kameron McGusty vs. Iowa St.3/25/22	8	Ben Richardson, Loy. Chi.	i. 3/15/1
)	vs. Ohio State	3/19/00	Steals			4	Kameron McGusty vs. Aubum 3/20/22	Steals		
1 .			13	UCLA	3/13/99	4	Jordan Miller vs. USC 3/18/22 Charlie Moore vs. USC 3/18/22	4	Fred VanVleet, Wichita St.	3/19/1
teals	1100	2/40/00	12	Lafayette	3/12/99	4	Angel Rodriguez vs. Wichita St. 3/19/16	4	Brian Cardinal, Purdue	
2 2	vs. USC	3/18/22	10	Tulsa	3/24/00	4	Kevin Norris vs. UCLA 3/13/98	4	Scoonie Penn, Ohio St.	3/19/0
<u>2</u> 1	vs. UCLA vs. Iowa State	3/13/98 3/25/22	10	Wichita State	3/19/16	4	Johnny Hemsley vs. Lafayette 3/12/99	4	Eric Coley, Tulsa	3/24/0
	IOWA OIAIG	0120122	Blocked Sho	its		Blocked S		4	Toby Bailey, UCLA	3/13/9
ocked Sho	ts		8	Auburn	3/20/22	4	Sam Waardenburg vs. USC 3/18/22 Kamari Murphy vs. Buffalo 3/17/16	Blocked Sho	vts	
		2/42/00	7	Texas	3/23/08		Kamari Murphy vs. Buffalo 3/17/16 Sam Waaardenburg vs. lowa St. 3/25/22	4	Alonzo Lane, Arkansas	3/17/0
ioonou ono	vs. Lafayette	3/12/99	1							
ioonou ono	vs. Lafayette vs. Iowa State vs. Loyola Chicago	3/25/22	6	Arkansas Purdue	3/17/00 3/14/99	3	John Salmons vs. Lafayette 3/12/99 Jimmy Graham vs. Texas 3/23/08	4	Ken Johnson, Ohio St. seven times	3/19/00

#### **DOWN GOES DUKE . . . AGAIN**

Miami notched a 76-74 road victory at second-ranked Duke on 1/8/22. The win continued the Hurricanes' string of success against the Blue Devils under Jim Larrañaga. During his 11-year tenure at The U, since the start of the 2011-12 campaign, the Hurricanes are 7-8 against Duke, including 7-7 in ACC play, 4-3 at home, 3-4 on the road and 0-1 in the ACC Tournament. During that stretch, Miami is...

- $\sim$  one of only two teams with seven-plus wins over the Blue Devils, joining North Carolina (11-14)
- ~ one of only two teams with at least three road wins at Cameron Indoor Stadium, alongside North Carolina (five)
- ~ one of only two teams with three-plus double-digit wins over Duke, joining North Carolina (four)
- ~ one of only two teams with multiple 15-point victories over the Blue Devils, alongside North Carolina (four)
- ~ one of only two teams with at least a .500 record in ACC play versus Duke, joining Louisville (.500 at 5-5)

With the most recent win over the Blue Devils, Larrañaga became just the fifth coach with multiple road wins over an AP top-five Duke team, per ESPN Stats & Info. He joins Dean Smith (five), Gary Williams (three), Roy Williams (three) and Dave Odom (two) on that list. In his third road win at Duke, the Blue Devils were ranked No. 7 in the AP Poll and No. 5 in the Coaches Poll.

Duke's largest loss of the last 13 seasons, since the start of the 2009-10 campaign, was a 27-point setback, 90-63, at Miami on 1/23/13. It is the third-largest loss ever by an AP No. 1 team and marked the Hurricanes' first win over a top-ranked team in program history.

Before Larrañaga got to Miami, the Hurricanes were just 2-15 (.118) versus Duke, including 0-7 at Cameron Indoor Stadium.

#### **TOP-TWO TRIUMPH**

With its win over Duke, Miami became the first team in the country this season to defeat a top-two team on the road. It became just the second to do so against a top-three foe, following only then-No. 23 Wisconsin's 74-69 triumph at then-third-ranked Purdue on 1/3/22.

The win tied for the highest-ranked road victory in program history, matching a 73-71 result at second-ranked Connecticut in Storrs, Conn., on 2/20/99 when Miami was ranked No. 16/21.

Miami now has five AP top-three wins, including three under Coach L and three over Duke. Four of those wins are versus top-two foes, including two under Larrañaga and three against Duke.

The decision marked the second time Miami has ever beat a top-three team while unranked, joining a 71-69 win over second-ranked Duke on 12/21/62.

The victory marked the 21st over an AP top-10 foe in Miami history, nine of which–including eight in ACC play–have come under Jim Larrañaga.

Miami now has seven AP top-five wins in program history, including four under Larrañaga and five over Duke. Miami also won, 78-74 in overtime, at No. 7/5 Duke on 2/5/12, giving the Hurricanes eight top-five wins regardless of poll, including five under Coach L and six versus Duke.

The victory was Miami's first over a top-10 team since a 91-88 triumph at ninth-ranked North Carolina on 2/27/18 and its first over a top-five team since a 64-61 home result against third-ranked Virginia on 2/22/16.

#### **SNATCHING STEALS**

Miami recorded 15 steals in the 1/8/22 victory at Duke, tied for its most ever in ACC play and its highest such mark since 1/22/05 at sixth-ranked North Carolina. The Hurricanes logged 11 steals in the first half alone, a program record in any half since joining the ACC (2004-05). Miami finished the night with a 17-2 edge in points off turnovers.

Charlie Moore totaled a career-best seven steals in the win over the Blue Devils. That figure set a school record in ACC play, as well as equaled the second-highest total by a Hurricane in any game and matched the second-highest tally ever by a visiting player at Cameron Indoor Stadium. Under a month later, Jordan Miller matched that seven-steal total at Virginia (2/5/22), tying the John Paul Jones Arena record and setting the top mark by a visitor.

#### TOPPLING THE TAR HEELS . . . AGAIN

The Hurricanes tallied an 85-57 win over North Carolina on 1/18/22. They led by as many as 33 points and held an edge of 22-plus the entire second half. The triumph furthered Miami's strong run versus the Tar Heels under Jim Larrañaga. During his 11-year tenure at The U, since the start of the 2011-12 campaign, Miami is 7-10 versus North Carolina. During that stretch, Miami is...

- ~ one of only three teams with seven-plus wins over North Carolina, joining Duke (14-11) and Virginia (11-7)
- $\sim$  one of three teams with at least four double-digit victories against the Tar Heels, alongside Duke (six) and Virginia (five)
- ~ the only team with three 15-point wins over North Carolina (only Duke, Louisville and Wake Forest have even two)
- $\sim$  the only team with two victories against the Tar Heels by 25-plus or even by 20-plus
- ~ responsible for two of North Carolina's three ACC regular season defeats by 23-plus points (26 and 28)
- ~ responsible for two of the Tar Heels' five overall losses by over 25 points

Miami's 27-point halftime margin, 49-22, tied North Carolina's largest halftime deficit of the last 25 years, per ESPN's Bryan Ives, matching Duke's 53-26 edge on 3/6/10 at Cameron Indoor Stadium.

The loss was North Carolina's first by 25-plus in ACC play since 2/9/13, also at Miami (87-61). It was the Tar Heels' largest loss in ACC play since 1/14/12 at Florida State (90-57).

The Hurricanes had three 20-point scorers in the win, their first time doing so in a regulation game in over 16 years, since 1/7/06 against No. 14/12 Maryland. Miami had a 30-5 edge in points off turnovers and committed just four giveaways, the latter tied for its third-lowest mark ever in ACC play.

Before Larrañaga arrived in Coral Gables, Miami was just 2-16 (.111) against North Carolina, including 1-8 at the Dean E. Smith Center.

#### ACC LEADERBOARDS (THROUGH 3/25)

SCORING: 4. Kameron McGusty (17.78) | 13. Isaiah Wong (15.31) FIELD GOALS MADE: 4. Kameron McGusty (228) | 9. Isaiah Wong (201)

PERCHAPING ON Levels A Miller (C.00)

**REBOUNDING:** 20. Jordan Miller (6.00) **ASSISTS:** 3. Charlie Moore (4.72)

FIELD GOAL PCT: 12. Kameron McGusty (.478)

FREE THROW PCT: 6. Kameron McGusty (.809) | 11. Isaiah Wong (.746)

FREE THROWS MADE: 7. Kameron McGusty (123)

**STEALS:** 2. C. Moore (2.03) | 3. K. McGusty (1.83) | 4. J. Miller (1.80)

BLOCKED SHOTS: 7. Sam Waardenburg (1.32) ASSIST/TURNOVER RATIO: 3. Charlie Moore (2.30) OFFENSIVE REBOUNDING: 9. Jordan Miller (2.11)

20-POINT GAMES: T-3. Kameron McGusty (14) | T-9. Isaiah Wong (10)

#### HAPPY AT HOME

The Hurricanes are 125-48 (.723) at the Watsco Center in Jim Larrañaga's 11 seasons at the helm, including 75-28 (.728) over their last 103 outings. A year-by-year breakdown is below. As a whole, Miami is 220-92 (.705) at the Watsco Center, which opened as the Miami Convocation Center Jan. 4, 2003. Prior to Coach L's arrival, the Hurricanes were 95-44 (.683) there.

Year	Overall	Non-Conf	ACC
2011-12	14-4 (.778)	8-2 (.800)	6-2 (.750)
2012-13	14-1 (.933)	6-0 (1.000)	8-1 (.889)
2013-14	8-8 (.500)	5-2 (.714)	3-6 (.333)
2014-15	12-6 (.667)	7-2 (.778)	5-4 (.556)
2015-16	15-1 (.938)	6-1 (.857)	9-0 (1.000)
2016-17	14-2 (.875)	7-0 (1.000)	7-2 (.778)
2017-18	11-3 (.786)	5-0 (1.000)	6-3 (.667)
2018-19	11-5 (.688)	6-1 (.857)	5-4 (.556)
2019-20	9-5 (.643)	4-0 (1.000)	5-5 (.500)
2020-21	7-8 (.467)	4-1 (.800)	3-7 (.300)
2021-22	10-5 (.667)	4-1 (.800)	6-4 (.600)
Totals	125-48 (.723)	62-10 (.862)	63-38 (.624)

### **CURRENT PRO CANES (25)**

NBA (3)
---------

Name	Letter Years	Team
Bruce Brown Jr.*	2016-18	Brooklyn Nets
Davon Reed*	2013-17	Denver Nuggets
Lonnie Walker IV*	2017-18	San Antonio Spurs

**NFL (1)** 

Name Letter Years Team
Jimmy Graham 2005-09 Chicago Bears

NBA G League (1)

Name Letter Years Team

Dewan Hernandez\* 2016-18 Westchester Knicks Anthony Lawrence II\* 2015-19 Fort Wayne Mad Ants

The Basketball League (1)

Name Letter Years Team

Ja'Quan Newton\* 2015-18 Albany Patroons

#### International (18)

Name	Letter Years	Team	Country
Rion Brown*	2010-14	BC Enisey	Russia
Ivan Cruz Uceda*	2014-16	CB Leche Río Breogán	Spain
Guillermo Diaz	2003-06	Cariduros de Fajardo	Puerto Rico
Julian Gamble*	2008-11; 12-13	Hereda San Pablo Burgos	s Spain
Gary Hamilton	2002-06	Ryukyu Golden Kings	Japan
Ebuka Izundu*	2015-19	KK FMP Belgrade	Serbia
Tonye Jekiri*	2012-16	BC UNICS	Russia
DeQuan Jones*	2008-12	Nishinomiya Storks	Japan
Kenny Kadji*	2011-13	BCM Gravelines-Dunkerq	ue France
Anthony King	2003-06; 07-08	Apollon Limassol B.C	Cyprus
Shane Larkin*	2011-13	Anadolu Efes S.K.	Turkey
Sheldon Mac*	2014-16	ESSM Le Portel	France
Trey McKinney Jones*	2011-13	Gunma Crane Thunders	Japan
Kamari Murphy*	2015-17	BC Kalev/Cramo	Estonia
Angel Rodriguez*	2014-16	Vaqueros de Bayamón	Puerto Rico
Durand Scott*	2009-13	Mets de Guaynabo	Puerto Rico
Keith Stone*	2019-20	Obras Basket	Argentina
DJ Vasiljevic*	2016-20	Sydney Kings	Australia

<sup>\*</sup> asterisk indicates the individual played for Jim Larrañaga at Miami

Four former Miami players won league titles in 2020-21, led by Shane Larkin doing so in both Turkey and the prestigous EuroLeague. Trey McKinney Jones claimed playoff MVP in his team's run to a Japanese crown, while Rion Brown (Slovenia) and Julian Gamble (Italy) also earned trophies.

#### PRIME PROGRAM

During Jim Larrañaga's tenure at Miami (2011-22), the Hurricanes have the fifth-most victories (226) of any team in the ACC for that full stretch. In addition, Miami has the fourth-most road wins (62) and the fourth-most victories away from home (102) of any such program. In conference play only, the Hurricanes own the fifth-most total triumphs (105) and co-fourth-most road wins (42) during that 11-year span. *Numbers are through 3/25/22* 

#### SWEET SWEEP

Miami went 5-0 against the ACC's four North Carolina schools in the regular season, including winning at second-ranked Duke and at RV/No. 25 Wake Forest. This is the first time it has ever beat Duke, North Carolina, NC State and Wake Forest in the same regular season without losing to any of them.

#### DOWN TO THE WIRE

On Jan. 5, 8 and 11, Miami became just the third ACC team in the last 16 years, including the first since North Carolina in January 2015, to play three consecutive games decided by just four total points, per ESPN Stats & Info.

#### SHOTS FROM THE STRIPE

In Jim Larrañaga's first 10 seasons, Miami posted 38-plus free-throw attempts in a game just twice and logged 30-plus makes only three times. The Hurricanes met or exceeded those marks in two of their first three outings this year. Miami went 31-of-39 versus UCF (11/13) and 30-of-38 at Florida Atlantic (11/16), good for a 61-of-77 (79.2 percent) ledger over those contests. Individually, Kameron McGusty shot 26-of-31 (83.9 percent) in those games, notching 12-plus makes and 14-plus attempts in each, after never previously reaching either mark in his first 112 games.

#### **SAM'S STRONG SHOWINGS**

Through his first 90 outings, Sam Waardenburg never led Miami in scoring, nor did he ever make four 3-pointers in a game. Then, in consecutive victories at Penn State (12/1/21) and versus Clemson (12/4/21), he did both. Waardenburg tallied 14 points and shot 4-of-8 from deep in the Big Ten/ACC Challenge triumph over the Nittany Lions. Then, in the ACC-opening win against the Tigers, he scored a career-high 18 points and went 4-of-7 beyond the arc, plus tied a career best in made field goals, finishing 6-of-10.

#### **MILLER'S TIME**

In the win over Lipscomb (12/8/21), Jordan Miller became the first player to log at least 12pts/7reb/5stl/3blk/2ast with no turnovers in a game against a Division I foe in nearly a decade, dating back to 12/17/11, when Charleston Southern's Kelvin Martin did so versus the College of Charleston.

#### **INJURY ISSUES**

In 2020-21, Miami's four returning senior starters totaled only 23–of a possible 108–outings in which they were available start to finish. In addition, five other players combined to miss a total of 32 contests due to injuries. Miami was the only high-major (Power Five + BIG EAST) school with 100-plus missed games due to injury (113), the only one with six players missing eight-plus games (no other had even five) and the only one with four players missing 20-plus games (no other had four with even 15-plus). The lone other high-major programs to have nine players miss a game due to injury were Butler and Washington State, while only Kansas State even hit eight.

#### **2021-22 DUNK COUNTER (83)**

Name	Total	Single-Game High
Sam Waardenburg	26	2* (most recent vs. Aubum in NCAAT, 3/20/22)
Jordan Miller	19	2* (most recent vs. lowa State in NCAAT, 3/25/22)
Anthony Walker	15	3 (vs. Georgia Tech, 2/9/22)
Isaiah Wong	11	2 (at Louisville, 2/16/22)
Kameron McGusty	6	1* (most recent at Wake Forest, 2/12/22)
Deng Gak	3	1* (most recent at Wake Forest, 2/12/22)
Wooga Poplar	2	1* (most recent at Duke, 1/8/22)
Harlond Beverly	1	1 (vs. Dayton in Kissimmee, Fla., 11/25/21)

#### **CARDIAC CANES**

The Hurricanes have 13 wins when trailing in the second half this season, all of which are listed below. In nine of those games, Miami, at some point, faced a deficit of seven-plus points, including a deficit of 13-plus in five.

Date	Opponent	Halftime	Top Deficit	Final		
11/26/21	vs. North Texas	28-40 (-12)	14 (1H, 0:58)	W, 69-63		
12/1/21	at Penn State	29-23 (+6)	5 (2H, 12:14)	W, 63-58		
12/4/21	Clemson*	34-40 (-6)	9 (2H, 5:02)	W, 80-75		
12/12/21	vs. Fordham	35-37 (-2)	4 (2H, 18:57)	W, 72-66		
12/29/21	NC State*	40-41 (-1)	8 (2H, 12:27)	W, 91-83		
1/5/22	Syracuse*	30-44 (-14)	18 (1H, 0:59)	W, 88-87		
1/8/22	at #2 Duke*	32-32 (0)	8 (1H, 14:49)	W, 76-74		
1/26/22	at Virginia Tech*	36-31 (+5)	6 (2H, 6:35)	W, 78-75		
2/9/22	Georgia Tech*	34-36 (-2)	14 (1H, 5:56)	W, 79-70		
2/12/22	at RV/#25 Wake*	33-40 (-7)	13 (1H, 3:11)	W, 76-72		
3/5/22	at Syracuse*	26-37 (-11)	18 (2H, 17:32)	W, 75-72		
3/10/22	vs. Boston Coll.	34-32 (+2)	7 (1H, 15:41)	W, 71-69 (OT)		
3/18/22	vs. #21/22 USC	31-20 (+11)	4 (2H, 14:42)	W, 68-66		
In addition, the Hurricanes trailed Florida State (1/22/22) by 24 at halftime						
and by 26 in the second half before losing by one, 61-60, to finish just shy of						
breaking the ACC's largest comeback record (23, thrice).						

#### **NO FREEBIES**

Miami attempted zero free throws on 2/5/22 at Virginia. It marked just the second time in ACC history a team had no such attempts, including the first in conference play. The Hurricanes, who entered that game averaging 18.7 free-throw attempts per contest, became just the second DI team this season to go without one, joining Merrimack on 11/21/21 at Virginia Tech.

#### **UNFORTUNATE & UNCOMMON**

According to ESPN's Bryan Ives, Miami is the fifth team in ACC history to lose two regular season games to the same team (Florida State) by exactly one point. The only other team to do so in the last 45 seasons were the 2016-17 Clemson Tigers, who did so against Virginia Tech.

#### SCINTILLATING SHOOTING

Miami went 11-of-18 from 3-point range in the win over Virginia Tech, good for a 61.1 percent clip. That is the top mark by the Hurricanes since 2/27/16 (72.7 versus Louisville), the third-best 3-point percentage (min. seven 3PM) in an ACC game in program history and the highest ledger the Hokies have allowed in Mike Young's three years at the helm.

#### RARE PAIR

Kameron McGusty scored 27 points on 9-of-12 shooting, with an 8-of-9 clip from deep, versus Stetson. He became the second ACC player in the last five years, joining Virginia's Kyle Guy (3/14/19), to log 25-plus points while making at least nine shots and six 3-pointers on 75 percent shooting in each area.

#### **DISHING OUT DIMES**

Miami had 20 assists on 29 made field goals in its season-opening win over Canisius (11/29/21) and also logged 20 assists on 28 makes in the victory over Stetson (12/20/21). Then, over three months later, it posted 21 assists on 26 makes in the NCAA Tournament victory against lowa State (3/25/22). Miami has tallied 20-plus assists 18 times in Jim Larrañaga's tenure (17-1).

#### WELCOME TO THE U

The Hurricanes inked four recruits on 11/9/21, the first day of the early signing period. The group, on that day, took the No. 17 spot in the 247Sports Composite rankings, tops in Florida and sixth-best in the ACC.

- ~ Favour Aire: 6'10, 212, PF/C Ekpoma, Nigeria Bishop McNamara (Md.)
- ~ AJ Casey: 6'8, 205, F Chicago, III. Whitney Young
- ~ Danilo Jovanovich: 6'8, 200, F Milwaukee, Wis. Whitnall
- ~ Christian Watson: 6'7, 200, G Lanham, Md. St. John's Coll. HS (D.C.)

#### **BIG 12 CONNECTION**

In 2017-18, Kameron McGusty was a sophomore at Oklahoma and Charlie Moore was a sophmore at Kansas. Their teams met twice, first with McGusty scoring five points in a 85-80 home win on 1/23/18. Later, on 2/19/18, McGusty tallied a then-career-high-tying 22 points on 9-of-15 shooting in a 104-74 road loss. Moore did not play in either game, as he sat out that season in accordance with NCAA transfer rules.

#### **PERFECTION**

The Miami men's basketball team posted its first perfect Graduate Success Rate (GSR) in 2018 and then repeated the feat in 2019, 2020 and 2021. The Hurricanes' 100 score was at least 12 points above the national average, regardless of sport, each year. In addition, University of Miami student-athletes as a whole tallied a 91 in 2021, the ninth time in 10 years and sixth in a row the Hurricanes posted a figure of 90-plus.

#### **HURRICANE LEGENDS**

After his 2020 UM Sports Hall of Fame induction was delayed, Johnny Hemsley, a two-time All-BIG EAST designee, will officially receive his golden jacket on 4/21/22. Jack McClinton, a three-time All-ACC selection who twice earned first-team honors, will join Hemsley in the UMSHoF as a class of 2022 inductee at the same spring ceremony. Additionally, Rick Barry earned a spot on the NBA 75th Anniversary Team. A 12-time NBA All-Star and five-time First Team All-NBA pick, Barry scored a Miami record 2,298 points in three years. He averaged 37.4 points per game in 1964-65, the 12th-best mark in NCAA history, en route to consensus First Team All-America status.

#### 10 COMMITMENTS OF MIAMI BASKETBALL

Prior to each practice, 10 poster boards are placed on the baseline, each featuring one commitment of Miami basketball. The 10 are as follows:

- ~ We will set our defense every time.
- ~ We will pressure the man with the ball.
- ~ We will pack the lane to prevent penetration.
- ~ We will contest all shots, hands high. Without fouling.
- ~ We will block out, rebound and run.
- ~ We will run for layups and open threes.
- ~ We will share the ball.
- ~ We will penetrate the defense.
- ~ We will create good shots both inside and outside.
- ~ We will attack the offensive boards.

#### **NOT MANY LIKE LARRAÑAGA**

Jim Larrañaga is among the 11 active DI head coaches with coach of the year honors at three-plus schools. Of those, he is one of seven with at least five total honors. The full list, noted with total honors, is below.

- ~ Dana Altman, Oregon, 7x total
- ~ Rick Barnes, Tennessee, 6x total
- ~ John Calipari, Kentucky, 10x total
- ~ Mick Cronin, UCLA, 3x total
- ~ Kermit Davis, Ole Miss, 4x total
- ~ Cliff Ellis, Coastal Carolina, 5x total
- ~ Chris Holtmann, Ohio State, 3x total
- ~ Bob Huggins, West Virginia, 5x total
- ~ Jim Larrañaga, Miami, 5x total
- ~ Herb Sendek, Santa Clara, 3x total
- ~ Ed DeChellis, Navy, 4x total

These 11 individuals, plus Georgia's Mike White, are the only 12 active, employed Division I head coaches with recognitions in three leagues.

#### **COACHING CONTINUITY**

Miami's three assistant coaches are in their 33rd combined season working for Jim Larrañaga. Associate head coach Chris Caputo is in his 20th year (11 at Miami, nine at George Mason), Bill Courtney is in his 12th (three at Miami, eight at George Mason, one at Bowling Green) and DJ Irving is in his first. That is the second-highest total in the ACC, behind only the 38-year tally from Florida State's three assistants, four years of which came at Miami.

#### FAMILIAR FACES...

Associate head coach Chris Caputo is in his 20th year on Jim Larrañaga's coaching staff, dating back to 2002-03 at George Mason. Only one assistant in the ACC has worked for his current head coach longer; Florida State's Stan Jones is in his 25th year with Leonard Hamilton, four of which were at Miami (1996-2000).

In addition, Caputo and Larrañaga are both New York natives and graduates of Archbishop Molloy High School, where they played for the legendary Jack Curran. Just four other Division I staffs have two coaches who attended the same high school: Missouri, Rice, Southern Illinois and Wake Forest.

#### ...AND A FRESH FACE

DJ Irving is the fifth-youngest Power Five assistant coach in the country and one of the only five who entered the season under the age of 30.

5.	DJ Irving	Miami	1/27/92
4.	Shane Southwell	Kansas State	2/12/92
3.	John Andrzejek	Washington State	11/8/92
2.	Rod Clark	Tennessee	1/6/93
1.	Brian Steele	South Carolina	11/10/93

#### COACHING COORDINATORS

Jim Larrañaga's assistant coaching staff is set up in a coordinator system. Associate head coach Chris Captuo, in his 11th year with the Hurricanes, is the defensive coordinator. Bill Courtney, in his third season at Miami, is the offensive coordinator. DJ Irving, in his first year with the Hurricanes, handles the scout for every opponent.

#### SPECTACULAR STUDENT SHOWINGS

A total of 1,682 students attended Miami's game against Florida State on 1/22/22 to break the record of 1,667 set 12/2/09 versus Minnesota. Then, in the Hurricanes' next home game on 2/2/22 against Notre Dame, the record fell once again, as 1,986 students came to the Watsco Center.

#### EXCEEDING EXPECTATIONS

Other than an injury-riddled 2020-21 campaign, Miami has never finished more than one spot lower than it was picked in the ACC preseason poll during Jim Larrañaga's tenure, including overachieving in eight of the 11.

Year	Pre	Final	Mar.	Year	Pre	Final	Mar.
2021-22	12th	4th	+8	2015-16	5th	t-2nd	+3
2020-21	7th	13th	-6	2014-15	10th	t-6th	+4
2019-20	9th	t-10th	-1	2013-14	12th	10th	+2
2018-19	10th	t-11th	-1	2012-13	5th	1st	+4
2017-18	4th	t-3rd	+1	2011-12	5th	t-4th	+1
2016-17	9th	t-7th	+2				

#### VETERAN VIBES

Miami, with four sixth-year players, is the ninth-oldest Division I team in the nation. It was one of just 10 with an average age over 21 to open the year.

			~ ~ 5	, o.o. = . to opo to	,
1.	Eastern Kentucky	22.02	6.	Penn State	21.61
2.	Drake	21.85	7.	Cincinnati	21.56
3.	Chattanooga	21.69	8.	Ohio State	21.54
4.	Buffalo	21.67	9.	Miami	21.38
5.	Richmond	21.63	10.	Belmont	21.25

#### TWO OF A KIND

Miami's Rodney Miller Jr., and Kameron McGusty are among the only 20 Division I players who opened 2021-22 while already at least 24 years and two months of age. Just seven of those 20 are at the Power Five level.

1. 2. 3. 4. 5. 6. 7. 8. <b>9.</b> 10. 11. 12. 13. 14. 15. 16. 17.	Josh Ayeni Jalen Coleman-Lands Grant Weatherford Frederick Scott Abdul Mohamed Nysier Brooks Bryce Aiken Arkel Lamar Rodney Miller Jr. Braxton Beverly Tremell Murphy John Fulkerson Jordan Bohannon Tre Cobbs Iran Bennett Jannson Williams Jamon Bivens	Georgia Southern Boston College Montana State Ole Miss Seton Hall UMKC Miami Eastern Kentucky Drake Tennessee lowa Georgia Southern Eastern Kentucky Eastern Kentucky Buffalo	3/30/95 7/15/96 8/5/96 10/7/96 12/3/96 12/5/96 12/14/96 12/18/96 12/18/97 4/21/97 4/29/97 6/19/97 4/4/97 7/8/97 8/14/97	26yr, 7mo 25yr, 3mo 25yr, 1mo 25yr, 1mo 24yr, 11mo 24yr, 10mo 24yr, 10mo 24yr, 8mo 24yr, 6mo 24yr, 6mo 24yr, 4mo 24yr, 4mo 24yr, 4mo 24yr, 3mo 24yr, 2mo
16.	Jannson Williams	Eastern Kentucky	8/7/97	24yr, 3mo
18.	Roman Penn	Drake	9/1/97	24yr, 2mo
19.	Russhard Cruicksha	Eastern Kentucky	9/2/97	24yr, 2mo
20.	Kameron McGusty	Miami	9/9/97	24yr, 2mo

#### MIAMI'S FIVE COLLEGE GRADUATES

- ~ Deng Gak earned a bachelor's degree from Miami in May 2021 (sociology major, sport administration minor) and is now pursuing a second bachelor's degree (liberal arts).
- ~ Kameron McGusty earned a bachelor's degree from Miami in May 2021 (sport administration major, sociology minor) and is now pursuing a second bachelor's degree (exploratory arts and sciences).
- ~ Rodney Miller Jr., earned a bachelor's degree from Miami in May 2020 (sport administration major, sociology minor) and is now pursuing a second bachelor's degree (exploratory arts and sciences).
- ~ Charlie Moore earned a bachelor's degree from DePaul in May 2021 (communications) and is now pursuing a master's degree (international administration).
- ~ Sam Waardenburg earned a bachelor's degree in May 2020 (geography major, sociology minor), added a master's degree in August 2021 (sport administration) and is now pursuing a second master's degree (liberal studies).

### **MIAMI LEADERBOARDS...**

	SIN	IGLE-SEASO	ON	
Scoring Rank	Name	Season	Games	Total
5.	Don Curnutt	1968-69	24 GP	662 PTS
6.	Kameron McGusty	2021-22	36 GP	640 PTS
Field Goals Made Rank	Name	Season	Games	Total
T-8.	Mike Wittman	1966-67	26 GP	219 FGM
T-8. 10.	Dick Hickox Kameron McGustv	1959-60 <b>2021-22</b>	27 GP <b>36 GP</b>	219 FGM 218 FGM
Field-Goal Percentage (min				
Rank	Name	Season	3PM-3PA	Pct.
7.	Eric Brown Jordan Miller	1987-88 <b>2021-22</b>	193-333 <b>146-259</b>	.580 . <b>564</b>
-		2027 22	140 200	.004
3-Point Percentage (min. 30 Rank	Name	Season	3PM-3PA	Pct.
11.	Malcolm Grant Sam Waardenburg	2010-11 <b>2021-22</b>	94-222 <b>40-95</b>	.423 . <b>421</b>
	Sam Waardenburg	2021-22	40-90	.421
Assists Rank	Name	Season	Games	Total
1.	Vernon Jennings	1999-2000 2001-02	32 GP 32 GP	218 AST
2. 3.	John Salmons Charlie Moore	2001-02 2021-22	32 GP 36 GP	195 AST 170 AST
Steals				
Rank	Name	Season	Games	Total
1. 2.	Jerome Scott Vernon Jennings	1991-92 1999-2000	32 GP 32 GP	77 STL 75 STL
3.	Charlie Moore	2021-22	36 GP	73 STL
4. 5.	Shane Larkin Jerome Scott	2012-13 1990-91	36 GP 28 GP	71 STL 70 STL
6. 7.	Kameron McGusty Jordan Miller	2021-22 2021-22	36 GP 34 GP	66 STL 63 STL
7.	Jordan Miller	2021-22	34 GP	03 SIL
Games Started				
Rank 1.	Name Sheldon McClellan	Season 2015-16	Games 38 GP	Total 38 GS
2.	Tonve Jekiri	2014-15	37 GP	37 GS
T-3. T-3.	Kameron McGusty Charlie Moore	2021-22 2021-22	36 GP 36 GP	35 GS 35 GS
T-3.	Kenny Kadii	2012-13	36 GP	36 GS
T-3. T-7.	Malcolm Grant Isaiah Wong	2010-11 <b>2021-22</b>	36 GP 36 GP	36 GS 35 GS
T-7.	five other players (most recently reco			
Minutes Played				
Rank 1.	Name Shane Larkin	Season 2012-13	Games 36 GP	Total 1.311 MIN
2	Sheldon McClellan	2014-15	38 GP	1,278 MIN
3. 4.	Kameron McGusty Isaiah Wong	2021-22 2021-22	36 GP 36 GP	1,223 MIN 1,217 MIN
5.	Guillermo Díaz	2005-06	34 GP	1.196 MIN
6. 7.	Durand Scott Charlie Moore	2010-11 <b>2021-22</b>	36 GP <b>36 GP</b>	1,182 MIN 1,175 MIN
8. T-9.	Rion Brown	2013-14	33 GP 33 GP	1,166 MIN
T-9.	Davon Reed Malcolm Grant	2016-17 2010-11	36 GP	1,165 MIN 1,165 MIN
11.	Jordan Miller	2021-22	35 GP	1,087 MIN
20-Point Games Rank	Name	Season	Games	Total
T-1. T-1.	Eric Brown Rici Barry	1988-89 1964-65	31 GP 26 GP	24 GMS 24 GMS
T-1.	Rick Barry	1093-64	27 GP	24 GMS
10. <b>T-11.</b>	Joe Wylie Kameron McGustv	1990-91 <b>2021-22</b>	28 GP <b>36 GP</b>	15 GMS <b>14 GMS</b>
T-11.	Mike McCoy	1961-62	26 GP	14 GMS

				•		7			_		_	•	4
Λ	$\sim$		•1	м	ь,	48	II A	LE-	Q =		<b>~</b>	1.1	
<u>ا</u> =۱	G.	υц	•	I V			1			7=7	9 J W	11.	

	ACC-ONLY SI	NGLE-SE/	ASON	
Scoring Rank 1. 2. 3. 4. 5.	Name Jack McClinton Guillermo Diaz Kameron McGusty Isalah Wong Isalah Wong	Season 2008-09 2004-05 2021-22 2020-21 2021-22	PPG 21.8 20.7 16.8 16.7 15.3	Total 348 341 335 317 306
Rebounding Rank 9. 10.	Name Dwayne Collins Jordan Miller	Season 2006-07 2021-22	RPG 7.3 5.8	Total 117 111
Field-Goal Percentage (min Rank 1. 2. 7. 8.	.100 FGA) Name Ebüka İzundu Jordan Miller Davon Reed Sam Waardenburg	Season 2018-19 2021-22 2014-15 2021-22	FGM-FGA 80-127 95-157 57-104 62-115	Pct. .630 .605 .548 .539
Field Goals Made Rank 1. T-2. T-2. 4. 5. 7-6.	Name Kameron McGusty Jack McCliniton Guillermo Diaz Isalah Wong Isalah Wong Isalah Wong Charlie Moore	Season 2021-22 2008-09 2004-05 2021-22 2020-21 2021-22		Total 118 FGM 113 FGM 113 FGM 109 FGM 104 FGM 100 FGM
Free-Throw Percentage (mi Rank 11. 12.	n. 40 FTM) Name Sheldon McClellan <i>Kameron McGusty</i>	Season 2015-16 2021-22	FTM-FTA 86-103 65-78	Pct. .835 .833
Free Throws Made Rank 4. 5. 8. 9.	Name Guillermo Diaz Kameron McGusty Guillermo Diaz Isaiah Wong	Season 2004-05 2021-22 2005-06 2021-22		Total 66 FTM 65 FTM 60 FTM 58 FTM
Free Throws Atttempted Rank 5. T-6. T-6. T-8.	Name Garrius Adams Kameron McGusty Chris Lykes Isaiah Wong	Season 2013-14 2021-22 2018-19 2021-22		<b>Total</b> 80 FTA <b>78 FTA</b> 78 FTA <b>77 FTA</b>
3-Point Percentage (min. 35 Rank 1. 2. 3. 13. 14.	3PA) Name Davon Reed Manu Lecontle Sam Waardenburg Jack McCinton Jack McCinton	Season 2014-15 2014-15 2021-22 2006-07 2021-22	FTM-FTA 29-55 23-44 26-57 46-115 35-88	Pct. .527 .523 .456 .400 .398
Assists Rank 1. 2.	Name Charlie Moore Shane Larkin	Season 2021-22 2012-13		Total 98 AST 87 AST
Blocked Shots Rank 1. 3. T-4. T-4.	Name Anthony King Kenny Kadji Sam Waardenburg Tonye Jekiri	Season 2004-05 2011-12 <b>2021-22</b> 2014-15		<b>Total</b> 46 BLK 25 BLK <b>24 BLK</b> 24 BLK
Steals Rank 1. 2. 3. 4.	Name Charlie Moore Kameron McGusty Jordan Miller Guillermo Diaz	Season 2021-22 2021-22 2021-22 2004-05		Total 44 STL 41 STL 37 STL 34 STL
Minutes Rank 1 1 2 355569 10	Name DI Vasijevic Kameron McGusty Isalah Wong Davon Red Charlis Moore Shane Larkin Chris Lykei Jordan Miller	Season 2019-20 2021-22 2021-22 2016-17 2021-22 2012-13 2018-19 2021-22	MPG 34.7 34.4 33.9 36.7 32.7 36.3 34.8 32.5	Total 693 MIN 689 MIN 679 MIN 660 MIN 654 MIN 626 MIN 618 MIN

	C	AREER		
Sooring	<u> </u>			
Scoring Rank 1.	Name Rick Barry	<b>Years</b> 1962-65	Games 77 GP	<b>Total</b> 2,298 P
21.	DJ Vasiljevic	2016-20	128 GP	1,271 P
22. <b>23.</b>	Chris Lykes Kameron McGusty	2017-21 <b>2019-pres.</b>	92 GP <b>84 GP</b>	1,256 P <b>1,255 P</b>
24.	Isaiah Wong	2019-pres.	94 GP	1,253 P
Field-Goal Percer Rank	ntage (min. 4 FGM per game) Name	Years	FGM-FGA	Pct.
1. 2.	Jordan Miller Eric Brown	<b>2021-22</b> 1985-89	<b>146-259</b> 805-1504	. <b>564</b> .535
		1903-09	005-1504	.555
Rank	entage (min. 2 FTM per game) Name	Years	FTM-FTA	Pct.
13. <b>14.</b>	Dick Hickox Kameron McGusty	1958-61 <b>2019-pres.</b>	409-512 <b>220-276</b>	.799 <b>.797</b>
	•	•		
	ACC-OI	<b>NLY CARE</b>	ER	
Scoring		v		
Rank 1.	Name Jack McClinton	<b>Years</b> 2006-09	<b>PPG</b> 18.7	Total 888 PT
<b>2.</b> 5.	<i>Isaiah Wong</i> Chris Lykes	<b>2019-pres.</b> 2017-21	<b>13.9</b> 14.4	<b>818 PT</b> 735 PT
6.	Kameron McGusty	2019-pres.	13.8	688 PT
Rebounding		v	550	<b>-</b>
<b>Rank</b> 5.	Name Anthony King	<b>Years</b> 2004-08	<b>RPG</b> 6.5	Total 319 RE
6.	Sam Waardenburg	2017-pres.	4.2	284 RE
Field-Goal Percer Rank	ntage (min. 1.5 FGM per game) Name	Years	FGM-FGA	Pct.
1.	Ebuka Izundu	2015-19	155-247	.628 . <b>605</b>
<b>2.</b> 11.	<b>Jordan Miller</b> Jimmy Graham	<b>2021-pres.</b> 2005-09	<b>95-157</b> 84-178	.4719
12.	Charlie Moore	2021-pres.	100-212	.4716
Field Goals Made Rank	Name	Years		Total
1. 2.	Durand Scott	2009-13		293 FGN
3.	Jack McClinton Isaiah Wong	2006-09 <b>2019-pre</b>	es.	289 FGN <b>276 FG</b> N
4. <b>5.</b>	Davon Reed Kameron McGusty	2013-17 <b>2019-pr</b> e		254 FGN <b>249 FG</b> N
	entage (min. 1 FTM per game)			
Rank 1.	Name Jack McClinton	<b>Years</b> 2006-09	FTM-FTA 170-188	Pct. .904
5.	Robert Hite	2004-06	81-89	.827
6. 7.	Kameron McGusty Jordan Miller	2019-pres. 2021-pres.	120-147 25-31	.816 .8064
10. <b>11.</b>	Malcolm Grant Isaiah Wong	2009-12 <b>2019-pres</b> .	82-102 <b>182-229</b>	.804 <b>.795</b>
Free Throws Mad				
Rank 1.	Name Isaiah Wong	Years 2019-pre	es.	Total 182 FTM
T-2. T-2.	Durand Scott Jack McClinton	2009-13 2006-09		170 FTM 170 FTM
9. <b>10.</b>	Reggie Johnson Kameron McGusty	2009-13 <b>2019-pr</b> e	ne	125 FTN 118 FTN
	•	2013-pre		1101111
Free Throws Atte Rank	Name	Years		Total
1. <b>2.</b>	Dwayne Collins Isaiah Wong	2006-10 <b>2019-pr</b> e	es.	249 FTA <b>229 FTA</b>
9. <b>T-10</b> .	Davon Reed Kameron McGusty	2013-17 <b>2019-pr</b> e		159 FTA <b>147 FTA</b>
7-70. 3-Point Percentag	•	2013-μιε		1-7/ 1 IA
Rank	Name	Years	3PM-3PA	Pct.
3. <b>4.</b>	Davon Reed Sam Waardenburg	2014-17 <b>2017-pres</b> .	116-286 <b>59-149</b>	.406 <b>.396</b>
10. <b>11.</b>	Malcolm Grant Isaiah Wong	2009-12 <b>2019-pres.</b>	104-285 <b>84-234</b>	.365 <b>.359</b>
3-Pointers Made				
Rank 7.	Name Rion Brown	<b>Years</b> 2010-14		Total 91 3PM
		2010-14 <b>2019-pr</b> e	es.	91 3PM <b>84 3PM</b>
8.	Isaiah Wong			
8. Assists	·	•		
8. Assists Rank	Name	Years 2006-09	<b>APG</b> 2.3	Total 111 AS
8. Assists Rank 9. 10.	Name Jack McClinton <i>Isaiah Wong</i>	Years 2006-09 <b>2019-pres</b> .	2.3 <b>1.8</b>	111 AS <b>103 AS</b>
8. Assists Rank 9. 10. 11.	Name Jack McClinton	<b>Years</b> 2006-09	2.3	111 AS <b>103 AS</b>
8. Assists Rank9. 10. 11. Blocked Shots Rank	Name Jack McClinton Isalah Wong Charlie Moore Name	Years 2006-09 2019-pres. 2021-pres. Years	2.3 1.8 4.9 BPG	111 AS 103 AS 98 AST Total
8. Assists Rank9. 10. 11. Blocked Shots	Name Jack McClinton Isaiah Wong Charlie Moore  Name Tonye Jekiri	Years 2006-09 2019-pres. 2021-pres. Years 2012-16 2017-pres.	2.3 1.8 4.9	111 AS 103 AS 98 AST Total 62 BLK
8. Assists Rank9. 10. 11. Blocked Shots Rank3. 4.	Name Jack McClinton Isalah Wong Charlie Moore  Name Tonye Jekiri Sam Waardenburg Ebuka Izundu	Years 2006-09 2019-pres. 2021-pres. Years 2012-16 2017-pres. 2015-18	2.3 1.8 4.9 BPG 0.9 0.8 0.6	111 AS 103 AS 98 AST Total 62 BLK 57 BLK 34 BLK
& Assists Rank9. 10. 11. Blocked Shots Rank3410.	Name Jack McClinton Isalah Wong Charlie Moore Name Tonye Jekiri Sam Waardenburg	Years 2006-09 2019-pres. 2021-pres. Years 2012-16 2017-pres.	2.3 1.8 4.9 BPG 0.9	111 AS 103 AS 98 AST Total 62 BLK 57 BLK 34 BLK
8. Assists Rank9. 10. 11. Blocked Shots Rank3. 410. 11. Steals Rank	Name Jack McClinton Isalah Wong Charlie Moore  Name Tonye Jekiri Sam Weardenburg Ebuka Izundu Anthony Walker  Name	Years 2006-09 2019-pres. 2021-pres. Years 2012-16 2017-pres. 2015-18 2019-pres.	2.3 1.8 4.9 BPG 0.9 0.8 0.6 0.5	111 AS' 103 AS 98 AST  Total 62 BLK 57 BLK 28 BLK  Total Total
8. Assists Rank9. 10. 11. Blocked Shots Rank3. 410.	Name Jack McClinton Isaiah Wong Charlie Moore  Name Tonye Jekiri Sam Waardenburg Ebuka Izundu Anthony Walker	Years 2006-09 2019-pres. 2021-pres. Years 2012-16 2017-pres. 2015-18 2019-pres.	2.3 1.8 4.9 BPG 0.9 0.8 0.6	111 AS' 103 AS 98 AST  Total 62 BLK 57 BLK 34 BLK 28 BLK  Total 91 STL
8. Assists Rank 10. 11. Blocked Shots Rank Steals Rank 1 2.	Name Jack McClinton Isalah Wong Charlie Moore  Name Tonye Jekiri Sam Waardenburg Ebuka Izundu Anthony Walker  Name Durand Scott Anthony Lawrence II Kameron McGusty	Years 2006-09 2019-pres. 2021-pres. 2021-pres. 2012-16 2017-pres. 2015-18 2019-pres. 2009-13 2015-19 2019-pres.	2.3 1.8 4.9 BPG 0.9 0.8 0.6 0.5 SPG 1.4 1.0	111 AS' 103 AS 98 AST  Total 62 BLK 57 BLK 34 BLK 28 BLK  Total 91 STL 73 STL 65 STL
8. Assists Rank9. 10. 11. Blocked Shots Rank 410. Steals Rank 1. 2. 37. 7-8.	Name Jack McClinton Isaiah Wong Charlie Moore  Name Tonye Jekiri Sam Waardenburg Ebuka Izundu Anthony Walker  Name Durand Scott Anthony Lawrence II Kameron McGusty Brian Asbury Isaiah Wong	Years 2006-09 2019-pres. 2021-pres. 2012-16 2017-pres. 2015-18 2019-pres. 2009-13 2015-19 2019-pres. 2005-09 2019-pres. 2005-09 2019-pres.	2.3 1.8 4.9 BPG 0.9 0.8 0.6 0.5 SPG 1.4 1.0 1.3 0.8 0.9	111 AS 103 AS 98 AST Total 62 BLK 34 BLK 28 BLK Total 91 STL 73 STL 65 STL 53 STL
8. Assists Rank9. 10. 11. Blocked Shots Rank3. 410. 111. Steals Rank 1. 2. 3. 3. 7. 7-8.	Name Jack McClinton Isaiah Wong Charlie Moore  Name Tonye Jekiri Sam Waardenburg Ebuka Izundu Anthony Walker  Name Durand Scott Anthony Lawrence II Kameron McGusty Brian Asbury Isaiah Wong Angel Rodriguez Robert Hite	Years 2006-09 2019-pres. 2021-pres. 2021-pres. 2012-16 2017-pres. 2015-18 2019-pres. 2009-13 2015-19 2019-pres. 2005-09 2019-pres. 2014-16 2004-06	2.3 1.8 4.9 BPG 0.9 0.8 0.6 0.5 SPG 1.4 1.0 1.3 0.8 0.9 1.5	111 AS 103 AS 98 AST Total 62 BLK 57 BLA 34 BLK 28 BLA Total 91 STL 73 STL 65 STL 53 STL 52 STL 52 STL
8. Assists Rank9. 10. 11. Blocked Shots Rank 410. Steals Rank 1. 2. 37. 7-8.	Name Jack McClinton Isalah Wong Charlie Moore  Name Tonye Jekiri Sam Waardenburg Ebuka Izundu Anthony Walker  Name Durand Scott Anthony Lawrence II Kameron McGusty Brian Asbury Isalah Wong Angel Rodriguez	Years 2006-09 2019-pres. 2021-pres. 2021-pres. 2012-16 2017-pres. 2015-18 2019-pres. 2005-09 2019-pres. 2005-09 2019-pres. 2014-16	2.3 1.8 4.9 BPG 0.9 0.8 0.6 0.5 SPG 1.4 1.0 1.3 0.8 0.9 9.5	111 AS: 103 AS 98 AST  Total 62 BLK 57 BLM 34 BLK 28 BLM  Total 91 STL 73 STL 65 STL 53 STL 52 STL 52 STL 46 STL
8. Assists Rank 10. 11. Blocked Shots Rank 1. 1. 3. 4. 1.10. 11. Steals Rank 1. 2. 37. T-8. T-8. T-8. T-8. T-12. Minutes	Name Jack McClinton Isalah Wong Charlie Moore  Name Tonye Jekir Sam Waardenburg Ebuka Izundu Anthony Walker  Name Durand Scott Anthony Lawrence II Kameron McGusty Brian Asbury Isalah Wong Angel Rodriguez Robert Hite Charlie Moore	Years 2006-09 2019-pres. 2021-pres. 2021-pres. 2012-16 2017-pres. 2015-18 2019-pres. 2009-13 2015-19 2019-pres. 2005-09 2019-pres. 2014-16 2004-06 2021-pres.	2.3 1.8 4.9 BPG 0.9 0.8 0.6 0.5 SPG 1.4 1.0 1.3 0.8 0.9 1.5 1.4 2.2	111 AS' 103 AS 98 AST Total 62 BLK 57 BLK 34 BLK 28 BLK Total 91 STL 73 STL 65 STI 52 STI 52 STI 44 STL
8. Assists Rank 1. Blocked Shots Rank 2. 3. 4. 1.10. Steals Rank 1. 2. 377778. III. III	Name Jack McClinton Isaiah Wong Charlie Moore  Name Tonye Jekiri Sam Waardenburg Ebuka Izundu Anthony Walker  Name Durand Scott Anthony Lawrence II Kameron McGusty Brian Asbury Isaiah Wong Angel Rodriguez Robert Hie Charlie Moore  Name Durand Scott	Years 2006-09 2019-pres. 2021-pres. 2021-pres. 2012-16 2017-pres. 2015-18 2019-pres. 2009-13 2015-19 2019-pres. 2005-09 2019-pres. 2014-16 2004-06 2021-pres. Years 2009-13	2.3 1.8 4.9  BPG 0.9 0.8 0.6 0.5  SPG 1.4 1.0 1.3 0.8 0.9 1.5 1.4 2.2	111 AS' 103 AS 98 AST  Total 62 BLK 57 BLK 34 BLK 28 BLK  Total 91 STL 73 STL 53 STL 44 STL  Total 4 STL  Total
8. Assists Rank9. 10. 11. Blocked Shots Rank3. 410. Steals Rank 1. 2. 37. 7-8. T-8. T-8. T-12. Minutes Rank 1	Name Jack McClinton Isaiah Wong Charlie Moore  Name Tonyo Jekiri Sam Waardenburg Ebuka Izundu Anthony Walker  Name Durand Scott Anthony Lawrence II Kameron McGusty Brian Asbury Isaiah Wong Angel Rodriguez Robert Hite Charlie Moore  Name Durand Scott DJ Vasiljevic Isaiah Wong	Years 2006-09 2019-pres. 2021-pres. 2021-pres. 2012-16 2017-pres. 2015-18 2019-pres. 2005-09 2019-pres. 2004-16 2021-pres. 2009-13 2016-20 2021-pres. 2009-13 2016-20 2019-pres. 2009-13 2016-20 2019-pres. 2009-13 2016-20 2019-pres. 2009-13 2016-20 2019-pres.	2.3 1.8 4.9  BPG 0.9 0.8 0.6 0.5  SPG 1.4 1.0 1.3 0.8 0.9 1.5 1.4 2.2  MPG 32.7 26.0 31.3	111 ASI 103 AS 98 AST Total 62 BLK 57 BLK 34 BLK 28 BLK Total 91 STL 73 STL 65 STL 52 STL 46 STL 44 STL
8. Assists Rank9. 10. 11. Blocked Shots Rank340. 111. Steals Rank 1. 2. 3. 3. 7-8. 7-8. 7-11. F-12. Minutes Rank 13.	Name Jack McClinton Isalah Wong Charlie Moore  Name Tonye Jekiri Sam Waardenburg Ebuka Izundu Anthony Walker  Name Durand Scott Anthony Lawrence II Kameron McGusty Brian Asbury Isalah Wong Angel Rodriguez Robert Hite Charlie Moore  Name Durand Scott DJ Vasilievic	Years 2006-09 2019-pres. 2021-pres. 2021-pres. 2012-16 2017-pres. 2015-18 2019-pres. 2015-19 2019-pres. 2005-09 2019-pres. 2014-16 2004-06 2021-pres. Years 2009-13 2016-2009-13 2016-20	2.3 1.8 4.9  BPG 0.9 0.8 0.6 0.5  SPG 1.4 1.0 1.3 0.8 0.9 1.5 1.4 2.2  MPG 32.7 26.0	111 AST 103 AS 98 AST Total 62 BLK 57 BLK 34 BLK 28 BLK Total 91 STL 73 STL 65 STI 52 STI 44 STL

### **QUICK FACTS**

UNIVERSITY INFORMATION	
Location	Coral Gables, Fla.
Enrollment	19,096
Founded	1925
Nickname	Hurricanes
Colors	Orange (PMS 1665), Green (PMS 3435) and White
President	Dr. Julio Frenk
Vice President & Director of Athletics	Dan Radakovich
Faculty Athletics Representative	Dr. Marvin Dawkins
Conference	Atlantic Coast Conference (joined in 2004)
Arena / Capacity	Watsco Center / 7,972
Ticket Office Phone	1-800-GO-CANES
Press Row Phone	305 <b>-</b> 284-2111
Website	MiamiHurricanes.com
Mailing Address	5821 San Amaro Drive, Coral Gables, FL 33146
COACHING STAFF	
Head Coach	Jim Larrañaga (Providence, 1971)
Record at Miami	226-140, 105-96 ACC (11th season)
Career Record	696-474 (38th season)
Associate Head Coach	Chris Caputo (Westfield State [Mass.] '02, 11th season)
Assistant Coach	Bill Courtney (Bucknell '92, third season)
Assistant Coach	DJ Irving (Boston University '14, first season)
Director of Basketball Operations	Jeff Dyer (Delaware '14, fifth season, first as DOBO)
Associate Director of Basketball Ope	· · · · · · · · · · · · · · · · · · ·
Athletic Trainer	Sam Johnson (Grand Valley State [Mich.] '14, second season)
Strength & Conditioning Coach	Phil Baier (Springfield [Mass.] '13, third season)

### PROGRAM INFORMATION

First Year of Basketball All-Time Record All-Time ACC Record NCAA Tournament Appearances Last NCAA Tournament Opponen NIT Appearances 12 (19 Last NIT Opponent	ıt	148-165 (.	USC, 2022 (	1,09 (.592)   55- (18, '21 1 (W, 68-66, 12, '15 1	8-809 (.576) 101 A (.353) 1-10 record) First Round) 1-12 record)
2020-21 Overall Record Home / Away / Neutral ACC Record / Finish Letter Winners Returning / Lost Starters Returning / Lost Newcomers				7-8 H /	10-17 1-8 A / 2-1 N 4-15 / 13th 8 / 6 3 / 2 6
RETURNING STARTERS	CL	POS	PPG	RPG	APG
Kameron McGusty	6Yr RSr.	G	13.3	3.8	2.8
Anthony Walker	3Yr So.	G	9.6	4.7	1.0
Isaiah Wong	3Yr So.	G	17.1	4.8	2.4
LOSSES	GP	POS	PPG	RPG	APG
Nysier Brooks (grad transfer)	27	С	7.4	5.8	0.8
Matt Cross (transfer)	14	F	6.9	3.5	1.4
Willie Herenton (graduation)	17	G	1.2	0.5	0.2
Chris Lykes (grad transfer)	2	G	15.5	4.0	5.5
Elijah Olaniyi (grad transfer)	21	G	10.5	5.1	0.9
Earl Timberlake (transfer)	7	F	9.3	5.0	2.4
RETURNING NUMBERS		AVG/NUM		PCT	
Points		43.0		.647	
Rebounds (excludes team rebounds	s)	18.3		.575	
Assists		7.9		.702	
Blocks		2.1		.548	
Steals		4.2		.631	
Starts		77 of 135		.570	
NEWCOMERS	POS	HT	WT		CL
Bensley Joseph	G	6-1	195		1Yr Fr.
Jordan Miller	G	6-7	195		4Yr So.
Charlie Moore	G	5-11	180		6Yr. RSr.
Thomas Oosterbroek	F	6-7	235		1Yr Fr.
Wooga Poplar	G	6-5	195		1Yr Fr.
Jakai Robinson	G	6-4	200		1Yr Fr.

#### ATHLETICS COMMUNICATIONS

Director of Communications (MBB Primary)	Alex Schwartz
Phone	C: 609-802-3674 / O: 305-284-3249
Email	alexschwartz@miami.edu
Twitter	@AlexJSchwartz
Twitter	@CanesHoops   @MiamiHurricanes
Instagram	@CanesHoops   @Miami Hurricanes
Facebook	/CanesHoops   /MiamiHurricanes
Athletics YouTube	/CanesAllAccess
lim Larrañaga Twitter	@CanacCoachl

### **WINNINGEST COACHES OF ALL-TIME**

All co	aches with 600+ o	hing seasons in Division I career victories are listed; Coaches in bold are still ac	tive
List in	cludes games pla	yed through March 25, 2022	
	Name	Schools	Wins
1.		Army West Point, Duke	1,201
2.	Jim Boeheim	Syracuse	998
3.	Jim Calhoun	Northeastern, UConn, St. Joseph (CT)	920
4.	Bob Huggins	Walsh (OH), Akron, Cincinnati, Kansas St., West Virginia	
5.	Roy Williams	Kansas, North Carolina	903
6.	Bob Knight	Army West Point, Indiana, Texas Tech	902
7.	Dean Smith	North Carolina	879
8.	Adolph Rupp	Kentucky (2x)	876
9.	Jim Phelan	Mount St. Mary's	830
10.	Cliff Ellis	South Alabama, Clemson, Auburn, Coastal Carolina	
12.		Stony Brook, Villanova, UNLV, Cleveland St., Keiser (FL)	
13.	Eddie Sutton Rick Byrd	Creighton, Arkansas, Kentucky, Oklahoma St., San Francisco	805
14.	Lefty Driesell	Maryville (TN), Lincoln Memorial, Belmont Davidson, Maryland, James Madison, Georgia State	
15.	Lute Olson	Long Beach State, Iowa, Arizona	781
16.	Lou Henson	Hardin-Simmons (TX), New Mexico St. (2x), Illinois	
17.	John Calipari	UMass, Memphis, Kentucky	768
18.	Bo Ryan	Wisconsin-Platteville, Milwaukee, Wisconsin	762
19.	Bill Self	Oral Roberts, Tulsa, Illinois, Kansas	760
20.	Ed Diddle	Western Kentucky	759
21.	Henry Iba	Northwest Missouri State, Colorado, Oklahoma State	755
22.	Rick Barnes	George Mason, Providence, Clemson, Texas, Tennessee	
23.	John Beilein	six schools	753
24.	Phog Allen	Baker (KS) (2x), Kansas (3x), Haskell (KS), Central Missouri	746
25.	John Chaney	Cheyney (PA), Temple	741
26.	Norm Stewart	Northern Iowa, Missouri	729
20	Jerry Tarkanian		729
28.	Ray Meyer	DePaul Nyada (NV) Consus (PA) Connen (PA) Youngetown St	724
29. 30.	Jerry Slocum Don Haskins	Nyack (NY), Geneva (PA), Gannon (PA), Youngstown St. UTEP	719
31.	Dana Altman	Marshall, Kansas State, Creighton, Oregon	710
32.	Larry Hunter	Wittenberg, Ohio, Western Carolina	702
33.		Montana Tech, Washington St. Oklahoma, Indiana, Houston	
34.		American Int'l (MA), Bowling Green, George Mason, Miami	
35.	Rick Pitino	six schools (currently at Iona)	684
36.	Mike Montgomery	Montana, Stanford, California	677
37.	Denny Crum	Louisville	675
38.	Lon Kruger	UTRGV, Kansas State, Florida, Illinois, UNLV, Oklahoma	
39.	Gary Williams	American, Boston College, Ohio State, Maryland	668
40.	Tom Izzo	Michigan State	666
41. <b>42.</b>	John Wooden	Indiana State, UCLA  Oakland	664 <b>662</b>
43.	Greg Kampe Mark Few	Gonzaga	658
44.	Ralph Miller	Wichita State, Iowa, Oregon State	657
45.	Tom Penders	seven schools	649
46.	Gene Bartow	six schools	647
47.	Tubby Smith	seven schools	642
48.	Jay Wright	Hofstra, Villanova	641
	Billy Tubbs	Southwestern (TX), Lamar (2x), Oklahoma, TCU	641
50.	Homer Drew	Bethel (IN), Indiana-South Bend, Valparaiso	640
51.		Pacific Lutheran (WA), Washington St., Washington	
52.	Steve Alford	six schools (currently at Nevada)	635
53.	Bob McKillop	Davidson	634
54.	Hugh Durham	Florida State, Georgia, Jacksonville	633
<b>55</b> .	Bruce Pearl	Southern Indiana, Milwaukee, Tennessee, Auburn	
56.	Norm Sloan	Presbyterian, The Citadel, Florida (2x), NC State	624 620
57. 58.	Stew Morrill Ben Braun	Montana, Colorado State, Utah State Siena Heights (MI), Eastern Michigan, California, Rice	
50.	Dell Diauli	Olona Heighte (Wil), Lastern Wildingan, California, Rice	010

### **TERRIFIC TENURE**

In his first 11 seasons, Jim Larrañaga has led Miami to 25 more wins (226) than it had in any prior 11-year stretch (201 from 1957-58 to 1967-68 and 201 from 1958-59 to 1969-69). The seven 20-win campaigns in his tenure are well over half of the program's previous total (12) and eclipse the prior mark (six) since the rebirth (1985-86). Miami's five NCAA Tournament trips under Coach L are one shy of its previous total, including matching its prior ledger after the rebirth. The Hurricanes' six postseason trips in their first seven campaigns under Larrañaga match the program record for any seven-year span.

2011-12: 20-13 (9-7 ACC; T4th); NIT Second Round 2012-13: 29-7 (15-3 ACC; 1st), NCAA Tournament Sweet 16 2013-14: 17-16 (7-11 ACC; 10th), no postseason 2014-15: 25-13 (10-8 ACC; T6th), NIT Final 2015-16: 27-8 (13-5 ACC; T2nd), NCAA Tournament Sweet 16 2016-17: 21-12 (10-8; T7th), NCAA Tournament First Round 2017-18: 22-10 (11-7; T3rd), NCAA Tournament First Round

**2018-19:** 14-18 (5-13 ACC; T11th), no postseason **2019-20:** 15-16 (7-13 ACC; T10th), postseason play canceled due to COVID-19

**2020-21:** 10-17 (4-15 ACC, 13th), no postseason **2021-22:** 26-10 (14-6 ACC, 4th), NCAA Tournament



# HEAD COACH JIM LARRAÑAGA

11th Season At Miami | 38th Season Overall

#### Alma Mater: Providence, 1971 | Hometown: Bronx, N.Y.

#### LARRAÑAGA'S CAREER

sistant Coach
C Player/Coach
'l Head Coach
stant Coach
en Head Coach
on Head Coach
Coach

#### **EDUCATION**

Archbishop Molloy High School, 1967 Providence College, 1971 (B.A. Economics)

#### **NCAA APPEARANCES**

1999 - George Mason - First Round
2001 - George Mason - First Round
2006 - George Mason - Final Four
2008 - George Mason - First Round
2011 - George Mason - Second Round
2013 - Miami - Sweet 16
2016 - Miami - Sweet 16
2017 - Miami - First Round
2018 - Miami - First Round
2022 - Miami

#### **NIT APPEARANCES**

1990 - DOWING GIEEN - FIIST KOUNG
1991 - Bowling Green - First Round
1997 - Bowling Green - First Round
2002 - George Mason - Opening Round
2004 - George Mason - Round of 16
2009 - George Mason - First Round
2012 - Miami - Round of 16

Circt Dound

### 2015 - Miami - Final

CIT APPEARANCES
2010 - George Mason - First Round

#### **PLAYING CAREER**

Archbishop Molloy High School, 1963-67 Providence College, 1968-71 1971 NBA Draft sixth-round pick (Detroit) Geronemo BC (Belgium), 1976-77

#### **NATIONAL COACHING HONORS**

Associated Press - 2013 Naismith - 2013 Rupp - 2013 USBWA Henry Iba - 2013 Clair Bee - 2006

#### **REGION COACHING HONORS**

USBWA District IV - 2016, 2013 (2x) NABC All-District II - 2013

#### **CONFERENCE COACHING HONORS**

ACC - 2016, 2013 (2x) CAA - 2011, 1999 (2x) MAC - 1997

#### **TEAM SUCCESS**

19 postseason appearances (seven at Miami) 10 NCAA Tournament beths (five at Miami) Eight NIT appearances (two at Miami) 13 20-win campaigns (seven at Miami) 22 10-win conference seasons (seven at Miami) In his 11 seasons at the University of Miami, head coach Jim Larrañaga has led the Hurricanes to five NCAA Tournament appearances, including two trips to the Sweet 16, and won the 2013 ACC regular-season and tournament titles. He has been named the Associated Press, Naismith, USBWA and Henry Iba National Coach of the Year, twice was both the ACC and USBWA District Coach of the Year and was the 2013 NABC District Coach of the Year.

LARRAÑAGA'S CAREER RECORDS									
School	Years	Overall	Conf.						
American International	1977-79 (2)	27-26	n/a						
Bowling Green	1986-97 (11)	170-144	101-85						
George Mason	1997-2011 (14)	273-164	165-79						
Miami	2011-pres. (11)	226-140	105-96						
Overall	38	696-474	371-260						

Larrañaga has posted three 25-win seasons at UM – the only Miami coach to do so – and five in his career. He also has recorded seven 20-win campaigns at Miami and 13 in his career. In conference action, the Canes have won nine or more league games in seven of 11 seasons, while prior to Larrañaga's arrival, Miami had never won more than eight ACC games in a season. Larrañaga has helped the Canes to 21 postseason victories, including four in the NCAA Tournament (four appearances), 12 in the ACC Tournament (11) and five in the NIT (two).

Miami's 62 total road wins in the past 11 seasons are fourth-most among ACC teams during Larrañaga's tenure and its 99 total victories away from home also place fourth. During that same stretch, the Hurricanes are fifth in overall ACC wins (105), as well as tied for fourth in ACC road victories (42) and sixth in home wins (63). In the six years prior to Larrañaga's arrival, when the ACC had only 12 teams, Miami was tied for ninth in ACC victories (36) and won just 10 total ACC road games.

Miami has seen unprecedented fan interest in the program under Larrañaga. In 2017-18, for the third straight season, Miami sold out its season-ticket allotment at the Watsco Center. The 2015-16 season marked the first time in Miami Hurricanes' history that any team sold out of season tickets.

From 2017-19, Miami was one of two ACC programs, alongside Duke, to have a player selected in each NBA Draft. Four total Hurricanes were picked in that span, including Lonnie Walker IV going No. 18 in 2018.

Miami played in its fourth NCAA Tournament in the past six years in 2017-18, claiming a No. 6 seed in the South Region. The Hurricanes tied for third in the ACC and finished the season with a 22-10 mark, including an 11-7 record in conference play. The Canes were nationally ranked for 15 weeks, reaching as high as No. 6 in the polls.

Freshman Lonnie Walker IV was named Honorable Mention All-ACC, becoming the first freshman all-conference honoree in program history. He also was named to the ACC All-Freshman Team. Miami earned road wins over then-No. 12 Minnesota and then-No. 9 North Carolina, the fourth straight year and the sixth time in Larrañaga's seven seasons that the Canes defeated two or more top-15 teams.

The 2015-16 Hurricanes played their way into the NCAA Tournament's Sweet 16 for the second time in four seasons, and just the third time in school history.

In 2012-13, Larrañaga helped Miami to a No. 2 national ranking by both the AP and USA TODAY and a No. 2 seed in the NCAA tournament. At the time, he was the 10th coach in the last 10 years to lead two top-10 programs, as Miami was No. 2 on Feb. 18, 2013, and George Mason was No. 8 in the final Top 25 poll in 2006.

Individually, Shane Larkin earned the ACC Player of the Year and Lute Olson National Player of the Year awards, as well as All-American status and finalist nods for the Bob Cousy, John Wooden and James Naismith player of the year honors before declaring early for the 2013 NBA Draft. Larkin was also the ACC Tournament MVP, on the ACC All-Defensive Team and a Defensive All-American. Durand Scott was the ACC Defensive Player of the Year.

Larrañaga came to Miami after serving as the head coach at George Mason for 14 seasons. He guided the program to five NCAA Tournament appearances (1999, 2001, 2006, 2008, 2011), including an unprecedented run to the 2006 Final Four that captured the nation's attention, as the Patriots

### WINNINGEST ACTIVE COACHES AT DIVISION I SCHOOLS (600+ VICTORIES)

Minimum 10 head coaching seasons in Division I

1. 2. 3. 4.	Mike Krzyzewski Jim Boeheim Bob Huggins Cliff Ellis John Calipari Bill Self	Duke Syracuse West Virginia Coastal Carolina Kentucky	1,201 998 916 816 768
3. 4.	Bob Huggins Cliff Ellis John Calipari	West Virginia Coastal Carolina Kentucky	916 816
4.	Cliff Ellis John Calipari	Coastal Carolina Kentucky	816
	John Calipari	Kentucky	
_		•	768
5.	Bill Self		100
6.		Kansas	760
7.	Rick Barnes	Tennessee	754
8.	Dana Altman	Oregon	710
9.	Kelvin Sampson	Houston	699
10.	Jim Larrañaga	Miami	695
11.	Rick Pitino	lona	684
12.	Tom Izzo	Michigan State	666
13.	Greg Kampe	Oakland	662
14.	Mark Few	Gonzaga	658
15.	Jay Wright	Villanova	641
16.	Steve Alford	Nevada	635
17.	Bob McKillop	Davidson	634
18.	Brue Pearl	Auburn	628
List include	es games played thro	ugh March 25, 2022	

defeated Michigan State, North Carolina, Wichita State and UConn along the way. Following that run, Larrañaga was selected the 2006 Clair Bee National Coach of the Year.

Larrañaga built the George Mason program into a perennial contender in the highly-regarded Colonial Athletic Association, winning more games than any other coach in program and conference history (273) en route to three conference titles (1999, 2001, 2008).

In 2006, Larrañaga became the first coach at a mid-major school to take his team to the Final Four in 27 years and earned the CAA's first NCAA tournament at-large berth in 20 years. Along the way, he led Mason to a school record in wins, its first-ever national ranking, its first-ever appearance in the Top 10 and its first wins over Top 10 teams.

Larrañaga served as the head coach at Bowling Green for 11 seasons (1986-1997) and at Division II American International for two seasons (1977-79).

At Bowling Green, he made an immediate impact in his first season. In 1986-87, the Falcons were the nation's most improved team under a first-year head coach that took over a program with a losing record, posting a 15-14 record for an eight-game improvement over the previous season. Larrañaga went on to record a 170-144 mark in 11 years at Bowling Green, earning 1997 Mid-American Conference Coach of the Year honors after leading Bowling Green to a 22-10 record, a conference regular season co-championship and a berth in the NIT. The 22 victories were the most by a Bowling Green team in 47 years and the 13 conference wins were the second- highest total in BGSU history.

Larrañaga's 170 victories at Bowling Green ranked second all-time on the Falcons' coaching list and he was only the second coach to record consecutive postseason appearances. Larrañaga led his squad to NIT berths in 1990 (18-11) and again in 1991 (17-13), the first time the Falcons enjoyed back-to-back postseason appearances since the early '60s. Bowling Green won better than 60 percent of its games in Larrañaga's last four years, recording a 70-44 mark during that stretch. The Falcons finished fourth or better in the MAC in five of Larrañaga's 11 seasons and he is among the winningest coaches in MAC history.

Larrañaga received his first head coaching position in 1977 when he was named to the post at American International, a Division II program in Springfield, Mass. Taking over a team that had suffered through five consecutive losing seasons prior to his arrival, Larrañaga turned AIC into a winning program in his first year and compiled a 28-25 mark in two seasons.

Larrañaga's first coaching opportunity came at Davidson College from 1971-76, serving as an assistant coach to Terry Holland. Davidson captured three Southern Conference regular-season championships and an NIT berth in his five years there, and he compiled a 47-12 record doubling as the freshman team coach. In 1976, he left Davidson and spent one season as player-coach for the Geronemo Basketball Club in Belgium.

After his two-year stint at American International, Larrañaga was reunited with Holland

at the University of Virginia in April 1979. An assistant coach under Holland at UVA for seven seasons from 1979-86, he helped the Cavaliers reach the NCAA Final Four on two occasions

(1981 and 1984), finish in the top five of the AP and UPI polls and average more than 24 victories per season.

The Cavaliers were 169-62, won three regular-season Atlantic Coast Conference championships and made four NCAA Tournament appearances in that span. Virginia also made a pair of NIT appearances, winning the NIT Championship in 1980. Larrañaga was on the staff during the careers of three-time National Player of the Year Ralph Sampson and NBA first-round draft choice Olden

À 1971 graduate of Providence College with a degree in economics, Larrañaga was a four-year letterman for the Friars. As the team captain in his senior season, he led Providence to a 20-8 record and an NIT appearance. He graduated as the school's fifth all-time leading scorer with 1,258 points and was selected in the sixth round of the draft by the Detroit Pistons of the National Basketball Association. He was the team's top scorer as a sophomore and junior and was named New England's Division I Sophomore of the Year in 1969. He was inducted into the Providence College Hall of Fame in 1991.

Larrañaga and his wife, Liz, have two sons and four grandchildren. Their son, Jay, played for his father at Bowling Green, was the head coach of the NBDL's Erie Bayhawks and is now an assistant coach with the Boston Celtics. Jon was a member of his father's George Mason teams from 1999-2003, earning first team Academic All-America honors for NCAA Division I-AAA schools.

### STUDENT-ATHLETE HONORS AT MIAMI

One All-American
One USBWA All-District IV selection
One Basketball Times All-District honoree
One ACC Player of the Year
One ACC Defensive Player of the Year

One ACC Player of the Teal
One ACC Defensive Player of the Year
One ACC Skip Prosser Award winner (ACC
scholar-athlete of the year)
One ACC Tournament MVP
Two ACC All-Rookie Team members
Four Preseason All-ACC honorees
Five NABC Honors Court designees
Six ACC-All-Defensive Team members
Seven ACC All-Tournament team honorees
Eight ACC Rookie of the Week selections
Eight ACC Player of the Week choices
Eight NBA players (five drafted)

#### PRIOR TO MIAMI

16 All-ACC honorees

Two All-Americans
Two MAC Freshman of the Year designees
Three Dean Ehlers Award winners (CAA
player who best meets criteria of academic
achievement, leadership and community service)
Four MAC All-Freshman Team selections
Eight CAA All-Rookie Team honorees
Nine CAA All-Defensive Team picks
12 All-MAC honorees
28 All-Colonial Athletic Association selections

.,		Overall	Conf.		Post-
Year	School	W-L	W-L	Finish	Season
1977-78	American Int'l	14-13			
1978-79	American Int'l	13-13	40.0		
1986-87	Bowling Green	15-14	10-6	3	
1987-88	Bowling Green	12-16	7-9	t-5	
1988-89	Bowling Green	13-15	6-10	t-6	NUT 0 4
1989-90	Bowling Green	18-11	9-7	t-3	NIT 0-1
1990-91	Bowling Green	17-13	9-7	t-4	NIT 0-1
1991-92	Bowling Green	14-15	8-8	5	
1992-93	Bowling Green	11-16	8-10	t-6	
1993-94	Bowling Green	18-10	12-6	t-2	
1994-95	Bowling Green	16-11	10-8	t-5	
1995-96	Bowling Green	14-13	9-9	t-6	
1996-97	Bowling Green	22-10	13-5	t-1	NIT 0-1
1997-98	George Mason	9-18	6-10	6	
1998-99	George Mason	19-11	13-3	1	NCAA 0-1
1999-2000	George Mason	19-11	12-4	t-1	
2000-01	George Mason	18-12	11-5	3	NCAA 0-1
2001-02	George Mason	19-10	13-5	2	NIT 0-1
2002-03	George Mason	16-12	11-7	4	
2003-04	George Mason	23-10	12-6	3	NIT 2-1
2004-05	George Mason	16-13	10-8	6	
2005-06	George Mason	27-8	15-3	t-1	NCAA 4-1
2006-07	George Mason	18-15	9-9	5	
2007-08	George Mason	23-11	12-6	2	NCAA 0-1
2008-09	George Mason	22-11	13-5	2	NIT 0-1
2009-10	George Mason	17-15	12-6	4	CIT 0-1
2010-11	George Mason	27-7	16-2	1	NCAA 1-1
2011-12	Miami	20-13	9-7	t-4	NIT 1-1
2012-13	Miami	29-7	15-3	1	NCAA 2-1
2013-14	Miami	17-16	7-11	10	
2014-15	Miami	25-13	10-8	t-6	NIT 4-1
2015-16	Miami	27-8	13-5	t-2	NCAA 2-1
2016-17	Miami	21-12	10-8	t-7	NCAA 0-1
2017-18	Miami	22-10	11-7	t-3	NCAA 0-1
2018-19	Miami	14-18	5-13	t-11	
2019-20	Miami	15-16	7-13	t-10	n/a (COVID
2020-21	Miami	10-17	4-15	13	,
2021-22	Miami	26-10	14-6	4	NCAA 3-0
	Overall	696-474	371-2		18-18

#### NBA PLAYERS/DRAFTEES COACHED

NDA PLATERO/UKAFT	EES COACHED
Name	School
Lance Blanks	Virginia
Frank Booker	Bowling Green
Bruce Brown Jr.	Miami
Rick Carlisle	Virginia
Antonio Daniels	Bowling Green
Dewan Hernandez	Miami
DeQuan Jones	Miami
Jeff Jones	Virginia
Andrew Kennedy	Virginia
Jeff Lamp	Virginia
Shane Larkin	Miami
Lewis Latimore	Virginia
Sheldon Mac	Miami
Trey McKinney Jones	Miami
Jason Miskiri	George Mason
Olden Polynice	Virginia
Lee Raker	Virginia
Davon Reed	Miami
Ralph Sampson	Virginia
Tom Sheehey	Virginia
Clinton Venable	Bowling Green
Lonnie Walker IV	Miami
Othell Wilson	Virginia



## HARLOND BEVERLY



THIRD-YEAR SOPHOMORE | GUARD | 6-5 | 195

### Detroit, Mich. | Montverde Academy (Fla.)

- 20-Point Games: One (zero in 2021-22) - 10-Point Games: 13 (zero in 2021-22)
- Five-Assist Games: Eight (zero in 2021-22) - Double-Doubles: One (zero in 2021-22)
- Size, skill and versatility give Miami the flexibility to play him at multiple positions on both offense and defense
- Brings experience and a genuine, youthful enthusiam to the team; fun for everyone to be around and play basketball with
- Has the capability to develop into an elite defender and defensive rebounder at the guard spot
- Logged 20 points on 7-of-12 shooting in 40 minutes of action against NC State (2/5/20), becoming the first Miami freshman to tally 20 points in a game since 1/27/18 when Lonnie Walker IV had 23 versus Florida State Became the fifth Miami true freshman-then-11th total showing-with a
- 20-point game in the program's ACC era (2004-05 to present), joining Lonnie Walker IV (three), Bruce Brown, Jr., (three), Durand Scott (three) and Dwavne Collins (one)
- Grabbed eight-plus rebounds in four of the first seven games of 2020-21, including each of the first three, after posting a high of seven in 2019-20 - Connected on multiple 3-pointers in consecutive ACC games, at No. 24/ RV Virginia Tech (12/29/20) and against Clemson (1/2/21), after making one or zero in each of the first 21 league games of his career
- Totaled a career-high nine assists at Wake Forest (1/30/21), good for the top mark by a Hurricane since Chris Lykes logged the same amount on 3/8/19 at Virginia Tech
- After appearing in the first 50 games of his career, announced on 2/20/21 as out indefinitely due to a lingering back injury and then, on 2/27/21, ruled out for the rest of the season, missing the final eight games
- In 2020-21, became the 13th ACC player-14th occurrence-over the last 15 years to average 4.5 points, 3.3 assists and 1.5 steals per game, including the fourth freshman or sophomore, alongside Florida State's Trent Forrest (2017-18), NC State's Dennis Smith Jr. (2016-17) and NC State's Lorenzo Brown (2011-12)
- Ruled out for the remainder of the 2021-22 season on 12/27/21 due to back surgery for a lingering injury that prematurely ended his 2020-21 campaign and limited him to just four games this season

out a career-best nine assists at Wake Forest (1/30) ... Scored eight points in the win over Duke (2/1).

2021-22			
Opposition 2021-22	Р	R	A
Canisius	0	4	2
UCF	0	2	1
at Florida Atlantic	-	-	-
Florida A&M	0	0	2
vs. Dayton	2	1	0
vs. North Texas	-	-	-
vs. Alabama	-	-	-
at Penn State	-	-	-
Clemson	-	-	-
Lipscomb	-	-	-
vs. Fordham	-	-	-
Stetson	-	-	-
NC State	-	-	-
Wake Forest	-	-	-
Syracuse	-	-	-
at Duke	-	-	-
at Florida State	-	-	-
North Carolina	-	-	-
Florida State	-	-	-
at Virginia Tech	-	-	-
at Georgia Tech	-	-	-
Notre Dame	-	-	-
at Virginia	-	-	-
Georgia Tech	-	-	-
at Wake Forest	-	-	-
at Louisville	-	-	-
Virginia	-	-	-
at Pittsburgh	-	-	-
Virginia Tech	-	-	-
at Boston College	-	-	-
at Syracuse	-	-	-
vs. Boston College	-	-	-
vs. Duke	-	-	-

vs. USC vs. Aubum

vs. Iowa State vs. Kansas

As a Sophomore (2020-21): Season did not count towards eligibility due to COVID-19 pandemic ... Played in 19 games, starting 15, before missing the final eight contests due to a

lingering back injury ... Averaged 6.7 points, 4.5 rebounds, 3.3 assists and 1.5 steals per game ... Paced the Hurricanes in both assists and steals average, as well as ranked fifth in rebounding ... One of four Power Five players in the nation to average 4.5 rebounds, 3.3 assists and 1.5 steals per game, alongside Oklahoma State's Cade Cunningham, Alabama's Herb Jones and Kansas' Marcus Garrett ... Posted the most single-game assists (nine) by a Hurricane since Chris Lykes on 3/8/19 ... If eligible, would have placed sixth in the ACC in steals per game and No. 12 in assists per game ... Finished No. 15 in ACC-only play with 2.93 assists per game ... Tallied double-digit points four times, five-plus rebounds on

six occasions, five-plus assists in four outings and multiple steals 10 times, as well as notched one double-double ... Led Miami in assists in a team-best 10 outings, in steals on a

co-team-high seven occasions and in both rebounding and blocks thrice ... Recorded Miami's top single-game assist mark (nine) ... Compiled his first double-double with an 11-point,

career-high 11-rebound outing in the season opener against North Florida (11/29), adding three steals ... Grabbed eight boards versus Stetson (12/4) ... Entered the starting lineup

for the win over Purdue (12/8), notching nine points, nine rebounds, six assists, four steals and two blocks ... Totaled nine points, five rebounds, four assists and two steals against

FGCU (12/12) ... Finished with a season-high 14 points, nine rebounds, six assists and two steals, connecting on two 3-pointers, at No. 24/RV Virginia Tech (12/29) ... Scored 10

points and shot 2-of-3 from deep against Clemson (1/2) ... Posted nine points versus North Carolina (1/5) ... Amassed 10 points and five boards at Boston College (1/12) ... Dished

As a Freshman (2019-20): One of three Hurricanes to play in all 31 games, earning five starts ... Averaged 7.2 points, 2.3 rebounds and 2.3 assists, second on the team, across 19.9 minutes per game ... Seventh of eight Miami freshmen (six true) with a 20-point game in the ACC era, including the first since Lonnie Walker IV on 1/27/18 ... Tied for the

fifth-most minutes (40) in a contest by a Miami freshman in the ACC era ... First Miami freshman with a five-assist game since Chris Lykes on 1/31/18 ... Amassed three of the

team's six, six-assist games and tied for the second-most made free throws (eight) in a contest by a Hurricane ... Logged double-digit points nine times, five-plus rebounds in three

appearances and multiple steals on five occasions, while playing 30-plus minutes in four affairs ... Led Miami with four five-assist performances and with 71 total assists ... Paced the

Opposition	Ρ	R	A
North Florida	11	11	<u>A</u>
Stetson	5	8	6
Purdue	9	9	6
FGCU	9	5	4
Pittsburgh	9	4	3
Jacksonville	5	4	3
at Virginia Tech	14	9	6
Clemson	10	3	3
North Carolina	9	2	2
at NC State	6	4	3
at Boston College	10	5	2
Louisville	5	4	2
at Syracuse	3	3	3
Notre Dame	0	1	2
at Florida State	5	3	0
at Wake Forest	4	3	9
Duke	8	4	2
Virginia Tech	4	1	1
at Notre Dame	2	3	3
Georgia Tech	-	-	-
Florida State	-	-	-
at Clemson	-	-	-
at Virginia	-	-	-
Boston College	-	-	-
vs. Pittsburgh	-	-	-
vs. Clemson	-	-	-
vs. Georgia Tech	-	-	-
vs. Georgia recir			

2019-20			
Opposition	Ρ	R	Α
Louisville	9	1	2
Florida Atlantic	14	3	4
at UCF	15	1	4
Quinnipiac	10	3	3
vs. Missouri State	6	1	1
vs. Florida	2	2	1
vs. UConn	7	3	3
at Illinois	2	0	0
Alabama A&M	12	4	3
vs. Temple	6	0	1
Coppin State	3	4	6
at Clemson	3	3	1
Duke	6	1	1
at Louisville	2	0	0
Pittsburgh	6	1	5
at NC State	6	0	0
Florida State	8	3	3
at Duke	0	2	3
at North Carolina	9	3	2 6 2 3
Virginia Tech	13	4	6
at Pittsburgh	11	5	2
NC State	20	3	3
at Florida State	14	2	1
Boston College	9	7	6
Wake Forest	2	2	3
at Virginia Tech	0	1	2
at Notre Dame	12	6	3
at Georgia Tech	6	1	0
Virginia	6	2	1
Syracuse	6	2	1
vs. Clemson	0	1	0

BEVERLY CAREER / SEASON HIGHS **Points** 

20, vs. NC State, 2/5/20 Career: Season: 2~, vs. Dayton, 11/25/21 ACC: 20, vs. NC State, 2/5/20

Rebounds

Career: 11, vs. North Florida, 11/29/20 Season: 4, vs. Canisius, 11/9/21 9, at Virginia Tech, 12/29/20

Career: 9, at Wake Forest, 1/30/21 Season: 2\*, vs. Florida A&M, 11/21/21 9, at Wake Forest, 1/30/21

Steals

Career: 4, vs. Purdue, 12/8/20 Season: 2, vs. UCF, 11/13/21 3\*, vs. Virginia Tech, 1/28/20

Blocked Shots

Career: 2\*, at Notre Dame, 2/14/21

Season: N/A

ACC: 2\*, at Notre Dame, 2/14/21
Field Goals Made

Career: 7, vs. NC State, 2/5/20 Season: 1~, vs. Dayton, 11/25/21 ACC: 7, vs. NC State, 2/5/20

Field Goal Attempts

Career: 14, vs. North Carolina, 1/5/21 Season: 3~, vs. Dayton, 11/25/21 ACC: 14, vs. North Carolina, 1/5/21

3-Point Field Goals Made Career: 2\*, vs. Clemson, 1/2/21

Season: N/A

ACC: 2\*, vs. Clemson, 1/2/21 3-Point Field Goal Attempts Career: 7, at Pittsburgh, 2/2/20 Season: 1~\*, vs. Dayton, 11/25/21

ACC: 7, at Pittsburgh, 2/2/20 Free Throws Made

Career: 8, at Florida State, 2/8/20

Season: N/A

8, at Florida State, 2/8/20

Free Throw Attempts

Career: 10, at Florida State, 2/8/20

Season: N/A

10, at Florida State, 2/8/20

Minutes

Career: 40, vs. NC State, 2/5/20 Season: 12, vs. Canisius, 11/9/21 40, vs. NC State, 2/5/20

\* Recorded more than once with most recent listed

~ Regular season game at neutral site

Hurricanes twice each in scoring and rebounding ... Scored nine points against fifth-ranked Louisville (11/5) in his college debut ... Notched 14 points and four assists versus Florida Atlantic (11/8), finishing 6-of-9 from the floor and 2-of-3 beyond the arc ... Posted 15 points on 6-of-11 shooting, adding four assists, in his first road game, a win at UCF (11/12) .. Notched 10 points and went 2-of-4 from deep against Quinnipiac (11/16) ... Scored 12 points and went 6-of-8 at the line versus Alabama A&M (12/14) ... Dished out a season-best six assists versus Coppin State (12/21) ... Limited to three minutes at No. 13/11 Louisville (1/7) due to upper back spasms ... Posted five assists and a season-high two blocks against

Pittsburgh (1/12) ... Scored nine points in 35 minutes in his first start, a road affair at North Carolina (1/25) ... Tallied 13 points, including six in the final 42 seconds, plus tied season highs in both assists (six) and steals (three), against Virginia Tech (1/28) in his first home start ... Logged 11 points and five boards in 35 minutes at Pittsburgh (2/2) ... Scored a season-high 20 points against NC State (2/5), finishing 7-of-12 from the floor and 5-of-6 at the line while playing all 40 minutes, also setting season bests in made field goals and minutes ... Scored 14 points at eighth-ranked Florida State (2/8), setting season highs in free throws made (eight) and attempted (10) ... Stuffed the stat sheet with nine points, a season-high seven rebounds, a season-high-tying six assists and two steals against Boston College (2/12), while making all of his shots from the field and the line ... Compiled 12 points on 6-of-12 shooting and a co-season-high six steals at Notre Dame (2/23).

High School: Graduated from Montverde Academy (Fla.) ... Consensus four-star recruit ... Tabbed as the No. 42 prospect nationally by Rivals, including ninth among shooting guards ... Ranked No. 69 in the country by 247Sports and No. 55 by ESPN ... Averaged 14.0 points per game in his lone year at Montverde, aiding the team to a 22-3 record and a No. 4 spot in the USA TODAY Super 25 Expert Rankings ... Scored a team-high 23 points in the GEICO Nationals semifinals against national champion IMG Academy ... Led Southfield Christian (Mich.) to the Class D state championship during his junior season, tallying 23 points, seven rebounds, four assists, eight blocks and six steals in the title game ... Earned Associated Press Class D Player of the Year honors after averaging 16 points, six rebounds, six assists and three steals per game ... Helped his team to the Class D semifinals as a sophomore ... Attended University of Detroit Jesuit as a freshman and scored 51 points in a junior varsity game ... Former Montverde basketball players include Precious Achiuwa, RJ Barrett, Joel Embild, Luc Richard Mbah a Moute, D'Angelo Russell and Ben Simmons ... Roommate of Achiuwa, now with the Toronto Raptors, during their year together at Montverde.

Personal: Full name is Harlond Terrill Beverly ... Goes by "H" ... Born May 31, 2001 ... Parents are Clayton and Rebecca Holmes ... Father works for an energy company and mother works in a senior citizen community ... Has a younger sister, Madison ... First cousin once removed is Jon Berti of the Miami Marlins ... Majoring in sport administration with a minor in sociology ... Favorite athlete is CJ McCollum ... Best sports memory is playing in the 2019 GEICO Nationals ... Committed to Miami over Georgia, Indiana, Kansas and Michigan State

CAREER STATISTICS				Total				3-Po	3-Point Free Throws				Rebounds							Scoring					
Year	GP	GS	Min	Avg	FG	FGA	Pct	FG	FGA	Pct	FT	FTA	Pct	Off	Def	Tot	Avg	PF	FO	Ast	TO	Blk	StI	Pts	Avg
2019-20	31	5	617	19.9	85	210	.405	14	64	.219	40	54	.741	11	60	71	2.3	48	0	71	69	6	21	224	7.2
2020-21	19	15	545	28.7	51	154	.331	7	47	.149	19	47	.404	6	80	86	4.5	32	0	62	52	6	29	128	6.7
2021-22	4	0	37	9.3	1	7	.143	0	2	.000	0	0	.000	1	6	7	1.8	5	0	5	2	0	2	2	0.5
TOTAL	54	20	1199	22.2	137	371	.369	21	113	.186	59	101	.584	18	146	164	3.0	85	0	138	123	12	52	354	6.6



## DENG GAK

### FIFTH-YEAR REDSHIRT JUNIOR | FORWARD | 6-11 | 220

Virginia Tech at Boston College at Syracuse

vs. Boston College

vs. Duke

vs. Auburr

at Clemson

### Sydney, Australia | Blair Academy (N.J.)

- Height and length are exaftly what the Hurricanes need to protect the rim when the defense breaks
- Offensive game is steadily improving and has expanded his shooting range
- Played in just 15 games over his first three years at Miami after redshirting in 2017-18 and then suffering early season-ending injuries in each of the next two campaigns
- Missed the final 24 games of 2018-19 due to a left knee injury
- Missed the last 24 contests of 2019-20 due to a right knee injury sustained in practice
- Grabbed five rebounds, the third-most of his career, against Purdue (12/8/20) and earned credit from Jim Larrañaga as a key cog in Miami's rally to victory after trailing by 20 points
- At Wake Forest (1/30/21), set or tied a career high in minutes for the third straight game, notching a new top mark of 29, while also making his first collegiate 3-pointer
- Made his fourth collegiate start, including his first of 2021-22, against NC State (12/29/21) and played a then-season-high 16 minutes in the win
- Earned a second straight start in the victory over Wake Forest (1/1/22) and set new season highs in points (five), minutes (21) and made field goals (two), while matching his top mark in rebounds (four), as well as logging a block and a steal
- Recorded his seventh collegiate start on Senior Day against Virginia Tech (2/26/22)
- Made his NCAA Tournament debut in the victory over second-seeded Auburn (3/20/22) and blocked a shot

As a Redshirt Junior (2020-21): Season did not count towards eligibility due to COVID-19 pandemic ... Played in 25 of 27 contests, earning two starts ... Averaged 2.2 points and 3.1 rebounds per game ... Logged 14 blocked shots, third-most on the team, and 19 offensive rebounds, good for fifth-most among Hurricanes ... Grabbed five-plus rebounds eight times, including in five of the final eight games ... Paced the team in blocks five times and in steals once ... Pulled down five rebounds to help Miami rally from a 20-point deficit and beat Purdue (12/8) ... Scored a career-high eight points on 4-of-4 shooting, a career best in makes, in his first ACC road game, at No. 24/RV Virginia Tech (12/29) ... Totaled five boards versus North Carolina (1/5) ... Did not play at Boston College (1/12) because of his left knee ... Amassed six points, a co-team-high five rebounds and a career-high three steals in 20 minutes against Notre Dame (1/24) ... Blocked two shots in 25 minutes of action at No. 16 Florida State (1/27) ... Earned the start at Wake Forest (1/30) and played a career-high 29 minutes, scoring seven points on 3-of-4 shooting, including connecting on his first collegiate 3-pointer ... In the victory over Duke (2/1), tallied six points on 3-of-4 shooting, as well as a career-best two assists ... Notched six boards in 27 minutes against Georgia Tech (2/20) ... Pulled down five rebounds versus No. 11/9 Florida State (2/24) ... Started the regular season finale against Boston College (3/5) and grabbed five boards ... Compiled five rebounds in the first round of the ACC Tournament versus Pittsburgh (3/9) ... Grabbed five rebounds against Georgia Tech (3/11) in the ACC Tournament quarterfinals.

As a Redshirt Sophomore (2019-20): Played in the first seven affairs of the season before suffering a season-ending right knee injury in practice ... Averaged 1.7 points and 2.0 rebounds in 12.0 minutes per game ... Returned to action in the season opener against fifth-ranked Louisville (11/5), recording two rebounds, two blocks and two steals ... Scored four points in the victory at UCF (11/12) ... Notched four points, a season-high four rebounds and two blocks against Quinnipiac (11/16) ... Scored four points in a matchup with his brother, Gorjok, of Florida (11/22) at the Charleston Classic ... Played a career-high 20 minutes against UConn (11/24) at the Charleston Classic in his final outing of the season.

As a Redshirt Freshman (2018-19): Played in eight games, including making one start ... Suffered season-ending left knee injury on Dec. 1 against Yale ... Played at least 11 minutes off the bench in each of his eight games ... Recorded six rebounds and three blocks in 14 minutes of action in his Miami debut against Lehigh (11/9) ... Scored first college points in win over Stephen F. Austin (11/13) ... Made first college start against Yale (12/1), scored five points in season-high

As a Freshman (2017-18): Redshirted and did not compete.

High School: Member of the 2017 Jordan Brand Classic Regional Team ... Ranked No. 91 forwards and first in New Jersey ... Joined former Miami teammate Dejan Vasiljevic on the and 0.7 blocks for the Emus at the 2015 FIBA World Championship ... Played high school attending Blair Academy in New Jersey ... Other Blair grads include NBA players Luol Deng, Charlie Villanueva and Royal Ivey ... Played on the AAU circuit for the PSA Cardinals ... Pangos All-American Camp Top 30

Cream of the Crop Game ... Committed to Miami over Connecticut. Florida and Kansas.

				ш	
2021-22	Ш	2020-			
Opposition	P	R	A	Ш	Opposition
Canisius	-	-	-	Ш	North Florida
UCF	2	0	0	Ш	Stetson
at Florida Atlantic	0	0	0	Ш	Purdue
Florida A&M	2	1	0	Ш	FGCU
vs. Dayton	2	0	0	Ш	Pittsburgh
vs. North Texas	0	1	0	Ш	Jacksonville
vs. Alabama	2	1	0	Ш	at Virginia Tech
at Penn State	-	-	-	Ш	Clemson
Clemson	2	0	0	Ш	North Carolina
Lipscomb	0	0	0	Ш	at NC State
vs. Fordham	2	4	0	Ш	at Boston College
Stetson	0	0	1	Ш	Louisville
NC State	2	1	1	Ш	at Syracuse
Wake Forest	5	4	0	Ш	Notre Dame
Syracuse	0	0	0	Ш	at Florida State
at Duke	0	0	0	Ш	at Wake Forest
at Florida State	0	0	0	Ш	Duke
North Carolina	0	1	1	Ш	Virginia Tech
Florida State	0	1	0	Ш	at Notre Dame
at Virginia Tech	-	-	-	Ш	Georgia Tech
at Georgia Tech	-	-	-	Ш	Florida State
Notre Dame	0	0	0	Ш	at Clemson
at Virginia	2	1	0	Ш	at Virginia
Georgia Tech	0	0	0	Ш	Boston College
at Wake Forest	2	1	1	Ш	vs. Pittsburgh
at Louisville	-	-	-	Ш	vs. Clemson
Virginia	-	-	-	Ш	vs. Georgia Tech
at Pittsburgh	0	0	1	Ш	

s. Iowa State s. Kansas	-	-	-	
2019-20				2018-19
pposition	Р	R	<u>A</u>	Opposition
ouisville	0	2	0	Lehigh
orida Atlantic	0	0	0	Stephen F. Austin
UCF	4	2	0	Bethune-Cookman
uinnipiac	4	4	0	vs. La Salle
. Missouri State	0	0	0	vs. Fresno State
. Florida	4	3	0	vs. Seton Hall
. UConn	0	3	1	Rutgers
Illinois	-	-	-	vs. Yale
abama A&M	-	-	-	at Penn
Tamala				Hausten Dantist

Duke	-	-	-	NC State
at Louisville	-	-	-	at Louisville
Pittsburgh	-	-	-	at Florida State
at NC State	-	-	-	Wake Forest
Florida State	-	-	-	North Carolina
at Duke	-	-	-	at Syracuse
at North Carolina	-	-	-	Florida State
Virginia Tech	-	-	-	Virginia Tech
at Pittsburgh	-	-	-	at Virginia
NC State	-	-	-	Notre Dame
at Florida State	-	-	-	at North Carolina
Boston College	-	-	-	Clemson
Wake Forest	-	-	-	at Boston College
at Virginia Tech	-	-	-	Georgia Tech
at Notre Dame	-	-	-	at Wake Forest
at Georgia Tech	-	-	-	at Duke
Virginia	-	-	-	Pittsburgh
C				ot Virginio Tooh

vs Wake Forest vs. Virginia Tech

-21	_	_		GAK CAREER / SEASON HIGHS
	Ρ	R	_A	Points
	-	-	- 1	
	2	4	0	Career: 8, at Virginia Tech, 12/29/20
	3	5	1	Season: 5, vs. Wake Forest, 1/1/22
	3	Δ	n l	0000011. 0, 10. Traito 1 01001, 17 1722

8, at Virginia Tech, 12/29/20 Rebounds

Career: 7~, vs. La Salle, 11/25/18 Season: 4\*, vs. Wake Forest, 1/1/22 6, vs. Georgia Tech, 2/20/21

Career: 2, vs. Duke, 2/1/21 Season: 1\*, at Pittsburgh, 2/22/22 2, vs. Duke, 2/1/21

Steals

Career: 3, vs. Notre Dame, 1/24/21 Season: 1\*, at Wake Forest, 2/12/22 3, vs. Notre Dame, 1/24/21

Blocked Shots

Career: 3, vs. Lehigh, 11/9/18 Season: 1+\*, vs. Auburn, 3/20/22 ACC: 2\*, at Florida State, 1/27/21 Field Goals Made

Career: 4, at Virginia Tech, 12/29/20 Season: 2, vs. Wake Forest, 1/1/22 ACC: 4, at Virginia Tech, 12/29/20

Field Goal Attempts
Career: 6\*, vs. Notre Dame, 1/24/21 Season: 3, vs. Wake Forest, 1/1/22 ACC: 6, vs. Notre Dame, 1/24/21 3-Point Field Goals Made

Career: 1, at Wake Forest, 1/30/21 Season: N/A

ACC: 1, at Wake Forest, 1/30/21
3-Point Field Goal Attempts Career: 1\*,at Wake Forest, 1/30/21

Season: N/A ACC: 1, at Wake Forest, 1/30/21

Free Throws Made

Career: 3~, vs. Yale, 12/1/18 Season: 2~\*, vs. Fordham, 12/12/21 2, vs. Clemson, 12/4/21

Free Throw Attempts

Career: 4~, vs. Yale, 12/1/18 Season: 2~\*, vs. Fordham, 12/12/21 2, vs. Clemson, 12/4/21

Minutes

Career: 29, at Wake Forest, 1/30/21 Season: 21, vs. Wake Forest, 1/1/22 29, at Wake Forest, 1/30/21

- \* Recorded more than once with most recent listed
- + NCAA Tournament game
- ~ Regular season game at neutral site

nationally by ESPN, including No. 16 among power Australian U19 team, averaging 4.0 points, 4.1 rebounds basketball at Australia's Centre of Excellence before

Personal: Born May 12, 1998, in Cairo ... Moved to Australia at three months old ... Of Dinka descent ... Older brother, Gorjok, plays for ERA Nymburk in the Czech Republic after spending one year at California Baptist and four at Florida ... Younger brother, Akoldah, plays for the Illawarra Hawks of the NBL ... Moved to New Jersey in the fall of 2015 to begin his career at Blair Academy ... Earned a bachelor's degree from Miami in May

2021 after ma	iz i after majoring in sociology with a minor in sport administration Currently pursuing a second bachelor's degree in liberal arts.																								
CAREER	STAT	ISTIC	cs		Tota	ıl		3-Po	oint		Free	Throw	s		Rebo	ounds							Sco	ring	
Year	GP	GS	Min	Avg	FG	FGA	Pct	FG	FGA	Pct	FT	FTA	Pct	Off	Def	Tot	Avg	PF	FΟ	Ast	TO	Blk	StI	Pts	Avg
2017-18	DN	P																							
2018-19	8	1	117	14.6	8	24	.333	0	1	.000	4	10	.400	16	17	33	4.1	15	0	5	3	9	1	20	2.5
2019-20	7	0	84	12.0	5	8	.625	0	0	.000	2	6	.333	4	10	14	2.0	7	0	1	2	4	4	12	1.7
2020-21	25	2	347	13.9	25	54	.463	1	4	.250	3	7	.429	19	59	78	3.1	25	0	5	12	14	8	54	2.2
2021-22	25	4	125	5.0	8	14	.571	0	0	.000	7	8	.875	6	11	17	0.7	12	0	5	1	4	2	23	0.9
TOTAL	G E	7	672	40.4	46	400	460	4	<u> </u>	200	16	24	E16	45	07	442	2.2	<b>E0</b>		16	10	24	15	400	17





# FILIPPOS GKOGKOS

THIRD-YEAR SOPHOMORE | GUARD | 6-3 | 195

#### Athens, Greece | International School of Bucharest (Romania)

- A brilliant student who brings an energetic personality to the team
- Solid shooter and ball-handler
- Six of the 11 minutes he played over his first two seasons as a Hurricane came against North Carolina (1/25/20) at the Dean E. Smith Center
- Made his first NCAA Tournament appearance in Miami's Round of 32 win over second-seeded Auburn (3/20/22)

As a Sophomore (2020-21): Season did not count towards eligibility due to COVID-19 pandemic ... Played in four games, all against conference foes ... Finished the year with one rebound in seven minutes of action ... Took classes remotely from Romania during the fall and returned to Miami in January, rejoining the team in advance of its win over No. 16/18 Louisville

2021-22		
Opposition 2021-22	Р	R
Canisius	-	-
UCF	-	-
at Florida Atlantic	-	-
Florida A&M	-	-
vs. Dayton	-	-
vs. North Texas	-	-
vs. Alabama	0	0
at Penn State	-	-
Clemson	-	-
Lipscomb	0	0
vs. Fordham	-	-
Stetson	-	-
NC State	-	-
Wake Forest	-	-
Syracuse	-	-
at Duke	-	-
at Florida State	-	-
North Carolina	0	1
Florida State	-	-
at Virginia Tech	-	-
at Georgia Tech	-	-
Notre Dame	-	-
at Virginia	-	-
Georgia Tech	-	-
at Wake Forest	-	-
at Louisville	-	-
Virginia	-	-
at Pittsburgh	0	0
Virginia Tech	-	-
at Boston College	-	-
at Syracuse	-	-
vs. Boston College	-	-
vs. Duke	-	-
vs. USC vs. Auburn	0	0
vs. Auburn vs. Iowa State	U	0
vs. Iowa State	-	-

2020-21			
Opposition	Р	R	
North Florida	-	-	
Stetson	-	-	
Purdue	-	-	
FGCU	-	-	
Pittsburgh	-	-	
Jacksonville	-	-	
at Virginia Tech	-	-	
Clemson	-	-	
North Carolina	-	-	
at NC State	-	-	
at Boston College	-	-	
Louisville	-	-	
at Syracuse	-	-	
Notre Dame	-	-	
at Florida State	0	0	
at Wake Forest	-	-	
Duke	-	-	
Virginia Tech	-	-	
at Notre Dame	-	-	
Georgia Tech	0	0	
Florida State	0	1	
at Clemson	-	-	
at Virginia	0	0	
Boston College	-	-	
vs. Pittsburgh	-	-	
vs. Clemson	-	-	
vs. Georgia Tech	-	-	

	2019-20			
	Opposition 2019-20	Р	R	Α
	Louisville	-	-	
	Florida Atlantic		-	_
	at UCF	-	-	-
	Quinnipiac	0	0	0
	vs. Missouri State	-	-	-
	vs. Florida	-	-	-
	vs. UConn	-	-	-
	at Illinois	-	-	-
	Alabama A&M	-	-	-
	vs. Temple	-	-	-
	Coppin State	0	2	0
	at Clemson	-	-	-
	Duke	-	-	-
	at Louisville	-	-	-
	Pittsburgh	-	-	-
	at NC State	0	0	0
	Florida State	-	-	-
	at Duke	0	0	0
	at North Carolina	0	0	0
	Virginia Tech	-	-	-
	at Pittsburgh	-	-	-
	NC State	-	-	-
	at Florida State	0	1	0
	Boston College	0	0	0
	Wake Forest	-	-	-
	at Virginia Tech	-	-	-
	at Notre Dame	-	-	-
	at Georgia Tech	-	-	-
	Virginia	-	-	-
	Syracuse vs. Clemson	-	-	-
	VS. CIEITISUIT	-	-	-
1				

GKOGK	OS CAREER / SEASON HIGHS
Points	
Career:	N/A
Season:	N/A
$\Delta CC \cdot$	NI/A

Rebounds Career: 2, vs. Coppin State, 12/21/19 Season: 1, vs. North Carolina, 1/18/22 1\*, vs. North Carolina, 1/18/22

Assists Career: N/A Season: N/A ACC:

Steals Career: 1, at North Carolina, 1/25/20

Season: N/A 1, at North Carolina, 1/25/20

Blocked Shots Career: N/A Season: N/A N/A

Field Goals Made Career: N/A Season: N/A N/A ACC:

Field Goal Attempts

Career: 2, at North Carolina, 1/25/20 Season: 1~, vs. Alabama, 11/28//21 2, at North Carolina, 1/25/20

3-Point Field Goals Made

Career: N/A Season: N/A ACC: N/A

3-Point Field Goal Attempts Career: 1~, vs. Alabama, 11/28//21 Season: 1~, vs. Alabama, 11/28//21

ACC: N/A Free Throws Made

Career: N/A Season: N/A ACC:

Free Throw Attempts Career: N/A

Season: N/A ACC: N/A Minutes

Career: 6, at North Carolina, 1/25/20 Season: 2~, vs. Alabama, 11/28//21 6, at North Carolina, 1/25/20

\* Recorded more than once with most recent listed ~ Regular season game at neutral site

(1/6/21) ... Made his season debut at No. 16 Florida State (1/27) ... Also earned playing time versus Georgia Tech (2/20) and No. 11/9 Florida State

Florida State (2/8).

As a Freshman (2019-20): Joined the team as a walk-on ... Appeared in seven games, including five in ACC play ... Totaled three rebounds and one steal in 14 minutes of action ... Made his Miami debut against Quinnipiac (11/16) ... Grabbed two rebounds versus Coppin State (12/21) ... Played a season-high six minutes at North Carolina (1/25) and recorded his first steal ... Pulled down a rebound at eighth-ranked

(2/24), as well as on the road against the reigning national champion, No. 21/20 Virginia (3/1).

High School: Graduated from the International School of Bucharest in Romania ... Played for Ka Sam Basketball Club ... Aided his team to a third-place finish in the Romanian Basketball Federation tournament in 2019 ... Ranked as a top-five player in the league after averaging 23 points, 12 rebounds and four assists per game ... Helped his team finish second in 2018 after tallying 20 points, 11 boards and five assists per contest ... Finished in fourth place in Romania in 2017 and took second in 2016 ... Competed in national

and international fencing tournaments, including winning the Romanian U16 title in 2017 and U17 crown in 2018, as well as the Greek U20 championship in 2018 ... High school prefect and high honors receipt for his academic success.

Personal: Full name is Filippos Gkogkos ... Name is pronounced Fill-EEP-Ose GO-Gose ... Goes by Filip ... Born June 16, 2001 ... Parents are Anargyros Gkogkos and Theano Milla ... Father is a business executive and mother owns a company ... Has an older brother, Alexandros ... Double-majoring in business analytics and finance, with a minor in political economy business ... Favorite athlete is LeBron James because of his athletic ability, accomplishments, community involvement and personality ... Best sports memory is winning the Romanian national title in 2015, the year before starting high school ... Chose Miami because of its great business school, receiving an academic scholarship and the opportunities the University provides ... Also considered attending Drexel, Hofstra, North Carolina and San Diego.

CAREER	STAT	ISTIC	cs		Total			3-Po	int		Free	Throws	6		Rebo	unds							Scor	ring	
Year	GP	GS	Min	Avg	FG	FGA	Pct	FG	FGA	Pct	FT	FTA	Pct	Off	Def	Tot	Avg	PF	FO	Ast	TO	Blk	StI	Pts	Avg
2019-20	7	0	14	2.0	0	3	.000	0	0	.000	0	0	.000	1	2	3	0.4	1	0	0	0	0	1	0	0.0
2020-21	4	0	6	1.5	0	1	.000	0	0	.000	0	0	.000	1	0	1	0.3	0	0	0	0	0	0	0	0.0
2021-22	5	0	4	8.0	0	1	.000	0	1	.000	0	0	.000	0	1	1	0.2	0	0	0	0	0	0	0	0.0
TOTAL	16	0	24	1.5	0	5	.000	0	1	.000	0	0	.000	2	3	5	0.3	1	0	0	0	0	1	0	0.0





# BENSLEY JOSEPH

JOSEPH CAREER / SEASON HIGHS

FIRST-YEAR FRESHMAN | GUARD | 6-1 | 195

#### Arlington, Mass. | Putnam Science Academy (Conn.)

- True point guard with strong knowledge of how to quarterback his team on the offensive end
- Relentless defender who is physically prepared to come in as a freshman because of his strength and athletic ability
- After not playing in Miami's season opener, earned 17 minutes of action against UCF (11/13/21) and hit a big 3-pointer with 25 seconds left for his first collegiate points on his first field-goal attempt
- Scored eight points on 3-of-4 shooting, including a 2-of-3 clip from deep, versus Dayton (11/25/21) in the ESPN Events Invitational
- Tallied seven points in the win over NC State (12/29/21), shooting 2-of-3 from the field, 1-of-2 on 3-pointers and 2-of-2 at the line
- Made a 3-pointer in the victory against Wake Forest (1/1/22), his third straight game doing so, and improved 7-of-9 from deep on the season
- Hit two 3-pointers against Syracuse (1/5/22), including the go-ahead shot, during Miami's 24-4 run that turned an 18-point deficit into a two-point lead
- Posted five points, a career-high five rebounds and a career-high-tying two assists in a career-best 22 minutes in the victory at Georgia Tech (1/29/22)
- Scored four points and set career highs in rebounds (six), assists (four) and minutes (28) in the win over Georgia Tech (2/9/22)
- Tallied six points on 2-of-3 shooting from 3-point range in the victory at Pittsburgh (2/22/22)
- Grabbed a career-high-tying six rebounds and notched his second collegiate blocked shot in the win at Boston College (3/2/22), just eight miles away from his hometown of Arlington, Mass.
- Notched his first collegiate NCAA Tournament rebound and points in the final minute of the Hurricanes' two-point victory over seventh-seeded USC (3/18/22) in the Round of 64

High School: Graduated from Putnam Science Academy (Conn.) ... Consensus top-150 recruit, unanimously considered the best prospect in Connecticut ... Considered a four-star recruit by ESPN, 247Sports and the 247Sports Composite ... Ranked No. 80 overall and No. 14 among point guards by ESPN ... Placed No. 126 in the 247 rankings, including No. 19 at his position ... Tabbed as the No. 103 recruit, including No. 16 among point guards, by the 247Sports Composite ... Also finished No. 148 in the Rivals rankings, good for No. 27 at his position ... Missed his entire senior season with a left ankle injury sustained in a scrimmage ... Attended Cushing Academy (Mass.) as a junior and

Opposition Canisius **Points** UCF at Florida Atlantic Career: 8~, vs. Dayton, 11/25/21 Season: 8~, vs. Dayton, 11/25/21 Florida A&M ACC: 7, vs. NC State, 12/29/21 vs. Dayton vs. North Texas Rebounds vs. Alabama Career: 6\*, at Boston College, 3/2/22 at Penn State Season: 6\*, at Boston College, 3/2/22 6\*, at Boston College, 3/2/22 vs. Fordham Assists Stetson NC State Career: 4, vs. Georgia Tech, 2/9/22 Season: 4, vs. Georgia Tech, 2/9/22 Wake Forest Syracuse 4, vs. Georgia Tech, 2/9/22 at Duke at Florida State North Carolina Steals Career: 2\*, vs. Virginia Tech, 2/26/22 Season: 2\*, vs. Virginia Tech, 2/26/22 ACC: 2\*, vs. Virginia Tech, 2/26/22 Florida State at Virginia Tech at Georgia Tech Blocked Shots Notre Dame at Virginia Georgia Tech at Wake Forest Career: 1+\*, vs. Iowa State, 3/25/22 Season: 1+\*, vs. Iowa State, 3/25/22 1\*, at Boston College, 3/2/22 at Louisville Virginia
at Pittsburgh
Virginia Tech
at Boston College
at Syracuse
vs. Boston College Field Goals Made Career: 3~, vs. Dayton, 11/25/21 Season: 3~, vs. Dayton, 11/25/21 ACC: 2\*, at Pittsburgh, 2/22/22 Field Goal Attempts vs. Duke Career: 10, vs. Virginia, 2/19/22 vs. USC vs. Auburn vs. Iowa State Season: 10, vs. Virginia, 2/19/22 10, vs. Virginia, 2/19/22 vs. Kansas 3-Point Field Goals Made Career: 2\*, at Pittsburgh, 2/22/22 Season: 2\*, at Pittsburgh, 2/22/22 ACC: 2\*, at Pittsburgh, 2/22/22 3-Point Field Goal Attempts Career: 6, vs. Syracuse, 1/5/22 Season: 6, vs. Syracuse, 1/5/22 ACC: 6, vs. Syracuse, 1/5/22 Free Throws Made

> Career: 4, at Florida Atlantic, 11/16/21 Season: 4, at Florida Atlantic, 11/16/21 3, at Georgia Tech, 1/29/22

Career: 4, at Florida Atlantic, 11/16/21

Season: 4, at Florida Atlantic, 11/16/21 2\*, at Georgia Tech, 1/29/22

Free Throw Attempts

Career: 28, vs. Georgia Tech, 2/9/22 Season: 28, vs. Georgia Tech, 2/9/22 28, vs. Georgia Tech, 2/9/22

\* Recorded more than once with most recent listed + NCAA Tournament

served as the team captain ... Averaged 15.4 points, 7.2 rebounds and 6.8 assists per game, en route to Class AA All-NEPSAC honors ... Went to his hometown Arlington High School (Mass.) for two years ... Played on the soccer team as a sophomore ... The Detroit Pistons' Hamidou Diallo also graduated from Putnam, while the Milwaukee Bucks' Pat Connaughton also hails from Arlington, Mass.

Personal: Full name is Bensley Ralph Joseph ... Goes by Benz ... Born Feb. 18, 2002, in Miami ... Lived in Miami for the first eight months of his life, before moving to Massachusetts ... Mother is Rachel Lamonge ... Does not have any siblings ... Majoring in entrepreneurship ... Favorite athlete is Damian Lillard because he is a realist on and off the court, as well as a reliable late-game player ... Best sports memory is hitting a buzzer-beating jump-shot against Canterbury School as a junior and getting mobbed by his teammates ... Committed to Miami over Boston College, Georgetown, Marquette and Providence ... Chose Miami because he felt the staff valued his game and showed the most interest.

CAREER	STAT	ISTIC	cs		Tota			3-Po	int		Free	Throws	S		Rebo	ounds						Scoring					
Year	GP	GS	Min	Avg	FG	FGA	Pct	FG	FGA	Pct	FT	FTA	Pct	Off	Def	Tot	Avg	PF	FO	Ast	TO	Blk	StI	Pts	Avg		
2021-22	35	0	463	13.2	25	73	.342	15	37	.405	15	18	.833	10	47	57	1.6	38	0	27	23	3	16	80	2.3		
TOTAL	35	0	463	13.2	25	73	.342	15	37	.405	15	18	.833	10	47	57	1.6	38	0	27	23	3	16	80	2.3		





# KAMERON McGusty

# 23

SIXTH-YEAR REDSHIRT SENIOR | GUARD | 6-5 | 190

Opposition North Florida

Purdue

**FGCU** 

Pittsburgh

at Virginia Tech

Clemson North Carolina at NC State

at Boston College Louisville

at Syracuse

Notre Dame

at Florida State at Wake Forest Duke

Virginia Tech at Notre Dame Georgia Tech

Florida State

at Clemson

at Virginia Boston College

vs. Pittsburgh

Opposit

vs. Arkansas

vs. Portland

UTSA

TCU

Kansas

at Texas

Texas

West Virginia at Iowa State

at Texas Tech

at Kansas Kansas State

at Baylor

Iowa State

vs. Rhode Island

vs. USC

at Wichita State

Northwestern

at TCU Oklahoma State

at West Virginia Texas Tech

at Oklahoma State

Northwestern State

vs. Clemson vs. Georgia Tech

2017-18 (at Oklahoma)

Opposition Louisville

at UCF

5

12 8 12

Louisville Florida Atlantic

vs. UConn at Illinois Alabama A&M

vs. Temple Coppin State at Clemson Duke

at Louisville

Pittsburgh at NC State

at Duke

Florida State

Virginia Tech at Pittsburgh

at Florida State Boston College

Wake Forest

at Virginia Tech at Notre Dame at Georgia Tech Virginia Syracuse vs. Clemson

Opposition
Northwestern State
vs. Tulane

vs. Northern lowa

Abilene Christian Northern Colorado

vs Clemson

at Wisconsin

Oral Roberts Wichita State

Memphis

vs. Auburn

Kansas Texas Tech

Iowa State at Texas Florida Oklahoma State

at Kansas State

at West Virginia

at Texas Tech

West Virginia at Iowa State

at Baylor Kansas State

at Kansas

vs. TCU

TCU

at Oklahoma State

Texas

NC State

at North Carolina

13 21 12

28 15 12

21 5 11

13

21 10 22

16 11 13

22

2016-17 (at Oklahoma)

3 6 10

#### Katy, Texas | Oklahoma | Sunrise Christian Academy (Kan.)

21 12 15

29 15

20 7

2021-22

Opposition Canisius UCF

at Florida Atlantic

Florida A&M vs. Dayton vs. North Texas

vs. Alabama

at Penn State

Lipscomb

Stetson NC State

vs. Fordham

Wake Forest

at Duke at Florida State

North Carolina

Florida State at Virginia Tech

at Georgia Tech

Notre Dame

at Virginia Georgia Tech at Wake Forest

Virginia at Pittsburgh

Virginia Tech at Boston College at Syracuse

vs. Boston College vs. Duke vs. USC vs. Auburn

vs. Iowa State vs. Kansas

- 20-Point Games: 27 (21 at Miami; 14 in 2021-22)
- 10-Point Games: 97 (69 at Miami; 34 in 2021-22)
- 10-Rebound Games: Seven (all at Miami; five in 2021-22)
- Five-Assist Games: Seven (all at Miami; four in 2021-22)
- Double-Doubles: Seven (all at Miami; five in 2021-22)
- Experienced, multi-dimensional offensive player who is counted upon as a leader on and off the court
- After getting in the best shape of his life, as well as improving his athletic ability. 3-point range and overall game in advance of the 2020-21 season, continued to further that development heading into
- Dropped body fat by eight percent (12 to four) between August 2019 and October 2021, while upping his vertical jump by seven
- Recorded the first double-digit rebounding output (10) and first double-double of his career in his first road game at Miami, a victory
- Earned Co-ACC Player of the Week distinction on 12/23/19 after averaging 20.0 points on 58.3 percent shooting to go along with 7.5 boards in Miami's wins over Temple (12/17/19) and Coppin State
- Averaged 15.6 points in wins and 8.8 points in losses during the 2019-20 season, plus missed three additional defeats due to back spasms
- Scored 15 points of his 18 points in the second half in the win over Purdue (12/8/20) to help Miami rally back from down by 20, including giving the team the lead on a pair of free throws with 1:36 left, notching a three-point play with 42.3 ticks to go and icing the game with two more free throws with three seconds left
- After missing seven of the prior eight games due to a right hamstring injury, returned to action at Syracuse (1/19/21) and scored nine points to surpass 1,000 total in his career, reaching quadruple digits in his 97th collegiate outing
- Of his career-high seven assists at Clemson (2/27/21), five came in the first 11 minutes alone, already good for a career best
- Logged 14 points and four assists in the ACC Tournament wins over both Pittsburgh (3/9/21) and Clemson (3/10/21), giving him six outings in a span of seven games with at least four assists after previously reaching that mark only three times as a collegian
- Tallied game highs in points (25) and rebounds (season-high-tying seven) in the ACC Tournament quarterfinals against Georgia Tech (3/11/21), finishing 10-of-16 from the floor to set a career best in makes, as well as tying for the third-most points and second-most made field goals by a Hurricane in ACC Tournament play
- Earned 2021 ACC All-Tournament Second Team honors by averaging 17.7 points (No. 10 overall, third among those who played multiple games) and 36.5 minutes per game (ninth overall, fourth among those who played multiple games) and tying for the second-most made field goals in a game
- According to KenPom, committed just 1.21 fouls per 40 minutes in 2020-21, good for the 11th-fewest of any DI player, trailing only Baylor's MaCio Teague at the Power Five level
- Opened 2021-22 with the third double-double and first 20-point, 10-rebound performance of his career, connecting on his first four 3-pointers in the win over Canisius (11/9/21)
- Notched his fourth 20-point outing in a six-game span (dating back to 2020-21) when he scored a career-high-tying 28 points versus UCF (11/13/21), setting career bests in free throws made (14) and attempted (17) after drawing 10 fouls, with the 17 attempts tied for the third-most by a Hurricane since the program rebirth (1985-86)
- Shot 12-of-14 at the line at Florida Atlantic (11/16/21), making him 26-of-31 from the stripe over a two-game stretch after never previously surpassing eight FTM or 10 FTA in an outing
- Posted an 18-point, career-high 12-rebound double-double in the ESPN Events Invitational win over
- North Texas (11/26/21), finishing 10-of-11 from the line, marking his third time in the first six games of 2021-22 he made double-digit free throws
- After logging three double-doubles in 111 games through his first four active collegiate seasons, notched his third in the first seven games of 2021-22, including his
- second in a row, by recording 21 points and 10 rebounds versus No. 10/9 Alabama (11/28/21) in the ESPN Events Invitational
- Set career highs in points (29), made field goals (12) and blocked shots (three) in the win over Lipscomb (12/8/21), finishing 12-of-19 from the floor and 4-of-7 on 3-pointers in just 31 minutes
- Scored 27 points on 9-of-12 shooting, including a 6-of-8 clip from deep that featured a 6-of-6 mark to start, in the win over Stetson (12/20/21), becoming the first Hurricane in Jim Larrañaga's tenure to make six 3-pointers on just eight attempts and the first Miami player to do so since Rion Brown (3/2/11 vs. Maryland)
- One of two ACC players in the last five years, alongside Virginia's Kyle Guy on 3/14/19 versus NC State, to score 25-plus points in a game while making nine-plus field goals and six-plus 3-pointers, and shooting over 75 percent in both categories, while only one other ACC player during that stretch, Duke's Matthew Hurt on 12/4/20 against Bellarmine, has achieved even the shooting numbers
- Notched his fourth double-double of the season with a 20-point, 11-rebound performance versus NC State (12/29/21), adding a season-high five assists in the win
- Shot 10-of-11 from the line against Wake Forest (1/1/22), becoming the first DI player this season to make 10 free throws in a game on four occasions and the second to attempt 11 free throws in four outings
- Averaged 17.5 points, 9.5 rebounds, 4.0 assists and 2.0 steals per game in wins over NC State (12/29/21) and Wake Forest (1/1/22) to win ACC Player of the Week (1/3/22) and become the third Hurricane to win the award multiple times, joining Jack McClinton (thrice) and Durand Scott (twice), with McClinton the only other one to do so in multiple seasons
- With Miami trailing by one at second-ranked Duke (1/8/22), converted a contested driving layup with 20 seconds left to put the Hurricanes up for good in the upset victory
- Eclipsed 1,500 collegiate points on a fast-break basket with 13:44 left on the first-half clock at Florida State (1/11/22) in his 128th collegiate appearance
- Posted his fifth double-double of the season with a 20-point, 10-rebound outing in the 28-point victory over North Carolina (1/18/22), adding four assists and a season-best four steals
- Totaled 19 points, including 17 in the final 15 minutes, in the win at Virginia Tech (1/26/22), adding seven rebounds and a season-high-tving five assists
- Scored 21 points on 9-of-13 shooting, tying his top mark for made field goals in ACC play, at Virginia (2/5/22) and became the 43rd Hurricane to eclipse 1,000 points, including the 28th in three or fewer seasons and the 12th to do so under Jim Larrañaga
- Tallied 19 points on 8-of-16 shooting, including 15 on a 7-of-10 clip in the second half, in the win at Syracuse (3/5/22) to finish with 118 made field goals in ACC play this season, setting a new program record
- First player in program history named a finalist for the prestigious Senior CLASS Award and the lone ACC player to make the cut in 2021-22
- Third player in program history to earn First Team All-ACC honors, joining Jack McClinton (2007-08 and 2008-09) and Shane Larkin (2012-13)

McGUSTY CAREER / SEASON HIGHS R (Includes two years at University of Oklahoma) 3 Career 29, vs. Lipscomb, 12/8/21 Quinnipiac vs. Missouri State vs. Florida

Season: 29, vs. Lipscomb, 12/8/21 27, vs. Boston College, 3/5/21 Rebounds

Career: 12~, vs. North Texas, 11/26/21 Season: 12~, vs. North Texas, 11/26/21 ACC: 11, vs. NC State, 12/29/21

Assists

Career: 7, at Clemson, 2/27/21 Season: 6, at Louisville, 2/16/22 ACC: 7, at Clemson, 2/27/21

Steals

Career: 5, vs. Texas, 2/14/17 Season: 4+\*, vs. Iowa State, 3/25/22 ACC: 4\*, vs. Virginia Tech, 2/26/22

**Blocked Shots** 

Career: 3, vs. Lipscomb, 12/8/21 Season: 3, vs. Lipscomb, 12/8/21 ACC: 2, at Virgii Field Goals Made 2, at Virginia, 2/5/22

Career: 12, vs. Lipscomb, 12/8/21 Season: 12, vs. Lipscomb, 12/8/21 9\*, at Virginia, 2/5/22

Field Goal Attempts

Career: 19<sup>^\*</sup>, vs. Duke, 3/11/22 Season: 19<sup>^\*</sup>, vs. Duke, 3/11/22 ACC: 18, at Clemson, 12/31/19

3-Point Field Goals Made Career: 6, vs. Stetson, 12/20/21 Season: 6, vs. Stetson, 12/20/21 4, vs. Boston College, 3/5/21

3-Point Field Goal Attempts Career: 9<sup>^</sup>, vs. Clemson, 3/11/20 Season: 8\*, vs. Georgia Tech, 2/9/22 8, vs. Georgia Tech, 2/9/22 Free Throws Made

Career: 14, vs. UCF, 11/13/21

Season: 14, vs. UCF, 11/13/21 10, vs. Wake Forest, 1/1/22 Free Throw Attempts

Career: 17, vs. UCF, 11/13/21 Season: 17, vs. UCF, 11/13/21 11, vs. Wake Forest, 1/1/22

Minutes

Career: 44\*, at Virginia Tech, 2/19/20 Season: 43<sup>^</sup>, vs. Boston College, 3/10/22 44, at Virginia Tech, 2/19/20

- \* Recorded more than once with most recent listed
- + NCAA Tournament ^ ACC Tournament

**@CANESHOOPS GAME 37** 20

# KAMERON McGusty



- Finished the regular season top-five in the ACC in steals (1.8; third), made free throws (116; co-third), scoring (17.5; fourth) and free-throw percentage (82.9; fifth)
- Scored 24 points on 11-of-19 shooting against seventh-ranked Duke (3/11/22) in the conference semifinals, good for the second-most makes in an ACC Tournament game in program history and one shy of his career high
- Earned ACC All-Tournament First Team honors after tying for fourth in scoring (20.0), placing second in minutes (40.4) and ranking No. 14 in field-goal percentage (54.8), making him the second two-time ACC All-Tournament designee in program history, alongside Durand Scott (2010 & 2013), as well as the third Hurricane to tally first-team distinction (Scott in 2010 & 2013 and Shane Larkin in 2013)
- First Hurricane to earn NABC All-District honors since Sheldon McClellan in 2016 and first to garner first-team status since Kenny Kadji and Shane Larkin in 2013
- Posted 20 points, six rebounds, four assists and four steals in the NCAA Tournament win over second-seeded Auburn (3/20/22), tying the program's single-game NCAA Tournament mark in the latter category, while also shooting 10-of-18 from the floor to become the third Hurricane with double-digit made field goals in an NCAA Tournament contest
- Poured in 27 points, the fourth-most by a Hurricane in an NCAA Tournament game, in the Sweet 16 win over No. 11-seeded lowa State (3/25/22), shooting 10-of-18 from the floor to tie his own third-place mark on Miami's NCAA Tournament single-game leaderboard and notching four steals to tie his mark and that of multiple others atop Miami's NCAA Tournament single-game list

As a Sixth-Year Redshirt Senior (2021-22): First Team All-ACC ... Associated Press First Team All-ACC ... NABC First Team All-District 2 ... ACC All-Tournament First Team ... Senior CLASS Award Finalist ... ACC Player of the Week (1/3)

#### As a Redshirt Senior (2020-21): ACC All-Tournament Second Team

Season did not count towards eligibility due to COVID-19 pandemic ... Appeared in 20 games, missing seven due to injury, and made 18 starts ... Averaged 13.3 points, 3.8 rebounds, 2.8 assists and 1.3 steals per outing ... Ranked second on the team in points, assists, steals and minutes (33.2) per game ... One of 15 ACC players with multiple 25-point performances ... Tied for the third-most points (25) and second-most made field goals (10) by a Hurricane in an ACC Tournament game ... Scored double-digit points in 14 contests, with 15-plus in six, 20-plus in two, both within the last four games ... Grabbed five-plus rebounds eight times ... Dished out four-plus assists on seven occasions, with a high of seven ... Played at least 30 minutes 16 times, with 35-plus in his final 13 outings and 39-plus twice ... Led Miami in assists nine times and scoring six times, both second-most on the team, as well as in steals six times and rebounds once ... Totaled 10 points, seven rebounds and four assists in the season opener against North Florida (11/29) ... Helped Miami overcome a 20-point deficit in the win over Purdue (12/8), notching 18 points and five boards ... Suffered a hamstring injury just 4.33 into the game against FGCU (12/12), keeping him out for the remainder of the contest and seven of the eight ensuing affairs ... Scored 20 points on 8-of-15 shooting versus Notre Dame (1/24) ... Totaled 13 points, going 3-of-6 from deep, and notching three steals at No. 16 Florida State (1/27) ... Posted 17 points, finishing 7-of-12 overall and 3-of-4 on 3-pointers, at Wake Forest (1/30), adding five rebounds ... Registered 18 points in a season-high 41 minutes against No. 16 Virginia Tech (2/6) ... Compiled 12 points, five rebounds, three assists and a season-high three steals at No. 16 Virginia (3/1) ... Poured in 25 points—shooting 9-of-12 overall, 4-of-7 from deep and 5-of-5 at the line—in 39 minutes versus Boston College (3/5) in the final game of the regular season, adding six rebounds, five assists and two steals ... T

#### As a Redshirt Junior (2019-20): Co-ACC Player of the Week (12/23)

Played in 28 games, missing three due to injury, and earned 21 starts, including in each of the first 18 affairs before getting hurt ... Averaged 12.5 points, third on the team, 4.0 rebounds and 1.6 assists over 29.4 minutes, also third-best on the roster, per game ... Shot 43.5 percent from the floor, second among Hurricanes ... Tenth Hurricane—13th honor—to win ACC Player of the Week, including the first since Tonye Jekiri on 11/23/15 ... Tied for the most points (28) and assists (six) in a game by a Hurricane, as well as posted the second-highest minute total (44) ... Scored in double figures 21 times, with 15-plus in 10 appearances and 20-plus in four ... Grabbed five-plus rebounds 10 times, including doing so in six of the first 11 games, and notched 10 twice ... Played 30-plus minutes 15 times, 35-plus 10 times and 40-plus thrice ... Paced Minutes ... Scored 12 points against fifth-ranked Louisville (11/5) in his Miami debut ... Notched a double-double with 17 points and a career-high 10 boards in 35 minutes at UCF (11/12) ... Scored 22 points on 7-of-11 shooting from the floor, including 4-of-6 from deep, and a 4-of-4 mark at the line against Quinnipiac (11/16) ... Totaled 19 points and five boards versus Missouri State (11/21) in the Charleston Classic ... Posted 21 points and six rebounds against Alabama A&M, shooting 9-of-15 from the floor ... Tallied his second double-double in the win over Temple (12/17) at the Barclays Center, posting 12 points and a career-high-tying 10 rebounds ... Poured in 28 points on 9-of-11 shooting from the floor, with a 5-of-7 mark from deep and 5-of-6 tally at the line against Coppin State (12/21), setting career highs in points, made field goals and made 3-pointers, as well as a season high in steals (three) ... Notched 15 points in 41 minutes in the overtime win at Clemson (12/31) ... Compiled 18 points and seven boards at No. 13/11 Louisville (117) ... Scored 19 points on 8-of-12 shooting versus after returning for one game, at Pittsburgh (2/2) and against NC State (2/

As a Junior (2018-19): Transferred from the University of Oklahoma ... Sat out season in accordance with NCAA transfer rules.

#### As a Sophomore at Oklahoma (2017-18): Preseason All-Big 12 Team Honorable Mention

Played in 32 games, making eight starts ... Averaged 8.0 points per game in 18.5 minutes per game ... Shot 42.3 percent from field, 33.3 percent from 3-point range and 75.0 percent from free-throw line ... Averaged 8.1 points and shot 40.0 percent (20-50) from 3-point range in Big 12 play ... Had nine games of double-digit scoring, including two games with 20-plus points ... Shot 4-of-6 from the field to score nine points against Omaha (11/12) ... Sunk a pair of 3-pointers and scored eight points against USC (12/8) ... Led Oklahoma reserves with a then-season-high 13 points at Wichita State (12/16), making 3-of-6 attempts from behind the arc ... Produced a career-high-tying 22 points against TCU (12/30) ... Came off bench to shoot 3-of-3 from deep and score 13 points at Texas Tech (2/13) ... Tied his career high with 22 points at Kansas (2/19) ... Scored 18 points with 4-of-7 3-point shooting against lowa State (3/2) ... Started and scored nine points in the NCAA Tournament Round of 64 against Rhode Island (3/15).

#### As a Freshman at Oklahoma (2016-17): All Big-12 Team Honorable Mention ... Big 12 All-Newcomer Team ... Big 12 Newcomer of the Week (3/5)

Played in all 31 games with 17 starts ... Averaged 10.9 points and 2.2 rebounds in 24.9 minutes ... Shot 43.0 percent from the field, 35.2 percent from 3-point range and 77.8 percent from the line ... During conference play, led the Sooners with 14.4 points (No. 12 in Big 12), 2.3 rebounds and 1.0 steal in 30.7 minutes per game ... Shot 30-of-79 (38.0 percent) from 3-point range in Big 12 games (No. 11 in Big 12) ... First Oklahoma freshman to earn All-Big 12 honors and All-Newcomer status since Tommy Mason-Griffin in 2009-10 ... Finished third in conference scoring among freshmen ... Had a double-figure scoring streak of 15 consecutive outings (Jan. 3-Feb. 21), the longest streak by a Sooner freshman since Jeff Webster (22) in 1990-91 and longest by any Big 12 freshman on the season ... Shot 4-of-4 from the field to score 11 points in first true road game at Wisconsin (12/3) ... Logged 20 points, shooting 5-of-9 from the field and 2-of-3 from 3-point range while making 8-of-9 foul shots, against Kansas State (1/7) ... Made his starting debut versus Kansas (1/10), scoring a team-best 13 points ... Notched 17 points at seventh-ranked West Virginia (1/18) ... Tallied 21 points at Texas (1/23) ... Posted 19 points against lowa State (1/21) ... Recorded a career-high 22 points against Oklahoma State (1/30) ... Scored 14 points against Kansas (2/27) ... Tied a career best with 22 points versus TCU (3/4).

High School: Graduated from Sunrise Christian Academy (Kan.) ... Consensus four-star, top-55 recruit ... Ranked as the No. 46 prospect, including the No. 10 shooting guard, by ESPN ... Tabbed as the No. 47 overall player, including seventh among shooting guards, by 247Sports, which placed him No. 41 on its composite list ... Listed as the nation's No. 51 recruit by Rivals ... Attended Seven Lakes High School (Texas) the first three years of his prep tenure ... Averaging 22 points, five rebounds and three rebounds as a junior, winning district offensive player of the year honors and helping team reach the third round of the state playoffs ... Became the first player in his district to win MVP as a sophomore after leading Seven Lakes to a perfect 14-0 mark in district play ... NBA standout Buddy Hield and former Miami basketball player Raphael Akpjeiori also attended Sunrise Christian Academy.

Personal: Full name is Kameron Alexander McGusty ... Goes by Kam ... Born Sept. 9, 1997 ... Parents are Kerol McGusty and Julie Winn ... Father played basketball at Stephen F. Austin ... Mother is a talent acquisition manager ... Has a younger half-sister, Kylie, a younger stepsister, Jayden, and a younger stepbrother, Jackson ... Graduated from Miami in May 2021 after majoring in sport administration with a minor in sociology ... Currently pursuing a second bachelor's degree as an exploratory arts and sciences major ... Favorite athlete is LeBron James because of his influence ... Chose Miami because of the opportunity to play and accomplish his goals ... Committed to Miami over Houston and Virginia Tech.

CAREER	STAT	ISTIC	cs				3-Po	int		Free	Throws	5		Rebo	unds						Scoring					
Year	GP	GS	Min	Avg	FG	FGA	Pct	FG	FGA	Pct	FT	FTA	Pct	Off	Def	Tot	Avg	PF	FO	Ast	TO	Blk	Stl	Pts	Avg	
2016-17*	31	17	771	24.9	125	291	.430	38	108	.352	49	63	.778	12	55	67	2.2	41	0	27	48	8	24	337	10.9	
2017-18*	32	8	592	18.5	90	213	.423	34	102	.333	42	56	.750	12	50	62	1.9	34	0	11	26	1	11	256	8.0	
2018-19	DNF	)																								
2019-20	28	21	824	29.4	130	299	.435	38	116	.328	51	68	.750	13	98	111	4.0	35	0	44	64	5	19	349	12.5	
2020-21	20	18	664	33.2	98	220	.445	24	75	.320	46	56	.821	10	65	75	3.8	20	0	56	49	1	25	266	13.3	
2021-22	36	36	1226	34.1	228	477	.478	61	168	.363	123	152	.809	24	153	177	4.9	76	0	88	68	9	66	640	17.8	
OKLA.	63	25	1363	21.6	215	504	.427	72	210	.343	91	119	.765	24	105	129	2.0	75	0	38	74	9	35	593	9.4	
MIAMI	84	75	2714	32.3	456	996	.458	123	359	.343	220	276	.797	47	316	363	4.3	131	0	188	181	15	110	1255	14.9	
TOTAL	147	100	4077	27.7	671	1500	.447	195	569	.343	311	395	.787	71	421	492	3.3	206	0	226	255	24	145	1848	12.6	
* - at I Iniv	at University of Oklahoma																									





# JORDAN MILLER

#11

FOURTH-YEAR JUNIOR | GUARD | 6-7 | 195

#### Middleburg, Va. | George Mason | Loudoun Valley

- 20-Point Games: Eight (two in 2021-22)
- 10-Point Games: 67 (17 in 2021-22)
- 10-Rebound Games: 12 (three in 2021-22)
- Five-Assist Games: Two (zero in 2021-22)
- Double-Doubles: Nine (two in 2021-22)

- Extremely confident player who can hit open shots and is an outstanding offensive rebounder
- Fun person to play with because of his high basketball IQ, as he makes good decisions on both ends of the court and is an ideal fit for what Miami needs
- In his first ACC game, scored a season-high 13 points against Clemson (12/4/21), shooting 3-of-5 from 3-point range after making two prior long-range shots all season, including hitting the go-ahead 3-pointer with 2:55 left
- Against Lipscomb (12/8/21), became the second DI player this season to tally 12pts/7reb/5stl/3blk/2ast in a game, joining Utah Valley's Fardaws Aimaq (12/1/21 vs. BYU)
- Also became the first DI player to reach each of those figures without recording a turnover in over eight years, dating back to 11/8/13 when Utah's Delon Wright did so against non-DI Evergreen State, as well as the first to do so versus a DI program since Charleston Southern's Kelvin Martin on 12/17/11 against the College of Charleston
- Grabbed a season-high 11 rebounds versus Stetson (12/20/21), marking the second time a Hurricane eclipsed 10 boards this year
- Scored a season- and game-high 25 points, tied for the third-most of his career, in the win over NC State (12/29/21), finishing 9-of-16 from the floor, one shy of his career best in makes, and 4-of-6 on 3-pointers, a season high in makes
- Posted 17 points on 7-of-9 shooting, including a 3-of-5 clip from deep, in the victory against Wake Forest (1/1/22) and, with his first basket of the game, eclipsed 1,000 points as a collegian in his 83rd appearance
- Tabbed by ESPN's Seth Greenberg on 1/3/22 as a Co-National Player of the Week after averaging 21.0 points per game in the triumphs over NC State and Wake Forest
- Totaled 11 points, eight rebounds and a career-high six steals in the win over Syracuse (1/5/22), the latter mark then then tying for the most ever by a Miami player in an ACC game and third-most in any game, as well as the top figure by a Hurricane in over six years, dating back to 1/2/16 when Angel Rodriguez had six versus Syracuse
- Scored 17 points in the victory at second-ranked Duke (1/8/22) and grabbed an offensive rebound with 34 seconds left that led to the game-winning basket with 20 ticks remaining
- Posted 18 points, including 14 in the first half, on 7-of-9 shooting in the win at Virginia Tech (1/26/22), adding seven rebounds, two assists and two blocks
- Notched a season-high four assists and a career-best seven steals at Virginia (2/5/22), the latter figure tying for the most ever by a Hurricane in ACC play, matching the second-highest total in any game in program history, tying the John Paul Jones Arena record and setting the top mark for a visitor at the

2021-22			
Opposition 2021-22	Р	R	A
Canisius	5	4	1
UCF	4	4	C
at Florida Atlantic	2	7	1
Florida A&M	9	7	1
vs. Dayton	6	5	1
vs. North Texas	6	5	1
vs. Alahama	6	5	0
at Penn State	5	5	1
Clemson	13	2	1
Lipscomb	12	7	2
vs. Fordham	8	9	1
Stetson	1	11	1
NC State	25	5	C
Wake Forest	17	1	2
Svracuse	11	8	1
at Duke	17	5	0
at Florida State	9	6	1
North Carolina	2	6	1
Florida State	2	6	1
at Virginia Tech	18	7	2
at Georgia Tech	13	8	2
Notre Dame	8	6	2
at Virginia	2	2	4
Georgia Tech	-	-	-
at Wake Forest	8	6	1
at Louisville	10	7	2
Virginia	15	6	0
at Pittsburgh	12	5	2
Virginia Tech	6	6	0
at Boston College	18	6	1
at Syracuse	25	13	1
vs. Boston College	13	3	0
vs. Duke	17	13	1
vs. USC	6	4	1
vs. Auburn	12	3	2
vs. Iowa State	-	-	-
vs. Kansas			

Opposition vs. Queens (NC)	<u>Р</u> 11	<u>R</u>	_ <u>A</u>
vs. Belmont		9	0
vs. Howard	30		2
VMI	-	-	-
Towson	_	_	-
Norfolk State	6	2	4
at UMass	26	8	5
at Dayton	15	5	2
VCU	6	3	0
Richmond	8	4	3
La Salle	10	8	1
at Rhode Island	22	5	2
St. Joseph's	17		2
at St. Joseph's	18	5	1
at St. Bonaventure	19	5	1
at Dayton	16		1
Fordham	16	3	4
at VCU	15		2
George Washington	14		
La Salle	13		5
vs. George Washington			
vs. Davidson	15	4	0

2019-20 (at George				2018-19 (at George Mason)	
Opposition	P	R	<u>A</u>	Opposition P R	_ <u>A</u>
Navy	9	2	3	Penn	-
Longwood	8	3	0	American	-
LIU	25	5	0	at Georgia Southern	-
James Madison	12	6	3	Southern	-
Loyola (MD)	23	8	0	NC Central	-
at Maryland	6	2	1	vs. Cincinnati	-
vs. Old Dominion	7	9	0	vs. Baylor	-
vs. Nebraska	20	8	1	Morgan State	-
vs. New Mexico State	8	3	0	at William & Mary	-
Jacksonville State	19	5	0	Vermont	-
American	8	3	0	James Madison	-
UMBC	17	5	0	Navy	-
at TCU	15	3	0	at Kansas State	-
VCU	11	3	3	at St. Joseph's	-
St. Bonaventure	8	2	2	St. Bonaventure	-
at La Salle	13	3	2	Davidson	-
at George Washington	12	6	1	at Rhode Island 14 1	0
Richmond	12	1	2	at UMass 7 3	- 1
UMass	9	7	0	Fordham 9 3	0
at Davidson	1	4	1	at Dayton 5 5	0
Rhode Island	11	7	1	George Washington 4 3	0
at St. Bonaventure	15	8	4	at VCU 14 13	- 1
at UMass	12	4	2	at Richmond 14 8	- 1
at VCU	11	4	2	La Salle 8 6	0
George Washington	11	4	2	UMass 10 6	- 1
at Richmond	11	9	2	at St. Bonaventure 10 5	- 1
St. Joseph's	10	6	4	Duquesne 9 11	0
Dayton	13	10	2	Richmond 13 10	- 1
at Duquesne	19	11	1	at Saint Louis 15 9	- 1
Saint Louis	13	5	1	VCU 11 10	0
at Fordham	17	5	4	at George Washington 17 9	- 1
vs. St. Joseph's	19	7	2	vs. George Washington 4 10	- 1
				vs. St. Bonaventure 13 8	2

MILLER CAF	REER / SEASON HIGHS
(includes three	years at George Mason University
Dointo	

Career: 30~, vs. Howard, 11/28/20 Season: 25\*, at Syracuse, 3/5/22 ACC: 25\*, at Syracuse, 3/5/22

Rebounds
Career: 15, vs. George Washington, 2/24/21
Season: 13^\*, vs. Duke, 3/11/22
ACC: 13, at Syracuse, 3/5/22

Assists
Career: 5\*, vs. La Salle, 2/27/21
Season: 4, at Virginia, 2/5/22

Season: 4, at Virginia, 2/5/22
ACC: 4, at Virginia, 2/5/22
Steals
Career: 7, at Virginia, 2/5/22

Career: 7, at Virginia, 2/5/22 Season: 7, at Virginia, 2/5/22 ACC: 7, at Virginia, 2/5/22 Blocked Shots

Career: 3, vs. Lipscomb, 12/8/21 Season: 3, vs. Lipscomb, 12/8/21 ACC: 2\*, at Virginia Tech, 1/26/22 Field Goals Made

Career: 10\*, at Syracuse, 3/5/22 Season: 10, at Syracuse, 3/5/22 ACC: 10, at Syracuse, 3/5/22

Field Goal Attempts
Career: 18\*, vs. St. Joseph's, 1/20/21
Season: 16, vs. NC State, 12/29/21
ACC: 16, vs. NC State, 12/29/21

**3-Point Field Goals Made**Career: 8~, vs. Howard, 11/28/20
Season: 4, vs. NC State, 12/29/21
ACC: 4, vs. NC State, 12/29/21

3-Point Field Goal Attempts Career: 10-, vs. Howard, 11/28/20 Season: 6, vs. NC State, 12/29/21 ACC: 6, vs. NC State, 12/29/21 Free Throws Made

Career: 11, vs. Loyola (MD), 11/19/19 Season: 5, at Syracuse, 3/5/22

ACC: 5, at Syracuse, 3/5/22
Free Throw Attempts
Career: 15, at UMass, 12/30/20
Season: 6+ vs. Iowa State 3/25/22

Season: 6+, vs. Iowa State, 3/25/22 ACC: 5\*, at Syracuse, 3/5/22 Minutes Career: 48, vs. St. Joseph's, 1/20/21

Season: 39<sup>A</sup>, vs. Boston College, 3/10/22 ACC: 37, vs. NC State, 12/29/21

- \* Recorded more than once with most recent listed
- ^ ACC Tournament
- ~ Regular season game at neutral site

venue

- After appearing in each of the first 23 games of the season and starting 20 of them, missed Miami's win over Georgia Tech (2/9/22) due to a right knee injury
- Totaled 15 points and six rebounds against Virginia (2/19/22), finishing 7-of-11 from the floor
- Scored 18 points on 8-of-10 shooting in the win at Boston College (3/2/22), finishing one shy of his then-season high for made field goals
- Tallied a season-high-tying 25 points on 10-of-13 shooting, equaling a career best in makes, and grabbed a season-high 13 rebounds at Syracuse (3/5/22) to notch his first double-double as a Hurricane, as well as scored the final six points in the last 25 seconds of the game to lead Miami to victory
- Scored 13 points on 6-of-8 shooting, the second-best field-goal clip in an ACC Tournament contest in program history, against Boston College (3/10/22) and scored the game-winning basket on a run-out layup to beat the buzzer in overtime
- Posted a 17-point, 13-rebound double-double against seventh-ranked Duke (3/11/22) in the ACC Tournament semifinals, matching his season high in boards and placing second on the program's single-game ACC Tournament leaderboard
- Finished the ACC Tournament co-fifth in offensive rebounding (3.0), seventh in field-goal percentage (60.9), seventh in steals (2.5), seventh in minutes (38.1), co-ninth in rebounding (8.0), co-No. 18 in scoring (15.0)
- Logged a co-game high four steals in the victory over seventh-seeded USC (3/18/22) to match the program record in an NCAA Tournament outing

# JORDAN MILLER



- Posted 12 points, three rebounds, two assists, two steals and two blocks in the NCAA Tournament win over second-seeded Auburn (3/20/22), while holding Jabari Smith, a Second Team All-American, to 3-of-16 shooting
- Scored 16 points and shot a perfect 6-of-6 in the Sweet 16 victory over No. 11-seeded lowa State (3/25/22), becoming the first Hurricane to make at least six field goals in an NCAA Tournament contest without a miss

#### As a Junior at George Mason (2020-21): Third Team All-Atlantic 10 ... DC Paradise Jam All-Tournament Team

Played in 20 of 22 games, logging 18 starts ... Led the team in points (15.8), rebounds (6.1) and minutes (32.9) per outing, while placing third in both assists (2.0) and steals (1.0) ... Finished sixth in the A-10 in offensive rebounds per game (2.4), as well as No. 10 in scoring and No. 11 in field goal percentage (46.3) ... Scored in double figures 17 times, with 15-plus on 13 occasions and 20-plus thrice ... Grabbed five boards in 13 games, with eight-plus in seven of them, reaching double digits twice ... Played 30-plus minutes 16 times, with 35-plus in nine games and over 40 twice ... Compiled two double-doubles ... Posted 19 points, nine rebounds and a career-high-tying nine steals against Belmont (11/27), shooting 8-of-15 ... Set career highs in points (30) and made 3-pointers, while tying a career best in made field goals, against Howard (11/27), finishing 8-of-10 from deep after making his first six attempts and going 10-of-15 overall, as well as logging eight rebounds ... Notched 26 points, eight rebounds and a career-best five assists in a then-career-high 41 minutes at UMass (12/30), finishing 10-of-15 at the line to set a career high in attempts ... Scored 15 points at Dayton (1/2) ... Logged 10 points and eight boards against La Salle (1/13) ... Recorded 22 points at Rhode Island (1/16), shooting 9-of-17 overall and 4-of-8 on 3-pointers ... Tallied 17 points and six boards in a career-best 48 minutes against St. Joseph's (1/20) ... Notched 18 points in 38 minutes at St. Joseph's (1/23) ... Scored 19 points in 13 minutes at St. Bonaventure (1/30) ... Put up 16 points at Dayton (2/5) ... Compiled 16 points on 7-of-11 shooting against Fordham (2/10) ... Registered 15 points, nine rebounds and three steals in 36 minutes during an overtime win at VCU (2/20) ... Logged a double-double with 14 points and a career-best 15 rebounds versus George Washington (2/24) ... Notched 13 points, a career-high-tying five assists and three steals against La Salle (2/27) to end the regular season ... Tallied a 19-poin

#### As a Sophomore at George Mason (2019-20): Cayman Islands Classic All-Tournament Team

Lone player to start all 32 games for the Patriots ... Led the team in minutes (32.4), while placing second in scoring (12.7) and third in both rebounding (5.3) and steals (1.1), as well as fourth in assists (1.4) ... Scored double-digit points in 23 games, with 15-plus in 10 and 20-plus in three ... Pulled down five-plus boards 18 times, with eight-plus in seven appearances and double figures twice ... Played at least 30 minutes in 24 games, reaching 35 in 16 of them and 38 in four ... Amassed two double-doubles ... Logged a then-career-best 25 points, shooting 10-of-18 to set a career high in makes, five rebounds and two blocks against LIU (11/13) ... Recorded 23 points and eight rebounds in 35 minutes versus Loyola (MD) (11/19), shooting 11-of-13 from the stripe to set a career best in makes and then-career-best in attempts ... Scored 20 points on 7-of-11 shooting against Nebraska (11/26), adding eight boards ... Tallied 19 points on 8-of-13 shooting, including a 3-of-4 clip from deep, versus Jacksonville State (12/3) ... Put up 17 points on 7-of-11 shooting against UMBC (12/21), adding three steals in 35 minutes ... Scored 15 points at TCU (12/30) ... Posted 13 points at La Salle (1/11) ... Recorded 12 points and six boards in 36 minutes at George Washington (1/15) ... Notched 11 points and seven rebounds against Rhode Island (1/28), the first of 12 straight double-digit showings to end the year ... Registered 15 points, eight rebounds and a season-high four assists in 38 minutes at St. Bonaventure (2/1) ... Compiled 11 points and nine boards in 36 minutes at Richmond (2/18) ... Amassed 10 points, six boards and a co-season-best four assists versus St. Joseph's (2/22) ... Tallied a 13-point, 10-rebound double-double against fourth-ranked Dayton (2/25) ... Followed that with another double-double at Duquesne (2/29), totaling 19 points and a then-career-high 11 rebounds in a then-career-best 39 minutes ... Notched 13 points and five boards against Saint Louis (3/4) ... Scored 17 points on 6-of-10 shooting in

As a Freshman at George Mason (2018-19): Appeared the final 17 games of the season, starting the last 16 ... Did not play in the first 16 contests due to an initial redshirt plan ... Led the team in rebounding (7.1), offensive rebounding (3.8) and field goal percentage (61.2), while placing third in scoring (10.4) ... Tallied double-digit points 10 times, with 15-plus twice ... Grabbed five-plus rebounds on 13 occasions, with eight-plus nine times and double digits five times ... Played 30-plus minutes in nine games, reaching 35 twice ... Amassed three double-doubles ... Debuted with a 14-point showing at Rhode Island (1/13), shooting 6-of-8 ... Earned his first start at UMass (1/16) and scored seven points ... Posted his first double-double with 14 points and a season-high 13 rebounds at VCU (2/2), shooting 6-of-8 ... Tallied 14 points on 7-of-8 shooting at Richmond (2/6), adding eight boards ... Recorded 10 points and six boards in a season-high 36 minutes against UMass (2/13) ... Had 10 points and five rebounds in 35 minutes at St. Bonaventure (2/17) ... Compiled nine points and 11 rebounds against Duquesne (2/23) ... Notched a 13-point, 10-rebound double-double against Richmond (2/27), shooting 6-of-9 ... Posted 15 points and 10 rebounds at Saint Louis (3/2), shooting 7-of-10 at the line to set season highs in both areas ... Registered an 11-point, 10-rebound double-double against VCU (3/5) ... Scored 17 points on 6-of-6 shooting at George Washington (3/9) in the regular season finale, adding nine boards ... Pulled down 10 rebounds in an A-10 Tournament first-round matchup with George Washington (3/14) ... Ended the year with a 13-point, eight-rebound showing against St. Bonaventure (3/15) in the A-10 Tournament quarterfinals.

High School: Graduated from Loudoun Valley High School ... Competed in the prestigious Capital Classic in 2018 ... Set his school's scoring record with over 1,700 career points ... Two-time VHSL all-state honoree ... Selected to *The Washington Post* First Team All-Met as a senior after helping his team to the state semifinals ... Named the VHSL 4A Player of the Year and a WaPo Second Team All-Met designee as a junior ... Led his team to a 30-1 record and the first state title in school history, notching a game-high 26 points in the championship ... Competed on the track & field team in the high jump and 200m ... Played on the AAU circuit with the D1SA Spartans.

Personal: Full name is Jordan Tyler Miller ... Born Jan. 23, 2000 in Anaheim, Calif., and moved to Virginia at age six ... Parents are Jeffery and Donna ... Has three older brothers: Jeffery Jr., Justyn and Jovon, the latter of whom played basketball at Ferrum College ... Majoring in communications studies with a minor in sport administration ... Favorite athlete is Kobe Bryant ... Best sports memory is winning a high school state title ... Chose Miami because he felt it was his best option and the staff showed him they really cared.

CAREER	STAT	ISTIC	cs		Total			3-Po	int		Free	Throw	s		Rebo	unds							Scor	ing	
Year	GP	GS	Min	Avg	FG	FGA	Pct	FG	FGA	Pct	FT	FTA	Pct	Off	Def	Tot	Avg	PF	FO	Ast	TO	Blk	Stl	Pts	Avg
2018-19*	17	16	502	29.5	71	116	.612	6	18	.333	29	47	.617	64	56	110	7.1	41	1	11	19	13	14	177	10.4
2019-20*	32	32	1037	32.4	145	324	.448	33	100	.330	82	117	.701	70	98	168	5.3	71	2	46	59	5	34	405	12.7
2020-21*	20	18	660	33.0	118	255	.463	24	72	.333	55	71	.775	48	73	121	6.1	32	0	40	38	7	19	315	15.8
2021-22	35	30	1082	30.9	146	259	.564	19	65	.292	48	68	.706	74	136	210	6.0	68	1	40	29	20	63	359	10.3
GMU	69	66	2199	31.9	334	695	.481	63	190	.332	166	235	.706	182	227	409	5.9	144	3	97	116	25	67	897	13.0
TOTAL	104	96	3281	31.5	480	954	.503	82	255	.322	214	303	.706	256	363	619	6.0	212	4	137	145	45	130	1256	12.1
* - at Geo	rge N	laso	n Unive	ersity																					





# RODNEY MILLER JR.

SIXTH-YEAR REDSHIRT SENIOR | CENTER | 7-0 | 235

### Laurelton, N.Y. | Oak Hill Academy (Va.)

- 10-Point Games: 10 (zero in 2021-22) - 10-Rebound Games: Two (zero in 2021-22)
- Double-Doubles: One (zero in 2021-22)
- When healthy, his back-to-the-basket game is extremely fundamental, while his left and right jump hooks are both very difficult to guard
- Counted upon to serve as Miami's most reliable inside offensive threat
- Worked hard to rehab his injured knee and reduced his body weight to enter 2021-22 in the best shape of his life
- Dropped over 40 pounds, cut body fat by 13 percent (22 to 9) and improved vertical jump by six inches between August 2019 and October 2021
- Missed the final 21 contests of the 2020-21 season with a right knee injury
- Ninth-oldest DI player in the nation, including fourth at the Power Five level
- Did not start in his first three years at

Miami, one of which he redshirted, before starting 28 times in 2019-20, beginning on opening night against fifth-ranked Louisville (11/5/19)

- Placed ninth in field goal percentage at the 2019 Charleston Classic with a 55.0 percent clip (11-of-20)
- After notching double-digit points three previous times in his career, did so five times in a six-game span from 1/15/20 to 2/2/20, including hitting that mark in four consecutive outings
- Averaged 10.7 points and a team-high 6.9 rebounds per game over a 10-outing stretch from 1/15/20 to 2/19/20, while shooting a team-best 63.2 percent (43-of-68) from the floor and 70.0 percent (21-of-30) at the line
- After missing the final 21 games of last season due to injury, returned to action in the 2021-22 season opener and scored eight points on 4-of-5 shooting in 12 minutes against Canisius (11/9/21)

2021-22			
Opposition	Р	R	Α
Canisius	8	2	1
UCF	0	0	0
at Florida Atlantic	2	0	0
Florida A&M	6	3	0
vs. Dayton	5	2	1
vs. North Texas	0	0	0
vs. Alabama	2	0	0
at Penn State	0	2	0
Clemson	0	1	0
Lipscomb	0	0	0
vs. Fordham	-	-	-
Stetson	-	-	-
NC State	0	0	0
Wake Forest	-	-	-
Syracuse	-	-	-
at Duke	-	-	-
at Florida State	-	-	-
North Carolina	0	0	0
Florida State	-	-	-
at Virginia Tech	-	-	-
at Georgia Tech	0	0	0
Notre Dame	-	-	-
at Virginia	-	-	-
Georgia Tech	-	-	-
at Wake Forest	-	-	-
at Louisville	-	-	-
Virginia	-	-	-
at Pittsburgh	2	0	0
Virginia Tech	2	0	0
at Boston College	0	0	0
at Syracuse	-	-	-
vs. Boston College	-	-	-
vs. Duke	-	-	-
vs. USC	-	-	-
vs. Auburn	0	0	0
vs. Iowa State	-	-	-
vs. Kansas	-	-	-

2020-21				2019-2
Opposition	Р	R	<u>A</u>	<u>Opposition</u>
North Florida	0	1	0	Louisville
Stetson	2	0	0	Florida Atlantic
Purdue	0	0	0	at UCF
FGCU	0	1	0	Quinnipiac
Pittsburgh	-	-	-	vs. Missouri State
Jacksonville	0	0	0	vs. Florida
at Virginia Tech	-	-	-	vs. UConn
Clemson	-	-	-	at Illinois
North Carolina	-	-	-	Alabama A&M
at NC State	-	-	-	vs. Temple
at Boston College	-	-	-	Coppin State
Louisville	-	-	-	at Clemson
at Syracuse	-	-	-	Duke
Notre Dame	-	-	-	at Louisville
at Florida State	-	-	-	Pittsburgh
at Wake Forest	-	-	-	at NC State
Duke	-	-	-	Florida State
Virginia Tech	-	-	-	at Duke
at Notre Dame	-	-	-	at North Carolina
Georgia Tech	-	-	-	Virginia Tech
Florida State	-	-	-	at Pittsburgh
at Clemson	-	-	-	NC State
at Virginia	-	-	-	at Florida State
Boston College	-	-	-	Boston College
vs. Pittsburgh	-	-	-	Wake Forest
vs. Clemson	-	-	-	at Virginia Tech
vs. Georgia Tech	-	-	-	at Notre Dame
				at Georgia Tech
				Virginia
				Syracuse
				vs. Clemson

4

2017-18	P	R	4	2016-17
Opposition Gardner-Webb	0	1	<u>A</u>	Opposition Western Carolina
	4	0	0	at North Florida
lavy Iorida A&M	2	1	0	Penn
	0		0	
s. La Salle	-	0	-	vs. Stanford
lorth Florida	-	-	-	vs. Iowa State
t Minnesota	-	-	-	vs. Florida
s. Princeton	2	0	0	Rutgers
oston University	-	-	-	vs. Wofford
t George Washington	-	-	-	South Carolina State
t Hawai'i	-	-	-	Florida Atlantic
s. New Mexico State	0	1	0	George Washington
s. Middle Tennessee	2		0	Columbia
t Pittsburgh	0	0	0	NC State
t Georgia Tech	0	0	0	at Syracuse
lorida State	-	-	-	Notre Dame
t Clemson	-	-	-	at Pittsburgh
luke	-	-	-	at Wake Forest
t NC State	-	-	-	at Duke
ouisville	-	-	-	Boston College
t Florida State	-	-	-	North Carolina
fittsburgh	-	-	-	Florida State
t Virginia Tech	2	3	0	at NC State
Vake Forest	1	0	0	Virginia Tech
t Boston College	0	0	0	at Louisville
irginia -	-	-	-	Georgia Tech
yracuse	-	-	-	Clemson
t Notre Dame	0	0	0	at Virginia
oston College	-	-	-	Duke
t North Carolina	-	-	-	at Virginia Tech
irginia Tech	2	0	0	at Florida State
s. North Carolina	3	1	0	vs. Syracuse
s. Loyola Chicago	-	-	-	vs. North Carolina
,				vs. Michigan State
				<u> </u>

MILLER JR. CAREER / SEASON HIGHS
Points
Career: 16*, at Pittsburgh, 2/2/20
Season: 8, vs. Canisius, 11/9/21
ACC: 16*, at Pittsburgh, 2/2/20
Rebounds
Career: 13, at Duke, 1/21/20
Season: 3, vs. Florida A&M, 11/21/21
ACC: 13, at Duke, 1/21/20
Assists
Career: 2*, at Georgia Tech, 2/29/20
Season: 1~*, vs. Dayton, 11/25/21

2, at Georgia Tech, 2/29/20 Steals Career: 4, at Georgia Tech, 2/29/20 Season: 1~\*, vs. Alabama, 11/28/21

4, at Georgia Tech, 2/29/20 Blocked Shots

Career: 2\*, at Virginia Tech, 2/19/20 Season: 1, vs. Florida A&M, 11/21/21 ACC: 2\*, at Virginia Tech, 2/19/20

Field Goals Made Career: 6\*, at Pittsburgh, 2/2/20 Season: 4, vs. Canisius, 11/9/21 ACC: 6\*, at Pittsburgh, 2/2/20

Field Goal Attempts Career: 10, Virginia Tech, 2/19/20 Season: 5, vs. Canisius, 11/9/21 10, Virginia Tech, 2/19/20 3-Point Field Goals Made

Career: N/A Season: N/A N/A

3-Point Field Goal Attempts Career: 1, Virginia Tech, 2/19/20 Season: N/A

1, Virginia Tech, 2/19/20

Free Throws Made Career: 5, at Duke, 1/21/20 Season: 2\*, at Pittsburgh, 2/22/22 5, at Duke, 1/21/20 Free Throw Attempts

Career: 6\*, at Duke, 1/21/20 Season: 2\*, at Pittsburgh, 2/22/22 6, at Duke, 1/21/20

Career: 36, vs. Pittsburgh, 1/12/20 Season: 12, vs. Canisius, 11/9/21 36, vs. Pittsburgh, 1/12/20

- \* Recorded more than once with most recent listed
- ~ Regular season game at neutral site

- At Florida Atlantic (11/16/21), earned his first starting nod since the 2019-20 regular season finale against Syracuse on 3/7/20, 619 days prior

- Suffered a left groin injury against Lipscomb (12/8/21) that kept him out of action for three weeks until returning to the court versus NC State (12/29/21)

As a Redshirt Senior (2020-21): Season did not count towards eligibility due to COVID-19 pandemic ... Appeared in five games, missing the other 22 due to injuries ... Grabbed a rebound in the season opener against North Florida (11/29) ... Posted two steals and a block in a seasonhigh 10 minutes versus Stetson (12/4) ... Helped Miami rally from a 20-point deficit to beat Purdue (12/8) in the ACC/Big Ten Challenge ... Injured his left groin early against FGCU (12/12) and missed the final 30-plus minutes, as well as the ensuing contest versus Pittsburgh (12/16) ... Returned to the court against Jacksonville (12/19), but departed after 33 seconds of action due to a season-ending right knee injury.

#### As a Redshirt Junior (2019-20): All-ACC Academic Team

Played in 30 of 31 games, missing one due to injury, and earned 28 starts ... Averaged 7.2 points and 5.5 rebounds, second on the team, over

## RODNEY MILLER JR.

24.1 minutes per game, while shooting a team-high 57.5 percent from the floor ... Tied for No. 15 in ACC-only offensive rebounding (2.0) and tied for No. 20 in ACC-only total rebounding (6.0) ... Registered the fifth-best single-season ACC-only field goal percentage (56.9) in program history ... Recorded two of the four-best single-game field goal marks (5-of-6) and tied for the second-most steals (four) in a game by a Hurricane ... Scored in double figures 10 times and grabbed seven-plus boards 11 times, including 10-plus twice with a high of 13, the secondmost by a Hurricane all season ... Blocked multiple shots five times and played 30-plus minutes in eight outings ... Led Miami in scoring twice and in rebounding eight times ... Grabbed nine boards against fifth-ranked Louisville (11/5) in the season opener in his first collegiate start ... Totaled 12 points, his first double-digit performance, on 5-of-6 shooting in 32 minutes against Florida Atlantic (11/8) ... Notched eight points and eight boards versus Missouri State (11/21) in the Charleston Classic ... Scored 10 points against UConn (11/24), also in the Charleston Classic ... In a return to New York, posted 11 points and nine rebounds versus Temple (12/17) at the Barclays Center ... Scored a career-high 16 points at NC State (1/15), shooting 6-of-8 from the floor and 4-of-5 at the line, while adding seven boards ... Logged his first-career double-double with 13 points and a career-best 13 rebounds at eighth-ranked Duke (1/21) ... Notched 13 points on 6-of-8 shooting at North Carolina (1/25) ... Posted 11 points on 5-of-6 shooting, adding eight rebounds, against Virginia Tech (1/28) ... Recorded a fourth consecutive double-digit scoring total with a career-high-tying 16 points at Pittsburgh (2/2), finishing 6-of-9 from the floor and 4-of-4 at the stripe in 33 minutes ... Did not play at eighth-ranked Florida State (2/8) due to a left ankle injury sustained against NC State (2/5) ... Scored 11 points, made all four of his field goals and grabbed seven boards against Boston College (2/12) ... Compiled eight points and 10 rebounds against Wake Forest (2/15) ... Put up 10 points in a career-high 35 minutes in the triple-overtime win at Virginia Tech (2/19), his seventh double-digit scoring total in a 10-outing stretch during which he averaged 10.7 points per game.

As a Junior (2018-19): Redshirted and did not compete.

As a Sophomore (2017-18): Played in 15 games off bench, including seven in ACC play ... Averaged 1.1 points and 0.5 rebounds per game ... Scored four points in five minutes of action against Navy (11/12) ... Played season-high six minutes against Middle Tennessee (12/25) ... Scored two points and matched career high with three rebounds at Virginia Tech (2/3) ... Recorded three points in five minutes of action in ACC tournament against North Carolina (3/8).

As a Freshman (2016-17): Played 15 games ... Averaged 0.9 points, 0.6 rebounds, 0.1 blocks in 3.8 minutes per game ... Totaled 14 points, nine rebounds and one block in 57 minutes ... Hit 45.5 percent (5-of-11) from the field, and 44.4 percent (4-of-9) at the line ... Season highs: 5 points vs. Western Carolina (11/11); 3 rebounds at North Florida (11/16); 1 blocked shot vs. NC State (12/31); 11 minutes at North Florida (11/16) ... Played in six ACC games ... In ACC play, totaled one point in 10 minutes.

**High School:** Graduated from Oak Hill Academy (Va.) ... Consensus four-star recruit, ranked No. 90 overall by Scout and No. 96 by 247Sports ... As a center, tabbed No. 15 by ESPN and No. 17 by Scout ... In 2014 participated in the Nike Elite 100 ... Played AAU ball for the NY Lightning ... Played freshman season at St. Benedict's (N.J.) ... On Oak Hill's Honor Court, a leadership committee where student members are chosen by the administration for their citizenship and sound ethical and moral judgment ... Former Oak Hill standouts include Carmelo Anthony, Dwayne Bacon, Michael Beasley, Steve Blake, Quinn Cook, Kevin Durant, Stephen Jackson, Brandon Jennings, Ty Lawson, Ben McLemore, Ron Mercer, Rajon Rondo, Josh Smith, Nolan Smith, Jerry Stackhouse, Rod Strickland and many others.

**Personal:** Born Dec. 29, 1996 ... Parents are Rodney Sr., and Maria ... Has a sister, Sasha ... Graduated from Miami in May 2020 after majoring in sport administration with a minor in sociology ... Currently pursuing a second bachelor's degree as an exploratory arts and sciences major ... Started playing basketball at age 11 and first dunk was at age 12, in the Rucker League ... While attending Eaglebrook School (Mass.) in seventh and eighth grade, also competed in middle school baseball and water polo.

CAREER	STAT	ISTIC	cs		Total			3-Po	int		Free	Throws	5		Rebo	unds							Scor	ring	
Year	GP	GS	Min	Avg	FG	FGA	Pct	FG	FGA	Pct	FT	FTA	Pct	Off	Def	Tot	Avg	PF	FO	Ast	TO	Blk	StI	Pts	Avg
2016-17	15	0	57	3.8	5	11	.455	0	0	.000	4	9	.444	4	5	9	0.6	6	0	0	1	1	0	14	0.9
2017-18	15	0	52	3.5	8	14	.571	0	0	.000	2	12	.167	3	4	7	0.5	7	0	0	3	1	0	18	1.2
2018-19	DNF	)																							
2019-20	30	28	723	24.1	92	160	.575	0	1	.000	32	53	.604	57	108	165	5.5	68	0	14	21	22	19	216	7.2
2020-21	5	0	23	4.6	0	2	.000	0	0	.000	2	4	.500	2	0	2	0.4	4	0	0	2	1	2	2	0.4
2021-22	17	4	76	4.5	10	16	.625	0	0	.000	7	9	.778	2	8	10	0.6	13	0	2	3	1	2	27	1.6
TOTAL	82	32	931	11.4	115	203	.567	0	1	.000	47	87	.540	68	125	193	2.4	98	0	16	30	26	23	277	3.4





# CHARLIE MOORE

Lipscomb

Stetson NC State

vs. Auburn vs. Iowa State vs. Kansas

# 11

SIXTH-YEAR REDSHIRT SENIOR | GUARD | 5-11 | 180

#### Chicago, III. | DePaul | Kansas | Cal | Morgan Park

- 20-Point Games: 23 (three in 2021-22) - 10-Point Games: 82 (25 in 2021-22) - 10-Assist Games: Five (zero in 2021-22) - Five-Assist Games: 55 (18 in 2021-22) - Double-Doubles: Four (zero in 2021-22)

- True point guard and natural leader with very good offensive skills, but also serves as a defensive catalyst

- Outstanding passer with excellent shooting ability, possessing range well beyond the 3-point line

- Entered 2021-22 as one of 15 returning DI players with at least 1,200 points and 425 assists, including one of eight in a highmajor league (Power Five + BIG EAST)

- Tied for No. 19 among active DI players in assists (through 3/21/22), including placing sixth among players in a high-major league and first in the ACC

- Two of his three transfer decisions (Cal to Kansas and DePaul to Miami) followed coaching changes, while the other (Kansas to DePaul) was to be closer to home for family reasons

- Initially committed to DePaul when current Miami assistant coach Bill Courtney was there, but Courtney departed for Miami before Moore enrolled at DePaul

- Turned in his first 20-point performance as a Hurricane versus Florida A&M (11/21/21), shooting 5-of-7 from deep to become the first Miami player with five made 3-pointers since the final game of the 2019-20 season (3/11/20)

- Named the Basketball Hall of Fame Invitiational game MVP after leading Miami to a win over Fordham (12/12/21) at the Barclays Center, scoring 18 points and setting or matching thenseason highs in field goals made (seven), rebounds (seven), steals (three) and minutes (38)

- Dished out a season-best eight assists in the win over Stetson

(12/20/21), including seven in the first half, the highest number in a frame by a Miami player since Bruce Brown Jr., notched seven in the second half on 1/21/18 at NC State

- Registered 18 points, seven assists and one turnover in the win over Wake Forest (1/1/22), shooting 6-of-7 overall and making all three of his 3-pointers

- Tallied a season-high 25 points, six assists and five rebounds, with just one turnover, in the win over Syracuse (1/5/22), shooting 6-of-10 from 3-point range to tie a career high in long-

- First player this season with 25 points, six assists, five rebounds and six made 3-pointers against a DI foe, as well as the second-alongside Duke's Paolo Banchero (11/22/21 versus The Citadel)-with 25 points, six assists, five rebounds, one steal and one block without multiple

- Recorded 18 points and a career-high seven steals in the win at second-ranked Duke (1/8/22), the latter mark a program record in ACC play, tied for the second-most ever by a Hurricane in any game and tied for the second-most all-time by a visiting player at Cameron

- Posted 20 points, six assists, three steals and just two turnovers at Florida State (1/11/22), finishing 8-of-12 from the floor and 4-of-5 from deep, including hitting a go-ahead 3-pointer with seven seconds remaining

- Tallied 13 points, six assists and five steals in a season-high-tying 38 minutes at Virginia Tech (1/26/22) and hit a half-court buzzer-beater to win the game, the No. 2 play on SportsCenter that night, as well as eclipsed 500 collegiate assists in the outing

- Surpassed 1,500 career points in the win at Georgia Tech (1/29/22), becoming the 12th active Division I player to reach both that number and the 500-assist mark

- In the 15th ACC game of the year, a win at Louisville (2/16/22), broke the program record for single-season steals in ACC play, passing the mark of 34 set by Guillermo Diaz in Miami's inaugural campaign in the league in 2004-05

- Recorded 19 points on 7-of-10 shooting in the victory at Pittsburgh (2/22/22), adding a game-high five assists for his 10th five-assist showing of the season

- Notched a season-best nine assists against Virginia Tech (2/26/22), the most by a Hurricane since Harlond Beverly had the same number on 1/30/21 at Wake Forest

- Posted five assists in the win at Boston College (3/2/22) and with his fifth of the night, broke Shane Larkin's ACC-only single-season program record of 87 assists, set in 2012-13

- Seventh Hurricane-eighth occurrence-to earn ACC All-Defensive Team status, including the first since Davon Reed in 2016-17, and the fifth to do so while also garnering at least Honorable Mention All-ACC

- Capped the regular season second in the ACC in steals (2.03), fourth in assists (4.3) and sixth in assist-to-turnover ratio (2.13)

- Posted 15 points in the ACC Tournament quarterfinals versus Boston College (3/10/22), adding a co-game-high six assists, the last of which led to a buzzer-beating layup by Jordan Miller to win in overtime

- Totaled 15 points and eight assists in the ACC Tournament semifinals against seventh-ranked Duke (3/11/22), good for the second-most assists in an ACC Tournament game in program history, in the 150th outing of his college career (93rd player all-time to reach that figure, including 80th this season)

- Ended the ACC Tournament co-third in assists (7.0), co-ninth in assist-to-turnover ratio (3.50), No. 12 in minutes (37.6), co-No. 13 in 3-pointers (2.0) and co-No. 18 in scoring (15.0)

- Posted 16 points, a team-high five assists and a co-game high four steals, tying Miami' single-game NCAA Tournament record, in the Round of 64 win over seventh-seeded USC (3/18/22) and made the gamewinning free throws with 3.0 seconds left

- Stuffed the stat sheet with 15 points, a career-high nine rebounds, eight assists, three steals and just two turnovers in the NCAA Tournament Round of 32 victory against second-seeded Auburn (3/20/22) - Playing in his hometown of Chicago, tied a season high with nine assists in the Sweet 16 triumph over No. 11-seeded lowa State (3/25/22), matching the program's NCAA Tournament single-game record

2020-21 (at DePaul) Opposition Canisius UCF at Providence at Florida Atlantic at UConn Seton Hall UConn Florida A&M vs. Dayton vs. North Texas Valparaiso vs. Alabama at Penn State at Marquette St. John's Creighton at Butler Providence at Seton Hall vs. Fordham Wake Forest at St. John's 24 Syracuse at Duke at Florida State at Creighton Georgetown Marquette 20 7 vs. Providence vs. UConn North Carolina Florida State at Virginia Tech at Georgia Tech Notre Dame at Virginia Georgia Tech at Wake Forest Virginia at Pittsburgh Virginia Tech at Boston College at Syracuse 12 vs. Boston College vs. Duke vs. USC

15 16 15

5 3

2019-20 (at DePaul) Chicago Farleigh Dickinson at Iowa Cornell at Boston College Central Michigan 18 13 12 10 at Minnesota Texas Tech Buffalo LIIC at Cleveland State 3 Northwestern Seton Hall 13 Providence at St. John's at Villanova 29 Butler 9 13 20 14 Creighton St. John's at Seton Hall at Marquette Xavier at Georgetowr at Creighton 20 8 20 12 Villanova Georgetown at Xavier at Butler Marquette at Providence 8 15 14 18 3 3 2 vs. Xavier

2018-19 (at l				2016-17 (at Cal)	
Opposition	P	R	<u>A</u>	Opposition F	
s. Michigan State	1	3	0	South Dakota State 6	
/ermont	7	1	2	UC Irvine 38	
ouisiana	0	4	3	vs. San Diego State 17	
s. Marquette	0	1	0	Wyoming 18	
s. Tennessee	9	1	2	Southeastn Louisiana 22	
Stanford	3	0	3	Lousiana Tech 19	
Nofford	4	0	0	Alcorn State 7	
New Mexico State	5	1	1	vs. Princeton 18	
/illanova	2	1	0	vs. Seton Hall 12	
South Dakota	18	0	4	UC Davis 22	
at Arizona State	3	1	0	Cal Poly 10	
Eastern Michigan	6	0	1	Virginia 7	
Oklahoma	2	3	1	Arizona 12	
at Iowa State	2	3	2	Arizona State 9	
ΓCU	0	0	1	at UCLA 13	
at Baylor	0	0	0	at USC 16	
Texas	0	0	0	Washington 8	3
at West Virginia	0	1	0	Washington State 11	
owa State	0	0	0	at Oregon 10	6 (
at Kentucky	-	-	-	at Oregon State 15	
at Texas	0	0	0	Stanford 4	
Texas Tech	2	1	6	Utah 17	
at Kansas State	8	3	2	Colorado 17	
Oklahoma State	4	0	1	at Arizona State 11	
at TCU	0	1	1	at Arizona 2	
Nest Virginia	2	0	2	at Stanford 6	
at Texas Tech	9	1	1	Oregon 8	
Kansas State	3	1	2	Oregon State 11	1 6
at Oklahoma State	0	1	1	at Utah 5	- 1
at Oklahoma	3	0	2	at Colorado 0	0
Baylor	0	0	0	vs. Oregon State 10	0 0
s. Texas	0	1	0	vs. Utah 2°	1 1
s. West Virginia	2	1	1	vs. Oregon 15	5 2
s. Iowa State	5	1	1	CSU Bakersfield 0	1

MOORE CAREER / SEASON HIGHS (includes one year at Cal, one year at Kansas and two years at DePaul)

38, vs. UC Irvine, 11/16/16 Season: 25, vs. Syracuse, 1/5/22 25, vs. Syracuse, 1/5/22

Rebounds

Career: 9+, vs. Auburn, 3/20/22 Season: 9+, vs. Auburn, 3/20/22 5, vs. Syracuse, 1/5/22

Assists

Career: 13, vs. Central Michigan, 11/26/19 Season: 9+\*, vs. Iowa State, 3/25/22 9, vs. Virginia Tech, 2/26/22

Steals

Career: 7, at Duke, 1/8/22 Season: 7, at Duke, 1/8/22 ACC: 7, at Duke, 1/8/22

Blocked Shots

Career: 2, vs. Clemson, 12/4/21 Season: 2, vs. Clemson, 12/4/21 ACC: 2, vs. Clemson, 12/4/21

Field Goals Made

Career: 10\*, vs. Villanova, 1/4/20 Season: 8\*, at Virginia, 2/5/22 ACC: 8\*, at Virginia, 2/5/22 Field Goal Attempts

Career: 21\*, at Minnesota, 11/29/19 Season: 15, vs. Notre Dame, 2/2/22 15, vs. Notre Dame, 2/2/22

3-Point Field Goals Made

Career: 6\*, vs. Syracuse, 1/5/22 Season: 6, vs. Syracuse, 1/5/22 6, vs. Syracuse, 1/5/22 3-Point Field Goal Attempts

Career: 10\*, vs. Syracuse, 1/5/22 Season: 10, vs. Syracuse, 1/5/22 10, vs. Syracuse, 1/5/22

Free Throws Made

Career: 15, vs. UC Irvine, 11/16/16 Season: 5+\*, vs. Auburn, 3/20/22 3\*, vs. Virginia Tech, 2/26/22

Free Throw Attempts

Career: 17, vs. UC Irvine, 11/16/16 Season: 7+, vs. Auburn, 3/20/22 ACC: 4\*, vs. Virginia Tech, 2/26/22

Minutes

Career: 46, at Providence, 12/27/20 Season: 39<sup>^</sup>, vs. Duke, 3/11/22 ACC: 38, at Virginia Tech, 1/26/22

Recorded more than once with most recent listed

^ ACC Tournament + NCAA Tournament

~ Regular season game at neutral site

26

# CHARLIE MOORE



#### As a Redshirt Senior at DePaul (2020-21): Preseason First Team All-BIG EAST ... BIG EAST Player of the Week (2/22)

Appeared in 16 of 19 games, earning 15 starts ... Missed three contests due to injuries ... Paced the Blue Demons in assists (4.2), steals (1.5) and minutes (32.3) per game, while co-leading the team in scoring (14.4) ... Finished seventh in the BIG EAST in assists, No. 10 in scoring, No. 11 in assist-to-turnover ratio (1.26:1), No. 12 in free-throw percentage (76.2), No. 13 in 3-pointers per game (1.8) and No. 14 in minutes ... In league-only competition, placed fourth in assists (4.4), ninth in free-throw percentage (80.0), No. 12 in scoring (13.8), No. 12 in assist-to-turnover ratio (1.26:1) and No. 14 in 3-pointers per game (1.6) ... Logged the most made free throws in a game without a miss (10) by any BIG EAST player all season ... Tied for the most made free throws (10) by a player in any BIG EAST game ... Scored in double figures nine times, eclipsing 15 in seven outings and surpassing 20 in six of them ... Pulled down at least five rebounds on four occasions ... Dished out five-plus assists five times, posting a high of eight ... Played 30-plus minutes 10 times, with 35-plus in seven games and over 40 once ... Tallied 22 points on 8-of-15 shooting, including a 4-of-7 clip from deep, in 35 minutes versus Western Illinois (12/23) to open the season ... Recorded 19 points, five rebounds and a season-best eight assists in a career-high 46 minutes at Providence (12/27) ... Notched 14 points and five assists against Valparaiso (1/16) ... Dropped 21 points and shot 10-of-10 at the line in a win at Marquette (1/23) ... Scored 21 points in 35 minutes versus St. John's (1/27) ... Did not play against No. 17/14 Creighton (1/30) due to a right elbow injury ... Returned to action at St. John's (2/20) with a 24-point, six-rebound, eight-assist performance, finishing 8-of-13 from the floor ... Put up 22 points on 9-of-19 shooting, good for a season best in makes, against Georgetown (2/27) ... Logged 21 points on 8-of-13 shooting, adding a season-high seven rebounds, in a BIG EAST Tournament first-round win over Provid

As a Redshirt Junior at DePaul (2019-20): Started all 32 games for the Blue Demons ... Led the team in points (15.5) and assists (6.1) per game, while placing second in steals (1.5) and free-throw percentage (81.1) ... Led the BIG EAST in assist average, while placing third in minutes (35.6), sixth in steals, eighth in scoring, ninth in assist-to-turnover ratio (1.75:1), No. 10 in free-throw percentage and No. 15 in 3-pointers per game (1.7) ... Lone player to place top-10 in points, assists and steals ... In conference-only action, finished second in assists (5.6), fourth in minutes (36.4), eighth in scoring (14.7), No. 12 in assist-to-turnover ratio (1.44:1), No. 13 in free-throw percentage (80.5) and tied for No. 13 in steals (1.2) ... Placed fourth on DePaul's single-season assists list (196) ... Was on pace to be the second Blue Demon, alongside Rod Strickland (1987-88), with 400 points and 200 assists in a season before the cancelation of the BIG EAST Tournament ... Scored at least eight points in all but one game, reaching double figures in 25 of them, with 15-plus 14 times, 20-plus 10 times and 25-plus four times ... Grabbed at least five rebounds in seven appearances ... Logged five-plus assists in 22 outings, with eight-plus in 11 and 10-plus in five, including three straight with double figures Totaled at least three steals seven times, twice notching five ... Played 30-plus minutes on 29 occasions, with 35-plus 21 times, 38-plus 14 times and 40-plus five times ... Registered four double-doubles ... Made his DePaul debut against Alcorn State (11/5), totaling 14 points and five assists while making all three of his 3-pointers ... Posted 17 points and six assists, hitting all seven free-throw attempts, versus Chicago (11/6) Scored 27 points on 10-of-17 overall shooting, tying a career high in makes, with a 5-of-9 clip from deep against Farleigh Dickinson (11/8) ... Tallied 24 points and eight assists, finishing 7-of-7 at the line, at Boston College (11/23) ... Played all 40 minutes and logged his first double-double with 18 points and a career-best 13 assists against Central Michigan (11/26), also logging four steals ... Recorded a second consecutive double-double with 21 points and 12 assists in 39 minutes during a win at Minnesota (11/29), adding a career-best five steals ... Recorded six points, five rebounds, 10 assists and a career-high-tying five steals in a then-career-high 43 minutes during an overtime win at reigning NCAA runner-up Texas Tech (12/4) ... Scored 26 points and went 9-of-11 at the line against UIC (12/14) ... Registered a 25-point, 10-assist double-double in 39 minutes versus Northwestern (12/21) ... Compiled his fourth double-double with 14 points and 12 assists at St. John's (1/11), also grabbing a career-high eight rebounds in nearly 40 minutes of action ... Dropped a season-high 29 points in 42 minutes at No. 14/15 Villanova (1/14), shooting 10-of-17 from the floor to tie a career high in makes and going 5-of-7 from deep, while adding six assists and three steals ... Totaled nine points, six rebounds and eight assists in a win over fifth-ranked Butler (1/18) ... Posted 13 points and seven assists, while making all seven of his free throws, versus Creighton (1/22) ... Finished with 20 points, seven rebounds and five assists, while playing all 40 minutes, against St. John's (1/25), shooting 9-of-10 at the line ... Scored 14 points in 39 minutes at No. 10 Seton Hall (1/29) ... Poured in 20 points, shooting 4-of-6 from deep, at No. 23/21 Creighton (2/15) ... Tallied 20 points and seven assists against Georgetown (2/22), going 8-of-10 at the stripe ... Scored 15 points in a win over Marquette (3/3) ... Ended the regular season with 14 points and six assists at Providence (3/7) ... Amassed 18 points and nine assists versus Xavier (3/11) in the BIG EAST Tournament opener, shooting 4-of-8 from long range.

As a Redshirt Sophomore at Kansas (2018-19): Played in 35 of 36 games, earning one start ... Averaged 2.9 points, 1.0 rebound and 1.3 assists per contest ... Scored seven-plus points five times with a high of 18 ... Dished out at least three assists on five occasions with a high of six ... Played 20-plus minutes in six games with a high of 32 ... Debut as a Jayhawk versus No. 10 Michigan State (11/6) in the State Farm Champions Classic at Bankers Life Fieldhouse ... Logged seven points and two assists in 21 minutes against Vermont (11/12) ... Tallied nine points and two assists in a season-high 32 minutes in an overtime win against fifth-ranked Tennessee (11/23) in the NIT Season Tip-Off final at the Barclays Center ... Started and played 24 minutes against New Mexico State (12/8), recording a season-best three steals ... Posted a season-high 18 points, four assists and two steals versus South Dakota (12/18), shooting 6-of-9 from 3-point range, good for a career best in makes, in 21 minutes ... Registered a season-best six assists in a win over No. 16 Texas Tech (2/2) ... Notched eight points, three rebounds, three assists and two steals in 20 minutes at Kansas State (2/5) ... Scored nine points at No. 14 Texas Tech (2/23) ... Made his NCAA Tournament debut with 16 minutes of action in the Round of 64 win against Northeastern (3/21).

As a Sophomore at Kansas (2017-18): Transferred from the University of California, Berkeley ... Sat out season in accordance with NCAA rules ... Jayhawks finished 31-8, swept the Big 12 titles and reached the NCAA Final Four.

#### As a Freshman at Cal (2016-17): Pac-12 All-Freshman Honorable Mention ... Pac-12 Player of the Week (11/21)

Lone player to start all 34 games ... Led the team in assists (3.1) and steals (1.1) per game, while ranking third in scoring (12.2) and minutes (28.8) ... Set the Cal single-game freshman scoring record with 38 points, the fourth-most by a freshman in Pac-12 history ... Tied for the eighth-most points in a game by a Golden Bear, recording the top total since Jerome Randle on 1/14/10 ... Finished fifth all-time among Cal freshmen in assists (120), as well as sixth in points (414) and seventh in made free throws (99) ... Scored in double figures 22 times, with 15-plus in 13 outings and 20-plus in four ... Reached five assists in nine appearances, notching eight twice ... Played at least 30 minutes on 17 occasions, with 35-plus seven times and 40-plus thrice ... Scored six points against Sub Dakota State (11/11) in his collegiate debut ... Dropped 38 points, against UC Irvine (11/16), in his second-career outing, finishing 10-of-20 from the floor, 3-of-7 on 3-pointers and 15-of-17 at the stripe, while playing all 40 minutes ... Scored 17 points versus San Diego State (11/21) at the Golden 1 Center ... Totaled 18 points, six assists and three steals against Wyoming (11/25) and made all seven of his free throws ... Notched 22 points, four assists and three steals versus Southeastern Louisiana (11/27), finishing 4-of-6 on 3-pointers ... Scored 19 points and played all 40 minutes against Louisiana Tech (11/30) ... Logged 15 points on 6-of-9 shooting versus Princeton (12/6) in Honolulu ... Poured in 22 points, shooting 7-of-9 overall and 4-of-5 from deep, against UC Davis (12/10), adding four assists and a season-best four steals ... Tallied 12 points and five assists versus Cal Poly (12/17) ... Registered 12 points and four assists in 37 minutes versus No. 18 Arizona (12/30) in his Pac-12 debut ... Posted nine points and six assists against Arizona State (1/11) ... Scored 13 points at fourth-ranked UCLA (1/5) ... Recorded 16 points on 6-of-8 shooting, including a 3-of-4 clip from deep, at No. 19 Compiled 10 points, a

High School: Graduated from Morgan Park High School where he played for Nick Irvin, now an assistant coach at Western Illinois ... Consensus four-star, top-105 recruit ... Tabbed the top player in Illinois by all three major outlets ... Listed as the No. 55 player nationally, including No. 14 among point guards, by Rivals ... Ranked No. 62 overall, including No. 14 at his position, by ESPN ... Slotted at No. 105 nationally and No. 21 among point guards by 247Sports ... Finished No. 71 in the 247Sports Composite rankings, No. 16 at his position ... Averaged 28.0 points, 7.0 assists and 4.0 per game steals as a senior, guiding his team to a 32-4 record ... Named Illinois Mr. Basketball, Illinois Gatorade Player of the Year and Chicago Sun-Times Player of the Year ... Garnered third team all-state accolades as a junior after tallying 25.0 points per contest ... Two-time 3A state champion, as a freshman and sophomore ... Notable Morgan Park alumni include Ayo Dosummu, recording artist Jeremih and NASA astronaut Mae Jemison, the first black woman to travel into space.

Personal: Full name is Charles Edward Moore ... Goes by Charlie and nickname is "CMo" ... Born Feb. 3, 1998 ... Parents are Curtis Moore and Tanya Casey ... Has two older brothers, Paris "Moonie" Paramore and Michael Pouncey ... Graduated from DePaul University with a degree in communications ... Enrolled in the international administration master's program at Miami ... Favorite athlete is Kevin Durant because of his combination of size, handles, shooting ability and defensive skill ... Best sports memory is winning the state title as a sophomore ... Chose Miami because of the family-like atmosphere.

CAREER	STAT	ISTIC	cs		Total			3-Po	int		Free	Throw	5		Rebo	unds							Scor	ing	
Year	GP	GS	Min	Avg	FG	FGA	Pct	FG	FGA	Pct	FT	FTA	Pct	Off	Def	Tot	Avg	PF	FΟ	Ast	TO	Blk	Stl	Pts	Avg
2016-17*	34	34	980	28.8	135	438	.388	45	128	.352	99	131	.756	12	55	67	2.0	87	0	120	99	0	37	414	12.2
2017-18^	DN	)																							
2018-19^	35	1	457	13.1	36	126	.286	20	75	.267	10	14	.714	8	27	35	1.0	37	0	44	31	2	21	102	2.9
2019-20!	32	32	1136	35.5	164	436	.376	53	167	.317	116	143	.811	15	91	106	3.3	81	3	196	112	2	49	497	15.5
2020-21!	16	15	515	32.2	85	209	.407	28	81	.346	32	42	.762	12	46	58	3.6	37	0	67	53	0	17	230	14.4
2021-22	36	36	1176	32.7	170	376	.452	59	159	.371	55	74	.743	12	85	97	2.7	98	3	170	74	5	73	454	12.6
TOTAL	153	118	4264	27.9	590	1495	.395	205	610	.336	312	404	.772	59	304	363	2.4	340	6	597	369	9	197	1697	11.1
* - at Univ	versit	y of C	Californ	ia, Berl	keley		^ - at l	Univers	sity of K	ansas		! - at	DePaul	Univer	sity										





# THOMAS OOSTERBROEK

#32

FIRST-YEAR FRESHMAN | FORWARD | 6-7 | 235

#### Amsterdam, Netherlands | Brentwood School (Calif.)

- Walk-on with size, strength and shooting ability is a great addition to the program
- Really helpful in practice and very popular amongst his teammates
- Earned four Division I scholarship offers, but elected to attend Miami and walk on to the basketball team
- Scored the first point of his career on a free throw in the final minute of the win over North Carolina (1/18/22) in his first action in ACC play

**High School:** Graduated from Brentwood School (Calif.) ... Averaged 21.0 points, 13.0 rebounds, 4.0 assists and 1.5 blocks per game as a senior ... Earned First Team All-Gold Coast League and team MVP recognition ... Led his team to the state playoffs ... Posted 9.3 points, 5.5 rebounds and 1.0 assist per game as a junior, helping his team reach the second round of the state playoffs ... Tra Holder, a former First Team All-Pac-12 guard at Arizona State, also attended Brentwood, as did Jonah Hill and Adam Levine ... Honor Roll student as both a junior and senior.

Personal: Full name is Thomas Jan Enoma William Oosterbroek ... Last name is pronounced OAST-Uhr-Brook ... Born Jan. 2, 2003, in Amsterdam and lived there until 2009 ... Lived in New York from 2009-13 and in Miami from 2013-15 before moving to Los Angeles ... Parents are April McDaniel and the late Norman Oosterbroek ... Mother is the founder of an events and corporate parties company ... Has an older brother, Brian, and a younger brother, Knox ... Intends to major within Miami's business school ... Favorite athlete is LeBron James because he is a great role model and a dominant player who makes others better ... Best sports memory is, as a senior, hitting a step-back corner 3-pointer to force overtime in an eventual win against Beverly Hills High School ... Received scholarship offers from UC Santa Barbara, Cal State Fullerton, Eastern Washington and Loyola Chicago, as well as interest from Montana State, Rutgers and Utah ... Chose to attend Miami because he previously lived in the area, he loved the campus and location and he wanted to part of a quality basketball program with excellent coaches.

2021-22			
Opposition	Р	R	<u>A</u>
Canisius	-	-	-
UCF	-	-	-
at Florida Atlantic	-	-	-
Florida A&M	-	-	-
vs. Dayton	-	-	-
vs. North Texas	-	-	-
vs. Alabama	0	0	0
at Penn State	-	-	-
Clemson	-	-	-
Lipscomb	0	0	0
vs. Fordham	-	-	-
Stetson	-	-	-
NC State	-	-	-
Wake Forest	-	-	-
Syracuse	-	-	-
at Duke	-	-	-
at Florida State	-	-	-
North Carolina	1	0	0
Florida State	-	-	-
at Virginia Tech	-	-	-
at Georgia Tech	-	-	-
Notre Dame	-	-	-
at Virginia	-	-	-
Georgia Tech	-	-	-
at Wake Forest	-	-	-
at Louisville	-	-	-
Virginia	-	-	-
at Pittsburgh	-	-	-
Virginia Tech	-	-	-
at Boston College	-	-	-
at Syracuse	-	-	-
vs. Boston College	-	-	-
vs. Duke	-	-	-
vs. USC	-	-	-
vs. Auburn	-	-	-
vs. Iowa State	-	-	-
vs. Kansas			

OOSTERBROEK CAREER / SEASON HIGHS Points Career: 1, vs. North Carolina, 1/18/22 Season: 1, vs. North Carolina, 1/18/22 ACC: 1, vs. North Carolina, 1/18/22 ACC: 1, vs. North Carolina, 1/18/22 Rebounds Career: N/A Season: N/A ACC: N/A Assists Career: N/A Season: N/A ACC: N/A Steals Career: N/A Season: N/A ACC: N/A Blocked Shots Career: N/A Season: N/A ACC: N/A Field Goals Made Career: N/A Season: N/A ACC: N/A Field Goal Attempts Career: N/A Season: N/A ACC: N/A Field Goal Attempts Career: N/A Season: N/A ACC: N/A Froint Field Goal Attempts Career: N/A Season: N/A ACC: N/A T-Point Field Goal Attempts Career: N/A S-Point Field Goal Attempts Career: N/A S-Point Field Goal Attempts Career: N/A S-Point	
Points Career: 1, vs. North Carolina, 1/18/22 Season: 1, vs. North Carolina, 1/18/22 ACC: 1, vs. North Carolina, 1/18/22 Rebounds Career: N/A Season: N/A ACC: N/A Assists Career: N/A Season: N/A ACC: N/A Steals Career: N/A Season: N/A ACC: N/A Blocked Shots Career: N/A Season: N/A ACC: N/A Field Goals Made Career: N/A Season: N/A ACC: N/A Field Goal Attempts Career: N/A Season: N/A ACC: N/A Field Goal Attempts Career: N/A Season: N/A ACC: N/A Field Goal Attempts Career: N/A Season: N/A ACC: N/A Free Throws Made Career: N/A Season: N/A ACC: N/A Season: N/A Career: N/A Season: N/A Career: N/A Season: N/A ACC: N/A Season: N/A Career: N/A Season: N/A Career: N/A Season: N/A ACC: N/A Season: N/A ACC: N/A Season: N/A ACC: N/A Season: N/A Career: N/A Season: N/A ACC: N/A Season: N/A AC	OOSTERBROEK CAREER / SEASON HIGHS
Career: 1, vs. North Carolina, 1/18/22 Season: 1, vs. North Carolina, 1/18/22 ACC: 1, vs. North Carolina, 1/18/22 Rebounds Career: N/A Season: N/A ACC: N/A Assists Career: N/A Season: N/A ACC: N/A Steals Career: N/A Season: N/A ACC: N/A Blocked Shots Career: N/A Season: N/A ACC: N/A Field Goals Made Career: N/A Season: N/A ACC: N/A Field Goal Attempts Career: N/A Season: N/A ACC: N/A Field Goal Attempts Career: N/A Season: N/A ACC: N/A Field Goal Attempts Career: N/A Season: N/A ACC: N/A Free Thows Made Career: N/A Season: N/A ACC: N/A Tree Throws Made Career: N/A Season: N/A ACC: N/A Free Throws Made Career: 1, vs. North Carolina, 1/18/22 Season: 1, vs. North Carolina, 1/18/22 Free Throw Attempts Career: 2, vs. North Carolina, 1/18/22 Free Throw Attempts Career: 2, vs. North Carolina, 1/18/22 Free Throw Attempts Career: 2, vs. North Carolina, 1/18/22 Free Throw Attempts Career: 2, vs. North Carolina, 1/18/22 Free Throw Attempts Career: 2, vs. North Carolina, 1/18/22 Free Throw Attempts Career: 2, vs. North Carolina, 1/18/22 Free Throw Attempts Career: 2, vs. North Carolina, 1/18/22	
Season: 1, vs. North Carolina, 1/18/22 ACC: 1, vs. North Carolina, 1/18/22 Rebounds Career: N/A Season: N/A ACC: N/A Assists Career: N/A Season: N/A ACC: N/A Steals Career: N/A Season: N/A ACC: N/A Blocked Shots Career: N/A Season: N/A ACC: N/A Field Goals Made Career: N/A Season: N/A ACC: N/A Field Goal Attempts Career: N/A Season: N/A ACC: N/A Field Goal Attempts Career: N/A Season: N/A ACC: N/A Field Goal Attempts Career: N/A Season: N/A ACC: N/A Free Throws Made Career: N/A Season: N/A ACC: N/A S-Point Field Goal Attempts Career: N/A Season: N/A ACC: N/A Free Throws Made Career: 1, vs. North Carolina, 1/18/22 Season: 1, vs. North Carolina, 1/18/22 Free Throw Attempts Career: 2, vs. North Carolina, 1/18/22 Free Throw Attempts Career: 2, vs. North Carolina, 1/18/22 Free Throw Attempts Career: 2, vs. North Carolina, 1/18/22 Free Throw Attempts Career: 2, vs. North Carolina, 1/18/22 Free Throw Attempts Career: 2, vs. North Carolina, 1/18/22 Free Throw Attempts Career: 2, vs. North Carolina, 1/18/22 Free Throw Attempts Career: 2, vs. North Carolina, 1/18/22	
ACC: 1, vs. North Carolina, 1/18/22  Rebounds Career: N/A Season: N/A ACC: N/A ASsists Career: N/A Season: N/A ACC: N/A  Blocked Shots Career: N/A Season: N/A ACC: N/A  Blocked Shots Career: N/A Season: N/A ACC: N/A  Field Goals Made Career: N/A Season: N/A Field Goal Attempts Career: N/A Season: N/A ACC: N/A  Field Goal Attempts Career: N/A Season: N/A ACC: N/A  Field Goal Attempts Career: N/A Season: N/A ACC: N/A  Free Throws Made Career: N/A Season: N/A ACC: N/A  Tree Throws Made Career: 1, vs. North Carolina, 1/18/22 Season: 1, vs. North Carolina, 1/18/22 Free Throw Attempts Career: 2, vs. North Carolina, 1/18/22 Free Throw Attempts Career: 2, vs. North Carolina, 1/18/22 Free Throw Attempts Career: 2, vs. North Carolina, 1/18/22 Free Throw Attempts Career: 2, vs. North Carolina, 1/18/22 Free Throw Attempts Career: 2, vs. North Carolina, 1/18/22 Free Throw Attempts Career: 2, vs. North Carolina, 1/18/22 Free Throw Attempts Career: 2, vs. North Carolina, 1/18/22	
Rebounds Career: N/A Season: N/A ACC: N/A Blocked Shots Career: N/A Season: N/A ACC: N/A Field Goals Made Career: N/A Season: N/A ACC: N/A Field Goal Attempts Career: N/A Season: N/A ACC: N/A 3-Point Field Goals Made Career: N/A Season: N/A ACC: N/A 3-Point Field Goal Attempts Career: N/A Season: N/A ACC: N/A Tield Goal Attempts Career: N/A Season: N/A ACC: N/A Tield Goal Attempts Career: N/A Season: N/A ACC: N/A Tield Goal Attempts Career: N/A Season: N/A ACC: N/A Tield Goal Attempts Career: N/A Season: N/A ACC: N/A Tield Goal Attempts Career: N/A Season: N/A ACC: N/A Tield Goal Attempts Career: N/A Season: N/A Career: N/A Season: N/A Career: N/A Season: N/A Career: N/A Free Throws Made Career: 1, vs. North Carolina, 1/18/22 Season: 1, vs. North Carolina, 1/18/22 Free Throw Attempts Career: 2, vs. North Carolina, 1/18/22 Free Throw Attempts Career: 2, vs. North Carolina, 1/18/22 Free Throw Attempts Career: 2, vs. North Carolina, 1/18/22	
Career: N/A Season: N/A ACC: N/A Assists Career: N/A Season: N/A ACC: N/A Season: N/A ACC: N/A Season: N/A ACC: N/A Blocked Shots Career: N/A Season: N/A ACC: N/A Field Goals Made Career: N/A Season: N/A ACC: N/A Field Goal Attempts Career: N/A Season: N/A ACC: N/A Field Goal Attempts Career: N/A Season: N/A ACC: N/A Field Goal Attempts Career: N/A Season: N/A ACC: N/A 3-Point Field Goals Made Career: N/A Season: N/A ACC: N/A Tield Goal Attempts Career: N/A Season: N/A ACC: N/A Tield Goal Attempts Career: N/A Season: N/A ACC: N/A Tield Goal Attempts Career: N/A Season: N/A ACC: N/A Tree Throws Made Career: 1, vs. North Carolina, 1/18/22 Season: 1, vs. North Carolina, 1/18/22 Free Throw Attempts Career: 2, vs. North Carolina, 1/18/22 Free Throw Attempts Career: 2, vs. North Carolina, 1/18/22 Free Throw Attempts Career: 2, vs. North Carolina, 1/18/22 Free Throw Attempts Career: 2, vs. North Carolina, 1/18/22 Free Throw Attempts Career: 2, vs. North Carolina, 1/18/22	
Season: N/A ACC: N/A Assists Career: N/A Season: N/A ACC: N/A Steals Career: N/A Season: N/A ACC: N/A Blocked Shots Career: N/A Season: N/A ACC: N/A Field Goals Made Career: N/A Season: N/A ACC: N/A Field Goal Attempts Career: N/A Season: N/A ACC: N/A Field Goal Attempts Career: N/A Season: N/A ACC: N/A  Field Goal Attempts Career: N/A Season: N/A ACC: N/A 3-Point Field Goals Made Career: N/A Season: N/A ACC: N/A Free Throws Made Career: N/A Season: N/A ACC: N/A Free Throws Made Career: 1, vs. North Carolina, 1/18/22 Season: 1, vs. North Carolina, 1/18/22 Free Throw Attempts Career: 2, vs. North Carolina, 1/18/22 Free Throw Attempts Career: 2, vs. North Carolina, 1/18/22 Free Throw Attempts Career: 2, vs. North Carolina, 1/18/22 Free Throw Attempts Career: 2, vs. North Carolina, 1/18/22 Free Throw Attempts Career: 2, vs. North Carolina, 1/18/22 Free Throw Attempts Career: 2, vs. North Carolina, 1/18/22 Free Throw Attempts Career: 2, vs. North Carolina, 1/18/22	
ACC: N/A  Assists Career: N/A Season: N/A ACC: N/A  Steals Career: N/A Season: N/A ACC: N/A  Blocked Shots Career: N/A Season: N/A ACC: N/A  Field Goals Made Career: N/A Season: N/A ACC: N/A  Field Goal Attempts Career: N/A Season: N/A ACC: N/A  Field Goal Attempts Career: N/A Season: N/A ACC: N/A  Field Goal Attempts Career: N/A Season: N/A ACC: N/A  3-Point Field Goals Made Career: N/A Season: N/A ACC: N/A  Tield Goal Attempts Career: N/A Season: N/A ACC: N/A  Tield Goal Attempts Career: N/A Season: N/A ACC: N/A  Tield Goal Attempts Career: N/A Season: N/A ACC: N/A  Free Throws Made Career: 1, vs. North Carolina, 1/18/22 Season: 1, vs. North Carolina, 1/18/22 Free Throw Attempts Career: 2, vs. North Carolina, 1/18/22 Free Throw Attempts Career: 2, vs. North Carolina, 1/18/22 Free Throw Attempts Career: 2, vs. North Carolina, 1/18/22 Free Throw Attempts Career: 2, vs. North Carolina, 1/18/22	
Assists Career: N/A Season: N/A ACC: N/A Steals Career: N/A Season: N/A ACC: N/A Blocked Shots Career: N/A Season: N/A ACC: N/A Field Goals Made Career: N/A Season: N/A ACC: N/A Field Goal Attempts Career: N/A Season: N/A ACC: N/A 3-Point Field Goals Made Career: N/A Season: N/A ACC: N/A 3-Point Field Goal Attempts Career: N/A Season: N/A ACC: N/A Tield Goal Attempts Career: N/A Season: N/A ACC: N/A Tield Goal Attempts Career: N/A Season: N/A ACC: N/A Tield Goal Attempts Career: N/A Season: N/A Season: N/A Season: N/A ACC: N/A Tree Throws Made Career: 1, vs. North Carolina, 1/18/22 Season: 1, vs. North Carolina, 1/18/22 Free Throw Attempts Career: 2, vs. North Carolina, 1/18/22 Free Throw Attempts Career: 2, vs. North Carolina, 1/18/22 Free Throw Attempts Career: 2, vs. North Carolina, 1/18/22	
Season: N/A ACC: N/A Steals Career: N/A Season: N/A ACC: N/A Blocked Shots Career: N/A Season: N/A ACC: N/A Field Goals Made Career: N/A Season: N/A ACC: N/A Field Goal Attempts Career: N/A Season: N/A ACC: N/A Field Goal Attempts Career: N/A Season: N/A ACC: N/A 3-Point Field Goals Made Career: N/A Season: N/A ACC: N/A 3-Point Field Goal Attempts Career: N/A Season: N/A ACC: N/A Free Throws Made Career: N/A Season: N/A ACC: N/A Free Throws Made Career: 1, vs. North Carolina, 1/18/22 Season: 1, vs. North Carolina, 1/18/22 Free Throw Attempts Career: 2, vs. North Carolina, 1/18/22 Free Throw Attempts Career: 2, vs. North Carolina, 1/18/22 Free Throw Attempts Career: 2, vs. North Carolina, 1/18/22 Free Throw Attempts Career: 2, vs. North Carolina, 1/18/22	
Season: N/A ACC: N/A  Steals Career: N/A Season: N/A ACC: N/A  Blocked Shots Career: N/A Season: N/A ACC: N/A  Field Goals Made Career: N/A Season: N/A ACC: N/A  Field Goal Attempts Career: N/A Season: N/A ACC: N/A  Field Goal Attempts Career: N/A Season: N/A ACC: N/A  3-Point Field Goals Made Career: N/A Season: N/A ACC: N/A  3-Point Field Goal Attempts Career: N/A Season: N/A ACC: N/A  Free Throws Made Career: 1, vs. North Carolina, 1/18/22 Season: 1, vs. North Carolina, 1/18/22 Free Throw Attempts Career: 2, vs. North Carolina, 1/18/22 Free Trow Attempts Career: 2, vs. North Carolina, 1/18/22 Free Throw Attempts Career: 2, vs. North Carolina, 1/18/22 Free Throw Attempts Career: 2, vs. North Carolina, 1/18/22 Free Throw Attempts Career: 2, vs. North Carolina, 1/18/22	Career: N/A
ACC: N/A  Steals Career: N/A Season: N/A ACC: N/A  Blocked Shots Career: N/A Season: N/A ACC: N/A  Field Goals Made Career: N/A Season: N/A ACC: N/A  Field Goal Attempts Career: N/A Season: N/A ACC: N/A  Field Goal Attempts Career: N/A Season: N/A ACC: N/A  3-Point Field Goals Made Career: N/A Season: N/A ACC: N/A  3-Point Field Goal Attempts Career: N/A Season: N/A ACC: N/A  Tree Throws Made Career: 1, vs. North Carolina, 1/18/22 Season: 1, vs. North Carolina, 1/18/22 Free Throw Attempts Career: 2, vs. North Carolina, 1/18/22 Free Throw Attempts Career: 2, vs. North Carolina, 1/18/22 Free Throw Attempts Career: 2, vs. North Carolina, 1/18/22 Free Throw Attempts Career: 2, vs. North Carolina, 1/18/22 Free Throw Attempts Career: 2, vs. North Carolina, 1/18/22	
Steals Career: N/A Season: N/A ACC: N/A Blocked Shots Career: N/A Season: N/A ACC: N/A Field Goals Made Career: N/A Season: N/A ACC: N/A Field Goal Attempts Career: N/A Season: N/A ACC: N/A 3-Point Field Goals Made Career: N/A Season: N/A ACC: N/A 3-Point Field Goals Made Career: N/A Season: N/A ACC: N/A Tield Goal Attempts Career: N/A Season: N/A ACC: N/A Tield Goal Attempts Career: N/A Season: N/A ACC: N/A Tree Throws Made Career: 1, vs. North Carolina, 1/18/22 Season: 1, vs. North Carolina, 1/18/22 Free Throw Attempts Career: 2, vs. North Carolina, 1/18/22 Free Throw Attempts Career: 2, vs. North Carolina, 1/18/22 Free Throw Attempts Career: 2, vs. North Carolina, 1/18/22 Free Throw Attempts Career: 2, vs. North Carolina, 1/18/22	
Season: N/A ACC: N/A Blocked Shots Career: N/A Season: N/A ACC: N/A Field Goals Made Career: N/A Season: N/A ACC: N/A Field Goal Attempts Career: N/A Season: N/A ACC: N/A Field Goal Attempts Career: N/A Season: N/A ACC: N/A 3-Point Field Goals Made Career: N/A Season: N/A ACC: N/A 3-Point Field Goal Attempts Career: N/A Season: N/A ACC: N/A Tield Goal Attempts Career: N/A Season: N/A ACC: N/A Tree Throws Made Career: 1, vs. North Carolina, 1/18/22 Season: 1, vs. North Carolina, 1/18/22 Free Throw Attempts Career: 2, vs. North Carolina, 1/18/22 Free Throw Attempts Career: 2, vs. North Carolina, 1/18/22 Free Throw Attempts Career: 2, vs. North Carolina, 1/18/22	Steals
ACC: N/A Blocked Shots Career: N/A Season: N/A ACC: N/A Field Goals Made Career: N/A Season: N/A ACC: N/A Field Goal Attempts Career: N/A Season: N/A ACC: N/A 3-Point Field Goals Made Career: N/A Season: N/A ACC: N/A 3-Point Field Goals Made Career: N/A Season: N/A ACC: N/A Tield Goal Attempts Career: N/A Season: N/A ACC: N/A Tield Goal Attempts Career: N/A Season: N/A ACC: N/A Tree Throws Made Career: 1, vs. North Carolina, 1/18/22 Season: 1, vs. North Carolina, 1/18/22 Free Throw Attempts Career: 2, vs. North Carolina, 1/18/22 Free Throw Attempts Career: 2, vs. North Carolina, 1/18/22 Free Throw Attempts Career: 2, vs. North Carolina, 1/18/22	Career: N/A
Blocked Shots Career: N/A Season: N/A ACC: N/A Field Goals Made Career: N/A Season: N/A ACC: N/A Field Goal Attempts Career: N/A Season: N/A ACC: N/A 3-Point Field Goals Made Career: N/A Season: N/A ACC: N/A 3-Point Field Goal Attempts Career: N/A Season: N/A ACC: N/A Tree Throws Made Career: 1, vs. North Carolina, 1/18/22 Season: 1, vs. North Carolina, 1/18/22 Free Throw Attempts Career: 2, vs. North Carolina, 1/18/22 Free Throw Attempts Career: 2, vs. North Carolina, 1/18/22 Free Throw Attempts Career: 2, vs. North Carolina, 1/18/22 Free Throw Attempts Career: 2, vs. North Carolina, 1/18/22	Season: N/A
Career: N/A Season: N/A ACC: N/A Field Goals Made Career: N/A Season: N/A ACC: N/A Field Goal Attempts Career: N/A Season: N/A ACC: N/A 3-Point Field Goals Made Career: N/A Season: N/A ACC: N/A 3-Point Field Goals Made Career: N/A Season: N/A ACC: N/A 3-Point Field Goal Attempts Career: N/A Free Throws Made Career: N/A Free Throws Made Career: 1, vs. North Carolina, 1/18/22 Season: 1, vs. North Carolina, 1/18/22 Free Throw Attempts Career: 2, vs. North Carolina, 1/18/22 Free Throw Attempts Career: 2, vs. North Carolina, 1/18/22 Free Throw Attempts Career: 2, vs. North Carolina, 1/18/22	ACC: N/A
Season: N/A ACC: N/A Field Goals Made Career: N/A Season: N/A ACC: N/A Field Goal Attempts Career: N/A Season: N/A ACC: N/A 3-Point Field Goals Made Career: N/A 3-Point Field Goals Made Career: N/A 3-Point Field Goal Attempts Career: N/A 3-Point Field Goal Attempts Career: N/A Free Throws Made Career: N/A Casson: N/A CC: N/A Casson: N/A CC: N/A Free Throws Made Career: 1, vs. North Carolina, 1/18/22 Season: 1, vs. North Carolina, 1/18/22 Free Throw Attempts Career: 2, vs. North Carolina, 1/18/22 Free Throw Attempts Career: 2, vs. North Carolina, 1/18/22	Blocked Shots
ACC: N/A Field Goals Made Career: N/A Season: N/A ACC: N/A Field Goal Attempts Career: N/A Season: N/A ACC: N/A 3-Point Field Goals Made Career: N/A Season: N/A ACC: N/A 3-Point Field Goal Attempts Career: N/A Season: N/A ACC: N/A 3-Point Field Goal Attempts Career: N/A Season: N/A ACC: N/A Free Throws Made Career: 1, vs. North Carolina, 1/18/22 Season: 1, vs. North Carolina, 1/18/22 Free Throw Attempts Career: 2, vs. North Carolina, 1/18/22 Free Throw Attempts Career: 2, vs. North Carolina, 1/18/22	Career: N/A
Field Goals Made Career: N/A Season: N/A ACC: N/A Field Goal Attempts Career: N/A Season: N/A ACC: N/A 3-Point Field Goals Made Career: N/A Season: N/A ACC: N/A 3-Point Field Goal Attempts Career: N/A Season: N/A ACC: N/A Tree Throws Made Career: 1, vs. North Carolina, 1/18/22 Season: 1, vs. North Carolina, 1/18/22 Free Throw Attempts Career: 2, vs. North Carolina, 1/18/22 Free Throw Attempts Career: 2, vs. North Carolina, 1/18/22	
Career: N/A Season: N/A ACC: N/A Field Goal Attempts Career: N/A Season: N/A ACC: N/A 3-Point Field Goals Made Career: N/A Season: N/A ACC: N/A 3-Point Field Goal Attempts Career: N/A Season: N/A ACC: N/A 3-Point Field Goal Attempts Career: N/A Season: N/A ACC: N/A Free Throws Made Career: 1, vs. North Carolina, 1/18/22 Season: 1, vs. North Carolina, 1/18/22 ACC: 1, vs. North Carolina, 1/18/22 Free Throw Attempts Career: 2, vs. North Carolina, 1/18/22	
Season: N/A ACC: N/A Field Goal Attempts Career: N/A Season: N/A ACC: N/A 3-Point Field Goals Made Career: N/A Season: N/A ACC: N/A 3-Point Field Goal Attempts Career: N/A Season: N/A ACC: N/A 3-Point Field Goal Attempts Career: N/A Free Throws Made Career: 1, vs. North Carolina, 1/18/22 Season: 1, vs. North Carolina, 1/18/22 ACC: 1, vs. North Carolina, 1/18/22 Free Throw Attempts Career: 2, vs. North Carolina, 1/18/22 Career: 2, vs. North Carolina, 1/18/22	
ACC: N/A  Field Goal Attempts Career: N/A Season: N/A 3-Point Field Goals Made Career: N/A Season: N/A ACC: N/A 3-Point Field Goals Made Career: N/A Season: N/A ACC: N/A 3-Point Field Goal Attempts Career: N/A Season: N/A ACC: N/A Free Throws Made Career: 1, vs. North Carolina, 1/18/22 Season: 1, vs. North Carolina, 1/18/22 ACC: 1, vs. North Carolina, 1/18/22 Free Throw Attempts Career: 2, vs. North Carolina, 1/18/22 Career: 2, vs. North Carolina, 1/18/22	Career: N/A
Field Goal Attempts Career: N/A Season: N/A ACC: N/A 3-Point Field Goals Made Career: N/A Season: N/A ACC: N/A 3-Point Field Goal Attempts Career: N/A Season: N/A ACC: N/A Free Throws Made Career: 1, vs. North Carolina, 1/18/22 Season: 1, vs. North Carolina, 1/18/22 Free Throw Attempts Career: 2, vs. North Carolina, 1/18/22 Free Throw Attempts Career: 2, vs. North Carolina, 1/18/22	
Career: N/A Season: N/A ACC: N/A 3-Point Field Goals Made Career: N/A Season: N/A ACC: N/A 3-Point Field Goal Attempts Career: N/A Season: N/A ACC: N/A Free Throws Made Career: 1, vs. North Carolina, 1/18/22 Season: 1, vs. North Carolina, 1/18/22 Free Throw Attempts Career: 2, vs. North Carolina, 1/18/22 Free Throw Attempts Career: 2, vs. North Carolina, 1/18/22	
Season: N/A ACC: N/A 3-Point Field Goals Made Career: N/A Season: N/A ACC: N/A 3-Point Field Goal Attempts Career: N/A Season: N/A ACC: N/A Free Throws Made Career: 1, vs. North Carolina, 1/18/22 Season: 1, vs. North Carolina, 1/18/22 ACC: 1, vs. North Carolina, 1/18/22 Free Throw Attempts Career: 2, vs. North Carolina, 1/18/22 ACC: 1, vs. North Carolina, 1/18/22 ACC: 2, vs. North Carolina, 1/18/22 ACC: 3, vs. North Carolina, 1/18/22 ACC: 1, vs. North Carolina, 1/18/22	
ACC: N/A 3-Point Field Goals Made Career: N/A Season: N/A ACC: N/A 3-Point Field Goal Attempts Career: N/A Season: N/A ACC: N/A Free Throws Made Career: 1, vs. North Carolina, 1/18/22 Season: 1, vs. North Carolina, 1/18/22 ACC: 1, vs. North Carolina, 1/18/22 Free Throw Attempts Career: 2, vs. North Carolina, 1/18/22	
3-Point Field Goals Made Career: N/A Season: N/A ACC: N/A 3-Point Field Goal Attempts Career: N/A Season: N/A ACC: N/A Free Throws Made Career: 1, vs. North Carolina, 1/18/22 Season: 1, vs. North Carolina, 1/18/22 ACC: 1, vs. North Carolina, 1/18/22 Free Throw Attempts Career: 2, vs. North Carolina, 1/18/22	
Career: N/A Season: N/A ACC: N/A 3-Point Field Goal Attempts Career: N/A Season: N/A ACC: N/A Free Throws Made Career: 1, vs. North Carolina, 1/18/22 Season: 1, vs. North Carolina, 1/18/22 ACC: 1, vs. North Carolina, 1/18/22 Free Throw Attempts Career: 2, vs. North Carolina, 1/18/22	
Season: N/A ACC: N/A 3-Point Field Goal Attempts Career: N/A Season: N/A ACC: N/A Free Throws Made Career: 1, vs. North Carolina, 1/18/22 Season: 1, vs. North Carolina, 1/18/22 ACC: 1, vs. North Carolina, 1/18/22 Free Throw Attempts Career: 2, vs. North Carolina, 1/18/22	
ACC: N/A 3-Point Field Goal Attempts Career: N/A Season: N/A ACC: N/A Free Throws Made Career: 1, vs. North Carolina, 1/18/22 Season: 1, vs. North Carolina, 1/18/22 ACC: 1, vs. North Carolina, 1/18/22 Free Throw Attempts Career: 2, vs. North Carolina, 1/18/22	
3-Point Field Goal Attempts Career: N/A Season: N/A ACC: N/A Free Throws Made Career: 1, vs. North Carolina, 1/18/22 Season: 1, vs. North Carolina, 1/18/22 ACC: 1, vs. North Carolina, 1/18/22 Free Throw Attempts Career: 2, vs. North Carolina, 1/18/22	
Career: N/A Season: N/A ACC: N/A Free Throws Made Career: 1, vs. North Carolina, 1/18/22 Season: 1, vs. North Carolina, 1/18/22 ACC: 1, vs. North Carolina, 1/18/22 Free Throw Attempts Career: 2, vs. North Carolina, 1/18/22	
Season: N/A ACC: N/A Free Throws Made Career: 1, vs. North Carolina, 1/18/22 Season: 1, vs. North Carolina, 1/18/22 ACC: 1, vs. North Carolina, 1/18/22 Free Throw Attempts Career: 2, vs. North Carolina, 1/18/22	· ·
ACC: N/A Free Throws Made Career: 1, vs. North Carolina, 1/18/22 Season: 1, vs. North Carolina, 1/18/22 ACC: 1, vs. North Carolina, 1/18/22 Free Throw Attempts Career: 2, vs. North Carolina, 1/18/22	
Free Throws Made Career: 1, vs. North Carolina, 1/18/22 Season: 1, vs. North Carolina, 1/18/22 ACC: 1, vs. North Carolina, 1/18/22 Free Throw Attempts Career: 2, vs. North Carolina, 1/18/22	
Career: 1, vs. North Carolina, 1/18/22 Season: 1, vs. North Carolina, 1/18/22 ACC: 1, vs. North Carolina, 1/18/22 Free Throw Attempts Career: 2, vs. North Carolina, 1/18/22	
Season: 1, vs. North Carolina, 1/18/22 ACC: 1, vs. North Carolina, 1/18/22 Free Throw Attempts Career: 2, vs. North Carolina, 1/18/22	
ACC: 1, vs. North Carolina, 1/18/22 Free Throw Attempts Career: 2, vs. North Carolina, 1/18/22	
Free Throw Attempts Career: 2, vs. North Carolina, 1/18/22	
Career: 2, vs. North Carolina, 1/18/22	Free Throw Attempts
	Season: 2, vs. North Carolina, 1/18/22

Career: 2~, vs. Alabama, 11/28/21 Season: 2~, vs. Alabama, 11/28/21

2, vs. North Carolina, 1/18/2

1, vs. North Carolina, 1/18/22

Minutes

CAREER	STAT	ISTI	cs		Total			3-Po	int		Free	Throws	6		Rebo	unds							Scor	ing	
Year	GP	GS	Min	Avg	FG	FGA	Pct	FG	FGA	Pct	FT	FTA	Pct	Off	Def	Tot	Avg	PF	FO	Ast	TO	Blk	StI	Pts	Avg
2021-22	3	0	4	1.3	0	0	.000	0	0	.000	1	2	.500	0	0	0	0.0	1	0	0	0	0	0	1	0.3
TOTAL	3	0	4	1.3	0	0	.000	0	0	.000	1	2	.500	0	0	0	0.0	1	0	0	0	0	0	1	0.3

<sup>\*</sup> Recorded more than once with most recent listed ~ Regular season game at neutral site





### Wooga Poplar

FIRST-YEAR FRESHMAN | GUARD | 6-5 | 195

#### Philadelphia, Pa. | Math, Civics and Sciences Charter School

- 10-Point Games: One (one in 2021-22)
- Possesses a tremendous offensive arsenal with a variety of ways to score
- Has deep shooting range, as well as a knack for getting to the basket and finishing with acrobatic layups
- Unlimited potential as a player if his defense catches up to his offense
- Legal first name is Nisine, but wishes to be referred to by his nickname, Wooga
- Got his nickname from his aunt when he was a baby
- After playing four total minutes in Miami's first two games, tallied 12 points in 18 minutes at Florida Atlantic (11/16/21), finishing 4-of-5 from the field, 3-of-3 at the line and making his lone 3-pointer
- Unavailable for the Hurricanes' game against NC State (12/29/21) due to COVID protocols
- Led Miami with a career-best six rebounds in the victory at second-ranked Duke (1/8/22)
- Played 16 minutes at Pittsburgh (2/22/22), his most in ACC action, finishing with four points and five rebounds in the win

High School: Graduated from Math, Civics and Sciences Charter School (MCSCS) ... Labeled a four-star recruit by 247Sports and Rivals ... Considered the fifth-best recruit in Pennsylvania by Rivals and sixth-best by 247Sports ... Ranked No. 78 overall, including No. 18 among shooting guards, by Rivals ... Listed as the nation's No. 121 player by 247Sports, while finishing No. 123 the 247Sports Composite rankings ... Three-star prospect according to ESPN ... Three-time all-state pick ... Garnered 3A First Team All-State recognition and led MCSCS to the state semifinals as a senior ... Averaged 22.0 points and 5.0 rebounds per game as a junior, nabbing PIAA 2A Player of the Year and First Team All-Philadelphia Public League accolades ... Helped his team reach the 2A state quarterfinals before the remainder of the season was canceled ... Also led MCSCS to both its first Philadelphia Public League title game appearance and championship, tallying 23 points, six rebounds, three assists and two steals in the league final to earn MVP honors ... Averaged 14.5 points per game as a sophomore, receiving 2A Second Team All-State honors ... Guided his school to the state title, its first crown in eight years ... Started playing high school basketball as a sophomore and scored over 1,000 points

POPLAR CAREER / SEASON HIGHS

Opposition Canisius UCF

Florida A&M

vs. Dayton vs. North Texas

vs. Alabama at Penn State Clemson

Lipscomb vs. Fordham

Wake Forest Syracuse at Duke at Florida State

North Carolina

Florida State at Virginia Tech

at Virginia Tech at Georgia Tech Notre Dame at Virginia Georgia Tech at Wake Forest

at Louisville

Virginia at Pittsburgh

vs. USC vs. Auburn

vs. Iowa State vs. Kansas

Virginia Tech at Boston College at Syracuse

vs. Boston College

at Florida Atlantic

Points Career: 12, at Florida Atlantic, 11/16/21 Season: 12, at Florida Atlantic, 11/16/21 ACC: 6, vs. Clemson, 12/4/21 Rebounds Career: 6, at Duke, 1/8/22 Season: 6, at Duke, 1/8/22 6, at Duke, 1/8/22 Career: 4, vs. Lipscomb, 12/8/21 Season: 4, vs. Lipscomb, 12/8/21 2, vs. Clemson, 12/4/21 Steals Career: 2+\*, vs. Auburn, 3/20/22 Season: 2+\*, vs. Auburn, 3/20/22 1\*. at Pittsburgh, 2/22/22 **Blocked Shots** Career: N/A Season: N/A N/A Field Goals Made Career: 4, at Florida Atlantic, 11/16/21 Season: 4, at Florida Atlantic, 11/16/21 3, vs. Clemson, 12/4/21 Field Goal Attempts Career: 7~, vs. Dayton, 11/25/21 Season: 7~, vs. Dayton, 11/25/21 ACC: 5, vs. Clemson, 12/4/21
3-Point Field Goals Made Career: 1\*, at Pittsburgh, 2/22/22 Season: 1\*, at Pittsburgh, 2/22/22 ACC: 1\*, at Pittsburgh, 2/22/22 3-Point Field Goal Attempts Career: 3\*, at Penn State, 12/1/21 Season: 3\*, at Penn State, 12/1/21 2, vs. Clemson, 12/4/21 Free Throws Made Career: 4~\*, vs. Dayton, 11/25/21 Season: 4~\*, vs. Dayton, 11/25/21 2, vs. Syracuse, 1/5/22 Free Throw Attempts Career: 4\*, vs. Syracuse, 1/5/22 Season: 4\*, vs. Syracuse, 1/5/22 4, vs. Syracuse, 1/5/22 Minutes Career: 20, at Penn State, 12/1/21 Season: 20, at Penn State, 12/1/21

16, at Pittsburgh, 2/22/22

\* Recorded more than once with most recent listed ~ Regular season game at neutral site

before the end of his junior season ... Samir Doughty, a 2020 First Team All-SEC performer at Auburn, also attended MCSCS.

Personal: Full name is Nisine Hamir Poplar, but goes by Wooga ... Nickname is pronounced WUH-Guh, legal name is pronounced NIYE-Seen and last name is pronounced POP-Lurr ... Born Jan. 5, 2003 ... Parents are Hisine Poplar and Monica Solomon ... Has a younger brother, Niare ... Majoring in exploratory arts and sciences ... Enjoys riding dirt bikes ... Favorite athlete is LeBron James because he is a leader on and off the court ... Best sports memory is winning a state championship ... Committed to Miami over offers from schools such as Auburn, Georgetown, Georgia, LSU, Marquette, Maryland, Penn State, Seton Hall, VCU, Virginia Tech and Wichita State, among others.

CAREER STATISTICS Year GP GS Min 2021-22 33 0 280				Total			3-Point Free Throws						Rebo	ounds							Scor	ring			
Year	GP	GS	Min	Avg	FG	FGA	Pct	FG	FGA	Pct	FT	FTA	Pct	Off	Def	Tot	Avg	PF	FO	Ast	TO	Blk	StI	Pts	Avg
2021-22	33	0	280	8.5	28	66	.424	6	26	.231	17	24	.708	8	35	43	1.3	21	0	11	15	0	9	79	2.4
TOTAL	33	0	280	8.5	28	66	.424	6	26	.231	17	24	.708	8	35	43	1.3	21	0	11	15	0	9	79	2.4





# JAKAI ROBINSON

#13

First-Year Freshman | Guard | 6-4 | 200

### Ossining, N.Y. | Rock Creek Christian Academy (Md.)

- Warrior on the court is a tough, hard-nosed defender
- True competitor at both ends of the court who gives extreme effort every day in practice
- Owns an oustanding midrange pull-up jump-shot and is working to expand his shooting abilities to 3-point range
- Practicing quite hard and very well, while coaching staff considers redshirting him in a decision that will not be finalized for some time

High School: Graduated from Rock Creek Christian Academy (Md.) ... Consensus four-star, top-100 prospect ... Labeled the third-best recruit in Maryland by 247Sports and Rivals, as well as fourth-best by ESPN ... Ranked No. 81 nationally, including No. 15 at the small forward spot, by 247Sports ... Tabbed No. 85 overall and No. 20 at his position by ESPN ... Listed as the No. 96 recruit, including No. 19 among small forwards, by Rivals ... Finished No. 84 overall in the 247Sports Composite rankings, good for No. 16 at his position ... Averaged 19.0 points and 8.0 rebounds per game as a senior ... Attended National Christian Academy (Md.),

where Kevin Durant opened his high school career, for his first three seasons ... Capital Beltway League Player of the Year and scoring leader as both a sophomore and junior ... Named to *The Washington Post* Third Team All-Met as a junior after averaging 20.0 points, 7.0 rebounds and 3.0 assists per game and helping his team to a 24-7 record ... Eclipsed 1,600 career points by his junior year ... Garnered all-tournament accolades at the elite Saint James Invitational Tournament in 2020, alongside players such as Cade Cunningham, Scottie Barnes, Day'Ron Sharpe and Mark Williams ... Played for Team Takeover on the AAU circuit and helped his team reach the 2019 Nike EYBL Peach Jam U16 title game, scoring 28 points in a double-overtime loss ... Graduated as his class salutatorian with a 4.0 GPA.

**Personal:** Full name is Jakai Nigel Robinson ... First name is pronounced Juh-KYE ... Born April 29, 2002 ... Parents are Sheldon Sealy and Junice Robinson ... Father is originally from St. Lucia ... Has an older sister, Jasmine Mason, a younger sister, Jordyn Robinson, and

Points	NI/A
Career:	N/A
Season:	
ACC:	N/A
Reboun	
Career:	
Season:	
ACC:	N/A
Assists	
Career:	N/A
Season:	
ACC:	N/A
Steals	
Career:	N/A
Season:	N/A
ACC:	N/A
Blocked	Shots
Career:	N/A
Season:	N/A
ACC:	N/A
	oals Made
Career:	N/A
Season:	N/A
ACC:	N/A
Field Go	oal Attempts
Career:	N/A
Season:	N/A
ACC:	N/A
3-Point	Field Goals Made
Career:	N/A
Season:	N/A
ACC:	N/A
	Field Goal Attempts
Career:	
Season:	
ACC:	
	rows Made
Career:	
Season:	
ACC:	
	row Attempts
Career:	N/A
Season:	N/A
ACC:	N/A
Minutes	
Career:	N/A
Season:	N/A
ACC:	N/A

ROBINSON CAREER / SEASON HIGHS

a younger brother, Michael Sealy ... Majoring in community and applied psychological studies ... Favorite athlete is Kevin Durant because of his demeanor and skill set ... Best sports memory is playing in the Peach Jam championship game ... Committed to Miami over Clemson, UConn, Georgetown, NC State and Seton Hall ... Chose Miami because he felt like a priority.

CAREER STATISTICS
Total
3-Point
Free Throws
Rebounds
Scoring
Year GP GS Min Avg FG FGA Pct FG FGA Pct FT FTA Pct Off Def Tot Avg PF FO Ast TO Blk Stl Pts Avg
2021-22 TOTAL -





# SAM WAARDENBURG

#21

SIXTH-YEAR REDSHIRT SENIOR | FORWARD | 6-10 | 225

#### Auckland, New Zealand | Rangitoto College

- 20-Point Games: One (in 2021-22) - 10-Point Games: 25 (13 in 2021-22) - 10-Rebound Games: Five (zero in 2021-22) - Five-Assist Games: Five (four in 2021-22) - Double-Doubles: One (zero in 2021-22)

- Miami's most experienced frontcourt player, as well as its best returning frontcourt defender and rebounder
- Quality 3-point shooter who can also drive to the rim and finish strong
- Added 11 pounds while reducing body fat by eight percent (12 to four) between August 2019 and October 2021, as well as improved his max vert by four inches
- Played just three seasons in his first five years at Miami, as he redshirted in 2016-17 as a midyear enrollee and did not take the court in 2020-21 because of a preseason injury
- Started the first 23 contests of the 2019-20 campaign, then missed a game due to injury and came off the bench in all but one game the rest
- One of three New Zealand natives in a high-major league (Power Five and BIG EAST), along with Virginia's Taine Murray and TCU walk-on Harrison Young, both of whom also hail from Auckland
- After missing the entire 2021-22 season with an injury, started against Canisius (11/9/21) to open this season, posting 10 points, six rebounds, four assists, three blocks and two steals
- Scored a career-high 16 points versus UCF (11/13/21), giving him back-to-back double-digit point totals for the second time as a collegian
- After reaching four-plus assists just three times in 83 outings over his first three active collegiate seasons, did so twice in the first four games of 2021-22
- Led Miami in scoring for the first time as a collegian with a 14-point showing in the win at Penn State (12/1/21), as well as set a career high with four made 3-pointers, including hitting three in the first five minutes
- For the second time in a row, in a win over Clemson (12/4/21) led Miami in scoring and hit four 3-pointers after never previously doing so. as well as scored a career-high 18 points and tied a career high with six made field goals
- After starting the first 12 games of the year, was unavailable versus NC State (12/29/21) and Wake Forest (1/1/22) due to COVID protocols
- Tied career highs in both assists (five) and blocked shots (three) in the victory at second-ranked Duke (1/8/22)
- Set career bests in points (21), made field goals (seven) and made 3-pointers (five) in the win over North Carolina (1/18/22), finishing 7-of-9 from the floor and 5-of-6 from deep after making his first five long-range shy of his then-career high in a game

2021-22			
Opposition 2021-22	Р	R	Α
Canisius	10	6	4
UCF	16	4	1
at Florida Atlantic	0	5	0
Florida A&M	3	8	4
vs. Dayton	4	1	0
vs. North Texas	8	3	2
vs. Alabama	2	0	1
at Penn State	14	4	3
Clemson	18	3	3
Lipscomb	2	4	1
vs. Fordham	0	5	1
Stetson	12	2	4
NC State	-	-	-
Wake Forest	-	-	-
Syracuse	7	5	0
at Duke	2	4	5
at Florida State	8	3	2
North Carolina	21	2	2
Florida State	8	2	0
at Virginia Tech	12	4	0
at Georgia Tech	8	4	1
Notre Dame	2	3	2
at Virginia	6	5	2
Georgia Tech	19	8	5
at Wake Forest	12	2	1
at Louisville	8	9	1
Virginia	6	7	1
at Pittsburgh	12	3	1
Virginia Tech	10	3	3
at Boston College	16	5	4
at Syracuse	3	5	4
vs. Boston College	9	9	1
vs. Duke	8	3	7
vs. USC	5	3	3
vs. Auburn	7	5	1
vs. Iowa State	13	8	5
vs. Kansas	-	-	-

	2019-20	P	_	^
	Opposition Louisville	2	<u>R</u>	_ <u>A</u>
	Florida Atlantic	9	11	2
	at UCF	2	2	1
	Quinnipiac	4	5	1
	vs. Missouri State	0	5	1
	vs. Florida	5	5	1
	vs. UConn	6	5	0
	at Illinois	12	8	1
	Alabama A&M	11	9	1
	vs. Temple	8	5	1
	Coppin State	15	11	1
	at Clemson	7	6	2
	Duke	11	6	0
	at Louisville	5	10	2
	Pittsburgh	7	10	3
	at NC State	1	3	0
	Florida State	7	11	1
	at Duke	0	5	2
	at North Carolina	2	2	2
	Virginia Tech	9	6	0
	at Pittsburgh	5	5	2
	NC State	5	7	0
	at Florida State	15	3	-1
	Boston College	-	-	-
	Wake Forest	9	7	0
	at Virginia Tech	3	1	0
	at Notre Dame	3	4	0
	at Georgia Tech	5	3	0
	Virginia	2	5	-1
	Syracuse	6	9	3
	vs. Clemson	0	8	0

2018-19					2017-18	
Opposition	Р	R	Α		Opposition 2017-16	Р
Lehigh	11	5	2		Gardner-Webb	-
Stephen F. Austin	2	4	5		Navy	_
Bethune-Cookman	8	4	1		Florida A&M	_
vs. La Salle	10	4	2		vs. La Salle	7
vs. Fresno State	6	4	0		North Florida	9
vs. Seton Hall	5	5	0		at Minnesota	0
Rutgers	2	3	0		vs. Princeton	0
vs. Yale	0	0	0		Boston University	0
at Penn	14	3	0		at George Washington	-
Houston Baptist	6	3	1		at Hawai'i	-
Florida Atlantic	4	2	1		vs. New Mexico State	0
Campbell	2	4	1		vs. Middle Tennessee	-
NC State	0	0	0		at Pittsburgh	-
at Louisville	2	8	1		at Georgia Tech	-
at Florida State	4	0	0		Florida State	-
Wake Forest	6	9	3		at Clemson	-
North Carolina	5	3	3		Duke	-
at Syracuse	0	3	1		at NC State	0
Florida State	13	2	1		Louisville	0
Virginia Tech	9	6	3		at Florida State	5
at Virginia	10	3	0		Pittsburgh	4
Notre Dame	2	5	0		at Virginia Tech	3
at North Carolina	8	3	1		Wake Forest	12
Clemson	6	2	0		at Boston College	6
at Boston College	10	5	2		Virginia	6
Georgia Tech	7	2	1		Syracuse	2
at Wake Forest	4	1	3		at Notre Dame	6
at Duke	6	3	2		Boston College	4
Pittsburgh	0	1	2		at North Carolina	3
at Virginia Tech	0	5	0		Virginia Tech	0
vs. Wake Forest	6	5	1		vs. North Carolina	2
vs. Virginia Tech	2	6	1		vs. Loyola Chicago	0
				J		

WAARDENBURG CAREER / SEASON HIG	SHS
Points	

Career: 21, vs. North Carolina, 1/18/22 Season: 21, vs. North Carolina, 1/18/22 21, vs. North Carolina, 1/18/22

Rebounds

Career: 11\*, vs. Florida State, 1/18/20 Season: 9<sup>^\*</sup>, vs. Boston College, 3/10/22 11, vs. Florida State, 1/18/20

Career: 7<sup>^</sup>, vs. Duke, 3/11/22 Season: 7<sup>^</sup>, vs. Duke, 3/11/22 ACC: 5<sup>\*</sup>, vs. Georgia Tech, 2/9/22

Steals

Career: 3\*, vs. Virginia Tech, 2/26/22 Season: 3\*, vs. Virginia Tech, 2/26/22 3\*, vs. Virginia Tech, 2/26/22

Blocked Shots

Career: 4+, vs. USC, 3/18/22 Season: 4+, vs. USC, 3/18/22 ACC: 3\*, at Louisville, 2/16/22

Field Goals Made

Career: 7, vs. North Carolina, 1/18/22 Season: 7, vs. North Carolina, 1/18/22 ACC: 7, vs. North Carolina, 1/18/22

Field Goal Attempts
Career: 11\*, at Wake Forest, 2/12/22
Season: 11\*, at Wake Forest, 2/12/22 11, at Wake Forest, 2/12/22

3-Point Field Goals Made

Career: 5, vs. North Carolina, 1/18/22 Season: 5, vs. North Carolina, 1/18/22

ACC: 5, vs. North Carolina, 1/18/22
3-Point Field Goal Attempts Career: 8, at Penn State, 12/1/21 Season: 8, at Penn State, 12/1/21

7, vs. Clemson, 12/4/21 Free Throws Made

Career: 6\*, vs. Georgia Tech, 2/9/22 Season: 6, vs. Georgia Tech, 2/9/22 6\*, vs. Georgia Tech, 2/9/22

Free Throw Attempts

Career: 9, vs. Alabama A&M, 12/14/19 Season: 6\*, at Wake Forest, 2/12/22 6\*, at Wake Forest, 2/12/22

R A

Career: 41, vs. Florida State, 1/18/20 Season: 39^, vs. Boston College, 3/10/22 ACC: 41, vs. Florida State, 1/18/20

- \* Recorded more than once with most recent listed
- ^ ACC Tournament
- + NCAA Tournament

shots and scoring 17 first-half points, one

- Third player this season to score 20-plus points against a Power Five foe while making five-plus 3-pointers and seven-plus field goals on 77 percent shooting in both areas, following Lipscomb's Jacob Ognacevic (12/15/21 at Florida State) and Ole Miss' Matthew Murrell (1/8/22 vs. Mississippi State)
- Made all of his field goals (four), 3-pointers (two) and free throws (two) at Virginia Tech (1/26/22), finishing with 12 points in the road victory
- Tallied 19 points, a season-high-tying eight rebounds and a career-high-tying five assists in a season-best 38 minutes in the victory over Georgia Tech (2/9/22), finishing 5-of-8 from the floor, 3-of-4 from deep and 6-of-6 at the line to tie a career high in makes
- Logged eight points, a season-high nine rebounds and, for the fifth time in 2021-22, a career-high-tying three blocks in the win at Louisville (2/16/22)
- Stuffed the stat sheet at Boston College (3/2/22), finishing with 16 points, five rebounds, four assists and two steals, while shooting 5-of-7 from the floor, 3-of-5 beyond the arc and 3-of-3 at the line
- Totaled a caeer-high seven assists against seventh-ranked Duke (3/11/22) in the ACC Tournament semifinals, including tallying five in the first half alone to match his prior career best
- Notched a career-best four blocked shots, tying the program's NCAA Tournament single-game record, in the Round of 64 win over seventh-seeded USC (3/18/22)

# SAM WAARDENBURG



- Limited Walker Kessler, a Third Team All-American, to two points on 0-of-6 shooting in the NCAA Tournament victory against second-seeded Auburn (3/20/22)
- Put up 13 points, a team-best eight rebounds, five assists and three blocks against No. 11-seeded lowa State (3/25/22) in the NCAA Tournament Sweet 16

As a Redshirt Senior (2020-21): Season did not count towards eligibility due to COVID-19 pandemic ... Missed the entire campaign due to a left foot injury sustained in October during preseason practice.

As a Redshirt Junior (2019-20): Played in 30 of 31 games, missing one due to injury, and earned 24 starts, including in each of the first 23 contests ... Averaged 5.9 points, a team-high 6.0 rebounds and a team-best 1.1 blocks in 28.3 minutes per game ... Placed No. 12 in the ACC in blocked shots per game and No. 11 in league-only play, also with 1.1 per contest ... Tied for No. 10 on Miami's ACC-only single-season blocks list (20) ... Moved into the top 10 on the Hurricanes' ACC-only career blocks list (33) ... Scored in double figures five times, registered multiple blocked shots in nine appearances and played at least 30 minutes 10 times, including 40-plus thrice ... Grabbed seven-plus rebounds 11 times, including reaching double figures in five appearances to lead the team ... Paced Miami in rebounding in a team-best 13 outings, including doing so 10 times in the first 17 games ... Put up nine points and a career-high 11 rebounds versus Florida Atlantic (11/8) ... Notched 12 points on 4-of-7 shooting to go along with eight rebounds in 34 minutes in the win at Illinois (12/2) ... Tallied 11 points and nine boards against Alabama A&M (12/14) ... Set a career high with three blocked shots in 35 minutes in the victory over Temple (12/17) at the Barclays Center ... Registered his first double-double with a 15-point, 11-rebound performance, both career highs, against Coppin State (12/21), finishing 6-of-8 from the floor and 3-of-5 from deep to set a new top mark in made field goals and tie his best total in made 3-pointers ... Scored 11 points versus second-ranked Duke (1/4) ... Grabbed 10 boards at No. 13/11 Louisville (1/7) ... Posted 10 rebounds and three assists, playing all 40 minutes, against Pittsburgh (1/12) ... Tied his career high with 11 boards in a career-best 41 minutes against ninth-ranked Florida State (1/18) ... Tied his career high with 15 points at eighth-ranked Florida State (2/8), finishing 4-of-4 from the floor and 6-of-6 at the line ... Missed the game against Boston College (2/12) due to an injury sustained from getting elbowed in the face in practice the day prior ... Tallied nine rebounds, a season-high-tying three assists and career-high-tying three blocks in an overtime win versus Syracuse (3/7) in the regular season finale ... Grabbed eight boards and tied his career high with three steals against Clemson (3/11) in the ACC Tournament to cap the season.

As a Redshirt Sophomore (2018-19): Played in all 32 games, with 11 starts ... Scored 10 points on perfect shooting (3-3 FG, 2-2 3FG, 2-2 FT) at Boston College (2/17) ... Scored 10 points in 36 minutes at Virginia (2/2) ... Recorded nine points in 30 minutes against Virginia Tech (1/30) ... Scored 13 points on 4-for-4 shooting against Florida State (1/27) ... Grabbed career-high nine rebounds and added six points and three assists in 26 minutes against Wake Forest (1/12) ... Recorded eight rebounds at Louisville (1/6) ... Scored career-high 14 points in 37 minutes at Penn (12/4) ... Averaged 7.0 ppg and 4.3 rpg in three games at Wooden Legacy ... Made first-career start and scored 11 points with career-high five rebounds in career-high 28 minutes in season opener against Lehigh (11/9).

As a Redshirt Freshman (2017-18): Played in 21 games off bench, including each of last 15 contests ... Averaged 3.3 points and 2.8 rebounds per game ... Shot 43.8 percent (14-32) from 3-point range ... Averaged 16.7 minutes per game in conference play ... Did not play in first three games of season (back) ... Made solid Miami debut with seven points and two rebounds in 12 minutes of action vs. La Salle (11/22) ... Scored nine points and added six rebounds against North Florida (11/25) ... Saw first action in ACC play in final minute of first half at NC State (1/21) ... Played 13 minutes off bench against Louisville and recorded career-high seven rebounds (1/24) ... Hit three straight 3-pointers in second half and scored career-high 12 points in win over Wake Forest (2/7) ... Nailed pair of 3-pointers and racked up three steals at Boston College (2/10) ... Played season-high 23 minutes and pulled down six rebounds in comeback win over Boston College (2/24).

As a Freshman (2016-17): Enrolled at Miami at the semester break ... Did not compete and redshirted.

High School: Won tournament MVP honors when he helped Rangitoto College win the SAS Secondary Schools National Championship, tallying 18 points, eight rebounds and four blocks in the final game ... Internationally, represented New Zealand in the FIBA 3x3 U18 World Championship in Kazakhstan ... On the U17 team that won silver at the age-groups FIBA Oceania Championships ... Member of the U16 team that won bronze at the Australian State Championships ... Played in adidas Nations Tournament in Los Angeles, averaging 13.4 points and 6.4 rebounds in five outings, finishing 7-of-11 from long range in the event and to be named one of the top 10 players of the camp ... Participated in the NBPA Top 100 Camp in Charlottesville, Va. ... Named the most outstanding player at both the Nike All Asia Camp in Beijing and the Basketball Without Borders Camp in Australia ... Spent time with the Supercity Rangers and the Breakers Academy, which led him to a role as a development player for the SKYCITY Breakers ... Played games in the United States with Harbour Basketball.

**Personal:** Born Feb. 21, 1999 ... Spent three seasons (2017-20) as one of of three Hurricanes from the Australasia region of the South Pacific, alongside Dejan Vasiljevic and current teammate Deng Gak, both of Australia ... Earned a bachelor's degree from Miami in May 2020 after majoring in geography with a minor in sociology ... Added a master's degree in sport administration from Miami in August 2021 ... Now enrolled in Miami's graduate liberal studies program, pursuing a second master's degree ... Committed to Miami over offers from Virginia, SMU and Utah.

CAREER	STAT	ISTIC	cs		Total			3-Point			Free	Throws	5		Rebo	unds							Sco	ring	
Year	GP	GS	Min	Avg	FG	FGA	Pct	FG	FGA	Pct	FT	FTA	Pct	Off	Def	Tot	Avg	PF	FO	Ast	TO	Blk	StI	Pts	Avg
2016-17	DNI	,																							
2017-18	21	0	310	14.8	24	58	.414	14	32	.438	7	8	.875	26	33	59	2.8	31	0	17	14	9	10	69	3.3
2018-19	32	11	798	24.9	56	134	.418	19	54	.352	39	52	.750	35	78	113	3.5	71	0	38	37	11	16	170	5.3
2019-20	30	24	848	28.3	61	148	.412	13	52	.250	41	60	.683	49	132	181	6.0	53	1	31	34	33	23	176	5.9
2020-21	DNF	)																							
2021-22	34	33	1029	30.3	104	196	.531	40	95	.421	43	62	.694	34	113	147	4.3	74	0	75	35	45	27	291	8.6
TOTAL	117	68	2985	25.5	245	536	.457	86	233	.369	130	182	.714	144	356	500	4.3	229	1	161	120	98	76	706	6.0



# ANTHONY WALKER THIRD-YEAR SOPHOMORE | FORWARD | 6-9 | 215



Baltimore, Md. | Brewster Academy (N.H.)

- 10-Point Games: 21 (six in 2021-22)

- 10-Rebound Games: Five (zero in 2021-22)

- Double-Doubles: Four (zero in 2021-22)

- Shown signs of tremendous long-term potential and improved dramatically from 2019-20 to 2020-21

Now looking to build on his 2020-21 season and has the potential to be a consistent double-double producer

- Extremely gifted athlete working to use that ability every day in practice and games
- Wore No. 11 as a freshman in 2019-20
- As a freshman, set season highs in points (14), field goals made (four) and attempted (eight), free throws made (five) and attempted (five), 3-point attempts (four) and minutes (25) at North Carolina (1/25/20) in the Dean E. Smith Center
- Missed four weeks of 2020-21 preseason practice due to a right knee injury
- Amassed five double-doubles in 2020-21,

including one in his first collegiate start and later three in a five-game span, after never eclipsing seven rebounds as a freshman and only logging 10-plus points once

- Served as the primary defender on 2020-21 First Team All-ACC honoree Justin Champagnie in Miami's first-round ACC Tournament win over Pittsburgh (3/9/21) and, while playing 39 minutes, held him to a season-low 25.0 percent mark (5-of-20) from the floor
- Scored in double digits 11 times in a 13-outing stretch from 1/19/21 to 3/10/21, the second-to-last game of 2020-21, after previously doing so on just four occasions
- Logged double-figure points in the first two games of 2021-22, giving him 10-plus points in 13 of 16 games, dating back to the middle of last season
- Registered 11 points, all in the second half, on 4-of-4 shooting in Miami's win over NC State (12/29/21) after averaging 3.1 points per game in the prior eight contests
- Notched three steals at Virginia Tech (1/26/22) to tie his career high, matching the mark he set on 3/10/21 versus Clemson in the second round of the ACC Tournament in Greensboro, N.C.
- Scored 12 points on 5-of-7 shooting, including a 2-of-2 clip from deep, against Notre Dame (2/2/22)

to match his point total from the prior five games combined, adding a season-best eight rebounds to equal his total from the previous seven games combined

- Dished out a career-high-tying four assists in just 12 minutes of action at Virginia (2/5/22), matching a mark he posted twice before, on 3/5/21 versus Boston College and on 3/9/21 against Pittsburgh in the ACC Tournament in Greensboro, N.C.
- Earned his first start of the season versus Georgia Tech (2/9/22) and, on his 21st birthday, posted 12 points and a season-high-tying eight rebounds, while shooting 6-of-10 from the floor to tie a career high in makes in a co-season-best 26 minutes

to injury, and made 16 starts ... Averaged 9.6 points, 4.7 rebounds and 1.0 assist per game ... Ranked second on the team in blocked shots

- Recorded 11 points on 5-of-8 shooting, adding a career-high-tying three steals, in just 14 minutes of action against Virginia Tech (2/26/22)

- Tied for second in 2021-22 ACC Sixth Man of the Year balloting, earning six votes As a Sophomore (2020-21): Season did not count towards eligibility due to COVID-19 pandemic ... Appeared in 26 contests, missing one due

2021-22					2020-21				2019-20			
position	P	R	Α		Opposition	Ρ	R	Α	Opposition	Р	R	/
nisius	14	4	2		North Florida	8	3	2	Louisville	9	5	- (
F	12	1	1		Stetson	6	4	1	Florida Atlantic	4	2	
Florida Atlantic	8	3	0		Purdue	4	2	0	at UCF	6	2	
rida A&M	7	4	0		FGCU	12	4	0	Quinnipiac	4	3	
Dayton	5	4	2		Pittsburgh	12	10	0	vs. Missouri State	0	1	- (
North Texas	0	0	0		Jacksonville	18	10	1	vs. Florida	4	1	- (
Alabama	2	0	0		at Virginia Tech	2	0	2	vs. UConn	2	2	- (
Penn State	4	1	0		Clemson	1	0	1	at Illinois	0	0	- (
emson	2	0	0		North Carolina	9	3	0	Alabama A&M	0	0	- (
scomb	0	1	2		at NC State	0	0	0	vs. Temple	-	-	
Fordham	8	2	0		at Boston College	6	2	0	Coppin State	3	2	(
etson	4	4	1		Louisville	2	0	1	at Clemson	-	-	
State	11	4	0		at Syracuse	13	5	0	Duke	0	0	- (
ike Forest	8	5	2		Notre Dame	-	-	-	at Louisville	0	0	- (
racuse	4	2	0		at Florida State	13	2	1	Pittsburgh	-	-	
Duke	6	3	0		at Wake Forest	12	7	1	at NC State	-	-	
Florida State	0	0	0		Duke	16	3	2	Florida State	2	3	- (
rth Carolina	1	1	0		Virginia Tech	4	3	1	at Duke	4	4	- (
rida State	0	0	0		at Notre Dame	14	10	0	at North Carolina	14	3	- (
Virginia Tech	4	0	1		Georgia Tech	16	1	0	Virginia Tech	7	4	- (
Georgia Tech	7	2	0		Florida State	12	7	1	at Pittsburgh	0	2	- (
tre Dame	12	8	0		at Clemson	13	10	1	NC State	6	7	- (
Virginia	0	3	4		at Virginia	8	10	1	at Florida State	0	5	1
orgia Tech	12	8	2		Boston College	17	7	4	Boston College	9	3	- (
Wake Forest	4	2	0		vs. Pittsburgh	14	9	4	Wake Forest	2	1	- (
Louisville	6	2	1		vs. Clemson	15	6	2	at Virginia Tech	0	1	- (
ginia	4	4	1		vs. Georgia Tech	2	4	2	at Notre Dame	4	1	- (
Pittsburgh	7	6	1						at Georgia Tech	-	-	
ginia Tech	11	4	0						Virginia	-	-	
Boston College	0	0	0						Syracuse	2	1	- (
Syracuse	0	1	1						vs. Clemson	0	0	- (
Boston College	4	1	0									
Duke	5	0	0									
USC	3	2	1									
Auburn	4	1	0									
Iowa State	0	3	0									
Vanaga												

Opposition 2019-20	Р	R	Λ
Louisville	9	5	<u>A</u>
Florida Atlantic	4	2	1
at UCF	6	2	1
Quinnipiac	4	3	1
vs. Missouri State	0	1	0
vs. Florida	4	1	0
vs. UConn	2	2	0
at Illinois	0	0	0
Alabama A&M	0	0	0
vs. Temple	-	-	
Coppin State	3	2	0
at Clemson	-	-	-
Duke	0	0	0
at Louisville	0	0	0
Pittsburgh	-	-	-
at NC State	-	-	-
Florida State	2	3	0
at Duke	4	4	0
at North Carolina	14	3	0
Virginia Tech	7	4	0
at Pittsburgh	0	2	0
NC State	6	7	0
at Florida State	0		2
Boston College	9		0
Wake Forest	2	1	0
at Virginia Tech	0	1	0
at Notre Dame	4	1	0
at Georgia Tech	-	-	-
Virginia	-	-	-
Syracuse	2	1	0
vs. Clemson	0	0	0

WALKER CAREER / SEASON HIGHS

Career: 18, vs. Jacksonville, 12/19/20 Season 14, vs. Canisius, 11/9/21 ACC: 17, vs. Boston College, 3/5/21

Rebounds

Career: 10\*, at Virginia, 3/1/21 Season: 8\*, vs. Georgia Tech, 2/9/22 10\*, at Virginia, 3/1/21

Assists

Career: 4\*, at Virginia, 2/5/22 Season: 4, at Virginia, 2/5/22 4\*, at Virginia, 2/5/22

Steals

Career: 3\*, at Virginia Tech, 1/26/22 Season: 3, at Virginia Tech, 1/26/22 3, at Virginia Tech, 1/26/22

Blocked Shots

Career: 3\*, vs. Canisius, 11/9/21 Season: 3, vs. Canisius, 11/9/21 ACC: 2\*, vs. NC State, 12/29/21 Field Goals Made

Career: 6\*, vs. Georgia Tech, 2/9/22 Season: 6, vs. Georgia Tech, 2/9/22 ACC: 6\*, vs. Georgia Tech, 2/9/22

Field Goal Attempts

Career: 15, at Notre Dame, 2/14/21 Season: 10\*, vs. Georgia Tech, 2/9/22 15, at Notre Dame, 2/14/21

3-Point Field Goals Made

Career: 2\*, vs. Notre Dame, 2/2/22 Season: 2, vs. Notre Dame, 2/2/22 ACC: 2\*, vs. Notre Dame, 2/2/22
3-Point Field Goal Attempts

Career: 6, vs. Pittsburgh, 12/16/20 Season: 4, vs. Dayton, 11/25/21 6, vs. Pittsburgh, 12/16/20 ACC:

Free Throws Made

Career: 8, vs. Jacksonville, 12/19/20 Season: 5, vs. Canisius, 11/9/21 6, vs. Boston College, 3/5/21

Free Throw Attempts

Career: 8\*, vs. Jacksonville, 12/19/20 Season: 7\*, vs. UCF, 11/13/21 ACC: 8, vs. Pittsburgh, 12/16/20 Minutes

Career: 39<sup>^</sup>, vs. Pittsburgh, 3/9/21 Season: 26\*, vs. Georgia Tech, 2/9/22 38, vs. Virginia Tech, 2/6/21

\* Recorded more than once with most recent listed

^ ACC Tournament

(22), as well as fourth in both scoring and rebounding ... Tied for ninth in the ACC in 10-rebound games (five) and double doubles (four) ... In ACC-only action, tied for sixth in the league in 10-rebound games (four) for eighth in double-doubles (three) ... Scored double-digit points 14

# ANTHONY WALKER



times, including in 12 of his final 15 appearances, with 15-plus on five occasions ... Pulled down five-plus rebounds 10 times, including in six of the last seven games ... Blocked multiple shots in five outings ... Eclipsed 30 minutes 12 times, including in six of the last seven contests, with 35-plus seven times ... Led Miami in rebounding in a team-best nine outings, as well as in blocks nine times to rank second, plus in steals five times and assists once ... Posted the most single-game made free throws without a miss (eight) by a Hurricane ... Logged 12 points and a career-best three blocks versus FGCU (12/12) ... In his first collegiate start, posted a 12-point, career-best 10-rebound double-double against Pittsburgh (12/16), adding two blocks in 35 minutes ... Scored a career-high 18 points, made a career-best eight free throws and tied career bests in rebounds (10), blocks (three) and free-throw attempts (eight) versus Jacksonville (12/19) ... Tallied 13 points and five boards at Syracuse (1/19) ... Did not play against Notre Dame (1/24) due to a right foot injury sustained in practice ... Scored 13 points and went 2-of-3 from deep in 36 minutes at No. 16 Florida State (1/27) ... Amassed 12 points, seven rebounds and two blocks at Wake Forest (1/30) ... Scored 16 points on 6-of-9 shooting in the victory over Duke, setting a career best in made field goals ... Recorded a 14-point, 10-rebound double-double at Notre Dame (2/14) ... Notched 16 points, shooting 6-of-11, against Georgia Tech (2/20) ... Totaled 12 points and seven rebounds versus No. 11/9 Florida State (2/24) ... Registered a 13-point, 10-rebound double-double in 38 minutes of action at Clemson (2/27) ... Posted eight points and 10 boards in 36 minutes at No. 21/20 Virginia (3/1) ... Stuffed the stat sheet with 17 points, seven rebounds, a career-high four assists, two steals and two blocks in 36 minutes in the regular season finale versus Boston College (3/5) ... Logged 14 points, nine rebounds and a career-high-tying four assists, while limiting Justin Champagnie to 5-of-20 shooting, in a career-best 39 minutes during the ACC Tournament opening round win over Pittsburgh (3/9) ... Posted 15 points, six rebounds and a career-high three steals in the victory against Clemson (3/10) in the ACC Tournament second round.

As a Freshman (2019-20): Played in 25 contests, averaging 3.3 points and 2.1 rebounds over 12.3 minutes per game ... Scored in double figures once, grabbed five-plus boards in three appearances, blocked multiple shots on three occasions and played 20-plus minutes five times ... Twice paced Miami in rebounding ... Opened his collegiate career by notching nine points and five rebounds against fifth-ranked Louisville (11/5), finishing 3-of-6 from the floor and hitting a 3-pointer ... Registered six points, two blocks and a season-high two steals in the road win at UCF (11/12) ... Set a season best with three blocked shots in 20 minutes of action against UConn (11/24) in the Charleston Classic ... Played 24 minutes at eighth-ranked Duke (1/21), notching four points and four boards ... Set season highs in points (14), field goals made (four) and attempted (eight), free throws made (five) and attempted (five), and minutes played (25) at North Carolina (1/25) ... Posted seven points and two blocks in the win over Virginia Tech (1/28) ... Recorded six points and a season-best seven rebounds in 21 minutes versus NC State (2/5) ... Grabbed five boards and dished out a season-high two assists in 21 minutes at eighth-ranked Florida State (2/8) ... Scored nine points on 4-of-7 shooting in the victory against Boston College (2/12).

**High School:** Graduated from Brewster Academy (N.H.) ... Listed as a four-star prospect by ESPN, as well as a three-star recruit by 247Sports and Rivals ... Tabbed as the No. 33 power forward in the country by both 247Sports and Rivals ... McDonald's All-American Game nominee ... Helped Brewster win the National Prep Championships and a region championship, as well as reach the NEPSAC AAA title game, during his lone year with the team ... Led Perry Hall (Md.) to 4A state crowns, the first two in school history, as a junior and sophomore ... Attended Hope Academy (Ga.) as a freshman and did not play basketball ... Member of multiple high schools honor rolls ... Numerous NBA players have attended Brewster, including Will Barton, Donovan Mitchell, Thomas Robinson and TJ Warren.

**Personal:** Full name is Anthony Edward Walker III ... Born Feb. 9, 2001 ... Parents are Anthony Walker Jr., and Towanda Hayes ... Has a younger brother, Darius ... Majoring in criminology with a minor in sociology ... Started playing competitive basketball as a 15-year-old sophomore ... Favorite athlete is Giannis Antetokounmpo ... Best sports memory is making a game-winning shot in the state playoffs as a junior ... Chose Miami because he felt was a great fit both basketball-wise and academically ... Committed to Miami over Kansas, Maryland, Pittsburgh, Seton Hall and VCU.

CAREER	STAT	ISTI	cs		Tota			3-Point Free TI				Throw	s		Rebo	ounds							Sco	ring	
Year	GP	GS	Min	Avg	FG	FGA	Pct	FG	FGA	Pct	FT	FTA	Pct	Off	Def	Tot	Avg	PF	FO	Ast	TO	Blk	StI	Pts	Avg
2019-20	25	0	308	12.3	32	79	.405	3	19	.158	15	23	.652	23	30	53	2.1	31	0	5	15	17	13	82	3.3
2020-21	26	16	686	26.4	91	214	.425	15	64	.234	52	73	.712	29	93	122	4.7	52	0	27	47	22	19	249	9.6
2021-22	36	2	505	14.0	71	152	.467	8	32	.250	29	48	.604	26	60	86	2.4	59	2	22	27	16	28	179	5.0
TOTAL	87	18	1499	17.2	194	445	.436	26	115	.226	96	144	.667	78	183	261	3.0	142	2	54	89	55	60	510	5.9



## ISAIAH WONG



### THIRD-YEAR SOPHOMORE | GUARD | 6-3 | 185

2020-21

12

20

Opposition

Torida Atlanti

Quinnipiac vs. Missouri State vs. Florida

at UCF

vs. UConn

Alabama A&M

vs. Temple

Coppin State at Clemson Duke

at Louisville

Pittsburgh at NC State

Florida State

Virginia Tech at Pittsburgh

at Florida State Boston College

Wake Forest at Virginia Tech at Notre Dame at Georgia Tech

NC State

Virginia

Syracuse vs. Clemson

at Duke at North Carolina

Opposition North Florida

Purdue

FGCU

Pittsburgh Jacksonville

at NC State

at Syracuse

Notre Dame at Florida State at Wake Forest Duke

Virginia Tech at Notre Dame Georgia Tech

Florida State

at Virginia Boston College

vs. Pittsburgh

vs. Clemson vs. Georgia Tech

at Clemson

at Boston College Louisville

at Virginia Tech

### Piscataway, N.J. | Monsignor Bonner (Pa.)

Opposition Canisius UCF

Florida A&M

at Penn State

vs. Fordham

Wake Forest

Syracuse at Duke at Florida State

North Carolina Florida State at Virginia Tech

at Georgia Tech

Notre Dame at Virginia Georgia Tech at Wake Forest

at Louisville

Virginia at Pittsburgh

Virginia Tech at Boston College at Syracuse

vs. Boston College vs. Duke vs. USC vs. Auburn

vs. Iowa State vs. Kansas

Clemson

Lipscomb

Stetson NC State

at Florida Atlantic

vs. Dayton vs. vs. North Texas vs. Alabama

20 17

15 10

25 22 12

8 18

22 21

- 20-Point Games: 24 (10 in 2021-22) - 10-Point Games: 63 (30 in 2021-22) - 10-Rebound Games: Two (zero in 2021-22) - Five-Assist Games: Five (two in 2021-22) - Double-Doubles: Two (zero in 2021-22)

- An aggressive player and high-octane scorer consistently in attack mode, he is a relentless worker and a joy to coach

- Quite capable of impacting the game at both ends of the floor and striving to become a lockdown defender and a top-level defensive rebounder among ACC guards

- Added 23 pounds between August 2019 and October 2021, while maintaining four percent body fat and increasing his vertical jump by three inches

- Scored in double figures in each of his first nine starts, beginning with a 19-point performance at North Carolina (1/25/20) in place of the injured Kameron McGusty, after not tallying even nine points in any of his first 18 appearances

- Averaged 3.1 points, 1.7 rebounds and 0.6 assists in 12.9 minutes per game through his first 18 outings, shooting 29.7% overall, 30.8% from deep and 60.9% at the line

- In his next 40 outings (rest of 2019-20 and all of 2020-21), averaged 16.2 points, 4.8 rebounds and 2.1 assists in 34.6 minutes per game, shooting 44.2% from the floor, 35.7% on 3-pointers and 83.9% at the stripe

- With 23 points at eighth-ranked Florida State (2/8/20), became the eighth Miami freshman (sixth true) with a 20-point performance in the ACC era (2004-05) and the third of that group to do so on the road

- His 27 points at Virginia Tech (2/19/20) are the 10th-most by a Miami freshman-ninth-most by a true freshman-since the program rebirth (1985-86) and he is the ninth freshman (eighth

true) since then to log a 25-point outing, including the fifth freshman (fourth true) to do so on the road

- The lone five DI players from 2010-11 to 2019-20-a full decade-to post 27-plus points, 12-plus rebounds and 14-plus made free throws in a game without a miss were Wong (2/19/20 at Virginia Tech), Coastal Carolina's DeVante' Jones (3/7/20 at UT Arlington), South Dakota State's Mike Daum (1/3/18 at North Dakota State), High Point's John Brown (2/15/14 at Radford) and USC's Nikola Vucevic (12/29/10 vs. Washington)

- Claimed two straight ACC Freshman of the Week accolades-only six prior Miami players won the award even once-in 2019-20, becoming the third Hurricane to win back-to-back weekly conference rookie accolades, joining Lonnie Walker (2017-18) and Tim James (1995-96 in the BIG EAST), as well as just the 14th individual from any school to do so since 2010-11, with eight of the prior 13 going top-10 in the NBA Draft and all making the NBA

- Connected on 32 consecutive free throws over the course of two seasons, from his second attempt on 2/12/20 against Boston College through his second attempt on 12/4/20 versus Stetson

- Tallied career highs in points (30), assists (six) and made field goals (12) in the win over No. 16/18 Louisville (1/16/21), while tying a career best in made 3-pointers (three), grabbing seven rebounds and committing zero turnovers in 39 minutes, becoming the first Miami player in 25 seasons to log at least 30p/5r/5a, per ESPN Stats & Info Group

- One of five Hurricanes to score 30-plus points in a game under Jim Larrañaga, joining Bruce Brown Jr. (30 on 1/28/17 vs. No. 9/6 North Carolina), Sheldon McClellan (31 on 11/25/14 at Charlotte), Durand Scott (32 on 3/16/13 vs. NC State in ACCT) and Kenny Kadji (30 on 1/2/12 vs. UNCG)

- Over the course of a decade (2011-12 to 2020-21), was one of 14 ACC players-19 total instances-to record 30p/5r/5a in a game, with North Carolina's Marcus Paige (1/4/16 at Florida State) the only other to do so with zero turnovers

- One of five players to record 30p/5r/5a/0t against a Division I opponent in 2020-21, alongside Jason Preston of Ohio, Tommy Kuhse of St. Mary's, Tavin Lovan of UAB and Miles McBride of West Virginia

- Fifth ACC player in a decade (2011-12 to 2020-21) to register 30p/7r/6a in a contest, joining Duke's RJ Barrett, Boston College's Ky Bowman, NC State's Dennis Smith and NC State's Anthony Barber, with Wong the only one to tally zero turnovers

- Among the 13 players to post 30p/7r/6a versus a Division I foe in 2020-21, including one of just three for or against a Power Five team, alongside Washington State's Noah Williams (2/18/21 vs. Cal) and Nebraska's Teddy Allen (2/23/21 vs. Penn State)

- Owns two of the three 19p/7r/6a games by a Hurricane during Jim Larrañaga's tenure-Durand Scott (24p/8r/7a) posted the other on 2/1/12 vs. Maryland-and one of 10 ACC players in that same span (since 2011-12) with multiple such games in a season, alongside Anthony Barber, RJ Barrett, Ky Bowman, Elijah Hughes, Tre Jones, Lamar Patterson, Dennis Smith Jr., Coby White and Michael Young

- Co-led the ACC with 11 20-point performances in 2020-21 and finished as one of four ACC players-joining Syracuse's Buddy Boeheim (six), Georgia Tech's Jose Alvarado (four) and Georgia Tech's Moses Wright (four)-to log four 25-point showings in 2020-21, as well as the first of three-alongside Boeheim and Wright-to reach 28 points three times

- Placed No. 12 in the 2020-21 All-ACC balloting with 102 points to earn Third Team All-ACC status and become the first Hurricane to make an all-conference team since Davon Reed in 2016-17

- Finished as the runner-up for 2020-21 ACC Most Improved Player, logging 13 votes to the 17 earned by Duke's Matthew Hurt, becoming the second Hurricane to place second for the honor, alongside Tonye

- Garnered 2021 ACC All-Tournament Second Team status after averaging 17.3 points (No. 11 overall, fourth among those who played multiple games) and 38.6 minutes per game (fourth overall, first among those who played multiple games), as well as notching the second-most made free throws (nine) and tying for the second-most attempts (10) by any player in a game

- Ranked by CBSSports.com as the No. 55 player in the nation entering the season, as well as tabbed as the hardest player in the ACC to guard by his peers an an anonymous poll conducted by The Athletic, marking the second year a in a row a Hurricane led the way in that category

- Scored the game-winning basket at Florida Atlantic (11/16/21) on a contested driving layup with 0.7 seconds remaining

- Tallied 14 of his 19 points in the final 10:09 of Miami's win over NC State (12/29/21), helping the Hurricanes rally back from an eight-point deficit to earn a sixth straight win

- Registered a season-best 25 points on 11-of-18 shooting, adding a co-season-high four assists, to lead the Hurricanes past Wake Forest (1/1/22)

- Logged a season-high-tying 25 points and season-best eight rebounds in the win over North Carolina (1/18/22), finishing 5-of-8 from 3-point range to set a career high in makes

- Scored 22 points, including 18 in the second half, versus Florida State (1/22/22) and, with his second basket, became Miami's 42nd 1,000-point scorer, including the 27th to reach quadruple figures in three or fewer seasons and the 11th to do so under Jim Larrañaga

- Posted 20 points and a co-game-high seven rebounds at RV/No. 25 Wake Forest (2/12/22), icing the win with a contested, banked-in jump-shot with 11.2 ticks left that doubled the lead from two to four

- Made three free throws in the win at Louisville (2/16/22) to reach 171 in his career in ACC play, breaking the program record of 170 previously held by Durand Scott (2009-13) and Jack McClinton (2006-09)

WONG CAREER / SEASON HIGHS

30, vs. Louisville, 1/16/21 Career: Season: 27, at Boston College, 3/2/22 ACC: 30, vs. Louisville, 1/16/21

Rebounds

Career: 12\*, vs. Stetson, 12/4/20 Season: 8\*, at Louisville, 2/16/22 12, at Virginia Tech, 2/19/20

Career: 6<sup>^\*</sup>, vs. Boston College, 3/10/22 Season: 6<sup>^</sup>, vs. Boston College, 3/10/22 6\*, vs. Virginia Tech, 2/6/21

Steals

23 21 13

27 12 6

Career: 3\*, at Florida State, 1/11/22 Season: 3, at Florida State, 1/11/22 3\*, at Florida State, 1/11/22

Blocked Shots

Career: 2\*, at Syracuse, 3/5/22 Season: 2, at Syracuse, 3/5/22 ACC: 2\*, at Syracuse, 3/5/22 Field Goals Made

Career: 12, vs. Louisville, 1/16/21 Season: 11, vs. Wake Forest, 1/1/22 ACC: 12, vs. Louisville, 1/16/21

Field Goal Attempts
Career: 20, vs. Louisville, 1/16/21 Season: 18+\*, vs. Auburn, 3/20/22 ACC: 20, vs. Louisville, 1/16/21

3-Point Field Goals Made

Career: 5\*, at Boston College, 3/2/22 Season: 5\*, at Boston College, 3/2/22 ACC: 5\*, at Boston College, 3/2/22 3-Point Field Goal Attempts

Career: 12, at Syracuse, 1/19/21 Season: 9\*, at Boston College, 3/2/22 12, at Syracuse, 1/19/21

Free Throws Made

Career: 14, at Virginia Tech, 2/19/20 Season: 8+\*, vs. USC, 3/18/22 14, at Virginia Tech, 2/19/20

Free Throw Attempts

Career: 14, at Virginia Tech, 2/19/20 Season: 9+\*, vs. USC, 3/18/22 14, at Virginia Tech, 2/19/20

Minutes

Career: 42<sup>^\*</sup>, vs. Boston College, 3/10/22 Season: 42<sup>^</sup>, vs. Boston College, 3/10/22 42, at Virginia Tech, 2/19/20

\* Recorded more than once with most recent listed

+ NCAA Tournament

~ Regular season game at neutral site

# ISAIAH WONG



- Scored a season-high 27 points at Boston College (3/2/22), finishing 9-of-16 from the floor, 5-of-9 on 3-pointers to tie a career high in makes and 4-of-4 at the line
- Fourth player in program history to earn multiple All-ACC honors, alongside Jack McClinton (2006-07, 2007-08 and 2008-09), Guillermo Diaz (2004-05 and 2005-06) and Kenny Kadji (2011-12 and 2012-13)
- Registered 22 points, including the team's first 13, in the NCAA Tournament Round of 64 victory over seventh-seeded USC (3/18/22)
- Scored 21 points in the second-round triumph over second-seeded Auburn (3/20/22), becoming the first Hurricane with 20-point showings in his first two NCAA Tournament games, per ESPN Stats & Info

As a Third-Year Sophomore (2021-22): Third Team All-ACC ... Preseason First Team All-ACC ... Jerry West Award Watch List

#### As a Sophomore (2020-21): Third Team All-ACC ... ACC All-Tournament Second Team

Season did not count towards eligibility due to COVID-19 pandemic ... One of two Hurricanes to appear in all 27 games, leading the team with 26 starts ... Averaged 17.1 points, 4.8 rebounds, 2.4 assists and 1.1 steals per game ... Paced Miami in scoring and minutes (35.5) averages, while finishing third in rebounds, assists and steals per contest ... Second Hurricane—third occurrence—since the program rebirth (1985-86) to average at least 16.0 points 4.5 rebounds and 2.0 assists per game, alongside Eric Brown (twice) ... Seventh Miami player since the rebirth to average 35-plus minutes per game, tying for fifth place at 35.5 ... Finished top-10 on Miami's single-season ACC-only leaderboards in six categories: tied for second in made free throws (69), third in made field goals (104), third in free-throw attempts (84), tied for fourth in minutes per game (35.1), fifth in scoring (16.1) and tied for ninth in made 3-pointers (40) ... Tallied the most single-season 20-point games by a Hurricane in the Jim Larrañaga era and tied for the most 25-point showings ... Tied for the second-most made field goals by a Hurricane in an ACC game (12), becoming the third—fourth occurrence—to reach that number, including the first since Jack McClinton on 2/7/09 ... Fifth Hurricane to score 30 points in a game under Jim Larrañaga and first since Bruce Brown Jr., on 1/28/17 ... Just the third Hurricane with back-to-back 20-point games in the ACC Tournament, including the second, alongside Shane Larkin, to do so in the same year ... Runner-up in ACC Most Improved Player voting ... One of three ACC players with a trio of 28-point outings and one of four with at least four 25-point games ... Co-led the ACC with 11 20-point performances ... Led the ACC in total points (462; No. 47 in NCAA), made free throws (102; No. 61 in NCAA) and free throws attempted (127; No. 75 in NCAA) ... Placed fourth in the ACC in free-throw percentage (80.3), made field goals (155; No. 86 in NCAA) and total minutes (958; No. 54 in NCAA) ... Ranked fifth in the ACC in points per game (17.1) and minutes per game (35.5), plus ninth in made 3-pointers (50), No. 12 in field goal percentage (43.1) and No. 16 in total steals (30) ... In league-only action, led the ACC in free throws made (69) and attempted (84), as well as placed second in total points (317) and total minutes (666), plus tied for second in 20-point games (six) ... Also finished fourth in made field goals (104), sixth in points per game (16.7), sixth in free-throw percentage (82.1), seventh in made 3-pointers (40), eighth in minutes per game (35.1) and No. 14 in field-goal percentage (41.8) ... Tied for the fourth-most made field goals in a game by an ACC player, notching one of the only six instances of someone reaching 12-plus ... Posted a plus-9.4 scoring increase from 2019-20, the seventh-best improvement of any Power Five player—just eight reached 9.0—and tops in the ACC ... One of four Power Five players to average at least 17.1 points, 4.7 rebounds, 2.3 assists and 1.0 steal per game ... Scored double-figure points 23 times, with 15-plus 18 times, 20-plus 11 times, 25-plus four times and 30 once ... Notched five-plus rebounds 12 times, including in eight of the first 12 games, with eight-plus four times ... Dished out four assists six times, including in three of the last four outings ... Logged multiple steals nine times, including in four of the first five contests ... Tallied one double-double ... Played 30-plus minutes 24 times, 35-plus 20 times and all 40 twice ... Committed three-plus turnovers just seven times, with four only twice . Led Miami in scoring a team-best 16 times, as well in assists nine times to rank second, plus placed first in steals six times, in blocks six times and in rebounding four times ... Logged the highest single-game totals by a Hurricane in points (30), field goals made (12) and attempted (20), 3-pointers made (four, tied) and attempted (12), free throws made (nine) and attempted (11) ... Posted 20 points, on 9-of-14 shooting, and seven boards against North Florida (11/29) in the season opener ... Recorded a double-double against Stetson (12/4) with 17 points and a career-best 12 rebounds ... Notched 20 points and three steals versus FGCU (12/12), playing all 40 minutes ... Scored 21 points and went 3-of-5 on 3-pointers against Pittsburgh (12/16) ... Poured in 25 points on 9-of-18 shooting, adding nine boards, versus Jacksonville (12/19) ... Registered 24 points, nine rebounds and three steals in the win at NC State (1/9) ... Set career highs in points (30) and assists (six), as well as field goals made (12) and attempted (20), in the victory over No. 16/18 Louisville (1/16), adding seven rebounds, committing no turnovers and shooting 3-of-5 from deep ... Put up 21 points, hitting all six of his free throws, and three steals at No. 16 Florida State (1/24) ... Finished with 19 points, eight rebounds and a career-high-tying six assists against No. 16 Virginia Tech (2/6), posting an 8-of-9 clip at the line ... Suffered a right ankle injury against Georgia Tech (2/20) that kept him out for the entire second half ... Returned against No. 11/9 Florida State (2/24) and dropped 29 points, shooting 9-of-16 overall, 4-of-5 from deep to tie a career best in made 3-pointers and 7-of-8 at the stripe ... Eclipsed 25 points for the second straight game with a 28-point showing at Clemson (2/27), finishing 10-of-18 from the floor, 3-of-6 beyond the arc and 5-of-5 at the line ... Logged 20 points and four assists in the ACC Tournament first-round win over Pittsburgh (3/9), finishing 9-of-10 on free throws ... Amassed 20 points and six boards in the victory over Clemson (3/10) in the second round of the ACC Tournament, shooting 8-of-14 overall.

#### As a Freshman (2019-20): Two-time ACC Freshman of the Week (2/17, 2/24) ... College Sports Madness ACC Player of the Week (2/17)

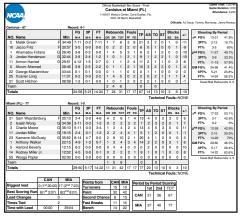
One of three Hurricanes to appear in all 31 games, earning starts in the final 13 ... Averaged 7.7 points, 3.0 rebounds and 1.0 assist in 21.2 minutes per contest ... Shot 82.9 percent from the free-throw line and 37.3 percent from 3-point range, both second-best on the learn ... Fourth Hurricane to win multiple ACC Freshman of the Week honors and the second to do so back-to-back, joining Lonnie Walker IV (February 2018) ... Lone player to claim the accolade consecutively in 2019-20 and just the 14th in the nine seasons since Jim Larrañaga got to Miami ... Tied for seventh in ACC-only free-throw percentage with an 80.9 clip . Tied for the most made free throws in a game (14) without a miss by an ACC player—the second-best mark at Miami since the program rebirth in 1985-96—and tied for the third-most made free throws ... Fourth of five DI players in the last 10 years to record a 27-point, 12-rebound game while hitting 14 free throws without a miss and the first high-major player to do so since USC junior Nikola Vucevic on 12/29/10 ... First DI freshman in the last decade to notch a 25-point, 10-rebound game while making 10 free throws without a miss and one of just three players nationally to do so in 2019-20, joining Washington State sophomore CJ Elleby and Coastal Carolina sophomore DeVante' Jones ... First Miami freshman with a double-double since Bruce Brown Jr., on 12/22/16, first to do so in league play since Dwayne Collins on 2/21/07 and first to do so on the road since Collins on 1/16/07 ... Sixth Miami freshman (fifth true) since the program rebirth to notch back-to-back 20-point games, including the second in the ACC era and fourth in league play ... Fifth Miami freshman (fourth true) since the program rebirth with multiple 20-point road games and the second to do so in conference action, joining Darius Rice (2000-01 in the BIG EAST) ... One of 13 Miami freshmen (11 true) since the program rebirth with at least three 20-point showings, including the fourth of the ACC era, alongside Lonnie Walker IV (2017-18), Bruce Brown Jr. (2016-17) and Durand Scott (2009-10) ... Ninth freshman (eighth true) since the program rebirth to tally a 25-point performance, including the fifth (fourth true) to do so on the road ... Logged the second-best single-season free-throw percentage and third-most made free throws (63) by a Miami freshman in the ACC era, as well as played the second-most minutes (42) in a game by a Miami freshman in that time ... Shot 49-of-53 (92.5 percent) from the line in the last 13 games, making his final 28 attempts ... Posted the most (14) and tied for the second-most (eight) made free throws in a game by a Hurricane, as well as tied for the best single-game field goal clip (5-of-6), tallied three of the four perfect 3-point marks on multiple attempts and tied for the third-most points (27) in an outing ... Scored 10-plus points 10 times, all in the final 13 games, notching 15-plus in six outings and 20-plus thrice ... Logged five-plus assists on seven occasions, reaching double figures once, and played 30-plus minutes eight times, all in the last 13 games ... Led the Hurricanes in scoring in seven outings and in rebounding three times ... Made his collegiate debut with 17 minutes in the season opener against fifth-ranked Louisville (11/5) ... Made his first start at North Carolina (1/25) and finished with 19 points and three assists, shooting 6-of-11 from the floor and 5-of-5 at the line in 35 minutes ... Tallied 15 points in 39 minutes at Pittsburgh (2/2), finishing 5-of-6 from the floor, including his first 2-of-2 3-point clip in a four-game span Compiled 12 points, seven rebounds and a season-high three steals in 39 minutes against NC State (2/5) ... Put up 23 points on 8-of-12 shooting, both marks season highs, at eighth-ranked Florida State (2/8) ... Notched 21 points on 7-of-10 shooting, adding five rebounds and three assists, versus Boston College (2/12) ... Set season highs in points (27), free throws made (14) and attempted (14), rebounds (12), and minutes played (42) in the triple-overtime win at Virginia Tech (2/19), hitting game-tying jump-shots in the final 20 seconds of the first two extra sessions ... Scored 12 points at Notre Dame (2/23) to conclude a nine-game double-digit scoring streak ... Posted 18 points, nine boards, a season-high four assists and a season-high-tying three steals in 37 minutes in the overtime triumph versus Syracuse (3/7) to cap the regular season.

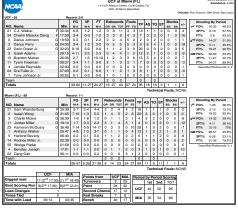
High School: Graduated from Monsignor Bonner (Pa.) ... Consensus top-90, four-star recruit ... Ranked No. 78 nationally, including No. 12 among point guards, by Rivals ... Tabbed No. 83 in the country and No. 16 among shooting guards by ESPN ... Listed No. 87 overall, including No. 13 among combo guards, by 247Sports, as well as No. 79 nationally in its composite rankings ... McDonald's All-American Game nominee ... Helped Bonner go 22-6 and reach the 4A state finals his senior season, logging 29 points and eight rebounds in the title game ... Averaged 22.0 points and 7.4 rebounds per game, claiming a second straight Philadelphia Catholic League MVP distinction ... Posted 22.3 points and 6.9 boards per game as a junior, winning his first PCL MVP award ... Attended Notre Dame (N.J.) the first two years of his high school tenure ... Won the Mercer County Tournament title as a freshman ... Notable Bonner alums include former NBA general managers John Nash and Ed Stafanski, La Salle head men's basketball coach Harry Perretta, 1973 Heisman Trophy winner John Cappelletti and 12-year NFL veteran Anthony Becht.

Personal: Full name is Isaiah Robert-Johan Wong ... Nickname is Zay ... Born Jan. 28, 2001 ... Parents are Terrence and Lachelle Wong ... Has two older brothers, Brian and Tyler, and a younger brother, Elijah ... Majoring in criminology with a minor in sociology ... Favorite athlete is Kobe Bryant ... Best sports memory is making a game-winning shot against Roman Catholic in a league game as a senior ... Chose Miami because he felt it was a great opportunity and he could have a big role ... Committed to Miami over Clemson, Connecticut, Pittsburgh and Villanova.

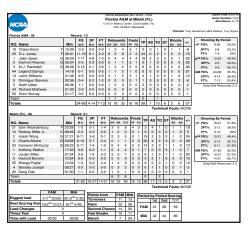
CAREER STATISTICS				Total				3-Point			Free Throws				Rebounds							Scoring			
Year	GP	GS	Min	Avg	FG	FGA	Pct	FG	FGA	Pct	FT	FTA	Pct	Off	Def	Tot	Avg	PF	FO	Ast	TO	Blk	StI	Pts	Avg
2019-20	31	13	657	21.2	79	190	.416	19	51	.373	63	76	.829	33	59	92	3.0	43	0	32	52	11	15	240	7.7
2020-21	27	26	960	35.6	155	360	.431	50	144	.347	102	127	.803	22	107	129	4.8	44	0	64	48	13	30	462	17.1
2102-22	36	35	1218	33.8	201	444	.453	46	153	.301	103	138	.746	22	133	155	4.3	65	2	72	49	11	33	551	15.3
TOTAL	94	74	2835	30.2	435	994	.438	115	348	.330	268	341	.786	77	299	376	4.0	152	2	168	149	35	78	1253	13.3

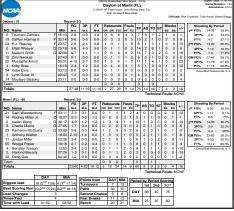
# **BOX SCORES**

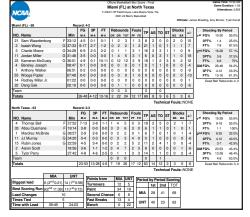


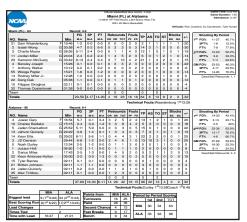


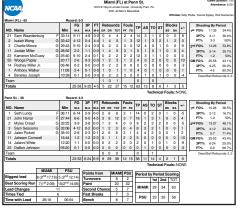
AH	za.a						Mian		L) at	Flo	L A	tlan	tic	ston						Game D	mac wito Pio wation: 2:33 fance: 2,772
9			_					2021-2	t2 Mer	ns Ra	sket	Sall					Offi	siate: I	es Jones, Rog	er Ayers, T	erry Oglesby
diam	(FL) - 68		_ B	FG	39	FT		hou	- 4-	-	nde	_	_	_	_	Blo	oter	_	Ph.	ing By P	nded 1
ll <sub>NO</sub>	Name		Min	M-A	M-A	M-A			TOT	PG GC	ED.	TP	AS	то	ST	Bio	CKS	+/-	set FG%	10-25	40.0%
21		aheera I		0.2	0.0	0.0	1	4	5	4	0	0	0	1	0	0	1	3			
14	Sam Waarder Rodney Miller			0-2	0-0	2.2	0	0	0	4	3	2	0	0	0	0	0	3	SPT%	13-15	20.0%
2	Isaiah Wong	Jr. C		7.15	0.0	4.5	0	4	4	2	3	18	0	2	0	1	0	-1	ned EGN	13-15 8-06	30.7%
				3.10	0.2	2.3		2	2	0		18		3		0					
23	Charlie Moore Kameron McC			3-10	0-2	12-14	2	8	8	3	2	14	1	3	1 0	0	1	6	SPT%	1-5	20.0%
	Anthony Walk						1	2	3	3	3	14	0		1	1	0	3	FT%	17-23	73.9%
1			20:05	3-7	1-2	1-3								0					GM FG%	18-51	35.3%
55	Wooga Poplar		17:55	4-5	1-1	3-3	0	1	1	1	2	12	1	1	0	0	0	-4	3PT%	2-10	20.0%
	Bensley Jose	pn	13:04	0-1						0		4	0	0				-3	FT%	30-38	78.9%
11	Jordan Miller		19:45	0-3	0-1	2-4	3	4	7	3	2	2	1	1	0	0	0	-6	Dead	Ball Reb	ounds: 4, 0
	Deng Gak		00:01	0-0	0.0	0.0	0	0	0	0	0	0	0	0	0	0	0	0			
Tear							2	3	5	_		0	_	1	_						
Tota	la			18-51	2-10	30-38	9	27	36	21	25	68	4	10	2	2	2	2			
L													Te	chn	ical	Foul	s:N	ONE			
Fis. A	dantic - 65		_ B	FG	39	FT	-	hou		Fo	_	_	_	_	_		_	_	_	ing By P	
	Name		Min	FG M-A	3P M-A	FT M-A	Re		TOT	Fo	FD	TP	AS	то	ST	Blo	CKS RA	+/-	shoot set FG%	9-21	42 9%
50	Vlarislav Grir	in I		1.2	0.0	1.6	OR 3	BR 8	11	5	4			1	0	1	D.		181 FG%	9-21	14 7%
2	Everett Winch				0-0	1-6	2	2	4	3	4	7	0	1	0	0	0	4			12.5%
	Michael Force			7.16	4.9	3.3		4		3	3	7			0	0	0		FT%	1-8	
11	Michael Forre Aliah Martin	st C			2-5	3-3	0	4	6	1	3	17	0	5	3	0	0	-6 4	2nd FG%	16-30	53.3%
				1.2	0.1	1.2		4		5	2	3		0	3	0	0		3PT%	5-11	45.5%
	Bitumba Baru			0.0	0.0	0.0	0	1	6	1	0	0	0		0	0		-1	FT%	9-16	56.3%
1 4	Madiaw Niang		03:11		0-0	1-4	0	1	1 2	1 2	3	0	4	1	0	0	0	-3	GM FG%	25-51	49.0%
	Bryan Greeni				0.0	0.0		1	1	0	0	9		1	0	0			3PT%	6-18	33.3%
5	Bogdan Zimor	tyic .	00:56				0						0				0	-1	FT%	10-24	41.7%
10	Johnell Davis		15:55		0-1	0-0	0	1	1	0	0	4	0	0	0	0	1	3	Dead	Ball Reb	ounds: 4, 0
21	Alejandro Rali								0						0		0				
23	Brandon Wea	tnerspoon	05:02		0-1	0-0	0	1	1	2	0	0	0	0	0	0	0	0			
35	Dardan Kapiti		03:52		0-0	0-0	0	0	0	1	0	0	0	0	0	0	0	-9			
3	Giancarlo Ros	ia00	08:15	1-3	0-0	0-1	0	0	0	1	1	2	0	0	1	0	1	-2			
Tear							0	0	0			0		1	_						
Tota	b			25-51	6-18	10-24	9	28	37	26	21	66	6	14	4	2	2	-2			
											Te	echi	nical	Fou	ls:G	oldin	2 <sup>nd</sup>	6:34			
		UM	FA	U	Point	s from		шм	FΔ	ш			by P		40		-				
	est lead	16 (1 <sup>st</sup> 0:53)			Turno			11	10		rei	riud	1st	2v		TOT	8				
	Scoring Run		9(2 <sup>nd</sup> 1		Paint			28	34		١.,	м	34	3	-	68	1				
	Changes		)			nd Chai	nce	4	9		ľ	ma.	34	1 3	*	68	1				
Time	s Tied				Fast E	Breaks		13	9		-	MI	20	4		66	1				
Time	with Lead	39:34	003	00	Bench	h		26	15	5	1.5	ΑU	20	4	В	66					
							=			=	=	=		=	_		-	_			



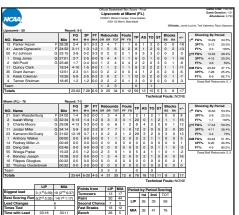


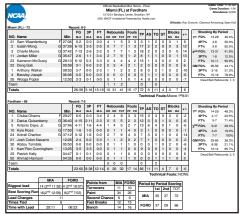


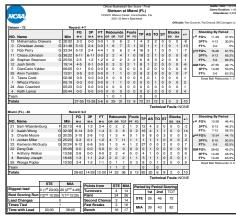




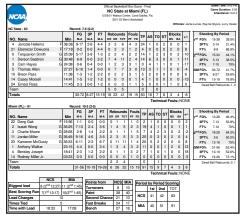
NCAA						2040	t Was	on at too Ce 12 Meni	eter,	Coral	Gabi					m= c-		Jr., Mike Robe	Atten	ration: 2:0 fance: 3,36
Clemson - 75		Re	cord: 5-	4 (0-1)										otti	name: I	use Co	rington	Jr., Mike Robe	rss, clareno	on Anthebron
Cremaon - 75		- "	FG	3P	FT	Rel	bour	nds	Fou	ls .	TP	ΔS	TΩ	ST	Blo	cks	4.50	Shoot	ing By P	eriod
NO. Name		Min	M-A	M-A	M-A	OR	DR :	тот	PF I	FD	IP	AS	10	81	DS.	DA.	+/-	1 <sup>st</sup> FG%	14-29	48.3%
5 Hunter Tysor	n F	25:33	3-6	2.4	2-2	1	3	4	4	1	10	0	1	1	0	0	-5	3PT%	7-12	58.3%
24 PJ Hall	F	35:54	6-14	0-4	6-6	1	6	7	2	5	18	2	2	1	0	1	-5	FT%	5-6	83.31
2 Al-Amir Daw	es G	24:10	2-5	2-4	0-0	0	1	1	2	0	6	4	3	0	0	0	4	2 <sup>nd</sup> FG%	13-27	48.19
4 Nick Honor	G	32:33	3-9	1-4	0-0	1	4	5	1	1	7	1	3	2	0	1	-3	3PT%	2.9	22.25
13 David Collins		33:13	6-11	1-1	2-4	2	7				15	5	5	1	0	3	0	FT%	7-8	87.59
10 Ben Middlebr	rooks	02:11	0.0	0.0	0-0	1	0	1	1	0	0	0	1	0	0	0	0	GM FG%	27-56	48.29
3 Chase Hunte		23:17	5-7	3-4	2-2	0	2	2	4		15	0	0	0	0	0	-11	3PT%	9-21	42.91
33 Naz Bohanni	on	19:49	2-4	0-0	0.0	4	2	6	0	0	4	4	1	0	0	1	-4	FT%	12-14	85.79
12 Alex Hemen	way	03:20	0.0	0.0	0-0	0	0	0	1	0	0	0	0	0	0	0	-1	Dead	Ball Reb	ounds: 1,
Team						3	1	4		П	0		2							
Totals			27-56	9-21	12-14	13	26	39	18	14	75	16	18	5	0	6	-5			
Miami (FL) - 80		Re	cord: 6					_	_			- 10	Cilii	cai		ls::N	ONE	01	ina By P	of a
			FG	3P	FT		phou		Fo		TP		TO			cks	+/-	Shoot		
		Min	M-A	M-A	M-A		DR			FD	:	1	!	ï	os	DA		1st FG%	12-30	
21 Sam Waarde		30:03	6-10	4-7	2.2	1	2	3	4	5	18	3	1	1	2	0	11	3PT%	5-12	41.79
21 Sam Waarde 2 Isalah Wong	G	30:03 30:34	6-10 3-9	4-7 1-4	2-2 6-6	1	2	3	4 2	5 4	18	3 4	1	1	2	0	11	3PT% FT%	5-12 5-5	41.79
2 Isaiah Wong 3 Charlie Moor	e G	30:03 30:34 34:40	6-10 3-9 3-9	4-7 1-4 1-3	2-2 6-6 1-2	1 1 0	2 2	3 3 2	4 2 2	5 4 3	18 13 8	3 4 5	1 1 2	1 1 1	0 2	0	11 0 10	3PT% FT% 2nd FG%	5-12 5-5 15-25	41.79 1009 60.09
21 Sam Waarde 2 Isalah Wong 3 Charlie Moor 11 Jordan Miller	G G	30:03 30:34 34:40 34:59	6-10 3-9 3-9 5-7	4-7 1-4 1-3 3-5	2-2 6-6 1-2 0-0	1 0 0	2 2 2 2	3 3 2 2	4 2 2 0	5 4 3 1	18 13 8 13	3 4 5 1	1 1 2 0	1 1 1 2	2 0 2 1	0 0	11 0 10 4	3PT% FT% 2nd FG% 3PT%	5-12 5-5 15-25 6-13	60.0% 46.2%
21 Sam Waarde 2 Isalah Wong 3 Charlie Moor 11 Jordan Miller 23 Kameron Mo	e G G Gusty G	30:03 30:34 34:40 34:59 37:56	6-10 3-9 3-9 5-7 5-12	4-7 1-4 1-3 3-5 1-3	2-2 6-6 1-2 0-0 4-5	1 0 0	2 2 2 2 4	3 2 2 4	4 2 2 0 3	5 4 3 1 4	18 13 8 13	3 4 5 1 3	1 1 2 0 2	1 1 2 2	2 0 2 1	0 0 0	11 0 10 4	3PT% FT% 2 <sup>nd</sup> FG% 3PT% FT%	5-12 5-5 15-25 6-13 10-12	41.79 1009 60.09 46.29 83.39
21 Sam Waarde 2 Isalah Wong 3 Charlie Moor 11 Jordan Miller 23 Kameron Mo 14 Rodney Mille	G G Gusty G r Jr.	30:03 30:34 34:40 34:59 37:56 02:48	6-10 3-9 3-9 5-7 5-12 0-0	4-7 1-4 1-3 3-5 1-3 0-0	2·2 6·6 1·2 0·0 4·5 0·0	1 0 0 0 1	2 2 2 2 4 0	3 2 2 4 1	4 2 2 0 3	5 4 3 1 4 0	18 13 8 13 15 0	3 4 5 1 3 0	1 1 2 0 2 2	1 1 2 2 0	2 0 2 1 0 0	0 0 0 0	11 0 10 4 1	3PT% FT% 2 <sup>nd</sup> FG% 3PT% FT% GM FG%	5-12 5-5 15-25 6-13 10-12 27-55	41.79 1009 60.09 46.29 83.39 49.19
21 Sam Waarde 2 Isalah Wong 3 Charlie Moor 11 Jordan Miller 23 Kameron Mc 14 Rodney Mille 4 Bensley Jose	G G G G G G G G G G G G G G G G G G G	30:03 30:34 34:40 34:59 37:56 02:48 07:38	6-10 3-9 3-9 5-7 5-12 0-0 1-1	4-7 1-4 1-3 3-5 1-3 0-0 1-1	2-2 6-6 1-2 0-0 4-5 0-0 0-0	1 1 0 0 0 1	2 2 2 2 4 0	3 3 2 2 4 1	4 2 2 0 3 1	5 4 3 1 4 0	18 13 8 13 15 0	3 4 5 1 3 0	1 1 2 0 2 2 0	1 1 2 2 0 0	2 0 2 1 0 0	0 0 0 0 0	11 0 10 4 1 -4	3PT% FT% 2nd FG% 3PT% FT% GM FG% 3PT%	5-12 5-5 15-25 6-13 10-12 27-55 11-25	41.79 1009 60.09 46.29 83.39 49.19 44.09
21 Sam Waarde 2 Isalah Wong 3 Charlie Moor 11 Jordan Miller 23 Kameron Mc 14 Rodney Mille 4 Bensley Jose 1 Anthony Wal	Gusty G Gusty G r Jr. aph	30:03 30:34 34:40 34:59 37:56 02:48 07:38 08:42	6-10 3-9 3-9 5-7 5-12 0-0 1-1 1-2	4-7 1-4 1-3 3-5 1-3 0-0 1-1 0-0	2-2 6-6 1-2 0-0 4-5 0-0 0-0	1 1 0 0 0 1 0	2 2 2 2 4 0 2	3 3 2 2 4 1 2	4 2 2 0 3 1 1	5 4 3 1 4 0 0	18 13 8 13 15 0 3	3 4 5 1 3 0 0	1 1 2 0 2 2 0 0	1 1 2 2 0 0 0	2 0 2 1 0 0 0	0 0 0 0 0 0	11 0 10 4 1 -4 -1 2	SPT% FT% 2nd FG% SPT% GM FG% SPT% FT%	5-12 5-5 15-25 6-13 10-12 27-55 11-25 15-17	41.79 1009 60.09 46.29 83.39 49.19 44.09 88.29
21 Sam Waarde 2 Isalah Wong 3 Charlie Moor 11 Jordan Miller 23 Kameron Mc 14 Rodney Mille 4 Bensley Jose 1 Anthony Wal 55 Wooga Popla	Gusty G Gusty G r Jr. aph	30:03 30:34 34:40 34:59 37:56 02:48 07:38 08:42 09:12	6-10 3-9 3-9 5-7 5-12 0-0 1-1 1-2 3-5	4-7 1-4 1-3 3-5 1-3 0-0 1-1 0-0 0-2	2-2 6-6 1-2 0-0 4-5 0-0 0-0 0-0	1 0 0 0 1 0 0 0	2 2 2 2 4 0 2 0	3 2 2 4 1 2 0	4 2 0 3 1 1 0	5 4 3 1 4 0 0 0	18 13 8 13 15 0 3 2	3 4 5 1 3 0 0 2	1 1 2 0 2 2 0 0	1 1 2 2 0 0 0	2 0 2 1 0 0 0 1	0 0 0 0 0 0 0	11 0 10 4 1 -4 -1 2	SPT% FT% 2nd FG% SPT% GM FG% SPT% FT%	5-12 5-5 15-25 6-13 10-12 27-55 11-25	41.79 1009 60.09 46.29 83.39 49.19 44.09 88.29
21 Sam Waarde 2 Isalah Wong 3 Charlie Moor 11 Jordan Miller 23 Kameron Mc 14 Rodney Mille 4 Bensley Jose 1 Anthony Wall 55 Wooga Pople 22 Deng Gak	Gusty G Gusty G r Jr. aph	30:03 30:34 34:40 34:59 37:56 02:48 07:38 08:42	6-10 3-9 3-9 5-7 5-12 0-0 1-1 1-2	4-7 1-4 1-3 3-5 1-3 0-0 1-1 0-0	2-2 6-6 1-2 0-0 4-5 0-0 0-0	1 1 0 0 1 0 0 0	2 2 2 2 4 0 2 0 1	3 2 2 4 1 2 0 1	4 2 2 0 3 1 1	5 4 3 1 4 0 0	18 13 8 13 15 0 3 2 6 2	3 4 5 1 3 0 0	1 1 2 0 2 2 0 0 0	1 1 2 2 0 0 0	2 0 2 1 0 0 0	0 0 0 0 0 0	11 0 10 4 1 -4 -1 2	SPT% FT% 2nd FG% SPT% GM FG% SPT% FT%	5-12 5-5 15-25 6-13 10-12 27-55 11-25 15-17	41.79 1009 60.09 46.29 83.39 49.19 44.09 88.29
21 Sam Waarde 2 Isalah Wong 3 Charlie Moor 11 Jordan Miller 23 Kameron Mc 14 Rodney Mille 4 Bensley Jose 1 Anthony Wal 55 Wooga Pople 22 Dang Gak	Gusty G Gusty G r Jr. aph	30:03 30:34 34:40 34:59 37:56 02:48 07:38 08:42 09:12	6-10 3-9 3-9 5-7 5-12 0-0 1-1 1-2 3-5 0-0	4-7 1-4 1-3 3-5 1-3 0-0 1-1 0-0 0-2 0-0	2-2 6-6 1-2 0-0 4-5 0-0 0-0 0-0	1 0 0 0 1 0 0 0	2 2 2 2 4 0 2 0	3 2 2 4 1 2 0	4 2 0 3 1 1 0	5 4 3 1 4 0 0 0	18 13 8 13 15 0 3 2	3 4 5 1 3 0 0 2	1 1 2 0 2 2 0 0	1 1 2 2 0 0 0	2 0 2 1 0 0 0 1	0 0 0 0 0 0 0	11 0 10 4 1 -4 -1 2	SPT% FT% 2nd FG% SPT% GM FG% SPT% FT%	5-12 5-5 15-25 6-13 10-12 27-55 11-25 15-17	41.79 1009 60.09 46.29 83.39 49.19 44.09 88.29
21 Sam Waarde 2 Isalah Wong 3 Charlie Moor 11 Jordan Miller 23 Kameron Mc 14 Rodney Mille 4 Bensley Jose 1 Anthony Wall 55 Wooga Popla 22 Deng Gak	G G G G G G G G G G G G G G G G G G G	30:03 30:34 34:40 34:59 37:56 02:48 07:38 08:42 09:12	6-10 3-9 3-9 5-7 5-12 0-0 1-1 1-2 3-5 0-0	4-7 1-4 1-3 3-5 1-3 0-0 1-1 0-0 0-2 0-0	2·2 6·6 1·2 0·0 4·5 0·0 0·0 0·0 0·0 2·2	1 0 0 0 1 0 0 0	2 2 2 2 4 0 2 0 1 0	3 3 2 2 4 1 2 0 1 0	4 2 2 0 3 1 1 0 1 0	5 4 3 1 4 0 0 0	18 13 8 13 15 0 3 2 6 2	3 4 5 1 3 0 0 0 2	1 1 2 0 2 2 0 0 0 0	1 1 1 2 2 0 0 0 0	2 0 2 1 0 0 0 1 0	0 0 0 0 0 0 0 0	11 0 10 4 1 -4 -1 2 5 -3	SPT% FT% 2nd FG% SPT% GM FG% SPT% FT%	5-12 5-5 15-25 6-13 10-12 27-55 11-25 15-17	41.79 1009 60.09 46.29 83.39 49.19 44.09 88.29
21 Sam Waarde 2 Isalah Wong 3 Charlie Moor 11 Jordan Miller 23 Kameron Mc 14 Rodney Mille 4 Bensley Jose 1 Anthony Wal 55 Wooga Pople 22 Dang Gak	Gusty G Gusty G r Jr. aph	30:03 30:34 34:40 34:59 37:56 02:48 07:38 08:42 09:12	6-10 3-9 3-9 5-7 5-12 0-0 1-1 1-2 3-5 0-0 27-55	4-7 1-4 1-3 3-5 1-3 0-0 1-1 0-0 0-2 0-0	2·2 6·6 1·2 0·0 4·5 0·0 0·0 0·0 2·2	1 1 0 0 0 0 1 0 0 0 1 4	2 2 2 2 4 0 2 0 1 0 2	3 2 2 4 1 2 0 1 0 3	4 2 2 0 3 1 1 0 1 0	5 4 3 1 4 0 0 0 1	18 13 8 13 15 0 3 2 6 2 0	3 4 5 1 3 0 0 0 2 0	1 1 2 0 2 2 2 0 0 0 0 0	1 1 1 2 2 0 0 0 0 0 0 7 cal	2 0 2 1 0 0 0 1 0 0	0 0 0 0 0 0 0 0	11 0 10 4 1 -4 -1 2 5 -3	SPT% FT% 2nd FG% SPT% GM FG% SPT% FT%	5-12 5-5 15-25 6-13 10-12 27-55 11-25 15-17	41.79 1009 60.09 46.29 83.39 49.19 44.09 88.29
21 Sam Waarde 2 Isalah Wong 3 Charlie Moor 11 Jordan Miller 23 Kameron Mc 14 Rodney Mille 4 Bensley Jose 1 Anthony Wal 55 Wooga Pople 22 Deng Galk Team	G G G G G G G G G G G G G G G G G G G	30:03 30:34 34:40 34:59 37:56 02:48 07:38 08:42 09:12 03:28	6-10 3-9 3-9 5-7 5-12 0-0 1-1 1-2 3-5 0-0 27-55	4-7 1-4 1-3 3-5 1-3 0-0 1-1 0-0 0-2 0-0	2-2 6-6 1-2 0-0 4-5 0-0 0-0 0-0 2-2	1 1 0 0 0 0 1 1 0 0 0 1 1 4	2 2 2 2 4 0 2 0 1 0	3 3 2 2 4 1 2 0 1 0	4 2 2 0 3 1 1 0 1 0	5 4 3 1 4 0 0 0 1	18 13 8 13 15 0 3 2 6 2 0 80	3 4 5 1 3 0 0 0 2 0 18 Te	1 1 2 0 2 2 2 0 0 0 0 0 8 chn	1 1 1 2 2 0 0 0 0 0 0	2 0 2 1 0 0 0 1 0 0	0 0 0 0 0 0 0 0	11 0 10 4 1 -4 -1 2 5 -3	SPT% FT% 2nd FG% SPT% FT% GM FG% SPT% FT%	5-12 5-5 15-25 6-13 10-12 27-55 11-25 15-17	41.79 1009 60.09 46.29 83.39 49.19 44.09 88.29
21 Sam Waarde 2 Isalah Wong 3 Charle Moor 11 Jordan Miller 23 Kameron Mc 14 Rodney Mille 4 Bensley Jose 1 Anthony Wall 55 Wooga Pople 22 Deng Gak Team	Gusty G Gusty G r Jr. sph ker ir	30:03 30:34 34:40 34:59 37:56 02:48 07:38 08:42 09:12 03:28	6-10 3-9 3-9 5-7 5-12 0-0 1-1 1-2 3-5 0-0 27-55	4-7 1-4 1-3 3-5 1-3 0-0 1-1 0-0 0-2 0-0	2-2 6-6 1-2 0-0 4-5 0-0 0-0 0-0 2-2	1 1 0 0 0 0 1 1 0 0 0 1 1 4	2 2 2 2 2 4 0 2 0 1 0 2	3 2 2 4 1 2 0 1 0 3 21	4 2 2 0 3 1 1 0 1 0	5 4 3 1 4 0 0 0 1 1 18	18 13 8 13 15 0 3 2 6 2 0 80	3 4 5 1 3 0 0 0 2 0	1 1 2 0 2 2 2 0 0 0 0 0 8 chn	1 1 1 2 2 0 0 0 0 0 0 7 cal	2 0 2 1 0 0 0 1 0 0 0 Foul oring	0 0 0 0 0 0 0 0	11 0 10 4 1 -4 -1 2 5 -3	SPT% FT% 2nd FG% SPT% FT% GM FG% SPT% FT%	5-12 5-5 15-25 6-13 10-12 27-55 11-25 15-17	41.79 1009 60.09 46.29 83.39 49.19 44.09 88.29
21 Sam Waarde 2 Isalah Wong 3 Charle Moor 11 Jordan Miller 21 Rodiney Mille 4 Bensley Jose 1 Anthony Mille 55 Wooga Pople 22 Deng Gak Totals Biggest lead Best Scoring Rur	Gusty G Gusty G r Jr. sph ker ir	30:03 30:34 34:40 34:59 37:56 02:48 07:38 08:42 09:12 03:28	6-10 3-9 3-9 5-7 5-12 0-0 1-1 1-2 3-5 0-0 27-55	4-7 1-4 1-3 3-5 1-3 0-0 1-1 0-0 0-2 0-0 11-25	2-2 6-6 1-2 0-0 4-5 0-0 0-0 0-0 2-2	1 1 0 0 0 0 1 1 0 0 0 1 1 4	2 2 2 2 4 0 2 0 1 0 2 17	3 3 2 2 4 1 2 0 1 0 3 21	4 2 2 0 3 1 1 0 1 0	5 4 3 1 4 0 0 0 1	18 13 8 13 15 0 3 2 6 2 0 80	3 4 5 1 3 0 0 0 2 0 18 Te	1 1 2 0 2 2 2 0 0 0 0 0 8 chn	1 1 1 2 2 0 0 0 0 0 0 7 cal	2 0 2 1 0 0 0 1 0 0	0 0 0 0 0 0 0 0	11 0 10 4 1 -4 -1 2 5 -3	SPT% FT% 2nd FG% SPT% FT% GM FG% SPT% FT%	5-12 5-5 15-25 6-13 10-12 27-55 11-25 15-17	41.79 1009 60.09 46.29 83.39 49.19 44.09 88.29
21 Sam Waarde 2 Isalah Wong 3 Charle Moor 11 Jordan Miller 23 Kameron Miller 4 Bodney Mille 4 Bensley Jose 1 Anthony Mille 55 Wooga Pople 22 Deng Gak Team Totals	Gusty G Gusty G r Jr. aph ker ir CLE 9 (2 <sup>nd</sup> 5:02) 7 8 (1 <sup>st</sup> 15:58) 1	30:03 30:34 34:40 34:59 37:56 02:48 07:38 08:42 09:12 03:28	6-10 3-9 3-9 5-7 5-12 0-0 1-1 1-2 3-5 0-0 27-55	4-7 1-4 1-3 3-5 1-3 0-0 1-1 0-0 0-2 0-0 11-25	2-2 6-6 1-2 0-0 4-5 0-0 0-0 0-0 2-2 15-17	1 1 0 0 0 0 1 1 0 0 0 1 1 4	2 2 2 2 2 4 0 2 0 1 0 2 17	3 3 2 2 4 1 2 0 1 0 3 21	4 2 2 0 3 1 1 0 1 0	5 4 3 1 4 0 0 0 1 1 18	18 13 8 13 15 0 3 2 6 2 0 80	3 4 5 1 3 0 0 0 2 0	1 1 2 0 2 2 2 0 0 0 0 0 8 chn	1 1 1 2 2 0 0 0 0 0 0 7 Coal	2 0 2 1 0 0 0 1 0 0 0 Foul oring	0 0 0 0 0 0 0 0	11 0 10 4 1 -4 -1 2 5 -3	SPT% FT% 2nd FG% SPT% FT% GM FG% SPT% FT%	5-12 5-5 15-25 6-13 10-12 27-55 11-25 15-17	41.7% 100% 60.0% 46.2% 83.3% 49.1% 44.0% 88.2%





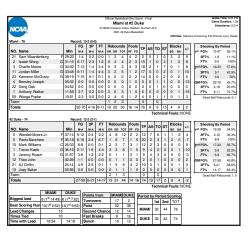


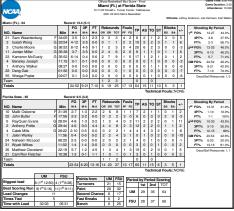
# **BOX SCORES**



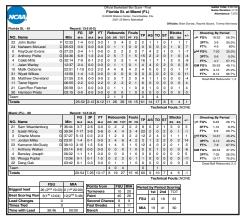
											core - I									Game Du	ration: 25
								e For												Atteno	lance: 3,37
NC	44					01		2021-2				10, PUL									
															0	motal	E AJ	Desai,	Brett Harr	pton, Just	in Porterfe
Wake	Forest - 84		Re	cord: 11		)															
				FG	3P	FT		bouni		Fouls		AS	то	ST	Blo		+/-			ig By Pi	
	Name		Min	M-A	M-A	M-A	OR	DR T		of fo		-			8	DA		1 <sup>88</sup>		18-33	54.5%
1	Isaiah Mucius	F	37:29	6-10	5-9	0.0	1			3 2	17	2	2	0	0	0	-2		3PT%	2-10	20.0%
	Dallas Walton	C	27:58	5-6	1-1	2-2	0			2 2	13	1	0	0	0	1	0		FT%	0-0	0%
	Jake LaRavia	G	40:00	9-13	0-3	1-3	3			3 4	19	6	2	0	0	0	-8	2 <sup>nd</sup>	FG%	17-31	54.8%
4	Daivien William		27:16	2-10	2.7	0.0				2 1	6	3	0	1	0	0	-7		3PT%	8-20	40.0%
	Alondes Willia	ms G	29:31	6-14	2-6	1-3	3			3 7	15	7	3	2	1	0	-18		FT%	4-8	50%
	Khadim Sy		11:43	5-6	0-1	0-0	1			3 0	10	0	1	0	0	0	-3	GM	FG%	35-84	54.7%
	Cameron Hilds	reth	13:19	1-2	0-1	0-0	0			3 0	2	2	2	1	0	0	-1		3PT%	10-30	33.3%
	Lucas Taylor		02:09	0-0	0-0	0.0	0			0 0	0	0	1	0	0	0	-5	IШ	FT%	4-8	50.0%
	Carter Whitt		10:35	1-3	0-2	0.0	0			1 0	2	2	2	1	0	1	4	L	Dead i	Ball Rebo	ounds:3,
Tean							1	•	1		0		0					L			
Tota	ls			35-64	10-3	4-8	9	21 3	30 2	20 16	84	23	13	5	1	2	-8				
												T	echr	ical	Fou	ls::N	ONE				
Miam	i (FL) - 92		Re	cord: 11		)															
				FG	3P	FT	R	bour	nds	Foul	TP	ΔS	L.	ST	Blo	cks	١.		Shootin	ng By Pr	ariod
	Name		Min	M-A	M-A	M-A				PF F	о			-	85	DA	+/*	1 <sup>at</sup>		16-27	
22	Deng Gak	F	20:32	2-3	0.0	1-1	1	3	4	1 1	5	0	0	1	1	0	9	1 <sup>st</sup>	3PT%	7-11	63.6%
22	Deng Gak Isaiah Wong	G	20:32 35:40	2-3 11-18	0-0 1-5	1-1 2-5	1 0	3 2	4 2	1 1	5 25	0 4	0	1 0	1 0	0	6		3PT% FT%	7-11 4-8	63.6%
22	Deng Gak Isaiah Wong Charlie Moore	G	20:32 35:40 33:17	2:3 11:18 6:7	0-0 1-5 3-3	1-1 2-5 3-4	1 0 0	3 2 3	2 3	1 1 1 1 1 1 1	5 3 25 4 18	0 4 7	0 0 1	1 0 1	1 0 0	0 1 0	6		SPT% FT% FG%	7-11 4-8 16-25	63.6% 50% 64.0%
22 2 3 11	Deng Gak Isaiah Wong Charlie Moore Jordan Miller	G G	20:32 35:40 33:17 35:48	2-3 11-18 6-7 7-9	0-0 1-5 3-3 3-5	1-1 2-5 3-4 0-0	1 0 0	3 2 3 0	4 2 3 1	1 1 1 1 1 1 1 1 1 1 1 1 1 1 1 1 1 1 1 1	5 3 25 4 18	0 4 7 2	0 0 1 0	1 0 1 2	1 0 0	0 1 0 0	6 13 4		3PT% FT% FG% 3PT%	7-11 4-8 16-25 2-7	63.6% 50% 64.0% 28.6%
22 2 3 11 23	Deng Gak Isaiah Wong Charlie Moore Jordan Miller Kameron McG	G G Gusty G	20:32 35:40 33:17 35:48 37:03	2·3 11·18 6·7 7·9 2·8	0-0 1-5 3-3 3-5 1-4	1-1 2-5 3-4 0-0 10-11	1 0 0 1 1	3 2 3 0 7	4 2 3 1 8	1 1 1 1 1 1 1 1 1 1 1 1 1 1 1 1 1 1 1 1	5 3 25 4 18 1 17 7 15	0 4 7 2 3	0 0 1 0 4	1 0 1 2 2	1 0 0 0	0 1 0 0 0	6 13 4 0	2 <sup>nd</sup>	SPT% FG% SPT% FT%	7-11 4-8 16-25 2-7 15-19	63.6% 50% 64.0% 28.6% 78.9%
22 2 3 11 23 1	Deng Gak Isaiah Wong Charlie Moore Jordan Miller Kameron McG Anthony Walko	G G G Susty G	20:32 35:40 33:17 35:48 37:03 22:52	2·3 11·18 6·7 7·9 2·8 3·6	0-0 1-5 3-3 3-5 1-4 0-0	1-1 2-5 3-4 0-0 10-11 2-4	1 0 1 1 0	3 2 3 0 7 5	4 2 3 1 8 5	1 1 1 1 1 1 1 1 1 1 1 1 1 1 1 1 1 1 1	1 5 8 25 8 18 1 17 1 17 15 8 8	0 4 7 2 3	0 0 1 0 4 3	1 0 1 2 2 2	1 0 0 0 0	0 1 0 0 0 0	6 13 4 0 2	2 <sup>nd</sup>	SPT% FT% FG% SPT% FT%	7-11 4-8 16-25 2-7 15-19 32-52	63.6% 50% 64.0% 28.6% 78.9% 61.5%
22 2 3 11 23 1 4	Deng Gak Isalah Wong Charlie Moore Jordan Miller Kameron McG Anthony Walko Bensley Josep	G G G Gusty G er	20:32 35:40 33:17 35:48 37:03 22:52 11:34	2-3 11-18 6-7 7-9 2-8 3-6 1-1	0-0 1-5 3-3 3-5 1-4 0-0 1-1	1-1 2-5 3-4 0-0 10-11 2-4 1-2	1 0 0 1 1 0 0	3 2 3 0 7 5	4 2 3 1 8 5	1 1 3 1 4 0 1 2 1 5 3 4 1	5 3 25 18 18 17 17 15 15 8 8	0 4 7 2 3 2	0 0 1 0 4 3	1 0 1 2 2 2 1	1 0 0 0 0 1 0	0 1 0 0 0 0 0	6 13 4 0 2 6	2 <sup>nd</sup>	3PT% FT% FO% 3PT% FT% FG% 3PT%	7-11 4-8 16-25 2-7 15-19 32-52 9-18	63.6% 50% 64.0% 28.6% 78.9% 61.5% 50.0%
22 2 3 11 23 1 4 55	Deng Gak Isaiah Wong Charlie Moore Jordan Miller Kameron McG Anthony Walko Bensley Josep Wooga Poplar	G G G Gusty G er	20:32 35:40 33:17 35:48 37:03 22:52	2·3 11·18 6·7 7·9 2·8 3·6	0-0 1-5 3-3 3-5 1-4 0-0	1-1 2-5 3-4 0-0 10-11 2-4	1 0 0 1 1 0 0 0	3 2 3 0 7 5 0	4 2 3 1 8 5 0	1 1 1 1 1 1 1 1 1 1 1 1 1 1 1 1 1 1 1	5 3 25 4 18 17 15 15 8 8 8 1 4 0 0	0 4 7 2 3	0 0 1 0 4 3 0	1 0 1 2 2 2	1 0 0 0 0	0 1 0 0 0 0	6 13 4 0 2	2 <sup>nd</sup>	3PT% FT% FG% 3PT% FT% FG% 3PT% FT%	7-11 4-8 16-25 2-7 15-19 32-52 9-18 19-27	63.6% 50% 64.0% 28.6% 78.9% 61.5% 50.0% 70.4%
22 2 3 11 23 1 4 55 Tean	Deng Gak Isaiah Wong Charlie Moore Jordan Miller Kameron McG Anthony Walk Bensley Josep Wooga Poplar	G G G Gusty G er	20:32 35:40 33:17 35:48 37:03 22:52 11:34	2·3 11·18 6·7 7·9 2·8 3·6 1·1 0·0	0-0 1-5 3-3 3-5 1-4 0-0 1-1 0-0	1-1 2-5 3-4 0-0 10-11 2-4 1-2 0-0	1 0 0 0 0	3 2 3 0 7 5 0	4 2 3 1 8 5 0	1 1 3 1 4 0 1 2 7 5 3 4 1 2 0	5 1 5 25 18 18 17 15 8 8 4 0 0 0	0 4 7 2 3 2 1 0	0 0 1 0 4 3 0 1	1 0 1 2 2 2 1 0	1 0 0 0 0 1 0	0 1 0 0 0 0 0	6 13 4 0 2 6 0	2 <sup>nd</sup>	3PT% FT% FG% 3PT% FT% FG% 3PT% FT%	7-11 4-8 16-25 2-7 15-19 32-52 9-18 19-27	50% 64.0% 28.6%
22 2 3 11 23 1 4 55	Deng Gak Isaiah Wong Charlie Moore Jordan Miller Kameron McG Anthony Walk Bensley Josep Wooga Poplar	G G G Gusty G er	20:32 35:40 33:17 35:48 37:03 22:52 11:34	2·3 11·18 6·7 7·9 2·8 3·6 1·1 0·0	0-0 1-5 3-3 3-5 1-4 0-0 1-1	1-1 2-5 3-4 0-0 10-11 2-4 1-2 0-0	1 0 0 1 1 0 0 0	3 2 3 0 7 5 0	4 2 3 1 8 5 0	1 1 3 1 4 0 1 2 1 5 3 4 1	5 1 5 18 18 17 15 15 1 4 0 0 0 0	0 4 7 2 3 2 1 0	0 0 1 0 4 3 0 1	1 0 1 2 2 2 1 0	1 0 0 0 0 1 0 0	0 1 0 0 0 0 0 0	6 13 4 0 2 6 0	2 <sup>nd</sup> GM	3PT% FT% FG% 3PT% FT% FG% 3PT% FT%	7-11 4-8 16-25 2-7 15-19 32-52 9-18 19-27	63.6% 50% 64.0% 28.6% 78.9% 61.5% 50.0% 70.4%
22 2 3 11 23 1 4 55 Tean	Deng Gak Isaiah Wong Charlie Moore Jordan Miller Kameron McG Anthony Walk Bensley Josep Wooga Poplar	G G G Gusty G er	20:32 35:40 33:17 35:48 37:03 22:52 11:34	2·3 11·18 6·7 7·9 2·8 3·6 1·1 0·0	0-0 1-5 3-3 3-5 1-4 0-0 1-1 0-0	1-1 2-5 3-4 0-0 10-11 2-4 1-2 0-0	1 0 0 0 0	3 2 3 0 7 5 0	4 2 3 1 8 5 0	1 1 3 1 4 0 1 2 7 5 3 4 1 2 0	5 1 5 25 18 18 17 15 15 8 8 4 0 0 0	0 4 7 2 3 2 1 0	0 0 1 0 4 3 0 1	1 0 1 2 2 2 1 0	1 0 0 0 0 1 0	0 1 0 0 0 0 0 0	6 13 4 0 2 6 0	2 <sup>nd</sup> GM	3PT% FT% FG% 3PT% FT% FG% 3PT% FT%	7-11 4-8 16-25 2-7 15-19 32-52 9-18 19-27	63.6% 50% 64.0% 28.6% 78.9% 61.5% 50.0% 70.4%
22 2 3 11 23 1 4 55 Tean	Deng Gak Isaiah Wong Charlie Moore Jordan Miller Kameron McG Anthony Walk Bensley Josep Wooga Poplar	G G G Gusty G er	20:32 35:40 33:17 35:48 37:03 22:52 11:34	2·3 11·18 6·7 7·9 2·8 3·6 1·1 0·0	0-0 1-5 3-3 3-5 1-4 0-0 1-1 0-0	1-1 2-5 3-4 0-0 10-11 2-4 1-2 0-0	1 0 0 0 0	3 2 3 0 7 5 0 0 1	4 2 3 1 8 5 0 0 1 24	1 1 1 1 1 1 1 1 1 1 1 1 1 1 1 1 1 1 1	1 5 3 25 4 18 4 17 7 15 8 8 1 4 0 0 0 92	0 4 7 2 3 2 1 0	0 0 1 0 4 3 0 1 0 9	1 0 1 2 2 2 1 0 9	1 0 0 0 1 0 0 0	0 1 0 0 0 0 0	6 13 4 0 2 6 0	2 <sup>nd</sup> GM	3PT% FT% FG% 3PT% FT% FG% 3PT% FT%	7-11 4-8 16-25 2-7 15-19 32-52 9-18 19-27	63.6% 50% 64.0% 28.6% 78.9% 61.5% 50.0% 70.4%
22 2 3 11 23 1 4 55 Tean	Deng Gak Isaiah Wong Charlie Moore Jordan Miller Kameron McG Anthony Walk Bensley Josep Wooga Poplar In	G G G Gusty G er ph	20:32 35:40 33:17 35:48 37:03 22:52 11:34 03:14	2-3 11-18 6-7 7-9 2-8 3-6 1-1 0-0	0-0 1-5 3-3 3-5 1-4 0-0 1-1 0-0 9-18	1-1 2-5 3-4 0-0 10-11 2-4 1-2 0-0 19-27	1 0 0 0 0	3 2 3 0 7 5 0 0 1 21	4 2 3 1 8 5 0 0 1 24	1 1 1 1 1 1 1 1 1 1 1 1 1 1 1 1 1 1 1	5 1 5 25 18 18 17 15 15 8 8 4 0 0 0	0 4 7 2 3 2 1 0	0 0 1 0 4 3 0 1 0 9	1 0 1 2 2 2 1 0 9 mical	1 0 0 0 1 0 0 2 Fou	0 1 0 0 0 0 0 0	6 13 4 0 2 6 0	2 <sup>nd</sup> GM	3PT% FT% FG% 3PT% FT% FG% 3PT% FT%	7-11 4-8 16-25 2-7 15-19 32-52 9-18 19-27	63.6% 50% 64.0% 28.6% 78.9% 61.5% 50.0% 70.4%
22 2 3 11 23 1 4 55 Tean Tota	Deng Gak Isaiah Wong Charlie Moore Jordan Miller Kameron McG Anthony Walk Bensley Josep Wooga Poplar In	G G G G G G G G G G G G G G G G G G G	20:32 35:40 33:17 35:48 37:03 22:52 11:34 03:14	2-3 11-18 6-7 7-9 2-8 3-6 1-1 0-0 32-52	0-0 1-5 3-3 3-5 1-4 0-0 1-1 0-0	1-1 2-5 3-4 0-0 10-11 2-4 1-2 0-0 19-27	1 0 0 0 0	3 2 3 0 7 5 0 0 1	4 2 3 1 8 5 0 0 1 24	1 1 1 1 1 1 1 1 1 1 1 1 1 1 1 1 1 1 1	0 1 5 3 25 4 18 17 17 15 18 8 8 1 4 4 0 0 0 92	0 4 7 2 3 2 1 0 19 To 15 by F	0 0 1 0 4 3 0 1 0 9 echr	1 0 1 2 2 2 2 1 0 9 stical stand	1 0 0 0 0 1 0 0 0 Four TO	0 1 0 0 0 0 0 0	6 13 4 0 2 6 0	2 <sup>nd</sup> GM	3PT% FT% FG% 3PT% FT% FG% 3PT% FT%	7-11 4-8 16-25 2-7 15-19 32-52 9-18 19-27	63.6% 50% 64.0% 28.6% 78.9% 61.5% 50.0% 70.4%
22 2 3 11 23 1 4 55 Tean Tota	Deng Gak Isalah Wong Charlie Moore Jordan Miller Kameron McG Anthony Walk Bensley Josep Wooga Poplar In Isalah Isa	G G G G G G G G G G G G G G G G G G G	20:32 35:40 33:17 35:48 37:03 22:52 11:34 03:14	2-3 11-18 6-7 7-9 2-8 3-6 1-1 0-0 32-52	0-0 1-5 3-3 3-5 1-4 0-0 1-1 0-0 9-18 Points	1-1 2-5 3-4 0-0 10-11 2-4 1-2 0-0 19-27	1 0 0 1 1 1 0 0 0 0 3	3 2 3 0 7 5 0 0 1 21	4 2 3 1 8 5 0 0 1 24	1 1 1 1 1 1 1 1 1 1 1 1 1 1 1 1 1 1 1	1 5 3 25 4 18 4 17 7 15 8 8 1 4 0 0 0 92	0 4 7 2 3 2 1 0	0 0 1 0 4 3 0 1 0 9 echr	1 0 1 2 2 2 1 0 9 mical	1 0 0 0 1 0 0 2 Fou	0 1 0 0 0 0 0 0	6 13 4 0 2 6 0	2 <sup>nd</sup> GM	3PT% FT% FG% 3PT% FT% FG% 3PT% FT%	7-11 4-8 16-25 2-7 15-19 32-52 9-18 19-27	63.6% 50% 64.0% 28.6% 78.9% 61.5% 50.0% 70.4%
22 2 3 11 23 1 4 55 Tean Tota Bigg	Deng Gak Isaiah Wong Charlie Moore Jordan Miller Kameron McG Anthony Walko Bensley Josep Wooga Poplar n Iss est lead	G G G G G G G G G G G G G G G G G G G	20:32 35:40 33:17 35:48 37:03 22:52 11:34 03:14	2-3 11-18 6-7 7-9 2-8 3-6 1-1 0-0 32-52	0-0 1-5 3-3 3-5 1-4 0-0 1-1 0-0 9-18 Points	1-1 2-5 3-4 0-0 10-11 2-4 1-2 0-0 19-27 ifrom vers	1 0 0 1 1 1 0 0 0 0 3	3 2 3 0 7 5 0 0 1 21	4 2 3 1 8 5 0 0 1 1 24 MI	1 1 1 1 1 1 1 1 1 1 1 1 1 1 1 1 1 1 1	0 1 5 3 25 4 18 17 17 15 18 8 8 1 4 4 0 0 0 92	0 4 7 2 3 2 1 0 19 To 15 by F	0 0 1 0 4 3 0 1 0 9 echr	1 0 1 2 2 2 2 1 0 9 stical stand	1 0 0 0 0 1 0 0 0 Four TO	0 1 0 0 0 0 0 0	6 13 4 0 2 6 0	2 <sup>nd</sup> GM	3PT% FT% FG% 3PT% FT% FG% 3PT% FT%	7-11 4-8 16-25 2-7 15-19 32-52 9-18 19-27	63.6% 50% 64.0% 28.6% 78.9% 61.5% 50.0% 70.4%

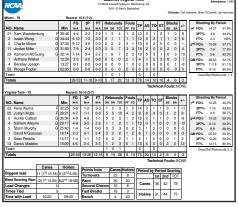
							Bask													Carre 11	
							acus													Game Do	ration: 2
NC44					01/0		Watec					,Fb.								A11100	
						- 2	1021-2	z Mer	z Cas	xette									n Basi Pa	nith. Tomo	Manaia
Syracuse - 87		p.	cord: 7-	7112											۰	****	e. r-logs	- Ayer	a, well of	men, roman	у мото
Zyracuse - Gr			FG	3P	FT	Re	hou	nds	For	de					Blo	cks			Shooti	na By Pr	riod
NO. Name		Min	M-A	M-A	M-A		DR		PF		TP	AS	то	ST	BS	BA	+/-		FG%	17-31	54.8
Jimmy Boeheim	1 F	32:13	2-6	1-2	2-5	3	4	7	1	3	7	3	3	1	0	0	-10	ľ	3PT%	9-15	60.0
21 Cole Swider	F	34:51	6-11	6-9	2-2	2	5	7			20	2	3	0	0	0	2	1	FT%	1-4	29
14 Jesse Edwards	С	38:06	10-13	0-0	2-3	2	7	9	5	2	22	2	6	2	7	1	-3	2nd	FG%	12-27	44.4
11 Joseph Girard II	II G	36:36	8-15	7-12	3-4	0	1	1	1	2	26	2	1	1	1	1	2		3PT%	8-17	47.1
35 Buddy Boeheim	G	35:21	2.7	2-6	3-4	1	4	5	5	3	9	6	5	1	0	0	-5	I	FT%	11-14	78.6
13 Benny Williams		09:15	1-3	1-2	0-0	1	0	1		0	3	1	0	0	0	0	9	GM	FG%	29-58	50.0
10 Symir Torrence		13:38	0-3	0-1	0-0	1	1	2	2	1	0	6	1	0	0	0	0	I.	3PT%	17-32	53.1
Team						2	2	4			0		0					1	FT%	12-18	66.7
Totals			29-58	17-32	12-18	12	24	36	19	13	87	22	19	5	8	2	-1		Dead	Ball Rebo	unds:
												Te	chn	ical	Foul	s::N	ONE				
Miami (FL) - 88		Be	cord: 12	2-3 (4-0)																	
			FG	3P	FT	B	bou	nds	For	uls	_				Blo	cks			Shooti	ng By Po	riod
NO. Name		Min	M-A	M-A	M-A		DR			FD	TP	AS	то	ST	BS	BA	+/-	pat	FG%	12-35	34.3
22 Deng Gak	F	06:17	0-0	0-0	0-0	0	0	0	0	0	0	0	0	0	0	0	-2		3PT%	4-14	28.6
					8-9							3	0	1	0	2	-4	1	FT%	2.4	50
2 Isaiah Wong	G	29:34	3-9	0-3		0	2	2	3	6	14										
	G	29:34 36:35	3-9 8-14	6-10	3-4	0	5	5	4	3	25	6	1	1	1	0	7		FG%	17-30	
2 Isaiah Wong 3 Charlie Moore 11 Jordan Miller	G		8-14 5-11	6-10		0	5	5	4	3	25 11	6	1	1	1	0	7 -3	2 <sup>nd</sup>			56.7
2 Isaiah Wong 3 Charlie Moore 11 Jordan Miller 23 Kameron McGu	G	36:35 32:43 36:14	8-14 5-11 8-15	6-10 0-3 2-5	3-4 1-2 1-1	0 4 3	5 4 2	5 8 5	0 3	3 2	25 11 19	6 1 5	1 1 3	1 6 3	0 0	1 3	7 -3 8	2 <sup>nd</sup>	FG%	17-30	56.7
2 Isaiah Wong 3 Charlie Moore 11 Jordan Miller 23 Kameron McGu 1 Anthony Walker	G sty G	36:35 32:43 36:14 12:06	8-14 5-11 8-15 0-2	6-10 0-3 2-5 0-0	3-4 1-2 1-1 4-4	0 4 3 1	5 4 2 1	5 8 5 2	4 0 3 1	3	25 11 19 4	6 1 5 0	1 3 1	1 6 3 1	0 0	0 1 3 1	7 -3 8 8	2 <sup>nd</sup>	FG% 3PT%	17-30 7-16	56.7 43.8 85
2 Isaiah Wong 3 Charlie Moore 11 Jordan Miller 23 Kameron McGu 1 Anthony Walker 21 Sam Waardenbo	G sty G urg	36:35 32:43 36:14	8-14 5-11 8-15	6-10 0-3 2-5	3-4 1-2 1-1	0 4 3	5 4 2	5 8 5	4 0 3 1 2	3 2	25 11 19 4 7	6 1 5	1 1 3	1 6 3	0 0	1 3	7 -3 8	2 <sup>nd</sup> GM	FG% 3PT% FT%	17-30 7-16 17-20	58.7 43.8 85 44.6
2 Isaiah Wong 3 Charlie Moore 11 Jordan Miller 23 Kameron McGu 1 Anthony Walker 21 Sam Waardenbu 4 Bensley Joseph	G sty G urg	36:35 32:43 36:14 12:06 28:54 12:36	8-14 5-11 8-15 0-2	6-10 0-3 2-5 0-0	3-4 1-2 1-1 4-4 0-0 0-0	0 4 3 1 1	5 4 2 1 4	5 8 5 2 5 1	4 0 3 1 2 0	3 2 2 1 0	25 11 19 4 7 6	6 1 5 0 0	1 3 1 1 1	1 6 3 1 1 1	1 0 0 0 1 0	0 1 3 1 1	7 -3 8 8 -1	2 <sup>nd</sup> GM	FG% 3PT% FT% FG%	17-30 7-16 17-20 29-65	56.7 43.8 85 44.6 36.7
2 Isaiah Wong 3 Charlie Moore 11 Jordan Miller 23 Kameron McGu 1 Anthony Walker 21 Sam Waardenbo	G sty G urg	36:35 32:43 36:14 12:06 28:54	8-14 5-11 8-15 0-2 3-7	6-10 0-3 2-5 0-0 1-2	3-4 1-2 1-1 4-4 0-0	0 4 3 1	5 4 2 1 4 1 0	5 8 5 2 5 1 0	4 0 3 1 2	3 2 2 1	25 11 19 4 7 6 2	6 1 5 0	1 3 1 1 1 0	1 6 3 1	1 0 0 0	0 1 3 1	7 -3 8 8 -1	2 <sup>nd</sup> GM	FG% SPT% FT% FG% SPT% FT%	17-30 7-16 17-20 29-65 11-30	56.7 43.8 89 44.6 36.7 79.2
2 Isaiah Wong 3 Charlie Moore 11 Jordan Miller 23 Kameron McGu 1 Anthony Walker 21 Sam Waardenb 4 Bensley Joseph 55 Wooga Poplar	G sty G urg	36:35 32:43 36:14 12:06 28:54 12:36	8-14 5-11 8-15 0-2 3-7 2-6 0-1	6-10 0-3 2-5 0-0 1-2 2-6 0-1	3-4 1-2 1-1 4-4 0-0 0-0 2-4	0 4 3 1 1 0 0	5 4 2 1 4 1 0	5 8 5 2 5 1 0	4 0 3 1 2 0	3 2 2 1 0	25 11 19 4 7 6	6 1 5 0 0	1 3 1 1 1	1 6 3 1 1 1	1 0 0 0 1 0	0 1 3 1 1	7 -3 8 8 -1	2 <sup>nd</sup> GM	FG% SPT% FT% FG% SPT% FT%	17-30 7-16 17-20 29-65 11-30 19-24	56.7 43.8 89 44.6 36.7 79.2
2 Isaiah Wong 3 Charlie Moore 11 Jordan Miller 23 Kameron McGu 1 Anthony Walker 21 Sam Waardenbu 4 Bensley Joseph	G sty G urg	36:35 32:43 36:14 12:06 28:54 12:36	8-14 5-11 8-15 0-2 3-7 2-6 0-1	6-10 0-3 2-5 0-0 1-2 2-6	3-4 1-2 1-1 4-4 0-0 0-0 2-4	0 4 3 1 1 0 0	5 4 2 1 4 1 0	5 8 5 2 5 1 0	4 0 3 1 2 0 0	3 2 2 1 0	25 11 19 4 7 6 2	6 1 5 0 0	1 3 1 1 1 0	1 6 3 1 1 1	1 0 0 0 1 0	0 1 3 1 1	7 -3 8 8 -1	2 <sup>nd</sup> GM	FG% SPT% FT% FG% SPT% FT%	17-30 7-16 17-20 29-65 11-30 19-24	56.7 43.8 89 44.6 36.7 79.2
2 Isaiah Wong 3 Charlie Moore 11 Jordan Miller 23 Kameron McGu 1 Anthony Walker 21 Sam Waardenbi 4 Bensley Joseph 55 Wooga Poplar Team	G sty G urg	36:35 32:43 36:14 12:06 28:54 12:36	8-14 5-11 8-15 0-2 3-7 2-6 0-1	6-10 0-3 2-5 0-0 1-2 2-6 0-1	3-4 1-2 1-1 4-4 0-0 0-0 2-4	0 4 3 1 1 0 0	5 4 2 1 4 1 0	5 8 5 2 5 1 0	4 0 3 1 2 0 0	3 2 2 1 0 2	25 11 19 4 7 6 2	6 1 5 0 0 1 0	1 1 3 1 1 1 0 2	1 6 3 1 1 1 0	1 0 0 0 1 0 0	0 1 3 1 1 0 0	7 -3 8 8 -1 -1 -7	2 <sup>nd</sup> GM	FG% SPT% FT% FG% SPT% FT%	17-30 7-16 17-20 29-65 11-30 19-24	56.7 43.8 89 44.6 36.7 79.2
2 Isaiah Wong 3 Charlie Moore 11 Jordan Miller 23 Kameron McGu 1 Anthony Walker 21 Sam Waardenbi 4 Bensley Joseph 55 Wooga Poplar Team	G sty G urg	36:35 32:43 36:14 12:06 28:54 12:36	8-14 5-11 8-15 0-2 3-7 2-6 0-1	6-10 0-3 2-5 0-0 1-2 2-6 0-1	3-4 1-2 1-1 4-4 0-0 0-0 2-4	0 4 3 1 1 0 0	5 4 2 1 4 1 0 2	5 8 5 2 5 1 0 6 34	4 0 3 1 2 0 0	3 3 2 2 1 0 2	25 11 19 4 7 6 2 0 88	6 1 5 0 0 1 0	1 1 3 1 1 1 0 2 10	1 6 3 1 1 1 0	1 0 0 1 0 0	0 1 3 1 1 0 0	7 -3 8 8 -1 -1 -7	2 <sup>nd</sup> GM	FG% SPT% FT% FG% SPT% FT%	17-30 7-16 17-20 29-65 11-30 19-24	56.7 43.8 89 44.6 36.7 79.2
2 Isaiah Wong 3 Charlie Moore 11 Jordan Miller 23 Kameron McGu 1 Anthony Walker 21 Sam Waardenb 4 Bensley Joseph 55 Wooga Poplar Team Totals	G G G Sty G G	36:35 32:43 36:14 12:06 28:54 12:36 05:01	8-14 5-11 8-15 0-2 3-7 2-6 0-1	6-10 0-3 2-5 0-0 1-2 2-6 0-1 11-30	3-4 1-2 1-1 4-4 0-0 0-0 2-4 19-24	0 4 3 1 1 0 0	5 4 2 1 4 1 0 2 21	5 8 5 2 5 1 0 6 34	4 0 3 1 2 0 0	3 3 2 2 1 0 2	25 11 19 4 7 6 2 0 88	6 1 5 0 0 1 0 16 Te	1 1 3 1 1 1 0 2 10 chn	1 6 3 1 1 1 1 0 cal	1 0 0 1 0 0 0	0 1 3 1 1 0 0 8	7 -3 8 8 -1 -1 -7	2 <sup>nd</sup> GM	FG% SPT% FT% FG% SPT% FT%	17-30 7-16 17-20 29-65 11-30 19-24	56.7 43.8 85 44.6 36.7 79.2
2 Isalah Wong 2 Charlie Moore 11 Jordan Miller 23 Kameron McGu 11 Anthony Walker 21 Sam Waardenb 4 Bensiey Joseph 55 Wooga Poplar Team Totals  Biggest lead 1	G G G G Sty G Sty G Sty G Sty	36:35 32:43 36:14 12:06 28:54 12:36 05:01 MI 8 (2 <sup>nd</sup>	8-14 5-11 8-15 0-2 3-7 2-6 0-1 29-65 <b>A</b> 9:51)	6-10 0-3 2-5 0-0 1-2 2-6 0-1 11-30 Point Turno	3-4 1-2 1-1 4-4 0-0 0-0 2-4 19-24	0 4 3 1 1 0 0	5 4 2 1 4 1 0 2 21	5 8 5 2 5 1 0 6 34	4 0 3 1 2 0 0	3 3 2 2 1 0 2	25 11 19 4 7 6 2 0 88	6 1 5 0 0 1 0	1 1 3 1 1 1 0 2 10 chn	1 6 3 1 1 1 0	1 0 0 1 0 0	0 1 3 1 1 0 0 8	7 -3 8 8 -1 -1 -7	2 <sup>nd</sup> GM	FG% SPT% FT% FG% SPT% FT%	17-30 7-16 17-20 29-65 11-30 19-24	56.7 43.8 89 44.6 36.7 79.2
2 Isash Wong 3 Charle Moore 11 Jordan Miller 23 Kameron McGu 14 Anthony Walker 21 Sam Waardenb 4 Benstley Joseph 55 Wooga Poplar Team Totals  Biggest lead 1 Best Scoring Run III	G G G G G G G G G G G G G G G G G G G	36:35 32:43 36:14 12:06 28:54 12:36 05:01 MI 8 (2 <sup>nd</sup> 10(2 <sup>nd</sup>	8-14 5-11 8-15 0-2 3-7 2-6 0-1 29-65 <b>A</b> 9:51)	6-10 0-3 2-5 0-0 1-2 2-6 0-1 11-30 Point Turno Paint	3-4 1-2 1-1 4-4 0-0 0-0 2-4 19-24	0 4 3 1 1 0 0 4 13	5 4 2 1 4 1 0 2 21	5 8 5 2 5 1 0 6 34 R N	4 0 3 1 2 0 0 13	3 2 2 1 0 2	25 11 19 4 7 6 2 0 88	6 1 5 0 0 1 0 16 Te	1 1 3 1 1 1 0 2 10 chn	1 6 3 1 1 1 1 0 cal	1 0 0 1 0 0 0	0 1 3 1 1 0 0 8 8s::N	7 -3 8 8 -1 -1 -7	2 <sup>nd</sup> GM	FG% SPT% FT% FG% SPT% FT%	17-30 7-16 17-20 29-65 11-30 19-24	56.7 43.8 85 44.6 36.7 79.2
2 Isasih Wong 3 Charlie Moore 11 Jordan Miller 23 Kameron McGu 1 Anthony Wate 21 Sam Waardenb 4 55 Wooga Peplar Team Totals  Biggest lead 1 Best Scoring Run 11 Lead Changes	G G G G G G G G G G G G G G G G G G G	36:35 32:43 36:14 12:06 28:54 12:36 05:01 MI 8 (2 <sup>nd</sup> 10(2 <sup>nd</sup>	8-14 5-11 8-15 0-2 3-7 2-6 0-1 29-65 <b>A</b> 9:51)	6-10 0-3 2-5 0-0 1-2 2-6 0-1 11-30 Point Turno Paint Secon	3-4 1-2 1-1 4-4 0-0 0-0 2-4 19-24 s from	0 4 3 1 1 0 0 4 13	5 4 2 1 4 1 0 2 21 1 1 2 21	5 8 5 2 5 1 0 6 34 R N	4 0 3 1 2 0 0 0	3 2 2 1 0 2	25 11 19 4 7 6 2 0 88	6 1 5 0 0 1 0 Te	1 1 3 1 1 1 0 2 10 chn	1 6 3 1 1 1 0 14 ical and S	1 0 0 0 1 0 0 0 Foul	0 1 3 1 1 0 0 8 8s::N	7 -3 8 8 -1 -1 -7	2 <sup>nd</sup> GM	FG% SPT% FT% FG% SPT% FT%	17-30 7-16 17-20 29-65 11-30 19-24	56.7 43.8 89 44.6 36.7 79.2
2 Isash Wong 3 Charle Moore 11 Jordan Miller 23 Kameron McGu 14 Anthony Walker 21 Sam Waardenb 4 Benstley Joseph 55 Wooga Poplar Team Totals  Biggest lead 1 Best Scoring Run III	G G G G G G G G G G G G G G G G G G G	36:35 32:43 36:14 12:06 28:54 12:36 05:01 MI 8 (2 <sup>nd</sup> 10(2 <sup>nd</sup>	8-14 5-11 8-15 0-2 3-7 2-6 0-1 29-65 <b>A</b> 9:51) 18:43)	6-10 0-3 2-5 0-0 1-2 2-6 0-1 11-30 Point Turno Paint Secon	3-4 1-2 1-1 4-4 0-0 0-0 2-4 19-24 s from overs	0 4 3 1 1 0 0 4 13	5 4 2 1 4 1 0 2 21	5 8 5 2 5 1 0 6 34 R N	4 0 3 1 2 0 0 13	3 2 2 1 0 2 19	25 11 19 4 7 6 2 0 88	6 1 5 0 0 1 0 Te	1 1 3 1 1 1 0 2 10 chn	1 6 3 1 1 1 0 14 ical and S	1 0 0 0 1 0 0 0 Foul	0 1 3 1 1 0 0 0 8 8s::N	7 -3 8 8 -1 -1 -7	2 <sup>nd</sup> GM	FG% SPT% FT% FG% SPT% FT%	17-30 7-16 17-20 29-65 11-30 19-24	56.7 43.8 89 44.6 36.7 79.2





								Haiss														unation: 1
								Care														uration: 1: dance: 5.9
NC	20.0					01/		Watsco					s,Fb.									
								aturt-2	z Mec	ns Ra	LC KAIS	See									7	v Hender
Worth	Carolina - 57		Re	cord: 12	2-5 (4-2)												,C13	- 100	er Aya	n, rat bi	mand, I G	y mender
				FG	3P	FT	Ret	ooune	ia l	Fou	ılsı					Blo	cks		$\Box$	Shooti	na By F	eriod
NO.	Name		Min	M-A	M-A	M-A	OR	DR T	тс	PF	FD	TP	AS	то	ST	88	RA	+/-	191	FG%	7-31	22.65
5	Armando Baco	ot F	26:51	6-9	0-0	3-4	4	8 1	2	4	3	15	1	4	0	1	1	-18	Г	3PT%	4-17	23.55
45	Brady Manek	F	25:17	2-8	2-8	1-2	0	3 :	3	1	1	7	3	1	0	1	0	-20		FT%	4-5	805
1	Leaky Black	G		0-2	0-1	0-0					0	0	2	0	0	0	0	-13	200	FG%	15-34	44.15
2	Caleb Love	G		2-12	1-5	0-0					3	5	3	2	0	1	0	-19		SPT%	2-13	15.45
4	RJ Davis	G		3-10	0-3	3-3					3	9	0	4	0	1	0	-27		FT%	3-6	505
24	Kerwin Walton		18:52	2-5	1-3	0-0					0	5	0	0	0	0	0	-24	GM	FG%	22-65	33.81
13	Dawson Garci	ia	15:18	1-4	1-4	0-0					0	3	0	1	1	1	0	-12		SPT%	6-30	20.0
	Justin McKoy		16:22	1-4	0-2	0-0					1	2	3	1	0	0	0	-5		FT%	7-11	63.61
3	Dontrez Styles		12:22	3-5	1-2	0-1				1	1	7	0	0	0	0	0	1		Dead	Dall Reb	ounds: 1
11	D'Marco Dunn Putt Johnson	1	09:17	2-3	0-1	0-0					0	4	1	0	0	0	0	-1 -2				
14 Tear			05:00	0-3	0-1	0-1			4	1_	1	0	U	0	0	0	0	-2				
					.—.	_					_				_	_						
Tota	ıls			22-65	6-30	7-11	15	30 4	5	18	13	57	13	14	1	5 Four	1	-28				
itiam	4 (FL) - 85		Re	cord: 14		_	_			_		_						_	_			
				FG	3P	FT		ebou			ouls	TP	AS	то	ST		ocks	+/-			ng By F	
NO.	Name		Min	FG M-A	3P M-A	M-A	OF	DR	TOT	PF	FD					88	RA	4/-		FG%	18-31	58.11
NO.	Name Sam Waarden		Min 23:38	FG M-A 7-9	3P M-A 5-6	M-A 2-4	06	DR 2	TOT 2	PF 1	FD 4	21	2	0	1	89	RA 1	23		FG% 3PT%	18-31 8-14	58.11 57.11
NO. 21 2	Name Sam Waarden Isaiah Wong	G	Min 23:38 34:43	FG M-A 7-9 9-18	3P M-A 5-6 5-8	M-A 2-4 2-3	0 F	2 7	2 8	1 0	4 3	21 25	2 2	0 2	1 2	1 0	2A 1 0	23 28	141	FG% SPT% FT%	18-31 8-14 5-8	58.11 57.11 62.51
NO. 21 2 3	Name Sam Waarden Isaiah Wong Charlie Moore	G	Min 23:38 34:43 26:41	FG M-A 7-9 9-18 2-8	3P M-A 5-6 5-8 0-3	M-A 2-4 2-3 3-4	0 1 0	2 7 3	2 8 3	1 0 3	4 3 4	21 25 7	2 2 4	0 2	1 2 1	1 0 0	9A 1 0 3	23 28 11	141	FG% SPT% FT% FG%	18-31 8-14 5-8 11-32	58.11 57.11 62.51 34.41
NO. 21 2 3 11	Name Sam Waarden Isaiah Wong Charlie Moore Jordan Miller	G G	Min 23:38 34:43 26:41 32:11	FG M-A 7-9 9-18 2-8 1-6	3P M-A 5-6 5-8 0-3 0-3	M-A 2-4 2-3 3-4 0-0	0 1 0	2 7 3 5	2 8 3 6	1 0 3	4 3 4	21 25 7 2	2 4 1	0 2 1 0	1 2 1 2	1 0 0 0	1 0 3 1	23 28 11 17	141	FG% SPT% FT% FG% SPT%	18-31 8-14 5-8 11-32 5-14	58.11 57.11 62.51 34.41 35.71
NO. 21 2 3 11	Name Sam Waarden Isaiah Wong Charlie Moore	G G G Susty G	Min 23:38 34:43 26:41	FG M-A 7-9 9-18 2-8	3P M-A 5-6 5-8 0-3	M-A 2-4 2-3 3-4	0 1 0	2 7 3	2 8 3	1 0 3	4 3 4	21 25 7	2 4 1	0 2	1 2 1	1 0 0	9A 1 0 3	23 28 11	1 <sup>nt</sup>	FG% SPT% FT% FG%	18-31 8-14 5-8 11-32	58.11 57.11 62.51 34.41 35.71 64.31
NO. 21 2 3 11 23	Name Sam Waarden Isaiah Wong Charlie Moore Jordan Miller Kameron McG Anthony Walke	G G Susty G	Min 23:38 34:43 26:41 32:11 34:41	FG M-A 7-9 9-18 2-8 1-6 7-15	3P M-A 5-6 5-8 0-3 0-3 1-5	M-A 2-4 2-3 3-4 0-0 5-7	0 1 0 1 1	2 7 3 5	2 8 3 6 10	1 0 3 1 3	4 3 4 1 4	21 25 7 2 20	2 4 1 4	0 2 1 0 0	1 2 1 2 4	1 0 0 0	1 0 3 1 0	23 28 11 17 33	1 <sup>nt</sup>	FG% SPT% FT% FG% SPT% FT%	18-31 8-14 5-8 11-32 5-14 9-14	58.11 57.11 62.51 34.41 35.71 64.31 46.01
NO. 21 2 3 11 23 1	Name Sam Waarden Isaiah Wong Charlie Moore Jordan Miller Kameron McG	G G Susty G	Min 23:38 34:43 26:41 32:11 34:41 14:26	FG M-A 7-9 9-18 2-8 1-6 7-15 0-0	3P M-A 5-6 5-8 0-3 0-3 1-5 0-0	2-4 2-3 3-4 0-0 5-7	0 1 1 1 1 1 1	2 7 3 5 9	2 8 3 6 10	1 0 3 1 3	4 3 4 1 4	21 25 7 2 20 1	2 4 1 4 0	0 2 1 0 0 1	1 2 1 2 4 0	0 0 0 0 0	9A 1 0 3 1 0	23 28 11 17 33 22	1 <sup>nt</sup>	FG% SPT% FG% SPT% FT% FT%	18-31 8-14 5-8 11-32 5-14 9-14 29-63	58.11 57.11 62.51 34.41 35.71 64.31 46.01 46.41
NO. 21 2 3 11 23 1 4	Name Sam Waarden Isaiah Wong Charlie Moore Jordan Miller Kameron McG Anthony Walks Bensley Josep Wooga Poplar Rodney Miller	G G Susty G er	Min 23:38 34:43 26:41 32:11 34:41 14:26 19:07 05:44 01:37	FG M-A 7-9 9-18 2-8 1-6 7-15 0-0 2-4 1-2 0-0	3P M-A 5-6 5-8 0-3 1-5 0-0 1-2 1-1 0-0	M-A 2-4 2-3 3-4 0-0 5-7 1-2 0-0 0-0 0-0	0 1 1 1 1 0 0 0 0	2 7 3 5 9 0 3	2 8 3 6 10 1 3 0	1 0 3 1 3 1 2 0	4 3 4 1 4 1 0 0	21 25 7 2 20 1 5 3	2 4 1 4 0 2 0 0	0 2 1 0 0 1 0 0 0	1 2 1 2 4 0 0	0 0 0 0 0 0 0	1 0 3 1 0 0 0 0	23 28 11 17 33 22 15 -1	1 <sup>nt</sup>	FG% SPT% FG% SPT% FT% FG% SPT% FG% SPT%	18-31 8-14 5-8 11-32 5-14 9-14 29-63 13-28 14-22	58.17 57.17 62.57 34.47 35.77 64.37 46.07 46.47
NO. 21 2 3 11 23 1 4 55 14 22	Name Sam Waarden laalah Wong Charlie Moore Jordan Miller Kameron McG Anthony Walks Bensley Josep Wooga Poplar Rodney Miller Deng Gak	G G G Sussty G er sh	Min 23:38 34:43 26:41 32:11 34:41 14:26 19:07 05:44 01:37 05:26	FG M-A 7-9 9-18 2-8 1-6 7-15 0-0 2-4 1-2 0-0 0-1	3P M-A 5-6 5-8 0-3 1-5 0-0 1-2 1-1 0-0 0-0	8-A 2-4 2-3 3-4 0-0 5-7 1-2 0-0 0-0	0 1 1 1 1 1 0 0 0 0 1 1	2 7 3 5 9 0 3	2 8 3 6 10 1 3 0	1 0 3 1 3 1 2 0 0	4 3 4 1 4 1 0 0	21 25 7 2 20 1 5 3 0	2 4 1 4 0 2 0 0	0 2 1 0 0 1 0 0 0	1 2 1 2 4 0 0 0	0 0 0 0 0 0 0 0	1 0 3 1 0 0 0 0 0 0 0 0 0	23 28 11 17 33 22 15	1 <sup>nt</sup>	FG% SPT% FG% SPT% FT% FG% SPT% FG% SPT%	18-31 8-14 5-8 11-32 5-14 9-14 29-63 13-28 14-22	58.17 57.17 62.57 34.47 35.77 64.37 46.07 46.47
NO. 21 2 3 11 23 1 4 55 14 22 10	Name Sam Waarden Isaiah Wong Charlie Moore Jordan Miller Kameron McG Anthony Walka Bensley Josep Wooga Poplar Rodney Miller Deng Gak Filippos Gkogli	G G G Susty G er sh	Min 23:38 34:43 26:41 32:11 34:41 14:26 19:07 05:44 01:37 05:26 01:01	FG M-A 7-9 9-18 2-8 1-6 7-15 0-0 2-4 1-2 0-0 0-1 0-0	3P M-A 5-6 5-8 0-3 1-5 0-0 1-2 1-1 0-0 0-0	M-A 2-4 2-3 3-4 0-0 5-7 1-2 0-0 0-0 0-0 0-0	0 1 1 1 1 1 0 0 0 0 1 1 0 0	2 7 3 5 9 0 3 0 0	TOT 2 8 3 6 10 1 3 0 0 1	1 0 3 1 3 1 2 0 0	4 3 4 1 4 1 0 0 0	21 25 7 2 20 1 5 3 0 0	2 4 1 4 0 2 0 0 1	0 2 1 0 0 1 0 0 0 0 0	1 2 4 0 0 0 0 0 0 0	0 0 0 0 0 0 0 0 0 0 0 0 0 0 0 0 0 0 0	1 0 3 1 0 0 0 0 0 0 0 0 0 0	23 28 11 17 33 22 15 -1 -3 -3	1 <sup>nt</sup>	FG% SPT% FG% SPT% FT% FG% SPT% FG% SPT%	18-31 8-14 5-8 11-32 5-14 9-14 29-63 13-28 14-22	58.11 57.11 62.51 34.41 35.71 64.31 46.01 46.41
NO. 21 2 3 11 23 1 4 55 14 22 10 32	Name Sam Waarden Isaiah Wong Charis Moore Jordan Miller Kameron McG Anthony Walks Bensley Josep Wooga Polar Bodney Miller Deng Gak Filippos Gkogk Thomas Oosts	G G G Susty G er sh	Min 23:38 34:43 26:41 32:11 34:41 14:26 19:07 05:44 01:37 05:26	FG M-A 7-9 9-18 2-8 1-6 7-15 0-0 2-4 1-2 0-0 0-1	3P M-A 5-6 5-8 0-3 1-5 0-0 1-2 1-1 0-0 0-0	M-A 2-4 2-3 3-4 0-0 5-7 1-2 0-0 0-0 0-0	0 1 1 1 1 0 0 0 1 1 0 0 0 0 0 0 0 0 0 0	2 7 3 5 9 0 3 0 0	2 8 3 6 10 1 3 0 0 1 1	1 0 3 1 3 1 2 0 0	4 3 4 1 4 1 0 0	21 25 7 2 20 1 5 3 0 0	2 4 1 4 0 2 0 0	0 2 1 0 0 0 0 0 0 0 0	1 2 1 2 4 0 0 0	0 0 0 0 0 0 0 0	1 0 3 1 0 0 0 0 0 0 0 0 0	23 28 11 17 33 22 15 -1 -3	1 <sup>nt</sup>	FG% SPT% FG% SPT% FT% FG% SPT% FG% SPT%	18-31 8-14 5-8 11-32 5-14 9-14 29-63 13-28 14-22	58.11 57.11 62.51 34.41 35.71 64.31 46.01 46.41
NO. 21 2 3 11 23 1 4 55 14 22 10 32 Tear	Name Sam Waarden Isalah Wong Charlie Moore Jordan Miller Kameron McG Anthony Walke Bensley Joseph Wooga Poplar Rodney Miller Deng Gak Filippos Gkogl Thomas Ooste n	G G G Susty G er sh	Min 23:38 34:43 26:41 32:11 34:41 14:26 19:07 05:44 01:37 05:26 01:01	FG M-A 7-9 9-18 2-8 1-6 7-15 0-0 2-4 1-2 0-0 0-1 0-0 0-0	3P MA 5-6 5-8 0-3 1-5 0-0 1-2 1-1 0-0 0-0 0-0	M-A 2-4 2-3 3-4 0-0 5-7 1-2 0-0 0-0 0-0 0-0 1-2	0F 0 0 1 0 0 1 1 1 1 1 1 0 0 0 0 1 1 0	2 7 3 5 9 0 3 0 0 1	2 8 3 6 10 1 3 0 0 1 1 1 0	1 0 3 1 1 3 1 2 0 0 0 1 1 0 1	4 3 4 1 4 1 0 0 0 0	21 25 7 2 20 1 5 3 0 0 1	2 4 1 4 0 2 0 0 1 0 0	0 2 1 0 0 0 0 0 0 0 0	1 2 1 2 4 0 0 0 0 0 0	0 0 0 0 0 0 0 0 0	1 0 3 1 0 0 0 0 0 0 0 0 0 0 0 0	23 28 11 17 33 22 15 -1 -3 -3 -1 -1	1 <sup>nt</sup>	FG% SPT% FG% SPT% FT% FG% SPT% FG% SPT%	18-31 8-14 5-8 11-32 5-14 9-14 29-63 13-28 14-22	58.17 57.17 62.57 34.47 35.77 64.37 46.07 46.47
NO. 21 2 3 11 23 1 4 55 14 22 10 32	Name Sam Waarden Isalah Wong Charlie Moore Jordan Miller Kameron McG Anthony Walke Bensley Joseph Wooga Poplar Rodney Miller Deng Gak Filippos Gkogl Thomas Ooste n	G G G Susty G er sh	Min 23:38 34:43 26:41 32:11 34:41 14:26 19:07 05:44 01:37 05:26 01:01	FG M-A 7-9 9-18 2-8 1-6 7-15 0-0 2-4 1-2 0-0 0-1 0-0	3P M-A 5-6 5-8 0-3 1-5 0-0 1-2 1-1 0-0 0-0	M-A 2-4 2-3 3-4 0-0 5-7 1-2 0-0 0-0 0-0 0-0	0F 0 0 1 1 0 0 1 1 1 1 0 0 0 0 0 0 0 0 0 0	2 7 3 5 9 0 3 0 0 1	2 8 3 6 10 1 3 0 0 1 1	1 0 3 1 1 3 1 2 0 0 0 1 1 0 1	4 3 4 1 4 1 0 0 0	21 25 7 2 20 1 5 3 0 0	2 4 1 4 0 2 0 0 1 0 0	0 2 1 0 0 0 0 0 0 0 0	1 2 4 0 0 0 0 0 0 0	0 0 0 0 0 0 0 0 0	1 0 3 1 0 0 0 0 0 0 0 0 0 0	23 28 11 17 33 22 15 -1 -3 -3	1 <sup>nt</sup>	FG% SPT% FG% SPT% FT% FG% SPT% FG% SPT%	18-31 8-14 5-8 11-32 5-14 9-14 29-63 13-28 14-22	58.11 57.11 62.51 34.41 35.71 64.31 46.01 46.41
NO. 21 2 3 11 23 1 4 55 14 22 10 32 Tear	Name Sam Waarden Isalah Wong Charlie Moore Jordan Miller Kameron McG Anthony Walke Bensley Joseph Wooga Poplar Rodney Miller Deng Gak Filippos Gkogl Thomas Ooste n	G G G Susty G er sh	Min 23:38 34:43 26:41 32:11 34:41 14:26 19:07 05:44 01:37 05:26 01:01	FG M-A 7-9 9-18 2-8 1-6 7-15 0-0 2-4 1-2 0-0 0-1 0-0 0-0	3P MA 5-6 5-8 0-3 1-5 0-0 1-2 1-1 0-0 0-0 0-0	M-A 2-4 2-3 3-4 0-0 5-7 1-2 0-0 0-0 0-0 0-0 1-2	0F 0 0 1 0 0 1 1 1 1 1 1 0 0 0 0 1 1 0	2 7 3 5 9 0 3 0 0 1	2 8 3 6 10 1 3 0 0 1 1 1 0	1 0 3 1 1 3 1 2 0 0 0 1 1 0 1	4 3 4 1 4 1 0 0 0 0	21 25 7 2 20 1 5 3 0 0 1	2 2 4 1 4 0 2 0 0 1 0 0	0 2 1 0 0 0 0 0 0 0 4	1 2 1 2 4 4 0 0 0 0 0 0 0 0 0 0 0 0 0 0 0 0 0	0 0 0 0 0 0 0 0 0 0 0 0 0 0 0 0 0 0 0	8A 1 0 3 1 0 0 0 0 0 0 0 0 0 0 0 0 0 0 0 0	23 28 11 17 33 22 15 -1 -3 -3 -1 -1	1 <sup>nt</sup>	FG% SPT% FG% SPT% FT% FG% SPT% FG% SPT%	18-31 8-14 5-8 11-32 5-14 9-14 29-63 13-28 14-22	58.11 57.11 62.51 34.41 35.71 64.31 46.01 46.41
NO. 21 2 3 11 23 1 4 55 14 22 10 32 Tear	Name Sam Waarden Isalah Wong Charile Moore Jordan Miller Kameron McG Anthony Walsks Bensley Josep Wooga Poplar Deng Gak Filippos Gkogl Thomas Ooste n	G G G Susty G er sh	Min 23:38 34:43 26:41 32:11 34:41 14:26 19:07 05:44 01:37 05:26 01:01	FG M-A 7-9 9-18 2-8 1-6 7-15 0-0 2-4 1-2 0-0 0-1 0-0 0-0	3P MA 5-6 5-8 0-3 1-5 0-0 1-2 1-1 0-0 0-0 0-0	M-A 2-4 2-3 3-4 0-0 5-7 1-2 0-0 0-0 0-0 1-2	0F 0 0 1 0 0 1 1 1 1 1 1 0 0 0 0 1 1 0	2 7 3 5 9 0 3 0 0 1	2 8 3 6 10 1 3 0 0 1 1 1 0 4 39	9F 1 0 3 1 1 3 1 2 0 0 0 1 1 0 1 1 1 3	4 3 4 1 1 1 1 1 1 1 1 1 1 1 1 1 1 1 1 1	21 25 7 2 20 1 5 3 0 0 0 1 0 0 85	2 2 4 1 1 4 0 0 2 0 0 0 1 1 0 0 0 Te	0 2 1 0 0 1 0 0 0 0 0 0 0 4 4 echn	1 2 1 2 4 0 0 0 0 0 0 0 0 0 0 10 lical	0 0 0 0 0 0 0 0 0 0 0 0 0 0 0 0 0 0 0	8A 1 0 3 1 0 0 0 0 0 0 0 0 0 0 0 0 0 0 0 0	23 28 11 17 33 22 15 -1 -3 -3 -1 -1	1 <sup>nt</sup>	FG% SPT% FG% SPT% FT% FG% SPT% FG% SPT%	18-31 8-14 5-8 11-32 5-14 9-14 29-63 13-28 14-22	58.17 57.17 62.57 34.47 35.77 64.37 46.07 46.47
NO. 21 2 3 11 23 1 4 55 14 22 10 32 Tear	Name Sam Waarden Isaiah Wong Charlie Moore Jordan Miller Kameron McG Anthony Walk Bensley Josep Wooga Poplar Deng Gak Filippos Gkogl Thomas Ooste n	G G G G G G G G G G G G G G G G G G G	Min 23:38 34:43 26:41 32:11 34:41 14:26 19:07 05:44 01:37 05:26 01:01 00:45	FG M-A 7-9 9-18 2-8 1-6 7-15 0-0 2-4 1-2 0-0 0-1 0-0 0-0	3P M-A 5-6 5-8 0-3 1-5 0-0 1-2 1-1 0-0 0-0 0-0 13-28	M-A 2-4 2-3 3-4 0-0 5-7 1-2 0-0 0-0 0-0 0-0 1-2 14-22	0F 0 0 1 0 0 1 1 1 1 1 1 0 0 0 0 1 1 0	2 7 7 3 5 9 0 0 0 0 1 1 31 UNC	TOT 2 8 3 6 10 1 3 0 0 1 1 1 0 4 39	PF 1 0 3 1 1 3 1 2 0 0 0 1 1 0 1 1 1 3	4 3 4 1 1 1 1 1 1 1 1 1 1 1 1 1 1 1 1 1	21 25 7 2 20 1 5 3 0 0 0 1 0 0 85	2 2 4 1 1 4 0 0 2 0 0 0 1 1 0 0 0 Te	0 2 1 0 0 0 1 0 0 0 0 0 0 0 4 chn	1 2 1 2 4 4 0 0 0 0 0 0 0 0 0 0 0 0 0 0 0 0 0	85 1 0 0 0 0 0 0 0 0 0 0 0 0 0 0 0 0 0 0 0	1 0 3 1 0 0 0 0 0 0 0 0 0 0 0 0 0 0 0 0	23 28 11 17 33 22 15 -1 -3 -3 -1 -1	1 <sup>nt</sup>	FG% SPT% FG% SPT% FT% FG% SPT% FG% SPT%	18-31 8-14 5-8 11-32 5-14 9-14 29-63 13-28 14-22	58.17 57.17 62.57 34.47 35.77 64.37 46.07 46.47
NO. 21 22 3 11 23 1 4 4 55 14 22 10 32 Tear Tota	Name Sam Waarden Isalah Wong Charlis Mong Charlis Mong Jordan Miller Kameron McG Anthony Walks Bensley Josep Wooga Polar Rodney Miller Deng Gak Filippos Gkogli Thomas Ocate n Its	G G G G G G G G G G G G G G G G G G G	Min 23:38 34:43 26:41 32:11 14:26 19:07 05:44 01:26 01:01 00:45	FG M-A 7-9 9-18 2-8 1-6 7-15 0-0 2-4 1-2 0-0 0-1 0-0 0-0 29-63	3P M-A 5-6 5-8 0-3 1-5 0-0 1-2 1-1 0-0 0-0 0-0 0-0	M-A 2-4 2-3 3-4 0-0 5-7 1-2 0-0 0-0 0-0 0-0 1-2 14-22	0F 0 0 1 0 0 1 1 1 1 1 1 0 0 0 0 1 1 0	2 7 3 5 9 0 3 0 0 1 0	2 8 3 6 10 1 3 0 0 1 1 0 4 39 MI	PF 1 0 3 1 1 3 1 1 2 0 0 1 1 0 1 1 1 1 3	4 3 4 1 1 4 1 0 0 0 0 0 1	21 25 7 2 20 1 5 3 0 0 0 1 0 1 0 85	2 2 4 1 1 4 0 0 0 0 1 1 0 0 0 To	0 2 1 0 0 0 1 0 0 0 0 0 0 4 echn	1 2 1 2 4 0 0 0 0 0 0 0 0 0 0 0 0 0 0 0 0 0 0	0 0 0 0 0 0 0 0 0 0 0 0 0 0 0 0 0 0 0	1 0 3 1 0 0 0 0 0 0 0 0 0 0 0 0 0 0 0 0	23 28 11 17 33 22 15 -1 -3 -3 -1 -1	1 <sup>nt</sup>	FG% SPT% FG% SPT% FT% FG% SPT% FG% SPT%	18-31 8-14 5-8 11-32 5-14 9-14 29-63 13-28 14-22	58.17 57.17 62.57 34.47 35.77 64.37 46.07 46.47
21 2 3 11 23 1 4 555 14 22 10 32 Tear Tota	Name Sam Waarden Isalah Wong Charlis Mong Charlis Mong Jordan Miller Kameron McG Anthony Walks Bensley Josep Wooga Polar Rodney Miller Deng Gak Filippos Gkogli Thomas Ocate n Its	G G G G G G G G G G G G G G G G G G G	Min 23:38 34:43 26:41 32:11 14:26 19:07 05:44 01:37 05:26 01:01 00:45	FG M-A 7-9 9-18 2-8 1-6 7-15 0-0 2-4 1-2 0-0 0-1 0-0 0-0 29-63	3P M-A 5-6 5-8 0-3 1-5 0-0 1-2 1-1 0-0 0-0 0-0 13-28	8-A 2-4 2-3 3-4 0-0 5-7 1-2 0-0 0-0 0-0 1-2 14-22 from wers	0F 0 0 1 1 0 0 0 1 1 1 0 0 0 0 1 0 0 0 0 3 3 8 2 8	2 7 7 3 5 9 0 0 0 0 1 1 31 UNC	TOT 2 8 3 6 10 1 3 0 0 1 1 1 0 4 39	PF 1 0 3 1 1 3 1 1 2 0 0 1 1 1 1 1 3 4	4 3 4 1 1 4 1 0 0 0 0 0 1	21 25 7 2 20 1 5 3 0 0 0 1 0 0 85	2 2 4 1 1 4 0 0 2 0 0 0 1 1 0 0 0 Te	0 2 1 0 0 0 1 0 0 0 0 0 0 4 echn	1 2 1 2 4 4 0 0 0 0 0 0 0 0 0 0 0 0 0 0 0 0 0	85 1 0 0 0 0 0 0 0 0 0 0 0 0 0 0 0 0 0 0 0	1 0 3 1 0 0 0 0 0 0 0 0 0 0 0 0 0 0 0 0	23 28 11 17 33 22 15 -1 -3 -3 -1 -1	1 <sup>nt</sup>	FG% SPT% FG% SPT% FT% FG% SPT% FG% SPT%	18-31 8-14 5-8 11-32 5-14 9-14 29-63 13-28 14-22	58.17 57.17 62.57 34.47 35.77 64.37 46.07 46.47
21 2 3 11 23 1 4 555 14 22 10 32 Tear Total	Name Sam Waarden Isalah Wong Isalah Wong Charlis Moore Jordan Miller Kameron McG Anthony Walak Bensley Josep Wooga Poplar Rodney Miller Deng Gak Filippos Gkogli Thomas Ooste m Isa	G G G G G G G G G G G G G G G G G G G	Min 23:38 34:43 26:41 32:11 14:26 19:07 05:44 01:26 01:01 00:45	FG M-A 7-9 9-18 2-8 1-6 7-15 0-0 2-4 1-2 0-0 0-1 0-0 0-0 29-63	3P M-A 5-6 5-8 0-3 1-5 0-0 1-2 1-1 0-0 0-0 0-0 13-28 Points	8-A 2-4 2-3 3-4 0-0 5-7 1-2 0-0 0-0 0-0 1-2 14-22 14-22 14-22 15 from weers	0F 0 0 1 1 0 0 0 1 1 1 0 0 0 0 1 0 0 0 0 3 3 8 2 8	2 7 3 5 9 0 3 0 0 0 1 1 0 1 31 UNC 5 30	2 8 3 6 10 1 3 0 0 1 1 1 0 4 39 MI	1 0 3 1 3 1 2 0 0 0 1 1 0 1 1 1 1 3 1 1 1 1 3 1 1 1 1	4 4 3 4 4 1 1 1 1 1 1 1 1 1 1 1 1 1 1 1	21 25 7 2 20 1 5 3 0 0 0 1 0 85	2 2 4 1 1 4 0 0 0 0 1 1 0 0 0 To	0 2 1 0 0 0 1 0 0 0 0 0 4 4 chn	1 2 1 2 4 0 0 0 0 0 0 0 0 0 0 0 0 0 0 0 0 0 0	0 0 0 0 0 0 0 0 0 0 0 0 0 0 0 0 0 0 0	8A 1 0 3 3 1 0 0 0 0 0 0 0 0 0 0 0 0 0 0 0 0 0	23 28 11 17 33 22 15 -1 -3 -3 -1 -1	1 <sup>nt</sup>	FG% SPT% FG% SPT% FT% FG% SPT% FG% SPT%	18-31 8-14 5-8 11-32 5-14 9-14 29-63 13-28 14-22	58.17 57.17 62.57 34.37 64.37 46.07 46.07 46.07 63.67 ounds: 4





NC	242								ngia Te												
								-			ANGE 11						Ott	icials:		Desal, Jen	el Spears
Miam	ni (FL) - 73		Re	cord: 16	-5 (8-2	)															
				FG	3P	FT	R	ebo	unds	For	ıls .	rp .				Blo	oks		Shooti	ng By P	eriod
NO.	Name		Min	M-A	M-A	M-A	OR	DR	TOT	PF	ro 1	IP)	AS	то	ST	85	DA	+/-	1 <sup>st</sup> FG%	10-26	38.5
21	Sam Waarder	burg F	23:22	2-4	2-4	2-2	1	3	4	2	4	8	1	0	0	0	0	6	3PT%	5-12	41.79
2	Isaiah Wong		34:57	2-10	0.5	4-7	1	5	6	3		8		4	1	0	1	9	FT%	11-12	91.79
3	Charlie Moore			5-10	2-4	0.0	1	3	4	5		12	3	4	4	0	0	10	2nd FG%	12-27	44.45
	Jordan Miller	G	34:35	5-8	0.2	3-3	1	7	8	1		13		0	2	0	0	10	3PT%	3-13	23.1
23	Kameron Mc0		38:06	5-16	2-7	8-8	2	3	5	2		20	2	3	1	0	0	11	FT%	10-13	78.99
1	Anthony Walk		12:59	2-3	1-1	2-2	0	2	2	3		7		1	0	0	0	4	GM FG%	22-53	41.55
4	Bensley Jose		22:08	1-1	1-1	2-3	0	5	5	0		5		3	0	0	0	3	3PT%	8-25	32.09
	Rodney Miller		01:28	0-0	0.0	0.0	0	0	0	0		0		0	0	0	0	-6	FT%	21-25	84.09
	Wooga Poplar		07:36	0-1	0-1	ô	0	0	0	1		0	0	0	0	0	0	8	Dead	Ball Reb	ounds: 2
Tear							1	3	4			0		1							
Tota	ıls			22-53	8-25	21-25	7	31	38	17	19	73	13	16	8	0	1	11			
													Tec	hni	22	Four					
Georg	gia Tech - 62		Re	cord: 9-	11 (2-7	)									-		srei	JNE			
Georg	gia Tech - 62		Re	FG	11 (2-7 3P	FT	Re	bou	nds	Fou	ls			_	_	Bloc	den	_	Shooti	ng By P	eriod
П	gia Tech - 62 . Name		Min				Re		nds TOT	Fou PF I		P	AS T	0	e T	Bloc	den	#/-	Shooti	ng By P	
NO.	Name Jordan Usher	F	Min 36:42	FG M-A 7-14	3P M-A 1-6	FT	OR 1		тот 10	2	ъ П 3 1	5	6	3	e T	Bloc	iks BA	+/-			36.49
NO.	Name Jordan Usher Khalid Moore	F	Min	FG M-A	3P M-A	FT N-A	OR	DR	тот	2	ь П	5	6 :	3 2	ST	Bloc	ks DA	+/-	1 <sup>st</sup> FG%	12-33	38.49
NO.	Name Jordan Usher Khalid Moore Rodney Howa	erd C	Min 36:42	FG M-A 7-14	3P M-A 1-6 0-0 0-0	FT M-A 0-1 1-2 0-0	OR 1	9 1 0	10 3 0	2 4	3 1: 2 1: 0 0	5	6 :	3 2 2	O 1 1	Bloc as	iks BA	+/-	1 <sup>st</sup> FG% 3PT%	12-33 3-10	38.4° 30.0° 25°
NO. 4 12	Jordan Usher Khalid Moore Rodney Howa Michael Devo	e G	Min 36:42 35:05 11:07 31:21	FG M-A 7-14 9-12	3P M-A 1-6 0-0	FT M-A 0-1 1-2	0R 1 2	9 1 0 5	10 3 0 5	2 4 4	3 1: 2 1:	9	6 0 0	°O:	0 1 1	Bloc ns 0	0 0 0	+/- -10 -5	1 <sup>st</sup> FG% 3PT% FT%	12-33 3-10 1-4	36.49 30.09 259 53.89
NO. 4 12 24	Name Jordan Usher Khalid Moore Rodney Howa Michael Devo Kyle Sturdivar	e G	Min 36:42 35:05 11:07	FG M-A 7-14 9-12 0-1	3P M-A 1-6 0-0 0-0	FT M-A 0-1 1-2 0-0	0R 1 2 0	9 1 0 5 2	10 3 0 5	2 4 4 1	3 1: 2 1: 0 0	5 9 9 9 9 9 9 9 9 9 9 9 9 9 9 9 9 9 9 9	6 : 0 : 4 : 3 :	3 2 2 3 3	0 1 1 2	Bloc us 0 0	0 0 0	+/- -10 -5 -4 -20 -9	1 <sup>st</sup> FG% 3PT% FT% 2 <sup>nd</sup> FG%	12-33 3-10 1-4 14-26	36.4° 30.0° 25° 53.8° 36.4°
NO. 4 12 24 0 1 5	Name Jordan Usher Khalid Moore Rodney Hows Michael Devo Kyle Sturdivas Deivon Smith	e G	Min 36:42 35:05 11:07 31:21	FG M-A 7-14 9-12 0-1 4-11	3P M-A 1-6 0-0 0-0 2-4	FT M-A 0-1 1-2 0-0 2-4	0R 1 2 0	9 1 0 5	10 3 0 5	2 4 4 1 3	3 1: 2 1: 0 0 11 0 11 0	5	6 : 0 : 4 : 3 :	°O:	0 1 1 2 2	Bloc ns 0 0 0	0 0 0 0	+/- -10 -5 -4 -20	1 <sup>st</sup> FG% 3PT% FT% 2 <sup>nd</sup> FG% 3PT%	12-33 3-10 1-4 14-26 4-11	36.49 30.09 259 53.89 36.49 33.39
NO. 4 12 24 0 1 5	Name Jordan Usher Khalid Moore Rodney Howa Michael Devo Kyle Sturdivar Delvon Smith Dallan "Deebo	e G	Min 36:42 35:05 11:07 31:21 24:29 19:38 26:00	FG M-A 7-14 9-12 0-1 4-11 0-5 2-4 1-6	3P M-A 1-6 0-0 0-0 2-4 0-1 0-0 1-4	FT M-A 0-1 1-2 0-0 2-4 0-1 0-2 0-0	0R 1 2 0 0 0 2	9 1 0 5 2 3	10 3 0 5 2 5	2 4 4 1 3 1	3 1: 2 1: 0 0 6 1: 1 0 4 4	5 9 9 9 9 9 9 9 9 9 9 9 9 9 9 9 9 9 9 9	6 : 0 : 4 : 3 :	3 2 2 3 2 1	0 1 1 2 2 1 3	Bloc 0 0 0 1 0 0	0 0 0 0 0 0 0 0 0 0 0 0 0 0 0 0 0 0 0	+/- -10 -5 -4 -20 -9 -6 -5	1 <sup>st</sup> FO% 3PT% FT% 2 <sup>nd</sup> FO% 3PT% FT% GM FO% 3PT%	12-33 3-10 1-4 14-26 4-11 2-6 26-59 7-21	36.49 30.09 259 53.89 36.49 33.39 44.19 33.39
NO. 4 12 24 0 1 5 10	Name Jordan Usher Khalid Moore Rodney Howa Michael Devo Kyle Sturdivar Delvon Smith Dallan "Deebo Miles Kelly	e G	Min 36:42 35:05 11:07 31:21 24:29 19:38	FG M-A 7-14 9-12 0-1 4-11 0-5 2-4	3P M-A 1-6 0-0 0-0 2-4 0-1 0-0	FT M-A 0-1 1-2 0-0 2-4 0-1 0-2	0R 1 2 0 0 0 2 0	9 1 0 5 2 3 1	10 3 0 5 2 5 1	2 4 4 1 3 1	3 1: 2 1: 0 0 0 6 1: 1 0 4 4 4 1 3	5 9 9 9 9 9 9 9 9 9 9 9 9 9 9 9 9 9 9 9	6 : 0 : 0 : 4 : 3 : 3 : 1 : 0	°O:	0 1 1 2 2	Bloc 0 0 0 1 0	0 0 0 0 0 0 0 0 0	+/- -10 -5 -4 -20 -9 -6	1 <sup>st</sup> FG% 3PT% FT% 2 <sup>nd</sup> FG% 3PT% FT% GM FG%	12-33 3-10 1-4 14-26 4-11 2-6 26-59	36.49 30.09 259 53.89 36.49 33.39 44.19 33.39
NO. 4 12 24 0 1 5 10 13 Tear	Name Jordan Usher Khalid Moore Rodney Howe Michael Devo Sturdivan Deivon Smith Dallan *Deebo Miles Kelly	e G	Min 36:42 35:05 11:07 31:21 24:29 19:38 26:00	FG 8-A 7-14 9-12 0-1 4-11 0-5 2-4 1-6 3-6	3P M-A 1-6 0-0 0-0 2-4 0-1 0-0 1-4 3-6	FT M-A 0-1 1-2 0-0 2-4 0-1 0-2 0-0 0-0	0R 1 2 0 0 0 2 0 0	9 1 0 5 2 3 1 0	10 3 0 5 2 5 1 0	2 4 4 1 3 1 2	3 1: 2 1: 0 0 6 1: 1 0 4 4 4 1 3 0 9	5 9 9 9 9 9 9 9 9 9 9 9 9 9 9 9 9 9 9 9	6 0 0 0 0 0 0 0 0 0 0 0 0 0 0 0 0 0 0 0	3 2 2 3 2 1 1 0	0 1 1 2 2 1 3	Bloc 0 0 0 1 0 0	0 0 0 0 0 0 0 0 0 0 0 0 0 0 0 0 0 0 0	+/- -10 -5 -4 -20 -9 -6 -5 -4	1 <sup>81</sup> FG% 3PT% FT% 2 <sup>nd</sup> FG% 3PT% FT% GM FG% 3PT% FT%	12-33 3-10 1-4 14-26 4-11 2-6 26-59 7-21	36.49 30.09 259 53.89 36.49 33.39 44.19 33.39 30.09
NO. 4 12 24 0 1 5 10	Name Jordan Usher Khalid Moore Rodney Howe Michael Devo Sturdivan Deivon Smith Dallan *Deebo Miles Kelly	e G	Min 36:42 35:05 11:07 31:21 24:29 19:38 26:00	FG M-A 7-14 9-12 0-1 4-11 0-5 2-4 1-6	3P M-A 1-6 0-0 0-0 2-4 0-1 0-0 1-4 3-6	FT M-A 0-1 1-2 0-0 2-4 0-1 0-2 0-0 0-0	0R 1 2 0 0 0 2 0 0	9 1 0 5 2 3 1	10 3 0 5 2 5 1 0	2 4 4 1 3 1 2 2	3 1: 2 1: 0 0 0 6 1: 1 0 4 4 4 1 3	5 9 9 9 9 9 9 9 9 9 9 9 9 9 9 9 9 9 9 9	6 0 0 0 0 0 0 0 0 0 0 0 0 0 0 0 0 0 0 0	3 2 2 3 2 1 1 0	0 1 1 2 2 1 3	Bloc 0 0 0 1 0 0	0 0 0 0 0 0 0 0 0 0 0 0 0 0 0 0 0 0 0	+/- -10 -5 -4 -20 -9 -6 -5	1 <sup>81</sup> FG% 3PT% FT% 2 <sup>nd</sup> FG% 3PT% FT% GM FG% 3PT% FT%	12-33 3-10 1-4 14-26 4-11 2-6 26-59 7-21 3-10	36.49 30.09 259 53.89 36.49 33.39 44.19 33.39 30.09
NO. 4 12 24 0 1 5 10 13 Tear	Name Jordan Usher Khalid Moore Rodney Howe Michael Devo Sturdivan Deivon Smith Dallan *Deebo Miles Kelly	e G	Min 36:42 35:05 11:07 31:21 24:29 19:38 26:00	FG 8-A 7-14 9-12 0-1 4-11 0-5 2-4 1-6 3-6	3P M-A 1-6 0-0 0-0 2-4 0-1 0-0 1-4 3-6	FT M-A 0-1 1-2 0-0 2-4 0-1 0-2 0-0 0-0	0R 1 2 0 0 0 2 0 0	9 1 0 5 2 3 1 0	10 3 0 5 2 5 1 0	2 4 4 1 3 1 2	3 1: 2 1: 0 0 6 1: 1 0 4 4 4 1 3 0 9	5 9 9 9 9 9 9 9 9 9 9 9 9 9 9 9 9 9 9 9	6 0 0 0 0 0 0 0 0 0 0 0 0 0 0 0 0 0 0 0	3 2 2 3 3 2 1 1 1 0 0	0 1 1 2 2 1 3 1	Bloc ns 0 0 0 1 0 0 0	0 0 0 0 0 0 0 0 0 0 0 0 0 0 0 0 0 0 0	+/- -10 -5 -4 -20 -9 -6 -5 -4	1 <sup>81</sup> FG% 3PT% FT% 2 <sup>nd</sup> FG% 3PT% FT% GM FG% 3PT% FT%	12-33 3-10 1-4 14-26 4-11 2-6 26-59 7-21 3-10	36.49 30.09 259 53.89 36.49 33.39 44.19 33.39 30.09
NO. 4 12 24 0 1 5 10 13 Tear	Name Jordan Usher Khalid Moore Rodney Howe Michael Devo Sturdivan Deivon Smith Dallan *Deebo Miles Kelly	erd C e G nt G	Min 36:42 35:05 11:07 31:21 24:29 19:38 26:00 15:38	FG M-A 7-14 9-12 0-1 4-11 0-5 2-4 1-6 3-6	3P M-A 1-6 0-0 0-0 2-4 0-1 0-0 1-4 3-6	FT M-A 0-1 1-2 0-0 2-4 0-1 0-2 0-0 0-0 3-10	OR 1 2 0 0 0 2 0 0 1 6	9 1 0 5 2 3 1 0 4 25	10 3 0 5 2 5 1 0 5	2 4 4 1 3 1 2 2 2 20 1	3 1: 2 1: 0 0 6 1: 1 0 4 4 4 1 3 0 9	5 9 9 9 9 9 9 9 9 9 9 9 9 9 9 9 9 9 9 9	6 : 0 : 0 : 4 : 3 : 3 : 1 : 0 : 17 : 1	3 2 2 3 3 2 1 1 1 0 0	0 1 1 2 2 1 3 1	Bloc ns 0 0 0 1 0 0 0	0 0 0 0 0 0 0 0 0 0 0 0 0 0 0 0 0 0 0	+/- -10 -5 -4 -20 -9 -6 -5 -4	1 <sup>81</sup> FG% 3PT% FT% 2 <sup>nd</sup> FG% 3PT% FT% GM FG% 3PT% FT%	12-33 3-10 1-4 14-26 4-11 2-6 26-59 7-21 3-10	36.49 30.09 259 53.89 36.49 33.39 44.19 33.39 30.09
NO. 4 12 24 0 1 5 10 13 Tear	Name Jordan Usher Khalid Moore Rodney Howa Michael Devo Kyle Sturdivar Deivon Smith Dallan "Deebo Miles Kelly mals	e G at G	Min 36:42 35:05 11:07 31:21 24:29 19:38 26:00 15:38	FG M-A 7-14 9-12 0-1 4-11 0-5 2-4 1-6 3-6 26-59	3P M-A 1-6 0-0 0-0 2-4 0-1 0-0 1-4 3-6 7-21	FT M-A 0-1 1-2 0-0 2-4 0-1 0-2 0-0 0-0 3-10	OR 1 2 0 0 0 2 0 0 1 6	9 1 0 5 2 3 1 0 4 25	10 3 0 5 2 5 1 0 5 3	2 4 4 1 3 1 2 2 2 2 3 T	3 1: 2 1: 0 0 6 1: 1 0 4 4 4 4 7 6 7 6	5 9 0 1 1 3 3 3 3 1 5 1 1 1	6 : 0 : 0 : 4 : 3 : 3 : 1 : 0 : 17 : 1	3 2 2 2 3 2 2 1 1 1 0 0 0 14 Foul	0 1 1 2 2 1 3 1 1 1 1 1 1 1 1 1 1 1 1	85 0 0 0 0 1 0 0 0 0 0 0 1 toach	0 0 0 0 0 0 0 0 0 0 0 0 0 0 0 0 0 0 0	+/- -10 -5 -4 -20 -9 -6 -5 -4	1 <sup>81</sup> FG% 3PT% FT% 2 <sup>nd</sup> FG% 3PT% FT% GM FG% 3PT% FT%	12-33 3-10 1-4 14-26 4-11 2-6 26-59 7-21 3-10	36.4° 30.0° 25° 53.8° 36.4° 33.3° 44.1° 33.3° 30.0°
NO. 4 12 24 0 1 5 10 13 Tear	Name Jordan Usher Khalid Moore Rodney Howa Michael Devo Kyle Sturdivar Deivon Smith Dallan "Deebo Miles Kelly mals  gest lead	e G at G Coleman	Min 36:42 35:05 11:07 31:21 24:29 19:38 26:00 15:38	FG M-A 7-14 9-12 0-1 4-11 0-5 2-4 1-6 3-6 26-59 T 18:56)	3P M-A 1-6 0-0 0-0 2-4 0-1 0-0 1-4 3-6 7-21	FT M-A 0-1 1-2 0-0 2-4 0-1 0-2 0-0 0-0 3-10 ts from	OR 1 2 0 0 0 2 0 0 1 6	9 1 0 5 2 3 1 0 4 25	10 3 0 5 2 5 1 0 5 31	2 4 4 1 3 1 2 2 20	3 1: 2 1: 0 0 6 1: 1 0 4 4 4 4 7 6 7 6	5 9 0 1 1 3 3 3 3 1 5 1 1 1	6 : 0 : 4 : 3 : 3 : 1 : 0 : 17 : 1 : cal F	3 2 2 3 3 2 1 1 1 1 0 0 0 1 4 Perio	0 1 1 2 2 1 3 1 1 1 1 1 1 1 1 1 1 1 1	85 0 0 0 0 1 0 0 0 0 0 0 1 toach	0 0 0 0 0 0 0 0 0 0 0 0 0 0 0 0 0 0 0	+/- -10 -5 -4 -20 -9 -6 -5 -4	1 <sup>81</sup> FG% 3PT% FT% 2 <sup>nd</sup> FG% 3PT% FT% GM FG% 3PT% FT%	12-33 3-10 1-4 14-26 4-11 2-6 26-59 7-21 3-10	36.4° 30.0° 25° 53.8° 36.4° 33.3° 44.1° 33.3° 30.0°
NO. 4 12 24 0 1 5 10 13 Tear Tota	Name Jordan Usher Khalid Moore Rodney How Michael Devo Kyle Sturdivar Deivon Smith Dallan "Deebo Miles Kelly m als gest lead t Scoring Run	For Coleman  MIA  19 (2 <sup>rd</sup> 13:30  8(1 <sup>st</sup> 8:12)	Min 36:42 35:05 11:07 31:21 24:29 19:38 26:00 15:38	FG M-A 7-14 9-12 0-1 4-11 0-5 2-4 1-6 3-6 26-59 T 18:56)	3P M-A 1-6 0-0 0-0 2-4 0-1 0-0 1-4 3-6 7-21 Point Paint	FT M-A 0-1 1-2 0-0 2-4 0-1 0-2 0-0 0-0 3-10 ts from	OR 1 2 0 0 0 2 0 0 1 6	9 1 0 5 2 3 1 0 4 25	10 3 0 5 2 5 1 0 5 3 3 1 3 3 3 3 5 3 3 3 5 3 3 3 3 3 3 3	2 4 4 1 3 1 2 2 2 2 3 4 1 1 2 2 3 4 1 1 2 2 3 4 1 1 2 3	Tec	5 99 0 22 1 1 1 1 1 1 1 1 1 1 1 1 1 1	6 0 : 0 1 4 1 3 3 3 3 1 1 0 1 1 7 1 1 1 1 1 1 1 1 1 1 1 1 1 1	3 2 2 3 2 2 1 1 1 0 0 0 14 Period	0 1 1 2 2 1 3 1	Bloc 85 0 0 0 0 1 0 0 0 0 1 1 0 0 0 0 1 TO	0 0 0 0 0 0 0 0 0 0 0 0 0 0 0 0 0 0 0	+/- -10 -5 -4 -20 -9 -6 -5 -4	1 <sup>81</sup> FG% 3PT% FT% 2 <sup>nd</sup> FG% 3PT% FT% GM FG% 3PT% FT%	12-33 3-10 1-4 14-26 4-11 2-6 26-59 7-21 3-10	36.4° 30.0° 25° 53.8° 36.4° 33.3° 44.1° 33.3° 30.0°
NO. 4 12 24 0 1 5 10 13 Tear Tota	Name Jordan Usher Khalid Moore Rodney Hows Michael Devo Kyle Stardivas Deivon Smith Dallan "Deebc Miles Kelly m als gest lead t Sooring Run d Changes	MIA  19 (2 <sup>rd</sup> 13:30 8(1 <sup>st</sup> 8:12)	Min 36:42 35:05 11:07 31:21 24:29 19:38 26:00 15:38	FG M-A 7-14 9-12 0-1 4-11 0-5 2-4 1-6 3-6 26-59 T 18:56)	3P M-A 1-6 0-0 0-0 2-4 0-1 0-0 1-4 3-6 7-21 Point Turn Paint Seco	FT M-A 0-1 1-2 0-0 2-4 0-1 0-2 0-0 0-0 3-10  Is from overs	0R 1 2 0 0 0 2 0 0 1 6	9 1 0 5 2 3 1 0 4 25 N	10 3 0 5 2 5 1 0 5 3 3 0 5 3 3 3 0 5 3 3 3 3 3 3 3 3 3	2 4 4 1 3 1 2 2 2 20 1 1 2 3 4 4 4 4 4 4 4 4 4 4 4 4 4 4 4 4 4 4	3 1: 2 1: 0 0 6 1: 1 0 4 4 4 4 7 6 7 6	5 99 0 22 1 1 1 1 1 1 1 1 1 1 1 1 1 1	6 : 0 : 0 : 4 : 3 : 3 : 1 : 0 : 17 : 1 : cal F	3 2 2 3 3 2 1 1 1 1 0 0 0 1 4 Perio	0 1 1 2 2 1 3 1	810c 85 0 0 0 0 1 0 0 0 0 1 coach	0 0 0 0 0 0 0 0 0 0 0 0 0 0 0 0 0 0 0	+/- -10 -5 -4 -20 -9 -6 -5 -4	1 <sup>81</sup> FG% 3PT% FT% 2 <sup>nd</sup> FG% 3PT% FT% GM FG% 3PT% FT%	12-33 3-10 1-4 14-26 4-11 2-6 26-59 7-21 3-10	36.4° 30.0° 25° 53.8° 36.4° 33.3° 44.1° 33.3° 30.0°
NO. 4 12 24 0 1 5 10 13 Tear Tota Bigg	Name Jordan Usher Khalid Moore Rodney How Michael Devo Kyle Sturdivar Deivon Smith Dallan "Deebo Miles Kelly m als gest lead t Scoring Run	For Coleman  MIA  19 (2 <sup>rd</sup> 13:30  8(1 <sup>st</sup> 8:12)	Min 36:42 35:05 11:07 31:21 24:29 19:38 26:00 15:38	FG M-A 7-14 9-12 0-1 4-11 0-5 2-4 1-6 3-6 26-59 T 18:56)	3P M-A 1-6 0-0 0-0 2-4 0-1 0-0 1-4 3-6 7-21 Point Turn Paint Seco	FT M-A 0-1 1-2 0-0 2-4 0-1 0-2 0-0 0-0 3-10 ts from overs t med Ch Breake	0R 1 2 0 0 0 2 0 0 1 6	9 1 0 5 2 3 1 0 4 25 N	10 10 3 0 5 2 5 1 0 5 31 1 1 1 1 1 1 1 1 1 1 1 1 1 1 1 1 1	2 4 4 1 3 1 2 2 2 2 3 4 1 1 2 2 3 4 1 1 2 2 3 4 1 1 2 3	Tec	5 99 0 12 14 13 3 3 9 10 11 11 11 11 11 11 11 11 11 11 11 11	6 0 : 0 1 4 1 3 3 3 3 1 1 0 1 1 7 1 1 1 1 1 1 1 1 1 1 1 1 1 1	3 2 2 2 3 3 2 2 1 1 1 0 0 0 14 South	0 1 1 2 2 1 3 1	Bloc 85 0 0 0 0 1 0 0 0 0 1 1 0 0 0 0 1 TO	0 0 0 0 0 0 0 0 0 0 0 0 0 0 0 0 0 0 0	+/- -10 -5 -4 -20 -9 -6 -5 -4	1 <sup>81</sup> FG% 3PT% FT% 2 <sup>nd</sup> FG% 3PT% FT% GM FG% 3PT% FT%	12-33 3-10 1-4 14-26 4-11 2-6 26-59 7-21 3-10	36.49 30.09 259 53.89 36.49 33.39 44.19 33.39 30.09

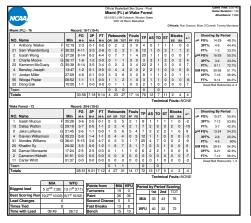
Oficial Basketball Box Score - Final Miami (FL) at Georgia Tech Game Duration: 2:00 Attendance: 5,135

NC							Not	re Dan 2 Wateco 1 2021-22	ne at	Mia Con	ami (	FL)			moul	s: Rog	ar Ayes	s, Jeffre		Game Di Attent	me: 7:00 PS ration: 1:40 lance: 6,363 ny Morrisse
4otre	Dame - 68		Re	eord: 15-	7 (8-3) 3P	FT	D.	ounds	E.	uik					Blo	-b-			Chaoth	na By P	uted
NO.	Name		Min	M-A	M-A	M-A		DR TOT		FD	TP	AS	то	ST	BS	BA	+/-		FG%	14-32	43.8%
14	Nate Laszews	iki F	27:14	2-5	0-2	0-1	0	5 5	0	1	4	0	1	0	0	1	8		3PT%	1-15	6.7%
20	Paul Atkinson	Jr. F	35:22	11-16	0-0	1-1	5	6 11	1	4	23	0	0	1	0	2	7		FT%	1-1	100%
	Blake Wesley	G	30:07	2-13	0-7	1-2	0	3 3	1	3	5	7	1	1	0	1	5	2 <sup>nd</sup>	FG%	15-31	48.4%
	Prentiss Hubb		37:09	6-12	3-8	0-0	0	2 2	3	1	15	6	1	2	0	0	2		3PT%	5-11	45.5%
	Dane Goodwin	n G	34:14	6-10	2-4	0-0	2	2 4	0	2	14	2	1	0	0	0	9		FT%	3-5	60%
	Trey Wertz		14:07	0-1	0-1	0-0	0	4 4	0	0	0	3	1	0	0	0	-1	GM	FG%	29-63	46.0%
5	Cormac Ryan		21:47	2-6	1-4	2-2	2	5 7	1	1	7	2	1	1	0	0	-10		3PT%	6-26	23.1%
Теал	1						1	1 2	Т		0		0						FT%	4-6	66.7%
Total	ls			29-63	6-26	4-6	10	28 38	6	12	68	20	6	5	0	4	4		Dead	Ball Reb	unds: 0, 0
																	ONE				
liami	(FL) - 64		Re	ord: 16-					_								UNE	_			
				FG	3P	FT		oounds		ouls	TP	AS	то	ST	Blo	icks	une +/•			ng By P	
NO.	Name	hum F	Min	FG M-A	3P M-A	M-A		DR TOT		FD		AS	то	ST	Blo	icks BA	+/-	1 <sup>88</sup>	FG%	13-27	48.1%
<b>NO</b> .	Name Sam Waarden		Min 26:51	FG M-A 1-4	3P M-A 0-1	M-A 0-0	on 1	2 3	per 1	FD 0	2	AS 2	то	ST 0	Blo	EA 0	+/-	1 <sup>st</sup>	FG% 3PT%	13-27 2-7	48.1% 28.6%
NO. 21 2	Name Sam Waarden Isaiah Wong	G	Min 26:51 33:21	FG M-A 1-4 7-13	3P M-A 0-1 2-5	M-A 0-0 2-3	on 1 0	2 3 4 4	1 2	0 2	2	AS 2 2	TO 1 2	ST 0	Blo es 2	EA 0 0	+/- -12 -7	1 <sup>88</sup>	FG% 3PT% FT%	13-27 2-7 0-0	48.1% 28.6% 0%
NO. 21 2 3	Name Sam Waarden Isaiah Wong Charlie Moore	G G	Min 26:51 33:21 36:25	FG M-A 1-4 7-13 5-15	3P M-A 0-1 2-5 2-8	M-A 0-0 2-3 0-0	om 1 0	2 3 4 4 4 4	1 2 2	0 2 0	2 18 12	AS 2 2 7	TO 1 2 2	ST 0 0 3	Blc 85 2 1	BA 0 0	+/- -12 -7 -6	1 <sup>st</sup> 2nd	FG% 3PT% FT% FG%	13-27 2-7 0-0 13-33	48.1% 28.6% 0% 39.4%
NO. 21 2 3 11	Name Sam Waarden Isaiah Wong Charlie Moore Jordan Miller	G G	Min 26:51 33:21 36:25 35:26	FG M-A 1-4 7-13 5-15 3-5	3P M-A 0-1 2-5 2-8 0-1	M-A 0-0 2-3 0-0 2-2	0 0 0 2	DR TOT 2 3 4 4 4 4 4 6	1 2 2 3	0 2 0 2	2 18 12 8	2 2 7 2	10 1 2 2	ST 0 0 3	Blo es 2	0 0 0 0	+/- -12 -7 -6 -12	1 <sup>st</sup> 2 <sup>nd</sup>	FG% 3PT% FT% FG% 3PT%	13-27 2-7 0-0 13-33 6-18	48.1% 28.6% 0% 39.4% 33.3%
NO. 21 2 3 11 23	Name Sam Waarden Isaiah Wong Charlie Moore Jordan Miller Kameron McG	G G Gusty G	Min 26:51 33:21 36:25	FG M-A 1-4 7-13 5-15 3-5 3-12	3P M-A 0-1 2-5 2-8	M-A 0-0 2-3 0-0	0 0 0 2 0	2 3 4 4 4 4	1 2 2	0 2 0 2 0	2 18 12 8 7	2 2 7 2	1 2 2 0 0	0 0 3 1	Blc 85 2 1 0 0	BA 0 0	+/- -12 -7 -6	1 <sup>st</sup> 2 <sup>nd</sup>	FG% 3PT% FT% FG% 3PT% FT%	13-27 2-7 0-0 13-33 6-18 4-6	48.1% 28.6% 0% 39.4% 33.3% 66.7%
NO. 21 2 3 11 23 1	Name Sam Waarder Isaiah Wong Charlie Moore Jordan Miller Kameron McG Anthony Walk	G G Gusty G er	Min 26:51 33:21 36:25 35:26 26:24	FG M-A 1-4 7-13 5-15 3-5	3P M-A 0-1 2-5 2-8 0-1 1-6	M-A 0-0 2-3 0-0 2-2 0-0	0 0 0 2 0	2 3 4 4 4 4 4 6 2 2	1 2 2 3 0	0 2 0 2	2 18 12 8	2 2 7 2	10 1 2 2	ST 0 0 3	Blc 85 2 1	0 0 0 0 0	+/- -12 -7 -6 -12 -15	1 <sup>st</sup> 2 <sup>nd</sup> GM	FG% 3PT% FT% FG% 3PT% FT% FG%	13-27 2-7 0-0 13-33 6-18 4-6 26-60	48.1% 28.6% 0% 39.4% 33.3% 66.7% 43.3%
NO. 21 2 3 11 23 1 4	Name Sam Waarden Isaiah Wong Charlie Moore Jordan Miller Kameron McG Anthony Walk Bensley Josep	G G Gusty G er ph	Min 26:51 33:21 36:25 35:26 26:24 16:43	FG M-A 7-13 5-15 3-5 3-12 5-7	3P M-A 0-1 2-5 2-8 0-1 1-6 2-2	0-0 2-3 0-0 2-2 0-0 0-1	0 0 0 2 0 2	DR TOT 2 3 4 4 4 4 4 6 2 2 6 8	1 2 2 3 0 1	0 2 0 2 0 2	2 18 12 8 7 12	2 2 7 2 1	1 2 2 0 0 0 0	0 0 3 1 0	Blc 85 2 1 0 0 1	0 0 0 0 0	+/- -12 -7 -6 -12 -15 15 14	1 <sup>st</sup> 2 <sup>nd</sup> GM	FG% 3PT% FT% FG% 3PT% FT%	13-27 2-7 0-0 13-33 6-18 4-6	48.1% 28.6% 0% 39.4% 33.3% 66.7%
NO. 21 2 3 11 23 1 4 55	Name Sam Waarder Isaiah Wong Charlie Moore Jordan Miller Kameron McG Anthony Walk	G G Gusty G er ph	Min 26:51 33:21 36:25 35:26 26:24 16:43 18:47	FG M-A 1-4 7-13 5-15 3-5 3-12 5-7 2-4	3P 8-A 0-1 2-5 2-8 0-1 1-6 2-2 1-2	M-A 0-0 2-3 0-0 2-2 0-0 0-1 0-0	0 0 0 2 0 2 1 0 0	DR TOT 2 3 4 4 4 4 4 6 2 2 6 8 1 2	1 2 2 3 0 1 2	0 2 0 2 0 2 0	2 18 12 8 7 12 5	2 2 7 2 1 0 2	10 2 2 0 0 0	ST 0 0 3 1 0	Blc ns 2 1 0 0 1 0 0	0 0 0 0 0 0	+/- -12 -7 -6 -12 -15	1 <sup>st</sup> 2 <sup>nd</sup> GM	FG% 3PT% FG% 3PT% FG% 3PT% FG% 3PT% FT%	13-27 2-7 0-0 13-33 6-18 4-6 26-60 8-25 4-6	48.1% 28.6% 0% 39.4% 33.3% 66.7% 43.3% 32.0%
NO. 21 2 3 11 23 1 4 55 22	Name Sam Waarden Isaiah Wong Charlie Moore Jordan Miller Kameron McG Anthony Walk Bensley Josey Wooga Poplar Deng Gak	G G Gusty G er ph	Min 26:51 33:21 36:25 35:26 26:24 16:43 18:47 04:50	FG M-A 1-4 7-13 5-15 3-5 3-12 5-7 2-4 0-0	3P M-A 0-1 2-5 2-8 0-1 1-6 2-2 1-2 0-0	M-A 0-0 2-3 0-0 2-2 0-0 0-1 0-0 0-0	0 0 0 2 0 2 1 0 0	DR TOT 2 3 4 4 4 4 4 4 6 2 2 6 8 1 2 2 2	1 2 2 3 0 1 2	0 2 0 2 0 2 0 2	2 18 12 8 7 12 5	2 2 7 2 1 0 2	1 2 2 0 0 0 0 1	ST 0 0 3 1 0 1 0	Blc 85 2 1 0 0 1 0 0 0	0 0 0 0 0 0 0	+/- -12 -7 -6 -12 -15 15 14 0	1 <sup>st</sup> 2 <sup>nd</sup> GM	FG% 3PT% FG% 3PT% FG% 3PT% FG% 3PT% FT%	13-27 2-7 0-0 13-33 6-18 4-6 26-60 8-25 4-6	48.1% 28.6% 0% 39.4% 33.3% 66.7% 43.3% 32.0% 66.7%
NO. 21 2 3 11 23 1 4 55	Name Sam Waarder Isaiah Wong Isaiah Wong Charlie Moore Jordan Miller Kameron McG Anthony Walk Bensley Josep Wooga Poplar Deng Gak	G G Gusty G er ph	Min 26:51 33:21 36:25 35:26 26:24 16:43 18:47 04:50	FG M-A 1-4 7-13 5-15 3-5 3-12 5-7 2-4 0-0	3P 8-A 0-1 2-5 2-8 0-1 1-6 2-2 1-2 0-0 0-0	M-A 0-0 2-3 0-0 2-2 0-0 0-1 0-0 0-0	0 0 0 2 0 2 1 0 0 1	DR TOT 2 3 4 4 4 4 4 6 2 2 6 8 1 2 2 2 0 0	1 2 2 3 0 1 2	0 2 0 2 0 2 0 2 0	2 18 12 8 7 12 5 0	2 2 7 2 1 0 2	1 2 2 0 0 0 0 1 0 0	ST 0 0 3 1 0 1 0	Blc 85 2 1 0 0 1 0 0 0	0 0 0 0 0 0 0	+/- -12 -7 -6 -12 -15 15 14 0	1 <sup>st</sup> 2 <sup>nd</sup> GM	FG% 3PT% FG% 3PT% FG% 3PT% FG% 3PT% FT%	13-27 2-7 0-0 13-33 6-18 4-6 26-60 8-25 4-6	48.1% 28.6% 0% 39.4% 33.3% 66.7% 43.3% 32.0% 66.7%
NO. 21 2 3 11 23 1 4 55 22 Team	Name Sam Waarder Isaiah Wong Isaiah Wong Charlie Moore Jordan Miller Kameron McG Anthony Walk Bensley Josep Wooga Poplar Deng Gak	G G Gusty G er ph	Min 26:51 33:21 36:25 35:26 26:24 16:43 18:47 04:50	FG M-A 1-4 7-13 5-15 3-5 3-12 5-7 2-4 0-0 0-0	3P 8-A 0-1 2-5 2-8 0-1 1-6 2-2 1-2 0-0 0-0	M-A 0-0 2-3 0-0 2-2 0-0 0-1 0-0 0-0	0 0 0 2 0 2 1 0 0 1	DR TOT 2 3 4 4 4 4 4 6 2 2 6 8 1 2 2 2 0 0 1 2	1 2 2 3 0 1 2 0 1	0 2 0 2 0 2 0 0 0	2 18 12 8 7 12 5 0 0	2 2 7 2 1 0 2 1 0	TO 1 2 2 0 0 0 0 1 0 0 0 6	ST 0 0 3 1 0 1 0 0 0 0 5	Blc 85 2 1 0 0 1 0 0 0 0 0 0	0 0 0 0 0 0 0	+/12 -7 -6 -12 -15 15 14 0 3	1 <sup>st</sup> 2 <sup>nd</sup> GM	FG% 3PT% FG% 3PT% FG% 3PT% FG% 3PT% FT%	13-27 2-7 0-0 13-33 6-18 4-6 26-60 8-25 4-6	48.1% 28.6% 0% 39.4% 33.3% 66.7% 43.3% 32.0% 66.7%
NO. 21 2 3 11 23 1 4 55 22 Team	Name Sam Waarder Isaiah Wong Isaiah Wong Charlie Moore Jordan Miller Kameron McG Anthony Walk Bensley Josep Wooga Poplar Deng Gak	G G Gusty G er ph	Min 26:51 33:21 36:25 35:26 26:24 16:43 18:47 04:50	FG M-A 1-4 7-13 5-15 3-5 3-12 5-7 2-4 0-0 0-0	3P M-A 0-1 2-5 2-8 0-1 1-6 2-2 1-2 0-0 0-0 8-25	M-A 0-0 2-3 0-0 2-2 0-0 0-1 0-0 0-0	0R 1 0 0 2 0 2 1 0 0 1 7	DR TOT 2 3 4 4 4 4 4 6 2 2 6 8 1 2 2 2 0 0 1 2 26 33	1 2 2 3 0 1 1 2 0 1 1 1 2	0 2 0 2 0 0 0 0 0	2 18 12 8 7 12 5 0 0 0	2 2 7 2 1 0 2 1 0 0 17	10 1 2 2 0 0 0 0 0 1 0 0 6	ST 0 0 3 1 0 0 0 0 0 0 0 0 0 0 0 0 0 0 0 0	Blc ss 2 1 0 0 0 1 0 0 0 0 Fou	0 0 0 0 0 0 0 0 0 0	+/12 -7 -6 -12 -15 15 14 0 3	1 <sup>st</sup> 2 <sup>nd</sup> GM	FG% 3PT% FG% 3PT% FG% 3PT% FG% 3PT% FT%	13-27 2-7 0-0 13-33 6-18 4-6 26-60 8-25 4-6	48.1% 28.6% 0% 39.4% 33.3% 66.7% 43.3% 32.0% 66.7%
NO. 21 2 3 11 23 1 4 55 22 Team	Name Sam Waarden Isaiah Wong Charlie Moore Jordan Miller Kameron McG Anthony Walk Bensley Josep Wooga Poplar Deng Gak	G G G G G G G G G G G G G G G G G G G	Min 26:51 33:21 36:25 35:26 26:24 16:43 18:47 04:50 01:13	FG M-A 1-4 7-13 5-15 3-5 3-12 5-7 2-4 0-0 0-0 26-60	3P 8-A 0-1 2-5 2-8 0-1 1-6 2-2 1-2 0-0 0-0	M-A 0-0 2-3 0-0 2-2 0-0 0-1 0-0 0-0 4-6	0R 1 0 0 2 0 2 1 0 0 0 1 7	DR TOT 2 3 4 4 4 4 4 6 2 2 6 8 1 2 2 2 0 0 1 2	1 2 2 3 0 1 2 0 1 1 12 ML	0 2 0 2 0 0 0 0 0 A	2 18 12 8 7 12 5 0 0 0	2 2 7 2 1 0 2 1 0 0 17 Tood by	1 2 2 0 0 0 0 0 1 0 0 6 ech	ST 0 0 0 3 1 0 0 0 0 0 0 0 0 0 0 0 0 0 0 0	Blc ss 2 1 0 0 0 1 0 0 0 0 0 0 0 0 0 0 0 0 0 0	0 0 0 0 0 0 0 0 0 0	+/12 -7 -6 -12 -15 15 14 0 3	1 <sup>st</sup> 2 <sup>nd</sup> GM	FG% 3PT% FG% 3PT% FG% 3PT% FG% 3PT% FT%	13-27 2-7 0-0 13-33 6-18 4-6 26-60 8-25 4-6	48.1% 28.6% 0% 39.4% 33.3% 66.7% 43.3% 32.0% 66.7%
NO. 21 2 3 11 23 1 4 55 22 Team Total	Name Sam Waarden Isaiah Wong Charie Moore Jordan Miller Kameron McG Anthony Walk Bensley Josej Wooga Poplar Deng Gak	G G G G G G G G G G G G G G G G G G G	Min 26:51 33:21 36:25 35:26 26:24 16:43 18:47 04:50 01:13	FG M-A 1-4 7-13 5-15 3-5 3-12 5-7 2-4 0-0 0-0 26-60 A 9:02)	3P M-A 0-1 2-5 2-8 0-1 1-6 2-2 1-2 0-0 0-0 8-25	M-A 0-0 2-3 0-0 2-2 0-0 0-1 0-0 0-0 4-6	0R 1 0 0 2 0 2 1 0 0 0 1 7	DR TOT 2 3 4 4 4 4 4 6 2 2 6 8 1 2 2 2 0 0 1 2 26 33	1 2 2 3 0 1 1 2 0 1 1 1 2	0 2 0 2 0 0 0 0 0 6	2 18 12 8 7 12 5 0 0 0 64	2 2 7 2 1 0 2 1 0 17 Tod b	1 2 2 0 0 0 0 1 0 0 6 ech	ST 0 0 0 3 1 0 0 0 0 0 5 nical	Blc 85 2 1 0 0 1 0 0 0 0 0 0 Four Score	0 0 0 0 0 0 0 0 0 0 0 0 0 0 0 0 0 0 0	+/12 -7 -6 -12 -15 15 14 0 3	1 <sup>st</sup> 2 <sup>nd</sup> GM	FG% 3PT% FG% 3PT% FG% 3PT% FG% 3PT% FT%	13-27 2-7 0-0 13-33 6-18 4-6 26-60 8-25 4-6	48.1% 28.6% 0% 39.4% 33.3% 66.7% 43.3% 32.0% 66.7%
NO. 21 2 3 11 23 1 4 55 22 Team Total Biggs	Name Sam Waarden Isaiah Wong Charie Moore Jordan Miller Kameron McG Anthony Walk Bensley Josej Wooga Poplar Deng Gak	G G G G G G G G G G G G G G G G G G G	Min 26:51 33:21 36:25 35:26 26:24 16:43 18:47 04:50 01:13 MI 4 (1 <sup>st</sup> )	FG M-A 1-4 7-13 5-15 3-5 3-12 5-7 2-4 0-0 0-0 26-60 A 9:02) 7:54)	3P M-A 0-1 2-5 2-8 0-1 1-6 2-2 1-2 0-0 0-0 8-25	M-A 0-0 2-3 0-0 2-2 0-0 0-1 0-0 0-0 0-0 4-6	0R 1 0 0 2 0 2 1 0 0 1 7	DR TOT 2 3 4 4 4 4 4 4 4 6 2 2 2 6 8 1 2 2 2 0 0 1 2 26 33  UND 6 44	1 2 2 3 0 1 2 0 1 1 12 MIL	0 2 0 2 0 0 0 0 0 6	2 18 12 8 7 12 5 0 0 0	2 2 7 2 1 0 2 1 0 17 Tod b	1 2 2 0 0 0 0 0 1 0 0 6 ech	ST 0 0 0 3 1 0 0 0 0 0 0 0 0 0 0 0 0 0 0 0	Blc 85 2 1 0 0 1 0 0 0 0 0 0 Four Score	0 0 0 0 0 0 0 0 0 0	+/12 -7 -6 -12 -15 15 14 0 3	1 <sup>st</sup> 2 <sup>nd</sup> GM	FG% 3PT% FG% 3PT% FG% 3PT% FG% 3PT% FT%	13-27 2-7 0-0 13-33 6-18 4-6 26-60 8-25 4-6	48.1% 28.6% 0% 39.4% 33.3% 66.7% 43.3% 32.0% 66.7%
NO. 21 2 3 11 23 1 4 55 22 Team Total Biggs	Name Sam Waarden Isalah Wong Charlie Moore Jordan Miller Kameron McC, Anthony Walk Bensley Jose Wooga Poplar Deng Gak  s est lead Scoring Run	G G G G G G G G G G G G G G G G G G G	Min 26:51 33:21 36:25 35:26 26:24 16:43 18:47 04:50 01:13 MI 4 (1 <sup>st</sup> ) 6(2 <sup>nd</sup> )	FG M-A 1-4 7-13 5-15 3-5 3-12 5-7 2-4 0-0 0-0 26-60 A 9:02) 7:54)	3P M-A 0-1 2-5 2-8 0-1 1-6 2-2 1-2 0-0 0-0 8-25	M-A 0-0 2-3 0-0 2-2 0-0 0-1 0-0 0-0 0-0 4-6	0 0 0 2 0 0 2 1 0 0 0 1 7	DR TOT 2 3 4 4 4 4 4 4 4 6 2 2 2 6 8 1 2 2 2 0 0 1 2 26 33  UND 6 44	1 2 2 3 0 1 1 2 0 1 1 12 MIL 8 26	0 2 0 2 0 0 0 0 6	2 18 12 8 7 12 5 0 0 0 64	AS 2 2 7 2 1 0 2 1 0 17 T T T T T T T T T T T T T T T T T T	1 2 2 0 0 0 0 1 0 0 6 ech	ST 0 0 0 3 1 0 0 0 0 0 5 nical	Blc 85 2 1 0 0 0 1 0 0 0 0 0 Four Tolers	0 0 0 0 0 0 0 0 0 0 0 0	+/12 -7 -6 -12 -15 15 14 0 3	1 <sup>st</sup> 2 <sup>nd</sup> GM	FG% 3PT% FG% 3PT% FG% 3PT% FG% 3PT% FT%	13-27 2-7 0-0 13-33 6-18 4-6 26-60 8-25 4-6	48.1% 28.6% 0% 39.4% 33.3% 66.7% 43.3% 32.0% 66.7%

										Score								Garne D	
							<b>Aiami</b>												ange: 14.05
NCAA					02		John P					rille							
						Virgin	ia vs M	arni (F	ls.) M	en's Ra	sketball						ie Luckie. Brent		term Ment
Miami (FL) - 58		Ber	ord: 16	-7 (N-40										,			IN LIGHT, MINT	rangan,	Jerry Penas
		_	FG	3P	FT	Re	boun	ds	Foul	S TE				Blo	eka		Shooti	ng By P	eriod
NO. Name		Min	M-A	M-A	M-A	OR	DR T	от	PF F	0 11	AS	то	ST	99	DA.	+/-	1 <sup>st</sup> FG%	12-27	44.4%
21 Sam Waarden	bura F	35:35	3-5	0.2	0.0	0	5	5	2 3	3 6	2	3	1	1	0	-15	3PT%	2-12	16.7%
2 Isaiah Wong	G	34:54	3-9	0-3	0-0	1	4	5	0 2	2 6	1	0	0	0	0	-15	FT%	0.0	0%
3 Charlie Moore	G	35:51	8-13	1-4	0-0	1	0	1	2 (	0 17	2	4	1	0	1	-7	and FG%	15-23	65.2%
11 Jordan Miller	G	31:11	1-4	0.2	0.0	0	2	2	0 1	1 2	4	1	7	0	0	-21	307%	2.5	40.0%
23 Kameron McC	Busty G	33:36	9-13	3-5	0-0	0	1	1	3 1	1 21	0	4	0	2	0	-19	FT%	0.0	0%
1 Anthony Walk	er	11:38	0-1	0-1	0-0	0	3	3	0 0	0 0	4	0	2	0	0	2	GM FG%	27.50	54 0%
4 Bensley Joses	sh	11:23	1.2	0-0	0-0	1	0	1	1 1	1 2	1	1	2	1	0	-2	3PT%	4.17	23.5%
55 Wooda Poplar		04:16	1.2	0.0	0.0	0	0	0	0 1	1 2	0	0	0	0	0	4	FT%	0.0	0.0%
22 Deng Gak		01:36	1-1	0.0	0-0	1	0	1	0 0	0 2	0	0	0	0	0	8	Dead	Ball Dab	ounds:0.0
Team						0	0	0		0		0							
Totals			27-50	4-17	0.0	4	15	19	8 9	9 58	14	13	13	4	1	-13			
TOtala		_	£7-50	4:11	0.0	7	10	-		2   30				Fou					
Virginia - 71			ord: 14									ecm	nca.	rou	9:34	ONE			
					-	-		-	F	-	_	_	_	nı.		_	Phonti	P. D	oriest
			FG	3P	FT		boun		Fou		AS	то	ST	Blo	cks	+/-		ng By P	
NO. Name	~ E	Min	FG M-A	3P M-A	M-A	OR	DR 1	от	PF F	TI O	1			DS.	BA		1 <sup>st</sup> FG%	15-24	62.5%
NO. Name 1 Jayden Gardn		Min 35:59	FG M-A 6-9	3P M-A 0-0	M-A 0-0	OR 1	0R 1	от 7	2 F	0 1:	2 4	1	1	0	BA 1	23	1 <sup>st</sup> FG% 3PT%	15-24 5-7	62.5% 71.4%
NO. Name 1 Jayden Gardn 22 Francisco Caf	faro C	Min 35:59 22:42	FG M-A 6-9 4-4	3P M-A 0-0 0-0	M-A 0-0	OR 1	0R 1	0T 7 5	2 1 0 :	0 1: 2 8	2 4	1	1 0	0 0	1 0	23	1 <sup>st</sup> FG% 3PT% FT%	15-24 5-7 0-0	62.5% 71.4% 0%
NO. Name 1 Jayden Gardn 22 Francisco Caf 0 Kihel Clark	faro C	Min 35:59 22:42 37:14	FG M-A 6-9 4-4 4-8	3P M-A 0-0 0-0 3-5	M-A 0-0 0-0	0R 1 1	6 4 2	7 5 2	2 0 :	0 1: 2 8 3 1	1 1 3	1 1 4	1 0 3	0 0	1 0 1	23 -2 19	1 <sup>st</sup> FG% 3PT% FT% 2 <sup>nd</sup> FG%	15-24 5-7 0-0 15-26	62.5% 71.4% 0% 57.7%
NO. Name  1 Jayden Gardn 22 Francisco Caf 0 Kihel Clark 2 Reece Beekm	faro C G an G	Min 35:59 22:42 37:14 35:15	FG M-A 6-9 4-4 4-8 4-6	3P M-A 0-0 0-0 3-5 1-1	M-A 0-0 0-0 0-0	0R 1 1 0	DR 1	7 5 2	2 0 : 1 : 0 :	0 11 2 8 3 1 0 9	2 4 1 3 10	1 1 4 3	1 0 3 2	0 0 0 1	1 0 1 0	23 -2 19 23	1 <sup>st</sup> FG% 3PT% FT% 2 <sup>nd</sup> FG% 3PT%	15-24 5-7 0-0 15-26 3-8	62.5% 71.4% 0% 57.7% 37.5%
NO. Name  1 Jayden Gardn 22 Francisco Caf 0 Kihel Clark 2 Reece Beekm 4 Armaan Frank	faro C G an G lin G	Min 35:59 22:42 37:14 35:15 34:30	FG M-A 6-9 4-4 4-8 4-6 8-16	3P M-A 0-0 0-0 3-5 1-1 3-8	M-A 0-0 0-0 0-0 3-3	0R 1 1 0 0 2	0R 1 6 4 2 2	7 5 2 2 3	2 0 : 0 : 1 : 1 :	0 12 2 8 3 1 0 9	2 4 1 3 10 2 4	1 4 3 1	1 0 3 2 4	0 0 0 1 0	0 1 0 1 0	23 -2 19 23 16	1 <sup>st</sup> FG% 3PT% FT% 2 <sup>nd</sup> FG% 3PT% FT%	15-24 5-7 0-0 15-26 3-8 3-3	62.5% 71.4% 0% 57.7% 37.5% 100%
NO. Name  1 Jayden Gardn 22 Francisco Caf 0 Kihel Clark 2 Reece Beekm 4 Armaan Frank 21 Kadin Shedric	faro C G an G Jin G k	Min 35:59 22:42 37:14 35:15 34:30 15:42	FG M-A 6-9 4-4 4-8 4-6 8-16 3-3	3P M-A 0-0 0-0 3-5 1-1 3-8 0-0	0-0 0-0 0-0 0-0 3-3 0-0	0R 1 1 0 0 2	6 4 2 2 1 4	7 5 2 2 3 4	2 1 0 : 1 : 1 : 3 : 1	0 12 2 8 3 1 0 9 3 2 0 6	2 4 1 1 1 3 1 10 2 4 1 0	1 1 4 3 1 0	1 0 3 2 4	0 0 0 1 0	0 1 0 1 0 1 0 0	23 -2 19 23 16 23	1 <sup>st</sup> FG% 3PT% FT% 2 <sup>nd</sup> FG% 3PT% FT% GM FG%	15-24 5-7 0-0 15-26 3-8 3-3 30-50	62.5% 71.4% 0% 57.7% 37.5% 100% 60.0%
NO. Name  1 Jayden Gardn 22 Francisco Caf 0 Kihel Clark 2 Reece Beekm 4 Armaan Frank 21 Kadin Shedric 23 Kody Stattmai	faro C G an G Jin G k	Min 35:59 22:42 37:14 35:15 34:30 15:42 10:38	FG M-A 6-9 4-4 4-8 4-6 8-16 3-3 1-2	3P M-A 0-0 0-0 3-5 1-1 3-8 0-0 1-1	0-0 0-0 0-0 0-0 3-3 0-0	0R 1 1 0 0 2 0	6 4 2 2 1 4 0	7 5 2 2 3 4	2 0 : 0 : 1 : 0 : 1 : 3 :	0 12 2 8 3 1 0 9 3 2 0 6 0 3	2 4 1 1 3 10 2 4 0 1	1 1 4 3 1 0 1	1 0 3 2 4 0	0 0 1 0 0	0 1 0 1 0 1 0	23 -2 19 23 16 23 3	1 <sup>st</sup> FG% 3PT% FT% 2 <sup>nd</sup> FG% 3PT% FT% GM FG% 3PT%	15-24 5-7 0-0 15-26 3-8 3-3 30-50 8-15	62.5% 71.4% 0% 57.7% 37.5% 100% 60.0% 53.3%
NO. Name  1 Jayden Gardn 22 Francisco Caf 0 Khai Clark 2 Reece Beekm 4 Armaan Frank 21 Kadin Shedrid 23 Kody Stattmai 10 Taine Murray	faro C G an G Jin G k nn	Min 35:59 22:42 37:14 35:15 34:30 15:42 10:38 01:36	FG 8-9 4-4 4-8 4-6 8-16 3-3 1-2 0-0	3P M-A 0-0 0-0 3-5 1-1 3-8 0-0 1-1 0-0	M-A 0-0 0-0 0-0 3-3 0-0 0-0	0R 1 1 0 0 2 0 0	0R 1 6 4 2 2 1 4 0	7 5 2 2 3 4 0	2 0 1 1 1 1 1 1 1 1 1 1 1 1 1 1 1 1 1 1	0 1: 2 8 3 1: 0 9 3 2: 0 6 0 3 0 0	2 4 1 3 10 2 4 0 1 1 0	1 1 4 3 1 0 1 0	1 0 3 2 4 0 1	0 0 0 1 0 0 0	0 1 0 1 0 1 0 1	23 -2 19 23 16 23 3	1 <sup>st</sup> FG% 3PT% FT% 2 <sup>std</sup> FG% 3PT% FT% GM FG% 3PT% FT%	15-24 5-7 0-0 15-26 3-8 3-3 30-50 8-15 3-3	62.5% 71.4% 0% 57.7% 37.5% 100% 60.0% 53.3% 100.0%
NO. Name  1 Jayden Gardin 22 Francisco Caf 0 Kihel Clark 2 Reece Beekm 4 Armaan Frank 21 Kadin Shedric 23 Kody Stattmat 10 Taine Murray 11 Malachi Poind	taro C G ian G Jin G k nn	Min 35:59 22:42 37:14 35:15 34:30 15:42 10:38 01:36 01:36	FG M-A 6-9 4-4 4-8 4-6 8-16 3-3 1-2 0-0 0-0	3P M-A 0-0 0-0 3-5 1-1 3-8 0-0 1-1 0-0 0-0	0-0 0-0 0-0 3-3 0-0 0-0 0-0	0R 1 1 0 0 2 0 0 0	0R 1 6 4 2 2 1 4 0 0	7 5 2 2 3 4 0 0	2 1 0 : 1 : 3 : 1 : 1 : 1 : 1 : 1	0 11: 2 8: 3 1: 0 9: 3 2: 0 6: 0 3: 0 0: 0 0:	2 4 1 3 1 10 2 4 0 1 1 0	1 1 4 3 1 0 1 0 0	1 0 3 2 4 0 1 0	0 0 0 1 0 0 0	1 0 1 0 1 0 1 0 1	23 -2 19 23 16 23 3 -8	1 <sup>st</sup> FG% 3PT% FT% 2 <sup>std</sup> FG% 3PT% FT% GM FG% 3PT% FT%	15-24 5-7 0-0 15-26 3-8 3-3 30-50 8-15 3-3	62.5% 71.4% 0% 57.7% 37.5% 100% 60.0% 53.3%
NO. Name  1 Jayden Gardn  22 Francisco Caf  0 Khai Clark  2 Resco Beskim  4 Armaan Frank  21 Kadin Shedric  23 Kody Stattma  10 Taine Murray  11 Malachi Poind  12 Chase Colem.	taro C G ian G Jin G k nn	Min 35:59 22:42 37:14 35:15 34:30 15:42 10:38 01:36 01:36 01:36	FG M-A 6-9 4-4 4-8 4-6 8-16 3-3 1-2 0-0 0-0 0-0	3P M-A 0-0 0-0 3-5 1-1 3-8 0-0 1-1 0-0 0-0	0-0 0-0 0-0 3-3 0-0 0-0 0-0	0R 1 1 0 0 2 0 0 0	0R 1 6 4 2 2 1 4 0 0 0	7 5 2 2 3 4 0 0	2 1 1 1 1 1 1 1 1 1 1 1 1 1 1 1 1 1 1 1	0 12 2 8 3 1 0 9 3 2 0 6 0 0 0 0 0 0	2 4 1 3 1 0 10 2 4 1 0 0	1 1 4 3 1 0 1 0 0 1 1	1 0 3 2 4 0 1 0 0	0 0 0 1 0 0 0 0	1 0 1 0 1 0 1 0 1 0 0	23 -2 19 23 16 23 3 -8 -8	1 <sup>st</sup> FG% 3PT% FT% 2 <sup>std</sup> FG% 3PT% FT% GM FG% 3PT% FT%	15-24 5-7 0-0 15-26 3-8 3-3 30-50 8-15 3-3	62.5% 71.4% 0% 57.7% 37.5% 100% 60.0% 53.3% 100.0%
NO. Name  1 Jayden Gardn 22 Francisco Caf 0 Khai Clark 2 Reece Beekm 4 Armaan Frank 21 Kadin Shedric 23 Kody Stattman 10 Taine Murray 11 Malachi Poind 14 Igor Milélé Jr. 24 Igor Milélé Jr.	faro C G ian G Ilin G k in exter an	Min 35:59 22:42 37:14 35:15 34:30 15:42 10:38 01:36 01:36 01:36	FG MA 6-9 4-4 4-8 4-6 8-16 3-3 1-2 0-0 0-0 0-0 0-1	3P M-A 0-0 0-0 3-5 1-1 3-8 0-0 1-1 0-0 0-0 0-0	M-A 0-0 0-0 0-0 3-3 0-0 0-0 0-0 0-0	OR 1 1 0 0 2 0 0 0 0 0 0 0	0R 1 6 4 2 2 1 4 0 0 0 0	7 5 2 2 3 4 0 0 0	PF F	0 1: 2 8 3 1: 0 9 3 2: 0 6 0 3 0 0 0 0	2 4 1 1 3 10 2 4 0 1 1 0 0 0 0 0 0	1 1 4 3 1 0 1 0 0 1	1 0 3 2 4 0 1 0 0 0 0	0 0 0 1 0 0 0 0 0 0	0 1 0 1 0 1 0 0 0 0 0 0	23 19 23 16 23 3 9 9	1 <sup>st</sup> FG% 3PT% FT% 2 <sup>std</sup> FG% 3PT% FT% GM FG% 3PT% FT%	15-24 5-7 0-0 15-26 3-8 3-3 30-50 8-15 3-3	62.5% 71.4% 0% 57.7% 37.5% 100% 60.0% 53.3% 100.0%
NO. Name  1 Jayden Gardn 22 Francisco Caf 0 Khei Clark 2 Reece Beekm 4 Armaan Frank 21 Kadin Shedric 23 Kody Stattmar 10 Taine Murray 11 Malachi Poind 12 Chase Colem 24 Igor Miliči Jr. 33 Carson McCo	faro C G ian G Ilin G k in exter an	Min 35:59 22:42 37:14 35:15 34:30 15:42 10:38 01:36 01:36 01:36	FG M-A 6-9 4-4 4-8 4-6 8-16 3-3 1-2 0-0 0-0 0-0	3P M-A 0-0 0-0 3-5 1-1 3-8 0-0 1-1 0-0 0-0 0-0	0-0 0-0 0-0 3-3 0-0 0-0 0-0	0R 1 1 0 0 2 0 0 0 0 0	0R 1 6 4 2 2 1 4 0 0 0 0 0	7 5 2 2 3 4 0 0 0 0	PF F	0 11 2 8 3 1: 0 9 3 22 0 6 0 0 0 0 0 0 0	2 4 1 1 3 1 10 2 4 1 0 1 0 0 0 0 0	1 1 4 3 1 0 1 0 0 1	1 0 3 2 4 0 1 0 0	0 0 0 1 0 0 0 0	1 0 1 0 1 0 1 0 1 0 0	23 -2 19 23 16 23 3 -8 -8	1 <sup>st</sup> FG% 3PT% FT% 2 <sup>std</sup> FG% 3PT% FT% GM FG% 3PT% FT%	15-24 5-7 0-0 15-26 3-8 3-3 30-50 8-15 3-3	62.5% 71.4% 0% 57.7% 37.5% 100% 60.0% 53.3% 100.0%
NO. Name  1 Jayden Gardn 22 Francisco Caf O Khel Clark 2 Recce Beekm 4 Armaan Frank 21 Kadin Shedric 23 Kody Stattmat 10 Taine Murray 11 Malachi Poind 12 Chase Colem 24 Igor Milkik Jr. 3 Carson McCo Team	faro C G ian G Ilin G k in exter an	Min 35:59 22:42 37:14 35:15 34:30 15:42 10:38 01:36 01:36 01:36	FG M-A 6-9 4-4 4-8 4-6 8-16 3-3 1-2 0-0 0-0 0-1 0-1	3P M-A 0-0 0-0 3-5 1-1 3-8 0-0 1-1 0-0 0-0 0-0	M-A 0-0 0-0 0-0 3-3 0-0 0-0 0-0 0-0	OR 1 1 1 0 0 2 0 0 0 0 0 0 0 1 1	0R 1 6 4 2 2 1 4 0 0 0 0 0	7 5 2 2 3 4 4 0 0 0 0 0 0 0 1	PF F	0 1: 0 1: 2 8 3 1: 0 9 3 2: 0 6 0 0 0 0 0 0 0 0	2 4 1 1 3 1 10 2 4 1 0 1 0 0 0 0 0	1 1 4 3 1 0 1 0 0 1 0 1	1 0 3 2 4 0 1 0 0 0 0	0 0 0 1 0 0 0 0 0 0	0 1 0 1 0 0 0 0 0 0 0 0	23 -2 19 23 16 23 3 8 8 8 8	1 <sup>st</sup> FG% 3PT% FT% 2 <sup>std</sup> FG% 3PT% FT% GM FG% 3PT% FT%	15-24 5-7 0-0 15-26 3-8 3-3 30-50 8-15 3-3	62.5% 71.4% 0% 57.7% 37.5% 100% 60.0% 53.3% 100.0%
NO. Name  1 Jayden Gardn 22 Francisco Caf 0 Khei Clark 2 Reece Beekm 4 Armaan Frank 21 Kadin Shedric 23 Kody Stattmar 10 Taine Murray 11 Malachi Poind 12 Chase Colem 24 Igor Miliči Jr. 33 Carson McCo	faro C G ian G Ilin G k in exter an	Min 35:59 22:42 37:14 35:15 34:30 15:42 10:38 01:36 01:36 01:36	FG MA 6-9 4-4 4-8 4-6 8-16 3-3 1-2 0-0 0-0 0-0 0-1	3P M-A 0-0 0-0 3-5 1-1 3-8 0-0 1-1 0-0 0-0 0-0	M-A 0-0 0-0 0-0 3-3 0-0 0-0 0-0 0-0	0R 1 1 0 0 2 0 0 0 0 0	0R 1 6 4 2 2 1 4 0 0 0 0 0	7 5 2 2 3 4 4 0 0 0 0 0 0 0 1	PF F	0 11 2 8 3 1: 0 9 3 22 0 6 0 0 0 0 0 0 0	2 4 1 3 1 3 1 10 2 4 1 0 1 0 0 0 0 0	1 1 4 3 1 0 1 0 0 1 0 0 1 0 1 0	1 0 3 2 4 0 1 0 0 0 0 0 0 0 11	0 0 0 1 0 0 0 0 0 0 0	0 1 0 1 0 0 0 0 0 0 0 0 0 0 0	23 -2 19 23 16 23 3 -8 -8 -8 -8	1 <sup>st</sup> FG% 3PT% FT% 2 <sup>std</sup> FG% 3PT% FT% GM FG% 3PT% FT%	15-24 5-7 0-0 15-26 3-8 3-3 30-50 8-15 3-3	62.5% 71.4% 0% 57.7% 37.5% 100% 60.0% 53.3% 100.0%
NO. Name  1 Jayden Gardn 22 Francisco Caf O Khel Clark 2 Recce Beekm 4 Armaan Frank 21 Kadin Shedric 23 Kody Stattmat 10 Taine Murray 11 Malachi Poind 12 Chase Colem 24 Igor Milkik Jr. 3 Carson McCo Team	faro C G ian G ilin G k nn iexter an	Min 35:59 22:42 37:14 35:15 34:30 15:42 10:38 01:36 01:36 01:36	FG M-A 6-9 4-4 4-8 4-6 8-16 3-3 1-2 0-0 0-0 0-1 0-1	3P M-A 0-0 0-0 3-5 1-1 3-8 0-0 1-1 0-0 0-0 0-0 0-0	M-A 0-0 0-0 0-0 3-3 0-0 0-0 0-0 0-0	OR 1 1 1 0 0 2 0 0 0 0 0 0 0 1 1	0R 1 6 4 2 2 1 4 0 0 0 0 0	7 5 2 2 3 4 4 0 0 0 0 0 0 0 1	PF F	0 1: 0 1: 2 8 3 1: 0 9 3 2: 0 6 0 0 0 0 0 0 0 0	2 4 1 3 1 3 1 10 2 4 1 0 1 0 0 0 0 0	1 1 4 3 1 0 1 0 0 1 0 0 1 0 1 0	1 0 3 2 4 0 1 0 0 0 0 0 0 0 11	0 0 0 1 0 0 0 0 0 0	0 1 0 1 0 0 0 0 0 0 0 0 0 0 0	23 -2 19 23 16 23 3 -8 -8 -8 -8	1 <sup>st</sup> FG% 3PT% FT% 2 <sup>std</sup> FG% 3PT% FT% GM FG% 3PT% FT%	15-24 5-7 0-0 15-26 3-8 3-3 30-50 8-15 3-3	62.5% 71.4% 0% 57.7% 37.5% 100% 60.0% 53.3% 100.0%
NO. Name  1 Jayden Gardn 1 Jayden Gardn 2 Francisco Caf 2 Reace Beekm 4 Armaan Frank 21 Radin Shedric 21 Radin Shedric 21 Radin Shedric 21 Radin Shedric 31 Kody Statima 10 Taine Murray 11 Malach Point 12 Chase Colem 14 Igor Milcic Jr. 33 Carson McCo- Toam Totals	faro C G an G lin G k nn exter an	Min 35:59 22:42 37:14 35:15 34:30 15:42 10:38 01:36 01:36 01:36	FG M-A 6-9 4-4 4-8 8-16 3-3 1-2 0-0 0-0 0-1 0-1 30-50	3P M-A 0-0 0-0 3-5 1-1 3-8 0-0 1-1 0-0 0-0 0-0 0-0	M-A 0-0 0-0 0-0 0-0 0-0 0-0 0-0 0-0 0-0 0	0R 1 1 0 0 0 0 0 0 0 0 0	0R 1 6 4 2 2 1 4 0 0 0 0 0	7 5 2 2 3 4 0 0 0 0 0 0 1 1 24	PF F F F F F F F F F F F F F F F F F F	71 12 2 8 3 1 1 2 2 8 3 1 2 2 3 1 3 2 2 3 1 3 2 2 3 1 3 2 2 3 1 3 2 2 3 1 3 2 2 3 1 3 2 2 3 1 3 1	2 4 1 3 1 10 2 4 0 0 0 0 0 0 0 0	1 1 4 3 1 0 0 1 0 0 1 1 0 1 1 3 Techi	1 0 3 2 4 0 1 0 0 0 0 0 0 0 11 11 mical	0 0 0 1 0 0 0 0 0 0 0 0 0 0 0 0 0 0 0 0	0 1 0 1 0 0 0 0 0 0 0 0 0 0 0 0 0 0 0 0	23 -2 19 23 16 23 3 -8 -8 -8 -8	1 <sup>st</sup> FG% 3PT% FT% 2 <sup>std</sup> FG% 3PT% FT% GM FG% 3PT% FT%	15-24 5-7 0-0 15-26 3-8 3-3 30-50 8-15 3-3	62.5% 71.4% 0% 57.7% 37.5% 100% 60.0% 53.3% 100.0%
NO. Name  1 Jayden Garde  1 Jayden Garde  20 Francisco Caf  20 Francisco Caf  21 Resco Beekm  4 Armaan Frank  21 Radin Shedric  21 Radin Shedric  31 Kody Statiman  10 Taine Murray  11 Malachi Poind  12 Chase Colem  14 Igor Milkić Jr.  33 Carson McCo- Toarn  Totals	faro C G an G lin G k nn exter an	Min 35:59 22:42 37:14 35:15 34:30 15:42 10:38 01:36 01:36 01:36	FG M-A 6-9 4-4 4-8 8-16 3-3 1-2 0-0 0-0 0-1 0-1 30-50	3P M-A 0-0 0-0 3-5 1-1 3-8 0-0 1-1 0-0 0-0 0-0 0-0 0-0 0-0	M-A 0-0 0-0 0-0 0-0 0-0 0-0 0-0 0-0 0-0 0	0R 1 1 0 0 0 0 0 0 0 0 0	0 0 0 0 0 0 19	7 5 2 2 3 4 0 0 0 0 0 0 1 1 24	PF F F F F F F F F F F F F F F F F F F	71 12 2 8 3 1 1 2 2 8 3 1 2 2 3 1 3 2 2 3 1 3 2 2 3 1 3 2 2 3 1 3 2 2 3 1 3 2 2 3 1 3 2 2 3 1 3 1	2 4 1 3 10 2 4 0 1 0 0 0 0 0 0 0 0 0 0 0 0 0 0 0 0 0	1 1 4 3 1 0 0 1 1 0 0 1 1 0 0 13 Techi	1 0 3 2 4 0 0 1 1 0 0 0 0 0 0 0 1 1 1 1 mical	0 0 0 1 0 0 0 0 0 0 0 0 0 Four	8A 1 0 1 0 1 0 1 0 0 0 0 0 0 0 0 0	23 -2 19 23 16 23 3 -8 -8 -8 -8	1 <sup>st</sup> FG% 3PT% FT% 2 <sup>std</sup> FG% 3PT% FT% GM FG% 3PT% FT%	15-24 5-7 0-0 15-26 3-8 3-3 30-50 8-15 3-3	62.5% 71.4% 0% 57.7% 37.5% 100% 60.0% 53.3% 100.0%
NO. Name  1 Jayden Gardn  22 Francisco Caf  0 Khac Clark  2 Recos Beekn  4 Amasa Frank  4 Amasa Frank  10 Taine Murray  11 Malach Potaso  12 Iopas Colom  12 Chase Colom  13 Carson McCo  Team  Totals  Biggest lead	faro C G an G Jin G k nn exter an  fikle  MIA 3 (1 <sup>st</sup> 14.59) 2	Min 35:59 22:42 37:14 35:15 34:30 15:42 10:38 01:36 01:36 01:36	FG M-A 6-9 4-4 4-8 8-16 3-3 1-2 0-0 0-0 0-1 0-1 30-50	3P M-A 0-0 0-0 3-5 1-1 3-8 0-0 1-1 0-0 0-0 0-0 0-0 0-0 8-15	M-A 0-0 0-0 0-0 0-0 0-0 0-0 0-0 0-0 0-0 0	0R 1 1 0 0 0 0 0 0 0 0 0	008 1 6 4 2 2 1 1 4 0 0 0 0 0 0 0 0	7 5 2 2 3 4 0 0 0 0 0 0 0 1 1 224	PF F F F F F F F F F F F F F F F F F F	0 1: 0 1: 0 1: 2 8 3 1: 0 9 9 0 0 0 0 0 0 0 0 0 0 0 0 0 0 0 0 0	2 4 1 1 3 10 10 10 10 10 10 10 10 10 10 10 10 10	1 1 4 3 1 0 0 1 0 0 1 1 0 0 1 1 0 Periit t 2	1 0 3 2 4 0 0 1 1 0 0 0 0 0 0 0 0 0 1 1 1 1 mical sod S and	0 0 0 0 0 0 0 0 0 0 0 0 0 0 0 0 0 0 0	8A 1 0 1 0 1 0 1 0 0 0 0 0 0 0 0 0	23 -2 19 23 16 23 3 -8 -8 -8 -8	1 <sup>st</sup> FG% 3PT% FT% 2 <sup>std</sup> FG% 3PT% FT% GM FG% 3PT% FT%	15-24 5-7 0-0 15-26 3-8 3-3 30-50 8-15 3-3	62.5% 71.4% 0% 57.7% 37.5% 100% 60.0% 53.3% 100.0%
NO. Name  1 Jayden Gardn  22 Francisco Caf  0 Khac Clark  2 Recos Beekn  4 Amasa Frank  4 Amasa Frank  10 Taine Murray  11 Malach Potaso  12 Iopas Colom  12 Chase Colom  13 Carson McCo  Team  Totals  Biggest lead	faro C G an G Jin G K nn exter an ficile  MIA 3 (1st 14:59) 2	Min 35:59 22:42 37:14 35:15 34:30 15:42 10:38 01:36 01:36 01:36 01:36	FG M-A 6-9 4-4 4-8 8-16 3-3 1-2 0-0 0-0 0-1 0-1 0-1 30-50	3P M-A 0-0 0-0 3-5 1-1 3-8 0-0 1-1 0-0 0-0 0-0 0-0 0-0 0-0	M-A 0-0 0-0 0-0 0-0 3-3 0-0 0-0 0-0 0-0 0-0	OR 1 1 0 0 2 0 0 0 0 0 0 1 5 5	08 1 6 4 2 2 1 4 0 0 0 0 0 0 0 19	0T 7 7 5 2 2 2 3 4 0 0 0 0 0 0 1 1 224	PF F F F F F F F F F F F F F F F F F F	71 12 2 8 3 1 1 2 2 8 3 1 2 2 3 1 3 2 2 3 1 3 2 2 3 1 3 2 2 3 1 3 2 2 3 1 3 2 2 3 1 3 2 2 3 1 3 1	2 4 1 1 3 10 10 10 10 10 10 10 10 10 10 10 10 10	1 1 4 3 1 0 0 1 0 0 1 1 0 0 1 1 0 Periit t 2	1 0 3 2 4 0 0 1 1 0 0 0 0 0 0 0 1 1 1 1 mical	0 0 0 1 0 0 0 0 0 0 0 0 0 Four	8A 1 0 1 0 1 0 1 0 0 0 0 0 0 0 0 0	23 -2 19 23 16 23 3 -8 -8 -8 -8	1 <sup>st</sup> FG% 3PT% FT% 2 <sup>std</sup> FG% 3PT% FT% GM FG% 3PT% FT%	15-24 5-7 0-0 15-26 3-8 3-3 30-50 8-15 3-3	62.5% 71.4% 0% 57.7% 37.5% 100% 60.0% 53.3% 100.0%
NO. Name  1 Jayden Gard  1 Jayden Gard  2 Francisco Caf  0 Kha Clark  4 Resca Beekin  1 Rama Frank  2 Rody Statima  10 Tales Murray  1 Malact Pond  12 Chase Gleim  13 Garson McCo  Todas  Biggest lead  Best Scoring Run	faro C G an G Sin G Sin G K In G K MIA 3 (1st 1459) 2 8(2nd 0.006)	Min 35:59 22:42 37:14 35:15 34:30 15:42 10:38 01:36 01:36 01:36 01:36	FG MA 6-9 4-4 4-8 8-16 3-3 1-2 0-0 0-0 0-1 0-1 30-50	3P M-A 0-0 0-0 3-5 1-1 3-8 0-0 0-0 0-0 0-0 0-0 0-0 0-0	0-0 0-0 0-0 0-0 0-0 0-0 0-0 0-0 0-0 0-0	0R 1 1 0 0 0 0 0 0 0 0 0 0 1 5	08 1 6 4 2 2 1 4 0 0 0 0 0 0 0 19	77 7 5 2 2 2 3 3 4 4 0 0 0 0 0 0 1 1 224 1 3 3	PF F F F F F F F F F F F F F F F F F F	0 1: 0 1: 0 1: 2 8 3 1: 0 9 9 0 0 0 0 0 0 0 0 0 0 0 0 0 0 0 0 0	2 4 1 1 3 10 10 10 10 10 10 10 10 10 10 10 10 10	1 1 4 3 1 0 0 1 0 1 0 0 1 0 1 0 0 0 1 0 0 0 1 0 0 0 1 0 0 0 1 0 0 0 1 0 0 0 1 0 0 0 1 0 0 0 1 0 0 0 0 1 0 0 0 0 0 1 0	1 0 3 2 4 0 0 1 1 0 0 0 0 0 0 0 0 0 1 1 1 1 mical sod S and	0 0 0 0 0 0 0 0 0 0 0 0 0 0 0 0 0 0 0	8A 1 0 1 0 1 0 1 0 0 0 0 0 0 0 0 0	23 -2 19 23 16 23 3 -8 -8 -8 -8	1 <sup>st</sup> FG% 3PT% FT% 2 <sup>std</sup> FG% 3PT% FT% GM FG% 3PT% FT%	15-24 5-7 0-0 15-26 3-8 3-3 30-50 8-15 3-3	62.5% 71.4% 0% 57.7% 37.5% 100% 60.0% 53.3% 100.0%

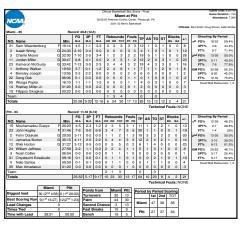
									ketsal Tech												Game To	me: 7:00 l aration: 2
	-aa								Tech co Cen													dance: 3
NC	44					020			22 Mer				n, r'8.									
_																om	clais:	BII Co	inglo	n, Mke Ro	berts, Tony	y Hender
Georg	gia Tech - 70		Re	cord: 1			_			_		_	_	_	_	_			_			
				FG	3P	FT		bou			uls	TP	ΔS	то	ST	Blo		+/-			ng By Po	
	. Name	_	Min	M-A	M-A	M-A		DR			го				ï	BS	DA		18	f FG%	14-30	46.7
4	Jordan Usher	F	28:01	6-10	1-4	3-4	0	3	3	4	3	16	2	6	0	0	0	-12	П	3PT%	6-15	40.0
	Khalid Moore	F	21:19	0.2	0-0	0-0	1	1	2	5	0	0	1	0	0	0	0	-18	ш	FT%	2-2	100
	Rodney Howard	С	02:07	0.0	0.0	0-0	0	0	0	0	0	0	0	0	0	0	0	-4	20	d FG%	12-25	48.0
0	Michael Devoe	G	36:57	6-15	2.7	6-7	1	6	7	3	4	20	3	3	1	0	0	-2		3PT%	1-9	11.1
1	Kyle Sturdivant	G	25:22	5-11	1-5	1-1	0	3	3	5	2	12	4	3	2	0	0	-2		FT%	9-12	79
5	Deivon Smith		21:45	3-5	0-1	0-0	0	7	7	2	0	6	0	2	1	1	0	-19	GI	M FG%	26-55	47.3
	Dallan "Deebo" Coleman	1	31:28	6-10	3-7	0-0	1	0	1	3	2	15	1	1	3	0	0	3	П	3PT%	7-24	29.2
	Jordan Meka		15:20	0-1	0.0	0-0	1	4	5	4	2	0	1	1	1	2	1	0	L	FT%	11-14	78.6
13	Miles Kelly		17:41	0-1	0.0	1-2	0	0	0	1	1	1	2	1	2	0	1	9		Dead	Ball Rebo	ounds: 3
Tear	m						3	1	4			0		1								
Tota	nis	_		26-55	7-24	11-14	7	25	32	27	14	70	14	18	10	3	2	9				
	ni (FL) - 79		Re	cord: 1						_	1	Tech	nnica	l Fo	als:l	_		1:28	_			
Miam				cord: 1	3P	FT		ebou	inds	Fo	uls	_	_	_	_	Blo	icks		Г		ng By Pe	
Miam	. Name		Min	FG M-A	3P M-A	FT M-A	OR	DR	inds TOT	Fo	uls ro	TP	AS	то	ST	Blo	icks BA	+/-	1*	f FG%	13-26	50.0
Miam NO.	Name Anthony Walker	F	Min 26:03	FG M-A 6-10	3P M-A 0-1	FT M-A 0-0	оп 4	DR 4	nds TOT	Fc pr	uls ro	TP 12	AS 2	то	ST 0	Blc as	EA 0	+/-	1*	FG% 3PT%	13-26 2-10	50.0 20.0
NO.	Name Anthony Walker Sam Waardenburg	F	Min 26:03 38:00	FG M-A 6-10 5-8	3P M-A 0-1 3-4	FT M-A 0-0 6-6	оп 4 3	9 4 5	inds TOT 8	Fo pr 0 2	uls ro	TP 12 19	<b>AS</b> 2 5	TO 3 1	ST 0	Blo es 1	O 2	+/- 15 15	ľ	FG% 3PT% FT%	13-26 2-10 6-7	50.0 20.0 85.7
NO.	Name Anthony Walker Sam Waardenburg Isaiah Wong	F	Min 26:03 38:00 38:27	FG M-A 6-10 5-8 5-10	3P M-A 0-1 3-4 0-4	FT M-A 0-0 6-6 4-6	0R	9 4 5 7	nds ror 8 8	0 2 3	uls ro	TP 12 19	AS 2 5 1	TO 3 1 3	ST 0 0 2	Bloos 1 1 0	UA 0 2 0	+/- 15 15 11	ľ	FG% SPT% FT% od FG%	13-26 2-10 6-7 14-30	50.0 20.0 85.7 46.7
NO. 1 21 2 3	Name Anthony Walker Sam Waardenburg Isalah Wong Charlie Moore	F G	Min 26:03 38:00 38:27 25:19	FG M-A 6-10 5-8 5-10 5-6	3P M-A 0-1 3-4 0-4 1-2	FT M-A 0-0 6-6 4-6 2-3	0R 4 3 0	9 4 5 7 1	nds тот 8 8 7	0 2 3 4	uls ro	TP 12 19 14 13	AS 2 5 1 5	3 1 3	ST 0 0 2 2	Blc es 1 1 0 0	0 2 0 0	+/- 15 15 11 7	ľ	FG% SPT% FT% od FG% SPT%	13-26 2-10 6-7 14-30 3-12	50.0 20.0 85.7 46.7 25.0
NO. 1 21 2 3 23	Name Anthony Walker Sam Waardenburg Isalah Wong Charlie Moore Kameron McGusty	F G	Min 26:03 38:00 38:27 25:19 30:53	FG M-A 6-10 5-8 5-10 5-6 5-17	3P M-A 0-1 3-4 0-4 1-2 1-8	FT M-A 0-0 6-6 4-6 2-3 6-8	0 0 0 0	5 7 1 0	8 8 7 1	0 2 3 4 4	uls 10 5 6 5	TP 12 19 14 13	AS 2 5 1 5 2	3 1 3 1 3	0 0 2 2	1 1 0 0 0 0	0 2 0 0	+/- 15 15 11 7	2"	FG% SPT% FT% od FG% SPT% FT%	13-26 2-10 6-7 14-30 3-12 14-19	50.0 20.0 85.7 46.7 25.0 73.7
NO. 1 21 2 3 23 55	Name Anthony Walker Sam Waardenburg Isalah Wong Charlie Moore Kameron McGusty Wooga Poplar	F G	Min 26:03 38:00 38:27 25:19 30:53 10:50	FG MA 6-10 5-8 5-10 5-6 5-17 0-0	3P M-A 0-1 3-4 0-4 1-2 1-8 0-0	FT M-A 0-0 6-6 4-6 2-3 6-8 0-1	3 0 0 0	5 7 1 0 1	8 8 7 1 0	Fc pr 0 2 3 4 4 1	uls ro 1 5 6 6 5	TP 12 19 14 13 17 0	AS 2 5 1 5 2 0	3 1 3 1 3 0	0 0 2 2 4	Blc ss 1 1 0 0 0	0 2 0 0 1	+/- 15 15 11 7 2 -7	2"	FG% SPT% FT% FG% SPT% FT% M FG%	13-26 2-10 6-7 14-30 3-12 14-19 27-56	50.0 20.0 85.7 46.7 25.0 73.7 48.2
NO. 1 21 2 3 23 55 4	Name Arthony Walker Arthony Walker Sam Waardenburg Isalah Wong Charlie Moore Kameron McGusty Wooga Poplar Bersley Joseph	F G	Min 26:03 38:00 38:27 25:19 30:53 10:50 28:21	FG M-A 6-10 5-8 5-10 5-6 5-17 0-0 1-5	3P M-A 0-1 3-4 0-4 1-2 1-8 0-0 0-3	FT M-A 0-0 6-6 4-6 2-3 6-8 0-1 2-2	4 3 0 0 0 2	5 7 1 0 1 4	8 8 7 1 0 1 6	Fc pr 0 2 3 4 4 1 1	uls ro 1 5 6 6 5 1 2	12 19 14 13 17 0 4	AS 2 5 1 5 2 0 4	3 1 3 1 3 0	ST 0 0 2 2 4 1	Blc ss 1 1 0 0 0 0	0 2 0 0 1 0	+/- 15 15 11 7 2 -7 8	2"	FG% SPT% FT% SPT% FT% M FG% SPT%	13-26 2-10 6-7 14-30 3-12 14-19 27-56 5-22	50.0 20.0 85.7 46.7 25.0 73.7 48.2 22.7
NO. 1 21 2 3 23 55 4 22	Name Anthony Walker Sam Waardenburg Isalah Wong Charlie Moore Kameron McGusty Wooga Poplar Bensley Josoph Deng Galx	F G	Min 26:03 38:00 38:27 25:19 30:53 10:50	FG MA 6-10 5-8 5-10 5-6 5-17 0-0	3P M-A 0-1 3-4 0-4 1-2 1-8 0-0	FT M-A 0-0 6-6 4-6 2-3 6-8 0-1	0 0 0 0 0 2 0	5 7 1 0 1 4 0	8 8 7 1 0 1 6	Fc pr 0 2 3 4 4 1	uls ro 1 5 6 6 5	TP 12 19 14 13 17 0 4 0	AS 2 5 1 5 2 0	3 1 3 1 3 0 1	0 0 2 2 4	Blc ss 1 1 0 0 0	0 2 0 0 1	+/- 15 15 11 7 2 -7	2"	FG% 3PT% FT% d FG% 3PT% FT% M FG% 3PT% FT%	13-26 2-10 6-7 14-30 3-12 14-19 27-56 5-22 20-26	50.0 20.0 85.7 46.7 25.0 73.7 48.2 22.7 76.9
NO. 1 21 2 3 23 55 4 22 Tear	Name Arthony Walker Sam Waardenburg Isalah Wong Charlie Moore Kameron McGusty Wooga Poplar Bensley Joseph Deng Gak m	F G	Min 26:03 38:00 38:27 25:19 30:53 10:50 28:21	FG M-A 6-10 5-8 5-10 5-6 5-17 0-0 1-5 0-0	3P M-A 0-1 3-4 0-4 1-2 1-8 0-0 0-3 0-0	FT M-A 0-0 6-6 4-6 2-3 6-8 0-1 2-2 0-0	0R 4 3 0 0 0 0 2 0	9 4 5 7 1 0 1 4 0 0	8 8 7 1 0 1 6 0	Fc pr 0 2 3 4 4 1 1	uls ro 1 5 6 6 5 1 2	TP 12 19 14 13 17 0 4 0	AS 2 5 1 5 2 0 4 0	3 1 3 1 3 0 1 0	ST 0 0 2 2 4 1 1 0	Blc ss 1 1 0 0 0 0 0 0 0 0 0	0 2 0 0 1 0 0	+/- 15 15 11 7 2 -7 8 -6	2"	FG% 3PT% FT% d FG% 3PT% FT% M FG% 3PT% FT%	13-26 2-10 6-7 14-30 3-12 14-19 27-56 5-22	50.0 20.0 85.7 46.7 25.0 73.7 48.2 22.7 76.9
NO. 1 21 2 3 23 55 4 22	Name Arthony Walker Sam Waardenburg Isalah Wong Charlie Moore Kameron McGusty Wooga Poplar Bensley Joseph Deng Gak m	F G	Min 26:03 38:00 38:27 25:19 30:53 10:50 28:21	FG M-A 6-10 5-8 5-10 5-6 5-17 0-0 1-5 0-0	3P M-A 0-1 3-4 0-4 1-2 1-8 0-0 0-3	FT M-A 0-0 6-6 4-6 2-3 6-8 0-1 2-2 0-0	0 0 0 0 0 2 0	5 7 1 0 1 4 0	8 8 7 1 0 1 6	Fc pr 0 2 3 4 4 1 1	uls ro 1 5 6 6 5 1 2	TP 12 19 14 13 17 0 4 0	AS 2 5 1 5 2 0 4	3 1 3 1 3 0 1	ST 0 0 2 2 4 1	Blc ss 1 1 0 0 0 0	0 2 0 0 1 0	+/- 15 15 11 7 2 -7 8	2"	FG% 3PT% FT% d FG% 3PT% FT% M FG% 3PT% FT%	13-26 2-10 6-7 14-30 3-12 14-19 27-56 5-22 20-26	50.0 20.0 85.7 46.7 25.0 73.7 48.2 22.7 76.9
NO. 1 21 2 3 23 55 4 22 Tear	Name Arthony Walker Sam Waardenburg Isalah Wong Charlie Moore Kameron McGusty Wooga Poplar Bensley Joseph Deng Gak m	F G	Min 26:03 38:00 38:27 25:19 30:53 10:50 28:21	FG M-A 6-10 5-8 5-10 5-6 5-17 0-0 1-5 0-0	3P M-A 0-1 3-4 0-4 1-2 1-8 0-0 0-3 0-0	FT M-A 0-0 6-6 4-6 2-3 6-8 0-1 2-2 0-0	0R 4 3 0 0 0 2 0 0	5 7 1 0 1 4 0 0 22	8 8 7 1 0 1 6 0	Fc pr 0 2 3 4 4 1 1 0 15	uls 1 5 6 6 5 1 2 0	TP 12 19 14 13 17 0 4 0 79	AS 2 5 1 5 2 0 4 0 19	TO 3 1 3 1 3 0 1 0 1 1 1 1	ST 0 0 2 2 4 1 1 0 0	Blc ss 1 1 0 0 0 0 0 0 0 0 0	0 2 0 0 1 0 0 0 0 3	+/- 15 15 11 7 2 -7 8 -6	2"	FG% 3PT% FT% d FG% 3PT% FT% M FG% 3PT% FT%	13-26 2-10 6-7 14-30 3-12 14-19 27-56 5-22 20-26	50.0 20.0 85.7 46.7 25.0 73.7 48.2 22.7 76.9
NO. 1 21 2 3 23 55 4 22 Tear	Name Arthony Walker Sam Waardenburg Isalah Wong Charlie Moore Kameron McGusty Wooga Poplar Bensley Joseph Deng Gak m	F G	Min 26:03 38:00 38:27 25:19 30:53 10:50 28:21	FG M-A 6-10 5-8 5-10 5-6 5-17 0-0 1-5 0-0 27-56	3P M-A 0-1 3-4 0-4 1-2 1-8 0-0 0-3 0-0	FT M-A 0-0 6-6 4-6 2-3 6-8 0-1 2-2 0-0 20-26 Tecl	0R 4 3 0 0 0 2 0 0	4 5 7 1 0 1 4 0 0 22 cal Fe	8 8 7 1 0 1 6 0 0 31 ouls:	Fc pr 0 2 3 4 4 1 1 0 15 Wa	uls FD 1 5 6 6 5 1 2 0 26	TP 12 19 14 13 17 0 4 0 79	AS 2 5 1 5 2 0 4 0 19 9 1 1 1 1 1 1	TO 3 1 3 1 3 0 1 0 1 0 12	ST 0 0 2 2 4 1 1 0 0 0 0 0 0 0 0 0 0 0 0 0 0 0 0 0	Blc ss 1 1 0 0 0 0 0 0 0 0 C	0 2 0 0 0 1 0 0 0 0 3	+/- 15 15 11 7 2 -7 8 -6	2"	FG% 3PT% FT% d FG% 3PT% FT% M FG% 3PT% FT%	13-26 2-10 6-7 14-30 3-12 14-19 27-56 5-22 20-26	50.0 20.0 85.7 46.7 25.0 73.7 48.2 22.7 76.9
NO. 1 21 2 3 23 55 4 22 Tear	Name Anthony Walker Anthony Walker Sam Waardenburg Isalah Wong Charlis Moore Kameron McGusty Wooga Poplar Bensley Joseph Deng Gak m GaT	F G G G	Min 26:03 38:00 38:27 25:19 30:53 10:50 28:21 02:07	FG M-A 6-10 5-8 5-10 5-6 5-17 0-0 1-5 0-0	3P M-A 0-1 3-4 0-4 1-2 1-8 0-0 0-3 0-0 5-22	FT M-A 0-0 6-6 4-6 2-3 6-8 0-1 2-2 0-0 20-26 Tecl	0R 4 3 0 0 0 2 0 0	4 5 7 1 0 1 4 0 0 22 cal F	8 8 7 1 0 1 6 0 0 31 ouls:	Fc pr 0 2 3 4 4 1 1 0	uls FD 1 5 6 6 5 1 2 0 26	TP 12 19 14 13 17 0 4 0 79	AS 2 5 1 5 2 0 4 0 19 9 1 11 by F	3 1 3 1 3 0 1 0 0 12 10:10	ST 0 0 2 2 4 1 1 0 0 0 Mc od Sc	Blc ss 1 1 0 0 0 0 0 0 0 0 0 0 0 0 0 0 0 0	0 2 0 0 0 1 0 0 0 0 3	+/- 15 15 11 7 2 -7 8 -6	2"	FG% 3PT% FT% d FG% 3PT% FT% M FG% 3PT% FT%	13-26 2-10 6-7 14-30 3-12 14-19 27-56 5-22 20-26	50.0 20.0 85.7 46.7 25.0 73.7 48.2 22.7 76.9
NO. 1 21 2 3 23 55 4 22 Tear	Name Arthony Waker Arthony Waker Arthony Waker Sam Waardenburg Isalah Wong Charlis Moore Kameron McGusty Wooga Poplar Bencley Joseph Deng Gak  di  GaT gest lead 14 (1116:55	F G G G	Min 26:03 38:00 38:27 25:19 30:53 10:50 28:21 02:07	FG M-A 6-10 5-8 5-10 5-6 5-17 0-0 1-5 0-0 27-56	3P M-A 0-1 3-4 0-4 1-2 1-8 0-0 0-3 0-0	FT M-A 0-0 6-6 4-6 2-3 6-8 0-1 2-2 0-0 20-26 Tecl	0R 4 3 0 0 0 2 0 0	4 5 7 1 0 1 4 0 0 22 cal Fe	8 8 7 1 0 1 6 0 0 31 5 F MI	Fc pr 0 2 3 4 4 1 1 0 15 Wa	uls FD 1 5 6 6 5 1 2 0 26	TP 12 19 14 13 17 0 4 0 79	AS 2 5 1 5 2 0 4 0 19 9 1 1 1 1 1 1	TO 3 1 3 1 3 0 1 0 1 0 12	ST 0 0 2 2 4 1 1 0 0 0 Mc od Sc	Blc ss 1 1 0 0 0 0 0 0 0 0 C	0 2 0 0 0 1 0 0 0 0 3	+/- 15 15 11 7 2 -7 8 -6	2"	FG% 3PT% FT% d FG% 3PT% FT% M FG% 3PT% FT%	13-26 2-10 6-7 14-30 3-12 14-19 27-56 5-22 20-26	50.0 20.0 85.7 46.7 25.0 73.7 48.2 22.7 76.9
NO. 1 21 2 3 23 55 4 22 Tear Tota	Name Anthony Waker Anthony Waker Anthony Waker Sam Waardenburg Isalah Worg Charlis Moore Kameron McGusty Wooga Poplar Bensley Joseph Deng Gak  Isalah	F G G G	Min 26:03 38:00 38:27 25:19 30:53 10:50 28:21 02:07	FG M-A 6-10 5-8 5-10 0-0 1-5 0-0 27-56	3P M-A 0-1 3-4 1-2 1-8 0-0 0-3 0-0 5-22 Points Turno Paint	FT M-A 0-0 6-6 4-6 2-3 6-8 0-1 2-2 0-0 20-26 Tecl	0 0 0 0 0 0 0 0 0 0 0 0 0 0 0 0 0 0 0	9 pm 4 5 7 1 0 1 4 0 0 22 cal Fe Ga*	8 8 7 1 0 1 6 0 0 31 5 F MI	Fc pr 0 2 3 4 4 1 1 0 Wa	uls 1 5 6 6 5 1 2 0 26 arde	TP 12 19 14 13 17 0 4 0 79	AS 2 5 1 5 2 0 4 0 19 9 1 11 by F	3 1 3 1 3 0 1 0 0 12 10:10	ST 0 0 2 2 2 4 1 1 0 0 0 0 0 0 0 0 0 0 0 0 0 0 0 0 0	Blc ss 1 1 0 0 0 0 0 0 0 0 0 0 0 0 0 0 0 0	0 2 0 0 0 1 0 0 0 0 3	+/- 15 15 11 7 2 -7 8 -6	2"	FG% 3PT% FT% d FG% 3PT% FT% M FG% 3PT% FT%	13-26 2-10 6-7 14-30 3-12 14-19 27-56 5-22 20-26	50.0 20.0 85.7 46.7 25.0 73.7 48.2 22.7 76.9
NO. 1 21 2 3 23 55 4 22 Tear Tota Bigg	Name Arthory Waker Arthory Waker Arthory Waker Sam Waarderburg Isaiah Worg Charlie Moore Kore Mooga Poptar Beneley Joseph Deng Gak  m dis  GaT gest lead  14 (1 <sup>18</sup> 5.5  15 Scoring Run 9(1 <sup>8</sup> 10.16	F G G G G G G G G G G G G G G G G G G G	Min 26:03 38:00 38:27 25:19 30:53 10:50 28:21 02:07	FG MA 6-10 5-8 5-10 5-6 5-17 0-0 1-5 0-0 27-56	3P M-A 0-1 3-4 1-2 1-8 0-0 0-3 0-0 5-22 Points Secor	FT M-A 0-0 6-6 4-6 2-3 6-8 0-1 2-2 0-0 Tecl strom	0 0 0 0 0 0 0 0 0 0 0 0 0 0 0 0 0 0 0	9 0 1 1 4 0 0 22 cal Fo	nds 100 8 8 7 1 0 1 6 0 0 31 1 1 1 1 1 1 1 1 1 1 1 1 1	Fc pr 0 2 3 4 4 1 1 0 15 Wa	uls ro 1 5 6 6 5 1 2 0	TP 12 19 14 13 17 0 4 0 79	AS 2 5 1 5 2 0 4 0 19 9 1 1 1 1 1 1 1 1 1 1 1 1 1 1 1 1 1	TO 3 1 3 1 3 0 1 0 1 0 12 10:10	ST 0 0 2 2 2 4 1 1 0 0 0 0 0 0 0 0 0 0 0 0 0 0 0 0 0	Blc ss 1 1 0 0 0 0 0 0 0 0 0 0 0 0 0 0 0 0	0 2 0 0 0 1 0 0 0 0 3	+/- 15 15 11 7 2 -7 8 -6	2"	FG% 3PT% FT% d FG% 3PT% FT% M FG% 3PT% FT%	13-26 2-10 6-7 14-30 3-12 14-19 27-56 5-22 20-26	50.0 20.0 85.7 46.7 25.0 73.7 48.2 22.7 76.9

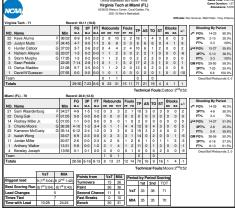
# **BOX SCORES**



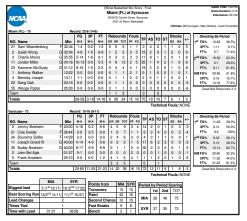
										isvil								Game Da	
NCAA							(FL) FOYu											Attendo	ince: 12,00
NCAP.					-201		-22 Me				-								
															Ott	icials:	Roger Ayers, J.	amie Luckie	, Pat Drisco
Alami (FL) - 70	Re	cord: 19			_				_	_				_					
		FG	3P	FT		bour		Fo		TP	AS	то	ST		icks	+/-		ing By Pr	
NO. Name	Min	M-A	M-A	M-A	œ				FD		-			05	DA		1st FG%	15-33	45.5%
21 Sam Waardenburg	F 31:21	3-7	0.2	2-2	3	6	9	2	4	8	1	1	1	3	0	-9	3PT%	5-15	33.3%
2 Isaiah Wong	G 34:43	5-13	2-6	3-4	1	7	8	0	4	15	1	2	0	0	0	13	FT%	0-1	0%
	G 36:07	5-13	3-7	2-2	0	2	2	1	2	15	5	3	3	0	0	2	2nd FG%	13-28	46.4%
	G 31:51	5-6	0-1	0-0	2	5	7	1	0	10	2	0	1	0	0	15	3PT%	2-10	20.0%
23 Kameron McGusty	G 32:23	6-13	2-6	0-0	0	3	3	4	1	14	6	2	1	0	0	9	FT%	7-8	87.5%
1 Anthony Walker	16:48	3-5	0-1	0-0	0	2	2	2	0	6	1	0	0	0	1	8	GM FG%	28-61	45.9%
4 Bensley Joseph	12:15	0-1	0-1	0-0	1	1	2	0	0	0	0	2	0	0	0	-5	3PT%	7-25	28.0%
55 Wooga Poplar	04:32	1-3	0-1	0-1	0	2	2	0	2	2	0	0	0	0	0	2	FT%	7-9	77.8%
Team					1	2	3			0		0				ì	Desc	Ball Rebo	ounds: 0, 0
Totals		28-61	7-25	7.9	8	30	38	10	13	70	16	10	6	3	1	7			
			•	_						_	T	echn	ical	Fou	ls::N	ONE			
													-	-					
ouisville - 63	Re	cord: 11			I p.	shour	nde	En	ule	_	_		_	Dio	oke		Phon	ion Pu D	wind
		FG	3P	FT		bou		Fo		TP	AS	то	ST	Blo	cks	4/-		ing By Pi	
NO. Name	Min	FG M-A	3P M-A	FT M-A	OR	DR	тот	ě	FD	**			ST	85	BA		1st FG%	11-32	34.4%
NO. Name 12 JJ Traynor	Min F 28:05	FG M-A 1-6	3P M-A 0-1	FT M-A 0-0	on 1	DR 6	тот	pr 2	FD	2	1	0	1	0	DA 1	-4	1 <sup>st</sup> FG% 3PT%	11-32 1-6	34.4% 16.7%
NO. Name 12 JJ Traynor 14 Dre Davis	Min F 28:05 F 34:40	FG M-A 1-6 7-13	3P M-A 0-1 0-1	FT M-A 0-0 4-6	0R 1 2	DR 6 4	7 6	PF 2	0 4	2	1	0	1 0	0	1 0	-4 -6	1 <sup>st</sup> FG% 3PT% FT%	11-32 1-6 2-5	34.4% 16.7% 40%
NO. Name 12 JJ Traynor 14 Dre Davis 24 Jae'Lyn Withers	Min F 28:05 F 34:40 F 24:56	FG M-A 1-6 7-13 4-11	3P M-A 0-1 0-1 1-3	FT M-A 0-0 4-6 0-1	0R 1 2	DR 6 4 4	7 6 6	2 0 4	0 4 1	2 18 9	1 1 0	0 0 2	1 0 3	0 0 1	1 0 2	-4 -6 -14	1 <sup>st</sup> FG% 3PT% FT% 2 <sup>nd</sup> FG%	11-32 1-6 2-5 16-31	34.4% 16.7% 40% 51.6%
NO. Name 12 JJ Traynor 14 Dre Davis 24 Jae'Lyn Withers 3 El Ellis	Min F 28:05 F 34:40 F 24:56 G 32:58	FG M-A 1-6 7-13 4-11 8-15	3P M-A 0-1 0-1 1-3 0-4	FT M-A 0-0 4-6 0-1 1-1	0R 1 2 2	6 4 4 3	7 6 6 3	PF 2 0 4 2	0 4 1 2	2 18 9 17	1 0 1	0 0 2 3	1 0 3 0	0 0 1 0	1 0 2 0	4 -6 -14 -5	1 <sup>st</sup> FG% 3PT% FT% 2 <sup>nd</sup> FG% 3PT%	11-32 1-6 2-5 16-31 1-7	34.4% 16.7% 40% 51.6% 14.3%
NO. Name 12 JJ Traynor 14 Dre Davis 24 Jae'Lyn Withers 3 El Ellis 13 Jarrod West	Min F 28:05 F 34:40 F 24:56 G 32:58 G 28:04	FG M-A 1-6 7-13 4-11 8-15 1-5	3P M-A 0-1 0-1 1-3 0-4 0-1	FT M-A 0-0 4-6 0-1 1-1 0-0	0R 1 2 2 0	DR 6 4 4 3 3	7 6 6 3 3	2 0 4 2 0	0 4 1 2 0	2 18 9 17 2	1 0 1 1	0 2 3 1	1 0 3 0 1	0 0 1 0 0	1 0 2 0 0	4 6 4 5 6	1 <sup>81</sup> FG% 3PT% FT% 2 <sup>93</sup> FG% 3PT% FT%	11-32 1-6 2-5 16-31 1-7 5-7	34.4% 16.7% 40% 51.6% 14.3% 71.4%
NO. Name  12 JJ Traynor  14 Dre Davis  24 Jae'Lyn Withers  3 El Ellis  13 Jarrod West  11 Mason Faulkner	Min F 28:05 F 34:40 F 24:56 G 32:58 G 28:04 04:50	FG M-A 1-6 7-13 4-11 8-15 1-5 0-0	3P M-A 0-1 0-1 1-3 0-4 0-1 0-0	FT M-A 0-0 4-6 0-1 1-1 0-0	0R 1 2 2 0 0	DR 6 4 4 3 3 1	7 6 6 3 3	PF 2 0 4 2 0 0	0 4 1 2 0 0	2 18 9 17 2	1 0 1 1 0	0 0 2 3 1 0	1 0 3 0 1 0	0 0 1 0 0 0	1 0 2 0 0 0 0	4 6 4 5 6 9	1 <sup>81</sup> FG% 3PT% FT% 2 <sup>94</sup> FG% 3PT% FT% GM FG%	11-32 1-6 2-5 16-31 1-7 5-7 27-63	34.4% 16.7% 40% 51.6% 14.3% 71.4% 42.9%
NO. Name 12 JJ Traynor 14 Dre Davis 24 JacTyn Withers 3 EI Ells 13 Jarrod West 11 Mason Faukner 0 Noah Locke	Min F 28:05 F 34:40 F 24:56 G 32:58 G 28:04 04:50 21:04	FG M-A 1-6 7-13 4-11 8-15 1-5 0-0 5-9	3P M-A 0-1 0-1 1-3 0-4 0-1 0-0 1-3	FT 8-A 0-0 4-6 0-1 1-1 0-0 0-0	0R 1 2 2 0 0 0	DR 6 4 4 3 3 1 2	7 6 6 3 3 1	2042000	0 4 1 2 0 0 0	2 18 9 17 2 0	1 0 1 1 0 1 1	0 0 2 3 1 0 1	1 0 3 0 1 0 0	0 0 1 0 0 0	1 0 2 0 0 0	4 6 14 5 6 3 6	1 <sup>81</sup> FG% 3PT% FT% 2 <sup>80</sup> FG% 3PT% FT% GM FG% 3PT%	11-32 1-6 2-5 16-31 1-7 5-7 27-63 2-13	34.4% 16.7% 40% 51.6% 14.3% 71.4% 42.9% 15.4%
NO. Name 12 JJ Traynor 14 Dre Davis 24 Jack Yn Wthers 3 El Ellis 13 Jarrod West 11 Mason Faulkner 0 Noah Locke 4 Rocsevel Wheeler	Min F 28:05 F 34:40 F 24:56 G 32:58 G 28:04 04:50 21:04 08:29	FG 8-A 1-6 7-13 4-11 8-15 1-5 0-0 5-9 0-1	3P M-A 0-1 0-1 1-3 0-4 0-1 0-0 1-3 0-0	FT M-A 0-0 4-6 0-1 1-1 0-0 0-0 1-2	0R 1 2 2 0 0 0 1	DR 6 4 4 3 3 1 2 0	7 6 6 3 3 1 2	PF 2 0 4 2 0 0 1	0 4 1 2 0 0 0 1	2 18 9 17 2 0 11	1 0 1 1 0 1 1 1	0 0 2 3 1 0 1	1 0 3 0 1 0 0 0	0 0 1 0 0 0 0	1 0 2 0 0 0 0	4 6 4 5 6 3 6 5	1st FG% 3PT% FT% 2nd FG% 3PT% FT% GM FG% 3PT% FT%	11-32 1-6 2-5 16-31 1-7 5-7 27-63 2-13 7-12	34.4% 16.7% 40% 51.6% 14.3% 71.4% 42.9% 15.4% 58.3%
NO. Name  12 JJ Traynor  14 Dre Davis  24 Jae*Lyn Withers  3 El Ellis  13 Jarrod West  11 Mason Faulkner  0 Noah Locke  4 Rossevell Wheeler  33 Matt Cross	Min F 28:05 F 34:40 F 24:56 G 32:58 G 28:04 04:50 21:04 08:29 07:05	FG M-A 1-6 7-13 4-11 8-15 1-5 0-0 5-9 0-1 0-0	3P M-A 0-1 0-1 1-3 0-4 0-1 0-0 1-3 0-0 0-0	FT 8-A 0-0 4-6 0-1 1-1 0-0 0-0 1-2 0-0	0R 1 2 2 0 0 0 1	DR 6 4 4 3 3 1 2 0 0	7 6 6 3 3 1 2 1	2 0 4 2 0 0 0 1 0	0 4 1 2 0 0 1 0	2 18 9 17 2 0 11 1	1 1 0 1 1 0 1 1 0	0 0 2 3 1 0 1 1	1 0 3 0 1 0 0 0 0	0 0 1 0 0 0 0 0	1 0 2 0 0 0 0 0	4 6 4 5 6 3 6 5 5	1st FG% 3PT% FT% 2nd FG% 3PT% FT% GM FG% 3PT% FT%	11-32 1-6 2-5 16-31 1-7 5-7 27-63 2-13	34.4% 16.7% 40% 51.6% 14.3% 71.4% 42.9% 15.4% 58.3%
NO. Name 12 JJ Traynor 14 Dre Davis 14 Dre Davis 3 El Ellis 13 Jarrod West 11 Mason Faulkner 0 Noah Locke 4 Roosevelt Wheeler 33 Mat Cross 21 Sydney Curry	Min F 28:05 F 34:40 F 24:56 G 32:58 G 28:04 04:50 21:04 08:29	FG 8-A 1-6 7-13 4-11 8-15 1-5 0-0 5-9 0-1	3P M-A 0-1 0-1 1-3 0-4 0-1 0-0 1-3 0-0	FT M-A 0-0 4-6 0-1 1-1 0-0 0-0 1-2	0R 1 2 2 0 0 0 0 1 0 4	DR 6 4 4 3 3 1 2 0 0 3	7 6 6 3 3 1 2 1 0 7	PF 2 0 4 2 0 0 1	0 4 1 2 0 0 0 1	2 18 9 17 2 0 11 1 0 3	1 0 1 1 0 1 1 1	0 0 2 3 1 0 1 1	1 0 3 0 1 0 0 0	0 0 1 0 0 0 0	1 0 2 0 0 0 0	4 6 4 5 6 3 6 5	1st FG% 3PT% FT% 2nd FG% 3PT% FT% GM FG% 3PT% FT%	11-32 1-6 2-5 16-31 1-7 5-7 27-63 2-13 7-12	34.4% 16.7% 40% 51.6% 14.3% 71.4% 42.9% 15.4% 58.3%
NO. Name 12 JJ Traynor 14 Dre Davis 14 Dre Davis 3 El Eliks 13 Jarrod West 11 Mason Fauknor 0 Nosh Lock 4 Roosevelt Wheeler 33 Mart Cross 21 Sydney Curry Team	Min F 28:05 F 34:40 F 24:56 G 32:58 G 28:04 04:50 21:04 08:29 07:05	FG M-A 1-6 7-13 4-11 8-15 1-5 0-0 5-9 0-1 0-0 1-3	3P 8-A 0-1 0-1 1-3 0-4 0-1 0-0 1-3 0-0 0-0	FT 8-A 0-0 4-6 0-1 1-1 0-0 0-0 1-2 0-0 1-2	0R 1 2 2 0 0 0 0 1 0 4	DR 6 4 4 3 3 1 2 0 0 3 0	7 6 6 3 3 1 2 1 0 7	2 0 4 2 0 0 1 0 4	0 4 1 2 0 0 0 1 0 2	2 18 9 17 2 0 11 1 0 3	1 0 1 1 0 1 1 0 0	0 0 2 3 1 0 1 1 1	1 0 3 0 1 0 0 0 0	0 0 1 0 0 0 0 0	0 0 0 0 0 0 0	4 6 4 5 6 9 6 5 5 9	1st FG% 3PT% FT% 2nd FG% 3PT% FT% GM FG% 3PT% FT%	11-32 1-6 2-5 16-31 1-7 5-7 27-63 2-13 7-12	34.4% 16.7% 40% 51.6% 14.3% 71.4% 42.9% 15.4% 58.3%
12 JJ Traynor 14 Dre Davis 24 Jac*Lyn Wthers 3 El Ellis 13 Jarrod West 11 Mason Faulkner 0 Noah Locke 4 Roosevelt Wheeler 33 Matt Cross 21 Sydney Curry	Min F 28:05 F 34:40 F 24:56 G 32:58 G 28:04 04:50 21:04 08:29 07:05	FG M-A 1-6 7-13 4-11 8-15 1-5 0-0 5-9 0-1 0-0	3P 8-A 0-1 0-1 1-3 0-4 0-1 0-0 1-3 0-0 0-0	FT 8-A 0-0 4-6 0-1 1-1 0-0 0-0 1-2 0-0 1-2	0R 1 2 2 0 0 0 0 1 0 4	DR 6 4 4 3 3 1 2 0 0 3 0	7 6 6 3 3 1 2 1 0 7	2 0 4 2 0 0 1 0 4	0 4 1 2 0 0 1 0	2 18 9 17 2 0 11 1 0 3	1 0 1 1 0 1 1 0 0	0 0 2 3 1 0 1 1 1 1	1 0 3 0 1 0 0 0 0	0 0 0 1 0 0 0 0 0 0 0 0 0 0 0 0 0 0 0 0	0 0 0 0 0 0 0 0	4 6 14 5 6 3 6 5 5 3	1st FG% 3PT% FT% 2nd FG% 3PT% FT% GM FG% 3PT% FT%	11-32 1-6 2-5 16-31 1-7 5-7 27-63 2-13 7-12	34.4% 16.7% 40% 51.6% 14.3% 71.4% 42.9% 15.4% 58.3%
NO. Name 12 JJ Traynor 14 Dre Davis 14 Dre Davis 3 El Eliks 13 Jarrod West 11 Mason Fauknor 0 Nosh Lock 4 Roosevelt Wheeler 33 Mart Cross 21 Sydney Curry Team	Min F 28:05 F 34:40 F 24:56 G 32:58 G 28:04 04:50 21:04 08:29 07:05	FG M-A 1-6 7-13 4-11 8-15 1-5 0-0 5-9 0-1 0-0 1-3	3P 8-A 0-1 0-1 1-3 0-4 0-1 0-0 1-3 0-0 0-0	FT 8-A 0-0 4-6 0-1 1-1 0-0 0-0 1-2 0-0 1-2	0R 1 2 2 0 0 0 0 1 0 4	DR 6 4 4 3 3 1 2 0 0 3 0	7 6 6 3 3 1 2 1 0 7	2 0 4 2 0 0 1 0 4	0 4 1 2 0 0 0 1 0 2	2 18 9 17 2 0 11 1 0 3	1 0 1 1 0 1 1 0 0	0 0 2 3 1 0 1 1 1	1 0 3 0 1 0 0 0 0	0 0 0 1 0 0 0 0 0 0 0 0 0 0 0 0 0 0 0 0	0 0 0 0 0 0 0 0	4 6 14 5 6 3 6 5 5 3	1st FG% 3PT% FT% 2nd FG% 3PT% FT% GM FG% 3PT% FT%	11-32 1-6 2-5 16-31 1-7 5-7 27-63 2-13 7-12	34.4% 16.7% 40% 51.6% 14.3% 71.4% 42.9% 15.4% 58.3%
NO. Name 12 JJ Traynor 14 Dre Davis 14 Dre Davis 3 El Eliks 13 Jarrod West 11 Mason Fauknor 0 Nosh Lock 4 Roosevelt Wheeler 33 Mart Cross 21 Sydney Curry Team	Min F 28:05 F 34:40 F 24:56 G 32:58 G 28:04 04:50 21:04 08:29 07:05	FG 85-A 1-6 7-13 4-11 8-15 1-5 0-0 5-9 0-1 0-0 1-3	3P M-A 0-1 0-1 1-3 0-4 0-1 0-0 1-3 0-0 0-0 2-13	FT M-A 0-0 4-6 0-1 1-1 0-0 0-0 1-2 0-0 1-2 7-12	0R 1 2 2 0 0 0 0 1 0 4 0 10	DR 6 4 4 3 3 1 2 0 0 3 0 26	7 6 6 3 3 1 2 1 0 7	2 0 4 2 0 0 1 0 4 13	0 4 1 2 0 0 0 1 0 2	2 18 9 17 2 0 11 1 0 3 0 63	1 1 0 1 1 0 1 1 0 0	0 0 2 3 1 0 1 1 1 1 1 0	1 0 3 0 1 0 0 0 0 0 5 ical	0 0 1 0 0 0 0 0 0 0 0 0	1 0 2 0 0 0 0 0 0 0 0 0 0 0 0 0 0 0 0 0	4 6 14 5 6 3 6 5 5 3	1st FG% 3PT% FT% 2nd FG% 3PT% FT% GM FG% 3PT% FT%	11-32 1-6 2-5 16-31 1-7 5-7 27-63 2-13 7-12	34.4% 16.7% 40% 51.6% 14.3% 71.4% 42.9% 15.4% 58.3%
NO. Name 12 JJ Traynor 14 Dre Davis 24 Jactyn Withers 3 El Ellis 13 Janod West 11 Mason Faukner 0 Nosh Looke 0 Nosh Looke 33 Mat Cross 21 Sydney Cury Team Totals	Min F 28:05 F 34:40 F 24:56 G 32:58 G 28:04 04:50 21:04 08:29 07:05 09:49	FG M-A 1-6 7-13 4-11 8-15 1-5 0-0 5-9 0-1 0-0 1-3	3P M-A 0-1 0-1 1-3 0-4 0-1 0-0 1-3 0-0 0-0 2-13	FT M-A 0-0 4-6 0-1 1-1 0-0 0-0 0-0 1-2 7-12 7-12	0R 1 2 2 0 0 0 0 1 0 4 0 10	DR 6 4 4 3 3 1 2 0 0 3 0 26 MIL	7 6 6 3 3 1 2 1 0 7 0 36	2 0 4 2 0 0 0 1 0 4 13	0 4 1 2 0 0 0 1 0 2	2 18 9 17 2 0 11 1 0 3 0 63	1 1 0 1 1 1 0 0 0 F	0 0 2 3 1 0 1 1 1 1 1 0 10 0	1 0 3 0 1 0 0 0 0 0 0 5 ical	0 0 1 0 0 0 0 0 0 0 0 0 0 0	1 0 2 0 0 0 0 0 0 0 0 0 0 0 0 0 0 0 0 0	4 6 14 5 6 3 6 5 5 3	1st FG% 3PT% FT% 2nd FG% 3PT% FT% GM FG% 3PT% FT%	11-32 1-6 2-5 16-31 1-7 5-7 27-63 2-13 7-12	34.4% 16.7% 40% 51.6% 14.3% 71.4% 42.9% 15.4% 58.3%
NO. Name 12 JJ Traynor 14 Der Davis 24 Jact yn Wthers 35 EE Elis 13 Jamon West 13 Jamon West 13 Jamon Faukner 0 Nosh Locke 14 Roossevit Wheeler 33 Matt Cross 21 Sydney Cury Team Totals  MIA Biggest lead 12 (1#6.28	Min F 28:05 F 34:40 F 24:56 G 32:58 G 28:04 04:50 21:04 08:29 07:05 09:49	FG M-A 1-6 7-13 4-11 8-15 1-5 0-0 5-9 0-1 0-0 1-3 27-63	3P M-A 0-1 0-1 1-3 0-4 0-1 0-0 1-3 0-0 0-0 0-0 0-0	FT M-A 0-0 4-6 0-1 1-1 0-0 0-0 0-0 1-2 7-12 7-12	0R 1 2 2 0 0 0 0 1 0 4 0 10	DR 6 4 4 3 3 1 2 0 0 3 0 26 MIL 6	7 6 6 3 3 1 2 1 0 7 0 36 A LC	2 0 4 2 0 0 1 0 4	0 4 1 2 0 0 0 1 0 2	2 18 9 17 2 0 11 1 0 3 0 63	1 1 0 1 1 0 1 1 0 0	0 0 2 3 1 0 1 1 1 1 1 0 10 0	1 0 3 0 1 0 0 0 0 0 0 5 ical	0 0 1 0 0 0 0 0 0 0 0 0	1 0 2 0 0 0 0 0 0 0 0 0 0 0 0 0 0 0 0 0	4 6 14 5 6 3 6 5 5 3	1st FG% 3PT% FT% 2nd FG% 3PT% FT% GM FG% 3PT% FT%	11-32 1-6 2-5 16-31 1-7 5-7 27-63 2-13 7-12	34.4% 16.7% 40% 51.6% 14.3% 71.4% 42.9% 15.4% 58.3%
NO. Name 12 JJ Traynor 14 Dre Davis 24 Jactyn Whers 25 Jactyn Whers 35 EI Elis 13 Janod West 11 Mason Faukner 0 Notel Locks 0 Notel Locks 15 Manuel Wheeler 15 Manuel Wheeler 16 Totals MIA Biggest lead Best Sooring Run 132 (114.28.28	Min F 28:05 F 34:40 F 34:40 G 32:58 G 28:04 04:50 21:04 08:29 07:05 09:49	FG M-A 1-6 7-13 4-11 8-15 1-5 0-0 5-9 0-1 0-0 1-3 27-63	3P M-A 0-1 0-1 1-3 0-4 0-1 1-3 0-0 0-0 0-0 2-13	FT M-A 0-0 4-6 0-1 1-1 0-0 0-0 1-2 0-0 1-2 7-12 7-12	0R 1 2 2 0 0 0 0 0 1 0 4 0	DR 6 4 4 3 3 1 1 2 0 0 3 0 26 MIL 6 38	7 6 6 3 3 1 2 1 0 7 0 36 A LC	2 0 4 2 0 0 1 0 4 1 3	0 4 1 2 0 0 0 0 1 0 2 Pe	2 18 9 17 2 0 11 1 0 3 0 63	1 1 0 1 1 1 0 0 0 F	0 0 2 3 1 0 1 1 1 1 1 0 10 echn	1 0 3 0 1 0 0 0 0 0 5 ical	0 0 1 0 0 0 0 0 0 0 0 0 0 0	1 0 2 0 0 0 0 0 0 0 0 0 0 0 0 0 0 0 0 0	4 6 14 5 6 3 6 5 5 3	1st FG% 3PT% FT% 2nd FG% 3PT% FT% GM FG% 3PT% FT%	11-32 1-6 2-5 16-31 1-7 5-7 27-63 2-13 7-12	34.4% 16.7% 40% 51.6% 14.3% 71.4% 42.9% 15.4% 58.3%
NO. Name  12 JJ Traynor  12 JJ Traynor  14 Der Davis  24 Jact Lyn Withers  3 El Elis  3 El Elis  West  11 Manon Faulkner  10 Nosh Locke  4 Roosevelt Wheler  30 Mart Cross  21 Sythey Curry  Totals  Biggest lend  12 (*#6_28  Beat Sooring Run 10(**#1328  Land Changes	Min F 28:05 F 34:40 F 34:40 F 34:40 G 32:58 G 28:04 04:50 21:04 08:29 07:05 09:49 LOU 3 (1 <sup>st</sup> 16 7(2 <sup>rd</sup> 1	FG M-A 1-6 7-13 4-11 8-15 1-5 0-0 5-9 0-1 0-0 1-3 27-63	3P M-A 0-1 0-1 1-3 0-4 0-1 0-0 1-3 0-0 0-0 0-0 2-13 Points Turnov	FT 8-A 0-0 4-6 0-1 1-1 0-0 0-0 1-2 7-12 7-12	0R 1 2 2 0 0 0 0 0 1 0 4 0	DR 6 4 4 3 3 1 2 0 0 3 0 26 MIL 6 38 3 1 1 2	7 6 6 3 3 1 2 1 0 7 0 36 A LC	2 0 4 2 0 0 0 1 0 4 13	0 4 1 2 0 0 0 0 1 0 2 Pe	2 18 9 17 2 0 11 1 0 3 0 63	1 1 0 1 1 0 0 0 F	0 0 2 3 1 0 1 1 1 1 1 0 10 echn	1 0 3 0 1 0 0 0 0 0 5 ical	0 0 0 0 0 0 0 0 0 0 TO	1 0 2 0 0 0 0 0 0 0 0 0 0 0 0 0 0 0 0 0	4 6 14 5 6 3 6 5 5 3	1st FG% 3PT% FT% 2nd FG% 3PT% FT% GM FG% 3PT% FT%	11-32 1-6 2-5 16-31 1-7 5-7 27-63 2-13 7-12	34.4% 16.7% 40% 51.6% 14.3% 71.4% 42.9% 15.4% 58.3%
NO. Name 12 JJ Traynor 14 Dre Davis 24 Jactyn Whers 25 Jactyn Whers 35 EI Elis 13 Janod West 11 Mason Faukner 0 Notel Locks 0 Notel Locks 15 Manuel Wheeler 15 Manuel Wheeler 16 Totals MIA Biggest lead Best Sooring Run 132 (114.28.28	Min F 28:05 F 34:40 F 34:40 G 32:58 G 28:04 04:50 21:04 08:29 07:05 09:49	FG M-A 1-6 7-13 4-11 8-15 1-5 0-0 5-9 0-1 0-0 1-3 27-63	3P M-A 0-1 0-1 1-3 0-4 0-1 1-3 0-0 0-0 0-0 2-13	FT 8-A 0-0 4-6 0-1 1-1 0-0 0-0 1-2 0-0 1-2 7-12 7-12	0R 1 2 2 0 0 0 0 0 1 0 4 0	DR 6 4 4 3 3 1 1 2 0 0 3 0 26 MIL 6 38	7 6 6 3 3 1 2 1 0 7 0 36 A LC	2 0 4 2 0 0 0 1 0 4 13	0 4 1 2 0 0 0 1 0 2 10 Pe	2 18 9 17 2 0 11 1 0 3 0 63	1 1 0 1 1 0 0 0 F	0 0 2 3 1 0 1 1 1 1 1 0 10 10 ecchn	1 0 3 0 1 0 0 0 0 0 0 5 ical d Si dd	0 0 0 0 0 0 0 0 0 0 TO	1 0 2 0 0 0 0 0 0 0 0 0 0 0 0 0 0 0 0 0	4 6 14 5 6 3 6 5 5 3	1st FG% 3PT% FT% 2nd FG% 3PT% FT% GM FG% 3PT% FT%	11-32 1-6 2-5 16-31 1-7 5-7 27-63 2-13 7-12	34.4% 16.7% 40% 51.6% 14.3% 71.4% 42.9% 15.4% 58.3%

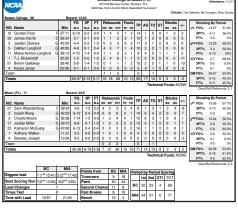
NCAA						١		nia a	Mi		(FL	)									aration: 1: dance: 5,5
MI-AM								-22 Me													
Virginia - 74		Da.	cord: 17	40.011	-61											Otti	cials: T	ed Valentin	ne, Jel	ffery Clark	, Earl Wal
riigiiiia - 14			FG	3P	FT	10	iebos	ende	Ec	nis	т	Т	_	т	DI	cks	$\Box$	Sh	notic	na By P	prind
NO. Name		Min	M-A	N-A	M-A		R DR			FD	TP	AS	то	ST	DS	DA.	+/-	at FG		10.27	37.09
1 Jayden Gard	ner F	36:33	9-14	0.0	5-6	2	- 5	7	2	4	23	2	2	0	3	0	2	3P	T%	1-8	12.59
22 Francisco Ca	ffaro C	09:37	1-3	0.0	0-0	2	1	3	1	0	2	0	0	0	0	0	-11	FT	%	9-10	901
0 Kihei Clark	G	38:39	5-13	3-8	4-6	0	2	2	2	3	17	5	3	0	0	0	1	2 <sup>nd</sup> FG	26	15-24	62.59
2 Reece Beekn	nan G	37:45	2-5	0-1	2-2	0	4	4	1	3	6	7	4	0	0	1	3	3P	T%	4-8	50.01
4 Armaan Frani	klin G	16:08	2-5	1-3	0-0	0	0	0	3	1	5	0	1	0	0	0	2	FT	%	10-15	66.79
21 Kadin Shedric	k	30:23	3-5	0.0	7-9	2	- 11	13	4	9	13	2	1	1	1	1	14	GM FG	256	25-51	49.01
23 Kody Stattma	nn	26:44	3-5	1-3	1-2	0	4	4	0	1	8	1	0	0	2	0	9	3P	T%	5-16	31.39
11 Malachi Poinc	dexter	01:26	0.0	0.0	0-0	0	1	- 1	1	0	0	0	0	0	0	0	2	FT	%	19-25	76.09
33 Carson McCo	arkle	02:45	0-1	0-1	0-0	0	0	0	1	0	0	0	0	0	0	0	-7		lead l	Ball Reb	ounds: 2
Team		•				2	. 0	2			0		0		_						
Totals			25-51	5-16	19-25	5 8	28	36	15	21	74	17	11	1	6	2	3				
fiami (FL) - 71		Re	cord: 19										ecnn	ncai			ONE				
			FG	3P	FT		bour		Fot		TP	ΔS	то	ST	Blo		+/-			ng By P	
NO. Name		Min	M-A	M-A	M-A	OR	DR '			FD	_	-			DS	BA		1 <sup>81</sup> FG		14-31	45.29
21 Sam Waarde		34:04	3-5	0-0	0.0	1	6	7		2	6	1	1	0	1	0	-5	3P		3-7	42.99
2 Isaiah Wong 3 Charlie Moon	G		4-11	1-3	1-1	1	6		1		10	3	1	0	0	1	-11	FT		7-7	1009
							-	1										and FG	196	14.38	38.99
44 1 1 140			5-11	2.5	2-2	1	0	1	4	1	14	4	2	0			0				
11 Jordan Miller	G	33:32	7-11	0-0	1-1	3	3	6	3	4	15	0	0	1	1	2	-6	3P		3-10	
23 Kameron Mo	G Gusty G	33:32 37:36	7-11 6-13	0-0 3-6	1-1 5-5	3	3	6	3	4	15 20	0	0	1 4	1 0	2	-6 -2	3P	%	2-2	1009
23 Kameron Mo 1 Anthony Wali	G Gusty G ver	33:32 37:36 12:34	7-11 6-13 2-5	0-0 3-6 0-1	1-1 5-5 0-0	3 0	3 3	6 3 4	3 1 4	4 4 1	15 20 4	0 4	0 2 0	1 4 1	1 0	1 0	-6 -2 4	SP' FT' GM FG	%	2-2 28-67	1009 41.89
23 Kameron Mo 1 Anthony Wali 4 Bensley Jose	Gusty G ker ph	33:32 37:36 12:34 18:05	7-11 6-13 2-5 1-10	0-0 3-6 0-1 0-2	1-1 5-5 0-0 0-0	3 0 1 2	3 3 0	6 3 4 2	3 1 4 2	4 4 1 0	15 20 4 2	0 4 1 0	0 2 0 0	1 4 1 1	0 0	2	6248	3P FT GM FG 3P	% 1% 1%	2-2 28-67 6-17	1009 41.89 35.39
23 Kameron Mo 1 Anthony Wali 4 Bensley Jose 55 Wooga Popla	Gusty G ker ph	33:32 37:36 12:34	7-11 6-13 2-5	0-0 3-6 0-1	1-1 5-5 0-0	3 0 1 2	3 3 0 0	6 3 4 2	3 1 4	4 4 1	15 20 4 2 0	0 4	0 0 0	1 4 1	1 0	1 0	-6 -2 4	3P FT GM FG 3P FT	% P% T% %	2-2 28-67 6-17 9-9	1009 41.89 35.39 100.09
23 Kameron Mo 1 Anthony Wali 4 Bensley Jose 55 Wooga Popla Team	Gusty G ker ph	33:32 37:36 12:34 18:05	7-11 6-13 2-5 1-10 0-1	0-0 3-6 0-1 0-2 0-0	1-1 5-5 0-0 0-0 0-0	3 0 1 2 0	3 3 0 0	6 3 4 2 0 3	3 1 4 2 2	4 4 1 0	15 20 4 2 0	0 4 1 0	0 2 0 0 0	1 4 1 1 0	1 0 0 0 0	2 1 0 1 1	6 2 4 8 3	3P FT GM FG 3P FT	% P% T% %	2-2 28-67 6-17 9-9	1009 41.89 35.39 100.09
23 Kameron Mo 1 Anthony Wali 4 Bensley Jose 55 Wooga Popla	Gusty G ker ph	33:32 37:36 12:34 18:05	7-11 6-13 2-5 1-10	0-0 3-6 0-1 0-2	1-1 5-5 0-0 0-0 0-0	3 0 1 2	3 3 0 0	6 3 4 2 0 3	3 1 4 2 2	4 4 1 0	15 20 4 2 0	0 4 1 0 0	0 2 0 0 0	1 4 1 1 0	1 0 0 0 0	2 1 0 1 1	6248	3P FT GM FG 3P FT	% P% T% %	2-2 28-67 6-17 9-9	1009 41.89 35.39 100.09
23 Kameron Mo 1 Anthony Wali 4 Bensley Jose 55 Wooga Popla Team	Gusty G ker ph	33:32 37:36 12:34 18:05	7-11 6-13 2-5 1-10 0-1	0-0 3-6 0-1 0-2 0-0	1-1 5-5 0-0 0-0 9-9	3 0 1 2 0 2	3 3 0 0 1	6 3 4 2 0 3	3 1 4 2 2	4 4 1 0 1	15 20 4 2 0 0 71	0 4 1 0 0	0 2 0 0 0 0	1 4 1 1 0	1 0 0 0 0	2 1 0 1 1 6	6 2 4 8 3	3P FT GM FG 3P FT	% P% T% %	2-2 28-67 6-17 9-9	1009 41.89 35.39 100.09
23 Kameron Mo 1 Anthony Wali 4 Bensley Jose 55 Wooga Popla Team Totals	Gusty G Gusty G ver ph	33:32 37:36 12:34 18:05 04:36	7-11 6-13 2-5 1-10 0-1 28-67	0-0 3-6 0-1 0-2 0-0 6-17	1-1 5-5 0-0 0-0 0-0	3 0 1 2 0 2	3 3 0 0 1	6 3 4 2 0 3 33	3 1 4 2 2 21	4 4 1 0 1 15	15 20 4 2 0 0 71	0 4 1 0 0 13	0 0 0 0 0 6	1 4 1 1 0	1 0 0 0 0	2 1 0 1 1 6 ds::N	6 2 4 8 3	3P FT GM FG 3P FT	% P% T% %	2-2 28-67 6-17 9-9	1009 41.89 35.39 100.09
23 Kameron Mo 1 Anthony Wali 4 Bensley Jose 55 Wooga Popla Team Totals  Biggest lead	Gusty G Gusty G oer pph r	33:32 37:36 12:34 18:05 04:36 M	7-11 6-13 2-5 1-10 0-1 28-67	0-0 3-6 0-1 0-2 0-0 6-17	1-1 5-5 0-0 0-0 0-0	3 0 1 2 0 2	3 3 0 0 1	6 3 4 2 0 3 33 33	3 1 4 2 2 21	4 4 1 0 1	15 20 4 2 0 0 71	0 4 1 0 0	0 0 0 0 0 6 echr	1 4 1 1 0 7 nical	1 0 0 0 0 Fou	2 1 0 1 1 6 ds::N	6 2 4 8 3	3P FT GM FG 3P FT	% P% T% %	2-2 28-67 6-17 9-9	1009 41.89 35.39 100.09
23 Kameron Mo 1 Anthony Wali 4 Bensley Jose 55 Wooga Popla Team Totals  Biggest lead	Gusty G Gusty G oor ph r UVA 9 (2 <sup>nd</sup> 12:13) 11(2 <sup>nd</sup> 12:13)	33:32 37:36 12:34 18:05 04:36	7-11 6-13 2-5 1-10 0-1 28-67	0-0 3-6 0-1 0-2 0-0 Foil Turn	1-1 5-5 0-0 0-0 0-0	3 0 1 2 0 2 11	3 3 0 0 1 22	6 3 4 2 0 3 33	3 1 4 2 2 21	4 4 1 0 1	15 20 4 2 0 0 71	0 4 1 0 0	0 0 0 0 0 6	1 4 1 1 0	1 0 0 0 0 Fou	2 1 0 1 1 6 ds::N	6 2 4 8 3	3P FT GM FG 3P FT	% P% T% %	2-2 28-67 6-17 9-9	1009 41.89 35.39 100.09
23 Kameron Mo 1 Anthony Wali 4 Bensley Jose 55 Wooga Popla Team Totals  Biggest lead Best Scoring Run	Gusty G Gusty G oer pph r UVA 9 (2 <sup>nd</sup> 12:13) 11(2 <sup>nd</sup> 12:13)	33:32 37:36 12:34 18:05 04:36 M 10 (2 <sup>nd</sup> 11(2 <sup>nd</sup>	7-11 6-13 2-5 1-10 0-1 28-67	0-0 3-6 0-1 0-2 0-0 6-17 Poir Tur Pair Sec	1-1 5-5 0-0 0-0 0-0 9-9	3 0 1 2 0 2 11	3 3 0 0 1 22	6 3 4 2 0 3 33 33	3 1 4 2 2 2 21 10 42	4 4 1 0 1 15	15 20 4 2 0 0 71	0 4 1 0 0 13	0 0 0 0 0 6 echr	1 4 1 1 0 7 nical	1 0 0 0 0 0	2 1 0 1 1 6 ds::N	6 2 4 8 3	3P FT GM FG 3P FT	% P% T% %	2-2 28-67 6-17 9-9	30.09 1009 41.89 35.39 100.09 aunds: 0,



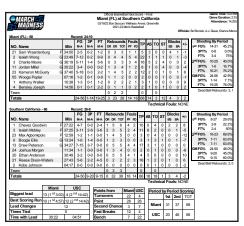


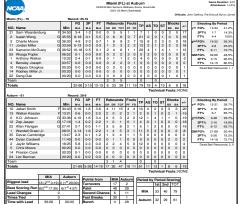
NC	24																					
								202	1-22 Me	n s sa	LE KOT	DBII					omca	ls: Ted	Valenti	ne, Dert 1	Smith, Ton	y Henders
tiam	i (FL) - 81		Re	cord: 21															_			
				FG	3P	FT	R	ebo	unds	Fo	uls	TP	AS	то	ет	Blo	ocks	+/-			ng By P	
	Name		Min	M-A	M-A	M-A		00		PF						85	DA			FG%	15-27	55.69
	Sam Waarder		33:17	5-7	3-5	3-3	0	5		2	2	16	4	1	2	0	0	14		3PT%	5-11	45.59
2	Isaiah Wong	G		9-16	5-9	4-4	2	5		1	2	27	1	1	2	0	2	9		FT%	5-8	62.59
3	Charlie Moore		34:15	4-8	0-1	0-0	1	0		1	2	8	5	3	1	0	0	5	2 <sup>nd</sup>	FG%	16-28	57.19
	Jordan Miller		31:35		0.0	2-3	3	3		2	2	18	1	0	1	0	0	6		3PT%	5-10	50.09
	Kameron Mc0		26:45	4-9	2-5	0-0	0	0		4	0	10	4	2	2	0	0	15		FT%	4.4	1009
	Anthony Walk		14:21	0-0	0-0	0-2	0	0		1	1	0	0	1	1	0	0	3	GM	FG%	31-55	56.49
4	Bensley Jose		19:40	1-4	0-1	0-0	0	6		1	0	2	0	2	0	1	0	-2		3PT%	10-21	47.69
	Wooga Poplar		04:54	0-1	0-0	0-0	0	0		0	0	0	0	0	0	0	0	6		FT%	9-12	75.09
	Rodney Miller	Jr.	00:47	0-0	0.0	0-0	0	0		0	0	0	0	0	0	0	0	-1		Dead	Ball Reb	ounds: 2,
Tear							1	2				0		0								
Tota	ıls			31-55	10-21	9-12	7	21	1 28	12	9	81	15	10	9	1	2	11				
	on College - 70		Re	cord: 11	-18 (6-1	13)							Te	echn	ical	Fou	ls::N	ONE				
	on College - 70		Re	cord: 11	-18 (6-1 3P	13) FT	Re	bou	ınds	Fou	ıls	70	_		_	Fou		_	_	Shooti	ng By P	eriod
NO.	Name		Min	FG M-A	3P M-A	FT N-A	OR	DR	тот	PF I	FD	TP	_	то	ST	Blo	cks BA	+/-	1 <sup>st</sup>	FG%	10-26	38.59
NO.	Name Quinten Post	F	Min 25:02	FG M-A 5-6	3P M-A 0-1	M-A 0-0	on 2	DR 4	TOT 6	pr i	0	10	AS 1	TO 2	ST 0	Blo ns	cks BA 0	+/-	şat	FG% 3PT%	10-26	38.59
NO. 12 33	Name Quinten Post James Karnik	C	Min 25:02 32:03	FG M-A 5-6 5-6	3P M-A 0-1 0-1	FT M-A 0-0 3-4	OR 2 4	DR 4	тот 6 7	2	0 4	10	AS 1 3	TO 2 1	ST 0 0	Blo ns 1	cks BA 0	+/- -11 -16	şst	FG% 3PT% FT%	10-26 1-9 4-8	38.59 11.19 509
NO. 12 33 3	Name Quinten Post James Karnik Jaeden Zacke	ry G	Min 25:02 32:03 28:27	FG M-A 5-6 5-6 3-8	3P M-A 0-1 0-1 1-2	FT M-A 0-0 3-4 0-0	0R 2 4 0	9 3 3	6 7 3	2 1 3	0 4 2	10 13 7	AS 1 3 2	TO 2 1 2 2	ST 0 0 2	Blo ns 1 0	O O O	+/- -11 -16 -1	1 <sup>st</sup> 2 <sup>nd</sup>	FG% 3PT% FT% FG%	10-26 1-9 4-8 18-30	38.59 11.19 509 60.09
NO. 12 33 3 5	Name Quinten Post James Karnik Jaeden Zacke DeMarr Langi	ry G	Min 25:02 32:03 28:27 31:54	FG M-A 5-6 5-6 3-8 2-7	3P M-A 0-1 0-1 1-2 0-0	FT M-A 0-0 3-4 0-0 2-4	OR 2 4 0 2	9 4 3 3 2	тот 6 7 3 4	2 1 3 0	0 4 2 3	10 13 7 6	AS 1 3 2 4	TO 2 1	ST 0 0 2 0	Blo ns 1 0 0	Cks BA 0 0 0	+/- -11 -16 -1	1 <sup>st</sup> 2 <sup>nd</sup>	FG% SPT% FT% FG% SPT%	10-26 1-9 4-8 18-30 5-8	38.59 11.19 509 60.09 62.59
NO. 12 33 3 5	Name Quinten Post James Karnik Jaeden Zacke DeMarr Langi Makai Ashton	try G ord G -Langford G	Min 25:02 32:03 28:27 31:54 36:46	FG M-A 5-6 5-6 3-8 2-7 8-15	3P M-A 0-1 0-1 1-2 0-0 3-6	FT M-A 0-0 3-4 0-0 2-4 2-4	OR 2 4 0 2 0	DR 4 3 3 2 4	7 3 4 4	2 1 3 0 2	0 4 2 3 2	10 13 7 6 21	AS 1 3 2 4 1	TO 2 1 2 3 1	ST 0 0 2 0 2	Blo 0 0 0 0	0 0 0 0 0	+/- -11 -16 -1 -11	1 <sup>nt</sup>	FG% 3PT% FT% FG% 3PT% FT%	10-26 1-9 4-8 18-30 5-8 4-6	38.59 11.19 509 60.09 62.59 66.79
NO. 12 33 3 5 11 51	Name Quinten Post James Karnik Jaeden Zacke DeMarr Langl Makai Ashton Brevin Gallow	try G ord G -Langford G	Min 25:02 32:03 28:27 31:54 36:46 26:48	FG M-A 5-6 5-6 3-8 2-7 8-15 4-9	3P M-A 0-1 0-1 1-2 0-0 3-6 2-5	FT M-A 0-0 3-4 0-0 2-4 2-4 1-2	OR 2 4 0 2 0 0	3 3 2 4 1	TOT 6 7 3 4 4 1	2 1 3 0 2	0 4 2 3 2	10 13 7 6 21	AS 1 3 2 4 1 3	TO 2 1 2 3 1	ST 0 0 2 0 2 0	Blo 0 0 0 0 0	0 0 0 0 1 0	+/11 -16 -1 -11 -11 -16	2 <sup>nd</sup>	FG% 3PT% FT% FG% 3PT% FT% FG%	10-26 1-9 4-8 18-30 5-8 4-6 28-56	38.59 11.19 509 60.09 62.59 66.79 50.09
NO. 12 33 3 5 11 51	Name Quinten Post James Karnik Jaeden Zacke DeMarr Langl Makai Ashton Brevin Gallow Kanye Jones	ord G Langford G ay	Min 25:02 32:03 28:27 31:54 36:46 26:48 07:41	FG M-A 5-6 5-6 3-8 2-7 8-15 4-9 0-1	3P M-A 0-1 1-2 0-0 3-6 2-5 0-0	FT M-A 0-0 3-4 0-0 2-4 2-4 1-2 0-0	OR 2 4 0 2 0 0	DR 4 3 3 2 4 1 1	TOT 6 7 3 4 4 1 1 1	2 1 3 0 2 1 0	0 4 2 3 2 1 0	10 13 7 6 21 11 0	AS 1 3 2 4 1 3 0	TO 2 1 2 3 1	0 0 2 0 2 0	Blo 0 0 0 0	0 0 0 0 1 0 0 0 0	+/11 -16 -1 -11 -11 -6 -4	2 <sup>nd</sup> GM	FG% 3PT% FT% FG% 3PT% FG% 3PT%	10-26 1-9 4-8 18-30 5-8 4-6 28-56 6-17	38.59 11.19 509 60.09 62.59 68.79 50.09 35.39
NO. 12 33 3 5 11 51 4 24	Name Quinten Post James Karnik Jaeden Zacke DeMarr Langf Makai Ashton Brevin Gallow Kanye Jones Gianni Thomp	ord G Langford G ay	Min 25:02 32:03 28:27 31:54 36:46 26:48	FG M-A 5-6 5-6 3-8 2-7 8-15 4-9	3P M-A 0-1 0-1 1-2 0-0 3-6 2-5	FT M-A 0-0 3-4 0-0 2-4 2-4 1-2	OR 2 4 0 2 0 0 1	3 3 2 4 1 1	TOT 6 7 3 4 4 1 1 1 1	2 1 3 0 2 1 0	0 4 2 3 2	10 13 7 6 21 11 0	AS 1 3 2 4 1 3	TO 2 1 2 3 1 1 1 1 1	ST 0 0 2 0 2 0	Blo 0 0 0 0 0	0 0 0 0 1 0	+/11 -16 -1 -11 -11 -16	2 <sup>nd</sup> GM	FG% 3PT% FG% 3PT% FG% 3PT% FG% 3PT% FT%	10-26 1-9 4-8 18-30 5-8 4-6 28-56 6-17 8-14	38.59 11.19 509 60.09 62.59 66.79 50.09 35.39 57.19
NO. 12 33 5 11 51 4 24 Tear	Name Quinten Post James Karnik Jaeden Zacke DeMarr Langli Makai Ashton Brevin Gallow Kanye Jones Gianni Thomp	ord G Langford G ay	Min 25:02 32:03 28:27 31:54 36:46 26:48 07:41	FG 8-A 5-6 5-6 3-8 2-7 8-15 4-9 0-1 1-4	3P M-A 0-1 1-2 0-0 3-6 2-5 0-0 0-2	FT M-A 0-0 3-4 0-0 2-4 2-4 1-2 0-0 0-0	OR 2 4 0 2 0 1 1	3 3 2 4 1 1 0	707 6 7 3 4 4 1 1 1	2 1 3 0 2 1 0	0 4 2 3 2 1 0 0	10 13 7 6 21 11 0 2	AS 1 3 2 4 1 3 0	TO 2 1 2 3 1 1 1 1 1 0	ST 0 0 2 0 2 0 0 0 0	Blo 0 0 0 0 0 1	0 0 0 0 1 0 0 0 0	+/11 -16 -1 -11 -11 -6 -4 -5	2 <sup>nd</sup> GM	FG% 3PT% FG% 3PT% FG% 3PT% FG% 3PT% FT%	10-26 1-9 4-8 18-30 5-8 4-6 28-56 6-17 8-14	38.59 11.19 509 60.09 62.59 66.79 50.09 35.39 57.19
NO. 12 33 5 11 51 4 24 Tear	Name Quinten Post James Karnik Jaeden Zacke DeMarr Langli Makai Ashton Brevin Gallow Kanye Jones Gianni Thomp	ord G Langford G ay	Min 25:02 32:03 28:27 31:54 36:46 26:48 07:41	FG 8-A 5-6 5-6 3-8 2-7 8-15 4-9 0-1 1-4	3P M-A 0-1 1-2 0-0 3-6 2-5 0-0	FT M-A 0-0 3-4 0-0 2-4 2-4 1-2 0-0 0-0	OR 2 4 0 2 0 0 1	3 3 2 4 1 1 0	TOT 6 7 3 4 4 1 1 1 1	2 1 3 0 2 1 0	0 4 2 3 2 1 0 0	10 13 7 6 21 11 0	AS 1 3 2 4 1 3 0 0 0	TO 2 1 2 3 1 1 1 1 1 0 12	ST 0 0 2 0 2 0 0 0	Blo 0 0 0 0 0 1	0 0 0 0 1 0 0 0 1	+/11 -16 -1 -11 -11 -6 -4 -5	2 <sup>nd</sup> GM	FG% 3PT% FG% 3PT% FG% 3PT% FG% 3PT% FT%	10-26 1-9 4-8 18-30 5-8 4-6 28-56 6-17 8-14	38.59 11.19 509 60.09 62.59 66.79 50.09 35.39 57.19
NO. 12 33 5 11 51 4 24 Tear	Name Quinten Post James Karnik Jaeden Zacke DeMarr Langli Makai Ashton Brevin Gallow Kanye Jones Gianni Thomp	cry G ord G -Langford G ay	Min 25:02 32:03 28:27 31:54 36:46 26:48 07:41 11:19	FG M-A 5-6 5-6 3-8 2-7 8-15 4-9 0-1 1-4 28-56	3P M-A 0-1 1-2 0-0 3-6 2-5 0-0 0-2	FT M-A 0-0 3-4 0-0 2-4 2-4 1-2 0-0 0-0	OR 2 4 0 2 0 1 1	3 3 2 4 1 1 0	707 6 7 3 4 4 1 1 1	2 1 3 0 2 1 0	0 4 2 3 2 1 0 0	10 13 7 6 21 11 0 2	AS 1 3 2 4 1 3 0 0 0	TO 2 1 2 3 1 1 1 1 1 0	ST 0 0 2 0 2 0 0 0	Blo 0 0 0 0 0 1	0 0 0 0 1 0 0 0 1	+/11 -16 -1 -11 -11 -6 -4 -5	2 <sup>nd</sup> GM	FG% 3PT% FG% 3PT% FG% 3PT% FG% 3PT% FT%	10-26 1-9 4-8 18-30 5-8 4-6 28-56 6-17 8-14	38.59 11.19 509 60.09 62.59 66.79 50.09 35.39 57.19
NO. 12 33 5 11 51 4 24 Tear	Name Quinten Post James Karnik Jaeden Zacke DeMarr Langi Makai Ashton Brevin Gallow Kanye Jones Gianni Thompi Ils	cry G ord G -Langford G ay son	Min 25:02 32:03 28:27 31:54 36:46 26:48 07:41 11:19	FG M-A 5-6 5-6 3-8 2-7 8-15 4-9 0-1 1-4 28-56	3P M-A 0-1 1-2 0-0 3-6 2-5 0-0 0-2	FT M-A 0-0 3-4 0-0 2-4 2-4 1-2 0-0 0-0 8-14	OR 2 4 0 2 0 0 1 1 1 10	DR 4 3 3 2 4 1 1 0 0 18	7 3 4 4 1 1 1 1 28	2 1 3 0 2 1 0	0 4 2 3 2 1 0 0	10 13 7 6 21 11 0 2 70	AS 1 3 2 4 1 3 0 0 0 14	TO 2 1 2 3 1 1 1 1 1 0 12	ST 0 0 2 0 2 0 0 0 0 4 ical	Blo 0 0 0 0 0 1	0 0 0 0 1 0 0 0 1 ls::N	+/11 -16 -1 -11 -11 -6 -4 -5	2 <sup>nd</sup> GM	FG% 3PT% FG% 3PT% FG% 3PT% FG% 3PT% FT%	10-26 1-9 4-8 18-30 5-8 4-6 28-56 6-17 8-14	38.59 11.19 509 60.09 62.59 66.79 50.09 35.39 57.19
NO. 12 33 3 5 11 51 4 24 Tear	Name Quinten Post James Karnik Jaeden Zacke DeMarr Langi Makai Ashton Brevin Gallow Kanye Jones Gianni Thomp Ils	cory G ord G -Langford G ay son MIA 19 (2 <sup>rd</sup> 11:25)	Min 25:02 32:03 28:27 31:54 36:46 26:48 07:41 11:19	FG M-A 5-6 5-6 3-8 2-7 8-15 4-9 0-1 1-4 28-56	3P M-A 0-1 0-1 1-2 0-0 3-6 2-5 0-0 0-2 Foint Turns	FT M-A 0-0 3-4 0-0 2-4 1-2 0-0 0-0 8-14	OR 2 4 0 2 0 0 1 1 1 10	98 4 3 3 2 4 1 1 0 0	TOT 6 7 3 4 4 1 1 1 1 28	2 1 3 0 2 1 0 0 9	0 4 2 3 2 1 0 0	10 13 7 6 21 11 0 2 70	AS 1 3 2 4 1 3 0 0 0 14	TO 2 1 2 3 1 1 1 1 1 0 12 schn	ST 0 0 2 0 2 0 0 0 0 4 ical	Blo 0 0 0 0 0 1	0 0 0 0 1 0 0 0 0 1 ls::N	+/11 -16 -1 -11 -11 -6 -4 -5	2 <sup>nd</sup> GM	FG% 3PT% FG% 3PT% FG% 3PT% FG% 3PT% FT%	10-26 1-9 4-8 18-30 5-8 4-6 28-56 6-17 8-14	38.59 11.19 509 60.09 62.59 66.79 50.09 35.39 57.19
NO. 12 33 3 5 11 51 4 24 Tear Total	Name Quinten Post James Karnik Jaeden Zacke DeMarr Langi Makai Ashton Brevin Gallow Kanye Jones Gianni Thomp n sest lead	cry G ord G -Langford G ay son	Min 25:02 32:03 28:27 31:54 36:46 26:48 07:41 11:19	FG M-A 5-6 5-6 3-8 2-7 8-15 4-9 0-1 1-4 28-56	3P M-A 0-1 0-1 1-2 0-0 3-6 2-5 0-0 0-2 Foint Turni Paint	FT M-A 0-0 3-4 0-0 2-4 1-2 0-0 0-0 8-14 s fror	OR 2 4 0 2 0 0 1 1 1 10	98 4 3 3 2 4 1 1 0 0 18	7 3 4 4 1 1 1 1 28 WIIA 21 36	2 1 3 0 2 1 0 0 9	0 4 2 3 2 1 0 0 12	10 13 7 6 21 11 0 2 0 70	AS 1 3 2 4 1 3 0 0 0 14 To	TO 2 1 2 3 1 1 1 1 1 0 12 echn	0 0 2 0 2 0 0 0 dical	800 0 0 0 0 0 1 1 2 Four TC	0 0 0 0 0 1 1 0 0 0 0 1 ls::N	+/11 -16 -1 -11 -11 -6 -4 -5	2 <sup>nd</sup> GM	FG% 3PT% FG% 3PT% FG% 3PT% FG% 3PT% FT%	10-26 1-9 4-8 18-30 5-8 4-6 28-56 6-17 8-14	38.59 11.19 509 60.09 62.59 66.79 50.09 35.39 57.19
NO. 12 33 3 5 11 51 4 24 Tear Tota	Name Cuinten Post James Karnik Jaeden Zacke DeMarr Langi Makai Ashton Brevin Gallow Kanye Jones Gianni Thomp n ils gest lead t Scoring Run d Changes	Cory G ord G -Langford G ay sson  MIA 19 (2 <sup>rd</sup> 11:25) 9(1 <sup>st</sup> 16:23)	Min 25:02 32:03 28:27 31:54 36:46 26:48 07:41 11:19	FG M-A 5-6 5-6 3-8 2-7 8-15 4-9 0-1 1-4 28-56	3P M-A 0-1 1-2 0-0 3-6 2-5 0-0 0-2 6-17 Point Turni Paint Seco	FT M-A 0-0 3-4 0-0 2-4 1-2 0-0 0-0 8-14 stror	0R 2 4 0 2 0 0 1 1 10	98 4 3 3 2 4 1 1 0 0 18	TOT 6 7 3 4 4 1 1 1 1 28 WILA 21 36 8	2 1 3 0 2 1 0 0 0 9	0 4 2 3 2 1 0 0 12	10 13 7 6 21 11 0 2 70	AS 1 3 2 4 1 3 0 0 14 To	TO 2 1 2 3 1 1 1 1 1 0 12 echn	ST 0 0 2 0 2 0 0 0 4 ical	Blo BS 1 0 0 0 0 0 0 1 1 2 Four	0 0 0 0 0 1 1 0 0 0 0 1 ls::N	+/11 -16 -1 -11 -11 -6 -4 -5	2 <sup>nd</sup> GM	FG% 3PT% FG% 3PT% FG% 3PT% FG% 3PT% FT%	10-26 1-9 4-8 18-30 5-8 4-6 28-56 6-17 8-14	38.59 11.19 509 60.09 62.59 66.79 50.09 35.39 57.19
NO. 12 33 3 5 11 51 4 24 Tear Tota Bigg	Name Quinten Post James Karnik Jaeden Zacke DeMarr Langi Makai Ashton Brevin Gallow Kanye Jones Gianni Thomp n sest lead	cory G ord G -Langford G ay son MIA 19 (2 <sup>rd</sup> 11:25)	Min 25:02 32:03 28:27 31:54 36:46 26:48 07:41 11:19	FG M-A 5-6 5-6 3-8 2-7 8-15 4-9 0-1 1-4 28-56 C (9:29) 8:38)	3P M-A 0-1 0-1 1-2 0-0 3-6 2-5 0-0 0-2 Foint Turni Paint	FT M-A 0-0 3-4 0-0 2-4 1-2 0-0 0-0 8-14 s from the strong	0R 2 4 0 2 0 0 1 1 10	98 4 3 3 2 4 1 1 0 0 18 18	101 6 7 3 4 4 1 1 1 1 1 28	2 1 3 0 2 1 0 0 9	0 4 2 3 2 1 0 0 12	10 13 7 6 21 11 0 2 0 70	AS 1 3 2 4 1 3 0 0 0 14 To	TO 2 1 2 3 1 1 1 1 1 0 12 schn	0 0 2 0 2 0 0 0 dical	800 0 0 0 0 0 1 1 2 Four TC	0 0 0 0 0 0 0 0 0 0 0 0 0 0 0 0 0 0 0	+/11 -16 -1 -11 -11 -6 -4 -5	2 <sup>nd</sup> GM	FG% 3PT% FG% 3PT% FG% 3PT% FG% 3PT% FT%	10-26 1-9 4-8 18-30 5-8 4-6 28-56 6-17 8-14	88.59 11.19 509 60.09 62.59 50.09 35.39 57.19 bunds: 3,





76 Waarden Wong ie Moore n Miller	burg F G	Min 34:30	cord: 23		2022 Ne						ooklyn,									Attenda	
Waarden Wong ie Moore n Miller	G	Min 34:30	FG										-								
Waarden Wong ie Moore n Miller	G	Min 34:30	FG	-10								rourie				Officia	as: Der	Smith, Jan	nie Luc	kie, Tony	Henders
Waarden Wong ie Moore n Miller	G	34:30																			
Waarden Wong ie Moore n Miller	G	34:30		3P	FT	Rel	bout	nds	For	ıls	TP	AS	то	~*	Blo	cks	+/-	Sh	ooting	g By Po	riod
Wong ie Moore n Miller	G		16-A	M-A	M-A	OR	DR	тот	PF	FD	IP	AS	10	51	BS	BA	+/-	1 <sup>81</sup> FG	86	15-33	45.59
ie Moore n Miller		20-59	3-6	2.5	0.2	1	2	3	4	2	8	7	0	2	2	0	3	3P	T%	5-11	45.59
n Miller	G		1-11	0.3	5-7	2	0	2	5	4	7	0	1	0	0	3	11	FT	%	1-5	209
		38:35	6-12	3-6	0-0	0	1	1	3	2	15	8	1	1	0	1	-3	2nd FG	96	16-33	48.59
	G	36:56	8-15	0-0	1-2	5	8	13	4	1	17	1	1	3	0	3	-1	3P	T%	3-10	30.09
ron McG	iusty G	37:51	11-19	2-5	0-1	1	6	7	3	2	24	1	2	0	0	1	-2	FT	8	5-7	71.49
ny Walki	DF .	09:11	2-3	1-2	0.0	0	0	0	1	0	5	0	0	0	0	0	-12	GM FG	% :	31-66	47.09
ey Josep	sh	07:53	0.0	0-0	0-0	0	1	1	1	0	0	0	0	0	0	0	-11	3P	T%	8-21	38.19
a Poplar		05:06	0-0	0-0	0-0	0	0	0	0	1	0	0	0	0	0	0	-5	FT	%	6-12	50.09
			•	•		2	2	4			0		1					D	ead Bo	all Rebo	unds: 2,
			31-66	8-21	6-12	11	20	31	21	12	76	17	6	6	2	8	-4				
												т.	sche	ical	Eou	ls::N	ONE				
			cont- 26											-			011				
		ne	FG.	30	FT			inds		unis	_			_	D.	ocks		- Ch		o By Pi	
,		Min	M.A	M-A	M.A			TOT		FD		AS	то	ST	85	BA	+/-	est EG		15-31	48.49
eli Moore	ı.lr F		6-12	1-4	4-4	4	2	6	2	3	17	2	4		3	0	3	39		3.9	33.39
Rancher			8-10	0-1	2-4	4	7	11	3	5	18	4	0	1	1	0	10	FT		3.3	1009
riffin		30:04	7-12	4-6	3-4	0	7	7	3	4	21	0	0	0	0	0	1	and FG	~	14.27	51.99
Williams	Ċ		4-8	0-0	1.2	2	8	10	1	1	9	0	1	0	3	1	-4	2 PG		2.10	20.09
r Keels	G		1.7	0-4	2.2	0	1	1	1	3	4	3	2	1	0	0	0	FT		14-19	73.79
v Roach		22:18	3-8	0.3	3-4	1	2	3	0	4	9	0	2	0	0	1	4	GM EG		29.58	50.09
			0-0	0-0	2.2	0	0	0	2	1	2	0	0	0	1	0	3	3P		5.19	26.39
		05-27											0	0	0	0	3	FT		17.22	77.39
John		05:37	0-0	0-1	0.0	0	0			0	0	0									
				0-1	0-0	0	0	0	0	0	0	0	1		_		-		ead R	all Raty	
John			0-1		-	1	1	0	0	Ť	0	Ť	1	3	8	2			ead B	all Rebo	
John			0-1		-	1	1	0	0	Ť	0	9	1	3	8	2	4		ead B	all Rebo	
John		02:57	0-1 29-58		-	1	1	0	0	Ť	0	9	1				4		ead B	all Rebo	
John Baker	Miami	02:57 Du	0-1 29-58 ke	5-19	17-22	12	28	40	12	21	80	9 Te	1 10 echr	ical	Fou	ls::N	4		ead B	all Rebo	
John Baker	Miami 11 (1 <sup>st</sup> 13:56)	02:57 Du	0-1 29-58 ke	5-19 Poin	17-22	12	1 28 Mi	40	12	21	80	9 Te	1 10 echr	riod	Fou	ls::N	4		ead B	all Rebo	
John Baker		02:57 Du	0-1 29-58 ke 11:31)	5-19 Poin	17-22	12	1 28 Mi	0 2 40	0 12 Duk	21	0 80 Peri	9 Te	1 10 echr y Pe 1st	riod 2n	Soo	ring OT	4		ead B	all Rebo	
John Baker	11 (1 <sup>st</sup> 13:56)	02:57  Du 7 (2 <sup>nd</sup> 8(1 <sup>st</sup>	0-1 29-58 ke 11:31)	5-19 Poin Turn Pain	17-22	12	1 28 Mi	0 2 40 ami	0 12 Duk	21	80	9 Te	1 10 echr	riod	Soo	ls::N	4		ead B	all Rebo	
John Baker ad ng Run	11 (1 <sup>st</sup> 13:56) 8(1 <sup>st</sup> 16:35)	Du 7 (2 <sup>nd</sup> 8(1 <sup>st</sup>	0-1 29-58 ke 11:31)	5-19 Poin Turn Pain Seco	17-22 ts from	1 12 ano	1 28 Mi	0 2 40 ami	0 12 0 0 0 0 44	21	0 80 Peri	9 Tod b	1 10 echr y Pe 1st	riod 2n	Soo	ring OT	4		ead B	all Rebo	
John Bake	er	Miami	or 02:57	29-58 Miami Duke	29-58   5-19	29-58   5-19   17-22     Miami	02:57 0-1 0-1 0-0 0 29:58 5-19 17:22 12  Miami Duke Points from	02-57 0-1 0-1 0-0 0 0 0 1 1 1 1 29-58 5-19 17-22 12 28	29-58   5-19   17-22   12 28 40    Miami Duke   Points from Miami Duke	29-58   5-19   17-22   12 28 40   12	29-58   5-19   17-22   12 28 40   12 21   Miami   Duke   Points from   Miami Duke	1 1 2 0 0   29-58   5-19   17-22   12 28 40   12 21 80	1 1 2 0	29-58   5-19   17-22   12 28 40   12 21 80 9   10   Techr	29-58   5-19   17-22   12 28 40   12 21   80 9   10 3   Technical   Miami   Duke   Points from   Miami   Duke   Period by Period	29-58   5-19   17-22   12   28   40   12   21   80   9   10   3   8	29-58   5-19   17-22   12   28   40   12   21   80   9   10   3   8   2	1 1 2   0   1   1   2   2   29.58   5-19   17-22   12 28 40   12 21   80 9   10 3 8 2 4   1   20   20   20   20   20   20   20	29-58   5-19   17-22   12 28 40   12 21 80 9   10 3   8 2 4	1   2   0   1     Dead 8   D	1   2   0   1   3   2   4





								al Bask owa Si												me: 0:59 F aration: 2:
NC	20.0						00	12522 U				p								
	-							2021-2	2 Men's	Daske	rball					0.00	atau Pie	aug Sirmons, DJ	Constant	
nwa 5	81 - 56		Ber	nord: 22.	.13											UIIIU	aus. 10.	and services, no	Carrena	m, see Co
				FG	3P	FT	Rel	hound	s Fo	ents					Bloc	ks		Shooti	ng By P	eriod
NO.	Name		Min	M-A	M-A	M-A	OR	DR TO	T PF	FD	TP	AS	то	ST		DA	+/-	sat FG%	13-30	43.39
5	Aliaz Kunc	F	28:44	1-5	0-1	0.0	2	7 9	5	1	2	2	1	0	2	0	2	3PT%	1-8	12.59
12	Robert Jones	F	17:41	3-7	0-0	0.2	4	3 7	3	1	6	1	0	0	0	2	-3	FT%	2-4	509
23	Tristan Enarus	na F	02:37	0.0	0-0	0.0	0	0 0	0	0	0	0	1	0	0	0	-4	2nd FG%	12-38	31.65
1	Izaiah Brockin	ngton G	36:55	5-15	1-4	0.0	1	6 7	2	3	11	2	4	1	0	1	-20	3PT%	3-14	21.4
11	Tyrese Hunter	r G	31:19	6-14	1-4	0.0	0	4 4		2	13	7	2	3	1	3	-18	FT%	0-0	05
	Gabe Kalsche	our	36:22	6-16	1-6	0.0	2	2 4	. 2	3	13	1	6	1	0	1	-7	GM FG%	25-68	36.89
	Caleb Grill		24:11	1-6	1-6	0.0	1	0 1		0	3	2	0	1	0	0	-12	3PT%	4-22	18.29
4	George Condi	ist	17:04	3-4	0-0	2-2	4	0 4	2	2	8	1	2	0	1	0	-13	FT%	2-4	50.0
3	Tre Jackson		05:07	0-1	0-1	0.0	0	1 1	1	0	0	0	0	0	0	0	5	Dead	Ball Reb	ounds: 2
Tean	n				•		2	3 5			0		2							
Tota				25-68		2-4	16	26 4	2 18	12	56	16 T	18 echn	6 ical	Foul:		-14 ONE			
	ils i (FL) - 70		Rec	25-68 cord: 26-		2-4 FT		26 4		12 ouls		Т	echn	ical		s::N	ONE	Shooti	ng By P	eriod
tiami	i (FL) - 70 Name		Rec	ord: 26-	-10		Re		ds F		56 TP	Т		ical	Foul	s::N		Shooti	ng By Pi 13-27	
NO.	i (FL) - 70 Name Sam Waarder		Min 35:48	ord: 26	-10 3P M-A 3-7	FT	Re on	eboun	ds F	ouls	TP	AS 5	TO 2	ical	Foul	s::Ni	ONE			48.1
NO.	i (FL) - 70  Name Sam Waarder Isaiah Wong	G	Min 35:48	FG M-A	-10 3P M-A	FT M-A	Re	eboun	ds F	ouls F FD	TP 13 7	AS 5	TO 2	ST	Foul:	s::Ni	one +/*	1st FG%	13-27	48.1 41.7
NO.	i (FL) - 70  Name Sam Waarder Isaiah Wong Charlie Moore	G G	Min 35:48 39:05 37:37	FG M-A 5-9	-10 3P M-A 3-7 1-5 1-5	FT M-A 0-0 0-2 2-2	0 2 1	ebouni 8 2	ds F ot P 8 2 4 3 2 3	ouls F FD ! 5 ! 4	TP	AS 5 3 9	TO 2 1 3	ST 1	Blooms 83	s::Ni	+/* 15 13 13	1st FG% 3PT%	13-27 5-12	48.1 41.7 20
NO. 21 2 3	i (FL) - 70  Name Sam Waarder Isaiah Wong Charlie Moore Jordan Miller	G G	Min 35:48 39:05 37:37	FG M-A 5-9 3-11	3P M-A 3-7 1-5 1-5 0-0	FT M-A 0-0 0-2	Re on 0	ebouni 8 2	ds F	ouls F FD	TP 13 7 7 16	AS 5	TO 2 1 3	ST 1	Blooms 3 0	s::Ni oks BA 0 1 0	+/- 15 13 13	1 <sup>st</sup> FG% 3PT% FT%	13-27 5-12 1-5	48.1 41.7 20 44.8
NO. 21 2 3 11 23	i (FL) - 70  Name  Sam Waarder Isalah Wong Charlie Moore Jordan Miller Kameron McC	G G Gusty G	Min 35:48 39:05 37:37	FG M-A 5-9 3-11 2-8	-10 3P M-A 3-7 1-5 1-5	FT M-A 0-0 0-2 2-2	0 2 1	ebours 8 2 1 4	ds F ot P 8 2 4 3 2 3	ouls 5 1 4 1 2	TP 13 7 7	AS 5 3 9	TO 2 1 3 1 4	ST 1 1	Blooms 85 0	0 1 0 0 2	+/* 15 13 13	1 <sup>st</sup> FG% 3PT% FT% 2 <sup>nd</sup> FG%	13-27 5-12 1-5 13-29	48.1° 41.7° 20 44.8° 28.6°
NO. 21 2 3 11 23 55	i (FL) - 70  Name Sam Waarder Isalah Wong Charlie Moore Jordan Miller Kameron McC Wooga Poplar	G G G Gusty G	Min 35:48 39:05 37:37 34:32 36:31 01:51	FG M-A 5-9 3-11 2-8 6-6 10-18 0-1	3P M-A 3-7 1-5 1-5 0-0 4-7 0-0	FT M-A 0-0 0-2 2-2 4-6 3-4 0-0	0 2 1 3 0 0	8 2 1 4 6 0	ds F ot P 8 2 4 3 2 3 7 1 6 0	F FD: 5	TP 13 7 7 16 27 0	AS 5 3 9 2 1 0	TO 2 1 3 1 4 0	ST 1 1 1 4 0	Blooms 3 0 0	0 1 0 0 2 0	+/- 15 13 13	1 <sup>st</sup> FG% 3PT% FT% 2 <sup>nd</sup> FG% 3PT% FT% GM FG%	13-27 5-12 1-5 13-29 4-14 8-9 26-56	48.1 41.7 20 44.8 28.6 88.9 46.4
NO. 21 2 3 11 23 55 4	i (FL) - 70  Name Sam Waarder Isalah Wong Charlie Moore Jordan Miller Kameron McC Wooga Poplar Bensley Josep	G G G Gusty G r ph	Min 35:48 39:05 37:37 34:32 36:31 01:51 04:56	5-9 3-11 2-8 6-6 10-18 0-1	3P MA 3-7 1-5 1-5 0-0 4-7 0-0 0-1	FT M-A 0-0 0-2 2-2 4-6 3-4 0-0 0-0	0 2 1 3 0 0 0 0	8 2 1 4 6 0 0	ds F or P 8 2 4 3 2 3 7 1 6 0 0 1	ouls 5 5 1 4 1 2 3 1 4 0 0	TP 13 7 7 16 27 0	AS 5 3 9 2 1 0 1	TO 2 1 3 1 4 0 1	ST 1 1 1 4 0 1	Blooms 0 0 2	0 1 0 0 2 0 0	+/- 15 13 13 17 17 0 -1	1 <sup>n1</sup> FG% 3PT% FT% 2 <sup>nd</sup> FG% 3PT% FT% GM FG% 3PT%	13-27 5-12 1-5 13-29 4-14 8-9 26-56 9-26	48.1 41.7 20 44.8 28.6 88.9 46.4 34.6
NO. 21 2 3 11 23 55 4	i (FL) - 70  Name  Sam Waarder Isalah Wong Charlie Moore Jordan Miller Kameron McC Wooga Poplar Wooga Poplar Anthony Walk	G G G Gusty G r ph	Min 35:48 39:05 37:37 34:32 36:31 01:51	FG M-A 5-9 3-11 2-8 6-6 10-18 0-1	3P M-A 3-7 1-5 1-5 0-0 4-7 0-0	FT M-A 0-0 0-2 2-2 4-6 3-4 0-0	0 2 1 3 0 0	8 2 1 4 6 0 0 3	ds F or P 8 2 4 3 2 3 7 1 6 0 0 1 0 2 3 0	ouls 5 5 1 4 1 2 3 1 4 0 0	TP 13 7 16 27 0 0	AS 5 3 9 2 1 0	TO 2 1 3 1 4 0 1 1 1	ST 1 1 1 4 0	Blooms 0 0 2	0 1 0 0 2 0	+/- 15 13 13 17 17	1 <sup>st</sup> FG% 3PT% FT% 2 <sup>nd</sup> FG% 3PT% FT% GM FG%	13-27 5-12 1-5 13-29 4-14 8-9 26-56	48.1 41.7 20 44.8 28.6 88.9 46.4 34.6
NO. 21 2 3 11 23 55 4	i (FL) - 70  Name  Sam Waarder Isalah Wong Charlie Moore Jordan Miller Kameron McC Wooga Poplar Wooga Poplar Anthony Walk	G G G Gusty G r ph	Min 35:48 39:05 37:37 34:32 36:31 01:51 04:56	5-9 3-11 2-8 6-6 10-18 0-1 0-2	3P MA 3-7 1-5 1-5 0-0 4-7 0-0 0-1	FT M-A 0-0 0-2 2-2 4-6 3-4 0-0 0-0	0 2 1 3 0 0 0 0	8 2 1 4 6 0 0 3	ds F or P 8 2 4 3 2 3 7 1 6 0 0 1	ouls 5 5 1 4 1 2 3 1 4 0 0	TP 13 7 7 16 27 0	AS 5 3 9 2 1 0 1	TO 2 1 3 1 4 0 1	ST 1 1 1 4 0 1	Blooms 0 0 2	0 1 0 0 2 0 0	+/- 15 13 13 17 17 0 -1	1 <sup>el</sup> FG% 3PT% FT% 2 <sup>ed</sup> FG% 3PT% FT% GM FG% 3PT% FT%	13-27 5-12 1-5 13-29 4-14 8-9 26-56 9-26	48.1 41.7 20 44.8 28.6 88.9 46.4 34.6 64.3
NO. 21 2 3 11 23 55 4	i (FL) - 70  Name  Sam Waarder Isaiah Wong Charlie Moore Jordan Miller Kameron McC Wooga Poplar Bensley Josej Anthony Walk	G G G Gusty G r ph	Min 35:48 39:05 37:37 34:32 36:31 01:51 04:56	FG M-A 5-9 3-11 2-8 6-6 10-18 0-1 0-1 0-2	3P MA 3-7 1-5 1-5 0-0 4-7 0-0 0-1	FT M-A 0-0 0-2 2-2 4-6 3-4 0-0 0-0	Recommon 0 2 1 3 0 0 0 0 1	8 2 1 4 6 0 0 3 3 3	ds F 0T P 8 2 4 3 2 3 7 1 6 0 0 1 0 2 3 0	ouls 5 5 1 4 1 2 3 1 4 0 0	TP 13 7 7 16 27 0 0 0 0	AS 5 3 9 2 1 0 1	TO 2 1 3 1 4 0 1 1 1	ST 1 1 1 4 0 1	Blooms 0 0 2	0 1 0 0 2 0 0	+/- 15 13 13 17 17 0 -1	1 <sup>el</sup> FG% 3PT% FT% 2 <sup>ed</sup> FG% 3PT% FT% GM FG% 3PT% FT%	13-27 5-12 1-5 13-29 4-14 8-9 26-56 9-26 9-14	48.1 41.7 20 44.8 28.6 88.9 46.4 34.6 64.3
NO. 21 2 3 11 23 55 4 1 Tean	i (FL) - 70  Name  Sam Waarder Isaiah Wong Charlie Moore Jordan Miller Kameron McC Wooga Poplar Bensley Josej Anthony Walk	G G G Gusty G r ph	Min 35:48 39:05 37:37 34:32 36:31 01:51 04:56	5-9 3-11 2-8 6-6 10-18 0-1 0-2	3P MA 3-7 1-5 1-5 0-0 4-7 0-0 0-1	FT 0-0 0-2 2-2 4-6 3-4 0-0 0-0	Recommon 0 2 1 3 0 0 0 0 1	8 2 1 4 6 0 0 3 3 3	ds F 0T P 8 2 4 3 2 3 7 1 6 0 0 1 0 2 3 0	F FD 2 5 1 4 2 1 2 1 3 1 4 1 0 0 1 0 0	TP 13 7 7 16 27 0 0 0 0	AS 5 3 9 2 1 0 1 0	TO 2 1 3 1 4 0 1 1 1 1 1 1 1 1 1 1 1 1 1 1 1 1 1	ST 1 1 1 4 0 1 2	Blooms 3 0 0 2 0 0 1 1 1	0 1 0 0 2 0 0 1 1 4	+/- 15 13 17 17 17 0 -1 -4	1 <sup>el</sup> FG% 3PT% FT% 2 <sup>ed</sup> FG% 3PT% FT% GM FG% 3PT% FT%	13-27 5-12 1-5 13-29 4-14 8-9 26-56 9-26 9-14	48.1 41.7 20 44.8 28.6 88.9 46.4 34.6 64.3
NO. 21 2 3 11 23 55 4 1 Tean	i (FL) - 70  Name  Sam Waarder Isaiah Wong Charlie Moore Jordan Miller Kameron McC Wooga Poplar Bensley Josej Anthony Walk	G G G Gusty G r ph	Min 35:48 39:05 37:37 34:32 36:31 01:51 04:56	5-9 3-11 2-8 6-6 10-18 0-1 0-2 26-56	-10 3P M-A 3-7 1-5 1-5 0-0 4-7 0-0 0-1 0-1 9-26	FT MA 0-0 0-2 2-2 4-6 3-4 0-0 0-0 0-0 9-14	Recommon 0 2 1 3 0 0 0 0 1 7	8 2 1 4 6 0 0 3 3 27 3	ds F or P 8 2 4 3 7 1 6 0 0 1 0 2 3 3 4 1:	iouls 5 F FD 2 5 1 4 1 2 3 3 1 4 1 0 0 1 0 0 1 0 0 1 0	TP 13 7 7 16 27 0 0 0 0	AS 5 3 9 2 1 0 1 0 T	TO 2 1 3 1 4 0 1 1 1 1 1 1 1 4 echn	ST 1 1 1 1 4 0 1 2 11 ical	Blooms   3   0   0   2   0   0   1   1     7	0 1 0 0 2 0 0 1 4 4 5::Ni	+/- 15 13 17 17 17 0 -1 -4	1 <sup>el</sup> FG% 3PT% FT% 2 <sup>ed</sup> FG% 3PT% FT% GM FG% 3PT% FT%	13-27 5-12 1-5 13-29 4-14 8-9 26-56 9-26 9-14	48.1 41.7 20 44.8 28.6 88.9 46.4 34.6 64.3
NO. 21 2 3 11 23 55 4 1 Team	i (FL) - 70  Name Sam Waarder Isalah Wong Charlie Moore Jordan Miller Kameron McC Wooga Poplar Wooga Poplar Anthony Walk n	G G G G G G G G G G G G G G G G G G G	Min 35:48 39:05 37:37 34:32 36:31 01:51 04:56 09:40	5-9 3-11 2-8 6-6 10-18 0-1 0-2 26-56	3P MA 3-7 1-5 1-5 0-0 4-7 0-0 0-1	FT M-A 0-0 0-2 2-2 4-6 3-4 0-0 0-0 0-0 9-14	Recommon 0 2 1 3 0 0 0 0 1 7	8 2 1 4 6 0 0 3 3 3	ds F 0T P 8 2 4 3 2 3 7 1 6 0 0 1 0 2 3 0	iouls 5 F FD 2 5 1 4 1 2 3 3 1 4 1 0 0 1 0 0 1 0 0 1 0	TP 13 7 7 16 27 0 0 0 0	AS 5 3 9 2 1 0 1 0 1 T	TO 2 1 3 1 4 0 1 1 1 1 1 1 1 1 1 Period	ST 1 1 1 1 4 0 1 2 11 ical	Foul: Blooms 3 0 0 2 0 1 1 7 Foul:	0 1 0 0 2 0 0 1 4 4 5::Ni	+/- 15 13 17 17 17 0 -1 -4	1 <sup>el</sup> FG% 3PT% FT% 2 <sup>ed</sup> FG% 3PT% FT% GM FG% 3PT% FT%	13-27 5-12 1-5 13-29 4-14 8-9 26-56 9-26 9-14	48.1 41.7 20 44.8 28.6 88.9 46.4 34.6 64.3
NO. 21 2 3 11 23 55 4 1 Team	i (FL) - 70  Name Sam Waarder Isalah Wong Charlie Moore Jordan Miller Kameron McC Wooga Poplar Wooga Poplar Anthony Walk n	Gusty G	Min 35:48 39:05 37:37 34:32 36:31 01:51 04:56 09:40	FG MA 5-9 3-11 2-8 6-6 10-18 0-1 0-2 26-56	-10 3P M-A 3-7 1-5 1-5 0-0 4-7 0-0 0-1 0-1 9-26	FT M-A 0-0 0-2 2-2 4-6 3-4 0-0 0-0 0-0 9-14	Recommon 0 2 1 3 0 0 0 0 1 7	8 2 1 4 6 0 0 3 3 27 3	ds F 8 2 4 3 7 1 6 0 0 1 0 2 3 3 0 4 1:	F F0 1 4 1 2 1 3 3 4 1 0 0 1 0 0 1 0 0	13 7 7 16 27 0 0 0 0 0 0 0 7	AS 5 3 9 2 1 0 1 0 1 T T T T T T T T T T T T T T T	TO 2 1 3 1 4 0 1 1 1 1 1 1 1 1 1 2 rechri	ST 1 1 1 1 4 0 1 2	Blooms   3	0 1 0 0 2 0 0 1 4 4 5::Ni	+/- 15 13 17 17 17 0 -1 -4	1 <sup>el</sup> FG% 3PT% FT% 2 <sup>ed</sup> FG% 3PT% FT% GM FG% 3PT% FT%	13-27 5-12 1-5 13-29 4-14 8-9 26-56 9-26 9-14	48.1 41.7 20 44.8 28.6 88.9 46.4 34.6 64.3
NO. 21 2 3 11 23 55 4 1 Team Total	i (FL) - 70  Name Sam Waarder Sam Waarder Jordan Miller Kameron McC Wooga Poplar Bensley Jose Anthony Wak n jest lead I Scoring Run I Changes	Gusty G	Min 35:48 39:05 37:37 34:32 36:31 01:51 04:56 09:40 MIA 4 (2 <sup>nd</sup> 2 7(1 <sup>st</sup> 18:	5-9 3-11 2-8 6-6 10-18 0-1 0-1 0-2 26-56	-10 3P M-A 3-7 1-5 1-5 0-0 4-7 0-0 0-1 0-1 9-26	FT M-A 0-0 0-2 2-2 4-6 3-4 0-0 0-0 9-14 from yers	Recommon 0 2 1 3 0 0 0 0 1 1 7	8 2 1 4 6 6 0 0 3 3 27 3 IST 8 32	ds F 8 2 4 3 2 3 7 1 6 0 0 1 0 2 3 0 4 1 MIA	F F0 1 4 1 2 1 3 3 4 1 0 0 1 0 0 1 0 0	TP 13 7 7 16 27 0 0 0 0	AS 5 3 9 2 1 0 1 0 1 T	TO 2 1 3 1 4 0 1 1 1 1 1 1 1 1 1 Period	ST 1 1 1 1 4 0 1 2	Foul: Blooms 3 0 0 2 0 1 1 7 Foul:	0 1 0 0 2 0 0 1 4 4 5::Ni	+/- 15 13 17 17 17 0 -1 -4	1 <sup>el</sup> FG% 3PT% FT% 2 <sup>ed</sup> FG% 3PT% FT% GM FG% 3PT% FT%	13-27 5-12 1-5 13-29 4-14 8-9 26-56 9-26 9-14	48.1 41.7 20 44.8 28.6 88.9 46.4 34.6 64.3
NO. 21 2 3 11 23 55 4 1 Team Total	Name Sam Waarder Isalah Wong Charle Moore Jordan Miller Kameron McC Wooga Poplas Bensley Josep Anthony Wak Is Is	G G G G G G G G G G G G G G G G G G G	Min 35:48 39:05 37:37 34:32 36:31 01:51 04:56 09:40 MIA 4 (2 <sup>nd</sup> 2 7(1 <sup>st</sup> 18:	5-9 3-11 2-8 6-6 10-18 0-1 0-2 26-56	-10 3P M-A 3-7 1-5 1-5 0-0 4-7 0-0 0-1 0-1 9-26	FT M-A 0-0 0-2 2-2 4-6 3-4 0-0 0-0 9-14 from yers	80 00 2 1 3 0 0 0 0 1 7	8 2 1 4 6 6 0 0 3 3 27 3 IST 8 32	ds F  8 2 3  7 1 1  6 0 1  0 1 2  MIA  114  28	F F0	13 7 7 16 27 0 0 0 0 0 0 0 7	AS 5 3 9 2 1 0 1 0 1 T T T T T T T T T T T T T T T	TO 2 1 3 1 4 0 1 1 1 1 1 1 1 1 1 2 rechri	ST 1 1 1 1 4 0 1 2 III III III III III III III III III	Blooms   3	0 1 0 0 2 0 0 1 4 4 5::Ni	+/- 15 13 17 17 17 0 -1 -4	1 <sup>el</sup> FG% 3PT% FT% 2 <sup>ed</sup> FG% 3PT% FT% GM FG% 3PT% FT%	13-27 5-12 1-5 13-29 4-14 8-9 26-56 9-26 9-14	48.1° 41.7° 20° 44.8° 28.6° 88.9° 46.4° 34.6° 64.3°

#### SPECIALTY STATS

							5	PECI	ALIT	31 <i>F</i>	112								
Date	Oppon.	W/L	Big	.Lead	Ties	Lead	Lead	.Time	Tied	Off	Turn.	ln	.Paint	2nd	.Chan.	Fast.	Brk.	Benc	hPts
			UM	OPP		Chng	UM	OPP		UM	OPP	UM	OPP	UM	OPP	UM	OPP	UM	OPP
11/9	Canisius	W	17	N/A	2	0	39:04	0:00	0:56	10	15	42	32	15	8	16	11	22	14
11/13	UCF	L	2	17	0	1	0:35	39:14	0:11	25	8	32	24	12	17	8	7	17	40
11/16	@ FAU	W	16	0	1	0	39:34	0:00	0:26	11	10	26	34	4	9	13	9	26	15
11/21	FAMU	W	30	0	0	0	38:58	0:00	1:02	13	11	36	32	20	14	11	15	24	7
11/25	v. Dayton	L	4	18	4	3	3:52	31:52	4:16	19	7	30	30	8	3	12	11	31	20
11/26	v. UNT	W	6	14	5	10	9:49	24:03	6:08	12	5	34	18	6	8	13	4	0	22
11/28	v. 'Bama	L	9	34	2	7	16:47	21:21	1:52	16	25	28	38	4	15	9	17	9	34
12/1	@ PSU	W	8	5	6	11	26:16	6:54	6:50	8	2	20	32	5	7	7	3	8	7
12/4	Clemson*	W	7	9	3	1	2:55	35:41	1:24	21	10	24	36	3	18	8	3	13	19
12/8	Lipscomb	W	19	3	3	6	33:11	3:18	3:31	17	13	44	30	5	7	12	18	5	28
12/12	v. Ford	W	14	4	6	11	29:11	6:23	4:26	11	10	34	26	6	9	12	15	14	16
12/20	Stetson	W	20	0	1	0	38:49	0:00	1:11	14	4	26	24	14	3	16	3	17	16
12/29	NC St.*	W	11	8	5	10	17:08	18:33	4:19	10	8	40	38	10	21	17	24	18	27
1/1	Wake*	W	15	0	0	0	39:20	0:00	0:40	17	11	38	48	6	14	7	4	12	14
1/5	'Cuse*	W	8	18	2	9	13:27	26:05	0:28	25	11	22	34	12	13	18	3	19	3
1/8	@Duke*	W	8	8	10	15	18:54	14:18	6:48	17	2	52	38	12	14	8	16	10	12
1/11	@FSU*	L	8	4	5	11	32:03	5:31	2:26	21	15	20	32	8	17	6	2	0	25
1/18	UNC*	W	33	3	1	1	36:42	2:32	0:46	30	5	24	30	11	11	13	4	10	21
1/22	FSU*	L	0	26	0	0	0:00	38:46	1:14	20	10	26	40	9	8	11	6	4	21
1/26	@VT*	W	11	6	9	14	23:22	9:40	6:58	23	8	30	20	10	8	16	3	4	23
1/29	@GT*	W	19	1	2	4	38:50	0:44	0:26	16	12	28	34	8	4	15	24	12	16
2/2	ND*	L	4	14	4	3	3:39	33:50	2:31	8	6	26	44	6	8	11	6	17	7
2/5	@UVA*	L	3	21	2	3	4:53	33:52	1:15	17	12	40	36	6	8	13	7	6	9
2/9	GT*	W	11	14	7	6	15:03	20:34	4:23	15	11	36	30	6	6	18	6	4	22
2/12	@Wake*	W	5	13	8	6	9:49	26:12	3:59	19	0	36	36	5	5	13	8	15	13
2/16	@UofL*	W	12	3	0	3	36:29	2:12	1:19	6	10	38	46	10	9	10	4	8	15
2/19	UVA*	L	10	9	6	5	19:32	16:36	3:52	10	3	42	24	6	7	15	1	6	21
2/22	@Pitt*	W	30	0	0	0	39:31	0:00	0:29	30	13	44	30	3	13	10	9	19	5
2/26	VT*	L	8	9	7	5	24:24	10:28	5:08	25	15	36	36	5	11	10	0	31	30
3/2	@BC*	W	19	2	1	1	37:10	1:40	1:10	21	12	36	36	8	12	12	6	2	13
3/5	@'Cuse*	W	5	18	1	2	1:31	36:58	1:31	15	10	42	16	10	15	9	8	2	1
3/10	v. BC	W	5	7	8	7	21:05	16:57	6:58	18	9	44	40	8	11	18	8	4	15
3/11	v. Duke	L	11	7	7	4	15:34	18:36	5:50	11	6	34	44	8	13	8	11	5	11
3/18	v. USC	W	13	4	5	12	30:22	4:51	4:47	22	4	28	26	3	7	12	4	7	22
3/20	v. Auburn	W	18	0	0	0	39:28	0:00	0:32	17	2	48	28	6	11	30	1	4	28
3/25	v. ISU	W	14	1	2	2	38:37	0:16	1:07	14	8	28	32	10	11	8	6	0	24
<u>n/a</u>	TOTALS	<u> 25-10</u>	Hi 33	Hi 34	125	173	835:54	507:57	101:09	604	323	1,214	1,174	288	375	425	287	405	636
<u>n/a</u>	ACC	14-6	Hi 33	Hi 26	73	99	414:42	334:12	51:06	366	184	680	684	154	222	240	144	212	317



### 2021-22 Miami (FL) Men's Basketball Team Game-by-Game All games

Page 1/1 **as of Mar 26, 2022** 

				Total		3-Pointe	ers	Free th	rows		Reb	ounds								
Opponent	Date	Score		FG-FGA	PCT	3FG-3FGA	PCT	FT-FTA	PCT	OFF	DEF	тот	AVG	PF	Α	то	BLK	STL	PTS	AVG
Canisius	11/09/2021	77-67	W	29-60	.483	5-17	.294	14-22	.636	11	31	42	42.0	17	20	13	6	10	77	77.0
UCF	11/13/2021	89-95	L	26-57	.456	6-26	.231	31-39	.795	9	14	23	32.5	24	11	9	1	11	89	83.0
at Fla. Atlantic	11/16/2021	68-66	W	18-51	.353	2-10	.200	30-38	.789	9	27	36	33.7	21	4	10	2	2	68	78.0
Florida A&M	11/21/2021	86-59	W	31-62	.500	10-27	.370	14-21	.667	16	33	49	37.5	16	17	13	6	6	86	80.0
vs Dayton	11/25/2021	60-76	L	23-60	.383	4-20	.200	10-12	.833	6	18	24	34.8	14	8	9	0	9	60	76.0
vs North Texas	11/26/2021	69-63	W	26-48	.542	4-12	.333	13-16	.813	2	22	24	33.0	12	8	9	5	6	69	74.8
vs Alabama	11/28/2021	64-96	L	23-50	.460	4-17	.235	14-20	.700	4	19	23	31.6	16	6	13	2	8	64	73.3
at Penn St.	12/01/2021	63-58	W	25-58	.431	9-25	.360	4-5	.800	5	22	27	31.0	15	13	8	1	6	63	72.0
Clemson	12/04/2021	80-75	W	27-55	.491	11-25	.440	15-17	.882	4	17	21	29.9	14	18	8	6	7	80	72.9
Lipscomb	12/08/2021	76-59	W	33-64	.516	6-20	.300	4-5	.800	4	31	35	30.4	12	18	10	8	11	76	73.2
vs Fordham	12/12/2021	72-66	W	26-59	.441	5-16	.313	15-19	.789	10	31	41	31.4	15	8	11	0	4	72	73.1
Stetson	12/20/2021	82-72	W	28-62	.452	14-29	.483	12-20	.600	14	22	36	31.8	9	20	6	2	8	82	73.8
NC State	12/29/2021	91-83	W	31-56	.554	10-19	.526	19-26	.731	6	26	32	31.8	15	15	9	4	7	91	75.2
Wake Forest	01/01/2022	92-84	W	32-52	.615	9-18	.500	19-27	.704	3	21	24	31.2	16	19	9	2	9	92	76.4
Syracuse	01/05/2022	88-87	W	29-65	.446	11-30	.367	19-24	.792	13	21	34	31.4	13	16	10	2	14	88	77.1
at Duke	01/08/2022	76-74	W	32-70	.457	4-16	.250	8-11	.727	10	20	30	31.3	16	8	5	4	15	76	77.1
at Florida St.	01/11/2022	64-65	L	24-52	.462	9-21	.429	7-10	.700	6	19	25	30.9	17	15	11	5	10	64	76.3
North Carolina	01/18/2022	85-57	W	29-63	.460	13-28	.464	14-22	.636	8	31	39	31.4	13	16	4	1	10	85	76.8
Florida St.	01/22/2022	60-61	L	20-54	.370	7-25	.280	13-17	.765	8	19	27	31.2	15	9	10	4	7	60	75.9
at Virginia Tech	01/26/2022	78-75	W	29-53	.547	11-18	.611	9-10	.900	5	17	22	30.7	13	14	10	4	10	78	76.0
at Georgia Tech	01/29/2022	73-62	W	22-53	.415	8-25	.320	21-25	.840	7	31	38	31.0	17	13	16	0	8	73	75.9
Notre Dame	02/02/2022	64-68	L	26-60	.433	8-25	.320	4-6	.667	7	26	33	31.1	12	17	6	4	5	64	75.3
at Virginia	02/05/2022	58-71	L	27-50	.540	4-17	.235	0-0	.000	4	15	19	30.6	8	14	13	4	13	58	74.6
Georgia Tech	02/09/2022	79-70	W	27-56	.482	5-22	.227	20-26	.769	9	22	31	30.6	15	19	12	2	10	79	74.8
at Wake Forest	02/12/2022	76-72	W	30-58	.517	7-18	.389	9-14	.643	4	23	27	30.5	17	12	7	2	11	76	74.8
at Louisville	02/16/2022	70-63	W	28-61	.459	7-25	.280	7-9	.778	8	30	38	30.8	10	16	10	3	6	70	74.6
Virginia	02/19/2022	71-74	L	28-67	.418	6-17	.353	9-9	1.000	11	22	33	30.9	21	13	6	2	7	71	74.5
at Pittsburgh	02/22/2022	85-64	W	32-58	.552	9-20	.450	12-16	.750	6	24	30	30.8	17	15	12	2	12	85	74.9
Virginia Tech	02/26/2022	70-71	L	28-56	.500	6-16	.375	8-13	.615	8	13	21	30.5	12	16	9	1	16	70	74.7
at Boston College	03/02/2022	81-70	W	31-55	.564	10-21	.476	9-12	.750	7	21	28	30.4	12	15	10	1	9	81	74.9
at Syracuse	03/05/2022	75-72	W	29-56	.518	3-18	.167	14-18	.778	6	28	34	30.5	15	19	10	6	7	75	74.9
vs Boston College	03/10/2022	71-69	Wot	30-56	.536	6-19	.316	5-8	.625	7	21	28	30.4	13	14	13	3	8	71	74.8
vs Duke	03/11/2022	76-80	L	31-66	.470	8-21	.381	6-12	.500	11	20	31	30.5	21	17	6	2	6	76	74.8
vs Southern California	03/18/2022	68-66	W	24-56	.429	1-14	.071	19-25	.760	3	23	26	30.3	14	14	3	4	12	68	74.6
vs Auburn	03/20/2022	79-61	W	32-66	.485	3-15	.200	12-15	.800	6	33	39	30.6	11	19	4	6	10	79	74.7
vs Iowa St.	03/25/2022	70-56	W	26-56	.464	9-26	.346	9-14	.643	7	27	34	30.7	12	21	14	7	11	70	74.6
Total		2686		992-2081	.477	254-738	.344	448-603	.743	264	840	1104	30.7	530	517	338	114	321	2686	74.6
Opponents		2527		950-2077	.457	280-812	.345	347-504	.688	367	899	1266	35.2	554	545	504	123	183	2527	70.2

#### Miami (FL) Averages

Games Played	Points/ game	FG Pct	3FG Pct	FT Pct	Rebounds/ game	Assists/ game	Turnovers/ game	Assist/Turnover ratio	Steals/ game	Blocks/ game
36	74.6	47.7	34.4	74.3	30.7	14.4	9.4	1.5	8.9	3.2



### 2021-22 Miami (FL) Men's Basketball Team High/Low Analysis All games

Page 1/4 as of Mar 26, 2022

Miami (FL) - Game Highs

Miami (FL) - Game Highs			
POINTS	92		Wake Forest (01/01/2022)
	91		NC State (12/29/2021)
	89		UCF (11/13/2021)
	88		Syracuse (01/05/2022)
	86		Florida A&M (11/21/2021)
FIELD GOALS MADE	33		Lipscomb (12/08/2021)
	32		vs Auburn (N) (03/20/2022)
	32		at Pittsburgh (02/22/2022)
	32		at Duke (01/08/2022)
	32		Wake Forest (01/01/2022)
FIELD GOAL ATTEMPTS	70		at Duke (01/08/2022)
	67		Virginia (02/19/2022)
FIELD GOAL PERCENTAGE	.615	(32-52)	Wake Forest (01/01/2022)
	.564	(31-55)	at Boston College (03/02/2022)
3 PT FG MADE	14		Stetson (12/20/2021)
	13		North Carolina (01/18/2022)
3 PT FG ATTEMPTS	30		Syracuse (01/05/2022)
	29		Stetson (12/20/2021)
3 PT FG PERCENTAGE	.611	(11-18)	at Virginia Tech (01/26/2022)
	.526	(10-19)	NC State (12/29/2021)
FREE THROWS MADE	31		UCF (11/13/2021)
	30		at Fla. Atlantic (11/16/2021)
FREE THROW ATTEMPTS	39		UCF (11/13/2021)
	38		at Fla. Atlantic (11/16/2021)
FREE THROW PERCENTAGE	1.000	(9-9)	Virginia (02/19/2022)
	.900	(9-10)	at Virginia Tech (01/26/2022)
REBOUNDS	49		Florida A&M (11/21/2021)
	42		Canisius (11/09/2021)
ASSISTS	21		vs Iowa St. (N) (03/25/2022)
	20		Stetson (12/20/2021)
	20		Canisius (11/09/2021)
STEALS	16		Virginia Tech (02/26/2022)
	15		at Duke (01/08/2022)
BLOCKED SHOTS	8		Lipscomb (12/08/2021)
	7		vs Iowa St. (N) (03/25/2022)
TURNOVERS	16		at Georgia Tech (01/29/2022)
	14		vs Iowa St. (N) (03/25/2022)
FOULS	24		UCF (11/13/2021)
	21		vs Duke (N) (03/11/2022)
	21		Virginia (02/19/2022)
	21		at Fla. Atlantic (11/16/2021)



### 2021-22 Miami (FL) Men's Basketball **Player Highs Analysis** All games

Page 1/4 as of Mar 26, 2022

Miami (FL) - Individual Game Highs			
POINTS	29		Kameron McGusty vs Lipscomb (12/08/2021)
	28		Kameron McGusty vs UCF (11/13/2021)
	27		Kameron McGusty vs Iowa St. (N) (03/25/2022)
	27		Isaiah Wong at Boston College (03/02/2022)
	27		Kameron McGusty vs Stetson (12/20/2021)
FIELD GOALS MADE	12		Kameron McGusty vs Lipscomb (12/08/2021)
	11		Kameron McGusty vs Duke (N) (03/11/2022)
	11		Isaiah Wong vs Wake Forest (01/01/2022)
FIELD GOAL ATTEMPTS	19		Kameron McGusty vs Duke (N) (03/11/2022)
	19		Kameron McGusty vs Lipscomb (12/08/2021)
FIELD GOAL PERCENTAGE (min 5 made)	1.000	(6-6)	Jordan Miller vs Iowa St. (N) (03/25/2022)
THE COME I ENCENTRICE (IIIIII o IIIIuuc)	.857	(6-7)	Charlie Moore vs Wake Forest (01/01/2022)
3 PT FG MADE	6	(0 / /	Charlie Moore vs Syracuse (01/05/2022)
31110 MADE	6		Kameron McGusty vs Stetson (12/20/2021)
3 PT FG ATTEMPTS	10		Charlie Moore vs Syracuse (01/05/2022)
S F I TO ATTEMP 13	9		Isaiah Wong at Boston College (03/02/2022)
	9		Isaiah Wong vs Stetson (12/20/2021)
3 PT FG PERCENTAGE (min 2 made)	1.000	(3-3)	Charlie Moore vs Wake Forest (01/01/2022)
3 FT FG PERCENTAGE (IIIIII 2 IIIade)	1.000	(2-2)	Bensley Joseph at Pittsburgh (02/22/2022)
	1.000		
	1.000	(2-2)	Anthony Walker vs Notre Dame (02/02/2022)
EDEC TUDOWS MADE		(2-2)	Sam Waardenburg at Virginia Tech (01/26/2022)
FREE THROWS MADE	14		Kameron McGusty vs UCF (11/13/2021)
	12		Kameron McGusty at Fla. Atlantic (11/16/2021)
FREE THROW ATTEMPTS	17		Kameron McGusty vs UCF (11/13/2021)
	14	(2.2)	Kameron McGusty at Fla. Atlantic (11/16/2021)
FREE THROW PERCENTAGE (min 3 made)	1.000	(8-8)	Kameron McGusty at Georgia Tech (01/29/2022)
	1.000	(6-6)	Sam Waardenburg vs Georgia Tech (02/09/2022)
	1.000	(6-6)	Isaiah Wong vs Clemson (12/04/2021)
	1.000	(6-6)	Isaiah Wong vs Alabama (N) (11/28/2021)
	1.000	(5-5)	Isaiah Wong vs Auburn (N) (03/20/2022)
	1.000	(5-5)	Jordan Miller at Syracuse (03/05/2022)
	1.000	(5-5)	Kameron McGusty vs Virginia (02/19/2022)
	1.000	(5-5)	Isaiah Wong vs UCF (11/13/2021)
	1.000	(4-4)	Isaiah Wong at Boston College (03/02/2022)
	1.000	(4-4)	Isaiah Wong at Wake Forest (02/12/2022)
	1.000	(4-4)	Jordan Miller at Duke (01/08/2022)
	1.000	(4-4)	Anthony Walker vs Syracuse (01/05/2022)
	1.000	(4-4)	Isaiah Wong at Penn St. (12/01/2021)
	1.000	(4-4)	Kameron McGusty vs Dayton (N) (11/25/2021)
	1.000	(4-4)	Wooga Poplar vs Dayton (N) (11/25/2021)
	1.000	(4-4)	Wooga Poplar vs Florida A&M (11/21/2021)
	1.000	(4-4)	Bensley Joseph at Fla. Atlantic (11/16/2021)
	1.000	(4-4)	Sam Waardenburg vs UCF (11/13/2021)
	1.000	(3-3)	Sam Waardenburg at Boston College (03/02/2022)
	1.000	(3-3)	Sam Waardenburg at Pittsburgh (02/22/2022)
REBOUNDS	13		Jordan Miller vs Duke (N) (03/11/2022)
	13		Jordan Miller at Syracuse (03/05/2022)
ASSISTS	9		Charlie Moore vs Iowa St. (N) (03/25/2022)
	9		Charlie Moore vs Virginia Tech (02/26/2022)
STEALS	7		Jordan Miller at Virginia (02/05/2022)
STEALS	7		Charlie Moore at Duke (01/08/2022)



#### 2021-22 Miami (FL) Men's Basketball Player Highs Analysis All games

Page 2/4 as of Mar 26, 2022

Miami (FL) - Individual Game Highs

Miami (FL) - individual Game nighs		
BLOCKED SHOTS	4	Sam Waardenburg vs Southern California (N) (03/18/2022)
	3	Sam Waardenburg vs Iowa St. (N) (03/25/2022)
	3	Sam Waardenburg vs Boston College (N) (03/10/2022)
	3	Sam Waardenburg at Louisville (02/16/2022)
	3	Sam Waardenburg vs Florida St. (01/22/2022)
	3	Sam Waardenburg at Florida St. (01/11/2022)
	3	Sam Waardenburg at Duke (01/08/2022)
	3	Jordan Miller vs Lipscomb (12/08/2021)
	3	Kameron McGusty vs Lipscomb (12/08/2021)
	3	Anthony Walker vs Canisius (11/09/2021)
	3	Sam Waardenburg vs Canisius (11/09/2021)
TURNOVERS	5	Charlie Moore vs Canisius (11/09/2021)
	4	Kameron McGusty vs Iowa St. (N) (03/25/2022)
	4	Isaiah Wong vs Boston College (N) (03/10/2022)
	4	Jordan Miller at Syracuse (03/05/2022)
	4	Charlie Moore vs Virginia Tech (02/26/2022)
	4	Charlie Moore at Virginia (02/05/2022)
	4	Kameron McGusty at Virginia (02/05/2022)
	4	Isaiah Wong at Georgia Tech (01/29/2022)
	4	Charlie Moore at Georgia Tech (01/29/2022)
	4	Charlie Moore vs Florida St. (01/22/2022)
	4	Kameron McGusty vs Wake Forest (01/01/2022)
	4	Kameron McGusty vs Alabama (N) (11/28/2021)
FOULS	5	Isaiah Wong vs Southern California (N) (03/18/2022)
	5	Isaiah Wong vs Duke (N) (03/11/2022)
	5	Charlie Moore at Georgia Tech (01/29/2022)
	5	Charlie Moore at Florida St. (01/11/2022)
	5	Anthony Walker vs Wake Forest (01/01/2022)
	5	Charlie Moore vs Stetson (12/20/2021)
	5	Anthony Walker vs UCF (11/13/2021)
	5	Jordan Miller vs UCF (11/13/2021)

# Individual Double-Doubles (as of Mar 26, 2022) All games

Kameron McGusty	20 pts, 10 reb; CANISIUS, 11/09/21
Kameron McGusty	18 pts, 12 reb; vs North Texas, 11/26/21
Kameron McGusty	21 pts, 10 reb; vs Alabama, 11/28/21
Kameron McGusty	20 pts, 11 reb; NC STATE, 12/29/21
Kameron McGusty	20 pts 10 reh: NORTH CAROLINA 01/18/

Kameron McGusty 20 pts, 10 reb; NORTH CAROLINA, 01/18/22

Jordan Miller 25 pts, 13 reb; at Syracuse, 03/05/22 Jordan Miller 17 pts, 13 reb; vs Duke, 03/11/22



#### 2021-22 Miami (FL) Men's Basketball Season Schedule/Results & Leaders All games

Page 1/2 **as of Mar 26, 2022** 

#### **Game Records**

Record	Overall	Home	Away	Neutral
ALL GAMES	26-10	10-5	10-2	6-3
CONFERENCE	14-6	6-4	8-2	0-0
NON-CONFERENCE	12-4	4-1	2-0	6-3

#### **Team Results**

ream Result			i			
Date	Opponent		Score		High Points	High Rebounds
11/09/2021	Canisius	W	77-67	3234	(20) MCGUSTY, Kameron	(10) MCGUSTY, Kameron
11/13/2021	UCF	L	89-95	2950	(28) MCGUSTY, Kameron	(5) WONG, Isaiah
11/16/2021	at Fla. Atlantic	W	68-66	2772	(18) WONG, Isaiah	(8) MCGUSTY, Kameron
11/21/2021	Florida A&M	W	86-59	3175	(20) MOORE, Charlie	(8) WAARDENBURG, Sam
11/25/2021	vs Dayton	L	60-76	3514	(10) WONG, Isaiah	(5) MILLER, Jordan
11/26/2021	vs North Texas	W	69-63	3859	(21) WONG, Isaiah	(12) MCGUSTY, Kameron
11/28/2021	vs Alabama	L	64-96	3127	(21) MCGUSTY, Kameron	(10) MCGUSTY, Kameron
12/01/2021	at Penn St.	W	63-58	8221	(14) WAARDENBURG, Sam	(5) MILLER, Jordan
						(5) WONG, Isaiah
12/04/2021	Clemson	W	80-75	3388	(18) WAARDENBURG, Sam	(4) MCGUSTY, Kameron
12/08/2021	Lipscomb	W	76-59	2753	(29) MCGUSTY, Kameron	(7) MILLER, Jordan
12/12/2021	vs Fordham	W	72-66	6978	(18) MOORE, Charlie	(9) MILLER, Jordan
12/20/2021	Stetson	W	82-72	2232	(27) MCGUSTY, Kameron	(11) MILLER, Jordan
12/29/2021	NC State	W	91-83	3014	(25) MILLER, Jordan	(11) MCGUSTY, Kameron
01/01/2022	Wake Forest	W	92-84	3376	(25) WONG, Isaiah	(8) MCGUSTY, Kameron
01/05/2022	Syracuse	W	88-87	4506	(25) MOORE, Charlie	(8) MILLER, Jordan
01/08/2022	at Duke	W	76-74	9314	(18) MOORE, Charlie	(6) POPLAR, Wooga
01/11/2022	at Florida St.	L	64-65	10339	(20) MOORE, Charlie	(9) MCGUSTY, Kameron
01/18/2022	North Carolina	W	85-57	5979	(25) WONG, Isaiah	(10) MCGUSTY, Kameron
01/22/2022	Florida St.	L	60-61	7972	(22) WONG, Isaiah	(6) MILLER, Jordan
01/26/2022	at Virginia Tech	w	78-75	7086	(19) MCGUSTY, Kameron	(7) MILLER, Jordan
	J	'	'		, , , , , , , , , , , , , , , , , , , ,	(7) MCGUSTY, Kameron
01/29/2022	at Georgia Tech	W	73-62	5135	(20) MCGUSTY, Kameron	(8) MILLER, Jordan
02/02/2022	Notre Dame	L	64-68	6363	(18) WONG, Isaiah	(8) WALKER, Anthony
02/05/2022	at Virginia	L	58-71	14089	(21) MCGUSTY, Kameron	(5) WAARDENBURG, Sam
,	•	'				(5) WONG, Isaiah
02/09/2022	Georgia Tech	W	79-70	3866	(19) WAARDENBURG, Sam	(8) WAARDENBURG, Sam
,					'	(8) WALKER, Anthony
02/12/2022	at Wake Forest	W	76-72	7698	(22) MCGUSTY, Kameron	(7) WONG, Isaiah
02/16/2022	at Louisville	W	70-63	12065	(15) MOORE, Charlie	(9) WAARDENBURG, Sam
					(15) WONG, Isaiah	
02/19/2022	Virginia	L	71-74	5596	(20) MCGUSTY, Kameron	(7) WAARDENBURG, Sam
		'				(7) WONG, Isaiah
02/22/2022	at Pittsburgh	W	85-64	7360	(19) MOORE, Charlie	(6) WALKER, Anthony
	<u> </u>				(19) MCGUSTY, Kameron	
02/26/2022	Virginia Tech	L	70-71	5979	(15) MCGUSTY, Kameron	(6) MILLER, Jordan
03/02/2022	at Boston College	w	81-70	4045	(27) WONG, Isaiah	(7) WONG, Isaiah
03/05/2022	at Syracuse	W	75-72	23108	(25) MILLER, Jordan	(13) MILLER, Jordan
03/10/2022	vs Boston College	Wot		11511	(16) MCGUSTY, Kameron	(9) WAARDENBURG, Sam
Date	Opponent		Score	Att.	High Points	High Rebounds
03/11/2022	vs Duke	L	76-80	15994	(24) MCGUSTY, Kameron	(13) MILLER, Jordan
03/18/2022	vs Southern California	w	68-66	14255	(22) WONG, Isaiah	(5) MCGUSTY, Kameron
03/20/2022	vs Auburn	W	79-61	14316	(21) WONG, Isaiah	(9) MOORE, Charlie
03/25/2022	vs Iowa St.	W	70-56	0	(27) MCGUSTY, Kameron	(8) WAARDENBURG, Sam

### **Attendance Summary**

	Games	Attend	Avg/Game
Home	15	64383	4292
Away	12	111232	9269
Neutral	9	73554	8173
Total	36	249169	6921



### 2021-22 Miami (FL) Men's Basketball Combined Team Statistics In Conference games

Page 1/1 as of Mar 06, 2022

**Game Records** Record Overall Home Away Neutral 6-4 6-4 8-2 8-2 ALL GAMES CONFERENCE 0-0 NON-CONFERENCE 0-0 0-0 0-0 0-0

Score by Periods				
Team	1st	2nd	ОТ	тот
Miami (FL)	690	826	0	1516
Opponents	665	753	0	1418

#### **Team Box Score**

···u	III DUX SCUIE																					
Na	Player				Tota	I	3-Poi	nt	F-Thr	ow		Rebo	unds	;								
NO.	Pidyei	GP-GS	MIN	AVG	FG-FGA	FG%	3FG-3FGA	3FG%	FT-FTA	FT%	OFF	DEF	TOT	AVG	PF	DQ	Α	то	BLK	STL	PTS	AVG
23	MCGUSTY, Kameron	20-20	688:32	34.4	118-262	.450	34-96	.354	65-78	.833	11	77	88	4.4	46	0	61	40	4	41	335	16.8
2	WONG, Isaiah	20-19	678:44	33.9	109-246	.443	30-91	.330	58-77	.753	10	77	87	4.4	36	0	41	26	6	19	306	15.3
3	MOORE, Charlie	20-20	654:19	32.7	100-212	.472	35-88	.398	29-40	.725	7	40	47	2.4	56	2	98	42	4	44	264	13.2
11	MILLER, Jordan	19-17	618:06	32.5	95-157	.605	16-44	.364	25-31	.806	41	70	111	5.8	31	0	25	13	10	37	231	12.2
21	WAARDENBURG, Sam	18-17	557:60	31.0	62-115	.539	26-57	.456	28-37	.757	13	64	77	4.3	40	0	37	19	24	18	178	9.9
1	WALKER, Anthony	20-2	286:32	14.3	41-73	.562	3-11	.273	14-23	.609	18	37	55	2.8	34	1	13	17	7	19	99	5.0
4	JOSEPH, Bensley	20-0	291:48	14.6	20-52	.385	11-28	.393	7-9	.778	7	29	36	1.8	24	0	16	14	2	11	58	2.9
55	POPLAR, Wooga	18-0	119:57	6.7	10-23	.435	3-9	.333	4-10	.400	3	19	22	1.2	10	0	4	8	0	3	27	1.5
32	OOSTERBROEK, Thomas	1-0	00:45	0.8	0-0	.000	0-0	.000	1-2	.500	0	0	0	0.0	1	0	0	0	0	0	1	1.0
22	GAK, Deng	15-4	89:25	6.0	5-9	.556	0-0	.000	3-3	1.000	3	7	10	0.7	7	0	4	1	2	1	13	0.9
14	MILLER JR., Rodney	7-1	12:28	1.8	1-1	1.000	0-0	.000	2-2	1.000	1	0	1	0.1	3	0	0	2	0	0	4	0.6
10	GKOGKOS, Filippos	2-0	01:24	0.7	0-0	.000	0-0	.000	0-0	.000	0	1	1	0.5	0	0	0	0	0	0	0	0.0
Tea	im										26	25	51					5				
Tot	:al	20	4000		561-1150	.488	158-424	.373	236-312	.756	140	446	586	29.3	288	3	299	187	59	193	1516	75.8
Op	ponents	20	4000		536-1140	.470	151-437	.346	195-272	.717	206	489	695	34.8	302	5	323	285	67	115	1418	70.9

#### **Team Statistics**

	MIAMI	OP
Scoring	1516	1418
Points per game	75.8	70.9
Scoring margin	+4.9	
Field goals-att	561-1150	536-1140
Field goal pct	.488	.470
3 point fg-att	158-424	151-43
3-point FG pct	.373	.34
3-pt FG made per game	7.9	7.0
Free throws-att	236-312	195-27
Free throw pct	.756	.71
F-Throws made per game	11.8	9.8
Rebounds	586	69
Rebounds per game	29.3	34.
Rebounding margin	-5.5	
Assists	299	32:
Assists per game	15.0	16.2
Turnovers	187	28!
Turnovers per game	9.4	14.
Turnover margin	+4.9	
Assist/turnover ratio	1.6	1.3
Steals	193	11!
Steals per game	9.7	5.8
Blocks	59	6
Blocks per game	3.0	3.4
Winning streak	2	
Home win streak	0	
Attendance	50039	100239
Home games-Avg/Game	10-5004	10-1002
Neutral site-Avg/Game	-	0-0

#### **Team Results**

Date	Opponent		Score	Att.
12/04/2021	Clemson	W	80-75	3388
12/29/2021	NC State	w	91-83	3014
01/01/2022	Wake Forest	w	92-84	3376
01/05/2022	Syracuse	W	88-87	4506
01/08/2022	at Duke	W	76-74	9314
01/11/2022	at Florida St.	L	64-65	10339
01/18/2022	North Carolina	W	85-57	5979
01/22/2022	Florida St.	L	60-61	7972
01/26/2022	at Virginia Tech	w	78-75	7086
01/29/2022	at Georgia Tech	W	73-62	5135
02/02/2022	Notre Dame	L	64-68	6363
02/05/2022	at Virginia	L	58-71	14089
02/09/2022	Georgia Tech	w	79-70	3866
02/12/2022	at Wake Forest	W	76-72	7698
02/16/2022	at Louisville	W	70-63	12065
02/19/2022	Virginia	L	71-74	5596
02/22/2022	at Pittsburgh	w	85-64	7360
02/26/2022	Virginia Tech	L	70-71	5979
03/02/2022	at Boston College	w	81-70	4045
03/05/2022	at Syracuse	W	75-72	23108



### 2021-22 Miami (FL) Men's Basketball **Combined Team Statistics** All games

Page 1/1 **as of Mar 26, 2022** 

Game Records				
Record	Overall	Home	Away	Neutral
ALL GAMES	26-10	10-5	10-2	6-3
CONFERENCE	14-6	6-4	8-2	0-0
NON-CONFERENCE	12-4	4-1	2-0	6-3

Score by Periods				
Team	1st	2nd	ОТ	тот
Miami (FL)	1225	1455	6	2686
Opponents	1150	1373	4	2527

#### **Team Box Score**

NI.	Diaman				Tota		3-Poir	nt	F-Thre	ow		Reb	ounds									
NO.	Player	GP-GS	MIN	AVG	FG-FGA	FG%	3FG-3FGA	3FG%	FT-FTA	FT%	OFF	DEF	TOT	AVG	PF	DQ	Α	то	BLK	STL	PTS	AVG
23	MCGUSTY, Kameron	36-36	1223:44	34.0	228-477	.478	61-168	.363	123-152	.809	24	153	177	4.9	76	0	88	68	9	66	640	17.8
2	WONG, Isaiah	36-35	1217:03	33.8	201-444	.453	46-153	.301	103-138	.746	22	133	155	4.3	65	2	72	49	11	33	551	15.3
3	MOORE, Charlie	36-36	1175:50	32.7	170-376	.452	59-159	.371	55-74	.743	12	85	97	2.7	98	3	170	74	5	73	454	12.6
11	MILLER, Jordan	35-30	1087:02	31.1	146-259	.564	19-65	.292	48-68	.706	74	136	210	6.0	68	1	40	29	20	63	359	10.3
21	WAARDENBURG, Sam	34-33	1029:26	30.3	104-196	.531	40-95	.421	43-62	.694	34	113	147	4.3	74	0	75	35	45	27	291	8.6
1	WALKER, Anthony	36-2	502:39	14.0	71-152	.467	8-32	.250	29-48	.604	26	60	86	2.4	59	2	22	27	16	28	179	5.0
55	POPLAR, Wooga	33-0	278:19	8.4	28-66	.424	6-26	.231	17-24	.708	8	35	43	1.3	21	0	11	15	0	9	79	2.4
4	JOSEPH, Bensley	35-0	464:42	13.3	25-73	.342	15-37	.405	15-18	.833	10	47	57	1.6	38	0	27	23	3	16	80	2.3
14	MILLER JR., Rodney	17-4	76:47	4.5	10-16	.625	0-0	.000	7-9	.778	2	8	10	0.6	13	0	2	3	1	2	27	1.6
22	GAK, Deng	25-4	124:50	5.0	8-14	.571	0-0	.000	7-8	.875	6	11	17	0.7	12	0	5	1	4	2	23	0.9
5	BEVERLY, Harlond	4-0	37:15	9.3	1-7	.143	0-2	.000	0-0	.000	1	6	7	1.8	5	0	5	2	0	2	2	0.5
32	OOSTERBROEK, Thomas	3-0	02:55	1.0	0-0	.000	0-0	.000	1-2	.500	0	0	0	0.0	1	0	0	0	0	0	1	0.3
10	GKOGKOS, Filippos	5-0	04:27	0.9	0-1	.000	0-1	.000	0-0	.000	0	1	1	0.2	0	0	0	0	0	0	0	0.0
Tea	ım										45	52	97					12				
Tot	al	36	7225		992-2081	.477	254-738	.344	448-603	.743	264	840	1104	30.7	530	8	517	338	114	321	2686	74.6
Op	ponents	36	7225		950-2077	.457	280-812	.345	347-504	.688	367	899	1266	35.2	554	12	545	504	123	183	2527	70.2

	MIAMI	OPP
Scoring	2686	2527
Points per game	74.6	70.2
Scoring margin	+4.4	-
Field goals-att	992-2081	950-2077
Field goal pct	.477	.457
3 point fg-att	254-738	280-812
3-point FG pct	.344	.345
3-pt FG made per game	7.1	7.8
Free throws-att	448-603	347-504
Free throw pct	.743	.688
F-Throws made per game	12.4	9.6
Rebounds	1104	1266
Rebounds per game	30.7	35.2
Rebounding margin	-4.5	-
Assists	517	545
Assists per game	14.4	15.1
Turnovers	338	504
Turnovers per game	9.4	14.0
Turnover margin	+4.6	-
Assist/turnover ratio	1.5	1.1
Steals	321	183
Steals per game	8.9	5.1
Blocks	114	123
Blocks per game	3.2	3.4
Winning streak	3	-
Home win streak	0	-
Attendance	64383	111232
Home games-Avg/Game	15-4292	12-9269
Neutral site-Avg/Game	-	9-8173

#### **Team Results**

Date	Opponent		Score	Att.
11/09/2021	Canisius	W	77-67	3234
11/13/2021	UCF	L	89-95	2950
11/16/2021	at Fla. Atlantic	w	68-66	2772
11/21/2021	Florida A&M	w	86-59	3175
11/25/2021	vs Dayton	L	60-76	3514
11/26/2021	vs North Texas	w	69-63	3859
11/28/2021	vs Alabama	L	64-96	3127
12/01/2021	at Penn St.	w	63-58	8221
12/04/2021	Clemson	w	80-75	3388
12/08/2021	Lipscomb	w	76-59	2753
12/12/2021	vs Fordham	w	72-66	6978
12/20/2021	Stetson	W	82-72	2232
12/29/2021	NC State	w	91-83	3014
01/01/2022	Wake Forest	w	92-84	3376
01/05/2022	Syracuse	w	88-87	4506
01/08/2022	at Duke	w	76-74	9314
01/11/2022	at Florida St.	L	64-65	10339
01/18/2022	North Carolina	w	85-57	5979
01/22/2022	Florida St.	L	60-61	7972
01/26/2022	at Virginia Tech	w	78-75	7086
01/29/2022	at Georgia Tech	w	73-62	5135
02/02/2022	Notre Dame	L	64-68	6363
02/05/2022	at Virginia	L	58-71	14089
02/09/2022	Georgia Tech	w	79-70	3866
02/12/2022	at Wake Forest	w	76-72	7698
02/16/2022	at Louisville	w	70-63	12065
02/19/2022	Virginia	L	71-74	5596
02/22/2022	at Pittsburgh	w	85-64	7360
02/26/2022	Virginia Tech	L	70-71	5979
03/02/2022	at Boston College	w	81-70	4045
03/05/2022	at Syracuse	w	75-72	23108
03/10/2022	vs Boston College	Wot	71-69	11511
03/11/2022	vs Duke	L	76-80	15994
03/18/2022	vs Southern California	W	68-66	14255
03/20/2022	vs Auburn	W	79-61	14316
03/25/2022	vs Iowa St.	w	70-56	0

First- and second-cound size for March 18 and 19 include Burlain, Indepandes, ET Worth and Portland First- and second-cound sites for March 18 and 20 include Cerewille Mirwakee Pitsburgh and San Diego. Regional sites for March 24 and 26 are San Antonio and San Francisco. Regional sites for March 25 and 27 are Chicago and Philadelphia.