

2022 MIAMI BASEBALL GAME NOTES

Contact: Josh White • Miami Athletic Communications • 5821 San Amaro Drive • Coral Gables, FL 33146

Website: Miamihurricanes.com • Facebook • Twitter • Instagram: @CanesBaseball

Home to Four National Championships (1982, 1985, 1999, 2001) and 47 NCAA Postseason Appearances

SERIES INFORMATION

Dates: Thursday April 14, 2022 - Saturday April 16, 2022 **Game Times (ET):** 7:00 p.m. | 7:00 p.m. | 2:00 p.m. | Site: Blacksburg, Va. | English Field at Atlantic Union Bank Park

TV: ACC Network Extra (Thursday & Friday)

Radio: WVUM 90.5 FM | WVUM.org (All games)

Twitter Updates: @CanesBaseball / @MiamiHurricanes

Live Stats: miamihurricanes.com **Postgame Recap:** miamihurricanes.com

Series History: Miami leads, 38-10 Coral Gables: Miami leads, 20-4 Blacksburg/Salem: Miami leads, 18-6 First Meeting: April 8, 2005 - Miami won, 7-3

Last Meeting: February 28, 2021 - Virginia Tech won, 9-6

Streak: Virginia Tech, one win

#2 MIAMI 27-6, 13-2 ACC

2021: 33-21, 20-15 ACC (second place, Coastal) **Last Game:** April 12, 2022 (Coral Gables, Fla.)

7-6 win. vs FAU

Head Coach: Gino DiMare (Miami, 1992)
DI Career: 113-51 (fourth season)
at UM: 113-51 (fourth season)

vs VT: 4-2

Thursday: So LHP Carson Palmquist (6-1, 2.76 ERA)
Friday: Fr RHP Karson Ligon (4-1, 2.16 ERA)
Saturday: So RHP Alejandro Rosario (1-1, 7.98 ERA)

#21 VIRGINIA TECH 21-8. 7-6 ACC

2021: 27-25, 16-20 ACC (seventh place, Coastal) **Last Game:** April 12, 2022 (Lynchburg, Va.)

10-6, win vs Liberty

 Head Coach:
 John Szefc (Drexel, 1989)

 DI Career:
 484-353-3 (17th season)

 at VT:
 106-98 (fifth season)

vs UM: 3-10

Thursday: So RHP **Griffin Green** (4-1, 3.86 ERA) **Friday:** Fr RHP **Drue Hackenberg** (6-0, 2.40 ERA)

Saturday: TBD

Twitter: @HokiesBaseball



GAMES 34-36

BLACKSBURG, Va. (English Field at Atlantic Union Bank Park)



2 MIAMI HURRICANES (27-6, 13-2 ACC)

Head Coach: Gino DiMare (Miami. 1992)

Career Division I Record: 113-51 (fourth season) | **Record at UM:** 113-51 (fourth season)



21 **VIRGINIA TECH** HOKIES (21-8, 7-6 ACC)

Head Coach: John Szefc (Drexel, 1989)

Career Division I Record: 484-353-3 (17th season) | Record at VT: 106-98 (fifth season)

WEEKEND STORYLINES & NEWS

- No. 2 Miami puts its nation's longest active winning streak on the line with a three-game set at No. 21 Virginia Tech.
- The Hurricanes leads the all-time series over the Hokies, 38-10, including an 18-6 advantage in the Old Dominion state.
- Miami southpaw Carson Palmquist (6-1, 2.76 ERA) opposes VT righty Griffin Green (4-1, 3.86 ERA) in the series opener.
- In his last start, Palmquist pitched six innings, limiting No. 3 Virginia to two runs, zero earned, on a season-low two hits.
- For the first time since 2016, the Canes are a consensus top-3 team, checking in as high as No. 2 in four of the six polls.
- Miami is off to its best 33-game start since 2016 and top-ACC start since 2008. Both years, UM reached the College World Series.
- The Hurricanes are the only team in the country with at least 25 overall wins and 13 victories in conference action.
- The Canes lead the nation with nine top-25 victories, highlighted by a sweep of No. 3 Virginia at Mark Light Field.
- Miami has scored double-digit runs in 14 of its first 33 games for the first time in 14 years. UM is 13-1 in those contests.
- The Hurricanes, who posted a 33-21 mark a year ago, added the No.1 recruiting class in the ACC, according to Baseball America, to a group of 15 returning players from a 2021 team that earned the 47th postseason appearance in UM history.
- Miami has qualified for the College World Series **25 times** the second-most of any program nationwide, trailing only Texas (37). The Hurricanes' **four national championships** (1982, 1985, 1999, 2001) are tied for fifth-most all-time.

PROJECTED STARTERS







<u>Friday:</u> RHP **Karson Ligon** 4-1, 2.16 ERA



Saturday: RHP **Alejandro Rosario** 1-1. 7.96 FRA

POTENTIAL STARTING LINEUP											
Pos.	#	Player	AVG	AB	R	Н	2B	3B	HR	RBI	SB-SBA
C	4	Maxwell Romero Jr.	.233	120	19	28	7	0	5	31	0-0
1B	2	CJ Kayfus	.381	126	36	48	8	1	3	31	9-12
2B	16	Henry Wallen	.364	11	2	4	1	0	0	1	0-0
SS	19	Dominic Pitelli	.315	127	25	40	6	0	6	33	8-9
3B	35	Yohandy Morales	.333	123	31	41	11	1	7	30	3-3
LF	45	Edgardo Villegas	.313	96	24	30	7	0	4	26	3-3
CF	7	Jacob Burke	.333	117	32	39	5	1	5	34	5-6
RF	53	Gaby Gutierrez	.257	35	7	9	1	0	1	4	0-0
DH	9	Zach Levenson	.276	58	14	16	1	0	3	8	0-0
C	34	JD Jones	.385	13	6	5	0	0	0	1	0-0
C	61	Carlos Perez	.217	23	2	5	2	0	1	2	0-0
IF	0	Dorian Gonzalez Jr.	.264	106	27	28	7	0	2	15	1-2
IF	28	Ariel Garcia	.176	17	2	3	0	0	0	1	0-0
OF	13	Mike Rosario	.224	49	8	11	1	0	0	2	0-0
OF	39	Jacoby Long	.278	36	10	10	1	0	1	5	4-4
OF	51	Renzo Gonzalez	.182	33	7	6	1	0	0	1	0-0



DATE FEB. 18 FEB. 19 FEB. 20 FEB. 23 FEB. 25 FEB. 26	EDIDAY	OPPONENT TOWSON	TIME / RESULT				
-EB. 18 -EB. 19 -EB. 19 -EB. 20 -EB. 23	FRIDAY						
FEB. 19 FEB. 20 FEB. 23		TOMOON (Come 4)	W, 10-8				
FEB. 19 FEB. 20 FEB. 23	SATURDAT	TOWSON (Game 1)	W, 11-2				
FEB. 20 FEB. 23	SATURDAY	TOWSON (Game 2)	W, 13-2				
FEB. 23	SUNDAY	TOWSON TOWSON (Game 1) TOWSON (Game 2) TOWSON FAU HARVARD HARVARD	W, 11-1				
0-	WEDNESDAY	FAU	W, 9-1				
FEB. 25	FRIDAY	HARVARD HARVARD	L, 6-11				
FEB. 26	SATURDAY	HARVARD	W, 2-1				
FEB. 27	SUNDAY	HARVARD	W, 10-0				
MARCH (11	-5)						
DATE	DAY	OPPONENT	TIME / RESULT				
MAR. 4	FRIDAY	FLORIDA	W, 5-2				
MAR 5	SATIIRDAY	FI ORIDA	I 1.8				
MAD 6	CHNUVA	EI UDIDA	L, 1-0 I 2_11				
MAR. U	Tuondou	A CILI	L, J-11				
Viai. o	Tuesday	ALTIU	VV, 12-0				
MAK. 11	FRIDAY	BOSTON COLLEGE®	L, 12-11				
MAR. 12	SATURDAY	BOSTON COLLEGE @	W, 11-3				
MAR. 13	SUNDAY	BOSTON COLLEGE*	W, 12-2				
Mar. 16	Wednesday	at UCF	L, 5-10				
Mar. 18	Friday	at Clemson*	W, 11-4				
Mar. 19	Saturday	at Clemson*	W. 4-1				
Mar. 20	Sunday	at Clemson*	1 5-20				
Mar 23	Wednesday	at FALI	W 7-1				
MAR 25	FRIDAY	NORTH CAROLINA*#	W 8-5				
MAD 26	CVLIDUVA	NODTH CAROLINA*	W, 0-0 W 7_2				
MAR. 20 MAD 27	SHIONDAI	NORTH CAROLINA*#	W, 1 = 3 W/ 2 2 /1/l inn \				
Mar. 30	Wednesday	FLORIDA FLORIDA FLORIDA@ at FIU BOSTON COLLEGE*@ BOSTON COLLEGE* BOSTON COLLEGE* at UCF at Clemson* at Clemson* at Clemson* at FAU NORTH CAROLINA*# NORTH CAROLINA*# at FGCU	W. 11-7				
APRIL (9-0) DATE	DAY	OPPONENT at Duke* at Duke* at Duke* FGCU FIU VIRGINIA*@ VIRGINIA* VIRGINIA*	TIME / <u>RESULT</u>				
Apr. 1	Friday Saturday Sunday TUESDAY WEDNESDAY	at Duke*	W. 4-1				
Apr. 2	Saturday	at Duke*	W. 4-3				
Anr 3	Sunday	at Duke*	W 11-3				
APR 5	THESDAY	FGCII	W 5.2				
ADR 6	WEDNESDAY	FGCU FIU VIRGINIA*@ VIRGINIA* VIRGINIA* FAU	W 17.1				
ADD 8	EDIDAV	VIDCINIΔ*@	W, 11-1				
ADD O	FRIDAY SATURDAY SUNDAY	AILOUATA (R.	VV, U-Z				
4PR.5	SAIURDAI	VIRGINIA*	VV, J-4				
APK. 10	TUTCOAV	VIRGINIA	W, 10-5				
APK. IZ	IUESDAI	FAU	VV, /-0				
Apr. 14	TUESDAY Thursday Friday Saturday TUESDAY FRIDAY SATURDAY SUNDAY	at Virginia Tech* at Virginia Tech* at Virginia Tech* at Virginia Tech* BETHUNE-COOKMAN PITTSBURGH* PITTSBURGH*	<u>/</u> p.m.				
Apr. 15	Friday	at Virginia Tech	7 p.m.				
Apr. 16	Saturday	at Virginia Tech*	2 p.m.				
APR. 19	TUESDAY	BETHUNE-COOKMAN	6 p.m.				
APR. 22	FRIDAY	PITTSBURGH*	7 p.m.				
APR. 23	SATURDAY	PITTSBURGH*@ PITTSBURGH*	6 p.m.				
APR. 24	SUNDAY	PITTSBURGH*	1 p.m.				
	TUESDAY	STETSON	6 p.m.				
Apr. 29	Friday	at Georgia Tech*	6 p.m.				
Apr. 30	Saturday	at Georgia Tech*%	4 p.m.				
	outur uu y	at 000.9.a 100 /0	· p				
MAY (0-0)	DAV	ODDONENT	TIME / DECLII T				
DATE May 1	Sunday	opponent at Georgia Tech*	TIME / RESULT				
May 1	Sunday	at Georgia Tech*	1 p.m.				
MAY 6	FRIDAY	NORTH DAKOTA STATE	7 p.m.				
MAY 7	SATURDAY	NORTH DAKOTA STATE	7 p.m.				
MAY 8	SUNDAY	NORTH DAKOTA STATE	1 p.m.				
MAY 11	WEDNESDAY	UCF	6 p.m.				
May 13	Friday	at Florida State*	7 p.m.				
May 14	Saturday	at Florida State*@	7 p.m.				
May 15	Sunday	at Florida State*\$	12 p.m.				
May 17	TUESĎAY	FGCU	6 p.m.				
MAY 19	THURSDAY	NOTRE DAME*	7 p.m.				
MAY 20	FRIDAY	NOTRE DAME*	7 p.m.				
MAY 21							
	SATURDAY Tuesday-Sunday	NOTRE DAME* ACC Tournament	1 p.m. TBA				
Viay 27 20	, ,		IDA				
Home games i							
	antic Coast Conference game						
indicates Atla		e					



Location

Enrollment	19,096
Founded	1925
Nickname	Hurricanes
Colors	Orange (PMS 1665), Green (PMS 3435) and White
President	Dr. Julio Frenk
Athletics Director	Dan Radakovich
Conference	Atlantic Coast Conference
Stadium / Capacity	Alex Rodriguez Park at Mark Light Field / 3,552
Ticket Office Phone	305-284-2263

Coral Gables, Fla.

BASEBALL COACHING / SUPPORT STAFF

Head Coach	Gino DiMare
Record at Miami	113-51 (fourth season)
Career Overall Record	113-51 (fourth season)

Associate Head Coach / Pitching	J.D. Arteaga (Miami '02)
Assis. Coach / Recruiting / Catchers	Norberto Lopez (Nova Southeastern '99)
Assistant Coach / Infielders	Brandon Brewer (West Florida '11)

Strength & Conditioning Coach	H.R. Powell (Montclair State '13)
Athletic Trainer/Physical Therapist	Julian Rivera (Ithaca College '13)
Director of Baseball Operations / Camps	Robert "G.M." McDaniel (FIU '03)
Director of Player Development	Jonathan Anderson (Duke '07)
Administrative Assistant	Liliana Macias (FIU '93)

PROGRAM HISTORY

First Year of Baseball	1940
All-Time Program Record	2,712-1,133-18 (.704)
College World Series Appearances / Last	25 / 2016
College World Series Record	48-42 (.533)
NCAA Regional Appearances / Last	47 / 2021
NCAA Regional Record	129-50 (.721)
NCAA Super Regional Appearances / Last	12 / 2016
NCAA Super Regional Record	18-11 (.621)
Last Postseason Opponent	South Alabama / 2021
C : " D :	1 E: 1 (C : : : : EL)

Gainesville Regional Final (Gainesville, Fla.) **Result**Lost, 2-7

POSTSEASON HISTORY

National Championships: 4 (1982, 1985, 1999, 2001)

College World Series Appearances: 25 (1974, 1978, 1979, 1980, 1981, 1982, 1984, 1985, 1986, 1988, 1989, 1992, 1994, 1995, 1996, 1997, 1998, 1999, 2001, 2003, 2004, 2006, 2008, 2015, 2016)

Super Regional Appearances: 12 (1999, 2000, 2001, 2002, 2003, 2004, 2005, 2006, 2008, 2010, 2015, 2016)

Super Regional Titles: 8 (1999, 2001, 2003, 2004, 2006, 2008, 2015, 2016)

NCAA Regional Appearances: 47 (1971, 1973, 1974, 1975, 1976, 1977, 1978, 1979, 1980, 1981, 1982, 1983, 1984, 1985, 1986, 1987, 1988, 1989, 1990, 1991, 1992, 1993, 1994, 1995, 1996, 1997, 1998, 1999, 2000, 2001, 2002, 2003, 2004, 2005, 2006, 2007, 2008, 2009, 2010, 2011, 2012, 2013, 2014, 2015, 2016, 2019, 2021)

NCAA Regional Titles: 29 (1974, 1978, 1979, 1980, 1981, 1982, 1984, 1985, 1986, 1988, 1989, 1992, 1994, 1995, 1996, 1997, 1998, 1999, 2001, 2002, 2003, 2004, 2005, 2006, 2008, 2010, 2015, 2016)



% indicates game will be televised on ESPNU

^ indicates game will be carried on 990 AM WMYM All games carried on WVUM 90.5 FM

All non-linear home games will be televised on ACC Network Extra







2022 UNIVERSITY OF MIAMI BASEBALL ROSTER

NO	. NAME	POS.	в/т	HT.	WT.	YR.	CL.	HOMETOWN / PREVIOUS SCHOOL
0	Dorian Gonzalez Jr.	INF	L/R	5-9	188	<u>YR.</u> 1	Fr.	Miami, Fla. / Belen Jesuit
2	CJ Kayfus	INF	L/L	6-0	188	2	So.	Wellington, Fla. / Palm Beach Central
4	Maxwell Romero Jr.	C	L/R	6-1	218	3	Jr.	Miramar. Fla. / Pembroke Pines Charter // Vanderbilt
7	Jacob Burke	OF	R/R	6-1	208	3	So.	St. Francisville, La. / University // Southeastern Louisiana
9	Zach Levenson	OF	R/R	6-2	210	2	Fr.	Oviedo, Fla. / Lake Howell / Seminole State College of Florida
10	JP Gates	LHP	L/L	6-2	233	4	Jr.	Brooksville, Fla. / Nature Coast
13	Mike Rosario	OF	L/L	6-1	209	4	Jr.	Newberry, Fla. / Hatcholz // St. Johns River State
14	Carson Palmquist	LHP	L/L	6-3	185	3	So.	Fort Myers, Fla. / Riverdale
16	Henry Wallen	INF	L/R	6-0	188	3	Fr.	Miami, Fla. / South Dade // Miami Dade College
17	Rafe Schlesinger	LHP	L/L	6-3	199	1	Fr.	Holbrook, N.Y. / Sachem East
18	Alex McFarlane	RHP	R/R	6-4	215	3	So.	St. Thomas, U.S. Virgin Islands / Habersham Central
19	Dominic Pitelli	INF	L/R	5-11	175	2	So.	Miami, Fla. / Doral Academy
21	Andrew Walters	RHP	R/R	6-4	220	3	So.	Palm Bay, Fla. / Bayside // Eastern Florida State
22	Anthony Arguelles	RHP	R/R	5-10	195	4	Jr.	Miami, Fla. / Columbus // Santa Fe College
24	Alejandro Rosario	RHP	R/R	6-1	184	2	So.	Miami, Fla. / Miami Christian
28	Ariel Garcia	INF	R/R	6-2	195	1	Fr.	Homestead, Fla. / Columbus
30	Karson Ligon	RHP	R/R	6-1	208	1	Fr.	Sarasota, Fla. / Riverview
31	Gage Ziehl	RHP	R/R	6-0	212	1	Fr.	Macedon, N.Y. / Penfield
32	Ronaldo Gallo	RHP	R/R	6-6	176	3	So.	Miami, Fla. / Miami Southridge // FGCU
34	JD Jones	С	R/R	6-0	208	1	Fr.	Boulder, Colo. / Fairview
35	Yohandy Morales	INF	R/R	6-4	208	2	So.	Miami, Fla. / Braddock
36	David Rossow	RHP	R/R	6-3	210	1	Fr.	Boca Raton, Fla. / Cadrinal Gibbons
39	Jacoby Long	OF	R/R	6-1	183	2	So.	Palm Beach Gardens, Fla. / Dwyer
44	Matt Raudelunas	LHP	L/L	6-2	208	5	R-Jr.	Madison, N.J. / Madison // St. John Fisher College
45	Edgardo Villegas	OF	L/L	5-8	185	1	Fr.	Vega Alta, Puerto Rico / Doral Acaemy
49	Alejandro Torres	RHP	R/R	6-1	238	3	So.	Miami, Fla. / Belen Jesuit / FIU
51	Renzo Gonzalez	OF/INF	L/L	5-11	198	1	Fr.	Miami, Fla. / Doral Academy
52	Jake Garland	RHP	R/R	6-5	236	3	So.	Jupiter, Fla. / Jupiter
53	Jordan Dubberly	RHP	R/R	6-1	198	5	R-Jr.	Hazlehurst, Ga. / Jefferson Davis // Georgia // St. Johns River State
55	Gaby Gutierrez	OF	R/R	5-10	212	1	Fr.	Miami, Fla. / Doral Academy
61	Carlos Perez	С	R/R	6-1	200	2	So.	Miami, Fla. / Florida Christian
99	Lorenzo Carrier	OF	R/R	6-5	218	1	Fr.	Bear, Del. / Appoquinimink

COACHING STAFF

Head Coach: 6 Gino DiMare (Fourth season, 23rd season at Miami, Miami '92) Associate Head Coach / Pitching: 33 J.D. Arteaga (20th season, Miami '97)

Assistant Coach / Recruiting Coordinator / Catchers / Hitters: 8 Norberto Lopez (Seventh season, Nova Southeastern '99)

Assistant Coach / Infielders: 47 Brandon Brewer (First season, West Florida '11)

SUPPORT STAFF

Director of Baseball Operations: Robert "GM" McDaniel (22nd season, FIU '03)
Director of Player Development: Jonathan Anderson (Third season, Duke, '07)
Strength and Conditioning Coach: H.R. Powell (Seventh season, Montclair State '13)
Athletic Trainer/Physical Therapist: Julian Rivera (Fifth season, Ithaca College '13)

Administrative Assistant: Liliana Macias (Ninth season, FIU '93) Athletic Communications: Josh White (First season, Miami '20)

PRONUNCIATION GUIDE

PLAYERS

0 Dorian Gonzalez Jr. - door-ree-un

2 CJ Kayfus - KAY-fuss 16 Henry Wallen - WALL-in

17 Rafe Schlesinger - Rhymes with Safe SLESS-injure

18 Alex McFarlane - Mick-FAR-Lin 19 Dominic Pitelli - pih-TELL-ee 22 Anthony Arguelles - Arr-GWAY-yez

28 Ariel Garcia - AIR-ee-uhl 30 Karson Ligon - Lig-un 31 Gage Ziehl - Rhymes with Rage Teal

32 Ronaldo Gallo - gah-YO

35 Yohandy Morales - Yo-AHN-dee mor-AH-less

36 David Rossow - Ros-so

44 Matt Raudelunas - RAW-de-lunas

45 Edgardo Villegas - ed-GAHR-do Vee-YAH-gas

53 Jordan Dubberly - DUBB-err-lee 61 Carlos Perez - CAR-los PEHR-ess COACHES

6 Gino DiMare - dih-MARR-ee

8 Norberto Lopez - Nor-BEAR-toe LOW-pez

33 J.D. Arteaga - are-tee-AH-guh









GINO DIMARE

HEAD COACH

THE HURRICANES' SKIPPER

UM Associate Head Coach 2011-2018 UM Assistant Head Coach 2008 UM Assistant Coach 1998-2007 UM Outfielder 1989-92



Gino DiMare became the ninth head baseball coach in University of Miami history, elevating to the helm of the program prior to the 2019 season.

DiMare previously served as associate head coach in charge of hitting, as well as the baseball program's ecruiting coordinator. Overall, 2021 marked DiMare's 22nd year as a member of the Hurricanes baseball staff. DiMare rejoined the University of Miami baseball program after three years away from the program in 2011. Prior to his exit in 2008, DiMare served as the Canes recruiting coordinator and hitting coach over his final nine seasons. He held the title of assistant head coach during the 2008 season – a year the Canes won the Atlantic Coast Conference championship before advancing to the College World Series.

In 2021, the Hurricanes returned to the postseason for the second time under DiMare's leadership. In a year that began with a series victory at preseason No. 1 Florida, Miami finished the regular season second in the ACC Coastal and traveled to the Gainesville Regional.

Lefty Carson Palmquist was a consensus All-American and earned first-team honors from the NCBWA and Perfect Game. Palmquist headlined Miami's four All-ACC selections with a first-team pick, while catcher Adrian Del Castillo, outfielder Christian Del Castillo and infielder Anthony Vilar were picked for the second team. Palmquist and nfielder Yohandy Morales were selected to the ACC All-Freshman team, while Palmquist, Morales and right-hander Alejandro Rosario earned Freshman All-America honors.

After the season, Adrian Del Castillo (2nd round, Arizona), Jake Smith (6th round, LA Angels) and Anthony Vilar 15th round, San Diego) were all selected in the MLB Draft and right-hander Daniel Federman signed a free agent contract with the Baltimore Orioles.

Miami proved to be one of the top teams in the country during a shortened 2020 season. The Canes went 12-4 and finished the season ranked as high as No. 5 by Baseball America and in the top 15 of all six major polls. A preseason pick to win the ACC Coastal, Miami went 3-0 in conference play before the COVID-19 pandemic ended the season prematurely.

The 2020 Hurricanes featured a pair of All-Americans, as standout right-handed pitchers Brian Van Belle and Chris McMahon were both selected to Collegiate Baseball's All-America Second Team.

After the season, three Hurricanes were selected in the MLB First-Year Player Draft. Sophomore right-hander Slade Cecconi was taken with the 33rd overall pick by the Arizona Diamondbacks, becoming the 29th Hurricane to be selected in the first round of an MLB Draft. McMahon, a junior right-hander, went in the second round to the Colorado Rockies and junior shortstop Freddy Zamora was taken in the second round by the Milwaukee Brewers

With three players drafted, Miami tied Mississippi State and Texas A&M with the most selections among the top 60 picks in the 2020 MLB Draft. Van Belle and fellow right-hander Tyler Keysor signed free agent contracts following the shortened five-round MLB Draft, joining the Red Sox and Reds organizations, respectively.

Miami had an impressive first season under his tutelage, winning 41 games and returning to the NCAA postseason for the first time since 2016. The Canes earned the 46th postseason berth in program history and reached the Starkville Regional final before falling to No. 6 Mississippi State. The Hurricanes went 18-12 in ACC play in 2019, winning seven conference series and turning in their best conference record since 2016.

Four Canes were named All-ACC, as redshirt sophomore Michael Amditis, freshman Adrian Del Castillo and redshirt junior Brian Van Belle were selected to the All-ACC Second Team, while sophomore Raymond Gil was named to the All-ACC Third Team. Del Castillo was also one of 12 players picked for the 2019 ACC All-Freshman Team and earned Freshman All-America honors from Baseball America, D1 Baseball, Collegiate Basebali Newspaper and Perfect Game.

The 2019 Canes hit an ACC-best 85 home runs on the season, the most since Miami hit 106 in 2010. First baseman Alex Toral smashed a conference-leading 24 home runs on the season that ranked third in Division I and moved him into a tie with Yonder Alonso for the second-most home runs by a Hurricane in a single season.

Twelve different Hurricanes hit at least one home run in 2019, sparking an explosion of power from the Miami bats that matched the 2018 season home run total of 23 after just 15 games in 2019. The Canes' 85 homers were more than the combined team home run total of 58 from the previous two seasons (35 in 2017 and 23 in 2018).

The Hurricanes qualified for their second straight College World Series berth and 25th in program history in 2016. Under DiMare's guidance as hitting coach, five field players (Zack Collins – first round, Willie Abreu – sixth round, Brandon Lopez – 10th round, Jacob Heyward – 18th round, Johnny Ruiz – 28th round) were selected in the 2016 MLB First-Year Player Draft. Collins was named a first-team All-American by several publications, and became Miami's first first-round draft pick since Yasmani Grandal in 2010 when he was selected by the Chicago White Sox with the No. 10 overall pick.

In 2015, DiMare guided the Hurricanes to the No. 1 national ranking in offense. Miami scored 547 runs over the season, which ranked first nationally at an average of 8.16 runs per game. Miami's offense, which ranked No. 7 nationally in batting average (.307) and No. 2 in on-base percentage (.417), led the way to the team's 24th College World Series appearance in program history and second straight ACC Coastal Division title.



DiMare's impact on the program was felt immediately upon his return in 2012, as the first recruiting class under his watch was ranked among the top 10 by two national publications. Miami's incoming 2012 freshman class was ranked No. 10 by Baseball America, its first top-10 ranking from BA since 2006, and No. 9 by Collegiate Baseball. One of those newcomers, third baseman David Thompson, earned Freshman All-America honors from Perfect Game following the conclusion of the 2013 season.

Previously, DiMare helped recruit and coach players such as Yonder Alonso, Ryan Braun, Jon Jay, Gaby Sanchez, Danny Valencia and Jemile Weeks – all of whom have reached the big leagues in recent years. DiMare's accomplishments on the recruiting scene during his nine years in the capacity of recruiting coordinator are as impressive as the Hurricanes' annual postseason results. His 2001 class was rated among the top five nationally and his 2003 class was ranked among the top 15 nationally.

UM's 2008 recruiting class, which was targeted primarily by DiMare, was ranked second Collegiate Baseball and fifth by Baseball America prior to the 2007 season. That includes raun, the 2005 ACC Player of the Year and Cesar Carrillo, the ACC's Pitcher of the Year that same season. Braun and Carrillo were also Miami's two first-round draft picks in 2005. DiMare has also kept Florida's top talent home, including 2006 first-round pick Chris Perez (Holmes Beach) and second-round pick Jay (Miami).

DiMare's offensive teams also proved to be some of the best in the history of the Hurricanes program. UMiami's offense ranked among the top 10 in school history in eight of DiMare's nine seasons as the club's hitting instructor. The 2005 team hit .321, the seventhbest team batting average in school history and the 2004 squad finished the season with a .330 batting average, which ranks fourth in school history. UM's .310 average in 2006 was only bested by five teams that were not under the guidance of DiMare, dating back 62 years.

The 1999 Hurricanes posted the third-best batting average in school history with a .333 mark, while the 2000 team finished with a .323 batting average that ranks sixth all time. liami batted .315 in 2003 and .314 in 2002 (10th). The 2008 team that advanced to the College World Series and spent much of the season atop the national collegiate baseball polls finished the year hitting at a school eighth-best .320 average, while also ranking tied for second in home runs (106), fourth in slugging percentage (.541), eighth in total bases (1,202) and RBI (517), tied for ninth in doubles (135) and 10th in hits (711).

DiMare has long been associated with the Miami baseball program. First, he was a fan as a kid growing up in South Florida. Then, DiMare was a player for the Hurricanes following a stellar career at Miami Westminster Christian. He was a standout outfielder for the Canes from 1989-92, with a career batting average of .290. He currently ranks among UM's leaders in career games played (243), career stolen bases (93) and total sacrifices (36). In 1991, DiMare led the Hurricanes with a .353 batting average.

Following his career in Coral Gables, he was signed as a free agent by the Boston Red ox. He played the 1992-93 seasons in the Red Sox minor league system in Winter Haven and Ft. Lauderdale. Upon returning to Miami, DiMare spent the 1996 season as an assistant coach at Westminster - the 1996 High School National Champions. DiMare then returned to UM in 1997 and was a volunteer coach for three seasons, in charge of outfielders and

DiMare currently resides in Miami with his wife, Denise, and four daughters: Nicolette, Gianna, Giselle and Gina









SCORCHING HOT HURRICANES FACE HOKIES

- Riding their longest winning streak in eight years, the secondranked Hurricanes visit No. 21 Virginia Tech for a three-game series.
- Miami is 38-10 all-time against the Hokies, including an 18-6 ledger in Virginia.
- The Hurricanes lead the country with nine top-25 wins and are the only program with at least 25 overall victories and 13 conference wins.
- Miami, which has won 14 consecutive contests, starts left-hander **Carson Palmquist** (6-1, 2.76 ERA) versus Virginia Tech righty **Griffin Green** (4-1, 3.86) in the opener Thursday evening.

CARDIAC CANES KEEP STREAK ALIVE

- The Hurricanes scored five runs over the final two innings, rallying to beat FAU, 7-6, Tuesday evening.
- Relievers **Rafe Schlesinger**, **Ronaldo Gallo**, **JP Gates** and **Andrew Walters** combined to toss four shutout innings, surrendering just two hits, to keep the Hurricanes within reach.
- Sophomore outfielder **Jacob Burke** delivered the game-winning single in the bottom of the eighth, capping off Miami's fourth straight comeback victory.

HOO JUST MADE A STATEMENT!

- Miami swept then-No. 3 Virginia, taking all three games from a top-three team for the first time since 2012.
- In the series opener, **Maxwell Romero Jr.** and **Yohandy Morales** homered lifting the Hurricanes over the Hoos, 6-2.
- After delivering the game-winning home run Friday, Morales did the same Saturday, launching a solo shot in the seventh, giving Miami a 5-4 win.
- Miami puncuated its first sweep over a top-three opponent in 10 years, dominating Virginia, 15-5, Sunday.
- For the third straight day, the Hurricanes rallied to come-from behind, overcoming a three-run deficit. Miami scored 11 unanswered runs, scoring five times in the third and six more tallies in the fourth.

SKYROCKETING IN THE POLLS

- After sweeping three straight ACC series for the first time since 2014, the Hurricanes are ranked as a consensus top-three team.
- Miami is a consensus top-three team for the first time in six seasons.
- The Hurricanes check in as high as No. 2 in four of the six polls, listed behind only unanimous No. 1 Tennessee.
- Prior to April 11, Miami was last listed in the top-three on Feb. 12, 2021.

DON'T STOP THE ROCK

- The Miami Hurricanes are off to their best 33-game start since 2016 and ACC start since 2008. Both seasons, Miami qualified for the College World Series.
- The Hurricanes' 14-game winning streak is the longest active streak in the nation and the program's longest in eight seasons.
- Miami is the only team in the country with at least 25 victories and 13 wins in conference play.
- Miami has swept three straight ACC series for the first time in eight years.
- Miami's sweep over No. 3 Virginia marks the Hurricanes' first sweep over a top-three team since 2012.

2022 ACC PRESEASON POLL

Atlantic Division

1. Florida State (8) - 88 2. NC State (1) - 76

3. Notre Dame (3) - 70

4. Louisville (2) - 64

5. Clemson - 43

6. Wake Forest - 35 7. Boston College - 16

Coastal Division

1. Georgia Tech (8) - 91

2. Virginia (5) - 77 **3. Miami (1) - 71**

4. Duke - 60

5. North Carolina - 44

6. Virginia Tech - 25

7. Pittsburgh - 24

Overall Champion:

Florida State

ACC YEAR-BY-YEAR RECORDS

2021	20-15	Second Place, Coastal
2020	3-0	First Place, Coastal*
2019	18-12	Second Place, Coastal
2018	16-13	Third Place, Coastal
2017	16-13	Third Place, Coastal
2016	21-7	First Place, Coastal
2015	22-8	First Place, Coastal
2014	24-6	First Place, Coastal
2013	14-16	Fifth Place, Coastal
2012	16-14	Third Place, Coastal
2011	19-10	Fourth Place, Coastal
2010	20-10	Third Place, Coastal
2009	18-12	Third Place, Coastal
2008	23-5	First Place, Coastal
2007	17-13	Third Place, Coastal
2006	17-13	Fourth Place, Coastal
2005	19-10-1	Third Place, ACC#
# no	Atlantic	/ Coastal division split

LAST TEN MATCHUPS (Miami, 8-2)

season shortened due to COVID-19


2/28/21	VT 9, Miami 6 (Coral Gables)
2/27/21	VT 0, Miami 3 (Coral Gables)
2/26/21	VT 5, Miami 3 (Coral Gables)
4/28/19	VT 0, Miami 2 (Coral Gables)
4/27/19	VT 0, Miami 1 (Coral Gables)
4/26/19	VT 3 , Miami 4 (Coral Gables)
5/13/18	Miami 12 (10), VT 8 (Blacksburg)
5/12/18	Miami 16, VT 4 (Blacksburg)
5/11/18	Miami 5 (12), VT 4 (Blacksburg)
5/20/17	VT 5, Miami 7 (10) (Coral Gables)

HOME RUN TRACKER (40)

DATE	OPP.	PLAYER	RUNS	INNING
2/18	Towson	Pitelli	solo	B-2
2/18	Towson	Burke	solo	B-5
2/19	Towson-1	Gonzalez Jr.	solo	B-2
2/19	Towson-1	Carrier	2-R	B-6
2/19	Towson-1	Levenson	2-R	B-8
2/19	Towson-2	Morales	solo	B-5
2/20	Towson	Carrier	GS	B-2
2/20	Towson	Romero Jr.	3-R	B-3
2/23	FAU	Long	2-R	B-7
2/27	Harvard	Burke	3-R	B-1
2/27	Harvard	Kayfus	solo	B-3
2/27	Harvard	Perez	solo	B-6
3/4	Florida	Morales	2-R	B-4
3/5	FIU	Romero Jr.	3-R	T-7
3/11	Boston College	Pitelli	solo	B-2
3/11	Boston College	Villegas	2-R	B-7
3/12	Boston College	Pitelli	solo	B-3
3/16	UCF	Levenson	solo	T-2
3/16	UCF	Kayfus	GS	T-9
3/19	Clemson	Burke	solo	T-2
3/20	Clemson	Morales	3-R	T-7
3/23	FAU	Romero Jr.	2-R	T-9
3/25	North Carolina	Gonzalez Jr.	solo	B-2
3/25	North Carolina	Morales	3-R	B-6
3/30	FGCU	Romero Jr.	3-R	T-3
4/1	Duke	Pitelli	GS	T-8
4/2	Duke	Morales	solo	T-6
4/2	Duke	Burke	solo	T-6
4/3	Duke	Pitelli	GS	T-1
4/6	FIU	Villegas	solo	B-1
4/6	FIU	Pitelli	2-R	B-2
4/6	FIU	Villegas	3-R	B-2
4/6	FIU	Kayfus	3-R	B-4
4/8	Virginia	Romero Jr.	solo	B-2
4/8	Virginia	Morales	2-R	B-3
4/8	Virginia	Gutierrez	solo	B-5
4/9	Virginia	Burke	2-R	B-3
4/9	Virginia	Levenson	solo	B-4
4/9	Virginia	Morales	solo	B-7
4/10	Virginia	Villegas	3-R	B-3

GAME-WINNING HIT/RBI

DATE	OPP.	PLAYER	HIT / RBI	INNING
2/18	Towson	Carrier	3B / 1 RBI	B-6
2/19	Towson-1	Morales	2B / 1 RBI	B-3
2/19	Towson-2	Kayfus scored	on WP	B-3
2/20	Towson	Carrier	GS / 4 RBI	B-2
2/23	FAU	Romero Jr.	SF / 1 RBI	B-3
2/26	Harvard	Romero Jr.	2B / 1 RBI	B-5
2/27	Harvard	Gonzalez Jr. so	cored on WF	P B-1
3/4	Florida	Morales	2B / 1 RBI	B-5
3/5	FIU	Romero Jr.	HR / 3 RBI	T-7
3/12	Boston College	Pitelli	SF / 1 RBI	B-4
3/13	Boston College	Kayfus	GO/1RBI	B-4
3/18	Clemson	Villegas	2B / 2 RBI	T-4
3/19	Clemson	Burke scored	on WP	T-6
3/23	FAU	Romero Jr.	SF / 1 RBI	T-7
3/25	North Carolina	Morales	HR / 3 RBI	B-6
3/26	North Carolina	Romero	2B / 2 RBI	B-7
3/27	North Carolina	Gonzalez	1B / 1 RBI	B-14
3/30	FGCU	Levenson	1B / 1 RBI	T-3
4/1	Duke	Pitelli	GS / 4 RBI	T-8
4/2	Duke	Kayfus	1B / 1 RBI	T-7
4/3	Duke	Pitelli	GS / 4 RBI	T-1
4/5	FGCU	Villegas	GO/1RBI	B-2
4/6	FIU	Pitelli	HR / 2 RBI	B-2
4/8	Virginia	Morales	HR / 3 RBI	B-3
4/9	Virginia	Morales	HR / 1 RBI	B-7
4/10	Virginia	Kayfus	1B / 1 RBI	B-4
4/12	FAU	Burke	1B / 1 RBI	B-8





U

WEEKEND NEWS & NOTES

STAY GOLDEN, ROOKIE

- Freshman right-hander **Karson Ligon** was among the 44 players named to the Golden Spikes Award midseason watch list, as announced by USA Baseball.
- Miami has had seven different players named to the midseason Golden Spikes Award watch list since 2008.
- Peter O'Brien (2012), Bryan Radziewski (2013) and David Thompson (2015), Zack Collins (2016), Bryan Garcia (2016) and Adrian Del Castillo (2021), preceded Ligon as midseason picks.
- Ligon ranks third in the ACC with a 2.16 ERA over 41 2/3 innings pitched. The 6-foot-1, 208-pound hurler has held opponents to a .203 batting average, which sits seventh in the conference.

FIRE ME UP WALT

- Closer **Andrew Walters** has been one of the best relievers in college baseball this season.
- The 6-foot-4, 220-pound right-hander is tied for first in the country with 11 saves.
- In his second season in the orange and green, Walters has made 15 appearances, pitching 19 2/3 innings without surrendering a run.
- The Palm Bay, Fla., native has a jaw-dropping 18.5 strikeout-to-walk-ratio, punching out 37 hitters and yielding two free passes.
- Walters has allowed only five hits, holding opponents to a .078 batting average.
- As a freshman in 2021, the hurler posted a 1.46 ERA that was lowest among Miami pitchers with at least 10 appearances.
- In his career, Walters has totaled a 0.81 ERA with 73 strikeouts over 44 1/3 innings.

PITELLI NAMED ACC CO-PLAYER OF THE WEEK

- After a historic weekend, **Dominic Pitelli** earned ACC Co-Player of the Week honors on April 4.
- Pitelli, in the Hurricanes' series sweep at Duke, became the first player in the program's rich 78-year history to smack two grand slams in the same series.
- •The 5-foot-11, 175-pound sophomore clubbed a game-winning grand slam in the eighth inning, propelling Miami to a 4-1 victory over the Blue Devils in the series opener.
- After a two-hit peformance in the 4-3 win Saturday, Pitelli jumpstarted the Hurricanes in the series finale, rocketing a first-inning grand slam.
- The shortstop finished Sunday's sweep with a career-high five RBI, sparking an 11-3 rout of the Blue Devils.
- Pitelli went 9-for-18 with two home runs and 10 RBI, posting a .500 on-base percentage and a .944 slugging percentage, leading Miami to a perfect 4-0 week.
- The left-handed hitter is the first Hurricane to garner an ACC weekly honor in 2022.

DIMARE WINS 100TH CAREER GAME

- With a 7-1 victory at FAU on March 23, **Gino DiMare** became the second-fastest head coach to reach 100 wins in Miami Hurricanes baseball history.
- The former standout outfielder and longtime assistant coach reached the triple-digit mark in 151 contests, trailing only **Jim Morris**' impressive 132-game pace.
 - DiMare is 113-51 in four seasons, including 54-29 in ACC play.

2022 MIAMI HURRICANES TEAM LEADERS

OFFENSE

Average: Kayfus (.381)
Games Played: Five Tied (33)
Games Started: Five Tied (33)

At Bats: Pitelli (127) Runs: Kayfus (36) Hits: Kayfus (48)

Doubles: Morales (11) **Triples**: Four Tied (1) **Home Runs:** Morales (7)

Runs Batted In: Burke (34) Total Bases: Morales (75)

Slugging: Morales (.610) Walks: Morales (27) On-Base: Kavfus (.487)

Steals: Kayfus (9)

PITCHING

ERA: Ligon (2.16)
Wins: Palmquist (6)
Losses: Six Tied (1)
Appearances: Ziehl (18)
Starts: Garlad/Palmquist (8)
Complete Games: --- (0)
Saves: Walters (11)
Innings: Garland/Palmquist (42.1)
Hits Allowed: Rosario (41)
Runs Allowed: Rosario (29)
Earned Runs Allowed: Rosario (26)

Walks: Palmquist (18) Strikeouts: Palmquist (64) Wild Pitches: McFarlane (6) B/AVG: Palmquist (.201)

THE LAST TIME A HURRICANE...

Led Off Game with HR...
Back-to-Back Games with Leadoff HR...

Had Six Hits in a Game...

Five Hits...

Two Hits in One Inning...

Hit Three HRs in a Game...

Hit Two HRs in a Game...

Hit Two HRs in One Inning...

Hit Pinch Hit HR...

Hit Walk-off HR... Hit Inside the Park HR...

Hit Grand Slam...

Hit for the Cycle...

Recorded 10 RBI in One Game...

Nine RBI... Eight RBI... Seven RBI... Six RBI...

Threw Complete Game Shutout...
Recorded Back-to-Back CG's...
Recorded CG 1-Hit S/O...
Recorded a Perfect Game...
Recorded a No-Hitter (non-PG)...

Struck Out 10 Batters...
Recorded Three-Pitch Inning...
Recorded Three Pickoffs in a Game...


Jordan Lala (4/27/2021 vs. FGCU)
Charlton Jimerson (6/09/2001, 6/11/2001)
Mark Sobolewski (3/18/2008 vs. Cornell)
Raymond Gil (5/10/2019 at Wake Forest)
Dominic Pitelli (4/6/2022 vs FIU)
David Thompson (5/15/2015 vs. Georgia Tech)
Edgardo Villegas (4/6/2022 vs FIU)
Kevin Brown (3/16/1999 vs. Ohio State)
Carlos Perez (2/27/2022 vs. Harvard)
Alex Toral (3/6/2020 vs. Pittsburgh)
Paco Figueroa (5/8/2005 vs. Jacksonville)
Dominic Pitelli (4/3/2022 at Duke)
Gaby Sanchez (5/2/2003 vs. Pace)

Kevin Brown (5/27/2001 vs. Stetson) David Thompson (5/15/2015 vs. Georgia Tech) Danny Valencia (4/9/2005 vs. Virginia) Michael Burns (3/12/2017 vs. Georgia Tech) Alex Toral (3/23/2021 at FAU)

Jeb Bargfeldt (5/17/2018 vs. Boston College) David Gil (5/12/2000, 5/27/2000) Thomas Woodrey (5/14/2015 vs. Georgia Tech) Javi Salas (3/4/2014 vs. Villanova) Alex Fernandez (3/18/1989 vs. Maine)

Carson Palmquist (4/1/2022 at Duke) Chris Hernandez (6/2/2010 vs. Florida) Brian Walker (3/16/2001 vs. East Carolina)





PITCHERS POISED FOR PRODUCTIVE 2022

- A quintet of sophomores anchor the Hurricanes' pitching staff: Jake Garland, Alex McFarlane, Carson Palmquist, Aleiandro Rosario and Andrew Walters.
- Garland made a team-leading 13 starts in his second year in the orange and green. The Jupiter, Fla., native tossed a team-high 68 innings en route to a 6-4 record in 2021.
- McFarlane, who is considered one of the top-pitching prospects in the upcoming MLB First-Year Player Draft, appeared as both a starter and reliever in 2021. The flamethrowing right-hander notched a 2-1 record with a 4.50 ERA in 34 innings pitched last season.
- Palmquist, who finished third in the nation with 14 saves a season ago, made the move into the starting rotation in his third year. The southpaw was tabbed a consensus preseason All-American ahead of the 2022 season after posting a 2.22 ERA and 75 punchouts last year.
- Rosario was a 2021 Perfect Game Freshman All-America second team after totaling 11 starts. In his debut season, the right-hander recorded a 6-4 mark with 55 strikeouts.
- Walters, who is in his first year as the Hurricanes' closer, led Miami with a 1.46 ERA in 2021. The Palm Bay, Fla., native struck out 36 hitters over 24.2 innings and held opponents to a .221 average.

PALMQUIST ON THE BUMP

- Third-year left-handed pitcher **Carson Palmquist** enters the 2022 season as a unanimous preseason All-American and National Player of the Year candidate.
- Palmquist, who led the Hurricanes with 75 strikeouts, was one of only two freshmen among the 10 finalists for the 2021 NCBWA Stopper of the Year award after pacing the ACC and finishing third nationally with 14 saves.
- The southpaw collected first-team All-America recognition from NCBWA and Perfect Game, while he received second-team honors from Baseball America, D1 Baseball and Collegiate Baseball.
- The All-ACC First Team selection went 1-1 with a 2.22 ERA and held opponents to a .143 batting average.
- In the shortened 2020 season, Palmquist made eight appearances as a reliever, finishing with a 2.31 ERA. He tallied 15 strikeouts over 11.2 innings.

WALTERS ON STOPPER OF THE YEAR LIST

- Right-handed pitcher **Andrew Walters** was among the 66 players named to the initial watch list for the 17th Annual National Collegiate Baseball Writers Association Stopper of the Year Award, given to the top relief pitcher in NCAA Division I Baseball.
- Walters notched a 1.46 ERA in his debut season in the orange and green. The Palm Bay, Fla., native racked up 36 strikeouts and held opposing hitters to a .221 batting average over 24.2 innings.
- Bryan Garcia, Miami's all-time saves leader, is the lone Hurricane to win the award, garnering the honor in 2016.

USA TODAY COACHES POLL (4/11)

- 1) Tennessee
- 2) Oregon State
- 3) Miami
- 4) Texas Tech
- 5) Arkansas
- 6) Oklahoma State
- 7) **Texas**
- 8) Virginia*
- 9) Notre Dame*
- 10) Georgia
- Louisville 11)
- LSU 12)
- 13) UCLA
- 14) Southern Miss
- 15) Gonzaga
- 16) Arizona
- 17) Vanderbilt
- 17) Florida
- 19) **Dallas Baptist**
- 20) Texas State
- 21) Connecticut
- 22) Auburn
- 23) Stanford
- 24) Maryland
- 25) Wake Forest

* indicates 2022 opponent

COLLEGIATE BASEBALL TOP 25 (4/11)

- Tennessee
- 2) Miami
- 3) Louisville
- 4) Oklahoma State
- 5) Virginia*
- 6) Arkansas
- Notre Dame* 7)
- Texas Tech
- 9) **UCLA**
- 10) Texas
- Vanderbilt 11)
- 12) Arizona
- 13) Georgia
- 14) Auburn
- 15) Stanford
- 16) Oregon State
- 17) LSU
- 18) Texas State
- 19) UC Santa Barbara
- 20) Florida*
- 21) Oregon
- 22) Rutgers
- 23) Wake Forest
- 24) West Virginia
- 25) Connecticut

* indicates 2022 opponent

HURRICANES IN THE RANKINGS

- Baseball America Top 25: #2
- Collegiate Baseball Top 25: #2
- **D1 Baseball** Top **25:** #2
- Perfect Game Top 25: #2
- NCBWA Top 25: #3
- USA Today Coaches Poll: #3

BASEBALL AMERICA TOP 25 (4/11)

- Tennessee 1)
- 2) Miami
- 3) Oklahoma State
- 4) Texas Tech
- 5) Oregon State
- 6) Virginia*
- 7) **Arkansas**
- 8) Texas
- 9) Louisville
- 10) Notre Dame*
- 11) Stanford
- 12) Georgia
- 13) UCLA
- 14) Southern Miss
- 15) Gonzaga
- 16) Arizona
- 17) Auburn
- 18) Texas State
- 19) Florida State*
- 20) Dallas Baptist
- 21) Oregon
- 22) Maryland
- 23) Wake Forest
- 24) LSU
- 25) Wofford

* indicates 2022 opponent

D1 BASEBALL TOP 25 (4/11)

- 1) Tennessee
- *2*) Miami
- 3) Oregon State
- 4) Texas Tech
- 5) Oklahoma State
- 6) Arkansas
- 7) Texas
- 8) Virginia*
- 9) Louisville
- 10) Notre Dame*
- 11) Southern Miss
- 12) UCLA
- 13) Georgia
- 14) Gonzaga
- 15) LSU
- 16) Dallas Baptist
- 17) Auburn
- 17) Conneticut
- 19) Texas State
- 20) Arizona
- 21) Virginia Tech*
- 22) Stanford
- 23) Florida*
- 24) Alabama
- 25) Ole Miss

* indicates 2022 opponent









PAIR ON BRAGAN AWARD LIST

- Infielder Yohandy Morales and catcher Maxwell Romero Jr. were among the 44 players named to the Bobby Bragan Collegiate Slugger Award Watch List for the 2022 college baseball season.
- The Bobby Bragan Collegiate Slugger Award (BBCSA) presented by SR Bats is based on performance at the plate, academics and personal integrity. The 44 players on the watch list represent 18 conferences around the country, including all five power conferences.
- The BBCSA originally started out in 2017 as an honor going to the top college hitter in Texas. In 2019, the BBCSA expanded becoming a regional award covering Division I programs in Texas. Arkansas, Louisiana, New Mexico and Oklahoma. Last year's winner was Connor Norby from East Carolina University.

TWO CANES NAMED PRESEASON ALL-AMERICA

- The Hurricanes had two different players selected to a Preseason All-America team in advance of the 2022 season: LHP Carson Palmquist and INF Yohandy Morales.
- Palmguist is the third Hurricane to be named a unanimous preseason All-American in the last 13 years, joining **Zack Collins** and Adrian Del Castillo. Morales looks to build off his stellar Freshman campaign, where he was named a Freshman All-American by Collegiate Baseball.

WAY TO GO. YOYO

- Yohandy Morales enters the 2022 season as one of the most prolific hitters in the ACC.
- Morales brings his big bat back to the heart of Miami's lineup after pacing the team with 13 doubles, three triples, 11 home runs, 45 RBI, .532 slugging percentage, 44 runs scored and 13-multi RBI games in his debut campaign.
- The All-ACC Freshman Team and *Collegiate Baseball* Freshman All-America selection posted a .284 batting average and .874 OPS in 2021, making 53 starts primarily at third base.
- Morales was named to the All-Gainesville Regional team after leading the Hurricanes with a .444 average, a homer and two RBI.

NEW FACES IN NEW PLACES

- Miami has 18 newcomers on the 2022 roster, with 11 freshmen. four transfers, two JUCO transfers and one graduate transfer joining the 15 returning letterwinners from a year ago.
- Freshmen pitchers Gage Ziehl, Karson Ligon and Rafe Schlesinger and hitters Lorenzo Carrier, Dorian Gonzalez Jr. and **Renzo Gonazlez** figure to play key roles early.
- Graduate transfer Matt Raudelunas, as well as transfers Maxwell Romero Jr., Jacob Burke and Alejandro Torres are expected to contribute from the start of the season.
- Miami's talented recruiting class was ranked first in the ACC, according to Baseball America, which marks the third straight year the Hurricanes have brought in the top class in the conference.

O CAPTAIN! MY CAPTAIN!

• The University of Miami players and coaches combined to select third-year right-handed pitcher **Jake Garland** and sophomore infielder **Yohandy Morales** as 2022 team captains.

NCBWA TOP 25 (4/11)

- Tennessee 1)
- 2) Oregon State

3) Miami

- 4) Arkansas
- 5) Texas Tech
- 6) Texas
- Oklahoma State 7)
- 8) Virginia*
- 9) Notre Dame*
- 10) Georgia
- 11) Louisville
- 12) LSU
- 13) UCLA
- 14) Arizona
- 15) Southern Miss
- 16) Gonzaga
- 17) Vanderbilt
- 18) Stanford
- 19) Dallas Baptist
- 20) Florida*
- 21) Connecticut
- 22) Maryland
- 23) Auburn
- 24) Texas State
- 25) Ole Miss
 - * indicates 2022 opponent

PERFECT GAME TOP 25 (4/11)

- 1) Tennessee
- 2) Miami
- 3) Oklahoma State
- 4) Notre Dame*
- 5) Oregon State
- Texas Tech 6)
- 7) Texas
- 8) Virginia*
- 9) Arkansas
- 10) Gonzaga
- 11) Southern Miss
- 12) Louisville
- 13) UCLA
- 14) Connecticut
- 15) LSU
- 16) Georgia
- 17) Virginia Tech*
- 18) Dallas Baptist
- 19) Auburn
- 20) Arizona
- 21) TCU
- 22) Oregon
- 23) Grand Canyon
- 24) Vanderbilt
- 25) Ole Miss
 - * indicates 2022 opponent

2022 ACC STANDINGS thru 4/13

Atlantic	Overall	ACC
1. Louisville	24-8	9-3
2. Notre Dame	21-5	8-4
3. Wake Forest	26-7	9-6
4. NC State	20-11	7-7
5. Florida State	19-13	7-8
6. Boston College	e14-18	3-12
7. Clemson	20-12	2-9
Coastal	Overall	ACC
1. Miami	27-6	13-2
2. Virginia	26-7	9-6
3. Virginia Tech	21-8	7-6
4. Pitt	19-12	7-7
5. North Carolina		7-8
6. Georgia Tech	21-13	7-8

FINAL 2021 ACC STANDINGS

13-20

7. Duke

3-12

ı			
ı	Atlantic	Overall	ACC
ı	1. Notre Dame	34-13	25-10
ı	2. NC State	37-19	19-14
ı	3. Florida State	31-24	20-16
ı	4. Louisville	28-22	16-16
ı	5. Clemson	25-27	16-20
ı	6. Wake Forest	20-27	10-22
ı	7. Boston College	e 21-28	10-23

Coastal	<u>Overall</u>	<u>ACC</u>
1. Georgia Tech	31-25	21-15
2. Miami	33-21	20-15
3. Virginia	36-27	18-18
4. North Carolina	28-27	18-18
5. Duke	33-22	16-17
6. Pitt	23-20	16-17
7. Virginia tech	27-25	16-20

FROM THE CORNER OF PONCE & SAN AMARO

- For the seventh consecutive season, every single one of the Miami Hurricanes' home baseball games at Mark Light Field will be broadcast and carried live on ACC Network, ACC Network Extra or Regional Sports Network.
- WVUM 90.5 FM, the student radio station at Miami, carries every Hurricanes Baseball game, home and away. They are live on local airwaves and also at WVUM.org.
- 990 AM Unanimo Deportes will carry 10 games in Spanish in 2022, including the Alumni Game.







FOUR CANES NAMED TO BASEBALL AMERICA 150

- Miami had four players named to Baseball America's Top 150 College Players: #21 Carson Palmquist, LHP, #75 Alejandro Rosario, RHP, #114 Yohandy Morales, IF, #119 Alex McFarlane, RHP.
 - Miami is tied for the most players on Baseball America's Top 150 College Players among ACC programs:

Miami — 4

Florida State — 4

Georgia Tech — 4

Duke - 3

Virginia — 3

- For the third consecutive year, the Hurricanes have at least four of the top 150 players in college baseball. Miami's 2021 rankings: #2 Adrian Del Castillo, C, #28 Alex Toral, IF, #95 Daniel Federman, RHP, #107 Victor Mederos, RHP, #108 Alejandro Rosario, RHP and #109 Yohandy Morales, IF.
- Baseball America's Top 150 College Players ranks the most valuable players in the country. The list is based on production, countless conversations with coaches around the country and Baseball America's expectations for the 2022 season. It is best to think of it as a watch list for Baseball America's Player of the Year award.

THE DESTINATION IS THE SAME: OMAHA

- Miami made its second straight trip to the **College World Series** in 2016, marking the program's 25th all-time trip to Omaha, Neb.
- Miami's 25 College World Series trips are the second-most of any program in the country. The Hurricanes have won 48 games in the College World Series, the **fourth-most** of any program; Miami's four national championships rank fifth-most.
- Since the NCAA began awarding national seeds prior to 1999, Miami has been among the top eight seven seasons: 1999 (#1), **2001** (#2), **2003** (#8), **2004** (#3), **2008** (#1), **2015** (#5) and **2016** (#3).

FIREBALLERS AMONG BEST IN DRAFT

- Baseball America annually asks major league organizations' scouting departments to vote on preseason all-america teams and to vote on the players with the best tools in the country.
- Third-year sophomores Alex McFarlane and Carson Palmquist, who many consider some of the top pitching prospects in the 2022 MLB Draft class, earned major praise from major league organizations in a category:

Best Fastball Movement

1. Landon Sims, RHP, Mississippi State

2. (4 tied) Alex McFarlane, RHP, Miami; Carson Palmquist, LHP, *Miami*; Hunter Barco, LHP, Florida; Blake Tidwell, RHP, Tennessee

MIAMI IS #MLBU

- **Forty-one** Hurricanes have appeared in the MLB since 2000. the most among all ACC programs.
- No school in the ACC has had more players drafted than Miami, which has seen 301 players picked into the professional ranks - including three in 2021.
- Since 1991, UM has produced **196 draft picks** 20 more than the next-highest ACC total (176, Clemson).

TOP ACC PROSPECTS

BASEBALL AMERICA **Top 20 for 2022**

#3 - Carson Palmquist, LHP

#8 - Alex McFarlane, RHP

Top 10 for 2023

#1 - Yohandy Morales, INF

#7 - Alejandro Rosario, RHP

Top 10 Incoming Prospects

#5 - Lorenzo Carrier, OF

Best Tools

Best Control Carson Palmquist, LHP

D1 BASEBALL 2022

#10 - Carson Palmquist, LHP

#18 - Maxwell Romero Jr., C

#22- Alex McFarlane, RHP

#44- Andrew Walters, RHP

2023

#6 - Yohandy Morales, INF

#7 - Alejandro Rosario, RHP

#14 - Carlos Perez. C

#26 - Jacoby Long, OF

#36 - Dominic Pitelli, INF

Impact Freshman

#6 - Lorenzo Carrier, OF

#18 - Karson Ligon, RHP

#23 - Gage Ziehl, RHP

PERFECT GAME 2022

#4 - Carson Palmquist, LHP

#8 - Alex McFarlane, RHP

#16- Maxwell Romero Jr., C

#37 - Andrew Walters, RHP

2023

#9 - Yohandy Morales, INF

#10 - Alejandro Rosario, RHP

#14 - Carlos Perez, C

#18 - Dominic Pitelli, INF

2024

#5 - Lorenzo Carrier, OF

#15 - Karson Ligon, RHP

#19 - Gage Ziehl, RHP

D1 BASEBALL POSITION RANKINGS

Catcher

#15 - Maxwell Romero Jr.

#30 - Carlos Perez

First Baseman

#28 - CJ Kayfus

Third Baseman

#10 - Yohandy Morales

Outfielders

#100 - Lorenzo Carrier

#129 - Jacoby Long

#143 - Jacob Burke

Starting Pitchers

#9 - Carson Palmquist

#36 - Alejandro Rosario

#90 - Alex McFarlane

Relief Pitchers

#21 - Andrew Walters

TOP TRANSFERS RANKINGS

BASEBALL AMERICA

#26 - Maxwell Romero Jr., C

#74 - Jacob Burke, IF

D1 BASEBALL

#4 - Maxwell Romero Jr., C

#75 - Jacob Burke, UTL

TOP FRESHMEN RANKINGS

PERFECT GAME

#12 - Lorenzo Carrier, OF

#71 - Karson Ligon, RHP

PRESEASON ALL-AMERICANS

Carson Palmquist, LHP

Baseball America, First Team Collegiate Baseball, Second Team D1 Baseball, Second Team Perfect Game, First Team NCBWA, First Team

Yohandy Morales, INF

Collegiate Baseball, Third Team







2022 MIAMI HURRICANES BASEBALL

PITCHER PROFILES

22 • ANTHONY ARGUELLES

5-10 • 195 • JR • Miami, Fla. • Santa Fe College/Columbus

- Competitive middle-inning reliever who will be used in key spots
- Went 4-0 with 1.38 ERA and 54 K in 29 IP in 2020 at Sante Fe
- Finished 2019 with 5-1 record, 3.91 ERA and 78 K in 73.2 IP
- 2018 Miami-Dade Pitcher of the Year, 2017 led Dade in ERA
- **ARGUELLES CAREER STATISTICS**

YEAR	ERA	W-L	APP	IP	Н	R	ER	BB	SO	SV	B/AVG
2021	4.34	4-1	18	18.2	19	9	9	9	16	0	.264
2022	4.09	1-0	11	11.0	8	7	5	8	19	0	.186
CARFE	P 4 25	5-1	29	29.2	27	16	14	17	35	Λ	235

ARGUELLES CAREER HIGHS

Innings: 2.0, five times (last vs UNC, 3/27/22) Hits: 3, three times (last at Clemson, 3/18/22) Runs: 3, at Clemson, 3/18/22 **Earned Runs:** 3, at Clemson, 3/18/22

Strikeouts: 4, at Duke, 4/3/22 Walks: 2, four times (last at Clemson, 3/18/22)

ARGUELLES GAME-BY-GAME

JUNIOR	(2022)

DATE	OPPO.	W-L	GS IP	Н	R	ER	BB	S0	SV	NP
2/19	Towson-2		2.0	0	0	0	1	3		33
2/23	FAU		1.0	0	0	0	0	2		10
2/25	Harvard		0.1	0	1	0	2	1		20
3/5	Florida		1.0	1	1	1	1	2		21
3/6	Florida		0.1	1	0	0	0	0		8
3/11	BC		1.0	0	0	0	1	1		21
3/12	BC		0.1	0	0	0	0	0		2
3/18	@Clemson		1.0	3	3	3	2	2		38
3/27	UNC	W	2.0	0	0	0	0	2		22
4/3	@Duke		1.0	2	2	1	1	4		30
4/6	FIU		1.0	1	0	0	0	2		11

*SOP	HOMORE (2021)									
DATE	OPPO.	W-L	GS	ΙP	Н	R	ER	BB	S0	SV	NP
2/20	@Florida			1.0	1	0	0	0	2		20
2/21	@Florida	W		1.0	2	2	2	1	0		30
2/28	Va Tech			0.1	1	0	0	1	1		21
3/6	@NCST	W		1.0	0	0	0	0	0		11
3/7	@NCST	W		1.1	0	0	0	1	2		21
3/13	Wake	W		1.0	1	0	0	0	1		22
3/21	FSU			2.0	3	- 1	1	2	0		37
3/26	@UVA			0.2	2	2	2	0	0		13
4/2	Duke			1.0	0	0	0	2	1		21
4/4	Duke			2.0	0	0	0	0	3		25
4/9	@Pitt			0.2	3	2	2	0	1		22
4/11	@Pitt			0.1	1	0	0	0	1		4
4/17	Clemson			1.0	0	0	0	0	1		12
4/23	@UNC-2			0.1	0	0	0	1	0		7
4/27	FGCU			1.0	0	0	0	1	1		16
5/8	App State			1.0	- 1	0	0	0	1		15
5/18	FAU	L		2.0	2	1	1	0	1		23
6/5	USF			1.0	2	1	1	0	0		16

53 • JORDAN DUBBERLY RHP

6-1 • 198 • R-JR • Hazlehurst, Ga. • St. Johns River State/Georgia/Jefferson Davis Talented right-hander who can start or pitch out of the bullpen

- Did not play in 2020 after going 8-2 with 2.36 ERA and 60 K in 2019
- Redshirted in 2018 at UGA before transferring to St. Johns River

DUBBERLY CAREER STATISTICS

YEAR	ERA	W-L	APP	IΡ	Н	R	ER	BB	SO	S۷	B/AVG
2021	5.40	1-1	12	36.2	41	25	22	11	34	1	.283
2022	5.06	2-0	10	16.0	14	10	9	5	18	0	.230

CAREER 5.30 3-1 22 52.2 55 35 31 16 52 1 .267

DUBBERLY CAREER HIGHS

Innings: 5.0, vs Duke, 4/4/21 Hits: 7, at Pitt, 4/11/21

Runs: 5, at UNC-2, 4/23/21 Earned Runs: 4, twice (last at UNC-2, 4/23/21)

Strikeouts: 7. vs Duke, 4/4/21 Walks: 3, at UNC-2, 4/23/21

DUBBERLY GAME-BY-GAME

*REDSHIRT JUNIOR (2022)

DATE	OPPO.	W-L	GS	ΙP	Н	R	ER	BB	SO	SV	NP
2/18	Towson	W		1.0	2	1	1	1	1		25
2/27	Harvard			1.0	0	0	0	0	2		18
3/6	Florida			1.2	1	0	0	1	2		27
3/8	@FIU			1.0	1	1	1	1	0		23
3/11	BC			3.1	3	2	2	0	2		49
3/16	@UCF			1.0	2	3	3	0	2		22
3/20@	Clemson			0.1	2	1	1	0	1		15
3/27	UNC			1.2	0	0	0	1	2		30
3/30	@FGCU			1.0	0	0	0	0	1		11
4/5	FGCU	W		4.0	3	2	1	1	5		57

*REDSHIRT SOPHOMORE (2021)

DATE	OPPO.	W-L	GS	ΙP	Н	R	ER	BB	SO	SV	NP
2/20	@Florida			2.1	4	3	3	2	2		41
2/28	Va Tech			1.2	2	2	2	0	1		22
3/9	FAU			1.0	2	0	0	0	1		17
3/19	FSU			4.0	3	3	3	1	2		48
3/23	@FAU			4.0	3	1	0	0	4	1	52
3/28	@UVA		*	4.2	3	2	1	0	4		53
4/4	Duke	W	*	5.0	4	1	1	2	7		77
4/11	@Pitt		*	3.2	7	4	4	1	4		67
4/17	Clemson		*	4.0	4	2	2	1	6		83
4/23	@UNC-2	L	*	4.1	5	5	4	3	1		71
5/8	App State			1.0	2	- 1	1	0	1		23
5/18	FAU			1.0	2	1	1	1	1		23

32 • RONALDO GALLO

6-6 • 176 • SO • Miami, Fla. • FGCU/Miami Southridge

- Tall, athletic RHP with collegiate experience
- Appeared as both starter and reliever in two years at FGCU
- Posted 1-1 mark with 415 FRA and 16 strikeouts in 2020.
- Three-time all-district at Southridge and also played basketball

GALLO CAREER STATISTICS

YEAR 2022	ERA	W-L	APP	IP				
CAREER								

GALLO CAREER HIGHS

Innings: 1.2, three times (last vs Virginia, 4/10/22)
Hits: 2, three times (last vs Virginia, 4/10/22)

Runs: 3 vs. UNC, 3/25/22 Earned Runs: 3 vs. UNC, 3/25/22 Strikeouts: 4, vs Harvard, 2/25/22 **Walks**: 4, vs Florida, 3/6/22

GALLO GAME-BY-GAME

SOPHOMORE (2022)

DATE	OPPO.	W-Ĺ	GS	IP	Н	R	ER	BB	SO	SV	NP
2/20	Towson			1.0	0	0	0	0	1		14
2/25	Harvard			1.1	1	0	0	0	4		22
3/6	Florida			1.1	0	1	1	4	1		40
3/11	BC			1.0	0	0	0	0	2		14
3/18@	Clemson			1.2	2	1	1	2	3		39
3/25	UNC			1.2	1	3	3	2	2		33
3/27	UNC			1.0	0	0	0	0	1		11
3/30	@FGCU			1.1	2	2	2	0	0		23
4/5	FGCU			1.0	0	0	0	0	0		12
4/9	Virginia	W		0.2	0	0	0	0	1		9
4/10	Virginia			1.2	2	0	0	1	1		25
4/12	FAU			1.0	1	0	0	0	1		15

10 • JP GATES

6-2 • 233 • JR • Brooksville, Fla. • Nature Coast

- Late-inning power lefty in Miami's bullpen
- Missed majority of 2021 season due to Tommy John surgery
- Two-way player with a powerful lefty bat that can play 1B & DH

LHP

- 2018 Perfect Game All-American
- Posted 1.05 ERA, nine wins, six CG, 135 K over 14 starts (80 IP)
- Threw a perfect game in HS in which all 15 outs were strikeouts

GATES CAREER PITCHING STATISTICS

YEA	R ERA	W-L	APP	IP	Н	R	ER	BB	SO.	SV	B/AVG
2019	5.82	1-1	20	17.0	19	13	11	18	18	0	.292
202	0.82	1-0	9	11.0	2	1	1	1	13	0	.056
202	81.00	0-0	2	0.1	1	4	3	3	0	0	.333
202	2 5.40	1-0	9	6.2	4	4	4	6	4	0	.182

CAREER 4.89 3-1 40 35.0 26 22 19 28 35 0 .206

GATES CAREER HIGHS

Innings: 3.0. at UCF, 3/11/20

Hits: 4, vs FGCU, 4/9/19 Runs: 3, four times (last at Clemson, 3/18/22) Earned Runs: 3, three times (last at Clemson, 3/18/22)

Strikeouts: 4, at UCF, 3/11/20 Walks: 5, at Pitt, 3/30/19

GATES GAME-BY-GAME

JUNIOR (2022)

JUNION (ZUZZ)									
DATE OPPO. V	N-L G	S IP	Н	R	ER	BB	SO	SV	NP
2/20 Towson		1.0	0	0	0	0	1		11
2/27 Harvard		0.2	0	0	0	1	2		17
3/5 Florida		1.0	1	1	1	2	0		24
3/13 BC		1.0	0	0	0	1	1		22
3/18@Clemson		0.0	1	3	3	2	0		13
3/30 @FGCU		0.2	1	0	0	0	0		14
4/3 @Duke		1.0	0	0	0	0	0		11
4/9 Virginia		1.0	1	0	0	0	0		13
4/12 FAU	W	0.1	0	0	0	0	0		6

*SUDHUMUDE (3031)

DATE OPPO.	W-L	GS	ΙP	Н	R	ER	BB	SO	SV	NP
2/21@Florida			0.1	1	2	1	1	0		24
2/28 Va Tech			0.0	0	2	2	2	0		14

SOPHOMORE (2020)

DATE OPPO. \	N-L	GS	ΙP	Н	R	ER	BB	SO	SV	NP
2/14 Rutgers			0.1	0	0	0	0	1		4
2/19Kent State			1.0	0	0	0	0	1		8
2/21 Florida			2.0	0	0	0	0	2		26
2/22 Florida			0.2	0	0	0	0	1		8
3/1 Towson			0.2	1	0	0	0	0		16
3/4 @FAU			0.1	0	0	0	1	0		10
3/6 Pitt	W		1.0	0	0	0	0	1		9
3/7 Pitt			2.0	0	0	0	0	3		28
3/11 @UCF			3.0	1	1	1	0	4		30

FRESHMAN (2019) DATE OPPO. W-L GS IP

I ILLUITION (2	013)									
DATE OPPO.	W-L	GS	IP	Н	R	ER	BB	SO	SV	NP
2/16 Rutgers			1.0	1	0	0	0	3		18
2/23@Florida	L		0.0	2	3	3	2	0		19
3/1 UMBC			1.0	0	0	0	0	2		10
3/6App State			1.0	0	0	0	0	0		15
3/8 Ga Tech			1.0	0	0	0	2	1		24
3/9 Ga Tech			0.2	1	0	0	1	1		18
3/13 Jackson St			1.0	1	0	0	0	1		11
3/15 @UNC			0.1	0	0	0	1	0		9
3/17 @UNC			2.1	2	3	2	3	1		38
3/22NC State			1.1	1	0	0	0	0		13
3/27 @FAU			0.1	1	0	0	0	0		8
3/30 @Pitt			1.0	0	1	1	5	1		41
4/9 FGCU		*	0.2	4	3	3	1	1		38
4/16 FGCU			1.0	0	0	0	0	2		12
4/19@Louisville	W		1.0	0	0	0	0	2		15
4/24 FIU			1.0	3	1	0	0	2		22
4/26 VT			0.1	0	0	0	0	1		10
4/28 VT			0.2	0	0	0	0	0		5
5/5 Bethune			1.0	1	0	0	1	0		17
5/8 UCF			0.1	2	2	2	1	0		19





R ER BB SO SV B/AVG

IHP

PLAYER PROFILES

18 • ALEX MCFARLANE

6-4 • 215 • So • St Thomas, USVI • Habersham Central

- Tall athlete with electric arm and a wipeout slider
- Drafted in 25th round by St. Louis Cardinals in 2019
- Struck out 69 batters in lone season at Habersham Central
- Hit .479 with 33 runs scored as senior at Habersham

MCFAI	KLANE	: CARE	EK 21/	111211	LS					
YEAR	ERA	W-L	APP	IP	Н	R	ER	BB	SO	
2020	5 25	2-2	6	12.0	13	7	7	q	14	

2021 2022	4.50	2-1	16	34.0	30	19	17	15	38	0	.238
CAREE	R 4.76	6-4	34	70.0	65	40	37	38	81	0	.243

MCFARLANE CAREER HIGHS

Innings: 5.0, three times (last vs BC, 3/13/22) **Hits:** 8, vs Georgia Tech, 5/14/21 **Runs:** 7, vs Georgia Tech, 5/14/21 Earned Runs: 7, vs Georgia Tech, 5/14/21 Strikeouts: 6, twice (last vs BC, 3/13/22) Walks: 5, vs App State, 5/7/21

MCFARLANE GAME-BY-GAME

SOPHOMORE (2022)

DATE OPPO. W-I	_ GS	ΙP	Н	R	ER	BB	SO	SV	NP
2/20 Towson V	*	5.0	2	1	0	1	6		76
2/25 Harvard		2.0	2	0	0	0	2		35
3/4 Florida		0.1	0	2	2	2	1		15
3/6 Florida		0.2	1	2	2	1	1		16
3/8 @FIU	*	4.0	3	2	2	2	3		60
3/13 BC V	<i>*</i>	5.0	5	2	2	2	6		74
3/20@Clemson	. *	2.1	6	5	4	2	3		48
3/25 UNC		1.0	2	0	0	0	3		22
3/27 UNC		1.1	0	0	0	1	1		21
4/1 @Duke		0.2	1	0	0	1	1		16
4/5 FGCU		1.0	0	0	0	0	2		9
4/8 Virginia		0.2	0	0	0	2	0		23

*FRESHMAN (2021)

TRESHMAN (ZUZI)									
DATE OPPO.	W-L	GS	IP	Н	R	ER	BB	SO	SV	NP
3/5 @NCST			1.1	0	0	0	1	2		48
3/7 @NCST			0.1	1	1	1	1	0		9
3/12 Wake			2.0	1	0	0	0	3		29
3/20 FSU			3.1	7	3	2	1	4		59
3/31 @FIU			1.0	1	1	1	1	2		22
4/7 FIU	W		2.0	2	2	2	0	4		34
4/10 @Pitt			2.0	1	1	1	1	1		32
4/16 Clemson			2.0	1	0	0	0	1		24
4/23 @UNC-1			3.0	0	0	0	1	5		39
4/27 FGCU			1.0	0	0	0	1	1		15
5/1 @BC	W	*	5.0	3	0	0	0	5		59
5/7 App State		*	4.2	2	1	1	5	5		87
5/14 Ga Tech	L	*	2.1	8	7	7	0	0		53
5/18 FAU		*	2.0	1	0	0	1	2		34
5/22@Louisvil	le		0.1	0	1	1	1	1		12
6/5 USF			1.2	2	2	1	1	2		33

FRESHMAN (2020)

DATE	E OPPO.	W-L	GS	IP	Н	R	ER	BB	SO	SV	NP
2/15	Rutgers			2.0	0	0	0	0	3		39
2/19	Kent St.	W	*	2.0	1	0	0	2	3		33
2/22	Florida	L		0.1	1	3	3	2	0		16
2/26	USF		*	2.0	5	2	2	1	3		38
3/4	@FAU	L	*	2.0	4	2	2	0	2		35
3/11	@UCF	W	*	3.2	2	0	0	4	3		63

44 • MATT RAUDELUNAS

6-2 • 208 • R-JR • Madison, N.J. • St. John Fisher College/Madison

LHP

RHP

- One of three left-handers in Miami's bullpen
- Working on Master of Business Administration
- Missed 2021 at St. John Fisher due to Tommy John surgery
- Recorded 2.45 ERA in shortened 2020 season

RAUDELUNAS CAREER STATISTICS

YEAR	ERA	W-L	APP	IΡ	Н	R	ER	BB	SO	S۷	B/AVG
2022	13.50	0-0	7	4.2	5	7	7	6	4	0	.263
CAREE	R 13.50	0-0	7	4.2	5	7	7	6	4	0	.263

RAUDELUNAS CAREER HIGHS

Innings: 1.0, three (last vs Virginia, 4/10/22) Hits: 2, at Clemson, 3/20/22 Runs: 3, at Clemson, 3/20/22 Earned Runs: 3, at Clemson, 3/20/22 Strikeouts: 2, vs FAU, 2/23/22 **Walks**: 2, twice (last vs Florida, 3/5/22)

RAUDELUNAS GAME-BY-GAME

FRESHMAN (2022)

RHP

SV B/AVG

DATE	OPPO.	W-L	GS	IP	Н	R	ER	BB	SO	SV	NP
2/20	Towson			1.0	1	0	0	0	1		14
2/23	FAU			1.0	0	0	0	1	2		18
2/27	Harvard			0.2	0	0	0	2	0		20
3/5	Florida			0.1	1	2	2	0	0		9
3/6	Florida			0.1	0	1	1	2	0		9
3/20	@Clemson			0.1	2	3	3	1	0		14
4/10	Virginia			1.0	1	1	1	0	1		12

36 • DAVID ROSSOW

6-3 • 210 • FR • Boca Raton, Fla. • Cardinal Gibbons

- Rookie RHP who will compete for innings in the bullpen
- Went 5-4 with a 2.65 ERA and 101 K over 84.2 IP in high school
- Led Chiefs to state championship in 2019

ROSSOW CAREER STATISTICS

YEAR	ERA	W-L	APP	IP	Н	R	ER	BB	SO	SV	B/AV
2022	10.80	0-0	2	1.2	2	2	2	3	1	0	.333
CAREE	R 10.80	0-0	2	1.2	2	2	2	3	1	0	.333

ROSSOW CAREER HIGHS

Innings: 1.0, vs Towson, 2/20/22 Hits: 2, vs Boston College, 3/12/22 Runs: 2, vs Boston College, 3/12/22 Earned Runs: 2, vs Boston College, 3/12/22 Strikeouts: 1, vs Boston College, 3/12/22 Walks: 2, vs Boston College, 3/12/22

FRESHMAN (2022)

DATE	OPPO.	W-L	GS	IΡ	Н	R	ER	BB	SO	SV	NP
2/20	Towson			1.0	0	0	0	1	0		12
3/12	BC			0.2	2	2	2	2	1		30

17 • RAFE SCHLESINGER

6-3 • 199 • FR • Holbrook, N.Y. • Sachem East

- Hard-throwing left-handed set-up man
- 2021 Suffolk County Player of the Year, 2021 League I MVP
- Went 4-1 with a 0.70 ERA and 80 K over 40.0 IP as senior
- One of two Empire State natives on roster

SCHLESINGER CAREER STATISTICS YEAR ERA W-L APP IP H

2022	3.00	1-0	13	9.0	9	3	3	6	7	0	.265
CAREE	R 3.00	1-0	13	9.0	9	3	3	6	7	0	.265

SCHLESINGER CAREER HIGHS

Innings: 1.2, vs FAU, 4/12/22 Hits: 2, three times (last vs UNC, 3/25/22) Runs: 1, three times (last at Duke, 4/2/22) Earned Runs: 1, three times (last at Duke, 4/2/22) Strikeouts: 2, vs Virginia, 4/10/22 Walks: 1, six times (last vs Virginia, 4/10/22)

SCHI FSINGER GAME-BY-GAME

CUMAN (2022)

FKE2F	IMAN (2U	22)									
DATE	OPPO.	W-L	GS	ΙP	Н	R	ER	BB	SO	SV	NP
2/18	Towson			0.1	0	0	0	0	1		5
2/23	FAU			1.0	0	0	0	1	1		16
2/26	Harvard			1.0	0	0	0	1	0		14
3/4	Florida			0.1	2	0	0	0	1		13
3/6	Florida			0.2	0	0	0	1	0		11
3/8	@FIU			1.0	2	1	1	1	0		23
3/20@	Clemson			1.0	0	0	0	0	0		16
3/25	UNC			0.0	2	1	1	1	0		9
4/1	@Duke	W		0.1	0	0	0	0	1		9
4/2	@Duke			0.1	1	1	1	0	0		8
4/8	Virginia			0.1	0	0	0	0	0		6
4/10	Virginia			1.0	1	0	0	1	2		16
4/12	FAU			1.2	1	0	0	0	1		12

49 • ALEJANDRO TORRES RHP

6-1 • 238 • SO • Miami, Fla. • FIU/Belen Jesuit

- · RHP who showcases heavy fastball and slider combination
- Missed 2021 at FIU due to Tommy John surgery
- Pitched 7.0 innings allowing zero runs in debut season at FIU
- Went 16-7 with a 2.23 ERA and 240 K across 160.0 IP in HS

TODDEC CAREED STATISTICS

IUKK	ES CAI	KEEK 3	CHAIL	IICS							
YEAR	ERA	W-L	APP	IP	Н	R	ER	BB	SO	SV	B/AVG
2022	4.50	3-0	16	16.0	8	9	8	5	21	0	.148
CAREE	R 4.50	3-0	16	16.0	8	9	8	5	21	0	.148

TORRES CAREER HIGHS

Innings: 2.0, twice (last vs UNC, 3/27/22) Hits: 3, at Clemson, 3/20/22 Runs: 2, three times (last vs FAU, 4/12/22)

Earned Runs: 2, twice (last at Clemson, 3/20/22) Strikeouts: 3, twice (last vs UNC, 3/27/22) **Walks**: 2, vs Virginia, 4/10/22

TORRES GAME-BY-GAME

SOPHOMORE (2022)

D/	ATE OPPO.	W-L	GS IP	Н	R	ER	BB	SO	SV	NP
2/	19 Towson-2		1.0	0	0	0	0	0		12
2/	27 Harvard		0.2	1	0	0	0	2		10
3/	5 Florida		0.2	1	2	2	0	2		14
3/			0.2	0	0	0	0	1		8
3/		W	1.0	0	1	1	1	2		14
3/			1.0	0	0	0	1	1		16
3/			1.0	0	0	0	0	2		16
	20@Clemson		0.2	3	2	2	0	0		22
	26 UNC		2.0	1	1	1	1	3		34
3/	27 UNC		2.0	0	0	0	0	3		22
	30 @FGCU		1.0	0	0	0	0	0		13
4/			1.0	0	0	0	0	2		12
4/			1.0	0	0	0	0	2		15
4/			1.0	1	0	0	0	0		12
4/		W	1.1	0	1	1	2	2		29
4/	12 FAU		0.0	1	2	1	0	0		12





PLAYER PROFILES

21 • ANDREW WALTERS

RHP

6-4 • 220 • SO • Palm Bay, Fla. • Eastern Florida State College/Bayside

- Will be key late-inning reliever after impressive 2021 season
- Posted a 2 00 FRA and 26 K over 18 IP in 2020 at ILICO level
- Recorded a 1.57 ERA and 213 K over 125 IP in high school career
- Nephew of 2001 FB national champion DT Matt Walters
- Father, Kyle, and mother, Angela, both played college sports

WALTERS CAREER STATISTICS

YEAR	ERA	W-L	APP	IP	Н	R	ER	BB	SO.	SV	B/AVG
2021	1.46	0-0	19	24.2	19	4	4	9	36	0	.221
2022	0.00	0-0	15	19.2	5	0	0	2	37	11	.078
CAREE	R 0.81	0-0	34	44.1	24	4	4	11	73	11	.160

WALTERS CAREER HIGHS

Innings: 3.0, at Boston College, 5/2/21 Hits: 3, twice (last at Boston College, 5/2/21) Runs: 1, four times (last vs USF, 6/5/21) Earned Runs: 1, four times (last vs USF, 6/5/21) **Strikeouts:** 7, vs FGCU, 4/14/21 Walks: 2, twice (last vs App State, 5/9/21)

WAITERS GAME-BY-GAME

SOP	1104	IADE	/20	221

DATE	OPPO.	W-L	GS	IΡ	Н	R	ER	BB	SO	SV	NP
2/18	Towson			1.2	0	0	0	0	4	1	29
2/26	Harvard			2.0	0	0	0	0	3	2	27
3/4	Florida			2.1	2	0	0	0	3	3	46
3/8	@FIU			1.0	0	0	0	0	1		14
3/13	BC			1.0	0	0	0	1	3		20
	@Clemson			2.0	0	0	0	0	4	4	27
3/23	@FAU			1.2	0	0	0	1	3	5	38
3/25	UNC			0.1	0	0	0	0	1	6	6
3/26	UNC			1.0	0	0	0	0	1		12
4/1	@Duke			1.0	0	0	0	0	2	7	12
4/2	@Duke			1.2	1	0	0	0	3	8	29
4/5	FGCU			1.0	0	0	0	0	3	9	11
4/8	Virginia			1.0	0	0	0	0	1		15
4/9	Virginia			1.0	2	0	0	0	2	10	22
4/12	FAU			1.0	0	0	0	0	3	11	14

*FRESHMAN (2021)

DATE UPPU. W-L	U3	IP.		K	EK	BB	30	21	NP
3/5 @NCST		1.0	1	0	0	2	1		33
3/17 @FGCU		1.0	2	0	0	0	1		17
3/20 FSU		0.2	0	0	0	0	2		9
3/31 @FIU		1.0	0	0	0	0	1		11
4/3 Duke		2.0	0	0	0	1	3		33
4/7 FIU	*	2.0	1	0	0	0	2		26
4/9 @Pitt		1.1	2	0	0	0	1		13
4/14 FGCU		2.2	1	1	1	1	7		39
4/17 Clemson		2.0	1	0	0	0	2		27
4/23 @UNC-1		1.0	3	1	1	1	1		22
4/27 FGCU		1.0	0	0	0	0	1		12
5/2 @BC		3.0	3	1	1	1	5		46
5/9App State		1.0	0	0	0	2	2		27
5/16 Ga. Tech		1.2	1	0	0	0	4		26
5/21@Louisville		1.1	1	0	0	0	2		20
5/22@Louisville		1.0	1	0	0	0	1		19
5/28 FSU		0.2	1	0	0	0	0		14
6/5 USF		0.0	1	1	1	1	0		9
6/6S. Alabama		0.1	0	0	0	0	0		4

31 • GAGE ZIEHL

6-0 • 212 • FR • Macedon, N.Y. • Penfield

- Hard-throwing right-handed set-up man
- Selected in 11th round of 2021 MLB Draft by Chicago Cubs
- 2021 Section V Class AA Player of the Year
- Recorded 0.88 ERA and 202 strikeouts in 120 career innings

ZIEHL CAREER STATISTICS

YEAR 2022											
CAREE	R 2.25	0-1	18	20.0	12	8	5	11	28	0	.167

ZIEHL CAREER HIGHS

Innings: 3.0. vs. Boston College, 3/13/22 Hits: 2, four times (last at Duke, 4/2/22) Runs: 5, vs Harvard, 2/25/22 Earned Runs: 3, vs Harvard, 2/25/22 Strikeouts: 3, three times (last at FAU, 3/23/22) Walks: 3, twice (last vs Florida, 3/4/22)

71FHI GAMF-RY-GAMF

FRESHMAN (2022)

	(20									
DATE	OPPO.	W-L	GS IP	Н	R	ER	BB	SO	SV	NP
2/18	Towson		1.0	1	1	0	1	3		31
2/23	FAU		1.0	0	0	0	0	2		11
2/25	Harvard	L	1.1	2	5	3	3	3		38
2/26	Harvard		0.2	0	0	0	0	1		15
3/4	Florida		1.0	0	0	0	3	1		32
3/8	@FIU		1.0	1	0	0	0	1		9
3/12	BC		1.0	0	0	0	0	2		16
3/13	BC		2.0	0	0	0	0	2		21
	Clemson		1.2	1	0	0	0	1		34
3/23	@FAU		1.1	1	0	0	1	3		29
3/25	UNC		1.0	2	0	0	0	2		17
3/26	UNC		1.0	0	0	0	0	1		9
3/27	UNC		1.0	2	0	0	1	0		22
4/1	@Duke		1.0	0	0	0	0	0		8
4/2	@Duke		1.0	2	2	2	2	1		24
4/5	FGCU		1.0	0	0	0	0	1		11
4/8	Virginia		1.0	0	0	0	0	0		9
4/9	Virginia		1.0	0	0	0	0	2		13

HITTER PROFILES

7 • JACOB BURKE

0F

RHP

- 6-1 208 SO St. Francisville, La. SE Louisiana/University
- Five-tool transfer outfielder expected to make immediate impact
- 2021 Collegiate Baseball Freshman All-America
- Paced Southland with 23 SB and led Lions with nine HR in 2021
- Batted .313 in 16 games in shortened 2020 season
- Two-time All-State selection in both baseball and football

BURKE CAREER STATISTICS

YEAR	AVG	GP-GS	AB	R	Н	2B	3B	HR	RBI	SB-A
2022	.336	32-32	113	31	38	5	1	5	33	4-5
CAREER	.336	32-32	113	31	38	5	1	5	33	4-5

BURKE CAREER HIGHS

At Bats: 5, five times (last at Duke, 4/3/22)

Runs: 3. vs FIU. 4/6/22 Hits: 3, at FGCU, 3/30/22

HR: 1, five times (last vs Virginia, 4/9/22) **RBI:** 4, twice (last at FIU, 3/8/22)

99 • LORENZO CARRIER

6-5 • 218 • FR • Bear, Del. • Appoquinimink

- Highly-touted freshman who had hardest exit velo on team in fall
- Ranked No. 6 freshman in ACC by D1 Baseball
- Two-time Delaware Gatorade Player of the Year
- Hit .535 with four home runs and 40 RBI as a senior

CARRIER CAREER STATISTICS

YEAR	AVG	GP-GS	AB	R	Н	2B	3B	HR	RBI	SB-A
2022	.250	15-13	36	10	9	2	1	2	9	0-0
CAREER	.250	15-13	36	10	9	2	1	2	9	0-0

CARRIER CAREER HIGHS

At Bats: 4, three times (last vs Boston College, 3/12/22) Runs: 2. three times. (last vs Boston College, 3/12/22) Hits: 2, four times (last vs Boston College, 3/12/22) HR: 1, twice (last vs Towson, 2/20/22)

RBI: 5, vs Towson, 2/20/22

28 • ARIEL GARCIA

6-2 • 195 • FR • Homestead, Fla. • Columbus

- · Utility infielder with power right-handed bat
- Two-time All-District and 2021 7A-15 Player of the Year as senior
- Batted .327 with 10 HR and 23 RBI in 2021

GARCIA CAREER STATISTICS

TEAR	AVG	GP-G2	AB	ĸ	п	ZB	SB	пк	KBI	SB-A
2022	.200	8-4	15	2	3	0	0	0	1	0-0
CAREER	.200	8-4	15	2	3	0	0	0	1	0-0

GARCIA CAREER HIGHS

At Bats: 4, at Duke, 4/2/22 Runs: 2, vs Virginia, 4/10/22

Hits: 1, three times (last vs Virginia, 4/8/22) **RBI:** 1, vs Virginia, 4/10/22

O • DORIAN GONZALEZ JR.

5-9 • 188 • FR • Miami, Fla. • Belen Jesuit

- Smooth-hitter with versatility to play three infield positions
- Four-time All-District, batting over .300 in every season
- Also played football at Belen Jesuit
- Dad played baseball at Miami from 1994-96

GONZALEZ JR. CAREER STATISTICS

YEAR	AVG	GP-GS	AB	R	Н	2B	3B	HR	RBI	SB-A
2022	.264	29-29	106	27	28	7	0	2	15	1-2
CAREER	.264	29-29	106	27	28	7	0	2	15	1-2

GONZALEZ IR CAREER HIGHS

At Bats: 6. vs UNC. 3/27/22 Runs: 3, vs. Boston College, 3/12/22 Hits: 3, twice (last vs Boston College, 3/11/22) HR: 1 twice (last vs LINC 3/25/22)

RBI: 3, vs Towson-1, 2/19/22

51 • RENZO GONZALEZ

OF/INF

INF

INF

5-11 • 198 • FR • Miami, Fla. • Doral Academy

- · HS two-way player who will see time at either OF and/or 1B
- One of four Doral Academy alums on roster
- 2021 Miami-Dade 5A-7A Player of the Year after hitting .425
- Spent first three seasons at Alonso HS in Tampa
- Cousin played baseball at William Carey University

GONZALEZ CAREER STATISTICS

YEAR	AVG	GP-GS	AB	R	Н	2B	3B	HR	RBI	SB-A
2022	.182	19-6	33	7	6	1	0	0	1	0-0
CAREER	.182	19-6	33	7	6	1	0	0	1	0-0

GONZALEZ CAREER HIGHS

At Bats: 5, vs UNC, 3/27/22 Runs: 2. at Clemson, 3/18/22 Hits: 3. vs UNC. 3/27/22 RBI: 1. vs UNC. 3/27/22

55 • GABY GUTIERREZ

0F

5-10 • 212 • FR • Miami, Fla. • Doral Academy

- · Power-hitting corner outfielder who runs very well for his size
- One of four Doral Academy alums on roster
- Played six seasons of varsity baseball at Doral
- Helped lead Doral to six district championships
- Hit .353 with 30 HR and 108 RBI in HS Career

GUTIERREZ CAREER STATISTICS

YEAR	AVG	GP-GS	AB	R	Н	2B	3B	HR	RBI	SB-A
2022	.257	24-8	35	6	9	1	0	1	4	0-0
CAREER	.257	24-8	35	6	9	1	0	1	4	0-0

GUTIERREZ CAREER HIGHS

At Bats: 4, at FGCU, 3/30/22 Runs: 2. vs Virginia, 4/10/22 Hits: 2, vs UNC, 3/27/22 HR: 1, vs Virginia, 4/8/22

RBI: 1, four times (last vs Virginia, 4/8/22)







PLAYER PROFILES

34 • JD JONES

6-0 • 208 • FR • Boulder, Colo. • Fairview

- Toolsy catcher who will compete for playing time
- First team All-Conference and first team All-Region as a senior
- · Hit .361 with seven HR and 46 RBI in HS career
- Dad played football at Mercyhurst University

JONES CAREER STATISTICS

YEAR	AVG	GP-GS	AB	R	Н	2B	3B	HR	RBI	SB-A
2022	.385	12-2	13	6	5	0	0	0	1	SB-A 0-0
CAREER	.385	12-2	13	6	5	0	0	0	1	0-0

JONES CAREER HIGHS

At Bats: 5, vs FIU, 4/6/22 Runs: 2, twice (last vs. FIU, 4/6/22) Hits: 2. vs FIU. 4/6/22 **RBI:** 1, vs FIU, 4/6/22

2 · CJ KAYFUS

6-0 • 188 • SO • Wellington, Fla. • Palm Beach Central

- Advanced hitter and premier defender at 1B
- 2021 All-Gainesville Regional selection after hitting .308
- · Four-year varsity letterman: Named team MVP as a sophomore
- Selected as all-district first baseman in 2018-19

KAYFUS CAREER STATISTICS

YEAR	AVG	GP-GS	AB	R	Н	2B	3B	HR	RBI	SB-A	
2021	.298	40-10	57	12	17	3	0	3	6	1-1	
2022	.381	33-33	126	36	48	8	1	3	31	9-12	
CAREER	.355	73-43	183	48	65	11	1	6	37	10-13	

KAYFUS CAREER HIGHS

At Bats: 6, twice (last vs UNC, 3/27/22) **Runs:** 3, twice (last vs UNC, 3/26/22) Hits: 4. at FGCU. 3/30/22 HR: 1, six times (last vs FIU, 4/6/22) **RBI:** 4, twice (last vs FIU, 4/6/22)

9 · ZACH LEVENSON

6-2 • 210 • FR • Oviedo, Fla. • Seminole State College of Florida/Lake Howell

- Righty power bat with collegiate experience
- 2021 second team All-Mid-Florida Conference
- Hit .291 with a team-high 12 HR and 39 RBI at Seminole State
- Two-time All-Conference and also played football in HS

LEVENSON CAREER STATISTICS

ı	YEAR	AVG	GP-GS	AB	R	н	2B	3B	HR	RBI	SB-A
ı	2022	.276	26-15	58	14	16	1	0	3	8	SB-A 0-0
ı	CAREER	.276	26-15	58	14	16	1	0	3	8	0-0

LEVENSON CAREER HIGHS

At Bats: 5, at FGCU, 3/30/22 Runs: 2, three (last vs Virginia, 4/9/22) **Hits:** 3, vs Virginia, 4/9/22 HR: 1. three times (last vs Virginia, 4/9/22) **RBI:** 2, vs Towson-1, 2/19/22

39 • JACOBY LONG

OF

- 6-1 183 SO Palm Beach Gardens, Fla. Dwyer
- · Oustanding athlete in the outfield with great speed
- Three-year letterman at Dwyer, team captain in 2020
- 2020 Perfect Game Preseason All-American at Dwyer
- Selected to Sun Sentinel All-Palm Beach First Team in 2019
- Named 2019 district hitter of the year after batting .474

LONG CAREER STATISTICS

YEAR	AVG	GP-GS	AB	R	Н	2B	3B	HR	RBI	SB-A
2021	.333	8-0	6	3	2	0	0	0	0	1-1
2022	.278	26-6	36	10	10	1	0	1	5	4-4
CAREER	.286	34-6	42	13	12	1	0	1	5	5-5

LONG CAREER HIGHS

At Bats: 4. twice (last vs Harvard, 2/26/22) Runs: 2, twice (last vs Boston College, 3/13/22) Hits: 1, 12 times (last vs Virginia, 4/10/22)

HR: 1. vs FAU. 2/23/22 **RBI:** 2, vs FAU, 2/23/22

35 • YOHANDY MORALES

6-4 • 208 • SO • Miami, Fla. • Braddock

• Five-tool 3B and enters 2022 as one of the top hitters in the ACC

INF

- Tabbed 2021 Freshman All-America by Collegiate Baseball
- Led Miami with 13 2B, three 3B, 11 HR and 45 RBI as freshman
- 2021 All-Gainesville Regional after hitting team-best .444
- Named 2019 Under Armour and Perfect Game All-American Four-year varsity letterman, three-year captain at Braddock
- Selected to 2019 18U USA National Team
- Hit .359 with 19 2B, three 3B, eight HR and 50 RBI in HS career
- Father, Andy, was a member of Cuban National Team and NYY org

MORALES CAREER STATISTICS

YEAR	AVG	GP-GS	AB	R	Н	2B	3B	HR	RBI	SB-A
2021	.284	53-53	211	44	60	13	3	11	45	0-1
2022	.333	33-33	123	31	41	11	1	7	30	3-3
CAREER	.302	86-86	334	75	101	24	4	18	75	3-4

MORALES CAREER HIGHS

At Bats: 7, at Florida, 2/20/21 Runs: 3, twice (last vs Clemson, 4/17/21) Hits: 4, vs UNC, 3/26/22 HR: 2, at NC State, 3/7/21 RBI: 4, vs App State, 5/9/21

61 • CARLOS PEREZ

6-1 • 200 • SO • Miami, Fla. • Florida Christian

- Elite defensive catcher, strong arm, excellent receiver
- Named to Miami Herald All-Dade First team in 2019
- Helped Florida Christian win consectuive district titles in 2018-19
- Hit .327 with 16 2B, three 3B, four HR and 50 RBI in HS

PEREZ CAREER STATISTICS

YEAR	AVG	GP-GS	AB	R	Н	2B	3B	HR	RBI	SB-A	
2021	.222	19-12	45	8	10	4	1	1	6	0-0	
2022	. 217	8-6	23	2	5	2	0	1	2	0-0	
CAREER	.221	27-18	68	10	15	6	1	2	8	0-0	

PEREZ CAREER HIGHS

At Bats: 5, vs Boston College, 3/11/22 Runs: 2, three times (last vs App State, 5/8/21) Hits: 2. twice (last vs FIU. 3/8/22) HR: 1, twice (last vs Harvard, 2/27/22) RBI: 2, at North Carolina, 4/25/21

19 • **DOMINIC PITELLI**

5-11 • 175 • SO • Miami, Fla. • Doral Academy

INF

- One of the top defensive shortstops in the nation
- Four-year letterman at Doral, served as team captain in 2020
- Led Doral to four district titles, two regional titles and a state runner-up.
- Hit .290 with three 2B, a 3B, a HR and seven RBI in 2020

PITELLI CAREER STATISTICS

YEAR	AVG	GP-GS	AB	R	Н	2B	3B	HR	RBI	SB-A	
2021	.219	52-50	169	23	37	5	0	4	14	4-7	
2022	.315	33-33	127	25	40	6	0	6	33	8-9	
CARFER	250	85-83	296	48	77	11	0	10	47	12-16	

PITELLI CAREER HIGHS

At Bats: 7, at FIU, 3/31/21 Runs: 2, 10 times (last vs FIU, 4/6/22) Hits: 4, twice (last vs FIU, 4/6/22) HR: 1, 10 times (last vs FIU, 4/6/22) RBI: 5. at Duke. 4/3/22

4 • MAXWELL ROMERO JR.

6-1 • 218 • JR • Miramar, Fla. • Vanderbilt/Pembroke Pines Charte

- · Power lefty bat with College World Series experience
- Ranked No. 4 impact transfer in country by D1 Baseball
- Hit .300 with four home runs and 14 RBI in 21 games at Vandy
- Selected in the 38th Round of 2019 MLB Draft by Cincinnati
- Four-time all-district, hitting .300 in all four seasons
- Father played baseball at Florida Memorial

ROMERO JR. CAREER STATISTICS

TEAR	AVG	GP-GS	AB	ĸ	п	ZB	SB	пк	KBI	SB-A	
2022	.233	33-33	120	19	28	7	0	5	31	0-0	
CARFER	233	33-33	120	19	28	7	0	5	31	0-0	

ROMERO JR. CAREER HIGHS

At Bats: 5 six times (last at EGCLL 3/30/22) Runs: 2, vs Virginia, 4/8/22 Hits: 3, vs Boston College, 3/11/22 HR: 1, five times (vs Virginia, 4/8/22) **RBI:** 3, five times (last at FGCU, 3/30/22)

13 • MIKE ROSARIO

0F

6-1 • 209 • JR • Newberry, Fla. • St. Johns River State/Buchholz

- Versatile athlete that can play corner OF and 1B
- Missed most of 2021 recovering from off-season surgery
- Hit .295 with seven homers, 22 RBI and seven SB in 2020
- Had 4.64 ERA and 23 K over 21.1 inningsin 2020
- Cousin of MLB shortstop Amed Rosario

ROSARIO CAREER STATISTICS

YEAR	AVG	GP-GS	AB	R	Н	2B	3B	HR	RBI	SB-A	
2021	.000	2-0	2	0	0	0	0	0	0	0-0	
2022	.224	22-15	49	8	11	1	0	0	2	0-0	
CAREER	.216	24-15	451	8	11	1	0	0	2	0-0	

ROSARIO CAREER HIGHS

At Bats: 4, three times (last vs. Harvard, 2/26/22) Runs: 2, vs Boston College, 3/13/22 Hits: 1, 10 times (last vs Virginia, 4/10/22) RBI: 1, three times (last vs UNC, 3/25/22)

45 • EDGARDO VILLEGAS

5-8 • 185 • FR • Vega Alta, Puerto Rico • Doral Academy

- · Toolsy outfielder that can play all three positions
- Spent final high school season at Doral Academy
- Attended Carlos Beltran Academy in Puerto Rico
- Lettered in baseball and track at Carlos Beltran Academy
- Uncle, José Rosado, was a two-time AL All-Star with Royals

VILLEGAS CAREER STATISTICS

YEAR	AVG	GP-GS	AB	R	Н	2B	3B	HR	RBI	SB-A
2022	.313	31-26	96	24	30	7	0	4	26	3-3
CAREER	.313	31-26	96	24	30	7	0	4	26	3-3

VILLEGAS CAREER HIGHS

RRI: 5 vs FILL 4/6/22

At Bats: 5, six times (last at Duke, 4/2/22) Runs: 2, nine times (last vs FAU, 4/12/22) Hits: 4, vs UNC, 3/26/22 HR: 2, vs FIU, 4/6/22

16 • HENRY WALLEN

ΙF

OF

6-0 • 188 • FR • Miami, Fla. • Miami Dade/South Dade

- Verstaile athlete who can play around the infield
- Hit .289 with three HR and 22 RBI in second year at Miami Dade
- Named team Rookie of the Year after hitting .348 in 2020
- Hit .438 as a senior at South Dade after two years at Southridge

WALLEN CAREER STATISTICS

YEAR	AVG	GP-GS	AB	R	Н	2B	3B	HR	RBI	SB-A
22022	.364	15-1	11	2	4	1	0	0	1	0-0
CADEED	76.1	15_1	11	2	1	1	Λ	0	1	0-0

WALLEN CAREER HIGHS

At Bats: 2, twice (last vs Virginia, 4/10/22) Runs: 1, twice (last vs Virginia, 4/10/22) Hits: 2, vs Virginia, 4/10/22 RBI: 1, vs Towson-2, 2/19/22







14 CARSON PALMQUIST

LHP

SO

FORT MYERS, FLA.

6-3, 185 LB.



The Palmquist Profile

B/T: L/L

High School: Riverdale

Career Record: 8-2

Career ERA: 2.46

Palmquist Career-Highs

Innings: 6.1, at Clemson, 3/18/22

Hits: 9, vs Boston College, 3/11/22

Runs: 10, vs Boston College, 3/11/22

Earned Runs: 9, vs Boston College, 3/11/22

Strikeouts: 12, at Duke, 4/1/22

Walks: 4, vs Boston College, 3/11/22

Palmquist Career Statistics

 YEAR
 ERA
 W-L
 APP
 IP
 H
 R
 ER BB SO
 SV B/AVG

 2020
 2.31
 1-0
 8
 11.2
 6
 4
 3
 5
 15
 0
 .146

 2021
 2.22
 1-1
 25
 44.2
 22
 11
 11
 8
 75
 14
 .143

 2022
 2.76
 6-1
 8
 42.1
 31
 16
 13
 18
 64
 0
 .201

 CAREER
 2.46
 8-2
 41
 98.2
 59
 31
 27
 31
 154
 14
 .169

The asterisk next to 2020 and 2021 season bios indicate the NCAA's decision to grant an extra year of eligibility for student-athletes in light of the COVID-19 pandemic; the student-athlete's year of eligibility did not "advance" from 2020 to 2021 due to this NCAA ruling.

2021 NCBWA All-America, First Team, RP 2021 Perfect Game All-America, First Team, RP 2021 Baseball America, Second Team, RP 2021 D1 Baseball All-America. Second Team. RP 2021 Collegiate Baseball All-America, Second Team, RP 2021 ABCA/Rawlings All-America, Third Team, RP 2021 Baseball America Freshman All-America, First Team, RP 2021 NCBWA Freshman All-America, First Team, RP 2021 Collegiate Baseball Freshman All-America, RP 2021 All-ACC, First Team, RP 2021 ACC All-Freshman Team. RP 2021 ABCA/Rawlings Southeast All-Region, First Team, RP 2021 Dick Howser Trophy Seminalist 2021 NCBWA Stopper of the Year Finalist 2021 NCBWA Stopper of the Year Preseason Watch List 2021 USA Baseball Collegiate National Team


*Freshman (2021): Made 25 appearances as All-American closer for the Hurricanes...Led ACC and ranked third nationally with 14 saves...Went 1-1 with a 2.22 ERA over 44.2 innings...Struck out 75 batters while walking just eight...Held opponents to 143 batting average...Was one of only two freshmen among the 10 finalists for the 2021 NCBWA Stopper of the Year...Averaged 15.1 strikeouts per nine innings pitched with a 9.4-to-1 strikeout-to-walk ratio...His 14 saves tie him for 10th place in a single season in Miami history, joining former standouts Robbie Morrison (1996) and George Huguet (2001)...Opened the season with a 14.2-inning scoreless streak...Struck out four batters over three shutout innings in season debut at No. 1 Florida (Feb. 20)...Earned first career save after throwing a scoreless frame to help Miami take series at No. 1 Florida (Feb. 21)...Struck out a batter and earned a save after a scoreless inning vs. Virginia Tech (Feb. 27)...Earned a save after striking out three batters over two shutout innings at NC State (Mar. 6)...Picked up his fourth save of the year after fanning three batters over two scoreless innings to take series at NC State (Mar. 7)...Struck out four batters over 2.1 shutout innings vs. Wake Forest (Mar. 13) to earn his fifth save of the year...Fanned four batters over two shutout innings against Florida State (Mar. 21)...Struck out season-high six batters over 2.1 innings to earn save at Virginia (Mar. 26)...Picked up seventh save of season after scoreless inning to take series at Virginia (Mar. 28)...Earned eighth save after four strikeouts over two scoreless innings to earn save as Virginia (Mar. 26)...Picked up seventh save of season after scoreless inning as earn save vs. Duke (Apr. 4)...Struck out four in two innings at Pitt (Apr. 11)...Matched season-high six strikeouts over three innings vs. Clemson (Apr. 18)...Struck out three batters over two shutout innings to earn save vs. Duke (Apr. 4)...Struck out four in two innings at Pitt (Apr. 11)...Matched season-high six strik

*True Freshman (2020): Made eight appearances as a reliever out of the Miami bullpen in shortened 2020 college baseball season...Went 1-0 with a 2.31 ERA...Struck out 15 batters while walking five over 11.2 innings pitched...Held opponents to a .146 batting average...Made Miami debut vs. No. 2 Florida (Feb. 23), striking out a career-high five batters over three hitless, shutout innings...Earned first career win after tossing two scoreless innings vs. USF (Feb. 26)...Tossed a scoreless inning in sweep-clinching win over Towson (Mar. 1)...Threw two shutout innings in win over Pitt (Mar. 8)...Struck out two batters in one inning at No. 12 UCF (Mar. 11).

High School: Four-year varsity starter at Riverdale High School, where he was named team captain and led team to regionals in his senior campaign...Did not allow an earned run in his junior and senior years with 106 strikeouts in his senior season... Earned two varsity letters as a basketball player, averaging 10 points and six rebounds per game.

Personal: Parents are Cindy and Chris Palmquist...Has one brother. Cody...Intends to major in criminal justice.


2022 Game by Game	2021 Game by Game	2020 Game by Game
DATE OPPO. W-L S P R ER BB SO SV NP	DATE OPPO. W-L 6S IP H RE BB SO SV NP	DATE OPPO. W-L GS IP H R ER BB SO SV NP







30 KARSON LIGON FR RHP SARASOTA, FLA. 6-1, 208 LB.



The Ligon Profile **B/T:** R/R

High School: Riverview

Career Record: 4-1
Career ERA: 2.16

Ligon Career-Highs

Innings: 7.0, vs Florida, 3/5/22

Hits: 8, vs North Carolina, 3/26/22

Earned Runs: 4, vs Virginia, 4/9/22

Runs: 4, vs Virginia, 4/9/22

Strikeouts: 8, twice **Walks**: 5, at Duke, 4/2/22

Ligon Career Statistics

 YEAR
 ERA
 W-L
 APP
 IP
 H
 R
 ER BB SO
 SV B/AVG

 2022
 2.16
 4-1
 8
 41.2
 31
 13
 10
 16
 43
 0
 .203

 CAREER
 2.16
 4-1
 8
 41.2
 31
 13
 10
 16
 43
 0
 .203

High School: Three-year letterman at Riverview High School, serving as captain in 2020-21...Went 6-2 with a 1.93 ERA and 61 strikeouts over 57.2 innings pitched as a senior...Tossed 98-pitch no-hitter with 12 strikeouts in final year with Rams.

Personal: Son of Jeff and Page Ligon...Has one older brother, Kendall...Intends to major in accounting.

2/19	Towson-1			3.0	3	1	1	0	2		44				
2/23	FAU	W	*	5.0	2	1	1	2	8		76				
3/5	Florida	L	*	7.0	3	3	1	0	8		94				
3/12	BC	W	*	6.0	4	1	1	1	7		96				
3/19(@Clemson	W	*	5.1	3	1	0	4	3		93				
3/26	UNC		*	5.0	8	2	2	2	6		97				
4/2	@Duke	W	*	6.0	4	0	0	5	5		99				
4/9	Virginia		*	4.1	4	4	4	2	4		78				

* indicates game started; others are relief appearances





24 ALEJANDRO ROSARIO SO RHP MIAMI, FLA. 6-1, 184 LB.



The Rosario Profile

B/T: R/R

High School: Miami Christian

Career Record: 7-5
Career ERA: 6.06

Rosario Career-Highs

Innings: 7.0, vs Wake Forest, 3/12/21 **Hits:** 12, at Boston College, 4/30/21

Runs: 8. twice

Earned Runs: 7, three times

Strikeouts: 9, vs Clemson, 4/16/21 **Walks**: 5, vs Virginia, 4/10/22

Rosario Career Statistics

 YEAR
 ERA
 W-L
 APP
 IP
 H
 R
 ER BB SO
 SV B/AVG

 2021
 5.21
 6-4
 15
 65.2
 75 44 38 28 55
 0
 .283

 2022
 7.98
 1-1
 7
 29.1
 41 29 26 12 24
 0
 .333

 CAREER
 6.06
 7-5
 22
 95.0 116 73 64 40 79
 0
 .299

2021 Perfect Game Freshman All-America, Second Team, SP 2021 All-Gainesville Regional, SP ACC Pitcher of the Week (3/15/21)

Freshman (2021): Made 15 appearances, including 11 starts, as a right-handed pitcher for the Hurricanes...Became first true freshman to start a game on the mound on opening weekend since Bryan Radziewski in 2011...Went 6-4 with a 5.21 ERA over 65.2 innings pitched...Six wins tied for most on team...Struck out 55 batters while walking 28 and helping opponents to a .283 average...Allowed just two earned runs over 4.0 innings in Miami debut at preseason No. 1 Florida (Feb. 20)...Struck out seven over seven shutout innings vs. Virginia Tech (Feb. 27) to earn first collegiate win...Struck out five in five innings at NC State (Mar. 6)...Shutout Wake Forest for 7.0 innings, allowing just one hit and striking out seven to earn second win (Mar. 12)...Held Virginia to two runs over 6.0 innings to pick up third win (Mar. 26)...Struck out a season-high nine batters over six innings in win over Clemson (Apr. 16)...Earned a win after striking out three over 2.1 innings of scoreless relief vs. App State (May 7)...Struck out four while holding Louisville to one run over 4.2 innings (May 20)...Fanned two batters over two scoreless innings of relief vs. Florida State in ACC tournament (May 28)...Had five strikeouts over 6.1 shutout innings in NCAA tournament debut vs. South Alabama (June 4), earning sixth win and a spot on the Gainesville All-Regional team.

High School: Named a 2019 Under Armour and Perfect Game All-American...Selected to 2019 18U USA National Team...Member of the 2019 17U National team development Program...Part of the 2017 USA Baseball 15U National Team that was named co-champions of the COPABE Pan American 'AA' Championships...Helped Miami Christian capture back-to-back state championships in 2018-19...Went 13-3 with a 1.67 ERA and 165 strikeouts over 142.2 innings in a four-year varsity career... In his junior season, had a 6-0 record with a 0.81 ERA and 42 strikeouts in 43.1 innings pitched...As a sophomore, went 3-1 with a 2.35 ERA and 68 strikeouts over 50.2 innings...Was 4-0 with a 2.10 ERA and 43 strikeouts over 40 innings pitched as a freshman in 2017.

Personal: Son of Patricia Ferrando...Has two siblings: brother, Michael Rosario, and sister, Michaelle Mancebo...Has not declared a major.

2022	2 Game by Game					2021 (Same by	/ Game				
DATE OPPO. W-L GS IP	H R ER BE	B SO SV I	NP	DATE OPPO. W-	-L GS		H R	ER	ВВ	so	sv	NP
2/18 Towson * 5.0	6 6 5 1		81	2/20@Florida		4.0	6 5	2	2	4		75
2/25 Harvard * 4.0	8 5 5 0		59		W *	7.0	3 0	0	1	7		88
3/16 at UCF L 2.0	4 6 4 1		42	3/6 @NCST		5.0	5 3	3	2	5		93
3/20 @Clemson 3.1	6 6 6 2		57	3/12 Wake \	W *	7.0	1 0	0	2	7		99
3/27 UNC W * 5.0	5 2 2 1	8	81	3/19 FSU	L *	1.1	7 8	7	2	0		45
4/3 @Duke W * 6.0	5 1 1 2	2 9	93	3/26 @UVA \	W *	6.0	8 2	2	2	0		97
4/10 Virginia * 4.0	7 3 3 5	2 8	85	4/11 @Pitt	L	1.2	6 7	7	1	1		36
					W *	0.0	6 3	2	2	9		92
					L *	5.0	9 4	4	3	2		88
* indicates game started; others a	re relief appearances				L *		12 8	7	2	5		84
					N	2.1	1 0	0	0	3		26
				5/14 Ga Tech		3.2	5 3	3	4	1		82
				5/20 @Louisville	•		2 1	1	2	4		76
				5/28 FSU		2.0	0 0	0	1	2		27
				6/9 S. Alabama	N *	6.1	4 0	0	2	5		90
				* in diseases seems at								
				* indicates game st	arteu; oi	ners are	reliel app	earance	S			







52 JAKE GARLAND SO RHP JUPITER, FLA. 6-5, 236 LB.



The Garland Profile B/T: R/R High School: Jupiter Career Record: 12-5

Career ERA: 4.29

Garland Career-Highs
Innings: 8.0, vs FIU, 4/6/21
Hits: 8, twice (last at BC, 5/2/21)
Runs: 8, at FAU, 3/23/21
Earned Runs: 7, at BC, 5/2/21

Garland Career Statistics ERA W-L APP IP H R ER BB SO SV B/AVG YEAR 9.1 7 2 2 5 12 0 2020 1.93 1-0 6 .212 16 68.0 75 47 43 14 38 0 .286 2021 5.69 6-4 2022 2.55 5-1 8 42.1 35 18 12 7 32 0 .226 **CAREER** 4.29 12-5 30 119.2 117 67 57 26 82 0 .260

Strikeouts: 8, twice (last at FGCU, 3/30/22) **Walks**: 3, twice (last vs FAU, 4/12/22)

The asterisk next to 2020 and 2021 season bios indicate the NCAA's decision to grant an extra year of eligibility for student-athletes in light of the COVID-19 pandemic; the student-athlete's year of eligibility did not "advance" from 2020 to 2021 due to this NCAA ruling.


*Freshman (2021): Made 16 appearances, including a team-high 13 starts, as right-handed pitcher...Went 6-4 with a 5.69 ERA over a team-high 68.0 innings pitched... Struck out 38 batters while walking 14 and holing opponents to a .286 batting average...Fanned two batters over 3.2 innings at preseason No. 1 Florida (Feb. 19)... Struck out five batters over three scoreless innings vs. Virginia Tech (Feb. 26)...Allowed just one run over 6.0 innings to earn victory vs. FAU (Mar. 9)...Held FGCU to one run over a season-high 7.0 innings to earn victory (Mar. 17)...Tossed six scoreless innings to win at FIU (Mar. 31)...Had six strikeouts while holding Clemson to one run over six innings (Apr. 18)...Held North Carolina to one run over six innings to earn fifth win of the season (Apr. 25)...Allowed two runs (one earned) in rain-shortened 2.0-inning start vs. App State (May 9)...Held Louisville to one run over 5.0 innings to pick up sixth win (May 22)...Started vs. Florida State in ACC tournament (May 28)...Made NCAA tournament debut vs. South Alabama (June 6).

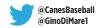
*True Freshman (2020): Made six appearances out of the Miami bullpen in shortened 2020 college baseball season...Went 1-0 with a 1.93 ERA and 12 strikeouts over 9.1 innings pitched...Tossed a scoreless inning and struck out a career-high three batters in Miami debut vs. Rutgers (Feb. 16)...Fanned two batters over two scoreless innings in win over Kent State (Feb. 19)...Struck out two batters vs. No. 2 Florida (Feb. 23)...Threw career-high 2.2. shutout innings in win over USF (Feb. 26)...Struck out two batters in scoreless inning vs. Towson (Mar. 1)..Struck out two batters over two innings at FAU (Mar. 4).

High School: Two-time FHSAA all-state selection and two-time 9A player of the year...Four-year varsity starter at Jupiter High School, where he racked up a school-record 222 career strikeouts, 1.49 ERA and a 1.13 WHIP in his career...Helped lead team to its first state championship in 2018.

Personal: Parents are Todd and Kim Garland...Has two brothers, Drew and Griffin...Intends to major in communications.

2022 Game by Game	2021 Game by Game	2020 Game by Game
DATE OPPO. W-L 6S IP H R ER BB SO SV NP 2/19 Towson-2 W * 6.0 4 2 0 0 8 86 2/27 Harvard W * 6.0 2 0 0 1 3 63 3/6 Florida L * 2.1 5 4 4 4 1 1 54 3/16 @UCF * 4.0 2 1 0 0 2 49 3/23 @FAU W * 6.0 3 1 0 1 0 65 3/30 @FGCU W * 5.0 9 5 4 0 8 94 4/6 FIU W * 8.0 6 1 1 1 6 92 4/12 FAU * 5.0 4 4 3 3 3 4 96 * indicates game started; others are relief appearances	DATE OPPO. W-L GS IP H R ER BB SO SV NP	### DATE OPPO. W-L 6S IP H R ER BB SO SV NP 2/16 Rutgers









2022 Miami Hurricanes Baseball Overall Statistics for Miami (FL) (as of Apr 13, 2022) (All games Sorted by Batting avg)



Record: 27-6 Home: 19-4 Away: 8-2 ACC: 13-2

Player	avg	gp-gs	ab	r	h	2b	3b	hr	rbi	tb	slg%	bb	hp	so :	gdp	ob%	sf	sh	sb-att	ро	а	е	fld%
2 CJ Kayfus	.381	33-33	126	36	48	8	1	3	31	67	.532	24	5	21	1	.487	3	0	9-12	252	14	2	.993
35 Yohandy Morales	.333	33-33	123	31	41	11	1	7	30	75	.610	27	2	27	1	.455	2	0	3-3	18	50	5	.932
7 Jacob Burke	.333	33-33	117	32	39	5	1	5	34	61	.521	15	8	26	3	.434	3	0	5-6	49	1	1	.980
19 Dominic Pitelli	.315	33-33	127	25	40	6	0	6	33	64	.504	12	2	22	1	.378	2	0	8-9	46	94	7	.952
45 Edgardo Villegas	.313	31-26	96	24	30	7	0	4	26	49	.510	21	6	27	2	.460	1	0	3-3	39	0	2	.951
0 Dorian Gonzalez, Jr.	.264	29-29	106	27	28	7	0	2	15	41	.387	15	1	19	2	.358	1	0	1-2	41	78	3	.975
4 Maxwell Romero, Jr.	.233	33-33	120	19	28	7	0	5	31	50	.417	24	2	40	4	.362	3	0	0-0	296	8	9	.971
34 JD Jones	.385	12-2	13	6	5	0	0	0	1	5	.385	3	0	2	0	.500	0	0	0-0	43	2	0	1.000
16 Henry Wallen	.364	15-1	11	2	4	1	0	0	1	5	.455	4	2	5	0	.588	0	0	0-0	3	8	0	1.000
39 Jacoby Long	.278	26-6	36	10	10	1	0	1	5	14	.389	0	1	7	1	.289	1	0	4-4	20	1	0	1.000
9 Zach Levenson	.276	26-15	58	14	16	1	0	3	8	26	.448	8	3	14	2	.391	0	0	0-0	6	0	0	1.000
55 Gaby Gutierrez	.257	25-8	35	7	9	1	0	1	4	13	.371	8	0	10	1	.395	0	2	0-0	15	0	0	1.000
99 Lorenzo Carrier	.250	15-13	36	10	9	2	1	2	9	19	.528	9	1	12	1	.413	0	0	0-0	11	0	1	.917
13 Mike Rosario	.224	22-15	49	8	11	1	0	0	2	12	.245	12	1	16	0	.387	0	0	0-0	12	2	1	.933
61 Carlos Perez	.217	8-6	23	2	5	2	0	1	2	10	.435	2	0	7	0	.269	1	0	0-0	11	0	0	1.000
51 Renzo Gonzalez	.182	19-6	33	7	6	1	0	0	1	7	.212	5	2	14	3	.325	0	2	0-0	22	1	3	.885
28 Ariel Garcia	.176	9-4	17	2	3	0	0	0	1	3	.176	3	0	8	0	.286	1	0	0-0	6	6	0	1.000
10 JP Gates	.000	2-1	5	0	0	0	0	0	0	0	.000	1	0	1	0	.167	0	0	0-0	1	0	0	1.000
Totals	.294	33	1131	262	332	61	4	40	234	521	.461	193	36	278	22	.407	18	4	33-39	900	310	39	.969
Opponents	.213	33	1107	149	236	38	1	32	130	372	.336	130	28	351	17	.310	8	14	9-15	850	299	36	.970

LOB - Team (270), Opp (239). DPs turned - Team (23), Opp (27). CI - Team (1), Romero, M 1. IBB - Team (4), Morales, Y 3, Pitelli, D. 1, Opp (2). Picked off - Villegas, E 3, Levenson, Z 1, Kayfus, C 1.

(All games Sorted by Earned run avg)

Player	era	w-l	арр с	gs	сg	sho	sv	ip	h	r	er	bb	so	2b	3b	hr l	b/avg	wp	hp	bk s	sfa :	sha
30 Karson Ligon	2.16	4-1	8	7	0	0/0	0	41.2	31	13	10	16	43	3	0	4	.203	3	3	0	1	1
52 Jake Garland	2.55	5-1	8	8	0	0/1	0	42.1	35	18	12	7	32	6	0	1	.226	2	4	0	2	2
14 Carson Palmquist	2.76	6-1	8	8	0	0/0	0	42.1	31	16	13	18	64	9	0	6	.201	0	3	0	0	1
21 Andrew Walters	0.00	0-0	15	0	0	0/0	11	19.2	5	0	0	2	37	1	0	0	.078	0	2	0	0	0
31 Gage Ziehl	2.25	0-1	18	0	0	0/0	0	20.0	12	8	5	11	28	0	0	2	.167	0	3	0	0	0
17 Rafe Schlesinger	3.00	1-0	13	0	0	0/0	0	9.0	9	3	3	6	7	2	0	0	.265	1	0	0	0	1
22 Anthony Arguelles	4.09	1-0	11	0	0	0/0	0	11.0	8	7	5	8	19	2	0	2	.186	3	0	0	1	0
32 Ronaldo Gallo	4.30	1-0	12	0	0	0/0	0	14.2	9	7	7	9	17	2	0	2	.176	1	1	1	1	0
49 Alejandro Torres	4.50	3-0	16	0	0	0/1	0	16.0	8	9	8	5	21	1	0	2	.148	3	3	0	1	3
18 Alex McFarlane	4.88	2-1	12	4	0	0/0	0	24.0	22	14	13	14	29	3	0	3	.237	6	1	1	1	2
53 Jordan Dubberly	5.06	2-0	10	1	0	0/1	0	16.0	14	10	9	5	18	4	0	4	.230	2	2	0	1	0
10 JP Gates	5.40	1-0	9	0	0	0/1	0	6.2	4	4	4	6	4	0	0	0	.182	1	2	0	0	0
24 Alejandro Rosario	7.98	1-1	7	5	0	0/0	0	29.1	41	29	26	12	24	5	1	4	.333	2	3	1	0	3
36 David Rossow	10.80	0-0	2	0	0	0/0	0	1.2	2	2	2	3	1	0	0	0	.333	0	1	0	0	0
44 Matt Raudelunas	13.50	0-0	7	0	0	0/1	0	4.2	5	7	7	6	4	0	0	2	.263	2	0	0	0	1
40 Jamar Fairweather	18.00	0-0	2	0	0	0/0	0	1.0	0	2	2	2	3	0	0	0	.000	0	0	0	0	0
Totals	3.78	27-6	33 3	33	0	1/1	11	300.0	236	149	126	130	351	38	1	32	.213	26	28	3	8	14
Opponents	7.59	6-27	33 3	33	0	0/0	1	283.1	332	262	239	193	278	61	4	40	.294	53	36	5	18	4

PB - Team (9), Romero, M 6, Jones, J 2, Perez, C 1, Opp (16). Pickoffs - Team (4), Palmquist, C 4, Opp (5). SBA/ATT - Romero, M (6-11), Garland, J (1-3), Rosario, A (0-2), Ligon, K (1-2), Gallo, R (1-1), Schlesinger (1-1), Torres, A (1-1), McFarlane, A (0-1), Palmquist, C (1-1).



2022 Miami Hurricanes Baseball Conference statistics for Miami (FL) (as of Apr 11, 2022) (ACC games only Sorted by Batting avg)



Record: 13-2 Home: 8-1 Away: 5-1 ACC: 13-2

Player	avg	gp-gs	ab	r	h	2b	3b	hr	rbi	tb	slg%	bb	hp	so 9	gdp	ob%	sf	sh	sb-att	ро	а	e f	ld%
2 CJ Kayfus	.351	15-15	57	14	20	2	0	0	10	22	.386	13	2	7	1	.473	2	0	6-8	106	7	1	.991
35 Yohandy Morales	.333	15-15	57	16	19	4	0	5	19	38	.667	14	0	11	0	.458	1	0	1-1	12	22	1	.971
19 Dominic Pitelli	.316	15-15	57	8	18	4	0	4	23	34	.596	5	1	11	0	.369	2	0	3-4	23	47	1	.986
7 Jacob Burke	.291	15-15	55	13	16	2	0	3	13	27	.491	5	6	15	1	.397	2	0	2-2	27	0	0	1.000
45 Edgardo Villegas	.258	15-15	62	13	16	5	0	2	15	27	.435	10	2	19	2	.373	1	0	1-1	23	0	2	.920
0 Dorian Gonzalez, Jr.	.244	12-12	45	12	11	4	0	1	4	18	.400	6	1	6	0	.346	0	0	1-1	15	28	2	.956
4 Maxwell Romero, Jr.	.214	15-15	56	9	12	3	0	1	11	18	.321	12	0	18	2	.348	1	0	0-0	150	2	3	.981
	ı																						
34 JD Jones	.667	5-0	3	2	2	0	0	0	0	2	.667	1	0	0	0	.750	0	0	0-0	11	0	0	1.000
99 Lorenzo Carrier	.500	2-1	4	3	2	0	0	0	0	2	.500	1	0	2	0	.600	0	0	0-0	0	0	0	.000
55 Gaby Gutierrez	.316	11-5	19	3	6	1	0	1	2	10	.526	4	0	4	1	.435	0	1	0-0	6	0	0	1.000
9 Zach Levenson	.296	13-7	27	5	8	1	0	1	3	12	.444	5	2	6	1	.441	0	0	0-0	0	0	0	.000
16 Henry Wallen	.286	6-0	7	1	2	1	0	0	0	3	.429	0	0	4	0	.286	0	0	0-0	1	2	0	1.000
39 Jacoby Long	.250	12-1	12	6	3	0	0	0	2	3	.250	0	1	3	0	.308	0	0	2-2	7	0	0	1.000
28 Ariel Garcia	.231	7-4	13	2	3	0	0	0	1	3	.231	3	0	7	0	.353	1	0	0-0	6	5	0	1.000
51 Renzo Gonzalez	.227	10-6	22	5	5	0	0	0	1	5	.227	5	2	8	3	.414	0	2	0-0	12	1	3	.813
13 Mike Rosario	.227	10-8	22	5	5	1	0	0	0	6	.273	6	0	7	0	.393	0	0	0-0	6	2	1	.889
61 Carlos Perez	.000	2-1	6	0	0	0	0	0	0	0	.000	2	0	3	0	.250	0	0	0-0	5	0	0	1.000
Totals	.282	15	524	117	148	28	0	18	104	230	.439	92	17	131	11	.400	10	3	16-19	417	133	16	.972
Opponents	.233	15	532	70	124	16	0	19	64	197	.370	70	15	165	7	.338	1	2	4-5	397	135	18	.967

LOB - Team (132), Opp (133). DPs turned - Team (8), Opp (12). IBB - Team (4), Morales, Y 3, Pitelli, D. 1, Opp (1). Picked off - Villegas, E 1, Kayfus, C 1.

(ACC games only Sorted by Earned run avg)

Player	era	w-l	app gs	cg	sho	sv	ip	h	r	er	bb	so	2b	3b	hr	b/avg	wp	hp	bk s	sfa s	sha
30 Karson Ligon	2.36	3-0	5 5	0	0/0	0	26.2	23	8	7	14	25	1	0	2	.225	2	3	0	0	1
14 Carson Palmquist	3.67	3-1	5 5	0	0/0	0	27.0	23	14	11	12	42	7	0	4	.223	0	2	0	0	0
24 Alejandro Rosario	5.89	1-0	4 3	0	0/0	0	18.1	23	12	12	10	14	2	0	2	.315	1	3	1	0	0
21 Andrew Walters	0.00	0-0	8 0	0	0/0	5	9.0	3	0	0	1	17	1	0	0	.100	0	2	0	0	0
31 Gage Ziehl	1.54	0-0	10 0	0	0/0	0	11.2	7	2	2	3	13	0	0	1	.167	0	1	0	0	0
49 Alejandro Torres	4.00	2-0	7 0	0	0/0	0	9.0	5	4	4	4	10	1	0	1	.161	1	1	0	0	0
32 Ronaldo Gallo	4.70	1-0	6 0	0	0/0	0	7.2	5	4	4	5	10	0	0	2	.192	0	1	0	1	0
53 Jordan Dubberly	5.06	0-0	3 0	0	0/0	0	5.1	5	3	3	1	5	2	0	1	.238	1	1	0	0	0
18 Alex McFarlane	5.73	1-1	6 2	0	0/0	0	11.0	14	7	7	8	14	0	0	2	.304	4	0	1	0	1
17 Rafe Schlesinger	6.00	1-0	6 0	0	0/0	0	3.0	4	2	2	2	3	1	0	0	.286	0	0	0	0	0
22 Anthony Arguelles	6.75	1-0	5 0	0	0/0	0	5.1	5	5	4	4	9	1	0	2	.227	1	0	0	0	0
10 JP Gates	9.00	0-0	4 0	0	0/0	0	3.0	2	3	3	3	1	0	0	0	.182	1	0	0	0	0
44 Matt Raudelunas	27.00	0-0	2 0	0	0/0	0	1.1	3	4	4	1	1	0	0	2	.429	0	0	0	0	0
36 David Rossow	27.00	0-0	1 0	0	0/0	0	0.2	2	2	2	2	1	0	0	0	.500	0	1	0	0	0
Totals	4.21	13-2	15 15	0	0/0	5	139.0	124	70	65	70	165	16	0	19	.233	11	15	2	1	2
Opponents	7.07	2-13	15 15	0	0/0	0	132.1	148	117	104	92	131	28	0	18	.282	18	17	1	10	3

PB - Team (5), Romero, M 4, Jones, J 1, Opp (3). Pickoffs - Team (2), Palmquist, C 2, Opp (2). SBA/ATT - Romero, M (2-3), Ligon, K (1-1), Torres, A (1-1), Rosario, A (0-1).



2022 Miami Hurricanes Baseball Game Results for Miami (FL) (as of Apr 13, 2022) (All games)



Date	Opponent		Score	Inns	Overall	ACC	Pitcher of record	Attend	Time
Feb 18, 2022	TOWSON	W	10-8	9	1-0-0	0-0-0	Dubberly, J (W 1-0)	3205	3:27
Feb 19, 2022	TOWSON-1	W	11-2	9	2-0-0	0-0-0	Palmquist, C (W 1-0)	2642	2:45
Feb 19, 2022	TOWSON-2	W	13-2	9	3-0-0	0-0-0	Garland, J (W 1-0)	2677	3:37
Feb 20, 2022	TOWSON	W	11-1	9	4-0-0	0-0-0	McFarlane, A (W 1-0)	2655	2:28
Feb 23, 2022	FAU	W	9-1	9	5-0-0	0-0-0	Ligon, K (W 1-0)	2759	2:45
Feb 25, 2022	HARVARD	L	6-11	9	5-1-0	0-0-0	Ziehl, G (L 0-1)	3109	3:11
Feb 26, 2022	HARVARD	W	2-1	9	6-1-0	0-0-0	Palmquist, C (W 2-0)	3055	2:46
Feb 27, 2022	HARVARD	W	10-0	9	7-1-0	0-0-0	Garland, J (W 2-0)	2824	2:42
Mar 04, 2022	#14 FLORIDA	W	5-2	9	8-1-0	0-0-0	Palmquist, C (W 3-0)	3482	3:10
Mar 05, 2022	#14 FLORIDA	L	1-8	9	8-2-0	0-0-0	Ligon, K (L 1-1)	3419	2:38
Mar 06, 2022	#14 FLORIDA	L	3-11	9	8-3-0	0-0-0	Garland, J (L 2-1)	3356	3:33
Mar 08, 2022	at FIU	W	12-5	9	9-3-0	0-0-0	Torres, A (W 1-0)	1243	3:27
* Mar 11, 2022	BOSTON COLLEGE	L	11-12	9	9-4-0	0-1-0	Palmquist, C (L 3-1)	3010	3:53
* Mar 12, 2022	BOSTON COLLEGE	W	11-3	9	10-4-0	1-1-0	Ligon, K (W 2-1)	3007	3:18
* Mar 13, 2022	BOSTON COLLEGE	W	12-2	9	11-4-0	2-1-0	McFarlane, A (W 2-0)	3230	3:15
Mar 16, 2022	at UCF	L	5-10	9	11-5-0	2-1-0	Rosario, A (L 0-1)	3347	3:10
* Mar 18, 2022	at #15 Clemson	W	11-4	9	12-5-0	3-1-0	Palmquist, C (W 4-1)	3778	3:29
* Mar 19, 2022	at #15 Clemson	W	4-1	9	13-5-0	4-1-0	Ligon, K (W 3-1)	4404	3:10
* Mar 20, 2022	at #15 Clemson	L	5-20	9	13-6-0	4-2-0	McFarlane, A (L 2-1)	3863	3:19
Mar 23, 2022	at FAU	W	7-1	9	14-6-0	4-2-0	Garland, J (W 3-1)	1742	2:49
* Mar 25, 2022	#13 NORTH CAROLINA	W	8-5	9	15-6-0	5-2-0	Palmquist, C (W 5-1)	3172	3:35
* Mar 26, 2022	#13 NORTH CAROLINA	W	7-3	9	16-6-0	6-2-0	Torres, A (W 2-0)	3193	3:13
* Mar 27, 2022	#13 NORTH CAROLINA	W	3-2	(14)	17-6-0	7-2-0	Arguelles, A (W 1-1)	2885	4:20
Mar 30, 2022	at FGCU	W	11-7	9	18-6-0	7-2-0	Garland, J (W 4-1)	1853	3:31
*Apr 01, 2022	at Duke	W	4-1	9	19-6-0	8-2-0	Schlesinger (W 1-0)	761	2:58
*Apr 02, 2022	at Duke	W	4-3	9	20-6-0	9-2-0	Ligon, K (W 4-1)	1149	3:05
*Apr 03, 2022	at Duke	W	11-3	9	21-6-0	10-2-0	Rosario, A (W 1-1)	831	3:28
Apr 05, 2022	FGCU	W	5-2	9	22-6-0	10-2-0	Dubberly, J (W 2-0)	2573	2:39
Apr 06, 2022	FIU	W	17-1	9	23-6-0	10-2-0	Garland, J (W 5-1)	2987	2:38
*Apr 08, 2022	#3 VIRGINIA	W	6-2	9	24-6-0	11-2-0	Palmquist, C (W 6-1)	3552	2:44
* Apr 09, 2022	#3 VIRGINIA	W	5-4	9	25-6-0	12-2-0	Gallo, R (W 1-0)	3552	3:12
*Apr 10, 2022	#3 VIRGINIA	W	15-5	9	26-6-0	13-2-0	Torres, A (W 3-0)	3119	3:57
Apr 12, 2022	FAU	W	7-6	9	27-6-0	13-2-0	Gates, J (W 1-0)	3004	3:29

⁽⁾ extra inning game



2022 Miami Hurricanes Baseball Games Summary for Miami (FL) (as of Apr 13, 2022) (All games)



Miami (FL) Opponents	iys	23 20	32 9	40 18	30 26	15 9	32 18	50 9	25 23	14 17	1 0		262 149
	Confe Non-Confe Home o Away o Neutr Day o Night o	overa erence game game game game	all ce ce es es te es	27-6 13-2 14-4 19-4 8-2 0-6 11-2 16-4	2 4 4 2 0 2 4				Aftei 	r 6 lea tr r 7 lea tr r 8 lea tr	ailin . tie adin ailin . tie adin ailin	ig ed ig ig ed ig	20-1 5-5 2-0 24-0 3-6 0-0 26-0 1-6 0-0
	vs Left starter vs Right starter 1-Run games 2-Run games 5+Run games Extra innings								Hit 0 1 2+	home hom	rur e ru	ns In	7-3 11-1 9-2
S	Sh -Scoring 0 -Scoring 3	utou 2 rur 5 rur	ts ns ns	1-(1-(1-)	0 1 3		Op			hom 2+	e ru - HR	ın Rs	12-0 14-1 1-5
	10-	+ rur	าร	6-1 13-1	1					de 0 e 1 .2+ e	erro	or	12-1 8-0 7-5
Ор	ponent 0-: 3- 6- 10-	5 rur 9 rur	าร าร	15-(9-(3-: 0-!) 1				o. mad	1	erro	or	7-3 11-3 9-0
Ор	red in 1st op. scored Score Opp. score	in 1 es fir	st st	10-2 7-5 15-1 12-5	5 1			C Out-	Out-hit hit by Hi	oppo oppo its are	oner	nţ	25-1 1-4 1-1
Record when Runs 0 W-L 0-0	1 2	res: <u>2</u> -0	3 1-1	4 3-	-	5 3-2	6 1-		7 3-0	8 1-		9 1-0	10+ 13-1
Record when Runs 0 W-L 1-0	1 7	t sco 2 -0	3 4-0	4 2-		5 3-0	6 1-	5 -0	7 1-0	8 1-		9 0-0	10+ 0-5
Record when Inn. 1 W-L 9-1	leading a 2 13-1 19	3	4		5 -0	6 20-1		7 -0	8 26-0				
Record when Inn. 1 W-L 5-5	2	fter 3 -5	: 4 5-5		5 ·5	6 5-5	7 3-	7 -6	8 1-6				
Record when Inn. 1 W-L 13-0	2	r : 3 -1	4 5-1	5 4-		6 2-0	0-	7 -0	8 0-0				
Current winning Longest winnin Longest losing	g streak:												

Score by innings 1 2 3 4 5 6 7 8 9 EX Total

Home attendance : 70467 (23 dates avg = 3063) Away attendance : 22971 (10 dates avg = 2297) Total attendance: 93438 (33 dates avg = 2831)



2022 Miami Hurricanes Baseball Miscellaneous Stats for Miami (FL) (as of Apr 13, 2022) (All games)



Multiple Hit Games	2	3	4	5+	Total
2 CJ Kayfus	10	3	1	-	14
7 Jacob Burke	11	1	-	-	12
19 Dominic Pitelli	8	1	2	-	11
35 Yohandy Morales	8	2	1	-	11
0 Dorian Gonzalez, Jr.	5	2	-	-	7
45 Edgardo Villegas	4	2	1	-	7
4 Maxwell Romero, Jr.	4	1	-	-	5
99 Lorenzo Carrier	4	-	-	-	4
9 Zach Levenson	2	1	-	-	3
16 Henry Wallen	1	-	-	-	1
51 Renzo Gonzalez	-	1	-	-	1
55 Gaby Gutierrez	1	-	-	-	1
61 Carlos Perez	1	-	-	-	1
34 JD Jones	1	-	-	-	1
TEAM	60	14	5	0	79

Multiple RBI Games	2	3	4	5+	Total
19 Dominic Pitelli	3	1	4	1	9
2 CJ Kayfus	3	3	2	-	8
7 Jacob Burke	5	1	2	-	8
4 Maxwell Romero, Jr.	3	5	-	-	8
45 Edgardo Villegas	2	4	-	1	7
35 Yohandy Morales	2	4	-	-	6
0 Dorian Gonzalez, Jr.	2	1	-	-	3
99 Lorenzo Carrier	-	1	-	1	2
9 Zach Levenson	1	-	-	-	1
39 Jacoby Long	1	-	-	-	1
TEAM	22	20	8	3	53

Hitting Streaks	Longest	Current
7 Jacob Burke	12	1
2 CJ Kayfus	12	2
19 Dominic Pitelli	12	2
35 Yohandy Morales	10	10
45 Edgardo Villegas	9	3
0 Dorian Gonzalez, Jr.	8	1
4 Maxwell Romero, Jr.	7	2
55 Gaby Gutierrez	5	5
99 Lorenzo Carrier	4	-
39 Jacoby Long	3	2
9 Zach Levenson	3	1
34 JD Jones	3	3
13 Mike Rosario	3	2
61 Carlos Perez	2	-
51 Renzo Gonzalez	2	-
16 Henry Wallen	2	2
28 Ariel Garcia	1	-

Reached Base Streaks	Longest	Current
2 CJ Kayfus	22	10
4 Maxwell Romero, Jr.	22	22
35 Yohandy Morales	18	18
19 Dominic Pitelli	17	2
7 Jacob Burke	16	16
0 Dorian Gonzalez, Jr.	15	6
45 Edgardo Villegas	13	3
9 Zach Levenson	10	3
99 Lorenzo Carrier	8	3
55 Gaby Gutierrez	7	7
13 Mike Rosario	5	3
39 Jacoby Long	5	2
34 JD Jones	4	4
61 Carlos Perez	4	-
51 Renzo Gonzalez	3	1
16 Henry Wallen	3	2
28 Ariel Garcia	1	-
10 JP Gates	1	1



2022 Miami Hurricanes Baseball Miscellaneous Stats for Miami (FL) (as of Apr 13, 2022) (All games)



Starting Lineup By Position (Team W-L record when starter)

PITCHER: 14 Carson Palmquist 8 7 52 Jake Garland (6-2) 30 Karson Ligon (6-1)24 Alejandro Rosario 5 (4-1) 18 Alex McFarlane 4 (3-1) 53 Jordan Dubberly (1-0)CATCHER: 4 Maxwell Romero, J 30 (24-6)(2-0) (1-0) 34 JD Jones 2 61 Carlos Perez FIRST BASE: 2 CJ Kayfus 33 (27-6) SECOND BASE: 0 Dorian Gonzalez, J 29 (23-6)

28 Ariel Garcia (3-0)(1-0)16 Henry Wallen THIRD BASE: 35 Yohandy Morales 33 (27-6) SHORTSTOP: 19 Dominic Pitelli 33 (27-6) LEFT FIELD: 45 Edgardo Villegas 23 (19-4)

13 Mike Rosario

28 Ariel Garcia

7 Jacob Burke	-6	(5-1)
99 Lorenzo Carrier	3	(2-1)
55 Gaby Gutierrez	1	(1-0)
CENTER FIELD:		
7 Jacob Burke	25	(20-5)
39 Jacoby Long	6	(6-0)
45 Edgardo Villegas	2	(1-1)
RIGHT FIELD:		` ,
99 Lorenzo Carrier	8	(6-2)
55 Gaby Gutierrez	7	(7-0)
51 Renzo Gonzalez	6	(5-1)

9 Zach Levenson 7 Jacob Burke 45 Edgardo Villegas DESIGNATED HITTER:	3 2 1	(2-1) (2-0) (0-1)
9 Zach Levenson	12	(11-1)
13 Mike Rosario	9	(7-2)
61 Carlos Perez	5	(2-3)
4 Maxwell Romero, J	3	(3-0)
99 Lorenzo Carrier	2	(2-0)
10 JP Gates	1	(1-0)

Starting Lineup By Lineup Spot (Team W-L record when starter)

LEADOFF:		
2 CJ Kayfus	32	(26-6)
7 Jacob Burke	1	(1-0)
2ND SPOT:	10	(17.2)
45 Edgardo Villegas 7 Jacob Burke	19	(17-2) (2-3)
19 Dominic Pitelli	4	(3-1)
13 Mike Rosario	5 4 3 1	(3-0)
0 Dorian Gonzalez, J	1	(3-0) (1-0)
2 CJ Kayfus	$\overline{1}$	(1-0)
3RD SPOT:	_	()
35 Yohandy Morales	33	(27-6)
CLEANUP:		, ,
4 Maxwell Romero, J	33	(27-6)
5TH SPOT:		
7 Jacob Burke	25	(22-3)
61 Carlos Perez	5 2 1	(2-3)
0 Dorian Gonzalez, J	2	(2-0) (1-0)
99 Lorenzo Carrier 6TH SPOT:	1	(1-0)
0 Dorian Gonzalez, J	22	(16-6)
19 Dominic Pitelli	8	(8-0)
99 Lorenzo Carrier	1	(1-0)
10 JP Gates	ī	(1-0)
7 Jacob Burke	$\bar{1}$	(1-0)
7TH SPOT:		(- /
99 Lorenzo Carrier	9	(7-2) (7-1)
9 Zach Levenson	8	
19 Dominic Pitelli	7	(6-1)
45 Edgardo Villegas	3	(1-2)
0 Dorian Gonzalez, J	2	(2-0)
13 Mike Rosario		(2-0)
55 Gaby Gutierrez 7 Jacob Burke	9 8 7 3 2 2 1 1	(1-0) (1-0)
8TH SPOT:	1	(1-0)
19 Dominic Pitelli	8	(6-2)
9 Zach Levenson	6	(5-1)
13 Mike Rosario	6	(4-2)
55 Gaby Gutierrez	3	(3-0)
51 Renźo Gonzalez	8 6 3 2 2 2 2 1	(3-0) (1-1) (2-0)
0 Dorian Gonzalez, J	2	(2-0)
45 Edgardo Villegas	2	(2-0)
39 Jacoby Long	2	(2-0)
16 Henry Wallen		(1-0)
99 Lorenzo Carrier	1	(1-0)
9TH SPOT: 19 Dominic Pitelli	6	(4-2)
55 Gaby Gutierrez	4	(4-2)
39 Jacoby Long	4	(4-0)
13 Mike Rosario	4	(3-1)
28 Ariel Garcia	4	(4-0)
51 Renzo Gonzalez	4 4 2 2	(4-0)
34 JD Jones	2	(2-0)
45 Edgardo Villegas	2	(0-2)
0 Zach Lovencon	- 1	/1 N

9 Zach Levenson

99 Lorenzo Carrier

61 Carlos Perez

(1-0)

(1-0)

(0-1)

1

1



2022 Miami Hurricanes Baseball Miscellaneous Stats for Miami (FL) (as of Apr 13, 2022) (All games)



STARTERS SUMMARY

	1					Po	sitio	n						1	Batti	ng O	Order										
Player	GS	р	С	1b	2b	3b	SS	lf	cf	rf	of	dh	1st	2nd	3rd	4th	5th	6th	7th	8th	9th						
19 Dominic Pitelli	33						33						.	4				8	7	8	6						
7 Jacob Burke	33							6	25	2			1	5			25	1	1								
2 CJ Kayfus	33			33									32	1													
4 Maxwell Romer	33		30									3				33											
35 Yohandy Moral	33					33									33												
0 Dorian Gonzale	29				29									1			2	22	2	2							
45 Edgardo Villeg	26							23	2	1				19					3	2	2						
9 Zach Levenson	15									3		12	.						8	6	1						
13 Mike Rosario	15									6		9		3					2	6	4						
99 Lorenzo Carrier	13							3		8		2					1	1	9	1	1						
52 Jake Garland	8	8																									
14 Carson Palmqu	8	8											.														
55 Gaby Gutierrez	8							1		7									1	3	4						
30 Karson Ligon	7	7																									
61 Carlos Perez	6		1									5					5				1						
51 Renzo Gonzale	6									6										2	4						
39 Jacoby Long	6								6											2	4						
24 Alejandro Rosa	5	5											.														
18 Alex McFarlane	4	4																									
28 Ariel Garcia	4				3							1	.								4						
34 JD Jones	2		2										.								2						
53 Jordan Dubberl	1	1											.														
16 Henry Wallen	1				1															1							
10 JP Gates	1											1						1									

2022 Miami Hurricanes Baseball Team Game-by-Game for Miami (FL) (as of Apr 13, 2022) Batting (All games)

Date	Opponent	ab	r	h	rbi	2b	3b	hr	tb	bb	ibb	sb	cs	hbp	sac	sf	gdp	k	ро	а	е	lob	avg
Feb 18	TOWSON	34	10	11	10	3	1	2	22	7	0	0	1	2	0	0	1	6	27	6	3	9	.324
Feb 19	TOWSON	36	11	12	11	5	0	3	26	5	0	1	0	0	0	0	1	8	27	8	0	6	.329
Feb 19	TOWSON	31	13	8	10	0	0	1	11	9	0	2	0	2	0	1	0	7	27	9	2	6	.307
Feb 20	TOWSON	35	11	11	11	4	0	2	21	4	0	2	0	2	0	0	0	3	27	16	2	6	.309
Feb 23	FAU	34	9	10	8	1	0	1	14	5	0	0	0	1	0	1	0	12	27	7	0	8	.306
Feb 25	HARVARD	32	6	9	4	2	0	0	11	9	0	3	0	0	0	0	1	9	27	12	2	8	.302
Feb 26	HARVARD	29	2	6	2	2	2	0	12	6	0	0	1	1	0	0	0	10	27	8	1	10	.290
Feb 27	HARVARD	32	10	9	9	0	0	3	18	7	0	0	0	2	0	1	1	4	27	13	0	8	.289
Mar 04	FLORIDA	31	5	8	5	1	0	1	12	1	0	0	0	0	1	0	1	8	27	7	0	4	.286
Mar 05	FLORIDA	33	1	6	1	1	0	0	7	2	0	0	0	0	0	0	0	13	27	11	3	7	.275
Mar 06	FLORIDA	34	3	7	2	0	0	0	7	5	0	0	0	1	0	0	0	12	27	9	0	10	.269
Mar 08	at FIU	39	12	14	10	6	0	1	23	4	0	0	0	2	0	1	0	10	27	14	1	7	.278
*Mar 11	BOSTON COLLEGE	42	11	16	11	7	0	2	29	6	0	0	0	1	0	1	0	8	27	12	3	12	.287
*Mar 12	BOSTON COLLEGE	34	11	9	8	4	0	1	16	6	0	1	0	3	0	1	1	3	27	8	0	9	.286
*Mar 13	BOSTON COLLEGE	31	12	10	11	3	0	0	13	9	0	2	1	1	1	2	0	5	27	8	1	8	.288
Mar 16	at UCF	32	5	7	5	1	0	2	14	8	0	0	0	0	0	0	1	11	24	10	3	8	.284
*Mar 18	at Clemson	34	11	10	9	2	0	0	12	9	0	1	0	0	0	4	0	9	27	6	0	9	.284
*Mar 19	at Clemson	34	4	9	3	0	0	1	12	2	1	1	0	2	0	0	1	11	27	6	2	7	.283
*Mar 20	at Clemson	33	5	7	5	0	0	1	10	4	0	0	0	1	0	0	2	5	24	10	3	6	.280
Mar 23	at FAU	32	7	9	6	0	1	1	14	9	0	2	1	1	0	1	1	7	27	11	1	9	.280
*Mar 25	NORTH CAROLINA	37	8	11	7	1	0	2	18	4	1	2	0	1	0	0	0	8	27	3	0	10	.281
*Mar 26	NORTH CAROLINA	33	7	10	6	3	0	0	13	6	0	1	0	2	0	0	1	7	27	6	0	10	.282
*Mar 27	NORTH CAROLINA	46	3	8	3	0	0	0	8	7	1	0	0	1	0	0	2	15	42	16	1	11	.275
Mar 30	at FGCU	40	11	17	10	3	0	1	23	3	0	2	0	1	0	0	3	8	27	7	1	6	.283
*Apr 01	at Duke	34	4	8	4	0	0	1	11	4	0	1	1	0	1	0	0	6	27	3	2	8	.281
*Apr 02	at Duke	36	4	10	4	1	0	2	17	4	1	4	0	0	0	0	0	14	27	8	0	9	.281
*Apr 03	at Duke	34	11	9	11	2	0	1	14	12	0	0	0	2	1	1	0	12	27	14	0	12	.280
Apr 05	FGCU	33	5	10	5	2	0	0	12	4	0	1	0	0	0	1	0	8	27	7	1	9	.281
Apr 06	FIU	39	17	19	16	1	0	4	32	5	0	2	0	2	0	1	0	9	27	12	0	6	.289
*Apr 08	VIRGINIA	30	6	10	5	1	0	3	20	1	0	0	1	1	0	0	3	8	27	10	3	2	.290
*Apr 09	VIRGINIA	32	5	8	4	1	0	3	18	5	0	1	0	0	0	0	0	12	27	12	0	8	.289
*Apr 10	VIRGINIA	34	15	13	13	3	0	1	19	13	0	2	0	2	0	1	1	8	27	11	1	11	.292
Apr 12	FAU	31	7	11	5	1	0	0	12	8	0	2	0	2	0	1	1	2	27	10	3	11	.294
Totals		1131	262	332	234	61	4	40	521	193	4	33	6	36	4	18	22	278	900	310	39	270	.294

2022 Miami Hurricanes Baseball Team Game-by-Game for Miami (FL) (as of Apr 13, 2022) Pitching (All games)

Date	Opponent	ip	h	r	er	bb	so	2b	3b	hr	wp	bk	hbp	dp	ibb	score	w-l	sv	era
Feb 18	TOWSON	9.0	9	8	6	3	14	2	1	1	0	0	1	0	0	10-8	1-0	1	6.00
Feb 19	TOWSON	9.0	4	2	2	3	12	1	0	1	0	0	0	1	0	11-2	2-0	1	4.00
Feb 19	TOWSON	9.0	4	2	0	1	11	0	0	0	0	0	2	0	0	13-2	3-0	1	2.67
Feb 20	TOWSON	9.0	3	1	0	2	9	1	0	0	1	0	2	2	0	11-1	4-0	1	2.00
Feb 23	FAU	9.0	2	1	1	4	15	0	0	1	0	0	0	0	0	9-1	5-0	1	1.80
Feb 25	HARVARD	9.0	13	11	8	5	13	2	0	2	1	1	0	2	0	6-11	5-1	1	2.83
Feb 26	HARVARD	9.0	4	1	1	1	13	1	0	1	0	0	0	1	0	2-1	6-1	2	2.57
Feb 27	HARVARD	9.0	3	0	0	4	9	1	0	0	0	0	0	0	0	10-0	7-1	2	2.25
Mar 04	FLORIDA	9.0	7	2	2	8	12	1	0	0	1	0	1	1	0	5-2	8-1	3	2.22
Mar 05	FLORIDA	9.0	6	8	6	1	12	1	0	2	1	0	0	1	0	1-8	8-2	3	2.60
Mar 06	FLORIDA	9.0	9	11	11	14	6	2	0	1	3	0	1	1	1	3-11	8-3	3	3.36
Mar 08	at FIU	9.0	7	5	5	5	7	3	0	0	3	0	1	2	0	12-5	9-3	3	3.50
*Mar 11	BOSTON COLLEGE	9.0	12	12	11	5	7	3	0	4	1	0	2	0	0	11-12	9-4	3	4.08
*Mar 12	BOSTON COLLEGE	9.0	6	3	3	4	11	0	0	1	0	0	2	1	0	11-3	10-4	3	4.00
*Mar 13	BOSTON COLLEGE	9.0	5	2	2	4	12	0	0	1	1	0	2	1	0	12-2	11-4	3	3.87
Mar 16	at UCF	8.0	8	10	7	1	8	1	0	2	1	0	2	0	0	5-10	11-5	3	4.09
*Mar 18	at Clemson	9.0	8	4	4	6	16	1	0	2	0	0	0	1	0	11-4	12-5	3	4.09
*Mar 19	at Clemson	9.0	4	1	0	4	8	0	0	0	1	0	1	0	1	4-1	13-5	4	3.86
*Mar 20	at Clemson	8.0	20	20	20	7	6	2	0	5	4	0	0	0	0	5-20	13-6	4	4.74
Mar 23	at FAU	9.0	4	1	0	3	6	1	0	0	0	0	1	0	0	7-1	14-6	5	4.50
*Mar 25	NORTH CAROLINA	9.0	13	5	5	5	17	3	0	1	0	1	0	0	0	8-5	15-6	6	4.52
*Mar 26	NORTH CAROLINA	9.0	9	3	3	3	11	0	0	1	0	0	0	0	0	7-3	16-6	6	4.45
*Mar 27	NORTH CAROLINA	14.0	7	2	2	4	16	0	0	0	2	0	1	2	0	3-2	17-6	6	4.24
Mar 30	at FGCU	9.0	12	7	6	0	9	4	0	1	1	0	0	2	0	11-7	18-6	6	4.32
*Apr 01	at Duke	9.0	4	1	1	2	16	1	0	1	0	0	2	0	0	4-1	19-6	7	4.18
*Apr 02	at Duke	9.0	8	3	3	7	9	2	0	1	1	0	0	0	0	4-3	20-6	8	4.14
*Apr 03	at Duke	9.0	7	3	2	3	8	2	0	1	1	0	2	0	0	11-3	21-6	8	4.06
Apr 05	FGCU	9.0	3	2	1	1	13	0	0	1	0	0	1	0	0	5-2	22-6	9	3.95
Apr 06	FIU	9.0	7	1	1	1	8	0	0	0	1	0	0	1	0	17-1	23-6	9	3.85
*Apr 08	VIRGINIA	9.0	2	2	0	5	11	0	0	0	0	0	0	0	0	6-2	24-6	9	3.73
*Apr 09	VIRGINIA	9.0	8	4	4	2	9	1	0	0	0	0	2	1	0	5-4	25-6	10	3.73
*Apr 10	VIRGINIA	9.0	11	5	5	9	8	1	0	1	0	1	1	2	0	15-5	26-6	10	3.77
Apr 12	FAU	9.0	7	6	4	3	9	1	0	0	2	0	1	1	0	7-6	27-6	11	3.78
Totals		300.0	236	149	126	130	351	38	1	32	26	3	28	23	2	262-149	27-6	11	3.78



2021 Miami Hurricanes Baseball Virginia Tech at #3 Miami (FL)

Feb 26, 2021 at Coral Gables, Fla. (Mark Light Field)

Virginia Tech 5 (4-0,1-0 ACC)

Miami (FL) 3 (2-2,0-1 ACC)

Player	ab	r	h	rbi	bb	so	ро	а	lob	avg	<u>Player</u>
Brennan Reback cf	3	0	0	0	0	3	0	0	0	.000	Jordan I
Jack Hurley ph	1	0	0	0	0	1	1	0	0	.375	Anthony
Gavin Cross 1b	4	1	1	0	0	0	6	1	0	.312	Yohandy
TJ Rumfield dh	4	1	1	2	0	0	0	0	0	.312	Adrian [
Kevin Madden 3b	4	1	2	0	0	1	1	2	0	.308	Alex To
Tanner Thomas If	2	0	0	0	1	1	2	2	0	.286	Raymon
Jonah Seagears rf	3	1	1	1	0	1	1	0	0	.286	C. Del C
Tanner Schobel 2b	4	0	0	0	0	2	3	3	2	.143	Tony Je
Cade Hunter c	4	1	1	2	0	2	11	1	1	.200	Gabe Ri
Fritz Genther ss	3	0	0	0	0	1	2	4	0	.231	Daniel F
Peyton Alford p	0	0	0	0	0	0	0	0	0	-	Jake G
Matthew Siverling p	0	0	0	0	0	0	0	1	0	-	Totals
Shane Connolly p	0	0	0	0	0	0	0	1	0		
Totals	32	5	6	5	1	12	27	15	3		

Player	ab	r	h	rbi	bb	so	ро	а	lob	avg
Jordan Lala If	3	2	1	0	0	1	2	0	0	.235
Anthony Vilar 2b	2	1	2	0	2	0	2	2	0	.167
Yohandy Morales ss	4	0	1	1	0	1	0	2	1	.300
Adrian Del Castillo c	3	0	1	1	1	1	11	1	1	.250
Alex Toral 1b	3	0	0	1	0	2	9	0	0	.200
Raymond Gil 3b	3	0	0	0	1	2	1	1	1	.200
C. Del Castillo rf	4	0	1	0	0	1	1	0	0	.312
Tony Jenkins cf	4	0	0	0	0	1	1	0	1	.176
Gabe Rivera dh	3	0	0	0	0	2	0	0	0	.200
Daniel Federman p	0	0	0	0	0	0	0	1	0	-
Jake Garland p	0	0	0	0	0	0	0	1	0	
Totals	29	3	6	3	4	11	27	8	5	

 Score by Innings
 1
 2
 3
 4
 5
 6
 7
 8
 9
 R
 H
 E

 Virginia Tech
 0
 3
 2
 0
 0
 0
 0
 0
 5
 6
 2

 Miami (FL)
 2
 0
 1
 0
 0
 0
 0
 0
 3
 6
 0

E - K. Madden(1); T. Schobel(1). DP - VT 1. LOB - VT 3; UM 5. 2B - K. Madden(1). 3B - G. Cross(1). HR - T. Rumfield(3); C. Hunter(2). HBP - T. Thomas; Lala, J.. SH - J. Seagears(1). SF - Toral, A.(1). SB - J. Seagears 2(2); Lala, J.(3). CS - Jenkins, T.(1).

Virginia Tech	ip	h	r	er	bb	so	ab	bf	np	era	Miami (FL)	ip	h	r	er	bb	so	ab	bf	np	era
Peyton Alford	3.0	3	3	2	3	4	10	15	66	6.75	Daniel Federman	6.0	6	5	5	0	7	24	25	92	7.84
Matthew Siverling	4.0	1	0	0	1	6	11	12	54	0.00	Jake Garland	3.0	0	0	0	1	5	8	10	41	4.05
Shane Connolly	2.0	2	0	0	0	1	8	8	26	0.00											

Win - M. Siverling (1-0). Loss - Federman, D. (0-2). Save - S. Connolly (2).

WP - Federman, D.(1). HBP - by P. Alford (Lala, J.); by Federman, D. (T. Thomas). PB - C. Hunter(3).

Pitches/strikes: P. Alford 66/41; M. Siverling 54/33; S. Connolly 26/19; Federman, D. 92/68; Garland, J. 41/25.

Umpires - HP: Barry Chambers 1B: Dave Soucy 2B: Billy Haze 3B: Tim Rosso

Start: 7:02 pm Time: 2:54 Attendance: 623



2021 Miami Hurricanes Baseball Virginia Tech at #3 Miami (FL)

Feb 27, 2021 at Coral Gables, Fla. (Mark Light Field)

Virginia Tech 0 (4-1,1-1 ACC)

Miami (FL) 3 (3-2,1-1 ACC)

Player	ab	r	h	rbi	bb	so	ро	а	lob	Player	ab	r	h	rbi	bb	so	ро	а	lob
Jonah Seagears If	4	0	0	0	0	2	0	0	1	Jordan Lala If	3	1	1	0	1	2	3	0	0
Gavin Cross rf	4	0	0	0	0	2	0	0	0	Anthony Vilar 2b	4	0	1	0	0	3	2	2	1
TJ Rumfield 1b	3	0	2	0	1	0	9	1	0	Yohandy Morales ss/3b	3	1	2	1	1	0	0	0	0
Kevin Madden 3b	4	0	0	0	0	0	0	2	0	Adrian Del Castillo c	4	1	2	0	0	0	9	1	1
Tanner Thomas dh	3	0	2	0	0	0	0	0	0	Adam Frank 3b	3	0	1	2	0	1	0	0	1
Jack Hurley cf	3	0	0	0	0	1	2	0	2	Dominic Pitelli ss	1	0	0	0	0	1	2	0	0
Tanner Schobel 2b	3	0	1	0	0	1	2	3	1	C. Del Castillo rf	4	0	0	0	0	0	2	0	1
Cade Hunter c	3	0	0	0	0	1	7	0	0	Chad Born dh	2	0	0	0	0	0	0	0	1
Fritz Genther ss	3	0	0	0	0	2	4	4	0	Alex Toral 1b	2	0	0	0	1	0	4	1	0
Chris Gerard p	0	0	0	0	0	0	0	1	0	CJ Kayfus pr/1b	0	0	0	0	0	0	1	0	0
Grant Umberger p	0	0	0	0	0	0	0	0	0	Tony Jenkins cf	3	0	0	0	0	0	3	0	1
Jaison Heard p	0	0	0	0	0	0	0	0	0	Alejandro Rosario p	0	0	0	0	0	0	1	0	0
Graham Firoved p	0	0	0	0	0	0	0	0	0	Ben Wanger p	0	0	0	0	0	0	0	0	0
Ryan Okuda p	0	0	0	0	0	0	0	0	0	Carson Palmquist p	0	0	0	0	0	0	0	0	0
Totals	30	0	5	0	1	9	24	11	4	Totals	29	3	7	3	3	7	27	4	6

Score by Innings	1	2	3	4	5	6	7	8	9	R	Н	<u> </u>
Virginia Tech	0	0	0	0	0	0	0	0	0	0	5	0
Miami (FL)	3	0	0	0	0	0	0	0	Χ	3	7	0

DP - VT 1; UM 2. LOB - VT 4; UM 6. HBP - Born, C.. CS - Lala, J.(1).

Virginia Tech	ip	h	r	er	bb	so	ab	bf	np	Miami (FL) ip	h	r	er	bb	so	ab	bf	np
Chris Gerard	6.0	6	3	3	2	4	22	25	97	Alejandro Rosario 7.0	3	0	0	1	7	23	24	88
Grant Umberger	0.0	0	0	0	1	0	0	1	4	Ben Wanger 1.0	1	0	0	0	1	4	4	11
Jaison Heard	1.0	0	0	0	0	2	3	3	8	Carson Palmquist 1.0	1	0	0	0	1	3	3	7
Graham Firoved	0.0	1	0	0	0	0	1	1	3									
Ryan Okuda	1.0	0	0	0	0	1	3	3	13									

Win - Rosario, A. (1-0). Loss - C. Gerard (1-1). Save - Palmquist, C (2).

WP - C. Gerard 2(3); R. Okuda(1). HBP - by C. Gerard (Born, C.). Pitches/strikes: C. Gerard 97/64; G. Umberger 4/0;

J. Heard 8/8; G. Firoved 3/2; R. Okuda 13/9; Rosario, A. 88/55; Wanger, B. 11/11; Palmquist, C 7/6.

Umpires - HP: Dave Soucy 1B: Billy Haze 2B: Tim Rosso 3B: Barry Chambers

Start: 7:02 pm Time: 2:28 Attendance: 652

Weather: 77, Mostly Cloudy, E 12 mph G. Umberger faced 1 batter in the 7th. G. Firoved faced 1 batter in the 8th.



2021 Miami Hurricanes Baseball Virginia Tech at #3 Miami (FL)

Feb 28, 2021 at Coral Gables, Fla. (Mark Light Field)

Virginia Tech 9 (5-1,2-1 ACC)

Miami (FL) 6 (3-3,1-2 ACC)

ab	r	h	rbi	bb	so	ро	а	lob	avg	Playe
3	2	0	0	1	2	1	0	0	.176	Jorda
4	2	2	2	1	0	3	0	0	.321	Anth
5	0	2	0	0	1	11	0	0	.379	Yoha
5	2	2	2	0	0	0	4	1	.296	Adria
5	2	2	0	0	1	0	0	1	.400	Jare
3	0	0	0	2	0	1	0	0	.118	Ada
0	0	0	0	0	0	0	0	0	.000	C. D
5	0	2	4	0	1	2	3	0	.259	Chac
2	0	0	0	0	1	3	2	1	.125	Ray
2	0	0	0	0	0	4	0	2	.118	Alex
5	1	1	1	0	3	2	1	4	.192	CJ
0	0	0	0	0	0	0	0	0	-	Dom
0	0	0	0	0	0	0	0	0	-	Tor
0	0	0	0	0	0	0	0	0	-	Victo
0	0	0	0	0	0	0	1	0	-	Ant
0	0	0	0	0	0	0	0	0		JP (
39	9	11	9	4	9	27	11	9		Ber
	3 4 5 5 5 3 0 5 2 2 5 0 0 0 0	3 2 4 2 5 0 5 2 3 0 0 0 5 0 2 0 2 0 5 1 0 0 0 0 0 0 0 0	3 2 0 4 2 2 5 0 2 5 2 2 3 0 0 0 0 0 5 0 2 2 0 0 2 0 0 5 1 1 0 0 0 0 0 0 0 0 0 0 0 0	3 2 0 0 4 2 2 2 5 0 2 0 5 2 2 2 5 2 2 0 3 0 0 0 0 0 0 0 5 0 2 4 2 0 0 0 2 0 0 0 5 1 1 1 0 0 0 0 0 0 0 0 0 0 0 0 0 0 0 0	3 2 0 0 1 4 2 2 2 1 5 0 2 0 0 5 2 2 2 0 3 0 0 0 2 0 0 0 0 0 5 0 2 4 0 2 0 0 0 0 2 0 0 0 0 5 1 1 1 0	3 2 0 0 1 2 4 2 2 2 1 0 5 0 2 0 0 1 5 2 2 0 0 1 3 0 0 0 2 0 0 0 0 0 0 0 5 0 2 4 0 1 2 0 0 0 0 0 5 1 1 1 0 3 0 0 0 0 0 0 0 0 0 0 0 0 0 0 0 0 0 0 0 0 0 0 0 0 0 0 0 0 0 0 0 0 0 0 0 0 0 0 0 0 0 0 0 0 0 0 0	3 2 0 0 1 2 1 4 2 2 2 1 0 3 5 0 2 0 0 1 11 5 2 2 2 0 0 0 1 0 0 0 0 2 0 1 0 0 0 0 0 0 0 5 0 2 4 0 1 2 2 0 0 0 0 1 3 2 0 0 0 0 1 3 2 0 0 0 0 0 0 4 5 1 1 1 0 3 2 0 0 0 0 0 0 0 0 0 0 0 0 0 0 0 0 0 0 0	3 2 0 0 1 2 1 0 4 2 2 2 1 0 3 0 5 0 2 0 0 1 11 0 0 5 2 2 2 0 0 0 4 0 0 3 0	3 2 0 0 1 2 1 0 0 4 2 2 2 1 0 3 0 0 5 0 2 0 0 1 11 0 0 5 2 2 2 0 0 0 4 1 5 2 2 0 0 1 0 0 1 3 0 0 0 2 0 1 0 0 0 0 0 0 0 0 0 0 0 0 0 5 0 2 4 0 1 2 3 0	3 2 0 0 1 2 1 0 0 .176 4 2 2 2 1 0 3 0 0 .321 5 0 2 0 0 1 11 0 0 .379 5 2 2 2 0 0 0 4 1 .296 5 2 2 0 0 1 0 0 1 .400 3 0 0 0 2 0 1 0 0 .118 0 0 0 0 0 0 0 .259 2 0 0 0 1 3 2 1 .125 2 0 0 0 0 4 0 2 .118 5 1 1 1 0 3 2 1 4 .192

Player	ab	r	h	rbi	bb	so	ро	a	lob	avg
Jordan Lala If	4	0	0	0	0	1	2	0	0	.179
	-			-		_	_			
Anthony Vilar 2b	5	1	2	1	0	0	3	2	0	.250
Yohandy Morales 3b	4	2	2	3	1	0	1	1	1	.387
Adrian Del Castillo c	5	1	2	0	0	1	9	0	1	.333
Jared Thomas dh	2	0	0	0	2	2	0	0	2	.125
Adam Frank ph	1	0	0	0	0	0	0	0	0	.167
C. Del Castillo rf	4	0	3	2	1	0	2	0	0	.393
Chad Born cf	4	0	0	0	0	2	2	0	2	.000
Raymond Gil 3b	1	0	0	0	0	0	0	0	1	.167
Alex Toral 1b	2	0	1	0	1	0	4	2	0	.250
CJ Kayfus pr	1	1	0	0	0	1	2	0	0	.000
Dominic Pitelli ss	3	1	1	0	0	1	1	2	3	.267
Tony Jenkins ph	1	0	0	0	0	1	0	0	0	.136
Victor Mederos p	0	0	0	0	0	0	1	1	0	-
Anthony Arguelles p	0	0	0	0	0	0	0	0	0	-
JP Gates p	0	0	0	0	0	0	0	0	0	.000
Ben Wanger p	0	0	0	0	0	0	0	1	0	.000
Jordan Dubberly p	0	0	0	0	0	0	0	1	0	-
Jake Smith p	0	0	0	0	0	0	0	0	0	
Totals	37	6	11	6	5	9	27	10	10	

 Score by Innings
 1
 2
 3
 4
 5
 6
 7
 8
 9
 R
 H
 E

 Virginia Tech
 0
 1
 1
 0
 0
 2
 3
 2
 0
 9
 11
 1

 Miami (FL)
 2
 0
 0
 0
 2
 2
 0
 0
 6
 11
 2

E - F. Genther(2); Morales, Y.(3); Kayfus, C.(1). DP - VT 1. LOB - VT 9; UM 10. HR - G. Cross(2); F. Genther(1); Morales, Y.(1). HBP - J. Hurley; C. Hunter. SH - Lala, J.(1). CS - F. Genther(1); DelCastilloC(1).

Virginia Tech	ip	h	r	er	bb	so	ab	bf	np	era	Miami (FL)	ip	h	r	er	bb	so	ab	bf	np	era
Anthony Simonelli	4.2	4	4	2	5	4	18	23	94	3.07	Victor Mederos	5.2	6	4	4	0	5	23	23	81	5.06
Henry Weycker	0.1	1	0	0	0	0	2	2	7	0.00	Anthony Arguelles	0.1	1	0	0	1	1	2	4	21	6.75
Ryan Okuda	0.0	2	2	2	0	0	2	2	5	9.00	JP Gates	0.0	0	2	2	2	0	0	2	141	135.00
Jaison Heard	2.0	2	0	0	0	5	8	9	44	0.00	Ben Wanger	0.1	2	1	1	1	0	3	4	17	5.79
Shane Connolly	2.0	2	0	0	0	0	7	7	33	0.00	Jordan Dubberly	1.2	2	2	2	0	1	7	8	22	11.12
											Jake Smith	1.0	0	0	0	0	2	4	4	16	0.00

Win - J. Heard (1-0). Loss - Wanger, B. (1-1). Save - S. Connolly (3). WP - J. Heard(1); S. Connolly(1); Mederos, V. 2(2); Wanger, B.(1). HBP - by Arguelles, A (C. Hunter); by Dubberly, J. (J. Hurley). PB - C. Hunter(4). Pitches/strikes: A. Simonelli 94/53; H. Weycker 7/5; R. Okuda 5/4; J. Heard 44/31; S. Connolly 33/20; Mederos, V. 81/56; Arguelles, A 21/11; Gates, J. 14/6; Wanger, B. 17/11; Dubberly, J. 22/15; Smith, Jake 16/11.

Umpires - HP: Billy Haze 1B: Tim Rosso 2B: Barry Chambers 3B: Dave Soucy

Start: 1:02 pm Time: 3:35 Attendance: 634 Weather: 81, partly cloudy, wind E/SE 8