

# 2022 MIAMI BASEBALL GAME NOTES

Contact: Josh White • Miami Athletic Communications • 5821 San Amaro Drive • Coral Gables, FL 33146

Website: Miamihurricanes.com • Facebook • Twitter • Instagram: @CanesBaseball

Home to Four National Championships (1982, 1985, 1999, 2001) and 47 NCAA Postseason Appearances

### **GAME INFORMATION**

**Date:** Tuesday, April 26, 2022 **Game Time (ET):** 6:00 p.m.

Site: Coral Gables, Fla. | Alex Rodriguez Park (3,552)

TV: ACC Network Extra

**Radio:** WVUM 90.5 FM | WVUM.org (All games) **Spanish Radio**: WMYM 990 AM (Saturday)

**Twitter Updates:** @CanesBaseball / @MiamiHurricanes

**Live Stats:** miamihurricanes.com **Postgame Recap:** miamihurricanes.com

Series History: Miami leads, 114-43 Coral Gables: Miami leads, 73-16 DeLand: Miami leads, 39-26 Neutral Site: Miami leads 2-1

First Meeting: April 24, 1947 - Miami won, 4-1 Last Meeting: June 3, 2016 - Miami won, 4-2

Streak: Miami, three wins

## #3 MIAMI 31-9, 16-5 ACC

**2021:** 33-21, 20-15 ACC (second place, Coastal) **Last Game:** April 24, 2022 (Coral Gables, Fla.)

9-5 loss, vs Pitt

Head Coach: Gino DiMare (Miami, 1992)
DI Career: 117-54 (fourth season)
at Miami: 117-54 (fourth season)

vs Stetson: 0-0

Tuesday: So RHP Jake Garland (6-1, 2.19 ERA)

### STETSON 18-21, 5-13 ASUN

**2021:** 26-23, 10-8 ASUN (fifth place) **Last Game:** April 24, 2022 (Fort Myers, Fla.)
15-1 loss, at Florida Gulf Coast

**Head Coach:** Steve Trimper (E. Connecticut St., 1992)

**DI Career:** 638-588-4 (24th season) **at Stetson:** 157-122 (sixth season)

vs Miami: 1-6

**Tuesday:** So LHP **Jonathan Gonzalez** (3-5, 5.29 ERA)

**Twitter:** @StetsonBaseball



### GAME 41

### CORAL GABLES, Fla. (Alex Rodriguez Park at Mark Light Field)



3 MIAMI HURRICANES (31-9, 16-5 ACC)

Head Coach: Gino DiMare (Miami, 1992)

**Career Division I Record:** 117-54 (fourth season) | **Record at Miami:** 117-54 (fourth season)



STETSON HATTERS (18-21, 5-13 ASUN)


**Head Coach:** Steve Trimper (E. Connecticut St., 1992)

Career Division | Record: 638-588-4 (24th season) | Record at Stetson: 157-122 (sixth season)


### **MIDWEEK STORYLINES & NEWS**

- No. 3 Miami, which has won 18 of its last 21 games, wraps up a five-game homestand against the Stetson Hatters.
- The Hurricanes leads the all-time series over the Hatters, 114-43, including a 73-16 advantage at Mark Light Field.
- Under head coach Gino DiMare, UM has posted a 28-6 (.824) record in midweek contests, including an 8-1 ledger in 2022.
- Miami right-hander **Jake Garland** (6-1, 2.19 ERA) opposes Stetson southpaw **Jonathan Gonzalez** (3-5, 5.29 ERA) Tuesday.
- · Garland, who ranks third in the ACC in ERA, pitched seven scoreless innings in his last outing against Bethune-Cookman.
- The Canes are a consensus top-four team for the second time this year, checking in as high as No. 2 by Collegiate Baseball.
- As of April 25, the Hurricanes boast the seventh-best RPI in the country, which is fifth among Power 5 programs.
- UM is off to its best 40-game start since 2016 and top-ACC start since 2008. Both years, UM made the College World Series.
- Miami leads the nation with 10 top-25 wins, highlighted by a sweep of No. 3 Virginia at Mark Light Field (April 8-10).
- The Hurricanes, who posted a 33-21 mark a year ago, added the No. 1 recruiting class in the ACC, according to *Baseball America*, to a group of 15 returning players from a 2021 team that earned the 47th postseason appearance in UM history.
- Miami has qualified for the College World Series **25 times** the second-most of any program nationwide, trailing only Texas (37). The Hurricanes' **four national championships** (1982, 1985, 1999, 2001) are tied for fifth-most all-time.

### **PROJECTED STARTERS**



<u>Stetson</u>: LHP **Jonathan Gonzalez** 3-5, 5.29 ERA, 49.1 IP



Miami: RHP **Jake Garland** 6-1, 2.19 ERA, 49.1 IP

POTENTIAL STARTING LINEUP											
Pos.	#	Player	AVG	AB	R	Н	2B	3B	HR	RBI	SB-SBA
C	4	Maxwell Romero Jr.	.243	144	26	35	11	0	6	38	0-0
1B	2	CJ Kayfus	.375	152	42	57	10	1	4	38	13-16
2B	16	Henry Wallen	.300	30	4	9	2	0	0	6	0-0
SS	19	Dominic Pitelli	.296	152	27	45	7	0	6	38	8-11
3B	35	Yohandy Morales	.318	151	38	48	12	2	8	32	3-3
LF	45	Edgardo Villegas	.296	125	27	37	11	0	5	28	3-3
CF	7	Jacob Burke	.340	144	42	49	7	2	7	38	6-7
RF	53	Gaby Gutierrez	.217	46	9	10	1	0	1	5	0-0
DH	9	Zach Levenson	.312	77	17	24	1	1	4	15	0-0
C	61	Carlos Perez	.176	34	3	6	2	0	1	3	0-0
C	34	JD Jones	.333	15	6	5	0	0	0	1	0-0
IF	0	Dorian Gonzalez Jr.	.264	106	27	28	7	0	2	15	1-2
IF	28	Ariel Garcia	.217	23	3	5	0	0	0	1	0-0
OF	55	Gaby Gutierrez	.217	46	9	10	1	0	1	5	0-0
OF	39	Jacoby Long	.263	38	10	10	1	0	1	5	6-6
OF	51	Renzo Gonzalez	.194	36	8	7	1	0	1	2	0-0



FEB. 20 S FEB. 23 N FEB. 25 I FEB. 26 S FEB. 27 S MARCH (11-	FRIDAY SATURDAY SATURDAY SUNDAY MEDNESDAY FRIDAY SATURDAY SUNDAY 5)	FAU HARVARD HARVARD HARVARD  OPPONENT FLORIDA FLORIDA FLORIDA@ at FIU BOSTON COLLEGE*@ BOSTON COLLEGE* at UCF at Clemson* at Clemson* at Clemson* at Clemson* at FAU NORTH CAROLINA*# NORTH CAROLINA*	TIME / RESULT W, 10-8 W, 11-2 W, 13-2 W, 13-2 W, 11-1 W, 9-1 L, 6-11 W, 2-1 W, 10-0  TIME / RESULT W, 5-2 L, 1-8 L, 3-11 W, 12-5 L, 12-11 W, 11-3 W, 12-2 L, 5-10 W, 11-4 W, 4-1 L, 5-20 W, 7-1 W, 8-5 W, 7-3
FEB. 19 5 FEB. 19 5 FEB. 20 5 FEB. 23 7 FEB. 25 1 FEB. 26 5 FEB. 27 5 MARCH (11-	SATURDAY SATURDAY SUNDAY WEDNESDAY FRIDAY SATURDAY SUNDAY 5)	TOWSON (Game 1) TOWSON (Game 2) TOWSON FAU HARVARD HARVARD HARVARD	W, 11-2 W, 13-2 W, 11-1 W, 9-1 L, 6-11 W, 2-1 W, 10-0
FEB. 20 S FEB. 23 S FEB. 25 S FEB. 26 S FEB. 27 S MARCH (11-DATE	SATURDAY SUNDAY WEDNESDAY FRIDAY SATURDAY SUNDAY 5) DAY	FAU HARVARD HARVARD HARVARD OPPONENT	W, 9-1 L, 6-11 W, 2-1 W, 10-0
FEB. 20 S FEB. 23 S FEB. 25 S FEB. 26 S FEB. 27 S MARCH (11-DATE S	WEDNESDAY FRIDAY SATURDAY SUNDAY 5)	FAU HARVARD HARVARD HARVARD OPPONENT	W, 9-1 L, 6-11 W, 2-1 W, 10-0
FEB. 25   FEB. 26   S FEB. 27   S MARCH (11- DATE   I	WEDNESDAY FRIDAY SATURDAY SUNDAY 5)	FAU HARVARD HARVARD HARVARD OPPONENT	W, 9-1 L, 6-11 W, 2-1 W, 10-0
FEB. 25   FEB. 26   S FEB. 27   S MARCH (11- DATE   I	FRIDAY SATURDAY SUNDAY 5) DAY	HARVARD OPPONENT	W, 10-0 TIME / RESULT
FEB. 26 S FEB. 27 S MARCH (11- DATE I	Saturday Sunday 5) Day	HARVARD OPPONENT	W, 10-0 TIME / RESULT
FEB. 27	SUNDAY 5) DAY	HARVARD OPPONENT	W, 10-0 TIME / RESULT
MARCH (11- DATE I	5) DAY	OPPONENT	TIME / RESULT
DATE I	DAY	OPPONENT FLORIDA FLORIDA FLORIDA@ at FIU BOSTON COLLEGE*@ BOSTON COLLEGE* BOSTON COLLEGE* at UCF at Clemson* at Clemson* at Clemson* at FAU NORTH CAROLINA*# NORTH CAROLINA*	TIME / RESULT W, 5-2 L, 1-8 L, 3-11 W, 12-5 L, 12-11 W, 11-3 W, 12-2 L, 5-10 W, 11-4 W, 4-1 L, 5-20 W, 7-1 W, 8-5 W, 7-3
DATE I	DAY	OPPONENT FLORIDA FLORIDA FLORIDA@ at FIU BOSTON COLLEGE*@ BOSTON COLLEGE* BOSTON COLLEGE* at UCF at Clemson* at Clemson* at Clemson* at FAU NORTH CAROLINA*# NORTH CAROLINA*#	TIME / RESULT  W, 5-2 L, 1-8 L, 3-11 W, 12-5 L, 12-11 W, 11-3 W, 12-2 L, 5-10 W, 11-4 W, 4-1 L, 5-20 W, 7-1 W, 8-5 W, 7-3
MAR. 4   MAR. 5   MAR. 6   MAR. 6   MAR. 11   MAR. 12   MAR. 13   MAR. 16   MAR. 18   MAR. 27   MAR. 26   MAR. 27   MAR. 27   MAR. 27   MAR. 30   MAR. 30	FRIDAY SATURDAY SUNDAY Tuesday FRIDAY SATURDAY SUNDAY Wednesday Friday Saturday Sunday Mednesday FRIDAY SUNDAY Wednesday FRIDAY SATURDAY SATURDAY SATURDAY Wednesday	FLORIDA FLORIDA FLORIDA@ at FIU BOSTON COLLEGE*@ BOSTON COLLEGE* BOSTON COLLEGE* at UCF at Clemson* at Clemson* at Clemson* at FAU NORTH CAROLINA*# NORTH CAROLINA*#	W, 5-2 L, 1-8 L, 3-11 W, 12-5 L, 12-11 W, 11-3 W, 12-2 L, 5-10 W, 11-4 W, 4-1 L, 5-20 W, 7-1 W, 8-5 W, 7-3
MAR. 5 MAR. 6 Mar. 8 MAR. 11 MAR. 12 MAR. 13 Mar. 16 Mar. 18 Mar. 19 Mar. 20 Mar. 20 Mar. 23 MAR. 25 MAR. 25 MAR. 27 MAR. 27 Mar. 30	SATURDAY SUNDAY TUESday FRIDAY SATURDAY SUNDAY Wednesday Friday Saturday Mednesday FRIDAY SATURDAY Mednesday FRIDAY SATURDAY Mednesday FRIDAY SATURDAY Mednesday Mednesday	FLORIDA FLORIDA@ at FIU BOSTON COLLEGE*@ BOSTON COLLEGE*@ BOSTON COLLEGE* at UCF at Clemson* at Clemson* at Clemson* at FAU NORTH CAROLINA*# NORTH CAROLINA*# NORTH CAROLINA*#	L, 1-8 L, 3-11 W, 12-5 L, 12-11 W, 11-3 W, 12-2 L, 5-10 W, 11-4 W, 4-1 L, 5-20 W, 7-1 W, 8-5 W, 7-3
MAR. 6 Mar. 8 MAR. 11 MAR. 12 MAR. 13 Mar. 16 Mar. 18 Mar. 19 Mar. 20 Mar. 23 MAR. 25 MAR. 25 MAR. 25 MAR. 26 MAR. 27 MAR. 30	SUNDAY Tuesday FRIDAY SATURDAY SUNDAY Wednesday Friday Saturday Sunday Wednesday FRIDAY SATURDAY Wednesday FRIDAY SATURDAY SUNDAY Wednesday	FLORIDA@ at FIU BOSTON COLLEGE*@ BOSTON COLLEGE*@ BOSTON COLLEGE* at UCF at Clemson* at Clemson* at Clemson* at FAU NORTH CAROLINA*# NORTH CAROLINA*#	L, 3-11 W, 12-5 L, 12-11 W, 11-3 W, 12-2 L, 5-10 W, 11-4 W, 4-1 L, 5-20 W, 7-1 W, 8-5 W, 7-3
Mar. 8  MAR. 11   I  MAR. 12   I  MAR. 13   I  Mar. 16   I  Mar. 18   I  Mar. 20   I  Mar. 23   I  MAR. 25   I  MAR. 27   I  MAR. 27   I  MAR. 30   I	Tuesday FRIDAY SATURDAY SUNDAY Nednesday Friday Saturday Sunday Mednesday FRIDAY SATURDAY SUNDAY Nednesday	at FIU BOSTON COLLEGE*@ BOSTON COLLEGE*@ BOSTON COLLEGE* at UCF at Clemson* at Clemson* at Clemson* at FAU NORTH CAROLINA*# NORTH CAROLINA*#	W, 12-5 L, 12-11 W, 11-3 W, 12-2 L, 5-10 W, 11-4 W, 4-1 L, 5-20 W, 7-1 W, 8-5 W, 7-3
MAR. 11 I MAR. 12 S MAR. 13 S Mar. 16 Mar. 18 I Mar. 19 S Mar. 20 S Mar. 25 I MAR. 25 I MAR. 26 S MAR. 27 S MAR. 27 S	FRIDAÝ SATURDAY SUNDAY Wednesday Friday Saturday Sunday Wednesday FRIDAY SATURDAY SUNDAY Wednesday	BOSTON COLLEGE*@ BOSTON COLLEGE*@ BOSTON COLLEGE* at UCF at Clemson* at Clemson* at Clemson* at FAU NORTH CAROLINA*# NORTH CAROLINA*#	L, 12-11 W, 11-3 W, 12-2 L, 5-10 W, 11-4 W, 4-1 L, 5-20 W, 7-1 W, 8-5 W, 7-3
MAR. 12	SATURDAY SUNDAY Nednesday Friday Saturday Sunday Nednesday FRIDAY SATURDAY SUNDAY Nednesday	BOSTON COLLEGE*® BOSTON COLLEGE* at UCF at Clemson* at Clemson* at Clemson* at FAU NORTH CAROLINA*# NORTH CAROLINA*#	W, 11-3 W, 12-2 L, 5-10 W, 11-4 W, 4-1 L, 5-20 W, 7-1 W, 8-5 W, 7-3
MAR. 13	SUNDAY Nednesday Friday Saturday Sunday Nednesday FRIDAY SATURDAY SUNDAY Nednesday	BOSTON COLLEGE* at UCF at Clemson* at Clemson* at Clemson* at FAU NORTH CAROLINA*# NORTH CAROLINA*	W, 12-2 L, 5-10 W, 11-4 W, 4-1 L, 5-20 W, 7-1 W, 8-5 W, 7-3
Mar. 16 Mar. 18 Mar. 19 Mar. 20 Mar. 23 Mar. 25 MAR. 26 MAR. 27 Mar. 30 Mar. 30	Wednesday Friday Saturday Sunday Wednesday FRIDAY SATURDAY SUNDAY Wednesday	at UCF at Clemson* at Clemson* at Clemson* at FAU NORTH CAROLINA*# NORTH CAROLINA*	L, 5-10 W, 11-4 W, 4-1 L, 5-20 W, 7-1 W, 8-5 W, 7-3
Mar. 18   18   19   19   19   19   19   19	Friday Saturday Sunday Wednesday FRIDAY SATURDAY SUNDAY Wednesday	at Clemson* at Clemson* at Clemson* at FAU NORTH CAROLINA*# NORTH CAROLINA*	W, 11-4 W, 4-1 L, 5-20 W, 7-1 <b>W, 8-5</b> <b>W, 7-3</b>
Mar. 19 8 Mar. 20 8 Mar. 23 1 MAR. 25 1 MAR. 26 8 MAR. 27 8 Var. 30	Saturday Sunday Wednesday FRIDAY SATURDAY SUNDAY Wednesday	at Clemson* at Clemson* at FAU NORTH CAROLINA*# NORTH CAROLINA*#	W, 4-1 L, 5-20 W, 7-1 W, 8-5 W, 7-3
Mar. 20 S Mar. 23 MAR. 25 I MAR. 26 S MAR. 27 S Var. 30	Sunday Wednesday FRIDAY SATURDAY SUNDAY Wednesday	at Clemson* at FAU NORTH CAROLINA*# NORTH CAROLINA*#	L, 5-20 W, 7-1 <b>W, 8-5</b> <b>W, 7-3</b>
Mar. 23 MAR. 25 MAR. 26 MAR. 27 Var. 30	Wednesday FRIDAY SATURDAY SUNDAY Wednesday	at FAU NORTH CAROLINA*# NORTH CAROLINA*	W, 7-1 W, 8-5 W, 7-3
MAR. 25 I MAR. 26 S MAR. 27 S Mar. 30	FRIDAY SATURDAY SUNDAY Wednesday	NORTH CAROLINA*# NORTH CAROLINA*#	W, 8-5 W, 7-3
MAR. 26 MAR. 27 Mar. 30	SATURDAY SUNDAY Wednesday	NORTH CAROLINA*	W, 7-3
MAR. 27 S	SUNDAY Wednesday	NODTH CAROLINA*#	
Mar. 30	Wednesday	NORTH CAROLINA #	W, 3-2 (14 inn.)
		at FGCU	W, 11-7
ADDII (40.0)			
APRIL (13-3)		ODDONENT	TIME / DECLILE
DATE I	JAY Taialan		TIME / RESULT
Apr. I	Friday Saturday Sunday FUESDAY WEDNESDAY	at Duke* at Duke* at Duke*	W, 4-1 W, 4-3 W, 5-2 W, 17-1 W, 6-2 W, 5-4 W, 15-5
ηρι. 2 · ·	Saluluay	at Duke	VV, 4-3
ADD 5	THECDAY	ECCII	W, 11-3
APR.J	WEDNESDAY	FGCU FIU	VV, J-Z
APR. 8	MEDINEODAI	VIDCINIA*	W, 17-1
	FRIDAY	VIRGINIA*@ VIRGINIA*	VV, O-Z
	SATURDAY	VIRGINIA*	VV, 0-4
	SUNDAY	VIRGINIA*	W, 7-6
	TUESDAY	rau	VV, 7-0
Apr. 14	Thursday	FAU at Virginia Tech* at Virginia Tech* at Virginia Tech* at Virginia Tech* BETHUNE-COOKMAN PITTSBURGH* PITTSBURGH*	L, 5-12
Apr. 15 I Apr. 16	Friday	at virginia jech	L, 2-13
Apr. 16	Saturday	at Virginia Tech*	W, 8-5
APR. 19	TUESDAY FRIDAY	BETHUNE-COOKMAN	W, 9-0
	RIDAY	PITTSBURGH*	W, 2-1 (10 inn.)
	SATURDAY	PITTSBURGH*	W, 17-2
	SUNDAY	PITTSBURGH*	L, 9-4
	TUESDAY	STETSON	6 p.m.
	Friday	at Georgia Tech*	6 p.m.
Apr. 30	Saturday	at Georgia Tech*%	4 p.m.
MAY (0-0)			
DATE I	DAY	OPPONENT	TIME / RESULT
May 1	Sunday	at Georgia Tech*	1 p.m.
	FRIDAY	NORTH DAKOTA STATE	7 p.m.
	SATURDAY	NORTH DAKOTA STATE	7 p.m.
	SUNDAY	NORTH DAKOTA STATE	1 p.m.
	WEDNESDAY	UCF	6 p.m.
	Friday	at Florida State*	7 p.m.
	Saturday	at Florida State*@	7 p.m.
	Sunday	at Florida State*\$	12 p.m.
	TUESDAY	FGCU	6 p.m.
	THURSDAY	NOTRE DAME*	7 p.m.
	FRIDAY	NOTRE DAME*	7 p.m.
	SATURDAY	NOTRE DAME*	1 p.m.
	Tuesday-Sunday	ACC Tournament	TBA
,			
Home games ir	CAPS, played at Mark Light	Field in Coral Gables, Fla.	
	ntic Coast Conference game		
	me will be televised on ACC N	Network	
	nes will be televised on Regio		

% indicates game will be televised on ESPNU

îndicates game will be carried on 990 AM WMYM

All games carried on WVUM 90.5 FM

All non-linear home games will be televised on ACC Network Extra



Location

Enrollment	19,096
Founded	1925
Nickname	Hurricanes
Colors	Orange (PMS 1665), Green (PMS 3435) and White
President	Dr. Julio Frenk
Athletics Director	Dan Radakovich
Conference	Atlantic Coast Conference
Stadium / Capacity	Alex Rodriguez Park at Mark Light Field / 3,552
Ticket Office Phone	305-284-2263

Coral Gables, Fla.

## **BASEBALL COACHING / SUPPORT STAFF**

Head Coach	Gino DiMare
Record at Miami	117-54 (fourth season)
Career Overall Record	117-54 (fourth season)

Associate Head Coach / Pitching	J.D. Arteaga (Miami '02)
Assis. Coach / Recruiting / Catchers	Norberto Lopez (Nova Southeastern '99)
Assistant Coach / Infielders	Brandon Brewer (West Florida '11)

H.R. Powell (Montclair State '13)
Julian Rivera (Ithaca College '13)
Robert "G.M." McDaniel (FIU '03)
Jonathan Anderson (Duke '07)
Liliana Macias (FIU '93)

## **PROGRAM HISTORY**

First Year of Baseball	1940
All-Time Program Record	2,716-1,136-18 (.704)
College World Series Appearances / Last	25 / 2016
College World Series Record	48-42 (.533)
NCAA Regional Appearances / Last	47 / 2021
NCAA Regional Record	129-50 (.721)
NCAA Super Regional Appearances / Last	12 / 2016
NCAA Super Regional Record	18-11 (.621)
Last Postseason Opponent	South Alabama / 2021
<b>.</b> .	W B : 15: 146 : W 5! \

Gainesville Regional Final (Gainesville, Fla.) Result Lost, 2-7

### **POSTSEASON HISTORY**

**National Championships: 4** (1982, 1985, 1999, 2001)

**College World Series Appearances: 25** (1974, 1978, 1979, 1980, 1981, 1982, 1984, 1985, 1986, 1988, 1989, 1992, 1994, 1995, 1996, 1997, 1998, 1999, 2001, 2003, 2004, 2006, 2008, 2015, 2016)

**Super Regional Appearances: 12** (1999, 2000, 2001, 2002, 2003, 2004, 2005, 2006, 2008, 2010, 2015, 2016)

**Super Regional Titles: 8** (1999, 2001, 2003, 2004, 2006, 2008, 2015, 2016)

NCAA Regional Appearances: 47 (1971, 1973, 1974, 1975, 1976, 1977, 1978, 1979, 1980, 1981, 1982, 1983, 1984, 1985, 1986, 1987, 1988, 1989, 1990, 1991, 1992, 1993, 1994, 1995, 1996, 1997, 1998, 1999, 2000, 2001, 2002, 2003, 2004, 2005, 2006, 2007, 2008, 2009, 2010, 2011, 2012, 2013, 2014, 2015, 2016, 2019, 2021)

NCAA Regional Titles: 29 (1974, 1978, 1979, 1980, 1981, 1982, 1984, 1985, 1986, 1988, 1989, 1992, 1994, 1995, 1996, 1997, 1998, 1999, 2001, 2002, 2003, 2004, 2005, 2006, 2008, 2010, 2015, 2016)









### **2022 UNIVERSITY OF MIAMI BASEBALL ROSTER**

NO	. NAME	POS.	в/т	HT.	WT.	YR.	CL.	HOMETOWN / PREVIOUS SCHOOL
0	Dorian Gonzalez Jr.	INF	L/R	5-9	188	1	Fr.	Miami, Fla. / Belen Jesuit
2	CJ Kayfus	INF	L/L	6-0	188	2	So.	Wellington, Fla. / Palm Beach Central
4	Maxwell Romero Jr.	С	L/R	6-1	218	3	Jr.	Miramar, Fla. / Pembroke Pines Charter // Vanderbilt
7	Jacob Burke	OF	R/R	6-1	208	3	So.	St. Francisville, La. / University // Southeastern Louisiana
9	Zach Levenson	OF	R/R	6-2	210	2	Fr.	Oviedo, Fla. / Lake Howell / Seminole State College of Florida
10	JP Gates	LHP	L/L	6-2	233	4	Jr.	Brooksville, Fla. / Nature Coast
13	Mike Rosario	OF	L/L	6-1	209	4	Jr.	Newberry, Fla. / Buchholz // St. Johns River State
14	Carson Palmquist	LHP	L/L	6-3	185	3	So.	Fort Myers, Fla. / Riverdale
16	Henry Wallen	INF	L/R	6-0	188	3	Fr.	Miami, Fla. / South Dade // Miami Dade College
17	Rafe Schlesinger	LHP	L/L	6-3	199	1	Fr.	Holbrook, N.Y. / Sachem East
18	Alex McFarlane	RHP	R/R	6-4	215	3	So.	St. Thomas, U.S. Virgin Islands / Habersham Central
19	Dominic Pitelli	INF	L/R	5-11	175	2	So.	Miami, Fla. / Doral Academy
21	Andrew Walters	RHP	R/R	6-4	220	3	So.	Palm Bay, Fla. / Bayside // Eastern Florida State
22	Anthony Arguelles	RHP	R/R	5-10	195	4	Jr.	Miami, Fla. / Columbus // Santa Fe College
24	Alejandro Rosario	RHP	R/R	6-1	184	2	So.	Miami, Fla. / Miami Christian
28	Ariel Garcia	INF	R/R	6-2	195	1	Fr.	Homestead, Fla. / Columbus
30	Karson Ligon	RHP	R/R	6-2	200	1	Fr.	Sarasota, Fla. / Riverview
31	Gage Ziehl	RHP	R/R	6-0	212	1	Fr.	Macedon, N.Y. / Penfield
32	Ronaldo Gallo	RHP	R/R	6-6	176	3	So.	Miami, Fla. / Miami Southridge // FGCU
34	JD Jones	С	R/R	6-0	208	1	Fr.	Boulder, Colo. / Fairview
35	Yohandy Morales	INF	R/R	6-4	208	2	So.	Miami, Fla. / Braddock
36	David Rossow	RHP	R/R	6-3	210	1	Fr.	Boca Raton, Fla. / Cadrinal Gibbons
39	Jacoby Long	OF	R/R	6-1	183	2	So.	Palm Beach Gardens, Fla. / Dwyer
44	Matt Raudelunas	LHP	L/L	6-2	208	5	R-Jr.	Madison, N.J. / Madison // St. John Fisher College
45	Edgardo Villegas	OF	L/L	5-8	185	1	Fr.	Vega Alta, Puerto Rico / Doral Acaemy
49	Alejandro Torres	RHP	R/R	6-1	238	3	So.	Miami, Fla. / Belen Jesuit / FIU
51	Renzo Gonzalez	OF/INF	L/L	5-11	198	1	Fr.	Miami, Fla. / Doral Academy
52	Jake Garland	RHP	R/R	6-5	236	3	So.	Jupiter, Fla. / Jupiter
53	Jordan Dubberly	RHP	R/R	6-1	198	5	R-Jr.	Hazlehurst, Ga. / Jefferson Davis // Georgia // St. Johns River State
55	Gaby Gutierrez	OF	R/R	5-10	212	1	Fr.	Miami, Fla. / Doral Academy
61	Carlos Perez	С	R/R	6-1	200	2	So.	Miami, Fla. / Florida Christian
99	Lorenzo Carrier	OF	R/R	6-5	218	1	Fr.	Bear, Del. / Appoquinimink

### **COACHING STAFF**

Head Coach: 6 Gino DiMare (Fourth season, 23rd season at Miami, Miami '92) Associate Head Coach / Pitching: 33 J.D. Arteaga (20th season, Miami '97)

Assistant Coach / Recruiting Coordinator / Catchers / Hitters: 8 Norberto Lopez (Seventh season, Nova Southeastern '99)

Assistant Coach / Infielders: 47 Brandon Brewer (First season, West Florida '11)

### **SUPPORT STAFF**

Director of Baseball Operations: Robert "GM" McDaniel (22nd season, FIU '03)
Director of Player Development: Jonathan Anderson (Third season, Duke, '07)
Strength and Conditioning Coach: H.R. Powell (Seventh season, Montclair State '13)
Athletic Trainer/Physical Therapist: Julian Rivera (Fifth season, Ithaca College '13)

Administrative Assistant: Liliana Macias (Ninth season, FIU '93) Athletic Communications: Josh White (First season, Miami '20)

### **PRONUNCIATION GUIDE**

**PLAYERS** 

0 Dorian Gonzalez Jr. - door-ree-un

2 CJ Kayfus - KAY-fuss 16 Henry Wallen - WALL-in

30 Karson Ligon - Lig-un

17 Rafe Schlesinger - Rhymes with Safe SLESS-injure

18 Alex McFarlane - Mick-FAR-Lin 19 Dominic Pitelli - pih-TELL-ee 22 Anthony Arguelles - Arr-GWAY-yez 28 Ariel Garcia - AIR-ee-uhl 31 Gage Ziehl - Rhymes with Rage Teal

32 Ronaldo Gallo - gah-YO

35 Yohandy Morales - Yo-AHN-dee mor-AH-less

36 David Rossow - Ros-so

44 Matt Raudelunas - RAW-de-lunas

45 Edgardo Villegas - ed-GAHR-do Vee-YAH-gas

53 Jordan Dubberly - DUBB-err-lee 61 Carlos Perez - CAR-los PEHR-ess COACHES

6 Gino DiMare - dih-MARR-ee

8 Norberto Lopez - Nor-BEAR-toe LOW-pez

33 J.D. Arteaga - are-tee-AH-guh









### **GINO DIMARE**

### HEAD COACH

### THE HURRICANES' SKIPPER

UM Associate Head Coach 2011-2018 UM Assistant Head Coach 2008 UM Assistant Coach 1998-2007 UM Outfielder 1989-92



Gino DiMare became the ninth head baseball coach in University of Miami history, elevating to the helm of the program prior to the 2019 season.

DiMare previously served as associate head coach in charge of hitting, as well as the baseball program's ecruiting coordinator. Overall, 2021 marked DiMare's 22nd year as a member of the Hurricanes baseball staff. DiMare rejoined the University of Miami baseball program after three years away from the program in 2011. Prior to his exit in 2008, DiMare served as the Canes recruiting coordinator and hitting coach over his final nine seasons. He held the title of assistant head coach during the 2008 season – a year the Canes won the Atlantic Coast Conference championship before advancing to the College World Series.

In 2021, the Hurricanes returned to the postseason for the second time under DiMare's leadership. In a year that began with a series victory at preseason No. 1 Florida, Miami finished the regular season second in the ACC Coastal and traveled to the Gainesville Regional.

Lefty Carson Palmquist was a consensus All-American and earned first-team honors from the NCBWA and Perfect Game. Palmquist headlined Miami's four All-ACC selections with a first-team pick, while catcher Adrian Del Castillo, outfielder Christian Del Castillo and infielder Anthony Vilar were picked for the second team. Palmquist and nfielder Yohandy Morales were selected to the ACC All-Freshman team, while Palmquist, Morales and right-hander Alejandro Rosario earned Freshman All-America honors.

After the season, Adrian Del Castillo (2nd round, Arizona), Jake Smith (6th round, LA Angels) and Anthony Vilar 15th round, San Diego) were all selected in the MLB Draft and right-hander Daniel Federman signed a free agent contract with the Baltimore Orioles.

Miami proved to be one of the top teams in the country during a shortened 2020 season. The Canes went 12-4 and finished the season ranked as high as No. 5 by Baseball America and in the top 15 of all six major polls. A preseason pick to win the ACC Coastal, Miami went 3-0 in conference play before the COVID-19 pandemic ended the season prematurely.

The 2020 Hurricanes featured a pair of All-Americans, as standout right-handed pitchers Brian Van Belle and Chris McMahon were both selected to Collegiate Baseball's All-America Second Team.

After the season, three Hurricanes were selected in the MLB First-Year Player Draft. Sophomore right-hander Slade Cecconi was taken with the 33rd overall pick by the Arizona Diamondbacks, becoming the 29th Hurricane to be selected in the first round of an MLB Draft. McMahon, a junior right-hander, went in the second round to the Colorado Rockies and junior shortstop Freddy Zamora was taken in the second round by the Milwaukee Brewers

With three players drafted, Miami tied Mississippi State and Texas A&M with the most selections among the top 60 picks in the 2020 MLB Draft. Van Belle and fellow right-hander Tyler Keysor signed free agent contracts following the shortened five-round MLB Draft, joining the Red Sox and Reds organizations, respectively.

Miami had an impressive first season under his tutelage, winning 41 games and returning to the NCAA postseason for the first time since 2016. The Canes earned the 46th postseason berth in program history and reached the Starkville Regional final before falling to No. 6 Mississippi State. The Hurricanes went 18-12 in ACC play in 2019, winning seven conference series and turning in their best conference record since 2016.

Four Canes were named All-ACC, as redshirt sophomore Michael Amditis, freshman Adrian Del Castillo and redshirt junior Brian Van Belle were selected to the All-ACC Second Team, while sophomore Raymond Gil was named to the All-ACC Third Team. Del Castillo was also one of 12 players picked for the 2019 ACC All-Freshman Team and earned Freshman All-America honors from Baseball America, D1 Baseball, Collegiate Basebali Newspaper and Perfect Game.

The 2019 Canes hit an ACC-best 85 home runs on the season, the most since Miami hit 106 in 2010. First baseman Alex Toral smashed a conference-leading 24 home runs on the season that ranked third in Division I and moved him into a tie with Yonder Alonso for the second-most home runs by a Hurricane in a single season.

Twelve different Hurricanes hit at least one home run in 2019, sparking an explosion of power from the Miami bats that matched the 2018 season home run total of 23 after just 15 games in 2019. The Canes' 85 homers were more than the combined team home run total of 58 from the previous two seasons (35 in 2017 and 23 in 2018).

The Hurricanes qualified for their second straight College World Series berth and 25th in program history in 2016. Under DiMare's guidance as hitting coach, five field players (Zack Collins – first round, Willie Abreu – sixth round, Brandon Lopez – 10th round, Jacob Heyward – 18th round, Johnny Ruiz – 28th round) were selected in the 2016 MLB First-Year Player Draft. Collins was named a first-team All-American by several publications, and became Miami's first first-round draft pick since Yasmani Grandal in 2010 when he was selected by the Chicago White Sox with the No. 10 overall pick.

In 2015, DiMare guided the Hurricanes to the No. 1 national ranking in offense. Miami scored 547 runs over the season, which ranked first nationally at an average of 8.16 runs per game. Miami's offense, which ranked No. 7 nationally in batting average (.307) and No. 2 in on-base percentage (.417), led the way to the team's 24th College World Series appearance in program history and second straight ACC Coastal Division title.



DiMare's impact on the program was felt immediately upon his return in 2012, as the first recruiting class under his watch was ranked among the top 10 by two national publications. Miami's incoming 2012 freshman class was ranked No. 10 by Baseball America, its first top-10 ranking from BA since 2006, and No. 9 by Collegiate Baseball. One of those newcomers, third baseman David Thompson, earned Freshman All-America honors from Perfect Game following the conclusion of the 2013 season.

Previously, DiMare helped recruit and coach players such as Yonder Alonso, Ryan Braun, Jon Jay, Gaby Sanchez, Danny Valencia and Jemile Weeks - all of whom have reached the big leagues in recent years. DiMare's accomplishments on the recruiting scene during his nine years in the capacity of recruiting coordinator are as impressive as the Hurricanes' annual postseason results. His 2001 class was rated among the top five nationally and his 2003 class was ranked among the top 15 nationally.

UM's 2008 recruiting class, which was targeted primarily by DiMare, was ranked second Collegiate Baseball and fifth by Baseball America prior to the 2007 season. That includes raun, the 2005 ACC Player of the Year and Cesar Carrillo, the ACC's Pitcher of the Year that same season. Braun and Carrillo were also Miami's two first-round draft picks in 2005. DiMare has also kept Florida's top talent home, including 2006 first-round pick Chris Perez (Holmes Beach) and second-round pick Jay (Miami).

DiMare's offensive teams also proved to be some of the best in the history of the Hurricanes program. UMiami's offense ranked among the top 10 in school history in eight of DiMare's nine seasons as the club's hitting instructor. The 2005 team hit .321, the seventhbest team batting average in school history and the 2004 squad finished the season with a .330 batting average, which ranks fourth in school history. UM's .310 average in 2006 was only bested by five teams that were not under the guidance of DiMare, dating back 62 years.

The 1999 Hurricanes posted the third-best batting average in school history with a .333 mark, while the 2000 team finished with a .323 batting average that ranks sixth all time. liami batted .315 in 2003 and .314 in 2002 (10th). The 2008 team that advanced to the College World Series and spent much of the season atop the national collegiate baseball polls finished the year hitting at a school eighth-best .320 average, while also ranking tied for second in home runs (106), fourth in slugging percentage (.541), eighth in total bases (1,202) and RBI (517), tied for ninth in doubles (135) and 10th in hits (711).

DiMare has long been associated with the Miami baseball program. First, he was a fan as a kid growing up in South Florida. Then, DiMare was a player for the Hurricanes following a stellar career at Miami Westminster Christian. He was a standout outfielder for the Canes from 1989-92, with a career batting average of .290. He currently ranks among UM's leaders in career games played (243), career stolen bases (93) and total sacrifices (36). In 1991, DiMare led the Hurricanes with a .353 batting average.

Following his career in Coral Gables, he was signed as a free agent by the Boston Red ox. He played the 1992-93 seasons in the Red Sox minor league system in Winter Haven and Ft. Lauderdale. Upon returning to Miami, DiMare spent the 1996 season as an assistant coach at Westminster - the 1996 High School National Champions. DiMare then returned to UM in 1997 and was a volunteer coach for three seasons, in charge of outfielders and

DiMare currently resides in Miami with his wife, Denise, and four daughters: Nicolette, Gianna, Giselle and Gina







## ı U

### **MIDWEEK NEWS & NOTES**

### MIAMI CONCLUDES HOMESTAND

- No. 3 Miami, which which has won 18 of its last 21 games, welcomes the Stetson Hatters to Mark Light Field.
- The Hurricanes are 114-43 all-time against the Hatters, including a 73-16 advantage in Coral Gables.
- Miami is 28-6 (.824) in midweek matchups under fourth-year head coach **Gino DiMare**. including an 8-1 mark this season.
- UM right-handed pitcher **Jake Garland** (6-1, 2.19 ERA) gets the ball against Stetson lefty **Jonathan Gonzalez** (3-5, 5.29 ERA Tuesdav.

### **HURRICANES STAY HOT IN ACC ACTION**

- Miami won its sixth ACC series in seven tries, taking two-of-three against the Pitt Panthers.
- First baseman **CJ Kayfus** delievered a walk-off single in the 10th, pushing the Hurricanes past the Panthers, 2-1, in the series opener.
- Left-handed hurler **Carson Palmquist** struck out 11 across 5 1/3 scoreless innings.
- As a pitching staff, Miami punched out 19 batters, which matches the third-most in a game in program history.
- On Saturday, the Hurricanes scored in seven of the eight innings they came to the plate, pounding Pitt, 17-2.
- Miami tied a season-high 17 runs on 15 hits, led by outfielder Zach Levenson.
- Third-year freshman Henry Wallen, junior catcher Maxwell Romero Jr. and sophomore outfielder Jacob Burke all joined Levenson with three RBI.
- Freshman right-hander **Karson Ligon** tossed a career-high eight innings, allowing only one run and matching a career-best eight strikeouts.
- Prior to Game 2, the Hurricanes celebrated the 40th anniversary of the 1982 national championship team, which was the first Miami team to win a national championship in a major sport and the first baseball national title for any school in the southeastern United States.
- Despite **Ronaldo Gallo's** career-outing out of the bullpen, Miami dropped the series finale, 9-4, Sunday.
- Gallo pitched a career-high three innings, retiring eight of the nine batters he faced.

### ONE OF THE BEST IN THE NATION

- For the second time this season, Miami is a consensus top-four team.
- The Hurricanes check in as high as No. 2 by *Collegaite Baseball*, while Miami is No. 3 by *Baseball America*, *D1 Baseball*, NCBWA and the USA Today Coaches Poll and No. 4 by Perfect Game.

### DON'T STOP THE ROCK

- The Miami Hurricanes are off to their best 40-game start since 2016 and ACC start since 2008. Both seasons, Miami qualified for the College World Series.
- Prior to dropping the series opener to the Virginia Tech Hokies (April 14), the Hurricanes' 14-game winning streak was the program's longest in eight seasons.
- Miami leads the country with 10 top-25 wins, highlighted by a sweep of then-No. 3 Virginia (April 8-10).
- The Hurricanes' sweep over Virginia marks Miami's first sweep over a top-three team since 2012.

### **2022 ACC PRESEASON POLL**

### Atlantic Division

1. Florida State (8) - 88 2. NC State (1) - 76

2. NC State (1) - 70

3. Notre Dame (3) - 70

4. Louisville (2) - 64

5. Clemson - 43

6. Wake Forest - 35 7. Boston College - 16

### **Coastal Division**

1. Georgia Tech (8) - 91

2. Virginia (5) - 77

3. Miami (1) - 71

4. Duke - 60

5. North Carolina - 44

6. Virginia Tech - 25

7. Pittsburgh - 24

### **Overall Champion:**

Florida State

### **ACC YEAR-BY-YEAR RECORDS**

2021	20-15	Second Place, Coastal
2020	3-0	First Place, Coastal*
2019	18-12	Second Place, Coastal
2018	16-13	Third Place, Coastal
2017	16-13	Third Place, Coastal
2016	21-7	First Place, Coastal
2015	22-8	First Place, Coastal
2014	24-6	First Place, Coastal
2013	14-16	Fifth Place, Coastal
2012	16-14	Third Place, Coastal
2011	19-10	Fourth Place, Coastal
2010	20-10	Third Place, Coastal
2009	18-12	Third Place, Coastal
2008	23-5	First Place, Coastal
2007	17-13	Third Place, Coastal
2006	17-13	Fourth Place, Coastal
2005	19-10-1	Third Place, ACC#
# no	Atlantic	/ Coastal division split

### LAST TEN MATCHUPS (Miami, 9-1)

season shortened due to COVID-19

6/3/16	Stetson 2, Miami 4 (Coral Gables)
3/9/16	Stetson 2, Miami 4 (Coral Gables)
3/11/15	Stetson O, Miami 7 (Coral Gables)
3/12/14	Miami 3, Stetson 7 (DeLand)
4/10/13	Stetson 2, Miami 8 (Coral Gables)
4/18/12	Stetson 2, Miami 3 (Coral Gables)
4/25/07	Stetson 3, Miami 7 (Coral Gables)
5/27/01	Stetson 8, Miami 16 (Coral Gables)
1/30/99	Stetson 3, Miami 4 [10] (Coral Gables)
1/29/99	Stetson 1, Miami 12 (Coral Gables)

### **HOME RUN TRACKER (48)**

DATE	OPP.	PLAYER	RUNS	INNING
2/18	Towson	Pitelli	solo	B-2
2/18	Towson	Burke	solo	B-5
2/19	Towson-1	Gonzalez Jr.	solo	B-2
2/19	Towson-1	Carrier	2-R	B-6
2/19	Towson-1	Levenson	2-R	B-8
2/19	Towson-2	Morales	solo	B-5
2/20	Towson	Carrier	GS	B-2
2/20	Towson	Romero Jr.	3-R	B-3
2/23	FAU	Long	2-R	B-7
2/27	Harvard	Burke	3-R	B-
2/27	Harvard	Kayfus	solo	B-3
2/27	Harvard	Perez	solo	B-6
3/4	Florida	Morales	2-R	B-4
3/5	FIU	Romero Jr.	3-R	T-3
3/11	Boston College	Pitelli	solo	B-2
3/11	Boston College	Villegas	2-R	B-7
3/12	Boston College	Pitelli	solo	B-3
3/16	UCF	Levenson	solo	T-2
3/16	UCF	Kayfus	GS	T-9
3/19	Clemson	Burke	solo	T-2
3/20	Clemson	Morales	3-R	T-3
3/23	FAU	Romero Jr.	2-R	T-9
3/25	North Carolina	Gonzalez Jr.	solo	B-2
3/25	North Carolina	Morales	3-R	B-6
3/30	FGCU	Romero Jr.	3-R	T-3
4/1	Duke	Pitelli	GS	T-8
4/2	Duke	Morales	solo	T-6
4/2	Duke	Burke	solo	T-6
4/3	Duke	Pitelli	GS	T-
4/6	FIU	Villegas	solo	B-
4/6	FIU	Pitelli	2-R	B-2
4/6	FIU	Villegas	3-R	B-2
4/6	FIU	Kayfus	3-R	B-4
4/8	Virginia	Romero Jr.	solo	B-2
4/8	Virginia	Morales	2-R	B-3
4/8	Virginia	Gutierrez	solo	B-5
4/9	Virginia	Burke	2-R	B-3
4/9	Virginia	Levenson	solo	B-4
4/9	Virginia	Morales	solo	B-
4/10	Virginia	Villegas	3-R	B-3
4/13	Virginia Tech	Villegas	solo	T-5
4/13	Virginia Tech	Romero Jr.	solo	T-8
4/15	Virginia Tech	Burke	solo	T-7
4/15	Virginia Tech	Kayfus	solo	T-9
4/23	Pitt	Burke	2-R	B-
4/23	Pitt	Gonzalez	solo	B-8
4/24	Pitt	Morales	solo	B-4
4/24	Pitt	Levenson	3-R	B-9

## **GAME-WINNING HIT/RBI**

			,	
DATE	OPP.	PLAYER	HIT / RBI	INNING
2/18	Towson	Carrier	3B / 1 RBI	В-6
2/19	Towson-1	Morales	2B / 1 RBI	B-3
2/19	Towson-2	Kayfus scored		B-3
2/20	Towson	Carrier	GS / 4 RBI	B-2
2/23	FAU	Romero Jr.	SF / 1 RBI	B-3
2/26	Harvard	Romero Jr.	2B / 1 RBI	B-5
2/27	Harvard	Gonzalez Jr. se	cored on WP	) B-
3/4	Florida	Morales	2B / 1 RBI	B-5
3/5	FIU	Romero Jr.	HR / 3 RBI	T-7
3/12	Boston College	Pitelli	SF / 1 RBI	B-4
3/13	Boston College	Kayfus	GO/1RBI	B-4
3/18	Clemson	Villegas	2B / 2 RBI	T-4
3/19	Clemson	Burke scored	on WP	T-6
3/23	FAU	Romero Jr.	SF / 1 RBI	T-7
3/25	North Carolina	Morales	HR / 3 RBI	В-6
3/26	North Carolina	Romero	2B / 2 RBI	B-7
3/27	North Carolina	Gonzalez	1B / 1 RBI	B-14
3/30	FGCU	Levenson	1B / 1 RBI	T-3
4/1	Duke	Pitelli	GS / 4 RBI	T-8
4/2	Duke	Kayfus	1B / 1 RBI	T-7
4/3	Duke	Pitelli	GS / 4 RBI	T-
4/5	FGCU	Villegas	GO/1RBI	B-2
4/6	FIU	Pitelli	HR / 2 RBI	B-2
4/8	Virginia	Morales	HR / 3 RBI	B-3
4/9	Virginia	Morales	HR / 1 RBI	B-7
4/10	Virginia	Kayfus	1B / 1 RBI	B-4
4/12	FAU	Burke	1B / 1 RBI	B-8
4/15	Virginia Tech	Pitelli	2B / 3 RBI	T-5
4/19	B-CU	Morales	SF / 1 RBI	B-
4/22	Pitt	Kayfus	1B / 1 RBI	B-10
4/23	Pitt	Burke	HR / 2 RBI	B-







## U

### **MIDWEEK NEWS & NOTES**

### STAY GOLDEN, ROOKIE

- Freshman right-hander **Karson Ligon** was among the 44 players named to the Golden Spikes Award midseason watch list, as announced by USA Baseball.
- Miami has had seven different players named to the midseason Golden Spikes Award watch list since 2008.
- Peter O'Brien (2012), Bryan Radziewski (2013) and David Thompson (2015), Zack Collins (2016), Bryan Garcia (2016) and Adrian Del Castillo (2021), preceded Ligon as midseason picks.
- Ligon has recorded a 3.21 ERA over 53 1/3 innings pitched. The 6-foot-1, 208-pound hurler has held opponents to a .220 batting average, which ranks first among ACC freshmen.

### **FIRE ME UP WALT**

- Closer **Andrew Walters** has been one of the best relievers in college baseball this season.
- The 6-foot-4, 220-pound right-hander is tied for second in the country with 12 saves.
- In his second season in the orange and green, Walters has made 17 appearances, pitching 23 2/3 innings allowing only one run.
- The Palm Bay, Fla., native has a jaw-dropping 11.75 strikeout-to-walk-ratio, punching out 47 hitters and yielding four free passes.
- Walters has surrendered just seven hits, holding opponents to a .090 batting average.
- As a freshman in 2021, the hurler posted a 1.46 ERA that was lowest among Miami pitchers with at least 10 appearances.
- In his career, Walters has totaled a 0.93 ERA with 83 strikeouts over 48 1/3 innings.

### PITELLI NAMED ACC CO-PLAYER OF THE WEEK

- After a historic weekend, **Dominic Pitelli** earned ACC Co-Player of the Week honors on April 4.
- Pitelli, in the Hurricanes' series sweep at Duke, became the first player in the program's rich 78-year history to smack two grand slams in the same series.
- •The 5-foot-11, 175-pound sophomore clubbed a game-winning grand slam in the eighth inning, propelling Miami to a 4-1 victory over the Blue Devils in the series opener.
- After a two-hit peformance in the 4-3 win Saturday, Pitelli jumpstarted the Hurricanes in the series finale, rocketing a first-inning grand slam.
- The shortstop finished Sunday's sweep with a career-high five RBI, sparking an 11-3 rout of the Blue Devils.
- Pitelli went 9-for-18 with two home runs and 10 RBI, posting a .500 on-base percentage and a .944 slugging percentage, leading Miami to a perfect 4-0 week.
- The left-handed hitter is the first Hurricane to garner an ACC weekly honor in 2022.

### **DIMARE WINS 100TH CAREER GAME**

- With a 7-1 victory at FAU on March 23, **Gino DiMare** became the second-fastest head coach to reach 100 wins in Miami Hurricanes baseball history.
- The former standout outfielder and longtime assistant coach reached the triple-digit mark in 151 contests, trailing only **Jim Morris**' impressive 132-game pace.
  - DiMare is 117-54 in four seasons, including 57-32 in ACC play.

## **2022 MIAMI HURRICANES TEAM LEADERS**

### **OFFENSE**

Average: Kayfus (.375)
Games Played: Five Tied (40)
Games Started: Five Tied (40)

At Bats: Kayfus/Pitelli (152) Runs: Burke/Kayfus (42)

Hits: Kayfus (57)

Doubles: Morales (12)

Triples: Burke/Morales (2)

Home Runs: Morales (8)

Runs Batted In: Four Tied (38) Total Bases: Morales (88) Slugging: Morales (.583)

> Walks: Kayfus (30) On-Base: Kayfus (.484) Steals: Kayfus (13)

### **PITCHING**

ERA: Garland (2.19)
Wins: Garland/Palmquist (6)
Losses: Ligon/Palmquist (2)
Appearances: Ziehl (20)
Starts: Palmquist (10)
Complete Games: --- (0)
Saves: Walters (12)
Innings: Ligon (53.1)
Hits Allowed: Rosario (50)
Runs Allowed: Rosario (36)
Earned Runs Allowed: Rosario (33)
Walks: Ligon/Palmquist (20)
Strikeouts: Palmquist (81)

Wild Pitches: McFarlane (7)

**B/AVG**: Garland (.227)

### THE LAST TIME A HURRICANE...

Led Off Game with HR...
Back-to-Back Games with Leadoff HR...

Had Six Hits in a Game...

Five Hits...

Two Hits in One Inning...

Hit Three HRs in a Game...

Hit Two HRs in a Game...

Hit Two HRs in One Inning...

Hit Pinch Hit HR...

Hit Walk-off HR...

Hit Inside the Park HR...

Hit Grand Slam...

Hit for the Cycle...

Recorded 10 RBI in One Game...

Nine RBI... Eight RBI... Seven RBI... Six RBI...

Threw Complete Game Shutout...
Recorded Back-to-Back CG's...
Recorded CG 1-Hit S/O...
Recorded a Perfect Game...
Recorded a No-Hitter (non-PG)...

Struck Out 10 Batters...
Recorded Three-Pitch Inning...
Recorded Three Pickoffs in a Game...

Jordan Lala (4/27/2021 vs. FGCU)
Charlton Jimerson (6/09/2001, 6/11/2001)
Mark Sobolewski (3/18/2008 vs. Cornell)
Raymond Gil (5/10/2019 at Wake Forest)
CJ Kayfus (3/30/2022 at FGCU)
David Thompson (5/15/2015 vs. Georgia Tech)
Alex Toral (4/16/2021 vs Clemson)
Kevin Brown (3/16/1999 vs. Ohio State)
Carlos Perez (2/27/2022 vs. Harvard)
Alex Toral (3/6/2020 vs. Pittsburgh)
Paco Figueroa (5/8/2005 vs. Jacksonville)
Dominic Pitelli (4/3/2022 at Duke)
Gaby Sanchez (5/2/2003 vs. Pace)


Kevin Brown (5/27/2001 vs. Stetson) David Thompson (5/15/2015 vs. Georgia Tech) Danny Valencia (4/9/2005 vs. Virginia) Michael Burns (3/12/2017 vs. Georgia Tech) Alex Toral (3/23/2021 at FAU)

Jeb Bargfeldt (5/17/2018 vs. Boston College) David Gil (5/12/2000, 5/27/2000) Thomas Woodrey (5/14/2015 vs. Georgia Tech) Javi Salas (3/4/2014 vs. Villanova) Alex Fernandez (3/18/1989 vs. Maine)

Carson Palmquist (4/22/2022 vs Pitt) Chris Hernandez (6/2/2010 vs. Florida) Brian Walker (3/16/2001 vs. East Carolina)







### **MIDWEEK NEWS & NOTES**

### PITCHERS POISED FOR PRODUCTIVE 2022

- A quintet of sophomores anchor the Hurricanes' pitching staff: Jake Garland, Alex McFarlane, Carson Palmquist, Aleiandro Rosario and Andrew Walters.
- Garland made a team-leading 13 starts in his second year in the orange and green. The Jupiter, Fla., native tossed a team-high 68 innings en route to a 6-4 record in 2021.
- McFarlane, who is considered one of the top-pitching prospects in the upcoming MLB First-Year Player Draft, appeared as both a starter and reliever in 2021. The flamethrowing right-hander notched a 2-1 record with a 4.50 ERA in 34 innings pitched last season.
- Palmquist, who finished third in the nation with 14 saves a season ago, made the move into the starting rotation in his third year. The southpaw was tabbed a consensus preseason All-American ahead of the 2022 season after posting a 2.22 ERA and 75 punchouts last year.
- Rosario was a 2021 Perfect Game Freshman All-America second team after totaling 11 starts. In his debut season, the right-hander recorded a 6-4 mark with 55 strikeouts.
- Walters, who is in his first year as the Hurricanes' closer, led Miami with a 1.46 ERA in 2021. The Palm Bay, Fla., native struck out 36 hitters over 24.2 innings and held opponents to a .221 average.

### PALMQUIST ON THE BUMP

- Third-year left-handed pitcher **Carson Palmquist** enters the 2022 season as a unanimous preseason All-American and National Player of the Year candidate.
- Palmquist, who led the Hurricanes with 75 strikeouts, was one of only two freshmen among the 10 finalists for the 2021 NCBWA Stopper of the Year award after pacing the ACC and finishing third nationally with 14 saves.
- The southpaw collected first-team All-America recognition from NCBWA and Perfect Game, while he received second-team honors from Baseball America, D1 Baseball and Collegiate Baseball.
- The All-ACC First Team selection went 1-1 with a 2.22 ERA and held opponents to a .143 batting average.
- In the shortened 2020 season, Palmquist made eight appearances as a reliever, finishing with a 2.31 ERA. He tallied 15 strikeouts over 11.2 innings.

### WALTERS ON STOPPER OF THE YEAR LIST

- Right-handed pitcher **Andrew Walters** was among the 66 players named to the initial watch list for the 17th Annual National Collegiate Baseball Writers Association Stopper of the Year Award, given to the top relief pitcher in NCAA Division I Baseball.
- Walters notched a 1.46 ERA in his debut season in the orange and green. The Palm Bay, Fla., native racked up 36 strikeouts and held opposing hitters to a .221 batting average over 24.2 innings.
- Bryan Garcia, Miami's all-time saves leader, is the lone Hurricane to win the award, garnering the honor in 2016.

### **USA TODAY COACHES POLL (4/25)**

- 1) Tennessee
- 2) Oregon State
- 3) Miami
- 4) Arkansas
- 5) Southern Mississippi
- 6) Texas
- 7) Oklahoma State
- 8) Virginia\*
- 9) Stanford
- 10) Virginia Tech\*
- Georgia 11)
- Notre Dame\* 12)
- Texas Tech 13)
- 14) UCLA
- 15) Gonzaga
- 16) Connecticut
- 17) Louisville
- 18) Texas State
- 19) Texas Christian
- 20) Louisiana State
- 21) Auburn
- 22) Vanderbilt
- 23) Maryland
- 24) Wofford
- 25) Georgia Southern

\* indicates 2022 opponent

### **COLLEGIATE BASEBALL** TOP 25 (4/25)

- Tennessee
- 2) Miami
- 3) Arkansas
- 4) Stanford
- 5) Oregon State
- 6) Vanderbilt
- 7) Texas State
- 8) Southern Mississippi
- 9) Oklahoma State
- 10) Louisville
- Arizona 11)
- 12) UCLA
- UC Santa Barbara 13)
- 14) Connecticut
- 15) Notre Dame\*
- 16) Virginia\*
- 17) Auburn
- 18) Texas Christian
- 19) Central Michigan
- 20) Texas
- 21) Oregon
- 22) Georgia
- 23) Texas A&M
- 24) Rutgers
- 25) Maryland
  - \* indicates 2022 opponent

### **HURRICANES IN THE RANKINGS**

- Collegiate Baseball Top 25: #2
- Baseball America Top 25: #3
- D1 Baseball Top 25: #3
- NCBWA Top 25: #3
- USA Today Coaches Poll: #3
- Perfect Game Top 25: #4

### **BASEBALL AMERICA TOP 25 (4/25)**

- Tennessee 1)
- 2) Oregon State
- 3) Miami
- 4) Stanford
- 5) Virginia\*
- Southern Mississippi 6)
- 7) Texas Christian
- 8) Oklahoma State
- 9) Virginia Tech\*
- 10) Arkansas
- 11) Gonzaga
- 12) Louisville
- 13) Notre Dame\*
- 14) UCLA
- 15) Texas Tech
- 16) Georgia
- Georgia Southern 17)
- 18) Texas
- 19) Texas State
- 20) Maryland
- 21) Auburn
- 22) Wofford
- 23) Texas A&M
- 24) Florida State\*
- 25) Oregon

\* indicates 2022 opponent

### D1 BASEBALL TOP 25 (4/25)

- 1) Tennessee
- 2) Oregon State
- *3*) Miami 4)
- Southern Mississippi 5)
- Arkansas
- 6) Stanford
- 7) Virginia Tech\*
- 8) Oklahoma State
- 9) Texas Tech
- 10) Texas
- Virginia\* 11)
- 12) Gonzaga
- 13) UCLA
- 14) Georgia
- 15) Connecticut
- 16) Louisville
- 17) Texas State
- 18) Notre Dame\*
- 19) Auburn
- 20) Texas Christian
- 21) Texas A&M
- 22) Louisiana State
- 23) Maryland 24) Georgia Southern
- 25) Wofford

\* indicates 2022 opponent









### **MIDWEEK NEWS & NOTES**

### PAIR ON BRAGAN AWARD LIST

- Infielder Yohandy Morales and catcher Maxwell Romero Jr. were among the 44 players named to the Bobby Bragan Collegiate Slugger Award Watch List for the 2022 college baseball season.
- The Bobby Bragan Collegiate Slugger Award (BBCSA) presented by SR Bats is based on performance at the plate, academics and personal integrity. The 44 players on the watch list represent 18 conferences around the country, including all five power conferences.
- The BBCSA originally started out in 2017 as an honor going to the top college hitter in Texas. In 2019, the BBCSA expanded becoming a regional award covering Division I programs in Texas. Arkansas, Louisiana, New Mexico and Oklahoma. Last year's winner was Connor Norby from East Carolina University.

### TWO CANES NAMED PRESEASON ALL-AMERICA

- The Hurricanes had two different players selected to a Preseason All-America team in advance of the 2022 season: LHP Carson Palmquist and INF Yohandy Morales.
- Palmguist is the third Hurricane to be named a unanimous preseason All-American in the last 13 years, joining **Zack Collins** and Adrian Del Castillo. Morales looks to build off his stellar Freshman campaign, where he was named a Freshman All-American by Collegiate Baseball.

### WAY TO GO. YOYO

- Yohandy Morales enters the 2022 season as one of the most prolific hitters in the ACC.
- Morales brings his big bat back to the heart of Miami's lineup after pacing the team with 13 doubles, three triples, 11 home runs, 45 RBI, .532 slugging percentage, 44 runs scored and 13-multi RBI games in his debut campaign.
- The All-ACC Freshman Team and *Collegiate Baseball* Freshman All-America selection posted a .284 batting average and .874 OPS in 2021, making 53 starts primarily at third base.
- Morales was named to the All-Gainesville Regional team after leading the Hurricanes with a .444 average, a homer and two RBI.

### **NEW FACES IN NEW PLACES**

- Miami has 18 newcomers on the 2022 roster, with 11 freshmen. four transfers, two JUCO transfers and one graduate transfer joining the 15 returning letterwinners from a year ago.
- Freshmen pitchers Gage Ziehl, Karson Ligon and Rafe Schlesinger and hitters Lorenzo Carrier, Dorian Gonzalez Jr. and **Renzo Gonazlez** figure to play key roles early.
- Graduate transfer Matt Raudelunas, as well as transfers Maxwell Romero Jr., Jacob Burke and Alejandro Torres are expected to contribute from the start of the season.
- Miami's talented recruiting class was ranked first in the ACC, according to Baseball America, which marks the third straight year the Hurricanes have brought in the top class in the conference.

### O CAPTAIN! MY CAPTAIN!

• The University of Miami players and coaches combined to select third-year right-handed pitcher **Jake Garland** and sophomore infielder **Yohandy Morales** as 2022 team captains.

### NCBWA TOP 25 (4/25)

- 1) Tennessee
- 2) Oregon State
- *3*) Miami
- 4) Southern Mississippi
- 5) Stanford
- 6) Arkansas
- 7) Texas
- 8) Oklahoma State
- 9) Virginia Tech\*
- 10) Virginia\*
- Texas Tech 11)
- 12) UCLA
- 13) Connecticut
- 14) Gonzaga
- 15) Georgia
- 16) Notre Dame\*
- 17) Louisville
- 18) Texas Christian
- 19) Auburn
- 20) Texas State
- 21) Maryland
- 22) Vanderbilt
- 23) LSU
- 24) Georgia Southern
- 25) Oregon
  - \* indicates 2022 opponent

### PERFECT GAME TOP 25 (4/25)

- 1) Tennessee
- 2) Oregon State
- 3) Southern Mississippi
- 4) Miami
- 5) Virginia Tech\*
- 6) TCU
- 7) Connecticut
- 8) Texas
- 9) Gonzaga
- 10) Oklahoma State
- 11) Arkansas
- 12) Notre Dame\*
- 13) Virginia\*
- 14) Stanford
- 15) Texas Tech
- 16) UCLA
- 17) Oregon
- 18) Vanderbilt
- 19) Auburn
- 20) Florida State\*
- 21) Louisville
- 22) LSU
- 23) Georgia
- 24) Georgia Southern
- 25) Grand Canyon
  - \* indicates 2022 opponent

### 2022 ACC STANDINGS thru 4/25

Atlantic	Overall	ACC
1. Notre Dame	26-8	11-7
2. Louisville	27-12	11-7
3. NC State	25-13	11-9
4. Florida State	24-15	11-10
5. Wake Forest	28-12	10-11
6. Clemson	26-14	6-11
7. Boston College	e 15-25	3-18

<u>Coastal</u>	<u>Overall</u>	ACC
1. Miami	31-9	16-5
2. Virginia Tech	28-9	12-7
3. Virginia	31-10	13-8
4. Pitt	22-16	10-10
5. Georgia Tech	25-16	10-11
6. North Carolina	23-17	8-13
7. Duke	18-22	8-13

### **FINAL 2021 ACC STANDINGS**

ı			
	Atlantic	Overall	ACC
	1. Notre Dame	34-13	25-10
	2. NC State	37-19	19-14
	3. Florida State	31-24	20-16
	4. Louisville	28-22	16-16
	5. Clemson	25-27	16-20
	6. Wake Forest	20-27	10-22
	7. Boston College	e 21-28	10-23

Coastal	Overall	ACC
1. Georgia Tech	31-25	21-15
2. Miami	33-21	20-15
3. Virginia	36-27	18-18
4. North Carolina	28-27	18-18
5. Duke	33-22	16-17
6. Pitt	23-20	16-17
7. Virginia tech	27-25	16-20

### FROM THE CORNER OF PONCE & SAN AMARO

- For the seventh consecutive season. every single one of the Miami Hurricanes' home baseball games at Mark Light Field will be broadcast and carried live on ACC Network. ACC Network Extra or Regional Sports Network.
- WVUM 90.5 FM, the student radio station at Miami, carries every Hurricanes Baseball game, home and away. They are live on local airwayes and also at WVUM.org.
- 990 AM Unanimo Deportes will carry 10 games in Spanish in 2022, including the Alumni Game.







### **MIDWEEK NEWS & NOTES**

### FOUR CANES NAMED TO BASEBALL AMERICA 150

- Miami had four players named to Baseball America's Top 150 College Players: #21 Carson Palmquist, LHP, #75 Alejandro Rosario, RHP, #114 Yohandy Morales, IF, #119 Alex McFarlane, RHP.
  - Miami is tied for the most players on Baseball America's Top 150 College Players among ACC programs:

### Miami — 4

Florida State — 4

Georgia Tech — 4

Duke - 3

Virginia — 3

- For the third consecutive year, the Hurricanes have at least four of the top 150 players in college baseball. Miami's 2021 rankings: #2 Adrian Del Castillo, C, #28 Alex Toral, IF, #95 Daniel Federman, RHP, #107 Victor Mederos, RHP, #108 Alejandro Rosario, RHP and #109 Yohandy Morales, IF.
- Baseball America's Top 150 College Players ranks the most valuable players in the country. The list is based on production, countless conversations with coaches around the country and Baseball America's expectations for the 2022 season. It is best to think of it as a watch list for Baseball America's Player of the Year award.

### THE DESTINATION IS THE SAME: OMAHA

- Miami made its second straight trip to the **College World Series** in 2016, marking the program's 25th all-time trip to Omaha, Neb.
- Miami's 25 College World Series trips are the second-most of any program in the country. The Hurricanes have won 48 games in the College World Series, the **fourth-most** of any program; Miami's four national championships rank fifth-most.
- Since the NCAA began awarding national seeds prior to 1999, Miami has been among the top eight seven seasons: 1999 (#1), **2001** (#2), **2003** (#8), **2004** (#3), **2008** (#1), **2015** (#5) and **2016** (#3).

### FIREBALLERS AMONG BEST IN DRAFT

- Baseball America annually asks major league organizations' scouting departments to vote on preseason all-america teams and to vote on the players with the best tools in the country.
- Third-year sophomores Alex McFarlane and Carson Palmquist, who many consider some of the top pitching prospects in the 2022 MLB Draft class, earned major praise from major league organizations in a category:

Best Fastball Movement

1. Landon Sims, RHP, Mississippi State

2. (4 tied) Alex McFarlane, RHP, Miami; Carson Palmquist, LHP, *Miami*; Hunter Barco, LHP, Florida; Blake Tidwell, RHP, Tennessee

### **MIAMI IS #MLBU**

- **Forty-one** Hurricanes have appeared in the MLB since 2000. the most among all ACC programs.
- No school in the ACC has had more players drafted than Miami, which has seen 301 players picked into the professional ranks - including three in 2021.
- Since 1991, UM has produced **196 draft picks** 20 more than the next-highest ACC total (176, Clemson).

### **TOP ACC PROSPECTS**

### BASEBALL AMERICA **Top 20 for 2022**

#3 - Carson Palmquist, LHP

#8 - Alex McFarlane, RHP

### **Top 10 for 2023**

#1 - Yohandy Morales, INF

#7 - Alejandro Rosario, RHP

### **Top 10 Incoming Prospects**

#5 - Lorenzo Carrier, OF

### **Best Tools**

Best Control Carson Palmquist, LHP

### D1 BASEBALL 2022

#10 - Carson Palmquist, LHP

#18 - Maxwell Romero Jr., C

#22- Alex McFarlane, RHP

#44- Andrew Walters, RHP

### 2023

#6 - Yohandy Morales, INF

#7 - Alejandro Rosario, RHP

#14 - Carlos Perez. C

#26 - Jacoby Long, OF

#36 - Dominic Pitelli, INF

### **Impact Freshman**

#6 - Lorenzo Carrier, OF

#18 - Karson Ligon, RHP

#23 - Gage Ziehl, RHP

### **PERFECT GAME** 2022

#4 - Carson Palmquist, LHP

#8 - Alex McFarlane, RHP

#16- Maxwell Romero Jr., C

#37 - Andrew Walters, RHP

### 2023

#9 - Yohandy Morales, INF

#10 - Alejandro Rosario, RHP

#14 - Carlos Perez, C

#18 - Dominic Pitelli, INF

### 2024

#5 - Lorenzo Carrier, OF

#15 - Karson Ligon, RHP

#19 - Gage Ziehl, RHP

### **D1 BASEBALL POSITION RANKINGS**

### Catcher

#15 - Maxwell Romero Jr.

#30 - Carlos Perez

### **First Baseman**

#28 - CJ Kayfus

### **Third Baseman**

#10 - Yohandy Morales

### **Outfielders**

#100 - Lorenzo Carrier

#129 - Jacoby Long

#143 - Jacob Burke

### **Starting Pitchers**

#9 - Carson Palmquist

#36 - Alejandro Rosario

#90 - Alex McFarlane

### **Relief Pitchers**

#21 - Andrew Walters

### **TOP TRANSFERS RANKINGS**

### **BASEBALL AMERICA**

#26 - Maxwell Romero Jr., C

#74 - Jacob Burke, IF

### D1 BASEBALL

#4 - Maxwell Romero Jr., C

#75 - Jacob Burke, UTL

### **TOP FRESHMEN RANKINGS**

### **PERFECT GAME**

#12 - Lorenzo Carrier, OF

#71 - Karson Ligon, RHP

### PRESEASON ALL-AMERICANS

## **Carson Palmquist, LHP**

Baseball America, First Team Collegiate Baseball, Second Team D1 Baseball, Second Team Perfect Game, First Team NCBWA, First Team

### Yohandy Morales, INF

Collegiate Baseball, Third Team







## **2022 MIAMI HURRICANES BASEBALL**

## **PITCHER PROFILES**

## 22 • ANTHONY ARGUELLES

5-10 • 195 • JR • Miami, Fla. • Santa Fe College/Columbus

- Competitive middle-inning reliever who will be used in key spots
- Went 4-0 with 1.38 ERA and 54 K in 29 IP in 2020 at Sante Fe
- Finished 2019 with 5-1 record, 3.91 ERA and 78 K in 73.2 IP
- 2018 Miami-Dade Pitcher of the Year, 2017 led Dade in ERA

ARGUELLI	ES CAREER	STATISTICS

YEAR	ERA	W-L	APP	IΡ	Н	R	ER	BB	SO	SV	B/AVG	
2021	4.34	4-1	18	18.2	19	9	9	9	16	0	.264	
2022	3.24	2-0	15	16.2	14	8	6	10	25	0	.222	
CAREE	<b>R</b> 3.82	6-1	33	35.1	33	17	15	19	41	0	.244	

#### **ARGUELLES CAREER HIGHS**

**Innings:** 3.2, at Virginia Tech, 4/14/22) **Hits:** 3, three times (last at Clemson, 3/18/22)

Runs: 3, at Clemson, 3/18/22 Farned Runs: 3 at Clemson 3/18/22 **Strikeouts:** 4, twice (last at Virginia Tech, 4/14/22) Walks: 2, four times (last at Clemson, 3/18/22)

#### ARGUELLES GAME-BY-GAME

#### JUNIOR (2022)

JUINI	OK (2022)									
DATE	OPPO.	W-L	GS IP	Н	R	ER	BB	SO	SV	NP.
2/19	Towson-2		2.0	0	0	0	1	3		33
2/23	FAU		1.0	0	0	0	0	2		10
2/25	Harvard		0.1	0	1	0	2	1		20
3/5	Florida		1.0	1	- 1	1	1	2		21
3/6	Florida		0.1	1	0	0	0	0		8
3/11	BC		1.0	0	0	0	1	1		21
3/12	BC		0.1	0	0	0	0	0		2
3/18 (	@Clemson		1.0	3	3	3	2	2		38
3/27	UNC	W	2.0	0	0	0	0	2		22
4/3	@Duke		1.0	2	2	1	1	4		30
4/6	FIU		1.0	1	0	0	0	2		11
4/14	@VT		3.2	2	1	1	1	4		40
4/19	B-CU		1.0	1	0	0	0	1		10
4/22	Pitt	W	1.0	2	0	0	1	1		19
4/24	Pitt		0.0	- 1	0	0	0	0		4

### \*SOPHOMORE (2021)

DAIL	OPPO.	W-L	GS IP	<u>H</u>	<u> </u>	<u>ER</u>	BB	50	<u> 5v</u>	NP
2/20	@Florida		1.0	1	0	0	0	2		20
2/21	@Florida	W	1.0	2	2	2	1	0		30
2/28	Va Tech		0.1	1	0	0	1	1		21
3/6	@NCST	W	1.0	0	0	0	0	0		11
3/7	@NCST	W	1.1	0	0	0	1	2		21
3/13	Wake	W	1.0	1	0	0	0	1		22
3/21	FSU		2.0	3	1	1	2	0		37
3/26	@UVA		0.2	2	2	2	0	0		13
4/2	Duke		1.0	0	0	0	2	1		21
4/4	Duke		2.0	0	0	0	0	3		25
4/9	@Pitt		0.2	3	2	2	0	1		22
4/11	@Pitt		0.1	1	0	0	0	1		4
4/17	Clemson		1.0	0	0	0	0	1		12
4/23	@UNC-2		0.1	0	0	0	1	0		7
4/27	FGCU		1.0	0	0	0	1	1		16
	App State		1.0	1	0	0	0	1		15
5/18	FAU	L	2.0	2	1	1	0	1		23
6/5	USF		1.0	2	1	1	0	0		16

#### 53 • JORDAN DUBBERLY RHP

6-1 • 198 • R-JR • Hazlehurst, Ga. • St. Johns River State/Georgia/Jefferson Davis

- Talented right-hander who can start or pitch out of the bullpen
- Did not play in 2020 after going 8-2 with 2.36 ERA and 60 K in 2019
- Redshirted in 2018 at UGA before transferring to St. Johns River

#### **DUBBERLY CAREER STATISTICS**

YEAR	ERA	W-L	APP	IΡ	Н	R	ER	BB	S0	SV	B/AVG
2021	5.40	1-1	12	36.2	41	25	22	11	34	1	.283
2022	6.30	2-0	14	20.0	23	15	14	9	24	0	.284

## **DUBBERLY CAREER HIGHS**

Innings: 5.0, vs Duke, 4/4/21 Hits: 7, at Pitt, 4/11/21

Runs: 5, at UNC-2, 4/23/21 Earned Runs: 4, twice (last at UNC-2, 4/23/21)

Strikeouts: 7. vs Duke, 4/4/21 Walks: 3, at UNC-2, 4/23/21

#### **DUBBERLY GAME-BY-GAME**

#### \*REDSHIRT JUNIOR (2022)

DATE	OPPO.	W-L	GS	ΙP	Н	R	ER	BB	SO.	SV	NP
2/18	Towson	W		1.0	2	- 1	1	1	1		25
2/27	Harvard			1.0	0	0	0	0	2		18
3/6	Florida			1.2	1	0	0	1	2		27
3/8	@FIU			1.0	1	1	1	1	0		23
3/11	BC			3.1	3	2	2	0	2		49
3/16	@UCF			1.0	2	3	3	0	2		22
	Clemson			0.1	2	1	1	0	1		15
3/27	UNC			1.2	0	0	0	1	2		30
3/30	@FGCU			1.0	0	0	0	0	1		11
4/5	FGCU	W		4.0	3	2	1	1	5		57
4/14	@VT			0.2	2	2	2	1	1		12
4/15	@VT			2.0	5	2	2	2	3		43
4/23	Pitt			1.0	1	- 1	1	1	2		18
4/24	Pitt			0.1	1	0	0	0	0		10

#### \*REDSHIRT SOPHOMORE (2021)

DATE	OPPO.	W-L	GS	IΡ	Н	R	ER	BB	SO.	SV	NP
2/20	@Florida			2.1	4	3	3	2	2		41
2/28	Va Tech			1.2	2	2	2	0	1		22
3/9	FAU			1.0	2	0	0	0	1		17
3/19	FSU			4.0	3	3	3	1	2		48
3/23	@FAU			4.0	3	1	0	0	4	1	52
3/28	@UVA		*	4.2	3	2	1	0	4		53
4/4	Duke	W	*	5.0	4	1	1	2	7		77
4/11	@Pitt		*	3.2	7	4	4	1	4		67
4/17	Clemson		*	4.0	4	2	2	1	6		83
4/23	@UNC-2	L	*	4.1	5	5	4	3	1		71
	pp State			1.0	2	1	1	0	1		23
5/18	FAU			1.0	2	1	1	1	1		23

### 32 • RONALDO GALLO

6-6 • 176 • SO • Miami, Fla. • FGCU/Miami Southridge

- Tall, athletic RHP with collegiate experience
- Appeared as both starter and reliever in two years at FGCU
- Posted 1-1 mark with 4.15 ERA and 16 strikeouts in 2020
- Three-time all-district at Southridge and also played basketball

### **GALLO CAREER STATISTICS**

YEAR	ERA	W-L	APP	IP	Н	R	ER	BB	SO	SV	B/AVG
2022	4.05	1-0	14	20.0	11	9	9	11	24	0	.162

CAREER 4.05 1-0 14 20.0 11 9 9 11 24 0 .162

#### **GALLO CAREER HIGHS**

Innings: 3.0, vs Pitt, 4/24/22 Hits: 2, four times (last at Virginia Tech, 4/15/22)

Runs: 3 vs. UNC, 3/25/22 Earned Runs: 3 vs. UNC, 3/25/22 Strikeouts: 4, twice (last vs. Pitt, 4/24/22) Walks: 4, vs Florida, 3/6/22

#### GALLO GAME-BY-GAME

### SOPHOMORE (2022)

DATE	OPPO.	W-L	GS	ΙP	Н	R	ER	BB	SO	SV	NP
2/20	Towson			1.0	0	0	0	0	1		14
2/25	Harvard			1.1	1	0	0	0	4		22
3/6	Florida			1.1	0	1	1	4	1		40
3/11	BC			1.0	0	0	0	0	2		14
3/18 @	Clemson			1.2	2	1	1	2	3		39
3/25	UNC			1.2	1	3	3	2	2		33
3/27	UNC			1.0	0	0	0	0	1		11
3/30	@FGCU			1.1	2	2	2	0	0		23
4/5	FGCU			1.0	0	0	0	0	0		12
4/9	Virginia	W		0.2	0	0	0	0	1		9
4/10	Virginia			1.2	2	0	0	1	1		25
4/12	FAU			1.0	1	0	0	0	1		15
4/15	@VT			2.1	2	2	2	1	3		42
4/24	Pitt			3.0	0	0	0	1	4		39

### 10 • JP GATES

6-2 • 233 • JR • Brooksville, Fla. • Nature Coast

- Late-inning power lefty in Miami's bullpen
- Missed majority of 2021 season due to Tommy John surgery
- Two-way player with a powerful lefty bat that can play 1B & DH

LHP

- 2018 Perfect Game All-American
- Posted 1.05 ERA, nine wins, six CG, 135 K over 14 starts (80 IP)
- Threw a perfect game in HS in which all 15 outs were strikeouts

#### GATES CAREER PITCHING STATISTICS

١	/EAR	ERA	W-L	APP	IΡ	Н	R	ER	BB	SO	SV	B/AVG
2	2019	5.82	1-1	20	17.0	19	13	11	18	18	0	.292
2	2020	0.82	1-0	9	11.0	2	1	1	1	13	0	.056
2	2021	81.00	0-0	2	0.1	1	4	3	3	0	0	.333
2	2022	5.14	1-0	10	7.0	6	5	4	6	4	0	.240

CAREER 4.84 3-1 41 35.1 28 23 19 28 36 0 .217

#### **GATES CAREER HIGHS**

Innings: 3.0. at UCF, 3/11/20

Hits: 4, vs FGCU, 4/9/19 Runs: 3, four times (last at Clemson, 3/18/22) Earned Runs: 3, three times (last at Clemson, 3/18/22)

Strikeouts: 4, at UCF, 3/11/20 Walks: 5, at Pitt, 3/30/19

### GATES GAME-BY-GAME

### IIINIOD (2022)

JUNIUK (2022)									
DATE OPPO. V	N-L GS	IΡ	Н	R	ER	BB	SO	SV	NP
2/20 Towson		1.0	0	0	0	0	1		11
2/27 Harvard		0.2	0	0	0	1	2		17
3/5 Florida		1.0	- 1	- 1	1	2	0		24
3/13 BC		1.0	0	0	0	1	1		22
3/18@Clemson		0.0	1	3	3	2	0		13
3/30 @FGCU		0.2	1	0	0	0	0		14
4/3 @Duke		1.0	0	0	0	0	0		11
4/9 Virginia		1.0	1	0	0	0	0		13
4/12 FAU	W	0.1	0	0	0	0	0		6
4/24 Pitt		0.1	2	1	0	0	1		10

SUPHUMURE (	ZUZI)	,								
DATE OPPO. \	W-L	GS	ΙP	Н	R	ER	BB	SO	SV	NP
2/21@Florida			0.1	1	2	1	1	0		24
2/28 Va Tech			0.0	0	2	2	2	0		14

## SOPHOMORE (2020)

DATE OPPO. W-L	GS IP	Н	R	ER	BB	50	SV	NP
2/14 Rutgers	0.1	0	0	0	0	1		4
2/19Kent State	1.0	0	0	0	0	1		8
2/21 Florida	2.0	0	0	0	0	2		26
2/22 Florida	0.2	0	0	0	0	1		8
3/1 Towson	0.2	- 1	0	0	0	0		16
3/4 @FAU	0.1	0	0	0	1	0		10
3/6 Pitt W	1.0	0	0	0	0	1		9
3/7 Pitt	2.0	0	0	0	0	3		28
3/11 @UCF	3.0	- 1	- 1	1	0	4		30

FR RR SO SV

#### FRESHMAN (2019) DATE OPPO W-I GS IP

RHP

DAIL OFFU.	<u> </u>	<u> </u>	IF			LI	<u> </u>	<u> </u>	 111
2/16 Rutgers			1.0	1	0	0	0	3	18
2/23@Florida	L		0.0	2	3	3	2	0	19
3/1 UMBC			1.0	0	0	0	0	2	10
3/6App State			1.0	0	0	0	0	0	15
3/8 Ga Tech			1.0	0	0	0	2	1	24
3/9 Ga Tech			0.2	1	0	0	1	1	18
3/13Jackson St			1.0	1	0	0	0	1	11
3/15 @UNC			0.1	0	0	0	1	0	9
3/17 @UNC			2.1	2	3	2	3	1	38
3/22NC State			1.1	1	0	0	0	0	13
3/27 @FAU			0.1	1	0	0	0	0	8
3/30 @Pitt			1.0	0	1	1	5	1	41
4/9 FGCU			0.2	4	3	3	1	1	38
4/16 FGCU			1.0	0	0	0	0	2	12
4/19@Louisville	W		1.0	0	0	0	0	2	15
4/24 FIU			1.0	3	1	0	0	2	22
4/26 VT			0.1	0	0	0	0	1	10
4/28 VT			0.2	0	0	0	0	0	5
5/5 Bethune			1.0	1	0	0	1	0	17
5/8 UCF			0.1	2	2	2	1	0	19





R FR RR SO SV R/AVG

**RHP** 

## **PLAYER PROFILES**

### 18 • ALEX MCFARLANE

6-4 • 215 • So • St Thomas, USVI • Habersham Central

- Tall athlete with electric arm and a wipeout slider
- Drafted in 25th round by St. Louis Cardinals in 2019
- Struck out 69 batters in lone season at Habersham Central
- Hit .479 with 33 runs scored as senior at Habersham

MCFA	RLANI	CARE	ER STA	TIST	CS						
YFAR	FRA	W-I	APP	IP	н	R	FR	BB	SO	SV	B/AVG

2020	5.25	2-2	6	12.0	13	7	7	9	14	0	.265
2021	4.50	2-1	16	34.0	30	19	17	15	38	0	.238
2022	4.08	3-1	16	28.2	24	14	13	16	38	0	.224
CAREE	<b>R</b> 4.46	7-4	38	74.2	67	40	37	40	90	0	.238

#### MCFARLANE CAREER HIGHS

Innings: 5.0, three times (last vs BC, 3/13/22) **Hits:** 8, vs Georgia Tech, 5/14/21 **Runs:** 7, vs Georgia Tech, 5/14/21 Earned Runs: 7, vs Georgia Tech, 5/14/21 Strikeouts: 6, twice (last vs BC, 3/13/22) Walks: 5, vs App State, 5/7/21

#### MCFARLANE GAME-BY-GAME

#### SOPHOMORE (2022)

DATE OPPO	). W-L	GS	IP	Н	R	ER	BB	S0	SV	NP
2/20 Towso	n W	*	5.0	2	1	0	1	6		76
2/25 Harvar	ď		2.0	2	0	0	0	2		35
3/4 Florid	la		0.1	0	2	2	2	1		15
3/6 Florid	la		0.2	1	2	2	1	1		16
3/8 @FI	U	*	4.0	3	2	2	2	3		60
3/13 B	C W	*	5.0	5	2	2	2	6		74
3/20@Clem	son L	*	2.1	6	5	4	2	3		48
3/25 UN	C		1.0	2	0	0	0	3		22
3/27 UN	C		1.1	0	0	0	1	1		21
4/1 @Duk	æ		0.2	1	0	0	1	1		16
4/5 FGC	U		1.0	0	0	0	0	2		9
4/8 Virgin	ia		0.2	0	0	0	2	0		23
4/16 @V	T T		1.2	0	0	0	1	3		27
4/19 B-C	U		1.0	1	0	0	0	3		17
4/22 Pi	tt		0.2	1	0	0	0	0		6
4/24 Pi	tt		1.1	0	0	0	1	3		31

### \*FRESHMAN (2021)

DAT	E OPPO.	W-L	GS	IP	Н	R	ER	BB	SO	SV	NP
3/5	@NCST			1.1	0	0	0	1	2		48
3/7	@NCST			0.1	1	1	1	1	0		9
3/12	Wake			2.0	1	0	0	0	3		29
3/2	) FSU			3.1	7	3	2	1	4		59
3/3	@FIU			1.0	1	1	1	1	2		22
4/7	FIU	W		2.0	2	2	2	0	4		34
4/10				2.0	1	1	1	1	1		32
4/16	Clemson			2.0	1	0	0	0	1		24
	3 @UNC-1			3.0	0	0	0	1	5		39
4/2	7 FGCU			1.0	0	0	0	1	1		15
5/1	@BC	W	*	5.0	3	0	0	0	5		59
5/7	App State		*	4.2	2	1	1	5	5		87
5/14	Ga Tech	L	*	2.1	8	7	7	0	0		53
5/18			*	2.0	1	0	0	1	2		34
	2@Louisvill	le		0.1	0	1	1	1	1		12
6/5	USF			1.2	2	2	1	1	2		33

## FRESHMAN (2020)

DAIL OFFU.	W-L	<u>u</u>	<u>ır</u>			ER	DD	30	31	INF
2/15 Rutgers			2.0	0	0	0	0	3		39
2/19 Kent St.	W	*	2.0	1	0	0	2	3		33
2/22 Florida	L		0.1	1	3	3	2	0		16
2/26 USF		*	2.0	5	2	2	1	3		38
3/4 @FAU	L	*	2.0	4	2	2	0	2		35
3/11 @UCF	W	*	3.2	2	0	0	4	3		63

### 44 • MATT RAUDELUNAS

6-2 • 208 • R-JR • Madison, N.J. • St. John Fisher College/Madison

LHP

- One of three left-handers in Miami's bullpen
- Working on Master of Business Administration
- Missed 2021 at St. John Fisher due to Tommy John surgery
- Recorded 2.45 ERA in shortened 2020 season

#### RAUDELUNAS CAREER STATISTICS

YEAR	ERA	W-L	APP	IΡ	н	R	ER	BB	SO	S۷	B/AVG
2022	9.45	0-0	9	6.2	6	8	7	9	7	0	.240
CAREE	<b>R</b> 9.45	0-0	9	6.2	6	8	7	9	7	0	.240

### **RAUDELUNAS CAREER HIGHS**

Innings: 1.2, Pitt, 4/24/22 Hits: 2, at Clemson, 3/20/22 Runs: 3, at Clemson, 3/20/22 Earned Runs: 3, at Clemson, 3/20/22 Strikeouts: 2, twice (last vs Pitt, 4/24/22) Walks: 3, vs Pitt, 4/24/22

#### RAUDELUNAS GAME-BY-GAME

#### FRESHMAN (2022)

RHP

DATE	OPPO.	W-L	GS	IP	Н	R	ER	BB	50	SV	<u>NP</u>
2/20	Towson			1.0	1	0	0	0	1		14
2/23	FAU			1.0	0	0	0	1	2		18
2/27	Harvard			0.2	0	0	0	2	0		20
3/5	Florida			0.1	1	2	2	0	0		9
3/6	Florida			0.1	0	1	1	2	0		9
3/20@	Clemson			0.1	2	3	3	1	0		14
4/10	Virginia			1.0	1	1	1	0	1		12
4/14	@VT			0.1	1	0	0	0	1		10
4/24	Pitt			1.2	0	1	0	3	2		36

#### 36 • DAVID ROSSOW RHP

6-3 • 210 • FR • Boca Raton, Fla. • Cardinal Gibbons

- Rookie RHP who will compete for innings in the bullpen
- Went 5-4 with a 2.65 ERA and 101 K over 84.2 IP in high school
- Led Chiefs to state championship in 2019

#### ROSSOW CAREER STATISTICS

YEAR											
2022	10.80	0-0	2	1.2	2	2	2	3	'	U	.555
CAREE	<b>R</b> 10.80	0-0	2	1.2	2	2	2	3	1	0	.333

#### **ROSSOW CAREER HIGHS**

Innings: 1.0, vs Towson, 2/20/22 Hits: 2, vs Boston College, 3/12/22 Runs: 2, vs Boston College, 3/12/22 Earned Runs: 2, vs Boston College, 3/12/22 Strikeouts: 1, vs Boston College, 3/12/22 Walks: 2, vs Boston College, 3/12/22

#### ROSSOW GAME-BY-GAME

#### FRESHMAN (2022)

DATE	OPPO.	W-L	GS	ΙP	Н	R	ER	BB	SO	SV	NP
2/20	Towson			1.0	0	0	0	1	0		12
3/12	BC			0.2	2	2	2	2	1		30

### 17 • RAFE SCHLESINGER

6-3 • 199 • FR • Holbrook, N.Y. • Sachem East

- Hard-throwing left-handed set-up man
- 2021 Suffolk County Player of the Year, 2021 League I MVP
- Went 4-1 with a 0.70 ERA and 80 K over 40.0 IP as senior
- One of two Empire State natives on roster

## SCHLESINGER CAREER STATISTICS YEAR ERA W-L APP IP H

											.265
CADEE	<b>D</b> 4 00	1.0	1.4	0.0	0	4	4	7	7	0	265

CAREER 4.00 1-0 14 9.0 9 .265

#### SCHLESINGER CAREER HIGHS

Innings: 1.2. vs FAU, 4/12/22 Hits: 2, three times (last vs UNC, 3/25/22)

Runs: 1, four times (last at Virginia Tech, 4/14/22) Earned Runs: 1, four times (last at Virginia Tech, 4/14/22) Strikeouts: 2, vs Virginia, 4/10/22

Walks: 1, seven times (last at Virginia Tech, 4/14/22)

### SCHI FSINGER GAME-BY-GAME

#### FRESHMAN (2022)

INLU	TRESITIAN (2022)												
DATE	OPPO.	W-L	GS	ΙP	Н	R	ER	BB	SO	SV	NP		
2/18	Towson			0.1	0	0	0	0	1		5		
2/23	FAU			1.0	0	0	0	1	1		16		
2/26	Harvard			1.0	0	0	0	- 1	0		14		
3/4	Florida			0.1	2	0	0	0	1		13		
3/6	Florida			0.2	0	0	0	1	0		11		
3/8	@FIU			1.0	2	- 1	1	- 1	0		23		
3/20@	Clemson			1.0	0	0	0	0	0		16		
3/25	UNC			0.0	2	1	1	1	0		9		
4/1	@Duke	W		0.1	0	0	0	0	1		9		
4/2	@Duke			0.1	1	- 1	1	0	0		8		
4/8	Virginia			0.1	0	0	0	0	0		6		
4/10	Virginia			1.0	1	0	0	- 1	2		16		
4/12	FAU			1.2	1	0	0	0	1		12		
4/14	@VT			0.0	0	1	1	1	0		4		

### 49 • ALEJANDRO TORRES

6-1 • 238 • SO • Miami, Fla. • FIU/Belen Jesuit

- RHP who showcases heavy fastball and slider combination
- Missed 2021 at FIU due to Tommy John surgery
- Pitched 7.0 innings allowing zero runs in debut season at FIU
- Went 16-7 with a 2.23 ERA and 240 K across 160.0 IP in HS

## TORRES CAREER STATISTICS

YEAR											
2022	6.06	3-0	18	16.1	9	12	Ш	/	22	0	.161
CARFF	<b>R</b> 6.06	3-0	18	161	9	12	11	7	22	0	161

### **TORRES CAREER HIGHS**

Innings: 2.0, twice (last vs UNC, 3/27/22) Hits: 3 at Clemson 3/20/22

Runs: 2, four times (last at Virginia Tech, 4/14/22) Earned Runs: 2, three times (last at Virginia Tech, 4/14/22) Strikeouts: 3, twice (last vs UNC, 3/27/22) Walks: 2, vs Virginia, 4/10/22

### TORRES GAME-BY-GAME

#### CODUOMODE (2022)

SUPPOPIURE (2	.022)								
DATE OPPO.	W-L	GS IP	Н	R	ER	BB	SO	SV	NP
2/19 Towson-2		1.0	0	0	0	0	0		12
2/27 Harvard		0.2	1	0	0	0	2		10
3/5 Florida		0.2	1	2	2	0	2		14
3/6 Florida		0.2	0	0	0	0	1		8
3/8 @FIU	W	1.0	0	1	1	1	2		14
3/12 BC		1.0	0	0	0	1	1		16
3/16 @UCF		1.0	0	0	0	0	2		16
3/20@Clemson		0.2	3	2	2	0	0		22
3/26 UNC		2.0	1	1	1	1	3		34
3/27 UNC		2.0	0	0	0	0	3		22
3/30 @FGCU		1.0	0	0	0	0	0		13
4/3 @Duke		1.0	0	0	0	0	2		12
4/5 FGCU		1.0	0	0	0	0	2		15
4/9 Virginia		1.0	1	0	0	0	0		12
4/10 Virginia	W	1.1	0	1	1	2	2		29
4/12 FAU		0.0	1	2	1	0	0		12
4/14 @VT		0.0	1	2	2	1	0		12
4/24 Pitt		0.1	0	1	1	1	1		9





## **PLAYER PROFILES**

## 21 • ANDREW WALTERS

RHP

- 6-4 220 SO Palm Bay, Fla. Eastern Florida State College/Bayside Will be key late-inning reliever after impressive 2021 season
- Posted a 2.00 ERA and 26 K over 18 IP in 2020 at JUCO level
- Recorded a 1.57 ERA and 213 K over 125 IP in high school career
- Nephew of 2001 FB national champion DT Matt Walters
- Father, Kyle, and mother, Angela, both played college sports

WALTERS CAREER STATISTICS

YEAR	ERA	W-L	APP	IΡ	Н	R	ER	BB	SO.	SV	B/AVG
2021	1.46	0-0	19	24.2	19	4	4	9	36	0	.221
2022	0.38	0-0	17	23.2	7	1	1	4	47	12	.090
CAREE	<b>R</b> 0.93	0-0	36	48.1	26	5	5	13	83	12	.159

#### WALTERS CAREER HIGHS

Innings: 3.0, at Boston College, 5/2/21 Hits: 3, twice (last at Boston College, 5/2/21) Runs: 1, four times (last vs USF, 6/5/21) Earned Runs: 1, four times (last vs USF, 6/5/21) **Strikeouts:** 7, vs FGCU, 4/14/21 Walks: 2, twice (last vs App State, 5/9/21)

#### WAITERS GAME-BY-GAME

#### SOPHOMORE (2022)

JUFI	IOPIORE (	2022)									
DATE	OPPO.	W-L	GS	IΡ	Н	R	ER	BB	SO	SV	NP
2/18	Towson			1.2	0	0	0	0	4	1	29
	Harvard			2.0	0	0	0	0	3	2	27
3/4	Florida			2.1	2	0	0	0	3	3	46
3/8	@FIU			1.0	0	0	0	0	1		14
3/13	BC			1.0	0	0	0	1	3		20
	@Clemson			2.0	0	0	0	0	4	4	27
3/23	@FAU			1.2	0	0	0	1	3	5	38
3/25	UNC			0.1	0	0	0	0	1	6	6
3/26	UNC			1.0	0	0	0	0	1		12
4/1	@Duke			1.0	0	0	0	0	2	7	12
4/2	@Duke			1.2	1	0	0	0	3	8	29
4/5	FGCU			1.0	0	0	0	0	3	9	11
4/8	Virginia			1.0	0	0	0	0	1		15
4/9	Virginia			1.0	2	0	0	0	2	10	22
4/12	FAU			1.0	0	0	0	0	3	11	14
4/16	@VT			2.0	0	0	0	1	4	12	32
4/22	Pitt			2.0	2	1	1	1	6		34

### \*FRESHMAN (2021)

DATE OPPO. W-L	65	<u> </u>	_н_	<u> </u>	<u>EK</u>	RR	30	<u> 5v</u>	NI-
3/5 @NCST		1.0	1	0	0	2	1		33
3/17 @FGCU		1.0	2	0	0	0	1		17
3/20 FSU		0.2	0	0	0	0	2		9
3/31 @FIU		1.0	0	0	0	0	1		11
4/3 Duke		2.0	0	0	0	1	3		33
4/7 FIU	*	2.0	1	0	0	0	2		26
4/9 @Pitt		1.1	2	0	0	0	1		13
4/14 FGCU		2.2	1	1	1	1	7		39
4/17 Clemson		2.0	1	0	0	0	2		27
4/23 @UNC-1		1.0	3	1	1	1	1		22
4/27 FGCU		1.0	0	0	0	0	1		12
5/2 @BC		3.0	3	1	1	1	5		46
5/9App State		1.0	0	0	0	2	2		27
5/16 Ga. Tech		1.2	1	0	0	0	4		26
5/21@Louisville		1.1	1	0	0	0	2		20
5/22@Louisville		1.0	1	0	0	0	1		19
5/28 FSU		0.2	1	0	0	0	0		14
6/5 USF		0.0	1	1	1	1	0		9
6/6S. Alabama		0.1	0	0	0	0	0		4

### 31 • GAGE ZIEHL

6-0 • 212 • FR • Macedon, N.Y. • Penfield

- Hard-throwing right-handed set-up man
- Selected in 11th round of 2021 MLB Draft by Chicago Cubs
- 2021 Section V Class AA Player of the Year
- Recorded 0.88 ERA and 202 strikeouts in 120 career innings

ZIEHL CAREER STATISTICS

YEAR 2022											
CAREE	<b>R</b> 3.86	0-1	19	21.0	15	12	9	12	29	0	.192

#### ZIEHL CAREER HIGHS

Innings: 3.0. vs. Boston College, 3/13/22 Hits: 3, at Virginia Tech, 4/16/22 Runs: 5, vs Harvard, 2/25/22 Earned Runs: 4, at Virginia Tech, 4/16/22 Strikeouts: 3, three times (last at FAU, 3/23/22) Walks: 3, twice (last vs Florida, 3/4/22)

#### 71FHI GAMF-RY-GAMF

#### FRESHMAN (2022)

DATE	OPPO.	W-L	GS	ΙP	Н	R	ER	BB	SO	SV	NP
2/18	Towson			1.0	1	1	0	1	3		31
2/23	FAU			1.0	0	0	0	0	2		11
2/25	Harvard	L		1.1	2	5	3	3	3		38
2/26	Harvard			0.2	0	0	0	0	1		15
3/4	Florida			1.0	0	0	0	3	1		32
3/8	@FIU			1.0	1	0	0	0	1		9
3/12	BC			1.0	0	0	0	0	2		16
3/13	BC			2.0	0	0	0	0	2		21
	Clemson			1.2	1	0	0	0	1		34
3/23	@FAU			1.1	1	0	0	1	3		29
3/25	UNC			1.0	2	0	0	0	2		17
3/26	UNC			1.0	0	0	0	0	1		9
3/27	UNC			1.0	2	0	0	1	0		22
4/1	@Duke			1.0	0	0	0	0	0		8
4/2	@Duke			1.0	2	2	2	2	1		24
4/5	FGCU			1.0	0	0	0	0	1		11
4/8	Virginia			1.0	0	0	0	0	0		9
4/9	Virginia			1.0	0	0	0	0	2		13
4/16	@VT			1.0	3	4	4	1	1		24
4/22	Pitt			1.0	0	0	0	0	1		10

## **HITTER PROFILES**

### 7 • JACOB BURKE

6-1 • 208 • SO • St. Francisville, La. • SE Louisiana/University

- Five-tool transfer outfielder expected to make immediate impact
- 2021 Collegiate Baseball Freshman All-America
- Paced Southland with 23 SB and led Lions with nine HR in 2021
- Batted .313 in 16 games in shortened 2020 season
- Two-time All-State selection in both baseball and football

### BURKE CAREER STATISTICS

BUKKE	BUKKE CAKEEK STATISTICS												
YEAR	AVG	GP-GS	AB	R	Н	2B	3B	HR	RBI	SB-A			
2022	.340	40-40	144	42	49	7	2	7	38	6-7			
CAREER	.340	40-40	144	42	49	7	2	7	38	6-7			

### **BURKE CAREER HIGHS**

At Bats: 6, Pitt, 4/23/22

Runs: 3, three times, (last vs Pitt, 4/23/22) Hits: 3, three times, (last vs Pitt, 4/23/22) HR: 1, seven times (last vs Pitt, 4/23/22) RBI: 4, twice (last at FIU, 3/8/22)

### 99 · LORENZO CARRIER

6-5 • 218 • FR • Bear, Del. • Appoquinimink

- · Highly-touted freshman who had hardest exit velo on team in fall
- Ranked No. 6 freshman in ACC by D1 Baseball
- Two-time Delaware Gatorade Player of the Year
- Hit .535 with four home runs and 40 RBI as a senior

#### CARRIER CAREER STATISTICS

YEAR	AVG	GP-GS	AB	R	Н	2B	3B	HR	RBI	SB-A	
2022	.250	15-13	36	10	9	2	1	2	9	0-0	
CARFER	250	15_17	36	10	a	2	1	2	a	0-0	

#### CARRIER CAREER HIGHS

At Bats: 4, three times (last vs Boston College, 3/12/22) Runs: 2, three times, (last vs Boston College, 3/12/22) Hits: 2, four times (last vs Boston College, 3/12/22) HR: 1, twice (last vs Towson, 2/20/22)

## RBI: 5. vs Towson, 2/20/22

### 28 • ARIEL GARCIA

RHP

6-2 • 195 • FR • Homestead, Fla. • Columbus

- · Utility infielder with power right-handed bat
- Two-time All-District and 2021 7A-15 Player of the Year as senior
- Batted .327 with 10 HR and 23 RBI in 2021

#### **GARCIA CAREER STATISTICS**

YEAR	AVG	GP-GS	AB	R	н	2B	3B	HR	RBI	SB-A
2022	.217	14-5	23	3	5	0	0	0	1	0-0
CAREER	.217	14-5	23	3	5	0	0	0	1	0-0

#### **GARCIA CAREER HIGHS**

At Bats: 4, twice (last at Virginia Tech, 4/16/22) Runs: 2, vs Virginia, 4/10/22 Hits: 1, four times (last at Virginia Tech, 4/16/22) RBI: 1, vs Virginia, 4/10/22

# **O • DORIAN GONZALEZ JR.**

INF

INF

5-9 • 188 • FR • Miami, Fla. • Belen Jesuit

- Smooth-hitter with versatility to play three infield positions
- Four-time All-District, batting over .300 in every season
- Also played football at Belen Jesuit
- Dad played baseball at Miami from 1994-96

#### **GONZALEZ JR. CAREER STATISTICS**

YEAR	AVG	GP-GS	AB	R	Н	2B	3B	HR	RBI	SB-A
2022	.264	29-29	106	27	28	7	0	2	15	1-2
CARFFE	264	29-29	106	27	28	7	0	2	15	1-2

#### GONZALEZ IR CAREER HIGHS

At Bats: 6. vs UNC. 3/27/22 Runs: 3, vs. Boston College, 3/12/22 Hits: 3, twice (last vs Boston College, 3/11/22) HR: 1 twice (last vs LINC 3/25/22) RBI: 3, vs Towson-1, 2/19/22

### 51 • RENZO GONZALEZ

OF/INF

5-11 • 198 • FR • Miami, Fla. • Doral Academy

- · HS two-way player who will see time at either OF and/or 1B
- One of four Doral Academy alums on roster
- 2021 Miami-Dade 5A-7A Player of the Year after hitting .425
- Spent first three seasons at Alonso HS in Tampa
- Cousin played baseball at William Carey University

### **GONZALEZ CAREER STATISTICS**

YEAR	AVG	GP-GS	AB	R	н	2B	3B	HR	KBI	SR-A
2022	.194	24-6	36	8	7	1	0	1	2	0-0
CAREER	.194	24-6	36	8	7	1	0	1	2	0-0

### **GONZALEZ CAREER HIGHS**

At Bats: 5, vs UNC, 3/27/22 Runs: 2. at Clemson, 3/18/22 Hits: 3. vs UNC. 3/27/22 RBI: 1, twice, (last vs Pitt, 4/23/22)

### 55 • GABY GUTIERREZ

0F

5-10 • 212 • FR • Miami, Fla. • Doral Academy

- Power-hitting corner outfielder who runs very well for his size
- One of four Doral Academy alums on roster
- Played six seasons of varsity baseball at Doral
- Helped lead Doral to six district championships
- Hit .353 with 30 HR and 108 RBI in HS Career

#### GUTIERREZ CAREER STATISTICS

YEAR	AVG	GP-GS	AB	R	Н	2B	3B	HR	RBI	SB-A	
2022	.217	30-11	46	9	10	1	0	1	5	0-0	
CAREER	.217	30-11	46	9	10	1	0	1	5	0-0	

### **GUTIERREZ CAREER HIGHS**

At Bats: 4, twice, (last vs Bethune-Cookman, 4/19/22) Runs: 2, twice, (last vs Bethune-Cookman, 4/19/22) Hits: 2, vs UNC, 3/27/22

HR: 1, vs Virginia, 4/8/22

0F







## **PLAYER PROFILES**

### 34 • JD JONES

 $\mathbf{C}$ 

6-0 • 208 • FR • Boulder, Colo. • Fairview

- · Toolsy catcher who will compete for playing time
- · First team All-Conference and first team All-Region as a senior
- · Hit .361 with seven HR and 46 RBI in HS career
- Dad played football at Mercyhurst University

#### JONES CAREER STATISTICS

YEAR	AVG	GP-GS	AB	R	н	28	3B	HR	KBI	SB-A
2022	.333	16-2	15	6	5	0	0	0	1	0-0 0-0
CAREER	.333	16-2	15	6	5	0	0	0	1	0-0

### JONES CAREER HIGHS

At Bats: 5, vs FIU, 4/6/22 Runs: 2, twice (last vs. FIU, 4/6/22) Hits: 2, vs FIU, 4/6/22 RBI: 1, vs FIU, 4/6/22

## 2 • CJ KAYFUS

INF

6-0 • 188 • SO • Wellington, Fla. • Palm Beach Central

- · Advanced hitter and premier defender at 1B
- 2021 All-Gainesville Regional selection after hitting .308
- · Four-year varsity letterman: Named team MVP as a sophomore
- Selected as all-district first baseman in 2018-19

#### KAYFUS CAREER STATISTICS

YEAR	AVG	GP-GS	AB	R	Н	2B	3B	HR	RBI	SB-A
2021	.298	40-10	57	12	17	3	0	3	6	1-1
										<b>SB-A</b> 1-1 13-16
CARFER	354	80-50	209	54	74	13	1	7	44	14-17

#### KAYFUS CAREER HIGHS

At Bats: 6, twice (last vs UNC, 3/27/22) Runs: 3, twice (last vs UNC, 3/26/22) Hits: 4. at FGCU. 3/30/22

**HR:** 1, seven times (last at Virginia Tech, 4/16/22)

**RBI:** 4, twice (last vs FIU, 4/6/22)

### 9 • ZACH LEVENSON

6-2 • 210 • FR • Oviedo, Fla. • Seminole State College of Florida/Lake Howell

- · Righty power bat with collegiate experience
- 2021 second team All-Mid-Florida Conference
- Hit .291 with a team-high 12 HR and 39 RBI at Seminole State
- Two-time All-Conference and also played football in HS

### LEVENSON CAREER STATISTICS

YEAR	AVG	GP-GS	AB	R	н	2B	3B	HR	RBI	SB-A
2022	.312	33-20	77	17	24	1	1	4	15	<b>SB-A</b> 0-0
CAREER	.312	33-20	77	17	24	1	1	4	15	0-0

### LEVENSON CAREER HIGHS

At Bats: 5, at FGCU, 3/30/22 Runs: 2, four times (last vs Pitt, 4/23/22) Hits: 3, twice (last vs Pitt, 4/23/22) HR: 1, four times (last vs Pitt, 4/24/22) RBI: 3, twice (last vs Pitt, 4/24/22)

### 39 • JACOBY LONG

ΩF

- 6-1 183 SO Palm Beach Gardens, Fla. Dwyer
- Oustanding athlete in the outfield with great speed
- Three-year letterman at Dwyer, team captain in 2020
- 2020 Perfect Game Preseason All-American at Dwyer
- Selected to Sun Sentinel All-Palm Beach First Team in 2019
- Named 2019 district hitter of the year after batting .474

### LONG CAREER STATISTICS

	THE COUNTY OF TH											
YEAR	AVG	GP-GS	AB	R	Н	2B	3B	HR	RBI	SB-A		
2021	.333	8-0	6	3	2	0	0	0	0	1-1		
2022	.256	32-6	39	10	10	1	0	1	5	6-6		
CADEED	267	40-6	45	13	12	1	٥	1	5	7_7		

### LONG CAREER HIGHS

At Bats: 4, twice (last vs Harvard, 2/26/22) Runs: 2, twice (last vs Boston College, 3/13/22) Hits: 1, 12 times (last vs Virginia, 4/10/22)

HR: 1, vs FAU, 2/23/22 RBI: 2, vs FAU, 2/23/22

### 35 • YOHANDY MORALES

6-4 • 208 • SO • Miami, Fla. • Braddock

Five-tool 3B and enters 2022 as one of the top hitters in the ACC

INF

- Tabbed 2021 Freshman All-America by Collegiate Baseball
- Led Miami with 13 2B, three 3B, 11 HR and 45 RBI as freshman
- 2021 All-Gainesville Regional after hitting team-best .444
- Named 2019 Under Armour and Perfect Game All-American
- Four-year varsity letterman, three-year captain at Braddock
   Selected to 2019 18U USA National Team
- Hit .359 with 19 2B, three 3B, eight HR and 50 RBI in HS career
- Father, Andy, was a member of Cuban National Team and NYY org

### MORALES CAREER STATISTICS

YEAR	AVG	GP-GS	AB	R	Н	2B	3B	HR	RBI	SB-A
2021	.284	53-53	211	44	60	13	3	11	45	0-1
2022	.318	40-40	151	38	48	12	2	8	32	3-3
CAREER	.298	93-93	362	82	108	25	5	19	77	3-4

#### **MORALES CAREER HIGHS**

At Bats: 7, at Florida, 2/20/21 Runs: 3, three times (last vs Pitt, 4/23/22) Hits: 4, vs UNC, 3/26/22

HR: 2, at NC State, 3/7/21 RBI: 4, vs App State, 5/9/21

### 61 • CARLOS PEREZ

6-1 • 200 • SO • Miami, Fla. • Florida Christian

- Elite defensive catcher, strong arm, excellent receiver
- · Named to Miami Herald All-Dade First team in 2019
- Helped Florida Christian win consectuive district titles in 2018-19
- · Hit .327 with 16 2B, three 3B, four HR and 50 RBI in HS

#### PEREZ CAREER STATISTICS

YEAR	AVG	GP-GS	AB	R	Н	2B	3B	HR	RBI	SB-A	
2021	.222	19-12	45	8	10	4	1	1	6	0-0	
2022	<b>.</b> 176	14-9	34	3	6	2	0	1	3	0-0	
CAREER	.203	33-21	79	11	16	6	1	2	9	0-0	

### PEREZ CAREER HIGHS

Rt Bats: 5, vs Boston College, 3/11/22 Runs: 2, three times (last vs App State, 5/8/21) Hits: 2, twice (last vs FIU, 3/8/22) RB: 1, twice (last vs Harvard, 2/27/22) RB: 2, at North Carolina, 4/25/21

## 19 • DOMINIC PITELLI

OF INIC I ITELE

- 5-11 175 SO Miami, Fla. Doral Academy
   One of the top defensive shortstops in the nation
- · Four-year letterman at Doral, served as team captain in 2020
- Led Doral to four district titles, two regional titles and a state runner-up.
- Hit .290 with three 2B, a 3B, a HR and seven RBI in 2020

### PITELLI CAREER STATISTICS

YEAR	AVG	GP-GS	AB	R	Н	2B	3B	HR	RBI	SB-A	
2021	.219	52-50	169	23	37	5	0	4	14	4-7	
2022	.296	40-40	152	27	45	7	0	6	38	8-11	
CAREER	.255	92-90	321	50	82	12	0	10	52	12-18	

### PITELLI CAREER HIGHS

At Bats: 7, at FIU, 3/31/21 Runs: 2, 10 times (last vs FIU, 4/6/22) Hits: 4, twice (last vs FIU, 4/6/22) HR: 1, 10 times (last vs FIU, 4/6/22) RBI: 5, at Duke. 4/3/22

### 4 • MAXWELL ROMERO JR.

6-1 • 218 • JR • Miramar, Fla. • Vanderbilt/Pembroke Pines Charter

- · Power lefty bat with College World Series experience
- Ranked No. 4 impact transfer in country by D1 Baseball
- Hit .300 with four home runs and 14 RBI in 21 games at Vandy
- Selected in the 38th Round of 2019 MLB Draft by Cincinnati
- Four-time all-district, hitting .300 in all four seasons
- Father played baseball at Florida Memorial

#### **ROMERO JR. CAREER STATISTICS**

YEAR	AVG	GP-GS	AB	R	н	2B	3B	HR	RBI	SB-A
2022	.243	40-40	144	26	35	11	0	6	38	0-0
CARFER	243	40-40	144	26	35	11	٥	6	38	0-0

#### ROMERO JR. CAREER HIGHS

At Bats: 5, six times (last at FGCU, 3/30/22) Runs: 2, twice (last vs Pitt, 4/23/22) Hits: 3, vs Boston College, 3/11/22 Hits: 1, six times (last at Virginia Tech, 4/14/22) RBI: 3, seven times (last vs Pitt, 4/23/22)

### 13 • MIKE ROSARIO

ΩF

6-1 • 209 • JR • Newberry, Fla. • St. Johns River State/Buchholz

- Versatile athlete that can play corner OF and 1B
- Missed most of 2021 recovering from off-season surgery
- Hit .295 with seven homers, 22 RBI and seven SB in 2020
- Had 4.64 ERA and 23 K over 21.1 inningsin 2020
- · Cousin of MLB shortstop Amed Rosario

### ROSARIO CAREER STATISTICS

YEAR	AVG	GP-GS	AB	R	Н	2B	3B	HR	RBI	SB-A
2021	.000	2-0	2	0	0	0	0	0	0	0-0
2022	.226	27-18	62	10	14	1	1	0	3	0-0
CARFFI	2 219	29-18	64	10	14	1	1	0	3	0-0

#### **ROSARIO CAREER HIGHS**

At Bats: 4, four times (last at Virginia Tech, 4/14/22) Runs: 2, vs Boston College, 3/13/22 Hits: 2, at Virginia Tech, 4/15/22 RBI: 1, four times (last at Virginia Tech, 4/15/22)

## 45 • EDGARDO VILLEGAS

5-8 • 185 • FR • Vega Alta, Puerto Rico • Doral Academy

- Toolsy outfielder that can play all three positions
- Spent final high school season at Doral Academy
- Attended Carlos Beltran Academy in Puerto Rico
- Lettered in baseball and track at Carlos Beltran Academy
- Uncle, José Rosado, was a two-time AL All-Star with Royals

#### VILLEGAS CAREER STATISTICS

YEAR	AVG	GP-GS	AB	R	н	ZB	3B	HR	KRI	SR-A
2022	.296	38-33	125	27	37	11	0	5	28	3-3
CAREER	.296	38-33	125	27	37	11	0	5	28	3-3

### VILLEGAS CAREER HIGHS

At Bats: 5, seven times (last at Virginia Tech, 4/14/22) Runs: 2, 10 times (last vs Pitt, 4/23/22)

Hits: 4, vs UNC, 3/26/22 HR: 2, vs FIU, 4/6/22 RBI: 5, vs FIU, 4/6/22

INF

### 16 • HENRY WALLEN

IF

OF

6-0 • 188 • FR • Miami, Fla. • Miami Dade/South Dade

- Verstaile athlete who can play around the infield
- Hit .289 with three HR and 22 RBI in second year at Miami Dade
- Named team Rookie of the Year after hitting .348 in 2020
   Hit .438 as a senior at South Dade after two years at Southridge

### WALLEN CAREER STATISTICS

YEAR	AVG	GP-GS	AB	R	Н	2B	3B	HR	RBI	SB-A
22022	.300	21-7	30	4	9	2	0	0	6	0-0
CAREER	.300	21-7	30	4	9	2	0	0	6	0-0

### WALLEN CAREER HIGHS

At Bats: 4, three times (last vs Pitt, 4/24/22)
Runs: 1, three times (last vs Pitt, 4/22/22)
Hits: 2, twice (last vs Pitt, 4/23/22)
RBI: 3, vs Pitt, 4/23/22







## 14 CARSON PALMQUIST

LHP

**SO** 

FORT MYERS, FLA.

6-3, 185 LB.



**The Palmquist Profile** 

B/T: L/L

High School: Riverdale

Career Record: 8-3

Career ERA: 2.77

Palmquist Career-Highs

Innings: 6.1, at Clemson, 3/18/22

Hits: 10, at Virginia Tech, 4/14/22

Runs: 10, vs Boston College, 3/11/22

Earned Runs: 9, vs Boston College, 3/11/22

**Strikeouts:** 12, at Duke, 4/1/22

Walks: 4, vs Boston College, 3/11/22

**Palmquist Career Statistics** 

 YEAR
 ERA
 W-L
 APP
 IP
 H
 R
 ER BB SO
 SV B/AVG

 2020
 2.31
 1-0
 8
 11.2
 6
 4
 3
 5
 15
 0
 .146

 2021
 2.22
 1-1
 25
 44.2
 22
 11
 11
 8
 75
 14
 .143

 2022
 3.35
 6-2
 10
 51.0
 47
 22
 19
 20
 81
 0
 .240

CAREER 2.77 8-3 43 107.1 75 37 33 33 171 14 .192

The asterisk next to 2020 and 2021 season bios indicate the NCAA's decision to grant an extra year of eligibility for student-athletes in light of the COVID-19 pandemic; the student-athlete's year of eligibility did not "advance" from 2020 to 2021 due to this NCAA ruling.

2021 NCBWA All-America, First Team, RP 2021 Perfect Game All-America, First Team, RP 2021 Baseball America, Second Team, RP 2021 D1 Baseball All-America. Second Team. RP 2021 Collegiate Baseball All-America, Second Team, RP 2021 ABCA/Rawlings All-America, Third Team, RP 2021 Baseball America Freshman All-America, First Team, RP 2021 NCBWA Freshman All-America, First Team, RI 2021 Collegiate Baseball Freshman All-America, RP 2021 All-ACC, First Team, RP 2021 ACC All-Freshman Team. RP 2021 ABCA/Rawlings Southeast All-Region, First Team, RP 2021 Dick Howser Trophy Seminalist 2021 NCBWA Stopper of the Year Finalist 2021 NCBWA Stopper of the Year Preseason Watch List 2021 USA Baseball Collegiate National Team

\*Freshman (2021): Made 25 appearances as All-American closer for the Hurricanes...Led ACC and ranked third nationally with 14 saves...Went 1-1 with a 2.22 ERA over 44.2 innings...Struck out 75 batters while walking just eight...Held opponents to 143 batting average...Was one of only two freshmen among the 10 finalists for the 2021 NCBWA Stopper of the Year...Averaged 15.1 strikeouts per nine innings pitched with a 9.4-to-1 strikeout-to-walk ratio...His 14 saves tie him for 10th place in a single season in Miami history, joining former standouts Robbie Morrison (1996) and George Huguet (2001)...Opened the season with a 14.2-inning scoreless streak...Struck out four batters over three shutout innings in season debut at No. 1 Florida (Feb. 20)...Earned first career save after throwing a scoreless frame to help Miami take series at No. 1 Florida (Feb. 21)...Str -uck out a batter and earned a save after a scoreless inning vs. Virginia Tech (Feb. 27)...Earned a save after striking out three batters over two shutout innings at NC State (Mar. 6)...Picked up his fourth save of the year after fanning three batters over two soreless innings to take series at NC State (Mar. 7)...Struck out four batters over 2.1 shutout innings voer two shutout innings at the year...Fanned four batters over two shutout innings as the vertical state (Mar. 20)...Fanned five over 1 linnings to earn save at Virginia (Mar. 26)...Picked up seventh save of season after scoreless inning to take series at Virginia (Mar. 28)...Earned eighth save after four strikeouts over two scoreless inning vs. Duke (Apr. 2.)...Fanned five over two shutout innings to earn save vs. Duke (Apr. 4)...Struck out four in two innings as earn after scoreless inning vs. Duke (Apr. 2.)...Fanned five over two shutout innings to earn save vs. Duke (Apr. 4)...Struck out four in two innings at Everage the save of the year...Fanned five over two shutout innings to earn save vs. Duke (Apr. 4)...Struck out five batters in two shutout innings vs. App State (May 17), earning Ith save

\*True Freshman (2020): Made eight appearances as a reliever out of the Miami bullpen in shortened 2020 college baseball season...Went 1-0 with a 2.31 ERA...Struck out 15 batters while walking five over 11.2 innings pitched...Held opponents to a .146 batting average...Made Miami debut vs. No. 2 Florida (Feb. 23), striking out a career-high five batters over three hitless, shutout innings...Earned first career win after tossing two scoreless innings vs. USF (Feb. 26)...Tossed a scoreless inning in sweep-clinching win over Towson (Mar. 1)...Threw two shutout innings in win over Pitt (Mar. 8)...Struck out two batters in one inning at No. 12 UCF (Mar. 11).

**High School:** Four-year varsity starter at Riverdale High School, where he was named team captain and led team to regionals in his senior campaign...Did not allow an earned run in his junior and senior years with 106 strikeouts in his senior season... Earned two varsity letters as a basketball player, averaging 10 points and six rebounds per game.


Personal: Parents are Cindy and Chris Palmquist...Has one brother. Cody...Intends to major in criminal justice.

2022 Game by Game	2021 Game by Game	2020 Game by Game
DATE OPPO. W-L 6S	DATE OPPO. W-L GS IP H R ER BB SO SV NP	### DATE OPPO. W-L GS IP H R ER BB SO SV NP    DATE OPPO. W-L GS IP H R ER BB SO SV NP





30 KARSON LIGON FR RHP SARASOTA, FLA. 6-1, 208 LB.



The Ligon Profile

B/T: R/R

**High School:** Riverview

Career Record: 5-2
Career ERA: 3.21

**Ligon Career-Highs** 

**Innings:** 8.0, vs Pitt, 4/23/22 **Hits:** 9, at Virginia Tech, 4/15/22

Runs: 9, at Virginia Tech, 4/15/22

Earned Runs: 8, at Virginia Tech, 4/15/22

Strikeouts: 8, three times

**Walks**: 5, at Duke, 4/2/22

Ligon Career Statistics

 YEAR
 ERA
 W-L
 APP
 IP
 H
 R
 ER BB SO
 SV B/AVG

 2022
 3.21
 5-2
 10
 53.1
 44 23
 19 20 54
 0
 .220

 CAREER
 3.21
 5-2
 10
 53.1
 44 23
 19 20 54
 0
 .220

**High School:** Three-year letterman at Riverview High School, serving as captain in 2020-21...Went 6-2 with a 1.93 ERA and 61 strikeouts over 57.2 innings pitched as a senior...Tossed 98-pitch no-hitter with 12 strikeouts in final year with Rams.

Personal: Son of Jeff and Page Ligon...Has one older brother, Kendall...Intends to major in accounting.

2000 6 1														
2022 Game by Game														
DATE OPPO.	W-L	GS	IP	Н	R	ER	BB	SO	SV	NP				
2/19 Towson-1 3.0 3 1 1 0 2 4-														
2/23 FAU	W	*	5.0	2	1	1	2	8		76				
3/5 Florida	L	*	7.0	3	3	1	0	8		94				
3/12 BC	W	*	6.0	4	1	1	1	7		96				
3/19@Clemsor	ı W	*	5.1	3	1	0	4	3		93				
3/26 UNC		*	5.0	8	2	2	2	6		97				
4/2 @Duke	W	*	6.0	4	0	0	5	5		99				
4/9 Virginia		*	4.1	4	4	4	2	4		78				
4/15 @VT	L	*	3.2	9	9	8	2	4		84				
4/23 Pitt	W	*	8.0	4	1	1	2	8		98				

\* indicates game started; others are relief appearances







## 24 ALEJANDRO ROSARIO SO RHP MIAMI, FLA. 6-1, 184 LB.



The Rosario Profile

B/T: R/R

**High School:** Miami Christian

Career Record: 7-6
Career ERA: 6.31

Innings: 7.0, vs Wake Forest, 3/12/21

Hits: 12, at Boston College, 4/30/21

Runs: 8, twice

Rosario Career-Highs

**Earned Runs:** 7, three times **Strikeouts:** 9, vs Clemson. 4/16/21

Walks: 5, vs Virginia, 4/10/22

**Rosario Career Statistics** 

 YEAR
 ERA
 W-L
 APP
 IP
 H
 R
 ER BB SO
 SV B/AVG

 2021
 5.21
 6-4
 15
 65.2
 75 44 38 28 55
 0
 .283

 2022
 8.33
 1-2
 9
 35.2
 50 36 33 17 29
 0
 .331

 CAREER
 6.31
 7-6
 24
 101.1
 125 80 71 45 84
 0
 .300

2021 Perfect Game Freshman All-America, Second Team, SP 2021 All-Gainesville Regional, SP ACC Pitcher of the Week (3/15/21)

Freshman (2021): Made 15 appearances, including 11 starts, as a right-handed pitcher for the Hurricanes...Became first true freshman to start a game on the mound on opening weekend since Bryan Radziewski in 2011...Went 6-4 with a 5.21 ERA over 65.2 innings pitched...Six wins tied for most on team...Struck out 55 batters while walking 28 and helping opponents to a .283 average...Allowed just two earned runs over 4.0 innings in Miami debut at preseason No. 1 Florida (Feb. 20)...Struck out seven over seven shutout innings vs. Virginia Tech (Feb. 27) to earn first collegiate win...Struck out five in five innings at NC State (Mar. 6)...Shutout Wake Forest for 7.0 innings, allowing just one hit and striking out seven to earn second win (Mar. 12)...Held Virginia to two runs over 6.0 innings to pick up third win (Mar. 26)...Struck out a season-high nine batters over six innings in win over Clemson (Apr. 16)...Earned a win after striking out three over 2.1 innings of scoreless relief vs. App State (May 7)...Struck out four while holding Louisville to one run over 4.2 innings (May 20)...Fanned two batters over two scoreless innings of relief vs. Florida State in ACC tournament (May 28)...Had five strikeouts over 6.1 shutout innings in NCAA tournament debut vs. South Alabama (June 4), earning sixth win and a spot on the Gainesville All-Regional team.

**High School:** Named a 2019 Under Armour and Perfect Game All-American...Selected to 2019 18U USA National Team...Member of the 2019 17U National team development Program...Part of the 2017 USA Baseball 15U National Team that was named co-champions of the COPABE Pan American 'AA' Championships...Helped Miami Christian capture back-to-back state championships in 2018-19...Went 13-3 with a 1.67 ERA and 165 strikeouts over 142.2 innings in a four-year varsity career... In his junior season, had a 6-0 record with a 0.81 ERA and 42 strikeouts in 43.1 innings pitched...As a sophomore, went 3-1 with a 2.35 ERA and 68 strikeouts over 50.2 innings...Was 4-0 with a 2.10 ERA and 43 strikeouts over 40 innings pitched as a freshman in 2017.

Personal: Son of Patricia Ferrando...Has two siblings: brother, Michael Rosario, and sister, Michaelle Mancebo...Has not declared a major.

	2022 Game by G	<u>Game</u>	2021 Game by Game
DATE OPPO. W-L GS 2/18 Towson	IP H R  5.0 6 6 4.0 8 5 2.0 4 6 5.0 5 2 6.0 5 1 4.0 7 3 4.1 4 1 2.0 5 6	ER         BB         SO         SV         NP           5         1         5         81           5         0         3         59           4         1         2         42           6         2         2         57           2         1         8         81           1         2         2         93           3         5         2         85           1         3         1         82           6         2         4         59	DATE OPPO. W-L   GS   IP   H   R   ER   BB   SO   SV   NP







52 JAKE GARLAND SO RHP JUPITER, FLA. 6-5, 236 LB.



The Garland Profile B/T: R/R High School: Jupiter Career Record: 13-5

Career ERA: 4.05

Garland Career-Highs
Innings: 8.0, vs FIU, 4/6/21
Hits: 8, twice (last at BC, 5/2/21)
Runs: 8, at FAU, 3/23/21
Earned Runs: 7, at BC, 5/2/21
Strikeouts: 8, twice (last at FGCU, 3/30/22)

**Garland Career Statistics** ERA W-L APP IP H R ER BB SO SV B/AVG YEAR 9.1 7 2 2 5 12 2020 1.93 1-0 6 .212 16 68.0 75 47 43 14 38 0 .286 2021 5.69 6-4 2022 2.19 6-1 9 49.1 41 18 12 8 39 0 .227 **CAREER** 4.05 13-5 31 126.212367 57 27 89 0 .258

**Walks**: 3, twice (last vs FAU, 4/12/22)

The asterisk next to 2020 and 2021 season bios indicate the NCAA's decision to grant an extra year of eligibility for student-athletes in light of the COVID-19 pandemic; the student-athlete's year of eligibility did not "advance" from 2020 to 2021 due to this NCAA ruling.

\*Freshman (2021): Made 16 appearances, including a team-high 13 starts, as right-handed pitcher...Went 6-4 with a 5.69 ERA over a team-high 68.0 innings pitched... Struck out 38 batters while walking 14 and holing opponents to a .286 batting average...Fanned two batters over 3.2 innings at preseason No. 1 Florida (Feb. 19)... Struck out five batters over three scoreless innings vs. Virginia Tech (Feb. 26)...Allowed just one run over 6.0 innings to earn victory vs. FAU (Mar. 9)...Held FGCU to one run over a season-high 7.0 innings to earn victory (Mar. 17)...Tossed six scoreless innings to win at FIU (Mar. 31)...Had six strikeouts while holding Clemson to one run over six innings (Apr. 18)...Held North Carolina to one run over six innings to earn fifth win of the season (Apr. 25)...Allowed two runs (one earned) in rain-shortened 2.0-inning start vs. App State (May 9)...Held Louisville to one run over 5.0 innings to pick up sixth win (May 22)...Started vs. Florida State in ACC tournament (May 28)...Made NCAA tournament debut vs. South Alabama (June 6).

\*True Freshman (2020): Made six appearances out of the Miami bullpen in shortened 2020 college baseball season...Went 1-0 with a 1.93 ERA and 12 strikeouts over 9.1 innings pitched...Tossed a scoreless inning and struck out a career-high three batters in Miami debut vs. Rutgers (Feb. 16)...Fanned two batters over two scoreless innings in win over Kent State (Feb. 19)...Struck out two batters vs. No. 2 Florida (Feb. 23)...Threw career-high 2.2. shutout innings in win over USF (Feb. 26)...Struck out two batters in scoreless inning vs. Towson (Mar. 1)..Struck out two batters over two innings at FAU (Mar. 4).

**High School:** Two-time FHSAA all-state selection and two-time 9A player of the year...Four-year varsity starter at Jupiter High School, where he racked up a school-record 222 career strikeouts, 1.49 ERA and a 1.13 WHIP in his career...Helped lead team to its first state championship in 2018.

Personal: Parents are Todd and Kim Garland...Has two brothers, Drew and Griffin...Intends to major in communications.

2022 Game by Game	2021 Game by Game	2020 Game by Game
DATE OPPO.         W-L         GS         IP         H         R         ER         BB         SO         SV         NP           2/19 Towson-2         W         *         6.0         4         2         0         0         8         86           2/27 Harvard         W         *         6.0         2         0         0         1         3         63	DATE OPPO. W-L GS IP H R ER BB SO SV NP   2/19@Florida	1.0 0 0 0 0 3 11 2.0 1 0 0 0 2 30
3/6 Florida L * 2.1 5 4 4 1 1 54 3/16 @UCF * 4.0 2 1 0 0 2 49 3/23 @FAU W * 6.0 3 1 0 1 0 65 3/30 @FGCU W * 5.0 9 5 4 0 8 94	3/5 @NCST L 1.2 5 6 5 2 1 48 2/23 Florida 3/9 FAU W * 6.0 3 1 1 0 3 64 2/26 USF 3/17 @FGCU W * 7.0 5 1 1 1 2 78 3/1 Towson W 2/23 @FAU W * 5.0 8 8 6 1 3 84 3/4 @FAU	0.2 2 1 1 0 2 23 2.2 1 0 0 2 2 42 1.0 1 0 0 2 1 27 2.0 2 1 1 1 2 44
4/6 FIU W * 8.0 6 1 1 1 1 6 92 4/12 FAU * 5.0 4 4 3 3 3 4 96 4/12 B-CU W * 7.0 6 0 0 1 7 98	3/31 @FIU W * 6.0 5 0 0 0 3 69 4/9 @Pitt * 3.2 4 3 3 2 1 61	others are relief appearances
* indicates game started; others are relief appearances	5/2 @BC L * 1.2 8 7 7 1 0 45 5/9 App St. * 2.0 3 2 1 0 1 26 5/16 Ga Tech * 4.1 7 4 4 0 3 61 5/22@Louisville W * 5.0 3 1 1 3 2 79 5/28 FSU L * 4.0 6 5 5 1 3 58 6/4 S. Alabama L * 3.0 4 4 4 0 1 51	
	* indicates game started; others are relief appearances	









### 2022 Miami Hurricanes Baseball Overall Statistics for Miami (FL) (as of Apr 26, 2022) (All games Sorted by Batting avg)



Record: 31-9 Home: 22-5 Away: 9-4 ACC: 16-5

Player	avg	gp-gs	ab	r	h	2b	3b	hr	rbi	tb	slg%	bb	hp	so :	gdp	ob%	sf	sh	sb-att	ро	а	e	fld%
2 CJ Kayfus	.375	40-40	152	42	57	10	1	4	38	81	.533	30	5	25	1	.484	3	0	13-16	290	16	2	.994
7 Jacob Burke	.340	40-40	144	42	49	7	2	7	38	81	.563	17	8	31	3	.430	3	0	6-7	60	2	1	.984
35 Yohandy Morales	.318	40-40	151	38	48	12	2	8	32	88	.583	29	2	35	1	.427	3	0	3-3	23	56	5	.940
19 Dominic Pitelli	.296	40-40	152	27	45	7	0	6	38	70	.461	15	2	31	1	.360	3	0	8-11	57	114	8	.955
45 Edgardo Villegas	.296	38-33	125	27	37	11	0	5	28	63	.504	21	7	38	2	.422	1	1	3-3	51	0	2	.962
0 Dorian Gonzalez, Jr.	.264	29-29	106	27	28	7	0	2	15	41	.387	15	1	19	2	.358	1	0	1-2	41	78	3	.975
4 Maxwell Romero, Jr.	.243	40-40	144	26	35	11	0	6	38	64	.444	25	3	45	4	.360	3	0	0-0	332	9	9	.974
34 JD Jones	.333	16-2	15	6	5	0	0	0	1	5	.333	3	0	4	0	.444	0	0	0-0	45	2	0	1.000
9 Zach Levenson	.312	33-20	77	17	24	1	1	4	15	39	.506	9	5	18	2	.418	0	0	0-0	9	0	1	.900
16 Henry Wallen	.300	21-7	30	4	9	2	0	0	6	11	.367	7	3	10	0	.452	2	0	0-0	10	15	1	.962
39 Jacoby Long	.256	32-6	39	10	10	1	0	1	5	14	.359	2	1	7	1	.302	1	0	6-6	21	1	0	1.000
99 Lorenzo Carrier	.250	15-13	36	10	9	2	1	2	9	19	.528	9	1	12	1	.413	0	0	0-0	11	0	1	.917
13 Mike Rosario	.226	27-18	62	10	14	1	1	0	3	17	.274	12	1	19	0	.360	0	0	0-0	14	3	2	.895
55 Gaby Gutierrez	.217	30-11	46	9	10	1	0	1	5	14	.304	8	0	15	1	.333	0	2	0-0	18	0	0	1.000
28 Ariel Garcia	.217	14-5	23	3	5	0	0	0	1	5	.217	4	0	8	1	.321	1	0	0-0	7	8	0	1.000
51 Renzo Gonzalez	.194	24-6	36	8	7	1	0	1	2	11	.306	6	2	14	3	.341	0	2	0-0	24	2	3	.897
61 Carlos Perez	.176	14-9	34	3	6	2	0	1	3	11	.324	4	0	10	0	.250	2	0	0-0	59	4	0	1.000
10 JP Gates	.000	2-1	5	0	0	0	0	0	0	0	.000	1	0	1	0	.167	0	0	0-0	1	0	0	1.000
Totals	.289	40	1377	309	398	76	8	48	277	634	.460	217	41	342	23	.396	23	5	40-48	1086	361	44	.970
Opponents	.227	40	1355	191	308	48	4	41	171	487	.359	161	31	436	20	.322	8	14	11-20	1034	366	47	.968

LOB - Team (320), Opp (293). DPs turned - Team (29), Opp (28). CI - Team (1), Romero, M 1. IBB - Team (6), Morales, Y 5, Pitelli, D. 1, Opp (3). Picked off - Villegas, E 3, Kayfus, C 1, Levenson, Z 1, Rosario, M 1.

### (All games Sorted by Earned run avg)

Player	era	w-l	app gs	сg	sho	sv	ip	h	r	er	bb	so	2b	3b	hr l	b/avg	wp	hp	bk s	sfa s	sha
52 Jake Garland	2.19	6-1	9 9	0	0/2	0	49.1	41	18	12	8	39	6	0	1	.227	2	4	0	2	2
30 Karson Ligon	3.21	5-2	10 9	0	0/0	0	53.1	44	23	19	20	54	7	1	6	.220	4	3	0	1	1
14 Carson Palmquist	3.35	6-2	10 10	0	0/0	0	51.0	47	22	19	20	81	10	0	9	.240	0	5	0	0	1
21 Andrew Walters	0.38	0-0	17 0	0	0/0	12	23.2	7	1	1	4	47	2	0	1	.090	1	2	0	0	0
22 Anthony Arguelles	3.24	2-0	15 0	0	0/1	0	16.2	14	8	6	10	25	2	0	2	.222	4	0	0	1	0
31 Gage Ziehl	3.68	0-1	20 0	0	0/0	0	22.0	15	12	9	12	30	0	0	3	.185	0	3	0	0	0
17 Rafe Schlesinger	4.00	1-0	14 0	0	0/0	0	9.0	9	4	4	7	7	2	0	0	.265	1	0	0	0	1
32 Ronaldo Gallo	4.05	1-0	14 0	0	0/0	0	20.0	11	9	9	11	24	2	1	2	.162	1	1	1	1	0
18 Alex McFarlane	4.08	3-1	16 4	0	0/1	0	28.2	24	14	13	16	38	3	0	3	.224	7	1	1	1	2
10 JP Gates	5.14	1-0	10 0	0	0/1	0	7.0	6	5	4	6	5	0	0	0	.240	1	2	0	0	0
49 Alejandro Torres	6.06	3-0	18 0	0	0/1	0	16.1	9	12	11	7	22	2	0	2	.161	3	3	0	1	3
53 Jordan Dubberly	6.30	2-0	14 1	0	0/1	0	20.0	23	15	14	9	24	6	1	4	.284	2	2	0	1	0
24 Alejandro Rosario	8.33	1-2	9 7	0	0/0	0	35.2	50	36	33	17	29	6	1	6	.331	2	3	2	0	3
44 Matt Raudelunas	9.45	0-0	9 0	0	0/1	0	6.2	6	8	7	9	7	0	0	2	.240	3	1	0	0	1
36 David Rossow	10.80	0-0	2 0	0	0/0	0	1.2	2	2	2	3	1	0	0	0	.333	0	1	0	0	0
40 Jamar Fairweather	18.00	0-0	2 0	0	0/0	0	1.0	0	2	2	2	3	0	0	0	.000	0	0	0	0	0
Totals	4.10	31-9	40 40	0	2/2	12	362.0	308	191	165	161	436	48	4	41	.227	31	31	4	8	14
Opponents	7.18	9-31	40 40	0	0/0	1	344.2	398	309	275	217	342	76	8	48	.289	58	41	5	23	5

PB - Team (10), Romero, M 6, Jones, J 3, Perez, C 1, Opp (20). Pickoffs - Team (4), Palmquist, C 4, Opp (6). SBA/ATT - Romero, M (8-13), Garland, J (1-5), Perez, C (0-3), Ligon, K (1-2), Rosario, A (0-2), Palmquist, C (2-2), McFarlane, A (0-1), Gallo, R (1-1), Arguelles, A (1-1), Torres, A (1-1), Schlesinger (1-1), Raudelunas (0-1).



### 2022 Miami Hurricanes Baseball Conference statistics for Miami (FL) (as of Apr 26, 2022) (ACC games only Sorted by Batting avg)



Record: 16-5 Home: 10-2 Away: 6-3 ACC: 16-5

Player	avg	gp-gs	ab	r	h	2b :	3b	hr	rbi	tb	slg%	bb	hp	so	gdp	ob%	sf	sh	sb-att	ро	а	e f	ld%
2 CJ Kayfus	.329	21-21	79	19	26	2	0	1	14	31	.392	18	2	11	1	.455	2	0	10-12	137	9	1	.993
35 Yohandy Morales	.317	21-21	82	23	26	5	1	6	20	51	.622	16	0	17	0	.424	1	0	1-1	17	27	1	.978
7 Jacob Burke	.291	21-21	79	20	23	3	1	5	17	43	.544	6	6	20	1	.376	2	0	3-3	37	1	0 1	1.000
19 Dominic Pitelli	.260	21-21	77	9	20	5	0	4	28	37	.481	8	1	20	0	.326	3	0	3-6	32	63	2	.979
4 Maxwell Romero, Jr.	.250	21-21	76	15	19	7	0	2	18	32	.421	13	1	22	2	.363	1	0	0-0	186	3	3	.984
45 Edgardo Villegas	.241	21-21	87	16	21	7	0	3	16	37	.425	10	3	30	2	.337	1	0	1-1	34	0	2	.944
99 Lorenzo Carrier	.500	2-1	4	3	2	0	0	0	0	2	.500	1	0	2	0	.600	0	0	0-0	0	0	0	.000
34 JD Jones	.400	8-0	5	2	2	0	0	0	0	2	.400	1	0	2	0	.500	0	0	0-0	12	0	0 1	1.000
9 Zach Levenson	.348	19-12	46	8	16	1	1	2	10	25	.543	6	3	10	1	.455	0	0	0-0	3	0	1	.750
16 Henry Wallen	.292	11-5	24	2	7	2	0	0	4	9	.375	1	1	9	0	.333	1	0	0-0	5	8	0 1	1.000
0 Dorian Gonzalez, Jr.	.244	12-12	45	12	11	4	0	1	4	18	.400	6	1	6	0	.346	0	0	1-1	15	28	2	.956
51 Renzo Gonzalez	.240	14-6	25	6	6	0	0	1	2	9	.360	6	2	8	3	.424	0	2	0-0	14	1	3	.833
13 Mike Rosario	.235	14-11	34	7	8	1	1	0	1	11	.324	6	0	10	0	.350	0	0	0-0	8	3	2	.846
55 Gaby Gutierrez	.231	15-7	26	3	6	1	0	1	2	10	.385	4	0	8	1	.333	0	1	0-0	8	0	0 1	1.000
28 Ariel Garcia	.222	11-5	18	3	4	0	0	0	1	4	.222	4	0	7	1	.348	1	0	0-0	7	7	0 1	1.000
39 Jacoby Long	.214	17-1	14	6	3	0	0	0	2	3	.214	2	1	3	0	.353	0	0	4-4	8	0	0 1	1.000
61 Carlos Perez	.071	7-3	14	1	1	0	0	0	0	1	.071	4	0	4	0	.278	0	0	0-0	43	2	0 1	1.000
Totals	.273	21	735	155	201	38	4	26	139	325	.442	112	21	189	12	.380	12	3	23-28	576	173	20	.974
Opponents	.252	21	747	112	188	26	3	28	105	304	.407	100	18	239	9	.353	1	2	6-8	557	197	25	.968

LOB - Team (171), Opp (180). DPs turned - Team (13), Opp (13). IBB - Team (6), Morales, Y 5, Pitelli, D. 1, Opp (2). Picked off - Rosario, M 1, Villegas, E 1, Kayfus, C 1.

## (ACC games only Sorted by Earned run avg)

Player	era	w-l	app g	s	сg	sho	sv	ip	h	r	er	bb	so	2b	3b	hr	b/avg	wp	hp	bk s	sfa s	sha
30 Karson Ligon	3.76	4-1	7	7	0	0/0	0	38.1	36	18	16	18	36	5	1	4	.242	3	3	0	0	1
14 Carson Palmquist	4.29	3-2	7	7	0	0/0	0	35.2	39	20	17	14	59	8	0	7	.269	0	4	0	0	0
24 Alejandro Rosario	6.93	1-1	6 !	5	0	0/0	0	24.2	32	19	19	15	19	3	0	4	.317	1	3	2	0	0
21 Andrew Walters	0.69	0-0	10 (	)	0	0/0	6	13.0	5	1	1	3	27	2	0	1	.114	1	2	0	0	0
31 Gage Ziehl	3.95	0-0	12 (	)	0	0/0	0	13.2	10	6	6	4	15	0	0	2	.196	0	1	0	0	0
32 Ronaldo Gallo	4.15	1-0	8 (	)	0	0/0	0	13.0	7	6	6	7	17	0	1	2	.163	0	1	0	1	0
18 Alex McFarlane	4.30	2-1	9 2	2	0	0/0	0	14.2	15	7	7	10	20	0	0	2	.268	4	0	1	0	1
22 Anthony Arguelles	4.50	2-0	8 (	0	0	0/0	0	10.0	10	6	5	6	14	1	0	2	.256	2	0	0	0	0
49 Alejandro Torres	6.75	2-0	9 (	0	0	0/0	0	9.1	6	7	7	6	11	2	0	1	.182	1	1	0	0	0
53 Jordan Dubberly	7.71	0-0	7 (	0	0	0/0	0	9.1	14	8	8	5	11	4	1	1	.341	1	1	0	0	0
10 JP Gates	8.10	0-0	5 (	0	0	0/0	0	3.1	4	4	3	3	2	0	0	0	.286	1	0	0	0	0
17 Rafe Schlesinger	9.00	1-0	7 (	C	0	0/0	0	3.0	4	3	3	3	3	1	0	0	.286	0	0	0	0	0
44 Matt Raudelunas	10.80	0-0	4 (	0	0	0/0	0	3.1	4	5	4	4	4	0	0	2	.308	1	1	0	0	0
36 David Rossow	27.00	0-0	1 (	)	0	0/0	0	0.2	2	2	2	2	1	0	0	0	.500	0	1	0	0	0
Totals	4.88	16-5	21 2	1	0	0/0	6	192.0	188	112	104	100	239	26	3	28	.252	15	18	3	1	2
Opponents	6.69	5-16	21 2	1	0	0/0	0	185.2	201	155	138	112	189	38	4	26	.273	23	21	1	12	3

PB - Team (6), Romero, M 4, Jones, J 2, Opp (6). Pickoffs - Team (2), Palmquist, C 2, Opp (3). SBA/ATT - Romero, M (4-5), Arguelles, A (1-1), Torres, A (1-1), Rosario, A (0-1), Raudelunas (0-1), Perez, C (0-1), Ligon, K (1-1), Palmquist, C (1-1).



## 2022 Miami Hurricanes Baseball Game Results for Miami (FL) (as of Apr 26, 2022) (All games)



Date	Opponent		Score	Inns	Overall	ACC	Pitcher of record	Attend	Time
Feb 18, 2022	TOWSON	W	10-8	9	1-0-0	0-0-0	Dubberly, J (W 1-0)	3205	3:27
Feb 19, 2022	TOWSON-1	W	11-2	9	2-0-0	0-0-0	Palmquist, C (W 1-0)	2642	2:45
Feb 19, 2022	TOWSON-2	W	13-2	9	3-0-0	0-0-0	Garland, J (W 1-0)	2677	3:37
Feb 20, 2022	TOWSON	W	11-1	9	4-0-0	0-0-0	McFarlane, A (W 1-0)	2655	2:28
Feb 23, 2022	FAU	W	9-1	9	5-0-0	0-0-0	Ligon, K (W 1-0)	2759	2:45
Feb 25, 2022	HARVARD	L	6-11	9	5-1-0	0-0-0	Ziehl, G (L 0-1)	3109	3:11
Feb 26, 2022	HARVARD	W	2-1	9	6-1-0	0-0-0	Palmquist, C (W 2-0)	3055	2:46
Feb 27, 2022	HARVARD	W	10-0	9	7-1-0	0-0-0	Garland, J (W 2-0)	2824	2:42
Mar 04, 2022	#14 FLORIDA	W	5-2	9	8-1-0	0-0-0	Palmquist, C (W 3-0)	3482	3:10
Mar 05, 2022	#14 FLORIDA	L	1-8	9	8-2-0	0-0-0	Ligon, K (L 1-1)	3419	2:38
Mar 06, 2022	#14 FLORIDA	L	3-11	9	8-3-0	0-0-0	Garland, J (L 2-1)	3356	3:33
Mar 08, 2022	at FIU	W	12-5	9	9-3-0	0-0-0	Torres, A (W 1-0)	1243	3:27
* Mar 11, 2022	BOSTON COLLEGE	L	11-12	9	9-4-0	0-1-0	Palmquist, C (L 3-1)	3010	3:53
* Mar 12, 2022	BOSTON COLLEGE	W	11-3	9	10-4-0	1-1-0	Ligon, K (W 2-1)	3007	3:18
* Mar 13, 2022	BOSTON COLLEGE	W	12-2	9	11-4-0	2-1-0	McFarlane, A (W 2-0)	3230	3:15
Mar 16, 2022	at UCF	L	5-10	9	11-5-0	2-1-0	Rosario, A (L 0-1)	3347	3:10
* Mar 18, 2022	at #15 Clemson	W	11-4	9	12-5-0	3-1-0	Palmquist, C (W 4-1)	3778	3:29
* Mar 19, 2022	at #15 Clemson	W	4-1	9	13-5-0	4-1-0	Ligon, K (W 3-1)	4404	3:10
* Mar 20, 2022	at #15 Clemson	L	5-20	9	13-6-0	4-2-0	McFarlane, A (L 2-1)	3863	3:19
Mar 23, 2022	at FAU	W	7-1	9	14-6-0	4-2-0	Garland, J (W 3-1)	1742	2:49
* Mar 25, 2022	#13 NORTH CAROLINA	W	8-5	9	15-6-0	5-2-0	Palmquist, C (W 5-1)	3172	3:35
* Mar 26, 2022	#13 NORTH CAROLINA	W	7-3	9	16-6-0	6-2-0	Torres, A (W 2-0)	3193	3:13
* Mar 27, 2022	#13 NORTH CAROLINA	W	3-2	(14)	17-6-0	7-2-0	Arguelles, A (W 1-1)	2885	4:20
Mar 30, 2022	at FGCU	W	11-7	9	18-6-0	7-2-0	Garland, J (W 4-1)	1853	3:31
* Apr 01, 2022	at Duke	W	4-1	9	19-6-0	8-2-0	Schlesinger (W 1-0)	761	2:58
* Apr 02, 2022	at Duke	W	4-3	9	20-6-0	9-2-0	Ligon, K (W 4-1)	1149	3:05
* Apr 03, 2022	at Duke	W	11-3	9	21-6-0	10-2-0	Rosario, A (W 1-1)	831	3:28
Apr 05, 2022	FGCU	W	5-2	9	22-6-0	10-2-0	Dubberly, J (W 2-0)	2573	2:39
Apr 06, 2022	FIU	W	17-1	9	23-6-0	10-2-0	Garland, J (W 5-1)	2987	2:38
* Apr 08, 2022	#3 VIRGINIA	W	6-2	9	24-6-0	11-2-0	Palmquist, C (W 6-1)	3552	2:44
* Apr 09, 2022	#3 VIRGINIA	W	5-4	9	25-6-0	12-2-0	Gallo, R (W 1-0)	3552	3:12
* Apr 10, 2022	#3 VIRGINIA	W	15-5	9	26-6-0	13-2-0	Torres, A (W 3-0)	3119	3:57
Apr 12, 2022	FAU	W	7-6	9	27-6-0	13-2-0	Gates, J (W 1-0)	3004	3:29
*Apr 14, 2022	at #21 Virginia Tech	L	5-12	9	27-7-0	13-3-0	Palmquist, C (L 6-2)	637	3:23
* Apr 15, 2022	at #21 Virginia Tech	L	2-13	9	27-8-0	13-4-0	Ligon, K (L 4-2)	3521	3:01
* Apr 16, 2022	at #21 Virginia Tech	W	8-5	9	28-8-0	14-4-0	McFarlane, A (W 3-1)	1534	3:14
Apr 19, 2022	BETHUNE-COOKMAN	W	9-0	9	29-8-0	14-4-0	Garland, J (W 6-1)	2956	2:50
*Apr 22, 2022	PITT	W	2-1	(10)	30-8-0	15-4-0	Arguelles, A (W 2-0)	3409	3:28
*Apr 23, 2022	PITT	W	17-2	9	31-8-0	16-4-0	Ligon, K (W 5-2)	3288	2:50
* Apr 24, 2022	PITT	L	4-9	9	31-9-0	16-5-0	Rosario, A (L 1-2)	3299	3:24

<sup>()</sup> extra inning game



### 2022 Miami Hurricanes Baseball Games Summary for Miami (FL) (as of Apr 26, 2022) (All games)



Score by inning Miami (FL) Opponents	s 1 28 30		<b>3</b> 43 19	<b>4</b> 37 32	<b>5</b> 24 11	<b>6</b> 36 20	<b>7</b> 58 14	<b>8</b> 28 30	<b>9</b> 18 20	<b>EX</b> 2 0		<b>otal</b> 309 191
No	Cord when Over Conferen On-Conferen Home gam Away gam Neutral si Day gam Night gam vs Left start	all ce ce es es es es er	31-9 16-5 15-4 22-5 9-4 0-0 12-3 19-6	5 1 1 1 1 3 5 5				Afte 	t r 7 le t  r 8 le t	railin tie eadin railin tie eadin	ig ed ig ed ig	24-1 5-8 2-0 28-0 3-9 0-0 30-0 1-9 0-0
	s Right start 1-Run gam 2-Run gam 5+Run gam Extra innin	es es es gs	21-7 6-1 1-0 15-8 2-0	L ) 3 )		0.5		2+	hom	ne ru e rur	in is	9-4 11-1 11-4
	Shutou oring 0-2 ru 3-5 ru	ns ns	2-0 2-2 7-5	<u>2</u>		ОÞ			hon 2	ne ru + HR	ın Rs	13-0 17-2 1-7
••	6-9 ru 10+ ru	ns	8-1 14-1 18-0	L					de 0 1 . 2+	erro	or	14-1 10-3 7-5
	nent 0-2 ru 3-5 ru 6-9 ru 10+ ru	ns ns	10-0 3-2 0-7	) 2				o. mad	1	. erro	or	7-3 13-6 11-0
Opp.	d in 1st inni scored in 1 Scores fir pp. scores fir	st	12-2 9-8 17-1 14-8	3 L		•	C Out-	Out-hit hit by H	t opp opp its ar	oner	nt	28-1 2-7 1-1
Record when te Runs 0 W-L 0-0 0	eam scores 1 2 0-1 2-1	3 1-1	4 3-		5 3-3	6 1-		7 3-0		3 -0	9 2-0	10+ 14-1
Record when or Runs 0 W-L 2-0 8	pponent sc 1 2 3-0 8-0	ores: 3 4-0	4 2-		5 4-0	6 1-	5 ·0	7 1-0		3 -1	9 0-1	10+ 0-7
	<b>ading afte</b> 2 3 6-1 23-0	4 21-0	5 22		6 24-1	7 28		8 30-0				
	<b>ailing afte</b> r 2 3 5-7 2-8	· <b>:</b> 4 5-8	5 5-		6 5-8	7 3-	7 -9	8 1-9				
	<b>ed after:</b> 2 3 9-1 6-1	4 5-1	5 4-		6 2-0	7 0-		8 0-0				
Current losing str Longest winning s Longest losing str	streak: 14											

Home attendance : 83419 ( 27 dates avg = 3089 ) Away attendance : 28663 ( 13 dates avg = 2204 ) Total attendance: 112082 ( 40 dates avg = 2802 )



## 2022 Miami Hurricanes Baseball Miscellaneous Stats for Miami (FL) (as of Apr 26, 2022) (All games)



<b>Multiple Hit Games</b>	2	3	4	5+	Total
2 CJ Kayfus	12	4	1	-	17
7 Jacob Burke	12	3	-	-	15
35 Yohandy Morales	10	2	1	-	13
19 Dominic Pitelli	8	2	2	-	12
45 Edgardo Villegas	7	2	1	-	10
4 Maxwell Romero, Jr.	6	1	-	-	7
0 Dorian Gonzalez, Jr.	5	2	-	-	7
9 Zach Levenson	3	2	-	-	5
99 Lorenzo Carrier	4	-	-	-	4
16 Henry Wallen	2	-	-	-	2
13 Mike Rosario	1	-	-	-	1
55 Gaby Gutierrez	1	-	-	-	1
61 Carlos Perez	1	-	-	-	1
34 JD Jones	1	-	-	-	1
51 Renzo Gonzalez	-	1	-	-	1
TEAM	73	19	5	0	97

2	3	4	5+	Total
3	7	-	-	10
3	2	4	1	10
5	2	2	-	9
3	4	2	-	9
2	4	-	1	7
2	4	-	-	6
1	2	-	-	3
2	1	-	-	3
-	1	-	1	2
1	-	-	-	1
-	1	-	-	1
22	28	8	3	61
	3 3 5 3 2 2 1 2	3 7 3 2 5 2 3 4 2 4 2 4 1 2 2 1 - 1 1 -	3 7 - 3 2 4 5 2 2 3 4 2 2 4 - 1 2 - 2 1 - 1 - 1 - - 1 -	3 7 3 2 4 1 5 2 2 - 3 4 2 - 2 4 - 1 2 1 2 1 1 1 1 1 1 1 1 1

Hitting Streaks	Longest	Current
35 Yohandy Morales	13	2
19 Dominic Pitelli	12	-
7 Jacob Burke	12	-
2 CJ Kayfus	12	-
45 Edgardo Villegas	9	-
0 Dorian Gonzalez, Jr.	8	1
4 Maxwell Romero, Jr.	7	3
55 Gaby Gutierrez	5	-
9 Zach Levenson	4	4
13 Mike Rosario	4	-
99 Lorenzo Carrier	4	-
39 Jacoby Long	3	-
16 Henry Wallen	3	3
34 JD Jones	3	-
61 Carlos Perez	2	-
51 Renzo Gonzalez	2	-
28 Ariel Garcia	2	2

Reached Base Streaks	Longest	Current
4 Maxwell Romero, Jr.	23	3
2 CJ Kayfus	22	17
35 Yohandy Morales	21	2
7 Jacob Burke	20	-
19 Dominic Pitelli	17	6
0 Dorian Gonzalez, Jr.	15	6
45 Edgardo Villegas	13	-
9 Zach Levenson	10	5
99 Lorenzo Carrier	8	3
16 Henry Wallen	8	8
55 Gaby Gutierrez	7	-
13 Mike Rosario	5	-
39 Jacoby Long	5	-
61 Carlos Perez	4	-
34 JD Jones	4	-
51 Renzo Gonzalez	3	-
28 Ariel Garcia	3	3
10 JP Gates	1	1



### 2022 Miami Hurricanes Baseball Miscellaneous Stats for Miami (FL) (as of Apr 26, 2022) (All games)



# Starting Lineup By Position (Team W-L record when starter)

#### PITCHER: 14 Carson Palmquist 10 (8-2)9 52 Jake Garland (7-2) 9 7 (7-2) 30 Karson Ligon 24 Alejandro Rosario (3-2) 18 Alex McFarlane 4 (3-1) (1-0)53 Jordan Dubberly CATCHER: (27-7)4 Maxwell Romero, J 34 (2-2) (2-0) 61 Carlos Perez 4 34 JD Jones FIRST BASE: 2 CJ Kayfus 40 (31-9) SECOND BASE: 0 Dorian Gonzalez, J 29 (23-6)16 Henry Wallen (4-3)(4-0) 28 Ariel Garcia THIRD BASE: 35 Yohandy Morales 40 (31-9) SHORTSTOP: 19 Dominic Pitelli 40 (31-9) LEFT FIELD: 45 Edgardo Villegas (23-7)30 (5-1) (2-1) 7 Jacob Burke 6 99 Lorenzo Carrier 3 55 Gaby Gutierrez 1 (1-0)CENTER FIELD: (24-8)32 7 Jacob Burke 39 Jacoby Long 6 (6-0)45 Edgardo Villegas 2 (1-1)RIGHT FIELD: (10-0)55 Gaby Gutierrez 10 13 Miké Rosario 9 (6-3)(6-2) (5-1) (2-2) 8 99 Lorenzo Carrier 51 Renzo Gonzalez 6 9 Zach Levenson 4 2 (2-0) 7 Jacob Burke 45 Edgardo Villegas (0-1)**DESIGNATED HITTER:** 16 9 Zach Levenson (14-2)9 13 Mike Rosario (7-2)(4-2) 4 Maxwell Romero, J 5 2 61 Carlos Perez (2-3) 99 Lorenzo Carrier (2-0) 10 JP Gates 1 (1-0)

28 Ariel Garcia

# Starting Lineup By Lineup Spot (Team W-L record when starter)

LEADOFF:		
2 CJ Kayfus	39	(30-9)
7 Jacob Burke	1	(1-0)
2ND SPOT: 45 Edgardo Villegas	26	(21-5)
7 Jacob Burke	5	(2-3)
19 Dominic Pitelli	4 3 1	(2-3) (3-1) (3-0)
13 Mike Rosario 2 CJ Kayfus	3 1	(3-0)
0 Dorian Gonzalez, J	$\bar{1}$	(1-0)
3RD SPOT:	40	(21.0)
35 Yohandy Morales CLEANUP:	40	(31-9)
4 Maxwell Romero, J	40	(31-9)
5TH SPOT:	22	(26.6)
7 Jacob Burke 61 Carlos Perez	32 5	(26-6) (2-3)
0 Dorian Gonzalez, J	5 2 1	(2-3) (2-0)
99 Lorenzo Carrier	1	(1-0)
6TH SPOT: 0 Dorian Gonzalez, J	22	(16-6)
19 Dominic Pitelli	15	(12-3)
99 Lorenzo Carrier	1	(1-0) (1-0)
10 JP Gates 7 Jacob Burke	1 1	(1-0)
7TH SPOT:		` ,
9 Zach Levenson	13	(10-3)
99 Lorenzo Carrier 19 Dominic Pitelli	9 7	(7-2) (6-1)
13 Mike Rosario	3	(2-1) (1-2)
45 Edgardo Villegas	7 3 3 2 2 1	(1-2)
55 Gaby Gutierrez 0 Dorian Gonzalez, J	2	(2-0) (2-0)
7 Jacob Burke	1	(2-0) (1-0)
8TH SPOT:	0	(6.2)
19 Dominic Pitelli 13 Mike Rosario	8 7	(6-2) (4-3)
9 Zach Levenson	6	(5-1)
16 Henry Wallen	8 7 6 5 4 2 2 2 2	(4-1)
55 Gaby Gutierrez 51 Renzo Gonzalez	4	(4-0) (1-1)
39 Jacoby Long	2	(2-0) (2-0)
0 Dorian Gonzalez, J	2	(2-0) (2-0)
45 Edgardo Villegas 61 Carlos Perez	1	(2-0) $(0-1)$
99 Lorenzo Carrier	ī	(1-0)
9TH SPOT:	_	(4.2)
19 Dominic Pitelli 13 Mike Rosario	5	(4-2) (4-1)
28 Ariel Garcia	5	(5-0)
55 Gaby Gutierrez	5	(5-0)
51 Renzo Gonzalez 39 Jacoby Long	4	(4-0) (4-0)
61 Carlos Perez	3	(2-1)
16 Henry Wallen	2	(0-2)
45 Edgardo Villegas 34 JD Jones	2	(0-2) (2-0)
99 Lorenzo Carrier	655544322211	(0-1)
9 Zach Levenson	1	(1-0)



## 2022 Miami Hurricanes Baseball Miscellaneous Stats for Miami (FL) (as of Apr 26, 2022) (All games)



### **STARTERS SUMMARY**

						Po	sitio	n				Batting Order									
Player	GS	р	С	<b>1</b> b	2b	3b	SS	lf	cf	rf	of	dh	1st	2nd	3rd	4th	5th	6th	7th	8th	9th
19 Dominic Pitelli	40						40							4				15	7	8	6
7 Jacob Burke	40							6	32	2			1	5			32	1	1		
2 CJ Kayfus	40			40									39	1							
4 Maxwell Romer	40		34									6	.			40					
35 Yohandy Moral	40					40							.		40						
45 Edgardo Villeg	33							30	2	1			.	26					3	2	2
0 Dorian Gonzale	29				29								.	1			2	22	2	2	
9 Zach Levenson	20									4		16	.						13	6	1
13 Mike Rosario	18									9		9	.	3					3	7	5
99 Lorenzo Carrier	13							3		8		2					1	1	9	1	1
55 Gaby Gutierrez	11							1		10									2	4	5
14 Carson Palmqu	10	10											.								
52 Jake Garland	9	9											.								
61 Carlos Perez	9		4									5	.				5			1	3
30 Karson Ligon	9	9											.								
24 Alejandro Rosa	7	7											.								
16 Henry Wallen	7				7															5	2
39 Jacoby Long	6								6				.							2	4
51 Renzo Gonzale	6									6			.							2	4
28 Ariel Garcia	5				4							1	.								5
18 Alex McFarlane	4	4											.								
34 JD Jones	2		2										.								2
53 Jordan Dubberl	1	1																			
10 JP Gates	1											1						1			

## 2022 Miami Hurricanes Baseball Team Game-by-Game for Miami (FL) (as of Apr 26, 2022) Batting (All games)

Date	Opponent	ab	r	h	rbi	2b	3b	hr	tb	bb	ibb	sb	cs	hbp	sac	sf	gdp	k	ро	a	е	lob	avg
Feb 18	TOWSON	34	10	11	10	3	1	2	22	7	0	0	1	2	0	0	1	6	27	6	3	9	.324
Feb 19	TOWSON	36	11	12	11	5	0	3	26	5	0	1	0	0	0	0	1	8	27	8	0	6	.329
Feb 19	TOWSON	31	13	8	10	0	0	1	11	9	0	2	0	2	0	1	0	7	27	9	2	6	.307
Feb 20	TOWSON	35	11	11	11	4	0	2	21	4	0	2	0	2	0	0	0	3	27	16	2	6	.309
Feb 23	FAU	34	9	10	8	1	0	1	14	5	0	0	0	1	0	1	0	12	27	7	0	8	.306
Feb 25	HARVARD	32	6	9	4	2	0	0	11	9	0	3	0	0	0	0	1	9	27	12	2	8	.302
Feb 26	HARVARD	29	2	6	2	2	2	0	12	6	0	0	1	1	0	0	0	10	27	8	1	10	.290
Feb 27	HARVARD	32	10	9	9	0	0	3	18	7	0	0	0	2	0	1	1	4	27	13	0	8	.289
Mar 04	FLORIDA	31	5	8	5	1	0	1	12	1	0	0	0	0	1	0	1	8	27	7	0	4	.286
Mar 05	FLORIDA	33	1	6	1	1	0	0	7	2	0	0	0	0	0	0	0	13	27	11	3	7	.275
Mar 06	FLORIDA	34	3	7	2	0	0	0	7	5	0	0	0	1	0	0	0	12	27	9	0	10	.269
Mar 08	at FIU	39	12	14	10	6	0	1	23	4	0	0	0	2	0	1	0	10	27	14	1	7	.278
*Mar 11	BOSTON COLLEGE	42	11	16	11	7	0	2	29	6	0	0	0	1	0	1	0	8	27	12	3	12	.287
*Mar 12	BOSTON COLLEGE	34	11	9	8	4	0	1	16	6	0	1	0	3	0	1	1	3	27	8	0	9	.286
*Mar 13	BOSTON COLLEGE	31	12	10	11	3	0	0	13	9	0	2	1	1	1	2	0	5	27	8	1	8	.288
Mar 16	at UCF	32	5	7	5	1	0	2	14	8	0	0	0	0	0	0	1	11	24	10	3	8	.284
*Mar 18	at Clemson	34	11	10	9	2	0	0	12	9	0	1	0	0	0	4	0	9	27	6	0	9	.284
*Mar 19	at Clemson	34	4	9	3	0	0	1	12	2	1	1	0	2	0	0	1	11	27	6	2	7	.283
*Mar 20	at Clemson	33	5	7	5	0	0	1	10	4	0	0	0	1	0	0	2	5	24	10	3	6	.280
Mar 23	at FAU	32	7	9	6	0	1	1	14	9	0	2	1	1	0	1	1	7	27	11	1	9	.280
*Mar 25	NORTH CAROLINA	37	8	11	7	1	0	2	18	4	1	2	0	1	0	0	0	8	27	3	0	10	.281
*Mar 26	NORTH CAROLINA	33	7	10	6	3	0	0	13	6	0	1	0	2	0	0	1	7	27	6	0	10	.282
*Mar 27	NORTH CAROLINA	46	3	8	3	0	0	0	8	7	1	0	0	1	0	0	2	15	42	16	1	11	.275
Mar 30	at FGCU	40	11	17	10	3	0	1	23	3	0	2	0	1	0	0	3	8	27	7	1	6	.283
*Apr 01	at Duke	34	4	8	4	0	0	1	11	4	0	1	1	0	1	0	0	6	27	3	2	8	.281
*Apr 02	at Duke	36	4	10	4	1	0	2	17	4	1	4	0	0	0	0	0	14	27	8	0	9	.281
*Apr 03	at Duke	34	11	9	11	2	0	1	14	12	0	0	0	2	1	1	0	12	27	14	0	12	.280
Apr 05	FGCU	33	5	10	5	2	0	0	12	4	0	1	0	0	0	1	0	8	27	7	1	9	.281
Apr 06	FIU	39	17	19	16	1	0	4	32	5	0	2	0	2	0	1	0	9	27	12	0	6	.289
*Apr 08	VIRGINIA	30	6	10	5	1	0	3	20	1	0	0	1	1	0	0	3	8	27	10	3	2	.290
*Apr 09	VIRGINIA	32	5	8	4	1	0	3	18	5	0	1	0	0	0	0	0	12	27	12	0	8	.289
*Apr 10	VIRGINIA	34	15	13	13	3	0	1	19	13	0	2	0	2	0	1	1	8	27	11	1	11	.292
Apr 12	FAU	31	7	11	5	1	0	0	12	8	0	2	0	2	0	1	1	2	27	10	3	11	.294
*Apr 14	at Virginia Tech	37	5	10	4	1	2	2	21	2	0	5	0	0	0	0	0	11	24	6	1	7	.293
•		31				-	0	0		5	0	1	0	0	0	0	0		24	4	1	-	.289
*Apr 15	at Virginia Tech		2	5	2	0	1		5			1			-			9			•	7	
*Apr 16	at Virginia Tech	36	8	10	8	2		2	20	3	1	•	0	1	0	0	1	10	27	9	0	5	.289
Apr 19	BETHUNE-COOKMAN	35	9	13	8	5	0	0	18	4	0	0	0	1	1	3	0	6	27	11	1	11	.291
*Apr 22	PITT	34	2	7	2	1	1	0	10	1	0	0	1	1	0	1	0	8	30	5	1	7	.289
*Apr 23	PITT	40	17	15	15	5	0	2	26	7	1	0	0	2	0	1	0	9	27	10	0	9	.292
*Apr 24	PITT	33	4	6	4	1	0	2	13	2	0	0	1	0	0	0	0	11	27	6	1	4	.289
Totals		1377	309	398	277	76	8	48	634	217	6	40	8	41	5	23	23	342	1086	361	44	320	.289

## 2022 Miami Hurricanes Baseball Team Game-by-Game for Miami (FL) (as of Apr 26, 2022) Pitching (All games)

Date	Opponent	ip	h	r	er	bb	so	2b	3b	hr	wp	bk	hbp	dp	ibb	score	w-l	sv	era
Feb 18	TOWSON	9.0	9	8	6	3	14	2	1	1	0	0	1	0	0	10-8	1-0	1	6.00
Feb 19	TOWSON	9.0	4	2	2	3	12	1	0	1	0	0	0	1	0	11-2	2-0	1	4.00
Feb 19	TOWSON	9.0	4	2	0	1	11	0	0	0	0	0	2	0	0	13-2	3-0	1	2.67
Feb 20	TOWSON	9.0	3	1	0	2	9	1	0	0	1	0	2	2	0	11-1	4-0	1	2.00
Feb 23	FAU	9.0	2	1	1	4	15	0	0	1	0	0	0	0	0	9-1	5-0	1	1.80
Feb 25	HARVARD	9.0	13	11	8	5	13	2	0	2	1	1	0	2	0	6-11	5-1	1	2.83
Feb 26	HARVARD	9.0	4	1	1	1	13	1	0	1	0	0	0	1	0	2-1	6-1	2	2.57
Feb 27	HARVARD	9.0	3	0	0	4	9	1	0	0	0	0	0	0	0	10-0	7-1	2	2.25
Mar 04	FLORIDA	9.0	7	2	2	8	12	1	0	0	1	0	1	1	0	5-2	8-1	3	2.22
Mar 05	FLORIDA	9.0	6	8	6	1	12	1	0	2	1	0	0	1	0	1-8	8-2	3	2.60
Mar 06	FLORIDA	9.0	9	11	11	14	6	2	0	1	3	0	1	1	1	3-11	8-3	3	3.36
Mar 08	at FIU	9.0	7	5	5	5	7	3	0	0	3	0	1	2	0	12-5	9-3	3	3.50
*Mar 11	BOSTON COLLEGE	9.0	12	12	11	5	7	3	0	4	1	0	2	0	0	11-12	9-4	3	4.08
*Mar 12	BOSTON COLLEGE	9.0	6	3	3	4	11	0	0	1	0	0	2	1	0	11-3	10-4	3	4.00
*Mar 13	BOSTON COLLEGE	9.0	5	2	2	4	12	0	0	1	1	0	2	1	0	12-2	11-4	3	3.87
Mar 16	at UCF	8.0	8	10	7	1	8	1	0	2	1	0	2	0	0	5-10	11-5	3	4.09
*Mar 18	at Clemson	9.0	8	4	4	6	16	1	0	2	0	0	0	1	0	11-4	12-5	3	4.09
*Mar 19	at Clemson	9.0	4	1	0	4	8	0	0	0	1	0	1	0	1	4-1	13-5	4	3.86
*Mar 20	at Clemson	8.0	20	20	20	7	6	2	0	5	4	0	0	0	0	5-20	13-6	4	4.74
Mar 23	at FAU	9.0	4	1	0	3	6	1	0	0	0	0	1	0	0	7-1	14-6	5	4.50
*Mar 25	NORTH CAROLINA	9.0	13	5	5	5	17	3	0	1	0	1	0	0	0	8-5	15-6	6	4.52
*Mar 26	NORTH CAROLINA	9.0	9	3	3	3	11	0	0	1	0	0	0	0	0	7-3	16-6	6	4.45
*Mar 27	NORTH CAROLINA	14.0	7	2	2	4	16	0	0	0	2	0	1	2	0	3-2	17-6	6	4.24
Mar 30	at FGCU	9.0	12	7	6	0	9	4	0	1	1	0	0	2	0	11-7	18-6	6	4.32
*Apr 01	at Duke	9.0	4	1	1	2	16	1	0	1	0	0	2	0	0	4-1	19-6	7	4.18
*Apr 02	at Duke	9.0	8	3	3	7	9	2	0	1	1	0	0	0	0	4-3	20-6	8	4.14
*Apr 03	at Duke	9.0	7	3	2	3	8	2	0	1	1	0	2	0	0	11-3	21-6	8	4.06
Apr 05	FGCU	9.0	3	2	1	1	13	0	0	1	0	0	1	0	0	5-2	22-6	9	3.95
Apr 06	FIU	9.0	7	1	1	1	8	0	0	0	1	0	0	1	0	17-1	23-6	9	3.85
*Apr 08	VIRGINIA	9.0	2	2	0	5	11	0	0	0	0	0	0	0	0	6-2	24-6	9	3.73
*Apr 09	VIRGINIA	9.0	8	4	4	2	9	1	0	0	0	0	2	1	0	5-4	25-6	10	3.73
*Apr 10	VIRGINIA	9.0	11	5	5	9	8	1	0	1	0	1	1	2	0	15-5	26-6	10	3.77
Apr 12	FAU	9.0	7	6	4	3	9	1	0	0	2	0	1	1	0	7-6	27-6	11	3.78
*Apr 14	at Virginia Tech	8.0	16	12	12	5	12	3	0	3	1	0	1	1	1	5-12	27-7	11	4.03
*Apr 15	at Virginia Tech	8.0	16	13	12	5	9	3	3	1	1	0	0	0	0	2-13	27-8	11	4.27
*Apr 16	at Virginia Tech	9.0	7	5	5	6	9	1	0	1	1	1	0	0	0	8-5	28-8	12	4.29
Apr 19	BETHUNE-COOKMAN	9.0	8	0	0	1	11	0	0	0	1	0	0	1	0	9-0	29-8	12	4.18
*Apr 22	PITT	10.0	11	1	1	3	19	1	0	1	0	0	1	1	0	2-1	30-8	12	4.08
*Apr 23	PITT	9.0	5	2	2	3	10	2	0	1	0	0	0	2	0	17-2	31-8	12	4.03
*Apr 24	PITT	9.0	9	9	7	8	15	0	0	2	1	0	1	1	0	4-9	31-9	12	4.10
Totals		362.0	308	191	165	161	436	48	4	41	31	4	31	29	3	309-191	31-9	12	4.10