

# 2022 MIAMI BASEBALL GAME NOTES

Contact: Josh White • Miami Athletic Communications • 5821 San Amaro Drive • Coral Gables, FL 33146

Website: Miamihurricanes.com • Facebook • Twitter • Instagram: @CanesBaseball

Home to Four National Championships (1982, 1985, 1999, 2001) and 47 NCAA Postseason Appearances

# **SERIES INFORMATION**

**Dates:** Friday, April 22, 2022 - Sunday, April 24, 2022 **Game Times (ET):** 7:00 p.m. | 7:00 p.m. | 1:00 p.m. **Site:** Coral Gables, Fla. | Alex Rodriguez Park (3,552)

TV: ACC Network Extra

**Radio:** WVUM 90.5 FM | WVUM.org (All games) **Spanish Radio**: WMYM 990 AM (Saturday)

**Twitter Updates:** @CanesBaseball / @MiamiHurricanes

**Live Stats:** miamihurricanes.com **Postgame Recap:** miamihurricanes.com

**Series History:** Miami leads, 23-7 **Coral Gables:** Miami leads, 16-2 **Pittsburgh:** Miami leads, 7-5

First Meeting: March 25, 1969 - Miami won, 8-2 Last Meeting: April 11, 2021 - Pittsburgh won, 12-5

Streak: Pittsburgh, three wins

# #5 MIAMI 29-8, 14-4 ACC

**2021:** 33-21, 20-15 ACC (second place, Coastal) **Last Game:** April 19, 2022 (Coral Gables, Fla.)

9-0 win, vs Bethune-Cookman

Head Coach: Gino DiMare (Miami, 1992)
DI Career: 115-53 (fourth season)
at UM: 115-53 (fourth season)

vs Pittsburgh: 5-4

Friday: So LHP Carson Palmquist (6-2, 3.74 ERA)
Saturday: Fr RHP Karson Ligon (4-2, 3.57 ERA)
Sunday: So RHP Alejandro Rosario (1-1, 7.22 ERA)

# PITTSBURGH 21-14, 9-8 ACC

**2021:** 23-20, 16-17 ACC (sixth place, Coastal) **Last Game:** April 20, 2022 (Pittsburgh, Pa.)

3-2 loss, vs West Virginia

Head Coach: Mike Bell (Florida State, 1996)
DI Career: 75-74 (fourth season)
75-74 (fourth season)

vs Miami: 4-5

Friday: Sr RHP Matt Gilbertson (6-2, 3.20 ERA)
Saturday: So RHP Logan Evans (3-4, 6.85 ERA)
Sunday: Jr RHP Billy Corcoran (5-2, 3.29 ERA)

Twitter: @Pitt\_BASE



# **GAMES 38-40**

## CORAL GABLES, Fla. (Alex Rodriguez Park at Mark Light Field)



# 5 MIAMI HURRICANES (29-8, 14-4 ACC)

**Head Coach:** Gino DiMare (Miami, 1992)

Career Division I Record: 115-53 (fourth season) | Record at Miami: 115-53 (fourth season)

Patt vs

# PITTSBURGH PANTHERS (21-14, 9-8 ACC)

**Head Coach:** Mike Bell (Florida State, 1996)

Career Division I Record: 75-74 (fourth season) | Record at Pittsburgh: 75-74 (fourth season)


# **WEEKEND STORYLINES & NEWS**

- · No. 5 Miami, which has won 16 of its last 18 games, welcomes the Pittsburgh Panthers to Coral Gables for a three-game set.
- The Hurricanes leads the all-time series over the Panthers, 23-7, including a 16-2 advantage at Mark Light Field.
- Miami southpaw Carson Palmquist (6-2, 3.74 ERA) opposes Pitt righty Matt Gilbertson (1-3, 7.58 ERA) in the series opener.
- Prior to Saturday's game, the Hurricanes will celebrate the 40th anniversary of the 1982 national champion team, the first of four national championships in program history. 1982 CWS MVP Danny Smith will throw out the ceremonial first pitch.
- The Canes are a consensus top-six team for the second straight week, checking in as high as No. 4 by Collegiate Baseball.
- UM is off to its best 37-game start since 2016 and top-ACC start since 2008. Both years, UM made the College World Series.
- The Hurricanes are one of only two teams in the country with 14 conference victories, joined alongside No. 1 Tennessee.
- Miami leads the nation with 10 top-25 wins, highlighted by a sweep of No. 3 Virginia at Mark Light Field (April 8-10).
- The Hurricanes, who posted a 33-21 mark a year ago, added the No.1 recruiting class in the ACC, according to *Baseball America*, to a group of 15 returning players from a 2021 team that earned the 47th postseason appearance in UM history.
- Miami has qualified for the College World Series **25 times** the second-most of any program nationwide, trailing only Texas (37). The Hurricanes' **four national championships** (1982, 1985, 1999, 2001) are tied for fifth-most all-time.

# **PROJECTED STARTERS**







Saturday: RHP **Karson Ligon** 4-2, 3.57 ERA



Sunday: RHP **Alejandro Rosario** 1-1, 7.22 ERA

POTENTIAL STARTING LINEUP											
Pos.	#	Player	AVG	AB	R	Н	2B	3B	HR	RBI	SB-SBA
C	4	Maxwell Romero Jr.	.231	134	22	31	8	0	6	35	0-0
1B	2	CJ Kayfus	.390	141	40	55	10	1	4	36	13-16
2B	16	Henry Wallen	.263	19	3	5	1	0	0	3	0-0
SS	19	Dominic Pitelli	.308	143	26	44	7	0	6	36	8-9
3B	35	Yohandy Morales	.326	138	33	45	11	2	7	31	3-3
LF	45	Edgardo Villegas	.301	113	25	34	10	0	5	28	3-3
CF	7	Jacob Burke	.354	130	39	46	6	2	6	35	6-7
RF	13	Mike Rosario	.246	57	10	14	1	1	0	3	0-0
DH	9	Zach Levenson	.273	66	14	18	1	0	3	9	0-0
C	61	Carlos Perez	.167	30	2	5	2	0	1	3	0-0
C	34	JD Jones	.357	14	6	5	0	0	0	1	0-0
IF	0	Dorian Gonzalez Jr.	.264	106	27	28	7	0	2	15	1-2
IF	28	Ariel Garcia	.217	23	3	5	0	0	0	1	0-0
OF	53	Gaby Gutierrez	.233	43	9	10	1	0	1	5	0-0
OF	39	Jacoby Long	.263	38	10	10	1	0	1	5	6-6
OF	51	Renzo Gonzalez	.176	34	7	6	1	0	0	1	0-0



EBRUAR'	Y (7-1)		
DATE		OPPONENT	
EB. 18	FRIDAY	TOWSON	W, 10-8
EB. 19	SATURDAY	TOWSON (Game 1)	W, 11-2
EB. 19	SATURDAY	TOWSON (Game 2)	W, 13-2 W, 11-1
EB. 20	SUNDAY	TOWSON	W, 11-1
EB. 23	WEDNESDAY	FAU	W, 9-1
EB. 25	FRIDAY	HARVARD	W, 9-1 L, 6-11
EB. 26	SATURDAY	HARVARD	W, 2-1
EB. 27	SATURDAY SATURDAY SUNDAY WEDNESDAY FRIDAY SATURDAY SUNDAY	HARVARD	W, 10-0
MARCH (1			
ATE	DAY	OPPONENT	
IAR. 4	FRIDAY	FI ORIDA	W 5-2
MAR. 5	SATURDAY	FLORIDA	L, 1-8
IAR. 6	SUNDAY	FLORIDA@	L, 3-11
lar 8	Tuesday	at FIU	W. 12-5
AR. 11	FRIDAY	ROSTON COLLEGE*@	1 12-11
AR 12	SATURDAY	BOSTON COLLEGE*	W 11-3
AD 12	CHINDAY	BOSTON COLLEGE*	W, 11-3
AK. 13	Madagaday	BUSTUN CULLEGE	VV, 12-2
ar. 16	Wednesday	at UCF	L, 5-10
ar. 18	Friday	at Clemson	W, 11-4
ar. 19	Saturday	at Clemson*	W, 4-1
ar. 20	Sunday	at Clemson*	L, 5-20
ar. 23	Wednesday	at FAU	W, 7-1
AR. 25	FRIDAY	NORTH CAROLINA*#	W. 8-5
AR 26	SATURDAY	NORTH CAROLINA*	W 7-3
IAR 27	CINDAY	NORTH CAROLINA*#	W 3-2 (14 inn
lar. 30	Wednesday	FLORIDA FLORIDA FLORIDA@ at FIU BOSTON COLLEGE*@ BOSTON COLLEGE* @ BOSTON COLLEGE* at UCF at Clemson* at Clemson* at Clemson* at FAU NORTH CAROLINA*# NORTH CAROLINA*# at FGCU	W. 11-7
			**, ** *
APRIL (11- ATE		OPPONENT	TIME / RESULT
^r 1	Eriday	OPPONENT at Duke*	M/ A 1
pr. i	Friday	at Duke* at Duke* at Duke* FGCU FIU	VV, 4-1
pr. 1 pr. 2 pr. 3	Saturday Sunday	at Duke	VV, 4-3
pr. 3	Sunday	at Duke*	W, 11-3
PR. 5	TUESDAY	FGCU	W, 5-2
PR. 6	TUESDAY WEDNESDAY FRIDAY SATURDAY	at Duke* at Duke* at Duke* FGCU FIU VIRGINIA*@ VIRGINIA* VIRGINIA* FAU  **Virginia Took*	W, 17-1
PR. 8	FRIDAY	VIRGINIA*@	W, 6-2
PR. 9	SATURDAY	VIRGINIA*	W. 5-4
PR. 9 PR. 10	SUNDAY	VIRGINIA*	W. 15-5
DD 12	THESDAY	FAU	W 7-6
nr 1/	Thursday	ot Virginia Toch*	L, 5-12
ρι. 14 15	Trida.	at Viigiilla 15011	L, U-12
pr. 15	Friday	at viiginia recir	L, 2-13
pr. 14 pr. 15 pr. 16 PR. 19	Friday Saturday TUESDAY FRIDAY	at Virginia Tech* at Virginia Tech* at Virginia Tech* BETHUNE-COOKMAN	VV, 8-5
PR. 19	TUESDAY	BETHUNE-COOKMAN	W, 9-0
ער אין	FRIII)AY	PITTSBURGH*	7 p.m.
PR. 23	SATURDAY	PITTSBURGH*	7 p.m.
PR. 24	SUNDAY	PITTSBURGH*	1 p.m.
PR. 26	TUESDAY	STETSON	6 p.m.
pr. 29	Friday	at Georgia Tech*	6 p.m.
pr. 30	Saturday	at Georgia Tech*%	4 p.m.
IAY (0-0)			
ATE	DAY	OPPONENT	TIME / RESUL
ay 1	Sunday	at Georgia Tech*	1 p.m.
AY 6	FRIDAY	NORTH DAKOTA STATE	7 p.m.
AY 7	SATURDAY	NORTH DAKOTA STATE	7 p.m.
AY 8	SUNDAY	NORTH DAKOTA STATE	
			1 p.m.
AY 11	WEDNESDAY	UCF	6 p.m.
ay 13	Friday	at Florida State*	7 p.m.
ay 14	Saturday	at Florida State*@	7 p.m.
ay 15	Sunday	at Florida State*\$	12 p.m.
AY 17	TUESĎAY	FGCU	6 p.m.
AY 19	THURSDAY	NOTRE DAME*	7 p.m.
AY 20	FRIDAY	NOTRE DAME*	7 p.m.
MAY 21	SATURDAY	NOTRE DAME*	
lay 24-29		ACC Tournament	1 p.m. TBA
lay 24-20	Tuesuay-Gunday	AOO IOUITIAMICIIL	חטו
		Light Field in Coral Gables, Fla.	
indicates At	tlantic Coast Conference g		
		ACC Network	
indicates g	game will be televised on a		
indicates g	game will be televised on a mes will be televised on		
indicates g ndicates ga		Regional Sports Network	
indicates g indicates ga indicates ga	ames will be televised on	Regional Sports Network ESPN2	



Location

Enrollment	19,096
Founded	1925
Nickname	Hurricanes
Colors	Orange (PMS 1665), Green (PMS 3435) and White
President	Dr. Julio Frenk
Athletics Director	Dan Radakovich
Conference	Atlantic Coast Conference
Stadium / Capacity	Alex Rodriguez Park at Mark Light Field / 3,552
Ticket Office Phone	305-284-2263

Coral Gables, Fla.

# **BASEBALL COACHING / SUPPORT STAFF**

Head Coach	Gino DiMare
Record at Miami	115-53 (fourth season)
Career Overall Record	115-53 (fourth season)

Associate Head Coach / Pitching

Assis. Coach / Recruiting / Catchers
Assistant Coach / Infielders

J.D. Arteaga (Miami '02)
Norberto Lopez (Nova Southeastern '99)
Brandon Brewer (West Florida '11)

Strength & Conditioning CoachH.R. Powell (Montclair State '13)Athletic Trainer/Physical TherapistJulian Rivera (Ithaca College '13)Director of Baseball Operations / CampsRobert "G.M." McDaniel (FIU '03)Director of Player DevelopmentJonathan Anderson (Duke '07)Administrative AssistantLiliana Macias (FIU '93)

# **PROGRAM HISTORY**

First Year of Baseball	1940
All-Time Program Record	2,714-1,135-18 (.704)
College World Series Appearances / Last	25 / 2016
College World Series Record	48-42 (.533)
NCAA Regional Appearances / Last	47 / 2021
NCAA Regional Record	129-50 (.721)
NCAA Super Regional Appearances / Last	12 / 2016
NCAA Super Regional Record	18-11 (.621)
Last Postseason Opponent	South Alabama / 2021
C : 11 D :	1 F: 1 (C : : : : : : : : : )

Gainesville Regional Final (Gainesville, Fla.) **Result**Lost, 2-7

# **POSTSEASON HISTORY**

National Championships: 4 (1982, 1985, 1999, 2001)

**College World Series Appearances: 25** (1974, 1978, 1979, 1980, 1981, 1982, 1984, 1985, 1986, 1988, 1989, 1992, 1994, 1995, 1996, 1997, 1998, 1999, 2001, 2003, 2004, 2006, 2008, 2015, 2016)

**Super Regional Appearances: 12** (1999, 2000, 2001, 2002, 2003, 2004, 2005, 2006, 2008, 2010, 2015, 2016)

**Super Regional Titles: 8** (1999, 2001, 2003, 2004, 2006, 2008, 2015, 2016)

**NCAA Regional Appearances: 47** (1971, 1973, 1974, 1975, 1976, 1977, 1978, 1979, 1980, 1981, 1982, 1983, 1984, 1985, 1986, 1987, 1988, 1989, 1990, 1991, 1992, 1993, 1994, 1995, 1996, 1997, 1998, 1999, 2000, 2001, 2002, 2003, 2004, 2005, 2006, 2007, 2008, 2009, 2010, 2011, 2012, 2013, 2014, 2015, 2016, 2019, 2021)


**NCAA Regional Titles: 29** (1974, 1978, 1979, 1980, 1981, 1982, 1984, 1985, 1986, 1988, 1989, 1992, 1994, 1995, 1996, 1997, 1998, 1999, 2001, 2002, 2003, 2004, 2005, 2006, 2008, 2010, 2015, 2016)



^ indicates game will be carried on 990 AM WMYM All games carried on WVUM 90.5 FM

All non-linear home games will be televised on ACC Network Extra







# **2022 UNIVERSITY OF MIAMI BASEBALL ROSTER**

NO	. NAME	POS.	в/т	HT.	WT.	YR.	CL.	HOMETOWN / PREVIOUS SCHOOL
0	Dorian Gonzalez Jr.	INF	L/R	5-9	188	<u>YR.</u> 1	Fr.	Miami, Fla. / Belen Jesuit
2	CJ Kayfus	INF	L/L	6-0	188	2	So.	Wellington, Fla. / Palm Beach Central
4	Maxwell Romero Jr.	C	L/R	6-1	218	3	Jr.	Miramar. Fla. / Pembroke Pines Charter // Vanderbilt
7	Jacob Burke	OF	R/R	6-1	208	3	So.	St. Francisville, La. / University // Southeastern Louisiana
9	Zach Levenson	OF	R/R	6-2	210	2	Fr.	Oviedo, Fla. / Lake Howell / Seminole State College of Florida
10	JP Gates	LHP	L/L	6-2	233	4	Jr.	Brooksville, Fla. / Nature Coast
13	Mike Rosario	OF	L/L	6-1	209	4	Jr.	Newberry, Fla. / Hatcholz // St. Johns River State
14	Carson Palmquist	LHP	L/L	6-3	185	3	So.	Fort Myers, Fla. / Riverdale
16	Henry Wallen	INF	L/R	6-0	188	3	Fr.	Miami, Fla. / South Dade // Miami Dade College
17	Rafe Schlesinger	LHP	L/L	6-3	199	1	Fr.	Holbrook, N.Y. / Sachem East
18	Alex McFarlane	RHP	R/R	6-4	215	3	So.	St. Thomas, U.S. Virgin Islands / Habersham Central
19	Dominic Pitelli	INF	L/R	5-11	175	2	So.	Miami, Fla. / Doral Academy
21	Andrew Walters	RHP	R/R	6-4	220	3	So.	Palm Bay, Fla. / Bayside // Eastern Florida State
22	Anthony Arguelles	RHP	R/R	5-10	195	4	Jr.	Miami, Fla. / Columbus // Santa Fe College
24	Alejandro Rosario	RHP	R/R	6-1	184	2	So.	Miami, Fla. / Miami Christian
28	Ariel Garcia	INF	R/R	6-2	195	1	Fr.	Homestead, Fla. / Columbus
30	Karson Ligon	RHP	R/R	6-1	208	1	Fr.	Sarasota, Fla. / Riverview
31	Gage Ziehl	RHP	R/R	6-0	212	1	Fr.	Macedon, N.Y. / Penfield
32	Ronaldo Gallo	RHP	R/R	6-6	176	3	So.	Miami, Fla. / Miami Southridge // FGCU
34	JD Jones	С	R/R	6-0	208	1	Fr.	Boulder, Colo. / Fairview
35	Yohandy Morales	INF	R/R	6-4	208	2	So.	Miami, Fla. / Braddock
36	David Rossow	RHP	R/R	6-3	210	1	Fr.	Boca Raton, Fla. / Cadrinal Gibbons
39	Jacoby Long	OF	R/R	6-1	183	2	So.	Palm Beach Gardens, Fla. / Dwyer
44	Matt Raudelunas	LHP	L/L	6-2	208	5	R-Jr.	Madison, N.J. / Madison // St. John Fisher College
45	Edgardo Villegas	OF	L/L	5-8	185	1	Fr.	Vega Alta, Puerto Rico / Doral Acaemy
49	Alejandro Torres	RHP	R/R	6-1	238	3	So.	Miami, Fla. / Belen Jesuit / FIU
51	Renzo Gonzalez	OF/INF	L/L	5-11	198	1	Fr.	Miami, Fla. / Doral Academy
52	Jake Garland	RHP	R/R	6-5	236	3	So.	Jupiter, Fla. / Jupiter
53	Jordan Dubberly	RHP	R/R	6-1	198	5	R-Jr.	Hazlehurst, Ga. / Jefferson Davis // Georgia // St. Johns River State
55	Gaby Gutierrez	OF	R/R	5-10	212	1	Fr.	Miami, Fla. / Doral Academy
61	Carlos Perez	С	R/R	6-1	200	2	So.	Miami, Fla. / Florida Christian
99	Lorenzo Carrier	OF	R/R	6-5	218	1	Fr.	Bear, Del. / Appoquinimink

### **COACHING STAFF**

Head Coach: 6 Gino DiMare (Fourth season, 23rd season at Miami, Miami '92) Associate Head Coach / Pitching: 33 J.D. Arteaga (20th season, Miami '97)

Assistant Coach / Recruiting Coordinator / Catchers / Hitters: 8 Norberto Lopez (Seventh season, Nova Southeastern '99)

Assistant Coach / Infielders: 47 Brandon Brewer (First season, West Florida '11)

#### **SUPPORT STAFF**

Director of Baseball Operations: Robert "GM" McDaniel (22nd season, FIU '03)
Director of Player Development: Jonathan Anderson (Third season, Duke, '07)
Strength and Conditioning Coach: H.R. Powell (Seventh season, Montclair State '13)
Athletic Trainer/Physical Therapist: Julian Rivera (Fifth season, Ithaca College '13)

Administrative Assistant: Liliana Macias (Ninth season, FIU '93) Athletic Communications: Josh White (First season, Miami '20)

### **PRONUNCIATION GUIDE**

**PLAYERS** 

0 Dorian Gonzalez Jr. - door-ree-un

2 CJ Kayfus - KAY-fuss 16 Henry Wallen - WALL-in

17 Rafe Schlesinger - Rhymes with Safe SLESS-injure

18 Alex McFarlane - Mick-FAR-Lin 19 Dominic Pitelli - pih-TELL-ee 22 Anthony Arguelles - Arr-GWAY-yez

28 Ariel Garcia - AIR-ee-uhl 30 Karson Ligon - Lig-un 31 Gage Ziehl - Rhymes with Rage Teal

32 Ronaldo Gallo - gah-YO

35 Yohandy Morales - Yo-AHN-dee mor-AH-less

36 David Rossow - Ros-so

44 Matt Raudelunas - RAW-de-lunas

45 Edgardo Villegas - ed-GAHR-do Vee-YAH-gas

53 Jordan Dubberly - DUBB-err-lee 61 Carlos Perez - CAR-los PEHR-ess COACHES

6 Gino DiMare - dih-MARR-ee

8 Norberto Lopez - Nor-BEAR-toe LOW-pez

33 J.D. Arteaga - are-tee-AH-guh









# **GINO DIMARE**

# HEAD COACH

#### THE HURRICANES' SKIPPER

UM Associate Head Coach 2011-2018 UM Assistant Head Coach 2008 UM Assistant Coach 1998-2007 UM Outfielder 1989-92



Gino DiMare became the ninth head baseball coach in University of Miami history, elevating to the helm of the program prior to the 2019 season.

DiMare previously served as associate head coach in charge of hitting, as well as the baseball program's ecruiting coordinator. Overall, 2021 marked DiMare's 22nd year as a member of the Hurricanes baseball staff. DiMare rejoined the University of Miami baseball program after three years away from the program in 2011. Prior to his exit in 2008, DiMare served as the Canes recruiting coordinator and hitting coach over his final nine seasons. He held the title of assistant head coach during the 2008 season – a year the Canes won the Atlantic Coast Conference championship before advancing to the College World Series.

In 2021, the Hurricanes returned to the postseason for the second time under DiMare's leadership. In a year that began with a series victory at preseason No. 1 Florida, Miami finished the regular season second in the ACC Coastal and traveled to the Gainesville Regional.

Lefty Carson Palmquist was a consensus All-American and earned first-team honors from the NCBWA and Perfect Game. Palmquist headlined Miami's four All-ACC selections with a first-team pick, while catcher Adrian Del Castillo, outfielder Christian Del Castillo and infielder Anthony Vilar were picked for the second team. Palmquist and nfielder Yohandy Morales were selected to the ACC All-Freshman team, while Palmquist, Morales and right-hander Alejandro Rosario earned Freshman All-America honors.

After the season, Adrian Del Castillo (2nd round, Arizona), Jake Smith (6th round, LA Angels) and Anthony Vilar 15th round, San Diego) were all selected in the MLB Draft and right-hander Daniel Federman signed a free agent contract with the Baltimore Orioles.

Miami proved to be one of the top teams in the country during a shortened 2020 season. The Canes went 12-4 and finished the season ranked as high as No. 5 by Baseball America and in the top 15 of all six major polls. A preseason pick to win the ACC Coastal, Miami went 3-0 in conference play before the COVID-19 pandemic ended the season prematurely.

The 2020 Hurricanes featured a pair of All-Americans, as standout right-handed pitchers Brian Van Belle and Chris McMahon were both selected to Collegiate Baseball's All-America Second Team.

After the season, three Hurricanes were selected in the MLB First-Year Player Draft. Sophomore right-hander Slade Cecconi was taken with the 33rd overall pick by the Arizona Diamondbacks, becoming the 29th Hurricane to be selected in the first round of an MLB Draft. McMahon, a junior right-hander, went in the second round to the Colorado Rockies and junior shortstop Freddy Zamora was taken in the second round by the Milwaukee Brewers

With three players drafted, Miami tied Mississippi State and Texas A&M with the most selections among the top 60 picks in the 2020 MLB Draft. Van Belle and fellow right-hander Tyler Keysor signed free agent contracts following the shortened five-round MLB Draft, joining the Red Sox and Reds organizations, respectively.

Miami had an impressive first season under his tutelage, winning 41 games and returning to the NCAA postseason for the first time since 2016. The Canes earned the 46th postseason berth in program history and reached the Starkville Regional final before falling to No. 6 Mississippi State. The Hurricanes went 18-12 in ACC play in 2019, winning seven conference series and turning in their best conference record since 2016.

Four Canes were named All-ACC, as redshirt sophomore Michael Amditis, freshman Adrian Del Castillo and redshirt junior Brian Van Belle were selected to the All-ACC Second Team, while sophomore Raymond Gil was named to the All-ACC Third Team. Del Castillo was also one of 12 players picked for the 2019 ACC All-Freshman Team and earned Freshman All-America honors from Baseball America, D1 Baseball, Collegiate Basebali Newspaper and Perfect Game.

The 2019 Canes hit an ACC-best 85 home runs on the season, the most since Miami hit 106 in 2010. First baseman Alex Toral smashed a conference-leading 24 home runs on the season that ranked third in Division I and moved him into a tie with Yonder Alonso for the second-most home runs by a Hurricane in a single season.

Twelve different Hurricanes hit at least one home run in 2019, sparking an explosion of power from the Miami bats that matched the 2018 season home run total of 23 after just 15 games in 2019. The Canes' 85 homers were more than the combined team home run total of 58 from the previous two seasons (35 in 2017 and 23 in 2018).

The Hurricanes qualified for their second straight College World Series berth and 25th in program history in 2016. Under DiMare's guidance as hitting coach, five field players (Zack Collins – first round, Willie Abreu – sixth round, Brandon Lopez – 10th round, Jacob Heyward – 18th round, Johnny Ruiz – 28th round) were selected in the 2016 MLB First-Year Player Draft. Collins was named a first-team All-American by several publications, and became Miami's first first-round draft pick since Yasmani Grandal in 2010 when he was selected by the Chicago White Sox with the No. 10 overall pick.

In 2015, DiMare guided the Hurricanes to the No. 1 national ranking in offense. Miami scored 547 runs over the season, which ranked first nationally at an average of 8.16 runs per game. Miami's offense, which ranked No. 7 nationally in batting average (.307) and No. 2 in on-base percentage (.417), led the way to the team's 24th College World Series appearance in program history and second straight ACC Coastal Division title.



DiMare's impact on the program was felt immediately upon his return in 2012, as the first recruiting class under his watch was ranked among the top 10 by two national publications. Miami's incoming 2012 freshman class was ranked No. 10 by Baseball America, its first top-10 ranking from BA since 2006, and No. 9 by Collegiate Baseball. One of those newcomers, third baseman David Thompson, earned Freshman All-America honors from Perfect Game following the conclusion of the 2013 season.

Previously, DiMare helped recruit and coach players such as Yonder Alonso, Ryan Braun, Jon Jay, Gaby Sanchez, Danny Valencia and Jemile Weeks - all of whom have reached the big leagues in recent years. DiMare's accomplishments on the recruiting scene during his nine years in the capacity of recruiting coordinator are as impressive as the Hurricanes' annual postseason results. His 2001 class was rated among the top five nationally and his 2003 class was ranked among the top 15 nationally.

UM's 2008 recruiting class, which was targeted primarily by DiMare, was ranked second Collegiate Baseball and fifth by Baseball America prior to the 2007 season. That includes raun, the 2005 ACC Player of the Year and Cesar Carrillo, the ACC's Pitcher of the Year that same season. Braun and Carrillo were also Miami's two first-round draft picks in 2005. DiMare has also kept Florida's top talent home, including 2006 first-round pick Chris Perez (Holmes Beach) and second-round pick Jay (Miami).

DiMare's offensive teams also proved to be some of the best in the history of the Hurricanes program. UMiami's offense ranked among the top 10 in school history in eight of DiMare's nine seasons as the club's hitting instructor. The 2005 team hit .321, the seventhbest team batting average in school history and the 2004 squad finished the season with a .330 batting average, which ranks fourth in school history. UM's .310 average in 2006 was only bested by five teams that were not under the guidance of DiMare, dating back 62 years.

The 1999 Hurricanes posted the third-best batting average in school history with a .333 mark, while the 2000 team finished with a .323 batting average that ranks sixth all time. liami batted .315 in 2003 and .314 in 2002 (10th). The 2008 team that advanced to the College World Series and spent much of the season atop the national collegiate baseball polls finished the year hitting at a school eighth-best .320 average, while also ranking tied for second in home runs (106), fourth in slugging percentage (.541), eighth in total bases (1,202) and RBI (517), tied for ninth in doubles (135) and 10th in hits (711).

DiMare has long been associated with the Miami baseball program. First, he was a fan as a kid growing up in South Florida. Then, DiMare was a player for the Hurricanes following a stellar career at Miami Westminster Christian. He was a standout outfielder for the Canes from 1989-92, with a career batting average of .290. He currently ranks among UM's leaders in career games played (243), career stolen bases (93) and total sacrifices (36). In 1991, DiMare led the Hurricanes with a .353 batting average.

Following his career in Coral Gables, he was signed as a free agent by the Boston Red ox. He played the 1992-93 seasons in the Red Sox minor league system in Winter Haven and Ft. Lauderdale. Upon returning to Miami, DiMare spent the 1996 season as an assistant coach at Westminster - the 1996 High School National Champions. DiMare then returned to UM in 1997 and was a volunteer coach for three seasons, in charge of outfielders and

DiMare currently resides in Miami with his wife, Denise, and four daughters: Nicolette, Gianna, Giselle and Gina







RUNS

# **WEEKEND NEWS & NOTES**

# **MIAMI WELCOMES PITT TO THE LIGHT**

- No. 5 Miami, which has won 16 of its last 18 games, hosts a hot Pittsburgh Panthers team to Mark Light Field.
- The Hurricanes are 23-7 all-time against the Panthers, including a 16-2 advantage in Coral Gables.
- Meanwhile, Pitt has won four consecutive ACC sets, highlighted by a series victory over then-No. 5 Virginia.
- The Hurricanes send left-hander **Carson Palmquist** (6-2, 3.74 ERA) to the hill opposite Pitt righty **Matt Gilbertson** (6-2, 3.20 ERA in the series opener.

# PARTY LIKE IT'S 1982!

- Prior to Saturday's game, the Hurricanes will celebrate the 40th anniversary of the 1982 national championship team.
- The 1982 team was the first Miami team to win a national championship in a major sport and the first baseball national title for any school in the southeastern United States.
- Miami also made national news in 1982 with a phantom pickoff play that changed the momentum of the game, but also the entire series.
- The "Grand Illusion" play has been ranked by ESPN as one of the top-10 best trick plays of all time.
- The Hurricanes captured the school's first title on June 12 when they defeated Wichita State, 9-3.

# **HURRICANES BLANK WILDCATS**

- Behind a strong start from right-hander Jake Garland, Miami recorded its second shutout of the season, beating the Bethune Cookman Wildcats, 9-0. Tuesday evening.
- Garland set the tone for the Hurricanes, striking out seven across seven shutdown innings.
- Righties Alex McFarlane and Anthony Arguelles picked up where the captain left off, teaming up to pitch two scoreless frames.
- First baseman **CJ Kayfus** led the offensive charge, tallying three hits and three RBI, while sophomores Jacob Burke and Dominic Pitelli each notched a trio of knocks.

## ONE OF THE BEST IN THE NATION

- After sweeping three straight ACC series for the first time since 2014, the Hurricanes were ranked as a consensus top-three team.
- Following its first conference series loss of the year, Miami is a consensus top-six team.
- The Hurricanes check in as high as No. 4 by *Collegaite Baseball*, while Miami is No. 5 by Baseball America, D1 Baseball, NCBWA and the USA Today Coaches Poll and No. 6 by Perfect Game.

# DON'T STOP THE ROCK

- The Miami Hurricanes are off to their best 37-game start since 2016 and ACC start since 2008. Both seasons, Miami qualified for the College World Series.
- Prior to dropping the series opener to the Hokies, the Hurricanes' 14-game winning streak was the program's longest in eight seasons.
- Miami is one of only two teams in the nation with 14 wins in conference play, joined alongside unanimous No. 1 Tennessee.
- Miami's sweep over No. 3 Virginia marks the Hurricanes' first sweep over a top-three team since 2012.

# **2022 ACC PRESEASON POLL**

# Atlantic Division

1. Florida State (8) - 88 2. NC State (1) - 76

3. Notre Dame (3) - 70

4. Louisville (2) - 64

5. Clemson - 43

6. Wake Forest - 35 7. Boston College - 16

# **Coastal Division**

1. Georgia Tech (8) - 91

2. Virginia (5) - 77

3. Miami (1) - 71

4. Duke - 60 5. North Carolina - 44

6. Virginia Tech - 25

7. Pittsburgh - 24

# **Overall Champion:**

Florida State

# **ACC YEAR-BY-YEAR RECORDS**

2021	20-15	Second Place, Coastal
2020	3-0	First Place, Coastal*
2019	18-12	Second Place, Coastal
2018	16-13	Third Place, Coastal
2017	16-13	Third Place, Coastal
2016	21-7	First Place, Coastal
2015	22-8	First Place, Coastal
2014	24-6	First Place, Coastal
2013	14-16	Fifth Place, Coastal
2012	16-14	Third Place, Coastal
2011	19-10	Fourth Place, Coastal
2010	20-10	Third Place, Coastal
2009	18-12	Third Place, Coastal
2008	23-5	First Place, Coastal
2007	17-13	Third Place, Coastal
2006	17-13	Fourth Place, Coastal
2005	19-10-1	Third Place, ACC#
# no	Atlantic	/ Coastal division split

# LAST TEN MATCHUPS (Miami, 6-4)

season shortened due to COVID-19

4/11/21	Miami 5, Pitt 12 (Pittsburgh)
4/10/21	Miami 4, Pitt 6 (Pittsburgh)
4/9/21	Miami 6, Pitt 12 (Pittsburgh)
3/8/20	Pitt 2, Miami 14 (Coral Gables)
3/7/20	Pitt 0, Miami 5 (Coral Gables)
3/6/20	Pitt 4, Miami 5 [11] (Coral Gables)
3/31/19	Miami 5, Pitt 3 (Pittsburgh)
3/30/19	Miami 10, Pitt 11 (Pittsburgh)
3/29/19	Miami 13, Pitt 10 (Pittsburgh)
4/21/18	Pitt 0, Miami 3 (Coral Gables)

# **HOME RUN TRACKER (44)** PLAYER

DATE OPP.

DAIL	UPP.	PLATER	KUN2	INNING
2/18	Towson	Pitelli	solo	B-2
2/18	Towson	Burke	solo	B-5
2/19	Towson-1	Gonzalez Jr.	solo	B-2
2/19	Towson-1	Carrier	2-R	B-6
2/19	Towson-1	Levenson	2-R	B-8
2/19	Towson-2	Morales	solo	B-5
2/20	Towson	Carrier	GS	B-2
2/20	Towson	Romero Jr.	3-R	B-3
2/23	FAU	Long	2-R	B-7
2/27	Harvard	Burke	3-R	B-1
2/27	Harvard	Kayfus	solo	B-3
2/27	Harvard	Perez	solo	B-6
3/4	Florida	Morales	2-R	B-4
3/5	FIU	Romero Jr.	3-R	T-7
3/11	Boston College		solo	B-2
3/11	Boston College	Villegas	2-R	B-7
3/12	Boston College	Pitelli	solo	B-3
3/16	UCF	Levenson	solo	T-2
3/16	UCF	Kayfus	GS	T-9
3/19	Clemson	Burke	solo	T-2
3/20	Clemson	Morales	3-R	T-7
3/23	FAU	Romero Jr.	2-R	T-9
3/25	North Carolina	Gonzalez Jr.	solo	B-2
3/25	North Carolina	Morales	3-R	B-6
3/30	FGCU	Romero Jr.	3-R	T-3
4/1	Duke	Pitelli	GS	T-8
4/2	Duke	Morales	solo	T-6
4/2	Duke	Burke	solo	T-6
4/3	Duke	Pitelli	GS	T-1
4/6	FIU	Villegas	solo	B-1
4/6	FIU	Pitelli	2-R	B-2
4/6	FIU	Villegas	3-R	B-2
4/6	FIU	Kayfus	3-R	B-4
4/8	Virginia	Romero Jr.	solo	B-2
4/8	Virginia	Morales	2-R	B-3
4/8	Virginia	Gutierrez	solo	B-5
4/9	Virginia	Burke	2-R	B-3
4/9	Virginia	Levenson	solo	B-4
4/9	Virginia	Morales	solo	B-7
4/10	Virginia	Villegas	3-R	B-3
4/13	Virginia Tech	Villegas	solo	T-5
4/13	Virginia Tech	Romero Jr.	solo	T-8
4/15	Virginia Tech	Burke	solo	T-7
4/15	Virginia Tech	Kayfus	solo	T-9

### GAME-WINNING HIT/DRI

	GAME-W		пп/ке	1
DATE	OPP.	PLAYER	HIT / RBI	INNING
2/18	Towson	Carrier	3B / 1 RBI	B-6
2/19	Towson-1	Morales	2B / 1 RBI	B-3
2/19	Towson-2	Kayfus scored	on WP	B-3
2/20	Towson	Carrier	GS / 4 RBI	B-2
2/23	FAU	Romero Jr.	SF / 1 RBI	B-3
2/26	Harvard	Romero Jr.	2B / 1 RBI	B-5
2/27	Harvard	Gonzalez Jr. s	cored on WP	P B-1
3/4	Florida	Morales	2B / 1 RBI	B-5
3/5	FIU	Romero Jr.	HR / 3 RBI	T-7
3/12	Boston College	Pitelli	SF / 1 RBI	B-4
3/13	Boston College	Kayfus	GO/1RBI	B-4
3/18	Clemson	Villegas	2B / 2 RBI	T-4
3/19	Clemson	Burke scored		T-6
3/23	FAU	Romero Jr.	SF / 1 RBI	T-7
3/25	North Carolina		HR / 3 RBI	B-6
3/26	North Carolina		2B / 2 RBI	B-7
3/27	North Carolina	Gonzalez	1B / 1 RBI	B-14
3/30	FGCU	Levenson	1B / 1 RBI	T-3
4/1	Duke	Pitelli	GS / 4 RBI	T-8
4/2	Duke	Kayfus	1B / 1 RBI	T-7
4/3	Duke	Pitelli	GS / 4 RBI	T-1
4/5	FGCU	Villegas	GO/1RBI	B-2
4/6	FIU	Pitelli	HR / 2 RBI	B-2
4/8	Virginia	Morales	HR / 3 RBI	B-3
4/9	Virginia	Morales	HR/1RBI	B-7
4/10	Virginia	Kayfus	1B / 1 RBI	B-4
4/12	FAU	Burke	1B / 1 RBI	B-8
4/15	Virginia Tech	Pitelli	2B / 3 RBI	T-5
4/19	B-CU	Morales	SF / 1 RBI	B-1



# U

# **WEEKEND NEWS & NOTES**

# STAY GOLDEN, ROOKIE

- Freshman right-hander **Karson Ligon** was among the 44 players named to the Golden Spikes Award midseason watch list, as announced by USA Baseball.
- Miami has had seven different players named to the midseason Golden Spikes Award watch list since 2008.
- Peter O'Brien (2012), Bryan Radziewski (2013) and David Thompson (2015), Zack Collins (2016), Bryan Garcia (2016) and Adrian Del Castillo (2021), preceded Ligon as midseason picks.
- Ligon paces all ACC freshman with a 3.57 ERA over 45 1/3 innings pitched. The 6-foot-1, 208-pound hurler has held opponents to a .230 batting average, which ranks first among ACC first-years.

# **FIRE ME UP WALT**

- Closer **Andrew Walters** has been one of the best relievers in college baseball this season.
- The 6-foot-4, 220-pound right-hander is tied for first in the country with 12 saves.
- In his second season in the orange and green, Walters has made 16 appearances, pitching 21 2/3 innings without surrendering a run.
- The Palm Bay, Fla., native has a jaw-dropping 13.67 strikeout-to-walk-ratio, punching out 41 hitters and yielding three free passes.
- Walters has allowed only five hits, holding opponents to a .071 batting average.
- As a freshman in 2021, the hurler posted a 1.46 ERA that was lowest among Miami pitchers with at least 10 appearances.
- In his career, Walters has totaled a 0.78 ERA with 77 strikeouts over 46 1/3 innings.

## PITELLI NAMED ACC CO-PLAYER OF THE WEEK

- After a historic weekend, **Dominic Pitelli** earned ACC Co-Player of the Week honors on April 4.
- Pitelli, in the Hurricanes' series sweep at Duke, became the first player in the program's rich 78-year history to smack two grand slams in the same series.
- •The 5-foot-11, 175-pound sophomore clubbed a game-winning grand slam in the eighth inning, propelling Miami to a 4-1 victory over the Blue Devils in the series opener.
- After a two-hit performance in the 4-3 win Saturday, Pitelli jumpstarted the Hurricanes in the series finale, rocketing a first-inning grand slam.
- The shortstop finished Sunday's sweep with a career-high five RBI, sparking an 11-3 rout of the Blue Devils.
- Pitelli went 9-for-18 with two home runs and 10 RBI, posting a .500 on-base percentage and a .944 slugging percentage, leading Miami to a perfect 4-0 week.
- The left-handed hitter is the first Hurricane to garner an ACC weekly honor in 2022.

# **DIMARE WINS 100TH CAREER GAME**

- With a 7-1 victory at FAU on March 23, **Gino DiMare** became the second-fastest head coach to reach 100 wins in Miami Hurricanes baseball history.
- The former standout outfielder and longtime assistant coach reached the triple-digit mark in 151 contests, trailing only **Jim Morris**' impressive 132-game pace.
  - DiMare is 115-53 in four seasons, including 55-31 in ACC play.

# **2022 MIAMI HURRICANES TEAM LEADERS**

# **OFFENSE**

Average: Kayfus (.390)
Games Played: Five Tied (37)
Games Started: Five Tied (37)

At Bats: Pitelli (143) Runs: Kayfus (40) Hits: Kayfus (55)

Doubles: Morales (11)
Triples: Burke/Morales (2)
Home Runs: Morales (7)

Runs Batted In: Kayfus/Pitelli (36) Total Bases: Morales (81)

**Slugging:** Morales (.587)

Walks: Morales (28) On-Base: Kayfus (.494) Steals: Kayfus (13)

# **PITCHING**

ERA: Garland (2.19)
Wins: Garland/Palmquist (6)
Losses: Ligon/Palmquist (2)
Appearances: Ziehl (19)
Starts: Garland/Palmquist (9)
Complete Games: --- (0)
Saves: Walters (12)
Innings: Garland (49.1)
Hits Allowed: Rosario (45)
Runs Allowed: Rosario (30)
Earned Runs Allowed: Rosario (27)
Walks: Palmquist (19)
Strikeouts: Palmquist (70)

Wild Pitches: McFarlane (7)

**B/AVG**: Garland (.227)

# THE LAST TIME A HURRICANE...

Led Off Game with HR...

Back-to-Back Games with Leadoff HR...

Had Six Hits in a Game...

Five Hits...

Two Hits in One Inning...

Hit Three HRs in a Game...

Hit Two HRs in a Game...

Hit Two HRs in One Inning...

Hit Pinch Hit HR... Hit Walk-off HR...

Hit Inside the Park HR...

Hit Grand Slam...

Hit for the Cycle...

Recorded 10 RBI in One Game...

Nine RBI... Eight RBI... Seven RBI... Six RBI...

Threw Complete Game Shutout...
Recorded Back-to-Back CG's...
Recorded CG 1-Hit S/O...
Recorded a Perfect Game...
Recorded a No-Hitter (non-PG)...

Struck Out 10 Batters... Recorded Three-Pitch Inning... Recorded Three Pickoffs in a Game... Jordan Lala (4/27/2021 vs. FGCU)
Charlton Jimerson (6/09/2001, 6/11/2001)
Mark Sobolewski (3/18/2008 vs. Cornell)
Raymond Gil (5/10/2019 at Wake Forest)
CJ Kayfus (3/30/2022 at FGCU)
David Thompson (5/15/2015 vs. Georgia Tech)
Alex Toral (4/16/2021 vs Clemson)
Kevin Brown (3/16/1999 vs. Ohio State)
Carlos Perez (2/27/2022 vs. Harvard)
Alex Toral (3/6/2020 vs. Pittsburgh)
Paco Figueroa (5/8/2005 vs. Jacksonville)
Dominic Pitelli (4/3/2022 at Duke)
Gaby Sanchez (5/2/2003 vs. Pace)


Kevin Brown (5/27/2001 vs. Stetson) David Thompson (5/15/2015 vs. Georgia Tech) Danny Valencia (4/9/2005 vs. Virginia) Michael Burns (3/12/2017 vs. Georgia Tech) Alex Toral (3/23/2021 at FAU)

Jeb Bargfeldt (5/17/2018 vs. Boston College) David Gil (5/12/2000, 5/27/2000) Thomas Woodrey (5/14/2015 vs. Georgia Tech) Javi Salas (3/4/2014 vs. Villanova) Alex Fernandez (3/18/1989 vs. Maine)

Carson Palmquist (4/1/2022 at Duke) Chris Hernandez (6/2/2010 vs. Florida) Brian Walker (3/16/2001 vs. East Carolina)







# **WEEKEND NEWS & NOTES**

# PITCHERS POISED FOR PRODUCTIVE 2022

- A quintet of sophomores anchor the Hurricanes' pitching staff: Jake Garland, Alex McFarlane, Carson Palmquist, Aleiandro Rosario and Andrew Walters.
- Garland made a team-leading 13 starts in his second year in the orange and green. The Jupiter, Fla., native tossed a team-high 68 innings en route to a 6-4 record in 2021.
- McFarlane, who is considered one of the top-pitching prospects in the upcoming MLB First-Year Player Draft, appeared as both a starter and reliever in 2021. The flamethrowing right-hander notched a 2-1 record with a 4.50 ERA in 34 innings pitched last season.
- Palmquist, who finished third in the nation with 14 saves a season ago, made the move into the starting rotation in his third year. The southpaw was tabbed a consensus preseason All-American ahead of the 2022 season after posting a 2.22 ERA and 75 punchouts last year.
- Rosario was a 2021 Perfect Game Freshman All-America second team after totaling 11 starts. In his debut season, the right-hander recorded a 6-4 mark with 55 strikeouts.
- Walters, who is in his first year as the Hurricanes' closer, led Miami with a 1.46 ERA in 2021. The Palm Bay, Fla., native struck out 36 hitters over 24.2 innings and held opponents to a .221 average.

# PALMQUIST ON THE BUMP

- Third-year left-handed pitcher **Carson Palmquist** enters the 2022 season as a unanimous preseason All-American and National Player of the Year candidate.
- Palmquist, who led the Hurricanes with 75 strikeouts, was one of only two freshmen among the 10 finalists for the 2021 NCBWA Stopper of the Year award after pacing the ACC and finishing third nationally with 14 saves.
- The southpaw collected first-team All-America recognition from NCBWA and Perfect Game, while he received second-team honors from Baseball America, D1 Baseball and Collegiate Baseball.
- The All-ACC First Team selection went 1-1 with a 2.22 ERA and held opponents to a .143 batting average.
- In the shortened 2020 season, Palmquist made eight appearances as a reliever, finishing with a 2.31 ERA. He tallied 15 strikeouts over 11.2 innings.

# WALTERS ON STOPPER OF THE YEAR LIST

- Right-handed pitcher **Andrew Walters** was among the 66 players named to the initial watch list for the 17th Annual National Collegiate Baseball Writers Association Stopper of the Year Award, given to the top relief pitcher in NCAA Division I Baseball.
- Walters notched a 1.46 ERA in his debut season in the orange and green. The Palm Bay, Fla., native racked up 36 strikeouts and held opposing hitters to a .221 batting average over 24.2 innings.
- Bryan Garcia, Miami's all-time saves leader, is the lone Hurricane to win the award, garnering the honor in 2016.

## **USA TODAY COACHES POLL (4/18)**

- 1) Tennessee
- 2) Oregon State
- 3) Arkansas
- 4) Oklahoma State
- 5) Miami
- 6) Southern Miss
- 7) Texas
- 8) Texas Tech
- 9) Virginia\*
- 10) Georgia
- 11) Gonzaga
- Stanford 12)
- Virginia Tech\* 13)
- 14) UCLA
- 15) Notre Dame\*
- 16) Connecticut
- 17) Texas State
- 18) Louisville
- 19) Vanderbilt
- 20) Texas Christian
- 21) Maryland
- 22) Auburn
- 23) Oregon
- 24) Louisiana State
- 25) Dallas Baptist

## **COLLEGIATE BASEBALL** TOP 25 (4/18)

- Tennessee
- 2) Arkansas
- 3) Oklahoma State
- 4) Miami
- 5) Vanderbilt
- 6) Stanford
- 7) Oregon State
- 8) Rutgers
- Texas State 9)
- 10) Oregon
- Louisville 11)
- 12) UCLA
- UC Santa Barbara 13)
- 14) Connecticut
- 15) Southern Mississippi
- 16) Virginia\*
- 17) Notre Dame\*
- 18) Texas
- 19) Arizona
- 20) Georgia
- 21) Auburn
- 22) Texas Christian
- 23) NC State
- 24) Florida State\*
- 25) Central Michigan

# **HURRICANES IN THE RANKINGS**

- Collegiate Baseball Top 25: #4
- Baseball America Top 25: #5
- D1 Baseball Top 25: #5
- NCBWA Top 25: #5
- USA Today Coaches Poll: #5
- Perfect Game Top 25: #6

## **BASEBALL AMERICA TOP 25 (4/18)**

- Tennessee 1)
- 2) Oklahoma State
- 3) Oregon State
- 4) Arkansas
- 5) Miami
- Stanford 6)
- 7) Southern Mississippi
- 8) Virginia\*
- 9) Florida State\*
- 10) Oregon
- Virginia Tech\* 11)
- 12) Gonzaga
- 13) Louisville
- 14) Notre Dame\*
- 15) Texas Christian
- 16) UCLA
- 17) Texas Tech
- 18) Georgia
- 19) Georgia Southern
- 20) Texas
- 21) Texas State
- 22) Maryland
- 23) Auburn
- 24) Wofford
- 25) Dallas Baptist

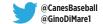
# D1 BASEBALL TOP 25 (4/18)

- 1) Tennessee
- 2) Oregon State
- 3) Oklahoma State
- 4) Arkansas
- 5) Miami
- 6) Southern Miss
- 7) Stanford
- 8) Virginia Tech\*
- 9) Texas Tech
- 10) Texas
- Virginia\* 11)
- 12) Gonzaga
- 13) UCLA
- 14) Georgia
- 15) Connecticut
- 16) Louisville
- 17) Texas State
- 18) Notre Dame\*
- 19) Auburn
- 20) Oregon
- 21) TCU
- 22) LSU 23) Dallas Baptist
- 24) Maryland
- 25) Georgia Southern

\* indicates 2022 opponent







<sup>\*</sup> indicates 2022 opponent

<sup>\*</sup> indicates 2022 opponent

<sup>\*</sup> indicates 2022 opponent

# **WEEKEND NEWS & NOTES**

# PAIR ON BRAGAN AWARD LIST

- Infielder Yohandy Morales and catcher Maxwell Romero Jr. were among the 44 players named to the Bobby Bragan Collegiate Slugger Award Watch List for the 2022 college baseball season.
- The Bobby Bragan Collegiate Slugger Award (BBCSA) presented by SR Bats is based on performance at the plate, academics and personal integrity. The 44 players on the watch list represent 18 conferences around the country, including all five power conferences.
- The BBCSA originally started out in 2017 as an honor going to the top college hitter in Texas. In 2019, the BBCSA expanded becoming a regional award covering Division I programs in Texas. Arkansas, Louisiana, New Mexico and Oklahoma. Last year's winner was Connor Norby from East Carolina University.

# TWO CANES NAMED PRESEASON ALL-AMERICA

- The Hurricanes had two different players selected to a Preseason All-America team in advance of the 2022 season: LHP Carson Palmquist and INF Yohandy Morales.
- Palmguist is the third Hurricane to be named a unanimous preseason All-American in the last 13 years, joining **Zack Collins** and Adrian Del Castillo. Morales looks to build off his stellar Freshman campaign, where he was named a Freshman All-American by Collegiate Baseball.

# WAY TO GO. YOYO

- Yohandy Morales enters the 2022 season as one of the most prolific hitters in the ACC.
- Morales brings his big bat back to the heart of Miami's lineup after pacing the team with 13 doubles, three triples, 11 home runs, 45 RBI. .532 slugging percentage, 44 runs scored and 13-multi RBI games in his debut campaign.
- The All-ACC Freshman Team and *Collegiate Baseball* Freshman All-America selection posted a .284 batting average and .874 OPS in 2021, making 53 starts primarily at third base.
- Morales was named to the All-Gainesville Regional team after leading the Hurricanes with a .444 average, a homer and two RBI.

# **NEW FACES IN NEW PLACES**

- Miami has 18 newcomers on the 2022 roster, with 11 freshmen. four transfers, two JUCO transfers and one graduate transfer joining the 15 returning letterwinners from a year ago.
- Freshmen pitchers Gage Ziehl, Karson Ligon and Rafe Schlesinger and hitters Lorenzo Carrier, Dorian Gonzalez Jr. and **Renzo Gonazlez** figure to play key roles early.
- Graduate transfer Matt Raudelunas, as well as transfers Maxwell Romero Jr., Jacob Burke and Alejandro Torres are expected to contribute from the start of the season.
- Miami's talented recruiting class was ranked first in the ACC, according to Baseball America, which marks the third straight year the Hurricanes have brought in the top class in the conference.

# O CAPTAIN! MY CAPTAIN!

• The University of Miami players and coaches combined to select third-year right-handed pitcher **Jake Garland** and sophomore infielder **Yohandy Morales** as 2022 team captains.

# NCBWA TOP 25 (4/18)

- Tennessee 1)
- 2) Oregon State
- 3) Arkansas
- 4) Oklahoma State
- 5) Miami
- 6) Southern Miss
- 7) Texas
- 8) Stanford
- 9) Texas Tech
- 10) Gonzaga
- Virginia\* 11)
- 12) Georgia
- 13) Connecticut
- Notre Dame\*
- 15) UCLA
- 16) Virginia Tech\*
- 17) Louisville
- 18) Texas State
- 19) Marvland
- 20) Vanderbilt
- 21) TCU
- 22) Oregon
- 23) LSU
- 24) Dallas Baptist
- 25) Auburn
  - \* indicates 2022 opponent

# PERFECT GAME TOP 25 (4/18)

- 1) Tennessee
- 2) Oregon State
- 3) Oklahoma State
- 4) Arkansas
- 5) Southern MIss
- 6) Miami
- 7) Gonzaga
- 8) Connecticut
- 9) Virginia Tech\*
- 10) TCU
- 11) Texas
- 12) Oregon
- 13) Notre Dame\*
- 14) Virginia\*
- 15) Texas Tech
- 16) Grand Canvon
- 17) Florida State\*
- 18) Stanford
- 19) Vanderbilt
- 20) UCLA
- 21) Rutgers
- 22) Louisville
- 23) Georgia
- 24) LSU
- 25) Auburn

\* indicates 2022 opponen

# 2022 ACC STANDINGS thru 4/21

Atlantic	Overall	ACC
1. Louisville	25-11	9-6
2. NC State	24-11	10-7
3. Wake Forest	28-9	10-8
4. Florida State	23-13	10-8
5. Notre Dame	23-8	8-7
6. Clemson	24-13	4-10
7. Boston College	15-22	3-15

Coastal	Overall	ACC
1. Miami	29-8	14-4
2. Virginia Tech	25-9	9-7
3. Virginia	28-10	10-8
4. Pitt	21-14	9-8
5. Georgia Tech	24-14	9-9
6. North Carolina	23-14	8-10
7. Duke	16-21	6-12

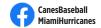
# **FINAL 2021 ACC STANDINGS**

ı			
ı	Atlantic	Overall	ACC
ı	1. Notre Dame	34-13	25-10
ı	2. NC State	37-19	19-14
ı	3. Florida State	31-24	20-16
ı	4. Louisville	28-22	16-16
ı	5. Clemson	25-27	16-20
ı	6. Wake Forest	20-27	10-22
ı	7. Boston College	e 21-28	10-23

Coastal	Overall	ACC
1. Georgia Tech	31-25	21-15
2. Miami	33-21	20-15
3. Virginia	36-27	18-18
4. North Carolina	28-27	18-18
5. Duke	33-22	16-17
6. Pitt	23-20	16-17
7. Virginia tech	27-25	16-20

# FROM THE CORNER OF PONCE & SAN AMARO

- For the seventh consecutive season. every single one of the Miami Hurricanes' home baseball games at Mark Light Field will be broadcast and carried live on ACC Network. ACC Network Extra or Regional Sports Network.
- WVUM 90.5 FM, the student radio station at Miami, carries every Hurricanes Baseball game, home and away. They are live on local airwayes and also at WVUM.org.
- 990 AM Unanimo Deportes will carry 10 games in Spanish in 2022, including the Alumni Game.







# **WEEKEND NEWS & NOTES**

# FOUR CANES NAMED TO BASEBALL AMERICA 150

- Miami had four players named to Baseball America's Top 150 College Players: #21 Carson Palmquist, LHP, #75 Alejandro Rosario, RHP, #114 Yohandy Morales, IF, #119 Alex McFarlane, RHP.
  - Miami is tied for the most players on Baseball America's Top 150 College Players among ACC programs:

## Miami — 4

Florida State — 4

Georgia Tech — 4

Duke - 3

Virginia — 3

- For the third consecutive year, the Hurricanes have at least four of the top 150 players in college baseball. Miami's 2021 rankings: #2 Adrian Del Castillo, C, #28 Alex Toral, IF, #95 Daniel Federman, RHP, #107 Victor Mederos, RHP, #108 Alejandro Rosario, RHP and #109 Yohandy Morales, IF.
- Baseball America's Top 150 College Players ranks the most valuable players in the country. The list is based on production, countless conversations with coaches around the country and Baseball America's expectations for the 2022 season. It is best to think of it as a watch list for Baseball America's Player of the Year award.

# THE DESTINATION IS THE SAME: OMAHA

- Miami made its second straight trip to the **College World Series** in 2016, marking the program's 25th all-time trip to Omaha, Neb.
- Miami's 25 College World Series trips are the second-most of any program in the country. The Hurricanes have won 48 games in the College World Series, the **fourth-most** of any program; Miami's four national championships rank fifth-most.
- Since the NCAA began awarding national seeds prior to 1999, Miami has been among the top eight seven seasons: 1999 (#1), **2001** (#2), **2003** (#8), **2004** (#3), **2008** (#1), **2015** (#5) and **2016** (#3).

# FIREBALLERS AMONG BEST IN DRAFT

- Baseball America annually asks major league organizations' scouting departments to vote on preseason all-america teams and to vote on the players with the best tools in the country.
- Third-year sophomores Alex McFarlane and Carson Palmquist, who many consider some of the top pitching prospects in the 2022 MLB Draft class, earned major praise from major league organizations in a category:

Best Fastball Movement

1. Landon Sims, RHP, Mississippi State

2. (4 tied) Alex McFarlane, RHP, Miami; Carson Palmquist, LHP, *Miami*; Hunter Barco, LHP, Florida; Blake Tidwell, RHP, Tennessee

# **MIAMI IS #MLBU**

- **Forty-one** Hurricanes have appeared in the MLB since 2000. the most among all ACC programs.
- No school in the ACC has had more players drafted than Miami, which has seen 301 players picked into the professional ranks - including three in 2021.
- Since 1991, UM has produced **196 draft picks** 20 more than the next-highest ACC total (176, Clemson).

# **TOP ACC PROSPECTS**

# BASEBALL AMERICA **Top 20 for 2022**

#3 - Carson Palmquist, LHP

#8 - Alex McFarlane, RHP

# **Top 10 for 2023**

#1 - Yohandy Morales, INF

#7 - Alejandro Rosario, RHP

# **Top 10 Incoming Prospects**

#5 - Lorenzo Carrier, OF

# **Best Tools**

Best Control Carson Palmquist, LHP

# D1 BASEBALL 2022

#10 - Carson Palmquist, LHP

#18 - Maxwell Romero Jr., C

#22- Alex McFarlane, RHP

#44- Andrew Walters, RHP

# 2023

#6 - Yohandy Morales, INF

#7 - Alejandro Rosario, RHP

#14 - Carlos Perez. C

#26 - Jacoby Long, OF

#36 - Dominic Pitelli, INF

## **Impact Freshman**

#6 - Lorenzo Carrier, OF

#18 - Karson Ligon, RHP

#23 - Gage Ziehl, RHP

# **PERFECT GAME** 2022

#4 - Carson Palmquist, LHP

#8 - Alex McFarlane, RHP

#16- Maxwell Romero Jr., C

#37 - Andrew Walters, RHP

### 2023

#9 - Yohandy Morales, INF

#10 - Alejandro Rosario, RHP

#14 - Carlos Perez, C

#18 - Dominic Pitelli, INF

### 2024

#5 - Lorenzo Carrier, OF

#15 - Karson Ligon, RHP

#19 - Gage Ziehl, RHP

# **D1 BASEBALL POSITION RANKINGS**

### Catcher

#15 - Maxwell Romero Jr.

#30 - Carlos Perez

# **First Baseman**

#28 - CJ Kayfus

# **Third Baseman**

#10 - Yohandy Morales

# **Outfielders**

#100 - Lorenzo Carrier

#129 - Jacoby Long

#143 - Jacob Burke

# **Starting Pitchers**

#9 - Carson Palmquist

#36 - Alejandro Rosario

#90 - Alex McFarlane

# **Relief Pitchers**

#21 - Andrew Walters

# **TOP TRANSFERS RANKINGS**

# **BASEBALL AMERICA**

#26 - Maxwell Romero Jr., C

#74 - Jacob Burke, IF

#### D1 BASEBALL

#4 - Maxwell Romero Jr., C

#75 - Jacob Burke, UTL

# **TOP FRESHMEN RANKINGS**

## **PERFECT GAME**

#12 - Lorenzo Carrier, OF

#71 - Karson Ligon, RHP

# PRESEASON ALL-AMERICANS

# **Carson Palmquist, LHP**

Baseball America, First Team Collegiate Baseball, Second Team D1 Baseball, Second Team Perfect Game, First Team NCBWA, First Team

# Yohandy Morales, INF

Collegiate Baseball, Third Team







# **2022 MIAMI HURRICANES BASEBALL**

# **PITCHER PROFILES**

# 22 • ANTHONY ARGUELLES

5-10 • 195 • JR • Miami, Fla. • Santa Fe College/Columbus

- Competitive middle-inning reliever who will be used in key spots
- Went 4-0 with 1.38 ERA and 54 K in 29 IP in 2020 at Sante Fe
- Finished 2019 with 5-1 record, 3.91 ERA and 78 K in 73.2 IP
- 2018 Miami-Dade Pitcher of the Year, 2017 led Dade in ERA

<b>ARGUELLES</b>	CAREER	STATISTICS
------------------	--------	------------

YEAR	ERA	W-L	APP	IP	Н	R	ER	BB	SO	SV	B/AVG
2021	4.34	4-1	18	18.2	19	9	9	9	16	0	.264
2022	3.45	1-0	13	15.2	11	8	6	9	24	0	.190
CAREE	<b>R</b> 3.93	5-1	31	34.1	30	17	15	18	40	0	.231

#### **ARGUELLES CAREER HIGHS**

**Innings:** 3.2, at Virginia Tech, 4/14/22) **Hits:** 3, three times (last at Clemson, 3/18/22) Runs: 3, at Clemson, 3/18/22

Farned Runs: 3 at Clemson 3/18/22 **Strikeouts:** 4, twice (last at Virginia Tech, 4/14/22) Walks: 2, four times (last at Clemson, 3/18/22)

#### ARGUELLES GAME-BY-GAME

JUNIUR (2022)												
OPPO.	W-L	GS IP	Н	R	ER	BB	SO	SV	NP			
Towson-2		2.0	0	0	0	1	3		33			
FAU		1.0	0	0	0	0	2		10			
Harvard		0.1	0	1	0	2	1		20			
Florida		1.0	1	1	1	1	2		21			
Florida		0.1	1	0	0	0	0		8			
BC		1.0	0	0	0	1	1		21			
BC		0.1	0	0	0	0	0		2			
@Clemson		1.0	3	3	3	2	2		38			
UNC	W	2.0	0	0	0	0	2		22			
@Duke		1.0	2	2	1	1	4		30			
FIU		1.0	1	0	0	0	2		11			
@VT		3.2	2	1	1	1	4		40			
B-CU		1.0	1	0	0	0	1		10			
	Towson-2 FAU Harvard Florida Florida BC BC @Clemson UNC @Duke FIU @VT	TOWSON-2 FAVU FAVU FAVI FAVI FOR INDEX FOR IND	OPPO W-L GS IP	OPPO W-L GS IP H   Towson-2	OPPO W-L GS IP H R   R   Towson-2   2.0   0   0   0   0   0   0   0   0   0	OPPO W-L GS IP H R ER	OPPO. W-L GS IP H R ER BB   Towson-2   2.0   0   0   1   FAU   1.0   0   0   0   0   0   0   0   0   0	OPPO W-L GS IP H R ER BB SO   Towson-2   2.0 0 0 0 1 3   FAU   1.0 0 0 0 0 2 2   Towson-4   FAU   1.0 0 0 0 0 0 2 2   Towson-5   FAU   1.0 0 1 0 1 0 0 0 0 0   FAU   F	OPPO. W-L GS IP H R ER BB SO SY			

#### \*SOPHOMORE (2021)

DAIL	OPPO.	W-L	GS IP	_ н	R	ER	BB	50	SV	NP
2/20	@Florida		1.0	1	0	0	0	2		20
2/21	@Florida	W	1.0	2	2	2	1	0		30
2/28	Va Tech		0.1	1	0	0	1	1		21
3/6	@NCST	W	1.0	0	0	0	0	0		11
3/7	@NCST	W	1.1	0	0	0	1	2		21
3/13	Wake	W	1.0	1	0	0	0	1		22
3/21	FSU		2.0	3	1	1	2	0		37
3/26	@UVA		0.2	2	2	2	0	0		13
4/2	Duke		1.0	0	0	0	2	1		21
4/4	Duke		2.0	0	0	0	0	3		25
4/9	@Pitt		0.2	3	2	2	0	1		22
4/11	@Pitt		0.1	1	0	0	0	1		4
4/17	Clemson		1.0	0	0	0	0	1		12
4/23	@UNC-2		0.1	0	0	0	1	0		7
4/27	FGCU		1.0	0	0	0	1	1		16
	App State		1.0	1	0	0	0	1		15
5/18	FAU	L	2.0	2	1	1	0	1		23
6/5	USF		1.0	2	1	1	0	0		16

#### 53 • JORDAN DUBBERLY RHP

6-1 • 198 • R-JR • Hazlehurst, Ga. • St. Johns River State/Georgia/Jefferson Davis

- Talented right-hander who can start or pitch out of the bullpen
- Did not play in 2020 after going 8-2 with 2.36 ERA and 60 K in 2019
- Redshirted in 2018 at UGA before transferring to St. Johns River

#### **DUBBERLY CAREER STATISTICS**

YEAR	ERA	W-L	APP	IP	Н	R	ER	BB	S0	SV	B/AVG
2021											
2022	6.27	2-0	12	18.2	21	14	13	8	22	0	.280
CAREE	<b>R</b> 5.69	3-1	24	55.1	62	39	35	19	56	1	.282

#### **DUBBERLY CAREER HIGHS**

Innings: 5.0, vs Duke, 4/4/21 Hits: 7, at Pitt, 4/11/21

Runs: 5, at UNC-2, 4/23/21 Earned Runs: 4, twice (last at UNC-2, 4/23/21) Strikeouts: 7, vs Duke, 4/4/21

Walks: 3, at UNC-2, 4/23/21

#### **DUBBERLY GAME-BY-GAME**

#### \*REDSHIRT JUNIOR (2022)

DATE	OPPO.	W-L	GS	ΙP	Н	R	ER	BB	SO	SV	NP
2/18	Towson	W		1.0	2	1	1	1	1		25
2/27	Harvard			1.0	0	0	0	0	2		18
3/6	Florida			1.2	1	0	0	1	2		27
3/8	@FIU			1.0	1	1	1	1	0		23
3/11	BC			3.1	3	2	2	0	2		49
3/16	@UCF			1.0	2	3	3	0	2		22
	Clemson			0.1	2	1	1	0	1		15
3/27	UNC			1.2	0	0	0	1	2		30
3/30	@FGCU			1.0	0	0	0	0	1		11
4/5	FGCU	W		4.0	3	2	1	1	5		57
4/14	@VT			0.2	2	2	2	1	1		12
4/15	@VT			2.0	5	2	2	2	3		43

#### \*REDSHIRT SOPHOMORE (2021)

DATE	OPPO.	W-L	GS.	IP	Н	R	ER	BB	SO	SV	NP
2/20	@Florida			2.1	4	3	3	2	2		41
2/28	Va Tech			1.2	2	2	2	0	1		22
3/9	FAU			1.0	2	0	0	0	1		17
3/19	FSU			4.0	3	3	3	1	2		48
3/23	@FAU			4.0	3	1	0	0	4	1	52
3/28	@UVA		*	4.2	3	2	1	0	4		53
4/4	Duke	W	*	5.0	4	1	1	2	7		77
4/11	@Pitt		*	3.2	7	4	4	1	4		67
4/17	Clemson		*	4.0	4	2	2	1	6		83
4/23	@UNC-2	L	*	4.1	5	5	4	3	1		71
5/8	App State			1.0	2	1	1	0	1		23
5/18	FAU			1.0	2	1	1	1	1		23

# 32 • RONALDO GALLO

6-6 • 176 • SO • Miami, Fla. • FGCU/Miami Southridge

- Tall, athletic RHP with collegiate experience
- Appeared as both starter and reliever in two years at FGCU Posted 1-1 mark with 4.15 ERA and 16 strikeouts in 2020
- Three-time all-district at Southridge and also played basketball

# **GALLO CAREER STATISTICS**

YEAR 2022											
CAREEI	<b>R</b> 4.76	1-0	13	17.0	11	9	9	10	20	0	.183

#### **GALLO CAREER HIGHS**

Innings: 2.1, at Virginia Tech, 4/15/22 Hits: 2, four times (last at Virginia Tech, 4/15/22)

Runs: 3 vs. UNC, 3/25/22 Earned Runs: 3 vs. UNC, 3/25/22 **Strikeouts:** 4, vs Harvard, 2/25/22 **Walks**: 4, vs Florida, 3/6/22

#### GALLO GAME-BY-GAME

#### SOPHOMORE (2022)

DATE	OPPO.	W-Ĺ	GS	IP	Н	R	ER	BB	SO	SV	NP
2/20	Towson			1.0	0	0	0	0	1		14
2/25	Harvard			1.1	1	0	0	0	4		22
3/6	Florida			1.1	0	1	1	4	1		40
3/11	BC			1.0	0	0	0	0	2		14
	Clemson			1.2	2	1	1	2	3		39
3/25	UNC			1.2	1	3	3	2	2		33
3/27	UNC			1.0	0	0	0	0	1		11
3/30	@FGCU			1.1	2	2	2	0	0		23
4/5	FGCU			1.0	0	0	0	0	0		12
4/9	Virginia	W		0.2	0	0	0	0	1		9
4/10	Virginia			1.2	2	0	0	1	1		25
4/12	FAU			1.0	1	0	0	0	1		15
4/15	@VT			2.1	2	2	2	1	3		42

# 10 • JP GATES

6-2 • 233 • JR • Brooksville, Fla. • Nature Coast

- Late-inning power lefty in Miami's bullpen
- Missed majority of 2021 season due to Tommy John surgery
- Two-way player with a powerful lefty bat that can play 1B & DH

LHP

- 2018 Perfect Game All-American
- Posted 1.05 ERA, nine wins, six CG, 135 K over 14 starts (80 IP)
- Threw a perfect game in HS in which all 15 outs were strikeouts

#### **GATES CAREER PITCHING STATISTICS**

YEAR	ERA	W-L	APP	IP	Н	R	ER	BB	SO	SV	B/AVG
2019	5.82	1-1	20	17.0	19	13	11	18	18	0	.292
2020	0.82	1-0	9	11.0	2	1	1	1	13	0	.056
2021	81.00	0-0	2	0.1	1	4	3	3	0	0	.333
2022	5.40	1-0	9	6.2	4	4	4	6	4	0	.182

CAREER 4.89 3-1 40 35.0 26 22 19 28 35 0 .206

#### **GATES CAREER HIGHS**

Innings: 3.0. at UCF, 3/11/20

Hits: 4, vs FGCU, 4/9/19 Runs: 3, four times (last at Clemson, 3/18/22) Earned Runs: 3, three times (last at Clemson, 3/18/22)

Strikeouts: 4, at UCF, 3/11/20 Walks: 5, at Pitt, 3/30/19

# GATES GAME-BY-GAME

# JUNIOR (2022)

JUNION (ZUZZ)									
DATE OPPO. V	N-L G	S IP	Н	R	ER	BB	SO	SV	NP
2/20 Towson		1.0	0	0	0	0	1		11
2/27 Harvard		0.2	0	0	0	1	2		17
3/5 Florida		1.0	1	1	1	2	0		24
3/13 BC		1.0	0	0	0	1	1		22
3/18@Clemson		0.0	1	3	3	2	0		13
3/30 @FGCU		0.2	1	0	0	0	0		14
4/3 @Duke		1.0	0	0	0	0	0		11
4/9 Virginia		1.0	1	0	0	0	0		13
4/12 FAU	W	0.1	0	0	0	0	0		6

#### \*SOPHOMORE (2021)

DATE OPPO.	W-L	GS	IΡ	Н	R	ER	BB	SO	SV	NP
2/21@Florida			0.1	1	2	1	1	0		24
2/28 Va Tech			0.0	0	2	2	2	0		14

# SOPHOMORE (2020)

DATE OPPO.	W-L	GS	IP	Н	R	ER	BB	SO	SV	NP
2/14 Rutgers			0.1	0	0	0	0	1		4
2/19Kent State			1.0	0	0	0	0	1		8
2/21 Florida			2.0	0	0	0	0	2		26
2/22 Florida			0.2	0	0	0	0	1		8
3/1 Towson			0.2	1	0	0	0	0		16
3/4 @FAU			0.1	0	0	0	1	0		10
3/6 Pitt	W		1.0	0	0	0	0	1		9
3/7 Pitt			2.0	0	0	0	0	3		28
3/11 @UCF			3.0	1	1	1	0	4		30

# FRESHMAN (2019) DATE OPPO. W-L GS

I ILLUITION (2	013)									
DATE OPPO.	W-L	GS	IP	Н	R	ER	BB	SO	SV	NP
2/16 Rutgers			1.0	1	0	0	0	3		18
2/23@Florida	L		0.0	2	3	3	2	0		19
3/1 UMBC			1.0	0	0	0	0	2		10
3/6App State			1.0	0	0	0	0	0		15
3/8 Ga Tech			1.0	0	0	0	2	1		24
3/9 Ga Tech			0.2	1	0	0	1	1		18
3/13 Jackson St			1.0	1	0	0	0	1		11
3/15 @UNC			0.1	0	0	0	1	0		9
3/17 @UNC			2.1	2	3	2	3	1		38
3/22NC State			1.1	1	0	0	0	0		13
3/27 @FAU			0.1	1	0	0	0	0		8
3/30 @Pitt			1.0	0	1	1	5	1		41
4/9 FGCU		*	0.2	4	3	3	1	1		38
4/16 FGCU			1.0	0	0	0	0	2		12
4/19@Louisville	W		1.0	0	0	0	0	2		15
4/24 FIU			1.0	3	1	0	0	2		22
4/26 VT			0.1	0	0	0	0	1		10
4/28 VT			0.2	0	0	0	0	0		5
5/5 Bethune			1.0	1	0	0	1	0		17
5/8 UCF			0.1	2	2	2	1	0		19

# **PLAYER PROFILES**

# 18 • ALEX MCFARLANE

6-4 • 215 • So • St Thomas, USVI • Habersham Central

Tall athlete with electric arm and a wipeout slider

- Drafted in 25th round by St. Louis Cardinals in 2019
- Struck out 69 batters in lone season at Habersham Central
- · Hit .479 with 33 runs scored as senior at Habersham

MCFARLANE CAREER STATISTICS													
YEAR	ERA	W-L	APP	IP	Н	R	ER	BB	SO	SV	B/AVG		
2020	5.25	2-2	6	12.0	13	7	7	9	14	0	.265		
2021	4.50	2-1	16	34.0	30	19	17	15	38	0	.238		
2022	4.39	3-1	14	26.2	23	14	13	15	35	0	.228		

CAREER 4.58 7-4 36 72.2 66 40 37 39 87 0 .239

#### MCFARLANE CAREER HIGHS

Innings: 5.0, three times (last vs BC, 3/13/22) **Hits:** 8, vs Georgia Tech, 5/14/21 **Runs:** 7, vs Georgia Tech, 5/14/21 Earned Runs: 7, vs Georgia Tech, 5/14/21 Strikeouts: 6, twice (last vs BC, 3/13/22) Walks: 5, vs App State, 5/7/21

#### MCFARLANE GAME-BY-GAME

#### SOPHOMORE (2022)

DATE OPPO	. W-L	GS	IP	Н	R	ER	BB	SO	SV	NP
2/20 Towson	n W	*	5.0	2	1	0	1	6		76
2/25 Harvard	d		2.0	2	0	0	0	2		35
3/4 Florida	a		0.1	0	2	2	2	1		15
3/6 Florida	a		0.2	1	2	2	1	1		16
3/8 @FIL	J	*	4.0	3	2	2	2	3		60
3/13 B		*	5.0	5	2	2	2	6		74
3/20@Clems	son L	*	2.1	6	5	4	2	3		48
3/25 UN	C		1.0	2	0	0	0	3		22
3/27 UN	C		1.1	0	0	0	1	1		21
4/1 @Duk			0.2	1	0	0	1	1		16
4/5 FGCl	J		1.0	0	0	0	0	2		9
4/8 Virginia			0.2	0	0	0	2	0		23
4/16 @V	T		1.2	0	0	0	1	3		27
4/19 B-Cl	J		1.0	1	0	0	0	3		17

# \*FRESHMAN (2021)

DATE OPPO.	W-L	65	IP_	<u>H</u>	ĸ	EK	RR	30	21	N
3/5 @NCST			1.1	0	0	0	1	2		48
3/7 @NCST			0.1	1	1	1	1	0		9
3/12 Wake			2.0	1	0	0	0	3		29
3/20 FSU			3.1	7	3	2	1	4		59
3/31 @FIU			1.0	1	1	1	1	2		22
4/7 FIU	W		2.0	2	2	2	0	4		34
4/10 @Pitt			2.0	1	1	1	1	1		32
4/16 Clemson			2.0	1	0	0	0	1		24
4/23 @UNC-1			3.0	0	0	0	1	5		39
4/27 FGCU			1.0	0	0	0	1	1		15
5/1 @BC	W	*	5.0	3	0	0	0	5		59
5/7 App State		*	4.2	2	1	1	5	5		87
5/14 Ga Tech	L	*	2.1	8	7	7	0	0		53
5/18 FAU		*	2.0	1	0	0	1	2		34
5/22@Louisville	9		0.1	0	1	1	1	1		12
6/5 USF			1.2	2	2	1	1	2		33

#### EDECHMAN (2020)

LKES	MITAN (2	020)									
DATE	OPPO.	W-L	GS	IP	Н	R	ER	BB	SO	SV	NP
2/15	Rutgers			2.0	0	0	0	0	3		39
2/19	Kent St.	W	*	2.0	1	0	0	2	3		33
2/22	Florida	L		0.1	1	3	3	2	0		16
2/26	USF		*	2.0	5	2	2	1	3		38
3/4	@FAU	L	*	2.0	4	2	2	0	2		35
3/11	@UCF	W	*	3.2	2	0	0	4	3		63

# 44 • MATT RAUDELUNAS

6-2 • 208 • R-JR • Madison, N.J. • St. John Fisher College/Madison

LHP

- One of three left-handers in Miami's bullpen
- Working on Master of Business Administration
- Missed 2021 at St. John Fisher due to Tommy John surgery
- Recorded 2.45 ERA in shortened 2020 season

#### RAUDELUNAS CAREER STATISTICS

YEAR	ERA	W-L	APP	IΡ	н	R	ER	BB	SO	S۷	B/AVG
2022	12.60	0-0	8	5.0	6	7	7	6	5	0	.286
CAREE	<b>R</b> 12.60	0-0	8	5.0	6	7	7	6	5	0	.286

#### **RAUDELUNAS CAREER HIGHS**

Innings: 1.0, three (last vs Virginia, 4/10/22) Hits: 2, at Clemson, 3/20/22 Runs: 3, at Clemson, 3/20/22 Earned Runs: 3, at Clemson, 3/20/22 Strikeouts: 2, vs FAU, 2/23/22

**Walks**: 2, twice (last vs Florida, 3/5/22)

#### RAUDELUNAS GAME-BY-GAME

#### FRESHMAN (2022)

RHP

DATE	OPPO.	W-L	GS	ΙP	Н	R	ER	BB	SO	SV	NP
2/20	Towson			1.0	1	0	0	0	1		14
2/23	FAU			1.0	0	0	0	1	2		18
2/27	Harvard			0.2	0	0	0	2	0		20
3/5	Florida			0.1	1	2	2	0	0		9
3/6	Florida			0.1	0	1	1	2	0		9
3/20@	Clemson			0.1	2	3	3	1	0		14
4/10	Virginia			1.0	1	1	1	0	1		12
4/14	@VT			0.1	1	0	0	0	1		10

# 36 • DAVID ROSSOW

RHP

- 6-3 210 FR Boca Raton, Fla. Cardinal Gibbons Rookie RHP who will compete for innings in the bullpen
- Went 5-4 with a 2.65 ERA and 101 K over 84.2 IP in high school
- Led Chiefs to state championship in 2019

#### **ROSSOW CAREER STATISTICS**

YEAR	ERA	W-L	APP	ΙP	Н	R	ER	BB	SO	SV	B/AVG
2022	10.80	0-0	2	1.2	2	2	2	3	1	0	.333
CAREE	<b>R</b> 10.80	0-0	2	1.2	2	2	2	3	1	0	.333

#### ROSSOW CAREER HIGHS

Innings: 1.0, vs Towson, 2/20/22 Hits: 2, vs Boston College, 3/12/22 Runs: 2, vs Boston College, 3/12/22 **Earned Runs:** 2, vs Boston College, 3/12/22 **Strikeouts:** 1, vs Boston College, 3/12/22 Walks: 2, vs Boston College, 3/12/22

### ROSSOW GAMF-BY-GAMF

#### FRESHMAN (2022)

DATE	OPPO.	W-L	GS	IΡ	Н	R	ER	BB	SO	SV	NP
2/20	Towson			1.0	0	0	0	1	0		12
3/12	BC			0.2	2	2	2	2	1		30

# 17 • RAFE SCHLESINGER

6-3 • 199 • FR • Holbrook, N.Y. • Sachem East

- Hard-throwing left-handed set-up man
- 2021 Suffolk County Player of the Year, 2021 League I MVP
- Went 4-1 with a 0.70 ERA and 80 K over 40.0 IP as senior
- One of two Empire State natives on roster

# SCHLESINGER CAREER STATISTICS

										.265
CAREE	<b>D</b> 4 00	1.0	1.4	0.0	0		7	7	^	205

CAREER 4.00 1-0 .265

#### SCHLESINGER CAREER HIGHS

Innings: 1.2, vs FAU, 4/12/22 Hits: 2, three times (last vs UNC, 3/25/22)
Runs: 1, four times (last at Virginia Tech, 4/14/22) Earned Runs: 1, four times (last at Virginia Tech, 4/14/22) Strikeouts: 2, vs Virginia, 4/10/22

Walks: 1, seven times (last at Virginia Tech, 4/14/22)

## SCHI FSINGER GAME-BY-GAME

#### FRESHMAN (2022)

LKESL	rkeonijan (2022)													
DATE	OPPO.	W-L	GS	ΙP	Н	R	ER	BB	SO	SV	NP			
2/18	Towson			0.1	0	0	0	0	- 1		5			
2/23	FAU			1.0	0	0	0	1	1		16			
2/26	Harvard			1.0	0	0	0	1	0		14			
3/4	Florida			0.1	2	0	0	0	1		13			
3/6	Florida			0.2	0	0	0	1	0		11			
3/8	@FIU			1.0	2	1	1	1	0		23			
3/20@	Clemson			1.0	0	0	0	0	0		16			
3/25	UNC			0.0	2	1	1	1	0		9			
4/1	@Duke	W		0.1	0	0	0	0	1		9			
4/2	@Duke			0.1	1	- 1	1	0	0		8			
4/8	Virginia			0.1	0	0	0	0	0		6			
4/10	Virginia			1.0	1	0	0	1	2		16			
4/12	FAU			1.2	1	0	0	0	1		12			
4/14	@VT			0.0	0	1	1	1	0		4			

#### 49 • ALEJANDRO TORRES **RHP**

6-1 • 238 • SO • Miami, Fla. • FIU/Belen Jesuit

- RHP who showcases heavy fastball and slider combination
- Missed 2021 at FIU due to Tommy John surgery
- Pitched 7.0 innings allowing zero runs in debut season at FIU
- Went 16-7 with a 2.23 ERA and 240 K across 160.0 IP in HS

# TORRES CAREER STATISTICS

YEAR 2022						

**CAREER** 5.62 3-0 17 16.0 9 11 10 6 21 0 .164

#### **TORRES CAREER HIGHS**

Innings: 2.0, twice (last vs UNC, 3/27/22) Hits: 3 at Clemson 3/20/22

Runs: 2, four times (last at Virginia Tech, 4/14/22) Earned Runs: 2, three times (last at Virginia Tech, 4/14/22)

Strikeouts: 3, twice (last vs UNC, 3/27/22)
Walks: 2, vs Virginia, 4/10/22

#### TORRES GAME-BY-GAME

#### CUBRUMUBE (3033)

SUPHUMURE (2	UZZ)								
DATE OPPO.	W-L	GS IP	Н	R	ER	BB	SO	SV	NP
2/19 Towson-2		1.0	0	0	0	0	0		12
2/27 Harvard		0.2	1	0	0	0	2		10
3/5 Florida		0.2	1	2	2	0	2		14
3/6 Florida		0.2	0	0	0	0	1		8
3/8 @FIU	W	1.0	0	1	1	1	2		14
3/12 BC		1.0	0	0	0	1	1		16
3/16 @UCF		1.0	0	0	0	0	2		16
3/20@Clemson		0.2	3	2	2	0	0		22
3/26 UNC		2.0	1	1	1	1	3		34
3/27 UNC		2.0	0	0	0	0	3		22
3/30 @FGCU		1.0	0	0	0	0	0		13
4/3 @Duke		1.0	0	0	0	0	2		12
4/5 FGCU		1.0	0	0	0	0	2		15
4/9 Virginia		1.0	1	0	0	0	0		12
4/10 Virginia	W	1.1	0	1	1	2	2		29
4/12 FAU		0.0	1	2	1	0	0		12
4/14 @VT		0.0	1	2	2	1	0		12





# U

# **PLAYER PROFILES**

# 21 • ANDREW WALTERS

RHP

6-4 • 220 • SO • Palm Bay, Fla. • Eastern Florida State College/Bayside

- Will be key late-inning reliever after impressive 2021 season
- Posted a 2.00 ERA and 26 K over 18 IP in 2020 at JUCO level
- Recorded a 1.57 ERA and 213 K over 125 IP in high school career
- Nephew of 2001 FB national champion DT Matt Walters
- Father, Kyle, and mother, Angela, both played college sports

WALTERS CAREER STATISTICS

YEAR	ERA	W-L	APP	IΡ	Н	R	ER	BB	S0	SV	B/AVG
2021	1.46	0-0	19	24.2	19	4	4	9	36	0	.221
2022	0.00	0-0	16	21.2	5	0	0	3	41	12	.071
CAREE	<b>R</b> 0.78	0-0	35	46.1	24	4	4	12	77	12	.154

#### WALTERS CAREER HIGHS

Innings: 3.0, at Boston College, 5/2/21 Hitts: 3, twice (last at Boston College, 5/2/21) Hitts: 3, twice (last at Boston College, 5/2/21) Earned Runs: 1, four times (last vs USF, 6/5/21) Strikeouts: 7, vs FGCU, 4/14/21 Walks: 2, twice (last vs App State, 5/9/21)

#### WALTERS GAME-BY-GAME

#### SOPHOMORE (2022)

DATE	OPPO.	W-L	GS	IP	Н	R	ER	BB	SO	SV	NP
2/18	Towson			1.2	0	0	0	0	4	1	29
2/26	Harvard			2.0	0	0	0	0	3	2	27
3/4	Florida			2.1	2	0	0	0	3	3	46
3/8	@FIU			1.0	0	0	0	0	1		14
3/13	BC			1.0	0	0	0	1	3		20
3/19(	@Clemsor	1		2.0	0	0	0	0	4	4	27
3/23	@FAU			1.2	0	0	0	1	3	5	38
3/25	UNC			0.1	0	0	0	0	1	6	6
3/26	UNC			1.0	0	0	0	0	1		12
4/1	@Duke			1.0	0	0	0	0	2	7	12
4/2	@Duke			1.2	1	0	0	0	3	8	29
4/5	FGCU			1.0	0	0	0	0	3	9	11
4/8	Virginia			1.0	0	0	0	0	1		15
4/9	Virginia			1.0	2	0	0	0	2	10	22
4/12	FAU			1.0	0	0	0	0	3	11	14
4/16	@VT			2.0	0	0	0	1	4	12	32

### \*FRESHMAN (2021)

DATE OPPO. W-L	GS	ΙP	Н	R	ER	BB	SO	SV	N
3/5 @NCST		1.0	1	0	0	2	1		33
3/17 @FGCU		1.0	2	0	0	0	1		17
3/20 FSU		0.2	0	0	0	0	2		9
3/31 @FIU		1.0	0	0	0	0	1		11
4/3 Duke		2.0	0	0	0	1	3		33
4/7 FIU	*	2.0	1	0	0	0	2		26
4/9 @Pitt		1.1	2	0	0	0	1		13
4/14 FGCU		2.2	1	1	1	1	7		39
4/17 Clemson		2.0	1	0	0	0	2		27
4/23 @UNC-1		1.0	3	1	1	1	1		22
4/27 FGCU		1.0	0	0	0	0	1		12
5/2 @BC		3.0	3	1	1	1	5		46
5/9App State		1.0	0	0	0	2	2		27
5/16 Ga. Tech		1.2	1	0	0	0	4		26
5/21@Louisville		1.1	1	0	0	0	2		20
5/22@Louisville		1.0	1	0	0	0	1		19
5/28 FSU		0.2	1	0	0	0	0		14
6/5 USF		0.0	1	1	1	1	0		9
6/6S. Alabama		0.1	0	0	0	0	0		4

# 31 • GAGE ZIEHL

6-0 • 212 • FR • Macedon, N.Y. • Penfield

- · Hard-throwing right-handed set-up man
- Selected in 11th round of 2021 MLB Draft by Chicago Cubs
- 2021 Section V Class AA Player of the Year
- Recorded 0.88 ERA and 202 strikeouts in 120 career innings

ZIEHL CAREER STATISTICS

YEAR 2022											
CAREE	<b>R</b> 3.86	0-1	19	21.0	15	12	9	12	29	0	.192

#### ZIEHL CAREER HIGHS

Innings: 3.0, vs. Boston College, 3/13/22 Hits: 3, at Virginia Tech, 4/16/22 Huss: 5, vs. Harvard, 2/25/22 Earned Runs: 4, at Virginia Tech, 4/16/22 Strikeouts: 3, three times (last at FAU, 3/23/22) Walks: 3, twice (last vs Florida, 3/4/22)

#### ZIEHL GAME-BY-GAME

#### FRESHMAN (2022)

DATE	OPPO.	W-L	GS	ΙP	Н	R	ER	BB	SO	SV	NP
2/18	Towson			1.0	1	1	0	1	3		31
2/23	FAU			1.0	0	0	0	0	2		11
2/25	Harvard	L		1.1	2	5	3	3	3		38
2/26	Harvard			0.2	0	0	0	0	1		15
3/4	Florida			1.0	0	0	0	3	- 1		32
3/8	@FIU			1.0	1	0	0	0	- 1		9
3/12	BC			1.0	0	0	0	0	2		16
3/13	BC			2.0	0	0	0	0	2		21
3/19@	Clemson			1.2	1	0	0	0	- 1		34
3/23	@FAU			1.1	1	0	0	1	3		29
3/25	UNC			1.0	2	0	0	0	2		17
3/26	UNC			1.0	0	0	0	0	- 1		9
3/27	UNC			1.0	2	0	0	1	0		22
4/1	@Duke			1.0	0	0	0	0	0		8
4/2	@Duke			1.0	2	2	2	2	1		24
4/5	FGCU			1.0	0	0	0	0	1		11
4/8	Virginia			1.0	0	0	0	0	0		9
4/9	Virginia			1.0	0	0	0	0	2		13
4/16	@VT			1.0	3	4	4	1	1		24

# **HITTER PROFILES**

# 7 • JACOB BURKE

6-1 • 208 • SO • St. Francisville, La. • SE Louisiana/University

- Five-tool transfer outfielder expected to make immediate impact
- 2021 Collegiate Baseball Freshman All-America
- Paced Southland with 23 SB and led Lions with nine HR in 2021
- Batted .313 in 16 games in shortened 2020 season
   Two-time All-State selection in both baseball and football

# BURKE CAREER STATISTICS

YEAR	AVG	GP-GS	AB	R	Н	2B	3B	HR	RBI	SB-A	
2022	.354	37-37	130	39	46	6	2	6	35	6-7	
CARFER	354	37-37	130	39	46	6	2	6	35	6-7	

### BURKE CAREER HIGHS

At Bats: 5, five times (last at Duke, 4/3/22) Runs: 3, twice, (last vs Bethune-Cookman, 4/19/22) Hits: 3, twice, (last vs Bethune-Cookman, 4/19/22) Hits: 1, six times (last at Virginia Tech, 4/16/22) RBI: 4, twice (last at FIU, 3/8/22)

## 99 • LORENZO CARRIER

6-5 • 218 • FR • Bear, Del. • Appoquinimink

- · Highly-touted freshman who had hardest exit velo on team in fall
- Ranked No. 6 freshman in ACC by D1 Baseball
- Two-time Delaware Gatorade Player of the Year
- · Hit .535 with four home runs and 40 RBI as a senior

### **CARRIER CAREER STATISTICS**

YEAR	AVG	GP-GS	AB	R	Н	2B	3B	HR	RBI	SB-A	_
2022	.250	15-13	36	10	9	2	1	2	9	0-0	
CAREER	.250	15-13	36	10	9	2	1	2	9	0-0	

#### CARRIER CAREER HIGHS

At Bats: 4, three times (last vs Boston College, 3/12/22) Runs: 2, three times, (last vs Boston College, 3/12/22) Hits: 2, four times (last vs Boston College, 3/12/22) HR: 1, twice (last vs Towson, 2/20/22)

**RBI:** 5, vs Towson, 2/20/22

# 28 • ARIEL GARCIA

6-2 • 195 • FR • Homestead, Fla. • Columbus

- · Utility infielder with power right-handed bat
- Two-time All-District and 2021 7A-15 Player of the Year as senior
- Batted .327 with 10 HR and 23 RBI in 2021

# GARCIA CAREER STATISTICS

RHP

0F

0F

TEAR	AVG	GP-G2	AB	ĸ	п	ZB	SB	пк	KBI	SB-A
2022	.217	13-5	23	3	5	0	0	0	1	0-0
CAREER	.217	13-5	23	3	5	0	0	0	1	0-0

#### GARCIA CAREER HIGHS

At Bats: 4, twice (last at Virginia Tech, 4/16/22) Runs: 2, vs Virginia, 4/10/22 Hits: 1, four times (last at Virginia Tech, 4/16/22)

**RBI:** 1, vs Virginia, 4/10/22

# **O • DORIAN GONZALEZ JR.**

5-9 • 188 • FR • Miami, Fla. • Belen Jesuit

- Smooth-hitter with versatility to play three infield positions
- · Four-time All-District, batting over .300 in every season
- Also played football at Belen Jesuit
- · Dad played baseball at Miami from 1994-96

#### **GONZALEZ JR. CAREER STATISTICS**

YEAR	AVG	GP-GS	AB	R	Н	2B	3B	HR	RBI	SB-A
2022	.264	29-29	106	27	28	7	0	2	15	1-2
CAREER	.264	29-29	106	27	28	7	0	2	15	1-2

#### **GONZALEZ JR. CAREER HIGHS**

At Bats: 6, vs UNC, 3/27/22 Runs: 3, vs. Boston College, 3/12/22 Hits: 3, twice (last vs Boston College, 3/11/22) HR: 1, twice (last vs UNC, 3/25/22) RBI: 3, vs Towson-1, 2/19/22

# 51 • RENZO GONZALEZ

OF/INF

INF

INF

5-11 • 198 • FR • Miami, Fla. • Doral Academy

- HS two-way player who will see time at either OF and/or 1B
- · One of four Doral Academy alums on roster
- 2021 Miami-Dade 5A-7A Player of the Year after hitting .425
- Spent first three seasons at Alonso HS in Tampa
- · Cousin played baseball at William Carey University

# GONZALEZ CAREER STATISTICS

YEAR	AVG	GP-GS	AB	R	Н	2B	3B	HR	RBI	SB-A
2022	.176	22-6	34	7	6	1	0	0	1	0-0
CAREER	.176	22-6	34	7	6	1	0	0	1	0-0

#### **GONZALEZ CAREER HIGHS**

**At Bats:** 5, vs UNC, 3/27/22 **Runs:** 2, at Clemson, 3/18/22 **Hits:** 3, vs UNC, 3/27/22 **RBI:** 1, vs UNC, 3/27/22

# 55 • GABY GUTIERREZ

OF

5-10 • 212 • FR • Miami, Fla. • Doral Academy

- Power-hitting corner outfielder who runs very well for his size
- One of four Doral Academy alums on roster
- Played six seasons of varsity baseball at Doral
- Helped lead Doral to six district championships
- Hit .353 with 30 HR and 108 RBI in HS Career

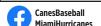
#### **GUTIERREZ CAREER STATISTICS**

YEAR	AVG	GP-GS	AB	R	Н	2B	3B	HR	RBI	SB-A
2022	.233	28-10	43	9	10	1	0	1	5	0-0
CAREER	.233	28-10	43	9	10	1	0	1	5	0-0

### **GUTIERREZ CAREER HIGHS**

At Bats: 4, twice, (last vs Bethune-Cookman, 4/19/22) Runs: 2, twice, (last vs Bethune-Cookman, 4/19/22) Hits: 2, vs UNC, 3/27/22

Hits: 2, vs UNC, 3/27/22 HR: 1, vs Virginia, 4/8/22







# **PLAYER PROFILES**

# 34 • JD JONES

6-0 • 208 • FR • Boulder, Colo. • Fairview

- Toolsy catcher who will compete for playing time
- First team All-Conference and first team All-Region as a senior
- · Hit .361 with seven HR and 46 RBI in HS career
- · Dad played football at Mercyhurst University

JONES CAREER STATISTICS

YEAR	AVG	GP-GS	AB	R	Н	2B	3B	HR	RBI	SB-A	
2022	.357	14-2	14	6	5	0	0	0	1	<b>SB-A</b> 0-0	
CAREER	.357	14-2	14	6	5	0	0	0	1	0-0	

#### JONES CAREER HIGHS

At Bats: 5, vs FIU, 4/6/22 Runs: 2, twice (last vs. FIU, 4/6/22) Hits: 2. vs FIU. 4/6/22 **RBI:** 1, vs FIU, 4/6/22

# 2 · CJ KAYFUS

6-0 • 188 • SO • Wellington, Fla. • Palm Beach Central

- Advanced hitter and premier defender at 1B
- 2021 All-Gainesville Regional selection after hitting .308
- · Four-year varsity letterman: Named team MVP as a sophomore
- Selected as all-district first baseman in 2018-19

KAYFUS CAREER STATISTICS

YEAR	AVG	GP-GS	AB	R	Н	2B	3B	HR	RBI	SB-A
2021	.298	40-10	57	12	17	3	0	3	6	1-1
YEAR 2021 2022	.390	37-37	141	40	55	10	1	4	36	13-16
CAREER	.364	77-47	198	52	72	13	1	7	42	14-17

#### KAYFUS CAREER HIGHS

At Bats: 6, twice (last vs UNC, 3/27/22) **Runs:** 3, twice (last vs UNC, 3/26/22) Hits: 4. at FGCU. 3/30/22

HR: 1, seven times (last at Virginia Tech, 4/16/22)

**RBI:** 4, twice (last vs FIU, 4/6/22)

# 9 · ZACH LEVENSON

6-2 • 210 • FR • Oviedo, Fla. • Seminole State College of Florida/Lake Howell

- Righty power bat with collegiate experience
- 2021 second team All-Mid-Florida Conference
- Hit .291 with a team-high 12 HR and 39 RBI at Seminole State
- Two-time All-Conference and also played football in HS

LEVENSON CAREER STATISTICS

YEAR	AVG	GP-GS	AB	R	н	2B	3B	HR	RBI	SB-A
YEAR 2022										
CAREER	.273	30-17	66	14	18	1	0	3	9	0-0

### LEVENSON CAREER HIGHS

At Bats: 5, at FGCU, 3/30/22

Runs: 2, three times (last vs Virginia, 4/9/22)

**Hits:** 3, vs Virginia, 4/9/22 HR: 1. three times (last vs Virginia, 4/9/22)

**RBI:** 2, vs Towson-1, 2/19/22

## 39 • JACOBY LONG

6-1 • 183 • SO • Palm Beach Gardens, Fla. • Dwyer

- · Oustanding athlete in the outfield with great speed
- Three-year letterman at Dwyer, team captain in 2020 2020 Perfect Game Preseason All-American at Dwyer
- Selected to Sun Sentinel All-Palm Beach First Team in 2019
- Named 2019 district hitter of the year after batting .474

# ONG CAREER STATISTICS

YEAR	AVG	GP-GS	AB	R	Н	2B	3B	HR	RBI	SB-A
2021	.333	8-0	6	3	2	0	0	0	0	1-1
2022	.263	30-6	38	10	10	1	0	1	5	6-6
CARFER	273	78-6	11	17	12	1	٥	1	5	7-7

### LONG CAREER HIGHS

At Bats: 4. twice (last vs Harvard, 2/26/22) Runs: 2, twice (last vs Boston College, 3/13/22) Hits: 1, 12 times (last vs Virginia, 4/10/22)

HR: 1. vs FAU. 2/23/22 **RBI:** 2, vs FAU, 2/23/22

# **35 • YOHANDY MORALES**

6-4 • 208 • SO • Miami, Fla. • Braddock

Five-tool 3B and enters 2022 as one of the top hitters in the ACC

INF

- Tabbed 2021 Freshman All-America by Collegiate Baseball
- Led Miami with 13 2B, three 3B, 11 HR and 45 RBI as freshman
- 2021 All-Gainesville Regional after hitting team-best .444
- Named 2019 Under Armour and Perfect Game All-American
- Four-year varsity letterman, three-year captain at Braddock Selected to 2019 18U USA National Team
- Hit .359 with 19 2B, three 3B, eight HR and 50 RBI in HS career
- Father, Andy, was a member of Cuban National Team and NYY org

MORALES CAREER STATISTICS

YEAR	AVG	GP-GS	AB	R	Н	2B	3B	HR	RBI	SB-A
2021	.284	53-53	211	44	60	13	3	11	45	0-1
2022	.326	37-37	138	33	45	11	2	7	31	3-3
CAREER	.301	90-90	349	77	105	24	5	18	76	3-4

#### MORALES CAREER HIGHS

RBI: 4, vs App State, 5/9/21

At Bats: 7, at Florida, 2/20/21 Runs: 3, twice (last vs Clemson, 4/17/21) Hits: 4, vs UNC, 3/26/22 HR: 2, at NC State, 3/7/21

# 61 • CARLOS PEREZ

6-1 • 200 • SO • Miami, Fla. • Florida Christian

- Elite defensive catcher, strong arm, excellent receiver
- Named to Miami Herald All-Dade First team in 2019
- Helped Florida Christian win consectuive district titles in 2018-19
- Hit .327 with 16 2B, three 3B, four HR and 50 RBI in HS

PEREZ CAREER STATISTICS

YEAR	AVG	GP-GS	AB	R	Н	2B	3B	HR	RBI	SB-A	
2021	.222	19-12	45	8	10	4	1	1	6	0-0	
2022	.167	11-8	30	2	5	2	0	1	3	0-0	
CAREER	.200	30-20	75	10	15	6	1	2	9	0-0	

### PEREZ CAREER HIGHS

At Bats: 5, vs Boston College, 3/11/22 Runs: 2, three times (last vs App State, 5/8/21) Hits: 2. twice (last vs FIU. 3/8/22) HR: 1, twice (last vs Harvard, 2/27/22) RBI: 2, at North Carolina, 4/25/21

# 19 • **DOMINIC PITELLI**

5-11 • 175 • SO • Miami, Fla. • Doral Academy

- One of the top defensive shortstops in the nation
- Four-year letterman at Doral, served as team captain in 2020
- Led Doral to four district titles, two regional titles and a state runner-up.
- Hit .290 with three 2B, a 3B, a HR and seven RBI in 2020

PITELLI CAREER STATISTICS

YEAR	AVG	GP-GS	AB	R	Н	2B	3B	HR	RBI	SB-A	
2021	.219	52-50	169	23	37	5	0	4	14	4-7	
2022	.308	37-37	143	26	44	7	0	6	36	8-9	
CARFFE	260	89-87	312	49	81	12	0	10	50	12-16	

### PITELLI CAREER HIGHS

OF

At Bats: 7, at FIU, 3/31/21 Runs: 2, 10 times (last vs FIU, 4/6/22) Hits: 4, twice (last vs FIU, 4/6/22) HR: 1, 10 times (last vs FIU, 4/6/22) RBI: 5. at Duke. 4/3/22

# 4 • MAXWELL ROMERO JR.

6-1 • 218 • JR • Miramar, Fla. • Vanderbilt/Pembroke Pines Charte

- · Power lefty bat with College World Series experience
- Ranked No. 4 impact transfer in country by D1 Baseball
- Hit .300 with four home runs and 14 RBI in 21 games at Vandy
- Selected in the 38th Round of 2019 MLB Draft by Cincinnati
- Four-time all-district, hitting .300 in all four seasons
- Father played baseball at Florida Memorial

ROMERO JR. CAREER STATISTICS

YEAR	AVG	GP-GS	AB	R	н	2B	3B	HR	KBI	SB-A
2022	.231	37-37	134	22	31	8	0	6	35	0-0
CAREER	.231	37-37	134	22	31	8	0	6	35	0-0

#### **ROMERO JR. CAREER HIGHS**

At Bats: 5 six times (last at EGCLL 3/30/22) Runs: 2, vs Virginia, 4/8/22 Hits: 3, vs Boston College, 3/11/22 HR: 1, six times (last at Virginia Tech, 4/14/22) RBI: 3. six times (last at Virginia Tech. 4/16/22)

# 13 • MIKE ROSARIO

0F

OF

6-1 • 209 • JR • Newberry, Fla. • St. Johns River State/Buchholz

- Versatile athlete that can play corner OF and 1B
- Missed most of 2021 recovering from off-season surgery Hit .295 with seven homers, 22 RBI and seven SB in 2020
- Had 4.64 ERA and 23 K over 21.1 inningsin 2020
- Cousin of MLB shortstop Amed Rosario

**ROSARIO CAREER STATISTICS** 

YEAR	AVG	GP-GS	AB	R	Н	2B	3B	HR	RBI	SB-A
2021	.000	2-0	2	0	0	0	0	0	0	0-0
2022	.246	25-17	57	10	14	1	1	0	3	0-0
CARFFI	2 237	27-17	59	10	14	1	1	Ω	3	0-0

#### **ROSARIO CAREER HIGHS**

At Bats: 4, four times (last at Virginia Tech, 4/14/22) Runs: 2, vs Boston College, 3/13/22 Hits: 2, at Virginia Tech, 4/15/22

RBI: 1, four times (last at Virginia Tech, 4/15/22)

# 45 • EDGARDO VILLEGAS

5-8 • 185 • FR • Vega Alta, Puerto Rico • Doral Academy

- Toolsy outfielder that can play all three positions
- Spent final high school season at Doral Academy
- Attended Carlos Beltran Academy in Puerto Rico
- Lettered in baseball and track at Carlos Beltran Academy Uncle, José Rosado, was a two-time AL All-Star with Royals

VILLEGAS CAREER STATISTICS

YEAR	AVG	GP-GS	AB	R	Н	2B	3B	HR	RBI	SB-A
2022	.301	35-30	113	25	34	10	0	5	28	3-3
CAREER	.301	35-30	113	25	34	10	0	5	28	3-3

#### VILLEGAS CAREER HIGHS

At Bats: 5, seven times (last at Virginia Tech, 4/14/22) Runs: 2, nine times (last vs FAU, 4/12/22)

Hits: 4, vs UNC, 3/26/22 HR: 2, vs FIU, 4/6/22 RRI: 5 vs FILL 4/6/22

INF

# 16 • HENRY WALLEN

ΙF

0-0

6-0 • 188 • FR • Miami, Fla. • Miami Dade/South Dade

- · Verstaile athlete who can play around the infield
- Hit .289 with three HR and 22 RBI in second year at Miami Dade
- Named team Rookie of the Year after hitting .348 in 2020

Hit .438 as a senior at South Dade after two years at Southridge

WALLE	N CAI	REER ST	ATIST	ICS						
YEAR	AVG	GP-GS	AB	R	Н	2B	3B	HR	RBI	SB-A
22022	.263	18-4	19	3	5	1	0	0	3	0-0

CAREER .264 18-4 19 3 5 1 0 0 3

# WALLEN CAREER HIGHS

At Bats: 4. at Virginia Tech. 4/15/22 Runs: 1, twice (last vs Virginia, 4/10/22)

Hits: 2, vs Virginia, 4/10/22

RBI: 1, three times (last vs Bethune-Cookman, 4/19/22)







# 14 CARSON PALMQUIST

LHP

**SO** 

FORT MYERS, FLA.

6-3, 185 LB.



**The Palmquist Profile** 

B/T: L/L

High School: Riverdale

Career Record: 8-3

Career ERA: 2.91

Palmquist Career-Highs

Innings: 6.1, at Clemson, 3/18/22

**Hits:** 10, at Virginia Tech, 4/14/22

Runs: 10, vs Boston College, 3/11/22

Earned Runs: 9, vs Boston College, 3/11/22

**Strikeouts:** 12, at Duke, 4/1/22

Walks: 4, vs Boston College, 3/11/22

**Palmquist Career Statistics** 

 YEAR
 ERA
 W-L
 APP
 IP
 H
 R
 ER
 BS
 SV
 B/AVG

 2020
 2.31
 1-0
 8
 11.2
 6
 4
 3
 5
 15
 0
 .146

 2021
 2.22
 1-1
 25
 44.2
 22
 1
 1
 8
 75
 14
 .143

 2022
 3.74
 6-2
 9
 45.2
 41
 22
 19
 19
 70
 0
 .236

 CAREER
 2.91
 8-3
 42
 102.0
 69
 37
 33
 32
 160
 14
 .187

The asterisk next to 2020 and 2021 season bios indicate the NCAA's decision to grant an extra year of eligibility for student-athletes in light of the COVID-19 pandemic; the student-athlete's year of eligibility did not "advance" from 2020 to 2021 due to this NCAA ruling.

2021 NCBWA All-America, First Team, RP 2021 Perfect Game All-America, First Team, RP 2021 Baseball America, Second Team, RP 2021 D1 Baseball All-America. Second Team. RP 2021 Collegiate Baseball All-America, Second Team, RP 2021 ABCA/Rawlings All-America, Third Team, RP 2021 Baseball America Freshman All-America, First Team, RP 2021 NCBWA Freshman All-America, First Team, RP 2021 Collegiate Baseball Freshman All-America, RP 2021 All-ACC, First Team, RP 2021 ACC All-Freshman Team. RP 2021 ABCA/Rawlings Southeast All-Region, First Team, RP 2021 Dick Howser Trophy Seminalist 2021 NCBWA Stopper of the Year Finalist 2021 NCBWA Stopper of the Year Preseason Watch List 2021 USA Baseball Collegiate National Team

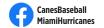
\*Freshman (2021): Made 25 appearances as All-American closer for the Hurricanes...Led ACC and ranked third nationally with 14 saves...Went 1-1 with a 2.22 ERA over 44.2 innings...Struck out 75 batters while walking just eight...Held opponents to 143 batting average...Was one of only two freshmen among the 10 finalists for the 2021 NCBWA Stopper of the Year...Averaged 15.1 strikeouts per nine innings pitched with a 9.4-to-1 strikeout-to-walk ratio...His 14 saves tie him for 10th place in a single season in Miami history, joining former standouts Robbie Morrison (1996) and George Huguet (2001)...Opened the season with a 14.2-inning scoreless streak...Struck out four batters over three shutout innings in season debut at No. 1 Florida (Feb. 20)...Earned first career save after throwing a scoreless frame to help Miami take series at No. 1 Florida (Feb. 21)...Struck out a batter and earned a save after a scoreless inning vs. Virginia Tech (Feb. 27)...Earned a save after striking out three batters over two shutout innings at NC State (Mar. 6)...Picked up his fourth save of the year after fanning three batters over two scoreless innings to take series at NC State (Mar. 7)...Struck out four batters over 2.1 shutout innings vs. Wake Forest (Mar. 13) to earn his fifth save of the year...Fanned four batters over two shutout innings against Florida State (Mar. 21)...Struck out season-high six batters over 2.1 innings to earn save at Virginia (Mar. 26)...Picked up seventh save of season after scoreless inning to take series at Virginia (Mar. 28)...Earned eighth save after four strikeouts over two scoreless innings to earn save as Virginia (Mar. 26)...Picked up seventh save of season after scoreless inning as earn save vs. Duke (Apr. 4)...Struck out four in two innings at Pitt (Apr. 11)...Matched season-high six strikeouts over three innings vs. Clemson (Apr. 18)...Struck out three batters over two shutout innings to earn save vs. Duke (Apr. 4)...Struck out four in two innings at Pitt (Apr. 11)...Matched season-high six strik

\*True Freshman (2020): Made eight appearances as a reliever out of the Miami bullpen in shortened 2020 college baseball season...Went 1-0 with a 2.31 ERA...Struck out 15 batters while walking five over 11.2 innings pitched...Held opponents to a .146 batting average...Made Miami debut vs. No. 2 Florida (Feb. 23), striking out a career-high five batters over three hitless, shutout innings...Earned first career win after tossing two scoreless innings vs. USF (Feb. 26)...Tossed a scoreless inning in sweep-clinching win over Towson (Mar. 1)...Threw two shutout innings in win over Pitt (Mar. 8)...Struck out two batters in one inning at No. 12 UCF (Mar. 11).

**High School:** Four-year varsity starter at Riverdale High School, where he was named team captain and led team to regionals in his senior campaign...Did not allow an earned run in his junior and senior years with 106 strikeouts in his senior season... Earned two varsity letters as a basketball player, averaging 10 points and six rebounds per game.

Personal: Parents are Cindy and Chris Palmquist...Has one brother. Cody...Intends to major in criminal justice.

2022 Game by Game	2021 Game by Game	2020 Game by Game
DATE OPPO. W-L GS IP H R ER BB SO SV NP	DATE OPPO. W-L GS IP H R ER BB SO SV NP	DATE OPPO. W-L GS IP H R ER BB SO SV NP
2/19 Towson-1 W * 5.0 1 1 1 3 7 79	2/20 @Florida 3.0 1 0 0 1 4 42	2/23 Florida 3.0 0 0 0 1 5 37
2/26 Harvard W * 5.1 4 1 1 0 9 90	2/21 @Florida 1.0 0 0 0 0 1 12	2/26 USF W 2.0 1 0 0 1 1 37
3/4 Florida W * 5.0 3 0 0 3 6 91	2/27 Va. Tech 1.0 1 0 0 0 1 2 7	2/28 Towson 0.2 1 1 0 0 1 13
3/11 BC L * 3.2 9 10 9 4 2 87	3/6 @NCST 2.0 0 0 0 1 3 3 35	3/1 Towson 1.0 0 0 0 0 8
3/18@Clemson W * 6.1 3 0 0 2 11 107	3/7 @NCST 2.0 1 0 0 0 3 4 22	3/4 @FAU 1.1 0 2 2 2 3 28
3/25 UNC W * 5.0 6 1 1 2 9 94	3/13 Wake 2.1 0 0 0 0 4 5 34	3/6 Pitt 0.2 0 0 0 1 11
4/1 @Duke * 6.0 3 1 1 1 12 91	3/21 FSU 2.0 0 0 0 4 27	3/7 Pitt 2.0 2 0 0 0 2 31
4/8 Virginia W * 6.0 2 2 0 3 8 102	3/26 @UVA 2.1 3 2 2 1 6 6 56	3/11 @UCF 1.0 2 1 1 0 2 18
4/14 @VT L * 3.1 10 6 6 1 6 73	3/28 @UVA 1.0 0 0 0 1 7 8	
	4/2 Duke 2.0 0 0 0 4 8 27	
	4/4 Duke 2.0 1 0 0 0 5 9 26	* indicates game started; others are relief appearances
* indicates game started; others are relief appearances	4/11 @Pitt 2.0 1 1 1 0 4 29	
	4/18 Clemson W 3.0 3 1 1 2 6 57	
	4/23 UNC-2 1.0 0 0 0 1 14	
	4/25 UNC 1.2 0 0 0 0 2 20	
	5/1 @BC 2.0 2 1 1 0 3 10 28	
	5/7 App. St. 2.0 3 1 1 0 6 11 37	
	5/15 Ga. Tech 1.0 0 0 0 2 11	
	5/16 Ga. Tech 2.0 0 0 1 3 12 30	
	5/20 @Louisville 2.0 1 0 0 0 5 29	
	5/21 @Louisville 1.2 1 0 0 0 2 13 24	
	5/27 Duke L 1.1 1 1 0 1 19	
	5/28 FSU 1.0 1 1 1 0 2 20	
	6/4 S. Alabama 2.0 0 0 0 1 1 14 26 6/6 S. Alabama 11 2 3 3 1 2 23	
	6/6 S. Alabama 1.1 2 3 3 1 2 23	
	* indicates game started; others are relief appearances	







30 KARSON LIGON FR RHP SARASOTA, FLA. 6-1, 208 LB.



The Ligon Profile

**B/T:** R/R

**High School:** Riverview

Career Record: 4-2
Career ERA: 3.57

**Ligon Career-Highs** 

**Innings:** 7.0, vs Florida, 3/5/22 **Hits:** 9, at Virginia Tech, 4/15/22

Runs: 9, at Virginia Tech, 4/15/22

Earned Runs: 8, at Virginia Tech, 4/15/22

**Strikeouts:** 8, twice **Walks**: 5, at Duke, 4/2/22

**Ligon Career Statistics** 

 YEAR
 ERA
 W-L
 APP
 IP
 H
 R
 ER BB SO
 SV B/AVG

 2022
 3.57
 4-2
 9
 45.1
 40 22
 18 18 46
 0
 .230

 CAREER
 3.57
 4-2
 9
 45.1
 40 22 18 18 46
 0
 .230

**High School:** Three-year letterman at Riverview High School, serving as captain in 2020-21...Went 6-2 with a 1.93 ERA and 61 strikeouts over 57.2 innings pitched as a senior...Tossed 98-pitch no-hitter with 12 strikeouts in final year with Rams.

Personal: Son of Jeff and Page Ligon...Has one older brother, Kendall...Intends to major in accounting.

			<u> 2022</u>	2 Gan	e by	Gam	<u>e</u>								
DATE OPPO															
2/19 Towson-	1		3.0	3	1	1	0	2		44					
2/19 Towson-I     3.0     3     1     1     0     2     44       2/23 FAU W     * 5.0     2     1     1     2     8     76       5/5 Florida L     * 7.0     3     3     1     0     8     94															
2/19 Towson-I     3.0     3     1     1     0     2     44       2/23 FAU W     * 5.0     2     1     1     2     8     76       5/5 Florida L     * 7.0     3     3     1     0     8     94															
3/12 BC	W	*	6.0	4	1	1	1	7		96					
3/19@Clemso	on W	*	5.1	3	1	0	4	3		93					
3/26 UNC		*	5.0	8	2	2	2	6		97					
4/2 @Duke	W	*	6.0	4	0	0	5	5		99					
4/9 Virginia	ı	*	4.1	4	4	4	2	4		78					
4/15 @VT	L	*	3.2	9	9	8	2	4		84					

\* indicates game started; others are relief appearances







# 24 ALEJANDRO ROSARIO SO RHP MIAMI, FLA. 6-1, 184 LB.



The Rosario Profile

B/T: R/R

**High School:** Miami Christian

Career Record: 7-5
Career ERA: 5.89

Rosario Career-Highs

**Innings:** 7.0, vs Wake Forest, 3/12/21

Hits: 12, at Boston College, 4/30/21

Runs: 8, twice

**Earned Runs:** 7, three times **Strikeouts:** 9, vs Clemson. 4/16/21

**Walks**: 5, vs Virginia, 4/10/22

**Rosario Career Statistics** 

 YEAR
 ERA
 W-L
 APP
 IP
 H
 R
 ER BB SO
 SV B/AVG

 2021
 5.21
 6-4
 15
 65.2
 75 44 38 28 55 0 ...
 0
 .283

 2022
 7.22
 1-1
 8
 33.2
 45 30 27 15 25 0 ...
 25 0 ...
 .321

 CAREER
 5.89
 7-5
 23
 99.0 120 74 65 43 80 0 ...
 0
 .296

2021 Perfect Game Freshman All-America, Second Team, SP 2021 All-Gainesville Regional, SP ACC Pitcher of the Week (3/15/21)

Freshman (2021): Made 15 appearances, including 11 starts, as a right-handed pitcher for the Hurricanes...Became first true freshman to start a game on the mound on opening weekend since Bryan Radziewski in 2011...Went 6-4 with a 5.21 ERA over 65.2 innings pitched...Six wins tied for most on team...Struck out 55 batters while walking 28 and helping opponents to a .283 average...Allowed just two earned runs over 4.0 innings in Miami debut at preseason No. 1 Florida (Feb. 20)...Struck out seven over seven shutout innings vs. Virginia Tech (Feb. 27) to earn first collegiate win...Struck out five in five innings at NC State (Mar. 6)...Shutout Wake Forest for 7.0 innings, allowing just one hit and striking out seven to earn second win (Mar. 12)...Held Virginia to two runs over 6.0 innings to pick up third win (Mar. 26)...Struck out a season-high nine batters over six innings in win over Clemson (Apr. 16)...Earned a win after striking out three over 2.1 innings of scoreless relief vs. App State (May 7)...Struck out four while holding Louisville to one run over 4.2 innings (May 20)...Fanned two batters over two scoreless innings of relief vs. Florida State in ACC tournament (May 28)...Had five strikeouts over 6.1 shutout innings in NCAA tournament debut vs. South Alabama (June 4), earning sixth win and a spot on the Gainesville All-Regional team.

**High School:** Named a 2019 Under Armour and Perfect Game All-American...Selected to 2019 18U USA National Team...Member of the 2019 17U National team development Program...Part of the 2017 USA Baseball 15U National Team that was named co-champions of the COPABE Pan American 'AA' Championships...Helped Miami Christian capture back-to-back state championships in 2018-19...Went 13-3 with a 1.67 ERA and 165 strikeouts over 142.2 innings in a four-year varsity career... In his junior season, had a 6-0 record with a 0.81 ERA and 42 strikeouts in 43.1 innings pitched...As a sophomore, went 3-1 with a 2.35 ERA and 68 strikeouts over 50.2 innings...Was 4-0 with a 2.10 ERA and 43 strikeouts over 40 innings pitched as a freshman in 2017.

2022 Game by Gar

Personal: Son of Patricia Ferrando...Has two siblings: brother, Michael Rosario, and sister, Michaelle Mancebo...Has not declared a major.

			<u> 2022</u>	Udii	ie by	, Gaiii	트								2021	Udii	ie by	Udille	=			
DATE OPPO.	W-L	GS	IP	Н	R	ER	BB	SO	SV	NP	DATI	OPPO.	W-L	GS	IP	Н	R	ER	BB	SO	SV	NP
2/18 Towson			5.0	6	6	5	1	5		81	2/20	@Florida			4.0	6	5	2	2	4		75
2/25 Harvard			4.0	8	5	5	0	3		59	2/27	Va. Tech	W		7.0	3	0	0	1	7		88
3/16 at UCF	L		2.0	4	6	4	1	2		42	3/6	@NCST			5.0	5	3	3	2	5		93
3/20 @Clemso	n		3.1	6	6	6	2	2		57	3/12	Wake	W	•	7.0	1	0	0	2	7		99
3/27 UNC	W	•	5.0	5	2	2	1	8		81	3/19	FSU	L	•	1.1	7	8	7	2	0		45
1/3 @Duke	W	•	6.0	5	1	1	2	2		93	3/26		W	•	6.0	8	2	2	2	0		97
1/10 Virginia		•	4.0	7	3	3	5	2		85	4/11	@Pitt	L		1.2	6	7	7	1	1		36
I/16 @VT		•	4.1	4	1	1	3	1		82		Clemson	W	•	6.0	6	3	2	2	9		92
												@UNC-1	L	•	5.0	9	4	4	3	2		88
											4/30		L	•	3.2	12	8	7	2	5		84
indicates gan	ne start	ed; of	hers ar	e relie	et app	earance	25				5/7	App St.	W		2.1	1	0	0	0	3		26
												Ga Tech			3.2	5	3	3	4	1		82
												@Louisvi	lle	•	4.2	2	1	1	2	4		76
											5/28		- 14/		2.0	0	0	0	1	2		27
											6/93	S. Alabam	a w		6.1	4	0	0	2	5		90
											* ind	cates gan	ne start	ed; ot	hers ar	e relie	ef app	earance	2S			







2021 Game by Gai

52 JAKE GARLAND SO RHP JUPITER, FLA. 6-5, 236 LB.



The Garland Profile B/T: R/R High School: Jupiter Career Record: 13-5

Career ERA: 4.05

Garland Career-Highs
Innings: 8.0, vs FIU, 4/6/21
Hits: 8, twice (last at BC, 5/2/21)
Runs: 8, at FAU, 3/23/21
Earned Runs: 7, at BC, 5/2/21
Strikeouts: 8, twice (last at FGCU, 3/30/22)

**Garland Career Statistics** ERA W-L APP IP H R ER BB SO SV B/AVG YEAR 9.1 7 2 2 5 12 2020 1.93 1-0 6 .212 16 68.0 75 47 43 14 38 0 .286 2021 5.69 6-4 2022 2.19 6-1 9 49.1 41 18 12 8 39 0 .227 **CAREER** 4.05 13-5 31 126.212367 57 27 89 0 .258

**Walks**: 3, twice (last vs FAU, 4/12/22)

The asterisk next to 2020 and 2021 season bios indicate the NCAA's decision to grant an extra year of eligibility for student-athletes in light of the COVID-19 pandemic; the student-athlete's year of eligibility did not "advance" from 2020 to 2021 due to this NCAA ruling.

\*Freshman (2021): Made 16 appearances, including a team-high 13 starts, as right-handed pitcher...Went 6-4 with a 5.69 ERA over a team-high 68.0 innings pitched... Struck out 38 batters while walking 14 and holing opponents to a .286 batting average...Fanned two batters over 3.2 innings at preseason No. 1 Florida (Feb. 19)... Struck out five batters over three scoreless innings vs. Virginia Tech (Feb. 26)...Allowed just one run over 6.0 innings to earn victory vs. FAU (Mar. 9)...Held FGCU to one run over a season-high 7.0 innings to earn victory (Mar. 17)...Tossed six scoreless innings to win at FIU (Mar. 31)...Had six strikeouts while holding Clemson to one run over six innings (Apr. 18)...Held North Carolina to one run over six innings to earn fifth win of the season (Apr. 25)...Allowed two runs (one earned) in rain-shortened 2.0-inning start vs. App State (May 9)...Held Louisville to one run over 5.0 innings to pick up sixth win (May 22)...Started vs. Florida State in ACC tournament (May 28)...Made NCAA tournament debut vs. South Alabama (June 6).

\*True Freshman (2020): Made six appearances out of the Miami bullpen in shortened 2020 college baseball season...Went 1-0 with a 1.93 ERA and 12 strikeouts over 9.1 innings pitched...Tossed a scoreless inning and struck out a career-high three batters in Miami debut vs. Rutgers (Feb. 16)...Fanned two batters over two scoreless innings in win over Kent State (Feb. 19)...Struck out two batters vs. No. 2 Florida (Feb. 23)...Threw career-high 2.2. shutout innings in win over USF (Feb. 26)...Struck out two batters in scoreless inning vs. Towson (Mar. 1)..Struck out two batters over two innings at FAU (Mar. 4).

**High School:** Two-time FHSAA all-state selection and two-time 9A player of the year...Four-year varsity starter at Jupiter High School, where he racked up a school-record 222 career strikeouts, 1.49 ERA and a 1.13 WHIP in his career...Helped lead team to its first state championship in 2018.

Personal: Parents are Todd and Kim Garland...Has two brothers, Drew and Griffin...Intends to major in communications.

2022 Game by Game	2021 Game by Game	2020 Game by Game
DATE OPPO.         W-L         GS         IP         H         R         ER         BB         SO         SV         NP           2/19 Towson-2         W         *         6.0         4         2         0         0         8         86           2/27 Harvard         W         *         6.0         2         0         0         1         3         63	DATE OPPO. W-L GS IP H R ER BB SO SV NP   2/19@Florida	1.0 0 0 0 0 3 11 2.0 1 0 0 0 2 30
3/6 Florida L * 2.1 5 4 4 1 1 54 3/16 @UCF * 4.0 2 1 0 0 2 49 2/23 @FAU W * 6.0 3 1 0 1 0 65 3/30 @FGCU W * 5.0 9 5 4 0 8 94	3/5 @NCST L 1.2 5 6 5 2 1 48 2/23 Florida 3/9 FAU W * 6.0 3 1 1 0 3 64 2/26 USF 3/17 @FGCU W * 7.0 5 1 1 1 2 78 3/1 Towson W 2/23 @FAU W * 5.0 8 8 6 1 3 84 3/4 @FAU	0.2 2 1 1 0 2 23 2.2 1 0 0 2 2 42 1.0 1 0 0 2 1 27 2.0 2 1 1 1 2 44
4/6 FIU W * 8.0 6 1 1 1 1 6 92 4/12 FAU * 5.0 4 4 3 3 3 4 96 4/12 B-CU W * 7.0 6 0 0 1 7 98	3/31 @FIU W * 6.0 5 0 0 0 3 69 4/9 @Pitt * 3.2 4 3 3 2 1 61	others are relief appearances
* indicates game started; others are relief appearances	5/2 @BC L * 1.2 8 7 7 1 0 45 5/9 App St. * 2.0 3 2 1 0 1 26 5/16 Ga Tech * 4.1 7 4 4 0 3 61 5/22@Louisville W * 5.0 3 1 1 3 2 79 5/28 FSU L * 4.0 6 5 5 1 3 58 6/4 S. Alabama L * 3.0 4 4 4 0 1 51	
	* indicates game started; others are relief appearances	









# 2022 Miami Hurricanes Baseball Overall Statistics for Miami (FL) (as of Apr 22, 2022) (All games Sorted by Batting avg)



Record: 29-8 Home: 20-4 Away: 9-4 ACC: 14-4

Player	avg	gp-gs	ab	r	h	2b	3b	hr	rbi	tb	slg%	bb	hp	so :	gdp	ob%	sf	sh	sb-att	ро	а	е	fld%
2 CJ Kayfus	.390	37-37	141	40	55	10	1	4	36	79	.560	27	5	25	1	.494	3	0	13-16	274	15	2	.993
7 Jacob Burke	.354	37-37	130	39	46	6	2	6	35	74	.569	17	8	26	3	.449	3	0	6-7	58	1	1	.983
35 Yohandy Morales	.326	37-37	138	33	45	11	2	7	31	81	.587	28	2	31	1	.439	3	0	3-3	21	53	5	.937
19 Dominic Pitelli	.308	37-37	143	26	44	7	0	6	36	69	.483	13	2	29	1	.369	2	0	8-9	52	105	7	.957
45 Edgardo Villegas	.301	35-30	113	25	34	10	0	5	28	59	.522	21	6	32	2	.433	1	1	3-3	47	0	2	.959
0 Dorian Gonzalez, Jr.	.264	29-29	106	27	28	7	0	2	15	41	.387	15	1	19	2	.358	1	0	1-2	41	78	3	.975
4 Maxwell Romero, Jr.	.231	37-37	134	22	31	8	0	6	35	57	.425	25	2	44	4	.354	3	0	0-0	314	9	9	.973
34 JD Jones	.357	14-2	14	6	5	0	0	0	1	5	.357	3	0	3	0	.471	0	0	0-0	44	2	0	1.000
9 Zach Levenson	.273	30-17	66	14	18	1	0	3	9	28	.424	8	5	15	2	.392	0	0	0-0	6	0	0	1.000
39 Jacoby Long	.263	30-6	38	10	10	1	0	1	5	14	.368	1	1	7	1	.293	1	0	6-6	20	1	0	1.000
16 Henry Wallen	.263	18-4	19	3	5	1	0	0	3	6	.316	7	2	8	0	.483	1	0	0-0	7	11	1	.947
99 Lorenzo Carrier	.250	15-13	36	10	9	2	1	2	9	19	.528	9	1	12	1	.413	0	0	0-0	11	0	1	.917
13 Mike Rosario	.246	25-17	57	10	14	1	1	0	3	17	.298	12	1	18	0	.386	0	0	0-0	13	3	2	.889
55 Gaby Gutierrez	.233	28-10	43	9	10	1	0	1	5	14	.326	8	0	13	1	.353	0	2	0-0	16	0	0	1.000
28 Ariel Garcia	.217	13-5	23	3	5	0	0	0	1	5	.217	3	0	8	1	.296	1	0	0-0	7	8	0	1.000
51 Renzo Gonzalez	.176	22-6	34	7	6	1	0	0	1	7	.206	6	2	14	3	.333	0	2	0-0	23	2	3	.893
61 Carlos Perez	.167	11-8	30	2	5	2	0	1	3	10	.333	3	0	9	0	.229	2	0	0-0	34	2	0	1.000
10 JP Gates	.000	2-1	5	0	0	0	0	0	0	0	.000	1	0	1	0	.167	0	0	0-0	1	0	0	1.000
Totals	.291	37	1270	286	370	69	7	44	256	585	.461	207	38	314	23	.400	21	5	40-46	1002	340	42	.970
Opponents	.226	37	1252	179	283	45	4	37	160	447	.357	147	29	392	18	.320	8	14	10-18	955	336	43	.968

LOB - Team (300), Opp (270). DPs turned - Team (25), Opp (28). CI - Team (1), Romero, M 1. IBB - Team (5), Morales, Y 4, Pitelli, D. 1, Opp (3). Picked off - Villegas, E 3, Kayfus, C 1, Levenson, Z 1, Rosario, M 1.

# (All games Sorted by Earned run avg)

Player	era	w-l	app gs	cg	sho	sv	ip	h	r	er	bb	so	2b	3b	hr l	b/avg	wp	hp	bk s	sfa s	sha
52 Jake Garland	2.19	6-1	9 9	0	0/2	0	49.1	41	18	12	8	39	6	0	1	.227	2	4	0	2	2
30 Karson Ligon	3.57	4-2	9 8	0	0/0	0	45.1	40	22	18	18	46	6	1	5	.230	4	3	0	1	1
14 Carson Palmquist	3.74	6-2	9 9	0	0/0	0	45.2	41	22	19	19	70	10	0	9	.236	0	4	0	0	1
21 Andrew Walters	0.00	0-0	16 0	0	0/0	12	21.2	5	0	0	3	41	1	0	0	.071	1	2	0	0	0
22 Anthony Arguelles	3.45	1-0	13 0	0	0/1	0	15.2	11	8	6	9	24	2	0	2	.190	4	0	0	1	0
31 Gage Ziehl	3.86	0-1	19 0	0	0/0	0	21.0	15	12	9	12	29	0	0	3	.192	0	3	0	0	0
17 Rafe Schlesinger	4.00	1-0	14 0	0	0/0	0	9.0	9	4	4	7	7	2	0	0	.265	1	0	0	0	1
18 Alex McFarlane	4.39	3-1	14 4	0	0/1	0	26.2	23	14	13	15	35	3	0	3	.228	7	1	1	1	2
32 Ronaldo Gallo	4.76	1-0	13 0	0	0/0	0	17.0	11	9	9	10	20	2	1	2	.183	1	1	1	1	0
10 JP Gates	5.40	1-0	9 0	0	0/1	0	6.2	4	4	4	6	4	0	0	0	.182	1	2	0	0	0
49 Alejandro Torres	5.62	3-0	17 0	0	0/1	0	16.0	9	11	10	6	21	2	0	2	.164	3	3	0	1	3
53 Jordan Dubberly	6.27	2-0	12 1	0	0/1	0	18.2	21	14	13	8	22	5	1	4	.280	2	2	0	1	0
24 Alejandro Rosario	7.22	1-1	8 6	0	0/0	0	33.2	45	30	27	15	25	6	1	4	.321	2	3	2	0	3
36 David Rossow	10.80	0-0	2 0	0	0/0	0	1.2	2	2	2	3	1	0	0	0	.333	0	1	0	0	0
44 Matt Raudelunas	12.60	0-0	8 0	0	0/1	0	5.0	6	7	7	6	5	0	0	2	.286	2	0	0	0	1
40 Jamar Fairweather	18.00	0-0	2 0	0	0/0	0	1.0	0	2	2	2	3	0	0	0	.000	0	0	0	0	0
Totals	4.18	29-8	37 37	0	2/2	12	334.0	283	179	155	147	392	45	4	37	.226	30	29	4	8	14
Opponents	7.21	8-29	37 37	0	0/0	1	318.1	370	286	255	207	314	69	7	44	.291	55	38	5	21	5

PB - Team (9), Romero, M 6, Jones, J 2, Perez, C 1, Opp (18). Pickoffs - Team (4), Palmquist, C 4, Opp (6). SBA/ATT - Romero, M (7-12), Garland, J (1-5), Perez, C (0-2), Rosario, A (0-2), Ligon, K (1-2), Schlesinger (1-1), Gallo, R (1-1), Torres, A (1-1), Arguelles, A (1-1), McFarlane, A (0-1), Palmquist, C (1-1).



# 2022 Miami Hurricanes Baseball Conference statistics for Miami (FL) (as of Apr 16, 2022) (ACC games only Sorted by Batting avg)



Record: 14-4 Home: 8-1 Away: 6-3 ACC: 14-4

Player	avg	gp-gs	ab	r	h	2b	3b	hr	rbi	tb	slg%	bb	hp	so	gdp	ob%	sf	sh	sb-att	ро	а	е	fld%
2 CJ Kayfus	.353	18-18	68	17	24	2	0	1	12	29	.426	15	2	11	1	.471	2	0	10-12	121	8	1	.992
35 Yohandy Morales	.333	18-18	69	18	23	4	1	5	19	44	.638	15	0	13	0	.447	1	0	1-1	15	24	1	.975
7 Jacob Burke	.308	18-18	65	17	20	2	1	4	14	36	.554	6	6	15	1	.405	2	0	3-3	35	0	0	1.000
19 Dominic Pitelli	.279	18-18	68	8	19	5	0	4	26	36	.529	6	1	18	0	.338	2	0	3-4	27	54	1	.988
45 Edgardo Villegas	.240	18-18	75	14	18	6	0	3	16	33	.440	10	2	24	2	.341	1	0	1-1	30	0	2	.938
4 Maxwell Romero, Jr.	.227	18-18	66	11	15	4	0	2	15	25	.379	13	0	21	2	.350	1	0	0-0	168	3	3	.983
34 JD Jones	.500	6-0	4	2	2	0	0	0	0	2	.500	1	0	1	0	.600	0	0	0-0	11	0	0	1.000
99 Lorenzo Carrier	.500	2-1	4	3	2	0	0	0	0	2	.500	1	0	2	0	.600	0	0	0-0	0	0	0	.000
9 Zach Levenson	.286	16-9	35	5	10	1	0	1	4	14	.400	5	3	7	1	.419	0	0	0-0	0	0	0	.000
13 Mike Rosario	.276	12-10	29	7	8	1	1	0	1	11	.379	6	0	9	0	.400	0	0	0-0	7	3	2	.833
55 Gaby Gutierrez	.261	13-6	23	3	6	1	0	1	2	10	.435	4	0	6	1	.370	0	1	0-0	6	0	0	1.000
0 Dorian Gonzalez, Jr.	.244	12-12	45	12	11	4	0	1	4	18	.400	6	1	6	0	.346	0	0	1-1	15	28	2	.956
39 Jacoby Long	.231	15-1	13	6	3	0	0	0	2	3	.231	1	1	3	0	.333	0	0	4-4	7	0	0	1.000
16 Henry Wallen	.231	8-2	13	1	3	1	0	0	1	4	.308	1	0	7	0	.286	0	0	0-0	2	4	0	1.000
28 Ariel Garcia	.222	10-5	18	3	4	0	0	0	1	4	.222	3	0	7	1	.318	1	0	0-0	7	7	0	1.000
51 Renzo Gonzalez	.217	12-6	23	5	5	0	0	0	1	5	.217	6	2	8	3	.419	0	2	0-0	13	1	3	.824
61 Carlos Perez	.000	4-2	10	0	0	0	0	0	0	0	.000	3	0	3	0	.231	0	0	0-0	18	0	0	1.000
Totals	.275	18	628	132	173	31	3	22	118	276	.439	102	18	161	12	.387	10	3	23-26	492	152	18	.973
Opponents	.253	18	644	100	163	23	3	24	94	264	.410	86	16	195	7	.355	1	2	5-6	478	167	21	.968

LOB - Team (151), Opp (157). DPs turned - Team (9), Opp (13). IBB - Team (5), Morales, Y 4, Pitelli, D. 1, Opp (2). Picked off - Rosario, M 1, Villegas, E 1, Kayfus, C 1.

# (ACC games only Sorted by Earned run avg)

Player	era	w-l	арр с	js	сg	sho	sv	ip	h	r	er	bb	so	2b	3b	hr	b/avg	wp	hp	bk s	sfa s	sha
30 Karson Ligon	4.45	3-1	6	6	0	0/0	0	30.1	32	17	15	16	28	4	1	3	.260	3	3	0	0	1
14 Carson Palmquist	5.04	3-2	6	6	0	0/0	0	30.1	33	20	17	13	48	8	0	7	.268	0	3	0	0	0
24 Alejandro Rosario	5.16	1-0	5	4	0	0/0	0	22.2	27	13	13	13	15	3	0	2	.300	1	3	2	0	0
21 Andrew Walters	0.00	0-0	9	0	0	0/0	6	11.0	3	0	0	2	21	1	0	0	.083	1	2	0	0	0
31 Gage Ziehl	4.26	0-0	11	0	0	0/0	0	12.2	10	6	6	4	14	0	0	2	.208	0	1	0	0	0
18 Alex McFarlane	4.97	2-1	7	2	0	0/0	0	12.2	14	7	7	9	17	0	0	2	.280	4	0	1	0	1
22 Anthony Arguelles	5.00	1-0	6	0	0	0/0	0	9.0	7	6	5	5	13	1	0	2	.206	2	0	0	0	0
32 Ronaldo Gallo	5.40	1-0	7	0	0	0/0	0	10.0	7	6	6	6	13	0	1	2	.200	0	1	0	1	0
49 Alejandro Torres	6.00	2-0	8	0	0	0/0	0	9.0	6	6	6	5	10	2	0	1	.188	1	1	0	0	0
53 Jordan Dubberly	7.88	0-0	5	0	0	0/0	0	8.0	12	7	7	4	9	3	1	1	.343	1	1	0	0	0
10 JP Gates	9.00	0-0	4	0	0	0/0	0	3.0	2	3	3	3	1	0	0	0	.182	1	0	0	0	0
17 Rafe Schlesinger	9.00	1-0	7	0	0	0/0	0	3.0	4	3	3	3	3	1	0	0	.286	0	0	0	0	0
44 Matt Raudelunas	21.60	0-0	3	0	0	0/0	0	1.2	4	4	4	1	2	0	0	2	.444	0	0	0	0	0
36 David Rossow	27.00	0-0	1	0	0	0/0	0	0.2	2	2	2	2	1	0	0	0	.500	0	1	0	0	0
Totals	5.16	14-4	18	18	0	0/0	6	164.0	163	100	94	86	195	23	3	24	.253	14	16	3	1	2
Opponents	6.67	4-14	18	18	0	0/0	0	159.1	173	132	118	102	161	31	3	22	.275	20	18	1	10	3

PB - Team (5), Romero, M 4, Jones, J 1, Opp (4). Pickoffs - Team (2), Palmquist, C 2, Opp (3). SBA/ATT - Romero, M (3-4), Arguelles, A (1-1), Torres, A (1-1), Rosario, A (0-1), Ligon, K (1-1).



# 2022 Miami Hurricanes Baseball Game Results for Miami (FL) (as of Apr 22, 2022) (All games)



Date	Opponent		Score	Inns	Overall	ACC	Pitcher of record	Attend	Time
Feb 18, 2022	TOWSON	W	10-8	9	1-0-0	0-0-0	Dubberly, J (W 1-0)	3205	3:27
Feb 19, 2022	TOWSON-1	W	11-2	9	2-0-0	0-0-0	Palmquist, C (W 1-0)	2642	2:45
Feb 19, 2022	TOWSON-2	W	13-2	9	3-0-0	0-0-0	Garland, J (W 1-0)	2677	3:37
Feb 20, 2022	TOWSON	W	11-1	9	4-0-0	0-0-0	McFarlane, A (W 1-0)	2655	2:28
Feb 23, 2022	FAU	W	9-1	9	5-0-0	0-0-0	Ligon, K (W 1-0)	2759	2:45
Feb 25, 2022	HARVARD	L	6-11	9	5-1-0	0-0-0	Ziehl, G (L 0-1)	3109	3:11
Feb 26, 2022	HARVARD	W	2-1	9	6-1-0	0-0-0	Palmquist, C (W 2-0)	3055	2:46
Feb 27, 2022	HARVARD	W	10-0	9	7-1-0	0-0-0	Garland, J (W 2-0)	2824	2:42
Mar 04, 2022	#14 FLORIDA	W	5-2	9	8-1-0	0-0-0	Palmquist, C (W 3-0)	3482	3:10
Mar 05, 2022	#14 FLORIDA	L	1-8	9	8-2-0	0-0-0	Ligon, K (L 1-1)	3419	2:38
Mar 06, 2022	#14 FLORIDA	L	3-11	9	8-3-0	0-0-0	Garland, J (L 2-1)	3356	3:33
Mar 08, 2022	at FIU	W	12-5	9	9-3-0	0-0-0	Torres, A (W 1-0)	1243	3:27
* Mar 11, 2022	BOSTON COLLEGE	L	11-12	9	9-4-0	0-1-0	Palmquist, C (L 3-1)	3010	3:53
* Mar 12, 2022	BOSTON COLLEGE	W	11-3	9	10-4-0	1-1-0	Ligon, K (W 2-1)	3007	3:18
* Mar 13, 2022	BOSTON COLLEGE	W	12-2	9	11-4-0	2-1-0	McFarlane, A (W 2-0)	3230	3:15
Mar 16, 2022	at UCF	L	5-10	9	11-5-0	2-1-0	Rosario, A (L 0-1)	3347	3:10
* Mar 18, 2022	at #15 Clemson	W	11-4	9	12-5-0	3-1-0	Palmquist, C (W 4-1)	3778	3:29
* Mar 19, 2022	at #15 Clemson	W	4-1	9	13-5-0	4-1-0	Ligon, K (W 3-1)	4404	3:10
* Mar 20, 2022	at #15 Clemson	L	5-20	9	13-6-0	4-2-0	McFarlane, A (L 2-1)	3863	3:19
Mar 23, 2022	at FAU	W	7-1	9	14-6-0	4-2-0	Garland, J (W 3-1)	1742	2:49
* Mar 25, 2022	#13 NORTH CAROLINA	W	8-5	9	15-6-0	5-2-0	Palmquist, C (W 5-1)	3172	3:35
* Mar 26, 2022	#13 NORTH CAROLINA	W	7-3	9	16-6-0	6-2-0	Torres, A (W 2-0)	3193	3:13
* Mar 27, 2022	#13 NORTH CAROLINA	W	3-2	(14)	17-6-0	7-2-0	Arguelles, A (W 1-1)	2885	4:20
Mar 30, 2022	at FGCU	W	11-7	9	18-6-0	7-2-0	Garland, J (W 4-1)	1853	3:31
* Apr 01, 2022	at Duke	W	4-1	9	19-6-0	8-2-0	Schlesinger (W 1-0)	761	2:58
* Apr 02, 2022	at Duke	W	4-3	9	20-6-0	9-2-0	Ligon, K (W 4-1)	1149	3:05
* Apr 03, 2022	at Duke	W	11-3	9	21-6-0	10-2-0	Rosario, A (W 1-1)	831	3:28
Apr 05, 2022	FGCU	W	5-2	9	22-6-0	10-2-0	Dubberly, J (W 2-0)	2573	2:39
Apr 06, 2022	FIU	W	17-1	9	23-6-0	10-2-0	Garland, J (W 5-1)	2987	2:38
* Apr 08, 2022	#3 VIRGINIA	W	6-2	9	24-6-0	11-2-0	Palmquist, C (W 6-1)	3552	2:44
* Apr 09, 2022	#3 VIRGINIA	W	5-4	9	25-6-0	12-2-0	Gallo, R (W 1-0)	3552	3:12
* Apr 10, 2022	#3 VIRGINIA	W	15-5	9	26-6-0	13-2-0	Torres, A (W 3-0)	3119	3:57
Apr 12, 2022	FAU	W	7-6	9	27-6-0	13-2-0	Gates, J (W 1-0)	3004	3:29
* Apr 14, 2022	at #21 Virginia Tech	L	5-12	9	27-7-0	13-3-0	Palmquist, C (L 6-2)	637	3:23
* Apr 15, 2022	at #21 Virginia Tech	L	2-13	9	27-8-0	13-4-0	Ligon, K (L 4-2)	3521	3:01
* Apr 16, 2022	at #21 Virginia Tech	W	8-5	9	28-8-0	14-4-0	McFarlane, A (W 3-1)	1534	3:14
Apr 19, 2022	BETHUNE-COOKMAN	W	9-0	9	29-8-0	14-4-0	Garland, J (W 6-1)	2956	2:50

() extra inning game



# 2022 Miami Hurricanes Baseball Games Summary for Miami (FL) (as of Apr 22, 2022) (All games)



Miami (FL) Opponents	24 34 28 10	42 30 19 32	23	35 55 18 14	27	15 1 17 0		286 179
Confe Non-Confe Home o Away o Neutr Day o Night o	overall erence games games al site games games	29-8 14-4 15-4 20-4 9-4 0-0 12-2 17-6			After 	6 leadi traili ti 7 leadi traili ti 8 leadi traili	ng ed ng ng ed ng	22-1 5-7 2-0 26-0 3-8 0-0 28-0 1-8
vs Left s vs Right s 1-Run g 2-Run g 5+Run g Extra ir	tarter James James James	10-2 19-6 5-1 1-0 14-7 1-0			1	ti nome ru home r nome ru	ns un	0-0 8-4 11-1 10-3
	utouts 2 runs	2-0 1-2 7-4			1	nome ru home r 2+ H	un	13-0 15-2 1-6
6-9 10-1 Opponent 0-2	9 runs - runs	8-1 13-1 16-0				e 0 erro 1 err 2+ erro	or	13-1 9-2 7-5
3-5 6-9 10-1	5 runs 9 runs	10-0 10-0 3-1 0-7		Ор		e 0 erro 1 err 2+ erro	or	7-3 12-5 10-0
Scored in 1st i Opp. scored Score Opp. score	in 1st s first	11-2 8-7 16-1 13-7		Out	-hit by	oppone oppone s are ti	nt	27-1 1-6 1-1
Record when team sco Runs 0 1 2 W-L 0-0 0-1 1-	2 3	4 3-0	5 3-3	6 1-1	7 3-0	8 2-0	9 2-0	10+ 13-1
Record when opponent Runs 0 1 2 W-L 2-0 7-0 7-	2 3	4 2-0	5 4-0	6 1-0	7 1-0	8 1-1	9 0-0	10+ 0-7
Record when leading a Inn. 1 2 3 W-L 10-1 14-1 21	3 4	5 20-0	6 22-1	7 26-0	8 28-0			
	<b>fter:</b> 3 4 -7 5-7	5 5-7	6 5-7	7 3-8	8 1-8			
Record when tied after Inn. 1 2 3 W-L 13-0 9-1 6-	3 4	5 4-1	6 2-0	7 0-0	8 0-0			
Current winning streak: 2 Longest winning streak: 2 Longest losing streak: 2								

Score by innings 1 2 3 4 5 6 7 8 9 EX Total

Home attendance : 73423 ( 24 dates avg = 3059 ) Away attendance : 28663 ( 13 dates avg = 2204 ) Total attendance : 102086 ( 37 dates avg = 2759 )



# 2022 Miami Hurricanes Baseball Miscellaneous Stats for Miami (FL) (as of Apr 22, 2022) (All games)



Multiple Hit Games	2	3	4	5+	<u>Total</u>
2 CJ Kayfus	12	4	1	-	17
7 Jacob Burke	12	2	-	-	14
19 Dominic Pitelli	8	2	2	-	12
35 Yohandy Morales	9	2	1	-	12
45 Edgardo Villegas	6	2	1	-	9
0 Dorian Gonzalez, Jr.	5	2	-	-	7
4 Maxwell Romero, Jr.	5	1	-	-	6
99 Lorenzo Carrier	4	-	-	-	4
9 Zach Levenson	2	1	-	-	3
51 Renzo Gonzalez	-	1	-	-	1
13 Mike Rosario	1	-	-	-	1
55 Gaby Gutierrez	1	-	-	-	1
34 JD Jones	1	-	-	-	1
61 Carlos Perez	1	-	-	-	1
16 Henry Wallen	1	-	-	-	1
TEAM	68	17	5	0	90

Multiple RBI Games	2	3	4	5+	Total
19 Dominic Pitelli	3	2	4	1	10
2 CJ Kayfus	3	4	2	-	9
4 Maxwell Romero, Jr.	3	6	-	-	9
7 Jacob Burke	5	1	2	-	8
45 Edgardo Villegas	2	4	-	1	7
35 Yohandy Morales	2	4	-	-	6
0 Dorian Gonzalez, Jr.	2	1	-	-	3
99 Lorenzo Carrier	-	1	-	1	2
39 Jacoby Long	1	-	-	-	1
9 Zach Levenson	1	-	-	-	1
TEAM	22	23	8	3	56

Hitting Streaks	Longest	Current
35 Yohandy Morales	13	-
2 CJ Kayfus	12	2
19 Dominic Pitelli	12	2
7 Jacob Burke	12	5
45 Edgardo Villegas	9	1
0 Dorian Gonzalez, Jr.	8	1
4 Maxwell Romero, Jr.	7	-
55 Gaby Gutierrez	5	1
13 Mike Rosario	4	-
99 Lorenzo Carrier	4	-
39 Jacoby Long	3	-
34 JD Jones	3	-
9 Zach Levenson	3	1
28 Ariel Garcia	2	2
51 Renzo Gonzalez	2	-
61 Carlos Perez	2	-
16 Henry Wallen	2	-

Reached Base Streaks	Longest	Current
		Current
4 Maxwell Romero, Jr.	23	-
2 CJ Kayfus	22	14
35 Yohandy Morales	21	-
7 Jacob Burke	20	20
19 Dominic Pitelli	17	3
0 Dorian Gonzalez, Jr.	15	6
45 Edgardo Villegas	13	1
9 Zach Levenson	10	2
99 Lorenzo Carrier	8	3
55 Gaby Gutierrez	7	1
13 Mike Rosario	5	-
39 Jacoby Long	5	-
16 Henry Wallen	5	5
34 JD Jones	4	-
61 Carlos Perez	4	-
51 Renzo Gonzalez	3	1
28 Ariel Garcia	2	2
10 JP Gates	1	1



# 2022 Miami Hurricanes Baseball Miscellaneous Stats for Miami (FL) (as of Apr 22, 2022) (All games)



# Starting Lineup By Position (Team W-L record when starter)

#### PITCHER: 52 Jake Garland 9 9 (̀7-2) 14 Carson Palmquist 8 30 Karson Ligon (6-2) 24 Alejandro Rosario 6 (5-1) 18 Alex McFarlane 4 (3-1) 53 Jordan Dubberly (1-0) CATCHER: (25-7)4 Maxwell Romero, J 32 (2-1) (2-0) 61 Carlos Perez 34 JD Jones FIRST BASE: 2 CJ Kayfus 37 (29-8) SECOND BASE: 0 Dorian Gonzalez, J 29 (23-6)

#### (4-0) (2-2) 28 Ariel Garcia 16 Henry Wallen THIRD BASE: 35 Yohandy Morales 37 (29-8) SHORTSTOP: 19 Dominic Pitelli 37 (29-8) LEFT FIELD: 45 Edgardo Villegas 27 (21-6) (5-1) (2-1) 7 Jacob Burke 6 99 Lorenzo Carrier 3

55 Gaby Gutierrez CENTER FIELD:	1	(1-0)
7 Jacob Burke	29	(22-7)
39 Jacoby Long	6	(6-0)
45 Edgardo Villegas	2	(1-1)
RIGHT FIELD: 55 Gaby Gutierrez	9	(9-0)
13 Miké Rosario	8	(5-3)
99 Lorenzo Carrier	8	(6-2)
51 Renzo Gonzalez	6	(5-1)
9 Zach Levenson	3	(2-1)

7 Jacob Burke 45 Edgardo Villegas DESIGNATED HITTER:

9 Zach Levenson	14	(12-2)
13 Mike Rosario	9	(7-2)
4 Maxwell Romero, J	5	(4-1)
61 Carlos Perez	5	(2-3)
99 Lorenzo Carrier	2	(2-0)
10 JP Gates	1	(1-0)
28 Ariel Garcia	1	(1-0)
	1	

(2-0)

# Starting Lineup By Lineup Spot (Team W-L record when starter)

LEADOFF:		
2 C1 Kavfus	36	(28-8)
7 Jacob Burke 2ND SPOT:	1	(1-0)
45 Edgardo Villegas 7 Jacob Burke	23 5 4 3 1	(19-4)
19 Dominic Pitelli	5 4	(2-3) (3-1)
13 Mike Rosario	3	(3-0) (1-0)
2 CJ Kayfus 0 Dorian Gonzalez, J	1	(1-0)
3RD SPOT: 35 Yohandy Morales		
35 Yohandy Morales CLEANUP:	37	(29-8)
4 Maxwell Romero, J	37	(29-8)
5TH SPOT: 7 Jacob Burke	29	(24-5)
61 Carlos Perez		(2-3) (2-0)
0 Dorian Gonzalez, J 99 Lorenzo Carrier	5 2 1	(2-0) (1-0)
6TH SPOT:		(1-0)
0 Dorian Gonzalez, J 19 Dominic Pitelli	22 12	(16-6)
99 Lorenzo Carrier	1	(10-2) (1-0)
10 JP Gates 7 Jacob Burke	1	(1-0)
7 Jacob Burke 7TH SPOT:	1	(1-0)
9 Zach Levenson	10	(8-2)
99 Lorenzo Carrier 19 Dominic Pitelli	9 7	(7-2) (6-1)
13 Mike Rosario		(2-1)
45 Edgardo Villegas 55 Gaby Gutierrez	3	(1-2) (2-0)
0 Dorian Gonzalez, J	3 2 2 1	(2-0)
7 Jacob Burke 8TH SPOT:	1	(1-0)
19 Dominic Pitelli	8	(6-2)
13 Mike Rosario 9 Zach Levenson	7	(4-3) (5-1)
55 Gaby Gutierrez	4	(3-1) $(4-0)$
16 Henry Wallen	2	(2-0) (1-1)
51 Renzo Gonzalez 39 Jacoby Long	8 7 6 4 2 2 2 2 2	(2-0)
0 Dorian Gonzalez, J	2	(2-0)
45 Edgardo Villegas 61 Carlos Perez	1	(2-0) (2-0) (2-0) (0-1)
99 Lorenzo Carrier	$\overline{1}$	(1-0)
9TH SPOT: 19 Dominic Pitelli	6	(4-2)
28 Ariel Garcia	5	(5-0)
13 Mike Rosario 55 Gaby Gutierrez	4 4	(3-1) (4-0)
51 Renzo Gonzalez	4	(4-0)
39 Jacoby Long 34 JD Jones	4	(4-0) (2-0)
16 Henry Wallen	4 4 2 2 2 2	(0-2)
61 Carlos Perez 45 Edgardo Villegas	2	(2-0) (0-2)
99 Lorenzo Carrier	1 1	(0-1)
9 Zach Levenson	1	(1-0)



# 2022 Miami Hurricanes Baseball Miscellaneous Stats for Miami (FL) (as of Apr 22, 2022) (All games)



# **STARTERS SUMMARY**

					Po	sitio	n		Batting Order											
GS	р	С	1b	2b	3b	SS	lf	cf	rf	of	dh	1st	2nd	3rd	4th	5th	6th	7th	8th	<u>9th</u>
37						37							4				12	7	8	6
37							6	29	2			1	5			29	1	1		
37			37									36	1							
37		32									5				37					
37					37									37						
30							27	2	1				23					3	2	2
29				29									1			2	22	2	2	
17									3		14							10	6	1
17									8		9		3					3	7	4
13							3		8		2					1	1	9	1	1
10							1		9									2	4	4
9	9																			
9	9																			
8		3									5					5			1	2
8	8																			
6									6										2	4
6	6											.								
6								6				.							2	4
5				4							1									5
4	4																			
4				4															2	2
2		2																		2
1	1																			
1											1						1			
	37 37 37 37 37 30 29 17 17 13 10 9 8 8 6 6 6 6 5 4 4 2 1	37	37       .       .         37       .       .         37       .       .         37       .       .         37       .       .         30       .       .         29       .       .         17       .       .         13       .       .         10       .       .         9       9       .         8       .       .         6       .       .         6       .       .         6       .       .         5       .       .         4       4       .         2       .       2         1       .       .	37	37	GS         p         c         1b         2b         3b           37         . <td>GS         p         c         1b         2b         3b         ss           37         .<!--</td--><td>37      </td><td>GS         p         c         1b         2b         3b         ss         lf         c           37         .&lt;</td><td>GS         p         c         1b         2b         3b         ss         lf         cf         rf           37         .</td><td>GS         p         c         1b         2b         3b         ss         lf         cf         rf         of           37  <td>GS         p         c         1b         2b         3b         ss         lf         cf         rf         of         dh           37   </td><td>GS         p         c         1b         2b         3b         ss         lf         cf         rf         of         dh         1st           37         .</td><td>GS         p         c         1b         2b         3b         ss         lf         cf         rf         of         dh         1st 2nd           37         .</td><td>65         p         c         1b         2b         3b         ss         lf         cf         rf         of         dh         1st 2nd         3rd           37         .</td><td>GS         p         c         1b         2b         3b         ss         f         cf         rf         of         dh         1st         2m         4m         4th           37         .</td><td>65         p         c         1b         2b         3b         ss         lf         cf         rf         of         dh         1st 2nd 3rd 4th         5th           37         .</td><td>GS         p         c         1b         2b         3b         ss         If         cf         rf         of         dh         1st 2nd 3rd 4th 5th 5th 5th 5th 5th 5th 5th 5th 5th 5</td><td>GS         p         c         1b         2b         3b         ss         if         cf         rf         of         dh         1st 2nd         3rd         4th 5th 6th 7th         7th 7th 7th           37         .<td>GS         p         c         1b         2b         3b         ss         If         cf         rf         of         dh         1st 2nd         3rd         4th 5th 6th 7th 7th 8th 7th 8th 7th 7th 8th 7th 8th</td></td></td></td>	GS         p         c         1b         2b         3b         ss           37         . </td <td>37      </td> <td>GS         p         c         1b         2b         3b         ss         lf         c           37         .&lt;</td> <td>GS         p         c         1b         2b         3b         ss         lf         cf         rf           37         .</td> <td>GS         p         c         1b         2b         3b         ss         lf         cf         rf         of           37  <td>GS         p         c         1b         2b         3b         ss         lf         cf         rf         of         dh           37   </td><td>GS         p         c         1b         2b         3b         ss         lf         cf         rf         of         dh         1st           37         .</td><td>GS         p         c         1b         2b         3b         ss         lf         cf         rf         of         dh         1st 2nd           37         .</td><td>65         p         c         1b         2b         3b         ss         lf         cf         rf         of         dh         1st 2nd         3rd           37         .</td><td>GS         p         c         1b         2b         3b         ss         f         cf         rf         of         dh         1st         2m         4m         4th           37         .</td><td>65         p         c         1b         2b         3b         ss         lf         cf         rf         of         dh         1st 2nd 3rd 4th         5th           37         .</td><td>GS         p         c         1b         2b         3b         ss         If         cf         rf         of         dh         1st 2nd 3rd 4th 5th 5th 5th 5th 5th 5th 5th 5th 5th 5</td><td>GS         p         c         1b         2b         3b         ss         if         cf         rf         of         dh         1st 2nd         3rd         4th 5th 6th 7th         7th 7th 7th           37         .<td>GS         p         c         1b         2b         3b         ss         If         cf         rf         of         dh         1st 2nd         3rd         4th 5th 6th 7th 7th 8th 7th 8th 7th 7th 8th 7th 8th</td></td></td>	37	GS         p         c         1b         2b         3b         ss         lf         c           37         .<	GS         p         c         1b         2b         3b         ss         lf         cf         rf           37         .	GS         p         c         1b         2b         3b         ss         lf         cf         rf         of           37 <td>GS         p         c         1b         2b         3b         ss         lf         cf         rf         of         dh           37   </td> <td>GS         p         c         1b         2b         3b         ss         lf         cf         rf         of         dh         1st           37         .</td> <td>GS         p         c         1b         2b         3b         ss         lf         cf         rf         of         dh         1st 2nd           37         .</td> <td>65         p         c         1b         2b         3b         ss         lf         cf         rf         of         dh         1st 2nd         3rd           37         .</td> <td>GS         p         c         1b         2b         3b         ss         f         cf         rf         of         dh         1st         2m         4m         4th           37         .</td> <td>65         p         c         1b         2b         3b         ss         lf         cf         rf         of         dh         1st 2nd 3rd 4th         5th           37         .</td> <td>GS         p         c         1b         2b         3b         ss         If         cf         rf         of         dh         1st 2nd 3rd 4th 5th 5th 5th 5th 5th 5th 5th 5th 5th 5</td> <td>GS         p         c         1b         2b         3b         ss         if         cf         rf         of         dh         1st 2nd         3rd         4th 5th 6th 7th         7th 7th 7th           37         .<td>GS         p         c         1b         2b         3b         ss         If         cf         rf         of         dh         1st 2nd         3rd         4th 5th 6th 7th 7th 8th 7th 8th 7th 7th 8th 7th 8th</td></td>	GS         p         c         1b         2b         3b         ss         lf         cf         rf         of         dh           37	GS         p         c         1b         2b         3b         ss         lf         cf         rf         of         dh         1st           37         .	GS         p         c         1b         2b         3b         ss         lf         cf         rf         of         dh         1st 2nd           37         .	65         p         c         1b         2b         3b         ss         lf         cf         rf         of         dh         1st 2nd         3rd           37         .	GS         p         c         1b         2b         3b         ss         f         cf         rf         of         dh         1st         2m         4m         4th           37         .	65         p         c         1b         2b         3b         ss         lf         cf         rf         of         dh         1st 2nd 3rd 4th         5th           37         .	GS         p         c         1b         2b         3b         ss         If         cf         rf         of         dh         1st 2nd 3rd 4th 5th 5th 5th 5th 5th 5th 5th 5th 5th 5	GS         p         c         1b         2b         3b         ss         if         cf         rf         of         dh         1st 2nd         3rd         4th 5th 6th 7th         7th 7th 7th           37         . <td>GS         p         c         1b         2b         3b         ss         If         cf         rf         of         dh         1st 2nd         3rd         4th 5th 6th 7th 7th 8th 7th 8th 7th 7th 8th 7th 8th</td>	GS         p         c         1b         2b         3b         ss         If         cf         rf         of         dh         1st 2nd         3rd         4th 5th 6th 7th 7th 8th 7th 8th 7th 7th 8th

# 2022 Miami Hurricanes Baseball Team Game-by-Game for Miami (FL) (as of Apr 22, 2022) Batting (All games)

Date	Opponent	ab	r	h	rbi	2b	3b	hr	tb	bb	ibb	sb	cs	hbp	sac	sf	gdp	k	ро	а	е	lob	avg
Feb 18	TOWSON	34	10	11	10	3	1	2	22	7	0	0	1	2	0	0	1	6	27	6	3	9	.324
Feb 19	TOWSON	36	11	12	11	5	0	3	26	5	0	1	0	0	0	0	1	8	27	8	0	6	.329
Feb 19	TOWSON	31	13	8	10	0	0	1	11	9	0	2	0	2	0	1	0	7	27	9	2	6	.307
Feb 20	TOWSON	35	11	11	11	4	0	2	21	4	0	2	0	2	0	0	0	3	27	16	2	6	.309
Feb 23	FAU	34	9	10	8	1	0	1	14	5	0	0	0	1	0	1	0	12	27	7	0	8	.306
Feb 25	HARVARD	32	6	9	4	2	0	0	11	9	0	3	0	0	0	0	1	9	27	12	2	8	.302
Feb 26	HARVARD	29	2	6	2	2	2	0	12	6	0	0	1	1	0	0	0	10	27	8	1	10	.290
Feb 27	HARVARD	32	10	9	9	0	0	3	18	7	0	0	0	2	0	1	1	4	27	13	0	8	.289
Mar 04	FLORIDA	31	5	8	5	1	0	1	12	1	0	0	0	0	1	0	1	8	27	7	0	4	.286
Mar 05	FLORIDA	33	1	6	1	1	0	0	7	2	0	0	0	0	0	0	0	13	27	11	3	7	.275
Mar 06	FLORIDA	34	3	7	2	0	0	0	7	5	0	0	0	1	0	0	0	12	27	9	0	10	.269
Mar 08	at FIU	39	12	14	10	6	0	1	23	4	0	0	0	2	0	1	0	10	27	14	1	7	.278
*Mar 11	<b>BOSTON COLLEGE</b>	42	11	16	11	7	0	2	29	6	0	0	0	1	0	1	0	8	27	12	3	12	.287
*Mar 12	<b>BOSTON COLLEGE</b>	34	11	9	8	4	0	1	16	6	0	1	0	3	0	1	1	3	27	8	0	9	.286
*Mar 13	<b>BOSTON COLLEGE</b>	31	12	10	11	3	0	0	13	9	0	2	1	1	1	2	0	5	27	8	1	8	.288
Mar 16	at UCF	32	5	7	5	1	0	2	14	8	0	0	0	0	0	0	1	11	24	10	3	8	.284
*Mar 18	at Clemson	34	11	10	9	2	0	0	12	9	0	1	0	0	0	4	0	9	27	6	0	9	.284
*Mar 19	at Clemson	34	4	9	3	0	0	1	12	2	1	1	0	2	0	0	1	11	27	6	2	7	.283
*Mar 20	at Clemson	33	5	7	5	0	0	1	10	4	0	0	0	1	0	0	2	5	24	10	3	6	.280
Mar 23	at FAU	32	7	9	6	0	1	1	14	9	0	2	1	1	0	1	1	7	27	11	1	9	.280
*Mar 25	NORTH CAROLINA	37	8	11	7	1	0	2	18	4	1	2	0	1	0	0	0	8	27	3	0	10	.281
*Mar 26	NORTH CAROLINA	33	7	10	6	3	0	0	13	6	0	1	0	2	0	0	1	7	27	6	0	10	.282
*Mar 27	NORTH CAROLINA	46	3	8	3	0	0	0	8	7	1	0	0	1	0	0	2	15	42	16	1	11	.275
Mar 30	at FGCU	40	11	17	10	3	0	1	23	3	0	2	0	1	0	0	3	8	27	7	1	6	.283
*Apr 01	at Duke	34	4	8	4	0	0	1	11	4	0	1	1	0	1	0	0	6	27	3	2	8	.281
*Apr 02	at Duke	36	4	10	4	1	0	2	17	4	1	4	0	0	0	0	0	14	27	8	0	9	.281
*Apr 03	at Duke	34	11	9	11	2	0	1	14	12	0	0	0	2	1	1	0	12	27	14	0	12	.280
Apr 05	FGCU	33	5	10	5	2	0	0	12	4	0	1	0	0	0	1	0	8	27	7	1	9	.281
Apr 06	FIU	39	17	19	16	1	0	4	32	5	0	2	0	2	0	1	0	9	27	12	0	6	.289
*Apr 08	VIRGINIA	30	6	10	5	1	0	3	20	1	0	0	1	1	0	0	3	8	27	10	3	2	.290
*Apr 09	VIRGINIA	32	5	8	4	1	0	3	18	5	0	1	0	0	0	0	0	12	27	12	0	8	.289
*Apr 10	VIRGINIA	34	15	13	13	3	0	1	19	13	0	2	0	2	0	1	1	8	27	11	1	11	.292
Apr 12	FAU	31	7	11	5	1	0	0	12	8	0	2	0	2	0	1	1	2	27	10	3	11	.294
*Apr 14	at Virginia Tech	37	5	10	4	1	2	2	21	2	0	5	0	0	0	0	0	11	24	6	1	7	.293
*Apr 15	at Virginia Tech	31	2	5	2	0	0	0	5	5	0	1	0	0	0	0	0	9	24	4	1	7	.289
*Apr 16	at Virginia Tech	36	8	10	8	2	1	2	20	3	1	1	0	1	0	0	1	10	27	9	0	5	.289
Apr 19	BETHUNE-COOKMAN	35	9	13	8	5	0	0	18	4	0	0	0	1	_1	3	0	6	27	11	_1	11	.291
Totals		1270	286	370	256	69	7	44	585	207	5	40	6	38	5	21	23	314	1002	340	42	300	.291

# 2022 Miami Hurricanes Baseball Team Game-by-Game for Miami (FL) (as of Apr 22, 2022) Pitching (All games)

Date	Opponent	ip	h	r	er	bb	so	2b	3b	hr	wp	bk	hbp	dp	ibb	score	w-l	sv	era
Feb 18	TOWSON	9.0	9	8	6	3	14	2	1	1	0	0	1	0	0	10-8	1-0	1	6.00
Feb 19	TOWSON	9.0	4	2	2	3	12	1	0	1	0	0	0	1	0	11-2	2-0	1	4.00
Feb 19	TOWSON	9.0	4	2	0	1	11	0	0	0	0	0	2	0	0	13-2	3-0	1	2.67
Feb 20	TOWSON	9.0	3	1	0	2	9	1	0	0	1	0	2	2	0	11-1	4-0	1	2.00
Feb 23	FAU	9.0	2	1	1	4	15	0	0	1	0	0	0	0	0	9-1	5-0	1	1.80
Feb 25	HARVARD	9.0	13	11	8	5	13	2	0	2	1	1	0	2	0	6-11	5-1	1	2.83
Feb 26	HARVARD	9.0	4	1	1	1	13	1	0	1	0	0	0	1	0	2-1	6-1	2	2.57
Feb 27	HARVARD	9.0	3	0	0	4	9	1	0	0	0	0	0	0	0	10-0	7-1	2	2.25
Mar 04	FLORIDA	9.0	7	2	2	8	12	1	0	0	1	0	1	1	0	5-2	8-1	3	2.22
Mar 05	FLORIDA	9.0	6	8	6	1	12	1	0	2	1	0	0	1	0	1-8	8-2	3	2.60
Mar 06	FLORIDA	9.0	9	11	11	14	6	2	0	1	3	0	1	1	1	3-11	8-3	3	3.36
Mar 08	at FIU	9.0	7	5	5	5	7	3	0	0	3	0	1	2	0	12-5	9-3	3	3.50
*Mar 11	<b>BOSTON COLLEGE</b>	9.0	12	12	11	5	7	3	0	4	1	0	2	0	0	11-12	9-4	3	4.08
*Mar 12	BOSTON COLLEGE	9.0	6	3	3	4	11	0	0	1	0	0	2	1	0	11-3	10-4	3	4.00
*Mar 13	<b>BOSTON COLLEGE</b>	9.0	5	2	2	4	12	0	0	1	1	0	2	1	0	12-2	11-4	3	3.87
Mar 16	at UCF	8.0	8	10	7	1	8	1	0	2	1	0	2	0	0	5-10	11-5	3	4.09
*Mar 18	at Clemson	9.0	8	4	4	6	16	1	0	2	0	0	0	1	0	11-4	12-5	3	4.09
*Mar 19	at Clemson	9.0	4	1	0	4	8	0	0	0	1	0	1	0	1	4-1	13-5	4	3.86
*Mar 20	at Clemson	8.0	20	20	20	7	6	2	0	5	4	0	0	0	0	5-20	13-6	4	4.74
Mar 23	at FAU	9.0	4	1	0	3	6	1	0	0	0	0	1	0	0	7-1	14-6	5	4.50
*Mar 25	NORTH CAROLINA	9.0	13	5	5	5	17	3	0	1	0	1	0	0	0	8-5	15-6	6	4.52
*Mar 26	NORTH CAROLINA	9.0	9	3	3	3	11	0	0	1	0	0	0	0	0	7-3	16-6	6	4.45
*Mar 27	NORTH CAROLINA	14.0	7	2	2	4	16	0	0	0	2	0	1	2	0	3-2	17-6	6	4.24
Mar 30	at FGCU	9.0	12	7	6	0	9	4	0	1	1	0	0	2	0	11-7	18-6	6	4.32
*Apr 01	at Duke	9.0	4	1	1	2	16	1	0	1	0	0	2	0	0	4-1	19-6	7	4.18
*Apr 02	at Duke	9.0	8	3	3	7	9	2	0	1	1	0	0	0	0	4-3	20-6	8	4.14
*Apr 03	at Duke	9.0	7	3	2	3	8	2	0	1	1	0	2	0	0	11-3	21-6	8	4.06
Apr 05	FGCU	9.0	3	2	1	1	13	0	0	1	0	0	1	0	0	5-2	22-6	9	3.95
Apr 06	FIU	9.0	7	1	1	1	8	0	0	0	1	0	0	1	0	17-1	23-6	9	3.85
*Apr 08	VIRGINIA	9.0	2	2	0	5	11	0	0	0	0	0	0	0	0	6-2	24-6	9	3.73
*Apr 09	VIRGINIA	9.0	8	4	4	2	9	1	0	0	0	0	2	1	0	5-4	25-6	10	3.73
*Apr 10	VIRGINIA	9.0	11	5	5	9	8	1	0	1	0	1	1	2	0	15-5	26-6	10	3.77
Apr 12	FAU	9.0	7	6	4	3	9	1	0	0	2	0	1	1	0	7-6	27-6	11	3.78
*Apr 14	at Virginia Tech	8.0	16	12	12	5	12	3	0	3	1	0	1	1	1	5-12	27-7	11	4.03
*Apr 15	at Virginia Tech	8.0	16	13	12	5	9	3	3	1	1	0	0	0	0	2-13	27-8	11	4.27
*Apr 16	at Virginia Tech	9.0	7	5	5	6	9	1	0	1	1	1	0	0	0	8-5	28-8	12	4.29
Apr 19	BETHUNE-COOKMAN	9.0	8	0	0	1	11	0	0	0	1	0	0	1	0	9-0	29-8	12	4.18
Totals		334.0	283	179	155	147	392	45	4	37	30	4	29	25	3	286-179	29-8	12	4.18



# 2021 Miami Hurricanes Baseball #15 Miami (FL) at #17 Pittsburgh



Apr 9, 2021 at Pittsburgh, Pa. (Charles L Cost Field)

# Miami (FL) 6 (17-9,10-8 ACC)

# Pittsburgh 12 (15-10,10-9 ACC)

Player	ab	r	h	rbi	bb	so	ро	а	lob	Player	ab	r	h	rbi	bb	so	ро	а	lob
Jordan Lala If	4	0	0	0	1	0	1	1	1	Sky Duff 3b	6	2	3	4	0	1	1	1	3
Anthony Vilar 2b	5	0	1	1	0	3	3	4	0	Nico Popa rf	4	0	2	0	0	1	3	0	2
Yohandy Morales 3b	5	0	1	0	0	2	0	2	2	Kyle Hess dh	4	0	1	0	1	1	0	0	0
Adrian Del Castillo c	4	1	2	0	0	0	5	1	0	Ron Washington, Jr. If	5	1	1	1	0	0	3	0	2
C. Del Castillo cf	4	1	1	0	0	0	2	0	1	David Yanni 2b	4	2	1	0	1	0	1	5	1
Alex Toral 1b	3	1	1	0	1	1	8	1	0	Bryce Hulett 1b	4	3	3	3	0	0	6	0	0
Raymond Gil dh	3	2	2	5	0	1	0	0	1	Brock Franks ss	5	1	2	0	0	1	0	0	0
Dominic Pitelli ss	4	0	1	0	0	1	2	5	1	Jackson Phinney c	1	0	0	0	1	0	7	0	0
Gabe Rivera rf	3	1	1	0	0	1	2	0	0	Matt Tarabek ph	1	1	1	0	0	0	0	0	0
Jake Garland p	0	0	0	0	0	0	0	0	0	Ramon Padilla c	2	1	2	3	0	0	2	0	0
Andrew Walters p	0	0	0	0	0	0	0	0	0	Jordan Anderson cf	3	1	2	1	2	0	4	0	0
Daniel Federman p	0	0	0	0	0	0	0	0	0	Mitch Myers p	0	0	0	0	0	0	0	0	0
Anthony Arguelles p	0	0	0	0	0	0	0	0	0	Chase Smith p	0	0	0	0	0	0	0	0	0
Alex Munroe p	0	0	0	0	0	0	0	0	0	C.J. McKennitt p	0	0	0	0	0	0	0	0	0
Nicholas Regalado p	0	0	0	0	0	0	1	0	0	Jordan McCrum p	0	0	0	0	0	0	0	0	0
Totals	35	6	10	6	2	9	24	14	6	Totals	39	12	18	12	5	4	27	6	10

Score by Innings	1	2	3	4	5	6	7	8	9	R	Н	<u>E</u>
Miami (FL)	0	0	0	1	1	3	0	1	0	6	10	0
Pittsburgh	1	0	Ω	2	0	5	2	2	Χ	12	18	0

DP - UM 1; UP 1. LOB - UM 6; UP 10. 2B - Del Castillo(7); Duff(9); Yanni(6); Hulett 2(5). HR - Gil, R. 2(3); Duff(2); Padilla(1). HBP - Rivera, G.; Popa N.; Hulett. SF - Gil, R.(2). SB - Popa N.(7). CS - Washington(1).

Miami (FL)	ip	h	r	er	bb	so	ab	bf	np	Pittsburgh	ip	h	r	er	bb	so	ab	bf	np
Jake Garland	3.2	4	3	3	2	1	14	17	61	Mitch Myers	5.2	7	5	5	2	7	22	26	104
Andrew Walters	1.1	2	0	0	0	1	5	5	13	Chase Smith	0.1	1	0	0	0	0	2	2	4
Daniel Federman	0.1	2	3	3	0	0	3	4	17	C.J. McKennitt	1.0	1	0	0	0	1	4	4	12
Anthony Arguelles	0.2	3	2	2	0	1	5	5	22	Jordan McCrum	2.0	1	1	1	0	1	7	7	20
Alex Munroe	0.2	2	2	2	0	1	4	4	18										
Nicholas Regalado	1.1	5	2	2	3	0	8	11	54										

Win - Smith (2-1). Loss - Federman, D. (2-4). Save - None.

HBP - by Garland, J. (Popa N.); by Myers (Rivera, G.); by Federman, D. (Hulett). Pitches/strikes: Garland, J. 61/34; Walters, A. 13/9; Federman, D. 17/11; Arguelles, A 22/16; Munroe, A. 18/11; Regalado, N. 54/29; Myers 104/66; Smith 4/2; McKennitt 12/9; McCrum 20/13.

Umpires - HP: Danny Collins 1B: Tim Rosso 2B: Greg Howard 3B: Ryan Clark

Start: 3:02 PM Time: 3:27 Attendance: 210

Weather: Partial cloudy; 70s



# 2021 Miami Hurricanes Baseball #15 Miami (FL) at #17 Pittsburgh



Apr 10, 2021 at Pittsburgh, Pa. (Charles L Cost Field)

# Miami (FL) 4 (17-10,10-9 ACC)

# Pittsburgh 6 (16-10,11-9 ACC)

Player	ab	r	h	rbi	bb	so	ро	а	lob	Player		r	h	rbi	bb	so	ро	а	lob
Jordan Lala If	4	0	0	0	0	1	2	0	1	Sky Duff 3b	4	0	1	1	0	1	1	4	1
Jared Thomas ph	0	0	0	0	0	0	0	0	0	Nico Popa rf	3	1	1	1	0	1	1	0	0
Anthony Vilar 2b	4	2	1	0	1	0	0	1	0	Kyle Hess dh	4	0	0	0	0	2	0	0	3
Yohandy Morales 3b	5	1	2	1	0	2	0	1	2	Ron Washington, Jr. If	3	1	1	1	1	1	1	1	0
Adrian Del Castillo c	3	0	0	1	0	0	12	0	0	David Yanni 2b	3	1	0	0	1	2	3	6	0
C. Del Castillo cf	3	0	3	1	0	0	1	0	0	Bryce Hulett 1b	4	1	1	1	0	3	11	0	1
Alex Toral 1b	3	0	0	0	1	0	7	1	3	Brock Franks ss	3	1	1	0	0	1	6	4	1
Raymond Gil dh	3	1	1	1	1	0	0	0	2	Jackson Phinney c	2	0	0	1	0	1	1	1	0
Dominic Pitelli ss	4	0	1	0	0	0	1	4	0	Samuel Frontino ph	1	0	0	0	0	0	0	0	0
Gabe Rivera rf	3	0	0	0	0	0	0	0	0	Ramon Padilla c	1	0	0	0	0	0	2	0	0
Victor Mederos p	0	0	0	0	0	0	0	1	0	Jordan Anderson cf	2	1	1	1	1	1	1	0	0
Jake Smith p	0	0	0	0	0	0	0	0	0	Matt Gilbertson p	0	0	0	0	0	0	0	0	0
Alex McFarlane p	0	0	0	0	0	0	1	0	0	Jordan McCrum p	0	0	0	0	0	0	0	0	0
Daniel Federman p	0	0	0	0	0	0	0	0	0	Dylan Lester p	0	0	0	0	0	0	0	0	0
Totals	32	4	8	4	3	3	24	8	8	Totals	30	6	6	6	3	13	27	16	6

Score by Innings	1	2	3	4	5	6	7	8	9	R	Н	Ε
Miami (FL)	1	0	2	0	0	1	0	0	0	4	8	0
Pittshurah	0	3	1	1	0	1	0	0	Χ	6	6	1

E - Yanni(6). DP - UP 4. LOB - UM 8; UP 6. 2B - Morales, Y.(6); Duff(10); Popa N.(5). HR - Gil, R.(4). HBP - Thomas, J.; Del Castillo; DelCastilloC; Rivera, G.; Popa N.; Anderson. SH - Franks(5). SB - Popa N. 2(9); Franks(2); Anderson 2(6).

Miami (FL)	ip	h	r	er	bb	so	ab	bf	np	Pittsburgh	ip	h	r	er	bb	so	ab	bf	np
Victor Mederos	2.0	2	4	4	2	2	7	11	42	Matt Gilbertson	7.0	6	4	4	2	2	26	29	94
Jake Smith	3.0	3	1	1	0	9	13	14	72	Jordan McCrum	1.0	2	0	0	1	0	4	8	29
Alex McFarlane	2.0	1	1	1	1	1	7	8	32	Dylan Lester	1.0	0	0	0	0	1	2	2	7
Daniel Federman	1.0	0	0	0	0	1	3	3	12										

Win - Gilbertson (4-3). Loss - Mederos, V. (1-3). Save - Lester (1).
WP - Smith, Jake 2(4). HBP - by Gilbertson (DelCastilloC); by Mederos, V. (Popa N.); by Smith, Jake (Anderson); by
McCrum (Del Castillo); by McCrum (Rivera, G.); by McCrum (Thomas, J.). BK - Smith, Jake(1). Pitches/strikes:
Mederos, V. 42/20; Smith, Jake 72/46; McFarlane, A 32/20; Federman, D. 12/8; Gilbertson 94/60; McCrum 29/12; Lester

Mederos, V. 42/20; Smith, Jake 72/46; McFarlane, A 32/20; Federman, D. 12/8; Gilbertson 94/60; McCrum 29/12; Lester 7/5.

Umpires - HP: Tim Rosso 1B: Greg Howard 2B: Ryan Clark 3B: Danny Collins

Start: 3:02 PM Time: 3:06 Attendance: 210

Weather: Clear sky; high 70s

Mederos, V. faced 1 batter in the 3rd. McCrum faced 3 batters in the 9th.



# 2021 Miami Hurricanes Baseball #15 Miami (FL) at #17 Pittsburgh



Apr 11, 2021 at Pittsburgh, Pa. (Charles L Cost Field)

# Miami (FL) 5 (17-11,10-10 ACC)

# Pittsburgh 12 (17-10,12-9 ACC)

Player	ab	r	h	rbi	bb	so	ро	а	lob	Player		r	h	rbi	bb	so	ро	а	lob
Dominic Pitelli ss	4	1	1	3	1	3	0	2	1	Sky Duff 3b	3	2	2	2	1	1	0	0	0
Anthony Vilar 2b	3	0	1	0	2	0	2	0	3	Nico Popa rf	5	2	4	4	0	1	2	0	0
Yohandy Morales 3b	5	0	0	0	0	1	2	1	0	Kyle Hess dh	3	0	0	1	0	1	0	0	1
Adrian Del Castillo c	4	0	2	0	1	0	11	0	2	Ron Washington, Jr. If	5	2	3	1	0	1	3	0	0
C. Del Castillo cf	5	1	1	0	0	0	4	0	1	David Yanni 2b	4	1	0	0	1	3	2	6	2
Raymond Gil dh	4	1	1	0	0	0	0	0	1	Bryce Hulett 1b	5	1	2	4	0	1	9	0	3
Alex Toral 1b	3	1	2	1	0	0	2	0	0	Brock Franks ss	5	0	1	0	0	0	3	4	0
CJ Kayfus ph/1b	1	0	1	0	0	0	0	0	0	Ramon Padilla c	3	1	1	0	0	0	3	0	0
Gabe Rivera rf	2	0	1	0	1	1	1	0	0	Dom Popa pr	1	1	0	0	0	1	0	0	1
Jared Thomas ph	0	0	0	0	1	0	0	0	0	Jackson Phinney c	0	0	0	0	0	0	2	0	0
Chad Born rf	0	0	0	0	0	0	0	0	0	Jordan Anderson cf	4	2	2	0	0	1	3	0	0
Jordan Lala If	3	1	0	1	0	0	2	0	1	Stephen Hansen p	0	0	0	0	0	0	0	0	0
Jordan Dubberly p	0	0	0	0	0	0	0	0	0	Corey Sawyer p	0	0	0	0	0	0	0	0	0
Spencer Bodanza p	0	0	0	0	0	0	0	0	0	Chase Smith p	0	0	0	0	0	0	0	0	0
Alejandro Rosario p	0	0	0	0	0	0	0	0	0	Totals	38	12	15	12	2	10	27	10	7
Anthony Arguelles p	0	0	0	0	0	0	0	0	0										
Carson Palmquist p	0	0	0	0	0	0	0	0	0										
Totals	34	5	10	5	6	5	24	3	9										

Score by Innings	1	2	3	4	5	6	7	8	9	R	<u>H</u>	<u>E</u>
Miami (FL)	0	4	0	0	0	0	0	1	0	5	10	1
Pittsburgh	0	0	0	4	0	7	0	1	Χ	12	15	0

E - Dubberly, J.(2). DP - UP 2. LOB - UM 9; UP 7. 2B - DelCastilloC(6); Kayfus, C.(4); Anderson(2). HR - Pitelli, D.(3); Popa N.(8); Washington(5); Hulett(3). HBP - Duff; Hess. SF - Lala, J.(2); Hess(3).

Miami (FL)	ip	h	r	er	bb	so	ab	bf	np	<u>Pittsburgh</u>	ip	h	r	er	bb	so	ab	bf	np
Jordan Dubberly	3.2	7	4	4	1	4	18	20	67	Stephen Hansen	4.2	6	4	4	3	2	19	22	81
Spencer Bodanza	0.1	0	0	0	0	0	1	1	2	Corey Sawyer	2.2	3	1	1	1	3	11	12	48
Alejandro Rosario	1.2	6	7	7	1	1	10	12	36	Chase Smith	1.2	1	0	0	2	0	4	7	39
Anthony Arguelles	0.1	1	0	0	0	1	2	2	4										
Carson Palmquist	2.0	1	1	1	0	4	7	8	29										

Win - Sawyer (1-0). Loss - Rosario, A. (3-2). Save - None.

WP - Rosario, A.(5); Sawyer(2). HBP - by Dubberly, J. (Hess); by Palmquist, C (Duff). Pitches/strikes: Dubberly, J. 67/43; Bodanza, S. 2/1; Rosario, A. 36/22; Arguelles, A 4/4; Palmquist, C 29/18; Hansen 81/54; Sawyer 48/31; Smith 39/24.

Umpires - HP: Greg Howard 1B: Ryan Clark 2B: Danny Collins 3B: Tim Rosso

Start: 1:02 pm Time: 3:06 Attendance: 210