

2022 MIAMI BASEBALL GAME NOTES

Contact: Josh White • Miami Athletic Communications • 5821 San Amaro Drive • Coral Gables, FL 33146

Website: Miamihurricanes.com • Facebook • Twitter • Instagram: @CanesBaseball

Home to Four National Championships (1982, 1985, 1999, 2001) and 47 NCAA Postseason Appearances

GAME INFORMATION

Dates: Wednesday, April 6, 2022 **Game Time (ET):** 6:00 p.m.

Site: Coral Gables, Fla. | Alex Rodriguez Park (3,552)

TV: ACC Network Extra

Radio: WVUM 90.5 FM | WVUM.org (All games)

Twitter Updates: @CanesBaseball / @MiamiHurricanes

Live Stats: miamihurricanes.com **Postgame Recap:** miamihurricanes.com

Series History: Miami leads, 98-29 Coral Gables: Miami leads, 62-19 Miami: Miami leads, 30-9 Neutral Site: Miami leads, 6-1

First Meeting: March 14, 1973 - FIU won, 3-1 Last Meeting: March 8, 2022 - Miami won, 12-5

Streak: Miami, five wins

#8 MIAMI 22-6, 10-2 ACC

2021: 33-21, 20-15 ACC (second place, Coastal) **Last Game:** April 5. 2022 (Coral Gables. Fla.)

5-2 win, vs. FGCU

Head Coach: Gino DiMare (Miami, 1992)
DI Career: 108-51 (fourth season)
at Miami: 108-51 (fourth season)

vs. FIU: 5-0

Wednesday: So RHP Jake Garland (4-1, 2.45 ERA)

FIU 10-17, 3-6 C-USA

2021: 20-31, 11-19 C-USA (fifth place, East) **Last Game:** April 3, 2022 (Miami, Fla.)

18-5 loss, vs. Old Dominion

Head Coach: Mervyl Melendez (Virginia, 1991) **DI Career:** 650-574 (23rd season)

at FIU: 113-137 (sixth season)

vs. Miami: 9-20

Wednesday: R-Sr RHP Christian Santana (0-0, 49.50 ERA)

Twitter: @FIUBaseball



GAME 29

CORAL GABLES, Fla. (Alex Rodriguez Park at Mark Light Field)



8 MIAMI HURRICANES (22-6, 10-2 ACC)

Head Coach: Gino DiMare (Miami. 1992)

Career Division I Record: 108-51 (fourth season) | **Record at Miami:** 108-51 (fourth season)



FIU PANTHERS (10-17, 3-6 C-USA)

Head Coach: Mervyl Melendez (Bethune-Cookman, 1996)

Career Division I Record: 650-574 (23rd season) | Record at FIU: 113-137 (sixth season)


MIDWEEK STORYLINES & NEWS

- · Riding its longest winning streak in nearly four years, No. 8 Miami welcomes crosstown foe FIU to Alex Rodriguez Park.
- In their last meeting against the Panthers, the Hurricanes bested FIU, 12-5, at FIU Baseball Stadium in Miami on March 8.
- The Canes lead the all-time series over FIU, 98-29, including a 62-19 advantage at Alex Rodriguez Park at Mark Light Field.
- Miami right-handed pitcher Jake Garland (4-1, 2.45 ERA) opposes FIU right-hander Christian Santana (0-0, 49.50 ERA).
- For the first time in 2022, the Hurricanes are a consensus top-15 team, checking in as high as No. 7 by Collegiate Baseball.
- Miami is off to its best 28-game start and ACC start since 2016, when the Hurricanes last reached the College World Series.
- The Hurricanes are one of just two teams (UNLV) in the country with 20 overall wins and 10 victories in conference play.
- Miami has scored double-digit runs in 12 of their first 28 games for the first time in 15 years. UM is 11-1 in those contests.
- Sophomore shortstop Dominic Pitelli was named ACC Co-Player of the Week (April 4) following a historic series at Duke.
- The Hurricanes, who posted a 33-21 mark a year ago, added the No. 1 recruiting class in the ACC, according to *Baseball America*, to a group of 15 returning players from a 2021 team that earned the 47th postseason appearance in UM history.
- Miami has qualified for the College World Series **25 times** the second-most of any program nationwide, trailing only Texas (37). The Hurricanes' **four national championships** (1982, 1985, 1999, 2001) are tied for fifth-most all-time.

PROJECTED STARTERS



FIU: RHP **Christian Santana** 0-0, 49.50 ERA, 2.1 IP



Miami: RHP **Jake Garland** 4-1, 2.45 ERA, 29.1 IP

POTENTIAL STARTING LINEUP											
Pos.	#	Player	AVG	AB	R	Н	2B	3B	HR	RBI	SB-SBA
С	4	Maxwell Romero Jr.	.218	101	14	22	7	0	4	28	0-0
1B	2	CJ Kayfus	.364	110	30	40	8	1	2	25	7-9
2B	0	Dorian Gonzalez Jr.	.257	105	25	27	7	0	2	14	1-2
SS	19	Dominic Pitelli	.306	108	22	33	5	0	5	27	7-8
3B	35	Yohandy Morales	.318	107	24	34	10	1	5	25	2-2
LF	45	Edgardo Villegas	.299	77	18	23	5	0	1	18	3-3
CF	7	Jacob Burke	.340	100	27	34	4	1	4	28	3-4
RF	53	Gaby Gutierrez	.172	29	3	5	0	0	0	2	0-0
DH	9	Zach Levenson	.262	42	9	11	1	0	2	6	0-0
С	34	JD Jones	.375	8	4	3	0	0	0	0	0-0
C	61	Carlos Perez	.250	20	2	5	2	0	1	1	0-0
IF	28	Ariel Garcia	.286	7	0	2	0	0	0	0	0-0
OF	13	Mike Rosario	.200	45	7	9	1	0	0	2	0-0
OF	39	Jacoby Long	.267	30	9	8	1	0	1	4	3-3
OF	51	Renzo Gonzalez	.200	30	7	6	1	0	0	1	0-0
OF	99	Lorenzo Carrier	.250	36	10	9	2	1	2	9	0-0



FEBRUAR'					
DATE		OPPONENT	TIME / RESULT		
FEB. 18	FRIDAY	TOWSON (Come 4)	W, 10-8 W, 11-2		
EB. 19	SATURDAY	TOWSON (Game 1)			
EB. 19 EB. 20	SATURDAY	TOWSON (Game 2)	W, 13-2		
ED. 20	SUNDAY	TOWSON	W, 11-1		
ED. 23	WEDNESDAY FRIDAY		W, 9-1 L, 6-11		
EB. 26	CATUDDAY				
		HARVARD	W, 2-1		
EB. 27	SUNDAY	HARVARD	W, 10-0		
MARCH (1	1-5)				
DATE		OPPONENT	TIME / RESULT		
MAR. 4		FLORIDA	W, 5-2		
MAR. 5	SATURDAY	FLORIDA	L, 1-8		
MAR. 6	SUNDAY	FLORIDA@	L, 3-11		
Mar. 8	Tuesday	at FIU	W, 12-5		
MAR. 11		BOSTON COLLEGE*@	L, 12-11		
MAR. 12	SATURDAY	BOSTON COLLEGE*@	W, 11-3		
MAR. 13	SUNDAY	BOSTON COLLEGE*	W, 12-2		
Mar 16	Wednesday	at UCF	L, 5-10		
Mar. 18	Wednesday Friday	at Clemson*	W, 11-4		
Mar. 19	Saturday	at Clemson*	W, 4-1		
Mar. 20	Sunday	at Clemson*	L, 5-20		
Mar. 23	Wednesday	at FAU	W, 7-1		
MAR. 25	FRIDAY	NORTH CAROLINA*#	W, 8-5		
MAR. 26		NORTH CAROLINA*	W, 7-3		
	SUNDAY	NORTH CAROLINA*#	W, 3-2 (14 inn.)		
Mar. 30	Wednesday	at FGCU	W. 11-7		
	,		,		
APRIL (4-0					
DATE	DAY	OPPONENT	TIME / RESULT		
Apr. 1	Friday	at Duke*	W, 4-1		
Apr. 2 Apr. 3	Saturday	at Duke*	W, 4-3		
Apr. 3	Sunday	at Duke*	W, 11-3		
APR. 5	TUESDAY		W, 5-2		
APR. 6	WEDNESDAY	FIU	6 p.m. 7 p.m.		
APR. 8	FRIDAY	VIRGINIA*@	7 p.m.		
APR. 9	SATURDAY	VIRGINIA*	7 p.m.		
APR. 10	SUNDAY	VIRGINIA*	1 p.m.		
APR. 12	TUESDAY	FAU	6 p.m.		
Apr. 14	Thursday	at Virginia Tech*	7 p.m.		
Apr. 15	Friday	at Virginia Tech*	7 p.m.		
Apr. 16	Saturday	at Virginia Tech*	2 p.m.		
APR. 19	TUESDAY	BETHUNE-COOKMAN	6 p.m.		
APR. 22	FRIDAY	PITTSBURGH*	7 p.m.		
APR. 23	SATURDAY	PITTSBURGH*@	6 p.m.		
APR. 24	SUNDAY	PITTSBURGH*	1 p.m.		
APR. 26	TUESDAY	STETSON	6 p.m.		
Apr. 29	Friday	at Georgia Tech*	6 p.m.		
Apr. 30	Saturday	at Georgia Tech*%	4 p.m.		
τρι. συ	Odturday	at Goorgia Toom 70	τ p.iii.		
MAY (0-0)					
DATE	DAY	OPPONENT	TIME / RESULT		
May 1	Sunday	at Georgia Tech*	1 p.m.		
MAY 6	FRIDAY	NORTH DAKOTA STATE	7 p.m.		
MAY 7	SATURDAY	NORTH DAKOTA STATE	7 p.m.		
8 YAN	SUNDAY	NORTH DAKOTA STATE	1 p.m.		
MAY 11	WEDNESDAY	UCF	6 p.m.		
May 13	Friday	at Florida State*	7 p.m.		
May 14	Saturday	at Florida State*@	7 p.m.		
May 15	Sunday	at Florida State*\$	12 p.m.		
MAY 17	TUESDAY	FGCU	6 p.m.		
MAY 19	THURSDAY	NOTRE DAME*	7 p.m.		
MAY 20	FRIDAY	NOTRE DAME*			
MAY 21			7 p.m.		
	SATURDAY Tuesday-Sunday	NOTRE DAME* ACC Tournament	1 p.m. TBA		
viay 24-29	ruesuay-Suriuay	ACC TOUTHAITIETIL	יטעי		
lome games	in CAPS, played at Mark Li	ght Field in Coral Gables, Fla.			
	lantic Coast Conference ga				
@ indicates game will be televised on ACC Network					
-					
# indicates games will be televised on Regional Sports Network \$ indicates game will be televised on ESPN2					
	me will be televised on FS	PN2			

% indicates game will be televised on ESPNU

^ indicates game will be carried on 990 AM WMYM

All games carried on WVUM 90.5 FM

All non-linear home games will be televised on ACC Network Extra



Location

Enrollment	19,096
Founded	1925
Nickname	Hurricanes
Colors	Orange (PMS 1665), Green (PMS 3435) and White
President	Dr. Julio Frenk
Athletics Director	Dan Radakovich
Conference	Atlantic Coast Conference
Stadium / Capacity	Alex Rodriguez Park at Mark Light Field / 3,552
Ticket Office Phone	305-284-2263

Coral Gables, Fla.

BASEBALL COACHING / SUPPORT STAFF

Head Coach	Gino DiMare
Record at Miami	108-51 (fourth season)
Career Overall Record	108-51 (fourth season)

Associate Head Coach / Pitching

Assis. Coach / Recruiting / Catchers
Assistant Coach / Infielders

J.D. Arteaga (Miami '02)
Norberto Lopez (Nova Southeastern '99)
Brandon Brewer (West Florida '11)

Strength & Conditioning CoachH.R. Powell (Montclair State '13)Athletic Trainer/Physical TherapistJulian Rivera (Ithaca College '13)Director of Baseball Operations / CampsRobert "G.M." McDaniel (FIU '03)Director of Player DevelopmentJonathan Anderson (Duke '07)Administrative AssistantLiliana Macias (FIU '93)

PROGRAM HISTORY

First Year of Baseball	1940
All-Time Program Record	2,707-1,133-18 (.704)
College World Series Appearances / Last	25 / 2016
College World Series Record	48-42 (.533)
NCAA Regional Appearances / Last	47 / 2021
NCAA Regional Record	129-50 (.721)
NCAA Super Regional Appearances / Last	12 / 2016
NCAA Super Regional Record	18-11 (.621)
Last Postseason Opponent	South Alabama / 2021
C : 11 D :	15: 1/6: III 51 \

Gainesville Regional Final (Gainesville, Fla.) **Result**Lost, 2-7

POSTSEASON HISTORY

National Championships: 4 (1982, 1985, 1999, 2001)

College World Series Appearances: 25 (1974, 1978, 1979, 1980, 1981, 1982, 1984, 1985, 1986, 1988, 1989, 1992, 1994, 1995, 1996, 1997, 1998, 1999, 2001, 2003, 2004, 2006, 2008, 2015, 2016)

Super Regional Appearances: 12 (1999, 2000, 2001, 2002, 2003, 2004, 2005, 2006, 2008, 2010, 2015, 2016)


Super Regional Titles: 8 (1999, 2001, 2003, 2004, 2006, 2008, 2015, 2016)

NCAA Regional Appearances: 47 (1971, 1973, 1974, 1975, 1976, 1977, 1978, 1979, 1980, 1981, 1982, 1983, 1984, 1985, 1986, 1987, 1988, 1989, 1990, 1991, 1992, 1993, 1994, 1995, 1996, 1997, 1998, 1999, 2000, 2001, 2002, 2003, 2004, 2005, 2006, 2007, 2008, 2009, 2010, 2011, 2012, 2013, 2014, 2015, 2016, 2019, 2021)

NCAA Regional Titles: 29 (1974, 1978, 1979, 1980, 1981, 1982, 1984, 1985, 1986, 1988, 1989, 1992, 1994, 1995, 1996, 1997, 1998, 1999, 2001, 2002, 2003, 2004, 2005, 2006, 2008, 2010, 2015, 2016)









2022 UNIVERSITY OF MIAMI BASEBALL ROSTER

NO	. NAME	POS.	в/т	HT.	WT.	YR.	CL.	HOMETOWN / PREVIOUS SCHOOL
0	Dorian Gonzalez Jr.	INF	L/R	5-9	188	<u>YR.</u> 1	Fr.	Miami, Fla. / Belen Jesuit
2	CJ Kayfus	INF	L/L	6-0	188	2	So.	Wellington, Fla. / Palm Beach Central
4	Maxwell Romero Jr.	C	L/R	6-1	218	3	Jr.	Miramar. Fla. / Pembroke Pines Charter // Vanderbilt
7	Jacob Burke	OF	R/R	6-1	208	3	So.	St. Francisville, La. / University // Southeastern Louisiana
9	Zach Levenson	OF	R/R	6-2	210	2	Fr.	Oviedo, Fla. / Lake Howell / Seminole State College of Florida
10	JP Gates	LHP	L/L	6-2	233	4	Jr.	Brooksville, Fla. / Nature Coast
13	Mike Rosario	OF	L/L	6-1	209	4	Jr.	Newberry, Fla. / Hatcholz // St. Johns River State
14	Carson Palmquist	LHP	L/L	6-3	185	3	So.	Fort Myers, Fla. / Riverdale
16	Henry Wallen	INF	L/R	6-0	188	3	Fr.	Miami, Fla. / South Dade // Miami Dade College
17	Rafe Schlesinger	LHP	L/L	6-3	199	1	Fr.	Holbrook, N.Y. / Sachem East
18	Alex McFarlane	RHP	R/R	6-4	215	3	So.	St. Thomas, U.S. Virgin Islands / Habersham Central
19	Dominic Pitelli	INF	L/R	5-11	175	2	So.	Miami, Fla. / Doral Academy
21	Andrew Walters	RHP	R/R	6-4	220	3	So.	Palm Bay, Fla. / Bayside // Eastern Florida State
22	Anthony Arguelles	RHP	R/R	5-10	195	4	Jr.	Miami, Fla. / Columbus // Santa Fe College
24	Alejandro Rosario	RHP	R/R	6-1	184	2	So.	Miami, Fla. / Miami Christian
28	Ariel Garcia	INF	R/R	6-2	195	1	Fr.	Homestead, Fla. / Columbus
30	Karson Ligon	RHP	R/R	6-1	208	1	Fr.	Sarasota, Fla. / Riverview
31	Gage Ziehl	RHP	R/R	6-0	212	1	Fr.	Macedon, N.Y. / Penfield
32	Ronaldo Gallo	RHP	R/R	6-6	176	3	So.	Miami, Fla. / Miami Southridge // FGCU
34	JD Jones	С	R/R	6-0	208	1	Fr.	Boulder, Colo. / Fairview
35	Yohandy Morales	INF	R/R	6-4	208	2	So.	Miami, Fla. / Braddock
36	David Rossow	RHP	R/R	6-3	210	1	Fr.	Boca Raton, Fla. / Cadrinal Gibbons
39	Jacoby Long	OF	R/R	6-1	183	2	So.	Palm Beach Gardens, Fla. / Dwyer
44	Matt Raudelunas	LHP	L/L	6-2	208	5	R-Jr.	Madison, N.J. / Madison // St. John Fisher College
45	Edgardo Villegas	OF	L/L	5-8	185	1	Fr.	Vega Alta, Puerto Rico / Doral Acaemy
49	Alejandro Torres	RHP	R/R	6-1	238	3	So.	Miami, Fla. / Belen Jesuit / FIU
51	Renzo Gonzalez	OF/INF	L/L	5-11	198	1	Fr.	Miami, Fla. / Doral Academy
52	Jake Garland	RHP	R/R	6-5	236	3	So.	Jupiter, Fla. / Jupiter
53	Jordan Dubberly	RHP	R/R	6-1	198	5	R-Jr.	Hazlehurst, Ga. / Jefferson Davis // Georgia // St. Johns River State
55	Gaby Gutierrez	OF	R/R	5-10	212	1	Fr.	Miami, Fla. / Doral Academy
61	Carlos Perez	С	R/R	6-1	200	2	So.	Miami, Fla. / Florida Christian
99	Lorenzo Carrier	OF	R/R	6-5	218	1	Fr.	Bear, Del. / Appoquinimink

COACHING STAFF

Head Coach: 6 Gino DiMare (Fourth season, 23rd season at Miami, Miami '92) Associate Head Coach / Pitching: 33 J.D. Arteaga (20th season, Miami '97)

Assistant Coach / Recruiting Coordinator / Catchers / Hitters: 8 Norberto Lopez (Seventh season, Nova Southeastern '99)

Assistant Coach / Infielders: 47 Brandon Brewer (First season, West Florida '11)

SUPPORT STAFF

Director of Baseball Operations: Robert "GM" McDaniel (22nd season, FIU '03)
Director of Player Development: Jonathan Anderson (Third season, Duke, '07)
Strength and Conditioning Coach: H.R. Powell (Seventh season, Montclair State '13)
Athletic Trainer/Physical Therapist: Julian Rivera (Fifth season, Ithaca College '13)

Administrative Assistant: Liliana Macias (Ninth season, FIU '93) Athletic Communications: Josh White (First season, Miami '20)

PRONUNCIATION GUIDE

PLAYERS

0 Dorian Gonzalez Jr. - door-ree-un

2 CJ Kayfus - KAY-fuss 16 Henry Wallen - WALL-in

17 Rafe Schlesinger - Rhymes with Safe SLESS-injure

18 Alex McFarlane - Mick-FAR-Lin 19 Dominic Pitelli - pih-TELL-ee 22 Anthony Arguelles - Arr-GWAY-yez

28 Ariel Garcia - AIR-ee-uhl 30 Karson Ligon - Lig-un 31 Gage Ziehl - Rhymes with Rage Teal

32 Ronaldo Gallo - gah-YO

35 Yohandy Morales - Yo-AHN-dee mor-AH-less

36 David Rossow - Ros-so

44 Matt Raudelunas - RAW-de-lunas

45 Edgardo Villegas - ed-GAHR-do Vee-YAH-gas

53 Jordan Dubberly - DUBB-err-lee 61 Carlos Perez - CAR-los PEHR-ess COACHES

6 Gino DiMare - dih-MARR-ee

8 Norberto Lopez - Nor-BEAR-toe LOW-pez

33 J.D. Arteaga - are-tee-AH-guh









GINO DIMARE

HEAD COACH

THE HURRICANES' SKIPPER

UM Associate Head Coach 2011-2018 UM Assistant Head Coach 2008 UM Assistant Coach 1998-2007 UM Outfielder 1989-92



Gino DiMare became the ninth head baseball coach in University of Miami history, elevating to the helm of the program prior to the 2019 season.

DiMare previously served as associate head coach in charge of hitting, as well as the baseball program's ecruiting coordinator. Overall, 2021 marked DiMare's 22nd year as a member of the Hurricanes baseball staff. DiMare rejoined the University of Miami baseball program after three years away from the program in 2011. Prior to his exit in 2008, DiMare served as the Canes recruiting coordinator and hitting coach over his final nine seasons. He held the title of assistant head coach during the 2008 season – a year the Canes won the Atlantic Coast Conference championship before advancing to the College World Series.

In 2021, the Hurricanes returned to the postseason for the second time under DiMare's leadership. In a year that began with a series victory at preseason No. 1 Florida, Miami finished the regular season second in the ACC Coastal and traveled to the Gainesville Regional.

Lefty Carson Palmquist was a consensus All-American and earned first-team honors from the NCBWA and Perfect Game. Palmquist headlined Miami's four All-ACC selections with a first-team pick, while catcher Adrian Del Castillo, outfielder Christian Del Castillo and infielder Anthony Vilar were picked for the second team. Palmquist and nfielder Yohandy Morales were selected to the ACC All-Freshman team, while Palmquist, Morales and right-hander Alejandro Rosario earned Freshman All-America honors.

After the season, Adrian Del Castillo (2nd round, Arizona), Jake Smith (6th round, LA Angels) and Anthony Vilar 15th round, San Diego) were all selected in the MLB Draft and right-hander Daniel Federman signed a free agent contract with the Baltimore Orioles.

Miami proved to be one of the top teams in the country during a shortened 2020 season. The Canes went 12-4 and finished the season ranked as high as No. 5 by Baseball America and in the top 15 of all six major polls. A preseason pick to win the ACC Coastal, Miami went 3-0 in conference play before the COVID-19 pandemic ended the season prematurely.

The 2020 Hurricanes featured a pair of All-Americans, as standout right-handed pitchers Brian Van Belle and Chris McMahon were both selected to Collegiate Baseball's All-America Second Team.

After the season, three Hurricanes were selected in the MLB First-Year Player Draft. Sophomore right-hander Slade Cecconi was taken with the 33rd overall pick by the Arizona Diamondbacks, becoming the 29th Hurricane to be selected in the first round of an MLB Draft. McMahon, a junior right-hander, went in the second round to the Colorado Rockies and junior shortstop Freddy Zamora was taken in the second round by the Milwaukee Brewers

With three players drafted, Miami tied Mississippi State and Texas A&M with the most selections among the top 60 picks in the 2020 MLB Draft. Van Belle and fellow right-hander Tyler Keysor signed free agent contracts following the shortened five-round MLB Draft, joining the Red Sox and Reds organizations, respectively.

Miami had an impressive first season under his tutelage, winning 41 games and returning to the NCAA postseason for the first time since 2016. The Canes earned the 46th postseason berth in program history and reached the Starkville Regional final before falling to No. 6 Mississippi State. The Hurricanes went 18-12 in ACC play in 2019, winning seven conference series and turning in their best conference record since 2016.

Four Canes were named All-ACC, as redshirt sophomore Michael Amditis, freshman Adrian Del Castillo and redshirt junior Brian Van Belle were selected to the All-ACC Second Team, while sophomore Raymond Gil was named to the All-ACC Third Team. Del Castillo was also one of 12 players picked for the 2019 ACC All-Freshman Team and earned Freshman All-America honors from Baseball America, D1 Baseball, Collegiate Basebali Newspaper and Perfect Game.

The 2019 Canes hit an ACC-best 85 home runs on the season, the most since Miami hit 106 in 2010. First baseman Alex Toral smashed a conference-leading 24 home runs on the season that ranked third in Division I and moved him into a tie with Yonder Alonso for the second-most home runs by a Hurricane in a single season.

Twelve different Hurricanes hit at least one home run in 2019, sparking an explosion of power from the Miami bats that matched the 2018 season home run total of 23 after just 15 games in 2019. The Canes' 85 homers were more than the combined team home run total of 58 from the previous two seasons (35 in 2017 and 23 in 2018).

The Hurricanes qualified for their second straight College World Series berth and 25th in program history in 2016. Under DiMare's guidance as hitting coach, five field players (Zack Collins – first round, Willie Abreu – sixth round, Brandon Lopez – 10th round, Jacob Heyward – 18th round, Johnny Ruiz – 28th round) were selected in the 2016 MLB First-Year Player Draft. Collins was named a first-team All-American by several publications, and became Miami's first first-round draft pick since Yasmani Grandal in 2010 when he was selected by the Chicago White Sox with the No. 10 overall pick.

In 2015, DiMare guided the Hurricanes to the No. 1 national ranking in offense. Miami scored 547 runs over the season, which ranked first nationally at an average of 8.16 runs per game. Miami's offense, which ranked No. 7 nationally in batting average (.307) and No. 2 in on-base percentage (.417), led the way to the team's 24th College World Series appearance in program history and second straight ACC Coastal Division title.



DiMare's impact on the program was felt immediately upon his return in 2012, as the first recruiting class under his watch was ranked among the top 10 by two national publications. Miami's incoming 2012 freshman class was ranked No. 10 by Baseball America, its first top-10 ranking from BA since 2006, and No. 9 by Collegiate Baseball. One of those newcomers, third baseman David Thompson, earned Freshman All-America honors from Perfect Game following the conclusion of the 2013 season.

Previously, DiMare helped recruit and coach players such as Yonder Alonso, Ryan Braun, Jon Jay, Gaby Sanchez, Danny Valencia and Jemile Weeks - all of whom have reached the big leagues in recent years. DiMare's accomplishments on the recruiting scene during his nine years in the capacity of recruiting coordinator are as impressive as the Hurricanes' annual postseason results. His 2001 class was rated among the top five nationally and his 2003 class was ranked among the top 15 nationally.

UM's 2008 recruiting class, which was targeted primarily by DiMare, was ranked second Collegiate Baseball and fifth by Baseball America prior to the 2007 season. That includes raun, the 2005 ACC Player of the Year and Cesar Carrillo, the ACC's Pitcher of the Year that same season. Braun and Carrillo were also Miami's two first-round draft picks in 2005. DiMare has also kept Florida's top talent home, including 2006 first-round pick Chris Perez (Holmes Beach) and second-round pick Jay (Miami).

DiMare's offensive teams also proved to be some of the best in the history of the Hurricanes program. UMiami's offense ranked among the top 10 in school history in eight of DiMare's nine seasons as the club's hitting instructor. The 2005 team hit .321, the seventhbest team batting average in school history and the 2004 squad finished the season with a .330 batting average, which ranks fourth in school history. UM's .310 average in 2006 was only bested by five teams that were not under the guidance of DiMare, dating back 62 years.

The 1999 Hurricanes posted the third-best batting average in school history with a .333 mark, while the 2000 team finished with a .323 batting average that ranks sixth all time. liami batted .315 in 2003 and .314 in 2002 (10th). The 2008 team that advanced to the College World Series and spent much of the season atop the national collegiate baseball polls finished the year hitting at a school eighth-best .320 average, while also ranking tied for second in home runs (106), fourth in slugging percentage (.541), eighth in total bases (1,202) and RBI (517), tied for ninth in doubles (135) and 10th in hits (711).

DiMare has long been associated with the Miami baseball program. First, he was a fan as a kid growing up in South Florida. Then, DiMare was a player for the Hurricanes following a stellar career at Miami Westminster Christian. He was a standout outfielder for the Canes from 1989-92, with a career batting average of .290. He currently ranks among UM's leaders in career games played (243), career stolen bases (93) and total sacrifices (36). In 1991, DiMare led the Hurricanes with a .353 batting average.

Following his career in Coral Gables, he was signed as a free agent by the Boston Red ox. He played the 1992-93 seasons in the Red Sox minor league system in Winter Haven and Ft. Lauderdale. Upon returning to Miami, DiMare spent the 1996 season as an assistant coach at Westminster - the 1996 High School National Champions. DiMare then returned to UM in 1997 and was a volunteer coach for three seasons, in charge of outfielders and

DiMare currently resides in Miami with his wife, Denise, and four daughters: Nicolette, Gianna, Giselle and Gina.







BACKYARD BATTLE ROUND II

- For the first time in 2022, the eighth-ranked Hurricanes will play two midweek contests, welcoming crosstown foe FIU to Coral Gables Wednesday evening.
- Miami downed the Panthers, 12-5, rallying for nine runs in the seventh inning on March 8 at FIU Baseball Stadium.
- The Hurricanes have won five straight games over FIU and leads the all-time series, 98-29, including an 62-19 advantage at Mark Light Fleld.
 - Fourth-year head coach **Gino DiMare** is 5-0 against FIU.
- The Hurricanes are 25-6 (.806) in midweek affairs since DiMare took over the program in 2019, including a 5-1 mark this year.
- Miami right-handed pitcher **Jake Garland** (4-1, 2.45 ERA) gets the ball opposite FIU righty **Christian Santana** (0-0, 49.50 ERA).

HURRICANES SOAR PAST EAGLES

- The Miami pitching staff held the potent FGCU Eagles in check, leading the Hurricanes to a 5-2 victory Tuesday evening.
- Six different Miami hurlers limited the Eagles, who entered Tuesday with the sixth-mosth runs in the country, to a season-low two runs on a season-worst three hits.
- Starter **Jordan Dubberly** retired 13 of the last 15 batters he faced, allowing only one earned run across four innings.
- Relivers Alejandro Torres, Alex McFarlane, Ronaldo Gallo, Gage Ziehl and Andrew Walters each pitched a scoreless frame out of the bullpen.
- The quintet of relievers combined to throw five hitless innings. setting down 15 of the final 16 Eagles.
- As a staff, the Hurricanes struck out 13 batters, while only issuing
- Miami scored five runs on 10 hits, highlighted by sophomore outfielder Jacob Burke's two-knock performance.

SURGING UP THE POLLS

- After sweeping back-to-back ACC series for the first time since 2018, the Hurricanes are a consensus top-15 team.
- Miami ranks as high as No. 7 by Collegiate Baseball, jumping 16 spots over the last two weeks.
- The Hurricanes are also slotted eighth by D1 Baseball and Perfect Game, ninth by Baseball America, 11th in the USA Today Coaches Poll and 12th by NCBWA.
- Prior to April 4, Miami was last listed in the top-10 on March 21, 2021.

PARTY LIKE IT'S 2016

- The Miami Hurricanes are off to their best 28-game start and ACC start since 2016.
- The Hurricanes are one of just two teams (UNLV) in the country with 20 victories and 10 wins in conference play.
- Miami won back-to-back series over ranked teams in consecutive weekends for the first time in six seasons.
- The Hurricanes qualified for the College World Series in 2016, marking their 25th appearance in school history, which ranks second-most of any program nationwide.

2022 ACC PRESEASON POLL

Atlantic Division

1. Florida State (8) - 88 2. NC State (1) - 76

3. Notre Dame (3) - 70

4. Louisville (2) - 64

5. Clemson - 43

6. Wake Forest - 35 7. Boston College - 16

Coastal Division

1. Georgia Tech (8) - 91

2. Virginia (5) - 77

3. Miami (1) - 71

4. Duke - 60

5. North Carolina - 44

6. Virginia Tech - 25

7. Pittsburgh - 24

Overall Champion:

Florida State

ACC YEAR-BY-YEAR RECORDS

2021	20-15	Second Place, Coastal			
2020	3-0	First Place, Coastal*			
2019	18-12	Second Place, Coastal			
2018	16-13	Third Place, Coastal			
2017	16-13	Third Place, Coastal			
2016	21-7	First Place, Coastal			
2015	22-8	First Place, Coastal			
2014	24-6	First Place, Coastal			
2013	14-16	Fifth Place, Coastal			
2012	16-14	Third Place, Coastal			
2011	19-10	Fourth Place, Coastal			
2010	20-10	Third Place, Coastal			
2009	18-12	Third Place, Coastal			
2008	23-5	First Place, Coastal			
2007	17-13	Third Place, Coastal			
2006	17-13	Fourth Place, Coastal			
2005	19-10-1	Third Place, ACC#			
# no Atlantic / Coastal division split					
* season shortened due to COVID-19					

season shortened due to COVID-19

LAST TEN MATCHUPS (Miami, 6-4)

3/8/22	Miami 12, FIU 5 (Miami)
4/7/21	FIU 3, Miami 8 (Coral Gables)
3/31/21	Miami 21, FIU 1 (Miami)
4/24/19	FIU 10, Miami 18 (Coral Gables)
2/27/19	Miami 10, FIU 8 (Miami)
4/25/18	FIU 14, Miami 6 (Coral Gables)
3/17/18	Miami 3, FIU 5 (Miami)
4/26/17	FIU 5, Miami 4 (Coral Gables)
4/25/17	Miami 8, FIU 7 (Miami)
3/8/17	Miami 2, FIU 3 (Miami)

HOME RUN TRACKER (29)

DAIL	OPP.	PLAYER	RUNS	INNING
2/18	Towson	Pitelli	solo	B-2
2/18	Towson	Burke	solo	B-5
2/19	Towson-1	Gonzalez Jr.	solo	B-2
2/19	Towson-1	Carrier	2-R	B-6
2/19	Towson-1	Levenson	2-R	B-8
2/19	Towson-2	Morales	solo	B-5
2/20	Towson	Carrier	GS	B-2
2/20	Towson	Romero Jr.	3-R	B-3
2/23	FAU	Long	2-R	B-7
2/27	Harvard	Burke	3-R	B-1
2/27	Harvard	Kayfus	solo	B-3
2/27	Harvard	Perez	solo	B-6
3/4	Florida	Morales	2-R	B-4
3/5	FIU	Romero Jr.	3-R	T-7
3/11	Boston College	Pitelli	solo	B-2
3/11	Boston College	Villegas	2-R	B-7
3/12	Boston College	Pitelli	solo	B-3
3/16	UCF	Levenson	solo	T-2
3/16	UCF	Kayfus	GS	T-9
3/19	Clemson	Burke	solo	T-2
3/20	Clemson	Morales	3-R	T-7
3/23	FAU	Romero Jr.	2-R	T-9
3/25	North Carolina	Gonzalez Jr.	solo	B-2
3/25	North Carolina	Morales	3-R	B-6
3/30	FGCU	Romero Jr.	3-R	T-3
4/1	Duke	Pitelli	GS	T-8
4/2	Duke	Morales	solo	T-6
4/2	Duke	Burke	solo	T-6
1/3	Duke	Pitelli	GS	T_1

GAME-WINNING HIT/RBI

	DATE	OPP.	PLAYER	HIT / RBI	INNING
	2/18	Towson	Carrier	3B / 1 RBI	B-6
١	2/19	Towson-1	Morales	2B / 1 RBI	B-3
	2/19	Towson-2	Kayfus scored	on WP	B-3
١	2/20	Towson	Carrier	GS / 4 RBI	B-2
	2/23	FAU	Romero Jr.	SF / 1 RBI	B-3
	2/26	Harvard	Romero Jr.	2B / 1 RBI	B-5
	2/27	Harvard	Gonzalez Jr. so	cored on WP	P B-1
	3/4	Florida	Morales	2B / 1 RBI	B-5
	3/5	FIU	Romero Jr.	HR / 3 RBI	T-7
	3/12	Boston College	Pitelli	SF / 1 RBI	B-4
	3/13	Boston College	Kayfus	GO/1RBI	B-4
	3/18	Clemson	Villegas	2B / 2 RBI	T-4
	3/19	Clemson	Burke scored	on WP	T-6
	3/23	FAU	Romero Jr.	SF / 1 RBI	T-7
	3/25	North Carolina	Morales	HR / 3 RBI	B-6
	3/26	North Carolina	Romero	2B / 2 RBI	B-7
	3/27	North Carolina	Gonzalez	1B / 1 RBI	B-14
	3/30	FGCU	Levenson	1B / 1 RBI	T-3
	4/1	Duke	Pitelli	GS / 4 RBI	T-8
I	4/2	Duke	Kayfus	1B / 1 RBI	T-7
I	4/3	Duke	Pitelli	GS / 4 RBI	T-1
1	1/E	EC CII	Villogas	CO / 1 DDI	D 2

ACC AWARD WINNERS

DATE	PLAYER	AWARD
4/5	Dominic Pitelli	Player of the Weel



U

MIDWEEK NEWS & NOTES

PITELLI NAMED ACC CO-PLAYER OF THE WEEK

- After a historic weekend, **Dominic Pitelli** earned ACC Co-Player of the Week honors on April 4.
- Pitelli, in the Hurricanes' series sweep at Duke, became the first player in the program's rich 78-year history to smack two grand slams in the same series.
- •The 5-foot-11, 175-pound sophomore clubbed a game-winning grand slam in the eighth inning, propelling Miami to a 4-1 victory over the Blue Devils in the series opener.
- After a two-hit peformance in the 4-3 win Saturday, Pitelli jumpstarted the Hurricanes in the series finale, rocketing a first-inning grand slam.
- The shortstop finished Sunday's sweep with a career-high five RBI, sparking an 11-3 rout of the Blue Devils.
- Pitelli went 9-for-18 with two home runs and 10 RBI, posting a .500 on-base percentage and a .944 slugging percentage, leading Miami to a perfect 4-0 week.
- The left-handed hitter is the first Hurricane to garner an ACC weekly honor in 2022.

FIRE ME UP, WALT

- Closer **Andrew Walters** has been one of the best relievers in college baseball this season.
- The 6-foot-4, 220-pound right-hander is tied for third in the country and leads the ACC with nine saves.
- In his second season in the orange and green, Walters has made 12 appearances, pitching 16 2/3 innings without surrendering a run.
- The Palm Bay, Fla., native has a jaw-dropping 15.5 strikeout-to-walk-ratio, punching out 31 batters and only yielding two free passes.
- Walters has allowed only three hits, holding opponents to a .057 batting average.
- As a freshman in 2021, the hurler posted a 1.46 ERA that was lowest among Miami pitchers with at least 10 appearances.
- In his career, Walters has totaled a 0.87 ERA with 67 strikeouts over 41 1/3 innings.

DIMARE WINS 100TH CAREER GAME

- With a 7-1 victory at FAU on March 23, **Gino DiMare** became the second-fastest head coach to reach 100 wins in Miami Hurricanes baseball history.
- The former standout outfielder and longtime assistant coach reached the triple-digit mark in 151 contests, trailing only **Jim Morris**' impressive 132-game pace.
 - DiMare is 108-51 in four seasons, including 51-29 in ACC play.

PITCHERS POISED FOR PRODUCTIVE 2022

- A quintet of sophomores anchor the Hurricanes' pitching staff:
 Jake Garland, Alex McFarlane, Carson Palmquist, Alejandro
 Rosario and Andrew Walters.
- Garland made a team-leading 13 starts in his second year in the orange and green. The Jupiter, Fla., native tossed a team-high 68 innings en route to a 6-4 record in 2021.
- McFarlane, who is considered one of the top-pitching prospects in the upcoming MLB First-Year Player Draft, appeared as both a starter and reliever in 2021. The flamethrowing right-hander notched a 2-1 record with a 4.50 ERA in 34 innings pitched last season.

2022 MIAMI HURRICANES TEAM LEADERS

OFFENSE

Average: Kayfus (.364)
Games Played: Six Tied (28)
Games Started: Six Tied (28)

At Bats: Kayfus (110) Runs: Kayfus (30) Hits: Kayfus (40)

Doubles: Morales (10) **Triples**: Four Tied (1) **Home Runs:** Morales/Pitelli (5)

Runs Batted In: Burke/Romero Jr. (28)

Total Bases: Morales (61) Slugging: Morales (.570) Walks: Morales (23) On-Base: Kayfus (.463) Steals: Kayfus/Pitelli (7) Starts: Palmquist (7)
Complete Games: --- (0)
Saves: Walters (9)
Innings: Ligon (37.1)

Hits Allowed: Rosario (34) Runs Allowed: Rosario (26) Earned Runs Allowed: Rosario (23)

PITCHING

ERA: Ligon (1.45)

Wins: Palmquist (5)

Losses: Six Tied (1)

Appearances: Ziehl (16)

Walks: Palmquist (15) Strikeouts: Palmquist (56) Wild Pitches: McFarlane (6) B/AVG: Ligon (.197)

THE LAST TIME A HURRICANE...

Led Off Game with HR...
Back-to-Back Games with Leadoff HR...

Had Six Hits in a Game...

Five Hits...

Two Hits in One Inning...

Hit Three HRs in a Game... Hit Two HRs in a Game...

Hit Two HRs in One Inning...

Hit Pinch Hit HR... Hit Walk-off HR...

Hit Inside the Park HR...

Hit Grand Slam... Hit for the Cycle...

Recorded 10 RBI in One Game...

Nine RBI... Eight RBI... Seven RBI... Six RBI...

Threw Complete Game Shutout...
Recorded Back-to-Back CG's...
Recorded CG 1-Hit S/O...
Recorded a Perfect Game...
Recorded a No-Hitter (non-PG)...


Struck Out 10 Batters...
Recorded Three-Pitch Inning...
Recorded Three Pickoffs in a Game...

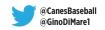
Jordan Lala (4/27/2021 vs. FGCU)
Charlton Jimerson (6/09/2001, 6/11/2001)
Mark Sobolewski (3/18/2008 vs. Cornell)
Raymond Gil (5/10/2019 at Wake Forest)
CJ Kayfus (3/30/2022 at FGCU)
David Thompson (5/15/2015 vs. Georgia Tech)
Alex Toral (4/16/2021 vs Clemson)
Kevin Brown (3/16/1999 vs. Ohio State)
Carlos Perez (2/27/2022 vs. Harvard)
Alex Toral (3/6/2020 vs. Pittsburgh)
Paco Figueroa (5/8/2005 vs. Jacksonville)
Dominic Pitelli (4/3/2022 at Duke)
Gaby Sanchez (5/2/2003 vs. Pace)


Kevin Brown (5/27/2001 vs. Stetson) David Thompson (5/15/2015 vs. Georgia Tech) Danny Valencia (4/9/2005 vs. Virginia) Michael Burns (3/12/2017 vs. Georgia Tech) Alex Toral (3/23/2021 at FAU)

Jeb Bargfeldt (5/17/2018 vs. Boston College) David Gil (5/12/2000, 5/27/2000) Thomas Woodrey (5/14/2015 vs. Georgia Tech) Javi Salas (3/4/2014 vs. Villanova) Alex Fernandez (3/18/1989 vs. Maine)

Carson Palmquist (4/1/2022 at Duke) Chris Hernandez (6/2/2010 vs. Florida) Brian Walker (3/16/2001 vs. East Carolina)







- Palmquist, who finished third in the nation with 14 saves a season ago, made the move into the starting rotation in his third year. The southpaw was tabbed a consensus preseason All-American ahead of the 2022 season after posting a 2.22 ERA and 75 punchouts last year.
- Rosario was a 2021 Perfect Game Freshman All-America second team after totaling 11 starts. In his debut season, the right-hander recorded a 6-4 mark with 55 strikeouts.
- Walters, who is in his first year as the Hurricanes' closer, led Miami with a 1.46 ERA in 2021. The Palm Bay, Fla., native struck out 36 hitters over 24.2 innings and held opponents to a .221 average.

PALMQUIST ON THE BUMP

- Third-year left-handed pitcher **Carson Palmquist** enters the 2022 season as a unanimous preseason All-American and National Player of the Year candidate.
- Palmguist, who led the Hurricanes with 75 strikeouts, was one of only two freshmen among the 10 finalists for the 2021 NCBWA Stopper of the Year award after pacing the ACC and finishing third nationally with 14 saves.
- The southpaw collected first-team All-America recognition from NCBWA and Perfect Game, while he received second-team honors from Baseball America, D1 Baseball and Collegiate Baseball.
- The All-ACC First Team selection went 1-1 with a 2.22 ERA and held opponents to a .143 batting average.
- In the shortened 2020 season, Palmquist made eight appearances as a reliever, finishing with a 2.31 ERA. He tallied 15 strikeouts over 11.2 innings.

PALMQUIST ON GOLDEN SPIKES LIST

- Left-handed pitcher Carson Palmquist was among the 55 players named to the preseason Golden Spikes Award watch list, as announced by USA Baseball.
- Miami has had 14 different players named to the preseason Golden Spikes Award watch list since 2008.
- Chris Hernandez (2009-10), Zack Collins (2015-16) and Adrian Del Castillo (2020-21) each were two time selections, while Yonder Alonso (2008), Jemile Weeks (2008), Ryan Jackson (2009), Yasmani Grandal (2010), Harold Martinez (2011), Peter O'Brien (2012), Andrew Suarez (2015), Carl Chester (2017), Chris McMahon (2020) and **Alex Toral** (2021) preceded Palmquist as preseason

WALTERS ON STOPPER OF THE YEAR LIST

- Right-handed pitcher **Andrew Walters** was among the 66 players named to the initial watch list for the 17th Annual National Collegiate Baseball Writers Association Stopper of the Year Award, given to the top relief pitcher in NCAA Division I Baseball.
- Walters notched a 1.46 ERA in his debut season in the orange and green. The Palm Bay, Fla., native racked up 36 strikeouts and held opposing hitters to a .221 batting average over 24.2 innings.
- Bryan Garcia, Miami's all-time saves leader, is the lone Hurricane to win the award, garnering the honor in 2016.

USA TODAY COACHES POLL (4/4)

- 1) Tennessee
- 2) Arkansas
- 3) Virginia*
- 4) Texas Tech
- 5) Oregon State
- 6) Texas
- 7) Oklahoma State
- 8) Mississippi
- 9) Arizona
- 10) Georgia
- Miami *11)*
- Vanderbilt 12)
- Notre Dame* 13)
- 14) Louisville
- 15) Texas State
- 16) Louisiana State
- 17) UCLA
- 18) Gonzaga
- 19) Florida State*
- 20) North Carolina*
- Texas Christian 21)
- 22) Florida*
- 23) Maryland
- 24) Southern Miss
- 25) NC State
 - * indicates 2022 opponent

COLLEGIATE BASEBALL TOP 25 (4/4)

- Tennessee
- 2) Virginia*
- 3) Arkansas
- 4) Louisville
- 5) Texas Tech
- 6) Vanderbilt
- 7) Miami
- 8) Texas State
- 9) Arizona
- 10) Oklahoma State
- 11) Texas
- 12) UCLA
- Georgia 13)
- 14) Mississippi
- 15) Notre Dame*
- 16) Stanford
- 17) Cal Poly
- 18) Auburn
- 19) Oregon State
- 20) NC State
- 21) Oregon
- 22) North Carolina*
- 23) Louisiana State
- 24) UC Santa Barbara
- 25) Ball State
 - * indicates 2022 opponent

HURRICANES IN THE RANKINGS

- Collegiate Baseball Top 25: #7
- D1 Baseball Top 25: #8
- Perfect Game Top 25: #8
- Baseball America Top 25: #9
- **USA Today Coaches Poll:** #11
- **NCBWA Top 25:** #12

BASEBALL AMERICA TOP 25 (4/4)

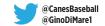
- Tennessee 1)
- 2) Virginia*
- 3) Arkansas
- Oklahoma State 4)
- 5) Texas Tech
- 6) Oregon State
- 7) Mississippi
- 8) Texas
- 9) Miami
- 10) Arizona
- 11) Louisville
- 12) Notre Dame*
- 13) Florida State*
- 14) Stanford
- 15) Gonzaga
- 16) Texas State
- 17) Georgia
- 18) UCLA
- 19) Vanderbilt
- 20) North Carolina*
- 21) Dallas Baptist
- 22) Southern Miss
- 23) Oregon
- 24) Maryland
- 25) Auburn
 - * indicates 2022 opponent

D1 BASEBALL TOP 25 (4/4)

- 1) Tennessee
- 2) Arkansas
- 3) Virginia*
- 4) Texas Tech
- 5) Oregon State
- 6) Oklahoma State
- 7) Texas
- 8) Miami
- 9) Mississippi
- 10) Texas State
- 11) Arizona
- 12) Louisville
- 13) Notre Dame*
- 14) Georgia
- 15) UCLA
- 16) Vanderbilt
- 17) Gonzaga
- 18) Southern Miss
- 19) Louisiana State
- 20) Florida State*
- 21) NC State
- 22) North Carolina*
- 23) TCU
- 24) Dallas Baptist
- 25) Connecticut
- * indicates 2022 opponent







PAIR ON BRAGAN AWARD LIST

- Infielder Yohandy Morales and catcher Maxwell Romero Jr. were among the 44 players named to the Bobby Bragan Collegiate Slugger Award Watch List for the 2022 college baseball season.
- The Bobby Bragan Collegiate Slugger Award (BBCSA) presented by SR Bats is based on performance at the plate, academics and personal integrity. The 44 players on the watch list represent 18 conferences around the country, including all five power conferences.
- The BBCSA originally started out in 2017 as an honor going to the top college hitter in Texas. In 2019, the BBCSA expanded becoming a regional award covering Division I programs in Texas. Arkansas, Louisiana, New Mexico and Oklahoma. Last year's winner was Connor Norby from East Carolina University.

TWO CANES NAMED PRESEASON ALL-AMERICA

- The Hurricanes had two different players selected to a Preseason All-America team in advance of the 2022 season: LHP Carson Palmquist and INF Yohandy Morales.
- Palmguist is the third Hurricane to be named a unanimous preseason All-American in the last 13 years, joining **Zack Collins** and Adrian Del Castillo. Morales looks to build off his stellar Freshman campaign, where he was named a Freshman All-American by Collegiate Baseball.

WAY TO GO. YOYO

- Yohandy Morales enters the 2022 season as one of the most prolific hitters in the ACC.
- Morales brings his big bat back to the heart of Miami's lineup after pacing the team with 13 doubles, three triples, 11 home runs, 45 RBI, .532 slugging percentage, 44 runs scored and 13-multi RBI games in his debut campaign.
- The All-ACC Freshman Team and *Collegiate Baseball* Freshman All-America selection posted a .284 batting average and .874 OPS in 2021, making 53 starts primarily at third base.
- Morales was named to the All-Gainesville Regional team after leading the Hurricanes with a .444 average, a homer and two RBI.

NEW FACES IN NEW PLACES

- Miami has 18 newcomers on the 2022 roster, with 11 freshmen. four transfers, two JUCO transfers and one graduate transfer joining the 15 returning letterwinners from a year ago.
- Freshmen pitchers Gage Ziehl, Karson Ligon and Rafe Schlesinger and hitters Lorenzo Carrier, Dorian Gonzalez Jr. and **Renzo Gonazlez** figure to play key roles early.
- Graduate transfer Matt Raudelunas, as well as transfers Maxwell Romero Jr., Jacob Burke and Alejandro Torres are expected to contribute from the start of the season.
- Miami's talented recruiting class was ranked first in the ACC, according to Baseball America, which marks the third straight year the Hurricanes have brought in the top class in the conference.

O CAPTAIN! MY CAPTAIN!

• The University of Miami players and coaches combined to select third-year right-handed pitcher **Jake Garland** and sophomore infielder **Yohandy Morales** as 2022 team captains.

NCBWA TOP 25 (4/4)

- Tennessee 1)
- 2) Arkansas
- 3) Virginia*
- 4) Texas Tech
- 5) Oregon State
- 6) Mississippi
- Oklahoma State 7)
- 8) Texas
- 9) Arizona
- 10) Vanderbilt
- 11) Georgia

12) Miami

- 13) Notre Dame*
- 14) Texas State
- 15) Louisville
- 16) Lousiana State
- 17) Gonzaga
- 18) Texas Christian
- 19) UCLA
- 20) Florida State*
- 21) North Carolina*
- 22) Stanford
- 23) Florida
- 24) Marvland
- 25) Connecticut
 - * indicates 2022 opponent

PERFECT GAME TOP 25 (4/4)

- 1) Tennessee
- 2) Virginia*
- 3) Texas Tech
- 4) Arkansas
- 5) Oklahoma State
- 6) Notre Dame*
- 7) Oregon State

8) Miami

- 9) Texas
- 10) Mississippi
- 11) Vanderbilt
- 12) Louisville
- 13) Arizona
- 14) Texas State
- 15) Gonzaga
- 16) Florida State*
- 17) Georgia
- 18) UCLA
- 19) Texas Christian
- 20) Southern Miss
- 21) Connecticut
- 22) Louisiana State
- 23) Virginia Tech*
- 24) Oregon
- 25) Dallas Baptist

* indicates 2022 opponent

2022 ACC STANDINGS thru 4/5

Atlantic	Overall	ACC
1. Louisville	21-7	7-2
2. Notre Dame	17-5	5-4
3. NC State	18-9	6-5
4. Wake Forest	21-7	6-6
5. Florida State	16-11	6-6
6. Clemson	19-9	2-6
7. Boston College	e 13-16	2-10

Coastal	Overall	ACC
1. Miami	22-6	10-2
2. Virginia	25-3	9-3
3. North Carolina	20-8	6-6
4. Virginia Tech	18-7	5-5
5. Pitt	15-11	5-6
6. Georgia Tech	19-11	5-7
7. Duke	12-16	3-9

FINAL 2021 ACC STANDINGS

Atlantic	Overall	ACC
1. Notre Dame	34-13	25-10
2. NC State	37-19	19-14
3. Florida State	31-24	20-16
4. Louisville	28-22	16-16
5. Clemson	25-27	16-20
6. Wake Forest	20-27	10-22
7. Boston College	e 21-28	10-23

Coastal	Overall	ACC
1. Georgia Tech	31-25	21-15
2. Miami	33-21	20-15
3. Virginia	36-27	18-18
4. North Carolina	28-27	18-18
5. Duke	33-22	16-17
6. Pitt	23-20	16-17
7. Virginia tech	27-25	16-20

FROM THE CORNER OF PONCE & SAN AMARO

- For the seventh consecutive season. every single one of the Miami Hurricanes' home baseball games at Mark Light Field will be broadcast and carried live on ACC Network. ACC Network Extra or Regional Sports Network.
- WVUM 90.5 FM, the student radio station at Miami, carries every Hurricanes Baseball game, home and away. They are live on local airwayes and also at WVUM.org.
- 990 AM Unanimo Deportes will carry 10 games in Spanish in 2022, including the Alumni Game.







FOUR CANES NAMED TO BASEBALL AMERICA 150

- Miami had four players named to Baseball America's Top 150 College Players: #21 Carson Palmquist, LHP, #75 Alejandro Rosario, RHP, #114 Yohandy Morales, IF, #119 Alex McFarlane, RHP.
 - Miami is tied for the most players on Baseball America's Top 150 College Players among ACC programs:

Miami — 4

Florida State — 4

Georgia Tech — 4

Duke - 3

Virginia — 3

- For the third consecutive year, the Hurricanes have at least four of the top 150 players in college baseball. Miami's 2021 rankings: #2 Adrian Del Castillo, C, #28 Alex Toral, IF, #95 Daniel Federman, RHP, #107 Victor Mederos, RHP, #108 Alejandro Rosario, RHP and #109 Yohandy Morales, IF.
- Baseball America's Top 150 College Players ranks the most valuable players in the country. The list is based on production, countless conversations with coaches around the country and Baseball America's expectations for the 2022 season. It is best to think of it as a watch list for Baseball America's Player of the Year award.

THE DESTINATION IS THE SAME: OMAHA

- Miami made its second straight trip to the **College World Series** in 2016, marking the program's 25th all-time trip to Omaha, Neb.
- Miami's 25 College World Series trips are the second-most of any program in the country. The Hurricanes have won 48 games in the College World Series, the **fourth-most** of any program; Miami's four national championships rank fifth-most.
- Since the NCAA began awarding national seeds prior to 1999, Miami has been among the top eight seven seasons: 1999 (#1), **2001** (#2), **2003** (#8), **2004** (#3), **2008** (#1), **2015** (#5) and **2016** (#3).

FIREBALLERS AMONG BEST IN DRAFT

- Baseball America annually asks major league organizations' scouting departments to vote on preseason all-america teams and to vote on the players with the best tools in the country.
- Third-year sophomores Alex McFarlane and Carson Palmquist, who many consider some of the top pitching prospects in the 2022 MLB Draft class, earned major praise from major league organizations in a category:

Best Fastball Movement

1. Landon Sims, RHP, Mississippi State

2. (4 tied) Alex McFarlane, RHP, Miami; Carson Palmquist, LHP, *Miami*; Hunter Barco, LHP, Florida; Blake Tidwell, RHP, Tennessee

MIAMI IS #MLBU

- **Forty-one** Hurricanes have appeared in the MLB since 2000. the most among all ACC programs.
- No school in the ACC has had more players drafted than Miami, which has seen 301 players picked into the professional ranks - including three in 2021.
- Since 1991, UM has produced **196 draft picks** 20 more than the next-highest ACC total (176, Clemson).

TOP ACC PROSPECTS

BASEBALL AMERICA **Top 20 for 2022**

#3 - Carson Palmquist, LHP

#8 - Alex McFarlane, RHP

Top 10 for 2023

#1 - Yohandy Morales, INF

#7 - Alejandro Rosario, RHP

Top 10 Incoming Prospects

#5 - Lorenzo Carrier, OF

Best Tools

Best Control Carson Palmquist, LHP

D1 BASEBALL 2022

#10 - Carson Palmquist, LHP

#18 - Maxwell Romero Jr., C

#22- Alex McFarlane, RHP

#44- Andrew Walters, RHP

2023

#6 - Yohandy Morales, INF

#7 - Alejandro Rosario, RHP

#14 - Carlos Perez. C

#26 - Jacoby Long, OF

#36 - Dominic Pitelli, INF

Impact Freshman

#6 - Lorenzo Carrier, OF

#18 - Karson Ligon, RHP

#23 - Gage Ziehl, RHP

PERFECT GAME 2022

#4 - Carson Palmquist, LHP

#8 - Alex McFarlane, RHP

#16- Maxwell Romero Jr., C

#37 - Andrew Walters, RHP

2023

#9 - Yohandy Morales, INF

#10 - Alejandro Rosario, RHP

#14 - Carlos Perez, C

#18 - Dominic Pitelli, INF

2024

#5 - Lorenzo Carrier, OF

#15 - Karson Ligon, RHP

#19 - Gage Ziehl, RHP

D1 BASEBALL POSITION RANKINGS

Catcher

#15 - Maxwell Romero Jr.

#30 - Carlos Perez

First Baseman

#28 - CJ Kayfus

Third Baseman

#10 - Yohandy Morales

Outfielders

#100 - Lorenzo Carrier

#129 - Jacoby Long

#143 - Jacob Burke

Starting Pitchers

#9 - Carson Palmquist

#36 - Alejandro Rosario

#90 - Alex McFarlane

Relief Pitchers

#21 - Andrew Walters

TOP TRANSFERS RANKINGS

BASEBALL AMERICA

#26 - Maxwell Romero Jr., C

#74 - Jacob Burke, IF

D1 BASEBALL

#4 - Maxwell Romero Jr., C

#75 - Jacob Burke, UTL

TOP FRESHMEN RANKINGS

PERFECT GAME

#12 - Lorenzo Carrier, OF

#71 - Karson Ligon, RHP

PRESEASON ALL-AMERICANS

Carson Palmquist, LHP

Baseball America, First Team Collegiate Baseball, Second Team D1 Baseball, Second Team Perfect Game, First Team NCBWA, First Team

Yohandy Morales, INF

Collegiate Baseball, Third Team







U

2022 MIAMI HURRICANES BASEBALL

PITCHER PROFILES

22 • ANTHONY ARGUELLES RH

5-10 • 195 • JR • Miami, Fla. • Santa Fe College/Columbus

- Competitive middle-inning reliever who will be used in key spots
- Went 4-0 with 1.38 ERA and 54 K in 29 IP in 2020 at Sante Fe
- Finished 2019 with 5-1 record, 3.91 ERA and 78 K in 73.2 IP
- 2018 Miami-Dade Pitcher of the Year. 2017 led Dade in ERA
- 2010 Midifil-Dade Pitcher of the fedi, 2017 led Dade in i

ARGL	<u>JELLES</u>	CAREER	STAT	IST	<u>ICS</u>

YEAR	ERA	W-L	APP	IΡ	Н	R	ER	BB	SO	SV	B/AVG
2021	4.34	4-1	18	18.2	19	9	9	9	16	0	.264
2022	4.50	1-0	10	10.0	7	7	5	8	17	0	.179
CAREE	R 4.40	5-1	28	28.2	26	16	14	17	33	0	.234

ARGUELLES CAREER HIGHS

Innings: 2.0, five times (last vs UNC, 3/27/22) Hits: 3, three times (last at Clemson, 3/18/22) Runs: 3, at Clemson, 3/18/22 Earned Runs: 3, at Clemson, 3/18/22

Strikeouts: 4, at Duke, 4/3/22 Walks: 2, four times (last at Clemson, 3/18/22)

ARGUELLES GAME-BY-GAME

DATE	OPPO.	W-L	GS IP	Н	R	ER	BB	SO	SV	NP
2/19	Towson-2		2.0	0	0	0	1	3		33
2/23	FAU		1.0	0	0	0	0	2		10
2/25	Harvard		0.1	0	1	0	2	1		20
3/5	Florida		1.0	1	1	1	1	2		21
3/6	Florida		0.1	1	0	0	0	0		8
3/11	BC		1.0	0	0	0	1	1		21
3/12	BC		0.1	0	0	0	0	0		2
3/18@	Clemson		1.0	3	3	3	2	2		38
3/27	UNC	W	2.0	0	0	0	0	2		22
4/3	@Duke		1.0	2	2	1	1	4		30
*COD	HOMODE A	2021								

*SOPI	IOMORE (2021)									
DATE	OPPO.	W-L	GS	ΙP	Н	R	ER	BE	S SC) SV	NP
2/20	@Florida			1.0	1	0	0	0	2		20
2/21	@Florida	W		1.0	2	2	2	1	0		30
2/28	Va Tech			0.1	1	0	0	1	1		21
3/6	@NCST	W		1.0	0	0	0	0	0		11
3/7	@NCST	W		1.1	0	0	0	1	2		21
3/13	Wake	W		1.0	1	0	0	0	1		22
3/21	FSU			2.0	3	1	1	2	0		37
3/26	@UVA			0.2	2	2	2	0	0		13
4/2	Duke			1.0	0	0	0	2	1		21
4/4	Duke			2.0	0	0	0	0	3		25
4/9	@Pitt			0.2	3	2	2	0	1		22
4/11	@Pitt			0.1	1	0	0	0	1		4
4/17	Clemson			1.0	0	0	0	0	1		12
4/23	@UNC-2			0.1	0	0	0	1	0		7
4/27	FGCU			1.0	0	0	0	1	1		16
	App State			1.0	1	0	0	0	1		15
5/18	FAU	L		2.0	2	1	1	0	1		23
6/5	USF			1.0	2	1	1	0	0		16

53 • JORDAN DUBBERLY RHP

6-1 • 198 • R-JR • Hazlehurst, Ga. • St. Johns River State/Georgia/Jefferson Davis

- Talented right-hander who can start or pitch out of the bullpen
 Talented right-hander who can start or pitch out of the bullpen
 Talented right-hander who can start or pitch out of the bullpen
 Talented right-hander who can start or pitch out of the bullpen
 Talented right-hander who can start or pitch out of the bullpen
- Did not play in 2020 after going 8-2 with 2.36 ERA and 60 K in 2019
- · Redshirted in 2018 at UGA before transferring to St. Johns River

DUBBERLY CAREER STATISTICS

YEAR	ERA	W-L	APP	IΡ	Н	R	ER	BB	S0	S۷	B/AVG
2021	5.40	1-1	12	36.2	41	25	22	11	34	1	.283
2022	5.06	2-0	10	16.0	14	10	9	5	18	0	.230

CAREER 5.30 3-1 22 52.2 55 35 31 16 52 1 .267

DUBBERLY CAREER HIGHS

Innings: 5.0, vs Duke, 4/4/21 Hits: 7, at Pitt, 4/11/21 Runs: 5, at UNC-2, 4/23/21

Runs: 5, at UNC-2, 4/23/21 Earned Runs: 4, twice (last at UNC-2, 4/23/21)

Strikeouts: 7, vs Duke, 4/4/21 **Walks:** 3, at UNC-2, 4/23/21

DUBBERLY GAME-BY-GAME

*REDSHIRT	JUNIOR	(2022)
-----------	--------	--------

DATE	OPPO.	W-L	GS IP	Н	R	ER	BB	SO	SV	NP
2/18	Towson	W	1.0	2	1	1	1	1		25
2/27	Harvard		1.0	0	0	0	0	2		18
3/6	Florida		1.2	1	0	0	1	2		27
3/8	@FIU		1.0	1	1	1	1	0		23
3/11	BC		3.1	3	2	2	0	2		49
3/16	@UCF		1.0	2	3	3	0	2		22
3/20@	Clemson		0.1	2	1	1	0	1		15
3/27	UNC		1.2	0	0	0	1	2		30
3/30	@FGCU		1.0	0	0	0	0	1		11
4/5	FGCU	W	4.0	3	2	1	1	5		57

*REDSHIRT SOPHOMORE (2021)

DATE	OPPO.	W-L	GS	ΙP	Н	R	ER	BB	SO	SV	NP
2/20	@Florida			2.1	4	3	3	2	2		41
2/28	Va Tech			1.2	2	2	2	0	1		22
3/9	FAU			1.0	2	0	0	0	1		17
3/19	FSU			4.0	3	3	3	1	2		48
3/23	@FAU			4.0	3	1	0	0	4	1	52
3/28	@UVA		*	4.2	3	2	1	0	4		53
4/4	Duke	W	*	5.0	4	1	1	2	7		77
4/11	@Pitt		*	3.2	7	4	4	1	4		67
4/17	Clemson		*	4.0	4	2	2	1	6		83
4/23	@UNC-2	L	*	4.1	5	5	4	3	1		71
5/8	App State			1.0	2	- 1	1	0	1		23
5/18	FAU			1.0	2	1	1	1	1		23

32 • RONALDO GALLO RHP

6-6 • 176 • SO • Miami, Fla. • FGCU/Miami Southridge

- Tall, athletic RHP with collegiate experience
- Appeared as both starter and reliever in two years at FGCU
- Posted 1-1 mark with 4.15 ERA and 16 strikeouts in 2020
- · Three-time all-district at Southridge and also played basketball

GALLO CAREER STATISTICS

YEAR 2022	ERA	W-L	APP	IP							
CAREE	₹ 5.56	0-0	9	11.1	6	7	7	8	14	0	.150

GALLO CAREER HIGHS

Innings: 1.2, twice (last vs UNC, 3/25/22) Hits: 2, twice (last at FGCU, 3/30/22) Runs: 3 vs. UNC, 3/25/22 Earned Runs: 3 vs. UNC, 3/25/22 Strikeouts: 4, vs Harvard, 2/25/22 Walks: 4, vs Florida, 3/6/22

GALLO GAME-BY-GAME

SOPHOMORE (2022)

DATE	OPPO.	W-Ĺ	GS	IP	Н	R	ER	BB	SO	SV	NP
2/20	Towson			1.0	0	0	0	0	1		14
2/25	Harvard			1.1	1	0	0	0	4		22
3/6	Florida			1.1	0	1	1	4	1		40
3/11	BC			1.0	0	0	0	0	2		14
3/18 @	Clemson			1.2	2	1	1	2	3		39
3/25	UNC			1.2	1	3	3	2	2		33
3/27	UNC			1.0	0	0	0	0	1		11
3/30	@FGCU			1.1	2	2	2	0	0		23
4/5	FGCU			1.0	0	0	0	0	0		12

10 • JP GATES

6-2 • 233 • JR • Brooksville, Fla. • Nature Coast

- · Late-inning power lefty in Miami's bullpen
- Missed majority of 2021 season due to Tommy John surgery
- Two-way player with a powerful lefty bat that can play 1B & DH

LHP

- 2018 Perfect Game All-American
- Posted 1.05 ERA, nine wins, six CG, 135 K over 14 starts (80 IP)
- · Threw a perfect game in HS in which all 15 outs were strikeouts

GATES CAREER PITCHING STATISTICS

YEAR	ERA	W-L	APP	IΡ	Н	R	ER	BB	SO.	SV	B/AVG
2019	5.82	1-1	20	17.0	19	13	11	18	18	0	.292
2020	0.82	1-0	9	11.0	2	1	1	1	13	0	.056
2021	81.00	0-0	2	0.1	1	4	3	3	0	0	.333
2022	6.75	0-0	7	5.1	3	4	4	6	4	0	.176

CAREER 5.08 2-1 38 33.2 25 22 19 28 35 0 .207

GATES CAREER HIGHS

Innings: 3.0, at UCF, 3/11/20 Hits: 4 vs FGCU 4/9/19

Hits: 4, vs FGCU, 4/9/19 Runs: 3, four times (last at Clemson, 3/18/22) Earned Runs: 3, three times (last at Clemson, 3/18/22)

Strikeouts: 4, at UCF, 3/11/20 Walks: 5, at Pitt, 3/30/19

GATES GAME-BY-GAME

JUNIOR (2022)

JUNIUK (2022)									
DATE OPPO. W-L	GS	IΡ	Н	R	ER	BB	SO	SV	NP
2/20 Towson		1.0	0	0	0	0	1		11
2/27 Harvard		0.2	0	0	0	1	2		17
3/5 Florida		1.0	1	- 1	1	2	0		24
3/13 BC		1.0	0	0	0	1	1		22
3/18@Clemson		0.0	1	3	3	2	0		13
3/30 @FGCU		0.2	1	0	0	0	0		14
4/3 @Duke		1.0	0	0	0	0	0		11

4) 5 @ Danc		1.0	U	٠	·	•	·		
*SOPHOMORE (2021)								
DATE OPPO.	W-L GS	IΡ	Н	R	ER	BB	SO.	SV	NP
2/21@Florida		0.1	1	2	1	1	0		24
2/28 Va Tech		0.0	0	2	2	2	0		14

SOPHOMORE (2020)

DATE OPPO.	W-L	GS	IΡ	Н	R	ER	BB	SO	SV	NP
2/14 Rutgers			0.1	0	0	0	0	1		4
2/19Kent State			1.0	0	0	0	0	1		8
2/21 Florida			2.0	0	0	0	0	2		26
2/22 Florida			0.2	0	0	0	0	1		8
3/1 Towson			0.2	1	0	0	0	0		16
3/4 @FAU			0.1	0	0	0	1	0		10
3/6 Pitt	W		1.0	0	0	0	0	1		9
3/7 Pitt			2.0	0	0	0	0	3		28
3/11 @UCF			3.0	1	1	1	0	4		30

FRESHMAN (2019) DATE OPPO. W-L GS

I KESHIMAN (2	013)									
DATE OPPO.	W-L	GS	ΙP	Н	R	ER	BB	SO	SV	NP
2/16 Rutgers			1.0	1	0	0	0	3		18
2/23@Florida	L		0.0	2	3	3	2	0		19
3/1 UMBC			1.0	0	0	0	0	2		10
3/6App State			1.0	0	0	0	0	0		15
3/8 Ga Tech			1.0	0	0	0	2	1		24
3/9 Ga Tech			0.2	1	0	0	1	1		18
3/13Jackson St			1.0	1	0	0	0	1		11
3/15 @UNC			0.1	0	0	0	1	0		9
3/17 @UNC			2.1	2	3	2	3	1		38
3/22NC State			1.1	1	0	0	0	0		13
3/27 @FAU			0.1	1	0	0	0	0		8
3/30 @Pitt			1.0	0	1	1	5	1		41
4/9 FGCU			0.2	4	3	3	1	1		38
4/16 FGCU			1.0	0	0	0	0	2		12
4/19@Louisville	W		1.0	0	0	0	0	2		15
4/24 FIU			1.0	3	1	0	0	2		22
4/26 VT			0.1	0	0	0	0	1		10
4/28 VT			0.2	0	0	0	0	0		5
5/5 Bethune			1.0	1	0	0	1	0		17
5/8 UCF			0.1	2	2	2	1	0		19





PLAYER PROFILES

18 • ALEX MCFARLANE

RHP

6-4 • 215 • So • St Thomas, USVI • Habersham Central Tall athlete with electric arm and a wipeout slider

- Drafted in 25th round by St. Louis Cardinals in 2019
- · Struck out 69 batters in lone season at Habersham Central
- Hit .479 with 33 runs scored as senior at Habersham

MCEADI ANE CADEED STATISTICS

PICEA	KLAN	CARE	EK 31/	411311	w						
YEAR	ERA	W-L	APP	IP	Н	R	ER	BB	SO	SV	B/AVG
2020	5.25	2-2	6	12.0	13	7	7	9	14	0	.265
2021	4.50	2-1	16	34.0	30	19	17	15	38	0	.238
2022	5.01	2-1	11	23.1	22	14	13	12	29	0	.242
CAREE	R 4.80	6-4	33	69.1	65	40	37	36	81	0	.244

MCFARLANE CAREER HIGHS

Innings: 5.0, three times (last vs BC, 3/13/22) **Hits:** 8, vs Georgia Tech, 5/14/21 **Runs:** 7, vs Georgia Tech, 5/14/21 Earned Runs: 7, vs Georgia Tech, 5/14/21 Strikeouts: 6, twice (last vs BC, 3/13/22) Walks: 5, vs App State, 5/7/21

MCFARLANE GAME-BY-GAME

SOPHOMORE (2022)

DATE OPPO.	W-L	GS	IP.	H	R	ER	BB	SO	SV	N
2/20 Towson	W	*	5.0	2	1	0	1	6		76
2/25 Harvard			2.0	2	0	0	0	2		35
3/4 Florida			0.1	0	2	2	2	1		15
3/6 Florida			0.2	1	2	2	1	1		16
3/8 @FIU		*	4.0	3	2	2	2	3		60
3/13 BC	W	*	5.0	5	2	2	2	6		74
3/20@Clemsor	n L	*	2.1	6	5	4	2	3		48
3/25 UNC			1.0	2	0	0	0	3		22
3/27 UNC			1.1	0	0	0	1	1		2
4/1 @Duke			0.2	1	0	0	1	1		16
4/5 FGCU			1.0	0	0	0	0	2		9

*FRESHMAN (2021)

DATE OPPO.	W-L	GS	IP	Н	R	ER	BB	SO.	SV	NP
3/5 @NCST			1.1	0	0	0	1	2		48
3/7 @NCST			0.1	1	1	1	1	0		9
3/12 Wake			2.0	1	0	0	0	3		29
3/20 FSU			3.1	7	3	2	1	4		59
3/31 @FIU			1.0	1	1	1	1	2		22
4/7 FIU	W		2.0	2	2	2	0	4		34
4/10 @Pitt			2.0	1	1	1	1	1		32
4/16 Clemson			2.0	1	0	0	0	1		24
4/23 @UNC-1			3.0	0	0	0	1	5		39
4/27 FGCU			1.0	0	0	0	1	1		15
5/1 @BC	W	*	5.0	3	0	0	0	5		59
5/7App State		*	4.2	2	1	1	5	5		87
5/14 Ga Tech	L	*	2.1	8	7	7	0	0		53
5/18 FAU		*	2.0	1	0	0	1	2		34
5/22@Louisvill	e		0.1	0	1	1	1	1		12
6/5 USF			1.2	2	2	1	1	2		33

FRESHMAN (2020)

DATE OPPO.	W-L	GS	ΙP	Н	R	ER	BB	SO	SV	NP
2/15 Rutgers			2.0	0	0	0	0	3		39
2/19 Kent St.	W	*	2.0	1	0	0	2	3		33
2/22 Florida	L		0.1	1	3	3	2	0		16
2/26 USF		*	2.0	5	2	2	1	3		38
3/4 @FAU	L	*	2.0	4	2	2	0	2		35
3/11 @UCF	W	*	3.2	2	0	0	4	3		63

44 • MATT RAUDELUNAS

6-2 • 208 • R-JR • Madison, N.J. • St. John Fisher College/Madison

LHP

- One of three left-handers in Miami's bullpen
- Working on Master of Business Administration
- Missed 2021 at St. John Fisher due to Tommy John surgery
- Recorded 2.45 ERA in shortened 2020 season

RAUDELUNAS CAREER STATISTICS

YEAR 2022											
CARFE	R 14 73	0-0	6	32	4	6	6	6	3	0	267

RAUDELUNAS CAREER HIGHS

Innings: 1.0, twice (last vs. FAU, 2/23/22)
Hits: 2, at Clemson, 3/20/22 Runs: 3, at Clemson, 3/20/22 Earned Runs: 3, at Clemson, 3/20/22 Strikeouts: 2, vs FAU, 2/23/22 **Walks**: 2, twice (last vs Florida, 3/5/22)

RAUDELUNAS GAME-BY-GAME

FRESHMAN (2022)

DATE	OPPO.	W-L	GS	IP	Н	R	ER	BB	SO	SV	NP
2/20	Towson			1.0	1	0	0	0	1		14
2/23	FAU			1.0	0	0	0	1	2		18
2/27	Harvard			0.2	0	0	0	2	0		20
3/5	Florida			0.1	1	2	2	0	0		9
3/6	Florida			0.1	0	1	1	2	0		9
3/20@	Clemson			0.1	2	3	3	1	0		14

36 • DAVID ROSSOW

6-3 • 210 • FR • Boca Raton, Fla. • Cardinal Gibbons

- · Rookie RHP who will compete for innings in the bullpen
- Went 5-4 with a 2.65 ERA and 101 K over 84.2 IP in high school
- Led Chiefs to state championship in 2019

ROSSOW CAREER STATISTICS

											B/AVG
2022	10.80	0-0	2	1.2	2	2	2	3	1	0	.333
CAREE	R 10.80	0-0	2	1.2	2	2	2	3	1	0	.333

ROSSOW CAREER HIGHS

Innings: 1.0, vs Towson, 2/20/22 Hits: 2, vs Boston College, 3/12/22 Runs: 2, vs Boston College, 3/12/22 Earned Runs: 2, vs Boston College, 3/12/22 Strikeouts: 1, vs Boston College, 3/12/22 Walks: 2, vs Boston College, 3/12/22

ROSSOW GAME-BY-GAME

FRESHMAN (2022)

DATE	OPPO.	W-L	GS	IΡ	Н	R	ER	BB	SO	SV	NP	
2/20	Towson			1.0	0	0	0	1	0		12	
3/12	BC			0.2	2	2	2	2	1		30	

17 • RAFE SCHLESINGER

LHP

- 6-3 199 FR Holbrook, N.Y. Sachem East
- Hard-throwing left-handed set-up man
- 2021 Suffolk County Player of the Year, 2021 League I MVP
- Went 4-1 with a 0.70 ERA and 80 K over 40.0 IP as senior
- One of two Empire State natives on roster

SCHLESINGER CAREER STATISTICS

YEAR 2022											B/AVG .292
CAREE	R 4.50	0-0	10	6.0	7	3	3	5	4	0	.292

SCHLESINGER CAREER HIGHS

Innings: 1.0. four times (last at Clemson, 3/20/22) Hits: 2, three times (last vs UNC, 3/25/22) Runs: 1, three times (last at Duke, 4/2/22) Earned Runs: 1, three times (last at Duke, 4/2/22) Strikeouts: 1, four times (last at Duke, 4/1/22) Walks: 1, five times (last vs UNC, 3/25/22)

SCHI FSINGER GAME-BY-GAME

FRESHMAN (2022)

LKESI	1MAN (ZU	ZZ)									
DATE	OPPO.	W-L	GS	ΙP	Н	R	ER	BB	SO	SV	NP
2/18	Towson			0.1	0	0	0	0	1		5
2/23	FAU			1.0	0	0	0	1	1		16
2/26	Harvard			1.0	0	0	0	1	0		14
3/4	Florida			0.1	2	0	0	0	1		13
3/6	Florida			0.2	0	0	0	1	0		11
3/8	@FIU			1.0	2	1	1	1	0		23
3/20@	Clemson			1.0	0	0	0	0	0		16
3/25	UNC			0.0	2	1	1	1	0		9
4/1	@Duke	W		0.1	0	0	0	0	1		9
4/2	@Duke			0.1	1	1	1	0	0		8

49 • ALEJANDRO TORRES

6-1 • 238 • SO • Miami, Fla. • FIU/Belen Jesuit

- · RHP who showcases heavy fastball and slider combination
- Missed 2021 at FIU due to Tommy John surgery
- Pitched 7.0 innings allowing zero runs in debut season at FIU
- Went 16-7 with a 2.23 ERA and 240 K across 160.0 IP in HS

TORRES CAREER STATISTICS

IEAK	EKA	AA-F	APP	IP	п	ĸ	EK	DD	30	٥٧	D/AVU
2022	3.95	2-0	13	13.2	6	6	6	3	19	0	.133

CAREER 3.95 2-0 13 13.2 6 6 6 3 19 0 .133

TORRES CAREER HIGHS

Innings: 2.0, twice (last vs UNC, 3/27/22) Hits: 3, at Clemson, 3/20/22 Runs: 2, twice (last at Clemson, 3/20/22) Earned Runs: 2, twice (last at Clemson, 3/20/22) Strikeouts: 3, twice (last vs UNC, 3/27/22) Walks: 1, twice (last vs Boston College, 3/12/22)

TORRES GAME-BY-GAME

SOPHOMORE (2022))							
DATE OPPO. W-L	. GS IP	Н	R	ER	BB	SO	SV	NP
2/19 Towson-2	1.0	0	0	0	0	0		12
2/27 Harvard	0.2	1	0	0	0	2		10
3/5 Florida	0.2	1	2	2	0	2		14
3/6 Florida	0.2	0	0	0	0	1		8
3/8 @FIU W	1.0	0	1	1	1	2		14
3/12 BC	1.0	0	0	0	1	1		16
3/16 @UCF	1.0	0	0	0	0	2		16
3/20@Clemson	0.2	3	2	2	0	0		22
3/26 UNC	2.0	1	1	1	1	3		34
3/27 UNC	2.0	0	0	0	0	3		22
3/30 @FGCU	1.0	0	0	0	0	0		13
4/3 @Duke	1.0	0	0	0	0	2		12
4/5 FGCU	1.0	0	0	0	0	2		15





PLAYER PROFILES

21 · ANDREW WALTERS

RHP

6-4 • 220 • SO • Palm Bay, Fla. • Eastern Florida State College/Bayside Will be key late-inning reliever after impressive 2021 season

- Posted a 2.00 ERA and 26 K over 18 IP in 2020 at JUCO level
- Recorded a 1.57 ERA and 213 K over 125 IP in high school career Nephew of 2001 FB national champion DT Matt Walters
- Father, Kyle, and mother, Angela, both played college sports

WALTERS CAREER STATISTICS

YEAR	ERA	W-L	APP	IΡ	Н	R	ER	BB	SO	SV	B/AVG
2021	1.46	0-0	19	24.2	19	4	4	9	36	0	.221
2022	0.00	0-0	12	16.2	3	0	0	2	31	9	.057
CADEE	D ∩ 07	0-0	71	<i>A</i> 11	22	1	1	11	67	۵	150

WALTERS CAREER HIGHS

Innings: 3.0, at Boston College, 5/2/21 Hits: 3, twice (last at Boston College, 5/2/21) Runs: 1, four times (last vs USF, 6/5/21) Earned Runs: 1, four times (last vs USF, 6/5/21) **Strikeouts:** 7, vs FGCU, 4/14/21 Walks: 2, twice (last vs App State, 5/9/21)

WAITERS GAME-BY-GAME

30PHUMURE (2022)								
DATE OPPO. W-L	GS	ΙP	Н	R	ER	BB	SO	SV	NP
2/18 Towson		1.2	0	0	0	0	4	1	29
2/26 Harvard		2.0	0	0	0	0	3	2	27
3/4 Florida		2.1	2	0	0	0	3	3	46
3/8 @FIU		1.0	0	0	0	0	1		14
3/13 BC		1.0	0	0	0	1	3		20
3/19@Clemson		2.0	0	0	0	0	4	4	27
3/23 @FAU		1.2	0	0	0	1	3	5	38
3/25 UNC		0.1	0	0	0	0	1	6	6
3/26 UNC		1.0	0	0	0	0	1		12
4/1 @Duke		1.0	0	0	0	0	2	7	12
4/2 @Duke		1.2	1	0	0	0	3	8	29
4/5 FGCU		1.0	0	0	0	0	3	9	11

*FRESHMAN (2021)

DATE OPPO. W-L	GS	IP	Н	R	ER	BB	SO	SV	NP
3/5 @NCST		1.0	1	0	0	2	1		33
3/17 @FGCU		1.0	2	0	0	0	1		17
3/20 FSU		0.2	0	0	0	0	2		9
3/31 @FIU		1.0	0	0	0	0	1		11
4/3 Duke		2.0	0	0	0	1	3		33
4/7 FIU	*	2.0	1	0	0	0	2		26
4/9 @Pitt		1.1	2	0	0	0	1		13
4/14 FGCU		2.2	1	1	1	1	7		39
4/17 Clemson		2.0	1	0	0	0	2		27
4/23 @UNC-1		1.0	3	1	1	1	1		22
4/27 FGCU		1.0	0	0	0	0	1		12
5/2 @BC		3.0	3	1	1	1	5		46
5/9App State		1.0	0	0	0	2	2		27
5/16 Ga. Tech		1.2	1	0	0	0	4		26
5/21@Louisville		1.1	1	0	0	0	2		20
5/22@Louisville		1.0	1	0	0	0	1		19
5/28 FSU		0.2	1	0	0	0	0		14
6/5 USF		0.0	1	1	1	1	0		9
6/6S. Alabama		0.1	0	0	0	0	0		4

31 • GAGE ZIEHL

6-0 • 212 • FR • Macedon, N.Y. • Penfield

- Hard-throwing right-handed set-up man
- Selected in 11th round of 2021 MLB Draft by Chicago Cubs
- 2021 Section V Class AA Player of the Year
- Recorded 0.88 ERA and 202 strikeouts in 120 career innings

ZIEHL CAREER STATISTICS

YEAR 2022											
CAREE	R 2.50	0-1	16	18.0	12	8	5	11	24	0	.182

ZIEHL CAREER HIGHS

Innings: 3.0. vs. Boston College, 3/13/22 Hits: 2, four times (last at Duke, 4/2/22) Runs: 5, vs Harvard, 2/25/22 Earned Runs: 3, vs Harvard, 2/25/22 Strikeouts: 3, three times (last at FAU, 3/23/22) Walks: 3, twice (last vs Florida, 3/4/22)

71FHI GAMF-RY-GAMF

FRESHMAN (2022)

DATE	OPPO.	W-L	GS II	Р	R	ER	BB	SO	SV	NP
2/18	Towson		1.0) 1	1	0	1	3		31
2/23	FAU		1.0	0 (0	0	0	2		11
2/25	Harvard	L	1		5	3	3	3		38
2/26	Harvard		0.	2 0	0	0	0	1		15
3/4	Florida		1.0	0 (0	0	3	1		32
3/8	@FIU		1.0) 1	0	0	0	1		9
3/12	BC		1.0	0 (0	0	0	2		16
3/13	BC		2.0	0 (0	0	0	2		21
	Clemson		1.	2 1	0	0	0	1		34
3/23	@FAU		1	1 1	0	0	1	3		29
3/25	UNC		1.0		0	0	0	2		17
3/26	UNC		1.0	0 (0	0	0	1		9
3/27	UNC		1.0	2	0	0	1	0		22
4/1	@Duke		1.0		0	0	0	0		8
4/2	@Duke		1.0		2	2	2	1		24
4/5	FGCU		1.0	0	0	0	0	1		11

HITTER PROFILES

7 • JACOB BURKE

6-1 • 208 • SO • St. Francisville, La. • SE Louisiana/University

- Five-tool transfer outfielder expected to make immediate impact
- 2021 Collegiate Baseball Freshman All-America
- Paced Southland with 23 SB and led Lions with nine HR in 2021
- Batted .313 in 16 games in shortened 2020 season
- Two-time All-State selection in both baseball and football

BURKE CAREER STATISTICS

YEAR	AVG	GP-GS	AB	R	Н	2B	3B	HR	RBI	SB-A	
2022	.340	28-28	100	27	34	4	1	4	28	3-4	
CARFER	340	28-28	100	27	34	4	1	4	28	3-4	

BURKE CAREER HIGHS

At Bats: 5, five times (last at Duke, 4/3/22) Runs: 2, seven times (last @ FGCU, 3/30/22) Hits: 3, at FGCU, 3/30/22 HR: 1, four times (last at Duke, 4/2/22)

RBI: 4, twice (last at FIU, 3/8/22)

99 • LORENZO CARRIER

6-5 • 218 • FR • Bear, Del. • Appoquinimink

- Highly-touted freshman who had hardest exit velo on team in fall
- Ranked No. 6 freshman in ACC by D1 Baseball
- Two-time Delaware Gatorade Player of the Year
- Hit .535 with four home runs and 40 RBI as a senior

CADDIED CADEED STATISTICS

YEAR	AVG	GP-GS	AB	R	Н	2B	3B	HR	RBI	SB-A	_
2022	.250	15-13	36	10	9	2	1	2	9	0-0	
CARFFE	250	15-13	36	10	q	2	1	2	q	0-0	

CARRIER CAREER HIGHS

At Bats: 4, three times (last vs Boston College, 3/12/22) Runs: 2. three times. (last vs Boston College, 3/12/22). **Hits:** 2, four times (last vs Boston College, 3/12/22) HR: 1, twice (last vs Towson, 2/20/22)

RBI: 5, vs Towson, 2/20/22

28 • ARIEL GARCIA

6-2 • 195 • FR • Homestead, Fla. • Columbus

- · Utility infielder with power right-handed bat
- Two-time All-District and 2021 7A-15 Player of the Year as senior
- Batted .327 with 10 HR and 23 RBI in 2021

GARCIA CAREER STATISTICS

RHP

YEAR	AVG	GP-GS	AB	R	н	2B	3B	HR	RBI	SB-A
2022	.286	4-1	7	0	2	0	0	0	0	0-0
CAREER	.286	4-1	7	0	2	0	0	0	0	0-0

GARCIA CAREER HIGHS

At Bats: 4, at Duke, 4/2/22 Hits: 1, twice (last at Duke, 4/2/22)

0 · DORIAN GONZALEZ JR.

INF

INF

5-9 • 188 • FR • Miami, Fla. • Belen Jesuit

- · Smooth-hitter with versatility to play three infield positions
- Four-time All-District, batting over .300 in every season
- Also played football at Belen Jesuit
- Dad played baseball at Miami from 1994-96

GONZALEZ JR. CAREER STATISTICS

YEA	R AV	G GP-G	S AB	R	Н	2B	3B	HR	RBI	SB-A
202	2 .25	7 28-2	8 105	25	27	7	0	2	14	1-2
CAR	EER .25	7 28-2	8 105	25	27	7	0	2	14	1-2

GONZALEZ JR. CAREER HIGHS

At Bats: 6, vs UNC, 3/27/22 Runs: 3, vs. Boston College, 3/12/22 Hits: 3, twice (last vs Boston College, 3/11/22) HR: 1, twice (last vs UNC, 3/25/22) RBI: 3, vs Towson-1, 2/19/22

51 • RENZO GONZALEZ

OF/INF

5-11 • 198 • FR • Miami, Fla. • Doral Academy

- HS two-way player who will see time at either OF and/or 1B
- One of four Doral Academy alums on roster
- 2021 Miami-Dade 5A-7A Player of the Year after hitting .425
- Spent first three seasons at Alonso HS in Tampa
- Cousin played baseball at William Carey University

GONZALEZ CAREER STATISTICS

YEAR	AVG	GP-GS	AB	R	Н	2B	3B	HR	RBI	SB-A	
2022	.200	17-6	30	7	6	1	0	0	1	0-0	
CAREER	.200	17-6	30	7	6	1	0	0	1	0-0	

GONZALEZ CAREER HIGHS

At Bats: 5, vs UNC, 3/27/22 Runs: 2, at Clemson, 3/18/22 Hits: 3, vs UNC, 3/27/22 RBI: 1, vs UNC, 3/27/22

OF

55 • GABY GUTIERREZ

OF

5-10 • 212 • FR • Miami, Fla. • Doral Academy


- Power-hitting corner outfielder who runs very well for his size
- One of four Doral Academy alums on roster
- Played six seasons of varsity baseball at Doral
- Helped lead Doral to six district championships
- Hit .353 with 30 HR and 108 RBI in HS Career

GUTIERREZ CAREER STATISTICS

YEAR	AVG	GP-GS	AB	R	Н	2B	3B	HR	RBI	SB-A	
2022	.172	20-5	29	3	5	0	0	0	2	0-0	
CAREER	.172	20-5	29	3	5	0	0	0	2	0-0	

GUTIERREZ CAREER HIGHS

At Bats: 4, twice (last at Duke, 4/2/22) Runs: 1, three times (last vs FGCU, 4/5/22) Hits: 2. vs UNC. 3/27/22 RBI: 1, twice (last at FGCU, 3/30/22)







PLAYER PROFILES

34 • JD JONES

 \mathbf{C}

6-0 • 208 • FR • Boulder, Colo. • Fairview

- · Toolsy catcher who will compete for playing time
- · First team All-Conference and first team All-Region as a senior
- · Hit .361 with seven HR and 46 RBI in HS career
- Dad played football at Mercyhurst University

JONES CAREER STATISTICS

YEAR	AVG	GP-GS	AB	R	Н	2B	3B	HR	RBI	SB-A	
2022	.375	9-1	8	4	3	0	0	0	0	SB-A 0-0	
CARFER	375	9-1	8	Δ	7	0	0	٥	0	0-0	

JONES CAREER HIGHS

At Bats: 2, vs Towson-2, 2/19/22 **Runs:** 2, vs Towson-2, 2/19/22 **Hits:** 1, three times (last at Duke, 4/3/22)

2 · CJ KAYFUS

INF

6-0 • 188 • SO • Wellington, Fla. • Palm Beach Central

- Advanced hitter and premier defender at 1B
- 2021 All-Gainesville Regional selection after hitting .308
- Four-year varsity letterman: Named team MVP as a sophomore
- · Selected as all-district first baseman in 2018-19

KAYFUS CAREER STATISTICS

YEAR	AVG	GP-GS	AB	R	Н	2B	3B	HR	RBI	SB-A
2021	.298	40-10	57	12	17	3	0	3	6	1-1
										SB-A 1-1 7-9
CAREER	.341	68-38	167	42	57	11	1	5	31	8-10

KAYFUS CAREER HIGHS

At Bats: 6, twice (last vs UNC, 3/27/22) Runs: 3, twice (last vs UNC, 3/26/22) Hits: 4, at FGCU, 3/30/22 HR: 1, five times (last at UCF, 3/16/22) RBI: 4, at IUCF. 3/16/22

9 • ZACH LEVENSON

OF

6-2 • 210 • FR • Oviedo, Fla. • Seminole State College of Florida/Lake Howell

- Righty power bat with collegiate experience
- 2021 second team All-Mid-Florida Conference
- · Hit .291 with a team-high 12 HR and 39 RBI at Seminole State
- Two-time All-Conference and also played football in HS

LEVENSON CAREER STATISTICS

YEAR	AVG	GP-GS	AB	R	Н	2B	3B	HR	RBI	SB-A	
2022	.262	21-10	42	9	11	1	0	2	6	0-0	
CAREER	.262	21-10	42	9	11	1	0	2	6	0-0	

LEVENSON CAREER HIGHS

At Bats: 5, at FGCU, 3/30/22 Runs: 2, twice (last at FGCU, 3/30/22) Hits: 2, vs FGCU, 4/5/22 HR: 1, twice (last at UCF, 3/16/22) RBI: 2, vs Towson-1, 2/19/22

39 • JACOBY LONG

JACODI LONG

- 6-1 183 SO Palm Beach Gardens, Fla. Dwyer Oustanding athlete in the outfield with great speed
- Three-year letterman at Dwyer, team captain in 2020
- 2020 Perfect Game Preseason All-American at Dwyer
- Selected to Sun Sentinel All-Palm Beach First Team in 2019
- Named 2019 district hitter of the year after batting .474
- I ONG CARFER STATISTICS

YEAR	AVG	GP-GS	AB	R	Н	2B	3B	HR	RBI	SB-A
2021	.333	8-0	6	3	2	0	0	0	0	1-1
2022	.267	21-6	30	9	8	1	0	1	4	SB-A 1-1 3-3
CAREER	.278	29-6	36	12	10	1	0	1	4	4-4

LONG CAREER HIGHS

At Bats: 4, twice (last vs Harvard, 2/26/22) Runs: 2, twice (last vs Boston College, 3/13/22) Hits: 1, 10 times (last vs FGCU, 4/5/22)

HR: 1, vs FAU, 2/23/22 RBI: 2, vs FAU, 2/23/22

35 • YOHANDY MORALES

6-4 • 208 • SO • Miami, Fla. • Braddock

- Five-tool 3B and enters 2022 as one of the top hitters in the ACC
- Tabbed 2021 Freshman All-America by Collegiate Baseball
- Led Miami with 13 2B, three 3B, 11 HR and 45 RBI as freshman
- · 2021 All-Gainesville Regional after hitting team-best .444
- Named 2019 Under Armour and Perfect Game All-American
- Four-year varsity letterman, three-year captain at Braddock
 Charles H. 2000 101 HIGA N. F. L. T.
- Selected to 2019 18U USA National Team
- · Hit .359 with 19 2B, three 3B, eight HR and 50 RBI in HS career
- · Father, Andy, was a member of Cuban National Team and NYY org

MORALES CAREER STATISTICS

YEAR	AVG	GP-GS	AB	R	Н	2B	3B	HR	RBI	SB-A
2021	.284	53-53	211	44	60	13	3	11	45	0-1
2022	.318	28-28	107	24	34	10	1	5	25	2-2
CAREER	.296	81-81	318	68	94	23	4	16	70	2-3

MORALES CAREER HIGHS

At Bats: 7, at Florida, 2/20/21 Runs: 3, twice (last vs Clemson, 4/17/21) Hits: 4, vs UNC, 3/26/22 HR: 2, at NC State, 3/7/21 RBI: 4, vs App State, 5/9/21

61 • CARLOS PEREZ

C

INF

INF

6-1 • 200 • SO • Miami, Fla. • Florida Christian

- · Elite defensive catcher, strong arm, excellent receiver
- · Named to Miami Herald All-Dade First team in 2019
- Helped Florida Christian win consectuive district titles in 2018-19
- · Hit .327 with 16 2B, three 3B, four HR and 50 RBI in HS

PEREZ CAREER STATISTICS

YEAR	AVG	GP-GS	AB	R	Н	2B	3B	HR	RBI	SB-A	
2021	.222	19-12	45	8	10	4	1	1	6	0-0	
2022	.250	6-5	20	2	5	2	0	1	1	0-0	
CAREER	.231	25-17	65	10	15	6	1	2	7	0-0	

PEREZ CAREER HIGHS

RBI: 2, at North Carolina, 4/25/21

At Bats: 5, vs Boston College, 3/11/22 Runs: 2, three times (last vs App State, 5/8/21) Hits: 2, twice (last vs FIU, 3/8/22) HR: 1, twice (last vs Harvard, 2/27/22)

19 · DOMINIC PITELLI

5-11 • 175 • SO • Miami, Fla. • Doral Academy

- · One of the top defensive shortstops in the nation
- Four-year letterman at Doral, served as team captain in 2020
- Led Doral to four district titles, two regional titles and a state runner-up.
- Hit .290 with three 2B, a 3B, a HR and seven RBI in 2020

PITELLI CAREER STATISTICS

YEAR	AVG	GP-GS	AB	R	Н	2B	3B	HR	RBI	SB-A
2021	.219	52-50	169	23	37	5	0	4	14	4-7
2022	.306	28-28	108	22	33	5	0	5	27	7-8
CARFER	253	80-78	277	45	70	10	٥	q	41	11-15

PITELLI CAREER HIGHS

At Bats: 7, at FIU, 3/31/21 **Runs:** 2, nine times (last at FGCU, 3/30/22)

Hits: 4, vs Towson, 2/18/22 **HR:** 1, nine times (last at Duke, 4/3/22) **RBI:** 5, at Duke, 4/3/22

4 • MAXWELL ROMERO JR.

6-1 • 218 • JR • Miramar, Fla. • Vanderbilt/Pembroke Pines Charte

- · Power lefty bat with College World Series experience
- Ranked No. 4 impact transfer in country by D1 Baseball
- Hit .300 with four home runs and 14 RBI in 21 games at Vandy
- Selected in the 38th Round of 2019 MLB Draft by Cincinnati
- Four-time all-district, hitting .300 in all four seasons
- · Father played baseball at Florida Memorial

ROMERO JR. CAREER STATISTICS

YEAR	AVG	GP-GS	AB	ĸ	н	2B	3B	HR	KBI	SR-A
2022	.218	28-28	101	14	22	7	0	4	28	0-0
CAREER	.218	28-28	101	14	22	7	0	4	28	0-0

ROMERO JR. CAREER HIGHS

At Bats: 5, six times (last at FGCU, 3/30/22) Runs: 1, 14 times (last at Duke, 4/3/22) Hits: 3, vs Boston College, 3/11/22 Hits: 1, four times (last at FGCU, 3/30/22) RBI: 3. five times (last at FGCU, 3/30/22)

13 • MIKE ROSARIO

ΩF

6-1 • 209 • JR • Newberry, Fla. • St. Johns River State/Buchholz

- Versatile athlete that can play corner OF and 1B
- Missed most of 2021 recovering from off-season surgery
- Hit .295 with seven homers, 22 RBI and seven SB in 2020
- Had 4.64 ERA and 23 K over 21.1 inningsin 2020
- Had 4.64 ERA and 23 K over 21.1 Inningsin 20
 Cousin of MLB shortstop Amed Rosario

ROSARIO CAREER STATISTICS

YEAR	AVG	GP-GS	AB	R	Н	2B	3B	HR	RBI	SB-A
2021	.000	2-0	2	0	0	0	0	0	0	0-0
2022	.200	19-15	45	7	9	1	0	0	2	0-0
CAREEI	R .191	21-15	47	7	9	1	0	0	2	0-0

ROSARIO CAREER HIGHS

At Bats: 4, three times (last vs. Harvard, 2/26/22)
Runs: 2, vs Boston College, 3/13/22
Hits: 1, nine times (last vs UNC, 3/25/22)
RBI: 1. two times (last vs. Harvard, 2/26/21)

45 • EDGARDO VILLEGAS

OF

5-8 • 185 • FR • Vega Alta, Puerto Rico • Doral Academy

- Toolsy outfielder that can play all three positions
- loolsy outfielder that can play all three positions
 Spent final high school season at Doral Academy
- Attended Carlos Beltran Academy in Puerto Rico
- Attended Carlos Beltran Academy in Puerto Rico
 Lettered in baseball and track at Carlos Beltran Academy
- Uncle, José Rosado, was a two-time AL All-Star with Royals

VII I FGAS CAPEED STATISTICS

VILLE	<u> JAS CA</u>	KEEK 2	IAIIS	11172						
YEAR	AVG	GP-GS	AB	R	Н	2B	3B	HR	RBI	SB-A
2022	.299	26-21	77	18	23	5	0	1	18	3-3
CAREEI	.299	26-21	77	18	23	5	0	1	18	3-3

VILLEGAS CAREER HIGHS

At Bats: 5, six times (last at Duke, 4/2/22) Runs: 2, six times (last at Duke, 4/3/22) Hits: 4, vs UNC, 3/26/22 HR: 1, vs Boston College, 3/11/22 RBI: 3. three times (last at Clemson. 3/18/22)

16 • HENRY WALLEN

IF

6-0 • 188 • FR • Miami, Fla. • Miami Dade/South Dade

- Verstaile athlete who can play around the infield
- Hit .289 with three HR and 22 RBI in second year at Miami Dade
- Named team Rookie of the Year after hitting .348 in 2020

• Hit .438 as a senior at South Dade after two years at Southridge

WALLEN CAREER STATISTICS

MAULE	LIN CAI	VEEK SI	71121	100							
YEAR	AVG	GP-GS	AB	R	Н	2B	3B	HR	RBI	SB-A	
2022	.000	11-0	5	1	0	0	0	0	1	0-0	
CAREE	.000	11-0	5	1	0	0	0	0	1	0-0	

WALLEN CAREER HIGHS

At Bats: 1, five times (last at Duke, 4/3/22)

RBI: 1, vs Towson-2, 2/19/22









14 CARSON PALMQUIST

LHP

SO

FORT MYERS, FLA.

6-3, 185 LB.



The Palmquist Profile

B/T: L/L

High School: Riverdale

Career Record: 7-2

Career ERA: 2.62

Palmquist Career-Highs

Innings: 6.1, at Clemson, 3/18/22

Hits: 9, vs Boston College, 3/11/22

Runs: 10, vs Boston College, 3/11/22

Earned Runs: 9, vs Boston College, 3/11/22

Strikeouts: 12, at Duke, 4/1/22

Walks: 4, vs Boston College, 3/11/22

Palmquist Career Statistics

ERA W-L APP IP H R ER BB SO SV B/AVG YEAR 8 11.2 6 4 3 5 15 0 2020 2.31 1-0 25 44.2 22 11 11 8 75 14 2021 1-1 .143 2022 3.22 5-1 7 36.1 29 14 13 15 56 0 .218 CAREER 2.62 7-2 40 92.2 57 29 27 28 146 14 .174

The asterisk next to 2020 and 2021 season bios indicate the NCAA's decision to grant an extra year of eligibility for student-athletes in light of the COVID-19 pandemic; the student-athlete's year of eligibility did not "advance" from 2020 to 2021 due to this NCAA ruling.

2021 NCBWA All-America, First Team, RP 2021 Perfect Game All-America, First Team, RP 2021 Baseball America, Second Team, RP 2021 D1 Baseball All-America. Second Team. RP 2021 Collegiate Baseball All-America, Second Team, RP 2021 ABCA/Rawlings All-America, Third Team, RP 2021 Baseball America Freshman All-America, First Team, RP 2021 NCBWA Freshman All-America, First Team, RP 2021 Collegiate Baseball Freshman All-America, RP 2021 All-ACC, First Team, RP 2021 ACC All-Freshman Team. RP 2021 ABCA/Rawlings Southeast All-Region, First Team, RP 2021 Dick Howser Trophy Seminalist 2021 NCBWA Stopper of the Year Finalist 2021 NCBWA Stopper of the Year Preseason Watch List 2021 USA Baseball Collegiate National Team

*Freshman (2021): Made 25 appearances as All-American closer for the Hurricanes...Led ACC and ranked third nationally with 14 saves...Went 1-1 with a 2.22 ERA over 44.2 innings...Struck out 75 batters while walking just eight...Held opponents to 143 batting average...Was one of only two freshmen among the 10 finalists for the 2021 NCBWA Stopper of the Year...Averaged 15.1 strikeouts per nine innings pitched with a 9.4-to-1 strikeout-to-walk ratio...His 14 saves tie him for 10th place in a single season in Miami history, joining former standouts Robbie Morrison (1996) and George Huguet (2001)...Opened the season with a 14.2-inning scoreless streak...Struck out four batters over three shutout innings in season debut at No. 1 Florida (Feb. 20)...Earned first career save after throwing a scoreless frame to help Miami take series at No. 1 Florida (Feb. 21)...Struck out a batter and earned a save after a scoreless inning vs. Virginia Tech (Feb. 27)...Earned a save after striking out three batters over two shutout innings at NC State (Mar. 6)...Picked up his fourth save of the year after fanning three batters over two scoreless innings to take series at NC State (Mar. 7)...Struck out four batters over 2.1 shutout innings vs. Wake Forest (Mar. 13) to earn his fifth save of the year...Fanned four batters over two shutout innings against Florida State (Mar. 21)...Struck out season-high six batters over 2.1 innings to earn save at Virginia (Mar. 26)...Picked up seventh save of season after scoreless inning to take series at Virginia (Mar. 28)...Earned eighth save after four strikeouts over two scoreless innings to earn save as Virginia (Mar. 26)...Picked up seventh save of season after scoreless inning as earn save vs. Duke (Apr. 4)...Struck out four in two innings at Pitt (Apr. 11)...Matched season-high six strikeouts over three innings vs. Clemson (Apr. 18)...Struck out three batters over two shutout innings to earn save vs. Duke (Apr. 4)...Struck out four in two innings at Pitt (Apr. 11)...Matched season-high six strik

*True Freshman (2020): Made eight appearances as a reliever out of the Miami bullpen in shortened 2020 college baseball season...Went 1-0 with a 2.31 ERA...Struck out 15 batters while walking five over 11.2 innings pitched...Held opponents to a .146 batting average...Made Miami debut vs. No. 2 Florida (Feb. 23), striking out a career-high five batters over three hitless, shutout innings...Earned first career win after tossing two scoreless innings vs. USF (Feb. 26)...Tossed a scoreless inning in sweep-clinching win over Towson (Mar. 1)...Threw two shutout innings in win over Pitt (Mar. 8)...Struck out two batters in one inning at No. 12 UCF (Mar. 11).

High School: Four-year varsity starter at Riverdale High School, where he was named team captain and led team to regionals in his senior campaign...Did not allow an earned run in his junior and senior years with 106 strikeouts in his senior season... Earned two varsity letters as a basketball player, averaging 10 points and six rebounds per game.


Personal: Parents are Cindy and Chris Palmquist...Has one brother. Cody...Intends to major in criminal justice.







30 KARSON LIGON FR RHP SARASOTA, FLA. 6-1, 208 LB.



The Ligon Profile

B/T: R/R

High School: Riverview

Career Record: 4-1

Career ERA: 1.45

Ligon Career-Highs

Innings: 7.0, vs Florida, 3/5/22

Hits: 8, vs North Carolina, 3/26/22

Runs: 3, vs Florida, 3/5/22

Kulis. 3, vs i loliud, 3/ 3/ 22

Earned Runs: 2, vs North Carolina, 3/26/22

Strikeouts: 8, twice **Walks:** 5, at Duke, 4/2/22

Ligon Career Statistics

 YEAR
 ERA
 W-L
 APP
 IP
 H
 R
 ER BB SO
 SV B/AVG

 2022
 1.45
 4-1
 7
 37.1
 27
 9
 6
 14
 39
 0
 .197

CAREER 1.45 4-1 7 37.1 27 9 6 14 39 0 .197

High School: Three-year letterman at Riverview High School, serving as captain in 2020-21...Went 6-2 with a 1.93 ERA and 61 strikeouts over 57.2 innings pitched as a senior...Tossed 98-pitch no-hitter with 12 strikeouts in final year with Rams.

Personal: Son of Jeff and Page Ligon...Has one older brother, Kendall...Intends to major in accounting.

				2022	. Gam	ne by	Game	<u>e</u>							
DATE															
2/19	Towson-1			3.0	3	1	1	0	2		44				
2/23	FAU	W	*	5.0	2	1	1	2	8		76				
3/5	Florida	L	*	7.0	3	3	1	0	8		94				
3/12	BC	W	*	6.0	4	1	1	1	7		96				
3/19@	Clemson	W	*	5.1	3	1	0	4	3		93				
3/26	UNC		*	5.0	8	2	2	2	6		97				
4/2	@Duke	W	*	6.0	4	0	0	5	5		99				

* indicates game started; others are relief appearances







ALEJANDRO ROSARIO 24 **SO** RHP MIAMI, FLA. 6-1. 184 LB.



The Rosario Profile **B/T:** R/R

High School: Miami Christian

Career Record: 7-5 Career ERA: 6.03

Rosario Career-Highs

Innings: 7.0, vs Wake Forest, 3/12/21

Hits: 12, at Boston College, 4/30/21 Runs: 8. twice

Earned Runs: 7, three times

Strikeouts: 9. vs Clemson, 4/16/21

Walks: 4, vs Georgia Tech, 5/14/21

Rosario Career Statistics

ERA W-L APP IP H R ER BB SO SV B/AVG YEAR 2021 5.21 6-4 15 65.2 75 44 38 28 55 0 .283 25.1 34 26 23 7 22 0 .318 2022 8.17 1-1 6 CAREER 6.03 7-5 21 91.0 10970 61 35 77 0

2021 Perfect Game Freshman All-America, Second Team, SP 2021 All-Gainesville Regional, SP ACC Pitcher of the Week (3/15/21)

Freshman (2021): Made 15 appearances, including 11 starts, as a right-handed pitcher for the Hurricanes...Became first true freshman to start a game on the mound on opening weekend since Bryan Radziewski in 2011...Went 6-4 with a 5.21 ERA over 65.2 innings pitched...Six wins tied for most on team...Struck out 55 batters while walking 28 and helping opponents to a .283 average...Allowed just two earned runs over 4.0 innings in Miami debut at preseason No. 1 Florida (Feb. 20)...Struck out seven over seven shutout innings vs. Virginia Tech (Feb. 27) to earn first collegiate win...Struck out five in five innings at NC State (Mar. 6)...Shutout Wake Forest for 7.0 innings, allowing just one hit and striking out seven to earn second win (Mar. 12)...Held Virginia to two runs over 6.0 innings to pick up third win (Mar. 26)...Struck out a season-high nine batters over six innings in win over Clemson (Apr. 16)...Earned a win after striking out three over 2.1 innings of scoreless relief vs. App State (May 7)...Struck out four while holding Louisville to one run over 4.2 innings (May 20)...Fanned two batters over two scoreless innings of relief vs. Florida State in ACC tournament (May 28)...Had five strikeouts over 6.1 shutout innings in NCAA tournament debut vs. South Alabama (June 4), earning sixth win and a spot on the Gainesville All-Regional team.

High School: Named a 2019 Under Armour and Perfect Game All-American...Selected to 2019 18U USA National Team...Member of the 2019 17U National team development Program...Part of the 2017 USA Baseball 15U National Team that was named co-champions of the COPABE Pan American 'AA' Championships...Helped Miami Christian capture back-to-back state championships in 2018-19...Went 13-3 with a 1.67 ERA and 165 strikeouts over 142.2 innings in a four-year varsity career... In his junior season, had a 6-0 record with a 0.81 ERA and 42 strikeouts in 43.1 innings pitched...As a sophomore, went 3-1 with a 2.35 ERA and 68 strikeouts over 50.2 innings...Was 4-0 with a 2.10 ERA and 43 strikeouts over 40 innings pitched as a freshman in 2017.

Personal: Son of Patricia Ferrando...Has two siblings: brother, Michael Rosario, and sister, Michelle Mancebo...Has not declared a major.

		2022	Gan	ne by	Game	e								2021	Gam	e by	Game	•			
DATE OPPO. W-L			н	R	ER	ВВ	so	sv	NP	DATE OF	PPO.	W-L			н	R	ER	ВВ	so	sv	NP
2/18 Towson		5.0	6	6	5	1	5		81	2/20@Flo			*	4.0	6	5	2	2	4		75
2/25 Harvard		4.0	8	5	5	0	3		59	2/27 Va.	Tech	W		7.0	3	0	0	1	7		88
3/16 at UCF L		2.0	4	6	4	1	2		42	3/6 @N	NCST			5.0	5	3	3	2	5		93
3/20 @Clemson		3.1	6	6	6	2	2		57		Vake	W		7.0	1	0	0	2	7		99
3/27 UNC W		5.0	5	2	2	1	8		81		FSU	L		1.1	7	8	7	2	0		45
1/3 @Duke W		6.0	5	1	1	2	2		93	3/26 @		W		6.0	8	2	2	2	0		97
											@Pitt	L		1.2	6	7	7	-1	1		36
										4/16 Clem		W	*	6.0	6	3	2	2	9		92
indicates game star	ed; ot	hers ar	e relie	ef app	earance	25				4/23 @U		L	•	5.0	9	4	4	3	2		88
											@BC	L	*	3.2	12	8	7	2	5		84
											p St.	W		2.1	1	0	0	0	3		26
										5/14 Ga				3.2	5	3	3	4	1		82
										5/20 @Ld		le	•	4.2	2	1	1	2	4		76
											FSU			2.0	0	0	0	1	2		27
										6/9 S. Ala	abama	W	•	6.1	4	0	0	2	5		90
										* 1 11 4 -					17 .	.					
										* indicate	s gam	e starte	ea; ot	ners ar	e reiie	r appe	earance	!S			







52 JAKE GARLAND SO RHP JUPITER, FLA. 6-5, 236 LB.



The Garland Profile B/T: R/R High School: Jupiter Career Record: 11-5

Career ERA: 4.47

Garland Career-Highs
Innings: 7.0, at FGCU, 3/17/21
Hits: 8, twice (last at BC, 5/2/21)
Runs: 8, at FAU, 3/23/21
Earned Runs: 7, at BC, 5/2/21
Strikeouts: 8, twice (last at FGCU, 3/30/22)

Garland Career Statistics YEAR ERA W-L APP IP H R ER BB SO SV B/AVG 9.1 7 2 2 5 12 0 2020 1.93 1-0 6 .212 16 68.0 75 47 43 14 38 0 .286 2021 5.69 6-4 2022 2.45 4-1 6 29.1 25 13 8 3 22 0 .234 **CAREER** 4.47 11-5 28 106.210762 53 22 72 0 .266

....

Walks: 3, at Louisville, 5/22/21

The asterisk next to 2020 and 2021 season bios indicate the NCAA's decision to grant an extra year of eligibility for student-athletes in light of the COVID-19 pandemic; the student-athlete's year of eligibility did not "advance" from 2020 to 2021 due to this NCAA ruling.

*Freshman (2021): Made 16 appearances, including a team-high 13 starts, as right-handed pitcher...Went 6-4 with a 5.69 ERA over a team-high 68.0 innings pitched... Struck out 38 batters while walking 14 and holing opponents to a .286 batting average...Fanned two batters over 3.2 innings at preseason No. 1 Florida (Feb. 19)... Struck out five batters over three scoreless innings vs. Virginia Tech (Feb. 26)...Allowed just one run over 6.0 innings to earn victory vs. FAU (Mar. 9)...Held FGCU to one run over a season-high 7.0 innings to earn victory (Mar. 17)...Tossed six scoreless innings to win at FIU (Mar. 31)...Had six strikeouts while holding Clemson to one run over six innings (Apr. 18)...Held North Carolina to one run over six innings to earn fifth win of the season (Apr. 25)...Allowed two runs (one earned) in rain-shortened 2.0-inning start vs. App State (May 9)...Held Louisville to one run over 5.0 innings to pick up sixth win (May 22)...Started vs. Florida State in ACC tournament (May 28)...Made NCAA tournament debut vs. South Alabama (June 6).

*True Freshman (2020): Made six appearances out of the Miami bullpen in shortened 2020 college baseball season...Went 1-0 with a 1.93 ERA and 12 strikeouts over 9.1 innings pitched...Tossed a scoreless inning and struck out a career-high three batters in Miami debut vs. Rutgers (Feb. 16)...Fanned two batters over two scoreless innings in win over Kent State (Feb. 19)...Struck out two batters vs. No. 2 Florida (Feb. 23)...Threw career-high 2.2. shutout innings in win over USF (Feb. 26)...Struck out two batters in scoreless inning vs. Towson (Mar. 1)..Struck out two batters over two innings at FAU (Mar. 4).

High School: Two-time FHSAA all-state selection and two-time 9A player of the year...Four-year varsity starter at Jupiter High School, where he racked up a school-record 222 career strikeouts, 1.49 ERA and a 1.13 WHIP in his career...Helped lead team to its first state championship in 2018.

Personal: Parents are Todd and Kim Garland...Has two brothers, Drew and Griffin...Intends to major in communications.









2022 Miami Hurricanes Baseball Overall Statistics for Miami (FL) (as of Apr 06, 2022) (All games Sorted by Batting avg)



Record: 22-6 Home: 14-4 Away: 8-2 ACC: 10-2

Player	avg	gp-gs	ab	r	h	2b	3b	hr	rbi	tb	slg%	bb	hp	so	gdp	ob%	sf	sh	sb-att	ро	а	е	fld%
2 CJ Kayfus	.364	28-28	110	30	40	8	1	2	25	56	.509	19	4	18	0	.463	3	0	7-9	218	10	1	.996
7 Jacob Burke	.340	28-28	100	27	34	4	1	4	28	52	.520	14	6	23	3	.439	3	0	3-4	39	1	1	.976
35 Yohandy Morales	.318	28-28	107	24	34	10	1	5	25	61	.570	23	2	23	1	.440	2	0	2-2	14	37	3	.944
19 Dominic Pitelli	.306	28-28	108	22	33	5	0	5	27	53	.491	10	1	19	1	.364	2	0	7-8	34	81	7	.943
45 Edgardo Villegas	.299	26-21	77	18	23	5	0	1	18	31	.403	18	5	22	1	.455	1	0	3-3	36	0	1	.973
0 Dorian Gonzalez, Jr.	.257	28-28	105	25	27	7	0	2	14	40	.381	14	1	19	2	.350	0	0	1-2	40	74	3	.974
4 Maxwell Romero, Jr.	.218	28-28	101	14	22	7	0	4	28	41	.406	22	1	36	3	.354	3	0	0-0	272	7	7	.976
34 JD Jones	.375	9-1	8	4	3	0	0	0	0	3	.375	2	0	1	0	.500	0	0	0-0	32	1	0	1.000
28 Ariel Garcia	.286	4-1	7	0	2	0	0	0	0	2	.286	0	0	4	0	.286	0	0	0-0	1	0	0	1.000
39 Jacoby Long	.267	21-6	30	9	8	1	0	1	4	12	.400	0	1	5	1	.281	1	0	3-3	15	0	0	1.000
9 Zach Levenson	.262	21-10	42	9	11	1	0	2	6	18	.429	7	2	10	1	.392	0	0	0-0	4	0	0	1.000
99 Lorenzo Carrier	.250	15-13	36	10	9	2	1	2	9	19	.528	9	1	12	1	.413	0	0	0-0	11	0	1	.917
61 Carlos Perez	.250	6-5	20	2	5	2	0	1	1	10	.500	1	0	7	0	.286	0	0	0-0	0	0	0	.000
13 Mike Rosario	.200	19-15	45	7	9	1	0	0	2	10	.222	12	1	15	0	.379	0	0	0-0	11	1	1	.923
51 Renzo Gonzalez	.200	17-6	30	7	6	1	0	0	1	7	.233	4	2	12	2	.333	0	2	0-0	15	1	3	.842
55 Gaby Gutierrez	.172	20-5	29	3	5	0	0	0	2	5	.172	3	0	9	1	.250	0	2	0-0	14	0	0	1.000
10 JP Gates	.000	2-1	5	0	0	0	0	0	0	0	.000	1	0	1	0	.167	0	0	0-0	1	0	0	1.000
16 Henry Wallen	.000	11-0	5	1	0	0	0	0	1	0	.000	2	2	3	0	.444	0	0	0-0	1	4	0	1.000
Totals	.281	28	965	212	271	54	4	29	191	420	.435	161	29	239	17	.394	15	4	26-31	765	255	32	.970
Opponents	.213	28	944	131	201	35	1	31	114	331	.351	110	24	306	12	.309	7	12	8-13	730	257	31	.970

LOB - Team (232), Opp (202). DPs turned - Team (18), Opp (18). CI - Team (1), Romero, M 1. IBB - Team (4), Morales, Y 3, Pitelli, D. 1, Opp (2). Picked off - Villegas, E 3, Levenson, Z 1, Kayfus, C 1.

(All games Sorted by Earned run avg)

Player	era	w-l	app gs	cg	sho	sv	ip	h	r	er	bb	so	2b	3b	hr	b/avg	wp	hp	bk s	sfa s	sha
30 Karson Ligon	1.45	4-1	7 6	0	0/0	0	37.1	27	9	6	14	39	2	0	4	.197	3	2	0	1	0
52 Jake Garland	2.45	4-1	6 6	0	0/1	0	29.1	25	13	8	3	22	6	0	1	.234	0	3	0	2	2
14 Carson Palmquist	3.22	5-1	7 7	0	0/0	0	36.1	29	14	13	15	56	9	0	6	.218	0	3	0	0	1
21 Andrew Walters	0.00	0-0	12 0	0	0/0	9	16.2	3	0	0	2	31	1	0	0	.057	0	1	Ο	Ο	0
31 Gage Ziehl	2.50	0-1	16 0	0	0/0	0	18.0	12	8	5	11	24	0	0	2	.182	0	3	0	0	0
49 Alejandro Torres	3.95	2-0	13 0	0	0/1	0	13.2	6	6	6	3	19	1	0	2	.133	3	2	0	1	2
22 Anthony Arguelles	4.50	1-0	10 0	0	0/0	0	10.0	7	7	5	8	17	2	0	2	.179	2	0	0	1	0
17 Rafe Schlesinger	4.50	1-0	10 0	0	0/0	0	6.0	7	3	3	5	4	2	0	0	.292	1	0	0	0	1
18 Alex McFarlane	5.01	2-1	11 4	0	0/0	0	23.1	22	14	13	12	29	3	0	3	.242	6	1	1	1	2
53 Jordan Dubberly	5.06	2-0	10 1	0	0/1	0	16.0	14	10	9	5	18	4	0	4	.230	2	2	0	1	0
32 Ronaldo Gallo	5.56	0-0	9 0	0	0/0	0	11.1	6	7	7	8	14	1	0	2	.150	1	1	1	0	0
10 JP Gates	6.75	0-0	7 0	0	0/1	0	5.1	3	4	4	6	4	0	0	0	.176	1	2	0	0	0
24 Alejandro Rosario	8.17	1-1	6 4	0	0/0	0	25.1	34	26	23	7	22	4	1	4	.318	2	3	0	0	3
36 David Rossow	10.80	0-0	2 0	0	0/0	0	1.2	2	2	2	3	1	0	0	0	.333	0	1	0	0	0
44 Matt Raudelunas	14.73	0-0	6 0	0	0/1	0	3.2	4	6	6	6	3	0	0	1	.267	2	0	0	0	1
40 Jamar Fairweather	18.00	0-0	2 0	0	0/0	0	1.0	0	2	2	2	3	0	0	0	.000	0	0	0	0	0
Totals	3.95	22-6	28 28	0	1/1	9	255.0	201	131	112	110	306	35	1	31	.213	23	24	2	7	12
Opponents	7.25	6-22	28 28	0	0/0	1	243.1	271	212	196	161	239	54	4	29	.281	46	29	3	15	4

PB - Team (7), Romero, M 5, Jones, J 2, Opp (14). Pickoffs - Team (4), Palmquist, C 4, Opp (5). SBA/ATT - Romero, M (5-9), Garland, J (1-3), Ligon, K (1-2), Rosario, A (0-1), Gallo, R (1-1), Schlesinger (1-1), McFarlane, A (0-1), Palmquist, C (1-1).



2022 Miami Hurricanes Baseball Conference statistics for Miami (FL) (as of Apr 03, 2022) (ACC games only Sorted by Batting avg)



Record: 10-2 Home: 5-1 Away: 5-1 ACC: 10-2

Player	avg	gp-gs	ab	r	h	2b	3b	hr	rbi	tb	slg%	bb	hp	so g	gdp	ob%	sf	sh	sb-att	ро	а	e fld%
19 Dominic Pitelli	.340	12-12	47	7	16	3	0	4	21	31	.660	4	0	8	0	.377	2	0	3-4	16	41	1 .983
2 CJ Kayfus	.333	12-12	48	11	16	2	0	0	8	18	.375	10	1	6	0	.443	2	0	4-5	87	3	0 1.000
35 Yohandy Morales	.319	12-12	47	11	15	3	0	3	15	27	.574	12	0	8	0	.450	1	0	1-1	8	12	1 .952
7 Jacob Burke	.318	12-12	44	12	14	1	0	2	8	21	.477	5	5	12	1	.429	2	0	2-2	21	0	0 1.000
45 Edgardo Villegas	.260	12-12	50	11	13	5	0	1	12	21	.420	8	2	14	1	.377	1	0	1-1	20	0	1 .952
0 Dorian Gonzalez, Jr.	.244	12-12	45	12	11	4	0	1	4	18	.400	6	1	6	0	.346	0	0	1-1	15	28	2 .956
4 Maxwell Romero, Jr.	.178	12-12	45	5	8	3	0	0	9	11	.244	11	0	16	2	.333	1	0	0-0	126	1	1 .992
34 JD Jones	.667	4-0	3	2	2	0	0	0	0	2	.667	0	0	0	0	.667	0	0	0-0	11	0	0 1.000
99 Lorenzo Carrier	.500	2-1	4	3	2	0	0	0	0	2	.500	1	0	2	0	.600	0	0	0-0	0	0	0 .000
9 Zach Levenson	.294	10-4	17	2	5	1	0	0	2	6	.353	4	2	2	0	.478	0	0	0-0	0	0	0 .000
28 Ariel Garcia	.286	4-1	7	0	2	0	0	0	0	2	.286	0	0	4	0	.286	0	0	0-0	1	0	0 1.000
51 Renzo Gonzalez	.238	9-6	21	5	5	0	0	0	1	5	.238	4	2	8	2	.407	0	2	0-0	11	1	3 .800
55 Gaby Gutierrez	.214	8-2	14	0	3	0	0	0	1	3	.214	1	0	3	1	.267	0	1	0-0	5	0	0 1.000
13 Mike Rosario	.200	9-8	20	5	4	1	0	0	0	5	.250	6	0	7	0	.385	0	0	0-0	5	1	1 .857
39 Jacoby Long	.125	9-1	8	5	1	0	0	0	1	1	.125	0	1	2	0	.222	0	0	1-1	4	0	0 1.000
61 Carlos Perez	.000	1-1	5	0	0	0	0	0	0	0	.000	1	0	3	0	.167	0	0	0-0	0	0	0 .000
16 Henry Wallen	.000	4-0	3	0	0	0	0	0	0	0	.000	0	0	2	0	.000	0	0	0-0	1	0	0 1.000
Totals	.273	12	428	91	117	23	0	11	82	173	.404	73	14	103	7	.389	9	3	13-15	336	100	12 .973
Opponents	.236	12	436	59	103	14	0	18	53	171	.392	54	12	137	4	.337	0	1	3-3	325	107	14 .969

LOB - Team (111), Opp (108). DPs turned - Team (5), Opp (7). IBB - Team (4), Morales, Y 3, Pitelli, D. 1, Opp (1). Picked off - Kayfus, C 1, Villegas, E 1.

(ACC games only Sorted by Earned run avg)

Player	era	w-l	app gs	cg	sho	sv	ip	h	r	er	bb	so	2b	3b	hr	b/avg	wp	hp	bk s	fa s	sha
30 Karson Ligon	1.21	3-0	4 4	0	0/0	0	22.1	19	4	3	12	21	0	0	2	.221	2	2	0	0	0
14 Carson Palmquist	4.71	2-1	4 4	0	0/0	0	21.0	21	12	11	9	34	7	0	4	.256	0	2	0	0	0
24 Alejandro Rosario	5.65	1-0	3 2	0	0/0	0	14.1	16	9	9	5	12	1	0	2	.281	1	3	0	0	0
21 Andrew Walters	0.00	0-0	6 0	0	0/0	4	7.0	1	0	0	1	14	1	0	0	.045	0	1	0	0	0
31 Gage Ziehl	1.86	0-0	8 0	0	0/0	0	9.2	7	2	2	3	9	0	0	1	.194	0	1	0	0	0
49 Alejandro Torres	4.05	1-0	5 0	0	0/0	0	6.2	4	3	3	2	8	1	0	1	.167	1	0	0	0	0
53 Jordan Dubberly	5.06	0-0	3 0	0	0/0	0	5.1	5	3	3	1	5	2	0	1	.238	1	1	0	0	0
18 Alex McFarlane	6.10	1-1	5 2	0	0/0	0	10.1	14	7	7	6	14	0	0	2	.318	4	0	1	0	1
22 Anthony Arguelles	6.75	1-0	5 0	0	0/0	0	5.1	5	5	4	4	9	1	0	2	.227	1	0	0	0	0
32 Ronaldo Gallo	6.75	0-0	4 0	0	0/0	0	5.1	3	4	4	4	8	0	0	2	.158	0	1	0	0	0
17 Rafe Schlesinger	10.80	1-0	4 0	0	0/0	0	1.2	3	2	2	1	1	1	0	0	.333	0	0	0	0	0
10 JP Gates	13.50	0-0	3 0	0	0/0	0	2.0	1	3	3	3	1	0	0	0	.143	1	0	0	0	0
36 David Rossow	27.00	0-0	1 0	0	0/0	0	0.2	2	2	2	2	1	0	0	0	.500	0	1	0	0	0
44 Matt Raudelunas	81.00	0-0	1 0	0	0/0	0	0.1	2	3	3	1	0	0	0	1	.667	0	0	0	0	0
Totals	4.50	10-2	12 12	0	0/0	4	112.0	103	59	56	54	137	14	0	18	.236	11	12	1	0	1
Opponents	6.81	2-10	12 12	0	0/0	0	108.1	117	91	82	73	103	23	0	11	.273	15	14	1	9	3

PB - Team (4), Romero, M 3, Jones, J 1, Opp (1). Pickoffs - Team (2), Palmquist, C 2, Opp (2). SBA/ATT - Ligon, K (1-1), Romero, M (1-1).



2022 Miami Hurricanes Baseball Game Results for Miami (FL) (as of Apr 06, 2022) (All games)



Date	Opponent		Score	Inns	Overall	ACC	Pitcher of record	Attend	Time
Feb 18, 2022	TOWSON	W	10-8	9	1-0-0	0-0-0	Dubberly, J (W 1-0)	3205	3:27
Feb 19, 2022	TOWSON-1	W	11-2	9	2-0-0	0-0-0	Palmquist, C (W 1-0)	2642	2:45
Feb 19, 2022	TOWSON-2	W	13-2	9	3-0-0	0-0-0	Garland, J (W 1-0)	2677	3:37
Feb 20, 2022	TOWSON	W	11-1	9	4-0-0	0-0-0	McFarlane, A (W 1-0)	2655	2:28
Feb 23, 2022	FAU	W	9-1	9	5-0-0	0-0-0	Ligon, K (W 1-0)	2759	2:45
Feb 25, 2022	HARVARD	L	6-11	9	5-1-0	0-0-0	Ziehl, G (L 0-1)	3109	3:11
Feb 26, 2022	HARVARD	W	2-1	9	6-1-0	0-0-0	Palmquist, C (W 2-0)	3055	2:46
Feb 27, 2022	HARVARD	W	10-0	9	7-1-0	0-0-0	Garland, J (W 2-0)	2824	2:42
Mar 04, 2022	#14 FLORIDA	W	5-2	9	8-1-0	0-0-0	Palmquist, C (W 3-0)	3482	3:10
Mar 05, 2022	#14 FLORIDA	L	1-8	9	8-2-0	0-0-0	Ligon, K (L 1-1)	3419	2:38
Mar 06, 2022	#14 FLORIDA	L	3-11	9	8-3-0	0-0-0	Garland, J (L 2-1)	3356	3:33
Mar 08, 2022	at FIU	W	12-5	9	9-3-0	0-0-0	Torres, A (W 1-0)	1243	3:27
* Mar 11, 2022	BOSTON COLLEGE	L	11-12	9	9-4-0	0-1-0	Palmquist, C (L 3-1)	3010	3:53
* Mar 12, 2022	BOSTON COLLEGE	W	11-3	9	10-4-0	1-1-0	Ligon, K (W 2-1)	3007	3:18
* Mar 13, 2022	BOSTON COLLEGE	W	12-2	9	11-4-0	2-1-0	McFarlane, A (W 2-0)	3230	3:15
Mar 16, 2022	at UCF	L	5-10	9	11-5-0	2-1-0	Rosario, A (L 0-1)	3347	3:10
* Mar 18, 2022	at #15 Clemson	W	11-4	9	12-5-0	3-1-0	Palmquist, C (W 4-1)	3778	3:29
* Mar 19, 2022	at #15 Clemson	W	4-1	9	13-5-0	4-1-0	Ligon, K (W 3-1)	4404	3:10
* Mar 20, 2022	at #15 Clemson	L	5-20	9	13-6-0	4-2-0	McFarlane, A (L 2-1)	3863	3:19
Mar 23, 2022	at FAU	W	7-1	9	14-6-0	4-2-0	Garland, J (W 3-1)	1742	2:49
* Mar 25, 2022	#13 NORTH CAROLINA	W	8-5	9	15-6-0	5-2-0	Palmquist, C (W 5-1)	3172	3:35
* Mar 26, 2022	#13 NORTH CAROLINA	W	7-3	9	16-6-0	6-2-0	Torres, A (W 2-0)	3193	3:13
* Mar 27, 2022	#13 NORTH CAROLINA	W	3-2	(14)	17-6-0	7-2-0	Arguelles, A (W 1-1)	2885	4:20
Mar 30, 2022	at FGCU	W	11-7	9	18-6-0	7-2-0	Garland, J (W 4-1)	1853	3:31
*Apr 01, 2022	at Duke	W	4-1	9	19-6-0	8-2-0	Schlesinger (W 1-0)	761	2:58
*Apr 02, 2022	at Duke	W	4-3	9	20-6-0	9-2-0	Ligon, K (W 4-1)	1149	3:05
*Apr 03, 2022	at Duke	W	11-3	9	21-6-0	10-2-0	Rosario, A (W 1-1)	831	3:28
Apr 05, 2022	FGCU	W	5-2	9	22-6-0	10-2-0	Dubberly, J (W 2-0)	2573	2:39

⁽⁾ extra inning game



2022 Miami Hurricanes Baseball Games Summary for Miami (FL) (as of Apr 06, 2022) (All games)



Score I Miami (Oppone	FL)	ngs	1 22 18		3 29 16	4 19 22	5 14 9	6 26 13	7 46 9	8 20 22	9 14 16	EX 1 0		otal 212 131
	ı	Co Non-Co Hor Aw No D Nig vs Le	when Over onferen onferen ay gam eutral si ay gam ht gam eft start	all ce ce es es es es er	22-0 10-1 12-4 14-4 8-1 0-0 9-1 13-4	2 4 4 2 0 2 4				Afte 	t t t r 8 le t	eadir railir tie eadir railir eadir railir	ng ed ng ng ed ng	17-1 4-5 1-0 20-0 2-6 0-0 21-0 1-6 0-0
		1-Ri 2-Ri 5+Ri	ht start un gam un gam un gam a innin	es es es gs	15-4 3-1 1-(11-1 1-(1 0 5 0		0		2+	hon	ne ru e rur	ın ns	6-3 10-1 6-2
			Shutou 0-2 ru 3-5 ru	ns	1-(1-: 6-:	1		Орі		ent 0 1 	hon		ın	8-0 13-1 1-5
	0.		. 6-9 ru 10+ ru	ns ns	4-: 11-:	1 1					1	erro L erro erro	or	10-1 7-0 5-5
	ΟĻ		: 0-2 ru : 3-5 ru : 6-9 ru :10+ ru	ns ns	13-0 7-0 2-1 0-1	0 1				o. mad	1	Lerr	or	5-3 9-3 8-0
		pp. sco So	1st innii red in 1 cores fir cores fir	st	9-2 6-3 13-3 9-3	5 1		(C Out-	Out-hit hit by H	opp	one one re tie	nt	21-1 1-4 0-1
Record Runs W-L	0 0-0	team 1 0-1	scores 2 1-0	3 1-1	4 3-		5 2-2	6 0-		7 2-0		8 -0	9 1-0	10+ 11-1
Record Runs W-L	0 1-0	oppor 1 6-0	ent sc 2 6-0	ores: 3 4-0	4 1-	_	5 2-0	6 0-		7 1-0		8 -1	9 0-0	10+ 0-5
Record Inn. W-L	1 8-1	leadin 2 12-1	15- 0	4 14-0		-0	6 17-1	7 20		8 21-0				
Record Inn. W-L	1 4-5	trailin 2 3-4	g after 3 2-5	·: 4 4-5	5 4-	5 ·5	6 4-5	7 2-		8 1-6				
Record Inn. W-L	1 1 10-0	tied a 2 7-1	fter: 3 5-1	4 4-1	5 3-	5 ·1	6 1-0	7 0-		8 0-0				
Current Longest Longest	: winnir	ng strea	ak: 9											

Home attendance : 54253 (18 dates avg = 3014) Away attendance : 22971 (10 dates avg = 2297) Total attendance: 77224 (28 dates avg = 2758)



2022 Miami Hurricanes Baseball Miscellaneous Stats for Miami (FL) (as of Apr 06, 2022) (All games)



Multiple Hit Games	2	3	4	5+	Total
7 Jacob Burke	10	1	-	-	11
2 CJ Kayfus	6	3	1	-	10
19 Dominic Pitelli	8	1	1	-	10
35 Yohandy Morales	6	2	1	-	9
0 Dorian Gonzalez, Jr.	5	2	-	-	7
45 Edgardo Villegas	3	1	1	-	5
99 Lorenzo Carrier	4	-	-	-	4
4 Maxwell Romero, Jr.	2	1	-	-	3
61 Carlos Perez	1	-	-	-	1
9 Zach Levenson	1	-	-	-	1
55 Gaby Gutierrez	1	-	-	-	1
51 Renzo Gonzalez	-	1	-	-	1
TEAM	47	12	4	0	63

Multiple RBI Games	2	3	4	5+	Total
4 Maxwell Romero, Jr.	3	5	-	-	8
19 Dominic Pitelli	2	1	3	1	7
7 Jacob Burke	3	1	2	-	6
2 CJ Kayfus	2	3	1	-	6
45 Edgardo Villegas	2	3	-	-	5
35 Yohandy Morales	1	4	-	-	5
0 Dorian Gonzalez, Jr.	2	1	-	-	3
99 Lorenzo Carrier	-	1	-	1	2
39 Jacoby Long	1	-	-	-	1
9 Zach Levenson	1	-	-	-	1
TEAM	17	19	6	2	44

Hitting Streaks	Longest	Current
2 CJ Kayfus	12	5
19 Dominic Pitelli	12	-
45 Edgardo Villegas	9	1
7 Jacob Burke	9	9
35 Yohandy Morales	9	5
0 Dorian Gonzalez, Jr.	8	-
4 Maxwell Romero, Jr.	7	2
99 Lorenzo Carrier	4	-
39 Jacoby Long	3	1
13 Mike Rosario	3	-
9 Zach Levenson	3	2
34 JD Jones	2	2
51 Renzo Gonzalez	2	-
55 Gaby Gutierrez	2	1
61 Carlos Perez	2	-
28 Ariel Garcia	1	-

Reached Base Streaks	Longest	Current
2 CJ Kayfus	22	5
4 Maxwell Romero, Jr.	17	17
19 Dominic Pitelli	17	-
0 Dorian Gonzalez, Jr.	15	5
35 Yohandy Morales	13	13
45 Edgardo Villegas	13	2
7 Jacob Burke	11	11
9 Zach Levenson	9	9
99 Lorenzo Carrier	8	3
13 Mike Rosario	5	1
39 Jacoby Long	5	1
51 Renzo Gonzalez	3	3
61 Carlos Perez	3	3
16 Henry Wallen	3	-
34 JD Jones	2	2
55 Gaby Gutierrez	2	2
28 Ariel Garcia	1	-
10 JP Gates	1	1



2022 Miami Hurricanes Baseball Miscellaneous Stats for Miami (FL) (as of Apr 06, 2022) (All games)



Starting Lineup By Position (Team W-L record when starter)

PITCHER: 14 Carson Palmquist (6-1)6 6 30 Karson Ligon (5-1) (4-2) 52 Jake Garland 4 (3-1) 18 Alex McFarlane 24 Alejandro Rosario 4 (3-1) 53 Jordan Dubberly (1-0)CATCHER: (21-6)4 Maxwell Romero, J 27 34 JD Jones (1-0)FIRST BASE: 2 CJ Kayfus 28 (22-6) SECOND BASE: 0 Dorian Gonzalez, J 28 (22-6) THIRD BASE: 35 Yohandy Morales 28 (22-6) SHORTSTOP: 19 Dominic Pitelli 28 (22-6) LEFT FIELD: 45 Edgardo Villegas (14-4)18 (5-1) 7 Jacob Burke 6 (2-1) (1-0) 99 Lorenzo Carrier 3 55 Gaby Gutierrez CENTER FIELD: 7 Jacob Burke 20 (15-5)39 Jacoby Long (6-0)6 45 Edgardo Villegas (1-1)RIGHT FIELD: 99 Lorenzo Carrier 51 Renzo Gonzalez 6 (5-1) 6 (̀5-1) 13 Mike Rosario 55 Gaby Gutierrez 4 (4-0)7 Jacob Burke (2-0) 9 Zach Levenson (0-1) 45 Edgardo Villegas (0-1)DESIGNATED HITTER: 9 Zach Levenson (7-2) (2-3) 13 Mike Rosario 9 5 2 61 Carlos Perez (2-0)

99 Lorenzo Carrier 28 Ariel Garcia

4 Maxwell Romero, J

10 JP Gates

1

1

(1-0)

(1-0)

(1-0)

Starting Lineup By Lineup Spot (Team W-L record when starter)

LEADOFF: 2 CJ Kayfus	27	(21-6)
7 Jacob Burke	1	(1-0)
2ND SPOT: 45 Edgardo Villegas 7 Jacob Burke	1 1	(12.2)
45 Edgardo Villegas	14	(12-2) (2-3)
19 Dominic Pitelli	5 4 3 1	(3-1)
13 Mike Rosario	3	(3-0) (1-0)
2 CJ Kayfus	1	(1-0)
0 Dorian Gonzalez, J	1	(1-0)
3RD SPOT: 35 Yohandy Morales	28	(22-6)
CLEANUP:		(22 0)
4 Maxwell Romero, J	28	(22-6)
5TH SPOT:	20	(17.2)
7 Jacob Burke 61 Carlos Perez	20 5	(17-3)
0 Dorian Gonzalez, J	2	(2-3) (2-0)
99 Lorenzo Carrier	5 2 1	(1-0)
6TH SPOT:		(16.6)
0 Dorian Gonzalez, J 19 Dominic Pitelli	22	(16-6) (3-0)
10 JP Gates	3 1	(1-0)
99 Lorenzo Carrier	1	(1-0)
7 Jacob Burke	1	(1-0)
7TH SPOT:	0	(7.2)
99 Lorenzo Carrier 19 Dominic Pitelli	9 7	(7-2) (6-1)
45 Edgardo Villegas	3	(1-2)
9 Zach Levenson	3	(2-1)
13 Mike Rosario	2	(2-1) (2-0)
0 Dorian Gonzalez, J	2	(2-0)
7 Jacob Burke 55 Gaby Gutierrez	9 7 3 2 2 1 1	(1-0) (1-0)
8TH SPOT:	1	(1-0)
19 Dominic Pitelli	8	(6-2)
9 Zach Levenson	6	(5-1)
13 Mike Rosario	6	(4-2)
45 Edgardo Villegas 51 Renzo Gonzalez	2	(2-0) (1-1)
39 Jacoby Long	8 6 2 2 2 1	(2-0)
0 Dorian Gonzalez, J	1	(1-0)
99 Lorenzo Carrier	$\overline{1}$	(1-0)
9TH SPOT: 19 Dominic Pitelli	6	(4-2)
55 Gaby Gutierrez	4	(4-2)
51 Renzo Gonzalez	4	(4-0)
51 Renzo Gonzalez 13 Mike Rosario	4	(3-1)
39 Jacoby Long	4	(4-0)
45 Edgardo Villegas 28 Ariel Garcia	2	(0-2) (1-0)
34 JD Jones	1	(1-0)
9 Zach Levenson	1	(1-0)
99 Lorenzo Carrier	1	(0-1)



2022 Miami Hurricanes Baseball Miscellaneous Stats for Miami (FL) (as of Apr 06, 2022) (All games)



STARTERS SUMMARY

						Po	sitio	n							1	Batti	ng O	rder			
Player	GS	р	С	1b	2b	3b	SS	lf	cf	rf	of	dh	1st	2nd	3rd	4th	5th	6th	7th	8th	9th
4 Maxwell Romer	28		27									1				28					
0 Dorian Gonzale	28				28									1			2	22	2	1	
7 Jacob Burke	28							6	20	2			1	5			20	1	1		
2 CJ Kayfus	28			28									27	1							
19 Dominic Pitelli	28						28							4				3	7	8	6
35 Yohandy Moral	28					28									28						
45 Edgardo Villeg	21							18	2	1				14					3	2	2
13 Mike Rosario	15									6		9		3					2	6	4
99 Lorenzo Carrier	13							3		8		2					1	1	9	1	1
9 Zach Levenson	10									1		9							3	6	1
14 Carson Palmqu	7	7																			
51 Renzo Gonzale	6									6										2	4
39 Jacoby Long	6								6											2	4
30 Karson Ligon	6	6																			
52 Jake Garland	6	6																			
55 Gaby Gutierrez	5							1		4									1		4
61 Carlos Perez	5											5					5				
18 Alex McFarlane	4	4																			
24 Alejandro Rosa	4	4																			
34 JD Jones	1		1																		1
10 JP Gates	1											1						1			
53 Jordan Dubberl	1	1																			
28 Ariel Garcia	1											1	.								1

2022 Miami Hurricanes Baseball Team Game-by-Game for Miami (FL) (as of Apr 06, 2022) Batting (All games)

Date	Opponent	ab	r	h	rbi	2b	3b	hr	tb	bb	ibb	sb	cs	hbp	sac	sf	gdp	k	ро	а	е	lob	avg
Feb 18	TOWSON	34	10	11	10	3	1	2	22	7	0	0	1	2	0	0	1	6	27	6	3	9	.324
Feb 19	TOWSON	36	11	12	11	5	0	3	26	5	0	1	0	0	0	0	1	8	27	8	0	6	.329
Feb 19	TOWSON	31	13	8	10	0	0	1	11	9	0	2	0	2	0	1	0	7	27	9	2	6	.307
Feb 20	TOWSON	35	11	11	11	4	0	2	21	4	0	2	0	2	0	0	0	3	27	16	2	6	.309
Feb 23	FAU	34	9	10	8	1	0	1	14	5	0	0	0	1	0	1	0	12	27	7	0	8	.306
Feb 25	HARVARD	32	6	9	4	2	0	0	11	9	0	3	0	0	0	0	1	9	27	12	2	8	.302
Feb 26	HARVARD	29	2	6	2	2	2	0	12	6	0	0	1	1	0	0	0	10	27	8	1	10	.290
Feb 27	HARVARD	32	10	9	9	0	0	3	18	7	0	0	0	2	0	1	1	4	27	13	0	8	.289
Mar 04	FLORIDA	31	5	8	5	1	0	1	12	1	0	0	0	0	1	0	1	8	27	7	0	4	.286
Mar 05	FLORIDA	33	1	6	1	1	0	0	7	2	0	0	0	0	0	0	0	13	27	11	3	7	.275
Mar 06	FLORIDA	34	3	7	2	0	0	0	7	5	0	0	0	1	0	0	0	12	27	9	0	10	.269
Mar 08	at FIU	39	12	14	10	6	0	1	23	4	0	0	0	2	0	1	0	10	27	14	1	7	.278
*Mar 11	BOSTON COLLEGE	42	11	16	11	7	0	2	29	6	0	0	0	1	0	1	0	8	27	12	3	12	.287
*Mar 12	BOSTON COLLEGE	34	11	9	8	4	0	1	16	6	0	1	0	3	0	1	1	3	27	8	0	9	.286
*Mar 13	BOSTON COLLEGE	31	12	10	11	3	0	0	13	9	0	2	1	1	1	2	0	5	27	8	1	8	.288
Mar 16	at UCF	32	5	7	5	1	0	2	14	8	0	0	0	0	0	0	1	11	24	10	3	8	.284
*Mar 18	at Clemson	34	11	10	9	2	0	0	12	9	0	1	0	0	0	4	0	9	27	6	0	9	.284
*Mar 19	at Clemson	34	4	9	3	0	0	1	12	2	1	1	0	2	0	0	1	11	27	6	2	7	.283
*Mar 20	at Clemson	33	5	7	5	0	0	1	10	4	0	0	0	1	0	0	2	5	24	10	3	6	.280
Mar 23	at FAU	32	7	9	6	0	1	1	14	9	0	2	1	1	0	1	1	7	27	11	1	9	.280
*Mar 25	NORTH CAROLINA	37	8	11	7	1	0	2	18	4	1	2	0	1	0	0	0	8	27	3	0	10	.281
*Mar 26	NORTH CAROLINA	33	7	10	6	3	0	0	13	6	0	1	0	2	0	0	1	7	27	6	0	10	.282
*Mar 27	NORTH CAROLINA	46	3	8	3	0	0	0	8	7	1	0	0	1	0	0	2	15	42	16	1	11	.275
Mar 30	at FGCU	40	11	17	10	3	0	1	23	3	0	2	0	1	0	0	3	8	27	7	1	6	.283
*Apr 01	at Duke	34	4	8	4	0	0	1	11	4	0	1	1	0	1	0	0	6	27	3	2	8	.281
*Apr 02	at Duke	36	4	10	4	1	0	2	17	4	1	4	0	0	0	0	0	14	27	8	0	9	.281
*Apr 03	at Duke	34	11	9	11	2	0	1	14	12	0	0	0	2	1	1	0	12	27	14	0	12	.280
Apr 05	FGCU	33	5	10	5	2	0	0	12	4	0	1	0	0	0	1	0	8	27	7	1	9	.281
Totals		965	212	271	191	54	4	29	420	161	4	26	5	29	4	15	17	239	765	255	32	232	.281

2022 Miami Hurricanes Baseball Team Game-by-Game for Miami (FL) (as of Apr 06, 2022) Pitching (All games)

Date	Opponent	ip	h	r	er	bb	so	2b	3b	hr	wp	bk	hbp	dp	ibb	score	w-l	sv	era
Feb 18	TOWSON	9.0	9	8	6	3	14	2	1	1	0	0	1	0	0	10-8	1-0	1	6.00
Feb 19	TOWSON	9.0	4	2	2	3	12	1	0	1	0	0	0	1	0	11-2	2-0	1	4.00
Feb 19	TOWSON	9.0	4	2	0	1	11	0	0	0	0	0	2	0	0	13-2	3-0	1	2.67
Feb 20	TOWSON	9.0	3	1	0	2	9	1	0	0	1	0	2	2	0	11-1	4-0	1	2.00
Feb 23	FAU	9.0	2	1	1	4	15	0	0	1	0	0	0	0	0	9-1	5-0	1	1.80
Feb 25	HARVARD	9.0	13	11	8	5	13	2	0	2	1	1	0	2	0	6-11	5-1	1	2.83
Feb 26	HARVARD	9.0	4	1	1	1	13	1	0	1	0	0	0	1	0	2-1	6-1	2	2.57
Feb 27	HARVARD	9.0	3	0	0	4	9	1	0	0	0	0	0	0	0	10-0	7-1	2	2.25
Mar 04	FLORIDA	9.0	7	2	2	8	12	1	0	0	1	0	1	1	0	5-2	8-1	3	2.22
Mar 05	FLORIDA	9.0	6	8	6	1	12	1	0	2	1	0	0	1	0	1-8	8-2	3	2.60
Mar 06	FLORIDA	9.0	9	11	11	14	6	2	0	1	3	0	1	1	1	3-11	8-3	3	3.36
Mar 08	at FIU	9.0	7	5	5	5	7	3	0	0	3	0	1	2	0	12-5	9-3	3	3.50
*Mar 11	BOSTON COLLEGE	9.0	12	12	11	5	7	3	0	4	1	0	2	0	0	11-12	9-4	3	4.08
*Mar 12	BOSTON COLLEGE	9.0	6	3	3	4	11	0	0	1	0	0	2	1	0	11-3	10-4	3	4.00
*Mar 13	BOSTON COLLEGE	9.0	5	2	2	4	12	0	0	1	1	0	2	1	0	12-2	11-4	3	3.87
Mar 16	at UCF	8.0	8	10	7	1	8	1	0	2	1	0	2	0	0	5-10	11-5	3	4.09
*Mar 18	at Clemson	9.0	8	4	4	6	16	1	0	2	0	0	0	1	0	11-4	12-5	3	4.09
*Mar 19	at Clemson	9.0	4	1	0	4	8	0	0	0	1	0	1	0	1	4-1	13-5	4	3.86
*Mar 20	at Clemson	8.0	20	20	20	7	6	2	0	5	4	0	0	0	0	5-20	13-6	4	4.74
Mar 23	at FAU	9.0	4	1	0	3	6	1	0	0	0	0	1	0	0	7-1	14-6	5	4.50
*Mar 25	NORTH CAROLINA	9.0	13	5	5	5	17	3	0	1	0	1	0	0	0	8-5	15-6	6	4.52
*Mar 26	NORTH CAROLINA	9.0	9	3	3	3	11	0	0	1	0	0	0	0	0	7-3	16-6	6	4.45
*Mar 27	NORTH CAROLINA	14.0	7	2	2	4	16	0	0	0	2	0	1	2	0	3-2	17-6	6	4.24
Mar 30	at FGCU	9.0	12	7	6	0	9	4	0	1	1	0	0	2	0	11-7	18-6	6	4.32
*Apr 01	at Duke	9.0	4	1	1	2	16	1	0	1	0	0	2	0	0	4-1	19-6	7	4.18
*Apr 02	at Duke	9.0	8	3	3	7	9	2	0	1	1	0	0	0	0	4-3	20-6	8	4.14
*Apr 03	at Duke	9.0	7	3	2	3	8	2	0	1	1	0	2	0	0	11-3	21-6	8	4.06
Apr 05	FGCU	9.0	3	2	1	1	13	0	0	1	0	0	1	0	0	5-2	22-6	9	3.95
Totals		255.0	201	131	112	110	306	35	1	31	23	2	24	18	2	212-131	22-6	9	3.95

FIU Baseball Miami (FL) at FIU Mar 08, 2022 at Miami, Fla. (FIU Baseball Stadium)

Miami (FL) 12 (9-3)

FIU 5 (7-7)

Player	ab	r	h	rbi	bb	so	ро	а	lob	avg	Player	ab	r	h	rbi	bb	so	ро	a	ob	avg
CJ Kayfus 1b	4	1	1	1	1	3	12	0	1	.356	Steven Ondina ss	5	1	1	0	0	2	0	2	3	.227
Jacob Burke cf	3	2	2	4	1	1	1	0	0	.350	Alec Sanchez cf	3	1	2	0	1	0	3	0	0	.321
Jacoby Long cf	0	0	0	0	0	0	0	0	0	.263	Rey Hernandez ph	1	0	0	0	0	1	0	0	0	.214
Yohandy Morales 3b	5	1	2	1	0	1	0	1	0	.326	Adrian Figueroa 1b	3	1	1	0	1	0	10	0	0	.312
Maxwell Romero, Jr. c	4	1	1	3	0	1	5	0	4	.268	Jorge Ramirez ph	1	0	0	0	0	0	0	0	0	.000
JD Jones ph	1	0	0	0	0	0	1	1	0	.200	Robert Sotolongo If	3	0	1	2	1	1	1	0	0	.341
Carlos Perez dh	4	1	2	0	0	1	0	0	0	.333	Ruben Carpio ph	1	0	0	0	0	0	0	0	0	.400
Renzo Gonzalez dh	1	1	0	0	0	0	0	0	0	.111	Dante Girardi 2b	3	1	1	1	0	0	0	1	3	.261
Dorian Gonzalez, Jr. 2b	4	1	2	1	0	0	2	3	0	.311	Noel Perez 3b	3	1	0	0	1	1	3	4	1	.244
Henry Wallen ph	1	0	0	0	0	0	0	1	0	.000	Matthew Gonzalez dh	2	0	0	0	0	0	0	0	0	.270
Lorenzo Carrier rf	3	0	0	0	0	2	3	0	1	.226	Bryan Loriga dh	1	0	1	1	0	0	0	0	0	.200
Mike Rosario ph	2	0	1	0	0	0	0	0	0	.227	Jayden Melendez c	2	0	0	0	1	1	10	2	0	.189
Edgardo Villegas If	2	2	1	0	1	0	2	0	0	.308	Mario Zabala rf	3	0	0	0	0	1	0	0	1	.118
Gaby Gutierrez ph	1	0	0	0	0	1	0	0	0	.000	Dalton Hurst ph	1	0	0	0	0	0	0	0	0	.000
Dominic Pitelli ss	4	2	2	0	1	0	1	4	1	.273	Carlos Lequerica p	0	0	0	0	0	0	0	0	0	-
Alex McFarlane p	0	0	0	0	0	0	0	0	0	-	David Eckaus p	0	0	0	0	0	0	0	0	0	-
Jordan Dubberly p	0	0	0	0	0	0	0	0	0	-	Richie Pena p	0	0	0	0	0	0	0	0	0	-
Alejandro Torres p	0	0	0	0	0	0	0	1	0	-	Zac Lampton p	0	0	0	0	0	0	0	0	0	-
Gage Ziehl p	0	0	0	0	0	0	0	1	0	-	Juhlien Gonzalez p	0	0	0	0	0	0	0	0	0	-
Rafe Schlesinger p	0	0	0	0	0	0	0	1	0	-	Angel Tiburcio p	0	0	0	0	0	0	0	0	0	-
Andrew Walters p	0	0	0	0	0	0	0	1	0		Orlando Hernandez p	0	0	0	0	0	0	0	3	0	
Totals	39	12	14	10	4	10	27	14	7		Totals	32	5	7	4	5	7	27	12	8	

Score by Innings	1	2	3	4	5	6	7	8	9	R	Н	Ε
Miami (FL)	0	0	0	0	2	1	9	0	0	12	14	1
FILL	2	Ω	Ω	0	1	1	Ο	1	Ω	5	7	1

E - Pitelli, D.(5); Girardi, D(2). DP - UM 2. LOB - UM 7; FIU 8. 2B - Kayfus, C(4); Burke, J(2); Morales, Y(5); Perez, C 2(2); Gonzalez, D(3); Sanchez, A(6); Sotolongo, R(2); Loriga, B(1). HR - Romero, M(2). HBP - Kayfus, C; Villegas, E; Gonzalez, M. SH - Melendez, J(2). SF - Burke, J(1); Girardi, D(2).

Miami (FL)	ip	h	r	er	bb	so	ab	bf	np	era	FIU	ip	h	r	er	bb	so	ab	bf	np	era
Alex McFarlane	4.0	3	2	2	2	3	15	18	60	4.50	Carlos Lequerica	4.0	2	0	0	1	6	14	16	70	0.90
Jordan Dubberly	1.0	1	1	1	1	0	4	5	23	3.86	David Eckaus	0.0	2	2	2	0	0	2	3	9	11.25
Alejandro Torres	1.0	0	1	1	1	2	2	5	14	6.75	Richie Pena	1.2	1	1	1	1	1	5	7	28	4.91
Gage Ziehl	1.0	1	0	0	0	1	3	3	9	4.50	Zac Lampton	0.1	0	0	0	0	0	1	1	6	3.00
Rafe Schlesinger	1.0	2	1	1	1	0	5	6	23	-	Juhlien Gonzalez	0.0	1	2	2	1	0	1	2	12	6.35
Andrew Walters	1.0	0	0	0	0	1	3	3	14	0.00	Angel Tiburcio	0.0	6	6	6	0	0	6	6	26	11.88
											Orlando Hernandez	3.0	2	1	1	1	3	10	11	54	6.75

Win - Torres, A (1-0). Loss - Gonzalez, J (1-1). Save - None.

WP - McFarlane, A 2(2); Torres, A(2); Pena, R(2); Gonzalez, J(2); Hernandez, O(2). HBP - by Lequerica, C (Kayfus, C); by Eckaus, D (Villegas, E); by Torres, A (Gonzalez, M). PB - Melendez, J(4). Pitches/strikes: McFarlane, A 60/39; Dubberly, J 23/13; Torres, A 14/8; Ziehl, G 9/7; Schelsinger 23/11; Walters, A 14/9; Lequerica, C 70/46; Eckaus, D 9/5; Pena, R 28/18; Lampton, Z 6/3; Gonzalez, J 12/5; Tiburcio, A 26/17; Hernandez, O 54/33.

Umpires - HP: Brian Miller 1B: Gabriel Colon 2B: Jose Esteras 3B: Jose Revuelta

Start: 7:00 pm Time: 3:27 Attendance: 1243

Weather: 78, Clear