

2022 MIAMI BASEBALL GAME NOTES

Contact: Josh White • Miami Athletic Communications • 5821 San Amaro Drive • Coral Gables, FL 33146

Website: Miamihurricanes.com • Facebook • Twitter • Instagram: @CanesBaseball

Home to Four National Championships (1982, 1985, 1999, 2001) and 47 NCAA Postseason Appearances

SERIES INFORMATION

Dates: Friday, May 13, 2022 - Sunday, May 15, 2022 **Game Times (ET):** 7:00 p.m. | 7:00 p.m. | 12 p.m. **Site:** Tallahassee, Fla. | Dick Hoswer Stadium (6,700)

TV: ACC Network (Friday & Saturday) ESPN2 (Sunday)

Radio: WVUM 90.5 FM | WVUM.org (All games)

Twitter Updates: @CanesBaseball / @MiamiHurricanes

Live Stats: miamihurricanes.com **Postgame Recap:** miamihurricanes.com

Series History: Florida State leads, 157-132-4 Coral Gables: Miami leads, 69-68-3 Tallahassee: Florida State leads, 82-58-1 Neutral Site: Florida State leads, 7-5

First Meeting: March 22, 1951 - Miami won, 11-2 Last Meeting: May 28, 2021 - Florida State won, 6-3

Streak: Florida State. five wins

#6 MIAMI 36-12, 17-7 ACC

2021: 33-21, 20-15 ACC (second place, Coastal) **Last Game:** May 11, 2022 (Coral Gables, Fla.)

16-10 win, vs UCF

Head Coach: Gino DiMare (Miami, 1992)
DI Career: 122-57 (fourth season)
at UM: 122-57 (fourth season)

vs FSU: 2-5

Friday: So LHP Carson Palmquist (7-3, 2.95 ERA)
Saturday: Fr RHP Karson Ligon (6-3, 3.48 ERA)
Sunday: So RHP Alejandro Rosario (2-2, 7.15 ERA)

#21 FLORIDA STATE 30-17, 13-11 ACC

2021: 31-24, 20-16 ACC (third place, Atlantic) **Last Game:** May 10, 2022 (Tallahassee, Fla.)

5-4 win, vs Jacksonville

Head Coach: Mike Martin Jr. (Florida State, 1995)

DI Career: 73-46 (third season) **at FSU:** 73-46 (third season)

vs UM: 4-0

Friday: R-So LHP Parker Messick (6-2, 2.56 ERA)
Saturday: R-So LHP Bryce Hubbart (7-1, 2.69 ERA)
Sunday: So RHP Carson Montgomery (4-1, 4.66 ERA)

Twitter: @FSUBaseball



GAMES 49-51

Tallahassee, Fla. (Mike Martin Field at Dick Howser Stadium)

6 MIAMI HURRICANES (36-12, 17-7 ACC)

Head Coach: Gino DiMare (Miami. 1992)

Career Division | Record: 122-57 (fourth season) | Record at UM: 122-57 (fourth season)



21 **FLORIDA STATE** SEMINOLES (30-17, 13-11 ACC)

Head Coach: Mike Martin Jr. (Florida State, 1995)

Career Division | Record: 73-46 (third season) | Record at FSU: 73-46 (third season)


RIVALRY WEEKEND STORYLINES & NEWS

- No. 6 Miami concludes its reguar season road slate, traveling to face rival No. 21 Florida State at Dick Howser Stadium.
- The Hurricanes have played the Seminoles more than any other team in their rich 78-year history, facing off with FSU 293 times. Over the last 151 meetings, the two sides are tied, 75-75-1, and are even across the last 203 contests, 100-100-3.
- Two of the most-talented left-handed pitchers in the country square off in the series opener as Miami third-year sophomore **Carson Palmquist** (7-3, 2.95 ERA) opposes Florida State redshirt sophomore **Parker Messick** (6-2, 2.56 ERA).
- The Hurricanes are a consensus top-10 team for the fifth straight week, checking in as high as No. 5 by three outlets.
- · As of May 12, Miami boasts the sixth best RPI in the country, the highest mark of any ACC program, per WarrenNolan.com.
- The Canes are off to their best 48-game start and top ACC start since 2016. In 2016, Miami reached the College World Series.
- Miami is one of only two programs in the nation with 10 top-25 victories, matching the first-ranked Tennessee Volunteers.
- The Hurricanes, who posted a 33-21 mark a year ago, added the No. 1 recruiting class in the ACC, according to *Baseball*
- America, to a group of 15 returning players from a 2021 team that earned the 47th postseason appearance in UM history.
- Miami has qualified for the College World Series **25 times** the second-most of any program nationwide, trailing only Texas (37). The Hurricanes' **four national championships** (1982, 1985, 1999, 2001) are tied for fifth-most all-time.

PROJECTED STARTERS







Saturday: RHP **Karson Ligon** 6-3, 3.48 ERA



Sunday: RHP **Alejandro Rosario** 2-2, 7.15 ERA

	POTENTIAL STARTING LINEUP											
Pos.	#	Player	AVG	AB	R	Н	2B	3B	HR	RBI	SB-SBA	
С	4	Maxwell Romero Jr.	.281	178	36	50	13	0	9	49	0-0	
1B	2	CJ Kayfus	.383	188	51	72	10	1	6	46	15-18	
2B	0	Dorian Gonzalez Jr.	.276	116	29	32	7	0	2	16	1-3	
SS	19	Dominic Pitelli	.276	181	31	50	8	0	8	42	9-13	
3B	35	Yohandy Morales	.347	190	54	66	16	3	11	43	5-6	
LF	45	Edgardo Villegas	.279	154	36	43	12	0	6	30	3-3	
CF	7	Jacob Burke	.348	178	49	62	10	2	9	51	9-10	
RF	55	Gaby Gutierrez	.238	63	12	15	3	0	1	8	0-0	
DH	9	Zach Levenson	.319	94	25	30	2	2	6	21	0-0	
C	61	Carlos Perez	.179	39	3	7	2	0	1	5	0-0	
C	34	JD Jones	.294	17	6	5	0	0	0	1	0-0	
IF	16	Henry Wallen	.250	40	5	10	2	0	1	7	0-0	
IF	28	Ariel Garcia	.316	38	9	12	0	0	3	8	0-0	
OF	13	Mike Rosario	.231	78	14	18	2	1	0	4	1-1	
OF	51	Renzo Gonzalez	.260	50	12	13	2	1	2	7	1-1	
OF	39	Jacoby Long	.262	42	10	11	1	0	1	5	6-6	



		36-12, 17-7 ACC)	
FEBRUAR		ODDONENT	TIME / DECULT
DATE	DAY	OPPONENT	TIME / RESULT
FEB. 18	FRIDAY	TOWSON	W, 10-8
FEB. 19	SATURDAY	TOWSON (Game 1)	W, 11-2
FEB. 19	SATURDAY	TOWSON (Game 2)	W, 13-2
FEB. 20	SUNDAY	TOWSON	W, 11-1
FEB. 23	WEDNESDAY	FAU	W, 9-1
FEB. 25	FRIDAY	HARVARD	L, 6-11
FEB. 26	SATURDAY	HARVARD	W, 2-1
FEB. 27	SUNDAY	HARVARD	W, 10-0
MARCH (1		ODDONENT	TIME / DEALUT
DATE		OPPONENT	TIME / RESULT
MAR. 4	FRIDAY	FLORIDA	W, 5-2
MAR. 5	SATURDAY	FLORIDA	L, 1-8
MAR. 6	SUNDAY	FLORIDA@	L, 3-11
Mar. 8	Tuesday	at FIU	W, 12-5
MAR. 11	FRIDAY	BOSTON COLLEGE*@	L, 12-11
MAR. 12	SATURDAY	BOSTON COLLEGE*@	W, 11-3
MAR. 13	SUNDAY	BOSTON COLLEGE*	W, 12-2
Mar. 16	Wednesday	at UCF	L, 5-10
Mar. 18	Friday	at Clemson*	W, 11-4
Mar. 19	Saturday	at Clemson*	W. 4-1
Mar. 20	Sunday	at Clemson*	L, 5-20
Mar. 23	Wednesday	at FAU	W, 7-1
MAR. 25	FRIDAY	NORTH CAROLINA*#	W, 8-5
	SATURDAY		
MAR. 26		NORTH CAROLINA*	W, 7-3
MAR. 27 Mar. 30	SUNDAY Wednesday	NORTH CAROLINA*# at FGCU	W, 3-2 (14 inn.) W, 11-7
	,	ut 1 000	vv, 11 7
APRIL (13			
DATE		OPPONENT	TIME / RESULT
Apr. 1	Friday	at Duke*	W, 4-1
Apr. 2	Saturday	at Duke*	W, 4-3
Apr. 3	Sunday	at Duke*	W, 11-3
APR. 5	TUESDAY	FGCU	W, 5-2
APR. 6	WEDNESDAY	FIU	W, 17-1
APR. 8	FRIDAY	VIRGINIA*@	W, 6-2
APR. 9	SATURDAY	VIRGINIA*	W, 5-4
APR. 10	SUNDAY	VIRGINIA*	W, 15-5
APR. 12	TUESDAY	FAU	W, 7-6
Apr. 14	Thursday	at Virginia Tech*	L, 5-12
Apr. 15	Friday	at Virginia Tech*	L, 2-13
	_ *.		
Apr. 16	Saturday	at Virginia Tech*	W, 8-5
APR. 19	TUESDAY	BETHUNE-COOKMAN	W, 9-0
APR. 22	FRIDAY	PITTSBURGH*	W, 2-1 (10 inn.)
APR. 23	SATURDAY	PITTSBURGH*	W, 17-2
APR. 24	SUNDAY	PITTSBURGH*	L, 4-9
APR. 26	TUESDAY	STETSON	L, 4-12
Apr. 29	Friday	at Georgia Tech*	L, 1-3
Apr. 30	Saturday	at Georgia Tech*%	L, 5-7
MAY (5-0)			
DATE	DAY	OPPONENT	TIME / RESULT
May 1	Sunday	at Georgia Tech*	W, 13-2
MAY 6	FRIDAY	NORTH DAKOTA STATE	W, 22-0
MAY 7	SATURDAY	NORTH DAKOTA STATE	W, 16-1
MAY 8	SUNDAY	NORTH DAKOTA STATE	W, 6-4
MAY 11	WEDNESDAY	UCF	W, 16-10
May 13	Friday	at Florida State*@	7 p.m.
May 14	Saturday	at Florida State*@	7 p.m.
May 15	Sunday	at Florida State*\$	12 p.m.
MAY 17	TUESDAY	FGCU	6 p.m.
MAY 19	THURSDAY	NOTRE DAME*	7 p.m.
MAY 20	FRIDAY	NOTRE DAME*	7 p.m.
MAY 21 Mav 24-29	SATURDAY Tuesday-Sunday	NOTRE DAME* ACC Tournament	1 p.m. TBA
•	, ,		
		ight Field in Coral Gables, Fla.	
	lantic Coast Conference ga		
~ .	game will be televised on A		
# indicates g	ames will be televised on R	egional Sports Network	
\$ indicates g	ame will be televised on ES	PN2	
% indicates g	ame will be televised on ES	SPNU	
· :	ame will be carried on 990	AM WMYM	



Location	Coral Gables, Fla.
Enrollment	19,096
Founded	1925
Nickname	Hurricanes
Colors	Orange (PMS 1665), Green (PMS 3435) and White
President	Dr. Julio Frenk
Athletics Director	Dan Radakovich
Conference	Atlantic Coast Conference
Stadium / Capacity	Alex Rodriguez Park at Mark Light Field / 3,552
Ticket Office Phone	305-284-2263

BASEBALL COACHING / SUPPORT STAFF

Head Coach	Gino DiMare
Record at Miami	122-57 (fourth season)
Career Overall Record	122-57 (fourth season)

Associate Head Coach / Pitching

Assis. Coach / Recruiting / Catchers

Assistant Coach / Infielders

J.D. Arteaga (Miami '97)

Norberto Lopez (Nova Southeastern '99)

Brandon Brewer (West Florida '11)

Strength & Conditioning Coach
Athletic Trainer/Physical Therapist
Director of Baseball Operations / Camps
Director of Player Development
Administrative Assistant

H.R. Powell (Montclair State '13)
Julian Rivera (Ithaca College '13)
Robert "G.M." McDaniel (FIU '03)
Jonathan Anderson (Duke '07)
Liliana Macias (FIU '93)

PROGRAM HISTORY

First Year of Baseball	1940
All-Time Program Record	2,721-1,139-18 (.704)
College World Series Appearances / La	st 25 / 2016
College World Series Record	48-42 (.533)
NCAA Regional Appearances / Last	47 / 2021
NCAA Regional Record	129-50 (.721)
NCAA Super Regional Appearances / La	ast 12 / 2016
NCAA Super Regional Record	18-11 (.621)
Last Postseason Opponent	South Alabama / 2021
(Gainesville Regional Final (Gainesville, Fla.)
Docult	Lost 2-7

POSTSEASON HISTORY

National Championships: 4 (1982, 1985, 1999, 2001)

College World Series Appearances: 25 (1974, 1978, 1979, 1980, 1981, 1982, 1984, 1985, 1986, 1988, 1989, 1992, 1994, 1995, 1996, 1997, 1998, 1999, 2001, 2003, 2004, 2006, 2008, 2015, 2016)

Super Regional Appearances: 12 (1999, 2000, 2001, 2002, 2003, 2004, 2005, 2006, 2008, 2010, 2015, 2016)

Super Regional Titles: 8 (1999, 2001, 2003, 2004, 2006, 2008, 2015, 2016)

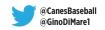
NCAA Regional Appearances: 47 (1971, 1973, 1974, 1975, 1976, 1977, 1978, 1979, 1980, 1981, 1982, 1983, 1984, 1985, 1986, 1987, 1988, 1989, 1990, 1991, 1992, 1993, 1994, 1995, 1996, 1997, 1998, 1999, 2000, 2001, 2002, 2003, 2004, 2005, 2006, 2007, 2008, 2009, 2010, 2011, 2012, 2013, 2014, 2015, 2016, 2019, 2021)


NCAA Regional Titles: 29 (1974, 1978, 1979, 1980, 1981, 1982, 1984, 1985, 1986, 1988, 1989, 1992, 1994, 1995, 1996, 1997, 1998, 1999, 2001, 2002, 2003, 2004, 2005, 2006, 2008, 2010, 2015, 2016)



All games carried on WVUM 90.5 FM

All non-linear home games will be televised on ACC Network Extra







2022 UNIVERSITY OF MIAMI BASEBALL ROSTER

NO	. NAME	POS.	в/т	HT.	WT.	YR.	CL.	HOMETOWN / PREVIOUS SCHOOL
0	Dorian Gonzalez Jr.	INF	L/R	5-9	188	1	Fr.	Miami, Fla. / Belen Jesuit
2	CJ Kayfus	INF	L/L	6-0	188	2	So.	Wellington, Fla. / Palm Beach Central
4	Maxwell Romero Jr.	С	L/R	6-1	218	3	Jr.	Miramar, Fla. / Pembroke Pines Charter // Vanderbilt
7	Jacob Burke	OF	R/R	6-1	208	3	So.	St. Francisville, La. / University // Southeastern Louisiana
9	Zach Levenson	OF	R/R	6-2	210	2	Fr.	Oviedo, Fla. / Lake Howell / Seminole State College of Florida
10	JP Gates	LHP	L/L	6-2	233	4	Jr.	Brooksville, Fla. / Nature Coast
13	Mike Rosario	OF	L/L	6-1	209	4	Jr.	Newberry, Fla. / Buchholz // St. Johns River State
14	Carson Palmquist	LHP	L/L	6-3	185	3	So.	Fort Myers, Fla. / Riverdale
16	Henry Wallen	INF	L/R	6-0	188	3	Fr.	Miami, Fla. / South Dade // Miami Dade College
17	Rafe Schlesinger	LHP	L/L	6-3	199	1	Fr.	Holbrook, N.Y. / Sachem East
18	Alex McFarlane	RHP	R/R	6-4	215	3	So.	St. Thomas, U.S. Virgin Islands / Habersham Central
19	Dominic Pitelli	INF	L/R	5-11	175	2	So.	Miami, Fla. / Doral Academy
21	Andrew Walters	RHP	R/R	6-4	220	3	So.	Palm Bay, Fla. / Bayside // Eastern Florida State
22	Anthony Arguelles	RHP	R/R	5-10	195	4	Jr.	Miami, Fla. / Columbus // Santa Fe College
24	Alejandro Rosario	RHP	R/R	6-1	184	2	So.	Miami, Fla. / Miami Christian
28	Ariel Garcia	INF	R/R	6-2	195	1	Fr.	Homestead, Fla. / Columbus
30	Karson Ligon	RHP	R/R	6-2	200	1	Fr.	Sarasota, Fla. / Riverview
31	Gage Ziehl	RHP	R/R	6-0	212	1	Fr.	Macedon, N.Y. / Penfield
32	Ronaldo Gallo	RHP	R/R	6-6	176	3	So.	Miami, Fla. / Miami Southridge // FGCU
34	JD Jones	С	R/R	6-0	208	1	Fr.	Boulder, Colo. / Fairview
35	Yohandy Morales	INF	R/R	6-4	208	2	So.	Miami, Fla. / Braddock
36	David Rossow	RHP	R/R	6-3	210	1	Fr.	Boca Raton, Fla. / Cadrinal Gibbons
39	Jacoby Long	OF	R/R	6-1	183	2	So.	Palm Beach Gardens, Fla. / Dwyer
44	Matt Raudelunas	LHP	L/L	6-2	208	5	R-Jr.	Madison, N.J. / Madison // St. John Fisher College
45	Edgardo Villegas	OF	L/L	5-8	185	1	Fr.	Vega Alta, Puerto Rico / Doral Acaemy
49	Alejandro Torres	RHP	R/R	6-1	238	3	So.	Miami, Fla. / Belen Jesuit / FIU
51	Renzo Gonzalez	OF/INF	L/L	5-11	198	1	Fr.	Miami, Fla. / Doral Academy
52	Jake Garland	RHP	R/R	6-5	236	3	So.	Jupiter, Fla. / Jupiter
53	Jordan Dubberly	RHP	R/R	6-1	198	5	R-Jr.	Hazlehurst, Ga. / Jefferson Davis // Georgia // St. Johns River State
55	Gaby Gutierrez	OF	R/R	5-10	212	1	Fr.	Miami, Fla. / Doral Academy
61	Carlos Perez	С	R/R	6-1	200	2	So.	Miami, Fla. / Florida Christian
99	Lorenzo Carrier	OF	R/R	6-5	218	1	Fr.	Bear, Del. / Appoquinimink

COACHING STAFF

Head Coach: 6 Gino DiMare (Fourth season, 23rd season at Miami, Miami '92) Associate Head Coach / Pitching: 33 J.D. Arteaga (20th season, Miami '97)

Assistant Coach / Recruiting Coordinator / Catchers / Hitters: 8 Norberto Lopez (Seventh season, Nova Southeastern '99)

Assistant Coach / Infielders: 47 Brandon Brewer (First season, West Florida '11)

SUPPORT STAFF

Director of Baseball Operations: Robert "GM" McDaniel (22nd season, FIU '03)
Director of Player Development: Jonathan Anderson (Third season, Duke, '07)
Strength and Conditioning Coach: H.R. Powell (Seventh season, Montclair State '13)
Athletic Trainer/Physical Therapist: Julian Rivera (Fifth season, Ithaca College '13)

Administrative Assistant: Liliana Macias (Ninth season, FIU '93) Athletic Communications: Josh White (First season, Miami '20)

PRONUNCIATION GUIDE

PLAYERS

0 Dorian Gonzalez Jr. - door-ree-un

2 CJ Kayfus - KAY-fuss 16 Henry Wallen - WALL-in

30 Karson Ligon - Lig-un

17 Rafe Schlesinger - Rhymes with Safe SLESS-injure

18 Alex McFarlane - Mick-FAR-Lin 19 Dominic Pitelli - pih-TELL-ee 22 Anthony Arguelles - Arr-GWAY-yez 28 Ariel Garcia - AIR-ee-uhl 31 Gage Ziehl - Rhymes with Rage Teal

32 Ronaldo Gallo - gah-YO

35 Yohandy Morales - Yo-AHN-dee mor-AH-less

36 David Rossow - Ros-so

44 Matt Raudelunas - RAW-de-lunas

45 Edgardo Villegas - ed-GAHR-do Vee-YAH-gas

53 Jordan Dubberly - DUBB-err-lee 61 Carlos Perez - CAR-los PEHR-ess COACHES

6 Gino DiMare - dih-MARR-ee

8 Norberto Lopez - Nor-BEAR-toe LOW-pez

33 J.D. Arteaga - are-tee-AH-guh







U

GINO DIMARE

HEAD COACH

THE HURRICANES' SKIPPER

UM Associate Head Coach 2011-2018 UM Assistant Head Coach 2008 UM Assistant Coach 1997-2007 UM Outfielder 1989-92



Gino DiMare became the ninth head baseball coach in University of Miami history, elevating to the helm of the program prior to the 2019 season.

DiMare previously served as associate head coach in charge of hitting, as well as the baseball program's recruiting coordinator. Overall, 2021 marked DiMare's 22nd year as a member of the Hurricanes baseball staff. DiMare rejoined the University of Miami baseball program after three years away from the program in 2011. Prior to his exit in 2008, DiMare served as the Canes recruiting coordinator and hitting coach over his final nine seasons. He held the title of assistant head coach during the 2008 season – a year the Canes won the Atlantic Coast Conference championship before advancing to the College World Series.

In 2021, the Hurricanes returned to the postseason for the second time under DiMare's leadership. In a year that began with a series victory at preseason No. 1 Florida, Miami finished the regular season second in the ACC Coastal and traveled to the Gainesville Regional.

Lefty Carson Palmquist was a consensus All-American and earned first-team honors from the NCBWA and Perfect Game. Palmquist headlined Miami's four All-ACC selections with a first-team pick, while catcher Adrian Del Castillo, outfielder Christian Del Castillo and infielder Anthony Vilar were picked for the second team. Palmquist and infielder Yohandy Morales were selected to the ACC All-Freshman team, while Palmquist, Morales and right-hander Alejandro Rosario earned Freshman All-America honors.

After the season, Adrian Del Castillo (2nd round, Arizona), Jake Smith (6th round, LA Angels) and Anthony Vilar (15th round, San Diego) were all selected in the MLB Draft and right-hander Daniel Federman signed a free agent contract with the Baltimore Orioles.

Miami proved to be one of the top teams in the country during a shortened 2020 season. The Canes went 12-4 and finished the season ranked as high as No. 5 by Baseball America and in the top 15 of all six major polls. A preseason pick to win the ACC Coastal, Miami went 3-0 in conference play before the COVID-19 pandemic ended the season prematurely.

The 2020 Hurricanes featured a pair of All-Americans, as standout right-handed pitchers Brian Van Belle and Chris McMahon were both selected to Collegiate Baseball's All-America Second Team.

After the season, three Hurricanes were selected in the MLB First-Year Player Draft. Sophomore right-hander Slade Cecconi was taken with the 33rd overall pick by the Arizona Diamondbacks, becoming the 29th Hurricane to be selected in the first round of an MLB Draft. McMahon, a junior right-hander, went in the second round to the Colorado Rockies and junior shortstop Freddy Zamora was taken in the second round by the Milwaukee Brewers.

With three players drafted, Miami tied Mississippi State and Texas A&M with the most selections among the top 60 picks in the 2020 MLB Draft. Van Belle and fellow right-hander Tyler Keysor signed free agent contracts following the shortened five-round MLB Draft, joining the Red Sox and Reds organizations, respectively.

Miami had an impressive first season under his tutelage, winning 41 games and returning to the NCAA postseason for the first time since 2016. The Canes earned the 46th postseason berth in program history and reached the Starkville Regional final before falling to No. 6 Mississippi State. The Hurricanes went 18-12 in ACC play in 2019, winning seven conference series and turning in their best conference record since 2016.

Four Canes were named All-ACC, as redshirt sophomore Michael Amditis, freshman Adrian Del Castillo and redshirt junior Brian Van Belle were selected to the All-ACC Second Team, while sophomore Raymond Gil was named to the All-ACC Third Team. Del Castillo was also one of 12 players picked for the 2019 ACC All-Freshman Team and earned Freshman All-America honors from Baseball America, D1 Baseball, Collegiate Baseball Newspaper and Perfect Game.

The 2019 Canes hit an ACC-best 85 home runs on the season, the most since Miami hit 106 in 2010. First baseman Alex Toral smashed a conference-leading 24 home runs on the season that ranked third in Division I and moved him into a tie with Yonder Alonso for the second-most home runs by a Hurricane in a single season.

Twelve different Hurricanes hit at least one home run in 2019, sparking an explosion of power from the Miami bats that matched the 2018 season home run total of 23 after just 15 games in 2019. The Canes' 85 homers were more than the combined team home run total of 58 from the previous two seasons (35 in 2017 and 23 in 2018).

The Hurricanes qualified for their second straight College World Series berth and 25th in program history in 2016. Under DiMare's guidance as hitting coach, five field players (Zack Collins – first round, Willie Abreu – sixth round, Brandon Lopez – 10th round, Jacob Heyward – 18th round, Johny Ruiz – 28th round) were selected in the 2016 MLB First-Year Player Draft. Collins was named a first-team All-American by several publications, and became Miami's first first-round draft pick since Yasmani Grandal in 2010 when he was selected by the Chicago White Sox with the No. 10 overall pick.

In 2015, DiMare guided the Hurricanes to the No. 1 national ranking in offense. Miami scored 547 runs over the season, which ranked first nationally at an average of 8.16 runs per game. Miami's offense, which ranked No. 7 nationally in batting average (.307) and No. 2 in on-base percentage (.417), led the way to the team's 24th College World Series appearance in program history and second straight ACC Coastal Division title.



DiMare's impact on the program was felt immediately upon his return in 2012, as the first recruiting class under his watch was ranked among the top 10 by two national publications. Miami's incoming 2012 freshman class was ranked No. 10 by Baseball America, its first top-10 ranking from BA since 2006, and No. 9 by Collegiate Baseball. One of those newcomers, third baseman David Thompson, earned Freshman All-America honors from Perfect Game following the conclusion of the 2013 season.

Previously, DiMare helped recruit and coach players such as Yonder Alonso, Ryan Braun, Jon Jay, Gaby Sanchez, Danny Valencia and Jemile Weeks – all of whom have reached the big leagues in recent years. DiMare's accomplishments on the recruiting scene during his nine years in the capacity of recruiting coordinator are as impressive as the Hurricanes' annual postseason results. His 2001 class was rated among the top five nationally and his 2003 class was ranked among the top 15 nationally.

UM's 2008 recruiting class, which was targeted primarily by DiMare, was ranked second by Collegiate Baseball and fifth by Baseball America prior to the 2007 season. That includes Braun, the 2005 ACC Player of the Year and Cesar Carrillo, the ACC's Pitcher of the Year that same season. Braun and Carrillo were also Miami's two first-round draft picks in 2005. DiMare has also kept Florida's top talent home, including 2006 first-round pick Chris Perez (Holmes Beach) and second-round pick Jay (Miami).

DiMare's offensive teams also proved to be some of the best in the history of the Hurricanes program. UMiami's offense ranked among the top 10 in school history in eight of DiMare's nine seasons as the club's hitting instructor. The 2005 team hit .321, the seventhbest team batting average in school history and the 2004 squad finished the season with a .330 batting average, which ranks fourth in school history. UM's .310 average in 2006 was only bested by five teams that were not under the guidance of DiMare, dating back 62 years.

The 1999 Hurricanes posted the third-best batting average in school history with a .333 mark, while the 2000 team finished with a .323 batting average that ranks sixth all time. Miami batted .315 in 2003 and .314 in 2002 (10th). The 2008 team that advanced to the College World Series and spent much of the season atop the national collegiate baseball polls finished the year hitting at a school eighth-best .320 average, while also ranking tied for second in home runs (106), fourth in slugging percentage (.541), eighth in total bases (1,202) and RBI (517), tied for ninth in doubles (135) and 10th in hits (711).

DiMare has long been associated with the Miami baseball program. First, he was a fan as a kid growing up in South Florida. Then, DiMare was a player for the Hurricanes following a stellar career at Miami Westminster Christian. He was a standout outfielder for the Canes from 1989-92, with a career batting average of .290. He currently ranks among UM's leaders in career games played (243), career stolen bases (93) and total sacrifices (36). In 1991, DiMare led the Hurricanes with a .353 batting average.

Following his career in Coral Gables, he was signed as a free agent by the Boston Red Sox. He played the 1992-93 seasons in the Red Sox minor league system in Winter Haven and Ft. Lauderdale. Upon returning to Miami, DiMare spent the 1996 season as an assistant coach at Westminster – the 1996 High School National Champions. DiMare then returned to UM in 1997 and was a volunteer coach for three seasons, in charge of outfielders and base running.

DiMare currently resides in Miami with his wife, Denise, and four daughters: Nicolette, Gianna, Giselle and Gina.







HOME RUN TRACKER (68)



RIVALRY WEEKEND NEWS & NOTES

RIVALRY RENEWED

- The sixth-ranked Miami Hurricanes wrap up their regular season road slate with a three-game set against rival No. 21 Florida State.
- Miami and Florida State have played 293 times, dating back to the first meeting in 1951.
- The Seminoles lead the all-time series, 157-132-4, but the two sides are tied. 75-75-1, in the last 151 showdowns and are level across. the previous 203 contests, 100-100-3.
- The series begins at 7 p.m. Friday as two of the premier lefthanded hurlers in the nation draw the start.
- Miami sends ace **Carson Palmquist** (7-3, 2.95 ERA) to the hill, while Florida State hands the ball to **Parker Messick** (6-2, 2.56 ERA).

MIAMI OUTSLUGS UCF IN MIDWEEK

- The Hurricanes won their fifth straight game, slaying the Knights, 16-10, Wednesday evening at Alex Rodriguez Park at Mark Light Field.
- Miami scored 11 runs over the first three innings, highlighted by a five-run first.
- Designated hitter **Zach Levenson** clobbered an opposite-field grand slam to ignite the Hurricanes' offensive barrage in the opening frame.
- Levenson finished with a career-high five RBI, while junior catcher **Maxwell Romero Jr.** drove in a personal-best four runs.
- First baseman CJ Kayfus, third baseman Yohandy Morales, center fielder **Jacob Burke** and second baseman **Dorian Gonzalez Jr.** all joined Levenson and Romero Jr. with multi-hit performances.
- With the victory, the Hurricanes are now 18-1 when registering double-digit runs, notching 10 or more tallies for the fourth time in the last five contests.

ONE OF THE BEST IN THE NATION

- For the fifth week in a row, the Hurricanes are a consensus top-10 team.
- Miami checks in as high as No. 5 by Collegiate Baseball, the USA Today Coaches Poll and Perfect Game, while the Hurricanes are No. 6 by Baseball America, D1 Baseball and the NCBWA and ninth.
- As of May 12, the Hurricanes are sixth in RPI, the highest ranking among ACC programs.

DON'T STOP THE ROCK

- The Miami Hurricanes are off to their best 48-game start and ACC start since 2016. In 2016, Miami qualified for the College World
- Prior to dropping the series opener to the Virginia Tech Hokies (April 14), the Hurricanes' 14-game winning streak was the program's longest in eight seasons.
- Miami is one of only two teams (No. 1 Tennessee) in the country with 10 top-25 wins.
- The Hurricanes' sweep over Virginia marks Miami's first sweep over a top-three team since 2012.

	GAME-W	INNING	HII/KB	
DATE	OPP.	PLAYER	RUNS	INNING
2/18	Towson	Carrier	3B / 1 RBI	B-6
2/19	Towson-1	Morales	2B / 1 RBI	B-3
2/19	Towson-2	Kayfus scored	d on WP	B-3
2/20	Towson	Carrier	GS / 4 RBI	B-2
2/23	FAU	Romero Jr.	SF / 1 RBI	B-3
2/26	Harvard	Romero Jr.	2B / 1 RBI	B-5
2/27	Harvard	Gonzalez Jr. s	cored on Wi	P B-1
3/4	Florida	Morales	2B / 1 RBI	B-5
3/5	FIU	Romero Jr.	HR / 3 RBI	T-7
3/12	Boston College	Pitelli	SF / 1 RBI	B-4
3/13	Boston College	Kayfus	GO/1RBI	B-4
3/18	Clemson	Villegas	2B / 2 RBI	T-4
3/19		Burke scored		T-6
3/23		Romero Jr.	SF / 1 RBI	T-7
3/25	North Carolina	Morales	HR / 3 RBI	B-6
3/26	North Carolina	Romero	2B / 2 RBI	B-7
3/27	North Carolina	Gonzalez	1B / 1 RBI	B-14
3/30	FGCU	Levenson	1B / 1 RBI	T-3
4/1	Duke	Pitelli	GS / 4 RBI	T-8
4/2	Duke	Kayfus	1B / 1 RBI	T-7
4/3	Duke	Pitelli	GS / 4 RBI	T-1
4/5	FGCU	Villegas	GO / 1 RBI	B-2
4/6	FIU	Pitelli	HR / 2 RBI	B-2
4/8	Virginia	Morales	HR / 3 RBI	B-3
4/9	Virginia	Morales	HR / 1 RBI	B-7
4/10	Virginia	Kayfus	1B / 1 RBI	B-4
4/12	FAU	Burke	1B / 1 RBI	B-8
4/15	Virginia Tech	Pitelli	2B / 3 RBI	T-5
4/19	B-CU	Morales	SF / 1 RBI	B-1
4/22	Pitt	Kayfus	1B / 1 RBI	B-10
4/23	Pitt	Burke	HR / 2 RBI	B-1
5/1	Georgia Tech	Gonzalez scor	red on E	T-2
5/6	NDSU	Morales	2B / 1 RBI	B-1
5/7	NDSU	Morales	HR / 1 RBI	B-1
5/8	NDSU	Morales	HR / 3 RBI	B-7

1B / 1 RBI

5/11 UCF

DATE	OPP.	PLAYER	RUNS	INNING
2/18	Towson	Pitelli	solo	B-2
2/18 2/19	Towson	Burke	solo solo	B-5 B-2
2/19	Towson-1 Towson-1	Gonzalez Jr. Carrier	2-R	B-2 B-6
2/19	Towson-1	Levenson	2-R 2-R	B-8
2/19	Towson-2	Morales	solo	B-5
2/20	Towson	Carrier	GS	B-2
2/20	Towson	Romero Jr.	3-R	B-3
2/23	FAU	Long	2-R	B-7
2/27	Harvard	Burke	3-R	B-1
2/27	Harvard	Kayfus	solo	B-3
2/27	Harvard	Perez	solo	B-6
3/4	Florida	Morales	2-R	B-4
3/5	FIU	Romero Jr.	3-R	T-7
3/11	Boston College	Pitelli	solo	B-2
3/11	Boston College	-	2-R	B-7
3/12	Boston College		solo	B-3
3/16	UCF	Levenson	solo	T-2
3/16	UCF	Kayfus	GS	T-9
3/19	Clemson	Burke	solo	T-2
3/20	Clemson	Morales	3-R	T-7
3/23	FAU Complian	Romero Jr.	2-R	T-9
3/25	North Carolina North Carolina		solo	B-2 B-6
3/25 3/30	FGCU	Romero Jr.	3-R 3-R	D-0 T-3
4/1	Duke	Pitelli	GS	T-8
4/1	Duke	Morales	solo	T-6
4/2	Duke	Burke	solo	T-6
4/3	Duke	Pitelli	GS	T-1
4/6	FIU	Villegas	solo	B-1
4/6	FIU	Pitelli	2-R	B-2
4/6	FIU	Villegas	3-R	B-2
4/6	FIU	Kayfus	3-R	B-4
4/8	Virginia	Romero Jr.	solo	B-2
4/8	Virginia	Morales	2-R	B-3
4/8	Virginia	Gutierrez	solo	B-5
4/9	Virginia	Burke	2-R	B-3
4/9	Virginia	Levenson	solo	B-4
4/9	Virginia	Morales	solo	B-7
4/10	Virginia	Villegas	3-R	B-3
4/13	Virginia Tech	Villegas	solo	T-5
4/13 4/15	-	Romero Jr.	solo	T-8
4/15 4/15	Virginia Tech Virginia Tech	Burke Kayfus	solo solo	T-7 T-9
4/13	Pitt	Burke	2-R	B-1
4/23	Pitt	Gonzalez	solo	B-8
4/24	Pitt	Morales	solo	B-4
4/24	Pitt	Levenson	3-R	B-9
4/30		Romero Jr.	solo	T-3
4/30		Romero Jr.	2-R	T-4
5/1	-	Wallen	solo	T-4
5/1	Georgia Tech	Romero Jr.	2-R	T-5
5/1	Georgia Tech	Garcia	3-R	T-9
5/1	Georgia Tech	Kayfus	solo	T-9
5/6	NDSU	Burke	3-R	B-2
5/6	NDSU	Pitelli	solo	B-2
5/6	NDSU	Garcia	solo	B-2
5/6	NDSU	Burke	3-R	B-4
5/6	NDSU	Garcia	solo	B-8
5/7	NDSU	Villegas	2-R	B-1
5/7	NDSU	Morales	solo	B-1
5/7 5/7	NDSU NDSU	Pitelli Gonzalez	solo 2-R	B-1
5/7 5/8	NDSU	Morales	z-R solo	B-7 B-1
5/8	NDSU	Morales	3-R	B-7
5/11	UCF	Levenson	GS	B-7 B-1
5/11	UCF	Kayfus	solo	B-3
3) 11	501	. ayius	5510	0.0

LAST 10 MATCHUPS (FSU. 7-3)

5/28/21	FSU 6, UM 3 (Charlotte)
3/21/21	FSU 12, UM 0 (Coral Gables)
3/20/21	FSU 9, UM 1 (Coral Gables)
3/19/21	FSU 13, UM 1 (Coral Gables)
4/7/19	FSU 6, UM 5 (Coral Gables)
4/6/19	FSU 0, UM 4 (Coral Gables)
4/5/19	FSU 0, UM 11 (Coral Gables)
4/29/18	UM 11, FSU 5 (Tallahassee)
4/28/18	UM 1, FSU 10 (Tallahassee)
4/27/18	UM 0, FSU 2 (Tallahassee)



U

RIVALRY WEEKEND NEWS & NOTES

CARSON CHASING 100

- Sophomore left-handed pitcher **Carson Palmquist** is one of the most highly-touted left-handed pitchers in the nation.
- The Fort Myers, Fla., native is second in the ACC with 92 strikeouts and checks in ninth with a 2.95 ERA and 64 innings pitched.
- Palmquist is eight punchouts away from becoming the first Hurricane since **Evan McKendry** in 2018 to reach 100 strikeouts in a season.
- In nine of his 12 starts, the 6-foot-3, 185-pound hurler has allowed one earned run or fewer, recording three double-digit strikeout performances along the way.
- Palmquist, who led the Hurricanes with 75 punchouts last season, was one of two freshmen among the 10 finalists for the 2021 NCBWA Stopper of the Year award after pacing the ACC and finishing third nationally with 14 saves.
- The southpaw collected first-team All-America recognition from NCBWA and Perfect Game, while he received second-team honors from Baseball America, D1Baseball and Collegiate Baseball.
- The 2021 All-ACC First Team selection went 1-1 with a 2.22 ERA and held opponents to a .143 batting average.
- In the shortened 2020 season, Palmquist made eight appearances as a reliever, finishing with a 2.31 ERA. He tallied 15 strikeouts over 11 2/3 innings.

WAY TO GO, YOYO

- Following a sensational weekend, infielder **Yohandy Morales** earned Player of the Week recognition from the Atlantic Coast Conference and *Collegiate Baseball* on May 9.
- The Miami native batted .667, going 10-for-15 with three home runs and nine RBI across the Hurricanes' sweep of North Dakota State.
- In Friday's 22-0 victory over the Bison, Morales recorded his third career four-hit game, including his second straight, becoming the first Hurricane since **George Iskenderian** in 2015 with a quartet of hits in back-to-back contests.
- Morales built on his stellar series-opening effort Saturday, tallying three knocks and three RBI, highlighted by a game-winning solo shot.
- The 6-foot-4, 208-pound slugger punctuated his impressive showing at the plate Sunday, posting his first mult-homer performance of the season, capped off by a three-run jack in the seventh inning.
- With his 10th and 11th round-trippers on Mother's Day, Morales is the first Cane since **Zack Collins** in 2015 and 2016 to smack double-digit dingers in consecutive campaigns.
- The sophomore is also the first Miami player to collect *Collegiate Baseball* recognition this season and joins fellow classmate **Dominic Pitelli** as the only Hurricanes to garner an ACC weekly honor in 2022.

2022 MIAMI HURRICANES TEAM LEADERS

OFFENSE

Average: Kayfus (.383)
Games Played: Five Tied (48)
Games Started: Five Tied (48)

At Bats: Morales (190) Runs: Morales (54) Hits: Kayfus (72) Doubles: Morales (16) Triples: Morales (3)

Home Runs: Morales (11) Runs Batted In: Burke (51) Total Bases: Morales (121)

Slugging: Morales (.637) Walks: Kayfus (32) On-Base: Kayfus (.481)

Steals: Kayfus (15)

PITCHING

ERA: Palmquist (2.95)
Wins: Palmquist (7)
Losses: Ligon/Palmquist (3)
Appearances: Ziehl (24)
Starts: Palmquist (12)
Complete Games: --- (0)
Saves: Walters (13)
Innings: Palmquist (64.0)
Hits Allowed: Rosario (64)
Runs Allowed: Rosario (39)
Earned Runs Allowed: Rosario (36)
Walks: Ligon (26)

Walks: Ligon (26)
Strikeouts: Palmquist (92)
Wild Pitches: McFarlane (9)
B/AVG: Palmquist (.231)

THE LAST TIME A HURRICANE...

Led Off Game with HR...
Back-to-Back Games with Leadoff HR...
Had Six Hits in a Game...

Five Hits...

Two Hits in One Inning... Hit Three HRs in a Game...

Hit Two HRs in a Game...

Hit Two HRs in One Inning... Hit Pinch Hit HR...

Hit Walk-off HR... Hit Inside the Park HR...

Hit Grand Slam... Hit for the Cycle...

Recorded 10 RBI in One Game...

Nine RBI... Eight RBI... Seven RBI... Six RBI...

Threw Complete Game Shutout...
Recorded Back-to-Back CG's...
Recorded CG 1-Hit S/O...
Recorded a Perfect Game...
Recorded a No-Hitter (non-PG)...

Struck Out 10 Batters...
Recorded Three-Pitch Inning...
Recorded Three Pickoffs in a Game...

Jordan Lala (4/27/2021 vs. FGCU)

Charlton Jimerson (6/09/2001, 6/11/2001)

Mark Sobolewski (3/18/2008 vs. Cornell)

Raymond Gil (5/10/2019 at Wake Forest)

CJ Kayfus (5/6/2022 vs. CJ Kayfus)

David Thompson (5/15/2015 vs. Georgia Tech)

Yohandy Morales (5/8/22 vs. North Dakota State)

Kevin Brown (3/16/1999 vs. Ohio State)

Carlos Perez (2/27/2022 vs. Harvard)

Alex Toral (3/6/2020 vs. Pittsburgh)

Paco Figueroa (5/8/2005 vs. Jacksonville)

Zach Levenson (5/11/2022 vs. UCF)


Gaby Sanchez (5/2/2003 vs. Pace)

Kevin Brown (5/27/2001 vs. Stetson) David Thompson (5/15/2015 vs. Georgia Tech) Jacob Burke (5/6/2022 vs. North Dakota State) Michael Burns (3/12/2017 vs. Georgia Tech) Alex Toral (3/23/2021 at FAU)

Jeb Bargfeldt (5/17/2018 vs. Boston College) David Gil (5/12/2000, 5/27/2000) Thomas Woodrey (5/14/2015 vs. Georgia Tech) Javi Salas (3/4/2014 vs. Villanova) Alex Fernandez (3/18/1989 vs. Maine)

Carson Palmquist (4/22/2022 vs. Pitt) Chris Hernandez (6/2/2010 vs. Florida) Brian Walker (3/16/2001 vs. East Carolina)







RIVALRY WEEKEND NEWS & NOTES

FIRE ME UP, WALT

- Closer **Andrew Walters** was among the 62 players named to the midseason watch list for the 17th Annual National Collegiate Baseball Writers Association Stopper of the Year Award, given to the top relief pitcher in NCAA Division I Baseball.
- The 6-foot-4, 220-pound right-hander is tied for second in the country and paces the ACC with 13 saves.
- The third-year sophomore holds the best ERA amongst hurlers with double-digit saves with a 0.34 mark thorugh 26 2/3 innings.
- Walters has a jaw-dropping 12.50 strikeout-to-walk-ratio, punching out 50 hitters and yielding four free passes.
- The Palm Bay, Fla., native has surrendered just eight hits, holding opponents to a .091 batting average.
- As a freshman in 2021, Walters posted a 1.46 ERA that was lowest among Miami pitchers with at least 10 appearances.
- In his career, Walters has totaled a 0.88 ERA with 86 strikeouts over 51 1/3 innings.

KAYFUS IN THE LEADOFF SPOT

- Sophomore CJ Kayfus has provided a spark at the top of the
- The Wellington, Fla., native has reached safely in all but one game this season and in 53 of the last 54 contests, dating back to last season.
- Kayfus paces Miami in average (.383), hits (72), walks (32), onbase percentage (.481), stolen bases (15) and multi-hit games (21).
- Within the ACC, the leadoff man is third in hits, tied for fifth in average, seventh in on-base percentage and eighth in stolen bases.
- As a freshman, Kayfus hit .298 with three homers and six RBI, playing in 40 games, including 10 starts.
- The 6-foot, 188-pound first baseman was named to the 2021 All Gainesville Regional team after hitting .308 in three games.

YOYO MAKES US GOGO

- Sophomore third baseman **Yohandy Morales** is one of the most prolific power hitters in the ACC.
- Morales has totaled a team-best 190 at-bats, 54 runs, 16 doubles, three triples. 11 homers, 121 total bases and a .637 slugging percentage.
- The Miami native is tied for fifth in the ACC in doubles, while checking in tied for ninth in total bases.
- In his debut campaign in 2021, he led the Hurricanes with 13 doubles, three triples, 11 home runs, 45 RBI, a .532 slugging percentage, 44 runs scored and 13-multi RBI games.
- The All-ACC Freshman Team and Collegiate Baseball Freshman All-America selection posted a .284 batting average and an .874 OPS in 2021, making 53 starts primarily at the hot corner.
- Morales was named to the All-Gainesville Regional team after leading the Hurricanes with a .444 average, a homer and two RBI.

USA TODAY COACHES POLL (5/9)

- 1) Tennessee
- 2) 3) Oregon State
- Oklahoma State
- 4) Arkansas

5) Miami

- Virginia Tech* 6)
- 7) Stanford
- 8) Louisville
- 9) Virginia*
- 10) Connecticut
- Southern Mississippi 11)
- 12) Gonzaga
- 13) Texas Tech
- 14) Notre Dame*
- 15) Louisiana State
- 16) Texas A&M
- 17) Maryland
- 18) Texas
- 19) Texas State
- 20) Auburn
- 21) Vanderbilt
- 22) Georgia
- 23) UC Santa Barbara
- 24) UCLA
- 25) Florida State*

COLLEGIATE BASEBALL TOP 25 (5/9)

- Oregon State 1)
- 2) Tennessee
- 3) Oklahoma State
- 4) Arkansas
- 5) Miami
- 6) Louisville
- 7) Virginia Tech*
- Connecticut
- 9) UC Santa Barbara
- 10) Stanford
- Texas A&M 11)
- Texas State 12)
- 13) Arizona
- 14) Ball State
- 15) UCLA
- 16) Vanderbilt
- Notre Dame* 17)
- 18) Virginia*
- 19) Louisiana State
- 20) Southern Mississippi
- 21) Auburn
- 22) Rutgers
- 23) Maryland
- 24) Grand Canyon
- 25) Georgia

HURRICANES IN THE RANKINGS

- Collegiate Baseball Top 25: #5
- Perfect Game Top 25: #5
- USA Today Coaches Poll: #5
- Baseball America Top 25: #6
- **D1 Baseball** Top 25: #6
- NCBWA Top 25: #6

BASEBALL AMERICA TOP 25 (5/9)

- 1) Oregon State
- 2) Tennessee
- 3) Oklahoma State
- 4) Virginia Tech*
- 5) Arkansas

6) Miami

- 7) Louisville
- 8) Notre Dame*
- 9) Stanford
- 10) Gonzaga
- 11) Virginia*
- 12) Texas A&M
- 13) Florida State*
- 14) Louisiana State
- 15) Texas Tech
- 16) Texas State
- Southern Mississippi 17)
- 18) Connecticut
- 19) Maryland
- 20) Texas Christian
- Auburn 21)
- 22) UCLA
- 23) UC Santa Barbara
- 24) Oklahoma
- 25) Vanderbilt

D1 BASEBALL TOP 25 (5/9)

- 1) Tennessee
- 2) Oregon State
- 3) Oklahoma State
- 4) Arkansas
- 5) Virginia Tech*

6) Miami

- Louisville 7)
- 8) Stanford
- 9) Texas Tech
- 10) Texas A&M
- 11) Gonzaga
- 12) Virginia* 13) Connecticut
- 14) Southern Mississippi
- 15) Texas State
- 16) Notre Dame*
- 17) Louisiana State
- 18) Maryland
- 19) UC Santa Barbara
- 20) Auburn
- 21) Florida State*
- 22) Texas
- 23) UCLA
- 24) Vanderbilt
- 25) Grand Canvon

* indicates 2022 opponent







^{*} indicates 2022 opponent

^{*} indicates 2022 opponent

^{*} indicates 2022 opponent

RIVALRY WEEKEND NEWS & NOTES

BAYOU BURKE

- In his first year in the orange and green, outfielder Jacob Burke has been a key cog in the middle of the order.
- The sophomore leads the club with 51 RBI, the most by a Hurricane in three years.
- On May 6 against North Dakota State, Burke became the first Cane since David Thompson in 2015 to record eight RBI in a game.
- The 6-foot-1, 208-pounder is also second in average (.348), tied for second in homers (9) and stolen bases (9), and third in hits (62) and runs (49).
- The St. Francisville, La., native was tabbed a 2021 Collegiate Baseball Freshman All-America at Southeastern Louisiana, after pacing the Southland conference with 23 stolen bases and leading the Lions with nine home runs.

STAY GOLDEN, ROOKIE

- Freshman right-hander **Karson Ligon** was among the 44 players named to the Golden Spikes Award midseason watch list, as announced by USA Baseball.
- Miami has had seven different players named to the midseason Golden Spikes Award watch list since 2008.
- Peter O'Brien (2012), Bryan Radziewski (2013) and David Thompson (2015), Zack Collins (2016), Bryan Garcia (2016) and Adrian Del Castillo (2021), preceded Ligon as midseason picks.
- Ligon has recorded a 3.48 ERA over 62 innings pitched. The 6-foot-1, 208-pound hurler has held opponents to a .245 batting against, which ranks first among ACC freshmen.

DIMARE WINS 100TH CAREER GAME

- With a 7-1 victory at FAU on March 23, **Gino DiMare** became the second-fastest head coach to reach 100 wins in Miami Hurricanes baseball history.
- The former standout outfielder and longtime assistant coach reached the triple-digit mark in 151 contests, trailing only Jim Morris' impressive 132-game pace.
 - DiMare is 122-57 in four season, including 58-34 in ACC play.

PAIR ON BRAGAN AWARD WATCH LIST

- Infielder Yohandv Morales and catcher Maxwell Romero Jr. were among the 44 players named to the Bobby Bragan Collegiate Slugger Award Watch List for the 2022 college baseball season.
- The Bobby Bragan Collegiate Slugger Award (BBCSA) presented by SR Bats is based on performance at the plate, academics and personal integrity. The 44 players on the watch list represent 18 conferences around the country, including all five power conferences.
- The BBCSA originally started out in 2017 as an honor going to the top college hitter in Texas. In 2019, the BBCSA expanded becoming a regional award covering Division I programs in Texas, Arkansas, Louisiana, New Mexico and Oklahoma, Last year's winner was Connor Norby from East Carolina University.

NCBWA TOP 25 (5/9)

- 1) Oregon State
- 2) Tennessee
- 3) Oklahoma State
- 4) Arkansas
- 5) Virginia Tech*

6) Miami

- Louisville 7)
- 8) Texas Tech
- 9) Stanford
- 10) Connecticut
- 11) Gonzaga
- Southern Mississippi 12)
- 13) Virginia*
- 14) Maryland
- Notre Dame* 15)
- 16) Texas A&M
- 17) **Texas State**
- 18) Louisiana State
- 19) Texas
- 20) UCLA
- 21) UC Santa Barbara
- 22) Auburn
- 23) Florida State*
- 24) Vanderbilt
- 25) Georgia

PERFECT GAME TOP 25 (5/9)

- Tennessee 1)
- 2) Oregon State
- 3) Virginia Tech*
- 4) Oklahoma State
- 5) Miami
- 6) Arkansas
- 7) Connecticut
- 8) Louisville
- 9) Louisiana State
- 10) Texas A&M
- Florida State* 11)
- 12) Gonzaga
- 13) Notre Dame*
- 14) Southern Mississippi
- 15) Texas Tech
- 16) Texas
- 17) Stanford
- 18) Virginia*
- 19) UC Santa Barbara
- 20) Grand Canyon
- 21) Oklahoma
- 22) Auburn
- 23) UCLA
- 24) Texas State
- 25) East Carolina

2022 ACC STANDINGS thru 5/12

Atlantic Division	1 Overall	ACC
1. Louisville	34-13-1	15-8-1
2. Notre Dame	29-10	13-8
3. Florida State	30-17	13-11
4. NC State	30-16	12-11
5. Wake Forest	34-14-1	11-12-1
6. Clemson	31-18	9-14
7. Boston College	9 19-30	5-22

Coastal Division	Overall	ACC
1. Miami	36-12	17-7
2. Virginia Tech	34-10	14-8
3. Virginia	35-12	14-10
4. Pitt	26-20	12-11
5. Georgia Tech	28-21	12-15
6. North Carolina	29-18	10-14
7. Duke	20-27	9-15

2022 ACC PRESEASON POLL

Atlantic Division

- 1. Florida State (8) 88
- 2. NC State (1) 76
- 3. Notre Dame (3) 70 4. Louisville (2) - 64
 - 5. Clemson 43
- 6. Wake Forest 35
- 7. Boston College 16

Coastal Division


- 1. Georgia Tech (8) 91
- 2. Virginia (5) 77
 - 3. Miami (1) 71
 - 4. Duke 60
- 5. North Carolina 44
- 6. Virginia Tech 25
- 7. Pittsburgh 24

Overall Champion:

Florida State







^{*} indicates 2022 opponent

^{*} indicates 2022 opponent

RIVALRY WEEKEND NEWS & NOTES

TWO CANES NAMED PRESEASON ALL-AMERICA

- The Hurricanes had two different players selected to a Preseason All-America team in advance of the 2022 season: LHP Carson Palmquist and INF Yohandy Morales.
- Palmquist is the third Hurricane to be named a unanimous preseason All-American in the last 13 years, joining **Zack Collins** and Adrian Del Castillo. Morales looks to build off his stellar Freshman campaign, where he was named a Freshman All-American by Collegiate Baseball.

FOUR CANES NAMED TO BASEBALL AMERICA 150

- Miami had four players named to Baseball America's Top 150 College Players: #21 Carson Palmquist, LHP, #75 Alejandro Rosario, RHP, #114 Yohandy Morales, IF, #119 Alex McFarlane, RHP.
 - Miami is tied for the most players on Baseball America's Top 150 College Players among ACC programs:

Miami — 4

Florida State — 4

Georgia Tech — 4

Duke - 3

Virginia — 3

- For the third consecutive year, the Hurricanes have at least four of the top 150 players in college baseball. Miami's 2021 rankings: #2 Adrian Del Castillo, C, #28 Alex Toral, IF, #95 Daniel Federman, RHP, #107 Victor Mederos, RHP, #108 Alejandro Rosario, RHP and #109 Yohandy Morales, IF.
- Baseball America's Top 150 College Players ranks the most valuable players in the country. The list is based on production, countless conversations with coaches around the country and Baseball America's expectations for the 2022 season. It is best to think of it as a watch list for Baseball America's Player of the Year award.

THE DESTINATION IS THE SAME: OMAHA

- Miami made its second straight trip to the **College World Series** in 2016, marking the program's 25th all-time trip to Omaha, Neb.
- Miami's 25 College World Series trips are the second-most of any program in the country. The Hurricanes have won 48 games in the College World Series, the **fourth-most** of any program; Miami's four national championships rank fifth-most.
- Since the NCAA began awarding national seeds prior to 1999. Miami has been among the top eight seven seasons: 1999 (#1), **2001** (#2), **2003** (#8), **2004** (#3), **2008** (#1), **2015** (#5) and **2016** (#3).

MIAMI IS #MLBU

- **Forty-one** Hurricanes have appeared in the MLB since 2000. the most among all ACC programs.
- No school in the ACC has had more players drafted than Miami, which has seen 301 players picked into the professional ranks - including three in 2021.
- Since 1991, UM has produced **196 draft picks** 20 more than the next-highest ACC total (176, Clemson).
- With 15 players taken in 1996, Miami has the **most players selected** in a **single draft** by any ACC school.

TOP ACC PROSPECTS

BASEBALL AMERICA **Top 20 for 2022**

#3 - Carson Palmquist, LHP

#8 - Alex McFarlane, RHP

Top 10 for 2023

#1 - Yohandy Morales, INF

#7 - Alejandro Rosario, RHP

Top 10 Incoming Prospects

#5 - Lorenzo Carrier, OF

Best Tools

Best Control

Carson Palmquist, LHP

D1 BASEBALL 2022

#10 - Carson Palmquist, LHP

#18 - Maxwell Romero Jr., C

#22- Alex McFarlane, RHP

#44- Andrew Walters, RHP

2023

#6 - Yohandy Morales, INF

#7 - Alejandro Rosario, RHP

#14 - Carlos Perez. C

#26 - Jacoby Long, OF

#36 - Dominic Pitelli, INF

Impact Freshman

#6 - Lorenzo Carrier, OF

#18 - Karson Ligon, RHP

#23 - Gage Ziehl, RHP

PERFECT GAME 2022

#4 - Carson Palmquist, LHP

#8 - Alex McFarlane, RHP

#16- Maxwell Romero Jr., C

#37 - Andrew Walters, RHP

2023

#9 - Yohandy Morales, INF

#10 - Alejandro Rosario, RHP

#14 - Carlos Perez, C

#18 - Dominic Pitelli, INF

#5 - Lorenzo Carrier, OF

#15 - Karson Ligon, RHP

#19 - Gage Ziehl, RHP

D1 BASEBALL POSITION RANKINGS

Catcher

#15 - Maxwell Romero Jr.

#30 - Carlos Perez

First Baseman

#28 - CJ Kayfus

Third Baseman

#10 - Yohandy Morales

Outfielders

#100 - Lorenzo Carrier

#129 - Jacoby Long

#143 - Jacob Burke

Starting Pitchers

#9 - Carson Palmquist

#36 - Alejandro Rosario

#90 - Alex McFarlane

Relief Pitchers

#21 - Andrew Walters

TOP TRANSFERS RANKINGS

BASEBALL AMERICA

#26 - Maxwell Romero Jr., C

#74 - Jacob Burke, IF

D1 BASEBALL

#4 - Maxwell Romero Jr., C

#75 - Jacob Burke, UTL

TOP FRESHMEN RANKINGS

PERFECT GAME

#12 - Lorenzo Carrier, OF

#71 - Karson Ligon, RHP

PRESEASON ALL-AMERICANS

Carson Palmquist, LHP

Baseball America, First Team Collegiate Baseball, Second Team D1 Baseball, Second Team Perfect Game, First Team NCBWA, First Team

Yohandy Morales, INF

Collegiate Baseball, Third Team







U

2022 MIAMI HURRICANES BASEBALL

PITCHER PROFILES

22 • ANTHONY ARGUELLES RHP

5-10 • 195 • JR • Miami, Fla. • Santa Fe College/Columbus

- Competitive middle-inning reliever who will be used in key spots
- Went 4-0 with 1.38 ERA and 54 K in 29 IP in 2020 at Sante Fe
- Finished 2019 with 5-1 record, 3.91 ERA and 78 K in 73.2 IP
- 2018 Miami-Dade Pitcher of the Year, 2017 led Dade in ERA

ARGUELLES CAREER STATISTICS

YEAR	ERA	W-L	APP	IΡ	Н	R	ER	BB	SO	SV	B/AVG
2021	4.34	4-1	18	18.2	19	9	9	9	16	0	.264
2022	4.50	2-0	17	18.0	18	11	9	11	27	0	.254
CAREE	R 4.42	6-1	35	36.2	37	20	18	20	43	0	.259

ARGUELLES CAREER HIGHS

Innings: 3.2, at Virginia Tech, 4/14/22)
Hits: 3, three times (last at Clemson, 3/18/22)
Runs: 3, twice (last vs UCF, 5/11/22)
Earned Runs: 3, twice (last vs UCF, 5/11/22)
Strikeouts: 4, twice (last at Virginia Tech, 4/14/22)
Walks: 2, four times (last at Clemson, 3/18/22)

ARGUELLES GAME-BY-GAME

HINHAD	(2022)
JUNIOR	(2022)

DATE	OPPO.	W-L	GS	ΙP	Н	R	ER	BB	S0	SV	NP
2/19	Towson-2			2.0	0	0	0	1	3		33
2/23	FAU			1.0	0	0	0	0	2		10
2/25	Harvard			0.1	0	- 1	0	2	1		20
3/5	Florida			1.0	1	1	1	1	2		21
3/6	Florida			0.1	- 1	0	0	0	0		8
3/11	BC			1.0	0	0	0	1	1		21
3/12	BC			0.1	0	0	0	0	0		2
	Clemson			1.0	3	3	3	2	2		38
3/27	UNC	W		2.0	0	0	0	0	2		22
4/3	@Duke			1.0	2	2	1	1	4		30
4/6	FIU			1.0	1	0	0	0	2		11
4/14	@VT			3.2	2	1	1	1	4		40
4/19	B-CU			1.0	1	0	0	0	1		10
4/22	Pitt	W		1.0	2	0	0	1	1		19
4/24	Pitt			0.0	1	0	0	0	0		4
4/30	@GT			0.1	2	0	0	0	0		12
5/11	UCF			1.0	2	3	3	1	2		29

*SOPHOMORE (2021) DATE OPPO. W-L GS IP

DUIL	OFFO.	** L	U3 IF		- 1	LIN	טט	- 30	- 31	111
2/20	@Florida		1.0	1	0	0	0	2		20
2/21	@Florida	W	1.0	2	2	2	1	0		30
2/28	Va Tech		0.1	- 1	0	0	1	1		21
3/6	@NCST	W	1.0	0	0	0	0	0		11
3/7	@NCST	W	1.1	0	0	0	1	2		21
3/13	Wake	W	1.0	- 1	0	0	0	1		22
3/21	FSU		2.0	3	1	1	2	0		37
3/26	@UVA		0.2	2	2	2	0	0		13
4/2	Duke		1.0	0	0	0	2	1		21
4/4	Duke		2.0	0	0	0	0	3		25
4/9	@Pitt		0.2	3	2	2	0	1		22
4/11	@Pitt		0.1	- 1	0	0	0	1		4
4/17	Clemson		1.0	0	0	0	0	1		12
4/23	@UNC-2		0.1	0	0	0	1	0		7
4/27	FGCU		1.0	0	0	0	1	1		16
5/8 /	App State		1.0	1	0	0	0	1		15
5/18	FAU	L	2.0	2	1	1	0	1		23
6/5	USF		1.0	2	1	1	0	0		16

53 • JORDAN DUBBERLY RHP

6-1 • 198 • R-JR • Hazlehurst, Ga. • St. Johns River State/Georgia/Jefferson Davis

- Talented right-hander who can start or pitch out of the bullpen
 Did not play in 2020 after going 8-2 with 2.36 ERA and 60 K in 2019
- Did not play in 2020 after going 8-2 with 2.36 ERA and 80 K in 2018
 Redshirted in 2018 at UGA before transferring to St. Johns River
- **DUBBERLY CAREER STATISTICS**

YEAR	ERA	W-L	APP	IP	Н	R	ER	BB	SO	SV	B/AVG
2021	5.40	1-1	12	36.2	41	25	22	11	34	1	.283
2022	6.14	2-0	16	22.0	26	16	15	10	27	0	.286
CAREE	R 5.68	3-1	28	58.2	67	41	37	21	61	1	.284

DUBBERLY CAREER HIGHS

Innings: 5.0, vs Duke, 4/4/21 Hits: 7, at Pitt, 4/11/21 Runs: 5, at UNC-2, 4/23/21

Earned Runs: 4, twice (last at UNC-2, 4/23/21) **Strikeouts:** 7, vs Duke, 4/4/21

Walks: 3, at UNC-2, 4/23/21

DUBBERLY GAME-BY-GAME

*REDS	HIRT JUN	IOR (2	2022)							
DATE	OPPO.	W-L	GS IP	Н	R	ER	BB	SO	SV	NP
2/18	Towson	W	1.0	2	1	1	1	1		25
2/27	Harvard		1.0	0	0	0	0	2		18
3/6	Florida		1.2	1	0	0	1	2		27
3/8	@FIU		1.0	1	1	1	1	0		23
3/11	BC		3.1	3	2	2	0	2		49
3/16	@UCF		1.0	2	3	3	0	2		22
	Clemson		0.1	2	1	1	0	1		15
3/27	UNC		1.2	0	0	0	1	2		30
3/30	@FGCU		1.0	0	0	0	0	1		11
4/5	FGCU	W	4.0	3	2	1	1	5		57
4/14	@VT		0.2	2	2	2	1	1		12
4/15	@VT		2.0	5	2	2	2	3		43
4/23	Pitt		1.0	1	1	1	1	2		18
4/24	Pitt		0.1	1	0	0	0	0		10
4/26	Stetson		1.0	2	1	1	1	1		31
5/7	NDSU		1.0	1	0	0	0	1		19

*REDSHIRT SOPHOMORE (2021)

DATE OPPO.	W-L	GS IP	н	R	ER	BB	SO	SV	NP
2/20 @Florida		2.1	4	3	3	2	2		41
2/28 Va Tech		1.2	2	2	2	0	1		22
3/9 FAU		1.0	2	0	0	0	1		17
3/19 FSU		4.0	3	3	3	1	2		48
3/23 @FAU		4.0	3	1	0	0	4	1	52
3/28 @UVA		* 4.2	3	2	1	0	4		53
4/4 Duke	W	* 5.0	4	1	1	2	7		77
4/11 @Pitt		* 3.2	7	4	4	1	4		67
4/17 Clemson		* 4.0	4	2	2	1	6		83
4/23 @UNC-2	L	* 4.1	5	5	4	3	1		71
5/8 App State		1.0	2	1	1	0	1		23
5/18 FAU		1.0	2	1	1	1	1		23

32 • RONALDO GALLO

6-6 • 176 • SO • Miami, Fla. • FGCU/Miami Southridge

- · Tall, athletic RHP with collegiate experience
- Appeared as both starter and reliever in two years at FGCU
- Posted 1-1 mark with 4.15 ERA and 16 strikeouts in 2020
- Three-time all-district at Southridge and also played basketball

GALLO CAREER STATISTICS

YEAR	ERA	W-L	APP	IΡ	Н	R	ER	BB	SO.	SV	B/AVG
2022	3.00	2-0	18	27.0	14	9	9	12	31	0	.157
CADEE	D 7 00	2-0	10	27.0	1/	a	a	12	71	٥	157

GALLO CAREER HIGHS

Innings: 3.0, vs Pitt, 4/24/22 Hits: 3, vs. Stetson, 4/26/22 Runs: 3 vs. UNC, 3/25/22 Earned Runs: 3 vs. UNC, 3/25/22

Strikeouts: 4, three times (last vs NDSU, 5/7/22)

Walks: 4, vs Florida, 3/6/22

GALLO GAME-BY-GAME SOPHOMORE (2022)

DATE	OPPO.	W-L	GS	ΙP	Н	R	ER	BB	S0	SV	NP
2/20	Towson			1.0	0	0	0	0	1		14
2/25	Harvard			1.1	1	0	0	0	4		22
3/6	Florida			1.1	0	1	1	4	1		40
3/11	BC			1.0	0	0	0	0	2		14
	Clemson			1.2	2	1	1	2	3		39
3/25	UNC			1.2	1	3	3	2	2		33
3/27	UNC			1.0	0	0	0	0	1		11
3/30	@FGCU			1.1	2	2	2	0	0		23
4/5	FGCU			1.0	0	0	0	0	0		12
4/9	Virginia	W		0.2	0	0	0	0	1		9
4/10	Virginia			1.2	2	0	0	1	1		25
4/12	FAU			1.0	1	0	0	0	1		15
4/15	@VT			2.1	2	2	2	1	3		42
4/24	Pitt			3.0	0	0	0	1	4		39
4/26	Stetson			1.1	3	0	0	0	0		25
4/30	@GT			1.2	0	0	0	1	0		17
5/7	NDSH			2 0	Λ	Λ	Λ	Λ	1		27

10 · JP GATES

LHP

- 6-2 233 JR Brooksville, Fla. Nature Coast
- Late-inning power lefty in Miami's bullpen
- Missed majority of 2021 season due to Tommy John surgery
- Two-way player with a powerful lefty bat that can play 1B & DH
- 2018 Perfect Game All-American
- Posted 1.05 ERA, nine wins, six CG, 135 K over 14 starts (80 IP)
- Threw a perfect game in HS in which all 15 outs were strikeouts

GATES CAREER PITCHING STATISTICS

YEAR	ERA	W-L	APP	IΡ	Н	R	ER	BB	SO	SV	B/AVG
2019	5.82	1-1	20	17.0	19	13	11	18	18	0	.292
2020	0.82	1-0	9	11.0	2	1	1	1	13	0	.056
2021	81.00	0-0	2	0.1	1	4	3	3	0	0	.333
2022	6.75	1-0	14	9.1	9	8	7	7	6	0	.265
CAREE	R 5.26	3-1	45	37.2	31	26	22	29	37	0	.225

GATES CAREER HIGHS

Innings: 3.0, at UCF, 3/11/20 Hits: 4, vs FGCU, 4/9/19

Runs: 3, four times (last at Clemson, 3/18/22)

Earned Runs: 3, three times (last at Clemson, 3/18/22)
Strikeouts: 4, at UCF, 3/11/20

Walks: 5, at Pitt, 3/30/19

GATES GAME-BY-GAME

JUNIOR (2022)								
DATE OPPO. W-L	GS	IP	Н	R	ER	BB	SO	SV
2/20 Towson		1.0	0	0	0	0	1	
2/27 Harvard	(0.2	0	0	0	1	2	
3/5 Florida		1.0	1	1	1	2	0	
3/13 BC		1.0	0	0	0	1	1	
3/18@Clemson	(0.0	1	3	3	2	0	
3/30 @FGCU	(0.2	1	0	0	0	0	
1/7 @Duko		1 0	Λ	Λ	Λ	Λ	Λ	

17

24 22

RHP

13 14 11 4/9 4/12 Virginia 0 13 0 2 1 W 0.1 0 6 10 22 FAU 0 4/24 Pitt 0.1 4/26 Stetson 4/30 5/1 @GT @GT 0.2 0 0 5/8 NDSU 01 8

*SOPHOMORE (2021)

DATE OPPO.	W-L	GS	ΙP	Н	R	ER	BB	SO	SV	NP
2/21@Florida			0.1	1	2	1	1	0		24
2/28 Va Tech			0.0	0	2	2	2	0		14

SOPHOMORE (2020)

DATE	OPPO.	W-L	GS	IP	Н	R	ER	BB	SO	SV	NP
2/14	Rutgers			0.1	0	0	0	0	1		4
2/191	Cent State			1.0	0	0	0	0	1		8
2/21	Florida			2.0	0	0	0	0	2		26
2/22	Florida			0.2	0	0	0	0	1		8
3/1	Towson			0.2	1	0	0	0	0		16
3/4	@FAU			0.1	0	0	0	1	0		10
3/6	Pitt	W		1.0	0	0	0	0	1		9
3/7	Pitt			2.0	0	0	0	0	3		28
3/11	@UCF			3.0	1	1	1	0	4		30

FRESHMAN (2019)

DATE OPPO.	W-L	GS	ΙP	Н	R	ER	BB	SO	SV	NP
2/16 Rutgers			1.0	1	0	0	0	3		18
2/23@Florida	L		0.0	2	3	3	2	0		19
3/1 UMBC			1.0	0	0	0	0	2		10
3/6App State			1.0	0	0	0	0	0		15
3/8 Ga Tech			1.0	0	0	0	2	1		24
3/9 Ga Tech			0.2	1	0	0	1	1		18
3/13Jackson St			1.0	1	0	0	0	1		11
3/15 @UNC			0.1	0	0	0	1	0		9
3/17 @UNC			2.1	2	3	2	3	1		38
3/22NC State			1.1	1	0	0	0	0		13
3/27 @FAU			0.1	1	0	0	0	0		8
3/30 @Pitt			1.0	0	1	1	5	1		41
4/9 FGCU			0.2	4	3	3	1	1		38
4/16 FGCU			1.0	0	0	0	0	2		12
4/19@Louisville	W		1.0	0	0	0	0	2		15
4/24 FIU			1.0	3	1	0	0	2		22
4/26 VT			0.1	0	0	0	0	1		10
4/28 VT			0.2	0	0	0	0	0		5
5/5 Bethune			1.0	1	0	0	1	0		17
5/8 UCF			0.1	2	2	2	1	0		19

18 • ALEX MCFARLANE

6-4 • 215 • So • St Thomas, USVI • Habersham Central

- · Tall athlete with electric arm and a wipeout slider
- Drafted in 25th round by St. Louis Cardinals in 2019
- Struck out 69 batters in lone season at Habersham Central
- · Hit .479 with 33 runs scored as senior at Habersham

MCFARLANE CAREER STATISTICS

YEAR	ERA	W-L	APP	IP	Н	R	ER	BB	SO	SV	B/AV0
2020	5.25	2-2	6	12.0	13	7	7	9	14	0	.265
2021	4.50	2-1	16	34.0	30	19	17	15	38	0	.238
2022	4.32	3-1	20	33.1	30	17	16	18	45	0	.238

CAREER 4.54 7-4 42 79.1 73 43 40 42 97 0 .243

MCFARLANE CAREER HIGHS

Innings: 5.0, three times (last vs BC, 3/13/22)
Hits: 8, vs Georgia Tech, 5/14/21
Runs: 7, vs Georgia Tech, 5/14/21
Earned Runs: 7, vs Georgia Tech, 5/14/21
Strikeoute: 6, buice alet vs BC, 3/13/22)

Strikeouts: 6, twice (last vs BC, 3/13/22) Walks: 5, vs App State, 5/7/21







PLAYER PROFILES

MCFARLANE GAME-BY-GAME													
SOPHOMORE (2022) DATE OPPO. W-L GS IP H R ER BB SO SV NP													
DATE OPPO. W-L GS IP H R ER BB SO S 2/20 Towson W * 5.0 2 1 0 1 6													
2/20 Towson 2/25 Harvard	vv		2.0	2	0	0	0	2		76 35			
3/4 Florida			0.1	0	2	2	2	1		35 15			
3/6 Florida			0.1	1	2	2	1	i		16			
3/8 @FIU		*	4.0	3	2	2	2	3		60			
3/13 BC	W	*	5.0	5	2	2	2	6		74			
3/20@Clemson		48											
3/25 UNC	_		2.1 1.0	6 2	5 0	0	2	3		22			
3/27 UNC			1.1	0	0	0	1	1		21			
4/1 @Duke			0.2	1	0	0	1	1		16			
4/5 FGCU			1.0	0	0	0	0	2		9			
4/8 Virginia			0.2	0	0	0	2	0		23			
4/16 @VT	W		1.2	0	0	0	1	3		27			
4/19 B-CU			1.0	1	0	0	0	3		17			
4/22 Pitt			0.2	1	0	0	0	0		6			
4/24 Pitt			1.1	0	0	0	1	3		31			
4/26 Stetson			1.0	3	2	2	0	3		25			
4/30 @GT			1.0	1	0	0	0	1		13			
5/1 @GT			1.1	1	1	1	1	2		24			
5/8 NDSU			1.1	1	0	0	1	1		18			
*FRESHMAN (20	021)												
	W-L	GS	IP	Н	R	ER	BB	SO	SV	NP			
3/5 @NCST			1.1	0	0	0	1	2		48			
3/7 @NCST			0.1	1	1	1	1	0		9			
3/12 Wake			2.0	1	0	0	0	3		29			
3/20 FSU			3.1	7	3	2	1	4		59			
3/31 @FIU			1.0	1	1	1	1	2		22			
4/7 FIU	W		2.0	2	2	2	0	4		34			
4/10 @Pitt			2.0	1	1	1	1	1		32			
4/16 Clemson			2.0	1	0	0	0	1		24			
4/23 @UNC-1			3.0	0	0	0	1	5		39			
4/27 FGCU	147		1.0	0	0	0	1	1		15			
5/1 @BC	W		5.0 4.2	2	0	0	0 5	5 5		59			
5/7App State			2.1	8	1 7	1 7	0	-		87 53			
5/14 Ga Tech 5/18 FAU	L	*	2.0	1	0	0	1	0		34			
5/22@Louisville			0.1	0	1	1	1	1		12			
6/5 USF			1.2	2	2	1	1	2		33			
			1.2	_	_			_		JJ			
FRESHMAN (20					_				~,	ND.			
DATE OPPO.	W-L	GS	<u>IP</u> 2.0	H 0	R	ER 0	BB 0	SO	SV	<u>NP</u> 39			
2/15 Rutgers	W			1	0	0	2	3		39 33			
2/19 Kent St. 2/22 Florida	VV L		2.0 0.1	1	3	3	2	0		55 16			
	L				2	2	1	3					
		*											
2/26 USF			2.0	5						38 75			
2/26 USF 3/4 @FAU	L		2.0	4	2	2	0	2		35			
2/26 USF	L W	*											

44 • MATT RAUDELUNAS

6-2 • 208 • R-JR • Madison, N.J. • St. John Fisher College/Madison

- One of three left-handers in Miami's bullpen
- Working on Master of Business Administration
- Missed 2021 at St. John Fisher due to Tommy John surgery
- Recorded 2.45 ERA in shortened 2020 season

KAUD	ELUN/	15 CAF	(EEK 5								
YEAR	ERA	W-L	APP	IP	Н	R	ER	BB	SO	SV	B/AVG
2022	8.22	0-0	10	7.2	6	8	7	10	10	0	.214
CAREE	R 8.22	0-0	10	7.2	6	8	7	10	10	0	.214

RAUDELUNAS CAREER HIGHS Innings: 1.2, Pitt, 4/24/22 Hits: 2, at Clemson, 3/20/22 Runs: 3, at Clemson, 3/20/22

Earned Runs: 3, at Clemson, 3/20/22 Strikeouts: 2, twice (last vs Pitt, 4/24/22) Walks: 3, vs Pitt, 4/24/22

RAUDELLINAS GAME-BY-GAME

REDSHIR	T JUNIO	R (2022)

DATE	OPPO.	W-L	GS	ΙP	Н	R	ER	BB	S0	SV	NP
2/20	Towson			1.0	1	0	0	0	1		14
2/23	FAU			1.0	0	0	0	1	2		18
2/27	Harvard			0.2	0	0	0	2	0		20
3/5	Florida			0.1	1	2	2	0	0		9
3/6	Florida			0.1	0	1	1	2	0		9
3/20@	Clemson			0.1	2	3	3	1	0		14
4/10	Virginia			1.0	1	1	1	0	1		12
4/14	@VT			0.1	1	0	0	0	1		10
4/24	Pitt			1.2	0	1	0	3	2		36
4/26	Stetson			1.0	0	0	0	1	3		23

36 · DAVID ROSSOW

RHP

6-3 • 210 • FR • Boca Raton, Fla. • Cardinal Gibbons

- Rookie RHP who will compete for innings in the bullpen
- Went 5-4 with a 2.65 ERA and 101 K over 84.2 IP in high school
- Led Chiefs to state championship in 2019

ROSSOW CAREER STATISTICS													
YEAR	ERA	W-L	APP	IP	Н	R	ER	BB	SO	SV	B/AVG		
2022	10.80	0-0	2	1.2	2	2	2	3	1	0	.333		
CAREE	R 10.80	0-0	2	1.2	2	2	2	3	1	0	.333		

ROSSOW CAREER HIGHS Innings: 1.0, vs Towson, 2/20/22 Hits: 2, vs Boston College, 3/12/22 Runs: 2. vs Boston College, 3/12/22 Earned Runs: 2, vs Boston College, 3/12/22 Strikeouts: 1, vs Boston College, 3/12/22 Walks: 2, vs Boston College, 3/12/22

ROSSOW GAME-BY-GAME

FRESHMAN (2022)

DATE	OPPO.	W-L	GS	ΙP	Н	R	ER	BB	SO	SV	NP
2/20	Towson			1.0	0	0	0	1	0		12
3/12	BC			0.2	2	2	2	2	1		30

17 • RAFE SCHLESINGER

LHP

6-3 • 199 • FR • Holbrook, N.Y. • Sachem East

- · Hard-throwing left-handed set-up man
- 2021 Suffolk County Player of the Year, 2021 League I MVP
- Went 4-1 with a 0.70 ERA and 80 K over 40.0 IP as senior
- One of two Empire State natives on roster

											.243
CARFF	P 3 60	1-0	15	10.0	q	4	4	7	8	0	243

SCHLESINGER CAREER HIGHS

Innings: 1.2, vs FAU, 4/12/22 Hits: 2, three times (last vs UNC, 3/25/22)

Runs: 1, four times (last at Virginia Tech, 4/14/22) Earned Runs: 1, four times (last at Virginia Tech, 4/14/22)

Strikeouts: 2, vs Virginia, 4/10/22 Walks: 1, seven times (last at Virginia Tech, 4/14/22)

SCHLESINGER GAME-BY-GAME

FRESHMAN (2022)

DAIL	OPPO.	W-L	GS IP	_ н_	<u> R</u>	ER	BB	50	SV	<u> NP</u>
2/18	Towson		0.1	0	0	0	0	1		5
2/23	FAU		1.0	0	0	0	1	1		16
2/26	Harvard		1.0	0	0	0	1	0		14
3/4	Florida		0.1	2	0	0	0	1		13
3/6	Florida		0.2	0	0	0	1	0		11
3/8	@FIU		1.0	2	1	1	1	0		23
3/20@	Clemson		1.0	0	0	0	0	0		16
3/25	UNC		0.0	2	1	1	1	0		9
4/1	@Duke	W	0.1	0	0	0	0	1		9
4/2	@Duke		0.1	1	1	1	0	0		8
4/8	Virginia		0.1	0	0	0	0	0		6
4/10	Virginia		1.0	1	0	0	1	2		16
4/12	FAU		1.2	1	0	0	0	1		12
4/14	@VT		0.0	0	1	1	1	0		4
5/7	NDSU		1.0	0	0	0	0	1		13

49 • ALEJANDRO TORRES

6-1 • 238 • SO • Miami, Fla. • FIU/Belen Jesuit

- RHP who showcases heavy fastball and slider combination
- Missed 2021 at FIU due to Tommy John surgery
- Pitched 7.0 innings allowing zero runs in debut season at FIU
- Went 16-7 with a 2.23 ERA and 240 K across 160.0 IP in HS

TORRES CAREER STATISTICS

YEAR 2022											
CAREER	7.11	3-0	21	19.0	16	16	15	8	28	0	.225

TORRES CAREER HIGHS

Innings: 2.0, twice (last vs UNC, 3/27/22) Hits: 3, three times (last at GT, 4/30/22) Runs: 2, five times (last vs Stetson, 4/26/22) Earned Runs: 2, four times (last vs Stetson, 4/26/22) Strikeouts: 3, three times (last vs UCF, 5/11/22)

Walks: 2, vs Virginia, 4/10/22

TORRES GAME-BY-GAME

SOPHOMORE (2	2022)								
DATE OPPO.	W-L	GS IP	Н	R	ER	BB	SO	SV	NP
2/19 Towson-2		1.0	0	0	0	0	0		12
2/27 Harvard		0.2	1	0	0	0	2		10
3/5 Florida		0.2	1	2	2	0	2		14
3/6 Florida		0.2	0	0	0	0	1		8
3/8 @FIU	W	1.0	0	1	1	1	2		14
3/12 BC		1.0	0	0	0	1	1		16
3/16 @UCF		1.0	0	0	0	0	2		16
3/20@Clemson		0.2	3	2	2	0	0		22
3/26 UNC	W	2.0	1	1	1	1	3		34
3/27 UNC		2.0	0	0	0	0	3		22
3/30 @FGCU		1.0	0	0	0	0	0		13
4/3 @Duke		1.0	0	0	0	0	2		12
4/5 FGCU		1.0	0	0	0	0	2		15
4/9 Virginia		1.0	1	0	0	0	0		12
4/10 Virginia	W	1.1	0	1	1	2	2		29
4/12 FAU		0.0	1	2	1	0	0		12
4/14 @VT		0.0	1	2	2	1	0		12
4/24 Pitt		0.1	0	1	1	1	1		9
4/26 Stetson		1.0	3	2	2	0	2		29
4/30 @GT		0.2	3	1	1	0	1		26
5/11 UCF		1.0	1	1	1	1	3		20

21 • ANDREW WALTERS

6-4 • 220 • SO • Palm Bay, Fla. • Eastern Florida State College/Bayside

RHP

- Will be key late-inning reliever after impressive 2021 season
- Posted a 2.00 ERA and 26 K over 18 IP in 2020 at JUCO level
- Recorded a 1.57 ERA and 213 K over 125 IP in high school career
- Nephew of 2001 FB national champion DT Matt Walters
- Father, Kyle, and mother, Angela, both played college sports

WALTERS CAREER STATISTICS

YEAR	ERA	W-L	APP	IP	Н	R	ER	BB	SO.	SV	B/AVG
2021	1.46	0-0	19	24.2	19	4	4	9	36	0	.221
2022	0.34	0-0	19	26.2	8	1	1	4	50	13	.091
CADEE	D ∩ 00	0-0	70	511	27	5	5	17	96	17	155

WALTERS CAREER HIGHS

Innings: 3.0, at Boston College, 5/2/21 Hits: 3, twice (last at Boston College, 5/2/21) Runs: 1, four times (last vs USF, 6/5/21) Earned Runs: 1, four times (last vs USF, 6/5/21) Strikeouts: 7, vs FGCU, 4/14/21 Walks: 2, twice (last vs App State, 5/9/21)

WALTERS GAME-BY-GAME

SOPHOMORE (2022)

DATE OPPO. W-L	GS IP	Н	R	ER	BB	SO	SV	NP
2/18 Towson	1.2	0	0	0	0	4	1	29
2/26 Harvard	2.0	0	0	0	0	3	2	27
3/4 Florida	2.1	2	0	0	0	3	3	46
3/8 @FIU	1.0	0	0	0	0	1		14
3/13 BC	1.0	0	0	0	1	3		20
3/19@Clemson	2.0	0	0	0	0	4	4	27
3/23 @FAU	1.2	0	0	0	1	3	5	38
3/25 UNC	0.1	0	0	0	0	1	6	6
3/26 UNC	1.0	0	0	0	0	1		12
4/1 @Duke	1.0	0	0	0	0	2	7	12
4/2 @Duke	1.2	1	0	0	0	3	8	29
4/5 FGCU	1.0	0	0	0	0	3	9	11
4/8 Virginia	1.0	0	0	0	0	1		15
4/9 Virginia	1.0	2	0	0	0	2	10	22
4/12 FAU	1.0	0	0	0	0	3	11	14
4/16 @VT	2.0	0	0	0	1	4	12	32
4/22 Pitt	2.0	2	1	1	1	6		34
5/1 @GT	1.0	1	0	0	0	2		21
5/8 NDSH	2.0	Λ	Λ	Λ	Λ	1	17	26

*FRESHMAN (2021) DATE OPPO. W-L GS IP H R

RHP

GS								
<u> </u>	IP	Н	R	ER	BB	SO	SV	NP
	1.0	1	0	0	2	1		33
	1.0	2	0	0	0	1		17
	0.2	0	0	0	0	2		9
	1.0	0	0	0	0	1		11
	2.0	0	0	0	1	3		33
*	2.0	1	0	0	0	2		26
	1.1	2	0	0	0	1		13
	2.2	1	1	1	1	7		39
	2.0	1	0	0	0	2		27
	1.0	3	1	1	1	1		22
	1.0	0	0	0	0	1		12
	3.0	3	1	1	1	5		46
	1.0	0	0	0	2	2		27
	1.2	1	0	0	0	4		26
	1.1	1	0	0	0	2		20
	1.0	1	0	0	0	1		19
	0.2	1	0	0	0	0		14
	0.0	1	1	1	1	0		9
	0.1	0	0	0	0	0		4
		1.0 0.2 1.0 2.0 2.0 1.1 2.2 2.0 1.0 3.0 1.0 1.1 1.1 1.0 0.2	1.0 1 1.0 2 0.2 0 1.0 0 2.0 1 1.1 2 2.2 1 1.0 3 1.0 0 3.0 3 1.0 0 1.1 1 1.1 1 1.0 1 0.0 1	1.0 1 0 0 1.0 2 0 0 0.2 0 0 0 0.2 1 0 0 0 1.1 1 0 0 0 0 0 0 0 0 0 0 0 0 0	1.0 1 0 0 0 1.0 2 0 0 0 0 0 0 0 0 0 0 0 0 0 0 0 0 0 0	1.0 1 0 0 2 1.0 2 0 0 0 0.2 0 0 0 0 1.0 0 0 0 0 1.0 0 0 0 0 1.1 2 0 0 0 1.1 2 0 0 0 1.1 2 0 0 0 1.1 2 0 0 0 1.1 2 0 0 0 1.1 2 0 0 0 1.1 2 1 1 1 1.0 0 0 0 0 2.1 1 1 1 1.0 0 0 0 0 2.1 1 1 0 0 1.1 1 0 0 0 1.1 1 0 0 0 1.1 1 0 0 0 1.1 1 0 0 0 1.1 1 0 0 0 1.1 1 0 0 0 0.2 1 0 0 0 0.0 1 1 1 1	1.0 1 0 0 2 1 1.0 2 0 0 0 1 0.2 0 0 0 0 1 0.2 0 0 0 0 1 2.0 0 0 0 0 1 2.0 0 0 0 0 1 2.0 1 0 0 0 0 1 2.0 1 0 0 0 0 1 2.0 1 0 0 0 0 1 2.2 1 1 1 1 7 2.0 1 0 0 0 0 2 1.0 3 1 1 1 1 1.0 0 0 0 0 0 1 3.0 3 1 1 1 1 1.0 0 0 0 0 2 1.1 1 0 0 0 0 2 1.1 1 0 0 0 0 2 1.1 1 0 0 0 0 1 1.1 1 0 0 0 0 1 0.0 1 1 1 1 0 0	1.0 1 0 0 2 1 1.0 2 0 0 0 1 0.2 0 0 0 0 2 1.0 0 0 0 0 1 2.0 0 0 0 0 1 2.0 0 0 0 1 3 2.0 1 0 0 0 0 1 2.2 1 1 1 7 2.0 1 0 0 0 0 2 1.1 2 0 0 0 0 1 2.2 1 1 1 1 7 2.0 1 0 0 0 2 1.0 3 1 1 1 1 1.0 0 0 0 0 1 3.0 3 1 1 1 1 1.0 0 0 0 0 2 1.1 1 0 0 0 0 2 1.1 1 1 0 0 0 2 1.1 1 1 0 0 0 2 1.1 1 1 1 0 0 0 0 1.1 1 1 1 0 0 0.0 1 1 1 1 0





PLAYER PROFILES

31 • GAGE ZIEHL

RHP

6-0 • 212 • FR • Macedon, N.Y. • Penfield

- Hard-throwing right-handed set-up man
- Selected in 11th round of 2021 MLB Draft by Chicago Cubs
- 2021 Section V Class AA Player of the Year
- Recorded 0.88 ERA and 202 strikeouts in 120 career innings

ZIEHL CAREER STATISTICS

YEAR	ERA	W-L	APP	IP	Н	R	ER	BB	SO	SV	B/AVG
2022	3.46	1-1	24	26.0	18	13	10	14	37	0	.186
CAREE	R 3.46	1-1	24	26.0	18	13	10	14	37	0	.186

ZIEHL CAREER HIGHS

nings: 3.0, vs. Boston College, 3/13/22 Hits: 3. at Virginia Tech. 4/16/22 Runs: 5, vs Harvard, 2/25/22 Earned Runs: 4, at Virginia Tech, 4/16/22

Strikeouts: 3, three times (last at FAU, 3/23/22)
Walks: 3, twice (last vs Florida, 3/4/22)

ZIEHL GAME-BY-GAME

FRESHMAN (2022)

DATE	OPPO.	W-L	GS	ΙP	Н	R	ER	BB	SO	SV	NP
2/18	Towson			1.0	1	1	0	1	3		31
2/23	FAU			1.0	0	0	0	0	2		11
2/25	Harvard	L		1.1	2	5	3	3	3		38
2/26	Harvard			0.2	0	0	0	0	1		15
3/4	Florida			1.0	0	0	0	3	1		32
3/8	@FIU			1.0	1	0	0	0	1		9
3/12	BC			1.0	0	0	0	0	2		16
3/13	BC			2.0	0	0	0	0	2		21
	Clemson			1.2	1	0	0	0	1		34
3/23	@FAU			1.1	1	0	0	1	3		29
3/25	UNC			1.0	2	0	0	0	2		17
3/26	UNC			1.0	0	0	0	0	1		9
3/27	UNC			1.0	2	0	0	1	0		22
4/1	@Duke			1.0	0	0	0	0	0		8
4/2	@Duke			1.0	2	2	2	2	1		24
4/5	FGCU			1.0	0	0	0	0	1		11
4/8	Virginia			1.0	0	0	0	0	0		9
4/9	Virginia			1.0	0	0	0	0	2		13
4/16	@VT			1.0	3	4	4	1	1		24
4/22	Pitt			1.0	0	0	0	0	1		10
4/29	@GT			1.0	1	1	1	1	1		18
4/29	@GT			1.0	1	1	1	1	1		18
5/1	@GT			1.1	1	0	0	1	2		24
5/11	UCF			1.0	1	0	0	0	2		19

HITTER PROFILES

7 • JACOB BURKE

OF

OF

INF

6-1 • 208 • SO • St. Francisville, La. • SE Louisiana/University

- Five-tool transfer outfielder expected to make immediate impact
- 2021 Collegiate Baseball Freshman All-America
- Paced Southland with 23 SB and led Lions with nine HR in 2021
- Batted .313 in 16 games in shortened 2020 season
- Two-time All-State selection in both baseball and football

BURKE CAREER STATISTICS

YEAR	AVG	GP-GS	AB	R	Н	2B	3B	HR	RBI	SB-A
2022	.348	48-48	178	49	62	10	2	9	51	9-10
CARFER	348	48-48	178	49	62	10	2	q	51	9-10

BURKE CAREER HIGHS

At Bats: 6. Pitt. 4/23/22

Runs: 3, four times (last vs NDSU, 5/6/22)

Hits: 4, vs NDSU, 5/6/22 HR: 2, vs NDSU, 5/6/22 RBI: 8. vs NDSU, 5/6/22

99 • LORENZO CARRIER

- 6-5 218 FR Bear, Del. Appoquinimink Highly-touted freshman who had hardest exit velo on team in fall
- Ranked No. 6 freshman in ACC by D1 Baseball
- Two-time Delaware Gatorade Player of the Year
- Hit .535 with four home runs and 40 RBI as a senior

CARRI	ER CA	REER ST	ATIST	TICS						
YEAR	AVG	GP-GS	AB	R	Н	2B	3B	HR	RBI	SB-A
2022	.250	15-13	36	10	9	2	1	2	9	0-0
CAREE	R .250	15-13	36	10	9	2	1	2	9	0-0

CARRIER CAREER HIGHS

At Bats: 4, three times (last vs Boston College, 3/12/22) Runs: 2, three times (last vs Boston College, 3/12/22) Hits: 2, four times (last vs Boston College, 3/12/22) HR: 1, twice (last vs Towson, 2/20/22)

RBI: 5, vs Towson, 2/20/22

28 • ARIEL GARCIA

6-2 • 195 • FR • Homestead, Fla. • Columbus

- Utility infielder with power right-handed bat
- Two-time All-District and 2021 7A-15 Player of the Year as senior
- Batted .327 with 10 HR and 23 RBI in 2021

GARCIA CAREER STATISTICS

YEAR	AVG	GP-GS	AB	R	Н	2B	3B	HR	RBI	SB-A
2022	.316	21-8	38	9	12	0	0	3	8	0-0
CADEED	316	21_8	7.0	a	12	Λ	٥	7	Q	0-0

GARCIA CAREER HIGHS

At Bats: 6, vs NDSU, 5/6/22 Runs: 3. vs NDSU. 5/7/22 Hits: 3, vs NDSU, 5/6/22 HR: 2, vs NDSU, 5/7/22 RBI: 4. vs NDSU, 5/6/22

0 • DORIAN GONZALEZ JR.

5-9 • 188 • FR • Miami, Fla. • Belen Jesuit

- Smooth-hitter with versatility to play three infield positions
- Four-time All-District, batting over .300 in every season
- Also played football at Belen Jesuit
- Dad played baseball at Miami from 1994-96

GONZALEZ JR. CAREER STATISTICS

YEAR	AVG	GP-GS	AB	R	Н	2B	3B	HR	RBI	SB-A
2022	.276	33-32	116	29	32	7	0	2	16	1-3
CAREER	.276	33-32	116	29	32	7	0	2	16	1-3

GONZALEZ JR. CAREER HIGHS

At Bats: 6, vs UNC, 3/27/22 Runs: 3, vs. Boston College, 3/12/22 Hits: 3, three (last vs UCF, 5/11/22) HR: 1, twice (last vs UNC, 3/25/22) RBI: 3. vs Towson-1, 2/19/22

51 • RENZO GONZALEZ

OF/INF

INF

5-11 • 198 • FR • Miami, Fla. • Doral Academy

- · HS two-way player who will see time at either OF and/or 1B
- One of four Doral Academy alums on roster
- 2021 Miami-Dade 5A-7A Player of the Year after hitting .425
- Spent first three seasons at Alonso HS in Tampa
- Cousin played baseball at William Carey University

GONZALEZ CAREER STATISTICS

YEAR	AVG	GP-GS	AB	R	н	2B	3B	HR	KBI	SR-A
2022	.260	30-9	50	12	13	2	1	2	7	1-1
CAREER	.260	30-9	50	12	13	2	1	2	7	1-1

GONZALEZ CAREER HIGHS

At Bats: 5, twice (last vs NDSU, 5/7/22) Runs: 2, twice (last vs NDSU, 5/7/22) Hits: 3 twice (last vs NDSU 5/7/22) HR: 1, twice (last vs NDSU, 5/7/22) RBI: 4 vs NDSU, 5/7/22

55 • GABY GUTIERREZ

0F

5-10 • 212 • FR • Miami, Fla. • Doral Academy

- Power-hitting corner outfielder who runs very well for his size
- One of four Doral Academy alums on roster
- Played six seasons of varsity baseball at Doral
- Helped lead Doral to six district championships
- · Hit .353 with 30 HR and 108 RBI in HS Career

GUTIERREZ CAREER STATISTICS

YEAR	AVG	GP-GS	AB	R	Н	2B	3B	HR	RBI	SB-A
2022	.238	38-13	63	12	15	3	0	1	8	0-0
CAREER	.238	38-13	63	12	15	3	0	1	8	0-0

GUTIERREZ CAREER HIGHS

At Bats: 5, vs UCF, 5/11/22

Runs: 2, twice (last vs Bethune-Cookman, 4/19/22) Hits: 2, twice (last vs NDSU, 5/6/22) HR: 1, vs Virginia, 4/8/22

RBI: 2, vs NDSU, 5/6/22

34 • JD JONES

C

6-0 • 208 • FR • Boulder, Colo. • Fairview

- Toolsy catcher who will compete for playing time
- First team All-Conference and first team All-Region as a senior
- Hit .361 with seven HR and 46 RBI in HS career
- Dad played football at Mercyhurst University

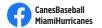
IONES CAPEED STATISTICS

YEAR	AVG	GP-GS	AB	R	Н	2B	3B	HR	RBI	SB-A
2022	.294	18-2	17	6	5	0	0	0	1	0-0
CAREE	.294	18-2	17	6	5	0	0	0	1	0-0

JONES CAREER HIGHS

At Bats: 5, vs FIU, 4/6/22 Runs: 2, twice (last vs FIU, 4/6/22) Hits: 2, vs FIU, 4/6/22

RBI: 1, vs FIU, 4/6/22







2 · CJ KAYFUS

NF

6-0 • 188 • SO • Wellington, Fla. • Palm Beach Central

- Advanced hitter and premier defender at 1B
- 2021 All-Gainesville Regional selection after hitting .308
- · Four-year varsity letterman: Named team MVP as a sophomore
- Selected as all-district first baseman in 2018-19

KAYFUS CAREER STATISTICS

YEAR	AVG	GP-GS	AB	R	Н	2B	3B	HR	RBI	SB-A
2021	.298	40-10	57	12	17	3	0	3	6	1-1
										1-1 15-18
CAREER	7.7	00.50	245	C7	00	17	1	0	Γĵ	16 10

KAYFUS CAREER HIGHS

At Bats: 6, three times (last at GT, 5/1/22) Runs: 3, three (last vs UCF, 5/11/22) Hits: 4, at FGCU, 3/30/22 Hits: 1, nine times (last vs UCF, 5/11/22) RBI: 4, twice (last vs FU, 4/6/22)

9 • ZACH LEVENSON

U٢

6-2 • 210 • FR • Oviedo, Fla. • Seminole State College of Florida/Lake Howell

- Righty power bat with collegiate experience
- · 2021 second team All-Mid-Florida Conference
- Hit .291 with a team-high 12 HR and 39 RBI at Seminole State
- · Two-time All-Conference and also played football in HS

LEVENSON CAREER STATISTICS

YEAR	AVG	GP-GS	AB	R	Н	2B	3B	HR	RBI	SB-A
		GP-GS 39-25								
CAREER	.319	39-25	94	25	30	2	2	6	21	0-0

LEVENSON CAREER HIGHS

At Bats: 5, at FGCU, 3/30/22 Runs: 3, vs NDSU, 5/6/22 Hits: 3, twice (last vs Pitt, 4/23/22) HR: 1, six times (last vs UCF, 5/11/22)

39 • JACOBY LONG

RBI: 5, vs UCF, 5/11/22

OF

6-1 • 183 • SO • Palm Beach Gardens, Fla. • Dwyer

- Oustanding athlete in the outfield with great speed
- Oustaining attriete in the outrield with great speed
 Three-year letterman at Dwyer, team captain in 2020
- 2020 Perfect Game Preseason All-American at Dwyer
- Selected to Sun Sentinel All-Palm Beach First Team in 2019
- Selected to Sun Sentinel All-Palm Beach First Team in 2019
 Name of 2010, district billion of the consent from bothing 474.
- Named 2019 district hitter of the year after batting .474

LONG CAREER STATISTICS

YEAR	AVG	GP-GS	AB	R	Н	2B	3B	HR	RBI	SB-A
2021	.333	8-0	6	3	2	0	0	0	0	1-1
2022	.262	38-6	42	10	11	1	0	1	5	SB-A 1-1 6-6
CAREER	.271	46-6	48	13	13	1	0	1	5	7-7

LONG CAREER HIGHS

At Bats: 4, twice (last vs Harvard, 2/26/22) Runs: 2, twice (last vs Boston College, 3/13/22) Hits: 1, 13 times (last vs NDSU, 5/6/22)

HR: 1, vs FAU, 2/23/22 RBI: 2, vs FAU, 2/23/22

35 • YOHANDY MORALES

6-4 • 208 • SO • Miami, Fla. • Braddock

- Five-tool 3B and enters 2022 as one of the top hitters in the ACC
- Tabbed 2021 Freshman All-America by Collegiate Baseball
- Led Miami with 13 2B, three 3B, 11 HR and 45 RBI as freshman
- 2021 All-Gainesville Regional after hitting team-best .444
- · Named 2019 Under Armour and Perfect Game All-American
- · Four-year varsity letterman, three-year captain at Braddock
- Selected to 2019 18U USA National Team
- Hit .359 with 19 2B, three 3B, eight HR and 50 RBI in HS career
- Father, Andy, was a member of Cuban National Team and NYY org

MORALES CAREER STATISTICS

YEAR	AVG	GP-GS	AB	R	Н	2B	3B	HR	RBI	SB-A	
2021	.284	53-53	211	44	60	13	3	11	45	0-1	
2022	.347	48-48	190	54	66	16	3	11	43	5-6	
CAREER	.314	101-101	401	98	126	29	6	22	88	5-7	

MORALES CAREER HIGHS

At Bats: 7, at Florida, 2/20/21 **Runs:** 5, vs NDSU, 5/6/22

Hits: 4, three times, (last vs NDSU, 5/6/22) HR: 2, twice (last vs NDSU, 5/8/22) RBI: 4, three times (last vs NDSU, 5/8/22)

61 • CARLOS PEREZ

C

INF

6-1 • 200 • SO • Miami, Fla. • Florida Christian

- · Elite defensive catcher, strong arm, excellent receiver
- Named to Miami Herald All-Dade First team in 2019
- Helped Florida Christian win consectuive district titles in 2018-19
- Hit .327 with 16 2B, three 3B, four HR and 50 RBI in HS

PEREZ CAREER STATISTICS

YEAR	AVG	GP-GS	AB	R	Н	2B	3B	HR	RBI	SB-A	
2021	.222	19-12	45	8	10	4	1	1	6	0-0	
2022	.179	19-9	39	3	7	2	0	1	5	0-0	
CAREER	.202	38-21	84	11	17	6	1	2	11	0-0	

PEREZ CAREER HIGHS

At Bats: 5, vs Boston College, 3/11/22 Runs: 2, three times (last vs App State, 5/8/21) Hits: 2, twice (last vs FIU, 3/8/22) HR: 1, twice (last vs Harvard, 2/27/22)

RBI: 2, at North Carolina, 4/25/21

19 • DOMINIC PITELLI INF

5-11 • 175 • SO • Miami, Fla. • Doral Academy

- One of the top defensive shortstops in the nation
- Four-year letterman at Doral, served as team captain in 2020
 Lod Doral to four district titles, two regional titles and a state rupper up
- Led Doral to four district titles, two regional titles and a state runner-up.
 Hit .290 with three 2B. a 3B. a HR and seven RBI in 2020

PITELLI CAREER STATISTICS

YEAR	AVG	GP-GS	AB	R	Н	2B	3B	HR	RBI	SB-A
2021	.219	52-50	169	23	37	5	0	4	14	4-7
2022	.276	48-48	181	31	50	8	0	8	42	9-13
CAREER	.249	100-98	350	54	87	13	0	12	56	13-20

PITELLI CAREER HIGHS

At Bats: 7, at FIU, 3/31/21

Runs: 2, 10 times (last vs FIU, 4/6/22) Hits: 4, twice (last vs FIU, 4/6/22) HR: 1, 12 times (last vs NDSU, 5/7/22) RBI: 5, at Duke, 4/3/22

4 • MAXWELL ROMERO JR.

6-1 • 218 • JR • Miramar, Fla. • Vanderbilt/Pembroke Pines Charter

- Power lefty bat with College World Series experience
- Ranked No. 4 impact transfer in country by D1 Baseball
- · Hit .300 with four home runs and 14 RBI in 21 games at Vandy
- Selected in the 38th Round of 2019 MLB Draft by Cincinnati
- Four-time all-district, hitting .300 in all four seasons
- Father played baseball at Florida Memorial

ROMERO JR. CAREER STATISTICS

YEAR	AVG	GP-GS	AB	R	Н	2B	3B	HR	RBI	SB-A
2022	.281	48-48	178	36	50	13	0	9	49	0-0
CAREER	.281	48-48	178	36	50	13	0	9	49	0-0

ROMERO JR. CAREER HIGHS

At Bats: 5, eight times (last vs UCF, 5/11/22) **Runs:** 4, vs NDSU, 5/6/22 **Hits:** 3, three (last vs UCF, 5/11/22)

HR: 2, vs Georgia Tech, 4/30/22 RBI: 4, vs UCF, 5/11/22

13 • MIKE ROSARIO

OF

6-1 • 209 • JR • Newberry, Fla. • St. Johns River State/Buchholz

U 20 70 UD DDI

- Versatile athlete that can play corner OF and 1B
- Missed most of 2021 recovering from off-season surgery
- Hit .295 with seven homers, 22 RBI and seven SB in 2020
- Had 4.64 ERA and 23 K over 21.1 inningsin 2020
- Cousin of MLB shortstop Amed Rosario

ROSARIO CAREER STATISTICS

ILAK	AVG	UF-U3	AD	n.	- 11	20	30	nr	KDI	JD-M
2021	.000	2-0	2	0	0	0	0	0	0	0-0
2022	.231	33-21	78	14	18	2	1	0	4	1-1
CADEED	225	35_21	80	1//	10	2	1	Λ	1	1.1

ROSARIO CAREER HIGHS

At Bats: 4, six times (last at Georgia Tech, 5/1/22)
Runs: 2, twice (last at Georgia Tech, 5/1/22)
Hits: 2, twice (last at Georgia Tech, 5/1/22)
RBI: 1, four times (last at Georgia Tech, 5/1/22)

45 • EDGARDO VILLEGAS

OF

5-8 • 185 • FR • Vega Alta, Puerto Rico • Doral Academy

- Toolsy outfielder that can play all three positions
- Spent final high school season at Doral Academy
- Attended Carlos Beltran Academy in Puerto Rico
- Lettered in baseball and track at Carlos Beltran Academy
- Uncle, José Rosado, was a two-time AL All-Star with Royals

VILLEGAS CAREER STATISTICS

YEAR	AVG	GP-GS	AB	R	Н	2B	3B	HR	RBI	SB-A
2022	.279	46-41	154	36	43	12	0	6	30	3-3
CAREER	279	46-41	154	36	43	12	0	6	30	3-3

VILLEGAS CAREER HIGHS

At Bats: 5, nine times (last at Georgia Tech, 5/1/22)
Runs: 2. 14 times (last vs UCF, 5/11/22)

Hits: 4, vs UNC, 3/26/22 HR: 2, vs FIU, 4/6/22 RBI: 5. vs FIU. 4/6/22

16 • HENRY WALLEN

ΙF

6-0 • 188 • FR • Miami, Fla. • Miami Dade/South Dade


- Verstaile athlete who can play around the infield
- verstaile athlete who can play around the infield
- Hit .289 with three HR and 22 RBI in second year at Miami Dade
 Named team Rookie of the Year after hitting .348 in 2020
- Hit .438 as a senior at South Dade after two years at Southridge

WALLEN CAREER STATISTICS

YEAR	AVG	GP-GS	AB	R	Н	2B	3B	HR	RBI	SB-A
22022	.250	28-11	40	5	11	2	0	1	7	0-0
CAREER	.250	28-11	40	5	11	2	0	1	7	0-0

WALLEN CAREER HIGHS

At Bats: 4, three times (last vs Pitt, 4/24/22) Runs: 1, four times (last at GT, 5/1/22) Hits: 2, twice (last vs Pitt, 4/23/22) HR: 1, at Georgia Tech, 5/1/22 RBI: 3, vs Pitt. 4/23/22









14 CARSON PALMQUIST

LHP

SO

FORT MYERS, FLA.

6-3. 185 LB.



The Palmquist Profile

B/T: L/L

High School: Riverdale

Career Record: 9-4

Career ERA: 2.62

Palmquist Career-Highs

Innings: 7.0, at Georgia Tech, 4/29/22

Hits: 10, at Virginia Tech, 4/14/22

Runs: 10, vs Boston College, 3/11/22
Earned Runs: 9, vs Boston College, 3/11/22

Strikeouts: 12, at Duke, 4/1/22

Walks: 4, vs Boston College, 3/11/22

Palmquist Career Statistics

 YEAR
 ERA
 W-L
 APP
 IP
 H
 R
 ER BB SO
 SV B/AVG

 2020
 2.31
 1-0
 8
 11.2
 6
 4
 3
 5
 15
 0
 .146

 2021
 2.22
 1-1
 25
 44.2
 22
 11
 11
 8
 75
 14
 .143

 2022
 2.95
 7-3
 12
 64.0
 56
 24
 21
 20
 92
 0
 .231

CAREER 2.62 9-4 45 120.1 84 39 35 33 182 14 .192

The asterisk next to 2020 and 2021 season bios indicate the NCAA's decision to grant an extra year of eligibility for student-athletes in light of the COVID-19 pandemic; the student-athlete's year of eligibility did not "advance" from 2020 to 2021 due to this NCAA ruling.

2021 NCBWA All-America, First Team, RP
2021 Perfect Game All-America, First Team, RP
2021 Baseball America, Second Team, RP
2021 DI Baseball All-America, Second Team, RP
2021 Ollegiate Baseball All-America, Second Team, RP
2021 ABCA/Rawlings All-America, Third Team, RP
2021 Baseball America Freshman All-America, First Team, RP
2021 NCBWA Freshman All-America, First Team, RP
2021 Collegiate Baseball Freshman All-America, RP
2021 All-ACC, First Team, RP
2021 ACC All-Freshman Team, RP
2021 ACC All-Freshman Team, RP
2021 ACC All-Freshman Team, RP
2021 Dick Howser Trophy Seminalist
2021 NCBWA Stopper of the Year Finalist

2021 NCBWA Stopper of the Year Preseason Watch List 2021 USA Baseball Collegiate National Team

*Freshman (2021): Made 25 appearances as All-American closer for the Hurricanes...Led ACC and ranked third nationally with 14 saves...Went 1-1 with a 2.22 ERA over 44.2 innings...Struck out 75 batters while walking just eight...Held opponents to 1.43 batting average...Was one of only two freshmen among the 10 finalists for the 2021 NCBWA Stopper of the Year...Averaged 15.1 strikeouts per nine innings pitched with a 34.2-to-1 strikeout-to-walk ratio...His 14 saves tie him for 10th place in a single season in Miami history, joining former standouts Robbie Morrison (1996) and George Huguet (2001)...Opened the season with a 14.2-inning scoreless streak...Struck out four batters over three shutout innings in season debut at No. 1 Florida (Feb. 20)...Earned first career save after throwing a scoreless frame to help Miami take series at No. 1 Florida (Feb. 21)...Str -uck out a batter and earned a save after a scoreless inning vs. Virginia Tech (Feb. 27)...Earned a save after striking out three batters over two shutout innings at NC State (Mar. 6)...Picked up his fourth save of the year after fanning three batters over two soreless innings to take series at NC State (Mar. 7)...Struck out four batters over 21 shutout innings of value are nine fifth save of the year...Fanned dour batters over two shutout innings at Virginia (Mar. 28)...Earned eighth save after four strikeouts over two scoreless inning vs. Duke (Apr. 21)...Earned five over two shutout innings to earn save vs. Duke (Apr. 4)...Struck out four in two innings at 8 season after scoreless inning vs. Duke (Apr. 23)...Earned eighth save after four strikeouts over two scoreless innings vs. Duke (Apr. 23)...Fanned five over two shutout innings to earn save vs. Duke (Apr. 4)...Struck out four in two innings at 8 season after scoreless inning vs. Duke (Apr. 23)...Fanned three batters over two innings at Boston College (May 1) to pick up 10th save of the season...Filed season-high six strikeouts over two innings vs. App State (May 7), earning 1th save after 1.2 shutou

*True Freshman (2020): Made eight appearances as a reliever out of the Miami bullpen in shortened 2020 college baseball season...Went 1-0 with a 2.31 ERA...Struck out 15 batters while walking five over 11.2 innings pitched...Held opponents to a .146 batting average...Made Miami debut vs. No. 2 Florida (Feb. 23), striking out a career-high five batters over three hitless, shutout innings...Earned first career win after tossing two scoreless innings vs. USF (Feb. 26)...Tossed a scoreless inning in sweep-clinching win over Towson (Mar. 1)...Threw two shutout innings in win over Pitt (Mar. 8)...Struck out two batters in one inning at No. 12 UCF (Mar. 11).

High School: Four-year varsity starter at Riverdale High School, where he was named team captain and led team to regionals in his senior campaign...Did not allow an earned run in his junior and senior years with 106 strikeouts in his senior season... Earned two varsity letters as a basketball player, averaging 10 points and six rebounds per game.


Personal: Parents are Cindy and Chris Palmquist...Has one brother. Cody...Intends to major in criminal justice.

2022 Game by Game	2021 Game by Game	2020 Game by Game
DATE OPPO. W-L GS IP H R ER BB SO SV NP	DATE OPPO. W-L GS IP H R ER BB SO SV NP	DATE OPPO. W-L GS IP H R ER BB SO SV NP
2/19 Towson-1 W * 5.0 1 1 1 3 7 79	2/20 @Florida 3.0 1 0 0 1 4 42	2/23 Florida 3.0 0 0 0 1 5 37
2/26 Harvard W * 5.1 4 1 1 0 9 90	2/21 @Florida 1.0 0 0 0 0 1 12	2/26 USF W 2.0 1 0 0 1 1 37
3/4 Florida W * 5.0 3 0 0 3 6 91	2/27 Va. Tech 1.0 1 0 0 0 1 2 7	2/28 Towson 0.2 1 1 0 0 1 13
3/11 BC L * 3.2 9 10 9 4 2 87	3/6 @NCST 2.0 0 0 0 1 3 3 35	3/1 Towson 1.0 0 0 0 0 8
3/18@Clemson W * 6.1 3 0 0 2 11 107	3/7 @NCST 2.0 1 0 0 0 3 4 22	3/4 @FAU 1.1 0 2 2 2 3 28
3/25 UNC W * 5.0 6 1 1 2 9 94	3/13 Wake 2.1 0 0 0 0 4 5 34	3/6 Pitt 0.2 0 0 0 1 11
4/1 @Duke * 6.0 3 1 1 1 12 91	3/21 FSU 2.0 0 0 0 4 27	3/7 Pitt 2.0 2 0 0 0 2 31
4/8 Virginia W * 6.0 2 2 0 3 8 102	3/26 @UVA 2.1 3 2 2 1 6 6 56	3/11 @UCF 1.0 2 1 1 0 2 18
4/14 @VT L * 3.1 10 6 6 1 6 73	3/28 @UVA 1.0 0 0 0 1 7 8	
4/22 Pitt * 5.1 6 0 0 1 11 97	4/2 Duke 2.0 0 0 0 4 8 27	A
4/29 @GT L * 7.0 5 2 2 0 5 87	4/4 Duke 2.0 1 0 0 0 5 9 26	* indicates game started; others are relief appearances
5/6 NDSU W * 6.0 4 0 0 0 6 74	4/11 @Pitt 2.0 1 1 1 0 4 29	
	4/18 Clemson W 3.0 3 1 1 2 6 57	
* in disable access about all abbeen one well of accessors	4/23 UNC-2 1.0 0 0 0 1 14	
* indicates game started; others are relief appearances	4/25 UNC 1.2 0 0 0 0 2 20	
	5/1 @BC 2.0 2 1 1 0 3 10 28 5/7 App. St. 2.0 3 1 1 0 6 11 37	
	5/7 App. St. 2.0 3 1 1 0 6 11 37 5/15 Ga. Tech 1.0 0 0 0 2 11	
	5/16 Ga. Tech 2.0 0 0 0 1 3 12 30	
	5/10 da. lech 2.0 0 0 0 1 3 12 30 5/20 @Louisville 2.0 1 0 0 0 5 29	
	5/20 @Louisville 2.0 1 0 0 0 2 13 24	
	5/27 Duke L 1.1 1 1 0 1 19	
	5/28 FSU 1.0 1 1 1 0 2 20	
	6/4 S. Alabama 2.0 0 0 0 1 1 14 26	
	6/6 S. Alabama 1.1 2 3 3 1 2 23	
	* indicates game started; others are relief appearances	





30 KARSON LIGON FR RHP SARASOTA, FLA. 6-1, 208 LB.



The Ligon Profile **B/T:** R/R

High School: Riverview

Career Record: 6-3

Career ERA: 3.48

Ligon Career-Highs

Innings: 8.0, vs Pitt, 4/23/22

Hits: 9, at Virginia Tech, 4/15/22

Runs: 9, at Virginia Tech, 4/15/22

Earned Runs: 8, at Virginia Tech, 4/15/22

Strikeouts: 8, three times **Walks**: 5, at Duke, 4/2/22

Ligon Career Statistics

 YEAR
 ERA
 W-L
 APP
 IP
 H
 R
 ER BB SO
 SV B/AVG

 2022
 3.48
 6-3
 12
 62.0
 58 30
 24 26 58
 0
 .245

 CAREER
 3.48
 6-3
 12
 62.0
 58 30 24 26 58
 0
 .245

High School: Three-year letterman at Riverview High School, serving as captain in 2020-21...Went 6-2 with a 1.93 ERA and 61 strikeouts over 57.2 innings pitched as a senior...Tossed 98-pitch no-hitter with 12 strikeouts in final year with Rams.

Personal: Son of Jeff and Page Ligon...Has one older brother, Kendall...Intends to major in accounting.

2022 Game by Game													
DATE OPPO.	W-L	GS	IP	н	R	ER	ВВ	so	sv	NP			
2/19 Towson-1			3.0	3	1	1	0	2		44			
2/23 FAU	W		5.0	2	-1	1	2	8		76			
3/5 Florida	L		7.0	3	3	1	0	8		94			
3/12 BC	W		6.0	4	1	1	1	7		96			
3/19@Clemson	W		5.1	3	-1	0	4	3		93			
3/26 UNC			5.0	8	2	2	2	6		97			
4/2 @Duke	W		6.0	4	0	0	5	5		99			
4/9 Virginia			4.1	4	4	4	2	4		78			
4/15 @VT	L		3.2	9	9	8	2	4		84			
4/23 Pitt	W		8.0	4	1	1	2	8		98			
4/30 @GT	L		3.2	7	6	5	4	1		81			
5/7 NDSU	W		5.0	7	1	0	2	3		81			

* indicates game started; others are relief appearances







24 ALEJANDRO ROSARIO SO RHP MIAMI, FLA. 6-1, 184 LB.



The Rosario Profile

B/T: R/R

High School: Miami Christian

Career Record: 8-6
Career ERA: 6.00

Rosario Career-Highs

Innings: 7.0, vs Wake Forest, 3/12/21

Hits: 12, at Boston College, 4/30/21

Runs: 8, twice

Earned Runs: 7, three times **Strikeouts:** 9 vs Clemson 4/16/21

Walks: 5, vs Virginia, 4/10/22

Rosario Career Statistics

 YEAR
 ERA
 W-L
 APP
 IP
 H
 R
 ER BB SO
 SV B/AVG

 2021
 5.21
 6-4
 15
 65.2 75 44 38 28 55
 0
 .283

 2022
 7.15
 2-2
 11
 45.1 64 39 36 20 37
 0
 .339

 CAREER 6.00
 8-6
 26
 111.0 139 83 74 48 92
 0
 .306

2021 Perfect Game Freshman All-America, Second Team, SP 2021 All-Gainesville Regional, SP ACC Pitcher of the Week (3/15/21)

Freshman (2021): Made 15 appearances, including 11 starts, as a right-handed pitcher for the Hurricanes...Became first true freshman to start a game on the mound on opening weekend since Bryan Radziewski in 2011...Went 6-4 with a 5.21 ERA over 65.2 innings pitched...Six wins tied for most on team...Struck out 55 batters while walking 28 and helping opponents to a .283 average...Allowed just two earned runs over 4.0 innings in Miami debut at preseason No. 1 Florida (Feb. 20)...Struck out seven over seven shutout innings vs. Virginia Tech (Feb. 27) to earn first collegiate win...Struck out five in five innings at NC State (Mar. 6)...Shutout Wake Forest for 7.0 innings, allowing just one hit and striking out seven to earn second win (Mar. 12)...Held Virginia to two runs over 6.0 innings to pick up third win (Mar. 26)...Struck out a season-high nine batters over six innings in win over Clemson (Apr. 16)...Earned a win after striking out three over 2.1 innings of scoreless relief vs. App State (May 7)...Struck out four while holding Louisville to one run over 4.2 innings (May 20)...Fanned two batters over two scoreless innings of relief vs. Florida State in ACC tournament (May 28)...Had five strikeouts over 6.1 shutout innings in NCAA tournament debut vs. South Alabama (June 4), earning sixth win and a spot on the Gainesville All-Regional team.

High School: Named a 2019 Under Armour and Perfect Game All-American...Selected to 2019 18U USA National Team...Member of the 2019 17U National team development Program...Part of the 2017 USA Baseball 15U National Team that was named co-champions of the COPABE Pan American 'AA' Championships...Helped Miami Christian capture back-to-back state championships in 2018-19...Went 13-3 with a 1.67 ERA and 165 strikeouts over 142.2 innings in a four-year varsity career... In his junior season, had a 6-0 record with a 0.81 ERA and 42 strikeouts in 43.1 innings pitched...As a sophomore, went 3-1 with a 2.35 ERA and 68 strikeouts over 50.2 innings...Was 4-0 with a 2.10 ERA and 43 strikeouts over 40 innings pitched as a freshman in 2017.

Personal: Son of Patricia Ferrando...Has two siblings: brother, Michael Rosario, and sister, Michaelle Mancebo...Has not declared a major.

			<u> 2022</u>	Gan	ne by	Gam	<u>e</u>			
DATE OPPO.	W-L	GS	IP	н	R	ER	ВВ	so	SV	NP
2/18 Towson		*	5.0	6	6	5	- 1	5		81
2/25 Harvard		*	4.0	8	5	5	0	3		59
3/16 at UCF	L		2.0	4	6	4	1	2		42
3/20 @Clemso	n		3.1	6	6	6	2	2		57
3/27 UNC		*	5.0	5	2	2	- 1	8		81
4/3 @Duke	W	*	6.0	5	1	1	2	2		93
4/10 Virginia		*	4.0	7	3	3	5	2		85
4/16 @VT		*	4.1	4	1	1	3	1		82
4/24 Pitt	L	*	2.0	5	6	6	2	4		59
5/1 @GT	W	*	5.0	7	1	1	1	6		89
5/8 NDSU		*	4.2	7	2	2	2	2		73

^{*} indicates game started; others are relief appearances


2/20@Florida * 4.0 6 5 2 2 4 2/27 Va. Tech W * 7.0 3 0 0 1 7 3/6 @NCST * 5.0 5 3 3 2 5 3/12 Wake W * 7.0 1 0 0 2 7 3/19 FSU L * 1.1 7 8 7 2 0				2	Game	e by	Gam	<u> 2021</u>				
2/27 Va. Tech W * 7.0 3 0 0 1 7 3/6 @NCST * 5.0 5 3 3 2 5 3/12 Wake W * 7.0 1 0 0 2 7 3/19 FSU L * 1.1 7 8 7 2 0	SV NP	SV	SO	BB	ER	R	Н	IP	GS	W-L	OPPO.	DATE
3/6 @NCST	75		4	2	2	5	6	4.0	*		@Florida	2/20
3/12 Wake W * 7.0 1 0 0 2 7 3/19 FSU L * 1.1 7 8 7 2 0	88		7	- 1	0		3	7.0	*	W	Va. Tech	2/27
3/19 FSU L * 1.1 7 8 7 2 0	93		5	2	3	3	5	5.0	*		@NCST	3/6
	99		7	2	0	0	-1	7.0	*	W	Wake	3/12
	45		0	2	7	8	7	1.1	*	L	FSU	3/19
3/26 @UVA W * 6.0 8 2 2 2 0	97		0	2	2	2	8	6.0	*	W	@UVA	3/26
4/11 @Pitt L 1.2 6 7 7 1 1	36		1	1	7	7	6	1.2		L	@Pitt	4/11
4/16 Clemson W * 6.0 6 3 2 2 9	92		9		2	3	6	6.0	*	W	Clemson	4/16 (
4/23 @UNC-1 L * 5.0 9 4 4 3 2	88		2	3	4	4	9	5.0	*	L	@UNC-1	4/23
4/30 @BC L * 3.2 12 8 7 2 5	84		5	2	7	8	12	3.2	*	L	@BC	4/30
5/7 App St. W 2.1 1 0 0 0 3	26		3	0	0	0	-1	2.1		W	App St.	5/7
5/14 Ga Tech 3.2 5 3 3 4 1	82		- 1	4	3	3	5	3.2			Ga Tech	5/14
5/20 @Louisville * 4.2 2 1 1 2 4	76		4	2	1	1	2	4.2	*	lle	@Louisvil	5/20
5/28 FSU 2.0 0 0 1 2	27			- 1	0	0	0	2.0			FSU	5/28
6/9 S. Alabama W * 6.1 4 0 0 2 5	90		5	2	0	0	4	6.1	*	a W	. Alabama	6/9 S

^{*} indicates game started; others are relief appearances





52 JAKE GARLAND SO RHP JUPITER, FLA. 6-5, 236 LB.



The Garland Profile B/T: R/R High School: Jupiter Career Record: 13-6

Career ERA: 4.49

Innings: 8.0, vs FIU, 4/6/21 Hits: 10, vs UCF, 5/11/22 Runs: 8, at FAU, 3/23/21 Earned Runs: 7, at BC, 5/2/21

Garland Career-Highs

Garland Career Statistics W-L APP IP H R ER BB SO SV B/AVG YEAR **ERA** 2020 1.93 1-0 9.1 7 2 2 5 12 .212 6 68.0 75 47 43 14 38 .286 2021 5.69 16 2022 3.51 6-2 12 59.0 58 30 23 10 50 0 .258 **CAREER** 4.49 13-6 34 136.114079 68 29 100 1 .269

Strikeouts: 8, twice (last at FGCU, 3/30/22) **Walks:** 3, twice (last vs FAU, 4/12/22)

The asterisk next to 2020 and 2021 season bios indicate the NCAA's decision to grant an extra year of eligibility for student-athletes in light of the COVID-19 pandemic; the student-athlete's year of eligibility did not "advance" from 2020 to 2021 due to this NCAA ruling.

*Freshman (2021): Made 16 appearances, including a team-high 13 starts, as right-handed pitcher...Went 6-4 with a 5.69 ERA over a team-high 68.0 innings pitched... Struck out 38 batters while walking 14 and holing opponents to a .286 batting average...Fanned two batters over 3.2 innings at preseason No. 1 Florida (Feb. 19)... Struck out five batters over three scoreless innings vs. Virginia Tech (Feb. 26)...Allowed just one run over 6.0 innings to earn victory vs. FAU (Mar. 9)...Held FGCU to one run over a season-high 7.0 innings to earn victory (Mar. 17)...Tossed six scoreless innings to win at FIU (Mar. 31)...Had six strikeouts while holding Clemson to one run over six innings (Apr. 18)...Held North Carolina to one run over six innings to earn fifth win of the season (Apr. 25)...Allowed two runs (one earned) in rain-shortened 2.0-inning start vs. App State (May 9)...Held Louisville to one run over 5.0 innings to pick up sixth win (May 22)...Started vs. Florida State in ACC tournament (May 28)...Made NCAA tournament debut vs. South Alabama (June 6).

*True Freshman (2020): Made six appearances out of the Miami bullpen in shortened 2020 college baseball season...Went 1-0 with a 1.93 ERA and 12 strikeouts over 9.1 innings pitched...Tossed a scoreless inning and struck out a career-high three batters in Miami debut vs. Rutgers (Feb. 16)...Fanned two batters over two scoreless innings in win over Kent State (Feb. 19)...Struck out two batters vs. No. 2 Florida (Feb. 23)...Threw career-high 2.2. shutout innings in win over USF (Feb. 26)...Struck out two batters in scoreless inning vs. Towson (Mar. 1)..Struck out two batters over two innings at FAU (Mar. 4).

High School: Two-time FHSAA all-state selection and two-time 9A player of the year...Four-year varsity starter at Jupiter High School, where he racked up a school-record 222 career strikeouts, 1.49 ERA and a 1.13 WHIP in his career...Helped lead team to its first state championship in 2018.

Personal: Parents are Todd and Kim Garland...Has two brothers, Drew and Griffin...Intends to major in communications.

2022 Game by Game	2021 Game by Game 2020 Game by Game 2020 Game by Game				
DATE OPPO. W-L GS P H R ER BB SO SV NP	DATE OPPO. W-L GS IP H R ER BB SO SV NP	### DATE OPPO. W-L GS IP H R ER BB SO SV NP 2/16 Rutgers 1.0 0 0 0 0 3 11 2/19 Kent St. 2.0 1 0 0 0 2 2 30 2/23 Florida 0.2 2 1 1 0 2 2 32 2/26 USF 2.2 1 0 0 2 2 42 3/1 Towson W 1.0 1 0 0 2 1 27 3/4 @FAU 2.0 2 1 1 1 2 44 * indicates game started; others are relief appearances			









2022 Miami Hurricanes Baseball Overall Statistics for Miami (FL) (as of May 11, 2022) (All games Sorted by Batting avg)



Record: 36-12 Home: 26-6 Away: 10-6 ACC: 17-7

Player	avg	gp-gs	ab	r	h	2b	3b	hr	rbi	tb	slg%	bb	hp	so :	gdp	ob%	sf	sh	sb-att	ро	а	е	fld%
2 CJ Kayfus	.383	48-48	188	51	72	10	1	6	46	102	.543	32	7	28	1	.481	4	0	15-18	339	18	2	.994
7 Jacob Burke	.348	48-48	178	49	62	10	2	9	51	103	.579	18	9	38	3	.428	3	0	9-10	82	3	1	.988
35 Yohandy Morales	.347	48-48	190	54	66	16	3	11	43	121	.637	31	2	41	1	.438	3	0	5-6	26	62	6	.936
4 Maxwell Romero, Jr.	.281	48-48	178	36	50	13	0	9	49	90	.506	28	3	54	4	.382	3	0	0-0	390	12	9	.978
45 Edgardo Villegas	.279	46-41	154	36	43	12	0	6	30	73	.474	27	9	42	3	.414	1	1	3-3	63	0	3	.955
19 Dominic Pitelli	.276	48-48	181	31	50	8	0	8	42	82	.453	21	3	42	2	.356	3	0	9-13	70	133	9	.958
9 Zach Levenson	.319	39-25	94	25	30	2	2	6	21	54	.574	11	6	24	2	.423	0	0	0-0	9	0	1	.900
28 Ariel Garcia	.316	21-8	38	9	12	0	0	3	8	21	.553	5	0	13	1	.386	1	0	0-0	9	12	0	1.000
34 JD Jones	.294	18-2	17	6	5	0	0	0	1	5	.294	3	0	4	0	.400	0	0	0-0	45	2	0	1.000
0 Dorian Gonzalez, Jr.	.276	33-32	116	29	32	7	0	2	16	45	.388	18	2	19	2	.380	1	0	1-3	47	82	4	.970
39 Jacoby Long	.262	38-6	42	10	11	1	0	1	5	15	.357	4	1	9	1	.333	1	0	6-6	25	1	0	1.000
51 Renzo Gonzalez	.260	30-9	50	12	13	2	1	2	7	23	.460	7	2	17	3	.373	0	2	1-1	31	3	3	.919
16 Henry Wallen	.250	28-11	40	5	10	2	0	1	7	15	.375	11	5	15	0	.448	2	0	0-0	16	28	2	.957
99 Lorenzo Carrier	.250	15-13	36	10	9	2	1	2	9	19	.528	9	1	12	1	.413	0	0	0-0	11	0	1	.917
55 Gaby Gutierrez	.238	38-14	63	12	15	3	0	1	8	21	.333	12	0	20	1	.360	0	2	0-0	21	1	0	1.000
13 Mike Rosario	.231	33-21	78	14	18	2	1	0	4	22	.282	14	2	26	0	.362	0	0	1-1	18	4	2	.917
61 Carlos Perez	.179	19-9	39	3	7	2	0	1	5	12	.308	5	0	11	0	.261	2	0	0-0	76	5	0	1.000
10 JP Gates	.000	2-1	5	0	0	0	0	0	0	0	.000	1	0	1	0	.167	0	0	0-0	1	0	0	1.000
Totals	.299	48	1687	392	505	92	11	68	352	823	.488	257	52	416	25	.403	24	5	50-61	1296	431	51	.971
Opponents	.240	48	1634	230	392	56	9	49	209	613	.375	182	43	510	26	.330	10	17	17-29	1238	423	58	.966

LOB - Team (395), Opp (361). DPs turned - Team (35), Opp (31). CI - Team (1), Romero, M 1. IBB - Team (7), Morales, Y 5, Pitelli, D. 1, Burke, J 1, Opp (3). Picked off - Villegas, E 3, Rosario, M 1, Kayfus, C 1, Levenson, Z 1.

(All games Sorted by Earned run avg)

Player	era	w-l	app gs	сg	sho	sv	ip	h	r	er	bb	so	2b	3b	hr l	b/avg	wp	hp	bk s	sfa s	sha
14 Carson Palmquist	2.95	7-3	12 12	0	0/1	0	64.0	56	24	21	20	92	10	1	11	.231	0	6	0	0	1
30 Karson Ligon	3.48	6-3	12 11	0	0/0	0	62.0	58	30	24	26	58	7	1	7	.245	4	6	0	2	2
52 Jake Garland	3.51	6-2	12 11	0	0/3	1	59.0	58	30	23	10	50	8	1	1	.258	2	6	0	3	3
21 Andrew Walters	0.34	0-0	19 0	0	0/0	13	26.2	8	1	1	4	50	3	0	1	.091	2	2	0	0	0
32 Ronaldo Gallo	3.00	2-0	18 0	0	0/0	0	27.0	14	9	9	12	31	2	2	2	.157	1	1	1	1	0
31 Gage Ziehl	3.46	1-1	24 0	0	0/0	0	26.0	18	13	10	14	37	0	0	3	.186	0	3	0	0	0
17 Rafe Schlesinger	3.60	1-0	15 0	0	0/0	0	10.0	9	4	4	7	8	2	0	0	.243	1	0	0	0	1
18 Alex McFarlane	4.32	3-1	20 4	0	0/1	0	33.1	30	17	16	18	45	3	0	3	.238	9	1	1	1	2
22 Anthony Arguelles	4.50	2-0	17 0	0	0/1	0	18.0	18	11	9	11	27	3	0	3	.254	4	1	0	1	0
53 Jordan Dubberly	6.14	2-0	16 1	0	0/1	0	22.0	26	16	15	10	27	6	1	4	.286	2	3	0	1	0
10 JP Gates	6.75	1-0	14 0	0	0/1	0	9.1	9	8	7	7	6	0	0	2	.265	1	3	0	0	0
49 Alejandro Torres	7.11	3-0	21 0	0	0/1	0	19.0	16	16	15	8	28	4	1	3	.225	4	3	0	1	3
24 Alejandro Rosario	7.15	2-2	11 9	0	0/0	0	45.1	64	39	36	20	37	8	2	7	.339	2	6	2	0	4
44 Matt Raudelunas	8.22	0-0	10 0	0	0/1	0	7.2	6	8	7	10	10	0	0	2	.214	3	1	0	0	1
36 David Rossow	10.80	0-0	2 0	0	0/0	0	1.2	2	2	2	3	1	0	0	0	.333	0	1	0	0	0
40 Jamar Fairweather	18.00	0-0	2 0	0	0/0	0	1.0	0	2	2	2	3	0	0	0	.000	0	0	0	0	0
Totals	4.19	36-12	48 48	0	3/3	14	432.0	392	230	201	182	510	56	9	49	.240	35	43	4	10	17
Opponents	7.61	12-36	48 48	0	0/0	3	412.2	505	392	349	257	416	92	11	68	.299	67	52	6	24	5

PB - Team (11), Romero, M 7, Jones, J 3, Perez, C 1, Opp (23). Pickoffs - Team (6), Palmquist, C 5, Gallo, R 1, Opp (6). SBA/ATT - Romero, M (14-21), Garland, J (2-7), Gallo, R (3-4), Perez, C (0-3), Rosario, A (1-3), Ligon, K (1-2), McFarlane, A (1-2), Dubberly, J (1-2), Palmquist, C (2-2), Schlesinger (1-1), Raudelunas (0-1), Arguelles, A (1-1), Torres, A (1-1).



2022 Miami Hurricanes Baseball Conference statistics for Miami (FL) (as of May 01, 2022) (ACC games only Sorted by Batting avg)



Record: 17-7 Home: 10-2 Away: 7-5 ACC: 17-7

Player	avg	gp-gs	ab	r	h	2b	3b	hr	rbi	tb	slg%	bb	hp	so	gdp	ob%	sf	sh	sb-att	ро	а	e i	fld%
2 CJ Kayfus	.330	24-24	94	21	31	2	0	2	17	39	.415	18	3	11	1	.444	2	0	10-12	157	10	1	.994
35 Yohandy Morales	.323	24-24	96	26	31	7	1	6	21	58	.604	18	0	20	0	.426	1	0	1-1	17	30	1	.979
4 Maxwell Romero, Jr.	.281	24-24	89	18	25	7	0	5	24	47	.528	14	1	26	2	.381	1	0	0-0	205	3	3	.986
7 Jacob Burke	.261	24-24	92	21	24	3	1	5	18	44	.478	7	6	24	1	.346	2	0	4-4	47	2	0	1.000
19 Dominic Pitelli	.236	24-24	89	10	21	6	0	4	28	39	.438	10	1	25	0	.311	3	0	3-6	37	71	3	.973
45 Edgardo Villegas	.218	24-24	101	17	22	8	0	3	16	39	.386	11	3	32	2	.310	1	0	1-1	43	0	2	.956
99 Lorenzo Carrier	.500	2-1	4	3	2	0	0	0	0	2	.500	1	0	2	0	.600	0	0	0-0	0	0	0	.000
34 JD Jones	.400	8-0	5	2	2	0	0	0	0	2	.400	1	0	2	0	.500	0	0	0-0	12	0	0	1.000
9 Zach Levenson	.327	21-14	52	9	17	1	1	2	10	26	.500	6	3	14	1	.426	0	0	0-0	3	0	1	.750
51 Renzo Gonzalez	.300	17-7	30	7	9	1	0	1	3	13	.433	6	2	9	3	.447	0	2	1-1	14	1	3	.833
28 Ariel Garcia	.300	14-5	20	4	6	0	0	1	4	9	.450	4	0	7	1	.400	1	0	0-0	7	9	0	1.000
16 Henry Wallen	.276	14-8	29	3	8	2	0	1	5	13	.448	4	2	11	0	.389	1	0	0-0	11	16	0	1.000
13 Mike Rosario	.273	17-14	44	10	12	2	1	0	2	16	.364	8	1	12	0	.396	0	0	1-1	11	4	2	.882
0 Dorian Gonzalez, Jr.	.244	12-12	45	12	11	4	0	1	4	18	.400	6	1	6	0	.346	0	0	1-1	15	28	2	.956
55 Gaby Gutierrez	.241	18-7	29	4	7	1	0	1	2	11	.379	5	0	8	1	.353	0	1	0-0	8	0	0	1.000
39 Jacoby Long	.214	19-1	14	6	3	0	0	0	2	3	.214	3	1	3	0	.389	0	0	4-4	8	0	0	1.000
61 Carlos Perez	.063	9-3	16	1	1	0	0	0	0	1	.063	4	0	5	0	.250	0	0	0-0	46	2	0	1.000
Totals	.273	24	849	174	232	44	4	32	156	380	.448	126	24	217	12	.378	12	3	26-31	651	202	21	.976
Opponents	.257	24	846	124	217	28	5	31	116	348	.411	109	25	260	12	.358	1	2	7-9	638	215	28	.968

LOB - Team (202), Opp (208). DPs turned - Team (16), Opp (13). IBB - Team (7), Morales, Y 5, Burke, J 1, Pitelli, D. 1, Opp (2). Picked off - Rosario, M 1, Kayfus, C 1, Villegas, E 1.

(ACC games only Sorted by Earned run avg)

Player	era	w-l	app gs	С	g sh	sv	ip	h	r	er	bb	so	2b	3b	hr	b/avg	wp	hp	bk s	fa s	sha
14 Carson Palmquist	4.01	3-3	8 8		0/	0	42.2	44	22	19	14	64	8	0	9	.259	0	5	0	0	0
30 Karson Ligon	4.50	4-2	8 8		0/	0 (42.0	43	24	21	22	37	5	1	5	.259	3	5	0	0	1
24 Alejandro Rosario	6.07	2-1	7 6		0/	0	29.2	39	20	20	16	25	3	1	4	.322	1	5	2	0	0
21 Andrew Walters	0.64	0-0	11 0		0 0/) 6	14.0	6	1	1	3	29	3	0	1	.125	2	2	0	0	0
32 Ronaldo Gallo	3.68	1-0	9 0		0/	0 (14.2	7	6	6	8	17	0	1	2	.146	0	1	0	1	0
31 Gage Ziehl	3.94	0-0	14 0		0/	0 (16.0	12	7	7	6	18	0	0	2	.200	0	1	0	0	0
18 Alex McFarlane	4.24	2-1	11 2		0/	0 (17.0	17	8	8	11	23	0	0	2	.262	5	0	1	0	1
22 Anthony Arguelles	4.35	2-0	9 0		0/	0 (10.1	12	6	5	6	14	1	0	2	.286	2	1	0	0	0
10 JP Gates	6.23	0-0	7 C		0/	0 (4.1	4	4	3	3	2	0	0	0	.250	1	1	0	0	0
49 Alejandro Torres	7.20	2-0	10 0		0/	0 (10.0	9	8	8	6	12	3	1	1	.237	1	1	0	0	0
53 Jordan Dubberly	7.71	0-0	7 C		0/	0 (9.1	14	8	8	5	11	4	1	1	.341	1	1	0	0	0
17 Rafe Schlesinger	9.00	1-0	7 C		0/	0 (3.0	4	3	3	3	3	1	0	0	.286	0	0	0	0	0
44 Matt Raudelunas	10.80	0-0	4 0		0/	0 (3.1	4	5	4	4	4	0	0	2	.308	1	1	0	0	0
36 David Rossow	27.00	0-0	1 0		0/	0 (0.2	2	2	2	2	1	0	0	0	.500	0	1	0	0	0
Totals	4.77	17-7	24 24		0 0/) 6	217.0	217	124	115	109	260	28	5	31	.257	17	25	3	1	2
Opponents	6.56	7-17	24 24		0 0/) 2	212.2	232	174	155	126	217	44	4	32	.273	26	24	1	12	3

PB - Team (6), Romero, M 4, Jones, J 2, Opp (6). Pickoffs - Team (2), Palmquist, C 2, Opp (3). SBA/ATT - Romero, M (5-6), Rosario, A (1-2), Torres, A (1-1), Raudelunas (0-1), Perez, C (0-1), Ligon, K (1-1), Arguelles, A (1-1), Palmquist, C (1-1).



2022 Miami Hurricanes Baseball Game Results for Miami (FL) (as of May 11, 2022) (All games)



Date	Opponent		Score	Inns	Overall	ACC	Pitcher of record	Attend	Time
Feb 18, 2022	TOWSON	W	10-8	9	1-0-0	0-0-0	Dubberly, J (W 1-0)	3205	3:27
Feb 19, 2022	TOWSON-1	W	11-2	9	2-0-0	0-0-0	Palmquist, C (W 1-0)	2642	2:45
Feb 19, 2022	TOWSON-2	W	13-2	9	3-0-0	0-0-0	Garland, J (W 1-0)	2677	3:37
Feb 20, 2022	TOWSON	W	11-1	9	4-0-0	0-0-0	McFarlane, A (W 1-0)	2655	2:28
Feb 23, 2022	FAU	W	9-1	9	5-0-0	0-0-0	Ligon, K (W 1-0)	2759	2:45
Feb 25, 2022	HARVARD	L	6-11	9	5-1-0	0-0-0	Ziehl, G (L 0-1)	3109	3:11
Feb 26, 2022	HARVARD	W	2-1	9	6-1-0	0-0-0	Palmquist, C (W 2-0)	3055	2:46
Feb 27, 2022	HARVARD	W	10-0	9	7-1-0	0-0-0	Garland, J (W 2-0)	2824	2:42
Mar 04, 2022	#14 FLORIDA	W	5-2	9	8-1-0	0-0-0	Palmquist, C (W 3-0)	3482	3:10
Mar 05, 2022	#14 FLORIDA	L	1-8	9	8-2-0	0-0-0	Ligon, K (L 1-1)	3419	2:38
Mar 06, 2022	#14 FLORIDA	L	3-11	9	8-3-0	0-0-0	Garland, J (L 2-1)	3356	3:33
Mar 08, 2022	at FIU	W	12-5	9	9-3-0	0-0-0	Torres, A (W 1-0)	1243	3:27
* Mar 11, 2022	BOSTON COLLEGE	L	11-12	9	9-4-0	0-1-0	Palmquist, C (L 3-1)	3010	3:53
* Mar 12, 2022	BOSTON COLLEGE	W	11-3	9	10-4-0	1-1-0	Ligon, K (W 2-1)	3007	3:18
* Mar 13, 2022	BOSTON COLLEGE	W	12-2	9	11-4-0	2-1-0	McFarlane, A (W 2-0)	3230	3:15
Mar 16, 2022	at UCF	L	5-10	9	11-5-0	2-1-0	Rosario, A (L 0-1)	3347	3:10
* Mar 18, 2022	at #15 Clemson	W	11-4	9	12-5-0	3-1-0	Palmquist, C (W 4-1)	3778	3:29
* Mar 19, 2022	at #15 Clemson	W	4-1	9	13-5-0	4-1-0	Ligon, K (W 3-1)	4404	3:10
* Mar 20, 2022	at #15 Clemson	L	5-20	9	13-6-0	4-2-0	McFarlane, A (L 2-1)	3863	3:19
Mar 23, 2022	at FAU	W	7-1	9	14-6-0	4-2-0	Garland, J (W 3-1)	1742	2:49
* Mar 25, 2022	#13 NORTH CAROLINA	W	8-5	9	15-6-0	5-2-0	Palmquist, C (W 5-1)	3172	3:35
* Mar 26, 2022	#13 NORTH CAROLINA	W	7-3	9	16-6-0	6-2-0	Torres, A (W 2-0)	3193	3:13
* Mar 27, 2022	#13 NORTH CAROLINA	W	3-2	(14)	17-6-0	7-2-0	Arguelles, A (W 1-1)	2885	4:20
Mar 30, 2022	at FGCU	W	11-7	9	18-6-0	7-2-0	Garland, J (W 4-1)	1853	3:31
* Apr 01, 2022	at Duke	W	4-1	9	19-6-0	8-2-0	Schlesinger (W 1-0)	761	2:58
* Apr 02, 2022	at Duke	W	4-3	9	20-6-0	9-2-0	Ligon, K (W 4-1)	1149	3:05
* Apr 03, 2022	at Duke	W	11-3	9	21-6-0	10-2-0	Rosario, A (W 1-1)	831	3:28
Apr 05, 2022	FGCU	W	5-2	9	22-6-0	10-2-0	Dubberly, J (W 2-0)	2573	2:39
Apr 06, 2022	FIU	W	17-1	9	23-6-0	10-2-0	Garland, J (W 5-1)	2987	2:38
* Apr 08, 2022	#3 VIRGINIA	W	6-2	9	24-6-0	11-2-0	Palmquist, C (W 6-1)	3552	2:44
* Apr 09, 2022	#3 VIRGINIA	W	5-4	9	25-6-0	12-2-0	Gallo, R (W 1-0)	3552	3:12
* Apr 10, 2022	#3 VIRGINIA	W	15-5	9	26-6-0	13-2-0	Torres, A (W 3-0)	3119	3:57
Apr 12, 2022	FAU	W	7-6	9	27-6-0	13-2-0	Gates, J (W 1-0)	3004	3:29
* Apr 14, 2022	at #21 Virginia Tech	L	5-12	9	27-7-0	13-3-0	Palmquist, C (L 6-2)	637	3:23
*Apr 15, 2022	at #21 Virginia Tech	L	2-13	9	27-8-0	13-4-0	Ligon, K (L 4-2)	3521	3:01
* Apr 16, 2022	at #21 Virginia Tech	W	8-5	9	28-8-0	14-4-0	McFarlane, A (W 3-1)	1534	3:14
Apr 19, 2022		W		9	29-8-0		Garland, J (W 6-1)	2956	
* Apr 22, 2022	PITT	W	2-1	(10)	30-8-0	15-4-0	Arguelles, A (W 2-0)	3409	3:28
* Apr 23, 2022	PITT	W	17-2	9	31-8-0	16-4-0	Ligon, K (W 5-2)	3288	2:50
* Apr 24, 2022	PITT	L	4-9	9	31-9-0	16-5-0	Rosario, A (L 1-2)	3299	3:24
Apr 26, 2022	STETSON	L	4-12	9	31-10-0	16-5-0	Garland, J (L 6-2)	2769	3:27
* Apr 29, 2022	at Georgia Tech	L	1-3	9	31-11-0	16-6-0	Palmquist, C (L 6-3)	2024	2:30
* Apr 30, 2022	at Georgia Tech	L	5-7	9	31-12-0	16-7-0	Ligon, K (L 5-3)	2489	3:21
* May 01, 2022	at Georgia Tech	W	13-2	9	32-12-0	17-7-0	Rosario, A (W 2-2)	1679	3:39
May 06, 2022	NORTH DAKOTA STATE	W	22-0	9	33-12-0	17-7-0	Palmquist, C (W 7-3)	2838	3:09
May 07, 2022	NORTH DAKOTA STATE	W	16-1	9	34-12-0	17-7-0	Ligon, K (W 6-3)	3018	3:21
May 11, 2022	NORTH DAKOTA STATE	W	6-4	9	35-12-0	17-7-0	Ziehl, G (W 1-1)	2463	2:50
May 11, 2022	UCF	W	16-10	9	36-12-0	17-7-0	Gallo, R (W 2-0)	2822	3:35



2022 Miami Hurricanes Baseball Games Summary for Miami (FL) (as of May 11, 2022) (All games)



Score by innings Miami (FL) Opponents	1 47 34	2 47 17		4 45 41	5 34 14	6 40 23	7 66 21	8 32 33	9 24 20	EX 2 0		otal 392 230
Confe Non-Confe Home o Away o Neutr Day o Night o vs Left s	overal erence games games al site games games tarte	II :	36-12 17-7 19-5 26-6 10-6 0-0 14-4 22-8					After	t t t t r 8 le	railir tie eadir railir tie eadir	ig ed ig ig ed ig	29-1 5-11 2-0 33-0 3-12 0-0 35-0 1-12 0-0
vs Right s 1-Run o 2-Run o 5+Run o Extra ir	games games games	S S S	24-9 6-1 2-2 19-9 2-0					Hit 0 1 2+	hon	ne ru	ın	9-5 11-2 16-5
	utouts 2 runs	s s	3-0 2-3 7-7	}		Орј		ent 0 1		ne ru	ın	16-0 17-4 3-8
6-9 10-	9 runs F runs	s s	9-1 18-1						de 0 1 2+	erro	or	17-2 10-4 9-6
Opponent 0-2 3-1 6-2 10-	5 runs 9 runs	S S	21-0 11-1 3-3 1-8					o. mad	1	erro	or	7-3 16-9 13-0
Scored in 1st Opp. scored Score Opp. score	in 1s	t t	17-2 10-9 21-1 15-11			(ut-hit hit by Hi		one	nt	32-1 2-9 2-2
	res: 2 -1	3 1-1	4 3-2		5 3-4	6 2-		7 3-0		3 -0	9 2-0	10+ 18-1
	2	r es: 3 4-1	4 3-0	_	5 4-0	6 1-		7 1-1		3 -1	9 0-1	10+ 1-8
Record when leading a Inn. 1 2 3 W-L 16-1 21-1 28	3	4 25-0	5 26-		6 29-1	7 33		8 35-0				
	3	4 6-11	5 6-1		6 5-11	7 3-1		8 1-12				
	3	4 5-1	5 4-2		6 2-0	7 0-		8 0-0				
Current winning streak: Longest winning streak: Longest losing streak: 4	5 14											

Home attendance : 97329 (32 dates avg = 3041) Away attendance : 34855 (16 dates avg = 2178) Total attendance: 132184 (48 dates avg = 2753)



2022 Miami Hurricanes Baseball Miscellaneous Stats for Miami (FL) (as of May 11, 2022) (All games)



Multiple Hit Games	2	3	4	5+	Total
2 CJ Kayfus	17	5	1	-	23
7 Jacob Burke	13	5	1	-	19
35 Yohandy Morales	11	4	3	-	18
19 Dominic Pitelli	9	2	2	-	13
4 Maxwell Romero, Jr.	9	3	-	-	12
45 Edgardo Villegas	9	2	1	-	12
0 Dorian Gonzalez, Jr.	5	3	-	-	8
9 Zach Levenson	4	2	-	-	6
99 Lorenzo Carrier	4	-	-	-	4
28 Ariel Garcia	2	1	-	-	3
16 Henry Wallen	2	-	-	-	2
55 Gaby Gutierrez	2	-	-	-	2
13 Mike Rosario	2	-	-	-	2
51 Renzo Gonzalez	-	2	-	-	2
34 JD Jones	1	-	-	-	1
61 Carlos Perez	1	-	-	-	1
TEAM	91	29	8	0	128

Multiple RBI Games	2	3	4	5+	Total
4 Maxwell Romero, Jr.	3	9	1	-	13
7 Jacob Burke	6	2	2	1	11
19 Dominic Pitelli	4	2	4	1	11
2 CJ Kayfus	3	5	2	-	10
35 Yohandy Morales	3	5	1	-	9
45 Edgardo Villegas	3	4	-	1	8
9 Zach Levenson	1	2	-	1	4
0 Dorian Gonzalez, Jr.	2	1	-	-	3
28 Ariel Garcia	-	1	1	-	2
99 Lorenzo Carrier	-	1	-	1	2
55 Gaby Gutierrez	1	-	-	-	1
51 Renzo Gonzalez	-	-	1	-	1
39 Jacoby Long	1	-	-	-	1
16 Henry Wallen	-	1	-	-	1
TEAM	27	33	12	5	77

Hitting Streaks	Longest	Current	Reached Base Streaks Longest	Current
35 Yohandy Morales	13	6	2 CJ Kayfus 25	25
2 CJ Kayfus	12	8	4 Maxwell Romero, Jr. 23	11
19 Dominic Pitelli	12	-	35 Yohandy Morales 21	10
7 Jacob Burke	12	1	7 Jacob Burke 20	1
4 Maxwell Romero, Jr.	11	11	19 Dominic Pitelli 17	4
45 Edgardo Villegas	9	2	0 Dorian Gonzalez, Jr. 15	3
0 Dorian Gonzalez, Jr.	8	1	45 Edgardo Villegas 13	6
55 Gaby Gutierrez	5	-	16 Henry Wallen 13	-
28 Ariel Garcia	5	-	9 Zach Levenson 10	4
9 Zach Levenson	5	4	99 Lorenzo Carrier 8	3
13 Mike Rosario	4	-	55 Gaby Gutierrez 7	-
99 Lorenzo Carrier	4	-	28 Ariel Garcia 6	-
16 Henry Wallen	3	-	13 Mike Rosario 5	-
34 JD Jones	3	-	39 Jacoby Long 5	-
51 Renzo Gonzalez	3	-	61 Carlos Perez 4	2
39 Jacoby Long	3	-	34 JD Jones 4	-
61 Carlos Perez	2	1	51 Renzo Gonzalez 3	2
			10 JP Gates 1	1



2022 Miami Hurricanes Baseball Miscellaneous Stats for Miami (FL) (as of May 11, 2022) (All games)



Starting Lineup By Position (Team W-L record when starter)

PITCHER: 14 Carson Palmquist 12 (8-3) 52 Jake Garland 11 (8-3í 30 Karson Ligon 11 9 (7-2) 24 Alejandro Rosario 4 18 Alex McFarlane (3-1)53 Jordan Dubberly (1-0) CATCHER: 42 (32-10) 4 Maxwell Romero, J (2-2) (2-0) 61 Carlos Perez 34 JD Jones FIRST BASE: 2 CJ Kayfus 48 (36-12) SECOND BASE: 0 Dorian Gonzalez, J 32 (26-6) (5-6) (5-0) 16 Henry Wallen 11 28 Ariel Garcia THIRD BASE: 35 Yohandy Morales 48 (36-12) SHORTSTOP: 19 Dominic Pitelli 48 (36-12) LEFT FIELD: 38 (28-10) 45 Edgardo Villegas (5-1) (2-1) 7 Jacob Burke 6 99 Lorenzo Carrier 3 55 Gaby Gutierrez 1 (1-0)CENTER FIELD: 40 (29-11) 7 Jacob Burke 39 Jacoby Long (6-0)45 Edgardo Villegas 2 (1-1)RIGHT FIELD: 55 Gaby Gutierrez 13 (12-1)13 Mike Rosario 12 $(7-5)^{\circ}$ (6-2) 8 99 Lorenzo Carrier 8 51 Renzo Gonzalez (7-1) 4 (2-2) 9 Zach Levenson 2 7 Jacob Burke (2-0) 45 Edgardo Villegas (0-1)DESIGNATED HITTER: 9 Zach Levenson 21 (16-5)9 6 13 Mike Rosario (7-2)(̀4-2)́ 4 Maxwell Romero, J 61 Carlos Perez 5 3 2 (2-3) (3-0) (2-0) 28 Ariel Garcia 99 Lorenzo Carrier 51 Renzo Gonzalez 1 (1-0)

(1-0)

10 JP Gates

Starting Lineup By Lineup Spot (Team W-L record when starter)

LEADOFF:		
2 CJ Kayfus	47	(35-12)
7 Jacob Burke	1	`(1-0)´
2ND SPOT: 45 Edgardo Villegas	34	(26-8)
7 Jacob Burke	5	(2-3)
19 Dominic Pitelli	4	(3-1) (3-0) (1-0)
13 Mike Rosario 0 Dorian Gonzalez, J	3 1	(3-0) (1-0)
2 CJ Kayfus	1	(1-0)
3RD SPOT:		
35 Yohandy Morales	48	(36-12)
CLEANUP: 4 Maxwell Romero, J	48	(36-12)
5TH SPOT:	.0	(30 12)
7 Jacob Burke	40	(31-9)
61 Carlos Perez 0 Dorian Gonzalez, J	5 2	(2-3) (2-0)
99 Lorenzo Carrier	1	(1-0)
6TH SPOT:		, ,
0 Dorian Gonzalez, J 19 Dominic Pitelli	22 22	(16-6)
9 Zach Levenson	1	
99 Lorenzo Carrier	1	(1-0)
7 Jacob Burke	1 1	(1-0)
10 JP Gates 7TH SPOT:	T	(1-0)
9 Zach Levenson	17	(11-6)
99 Lorenzo Carrier	9	(7-2)
19 Dominic Pitelli 0 Dorian Gonzalez, J	8	(7-1) (4-0)
13 Mike Rosario	4	(3-1)
45 Edgardo Villegas 55 Gaby Gutierrez	3	(1-2)
55 Gaby Gutierrez 7 Jacob Burke	4 4 3 2 1	(2-0) (1-0)
8TH SPOT:		,
13 Mike Rosario	9 8	(4-5)
19 Dominic Pitelli	8	(6-2) (5-1)
9 Zach Levenson 16 Henry Wallen	6 6 4 3 3	(4-2)
55 Gaby Gutierrez	4	(4-0)
51 Renzo Gonzalez	3	(2-1) (3-0)
0 Dorian Gonzalez, J 28 Ariel Garcia	3	(3-0)
45 Edgardo Villegas	2	(2-0)
39 Jacoby Long	2 2 1	(2-0)
61 Carlos Perez 99 Lorenzo Carrier	1	(0-1) (1-0)
9TH SPOT:	_	(10)
55 Gaby Gutierrez	8	(7-1)
19 Dominic Pitelli 51 Renzo Gonzalez	6	(4-2) (6-0)
28 Ariel Garcia	5	(5-0)
13 Mike Rosario	5	(4-1)
16 Henry Wallen 39 Jacoby Long	5	(1-4) (4-0)
61 Carlos Perez	3	(2-1)
45 Edgardo Villegas	2	(0-2)
34 JD Jones	8 6 5 5 4 3 2 1	(2-0)
99 Lorenzo Carrier	Ļ	(0-1)



2022 Miami Hurricanes Baseball Miscellaneous Stats for Miami (FL) (as of May 11, 2022) (All games)



STARTERS SUMMARY

						Po	sitio	n							ļ	Batti	ng O	rder			
Player	GS	р	С	1 b	2b	3b	SS	lf	cf	rf	of	dh	1st	2nd	3rd	4th	5th	6th	7th	8th	9th
35 Yohandy Moral	48					48									48						
7 Jacob Burke	48							6	40	2			1	5			40	1	1		
19 Dominic Pitelli	48						48							4				22	8	8	6
2 CJ Kayfus	48			48									47	1							
4 Maxwell Romer	48		42									6				48					
45 Edgardo Villeg	41							38	2	1				34					3	2	2
0 Dorian Gonzale	32				32									1			2	22	4	3	
9 Zach Levenson	25									4		21						1	17	6	1
13 Mike Rosario	21									12		9		3					4	9	5
55 Gaby Gutierrez	14							1		13									2	4	8
99 Lorenzo Carrier	13							3		8		2					1	1	9	1	1
14 Carson Palmqu	12	12																			
16 Henry Wallen	11				11															6	5
30 Karson Ligon	11	11																			
52 Jake Garland	11	11																			
51 Renzo Gonzale	9									8		1								3	6
61 Carlos Perez	9		4									5					5			1	3
24 Alejandro Rosa	9	9																			
28 Ariel Garcia	8				5							3								3	5
39 Jacoby Long	6								6											2	4
18 Alex McFarlane	4	4																			
34 JD Jones	2		2																		2
53 Jordan Dubberl	1	1																			
10 JP Gates	1											1						1			

2022 Miami Hurricanes Baseball Team Game-by-Game for Miami (FL) (as of May 11, 2022) Batting (All games)

Feb 19 TOWSON 34 I 10 11 10 10 3 1 2 22 7 0 0 0 1 2 0 0 1 1 6 27 6 3 9 324 Feb 19 TOWSON 36 11 11 21 15 5 0 2 0 1 1 0 1 0 0 0 1 1 6 27 6 3 9 324 Feb 19 TOWSON 36 11 11 11 4 0 0 0 1 1 11 4 5 0 0 0 1 1 10 0 0 1 1 0 0 0 1 1 0 0 0 1 1 0 0 0 1 1 0 0 0 1 1 0 0 0 1 1 0 0 0 1 1 0 0 0 1 1 0 0 0 1 1 0 0 0 1 1 0 0 0 1 1 0 0 0 1 1 0 0 0 1 1 0 0 0 1 1 0 0 1 0 1 0 0 1 0 1 0 0 1 0 1 0 0 1 0	Date	Opponent	ab	r	h	rbi	2b	3b	hr	tb	bb	ibb	sb	cs	hbp s	sac	sf	gdp	k	ро	а	е	lob	avg
Feb Peb TOWNSON	Feb 18	TOWSON	34	10	11	10	3	1	2	22	7	0	0	1	2	0	0	1	6	27	6	3	9	.324
Feb 23	Feb 19	TOWSON	36	11	12	11	5	0	3	26	5	0	1	0	0	0	0	1	8	27	8	0	6	.329
Feb 25	Feb 19	TOWSON	31	13	8	10	0	0	1	11	9	0	2	0	2	0	1	0	7	27	9	2	6	.307
Feb 26	Feb 20	TOWSON	35	11	11	11	4	0	2	21	4	0	2	0	2	0	0	0	3	27	16	2	6	.309
Feb 25	Feb 23	FAU	34	9	10	8	1	0	1	14	5	0	0	0	1	0	1	0	12	27	7	0	8	.306
Feb 27	Feb 25	HARVARD	32	6	9	4	2	0	0	11	9	0	3	0	0	0	0	1	9	27	12	2	8	.302
Mar 06	Feb 26	HARVARD	29	2	6	2	2	2	0	12	6	0	0	1	1	0	0	0	10	27	8	1	10	.290
Mar 06	Feb 27	HARVARD	32	10	9	9	0	0	3	18	7	0	0	0	2	0	1	1	4	27	13	0	8	.289
Mar	Mar 04	FLORIDA	31	5	8	5	1	0	1	12	1	0	0	0	0	1	0	1	8	27	7	0	4	.286
Mar 10	Mar 05	FLORIDA	33	1	6	1	1	0	0	7	2	0	0	0	0	0	0	0	13	27	11	3	7	.275
**Mar*11 BOSTON COLLEGE 42 11 16 11 7 0 2 29 6 0 0 1 0 1 0 8 27 12 3 12 286 Mar 13 BOSTON COLLEGE 31 12 10 11 3 0 0 1 1 2 0 286 288 Mar 16 at UCF 32 5 7 5 1 0 2 0 0 0 0 0 1 11 2 0 0 0 0 0 1 11 2 0 0 0 0 1 11 2 0 0 0 0 1 11 2 0 0 0 0 1 11 2 0 0 0 0 0 0 0 0 1 1 2 0 0 0 1 1 2	Mar 06	FLORIDA	34	3	7	2	0	0	0	7	5	0	0	0	1	0	0	0	12	27	9	0	10	.269
Mar 12 BOSTON COLLEGE 34 11 9 8 4 0 1 6 6 0 1 1 3 27 8 0 9 2.86 Mar 13 BOSTON COLLEGE 31 12 0 1 1 0 0 0 0 0 0 0 1 1 1 2 0 2 0 0 0 0 0 1 11 2 0 0 0 0 0 1 11 2 0 0 0 0 0 1 1 0	Mar 08	at FIU	39	12	14	10	6	0	1	23	4	0	0	0	2	0	1	0	10	27	14	1	7	.278
Mar 13	*Mar 11	BOSTON COLLEGE	42	11	16	11	7	0	2	29	6	0	0	0	1	0	1	0	8	27	12	3	12	.287
Mar 16	*Mar 12	BOSTON COLLEGE	34	11	9	8	4	0	1	16	6	0	1	0	3	0	1	1	3	27	8	0	9	.286
Mar 18 at Clemson 34 11 10 9 2 0 0 12 9 0 1 0 0 0 1 0 0 0 1 12 2 1 1 0 0 0 1 12 2 1 1 0 0 0 1 11 2 2 2 2 1 3 6 2 7 2 0 0 0 0 1 1 1 0 0 0 1 1 1 0 0 0 1 1 1 0 0 0 1 1 1 0 0 0 0 1 1 0	*Mar 13	BOSTON COLLEGE	31	12	10	11	3	0	0	13	9	0	2	1	1	1	2	0	5	27	8	1	8	.288
Mar 19 at Clemson 34 4 9 3 0 0 1 12 2 1 1 0 2 0 0 1 11 27 6 2 7 283 Mar 23 at FAU 32 7 9 6 0 1 10 4 0 0 1 1 4 9 2.2 1 1 1 1 9 2.80 Mar 25 NORTH CAROLINA 33 7 10 6 3 0 0 13 6 0 1 0 0 0 8 7 1 0 0 0 1 0 0 0 1 0 0 0 0 0 0 0 0 0 1 0 0 0 1 1 0 0 0 1 1 0 0 0 1 1 2 0 0	Mar 16	at UCF	32	5	7	5	1	0	2	14	8	0	0	0	0	0	0	1	11	24	10	3	8	.284
Mar 20 at Clemson 33 5 7 5 0 0 1 10 4 0 0 0 1 0 0 2 5 24 10 3 6 280 Mar 23 at FAU 332 7 9 6 0 1 1 4 9 0 2 1 1 0 0 8 27 11 1 9 280 Mar 26 NORTH CAROLINA 46 3 8 3 0 0 0 8 7 1 0 0 0 1 0 0 0 1 0 0 0 0 0 0 0 0 0 0 0 0 0 1 1 0	*Mar 18	at Clemson	34	11	10	9	2	0	0	12	9	0	1	0	0	0	4	0	9	27	6	0	9	.284
Mar 23	*Mar 19	at Clemson	34	4	9	3	0	0	1	12	2	1	1	0	2	0	0	1	11	27	6	2	7	.283
Mar 25 NORTH CAROLINA 37 8 11 7 1 0 2 18 4 1 2 0 1 0 0 8 27 3 0 10 282 Mar 27 NORTH CAROLINA 46 3 8 3 0 0 13 6 0 1 0 0 1 7 27 6 0 10 22 15 42 16 0 11 11 275 Mar 30 at FGCU 40 11 17 10 3 0 0 1 11 4 0 0 1 0 2 11 0 0 0 1 4 1 0 0 0 0 1 4 2 0 0 0 0 0 0 0 0 0 0 0 0 0 0 0 0 0 0 0	*Mar 20	at Clemson	33	5	7	5	0	0	1	10	4	0	0	0	1	0	0	2	5	24	10	3	6	.280
Mar 25 NORTH CAROLINA 37 8 11 7 1 0 2 18 4 1 2 0 1 0 0 8 27 3 0 10 282 Mar 27 NORTH CAROLINA 46 3 8 3 0 0 13 6 0 1 0 0 1 7 27 6 0 10 22 15 42 16 0 11 11 275 Mar 30 at FGCU 40 11 17 10 3 0 0 1 11 4 0 0 1 0 2 11 0 0 0 1 4 1 0 0 0 0 1 4 2 0 0 0 0 0 0 0 0 0 0 0 0 0 0 0 0 0 0 0	Mar 23	at FAU	32	7	9	6	0	1	1	14	9	0	2	1	1	0	1	1	7	27	11	1	9	.280
Mar 27 NORTH CAROLINA 46 3 8 3 0 0 0 8 7 1 0 0 1 0 0 2 15 42 16 1 11 275 Mar 30 at FGCU 40 11 17 10 3 0 2 0 1 0 3 8 27 7 1 6 283 "Apr 01 at Duke 34 4 8 4 0 0 1 1 0 0 0 0 6 27 3 2 2 8 281 "Apr 03 at Duke 36 4 11 9 11 2 0 1 14 1 0 0 0 1 0 8 27 7 1 9 281 "Apr 05 FGCU 33 5 10 5 2 0 0 12 0		NORTH CAROLINA	37	8	11	7	1	0	2	18	4	1	2	0	1	0	0	0	8	27	3	0	10	.281
Mar 27 NORTH CAROLINA 46 3 8 3 0 0 0 8 7 1 0 0 1 0 0 2 15 42 16 1 11 275 Mar 30 at FGCU 40 11 17 10 3 0 2 0 1 0 0 3 8 27 7 1 6 283 "Apr 01 at Duke 34 4 8 4 0 0 1 1 0 0 0 0 0 6 27 3 2 2 8 281 "Apr 03 at Duke 34 11 9 11 2 0 0 12 4 0 0 0 0 0 0 0 0 0 0 0 0 0 2 1 0 0 2 0 1 0 0 2	*Mar 26	NORTH CAROLINA		7	10	6	3	0		13	6	0	1	0	2	0	0	1	7	27	6	0	10	
*Apr 01 at Duke 34 4 8 4 0 0 0 1 11 4 0 1 1 0 0 1 0 0 6 27 3 2 8 281 *Apr 02 at Duke 36 4 10 4 1 0 0 2 17 4 1 4 1 4 0 0 0 0 0 0 1 4 27 8 0 9 281 *Apr 03 at Duke 34 11 9 11 2 0 0 1 14 12 0 0 0 0 2 1 1 0 0 12 27 14 0 12 280 *Apr 05 FGCU 33 5 10 5 2 0 0 1 14 12 0 0 0 0 1 0 1 0 0 1 0 12 27 14 0 12 280 *Apr 05 FGCU 33 5 10 5 2 0 0 1 0 4 32 5 0 0 2 0 2 0 1 0 0 0 0 1 0 8 27 7 7 1 9 281 *Apr 08 VIRGINIA 30 6 10 5 1 0 0 3 18 5 0 0 1 0 0 0 1 1 0 0 0 3 8 27 10 3 2 290 *Apr 09 VIRGINIA 32 5 8 4 1 1 0 3 18 5 0 1 0 0 0 1 1 1 0 0 0 3 8 27 10 3 2 290 *Apr 09 VIRGINIA 34 15 13 13 3 0 1 1 9 13 0 2 0 2 0 2 0 1 1 0 0 0 1 1 8 27 11 1 1 12 294 *Apr 14 at Virginia Tech 37 5 10 4 1 2 2 2 21 2 0 1 2 0 5 0 0 0 0 0 0 0 1 1 2 27 10 3 11 294 *Apr 15 at Virginia Tech 36 8 10 8 2 1 2 2 2 2 1 2 0 5 0 0 1 0 0 0 0 0 0 1 1 2 2 7 10 3 11 294 *Apr 16 at Virginia Tech 36 8 10 8 2 1 2 2 2 2 2 2 2 2 2 2 2 0 1 1 0 0 0 0		NORTH CAROLINA	46	3	8	3	0	0	0	8	7	1	0	0	1	0	0	2	15	42	16	1	11	.275
*Apr 02 at Duke	Mar 30	at FGCU	40	11	17	10	3	0	1	23	3	0	2	0	1	0	0	3	8	27	7	1	6	.283
*Apr 02 at Duke	*Apr 01	at Duke	34	4	8	4	0	0	1	11	4	0	1	1	0	1	0	0	6	27	3	2	8	.281
*Apr 03 at Duke		at Duke	36	4	10	4	1	0	2	17	4	1	4	0	0	0	0	0	14	27	8	0	9	.281
Apr 06 FIU 39 17 19 16 1 0 4 32 5 0 2 0 1 0 9 27 12 0 6 .289 *Apr 09 VIRGINIA 32 5 8 4 1 0 3 18 5 0 1 1 0 0 3 8 27 10 3 2 290 *Apr 10 VIRGINIA 32 5 8 4 1 0 3 18 5 0 1 0 0 12 27 12 0 8 289 *Apr 12 FAU 31 7 11 5 1 0 0 12 8 0 2 0 0 0 0 11 24 6 1 7 293 *Apr 12 FAU 31 2 5 2 0 0 5 0 <td></td> <td>at Duke</td> <td>34</td> <td>11</td> <td>9</td> <td>11</td> <td>2</td> <td>0</td> <td>1</td> <td>14</td> <td>12</td> <td>0</td> <td>0</td> <td>0</td> <td>2</td> <td>1</td> <td>1</td> <td>0</td> <td>12</td> <td>27</td> <td>14</td> <td>0</td> <td>12</td> <td>.280</td>		at Duke	34	11	9	11	2	0	1	14	12	0	0	0	2	1	1	0	12	27	14	0	12	.280
Apr 06 FIU 39 17 19 16 1 0 4 32 5 0 2 0 1 0 9 27 12 0 6 .289 *Apr 09 VIRGINIA 32 5 8 4 1 0 3 18 5 0 1 1 0 0 3 8 27 10 3 2 290 *Apr 10 VIRGINIA 32 5 8 4 1 0 3 18 5 0 1 0 0 12 27 12 0 8 289 *Apr 12 FAU 31 7 11 5 1 0 0 12 8 0 2 0 0 0 0 11 24 6 1 7 293 *Apr 12 FAU 31 2 5 2 0 0 5 0 <td></td> <td>FGCU</td> <td>33</td> <td>5</td> <td>10</td> <td>5</td> <td>2</td> <td>0</td> <td>0</td> <td>12</td> <td>4</td> <td>0</td> <td>1</td> <td>0</td> <td>0</td> <td>0</td> <td>1</td> <td>0</td> <td>8</td> <td>27</td> <td>7</td> <td>1</td> <td>9</td> <td>.281</td>		FGCU	33	5	10	5	2	0	0	12	4	0	1	0	0	0	1	0	8	27	7	1	9	.281
*Apr 08 VIRGINIA 30 6 10 5 1 0 3 20 1 0 0 1 1 0 0 3 8 27 10 3 2 .290 *Apr 09 VIRGINIA 32 5 8 4 1 0 3 18 5 0 1 0 0 0 0 0 0 12 27 12 0 8 .289 *Apr 10 VIRGINIA 34 15 13 13 3 0 1 19 13 0 2 0 2 0 1 1 8 27 11 1 1 11 .292 Apr 12 FAU 31 7 11 5 1 0 0 12 8 0 2 0 2 0 1 1 2 27 10 3 11 .294 *Apr 14 at Virginia Tech 37 5 10 4 1 2 2 21 2 0 5 0 0 0 0 0 0 11 24 6 1 7 .293 *Apr 15 at Virginia Tech 36 8 10 8 2 1 2 2 0 5 0 1 0 0 0 0 0 0 1 1 24 6 1 7 .293 *Apr 16 at Virginia Tech 36 8 10 8 2 1 2 20 3 1 1 0 0 0 0 0 0 0 1 1 24 6 1 7 .289 *Apr 19 BETHUNE-COOKMAN 35 9 13 8 5 0 0 18 4 0 0 0 1 1 0 0 0 1 1 0 27 9 0 5 .289 *Apr 29 PITT 34 2 7 2 1 1 0 10 10 1 0 0 1 1 0 0 0 0 0 0 11 27 6 1 4 .289 *Apr 24 PITT 33 4 6 4 10 2 2 0 1 1 15 3 0 2 0 0 1 0 0 0 0 1 1 27 6 1 4 .289 *Apr 29 at Georgia Tech 34 1 6 1 0 0 0 6 5 0 1 0 0 0 0 1 1 24 9 1 10 .285 *Apr 29 at Georgia Tech 34 1 6 1 0 0 0 6 5 0 1 0 0 0 0 0 1 1 24 9 1 10 .285 *May 01 at Georgia Tech 43 13 16 12 5 0 4 33 5 7 0 0 1 1 0 0 0 0 0 7 7 7 10 0 10 .292 May 07 NORTH DAKOTA STAT 41 16 18 15 3 1 4 35 7 0 0 1 1 1 0 1 0 1 0 8 27 11 0 5 .299 May 08 NORTH DAKOTA STAT 41 16 18 15 3 1 4 35 7 0 0 1 1 1 0 1 0 1 0 8 27 11 0 5 .296 May 11 UCF		FIU	39	17	19	16	1	0	4	32	5	0	2	0	2	0	1	0	9	27	12	0	6	.289
*Apr 09 VIRGINIA 32 5 8 4 1 0 3 18 5 0 1 0 0 0 0 0 12 27 12 0 8 .289 *Apr 10 VIRGINIA 34 15 13 13 3 0 1 19 13 0 2 0 2 0 1 1 8 27 11 1 11 .292 Apr 12 FAU 31 7 11 5 1 0 0 12 8 0 2 0 2 0 1 1 2 2 27 10 3 11 .294 *Apr 14 at Virginia Tech 37 5 10 4 1 2 2 21 2 0 5 0 0 0 0 0 0 0 11 24 6 1 7 .293 *Apr 15 at Virginia Tech 36 8 10 8 2 1 2 2 21 2 0 5 0 1 0 0 0 0 0 0 0 11 24 6 1 7 .293 *Apr 16 at Virginia Tech 36 8 10 8 2 1 2 20 3 1 1 0 0 0 1 0 0 0 0 0 9 24 4 1 7 .289 Apr 19 BETHUNE-COOKMAN 35 9 13 8 5 0 0 18 4 0 0 0 1 1 3 0 0 6 27 11 1 11 .291 *Apr 22 PITT 34 2 7 2 1 1 0 10 10 1 0 0 1 1 0 0 8 30 5 1 7 .289 *Apr 23 PITT 40 17 15 15 5 0 2 2 6 7 1 0 0 0 2 0 1 0 0 0 0 11 27 6 1 4 .289 Apr 24 PITT 33 4 6 4 1 0 2 2 0 1 1 15 3 0 2 0 1 1 0 0 0 1 1 27 6 1 4 .289 Apr 25 STETSON 36 4 10 2 2 0 1 15 3 0 2 0 1 0 0 0 0 0 1 1 24 9 1 10 .285 *Apr 29 at Georgia Tech 37 5 9 4 1 0 0 0 6 5 1 0 0 1 0 0 0 0 0 0 0 0 0 0 0 0 0 0 0	*Apr 08	VIRGINIA	30	6	10	5	1	0	3	20	1	0	0	1	1	0	0	3	8	27	10	3	2	.290
Apr 12 FAU 31 7 11 5 1 0 0 12 8 0 2 0 2 0 1 1 2 27 10 3 11 .294 *Apr 14 at Virginia Tech 37 5 10 4 1 2 2 21 2 0 5 0 0 0 0 0 0 0 0 0 0 0 0 0 0 0 0 0 0 0 0 0 0 0 0 0 0 0 <th< td=""><td></td><td>VIRGINIA</td><td>32</td><td>5</td><td>8</td><td>4</td><td>1</td><td>0</td><td>3</td><td>18</td><td>5</td><td>0</td><td>1</td><td>0</td><td>0</td><td>0</td><td>0</td><td>0</td><td>12</td><td>27</td><td>12</td><td>0</td><td>8</td><td>.289</td></th<>		VIRGINIA	32	5	8	4	1	0	3	18	5	0	1	0	0	0	0	0	12	27	12	0	8	.289
Apr 12 FAU 31 7 11 5 1 0 0 12 8 0 2 0 2 0 1 1 2 27 10 3 11 .294 *Apr 14 at Virginia Tech 37 5 10 4 1 2 2 21 2 0 5 0 0 0 0 0 0 0 0 0 0 0 0 0 0 0 0 0 0 0 0 0 0 0 0 0 0 0 <th< td=""><td>*Apr 10</td><td>VIRGINIA</td><td>34</td><td>15</td><td>13</td><td>13</td><td>3</td><td>0</td><td>1</td><td>19</td><td>13</td><td>0</td><td>2</td><td>0</td><td>2</td><td>0</td><td>1</td><td>1</td><td>8</td><td>27</td><td>11</td><td>1</td><td>11</td><td>.292</td></th<>	*Apr 10	VIRGINIA	34	15	13	13	3	0	1	19	13	0	2	0	2	0	1	1	8	27	11	1	11	.292
*Apr 15 at Virginia Tech 31 2 5 2 0 0 0 5 5 0 1 0 0 0 0 0 0 9 24 4 1 7 .289 *Apr 16 at Virginia Tech 36 8 10 8 2 1 2 20 3 1 1 0 1 0 0 1 1 0 27 9 0 5 .289 Apr 19 BETHUNE-COOKMAN 35 9 13 8 5 0 0 18 4 0 0 0 1 1 1 3 0 6 27 11 1 1 11 .291 *Apr 22 PITT 34 2 7 2 1 1 0 10 1 0 0 1 1 0 0 1 0 8 30 5 1 7 .289 *Apr 23 PITT 40 17 15 15 5 0 2 26 7 1 0 0 2 0 1 0 9 27 10 0 9 .292 *Apr 24 PITT 33 4 6 4 1 0 2 13 2 0 0 1 1 0 0 0 0 11 27 6 1 4 .289 Apr 25 STETSON 36 4 10 2 2 0 1 15 3 0 2 0 1 0 0 0 2 13 27 11 2 9 .289 *Apr 29 at Georgia Tech 34 1 6 1 0 0 0 6 5 0 1 0 1 0 0 0 0 1 1 24 9 1 10 .285 *May 01 at Georgia Tech 43 13 16 12 5 0 4 33 5 1 2 0 1 0 0 0 0 0 7 27 10 0 10 .292 May 07 NORTH DAKOTA STAT 41 16 18 15 3 1 4 35 7 0 0 1 1 0 0 0 0 8 27 11 0 5 .296 May 08 NORTH DAKOTA STAT 41 16 17 15 0 1 2 25 5 0 3 0 5 0 0 0 0 0 0 0 0 0 0 0 0 0 0		FAU	31	7	11	5	1	0	0	12	8	0	2	0	2	0	1	1	2	27	10	3	11	.294
*Apr 15 at Virginia Tech 31 2 5 2 0 0 0 5 5 0 1 0 0 0 0 0 0 9 24 4 1 7 .289 *Apr 16 at Virginia Tech 36 8 10 8 2 1 2 20 3 1 1 0 1 0 0 1 1 0 27 9 0 5 .289 Apr 19 BETHUNE-COOKMAN 35 9 13 8 5 0 0 18 4 0 0 0 1 1 1 3 0 6 27 11 1 1 11 .291 *Apr 22 PITT 34 2 7 2 1 1 0 10 1 0 0 1 1 0 0 1 0 8 30 5 1 7 .289 *Apr 23 PITT 40 17 15 15 5 0 2 26 7 1 0 0 2 0 1 0 9 27 10 0 9 .292 *Apr 24 PITT 33 4 6 4 1 0 2 13 2 0 0 1 1 0 0 0 0 11 27 6 1 4 .289 Apr 25 STETSON 36 4 10 2 2 0 1 15 3 0 2 0 1 0 0 0 2 13 27 11 2 9 .289 *Apr 29 at Georgia Tech 34 1 6 1 0 0 0 6 5 0 1 0 1 0 0 0 0 1 1 24 9 1 10 .285 *May 01 at Georgia Tech 43 13 16 12 5 0 4 33 5 1 2 0 1 0 0 0 0 0 7 27 10 0 10 .292 May 07 NORTH DAKOTA STAT 41 16 18 15 3 1 4 35 7 0 0 1 1 0 0 0 0 8 27 11 0 5 .296 May 08 NORTH DAKOTA STAT 41 16 17 15 0 1 2 25 5 0 3 0 5 0 0 0 0 0 0 0 0 0 0 0 0 0 0		at Virginia Tech	37	5	10	4	1	2	2	21	2	0	5	0	0	0	0	0	11	24	6	1	7	.293
*Apr 16 at Virginia Tech 36 8 10 8 2 1 2 20 3 1 1 0 0 0 1 10 27 9 0 5 289 Apr 19 BETHUNE-COOKMAN 35 9 13 8 5 0 0 18 4 0 0 0 0 1 1 3 0 0 6 27 11 1 1 11 291 *Apr 22 PITT 34 2 7 2 1 1 0 10 10 1 0 0 1 1 0 0 8 30 5 1 7 289 *Apr 23 PITT 40 17 15 15 5 0 2 26 7 1 0 0 2 0 1 0 0 9 27 10 0 9 292 *Apr 24 PITT 33 4 6 4 1 0 2 13 2 0 0 1 0 0 0 0 1 1 27 6 1 4 289 Apr 26 STETSON 36 4 10 2 2 0 1 15 3 0 2 0 1 0 0 0 2 13 27 11 2 9 289 *Apr 29 at Georgia Tech 34 1 6 1 0 0 0 6 5 0 1 0 1 0 0 0 0 1 1 24 9 1 10 286 *Apr 30 at Georgia Tech 43 13 16 12 5 0 4 33 5 1 2 0 1 0 0 0 0 1 1 24 9 1 10 285 *May 01 at Georgia Tech 43 13 16 12 5 0 4 33 5 1 2 0 1 0 0 0 0 7 27 10 0 10 292 May 07 NORTH DAKOTA STAT 41 16 18 15 3 1 4 35 7 0 0 1 1 0 1 0 1 0 8 27 11 0 5 296 May 08 NORTH DAKOTA STAT 41 16 18 15 3 1 4 35 7 0 0 1 1 0 0 0 0 8 27 11 0 5 296 May 11 UCF		at Virginia Tech	31	2	5	2	0	0	0	5	5	0	1	0	0	0	0	0	9	24	4	1	7	.289
Apr 19 BETHUNE-COOKMAN 35 9 13 8 5 0 0 18 4 0 0 0 1 1 3 0 6 27 11 1 11 .291 *Apr 22 PITT 34 2 7 2 1 1 0 10 1 0 0 1 1 0 1 0 0 1 1 0 1 0 0 1 1 0 1 0 0 1 1 0 0 0 1 1 0 0 0 1 0 0 0 1 0 0 0 0 1 1 0 0 9 27 10 0 9 292 289 *Apr 24 PITT 33 4 6 4 1 0 2 13 2 0 1 0 0 0 11		-	36	8	10	8	2	1	2	20	3	1	1	0	1	0	0	1	10	27	9	0	5	.289
*Apr 23 PITT		BETHUNE-COOKMAN	35	9	13	8	5	0	0	18	4	0	0	0	1	1	3	0	6	27	11	1	11	.291
*Apr 23 PITT	*Apr 22	PITT	34	2	7	2	1	1	0	10	1	0	0	1	1	0	1	0	8	30	5	1	7	.289
*Apr 24 PITT 33 4 6 4 1 0 2 13 2 0 0 1 0 0 0 0 11 27 6 1 4 .289 Apr 26 STETSON 36 4 10 2 2 0 1 15 3 0 2 0 1 0 0 0 2 13 27 11 2 9 .289 *Apr 29 at Georgia Tech 34 1 6 1 0 0 0 6 5 0 1 0 1 0 0 0 8 24 8 0 12 .286 *Apr 30 at Georgia Tech 37 5 9 4 1 0 2 16 4 0 0 0 1 0 0 0 11 24 9 1 10 .285 *May 01 at Georgia Tech 43 13 16 12 5 0 4 33 5 1 2 0 1 0 0 0 9 27 12 0 9 .287 May 06 NORTH DAKOTA STAT 47 22 21 20 5 1 5 43 8 0 1 0 1 0 0 0 0 7 27 10 0 10 .292 May 07 NORTH DAKOTA STAT 41 16 18 15 3 1 4 35 7 0 0 1 1 0 0 0 0 8 27 1 2 10 .296 May 08 NORTH DAKOTA STAT 32 6 10 6 0 0 2 16 3 0 1 2 0 0 0 0 0 8 27 11 0 5 .296 May 11 UCF 40 16 17 15 0 1 2 25 5 0 3 0 5 0 0 0 10 27 8 2 10 .299		PITT	40	17	15	15	5	0	2	26	7	1	0	0	2	0	1	0	9	27	10	0	9	.292
Apr 26 STETSON 36 4 10 2 2 0 1 15 3 0 2 0 1 0 0 2 13 27 11 2 9 .289 *Apr 29 at Georgia Tech 34 1 6 1 0 0 0 6 5 0 1 0 1 0 0 0 8 24 8 0 12 .286 *Apr 30 at Georgia Tech 37 5 9 4 1 0 2 16 4 0 0 0 1 0 0 0 11 24 9 1 10 .285 *May 01 at Georgia Tech 43 13 16 12 5 0 4 33 5 1 2 0 1 0 0 0 0 9 27 12 0 9 .287 May 06 NORTH DAKOTA STAT 47 22 21 20 5 1 5 43 8 0 1 0 1 0 0 0 0 7 27 10 0 10 .292 May 07 NORTH DAKOTA STAT 41 16 18 15 3 1 4 35 7 0 0 1 1 0 1 0 8 27 1 2 10 .296 May 08 NORTH DAKOTA STAT 32 6 10 6 0 0 2 16 3 0 1 2 0 0 0 0 0 8 27 11 0 5 .296 May 11 UCF 40 16 17 15 0 1 2 25 5 0 3 0 5 0 0 0 10 27 8 2 10 .299		PITT		4			1	0	2		2	0	0	1	0	0	0	0	11	27	6	1	4	
*Apr 29 at Georgia Tech 34 1 6 1 0 0 0 6 5 0 1 0 1 0 0 0 8 24 8 0 12 .286 *Apr 30 at Georgia Tech 37 5 9 4 1 0 2 16 4 0 0 0 1 0 0 0 1 2 9 1 10 .285 *May 01 at Georgia Tech 43 13 16 12 5 0 4 33 5 1 2 0 1 0 0 0 9 27 12 0 9 .287 May 06 NORTH DAKOTA STAT 47 22 21 20 5 1 5 43 8 0 1 0 1 0 0 0 0 7 27 10 0 10 .292 May 07 NORTH DAKOTA STAT 41 16 18 15 3 1 4 35 7 0 0 1 1 0 0 0 0 8 27 1 2 10 .296 May 08 NORTH DAKOTA STAT 32 6 10 6 0 0 2 16 3 0 1 2 0 0 0 0 0 8 27 11 0 5 .296 May 11 UCF 40 16 17 15 0 1 2 25 5 0 3 0 5 0 0 0 10 27 8 2 10 .299		STETSON		4	10	2	2	0	1		3	0	2	0	1	0	0	2	13	27	11	2	9	
*Apr 30 at Georgia Tech 37 5 9 4 1 0 2 16 4 0 0 0 1 0 0 0 11 24 9 1 10 .285 *May 01 at Georgia Tech 43 13 16 12 5 0 4 33 5 1 2 0 1 0 0 0 9 27 12 0 9 .287 May 06 NORTH DAKOTA STAT 47 22 21 20 5 1 5 43 8 0 1 0 1 0 0 0 0 7 27 10 0 10 .292 May 07 NORTH DAKOTA STAT 41 16 18 15 3 1 4 35 7 0 0 1 1 0 1 0 8 27 1 2 10 .296 May 08 NORTH DAKOTA STAT 32 6 10 6 0 0 2 16 3 0 1 2 0 0 0 0 8 27 11 0 5 .296 May 11 UCF 40 16 17 15 0 1 2 25 5 0 3 0 5 0 0 0 10 27 8 2 10 .299			34	1	6	1	0	0	0	6	5		1	0	1		0	0		24	8	0		
*May 01 at Georgia Tech 43 13 16 12 5 0 4 33 5 1 2 0 1 0 0 0 9 27 12 0 9 .287 May 06 NORTH DAKOTA STAT 47 22 21 20 5 1 5 43 8 0 1 0 1 0 0 0 0 7 27 10 0 10 .292 May 07 NORTH DAKOTA STAT 41 16 18 15 3 1 4 35 7 0 0 1 1 0 1 0 8 27 1 2 10 .296 May 08 NORTH DAKOTA STAT 32 6 10 6 0 0 2 16 3 0 1 2 0 0 0 0 8 27 11 0 5 .296 May 11 UCF 40 16 17 15 0 1 2 25 5 0 3 0 5 0 0 0 10 27 8 2 10 .299			37	5	9	4	1	0	2		4	0	0	0	1	0	0	0	11	24	9	1	10	
May 06 NORTH DAKOTA STAT 47 22 21 20 5 1 5 43 8 0 1 0 0 0 7 27 10 0 10 .292 May 07 NORTH DAKOTA STAT 41 16 18 15 3 1 4 35 7 0 0 1 1 0 1 0 8 27 1 2 10 .296 May 11 UCF 40 16 17 15 0 1 2 25 5 0 3 0 5 0 0 0 10 0 0 27 8 2 10 .296 May 11 UCF 40 16 17 15 0 1 2 25 5 0 3 0 5 0 0 0 0 10 27 8 2 10 .299							5				5		2	0			0	0						
May 07 NORTH DAKOTA STAT 41 16 18 15 3 1 4 35 7 0 0 1 1 0 1 0 8 27 1 2 10 .296 May 11 UCF 40 16 17 15 0 1 2 25 5 0 3 0 1 2 0 0 0 0 0 10 27 8 2 10 .299		-									8	0		0			0	0						
May 08 NORTH DAKOTA STAT 32 6 10 6 0 0 2 16 3 0 1 2 0 0 0 0 8 27 11 0 5 .296 May 11 UCF 40 16 17 15 0 1 2 25 5 0 3 0 5 0 0 0 10 27 8 2 10 .299													0											
May 11 UCF 40 16 17 15 0 1 2 25 5 0 3 0 5 0 0 0 10 27 8 2 10 .299																								
	-												3											
. Junio 1001 002 000 002 02 11 00 020 201 1 00 11 02 0 21 20 110 1200 TOT 01 010 000 1200	Totals		1687	392	505	352	92	11	68	823	257	7	50	11	52		24	25			431	51	395	.299

2022 Miami Hurricanes Baseball Team Game-by-Game for Miami (FL) (as of May 11, 2022) Pitching (All games)

Date	Opponent	ip	h	r	er	bb	so	2b	3b	hr	wp	bk	hbp	dp	ibb	score	w-l	sv	era
Feb 18	TOWSON	9.0	9	8	6	3	14	2	1	1	0	0	1	0	0	10-8	1-0	1	6.00
Feb 19	TOWSON	9.0	4	2	2	3	12	1	0	1	0	0	0	1	0	11-2	2-0	1	4.00
Feb 19	TOWSON	9.0	4	2	0	1	11	0	0	0	0	0	2	0	0	13-2	3-0	1	2.67
Feb 20	TOWSON	9.0	3	1	0	2	9	1	0	0	1	0	2	2	0	11-1	4-0	1	2.00
Feb 23	FAU	9.0	2	1	1	4	15	0	0	1	0	0	0	0	0	9-1	5-0	1	1.80
Feb 25	HARVARD	9.0	13	11	8	5	13	2	0	2	1	1	0	2	0	6-11	5-1	1	2.83
Feb 26	HARVARD	9.0	4	1	1	1	13	1	0	1	0	0	0	1	0	2-1	6-1	2	2.57
Feb 27	HARVARD	9.0	3	0	0	4	9	1	0	0	0	0	0	0	0	10-0	7-1	2	2.25
Mar 04	FLORIDA	9.0	7	2	2	8	12	1	0	0	1	0	1	1	0	5-2	8-1	3	2.22
Mar 05	FLORIDA	9.0	6	8	6	1	12	1	0	2	1	0	0	1	0	1-8	8-2	3	2.60
Mar 06	FLORIDA	9.0	9	11	11	14	6	2	0	1	3	0	1	1	1	3-11	8-3	3	3.36
Mar 08	at FIU	9.0	7	5	5	5	7	3	0	0	3	0	1	2	0	12-5	9-3	3	3.50
*Mar 11	BOSTON COLLEGE	9.0	12	12	11	5	7	3	0	4	1	0	2	0	0	11-12	9-4	3	4.08
*Mar 12	BOSTON COLLEGE	9.0	6	3	3	4	11	0	0	1	0	0	2	1	0	11-3	10-4	3	4.00
*Mar 13	BOSTON COLLEGE	9.0	5	2	2	4	12	0	0	1	1	0	2	1	0	12-2	11-4	3	3.87
Mar 16	at UCF	8.0	8	10	7	1	8	1	0	2	1	0	2	0	0	5-10	11-5	3	4.09
*Mar 18	at Clemson	9.0	8	4	4	6	16	1	0	2	0	0	0	1	0	11-4	12-5	3	4.09
*Mar 19	at Clemson	9.0	4	1	0	4	8	0	0	0	1	0	1	0	1	4-1	13-5	4	3.86
*Mar 20	at Clemson	8.0	20	20	20	7	6	2	0	5	4	0	0	0	0	5-20	13-6	4	4.74
Mar 23	at FAU	9.0	4	1	0	3	6	1	0	0	0	0	1	0	0	7-1	14-6	5	4.50
*Mar 25	NORTH CAROLINA	9.0	13	5	5	5	17	3	0	1	0	1	0	0	0	8-5	15-6	6	4.52
*Mar 26	NORTH CAROLINA	9.0	9	3	3	3	11	0	0	1	0	0	0	0	0	7-3	16-6	6	4.45
*Mar 27	NORTH CAROLINA	14.0	7	2	2	4	16	0	0	0	2	0	1	2	0	3-2	17-6	6	4.24
Mar 30	at FGCU	9.0	12	7	6	0	9	4	0	1	1	0	0	2	0	11-7	18-6	6	4.32
*Apr 01	at Duke	9.0	4	1	1	2	16	1	0	1	0	0	2	0	0	4-1	19-6	7	4.18
*Apr 02	at Duke	9.0	8	3	3	7	9	2	0	1	1	0	0	0	0	4-3	20-6	8	4.14
*Apr 03	at Duke	9.0	7	3	2	3	8	2	0	1	1	0	2	0	0	11-3	21-6	8	4.06
Apr 05	FGCU	9.0	3	2	1	1	13	0	0	1	0	0	1	0	0	5-2	22-6	9	3.95
Apr 06	FIU	9.0	7	1	1	1	8	0	0	0	1	0	0	1	0	17-1	23-6	9	3.85
*Apr 08	VIRGINIA	9.0	2	2	0	5	11	0	0	0	0	0	0	0	0	6-2	24-6	9	3.73
*Apr 09	VIRGINIA	9.0	8	4	4	2	9	1	0	0	0	0	2	1	0	5-4	25-6	10	3.73
*Apr 10	VIRGINIA	9.0	11	5	5	9	8	1	0	1	0	1	1	2	0	15-5	26-6	10	3.77
Apr 12	FAU	9.0	7	6	4	3	9	1	0	0	2	0	1	1	0	7-6	27-6	11	3.78
*Apr 14	at Virginia Tech	8.0	16	12	12	5	12	3	0	3	1	0	1	1	1	5-12	27-7	11	4.03
*Apr 15	at Virginia Tech	8.0	16	13	12	5	9	3	3	1	1	0	0	0	0	2-13	27-8	11	4.27
*Apr 16	at Virginia Tech	9.0	7	5	5	6	9	1	0	1	1	1	0	0	0	8-5	28-8	12	4.29
Apr 19	BETHUNE-COOKMAN	9.0	8	0	0	1	11	0	0	0	1	0	0	1	0	9-0	29-8	12	4.18
*Apr 22	PITT	10.0	11	1	1	3	19	1	0	1	0	0	1	1	0	2-1	30-8	12	4.08
*Apr 23	PITT	9.0	5	2	2	3	10	2	0	1	0	0	0	2	0	17-2	31-8	12	4.03
*Apr 24	PITT	9.0	9	9	7	8	15	0	0	2	1	0	1	1	0	4-9	31-9	12	4.10
Apr 26	STETSON	9.0	19	12	12	4	12	2	1	1	2	0	2	0	0	4-12	31-10	12	4.29
*Apr 29	at Georgia Tech	8.0	6	3	3	1	6	0	0	2	0	0	1	0	0	1-3	31-11	12	4.27
*Apr 30	at Georgia Tech	8.0	13	7	6	5	3	1	1	1	0	0	3	2	0	5-7	31-12	12	4.33
*May 01	at Georgia Tech	9.0	10	2	2	3	12	1	1	0	2	0	3	1	0	13-2	32-12	12	4.27
May 06	NORTH DAKOTA STAT	9.0	4	0	0	1	10	0	1	0	0	0	0	0	0	22-0	33-12	13	4.18
May 07	NORTH DAKOTA STAT	9.0	8	1	0	2	10	0	0	0	0	0	1	0	0	16-1	34-12	13	4.09
May 08	NORTH DAKOTA STAT	9.0	10	4	4	3	6	2	0	2	0	0	1	3	0	6-4	35-12	14	4.09
May 11	UCF	9.0	14	10	9	2	15	2	1	2	0	0	1	0	0	16-10	36-12	14	4.19
Totals		432.0	392	230	201	182	510	56	9	49	35	4	43	35	3		36-12	14	4.19



2021 Miami Hurricanes Baseball Florida State at #5 Miami (FL)



Mar 19, 2021 at Coral Gables, Fla. (Mark Light Field)

Florida State 13 (8-6,5-5)

Miami (FL) 1 (9-5,5-4)

Player	ab	r	h	rbi	bb	so	ро	а	lob
Tyler Martin 1b	4	3	2	0	1	0	5	1	0
Dylan Simmons 1b	1	0	0	0	0	1	4	0	0
Logan Lacey cf	6	2	2	2	0	0	1	0	0
Robby Martin rf	5	4	3	2	0	0	1	0	0
Matheu Nelson c	4	2	2	1	1	0	11	0	0
Colton Vincent c	0	0	0	0	0	0	0	0	0
Parker Messick p/dh	4	0	1	3	0	1	0	0	0
Elijah Cabell dh	1	0	1	2	0	0	0	0	0
Wyatt Crowell If	4	0	1	1	0	2	2	1	0
Nico Baldor If	0	0	0	0	0	0	0	0	0
Nander De Sedas ss	4	0	1	0	1	1	3	2	2
Ryan Romano 3b	5	1	1	0	0	2	0	2	5
Jackson Greene 2b	3	1	0	0	1	1	0	4	0
Chase Haney p	0	0	0	0	0	0	0	0	0
Tyler Ahearn p	0	0	0	0	0	0	0	0	0
Ross Dunn p	0	0	0	0	0	0	0	0	0
Totals	41	13	14	11	4	8	27	10	7

Player	ab	r	h	rbi	bb	so	ро	а	lob
Jordan Lala If	2	0	0	0	1	1	4	0	0
Jacoby Long If	1	0	1	0	0	0	0	0	0
Anthony Vilar 2b	3	0	0	0	0	1	2	4	0
Jose Izarra 2b	1	0	0	0	0	0	0	0	0
Yohandy Morales 3b/ss	4	0	0	0	0	1	0	0	0
Adrian Del Castillo c	2	0	1	0	0	0	5	1	0
Carlos Perez ph/c	2	0	0	0	0	1	4	0	1
C. Del Castillo cf	2	0	0	0	0	0	2	0	0
Tony Jenkins ph/cf	2	1	1	0	0	0	1	0	0
Alex Toral dh	2	0	1	0	0	1	0	0	0
Luis Espinal ph	1	0	0	0	0	0	0	0	0
Gabe Rivera rf	3	0	1	0	0	2	2	0	0
Jared Thomas ph	1	0	0	0	0	0	0	0	0
CJ Kayfus 1b	2	0	0	0	0	1	6	2	1
Raymond Gil ph/1b	0	0	0	0	1	0	0	0	0
Dominic Pitelli ss	2	0	0	0	0	2	0	3	1
Adam Frank ph/3b	1	0	0	0	0	0	0	0	2
Alejandro Rosario p	0	0	0	0	0	0	1	0	0
Jordan Dubberly p	0	0	0	0	0	0	0	0	0
Nicholas Regalado p	0	0	0	0	0	0	0	0	0
Alex Munroe p	0	0	0	0	0	0	0	0	0
Jamar Fairweather p	0	0	0	0	0	0	0	0	0
Totals	31	1	5	0	2	10	27	10	6

Score by Innings	1	2	3	4	5	6	7	8	9	R	Н	E
Florida State	3	5	0	0	0	3	0	2	0	13	14	0
Miami (FL)	0	0	0	0	0	0	1	0	0	1	5	3

E - Vilar, A.(3); DelCastilloC(1); Frank, A.(1). LOB - FS 7; UM 6. 2B - LACEY, L.(5); MARTIN, R. 2(2); NELSON, M.(3); DelCastillo(3); Toral, A.(2). HBP - Toral, A.. SH - GREENE, J.(2). SF - CROWELL, W.(1).

Florida State	ip	h	r	er	bb	so	ab	bf	np	<u>Miami (FL)</u>	ip	h	r	er	bb	so	ab	bf	np
Parker Messick	6.2	4	1	1	1	10	23	25	98	Alejandro Rosario	1.1	7	8	7	2	0	11	14	45
Chase Haney	0.1	0	0	0	1	0	1	2	9	Jordan Dubberly	4.0	3	3	3	1	2	14	16	48
Tyler Ahearn	1.0	1	0	0	0	0	4	4	15	Nicholas Regalado	1.2	2	0	0	1	2	7	8	35
Ross Dunn	1.0	0	0	0	0	0	3	3	12	2 Alex Munroe	1.0	2	2	1	0	3	6	6	17
										Jamar Fairweather	1.0	0	0	0	0	1	3	3	12

Win - MESSICK, P. (2-2). Loss - Rosario, A. (2-1). Save - None. WP - HANEY, C.(2); Rosario, A. 2(2); Regalado, N.(1). HBP - by MESSICK, P. (Toral, A.). Pitches/strikes: MESSICK, P. 98/61; HANEY, C. 9/4; AHEARN, T. 15/13; DUNN, R. 12/6; Rosario, A. 45/25; Dubberly, J. 48/32; Regalado, N. 35/22; Munroe, A. 17/14; Fairweather 12/8.

Umpires - HP: Linus Baker 1B: Kevin Sweeney 2B: Frank Sylvester 3B: Jonathan Merry

Start: 7:02 pm Time: 2:41 Attendance: 663

Weather: 80, Partly Cloudy, W 6 MPH



2021 Miami Hurricanes Baseball Florida State at #5 Miami (FL)



Mar 20, 2021 at Coral Gables, Fla. (Mark Light Field)

Florida State 9 (9-6,6-5)

Miami (FL) 1 (9-6,5-5)

Player	ab	r	h	rbi	bb	so	ро	а	lob	<u>P</u>
Tyler Martin 1b	4	2	0	0	2	1	8	0	2	Jo
Logan Lacey cf	5	1	1	1	0	0	3	0	0	Α
Robby Martin rf	5	1	2	1	0	1	0	0	2	Υ
Matheu Nelson c	4	1	2	4	1	0	12	0	1	Α
Parker Messick dh	5	1	2	0	0	1	0	0	3	C
Wyatt Crowell If	5	1	1	0	0	0	1	0	0	Α
Nander De Sedas ss	4	1	1	0	0	0	0	2	1	
Ryan Romano 3b	3	1	1	1	0	2	2	1	0	G
Jackson Greene 2b	3	0	0	1	1	2	1	2	1	
Bryce Hubbart p	0	0	0	0	0	0	0	0	0	C
Clayton Kwiatkowski p	0	0	0	0	0	0	0	0	0	D
Chase Haney p	0	0	0	0	0	0	0	0	0	V
Totals	38	9	10	8	4	7	27	5	10	

Player	ab	r	h	rbi	bb	so	ро	а	lob
Jordan Lala If	3	1	0	0	1	2	2	0	3
Anthony Vilar 2b	4	0	1	0	0	1	2	1	0
Yohandy Morales 3b	4	0	0	0	0	1	2	2	0
Adrian Del Castillo c	4	0	1	0	0	0	7	0	0
C. Del Castillo cf	4	0	2	1	0	0	4	0	1
Alex Toral dh	2	0	0	0	0	2	0	0	0
Raymond Gil ph/dh	2	0	0	0	0	1	0	0	0
Gabe Rivera rf	2	0	0	0	0	2	0	0	3
Adam Frank ph/rf	2	0	0	0	0	1	0	0	0
CJ Kayfus 1b	4	0	1	0	0	2	8	0	0
Dominic Pitelli ss	2	0	0	0	1	0	2	4	0
Victor Mederos p	0	0	0	0	0	0	0	1	0
Alex McFarlane p	0	0	0	0	0	0	0	1	0
Andrew Walters p	0	0	0	0	0	0	0	0	0
Totals	33	1	5	1	2	12	27	9	7

Score by Innings	1	2	3	4	5	6	7	8	9	R	Н	E
Florida State	2	0	1	2	0	3	0	0	1	9	10	0
Miami (FL)	1	0	0	0	0	0	0	0	0	1	5	4

E - Vilar, A.(4); Pitelli, D. 2(3); Mederos, V.(1). DP - UM 1. LOB - FS 10; UM 7. 2B - MARTIN, R.(3); DE SEDAS, N.(4). HR - NELSON, M.(6). HBP - DE SEDAS, N.; ROMANO, R.. SH - ROMANO, R.(1); GREENE, J.(3).

Florida State	ip	h	r	er	bb	so	ab	bf	np	Miami (FL)	ip	h	r	er	bb	so	ab	bf	r
Bryce Hubbart	6.0	4	1	1	2	8	23	25	101	Victor Mederos	5.0	3	6	2	3	1	20	26	8
Clayton Kwiatkowski	2.0	1	0	0	0	3	7	7	30	Alex McFarlane	3.1	7	3	2	1	4	16	18	5
Chase Hanev	1.0	0	0	0	0	1	3	3	13	Andrew Walters	0.2	0	0	0	0	2	2	2	

Win - HUBBART, B. (3-2). Loss - Mederos, V. (0-1). Save - None.

WP - Mederos, V.(6); McFarlane, A(1). HBP - by Mederos, V. (DE SEDAS, N.); by Mederos, V. (ROMANO, R.). PB - Del Castillo 2(4). Pitches/strikes: HUBBART, B. 101/65; KWIATKOWSKI 30/19; HANEY, C. 13/9; Mederos, V. 88/49; McFarlane, A 59/40; Walters, A. 9/8.

Umpires - HP: Kevin Sweeney 1B: Frank Sylvester 2B: Jonathan Merry 3B: Linus Baker

Start: 7:02 pm Time: 2:45 Attendance: 661

Weather: 74, Partly Cloudy, NE 4 MPH Mederos, V. faced 1 batter in the 6th.



2021 Miami Hurricanes Baseball Florida State at #5 Miami (FL)



Mar 21, 2021 at Coral Gables, Fla. (Mark Light Field)

Florida State 12 (10-6,7-5)

Miami (FL) 0 (9-7,5-6)

Player	ab	r	h	rbi	bb	so	ро	•		avg	Player	ab	r	h	rbi	bb	so	ро	a I	ob	avg
Tyler Martin 1b	4	1	1	1	1	0	4	0	0	.373	Jordan Lala If	4	0	0	0	0	1	2	0	0	.250
Dylan Simmons 1b	0	0	0	0	0	0	3	0	0	.200	Anthony Vilar 2b	4	0	1	0	0	1	1	3	0	.303
Logan Lacey cf	3	2	3	2	0	0	1	0	0	.309	Yohandy Morales 3b	3	0	0	0	1	1	0	3	1	.288
Elijah Cabell pr	2	1	1	0	0	0	1	0	2	.214	Adrian Del Castillo c	4	0	2	0	0	1	9	1	0	.311
Robby Martin rf	5	2	3	4	0	0	2	0	0	.338	C. Del Castillo cf	3	0	0	0	0	0	2	0	1	.322
Matheu Nelson c	4	1	2	3	0	0	8	1	0	.327	Alex Toral dh	1	0	0	0	1	1	0	0	0	.220
Colton Vincent ph	1	0	0	0	0	1	3	0	0	.000	Chad Born ph	1	0	0	0	0	1	0	0	0	.077
Parker Messick dh	4	0	0	0	0	2	0	0	2	.364	Adam Frank rf	2	0	0	0	0	1	0	0	1	.154
Garrett Mathes ph	1	0	0	0	0	1	0	0	0	.250	Tony Jenkins cf	1	0	0	0	0	0	0	0	1	.100
Wyatt Crowell If	4	0	0	0	0	1	0	0	0	.250	CJ Kayfus 1b	2	0	0	0	0	1	8	0	0	.154
Nico Baldor If	1	0	0	0	0	1	0	0	0	.125	Raymond Gil 1b	1	0	0	0	0	1	1	1	0	.111
Nander De Sedas ss	5	3	3	1	0	0	3	3	0	.259	Dominic Pitelli ss	1	0	0	0	0	1	3	0	0	.189
Ryan Romano 3b	3	1	2	0	1	1	0	2	0	.250	Jose Izarra ph	2	0	0	0	0	2	0	0	0	.143
Richie Morales 3b	1	0	0	0	0	1	0	1	0	.000	Daniel Federman p	0	0	0	0	0	0	0	2	0	-
Jackson Greene 2b	2	1	0	0	1	1	2	3	1	.152	Jake Smith p	0	0	0	0	0	0	0	0	0	-
Conor Grady p	0	0	0	0	0	0	0	0	0	-	Anthony Arguelles p	0	0	0	0	0	0	0	0	0	-
Jonah Scolaro p	0	0	0	0	0	0	0	0	0	-	Carson Palmquist p	0	0	0	0	0	0	1	0	0	
Brandon Walker p	0	0	0	0	0	0	0	0	0	-	Totals	29	0	3	0	2	12	27	10	4	
Hunter Perdue p	0	0	0	0	0	0	0	0	0	-											
Davis Hare p	0	0	0	0	0	0	0	0	0	.500											
Totals	40	12	15	11	3	9	27	10	5												

Score by Innings	1	2	3	4	5	6	7	8	9	R	Н	E
Florida State	1	0	2	7	1	0	1	0	0	12	15	0
Miami (FL)	0	0	0	0	0	0	0	0	0	0	3	1

E - Del Castillo(1). DP - FS 1; UM 1. LOB - FS 5; UM 4. 2B - LACEY, L.(6). HR - LACEY, L.(2); MARTIN, R.(4); NELSON, M.(7); DE SEDAS, N.(2). HBP - GREENE, J.. CS - NELSON, M.(1).

Florida State	ip	h	r	er	bb	so	ab	bf	np	era	Miami (FL)	ip	h	r	er	bb	so	ab	bf	np	era
Conor Grady	5.0	1	0	0	2	7	15	17	69	3.42	Daniel Federman	3.1	8	7	4	1	3	17	19	67	8.64
Jonah Scolaro	1.0	1	0	0	0	1	4	4	13	0.00	Jake Smith	1.2	4	4	4	0	2	9	9	31	9.95
Brandon Walker	1.0	1	0	0	0	1	4	4	9	3.86	Anthony Arguelles	2.0	3	1	1	2	0	8	10	37	3.52
Hunter Perdue	1.0	0	0	0	0	2	3	3	19	0.00	Carson Palmquist	2.0	0	0	0	0	4	6	6	27	0.00
Davis Hare	1.0	0	0	0	0	1	3	3	5	2.25											

Win - GRADY, C. (3-1). Loss - Federman, D. (0-3). Save - None.

WP - GRADY, C.(2); Federman, D.(2). HBP - by Federman, D. (GREENE, J.). Pitches/strikes: GRADY, C. 69/41; SCOLARO, J. 13/9; WALKER, B. 9/6; PERDUE, H. 19/11; HARE, D. 5/5; Federman, D. 67/50; Smith, Jake 31/20; Arguelles, A 37/20; Palmquist, C 27/19.

Umpires - HP: Frank Sylvester 1B: Jonathan Merry 2B: Linus Baker 3B: Kevin Sweeney

Start: 1:02 pm Time: 2:31 Attendance: 660

Weather: 70, Cloudy, NW 4 MPH

2021 ACC Baseball Championship #15 Florida State vs #21 Miami May 28, 2021 at Charlotte, N.C. (Truist Field)

Florida State 6 (30-22)

Miami 3 (32-19)

Player	ab	r	h	rbi	bb	so	ро	а	lob	avg	Player	ab	r	h	rbi	bb	so	ро	а	lob	avg
Tyler Martin 1b	5	0	2	1	0	0	9	0	0	.292	Tony Jenkins cf	4	0	0	0	1	2	2	0	2	.160
Logan Lacey cf	4	2	1	1	1	0	0	0	0	.295	Anthony Vilar 2b	5	0	0	0	0	2	2	2	3	.285
Matheu Nelson c	4	1	1	1	0	1	12	1	0	.330	Yohandy Morales 3b	3	0	1	0	1	2	0	6	0	.278
Robby Martin rf	3	1	1	1	1	0	0	0	1	.262	Adrian Del Castillo rf	4	0	1	0	0	2	3	0	1	.284
Elijah Cabell If	4	0	0	0	0	2	1	0	0	.261	C. Del Castillo If	4	2	2	0	0	1	2	0	1	.371
Dylan Simmons dh	3	0	1	2	1	1	0	0	3	.246	Raymond Gil dh	3	1	2	1	1	1	0	0	0	.313
Isaiah Perry pr	0	0	0	0	0	0	0	0	0	.300	Alex Toral 1b	3	0	0	0	0	2	11	0	1	.255
Nander De Sedas ss	4	0	0	0	0	1	2	3	1	.202	Carlos Perez c	2	0	1	0	0	0	5	0	0	.239
Jackson Greene 2b	4	1	1	0	0	0	2	5	1	.188	CJ Kayfus ph	2	0	1	0	0	0	0	0	0	.304
Ryan Romano 3b	4	1	1	0	0	2	1	1	0	.175	Dominic Pitelli ss	2	0	0	0	0	1	2	3	0	.221
Parker Messick p	0	0	0	0	0	0	0	0	0	.225	Jared Thomas ph	1	0	0	0	0	0	0	0	0	.167
Clayton Kwiatkowski p	0	0	0	0	0	0	0	0	0	-	Jose Izarra 3b	1	0	0	1	0	0	0	0	0	.077
Conor Grady p	0	0	0	0	0	0	0	0	0	-	Jake Garland p	0	0	0	0	0	0	0	1	0	-
Jack Anderson p	0	0	0	0	0	0	0	0	0	-	Alejandro Rosario p	0	0	0	0	0	0	0	0	0	-
Jonah Scolaro p	0	0	0	0	0	0	0	0	0		Andrew Walters p	0	0	0	0	0	0	0	0	0	-
Totals	35	6	8	6	3	7	27	10	6		Spencer Bodanza p	0	0	0	0	0	0	0	0	0	-
											Daniel Federman p	0	0	0	0	0	0	0	0	0	-
											Carson Palmquist p	0	0	0	0	0	0	0	0	0	
											Totals	34	3	8	2	3	13	27	12	8	

Score by Innings	1	2	3	4	5	6	7	8	9	R	Н	E
Florida State	3	0	0	0	2	0	0	0	1	6	8	1
Miami	0	1	Ω	1	0	0	0	0	1	3	8	2

E - NELSON, M.(4); Pitelli, D. 2(11). DP - FS 1; UM 1. LOB - FS 6; UM 8. 2B - SIMMONS, D.(4); Morales, Y.(13). HR - LACEY, L.(7); Gil, R.(8). HBP - Toral, A.. SF - NELSON, M.(3).

Florida State	ip	h	r	er	bb	so	ab	bf	np	era	Miami	ip	h	r	er	bb	so	ab	bf	np	era
Parker Messick	5.0	5	2	2	1	7	19	21	85	3.34	Jake Garland	4.0	6	5	5	1	3	18	19	58	5.74
Clayton Kwiatkowski	1.0	1	0	0	0	2	4	4	13	1.80	Alejandro Rosario	2.0	0	0	0	1	2	6	8	27	5.58
Conor Grady	2.0	0	0	0	0	3	6	6	25	3.78	Andrew Walters	0.2	1	0	0	0	0	3	3	14	1.08
Jack Anderson	0.2	2	1	1	2	0	4	6	33	2.77	Spencer Bodanza	0.2	0	0	0	1	0	2	3	14	2.00
Jonah Scolaro	0.1	0	0	0	0	1	1	1	9	2.42	Daniel Federman	0.2	0	0	0	0	0	2	2	6	4.40
											Carson Palmquist	1.0	1	1	1	0	2	4	4	20	1.91

Win - MESSICK, P. (7-2). Loss - Garland, J. (6-3). Save - SCOLARO, J. (1).

WP - MESSICK, P.(2); Federman, D.(3). HBP - by MESSICK, P. (Toral, A.). Pitches/strikes: MESSICK, P. 85/53;

KWIATKOWSKI 13/9; GRADY, C. 25/17; ANDERSON, J. 33/18; SCOLARO, J. 9/7; Garland, J. 58/41; Rosario, A. 27/18;

Walters, A. 14/10; Bodanza, S. 14/6; Federman, D. 6/4; Palmquist, C 20/12.

Umpires - HP: Greg Street 1B: Adam Dowdy 2B: Barry Chambers 3B: Linus Baker

Start: 3:07 PM Time: 3:11 Attendance: 3655

Weather: 87 deg., cloudy