

# 2022 MIAMI BASEBALL GAME NOTES

Contact: Josh White • Miami Athletic Communications • 5821 San Amaro Drive • Coral Gables, FL 33146
 Website: Miamihurricanes.com • Facebook • Twitter • Instagram: @CanesBaseball
 Home to Four National Championships (1982, 1985, 1999, 2001) and 47 NCAA Postseason Appearances

# SERIES INFORMATION

Dates: Friday, May 6, 2022 - Sunday, May 8, 2022 Game Times (ET): 7:00 p.m. | 6:00 p.m. | 12:00 p.m. Site: Coral Gables, Fla. | Alex Rodriguez Park (3,552)

TV: ACC Network Extra

Radio: WVUM 90.5 FM | WVUM.org (All games) Spanish Radio: WMYM 990 AM (Saturday)

Twitter Updates: @CanesBaseball / @MiamiHurricanes Live Stats: miamihurricanes.com Postgame Recap: miamihurricanes.com

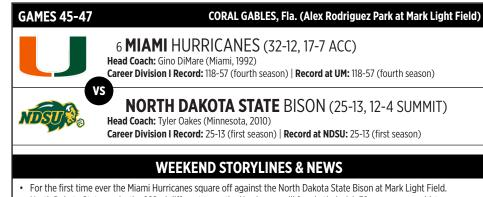
Series History: First Meeting

#### #6 MIAMI 32-12, 17-7 ACC 2021: 33-21, 20-15 ACC (second place, Coastal) Last Game: May 1, 2022 (Atlanta, Ga.) 13-2 win, at Georgia Tech Head Coach: Gino DiMare (Miami, 1992) DI Career: 118-57 (fourth season) at Miami: 118-57 (fourth season) vs NDSU: 0-0 So LHP Carson Palmguist (6-3, 3.26 ERA) Friday: Saturday: Fr RHP Karson Ligon (5-3, 3.79 ERA) Sunday: So RHP Alejandro Rosario (2-2, 7.52 ERA)

### NORTH DAKOTA STATE 25-13, 12-4 SUMMIT

2021: Last Game:	42-19, 20-11 Summit (second place) May 3, 2022 (Fargo, N.D.) 10-0 win, vs Mayville State
Head Coach:	Tyler Oakes (Minnesota, 2010)
DI Career:	25-13 (first season)
at NDSU:	25-13 (first season)
vs UM:	0-0
Friday:	Jr LHP <b>Max Loven</b> (6-3, 4.52 ERA)
Saturday:	So RHP <b>Cade Feeney</b> (5-2, 3.52 ERA)
Sunday:	Sr RHP <b>Evan Sankey</b> (4-3, 4.32 ERA)
Twitter:	@NDSUbaseball





- North Dakota State marks the 222nd different team the Hurricanes will face in their rich 78-year program history.
- Under fourth-year head coach Gino DiMare, Miami has posted a 60-23 (.723) record in non-conference contests.
- Miami left-hander Carson Palmquist (6-3, 3.26 ERA) opposes NDSU lefty Max Loven (6-3, 4.52 ERA) in the series opener.
- In his last start, Palmquist pitched a career-long seven innings, limiting Georgia Tech to just two runs on five hits.
- UM is a consensus top-10 team for the fourth straight week, checking in as high as No. 5 by the USA Today Coaches Poll.
   As of May 5, Miami boasts the 12th-best RPI in the country, which is ninth among Power 5 programs, per WarrenNolan.com.
- As of May 5, Miami boasts the izth-best RPI in the country, which is hinth among Power 5 programs, per warrennoian.com.
   The Canes are off to their best 44-game start and top ACC start since 2016. In 2016, Miami reached the College World Series.
- Miami is one of only two programs in the nation with 10 top-25 victories, matching unanimous No. 1 Tennessee.
- The Hurricanes, who posted a 33-21 mark a year ago, added the No. 1 recruiting class in the ACC, according to Baseball
- America, to a group of 15 returning players from a 2021 team that earned the 47th postseason appearance in UM history. • Miami has gualified for the College World Series **25 times** - the second-most of any program nationwide, trailing only
- Texas (37). The Hurricanes' four national championships (1982, 1985, 1999, 2001) are tied for fifth-most all-time.

# **PROJECTED STARTERS**







Friday:
LHP Carson Palmquist
6-3, 3.26 ERA

<u>Saturday:</u> RHP **Karson Ligon** 5-3, 3.79 ERA Sunday: RHP **Alejandro Rosario** 2-2, 7.52 ERA

	POTENTIAL STARTING LINEUP											
Pos.												
С	4	Maxwell Romero Jr.	.259	162	30	42	12	0	9	44	0-0	
1B	2	CJ Kayfus	.372	172	44	64	10	1	5	41	13-16	
2B	16	Henry Wallen	.263	38	5	10	2	0	1	7	0-0	
SS	19	Dominic Pitelli	.275	167	28	46	8	0	6	38	8-11	
3B	35	Yohandy Morales	.318	170	41	54	15	2	8	34	4-4	
LF	45	Edgardo Villegas	.273	143	28	39	12	0	5	28	3-3	
CF	7	Jacob Burke	.329	161	44	53	7	2	7	39	8-9	
RF	13	Mike Rosario	.250	72	13	18	2	1	0	4	1-1	
DH	9	Zach Levenson	.299	87	19	26	1	1	5	16	0-0	
C	61	Carlos Perez	.167	36	3	6	2	0	1	3	0-0	
С	34	JD Jones	.333	15	6	5	0	0	0	1	0-0	
IF	0	Dorian Gonzalez Jr.	.264	106	27	28	7	0	2	15	1-2	
IF	28	Ariel Garcia	.280	25	4	7	0	0	1	4	0-0	
OF	53	Gaby Gutierrez	.231	52	11	12	1	0	1	5	0-0	
OF	51	Renzo Gonzalez	.244	41	9	10	2	0	1	3	1-1	
OF	39	Jacoby Long	.256	39	10	10	1	0	1	5	6-6	

# 2022 SCHEDULE (32-12, 17-7 ACC)

2022	SCHEDULE (S	Z-12, 1/-/ ACC)	
FEBRUAR		ODDONENT	
<u>DATE</u> FEB. 18	DAY FRIDAY	OPPONENT TOWSON	<u>TIME / RESULT</u> W, 10-8
FEB. 10			W, 10-8 W, 11-2
FEB. 19	SATURDAY	TOWSON (Game 1)	
FEB. 20		TOWSON (Game 2)	W, 13-2 W, 11-1
	SUNDAY	TOWSON	
FEB. 23	WEDNESDAY FRIDAY	FAU	W, 9-1
		HARVARD	L, 6-11
FEB. 26		HARVARD	W, 2-1
EB. 27	SUNDAY	HARVARD	W, 10-0
MARCH (1 <sup>.</sup> DATE			TIME / DESI II T
	DAY FRIDAY		TIME / RESULT
MAR. 4 MAR. 5	SATURDAY	FLORIDA FLORIDA	W, 5-2 L, 1-8
MAR. 6			
	SUNDAY	FLORIDA@	L, 3-11
Mar. 8	Tuesday	at FIU	W, 12-5
MAR. 11	FRIDAY	BOSTON COLLEGE*@	L, 12-11
MAR. 12	SATURDAY	BOSTON COLLEGE*@	Ŵ, 11-3
MAR. 13	SUNDAY	BOSTON COLLEGE*	W, 12-2
Mar. 16	Wednesday	at UCF	L, 5-10
Mar. 18	Friday	at Clemson*	W, 11-4
Mar. 19	Saturday	at Clemson*	W, 4-1
Mar. 20	Sunday	at Clemson*	L, 5-20
Mar. 23	Wednesday	at FAU	W, 7-1
MAR. 25	FRIDAY	NORTH CAROLINA*#	W, 8-5
MAR. 26	SATURDAY	NORTH CAROLINA*	W, 7-3
MAR. 27	SUNDAY	NORTH CAROLINA*#	W, 3-2 (14 inn.)
Var. 30	Wednesday	at FGCU	W, 11-7
APRIL (13-	6)		
DATE	DAY	OPPONENT	TIME / RESULT
Apr. 1	Friday	at Duke*	W, 4-1
Apr. 2	Saturday	at Duke*	W, 4-3
Apr. 3	Sunday	at Duke*	W, 11-3
APR. 5	TUESDAY	FGCU	W, 5-2
APR. 6	WEDNESDAY	FIU	W, 17-1
APR. 8	FRIDAY	VIRGINIA*@	W, 6-2
APR. 9	SATURDAY	VIRGINIA*	W, 5-4
APR. 10		VIRGINIA*	W, 15-5
APR. 12	TUESDAY	FAU	W, 7-6
Apr. 14		at Virginia Tech*	L, 5-12
Apr. 14	Thursday Friday	at Virginia Tech*	L, 2-13
Apr. 16			
APR. 16	Saturday	at Virginia Tech*	W, 8-5
	TUESDAY	BETHUNE-COOKMAN	W, 9-0
APR. 22	FRIDAY	PITTSBURGH*	W, 2-1 (10 inn.)
APR. 23	SATURDAY	PITTSBURGH*	W, 17-2
APR. 24	SUNDAY	PITTSBURGH*	L, 4-9
APR. 26	TUESDAY	STETSON	L, 4-12
Apr. 29	Friday	at Georgia Tech*	L, 1-3
Apr. 30	Saturday	at Georgia Tech*%	L, 5-7
MAY (1-0)			
DATE	DAY	OPPONENT	TIME / RESULT
May 1	Sunday	at Georgia Tech*	W, 13-2
MAY 6	FRIDAY	NORTH DAKOTA STATE	7 p.m.
MAY 7	SATURDAY	NORTH DAKOTA STATE	6 p.m.
8 YAN	SUNDAY	NORTH DAKOTA STATE	12 p.m.
MAY 11	WEDNESDAY	UCF	6 p.m.
May 13	Friday	at Florida State*	7 p.m.
May 14	Saturday	at Florida State*@	7 p.m.
May 15	Sunday	at Florida State*\$	12 p.m.
MAY 17	TUESDAY	FGCU	6 p.m.
MAY 19	THURSDAY	NOTRE DAME*	7 p.m.
MAY 20	FRIDAY	NOTRE DAME*	7 p.m.
MAY 20	SATURDAY	NOTRE DAME*	
viat 21 May 24-29		ACC Tournament	1 p.m. TBA
Home games	in CAPS, played at Mark Lig	ht Field in Coral Gables, Fla.	
	lantic Coast Conference gam ame will be televised on AC		
	ames will be televised on Re		
	me will be televised on ESP		
	ame will be televised on ESP		
	me will be carried on 990 A		

**UNIVERSITY INFORMATION** 

Location	Coral Gables, Fla.
Enrollment	19,096
Founded	1925
Nickname	Hurricanes
Colors	Orange (PMS 1665), Green (PMS 3435) and White
President	Dr. Julio Frenk
Athletics Director	Dan Radakovich
Conference	Atlantic Coast Conference
Stadium / Capacity	Alex Rodriguez Park at Mark Light Field / 3,552
Ticket Office Phone	305-284-2263

# **BASEBALL COACHING / SUPPORT STAFF**

Head Coach	
Record at Miami	
Career Overall Record	

Gino DiMare 118-57 (fourth season) 118-57 (fourth season)

H.R. Powell (Montclair State '13)

Julian Rivera (Ithaca College '13)

Robert "G.M." McDaniel (FIU '03)

Jonathan Anderson (Duke '07)

Liliana Macias (FIU '93)

Associate Head Coach / PitchingJ.D. Arteaga (Miami '02)Assis. Coach / Recruiting / CatchersNorberto Lopez (Nova Southeastern '99)Assistant Coach / InfieldersBrandon Brewer (West Florida '11)

Strength & Conditioning Coach Athletic Trainer/Physical Therapist Director of Baseball Operations / Camps Director of Player Development Administrative Assistant

# **PROGRAM HISTORY**

First Year of Baseball	1940
All-Time Program Record	2,717-1,139-18 (.704)
College World Series Appearances / Last	25 / 2016
College World Series Record	48-42 (.533)
NCAA Regional Appearances / Last	47 / 2021
NCAA Regional Record	129-50 (.721)
NCAA Super Regional Appearances / Last	12 / 2016
NCAA Super Regional Record	18-11 (.621)
Last Postseason Opponent	South Alabama / 2021
Ga	nesville Regional Final (Gainesville, Fla.)
Result	Lost, 2-7

# **POSTSEASON HISTORY**

National Championships: 4 (1982, 1985, 1999, 2001)

**College World Series Appearances: 25** (1974, 1978, 1979, 1980, 1981, 1982, 1984, 1985, 1986, 1988, 1989, 1992, 1994, 1995, 1996, 1997, 1998, 1999, 2001, 2003, 2004, 2006, 2008, 2015, 2016)

Super Regional Appearances: 12 (1999, 2000, 2001, 2002, 2003, 2004, 2005, 2006, 2008, 2010, 2015, 2016)

Super Regional Titles: 8 (1999, 2001, 2003, 2004, 2006, 2008, 2015, 2016)

NCAA Regional Appearances: 47 (1971, 1973, 1974, 1975, 1976, 1977, 1978, 1979, 1980, 1981, 1982, 1983, 1984, 1985, 1986, 1987, 1988, 1989, 1990, 1991, 1992, 1993, 1994, 1995, 1996, 1997, 1998, 1999, 2000, 2001, 2002, 2003, 2004, 2005, 2006, 2007, 2008, 2009, 2010, 2011, 2012, 2013, 2014, 2015, 2016, 2019, 2021)

NCAA Regional Titles: **29** (1974, 1978, 1979, 1980, 1981, 1982, 1984, 1985, 1986, 1988, 1989, 1992, 1994, 1995, 1996, 1997, 1998, 1999, 2001, 2002, 2003, 2004, 2005, 2006, 2008, 2010, 2015, 2016)



indicates game will be carried on 990 AM WMYM

All non-linear home games will be televised on ACC Network Extra

All games carried on WVUM 90.5 FM





# HURRIGANES J BASEBALL

# **2022 UNIVERSITY OF MIAMI BASEBALL ROSTER**

NO.	NAME	POS.	B/T	HT.	WT.	YR.	CL.	HOMETOWN / PREVIOUS SCHOOL
0	Dorian Gonzalez Jr.	INF	L/R	5-9	188	1	Fr.	Miami, Fla. / Belen Jesuit
2	CJ Kayfus	INF	L/L	6-0	188	2	So.	Wellington, Fla. / Palm Beach Central
4	Maxwell Romero Jr.	С	L/R	6-1	218	3	Jr.	Miramar, Fla. / Pembroke Pines Charter // Vanderbilt
7	Jacob Burke	OF	R/R	6-1	208	3	So.	St. Francisville, La. / University // Southeastern Louisiana
9	Zach Levenson	OF	R/R	6-2	210	2	Fr.	Oviedo, Fla. / Lake Howell / Seminole State College of Florida
10	JP Gates	LHP	L/L	6-2	233	4	Jr.	Brooksville, Fla. / Nature Coast
13	Mike Rosario	OF	L/L	6-1	209	4	Jr.	Newberry, Fla. / Buchholz // St. Johns River State
14	Carson Palmquist	LHP	L/L	6-3	185	3	So.	Fort Myers, Fla. / Riverdale
16	Henry Wallen	INF	L/R	6-0	188	3	Fr.	Miami, Fla. / South Dade // Miami Dade College
17	Rafe Schlesinger	LHP	L/L	6-3	199	1	Fr.	Holbrook, N.Y. / Sachem East
18	Alex McFarlane	RHP	R/R	6-4	215	3	So.	St. Thomas, U.S. Virgin Islands / Habersham Central
19	Dominic Pitelli	INF	L/R	5-11	175	2	So.	Miami, Fla. / Doral Academy
21	Andrew Walters	RHP	R/R	6-4	220	3	So.	Palm Bay, Fla. / Bayside // Eastern Florida State
22	Anthony Arguelles	RHP	R/R	5-10	195	4	Jr.	Miami, Fla. / Columbus // Santa Fe College
24	Alejandro Rosario	RHP	R/R	6-1	184	2	So.	Miami, Fla. / Miami Christian
28	Ariel Garcia	INF	R/R	6-2	195	1	Fr.	Homestead, Fla. / Columbus
30	Karson Ligon	RHP	R/R	6-2	200	1	Fr.	Sarasota, Fla. / Riverview
31	Gage Ziehl	RHP	R/R	6-0	212	1	Fr.	Macedon, N.Y. / Penfield
32	Ronaldo Gallo	RHP	R/R	6-6	176	3	So.	Miami, Fla. / Miami Southridge // FGCU
34	JD Jones	С	R/R	6-0	208	1	Fr.	Boulder, Colo. / Fairview
35	Yohandy Morales	INF	R/R	6-4	208	2	So.	Miami, Fla. / Braddock
36	David Rossow	RHP	R/R	6-3	210	1	Fr.	Boca Raton, Fla. / Cadrinal Gibbons
39	Jacoby Long	OF	R/R	6-1	183	2	So.	Palm Beach Gardens, Fla. / Dwyer
44	Matt Raudelunas	LHP	L/L	6-2	208	5	R-Jr.	Madison, N.J. / Madison // St. John Fisher College
45	Edgardo Villegas	OF	L/L	5-8	185	1	Fr.	Vega Alta, Puerto Rico / Doral Acaemy
49	Alejandro Torres	RHP	R/R	6-1	238	3	So.	Miami, Fla. / Belen Jesuit / FlU
51	Renzo Gonzalez	OF/INF	L/L	5-11	198	1	Fr.	Miami, Fla. / Doral Academy
52	Jake Garland	RHP	R/R	6-5	236	3	So.	Jupiter, Fla. / Jupiter
53	Jordan Dubberly	RHP	R/R	6-1	198	5	R-Jr.	Hazlehurst, Ga. / Jefferson Davis // Georgia // St. Johns River State
55	Gaby Gutierrez	OF	R/R	5-10	212	1	Fr.	Miami, Fla. / Doral Academy
61	Carlos Perez	С	R/R	6-1	200	2	So.	Miami, Fla. / Florida Christian
99	Lorenzo Carrier	OF	R/R	6-5	218	1	Fr.	Bear, Del. / Appoquinimink

### **COACHING STAFF**

Head Coach: 6 Gino DiMare (Fourth season, 23rd season at Miami, Miami '92) Associate Head Coach / Pitching: 33 J.D. Arteaga (20th season, Miami '97) Assistant Coach / Recruiting Coordinator / Catchers / Hitters: 8 Norberto Lopez (Seventh season, Nova Southeastern '99) Assistant Coach / Infielders: 47 Brandon Brewer (First season, West Florida '11)

### SUPPORT STAFF

Director of Baseball Operations: Robert "GM" McDaniel (22nd season, FIU '03) Director of Player Development: Jonathan Anderson (Third season, Duke, '07) Strength and Conditioning Coach: H.R. Powell (Seventh season, Montclair State '13) Athletic Trainer/Physical Therapist: Julian Rivera (Fifth season, Ithaca College '13) Administrative Assistant: Liliana Macias (Ninth season, FIU '93) Athletic Communications: Josh White (First season, Miami '20)

### **PRONUNCIATION GUIDE**

PLAYERS 0 Dorian Gonzalez Jr. - door-ree-un 2 CJ Kayfus - KAY-fuss 16 Henry Wallen - WALL-in 17 Rafe Schlesinger - Rhymes with Safe SLESS-injure 18 Alex McFarlane - Mick-FAR-Lin 19 Dominic Pitelli - pih-TELL-ee 22 Anthony Arguelles - Arr-GWAY-yez 28 Ariel Garcia - AIR-ee-uhl 30 Karson Ligon - Lig-un

31 Gage Ziehl - Rhymes with Rage Teal
32 Ronaldo Gallo - gah-YO
35 Yohandy Morales - Yo-AHN-dee mor-AH-less
36 David Rossow - Ros-so
44 Matt Raudelunas - RAW-de-lunas
45 Edgardo Villegas - ed-GAHR-do Vee-YAH-gas
53 Jordan Dubberly - DUBB-err-lee
61 Carlos Perez - CAR-los PEHR-ess

COACHES 6 Gino DiMare - dih-MARR-ee 8 Norberto Lopez - Nor-BEAR-toe LOW-pez 33 J.D. Arteaga - are-tee-AH-guh







# 6 GINO DIMARE

### HEAD COACH

### **THE HURRICANES' SKIPPER**

UM Associate Head Coach 2011-2018 UM Assistant Head Coach 2008 UM Assistant Coach 1998-2007 UM Outfielder 1989-92



Gino DiMare became the ninth head baseball coach in University of Miami history, elevating to the helm of the program prior to the 2019 season.

DiMare previously served as associate head coach in charge of hitting, as well as the baseball program's recruiting coordinator. Overall, 2021 marked DiMare's 22nd year as a member of the Hurricanes baseball staff. DiMare rejoined the University of Miami baseball program after three years away from the program in 2011. Prior to his exit in 2008, DiMare served as the Canes recruiting coordinator and hitting coach over his final nine seasons. He held the title of assistant head coach during the 2008 season – a year the Canes won the Atlantic Coast Conference championship before advancing to the College World Series.

In 2021, the Hurricanes returned to the postseason for the second time under DiMare's leadership. In a year that began with a series victory at preseason No. 1 Florida, Miami finished the regular season second in the ACC Coastal and traveled to the Gainesville Regional.

Lefty Carson Palmquist was a consensus All-American and earned first-team honors from the NCBWA and Perfect Game. Palmquist headlined Miami's four All-ACC selections with a first-team pick, while catcher Adrian Del Castillo, outfielder Christian Del Castillo and infielder Anthony Vilar were picked for the second team. Palmquist and infielder Yohandy Morales were selected to the ACC All-Freshman team, while Palmquist, Morales and right-hander Alejandro Rosario earned Freshman All-America honors.

After the season, Adrian Del Castillo (2nd round, Arizona), Jake Smith (6th round, LA Angels) and Anthony Vilar (15th round, San Diego) were all selected in the MLB Draft and right-hander Daniel Federman signed a free agent contract with the Baltimore Orioles.

Miami proved to be one of the top teams in the country during a shortened 2020 season. The Canes went 12-4 and finished the season ranked as high as No. 5 by *Baseball America* and in the top 15 of all six major polls. A preseason pick to win the ACC Coastal, Miami went 3-0 in conference play before the COVID-19 pandemic ended the season prematurely.

The 2020 Hurricanes featured a pair of All-Americans, as standout right-handed pitchers Brian Van Belle and Chris McMahon were both selected to Collegiate Baseball's All-America Second Team.

After the season, three Hurricanes were selected in the MLB First-Year Player Draft. Sophomore right-hander Slade Cecconi was taken with the 33rd overall pick by the Arizona Diamondbacks, becoming the 29th Hurricane to be selected in the first round of an MLB Draft. McMahon, a junior right-hander, went in the second round to the Colorado Rockies and junior shortstop Freddy Zamora was taken in the second round by the Milwaukee Brewers.

With three players drafted, Miami tied Mississippi State and Texas A&M with the most selections among the top 60 picks in the 2020 MLB Draft. Van Belle and fellow right-hander Tyler Keysor signed free agent contracts following the shortened five-round MLB Draft, joining the Red Sox and Reds organizations, respectively.

Miami had an impressive first season under his tutelage, winning 41 games and returning to the NCAA postseason for the first time since 2016. The Canes earned the 46th postseason berth in program history and reached the Starkville Regional final before falling to No. 6 Mississippi State. The Hurricanes went 18-12 in ACC play in 2019, winning seven conference series and turning in their best conference record since 2016.

Four Canes were named All-ACC, as redshirt sophomore Michael Amditis, freshman Adrian Del Castillo and redshirt junior Brian Van Belle were selected to the All-ACC Second Team, while sophomore Raymond Gil was named to the All-ACC Third Team. Del Castillo was also one of 12 players picked for the 2019 ACC All-Freshman Team and earned Freshman All-America honors from *Baseball America*, *D1 Baseball*, *Collegiate Baseball Newspaper* and Perfect Game.

The 2019 Canes hit an ACC-best 85 home runs on the season, the most since Miami hit 106 in 2010. First baseman Alex Toral smashed a conference-leading 24 home runs on the season that ranked third in Division I and moved him into a tie with Yonder Alonso for the second-most home runs by a Hurricane in a single season.

Twelve different Hurricanes hit at least one home run in 2019, sparking an explosion of power from the Miami bats that matched the 2018 season home run total of 23 after just 15 games in 2019. The Canes' 85 homers were more than the combined team home run total of 58 from the previous two seasons (35 in 2017 and 23 in 2018).

The Hurricanes qualified for their second straight College World Series berth and 25th in program history in 2016. Under DiMare's guidance as hitting coach, five field players (Zack Collins – first round, Willie Abreu – sixth round, Brandon Lopez – 10th round, Jacob Heyward – 18th round, Johnny Ruiz – 28th round) were selected in the 2016 MLB First-Year Player Draft. Collins was named a first-team All-American by several publications, and became Miami's first first-round draft pick since Yasmani Grandal in 2010 when he was selected by the Chicago White Sox with the No. 10 overall pick.

In 2015, DiMare guided the Hurricanes to the No. 1 national ranking in offense. Miami scored 547 runs over the season, which ranked first nationally at an average of 8.16 runs per game. Miami's offense, which ranked No. 7 nationally in batting average (.307) and No. 2 in on-base percentage (.417), led the way to the team's 24th College World Series appearance in program history and second straight ACC Coastal Division title.



DiMare's impact on the program was felt immediately upon his return in 2012, as the first recruiting class under his watch was ranked among the top 10 by two national publications. Miami's incoming 2012 freshman class was ranked No. 10 by *Baseball America*, its first top-10 ranking from BA since 2006, and No. 9 by *Collegiate Baseball*. One of those newcomers, third baseman David Thompson, earned Freshman All-America honors from Perfect Game following the conclusion of the 2013 season.

Previously, DiMare helped recruit and coach players such as Yonder Alonso, Ryan Braun, Jon Jay, Gaby Sanchez, Danny Valencia and Jemile Weeks – all of whom have reached the big leagues in recent years. DiMare's accomplishments on the recruiting scene during his nine years in the capacity of recruiting coordinator are as impressive as the Hurricanes' annual postseason results. His 2001 class was rated among the top five nationally and his 2003 class was ranked among the top 15 nationally.

UN's 2008 recruiting class, which was targeted primarily by DiMare, was ranked second by Collegiate Baseball and fifth by Baseball America prior to the 2007 season. That includes Braun, the 2005 ACC Player of the Year and Cesar Carrillo, the ACC's Pitcher of the Year that same season. Braun and Carrillo were also Miami's two first-round draft picks in 2005. DiMare has also kept Florida's top talent home, including 2006 first-round pick Chris Perez (Holmes Beach) and second-round pick Jay (Miami).

DiMare's offensive teams also proved to be some of the best in the history of the Hurricanes program. UMiami's offense ranked among the top 10 in school history in eight of DiMare's nine seasons as the club's hitting instructor. The 2005 team hit .321, the seventhbest team batting average in school history and the 2004 squad finished the season with a .330 batting average, which ranks fourth in school history. UM's .310 average in 2006 was only bested by five teams that were not under the guidance of DiMare, dating back 62 years.

The 1999 Hurricanes posted the third-best batting average in school history with a .333 mark, while the 2000 team finished with a .323 batting average that ranks sixth all time. Miami batted .315 in 2003 and .314 in 2002 (10th). The 2008 team that advanced to the College World Series and spent much of the season atop the national collegiate baseball polls finished the year hitting at a school eighth-best .320 average, while also ranking tied for second in home runs (106), fourth in slugging percentage (.541), eighth in total bases (1,202) and RBI (517), tied for ninth in doubles (135) and 10th in hits (711).

DiMare has long been associated with the Miami baseball program. First, he was a fan as a kid growing up in South Florida. Then, DiMare was a player for the Hurricanes following a stellar career at Miami Westminster Christian. He was a standout outfielder for the Canes from 1989-92, with a career batting average of .290. He currently ranks among UM's leaders in career games played (243), career stolen bases (93) and total sacrifices (36). In 1991, DiMare led the Hurricanes with a .353 batting average.

Following his career in Coral Gables, he was signed as a free agent by the Boston Red Sox. He played the 1992-93 seasons in the Red Sox minor league system in Winter Haven and Ft. Lauderdale. Upon returning to Miami, DiMare spent the 1996 season as an assistant coach at Westminster – the 1996 High School National Champions. DiMare then returned to UM in 1997 and was a volunteer coach for three seasons, in charge of outfielders and base running.

DiMare currently resides in Miami with his wife, Denise, and four daughters: Nicolette, Gianna, Giselle and Gina.







### 

### **WEEKEND NEWS & NOTES**

# HURRICANES AND BISON MEET FOR FIRST TIME

 No. 6 Miami welcomes reigning Summit League champion North Dakota State for a three-game set at Mark Light Field.

• For the first time in the Hurricanes' 78-year history, Miami will face off against the Bison.

 North Dakota State is 25-13, including a 12-4 ledger in conference action, under first-year skipper Tyler Oakes.

 Miami left-handed pitcher Carson Palmguist (6-3, 3.26 ERA) will take the bump opposite NDSU southpaw Max Loven (6-3, 4.52 ERA) in the series opener.

# WEEKEND IN REVIEW: MIAMI FALLS IN ATLANTA

• Despite outscoring one of the most potent lineups in the nation, the Hurricanes dropped two-of-three at Georgia Tech.

• The Yellow Jackets took Game One, 3-1, before securing the series with a 7-5 victory Saturday.

• Miami bounced back with a dominant 13-2 win Sunday, highlighted by four home runs, which matched a season high.

Catcher Maxwell Romero Jr. and infielders Ariel Garcia, CJ

**Kavfus** and **Henry Wallen** all went deep in the offensive outburst.

# **ONE OF THE BEST IN THE NATION**

 For the fourth week in a row, the Hurricanes are a consensus top-10 team.

• Miami checks in as high as No. 5 by the USA Today Coaches Poll. while the Hurricanes are No. 6 by Baseball America, D1 Baseball and Perfect Game. UM is listed seventh by the NCBWA and ninth by Collegiate Baseball.

# **DON'T STOP THE ROCK**

• The Miami Hurricanes are off to their best 44-game start and ACC start since 2016. In 2016, Miami gualified for the College World Series.

 Prior to dropping the series opener to the Virginia Tech Hokies (April 14), the Hurricanes' 14-game winning streak was the program's longest in eight seasons.

 Miami is one of only two teams (No. 1 Tennessee) in the country with 10 top-25 wins.

• The Hurricanes' sweep over Virginia marks Miami's first sweep over a top-three team since 2012.

# FIRE ME UP, WALT

 Closer Andrew Walters was among the 62 players named to the midseason watch list for the 17th Annual National Collegiate Baseball Writers Association Stopper of the Year Award, given to the top relief pitcher in NCAA Division I Baseball.

 The 6-foot-4, 220-pound right-hander is third in the country and paces the ACC with 12 saves.

• The third-year sophomore holds the best ERA amongst hurlers with double-digit saves with a 0.36 mark thorugh 24 2/3 innings.

 Walters has a jaw-dropping 12.25 strikeout-to-walk-ratio, punching out 49 hitters and yielding four free passes.

• The Palm Bay, Fla., native has surrendered just eight hits, holding opponents to a .098 batting average.

 As a freshman in 2021, Walters posted a 1.46 ERA that was lowest among Miami pitchers with at least 10 appearances.

• In his career, Walters has totaled a 0.91 ERA with 85 strikeouts over 49 1/3 innings.



DATE OPP.

Towson

Towson-1

Towson-2

Towson

Harvard

Harvard

Florida

Clemson

Clemson

FGCU

Duke

Virginia

Virginia

Virginia

FIU

2/18

2/19

2/19

2/20

2/23 FAU

2/26

2/27

3/4

3/5

3/12

3/13

3/18

3/19

3/23 FAU

3/25

3/26

3/27

3/30

4/1

4/2 Duke

4/3Duke

4/5 FGCU

4/6 FILL

4/8

4/9

4/10

4/12 FAU

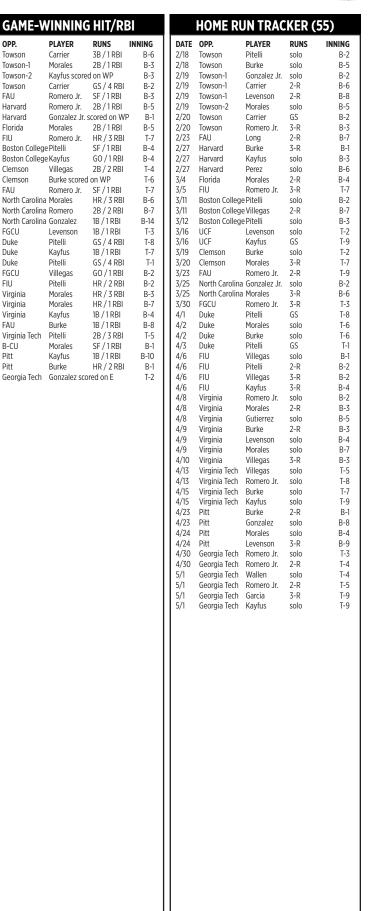
4/15

4/19 B-CU

4/22 Pitt

4/23 Pitt

5/1





# **WEEKEND NEWS & NOTES**

# **KAYFUS IN THE LEADOFF SPOT**

• Sophomore **CJ Kayfus** has provided a spark at the top of the Hurricanes' lineup.

• The Wellington, Fla., native has reached safely in all but one game this season and in 49 of the last 50 contests, dating back to last season.

• Kayfus paces Miami in at-bats (172), average (.372), hits (64), on-base percentage (.474), stolen bases (13) and multi-hit performances (20).

• The leadoff man is also tied for the club lead in runs (44), games played (44) and games started (44).

• As a freshman, Kayfus hit .298 with three homers and six RBI, playing in 40 games, including 10 starts.

• The 6-foot, 188-pound first baseman was named to the 2021 All Gainesville Regional team after hitting .308 in three games.

# WAY TO GO, YOYO

• Sophomore third baseman **Yohandy Morales** is one of the most prolific power hitters in the ACC.

• Morales has totaled a team-best 15 doubles, 97 total bases and a .571 slugging percentage, while also drawing a team-high 31 walks.

• In his debut campaign in 2021, he led the Hurricanes with 13 doubles, three triples, 11 home runs, 45 RBI, a .532 slugging percentage, 44 runs scored and 13-multi RBI games.

• The All-ACC Freshman Team and *Collegiate Baseball* Freshman All-America selection posted a .284 batting average and an .874 OPS in 2021, making 53 starts primarily at third base.

• Morales was named to the All-Gainesville Regional team after leading the Hurricanes with a .444 average, a homer and two RBI.

# **BAYOU BURKE**

• In his first year in the orange and green, outfielder **Jacob Burke** has been a key cog in the middle of the order.

• Burke ranks second on the club with a .329 average and third with seven home runs and 39 RBI.

• The 6-foot-1, 208-pound right-handed slugger has showcased his wheels as well, scoring 44 runs in 44 games and swiping eight bases, which checks in second.

• The St. Francisville, La., native was tabbed a 2021 *Collegiate Baseball* Freshman All-America at Southeastern Louisiana, after pacing the Southland conference with 23 stolen bases and leading the Lions with nine home runs.

# **STAY GOLDEN, ROOKIE**

• Freshman right-hander **Karson Ligon** was among the 44 players named to the Golden Spikes Award midseason watch list, as announced by USA Baseball.

• Miami has had seven different players named to the midseason Golden Spikes Award watch list since 2008.

• Peter O'Brien (2012), Bryan Radziewski (2013) and David Thompson (2015), Zack Collins (2016), Bryan Garcia (2016) and Adrian Del Castillo (2021), preceded Ligon as midseason picks.

• Ligon has recorded a 3.79 ERA over 57 innings pitched. The 6-foot-1, 208-pound hurler has held opponents to a .235 batting average, which ranks first among ACC freshmen.

# 2022 MIAMI HURRICANES TEAM LEADERS

# **OFFENSE**

Average: Kayfus (.372) Games Played: Five Tied (44) Games Started: Five Tied (44) At Bats: Kayfus (172) Runs: Burke/Kayfus (44) Hits: Kayfus (64) Doubles: Morales (15) Triples: Burke/Morales (2) Home Runs: Romero Jr. (9) Runs Batted In: Romero Jr. (44) Total Bases: Morales (97) Slugging: Morales (.571) Walks: Morales (31) On-Base: Kayfus (.474) Steals: Kayfus (13)

# **PITCHING**

ERA: Garland (3.12) Wins: Garland/Palmquist (6) Losses: Ligon/Palmquist (3) Appearances: Ziehl (22) Starts: Palmquist (11) Complete Games: ---- (0) Saves: Walters (12) Innings: Palmquist (58.0) Hits Allowed: Rosario (57) Runs Allowed: Rosario (57) Runs Allowed: Rosario (37) Earned Runs Allowed: Rosario (34) Walks: Ligon (24) Strikeouts: Palmquist (86) Wild Pitches: McFarlane (9) B/AVG: Ligon/Palmquist (.235)

# THE LAST TIME A HURRICANE...

Led Off Game with HR... Back-to-Back Games with Leadoff HR... Had Six Hits in a Game... Five Hits... Two Hits in One Inning... Hit Three HRs in a Game... Hit Two HRs in a Game... Hit Two HRs in One Inning... Hit Pinch Hit HR... Hit Walk-off HR... Hit Walk-off HR... Hit Inside the Park HR... Hit Grand Slam... Hit for the Cycle...

Recorded 10 RBI in One Game... Nine RBI... Eight RBI... Seven RBI... Six RBI...

Threw Complete Game Shutout... Recorded Back-to-Back CG's... Recorded CG 1-Hit S/O... Recorded a Perfect Game... Recorded a No-Hitter (non-PG)...

Struck Out 10 Batters... Recorded Three-Pitch Inning... Recorded Three Pickoffs in a Game... Jordan Lala (4/27/2021 vs. FGCU) Charlton Jimerson (6/09/2001, 6/11/2001) Mark Sobolewski (3/18/2008 vs. Cornell) Raymond Gil (5/10/2019 at Wake Forest) CJ Kayfus (3/30/2022 at FGCU) David Thompson (5/15/2015 vs. Georgia Tech) Maxwell Romero Jr. (4/30/22 at Georgia Tech) Kevin Brown (3/16/1999 vs. Ohio State) Carlos Perez (2/27/2022 vs. Harvard) Alex Toral (3/6/2020 vs. Pittsburgh) Paco Figueroa (5/8/2005 vs. Jacksonville) Dominic Pitelli (4/3/2022 at Duke) Gaby Sanchez (5/2/2003 vs. Pace)

Kevin Brown (5/27/2001 vs. Stetson) David Thompson (5/15/2015 vs. Georgia Tech) Danny Valencia (4/9/2005 vs. Virginia) Michael Burns (3/12/2017 vs. Georgia Tech) Alex Toral (3/23/2021 at FAU)

Jeb Bargfeldt (5/17/2018 vs. Boston College) David Gil (5/12/2000, 5/27/2000) Thomas Woodrey (5/14/2015 vs. Georgia Tech) Javi Salas (3/4/2014 vs. Villanova) Alex Fernandez (3/18/1989 vs. Maine)

Carson Palmquist (4/22/2022 vs Pitt) Chris Hernandez (6/2/2010 vs. Florida) Brian Walker (3/16/2001 vs. East Carolina)





**BASEBALL AMERICA TOP 25 (5/2)** 

Tennessee

Oregon State

Virginia Tech\*

Arkansas

Louisville

Miami

Oklahoma State

# **WEEKEND NEWS & NOTES**

# PITELLI NAMED ACC CO-PLAYER OF THE WEEK

• After a historic weekend, Dominic Pitelli earned ACC Co-Player of the Week honors on April 4.

• Pitelli, in the Hurricanes' series sweep at Duke, became the first player in the program's rich 78-year history to smack two grand slams in the same series.

•The 5-foot-11, 175-pound sophomore clubbed a game-winning grand slam in the eighth inning, propelling Miami to a 4-1 victory over the Blue Devils in the series opener.

 After a two-hit peformance in the 4-3 win Saturday. Pitelli jumpstarted the Hurricanes in the series finale, rocketing a firstinning grand slam.

• The shortstop finished Sunday's sweep with a career-high five RBI, sparking an 11-3 rout of the Blue Devils.

• Pitelli went 9-for-18 with two home runs and 10 RBI, posting a .500 on-base percentage and a .944 slugging percentage, leading Miami to a perfect 4-0 week.

• The left-handed hitter is the first Hurricane to garner an ACC weekly honor in 2022.

# **DIMARE WINS 100TH CAREER GAME**

• With a 7-1 victory at FAU on March 23, Gino DiMare became the second-fastest head coach to reach 100 wins in Miami Hurricanes baseball history.

• The former standout outfielder and longtime assistant coach reached the triple-digit mark in 151 contests, trailing only Jim Morris' impressive 132-game pace.

• DiMare is 118-57 in four seasons, including 58-34 in ACC play.

# **PITCHERS POISED FOR PRODUCTIVE 2022**

• A guintet of sophomores anchor the Hurricanes' pitching staff: Jake Garland, Alex McFarlane, Carson Palmguist, Alejandro Rosario and Andrew Walters.

 Garland made a team-leading 13 starts in his second year in the orange and green. The Jupiter, Fla., native tossed a team-high 68 innings en route to a 6-4 record in 2021.

• McFarlane, who is considered one of the top-pitching prospects in the upcoming MLB First-Year Player Draft, appeared as both a starter and reliever in 2021. The flamethrowing right-hander notched a 2-1 record with a 4.50 ERA in 34 innings pitched last season.

 Palmouist, who finished third in the nation with 14 saves a season ago, made the move into the starting rotation in his third year. The southpaw was tabbed a consensus preseason All-American ahead of the 2022 season after posting a 2.22 ERA and 75 punchouts last year.

 Rosario was a 2021 Perfect Game Freshman All-America second team after totaling 11 starts. In his debut season, the right-hander recorded a 6-4 mark with 55 strikeouts.

 Walters, who is in his first year as the Hurricanes' closer, led Miami with a 1.46 ERA in 2021. The Palm Bay, Fla., native struck out 36 hitters over 24.2 innings and held opponents to a .221 average.

CanesBaseball

MiamiHurricanes

### USA TODAY COACHES POLL (5/2)

- 1) Tennessee
- 2) **Oregon State**
- 3) Arkansas 4) Oklahoma State
- 5)
- Miami
- 6) Virginia Tech\* 7) Southern Mississippi
- 8) UCLA
- 9) Virginia\*
- 10) Louisville
- Stanford 11)
- Texas Tech 12)
- 13) Connecticut
- 14) Notre Dame\*
- 15) Gonzaga
- 16) Georgia
- 17) Maryland
- 18) Auburn
- Louisiana State 19)
- 20) Texas
- 21)
- Texas A&M Texas State 22)
- 23) Vanderbilt
- 24) Georgia Tech\*
- 25) Florida State\*

\* indicates 2022 opponent

### COLLEGIATE BASEBALL TOP 25 (5/2)

- Tennessee 1)
- 2) Arkansas
- 3) Oregon State
- 4) Oklahoma State
- 5) Louisville
- 6) UCLA
- 7) Arizona
- 8) Virginia Tech\*
- 9) Miami
- 10) UC Santa Barbara
- 11) Connecticut
- 12) Stanford
- 13) Texas A&M
- 14) Vanderbilt
- 15) Texas State
- Southern Mississippi 16)
- 17) Notre Dame\*
- 18) Virginia\*
- 19) Auburn
- 20) Ball State
- 21) Rutgers
- 22) Maryland
- 23) Louisiana State
- 24) Georgia
- 25) Oregon

\* indicates 2022 opponent

### HURRICANES IN THE RANKINGS

- USA Today Coaches Poll: #5
- Baseball America Top 25: #6
- D1 Baseball Top 25: #6
- Perfect Game Top 25: #6 NCBWA Top 25: #7

@CanesBaseball

@GinoDiMare1

- Collegiate Baseball Top 25: #9

Notre Dame\* UCLA 10) Stanford Gonzaga 12) Virginia\* 13) Southern Mississippi 14) Texas A&M 15) Florida State\* 16) Texas Christian Texas Tech Texas State 19) Maryland 20) Louisiana State 21) Auburn

22) Georgia

1)

2)

3)

4)

5)

6)

7)

8)

9)

11)

17)

18)

- 23) Georgia Tech\*
- 24) Oregon
- 25) UC Santa Barbara

\* indicates 2022 opponent

### D1 BASEBALL TOP 25 (5/2)

1) Tennessee 2) Oregon State

- 3) Oklahoma State
- 4) Arkansas
- 5) Virginia Tech\*
- 6) Miami
- 7) Southern Mississippi
- 8) UCLA
- 9) Texas Tech
- 10) Louisville
- 11) Stanford
- 12) Gonzaga
- 13) Texas A&M 14) Virginia\*

15) Connecticut

16) Notre Dame\*

20) Louisiana State

21) Georgia Tech\*

23) Florida State\*

24) Texas Christian

25) UC Santa Barbara

CanesBaseball

MiamiHurricanes

17) Texas State

18) Maryland

19) Auburn

22) Georgia

\* indicates 2022 opponent

# **WEEKEND NEWS & NOTES**

# PALMQUIST ON THE BUMP

• Third-year left-handed pitcher **Carson Palmquist** enters the 2022 season as a unanimous preseason All-American and National Player of the Year candidate.

• Palmquist, who led the Hurricanes with 75 strikeouts, was one of only two freshmen among the 10 finalists for the 2021 NCBWA Stopper of the Year award after pacing the ACC and finishing third nationally with 14 saves.

• The southpaw collected first-team All-America recognition from NCBWA and Perfect Game, while he received second-team honors from *Baseball America*, *D1 Baseball* and *Collegiate Baseball*.

• The All-ACC First Team selection went 1-1 with a 2.22 ERA and held opponents to a .143 batting average.

• In the shortened 2020 season, Palmquist made eight appearances as a reliever, finishing with a 2.31 ERA. He tallied 15 strikeouts over 11 2/3 innings.

# PAIR ON BRAGAN AWARD WATCH LIST

• Infielder **Yohandy Morales** and catcher **Maxwell Romero Jr.** were among the 44 players named to the Bobby Bragan Collegiate Slugger Award Watch List for the 2022 college baseball season.

• The Bobby Bragan Collegiate Slugger Award (BBCSA) presented by SR Bats is based on performance at the plate, academics and personal integrity. The 44 players on the watch list represent 18 conferences around the country, including all five power conferences.

• The BBCSA originally started out in 2017 as an honor going to the top college hitter in Texas. In 2019, the BBCSA expanded becoming a regional award covering Division I programs in Texas, Arkansas, Louisiana, New Mexico and Oklahoma. Last year's winner was Connor Norby from East Carolina University.

# TWO CANES NAMED PRESEASON ALL-AMERICA

• The Hurricanes had two different players selected to a Preseason All-America team in advance of the 2022 season: LHP **Carson Palmguist** and INF **Yohandy Morales**.

• Palmquist is the third Hurricane to be named a unanimous preseason All-American in the last 13 years, joining **Zack Collins** and **Adrian Dal Castilla**. Maralas lasts to build off his stallar Eroshman

Adrian Del Castillo. Morales looks to build off his stellar Freshman campaign, where he was named a Freshman All-American by *Collegiate Baseball*.

# **NEW FACES IN NEW PLACES**

• Miami has 18 newcomers on the 2022 roster, with 11 freshmen, four transfers, two JUCO transfers and one graduate transfer joining the 15 returning letterwinners from a year ago.

• Freshmen pitchers Gage Ziehl, Karson Ligon and Rafe

Schlesinger and hitters Lorenzo Carrier, Dorian Gonzalez Jr. and Renzo Gonazlez figure to play key roles early.

• Graduate transfer **Matt Raudelunas**, as well as transfers **Maxwell Romero Jr.**, **Jacob Burke** and **Alejandro Torres** are expected to contribute from the start of the season.

• Miami's talented recruiting class was ranked first in the ACC, according to *Baseball America*, which marks the third straight year the Hurricanes have brought in the top class in the conference.

# NCBWA TOP 25 (5/2)

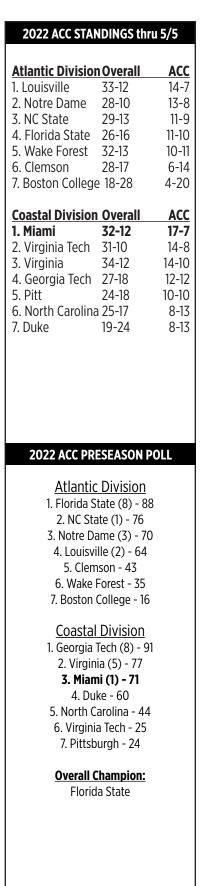
- 1) Tennessee
- 2) Oregon State
- 3) Oklahoma State
- 4) ArkansasT5) Southern Mississippi
- T5) Virginia Tech\*
- 7) *Miami*
- 8) UCLA
- 9) Texas Tech
- 10) Connecticut
- 11) Gonzaga
- 12) Stanford
- 13) Virginia\*
- 14) Louisville
- 15) Maryland
- 16) Notre Dame\*
- 17) Georgia
- 18) Texas
- 19) Louisiana State
- 20) Texas State
- 21) Texas A&M
- 22) Auburn
- 23) Florida State\*
- 24) Oregon
- 25) UC Santa Barbara

\* indicates 2022 opponent

### PERFECT GAME TOP 25 (5/2)

- 1) Tennessee
- 2) Oregon State
- 3) Virginia Tech\*
- 4) Oklahoma State
- 5) Arkansas
- 6) Miami
- 7) Connecticut
- 8) Southern Mississippi
- 9) UCLA
- 10) Florida State\*
- 11) Louisville
- 12) Gonzaga
- 13) Notre Dame\*
- 14) Louisiana State
- 15) Texas Tech
- 16) Texas A&M
- 17) Oregon
- 18) Virginia\*
- 19) Auburn
- 20) Texas
- 21) Texas Christian
- 22) Stanford
- 23) UC Santa Barbara
- 24) Grand Canyon
- 24) Grand Car 25) Georgia

\* indicates 2022 opponent





@CanesBaseball @GinoDiMare1





# **WEEKEND NEWS & NOTES**

# FOUR CANES NAMED TO BASEBALL AMERICA 150

• Miami had four players named to *Baseball America*'s Top 150 College Players: #21 Carson Palmquist, LHP, #75 Alejandro Rosario, RHP, #114 Yohandy Morales, IF, #119 Alex McFarlane, RHP.

• Miami is tied for the most players on *Baseball America*'s Top 150 College Players among ACC programs:

Miami — 4

Florida State — 4 Georgia Tech — 4

Duke - 3

Virginia — 3

• For the third consecutive year, the Hurricanes have at least four of the top 150 players in college baseball. Miami's 2021 rankings: #2 Adrian Del Castillo, C, #28 Alex Toral, IF, #95 Daniel Federman, RHP, #107 Victor Mederos, RHP, #108 Alejandro Rosario, RHP and #109 Yohandy Morales, IF.

 Baseball America's Top 150 College Players ranks the most valuable players in the country. The list is based on production, countless conversations with coaches around the country and Baseball America's expectations for the 2022 season. It is best to think of it as a watch list for Baseball America's Player of the Year award.

# THE DESTINATION IS THE SAME: OMAHA

• Miami made its second straight trip to the College World Series in 2016, marking the program's 25th all-time trip to Omaha, Neb.

• Miami's 25 College World Series trips are the second-most of any program in the country. The Hurricanes have won 48 games in the College World Series, the **fourth-most** of any program: Miami's four national championships rank fifth-most.

 Since the NCAA began awarding national seeds prior to 1999. Miami has been among the top eight seven seasons: 1999 (#1), 2001 (#2), 2003 (#8), 2004 (#3), 2008 (#1), 2015 (#5) and 2016 (#3).

# FIREBALLERS AMONG BEST IN DRAFT

• Baseball America annually asks major league organizations' scouting departments to vote on preseason all-america teams and to vote on the players with the best tools in the country.

• Third-year sophomores Alex McFarlane and Carson Palmguist, who many consider some of the top pitching prospects in the 2022 MLB Draft class, earned major praise from major league organizations in a category:

**Best Fastball Movement** 

1. Landon Sims, RHP, Mississippi State

2. (4 tied) Alex McFarlane, RHP, Miami; Carson Palmquist, LHP, Miami; Hunter Barco, LHP, Florida; Blake Tidwell, RHP, Tennessee

# **MIAMI IS #MLBU**

• Forty-one Hurricanes have appeared in the MLB since 2000, the most among all ACC programs.

• No school in the ACC has had **more players drafted than** Miami, which has seen **301** players picked into the professional ranks - including three in 2021.

• Since 1991, UM has produced **196 draft picks** - 20 more than the next-highest ACC total (176, Clemson).

### **TOP ACC PROSPECTS**

**BASEBALL AMERICA** Top 20 for 2022

#3 - Carson Palmguist, LHP #8 - Alex McFarlane, RHP

Top 10 for 2023

#1 - Yohandy Morales, INF #7 - Alejandro Rosario, RHP

**Top 10 Incoming Prospects** 

#5 - Lorenzo Carrier, OF

# **Best Tools**

Best Control Carson Palmquist, LHP

### **D1 BASEBALL** 2022

#10 - Carson Palmguist, LHP

#18 - Maxwell Romero Jr., C #22- Alex McFarlane, RHP

#44- Andrew Walters, RHP

# 2023

#6 - Yohandy Morales, INF #7 - Alejandro Rosario, RHP #14 - Carlos Perez, C #26 - Jacoby Long, OF #36 - Dominic Pitelli, INF

# **Impact Freshman**

#6 - Lorenzo Carrier, OF #18 - Karson Ligon, RHP #23 - Gage Ziehl, RHP

### PERFECT GAME 2022

- #4 Carson Palmquist, LHP #8 - Alex McFarlane, RHP #16- Maxwell Romero Jr., C
- #37 Andrew Walters, RHP

# 2023

- #9 Yohandy Morales, INF
- #10 Alejandro Rosario, RHP
- #14 Carlos Perez, C
- #18 Dominic Pitelli, INF

# 2024

- #5 Lorenzo Carrier, OF
- #15 Karson Ligon, RHP
- #19 Gage Ziehl, RHP



### Catcher #15 - Maxwell Romero Jr. #30 - Carlos Perez

**First Baseman** #28 - CJ Kayfus

Third Baseman #10 - Yohandy Morales

# **Outfielders**

#100 - Lorenzo Carrier #129 - Jacoby Long #143 - Jacob Burke

# **Starting Pitchers**

#9 - Carson Palmguist #36 - Alejandro Rosario #90 - Alex McFarlane

# **Relief Pitchers**

#21 - Andrew Walters

# **TOP TRANSFERS RANKINGS**

BASEBALL AMERICA #26 - Maxwell Romero Jr., C #74 - Jacob Burke, IF

# **D1 BASEBALL**

#4 - Maxwell Romero Jr., C #75 - Jacob Burke, UTL

# **TOP FRESHMEN RANKINGS**

PERFECT GAME #12 - Lorenzo Carrier, OF #71 - Karson Ligon, RHP

# PRESEASON ALL-AMERICANS

# **Carson Palmquist, LHP**

Baseball America, First Team *Collegiate Baseball*, Second Team D1 Baseball, Second Team Perfect Game, First Team NCBWA, First Team

**Yohandy Morales, INF** Collegiate Baseball, Third Team







# **2022 MIAMI HURRICANES BASEBALL**

RHP

# PITCHER PROFILES

### 22 • ANTHONY ARGUELLES

#### 5-10 • 195 • JR • Miami, Fla. • Santa Fe College/Columbus

- Competitive middle-inning reliever who will be used in key spots
- Went 4-0 with 1.38 ERA and 54 K in 29 IP in 2020 at Sante Fe .
- Finished 2019 with 5-1 record, 3.91 ERA and 78 K in 73.2 IP 2018 Miami-Dade Pitcher of the Year, 2017 led Dade in ERA

#### ARGUELLES CAREER STATISTICS

YEAR	ERA	W-L	APP	IP	н	R	ER	BB	SO	SV	B/AVG	
2021	4.34	4-1	18	18.2	19	9	9	9	16	0	.264	
2022	3.18	2-0	16	17.0	16	8	6	10	25	0	.242	
CAREE	<b>R</b> 3.79	6-1	34	35.2	35	17	15	19	41	0	.254	

#### ARGUELLES CAREER HIGHS

Innings: 3.2, at Virginia Tech, 4/14/22) Hits: 3, three times (last at Clemson, 3/18/22) Runs: 3, at Clemson, 3/18/22 Earned Runs: 3, at Clemson, 3/18/22 Strikeouts: 4, twice (last at Virginia Tech, 4/14/22) Walks: 2, four times (last at Clemson, 3/18/22)

#### ARGUELLES GAME-BY-GAME

	JUNIOR (2022)										
DATE	OPPO.	W-L	GS	IP	н	R	ER	BB	SO	SV	NP
2/19	Towson-2			2.0	0	0	0	1	3		33
2/23	FAU			1.0	0	0	0	0	2		10
2/25	Harvard			0.1	0	1	0	2	1		20
3/5	Florida			1.0	1	1	1	1	2		21
3/6	Florida			0.1	1	0	0	0	0		8
3/11	BC			1.0	0	0	0	1	1		21
3/12	BC			0.1	0	0	0	0	0		2
3/18@	Clemson			1.0	3	3	3	2	2		38
3/27	UNC	W		2.0	0	0	0	0	2		22
4/3	@Duke			1.0	2	2	1	1	4		30
4/6	FIU			1.0	1	0	0	0	2		11
4/14	@VT			3.2	2	1	1	1	4		40
4/19	B-CU			1.0	1	0	0	0	1		10
4/22	Pitt	W		1.0	2	0	0	1	1		19
4/24	Pitt			0.0	1	0	0	0	0		4
4/30	@GT			0.1	2	0	0	0	0		12

*SOP	*SOPHOMORE (2021)											
DATE	OPPO.	W-L	GS	IP	н	R	ER	BB	SO	SV	NP	
2/20	@Florida			1.0	1	0	0	0	2		20	
2/21	@Florida	W		1.0	2	2	2	1	0		30	
2/28	Va Tech			0.1	1	0	0	1	1		21	
3/6	@NCST	W		1.0	0	0	0	0	0		11	
3/7	@NCST	W		1.1	0	0	0	1	2		21	
3/13	Wake	W		1.0	1	0	0	0	1		22	
3/21	FSU			2.0	3	1	1	2	0		37	
3/26	@UVA			0.2	2	2	2	0	0		13	
4/2	Duke			1.0	0	0	0	2	1		21	
4/4	Duke			2.0	0	0	0	0	3		25	
4/9	@Pitt			0.2	3	2	2	0	1		22	
4/11	@Pitt			0.1	1	0	0	0	1		4	
4/17	Clemson			1.0	0	0	0	0	1		12	
4/23	@UNC-2			0.1	0	0	0	1	0		7	
4/27	FGCU			1.0	0	0	0	1	1		16	
5/8	App State			1.0	1	0	0	0	1		15	
5/18	FAU	L		2.0	2	1	1	0	1		23	
6/5	USF			1.0	2	1	1	0	0		16	

### 53 • JORDAN DUBBERLY

- 6-1 198 R-JR Hazlehurst, Ga. St. Johns River State/Georgia/Jefferson Davis
- . Talented right-hander who can start or pitch out of the bullpen
- Did not play in 2020 after going 8-2 with 2.36 ERA and 60 K in 2019 .
- Redshirted in 2018 at UGA before transferring to St. Johns River

#### DUBBERLY CAREER STATISTICS

YEAR	ERA	W-L	APP	IP	н	R	ER	BB	SO	SV	B/AVG	
2021	5.40	1-1	12	36.2	41	25	22	11	34	1	.283	
2022	6.43	2-0	15	21.0	25	16	15	10	25	0	.291	
CAREE	<b>R</b> 5.77	3-1	27	57.2	66	41	37	21	59	1	.286	

#### DUBBERLY CAREER HIGHS

Innings: 5.0, vs Duke, 4/4/21 Hits: 7, at Pitt, 4/11/21 Runs: 5, at UNC-2, 4/23/21 Earned Runs: 4, twice (last at UNC-2, 4/23/21) Strikeouts: 7, vs Duke, 4/4/21 Walks: 3. at UNC-2. 4/23/21

#### DUBBERLY GAME-BY-GAME

DATE	OPPO.	W-L	GS IP	н	R	ER	BB	SO	SV	NP
2/18	Towson	W	1.0	2	1	1	1	1		25
2/27	Harvard		1.0	0	0	0	0	2		18
3/6	Florida		1.2	1	0	0	1	2		27
3/8	@FIU		1.0	1	1	1	1	0		23
3/11	BC		3.1	3	2	2	0	2		49
3/16	@UCF		1.0	2	3	3	0	2		22
3/20@	Clemson		0.1	2	1	1	0	1		15
3/27	UNC		1.2	0	0	0	1	2		30
3/30	@FGCU		1.0	0	0	0	0	1		11
4/5	FGCU	W	4.0	3	2	1	1	5		57
4/14	@VT		0.2	2	2	2	1	1		12
4/15	@VT		2.0	5	2	2	2	3		43
4/23	Pitt		1.0	1	1	1	1	2		18
4/24	Pitt		0.1	1	0	0	0	0		10
4/26	Stetson		1.0	2	1	1	1	1		31

#### \*REDSHIRT SOPHOMORE (2021)

DATE OPPO.	W-L	GS IP	н	R	ER	BB	SO	SV	NP
2/20 @Florida		2.1	4	3	3	2	2		41
2/28 Va Tech		1.2	2	2	2	0	1		22
3/9 FAU		1.0	2	0	0	0	1		17
3/19 FSU		4.0	3	3	3	1	2		48
3/23 @FAU		4.0	3	1	0	0	4	1	52
3/28 @UVA		* 4.2	3	2	1	0	4		53
4/4 Duke	W	* 5.0	4	1	1	2	7		77
4/11 @Pitt		* 3.2	7	4	4	1	4		67
4/17 Clemson		* 4.0	4	2	2	1	6		83
4/23 @UNC-2	L	* 4.1	5	5	4	3	1		71
5/8 App State		1.0	2	1	1	0	1		23
5/18 FAU		1.0	2	1	1	1	1		23

-- --

#### 32 • RONALDO GALLO RHP

6-6 • 176 • SO • Miami, Fla. • FGCU/Miami Southridge

- Tall, athletic RHP with collegiate experience .
- Appeared as both starter and reliever in two years at FGCU . .
- Posted 1-1 mark with 4.15 ERA and 16 strikeouts in 2020 . Three-time all-district at Southridge and also played basketball

GALLC	GALLO CAREER STATISTICS													
YEAR 2022			APP 16								B/AVG 179			
						-	-			-				
CAREEI	<b>R</b> 5.52	1-0	16	23.0	14	9	9	12	24	0	.179			

### CAREER 3.52 1-0

#### GALLO CAREER HIGHS

Innings: 3.0. vs Pitt, 4/24/22 Hits: 3, vs. Stetson, 4/26/22 Runs: 3 vs. UNC. 3/25/22 Earned Runs: 3 vs. UNC, 3/25/22 Strikeouts: 4. twice (last vs. Pitt. 4/24/22) Walks: 4, vs Florida, 3/6/22

#### GALLO GAME-BY-GAME

SOPH	OMORE (2	2022)								
DATE	OPPO.	W-L	GS II	Р	R	ER	BB	SO SO	SV	NP
2/20	Towson		1.0	) ()	0	0	0	1		14
2/25	Harvard		1.	11	0	0	0	4		22
3/6	Florida		1.	1 0	1	1	4	1		40
3/11	BC		1.0	) ()	0	0	0	2		14
	Clemson		1.3		1	1	2	3		39
3/25	UNC		1.3		3	3	2	2		33
3/27	UNC		1.0		0	0	0	1		11
3/30	@FGCU		1.		2	2	0	0		23
4/5	FGCU		1.0		0	0	0	0		12
4/9	Virginia	W	0.3		0	0	0	1		9
4/10	Virginia		1.3		0	0	1	1		25
4/12	FAU		1.0		0	0	0	1		15
4/15	@VT		2.		2	2	1	3		42
4/24	Pitt		3.0	) ()	0	0	1	4		39
4/26	Stetson		1.		0	0	0	0		25
4/30	@GT		1.1	2 0	0	0	1	0		17

### 10 · JP GATES

.

RHP

- 6-2 233 JR Brooksville, Fla. Nature Coast
- . Late-inning power lefty in Miami's bullpen
- . Missed majority of 2021 season due to Tommy John surgery .
- Two-way player with a powerful lefty bat that can play 1B & DH 2018 Perfect Game All-American

LHP

- . Posted 1.05 ERA, nine wins, six CG, 135 K over 14 starts (80 IP)
- Threw a perfect game in HS in which all 15 outs were strikeouts

#### GATES CAREER PITCHING STATISTICS

YEAR	ERA	W-L	APP	IP	н	R	ER	BB	SO	SV	B/AVG
2019	5.82	1-1	20	17.0	19	13	11	18	18	0	.292
2020	0.82	1-0	9	11.0	2	1	1	1	13	0	.056
2021	81.00	0-0	2	0.1	1	4	3	3	0	0	.333
2022	5.00	1-0	13	9.0	7	6	5	7	6	0	.226
CAREE	<b>R</b> 4.82	3-1	44	37.1	29	24	20	29	37	0	.215

#### **GATES CAREER HIGHS**

Innings: 3.0. at UCF. 3/11/20 Hits: 4, vs FGCU, 4/9/19 **Runs:** 3, four times (last at Clemson, 3/18/22) Earned Runs: 3, three times (last at Clemson, 3/18/22) Strikeouts: 4, at UCF, 3/11/20 Walks: 5, at Pitt, 3/30/19

GATES GAME-BY-GAME

	OR (2022					_					
	OPPO. Towson	W-L	GS	<u>IP</u> 1.0	<u>H</u> 0	<u>R</u> 0	<u>ER</u> 0	<b>BB</b> 0	<b>SO</b>	SV	<u>NP</u> 11
	Harvard			0.2	0	0	ő	1	2		17
3/5	Florida			1.0	1	ĩ	1	2	Ō		24
3/13	BC			1.0	ò	ò	ò	1	ĭ		22
	Clemsor	ı		0.0	ĩ	3	3	2	ò		13
	@FGCU			0.2	1	Ō	Ō	0	Ō		14
4/3	@Duke			1.0	0	0	0	0	0		11
4/9	Virginia			1.0	1	0	0	0	0		13
4/12	FAU	W		0.1	0	0	0	0	0		6
4/24	Pitt			0.1	2	1	0	0	1		10
	Stetson			1.0	1	1	1	1	1		22
4/30	@GT			0.2	0	0	0	0	0		4
5/1	@GT			0.1	0	0	0	0	0		8
•SUD	HOMORE	(2021)	<b>`</b>								
	OPPO.	W-L	GS	IP	Н	R	ER	BB	SO	SV	NP
	Florida			0.1	1	2	1	1	0		24
2/28	Va Tech			0.0	0	2	2	2	0		14
	IOMORE	(2020)									
	OPPO.	W-L	GS	IP	н	R	ER	BB	so	sv	NP
	Rutgers			0.1	0	0	0	0	1		4
2/19k	Cent State			1.0	0	0	0	0	1		8
2/21	Florida			2.0	0	0	0	0	2		26
2/22	Florida			0.2	0	0	0	0	1		8
3/1	Towson			0.2	1	0	0	0	0		16
3/4	@FAU			0.1	0	0	0	1	0		10
3/6	Pitt	W		1.0	0	0	0	0	1		9
3/7	Pitt			2.0	0	0	0	0	3		28
3/11	@UCF			3.0	1	1	1	0	4		30
FRES	HMAN (2	019)									
	OPPO.	W-L	GS	IP	Н	R	ER	BB	SO	SV	NP
	Rutgers			1.0	1	0	0	0	3		18
	@Florida	L		0.0	2	3	3	2	0		19
3/1	UMBC			1.0	0	0	0	0	2		10
	pp State			1.0 1.0	0	0	0	0 2	0 1		15 24
3/8 3/9	Ga Tech Ga Tech			0.2	1	0	0	1	i		18
	ackson St			1.0	i	0	0	ò	i		10
3/155 3/15	@UNC			0.1	ò	ő	Ő	1	ò		9
3/17	@UNC			2.1	2	3	2	3	1		38
	VC State			1.1	ĩ	Ő	ō	õ	ò		13
3/27	@FAU			0.1	1	Ō	Ō	Ō	Ō		8
3/30	@Pitt			1.0	0	1	1	5	1		41
4/9	FGCU			0.2	4	3	3	1	1		38
4/16	FGCU			1.0	0	0	0	0	2		12
	Louisville	W		1.0	0	0	0	0	2		15
4/24	FIU			1.0	3	1	0	0	2		22
4/26	VT			0.1	0	0	0	0	1		10
4/28	VT			0.2	0	0	0	0	0		5
5/5	Bethune			1.0	1	0	0	1	0		17
5/8	UCF			0.1	2	2	2	1	0		19







LHP

RHP

# **PLAYER PROFILES**

### 18 • ALEX MCFARLANE

- 6-4 215 So St Thomas, USVI Habersham Central
- Tall athlete with electric arm and a wipeout slider
- Drafted in 25th round by St. Louis Cardinals in 2019 .
- Struck out 69 batters in lone season at Habersham Central . Hit .479 with 33 runs scored as senior at Habersham

#### MCFARLANE CAREER STATISTICS

YEAR	ERA	W-L	APP	IP	Н	R	ER	BB	SO	SV	B/AVG
2020	5.25	2-2	6	12.0	13	7	7	9	14	0	.265
2021	4.50	2-1	16	34.0	30	19	17	15	38	0	.238
2022	4.50	3-1	19	32.0	29	17	16	17	44	0	.238

CAREER 4.62 7-4 41 78.0 72 43 40 41 96 0 .242

#### **MCFARLANE CAREER HIGHS**

Innings: 5.0, three times (last vs BC, 3/13/22) Hits: 8, vs Georgia Tech, 5/14/21 Runs: 7, vs Georgia Tech, 5/14/21 Earned Runs: 7, vs Georgia Tech, 5/14/21 Strikeouts: 6, twice (last vs BC, 3/13/22) Walks: 5, vs App State, 5/7/21

#### MCFARLANE GAME-BY-GAME

#### SOPHOMORE (2022)

DATE OPPO.	W-L	GS	IP	Н	R	ER	BB	SO	SV	NP
2/20 Towson	W	*	5.0	2	1	0	1	6		76
2/25 Harvard			2.0	2	0	0	0	2		35
3/4 Florida			0.1	0	2	2	2	1		15
3/6 Florida			0.2	1	2	2	1	1		16
3/8 @FIU		*	4.0	3	2	2	2	3		60
3/13 BC	W	*	5.0	5	2	2	2	6		74
3/20@Clemso	n L	*	2.1	6	5	4	2	3		48
3/25 UNC			1.0	2	0	0	0	3		22
3/27 UNC			1.1	0	0	0	1	1		21
4/1 @Duke			0.2	1	0	0	1	1		16
4/5 FGCU			1.0	0	0	0	0	2		9
4/8 Virginia			0.2	0	0	0	2	0		23
4/16 @VT	W		1.2	0	0	0	1	3		27
4/19 B-CU			1.0	1	0	0	0	3		17
4/22 Pitt			0.2	1	0	0	0	0		6
4/24 Pitt			1.1	0	0	0	1	3		31
4/26 Stetson			1.0	3	2	2	0	3		25
4/30 @GT			1.0	1	0	0	0	1		13
5/1 @GT			1.1	1	1	1	1	2		24

*FRESHMAN (	2021)									
DATE OPPO.	W-L	GS	IP	Н	R	ER	BB	SO	SV	NP
3/5 @NCST			1.1	0	0	0	1	2		48
3/7 @NCST			0.1	1	1	1	1	0		9
3/12 Wake			2.0	1	0	0	0	3		29
3/20 FSU			3.1	7	3	2	1	4		59
3/31 @FIU			1.0	1	1	1	1	2		22
4/7 FIU	W		2.0	2	2	2	0	4		34
4/10 @Pitt			2.0	1	1	1	1	1		32
4/16 Clemson			2.0	1	0	0	0	1		24
4/23 @UNC-1			3.0	0	0	0	1	5		39
4/27 FGCU			1.0	0	0	0	1	1		15
5/1 @BC	W	*	5.0	3	0	0	0	5		59
5/7 App State		*	4.2	2	1	1	5	5		87
5/14 Ga Tech	L	*	2.1	8	7	7	0	0		53
5/18 FAU		*	2.0	1	0	0	1	2		34
5/22@Louisvil	le		0.1	0	1	1	1	1		12
6/5 USF			1.2	2	2	1	1	2		33
FRESHMAN (2					_					
DATE OPPO.	W-L	GS	IP	н	R	ER	BB	SO	SV	NP

2/15	Rutgers			2.0	0	0	0	Λ	7	39
									-	
2/19	Kent St.	W		2.0	1	0	0	2	5	33
2/22	Florida	L		0.1	1	3	3	2	0	16
2/26	USF		*	2.0	5	2	2	1	3	38
3/4	@FAU	L	*	2.0	4	2	2	0	2	35
3/11	@UCF	W	*	3.2	2	0	0	4	3	63

#### 44 • MATT RAUDELUNAS LHP

- 6-2 208 R-JR Madison, N.J. St. John Fisher College/Madison
- One of three left-handers in Miami's bullpen
- Working on Master of Business Administration
- Missed 2021 at St. John Fisher due to Tommy John surgery .
- Recorded 2.45 ERA in shortened 2020 season

### RAUDELUNAS CAREER STATISTICS

RHP

1EAR 2022												
CAREER	<b>R</b> 8.22	0-0	10	7.2	6	8	7	10	10	0	.214	

#### **RAUDELUNAS CAREER HIGHS**

Innings: 1.2, Pitt, 4/24/22 Hits: 2, at Clemson, 3/20/22 Runs: 3, at Clemson, 3/20/22 Earned Runs: 3, at Clemson, 3/20/22 Strikeouts: 2, twice (last vs Pitt, 4/24/22) Walks: 3, vs Pitt, 4/24/22

#### RAUDELUNAS GAME-BY-GAME

#### **REDSHIRT JUNIOR (2022)**

DATE	OPPO.	W-L	GS	IP	Н	R	ER	BB	SO	SV	NP
2/20	Towson			1.0	1	0	0	0	1		14
2/23	FAU			1.0	0	0	0	1	2		18
2/27	Harvard			0.2	0	0	0	2	0		20
3/5	Florida			0.1	1	2	2	0	0		9
3/6	Florida			0.1	0	1	1	2	0		9
3/20@	Clemson			0.1	2	3	3	1	0		14
4/10	Virginia			1.0	1	1	1	0	1		12
4/14	@VT			0.1	1	0	0	0	1		10
4/24	Pitt			1.2	0	1	0	3	2		36
4/26	Stetson			1.0	0	0	0	1	3		23

# 36 • DAVID ROSSOW

6-3 • 210 • FR • Boca Raton, Fla. • Cardinal Gibbons

RHP

- Rookie RHP who will compete for innings in the bullpen
- Went 5-4 with a 2.65 ERA and 101 K over 84.2 IP in high school
- Led Chiefs to state championship in 2019

#### **ROSSOW CAREER STATISTICS**

YEAR	ERA	W-L	APP	IP	Н	R	ER	BB	SO	SV	B/AVG
2022	10.80	0-0	2	1.2	2	2	2	3	1	0	.333

# CAREER10.80 0-0 2 1.2 2 2 2 3 1 0 .333

**ROSSOW CAREER HIGHS** Innings: 1.0, vs Towson, 2/20/22 Hits: 2, vs Boston College, 3/12/22 Runs: 2, vs Boston College, 3/12/22 Earned Runs: 2, vs Boston College, 3/12/22 Strikeouts: 1, vs Boston College, 3/12/22 Walks: 2, vs Boston College, 3/12/22

#### ROSSOW GAME-BY-GAME

FRESH	IMAN (20	22)									
DATE	OPPO.	W-L	GS	IP	Н	R	ER	BB	SO	SV	NP
2/20	Towson			1.0	0	0	0	1	0		12
3/12	BC			0.2	2	2	2	2	1		30

### 17 • RAFE SCHLESINGER

6-3 • 199 • FR • Holbrook, N.Y. • Sachem East

- · Hard-throwing left-handed set-up man
- . 2021 Suffolk County Player of the Year, 2021 League I MVP
- Went 4-1 with a 0.70 ERA and 80 K over 40.0 IP as senior .
- One of two Empire State natives on roster

SCHLE	SING	ER CAF	REER S	TATIS	TICS						
YEAR	ERA	W-L	APP	IP	Н	R	ER	BB	SO	SV	B/AVG
2022	4.00	1-0	14	9.0	9	4	4	7	7	0	.265
CARFE	<b>R</b> 400	1-0	14	90	9	4	4	7	7	0	265

#### SCHLESINGER CAREER HIGHS

Innings: 1.2, vs FAU, 4/12/22 Hits: 2, three times (last vs UNC, 3/25/22)

Rus: 1, four times (last v solve, 5/25/22) Runs: 1, four times (last at Virginia Tech, 4/14/22) Earned Runs: 1, four times (last at Virginia Tech, 4/14/22)

Strikeouts: 2, vs Virginia, 4/10/22 Walks: 1, seven times (last at Virginia Tech, 4/14/22)

#### SCHLESINGER GAME-BY-GAME

FRESH	IMAN (20	22)									
DATE	OPPO.	W-L	GS	IP	Н	R	ER	BB	SO	SV	NP
2/18	Towson			0.1	0	0	0	0	1		5
2/23	FAU			1.0	0	0	0	1	1		16
2/26	Harvard			1.0	0	0	0	1	0		14
3/4	Florida			0.1	2	0	0	0	1		13
3/6	Florida			0.2	0	0	0	1	0		11
3/8	@FIU			1.0	2	1	1	1	0		23
3/20@	Clemson			1.0	0	0	0	0	0		16
3/25	UNC			0.0	2	1	1	1	0		9
4/1	@Duke	W		0.1	0	0	0	0	1		9
4/2	@Duke			0.1	1	1	1	0	0		8
4/8	Virginia			0.1	0	0	0	0	0		6
4/10	Virginia			1.0	1	0	0	1	2		16
4/12	FAU			1.2	1	0	0	0	1		12
4/14	@VT			0.0	0	1	1	1	0		4

### 49 • ALEJANDRO TORRES

6-1 • 238 • SO • Miami, Fla. • FIU/Belen Jesuit

- · RHP who showcases heavy fastball and slider combination
- Missed 2021 at FIU due to Tommy John surgery

• Pitched 7.0 innings allowing zero runs in debut season at FIU Went 16-7 with a 2.23 ERA and 240 K across 160.0 IP in HS

TORR	ES CAI	REER S	TATIS	rics							
YEAR 2022	<b>ERA</b> 7.00	<b>W-L</b> 3-0	<b>APP</b> 20	<b>IP</b> 18.0	<b>H</b> 15			<b>BB</b> 7	<b>SO</b> 25	<b>SV</b> 0	B/AVG .224
CAREE	<b>R</b> 7.00	3-0	20	18.0	15	15	14	7	25	0	.224

#### TORRES CAREER HIGHS

Innings: 2.0, twice (last vs UNC, 3/27/22) Hits: 3, three times (last at GT, 4/30/22)

Runs: 2, five times (last vs Stetson, 4/26/22) Earned Runs: 2, four times (last vs Stetson, 4/26/22) Strikeouts: 3, twice (last vs UNC, 3/27/22)

Walks: 2, vs Virginia, 4/10/22

#### TORRES GAME-BY-GAME

SOPHOMORE (2	022)								
DATE OPPO.	W-L	GS IP	Н	R	ER	BB	SO	SV	NP
2/19 Towson-2		1.0	0	0	0	0	0		12
2/27 Harvard		0.2	1	0	0	0	2		10
3/5 Florida		0.2	1	2	2	0	2		14
3/6 Florida		0.2	0	0	0	0	1		8
3/8 @FIU	W	1.0	0	1	1	1	2		14
3/12 BC		1.0	0	0	0	1	1		16
3/16 @UCF		1.0	0	0	0	0	2		16
3/20@Clemson		0.2	3	2	2	0	0		22
3/26 UNC	W	2.0	1	1	1	1	3		34
3/27 UNC		2.0	0	0	0	0	3		22
3/30 @FGCU		1.0	0	0	0	0	0		13
4/3 @Duke		1.0	0	0	0	0	2		12
4/5 FGCU		1.0	0	0	0	0	2		15
4/9 Virginia		1.0	1	0	0	0	0		12
4/10 Virginia	W	1.1	0	1	1	2	2		29
4/12 FAU		0.0	1	2	1	0	0		12
4/14 @VT		0.0	1	2	2	1	0		12
4/24 Pitt		0.1	0	1	1	1	1		9
4/26 Stetson		1.0	3	2	2	0	2		29
4/30 @GT		0.2	3	1	1	0	1		26







RHP

# PLAYER PROFILES

### 21 • ANDREW WALTERS

- 6-4 220 SO Palm Bay, Fla. Eastern Florida State College/Bayside
- Will be key late-inning reliever after impressive 2021 season
- Posted a 2.00 ERA and 26 K over 18 IP in 2020 at JUCO level
- Recorded a 1.57 ERA and 213 K over 125 IP in high school career Nephew of 2001 FB national champion DT Matt Walters
- Father, Kyle, and mother, Angela, both played college sports

WALT	ERS C/	AREER	STATI	STICS							
YEAR	ERA	W-L	APP	IP	н	R	ER	BB	SO	SV	B/AVG
2021	1.46	0-0	19	24.2	19	4	4	9	36	0	.221
2022	0.36	0-0	18	24.2	8	1	1	4	49	12	.098

<b>CAREER</b> 0.91	0-0	37	49.1	27	5	5	13	85	12	.161

#### WALTERS CAREER HIGHS

Innings: 3.0, at Boston College, 5/2/21 Hits: 3, twice (last at Boston College, 5/2/21) Runs: 1, four times (last vs USF, 6/5/21) Earned Runs: 1, four times (last vs 051, 0/0/21) Strikeouts: 7, vs FGCU, 4/14/21 Walks: 2, twice (last vs App State, 5/9/21)

#### WALTERS GAME-BY-GAME

6/6S. Alabama

SOPHOMORE (2022)								
DATE OPPO. W-L	GS IP	Н	R	ER	BB	SO	SV	NP
2/18 Towson	1.2	0	0	0	0	4	1	29
2/26 Harvard	2.0	0	0	0	0	3	2	27
3/4 Florida	2.1	2	0	0	0	3	3	46
3/8 @FIU	1.0	0	0	0	0	1		14
3/13 BC	1.0	0	0	0	1	3		20
3/19@Clemson	2.0	0	0	0	0	4	4	27
3/23 @FAU	1.2	0	0	0	1	3	5	38
3/25 UNC	0.1	0	0	0	0	1	6	6
3/26 UNC	1.0	0	0	0	0	1		12
4/1 @Duke	1.0	0	0	0	0	2	7	12
4/2 @Duke	1.2	1	0	0	0	3	8	29
4/5 FGCU	1.0	0	0	0	0	3	9	11
4/8 Virginia	1.0	0	0	0	0	1		15
4/9 Virginia	1.0	2	0	0	0	2	10	22
4/12 FAU	1.0	0	0	0	0	3	11	14
4/16 @VT	2.0	0	0	0	1	4	12	32
4/22 Pitt	2.0	2	1	1	1	6		34
5/1 @GT	1.0	1	0	0	0	2		21

*FRESHMAN (2021)									
DATE OPPO. W-L	GS	IP	Н	R	ER	BB	SO	SV	NP
3/5 @NCST		1.0	1	0	0	2	1		33
3/17 @FGCU		1.0	2	0	0	0	1		17
3/20 FSU		0.2	0	0	0	0	2		9
3/31 @FIU		1.0	0	0	0	0	1		11
4/3 Duke		2.0	0	0	0	1	3		33
4/7 FIU	*	2.0	1	0	0	0	2		26
4/9 @Pitt		1.1	2	0	0	0	1		13
4/14 FGCU		2.2	1	1	1	1	7		39
4/17 Clemson		2.0	1	0	0	0	2		27
4/23 @UNC-1		1.0	3	1	1	1	1		22
4/27 FGCU		1.0	0	0	0	0	1		12
5/2 @BC		3.0	3	1	1	1	5		46
5/9App State		1.0	0	0	0	2	2		27
5/16 Ga. Tech		1.2	1	0	0	0	4		26
5/21@Louisville		1.1	1	0	0	0	2		20
5/22@Louisville		1.0	1	0	0	0	1		19
5/28 FSU		0.2	1	0	0	0	0		14
6/5 USF		0.0	1	1	1	1	0		9

0.1 0 Ó 0 0 õ 31 · GAGE ZIEHL

- 6-0 212 FR Macedon, N.Y. Penfield
- Hard-throwing right-handed set-up man
- Selected in 11th round of 2021 MLB Draft by Chicago Cubs
- 2021 Section V Class AA Player of the Year .
- Recorded 0.88 ERA and 202 strikeouts in 120 career innings

ZIEHL	CARE	ER ST/	TISTIC	S							
YEAR	ERA	W-L	APP	IP	Н	R	ER	BB	S0	SV	B/AVG
2022	3.70	0-1	22	24.1	17	13	10	14	33	0	.189
CAREE	<b>R</b> 3 70	0-1	22	241	17	13	10	14	33	0	189

#### ZIEHL CAREER HIGHS

Innings: 3.0, vs. Boston College, 3/13/22 Hits: 3. at Virginia Tech. 4/16/22 Runs: 5, vs Harvard, 2/25/22 Earned Runs: 4, at Virginia Tech, 4/16/22 Strikeouts: 3, three times (last at FAU, 3/23/22) Walks: 3, twice (last vs Florida, 3/4/22)

#### ZIEHL GAME-BY-GAME

FRESH	IMAN (20	22)								
DATE	OPPO.	W-L	GS II	, н	R	ER	BB	S0	SV	NP
2/18	Towson		1.0	) 1	1	0	1	3		31
2/23	FAU		1.0	) ()	0	0	0	2		11
2/25	Harvard	L	1.	12	5	3	3	3		38
2/26	Harvard		0.	2 0	0	0	0	1		15
3/4	Florida		1.0	) ()	0	0	3	1		32
3/8	@FIU		1.0	) 1	0	0	0	1		9
3/12	BC		1.0		0	0	0	2		16
3/13	BC		2.0	) ()	0	0	0	2		21
	Clemson		1.3		0	0	0	1		34
3/23	@FAU		1.		0	0	1	3		29
3/25	UNC		1.0		0	0	0	2		17
3/26	UNC		1.0		0	0	0	1		9
3/27	UNC		1.0		0	0	1	0		22
4/1	@Duke		1.0		0	0	0	0		8
4/2	@Duke		1.0		2	2	2	1		24
4/5	FGCU		1.0		0	0	0	1		11
4/8	Virginia		1.0		0	0	0	0		9
4/9	Virginia		1.0		0	0	0	2		13
4/16	@VT		1.0		4	4	1	1		24
4/22	Pitt		1.0		0	0	0	1		10
4/29	@GT		1.0		1	1	1	1		18
5/1	@GT		1.	1 1	0	0	1	2		24

# **HITTER PROFILES**

### 7 • JACOB BURKE

- 6-1 208 SO St. Francisville, La. SE Louisiana/University
- · Five-tool transfer outfielder expected to make immediate impact
- 2021 Collegiate Baseball Freshman All-America
- Paced Southland with 23 SB and led Lions with nine HR in 2021 .
- Batted .313 in 16 games in shortened 2020 season
- Two-time All-State selection in both baseball and football

#### BURKE CAREER STATISTICS

YEAR	AVG	GP-GS	AB	R	Н	2B	3B	HR	RBI	SB-A	
2022	.329	44-44	161	44	53	7	2	7	39	8-9	
CAREER	.329	44-44	161	44	53	7	2	7	39	8-9	

#### BURKE CAREER HIGHS

At Bats: 6. Pitt. 4/23/22 Runs: 3, three times (last vs Pitt, 4/23/22) Hits: 3, four times (last vs Stetson, 4/26/22) HR: 1 seven times (last vs Pitt 4/23/22)

RBI: 4. twice (last at FIU. 3/8/22)

### 99 • LORENZO CARRIER

6-5 • 218 • FR • Bear, Del. • Appoquinimink

- Highly-touted freshman who had hardest exit velo on team in fall
- Ranked No. 6 freshman in ACC by D1 Baseball
- Two-time Delaware Gatorade Player of the Year
- Hit .535 with four home runs and 40 RBI as a senior

#### CARRIER CAREER STATISTICS

CANNI	LILLA	KEEK JI	AIIJ	105						
YEAR	AVG	GP-GS	AB	R	н	2B	3B	HR	RBI	SB-A
2022	.250	15-13	36	10	9	2	1	2	9	0-0
CAREE	.250	15-13	36	10	9	2	1	2	9	0-0

CARRIER CAREER HIGHS At Bats: 4, three times (last vs Boston College, 3/12/22) Runs: 2, three times (last vs Boston College, 3/12/22) Hits: 2, four times (last vs Boston College, 3/12/22) HR: 1, twice (last vs Towson, 2/20/22) RBI: 5, vs Towson, 2/20/22

@CanesBaseball

@GinoDiMare1

### 28 • ARIEL GARCIA

RHP

- 6-2 195 FR Homestead, Fla. Columbus
- Utility infielder with power right-handed bat
- Two-time All-District and 2021 7A-15 Player of the Year as senior
- Batted .327 with 10 HR and 23 RBI in 2021

INF

GARCI/	GARCIA CAREER STATISTICS													
YEAR	AVG	GP-GS	AB	R	н	2B	3B	HR	RBI	SB-A				
2022	.280	17-5	25	4	7	0	0	1	4	0-0				
CAREER	.280	17-5	25	4	7	0	0	1	4	0-0				

#### GARCIA CAREER HIGHS

At Bats: 4, twice (last at Virginia Tech, 4/16/22)

- Runs: 2, vs Virginia, 4/10/22 Hits: 2, at Georgia Tech, 5/1/22
- HR: 1, at Georgia Tech, 5/1/22
- RBI: 3, at Georgia Tech, 5/1/22

#### 0 • DORIAN GONZALEZ JR. INF

- 5-9 188 FR Miami, Fla. Belen Jesuit
- · Smooth-hitter with versatility to play three infield positions .
- Four-time All-District, batting over .300 in every season
- Also played football at Belen Jesuit Dad played baseball at Miami from 1994-96

#### GONZALEZ IR CAREER STATISTICS

GONER	12223	N. CAN		1711	2110.						-
YEAR	AVG	GP-GS	AB	R	н	2B	3B	HR	RBI	SB-A	
2022	.264	29-29	106	27	28	7	0	2	15	1-2	
CAREER	.264	29-29	106	27	28	7	0	2	15	1-2	

#### **GONZALEZ JR. CAREER HIGHS**

At Bats: 6, vs UNC, 3/27/22

Runs: 3. vs. Boston College, 3/12/22 Hits: 3, twice (last vs Boston College, 3/11/22)

HR: 1, twice (last vs UNC, 3/25/22)

RBI: 3, vs Towson-1, 2/19/22

#### 51 • RENZO GONZALEZ **OF/INF**

5-11 • 198 • FR • Miami, Fla. • Doral Academy

- HS two-way player who will see time at either OF and/or 1B
- One of four Doral Academy alums on roster
- . 2021 Miami-Dade 5A-7A Player of the Year after hitting .425
- Spent first three seasons at Alonso HS in Tampa .
- Cousin played baseball at William Carey University

#### GONZALEZ CAREER STATISTICS

YEAR 2022	<b>AVG</b> .244	<b>GP-GS</b> 27-7	<b>AB</b> 41	<b>R</b> 9	<b>H</b> 10	<b>2B</b> 2	<b>3B</b> 0	<b>HR</b> 1	RBI 3	<b>SB-A</b> 1-1	
CAREER	.244	27-7	41	9	10	2	0	1	3	1-1	
At Bats: Runs: 2, Hits: 3, v HR: 1, vs	5, vs U at Cler s UNC, Pitt, 4,		22 3/22	-							
55	۰G	ABY	GU	T	R	REZ	7			С	)F

- 5-10 212 FR Miami, Fla. Doral Academy
- · Power-hitting corner outfielder who runs very well for his size
- One of four Doral Academy alums on roster
- Played six seasons of varsity baseball at Doral
- Helped lead Doral to six district championships
- Hit .353 with 30 HR and 108 RBI in HS Career

#### **GUTIERREZ CAREER STATISTICS**

YEAR	AVG	GP-GS	AB	R	н	2B	3B	HR	RBI	SB-A	
2022	.231	34-12	52	11	12	1	0	1	5	0-0	
CAREER	.231	34-12	52	11	12	1	0	1	5	0-0	

#### **GUTIERREZ CAREER HIGHS**

At Bats: 4, twice (last vs Bethune-Cookman, 4/19/22) Runs: 2. twice (last vs Bethune-Cookman, 4/19/22) Hits: 2, vs UNC, 3/27/22 HR: 1, vs Virginia, 4/8/22





OF

OF

0F

SB-A

1-1

1-1

OF

SB-A

3-3

3-3

IF

SB-A

0-0

0-0

### 34 • JD JONES

- 6-0 208 FR Boulder, Colo. Fairview
- Toolsy catcher who will compete for playing time
- First team All-Conference and first team All-Region as a senior
- · Hit .361 with seven HR and 46 RBI in HS career Dad played football at Mercyhurst University

### JONES CAREER STATISTICS

YEAR	AVG	GP-GS	AB	R	н	2B	3B	HR	RBI	SB-A
2022	.333	16-2	15	6	5	0	0	0	1	0-0
CAREER	.333	16-2	15	6	5	0	0	0	1	0-0
JONES	CARE	ER HIGH	IS							

#### At Bats: 5. vs FIU. 4/6/22

Runs: 2, twice (last vs FIU, 4/6/22) Hits: 2, vs FIU, 4/6/22 RBI: 1, vs FIU, 4/6/22

### 2 · CJ KAYFUS

- 6-0 188 SO Wellington, Fla. Palm Beach Central
- Advanced hitter and premier defender at 1B
- 2021 All-Gainesville Regional selection after hitting .308 Four-year varsity letterman: Named team MVP as a sophomore
- Selected as all-district first baseman in 2018-19

#### KAVELIS CADEED STATISTICS

MAIFUS	D CAR	EER JI	411311	163						
YEAR										SB-A
2021	.298	40-10	57	12	17	3	0	3	6	1-1
2022	.372	44-44	172	44	64	10	1	5	41	13-16
CAREER										
KAYFUS	S CAR	EER HIG	GHS							

#### At Bats: 6, three times (last at GT, 5/1/22)

- Runs: 3, twice (last vs UNC, 3/26/22) Hits: 4, at FGCU, 3/30/22 HR: 1. eight times (last at GT, 5/1/22)
- **RBI:** 4. twice (last vs FIU, 4/6/22)

### 9 • ZACH LEVENSON

- 6-2 210 FR Oviedo, Fla. Seminole State College of Florida/Lake Howell
- Righty power bat with collegiate experience
- 2021 second team All-Mid-Florida Conference
- Hit .291 with a team-high 12 HR and 39 RBI at Seminole State .
- Two-time All-Conference and also played football in HS

#### LEVENSON CAREER STATISTICS

YEAR	AVG	GP-GS	AB	R	Н	2B	3B	HR	RBI	SB-A
2022	.299	<b>GP-GS</b> 36-23	87	19	26	1	1	5	16	0-0
CAREER	.299	36-23	87	19	26	1	1	5	16	0-0
					20		· ·	5		00
I EVENS	ON C		HIGH	s						

### At Bats: 5, at FGCU, 3/30/22

Runs: 2, four times (last vs Pitt. 4/23/22) Hits: 3, twice (last vs Pitt, 4/23/22) HR: 1, five times (last vs Stetson, 4/26/22) RBI: 3. twice (last vs Pitt. 4/24/22)

### 39 • JACOBY LONG

- 6-1 183 SO Palm Beach Gardens, Fla. Dwyer
- Oustanding athlete in the outfield with great speed
- Three-year letterman at Dwyer team captain in 2020
- 2020 Perfect Game Preseason All-American at Dwver
- Selected to Sun Sentinel All-Palm Beach First Team in 2019
- Named 2019 district hitter of the year after batting .474

### LONG CAREER STATISTICS

YEAR	AVG	GP-GS	AB	R	н	2B	3B	HR	RBI	SB-A
2021	.333	8-0	6	3	2	0	0	0	0	1-1
2022	.256	<b>GP-GS</b> 8-0 34-6	39	10	10	1	0	1	5	6-6

CAREER	.267	42-6	45	13	12	1	0	1	5	7-7
--------	------	------	----	----	----	---	---	---	---	-----

#### LONG CAREER HIGHS

At Bats: 4. twice (last vs Harvard, 2/26/22) Runs: 2. twice (last vs Boston College, 3/13/22) Hits: 1, 12 times (last vs Virginia, 4/10/22) HR: 1, vs FAU, 2/23/22 RBI: 2, vs FAU, 2/23/22

CanesBaseball

MiamiHurricanes

# 35 • YOHANDY MORALES

6-4 • 208 • SO • Miami, Fla. • Braddock

Five-tool 3B and enters 2022 as one of the top hitters in the ACC

INF

(

INF

- Tabbed 2021 Freshman All-America by Collegiate Baseball
- Led Miami with 13 2B, three 3B, 11 HR and 45 RBI as freshman
- 2021 All-Gainesville Regional after hitting team-best .444
- Named 2019 Under Armour and Perfect Game All-American
- Four-year varsity letterman, three-year captain at Braddock
- Selected to 2019 18U USA National Team
- Hit .359 with 19 2B, three 3B, eight HR and 50 RBI in HS career Father, Andy, was a member of Cuban National Team and NYY org

#### MORALES CAREER STATISTICS

YEAR	AVG	GP-GS	AB	R	Н	2B	3B	HR	RBI	SB-A
2021	.284	53-53	211	44	60	13	3	11	45	0-1
2022	.318	44-44	170	41	54	15	2	8	34	4-4
CAREER	.299	97-97	381	85	114	28	5	19	79	4-5

#### MORALES CAREER HIGHS

INF

OF

OF

At Bats: 7, at Florida, 2/20/21 Runs: 3, three times (last vs Pitt, 4/23/22) Hits: 4, twice, (last at GT, 5/1/22 HR: 2. at NC State, 3/7/21 RBI: 4. vs App State, 5/9/21

### 61 • CARLOS PEREZ

- 6-1 200 SO Miami, Fla. Florida Christian
- Elite defensive catcher, strong arm, excellent receiver
- Named to Miami Herald All-Dade First team in 2019
- Helped Florida Christian win consectuive district titles in 2018-19
- Hit .327 with 16 2B, three 3B, four HR and 50 RBI in HS

#### PEREZ CAREER STATISTICS

YEAR	AVG	GP-GS	AB	R	Н	2B	3B	HR	RBI	SB-A	_
2021	.222	19-12	45	8	10	4	1	1	6	0-0	
2022	.167	16-9	36	3	6	2	0	1	3	0-0	
CAREER	.198	35-21	81	11	16	6	1	2	9	0-0	

#### PEREZ CAREER HIGHS

At Bats: 5, vs Boston College, 3/11/22 Runs: 2, three times (last vs App State, 5/8/21) Hits: 2, twice (last vs FIU, 3/8/22) HR: 1, twice (last vs Harvard, 2/27/22) RBI: 2, at North Carolina, 4/25/21

### 19 • DOMINIC PITELLI

- 5-11 175 SO Miami, Fla. Doral Academy
- One of the top defensive shortstops in the nation .
- Four-year letterman at Doral, served as team captain in 2020
- Led Doral to four district titles, two regional titles and a state runner-up.
- Hit .290 with three 2B, a 3B, a HR and seven RBI in 2020

#### PITELLI CAREER STATISTICS

YEAR	AVG	GP-GS	AB	R	Н	2B	3B	HR	RBI	SB-A
2021	.219	52-50	169	23	37	5	0	4	14	4-7
2022	.275	44-44	167	28	46	8	0	6	38	8-11

CAREER .247 96-94 336 51 83 13 0 10 52 12-18

@CanesBaseball

@GinoDiMare1

#### PITELLI CAREER HIGHS

At Bats: 7, at FIU, 3/31/21 Runs: 2, 10 times (last vs FIU, 4/6/22) Hits: 4, twice (last vs FIU, 4/6/22) HR: 1, 10 times (last vs FIU, 4/6/22) **RBI:** 5. at Duke. 4/3/22

### 4 • MAXWELL ROMERO JR.

- 6-1 218 JR Miramar, Fla. Vanderbilt/Pembroke Pines Charter
- Power lefty bat with College World Series experience
  - Ranked No. 4 impact transfer in country by D1 Baseball
  - . Hit .300 with four home runs and 14 RBI in 21 games at Vandy
  - Selected in the 38th Round of 2019 MLB Draft by Cincinnati
  - Four-time all-district, hitting .300 in all four seasons
  - Father played baseball at Florida Memorial

#### **ROMERO JR. CAREER STATISTICS**

YEAR	AVG	GP-GS	AB	R	н	2B	3B	HR	RBI	SB-A
2022	.259	44-44	162	30	42	12	0	9	44	0-0
CAREER	.259	44-44	162	30	42	12	0	9	44	0-0


**ROMERO JR. CAREER HIGHS** At Bats: 5, seven times (last vs Stetson, 4/26/22)

Runs: 2, three times (last at GT, 5/1/22)

Hits: 3, vs Boston College, 3/11/22

HR: 2, vs Georgia Tech, 4/30/22

RBI: 3, nine times (last at GT, 5/1/22)

**ROSARIO CAREER STATISTICS** 

.000 2-0 2 0 0 0 0 0 0 0-0

**ROSARIO CAREER HIGHS** 

AVG GP-GS AB

**CAREER** .243 32-21 74 13 18 2

At Bats: 4, six times (last at Georgia Tech, 5/1/22) Runs: 2, twice (last at Georgia Tech, 5/1/22) Hits: 2, twice (last at Georgia Tech, 5/1/22)

RBI: 1, four times (last at Georgia Tech, 5/1/22)

VILLEGAS CAREER STATISTICS

VILLEGAS CAREER HIGHS

Hits: 4, vs UNC, 3/26/22

HR: 2, vs FIU, 4/6/22

RBI: 5. vs FIU, 4/6/22

AVG GP-GS AB R

.273 42-37 143 28 39 12

CAREER .273 42-37 143 28 39 12 0

At Bats: 5, nine times (last at Georgia Tech, 5/1/22) Runs: 2, 10 times (last vs Pitt, 4/23/22)

16 • HENRY WALLEN

WALLEN CAREER STATISTICS AVG GP-GS AB

CAREER .263 25-11 38 5 10 2 0

At Bats: 4, three times (last vs Pitt, 4/24/22)

Runs: 1. four times (last at GT, 5/1/22)

Hits: 2. twice (last vs Pitt, 4/23/22) HR: 1, at Georgia Tech, 5/1/22 **RBI:** 3. vs Pitt. 4/23/22

22022 .263 25-11 38

WALLEN CAREER HIGHS

45 • EDGARDO VILLEGAS

· Toolsy outfielder that can play all three positions

Spent final high school season at Doral Academy

Attended Carlos Beltran Academy in Puerto Rico

5-8 • 185 • FR • Vega Alta, Puerto Rico • Doral Academy

Lettered in baseball and track at Carlos Beltran Academy

Uncle, José Rosado, was a two-time AL All-Star with Rovals

H 2B 3B HR RBI

6-0 • 188 • FR • Miami, Fla. • Miami Dade/South Dade

Hit .289 with three HR and 22 RBI in second year at Miami Dade

Hit .438 as a senior at South Dade after two years at Southridge

2 0

CanesBaseball

MiamiHurricanes

1 7

1 7

Named team Rookie of the Year after hitting .348 in 2020

**R H** 5 10 н 2B 3B HR RBI

· Verstaile athlete who can play around the infield

0 5 28

5 28

YEAR

2021

2022 .250 30-21

YEAR

2022

.

### 13 • MIKE ROSARIO

6-1 • 209 • JR • Newberry, Fla. • St. Johns River State/Buchholz

H 2B

2 1 0 4

3B HR RBI

4

1 0

- Versatile athlete that can play corner OF and 1B
- Missed most of 2021 recovering from off-season surgery

R

72 13 18

- Hit .295 with seven homers, 22 RBI and seven SB in 2020
- Had 4.64 ERA and 23 K over 21.1 inningsin 2020 Cousin of MLB shortstop Amed Rosario

14	CARSON	PALMQUIST	SO	LHP	FOR	RT MYE	RS,	FLA.			6	-3,	18	5 L	B.	
		The Palmquist Profile		Palmquist Career-H	lighs	Palmquist C	areer Sta	atistics								
	IA .	<b>B/T:</b> L/L		Innings: 7.0, at Geo	rgia Tech, 4/29/22	YEAR	ERA	W-L	APP	IP	HR	ER	BB	<b>SO</b>	SV	B/AVG
	6	High School: Riverdale		Hits: 10, at Virginia	Tech, 4/14/22	2020	2.31	1-0	8	11.2	64	3	5	15	0	.146
a for		Career Record: 8-4		Runs: 10, vs Boston	College, 3/11/22	2021	2.22	1-1		44.2			•		14	.143
	and the second s	Career ERA: 2.76		Earned Runs: 9, vs	Boston College, 3/11/22	2022	3.26	6-3		58.0					0	.235
	1			Strikeouts: 12, at Du	uke, 4/1/22	CAREER	2.76	8-4	44	114.1	80 39	1 35	35	1/6	14	.192
~ 7	0 m			Walks: 4, vs Boston	College, 3/11/22											

The asterisk next to 2020 and 2021 season bios indicate the NCAA's decision to grant an extra year of eligibility for student-athletes in light of the COVID-19 pandemic; the student-athlete's year of eligibility did not "advance" from 2020 to 2021 due to this NCAA ruling.

2021 NCBWA All-America, First Team, RP 2021 Perfect Game All-America, First Team, RP 2021 Baseball America, Second Team, RP 2021 D1 Baseball All-America, Second Team, RP 2021 Collegiate Baseball All-America, Second Team, RP 2021 ABCA/Rawlings All-America, Third Team, RP 2021 Baseball America Freshman All-America, First Team, RP 2021 NCBWA Freshman All-America, First Team, RP 2021 Collegiate Baseball Freshman All-America, RP 2021 All-ACC, First Team, RP 2021 ACC All-Freshman Team. RP 2021 ABCA/Rawlings Southeast All-Region, First Team, RP 2021 Dick Howser Trophy Seminalist 2021 NCBWA Stopper of the Year Finalist 2021 NCBWA Stopper of the Year Preseason Watch List 2021 USA Baseball Collegiate National Team

\*Freshman (2021): Made 25 appearances as All-American closer for the Hurricanes...Led ACC and ranked third nationally with 14 saves...Went 1-1 with a 2.22 ERA over 44.2 innings...Struck out 75 batters while walking just eight...Held opponents to .143 batting average...Was one of only two freshmen among the 10 finalists for the 2021 NCBWA Stopper of the Year...Averaged 15.1 strikeouts per nine innings pitched with a 9.4-to-1 strikeout-to-walk ratio...His 14 saves tie him for 10th place in a single season in Miami history, joining former standouts Robbie Morrison (1996) and George Huguet (2001)...Opened the season with a 14.2-inning scoreless streak...Struck out four batters over three shutout innings in season debut at No. 1 Florida (Feb. 20)...Earned first career save after throwing a scoreless frame to help Miami take series at No. 1 Florida (Feb. 21)...Str -uck out a batter and earned a save after a scoreless inning vs. Virginia Tech (Feb. 27)...Earned a save after striking out three batters over two shutout innings at NC State (Mar. 6)...Picked up his fourth save of the year after fanning three batters over two scoreless innings to take series at NC State (Mar. 7)...Struck out four batters over 2.1 shutout innings vs. Wake Forest (Mar. 13) to earn his fifth save of the year...Fanned four batters over two shutout innings against Florida State (Mar. 21)...Struck out season-high six batters over 2.1 innings to earn save at Virginia (Mar. 26)...Picked up seventh save of season after scoreless inning to take series at Virginia (Mar. 28)...Earned eighth save after four strikeouts over two scoreless innings vs. Duke (Apr. 2)...Fanned five over two shutout innings to earn save vs. Duke (Apr. 4)...Struck out four in two innings at Pitt (Apr. 11)...Matched season-best six strikeouts over three innings vs. Clemson (Apr. 18)...Struck out three batters in 2.2 innings over two appearances at North Carolina (Apr. 23, 25)...Fanned three batters over two innings at Boston College (May 1) to pick up 10th save of the season...Tied season-high six strikeouts over two innings vs. App State (May 7), earning 11th save of the year...Had two strikeouts in scoreless inning vs. Georgia Tech (May 15)...Fanned three batters in two shutout innings vs. Georgia Tech (May 16) to earn 12th save...Struck out five batters in two scoreless innings at Louisville (May 20)...Picked up 13th save after 1.2 shutout innings to sweep Louisville (May 21)...Made ACC tournament debut vs. Duke (May 27)...Made NCAA tournament debut and picked up final save of season in win over South Alabama in Gainesville Regional (June 4).

\*True Freshman (2020): Made eight appearances as a reliever out of the Miami bullpen in shortened 2020 college baseball season...Went 1-0 with a 2.31 ERA...Struck out 15 batters while walking five over 11.2 innings pitched...Held opponents to a .146 batting average...Made Miami debut vs. No. 2 Florida (Feb. 23), striking out a career-high five batters over three hitless, shutout innings...Earned first career win after tossing two scoreless innings vs. USF (Feb. 26)...Tossed a scoreless inning in sweepclinching win over Towson (Mar. 1)...Threw two shutout innings in win over Pitt (Mar. 8)...Struck out two batters in one inning at No. 12 UCF (Mar. 11).

High School: Four-year varsity starter at Riverdale High School, where he was named team captain and led team to regionals in his senior campaign...Did not allow an earned run in his junior and senior years with 106 strikeouts in his senior season... Earned two varsity letters as a basketball player, averaging 10 points and six rebounds per game.

Personal: Parents are Cindy and Chris Palmquist...Has one brother. Cody...Intends to major in criminal justice.

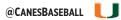
2022 Game by Game	2021 Game by Game	2020 Game by Game
UPLUEUEUEUEUEUEUEUEUEUEUEUEUEUEUEUEUEUEU	UPUT Game by Game           DATE OPPO. W-L 6S IP H R EB SO SV MP           2/20 @Florida         3.0         1         0         0         1         4         42           2/20 @Florida         1.0         0         0         0         0         1         4         42           2/20 @Florida         1.0         0         0         0         0         1         12           2/27 Va. Tech         1.0         1         0         0         0         1         3         3         35           3/7         @NCST         2.0         1         0         0         0         4         27           3/13 Wake         2.1         0         0         0         0         4         27           3/26 @UVA         2.0         0         0         0         0         4         27           3/26 @UVA         2.0         0         0         0         0         4         27           3/27         FSU         2.0         0         0         0         1         1         2           3/28         @UVA         10         0         0         0         1	2020 Game by Game           DATE         OPPO.         W-L         GS         IP         H         R         ER         BB         SO         SV         NP           2/23         Florida         3.0         0         0         0         1         5         3.7           2/25         USF         W         2.0         1         0         0         1         1         3.7           2/26         USF         W         2.0         1         0         0         1         1         3.7           2/26         USF         W         2.0         1         0         0         1         1         3.7           2/28         Owrson         1.0         0         0         0         0         0         8           3/1         Towson         1.1         0         2         2         0         0         0         2         31           3/11         @UCF         1.0         2         1         1         0         2         18











30	KARSON	LIGON	FR	RHP	SAF	RASOTA	FL	A.			6	-1,	20	8 L	B.	
( )	Th	The Ligon Profile		Ligon Career-Highs		Ligon Caree	r Statisti	<u>cs</u>								
	<u>IR</u>	<b>B/T:</b> R/R		Innings: 8.0, vs Pitt, 4/23/22		YEAR	ERA	W-L	APP	IP	H F	R ER	BB	<b>SO</b>	SV I	3/AVG
5		High School: Riverview		Hits: 9, at Virginia Tech, 4/15/22		2022	3.79	5-3	11	57.0	51 2	9 24	24	55	0	.235
64		Career Record: 5-3		Runs: 9, at Virginia Tech, 4/15/22		CAREER	3.79	5-3	11	57.0	51 2	9 24	24	55	0	.235
	2	Career ERA: 3.79		Earned Runs: 8, at Virginia Tech, 4	/15/22											
	1 m			Strikeouts: 8, three times												
10 7				Walks: 5, at Duke, 4/2/22												

High School: Three-year letterman at Riverview High School, serving as captain in 2020-21...Went 6-2 with a 1.93 ERA and 61 strikeouts over 57.2 innings pitched as a senior...Tossed 98-pitch no-hitter with 12 strikeouts in final year with Rams.

Personal: Son of Jeff and Page Ligon...Has one older brother, Kendall...Intends to major in accounting.

			<u>2022</u>	2 Gan	ne by	/ Gam	<u>e</u>			
DATE OPP	0. W-L	GS	IP	Н	R	ER	BB	so	SV	NP
2/19 Towso	n-1		3.0	3	1	1	0	2		44
2/23 FA	AU W	*	5.0	2	1	1	2	8		76
3/5 Flori	da L	•	7.0	3	3	1	0	8		94
3/12 8	BC W		6.0	4	1	1	1	7		96
3/19@Clem	ison W	•	5.1	3	1	0	4	3		93
3/26 UN	٧C		5.0	8	2	2	2	6		97
4/2 @Du	ke W	•	6.0	4	0	0	5	5		99
4/9 Virgir	nia		4.1	4	4	4	2	4		78
4/15 @	VT L	•	3.2	9	9	8	2	4		84
4/23 P	itt W	•	8.0	4	1	1	2	8		98
4/30 @0	GT L	•	3.2	7	6	5	4	1		81

\* indicates game started; others are relief appearances







24	ALEJAND	RO ROSARIO	SO	RHP	MI/	۱MI,	FLA.			6	-1, 1	84 L	B.	
		The Rosario Profile		Rosario Career-Highs	<u>Rosario Car</u>	eer Stati	<u>stics</u>							
	IA	<b>B/T:</b> R/R		Innings: 7.0, vs Wake Forest, 3/12/21	YEAR	ERA	W-L	APP	IP	HR	ER I	BB SO	SV	B/AVG
		High School: Miami Christian		Hits: 12, at Boston College, 4/30/21	2021	5.21	6-4	15	65.2	75 44	38	28 55	0	.283
(A)	2	Career Record: 8-6		Runs: 8. twice	2022	7.52	2-2	10	40.2	57 37	34	18 35	0	.333
		Career ERA: 6.09		Earned Runs: 7, three times	CAREER	6.09	8-6	25	106.1	132 81	72 -	46 90	0	.303
				Strikeouts: 9, vs Clemson, 4/16/21										
ana				Walks: 5, vs Virginia, 4/10/22										

### 2021 Perfect Game Freshman All-America, Second Team, SP 2021 All-Gainesville Regional, SP ACC Pitcher of the Week (3/15/21)

**Freshman (2021):** Made 15 appearances, including 11 starts, as a right-handed pitcher for the Hurricanes...Became first true freshman to start a game on the mound on opening weekend since Bryan Radziewski in 2011...Went 6-4 with a 5.21 ERA over 65.2 innings pitched...Six wins tied for most on team...Struck out 55 batters while walking 28 and helping opponents to a .283 average...Allowed just two earned runs over 4.0 innings in Miami debut at preseason No. 1 Florida (Feb. 20)...Struck out seven over seven shutout innings vs. Virginia Tech (Feb. 27) to earn first collegiate win...Struck out five in five innings at NC State (Mar. 6)...Shutout Wake Forest for 7.0 innings, allowing just one hit and striking out seven to earn second win (Mar. 12)...Held Virginia to two runs over 6.0 innings to pick up third win (Mar. 26)...Struck out a season-high nine batters over six innings in win over Clemson (Apr. 16)...Earned a win after striking out three over 2.1 innings of scoreless relief vs. App State (May 7)...Struck out four while holding Louisville to one run over 4.2 innings (May 20)...Fanned two batters over two scoreless innings of relief vs. Florida State in ACC tournament (May 28)...Had five strikeouts over 6.1 shutout innings in NCAA tournament debut vs. South Alabama (June 4), earning sixth win and a spot on the Gainesville All-Regional team.

**High School:** Named a 2019 Under Armour and Perfect Game All-American...Selected to 2019 18U USA National Team...Member of the 2019 17U National team development Program...Part of the 2017 USA Baseball 15U National Team that was named co-champions of the COPABE Pan American 'AA' Championships...Helped Miami Christian capture back-to-back state championships in 2018-19...Went 13-3 with a 1.67 ERA and 165 strikeouts over 142.2 innings in a four-year varsity career... In his junior season, had a 6-0 record with a 0.81 ERA and 42 strikeouts in 43.1 innings pitched...As a sophomore, went 3-1 with a 2.35 ERA and 68 strikeouts over 50.2 innings...Was 4-0 with a 2.10 ERA and 43 strikeouts over 40 innings pitched as a freshman in 2017.

Personal: Son of Patricia Ferrando...Has two siblings: brother, Michael Rosario, and sister, Michelle Mancebo...Has not declared a major.

			<u>2022</u>	Gam	ne by	Gam	<u>e</u>			
DATE OPPO.	W-L	GS	IP	н	R	ER	BB	SO	SV	NP
2/18 Towson		*	5.0	6	6	5	1	5		81
2/25 Harvard		*	4.0	8	5	5	0	3		59
3/16 at UCF	L		2.0	4	6	4	1	2		42
3/20 @Clemso	on		3.1	6	6	6	2	2		57
3/27 UNC		*	5.0	5	2	2	1	8		81
4/3 @Duke	W	*	6.0	5	1	1	2	2		93
4/10 Virginia		*	4.0	7	3	3	5	2		85
4/16 @VT		*	4.1	4	1	1	3	1		82
4/24 Pitt	L	*	2.0	5	6	6	2	4		59
5/1 @GT	W	*	5.0	7	1	1	1	6		89

\* indicates game started; others are relief appearances

			<u>202</u> 1	Gam	ie by	Game	2			
DATE OPPO.	W-L	GS	IP	н	R	ER	BB	SO	sv	NP
2/20@Florida		*	4.0	6	5	2	2	4		75
2/27 Va. Tech	W	*	7.0	3	0	0	1	7		88
3/6 @NCST		*	5.0	5	3	3	2	5		93
3/12 Wake	W	*	7.0	1	0	0	2	7		99
3/19 FSU	L	*	1.1	7	8	7	2	0		45
3/26 @UVA	W	*	6.0	8	2	2	2	0		97
4/11 @Pitt	L		1.2	6	7	7	1	1		36
4/16 Clemson	W	*	6.0	6	3	2	2	9		92
4/23 @UNC-1	L	*	5.0	9	4	4	3	2		88
4/30 @BC	L	*	3.2	12	8	7	2	5		84
5/7 App St.	W		2.1	1	0	0	0	3		26
5/14 Ga Tech			3.2	5	3	3	4	1		82
5/20 @Louisvi	lle	*	4.2	2	1	1	2	4		76
5/28 FSU			2.0	0	0	0	1	2		27
6/9 S. Alabama	a W	*	6.1	4	0	0	2	5		90

\* indicates game started; others are relief appearances









52	JAKE GAF	RLAND	SO	RHP	JUP	ITER, I	LA.				6	i <b>-</b> 5,	23	6 L	.B.	
( )		The Garland Profile		Garland Career-Highs		Garland Car	eer Stati	<u>stics</u>								
1	A	<b>B/T:</b> R/R		Innings: 8.0, vs FIU, 4/6/21		YEAR	ERA	W-L	APP	IP	H I	<u> E</u> F	R BB	<b>SO</b>	SV	B/AVG
5	57	High School: Jupiter		Hits: 8, twice (last at BC, 5/2/21)		2020	1.93	1-0	6	9.1	7	2 2	5	12	0	.212
1 fe		High School: Jupiter		Runs: 8, at FAU, 3/23/21		2021	5.69	6-4	16	68.0	75 Z	7 43	5 14	38	0	.286
	and the second s	Career ERA: 4.38		Earned Runs: 7, at BC, 5/2/21		2022	3.12	6-2	10	52.0	48 2	4 18	9	41	0	.246
						CAREER	4.38	13-6	32	129.1	1307	3 63	28	91	0	.265
				Strikeouts: 8, twice (last at FGCU,												
10 7	£ 10 2			Walks: 3, twice (last vs FAU, 4/12/	22)											

The asterisk next to 2020 and 2021 season bios indicate the NCAA's decision to grant an extra year of eligibility for student-athletes in light of the COVID-19 pandemic; the student-athlete's year of eligibility did not "advance" from 2020 to 2021 due to this NCAA ruling.

\*Freshman (2021): Made 16 appearances, including a team-high 13 starts, as right-handed pitcher...Went 6-4 with a 5.69 ERA over a team-high 68.0 innings pitched... Struck out 38 batters while walking 14 and holing opponents to a .286 batting average...Fanned two batters over 3.2 innings at preseason No. 1 Florida (Feb. 19)... Struck out five batters over three scoreless innings vs. Virginia Tech (Feb. 26)...Allowed just one run over 6.0 innings to earn victory vs. FAU (Mar. 9)...Held FGCU to one run over a season-high 7.0 innings to earn victory (Mar. 17)...Tossed six scoreless innings to win at FIU (Mar. 31)...Had six strikeouts while holding Clemson to one run over six innings (Apr. 18)...Held North Carolina to one run over six innings to earn fifth win of the season (Apr. 25)...Allowed two runs (one earned) in rain-shortened 2.0-inning start vs. App State (May 9)...Held Louisville to one run over 5.0 innings to pick up sixth win (May 22)...Started vs. Florida State in ACC tournament (May 28)...Made NCAA tournament debut vs. South Alabama (June 6).

\*True Freshman (2020): Made six appearances out of the Miami bullpen in shortened 2020 college baseball season...Went 1-0 with a 1.93 ERA and 12 strikeouts over 9.1 innings pitched...Tossed a scoreless inning and struck out a career-high three batters in Miami debut vs. Rutgers (Feb. 16)...Fanned two batters over two scoreless innings in win over Kent State (Feb. 19)...Struck out two batters vs. No. 2 Florida (Feb. 23)...Threw career-high 2.2. shutout innings in win over USF (Feb. 26)...Struck out two batters in scoreless inning vs. Towson (Mar. 1)..Struck out two batters over two innings at FAU (Mar. 4).

**High School:** Two-time FHSAA all-state selection and two-time 9A player of the year...Four-year varsity starter at Jupiter High School, where he racked up a school-record 222 career strikeouts, 1.49 ERA and a 1.13 WHIP in his career...Helped lead team to its first state championship in 2018.

Personal: Parents are Todd and Kim Garland...Has two brothers, Drew and Griffin...Intends to major in communications.

		1	2022	Gam	e by	Game				
DATE OPPO.	W-L	GS	IP	Н	R	ER	BB	SO	SV	NP
2/19 Towson-2	W	*	6.0	4	2	0	0	8		86
2/27 Harvard	W	*	6.0	2	0	0	1	3		63
3/6 Florida	L	*	2.1	5	4	4	1	1		54
3/16 @UCF		*	4.0	2	1	0	0	2		49
3/23 @FAU	W	*	6.0	3	1	0	1	0		65
3/30 @FGCU	W	*	5.0	9	5	4	0	8		94
4/6 FIU	W	*	8.0	6	1	1	1	6		92
4/12 FAU		*	5.0	4	4	3	3	4		96
4/19 B-CU	W	*	7.0	6	0	0	1	7		98
4/26 Stetson	L	*	2.2	7	6	6	1	2		64

\* indicates game started; others are relief appearances

		2	2021	Gam	e by	<u>Game</u>				
DATE OPPO.	W-L	GS	IP	Н	R	ER	BB	SO	sv	NP
2/19@Florida			3.2	4	3	3	0	2		48
2/26 Va. Tech			3.0	0	0	0	1	5		41
3/5 @NCST	L		1.2	5	6	5	2	1		48
3/9 FAU	W	*	6.0	3	1	1	0	3		64
3/17 @FGCU	W	*	7.0	5	1	1	1	2		78
2/23 @FAU	W	*	5.0	8	8	6	1	3		84
3/31 @FIU	W	*	6.0	5	0	0	0	3		69
4/9 @Pitt		*	3.2	4	3	3	2	1		61
4/17 Clemson		*	6.0	3	1	1	1	6		77
4/25 @UNC	W	*	6.0	7	1	1	1	2		85
5/2 @BC	L	*	1.2	8	7	7	1	0		45
5/9 App St.		*	2.0	3	2	1	0	1		26
5/16 Ga Tech		*	4.1	7	4	4	0	3		61
5/22@Louisvill	e W	*	5.0	3	1	1	3	2		79
5/28 FSU	L	*	4.0	6	5	5	1	3		58
6/4 S. Alabama	аL	*	3.0	4	4	4	0	1		51

\* indicates game started; others are relief appearances

			-	.020	Juin	c by	ounic				
DATE	OPPO.	W-L	GS	IP	н	R	ER	BB	SO	sv	NP
2/16	Rutgers			1.0	0	0	0	0	3		11
2/19	Kent St.			2.0	1	0	0	0	2		30
2/23	Florida			0.2	2	1	1	0	2		23
2/26	USF			2.2	1	0	0	2	2		42
3/1	Towson	W		1.0	1	0	0	2	1		27
3/4	@FAU			2.0	2	1	1	1	2		44

2020 Gamo by Ga

\* indicates game started; others are relief appearances











### 2022 Miami Hurricanes Baseball Overall Statistics for Miami (FL) (as of May 05, 2022) (All games Sorted by Batting avg)



Record: 32-12	Home: 22-6	Away: 10-6	ACC: 17-7
---------------	------------	------------	-----------

Player	avg	gp-gs	ab	r	h	2b	Зb	hr	rbi	tb	slg%	bb	hp	so	gdp	ob%	sf	sh	sb-att	ро	а	e	fld%
2 CJ Kayfus	.372	44-44	172	44	64	10	1	5	41	91	.529	30	6	27	1	.474	3	0	13-16	317	17	2	.994
7 Jacob Burke	.329	44-44	161	44	53	7	2	7	39	85	.528	18	8	36	3	.416	3	0	8-9	73	3	1	.987
35 Yohandy Morales	.318	44-44	170	41	54	15	2	8	34	97	.571	31	2	39	1	.422	3	0	4-4	25	59	5	.944
19 Dominic Pitelli	.275	44-44	167	28	46	8	0	6	38	72	.431	18	2	38	2	.347	3	0	8-11	62	124	9	.954
45 Edgardo Villegas	.273	42-37	143	28	39	12	0	5	28	66	.462	23	7	41	3	.397	1	1	3-3	61	0	3	.953
4 Maxwell Romero, Jr.	.259	44-44	162	30	42	12	0	9	44	81	.500	26	3	51	4	.366	3	0	0-0	364	9	9	.976
34 JD Jones	.333	16-2	15	6	5	0	0	0	1	5	.333	3	0	4	0	.444	0	0	0-0	45	2	0	1.000
9 Zach Levenson	.299	36-23	87	19	26	1	1	5	16	44	.506	9	5	23	2	.396	0	0	0-0	9	0	1	.900
28 Ariel Garcia	.280	17-5	25	4	7	0	0	1	4	10	.400	4	0	8	1	.367	1	0	0-0	7	10	0	1.000
0 Dorian Gonzalez, Jr.	.264	29-29	106	27	28	7	0	2	15	41	.387	15	1	19	2	.358	1	0	1-2	41	78	3	.975
16 Henry Wallen	.263	25-11	38	5	10	2	0	1	7	15	.395	10	5	14	0	.455	2	0	0-0	16	28	2	.957
39 Jacoby Long	.256	34-6	39	10	10	1	0	1	5	14	.359	3	1	7	1	.318	1	0	6-6	21	1	0	1.000
13 Mike Rosario	.250	30-21	72	13	18	2	1	0	4	22	.306	14	2	21	0	.386	0	0	1-1	17	4	2	.913
99 Lorenzo Carrier	.250	15-13	36	10	9	2	1	2	9	19	.528	9	1	12	1	.413	0	0	0-0	11	0	1	.917
51 Renzo Gonzalez	.244	27-7	41	9	10	2	0	1	3	15	.366	6	2	15	3	.367	0	2	1-1	24	2	3	.897
55 Gaby Gutierrez	.231	34-12	52	11	12	1	0	1	5	16	.308	10	0	16	1	.355	0	2	0-0	19	1	0	1.000
61 Carlos Perez	.167	16-9	36	3	6	2	0	1	3	11	.306	4	0	11	0	.238	2	0	0-0	62	4	0	1.000
10 JP Gates	.000	2-1	5	0	0	0	0	0	0	0	.000	1	0	1	0	.167	0	0	0-0	1	0	0	1.000
Totals	.287	44	1527	332	439	84	8	55	296	704	.461	234	45	383	25	.393	23	5	45-53	1188	401	47	.971
Opponents	.238	44	1497	215	356	52	7	45	194	557	.372	174	40	469	23	.331	9	14	16-26	1142	391	51	.968

LOB - Team (360), Opp (332). DPs turned - Team (32), Opp (30). CI - Team (1), Romero, M 1. IBB - Team (7), Morales, Y 5, Burke, J 1, Pitelli, D. 1, Opp (3). Picked off - Villegas, E 3, Levenson, Z 1, Rosario, M 1, Kayfus, C 1.

Player	era	w-l	app gs	cg	sho	sv	ip	h	r	er	bb	so	2b	3b	hr	b/avg	wp	hp	bk s	sfa s	sha
52 Jake Garland	3.12	6-2	10 10	0	0/2	0	52.0	48	24	18	9	41	7	0	1	.246	2	5	0	3	2
14 Carson Palmquist	3.26	6-3	$11 \ 11$	0	0/0	0	58.0	52	24	21	20	86	10	0	11	.235	0	6	0	0	1
30 Karson Ligon	3.79	5-3	11 10	0	0/0	0	57.0	51	29	24	24	55	7	1	7	.235	4	5	0	1	1
21 Andrew Walters	0.36	0-0	18 0	0	0/0	12	24.2	8	1	1	4	49	3	0	1	.098	2	2	0	0	0
22 Anthony Arguelles	3.18	2-0	16 0	0	0/1	0	17.0	16	8	6	10	25	2	0	2	.242	4	1	0	1	0
32 Ronaldo Gallo	3.52	1-0	16 0	0	0/0	0	23.0	14	9	9	12	24	2	2	2	.179	1	1	1	1	0
31 Gage Ziehl	3.70	0-1	22 0	0	0/0	0	24.1	17	13	10	14	33	0	0	3	.189	0	3	0	0	0
17 Rafe Schlesinger	4.00	1-0	14 0	0	0/0	0	9.0	9	4	4	7	7	2	0	0	.265	1	0	0	0	1
18 Alex McFarlane	4.50	3-1	19 4	0	0/1	0	32.0	29	17	16	17	44	3	0	3	.238	9	1	1	1	2
10 JP Gates	5.00	1-0	13 0	0	0/1	0	9.0	7	6	5	7	6	0	0	1	.226	1	3	0	0	0
53 Jordan Dubberly	6.43	2-0	15 1	0	0/1	0	21.0	25	16	15	10	25	6	1	4	.291	2	3	0	1	0
49 Alejandro Torres	7.00	3-0	20 0	0	0/1	0	18.0	15	15	14	7	25	4	1	2	.224	4	3	0	1	3
24 Alejandro Rosario	7.52	2-2	10 8	0	0/0	0	40.2	57	37	34	18	35	6	2	6	.333	2	5	2	0	3
44 Matt Raudelunas	8.22	0-0	10 0	0	0/1	0	7.2	6	8	7	10	10	0	0	2	.214	3	1	0	0	1
36 David Rossow	10.80	0-0	2 0	0	0/0	0	1.2	2	2	2	3	1	0	0	0	.333	0	1	0	0	0
40 Jamar Fairweather	18.00	0-0	20	0	0/0	0	1.0	0	2	2	2	3	0	0	0	.000	0	0	0	0	0
Totals	4.27	32-12	44 44	0	2/2	12	396.0	356	215	188	174	469	52	7	45	.238	35	40	4	9	14
Opponents	6.95	12-32	44 44	0	0/0	3	380.2	439	332	294	234	383	84	8	55	.287	61	45	5	23	5

PB - Team (10), Romero, M 6, Jones, J 3, Perez, C 1, Opp (20). Pickoffs - Team (5), Palmquist, C 4, Gallo, R 1, Opp (6). SBA/ATT - Romero, M (13-18), Garland, J (1-5), Rosario, A (1-3), Perez, C (0-3), Gallo, R (3-3), Ligon, K (1-2), McFarlane, A (1-2), Dubberly, J (1-2), Palmquist, C (2-2), Schlesinger (1-1), Raudelunas (0-1), Arguelles, A (1-1), Torres, A (1-1).



### 2022 Miami Hurricanes Baseball Conference statistics for Miami (FL) (as of May 05, 2022) (ACC games only Sorted by Batting avg)



Record: 17-7 Home: 10-2 Away: 7-5 ACC: 17-7

Player	avg	gp-gs	ab	r	h	2b	3b	hr	rbi	tb	slg%	bb	hp	so	gdp	ob%	sf	sh	sb-att	ро	а	е	fld%
2 CJ Kayfus	.330	24-24	94	21	31	2	0	2	17	39	.415	18	3	11	1	.444	2	0	10-12	157	10	1	.994
35 Yohandy Morales	.323	24-24	96	26	31	7	1	6	21	58	.604	18	0	20	0	.426	1	0	1-1	17	30	1	.979
4 Maxwell Romero, Jr.	.281	24-24	89	18	25	7	0	5	24	47	.528	14	1	26	2	.381	1	0	0-0	205	3	3	.986
7 Jacob Burke	.261	24-24	92	21	24	3	1	5	18	44	.478	7	6	24	1	.346	2	0	4-4	47	2	0	1.000
19 Dominic Pitelli	.236	24-24	89	10	21	6	0	4	28	39	.438	10	1	25	0	.311	3	0	3-6	37	71	3	.973
45 Edgardo Villegas	.218	24-24	101	17	22	8	0	3	16	39	.386	11	3	32	2	.310	1	0	1-1	43	0	2	.956
99 Lorenzo Carrier	.500	2-1	4	3	2	0	0	0	0	2	.500	1	0	2	0	.600	0	0	0-0	0	0	0	.000
34 JD Jones	.400	8-0	5	2	2	0	0	0	0	2	.400	1	0	2	0	.500	0	0	0-0	12	0	0	1.000
9 Zach Levenson	.327	21-14	52	9	17	1	1	2	10	26	.500	6	3	14	1	.426	0	0	0-0	3	0	1	.750
51 Renzo Gonzalez	.300	17-7	30	7	9	1	0	1	3	13	.433	6	2	9	3	.447	0	2	1-1	14	1	3	.833
28 Ariel Garcia	.300	14-5	20	4	6	0	0	1	4	9	.450	4	0	7	1	.400	1	0	0-0	7	9	0	1.000
16 Henry Wallen	.276	14-8	29	3	8	2	0	1	5	13	.448	4	2	11	0	.389	1	0	0-0	11	16	0	1.000
13 Mike Rosario	.273	17-14	44	10	12	2	1	0	2	16	.364	8	1	12	0	.396	0	0	1-1	11	4	2	.882
0 Dorian Gonzalez, Jr.	.244	12-12	45	12	11	4	0	1	4	18	.400	6	1	6	0	.346	0	0	1-1	15	28	2	.956
55 Gaby Gutierrez	.241	18-7	29	4	7	1	0	1	2	11	.379	5	0	8	1	.353	0	1	0-0	8	0	0	1.000
39 Jacoby Long	.214	19-1	14	6	3	0	0	0	2	3	.214	3	1	3	0	.389	0	0	4-4	8	0	0	1.000
61 Carlos Perez	.063	9-3	16	1	1	0	0	0	0	1	.063	4	0	5	0	.250	0	0	0-0	46	2	0	1.000
Totals	.273	24	849	174	232	44	4	32	156	380	.448	126	24	217	12	.378	12	3	26-31	651	202	21	.976
Opponents	.257	24	846	124	217	28	5	31	116	348	.411	109	25	260	12	.358	1	2	7-9	638	215	28	.968

LOB - Team (202), Opp (208). DPs turned - Team (16), Opp (13). IBB - Team (7), Morales, Y 5, Burke, J 1, Pitelli, D. 1, Opp (2). Picked off - Rosario, M 1, Kayfus, C 1, Villegas, E 1.

Player	era	w-l	app gs	c	sho	sv	ip	h	r	er	bb	so	2b	3b	hr	b/avg	wp	hp	bk s	fa s	ha
14 Carson Palmquist	4.01	3-3	88	(	0/0	0	42.2	44	22	19	14	64	8	0	9	.259	0	5	0	0	0
30 Karson Ligon	4.50	4-2	88	(	0/0	0	42.0	43	24	21	22	37	5	1	5	.259	3	5	0	0	1
24 Alejandro Rosario	6.07	2-1	76	(	0/0	0	29.2	39	20	20	16	25	3	1	4	.322	1	5	2	0	0
21 Andrew Walters	0.64	0-0	11 0	(	0/0	6	14.0	6	1	1	3	29	3	0	1	.125	2	2	0	0	0
32 Ronaldo Gallo	3.68	1-0	9 0	(	0/0	0	14.2	7	6	6	8	17	0	1	2	.146	0	1	0	1	0
31 Gage Ziehl	3.94	0-0	14 0	(	0/0	0	16.0	12	7	7	6	18	0	0	2	.200	0	1	0	0	0
18 Alex McFarlane	4.24	2-1	11 2	(	0/0	0	17.0	17	8	8	11	23	0	0	2	.262	5	0	1	0	1
22 Anthony Arguelles	4.35	2-0	90	(	0/0	0	10.1	12	6	5	6	14	1	0	2	.286	2	1	0	0	0
10 JP Gates	6.23	0-0	70	(	0/0	0	4.1	4	4	3	3	2	0	0	0	.250	1	1	0	0	0
49 Alejandro Torres	7.20	2-0	10 0	(	0/0	0	10.0	9	8	8	6	12	3	1	1	.237	1	1	0	0	0
53 Jordan Dubberly	7.71	0-0	70	(	0/0	0	9.1	14	8	8	5	11	4	1	1	.341	1	1	0	0	0
17 Rafe Schlesinger	9.00	1-0	70	(	0/0	0	3.0	4	3	3	3	3	1	0	0	.286	0	0	0	0	0
44 Matt Raudelunas	10.80	0-0	4 0	(	0/0	0	3.1	4	5	4	4	4	0	0	2	.308	1	1	0	0	0
36 David Rossow	27.00	0-0	1 0	(	0/0	0	0.2	2	2	2	2	1	0	0	0	.500	0	1	0	0	0
Totals	4.77	17-7	24 24	(	0/0	6	217.0	217	124	115	109	260	28	5	31	.257	17	25	3	1	2
Opponents	6.56	7-17	24 24	(	0/0	2	212.2	232	174	155	126	217	44	4	32	.273	26	24	1	12	3

PB - Team (6), Romero, M 4, Jones, J 2, Opp (6). Pickoffs - Team (2), Palmquist, C 2, Opp (3). SBA/ATT - Romero, M (5-6), Rosario, A (1-2), Torres, A (1-1), Raudelunas (0-1), Perez, C (0-1), Ligon, K (1-1), Arguelles, A (1-1), Palmquist, C (1-1).



### 2022 Miami Hurricanes Baseball Game Results for Miami (FL) (as of May 05, 2022) (All games)



Date	Opponent		Score	Inns	Overall	ACC	Pitcher of record	Attend	Time
Feb 18, 2022	TOWSON	W	10-8	9	1-0-0	0-0-0	Dubberly, J (W 1-0)	3205	3:27
Feb 19, 2022	TOWSON-1	w	11-2	9	2-0-0	0-0-0	Palmquist, C (W 1-0)	2642	2:45
Feb 19, 2022	TOWSON-2	w	13-2	9	3-0-0	0-0-0	Garland, J (W 1-0)	2677	3:37
Feb 20, 2022	TOWSON	w	11-1	9	4-0-0	0-0-0	McFarlane, A (W 1-0)	2655	2:28
Feb 23, 2022	FAU	w	9-1	9	5-0-0	0-0-0	Ligon, K (W 1-0)	2759	2:45
Feb 25, 2022	HARVARD	L	6-11	9	5-1-0	0-0-0	Ziehl, G (L 0-1)	3109	3:11
Feb 26, 2022	HARVARD	w	2-1	9	6-1-0	0-0-0	Palmquist, C (W 2-0)	3055	2:46
Feb 27, 2022	HARVARD	w	10-0	9	7-1-0	0-0-0	Garland, J (W 2-0)	2824	2:42
Mar 04, 2022	#14 FLORIDA	W	5-2	9	8-1-0	0-0-0	Palmquist, C (W 3-0)	3482	3:10
Mar 05, 2022	#14 FLORIDA	L	1-8	9	8-2-0	0-0-0	Ligon, K (L 1-1)	3419	2:38
Mar 06, 2022	#14 FLORIDA	L	3-11	9	8-3-0	0-0-0	Garland, J (L 2-1)	3356	3:33
Mar 08, 2022	at FIU	W	12-5	9	9-3-0	0-0-0	Torres, A (W 1-0)	1243	3:27
* Mar 11, 2022	BOSTON COLLEGE	L	11-12	9	9-4-0	0-1-0	Palmquist, C (L 3-1)	3010	3:53
* Mar 12, 2022	BOSTON COLLEGE	W	11-3	9	10-4-0	1-1-0	Ligon, K (W 2-1)	3007	3:18
* Mar 13, 2022	BOSTON COLLEGE	w	12-2	9	11-4-0	2-1-0	McFarlane, A (W 2-0)	3230	3:15
Mar 16, 2022	at UCF	L	5-10	9	11-5-0	2-1-0	Rosario, A (L 0-1)	3347	3:10
* Mar 18, 2022	at #15 Clemson	w	11-4	9	12-5-0	3-1-0	Palmquist, C (W 4-1)	3778	3:29
* Mar 19, 2022	at #15 Clemson	W	4-1	9	13-5-0	4-1-0	Ligon, K (W 3-1)	4404	3:10
* Mar 20, 2022	at #15 Clemson	L	5-20	9	13-6-0	4-2-0	McFarlane, A (L 2-1)	3863	3:19
Mar 23, 2022	at FAU	W	7-1	9	14-6-0	4-2-0	Garland, J (W 3-1)	1742	2:49
* Mar 25, 2022	#13 NORTH CAROLINA	W	8-5	9	15-6-0	5-2-0	Palmquist, C (W 5-1)	3172	3:35
* Mar 26, 2022	#13 NORTH CAROLINA	W	7-3	9	16-6-0	6-2-0	Torres, A (W 2-0)	3193	3:13
* Mar 27, 2022	#13 NORTH CAROLINA	W	3-2	(14)	17-6-0	7-2-0	Arguelles, A (W 1-1)	2885	4:20
Mar 30, 2022	at FGCU	W	11-7	9	18-6-0	7-2-0	Garland, J (W 4-1)	1853	3:31
* Apr 01, 2022	at Duke	W	4-1	9	19-6-0	8-2-0	Schlesinger (W 1-0)	761	2:58
* Apr 02, 2022	at Duke	W	4-3	9	20-6-0	9-2-0	Ligon, K (W 4-1)	1149	3:05
* Apr 03, 2022	at Duke	W	11-3	9	21-6-0	10-2-0	Rosario, A (W 1-1)	831	3:28
Apr 05, 2022	FGCU	W	5-2	9	22-6-0	10-2-0	Dubberly, J (W 2-0)	2573	2:39
Apr 06, 2022	FIU	W	17-1	9	23-6-0	10-2-0	Garland, J (W 5-1)	2987	2:38
* Apr 08, 2022	#3 VIRGINIA	W	6-2	9	24-6-0	11-2-0	Palmquist, C (W 6-1)	3552	2:44
* Apr 09, 2022	#3 VIRGINIA	W	5-4	9	25-6-0	12-2-0	Gallo, R (W 1-0)	3552	3:12
* Apr 10, 2022	#3 VIRGINIA	W	15-5	9	26-6-0	13-2-0	Torres, A (W 3-0)	3119	3:57
Apr 12, 2022	FAU	W	7-6	9	27-6-0	13-2-0	Gates, J (W 1-0)	3004	3:29
* Apr 14, 2022	at #21 Virginia Tech	L	5-12	9	27-7-0	13-3-0	Palmquist, C (L 6-2)	637	3:23
* Apr 15, 2022	at #21 Virginia Tech	L		9	27-8-0	13-4-0	Ligon, K (L 4-2)	3521	3:01
* Apr 16, 2022	at #21 Virginia Tech	W	8-5	9	28-8-0	14-4-0	McFarlane, A (W 3-1)	1534	3:14
Apr 19, 2022	BETHUNE-COOKMAN	W	9-0	9	29-8-0	14-4-0	Garland, J (W 6-1)	2956	2:50
* Apr 22, 2022	PITT	W	2-1	(10)	30-8-0	15-4-0	Arguelles, A (W 2-0)	3409	3:28
* Apr 23, 2022	PITT	W	17-2	9	31-8-0	16-4-0	Ligon, K (W 5-2)	3288	2:50
* Apr 24, 2022	PITT	L	4-9	9	31-9-0	16-5-0	Rosario, A (L 1-2)	3299	3:24
Apr 26, 2022	STETSON	L	4-12	9	31-10-0	16-5-0	Garland, J (L 6-2)	2769	3:27
* Apr 29, 2022	at Georgia Tech	L	1-3	9	31-11-0	16-6-0	Palmquist, C (L 6-3)	2024	2:30
* Apr 30, 2022	at Georgia Tech	L	5-7	9	31-12-0	16-7-0	Ligon, K (L 5-3)	2489	3:21
*May 01, 2022	at Georgia Tech	W	13-2	9	32-12-0	17-7-0	Rosario, A (W 2-2)	1679	3:39

() extra inning game



### 2022 Miami Hurricanes Baseball Games Summary for Miami (FL) (as of May 05, 2022) (All games)



<b>Score</b> Miami ( Oppone		ngs	<b>1</b> 29 31	38	<b>3</b> 46 26	<b>4</b> 41 37	<b>5</b> 27 14	<b>6</b> 38 23	<b>7</b> 59 16	<b>8</b> 28 32	<b>9</b> 24 20	<b>EX</b> 2 0		<b>otal</b> 332 215
	F	Record	when											
		Non-Co Hon Awa Ne Da Nig vs Le	onferen onferen ne gam ay gam eutral si ay gam ht gam eft start	ce ce es es ite es es es	17-7 15-5 22-6 10-6 13-4 19-8 10-3	7555				After	t t t t	railir tie eadir railir tie eadir railir		25-1 5-11 2-0 29-0 3-12 0-0 31-0 1-12 0-0
		1-Rัเ 2-Rเ 5+Rเ	un gam un gam un gam a innin	es es es gs	6-1 1-2 16-9 2-0	1 2 9 0				1 . 2+	hon hom	ne ru e rur	มท าร	9-5 11-2 12-5
	9		0-2 ru	ns	2-3	3		Ор		1	hon	ne ru	ın	14-0 17-4 1-8
			6-9 ru	ns	8-1	1					1	erro	or	15-2 10-4 7-6
	Op	· · · · · · · · · · · · · · · · · · ·	3-5 ru 6-9 ru	ns ns	10-1 3-3	1 3			or	7-3 14-9 11-0				
	Ol	pp. sco Sc	red in 1 cores fii	.st st	9-9 18-1	9		(		hit by	opp	oner	nt	29-1 2-9 1-2
												10+ 15-1		
Runs	0	1	2	3										10+ 0-8
<b>Record</b> Inn. W-L	1	2	3	4			6 25-1	-		8 31-0				
<b>Record</b> Inn. W-L	<b>1 when</b> 1 6-9	2	3	4			6 5-11			8 1-12				
<b>Record</b> Inn. W-L	1	2	<b>fter:</b> 3 6-2	4 5-1			6 2-0	-		8 0-0				
Conference         17-7														
Home a Away a Total at	attendar ttendan ttendan	nce : 8 ice : 3 ce: 121	6188( 4855( 043(	28 da 16 da 44 da	ates a ates a tes av	avg = vg = vg =	= 30 = 21 275							



# 2022 Miami Hurricanes Baseball Miscellaneous Stats for Miami (FL) (as of May 05, 2022) (All games)



Multiple Hit Games	2	3	4	5+	Total
2 CJ Kayfus	15	4	1	-	20
7 Jacob Burke	12	4	-	-	16
35 Yohandy Morales	10	2	2	-	14
19 Dominic Pitelli	8	2	2	-	12
4 Maxwell Romero, Jr.	9	1	-	-	10
45 Edgardo Villegas	7	2	1	-	10
0 Dorian Gonzalez, Jr.	5	2	-	-	7
9 Zach Levenson	3	2	-	-	5
99 Lorenzo Carrier	4	-	-	-	4
16 Henry Wallen	2	-	-	-	2
13 Mike Rosario	2	-	-	-	2
28 Ariel Garcia	1	-	-	-	1
34 JD Jones	1	-	-	-	1
61 Carlos Perez	1	-	-	-	1
55 Gaby Gutierrez	1	-	-	-	1
51 Renzo Gonzalez	-	1	-	-	1
TEAM	81	20	6	0	107

Multiple RBI Games	2	3	4	5+	Total
4 Maxwell Romero, Jr.	3	9	-	-	12
19 Dominic Pitelli	3	2	4	1	10
2 CJ Kayfus	3	4	2	-	9
7 Jacob Burke	5	2	2	-	9
45 Edgardo Villegas	2	4	-	1	7
35 Yohandy Morales	2	4	-	-	6
9 Zach Levenson	1	2	-	-	3
0 Dorian Gonzalez, Jr.	2	1	-	-	3
99 Lorenzo Carrier	-	1	-	1	2
39 Jacoby Long	1	-	-	-	1
28 Ariel Garcia	-	1	-	-	1
16 Henry Wallen	-	1	-	-	1
TEAM	22	31	8	3	64

Hitting Streaks	Longest	Current
35 Yohandy Morales	13	2
7 Jacob Burke	12	1
2 CJ Kayfus	12	4
19 Dominic Pitelli	12	-
45 Edgardo Villegas	9	1
0 Dorian Gonzalez, Jr.	8	1
4 Maxwell Romero, Jr.	7	7
9 Zach Levenson	5	1
55 Gaby Gutierrez	5	-
99 Lorenzo Carrier	4	-
13 Mike Rosario	4	3
16 Henry Wallen	3	1
51 Renzo Gonzalez	3	3
28 Ariel Garcia	3	3
34 JD Jones	3	-
39 Jacoby Long	3	-
61 Carlos Perez	2	-

Reached Base Streaks	Longest	Current
4 Maxwell Romero, Jr.	23	7
2 CJ Kayfus	22	21
35 Yohandy Morales	21	6
7 Jacob Burke	20	1
19 Dominic Pitelli	17	-
0 Dorian Gonzalez, Jr.	15	6
45 Edgardo Villegas	13	2
16 Henry Wallen	12	12
9 Zach Levenson	10	1
99 Lorenzo Carrier	8	3
55 Gaby Gutierrez	7	2
39 Jacoby Long	5	1
13 Mike Rosario	5	3
61 Carlos Perez	4	-
34 JD Jones	4	-
28 Ariel Garcia	4	4
51 Renzo Gonzalez	3	3
10 JP Gates	1	1



### 2022 Miami Hurricanes Baseball Miscellaneous Stats for Miami (FL) (as of May 05, 2022) (All games)



### Starting Lineup By Position (Team W-L record when starter)

PITCHER:		(0, 0)
14 Carson Palmquist 52 Jake Garland	11 10	(8-3) (7-3)
30 Karson Ligon	10	(7-3)
24 Alejandro Rosario 18 Alex McFarlane	8 4	(6-2) (3-1)
53 Jordan Dubberly	1	(1-0)
CATCHER: 4 Maxwell Romero, J	38	(28-10)
61 Carlos Perez	4	
34 JD Jones FIRST BASE:	2	(2-2) (2-0)
2 CJ Kayfus	44	(32-12)
2 CJ Kayfus SECOND BASE:	20	
0 Dorian Gonzalez, J 16 Henry Wallen	29 11	(23-6) (5-6)
28 Ariel Garcia	4	(5-6) (4-0)
THIRD BASE: 35 Yohandy Morales	11	(32-12)
SHORTSTOP:		
19 Dominic Pitelli LEFT FIELD:	44	(32-12)
45 Edgardo Villegas	34	(24-10)
7 Jacob Burke 99 Lorenzo Carrier	6	(5-1)
55 Gaby Gutierrez	1	(5-1) (2-1) (1-0)
CENTER FIELD:	26	
7 Jacob Burke 39 Jacoby Long	36 6	(25-11) (6-0)
39 Jacoby Long 45 Edgardo Villegas	2	(6-0) (1-1)
RIGHT FIELD: 13 Mike Rosario	12	(7-5)
55 Gaby Gutierrez	11	(10-1)
99 Lorenzo Carrier 51 Renzo Gonzalez	8 6	(6-2) (5-1)
9 Zach Levenson 7 Jacob Burke	4	(2-2) (2-0)
7 Jacob Burke	2 1	(2-0)
45 Edgardo Villegas DESIGNATED HITTER:	T	(0-1)
9 Zach Levenson	19	(14-5)
13 Mike Rosario 4 Maxwell Romero, J	9 6	(7-2) (4-2)
61 Carlos Perez	5 2 1	(2-3)
99 Lorenzo Carrier 51 Renzo Gonzalez	2	(2-0) (1-0)
10 JP Gates	1	(1-0)
28 Ariel Garcia	1	(1-0)

### Starting Lineup By Lineup Spot (Team W-L record when starter)

LEADOFF:		
2 CJ Kayfus 7 Jacob Burke 2ND SPOT:	43 1	(31-12) (1-0)
45 Edgardo Villegas	30	
7 Jacob Burke	5 4 3 1	(2-3) (3-1)
19 Dominic Pitelli 13 Mike Rosario	3	(3-1) (3-0)
2 CJ Kayfus	1 1	
0 Dorian Gonzalez, J 3RD SPOT:	T	(1-0)
35 Yohandy Morales CLEANUP:	44	(32-12)
4 Maxwell Romero, J	44	(32-12)
5TH SPOT: 7 Jacob Burke	36	(27-9)
61 Carlos Perez		(2-3)
0 Dorian Gonzalez, J 99 Lorenzo Carrier	5 2 1	(2-0) (1-0)
6TH SPOT:	-	
0 Dorian Gonzalez, J	22 19	
19 Dominic Pitelli 10 JP Gates	19	(1-0)
99 Lorenzo Carrier	1	(1-0)
7 Jacob Burke 7TH SPOT:	1	(1-0)
9 Zach Levenson	16	(10-6)
99 Lorenzo Carrier 19 Dominic Pitelli	9	(7-2) (6-1)
13 Mike Rosario	4	(6-1) (3-1)
45 Edgardo Villegas 0 Dorian Gonzalez, J	3	(1-2) (2-0)
55 Gaby Gutierrez	9 7 4 3 2 1	(2-0)
7 Jacob Burke 8TH SPOT:	1	(1-0)
13 Mike Rosario	9	(4-5)
19 Dominic Pitelli 16 Henry Wallen	8	(6-2)
9 Zach Levenson	6	(4-2) (5-1)
55 Gaby Gutierrez	4	(4-0)
51 Renzo Gonzalez 0 Dorian Gonzalez, J	2	(2-1) (2-0)
45 Edgardo Villegas	9 8 6 4 3 2 2 2	(2-0)
39 Jacoby Long 99 Lorenzo Carrier	2	(2-0) (1-0)
61 Carlos Perez	ī	(0-1)
9TH SPOT: 19 Dominic Pitelli	6	(4-2)
55 Gaby Gutierrez	ĕ	(5-1)
16 Henry Wallen 13 Mike Rosario	55	(1-4) (4-1)
28 Ariel Garcia	5	(5-0)
51 Renzo Gonzalez	4 4	(4-0) (4-0)
39 Jacoby Long 61 Carlos Perez	3	(2-1)
45 Edgardo Villegas 34 JD Jones	65554 4322 1	(0-2) (2-0)
99 Lorenzo Carrier	1	(0-1)
9 Zach Levenson	1	(1-0)



# 2022 Miami Hurricanes Baseball Miscellaneous Stats for Miami (FL) (as of May 05, 2022) (All games)



### **STARTERS SUMMARY**

			Position										Batting Order									
Player	GS	р	с	1b	2b			lf	cf	rf	of	dh	1st	2nd					7th	8th	9th	
19 Dominic Pitelli	44						44							4				19	7	8	6	
7 Jacob Burke	44							6	36	2			1	5			36	1	1			
4 Maxwell Romer	44		38									6				44						
2 CJ Kayfus	44			44									43	1								
35 Yohandy Moral	44					44									44							
45 Edgardo Villeg	37							34	2	1				30					3	2	2	
0 Dorian Gonzale	29				29									1			2	22	2	2		
9 Zach Levenson	23									4		19							16	6	1	
13 Mike Rosario	21									12		9		3					4	9	5	
99 Lorenzo Carrier	13							3		8		2					1	1	9	1	1	
55 Gaby Gutierrez	12							1		11									2	4	6	
14 Carson Palmqu	11	11																				
16 Henry Wallen	11				11															6	5	
30 Karson Ligon	10	10																				
52 Jake Garland	10	10																				
61 Carlos Perez	9		4									5					5			1	3	
24 Alejandro Rosa	8	8																				
51 Renzo Gonzale	7									6		1								3	4	
39 Jacoby Long	6								6											2	4	
28 Ariel Garcia	5				4							1									5	
18 Alex McFarlane	4	4																				
34 JD Jones	2		2																		2	
53 Jordan Dubberl	1	1																				
10 JP Gates	1											1						1				

# 2022 Miami Hurricanes Baseball Team Game-by-Game for Miami (FL) (as of May 05, 2022) Batting (All games)

Date	Opponent	ab	r	h	rbi	2b	3b	hr	tb	bb	ibb	sb	cs	hbp	sac	sf	gdp	k	ро	а	е	lob	avg
Feb 18	TOWSON	34	10	11	10	3	1	2	22	7	0	0	1	2	0	0	1	6	27	6	3	9	.324
Feb 19	TOWSON	36	11	12	11	5	0	3	26	5	0	1	0	0	0	0	1	8	27	8	0	6	.329
Feb 19	TOWSON	31	13	8	10	0	0	1	11	9	0	2	0	2	0	1	0	7	27	9	2	6	.307
Feb 20	TOWSON	35	11	11	11	4	0	2	21	4	0	2	0	2	0	0	0	3	27	16	2	6	.309
Feb 23	FAU	34	9	10	8	1	0	1	14	5	0	0	0	1	0	1	0	12	27	7	0	8	.306
Feb 25	HARVARD	32	6	9	4	2	0	0	11	9	0	3	0	0	0	0	1	9	27	12	2	8	.302
Feb 26	HARVARD	29	2	6	2	2	2	0	12	6	0	0	1	1	0	0	0	10	27	8	1	10	.290
Feb 27	HARVARD	32	10	9	9	0	0	3	18	7	0	0	0	2	0	1	1	4	27	13	0	8	.289
Mar 04	FLORIDA	31	5	8	5	1	0	1	12	1	0	0	0	0	1	0	1	8	27	7	0	4	.286
Mar 05	FLORIDA	33	1	6	1	1	0	0	7	2	0	0	0	0	0	0	0	13	27	11	3	7	.275
Mar 06	FLORIDA	34	3	7	2	0	0	0	7	5	0	0	0	1	0	0	0	12	27	9	0	10	.269
Mar 08	at FIU	39	12	14	10	6	0	1	23	4	0	0	0	2	0	1	0	10	27	14	1	7	.278
*Mar 11	BOSTON COLLEGE	42	11	16	11	7	0	2	29	6	0	0	0	1	0	1	0	8	27	12	3	12	.287
*Mar 12	BOSTON COLLEGE	34	11	9	8	4	0	1	16	6	0	1	0	3	0	1	1	3	27	8	0	9	.286
*Mar 13	BOSTON COLLEGE	31	12	10	11	3	0	0	13	9	0	2	1	1	1	2	0	5	27	8	1	8	.288
Mar 16	at UCF	32	5	7	5	1	0	2	14	8	0	0	0	0	0	0	1	11	24	10	3	8	.284
*Mar 18	at Clemson	34	11	10	9	2	0	0	12	9	0	1	0	0	0	4	0	9	27	6	0	9	.284
*Mar 19	at Clemson	34	4	9	3	0	0	1	12	2	1	1	0	2	0	0	1	11	27	6	2	7	.283
*Mar 20	at Clemson	33	5	7	5	0	0	1	10	4	0	0	0	1	0	0	2	5	24	10	3	6	.280
Mar 23	at FAU	32	7	9	6	0	1	1	14	9	0	2	1	1	0	1	1	7	27	11	1	9	.280
*Mar 25	NORTH CAROLINA	37	8	11	7	1	0	2	18	4	1	2	0	1	0	0	0	8	27	3	0	10	.281
*Mar 26	NORTH CAROLINA	33	7	10	6	3	0	0	13	6	0	1	0	2	0	0	1	7	27	6	0	10	.282
*Mar 27	NORTH CAROLINA	46	3	8	3	0	0	0	8	7	1	0	0	1	0	0	2	15	42	16	1	11	.202
Mar 30	at FGCU	40	11	17	10	3	0	1	23	3	0	2	0	1	0	0	3	8	27	7	1	6	.273
*Apr 01	at Duke	40 34	4	8	4	0	0	1	11	4	0	4	1	0	1	0	0	6	27	3	2	8	.203
*Apr 02	at Duke	36		10		1	0	2	17		1	1	0	0	0	0	0	14	27	8	0	9	.281
*Apr 02			4 11		4 11	-	0	2	14	4 12	0	4 0	0	2	1	1	0	14	27	0 14	0	9 12	.280
	at Duke FGCU	34		9 10		2		•				1	0			1							
Apr 05		33	5	10	5 16	2	0	0	12	4	0	1 0	•	0	0	1	0	8	27	10	1	9	.281
Apr 06	FIU	39	17	19	16	1	0	4	32	5	0	2	0	2	0	1	0	9	27	12	0	6	.289
*Apr 08	VIRGINIA	30	6	10	5	1	0	3	20	1	0	0	1	1	0	0	3	8	27	10	3	2	.290
*Apr 09	VIRGINIA	32	5	8	4	1	0	3	18	5	0	1	0	0	0	0	0	12	27	12	0	8	.289
*Apr 10	VIRGINIA	34	15	13	13	3	0	1	19	13	0	2	0	2	0	1	1	8	27	11	1	11	.292
Apr 12	FAU	31	7	11	5	1	0	0	12	8	0	2	0	2	0	1	1	2	27	10	3	11	.294
*Apr 14	at Virginia Tech	37	5	10	4	1	2	2	21	2	0	5	0	0	0	0	0	11	24	6	1	7	.293
*Apr 15	at Virginia Tech	31	2	5	2	0	0	0	5	5	0	1	0	0	0	0	0	9	24	4	1	7	.289
*Apr 16	at Virginia Tech	36	8	10	8	2	1	2	20	3	1	1	0	1	0	0	1	10	27	9	0	5	.289
Apr 19	BETHUNE-COOKMAN	35	9	13	8	5	0	0	18	4	0	0	0	1	1	3	0	6	27	11	1	11	.291
*Apr 22	PITT	34	2	7	2	1	1	0	10	1	0	0	1	1	0	1	0	8	30	5	1	7	.289
*Apr 23	PITT	40	17	15	15	5	0	2	26	7	1	0	0	2	0	1	0	9	27	10	0	9	.292
*Apr 24	PITT	33	4	6	4	1	0	2	13	2	0	0	1	0	0	0	0	11	27	6	1	4	.289
Apr 26	STETSON	36	4	10	2	2	0	1	15	3	0	2	0	1	0	0	2	13	27	11	2	9	.289
*Apr 29	at Georgia Tech	34	1	6	1	0	0	0	6	5	0	1	0	1	0	0	0	8	24	8	0	12	.286
*Apr 30	at Georgia Tech	37	5	9	4	1	0	2	16	4	0	0	0	1	0	0	0	11	24	9	1	10	.285
*May 01	at Georgia Tech	43	13	16	12	5	0	4	33	5	1	2	0	1	0	0	0	9	27	12	0	9	.287
Totals		1527	332	439	296	84	8	55	704	234	7	45	8	45	5	23	25	383	1188	401	47	360	.287

### 2022 Miami Hurricanes Baseball Team Game-by-Game for Miami (FL) (as of May 05, 2022) Pitching (All games)

Date	Opponent	ір	h	r	er	bb	<b>S</b> 0	2b	3b	hr	wp	bk	hbp	dp	ibb	score	w-l	sv	era
Feb 18	TOWSON	9.0	9	8	6	3	14	2	1	1	0	0	1	0	0	10-8	1-0	1	6.00
Feb 19	TOWSON	9.0	4	2	2	3	12	1	0	1	0	0	0	1	0	11-2	2-0	1	4.00
Feb 19	TOWSON	9.0	4	2	0	1	11	0	0	0	0	0	2	0	0	13-2	3-0	1	2.67
Feb 20	TOWSON	9.0	3	1	0	2	9	1	0	0	1	0	2	2	0	11-1	4-0	1	2.00
Feb 23	FAU	9.0	2	1	1	4	15	0	0	1	0	0	0	0	0	9-1	5-0	1	1.80
Feb 25	HARVARD	9.0	13	11	8	5	13	2	0	2	1	1	0	2	0	6-11	5-1	1	2.83
Feb 26	HARVARD	9.0	4	1	1	1	13	1	0	1	0	0	0	1	0	2-1	6-1	2	2.57
Feb 27	HARVARD	9.0	3	0	0	4	9	1	0	0	0	0	0	0	0	10-0	7-1	2	2.25
Mar 04	FLORIDA	9.0	7	2	2	8	12	1	0	0	1	0	1	1	0	5-2	8-1	3	2.22
Mar 05	FLORIDA	9.0	6	8	6	1	12	1	0	2	1	0	0	1	0	1-8	8-2	3	2.60
Mar 06	FLORIDA	9.0	9	11	11	14	6	2	0	1	3	0	1	1	1	3-11	8-3	3	3.36
Mar 08	at FIU	9.0	7	5	5	5	7	3	0	0	3	0	1	2	0	12-5	9-3	3	3.50
*Mar 11	BOSTON COLLEGE	9.0	12	12	11	5	7	3	0	4	1	0	2	0	0	11-12	9-4	3	4.08
*Mar 12	BOSTON COLLEGE	9.0	6	3	3	4	11	0	0	1	0	0	2	1	0	11-3	10-4	3	4.00
*Mar 13	BOSTON COLLEGE	9.0	5	2	2	4	12	0	0	1	1	0	2	1	0	12-2	11-4	3	3.87
Mar 16	at UCF	8.0	8	10	7	1	8	1	0	2	1	0	2	0	0	5-10	11-5	3	4.09
*Mar 18	at Clemson	9.0	8	4	4	6	16	1	0	2	0	0	0	1	0	11-4	12-5	3	4.09
*Mar 19	at Clemson	9.0	4	1	0	4	8	0	0	0	1	0	1	0	1	4-1	13-5	4	3.86
*Mar 20	at Clemson	8.0	20	20	20	7	6	2	0	5	4	0	0	0	0	5-20	13-6	4	4.74
Mar 23	at FAU	9.0	4	1	0	3	6	1	0	0	0	0	1	0	0	7-1	14-6	5	4.50
*Mar 25	NORTH CAROLINA	9.0	13	5	5	5	17	3	0	1	0	1	0	0	0	8-5	15-6	6	4.52
*Mar 26	NORTH CAROLINA	9.0	9	3	3	3	11	0	0	1	0	0	0	0	0	7-3	16-6	6	4.45
*Mar 27	NORTH CAROLINA	14.0	7	2	2	4	16	0	0	0	2	0	1	2	0	3-2	17-6	6	4.24
Mar 30	at FGCU	9.0	12	7	6	0	9	4	0	1	1	0	0	2	0	11-7	18-6	6	4.32
*Apr 01	at Duke	9.0	4	1	1	2	16	1	0	1	0	0	2	0	0	4-1	19-6	7	4.18
*Apr 02	at Duke	9.0	8	3	3	7	9	2	0	1	1	0	0	0	0	4-3	20-6	8	4.14
*Apr 03	at Duke	9.0	7	3	2	3	8	2	0	1	1	0	2	0	0	11-3	21-6	8	4.06
Apr 05	FGCU	9.0	3	2	1	1	13	0	0	1	0	0	1	0	0	5-2	22-6	9	3.95
Apr 06	FIU	9.0	7	1	1	1	8	0	0	0	1	0	0	1	0	17-1	23-6	9	3.85
*Apr 08	VIRGINIA	9.0	2	2	0	5	11	0	0	0	0	0	0	0	0	6-2	24-6	9	3.73
*Apr 09	VIRGINIA	9.0	8	4	4	2	9	1	0	0	0	0	2	1	0	5-4	25-6	10	3.73
*Apr 10	VIRGINIA	9.0	11	5	5	9	8	1	0	1	0	1	1	2	0	15-5	26-6	10	3.77
Apr 12	FAU	9.0	7	6	4	3	9	1	0	0	2	0	1	1	0	7-6	27-6	11	3.78
*Apr 14	at Virginia Tech	8.0	16	12	12	5	12	3	0	3	1	0	1	1	1	5-12	27-7	11	4.03
*Apr 15	at Virginia Tech	8.0	16	13	12	5	9	3	3	1	1	0	0	0	0	2-13	27-8	11	4.27
*Apr 16	at Virginia Tech	9.0	7	5	5	6	9	1	0	1	1	1	0	0	0	8-5	28-8	12	4.29
Apr 19	BETHUNE-COOKMAN	9.0	8	0	0	1	11	0	0	0	1	0	0	1	0	9-0	29-8	12	4.18
*Apr 22	PITT	10.0	11	1	1	3	19	1	0	1	0	0	1	1	0	2-1	30-8	12	4.08
*Apr 23	PITT	9.0	5	2	2	3	10	2	0	1	0	0	0	2	0	17-2	31-8	12	4.03
*Apr 24	PITT	9.0	9	9	7	8	15	0	0	2	1	0	1	1	0	4-9	31-9	12	4.10
Apr 24 Apr 26	STETSON	9.0	19	12	12	4	12	2	1	1	2	0	2	0	0	4-12	31-10	12	4.10
*Apr 29	at Georgia Tech	8.0	6	3	3	1	6	0	0	2	0	0	1	0	0	1-3	31-11	12	4.23
*Apr 30	at Georgia Tech	8.0	13	7	6	5	3	1	1	1	0	0	3	2	0	5-7	31-12	12	4.33
*May 01	at Georgia Tech	9.0	10	2	2	3	12	1	1	0	2	0	3	1	0	13-2	32-12	12	4.33
Totals	al Ocolyia Teoli	396.0	356	215	188	174	469	52	7	45	35	4	40	32	3		32-12	12	4.27
10(015		030.0	550	215	100	1/4	409	52	'	40	55	4	40	52	J	552-215	52-12	12	4.21