

MIAMI HURRICANES

GAME INFO

Date: Tues., Nov. 22, 2022 Time: 7 p.m. ET Location: Chicago, III. Arena: Gentile Arena Live Stats: statbroadcast.com

Television: FSPN+ Radio: WVUM 90.5 Series: 2-0, Miami at Miami: 1-0 at Lovola: 1-0 Neutral: N/A

Last Meeting: 81-43, UM (12/6/16)

THE MATCHUP

Miami (4-1, 0-0 ACC)

Head Coach: Katie Meier (Duke '89, '90)

Record at UM: 325-212 Career Record: 401-257 Record vs. LC: 2-0



Loyola Chicago (1-3, 0-0 A10)

Head Coach: Allison Guth (Illinois '04)

-VS- Record at LC: 1-3 Career Record: 100-77 Record vs. UM: N/A



CCHFNIII F (u. A-D A. D-1 N-D-D)

9 L	MEDULE (H: 4-	O, A: O-1	, N: O-OJ
	OPPONENT	TV TIN	IE/RESULT
7	mber MD-EASTERN SHORE	ACCNX	W, 83-51
10	STETSON	ACCNX	W, 80-56
13	BOSTON UNIVERSITY	ACCNX	W. 81-46
16	FLORIDA ATLANTIC	ACCNX	W, 75-42
20	at DePaul	FloHoops	L, 98-83
22	at Loyola-Chicago	ESPN+	7 p.m.
25	NC A&T\$	ACCNX	3 p.m.
27	TBD\$	ACCNX	TBD
Dece			
1	MICHIGAN [^]	ACCN	9 p.m.
4	NORTH FLORIDA	ACCNX	2 p.m.
11	FLORIDA	ACCN	4 p.m.
21	at Florida State*	ACCNX	12 p.m.
29	NOTRE DAME*	ACCN	6 p.m.
Janua	ary		
1	at Pittsburgh*	ACCNX	2 p.m.
5	NORTH CAROLINA*	ACCNX	6 p.m.
8	VIRGINIA TECH*	RSN	1 p.m.
12	at Georgia Tech*	ACCN	8 p.m.
15	WAKE FOREST*	ACCNX	2 p.m.
19 26	at NC State* BOSTON COLLEGE*	ACCN RSN	6 p.m. 6 p.m.
29	at Wake Forest*	ACCNX	2 p.m.
25	at wake i orest	AOONA	Ζ μ.π.
Febru		5011	•
2	at Clemson*	RSN	8 p.m.
5	GEORGIA TECH*	ACCN	12 p.m.
9 12	FLORIDA STATE* at Duke*	RSN RSN	6 p.m.
16	CLEMSON*	ACCNX	2 p.m. 6 p.m.
19	at Syracuse*	RSN	1 p.m.
23	at Louisville*	ACCN	6 p.m.
26	VIRGINIA*	ACCN	12 p.m.

BOLD CAPS - home game - ACC game

^ - ACC/Big Ten Challenge

\$ - Miami Thanksgiving Tournament All times are Eastern

ATHLETIC COMMUNICATIONS

WBB Contact: Megan Barnes Email: meganbarnes@miami.edu Office Phone: 305-284-6797 Cell Phone: 630-651-8801

OUICK HITS

CLICKING ON OFFENSE

The Hurricanes reached the 80-point mark for the fourth time in five games on Sunday, totaling 83 points against DePaul. Miami ranks sixth in the ACC in scoring offense, averaging 80.4 points per contest so far this season. The Hurricanes recorded their best shooting game of the season on Sunday, knocking down 48 percent of their shots from the field.

GO ZEE GO

Lazaria Spearman is not playing like a freshman through the first five games of the season, as she is averaging 11.4 points and 6.2 rebounds per game, good for second and first on the team, respectively. Spearman has recorded double-figure efforts in three straight contests and tallied the first double-double of her career (15 pts, 10 reb) against Florida Atlantic.

CHICAGO KID

Graduate student Destiny Harden showed out in the Hurricanes' first game in Chicago, tallying 18 points, six rebounds and two steals against DePaul. Harden attended Morgan Park for high school and earned Chicago Tribune Second Team All-State and USA TODAY Illinois Second Team honors.

A TEAM OF GO-TO PLAYERS

A new Hurricane seems to step up each game as four different Miami players have led the team in scoring across the five games played. Additionally, three Hurricanes have tallied double-doubles this season -Lazaria Spearman (15 pts, 10 reb), Latasha Lattimore (25 pts, 10 reb) and Destiny Harden (13 pts, 10 reb).

- Tuesday's game is the latter half of a two-game road trip to Chicago as Miami played DePaul on Sunday.
- This will be just the third meeting in program history between Miami and Loyola Chicago. 3
- The Hurricanes reached the 4 80-point mark for the fourth time this season on Sunday.
- Lazaria Spearman ranks second 11 among ACC freshmen in scoring (11.4 points per game).
- Miami is set to face its 22nd 22 Atlantic 10 opponent ever and is 15-6 all-time against A-10 foes.

HEAD-TO-HEAD

Miami		Loyola
80.4	Points/Game	65.3
43.5	Field-Goal %	44.4
28.4	3-Point %	39.7
73.0	Free-Throw %	86.2
43.8	Rebounds/Game	25.8
16.8	Assists/Game	13.8
2.8	Blocks/Game	0.3
11.4	Steals/Game	3.5
59.6	Scoring Defense	69.5
38.6	FG% Defense	50.7
30.5	3FG% Defense	20.0
+11.8	Rebound Margin	-4.5
1.0	AST-TO Ratio	0.9

PROBABLE STARTERS (FROM LAST GAME)

Miami Hurricanes

No.	Player	Pos.	Yr.	Ht.	Hometown	PPG	RPG	APG	FG%	3FG%	FT%
3	Destiny Harden	F	Gr.	6-0	Chicago, III.	12.0	5.6	2.0	.442	.412	.714
12	Ja'Leah Williams	G	So.	5-9	Pompano Beach, Fla.	10.8	3.8	2.6	.449	.375	.538
14	Haley Cavinder	G	Sr.	5-6	Gilbert, Ariz.	10.8	4.6	2.8	.439	.429	1.000
21	Lola Pendande	F	Sr.	6-4	Almeria, Spain	7.6	4.6	8.0	.538	.000	.714
25	Karla Erjavec	G	Gr.	5-10	Zagreb, Croatia	3.4	2.0	2.8	.214	.188	1.000

Loyola Chicago Ramhlers

Loyola Officago Rambicis											
No.	Player	Pos.	Yr.	Ht.	Hometown	PPG	RPG	APG	FG%	3FG%	FT%
10	Maya Chandler	G	Jr.	5-7	Martinsville, Ind.	15.3	4.5	1.5	.500	.462	1.000
12	Sam Galanopoulos	G	Sr.	5-8	Skokie, III.	8.0	3.8	3.5	.424	.125	.750
14	Sophia Nolan	F	Sr.	6-1	Valparaiso, Ind.	9.8	2.0	1.3	.441	.333	.750
15	Sitori Tanin	F	Jr.	6-2	Middleton, Wis.	10.3	5.3	2.8	.424	.250	.750
22	Anna Brown	G	Sr.	5-10	Waukee, Iowa	12.8	4.0	1.8	.472	.524	1.000

OUICK FACTS

UNIVERSITY INFORMATION

Location		Coral Gables, Fla.
Enrollment		19,096
Founded		1925
Nickname		Hurricanes
Colors		Orange, Green and White
President		Dr. Julio Frenk
Vice President / Di	irector of Athletics	Dan Radakovich
Faculty Athletics R	lepresentative	Dr. Marvin Dawkins
Conference		Atlantic Coast Conference
Arena / Capacity		Watsco Center / 7,972
Ticket Office Phon	е	1-800-GO-CANES
Press Row Phone		305-284-2111
Website		MiamiHurricanes.com
Mailing Address	5821 San Amaro	Drive, Coral Gables, FL 33146

COACHING STAFF

Katie Meier (Duke, '89 [B.A.], '90 [M.A.]) Head Coach Record at Miami 325-212 (18th season) Career Record 401-257 (22nd season) Assistant Head Coach Fitzroy Anthony (Palm Beach Atlantic '08) Assistant Coach Shenise Johnson (Miami '12) Assistant Coach Josh Petersen (Florida State '12) Dir. of Ops / Coord. of Recruiting Lonnette Hall (CSU-Northridge '94) Director of Ops / Special Projects Margie Gill (Florida '03) Assistant Director of Ops Maria Brown (Miami '14) Director of Scouting/Analytics Logan Hogrefe (Ohio State '20) Creative Content Specialist Teren Hart (Miami '16)

PROGRAM INFORMATIO

PROGRAM HISTORY

First Year of Basketball		1972-73 (51st season)
All-Time Record		834-586 (.586)
All-Time ACC Record		140-142 (.491)
NCAA Tournament Apps		15 (last, 2022)
Last NCAAT Opponent	S. Carolina, 2022	(L, 49-33, 2nd Round)
WNIT Appearances		Six (last, 2014)
Last WNIT Opponent	Stetson, 2014 ((L, 70-63, First Round)

TEAM INFORMATION

Maeva Djaldi-Tabdi (graduation) F

2021-22 Overall Record	21-13 (12-4 H, 5-6 A, 4-3 N)
ACC Record / Finish	10-8/ T-7th
Players Returning / Lost	9/5
Starters Returning / Lost	4 / 1
Newcomers	5

RETURNING STARTERS	POS	PPG	RPG	APG
Destiny Harden	F	7.7	4.2	8.0
Ja'Leah Williams	G	7.3	4.1	2.2
Lola Pendande	F	7.0	4.9	0.6
Karla Erjavec	G	6.8	2.7	2.8
-				
KEY LOSSES (5.0+ PPG)	POS	PPG	RPG	APG
Kelsey Marshall (graduation)	G	13.	7 3.4	2.7

6.4

5.6 117 of 170 0.6

.623

.688

3.4

RETURNING NUMBERS	AVG	PCT
KETUKNING NUMBERS	AVG	PUI
Points	32.6	.535
Rebounds (includes team rebounds)	19.0	.526
Assists	7.5	.576
Blocks	1.6	.482

THE MATCHUP

- The Hurricanes close out their two-game road trip in Chicago on Tuesday when they take on the Loyola Chicago Ramblers at Gentile Arena. Tipoff is set for 7 p.m. ET and the game can be streamed on ESPN+. Fans can also listen to the contest on WVUM 90.5 with Nick Marino on the
- The Hurricanes and the Ramblers have only met twice before in program history, squaring off in back-to-back seasons (2015-16 and 2016-17) for a home-and-home series. Miami came away with the win in both instances, including an 81-43 victory the last time the teams met in 2016.
- In the first meeting in program history, Miami topped Loyola Chicago, 77-50, at Gentile Arena.

LAST TIME OUT

- The Hurricanes faced their first loss of the season on Sunday, falling to the DePaul Blue Demons, 98-83. Freshman Lazaria Spearman recorded her third straight double-digit outing with a team-leading 19 points on a perfect 7-for-7 effort from the floor.
- Graduate student and Chicago native Destiny Harden showed out in her homecoming, totaling 18 points to go along with six rebounds and two steals. Sophomore Ja'Leah Williams and senior Haley Cavinder joined Harden and Spearman in double-digits with 14 and 11 points, respectively.

SCOUTING THE RAMBLERS

- Loyola enters Tuesday's contest 1-3 and is looking to stop a three-game skid. As a team, the Ramblers are averaging 65.3 points per game and shooting 44.4 percent from the field.
- Three Ramblers are averaging double-digits this season, paced by Maya Chandler who is pouring in 15.3 points per game. Only one Loyola player is averaging above five rebounds per game -- Sitori Tanin (5.3).

URRICANE LEADERS

Led Team in Points		
	Season	Career
Haley Cavinder	1	45
Hanna Cavinder		31
Destiny Harden		8
Karla Érjavec		4
Lola Pendande		4 3 3
Ja'Leah Williams	1	3
Lazaria Spearman	2	2
Latasha Lattimore	1	1
Lashae Dwyer		1
Moulayna Johnson Sidi Ba	aba	1
•		

Led Team in Rebounds

Haley Cavinder Destiny Harden 2 Moulayna Johnson Sidi Baba	reei
	43 17
Lola Pendande	8 7
Ja'Leah Williams Latasha Lattimore 1	4
Lazaria Spearman 2 Hanna Cavinder	1
Karla Erjavec Jasmyne Roberts	1

Double-Figure Scoring Games

Se	ason	Career
Haley Cavinder	2	79
Hanna Cavinder		78
Karla Erjavec	1	29
Lola Pendande	1	28
Destiny Harden	3	27
Ja'Leah Williams	3	12
Lashae Dwyer	1	5 3
Moulayna Johnson Sidi Baba		3
Latasha Lattimore	2	5
Lazaria Spearman	3	3
Jasmyne Roberts	1	2

Consecutive Games in Double Figures				
	Season `	Career		
Haley Cavinder		32		
Destiny Harden	2	4		
Lazaria Spearman	3	3		
Karla Erjavec		2		
.la'l eah Williams	2	2		

20-Point Games Season Career Haley Cavinder Hanna Cavinder 25 6 Destiny Harden 2 Lola Pendande Latasha Lattimore

Double-Figure Rebounding Games Career Season Haley Cavinder 23 Destiny Harden 7 Lola Pendande 4 Hanna Cavinder 3 2 Latasha Lattimore 2 Moulayna Johnson Sidi Baba Ja'Leah Williams 1 1 Lazaria Spearman

Double-Doubles		
	Season	Career
Haley Cavinder		22
Destiny Harden	1	6
Lola Pendande		4
Hanna Cavinder		3
Latasha Lattimore	1	2
Karla Erjavec		1
Lazaria Spearman	1	1

Steals

Starts

GROUP EFFORT

- Four Hurricanes are averaging double-figures this season -- Haley Cavinder, Destiny Harden, Lazaria Spearman and Ja'Leah Williams. While Harden and Spearman have been dominant over the last few games, Williams and Cavinder have continued to make a significant impact.
- Cavinder is averaging 10.8 points per game and currently leads the team in 3-point shooting, knocking down 42.9 percent of her shots from beyond the arc.
- Williams is also averaging 10.8 points per contest and, as always, makes her presence felt on defense, leading Miami in steals per game (3.0).

BIG-TIME BENCH

- The Miami bench continues to show its depth night in and not out, tallying 33 points against DePaul on Sunday. For the second straight game, a Miami reserve player was the leading scorer as Lazaria Spearman posted a team-best 19 points off the bench.
- The reserves have scored 30-plus points in four of five games this season and Miami is getting average of 35.8 points out of its bench each contest.

SWEET HOME CHICAGO

- Chicago is a special place for a couple Hurricanes as both head coach Katie Meier and graduate student Destiny Harden grew up in the Chicagoland area.
 Meier is a native of Wheaton, Ill., while Harden grew up in Chicago proper.
- The connection to DePaul goes even further for Coach Meier as her biological father, Jerry Meier, played for the Blue Demons men's basketball team in the 1960s.

ROAD TRIP

- •The Hurricanes embark on their first road trip of the season this weekend. Last season, Miami posted a 5-6 record in road games, but four of the six losses came against top-25 opponents.
- Miami is 224-281 (.444) all-time when playing on the road and 84-103 (.452) since Coach Meier took over as head coach.

FROM THE JUMP

- The Hurricanes have dominated the first quarters this season, playing some of their best basketball in the opening 10 minutes. Miami is shooting 51 percent from the field and 55 percent from 3-point range in the first quarter.
- Additionally, of all four quarters, the Hurricanes have recorded the most assists and the most blocks in the first 10 minutes of the game. Miami is outscoring its opposition by an average of 6.4 points per game in the first quarter.

TEAM BASKETBALL

- The first four games of the season have showcased the versatility of the Miami roster as eight Hurricanes have scored each game. Additionally, nine different Hurricanes have recorded a double-digit outing and four have scored 10-plus points in two contests.
- The depth of the team is evident as 10 of the 11 available Hurricanes are averaging greater than 15 minutes per game. As Coach Meier says, "when we go to the bench, we get better" and the Hurricanes are doing just that this season.

CANADIAN COMBO

- The Canadian duo of Lashae Dwyer and Latasha Lattimore has been dominant so far this season. Combined, Dwyer and Lattimore are averaging 15.6 points, 6.4 rebounds and 2.0 assists through five games.
- Lattimore tallied a double-double (25 pts, 10 reb) against BU, while Dwyer recorded her first double-digit outing of the year against FAU, pouring in 14 points to go along with five assists and four rebounds.

THE MONTH OF NOVEMBER

- Since the beginning of the 1979-80 season, Miami historically has been successful in November games. The Hurricanes boast a .722 win-percentage in November games with a 127-50 overall record.
- The Hurricanes have recorded three undefeated Novembers in program history when playing three or more games -- (2015-16, 2009-10, 2003-04).

	Team	ACC Rec.	ACC Pct.	Overall Rec.	Overall Pct.	Win Streak
	1. Virginia	1-0	1.000	5-0	1.000	W5
	2. Duke	0-0	.000	5-0	1.000	W5
	Florida State	0-0	.000	5-0	1.000	W5
	 North Carolina 	0-0	.000	4-0	1.000	W4
standings	Notre Dame	0-0	.000	4-0	1.000	W4
l 듥	Pittsburgh	0-0	.000	4-0	1.000	W4
Ĕ	Virginia Tech	0-0	.000	4-0	1.000	W4
ste	8. Miami	0-0	.000	4-1	.800	L1
ပ္ပ	NC State	0-0	.000	4-1	.800	L1
acc	10. Syracuse	0-0	.000	4-1	.800	L1
	11. Clemson	0-0	.000	3-1	.750	L1
	Georgia Tech	0-0	.000	3-1	.750	L1
	13. Louisville	0-0	.000	4-2	.667	L1
	14. Boston College	0-0	.000	3-2	.600	W2
	15. Wake Forest	0-1	.000	3-2	.600	L1

THE POLLS

Associated Press

Rk.	Team (No. 1 votes)	Rec.	Pts.
1	South Carolina (29)	4-0	725
2	Stanford	5-1	687
3	UConn	3-0	676
4	Ohio State	4-0	589
5	Iowa State	4-0	586
6	Indiana	5-0	549
7	Notre Dame	4-0	545
8	North Carolina	4-0	473
9	lowa	4-1	465
10	Louisville	4-1	461
11	Virginia Tech	3-0	403
12	LSÜ	5-0	393
13	NC State	4-1	377
14	Maryland	4-1	319
15	Arizona	4-0	307
16	Creighton	4-0	306
17	Utah	4-0	212
18	Oregon	3-0	208
19	Texas	1-3	189
20	UCLA	5-0	185
21	Baylor	3-1	182
22	Michigan	4-0	116
T-23	Tennessee	2-3	96
T-23	Villanova	4-0	96
25	Kansas State	5-0	71

Others receiving votes: Oklahoma 69, Marquette 65, Gonzaga 33, Kansas 11, Drake 8, South Florida 5, Duke 5, Ole Miss 4, South Dakota State 4, Princeton 3, Nebraska 1, Georgia 1

USA Today Coaches Poll

Rk.	Team (No. 1 votes)	Rec.	Pts.
1	South Carolina (32)	2-0	800
2	Stanford	4-0	768
	Connecticut	2-0	704
4 5	Louisville	3-0	681
5	Texas	1-1	629
6	lowa	3-0	626
7	NC State	3-0	559
8	Iowa State	2-0	545
9	Indiana	3-0	512
10	Ohio St.	2-0	488
11	Notre Dame	2-0	474
12	Tennessee	1-2	451
13	North Carolina	2-0	439
14	Virginia Tech	3-0	415
15	Louisiana State	3-0	400
16	Oklahoma	2-0	334
17	Baylor	2-0	289
18	Arizona	2-0	244
19	Oregon	3-0	211
20	Creighton	2-0	206
21	Maryland	2-1	202
22	Nebraska	2-0	104
23	Michigan	2-0	94
24	Utah	3-0	46
25	Florida Gulf Coast	2-0	33

Others receiving votes: Villanova 25; South Dakota State 22; UCLA 20; Georgia 11; Arkansas 11; Oregon St. 9; Texas A&M 8; Belmont 8; Kansas 6; Gonzaga 6; Washington St. 5; South Florida 5; Princeton 5; Miami (FL) 3; Massachusetts 2

*updated 11/21/22

NCAA STATS

ı		_	
	<u>Team</u>		
	Category (Value)		
	Assist/Turnover Ratio (1)		
	Assists Per Game (16.8)		
	Blocks Per Game (2.8)		
	Field Goal Percentage (43.5)		
	FG Percentage Defense (38.6)		
	Fouls Per Game (16.2)		
	FT Attempts Per Game (22.2)		
	Free Throw Percentage (73)		
	Free Throws Made Per Game (16.2)		
	Rebound Margin (11.8)		
	Rebounds (Offensive) (16.8)		
	Rebounds Per Game (43.8)		
	Scoring Defense (58.6)		
	Scoring Margin (21.8)		
	Scoring Offense (80.4)	45	7
	Steals Per Game (11.4)	57	4
	3-Point Attempts Per Game (109)	46	2
	3-Point Percentage (28.4)		
	3-Point Percentage Defense (30.5)		
	3-Pointers Per Game (6.2)		
	Turnover Margin (5.2)		
	Turnovers Forced Per Game (22)	43	2
	Turnovers Per Game (16.8)		
	Winning Percentage (80)	61	9
	Individual (Top-75 Nationally)		
	Category (Value)	NCAA	ACC
	Steals		
	Ja'Leah Williams (15)	20	3
	Steals Per Game		
	Ja'Leah Williams (3.0)	51	5
	3-Pointers Made		
	Haley Cavinder (12)	45	4
ı	- , ,		

OFFSEASON PROMOTION

- Fitzroy Anthony was elevated to the role of associate head coach during the offseason, after spending the 2021-22 season in the role of assistant head coach.
- Anthony enters his eighth season at Miami in 2022-23 and, during that time, has coached six All-ACC performers and helped Miami to the NCAA Tournament in five of the seven years he has been on staff.

AN INTERNATIONAL ROSTER

- With the international flavor to the Miami roster, it comes as no surprise that seven Hurricanes have played on the world stage with their respective national teams.
- This summer, both Lashae Dwyer and Latasha Lattimore suited up with the U23 Canadian Team at GLOBL JAM. Lola Pendande was named the Star of the Generation (2000s) by the Spanish National Team organization, while Karla Erjavec has made numerous appearances with the Croatian National Team.
- In 2019, Chiso Okafor took home a bronze medal as Spain finished third at the FIBA U16 Women's European Championship. Moulayna Johnson Sidi Baba and Kenza Salgues also spent time with the Swedish and French national programs, respectively.

VS. 2022-23 OPPONENTS

OPPONENT	REC.	STRK	LAST MEETING
Ark-Pine Bluff	1-0	W1	W, 78-65 (12/6/21)
Boston College	29-19	L1	L, 79-66 (1/23/22)
Boston University	1-0	W1	W, 87-69 (1/11/90)
Clemson	17-8	W4	W, 76-40 (2/27/22)
Columbia	N/A	N/A	N/A
DePaul	0-1	L1	L, 89-83 (11/23/19)
Duke	5-16	W1	W, 61-55 (3/3/22)
Florida	14-28	W2	W, 77-64 (3/21/10)
Florida Atlantic	19-0	W19	W, 56-46 (11/18/21)
Florida State	18-48	W2	W, 76-59 (2/13/22)
Georgia Tech	19-17	W2	W, 51-39 (2/20/22)
Louisville	3-7	W1	W, 61-59 (3/4/22)
Loyola Chicago	2-0	W2	W, 81-43 (12/6/16)
MdEastern Shore	5-11	L3	L, 79-71 (11/26/17)
Michigan	2-2	W1	W, 76-59 (3/31/10)
North Carolina	12-15	L1	L, 85-38 (2/6/22)
North Carolina A&T	3-0	W3	W, 68-67 (11/22/19)
NC State	11-14	L4	L, 60-47 (3/6/22)
North Florida	6-0	W6	W, 81-39 (11/28/20)
Notre Dame	6-22	W1	W, 57-54 (3/5/22)
Pittsburgh	25-9	W8	W, 60-50 (2/17/22)
Stetson	20-4	W1	W, 54-39 (11/14/21)
Syracuse	22-12	W1	W, 71-65 (2/3/22)
Virginia	11-10	W1	W, 71-55 (2/15/22)
Virginia Tech	21-11	L5	L, 70-63 (2/24/22)
Wake Forest	16-11	W1	W, 66-59 (1/27/22)

^{*}All information is as of the start of the 2022-23 season

GAME-BY-GAME BREAKDOWN

Date	Opponent	Site	Time	TV	Jersey	Tip-off	Attend.	Result
11/7	MD-Eastern Shore	Coral Gables, Fla.	4 p.m.	ACCNX	White	Miami	1,548	W, 83-51
11/10	Stetson	Coral Gables, Fla.	11 a.m.	ACCNX	White	Miami	3,068	W, 80-56
11/13	Boston U.	Coral Gables, Fla.	1 p.m.	ACCNX	White	BU	1,708	W, 81-46
11/16	Florida Atlantic	Coral Gables, Fla.	6 p.m.	ACCNX	White	Miami	1,585	W, 75-42
11/20	DePaul	Chicago, III.	5 p.m.	FloHoops	Green	DePaul	1,237	L, 98-83
11/22	Loyola-Chicago	Chicago, III.	7 p.m.	ESPN+				
11/25	NC A&T	Coral Gables, Fla.	3 p.m.	ACCNX				
11/27	TBD	Coral Gables, Fla.	TBD	ACCNX				
12/1	Michigan	Coral Gables, Fla.	9 p.m.	ACCN				
12/4	North Florida	Coral Gables, Fla.	2 p.m.	ACCNX				
12/11	Florida	Coral Gables, Fla.	4 p.m.	ACCN				
12/21	Florida State	Tallahassee, Fla.	12 p.m.	ACCNX				
12/29	Notre Dame	Coral Gables, Fla.	6 p.m.	ACCNX				
1/1	Pittsburgh	Pittsburgh, Pa.	2 p.m.	ACCNX				
1/5	North Carolina	Coral Gables, Fla.	6 p.m.	ACCNX				
1/8	Virginia Tech	Coral Gables, Fla.	1 p.m.	RSN				
1/12	Georgia Tech	Atlanta, Ga.	8 p.m.	ACCN				
1/15	Wake Forest	Coral Gables, Fla.	2 p.m.	ACCNX				
1/19	NC State	Raleigh, N.C.	6 p.m.	ACCN				
1/26	Boston College	Coral Gables, Fla.	6 p.m.	RSN				
1/29	Wake Forest	Winston-Salem, N.C.	. 2 p.m.	ACCNX				
2/2	Clemson	Clemson, S.C.	8 p.m.	RSN				
2/5	Georgia Tech	Coral Gables, Fla.	12 p.m.	ACCN				
2/9	Florida State	Coral Gables, Fla.	6 p.m.	RSN				
2/12	Duke	Durham, N.C.	2 p.m.	RSN				
2/16	Clemson	Coral Gables, Fla.	6 p.m.	ACCNX				
2/19	Syracuse	Syracuse, N.Y.	1 p.m.	RSN				
2/23	Louisville	Louisville, Ky.	6 p.m.	ACCN				
2/26	Virginia	Coral Gables, Fla.	12 p.m.	ACCN				

*updated 11/21/22

IT'S A FAMILY TRADITION

Basketball is a family affair for several Canes:

- Parents: Both Karla Erjavec's mother and father played professional basketball in Croatia and her dad served as an assistant coach for the Croatian national team from 2009-11. Haley and Hanna Cavinder's dad played basketball at Nova Southeastern from 1992-94.
- Cousins: Jasmyne Roberts has two cousins who played college basketball Shaneese Bailey suited up for the Canes from 2016-18 and Courtney Williams played at South Florida (2012-16). Williams was drafted eighth overall in the 2016 WNBA Draft and has played for Connecticut, Phoenix and Atlanta.

CANES OVERSEAS

- Miami currently has 14 alumni playing professional basketball overseas:
- > Czech Republic: Emese Hof
- > England: Hannah Shaw
- > France: Maeva Djaldi-Tabdi, Naomi Mbandu, Laura Quevedo
- > Hungary: Beatrice Mompremier
- > Puerto Rico: Mykea Gray
- > Romania: Adrienne Motley
- > Spain: Laura Cornelius, Serena Geldof, Kelsey Marshall
- > Turkey: Keyona Hayes, Jessica Thomas, Riguna Williams

MEIER'S LEGACY

- Head Coach Katie Meier reached 400 career wins with the victory over South Florida in the first round of the NCAA Tournament last season.
- Meier is one of 57 active Division I coaches to eclipse the 400-win mark and one of just 17 Power 5 coaches to do so.
- With 324 career victories at the University of Miami, Meier is the Hurricanes' all-time winningest coach -- men's or women's basketball.

STANDIN' IN THE HALL OF FAME

- The Miami women's basketball program recently had another addition announced to the UM Sports Hall of Fame as 2012 graduate Riquna Williams was named a Class of 2023 inductee.
- One of the most prolific scorers in Miami program history, Williams ranks fifth all-time in program history in scoring (2,148) and was an All-American in 2012.
- Williams will join current head coach Katie Meier and current assistant coach Shenise Johnson, among numerous other Miami greats, in the Hall of Fame.

STARTING LINEUPS

		•
Date	Opponent	
11/7	MD-Eastern Shore	Ε
11/10	Stetson	Ε
11/13	Boston U.	Ε
11/16	Florida Atlantic	Ε
	DePaul	Ε
11/22	Loyola-Chicago	
11/25	NC A&T	
11/27	TBD	
12/1	. 5	
12/4	North Florida	
12/11		
	Florida State	
12/29	Notre Dame	
1/1	Pittsburgh	
1/5	North Carolina	
1/8	Virginia Tech	
1/12	Georgia Tech	
1/15	Wake Forest	
1/19	NC State	
1/26	Boston College	
1/29	Wake Forest	
2/2	Clemson	
2/5	Georgia Tech	
2/9	Florida State	
2/12	Duke	
2/16	Clemson	

			-	
1	2	3	4	5
Erjavec	Cavinder, Hal.	Williams	Harden	Pendande
Erjavec	Cavinder, Hal.	Williams	Harden	Pendande
Erjavec	Cavinder, Hal.	Williams	Harden	Pendande
Erjavec	Cavinder, Hal.	Williams	Harden	Pendande
Erjavec	Cavinder, Hal.	Williams	Harden	Pendande

NET TRACKER

NET

*note: Miami finished 2020-21 with a 40 NET ranking

NET than

OPPONENT NET RANKING

Draviously Bloud

Previously Played	NET then	NET now
Maryland Eastern Shore	-	-
Stetson	-	-
Boston U.	-	-
Florida Atlantic	-	-
DePaul	-	-
To Be Played	Date	NET now
Loyola-Chicago	11/22	
NC A&T	11/25	
TBD	11/27	
Michigan	12/1	
North Florida	12/4	
Florida	12/11	
Florida State	12/21	
Notre Dame	12/29	
Pittsburgh	1/1	
North Carolina	1/5	
Virginia Tech	1/8	
Georgia Tech	1/12	
Wake Forest	1/15	
NC State	1/19	
Boston College	1/26	
Wake Forest	1/29	
Clemson	2/2	
Georgia Tech	2/5	
Florida State	2/9	
Duke	2/12	
Clemson	2/16	
Syracuse	2/19	
Louisville	2/23	
1		

Syracuse

2/23 Louisville2/26 Virginia

2/19



THE NUMBERS GAME

SPECIALTY STATS

		UM Big	Opp Big			UM in	Opp in		Pts 0	ff TOs	Р	aint	2nd	d Ch	Fast	Brk	Be	nch
Date Opponent	W/L	Lead	Lead	Ties	Chg	Lead	Lead	Tied	UM	Opp	UM	Opp	UM	Opp	UM	Opp	UM	Opp
11/7 UMES	W	37 (4th)	4 (1st)	1	1	35:48	2:40	1:32	37	15	42	16	25	7	13	4	42	15
11/10 Stetson	W	26 (4th)	1 (1st)	0	1	38:58	1:02	-	26	10	34	18	16	2	12	6	16	20
11/13 Boston U.	W	45 (4th)	-	-	-	38:47	-	1:13	27	12	40	20	19	6	11	8	46	21
11/16 Florida Atlantic	W	37 (4th)	2 (1st)	1	3	36:08	2:22	1:32	25	6	50	22	12	8	22	2	42	14
11/20 DePaul	L	3 (1st)	20 (3rd)	6	6	1:22	35:35	3:03	19	17	36	32	17	15	18	7	33	9

11/22 Loyola-Chicago

11/25 NC A&T

11/27 TBD

12/1 Michigan

12/4 North Florida

12/11 Florida

12/21 Florida State

1/1 Pittsburgh

1/5 North Carolina

1/8 Virginia Tech

1/12 Georgia Tech

1/15 Wake Forest

1/19 NC State

1/26 Boston College

1/29 Wake Forest

2/2 Clemson

2/5 Georgia Tech

2/9 Florida State

2/12 Duke

2/16 Clemson

2/19 Syracuse

2/23 Louisville

2/27 Clemson

QUARTER-BY-QUARTER BREAKDOWN

Quarter	PTS	Opp PTS	Margin	FG%	Opp FG%	3FG%	Opp 3FG%	FT%	Opp FT%	REB	AST	TO	STL	BLK
First	105	73	+32	.519	.414	.545	.333	.650	.889	44	28	21	13	6
Second	91	64	+27	.390	.352	.154	.273	.793	.400	67	12	25	13	3
Third	121	70	+51	.506	.377	.320	.231	.750	.667	57	23	18	19	3
Fourth	85	86	-1	.329	.388	.194	.385	.733	.815	62	21	20	12	2
Overtime														

MONTH-BY-MONTH BREAKDOWN

Month	Record	PPG	Opp PPG	Margin	FG%	Opp FG%	3FG%	Opp 3FG%	RPG	APG	SPG	BPG
November	4-1	80.4	58.6	+21.8	.435	.386	.284	.305	43.8	16.8	11.4	2.8
December												
January												
February												

March

MIAMI HURRICANES ROSTER

NUMERICAL

#	NAME	POS.	HT.	CL.	HOMETOWN / HS / LAST SCHOOL
0	Kenza Salgues	G	5-9	Sr.	Montpellier, France / INSEP
1	Moulayna Johnson Sidi Baba	G/F	6-1	Sr.	Stockholm, Sweden / Solna Gymnasium
3	Destiny Harden	F	6-0	Gr.	Chicago, III. / Morgan Park / West Virginia
4	Jasmyne Roberts	G	5-10	So.	Jacksonville, Fla. / Bishop Kenny
5	Karla Erjavec	G	5-10	Gr.	Zagreb, Croatia / Sport Gymnasium / Wyoming
12	Ja'Leah Williams	G	5-9	So.	Pompano Beach, Fla. / Blanche Ely
13	Lashae Dwyer	G	5-8	So.	Toronto, Ontario, Canada / Webb School
14	Haley Cavinder	G	5-6	Sr.	Gilbert, Ariz. / Gilbert / Fresno State
15	Hanna Cavinder	G	5-6	Sr.	Gilbert, Ariz. / Gilbert, Fresno State
21	Lola Pendande	F	6-4	Sr.	Almeria, Spain / Ribet Academy / Utah
22	Chiso Okafor	F	6-1	So.	Mataró, Spain / IES Llavaneres
32	Lazaria Spearman	F	6-4	Fr.	Dacula, Ga. / Dacula
35	Latasha Lattimore	F	6-4	So.	Toronto, Ontario, Canada / Royal Crown / Texas
44	Kyla Oldacre	С	6-6	Fr.	Mason, Ohio / Mason

ALPHABETICAL

#	NAME	POS.	HT.	CL.	HOMETOWN / HS / LAST SCHOOL
14	Haley Cavinder	G	5-6	Sr.	Gilbert, Ariz. / Gilbert / Fresno State
15	Hanna Cavinder	G	5-6	Sr.	Gilbert, Ariz. / Gilbert, Fresno State
13	Lashae Dwyer	G	5-8	So.	Toronto, Ontario, Canada / Webb School
5	Karla Erjavec	G	5-10	Gr.	Zagreb, Croatia / Sport Gymnasium / Wyoming
3	Destiny Harden	F	6-0	Gr.	Chicago, III. / Morgan Park / West Virginia
1	Moulayna Johnson Sidi Baba	G/F	6-1	Sr.	Stockholm, Sweden / Solna Gymnasium
35	Latasha Lattimore	F	6-4	So.	Toronto, Ontario, Canada / Royal Crown / Texas
22	Chiso Okafor	F	6-1	So.	Mataró, Spain / IES Llavaneres
44	Kyla Oldacre	С	6-6	Fr.	Mason, Ohio / Mason
21	Lola Pendande	F	6-4	Sr.	Almeria, Spain / Ribet Academy / Utah
4	Jasmyne Roberts	G	5-10	So.	Jacksonville, Fla. / Bishop Kenny
0	Kenza Salgues	G	5-9	Sr.	Montpellier, France / INSEP
32	Lazaria Spearman	F	6-4	Fr.	Dacula, Ga. / Dacula
12	Ja'Leah Williams	G	5-9	So.	Pompano Beach, Fla. / Blanche Ely

BASKETBALL STAFF

Head Coach: Katie Meier (Duke '89 [B.A] & '90 [M.A.], 18th season)

Assistant Head Coach: Fitzroy Anthony (Palm Beach Atlantic '08, eighth season)

Assistant Coach: Shenise Johnson (Miami '12, second season)
Assistant Coach: Josh Petersen (Florida Sate '12, first season)

Director of Ops. / Recruiting: Lonnette Hall (CSU-Northridge '94, 16th season) Director of Ops. / Special Projects: Margie Gill (Florida '03, ninth season)
Assistant Director of Ops.: Maria Brown (Miami '14, first season)

Director of Scouting / Analytics: Logan Hogrefe (Ohio State '20, second season)

Creative Content Specialist: Teren Hart (Miami '16, second season) Strength Coach: Brianne Brown (Southern Utah '15, first season) Athletic Trainer: Silver Harris (Miami '18, second season)

PRONUNCIATION GUIDE

NAME	FIRST	LAST	HOMETOWN
Lashae Dwyer	lah-SHAY	Dw-eye-ur	
Karla Erjavec	CAR-lah	AIR-yeh-vets	ZAH-greb
Latasha Lattimore	luh-TASH-uh	LAT-ih-more	
Katie Meier		MY-urr	
Chiso Okafor	CHEE-so	oh-kah-FOR	mah-tah-ROE
Kyla Oldacre	KYE-luh	OLD-ay-curr	
Lola Pendande		pen-DAHN-day	
Kenza Salgues		SAHL-guh	MOHN-pill-ee-AY
Moulayna Johnson Sidi Baba	Moo-LAY-nah	See-dee Bah-bah	
Ja'Leah Williams	juh-LEE-ah		

CLASS BREAKDOWN

Freshmen	2
Kyla Oldacre	
Lazaria Spearman	
•	
Sophomores	5
Lashae Dwyer	
Latasha Lattimore	
Chiso Okafor	
Jasmyne Roberts	
Ja'Leah Williams	
Seniors	5
Haley Cavinder	
Hanna Cavinder	
Hanna Cavinder Moulayna Johnson Sidi Baba	
Moulayna Johnson Sidi Baba	
Moulayna Johnson Sidi Baba Lola Pendande	
Moulayna Johnson Sidi Baba Lola Pendande	2
Moulayna Johnson Sidi Baba Lola Pendande Kenza Salgues	2
Moulayna Johnson Sidi Baba Lola Pendande Kenza Salgues Graduate	2

GEOGRAPHIC BREAKDOWN

Arizona
Haley Cavinder
Hanna Cavinder

Canada	2
Lashae Dwyer	
Latasha Lattimore	
Croatia	1
Karla Erjavec	
	_
<u>Florida</u>	2
Jasmyne Roberts	
Ja'Leah Williams	
France	<u> </u>
Kenza Salgues	
Georgia	<u> </u>
Lazaria Spearman	
Illinois	<u> </u>
Destiny Harden	
<u>Ohio</u>	1
Kyla Oldacre	
<u>Spain</u>	2
Chiso Okafor	
Lola Pendande	
Sweden	1
Moulayna Johnson Sidi Baba	

RECORD WHEN — last time it happened

REPORD MUEN —
At home4-0
On the road0-1
Neutral site0-0
Scoring 90-plus points0-0
Scoring 80-plus points3-1
Scoring 70-plus points4-1
Scoring 60-plus points4-1
Scoring under 60 points0-0
Allowing under 60 points4-0
Allowing under 50 points2-0
Allowing under 40 points0-0
Leading at halftime4-0
Trailing at halftime0-1
Tied at halftime0-0
Outrebounding opponent4-0
Outrebounded by opponent0-1 Rebounds tied0-0
Higher field goal percentage4-0
Lower field goal percentage0-1
Field goal percentage tied0-0
Fewer turnovers4-0
More turnovers0-1
Turnovers tied
40-plus field goal percentage3-1
Under 40 field goal percentage1-0
30-plus 3-point field goal percentage2-1
Under 30 3-point field goal percentage2-0
90-plus free throw percentage1-0
80-plus free throw percentage1-0
70-plus free throw percentage3-1
Under 70 free throw percentage1-0
20-plus 3-point attempts3-0
Under 20 3-point attempts1-1
More free throw attempts4-1
Fewer free throw attempts0-0
Free throw attempts tied0-0 More made free throws4-1
Fewer made free throws
Made free throws tied
40-plus free throw attempts
30-plus free throw attempts
20-plus free throw attempts
Under 20 free throw attempts2-0
20-plus turnovers forced3-1
15-plus turnovers forced4-1
10-plus turnovers forced4-1
Under 10 turnovers forced0-0
15-plus turnovers3-1
Under 15 turnovers1-0
20-plus assists1-0
15-plus assists3-0
Under 15 assists1-1
More 3-pointers made
Fewer 3-pointers made
One possession games
Final margin 10 or more points4-1
Final margin fewer than 10 points0-0
Final margin fewer than 5 points0-0
Overtime game0-0
With a 30-point scorer0-0
With a 20-point scorer1-0
With a 10-plus rebounder3-0
Versus ranked opponents0-0
Wearing white jerseys4-0
Wearing orange jerseys0-0
Wearing green jerseys0-1
Wearing black jerseys0-0
Wearing pink jerseys0-0
On Sundays1-1
On Mondays1-0
On Tuesdays
On Wednesdays1-0
On Thursdays1-0 On Fridays0-0
On Saturdays0-0
Day games
Night games1-0
J - J

MIAMI INDIVIDUAL	
	Latasha Lattimore (25) vs. Boston U. (11/13/22)
	Beatrice Mompremier (31) at [19/20] DePaul (11/23/19)
Scored 40+ points	Renee Taylor (42) at Houston (12/19/05)
Consecutive 20-point gamesKelse	y Marshall (20 vs. [4/6] Indiana, 24 vs. [8/8] Maryland) (11/27-12/2/21)
Made 10-14 field goals	Latasha Lattimore (10) vs. Boston U. (11/13/22)
Made 15+ field goals	Tamara James (17) vs. Fairfield (12/28/04)
Made soven plue 2 point field goals	Kelsey Marshall (6) at [18/19] Notre Dame (2/10/22)Kelsey Marshall (7) at Virginia (2/13/20)
Made 10 14 froe throws	
Had 15-19 rehounds	
Had 20+ rebounds	
Had 10+ assists	
	Ja'Leah Williams (5) vs. UMES (11/7/22)
Had 5+ blocks	Brianna Jackson (5) at [14/14] Florida State (1/26/20)
Had a double-double	Lazaria Spearman (15 pts, 10 reb) (11/16/22)
20 points and 20 rebounds	Beatrice Mompremier (24 pts, 21 reb) vs. [11/11] Marquetté (11/15/18)
MIAMI TEAM Secred 80, 80, points	
Scored 00 00 points	
	me
Had 50-59 rehounds	
Made 35-39 field goals	
	41 vs. UL-Monroe (12/16/11)
	16 vs. Alabama (12/21/18)
Made 20-29 free throws	22 vs. Stetson (11/10/22)
	23 vs. Boston U. (11/13/22)
	26 vs. Alabama (12/21/18)
	an (19), Harden (18), Williams (14), Cavinder (11) at DePaul (11/20/22)
Two players with 20 pointsDjaloi-1abo	di (10), Erjavec (14), Marshall (12), Pendande (11), Williams (10) vs. USF (2/18/22) Endia Banks (23), Beatrice Mompremier (20) vs. IUPUI (11/17/19)
	ds Endia Barks (23), Beatrice Monipreniler (20) vs. 10F01 (11/1//19)
Two players with double-figure rebound	Mompremier (21 pts, 10 reb), Hof (10 pts, 12 reb) vs. FGCU (3/22/19)
Won by 40-49 points	41 vs. Robert Morris (12/12/21)
Won by 50+ points	51 at FIU (11/6/18)
Won in overtime	54-49 (OT) vs. Georgia Tech (1/30/20)
Lost in overtime	72-67 (OT) vs. Florida State (3/6/14)
	57-54 vs. [20/20] Notre Dame (3/5/22)
Lost to a ranked opponent	
Lost to a top 6-10 opponent	82-74 at [8/8] Maryland (12/2/21)
	61-59 vs. [4/4] Louisville (3/4/22)
Lost to a top-5 opponent	
MIAMI OPPONENT	
MIAMI OPPONENT	
Scored 100+ points	98 at DePaul (11/20/22) 105 vs. [13/12] Florida State (1/11/18)
Won by 30-39 points	
Won by 40-49 points	
Individual scored 30-39 points	Darrione Rogers (36) & Aneesah Morrow (35) at DePaul (11/20/22)
Individual scored 40+ points	
	Crystal Langhorne (22) vs. Maryland (2/17/05)
Individual had 10+ assists	
Individual had 5+ steals	Taylor Koenen (5) at North Carolina (1/16/20)
	Khadijah Brown (5) vs. Arkansas-Pine Bluff (12/6/21)



MEIER'S CAREER

Assistant Coach 1993-94 1994-99

UNC Asheville Tulane

Associate Head Coach

1999-2001 Tulane

Head Coach

Charlotte

2001-05 2005-pres.

Miami

EDUCATION

Wheaton Central High School, 1985 Duke University

> B.A. English (Literature), 1989 M.A. English (Teaching English), 1990

NCAA APPEARANCES

2003 - Charlotte - First Round

2011 - Miami - Second Round

2012 - Miami - Second Round

2013 - Miami - First Round

2015 - Miami - Second Round

2016 - Miami - First Round

2017 - Miami - Second Round

2018 - Miami - First Round

2019 - Miami - Second Round

2022 - Miami Second Round

WNIT APPEARANCES

2004 - Charlotte - Second Round

2005 - Charlotte - First Round

2006 - Miami - Second Round

2010 - Miami - Finals

2014 - Miami - First Round

PLAYING CAREER

Wheaton Central High School, 1981-85 Duke University, 1985-90 BBC Mini-Flat Waregem (Belgium), 1990-93

MISCELLANEOUS

ACC Rookie of the Year, 1986
GTE Academic All-American, 1988
First Team All-ACC, 1990
Kodak/WBCA District All-American, 1990
Duke Hall of Honor Inductee, 2002
ACC 50th Anniversary Team, 2002
C-USA Coach of the Year, 2003
WBCA Regional Coach of the Year, 2003
ACC Legend, 2006
Wheaton Central HS HOF Inductee, 2009
ACC Coach of the Year, 2011
WBCA Region 2 Coach of the Year, 2011
AP National Coach of the Year, 2011
USA Basketball Coach of the Year, 2013
UM Sports HOF Inductee, 2017

HEAD COACH KATIE MEIER

18th Season | Duke, 1989 (B.A.) | Duke, 1990 (M.A.)

Career Record: 401-257 | UM Record: 325-212 | ACC Record: 136-132

Katie Meier completed her 17th season at the helm of the Hurricanes' women's basketball program in 2021-22. A well-known and respected fgure in women's basketball with 21 years of head coaching experience, Meier has worked tirelessly to put her mark on Miami's program and to build a winning tradition.

In her 17 seasons leading the Canes, Meier has amassed 10 20-win seasons and coached the team to 12 postseason appearances, including 10 straight from 2009-2019. Meier is the all-time winningest basketball coach – men's or women's – at Miami with 324 career victories.

Through the 2021-22 campaign, Meier boasts a career record of 400-256 and holds a 324-211 mark during her time heading up the Miami program

Honors and Accolades

Meier has been recognized for her coaching success numerous times throughout her career. From being named a co-recipient of the 2013 USA Basketball National Coach of the Year award following a 9-0 record and gold medal at the 2013 FIBA U19 World Championship, to being inducted into the University of Miami Sports Hall of Fame in 2017, Meier's name has become synonymous with elite basketball.

One of the most prestigious honors bestowed on Meier came at the conclusion of the 2010-11 season when she was named the Associated Press National Coach of the Year - sharing the award with Connecticut's Geno Auriemma and Stanford's Tara VanDerveer. That season, Meier led the Hurricanes into the NCAA tournament for the first time since 2004 and coached the Canes to their first NCAA Tournament win since 1993.

The Canes entered the 2010-11 season with high internal expectations, but were picked eighth in the Preseason ACC Poll. Miami exceeded all outside expectations posting a perfect 20-0 record inside BankUnited Center and finished conference play with a 12-2 record, earning their first regular season conference title since joining the league in 2004. As a result, Meier was named the ACC Coach of the Year and later would be selected as the WBCA/RUSSELL ATHLETIC Region 2 Coach of the Year, as voted on by her peers.

During the 2011-12 season, Meier coached the Canes to their highest ranking in program history at No. 5. Miami went undefeated at home for the second consecutive season, pushing the home win streak to 40 games.

Six coaches who have been assistants for Meier during her head coaching career have gone on to earn Division I head coaching positions: Octavia Blue (Kennesaw State), Lynn Bria (Stetson), Amanda Butler (Florida and Clemson), Darrick Gibbs (North Florida), Carolyn Kieger (Penn State) and Stephanie McCormick (Western Carolina).

All About the Players

Meier has developed Miami into a program committed to its players and said players have flourished over the last 15 years.

Five All-Americans have emerged under Meier's tutelage: Tamara James (2006), Shenise Johnson (2011, 2012), Riquna Williams (2011, 2012), Adrienne Motley (2016) and Beatrice Mompremier (2019, 2020).

All five of those players were drafted into the WNBA following their time at Miami, most recently being Mompremier who was selected 20th overall by the Los Angeles Sparks in the 2020 WNBA Draft. In total, Meier has coached 24 players that have gone on to play professionally, whether that is in the WNBA or overseas.

Under Meier's direction, 12 players have earned All-ACC Team postseason accolades, including Shenise Johnson who earned ACC Player of the Year (2011). Five Canes have been tabbed to the ACC All-Defensive Team, while four rookies have made an appearance on the ACC All-Freshman Team. Emese Hof ('18), earned the first ACC Most Improved Player for Miami in program history.

Meier's players have also excelled in the classroom as 12 players have earned a spot on the ACC All-Academic team, with four players earning multi-year bids. Additionally, Miami has placed someone on the ACC Honor Roll in 15 of Meier's 15 seasons.

A New Era

Hired April 19, 2005, Meier was appointed by then-Miami AD Paul Dee in front of national and local media, fans, alumni and support staff, signifying the beginning of a new era.

Following an unprecedented career as one of the greatest athletes to ever play in the Atlantic Coast Conference, Meier quickly established herself in the coaching ranks. Following an impressive four-year tenure as the head coach at Charlotte where she helped bring the 49er program into national prominence, Meier made it clear that her goal was to make Miami one of the premier women's basketball programs in the country.

Creating a Winning Program

In her first season, Meier wasted little time in making the first steps towards those goals. The Hurricanes posted an impressive overall record of 17-13 and earned a berth into the second round of the 2006 WNIT. Standout Tamara James produced one of the greatest seasons ever seen by a UM player, becoming Miami's all-time leading scorer. James was selected with the eighth overall pick in the 2006 WNBA Draft by the Washington Mystics.

Over the next two years, the Hurricanes continued to develop under Meier's direction. Miami's Renee Taylor emerged as the ACC's leading scorer in 2006-07, while Maurita Reid finished the 2007-08 campaign with 110 steals (second in the ACC and fifth in the NCAA).

With the No. 21-ranked incoming recruiting class, Meier and the Hurricanes saw significant improvement during

the 2008-09 season. The freshman class was highlighted by McDonald's All-American Shenise Johnson of Henrietta, N.Y., and Riquna Williams from nearby Pahokee, Fla. Under Meier's guidance, Johnson was named the ACC Rookie of the Week on three occasions and was named to the ACC All-Freshmen team as well as ACC Honorable Mention. The versatile guard/forward also led the U19 USA team to a gold medal finish in the 2009 World Championships in Bangkok, Thailand.

The 2009-10 season was one of the most successful in program history. Under Meier's vision, the Hurricanes advanced to the WNIT Championship game. Miami posted a 22-14 overall record - the first 20-win campaign since the 2002-03 season and just the eighth all-time in history. In her sophomore season, Johnson was named first team All-ACC, while a healthy Riquna Williams garnered second-team honors. The tandem led Miami to a 5-1 WNIT record - the deepest postseason run in team history, with both earning all-tournament honors along the way.

Following the success of the 2009-10 campaign, Meier signed a contract extension through 2015 and the Hurricanes continued their rise in the ACC. Miami earned a conference regular season title in 2010-11 and returned to the NCAA Tournament for the first time in seven seasons. Johnson was named to four different All-America squads and became the second player in program history to be named the conference player of the year (Frances Savage - BIG EAST - 1992). Williams, along with Johnson, was named First Team All-ACC and was the conference scoring leader, posting 21.7 points per game.

Miami's dominance continued into the 2011-12 season. The Canes finished second in the conference standings with a record of 14-2 and were 26-6 overall, earning a No. 3 seed in the NCAA Tournament.

Seniors Shenise Johnson and Riquna Williams continued to shine in the ACC as the duo were second and third in the league in scoring and each were again named First Team All-ACC. Johnson was also named to the All-ACC Defensive Team for the third consecutive season and earned a place on five different All-America teams, including the WBCA squad for the second straight year. Williams earned AP All-America third team recognition in her final collegiate campaign as well.

After reaching the WNIT in 2014, Meier guided the Hurricanes back to the NCAA

Tournament in 2015 and the 11th-seeded Hurricanes defeated No. 6 seed Washington in the first round, before dropping their second round matchup against third-seeded lowa, the host school.

Earlier in the 2014-15 season, Meier also led the Hurricanes to the program's first win over a team in the top four of the AP Poll. They defeated No. 4/4 Notre Dame, 78-63, the Fighting Irish's only loss in their first two years in the ACC. Sophomore guard Adrienne Motley went on to be named a consensus First Team All-ACC pick

after averaging 16.9 points on 49.2 percent shooting. Meier also earned her 250th career win during the season.

In 2015-16, Meier led Miami to a 24-9 record to tie for the fifth-most wins in a season in program history. Miami received a No. 5 seed the NCAA Tournament and made its fifth appearance in the field in the past six years. The 2015-16 campaign also saw the Hurricanes beat both Duke and North Carolina in the same year for the first time. The victory at North Carolina was good for the 200th of Meier's tenure at Miami. Adrienne Motley was also tabbed as a consensus First Team All-ACC honoree for the second straight year, in addition to garnering WBCA All-America Team Honorable Mention recognition.

In 2016-17, Meier guided the Hurricanes to a second straight 24-9 record. In the quarterfinals of the ACC Tournament, Miami again defeated a Florida State team ranked in the top 10, downing the No. 8/12 Seminoles, 56-54, to earn back-to-back semifinal appearances for the first time. The Hurricanes beat four top-25 teams, defeating three ranked teams – two of which were in the top 10 – away from home for the first time in the ACC era. Miami earned a No. 4 seed in the NCAA Tournament, hosting the first two rounds of play, and reached the second round for the fourth time in seven years.

Adrienne Motley and Jessica Thomas were both Second Team All-ACC picks in 2016-17, with Motley becoming Miami's fifth WNBA Draft pick. In addition, Motley, Thomas and Keyona Hayes formed the second Miami teammate trio to all reach 1,000 points and each signed a WNBA contract, the first time three Hurricanes in the same class did so.

Despite losing many talented players to graduation and injuries, Meier led the Hurricanes to a 21-11 finish in 2017-18 and surpassed 250 wins in her tenure with the program. Erykah Davenport, a Second Team All-ACC honoree, and Keyanna Harris became the first Miami seniors to make four straight NCAA Tournaments. Miami had two freshman all-league honorees for the first time since 1992-93 in the BIG EAST, as Mykea Gray and Kelsey Marshall both made the cut.

In 2018-19, Meier guided her team to a 10th consecutive postseason appearance, including an eighth trip to the NCAA Tournament in the last nine years and fifth straight NCAA Tournament bid. Miami also reached 20-plus wins for the ninth time in 10 years and double-digit ACC victories for the seventh time in nine years.

Establishing Her Legacy as a Player

Meier's success as a coach is a direct reflection of her playing career as a standout at Duke University. A four-year letter winner for the Blue Devils under head coach Debbie Leonard from 1986-90, Meier's name is scattered throughout the Duke record books.

She currently ranks among the school's all-time career leaders in scoring average (16.2 points per game), steals (232), free throws made (447) and free throws attempted (624). She is also listed among Duke's leaders in career points (1,761), field goals made (653), field goals attempted (1,283), assists (409) and rebounding average (6.1 rebounds per game).

Meier wasted no time making her mark at Duke, earning ACC Rookie of the Year and Basketball Yearbook Freshman All-America honors in 1986. Meier injured her knee in 1988 during her junior season and ultimately missed the entire 1988-89 campaign while recovering.

Meier returned to Duke for her senior season in 1990 without missing a beat, earning Kodak/WBCA District 2 All-America and All-ACC first team accolades while being named the Blue Devils' most valuable player.

In 2002, Meier was honored by Duke for her efforts as a player when she was named to the inaugural induction class in the Blue Devils' Hall of Honor. That same year, Meier was named to the ACC's 50th Anniversary Team. In 2006, she was once again honored by the conference when she was named an ACC Legend at the 2006 ACC Women's Basketball Tournament.

Meier's success on the court was only outdone by her accomplishments in the classroom. She was named to the Dean's List from 1986-88. In 1988 she also earned GTE Academic All-America Second Team honors.


After receiving a bachelor's degree in English with cum laude honors in 1989, Meier went on to earn a master's degree in teaching English from Duke in 1990.

Following her career at Duke, Meier moved overseas to play three seasons with BBC Mini-Flat Waregem in Belgium from 1990-93. There, she helped lead her team to three First Division regular season titles and one Belgian Cup Championship. While in Belgium, Meier also spent time teaching classes of conversational English while coaching teams of 15- to 17-year-olds.

A native of Wheaton, Ill., Meier graduated from Wheaton Central High School in 1985 and in October 2009 was inducted into her high school's athletic hall of fame.

MEIER Y	YEAR-BY-Y	EAR			
		Overall	Conf.		Post-
Year	School	W-L	W-L	Finish	Season
2001-02	Charlotte	16-13	7-7	t-7	
2002-03	Charlotte	21-9	12-2	1	NCAA 0-1
2003-04	Charlotte	17-14	8-6	7	WNIT 1-1
2004-05	Charlotte	22-9	9-5	t-5	WNIT 0-1
2005-06	Miami	17-13	6-8	6	WNIT 1-1
2006-07	Miami	11-19	2-12	11	
2007-08	Miami	9-21	2-12	12	
2008-09	Miami	13-17	2-12	t-10	
2009-10	Miami	22-14	4-10	t-10	WNIT 5-1
2010-11	Miami	28-5	12-2	t-1	NCAA 1-1
2011-12	Miami	26-6	14-2	2	NCAA 1-1
2012-13	Miami	21-11	11-7	t-4	NCAA 0-1
2013-14	Miami	16-15	8-8	8	WNIT 0-1
2014-15	Miami	20-13	8-8	8	NCAA 1-1
2015-16	Miami	24-9	10-6	t-5	NCAA 0-1
2016-17	Miami	24-9	10-6	7	NCAA 1-1
2017-18	Miami	21-11	10-6	t-6	NCAA 0-1
2018-19	Miami	25-9	12-4	4	NCAA 1-1
2019-20	Miami	15-15	7-11	t-11	-
2020-21	Miami	11-11	8-10	-	-
2021-22	Miami	21-13	10-8	t-7	NCAA 1-1
2022-23	Miami	1-1	-	-	-
	Overall	401-257	174-1	51	14-15





- · Missed the 2021-22 season with a lower body injury
- · Has appeared in 32 games for the Hurricanes
- Led all freshmen in 3-pointers made with 11 in 2019-20
- · Ranked the No. 20 international player in the 2018 class by ProspectsNations.com
- Has represented France at multiple FIBA events, including the U18 Women's European Championship (Division A) in Udine, Italy
- Graduated from INSEP, a French training institute for the nation's elite athletes between 15-18 (alums include Tony Parker and Clint Capela)





PLAYER HIGHS

Minutes	
22-23	8, vs. UMES (11/7/22)
	24, vs. Florida State (1/5/20)

Points

Field Goals Made

22-23 Career2, 3x, last at Virginia (2/13/20)

Attempted

3-Pomt Field Goals Made

Career......2, 3x, last at Virginia (2/13/20)

3-Point Field Goals Attempted

22-23 4, vs. UMES (11/7/22) Career..7, 2x, last vs. Florida State (1/5/20)

Free Throws Made

22-23 Career.......... 2, vs. Binghamton (12/17/19)

Free Throws Attempted

Rebounds

22-232, vs. FAU (11/17/22) Career.......2, 4x, last vs. FAU (11/17/22)

Career.....

Career.....

Double-Doubles

Career.....

Double-Digit Game

Career......2, 2x, last vs. UNCA (12/20/19) 2022-23 game-by-game

				Tota	al	3-Pointe	ers	Free th	rows		Rebo	und	5							
Opponent	Date	GS	MIN	FG-FGA	PCT	3FG-3FGA	PCT	FT-FTA	PCT	OFF	DEF	тот	AVG	PF	Α	то	BLK	STL	PTS	AVG
UMES	11/07/2022		08:13	0-5	.000	0-4	.000	0-0	.000	1	0	1	1.0	1	0	1	0	0	0	0.0
Boston U.	11/13/2022		05:10	0-2	.000	0-2	.000	0-0	.000	0	0	0	0.5	0	2	0	0	0	0	0.0
Fla. Atlantic	11/16/2022		06:09	0-3	.000	0-2	.000	0-0	.000	1	1	2	1.0	0	0	0	0	0	0	0.0
Totals		0	19:32	0-10	.000	0-8	.000	0-0	.000	2	1	3	1.0	1	2	1	0	0	0	0.0

Player Averages

,	9										
Games Played	Minutes/ game	Points/ game	FG Pct	3FG Pct	FT Pct	Rebounds/ game	Assists/ game	Turnovers/ game	Assist/Turnover ratio	Steals/ game	Blocks/ game
3	6.5	0.0	0.0	0.0	0.0	1.0	0.7	0.3	2.0	0.0	0.0

OULT																				
				Field C	oals	3-Poi	nt	F-Thr	ows		Rebo	unds	5						Sco	ring
SEASON	TEAM	GP-GS	MIN/AVG	FG-FGA	FG%	3FG-3FGA	3FG%	FT-FTA	FT%	OFF	DEF	тот	AVG	PF-FO	Α	то	BLK	STL	PTS	AVG
2019-20	UM	25-0	205/8.2	11-49	.224	11-46	.239	4-6	.667	1	12	13	0.5	10-0	9	18	0	0	37	1.5
2020-21	UM	4-0	12/3.0	0-1 🚾	BYDENSUS	11-46 E STATS SPORTS 11	.000	0-0	.000	0	0	0	0.0	1-0	0	1	0	0	0	0.0
2022-23	UM	3-0	20/6.5	0-10	.000	0-8	.000	0-0	.000	2	1	3	1.0	1-0	2	1	0	0	0	0.0
TOTA	AL	32-0	236/7.4	11-60	.183	11-55	.200	4-6	.667	3	13	16	0.5	12-0	11	20	0	0	37	1.2





F • Moulayna Johnson Sidi Baba Sr. • 6-1 • Stockholm, Sweden

- · Consistent rebounder for the Hurricanes, tallying 22 games with five-plus rebounds -- including two with 10 or more boards
- Four-star international prospect according to Keil Moore Basketball
- Represented Sweden in August 2018 at the FIBA U18 Women's European Championship in Udine, Italy
- The second Swedish player to sign with Miami during Katie Meier's tenure



PLAYER HIGHS

М	ir	ıu	te	s
00		0		

Career...... 17, vs. North Florida (11/28/20)

Rebounds

Assists

22-234, vs. DePaul (11/23/19)

Steals

Career..... 2, 2x, last vs. NC A&T (11/22/19)

Blocks

Field Goals Made

Field Goals Attempted

Career...... 13, vs. North Florida (11/28/20)

3-Point Field Goals Made

3-Point Field Goals Attempted

Career..5, 2x, last vs. Virginia Tech (3/4/21)

Free Throws Made

Career.. 4, 4x, last vs. S. Carolina (03/20/22)

Free Throws Attempted

Career... 5, 2x, last at Wake Forest (1/7/21)


Double-Doubles



2022-23 game-by-game

																				
				Field G	oals	3-Point		F-Throws		Rebounds								Sco	ring	
SEASON	TEAM	GP-GS	MIN/AVG	FG-FGA	FG%	3FG-3FGA	3FG%	FT-FTA	FT%	OFF	DEF	TOT	AVG	PF-FO	Α	то	BLK	STL	PTS	AVG
2019-20	UM	25-3	396/15.8	20-77	.260	10-44	.227	8-16	.500	22	36	58	2.3	19-0	20	24	1	9	58	2.3
2020-21	UM	19-6	359/18.9	22-79	.278	9-37	.243	16-22	.727	18	50	68	3.6	20-0	7	14	2	4	69	3.6
2021-22	UM	31-0	445/14.3	14-70	.200	4-31	.129	16-24	.667	22	87	109	3.5	21-0	14	21	3	9	48	1.5
тоти	AL	75-9	1199/16.0	56-226	.248	23-112	.205	40-62	.645	62	173	235	3.1	60-0	41	59	6	22	175	2.3





Gr. • 6-0 • Chicago, III.

• The only Hurricane to score in double-figures in four games this season

- · Miami's leading returning scorer, having averaged 7.7 points per game in 2021-22
- Scored 15 straight points, including the game-winning buzzer-beater, to take down No. 4 Louisville in the ACC Tournament quarterfinals
- · 2022 ACC All-Tournament team member
- Sat out the 2018-19 season due to NCAA transfer rules
- Listed as a four-star recruit by ProspectsNation.com and a three-star prospect by espnW HoopGurlz
- · Earned Chicago Tribune Second Team All-State and USA TODAY All-USA Illinois Second Team honors



2022-23 game-by-game

				Tota	al	3-Pointe	ers	Free th	rows		Rebo	und	S							
Opponent	Date	GS	MIN	FG-FGA	PCT	3FG-3FGA	PCT	FT-FTA	PCT	OFF	DEF	тот	AVG	PF	Α	то	BLK	STL	PTS	AVG
UMES	11/07/2022	*	20:39	5-11	.455	0-2	.000	3-4	.750	5	5	10	10.0	0	3	0	2	1	13	13.0
Stetson	11/10/2022	*	20:30	2-4	.500	0-1	.000	8-11	.727	2	4	6	8.0	2	2	0	0	2	12	12.5
Boston U.	11/13/2022	*	22:53	5-10	.500	4-6	.667	0-0	.000	0	4	4	6.7	2	4	1	0	4	14	13.0
Fla. Atlantic	11/16/2022	*	16:17	1-5	.200	0-2	.000	1-2	.500	1	1	2	5.5	2	1	0	0	1	3	10.5
at DePaul	11/20/2022	*	31:14	6-13	.462	3-6	.500	3-4	.750	2	4	6	5.6	4	0	2	0	2	18	12.0
Totals		5	111:33	19-43	.442	7-17	.412	15-21	.714	10	18	28	5.6	10	10	3	2	10	60	12.0
	,			,				,												

Player <i>F</i>	Averages										
Games Played	Minutes/ game	Points/ game	FG Pct	3FG Pct	FT Pct	Rebounds/ game	Assists/ game	Turnovers/ game	Assist/Turnover ratio	Steals/ game	Blocks/ game
5	22.3	12.0	44 2	41.2	71 4	5.6	2.0	0.6	3.3	2.0	0.4

22-23 Career39	31, at DePaul (11/20/22) 9, vs. Virginia Tech (3/4/21)
Points 22-23 Career 27, 2x	18, at DePaul (11/20/22) , last vs. Louisville (3/4/22)
Rebounds 22-23 13,	10, vs. UMES (11/7/22) vs. Jacksonville (11/25/20)

1 ve Roston II (11/13/22)

Assists

Blocks	
	at Notre Dame (2/10/22)
22-23	vs. Boston U (11/13/22)

22-23	2,	vs. Ul	MES (11/7/2	2)
22-233,	vs. É	lorida	State`	(2/7/2)	:1)

Field Goals	Made
22-23	6, at DePaul (11/20/22)
Career11,	2x, last vs. Louisville (3/4/22)

Fleid Goals Attempted				
22-23	13, at DePaul (11/20/22)			
Career	19. vs. Virginia Tech (3/4/21)			

3-Point Field Goals Made						
22-23	4, vs. Boston U (11/13/22)					
Career4.	3x. last vs. Boston U (11/13/22)					

3-Point Field Goals Attempted 22-23 6, 2x, last at DePaul (11/20/22) Career...... 7, vs. NC State (2/20/20)

Free Throws Made

22-238, vs. Stetson (11/10/22) Career.....8, vs. Stetson (11/10/22)


Free Throws Attempted

ubles

igit Game الم-22-23Career.....

				Field G	oals	3-Poi	nt	F-Thro	ws		Rebo	unds							Sco	ring
SEASON	TEAM	GP-GS	MIN/AVG	FG-FGA	FG%	3FG-3FGA	3FG%	FT-FTA	FT%	OFF	DEF	TOT	AVG	PF-FO	Α	то	BLK	STL	PTS	AVG
2017-18	WVU	35-0	286/8.2	35-79	.443	0-0	.000	18-41	.439	25	26	51	1.5	34-1	12	23	10	19	88	2.5
2019-20	UM	25-15	415/16.6	46-127	.362	12-41	.293	18-31	.581	35	63	98	3.9	58-1	15	39	9	22	122	4.9
2020-21	UM	22-21	519/23.6	89-178	.500	19-61	.311	39-61	.639	32	86	118	5.4	42-0	29	38	9	27	236	10.7
2021-22	UM	24-21	497/20.7	71-162	IVES	TĀŦ\$4	.341	27-39	.692	27	73	100	4.2	43-0	19	43	6	32	184	7.7
2022-23	UM	5-5	112/22.3	19-43 B	GENANA SPO	rts 7-17	.412	15-21	.714	10	18	28	5.6	10-0	10	3	2	10	60	12.0
TOTAL FO	OR UM	76-62	1543/20.3	225-510	.441	53-163	.325	99-152	.651	104	240	344	4.5	153-1	73	123	26	91	602	7.9
тот	AL	111-62	1829/16.5	260-589	.441	53-163	.325	117-193	.606	129	266	395	3.6	187-2	85	146	36	110	690	6.2





So. • 5-10 • Jacksonville, Fla.

• Tallied the second double-digit game of her career with 12 points vs. UMES

- In high school, averaged 18.6 points and 8.5 rebounds, 3.0 assists and 3.3 steals per game as a senior
- Led her team to the Florida High School Athletic Association's Final Four, team was named District Champions
- Tabbed the Florida Times-Union All-First Coast Player of the Year and News4Jax Player of the Year two years in a row
- Named 2021 USA TODAY Greater Jacksonville Female Athlete of the Year





PLAYER HIGHS

	, last vs. Boston U (11/13/22) 24, at Clemson (1/13/22)
Points 22-23	12, vs. UMES (11/7/22)

Career	12,	VS.	UMES	(11///22)
Rebounds				
00.00	_			44447100

	6, vs. FAU (11/17/22) .7, at Clemson (1/13/22)
Assists	

7001010	
22-23	2, vs. FAU (11/17/22)
	last vs. FAU (11/17/22)

Steals 22-23	
Career4, at Virginia (2/15/22	

Blocks
22-23 1, 2x, last vs. Stetson (11/10/22)
Career

Field Goals	Made
22-23	4, vs. UMES (11/7/22)
	4, 3x, last vs. UMES (11/7/22)

Field	Goals Attempted	
22 23	10 vs LIMES (11/7/2	21

22-23	10, vs.	UMES (11/7/22)
Career	10, vs.	UMES (11/7/22)

3-Point Field Goals Made
22-23 1, 2x, last at DePaul (11/20/22)
Career 1, 6x, last at DePaul (11/20/22)

3-Point Field	Goals Attempted
22-23	4, vs. UMĖS (11/7/22)

Career...... 4, vs. UMES (11/7/22) Free Throws Made

riee iii	I CWS IN	naue
22-23	3, 2x	, last at DePaul (11/20/22)
Carpor	3 2v	last at DePaul (11/20/22)

Free Throws Attempted

22-23 4,	2x, last	at DePaul	(11/20/22)
Career4,	2x, last	at DePaul	(11/20/22)

Double-Doubles	
22-23	

22-23	
Career	

1	it Game
	2

2022-23 game-by-game


				Tot	:al	3-Pointers		Free throws		Rebounds										
Opponent	Date	GS	MIN	FG-FGA	PCT	3FG-3FGA	PCT	FT-FTA	PCT	OFF	DEF	тот	AVG	PF	A	то	BLK	STL	PTS	AVG
UMES	11/07/2022		20:16	4-10	.400	1-4	.250	3-4	.750	3	2	5	5.0	1	1	4	1	0	12	12.0
Stetson	11/10/2022		15:00	1-3	.333	1-2	.500	2-2	1.000	1	2	3	4.0	1	0	0	1	0	5	8.5
Boston U.	11/13/2022		20:31	1-6	.167	0-2	.000	0-0	.000	2	2	4	4.0	2	1	0	0	0	2	6.3
Fla. Atlantic	11/16/2022		14:15	1-5	.200	0-2	.000	0-0	.000	0	6	6	4.5	4	2	1	0	0	2	5.3
at DePaul	11/20/2022		08:27	1-1	1.000	1-1	1.000	3-4	.750	0	3	3	4.2	1	0	0	0	1	6	5.4
Totals		0	78:29	8-25	.320	3-11	.273	8-10	.800	6	15	21	4.2	9	4	5	2	1	27	5.4

Player Averages

_												
	Games Played	Minutes/ game	Points/ game	ame FG PCT Pct F1 PCT		Rebounds/ game	Assists/ game	Turnovers/ game	Assist/Turnover ratio	Steals/ game	Blocks/ game	
Г	5	15.7	5.4	32.0	27.3	80.0	4.2	0.8	1.0	0.8	0.2	0.4

				Field 0	ioals	3-Poi	F-Throws		Rebounds										ring	
SEASON	TEAM	GP-GS	MIN/AVG	FG-FGA	FG%	3FG-3FGA	3FG%	FT-FTA	FT%	OFF	DEF	TOT	AVG	PF-FO	Α	то	BLK	STL	PTS	AVG
2021-22	UM	28-0	225/8.0	22-4 NCA	BY GENIUS S	STATS	.385	5-9	.556	11	30	41	1.5	29-0	11	22	2	21	54	1.9
2022-23	UM	5-0	78/15.7	8-25	.320	3-11	.273	8-10	.800	6	15	21	4.2	9-0	4	5	2	1	27	5.4
тот	AL	33-0	304/9.2	30-72	.417	8-24	.333	13-19	.684	17	45	62	1.9	38-0	15	27	4	22	81	2.5





Sr. • 5-10 • Zagreb, Croatia

- In ACC play last season, averaged 3.2 assists per game and a 1.6 assist/turnover ratio
- Tallied 22 multi-assist games last season and recorded five or more assists in seven games
- · Transferred to Miami in 2020 after playing two seasons at Wyoming
- Named to the Mountain West All-Freshman Team in 2018-19
- · Member of the U18 and U20 National Women's Team in Croatia
- Represented Croatia at the FIBA Women's Eurobasket Qualifiers in Nov. 2020
- · Both parents, Mlhaden and Ivana, played basketball professionally and father served as an assistant coach for the Croatian national team from 2009-11; 2013



Minutes	
22-23	23, vs. Stetson (11/10/22)
Career	42, at San Diego State (1/8/20)*

22-2311, vs. FAU (11/17/22) Career....19, vs. South Alabama (3/24/19)*

Points

Rebounds 22-234, vs. Stetson (11/10/22) Career.....8, at New Mexico (12/7/19)*

Assists 22-234, 2x, last at DePaul (11/20/22) Career......10, vs. San Jose State (3/4/19)*

22-233, at DePaul (11/20/22) Career........6, vs. Chadron State (11/8/18)*

Blocks

Field Goals Made 22-234, vs. FAU (11/17/22) Career..7, 2x, last at New Mexico (12/7/19)*

Field Goals Attempted

3-Point Field Goals Made 22-233, vs. FAU (11/17/22) Career......3, 5x, last vs. FAU (11/17/22)

Free Throws Made 22-232, vs. Stetson (11/10/22) Career......6, vs. Colorado (11/17/19)*

Free Throws Attempted

ubles

Double-Digit Game

2022-23 game-by-game

				Tota	al	3-Pointers		Free throws		Rebounds										
Opponent	Date	GS	MIN	FG-FGA	PCT	3FG-3FGA	PCT	FT-FTA	PCT	OFF	DEF	тот	AVG	PF	Α	то	BLK	STL	PTS	AVG
UMES	11/07/2022	*	22:05	0-6	.000	0-5	.000	0-0	.000	0	3	3	3.0	0	2	4	0	2	0	0.0
Stetson	11/10/2022	*	22:41	2-7	.286	0-3	.000	2-2	1.000	0	4	4	3.5	1	2	2	1	2	6	3.0
Boston U.	11/13/2022	*	21:51	0-2	.000	0-2	.000	0-0	.000	0	2	2	3.0	1	4	2	0	1	0	2.0
Fla. Atlantic	11/16/2022	*	18:29	4-9	.444	3-4	.750	0-0	.000	0	1	1	2.5	0	2	1	0	0	11	4.3
at DePaul	11/20/2022	*	30:09	0-4	.000	0-2	.000	0-0	.000	0	0	0	2.0	1	4	5	0	3	0	3.4
Totals		5	115:15	6-28	.214	3-16	.188	2-2	1.000	0	10	10	2.0	3	14	14	1	8	17	3.4

Player Averages

Games Played	Minutes/ game	Points/ game	FG Pct	3FG Pct	FT Pct	Rebounds/ game	Assists/ game	Turnovers/ game	Assist/Turnover ratio	Steals/ game	Blocks/ game
5	23.0	3.4	21.4	18.8	100.0	2.0	2.8	2.8	1.0	1.6	0.2

				Field G	oals	3-Point		F-Throws		Rebounds									Scoring	
SEASON	TEAM	GP-GS	MIN/AVG	FG-FGA	FG%	3FG-3FGA	3FG%	FT-FTA	FT%	OFF	DEF	TOT	AVG	PF-FO	Α	то	BLK	STL	PTS	AVG
2018-19	UW	34-34	1073/31.5	117-297	.394	33-99	.333	35-46	.761	7	82	89	2.6	58-0	124	90	6	28	302	8.9
2019-20	UW	22-18	592/26.9	49-148	.331	17-55	.309	23-28	.821	4	63	67	3.0	31-0	70	44	3	9	138	6.3
2020-21	UM	17-6	365/21.5	27-81	.333	15-47	.319	3-4	.750	3	18	21	1.2	22-0	34	20	0	9	72	4.2
2021-22	UM	34-34	974/28.7	79-205	HEC	TÄT5 03	.359	35-44	.795	10	82	92	2.7	43-0	94	74	5	26	230	6.8
2022-23 UM 5-5 115/23.0			115/23.0	6-20 BY	eenīna sako	rrs 3-16	.188	2-2	1.000	0	10	10	2.0	3-0	14	14	1	8	17	3.4
TOTAL FO	OR UM	56-45	1455/26.0	112-314	.357	55-166	.331	40-50	.800	13	110	123	2.2	68-0	142	108	6	43	319	5.7
TOTA	AL	112-97	3119/27.9	278-759	.366	105-320	.328	98-124	.790	24	255	279	2.5	157-0	336	242	15	80	759	6.8





G • Ja'Leah Williams So. • 5-9 • Pompano Beach, Fla

- Became the fifth Hurricane in program history to earn ACC All-Freshman Team honors
- · Among ACC freshmen last season ranked:
 - 1st in steals (2.0)
 - 3rd in rebounding (4.1)
 - 4th in assists (2.2)
 - 4th in scoring (7.5)
- 2022 Bob Bradley Spirit and Courage Award recipient
- · Has tallied 11 double-digit outings in her career
- Named the Sun Sentinel Broward County Class 7A-6A Player of the Year in 2019-20
- Earned a spot on the Miami Herald's First Team and Sun Sentinel's First Team for two years straight

nior, served as team captain and led her team to its first state championship since 1992

PLAYER HIGHS

Minutes 22-23 Career	27, at DePaul (11/20/22)
	4, 3x, last at DePaul (11/20/22)16, vs. Louisville (2/1/22)

Reboullus		
22-23	5, vs. UMES (11/7/22	2)
Career	10, at Wake Forest (1/27/22	2)

ASSISTS	
22-23	4, vs. FAU (11/17/22)
	7, vs. UAPB (12/6/21)

Steals

NC44	. 1, 2x, last vs. FAU (11/17/22)

C	1, 9x, last vs. FAU (11/17/22)
Field Go	als Made

22-23 6, VS. UIV	IES (11///22)
Career	PB (12/6/21)
	,

Field Goals Attempted 22-23 12, 2x, last at DePaul (11/20/22) Career..... 13, 2x, last vs. NC State (3/6/22)

3-Point Field Goals Made

3-Point Field Goals Attempted

22-233, vs. Stetson (11/10/22) Career.....3, 2x, last vs. Stetson (11/10/22)

Free Throws Made 22-234, at DePaul (11/20/22) Career.....6, at Wake Forest (1/27/22)

Free Throws Attempted 22-237, at DePaul (11/20/22) Career.....7, at DePaul (11/20/22)

Double-Doubles 22-23

Career..... **Double-Digit Game**

2022-23 game-by-game

				Total		3-Pointers		Free throws		Rebounds										
Opponent	Date	GS	MIN	FG-FGA	PCT	3FG-3FGA	PCT	FT-FTA	PCT	OFF	DEF	тот	AVG	PF	Α	то	BLK	STL	PTS	AVG
UMES	11/07/2022	*	22:19	6-7	.857	1-2	.500	1-1	1.000	0	5	5	5.0	2	3	2	1	5	14	14.0
Stetson	11/10/2022	*	21:20	5-12	.417	2-3	.667	2-5	.400	3	0	3	4.0	2	1	1	0	1	14	14.0
Boston U.	11/13/2022	*	22:01	3-8	.375	0-0	.000	0-0	.000	2	2	4	4.0	1	2	1	0	2	6	11.3
Fla. Atlantic	11/16/2022	*	21:24	3-10	.300	0-1	.000	0-0	.000	1	3	4	4.0	1	4	1	1	3	6	10.0
at DePaul	11/20/2022	*	27:18	5-12	.417	0-2	.000	4-7	.571	0	3	3	3.8	3	3	3	0	4	14	10.8
Totals		5	114:22	22-49	.449	3-8	.375	7-13	.538	6	13	19	3.8	9	13	8	2	15	54	10.8


Player Averages

Games Played	Minutes/ game	Points/ game	FG Pct	3FG Pct	FT Pct	Rebounds/ game	Assists/ game	Turnovers/ game	Assist/Turnover ratio	Steals/ game	Blocks/ game
5	22.9	10.8	44.9	37.5	53.8	3.8	2.6	1.6	1.6	3.0	0.4

CAREER STATS WILLIAMS, Ja'leah

				Field Government - Point FG-F3AV-4-69-3FG-3FGA 3FG%			F-Thr	Rebounds									Scoring			
SEASON	TEAM	GP-GS	MIN/AVG	FG-F-A	carage 9/6	3FG-3FGA	3FG%	FT-FTA	FT%	OFF	DEF	TOT	AVG	PF-FO	Α	то	BLK	STL	PTS	AVG
2021-22	UM	34-28	915/26.9	97-233	.416	5-30	.167	49-70	.700	60	80	140	4.1	59-0	75	69	7	65	248	7.3
2022-23	UM	5-5	114/22.9	22-49	.449	3-8	.375	7-13	.538	6	13	19	3.8	9-0	13	8	2	15	54	10.8
TOTA	AL .	39-33	1029/26.4		.422	8-38	.211	56-83	.675	66	93	159	4.1	68-0	88	77	9	80	302	7.7
16	L	וטץע	LA • GA	ME 5										@CA	MEQ	\\/DD	1 1/11/	\MIHI	IDDIC/	VNES (





• Recorded the fifth double-digit game of her career against FAU (11/16)

- Set new career highs in field goals made (seven) and assists (five) vs. FAU
- Ranked third in steals (1.3), eighth in assists (0.7) and ninth in scoring (3.6) among ACC freshmen last season
- Named ACC Freshman of the Week last year after averaging 11.5 points and 5.5 rebounds in Miami's last two games, shooting 56.3 percent
- Helped the Webb School to a 32-2 record and the Division II-Class A State Title
- Ranked the No. 79 overall player in the class of 2021 by espnW HoopGurlz
- Named a BioSteel All Canadian Basketball Games nominee in 2020

d the 2020-21 Tennessee Gatorade Player of the Year

13

PLAYER HIGHS

Minutes 22-2323, at DePaul (11/20/22) Career.....29, vs. Robert Morris (12/12/21)

22-2314, vs. FAU (11/17/22) Career.....15, vs. Robert Morris (12/12/21)

Ke' 'S	
2	5, at DePaul (11/20/22)
	vs. Robert Morris (12/12/21)
NCAA	y

22	5, vs	. FAU (11/17/22)
Career	5, 2x, last vs	. FAU (11/17/22)

Steals				
22-23	3,	VS.	FAU	(11/17/22)
Career	8,	VS.	FAU	(11/18/21)

Field Goals Made			
22-23	7, vs	s. FAU	(11/17/22)
Carper	7 vs	: FAII	(11/17/22)

		, -	- (,
Field	Goals Att	empted		

22-23	8, v	s. FAU	(11/17/22)
Career	12, v	s. FAU	(11/18/21)

3-Point Field Goals Attempted 22-23 1, 2x, last vs. Stetson (11/10/22) Career........ 4, 2x, last vs. RMU (12/12/21)

Free Throws Made

22-232, at DePaul (11/20/22) Career......7, at Maryland (12/2/21)

rree Infows A	Allemplea
22-23 2, 2x	, last at DePaul (11/20/22)
Carpor	7 at Maryland (12/2/21)

Double-Doubles

ZZ-Z3	
Carpor	
Career	

Double-Digit Game	
22-23	1
Career	5

2022-23 game-by-game

				Total		3-Pointe	3-Pointers		Free throws		Rebounds									
Opponent	Date	GS	MIN	FG-FGA	PCT	3FG-3FGA	PCT	FT-FTA	PCT	OFF	DEF	тот	AVG	PF	Α	то	BLK	STL	PTS	AVG
UMES	11/07/2022		14:24	2-5	.400	0-1	.000	1-2	.500	0	2	2	2.0	3	1	1	0	1	5	5.0
Stetson	11/10/2022		13:45	1-3	.333	0-1	.000	0-0	.000	0	1	1	1.5	1	0	1	0	0	2	3.5
Boston U.	11/13/2022		16:17	2-6	.333	0-0	.000	0-0	.000	1	1	2	1.7	0	0	1	0	1	4	3.7
Fla. Atlantic	11/16/2022		20:27	7-8	.875	0-0	.000	0-1	.000	1	3	4	2.3	4	5	1	1	3	14	6.3
at DePaul	11/20/2022		22:33	2-4	.500	0-1	.000	2-2	1.000	5	0	5	2.8	3	1	4	0	1	6	6.2
Totals		0	87:26	14-26	.538	0-3	.000	3-5	.600	7	7	14	2.8	11	7	8	1	6	31	6.2

Player Averages

NC44

Games Played	Minutes/ game	Points/ game	FG Pct	3FG Pct	FT Pct	Rebounds/ game	Assists/ game	Turnovers/ game	Assist/Turnover ratio	Steals/ game	Blocks/ game
5	17.5	6.2	53.8	0.0	60.0	2.8	1.4	1.6	0.9	1.2	0.2

				Field G		3-Poi		F-Thr				unds	-						Scoi	
SEASO	N TEA	M GP-G	S MIN/AVG	FG-FGA	FG%	3FG-3FGA	3FG%	FT-FTA	FT%	OFF	DEF	TOT	AVG	PF-FO	Α	то	BLK	STL	PTS	AVG
2021-2	2 UM	30-0	341/11.4	35-1 ^{NCAA}	BY GENERAL SE	DIAJ 54 DRTS 3-24	.208	30-47	.638	26	26	52	1.7	56-1	21	27	2	38	105	3.5
2022-2	3 UM	5-0	87/17.5	14-26	.538	0-3	.000	3-5	.600	7	7	14	2.8	11-0	7	8	1	6	31	6.2
TO	TAL	35-0	428/12.2	49-126	.389	5-27	.185	33-52	.635	33	33	66	1.9	67-1	28	35	3	44	136	3.9





- Three-time All-Mountain West Team member, 2021 Mountain West Player of the Year and 2020 Freshman of the Year
- Two-time All-Mountain West Tournament Team honoree
- Set NCAA record for free-throw percentage in a season at 97.3 percent, making 109-of-112 free throws
- Third player in Mountain West history to lead the league in scoring and rebounding
- Recorded three triple-doubles in 2021-22, becoming the 20th player in NCAA history to tally three-plus in a season
- Has scored 20-plus points in 42 games and has tallied 22 double-doubles in her career

d Arizona 5A Player of the Year as a senior in high school

NC22 Tom, played basketball at Nova Southeastern

PLAYER HIGHS

Minutes					
22-23	32.	at De	Paul (11/20/	22)
Career45					

Points 22-2318, vs. Stetson (11/10/22) Career.....31, at New Mexico (2/10/20)*

Field Goals Made 22-236, vs. Stetson (11/10/22) Career... 12, 2x, last at Utah State (3/2/22)*

Field Goals Attempted 22-2312, at DePaul (11/20/22) Career... 23, 2x, last at Utah State (3/2/22)*

Career... 23, 2x, last at Utah State (3/2/22)*
3-Point Field Goals Made

22-23 3, 3x, last at DePaul (11/20/22) Career.. 7, vs. Northern Arizona (11/24/19)*

3-Point Field Goals Attempted 22-237, at DePaul (11/20/22) Career......14, at New Mexico (2/1/20)*

Free Throws Made 22-233, 2x, last vs. Boston U (11/13/22) Career..... 11, 2x, last vs. CSUN (11/23/21)*

Free Throws Attempted 22-233, 2x, last vs. Boston U (11/13/22) Career......12, vs. Nevada (1/14/21)

r and a	ubles
	22
Do	igit Game
22-23	2
Career	79

2022-23 game-by-game


					al	3-Pointe	ers	Free t	hrows		Rebo	und	s							
Opponent	Date	GS	MIN	FG-FGA	PCT	3FG-3FGA	PCT	FT-FTA	PCT	OFF	DEF	тот	AVG	PF	Α	то	BLK	STL	PTS	AVG
UMES	11/07/2022	*	17:57	3-6	.500	3-6	.500	0-0	.000	4	0	4	4.0	1	1	2	0	1	9	9.0
Stetson	11/10/2022	*	25:54	6-9	.667	3-4	.750	3-3	1.000	1	3	4	4.0	1	2	0	0	1	18	13.5
Boston U.	11/13/2022	*	23:20	2-5	.400	2-5	.400	3-3	1.000	1	4	5	4.3	2	5	0	0	2	9	12.0
Fla. Atlantic	11/16/2022	*	24:23	3-9	.333	1-6	.167	0-0	.000	1	5	6	4.8	2	4	2	0	1	7	10.8
at DePaul	11/20/2022	*	32:00	4-12	.333	3-7	.429	0-0	.000	1	3	4	4.6	2	2	3	0	0	11	10.8
Totals		5	123:34	18-41	.439	12-28	.429	6-6	1.000	8	15	23	4.6	8	14	7	0	5	54	10.8

Player Averages

Games Played	Minutes/ game	Points/ game	FG Pct	3FG Pct	FT Pct	Rebounds/ game	Assists/ game	Turnovers/ game	Assist/Turnover ratio	Steals/ game	Blocks/ game
5	24.7	10.8	43.9	42.9	100.0	4.6	2.8	1.4	2.0	1.0	0.0

				Field Go	als	3-Poi	nt	F-Thro	ows	Rebounds					Scoring					
SEASON	TEAM	GP-GS	MIN/AVG	FG-FGA	FG%	3FG-3FGA	3FG%	FT-FTA	FT%	OFF	DEF	TOT	AVG	PF-FO	Α	то	BLK	STL	PTS	AVG
2019-20	Fresno	32-31	1100/34.4	189-491	.385	85-248	.343	49-72	.681	38	195	233	7.3	58-0	117	77	7	47	512	16.0
2020-21	Fresno	28-27	1027/36.7	204-479	.426	58-177	.328	88-104	.846	34	177	211	7.5	36-0	105	71	13	47	554	19.8
2021-22	Fresno	29-29	1105/38.1	204-45	IHH	STATS	.373	109-112	.973	40	234	274	9.4	47-2	166	84	4	43	573	19.8
2022-23	UM	5-5	124/24.7			^{sport} 12-28	.429	6-6	1.000	8	15	23	4.6	8-0	14	7	0	5	54	10.8
TOTAL FO	OR UM	5-5	124/24.7	18-41	.439	12-28	.429	6-6	1.000	8	15	23	4.6	8-0	14	7	0	5	54	10.8
TOTA	٩L	94-92	3356/35.7	615-1468	.419	211-603	.350	252-294	.857	120	621	741	7.9	149-2	402	239	24	142	1693	18.0





G • Hanna Cavinder Sr. • 5-6 • Gilbert, Ariz.

- · Ranked 10th in the Mountain West in scoring, sixth in steals and seventh in assists per game
- Recorded seven 20-point games in 2021-22
- Two-time All-Mountain West Team member (2020, 2021)
- Three-time Mountain West Player of the Week
- · Has recorded 20-plus points in a game 25 times in her career
- Named Arizona 5A Offensive Player of the year as a high school senior
- · Father, Tom, played basketball at Nova Southeastern





PLAYER HIGHS

Minutes	
22-23	26, vs. Stetson (11/10/22)
Career 45, 2x,	last at Utah State (3/2/22)*

Points 22-23 8, vs. UMES (11/7/22) Career.....32, vs. UNLV (2/27/21)*

Rebounds

22-233, vs. Stetson (11/10/22) Career.. 9, 2x, last at CSU Bakersfield (12/11/21)*

22-235, vs. Boston U (11/13/22) Career...9, 2x, last vs. UC Merced (12/28/19)*

22-232, vs. Boston U (11/13/22) Career......6, vs. UC Merced (12/28/19)*

22-23 Career......1, 9x, last vs. Nevada (2/14/22)*

Field Goals Made

Field Goals Attempted

3-Point Field Goals Made

22-231, 2x, last vs. Boston U (11/13/22) Career..4, 3x, last vs. Utah State (1/29/22)*

3-Point Field Goals Attempted

Free Throws Made

Free Throws Attempted

22-23 4, vs. UMES (11/7/22) Career... 11, 2x, last vs. San Jose State (1/15/22)*



CAREER STATS

				Field Go	oals	3-Poi	nt	F-Thro	ws		Rebo	unds							Scoring	
SEASON	TEAM	GP-GS	MIN/AVG	FG-FGA	FG%	3FG-3FGA	3FG%	FT-FTA	FT%	OFF	DEF	TOT	AVG	PF-FO	Α	TO	BLK	STL	PTS	AVG
2019-20	Fresno	32-31	1123/35.1	182-418	.435	22-103	.214	116-141	.823	21	58	79	2.5	41-1	118	79	3	56	502	15.7
2020-21	Fresno	28-27	985/35.2	191-412	.464	26-87	.299	69-99	.697	22	79	101	3.6	52-0	109	75	4	50	477	17.0
2021-22	Fresno	29-29	1075/37.1	157-401	ı APE	stats	.362	66-82	.805	14	97	111	3.8	48-1	107	74	2	51	422	14.6
2022-23	UM	5-0	97/19.5	6-2	BY Ç ⊡ √8/65	PORTS 2-13	.154	3-4	.750	0	8	8	1.6	4-0	12	7	0	3	17	3.4
TOTAL F	OR UM	5-0	97/19.5	6-21	.286	2-13	.154	3-4	.750	0	8	8	1.6	4-0	12	7	0	3	17	3.4
тот	AL	94-87	3280/34.9	536-1252	.428	92-319	.288	254-326	.779	57	242	299	3.2	145-2	346	235	9	160	1418	15.1

2022-23 game-by-game

				Tota	al	3-Point	ers	Free th	rows	R	ebo	unds	5							
Opponent	Date	GS	MIN	FG-FGA	PCT	3FG-3FGA	PCT	FT-FTA	PCT	OFF [DEF	тот	AVG	PF	Α	то	BLK	STL	PTS	AVG
UMES	11/07/2022		23:21	2-6	.333	1-5	.200	3-4	.750	0	2	2	2.0	0	2	1	0	1	8	8.0
Stetson	11/10/2022		25:34	0-4	.000	0-4	.000	0-0	.000	0	3	3	2.5	2	4	2	0	0	0	4.0
Boston U.	11/13/2022		21:37	2-5	.400	1-2	.500	0-0	.000	0	1	1	2.0	1	5	2	0	2	5	4.3
Fla. Atlantic	11/16/2022		22:32	2-5	.400	0-2	.000	0-0	.000	0	2	2	2.0	1	0	1	0	0	4	4.3
at DePaul	11/20/2022		04:24	0-1	.000	0-0	.000	0-0	.000	0	0	0	1.6	0	1	1	0	0	0	3.4
Totals		0	97:28	6-21	.286	2-13	.154	3-4	.750	0	8	8	1.6	4	12	7	0	3	17	3.4

Player Averages

Games Played	Minutes/ game	Points/ game	FG Pct	3FG Pct	FT Pct	Rebounds/ game	Assists/ game	Turnovers/ game	Assist/Turnover ratio	Steals/ game	Blocks/ game
5	19.5	3.4	28.6	15.4	75.0	1.6	2.4	1.4	1.7	0.6	0.0





F • Lola Pendande Sr. • 6-4 • Almeria, Spain

- Set a new season-high in scoring with 16 points at Clemson in 2022
- Tallied her first double-double as a Cane with 11 points and a career-high 15 rebounds against Robert Morris last season
- · Led the Canes in rebounding with 4.9 boards per game last year
- · Transferred to Miami from Utah after her sophomore year
- Earned PAC-12 All-Freshman honorable mention status in 2019-20 season
- Named the John R. Wooden Southern California High School Player of the Year in 2018
- In High school, was named MaxPreps California All-State honorable mention as a senior after being MaxPreps Player of the Game 14 times at Ribet Academy.

internationally for the Spain National Team; was named the Star of the Generation for the 2000s Spanish National Team organization.

PLAYER HIGHS

Minutes 22-23
Points 22-2314, vs. Stetson (11/10/22) Career21, vs Providence (12/16/19)
Rebounds 22-237, vs. Stetson (11/10/22) Career 15, vs. Robert Morris (12/12/21)

ASSISIS	
22-23	2, vs. Stetson (11/10/22)
C	3*, vs. Stanford (2/14/20)

NC44	
Rlocks	5x, last vs. Louisville (3/4/22)

DIOCKS		
22-23	1, 2x, last vs. FAU ((11/17/22)
	last at Boston Coll.	

Field Goals	Made
22-23	7, vs. Stetson (11/10/22)
Career	9, vs. Colorado (12/29/19)

Field Goals	s Attempted
22-23	9, vs. Stetson (11/10/22)
Career	. 15, vs. Providence (12/16/19)

3-Point Field Goals Made 22-23
Career
3-Point Field Goals Attempted

Career...... 2, vs. Washington St (11/25/21)

riee illiows wa	ue
22-23	4, vs. FAU (11/17/22)
Career9, vs	s. Oregon State (2/1/20)

Free Throws	
22-23	5, vs. FAU (11/17/22)
Career	5, vs. FAU (11/17/22)

Double	e-D	ouble	s	
22-23				
			Robert Morri	

Career 4, last vs. Robert Morris (12/12/21)
Double-Digit Game	

Double Bigit Cuille	
22-23 1	
Career	

2022-23 game-by-game

			Tota	al	3-Pointe	3-Pointers		Free throws		Rebounds										
Opponent	Date	GS	MIN	FG-FGA	PCT	3FG-3FGA	PCT	FT-FTA	PCT	OFF	DEF	тот	AVG	PF	Α	то	BLK	STL	PTS	AVG
UMES	11/07/2022	*	22:14	2-7	.286	0-0	.000	1-2	.500	4	2	6	6.0	4	1	1	0	2	5	5.0
Stetson	11/10/2022	*	20:52	7-9	.778	0-0	.000	0-1	.000	4	3	7	6.5	0	2	2	1	1	14	9.5
Boston U.	11/13/2022	*	10:16	2-4	.500	0-0	.000	2-2	1.000	0	2	2	5.0	2	0	3	0	0	6	8.3
Fla. Atlantic	11/16/2022	*	14:33	1-2	.500	0-0	.000	4-5	.800	2	4	6	5.3	0	0	1	1	0	6	7.8
at DePaul	11/20/2022	*	18:48	2-4	.500	0-0	.000	3-4	.750	2	0	2	4.6	3	1	3	0	0	7	7.6
Totals		5	86:43	14-26	.538	0-0	.000	10-14	.714	12	11	23	4.6	9	4	10	2	3	38	7.6

Player Averages

Games Played	Minutes/ game	Points/ game	FG Pct	3FG Pct	FT Pct	Rebounds/ game	Assists/ game	Turnovers/ game	Assist/Turnover ratio	Steals/ game	Blocks/ game
5	17.3	7.6	53.8	0.0	71.4	4.6	0.8	2.0	0.4	0.6	0.4

			Field G	oals	3-Poi	nt F-Throws			Rebounds									Scoring		
SEASO	N TEAM	GP-GS	MIN/AVG	FG-FGA	FG%	3FG-3FGA	3FG%	FT-FTA	FT%	OFF	DEF	TOT	AVG	PF-FO	Α	TO	BLK	STL	PTS	AVG
2019-2) Utah	31-29	722/23.3	136-236	.576	0-0	.000	62-85	.729	63	119	182	5.9	108-3	38	68	34	25	334	10.8
2020-2	L Utah	21-9	315/15.0	35-91	.385	0-2	.000	28-47	.596	33	54	87	4.1	56-3	9	36	12	10	98	4.7
2021-2	2 UM	34-34	661/19.5	99-197 14-20 BY	1572	TAPE	.000	40-58	.690	59	106	165	4.9	95-3	20	61	28	24	238	7.0
2022-23	3 UM	5-5	87/17.3	14-20 BY	GENTUS 1800	rts ()-()	.000	10-14	.714	12	11	23	4.6	9-0	4	10	2	3	38	7.6
TOTAL	FOR UM	39-39	748/19.2	113-213	.531	0-3	.000	50-72	.694	71	117	188	4.8	104-3	24	71	30	27	276	7.1
то	TAL	91-77	1785/19.6	284-540	.526	0-5	.000	140-204	.686	167	290	457	5.0	268-9	71	175	76	62	708	7.8





F • Chiso Okafor So. • 6-1 • Mataró, Spain

- · Will miss the 2022-23 season due to offseason surgery
- Recorded her first points as a Cane in the 2021-22 season opener against Jackson State
- Competed at the 2019 FIBA U16 Women's European Championship in Skopje, Macedonia; averaged 11.6 points and 7.3 rebounds over seven
- In a victory over France, tallied 23 points and 10 rebounds for second double-double of the tournament



2022-23 game-by-game

PLAYER HIGHS

Minutes

Career.......... 2, vs. Jackson State (11/9/21)

Rebounds

Blocks

Field Goals Made

Field Goals Attempted

Career..... 2, 2x, last vs. Indiana (11/27/21)

3-Point Field Goals Made

22-23 Career.....

3-Point Field Goals Attempted

22-23 Career.....

Free Throws Made

Free Throws Attempted

Career......4, vs. Indiana (11/27/21)

Double-Doubles

22-23 Career.....

Double-Digit Game



CAPFFR STATS

					Field G	ioals	3-Poi	3-Point		F-Throws		Rebo	unds		Scoring			
	SEASON	TEAM	GP-GS	MIN/AVG	FG-FGA	FG%	3FG-3FGA	3FG%	FT-FTA	FT%	OFF	DEF	TOT AVG	PF-FO	A T	O BLI	(STL	PTS AVG
	2021-22	UM	7-0	26/3.7	1-4	.250	0-0	.000	1-4	.250	2	4	6 0.9	4-0	1	6 1	. 1	3 0.4
	TOTA	AL .	7-0	26/3.7	1-4	.250	0-0	.000	1-4	.250	2	4	6 0.9	4-0	1 (6 1	. 1	3 0.4





DI AVED IIICUR

 Recorded her first career double-double with 15 points and 10 rebounds against FAU (11/16)

- No. 26 recruit (ASGR Basketball) and No. 30 recruit (espnW HoopGurlz)
- Gwinnett Daily Post All Region 8-AAAAAA Player of the Year
- Dacula's all-time leading scorer and rebounder
- Named to Naismith High School Trophy Underclassmen Girls Watch List
- Invited to 2022 U.S. U18 National Team Trials
- Two-time Gwinnett Daily Post Super Six honoree
- Second-best player from Georgia in 2022 class



32

PLAYER HIGHS

	19, 2x, last vs. FAU (11/17/22) 19, 2x, last vs. FAU (11/17/22)
Points	
22-23	19, at DePaul (11/20/22)
	19, at DePaul (11/20/22)

Rebounds			
22-23	10, vs.	. FAU	(11/17/22)
Caroor			111117177

Assists		
22-23	1, vs. UMES	(11/7/22)
Career	1, vs. UMES	(11/7/22)

Steals					
22-23	2,	2x,	last vs.	FAU	(11/17/22)
Career	2	2v	last vs	FΔII	(11/17/22)

Blocks 22-23	1, vs.	FAU	(11/1	7/22
Career		FAU	(11/1	7/22
Field Goals Made)			

22-23	7, at DePaul (11/20/22)
Career	7, at DePaul (11/20/22)

Field Goals A	Attempted
22-23	11, vs. FAU (11/17/22)
Career	11, vs. FAU (11/17/22)

3-Point Field Goals Made
22-23
Caroor

3-Point	Field	Goals	Attern	ıpted
22-23	.1, 2x,	last vs.	Boston	Ů (11/13/22)
Caroar	1 24	loot vo	Dooton	11/11/12/22


Free Throws	Made
22-23	5, at DePaul (11/20/22)

	at Doi dai (i i/Lo/LL)
Career5	at DePaul (11/20/22)
	,

Free Inre	ws Attempte	ea
22-23	. 5, 3x, last at D	ePaul (11/20/22)
Coroor	E 2v loot at D	Daul (11/20/22)

Carcer	ox, last at Dei	aui (11/20/22)
Double-Doub	bles	
~~ ~~		

Double-Doubles	
22-23	1
Career1, vs.	FAU (11/17/22)



2022-23 game-by-game

				Tot	al	3-Point	ers	Free tl	hrows	ı	Rebo	unds	5							
Opponent	Date	GS	MIN	FG-FGA	PCT	3FG-3FGA	PCT	FT-FTA	PCT	OFF	DEF	тот	AVG	PF	Α	то	BLK	STL	PTS	AVG
UMES	11/07/2022		18:21	2-7	.286	0-1	.000	2-3	.667	3	1	4	4.0	3	1	3	0	2	6	6.0
Stetson	11/10/2022		19:08	2-4	.500	0-0	.000	3-5	.600	1	7	8	6.0	2	0	2	0	1	7	6.5
Boston U.	11/13/2022		14:09	4-8	.500	0-1	.000	2-2	1.000	3	5	8	6.7	4	0	3	0	0	10	7.7
Fla. Atlantic	11/16/2022		19:16	6-11	.545	0-0	.000	3-5	.600	6	4	10	7.5	0	0	1	1	2	15	9.5
at DePaul	11/20/2022		17:33	7-7	1.000	0-0	.000	5-5	1.000	0	1	1	6.2	3	0	0	0	0	19	11.4
Totals		0	88:27	21-37	.568	0-2	.000	15-20	.750	13	18	31	6.2	12	1	9	1	5	57	11.4

Player Averages

Games Played	Minutes/ game	Points/ game	FG Pct	3FG Pct	FT Pct	Rebounds/ game	Assists/ game	Turnovers/ game	Assist/Turnover ratio	Steals/ game	Blocks/ game
5	17.7	11.4	56.8	0.0	75.0	6.2	0.2	1.8	0.1	1.0	0.2

Field Goals			3-Point F-Throws			Rebounds									Scoring				
SEASON TEAM	GP-GS	MIN/AVG	FG-FGA	FG%	3FG-3FGA	3FG%	FT-FTA	FT%	OFF	DEF T	OT A	VG	PF-FO	Α	то	BLK	STL	PTS	AVG
2022-23 UM	5-0	88/17.7	21-37	.568	0-2	.000	15-20	.750	13	18	31	6.2	12-0	1	9	1	5	57	11.4
TOTAL	5-0	88/17.7	21-37	.568	0-2	.000	15-20	.750	13	18	31 (5.2	12-0	1	9	1	5	57	11.4





F • Latasha Lattimore
So. • 6-4 • Toronto, Ontario, Canada

- Posted a breakout game against BU, totaling 25 points and 10 rebounds for her second career double-double
- Played in all 32 games as a freshman at Texas
- Totaled three double-digit games in 2021-22
- Helped Texas to the 2022 Big 12 Championship title and NCAAT Elite Eight
- No. 38 prospect coming out of high school in the class of 2021
- Top-ranked Canadian player per ESPN
- Played on the Canadian U23 Women's National Team at GLOBL JAM in 2022





PLAYER HIGHS

Minutes	
22-23	.22, vs. Boston U (11/13/22)
Career	30, at Texas Tech (2/9/22)*

Points 22-2325, vs. Boston U (11/13/22)

Career	25, vs	. Boston	U (11/13/22)
Rebounds			

2	10, vs. Boston U (11/13/22 x, last vs. Boston U (11/13/22
NCA	

2,_	
Career	3, vs. New Orleans (11/9/21)*

Steals	
22-23	
Career 4, vs. UTRGV (1/9/2	

BIOCKS	
22-23	. 1, 3x, last vs. FAU (11/17/22)
Career	3 at Teyas Tech (2/9/22)*

Field Goals	Made
22-23	10, vs. Boston U (11/13/22)
Career	10, vs. Boston U (11/13/22)

Field Goals Atte	empted
22-23 14	, vs. Boston U (11/13/22)

Career14, vs. Boston U (11/13/22)

22-23	VS.	Boston	U	(11/13/22)
Career1,	VS.	Boston	U	(11/13/22)

Error Throws Mado

ZZ-ZJ 1 ,	, VS. UIVIES (11/1/22	۲)
Career6,	, vs. Idaho (12/11/21	I)

Double-Doubles	
22-23	1
Career 2, last vs. Boston U	(11/13/22)

Double-Digit Game	
22-23	2
22-20	 2

2022-23 game-by-game

				Tot	al	3-Point	Free th		Rebo	und	5									
Opponent	Date	GS	MIN	FG-FGA	PCT	3FG-3FGA	PCT	FT-FTA	PCT	OFF	DEF	тот	AVG	PF	A	то	BLK	STL	PTS	AVG
UMES	11/07/2022		10:11	3-5	.600	0-0	.000	5-7	.714	4	1	5	5.0	1	1	1	1	0	11	11.0
Stetson	11/10/2022		15:16	0-1	.000	0-1	.000	2-2	1.000	0	2	2	3.5	2	1	4	0	0	2	6.5
Boston U.	11/13/2022		21:55	10-14	.714	1-1	1.000	4-5	.800	4	6	10	5.7	1	0	1	1	0	25	12.7
Fla. Atlantic	11/16/2022		22:15	3-6	.500	0-1	.000	1-2	.500	0	1	1	4.5	1	1	1	1	1	7	11.3
at DePaul	11/20/2022		07:34	1-1	1.000	0-0	.000	0-0	.000	0	0	0	3.6	0	0	0	0	0	2	9.4
Totals		0	77:11	17-27	.630	1-3	.333	12-16	.750	8	10	18	3.6	5	3	7	3	1	47	9.4

Player Averages

Games Played	Minutes/ game	Points/ game	FG Pct	3FG Pct	FT Pct	Rebounds/ game	Assists/ game	Turnovers/ game	Assist/Turnover ratio	Steals/ game	Blocks/ game
5	15.4	9.4	63.0	33.3	75.0	3.6	0.6	1.4	0.4	0.2	0.6

	Field Goals						3-Point				Rebo	ounds	3						Sco	ring
SEASON	TEAM	GP-GS	MIN/AVG	FG-FGA	FG%	3FG-3FGA	3FG%	FT-FTA	FT%	OFF	DEF	TOT	AVG	PF-FO	Α	то	BLK	STL	PTS	AVG
2021-22	UT	32-1	330/10.3	44-87	.506		.000	15-39	.385	38	51	89	2.8	32-0	8	30	20	10	103	3.2
2022-23	UM	5-0	77/15.4	17 NCM B	y GENTUS SPO	TAT _S	.333	12-16	.750	8	10	18	3.6	5-0	3	7	3	1	47	9.4
TOTAL FO	OR UM	5-0	77/15.4	17-27	.630	1-3	.333	12-16	.750	8	10	18	3.6	5-0	3	7	3	1	47	9.4
TOTA	AL	37-1	407/11.0	61-114	.535	1-8	.125	27-55	.491	46	61	107	2.9	37-0	11	37	23	11	150	4.1





- 2022 McDonald's All-American
- No. 25 recruit in the country, according to espnW HoopGurlz
- Fifth-best post player in the 2022 class
- · All-Ohio first-team honoree as a senior
- Helped Mason to a state runner-up finish in 2022 Division I championship
- Invited to 2022 U.S. U18 National Team Trials
- Earned MVP honors at Nike Nationals in 2021 after registering two 20-point outings



PLAYER HIGHS

Minutes Career..... **Points** 22-23 Career..... Rebounds 22-23 **Assists** Career..... Steals 22-23 Career..... **Blocks** 22-23 Career..... Field Goals Made 22-23 Career..... Field Goals Attempted 22-23 Career..... 3-Point Field Goals Made 22-23 3-Point Field Goals Attempted 22-23 Career..... Free Throws Made 22-23 Career..... Free Throws Attempted 22-23 Career..... **Double-Doubles** 22-23 Career..... **Double-Digit Game** 22-23 Career.....

2022-23 game-by-game

NC44 2022-23 OVERALL STATS

Game Records

ounic necesius				
Record	Overall	Home	Away	Neutral
ALL GAMES	4-1	4-0	0-1	0-0
CONFERENCE	0-0	0-0	0-0	0-0
NON-CONFERENCE	4-1	4-0	0-1	0-0

Score by Periods

Team	1st	2nd	3rd	4th	ОТ	TOT
Miami (FL)	105	91	121	85	0	402
Opponents	73	64	70	86	0	293

Team Box Score

Na	Player				Tota	ı	3-Poir	nt	F-Thr	row		Reb	ounds	5								
NO.	riayei	GP-GS	MIN	AVG	FG-FGA	FG%	3FG-3FGA	3FG%	FT-FTA	FT%	OFF	DEF	TOT	AVG	PF	DQ	Α	то	BLK	STL	PTS	AVG
3	HARDEN, Destiny	5-5	111:33	22.3	19-43	.442	7-17	.412	15-21	.714	10	18	28	5.6	10	0	10	3	2	10	60	12.0
32	SPEARMAN, Lazaria	5-0	88:27	17.7	21-37	.568	0-2	.000	15-20	.750	13	18	31	6.2	12	0	1	9	1	5	57	11.4
12	WILLIAMS, Ja'Leah	5-5	114:22	22.9	22-49	.449	3-8	.375	7-13	.538	6	13	19	3.8	9	0	13	8	2	15	54	10.8
14	CAVINDER, Haley	5-5	123:34	24.7	18-41	.439	12-28	.429	6-6	1.000	8	15	23	4.6	8	0	14	7	0	5	54	10.8
35	LATTIMORE, Latasha	5-0	77:11	15.4	17-27	.630	1-3	.333	12-16	.750	8	10	18	3.6	5	0	3	7	3	1	47	9.4
21	PENDANDE, Lola	5-5	86:43	17.3	14-26	.538	0-0	.000	10-14	.714	12	11	23	4.6	9	0	4	10	2	3	38	7.6
13	DWYER, Lashae	5-0	87:26	17.5	14-26	.538	0-3	.000	3-5	.600	7	7	14	2.8	11	0	7	8	1	6	31	6.2
4	ROBERTS, Jasmyne	5-0	78:29	15.7	8-25	.320	3-11	.273	8-10	.800	6	15	21	4.2	9	0	4	5	2	1	27	5.4
5	ERJAVEC, Karla	5-5	115:15	23.0	6-28	.214	3-16	.188	2-2	1.000	0	10	10	2.0	3	0	14	14	1	8	17	3.4
15	CAVINDER, Hanna	5-0	97:28	19.5	6-21	.286	2-13	.154	3-4	.750	0	8	8	1.6	4	0	12	7	0	3	17	3.4
0	SALGUES, Kenza	3-0	19:32	6.5	0-10	.000	0-8	.000	0-0	.000	2	1	3	1.0	1	0	2	1	0	0	0	0.0
Tea	am										12	9	21					5				
Tot	tal	5	1000		145-333	.435	31-109	.284	81-111	.730	84	135	219	43.8	81	0	84	84	14	57	402	80.4
Op	ponents	5	1000		107-277	.386	29-95	.305	50-74	.676	43	117	160	32.0	100	4	65	110	10	29	293	58.6

Team Statistics

	UM	OPP
Scoring	402	293
Points per game	80.4	58.6
Scoring margin	+21.8	-
Field goals-att	145-333	107-277
Field goal pct	.435	.386
3 point fg-att	31-109	29-95
3-point FG pct	.284	.305
3-pt FG made per game	6.2	5.8
Free throws-att	81-111	50-74
Free throw pct	.730	.676
F-Throws made per game	16.2	10.0
Rebounds	219	160
Rebounds per game	43.8	32.0
Rebounding margin	+11.8	-
Assists	84	65
Assists per game	16.8	13.0
Turnovers	84	110
Turnovers per game	16.8	22.0
Turnover margin	+5.2	-
Assist/turnover ratio	1.0	0.6
Steals	57	29
Steals per game	11.4	5.8
Blocks	14	10
Blocks per game	2.8	2.0
Winning streak	0	-
Home win streak	4	-
Attendance	7909	1237
Home games-Avg/Game	4-1977	1-1237
Neutral site-Avg/Game	-	0-0

Team Results

	Date	Opponent		Score	Att.
	11/07/2022	UMES	W	83-51	1548
ı	11/10/2022	Stetson	W	80-56	3068
Ì	11/13/2022	Boston U.	W	81-46	1708
	11/16/2022	Fla. Atlantic	W	75-42	1585
	11/20/2022	at DePaul	L	83-98	1237





				Tota	l	3-Pointe	ers	Free th	rows		Rebo	ounds	5							
Opponent	Date	Score		FG-FGA	PCT	3FG-3FGA	PCT	FT-FTA	PCT	OFF	DEF	TOT	AVG	PF	Α	то	BLK	STL	PTS	AVG
UMES	11/07/2022	83-51	W	29-75	.387	6-30	.200	19-27	.704	26	26	52	52.0	16	16	20	5	15	83	83.0
Stetson	11/10/2022	80-56	W	26-56	.464	6-19	.316	22-31	.710	12	32	44	48.0	14	14	16	3	8	80	81.5
Boston U.	11/13/2022	81-46	W	31-70	.443	8-21	.381	11-12	.917	15	29	44	46.7	16	23	15	1	12	81	81.3
Fla. Atlantic	11/16/2022	75-42	W	31-73	.425	4-20	.200	9-15	.600	18	32	50	47.5	15	19	12	5	11	75	79.8
at DePaul	11/20/2022	83-98	L	28-59	.475	7-19	.368	20-26	.769	13	16	29	43.8	20	12	21	0	11	83	80.4
Total		402		145-333	.435	31-109	.284	81-111	.730	84	135	219	43.8	81	84	84	14	57	402	80.4
Opponents		293		107-277	.386	29-95	.305	50-74	.676	43	117	160	32.0	100	65	110	10	29	293	58.6

Miami (FL) Averages

Games Played	Points/ game	FG Pct	3FG Pct	FT Pct	Rebounds/ game	Assists/ game	Turnovers/ game	Assist/Turnover ratio	Steals/ game	Blocks/ game
5	80.4	43.5	28.4	73.0	43.8	16.8	16.8	1.0	11.4	2.8





			Tota	I	3-Pointe	ers	Free th	rows	Rebounds										
Opponent	Date	Score	FG-FGA	PCT	3FG-3FGA	PCT	FT-FTA	PCT	OFF	DEF	TOT	AVG	PF	Α	то	BLK	STL	PTS	AVG
UMES	11/07/2022	83-51 V	18-51	.353	4-17	.235	11-16	.688	8	26	34	34.0	24	10	29	0	9	51	51.0
Stetson	11/10/2022	80-56 V	19-55	.345	8-25	.320	10-12	.833	5	21	26	30.0	23	17	17	0	4	56	53.5
Boston U.	11/13/2022	81-46 V	17-56	.304	4-14	.286	8-10	.800	10	21	31	30.3	15	12	23	5	3	46	51.0
Fla. Atlantic	11/16/2022	75-42 V	18-55	.327	2-16	.125	4-11	.364	8	28	36	31.8	18	8	21	3	4	42	48.8
at DePaul	11/20/2022	83-98 L	35-60	.583	11-23	.478	17-25	.680	12	21	33	32.0	20	18	20	2	9	98	58.6
Total		293	107-277	.386	29-95	.305	50-74	.676	43	117	160	32.0	100	65	110	10	29	293	58.6
Miami (FL)		402	145-333	.435	31-109	.284	81-111	.730	84	135	219	43.8	81	84	84	14	57	402	80.4

Opponents Averages

Games Played	Points/ game	FG Pct	3FG Pct	FT Pct	Rebounds/ game	Assists/ game	Turnovers/ game	Assist/Turnover ratio	Steals/ game	Blocks/ game
5	58.6	38.6	30.5	67.6	32.0	13.0	22.0	0.6	5.8	2.0





INDIVIDUAL GAME HIGHS -



Miami (FL) - Individual Game Highs			
POINTS	25		Latasha Lattimore vs Boston U. (11/13/2022)
	19		Lazaria Spearman at DePaul (11/20/2022)
	18		Destiny Harden at DePaul (11/20/2022)
	18		Haley Cavinder vs Stetson (11/10/2022)
	15		Lazaria Spearman vs Fla. Atlantic (11/16/2022)
FIELD GOALS MADE	10		Latasha Lattimore vs Boston U. (11/13/2022)
	7		Lazaria Spearman at DePaul (11/20/2022)
	7		Lashae Dwyer vs Fla. Atlantic (11/16/2022)
	7		Lola Pendande vs Stetson (11/10/2022)
FIELD GOAL ATTEMPTS	14		Latasha Lattimore vs Boston U. (11/13/2022)
	13		Destiny Harden at DePaul (11/20/2022)
FIELD GOAL PERCENTAGE (min 5 made)	1.000	(7-7)	Lazaria Spearman at DePaul (11/20/2022)
	.875	(7-8)	Lashae Dwyer vs Fla. Atlantic (11/16/2022)
3 PT FG MADE	4		Destiny Harden vs Boston U. (11/13/2022)
	3		Destiny Harden at DePaul (11/20/2022)
	3		Haley Cavinder at DePaul (11/20/2022)
	3		Karla Erjavec vs Fla. Atlantic (11/16/2022)
	3		Haley Cavinder vs Stetson (11/10/2022)
DE CONTRACTO	3		Haley Cavinder vs UMES (11/07/2022)
B PT FG ATTEMPTS	7		Haley Cavinder at DePaul (11/20/2022)
	6		Destiny Harden at DePaul (11/20/2022)
	6		Haley Cavinder vs Fla. Atlantic (11/16/2022)
	6		Destiny Harden vs Boston U. (11/13/2022)
DT FC DEDCENTAGE (win 2 made)	6	(3-4)	Haley Cavinder vs UMES (11/07/2022)
3 PT FG PERCENTAGE (min 2 made)	.750 .750	(3-4)	Karla Erjavec vs Fla. Atlantic (11/16/2022)
FREE THROWS MADE		(3-4)	Haley Cavinder vs Stetson (11/10/2022)
FREE THROWS MADE	8 5		Destiny Harden vs Stetson (11/10/2022)
	5		Lazaria Spearman at DePaul (11/20/2022)
REE THROW ATTEMPTS	11		Latasha Lattimore vs UMES (11/07/2022)
FREE THROW ATTEMPTS	7		Destiny Harden vs Stetson (11/10/2022) la'Leah Williams at DePaul (11/20/2022)
	7		
FREE THROW PERCENTAGE (min 3 made)	1.000	(5-5)	Latasha Lattimore vs UMES (11/07/2022) Lazaria Spearman at DePaul (11/20/2022)
FREE THROW PERCENTAGE (min 3 made)	1.000	(3-3)	Haley Cavinder vs Boston U. (11/13/2022)
	1.000	(3-3)	Haley Cavinder vs Boston U. (11/13/2022) Haley Cavinder vs Stetson (11/10/2022)
REBOUNDS	1.000	(3-3)	Lazaria Spearman vs Fla. Atlantic (11/16/2022)
REBOUNDS	10		Latasha Lattimore vs Boston U. (11/13/2022)
	10		Destiny Harden vs UMES (11/07/2022)
•	5		Lashae Dwyer vs Fla. Atlantic (11/16/2022)
	5		Hanna Cavinder vs Boston U. (11/13/2022)
NC44	5		Haley Cavinder vs Boston U. (11/13/2022)
STILL	5		Ja'Leah Williams vs UMES (11/07/2022)
J. LALU	4		Ja'Leah Williams at DePaul (11/20/2022)
	4		Destiny Harden vs Boston U. (11/13/2022)
BLOCKED SHOTS	2		Destiny Harden vs UMES (11/07/2022)
	1		Lola Pendande vs Fla. Atlantic (11/16/2022)
	1		Lazaria Spearman vs Fla. Atlantic (11/16/2022)
	1		Latasha Lattimore vs Fla. Atlantic (11/16/2022)
	1		Lashae Dwyer vs Fla. Atlantic (11/16/2022)
	1		Ja'Leah Williams vs Fla. Atlantic (11/16/2022)
	1		Latasha Lattimore vs Boston U. (11/13/2022)
	1		Lola Pendande vs Stetson (11/10/2022)
	1		Jasmyne Roberts vs Stetson (11/10/2022)
	1		Karla Erjavec vs Stetson (11/10/2022)
	1		Jasmyne Roberts vs UMES (11/07/2022)
	1		Latasha Lattimore vs UMES (11/07/2022)
	1		Ja'Leah Williams vs UMES (11/07/2022)
TURNOVERS	5		Karla Erjavec at DePaul (11/20/2022)
	4		Lashae Dwyer at DePaul (11/20/2022)
	4		Latasha Lattimore vs Stetson (11/10/2022)
	4		Jasmyne Roberts vs UMES (11/07/2022)
	4		Karla Erjavec vs UMES (11/07/2022)
FOULS	4		Destiny Harden at DePaul (11/20/2022)
	4		Jasmyne Roberts vs Fla. Atlantic (11/16/2022)
	4		Lashae Dwyer vs Fla. Atlantic (11/16/2022)
	4		Lazaria Spearman vs Boston U. (11/13/2022)
	4		Lola Pendande vs UMES (11/07/2022)

Opponent - Individual Game Highs			
POINTS	36		Darrione Rogers at DePaul (11/20/2022)
	35		Aneesah Morrow at DePaul (11/20/2022)
	15		Jaelyn Talley vs Stetson (11/10/2022)
	15		Khamya McNeal vs Stetson (11/10/2022)
	12		Anaya Peoples at DePaul (11/20/2022)
FIELD GOALS MADE	13		Aneesah Morrow at DePaul (11/20/2022)
	12		Darrione Rogers at DePaul (11/20/2022)
FIELD GOAL ATTEMPTS	28		Aneesah Morrow at DePaul (11/20/2022)
	14		Darrione Rogers at DePaul (11/20/2022)
	14		Sydney Johnson vs Boston U. (11/13/2022)
	14		Jaelyn Talley vs Stetson (11/10/2022)
FIELD GOAL PERCENTAGE (min 5 made)	.857	(12-14)	Darrione Rogers at DePaul (11/20/2022)
	.714	(5-7)	Anaya Peoples at DePaul (11/20/2022)
3 PT FG MADE	7		Darrione Rogers at DePaul (11/20/2022)
	3		Kelsi Mingo vs Boston U. (11/13/2022)
	3		Khamya McNeal vs Stetson (11/10/2022)
3 PT FG ATTEMPTS	8		Darrione Rogers at DePaul (11/20/2022)
	7		Aneesah Morrow at DePaul (11/20/2022)
3 PT FG PERCENTAGE (min 2 made)	.875	(7-8)	Darrione Rogers at DePaul (11/20/2022)
	.750	(3-4)	Kelsi Mingo vs Boston U. (11/13/2022)
	.750	(3-4)	Khamya McNeal vs Stetson (11/10/2022)
FREE THROWS MADE	7		Aneesah Morrow at DePaul (11/20/2022)
	6		Zamara Haynes vs UMES (11/07/2022)
FREE THROW ATTEMPTS	9		Aneesah Morrow at DePaul (11/20/2022)
	8		Zamara Haynes vs UMES (11/07/2022)
FREE THROW PERCENTAGE (min 3 made)	1.000	(5-5)	Jaelyn Talley vs Stetson (11/10/2022)
	.833	(5-6)	Darrione Rogers at DePaul (11/20/2022)
REBOUNDS	8		Aniya Hubbard vs Fla. Atlantic (11/16/2022)
	8		Skylar Treadwell vs Stetson (11/10/2022)
ASSISTS	7		Darrione Rogers at DePaul (11/20/2022)
	4		Caitlin Weimar vs Boston U. (11/13/2022)
	4		Mya Thomas vs UMES (11/07/2022)
STEALS	4		Aneesah Morrow at DePaul (11/20/2022)
	4		Anaya Peoples at DePaul (11/20/2022)
BLOCKED SHOTS	2		Aneesah Morrow at DePaul (11/20/2022)
	2		Aniya Hubbard vs Fla. Atlantic (11/16/2022)
	2		Lauren Davenport vs Boston U. (11/13/2022)
	2		Caitlin Weimar vs Boston U. (11/13/2022)
TURNOVERS	11		Zamara Haynes vs UMES (11/07/2022)
	8		Sydney Johnson vs Boston U. (11/13/2022)
FOULS	5		Dyllan Hanna vs Fla. Atlantic (11/16/2022)
	5		Maren Durant vs Boston U. (11/13/2022)
	5		Jordan Peete vs Stetson (11/10/2022)
	5		Khamya McNeal vs Stetson (11/10/2022)







TEAM GAME HIGHS/LOWS -

Miami (FL) - Game Highs	83		at DePaul (11/20/2022)
FOINTS	83		UMES (11/07/2022)
	81		Boston U. (11/13/2022)
	80		Stetson (11/10/2022)
	75		Fla. Atlantic (11/16/2022)
FIELD GOALS MADE	31		Fla. Atlantic (11/16/2022)
TEED GOALS TIADE	31		Boston U. (11/13/2022)
FIELD GOAL ATTEMPTS	75		UMES (11/07/2022)
	73		Fla. Atlantic (11/16/2022)
FIELD GOAL PERCENTAGE	.475	(28-59)	at DePaul (11/20/2022)
	.464		Stetson (11/10/2022)
PT FG MADE	8	, , , , , ,	Boston U. (11/13/2022)
	7		at DePaul (11/20/2022)
PT FG ATTEMPTS	30		UMES (11/07/2022)
	21		Boston U. (11/13/2022)
PT FG PERCENTAGE	.381	(8-21)	Boston U. (11/13/2022)
	.368	(7-19)	at DePaul (11/20/2022)
REE THROWS MADE	22		Stetson (11/10/2022)
	20		at DePaul (11/20/2022)
FREE THROW ATTEMPTS	31		Stetson (11/10/2022)
	27		UMES (11/07/2022)
FREE THROW PERCENTAGE	.917	(11-12)	Boston U. (11/13/2022)
	.769	(20-26)	at DePaul (11/20/2022)
REBOUNDS	52		UMES (11/07/2022)
	50		Fla. Atlantic (11/16/2022)
ASSISTS	23		Boston U. (11/13/2022)
	19		Fla. Atlantic (11/16/2022)
STEALS	15		UMES (11/07/2022)
	12		Boston U. (11/13/2022)
BLOCKED SHOTS	5		Fla. Atlantic (11/16/2022)
	5		UMES (11/07/2022)
TURNOVERS	21		at DePaul (11/20/2022)
	20		UMES (11/07/2022)
FOULS	20		at DePaul (11/20/2022)
	16		Boston U. (11/13/2022)
	16		UMES (11/07/2022)

Opponent - Game Highs			
POINTS	98		at DePaul (11/20/2022)
	56		Stetson (11/10/2022)
	51		UMES (11/07/2022)
	46		Boston U. (11/13/2022)
	42		Fla. Atlantic (11/16/2022)
FIELD GOALS MADE	35		at DePaul (11/20/2022)
	19		Stetson (11/10/2022)
FIELD GOAL ATTEMPTS	60		at DePaul (11/20/2022)
	56		Boston U. (11/13/2022)
FIELD GOAL PERCENTAGE	.583	(35-60)	at DePaul (11/20/2022)
	.353	(18-51)	UMES (11/07/2022)
3 PT FG MADE	11		at DePaul (11/20/2022)
	8		Stetson (11/10/2022)
3 PT FG ATTEMPTS	25		Stetson (11/10/2022)
	23		at DePaul (11/20/2022)
3 PT FG PERCENTAGE	.478	(11-23)	at DePaul (11/20/2022)
	.320	(8-25)	Stetson (11/10/2022)
FREE THROWS MADE	17		at DePaul (11/20/2022)
	11		UMES (11/07/2022)
FREE THROW ATTEMPTS	25		at DePaul (11/20/2022)
	16		UMES (11/07/2022)
FREE THROW PERCENTAGE	.833	(10-12)	Stetson (11/10/2022)
	.800	(8-10)	Boston U. (11/13/2022)
REBOUNDS	36		Fla. Atlantic (11/16/2022)
	34		UMES (11/07/2022)
ASSISTS	18		at DePaul (11/20/2022)
	17		Stetson (11/10/2022)
STEALS	9		at DePaul (11/20/2022)
	9		UMES (11/07/2022)
BLOCKED SHOTS	5		Boston U. (11/13/2022)
	3		Fla. Atlantic (11/16/2022)
TURNOVERS	29		UMES (11/07/2022)
	23		Boston U. (11/13/2022)
FOULS	24		UMES (11/07/2022)
	23		Stetson (11/10/2022)



POINTS			
	75		Fla. Atlantic (11/16/2022)
	80		Stetson (11/10/2022)
	81		Boston U. (11/13/2022)
	83		at DePaul (11/20/2022)
	83		UMES (11/07/2022)
FIELD GOALS MADE	26		Stetson (11/10/2022)
	28		at DePaul (11/20/2022)
FIELD GOAL ATTEMPTS	56		Stetson (11/10/2022)
	59		at DePaul (11/20/2022)
FIELD GOAL PERCENTAGE	.387	(29-75)	UMES (11/07/2022)
	.425	(31-73)	Fla. Atlantic (11/16/2022)
3 PT FG MADE	4		Fla. Atlantic (11/16/2022)
	6		Stetson (11/10/2022)
	6		UMES (11/07/2022)
3 PT FG ATTEMPTS	19		at DePaul (11/20/2022)
	19		Stetson (11/10/2022)
3 PT FG PERCENTAGE	.200	(6-30)	UMES (11/07/2022)
	.200	(4-20)	Fla. Atlantic (11/16/2022)
FREE THROWS MADE	9		Fla. Atlantic (11/16/2022)
	11		Boston U. (11/13/2022)
FREE THROW ATTEMPTS	12		Boston U. (11/13/2022)
	15		Fla. Atlantic (11/16/2022)
FREE THROW PERCENTAGE	.600	(9-15)	Fla. Atlantic (11/16/2022)
	.704	(19-27)	UMES (11/07/2022)
REBOUNDS	29		at DePaul (11/20/2022)
	44		Boston U. (11/13/2022)
	44		Stetson (11/10/2022)
ASSISTS	12		at DePaul (11/20/2022)
	14		Stetson (11/10/2022)
STEALS	8		Stetson (11/10/2022)
	11		at DePaul (11/20/2022)
	11		Fla. Atlantic (11/16/2022)
BLOCKED SHOTS	0		at DePaul (11/20/2022)
	1		Boston U. (11/13/2022)
TURNOVERS	12		Fla. Atlantic (11/16/2022)
	15		Boston U. (11/13/2022)
FOULS	14		Stetson (11/10/2022)
	15		Fla. Atlantic (11/16/2022)



Opponent - Game Lows			
POINTS	42		Fla. Atlantic (11/16/2022)
	46		Boston U. (11/13/2022)
	51		UMES (11/07/2022)
	56		Stetson (11/10/2022)
	98		at DePaul (11/20/2022)
FIELD GOALS MADE	17		Boston U. (11/13/2022)
	18		Fla. Atlantic (11/16/2022)
	18		UMES (11/07/2022)
FIELD GOAL ATTEMPTS	51		UMES (11/07/2022)
	55		Fla. Atlantic (11/16/2022)
	55		Stetson (11/10/2022)
FIELD GOAL PERCENTAGE	.304	(17-56)	Boston U. (11/13/2022)
	.327	(18-55)	Fla. Atlantic (11/16/2022)
3 PT FG MADE	2		Fla. Atlantic (11/16/2022)
	4		Boston U. (11/13/2022)
	4		UMES (11/07/2022)
3 PT FG ATTEMPTS	14		Boston U. (11/13/2022)
	16		Fla. Atlantic (11/16/2022)
3 PT FG PERCENTAGE	.125	(2-16)	Fla. Atlantic (11/16/2022)
	.235	(4-17)	UMES (11/07/2022)
FREE THROWS MADE	4		Fla. Atlantic (11/16/2022)
	8		Boston U. (11/13/2022)
FREE THROW ATTEMPTS	10		Boston U. (11/13/2022)
	11		Fla. Atlantic (11/16/2022)
FREE THROW PERCENTAGE	.364	(4-11)	Fla. Atlantic (11/16/2022)
	.680	(17-25)	at DePaul (11/20/2022)
REBOUNDS	26		Stetson (11/10/2022)
	31		Boston U. (11/13/2022)
ASSISTS	8		Fla. Atlantic (11/16/2022)
	10		UMES (11/07/2022)
STEALS	3		Boston U. (11/13/2022)
	4		Fla. Atlantic (11/16/2022)
	4		Stetson (11/10/2022)
BLOCKED SHOTS	0		Stetson (11/10/2022)
	0		UMES (11/07/2022)
TURNOVERS	17		Stetson (11/10/2022)
	20		at DePaul (11/20/2022)
FOULS	15		Boston U. (11/13/2022)
	18		Fla. Atlantic (11/16/2022)







Onnonent	Date	Score		0	3	4	5	12	13	14	15	21	32	35
Opponent	Date	Score		SALGUES,KE	HARDEN,DES	ROBERTS,JA	ERJAVEC,KA	WILLIAMS,J	DWYER,LASH	CAVINDER,H	CAVINDER,H	PENDANDE,L	SPEARMAN,L	LATTIMORE,
UMES	11/07/2022	83-51	W	0-1-0	13-10-3	12-5-1	0-3-2	14-5-3	5-2-1	9-4-1	8-2-2	5-6-1	6-4-1	11-5-1
Stetson	11/10/2022	80-56	W	DNP	12-6-2	5-3-0	6-4-2	14-3-1	2-1-0	18-4-2	0-3-4	14-7-2	7-8-0	2-2-1
Boston U.	11/13/2022	81-46	W	0-0-2	14-4-4	2-4-1	0-2-4	6-4-2	4-2-0	9-5-5	5-1-5	6-2-0	10-8-0	25-10-0
Fla. Atlantic	11/16/2022	75-42	W	0-2-0	3-2-1	2-6-2	11-1-2	6-4-4	14-4-5	7-6-4	4-2-0	6-6-0	15-10-0	7-1-1
at DePaul	11/20/2022	83-98	L	DNP	18-6-0	6-3-0	0-0-4	14-3-3	6-5-1	11-4-2	0-0-1	7-2-1	19-1-0	2-0-0



BOX SCORES



Official Basketball Box Score - Final UMES at Miami (FL)

NC44

Official Basketball Box Score - Final Stetson at Miami (FL)

																Offi	cials: E	iric Br
UMES	S - 51	Re	cord: 0	4							_							
			FG	3P	FT	Re	eboι	ınds	Fo	uls	TP	40	то	СТ	Blo	cks	+/-	П
NO.	Name	Min	M-A	M-A	M-A	OR	DR	TOT	PF	FD	IP	AS	10	31	BS	BA	+/-	18
2	Mahogany Lester (19:41	2-3	0-0	0-0	0	0	0	3	2	4	0	1	2	0	0	-11	ıl
21	Ariana Seawell (19:00	4-5	0-0	0-0	1	6	7	4	0	8	0	2	1	0	0	-12	ıl
5	Mya Thomas C	28:31	4-12	1-3	0-0	0	4	4	0	1	9	4	2	0	0	2	-13	2 ^r
11	Zamara Haynes (28:26	2-13	1-5	6-8	0	1	1	4	7	11	3	11	2	0	0	-28	ı
25	Ashanti Lynch (25:58	2-5	0-3	0-0	0	4	4	4	1	4	1	2	1	0	0	-17	ı
4	Ja'la Bannerman	23:54	1-5	1-2	4-6	0	2	2	2	3	7	0	4	1	0	2	-27	31
33	Lainey Allen	17:36	0-1	0-0	0-0	1	1	2	1	0	0	0	1	0	0	1	-21	ıΓ
44	Japria Grady	03:23	0-0	0-0	0-0	0	0	0	0	0	0	0	0	0	0	0	0	ıl
14	Makayla Adams	08:46	1-4	1-4	0-0	0	0	0	2	0	3	0	2	0	0	0	-20	Δt
24	Lesley Thomas	12:31	1-2	0-0	0-0	1	1	2	3	1	2	0	0	1	0	0	-13	ıľ
30	Kiarra Kennedy	03:24	0-0	0-0	1-2	0	0	0	1	1	1	0	0	1	0	0	1	ı
35	Dakieren Turner	03:24	1-1	0-0	0-0	0	1	1	0	0	2	1	1	0	0	0	1	G
12	Asia Pearly	02:43	0-0	0-0	0-0	0	0	0	0	0	0	0	0	0	0	0	0	ı l
22	Amiaya Morgan	02:43	0-0	0-0	0-0	0	0	0	0	0	0	1	0	0	0	0	0	ıl
Tear	n					5	6	11			0		3					_
Tota	ıls		18-51	4-17	11-16	8	26	34	24	16	51	10	29	9	0	5	-32	1

| Shooting By Pri | FG% 6-14 |
| 19 FG% 6-14 |
| 19 FG% 6-14 |
| 1-2 FT% 4-4 |
| 20 FT% 0-4 |
| 1-2 GTF% 1-2 |
| 30 FG% 4-14 |
| 30 FT% 2-7 FT% 3-4 |
| 44 FG% 5-11 |
| 30 FG% 18-51 |
| 30 FG% 1 42.99 25.09 0.09 509 28.69 28.69 759 45.59 25.09 509

Stets	on - 56		Re	cord: 1-	1													
				FG	3P	FT	Re	bοι	ınds	Fo	uls	TP	40	то	ет	Blo	cks	+/-
NO.	Name		Min	M-A	M-A	M-A	OR	DR	TOT	PF	FD	115	AS	10	31	BS	BA	+/-
11	Skylar Treadwell	F	34:27	2-6	0-4	0-0	0	8	8	2	0	4	2	0	0	0	0	-26
33	Jaelyn Talley	F	35:32	5-14	0-2	5-5	0	3	3	2	6	15	3	2	0	0	1	-26
1	Jordan Peete	G	19:13	2-4	2-3	0-0	1	1	2	5	0	6	0	0	0	0	0	-8
4	Alyssa Hargrove	G	21:37	2-9	0-3	1-1	0	2	2	1	2	5	2	1	1	0	-1	-14
5	Kiya Turner	G	22:06	2-8	2-4	0-0	0	2	2	4	1	6	3	3	0	0	1	-8
23	Khamya McNeal		24:04	4-7	3-4	4-6	0	3	3	5	3	15	2	3	3	0	0	-21
2	Sydney Gouard		12:33	1-2	0-0	0-0	1	1	2	1	2	2	2	1	0	0	0	0
22	Anabel Ellison		21:21	1-5	1-5	0-0	0	1	1	2	0	3	2	3	0	0	0	-16
25	Dejaan Schuler		09:07	0-0	0-0	0-0	0	0	0	1	0	0	1	0	0	0	0	-1
Tear	n		•	•		•	3	0	3			0		4		•		
Tota	ls			19-55	8-25	10-12	5	21	26	23	14	56	17	17	4	0	3	-24
							•						Т	echn	ical	Fou	ls::N	IONE

23.1% 37.5% 100% 38.5% 0.0% 50% 43.8% 25.0% 66.7% 30.8% 42.9% 100% 34.5% 32.0% 83.3%

												16	cnn	icai	roui	S::N	JNE
Miam	i (FL) - 83	Re	cord: 1-	0													
			FG	3P	FT	Re	bou	ınds	Fo	uls	Ŧ	AS	то.	СТ	Blo	cks	+/-
NO.	Name	Min	M-A	M-A	M-A	OR	DR	TOT	PF	FD	IP	AS	10	31	BS	BA	+/-
3	Destiny Harden	20:39	5-11	0-2	3-4	5	5	10	0	4	13	3	0	1	2	0	20
21	Lola Pendande	22:14	2-7	0-0	1-2	4	2	6	4	1	5	1	1	2	0	0	16
5	Karla Erjavec (22:05	0-6	0-5	0-0	0	3	3	0	0	0	2	4	2	0	0	21
12	Ja'Leah Williams (22:19	6-7	1-2	1-1	0	5	5	2	1	14	3	2	5	1	0	27
14	Haley Cavinder (17:57	3-6	3-6	0-0	4	0	4	1	2	9	1	2	1	0	0	21
32	Lazaria Spearman	18:21	2-7	0-1	2-3	3	1	4	3	4	6	1	3	2	0	0	20
4	Jasmyne Roberts	20:16	4-10	1-4	3-4	3	2	5	1	4	12	1	4	0	1	0	6
15	Hanna Cavinder	23:21	2-6	1-5	3-4	0	2	2	0	3	8	2	1	1	0	0	10
35	Latasha Lattimore	10:11	3-5	0-0	5-7	4	1	5	1	4	11	1	1	0	1	0	15
13	Lashae Dwyer	14:24	2-5	0-1	1-2	0	2	2	3	1	5	1	1	1	0	0	8
0	Kenza Salgues	08:13	0-5	0-4	0-0	1	0	1	1	0	0	0	1	0	0	0	-4
Tear	n					2	3	5			0		0				
Tota	ls		29-75	6-30	19-27	26	26	52	16	24	83	16	20	15	5	0	32

Ш.	Shooti	ng By Pe	riod
1 st	FG%	7-20	35.0%
	зрт%	3-9	33.3%
	FT%	3-7	42.9%
2 nd	FG%	7-19	36.8%
	3PT%	1-8	12.5%
	FT%	8-8	100%
3 rd	FG%	10-19	52.6%
	3PT%	1-5	20.0%
	FT%	7-10	70%
4 th	FG%	5-17	29.4%
	3PT%	1-8	12.5%
	FT%	1-2	50%
GM	FG%	29-75	38.7%
	зрт%	6-30	20.0%
≣	FT%	19-27	70.4%
	Dead	Ball Rebo	unds: 2, 1

NO.	Name			Min	M-A	١	M-A	M-A	OR	DR	TOT	
3	Destiny Harde	en	F	20:30	2-4	1	0-1	8-11	2	4	6	
21	Lola Pendand	e	F	20:52	7-9	9	0-0	0-1	4	3	7	
5	Karla Erjavec		G	22:41	2-7	7	0-3	2-2	0	4	4	
12	Ja'Leah Willia	ms	G	21:20	5-1	2	2-3	2-5	3	0	3	
14	Haley Cavindo	er .	G	25:54	6-9	9	3-4	3-3	1	3	4	
4	Jasmyne Rob	erts		15:00	1-3	3	1-2	2-2	1	2	3	
15	Hanna Cavino	ier		25:34	0-4	ŀ	0-4	0-0	0	3	3	
32	Lazaria Spear	man		19:08	2-4	1	0-0	3-5	1	7	8	
35	Latasha Lattin	nore		15:16	0-1		0-1	2-2	0	2	2	
13	Lashae Dwye	r		13:45	1-3	3	0-1	0-0	0	1	1	
Tear	n								0	3	3	
Tota	ls				26-5	6	6-19	22-31	12	32	44	
		STE		MIA								
Rigg	est lead	1 (1 st 10:00)	2	e (4th 4	-1.4)		Points			STE	_	
-		,	-	_	-		Turno	ers/		10	2	
	Scoring Run	9(3 rd 2:29)	1	0(1st 3:	32)	- -	Paint			18	34	_
Leac	l Changes		1			Ŀ	Secon	d Chan	ce	2	16	3

Shooti st FG% 3PT% FT% | Shooting By Period | F6% 7-12 | S8.3% |
| SPT% 2-3 65.7% |
| FT% 3-4 75.00 |
| FT% 3-4 75.00 |
| SPT% 0-3 0.00 |
| SPT% 1-6 16.7% |
| SPT% 0-3 17.27% 58.3% 66.7% 75%

Biggest lead	4 (1st 8:13)	37 (4 th 9:37)
Best Scoring Run	5(1st 1:50)	10(2 nd 2:10)
Lead Changes		1
Times Tied		1
Time with Lead	02:40	35:48

MES MIA

Points from	MES	MIA	Perio	od b	y Pe	riod	Sco	ring
Turnovers	15	37		1st	2nd	3rd	4th	TOT
Paint	16	42		- 1	-			51
Second Chance	7	25	MES	17	/	13	14	51
Fast Breaks	4	13	MIA	00	00	00	10	00
Bench	15	42	IVIIA	20	23	26	12	63

Technical Fouls::NON

			IPOIL
Biggest lead	1 (1st 10:00)	26 (4 th 1:14)	Turi
Best Scoring Run	9(3 rd 2:29)	10(1st 3:32)	Pain
Lead Changes		1	Sec
Times Tied	(0	Fast
Time with Lead	01:02	38:58	Ben

NO. Name
3 Destiny Harden
21 Lola Pendande
5 Karla Erjavec
12 Ja'Leah Williams
14 Haley Cavinder
4 Jasmyne Roberts
15 Hanna Cavinder
32 Lazaria Spearman
35 Latasha Lattimore
13 Lashae Dwyer

NC44

STE	MIA	Peri	od b	у Ре	riod	Sco	oring
10	26		1st	2nd	3rd	4th	TOT
18	34		•				
2	16	SIE	10	11	18	17	56
6	12		10	45	00	00	00
20	16	WIA	19	15	23	23	80
	10 18 2 6	18 34 2 16 6 12	10 26 18 34 2 16 6 12	10 26 1st 19 2 16 6 12 MIA 19	10 26 1st 2nd 18 34 2 16 6 12 MIA 19 15	10 26 1st 2nd 3rd 18 34 2 16 5TE 10 11 18 6 12 MIA 19 15 23	10 26 1st 2nd 3rd 4th 2 16 STE 10 11 18 17 6 12 MIA 19 15 23 23

Official Basketball Box Score - Fina **Boston U. at Miami (FL)** 11/13/22 Watsco Center, Coral Gables, F 2022-23 Women's Basketball

Official Basketball Box Score - Final Fla. Atlantic at Miami (FL) 1/16/22 Watsco Center, Coral Gables, Fla 2022-23 Women's Basketball

Bosto	on U 46		Re	cord: 0-2	2														
				FG	3P	FT	Re	bou	ınds	Fo	uls	ΤP	۸.	то	ет	Blo	cks	+/-	ιГ
NO.	Name		Min	M-A	M-A	M-A	OR	DR	TOT	PF	FD	11-	AS	10	31	BS	BA	+/-	1
11	Caitlin Weimar	П	31:59	3-10	0-0	1-2	3	4	7	2	5	7	4	3	0	2	0	-38	ıl
33	Maren Durant	F	18:49	1-7	0-0	0-0	3	4	7	5	1	2	0	3	0	0	1	-24	ıl
14	Sydney Johnson	G	30:01	4-14	1-3	2-2	1	1	2	1	2	11	3	8	0	0	0	-35	2
22	Maggie Pina	G	27:01	1-7	0-5	3-4	0	2	2	3	4	5	1	3	1	0	0	-40	Ш
30	Lauren Davenport	G	16:03	0-2	0-1	0-0	0	2	2	0	0	0	2	1	0	2	0	-10	Ш
4	Liz Shean		13:07	1-1	0-0	0-0	0	2	2	1	1	2	0	1	0	0	0	-9	3
40	Sophie Beneventine		19:34	0-1	0-0	2-2	0	0	0	0	1	2	1	1	0	0	0	-5	ıΓ
44	Sam Crispe		21:10	3-7	0-1	0-0	1	5	6	1	0	6	1	1	1	0	0	-18	Ш
2	Anastasiia Semenova		08:02	0-0	0-0	0-0	0	0	0	2	0	0	0	0	0	0	0	10	4
3	Kelsi Mingo		14:14	4-7	3-4	0-0	1	1	2	0	2	11	0	2	1	1	0	-6	ıľ
Tear	n						1	0	1			0		0					Ш
Tota	ıls			17-56	4-14	8-10	10	21	31	15	16	46	12	23	3	5	1	-35	G
				•			•			_				achr	nical	Fou	le··N	ONE	

+/-		Shooti	ng By Pe	riod
+/-	1 st	FG%	4-12	33.3%
-38		3PT%	0-3	0.0%
-24		FT%	0-0	0%
-35	2 nd	FG%	4-15	26.7%
-40		зрт%	2-3	66.7%
-10	H	FT%	3-4	75%
-9	3 rd	FG%	2-13	15.4%
-5		зрт%	0-2	0.0%
-18		FT%	3-4	75%
10	4 th	FG%	7-16	43.8%
-6		3PT%	2-6	33.3%
		FT%	2-2	100%
-35	GM	FG%	17-56	30.4%
IONE		3РТ%	4-14	28.6%
	1	FT%	8-10	80.0%
		D	D-II D-L-	de. O. 4

a. A	Atlantic - 42	Red	ord: 1-	1																
			FG	3P	FT	Re	ebou	ınds	Fo	uls	ΤP	40	то	ет	Blo	cks	+/-	Shoo	ting By P	eriod
Ю.	. Name	Min	M-A	M-A	M-A	OR	DR	TOT	PF	FD	11-	AS	10	31	BS	BA	+/-	1st FG%	4-11	36.4%
30	Janeta Rozentale F	18:27	5-8	1-2	0-0	0	1	1	2	2	11	0	3	1	1	0	-13	3PT%	0-2	0.0%
22	Dyllan Hanna C	18:06	1-1	0-0	0-0	1	1	2	5	1	2	0	2	1	0	0	-21	FT%	2-2	100%
1	Devyn Scott G	22:59	2-6	0-1	0-4	0	4	4	0	4	4	2	5	1	0	1	-25	2 nd FG%	4-15	26.7%
20	Joiya Maddox G	19:14	1-8	0-4	1-1	0	4	4	2	1	3	1	1	0	0	0	-14	3PT%	0-6	0.0%
34	Alexa Zaph G	28:42	3-11	0-3	2-2	0	6	6	1	2	8	2	1	1	0	1	-11	FT%	0-6	0%
15	Sofia Galeron	20:00	1-1	1-1	0-0	1	1	2	1	1	3	0	4	0	0	0	-9	3rd FG%	4-12	33.3%
2	Aniya Hubbard	20:57	3-11	0-2	1-2	1	7	8	4	2	7	2	2	0	2	1	-12	3PT%	1-4	25.0%
5	Nikola Ozola	03:40	0-1	0-0	0-0	0	0	0	0	0	0	0	0	0	0	1	-2	FT%	0-0	0%
3	Simona Henshaw	09:37	0-0	0-0	0-0	0	0	0	0	0	0	0	1	0	0	0	-13	4th FG%	6-17	35.3%
23	Jada Moore	18:50	2-7	0-2	0-2	2	2	4	2	2	4	0	1	0	0	1	-23	3PT%		25.0%
33	Carlie Vick	07:03	0-0	0-0	0-0	0	0	0	1	0	0	0	0	0	0	0	-8	FT%	2-3	66.7%
ın	Aialon Gillard	12:25	0-1	0-1	0-0	n	Λ	Ω	n	Λ	Λ	1	Ω	Λ	Ω	Ω	-14			

NO.	Name	Min	M-A	M-A	M-A	OR	DR	TOT	PF	FD	11-	AS	10	31	BS	BA	+/-	1st FG%	4-11	36
30	Janeta Rozentale F	18:27	5-8	1-2	0-0	0	1	1	2	2	11	0	3	1	1	0	-13	3PT%	0-2	0
22	Dyllan Hanna C	18:06	1-1	0-0	0-0	1	1	2	5	1	2	0	2	1	0	0	-21	FT%	2-2	1
1	Devyn Scott G	22:59	2-6	0-1	0-4	0	4	4	0	4	4	2	5	1	0	1	-25	2 nd FG%	4-15	26
20	Joiya Maddox G	19:14	1-8	0-4	1-1	0	4	4	2	1	3	1	1	0	0	0	-14	3PT%	0-6	0
34	Alexa Zaph G	28:42	3-11	0-3	2-2	0	6	6	1	2	8	2	1	1	0	1	-11	FT%	0-6	
15	Sofia Galeron	20:00	1-1	1-1	0-0	1	1	2	1	1	3	0	4	0	0	0	-9	3rd FG%	4-12	33
2	Aniya Hubbard	20:57	3-11	0-2	1-2	1	7	8	4	2	7	2	2	0	2	1	-12	3PT%	1-4	25
5	Nikola Ozola	03:40	0-1	0-0	0-0	0	0	0	0	0	0	0	0	0	0	1	-2	FT%	0-0	
3	Simona Henshaw	09:37	0-0	0-0	0-0	0	0	0	0	0	0	0	1	0	0	0	-13	4th FG%	6-17	35
23	Jada Moore	18:50	2-7	0-2	0-2	2	2	4	2	2	4	0	1	0	0	1	-23	3PT%	1-4	25
33	Carlie Vick	07:03	0-0	0-0	0-0	0	0	0	1	0	0	0	0	0	0	0	-8	FT%	2-3	66
10	Ajalon Gillard	12:25	0-1	0-1	0-0	0	0	0	0	0	0	1	0	0	0	0	-14	GM FG%	18-55	32
Tear	n					3	2	5			0		1					3PT%	2-16	12
Tota	ls		18-55	2-16	4-11	8	28	36	18	15	42	8	21	4	3	5	-33	FT%	4-11	36
												Т	echr	ical	Fou	ls::N	ONE	Dead I	Ball Rebo	unds
liam	i (EL) - 76	Po.	oord: 4	n																

1	0	0	0	-14	ŀ	GM FG% 3PT%	18-55 2-16	32.7% 12.5%
21	4	3	5	-33	l	FT%	4-11	36.4%
			ls::N			Dead	Ball Rebo	unds: 3, 0
то	ST	Blo	ocks	+/-	ĺ	Shooti	ng By Pe	43.8%

Miam	i (FL) - 81		Re	cord: 3-	0													
				FG	3P	FT	Re	bou	ınds	Fo	uls	ΤP	AS			Blo	cks	+/-
NO.	Name		Min	M-A	M-A	M-A	OR	DR	TOT	PF	FD	IP	AS	10	31	BS	BA	+/-
3	Destiny Harden	F	22:53	5-10	4-6	0-0	0	4	4	2	1	14	4	1	4	0	1	30
21	Lola Pendande	F	10:16	2-4	0-0	2-2	0	2	2	2	2	6	0	3	0	0	1	12
5	Karla Erjavec	G	21:51	0-2	0-2	0-0	0	2	2	1	0	0	4	2	1	0	0	21
12	Ja'Leah Williams	G	22:01	3-8	0-0	0-0	2	2	4	1	3	6	2	1	2	0	0	32
14	Haley Cavinder	G	23:20	2-5	2-5	3-3	1	4	5	2	3	9	5	0	2	0	0	28
15	Hanna Cavinder		21:37	2-5	1-2	0-0	0	1	1	1	1	5	5	2	2	0	0	14
32	Lazaria Spearman		14:09	4-8	0-1	2-2	3	5	8	4	1	10	0	3	0	0	1	4
4	Jasmyne Roberts		20:31	1-6	0-2	0-0	2	2	4	2	1	2	1	0	0	0	0	11
35	Latasha Lattimore		21:55	10-14	1-1	4-5	4	6	10	1	3	25	0	1	0	1	1	23
13	Lashae Dwyer		16:17	2-6	0-0	0-0	1	1	2	0	0	4	0	1	1	0	1	3
0	Kenza Salgues		05:10	0-2	0-2	0-0	0	0	0	0	0	0	2	0	0	0	0	-3
Tear	n						2	0	2			0		1				
Tota	ls			31-70	8-21	11-12	15	29	44	16	15	81	23	15	12	1	5	35

ш		Shooti	ng By Pe	eriod
	1 st	FG%	9-17	52.9%
П		3PT%	1-2	50.0%
۱		FT%	3-3	100%
	2 nd	FG%	6-17	35.3%
Н		3PT%	2-6	33.3%
Ш		FT%	4-5	80%
H	3 rd	FG%	10-17	58.8%
П		3PT%	4-7	57.1%
Ш		FT%	0-0	0%
4	4th	FG%	6-19	31.6%
Н		3PT%	1-6	16.7%
11		FT%	4-4	100%
١k	GM	FG%	31-70	44.3%
]			8-21	38.1%
١L		FT%	11-12	91.7%

Mian	ii (FL) - 75		He	cord: 4-0														
				FG	3P	FT	Re	bou	ınds	Fo	uls	TP	۸.	то	ст	Blo	cks	+/-
NO.	Name		Min	M-A	M-A	M-A	OR	DR	TOT	PF	FD	11-	AS	10	31	BS	BA	+/-
3	Destiny Harden	F	16:17	1-5	0-2	1-2	1	1	2	2	4	3	1	0	1	0	0	24
21	Lola Pendande	F	14:33	1-2	0-0	4-5	2	4	6	0	4	6	0	1	0	1	0	15
5	Karla Erjavec	G	18:29	4-9	3-4	0-0	0	1	1	0	1	11	2	1	0	0	0	18
12	Ja'Leah Williams	G	21:24	3-10	0-1	0-0	1	3	4	1	1	6	4	1	3	1	0	1
14	Haley Cavinder	G	24:23	3-9	1-6	0-0	1	5	6	2	0	7	4	2	1	0	0	24
32	Lazaria Spearman		19:16	6-11	0-0	3-5	6	4	10	0	5	15	0	1	2	1	0	12
35	Latasha Lattimore		22:15	3-6	0-1	1-2	0	1	1	1	1	7	1	1	1	1	1	3
15	Hanna Cavinder		22:32	2-5	0-2	0-0	0	2	2	1	0	4	0	1	0	0	0	15
13	Lashae Dwyer		20:27	7-8	0-0	0-1	1	3	4	4	1	14	5	1	3	1	0	30
4	Jasmyne Roberts		14:15	1-5	0-2	0-0	0	6	6	4	1	2	2	1	0	0	2	21
0	Kenza Salgues		06:09	0-3	0-2	0-0	1	1	2	0	0	0	0	0	0	0	0	2
Tea	n						5	1	6			0		2				
Tota	ils			31-73	4-20	9-15	18	32	50	15	18	75	19	12	11	5	3	33
													T	echn	ical	Foul	s::N	ONE

١.	/-		Shooti	ng By Pe	eriod
*	,-	1 st	FG%	7-16	43.8%
	4		3PT%	2-4	50.0%
1	5		FT%	2-2	100%
1	8	2 nd	FG%	7-19	36.8%
1			зрт%	1-6	16.7%
2	4		FT%	3-5	60%
	2	3rd	FG%	11-19	57.9%
	3		зрт%	1-4	25.0%
	5		FT%	2-3	66.7%
3		4 th	FG%	6-19	31.6%
2			3PT%	0-6	0.0%
2	2		FT%	2-5	40%
		GM	FG%	31-73	42.5%
3	3	1	зрт%	4-20	20.0%
10	٧E	1	FT%	9-15	60.0%

Dead Ball Rebounds: 2	Dood	Dall	Dohou	ndo:	2
	Deau	Daii	nebou	iius.	-

	BOS	MIA	
Biggest lead	0 (1st 10:00)	45 (4 th 3:43)	
Best Scoring Run	7(4 th 0:02)	20(3 rd 4:26)	
Lead Changes		0	
Times Tied		0	
Time with Lead	00:00	38:47	

BOS	MIA		Perio	od b	y Pe	riod	Sco	ring
12	27			1st	2nd	3rd	4th	TOT
20	40			_		_		
6	19		BOS	8	13	7	18	46
8	11			00	10	04	47	01
21	46		IVIIA	22	10	3rd 4th 7 18	81	
	12 20 6 8	20 40 6 19 8 11	12 27 20 40 6 19 8 11	12 27 20 40 6 19 8 11 MIA	12 27 1st 20 40 6 19 BOS 8 8 11 MIA 22	12 27 1st 2nd 20 40 BOS 8 13 8 11 MIA 22 18	12 27 1st 2nd 3rd	12 27 1st 2nd 3rd 4th 20 40 80 8 13 7 18 8 11 MIA 22 18 24 17

	FAU	MIA	Points from	FAU		_	_			_	
Biggest lead	2 (1 St g-54)	37 (4 th 9:05)				Perio					
	, , , ,	,	Turnovers	6	25		1st	2nd	3rd	4th	TOT
Best Scoring Run	7(4 th 4:03)	17(2 nd 5:36)	Paint	22	50				٠	,	
Lead Changes		3	Second Chance	8	12	FAU	10	8	9	15	42
Times Tied		1	Fast Breaks	2	22			18	25		75
Time with Lead	02:22	36:08	Bench	14	42	MIA	18	18	25	14	/5
	•						•	•			

- BOX SCORES -



Official Basketball Box Score - Final Miami (FL) at DePaul 11/20/22 Wintrust Arena, Chicago Miami vs. DePaul

Game Time: 4:00 PM Game Duration: 2:10 Attendance: 1,237

Miami	i (FL) - 83		Re	cord: 4-	1													
				FG	3P	FT	Re	bou	nds	Fo	uls	ΤP	AS	τ0	СТ	Blo	cks	+/-
NO.	Name		Min	M-A	M-A	M-A	OR	DR	TOT	PF	FD	11	АЗ	10	31	BS	BA	+/-
3	Destiny Harden	F	31:14	6-13	3-6	3-4	2	4	6	4	3	18	0	2	2	0	0	-10
21	Lola Pendande	F	18:48	2-4	0-0	3-4	2	0	2	3	3	7	1	3	0	0	0	-9
5	Karla Erjavec	G	30:09	0-4	0-2	0-0	0	0	0	1	1	0	4	5	3	0	0	-19
12	Ja'Leah Williams	G	27:17	5-12	0-2	4-7	0	3	3	3	5	14	3	3	4	0	1	-17
14	Haley Cavinder	G	32:00	4-12	3-7	0-0	1	3	4	2	0	11	2	3	0	0	1	-8
32	Lazaria Spearman		17:33	7-7	0-0	5-5	0	1	1	3	4	19	0	0	0	0	0	-5
13	Lashae Dwyer		22:33	2-4	0-1	2-2	5	0	5	3	2	6	1	4	1	0	0	-4
35	Latasha Lattimore		07:35	1-1	0-0	0-0	0	0	0	0	0	2	0	0	0	0	0	-4
4	Jasmyne Roberts		08:27	1-1	1-1	3-4	0	3	3	1	2	6	0	0	1	0	0	3
15	Hanna Cavinder		04:24	0-1	0-0	0-0	0	0	0	0	0	0	1	1	0	0	0	-2
Tean	1						3	2	5			0		0				
Tota	ls			28-59	7-19	20-26	13	16	29	20	20	83	12	21	11	0	2	-15
Totals 28-59 7-19 20-26 13 16 29 20 20													Te	echn	ical	Fou	s::N	ONI

Shooting By Period						
1 st FG%	10-12	83.3%				
3PT%	4-4	100.0%				
FT%	2-4	50%				
2 nd FG%	7-17	41.2%				
3PT%	0-3	0.0%				
FT%	3-3	100%				
3 rd FG%	7-14	50.0%				
3PT%	1-3	33.3%				
FT%	6-8	75%				
4th FG%	4-16	25.0%				
3PT%	2-9	22.2%				
FT%	9-11	81.8%				
GM FG%	28-59	47.5%				
3PT%	7-19	36.8%				
FT%	20-26	76.9%				

Jera	ui - 96		ne	coru: 2-	2															
				FG	3P	FT	Rebounds		Rebounds		ounds Fou		uls	ΤP	AS	то	ет	Blocks		+/-
NO. Name			Min	M-A	M-A	M-A	OR DR TOT		PF	FD	11-	AS	10	31	BS	BA	+/-			
24	Aneesah Morrow	F	37:37	13-28	2-7	7-9	2	5	7	4	9	35	3	6	4	2	0	18		
1	Keke Rimmer	G	19:39	1-3	0-1	1-2	2	4	6	4	1	3	3	3	0	0	0	6		
21	Darrione Rogers	G	40:00	12-14	7-8	5-6	1	4	5	2	5	36	7	5	1	0	0	15		
22	Anaya Peoples	G	30:36	5-7	0-2	2-6	2	5	7	4	3	12	1	3	4	0	0	7		
35	Kendall Holmes	G	39:13	1-2	1-2	0-0	0	0	0	3	1	3	1	1	0	0	0	13		
33	Jorie Allen		32:08	3-6	1-3	2-2	1	2	3	3	1	9	3	2	0	0	0	14		
0	Tara Daye		00:47	0-0	0-0	0-0	0	0	0	0	0	0	0	0	0	0	0	2		
Team							4	1	5			0		0						
Tota	ils			35-60	11-23	17-25	12	21	33	20	20	98	18	20	9	2	0	15		
Technical Fouls::NONE																				

1		Shooti	ng By Pe	eriod
Ш	1 st	FG%	12-20	60.0%
1		3PT%	3-6	50.0%
L		FT%	1-2	50%
L	2 nd	FG%	9-16	56.3%
L		зрт%	4-7	57.1%
ı		FT%	3-6	50%
ı	3 rd	FG%	9-14	64.3%
ı		зрт%	1-5	20.0%
		FT%	4-7	57.1%
]	4 th	FG%	5-10	50.0%
Ē		3PT%	3-5	60.0%
		FT%	9-10	90%
	GM	FG%	35-60	58.3%
		зрт%	11-23	47.8%
		FT%	17-25	68.0%

Dead Ball Rebounds: 5, 0

	MIA	Deraui	Points
Diament land			FUIII
		20 (3 rd 3:51)	Turno
Best Scoring Run	8(3 rd 0:03)	8(2 nd 8:40)	Paint
Lead Changes		Secor	
Times Tied		6	Fast E
Time with Lead	01:22	35:35	Bench

Points from	MIA	DePaul	Period by Period Scoring					ing
Turnovers	19	17		1st	2nd	3rd	4th	TOT
Paint	36	32		26	17	21	19	83
Second Chance	17	15	MIA					
Fast Breaks	18	7	DePaul	00	0.5	00	00	98
Bench	33	9	DePaul	28	25	23	22	30

LOYOLA · GAME 6

TV/RADIO PHOTO ROSTER



KENZA SALGUES Sr. | G | 5-9 MONTPELLIER, FRANCE (INSEP)



MOULAYNA JOHNSON SIDI BABA Sr. | G/F | 6-1 STOCKHOLM, SWEDEN (Solna Gymnasium)



DESTINY HARDEN
Gr. | F | 6-0
CHICAGO, ILL.
(West Virginia/Morgan Park)



JASMYNE ROBERTS
So. | G | 5-10

JACKSONVILLE, FLA.
(Bishop Kenny)



KARLA ERJAVEC
Gr. | G | 5-10
ZAGREB, CROATIA
(Wyoming/Sport Gymnasium)



JA'LEAH WILLIAMS So. | G | 5-9 POMPANO BEACH, FLA. (Blanche Ely)



So. | G | 5-6
TORONTO, CANADA
(The Webb School)



HALEY CAVINDER
Sr. | G | 5-6
GILBERT, ARIZ.
(Fresno State/Gilbert)



HANNA CAVINDER
Sr. | G | 5-6
GILBERT, ARIZ.
(Fresno State/Gilbert)



LOLA PENDANDE Sr. | F | 6-4 ALMERIA, SPAIN (Utah/Ribet Academy)



CHISO OKAFOR Fr. | F | 6-1 MATARÓ, SPAIN (IES Llavaneres)



LAZARIA SPEARMAN Fr. | F | 6-4 DACULA, GA. (Dacula)



LATASHA LATTIMORE So. | F | 6-4 TORONTO, CANADA (Texas/Royal Crown Academic)



KYLA OLDACRE Fr. | C | 6-6 MASON, OHIO (Randolph Mason)



KATIE MEIER HEAD COACH 18TH SEASON



FITZROY ANTHONY ASSOCIATE HEAD COACH EIGHTH SEASON



SHENISE JOHNSON ASSISTANT COACH SECOND SEASON



JOSH PETERSEN ASSISTANT COACH FIRST SEASON