

MIAMI HURRICANES

GAME INFO

Date: Thurs., Dec. 1, 2022

Time: 9 p.m. ET

Location: Coral Gables, Fla. Arena: Watsco Center

Live Stats: miami.statbroadcast.com

Television: ACC Network Radio: WVUM 90.5 Series: 2-2 at Miami: 1-1 at Michigan: 1-1 Neutral: N/A

Last Meeting: 76-59, Miami (3/31/10)

THE MATCHUP

Miami (6-2, 0-0 ACC)

Head Coach: Katie Meier (Duke '89, '90)

Record at UM: 327-213 Career Record: 403-258 Record vs. UM: 1-2



#17/20 Michigan (7-0, 0-0 Big 10)

Head Coach: Kim Barnes Arico (Montclair St. '93)

-VS- Record at UM: 225-109 Career Record: 495-315 Record vs. UM: N/A



SCHEDULE (H: 5-1 A: 1-1 N: 0-0)

UL	HILDOLL (U: 9-	1, A: 1-1, 1	4: U-UJ
DAT	E OPPONENT	TV TIM	E/RESULT
Nove	ember		
7	MD-EASTERN SHORE	ACCNX	W, 83-51
10	STETSON	ACCNX	W, 80-56
13	BOSTON UNIVERSITY	ACCNX	W, 81-46
16	FLORIDA ATLANTIC	ACCNX	W, 75-42
20	at DePaul	FloHoops	L, 98-83
22	at Loyola-Chicago	ESPN+	W, 63-45
25	NC A&T\$	ACCNX	W, 97-54
27	COLUMBIA	ACCNX	L, 78-71
Dage			
1	ember	ACCN	0
•	#17/20 MICHIGAN^	ACCN	9 p.m.
4	NORTH FLORIDA	ACCNX	2 p.m.
11	FLORIDA	ACCN	4 p.m.
21	at Florida State*	ACCNX	12 p.m.
29	NOTRE DAME*	ACCN	6 p.m.
Janu	ıary		
1	at Pittsburgh*	ACCNX	2 p.m.
5	NORTH CAROLINA*	ACCNX	6 p.m.
8	VIRGINIA TECH*	RSN	1 p.m.
12	at Georgia Tech*	ACCN	8 p.m.
15	WAKE FOREST*	ACCNX	2 p.m.
19	at NC State*	ACCN	6 p.m.
26	BOSTON COLLEGE*	RSN	6 p.m.
29	at Wake Forest*	ACCNX	2 p.m.
Eabr	uary		
2	at Clemson*	RSN	9 n m
5	GEORGIA TECH*	ACCN	8 p.m.
9	FLORIDA STATE*	RSN	12 p.m.
9 12	at Duke*		6 p.m.
16	CLEMSON*	RSN	2 p.m.
19		ACCNX	6 p.m.
23	at Syracuse*	RSN ACCN	1 p.m.
	at Louisville*		6 p.m.
26	VIRGINIA*	ACCN	12 p.m.

BOLD CAPS - home game

- ACC game
- ^ ACC/Big Ten Challenge
- \$ Miami Thanksgiving Tournament All times are Eastern

ATHLETIC COMMUNICATIONS

WBB Contact: Megan Barnes Email: meganbarnes@miami.edu Office Phone: 305-284-6797 Cell Phone: 630-651-8801

OUICK HITS

ACC/BIG 10 CHALLENGE

For the 13th time in program history, the Hurricanes will compete in the ACC/Big 10 Challenge. Miami is 6-6 overall in the Challenge and 4-3 when playing at home. As a conference, the ACC is 10-1-3 and has won the last four Challenges. The ACC boasts an 104-74 overall record in the 14 years that the Challenge has been played.

TAKING ON THE BEST

Miami will face a top-25 opponent for the first time this season on Thursday in No. 17/20 Michigan. Six of Miami's 25 opponents on the 2022-23 schedule are currently ranked in the Associated Top 25, including the Wolverines. The Hurricanes' last victory over a top-25 opponent came on March 5, 2022, when they defeated No. 20 Notre Dame in the ACC Tournament semifinals. Miami tallied four top-25 victories last season, including wins over No. 4 Louisville and No. 15/16 Georgia Tech.

HAVE A NIGHT, LEAH

Sophomore Ja'Leah Williams had the game of her career on Sunday, setting new career highs in points (28), field goals made (10), free throws made (7) and minutes played (38). She eclipsed the 20-point mark for the first time as a Hurricane and is the second Miami player to record 20-plus points this year (Lattimore, 25).

DOUBLE-DOUBLE DES

Graduate student Destiny Harden recorded her second double-double of the season on Sunday, tallying 11 points and 10 rebounds against Columbia. Harden is one of just 10 ACC players with two or more doubledoubles on the year.

- The Hurricanes sit in first in the ACC in steals per game, averaging 11.0 takeaways per contest.
- This will be the second time Miami 2 faces Michigan in the ACC/Big 10 Challenge (2007, 65-50 Michigan).
- Miami is looking to snap a three-3 game losing streak in the ACC/Big 10 Challenge.
- Six Hurricanes are currently shooting better than 50 percent from the field this season.
- Miami ranks 31st in the nation in 31 both scoring margin (20.4) and rebounding margin (9.9).

HEAD-TO-HEAD

Miami		Michigan
79.1	Points/Game	79.6
44.8	Field-Goal %	49.1
30.4	3-Point %	32.6
70.4	Free-Throw %	79.2
42.6	Rebounds/Game	40.4
16.3	Assists/Game	18.0
3.0	Blocks/Game	2.9
11.0	Steals/Game	10.9
58.8	Scoring Defense	52.4
38.9	FG% Defense	37.3
29.9	3FG% Defense	31.9
+9.9	Rebound Margin	+14.6
1.0	AST-TO Ratio	1.1

PROBABLE STARTERS (FROM LAST GAME)

Miami Hurricanes

1111	allii I lalli loalloo										
No.	Player	Pos.	Yr.	Ht.	Hometown	PPG	RPG	APG	FG%	3FG%	FT%
3	Destiny Harden	F	Gr.	6-0	Chicago, III.	11.4	5.3	2.3	.492	.400	.708
12	Ja'Leah Williams	G	So.	5-9	Pompano Beach, Fla.	12.3	3.5	2.9	.514	.364	.643
14	Haley Cavinder	G	Sr.	5-6	Gilbert, Ariz.	9.3	4.5	2.3	.382	.400	1.000
21	Lola Pendande	F	Sr.	6-4	Almeria, Spain	7.6	4.4	1.8	.500	.000	.611
25	Karla Erjavec	G	Gr.	5-10	Zagreb, Croatia	4.1	2.5	2.8	.261	.250	1.000

Michigan Wolverines

IVIIC	menigan worvernies											
No.	Player	Pos.	Yr.	Ht.	Hometown	PPG	RPG	APG	FG%	3FG%	FT%	
3	Maddie Nolan	G	Sr.	5-11	Zionsville, Ind.	8.6	3.6	2.4	.389	.341	.800	
5	Laila Phelia	G	So.	6-0	Cincinnati, Ohio	17.6	3.6	1.6	.538	.520	.667	
32	Leigha Brown	G	5th	6-1	Auburn, Ind.	13.2	4.7	4.2	.483	.143	.700	
33	Emily Kiser	F	Gr.	6-3	Noblesville, Ind.	20.1	7.7	3.0	.643	.500	.912	
11	Cameron Williams	F	Ir	6-3	Chicago III	2 1	16	U 3	581	000	778	

OUICK FACTS

UNIVERSITY INFORMATION

Location		Coral Gables, Fla.
Enrollment		19,096
Founded		1925
Nickname		Hurricanes
Colors		Orange, Green and White
President		Dr. Julio Frenk
Vice President / D	irector of Athletics	Dan Radakovich
Faculty Athletics F	Representative	Dr. Marvin Dawkins
Conference		Atlantic Coast Conference
Arena / Capacity		Watsco Center / 7,972
Ticket Office Phor	ne	1-800-GO-CANES
Press Row Phone)	305-284-2111
Website		MiamiHurricanes.com
Mailing Address	5821 San Amaro D	rive, Coral Gables, FL 33146

COACHING STAFF

Head Coach Katie Meier (Duke, '89 [B.A.], '90 [M.A.]) Record at Miami 327-213 (18th season) Career Record 403-258 (22nd season) Assistant Head Coach Fitzroy Anthony (Palm Beach Atlantic '08) Assistant Coach Shenise Johnson (Miami '12) Assistant Coach Josh Petersen (Florida State '12) Dir. of Ops / Coord. of Recruiting Lonnette Hall (CSU-Northridge '94) Director of Ops / Special Projects Margie Gill (Florida '03) Assistant Director of Ops Maria Brown (Miami '14) Director of Scouting/Analytics Logan Hogrefe (Ohio State '20) Creative Content Specialist Teren Hart (Miami '16)

PROGRAM INFORMATION

PROGRAM HISTORY

First Year of Basketball	1972-73 (51st season)
All-Time Record	836-587 (.586)
All-Time ACC Record	140-142 (.491)
NCAA Tournament Apps.	15 (last, 2022)
Last NCAAT Opponent S. Carolin	a, 2022 (L, 49-33, 2nd Round)
WNIT Appearances	Six (last, 2014)
Last WNIT Opponent Stetso	n, 2014 (L, 70-63, First Round)

TEAM INFORMATION

2021-22 Overall Record	21-13 (12-4 H, 5-6 A, 4-3 N)
ACC Record / Finish	10-8/ T-7th
Players Returning / Lost	9/5
Starters Returning / Lost	4 / 1
Newcomers	5

RETURNING STARTERS	POS	PPG	RPG	APG
Destiny Harden	F	7.7	4.2	8.0
Ja'Leah Williams	G	7.3	4.1	2.2
Lola Pendande	F	7.0	4.9	0.6
Karla Erjavec	G	6.8	2.7	2.8
-				

KEY LOSSES (5.0+ PPG)	POS	PPG	RPG	APG
Kelsey Marshall (graduation)	G	13.	7 3.4	2.7
Maeva Djaldi-Tabdi (graduation)	F	6.4	3.4	0.6

RETURNING NUMBERS	AVG	PCT
Points	32.6	.535
Rebounds (includes team rebounds)	19.0	.526
Assists	7.5	.576
Blocks	1.6	.482
Steals	5.6	.623
Starts	117 of 170	.688

THE MATCHUP

- Miami is set to take on the Michigan Wolverines in the final iteration of the ACC/Big 10 Challenge. Tipoff on Thursday will take place at 9 p.m., with the game airing on ACC Network with Roy Philpott and Christy Thomaskutty on the call. Fans can also listen to the contest on WVUM 90.5.
- Miami and Michigan have met four times before in program history, with each team coming away with a pair of victories. Two of the four contests have been decided by single-digits and three of the four have taken place since Katie Meier took over as head coach (1-2 in those three games).
- Last time the teams met, on March 31, 2010, Miami took home the 76-59 victory in Ann Arbor, Mich., in the WNIT semifinals. Current Miami assistant coach (then-sophomore) Shenise Johnson tallied 17 points, nine rebounds, seven assists and four steals in the contest.

LAST TIME OUT

- Miami battled the Columbia Lions to the very end, but fell short, 78-71, in the championship game of the Miami Thanksgiving Tournament Sunday afternoon at the Watsco Center.
- Sophomore Ja'Leah Williams set a new career high in scoring, totaling 28 points on 10-of-14 shooting to lead all scorers and reach the 20-point mark for the first time in her career. Williams tallied three assists and three steals to go along with her monster offensive performance.

SCOUTING THE WOLVERINES

- Michigan enters Thursday's game with an undefeated 7-0 record, including a victory over No. 21 Baylor on Sunday. The Wolverines are 1-0 in true road games this season, but hold a 3-0 record in neutral-site contests.
- Three Wolverines are averaging double-figures this season, paced by Emily Kiser at 20.1 points per game. Kiser also leads the team in rebounding with 7.7 boards per contest.

JRRICANE LEADERS

Ja'Leah Williams

Latasha Lattimore

Davida Davida

Led Team in Points	Season	Career
Haley Cavinder	1	45
Hanna Cavinder	'	31
Destiny Harden	1	9
Karla Érjavec		4
Lola Pendande		3
Ja'Leah Williams	2	4
Lazaria Spearman	3	3
Latasha Lattimore	1	1
Lashae Dwyer		1
Moulayna Johnson Sidi Ba	aba	1

Led Team in Rebounds

	Season	Caree
Haley Cavinder	1	44
Destiny Harden	3	18
Moulayna Johnson Sidi Ba	aba	3
Lola Pendande		7
Ja'Leah Williams		
Latasha Lattimore	2	2
Lazaria Spearman	2	2
Hanna Cavinder		1
Karla Erjavec		1
Jasmyne Roberts		,
,		

Double-Figure Scoring Games

Sea	ason	Career
Haley Cavinder	3	80
Hanna Cavinder		78
Karla Erjavec	1	29
Destiny Harden	5	29
Lola Pendande	2	29
Ja'Leah Williams	5	14
Lashae Dwyer	2	6
Moulayna Johnson Sidi Baba		3
Latasha Lattimore	2	5
Lazaria Spearman	4	4
Jasmyne Roberts	1	2
,		

Consecutive Games in Double Figures Season Career Haley Cavinder 32 4 Destiny Harden 3 3 3 2 Lazaria Spearman Karla Eriavec 2

2

1

20-Point Games Career Season Haley Cavinder 42 Hanna Cavinder 25 Destiny Harden 6 2 Lola Pendande Ja'Leah Williams

Double-Figure Rebounding Games Career Season Haley Cavinder 23 8 2 Destiny Harden Lola Pendande Hanna Cavinder 3 2 2 1 Latasha Lattimore Moulayna Johnson Sidi Baba Ja'Leah Williams Lazaria Spearman 1 1

Double-Doubles		
	Season	Career
Haley Cavinder		22
	0	
Destiny Harden	2	- /
Lola Pendande		4
Hanna Cavinder		3
	4	ŏ
Latasha Lattimore	Į.	
Karla Erjavec		1
Lazaria Spearman	1	1
Lazaria opcarriari	,	

MORE ON THE CHALLENGE

- The ACC/Big 10 Challenge will take place for the final time in 2022 as ESPN has announced the termination of the event. Instead, the ACC will now participate an in ACC/SEC Challenge beginning as part of the 2023-24 season.
- Miami has competed in 12 of the 14 Big Ten/ACC Challenges:

YEAR	OPPONENT	RESULT
2021	at #8 Maryland	L, 82-74
2019	vs. #14/16 Indiana	L, 58-45
2018	at Purdue	L, 74-63
2017	vs. Michigan St.	W, 67-57
2016	at #9/10 Ohio State	W, 94-89 (OT)
2015	vs. Illinois	W, 73-64
2014	vs. Wisconsin	W, 66-54
2013	at Minnesota	L, 74-67
2012	vs. #6/7 Penn State	W, 69-65
2011	at Michigan St.	W, 76-60
2008	vs. Indiana	L, 69-54
2007	vs. Michigan	L, 65-50

• The Hurricanes will face a ranked opponent for the fifth time in their 13 challenge appearances and is 2-2 in those games coming into Wednesday, including wins over No. 9/10 Ohio State and No. 6/7 Penn State.

SUPERB SOPHOMORES

- The sophomore class is balling out this season with the quartet of Lashae Dwyer, Latasha Lattimore, Jasmyne Roberts and Ja'Leah Williams accounting for 41.7 percent of Miami's scoring this season.
- Additionally, all four sophomores are averaging better than 3.0 rebounds per game this year.

WAY TO GO FRESHMAN

- Lazaria Spearman has made an immediate impact on the Hurricanes through eight games as a freshman.
 Spearman is one of four Miami players averaging nine-plus points this season and has scored in doublefigures in four of the last six games.
- Among ACC freshmen, Spearman sits in second in field goal percentage (.553), third in rebounding (4.9) and fourth in scoring (9.0).

BIG-TIME IMPROVEMENT

• Through the first eight games of the season, the Hurricanes have shown a vast improvement from this time last year. Below are some of the biggest jumps in improvement:

Category	2021-22	2022-23
Points Per Game	59.9	79.1
Scoring Margin	+3.0	+20.4
Field Goal Percentage	.357	.448
Rebounds Per Game	37.9	42.6
Rebound Margin	-0.4	+9.9
Assists Per Game	12.6	16.3
Assist/Turnover Ratio	0.7	1.0

TIME TO BOUNCE BACK

- The Hurricanes will need to be resilient on Thursday in order to bounce back from a loss in their most recent outing.
- Miami is 1-0 following a loss this season, after posting a 63-45 victory over Loyola Chicago after a defeat at DePaul. In 2021-22, the Hurricanes notched an 8-4 record in games following a loss.

DECEMBER DARLINGS

- Since the beginning of the 1979-80 season, Miami has historically been successful in December games. The Hurricanes boast a .663 win-percentage in December contests with a 202-102 overall record.
- When playing at home, the Canes are 163-60 (.434). Under Meier, Miami is 79-28 (.738) in December games, but has only posted one undefeated December back in 2010-11 (7-0).

HOME SWEET HOME

- Miami has always excelled in front of the home crowd, posting a 527-209 (.716) all-time record when playing at home. Since the inception of the program, the Hurricanes have only finished the season with a losing home record four times.
- The Hurricanes have been particularly good at defending their home court under head coach Katie Meier, totaling a 222-86 (.721) record at home since she took over in 2005-06.

	Te	eam	ACC Rec.	ACC Pct.	Overall Rec.	Overall Pct.	Win Streak
	1. V	irginia	1-0	1.000	8-0	1.000	W8
		orth Carolina	0-0	.000	6-0	1.000	W6
	3. N	otre Dame	0-0	.000	6-0	1.000	W6
40	4. V	irginia Tech	0-0	.000	6-0	1.000	W6
standings	5. FI	lorida State	0-0	.000	7-1	.875	W2
듥	6. D	uke	0-0	.000	6-1	.857	W1
JE I	7. N	C State	0-0	.000	6-1	.857	W2
Ste	8. S	yracuse	0-0	.000	5-1	.833	W1
acc	9. M	liami	0-0	.000	6-2	.750	L1
ac		eorgia Tech	0-0	.000	5-2	.714	W2
	11. Lo	ouisville	0-0	.000	5-2	.714	W1
	12. P	ittsburgh	0-0	.000	5-2	.714	L2
	13. B	oston College	0-0	.000	5-3	.625	L1
	14. C	lemson	0-0	.000	4-3	.571	W1
	15. W	/ake Forest	0-1	.000	4-3	.571	W1

THE POLLS

Associated Press

A3300latea i 1633						
Rk.	Team (No. 1 votes)	Rec.	Pts.			
1	South Carolina (29)	6-0	725			
2	Stanford	8-1	687			
3	UConn	5-0	676			
4	Ohio State	6-0	605			
5	Indiana	7-0	587			
6	North Carolina	6-0	577			
7	Notre Dame	6-0	565			
8	Iowa State	5-1	492			
9	Virginia Tech	6-0	457			
10	lowa	5-2	435			
11	LSU	7-0	412			
12	NC State	6-1	408			
13	Creighton	6-0	351			
14	Arizona	6-0	350			
15	UCLA	7-0	281			
16	Utah	6-0	280			
17	Michigan	7-0	265			
18	Louisville	5-2	262			
19	Oregon	5-1	198			
20	Maryland	6-2	166			
21	Baylor	5-2	127			
22	Texas	3-3	126			
23	Gonzaga	5-1	85			
24	Marquette	6-1	64			
25	Villanova	6-1	61			

Others receiving votes: Oklahoma 50, South Dakota State 37, Arkansas 36, Kansas State 25, Kansas 17, Tennessee 12, Virginia 2, Duke 2

USA Today Coaches Poll

Rk.	Team (No. 1 votes)	Rec.	Pts.
1	South Carolina (32)	6-0	800
2	Stanford	8-1	761
3	Connecticut	5-0	743
4	Indiana	7-0	683
5	Ohio St.	6-0	632
6	North Carolina	6-0	613
7	Notre Dame	6-0	571
8	Iowa State	5-1	562
9	Virginia Tech	6-0	556
10	lowa	5-2	484
11	NC State	6-1	447
12	Louisiana State	7-0	443
13	Arizona	6-0	383
14	Creighton	6-0	373
15	Louisville	5-2	358
16	Utah	6-0	294
17	UCLA	7-0	270
18	Texas	3-3	246
19	Oregon	5-1	237
20	Michigan	7-0	215
21	Maryland	6-2	157
22	Baylor	5-2	132
23	Oklahoma	5-1	131
24	Marquette	6-1	92
25	Gonzaga	6-1	63

Others receiving votes: Tennessee 45; Villanova 32; Florida Gulf Coast 30; Arkansas 21; Kansas State 14; Massachusetts 4; South Dakota State 3; DePaul 3; South Florida 1; Nebraska 1

*updated 11/29/22

NCAA STATS

	_
<u>Team</u>	
Category (Value)	NCAAACC
Assist/Turnover Ratio (1.04)	75 7
Assists Per Game (16.2)	55 4
Blocks Per Game (3)	
Field Goal Percentage (44.8)	57 6
FG Percentage Defense (38.9)	150 12
Fouls Per Game (16.6)	
FT Attempts Per Game (20.25)	83 7
Free Throw Percentage (70.4)	156 7
FT Made Per Game (14.25)	69 6
Rebound Margin (9.9)	
Rebounds Per Game (42.62)	48 8
Scoring Defense (58.8)	84 10
Scoring Margin (20.4)	31 6
Scoring Offense (79.1)	32 6
Steals Per Game (11)	43 1
3-Point Attempts Per Game (161).	49 3
3-Point Percentage (30.4)	179 9
3-Point Percentage Defense (29.9)) 176 9
3-Pointers Per Game (6.1)	166 7
Turnover Margin (5.5)	
Turnovers Forced Per Game (21.1	2)37 2
Turnovers Per Game (15.6)	145 9
Winning Percentage (75)	9 9
Individual (Top-75 Nationally) Category (Value)	
Category (Value)	NCAAACC
Steals	
Ja'Leah Williams (18)	42 4
3-Pointers	
Haley Cavinder (16)	51 5

OFFSEASON PROMOTION

- Fitzroy Anthony was elevated to the role of associate head coach during the offseason, after spending the 2021-22 season in the role of assistant head coach.
- Anthony enters his eighth season at Miami in 2022-23 and, during that time, has coached six All-ACC performers and helped Miami to the NCAA Tournament in five of the seven years he has been on staff.

AN INTERNATIONAL ROSTER

- With the international flavor to the Miami roster, it comes as no surprise that seven Hurricanes have played on the world stage with their respective national teams.
- This summer, both Lashae Dwyer and Latasha Lattimore suited up with the U23 Canadian Team at GLOBL JAM. Lola Pendande was named the Star of the Generation (2000s) by the Spanish National Team organization, while Karla Erjavec has made numerous appearances with the Croatian National Team.
- In 2019, Chiso Okafor took home a bronze medal as Spain finished third at the FIBA U16 Women's European Championship. Moulayna Johnson Sidi Baba and Kenza Salgues also spent time with the Swedish and French national programs, respectively.

VS. 2022-23 OPPONENTS

OPPONENT	REC.	STRK	LAST MEETING
Ark-Pine Bluff	1-0	W1	W, 78-65 (12/6/21)
Boston College	29-19	L1	L, 79-66 (1/23/22)
Boston University	1-0	W1	W, 87-69 (1/11/90)
Clemson	17-8	W4	W, 76-40 (2/27/22)
Columbia	N/A	N/A	N/A
DePaul	0-1	L1	L, 89-83 (11/23/19)
Duke	5-16	W1	W, 61-55 (3/3/22)
Florida	14-28	W2	W, 77-64 (3/21/10)
Florida Atlantic	19-0	W19	W, 56-46 (11/18/21)
Florida State	18-48	W2	W, 76-59 (2/13/22)
Georgia Tech	19-17	W2	W, 51-39 (2/20/22)
Louisville	3-7	W1	W, 61-59 (3/4/22)
Loyola Chicago	2-0	W2	W, 81-43 (12/6/16)
MdEastern Shore	5-11	L3	L, 79-71 (11/26/17)
Michigan	2-2	W1	W, 76-59 (3/31/10)
North Carolina	12-15	L1	L, 85-38 (2/6/22)
North Carolina A&T	3-0	W3	W, 68-67 (11/22/19)
NC State	11-14	L4	L, 60-47 (3/6/22)
North Florida	6-0	W6	W, 81-39 (11/28/20)
Notre Dame	6-22	W1	W, 57-54 (3/5/22)
Pittsburgh	25-9	W8	W, 60-50 (2/17/22)
Stetson	20-4	W1	W, 54-39 (11/14/21)
Syracuse	22-12	W1	W, 71-65 (2/3/22)
Virginia	11-10	W1	W, 71-55 (2/15/22)
Virginia Tech	21-11	L5	L, 70-63 (2/24/22)
Wake Forest	16-11	W1	W, 66-59 (1/27/22)

*All information is as of the start of the 2022-23 season

GAME-BY-GAME BREAKDOWN

Date	Opponent	Site	Time	TV	Jersey	Tip-off	Attend.	Result
11/7	MD-Eastern Shore	Coral Gables, Fla.	4 p.m.	ACCNX	White	Miami	1,548	W, 83-51
11/10	Stetson	Coral Gables, Fla.	11 a.m.	ACCNX	White	Miami	3,068	W, 80-56
11/13	Boston U.	Coral Gables, Fla.	1 p.m.	ACCNX	White	BU	1,708	W, 81-46
11/16	Florida Atlantic	Coral Gables, Fla.	6 p.m.	ACCNX	White	Miami	1,585	W, 75-42
11/20	DePaul	Chicago, III.	5 p.m.	FloHoops	Green	DePaul	1,237	L, 98-83
11/22	Loyola-Chicago	Chicago, III.	7 p.m.	ESPN+	Orange	Loyola	391	W, 63-45
11/25	NC A&T	Coral Gables, Fla.	3 p.m.	ACCNX	White	NC A&T	1,605	W, 97-54
11/27	Columbia	Coral Gables, Fla.	2 p.m.	ACCNX	White	CU	1,658	L, 78-71
12/1	Michigan	Coral Gables, Fla.	9 p.m.	ACCN				
12/4	North Florida	Coral Gables, Fla.	2 p.m.	ACCNX				
12/11	Florida	Coral Gables, Fla.	4 p.m.	ACCN				
12/21	Florida State	Tallahassee, Fla.	12 p.m.	ACCNX				
	Notre Dame	Coral Gables, Fla.	6 p.m.	ACCNX				
1/1	Pittsburgh	Pittsburgh, Pa.	2 p.m.	ACCNX				
1/5	North Carolina	Coral Gables, Fla.	6 p.m.	ACCNX				
1/8	Virginia Tech	Coral Gables, Fla.	1 p.m.	RSN				
1/12	Georgia Tech	Atlanta, Ga.	8 p.m.	ACCN				
1/15	Wake Forest	Coral Gables, Fla.	2 p.m.	ACCNX				
1/19	NC State	Raleigh, N.C.	6 p.m.	ACCN				
1/26	Boston College	Coral Gables, Fla.	6 p.m.	RSN				
1/29	Wake Forest	Winston-Salem, N.C	. 2 p.m.	ACCNX				
2/2	Clemson	Clemson, S.C.	8 p.m.	RSN				
2/5	Georgia Tech	Coral Gables, Fla.	12 p.m.					
2/9	Florida State	Coral Gables, Fla.	6 p.m.	RSN				
2/12	Duke	Durham, N.C.	2 p.m.	RSN				
2/16	Clemson	Coral Gables, Fla.	6 p.m.	ACCNX				
2/19	Syracuse	Syracuse, N.Y.	1 p.m.	RSN				
2/23	Louisville	Louisville, Ky.	6 p.m.	ACCN				
2/26	Virginia	Coral Gables, Fla.	12 p.m.	ACCN				

*updated 11/30/22

IT'S A FAMILY TRADITION

Basketball is a family affair for several Canes:

- Parents: Both Karla Erjavec's mother and father played professional basketball in Croatia and her dad served as an assistant coach for the Croatian national team from 2009-11. Haley and Hanna Cavinder's dad played basketball at Nova Southeastern from 1992-94.
- Cousins: Jasmyne Roberts has two cousins who played college basketball Shaneese Bailey suited up for the Canes from 2016-18 and Courtney Williams played at South Florida (2012-16). Williams was drafted eighth overall in the 2016 WNBA Draft and has played for Connecticut, Phoenix and Atlanta.

CANES OVERSEAS

- Miami currently has 14 alumni playing professional basketball overseas:
- > Czech Republic: Emese Hof
- > England: Hannah Shaw
- > France: Maeva Djaldi-Tabdi, Naomi Mbandu, Laura Quevedo
- > Hungary: Beatrice Mompremier
- > Puerto Rico: Mykea Gray
- > Romania: Adrienne Motley
- > Spain: Laura Cornelius, Serena Geldof, Kelsey Marshall
- > Turkey: Keyona Hayes, Jessica Thomas, Riguna Williams

MEIER'S LEGACY

- Head Coach Katie Meier reached 400 career wins with the victory over South Florida in the first round of the NCAA Tournament last season.
- Meier is one of 57 active Division I coaches to eclipse the 400-win mark and one of just 17 Power 5 coaches to do so.
- With 324 career victories at the University of Miami, Meier is the Hurricanes' all-time winningest coach -- men's or women's basketball.

STANDIN' IN THE HALL OF FAME

- The Miami women's basketball program recently had another addition announced to the UM Sports Hall of Fame as 2012 graduate Riquna Williams was named a Class of 2023 inductee.
- One of the most prolific scorers in Miami program history, Williams ranks fifth all-time in program history in scoring (2,148) and was an All-American in 2012.
- Williams will join current head coach Katie Meier and current assistant coach Shenise Johnson, among numerous other Miami greats, in the Hall of Fame.

STARTING LINEUPS

Date	Opponent	
11/7	MD-Eastern Shore	Erj
11/10	Stetson	Erj
11/13	Boston U.	Erj
11/16	Florida Atlantic	Erj
11/20	DePaul	Erj
11/22	Loyola-Chicago	Erj
11/25	NC A&T	Erj
11/27	Columbia	Erj
12/1	Michigan	
12/4	North Florida	
12/11	Florida	
12/21	Florida State	
12/29	Notre Dame	
1/1	Pittsburgh	
1/5	North Carolina	
1/8	Virginia Tech	
1/12	Georgia Tech	
1/15	Wake Forest	
1/19	NC State	
1/26	Boston College	
1/29	Wake Forest	
2/2	Clemson	
2/5	Georgia Tech	
2/9	Florida State	
2/12	Duke	
2/16		
2/19	Syracuse	

JIAI	KIIIAO FII	ALUPO		
1	2	3	4	5
Erjavec	Cavinder, Hal.	Williams	Harden	Pendande
Erjavec	Cavinder, Hal.	Williams	Harden	Pendande
Erjavec	Cavinder, Hal.	Williams	Harden	Pendande
Erjavec	Cavinder, Hal.	Williams	Harden	Pendande
Erjavec	Cavinder, Hal.	Williams	Harden	Pendande
Erjavec	Cavinder, Hal.	Williams	Harden	Pendande
Erjavec	Cavinder, Hal.	Williams	Harden	Pendande
Erjavec	Cavinder, Hal.	Williams	Harden	Pendande

NET TRACKER

MIAMI BY WEEK*		
Date	NET	
1/2		
1/9		
1/16		
1/23		
1/30		
2/6		
2/13		
2/20		
2/27		
3/6		

*note: Miami finished 2020-21 with a 40 NET ranking

OPPONENT NET RANKING

OPPONENT NET KANNINO		
Previously Played	NET then	NET now
Maryland Eastern Shore	-	-
Stetson	-	-
Boston U.	-	-
Florida Atlantic	-	-
DePaul	-	-
Loyola-Chicago	-	-
NC A&T	-	-
Columbia	-	-
To Be Plaved	Date	NET now

<u>To Be Played</u>	Date	NET now
Michigan	12/1	
North Florida	12/4	
Florida	12/11	
Florida State	12/21	
Notre Dame	12/29	
Pittsburgh	1/1	
North Carolina	1/5	
Virginia Tech	1/8	
Georgia Tech	1/12	
Wake Forest	1/15	
NC State	1/19	
Boston College	1/26	
Wake Forest	1/29	
Clemson	2/2	
Georgia Tech	2/5	
Florida State	2/9	
Duke	2/12	
Clemson	2/16	
Syracuse	2/19	
Louisville	2/23	

2/23 Louisville2/26 Virginia



THE NUMBERS GAME

SPECIALTY STATS

			UM Big	Opp Big			UM in	Opp in		Pts 0	ff TOs	Р	aint	2nd	d Ch	Fast	Brk	Ве	nch
Date	Opponent	W/L	Lead	Lead	Ties	Chg	Lead	Lead	Tied	UM	Opp	UM	Орр	UM	Opp	UM	Орр	UM	Opp
11/7	UMES	W	37 (4th)	4 (1st)	1	1	35:48	2:40	1:32	37	15	42	16	25	7	13	4	42	15
11/10	Stetson	W	26 (4th)	1 (1st)	0	1	38:58	1:02	-	26	10	34	18	16	2	12	6	16	20
11/13	Boston U.	W	45 (4th)	-	-	-	38:47	-	1:13	27	12	40	20	19	6	11	8	46	21
11/16	Florida Atlantic	W	37 (4th)	2 (1st)	1	3	36:08	2:22	1:32	25	6	50	22	12	8	22	2	42	14
11/20	DePaul	L	3 (1st)	20 (3rd)	6	6	1:22	35:35	3:03	19	17	36	32	17	15	18	7	33	9
11/22	Loyola-Chicago	W	24 (4th)	-	-	-	37:03	-	2:57	17	6	44	24	10	11	15	5	28	6
11/25	NC A&T	W	46 (4th)	3 (1st)	-	1	38:12	1:22	00:26	36	4	36	26	17	7	12	2	51	12
11/27	Columbia	L	6 (2nd)	9 (4th)	5	14	9:02	29:14	1:34	7	6	42	30	6	8	17	9	18	9
11/16 11/20 11/22 11/25	Florida Atlantic DePaul Loyola-Chicago NC A&T	W L W	37 (4th) 3 (1st) 24 (4th) 46 (4th)	20 (3rd) - 3 (1st)	-	1	36:08 1:22 37:03 38:12	2:22 35:35 - 1:22	1:32 3:03 2:57 00:26	25 19 17	6 17 6 4	50 36 44 36	22 32 24 26	12 17 10 17	8 15	18 15	2 7 5 2	42 33 28 51	14 9 6 12

- 12/1 Michigan
- 12/4 North Florida
- 12/11 Florida
- 12/21 Florida State
- 1/1 Pittsburgh
- 1/5 North Carolina
- 1/8 Virginia Tech
- 1/12 Georgia Tech
- 1/15 Wake Forest
- 1/19 NC State
- 1/26 Boston College
- 1/29 Wake Forest
- 2/2 Clemson
- 2/5 Georgia Tech
- 2/9 Florida State
- 2/12 Duke
- 2/16 Clemson
- 2/19 Syracuse
- 2/23 Louisville
- 2/27 Clemson

QUARTER-BY-QUARTER BREAKDOWN

Quarter	PTS	Opp PTS	Margin	FG%	Opp FG%	3FG%	Opp 3FG%	FT%	Opp FT%	REB	AST	TO	STL	BLK
First	174	110	+64	.540	.382	.586	.342	.657	.619	70	11	34	24	8
Second	149	101	+48	.400	.360	.220	.235	.744	.393	107	27	35	24	6
Third	179	128	+51	.515	.413	.333	.295	.744	.682	82	33	28	22	5
Fourth	132	131	+1	.341	.390	.192	.316	.689	.765	93	29	28	18	5
Overtime														

MONTH-BY-MONTH BREAKDOWN

Month November	Record 6-2	PPG 79.1	Opp PPG 58.8	Margin +20.4	FG% .448	Opp FG% .389	3FG% .304	Opp 3FG% .299	RPG 42.6	APG 16.3	SPG 11.0	BPG 3.0
December												
January												
February												
March												

MIAMI HURRICANES ROSTER

NUMERICAL

#	NAME	POS.	HT.	CL.	HOMETOWN / HS / LAST SCHOOL
0	Kenza Salgues	G	5-9	Sr.	Montpellier, France / INSEP
1	Moulayna Johnson Sidi Baba	G/F	6-1	Sr.	Stockholm, Sweden / Solna Gymnasium
3	Destiny Harden	F	6-0	Gr.	Chicago, III. / Morgan Park / West Virginia
4	Jasmyne Roberts	G	5-10	So.	Jacksonville, Fla. / Bishop Kenny
5	Karla Erjavec	G	5-10	Gr.	Zagreb, Croatia / Sport Gymnasium / Wyoming
12	Ja'Leah Williams	G	5-9	So.	Pompano Beach, Fla. / Blanche Ely
13	Lashae Dwyer	G	5-8	So.	Toronto, Ontario, Canada / Webb School
14	Haley Cavinder	G	5-6	Sr.	Gilbert, Ariz. / Gilbert / Fresno State
15	Hanna Cavinder	G	5-6	Sr.	Gilbert, Ariz. / Gilbert, Fresno State
21	Lola Pendande	F	6-4	Sr.	Almeria, Spain / Ribet Academy / Utah
22	Chiso Okafor	F	6-1	So.	Mataró, Spain / IES Llavaneres
32	Lazaria Spearman	F	6-4	Fr.	Dacula, Ga. / Dacula
35	Latasha Lattimore	F	6-4	So.	Toronto, Ontario, Canada / Royal Crown / Texas
44	Kyla Oldacre	С	6-6	Fr.	Mason, Ohio / Mason

ALPHABETICAL

#	NAME	POS.	HT.	CL.	HOMETOWN / HS / LAST SCHOOL
14	Haley Cavinder	G	5-6	Sr.	Gilbert, Ariz. / Gilbert / Fresno State
15	Hanna Cavinder	G	5-6	Sr.	Gilbert, Ariz. / Gilbert, Fresno State
13	Lashae Dwyer	G	5-8	So.	Toronto, Ontario, Canada / Webb School
5	Karla Erjavec	G	5-10	Gr.	Zagreb, Croatia / Sport Gymnasium / Wyoming
3	Destiny Harden	F	6-0	Gr.	Chicago, III. / Morgan Park / West Virginia
1	Moulayna Johnson Sidi Baba	G/F	6-1	Sr.	Stockholm, Sweden / Solna Gymnasium
35	Latasha Lattimore	F	6-4	So.	Toronto, Ontario, Canada / Royal Crown / Texas
22	Chiso Okafor	F	6-1	So.	Mataró, Spain / IES Llavaneres
44	Kyla Oldacre	С	6-6	Fr.	Mason, Ohio / Mason
21	Lola Pendande	F	6-4	Sr.	Almeria, Spain / Ribet Academy / Utah
4	Jasmyne Roberts	G	5-10	So.	Jacksonville, Fla. / Bishop Kenny
0	Kenza Salgues	G	5-9	Sr.	Montpellier, France / INSEP
32	Lazaria Spearman	F	6-4	Fr.	Dacula, Ga. / Dacula
12	Ja'Leah Williams	G	5-9	So.	Pompano Beach, Fla. / Blanche Ely

BASKETBALL STAFF

Head Coach: Katie Meier (Duke '89 [B.A] & '90 [M.A.], 18th season)

Assistant Head Coach: Fitzroy Anthony (Palm Beach Atlantic '08, eighth season)

Assistant Coach: Shenise Johnson (Miami '12, second season) Assistant Coach: Josh Petersen (Florida Sate '12, first season)

Director of Ops. / Recruiting: Lonnette Hall (CSU-Northridge '94, 16th season) Director of Ops. / Special Projects: Margie Gill (Florida '03, ninth season)
Assistant Director of Ops.: Maria Brown (Miami '14, first season)

Director of Scouting / Analytics: Logan Hogrefe (Ohio State '20, second season)

Creative Content Specialist: Teren Hart (Miami '16, second season) Strength Coach: Brianne Brown (Southern Utah '15, first season) Athletic Trainer: Silver Harris (Miami '18, second season)

PRONUNCIATION GUIDE

NAME	FIRST	LAST	HOMETOWN
Lashae Dwyer	lah-SHAY	Dw-eye-ur	
Karla Erjavec	CAR-lah	AIR-yeh-vets	ZAH-greb
Latasha Lattimore	luh-TASH-uh	LAT-ih-more	
Katie Meier		MY-urr	
Chiso Okafor	CHEE-so	oh-kah-FOR	mah-tah-ROE
Kyla Oldacre	KYE-luh	OLD-ay-curr	
Lola Pendande		pen-DAHN-day	
Kenza Salgues		SAHL-guh	MOHN-pill-ee-AY
Moulayna Johnson Sidi Baba	Moo-LAY-nah	See-dee Bah-bah	
Ja'Leah Williams	juh-LEE-ah		

CLASS BREAKDOWN

Freshmen Kyla Oldacre Lazaria Spearman	2
Sophomores	5_
Lashae Dwyer	
Latasha Lattimore	
Chiso Okafor	
Jasmyne Roberts Ja'l eah Williams	
Ja Lean Williams	
Seniors	5
Haley Cavinder	
Hanna Cavinder	
Moulayna Johnson Sidi Baba	
Lola Pendande	
Kenza Salgues	
Graduate	2
Karla Erjavec	
Destiny Harden	

GEOGRAPHIC BREAKDOWN

Arizona	2
Haley Cavinder	
Hanna Cavinder	
Canada	2
Lashae Dwyer	
Latasha Lattimore	
Croatia	1
Karla Erjavec	
Florida	2
Jasmyne Roberts	
Ja'Leah Williams	
France	1
Kenza Salgues	
Georgia	1
Lazaria Spearman	
Illinois	1
Destiny Harden	
Ohio	1
Kyla Oldacre	
Spain	2
Chiso Okafor	
Lola Pendande	
Sweden	1

Moulayna Johnson Sidi Baba

RECORD WHEN — last time it happened

- KEPOKD MUEN -
At home5-1
On the road1-1
Neutral site0-0
Scoring 90-plus points1-0
Scoring 80-plus points4-1
Scoring 70-plus points5-2
Scoring 60-plus points6-2
Scoring under 60 points0-0
Allowing under 60 points6-0
Allowing under 50 points3-0
Allowing under 40 points0-0
Leading at halftime6-0
Trailing at halftime0-2
Tied at halftime
Outrebounding opponent
Outrebounded by opponent0-1 Rebounds tied0-1
Higher field goal percentage
Lower field goal percentage0-2
Field goal percentage tied0-0
Fewer turnovers
More turnovers
Turnovers tied
40-plus field goal percentage5-2
Under 40 field goal percentage1-0
30-plus 3-point field goal percentage3-2
Under 30 3-point field goal percentage3-0
90-plus free throw percentage1-0
80-plus free throw percentage1-0
70-plus free throw percentage4-1
Under 70 free throw percentage2-1
20-plus 3-point attempts4-0
Under 20 3-point attempts2-2
More free throw attempts5-1
Fewer free throw attempts1-1
Free throw attempts tied0-0 More made free throws5-1
Fewer made free throws
Made free throws tied
40-plus free throw attempts
30-plus free throw attempts
20-plus free throw attempts
Under 20 free throw attempts3-1
20-plus turnovers forced4-1
15-plus turnovers forced6-1
10-plus turnovers forced6-2
Under 10 turnovers forced0-0
15-plus turnovers4-1
Under 15 turnovers2-1
20-plus assists1-0
15-plus assists5-0
Under 15 assists1-2
More 3-pointers made4-0
Fewer 3-pointers made
One possession games
Final margin 10 or more points
Final margin fewer than 10 points0-1
Final margin fewer than 5 points0-0
Overtime game0-0
With a 30-point scorer0-0
With a 20-point scorer1-1
With a 10-plus rebounder3-1
Versus ranked opponents0-0
Wearing white jerseys5-1
Wearing orange jerseys1-0
Wearing green jerseys0-1
Wearing black jerseys0-0
Wearing pink jerseys0-0
On Sundays
On Mondays
On Tuesdays1-0
On Wednesdays1-0
On Thursdays 1-0 On Fridays 1-0
On Saturdays0-0
Day games4-2
Night games2-0
J - J

MIAMI INDIVIDUAL	
Scored 30-39 points	Beatrice Mompremier (31) at [19/20] DePaul (11/23/19)
Scored 40+ points	
	20 vs. [4/6] Indiana, 24 vs. [8/8] Maryland) (11/27-12/2/21)
Made six 3-noint field goals	Kelsey Marshall (6) at [18/19] Notre Dame (2/10/22)
	Kelsey Marshall (7) at Virginia (2/13/20)
Made 10-14 free throws	Emese Hof (11) at [13/14] Syracuse (1/23/19)
Made 15+ free throws	
	Moulayna Johnson Sidi Baba (16) vs. Syracuse (2/3/22)
	atrice Mompremier (22) vs. [22/20] Arizona State (3/24/19)
	Laura Cornelius (10) at [13/14] Syracuse (1/23/19)
	Brianna Jackson (5) at [14/14] Florida State (1/26/20)
	Destiny Harden (11 pts, 10 reb) vs. Columbia (11/27/22)
20 points and 20 rebounds Beatrice Moi	mpremier (24 pts, 21 reb) vs. [11/11] Marquette (11/15/18)
'	
MIAMI TEAM	
	83 at DePaul (11/20/22)
Scored 100+ points	103 vs. Florida A&M (12/28/18)
	50 vs. FAU (11/16/22)
	35 vs. Robert Morris (12/12/21)
	41 vs. UL-Monroe (12/16/11)
Made 10-14 3-point field goals	
Made 20-29 free throws	
Dished 25-29 assists	26 vs. Alabama (12/21/18)
Four players with 10+ points. Spearman (12), Cavil	nder (11), Dwyer (11), Williams (10) vs. NC A&T (11/25/22) : (14), Marshall (12), Pendande (11), Williams (10) vs. USF (2/18/22)
Two players with 10+ pointsbjaid-rabdi (10), Eljaved	anks (23), Beatrice Mompremier (20) vs. IUPUI (11/17/19)
Two players with double-figure rebounds Emes	e Hof (12), Beatrice Mompremier (10) vs. FGCU (3/22/19)
	r (21 pts, 10 reb), Hof (10 pts, 12 reb) vs. FGCU (3/22/19)
Won by 30-39 points	
Won by 40-49 points	43 vs. NC A&T (11/25/22)
Won by 50+ points	51 at FIU (11/6/18)
Won in overtime	54-49 (OT) vs. Georgia Tech (1/30/20)
	72-67 (OT) vs. Florida State (3/6/14) 57-54 vs. [20/20] Notre Dame (3/5/22)
Lost to a ranked opponent	
Defeated a top 6-10 opponent	
Lost to a top 6-10 opponent	
	61-59 vs. [4/4] Louisville (3/4/22)
Lost to a top-5 opponent	49-33 at [1/1] South Carolina (3/20/22)
MIAMI OPPONENT	
	85 at [24/23] North Carolina (2/6/22)
Scored 90-99 points	
Won by 40.49 points	35 at [24/21] Syracuse (1/17/21) 47 at [24/23] North Carolina (2/6/22)
Won by 50+ points	58 vs. [1/1] Maryland (1/10/07)
Individual scored 30-39 points. Darrione	Rogers (36) & Aneesah Morrow (35) at DePaul (11/20/22)
Individual had 15-19 rebounds	Angel REese (15) at [8/8] Maryland (12/2/21)
Individual had 20+ rebounds	
Individual had 10+ assists	Argula Clark (10) vs. Tulana (12/5/21)
Individual had 5+ steals	Taylor Koenen (5) at North Carolina (1/16/20) Khadijah Brown (5) vs. Arkansas-Pine Bluff (12/6/21)



MEIER'S CAREER

1994-99

Assistant Coach 1993-94

UNC Asheville Tulane

Associate Head Coach

1999-2001 Tulane

Head Coach

Charlotte

2001-05 2005-pres. Miami

EDUCATION

Wheaton Central High School, 1985 **Duke University**

> B.A. English (Literature), 1989 M.A. English (Teaching English), 1990

NCAA APPEARANCES

2003 - Charlotte - First Round

2011 - Miami - Second Round

2012 - Miami - Second Round

2013 - Miami - First Round

2015 - Miami - Second Round

2016 - Miami - First Round

2017 - Miami - Second Round

2018 - Miami - First Round

2019 - Miami - Second Round

2022 - Miami Second Round

WNIT APPEARANCES

2004 - Charlotte - Second Round

2005 - Charlotte - First Round

2006 - Miami - Second Round

2010 - Miami - Finals

2014 - Miami - First Round

PLAYING CAREER

Wheaton Central High School, 1981-85 Duke University, 1985-90 BBC Mini-Flat Waregem (Belgium), 1990-93

MISCELLANEOUS

ACC Rookie of the Year, 1986 GTE Academic All-American, 1988 First Team All-ACC, 1990 Kodak/WBCA District All-American, 1990 Duke Hall of Honor Inductee, 2002 ACC 50th Anniversary Team, 2002 C-USA Coach of the Year, 2003 WBCA Regional Coach of the Year, 2003 ACC Legend, 2006 Wheaton Central HS HOF Inductee, 2009 ACC Coach of the Year, 2011 WBCA Region 2 Coach of the Year, 2011 AP National Coach of the Year, 2011 USA Basketball Coach of the Year, 2013 UM Sports HOF Inductee, 2017

HEAD COACH KATIE MEIER

18th Season | Duke, 1989 (B.A.) | Duke, 1990 (M.A.)

Career Record: 403-258 | UM Record: 327-213 | ACC Record: 136-132

Katie Meier completed her 17th season at the helm of the Hurricanes' women's basketball program in 2021-22. A well-known and respected figure in women's basketball with 21 years of head coaching experience. Meier has worked tirelessly to put her mark on Miami's program and to build a winning tradition.

In her 17 seasons leading the Canes, Meier has amassed 10 20-win seasons and coached the team to 12 postseason appearances, including 10 straight from 2009-2019. Meier is the all-time winningest basketball coach men's or women's - at Miami with 324 career victories.

Through the 2021-22 campaign, Meier boasts a career record of 400-256 and holds a 324-211 mark during her time heading up the Miami program

Honors and Accolades

Meier has been recognized for her coaching success numerous times throughout her career. From being named a co-recipient of the 2013 USA Basketball National Coach of the Year award following a 9-0 record and gold medal at the 2013 FIBA U19 World Championship, to being inducted into the University of Miami Sports Hall of Fame in 2017, Meier's name has become synonymous with elite basketball.

One of the most prestigious honors bestowed on Meier came at the conclusion of the 2010-11 season when she was named the Associated Press National Coach of the Year - sharing the award with Connecticut's Geno Auriemma and Stanford's Tara VanDerveer. That season, Meier led the Hurricanes into the NCAA tournament for the first time since 2004 and coached the Canes to their first NCAA Tournament win since 1993.

The Canes entered the 2010-11 season with high internal expectations, but were picked eighth in the Preseason ACC Poll. Miami exceeded all outside expectations posting a perfect 20-0 record inside BankUnited Center and finished conference play with a 12-2 record, earning their first regular season conference title since joining the league in 2004. As a result, Meier was named the ACC Coach of the Year and later would be selected as the WBCA/RUSSELL ATHLETIC Region 2 Coach of the Year, as voted on by her peers.

During the 2011-12 season, Meier coached the Canes to their highest ranking in program history at No. 5. Miami went undefeated at home for the second consecutive season, pushing the home win streak to 40 games.

Six coaches who have been assistants for Meier during her head coaching career have gone on to earn Division I head coaching positions: Octavia Blue (Kennesaw State), Lynn Bria (Stetson), Amanda Butler (Florida and Clemson), Darrick Gibbs (North Florida), Carolyn Kieger (Penn State) and Stephanie McCormick (Western Carolina).

All About the Players

Meier has developed Miami into a program committed to its players and said players have flourished over the last 15 years.

Five All-Americans have emerged under Meier's tutelage: Tamara James (2006), Shenise Johnson (2011, 2012), Riguna Williams (2011, 2012), Adrienne Motley (2016) and Beatrice Mompremier (2019, 2020).

All five of those players were drafted into the WNBA following their time at Miami, most recently being Mompremier who was selected 20th overall by the Los Angeles Sparks in the 2020 WNBA Draft. In total, Meier has coached 24 players that have gone on to play professionally, whether that is in the WNBA or overseas.

Under Meier's direction, 12 players have earned All-ACC Team postseason accolades, including Shenise Johnson who earned ACC Player of the Year (2011). Five Canes have been tabbed to the ACC All-Defensive Team, while four rookies have made an appearance on the ACC All-Freshman Team. Emese Hof ('18), earned the first ACC Most Improved Player for Miami in program history.

Meier's players have also excelled in the classroom as 12 players have earned a spot on the ACC All-Academic team, with four players earning multi-year bids. Additionally, Miami has placed someone on the ACC Honor Roll in 15 of Meier's 15 seasons.

A New Era

Hired April 19, 2005, Meier was appointed by then-Miami AD Paul Dee in front of national and local media, fans, alumni and support staff, signifying the beginning of a new era.

Following an unprecedented career as one of the greatest athletes to ever play in the Atlantic Coast Conference. Meier quickly established herself in the coaching ranks. Following an impressive four-year tenure as the head coach at Charlotte where she helped bring the 49er program into national prominence, Meier made it clear that her goal was to make Miami one of the premier women's basketball programs in the country.

Creating a Winning Program

In her first season, Meier wasted little time in making the first steps towards those goals. The Hurricanes posted an impressive overall record of 17-13 and earned a berth into the second round of the 2006 WNIT. Standout Tamara James produced one of the greatest seasons ever seen by a UM player, becoming Miami's all-time leading scorer. James was selected with the eighth overall pick in the 2006 WNBA Draft by the Washington Mystics.

Over the next two years, the Hurricanes continued to develop under Meier's direction. Miami's Renee Taylor emerged as the ACC's leading scorer in 2006-07, while Maurita Reid finished the 2007-08 campaign with 110 steals (second in the ACC and fifth in the NCAA).

With the No. 21-ranked incoming recruiting class, Meier and the Hurricanes saw significant improvement during

the 2008-09 season. The freshman class was highlighted by McDonald's All-American Shenise Johnson of Henrietta, N.Y., and Riquna Williams from nearby Pahokee, Fla. Under Meier's guidance, Johnson was named the ACC Rookie of the Week on three occasions and was named to the ACC All-Freshmen team as well as ACC Honorable Mention. The versatile guard/forward also led the U19 USA team to a gold medal finish in the 2009 World Championships in Bangkok, Thailand.

The 2009-10 season was one of the most successful in program history. Under Meier's vision, the Hurricanes advanced to the WNIT Championship game. Miami posted a 22-14 overall record - the first 20-win campaign since the 2002-03 season and just the eighth all-time in history. In her sophomore season, Johnson was named first team All-ACC, while a healthy Riquna Williams garnered second-team honors. The tandem led Miami to a 5-1 WNIT record - the deepest postseason run in team history, with both earning all-tournament honors along the way.

Following the success of the 2009-10 campaign, Meier signed a contract extension through 2015 and the Hurricanes continued their rise in the ACC. Miami earned a conference regular season title in 2010-11 and returned to the NCAA Tournament for the first time in seven seasons. Johnson was named to four different All-America squads and became the second player in program history to be named the conference player of the year (Frances Savage - BIG EAST - 1992). Williams, along with Johnson, was named First Team All-ACC and was the conference scoring leader, posting 21.7 points per game.

Miami's dominance continued into the 2011-12 season. The Canes finished second in the conference standings with a record of 14-2 and were 26-6 overall, earning a No. 3 seed in the NCAA Tournament.

Seniors Shenise Johnson and Riquna Williams continued to shine in the ACC as the duo were second and third in the league in scoring and each were again named First Team All-ACC. Johnson was also named to the All-ACC Defensive Team for the third consecutive season and earned a place on five different All-America teams, including the WBCA squad for the second straight year. Williams earned AP All-America third team recognition in her final collegiate campaign as well.

After reaching the WNIT in 2014, Meier guided the Hurricanes back to the NCAA Tournament in 2015 and the 11th-seeded Hurricanes defeated No. 6 seed Washington in

the first round, before dropping their second round matchup against third-seeded lowa, the host school.

Earlier in the 2014-15 season, Meier also led the Hurricanes to the program's first win over a team in the top four of the AP Poll. They defeated No. 4/4 Notre Dame, 78-63, the Fighting Irish's only loss in their first two years in the ACC. Sophomore guard Adrienne Motley went on to be named a consensus First Team All-ACC pick after averaging 16.9 points on 49.2 percent shooting. Meier also earned her 250th career win during the season.

In 2015-16, Meier led Miami to a 24-9 record to tie for the fifth-most wins in a season in program history. Miami received a No. 5 seed the NCAA Tournament and made its fifth appearance in the field in the past six years. The 2015-16 campaign also saw the Hurricanes beat both Duke and North Carolina in the same year for the first time. The victory at North Carolina was good for the 200th of Meier's tenure at Miami. Adrienne Motley was also tabbed as a consensus First Team All-ACC honoree for the second straight year, in addition to garnering WBCA All-America Team Honorable Mention recognition.

In 2016-17, Meier guided the Hurricanes to a second straight 24-9 record. In the quarterfinals of the ACC Tournament, Miami again defeated a Florida State team ranked in the top 10, downing the No. 8/12 Seminoles, 56-54, to earn back-to-back semifinal appearances for the first time. The Hurricanes beat four top-25 teams, defeating three ranked teams – two of which were in the top 10 – away from home for the first time in the ACC era. Miami earned a No. 4 seed in the NCAA Tournament, hosting the first two rounds of play, and reached the second round for the fourth time in seven years.

Adrienne Motley and Jessica Thomas were both Second Team All-ACC picks in 2016-17, with Motley becoming Miami's fifth WNBA Draft pick. In addition, Motley, Thomas and Keyona Hayes formed the second Miami teammate trio to all reach 1,000 points and each signed a WNBA contract, the first time three Hurricanes in the same class did so.

Despite losing many talented players to graduation and injuries, Meier led the Hurricanes to a 21-11 finish in 2017-18 and surpassed 250 wins in her tenure with the program. Erykah Davenport, a Second Team All-ACC honoree, and Keyanna Harris became the first Miami seniors to make four straight NCAA Tournaments. Miami had two freshman all-league honorees for the first time since 1992-93 in the BIG EAST, as Mykea Gray and Kelsey Marshall both made the cut.

In 2018-19, Meier guided her team to a 10th consecutive postseason appearance, including an eighth trip to the NCAA Tournament in the last nine years and fifth straight NCAA Tournament bid. Miami also reached 20-plus wins for the ninth time in 10 years and double-digit ACC victories for the seventh time in nine years.

Establishing Her Legacy as a Player

10

Meier's success as a coach is a direct reflection of her playing career as a standout at Duke University. A four-year letter winner for the Blue Devils under head coach Debbie Leonard from 1986-90, Meier's name is scattered throughout the Duke record books.

She currently ranks among the school's all-time career leaders in scoring average (16.2 points per game), steals (232), free throws made (447) and free throws attempted (624). She is also listed among Duke's leaders in career points (1,761), field goals made (653), field goals attempted (1,283), assists (409) and rebounding average (6.1 rebounds per game).

Meier wasted no time making her mark at Duke, earning ACC Rookie of the Year and Basketball Yearbook Freshman All-America honors in 1986. Meier injured her knee in 1988 during her junior season and ultimately missed the entire 1988-89 campaign while recovering.

Meier returned to Duke for her senior season in 1990 without missing a beat, earning Kodak/WBCA District 2 All-America and All-ACC first team accolades while being named the Blue Devils' most valuable player.

In 2002, Meier was honored by Duke for her efforts as a player when she was named to the inaugural induction class in the Blue Devils' Hall of Honor. That same year, Meier was named to the ACC's 50th Anniversary Team. In 2006, she was once again honored by the conference when she was named an ACC Legend at the 2006 ACC Women's Basketball Tournament.

Meier's success on the court was only outdone by her accomplishments in the classroom. She was named to the Dean's List from 1986-88. In 1988 she also earned GTE Academic All-America Second Team honors.

After receiving a bachelor's degree in English with cum laude honors in 1989, Meier went on to earn a master's degree in teaching English from Duke in 1990.

Following her career at Duke, Meier moved overseas to play three seasons with BBC Mini-Flat Waregem in Belgium from 1990-93. There, she helped lead her team to three First Division regular season titles and one Belgian Cup Championship. While in Belgium, Meier also spent time teaching classes of conversational English while coaching teams of 15- to 17-year-olds.

A native of Wheaton, Ill., Meier graduated from Wheaton Central High School in 1985 and in October 2009 was inducted into her high school's athletic hall of fame.

MEIER YEAR-BY-YEAR					
		Overall	Conf.		Post-
Year	School	W-L	W-L	Finish	Season
2001-02	Charlotte	16-13	7-7	t-7	
2002-03	Charlotte	21-9	12-2	1	NCAA 0-1
2003-04	Charlotte	17-14	8-6	7	WNIT 1-1
2004-05	Charlotte	22-9	9-5	t-5	WNIT 0-1
2005-06	Miami	17-13	6-8	6	WNIT 1-1
2006-07	Miami	11-19	2-12	11	
2007-08	Miami	9-21	2-12	12	
2008-09	Miami	13-17	2-12	t-10	
2009-10	Miami	22-14	4-10	t-10	WNIT 5-1
2010-11	Miami	28-5	12-2	t-1	NCAA 1-1
2011-12	Miami	26-6	14-2	2	NCAA 1-1
2012-13	Miami	21-11	11-7	t-4	NCAA 0-1
2013-14	Miami	16-15	8-8	8	WNIT 0-1
2014-15	Miami	20-13	8-8	8	NCAA 1-1
2015-16	Miami	24-9	10-6	t-5	NCAA 0-1
2016-17	Miami	24-9	10-6	7	NCAA 1-1
2017-18	Miami	21-11	10-6	t-6	NCAA 0-1
2018-19	Miami	25-9	12-4	4	NCAA 1-1
2019-20	Miami	15-15	7-11	t-11	-
2020-21	Miami	11-11	8-10	-	-
2021-22	Miami	21-13	10-8	t-7	NCAA 1-1
2022-23	Miami	3-2	-	-	-
	Overall	403-258	174-1	51	14-15





Sr. • 5-9 • Montpellier, France

- · Missed the 2021-22 season with a lower body injury
- · Has appeared in 32 games for the Hurricanes
- Led all freshmen in 3-pointers made with 11 in 2019-20
- Ranked the No. 20 international player in the 2018 class by ProspectsNations.com
- Has represented France at multiple FIBA events, including the U18 Women's European Championship (Division A) in Udine, Italy
- Graduated from INSEP, a French training institute for the nation's elite athletes between 15-18 (alums include Tony Parker and Clint Capela)





PLAYER HIGHS -

Minutes	
22-23	
	.24, vs. Florida State (1/5/20)

Field Goals Made 22-231, vs. NC A&T (11/25/22) Career2, 3x, last at Virginia (2/13/20)

	Attempted
NC44	5, vs. UMES (11/7/22) last vs. Florida State (1/5/20)
3-Power Fig	eld Goals Made

3-F OILL I IGIU	Guais Maue
22-23	1, vs. NC A&T (11/25/22)
Career2,	3x, last at Virginia (2/13/20)

22-23	
	2, vs. Binghamton (12/17/19)

I I CC I III OW	o Attempteu
22-23	-
	2x. last vs. UNCA (12/20/19)

Free Throws Attempted

Rebounds		
00.00	0	EALL (44 (47/00)

Career	. 2, 4x, last vs. FAU (11/17/22)
Assists	2 vs. Poston II (11/12/22)

Blocks	
Career2, 2x, last vs. E	Boston U (11/13/22)
22 20	303(011 0 (11/10/22)

22-23	
Steals 22-23	
Double Doubles	

Double-Doubles	
22-23	
Career	

Double-Digit Game
22-23

2022-23 game-by-game

			Tota	al	3-Pointe	ers	Free th	rows		Rebo	unds	5								
Opponent	Date	GS	MIN	FG-FGA	PCT	3FG-3FGA	PCT	FT-FTA	PCT	OFF	DEF	тот	AVG	ΡF	Α	то в	LK	STL F	PTS.	AVG
UMES	11/07/2022		08:13	0-5	.000	0-4	.000	0-0	.000	1	0	1	1.0	1	0	1	0	0	0	0.0
Boston U.	11/13/2022		05:10	0-2	.000	0-2	.000	0-0	.000	0	0	0	0.5	0	2	0	0	0	0	0.0
Fla. Atlantic	11/16/2022		06:09	0-3	.000	0-2	.000	0-0	.000	1	1	2	1.0	0	0	0	0	0	0	0.0
at Loyola Chicago	11/22/2022		02:24	0-1	.000	0-1	.000	0-0	.000	0	1	1	1.0	1	0	0	0	0	0	0.0
N.C. A&T	11/25/2022		05:21	1-3	.333	1-3	.333	0-0	.000	0	0	0	0.8	0	0	0	0	0	3	0.6
Totals		0	27:17	1-14	.071	1-12	.083	0-0	.000	2	2	4	0.8	2	2	1	0	0	3	0.6

Player Averages

Games Played	Minutes/ game	Points/ game	FG Pct	3FG Pct	FT Pct	Rebounds/ game	Assists/ game	Turnovers/ game	Assist/Turnover ratio	Steals/ game	Blocks/ game
5	5.5	0.6	7.1	8.3	0.0	0.8	0.4	0.2	2.0	0.0	0.0

				Field C	oals	3-Poi	nt	F-Thr	ows		Rebo	unds	5						Sco	ring
SEASON	TEAM	GP-GS	MIN/AVG	FG-FGA	FG%	3FG-3FGA	3FG%	FT-FTA	FT%	OFF	DEF	тот	AVG	PF-FO	Α	то	BLK	STL	PTS	AVG
2019-20	UM	25-0	205/8.2	11-49	.224	11-46	.239	4-6	.667	1	12	13	0.5	10-0	9	18	0	0	37	1.5
2020-21	UM	4-0	12/3.0	0-1 🚾	BYDENSUS	11-46 E STATS SPORTS 0 1	.000	0-0	.000	0	0	0	0.0	1-0	0	1	0	0	0	0.0
2022-23	UM	5-0	27/5.5	1-14	.071	1-12	.083	0-0	.000	2	2	4	8.0	2-0	2	1	0	0	3	0.6
TOTA	λL	34-0	244/7.2	12-64	.188	12-59	.203	4-6	.667	3	14	17	0.5	13-0	11	20	0	0	40	1.2





F • Moulayna Johnson Sidi Baba Sr. • 6-1 • Stockholm, Sweden

- Made her first appearance in 2022-23 on Friday, recording three points and a rebound against NC A&T
- · Consistent rebounder for the Hurricanes, tallying 22 games with five-plus rebounds -- including two with 10 or more boards
- Four-star international prospect according to Keil Moore Basketball
- Represented Sweden in August 2018 at the FIBA U18 Women's European Championship in Udine, Italy
- The second Swedish player to sign with Miami during Katie Meier's tenure





Minutes			
22-23	8, vs.	NC A&T	(11/25/22)
Caroor			1111221101

Points				
22-23	 3, vs.	NC A8	RT (11/2	5/22)
_				

Career17,	vs. North Florida (11/28/20)
Rebounds	

22-23 1, 2x, last	s. Columbia (11/27/22)
Career1	i, vs. Syracuse (2/3/22)

Assists 22-23	
	vs. DePaul (11/23/19)

Steals
22-23
Career 2, 2x, last vs. NC A&T (11/22/19)

Blocks			
DIUCKS			

Biooko
22-23
Career 1, 6x, last vs. RMU (12/12/21)

Field Goals Attempted 22-23 1, 2x, last vs. Columbia (11/27/22)

Career...... 13, vs. North Florida (11/28/20)

3-Point Field Goals Made

3-Point Field Goals Attempted

Career..5, 2x, last vs. Virginia Tech (3/4/21)

Career.. 4, 4x, last vs. S. Carolina (03/20/22)

Free Throws Attempted 22-231, vs. NC A&T (11/25/22) Career... 5, 2x, last at Wake Forest (1/7/21)



2022-23 game-by-game


				Total		3-Point		Free t				ound	_							
Opponent	Date	GS	MIN	FG-FGA	PCT	3FG-3FGA	PCT	FT-FTA	PCT	OFF	DEF	TOT	AVG	PF	A	то	BLK	STL	PTS	AVG
N.C. A&T	11/25/2022		07:41	1-1	1.000	0-0	.000	1-1	1.000	0	1	1	1.0	0	0	0	0	0	3	3.0
Columbia	11/27/2022		05:53	0-1	.000	0-0	.000	0-0	.000	1	0	1	1.0	0	0	0	0	0	0	1.5
Totals		0	13:34	1-2	.500	0-0	.000	1-1	1.000	1	1	2	1.0	0	0	0	0	0	3	1.5

Player Averages

Games Played	Minutes/ game	Points/ game	FG Pct	3FG Pct	FT Pct	Rebounds/ game	Assists/ game	Turnovers/ game	Assist/Turnover ratio	Steals/ game	Blocks/ game
2	6.8	1.5	50.0	0.0	100.0	1.0	0.0	0.0	0.0	0.0	0.0

			. •																	
				Field G	oals	3-Poi	3-Point F-Throws Rebox			Rebounds								Scoring		
SEASON	TEAM	GP-GS	MIN/AVG	FG-FGA	FG%	3FG-3FGA	3FG%	FT-FTA	FT%	OFF	DEF	TOT	AVG	PF-FO	Α	то	BLK	STL	PTS	AVG
2019-20	UM	25-3	396/15.8	20-77	.260	10-44	.227	8-16	.500	22	36	58	2.3	19-0	20	24	1	9	58	2.3
2020-21	UM	19-6	359/18.9	22-79	.278	STATS	.243	16-22	.727	18	50	68	3.6	20-0	7	14	2	4	69	3.6
2021-22	UM	31-0	445/14.3	14- NCAA	BY-GENDUS S	PORTS 4-31	.129	16-24	.667	22	87	109	3.5	21-0	14	21	3	9	48	1.5
2022-23	UM	2-0	14/6.8	1-2	.500	0-0	.000	1-1	1.000	1	1	2	1.0	0-0	0	0	0	0	3	1.5
тот	AL	77-9	1213/15.7	57-228	.250	23-112	.205	41-63	.651	63	174	237	3.1	60-0	41	59	6	22	178	2.3





Gr. • 6-0 • Chicago, III.

- The only Hurricane to score in double-figures in six games this season
- Miami's leading returning scorer, having averaged 7.7 points per game in 2021-22
- Scored 15 straight points, including the game-winning buzzer-beater, to take down No. 4 Louisville in the ACC Tournament quarterfinals
- 2022 ACC All-Tournament team member
- Sat out the 2018-19 season due to NCAA transfer rules
- Listed as a four-star recruit by ProspectsNation.com and a three-star prospect by espnW HoopGurlz
- Earned Chicago Tribune Second Team All-State and USA TODAY All-USA Illinois Second Team honors



PLAYER HIGHS

Minutes	
22-23	31, at DePaul (11/20/22)
Career3	9, vs. Virginia Tech (3/4/21)

Points 22-2318, at DePaul (11/20/22) Career....27, 2x, last vs. Louisville (3/4/22)

Rebounds	
22-23 10, 2x, last vs. Columbia (11/2	7/22)
Career 13, vs. Jacksonville (11/2	5/20)

Assists	
22-234, vs. Be	oston U (11/13/22
Career4, 4x, last vs. B	oston U (11/13/22

Steals	
22-234, vs. Boston l	J (11/13/22)
Career5, at Notre Dan	

Blocks	
22-23	
O	0 - 61-31-01-1 (0/7/04)

Career	3, vs.	Florida	State	(2/7/21)
Field Goals	Made				

22-23	6, at DePaul (11/20/22)
Career11, 2	2x, last vs. Louisville (3/4/22)

	s Attempted
22-23	13, at DePaul (11/20/22)
Career	19, vs. Virginia Tech (3/4/21)

3-Point Field	Goals Made
22-23	4 vs. Roston II (11/13/22)

3-Point Field Goals Attempted 22-23 6, 2x, last at DePaul (11/20/22) Career...... 7, vs. NC State (2/20/20)

Free Throws Made

				•	
		ubles			
I	NCA	, last vs.	Columbia	(11/27/2	2)
1	W A 1 / W A 1 / A	7 last vs	Columbia	(11/27/2	21

Double-Digit Game

2022-23 game-by-game


				Tota	al	3-Pointe	ers	Free t	nrows		Rebo	und	s							
Opponent	Date	GS	MIN	FG-FGA	PCT	3FG-3FGA	PCT	FT-FTA	PCT	OFF	DEF	тот	AVG	PF	Α	то	BLK	STL	PTS	AVG
UMES	11/07/2022	*	20:39	5-11	.455	0-2	.000	3-4	.750	5	5	10	10.0	0	3	0	2	1	13	13.0
Stetson	11/10/2022	*	20:30	2-4	.500	0-1	.000	8-11	.727	2	4	6	8.0	2	2	0	0	2	12	12.5
Boston U.	11/13/2022	*	22:53	5-10	.500	4-6	.667	0-0	.000	0	4	4	6.7	2	4	1	0	4	14	13.0
Fla. Atlantic	11/16/2022	*	16:17	1-5	.200	0-2	.000	1-2	.500	1	1	2	5.5	2	1	0	0	1	3	10.5
at DePaul	11/20/2022	*	31:14	6-13	.462	3-6	.500	3-4	.750	2	4	6	5.6	4	0	2	0	2	18	12.0
at Loyola Chicago	11/22/2022	*	26:20	5-7	.714	1-2	.500	1-1	1.000	1	3	4	5.3	0	3	3	0	1	12	12.0
N.C. A&T	11/25/2022	*	16:24	3-4	.750	1-2	.500	1-2	.500	0	0	0	4.6	2	2	1	0	1	8	11.4
Columbia	11/27/2022	*	28:54	5-11	.455	1-4	.250	0-0	.000	2	8	10	5.3	4	3	4	1	1	11	11.4
Totals		8	183:11	32-65	.492	10-25	.400	17-24	.708	13	29	42	5.3	16	18	11	3	13	91	11.4

Player Averages

	Games Played	Minutes/ game	Points/ game	FG Pct	3FG Pct	FT Pct	Rebounds/ game	Assists/ game	Turnovers/ game	Assist/Turnover ratio	Steals/ game	Blocks/ game
ı	8	22.9	11.4	49.2	40.0	70.8	5.3	2.3	1.4	1.6	1.6	0.4

				Field G	oals	3-Poi	nt	F-Thro	ws		Rebo	unds							Sco	ring
SEASON	TEAM	GP-GS	MIN/AVG	FG-FGA	FG%	3FG-3FGA	3FG%	FT-FTA	FT%	OFF	DEF	TOT	AVG	PF-FO	Α	TO	BLK	STL	PTS	AVG
2017-18	WVU	35-0	286/8.2	35-79	.443	0-0	.000	18-41	.439	25	26	51	1.5	34-1	12	23	10	19	88	2.5
2019-20	UM	25-15	415/16.6	46-127	.362	12-41	.293	18-31	.581	35	63	98	3.9	58-1	15	39	9	22	122	4.9
2020-21	UM	22-21	519/23.6	89-178	.500	19-61	.311	39-61	.639	32	86	118	5.4	42-0	29	38	9	27	236	10.7
2021-22	UM	24-21	497/20.7	71-162	HAR	TÅ †\$ ⁴	.341	27-39	.692	27	73	100	4.2	43-0	19	43	6	32	184	7.7
2022-23	UM	8-8	183/22.9			^{RTS} 10-25	.400	17-24	.708	13	29	42	5.3	16-0	18	11	3	13	91	11.4
TOTAL F	OR UM	79-65	1614/20.4	238-532	.447	56-171	.327	101-155	.652	107	251	358	4.5	159-1	81	131	27	94	633	8.0
TOT	AL	114-65	1900/16.7	273-611	.447	56-171	.327	119-196	.607	132	277	409	3.6	193-2	93	154	37	113	721	6.3





So. • 5-10 • Jacksonville, Fla.

- Tallied the second double-digit game of her career with 12 points vs. UMES
- \bullet In high school, averaged 18.6 points and 8.5 rebounds, 3.0 assists and 3.3 steals per game as a senior
- Led her team to the Florida High School Athletic Association's Final Four, team was named District Champions
- Tabbed the Florida Times-Union All-First Coast Player of the Year and News4Jax Player of the Year two years in a row
- Named 2021 USA TODAY Greater Jacksonville Female Athlete of the Year





PLAYER HIGHS

Minute	S
22-23	20, 2x, last vs. Boston U (11/13/22)
Career	24, at Clemson (1/13/22)

Points	
22-23	12, vs. UMES (11/7/22)
Career	12, vs. UMES (11/7/22)

Rebounds	
	6, vs. FAU (11/17/22
Career	7, at Clemson (1/13/22)

ASSISTS		
22-23	, 2x, last vs. NC A&T (11/2	5/22)
Career	2. 4x. last vs. FAU (11/1)	7/22)

Steals	
22-232,	vs. NC A&T (11/25/22)
Career	4, at Virginia (2/15/22)

				_		
Blocks						
00 00	- 4	٥	14-41		144100	1001

Field Goals Made

22-23 4, 2x, last vs. NC A&T (11/25/22) Career.... 4, 4x, last vs. NC A&T (11/25/22)

Field Goals	Attempted
22-23	10, vs. UMES (11/7/22)
O	40

Oareer			` ′	
3-Point Field Go	als	Ma	ade	

22-23 1, 4)	, last vs. Columbia	(11/27/22)
Career 1, 8x	, last vs. Columbia	(11/27/22)

3-Point Field Goals	Attempted
22-23 4	, vs. UMĖS (11/7/22)

Career...... 4, vs. UMES (11/7/22)

Free Throws Made 22-23 3, 2x, last at DePaul (11/20/22) Career...... 3, 2x, last at DePaul (11/20/22)

Free Throws Attempted

	o / titoiniptou
22-23 4.	2x, last at DePaul (11/20/22)
	2x, last at DePaul (11/20/22)

Double-Doubles

22-23	
Career	



2022-23 game-by-game

					Total		3-Pointers		nrows		Rebo	unds	,							
Opponent	Date	GS	MIN	FG-FGA	PCT	3FG-3FGA	PCT	FT-FTA	PCT	OFF	DEF	тот	AVG	PF	Α	то	BLK	STL	PTS	AVG
UMES	11/07/2022		20:16	4-10	.400	1-4	.250	3-4	.750	3	2	5	5.0	1	1	4	1	0	12	12.0
Stetson	11/10/2022		15:00	1-3	.333	1-2	.500	2-2	1.000	1	2	3	4.0	1	0	0	1	0	5	8.5
Boston U.	11/13/2022		20:31	1-6	.167	0-2	.000	0-0	.000	2	2	4	4.0	2	1	0	0	0	2	6.3
Fla. Atlantic	11/16/2022		14:15	1-5	.200	0-2	.000	0-0	.000	0	6	6	4.5	4	2	1	0	0	2	5.3
at DePaul	11/20/2022		08:27	1-1	1.000	1-1	1.000	3-4	.750	0	3	3	4.2	1	0	0	0	1	6	5.4
at Loyola Chicago	11/22/2022		11:56	2-4	.500	0-1	.000	0-0	.000	0	3	3	4.0	1	1	0	1	0	4	5.2
N.C. A&T	11/25/2022		16:15	4-8	.500	1-1	1.000	0-1	.000	1	4	5	4.1	3	2	1	0	2	9	5.7
Columbia	11/27/2022		12:14	2-5	.400	1-1	1.000	0-1	.000	2	1	3	4.0	1	1	0	0	0	5	5.6
Totals		0	118:54	16-42	.381	5-14	.357	8-12	.667	9	23	32	4.0	14	8	6	3	3	45	5.6

Player Averages

Games Played	Minutes/ game	Points/ game	FG Pct	3FG Pct	FT Pct	Rebounds/ game	Assists/ game	Turnovers/ game	Assist/Turnover ratio	Steals/ game	Blocks/ game
8	14.9	5.6	38.1	35.7	66.7	4.0	1.0	0.8	1.3	0.4	0.4

				Field G	oals	3-Point		F-Throws		Rebounds							Scoring			
SEASON	TEAM	GP-GS	MIN/AVG	FG-FGA	FG%	3FG-3FGA	3FG%	FT-FTA	FT%	OFF	DEF	тот	AVG	PF-FO	Α	то	BLK	STL	PTS	AVG
2021-22	UM	28-0	225/8.0	22-4 NCW	BY GENTUS S	STATS	.385	5-9	.556	11	30	41	1.5	29-0	11	22	2	21	54	1.9
2022-23	UM		119/14.9		.381	5-14	.357	8-12	.667	9	23	32	4.0	14-0	8	6	3	3	45	5.6
тот	AL	36-0	344/9.6	38-89	.427	10-27	.370	13-21	.619	20	53	73	2.0	43-0	19	28	5	24	99	2.8





Sr. • 5-10 • Zagreb, Croatia

• In ACC play last season, averaged 3.2 assists per game and a 1.6 assist/turnover ratio

- Tallied 22 multi-assist games last season and recorded five or more assists in seven games
- Transferred to Miami in 2020 after playing two seasons at Wyoming
- Named to the Mountain West All-Freshman Team in 2018-19
- Member of the U18 and U20 National Women's Team in Croatia
- Represented Croatia at the FIBA Women's Eurobasket Qualifiers in Nov. 2020
- · Both parents, Mlhaden and Ivana, played basketball professionally and father served as an assistant coach for the Croatian national team from 2009-11; 2013



PLAYER HIGHS 2022-23 game-by-game

				Total		3-Point	ers	Free tl	nrows	ı	Rebo	unds	5							
Opponent	Date	GS	MIN	FG-FGA	PCT	3FG-3FGA	PCT	FT-FTA	PCT	OFF	DEF	тот	AVG	PF	Α	то	BLK	STL	PTS	AVG
UMES	11/07/2022	*	22:05	0-6	.000	0-5	.000	0-0	.000	0	3	3	3.0	0	2	4	0	2	0	0.0
Stetson	11/10/2022	*	22:41	2-7	.286	0-3	.000	2-2	1.000	0	4	4	3.5	1	2	2	1	2	6	3.0
Boston U.	11/13/2022	*	21:51	0-2	.000	0-2	.000	0-0	.000	0	2	2	3.0	1	4	2	0	1	0	2.0
Fla. Atlantic	11/16/2022	*	18:29	4-9	.444	3-4	.750	0-0	.000	0	1	1	2.5	0	2	1	0	0	11	4.3
at DePaul	11/20/2022	*	30:09	0-4	.000	0-2	.000	0-0	.000	0	0	0	2.0	1	4	5	0	3	0	3.4
at Loyola Chicago	11/22/2022	*	25:22	2-6	.333	1-4	.250	0-0	.000	0	2	2	2.0	1	4	0	0	1	5	3.7
N.C. A&T	11/25/2022	*	21:33	3-8	.375	2-5	.400	0-0	.000	0	4	4	2.3	1	3	2	0	1	8	4.3
Columbia	11/27/2022	*	17:57	1-4	.250	1-3	.333	0-0	.000	0	4	4	2.5	3	1	0	0	0	3	4.1
Totals		8	180:07	12-46	.261	7-28	.250	2-2	1.000	0	20	20	2.5	8	22	16	1	10	33	4.1

Player A	averages										
Games	Minutes/	Points/	FG Pct	3FG	FT Pct	Rebounds/	Assists/	Turnovers/	Assist/Turnover	Steals/	Blocks/
Played	game	game		Pct		game	game	game	ratio	game	game
8	22.5	4.1	26.1	25.0	100.0	2.5	2.8	2.0	1.4	1.3	0.1

wiiiutes	
22-23	23, vs. Stetson (11/10/22)
	, at San Diego State (1/8/20)*

Points			
22-23	11. vs	s. FAU	(11/17/22)
22-2319. vs. S	outh Ala	abama	(3/24/19)*

Rebou	nd	6			
			last vs	Columbia	(11/27/22)

	8, at New Mexico (12/7/19)*
Assists	

22-23 4, 3x, last at Loyola (11/22/22)
Career10, vs. San Jose State (3/4/19)*

Stears	
22-23	3, at DePaul (11/20/22)
Career 6, 1	vs. Chadron State (11/8/18)*

Blocks	
22-231,	vs. Stetson (11/10/22)
^ · · · · · · · ·	0 - 0 1 - (0/0/00)

Ouroor
Field Goals Made
22-234, vs. FAU (11/17/22)

Career7,			

3-Point Field	Goals Made
22-23	3, vs. FAU (11/17/22)
Career 3	, 5x, last vs. FAU (11/17/22)

3-Point Field Goals Attempted 22-23 5, 2x, last vs. NC A&T (11/25/22) Career....... 7, 2x, last vs. Tulane (12/5/21)

Free Throws Made 22-232, vs. Stetson (11/10/22) Career.....6, vs. Colorado (11/17/19)*

Free Throw	s Attempted
22-23	2. vs. Stetson (11/10/22)

22-23	
Career	7, vs. Colorado (11/17/19)*
	ubles

NC	1.4
4	®
	21 11 2

Double-Digit	
22-23	

				Field G	oals	3-Poi	nt	F-Throws Rebounds										Scoring		
SEASON	TEAM	GP-GS	MIN/AVG	FG-FGA	FG%	3FG-3FGA	3FG%	FT-FTA	FT%	OFF	DEF	TOT	AVG	PF-FO	Α	то	BLK	STL	PTS	AVG
2018-19	UW	34-34	1073/31.5	117-297	.394	33-99	.333	35-46	.761	7	82	89	2.6	58-0	124	90	6	28	302	8.9
2019-20	UW	22-18	592/26.9	49-148	.331	17-55	.309	23-28	.821	4	63	67	3.0	31-0	70	44	3	9	138	6.3
2020-21	UM	17-6	365/21.5	27-81	.333	15-47	.319	3-4	.750	3	18	21	1.2	22-0	34	20	0	9	72	4.2
2021-22	UM	34-34	974/28.7	79-205	ıÆĒ	TATS 103	.359	35-44	.795	10	82	92	2.7	43-0	94	74	5	26	230	6.8
2022-23	UM	8-8	180/22.5	12-68Y6	ENTUS SPOR	s 7-28	.250	2-2	1.000	0	20	20	2.5	8-0	22	16	1	10	33	4.1
TOTAL F	OR UM	59-48	1520/25.8	118-332	.355	59-178	.331	40-50	.800	13	120	133	2.3	73-0	150	110	6	45	335	5.7
ТОТ	AL	115-100	3184/27.7	284-777	.366	109-332	.328	98-124	.790	24	265	289	2.5	162-0	344	244	15	82	775	6.7





So. • 5-9 • Pompano Beach, Fla

- Played the best game of her career against Columbia, totaling a career-high 28 points, 10 made field goals and seven made free throws
- Became the fifth Hurricane in program history to earn ACC All-Freshman Team
- 2022 Bob Bradley Spirit and Courage Award recipient
- · Has tallied 14 double-digit outings in her career
- Named the Sun Sentinel Broward County Class 7A-6A Player of the Year in 201
- · Earned a spot on the Miami Herald's First Team and Sun Sentinel's First Team for two years straight
- · As a senior, served as team captain and led her team to its first state championship since 1992



PLAYER HIGHS

Minutes				
22-23	.38,	VS.	Columbia	(11/27/22)
Career				

Points 22-2328, vs. Columbia (11/27/22) Career......28, vs. Columbia (11/27/22)

Rebounds 5, vs. UMES (11/7/22) 22-23 5, vs. UMES (11/7/22) Career......... 10, at Wake Forest (1/27/22)

22-23 4, 2x, last vs. Columbia (11/27/22) Career......7, vs. UAPB (12/6/21)

S* MCAA	
22	. 1, 2x, last vs. FAU (11/17/22) . 1, 9x, last vs. FAU (11/17/22)

Field Goals Made 22-2310, vs. Columbia (11/27/22)

Career......10, vs. Columbia (11/27/22)

Field Goals Attempted 22-2314, vs. Columbia (11/27/22) Career.....14, vs. Columbia (11/27/22)

3-Point Field Goals Made 22-232, vs. Stetson (11/10/22) Career.....2, vs. Stetson (11/10/22)

3-Point Field Goals Attempted 22-233, vs. Stetson (11/10/22)

Career..... 3, 2x, last vs. Stetson (11/10/22) Free Throws Made

Double-Doubles 22-23

Career
Double-Digit Game
22-23 5
0

2022-23 game-by-game


						3-Pointe	ers	Free t	hrows		Rebo	und	5							
Opponent	Date	GS	MIN	FG-FGA	PCT	3FG-3FGA	PCT	FT-FTA	PCT	OFF	DEF	тот	AVG	PF	Α	то	BLK	STL	PTS	AVG
UMES	11/07/2022	*	22:19	6-7	.857	1-2	.500	1-1	1.000	0	5	5	5.0	2	3	2	1	5	14	14.0
Stetson	11/10/2022	*	21:20	5-12	.417	2-3	.667	2-5	.400	3	0	3	4.0	2	1	1	0	1	14	14.0
Boston U.	11/13/2022	*	22:01	3-8	.375	0-0	.000	0-0	.000	2	2	4	4.0	1	2	1	0	2	6	11.3
Fla. Atlantic	11/16/2022	*	21:24	3-10	.300	0-1	.000	0-0	.000	1	3	4	4.0	1	4	1	1	3	6	10.0
at DePaul	11/20/2022	*	27:18	5-12	.417	0-2	.000	4-7	.571	0	3	3	3.8	3	3	3	0	4	14	10.8
at Loyola Chicago	11/22/2022	*	26:14	3-6	.500	0-0	.000	0-0	.000	2	2	4	3.8	1	3	2	0	0	6	10.0
N.C. A&T	11/25/2022	*	18:12	3-5	.600	0-1	.000	4-4	1.000	2	1	3	3.7	1	3	3	0	0	10	10.0
Columbia	11/27/2022	*	37:54	10-14	.714	1-2	.500	7-11	.636	2	0	2	3.5	3	4	3	0	3	28	12.3
Totals		8	196:41	38-74	.514	4-11	.364	18-28	.643	12	16	28	3.5	14	23	16	2	18	98	12.3

Player Averages

- 3												
	Games Played	Minutes/ game	Points/ game	FG Pct	3FG Pct	FT Pct	Rebounds/ game	Assists/ game	Turnovers/ game	Assist/Turnover ratio	Steals/ game	Blocks/ game
ĺ	8	24.6	12.3	51.4	36.4	64.3	3.5	2.9	2.0	1.4	2.3	0.3

				oals	3-Poir	nt	F-Thr	ows		Rebo	ounds	;						Sco	ring
SEASON TEAM	GP-GS	MIN/AVG	FG-FGA	F£%≥	3FG-3FGA 78 5-30	3FG%	FT-FTA	FT%	OFF	DEF	TOT	AVG	PF-FO	Α	то	BLK	STL	PTS	AVG
2021-22 UM	34-28	915/26.9	97-253 BY	GENTAS STOR	rs 5-30	.167	49-70	.700	60	80	140	4.1	59-0	75	69	7	65	248	7.3
2022-23 UM	8-8	197/24.6	38-74	.514	4-11	.364	18-28	.643	12	16	28	3.5	14-0	23	16	2	18	98	12.3
TOTAL	42-36	1112/26.5	135-307	.440	9-41	.220	67-98	.684	72	96	168	4.0	73-0	98	85	9	83	346	8.2





• Recorded the sixth double-digit game of her career against NC A&T (11/25)

- Set new career highs in field goals made (seven) and assists (five) vs. FAU
- Ranked third in steals (1.3), eighth in assists (0.7) and ninth in scoring (3.6) among ACC freshmen last season
- Named ACC Freshman of the Week last year after averaging 11.5 points and 5.5 rebounds in Miami's last two games, shooting 56.3 percent
- Helped the Webb School to a 32-2 record and the Division II-Class A
- Ranked the No. 79 overall player in the class of 2021 by espnW HoopGurlz
- Named a BioSteel All Canadian Basketball Games nominee in 2020

d the 2020-21 Tennessee Gatorade Player of the Year

PLAYER HIGHS

Minutes

..27, vs. Columbia (11/27/22) Career......29, vs. Robert Morris (12/12/21)



.6, vs. Columbia (11/27/22) last vs. Columbia (11/27/22)

...5, vs. FAU (11/17/22) Career......... 5, 2x, last vs. FAU (11/17/22)

22-235, vs. NC A&T (11/25/22)

Career......1, 2x, last vs. USF (3/18/22)

Field Goals Made 22-237, vs. FAU (11/17/22) Career......7, vs. FAU (11/17/22)

Field Goals Attempted

3-Point Field Goals Made

22-231, vs. NC A&T (11/25/22) Career......2, vs. Robert Morris (12/12/21)

3-Point Field Goals Attempted

22-23 1, 3x, last vs. NC A&T (11/25/22) Career.......4, 2x, last vs. RMU (12/12/21)

Free Throws Made

Double-Doubles

22-23 Career.....

Double-Digit Game

22-23

2022-23 game-by-game

		Tota	al	3-Point	ers	Free ti	nrows		Rebo	unds	;									
Opponent	Date	GS	MIN	FG-FGA	PCT	3FG-3FGA	PCT	FT-FTA	PCT	OFF	DEF	тот	AVG	PF	Α	то	BLK	STL	PTS	AVG
UMES	11/07/2022		14:24	2-5	.400	0-1	.000	1-2	.500	0	2	2	2.0	3	1	1	0	1	5	5.0
Stetson	11/10/2022		13:45	1-3	.333	0-1	.000	0-0	.000	0	1	1	1.5	1	0	1	0	0	2	3.5
Boston U.	11/13/2022		16:17	2-6	.333	0-0	.000	0-0	.000	1	1	2	1.7	0	0	1	0	1	4	3.7
Fla. Atlantic	11/16/2022		20:27	7-8	.875	0-0	.000	0-1	.000	1	3	4	2.3	4	5	1	1	3	14	6.3
at DePaul	11/20/2022		22:33	2-4	.500	0-1	.000	2-2	1.000	5	0	5	2.8	3	1	4	0	1	6	6.2
at Loyola Chicago	11/22/2022		17:13	3-5	.600	0-1	.000	0-0	.000	1	4	5	3.2	1	1	2	0	0	6	6.2
N.C. A&T	11/25/2022		18:33	3-5	.600	1-1	1.000	4-4	1.000	0	1	1	2.9	1	2	3	0	5	11	6.9
Columbia	11/27/2022		27:00	3-6	.500	0-0	.000	3-4	.750	1	5	6	3.3	2	2	4	0	1	9	7.1
Totals		0	150:12	23-42	.548	1-5	.200	10-13	.769	9	17	26	3.3	15	12	17	1	12	57	7.1

Player Averages

NC44

Games Played	Minutes/ game	Points/ game	FG Pct	3FG Pct	FT Pct	Rebounds/ game	Assists/ game	Turnovers/ game	Assist/Turnover ratio	Steals/ game	Blocks/ game
8	18.8	7.1	54.8	20.0	76.9	3.3	1.5	2.1	0.7	1.5	0.1

				Field G		3-Poii		F-Throws Rebounds			-				Scoring					
SEASO	I TEAM	GP-GS	MIN/AVG	FG-FGA	FG%	3FG-3FGA TATS ORTS 3-24	3FG%	FT-FTA	FT%	OFF	DEF	тот	AVG	PF-FO	Α	то	BLK	STL	PTS	AVG
2021-22	2 UM	30-0	341/11.4	35-1	BY GENTUS SP	DIAJ 54 DRTS 3-24	.208	30-47	.638	26	26	52	1.7	56-1	21	27	2	38	105	3.5
2022-23	B UM	8-0	150/18.8	23-42	.548	1-5	.200	10-13	.769	9	17	26	3.3	15-0	12	17	1	12	57	7.1
то	ΓAL	38-0	491/12.9	58-142	.408	6-29	.207	40-60	.667	35	43	78	2.1	71-1	33	44	3	50	162	4.3





- Three-time All-Mountain West Team member, 2021 Mountain West Player of the Year and 2020 Freshman of the Year
- Two-time All-Mountain West Tournament Team honoree
- Set NCAA record for free-throw percentage in a season at 97.3 percent, making 109-of-112 free throws
- Third player in Mountain West history to lead the league in scoring and rebounding
- Recorded three triple-doubles in 2021-22, becoming the 20th player in NCAA history to tally three-plus in a season
- Has scored 20-plus points in 42 games and has tallied 22 double-doubles in her career

d Arizona 5A Player of the Year as a senior in high school

NC44 Tom, played basketball at Nova Southeastern

PLAYER HIGHS

Minutes 22-2332, at DePaul (11/20/22) Career45, vs. Boise State (3/4/20)*
Points 22-23
Rebounds 22-23 6, 2x, last at Loyola (11/22/22) Career 15, at San Jose State (1/4/20)*
Assists 22-23
Steals 22-23 2, vs. Boston U (11/13/22) Career 6, at UNLV (12/3/19)*

Blocks

Field Goals Made

22-236, vs. Stetson (11/10/22) Career... 12, 2x, last at Utah State (3/2/22)*

Field Goals Attempted

22-2313, vs. Columbia (11/27/22) Career... 23, 2x, last at Utah State (3/2/22)*

3-Point Field Goals Made

22-23 3, 4x, last vs. NC A&T (11/25/22) Career.. 7, vs. Northern Arizona (11/24/19)*

3-Point Field Goals Attempted

22-237, at DePaul (11/20/22) Career......14, at New Mexico (2/1/20)*

Free Throws Made

22-233, 2x, last vs. Boston U (11/13/22) Career.....1, 2x, last vs. CSUN (11/23/21)*

Free Throws Attempted 22-233, 2x, last vs. Boston U (11/13/22) Career.....12, vs. Nevada (1/14/21)

Ourcer	12, V3. 140 V	/ada (1/ 1-1/21)
P	ubles	
	1/4)	22
	igit Game	2

2022-23 game-by-game

			Total		3-Pointers		Free throws		Rebounds											
Opponent	Date	GS	MIN	FG-FGA	PCT	3FG-3FGA	PCT	FT-FTA	PCT	OFF	DEF	тот	AVG	PF	Α	то	BLK	STL	PTS	AVG
UMES	11/07/2022	*	17:57	3-6	.500	3-6	.500	0-0	.000	4	0	4	4.0	1	1	2	0	1	9	9.0
Stetson	11/10/2022	*	25:54	6-9	.667	3-4	.750	3-3	1.000	1	3	4	4.0	1	2	0	0	1	18	13.5
Boston U.	11/13/2022	*	23:20	2-5	.400	2-5	.400	3-3	1.000	1	4	5	4.3	2	5	0	0	2	9	12.0
Fla. Atlantic	11/16/2022	*	24:23	3-9	.333	1-6	.167	0-0	.000	1	5	6	4.8	2	4	2	0	1	7	10.8
at DePaul	11/20/2022	*	32:00	4-12	.333	3-7	.429	0-0	.000	1	3	4	4.6	2	2	3	0	0	11	10.8
at Loyola Chicago	11/22/2022	*	29:57	1-7	.143	0-2	.000	0-0	.000	0	6	6	4.8	0	3	0	1	1	2	9.3
N.C. A&T	11/25/2022	*	17:01	4-7	.571	3-4	.750	0-0	.000	0	2	2	4.4	2	1	0	0	0	11	9.6
Columbia	11/27/2022	*	25:46	3-13	.231	1-6	.167	0-0	.000	2	3	5	4.5	2	0	1	0	0	7	9.3
Totals		8	196:18	26-68	.382	16-40	.400	6-6	1.000	10	26	36	4.5	12	18	8	1	6	74	9.3

Player Averages

Games Played	Minutes/ game	Points/ game	FG Pct	3FG Pct	FT Pct	Rebounds/ game	Assists/ game	Turnovers/ game	Assist/Turnover ratio	Steals/ game	Blocks/ game
8	24.5	9.3	38.2	40.0	100.0	4.5	2.3	1.0	2.3	0.8	0.1

				Field Go	oals	3-Point		F-Throws		Rebounds									Scoring	
SEASON	TEAM	GP-GS	MIN/AVG	FG-FGA	FG%	3FG-3FGA	3FG%	FT-FTA	FT%	OFF	DEF	TOT	AVG	PF-FO	Α	TO	BLK	STL	PTS	AVG
2019-20	Fresno	32-31	1100/34.4	189-491	.385	85-248	.343	49-72	.681	38	195	233	7.3	58-0	117	77	7	47	512	16.0
2020-21	Fresno	28-27	1027/36.7	204-479	.426	58-177	.328	88-104	.846	34	177	211	7.5	36-0	105	71	13	47	554	19.8
2021-22	Fresno	29-29	1105/38.1	204-45	IHH	STATS	.373	109-112	.973	40	234	274	9.4	47-2	166	84	4	43	573	19.8
2022-23	UM	8-8	196/24.5	26-68		^{sport} 6-40	.400	6-6	1.000	10	26	36	4.5	12-0	18	8	1	6	74	9.3
TOTAL F	OR UM	8-8	196/24.5	26-68	.382	16-40	.400	6-6	1.000	10	26	36	4.5	12-0	18	8	1	6	74	9.3
тот	AL	97-95	3428/35.3	623-1495	.417	215-615	.350	252-294	.857	122	632	754	7.8	153-2	406	240	25	143	1713	17.7





G • Hanna Cavinder Sr. • 5-6 • Gilbert, Ariz.

- Ranked 10th in the Mountain West in scoring, sixth in steals and seventh in assists per game
- Recorded seven 20-point games in 2021-22
- Two-time All-Mountain West Team member (2020, 2021)
- Three-time Mountain West Player of the Week
- · Has recorded 20-plus points in a game 25 times in her career
- Named Arizona 5A Offensive Player of the year as a high school senior
- Father, Tom, played basketball at Nova Southeastern





PLAYER HIGHS

Minutes	
22-23	26, vs. Stetson (11/10/22)
Career 45,	2x, last at Utah State (3/2/22)*

Points		
22-239	at Loyola (11/22/22)
Career32	vs. UNLV	(2/27/21)*

Career.. 9, 2x, last at CSU Bakersfield (12/11/21)*

Steals			
22-23	2, 2x, last vs.	NC A&T (11/25/22
Carper		Marcad (1	

Field Goals	Made
22-23	4, at Loyola (11/22/22)
Career	13, vs. UNLV (2/27/21)

Field Goals Attempted

3-Point Field Goals Attempted

22-23 5, 2x, last at Loyola (11/22/22) Career........ 8, at New Mexico (1/22/22)*

Free Throws Attempted 22-238, vs. NC A&T (11/25/22) Career.. 11, 2x, last vs. San Jose State (1/15/22)*

ubles 3

2022-23 game-by-game

		Tota	al	3-Pointers		Free throws		s Rebounds			5									
Opponent	Date	GS	MIN	FG-FGA	PCT	3FG-3FGA	PCT	FT-FTA	PCT	OFF	DEF	TOT	AVG	PF	Α	то	BLK	STL	PTS	AVG
UMES	11/07/2022		23:21	2-6	.333	1-5	.200	3-4	.750	0	2	2	2.0	0	2	1	0	1	8	8.0
Stetson	11/10/2022		25:34	0-4	.000	0-4	.000	0-0	.000	0	3	3	2.5	2	4	2	0	0	0	4.0
Boston U.	11/13/2022		21:37	2-5	.400	1-2	.500	0-0	.000	0	1	1	2.0	1	5	2	0	2	5	4.3
Fla. Atlantic	11/16/2022		22:32	2-5	.400	0-2	.000	0-0	.000	0	2	2	2.0	1	0	1	0	0	4	4.3
at DePaul	11/20/2022		04:24	0-1	.000	0-0	.000	0-0	.000	0	0	0	1.6	0	1	1	0	0	0	3.4
at Loyola Chicago	11/22/2022		18:29	4-9	.444	1-5	.200	0-0	.000	2	3	5	2.2	1	1	1	0	0	9	4.3
N.C. A&T	11/25/2022		23:09	0-2	.000	0-2	.000	6-8	.750	0	3	3	2.3	1	3	1	0	2	6	4.6
Columbia	11/27/2022		01:03	0-0	.000	0-0	.000	0-0	.000	0	0	0	2.0	0	0	0	0	0	0	4.0
Totals		0	140:09	10-32	.313	3-20	.150	9-12	.750	2	14	16	2.0	6	16	9	0	5	32	4.0

Player Averages

. iuyci r	verages										
Games Played	Minutes/ game	Points/ game	FG Pct	3FG Pct	FT Pct	Rebounds/ game	Assists/ game	Turnovers/ game	Assist/Turnover ratio	Steals/ game	Blocks/ game
8	17.5	4.0	31.3	15.0	75.0	2.0	2.0	1.1	1.8	0.6	0.0

Field Goals			als	3-Poi	nt	F-Throws			Rebo	unds			Scoring							
SEASON	TEAM	GP-GS	MIN/AVG	FG-FGA	FG%	3FG-3FGA	3FG%	FT-FTA	FT%	OFF	DEF	TOT	AVG	PF-FO	Α	то	BLK	STL	PTS	AVG
2019-20	Fresno	32-31	1123/35.1	182-418	.435	22-103	.214	116-141	.823	21	58	79	2.5	41-1	118	79	3	56	502	15.7
2020-21	Fresno	28-27	985/35.2	191-412	.464	26-87	.299	69-99	.697	22	79	101	3.6	52-0	109	75	4	50	477	17.0
2021-22	Fresno	29-29	1075/37.1	157-401	ı AAE	stats	.362	66-82	.805	14	97	111	3.8	48-1	107	74	2	51	422	14.6
2022-23	UM	8-0	140/17.5	10-32	ev çevilüğe	PORTS 3-20	.150	9-12	.750	2	14	16	2.0	6-0	16	9	0	5	32	4.0
TOTAL F	OR UM	8-0	140/17.5	10-32	.313	3-20	.150	9-12	.750	2	14	16	2.0	6-0	16	9	0	5	32	4.0
тот	AL	97-87	3322/34.3	540-1263	.428	93-326	.285	260-334	.778	59	248	307	3.2	147-2	350	237	9	162	1433	14.8





F • Lola Pendande Sr. • 6-4 • Almeria, Spain

- Set a new season-high in scoring with 16 points at Clemson in 2022
- Tallied her first double-double as a Cane with 11 points and a career-high 15 rebounds against Robert Morris last season
- Led the Canes in rebounding with 4.9 boards per game last year
- Transferred to Miami from Utah after her sophomore year
- Earned PAC-12 All-Freshman honorable mention status in 2019-20 season
- Named the John R. Wooden Southern California High School Player of the Year in 2018
- In High school, was named MaxPreps California All-State honorable mention as a senior after being MaxPreps Player of the Game 14 times at Ribet Academy.

internationally for the Spain National Team; was named the Star of the Generation for the 2000s Spanish National Team organization.

PLAYER HIGHS

Minutes 22-2328, vs. Columbia (11/27/22) Career33, at Oregon (1/5/20)
Points 22-2314, vs. Stetson (11/10/22) Career21, vs Providence (12/16/19)
Rebounds 22-237, vs. Stetson (11/10/22) Career 15 vs. Robert Morris (12/12/21)

Career15, vs. Robert Mo	rris (12/12/21)
Assists	son (11/10/22)

C		3*, vs. Stanford (2/14/20)
NC	1/2	3 vs. Columbia (11/27/22)

C.	ox, last vs. Columbia (11/27/22)
Blocks	

22-23	2, vs. Columbia (11/27/22)
	last at Boston Coll. (1/23/22)

riela Goals Ma	ue		
22-23	.7, vs. Stetson	(11/10/22)	į
Career9	, vs. Colorado ((12/29/19)	į

Field Goals Attempted 22-23 9, 2x, last vs. Columbia (11/27/22)

22-23 9, 2x, iast vs. Columbi	a (11/2//22)
Career 15, vs. Providence	e (12/16/19)

3-Point Field Goals Made
Career
3-Point Field Goals Attempted

Career...... 2, vs. Washington St (11/25/21)

rree inre	ows made
22-23	4, vs. FAU (11/17/22)
Career	9 vs Oregon State (2/1/20)

Eron Throws Attornated
Free Throws Attempted
22-23
22-23

22-23	5, vs. FAU (11/17/22)
Career	11, at Stanford (2/7/21)

Double-Doubles
22-23
Career 4, last vs. Robert Morris (12/12/21)

Davida Diait	^	
Career 4, last	s. Robert Morris	(12/12/21)

Double-Digit Gaine	
22-23	2
22-23	∠
Career	20
Career	29

2022-23 game-by-game

				Tota	al	3-Point	ers	Free t	nrows	ı	Rebo	unds	5							
Opponent	Date	GS	MIN	FG-FGA	PCT	3FG-3FGA	PCT	FT-FTA	PCT	OFF	DEF	тот	AVG	PF	Α	то	BLK	STL	PTS	AVG
UMES	11/07/2022	*	22:14	2-7	.286	0-0	.000	1-2	.500	4	2	6	6.0	4	1	1	0	2	5	5.0
Stetson	11/10/2022	*	20:52	7-9	.778	0-0	.000	0-1	.000	4	3	7	6.5	0	2	2	1	1	14	9.5
Boston U.	11/13/2022	*	10:16	2-4	.500	0-0	.000	2-2	1.000	0	2	2	5.0	2	0	3	0	0	6	8.3
Fla. Atlantic	11/16/2022	*	14:33	1-2	.500	0-0	.000	4-5	.800	2	4	6	5.3	0	0	1	1	0	6	7.8
at DePaul	11/20/2022	*	18:48	2-4	.500	0-0	.000	3-4	.750	2	0	2	4.6	3	1	3	0	0	7	7.6
at Loyola Chicago	11/22/2022	*	14:46	5-8	.625	0-0	.000	0-0	.000	0	2	2	4.2	4	1	2	1	1	10	8.0
N.C. A&T	11/25/2022	*	17:48	4-7	.571	0-0	.000	1-2	.500	3	1	4	4.1	3	0	1	1	1	9	8.1
Columbia	11/27/2022	*	27:41	2-9	.222	0-0	.000	0-2	.000	4	2	6	4.4	5	1	1	2	3	4	7.6
Totals		8	146:58	25-50	.500	0-0	.000	11-18	.611	19	16	35	4.4	21	6	14	6	8	61	7.6

Player Averages

Games Played	Minutes/ game	Points/ game	FG Pct	3FG Pct	FT Pct	Rebounds/ game	Assists/ game	Turnovers/ game	Assist/Turnover ratio	Steals/ game	Blocks/ game
8	18.4	7.6	50.0	0.0	61.1	4.4	0.8	1.8	0.4	1.0	0.8

				Field G	oals	3-Poir	nt	F-Thro	ws		Rebo	unds							Sco	ring
SEASON	TEAM	GP-GS	MIN/AVG	FG-FGA	FG%	3FG-3FGA	3FG%	FT-FTA	FT%	OFF	DEF	TOT	AVG	PF-FO	Α	то	BLK	STL	PTS	AVG
2019-20	Utah	31-29	722/23.3	136-236	.576	0-0	.000	62-85	.729	63	119	182	5.9	108-3	38	68	34	25	334	10.8
2020-21	Utah	21-9	315/15.0	35-91	.385	0-2	.000	28-47	.596	33	54	87	4.1	56-3	9	36	12	10	98	4.7
2021-22	UM	34-34	661/19.5	99-187	. 15 <i>7</i> 2	eta të	.000	40-58	.690	59	106	165	4.9	95-3	20	61	28	24	238	7.0
2022-23	UM	8-8	147/18.4	99-187 25-864	Y GENTUNGP	DRTS 0-0	.000	11-18	.611	19	16	35	4.4	21-1	6	14	6	8	61	7.6
TOTAL FO	OR UM	42-42	808/19.2	124-237	.523	0-3	.000	51-76	.671	78	122	200	4.8	116-4	26	75	34	32	299	7.1
тоти	AL	94-80	1845/19.6	295-564	.523	0-5	.000	141-208	.678	174	295	469	5.0	280-10	73	179	80	67	731	7.8





So. • 6-1 • Mataró, Spain

- · Will miss the 2022-23 season due to offseason surgery
- Recorded her first points as a Cane in the 2021-22 season opener against Jackson State
- Competed at the 2019 FIBA U16 Women's European Championship in Skopje, Macedonia; averaged 11.6 points and 7.3 rebounds over seven
- In a victory over France, tallied 23 points and 10 rebounds for second double-double of the tournament



2022-23 game-by-game

PLAYER HIGHS

Minutes

Career.......... 2, vs. Jackson State (11/9/21)

Rebounds

Blocks

Field Goals Made

Field Goals Attempted

Career..... 2, 2x, last vs. Indiana (11/27/21)

3-Point Field Goals Made

22-23

Career.....

3-Point Field Goals Attempted 22-23

Career.....

Free Throws Made

Free Throws Attempted

Career.....4, vs. Indiana (11/27/21)

Double-Doubles

22-23 Career.....

Double-Digit Game

CAPFFR STATS

Onite																	
				Field G	oals	3-Poi	nt	F-Thr	ows	ı	Rebo	unds					Scoring
SEASON	TEAM	GP-GS	MIN/AVG	FG-FGA	FG%	3FG-3FGA	3FG%	FT-FTA	FT%	OFF	DEF	TOT AVG	PF-FO	A TO) BLK	STL	PTS AVG
2021-22	UM	7-0	26/3.7	1-4	.250	0-0	.000	1-4	.250	2	4	6 0.9	4-0	1 6	5 1	1	3 0.4
TOTA	AL .	7-0	26/3.7	1-4	.250	0-0	.000	1-4	.250	2	4	6 0.9	4-0	1 6	j 1	1	3 0.4





- Recorded her first career double-double with 15 points and 10 rebounds against FAU (11/16)
- No. 26 recruit (ASGR Basketball) and No. 30 recruit (espnW HoopGurlz)
- Gwinnett Daily Post All Region 8-AAAAAA Player of the Year
- Dacula's all-time leading scorer and rebounder
- Named to Naismith High School Trophy Underclassmen Girls Watch List
- Invited to 2022 U.S. U18 National Team Trials
- Two-time Gwinnett Daily Post Super Six honoree
- Second-best player from Georgia in 2022 class



PLAYER HIGHS

	19, 2x, last vs. FAU (11/17/22) 19, 2x, last vs. FAU (11/17/22)
Points	
22-23	19, at DePaul (11/20/22)
Career	19, at DePaul (11/20/22)

Rebounds					
22-23	.10, ۱	VS.	FAU	(11/17/2	2)
Career	.10. \	VS.	FAU	(11/17/2	2)

Assists	
22-23	1, vs. UMES (11/7/22)
Career	1, vs. UMES (11/7/22)

Steals			
22-23 2,	3x, last vs.	NC A&T ((11/25/22)
Career 2,	3x, last vs.	NC A&T ((11/25/22)

Blocks	6				
~~ ~~		_	 _	 / / / / / / / /	1001

Field Goals Made		
22-237,	at DePaul ((11/20/22)
Career7,	at DePaul	(11/20/22)

Field Goals Atte	empted	
22-23	1 1 1, vs.	FAU (11/17/22)
Caraar	44	EALL (44/47/20)

Career	11, vs. FAU (11/17/22)
3-Point Field Goa	als Made

3-Point Field Goals Attempted	
Career	
22-23	

22-231, 2x,	last vs.	Boston	Ú	(11/13/22)
Career1, 2x,	last vs.	Boston	U	(11/13/22)

Free Throws	s Made
22-23	5, at DePaul (11/20/22)

Career	5, at	DePaul	(11/20/22)

Free Inrows A	ittemptea	
22-23	7, vs. NC A&T (11/25/2	2)
Coroor	7 VC NC ART (11/25/29	

Career	ر-
Double-Doubles	

22-23	
Career	1, vs. FAU (11/17/22)



2022-23 game-by-game

				Tot	al	3-Point	ers	Free th	nrows		Rebo	unds	5							
Opponent	Date	GS	MIN	FG-FGA	PCT	3FG-3FGA	PCT	FT-FTA	PCT	OFF	DEF	тот	AVG	PF	A	то	BLK	STL	PTS	AVG
UMES	11/07/2022		18:21	2-7	.286	0-1	.000	2-3	.667	3	1	4	4.0	3	1	3	0	2	6	6.0
Stetson	11/10/2022		19:08	2-4	.500	0-0	.000	3-5	.600	1	7	8	6.0	2	0	2	0	1	7	6.5
Boston U.	11/13/2022		14:09	4-8	.500	0-1	.000	2-2	1.000	3	5	8	6.7	4	0	3	0	0	10	7.7
Fla. Atlantic	11/16/2022		19:16	6-11	.545	0-0	.000	3-5	.600	6	4	10	7.5	0	0	1	1	2	15	9.5
at DePaul	11/20/2022		17:33	7-7	1.000	0-0	.000	5-5	1.000	0	1	1	6.2	3	0	0	0	0	19	11.4
at Loyola Chicago	11/22/2022		12:59	1-3	.333	0-0	.000	1-2	.500	0	2	2	5.5	4	0	1	0	1	3	10.0
N.C. A&T	11/25/2022		19:56	4-6	.667	0-0	.000	4-7	.571	4	1	5	5.4	2	0	1	0	2	12	10.3
Columbia	11/27/2022		05:27	0-1	.000	0-0	.000	0-0	.000	0	1	1	4.9	1	0	1	1	0	0	9.0
Totals		0	126:48	26-47	.553	0-2	.000	20-29	.690	17	22	39	4.9	19	1	12	2	8	72	9.0

Player Averages

Games Played	Minutes/ game	Points/ game	FG Pct	3FG Pct	FT Pct	Rebounds/ game	Assists/ game	Turnovers/ game	Assist/Turnover ratio	Steals/ game	Blocks/ game
8	15.9	9.0	55.3	0.0	69.0	4.9	0.1	1.5	0.1	1.0	0.3

Field Goals				3-Poii	F-Throws		Rebounds									Scoring			
SEASON TEAM	GP-GS	MIN/AVG	FG-FGA	FG%	3FG-3FGA	3FG%	FT-FTA	FT%	OFF	DEF	TOT A	٩VG	PF-FO	Α	то	BLK	STL	PTS	AVG
2022-23 UM	8-0	127/15.9	26-47	.553	0-2	.000	20-29	.690	17	22	39	4.9	19-0	1	12	2	8	72	9.0
TOTAL	8-0	127/15.9	26-47	.553	0-2	.000	20-29	.690	17	22	39	4.9	19-0	1	12	2	8	72	9.0





So. • 6-4 • Toronto, Ontario, Canada

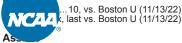
- Posted a breakout game against BU, totaling 25 points and 10 rebounds for her second career double-double
- Played in all 32 games as a freshman at Texas
- Totaled three double-digit games in 2021-22
- Helped Texas to the 2022 Big 12 Championship title and NCAAT Elite Eight
- No. 38 prospect coming out of high school in the class of 2021
- Top-ranked Canadian player per ESPN
- Played on the Canadian U23 Women's National Team at GLOBL JAM in 2022





PLAYER HIGHS

Minutes	
22-23	22, vs. Boston U (11/13/22)
Career	30, at Texas Tech (2/9/22)*



22-23 1, 4x, last vs. NC A&T (11/25/22) Career..........3, vs. New Orleans (11/9/21)*

Blocks22-232, at Loyola (11/22/22)
Career3, at Texas Tech (2/9/22)*

Career.....3, at Texas Tech (2/9/22)*
Field Goals Made

Field Goals Attempted 22-2314, vs. Boston U (11/13/22) Career.....14, vs. Boston U (11/13/22)

3-Point Field Goals Made 22-23 1, 2x, last vs. NC A&T (11/25/22) Career..... 1, 2x, last vs. NC A&T (11/25/22)

3-Point Field Goals Attempted

3-Point Field Goals Attempted 22-23 1, 4x, last vs. NC A&T (11/25/22) Career..... 1, 8x, last vs. NC A&T (11/25/22)

Career......6, vs. Idaho (12/11/21) **Double-Doubles**

2022-23 game-by-game

				Tot	al	3-Point	ers	Free ti	hrows	F	Rebo	unds	;							
Opponent	Date	GS	MIN	FG-FGA	PCT	3FG-3FGA	PCT	FT-FTA	PCT	OFF	DEF	тот	AVG	PF	A	то	BLK	STL	PTS	AVG
UMES	11/07/2022		10:11	3-5	.600	0-0	.000	5-7	.714	4	1	5	5.0	1	1	1	1	0	11	11.0
Stetson	11/10/2022		15:16	0-1	.000	0-1	.000	2-2	1.000	0	2	2	3.5	2	1	4	0	0	2	6.5
Boston U.	11/13/2022		21:55	10-14	.714	1-1	1.000	4-5	.800	4	6	10	5.7	1	0	1	1	0	25	12.7
Fla. Atlantic	11/16/2022		22:15	3-6	.500	0-1	.000	1-2	.500	0	1	1	4.5	1	1	1	1	1	7	11.3
at DePaul	11/20/2022		07:34	1-1	1.000	0-0	.000	0-0	.000	0	0	0	3.6	0	0	0	0	0	2	9.4
at Loyola Chicago	11/22/2022		14:20	3-6	.500	0-0	.000	0-0	.000	0	2	2	3.3	1	0	1	2	1	6	8.8
N.C. A&T	11/25/2022		18:07	3-6	.500	1-1	1.000	0-1	.000	2	4	6	3.7	0	1	0	0	3	7	8.6
Columbia	11/27/2022		10:12	2-4	.500	0-0	.000	0-0	.000	0	1	1	3.4	0	0	0	0	0	4	8.0
Totals		0	119:51	25-43	.581	2-4	.500	12-17	.706	10	17	27	3.4	6	4	8	5	5	64	8.0

Player Averages

. ,											
Games Played	Minutes/ game	Points/ game	FG Pct	3FG Pct	FT Pct	Rebounds/ game	Assists/ game	Turnovers/ game	Assist/Turnover ratio	Steals/ game	Blocks/ game
8	15.0	8.0	58.1	50.0	70.6	3.4	0.5	1.0	0.5	0.6	0.6

CAREER STATS LATTIMORE, Latasha

	···-, -	-4-45																		
				Field G	ioals	3-Poii	nt	F-Thr	ows		Rebo	ounds	5						Sco	ring
SEASON	TEAM	GP-GS	MIN/AVG	FG-FGA	FG%	3FG-3FGA	3FG%	FT-FTA	FT%	OFF	DEF	TOT	AVG	PF-FO	Α	то	BLK	STL	PTS	AVG
2021-22	UT	32-1	330/10.3	44-87 25-MCAA	506	D-5	.000	15-39	.385	38	51	89	2.8	32-0	8	30	20	10	103	3.2
2022-23	UM	8-0	120/15.0	25 NCM B	A CENTINA PL	RTS 2-4	.500	12-17	.706	10	17	27	3.4	6-0	4	8	5	5	64	8.0
TOTAL FO	OR UM	8-0	120/15.0	25-43	.581	2-4	.500	12-17	.706	10	17	27	3.4	6-0	4	8	5	5	64	8.0
TOTA	4L	40-1	450/11.2	69-130	.531	2-9	.222	27-56	.482	48	68	116	2.9	38-0	12	38	25	15	167	4.2





- 2022 McDonald's All-American
- No. 25 recruit in the country, according to espnW HoopGurlz
- Fifth-best post player in the 2022 class
- · All-Ohio first-team honoree as a senior
- Helped Mason to a state runner-up finish in 2022 Division I championship
- Invited to 2022 U.S. U18 National Team Trials
- Earned MVP honors at Nike Nationals in 2021 after registering two 20-point outings



PLAYER HIGHS Minutes Career..... **Points** 22-23 Career..... Rebounds 22-23 **Assists** Career..... Steals 22-23 Career..... **Blocks** 22-23 Career..... Field Goals Made 22-23 Career..... Field Goals Attempted 22-23 Career..... 3-Point Field Goals Made 22-23 3-Point Field Goals Attempted 22-23 Career..... Free Throws Made 22-23 Career..... Free Throws Attempted 22-23 Career..... **Double-Doubles** 22-23 Career..... **Double-Digit Game** 22-23 Career.....

2022-23 game-by-game

2-23 OVERALL STATS

Game Records

Overall	Home	Away	Neutral
6-2	5-1	1-1	0-0
0-0	0-0	0-0	0-0
6-2	5-1	1-1	0-0
	6-2 0-0	6-2 5-1 0-0 0-0	6-2 5-1 1-1 0-0 0-0 0-0

Score by Periods

ocore by remous						
Team	1st	2nd	3rd	4th	ОТ	тот
Miami (FL)	174	149	179	131	0	633
Opponents	110	101	128	131	0	470

Team Box Score

	III BOX SCOLE				Tota	1	3-Poir	nt	F-Thr	ow		Rebo	ounds									
No.	Player	GP-GS	MIN	AVG	FG-FGA	FG%	3FG-3FGA	3FG%	FT-FTA	FT%	OFF	DEF	тот	AVG	PF	DQ	Α	то	BLK	STL	PTS	AVG
12	WILLIAMS, Ja'Leah	8-8	196:41	24.6	38-74	.514	4-11	.364	18-28	.643	12	16	28	3.5	14	0	23	16	2	18	98	12.3
3	HARDEN, Destiny	8-8	183:11	22.9	32-65	.492	10-25	.400	17-24	.708	13	29	42	5.3	16	0	18	11	3	13	91	11.4
14	CAVINDER, Haley	8-8	196:18	24.5	26-68	.382	16-40	.400	6-6	1.000	10	26	36	4.5	12	0	18	8	1	6	74	9.3
32	SPEARMAN, Lazaria	8-0	126:48	15.9	26-47	.553	0-2	.000	20-29	.690	17	22	39	4.9	19	0	1	12	2	8	72	9.0
35	LATTIMORE, Latasha	8-0	119:51	15.0	25-43	.581	2-4	.500	12-17	.706	10	17	27	3.4	6	0	4	8	5	5	64	8.0
21	PENDANDE, Lola	8-8	146:58	18.4	25-50	.500	0-0	.000	11-18	.611	19	16	35	4.4	21	1	6	14	6	8	61	7.6
13	DWYER, Lashae	8-0	150:12	18.8	23-42	.548	1-5	.200	10-13	.769	9	17	26	3.3	15	0	12	17	1	12	57	7.1
4	ROBERTS, Jasmyne	8-0	118:54	14.9	16-42	.381	5-14	.357	8-12	.667	9	23	32	4.0	14	0	8	6	3	3	45	5.6
5	ERJAVEC, Karla	8-8	180:07	22.5	12-46	.261	7-28	.250	2-2	1.000	0	20	20	2.5	8	0	22	16	1	10	33	4.1
15	CAVINDER, Hanna	8-0	140:09	17.5	10-32	.313	3-20	.150	9-12	.750	2	14	16	2.0	6	0	16	9	0	5	32	4.0
1	JOHNSON SIDI BABA, Moulayna	2-0	13:34	6.8	1-2	.500	0-0	.000	1-1	1.000	1	1	2	1.0	0	0	0	0	0	0	3	1.5
0	SALGUES, Kenza	5-0	27:17	5.5	1-14	.071	1-12	.083	0-0	.000	2	2	4	0.8	2	0	2	1	0	0	3	0.6
Tea	am										16	18	34					7				
Tot	tal	8	1600		235-525	.448	49-161	.304	114-162	.704	120	221	341	42.6	133	1	130	125	24	88	633	79.1
Op	ponents	8	1600		173-445	.389	46-154	.299	78-122	.639	73	189	262	32.8	153	5	108	169	22	45	470	58.8

Team Statistics

	UM	OPI
Scoring	633	470
Points per game	79.1	58.8
Scoring margin	+20.4	-
Field goals-att	235-525	173-445
Field goal pct	.448	.389
3 point fg-att	49-161	46-154
3-point FG pct	.304	.299
3-pt FG made per game	6.1	5.8
Free throws-att	114-162	78-122
Free throw pct	.704	.639
F-Throws made per game	14.3	9.8
Rebounds	341	262
Rebounds per game	42.6	32.8
Rebounding margin	+9.9	-
Assists	130	108
Assists per game	16.3	13.5
Turnovers	125	169
Turnovers per game	15.6	21.1
Turnover margin	+5.5	-
Assist/turnover ratio	1.0	0.6
Steals	88	45
Steals per game	11.0	5.6
Blocks	24	22
Blocks per game	3.0	2.8
Winning streak	0	
Home win streak	0	
Attendance	11172	1628
Home games-Avg/Game	6-1862	2-814
Neutral site-Avg/Game	-	0-0

Team Results

i caiii itcsuits				
Date	Opponent		Score	Att.
11/07/2022	UMES	W	83-51	1548
11/10/2022	Stetson	W	80-56	3068
11/13/2022	Boston U.	W	81-46	1708
11/16/2022	Fla. Atlantic	W	75-42	1585
11/20/2022	at DePaul	L	83-98	1237
11/22/2022	at Loyola Chicago	W	63-45	391
11/25/2022	N.C. A&T	W	97-54	1605
11/27/2022	Columbia	L	71-78	1658



NC4A MIAMI GAME-BY-GAME -

			Tota	l	3-Point	ers	Free thr	ows		Rebo	unds	,							
Opponent	Date	Score	FG-FGA	PCT	3FG-3FGA	PCT	FT-FTA	PCT	OFF	DEF	TOT	AVG	PF	Α	то	BLK	STL	PTS	AVG
UMES	11/07/2022	83-51 W	29-75	.387	6-30	.200	19-27	.704	26	26	52	52.0	16	16	20	5	15	83	83.0
Stetson	11/10/2022	80-56 W	26-56	.464	6-19	.316	22-31	.710	12	32	44	48.0	14	14	16	3	8	80	81.5
Boston U.	11/13/2022	81-46 W	31-70	.443	8-21	.381	11-12	.917	15	29	44	46.7	16	23	15	1	12	81	81.3
Fla. Atlantic	11/16/2022	75-42 W	31-73	.425	4-20	.200	9-15	.600	18	32	50	47.5	15	19	12	5	11	75	79.8
at DePaul	11/20/2022	83-98 L	28-59	.475	7-19	.368	20-26	.769	13	16	29	43.8	20	12	21	0	11	83	80.4
at Loyola Chicago	11/22/2022	63-45 W	29-62	.468	3-16	.188	2-3	.667	8	33	41	43.3	15	17	12	5	6	63	77.5
N.C. A&T	11/25/2022	97-54 W	33-62	.532	10-20	.500	21-30	.700	14	24	38	42.6	16	17	15	1	17	97	80.3
Columbia	11/27/2022	71-78 L	28-68	.412	5-16	.313	10-18	.556	14	29	43	42.6	21	12	14	4	8	71	79.1
Total		633	235-525	.448	49-161	.304	114-162	.704	120	221	341	42.6	133	130	125	24	88	633	79.1
Opponents		470	173-445	.389	46-154	.299	78-122	.639	73	189	262	32.8	153	108	169	22	45	470	58.8

Miami (FL) Averages

Games Played	Points/ game	FG Pct	3FG Pct	FT Pct	Rebounds/ game	Assists/ game	Turnovers/ game	Assist/Turnover ratio	Steals/ game	Blocks/ game
8	79.1	44.8	30.4	70.4	42.6	16.3	15.6	1.0	11.0	3.0





				Tota	I	3-Pointe	ers	Free th	rows		Rebo	ounds	;							
Opponent	Date	Score		FG-FGA	PCT	3FG-3FGA	PCT	FT-FTA	PCT	OFF	DEF	TOT	AVG	PF	Α	TO	BLK	STL	PTS	AVG
UMES	11/07/2022	83-51	W	18-51	.353	4-17	.235	11-16	.688	8	26	34	34.0	24	10	29	0	9	51	51.0
Stetson	11/10/2022	80-56	W	19-55	.345	8-25	.320	10-12	.833	5	21	26	30.0	23	17	17	0	4	56	53.5
Boston U.	11/13/2022	81-46	W	17-56	.304	4-14	.286	8-10	.800	10	21	31	30.3	15	12	23	5	3	46	51.0
Fla. Atlantic	11/16/2022	75-42	W	18-55	.327	2-16	.125	4-11	.364	8	28	36	31.8	18	8	21	3	4	42	48.8
at DePaul	11/20/2022	83-98	L	35-60	.583	11-23	.478	17-25	.680	12	21	33	32.0	20	18	20	2	9	98	58.6
at Loyola Chicago	11/22/2022	63-45	W	18-57	.316	3-14	.214	6-11	.545	11	24	35	32.5	13	9	16	4	5	45	56.3
N.C. A&T	11/25/2022	97-54	W	22-48	.458	5-19	.263	5-11	.455	6	18	24	31.3	21	14	30	3	4	54	56.0
Columbia	11/27/2022	71-78	L	26-63	.413	9-26	.346	17-26	.654	13	30	43	32.8	19	20	13	5	7	78	58.8
Total		470		173-445	.389	46-154	.299	78-122	.639	73	189	262	32.8	153	108	169	22	45	470	58.8
Miami (FL)		633		235-525	.448	49-161	.304	114-162	.704	120	221	341	42.6	133	130	125	24	88	633	79.1

Opponents Averages

Games Played	Points/ game	FG Pct	3FG Pct	FT Pct	Rebounds/ game	Assists/ game	Turnovers/ game	Assist/Turnover ratio	Steals/ game	Blocks/ game
8	58.8	38.9	29.9	63.9	32.8	13.5	21.1	0.6	5.6	2.8





INDIVIDUAL GAME HIGHS -

Miami (FL) - Individual Game Highs			
POINTS	28		Ja'Leah Williams vs Columbia (11/27/2022)
	25		Latasha Lattimore vs Boston U. (11/13/2022)
	19		Lazaria Spearman at DePaul (11/20/2022)
	18		Destiny Harden at DePaul (11/20/2022)
	18		Haley Cavinder vs Stetson (11/10/2022)
FIELD GOALS MADE	10		Ja'Leah Williams vs Columbia (11/27/2022)
	10		Latasha Lattimore vs Boston U. (11/13/2022)
FIELD GOAL ATTEMPTS	14		Ja'Leah Williams vs Columbia (11/27/2022)
	14		Latasha Lattimore vs Boston U. (11/13/2022)
FIELD GOAL PERCENTAGE (min 5 made)	1.000	(7-7)	Lazaria Spearman at DePaul (11/20/2022)
	.875	(7-8)	Lashae Dwyer vs Fla. Atlantic (11/16/2022)
PT FG MADE	4		Destiny Harden vs Boston U. (11/13/2022)
	3		Haley Cavinder vs N.C. A&T (11/25/2022)
	3		Destiny Harden at DePaul (11/20/2022)
	3		Haley Cavinder at DePaul (11/20/2022)
	3		Karla Erjavec vs Fla. Atlantic (11/16/2022)
	3		Haley Cavinder vs Stetson (11/10/2022)
	3		Haley Cavinder vs UMES (11/07/2022)
PT FG ATTEMPTS	7		Haley Cavinder at DePaul (11/20/2022)
	6		Haley Cavinder vs Columbia (11/27/2022)
	6		Destiny Harden at DePaul (11/20/2022)
	6		Haley Cavinder vs Fla. Atlantic (11/16/2022)
	6		Destiny Harden vs Boston U. (11/13/2022)
	6		Haley Cavinder vs UMES (11/07/2022)
PT FG PERCENTAGE (min 2 made)	.750	(3-4)	Haley Cavinder vs N.C. A&T (11/25/2022)
	.750	(3-4)	Karla Erjavec vs Fla. Atlantic (11/16/2022)
	.750	(3-4)	Haley Cavinder vs Stetson (11/10/2022)
REE THROWS MADE	8		Destiny Harden vs Stetson (11/10/2022)
	7		Ja'Leah Williams vs Columbia (11/27/2022)
REE THROW ATTEMPTS	11		Ja'Leah Williams vs Columbia (11/27/2022)
THE THIRD ATTEMNED	11		Destiny Harden vs Stetson (11/10/2022)
REE THROW PERCENTAGE (min 3 made)	1.000	(5-5)	Lazaria Spearman at DePaul (11/20/2022)
REE THROW PERCENTAGE (IIIIII 3 IIIaue)	1.000	(4-4)	Ja'Leah Williams vs N.C. A&T (11/25/2022)
	1.000	(4-4)	Lashae Dwyer vs N.C. A&T (11/25/2022)
	1.000	(3-3)	Haley Cavinder vs Boston U. (11/13/2022)
	1.000		
REBOUNDS		(3-3)	Haley Cavinder vs Stetson (11/10/2022)
REBOUNDS	10		Destiny Harden vs Columbia (11/27/2022)
	10		Lazaria Spearman vs Fla. Atlantic (11/16/2022)
	10		Latasha Lattimore vs Boston U. (11/13/2022)
	10		Destiny Harden vs UMES (11/07/2022)
ASSISTS	5		Lashae Dwyer vs Fla. Atlantic (11/16/2022)
	5		Hanna Cavinder vs Boston U. (11/13/2022)
	5		Haley Cavinder vs Boston U. (11/13/2022)
STEALS	5		Lashae Dwyer vs N.C. A&T (11/25/2022)
	5		Ja'Leah Williams vs UMES (11/07/2022)
BLOCKED SHOTS	2		Lola Pendande vs Columbia (11/27/2022)
	2		Latasha Lattimore at Loyola Chicago (11/22/2022)
	2		Destiny Harden vs UMES (11/07/2022)
NC44 ₃₅	5		Karla Erjavec at DePaul (11/20/2022)
·	4		Lashae Dwyer vs Columbia (11/27/2022)
	4		Destiny Harden vs Columbia (11/27/2022)
	4		Lashae Dwyer at DePaul (11/20/2022)
OULS	5		Lola Pendande vs Columbia (11/27/2022)
OULS			
	4		Destiny Harden vs Columbia (11/27/2022)
	4		Lola Pendande at Loyola Chicago (11/22/2022)
	4		Lazaria Spearman at Loyola Chicago (11/22/2022)
	4		Destiny Harden at DePaul (11/20/2022)
	4		Jasmyne Roberts vs Fla. Atlantic (11/16/2022)
	4		Lashae Dwyer vs Fla. Atlantic (11/16/2022)
	4		Lazaria Spearman vs Boston U. (11/13/2022)

Opponent - Individual Game Highs			
POINTS	36		Darrione Rogers at DePaul (11/20/2022)
	35		Aneesah Morrow at DePaul (11/20/2022)
	25		Jaida Patrick vs Columbia (11/27/2022)
	18		Jazmin Harris vs N.C. A&T (11/25/2022)
	16		Maleia Bracone vs N.C. A&T (11/25/2022)
FIELD GOALS MADE	13		Aneesah Morrow at DePaul (11/20/2022)
	12		Darrione Rogers at DePaul (11/20/2022)
FIELD GOAL ATTEMPTS	28		Aneesah Morrow at DePaul (11/20/2022)
	17		Abbey Hsu vs Columbia (11/27/2022)
FIELD GOAL PERCENTAGE (min 5 made)	.857	(12-14)	Darrione Rogers at DePaul (11/20/2022)
	.818	(9-11)	Jazmin Harris vs N.C. A&T (11/25/2022)
3 PT FG MADE	7		Darrione Rogers at DePaul (11/20/2022)
	3		Jaida Patrick vs Columbia (11/27/2022)
	3		Hannah Pratt vs Columbia (11/27/2022)
	3		Kelsi Mingo vs Boston U. (11/13/2022)
	3		Khamya McNeal vs Stetson (11/10/2022)
3 PT FG ATTEMPTS	10		Abbey Hsu vs Columbia (11/27/2022)
	8		Darrione Rogers at DePaul (11/20/2022)
3 PT FG PERCENTAGE (min 2 made)	.875	(7-8)	Darrione Rogers at DePaul (11/20/2022)
	.750	(3-4)	Hannah Pratt vs Columbia (11/27/2022)
	.750	(3-4)	Jaida Patrick vs Columbia (11/27/2022)
	.750	(3-4)	Kelsi Mingo vs Boston U. (11/13/2022)
	.750	(3-4)	Khamya McNeal vs Stetson (11/10/2022)
FREE THROWS MADE	8		Jaida Patrick vs Columbia (11/27/2022)
	7		Aneesah Morrow at DePaul (11/20/2022)
FREE THROW ATTEMPTS	9		Jaida Patrick vs Columbia (11/27/2022)
	9		Aneesah Morrow at DePaul (11/20/2022)
FREE THROW PERCENTAGE (min 3 made)	1.000	(5-5)	Jaelyn Talley vs Stetson (11/10/2022)
	.889	(8-9)	Jaida Patrick vs Columbia (11/27/2022)
REBOUNDS	10		Kaitlyn Davis vs Columbia (11/27/2022)
	9		Sitori Tanin at Loyola Chicago (11/22/2022)
ASSISTS	7		Darrione Rogers at DePaul (11/20/2022)
	6		Kaitlyn Davis vs Columbia (11/27/2022)
STEALS	4		Aneesah Morrow at DePaul (11/20/2022)
	4		Anaya Peoples at DePaul (11/20/2022)
BLOCKED SHOTS	2		Hannah Pratt vs Columbia (11/27/2022)
	2		Kaitlyn Davis vs Columbia (11/27/2022)
	2		Sitori Tanin at Loyola Chicago (11/22/2022)
	2		Aneesah Morrow at DePaul (11/20/2022)
	2		Aniya Hubbard vs Fla. Atlantic (11/16/2022)
	2		Lauren Davenport vs Boston U. (11/13/2022)
	2		Caitlin Weimar vs Boston U. (11/13/2022)
TURNOVERS	11		Zamara Haynes vs UMES (11/07/2022)
	8		Sydney Johnson vs Boston U. (11/13/2022)
FOULS	5		Maleia Bracone vs N.C. A&T (11/25/2022)
	5		Dyllan Hanna vs Fla. Atlantic (11/16/2022)
	5		Maren Durant vs Boston U. (11/13/2022)
	5		Jordan Peete vs Stetson (11/10/2022)
	5		Khamya McNeal vs Stetson (11/10/2022)







NCA. TEAM GAME HIGHS/LOWS -

Opponent - Game Highs POINTS

Miami (FL) - Game Highs			
POINTS	97		N.C. A&T (11/25/2022)
	83		at DePaul (11/20/2022)
	83		UMES (11/07/2022)
	81		Boston U. (11/13/2022)
	80		Stetson (11/10/2022)
FIELD GOALS MADE	33		N.C. A&T (11/25/2022)
	31		Fla. Atlantic (11/16/2022)
	31		Boston U. (11/13/2022)
FIELD GOAL ATTEMPTS	75		UMES (11/07/2022)
	73		Fla. Atlantic (11/16/2022)
FIELD GOAL PERCENTAGE	.532	(33-62)	N.C. A&T (11/25/2022)
	.475	(28-59)	at DePaul (11/20/2022)
3 PT FG MADE	10		N.C. A&T (11/25/2022)
	8		Boston U. (11/13/2022)
3 PT FG ATTEMPTS	30		UMES (11/07/2022)
	21		Boston U. (11/13/2022)
3 PT FG PERCENTAGE	.500	(10-20)	N.C. A&T (11/25/2022)
	.381	(8-21)	Boston U. (11/13/2022)
FREE THROWS MADE	22		Stetson (11/10/2022)
	21		N.C. A&T (11/25/2022)
FREE THROW ATTEMPTS	31		Stetson (11/10/2022)
	30		N.C. A&T (11/25/2022)
FREE THROW PERCENTAGE	.917	(11-12)	Boston U. (11/13/2022)
	.769	(20-26)	at DePaul (11/20/2022)
REBOUNDS	52		UMES (11/07/2022)
	50		Fla. Atlantic (11/16/2022)
ASSISTS	23		Boston U. (11/13/2022)
	19		Fla. Atlantic (11/16/2022)
STEALS	17		N.C. A&T (11/25/2022)
	15		UMES (11/07/2022)
BLOCKED SHOTS	5		at Loyola Chicago (11/22/2022)
	5		Fla. Atlantic (11/16/2022)
	5		UMES (11/07/2022)
TURNOVERS	21		at DePaul (11/20/2022)
	20		UMES (11/07/2022)
FOULS	21		Columbia (11/27/2022)
	20		at DePaul (11/20/2022)

Opponent - Game Highs	98		at DePaul (11/20/2022)
FOINTS	78		Columbia (11/27/2022)
	56		Stetson (11/10/2022)
	54		N.C. A&T (11/25/2022)
	51		UMES (11/07/2022)
FIELD GOALS MADE	35		at DePaul (11/20/2022)
FIELD GOALS MADE	26		Columbia (11/27/2022)
FIELD GOAL ATTEMPTS	63		Columbia (11/27/2022)
TILLD GOAL ATTEMITS	60		at DePaul (11/20/2022)
FIELD GOAL PERCENTAGE	.583	(35-60)	at DePaul (11/20/2022)
TIED GOAL TENGENTAGE	.458	(22-48)	
3 PT FG MADE	11	(22 10)	at DePaul (11/20/2022)
3111311112	9		Columbia (11/27/2022)
3 PT FG ATTEMPTS	26		Columbia (11/27/2022)
	25		Stetson (11/10/2022)
3 PT FG PERCENTAGE	.478	(11-23)	
	.346	(9-26)	Columbia (11/27/2022)
FREE THROWS MADE	17	(3 20)	Columbia (11/27/2022)
	17		at DePaul (11/20/2022)
FREE THROW ATTEMPTS	26		Columbia (11/27/2022)
	25		at DePaul (11/20/2022)
FREE THROW PERCENTAGE	.833	(10-12)	Stetson (11/10/2022)
	.800	(8-10)	Boston U. (11/13/2022)
REBOUNDS	43		Columbia (11/27/2022)
	36		Fla. Atlantic (11/16/2022)
ASSISTS	20		Columbia (11/27/2022)
	18		at DePaul (11/20/2022)
STEALS	9		at DePaul (11/20/2022)
	9		UMES (11/07/2022)
BLOCKED SHOTS	5		Columbia (11/27/2022)
	5		Boston U. (11/13/2022)
TURNOVERS	30		N.C. A&T (11/25/2022)
	29		UMES (11/07/2022)
FOULS	24		UMES (11/07/2022)
	23		Stetson (11/10/2022)



Miami (FL) - Game Lows			
POINTS	63		at Loyola Chicago (11/22/2022)
	71		Columbia (11/27/2022)
	75		Fla. Atlantic (11/16/2022)
	80		Stetson (11/10/2022)
	81		Boston U. (11/13/2022)
FIELD GOALS MADE	26		Stetson (11/10/2022)
	28		Columbia (11/27/2022)
	28		at DePaul (11/20/2022)
FIELD GOAL ATTEMPTS	56		Stetson (11/10/2022)
	59		at DePaul (11/20/2022)
FIELD GOAL PERCENTAGE	.387	(29-75)	UMES (11/07/2022)
	.412	(28-68)	Columbia (11/27/2022)
3 PT FG MADE	3		at Loyola Chicago (11/22/2022)
	4		Fla. Atlantic (11/16/2022)
3 PT FG ATTEMPTS	16		Columbia (11/27/2022)
	16		at Loyola Chicago (11/22/2022)
3 PT FG PERCENTAGE	.188	(3-16)	at Loyola Chicago (11/22/2022)
	.200	(6-30)	UMES (11/07/2022)
	.200	(4-20)	Fla. Atlantic (11/16/2022)
FREE THROWS MADE	2		at Loyola Chicago (11/22/2022)
	9		Fla. Atlantic (11/16/2022)
FREE THROW ATTEMPTS	3		at Loyola Chicago (11/22/2022)
	12		Boston U. (11/13/2022)
FREE THROW PERCENTAGE	.556	(10-18)	Columbia (11/27/2022)
	.600	(9-15)	Fla. Atlantic (11/16/2022)
REBOUNDS	29		at DePaul (11/20/2022)
	38		N.C. A&T (11/25/2022)
ASSISTS	12		Columbia (11/27/2022)
	12		at DePaul (11/20/2022)
STEALS	6		at Loyola Chicago (11/22/2022)
	8		Columbia (11/27/2022)
	8		Stetson (11/10/2022)
BLOCKED SHOTS	0		at DePaul (11/20/2022)
	1		N.C. A&T (11/25/2022)
	1		Boston U. (11/13/2022)
TURNOVERS	12		at Loyola Chicago (11/22/2022)
	12		Fla. Atlantic (11/16/2022)
FOULS	14		Stetson (11/10/2022)
	15		at Loyola Chicago (11/22/2022)
	15		Fla. Atlantic (11/16/2022)



Opponent - Game Lows			
POINTS	42		Fla. Atlantic (11/16/2022)
	45		at Loyola Chicago (11/22/2022)
	46		Boston U. (11/13/2022)
	51		UMES (11/07/2022)
	54		N.C. A&T (11/25/2022)
FIELD GOALS MADE	17		Boston U. (11/13/2022)
	18		at Loyola Chicago (11/22/2022)
	18		Fla. Atlantic (11/16/2022)
	18		UMES (11/07/2022)
FIELD GOAL ATTEMPTS	48		N.C. A&T (11/25/2022)
	51		UMES (11/07/2022)
FIELD GOAL PERCENTAGE	.304	(17-56)	Boston U. (11/13/2022)
	.316	(18-57)	at Loyola Chicago (11/22/2022)
3 PT FG MADE	2		Fla. Atlantic (11/16/2022)
	3		at Loyola Chicago (11/22/2022)
3 PT FG ATTEMPTS	14		at Loyola Chicago (11/22/2022)
	14		Boston U. (11/13/2022)
3 PT FG PERCENTAGE	.125	(2-16)	Fla. Atlantic (11/16/2022)
	.214	(3-14)	at Loyola Chicago (11/22/2022)
FREE THROWS MADE	4		Fla. Atlantic (11/16/2022)
	5		N.C. A&T (11/25/2022)
FREE THROW ATTEMPTS	10		Boston U. (11/13/2022)
	11		N.C. A&T (11/25/2022)
	11		at Loyola Chicago (11/22/2022)
	11		Fla. Atlantic (11/16/2022)
FREE THROW PERCENTAGE	.364	(4-11)	Fla. Atlantic (11/16/2022)
	.455	(5-11)	N.C. A&T (11/25/2022)
REBOUNDS	24		N.C. A&T (11/25/2022)
	26		Stetson (11/10/2022)
ASSISTS	8		Fla. Atlantic (11/16/2022)
	9		at Loyola Chicago (11/22/2022)
STEALS	3		Boston U. (11/13/2022)
	4		N.C. A&T (11/25/2022)
	4		Fla. Atlantic (11/16/2022)
	4		Stetson (11/10/2022)
BLOCKED SHOTS	0		Stetson (11/10/2022)
	0		UMES (11/07/2022)
TURNOVERS	13		Columbia (11/27/2022)
	16		at Loyola Chicago (11/22/2022)
FOULS	13		at Loyola Chicago (11/22/2022)
	15		Boston U. (11/13/2022)







Opponent	Date	Score		0	1	3	4	5	12	13	14	15	21	32
Орроненс	Date	Score		SALGUES, KE	JOHNSON SI	HARDEN,DES	ROBERTS, JA	ERJAVEC,KA	WILLIAMS,J	DWYER,LASH	CAVINDER,H	CAVINDER,H	PENDANDE,L	SPEARMAN,L
UMES	11/07/2022	83-51	W	0-1-0	DNP	13-10-3	12-5-1	0-3-2	14-5-3	5-2-1	9-4-1	8-2-2	5-6-1	6-4-1
Stetson	11/10/2022	80-56	W	DNP	DNP	12-6-2	5-3-0	6-4-2	14-3-1	2-1-0	18-4-2	0-3-4	14-7-2	7-8-0
Boston U.	11/13/2022	81-46	W	0-0-2	DNP	14-4-4	2-4-1	0-2-4	6-4-2	4-2-0	9-5-5	5-1-5	6-2-0	10-8-0
Fla. Atlantic	11/16/2022	75-42	W	0-2-0	DNP	3-2-1	2-6-2	11-1-2	6-4-4	14-4-5	7-6-4	4-2-0	6-6-0	15-10-0
at DePaul	11/20/2022	83-98	L	DNP	DNP	18-6-0	6-3-0	0-0-4	14-3-3	6-5-1	11-4-2	0-0-1	7-2-1	19-1-0
at Loyola Chicago	11/22/2022	63-45	W	0-1-0	DNP	12-4-3	4-3-1	5-2-4	6-4-3	6-5-1	2-6-3	9-5-1	10-2-1	3-2-0
N.C. A&T	11/25/2022	97-54	W	3-0-0	3-1-0	8-0-2	9-5-2	8-4-3	10-3-3	11-1-2	11-2-1	6-3-3	9-4-0	12-5-0
Columbia	11/27/2022	71-78	L	DNP	0-1-0	11-10-3	5-3-1	3-4-1	28-2-4	9-6-2	7-5-0	0-0-0	4-6-1	0-1-0
	-	:		1	I									

Opponent	Date	Score		35 LATTIMORE,
UMES	11/07/2022	83-51	W	11-5-1
Stetson	11/10/2022	80-56	W	2-2-1
Boston U.	11/13/2022	81-46	W	25-10-0
Fla. Atlantic	11/16/2022	75-42	W	7-1-1
at DePaul	11/20/2022	83-98	L	2-0-0
at Loyola Chicago	11/22/2022	63-45	W	6-2-0
N.C. A&T	11/25/2022	97-54	W	7-6-1
Columbia	11/27/2022	71-78	L	4-1-0



BOX SCORES



Official Basketball Box Score - Final UMES at Miami (FL)

42.99

25.09 0.09 509

28.69

NC44

NO. Name

NO. Name
3 Destiny Harden
21 Lola Pendande
5 Karla Erjavec
12 Ja'Leah Williams
14 Haley Cavinder
4 Jasmyne Roberts
15 Hanna Cavinder
32 Lazaria Spearman
35 Latasha Lattimore
13 Lasha Dwyer

13 Lashae Dwyer Team

Official Basketball Box Score - Final Stetson at Miami (FL)

23.1% 37.5% 100%

38.5% 0.0% 50%

3-8 1-1

																	Offi	cials: E	iric Bri
UME	S - 51		Re	cord: 0-	1														
		П		FG	3P	FT	Re	bou	nds	Fo	uls	Ŧ	40	то	СТ	Blo	cks	+/-	
NO.	. Name		Min	M-A	M-A	M-A	OR	DR	TOT	PF	FD	IP	AS	10	31	BS	BA	+/-	151
2	Mahogany Lester	С	19:41	2-3	0-0	0-0	0	0	0	3	2	4	0	1	2	0	0	-11	ıl
21	Ariana Seawell	С	19:00	4-5	0-0	0-0	1	6	7	4	0	8	0	2	1	0	0	-12	ıl
5	Mya Thomas	G.	28:31	4-12	1-3	0-0	0	4	4	0	1	9	4	2	0	0	2	-13	2 ⁿ
11	Zamara Haynes	G:	28:26	2-13	1-5	6-8	0	1	1	4	7	11	3	11	2	0	0	-28	
25	Ashanti Lynch	G :	25:58	2-5	0-3	0-0	0	4	4	4	1	4	1	2	1	0	0	-17	ı
4	Ja'la Bannerman		23:54	1-5	1-2	4-6	0	2	2	2	3	7	0	4	1	0	2	-27	3rc
33	Lainey Allen		17:36	0-1	0-0	0-0	1	1	2	1	0	0	0	1	0	0	1	-21	ıľ
44	Japria Grady		03:23	0-0	0-0	0-0	0	0	0	0	0	0	0	0	0	0	0	0	ıl
14	Makayla Adams		08:46	1-4	1-4	0-0	0	0	0	2	0	3	0	2	0	0	0	-20	4th
24	Lesley Thomas		12:31	1-2	0-0	0-0	1	1	2	3	1	2	0	0	1	0	0	-13	ı l'
30	Kiarra Kennedy		03:24	0-0	0-0	1-2	0	0	0	1	1	1	0	0	1	0	0	1	ı
35	Dakieren Turner		03:24	1-1	0-0	0-0	0	1	1	0	0	2	1	1	0	0	0	1	GI
12	Asia Pearly		02:43	0-0	0-0	0-0	0	0	0	0	0	0	0	0	0	0	0	0	ı l […]
22	Amiaya Morgan		02:43	0-0	0-0	0-0	0	0	0	0	0	0	1	0	0	0	0	0	ıl
Tea	m						5	6	11			0		3					_
Tota	nls			18-51	4-17	11-16	8	26	34	24	16	51	10	29	9	0	5	-32	ı

28.69 759 45.59 25.09

Stetso	on - 56		Re	cord: 1-	1													
				FG	3P	FT	Re	bou	nds	Fo	uls	ΤP	۸.	то	ет	Blo	cks	+/-
NO.	Name		Min	M-A	M-A	M-A	OR	DR	TOT	PF	FD	11	AS	10	31	BS	BA	+/-
11	Skylar Treadwell	F	34:27	2-6	0-4	0-0	0	8	8	2	0	4	2	0	0	0	0	-26
33	Jaelyn Talley	F	35:32	5-14	0-2	5-5	0	3	3	2	6	15	3	2	0	0	1	-26
1	Jordan Peete	G	19:13	2-4	2-3	0-0	1	1	2	5	0	6	0	0	0	0	0	-8
4	Alyssa Hargrove	G	21:37	2-9	0-3	1-1	0	2	2	1	2	5	2	1	1	0	1	-14
5	Kiya Turner	G	22:06	2-8	2-4	0-0	0	2	2	4	1	6	3	3	0	0	1	-8
23	Khamya McNeal		24:04	4-7	3-4	4-6	0	3	3	5	3	15	2	3	3	0	0	-21
2	Sydney Gouard		12:33	1-2	0-0	0-0	1	1	2	1	2	2	2	1	0	0	0	0
22	Anabel Ellison		21:21	1-5	1-5	0-0	0	1	1	2	0	3	2	3	0	0	0	-16
25	Dejaan Schuler		09:07	0-0	0-0	0-0	0	0	0	1	0	0	1	0	0	0	0	-1
Tean	n						3	0	3			0		4				
Tota	ls			19-55	8-25	10-12	5	21	26	23	14	56	17	17	4	0	3	-24
													Te	echn	ical	Fou	ls::N	ONE

8-11 0-1 2-2 2-5 3-3 2-2 0-0 3-5 2-2 2-3 3-4 1-2 0-4 0-0 0-1

0-0

st FG%
3PT%
FT%
and FG%
3PT%
FT%
grd FG%
3PT%
frf%
grd FG%
3PT%
5TM
GM FG%
3PT%
FT%
3PT%
FT%
3PT%
FT%
TF FG%
3PT%
FF FG%
3PT%
FF FG%
3PT%
FF FG%
3PT%
FF FG%
3PT% 5-13 0-2 1-2 7-16 2-8 2-3 4-13 3-7 6-6 19-55 8-25 10-12 43.8% 25.0% 66.7% 30.8% 42.9% 100% 34.5% 32.0%

Miam	i (FL) - 83	Re	cord: 1-	0													
			FG	3P	FT	Re	bou	ınds	Fo	uls	TP	AS	то	ет	Blo	cks	+/-
NO.	Name	Min	M-A	M-A	M-A	OR	DR	TOT	PF	FD	11-	AS	10	31	BS	BA	+/-
3	Destiny Harden I	20:39	5-11	0-2	3-4	5	5	10	0	4	13	3	0	1	2	0	20
21	Lola Pendande I	22:14	2-7	0-0	1-2	4	2	6	4	1	5	1	1	2	0	0	16
5	Karla Erjavec 0	22:05	0-6	0-5	0-0	0	3	3	0	0	0	2	4	2	0	0	21
12	Ja'Leah Williams (22:19	6-7	1-2	1-1	0	5	5	2	1	14	3	2	5	1	0	27
14	Haley Cavinder 0	17:57	3-6	3-6	0-0	4	0	4	1	2	9	1	2	1	0	0	21
32	Lazaria Spearman	18:21	2-7	0-1	2-3	3	1	4	3	4	6	1	3	2	0	0	20
4	Jasmyne Roberts	20:16	4-10	1-4	3-4	3	2	5	1	4	12	1	4	0	1	0	6
15	Hanna Cavinder	23:21	2-6	1-5	3-4	0	2	2	0	3	8	2	1	1	0	0	10
35	Latasha Lattimore	10:11	3-5	0-0	5-7	4	1	5	1	4	11	1	1	0	1	0	15
13	Lashae Dwyer	14:24	2-5	0-1	1-2	0	2	2	3	1	5	1	1	1	0	0	8
0	Kenza Salgues	08:13	0-5	0-4	0-0	1	0	1	1	0	0	0	1	0	0	0	-4
Tear	n		•		•	2	3	5			0		0				
Tota	ls		29-75	6-30	19-27	26	26	52	16	24	83	16	20	15	5	0	32
												Te	chn	ical	Foul	s::N	ONE

	Shooti	ng By Pe	riod
1st		7-20	35.0%
	3PT%	3-9	33.3%
	FT%	3-7	42.9%
2 nd	FG%	7-19	36.8%
	3PT%	1-8	12.5%
	FT%	8-8	100%
3 rd	FG%	10-19	52.6%
	зрт%	1-5	20.0%
	FT%	7-10	70%
4 th	FG%	5-17	29.4%
	3PT%	1-8	12.5%
	FT%	1-2	50%
GM	FG%	29-75	38.7%
	3PT%	6-30	20.0%
I	FT%	19-27	70.4%

· ouiii					
Totals			26-56	6-19	2
İ	STE	MIA		oints	
Biggest lead	1 (1st 10:00)	oc (4th 4			
	(,	- (Turno	ve
Best Scoring Run	9(3 rd 2:29)	10(1st 3:	32) F	Paint	
Lead Changes		1	5	Secon	d
Times Tied		0	F	ast B	re
Time with Lead	01:02	38:58	₹ F	3ench	

ı	+/-		Shooti	ng By Pe	eriod
ı	+/-	1 st	FG%	7-12	58.3%
Ī	17	ĺ	3PT%	2-3	66.7%
١	15		FT%	3-4	75%
I	24	2 nd	FG%	5-10	50.0%
ı	18		зрт%	0-3	0.0%
ı	18		FT%	5-8	62.5%
ı	-3	3 rd	FG%	7-20	35.0%
ı	10	Ш	зрт%	1-6	16.7%
ı	9		FT%	8-11	72.7%
ı	4	4 th	FG%	7-14	50.0%
	8		зрт%	3-7	42.9%
		П	FT%	6-8	75%
I	24	GM	FG%	26-56	46.4%
1	0:00		3PT%	6-19	31.6%
			FT%	22-31	71.0%

	MES	MIA
Biggest lead	4 (1st 8:13)	37 (4 th 9:37)
Best Scoring Run	5(1 st 1:50)	10(2 nd 2:10)
Lead Changes		1
Times Tied		1
Time with Lead	02:40	35:48

Points from	MES	MIA	Perio	d b	y Pe	riod	Sco	ring
Turnovers	15	37		1st	2nd	3rd	4th	TOT
Paint	16	42	MES				14	
Second Chance	7	25	MES	17	/	13	14	51
Fast Breaks	4	13	MIA	00	00	00	10	00
Bench	15	42	IVIIA	20	23	26	12	63

	STE	MIA	Points from	STE	MIA
iggest lead	1 (1st 10:00)	26 (4 th 1:14)	Turnovers	10	26
est Scoring Run	, ,	10(1st 3:32)	Paint	18	34
	9(3 2.29)	10(113.32)			-
ead Changes		1	Second Chance	2	16
imes Tied)	Fast Breaks	6	12
ime with Lead	01:02	38:58	Bench	20	16

F 20:30 F 20:52 G 22:41 G 21:20 G 25:54 15:00 25:34 19:08 15:16 13:45

2-4 7-9 2-7 5-12 6-9 1-3 0-4 2-4 0-1

Official Basketball Box Score - Fina **Boston U. at Miami (FL)** 11/13/22 Watsco Center, Coral Gables, F 2022-23 Women's Basketball

Official Basketball Box Score - Final Fla. Atlantic at Miami (FL) 1/16/22 Watsco Center, Coral Gables, Fi: 2022-23 Women's Basketball

Period by Period Scoring

MIA 19 15 23 23 80

Bosto	on U 46		Re	cord: 0-2	2														
				FG	3P	FT	Re	bou	nds	Fo	uls	TP	AS	то	ст	Blo	cks	+/-	H
NO.	Name		Min	M-A	M-A	M-A	OR	DR	TOT	PF	FD	11-	AS	10	31	BS	BA	+/-	Н
11	Caitlin Weimar	П	31:59	3-10	0-0	1-2	3	4	7	2	5	7	4	3	0	2	0	-38	Н
33	Maren Durant	F	18:49	1-7	0-0	0-0	3	4	7	5	1	2	0	3	0	0	1	-24	Н
14	Sydney Johnson	G	30:01	4-14	1-3	2-2	1	1	2	1	2	11	3	8	0	0	0	-35	Ш
22	Maggie Pina	G	27:01	1-7	0-5	3-4	0	2	2	3	4	5	1	3	1	0	0	-40	Н
30	Lauren Davenport	G	16:03	0-2	0-1	0-0	0	2	2	0	0	0	2	1	0	2	0	-10	Н
4	Liz Shean		13:07	1-1	0-0	0-0	0	2	2	1	1	2	0	1	0	0	0	-9	П
40	Sophie Beneventine		19:34	0-1	0-0	2-2	0	0	0	0	1	2	1	1	0	0	0	-5	Н
44	Sam Crispe		21:10	3-7	0-1	0-0	1	5	6	1	0	6	1	1	1	0	0	-18	Н
2	Anastasiia Semenova		08:02	0-0	0-0	0-0	0	0	0	2	0	0	0	0	0	0	0	10	Н
3	Kelsi Mingo		14:14	4-7	3-4	0-0	1	1	2	0	2	11	0	2	1	1	0	-6	H
Tear	n						1	0	1			0		0					Н
Tota	ıls			17-56	4-14	8-10	10	21	31	15	16	46	12	23	3	5	1	-35	П

	+/-	H		Shooti	ng By Pe	riod
	+/-	H	1 st	FG%	4-12	33.3%
	-38	Ш		3PT%	0-3	0.0%
	-24	Ш		FT%	0-0	0%
	-35	Н	2 nd	FG%	4-15	26.7%
	-40	Н		3PT%	2-3	66.7%
	-10	Н		FT%	3-4	75%
	-9	Ш	3 rd	FG%	2-13	15.4%
	-5	Ш		3PT%	0-2	0.0%
	-18	Ш		FT%	3-4	75%
	10	Ц	4 th	FG%	7-16	43.8%
	-6	Н		3PT%	2-6	33.3%
		Н		FT%	2-2	100%
	-35	Н	GM	FG%	17-56	30.4%
V	ONE			зрт%	4-14	28.6%
		١		FT%	8-10	80.0%
		•		Dead	Ball Rebo	unds: 2, 1

M	24					11			sco Ce		
	^a						-	2022-	23 Won	nen's	Bask
la. A	Atlantic - 42		Red	ord: 1-	1						
				FG	3P	FT	Re	bou	nds	Fo	uls
NO.	Name		Min	M-A	M-A	M-A	OR	DR	TOT	PF	FD
30	Janeta Rozentale	F	18:27	5-8	1-2	0-0	0	1	1	2	2
22	Dyllan Hanna	С	18:06	1-1	0-0	0-0	1	1	2	5	1
1	Devyn Scott	G	22:59	2-6	0-1	0-4	0	4	4	0	4
20	Joiya Maddox	G	19:14	1-8	0-4	1-1	0	4	4	2	1
34	Alexa Zaph	G	28:42	3-11	0-3	2-2	0	6	6	1	2
15	Sofia Galeron		20:00	1-1	1-1	0-0	1	1	2	1	1
2	Aniya Hubbard		20:57	3-11	0-2	1-2	1	7	8	4	2
5	Nikola Ozola		03:40	0-1	0-0	0-0	0	0	0	0	0
3	Simona Henshaw		09:37	0-0	0-0	0-0	0	0	0	0	0
23	Jada Moore		18:50	2-7	0-2	0-2	2	2	4	2	2
33	Carlie Vick		07:03	0-0	0-0	0-0	0	0	0	1	0
10	Ajalon Gillard		12:25	0-1	0-1	0-0	0	0	0	0	0
Tear	n						3	2	5		

							Onic	iais. J	elliey 3	illili, kevil opallock, keisey neylio
nds	-	uls	ΤP	AS	то	ST		cks	+/-	Shooting By Period
TOT	PF	FD				٠.	BS	BA		1st FG% 4-11 36.49
1	2	2	11	0	3	1	1	0	-13	3PT% 0-2 0.09
2	5	1	2	0	2	1	0	0	-21	FT% 2-2 1009
4	0	4	4	2	5	1	0	1	-25	2 nd FG% 4-15 26.79
4	2	1	3	1	1	0	0	0	-14	3PT% 0-6 0.09
6	1	2	8	2	1	1	0	1	-11	FT% 0-6 09
2	1	1	3	0	4	0	0	0	-9	3rd FG% 4-12 33.39
8	4	2	7	2	2	0	2	1	-12	3PT% 1-4 25.09
0	0	0	0	0	0	0	0	1	-2	FT% 0-0 09
0	0	0	0	0	1	0	0	0	-13	4th FG% 6-17 35.39
4	2	2	4	0	1	0	0	1	-23	3PT% 1-4 25.09
0	1	0	0	0	0	0	0	0	-8	FT% 2-3 66.79
0	0	0	0	1	0	0	0	0	-14	GM FG% 18-55 32.79
5	Г	Ξ	0		1	1			П	3PT% 2-16 12.59
36	18	15	42	8	21	4	3	5	-33	FT% 4-11 36.49
				Т	echr	nical	Fou	ls::N	ONE	Dead Ball Rebounds: 3,

Miam	i (FL) - 81	Re	cord: 3-0	0													
			FG	3P	FT	Re	bou	ınds	Fo	uls	TP	40	то	ет	Blo	cks	+/-
NO.	Name	Min	M-A	M-A	M-A	OR	DR	TOT	PF	FD	11-	АЗ	10	31	BS	BA	+/-
3	Destiny Harden F	22:53	5-10	4-6	0-0	0	4	4	2	1	14	4	1	4	0	1	30
21	Lola Pendande F	10:16	2-4	0-0	2-2	0	2	2	2	2	6	0	3	0	0	1	12
5	Karla Erjavec G	21:51	0-2	0-2	0-0	0	2	2	1	0	0	4	2	1	0	0	21
12	Ja'Leah Williams G	22:01	3-8	0-0	0-0	2	2	4	1	3	6	2	1	2	0	0	32
14	Haley Cavinder G	23:20	2-5	2-5	3-3	1	4	5	2	3	9	5	0	2	0	0	28
15	Hanna Cavinder	21:37	2-5	1-2	0-0	0	1	1	1	1	5	5	2	2	0	0	14
32	Lazaria Spearman	14:09	4-8	0-1	2-2	3	5	8	4	1	10	0	3	0	0	1	4
4	Jasmyne Roberts	20:31	1-6	0-2	0-0	2	2	4	2	1	2	1	0	0	0	0	11
35	Latasha Lattimore	21:55	10-14	1-1	4-5	4	6	10	1	3	25	0	1	0	1	1	23
13	Lashae Dwyer	16:17	2-6	0-0	0-0	1	1	2	0	0	4	0	1	1	0	1	3
0	Kenza Salgues	05:10	0-2	0-2	0-0	0	0	0	0	0	0	2	0	0	0	0	-3
Tean	n					2	0	2			0		1				
Tota	ls		31-70	8-21	11-12	15	29	44	16	15	81	23	15	12	1	5	35

Shoot	ing By Pe	riod
1st FG%	9-17	52.9%
3PT%	1-2	50.0%
FT%	3-3	100%
2 nd FG%	6-17	35.3%
3PT%	2-6	33.3%
FT%	4-5	80%
3 rd FG%	10-17	58.8%
3PT%	4-7	57.1%
FT%	0-0	0%
4th FG%	6-19	31.6%
3PT%	1-6	16.7%
FT%	4-4	100%
GM FG%	31-70	44.3%
	8-21	38.1%
FT%	11-12	91.7%

				FG	3P	FT	Re	bou	nds	Fo	uls					Blo	cks	٠.
NO.	Name		Min	M-A	M-A	M-A	OR	DR	тот	PF	FD	TP	AS	10	ST	BS	ВА	+/-
3	Destiny Harden	F	16:17	1-5	0-2	1-2	1	1	2	2	4	3	1	0	1	0	0	24
21	Lola Pendande	F	14:33	1-2	0-0	4-5	2	4	6	0	4	6	0	1	0	1	0	15
5	Karla Erjavec	G	18:29	4-9	3-4	0-0	0	1	1	0	1	11	2	1	0	0	0	18
12	Ja'Leah Williams	G	21:24	3-10	0-1	0-0	1	3	4	1	1	6	4	1	3	1	0	1
14	Haley Cavinder	G	24:23	3-9	1-6	0-0	1	5	6	2	0	7	4	2	1	0	0	24
32	Lazaria Spearman		19:16	6-11	0-0	3-5	6	4	10	0	5	15	0	1	2	1	0	12
35	Latasha Lattimore		22:15	3-6	0-1	1-2	0	1	1	1	1	7	1	1	1	1	1	3
15	Hanna Cavinder		22:32	2-5	0-2	0-0	0	2	2	1	0	4	0	1	0	0	0	15
13	Lashae Dwyer		20:27	7-8	0-0	0-1	1	3	4	4	1	14	5	1	3	1	0	30
4	Jasmyne Roberts		14:15	1-5	0-2	0-0	0	6	6	4	1	2	2	1	0	0	2	21
0	Kenza Salgues		06:09	0-3	0-2	0-0	1	1	2	0	0	0	0	0	0	0	0	2
Tean	n				•		5	1	6			0		2				
Tota	ls			31-73	4-20	9-15	18	32	50	15	18	75	19	12	11	5	3	33

Τ.	./-		Shooti	ng By Pe	eriod
*	,-	1 st	FG%	7-16	43.8%
2	24	ĺ	3PT%	2-4	50.0%
1	5		FT%	2-2	100%
1	8	2 nd	FG%	7-19	36.8%
1	1		3PT%	1-6	16.7%
	24		FT%	3-5	60%
1	2	3rd	FG%	11-19	57.9%
1	3		зрт%	1-4	25.0%
	15		FT%	2-3	66.7%
	80	4 th	FG%	6-19	31.6%
2	21		3PT%	0-6	0.0%
:	2	Ш	FT%	2-5	40%
		GM	FG%	31-73	42.5%
3	33	П	зрт%	4-20	20.0%
10	ΝE		FT%	9-15	60.0%

	BOS	MIA
Biggest lead	0 (1st 10:00)	45 (4 th 3:43)
Best Scoring Run	7(4 th 0:02)	20(3 rd 4:26)
Lead Changes	()
Times Tied)
Time with Lead	00:00	38:47

oints from	BOS	MIA	I criou by reriou occining													
urnovers	12	27	l T	1st	2nd	3rd	4th	TOT								
aint	20	40	L	١.	l	_										
econd Chance	6	19	BOS	8	13	7	18	46								
ast Breaks	8	11	MIA	22	10	24	17	01								
ench	21	46	IVIIA	22	10	24	1/	01								

FAU MIA Biggest lead 2 (1st 8:54) 37 (4th 9:05) | Best Scoring Run | 7(4th 4:03) | 17(2nd 5:36) | Pai | Lead Changes | 3 | Sec | Times Tied | 1 | Fas | Time with Lead | 02:22 | 36:08 | Bei Best Scoring Run 7(4th 4:03) 17(2nd 5:36)

ints from	FAU	MIA	Perio	od b	y Pe	riod	Sco	ring
rnovers	6	25		1st	2nd	3rd	4th	TOT
int	22	50	FAU		8	9		42
cond Chance	8	12	FAU	10	8	9	15	42
st Breaks	2	22	міа	4		0.5		75
nch	14	42	MIA	18	18	25	14	/5

BOX SCORES



Official Basketball Box Score - Final Miami (FL) at DePaul

Game Time: 4:00 PM Game Duration: 2:10 Attendance: 1,237

NC44

Official Basketball Box Score - Final Miami (FL) at Loyola Chicago

Miam	i (FL) - 83	Re	cord: 4-	4														
			FG	3P	FT	Re	bou	nds	Fo	uls	TP	AS	то	ет	Blo	cks	+/-	ιГ
NO.	Name	Min	M-A	M-A	M-A	OR	DR	TOT	PF	FD	11	АЗ	10	31	BS	BA	+/-	1
3	Destiny Harden	31:14	6-13	3-6	3-4	2	4	6	4	3	18	0	2	2	0	0	-10	Ш
21	Lola Pendande F	18:48	2-4	0-0	3-4	2	0	2	3	3	7	1	3	0	0	0	-9	Ш
5	Karla Erjavec 0	30:09	0-4	0-2	0-0	0	0	0	1	1	0	4	5	3	0	0	-19	2
12	Ja'Leah Williams C	27:17	5-12	0-2	4-7	0	3	3	3	5	14	3	3	4	0	1	-17	ı
14	Haley Cavinder C	32:00	4-12	3-7	0-0	1	3	4	2	0	11	2	3	0	0	1	-8	ı
32	Lazaria Spearman	17:33	7-7	0-0	5-5	0	1	1	3	4	19	0	0	0	0	0	-5	31
13	Lashae Dwyer	22:33	2-4	0-1	2-2	5	0	5	3	2	6	1	4	1	0	0	-4	ıľ
35	Latasha Lattimore	07:35	1-1	0-0	0-0	0	0	0	0	0	2	0	0	0	0	0	-4	ıl
4	Jasmyne Roberts	08:27	1-1	1-1	3-4	0	3	3	1	2	6	0	0	1	0	0	3	Δt
15	Hanna Cavinder	04:24	0-1	0-0	0-0	0	0	0	0	0	0	1	1	0	0	0	-2	ıľ
Tear	n					3	2	5			0		0		•			Ш
Tota	ils		28-59	7-19	20-26	13	16	29	20	20	83	12	21	11	0	2	-15	G
												-			-		ONE	1

-9	FT%	2-4	50%
-19	2 nd FG%	7-17	41.2%
-17	3PT%	0-3	0.0%
-8	FT%	3-3	100%
-5	3rd FG%	7-14	50.0%
-4	3PT%	1-3	33.3%
-4	FT%	6-8	75%
3	4th FG%	4-16	25.0%
-2	3PT%	2-9	22.2%
	FT%	9-11	81.8%
-15	GM FG%	28-59	47.5%
ONE	3PT%	7-19	36.8%

1		Shooti	ng By Pe	eriod
L	1 st	FG%	10-12	83.3%
1		3PT%	4-4	100.0%
		FT%	2-4	50%
L	2 nd	FG%	7-17	41.2%
		зрт%	0-3	0.0%
ı		FT%	3-3	100%
ı	3 rd	FG%	7-14	50.0%
ı		зрт%	1-3	33.3%
ı		FT%	6-8	75%
ı	4 th	FG%	4-16	25.0%
l		зрт%	2-9	22.2%
J		FT%	9-11	81.8%
]	GM	FG%	28-59	47.5%
Ξ	l	3PT%	7-19	36.8%
		FT%	20-26	76.9%

MIam	I (FL) - 63	Hel	cora: 5-1																	
			FG	3P	FT	Re	ebou	ınds	Fo	uls	тр	AS	то	ет	Blo	cks	+/-	Shoot	ing By P	eriod
NO.	Name	Min	M-A	M-A	M-A	OR	DR	TOT	PF	FD	11-	AS	10	31	BS	BA	+/-	1 st FG%	9-15	60.0%
3	Destiny Harden F	26:20	5-7	1-2	1-1	1	3	4	0	3	12	3	3	1	0	0	20	3PT%	1-2	50.0%
21	Lola Pendande F	14:46	5-8	0-0	0-0	0	2	2	4	2	10	1	2	1	1	2	19	FT%	1-1	100%
5	Karla Erjavec G	25:22	2-6	1-4	0-0	0	2	2	1	1	5	4	0	1	0	0	17	2 nd FG%	7-15	46.7%
12	Ja'Leah Williams G	26:14	3-6	0-0	0-0	2	2	4	1	2	6	3	2	0	0	1	9	3PT%	0-3	0.0%
14	Haley Cavinder G	29:57	1-7	0-2	0-0	0	6	6	0	0	2	3	0	1	1	1	17	FT%	0-0	0%
13	Lashae Dwyer	17:13	3-5	0-1	0-0	1	4	5	1	1	6	1	2	0	0	0	7	3rd FG%	7-14	50.0%
32	Lazaria Spearman	12:59	1-3	0-0	1-2	0	2	2	4	1	3	0	1	1	0	0	-4	3PT%	1-4	25.0%
15	Hanna Cavinder	18:29	4-9	1-5	0-0	2	3	5	1	2	9	1	1	0	0	0	9	FT%	0-0	0%
4	Jasmyne Roberts	11:56	2-4	0-1	0-0	0	3	3	1	0	4	1	0	0	1	0	-1	4th FG%	6-18	33.3%
35	Latasha Lattimore	14:20	3-6	0-0	0-0	0	2	2	1	1	6	0	1	1	2	0	-1	3PT%	1-7	14.3%
0	Kenza Salgues	02:24	0-1	0-1	0-0	0	1	1	1	0	0	0	0	0	0	0	-2	FT%	1-2	50%
Tear	n					2	3	5			0		0		•			GM FG%	29-62	46.8%
Tota	ls		29-62	3-16	2-3	8	33	41	15	13	63	17	12	6	5	4	18	3PT%		18.8%
							-	Tach	nica	For	ıle•\/	/illion	ne 4 ¹	h2:24	FT%	2-3	66.7%			
												iiica		113.4	v IIIIegi	113 4	2.24	Dead	Ball Reb	ounds: 2, f
Lovol	a Chicago - 45	Res	ord: 1-4																	

ovol	a Chicago - 45		Rei	ord: 1-	4														Dead	Ball Reb	ounds: 2,
.0,0.	u cincago 40		1101	FG	3P	FT	Re	bou	nds	Fo	uls	TP	40	то	СТ	Blo	cks	+/-	Shooti	ng By P	eriod
NO.	Name		Min	M-A	M-A	M-A	OR	DR	тот	PF	FD	IP	AS	10	31	BS	BA	+/-	1st FG%	2-11	18.2
14	Sophia Nolan	F	21:33	5-9	1-2	1-1	2	2	4	1	2	12	1	1	1	1	1	-10	3PT%	0-4	0.0
15	Sitori Tanin	F	28:17	4-14	0-0	2-6	1	8	9	1	8	10	1	1	2	2	1	-2	FT%	0-0	0
10	Maya Chandler	G	29:21	3-4	2-3	0-0	0	3	3	0	0	8	0	3	0	0	0	-18	2 nd FG%	3-15	20.0
12	Sam Galanopoulos	G	34:27	3-12	0-2	1-2	0	2	2	1	1	7	3	3	1	0	1	-19	3PT%	0-4	0.0
22	Anna Brown	G	15:25	0-4	0-2	2-2	1	1	2	3	0	2	1	4	0	0	1	-7	FT%	1-3	33.3
13	Kira Chivers		35:17	1-4	0-1	0-0	0	3	3	2	2	2	3	1	1	0	1	-16	3rd FG%	9-21	42.9
41	Emma Nolan		08:44	1-1	0-0	0-0	0	1	1	2	0	2	0	0	0	1	0	-8	3PT%	2-5	40.0
25	Mallory Ramage		13:53	1-6	0-3	0-0	1	0	1	0	0	2	0	0	0	0	0	-1	FT%	1-2	50
24	Whitney Dunn		09:10	0-3	0-1	0-0	0	3	3	3	1	0	0	2	0	0	0	-3	4th FG%	4-10	40.0
35	Maddie Scarborough		03:53	0-0	0-0	0-0	0	0	0	0	0	0	0	0	0	0	0	-6	3PT%	1-1	100.0
Tean	n						6	1	7			0		1					FT%	4-6	66.7
Tota	ls			18-57	3-14	6-11	11	24	35	13	14	45	9	16	5	4	5	-18	GM FG%	18-57	31.6
						•							Т	echr	ical	Fou	ls::N	ONE	3PT%	3-14	21.4
													-						FT%	6-11	54.5

	MIA	LUC	Points from	MIA	LUC	Dorie	ad b	w Do	riod	Car	oring
Biggest lead	24 (4 th 6:45)	0 (1st 10:00)	Turnovers	17	6						TOT
Best Scoring Run	17(1st 1:38)	7(3rd 3:33)	Paint	44	24				-		
Lead Changes	()	Second Chance	10	11	MIA	20	14	15	14	63
Times Tied	()	Fast Breaks	15	5	LUC		-	01	13	45
Time with Lead	37:03	00:00	Bench	28	6	LUC	4	1	21	13	45

ru sp				FI	ne	DOU	mas	FO	uis	TD	AS	TO	СТ	DIO	CKS	+/-	31100111	ig by P	HII	
NO.	Name	Min	M-A	M-A	M-A	OR	DR	TOT	PF	FD	11	AS	10	31	BS	BA	+/-	1st FG%	10-12	
3	Destiny Harden F	31:14	6-13	3-6	3-4	2	4	6	4	3	18	0	2	2	0	0	-10	3PT%	4-4	
21	Lola Pendande F	18:48	2-4	0-0	3-4	2	0	2	3	3	7	1	3	0	0	0	-9	FT%	2-4	
5	Karla Erjavec G	30:09	0-4	0-2	0-0	0	0	0	1	1	0	4	5	3	0	0	-19	2 nd FG%	7-17	
12	Ja'Leah Williams G	27:17	5-12	0-2	4-7	0	3	3	3	5	14	3	3	4	0	1	-17	3PT%	0-3	
14	Haley Cavinder G	32:00	4-12	3-7	0-0	1	3	4	2	0	11	2	3	0	0	1	-8	FT%	3-3	
32	Lazaria Spearman	17:33	7-7	0-0	5-5	0	1	1	3	4	19	0	0	0	0	0	-5	3rd FG%	7-14	
13	Lashae Dwyer	22:33	2-4	0-1	2-2	5	0	5	3	2	6	1	4	1	0	0	-4	3PT%	1-3	
35	Latasha Lattimore	07:35	1-1	0-0	0-0	0	0	0	0	0	2	0	0	0	0	0	-4	FT%	6-8	
4	Jasmyne Roberts	08:27	1-1	1-1	3-4	0	3	3	1	2	6	0	0	1	0	0	3	4th FG%	4-16	
15	Hanna Cavinder	04:24	0-1	0-0	0-0	0	0	0	0	0	0	1	1	0	0	0	-2	3PT%	2-9	
Tean	n					3	2	5			0		0					FT%	9-11	
Tota	ls		28-59	7-19	20-26	13	16	29	20	20	83	12	21	11	0	2	-15	GM FG%	28-59	
												Te	echn	ical	Fou	ls::N	ONE	3PT%	7-19	
																		FT%	20-26	
																		Dead	Ball Reb	ou
DePai	ıl - 98	Re	cord: 2-	2																

Dena	ui - 90		ne	coru: 2-	-2															
				FG	3P	FT	Re	bou	ınds	Fo	uls	TD	AS	τ0	СТ	Blo	cks	+/-	Shooti	ng By Per
NO.	. Name		Min	M-A	M-A	M-A	OR	DR	TOT	PF	FD	IP	AS	10	31	BS	BA	+/-	1st FG%	12-20
24	Aneesah Morrow	F	37:37	13-28	2-7	7-9	2	5	7	4	9	35	3	6	4	2	0	18	3PT%	3-6
1	Keke Rimmer	G	19:39	1-3	0-1	1-2	2	4	6	4	1	3	3	3	0	0	0	6	FT%	1-2
21	Darrione Rogers	G	40:00	12-14	7-8	5-6	1	4	5	2	5	36	7	5	1	0	0	15	2 nd FG%	9-16
22	Anaya Peoples	G	30:36	5-7	0-2	2-6	2	5	7	4	3	12	1	3	4	0	0	7	3PT%	4-7
35	Kendall Holmes	G	39:13	1-2	1-2	0-0	0	0	0	3	1	3	1	1	0	0	0	13	FT%	3-6
33	Jorie Allen		32:08	3-6	1-3	2-2	1	2	3	3	1	9	3	2	0	0	0	14	3rd FG%	9-14
0	Tara Daye		00:47	0-0	0-0	0-0	0	0	0	0	0	0	0	0	0	0	0	2	3PT%	1-5
Tea	m		•	•	•	•	4	1	5			0		0					FT%	4-7
Tota	als			35-60	11-23	17-25	12	21	33	20	20	98	18	20	9	2	0	15	4 th FG%	5-10
							_					_	Te	chn	cal	Foul	s::N	ONE	3PT%	3-5
																			FT%	9-10
																			GM FG%	35-60
																			3PT%	11-23
																			FT%	17-25
																			_	

	MIA	DePaul	Points from	MIA	DePaul	Davis		D			
Biggest lead	3 (1st 5:42)	20 (3 rd 3:51)	Turnovers	19	17	Perio					TOT
Best Scoring Run	8(3 rd 0:03)	8(2 nd 8:40)	Paint	36	32						
Lead Changes	,	6	Second Chance	17	15	MIA	26	17	21	19	83
Times Tied		6	Fast Breaks	18	7	DePaul		٥-			98
Time with Lead	01:22	35:35	Bench	33	9	DePaul	28	25	23	22	98
						•	_				

NC44

Official Basketball Box Score - Final N.C. A&T at Miami (FL) 1/25/22 Watsco Center, Coral Gables, Fla. 2022-23 Women's Basketball

60.0% 50.0% 50.0% 56.3% 57.1% 50% 64.3% 20.0% 57.1% 50.0% 60.0% 90% 58.3% 47.8% 68.0%

NC44

Official Basketball Box Score - Fina **Columbia at Miami (FL)** 11/27/22 Watsco Center, Coral Gables 2022-23 Women's Basketball

N.C.	A&T - 54		Re	cord: 3-2	2																	
				FG	3P	FT	Re	bou	nds	Fo	uls	ΤP	4.0	то	СТ	Blo	cks	+/-		Shootir	ng By Pe	riod
NO.	Name		Min	M-A	M-A	M-A	OR	DR	TOT	PF	FD	IP	AS	10	51	BS	BA	+/-	1 st	FG%	3-8	37.5%
20	Talia Davis	F	21:07	2-3	2-3	0-0	0	0	0	3	1	6	3	1	0	0	0	-17		3PT%	2-4	50.0%
40	Jazmin Harris	С	26:11	9-11	0-0	0-1	0	5	5	2	2	18	0	2	0	1	0	-25		FT%	1-4	25%
10	D'Mya Tucker	G	19:07	0-4	0-2	0-0	0	1	1	0	2	0	0	3	0	0	0	-24	2 nd	FG%	5-15	33.3%
21	Jordyn Dorsey	G	33:51	1-6	0-2	0-0	2	2	4	2	3	2	4	7	0	1	0	-32		3PT%	0-3	0.0%
24	Maleia Bracone	G	31:21	7-12	2-6	0-0	1	4	5	5	0	16	5	6	0	0	0	-24		FT%	2-3	66.7%
0	Laila Acox		10:20	1-3	0-2	0-0	0	0	0	3	0	2	1	3	1	0	0	-10	3 rd	FG%	11-14	78.6%
22	Nyah Willis		27:18	0-2	0-0	2-6	0	0	0	2	5	2	1	3	2	0	0	-35	l I	3PT%	3-6	50.0%
1	Ashuntee Weems		02:53	0-0	0-0	0-0	0	0	0	0	1	0	0	0	0	0	0	-9		FT%	0-0	0%
33	Chaniya Clark		13:49	1-3	0-1	3-4	2	2	4	3	2	5	0	3	0	1	0	-18	4th	FG%	3-11	27.3%
32	Keona Curtis		08:33	1-3	1-3	0-0	0	0	0	1	0	3	0	0	0	0	0	-16		3PT%	0-6	0.0%
2	Taliya Council		05:30	0-1	0-0	0-0	0	1	1	0	0	0	0	1	1	0	1	-5		FT%	2-4	50%
Tea	eam						1	3	4			0		1					GM	FG%	22-48	45.8%
Tota	ils			22-48	5-19	5-11	6	18	24	21	16	54	14	30	4	3	1	-43		3PT%	5-19	26.3%
Technical Fouls::NONE												' [FT%	5-11	45.5%							

Technical Fouls::NON													ONE	FI%	5-11	45.5%					
Miam	i (FL) - 97		D.	cord: 6-	4														Dead	Ball Reb	ounds: 2, 1
wiiaiii	1 (1 12) - 81	FT	Re	bou	nds	Fo	uls					Blo	cks		Shoot	ing By P	eriod				
NO.	Name		Min	FG M-A	3P M-A	M-A				PF		TP	AS	то	ST	BS	ВА	+/-	1st FG%	11-18	61.1%
3	Destiny Harden	F	16:24	3-4	1-2	1-2	0	0	0	2	1	8	2	1	1	0	0	2	3PT%	2-2	100.0%
21	Lola Pendande	F	17:48	4-7	0-0	1-2	3	1	4	3	2	9	0	1	1	1	0	4	FT%	3-5	60%
5	Karla Erjavec	G	21:33	3-8	2-5	0-0	0	4	4	1	0	8	3	2	1	0	1	24	2 nd FG%	9-19	47.4%
12	Ja'Leah Williams	G	18:12	3-5	0-1	4-4	2	1	3	1	2	10	3	3	0	0	0	24	3PT%	3-7	42.9%
14	Haley Cavinder	G	17:01	4-7	3-4	0-0	0	2	2	2	0	11	1	0	0	0	1	13	FT%	8-10	80%
32	Lazaria Spearman		19:56	4-6	0-0	4-7	4	1	5	2	4	12	0	1	2	0	0	31	3rd FG%	8-14	57.1%
13	Lashae Dwyer		18:33	3-5	1-1	4-4	0	1	1	1	2	11	2	3	5	0	1	28	3PT%	4-9	44.4%
4	Jasmyne Roberts		16:15	4-8	1-1	0-1	1	4	5	3	2	9	2	1	2	0	0	15	FT%	3-4	75%
15	Hanna Cavinder		23:09	0-2	0-2	6-8	0	3	3	1	5	6	3	1	2	0	0	22	4 th FG%	5-11	45.5%
35	Latasha Lattimore		18:07	3-6	1-1	0-1	2	4	6	0	2	7	1	0	3	0	0	29	3PT%	1-2	50.0%
0	Kenza Salgues		05:21	1-3	1-3	0-0	0	0	0	0	0	3	0	0	0	0	0	13	FT%	7-11	63.6%
1	Moulayna Johnson Sidi Baba		07:41	1-1	0-0	1-1	0	1	1	0	1	3	0	0	0	0	0	10	GM FG%	33-62	53.2%
Tear	eam							2	4			0		2					3PT% FT%	10-20 21-30	50.0% 70.0%
Tota	otals 33-62 10-20 21-3						14	24	38	16	21	97	17	15	17	1	3	43			70.0% nunds: 5_0

Karla Erjavec		G	21:33	3-8	2-5	0-0	0	4	4	1	0	8	3	2	1	0	1	24	2 nd FG%	9-19	47.4%
Ja'Leah Willian	ns	G	18:12	3-5	0-1	4-4	2	1	3	1	2	10	3	3	0	0	0	24	3PT%	3-7	42.9%
Haley Cavinde	er	G	17:01	4-7	3-4	0-0	0	2	2	2	0	11	1	0	0	0	1	13	FT%	8-10	80%
Lazaria Spean	man		19:56	4-6	0-0	4-7	4	1	5	2	4	12	0	1	2	0	0	31	3rd FG%	8-14	57.1%
Lashae Dwyer			18:33	3-5	1-1	4-4	0	1	1	1	2	11	2	3	5	0	1	28	3PT%	4-9	44.4%
Jasmyne Rob	erts		16:15	4-8	1-1	0-1	1	4	5	3	2	9	2	1	2	0	0	15	FT%	3-4	75%
Hanna Cavind	er		23:09	0-2	0-2	6-8	0	3	3	1	5	6	3	1	2	0	0	22	4th FG%	5-11	45.5%
Latasha Lattim	ore		18:07	3-6	1-1	0-1	2	4	6	0	2	7	1	0	3	0	0	29	3PT%	1-2	50.0%
Kenza Salgues	5		05:21	1-3	1-3	0-0	0	0	0	0	0	3	0	0	0	0	0	13	FT%	7-11	63.6%
Moulayna Joh Baba	nson Sidi		07:41	1-1	0-0	1-1	0	1	1	0	1	3	0	0	0	0	0	10	GM FG%	33-62	53.2% 50.0%
m							2	2	4			0		2							70.0%
als				33-6	2 10-20	21-30	14	24	38	16	21	97	17	15	17	1	3	43			
													Te	chni	ical	Fouls	s::NC	ONE	Dead) Dall Nebt	Junus. 5, 1
	NCT		MIA	П	Dointo fi	om	NI	ידר	MIA	-			_		_	_	1				
gest lead	3 (1 st 9:34)	46	(4 th 0:2				-	_		Р											
t Scoring Run	5(3 rd 2:04)	14	1(1 st 1:2				_		36	⊦		ısı.			4LN						
d Changes	,	1	•				1	7	17	N	CT	9	12	25	8	54					
es Tied		0		76	Fast Breaks		2	2	12	١.			11								
e with Lead								^	51	III	IIA	2/	29	23	18	9/					
	Ja'Leah Willian Haley Cavinde Lazaria Spean Lashae Dwyer Jasmyne Rob Hanna Cavind Latasha Lattim Kenza Salguer Moulayna Joh Baba mals Gest lead t Scoring Run df Changes es Tied	Jateah Williams Haley Cavinder Lazaria Spearman Lashae Dwyer Jasmyne Roberts Hanna Cavinder Latasha Lattimore Kenza Salgues Moulayna Johnson Sidi Baba Is INCT gest lead 3 (1 ⁸¹ 9:34) I Scoring Run 5(3'd 2:04) I Changes I Garages I Gar	Jateah Williams G	Jatesh Williams G 18.12 Haley Cavinder G 17.01 Lazaria Spearman 19.56 Lashae Dwyer 18.33 Jasmyne Roberts 16.15 Hanna Cavinder 23.09 Latasha Latimore 18.07 Kenza Salgues 05.21 Modayna Johnson Sidi 07.41 Baba	Jateah Williams G 18:12 35 Lazaria Spearman 19:56 4-6 Lazaria Cavinder 23:09 02-6 Lazaria Lazaria Lazaria Cavinder 23:09 05:21 1-3 Moulayma Johnson Sidi 07:41 1-1 Baba Issam	Jat Lash Williams	Jat Leah Williams G 18:12 3-5 0-1 4-4 Haley Cavinder G 17:01 4-7 3-4 0-0 Lazaria Spaerman 19:56 4-6 0-0 4-7 Lashae Dwyer 18:33 3-5 1-1 4-7 Jasmyne Roberts 16:15 4-8 1-1 0-1 Hanna Cavinder 23:09 0-2 0-2 6-8 Hanna Cavinder 23:09 0-3 1-1 0-0 Henza Salgues 05:21 1-3 1-3 0-0 Moulayna Johnson Sidi 07:41 1-1 0-0 1-1 Baba 3-62 10-20 21-30 Hanna Salgues 3-62 10-20 21-30 Hanna Salgues 3-62 10-20 21-30 Baba 3-62 10-20 21-30 Hanna Salgues 1-82 1-82 Gest lead 3 (1 st 9:34) 46 (4 th 0:25) Hanna Salgues 1-82 1-82 Gall Grand Salgues 1-82 Gall Grand Salgues 1-82 1-82 Gall Grand S	JatLash Williams G 18:12 3-5 0-1 4-7 2 Haley Cavinder G 17:01 4-7 3-4 0-0 0 Lazaria Spearman 19:56 4-6 0-0 4-7 4 Lashae Dwyer 18:33 3-5 1-1 4-7 4 Lashae Dwyer 18:33 3-5 1-1 4-7 4-1 0-1 1 Hanna Cavinder 23:09 0-2 0-2 6-8 0 Latasha Lattimore 18:07 3-6 1-1 0-1 1 Hanna Cavinder 18:07 3-6 1-1 0-1 1 Hanna Cavinder 18:07 3-6 1-1 0-1 2 Kenza Salgues 05:21 1-3 1-3 0-0 0 Moutayna Johnson Sidi 07:41 1-1 0-0 1-1 0-1 1 Baba 3-62 10-20 1-10 1-1 0-0 1-1 0 st 3-62 10-20 1-10 1-1 0-0 1-1 0-1 1 NCT MIA gest lead 3 (1 ⁸ 5-34) 46 (4 ⁸ 0-25) 1 Scoring Run 5(3'd 2-04) 14(1 ⁴ 1-27) 4 G Changes 1 1 se Tidd 0 0 1 7-7 1 1-1 0-1 0	Jat Leah Williams G 18:12 3.5 0.1 4.4 2 1 4.7 3.4 0.0 0.0 2 2 Lazaria Spearman 19:56 4.6 0.0 4.7 4 0 1 2 1 4.8 1.1 4.4 0 1 2 1 4.8 1.1 4.9 1 4.7 4 0 1 4.8 1.1 4.7 4 0 1 2.3 1 0.0 1 0.1 1 4.0 1 0.2 2 0.2 6.8 3 3 1 0.1 1 0.0 0	Jat Lash Williams G 18:12 3-5 0-1 4-4 2 1 3 Haley Cavinder G 17:01 4-7 3-4 0-0 0 2 2 Haley Cavinder G 17:01 4-7 3-4 0-0 0 2 2 Haley Cavinder G 17:01 4-6 0-0 4-7 4 1 5 Lashae Dwyer 18:33 3-5 1-1 4-4 0-1 1 4 Hanna Cavinder 23:09 0-2 0-2 6-8 0 3 3 Hanna Cavinder 23:09 0-2 0-2 6-8 0 3 3 Hanna Cavinder 23:09 1-3 1-3 0-0 0-1 0 0 0 Hanna Cavinder 23:09 1-3 1-3 0-0 0-1 0 0 0 Houtayna Johnson Sidi 07:41 1-1 0-0 1-1 0-1 1 1 Hats 33:42 10:20 21:30 14-24 38 NCT MIA 3-4 3-4 3-4 Hats 33:42 33:42 33:42 34:43 Hats 33:42 34:43 34:43 Hats 33:42 34:43 34:43 Hats 34:43 34:43 34:43 Hats 34:43 34:43 34:43 Hats 34:43 34:43 34:43 Hats 34:43 Hats	JatLach Williams G 1812 3-5 0-1 4-4 2 1 3 1 1 1 1 1 1 1 1 1 1 1 1 1 1 1 1 1	Jat Lash Williams 61 18:12 3.5 0.1 4.4 2 1.3 1 2 2 3 1 2 2 3 1 2 4 1 1 1 1 2 2 4 1 1 1 2 2 2 4 1 1 1 1 1 1 1 2 2 4 1 2 2 <	Jak Lash Williams Gl B1812 3.5 0.1 4.4 2 1 3 1 2 10 Haley Cavinder Gl 17:01 4.7 3.4 0.0 0 2 2 2 0 11 Lazaria Spearman 19:56 4.6 0.0 4.7 4 5 2 4 12 1 1 1 2 10 11 1 2 1 1 1 2 1 1 1 2 1 1 1 2 1 1 1 2 1 1 1 2 1 1 1 2 1 1 1 2 1 1 1 2 1 1 1 2 1 1 1 1 2 1 1 1 1 1 1 1 1 1 1 1 1 1 1 1 1 1 1 </th <th>Jat Lash Williams G 18:12 35 0:1 4:4 2 1 3 1 2 10 3 Haley Cavinder G 17:01 4:7 3:4 0:0 0:2 2 2 2 0:1 1 Haley Cavinder G 17:01 4:7 3:4 0:0 0:2 2 2 2 0:1 1 Lashas Dwyer 18:33 3:5 1:1 4:4 0:1 1:1 1:2 11 2 Lashas Dwyer 18:33 3:5 1:1 4:4 0:1 1:1 1:2 11 2 Hanna Cavinder 23:09 0:2 0:2 6:8 0:3 3:3 1:5 6:3 3 Hanna Cavinder 23:09 0:2 0:2 6:8 0:3 3:3 1:5 6:3 3 Hanna Cavinder 23:09 0:2 0:2 6:8 0:3 3:3 1:5 6:3 3 Hanna Cavinder 23:09 0:2 0:2 6:8 0:3 3:3 1:5 6:3 3 Hanna Cavinder 23:09 0:2 0:2 6:8 0:3 3:3 1:5 6:3 3:3 Hanna Cavinder 23:09 0:2 0:2 6:8 0:3 3:3 1:5 6:3 3:3 Hanna Cavinder 23:09 0:2 0:2 6:8 0:3 3:3 1:5 6:3 3:3 Hanna Cavinder 23:09 0:2 0:2 6:8 0:3 3:3 1:5 0:3 0:3 Houternal Johnson Sidi 07:41 1:1 0:0 1:1 0:1 1:1 0:1 1:3 0:3 Houternal Johnson Sidi 07:41 1:1 0:0 1:1 0:1 1:1 0:1 1:3 0:3 Hanna Cavinder 33:42 10:20 21:20 21:2 4 3:5 0:2 0:3 Hanna Cavinder 33:42 10:20 21:20 21:20 21:2 4 3:5 0:3 Hanna Cavinder 33:42 10:20 21:20</th> <th>JatLach Williams G 1812 3-5 0-1 4-4 2 1 3 1 2 1 0 3 3 3 1 1 2 10 1 3 3 3 1 1 2 10 1 3 3 3 1 1 2 10 1 3 3 3 1 1 2 1 1 2 1 3 1 1 2 1 1 1 1 1</th> <th>JatLash Williams G 18:12 3-5 0-1 4-4 2 1 3 3 1 2 10 3 3 0 0 Lazaria Spearman 19:56 4-6 0-0 4-7 4 1 5 2 4 11 1 0 0 1 2 Lashas Dwyer 18:33 5-1-1 4-4 0 1 1 1 2 11 2 3 5 Lashas Dwyer 18:33 5-1-1 4-4 0 1 1 1 2 11 2 3 5 Lashas Dwyer 18:33 5-1-1 4-4 0 1 1 1 2 11 2 3 5 Hanna Cavinder 23:09 0-2 0-2 6-8 0 3 3 1 5 6 6 3 1 2 1 2 2 1 2 Latasha Lattimore 18:07 3-6 1-1 0-1 1 0-1 2 4 6 0 2 2 7 1 0 0 3 Moutayna Johnson Sidi 07:41 1-1 0-0 1-1 0 1 1 0 1 1 0 3 0 0 0 Moutayna Johnson Sidi 07:41 1-1 0-0 1-1 0 1 1 0 1 1 3 0 0 0 0 Moutayna Johnson Sidi 07:41 1-1 0-0 1-1 0 1 1 0 1 1 3 0 0 0 0 Moutayna Johnson Sidi 07:41 1-1 0-0 1-1 0 1 1 0 1 1 3 0 0 0 0 Moutayna Johnson Sidi 07:41 1-1 0-0 1-1 0 1 1 0 1 1 0 2 2 Moutayna Johnson Sidi 07:41 1-1 0-0 1-1 0 1 1 0 1 1 0 2 2 Moutayna Johnson Sidi 07:41 1-1 0-0 1-1 0 1 1 0 1 1 0 1 1 3 0 0 0 0 Moutayna Johnson Sidi 07:41 1-1 0-0 1-1 0 1 1 0 1 1 0 1 1 3 0 0 0 0 Moutayna Johnson Sidi 07:41 1-1 0-0 1-1 0 1 1 0 1 1 1 1 0 1 1 1 1 0 1 1 1 1 0 1 1 1 1 0 1 1 1 1 0 1 1 1 1 0 1 1 1 0 1 1 1 1 0 1 1 1 1 0 1 1 1 1 0 1 1 1 1 0 1 1 1 1 0 1 1 1 0</th> <th>Jat Lash Williams G1 81:22 3.5 0.1 4.4 2 1 3 1 0 0 0 2 1 1 1 0 0 0 0 2 2 2 0 1 1 1 0 0 0 0 2 2 2 0 1 0 0 0 0 2 2 2 0 1 0 0 0 0 2 2 2 0 1 1 0 0 0 0 2 2 2 1 1 0 0 0 0 0 1 0 0 0 0 0 0 0 0 0</th> <th>Jack Lash Williams GI 18:12 3.5 0.1 4.4 2 1 3 1 0 <t< th=""><th>Jak Lack Milliams Gl 18:12 3.5 0.1 4.4 2 1 3 1 2 10 3 3 0 0 0 0 1 14 0 0 2 2 2 1 1 1 0 0 0 0 1 13 1 0 0 0 0 1 13 1 0 0 0 0 1 1 1 1 0 0 0 0 3 1 1 1 2 1 2 0 0 3 1 1 1 1 2 1 2 0 0 3 3 1 2 1 2 0 0 1 2 1 2 0 0 0 1 2 1 2 0 0 0 0 0 0 0 0 0 0 0 0 0</th><th> JaClash Williams G 18:12 3-5 0-1 4-4 2 1 3 1 2 10 3 3 0 0 0 0 1 1 1 1 1 1</th><th> Jat Lash Williams G 18:12 3-5 0-1 4-4 2 1 3 3 1 2 10 3 3 0 0 0 0 24 Haley Cavinder G 17:01 4-7 3-4 0-0 0-2 2 2 0 11 1 0 0 0 0 1 13 Lazaria Spearman 19:56 4-6 0-0 4-7 4 1 5 2 4 12 0 1 2 0 0 3 1 Lazaria Spearman 19:56 4-6 0-0 4-7 4 1 5 2 4 12 0 1 2 0 0 3 1 Lazaria Dwyer 18:33 3-5 1-1 4-4 0 1 1 1 2 3 5 0 1 28 Lazaria Dwyer 18:33 3-5 1-1 4-4 0 1 1 1 2 3 5 6 3 1 2 0 0 15 Hanna Cavinder 23:09 0-2 0-2 6-8 0 3 3 1 5 6 3 1 0 0 0 0 0 15 Hanna Cavinder 18:07 3-6 1-1 0-1 2 4 0 0 2 1 2 0 0 0 2 Kenza Salques 05:21 1-3 1-3 0-0 0 0 0 0 0 0 0 0 </th></t<></th>	Jat Lash Williams G 18:12 35 0:1 4:4 2 1 3 1 2 10 3 Haley Cavinder G 17:01 4:7 3:4 0:0 0:2 2 2 2 0:1 1 Haley Cavinder G 17:01 4:7 3:4 0:0 0:2 2 2 2 0:1 1 Lashas Dwyer 18:33 3:5 1:1 4:4 0:1 1:1 1:2 11 2 Lashas Dwyer 18:33 3:5 1:1 4:4 0:1 1:1 1:2 11 2 Hanna Cavinder 23:09 0:2 0:2 6:8 0:3 3:3 1:5 6:3 3 Hanna Cavinder 23:09 0:2 0:2 6:8 0:3 3:3 1:5 6:3 3 Hanna Cavinder 23:09 0:2 0:2 6:8 0:3 3:3 1:5 6:3 3 Hanna Cavinder 23:09 0:2 0:2 6:8 0:3 3:3 1:5 6:3 3 Hanna Cavinder 23:09 0:2 0:2 6:8 0:3 3:3 1:5 6:3 3:3 Hanna Cavinder 23:09 0:2 0:2 6:8 0:3 3:3 1:5 6:3 3:3 Hanna Cavinder 23:09 0:2 0:2 6:8 0:3 3:3 1:5 6:3 3:3 Hanna Cavinder 23:09 0:2 0:2 6:8 0:3 3:3 1:5 0:3 0:3 Houternal Johnson Sidi 07:41 1:1 0:0 1:1 0:1 1:1 0:1 1:3 0:3 Houternal Johnson Sidi 07:41 1:1 0:0 1:1 0:1 1:1 0:1 1:3 0:3 Hanna Cavinder 33:42 10:20 21:20 21:2 4 3:5 0:2 0:3 Hanna Cavinder 33:42 10:20 21:20 21:20 21:2 4 3:5 0:3 Hanna Cavinder 33:42 10:20 21:20	JatLach Williams G 1812 3-5 0-1 4-4 2 1 3 1 2 1 0 3 3 3 1 1 2 10 1 3 3 3 1 1 2 10 1 3 3 3 1 1 2 10 1 3 3 3 1 1 2 1 1 2 1 3 1 1 2 1 1 1 1 1	JatLash Williams G 18:12 3-5 0-1 4-4 2 1 3 3 1 2 10 3 3 0 0 Lazaria Spearman 19:56 4-6 0-0 4-7 4 1 5 2 4 11 1 0 0 1 2 Lashas Dwyer 18:33 5-1-1 4-4 0 1 1 1 2 11 2 3 5 Lashas Dwyer 18:33 5-1-1 4-4 0 1 1 1 2 11 2 3 5 Lashas Dwyer 18:33 5-1-1 4-4 0 1 1 1 2 11 2 3 5 Hanna Cavinder 23:09 0-2 0-2 6-8 0 3 3 1 5 6 6 3 1 2 1 2 2 1 2 Latasha Lattimore 18:07 3-6 1-1 0-1 1 0-1 2 4 6 0 2 2 7 1 0 0 3 Moutayna Johnson Sidi 07:41 1-1 0-0 1-1 0 1 1 0 1 1 0 3 0 0 0 Moutayna Johnson Sidi 07:41 1-1 0-0 1-1 0 1 1 0 1 1 3 0 0 0 0 Moutayna Johnson Sidi 07:41 1-1 0-0 1-1 0 1 1 0 1 1 3 0 0 0 0 Moutayna Johnson Sidi 07:41 1-1 0-0 1-1 0 1 1 0 1 1 3 0 0 0 0 Moutayna Johnson Sidi 07:41 1-1 0-0 1-1 0 1 1 0 1 1 0 2 2 Moutayna Johnson Sidi 07:41 1-1 0-0 1-1 0 1 1 0 1 1 0 2 2 Moutayna Johnson Sidi 07:41 1-1 0-0 1-1 0 1 1 0 1 1 0 1 1 3 0 0 0 0 Moutayna Johnson Sidi 07:41 1-1 0-0 1-1 0 1 1 0 1 1 0 1 1 3 0 0 0 0 Moutayna Johnson Sidi 07:41 1-1 0-0 1-1 0 1 1 0 1 1 1 1 0 1 1 1 1 0 1 1 1 1 0 1 1 1 1 0 1 1 1 1 0 1 1 1 1 0 1 1 1 0 1 1 1 1 0 1 1 1 1 0 1 1 1 1 0 1 1 1 1 0 1 1 1 1 0 1 1 1 0	Jat Lash Williams G1 81:22 3.5 0.1 4.4 2 1 3 1 0 0 0 2 1 1 1 0 0 0 0 2 2 2 0 1 1 1 0 0 0 0 2 2 2 0 1 0 0 0 0 2 2 2 0 1 0 0 0 0 2 2 2 0 1 1 0 0 0 0 2 2 2 1 1 0 0 0 0 0 1 0 0 0 0 0 0 0 0 0	Jack Lash Williams GI 18:12 3.5 0.1 4.4 2 1 3 1 0 <t< th=""><th>Jak Lack Milliams Gl 18:12 3.5 0.1 4.4 2 1 3 1 2 10 3 3 0 0 0 0 1 14 0 0 2 2 2 1 1 1 0 0 0 0 1 13 1 0 0 0 0 1 13 1 0 0 0 0 1 1 1 1 0 0 0 0 3 1 1 1 2 1 2 0 0 3 1 1 1 1 2 1 2 0 0 3 3 1 2 1 2 0 0 1 2 1 2 0 0 0 1 2 1 2 0 0 0 0 0 0 0 0 0 0 0 0 0</th><th> JaClash Williams G 18:12 3-5 0-1 4-4 2 1 3 1 2 10 3 3 0 0 0 0 1 1 1 1 1 1</th><th> Jat Lash Williams G 18:12 3-5 0-1 4-4 2 1 3 3 1 2 10 3 3 0 0 0 0 24 Haley Cavinder G 17:01 4-7 3-4 0-0 0-2 2 2 0 11 1 0 0 0 0 1 13 Lazaria Spearman 19:56 4-6 0-0 4-7 4 1 5 2 4 12 0 1 2 0 0 3 1 Lazaria Spearman 19:56 4-6 0-0 4-7 4 1 5 2 4 12 0 1 2 0 0 3 1 Lazaria Dwyer 18:33 3-5 1-1 4-4 0 1 1 1 2 3 5 0 1 28 Lazaria Dwyer 18:33 3-5 1-1 4-4 0 1 1 1 2 3 5 6 3 1 2 0 0 15 Hanna Cavinder 23:09 0-2 0-2 6-8 0 3 3 1 5 6 3 1 0 0 0 0 0 15 Hanna Cavinder 18:07 3-6 1-1 0-1 2 4 0 0 2 1 2 0 0 0 2 Kenza Salques 05:21 1-3 1-3 0-0 0 0 0 0 0 0 0 0 </th></t<>	Jak Lack Milliams Gl 18:12 3.5 0.1 4.4 2 1 3 1 2 10 3 3 0 0 0 0 1 14 0 0 2 2 2 1 1 1 0 0 0 0 1 13 1 0 0 0 0 1 13 1 0 0 0 0 1 1 1 1 0 0 0 0 3 1 1 1 2 1 2 0 0 3 1 1 1 1 2 1 2 0 0 3 3 1 2 1 2 0 0 1 2 1 2 0 0 0 1 2 1 2 0 0 0 0 0 0 0 0 0 0 0 0 0	JaClash Williams G 18:12 3-5 0-1 4-4 2 1 3 1 2 10 3 3 0 0 0 0 1 1 1 1 1 1	Jat Lash Williams G 18:12 3-5 0-1 4-4 2 1 3 3 1 2 10 3 3 0 0 0 0 24 Haley Cavinder G 17:01 4-7 3-4 0-0 0-2 2 2 0 11 1 0 0 0 0 1 13 Lazaria Spearman 19:56 4-6 0-0 4-7 4 1 5 2 4 12 0 1 2 0 0 3 1 Lazaria Spearman 19:56 4-6 0-0 4-7 4 1 5 2 4 12 0 1 2 0 0 3 1 Lazaria Dwyer 18:33 3-5 1-1 4-4 0 1 1 1 2 3 5 0 1 28 Lazaria Dwyer 18:33 3-5 1-1 4-4 0 1 1 1 2 3 5 6 3 1 2 0 0 15 Hanna Cavinder 23:09 0-2 0-2 6-8 0 3 3 1 5 6 3 1 0 0 0 0 0 15 Hanna Cavinder 18:07 3-6 1-1 0-1 2 4 0 0 2 1 2 0 0 0 2 Kenza Salques 05:21 1-3 1-3 0-0 0 0 0 0 0 0 0 0

ame aitlyn Davis annah Pratt aida Patrick	F	Min 35:00 26:21	FG M-A 4-12	3P M-A 0-4	FT M-A	-		nds	Fo	uls					Blo	oko		Shooti	ng By Pe	riod
aitlyn Davis annah Pratt	F	35:00	4-12			OR	-				TP		то	CT	DIU	CNS	+/-	3110011		
annah Pratt	F			0-4			DH	TOT	PF	FD	IP	AS	10	31	BS	ВА	+/-	1 st FG%	8-21	38.1%
		26:21			4-6	3	7	10	2	6	12	6	0	3	2	2	6	3PT%	4-9	44.4%
aida Patrick			4-9	3-4	1-2	2	3	5	4	2	12	2	3	1	2	1	15	FT%	4-8	50%
	G	32:19	7-13	3-4	8-9	1	4	5	3	5	25	1	3	0	1	0	5	2 nd FG%	8-13	61.5%
itty Henderson	G	40:00	2-6	1-2	3-6	1	2	3	4	4	8	4	5	2	0	1	7	3PT%	2-5	40.0%
bbey Hsu	G	35:19	5-17	1-10	1-3	2	5	7	0	3	12	4	1	0	0	0	7	FT%	0-2	0%
lian Kennedy		09:10	2-2	0-0	0-0	0	1	1	3	1	4	1	0	0	0	0	-5	3rd FG%	4-17	23.5%
aige Lauder		09:29	2-3	1-1	0-0	1	2	3	2	0	5	1	1	0	0	0	0	3PT%	2-7	28.6%
arly Rivera		03:00	0-1	0-1	0-0	0	0	0	1	0	0	0	0	0	0	0	-4	FT%	2-2	100%
erri Page		07:58	0-0	0-0	0-0	0	2	2	0	0	0	1	0	1	0	0	8	4th FG%	6-12	50.0%
icole Stephens		01:24	0-0	0-0	0-0	0	0	0	0	0	0	0	0	0	0	0	-4			20.0%
						3	4	7			0		0					FT%	11-14	78.6%
			26-63	9-26	17-26	13	30	43	19	21	78	20	13	7	5	4	7	GM FG%	26-63	41.3%
				•								Te	chn	ical	Foul	s::N	ONE	3PT%	9-26	34.6%
																		FT%	17-26	65.4%
b li a a	ibey Hsu ian Kennedy ige Lauder Irrly Rivera Irrl Page	ibey Hsu G ian Kennedy ige Lauder urly Rivera erri Page	bey Hsu G 35:19 an Kennedy 09:10 gige Lauder 09:29 urly Rivera 03:00 rri Page 07:58 cole Stephens 01:24	bey Hsu G 35:19 5-17 an Kennedy 09:10 2-2 igle Lauder 09:29 2-3 rthy Rivera 03:00 0-1 rri Page 07:58 0-0 cole Stephens 01:24 0-0	bey Hsu G 35:19 5:17 1-10 an Kenned 09:10 2:2 0-0 igle Lauder 09:29 2:3 1-1 nty Rivera 03:00 0-1 0-1 rri Page 07:58 0-0 0-0 cole Stephens 01:24 0-0 0-0	bley Hsu G 35:19 5-17 1-10 1-3 an Kennedy 99:10 -22 0-0 0-0 0-1 0-0 0-1 0-0 0-1 0-0 0-1 0-0 0-1 0-0	beey Hsu G 35:19 5-17 1-10 5-3 2 an Kennedy 20:10 2-2 0-0 0-0 0-0 10 gle Lauder 20:10 2-2 0-0 0-0 0-1 0-0 10 gle Lauder 20:29 2-3 1-1 0-0 1 0-0 10 gle Lauder 20:29 2-3 1-1 0-0 1 0-0 10 0-0	bey Hsu G 35:19 5-17 1-10 1.3 2 5 an Kennedy 09:10 2-2 0-0 0-0 1 2 2 5 an Kennedy 09:29 2-3 1-1 0-0 1 2 2 17 key Rivera 03:00 0-1 0-1 0-0 0 0 0 2 2 cole Stephens 01:24 0-0 0-0 0-0 0 0 0	bley Hsu G 35:19 5-17 1-10 1.3 2 5 7 an Kennedy 09:10 2.2 0.0 0 0 1 1 0 0 0 1 1 2 3 0	bley Hsu G 35:19 5-17 1-10 1-3 2 5 7 0 an Kennedy 09:10 22 0-0 0 1 1 3 sige Lauder 09:29 2-3 1-1 0-0 1 2 3 2 rly Rivera 03:00 0-1 0-1 0-0 0	blogy Hsu G 35:19 5-17 1-10 1-30 2 5 7 0 3 an Kennedy 05:10 22 0-0 0 0 1 1 3 1 1 1 1 1 1 1	blogy Hsu G 35:19 5-17 I-10 1.3 2 5 7 0 3 1 4 an Kennedy 08:10 2.2 0.0 0 1 3 1 4 sige Lauder 08:29 2.3 1-1 0.0 1 2 3 2 0 5 rify Rivera 03:30 0-1 0-1 0-0 0	bey Hsu G 35:19 5-17 I -10 1.3 2 5 7 0 3 12 4 an Kennedy 09:10 2-2 20 0 0 0 0 1 1 3 1 4 1 lige Lauder 09:29 2-3 1-1 0-0 1 2 2 5 7 0 3 1 4 1 rly Rivera 03:00 0-1 0-1 0-0 0 0 0 1 0	boy Hsu G 35:19 5-17 I -10 1.3 2 5 7 0 3 1 2 4 1 an Kennedy 09:10 2-2 0-0 0-0 0 0 1 1 3 1 2 4 1 1 0 1 2 3 2 4 1 1 0 1 2 3 1 1 4 1 1 0 0 1 1 3 2 0 5 1 1 1 3 2 0 5 1 1 1 0	bey Hsu G 35:19 5-17 1-10 1-3 2 5 7 7 0 3 1 12 4 1 0 0 0 1 1 1 1 1 1 1 1 1 1 1 1 1 1 1	bey Hsu G 35:19 5-17 1-10 1-30 2 5 7 0 3 12 4 1 0 0 0 0 0 0 0 0 0 0 1 2 2 0 0 0 0 0 0	bey Hsu G 35:19 5-17 1-10 1-3 2 5 7 0 3 12 4 1 0 0 0 0 an Kennedy 09:10 22 00 0 0 0 0 1 1 3 3 2 0 5 7 1 1 0 0 0 0 0 0 0 0 0 0 1 1 0 0 0 0 0	blogy Hsu G 35:19 5-17 1-10 1-3 2 5 7 0 3 12 4 1 0 0 0 0 7 0 0 1 1 0 0 0 0 1 0 0	bey Hsu G 35:19 5-17 1-10 1-3 2 5 7 0 3 12 4 1 0 0 0 0 7 7 an Kennedy 09:10 2-2 0-0 0-0 0 1 1 3 1 1 4 1 0 0 0 0 7 5 gilled Lauder 99:29 2-3 1-1 0-0 1 2 3 2 0 5 1 1 0 0 0 0 5 5 gilled Lauder 99:29 2-3 1-1 0-0 1 2 3 2 0 5 1 1 0 0 0 0 0 5 5 gilled Lauder 99:29 2-3 1-1 0-0 1 2 3 2 0 5 1 1 0 0 0 0 0 0 0 0 5 5 gilled Lauder 99:29 2-3 1-1 0-0 1 2 3 2 0 5 1 1 0 0 0 0 0 0 0 0 0 0 0 0 0 0 0 0	bey Hsu G 35:19 5-17 1-10 1-3 2 5 7 0 3 12 4 1 1 0 0 0 0 7 an Kennedy 09:10 2-2 0-0 0-0 0 1 1 1 3 1 4 1 0 0 0 0 0 5 an Kennedy 09:29 2-3 1-1 0-0 1 2 3 0 5 1 1 1 0 0 0 0 0 5 an Kennedy 09:29 2-3 1-1 0-0 1 2 3 2 0 5 1 1 1 0 0 0 0 0 5 an Kennedy 19:29 2-3 1-1 0-0 1 2 3 2 0 5 1 1 1 0 0 0 0 0 0 0 0 0 0 0 0 0 0 0

viiaiii	i (FL) - 71	_	ne	cord: 6-	_		_			_	_	_			_						
				FG	3P	FT	Re	bou	nds	Fo	uls	ТР	ΛS	то	ст	Blo	cks	+/-	Shooti	ing By Pe	eriod
NO.	Name		Min	M-A	M-A	M-A	OR	DR	TOT	PF	FD		70		٥.	BS	BA	T/-	1st FG%	7-14	50.0%
3	Destiny Harden	П	28:53	5-11	1-4	0-0	2	8	10	4	1	11	3	4	1	1	1	-6	3PT%	2-3	66.7%
21	Lola Pendande	F	27:40	2-9	0-0	0-2	4	2	6	5	2	4	1	1	3	2	1	-4	FT%	6-9	66.7%
5	Karla Erjavec	G	17:57	1-4	1-3	0-0	0	4	4	3	0	3	1	0	0	0	1	-3	2 nd FG%	6-19	31.6%
12	Ja'Leah Williams	G	37:54	10-14	1-2	7-11	2	0	2	3	9	28	4	3	3	0	0	-6	3PT%	2-5	40.0%
14	Haley Cavinder	G	25:46	3-13	1-6	0-0	2	3	5	2	2	7	0	1	0	0	1	-10	FT%	1-4	25%
13	Lashae Dwyer		27:00	3-6	0-0	3-4	1	5	6	2	4	9	2	4	1	0	1	-2	3rd FG%	9-17	52.9%
32	Lazaria Spearman		05:27	0-1	0-0	0-0	0	1	1	1	0	0	0	1	0	1	0	1	3PT%	0-1	0.0%
4	Jasmyne Roberts		12:14	2-5	1-1	0-1	2	1	3	1	1	5	1	0	0	0	0	2	FT%	2-3	66.7%
15	Hanna Cavinder		01:03	0-0	0-0	0-0	0	0	0	0	0	0	0	0	0	0	0	-1	4 th FG%	6-18	33.3%
35	Latasha Lattimore		10:13	2-4	0-0	0-0	0	1	1	0	0	4	0	0	0	0	0	-1	3PT%	1-7	14.3%
1	Moulayna Johnson Sidi Baba		05:53	0-1	0-0	0-0	1	0	1	0	0	0	0	0	0	0	0	-5	FT%	1-2	50%
Tear	n						0	4	4			0		0					GM FG%	28-68	41.2%
Tota				28-68	5-16	10-18		_	43	21	19	,	12	14	8	4	5	-7	3PT% FT%	5-16 10-18	31.3% 55.6%

										Т	echr	nical	I Foul	s::NC	NE	_	Dead	Ball Reb
	COL	MIA	I i	Points 1	from	COL	MIA	Peri	nd h	v Do	riod	Cor	rina					
Biggest lead	9 (4 th 0:35)	6 (2 nd 4:2:	~ I	Turnov		6	7	ren					TOT					
Best Scoring Run	8(4 th 6:55)	7(3 rd 7:30))	Paint		30	42	l 🗔										
Lead Changes	1	14		Second	Chance	8	6	COL	24	18	12	24	78					
Times Tied		5	7 1	Fast Br	eaks	9	17	МІА	00	4.5	20		74					
Time with Lead	29:14	09:02	76	Bench		9	18	MIA	22	15	20	14	/1					

MICHIGAN · GAME 9

TV/RADIO PHOTO ROSTER



KENZA SALGUES Sr. | G | 5-9 MONTPELLIER, FRANCE (INSEP)



MOULAYNA JOHNSON SIDI BABA Sr. | G/F | 6-1 STOCKHOLM, SWEDEN (Solna Gymnasium)



DESTINY HARDEN
Gr. | F | 6-0
CHICAGO, ILL.
(West Virginia/Morgan Park)



JASMYNE ROBERTS
So. | G | 5-10

JACKSONVILLE, FLA.
(Bishop Kenny)



KARLA ERJAVEC
Gr. | G | 5-10
ZAGREB, CROATIA
(Wyoming/Sport Gymnasium)



JA'LEAH WILLIAMS So. | G | 5-9 POMPANO BEACH, FLA. (Blanche Ely)



So. | G | 5-6
TORONTO, CANADA
(The Webb School)



HALEY CAVINDER
Sr. | G | 5-6
GILBERT, ARIZ.
(Fresno State/Gilbert)



HANNA CAVINDER
Sr. | G | 5-6
GILBERT, ARIZ.
(Fresno State/Gilbert)



LOLA PENDANDE Sr. | F | 6-4 ALMERIA, SPAIN (Utah/Ribet Academy)



CHISO OKAFOR Fr. | F | 6-1 MATARÓ, SPAIN (IES Llavaneres)



LAZARIA SPEARMAN Fr. | F | 6-4 DACULA, GA. (Dacula)



LATASHA LATTIMORE
So. | F | 6-4
TORONTO, CANADA
(Texas/Royal Crown Academic)



KYLA OLDACRE Fr. | C | 6-6 MASON, OHIO (Randolph Mason)



KATIE MEIER HEAD COACH 18TH SEASON



FITZROY ANTHONY
ASSOCIATE HEAD COACH
EIGHTH SEASON



SHENISE JOHNSON ASSISTANT COACH SECOND SEASON



JOSH PETERSEN ASSISTANT COACH FIRST SEASON