

GAME FIVE VS. MIAMI | NOV. 20, 2022 | 1:00 PM | MOHEGAN SUN ARENA | ESPN

2022-23 SCHEDULE



NOVEMBER

Date	Day	Opponent	TV	Time/Result
7	Mon	NIAGARA	B1G+	W, 71-49
10	Thu	WESTERN CAROLI	NA B1G+	W, 71-51
15	Tue	BINGHAMTON	BTN	W, 76-52
19	Sat	vs. Saint Louis 1	ESPNNews	W, 95-67
20	Sun	vs. Miami (FL) 1	ESPN	1 PM
25	Fri	COPPIN STATE	B1G+	4 PM
29	Tue	at Louisville ACC/B1G	ESPN/2	7/7:30 PM

DECEMBER

Date	Day	Opponent	TV	Time/Result
2	Fri	ILLINOIS*	BTN	9 PM
6	Tue	at Wisconsin*	ESPN2	9 PM
11	Sun	vs. Tennessee 2	FS1	4:30 PM
14	Wed	UCLA	FS1	9 PM
22	Thu	SAINT PETER'S	BTN	6:30 PM
29	Thu	UMBC	ESPNU	7 PM

JANIIARY

UNITORIT								
Date	Day	Opponent	TV	Time/Result				
1	Sun	at Michigan*	FS1	4:30 PM				
5	Thu	at Rutgers*	BTN	6:30 PM				
8	Sun	OHIO STATE*	ESPN/2/U	1/3 PM				
15	Sun	at lowa*	BTN	2:15/4 PM				
19	Thu	MICHIGAN*	ESPN/2	7 PM				
22	Sun	at Purdue*	FS1	1/2 PM				
25	Wed	WISCONSIN*	BTN	7 PM				
28	Sat	NEBRASKA*	BTN	4:30 P				
31	Tue	INDIANA*	ESPN/2	9 PM				

FFBRUARY

Date	Day	Opponent	TV	Time/Result
4	Sat	at Minnesota*	BTN	9 PM
7	Tue	at Michigan State*	ESPN/2	9 PM
11	Sat	PENN STATE*	BTN	12 PM
16	Thu	PURDUE*	BTN	6:30 PM
19	Sun	at Nebraska*	FS1	5 PM
22	Wed	MINNESOTA*	BTN	7 PM
26	Sun	NORTHWESTERN*	BTN	12 PM

MARCH

Date	Day	Opponent	TV	Time/Result
1	Wed	at Ohio State*	BTN	7 PM
5	Sun	at Penn State*	BTN	12 PM

All Times EST; Home games at XFINITY Center in BOLD CAPS; 1 - 2022 Basketball Hall of Fame Tip-Off (Uncasville, CT); 2 - Barclays Center, Brooklyn, NY; * Indicates Big Ten Conference Game

MEDIA CONTACTS

Primary Contact:	John Sinnett
Assistant AD - S	trategic Communications & Content Dev.
Email / Phone:	jsinnett@umd.edu / (c) 413-687-2237

Secondary Contact: Sam Allard Strategic Communications Assistant

Email / Phone: sallard2@umd.edu / (c) 603-581-6244

THE MATCHUP



MARYLAND TERRAPINS

2022-23 Record: 4-0 (0-0 B1G) Head Coach: Kevin Willard (Pittsburgh '97) Years / Record at UMD: 1st Season / 4-0 (1.000)

Overall Years / Record: 16th Overall / 274-210 (.564)

Top Scorer: Scott / 15.0 ppg / 60 pts Top Rebounder: Reese / 7.8 rpg / 31 rebs Top Assists: Long / 3.0 apg / 12 ast

Top Blocks: Reese, Scott, Emilien / 1.3 bpg / 5 blocks





MIAMI HURRICANES

2022-23 Record: 4-0 (0-0 ACC) Head Coach: Jim Larranaga (Providence '71) Years / Record at UM: 12th Season / 230-141 (.620) Overall Years / Record: 39th season / 700-475 (.596) Top Scorer: Omier / 14.3 ppg / 57 pts Top Rebounder: Omier / 11.3 rpg / 45 rebs Top Assists: Wong / 4.3 apg / 17 ast Top Blocks: Omier / 1.3 bpg / 5 blocks

COVERAGE

Σ'		0011	
Radio:	Matt Noble (px	p), Chris Knoche (analyst)	
Maryland Sports	Network	One Maryland App,	
WJZ-AM [*]	1300 (Baltimore),	The TEAM 980 AM (D.C.)	

TV:	ESPN
	Doug Sherman (pxp), Sean Farnham (analyst)
Streaming:	ESPN.com

SERIES INFORMATION

Overall Record	Miami leads 13-9	Las
In College Park / Away / Neutral	6-1 / 3-10 / 0-2	Loi
Willard vs. Miami	First meeting	Loi
Larranaga vs. Maryland	2-6	Lai
Current Streak	Maryland won 1	Lai

Last Meeting	1/29/14 - W, 74-71
Longest Maryland Streak	Won 2
Longest Miami Streak	Won 4
Largest Maryland Win	12/29/70 - W, 111-77
Largest Miami Win	1/30/68 - W, 93-73

RIGHT HERE, RIGHT NOW



WHERE WE ARE ...

- The Terps are off to a blistering 4-0 start anchored by a tenacious defense leading to four 20-point victories. The Basketball Hall of Fame Tip-Off Championship Game will pit Maryland against Miami on ESPN. The Terps are coming off a 95-67 win over Saint Louis, which was receiving votes, while the Hurricanes took down Providence on Saturday evening.
- Maryland has previously played in the Hall of Fame Classic three times in 1993, 1994 and 2004, when the event was held in Springfield, Massachusetts.

WHERE WE'VE BEEN ...

- Maryland stayed perfect to start the Willard Era with its win over Saint Louis. The Terps once again used a big first half, jumping out to a 51-27 lead, to take control of the game. Donta Scott tied his career high with 25 points as one of five players in double figures for Maryland. Maryland had its best shooting performance of the young season, pouring in 13 three-pointers on 32 attempts. Don Carey canned four threes on 4-of-10 shooting from deep amd Ian Martinez set a new career-high with 14 on 6-of-8 shooting (2-of-4 from three). The 95 points allowed by Saint Louis were the most in the Travis Ford era and the second most since allowing 104 to UAB in 1992 (30 years ago).
- Through four games, Maryland is allowing an average of 23 points in the first half of games while giving up just 54.8 points total.

REGULAR-SEASON TOURNAMENTS / JUMPING UP IN KEN POM

- Maryland is now 122-52 (.699) in regular-season tournaments all-time. The Terps have won 32 total championships most recently the Orlando Invitational in 2019 (defeated Temple, Harvard, and Marquette).
- The win over Saint Louis moved Maryland up 14 spots in the KenPom rankings. The Terps entered the weekend ranked No. 42 before jumping to No. 28 after the 28-point win. The Billikens entered the game ranked No. 32.

THE SERIES VS. MARYLAND

This will be the 23rd all-time meeting between the two schools with Miami holding a 13-9 lead. The teams first met in 1949. The teams played sporadically until Miami joined the ACC during the 2005 season. The teams played just once on a neutral floor with Miami winning 67-62 in the 2004 ACC Tournament in Tampa.

2022-23 ROSTER



No.	Name	Pos.	Ht.	Wt.	CI.	Hometown/High School (Previous School)	Instagram	Twitter
0	Don Carey	G	6-5	187	Gr.	Upper Marlboro, MD / Frederick Douglass / Mount St. Mary's / Siena / Georgetown	donc.13	doncareyjr
1	Jahmir Young	G	6-1	185	Gr.	Upper Marlboro, MD / DeMatha Catholic / Charlotte	jahm1ryoung	Flyymir_
2	Jahari Long	G	6-5	200	Jr.	Houston, TX / Episcopal / Seton Hall	jbooqi	jahari2_
10	Julian Reese	F	6-9	230	So.	Baltimore, MD / St. Frances Academy	shifty_ju	reese10julian
11	Noah Batchelor	G/F	6-6	185	Fr.	Frederick, MD / Glenelg Country School / IMG Academy (Fla.)	noahbatchelorr	noah_batchelor_
12	Pavlo Dziuba	F	6-8	235	Jr.	Kyiv, Ukraine / Basquet / Arizona State	dz1ub	dz1ub1
13	Hakim Hart	G	6-8	205	Sr.	Philadelphia, PA / Roman Catholic	hakimhart13	keem3
15	Patrick Emilien	F	6-7	210	Gr.	Toronto, Ontario / John Polanyi Collegiate Institute / Western Michigan / St. Francis (N.Y.)	patrick_emi	patrick_emi
20	Ike Cornish	G/F	6-6	190	R-Fr.	Baltimore, MD / Legacy Charter	ikecornish	ikecornish
23	lan Martinez	G	6-3	185	Jr.	Heredia, Costa Rica / JSerra Catholic / Utah	lan_Martinez22	lanJumaine
24	Donta Scott	F	6-8	205	Sr.	Philadelphia, PA / Imhotep Charter	donta_4	
30	Carson Dick	G	6-2	175	Jr.	Glenelg, MD / Glenelg / Howard CC	carson.dickk	
31	Arnaud Revaz	F	6-10	230	Jr.	Sion, Switzerland / Bourg-en-Brasse Acadamie	revazarnaud	ArnaudRevaz
32	Brett Karkus	G	6-4	185	So.	Hewlett, NY / Berkshire School	BrettKarkus	BrettKarkus
35	Caelum Swanton-Rodg	jer C	6-11	220	Fr.	Calgary, Alberta / Edge School	r.caelum	caelumswanton
40	RJ Floyd	G	6-3	165	So.	Upper Marlboro, MD / Dr. Henry A. Wise, Jr.	Floydfor3	Floydfor3

Head Men's Basketball Coach: Kevin Willard (1st season at Maryland / 16th as Head Coach)

Assistant Men's Basketball Coach: Tony Skinn Assistant Men's Basketball Coach: David Cox Assistant Men's Basketball Coach: Grant Billmeier Director of Basketball Operations: Greg Manning Jr. Director of Basketball Performance: Kyle Tarp

Coordinator of Basketball Operations: Charlie Butler Director of Player Personnel: Tevon Saddler

Video Coordinator: Brenton Petty Assistant Coordinator: Chris Robinson

QUICK FACTS

PRONUNCIATIONS

#12 Pavlo Dziuba	pah-vlo ZOO-bu
#13 Hakim Hart	"ha-keem"
#15 Patrick Emilien	"eh-million"
#24 Donta Scott	"Don-tay"
#31 Arnaud Revaz	"Ar-no REE-vahz"
#35 Caelum Swanton-Rodger	"CAL-um"

~	
Location	College Park, Md.
Conference	Big Ten
Enrollment	40,709
Founded	1856
Colors	Red, White, Black, Gold
Nickname	Terrapins, Terps
Arena (Capacity)	XFINITY Center (17,950)
President	Dr. Darryll J. Pines (California '86)
Athletics Director	Damon Evans (Georgia '92)
2021-22 Overall Record	15-17
2021-22 Big Ten Record	7-13 (T10th)
2022 Big Ten Tournamer	nt Finish 2nd Round
Postseason Finish	-

First Year of Basketball:		1910-11
Overall All-Time Record:	1,629-1,110	(.593) / 104th Year
NCAA Tournament Appeara	ances/Last:	29 / 2021
National Championships:		1 (2002)
NCAA Final Fours:		2 (2001, 2002)
NCAA Elite Eights:	4 (1973,	1975, 2001, 2002)
NCAA Sweet 16:		14
(1958, 1973,	, 1975, 1980,	1984, 1985, 1994,
1995, 1998,	, 1999, 2001,	2002, 2003, 2016)
Conference Championship	s:	11
Tournament	t (4) — 1931,	1958, 1984, 2004;
Regular Se	eason (7)— T	-1932, 1975, 1980,

T-1995, 2002, T-2010, T-2020)

ASSOCIATED PRESS POLL (NOV. 13, 2022)

23

22

24

11

25

NR

NR

316

308

280

264

131

124

NO SOPHOMORE SLUMP FOR REESE

- After a relatively quiet opening night with seven points and seven rebounds against Niagara, Julian Reese has shown fans he can be a dominant player for the Terps after tying his career-high with 19 points against both Western Carolina and Binghamton. Against the Catamounts, he also posted his first career double-double with a career-high 12 rebounds.
- Nationally, Reese ranks 16th nationally (4th in the Big Ten) with a 76.9 field goal percentage (20-of-26).

SCOTT CLOSING NEARS 1,000 POINTS; ECLIPSES 500 BOARDS

- Donta Scott went over the 500 rebound mark in the win over Western Carolina and now has 519 for his career. He enters the Miami game with 986 career points.
- Scott is looking to become the 17th Terp since 1995 to reach the 1,000-point, 500-rebound milestone. Darryl Morsell (1,090 points / 510 rebounds / 2018-21) and Anthony Cowan (1,881 points / 508 rebounds / 2017-20) are the most recent to do so.

VOUNG THROWING A BLOCK PARTY

A point guard with a pair of blocks in a game is in general a rarity. To lead the team in blocked shots after three games is more so. For Jahmir Young, he was the first Terp guard since Sean Mosely in 2011-12 to block four shots in the team's first two games. Current NBA guards Kevin Huerter (2016-17) and Aaron Wiggins (2019-20) are tied with Young as they also had four blocks in three games (Young did not block a shot against Binghamton).

MAKING POSITIVE CONTRIBUTIONS

Hakim Hart leads the Terps with an outstanding +104 rating through four games. Donta Scott is +93, while Julian Reese is +77. The trio are the top players in terms of +/- early in the season. The trio along with fellow starters Jahmir Young and Don Carey are +42 as a line-up on the year.

4-0 FOR 28TH SEASON

Maryland started a season 4-0 for the 28th time in the program's 104 years overall. The Terps have been 4-0 in eight of the last nine seasons only missing the mark last year.

GET YOURSELF A FOUR PACK OF 20 PIECES

- With the victory over Saint Louis, Maryland picked up four-consecutive 20+ point wins for the first time since 2009-10. In that season 13 years ago, the Terps also won the first four games of the season by a 20-point plus margin.
- The last time Maryland won five-straight by 20-or-more the start of the 1998-99 season. The Terps opened that season with a 10-game win streak overall.

DEFENSE TO OFFENSE

- Maryland is forcing 14.5 turnovers per game which has translated to 18.3 points off turnovers. Just over 23 percent of the Terps offense has been generated off turnovers.
- Against Niagara, Maryland scored 17 points off 12 turnovers. Against WCU, 17 turnovers led to 22 points.

DEFENSE THE EARLY THEME OF THE TERPS

- In the three wins to open the season, the early theme has been defensive pressure. Allowing an average of just 50.7 points, the Terps ranked 12th nationally and second in the Big Ten before playing Saint Louis. Even though the Billikens scored over 60 points, it brought the season average up to 54.8 points allowed.
- From the field, the Terps are allowing opponents to shoot just 34.25 percent overall which ranks 24th nationally and third in the Big Ten. Niagara shot 40 percent from the floor, but were held without a three-pointer, while Western Carolina hit just 27 percent (17-of-63) on the night.
- Maryland also ranks 42nd nationally in blocked shots (5.7 per game) which is fourth in the Big Ten. Patrick Emilien, Donta Scott, and Jahmir Young lead the team with four total blocks each.
- Maryland just missed a milestone against Western Carolina when the Catamounts surpassed 50 points for the game. Had the Terps held them under that threshold, it would have been the first time in 10 years to post back-to-back games giving up under 50 points (2012-13 - 46 vs. South Carolina State, 38 vs. Monmouth).
- Since 2010-11, Maryland has allowed 51-or-fewer points in 32 games including the two this season. The low total in that stretch was 38 against Monmouth in 2012 followed by 39 against Penn State in 2010.

RK	School	Record	Votes	Prev
1	North Carolina (44)	2-0	1543	1
2	Gonzaga (14)	2-0	1497	2
3	Houston (2)	2-0	1439	3
4	Kentucky (3)	2-0	1394	4
<u>4</u> <u>5</u> 6	Baylor	2-0	1253	5
6	Kansas	2-0	1218	5
7	Duke	2-0	1216	7
8	UCLA	2-0	1138	8
8 9	Arkansas	2-0	1059	10
10	Creighton	2-0	1036	9
11	Texas	2-0	932	12
12	Indiana*	2-0	867	13
13	Auburn	2-0	724	15
14	Arizona	2-0	694	17
15	TCU	2-0	630	14
16	Virginia	2-0	590	18
17	San Diego State	2-0	524	19
18	Alabama	2-0	436	20

2-0

2-0

2-0

1-1

2-0

2-0

2-0

USA TODAY COACHES POLL (NOV. 14, 2022)

19

20

22

Illinois*

Dayton

Michigan*

Tennessee

Texas Tech

Texas A&M

UConn

RK	School	Record	Votes	Prev
1	North Carolina (23)	3-0	778	1
2	Gonzaga (5)	2-0	759	2
3	Houston (1)	3-0	713	2 3 4
4	Kentucky (3)	2-1	697	4
2 3 4 5 6 7 8	Kansas	3-0	660	5
6	Baylor	3-0	632	6
7	UCLA	3-0	560	7
8	Duke	2-1	552	8
9	Creighton	3-0	500	9
10	Arkansas	2-0	498	10
11	Tennessee	1-1	486	11
12	Texas	2-0	449	12
13	Arizona	2-0	352	13
14	Indiana*	2-0	334	14
15	Auburn	3-0	318	15
16	TCU	2-1	317	16
17	Villanova	2-1	300	17
18	Virginia	2-0	287	18
19	Alabama	3-0	176	19
20	San Diego State	3-0	173	20
21	Oregon	2-1	128	21
22	Michigan*	2-0	122	22
23	Illinois*	3-0	115	23
24	Texas Tech	3-0	107	24
25	Dayton	2-1	75	25
	· · · · · · · · · · · · · · · · · · ·			

^{*-}Big Ten opponent • Bold are Terps' 2022-23 opponents

→ 202	22-23 E	BIG S	TANDI	NGS	—
Team	B1G	Pct.	Overall	Pct.	Streak
Illinois	0-0	.000	4-0	1.000	W4
Maryland	0-0	.000	4-0	1.000	W4
Northwestern	0-0	.000	4-0	1.000	W4
Indiana	0-0	.000	3-0	1.000	W3
lowa	0-0	.000	3-0	1.000	W3
Ohio State	0-0	.000	3-0	1.000	W3
Purdue	0-0	.000	3-0	1.000	W3
Wisconsin	0-0	.000	3-0	1.000	W3
Penn State	0-0	.000	4-1	.800	L1
Michigan	0-0	.000	3-1	.750	L1
Michigan State	0-0	.000	3-1	.750	W2
Minnesota	0-0	.000	3-1	.750	W1
Rutgers	0-0	.000	3-1	.750	L1
Nebraska	0-0	.000	2-1	.667	L1

TERRAPIN TEAM NOTES (CONT.)



TERPS CLIP EAGLES AT THE PERIMETER

- Niagara was held to just 40 percent shooting and did not record a three-point basket. The Purple Eagles' 49 points were the fewest points Maryland allowed in a season opener since American only managed 56 in the 2016-17 season opener.
- The 49 points allowed marked the 28th time since 2010-11 that Maryland gave up 50-or-fewer points in a game including the 18th time under 50 total points.
- The last time Maryland held a team without a three-pointer came on Nov. 24, 2017 against St. Bonaventure.
- On the opening night of the season, Maryland was the only team in the country to not allow a single made three.
- Defensively, Maryland blocked eight shots, had nine steals, and forced 12 turnovers in the win.

TERPS OPEN WILLARD ERA WITH WIN

- Maryland opened the Kevin Willard era in style cruising to a 71-49 victory over Niagara for its 46th consecutive home opener win.
- The Terps used a 9-0 run in the middle of the second half to go up 48-35 and take control of the game. Donta Scott, Jahmir Young and Don Carey Jr. all hit big shots in the ensuing minutes to put the game completely out of reach, getting the home crowd loud and on its feet.
- Scott led the Terps with 18 points on 7-of-13 shooting (4-of-5 from deep) in a team-high 35 minutes. Young also came up big in all facets with 14 points to go along with a team-high four assists. Young and sophomore Julian Reese each grabbed seven boards.
- Maryland was stingy on defense all night, forcing 12 turnovers and blocking eight shots. Ian Martinez led the effort with five steals in his 16 minutes off the bench.
- Niagara was held to just 40 percent shooting and did not record a three-point basket all night. The Purple Eagles' 49 points were the fewest points Maryland allowed in a season opener since American only managed 56 in the 2016-17 season opener.

SEVEN TERPS MAKE OFFICIAL DEBUTS

- Don Carey and Jahmir Young made their first official starts for the Eagles, while Jahari Long, Patrick Emilien, Noah Batchelor, Ike Cornish, and Caelum Swanton-Rodger all earned the first minutes of their careers in the season opener against Niagara.
- lan Martinez and Jahari Long were the first two players to sub into the Niagara game.
- All 11 players scored at least a point in the game. Outside of the starting five (Cary, Young, Scott, Hart, Reese), Long (10), Emilien (14), and Martinez (16) each played double-figure minutes.

SCOTT NAMED TO MALONE AWARD WATCH LIST

- Donta Scott was one of 20 players named to the Karl Malone Power Forward of the Year Watch List as announced by the Basketball Hall of Fame in late October.
- This is Scott's second year on the watch list after also garnering the honor last season. He joins Jalen Smith (2019-20) and Jake Layman (2014-15) as Terps to be recognized.
- Scott ranked as the No. 49 overall player nationally last season. He has played in 96 career games with 951 total points (9.9/game) and 505 rebounds (5.3/game).

SCOTT. HART PROVIDE VETERAN LEADERSHIP

- Donta Scott and Hakim Hart anchor the 2022-23 Terps as the top returning scorers from a season ago.
- Scott averaged 12.6 points in 2021-22, good for third on the team, while also leading Maryland with a career-best 6.2 rebounds per game.
- ▶ Hart averaged 9.9 points and 3.6 rebounds per game last season. He found consistency during the year reaching double-figures in 10 straight games from December to January - in his previous 55 college games, he reached 10-ormore points on nine occasions.
- Hart's most famous game was his 32-point performance against Saint Peter's during the 2020-21 season where he hit 11-of-13 from the field in his first collegiate start - that marked the most points for a Terp since Melo Trimble in 2017.

2022-23 RECORD WHEN ...

Overall	4-0
In B1G Games	0-0
In Non-conference Games	4-0
At Home	3-0
Away	0-0
Neutral Sites Day Games	1-0 1-0
Night Games	3-0
right dance	<u> </u>
vs. Top 5 opponents	0-0
vs. Top 10 opponents	0-0
vs. Top 25 opponents	0-0
vs. unranked opponents	4-0
1 10 100	4.0
Leading at halftime Trailing at halftime	4-0 0-0
Tied at halftime	0-0
Overtime	0-0
Overtune	0-0
Shooting .500 or better	1-0
Shooting .451 to .499	2-0
Shooting .400 to .450	1-0
Shooting below .400	0-0
Opponent shooting .500 or better	0-0
Opponent shooting 451 to .499	1-0
Opponent shooting .400 to .450 Opponent shooting below .400	3-0
Opponent shooting below .400	<u>J-U</u>
Higher FG% than opponent	4-0
Lower FG% than opponent	0-0
More 3-point FGs	2-0
Fewer 3-point FGs	1-0
Mal Parameter for the con-	2.0
Making more free throws	3-0
Making fewer free throws	1-0
Outrebounding opponent	4-0
Outrebounded by opponent	0-0
More turnovers than opponent	0-0
Fewer turnovers than opponent	4-0
Cooring more bough naints	2.0
Scoring more bench points Scoring fewer bench points	3-0 0-0
Scoring lewer bench points	<u> </u>
Games decided by 3 or less	0-0
Games decided by 4 to 8	0-0
Games decided by 9 to 12	0-0
Games decided by 13 to 19	0-0
Games decided by 20 or more	4-0
Player scores 30+ points	0-0
Player scores 20+ points	1-0
Terps score under 60 points	0-0 0-0
Terps score 60-69 points Terps score 70-79 points	3-0
Terps score 80-89 points	0-0
Terps score 90-99 points	1-0
Terps score 80+ points	0-0
Terps score 90+ points	1-0
Terps score 100+ points	0-0
Opp. player scores 30+ points	0-0
Opp. player scores 20+ points	0-0
Opponents score under 60 points	3-0
Opponents score 60-69 points	1-0
Opponents score 70-79 points	0-0
Opponents score 80-89 points	0-0
	U-U
Opponents score 90-99 points Opponents score over 100 points	0-0

TERRAPIN TEAM NOTES (CONT.)



ADVANCE STATS

WELCOME BACK TO THE DMV. JAHMIR

- The addition of two-time All-Conference USA and NABC All-District First Team selection Jahmir Young to this year's roster signified an inflection point for Maryland. The native of Upper Marlboro, Maryland, Young was a standout at DeMatha Catholic High School in Hyattsville and played for Team Takeover, an elite AAU program in the DMV.
- One of the top-20 ranked transfers entering the 2022-23 season, Young is the first Terp from the historical-power DeMatha program, just over 2 miles from campus, to play for Maryland since Travis Garrison from 2002-06.
- Following the 2021-22 season Young declared for the NBA Draft, but maintained his eligibility after withdrawing his name before the deadline of June 1, 2022.
- In three seasons with the 49ers, Young started all 85 games played averaging 16.7 points, 5.4 rebounds, and 3.0 assists. He leads all Terps with 1,469 career points entering the year after posting a career-best 608 points last year.

CAREY ADDS CALMING PRESENCE

- Shooting guard Don Carey leads the team with 120 collegiate games played in his career, including 112 starts, spanning four different schools.
- Carey played his last two seasons at Georgetown, helping the Hoyas to the 2021 Big East Tournament Championship. He averaged 13.5 points this past season and served as a team captain. He began his career at Mount St. Mary's before also playing at Siena College.
- On top of that, Carey represents another local talent playing for the Terps. Three of Willard's additions to the Terps' roster since he was hired last March have been in-state products with fellow Upper Marlboro native Jahmir Young joining Maryland after playing at Charlotte and Frederick's Noah Batchelor coming home after playing at IMG Academy.

INTERNATIONAL FLAIR

- The Terps roster features players from four different countries outside the United States: Pavlo Dziuba (Ukraine), Patrick Emilien (Canada), Ian Martinez (Costa Rica), Arnaud Revaz (Switzerland), Caelum Swanton-Rodger (Canada).
- Martinez is the first Costa Rican to play men's basketball at a major university.
- Dziuba is a native of Kyiv and one of seven Ukranian players in the NCAA last season.
- Swanton-Rodger's became Maryland's first Canadian on the roster since Justin Jackson (2016-18) who was drafted by the Denver Nuggets in 2018.

TERPS IN THE PROS

- Maryland currently has five players on NBA rosters: Bruno Fernando (Houston), Kevin Huerter (Sacramento), Alex Len (Sacramento), Jalen Smith (Indiana), and Aaron Wiggins (Oklahoma City).
- Huerter has made a major impact on the Kings this season averaging 16.8 points shooting .526 from deep in 13 starts. Smith has also started all 12 games played for the Pacers averaging 11 points and 7.6 rebounds per game. Wiggins has started four games for Oklahoma City averaging 5.8 points and 4 rebounds per game highlighted by a 17-point, seven assist night against Toronto on Dec. 11. He also had a double-double of 11 points, 10 rebounds against the LA Clippers.
- Maryland has produced 67 all-time NBA draftees including 13 top-10 selections. Both John Lucas (1976) and Joe Smith (1995) were No. 1 picks.
- Jalen Smith was the most recent top-10 selection going 10th overall in the first round to Phoenix.
- Walt Williams, now a member of the Maryland radio crew, was the No. 7 overall pick by Sacramento in the 1992 draft.

WILLARD ERA BEGINS

- Kevin Willard was named new head coach of the Maryland Men's Basketball program by Damon Evans, Barry P. Gossett Director of Athletics, on March 21, 2022. Willard recently coached Seton Hall to its fifth NCAA Tournament appearance in the last six events that were played. Having won a regular-season conference championship, conference tournament championship and earning conference coach of the year, Willard is one of 10 active head coaches in the Power 6 conferences to achieve each of the accomplishments in the last six seasons.
- He has been one of the winningest coaches in terms of NET (NCAA Evaluation Tool) Quad 1 victories over the last four seasons. He also has the most non-conference wins of any coach in the nation against Big Ten teams since 2014-15.
- In his career as a head coach, his teams have 28 wins over Associated Press Top-25 teams including 18 wins over Top-15 teams, 14 wins over Top-10 teams and six wins over Top-5 teams.
- Willard is the ninth head coach in Maryland's history dating back to H. Burton Shipley who coached from 1923-47. Since Charles "Lefty" Driesell began coach in 1969, Willard is the fifth head coach in the just over 50-year stretch.

TOP TERPS +/- FOR 2022-23

##	PLAYER	PF	PA	+/-
13	HART,HAKIM	232	128	104
24	SCOTT,DONTA	225	132	93
10	REESE, JULIAN	204	127	77
01	YOUNG, JAHMIR	186	116	70
00	CAREY,DONALD	191	124	67
15	EMILIEN, PATRICK	155	99	56
23	MARTINEZ,IAN	125	88	37
02	LONG,JAHARI	134	100	34

TERPS OVERALL METRICS

PLAYER	MIN%	EFF	GMSC	TR%	NETPTS
BATCHELOR,N.	20.7	7	6.1	6.5	2.3
CAREY, D.	61.4	23	16.2	6.6	-0.9
CORNISH, I.	18.2	9	6.4	5.6	1.6
EMILIEN, P.	45.7	23	11.2	9.6	-13.2
HART, H.	67	65	48.2	9.5	21
LONG, J.	37	21	16	1.8	3
MARTINEZ, I.	40.7	33	22.1	9.9	9.3
REESE, J.	62.7	77	53.2	16.7	24.9
SCOTT, D.	71.4	64	46.1	12.3	26.1
YOUNG, J.	63.3	50	35.9	10.1	23.4

OVERALL METRICS KEY

MIN% - PLAYER'S TOTAL MINUTES EXPRESSED AS APER-CENTAGE OF THE TEAM'S AVAILABLE MINUTES (TOTAL MINS DIVIDED BY 5).

EFF (EFFICIENCY RATING BY PER-GAME AVERAGE) - MARTIN MANLEY'S EFF EFFICIENCY MEASUREMENT BASED ON PTS, REB, AST, STLS AND BLKS LESS MISSED FGS, MISSED FTS AND TURNOVERS

GMSC (GAME SCORE BY PER-GAME AVERAGE) - JOHN HOL-LINGER'S GAME SCORE MEASUREMENT, TAKING A "TOTAL PERSPECTIVE" OF A PLAYER'S BOX SCORE CONTRIBUTION. A SCORE OF 10 IS CONSIDERED AVERAGE.

TR% (TOTAL REBOUNDING RATE) - AN ESTIMATE OF THE AVAILABLE TOTAL REBOUNDS THE PLAYER EARNED WHILE ON THE FLOOR

NETPTS - A MEASURE OF POINTS PRODUCED - POINTS AL-LOWED, AS MEASURED BY OLIVER'S METRIC.

2022-23 TEAM RANKINGS

Category	UMD	Nat / B1G
Points Per Game	72.7	211 / 12
Scoring Defense	50.7	12/2
Assists Per Game	12.0	248 / 12
Assist/TO Ratio	1.24	108 / 8
Blocks Per Game	5.7	42 / 4
Steals Per Game	8.0	124 / 6
Turnovers Per Game	9.7	28/3
FG Percentage	47.2	121 / 8
3FG Percentage	25.4	317 / 14
FT Percentage	75.5	55 / 2
Rebound Margin	3.0	182 / 11

TERRAPIN TEAM NOTES (CONT.)



2023 NLI SIGNEES

DeSHAWN HARRIS-SMITH

Guard • 6-5 • 208 • Fairfax, Va. • Paul VI Catholic

Four-star recruit who ranks as the No. 1 recruit overall in Virginia and as high as No. 39 nationally by 247sports.com ... Also ranked No. 1 in Virginia by ESPN and is 53rd on among its top-100 recruits ... Chose Maryland over Villanova, Indiana, Penn State, and Xavier ... As a junior, was the VISAAA Division I State Player of the Year after averaging 14.4 points, 7.8 rebounds, 4.5 assists, and 2.2 steals ... Led Paul VI to the VISAA Division I State Championship title his junior season as well ... Played for Team Takeover as well where he was earned All-Tournament First Team honors at the Peach Jam ... Left-handed point guard.

Willard on Harris-Smith – "DeShawn is a 6-foot-5 point guard who makes everyone on the court better. He can impact the game offensively and defensively like no one I've coached before."

JAMIE KAISER, JR.

Forward • 6-6 • 205 • Burke, Va. • Bishop Ireton • IMG Acad. Four-star recruit who ranks as the No. 4 recruit overall in Virginia and as high as No. 48 nationally by 247sports.com ... Ranked as the No. 2 recruit from Virginia by ESPN and 65th among their top-100 recruits ... Chose Maryland over Indiana and Virginia ... Last season at Bishop Ireton in Alexandria, averaged 20.7 points before playing his final season at IMG Academy ... One of the top shooters in the country ... First Terps since Anthony Cowan, Jr., to commit to Maryland from the Washington Catholic Athletic Conference ... Plays for New World AAU program ... Life-long Maryland fan who has attended games since childhood.

Willard on Kaiser - "Jamie is not only an unbelievable shooter, but as talented of a player that I've ever recruited. He has unbelievable toughness, a great feel for the game, and is by far one of the best shooters that I will have coached."

JAHNATHAN LAMOTHE

Guard • 6-4 • 190 • Baltimore, Md. • St. Frances Academy Four-star recruit who ranks as the No. 3 recruit overall in Maryland and as high as No. 122 nationally ... The combo guard chose Maryland over Georgetown, UCF, and Penn State ... Plays on Team Durant on the AAU circuit ... Led St. Frances to a 35-8 record last year and a No. 2 ranking in The Baltimore Sun high school poll ... Will join current Terp Julian Reese who also played at St. Frances ... Pronounced "la-mowth".

Willard on Lamothe - "Jahnathan is one of those players who makes an unbelievable impact on everyone no matter what position he plays on the court. He has the ability to shoot, drive, and become an elite defender."

- · The trio of four-star recruits rank as the 11th-best class in the nation
- Harris-Smith, Kaiser, and Lamothe make up one of the best DMV trios to sign with Maryland since 2002 when Travis Garrison, John Gilchrist, and Chris McCray joined the Terps. It's the most DMV players to sign with Maryland in 15 years.
- · As a group, they represent the highest rank class for Maryland since 2018 when the Terps ranked 7th overall.

Willard on the class overall - "We extremely excited to welcome DeShawn, Jamie, and Jahnathan to the Maryland Basketball family," said Willard. "They know the culture of Maryland basketball and each will make an immediate impact on the program. They all play with a chip on their shoulder and a drive to make their programs and teammates better every day."

STAFF ADDS REGIONAL CONNECTIONS

- Willard's coaching staff features a pair of DMV close ties as well as key connections through the Northeast corridor.
- David Cox is a Landover native who has also coached both high school and AAU basketball in the local area and continues to hold deep local recruiting ties. Before coming to Maryland, he was the head coach at Rhode Island for four seasons after serving as the associate head coach there and at Rutgers. He has also been an assistant coach at Georgetown and the director of operations at Pittsburgh.
- Tony Skinn, a Takoma Park native, is an 11-year coaching veteran known for his recruiting, especially in the DMV area, and player development. He worked with Willard from 2018-21 at Seton Hall where the Pirates won 55 games over a three-year span including the 2020 Big East Regular Season Championship. Skinn played at George Mason, where he was a 1,000-point scorer and two-time All-CAA selection. Skinn and his George Mason teammates were the top college basketball story in 2006 when the Patriots earned an at-large bid into the NCAA Tournament as a No. 11 seed and upset No. 6 seed Michigan State, No. 3 seed North Carolina, No. 7 seed Wichita State and No. 1 seed Connecticut en route to the NCAA Final Four.
- Grant Billmeier served as part of Willard's staff at Seton Hall for 11 seasons, helping lead the Pirates to two Big East Championships. He ranked second in a poll of top assistant coaches in the Big East by his peers in a 2020 Stadium survey and he was Seton Hall's associate head coach for the 2021-22 season where it reached the NCAA Tournament and defeated two top-10 teams. Known for his work with big men, Billmeier was instrumental in developing Seton Hall's forwards and centers into leaders in the Big East. The Pirates finished in the top two of the conference in rebounding for three consecutive seasons from 2016-18.

VASOUEZ INDUCTED INTO TERPS HALL OF FAME

- Greivis Vasquez, one of the greatest Terps of all-time, was officially enshrined in the Maryland Athletics Hall of Fame on Oct. 7, 2022. Vasquez was part of the 10-member Class of 2022 which also included notables such as Vernon Davis and Taylor Twellman.
- Vasquez was the winner of the 2010 Bob Cousy Award presented to the nation's top point guard (the first player in Maryland history to win a national position player of the year award) as well as a 2010 All-American (First Team by Wooden Award, Fox Sports, The Sporting News; Second-Team by AP, Yahoo Sports). After leading Maryland to the 2010 ACC regular season championship, he was also named the ACC Player of the Year.
- A three-time All-ACC (First Team in 2009 and 2010; Second-Team in 2008), Vasquez is one of just 15 players in Maryland men's basketball history to earn three all-conference selections.
- He finished his career second on the all-time points list at Maryland (2,171) and is just the third player in school history to surpass 2,100 points, along with Juan Dixon and Len Bias. He holds the school record for double-figure scoring games (117); is second on the all-time assists list (772); and is one of only two players - along with Steve Blake - to surpass 700 assists in their careers.
- Vasquez is one of just two players in school history to record a triple-double (35 pts., 11 reb., 10 ast. vs. North Carolina on Feb. 21, 2009)
- Selected with the 28th pick of the first round of the 2010 NBA draft by the Memphis Grizzlies, Vasquez played seven seasons in the NBA for Memphis, New Orleans, Toronto, Sacramento, Milwaukee, and Brooklyn.

FRATERNITY OF GREATNESS

- One of Willard's early initiatives at Maryland has been to reconnect and embrace the tradition of excellence. As part of that alumni outreach, he has dubbed those in the Terp family as the "Fraternity of Greatness".
- Within the team hallway, alumni now have a wall-outline of the state to sign with the message "A Lasting Legacy". Additionally, custom-made shirts are provided to alumni and current team-members only with the "Fraternity of Greatness"
- Prior to the season's start, the Terps hosted an alumni dinner with over 30 former players in attendance.

MARYLAND RADIO CREW

- Maryland Sports Radio Network play-by-play announcer Johnny Holliday is in his his 44th season of broadcasting Maryland basketball this season. Holiday is the 8th longest tenured broadcaster in the country for NCAA basketball and the second longest service play-by-play man in the Big Ten behind Indiana's Don Fischer.
- Holliday's partners on the call are Chris Knoche, who was the head coach at American (1990-97) in his 23rd season as Maryland's color analyst, and Terrapin legend, Walt "The Wizard" Williams, who averaged 26.8 points as a senior in 1991-92 and went on to play 11 seasons in the NBA.
- Holliday has broadcast over 1,500 University of Maryland games during his Hall of Fame career, including 14 bowl games, 10 Sweet 16s, two Final Fours and Maryland's 2002 National Championship.
- Knoche played basketball at American University under HOF coach Gary Williams from 1979-81, and he later coached there from 1990-97 before joining the Maryland Sports Radio Network crew.



THE LAST TIME THEY MET

COLLEGE PARK, Md. (AP) - Dez Wells scored all 21 of his points in the second half and drilled a tiebreaking 3-pointer with 5.9 seconds left to carry Maryland past Miami 74-71.

Limited to five minutes of playing time in the first half after picking up two quick fouls, Wells went 7-for-7 from the floor and 6-for-6 at the foul line over the final 20 minutes.

The Terrapins blew a 10-point lead over the final 2 ½ minutes before Wells connected from the top of the key, breaking the deadlock.

Maryland then fouled Manu Lacomte, who missed both free throws with 2.5 seconds remaining.

Jake Layman and Evan Smotrycz each tallied 15 points for Maryland, which captured its fourth ACC win of the season. Maryland (12-9, 4-4 Atlantic Coast Conference) trailed 55-54 with 8:37 remaining before Wells scored 10 points during a 15-4 run.

The Terps shot 56 percent from the field, and 70 percent in a highly-effective second half. Smotrycz led the Terps with four assists.

Official Basketball Box Score Miami vs Maryland 01/29/14 9:00 pm at College Park, Md.

VISITORS: Miami 10-10,2-6 ACC

		TOT-FG	3-PT		RE	EBOUN	NDS							
##	Player Name	FG-FGA	FG-FGA	FT-FTA	OF	DE	TOT	PF	TP	Α	TO	BLK	S	MIN
22	Donnavan Kirk f	3-8	1-4	2-4	3	6	9	2	9	0	1	2	2	37
23	Tonye Jekiri c	0-3	0-0	0-0	3	3	6	2	0	0	3	1	0	35
15	Rion Brown g	5-8	3-5	12-13	0	5	5	3	25	2	0	0	1	31
20	Manu Lecomte g	8-11	3-4	0-2	0	0	0	1	19	2	5	0	0	35
25	Garrius Adams g	4-8	1-5	3-8	1	5	6	3	12	2	4	0	0	34
04	Raphael Akpejiori	0-0	0-0	0-0	0	0	0	1	0	0	0	0	0	5
05	Davon Reed	2-6	1-3	1-1	0	1	1	2	6	1	1	0	1	18
21	Erik Swoope	0-0	0-0	0-0	0	0	0	1	0	0	0	0	1	5
	TEAM				1	2	3							
	Totals	22-44	9-21	18-28	8	22	30	15	71	7	14	3	5	200

Game: 50.0% DEADB TOTAL FG% 1st Half: 10-20 50.0% 2nd Half: 12-24 50.0% 3-Pt. FG% 1st Half: 4-9 44.4% 2nd Half: 5-12 41.7% Game: 42.9% **REBS** Game: 64.3% F Throw % 1st Half: 5-10 50.0% 2nd Half: 13-18 72.2%

HOME TEAM: Maryland 12-9, 4-4 ACC

		TOT-FG	3-PT		RE	BOUN	IDS							
##	Player Name	FG-FGA	FG-FGA	FT-FTA	OF	DE	TOT	PF	TP	Α	TO	BLK	S	MIN
01	Evan Smotrycz f	5-7	3-4	2-2	2	1	3	3	15	4	0	0	2	31
10	Jake Layman f	6-15	3-8	0-0	0	4	4	1	15	2	2	0	1	34
25	Jonathan Graham f	0-1	0-0	0-0	1	1	2	4	0	0	0	0	0	13
04	Seth Allen g	4-7	1-3	0-2	0	0	0	3	9	2	1	0	1	29
32	Dez Wellsg	7-7	1-1	6-6	0	4	4	3	21	3	2	0	2	24
00	Charles Mitchell	1-2	0-0	0-2	0	2	2	3	2	0	1	0	0	13
02	Roddy Peters	2-3	0-0	0-1	0	3	3	0	4	2	0	0	1	13
05	Nick Faust	2-7	2-5	0-0	0	3	3	1	6	2	3	0	0	27
35	Damonte Dodd	1-1	0-0	0-0	1	0	1	1	2	0	1	1	0	12
44	Shaquille Cleare	0-0	0-0	0-0	0	1	1	0	0	0	0	0	0	4
	TEAM					1	1							
	Totals	28-50	10-21	8-13	4	20	24	19	74	15	10	1	7	200

TOTAL FG% 1st Half: 12-27 44.4% 2nd Half: 16-23 69.6% Game: 56.0% DEADB 3-Pt. FG% 1st Half: 6-13 46.2% 2nd Half: 4-8 50.0% Game: 47.6% REBS F Throw % 1st Half: 0-3 0.0% 2nd Half: 8-10 80.0% Game: 61.5%

Officials: Les Jones, Roger Ayers, Mike Eades Technical fouls: Miami-None. Maryland-None. Attendance: 12061

Score by Pariods

ocore by Ferious	151	ZIIU	IUlai
Miami	29	42	71
Maryland	30	44	74

Miami leads	13-9		
Date	Location	W/L	Score
1-28-1949	Α	W	43-42
1-29-49	Α	L	49-58
2-1-54	Α	W	63-57
1-22-62	Α	W	71-68
12-29-64	A1	L	73-80
1-30-68	Α	L	73-93
12-21-68	N2	L	85-92
12-29-70	Н	W	111-77
2-5-05	Α	L (OT)	73-75
1-7-06	Α	L	70-84
3-1-06	Н	W	65-61
1-10-07	Н	L	58-63
3-8-07	N3	L	62-67
2-23-08	Α	L	63-78
1-14-09	Α	L	60-62
1-31-09	Н	W	73-68
1/26/10	Н	W	81-59
3/2/11	Α	L	66-80
2/1/12	Α	L (20T)	86-90
2/21/12	Н	W	75-70
1/13/13	Α	L	47-54
1-29-14	Н	W	74-71

1-Hurricane Classic at Miami, Fla. (Miami Beach Convention Center); 2-Marshall Invitational at Huntington, W. Va. (Memorial Field House); 3-ACC Tournament at Tampa, Fla. (St. Pete Times Forum)

HEAD COACH KEVIN WILI

Pittsburgh '97 • 1st Year at Maryland, 16th as Head Coach

Kevin Willard was named new head coach of the Marvland Men's Basketball program by Damon Evans, Barry P. Gossett Director of Athletics on March 21, 2022. Willard recently coached Seton Hall to its fifth NCAA Tournament appearance in the last six events that were played. Having won a regular-season conference championship, conference tournament championship and earning conference coach of the year, Willard is one of 10 active head coaches in the Power 6 conferences to achieve each of the accomplishments in the last six seasons.

He has been one of the winningest coaches in terms of NET (NCAA Evaluation Tool) Quad 1 victories over the last four seasons. He also has the most non-conference wins of any coach in the nation against Big Ten teams since 2014-15.

In his career as a head coach, his teams have 28 wins over Associated Press Top-25 teams including 18 wins over Top-15 teams, 14 wins over Top-10 teams and six wins over Top-5 teams.

Willard served as the head coach at Seton Hall from 2010-22 where he helped the Pirates to the 2020 Big East Regular Season Championship and the 2016 Big East Tournament Championship. He coached the Pirates to five NCAA berths and what would have been six in the last seven seasons when you include the COVID-shortened season, when Seton Hall was assured of a berth in the tournament after winning the Big East title in 2020.

His teams have posted .500 or better records in the last nine consecutive seasons. He has a 225-161 overall record at Seton Hall in 12 seasons. He is second all-time in victories (225) in Seton Hall basketball history and has the most wins in conference play in program history (110). He is also the 11th all-time winningest coach in Big East history, dating to the conference's inception in 1979. Including three seasons as the head coach lona, Willard's career record is 270-210.

A basketball lifer, Willard played point guard on the Divi-




freshman season at Western Kentucky, where he played in the backcourt and sank over 40 percent of his three-point field goal attempts.

Willard hails from New York and was born in Huntington on Long Island, but played his high school basketball at Bowling Green High School (Ky.) while his father was the head coach at Western Kentucky. He earned second-team All-State honors as a senior and helped his team to a combined 76-15 record in his final three prep seasons.

sion I level for four years; the last three coming at the Univer-Willard is married to the former Julie Wagner and they have two sons, Colin, who was born in August 2006 and sity of Pittsburgh. He earned Big East All-Academic honors Chase born in June 2008. while appearing in 60 games for the Panthers. He spent his **HEAD COACHING RECORD** Pct. Season Pct. School Overall Conf. Finish Conf. Tournament Postseason 2007-08 Iona 12-20 .375 8-10 .444 7th MAAC First Round 2008-09 12-19 389 Iona .387 7-11 7th MAAC First Round 2009-10 Iona 21-10 .677 12-6 .667 3rd! MAAC Quarterfinals 2010-11 Seton Hall 13-18 419 7-11 389 12th BIG EAST First Round 2011-12 Seton Hall 21-13 .618 8-10 444 T-9th **BIG EAST Second Round** NIT Second Round 2012-13 **BIG EAST Second Round** Seton Hall 15-18 455 3-15 167 T-13th **BIG EAST Semifinals** 2013-14 Seton Hall 17-17 .500 6-12 .333 8th BIG EAST First Round 2014-15 Seton Hall 16-15 .516 6-12 .333 T-7th 2015-16 25-9 12-6 .667 3rd# **BIG EAST Champions** NCAA First Round Seton Hall .735 2016-17 Seton Hall 21-12 10-8 .556 T-3rd **BIG EAST Semifinals** NCAA First Round .636 2017-18 Seton Hall 22-12 .647 10-8 .556 T-3rd **BIG EAST Quarterfinals** NCAA Second Round **BIG EAST Final** 2018-19 Seton Hall 20-14 .588 9-9 .500 T-3rd NCAA First Round 2019-20 20-9 .690 Canceled, COVID-19 Canceled, COVID-19 Seton Hall 13-5 .722 T-1st 14-13 2020-21 Seton Hall .519 10-9 .526 T-4th **BIG EAST Semifinals**

THE WILLARD FILE

Full Name	Kevin Willard
Date of Birth	April 6, 1975
Hometown	Huntington, N.Y.
Alma Mater	Pittsburgh '97
Family	Wife, Julie;
	Children: Colin, Chase
Playing Experience	Point Guard: Western Kentucky,
	Pittsburgh
Years in Coaching (College)	



CAREER HIGHLIGHTS



- 5 NCAA Tournament Appearances (2016, 2017, 2018, 2019, 2020* (COVID), 2022)
- 2020 Big East Conference Regular-Season Championship
- · 2016 Big East Conference Tournament Champion-
- · 2016 Big East Coach of the Year
- · 2020 USBWA District II Coach of the Year
- 2016, 2017, 2019 Peter A. Carlesimo Met Writers Coach of the Year
- 2019 NABC District 5 Coach of the Year
- 2017 Forbes Top 10 NCAA Basketball Coaches For The Next 10 Years
- · 9 Consecutive seasons of .500 or better record
- 8 20-win seasons
- 7 Consecutive Top-5 Big East finishes
- 6 seasons ranked in the AP Top 25
- 72 All-Big East Academic Team selections
- 15 All-Big East selections
- 6 All-Big East First-Team selections
- 4 Haggerty Metropolitan Players of the Year
- 2 Big East Players of the Year
- 2 Big East Defensive Players of the Year
- 2 Big East Most Improved Players of the Year
- 2 Big East Scholar-Athletes of the Year

NCAA First Round

.656

1.000

.564

11-8

0-0

132-140 .485

.579

.000

T-5th

2021-22

2022-23

Seton Hall

Maryland

Total

21-11

4-0

274-210

BIG EAST Quarterfinals





TONY SKINN Assistant Coach George Mason '06 First Year at Maryland



DAVID COX Assistant Coach William & Mary '95 First Year at Maryland



GRANT BILLMEIER Assistant Coach Seton Hall '07 First Year at Maryland



GREG MANNING JR. **Director of Basketball Operations** Loyola '08 Fifth Year at Maryland



CHARLIE BUTLER Coordinator of Basketball Operations Seton Hall '15 First Year at Maryland



TEVON SADLER Director of Player Personnel Nicholls '18 First Year at Maryland




BRENTON PETTY Video Coordinator Fordham '18 Second Year at Maryland



CHRIS ROBINSON Assistant Coordinator Maryland '19 Sixth Year at Maryland



KYLE TARP Director of Basketball Performance UC Davis '06 13th Year at Maryland







GUARD • 6-5• 187 • GR.• UPPER MARLBORO. MD (FREDERICK DOUGLASS/MOUNT ST. MARY'S/SIENA/GEORGETOWN) ◎ DONC.13/♥ DONCAREYJR



AS A GRADUATE STUDENT AT MARYLAND (2022-23):

- Made his Maryland debut with a start against Niagara where he scored five points in 27 minutes.
- Scored a season-high seven points going 3-of-6 from the field against Binghamton.

AS A GRADUATE STUDENT AT GEORGETOWN (2021-22):

- Served as team captain as he started all 28 games he played in.
- Second on the team in scoring with 13.5 points per game.
- Contributed 4.4 rebounds per game and 2.9 assists per game.
- Made 64-of-165 three-pointers for 38.8 percent from the floor.
- Scored a career-high 24 points against Villanova (Feb. 19).
- Tallied double-figures in 24 of 28 games and hit the 20-point plateau five times.
- Scored 20 points against his former school, Siena (Nov. 19).
- Also tallied 20 points at South Carolina (Dec. 5).
- Scored 21 points at Providence (Jan. 20) and 23 points against St. John's (Feb. 3).
- Knocked down 5 3-pointers twice, making 5-of-9 against Villanova (Feb. 19) & at Providence (Jan. 20).

AS A SENIOR AT GEORGETOWN (2020-21):

- Appeared in all 26 games, making 20 starts.
- Averaged 8.0 ppg and 3.0 rpg, while also contributed 44 assists and 26 steals.
- Shot 46.7 percent (70-of-150) from the floor and 44.9 percent (40-of-89) from three-point range while connecting on 87.5 percent (28-32) of his free throws.
- Scored in double-figures eight times, including a season-high 19 points in consecutive games.
- Scored 17 points against Colorado in NCAA Tournament (March 20)
- Grabbed a season-high nine rebounds against Navy (Dec. 1) and dished out a season-best five assists against St. John's (Dec. 13).

AS A JUNIOR AT SIENA (2019-20):

- Played the 2019-20 season at Siena College, appearing in 30 games with 28 starts.
- Ranked fourth on the team with 11.3 ppg to go along with 3.3 rpg, 2.4 apg and 32 steals.

AS A SOPHOMORE AT SIENA (2018-19):

· Sat out season due to NCAA transfer regulations.

AS A FRESHMAN AT MOUNT ST. MARY'S (2017-18):

- Started all 32 games, averaging 9.0 points and ranked 11th in the Northeast Conference in both assists (3.4) and assist-to-turnover ratio (1.27).
- Named NEC Rookie of the Week on Jan. 15.
- Scored in double figures 17 times and dished out five or more assists on 10 different occasions.
- Posted double-double with 11 points and 12 assists vs. York (Nov. 21).
- Tied season-high with 14 points 4 times, including 14-point, 6-rebound effort at Georgetown (Nov. 15).

► 2022-23 GAME-BY-GAME

		Total		3-Pointers		Free throws														
Opponent	Date	GS	MIN	FG-FGA	PCT	3FG-3FGA	PCT	FT-FTA	PCT	OFF	DEF	тот	AVG	PF	Α	то	BLK	STL	PTS	AVG
Niagara	11/07/2022	*	27:27	2-7	.286	1-6	.167	0-0	.000	0	0	0	0.0	0	0	0	0	0	5	5.0
Western Caro.	11/10/2022	*	23:35	1-7	.143	0-4	.000	0-0	.000	0	4	4	2.0	0	1	1	0	1	2	3.5
Binghamton	11/15/2022	*	20:17	3-6	.500	1-4	.250	0-0	.000	0	2	2	2.0	2	1	2	0	0	7	4.7
vs Saint Louis	11/19/2022	*	26:57	4-10	.400	4-10	.400	4-5	.800	1	5	6	3.0	1	2	0	0	0	16	7.5
Totals		4	98:16	10-30	.333	6-24	.250	4-5	.800	1	11	12	3.0	3	4	3	0	1	30	7.5

Player A	Averages										
Games Played	Minutes/ game	Points/ game	FG Pct	3FG Pct	FT Pct	Rebounds/ game	Assists/ game	Turnovers/ game	Assist/Turnover ratio	Steals/ game	Blocks/ game
4	24.6	7.5	33.3	25.0	80.0	3.0	1.0	0.8	1.3	0.3	0.0

SEASON/CAREER HIGHS

	2021-22 SEASON	CAREER HIGHS
POINTS	24 at Villanova (2/19/22)	24 at Villanova (2/19/22)
REBOUNDS	9 (2x), last vs San Diego St. (11/25/21)	9 (2x), last vs San Diego St. (11/25/21)
FG MADE	9 at Villanova (2/19/22)	9 at Villanova (2/19/22)
FG ATT.	14 (4x) last at DePaul (2/24/22)	18 at Rider (1/5/20)
3 FG MADE	5 (3x), last at Villanova (2/19/22)	5 (3x), last at Villanova (2/19/22)
3 FG ATT.	10 at Marquette (2/16/22)	11 at Rider (1/5/20)
FT MADE	8 vs Providence (2/6/22)	9 vs Colorado (3/20/21)
FT ATT.	8 vs Providence (2/6/22)	10 at LIU (12/31/17)
ASSISTS	7 at Villanova (1/22/22)	12 vs York (PA) (11/21/17)
BLOCKS	2 at South Carolina (12/5/21)	2 at South Carolina (12/5/21)
STEALS	4 (4x), last at Providence (1/20/22)	4 (4x), last at Providence (1/20/22)
MINUTES	39 last vs. Saint Joseph's (11/26/21)	53 at Yale (11/20/19)

► MISCELLANEOUS STATS

Category	Season	Career	Last Time
Double-Figure Scoring		68	11 vs. Seton Hall (3/9/22)
20-plus Points		7	24 at Villanova (2/19/22)
10-plus Rebounds		-	<u> </u>
10-plus Assists		1	12 vs York (PA) (11/21/17)
5 3FG Games		3	5 at Villanova (2/19/22)
Double-Doubles		1	11 pts, 12 ast vs York (PA) (11/21/17)

NOTABLES:


- · Led Frederick Douglass to a 20-4 record and a Prince George's County Championship Game appearance his senior year; Averaged 13 points, six rebounds, and seven assists, which included three triple-doubles and a 37-point performance his senior season.
- Son of Donald Sr. and Crystal Carey.
- Has an older brother, Jamall Robinson who played college basketball at both Hofstra and LIU Brooklyn, and two younger sisters, Maranda and Madison.
- · Cousin Kyle Anderson plays for the NBA's Memphis Grizzlies.

► CARFFR STATS

				Field G	Field Goals 3-Point			F-Thro	ws		Rebo	unds							Scor	ring
SEASON	TEAM	GP-GS	MIN/AVG	FG-FGA	FG%	3FG-3FGA	3FG%	FT-FTA	FT%	OFF	DEF	TOT	AVG	PF-FO	Α	то	BLK	STL	PTS	AVG
2017-18	MSM	32-32	1006/31.4	98-240	.408	39-107	.364	54-66	.818	11	74	85	2.7	60-1	110	86	3	32	289	9.0
2019-20	Siena	30-28	945/31.5	114-279	.409	55-144	.382	56-68	.824	16	82	98	3.3	51-2	71	76	2	32	339	11.3
2020-21	GTown	26-20	696/26.8	70-150	.467	40-89	.449	28-32	.875	21	58	79	3.0	38-1	44	47	0	26	208	8.0
2021-22	GTown	28-28	946/33.8	122-288	.424	64-165	.388	71-78	.910	20	104	124	4.4	52-1	80	61	6	43	379	13.5
2022-23	MD	4-4	98/24.6	10-30	.333	6-24	.250	4-5	.800	1	11	12	3.0	3-0	4	3	0	1	30	7.5
TOTAL F	OR MD	4-4	98/24.6	10-30	.333	6-24	.250	4-5	.800	1	11	12	3.0	3-0	4	3	0	1	30	7.5
тот	AL	120-112	3692/30.8	414-987	.419	204-529	.386	213-249	.855	69	329	398	3.3	204-5	309	273	11	134	1245	10.4







#1 JAHMIR YOUNG

G = 6-1 = 185 = GR. = UPPER MARLBORO, MD (DEMATHA CATHOLIC/CHARLOTTE) JAHM1RYOUNG / ★ FLYYMIR



► 2022-23 GAME-BY-GAME

				Tota	al	3-Point	ers	Free t	hrows		Rebo	und	S							
Opponent	Date	GS	MIN	FG-FGA	PCT	3FG-3FGA	PCT	FT-FTA	PCT	OFF	DEF	тот	AVG	PF	Α	то	BLK	STL	PTS	AVG
Niagara	11/07/2022	*	29:41	5-10	.500	1-3	.333	3-4	.750	2	5	7	7.0	0	4	3	2	0	14	14.0
Western Caro.	11/10/2022	*	25:33	6-15	.400	0-1	.000	4-4	1.000	1	4	5	6.0	0	1	0	2	1	16	15.0
Binghamton	11/15/2022	*	21:19	3-6	.500	0-1	.000	1-2	.500	1	3	4	5.3	1	5	1	0	0	7	12.3
vs Saint Louis	11/19/2022	*	23:30	4-12	.333	1-5	.200	2-2	1.000	0	3	3	4.8	2	1	3	0	1	11	12.0
Totals		4	100:03	18-43	.419	2-10	.200	10-12	.833	4	15	19	4.8	3	11	7	4	2	48	12.0

Player A	Averages										
Games Played	Minutes/ game	Points/ game	FG Pct	3FG Pct	FT Pct	Rebounds/ game	Assists/ game	Turnovers/ game	Assist/Turnover ratio	Steals/ game	Blocks/ game
4	25.0	12.0	41.9	20.0	83.3	4.8	2.8	1.8	1.6	0.5	1.0

2022-23 SEASON (MARYLAND):

- Made his Maryland debut against Niagara where he scored 14 points while adding seven rebounds. four assists and two blocks.
- Scored a season-high 16 points with five rebounds and two blocks against Western Carolina.
- Became the first Terp guard since Sean Mosely in 2011-12 to block four shots in the team's first two

2021-22 SEASON (AT CHARLOTTE):

- First Team All-Conference USA, First Team NABC All-District 11, Team MVP
- Only player in Conference USA to score in double-figures and play in every game of the season.
- Finished second in Conference USA in scoring with 19.8 points per game, second in free-throw percentage (.889), ninth in assists (3.6), and ninth in assist/turnover ratio (1.64).
- Led the Niners in scoring, rebounds and assists; scored 20-plus points a league-high 17 times; tallied a team-best five double-doubles.
- Ended the year ranked 17th in program history with 1,421 career points.
- Scored a game-high 21 points on 8-of-14 shooting, while tallying seven rebounds and six assists with NO turnovers in the Niners victory over Southern Miss (3/5) to conclude the regular season.
- Scored 16 points and had 11 rebounds in a win over East Division Champs, Middle Tennessee (3/2).
- Poured in 24 points and hauled in seven rebounds against Marshall (2/5).
- Dropped in a game-high 21 points in win over Old Dominion (1/26).
- Scored a career-high 30 points on 10-of-17 shooting in win over FAU (1/17).
- Scored 26 points on 6-of-11 shooting and a perfect 11-of-11 from the charity stripe in win over George Washington (12/4).

2020-21 SEASON (AT CHARLOTTE):

- First Team NABC All-District 11, First Team All-Conference USA, Team MVP
- Finished fourth in Conference USA in scoring (18.0 points per game) and sixth in free throw percentage (83.4 percent).
- For the season, he recorded 24 double-figure scoring games, 11 20-point scoring games, 13 games with at least five rebounds.
- Scored a season-high 27 points (9-for-11 from the field) with five rebounds, three assists and two steals in the 49ers win over N.C. A&T (12/19).
- Scored 21 points, grabbed four rebounds with two assists and two steals in road win at George Washington (12/22).
- Scored 25 points which included going 13-for-16 from the free throw line at Florida Atlantic (1/23).
- Recorded his first career double-double with 25 points (including going 11-for-11 from the free throw line) with 10 rebounds in the win over FIU (1/29).
- Scored 26 points against Old Dominion (2/10).

► SEASON/CAREER HIGHS

	2021-22 SEASON	CAREER HIGHS
POINTS	30 at FAU (1/17)	30 at FAU (1/17/22)
REBOUNDS	12 at Marshall (2/19)	12 at Marshall (2/19/22)
FG MADE	12 vs. Wake Forest (12/17)	12 vs. Wake Forest (12/17)
FG ATT.	21 vs. Wake Forest (12/17)	21 vs. Wake Forest (12/17)
3 FG MADE	4 (6x), last vs. Marshall (2/5)	4 (11x), last vs. Marshall (2/5/22)
3 FG ATT.	7 (3x), last at FIU (2/7)	9 at Florida Atlantic (1/22/21)
FT MADE	11 (2x), last vs. FIU (2/24)	13 at Florida Atlantic (1/23/21)
FT ATT.	12 VS. FIU (2/24)	16 at Florida Atlantic (1/23/21)
ASSISTS	9 vs. USC Upstate (11/12)	9 vs. USC Upstate (11/12/21)
BLOCKS	3 vs. LA Tech (2/10)	3 vs. LA Tech (2/10)
STEALS	2 (8x), last vs. MTSU (3/2)	3 (9x), last at Marshall (3/5/21)
MINUTES	_	

► MISCELLANEOUS STATS

Category	Season	Career	Last Time
Double-Figure Scoring	2	77	16 vs. Western Carolina (11/10/22)
20-plus Points		32	21 at Southern Miss (3/5/22)
10-plus Rebounds		6	11 vs. Middle Tennessee (3/2/22)
5-plus Rebounds	2	49	7 vs. Western Carolina (11/10/22)
5-plus Assists	1	19	5 vs. Binghamton (11/15/22)
3-plus Steals		9	3 at Marshall (3/5/21)
Double-Doubles		6	16 pts, 11 reb vs. Middle Tennessee (3/2/22)

2019-20 SEASON (AT CHARLOTTE):

- Named Kyle Macy Freshman All-American by CollegeInsider.com.
- Conference USA Freshman of the Year, Third Team All-Conference USA and Conference USA All-Freshman team selection.
- Hayward Grubstake Award winner
- Led all Conference USA freshmen in scoring while finishing second on the team averaging 12.5 points.
- Led all Conference USA freshmen in rebounding, averaging a team-leading 5.2 boards per game.
- Finished sixth in Conference USA in steals, averaging 1.6 steals per game.
- Finished the season with 21 double-figure scoring games, three 20-point scoring games, 17 games with at least five rebounds, 16 games with at least three assists and 18 games with at least two steals.
- Had his first career 20-point scoring game with a game-high 24 points against Wake Forest (11/17).
- Scored 20 of his season-high-tying 24 points in the second half of win over Florida Atlantic (1/23).

				Field Go	oals	3-Poi	nt	F-Thro	ws		Rebo	unds							Sco	ring
SEASON	TEAM	GP-GS	MIN/AVG	FG-FGA	FG%	3FG-3FGA	3FG%	FT-FTA	FT%	OFF	DEF	TOT	AVG	PF-FO	Α	то	BLK	STL	PTS	AVG
2019-20	CLT	29-29	939/32.4	118-277	.426	47-126	.373	79-107	.738	16	135	151	5.2	34-0	82	54	10	45	362	12.5
2020-21	CLT	25-25	936/37.4	140-331	.423	45-133	.338	126-151	.834	19	104	123	4.9	22-0	63	61	7	26	451	18.0
2021-22	CLT	31-31	1111/35.8	210-449	.468	56-164	.341	132-148	.892	21	162	183	5.9	32-0	114	66	14	34	608	19.6
2022-23	MD	4-4	100/25.0	18-43	.419	2-10	.200	10-12	.833	4	15	19	4.8	3-0	11	7	4	2	48	12.0
TOTAL FO	OR MD	4-4	100/25.0	18-43	.419	2-10	.200	10-12	.833	4	15	19	4.8	3-0	11	7	4	2	48	12.0
TOTA	AL	89-89	3086/34.7	486-1100	.442	150-433	.346	347-418	.830	60	416	476	5.3	91-0	270	188	35	107	1469	16.5





#2 JAHARI LONG

GUARD = 6-5 = 200 = JR. = HOUSTON, TX (EPISCOPAL/SETON HALL) JB00QI /

 JAHARI2



2022-23 SEASON (AT MARYLAND:

· Matched his career high with five points in a pair of wins over Niagara and Western Carolina.

2021-22 SEASON (AT SETON HALL):

- Appeared in five games before an injury ended his season early; averaged 0.8 points and 2.2 assists per game
- Recorded a career-high six assists in the season opener against FDU (11/10)
- Inserted into the starting lineup against Cal at the Fort Myers Tip-Off (11/24)
- Recorded three points, three rebounds, three assists, and one steal in his other start of the season against Bethune-Cookman (11/28).

2020-21 SEASON (AT SETON HALL):

- Appeared in 19 games for the Pirates, averaging 1.0 points per game
- Made his first collegiate field goal in a win over Iona (11/30)
- Had a season-high three assists in a season-high 18 minutes played in a win over Wagner (12/8)
- Made all four of his free throw attempts and issued two assists in a win at DePaul (1/9)
- Gave the Pirates 15 solid minutes and finished with three points, an assist and zero turnovers in the team's BIG EAST quarterfinal win over St. John's (3/11)

NOTABLES:

- Attended Episcopal High School for four years, playing under head coach Wayan Jones
- Named All-Private School by the Houston Chronicle, Dallas Morning News and VYPE
- · Was a two-time finalist for the Guy V. Lewis Award, given to the top high school player in the city of Houston
- Three-time All-Southwest Preparatory Conference selection
- Helped lead Bellaire to a District championship in 2020.
- Full name is Jahari Akil Long
- Son of Marchanel Wilson and Jamaal Long
- Has four siblings
- · Member of the Rytes Warriors, Gooz Elite and Texas Showcase summer and AAU club

► 2022-23 GAME-BY-GAME

				Tota	al	3-Point	ers	Free th	rows		Rebo	unds	5							
Opponent	Date	GS	MIN	FG-FGA	PCT	3FG-3FGA	PCT	FT-FTA	PCT	OFF	DEF	тот	AVG	PF	Α	то	BLK	STL	PTS	AVG
Niagara	11/07/2022		10:20	2-3	.667	1-1	1.000	0-0	.000	0	0	0	0.0	2	2	1	0	1	5	5.0
Western Caro.	11/10/2022		14:27	2-4	.500	0-1	.000	1-2	.500	0	0	0	0.0	1	2	3	0	1	5	5.0
Binghamton	11/15/2022		17:48	0-1	.000	0-1	.000	0-2	.000	0	1	1	0.3	1	4	0	0	2	0	3.3
vs Saint Louis	11/19/2022		17:27	1-2	.500	1-1	1.000	3-4	.750	0	1	1	0.5	2	4	1	0	1	6	4.0
Totals		0	60:02	5-10	.500	2-4	.500	4-8	.500	0	2	2	0.5	6	12	5	0	5	16	4.0

Player Averages

Games Played	Minutes/ game	Points/ game	FG Pct	3FG Pct	FT Pct	Rebounds/ game	Assists/ game	Turnovers/ game	Assist/Turnover ratio	Steals/ game	Blocks/ game
4	15.0	4.0	50.0	50.0	50.0	0.5	3.0	1.3	2.4	1.3	0.0

► SEASON/CAREER HIGHS

	2021-22 SEASON	CAREER HIGHS
POINTS	3 vs. Bethune-Cookman (11/28)	5, 3x, last vs. Western Carolina (11/10/22)
REBOUNDS	3 vs. Bethune-Cookman (11/28)	3 vs. Bethune-Cookman (11/28/21)
FG MADE	1 vs. Bethune-Cookman (11/28)	2, 3x, last vs. Western Carolina (11/10/22)
FG ATT.	3 vs. Bethune-Cookman (11/28)	4, 2x, last vs. Western Carolina (11/10/22)
3 FG MADE	1 vs. Bethune-Cookman (11/28)	1, 4x, last vs. Niagara (11/7/22)
3 FG ATT.	3 vs. Bethune-Cookman (11/28)	3 vs. Bethune-Cookman (11/28/21)
FT MADE	1 vs. Fairleigh Dickinson (11/10)	4 at DePaul (1/9/21)
FT ATT.	2 vs. Fairleigh Dickinson (11/10)	4 at DePaul (1/9/21)
ASSISTS	6 vs. Fairleigh Dickinson (11/10)	6 vs. Fairleigh Dickinson (11/10/21)
BLOCKS	-	-
STEALS	1, (2x) last vs. Bethune-Cookman (11/28)	2 vs. Binghamton (11/15/22)
MINUTES	24 vs. Fairleigh Dickinson (11/10)	24 - vs. Fairleigh Dickinson (11/10/21)

MISCELLANFOLIS STATS

Category	Season	Career	Last Time
Double-Figure Scoring			
20-plus Points			
10-plus Rebounds			
5-plus Rebounds			
5-plus Assists		1	6 vs. Fairleigh Dickinson (11/10/21)
3-plus Steals			
Double-Doubles			

				Field G	ioals	3-Poir	nt	F-Thr	ows		Rebo	und	5						Sco	ring
SEASON	TEAM	GP-GS	MIN/AVG	FG-FGA	FG%	3FG-3FGA	3FG%	FT-FTA	FT%	OFF	DEF	тот	AVG	PF-FO	Α	то	BLK	STL	PTS	AVG
2020-21	SHU	19-0	129/6.8	6-19	.316	2-8	.250	5-5	1.000	1	10	11	0.6	5-0	6	13	0	2	19	1.0
2021-22	SHU	5-2	62/12.5	1-7	.143	1-5	.200	1-3	.333	2	3	5	1.0	5-0	11	5	0	2	4	0.8
2022-23	MD	4-0	60/15.0	5-10	.500	2-4	.500	4-8	.500	0	2	2	0.5	6-0	12	5	0	5	16	4.0
TOTAL FO	OR MD	4-0	60/15.0	5-10	.500	2-4	.500	4-8	.500	0	2	2	0.5	6-0	12	5	0	5	16	4.0
TOTA	AL.	28-2	251/9.0	12-36	.333	5-17	.294	10-16	.625	3	15	18	0.6	16-0	29	23	0	9	39	1.4

2022-23 PLAYER BIOS



#10 JULIAN REESE

FORWARD - 6-9 - 230 - SO. - BALTIMORE, MD (ST. FRANCES ACADEMY) ◎ SHIFTY_JU/ ➤ REESE10JULIAN



► 2022-23 GAME-BY-GAME

				Tota	al	3-Point	ers	Free ti	irows		Rebo	unds	5							
Opponent	Date	GS	MIN	FG-FGA	PCT	3FG-3FGA	PCT	FT-FTA	PCT	OFF	DEF	тот	AVG	PF	Α	то	BLK	STL	PTS	AVG
Niagara	11/07/2022	*	26:08	3-5	.600	0-0	.000	1-2	.500	2	5	7	7.0	3	2	1	1	0	7	7.0
Western Caro.	11/10/2022	*	22:24	7-9	.778	0-0	.000	5-5	1.000	4	8	12	9.5	2	1	1	0	1	19	13.0
Binghamton	11/15/2022	*	25:44	8-9	.889	0-0	.000	3-5	.600	4	3	7	8.7	1	0	1	2	1	19	15.0
vs Saint Louis	11/19/2022	*	25:51	2-3	.667	0-0	.000	0-4	.000	2	3	5	7.8	3	3	2	2	2	4	12.3
Totals		4	100:07	20-26	.769	0-0	.000	9-16	.563	12	19	31	7.8	9	6	5	5	4	49	12.3

Play	yer A	Averages										
	mes yed	Minutes/ game	Points/ game	FG Pct	3FG Pct	FT Pct	Rebounds/ game	Assists/ game	Turnovers/ game	Assist/Turnover ratio	Steals/ game	Blocks/ game
	4	25.0	12.3	76.9	0.0	56.3	7.8	1.5	1.3	1.2	1.0	1.3

2022-23 SEASON:

- Opened the year with seven points and seven assists in the season opening win against Niagara.
- Posted his first career double-double with a career-high 19 points and 12 rebounds in a win over Western Carolina.

2021-22 SEASON:

- Played in 32 games with one start averaging 17.7 minutes per game
- Averaged 5.7 points and 4.4 rebounds per game
- · Had the second-most blocks (23) on the team just one behind Donta Scott and Qudus Wahab who each had 24
- Also had 14 steals and 13 assists on the year
- Reached double-figure scoring in seven games
- Tallied career-high 13 points all in the first half at Nebraska (2/18)
- Posted 12 points, five rebounds and a pair of steals against Minnesota (3/2)
- Also scored 12 points against Lehigh (12/28) and George Mason (11/17)
- Made first career start vs. Rutgers (1/15), posting nine points and seven rebounds
- Posted career-highs in rebounds (8) and blocks (4) vs. Virginia Tech (12/1)
- Posted 11 points, seven rebounds and three blocks in collegiate debut vs. Quinnipiac (11/9) the most blocks in a Terrapin debut since Alex Len posted three against Albany on 12/28/11.

NOTABLES:

- A consensus four-star recruit across all national recruiting outlets
- Ranked the 44th overall player, 10th at his position and No. 1 in the state of Maryland by 247Sports
- Ranked the 49th overall player and 15th at his position via ESPN
- · Attended St. Frances Academy in Baltimore
- Received BCL Defensive Player of the Year honors
- Honorable Mention All-BCL honors
- AAU teammate with Maryland teammate Ike Cornish.
- · The son of Angel Reese
- Sister, also named Angel, is currently a member of the LSU women's basketball team after beginning her career at Maryland and was the No. 2 overall recruit in the Class of 2020
- · Nickname is "JuJu"

► MISCELLANEOUS STATS

Category	Season	Career	Last Time
Double-Figure Scoring	2	9	19 vs. Binghamton (11/15/22)
20-plus Points			
10-plus Rebounds	1	1	12 vs. Western Carolina (11/10/22)
5-plus Rebounds	3	19	7 vs. Binghamton (11/15/22)
3-plus Blocks		2	4 vs. Virginia Tech (12/1/21)
5-plus Assists		1	3 vs. Hofstra (11/19/21)
3-plus Steals		1	3 at Illinois (1/6/22)
Double-Doubles	1	1	19 pts, 12 reb vs. Western Carolina (11/10/22)

SEASON/CAREER HIGHS

	2021-22 SEASON	CAREER HIGHS
POINTS	13 at Nebraska (2/18/22)	19, 2x, last vs. Binghamton (11/15/22)
REBOUNDS	8 vs. Virginia Tech (12/1/21)	12 vs. Western Carolina (11/10/22)
FG MADE	6 vs. Minnesota (3/2/22)	8 vs. Binghamton (11/15/22)
FG ATT.	9 vs. G. Washington (11/11/21)	9, 3x, last vs. Binghamton (11/15/22)
3 FG MADE	2 (2x), last vs. #17 Illinois (1/21/22)	2 (2x), last vs. #17 Illinois (1/21/22)
3 FG ATT.	3 vs. #17 Illinois (1/21/22)	3 vs. #17 Illinois (1/21/22)
FT MADE	5 (5x), last at Nebraska (2/18/22)	5 (6x), last vs. Western Carolina (11/10/22)
FT ATT.	6 (3x), last vs. Rutgers (1/15/22)	6 (3x), last vs. Rutgers (1/15/22)
ASSISTS	3 vs. Hofstra (11/19/21)	3 vs. Hofstra (11/19/21)
BLOCKS	4 vs. Virginia Tech (12/1/21)	4 vs. Virginia Tech (12/1/21)
STEALS	3 at Illinois (1/6/22)	3 at Illinois (1/6/22)
MINUTES	25 vs. Rutgers (1/15/22)	26, 2x, last vs. Binghamton (11/15/22)

CAREED HIGHS

					Field G	ioals	3-Poi	nt	F-Thr	ows		Rebo	unds	;						Sco	ring
S	EASON	TEAM	GP-GS	MIN/AVG	FG-FGA	FG%	3FG-3FGA	3FG%	FT-FTA	FT%	OFF	DEF	TOT	AVG	PF-FO	Α	то	BLK	STL	PTS	AVG
2	021-22	MD	32-1	563/17.6	67-147	.456	7-23	.304	41-51	.804	69	73	142	4.4	84-4	13	39	23	14	182	5.7
2	022-23	MD	4-4	100/25.0	20-26	.769	0-0	.000	9-16	.563	12	19	31	7.8	9-0	6	5	5	4	49	12.3
	TOTA	λL	36-5	663/18.4	87-173	.503	7-23	.304	50-67	.746	81	92	173	4.8	93-4	19	44	28	18	231	6.4





#11 NOAH BATCHELOR

GUARD/FORWARD = 6-6 = 185 = FR. = FREDERICK, MD (GLENELG COUNTRY SCHOOL/IMG ACADEMY) ○ NOAHBATCHELORR / ➤ NOAH_BATCHELOR



► 2022-23 GAME-BY-GAME

				Tot	al	3-Point	ers	Free th	rows	R	ebo	unds								
Opponent	Date	GS	MIN	FG-FGA	PCT	3FG-3FGA	PCT	FT-FTA	PCT	OFF [DEF	TOT	AVG	PF	A	то	BLK	STL	PTS	AVG
Niagara	11/07/2022		09:05	1-1	1.000	1-1	1.000	0-0	.000	0	1	1	1.0	0	0	0	1	0	3	3.0
Western Caro.	11/10/2022		06:31	1-3	.333	1-3	.333	0-0	.000	0	1	1	1.0	0	0	1	0	0	3	3.0
Binghamton	11/15/2022		14:16	1-5	.200	1-5	.200	1-2	.500	0	1	1	1.0	0	0	0	0	1	4	3.3
vs Saint Louis	11/19/2022		03:59	1-3	.333	1-3	.333	0-2	.000	0	1	1	1.0	2	0	0	0	0	3	3.3
Totals		0	33:51	4-12	.333	4-12	.333	1-4	.250	0	4	4	1.0	2	0	1	1	1	13	3.3

i luyer z	weruges										
Games Played	Minutes/ game	Points/ game	FG Pct	3FG Pct	FT Pct	Rebounds/ game	Assists/ game	Turnovers/ game	Assist/Turnover ratio	Steals/ game	Blocks/ game
4	8.5	3.3	33.3	33.3	25.0	1.0	0.0	0.3	0.0	0.3	0.3

2022-23 SEASON:

- Made his collegiate debut against Niagara hitting his first career triple.
- Appeared as a reserve against Western Carolina where he was 1-for-3 from deep.

NOTABLES:

- · First player signed by head coach Kevin Willard at Maryland
- Ranked as high the No. 22 small forward prospect in the nation by Rivals in 2021
- Played at powerhouse IMG Academy in Bradenton, Florida in 2021-22 after playing at Glenelg Country School in Ellicott City and St. Maria Goretti Catholic High School in Hagerstown prior to that
- Participated in two USA Basketball camps and played for coach Eddie Green with Team Thrill on the Under Armour circuit in the spring and summer of 2021
- After playing his freshman season at St. Maria Goretti, was named first-team All-Howard County after the 2019-20 season averaging a team-high 13.5 points per game in the highly-competitive Maryland Interscholastic Athletic Association of Maryland A Conference
- Made 62 three-point field goals that season and had 20-or-more points on six occasions
- In a big win over Archbishop Spaulding, made six three-pointers and hit a buzzer-beater to send the game into overtime while eventually leading his team to victory.

► SEASON/CAREER HIGHS

	SEASON	CAREER HIGHS
POINTS	-	4 vs. Binghamton (11/15/22)
REBOUNDS	-	1, 3x, last vs. Binghamton (11/15/22)
FG MADE	-	1, 3x, last vs. Binghamton (11/15/22)
FG ATT.	-	5 vs. Binghamton (11/15/22)
3 FG MADE	-	1, 3x, last vs. Binghamton (11/15/22)
3 FG ATT.	-	5 vs. Binghamton (11/15/22)
FT MADE	-	1 vs. Binghamton (11/15/22)
FT ATT.	-	2 vs. Binghamton (11/15/22)
ASSISTS	-	•
BLOCKS	-	1 vs. Niagara (11/7/23)
STEALS	-	1 vs. Binghamton (11/15/22)
MINUTES	-	14 vs. Binghamton (11/15/22)

MISCELLANEOUS STATS

Category	Season	Career	Last Time
Double-Figure Scoring			
20-plus Points			
10-plus Rebounds			
5-plus Rebounds			
5-plus Assists			
3-plus Steals			
Double-Doubles			

				Field G	ioals	3-Poi	nt	F-Thr	ows	R	ebo	unds						Sco	ring
SEASON	I TEAM	GP-GS	MIN/AVG	FG-FGA	FG%	3FG-3FGA	3FG%	FT-FTA	FT%	OFF	DEF	TOT AVG	PF-FO	Α	то	BLK	STL	PTS	AVG
2022-23	MD	4-0	34/8.5	4-12	.333	4-12	.333	1-4	.250	0	4	4 1.0	2-0	0	1	1	1	13	3.3
ТОТ	AL	4-0	34/8.5	4-12	.333	4-12	.333	1-4	.250	0	4	4 1.0	2-0	0	1	1	1	13	3.3

2022-23 PLAYER BIOS





#12 PAVLO DZIUBA

F = 6-8 = 235 = JR. = KYIV, UKRAINE (BASQUET/ARIZONA STATE)

□ DZ1UB /
 □ DZ1UB1



► 2022-23 GAME-BY-GAME

				Tota	al	3-Point	ers	Free th	rows	-	Rebo	und	5							
Opponent	Date	GS	MIN	FG-FGA	PCT	3FG-3FGA	PCT	FT-FTA	PCT	OFF	DEF	тот	AVG	PF	Α	то	BLK	STL	PTS	AVG
Western Caro.	11/10/2022		02:17	0-0	.000	0-0	.000	0-0	.000	0	0	0	0.0	0	0	0	0	0	0	0.0
Totals		0	02:17	0-0	.000	0-0	.000	0-0	.000	0	0	0	0.0	0	0	0	0	0	0	0.0

Play	/er	Ave	erad	es

,											
Games Played	Minutes/ game	Points/ game		3FG Pct		Rebounds/ game	Assists/ game	Turnovers/ game	Assist/Turnover ratio	Steals/ game	Blocks/ game
1	2.3	0.0	0.0	0.0	0.0	0.0	0.0	0.0	0.0	0.0	0.0

2022-23 SEASON:

· Saw his first action of the season against Western Carolina.

2021-22 SEASON:

- Saw action in eight games averaging 4.1 minutes
- Had three points, three rebounds, and two steals on the season
- Made his collegiate debut against Quinnipiac (11/9) where he scored three points, had two rebounds, and saw a season-high 14 minutes on the court
- Had one steal against George Washington (11/11)
- Hauled down one rebound against Lehigh (12/28)
- Saw action in Big Ten games against Michigan (1/18), Ohio State (2/6), Iowa (2/10), and Min-
- Transferred to Maryland in June 2021 from Arizona State

2020-21 SEASON (ARIZONA STATE):

- The youngest player in college basketball (17)
- Appeared in eight games as a reserve forward
- Scored first career points against Rhode Island (11/25)
- Played career-high 10 minutes vs. UCLA (1/7)

NOTABLES:

- · A four-star recruit according to 247Sports.com
- · Impressed at the FIBA U16 Division B European Championships in 2019, averaging 13.8 points (.545 FG), 9.3 rebounds and 2.1 assists
- Spent time with FC Barcelona's U18 team during the 2019-20 season

► SEASON/CAREER HIGHS

	2021-22 SEASON	CAREER HIGHS
POINTS	3 vs. Quinnipiac (11/9)	3 vs. Quinnipiac (11/9/21)
REBOUNDS	2 vs. Quinnipiac (11/9)	2 vs. Quinnipiac (11/9/21)
FG MADE	1 vs. Quinnipiac (11/9)	1 (2x), last vs. Quinnipiac (11/9/21)
FG ATT.	3 vs. Quinnipiac (11/9)	3 vs. Quinnipiac (11/9/21)
3 FG MADE	1 vs. Quinnipiac (11/9)	1 vs. Quinnipiac (11/9/21)
3 FG ATT.	3 vs. Quinnipiac (11/9)	3 vs. Quinnipiac (11/9/21)
FT MADE	-	1 vs. Houston Baptist (11/29/20)
FT ATT.	-	2 vs. Houston Baptist (11/29/20)
ASSISTS	-	<u>-</u>
BLOCKS	-	1 vs. UCLA (1/7/21)
STEALS	1 (2x), last vs. lowa (2/10)	1 (2x), last vs. lowa (2/10/22)
MINUTES	14 vs. Quinnipiac (11/9)	14 vs. Quinnipiac (11/9/21)

► MISCELLANEOUS STATS

Category	Season	Career	Last Time
Double-Figure Scoring			
20-plus Points			
10-plus Rebounds			
5-plus Rebounds			
5-plus Assists			
3-plus Steals			
Double-Doubles			

► CARFFR STATS

OTHELINO																				
				Field (Goals	3-Poir	nt	F-Thr	ows		Rebo	und	5						Sco	ring
SEASON	TEAM	GP-GS	MIN/AVG	FG-FGA	FG%	3FG-3FGA	3FG%	FT-FTA	FT%	OFF	DEF	TOT	AVG	PF-FO	Α	то	BLK	STL	PTS	AVG
2020-21	ASU	8-0	33/4.1	1-1	1.000	0-0	.000	1-2	.500	0	2	2	0.3	6-0	0	3	1	0	3	0.4
2021-22	MD	8-0	33/4.1	1-3	.333	1-2	.500	0-0	.000	1	2	3	0.4	4-0	0	1	0	2	3	0.4
2022-23	MD	1-0	2/2.3	0-0	.000	0-0	.000	0-0	.000	0	0	0	0.0	0-0	0	0	0	0	0	0.0
TOTAL FO	R MD	9-0	35/3.9	1-3	.333	1-2	.500	0-0	.000	1	2	3	0.3	4-0	0	1	0	2	3	0.3
TOTA	\L	17-0	68/4.0	2-4	.500	1-2	.500	1-2	.500	1	4	5	0.3	10-0	0	4	1	2	6	0.4



#13 HAKIM HAR7

GUARD = 6-8 = 205 = SR. = PHILADELPHIA. PA (ROMAN CATHOLIC) ⊙ HAKIMHART13 / ❤ KEEM__3



2022-23 SEASON:

- Opened the season with nine points, three assists, and two rebounds against Niagara.
- Scored 10 points with five rebounds in win over Western Carolina.
- Leads the Terps with a +60 rating through the first two games of the season.

2021-22 SEASON:

- Second-leading returning scorer for the Terps from the 2021-22 squad
- Averaged 9.9 points and 3.6 rebounds per game
- Started 31-of-32 games played averaging 31.1 minutes per night
- Shot 52.7 percent from the floor and 85.0 percent from the free throw line
- Had 12 blocks, 49 steals, and 60 assists on the year with 18 games in double-figure points
- Posted double-figures in 10 straight games from Dec. 1-Jan. 15; had just nine total in first 55 collegiate
- Broke out for a season-high 24 points, his second-best single-game scoring total, vs. Richmond (11/25)
- Twice had a season-high eight rebounds (at lowa, at Northwestern)
- Recorded 19 points, seven rebounds, and three assists to go along with two steals in win over Minnesota (3/2)
- Had 19 points vs. Iowa (2/10)
- Scored 18 points and matched career-high with eight rebounds at Northwestern (1/12)
- Recorded a career-high five steals vs. Lehigh (12/28) the most for a Terrapin since Aaron Wiggins vs. Delaware (11/6/18)

2020-21 SEASON:

- Appeared in 31 games, including 19 starts, at both point guard and shooting guard
- Averaged 7.1 points (.452 FG), 3.5 rebounds and 1.9 assists in breakout season
- Posted six points and four assists vs. #5 Alabama (3/22) in NCAA Round of 32
- Had six points, five rebounds and four assists in victory vs. UConn (3/20) in NCAA first round
- Posted 12 points and knocked down 7-of-9 free throw attempts at Rutgers (2/21)
- Started at point guard and recorded eight assists and zero turnovers against #12 Illinois (1/10) and Wingate (1/15)
- Made first collegiate start vs. Saint Peter's (12/4), scoring a career-high 32 points on 11-of-13 shooting - It was the most points on 80% shooting for a Terp since John Gilchrist in 2004, and the most points for a Terp overall since Melo Trimble in 2017

▶ 2022-23 GAME-BY-GAME

				Tota	al	3-Point	ers	Free t	hrows	- 1	Rebo	und	5							
Opponent	Date	GS	MIN	FG-FGA	PCT	3FG-3FGA	PCT	FT-FTA	PCT	OFF	DEF	TOT	AVG	PF	Α	то	BLK	STL	PTS	AVG
Niagara	11/07/2022	*	28:51	3-4	.750	1-2	.500	2-2	1.000	0	2	2	2.0	2	3	2	1	1	9	9.0
Western Caro.	11/10/2022	*	26:48	4-7	.571	1-3	.333	1-2	.500	0	5	5	3.5	1	2	1	0	1	10	9.5
Binghamton	11/15/2022	*	21:53	5-10	.500	1-3	.333	2-2	1.000	1	7	8	5.0	0	2	0	0	2	13	10.7
vs Saint Louis	11/19/2022	*	28:44	6-10	.600	2-3	.667	2-2	1.000	3	1	4	4.8	0	2	0	0	1	16	12.0
Totals		4	106:16	18-31	.581	5-11	.455	7-8	.875	4	15	19	4.8	3	9	3	1	5	48	12.0

	riayei <i>F</i>	averages										
	Games	Minutes/	Points/	FG Pct	3FG	FT Pct	Rebounds/	Assists/	Turnovers/	Assist/Turnover	Steals/	Blocks/
	Plaved	game			Pct			game		ratio	game	game
ı	Playeu	game	game		PCL		game	game	game	Tatio	gaine	yanne

► SEASON/CAREER HIGHS

	2021-22 SEASON	CAREER HIGHS
POINTS	24 vs. Richmond (11/25)	32 vs. Saint Peter's (12/4/20)
REBOUNDS	8 (2x), last at Northwestern (1/12)	8 (4x), last vs. Binghamton (11/15/22)
FG MADE	8 (2x), last vs. lowa (2/10)	11 vs. Saint Peter's (12/4/20)
FG ATT.	12 at Northwestern (1/12)	13 vs. Saint Peter's (12/4/20)
3 FG MADE	4 (2x), last vs. Northwestern (12/5)	5 vs. Saint Peter's (12/4/20)
3 FG ATT.	6 (2x), last vs. Indiana (1/29)	7 vs. Saint Peter's (12/4/20)
FT MADE	8 vs. Minnesota (3/2)	8 vs. Minnesota (3/2/22)
FT ATT.	8 vs. Minnesota (3/2)	9 at Rutgers (2/21/21)
ASSISTS	4 (2x), last vs. Brown (12/30)	6 vs. Wingate (1/15/21)
BLOCKS	1 (12x), last vs. Minnesota (3/2)	3 at #17 Minnesota (1/23/21)
STEALS	5 vs. Lehigh (12/28)	5 vs. Lehigh (12/28/21)
MINUTES	48 at Northwestern (1/12)	48 at Northwestern (1/12/22)

MISCELLANEOUS STATS

Category	Season	Career	Last Time
Double-Figure Scoring	2	27	13 vs. Binghamton (11/15/22)
20-plus Points		2	24 vs. Richmond (11/25/21)
10-plus Rebounds		1	32 vs. Saint Peter's (12/4/20)
5-plus Rebounds	1	17	8 vs. Binghamton (11/15/22)
5-plus Assists		19	3 vs. Minnesota (3/2/22)
3-plus Steals		8	4 vs. Penn State (2/22/22)
Double-Doubles			

NOTABLES:

- MarkWard Philadelphia & Catholic League Player of the Year as a senior
- Also earned the following accolades as a senior: Black Cager Catholic League Player of the Year, USA Today First Team All-State, First Team All-Catholic, Daily News and Philadelphia Inquirer First Team All-Area, Philadelphia Inquirer First Team All-City and Daily News First Team All-Catholic League
- · A top-25 finalist for Mr. PA Basketball
- Averaged 21.1 points, 6.7 rebounds, 4.0 assists and 1.8 steals in explosive senior season
- Helped Roman Catholic capture back-to-back Catholic League titles
- Scored more than 1,000 points in two seasons at Roman Catholic
- Played AAU for Philly Pride, averaging 14.3 points, 5.0 rebounds and 3.0 assists while playing in the Under Armour Association in 2018.
- · Born in Philadelphia, Pa.
- Son of Syrita and Hakim Hart
- Has one younger brother, who he describes as his inspiration

► CARFFR STATS

OUITER	UINIU	<u>, </u>																		
				Field G	oals	3-Poii	nt	F-Thro	ws		Rebo	unds							Sco	ring
SEASON	TEAM	GP-GS	MIN/AVG	FG-FGA	FG%	3FG-3FGA	3FG%	FT-FTA	FT%	OFF	DEF	TOT	AVG	PF-FO	Α	то	BLK	STL	PTS	AVG
2019-20	MD	18-0	113/6.3	8-36	.222	4-27	.148	8-12	.667	3	8	11	0.6	11-0	9	4	0	0	28	1.6
2020-21	MD	31-19	793/25.6	76-168	.452	29-88	.330	38-50	.760	20	90	110	3.5	45-0	59	29	5	24	219	7.1
2021-22	MD	32-31	994/31.1	109-207	.527	31-94	.330	68-80	.850	27	87	114	3.6	54-0	60	29	12	49	317	9.9
2022-23	MD	4-4	106/26.6	18-31	.581	5-11	.455	7-8	.875	4	15	19	4.8	3-0	9	3	1	5	48	12.0
тот	AL	85-54	2007/23.6	211-442	.477	69-220	.314	121-150	.807	54	200	254	3.0	113-0	137	65	18	78	612	7.2







#15 PATRICK EI

FORWARD - 6-7 - 210 - GR. - TORONTO, ONTARIO (JOHN POLANYI COLLEGIATE INSTITUTE/WESTERN MICHIGAN/ST. FRANCIS (N.Y.) ◎ PATRICK_EMI/ → PATRICK_EMI



► 2022-23 GAME-BY-GAME

			Tota	al	3-Point	ers	Free t	hrows		Rebo	und	5								
Opponent	Date	GS	MIN	FG-FGA	PCT	3FG-3FGA	PCT	FT-FTA	PCT	OFF	DEF	тот	AVG	PF	Α	то	BLK	STL	PTS	AVG
Niagara	11/07/2022		14:17	1-3	.333	0-0	.000	2-2	1.000	1	1	2	2.0	3	0	1	1	1	4	4.0
Western Caro.	11/10/2022		19:11	0-1	.000	0-0	.000	1-2	.500	0	0	0	1.0	0	0	0	2	1	1	2.5
Binghamton	11/15/2022		19:24	1-2	.500	0-1	.000	1-1	1.000	0	4	4	2.0	3	1	0	1	1	3	2.7
vs Saint Louis	11/19/2022		21:20	0-1	.000	0-1	.000	0-0	.000	1	6	7	3.3	2	0	0	1	0	0	2.0
Totals		0	74:12	2-7	.286	0-2	.000	4-5	.800	2	11	13	3.3	8	1	1	5	3	8	2.0

Player A	Averages										
Games Played	Minutes/ game	Points/ game	FG Pct	3FG Pct	FT Pct	Rebounds/ game	Assists/ game	Turnovers/ game	Assist/Turnover ratio	Steals/ game	Blocks/ game
4	18.5	2.0	28.6	0.0	80.0	3.3	0.3	0.3	1.0	0.8	1.3

2022-23 SEASON:

· Scored four points in his Maryland debut against Niagara; added two boards, a steal and a block

2021-22 SEASON (AT ST. FRANCIS):

- Started all 27 games he played in with the Terriers, averaging 12.5 points, 6.2 rebounds per game.
- Shot 47.8 percent from the floor and 75.0 from the free-throw line
- Scored in double-figures in 19 games with a career-high of 23 points at Wagner (Jan. 15)
- Had a stretch of 11 consecutive games with 10-plus points, including 20-point games against Fairleigh Dickinson (Feb. 3) and LIU (Feb. 10)
- Posted four double-doubles with his first one coming at St. John's (Nov. 23) with 12 points and 12 rebounds
- Also had double-doubles against St. Francis Pa. (Jan. 6) with 12 points and 11 rebounds; Mount St. Mary's (Jan. 8) with 11 points and 10 boards and at Bryant (Jan. 23) with 17 points and career-best 12 rebounds
- Tallied 21 points at Francis Pa. (Feb. 19), for his fourth game with 20-plus points on the season
- Opened the season with 18 points and five rebounds at Wisconsin (Nov. 10), his first game as a Terrier

2020-21 SEASON (AT WESTERN MICHIGAN):

- Member of Academic All-MAC Team, earning a 3.2 GPA or better
- Played in 15 games, making four starts, averaging 5.2 points, 3.5 rebounds per game with the Broncos
- Averaged 19.6 minutes per game, shooting 41.4 percent from the field
- Shot 32.6 percent from behind the three-point line & shot 60 percent from the free-throw line
- Registered three double-digit performances
- Scored a WMU career-high 18 points on 7-of-10 shooting from the field vs. Buffalo (Jan. 12)

2019-20 SEASON (AT WESTERN MICHIGAN):

- Played in 30 games, averaging 2.0 points, 1.8 rebounds and 9.3 minutes per game
- Scored season-high nine points on 4-of-6 shooting from the field at Toledo (Jan. 11)
- · Notched career-high four assists at Ball State (2/25)

SEASON/CAREER HIGHS

	2021-22 SEASON	CAREER HIGHS
POINTS	23 at Wagner (1/15/22)	23 at Wagner (1/15/22)
REBOUNDS	12 (2x) last at Bryant (1/23/22)	12 (2x) last at Bryant (1/23/22)
FG MADE	9 (3x) last at LIU (2/10/22)	9 (3x) last at LIU (2/10/22)
FG ATT.	18 at Bryant (1/23/22)	18 at Bryant (1/23/22)
3 FG MADE	1 at Wisconsin (11/9/21)	3 (4x), last vs. Buffalo (1/12/2021)
3 FG ATT.	3 at Wisconsin (11/9/21)	3 at Wisconsin (11/9/21)
FT MADE	7 at St. Francis (Pa.) (2/19/22)	7 at St. Francis (Pa.) (2/19/22)
FT ATT.	9 at St. Francis (Pa.) (2/19/22)	9 at St. Francis (Pa.) (2/19/22)
ASSISTS	3 (3x), last at Wagner (1/15/22)	4, at Ball State (2/25/2020)
BLOCKS	3 vs. Mount St. Mary's (2/17/22)	3 vs. Mount St. Mary's (2/17/22)
STEALS	3 vs. St. Thomas (MN) (11/13/21)	3 vs. St. Thomas (MN) (11/13/21)
MINUTES	40 vs. Sacred Heart (2/5/2022)	40 vs. Sacred Heart (2/5/2022)

MISCELLANEOUS STATS

Season	Career	Last Time
	27	21 at St. Francis (PA) (2/19/22)
	4	21 at St. Francis (PA) (2/19/22)
	4	12 at Bryant (1/23/22)
		7 at St. Francis (PA) (2/19/22)
		-
		3 vs. St. Thomas (MN) (11/13/21)
	4	17 pts, 12 reb at Bryant (1/23/22)
	Season	27 4 4

NOTABLES:

- Played at the Toronto Basketball Academy in the National Preparatory Association (NPA) averaging 20.6 points per game, ranking 6th in the league
- Helped lead team to the NPA National Championship Quarterfinals in 2017
- During NPA play, had a 40-point performance with 10 three-pointers against a Virginia Tech commit and an ESPN Top 100 prospect
- During the NPA New Year Challenge, averaged 22.6 points per game
- Selected as one of 25 Canadians to compete in the NBA-Sanctioned All-Canadian Showcase.
- · Attended and graduated from the John Polanyi Collegiate Institute
- · Son of Sheila Fardy and Reynald Emilien
- Sister, Gabrielle, played soccer at Howard University and was named SWAC Goalkeeper of the Year
- Graduated with a Bachelor's of Business Administration in Marketing at Western Michigan in 2021

				Field G	oals	3-Poi	nt	F-Thre	ows		Rebo	unds							Sco	ring
SEASON	TEAM	GP-GS	MIN/AVG	FG-FGA	FG%	3FG-3FGA	3FG%	FT-FTA	FT%	OFF	DEF	TOT	AVG	PF-FO	Α	то	BLK	STL	PTS	AVG
2018-19	WMU	32-12	680/21.2	48-138	.348	26-89	.292	30-53	.566	44	82	126	3.9	33-0	25	39	13	13	152	4.8
2019-20	WMU	30-0	278/9.3	25-61	.410	5-23	.217	5-17	.294	17	38	55	1.8	28-0	12	19	9	6	60	2.0
2020-21	WMU	15-4	293/19.5	29-70	.414	14-43	.326	6-10	.600	9	44	53	3.5	18-0	19	15	10	8	78	5.2
2021-22	SFBK	27-27	825/30.5	141-295	.478	1-9	.111	54-72	.750	61	107	168	6.2	70-1	29	57	20	21	337	12.5
2022-23	MD	4-0	74/18.5	2-7	.286	0-2	.000	4-5	.800	2	11	13	3.3	8-0	1	1	5	3	8	2.0
TOTAL F	OR MD	4-0	74/18.5	2-7	.286	0-2	.000	4-5	.800	2	11	13	3.3	8-0	1	1	5	3	8	2.0
тот	AL	108-43	2149/19.9	245-571	.429	46-166	.277	99-157	.631	133	282	415	3.8	157-1	86	131	57	51	635	5.9





#20 IKE CORNISH

GUARD/FORWARD = 6-6 = 190 = R-FR. = BALTIMORE, MD (LEGACY CHARTER) ○ IKECORNISH / ★ IKECORNISH



2022-23 SEASON:

- Scored two points while hauling down two boards in just over a minute of time against Niagara.
- · Played nearly 12 minutes scoring two points and adding a rebound against Western Carolina.

2021-22 SEASON:

· Did not see game action

NOTABLES:

- Member of the inaugural cohort for the Kubasik First Impact Program in 2022-23 a program designed to help second-year student-athletes in the selection of a major, exposure to career paths, and provides opportunity to build career-ready skills
- Consensus four-star recruit via all major recruiting publications
- No. 77 overall player, No. 13 overall shooting guard, No. 3 overall player in the state of MD, according
- No. 32 overall shooting guard and No. 5 player in the state of Maryland via ESPN
- Averaged 15 points per game during his first two years at Dulaney
- Averaged 13.3 points and 3.6 rebounds per game as a junior at Legacy
- AAU teammate with fellow Terp Julian Reese
- · Son of Karen and Edward Cornish
- · Would like to become an agent or GM when playing career is over
- Chose Maryland because of its proximity to home

► 2022-23 GAME-BY-GAME

				Tota	al	3-Pointe	ers	Free t	hrows		Rebo	und	s							
Opponent	Date	GS	MIN	FG-FGA	PCT	3FG-3FGA	PCT	FT-FTA	PCT	OFF	DEF	тот	AVG	PF	Α	то	BLK	STL	PTS	AVG
Niagara	11/07/2022		01:24	0-0	.000	0-0	.000	2-2	1.000	1	1	2	2.0	0	0	0	0	0	2	2.0
Western Caro.	11/10/2022		11:43	1-4	.250	0-3	.000	0-0	.000	1	0	1	1.5	3	0	1	0	0	2	2.0
Binghamton	11/15/2022		12:57	3-4	.750	1-2	.500	2-2	1.000	0	0	0	1.0	1	0	1	0	0	9	4.3
vs Saint Louis	11/19/2022		04:22	0-1	.000	0-0	.000	0-0	.000	0	0	0	0.8	0	0	0	0	0	0	3.3
Totals		0	30:26	4-9	.444	1-5	.200	4-4	1.000	2	1	3	0.8	4	0	2	0	0	13	3.3

	C. 7	verages										
Gan Play		Minutes/ game	Points/ game	FG Pct	3FG Pct	FT Pct	Rebounds/ game	Assists/ game	Turnovers/ game	Assist/Turnover ratio	Steals/ game	Blocks/ game
	4	7.6	3.3	44.4	20.0	100.0	0.8	0.0	0.5	0.0	0.0	0.0

► SEASON/CAREER HIGHS

SEASON	CAREER HIGHS
-	9 vs. Binghamton (11/15/22)
-	2 vs. Niagara (11/7/23)
-	3 vs. Binghamton (11/15/22)
-	4, 2x, last vs. Binghamton (11/15/22)
-	1 vs. Binghamton (11/15/22)
-	3 vs. Western Carolina (11/10/22)
-	2, 2x, last vs. Binghamton (11/15/22)
-	2, 2x, last vs. Binghamton (11/15/22)
-	
-	-
-	-
-	13 vs. Binghamton (11/15/22)
	-

► MISCELLANEOUS STATS

Category	Season	Career	Last Time
Double-Figure Scoring			
20-plus Points			
10-plus Rebounds			
5-plus Rebounds			
5-plus Assists			
3-plus Steals			
Double-Doubles			

► CARFFR STATS

- Offitterit	011110																	
				Field G	ioals	3-Poi	nt	F-Th	rows		Rebo	unds					Scor	ring
SEASON	TEAM	GP-GS	MIN/AVG	FG-FGA	FG%	3FG-3FGA	3FG%	FT-FTA	FT%	OFF	DEF	TOT AVO	PF-FO	A TO	BLK	STL	PTS	AVG
2022-23	MD	4-0	30/7.6	4-9	.444	1-5	.200	4-4	1.000	2	1	3 0.8	4-0	0 2	0	0	13	3.3
TOTA	AL.	4-0	30/7.6	4-9	.444	1-5	.200	4-4	1.000	2	1	3 0.8	4-0	0 2	0	0	13	3.3

2022-23 PLAYER BIOS



#23 IAN MARTINEZ

GUARD = 6-3 = 185 = JR. = HEREDIA, COSTA RICA (JSERRA CATHOLIC/UTAH) □ IAN_MARTINEZ22 / ▼ IANJUMAINE



► 2022-23 GAME-BY-GAME

				Tota	al	3-Point	ers	Free th	irows	1	Rebo	unds	5							
Opponent	Date	GS	MIN	FG-FGA	PCT	3FG-3FGA	PCT	FT-FTA	PCT	OFF	DEF	TOT	AVG	PF	Α	то	BLK	STL	PTS	AVG
Niagara	11/07/2022		16:14	0-4	.000	0-2	.000	2-2	1.000	2	1	3	3.0	2	1	1	0	5	2	2.0
Western Caro.	11/10/2022		15:37	2-3	.667	0-1	.000	2-2	1.000	0	3	3	3.0	4	2	1	0	0	6	4.0
Binghamton	11/15/2022		15:07	2-6	.333	0-1	.000	0-0	.000	0	2	2	2.7	3	0	0	0	0	4	4.0
vs Saint Louis	11/19/2022		18:00	6-8	.750	2-4	.500	0-2	.000	3	1	4	3.0	3	1	0	0	1	14	6.5
Totals		0	64:58	10-21	.476	2-8	.250	4-6	.667	5	7	12	3.0	12	4	2	0	6	26	6.5

Player A	Averages										
Games Played	Minutes/ game	Points/ game	FG Pct	3FG Pct	FT Pct	Rebounds/ game	Assists/ game	Turnovers/ game	Assist/Turnover ratio	Steals/ game	Blocks/ game
4	16.2	6.5	47.6	25.0	66.7	3.0	1.0	0.5	2.0	1.5	0.0

2022-23 SEASON:

- Had a career-high five steals while adding three rebounds and an assist in win over Niagara.
- Scored six points to go with three rebounds and two assists against Western Carolina.

2021-22 SEASON:

- Played in 28 games with one start, averaged 12.5 minutes per game
- Averaged 2.8 points, 1.6 rebounds, and 1.1 assists to go with 22 steals and seven blocks
- Had three games in double figures highlighted by a season-high 13 points against Hofstra (11/19)
- Scored 12 points versus Iowa (2/10)
- Had 10 points, four steals and three assists at Nebraska (2/18)
- Became the first Terp with back-to-back four-steal games since Greivis Vasquez in 2010
- Made first collegiate start at Michigan (1/18)
- Transferred to Maryland in April of 2021

2020-21 SEASON (AT UTAH):

- Appeared in 25 games, averaging 5.2 points per game
- Averaged 9.7 points over the final six games of the season, including an 18-point effort against USC in the Pac-12 Tournament
- Shot .495 from the field and .839 from the free throw line
- Scored career-high 18 points (7-of-10 FG) vs. USC (3/11)
- Posted 12 points, five rebounds and matched career-best with three assists vs. Arizona State (3/6)
- Had 10 points in back-to-back games against UCLA (2/25) and USC (2/27)
- Notched 16 points and five rebounds at California (2/11)

NOTABLES:

- A four-star recruit according to Rivals and 247Sports
- Averaged 23.9 points, 7.8 rebounds, 4.1 assists and 2.3 steals per game in high school
- Led JSerra to a 22-8 overall record and a second-round appearance in the CIF Southern Section Division I Playoffs as a junior
- Named All-Orange County, All-CIF Division I and All-Trinity League First-Team honors in his first year at JSerra
- First Costa Rican to play men's basketball at a major university
- Son of Henry and Helen Martinez, who both played college basketball
- Father, Henry, was an assistant men's basketball coach at Utah for two seasons (2019-21) and spent 15 years with an affiliation as a player and a coach with the Costa Rican National Team

► SEASON/CAREER HIGHS


	2021-22 SEASON	CAREER HIGHS
POINTS	13 vs. Hofstra (11/19)	18 vs. USC (3/11/21)
REBOUNDS	6 vs. Lehigh (12/28)	6 (2x), last vs. Lehigh (12/28/21)
FG MADE	5 vs. Hofstra (11/19)	7 vs. USC (3/11/21)
FG ATT.	9 vs. Hofstra (11/19)	10 vs. USC (3/11/21)
3 FG MADE	2 vs. lowa (2/10)	2 (3x), last vs. lowa (2/10/22)
3 FG ATT.	5 (2x), last vs. Hofstra (11/19)	6 vs. Colorado (1/11/21)
FT MADE	4 at Nebraska (2/18)	5 at California (2/11/21)
FT ATT.	5 at Nebraska (2/18)	5 (3x), last at Nebraska (2/18/22)
ASSISTS	4 vs. Penn State (2/21)	4 vs. Penn State (2/21/22)
BLOCKS	2 vs. George Mason (11/17)	2 (4x), last vs. George Mason (11/17/21)
STEALS	4 (2x), last vs. Penn State (2/21)	5 vs. Niagara (11/7/23)
MINUTES	30 vs. Hofstra (11/19)	30 vs. Hofstra (11/19/21)

MISCFILANFOUS STATS

Category	Season	Career	Last Time	
Double-Figure Scoring		9	10 at Nebraska (2/18/22)	
20-plus Points				
10-plus Rebounds				
5-plus Rebounds		7	6 vs. Lehigh (12/28/21)	
5-plus Assists				
3-plus Steals	1	7	5 vs. Niagara (11/7/23)	-
Double-Doubles				

				Field G	ioals	3-Poi	nt	F-Thr	ows		Rebo	ounds	5						Sco	ring
SEASON	TEAM	GP-GS	MIN/AVG	FG-FGA	FG%	3FG-3FGA	3FG%	FT-FTA	FT%	OFF	DEF	TOT	AVG	PF-FO	Α	то	BLK	STL	PTS	AVG
2020-21	Utah	25-0	397/15.9	46-93	.495	11-34	.324	26-31	.839	6	41	47	1.9	50-2	20	19	17	14	129	5.2
2021-22	MD	28-1	352/12.6	27-82	.329	8-30	.267	17-24	.708	5	41	46	1.6	35-1	31	23	7	22	79	2.8
2022-23	MD	4-0	65/16.2	10-21	.476	2-8	.250	4-6	.667	5	7	12	3.0	12-0	4	2	0	6	26	6.5
TOTAL FO	OR MD	32-1	417/13.0	37-103	.359	10-38	.263	21-30	.700	10	48	58	1.8	47-1	35	25	7	28	105	3.3
TOTA	AL	57-1	814/14.3	83-196	.423	21-72	.292	47-61	.770	16	89	105	1.8	97-3	55	44	24	42	234	4.1





#24 DONTA SCO1

FORWARD = 6-8 = 205 = SR. = PHILADELPHIA, PA (IMHOTEP CHARTER) □ DONTA_4



2022-23 SEASON:

- Opened the season with 18 points and six rebounds against Niagara; was 7-of-13 from the floor including 4-of-5 from deep.
- Scored seven points and added six rebounds against Western Carolina.

2021-22 SEASON:

- Third-leading scorer on the team with a career-best 12.6 points per game
- Also averaged a team-best and career-best 6.2 rebounds while tied for team lead in blocks (24)
- Started 31-of-32 games played averaging 33.3 minutes per game (team high 1,066 overall minutes)
- Recorded 23 games in double figure scoring including a pair of 25 point games
- Had one double-double with 18 points and 10 rebounds against George Mason (11/17)
- Posted 14 points, nine rebounds, and three steals vs. #22 Ohio State (2/27)
- Matched career-high with 25 points at #16 Ohio State (2/6) knocking down five three-pointers
- Notched career-high 25 points (9-12 FG) vs. #17 Illinois (1/21)
- Had 17 points and eight rebounds vs. Lehigh (12/28)
- Scored 12 points vs. #20 Florida (12/12) including the game-winning bucket with 16 seconds remaining
- Posted 14 points against Louisville (11/27)
- Set program's deadlift record (645 lbs) in offseason

2020-21 SEASON:

- Appeared in 31 games, making 27 starts
- Averaged 11.0 points, team-high 5.9 rebounds and 2.0 assists
- Led team in FG% (.498) and 3-pt FG % (.438); the 3-pt percentage was the fifth-highest in program history (min. 40 3FG)
- Averaged 12.0 points in the NCAA Tournament, scoring 12 points in both games and adding five assists against #5 Alabama (3/22)
- Notched career-best eight assists vs. Nebraska (2/17)
- Posted 15 points and 11 rebounds at #17 Minnesota (1/23)
- Totaled 16 points and eight rebounds in win at #12 Illinois (1/10)
- Scored 19 points against #16 Michigan (12/31), connecting on all five three-point attempts
- Posted career-best 20 points against #19 Rutgers (12/14)
- Recorded first double-double of season on career-high 12 rebounds and 14 points vs. Saint Peter's (12/4)

▶ 2022-23 GAME-BY-GAME

				Tota	al	3-Point	ers	Free t	hrows		Rebo	und	5							
Opponent	Date	GS	MIN	FG-FGA	PCT	3FG-3FGA	PCT	FT-FTA	PCT	OFF	DEF	TOT	AVG	PF	Α	то	BLK	STL	PTS	AVG
Niagara	11/07/2022	*	35:10	7-13	.538	4-5	.800	0-0	.000	3	3	6	6.0	1	0	1	2	1	18	18.0
Western Caro.	11/10/2022	*	27:59	3-8	.375	0-3	.000	1-2	.500	2	4	6	6.0	2	1	3	1	1	7	12.5
Binghamton	11/15/2022	*	24:15	5-15	.333	0-2	.000	0-0	.000	4	5	9	7.0	2	1	2	1	1	10	11.7
vs Saint Louis	11/19/2022	*	26:44	8-13	.615	2-5	.400	7-7	1.000	2	3	5	6.5	3	1	1	1	1	25	15.0
Totals		4	114:08	23-49	.469	6-15	.400	8-9	.889	11	15	26	6.5	8	3	7	5	4	60	15.0

Player A	Averages											
Games Played	Minutes/ game	Points/ game	FG Pct	3FG Pct	FT Pct	Rebounds/ game	Assists/ game	Turnovers/ game	Assist/Turnover ratio	Steals/ game	Blocks/ game	
4	28.5	15.0	46.9	40.0	88.9	6.5	0.8	1.8	0.4	1.0	1.3	П

► SEASON/CAREER HIGHS

	2021-22 SEASON	CAREER HIGHS
POINTS	25 (2x), last at #16 Ohio State (2/6)	25 (2x), last at #16 Ohio State (2/6/22)
REBOUNDS	10 (2x), last vs. George Mason (11/17)	12 (2x), last at Indiana (1/4/21)
FG MADE	9 vs. #17 Illinois (1/21)	9 vs. #17 Illinois (1/21/22)
FG ATT.	16 (2x), last at Michigan (1/18)	16 (2x), last at Michigan (1/18/22)
3 FG MADE	5 at #16 Ohio State (2/6)	5 (2x), last at #16 Ohio State (2/6/22)
3 FG ATT.	8 at #16 Ohio State (2/6)	9 vs. #14 Wisconsin (1/27/21)
FT MADE	6 (2x), last vs. #17 Illinois (1/21)	6 (3x), last vs. #17 Illinois (1/21/22)
FT ATT.	7 (2x), last vs. #17 Illinois (1/21)	8 (3x), last at #17 Minnesota (1/23/21)
ASSISTS	4 at Northwestern (1/12)	8 vs. Nebraska (2/17/21)
BLOCKS	3 (2x), last vs. Richmond (11/25)	3 (4x), last vs. Vermont (11/13)
STEALS	3 (2x), last vs. #22 Ohio State (2/27)	4 vs. #24 Purdue (2/2/21)
MINUTES	38 at Rutgers (1/25)	39 vs. #16 Michigan (12/31/20)

MISCELLANFOLIS STATS


Category	Season	Career	Last Time
Double-Figure Scoring	2	47	10 vs. Binghamton (11/15/22)
20-plus Points		3	25 at #16 Ohio State (2/6/22)
10-plus Rebounds		7	10 vs. George Mason (11/17/21)
5-plus Rebounds	3	56	9 vs. Binghamton (11/15/22)
5-plus Assists		5	3 vs. Richmond (11/25/21)
3-plus Steals		13	3 at Michigan State (3/6/22)
Double-Doubles		4	18 pts, 10 rebs vs. George Mason (11/17/21)

NOTABLES:

- · A 4-star recruit according to ESPN and Rivals
- Ranked the 23rd overall player at position by Rivals and fifth overall player in Pennsylvania by ESPN
- Helped lead Imhotep to three straight PIAA Class 4A State Championships and three straight Philadelphia Public League championships; Twice named PIAA Class 4A Player of the Year
- Played various positions at Imhotep, including forward, point guard and shooting guard
- · Scored 20 points in the state championship as a senior
- Also as a senior, scored 25 points in the City of Palms Classic semifinals to help Imhotep upset Cole Anthony and top-seeded Oak Hill Academy
- · As a sophomore, helped Imhotep snap Montverde Academy's 55-game home winning streak
- · Mother's name is Sandra ... the youngest (and tallest) of four brothers and four sisters
- In September of 2021, his childhood home in Philadelphia was destroyed by Hurricane Ida and nearly all of his family's possessions were lost, Nearly \$60,000 was raised by the Maryland and basketball communities to help the Scott's family recover
- Authored his first book, WIRED DIFFERENTLY: My School Journey, a short story which uses his own firsthand experience to encourage young people who learn differently to overcome the obstacles in front of them
- · Major is family science

				Field G	oals	3-Poi	nt	F-Thro	ws		Rebo	unds							Sco	ring
SEASON	TEAM	GP-GS	MIN/AVG	FG-FGA	FG%	3FG-3FGA	3FG%	FT-FTA	FT%	OFF	DEF	TOT	AVG	PF-FO	Α	то	BLK	STL	PTS	AVG
2019-20	MD	31-21	674/21.7	68-155	.439	25-79	.316	22-26	.846	41	72	113	3.6	57-0	17	16	4	14	183	5.9
2020-21	MD	31-27	938/30.3	118-237	.498	49-112	.438	55-83	.663	32	150	182	5.9	50-0	63	46	25	22	340	11.0
2021-22	MD	32-31	1070/33.4	144-337	.427	39-134	.291	76-95	.800	53	145	198	6.2	63-1	39	52	24	26	403	12.6
2022-23	MD	4-4	114/28.5	23-49	.469	6-15	.400	8-9	.889	11	15	26	6.5	8-0	3	7	5	4	60	15.0
тот	AL	98-83	2795/28.5	353-778	.454	119-340	.350	161-213	.756	137	382	519	5.3	178-1	122	121	58	66	986	10.1





ARNAUD RE

FORWARD - 6-10 - 230 - JR. - SION, SWITZERLAND (BOURG-EN-BRASSE ACADAMIE) ○ REVAZARNAUD / ★ ARNAUDREVAZ



► 2022-23 GAME-BY-GAME

				Tota	al	3-Point	ers	Free th	rows	R	ebo	unds	5							
Opponent	Date	GS	MIN	FG-FGA	PCT	3FG-3FGA	PCT	FT-FTA	PCT	OFF [DEF	TOT	AVG	PF	Α	TO	BLK	STLF	TS AV	۷G
Binghamton	11/15/2022		04:10	0-0	.000	0-0	.000	0-0	.000	1	1	2	2.0	2	0	0	0	0	0 0.	0.0
vs Saint Louis	11/19/2022		00:28	0-0	.000	0-0	.000	0-0	.000	0	0	0	1.0	0	0	0	0	0	0 0.	0.0
Totals		0	04:38	0-0	.000	0-0	.000	0-0	.000	1	1	2	1.0	2	0	0	0	0	0 0.	.0

Player A	verages										
Games Played	Minutes/ game	Points/ game	FG Pct	3FG Pct	FT Pct	Rebounds/ game	Assists/ game	Turnovers/ game	Assist/Turnover ratio	Steals/ game	Blocks/ game
2	2.3	0.0	0.0	0.0	0.0	1.0	0.0	0.0	0.0	0.0	0.0

2021-22 SEASON:

- Saw action in two games
- Made season debut vs. Lehigh (12/28)
- Played two minutes against Iowa (2/10)

2020-21 SEASON:

- Appeared in five games, totaling three points and six rebounds
- Posted first career field goal at #7 Michigan (1/19)
- Made collegiate debut against Old Dominion (11/25)

NOTABLES:

- · Native of Sion, Switzerland
- Attended Lycée Saint-Pierre in Bourg-en-Bresse, France
- Played club basketball for Bourg-en-Bresse in the top tier French basketball league
- · Helped JL Bourg to second place overall finish in French Pro A (U21) with a 20-6 overall record in
- Played for the Swiss National Team at the U-18 European Championships in Skopje, Macedonia, where he averaged 9.6 points and 5.5 rebounds
- Competed in the heptathlon as a track & field athlete (specializing in high jump) for eight years before being discovered in 2015 by a retired Swiss professional basketball player at the age of 15 when he stood 6-7
- Son of Stéphane and Isabelle Revaz
- Fluent in French, German and English, with an understanding of Italian
- · Chose the number 31 because he was previously 13 and reversing the numbers signified a new

► SEASON/CAREER HIGHS

•	2021-22 SEASON	CAREER HIGHS
POINTS	-	2 at #7 Michigan (1/19/21)
REBOUNDS	-	3 vs. Wingate (1/15/21)
FG MADE		1 at #7 Michigan (1/19/21)
FG ATT.	-	2 at #7 Michigan (1/19/21)
3 FG MADE	-	-
3 FG ATT.	-	-
FT MADE	-	1 vs. Wingate (1/15/21)
FT ATT.	-	2 vs. Wingate (1/15/21)
ASSISTS	-	1 vs. Saint Peter's (12/4/20)
BLOCKS	-	-
STEALS	-	-
MINUTES	2 vs. Iowa (2/10)	8 vs. Wingate (1/15/21)

MISCELLANEOUS STATS

Category	Season	Career	Last Time
Double-Figure Scoring			
20-plus Points			
10-plus Rebounds			
5-plus Rebounds			
5-plus Assists			
3-plus Steals			
Double-Doubles			

				Field G	ioals	3-Poir	nt	F-Thr	ows	R	ebo	unds	5						Scoring
SEASOI	I TEAM	GP-GS	MIN/AVG	FG-FGA	FG%	3FG-3FGA	3FG%	FT-FTA	FT%	OFF D	EF	тот	AVG	PF-FO	Α	то	BLK	STL	PTS AVG
2020-21	L MD	5-0	16/3.1	1-3	.333	0-0	.000	1-2	.500	1	5	6	1.2	4-0	1	3	0	0	3 0.6
2021-22	2 MD	2-0	3/1.4	0-0	.000	0-0	.000	0-0	.000	0	0	0	0.0	0-0	0	0	0	0	0.0
2022-23	3 MD	2-0	5/2.3	0-0	.000	0-0	.000	0-0	.000	1	1	2	1.0	2-0	0	0	0	0	0.0
TOT	ΓAL	9-0	23/2.5	1-3	.333	0-0	.000	1-2	.500	2	6	8	0.9	6-0	1	3	0	0	3 0.3





#32 BRETT KARKUS

GUARD • 6-4 • 185 • SO. • HEWLETT, NY (BERKSHIRE SCHOOL)

③ BRETTKARKUS / ❤ BRETTKARKUS



► 2021-22 GAME-BY-GAME

				Tota	al	3-Point	ers	Free th	rows	F	lebo	unds	5							
Opponent	Date	GS	MIN	FG-FGA	PCT	3FG-3FGA	PCT	FT-FTA	PCT	OFF	DEF	гот	AVG	PF	Α	TO E	BLK	STL	PTS	AVG
Binghamton	11/15/2022		01:30	0-0	.000	0-0	.000	0-0	.000	0	0	0	0.0	0	0	0	0	0	0	0.0
Totals		0	01:30	0-0	.000	0-0	.000	0-0	.000	0	0	0	0.0	0	0	0	0	0	0	0.0

Player Averages

. luyer z	ave. ages										
Games Played	Minutes/ game	Points/ game		3FG Pct		Rebounds/ game	Assists/ game	Turnovers/ game	Assist/Turnover ratio	Steals/ game	Blocks/ game
1	1.5	0.0	0.0	0.0	0.0	0.0	0.0	0.0	0.0	0.0	0.0

2021-22 SEASON:

- Saw action in two games
- Made collegiate debut vs. Lehigh (12/28)
- Also played against lowa (2/10)

NOTABLES:

· Played prep basketball at the Berkshire School in Massachusetts, following high school career at Hewlett HS

► SEASON/CAREER HIGHS

	2021-22 SEASON	CAREER HIGHS	
POINTS	-	-	
REBOUNDS	-	-	
FG MADE	-	-	
FG ATT.	1 vs. Lehigh (12/28/21)	1 vs. Lehigh (12/28/21)	
3 FG MADE	-	-	
3 FG ATT.	1 vs. Lehigh (12/28/21)	1 vs. Lehigh (12/28/21)	
FT MADE	-	-	
FT ATT.	-	-	
ASSISTS	-	-	
BLOCKS		-	
STEALS	-	-	
MINUTES	2 vs. Iowa (2/10/22)	2 vs. Binghamton (11/15/22)	

► MISCELLANEOUS STATS

Category	Season	Career	Last Time
Double-Figure Scoring			
20-plus Points			
10-plus Rebounds			
5-plus Rebounds			
5-plus Assists			
3-plus Steals			
Double-Doubles			

					Field G	ioals	3-Poir	nt	F-Thr	ows	R	lebo	unds	;						Scoring
SEASO	N TE	AM	GP-GS	MIN/AVG	FG-FGA	FG%	3FG-3FGA	3FG%	FT-FTA	FT%	OFF I	DEF	тот	AVG	PF-FO	Α	ГΟ	BLK	STL	PTS AVG
2021-2	2 1	ИD	2-0	2/1.1	0-1	.000	0-1	.000	0-0	.000	0	0	0	0.0	0-0	0	0	0	0	0.0
2022-2	3 N	MD	1-0	2/1.5	0-0	.000	0-0	.000	0-0	.000	0	0	0	0.0	0-0	0	0	0	0	0.0
ТО	TAL		3-0	4/1.2	0-1	.000	0-1	.000	0-0	.000	0	0	0	0.0	0-0	0	0	0	0	0.0

2022-23 PLAYER BIOS





#35 CAELUM SWANTON-RODGER

CENTER - 6-11 - 220 - FR. - CALGARY, ALBERTA (EDGE SCHOOL) **◎ R.CAELUM / ★ CAELUMSWANTON**



► 2022-23 GAME-BY-GAME

				Tot	:al	3-Point	ers	Free th	rows	1	Rebo	und	5							
Opponent	Date	GS	MIN	FG-FGA	PCT	3FG-3FGA	PCT	FT-FTA	PCT	OFF	DEF	тот	AVG	PF	Α	то	BLK	STL	PTS	AVG
Niagara	11/07/2022		01:24	1-1	1.000	0-0	.000	0-0	.000	0	0	0	0.0	1	0	0	0	0	2	2.0
Western Caro.	11/10/2022		03:55	0-0	.000	0-0	.000	0-0	.000	0	1	1	0.5	1	0	0	0	0	0	1.0
Binghamton	11/15/2022		01:20	0-0	.000	0-0	.000	0-0	.000	0	0	0	0.3	0	0	0	0	0	0	0.7
vs Saint Louis	11/19/2022		02:38	0-0	.000	0-0	.000	0-0	.000	1	0	1	0.5	0	0	0	0	0	0	0.5
Totals		0	09:17	1-1	1.000	0-0	.000	0-0	.000	1	1	2	0.5	2	0	0	0	0	2	0.5

Player	Averages										
Game: Played		Points/ game	FG Pct	3FG Pct	FT Pct	Rebounds/ game	Assists/ game	Turnovers/ game	Assist/Turnover ratio	Steals/ game	Blocks/ game
	4 23	0.5	100.0	0.0	0.0	0.5	0.0	0.0	0.0	0.0	0.0

2022-23 SEASON:

· Made his collegiate debut against Niagara where he notched his first career points.

NOTABLES:

- Member of the Canadian National Team
- Played for the Edge School and club ball with UPlay Canada
- Participated in the 2022 BioSteel All-Canadian All-Star Game
- · Averaged 21.0 points per game, 11.0 rebounds per game along with 4.0 blocks per game on the Marquee Hoops circuit
- Named MVP of the 2022 Genesis Classic
- Maryland's first Canadian men's basketball player since Toronto native Justin Jackson played with the Terps from 2016-18 before he was drafted by the Denver Nuggets in 2018.

► SEASON/CAREER HIGHS

	SEASON	CAREER HIGHS
POINTS	-	2 vs. Niagara (11/7/23)
REBOUNDS	-	1 vs. Western Carolina (11/10/22)
FG MADE	-	1 vs. Niagara (11/7/23)
FG ATT.	-	1 vs. Niagara (11/7/23)
3 FG MADE	-	
3 FG ATT.	-	-
FT MADE	-	-
FT ATT.	-	-
ASSISTS	-	-
BLOCKS	-	-
STEALS	-	-
MINUTES	-	4 vs. Western Carolina (11/10/22)

► MISCELLANFOLIS STATS

- IIIIOOLLLIIIILOOO	011110		
Category	Season	Career	Last Time
Double-Figure Scoring			
20-plus Points			
10-plus Rebounds			
5-plus Rebounds			
5-plus Assists			
3-plus Steals			
Double-Doubles	-		

				Field (Goals	3-Poir	nt	F-Thr	ows	I	Rebo	unds						Scoring
SEASON T	EAM G	P-GS	MIN/AVG	FG-FGA	FG%	3FG-3FGA	3FG%	FT-FTA	FT%	OFF	DEF	TOT AVG	PF-FO	Α	то	BLK	STL	PTS AVG
2022-23	MD	4-0	9/2.3	1-1	1.000	0-0	.000	0-0	.000	1	1	2 0.5	2-0	0	0	0	0	2 0.5
TOTAL	.	4-0	9/2.3	1-1	1.000	0-0	.000	0-0	.000	1	1	2 0.5	2-0	0	0	0	0	2 0.5



CAREER RECORDS 1000-POINT SCORERS

1.	2269	Juan Dixon (141 games)	1998-02
2.	2171	Greivis Vasquez (136 games)	2006-10
3.	2149	Len Bias (131 games)	1982-86
4.	2058	Albert King (118 games)	1977-81
5.	2017	Adrian Branch (123 games)	1981-85
59	. 986	Donta Scott (98 games)	2019-pr.

CAREER SCORING AVERAGE

Minimum :	2 seasons, 1,000 points, 16.0 ppg	
1. 20.5	Tom McMillen (88 games)	1971-74
2. 20.2	Joe Smith (64 games)	1993-95
3. 18.7	Gene Shue (74 games)	1951-54
4. 18.3	John Lucas (110 games)	1972-76
5. 18.0	Will Hetzel (76 games)	1967-70

CAREER FIELD GOAL PERCENTAGE

Minimur	n 2 seasons, 250 FG	
1615	Buck Williams (446-725)	1978-81
2595	Bruno Fernando (291-489)	2018-19
3589	Ben Coleman (376-638)	1982-84
4583	Greg Manning (623-1068)	1977-81
5582	Lee Brawley (428-736)	1948-52

CAREER 3-POINT FG MADE

1. 239	Juan Dixon (141 games)	1998-02
2. 230	Greivis Vasquez (136 games)	2006-10
3. 206	Anthony Cowan Jr. (130 games)	2016-20
4. 203	Mike Jones (128 games)	2003-07
5. 198	Jake Layman (141 games)	2012-16

CAREER REBOUND LEADERS

(IV	lın. 500)		
1.	1053	Len Elmore (86 games)	1971-74
2.	998	Lonny Baxter (347o-651d)	1998-02
3.	948	Derrick Lewis (120o-828d)	1984-88
4.	928	Buck Williams (85 games)	1978-81
5.	925	Terence Morris (319o-606d)	1997-01

CAREER ASSISTS

1.	972	Steve Blake	1999-03
2.	772	Greivis Vasquez	2006-10
3.	649	Keith Gatlin	1983-86,87-88
4.	590	Terrell Stokes	1995-99
5.	584	Anthony Cowan Jr.	2016-20

CAREER STEALS

1.	344	Johnny Rhodes	1992-96
2.	333	Juan Dixon	1998-02
3.	252	Laron Profit	1995-99
4.	234	Steve Blake	1999-03
5.	202	D.J. Strawberry	2003-07

CAREER BLOCKED SHOTS

1. 339	Derrick Lewis	1984-88
2. 256	Terence Morris	1997-01
3. 239	Cedric Lewis	1987-91
4. 231	James Gist	2004-08
5. 230	Ekene Ibekwe	2003-07

SEASON RECORDS

500-POINT SEASONS

1. 776	Walt Williams (29 games)	1991-92
2. 743	Len Bias (32 games)	1985-86
3. 735	Juan Dixon (36 games)	2001-02
4. 708	Joe Smith (34 games)	1994-95
5. 701	Len Bias (37 games)	1984-85

SEASON SCORING AVERAGE

1. 26.8	Walt Williams (29 games)	1991-92
2. 23.3	Will Hetzel (26 games)	1968-69
3. 23.2	Len Bias (32 games)	1985-86
4. 22.1	Gene Shue (23 games)	1952-53
5. 21.8	Gene Shue (30 games)	1953-54

SEASON FIELD GOAL PERCENTAGE

Minimum	100 FGs	
1647	Buck Williams (183-283)	1980-81
2643	Greg Manning (196-305)	1979-80
3631	Johnny Rhodes (197-312)	1995-96
4611	Charles Pittman (102-167)	1981-82
5 608	Ben Coleman (194-319)	1983-84

SEASON 3-POINT FG MADE

1. 92	Juan Dixon (36 games)	2001-02
2. 91	Terrell Stoglin (32 games)	2011-12
3. 89	Walt Williams (29 games)	1991-92
4. 81	Mike Jones (34 games)	2006-07
5. 73	Kevin Huerter (32 games)	2017-18
73	Drew Nicholas (31 games)	2002-03

SINGLE-SEASON REBOUNDS

1.	412	Len Elmore (28 games)	1973-74
2.	388	Jordan Williams (121o-267d)	2010-11
3.	363	Buck Williams (31 games)	1980-81
4.	362	Joe Smith (135o-227d)	1994-95
Ξ	362	Bruno Fernando (100o-262d)	2018-19

SEASON ASSISTS

M	allabi	E SIIICE 1303-10	
1.	286	Steve Blake	2001-02
2.	248	Steve Blake	2000-01
3.	231	Greivis Vasquez	2007-08
4.	221	Steve Blake	2002-03
	221	Keith Gatlin	1984-85

50-STEAL SEASONS

Available since 1977-78; Minimum 50

1.	110	Johnny Rhodes	1995-96
2.	96	Juan Dixon	1999-00
3.	95	Steve Francis	1998-99
	95	Juan Dixon	2000-01
5.	92	Juan Dixon	2001-02

SEASON BLOCKED SHOTS

Available	since 19/7-78	
1. 143	Cedric Lewis	1990-91
2. 114	Derrick Lewis	1986-87
3. 99	Derrick Lewis	1984-85
4. 97	Joe Smith	1994-95
5. 93	Joe Smith	1993-94

GAME RECORDS 30-POINT GAMES

1. 44	Ernest Graham vs. NC State (12/20/78)
2. 43	Al Bunge vs. Yale (1/4/60)
3. 41	Greivis Vasquez at Virginia Tech (2/27/10 - 2ot)
	Len Bias at Duke (1/25/86)
	Gene Shue vs. Washington & Lee (2/12/53)

20-REBOUND GAMES

1. 26	Len Elmore at Wake Forest (2/27/74)
2. 24	Len Elmore vs. Kent State (1/2/73)
	Will Hetzel vs. West Virginia (12/4/68)
4. 23	Derrick Lewis at James Madison (1/28/87)
5. 22	Buck Williams vs. Louisville (12/13/80)
	Buck Williams at UNLV (12/4/78)
	Al Bunge vs. Georgetown (2/26/58)
	Bob Kessler vs. Georgetown (2/25/56)

SINGLE-GAME ASSISTS

1. 15	Greivis Vasquez vs. NC State (2/9/08)
15	Terrell Stokes vs. Western Carolina (11/14/98)
3. 14	Steve Blake vs. North Carolina (1/9/02)
14	Terrell Stokes vs. Towson State (11/30/96)
5. 13	Many times (last: Pe'Shon Howard vs.
	LIU Brooklyn (11/16/12))

SINGLE-GAME BLOCKED SHOTS

1. 12	Cedric Lewis at South Florida (1/20/91)	
	Derrick Lewis at James Madison (1/28/87)	
3. 10	Derrick Lewis vs. UMES (2/27/87)	_
	Derrick Lewis vs. UMBC (2/18/87)	_
-	Derrick Lewis vs. Towson State (2/21/85)	
	Derrick Lewis vs. Tennessee (11/24/84)	_

SINGLE-GAME STEALS

1.	9	Johnny Rhodes at North Carolina (2/7/96)
	9	Johnny Rhodes vs. American (12/23/95)
3.	8	Juan Dixon vs. Florida State (1/26/02)
	8	Juan Dixon vs. North Carolina (1/9/02)
	8	Juan Dixon vs. Georgia Tech (1/6/01)
	8	Terrell Stokes vs. S.C. State (12/27/98)

SINGLE-GAME FREE THROWS MADE

Diamond Stone vs. Penn State (12/30/15)

Consecutive FT in Single Game

15	Albert King vs. Boston University (2/11/80)	
Consecut	ive FT Over Multiple Games	
40	Juan Dixon	2000-01

SINGLE-GAME 3-POINT FG MADE

Mike Jones vs. Missouri-Kansas City (12/13/06)

SINGLE-GAME FIELD GOALS

18 Ernest Graham vs. NC State (12/20/78)
--

10 Linest Oranam vs. NO State (12/20/10)							
Consecut	ive in Single Game						
10 Ryan Randle vs. Wagner (1/4/03)							
	Lonny Baxter vs. North Texas (12/23/98)						
	Keith Gatlin vs. Clemson (2/17/85)						
	Barry Yates vs. Miami (12/29/70)						
Consecutive Over Multiple Games							

Ryan Randle, three games in 2003 season, also a then-ACC Record





SCORING

A Player Scored 40 Points: Greivis Vasquez (41) at Virginia Tech, 2/27/2010.

A Player Scored 35 Points: Diamond Stone (39) vs. Penn State, 12/30/2015.

A Player Scored 30 Points: Hakim Hart (32), vs. Saint Peter's, 12/4/2020.

A Player Scored 20 Points in a Half: Anthony Cowan Jr. (20), vs. Temple, 11/28/19.

A Player Scored At Least 30 Points in Back-to-Back Games: Nik Caner-Medley, 33 at Georgia Tech, 1/25/2006 and 30 at Temple, 1/28/2006.

Two Players Scored 30 points in the Same Game: Never

Two Players Scored 20 points in the Same Game: Eric Avala (22) & Fatt Russell (23), at Rutgers, 1/25/2022.

A Player Scored 20+ Points in 4 Consecutive Games: Anthony Cowan Jr. (Jan. 8 - Jan.

Same Two Players Scored 20 points in Back-to-Back Games: Lonny Baxter (32) and Juan Dixon (26) vs. Norfolk State, 3/23/2000; Lonny Baxter (21) and Juan Dixon (24) vs. Chicago State, 3/27/2000.

Three Players Scored 20 Points in the Same Game: Juan Dixon (23), Chris Wilcox (21), Lonny Baxter (20) vs. Virginia, 3/3/2002.

Five Players Scored in Double Figures in a Game: Donta Scott (25), Hakim Hart (16), Don Carey (16), Ian Martinez (14), Jahmir Young (11) vs. Saint Louis at Iowa, 11/19/22

Six Players Scored in Double Figures in a Game: Anthony Cowan Jr. (23), Jalen Smith (20), Eric Ayala (13), Bruno Fernando (11), Aaron Wiggins (11), Serrel Smith Jr. (10) vs. Loyola Maryland, 12/11/2018.

Seven Players Scored in Double Figures in a Game: Joe Smith (25), Johnny Rhodes (19), Sarunas Jasikevicius (18), Exree Hipp (16), Wayne Bristol (12), Keith Booth (11), Mario Lucas (10), Duane Simpkins (10) vs. Towson State, 12/23/1995.

Eight Players Scored in Double Figures in a Game: Joe Smith (25), Johnny Rhodes (19), Sarunas Jasikevicius (18), Exree Hipp (16), Wayne Bristol (12), Keith Booth (11), Mario Lucas (10), Duane Simpkins (10) vs. Towson State, 12/23/1995.

A Player had 20 points and 20 Rebounds in the Same Game: Joe Smith (31 pts, 21 rebs) vs. Texas, NCAA Second Round, 3/18/95. (Also had 7 blocks).

FIELD GOAL SHOOTING

Team shot 60 percent or better: .604 (32-53), vs. Wingate (1/15/21).

Team shot 70 percent or better: .739 (34-46), vs. Waker Forest (1/28/86).

Team shot 80 percent or better: .833 (15-18), vs. South Carolina (1/9/71)

REBOUNDS

A Player Had 15 Rebounds: Qudus Wahab (15) vs. George Washington, 11/9/2021

A Player Had 16 Rebounds: Jalen Smith (19) vs. Northwestern, 2/18/2020.

A Player Had 17 Rebounds: Jalen Smith (19) vs. Northwestern, 2/18/2020.

A Player Had 18 Rebounds: Jalen Smith (19) vs. Northwestern, 2/18/2020.

A Player Had 19 Rebounds: Jalen Smith (19) vs. Northwestern, 2/18/2020.

A Player Had 20 Rebounds: Joe Smith (21) vs. Texas, 3/18/1995.

A Player Had 25 Rebounds: Len Elmore (26) at Wake Forest, 2/27/1974.

Two Players Had Double-Figure Rebounds in the Same Game: Qudus Wahab (15) and Donta Scott (10) vs. George Washington, 11/9/2021.

Three Players Had Double-Figure Rebounds in the Same Game: Laron Profit (12), Keith Booth (11), Obinna Ekezie (10) vs. Chicago State, 12/2/1996.

DOUBLE-DOUBLES/TRIPLE-DOUBLES

A Player Had a Double/Double in Points and Rebounds: Julian Reese (19 points, 12 rebounds) vs. Western Carolina, 11/10/22.

A Player Had a Double/Double in Points and Assists: Anthony Cowan Jr. (13 points, 10 assists) vs. Nebraska, 2/11/20.

Two Players Had Double/Doubles in Points and Rebounds in the Same Game: Jalen Smith (12 pts, 10 rbs) and Donta Scott (10 pts, 10 rbs) vs. Nebraska, 2/11/20.

Three Players Had Double/Doubles in the Same Game: Jalen Smith (16 pts. 13 rebs). Donta Scott (10 pts. 10 rebs) and Anthony Cowan Jr. (13 pts. 10 asts) vs. Nebraska.

A Player Had Back-to-Back Double/Doubles: Jalen Smith (4), 2/16/20 - 3/8/20

A Player Had 3 Double/Doubles in a Row: Jalen Smith (4), 2/16/20 - 3/8/20.

A Player Had 4 Double/Doubles in a Row: Jalen Smith (4), 2/16/20 - 3/8/20.

A Player Had 5 Double/Doubles in a Row: Jalen Smith (9), 1/18/20 - 2/18/20.

A Player Had 6 Double/Doubles in a Row: Jalen Smith (9), 1/18/20 - 2/18/20.

A Player Had 7 Double /Doubles in a Row: Jalen Smith (9), 1/18/20 - 2/18/20.

A Player Had 8 Double /Doubles in a Row: Jalen Smith (9), 1/18/20 - 2/18/20.

A Player Had 9 Double /Doubles in a Row: Jalen Smith (9), 1/18/20 - 2/18/20.

ALL-TIMETRIPLE/DOUBLES:

Greivis Vasquez vs. North Carolina (35 points, 11 rebounds, 10 assists), 2/21/2009 Derrick Lewis vs. UMBC (32 points, 10 rebounds, 10 blocked shots), 2/17/1987 Derrick Lewis vs. James Madison (29 points, 23 rebounds, 12 blocked shots), 1/28/1987

ASSISTS

A Player Had 10 Assists in a Game: Anthony Cowan Jr. vs. Nebraska, 2/11/2020.

A Player Had 11 Assists in a Game: Melo Trimble (12) at North Carolina, 12/1/2015.

A Player Had 12 Assists in a Game: Melo Trimble (12) at North Carolina, 12/1/2015.

A Player Had 13 Assists in a Game: Pe'Shon Howard (13) vs. LIU Brooklyn, 11/16/2012.

A Player Had 14 Assists in a Game: Greivis Vasquez (15) vs. NC State, 2/9/2008.

A Player Had 15 Assists in a Game: Greivis Vasquez (15) vs. NC State, 2/9/2008.

BLOCKS

A Player Had 5 Blocks in a Game: Jalen Smith (6) vs. Rutgers (2/4/2020).

A Player Had 6 Blocks in a Game: Jalen Smith (6) vs. Rutgers (2/4/2020).

A Player Had 7 Blocks in a Game: Diamond Stone (8) at Nebraska (2/3/2016)

A Player Had 8 Blocks in a Game: Diamond Stone (8) at Nebraska (2/3/2016).

A Player Had 10 Blocks in a Game: Derrick Lewis (10) vs. UMES, 2/27/1987.

A Player Had 12 Blocks in a Game: Cedric Lewis (12) vs. South Florida, 1/20/1991

STEALS

A Player Had 5 Steals in a Game: lan Martinez (5) vs. Niagara, 11/7/2022.

A Player Had 6 Steals in a Game: Justin Jackson (6) at Iowa, 1/19/2017.

A Player Had 7 Steals in a Game: Chris McCray (7) vs. Wagner, 1/4/2003.

A Player Had 8 Steals in a Game: Juan Dixon (8) vs. Florida State, 1/26/2002.

A Player Had 9 Steals in a Game: Johnny Rhodes (9) at North Carolina, 2/7/1996

MISCELLANEOUS

A Player Topped the Team in Scoring, Rebounding and Assists for a Game: Fatts Russell (24 points, 9 rebounds, 6 assists at #3 Purdue, 2/14/22).

A Player Hit a Shot with <5 seconds left to Win a Game: Darryl Morsell hit a deep 3-pointer at Minnesota with 1 second remaining, 2/26/20.

A Player Hit Last-Second Free Throws to Win a Game: Ian Martinez vs. Hofstra (11/19/21) hit two free throws with 4 seconds remaining to clinch a 69-67 win

An Opposing Player Hit a Last-Second Shot to Win a Game: Malik Hall (MSU) hit a gamewinning lay-up with 2 seconds left for a 65-63 win, 2/1/2022.

Player Played Every Minute of a Game: Anthony Cowan Jr. vs. Illinois (12/7/19)

Three True Freshmen Started A Game: Eric Ayala, Aaron Wiggins and Jalen Smith, 11/9/18 vs. Navy

THE LAST TIME (CONT.)



TEAM

Maryland Ranked No. 1 in AP Top-25: Never.

Maryland Ranked No. 1 in Coaches Top-25: April 2, 2002

Maryland Defeated A No. 1-Ranked Opponent: 2/16/2013 at Comcast Center - Maryland 83, [2/1] Duke 81.

Maryland Defeated A Top-5 Ranked Opponent: 1/28/16 at XFINITY Center - #8 Maryland 74, #3 Iowa 68

Maryland Defeated Back-to-Back Ranked Opponents at Home: 1/2/19 at XFINITY Center - Maryland 74, #24 Nebraska 72 and 1/11/19 at XFINITY Center - Maryland 78, #22 IU

Last Overtime Game: 1/12/22 - Maryland 94, Northwestern 87

Last Overtime Victory at Home: 1/19/2016 - #5 Maryland 62, Northwestern 56 Last Overtime Victory on the Road: 1/12/22 - Maryland 94, Northwestern 87

Maryland Scored 100 Points or more: 1/15/21 - Maryland 100, Wingate 58

Maryland Had A Run of 20 Points: 11/29/20 - 21 pts - Maryland 79, Mount St. Mary's 61 Maryland Had A Run of 25 Points: 11/13/13 - 29 pts - at Maryland 67, ACU 44

Maryland Erased a 15-Point Deficit to Win: at Minnesota - trailed 47-30 with 0:43 left in the first half, 2/26/20

Maryland Erased a 16-Point Deficit to Win: at Minnesota - trailed 47-30 with 0:43 left in the first half, 2/26/20

Maryland Erased a 17-Point Deficit to Win: at Minnesota - trailed 47-30 with 0:43 left in the first half, 2/26/20

Maryland Erased a 18-Point Deficit to Win: vs. NC State (2004 ACC Tournament) Maryland Erased a 19-Point Deficit to Win: vs. NC State (2004 ACC Tournament) Maryland Erased a 20-Point Deficit to Win: vs. NC State (2004 ACC Tournament) Maryland Erased a 21-Point Deficit to Win: vs. NC State (2004 ACC Tournament)

Maryland Erased a 22-Point Deficit to Win: at North Carolina, 1/8/97

Items in italics occurred in 2022-23

;	STARTING LINEUPS																				
Date	Opponent		Score	Starters					FG	%	3FG	%	FT	%	reb	а	stl	to	a/to	pts	pt%
11-07-22	Niagara	W	71-49	00 CAREY,D	01 YOUNG,J	10 REESE,J	13 HART,H	24 SCOTT,D	20-39	51	7-16	44	6-8	75	22	9	2	7	1.3	53	74.6
11-10-22	Western Caro.	W	71-51	00 CAREY,D	01 YOUNG,J	10 REESE,J	13 HART,H	24 SCOTT,D	21-46	46	1-11	09	11-13	85	32	6	5	6	1.0	54	76.1
11-15-22	Binghamton	W	76-52	00 CAREY,D	01 YOUNG,J	10 REESE,J	13 HART,H	24 SCOTT,D	24-46	52	2-10	20	6-9	67	30	9	4	6	1.5	56	73.7
11-19-22	vs. Saint Louis	W	95-67	00 CAREY,D	01 YOUNG,J	10 REESE,J	13 HART,H	24 SCOTT,D	24-48	50	9-23	39	15-20	75	23	9	5	6	1.5	72	75.8
	Starter Average	es							22-45	50	5-15	32	10-13	76	26.8	8.3	4.0	6.3	1.3	58.8	75.1
	Bench Average	s							7-15	43	2-8	29	4-7	63	12.3	4.3	3.8	3.8	1.1	19.5	24.9



2022-23 MISCELLANEOUS STATISTICS



INDIVIDUAL

LED MARYLAND IN SCORING		
(includes ties)	Overall	B1G
Donta Scott	2	0
Julian Reese	2	0

LED MARYLAND IN REBOUNDING

	Overall	B1G
Patrick Emilien	1	0
Julian Reese	2	0
Jahmir Young	1	0

LED MARYLAND IN ASSISTS

	Overall	B1G
Hakim Hart	1	0
Jahari Long	2	0
lan Martinez	1	0
Jahmir Young	1	0

LED MARYLAND IN BLOCKS

	Overall	B1G
Patrick Emilien	1	0
Julian Reese	1	0
Donta Scott	1	0
Jahmir Young	2	0

LED MARYLAND IN STEALS

	Overall	B1G
Don Carey	1	0
Patrick Emilien	1	0
Hakim Hart	1	0
Jahari Long	1	0
lan Martinez	1	0
Julian Reese	2	0
Donta Scott	1	0
Jahmir Young	1	0

 $\textbf{Double-figure scoring games} \ -- \ \text{Hart 3, Reese 3, Scott 3, Young}$

3, Martinez 1, Carey 1	
20-point scoring games — Scott 1	
30-point scoring games — None	
Double-figure rebounding games — Reese 1	
Double-figure assists games — None	

DOUBLE-DOUBLES

Player	Statistics	Opponent
Julian Reese	19 pts, 12 rebs	Western Carolina, 11/10

TERP TENDENCIES

Maryland's Record	Overall	Strk.	Last W/L
Overall Record	3-0	W3	Minnesota, 3/2/22
Home	3-0	W6	lowa, 2/10/22
Road	0-0	L2	at Nebraska, 2/18/22
Neutral	1-0	W2	vs. Louisville, 11/27/21
Leading at the half	4-0	W9	Rutgers, 1/15/22
Trailing at the half	0-0	L9	Brown, 12/30/21
Leading with 5:00 to play	4-0	W8	at Purdue, 2/13/22
Trailing with 5:00 to play	0-0	L8	at NU, 1/12/22
In overtime	0-0	W5	at CLEM, 3/2/14
In double overtime	0-0	W1	at CLEM, 3/2/14
Shooting .500 or better	1-0	W4	vs. Bama, 3/22/21
Shooting.451499	2-0	W4	lowa, 2/10/22
Shooting .400450	1-0	W1	at NU, 1/12/22
Shooting below .400	0-0	L6	Vermont, 11/13/21
Opp. shooting .500 or bette	er 0-0	L9	at Indiana, 1/26/20
Opp. shooting.451499	0-0	L1	Penn State, 2/21/22
Opp. shooting.400450	1-0	W2	at Purdue, 2/13/22
Opp. shooting below .400	3-0	W10	Va Tech, 12/1/21
Higher FG% than opp.	4-0	W8	MSU, 2/1/22
Lower FG% than opp.	0-0	L10	Hofstra, 11/19/21
More 3-point FGs	2-0	W2	Ohio State, 2/27/22
Fewer 3-point FGs	1-0	W4	at Purdue, 2/13/22
Making more free throws	3-0	W6	MSU, 2/1/22
Making fewer free throws	1-0	W1	at Nebraska, 2/18/22
Outrebounding opponent	4-0	W6	MSU, 2/1/22
Outrebounded by opp.	0-0	L2	PSU, 2/21/22
More turnovers than opp.	0-0	W1	at Indiana, 2/24/22
Fewer turnovers than opp.	4-0	W4	Ohio State, 2/27/22
Scoring more bench pts.	3-0	W4	at Indiana, 2/24/22
Scoring fewer bench pts.	1-0	W1	Ohio State, 2/27/22
Neter Last W/L solumn ide	atifica th-	loot the	an the ennesite requit in the

Maryland's Record	Overall	Strk.	Last W/L
Games decided by <3	0-0	L3	vs. Florida, 12/12/21
Games decided by 4-8	0-0	W3	at Iowa, 1/3/22
Games decided by 9-12	0-0	L1	Minnesota, 3/2/22
Games decided by 13-19	0-0	W2	at Ohio State, 2/6/22
Games decided by 20+	4-0	W4	Lehigh, 12/28/21
vs. Top-10 opponent	0-0	L6	at #6 WISC, 12/28/20
vs. Top-25 opponent	0-0	W1	at #3 Purdue, 2/13/22
vs. Unranked opponent	4-0	W4	Minnesota, 3/2/22
Player scores 30+ pts.	0-0	W10	vs. UNC, 3/9/12
Player scores 20+ pts.	1-0	W2	at Indiana, 2/24/22
Terps score under 60 pts.	0-0	L9	Rutgers, 2/4/20
Terps score 60-69 pts.	0-0	L2	PSU, 2/21/22
Terps score 70-79 pts.	3-0	W4	lowa, 1/3/22
Terps score 80-89 pts.	0-0	W1	lowa, 2/10/22
Terps score 90-99 pts.	1-0	W25	at UNC, 2/3/09
Terps score 80+ pts.	0-0	W2	lowa, 2/10/22
Terps score 90+ pts.	1-0	W33	at UNC, 2/3/09
Terps score 100+ pts.	0-0	W52	Duke, 2/10/90
Opp. player scores 30+ pts	s. 0-0	W1	lowa, 2/10/22
Opp. player scores 20+ pts		W1	at Indiana, 2/24/22
Opp. score under 60 pts.	3-0	W11	at Penn State, 2/5/21
Opp. score 60-69 pts.	1-0	W3	at Purdue, 2/13/22
Opp. score 70-79 pts.	0-0	L1	Minnesota, 3/2/22
Opp, score 80-89 pts.	0-0	L2	vs. Richmond, 11/25/21
Opp. score 90-99 pts.	0-0	L3	at ILL, 12/3/17
Opp. score 100+ pts.	0-0	L1	at VT, 2/27/10 (2ot)
In November	4-0	W5	vs. Richmond, 11/25/21
In December	0-0	W3	NW, 12/5/21
In January	0-0	L1	at Rutgers, 1/25/22
In February	0-0	W1	at Indiana, 2/24/22
In March	0-0	L1	Minnesota, 3/2/22

Note: Last W/L column identifies the last time the opposite result in the streak happened. For example, if Maryland had a winning streak of 5 games, its last loss would be in the W/L column.

MARYLAND'S LARGEST



Overall: 33 (2nd-3:28 vs. Western Carolina, 11/10)

B1G: n/a

DEFICIT

Overall: 1 (1st-17:53 vs. Niagara, 11/7)

B1G: n/a

MARGIN OF VICTORY

Overall: 28 vs. Saint Louis (11/19)

B1G: n/a

MARGIN OF DEFEAT

Overall: n/a **B1G**: n/a

HALFTIME LEAD

Overall: 24 vs. Saint Louis (11/19)

B1G: n/a

HALFTIME DEFICIT

Overall: n/a **B1G**: n/a

HOME CROWD

Overall: 10,528 vs. Western Carolina, 11/10

B1G: n/a

ROAD CROWD

Overall: n/a **B1G**: n/a















2022-23 Maryland Men's Basketball **Combined Team Statistics** All games

Page 1/1 as of Nov 19, 2022

Game Records

Record	Overall	Home	Away	Neutral
ALL GAMES	4-0	3-0	0-0	1-0
CONFERENCE	0-0	0-0	0-0	0-0
NON-CONFERENCE	4-0	3-0	0-0	1-0

Score by Periods

Team	1st	2nd	ОТ	тот
Maryland	161	152	0	313
Opponents	92	127	0	219

Team Box Score

ca	III DOX SCORE																					
No	Player				Tota	al	3-Poi	nt	F-Th	row		Rebo	ounds	5								
NO.	riayei	GP-GS	MIN	AVG	FG-FGA	FG%	3FG-3FGA	3FG%	FT-FTA	FT%	OFF	DEF	TOT	AVG	PF	DQ	Α	то	BLK	STL	PTS	AVG
24	SCOTT, Donta	4-4	114:08	28.5	23-49	.469	6-15	.400	8-9	.889	11	15	26	6.5	8	0	3	7	5	4	60	15.0
10	REESE, Julian	4-4	100:07	25.0	20-26	.769	0-0	.000	9-16	.563	12	19	31	7.8	9	0	6	5	5	4	49	12.3
1	YOUNG, Jahmir	4-4	100:03	25.0	18-43	.419	2-10	.200	10-12	.833	4	15	19	4.8	3	0	11	7	4	2	48	12.0
13	HART, Hakim	4-4	106:16	26.6	18-31	.581	5-11	.455	7-8	.875	4	15	19	4.8	3	0	9	3	1	5	48	12.0
0	CAREY, Donald	4-4	98:16	24.6	10-30	.333	6-24	.250	4-5	.800	1	11	12	3.0	3	0	4	3	0	1	30	7.5
23	MARTINEZ, lan	4-0	64:58	16.2	10-21	.476	2-8	.250	4-6	.667	5	7	12	3.0	12	0	4	2	0	6	26	6.5
2	LONG, Jahari	4-0	60:02	15.0	5-10	.500	2-4	.500	4-8	.500	0	2	2	0.5	6	0	12	5	0	5	16	4.0
20	CORNISH, Ike	4-0	30:26	7.6	4-9	.444	1-5	.200	4-4	1.000	2	1	3	0.8	4	0	0	2	0	0	13	3.3
11	BATCHELOR, Noah	4-0	33:51	8.5	4-12	.333	4-12	.333	1-4	.250	0	4	4	1.0	2	0	0	1	1	1	13	3.3
15	EMILIEN, Patrick	4-0	74:12	18.5	2-7	.286	0-2	.000	4-5	.800	2	11	13	3.3	8	0	1	1	5	3	8	2.0
35	SWANTON-RODGER, Caelum	4-0	09:17	2.3	1-1	1.000	0-0	.000	0-0	.000	1	1	2	0.5	2	0	0	0	0	0	2	0.5
31	REVAZ, Arnaud	2-0	04:38	2.3	0-0	.000	0-0	.000	0-0	.000	1	1	2	1.0	2	0	0	0	0	0	0	0.0
32	KARKUS, Brett	1-0	01:30	1.5	0-0	.000	0-0	.000	0-0	.000	0	0	0	0.0	0	0	0	0	0	0	0	0.0
12	DZIUBA, Pavlo	1-0	02:17	2.3	0-0	.000	0-0	.000	0-0	.000	0	0	0	0.0	0	0	0	0	0	0	0	0.0
Tea	am										2	9	11					4				
Tot	tal	4	800		115-239	.481	28-91	.308	55-77	.714	45	111	156	39.0	62	0	50	40	21	31	313	78.3
Op	ponents	4	800		81-237	.342	16-75	.213	41-57	.719	53	88	141	35.3	76	2	33	58	9	11	219	54.8

Team Statistics

	MD	OPP
Scoring	313	219
Points per game	78.3	54.8
Scoring margin	+23.5	-
Field goals-att	115-239	81-237
Field goal pct	.481	.342
3 point fg-att	28-91	16-75
3-point FG pct	.308	.213
3-pt FG made per game	7.0	4.0
Free throws-att	55-77	41-57
Free throw pct	.714	.719
F-Throws made per game	13.8	10.3
Rebounds	156	141
Rebounds per game	39.0	35.3
Rebounding margin	+3.8	-
Assists	50	33
Assists per game	12.5	8.3
Turnovers	40	58
Turnovers per game	10.0	14.5
Turnover margin	+4.5	-
Assist/turnover ratio	1.3	0.6
Steals	31	11
Steals per game	7.8	2.8
Blocks	21	9
Blocks per game	5.3	2.3
Winning streak	4	-
Home win streak	3	-
Attendance	31592	0
Home games-Avg/Game	3-10531	0-0
Neutral site-Avg/Game	-	1-0

Team Results

Date	Opponent		Score	Att.
11/07/2022	Niagara	W	71-49	10715
11/10/2022	Western Caro.	W	71-51	10528
11/15/2022	Binghamton	W	76-52	10349
11/19/2022	vs Saint Louis	W	95-67	0









2021-22 Maryland Men's Basketball **Combined Team Statistics In Conference games**

Page 1/1 as of Nov 13, 2022

Game Records

Record	Overall	Home	Away	Neutral
ALL GAMES	7-13	4-6	3-7	0-0
CONFERENCE	7-13	4-6	3-7	0-0
NON-CONFERENCE	0-0	0-0	0-0	0-0

Score by Periods				
Team	1st	2nd	ОТ	ТОТ
Maryland	629	764	22	1415
Onnonents	688	761	15	1464

Team Box Score

NI -	Diaman				Tota	I	3-Poir	nt	F-Thr	ow		Rebo	unds									
NO.	Player	GP-GS	MIN	AVG	FG-FGA	FG%	3FG-3FGA	3FG%	FT-FTA	FT%	OFF	DEF	тот	AVG	PF	DQ	Α	то	BLK	STL	PTS	AVG
4	RUSSELL, Fatts	20-19	670:36	33.5	109-268	.407	35-99	.354	73-90	.811	6	74	80	4.0	53	0	75	50	1	31	326	16.3
5	AYALA, Eric	19-17	629:49	33.1	89-235	.379	50-137	.365	41-60	.683	6	80	86	4.5	22	0	40	35	1	13	269	14.2
24	SCOTT, Donta	20-19	684:55	34.2	91-210	.433	25-84	.298	54-68	.794	30	82	112	5.6	43	1	23	32	13	20	261	13.1
13	HART, Hakim	20-19	653:51	32.7	74-140	.529	22-63	.349	42-50	.840	17	58	75	3.8	37	0	31	14	7	24	212	10.6
33	WAHAB, Qudus	20-19	381:22	19.1	52-101	.515	0-2	.000	30-46	.652	33	60	93	4.7	36	1	7	30	12	5	134	6.7
10	REESE, Julian	20-1	345:22	17.3	40-83	.482	5-17	.294	17-23	.739	40	47	87	4.4	58	3	6	19	6	11	102	5.1
11	GREEN, Xavier	20-4	429:30	21.5	20-50	.400	10-26	.385	7-13	.538	14	43	57	2.9	34	1	13	12	2	7	57	2.9
0	DOCKERY, Marcus	5-0	27:38	5.5	5-11	.455	2-6	.333	2-3	.667	2	1	3	0.6	3	0	2	2	0	0	14	2.8
23	MARTINEZ, lan	17-1	170:26	10.0	10-32	.313	3-6	.500	13-15	.867	3	16	19	1.1	13	0	16	8	2	13	36	2.1
14	MCCOOL, Aidan	3-0	05:37	1.9	0-0	.000	0-0	.000	2-2	1.000	0	1	1	0.3	0	0	1	0	0	0	2	0.7
15	WRIGHT, Simon	13-1	37:35	2.9	1-1	1.000	0-0	.000	0-0	.000	1	2	3	0.2	8	0	2	4	0	0	2	0.2
12	DZIUBA, Pavlo	4-0	09:53	2.5	0-0	.000	0-0	.000	0-0	.000	0	0	0	0.0	1	0	0	0	0	1	0	0.0
32	KARKUS, Brett	1-0	01:43	1.7	0-0	.000	0-0	.000	0-0	.000	0	0	0	0.0	0	0	0	0	0	0	0	0.0
31	REVAZ, Arnaud	1-0	01:43	1.7	0-0	.000	0-0	.000	0-0	.000	0	0	0	0.0	0	0	0	0	0	0	0	0.0
Tea	ım										28	22	50					12				
Tot	tal	20	4050		491-1131	.434	152-440	.345	281-370	.759	180	486	666	33.3	308	6	216	218	44	125	1415	70.8
Op	ponents	20	4050		539-1197	.450	166-459	.362	220-293	.751	203	505	708	35.4	348	6	284	206	65	105	1464	73.2

	MD	OPP
Scoring	1415	1464
Points per game	70.8	73.2
Scoring margin	-2.5	-
Field goals-att	491-1131	539-1197
Field goal pct	.434	.450
3 point fg-att	152-440	166-459
3-point FG pct	.345	.362
3-pt FG made per game	7.6	8.3
Free throws-att	281-370	220-293
Free throw pct	.759	.751
F-Throws made per game	14.1	11.0
Rebounds	666	708
Rebounds per game	33.3	35.4
Rebounding margin	-2.1	-
Assists	216	284
Assists per game	10.8	14.2
Turnovers	218	206
Turnovers per game	10.9	10.3
Turnover margin	-0.6	-
Assist/turnover ratio	1.0	1.4
Steals	125	105
Steals per game	6.3	5.3
Blocks	44	65
Blocks per game	2.2	3.3
Winning streak	0	-
Home win streak	3	
Attendance	134530	123487
Home games-Avg/Game	10-13453	10-12349
Neutral site-Avg/Game	-	0-0

Team Results

Date	Opponent		Score	Att.
12/05/2021	Northwestern	L	61-67	13958
01/03/2022	at Iowa	L	75-80	10327
01/06/2022	at Illinois	L	64-76	12981
01/09/2022	Wisconsin	L	69-70	10864
01/12/2022	at Northwestern	Wot2	94-87	2886
01/15/2022	Rutgers	L	59-70	11052
01/18/2022	at Michigan	L	64-83	11115
01/21/2022	Illinois	W	81-65	12331
01/25/2022	at Rutgers	w	68-60	8000
01/29/2022	Indiana	L	55-68	15304
02/01/2022	Michigan St.	L	63-65	14331
02/06/2022	at Ohio St.	L	67-82	15912
02/10/2022	Iowa	L	87-110	12649
02/13/2022	at Purdue	L	61-62	14804
02/18/2022	at Nebraska	w	90-74	15443
02/21/2022	Penn St.	W	67-61	15184
02/24/2022	at Indiana	L	64-74	17222
02/27/2022	Ohio St.	W	75-60	15842
03/02/2022	Minnesota	W	84-73	13015
03/06/2022	at Michigan St.	L	67-77	14797







2022-23 Maryland Men's Basketball **Season/Career Statistics** All games

Page 1/1 as of Nov 19, 2022

Summary

			:	Seasor	1 Statis	tics				Career Statistics											
Player	GP-GS	MIN/G	FG%	3FG%	FT%	R/G	A/G	STL	BLK	PTS/G	GP-GS	MIN/G	FG%	3FG%	FT%	R/G	A/G	STL	BLK	PTS/G	
BATCHELOR, Noah	4-0	8.5	.333	.333	.250	1.0	0.0	1	1	3.3	4-0	8.5	.333	.333	.250	1.0	0.0	1	1	3.3	
CAREY, Donald	4-4	24.6	.333	.250	.800	3.0	1.0	1	0	7.5	120-112	30.8	.419	.386	.855	3.3	2.6	134	11	10.4	
CORNISH, Ike	4-0	7.6	.444	.200	1.000	0.8	0.0	0	0	3.3	4-0	7.6	.444	.200	1.000	0.8	0.0	0	0	3.3	
DZIUBA, Pavlo	1-0	2.3	.000	.000	.000	0.0	0.0	0	0	0.0	17-0	4.0	.500	.500	.500	0.3	0.0	2	1	0.4	
EMILIEN, Patrick	4-0	18.5	.286	.000	.800	3.3	0.3	3	5	2.0	108-43	19.9	.429	.277	.631	3.8	8.0	51	57	5.9	
HART, Hakim	4-4	26.6	.581	.455	.875	4.8	2.3	5	1	12.0	85-54	23.6	.477	.314	.807	3.0	1.6	78	18	7.2	
KARKUS, Brett	1-0	1.5	.000	.000	.000	0.0	0.0	0	0	0.0	3-0	1.2	.000	.000	.000	0.0	0.0	0	0	0.0	
LONG, Jahari	4-0	15.0	.500	.500	.500	0.5	3.0	5	0	4.0	28-2	9.0	.333	.294	.625	0.6	1.0	9	0	1.4	
MARTINEZ, lan	4-0	16.2	.476	.250	.667	3.0	1.0	6	0	6.5	57-1	14.3	.423	.292	.770	1.8	1.0	42	24	4.1	
REESE, Julian	4-4	25.0	.769	.000	.563	7.8	1.5	4	5	12.3	36-5	18.4	.503	.304	.746	4.8	0.5	18	28	6.4	
REVAZ, Arnaud	2-0	2.3	.000	.000	.000	1.0	0.0	0	0	0.0	9-0	2.5	.333	.000	.500	0.9	0.1	0	0	0.3	
SCOTT, Donta	4-4	28.5	.469	.400	.889	6.5	8.0	4	5	15.0	98-83	28.5	.454	.350	.756	5.3	1.2	66	58	10.1	
SWANTON-RODGER, Caelum	4-0	2.3	1.000	.000	.000	0.5	0.0	0	0	0.5	4-0	2.3	1.000	.000	.000	0.5	0.0	0	0	0.5	
YOUNG, Jahmir	4-4	25.0	.419	.200	.833	4.8	2.8	2	4	12.0	89-89	34.7	.442	.346	.830	5.3	3.0	107	35	16.5	

Scorina

			Seaso	n Sta	tistics						Care	er Stat	tistics			
Player	FG-FGA	FG%	3FG-3FGA	3FG%	FT-FTA	FT%	PTS	PTS/G	FG-FGA	FG%	3FG-3FGA	3FG%	FT-FTA	FT%	PTS	PTS/G
BATCHELOR, Noah	4-12	.333	4-12	.333	1-4	.250	13	3.3	4-12	.333	4-12	.333	1-4	.250	13	3.3
CAREY, Donald	10-30	.333	6-24	.250	4-5	.800	30	7.5	414-987	.419	204-529	.386	213-249	.855	1245	10.4
CORNISH, Ike	4-9	.444	1-5	.200	4-4	1.000	13	3.3	4-9	.444	1-5	.200	4-4	1.000	13	3.3
DZIUBA, Pavlo	0-0	.000	0-0	.000	0-0	.000	0	0.0	2-4	.500	1-2	.500	1-2	.500	6	0.4
EMILIEN, Patrick	2-7	.286	0-2	.000	4-5	.800	8	2.0	245-571	.429	46-166	.277	99-157	.631	635	5.9
HART, Hakim	18-31	.581	5-11	.455	7-8	.875	48	12.0	211-442	.477	69-220	.314	121-150	.807	612	7.2
KARKUS, Brett	0-0	.000	0-0	.000	0-0	.000	0	0.0	0-1	.000	0-1	.000	0-0	.000	0	0.0
LONG, Jahari	5-10	.500	2-4	.500	4-8	.500	16	4.0	12-36	.333	5-17	.294	10-16	.625	39	1.4
MARTINEZ, lan	10-21	.476	2-8	.250	4-6	.667	26	6.5	83-196	.423	21-72	.292	47-61	.770	234	4.1
REESE, Julian	20-26	.769	0-0	.000	9-16	.563	49	12.3	87-173	.503	7-23	.304	50-67	.746	231	6.4
REVAZ, Arnaud	0-0	.000	0-0	.000	0-0	.000	0	0.0	1-3	.333	0-0	.000	1-2	.500	3	0.3
SCOTT, Donta	23-49	.469	6-15	.400	8-9	.889	60	15.0	353-778	.454	119-340	.350	161-213	.756	986	10.1
SWANTON-RODGER, Caelum	1-1	1.000	0-0	.000	0-0	.000	2	0.5	1-1	1.000	0-0	.000	0-0	.000	2	0.5
YOUNG, Jahmir	18-43	.419	2-10	.200	10-12	.833	48	12.0	486-1100	.442	150-433	.346	347-418	.830	1469	16.5

Totals

lotais																
			S	eason S	tatistic	:s					С	areer S	tatistic	S		
Player	O-REB	D-REB	TOTAL	PF	FO	Α	то	A/TO	O-REB	D-REB	TOTAL	PF	FO	Α	то	A/TO
BATCHELOR, Noah	0	4	4	2	0	0	1	0.0	0	4	4	2	0	0	1	0.0
CAREY, Donald	1	11	12	3	0	4	3	1.3	69	329	398	204	5	309	273	1.1
CORNISH, Ike	2	1	3	4	0	0	2	0.0	2	1	3	4	0	0	2	0.0
DZIUBA, Pavlo	0	0	0	0	0	0	0	0.0	1	4	5	10	0	0	4	0.0
EMILIEN, Patrick	2	11	13	8	0	1	1	1.0	133	282	415	157	1	86	131	0.7
HART, Hakim	4	15	19	3	0	9	3	3.0	54	200	254	113	0	137	65	2.1
KARKUS, Brett	0	0	0	0	0	0	0	0.0	0	0	0	0	0	0	0	0.0
LONG, Jahari	0	2	2	6	0	12	5	2.4	3	15	18	16	0	29	23	1.3
MARTINEZ, lan	5	7	12	12	0	4	2	2.0	16	89	105	97	3	55	44	1.3
REESE, Julian	12	19	31	9	0	6	5	1.2	81	92	173	93	4	19	44	0.4
REVAZ, Arnaud	1	1	2	2	0	0	0	0.0	2	6	8	6	0	1	3	0.3
SCOTT, Donta	11	15	26	8	0	3	7	0.4	137	382	519	178	1	122	121	1.0
SWANTON-RODGER, Caelum	1	1	2	2	0	0	0	0.0	1	1	2	2	0	0	0	0.0
YOUNG, Jahmir	4	15	19	3	0	11	7	1.6	60	416	476	91	0	270	188	1.4

2022-23 STATISTICS





2022-23 Maryland Men's Basketball **Season Schedule/Results & Leaders** All games

Page 1/1 as of Nov 19, 2022

Game Records

Record	Overall	Home	Away	Neutral
ALL GAMES	4-0	3-0	0-0	1-0
CONFERENCE	0-0	0-0	0-0	0-0
NON-CONFERENCE	4-0	3-0	0-0	1-0

Team Results

Date	Opponent		Score	Att.	High Points	High Rebounds
11/07/2022	Niagara	W	71-49	10715	(18) SCOTT, Donta	(7) YOUNG, Jahmir
						(7) REESE, Julian
11/10/2022	Western Caro.	W	71-51	10528	(19) REESE, Julian	(12) REESE, Julian
11/15/2022	Binghamton	W	76-52	10349	(19) REESE, Julian	(9) SCOTT, Donta
11/19/2022	vs Saint Louis	W	95-67	0	(25) SCOTT, Donta	(7) EMILIEN, Patrick

Attendance Summary

	Games	Attend	Avg/Game
Home	3	31592	10531
Away	0	0	0
Neutral	1	0	0
Total	4	31592	7898







2022-23 STATISTICS





2022-23 Maryland Men's Basketball Team Game-by-Game All games

Page 1/1 as of Nov 19, 2022

				Tota	I	3-Pointe	ers	Free th	rows		Rebo	ounds	3							
Opponent	Date	Score		FG-FGA	PCT	3FG-3FGA	PCT	FT-FTA	PCT	OFF	DEF	TOT	AVG	PF	Α	то	BLK	STL	PTS	AVG
Niagara	11/07/2022	71-49	W	25-51	.490	9-20	.450	12-14	.857	11	21	32	32.0	14	12	10	8	9	71	71.0
Western Caro.	11/10/2022	71-51	W	27-61	.443	2-19	.105	15-19	.789	8	33	41	36.5	14	10	12	5	7	71	71.0
Binghamton	11/15/2022	76-52	W	31-64	.484	4-20	.200	10-16	.625	11	31	42	38.3	16	14	7	4	8	76	72.7
vs Saint Louis	11/19/2022	95-67	W	32-63	.508	13-32	.406	18-28	.643	15	26	41	39.0	18	14	11	4	7	95	78.3
Total		313		115-239	.481	28-91	.308	55-77	.714	45	111	156	39.0	62	50	40	21	31	313	78.3
Opponents		219		81-237	.342	16-75	.213	41-57	.719	53	88	141	35.3	76	33	58	9	11	219	54.8

Maryland Averages

,										
Games Played	Points/ game	FG Pct	3FG Pct	FT Pct	Rebounds/ game	Assists/ game	Turnovers/ game	Assist/Turnover ratio	Steals/ game	Blocks/ game
4	78.3	48.1	30.8	71.4	39.0	12.5	10.0	1.3	7.8	5.3













2022-23 Maryland Men's Basketball **Opponents Game-by-Game** All games

Page 1/1 as of Nov 19, 2022

				Tota	ıl	3-Pointe	ers	Free th	rows		Reb	ounds	5							
Opponent	Date	Score		FG-FGA	PCT	3FG-3FGA	PCT	FT-FTA	PCT	OFF	DEF	TOT	AVG	PF	Α	то	BLK	STL	PTS	AVG
Niagara	11/07/2022	71-49	W	22-55	.400	0-6	.000	5-8	.625	13	15	28	28.0	12	13	12	3	3	49	49.0
Western Caro.	11/10/2022	71-51	W	17-63	.270	7-28	.250	10-13	.769	14	26	40	34.0	23	6	17	1	5	51	50.0
Binghamton	11/15/2022	76-52	W	21-61	.344	4-21	.190	6-12	.500	13	25	38	35.3	19	6	15	3	0	52	50.7
vs Saint Louis	11/19/2022	95-67	W	21-58	.362	5-20	.250	20-24	.833	13	22	35	35.3	22	8	14	2	3	67	54.8
Total		219		81-237	.342	16-75	.213	41-57	.719	53	88	141	35.3	76	33	58	9	11	219	54.8
Maryland		313		115-239	.481	28-91	.308	55-77	.714	45	111	156	39.0	62	50	40	21	31	313	78.3

Opponents Averages

Games Played	Points/ game	FG Pct	3FG Pct	FT Pct	Rebounds/ game	Assists/ game	Turnovers/ game	Assist/Turnover ratio	Steals/ game	Blocks/ game
4	54.8	34.2	21.3	71.9	35.3	8.3	14.5	0.6	2.8	2.3



2022-23 BOX SCORES





Official Basketball Box Score - Final Niagara at Maryland 11/07/22 XFINITY Center, College Park 2022-23 Men's Basketball



Official Baskethall Box Score - Fina Western Caro. at Maryland
11/10/22 XFINITY Center, College Park
2022-23 Men's Basketball

Officials: Bill Ek. Josh White, Michael Griffith

waya	ia - 49		nec	:01u: U-1														
				FG	3P	FT	Re	bou	nds	Fo	uls	TP	40	то	ет	Blo	cks	+/-
NO.	Name		Min	M-A	M-A	M-A	OR	DR	TOT	PF	FD	11-	AS	10	31	BS	BA	+/-
22	Sam Iorio	F	31:28	5-9	0-0	2-2	3	2	5	4	2	12	1	2	0	1	2	-16
1	Bryce Moore	G	21:17	3-6	0-0	0-0	1	1	2	2	0	6	0	1	1	0	1	-14
4	Braxton Bayless	G	33:29	7-12	0-0	0-0	1	5	6	0	3	14	6	4	0	0	1	-22
11	Aaron Gray	G	32:06	4-14	0-2	1-2	2	2	4	0	2	9	2	0	2	0	2	-20
21	Noah Thomasson	G	29:02	1-9	0-1	0-2	1	2	3	3	2	2	2	2	0	0	1	-13
2	Lance Erving		16:13	0-1	0-1	0-0	0	1	1	0	0	0	1	1	0	0	0	-7
14	David Mitchell		26:29	1-2	0-1	0-0	3	0	3	1	3	2	0	0	0	1	0	-12
5	Keith Kiner III		04:48	1-2	0-1	2-2	0	0	0	0	2	4	1	1	0	1	1	1
55	Harlan Obioha		03:44	0-0	0-0	0-0	1	0	1	1	0	0	0	0	0	0	0	-7
0	Shane Lancaster		01:24	0-0	0-0	0-0	0	0	0	1	0	0	0	0	0	0	0	0
Tean	1						1	2	3			0		1				
Tota	ls			22-55	0-6	5-8	13	15	28	12	14	49	13	12	3	3	8	-22

Shooti	ng By Pe	riod
1st FG%	12-29	41.4%
3PT%	0-2	0.0%
FT%	3-4	75%
2 nd FG%	10-26	38.5%
3PT%	0-4	0.0%
FT%	2-4	50%
GM FG%	22-55	40.0%
3PT%	0-6	0.0%
FT%	5-8	62.5%
Dead	Ball Rebo	unds: 2. 0

Shooting By Period

Shooting By Period
18 FG% 11-24 45.8%
3PT% 5-11 45.5%
FT% 7-8 87.5%
2nd FG% 14-27 51.9%
3PT% 4-9 44.4%
FT% 5-6 83.3%
GM FG% 25-51 49.0%
3PT% 9-20 45.0%
FT% 12-14 85.7%

			_		_													OII
Weste	ern Caro 51		Re	cord: 0-	3P	FT	Re	hou	ınds	Fo	uls					Blo	cks	
NO.	Name		Min	M-A	M-A	M-A	OR		TOT		FD	TP	AS	то	ST	BS	BA	+/-
0	Tyzhaun Claude	F	18:56	5-11	0-0	2-2	4	3	7	4	1	12	1	3	0	1	0	-7
1	Russell Jones Jr.	G	23:31	2-4	2-4	1-2	0	2	2	3	2	7	1	1	2	0	0	-7
2	Vonterius Woolbright	G	30:28	2-10	0-1	0-1	1	5	6	4	3	4	2	4	1	0	1	-12
3	Tre Jackson	G	29:39	1-8	1-6	4-4	1	4	5	1	5	7	0	4	1	0	0	-27
4	Tyler Harris	G	24:39	3-7	2-5	0-0	1	2	3	2	0	8	0	1	0	0	0	-28
5	DJ Campbell		22:49	1-3	0-0	0-0	0	2	2	2	0	2	2	0	1	0	1	-6
24	Bernard Pelote		17:21	0-9	0-8	1-2	1	2	3	1	1	1	0	0	0	0	0	-6
32	Colin Granger		12:44	0-5	0-0	0-0	1	3	4	2	0	0	0	0	0	0	2	-19
13	Marcus Kell		11:33	3-5	2-4	0-0	2	2	4	1	1	8	0	1	0	0	0	6
23	Marlow Gilmore		08:20	0-1	0-0	2-2	1	0	1	3	1	2	0	2	0	0	1	6
Tear	n						2	1	3			0		1				
Tota	ls			17-63	7-28	10-13	14	26	40	23	14	51	6	17	5	1	5	-20
							•						Te	echn	ical	Fou	ls::N	ON
Marvi	and - 71		Re	cord: 2-	n													

	Shooti	ng By Pe	eriod
1 st	FG%	6-30	20.0%
	3PT%	2-12	16.7%
	FT%	1-2	50%
2 nd	FG%	11-33	33.3%
	зрт%	5-16	31.3%
	FT%	9-11	81.8%
GM	FG%	17-63	27.0%
	3PT%	7-28	25.0%
	FT%	10-13	76.9%
	Dead	Ball Rebo	ounds: 2, 0

•	-		-	ì
hn	iool	E011	laNI	ONE

													.,	cnn	ICai	roui	8:.IV	OINE
Maryl	and - 71		Re	cord: 1-	0													
				FG	3P	FT	Re	bou	ınds	Fo	uls	TP	40	то	CT.	Blo	cks	+/-
NO.	Name		Min	M-A	M-A	M-A	OR	DR	TOT	PF	FD	IP	AS	10	31	BS	BA	+/-
10	Julian Reese	F	26:08	3-5	0-0	1-2	2	5	7	3	3	7	2	1	0	1	1	16
24	Donta Scott	F	35:10	7-13	4-5	0-0	3	3	6	1	1	18	0	1	1	2	0	19
0	Donald Carey	G	27:27	2-7	1-6	0-0	0	0	0	0	0	5	0	0	0	0	0	9
1	Jahmir Young	G	29:40	5-10	1-3	3-4	2	5	7	0	3	14	4	3	0	2	1	16
13	Hakim Hart	G	28:51	3-4	1-2	2-2	0	2	2	2	2	9	3	2	1	1	0	28
2	Jahari Long		10:20	2-3	1-1	0-0	0	0	0	2	0	5	2	1	1	0	0	6
23	Ian Martinez		16:14	0-4	0-2	2-2	2	1	3	2	1	2	1	1	5	0	0	10
15	Patrick Emilien		14:17	1-3	0-0	2-2	1	1	2	3	1	4	0	1	1	1	1	7
11	Noah Batchelor		09:05	1-1	1-1	0-0	0	1	1	0	0	3	0	0	0	1	0	-1
20	Ike Cornish		01:24	0-0	0-0	2-2	1	1	2	0	1	2	0	0	0	0	0	0
35	Caelum Swanton-Rodger		01:24	1-1	0-0	0-0	0	0	0	1	0	2	0	0	0	0	0	0
Tear	n						0	2	2			0		0				
Tota	ls			25-51	9-20	12-14	11	21	32	14	12	71	12	10	9	8	3	22
													Te	echn	ical	Foul	s::N	ONE

Eagles Terps

1 (1st 17:53) 22 (2nd 1:30) Best Scoring Run 5(1st 9:02) 9(2nd 10:33)

Time with Lead 00:17 38:34

		Te	chni	ical Fo	ouls::N
Eagles	Terps	Period b	y Per	iod S	coring
10	17		1st	2nd	TOT
34	26				
8	14	Eagles	2/	22	49
2	17	_			
6	18	lerps	34	3/	71
	10 34 8 2	10 17 34 26 8 14 2 17	Eagles Terps 10 17 34 26 8 14 2 17 Terps	Eagles Terps Period by Per 10 17 1st 34 26 8 14 2 17 Terps 34	10 17 34 26 8 14 2 17 Terns 34 37

laryl	and - 71	_	Re	cord: 2-	-													_
				FG	3P	FT	Re	bou	nds	Fo	uls	TP	۸.	то	ет	Blo	cks	+/-
NO.	Name		Min	M-A	M-A	M-A	OR	DR	TOT	PF	FD	11-	AS	10	31	BS	BA	+/-
10	Julian Reese	F	22:24	7-9	0-0	5-5	4	8	12	2	6	19	1	1	1	0	0	16
24	Donta Scott	F	27:59	3-8	0-3	1-2	2	4	6	2	2	7	1	3	1	1	0	21
0	Donald Carey	G	23:35	1-7	0-4	0-0	0	4	4	0	2	2	1	1	1	0	0	17
1	Jahmir Young	G	25:33	6-15	0-1	4-4	1	4	5	0	4	16	1	0	1	2	0	20
13	Hakim Hart	G	26:48	4-7	1-3	1-2	0	5	5	1	4	10	2	1	1	0	0	32
23	Ian Martinez		15:37	2-3	0-1	2-2	0	3	3	4	2	6	2	1	0	0	0	9
15	Patrick Emilien		19:11	0-1	0-0	1-2	0	0	0	0	2	1	0	0	1	2	1	21
2	Jahari Long		14:27	2-4	0-1	1-2	0	0	0	1	1	5	2	3	1	0	0	0
20	Ike Cornish		11:43	1-4	0-3	0-0	1	0	1	3	0	2	0	1	0	0	0	-8
11	Noah Batchelor		06:31	1-3	1-3	0-0	0	1	1	0	0	3	0	1	0	0	0	-8
35	Caelum Swanton-Rodger		03:55	0-0	0-0	0-0	0	1	1	1	0	0	0	0	0	0	0	-10
12	Pavlo Dziuba		02:17	0-0	0-0	0-0	0	0	0	0	0	0	0	0	0	0	0	-10
Tean	n						0	3	3			0		0				
Tota	ls			27-61	2-19	15-19	8	33	41	14	23	71	10	12	7	5	1	20

	Shooti	ng By Pe	riod
1 st	FG%	12-31	38.7%
	3PT%	8-0	0.0%
	FT%	8-9	88.9%
2 nd	FG%	15-30	50.0%
	3PT%	2-11	18.2%
	FT%	7-10	70%
GM	FG%	27-61	44.3%
	3PT%	2-19	10.5%
	FT%	15-19	78.9%

							reci	imicai	rouis:
	WCU	Terps	Points from	wcu	Terps	Desired to		-110	
Biggest lead	0 (1 st 20:00)	33 (2 nd 3:28)	Turnovers	12	22	Period b	1st		TOT
Best Scoring Run	9(2 nd 1:49)	11(2 nd 7:38)	Paint	20	46	wcu		36	51
Lead Changes		0	Second Chance	8	10	WCU	15	36	51
Times Tied		0	Fast Breaks	10	19	Tama	32	39	71
Time with Lead	00:00	38:44	Bench	13	17	Terps	32	39	/1

NC44

Biggest lead

Lead Changes Times Tied

Binghamton at Maryland



Official Basketball Box Score - Final Saint Louis at Maryland

Bingh	Binghamton - 52 Record: 2-1																	
				FG	3P	FT	Re	bou	ınds	Fo	uls	ΤD	AS	Τ0	СТ	Blo	cks	+/-
NO.	Name		Min	M-A	M-A	M-A	OR	DR	TOT	PF	FD	IP	AS	10	31	BS	BA	+/-
1	Tariq Balogun	F	15:51	2-4	0-0	1-2	0	2	2	1	3	5	0	1	0	1	0	-17
0	John McGriff	G	24:16	5-11	0-3	2-2	0	1	1	3	1	12	0	2	0	0	1	-30
3	Jacob Falko	G	16:53	0-1	0-1	0-0	0	3	3	0	3	0	2	3	0	0	0	-24
10	Miles Gibson	G	28:48	3-12	1-5	0-0	1	4	5	2	2	7	1	0	0	1	1	-26
24	Christian Hinckson	G	17:55	1-4	1-2	0-0	0	3	3	5	0	3	0	2	0	0	0	-20
30	Matt Solomon		20:11	2-9	1-5	0-0	2	2	4	2	0	5	2	2	0	0	1	5
4	Masud Stewart		18:40	2-10	0-2	0-0	0	1	1	2	2	4	1	2	0	0	1	1
11	Dan Petcash		22:05	3-4	0-1	0-0	1	1	2	2	0	6	0	2	0	0	0	-13
13	Taveion White		15:44	0-1	0-0	2-2	3	2	5	0	2	2	0	0	0	0	0	-1
21	Ogheneyole Akuwovo		17:25	2-3	0-0	1-6	5	3	8	2	3	5	0	1	0	1	0	-3
15	Ador Athuai		02:12	1-2	1-2	0-0	0	1	1	0	0	3	0	0	0	0	0	8
Tear	n				1	2	3			0		0						
Tota	ls		21-61	4-21	6-12	13	25	38	19	16	52	6	15	0	3	4	-24	
													T	echr	nical	Fou	ls::N	ONE

8			
24 NE			
+/-	Shooti	ng By Pe	eriod
-/-	1st FG%	20-38	52.6%
28	3PT%	2-12	16.7%
26	FT%	2-4	50%
22	2nd FG%	11-26	42.3%
20	3PT%	2-8	25.0%
21	FT%	8-12	66.7%
8	GM FG%	31-64	48.4%
10	3PT%	4-20	20.0%
11	FT%	10-16	62.5%

n, Steve McJi	unkins, Kin	ng Whetstone		° Control							2022	-23 MG	II S DA	asker	Dali				0	fficials	s: DJ (
			Saint	Louis - 67		Re	cord: 3-	1													
Shooti	ng By P	eriod					FG	3P	FT	Re	bou	ınds	Fo	uls	тр	AS	то	ст	Blo	cks	+/-
1st FG%	9-25	36.0%	NO.	Name		Min	M-A	M-A	M-A	OR	DR	TOT	PF	FD	11-	AS	10	31	BS	BA	+/-
3PT%	2-8	25.0%	3	Javonte Perkins	F	18:50	6-12	2-6	3-3	0	2	2	4	2	17	0	2	1	0	0	-12
FT%	3-6	50%	5	Francis Okoro	F	25:13	3-6	0-0	0-0	4	2	6	2	1	6	0	3	0	1	0	-17
2 nd FG%	12-36	33.3%	1	Yuri Collins	G	34:23	3-11	0-1	6-6	2	1	3	2	5	12	6	3	1	0	2	-26
3PT%	2-13	15.4%	4	Javon Pickett	G	17:30	2-4	0-1	0-0	1	1	2	5	0	4	2	0	0	0	1	-13
FT%	3-6	50%	24	Gibson Jimerson	G	28:17	2-9	2-6	0-0	0	3	3	2	0	6	0	2	1	0	1	-22
GM FG%	21-61	34.4%	20	Fred Thatch Jr.		11:14	1-2	1-1	0-0	0	0	0	0	0	3	0	0	0	0	0	-8
3PT%	4-21	19.0%	10	Jake Forrester		14:47	1-4	0-0	4-6	3	3	6	1	4	6	0	1	0	0	0	-11
FT%	6-12	50.0%	21	Sincere Parker		17:07	2-5	0-2	7-8	0	8	8	2	5	11	0	2	0	0	0	-13
Dead	Ball Rebo	ounds: 2. 0	22	Terrence Hargrove Jr.		22:52	0-3	0-3	0-1	1	0	1	2	1	0	0	1	0	1	0	-14
			0	Kellen Thames		04:10	0-0	0-0	0-0	0	0	0	2	0	0	0	0	0	0	0	-2
			2	Larry Hughes Jr.		05:37	1-2	0-0	0-0	0	0	0	0	0	2	0	0	0	0	0	-2
			Tear	m						2	2	4			0		0				
			Tota	ıls			21-58	5-20	20-24	13	22	35	23	18	67	8	14	3	2	4	-28
											T	echi	nical	Fou	ls:C	oach	2 nd	20:00			

Shooti	ng By Pe	riod
1st FG%	8-32	25.0%
3PT%	3-11	27.3%
FT%	8-10	80%
2 nd FG%	13-26	50.0%
3PT%	2-9	22.2%
FT%	12-14	85.7%
GM FG%	21-58	36.2%
3PT%	5-20	25.0%
FT%	20-24	83.3%

Dead Ball Rebounds: 2, 0

Maryland - 76 Record: 3-0 FG 3P FT Rebounds Fouls Blocks																		
				FG	3P	FT	Re	bou	ınds	Fo	uls	TP	46	то	СТ	Blo	cks	+/-
NO.	Name		Min	M-A	M-A	M-A	OR	DR	TOT	PF	FD	IP	AS	10	31	BS	BA	+/-
10	Julian Reese	F	25:44	8-9	0-0	3-5	4	3	7	1	9	19	0	1	1	2	1	28
24	Donta Scott	F	24:15	5-15	0-2	0-0	4	5	9	2	1	10	1	2	1	1	1	26
0	Donald Carey	G	20:17	3-6	1-4	0-0	0	2	2	2	0	7	1	2	0	0	0	22
1	Jahmir Young	G	21:19	3-6	0-1	1-2	1	3	4	1	2	7	5	1	0	0	0	20
13	Hakim Hart	G	21:53	5-10	1-3	2-2	1	7	8	0	2	13	2	0	2	0	1	21
23	lan Martinez		15:07	2-6	0-1	0-0	0	2	2	3	1	4	0	0	0	0	0	8
15	Patrick Emilien		19:24	1-2	0-1	1-1	0	4	4	3	1	3	1	0	1	1	0	10
2	Jahari Long		17:48	0-1	0-1	0-2	0	1	1	1	1	0	4	0	2	0	0	11
11	Noah Batchelor		14:16	1-5	1-5	1-2	0	1	1	0	1	4	0	0	1	0	0	1
20	Ike Cornish		12:57	3-4	1-2	2-2	0	0	0	1	1	9	0	1	0	0	0	-11
35	Caelum Swanton-Rodger		01:20	0-0	0-0	0-0	0	0	0	0	0	0	0	0	0	0	0	-4
31	Arnaud Revaz		04:10	0-0	0-0	0-0	1	1	2	2	0	0	0	0	0	0	0	-7
32	Brett Karkus		01:30	0-0	0-0	0-0	0	0	0	0	0	0	0	0	0	0	0	-5
Tear	n			-	•	•	0	2	2			0		0				
Tota	ls			31-64	4-20	10-16	11	31	42	16	19	76	14	7	8	4	3	24
													Te	echn	ical	Foul	ls::N	ONE

Shooti	ng By Pe	riod
1 st FG%	20-38	52.6%
3PT%	2-12	16.7%
FT%	2-4	50%
2 nd FG%	11-26	42.3%
3PT%	2-8	25.0%
FT%	8-12	66.7%
GM FG%	31-64	48.4%
3PT%	4-20	20.0%
FT%	10-16	62.5%

Technical Fe													Foul	s:Co	ach	22	.0:00
Mary	and - 95	Re	cord: 4-	0													
			FG	3P	FT	Re	bοι	ınds	Fo	uls	TP	AS	Τ0	CT.	Blo	cks	+/-
NO.	Name	Min	M-A	M-A	M-A	OR	DR	TOT	PF	FD	IP	AS	10	31	BS	BA	+/-
10	Julian Reese F	25:51	2-3	0-0	0-4	2	3	5	3	6	4	3	2	2	2	0	17
24	Donta Scott F	26:44	8-13	2-5	7-7	2	3	5	3	4	25	1	1	1	1	0	27
0	Donald Carey C	26:57	4-10	4-10	4-5	1	5	6	1	3	16	2	0	0	0	0	19
1	Jahmir Young	23:30	4-12	1-5	2-2	0	3	3	2	1	11	1	3	1	0	1	14
13	Hakim Hart C	28:44	6-10	2-3	2-2	3	1	4	0	2	16	2	0	1	0	0	23
15	Patrick Emilien	21:20	0-1	0-1	0-0	1	6	7	2	1	0	0	0	0	1	0	18
2	Jahari Long	17:27	1-2	1-1	3-4	0	1	1	2	2	6	4	1	1	0	0	17
23	lan Martinez	18:00	6-8	2-4	0-2	3	1	4	3	2	14	1	0	1	0	0	10
20	Ike Cornish	04:22	0-1	0-0	0-0	0	0	0	0	0	0	0	0	0	0	0	0
11	Noah Batchelor	03:59	1-3	1-3	0-2	0	1	1	2	1	3	0	0	0	0	1	-1
35	Caelum Swanton-Rodger	02:38	0-0	0-0	0-0	1	0	1	0	0	0	0	0	0	0	0	-2
31	Arnaud Revaz	00:28	0-0	0-0	0-0	0	0	0	0	0	0	0	0	0	0	0	-2
Tear	n					2	2	4			0		4				
Tota	ls		32-63	13-32	18-28	15	26	41	18	22	95	14	11	7	4	2	28
												Te	chni	ical I	Foul	s::N	ONE

Sho	oting By Pe	eriod
1 st FG%	6 19-37	51.4%
3РТ	% 9-19	47.4%
FT%	4-7	57.1%
2 nd FG9	6 13-26	50.0%
3РТ	% 4-13	30.8%
FT%	14-21	66.7%
GM FG9	6 32-63	50.8%
3PT	% 13-32	40.6%
FT%	18-28	64.3%

Dead	Ball	Rebounds: 4	١

	BING	UMD	ſ
Biggest lead	0 (1 st 20:00)	32 (2 nd 8:29)	ł
Best Scoring Run	8(2 nd 0:00)	8(1st 18:10)	Ì
Lead Changes		0	Ī
Times Tied		0	Ī
Time with Lead	00:00	38:56	Ī

			Tec	nnical	Fouls:
BING	UMD	Period I	by Pe	riod S	coring
0	19		1st	2nd	TOT
20	48				
11	15	BING	23	29	52
4	18	LIMAD		-00	70
25	20	OMD	44	32	76
	0 20 11 4	20 48 11 15 4 18	0 19 20 48 11 15 4 18	BING UMD 0 19 20 48 11 15 4 18 UMD 23	0 19 20 48 11 15 BING 23 29 4 18 LIMD 44 32

	STL	MAR
Biggest lead	0 (1st 20:00)	32 (2 nd 3:21)
Best Scoring Run	6(2 nd 16:27)	10(1 st 5:12)
Lead Changes	- (0
Times Tied		1
Time with I ead	00:00	38:40

				iec	mnica	rouis:
Points from	STL	MAR	Period	by Pe	eriod S	coring
Turnovers	12	15		1st	2nd	TOT
Paint	24	36	OTI	27	40	07
Second Chance	6	17	STL	2/	40	67
Fast Breaks	6	14	MAR	51	44	95
Bench	22	23	WAR	51	44	95








2022-23 NGAA / BIG TEN RANKINGS



Statistic	National	Conference	Volue	National Leader	Value Conference Value Leader		
Statistic	Rank	Rank	value	National Leader	value	Leader	value
Assist/Turnover Ratio (352 ranked)	104	8	1.24	lona	2.92	lowa	2.61
Assists Per Game (352 ranked)	242	12	12.0	Arizona	26.0	Indiana	21.5
Bench Points per game (352 ranked)	273	13	18.33	UT Arlington	49.00	Indiana	44.75
Blocks Per Game (351 ranked)	40	3	5.7	Auburn	9.3	Illinois	7.0
Effective FG pct (352 ranked)	178	9	0.514	Coastal Carolina	0.700	Indiana	0.650
Fastbreak Points (349 ranked)	37	3	18.00	High Point	32.75	Indiana	20.75
Field Goal Percentage (352 ranked)	115	6	47.2	Arizona	63.2	Indiana	59.7
Field Goal Percentage Defense (352 ranked)	18	3	33.5	Coastal Carolina	27.9	Ohio St.	30.2
Fouls Per Game (352 ranked)	59	7	14.7	Coastal Carolina	9.5	lowa	12.0
				Syracuse	9.5	5	
Free Throw Attempts Per Game (352 ranked)	240	13	16.3	Arizona	36.0	Illinois	26.3
Free Throw Percentage (352 ranked)	60	4	75.5	Ohio	87.5	lowa	77.0
Free Throws Made Per Game (352 ranked)	196	12	12.3	Arizona	27.3	lowa	19.0
Rebound Margin (352 ranked)	180	10	3.0	Alabama	24.7	Ohio St.	18.3
Rebounds (Defensive) Per Game (352 ranked)	99	6	28.33	Coastal Carolina	39.00	Ohio St.	36.33
Rebounds (Offensive) Per Game (352 ranked)	218	11	10.00	Auburn	20.67	Illinois	15.00
						Northwestern	15.00
Rebounds Per Game (352 ranked)	148	9	38.33	Alabama	58.33	Ohio St.	49.00
Scoring Defense (352 ranked)	10	2	50.7	lowa St.	41.0	Rutgers	50.0
Scoring Margin (352 ranked)	45	6	22.0	Coastal Carolina	58.5	Indiana	43.5
Scoring Offense (352 ranked)	205	11	72.7	Arizona	105.3	lowa	94.7
Steals Per Game (352 ranked)	119	6	8.0	Bryant	14.3	Rutgers	13.7
Three Point Attempts Per Game (352 ranked)	264	11	19.7	Wyoming	37.3	Penn St.	29.8
Three Point Percentage (352 ranked)	324	14	25.4	Western Ky.	54.2	Penn St.	46.2
Three Point Percentage Defense (352 ranked)	11	4	20.0	Wisconsin	11.1	Wisconsin	11.1
Three Pointers Per Game (352 ranked)	313	14	5.0	Purdue Fort Wayne	14.3	Penn St.	13.8
Turnover Margin (220 ranked)	56	5	5.0	lowa St.	11.5	Rutgers	10.7
Turnovers Forced Per Game (352 ranked)	159	6	14.67	UNLV	25.67	Illinois Rutgers	22.00 22.00
Turnovers Per Game (352 ranked)	26	4	9.7	lona	6.5	lowa	7.7
Winning Percentage (327 ranked)	1	1	100.0	81 teams tied	100.0	10 teams tied	100.0







١,	G • 6-3 • 185	• Jr. • Her	edia, Cos	sta Kica (JSerra C	atnolic/Uta	ın)	
		GP/GS	PPG	RPG	SPG	FG%	3FG%	FT%
	2022-23	4-0	6.5	3.0	1.3	.476	.250	.667
	Career	57-1	4.1	1.8	0.7	.423	.292	.770
	Career Highs	Pts: 18	3FG: 2	Reh: 6	Ast. 4	Stl· 5	Blk: 2	Min: 30



DONTA S F • 6-8 • 205		ladelphia	a, PA (Imh		Don-t	ay	
	GP/GS	PPG	RPG	BPG	FG%	3FG%	FT%
2022-23	4-4	15.0	6.5	1.3	.469	.400	.889
Career	98-83	10.1	5.3	0.6	.454	.350	.756
Career Highs	Pts: 25	3FG: 5	Reh: 12	Ast: 8	Stl: 4	Blk: 3	Min: 39

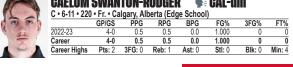


	KNAUD KEVA∠ 6-10 • 230 • Jr. • Sion, Switzerland (Bourg-en-Brasse Acadamie)							
	GP/GS	PPG	RPG	BPG	FG%	3FG%	FT%	
2022-23	2-0	0.0	1.0	0.0	.000	.000	.000	
Career	9-0	0.3	0.9	0.0	.333	.000	.500	
Career Highs	Pts: 2	3FG : 0	Reb: 3	Ast: 1	Stl: 0	Blk: 0	Min: 8	



	1 SWANT 20 • Fr. • Cal			-
	GP/GS	PPG	RPG	
2022-23	4-0	0.5	0.5	
Career	4-0	0.5	0.5	

RKF11 K1											
G • 6-4 • 185 • So. • Hewlett, NY (Berkshire School)											
	GP/GS	PPG	RPG	BPG	FG%	3FG%	FT%				
2022-23	1-0	0.0	0.0	0.0	.000	.000	.000				
Career	3-0	0.0	0.0	0.0	.000	.000	.000				
Career Highs	Pts: 0	3FG : 0	Reb: 0	Ast: 0	Stl: 0	Blk: 0	Min: 2				
GAELUM SWANTON-RODGER											
	C • 6-11 • 220 • Fr. • Calgary, Alberta (Edge School)										





MARYLAND TERRAPINS

Head Coach: Kevin Willard (Pittsburgh '97)

Years / Record at UMD: 1st / 4-0 (1.000) Overall Years / Record: 16th / 274-210 (.564)

Top Rebounder: Reese / 7.8 rpg / 31 rebs

Top Blocks: Reese, Scott, Emilien / 1.3 bpg / 5 blk

Top Scorer: Scott / 15.0 ppg / 60 pts

Top Assists: Long / 3.0 apg / 12 ast

2022-23 Record: 4-0 (0-0 B1G)

Director of Basketball Performance UC Davis '06 13th Year at Maryland

MIAMI HURRICANES

2022-23 Record: 4-0 (0-0 ACC)

Head Coach: Jim Larranaga (Providence '71) Years / Record at UM: 12th / 230-141 (.620) Overall Years / Record: 39th / 700-475 (.596) Top Scorer: Omier / 14.3 ppg / 57 pts Top Rebounder: Omier / 11.3 rpg / 45 rebs Top Assists: Wong / 4.3 apg / 17 ast Top Blocks: Omier / 1.3 bpg / 5 blocks

pointer (vs. St. Bonaventure)

SFRIFS

OLIVILO		
Overall Record	Miami leads 13-9	
In College Park / Away / Neutral	al 6-1 / 3-10 / 0-2	
Willard vs. Miami	First meeting	
Larranaga vs. Maryland	2-6	
Current Streak	Maryland won 1	
Last Meeting	1/29/14 - W, 74-71	
Longest Maryland Streak	Won 2	
Longest Miami Streak	Won 4	
Largest Maryland Win	12/29/70 - W, 111-77	
Largest Miami Win	1/30/68 - W, 93-73	

TEDDS NEXT 10 GAMES

ILN	PO NEXT IU UAIVIEO	
11/25	COPPIN STATE (B1G+)	4 PM
11/29	at Louisville (ESPN Network)	7/7:30 PM
12/2	#19/23 ILLINOIS* (BTN)	9 PM
12/6	at Wisconsin* (ESPN2)	9 PM
12/11	vs. #22/11 Tennessee (FS1)	4:30 PM
12/14	#8/7 UCLA (FS1)	9 PM
12/22	SAINT PETER'S (BTN)	6:30 PM
12/29	UMBC (ESPNU)	7 PM
1/1	at #20/22 Michigan*	4:30 PM
1/5	at Rutgers*	6:30 PM