2022-23 WOMEN'S BASKETBALL

MIAMI HURRICANES

GAME INFO

#10

Date: Sun., Dec. 4, 2022 Time: 2 p.m. ET Location: Coral Gables, Fla. Arena: Watsco Center Live Stats: miami.statbroadcast.com Television: ACC Network Extra Radio: WVUM 90.5 Series: 6-0, Miami at Miami: 6-0 at North Florida: N/A Neutral: N/A Last Meeting: 81-39, Miami (11/28/20)

SCHEDULE (H: 5-2, A: 1-1, N: 0-0)

		τν τιΜ	E/RESULT
Nove			E/RESULT
7	MD-EASTERN SHORE	ACCNX	W, 83-51
10	STETSON	ACCNX	W, 80-56
13	BOSTON UNIVERSITY	ACCNX	W, 81-46
16	FLORIDA ATLANTIC	ACCNX	W, 75-42
20	at DePaul	FloHoops	L, 98-83
22	at Loyola-Chicago	ESPN+	W, 63-45
25	NC A&T\$	ACCNX	W, 97-54
27	COLUMBIA	ACCNX	L, 78-71
Dece	mber		
1	#17/20 MICHIGAN^	ACCN	L, 76-64
4	NORTH FLORIDA	ACCNX	2 p.m.
11	FLORIDA	ACCN	4 p.m.
21	at Florida State*	ACCNX	12 p.m.
29	NOTRE DAME*	ACCN	6 p.m.
Janua	arv		
1	at Pittsburgh*	ACCNX	2 p.m.
5	NORTH CAROLINA*	ACCNX	6 p.m.
8	VIRGINIA TECH*	RSN	1 p.m.
12	at Georgia Tech*	ACCN	8 p.m.
15	WAKE FOREST*	ACCNX	2 p.m.
19	at NC State*	ACCN	6 p.m.
26	BOSTON COLLEGE*	RSN	6 p.m.
29	at Wake Forest*	ACCNX	2 p.m.
Febru	Jarv		
2	at Clemson*	RSN	8 p.m.
5	GEORGIA TECH*	ACCN	12 p.m.
9	FLORIDA STATE*	RSN	6 p.m.
12	at Duke*	RSN	2 p.m.
16	CLEMSON*	ACCNX	6 p.m.
19	at Syracuse*	RSN	1 p.m.
23	at Louisville*	ACCN	6 p.m.
26	VIRGINIA*	ACCN	12 p.m.

BOLD CAPS - home game

- ACC game

^ - ACC/Big Ten Challenge

\$ - Miami Thanksgiving Tournament All times are Eastern

ATHLETIC COMMUNICATIONS

WBB Contact: Megan Barnes Email: meganbarnes@miami.edu Office Phone: 305-284-6797 Cell Phone: 630-651-8801

THE MATCHUP

Miami (6-3, 0-0 ACC)

Head Coach: Katie Meier (Duke '89, '90) Record at UM: 327-214 Career Record: 403-259 Record vs. UNF: 6-0

North Florida (2-4, 0-0 ASUN) Head Coach: Darrick Gibbs (Montclair St. '93)

-VS- Record at UNF: 90-122 Career Record: 90-122 Record vs. UM: 0-2

2

3

6

7

15



The Hurricanes sit in second in the

ACC in steals per game, averaging

10.8 takeaways per contest.

Sunday's game marks the first

of three straight games against

points or fewer.

more points.

opponents from the state of Florida.

The Hurricanes are 6-0 this season

when holding their opponents to 60

Graduate student Destiny Harden

Miami has won the last five game

has scored in double-figures in

seven of nine games this year.

against ASUN teams by 15 or

OUICK HITS

THE SUNSHINE STATE

North Florida is the third opponent Miami will face from the state of Florida this season and Sunday's game is the first of three contests against in-state foes (North Florida, Florida and Florida State). Miami is 253-160 alltime against teams from the state of Florida and has won eight straight contests.

ON THE BOARDS

The Hurricanes outrebounded the Wolverines. 39-21. Thursday night at the Watsco Center, marking the seventh time this season that Miami has outrebounded its opponent. Miami is the only Michigan opponent to outrebound the Wolverines this season. The Hurricanes are 6-1 when outrebounding their opponent, with the only loss coming on Thursday.

OH HEY HALEY

Senior Haley Cavinder recorded her fourth double-digit game of the season on Thursday, totaling 17 points on 6-of-13 shooting. She rounded out her stat line with six rebounds, three assists and a steal. Cavinder currently sits at 1.730 all-time points, just 270 shv of 2.000 career points. To reach 2,000 points during the regular season, she will need to average 13.5 points per game.

HERE COMES THE A(SUN)

With four Florida schools residing in the Atlantic Sun conference, squaring off with an ASUN opponent is a regular occurrence for the Hurricanes. Miami boasts a 29-3 record against ASUN teams and has won nine straight contests, including a win over Stetson earlier this season.

PROBABLE STARTERS (FROM LAST GAME)

Miami Hurricanes

No.	Player	Pos.	Yr.	Ht.	Hometown	PPG	RPG	APG	FG%	3FG%	FT%
	Destiny Harden			6-0	Chicago, III.		5.1			.419	
12	Ja'Leah Williams	G	So.	5-9	Pompano Beach, Fla.	10.9	3.4	2.8	.475	.333	.643
14	Haley Cavinder	G	Sr.	5-6	Gilbert, Ariz.	10.1	4.7	2.3	.395	.372	.917
21	Lola Pendande	F	Sr.	6-4	Almeria, Spain	7.4	4.3	0.8	.500	.000	.591
25	Karla Erjavec	G	Gr.	5-10	Zagreb, Croatia	4.1	2.3	2.4	.280	.233	1.000

North Elorida Osprove

11		010									
N	b. Player	Pos.	Yr.	Ht.	Hometown	PPG	RPG	APG	FG%	3FG%	FT%
3	Brianna Livingston	G	Gr.	5-9	Toronto, Ontario	7.3	3.7	1.2	.457	.333	.647
5	Helena Rafnsdottir	G/F	Fr.	5-11	Reykjanesbaer, Iceland	1 2.0	2.3	0.5	.238	.222	.000
12	Kaila Rougier	G	So.	5-5	Savannah,Ga.	5.8	4.8	3.0	.455	.143	.500
22	Lyric Swann	G	R-Jr.	5-5	Elkridge, Md.	14.7	4.8	2.3	.362	.342	.875
40	Emma Broermann	F	Sr.	6-3	Okeano, Ohio	10.0	8.2	1.2	.510	.000	.417

НЕАО-ТО-НЕАО

Miami		UNF
77.4	Points/Game	61.3
44.5	Field-Goal %	38.2
29.7	3-Point %	30.4
69.4	Free-Throw %	54.4
42.2	Rebounds/Game	37.5
15.7	Assists/Game	11.8
3.0	Blocks/Game	2.2
10.8	Steals/Game	9.8
60.7	Scoring Defense	66.5
40.0	FG% Defense	40.7
30.3	3FG% Defense	33.6
+10.8	Rebound Margin	-2.0
0.9	AST-TO Ratio	0.6

QUICK FACTS

UNIVERSITY INFORMATION

Location	Coral Gables, Fla.
Enrollment	19,096
Founded	1925
Nickname	Hurricanes
Colors	Orange, Green and White
President	Dr. Julio Frenk
Vice President / Director of Athletics	Dan Radakovich
Faculty Athletics Representative	Dr. Marvin Dawkins
Conference	Atlantic Coast Conference
Arena / Capacity	Watsco Center / 7,972
Ticket Office Phone	1-800-GO-CANES
Press Row Phone	305-284-2111
Website	MiamiHurricanes.com
Mailing Address 5821 San Amaro E	Drive, Coral Gables, FL 33146

COACHING STAFF

Head Coach	Katie Meier (Duke, '89 [B.A.], '90 [M.A.])
Record at Miami	327-214 (18th season)
Career Record	403-259 (22nd season)
Assistant Head Coach	Fitzroy Anthony (Palm Beach Atlantic '08)
Assistant Coach	Shenise Johnson (Miami '12)
Assistant Coach	Josh Petersen (Florida State '12)
Dir. of Ops / Coord. of Re	
Director of Ops / Special	Projects Margie Gill (Florida '03)
Assistant Director of Ops	Maria Brown (Miami '14)
Director of Scouting/Ana	ytics Logan Hogrefe (Ohio State '20)
Creative Content Specia	ist Teren Hart (Miami '16)

THE MATCHUP

· For just the seventh time in program history, Miami and North Florida will square-off Sunday at the Watsco Center. Tipoff is set for 2 p.m. and the game will air on ACC Network Extra with Kyle Sielaff and Tamara James on the call. Fans can also listen to the game on WVUM 90.5.

• All six games have taken place in Coral Gables, Fla., and Miami is undefeated in those six contests. Additionally, all six games have occurred in since 2009.

. Last time the teams met, Miami defeated North Florida, 81-39, on Nov. 28, 2020. Then-sophomore Moulayna Johnson Sidi Baba poured in a career-high 17 points on 6-of-13 shooting.

LAST TIME OUT

· Miami could not overcome the No. 17/20 Michigan Wolverines Thursday night at the Watsco Center, falling 76-64 in the final game of the ACC/Big 10 Challenge.

 Senior Haley Cavinder led the Hurricanes in scoring for the first time this season, totaling 17 points to go along with six rebounds and three assists. Destiny Harden and Lashae Dwyer joined her in double-digits with 13 and 12 points, respectively. Dwyer finished the game just two rebounds shy of a double-double, setting a new career high in boards with eight.

SCOUTING THE OSPREYS

· North Florida is coming off a victory on Thursday, defeating Bethune-Cookman on the road, 54-43. Prior to that game, the Ospreys were on a four-game losing streak. The Ospreys are averaging 61.3 points and 37.5 rebounds per game as a team this season.

 Two Wolverines are scoring in double-figures -- Lyric Swann (14.7) and Emma Broermann (10.0). Broermann also leads the team in rebounding with 8.2 boards per game.

PROGRAM INFORMATION

PROGRAM HISTORY

First Year of Basketball		1972-		season)
All-Time Record				38 (.586)
All-Time ACC Record				42 (.491)
NCAA Tournament Apps.				st, 2022)
Last NCAAT Opponent S. (Carolina,	2022 (L, 49		
WNIT Appearances			(st, 2014)
Last WNIT Opponent	Stetson,	2014 (L, 70	-63, Firs	t Round)
TEAM INFORMATION				
2021-22 Overall Record		21-13 (12-4		,
ACC Record / Finish			10	-8/ T-7th
Players Returning / Lost				9/5
Starters Returning / Lost				4/1
Newcomers				5
RETURNING STARTERS	POS	PPG	RPG	APG
Destiny Harden	F	7.7	4.2	0.8
Ja'Leah Williams	G	7.3	4.1	2.2
Lola Pendande	F	7.0	4.9	0.6
Karla Erjavec	G	6.8	2.7	2.8
Nana Eljavoo	0	0.0	2.1	2.0
KEY LOSSES (5.0+ PPG)	POS	PPG	RPG	APG
Kelsey Marshall (graduation)	G	13.	7 3.4	2.7
Maeva Djaldi-Tabdi (graduatior	n) F	6.4	3.4	0.6
RETURNING NUMBERS		AVG	Р	СТ
Points		32.6	.5	35
Rebounds (includes team reb	ounds)	19.0	.5	26
Assists		7.5	.5	76
Blocks		1.6	.4	82
Steals		5.6	.6	23
Starts		117 of 170	.6	88

HURRICANE LEADERS

Led Team in Points		Consecutive Games in Double Fi	gures
Season	Career	Season	Career
Haley Cavinder 2	46	Haley Cavinder	32
Hanna Cavinder	31	Destiny Harden 3	4
Destiny Harden 1	9	Lazaria Spearman 3	4 3 2 2
Karla Érjavec	4	Karla Erjavec	2
Lola Pendande	3	Ja'Leah Williams 2	2
Ja'Leah Williams 2 Lazaria Spearman 3	4		
	3	20-Point Games	
Latasha Lattimore 1	1	Season	Career
Lashae Dwyer	1	Haley Cavinder	42
Moulayna Johnson Sidi Baba	1	Hanna Cavinder	25
		Destiny Harden	6 2
Led Team in Rebounds		Lola Pendande	2
Season	Career	Ja'Leah Williams 1	1
Haley Cavinder 1	44	Latasha Lattimore 1	1
Destiny Harden 3	18		
Moulayna Johnson Sidi Baba	8	Double-Figure Rebounding Gam	es
Lola Pendande	7	Season	Career
Ja'Leah Williams	4	Haley Cavinder	23
Latasha Lattimore 2	2 2	Destiny Harden 2	8
Latasha Lattimore 2 Lazaria Spearman 2 Lashae Dwyer 1		Lola Pendande	8 4 3 2 2
Lashae Dwyer 1	1	Hanna Cavinder	3
Hanna Cavinder	1	Latasha Lattimore 1	2
Karla Erjavec	1	Moulayna Johnson Sidi Baba	
Jasmyne Roberts	1	Ja'Leah Williams	1
		Lazaria Spearman 1	1
Double-Figure Scoring Games			
Season		Double-Doubles	
Haley Cavinder 3	80	Season	Career
Hanna Cavinder	78	Haley Cavinder	22
Karla Erjavec 1	29	Destiny Harden 2	7
Destiny Harden 5	29	Lola Pendande	4
Destiny Harden5Lola Pendande2Ja'Leah Williams5Lashae Dwver2	29	Hanna Cavinder	4 3 2
Ja'Leah Williams 5	14	Latasha Lattimore 1	2
	6	Karla Erjavec	1
Moulayna Johnson Sidi Baba	3	Lazaria Spearman 1	1
Latasha Lattimore 2	3 5 4		
Lazaria Spearman 4			
Jasmyne Roberts 1	2		

<u>CRASH THE GLASS</u>

• Miami is one of six ACC teams outrebounding its opponent by 10 or more rebounds (+10.78) per game this season. The Hurricanes have been especially good on the offensive boards, sitting in fourth in the ACC in offensive rebounds per game at 15.44.

• On Thursday, Miami hauled dominated the offensive glass, totaling 19 o-boards compared to Michigan's three. The Hurricanes converted those rebounds into points, recording 16 second-chance points.

BIG-TIME IMPROVEMENT

• Through the first nine games of the season, the Hurricanes have shown a vast improvement from this time last year. Below are some of the biggest jumps in improvement:

Category	2021-22	2022-23
Points Per Game	6.19	77.4
Scoring Margin	+4.1	+16.8
Field Goal Percentage	.373	.445
Rebounds Per Game	38.2	42.2
Rebound Margin	+1.3	+10.8
Assists Per Game	13.4	15.7

AMONG THE BEST

• Freshman Lazaria Spearman has seen significant minutes through her first nine games as a Hurricane, averaging 16.5 minutes per game.

• Spearman currently ranks in the top five among ACC freshmen in several categories: second in field goal percentage (.538), third in rebounding (5.1) and fifth in scoring (8.4).

TOUGH SCHEDULE

• Miami faced its first top-25 opponent of the season on Thursday, falling to the No. 17/20 Michigan Wolverines, 76-64.

• The Hurricanes will have a shot at redemption as five of Miami's 16 future opponents are currently ranked in the Associated Top 25.

COACHING CONNECTIONS

• Head coach Katie Meier has developed quite the coaching tree and she'll come face-to-face with one of the branches on Sunday when North Florida head coach Darrick Gibbs takes the court.

• A 10-year Miami assistant coach, Gibbs was part of some historic Miami programs, including the 2010-11 team that finished as ACC Co-Champions.

• Overall, six coaches who have been assistants for Meier have gone on to earn Division I head coaching positions. Meier is 11-3 all-time when facing teams coached by her former assistants.

FINAL ACC/BIG 10 CHALLENGE

• Miami played its final ACC/Big 10 Challenge game on Thursday as the event came to an end in 2022. The Hurricanes competed in 13 of the 15 ACC/Big 10 Challenges and posted a 6-7 overall record.

• As a conference, the ACC won this year's challenge, 8-6, and the 15-year challenge, 11-1-3. The league boasts an 112-80 overall record in the 15 years that the Challenge was played.

DECEMBER DARLINGS

• Since the beginning of the 1979-80 season, Miami has historically been successful in December games. The Hurricanes boast a .663 win-percentage in December contests with a 202-103 overall record.

• When playing at home, the Canes are 163-60 (.434). Under Meier, Miami is 79-29 (.738) in December games.

HOME SWEET HOME

• Miami has always excelled in front of the home crowd, posting a 527-210 (.716) all-time record. Since the inception of the program, Miami has only finished the season with a losing home record four times.

• The Hurricanes have been particularly good at defending their home court under head coach Katie Meier, totaling a 222-87 (.721) record at home since she took over in 2005-06.

ACC STANDINGS

	Team	ACC Rec.	ACC Pct.	Overall Rec.	Overall Pct.	Win Streak
1.	Virginia	1-0	1.000	9-0	1.000	W9
2.	Virginia Tech	0-0	.000	7-0	1.000	W7
3.	Florida State	0-0	.000	8-1	.889	W3
4.	Duke	0-0	.000	7-1	.875	W2
5.	NC State	0-0	.000	7-1	.875	W3
6.	North Carolina	0-0	.000	6-1	.857	L1
7.	Notre Dame	0-0	.000	6-1	.857	L1
8.	Georgia Tech	0-0	.000	6-2	.750	W3
9.	Syracuse	0-0	.000	5-2	.714	L1
10.	Boston College	0-0	.000	6-3	.667	W1
11.	Miami	0-0	.000	6-3	.667	L2
12.	Clemson	0-0	.000	5-3	.625	W2
13.	Louisville	0-0	.000	5-3	.625	L1
14.	Pittsburgh	0-0	.000	5-3	.625	L3
15.	Wake Forest	0-1	.000	6-3	.667	W3

- THE POLLS

Ass	Associated Press							
<u>Rk.</u>	Team (No. 1 votes)	Rec.	Pts.					
1	South Carolina (29)	6-0	725					
2	Stanford	8-1	687					
3	UConn	5-0	676					
2 3 4 5	Ohio State	6-0	605					
	Indiana	7-0	587					
6	North Carolina	6-0	577					
7	Notre Dame	6-0	565					
8	Iowa State	5-1	492					
9	Virginia Tech	6-0	457					
10	lowa	5-2	435					
11	LSU	7-0	412					
12	NC State	6-1	408					
13	Creighton	6-0	351					
14	Arizona	6-0	350					
15	UCLA	7-0	281					
16	Utah	6-0	280					
17	Michigan	7-0	265					
18	Louisville	5-2	262					
19	Oregon	5-1	198					
20	Maryland	6-2	166					
21	Baylor	5-2	127					
22	Texas	3-3	126					
23	Gonzaga	5-1	85					
24	Marquette	6-1	64					
25	Villanova	6-1	61					

Others receiving votes: Oklahoma 50, South Dakota State 37, Arkansas 36, Kansas State 25, Kansas 17, Tennessee 12, Virginia 2, Duke

USA Today Coaches Poll

000	Today obactics i		
<u>Rk.</u>	Team (No. 1 votes)	Rec.	Pts.
1	South Carolina (32)	6-0	800
2	Stanford	8-1	761
2 3	Connecticut	5-0	743
4	Indiana	7-0	683
4 5 6	Ohio St.	6-0	632
6	North Carolina	6-0	613
7	Notre Dame	6-0	571
8	Iowa State	5-1	562
9	Virginia Tech	6-0	556
10	lowa	5-2	484
11	NC State	6-1	447
12	Louisiana State	7-0	443
13	Arizona	6-0	383
14	Creighton	6-0	373
15	Louisville	5-2	358
16	Utah	6-0	294
17	UCLA	7-0	270
18	Texas	3-3	246
19	Oregon	5-1	237
20	Michigan	7-0	215
21	Maryland	6-2	157
22	Baylor	5-2	132
23	Oklahoma	5-1	131
24	Marquette	6-1	92
25	Gonzaga	6-1	63

Others receiving votes: Tennessee 45; Villanova 32; Florida Gulf Coast 30; Arkansas 21; Kansas State 14; Massachusetts 4; South Dakota State 3; DePaul 3; South Florida 1; Nebraska 1

*updated 11/29/22

NCAA STATS

Team

leam		
Category (Value)		
Assist/Turnover Ratio (0.92)	114	9
Assists Per Game (15.7)	80	7
Blocks Per Game (3)		
Field Goal Percentage (44.5)	67	6
Field Goal Percentage Defense (40)	195	14
Fouls Per Game (17.7)	184	9
FT Attempts Per Game (20.33)	75	6
Free Throw Percentage (69.4)	177	7
FT Made Per Game (14.11)		
Rebound Margin (10.8)	23	6
Rebounds (26.8)		
Rebounds (15.4)		
Rebounds Per Game (42.22)		
Scoring Defense (60.7)		
Scoring Margin (16.8)	44	7
Scoring Offense (77.4)	42	6
Steals Per Game (10.8)	52	2
3-Point Attempts Per Game (19.4)	174	7
3-Point Percentage (29.7)		
3-Point Percentage Defense (30.3)		
3-Pointers Per Game (5.8)		
Turnover Margin (3.89)	72	6
Turnovers Forced Per Game (20.89)		
Turnovers Per Game (17)	204	13
Winning Percentage (66.7)		

Individual (Top-75 Nationally)

Category (Value)	NCAA	ACC
------------------	------	-----

Steals

Ja'Leah Williams	(19)51
------------------	-----	-----

*updated 12/3/22

OFFSEASON PROMOTION

· Fitzroy Anthony was elevated to the role of associate head coach during the offseason, after spending the 2021-22 season in the role of assistant head coach.

• Anthony enters his eighth season at Miami in 2022-23 and, during that time, has coached six All-ACC performers and helped Miami to the NCAA Tournament in five of the seven years he has been on staff.

AN INTERNATIONAL ROSTER

· With the international flavor to the Miami roster, it comes as no surprise that seven Hurricanes have played on the world stage with their respective national teams.

 This summer, both Lashae Dwyer and Latasha Lattimore suited up with the U23 Canadian Team at GLOBL JAM. Lola Pendande was named the Star of the Generation (2000s) by the Spanish National Team organization, while Karla Erjavec has made numerous appearances with the Croatian National Team.

• In 2019, Chiso Okafor took home a bronze medal as Spain finished third at the FIBA U16 Women's European Championship. Moulayna Johnson Sidi Baba and Kenza Salgues also spent time with the Swedish and French national programs, respectively.

VS. 2022-23 OPPONENTS

OPPONENT	REC.	STRK	LAST MEETING
Ark-Pine Bluff	1-0	W1	W, 78-65 (12/6/21)
Boston College	29-19	L1	L, 79-66 (1/23/22)
Boston University	1-0	W1	W, 87-69 (1/11/90)
Clemson	17-8	W4	W, 76-40 (2/27/22)
Columbia	N/A	N/A	N/A
DePaul	0-1	L1	L, 89-83 (11/23/19)
Duke	5-16	W1	W, 61-55 (3/3/22)
Florida	14-28	W2	W, 77-64 (3/21/10)
Florida Atlantic	19-0	W19	W, 56-46 (11/18/21)
Florida State	18-48	W2	W, 76-59 (2/13/22)
Georgia Tech	19-17	W2	W, 51-39 (2/20/22)
Louisville	3-7	W1	W, 61-59 (3/4/22)
Loyola Chicago	2-0	W2	W, 81-43 (12/6/16)
MdEastern Shore	5-11	L3	L, 79-71 (11/26/17)
Michigan	2-2	W1	W, 76-59 (3/31/10)
North Carolina	12-15	L1	L, 85-38 (2/6/22)
North Carolina A&T	3-0	W3	W, 68-67 (11/22/19)
NC State	11-14	L4	L, 60-47 (3/6/22)
North Florida	6-0	W6	W, 81-39 (11/28/20)
Notre Dame	6-22	W1	W, 57-54 (3/5/22)
Pittsburgh	25-9	W8	W, 60-50 (2/17/22)
Stetson	20-4	W1	W, 54-39 (11/14/21)
Syracuse	22-12	W1	W, 71-65 (2/3/22)
Virginia	11-10	W1	W, 71-55 (2/15/22)
Virginia Tech	21-11	L5	L, 70-63 (2/24/22)
Wake Forest	16-11	W1	W, 66-59 (1/27/22)

*All information is as of the start of the 2022-23 season

GAME-BY-GAME BREAKDOWN

Date	Opponent	Site	Time	TV	Jersey	Tip-off	Attend.	Result
11/7	MD-Eastern Shore	Coral Gables, Fla.	4 p.m.	ACCNX	White	Miami	1,548	W, 83-51
11/10	Stetson	Coral Gables, Fla.	11 a.m.	ACCNX	White	Miami	3,068	W, 80-56
11/13	Boston U.	Coral Gables, Fla.	1 p.m.	ACCNX	White	BU	1,708	W, 81-46
11/16	Florida Atlantic	Coral Gables, Fla.	6 p.m.	ACCNX	White	Miami	1,585	W, 75-42
11/20	DePaul	Chicago, III.	5 p.m.	FloHoops	Green	DePaul	1,237	L, 98-83
11/22	Loyola-Chicago	Chicago, III.	7 p.m.	ESPN+	Orange	Loyola	391	W, 63-45
11/25	NC A&T	Coral Gables, Fla.	3 p.m.	ACCNX	White	NC A&T	1,605	W, 97-54
11/27	Columbia	Coral Gables, Fla.	2 p.m.	ACCNX	White	CU	1,658	L, 78-71
12/1	Michigan	Coral Gables, Fla.	9 p.m.	ACCN	White	Mich.	1, 830	L, 76-64
12/4	North Florida	Coral Gables, Fla.	2 p.m.	ACCNX				
	Florida	Coral Gables, Fla.	4 p.m.	ACCN				
	Florida State	Tallahassee, Fla.	12 p.m.	ACCNX				
	Notre Dame	Coral Gables, Fla.	6 p.m.	ACCNX				
1/1	Pittsburgh	Pittsburgh, Pa.	2 p.m.	ACCNX				
1/5	North Carolina	Coral Gables, Fla.	6 p.m.	ACCNX				
1/8	Virginia Tech	Coral Gables, Fla.	1 p.m.	RSN				
1/12	Georgia Tech	Atlanta, Ga.	8 p.m.	ACCN				
1/15	Wake Forest	Coral Gables, Fla.	2 p.m.	ACCNX				
1/19	NC State	Raleigh, N.C.	6 p.m.	ACCN				
1/26	Boston College	Coral Gables, Fla.	6 p.m.	RSN				
1/29	Wake Forest	Winston-Salem, N.C.	. 2 p.m.	ACCNX				
2/2	Clemson	Clemson, S.C.	8 p.m.	RSN				
2/5	Georgia Tech	Coral Gables, Fla.	12 p.m.					
2/9	Florida State	Coral Gables, Fla.	6 p.m.	RSN				
2/12	Duke	Durham, N.C.	2 p.m.	RSN				
2/16	Clemson	Coral Gables, Fla.	6 p.m.	ACCNX				
2/19	Syracuse	Syracuse, N.Y.	1 p.m.	RSN				
2/23	Louisville	Louisville, Ky.	6 p.m.	ACCN				
2/26	Virginia	Coral Gables, Fla.	12 p.m.	ACCN				

IT'S A FAMILY TRADITION

Basketball is a family affair for several Canes:

• **Parents:** Both Karla Erjavec's mother and father played professional basketball in Croatia and her dad served as an assistant coach for the Croatian national team from 2009-11. Haley and Hanna Cavinder's dad played basketball at Nova Southeastern from 1992-94.

• **Cousins:** Jasmyne Roberts has two cousins who played college basketball – Shaneese Bailey suited up for the Canes from 2016-18 and Courtney Williams played at South Florida (2012-16). Williams was drafted eighth overall in the 2016 WNBA Draft and has played for Connecticut, Phoenix and Atlanta.

CANES OVERSEAS

 Miami currently has 14 alumni playing professional basketball overseas:

- > Czech Republic: Emese Hof
- > England: Hannah Shaw
- > France: Maeva Djaldi-Tabdi, Naomi Mbandu, Laura Quevedo
- > Hungary: Beatrice Mompremier
- > Puerto Rico: Mykea Gray
- > Romania: Adrienne Motley
- > Spain: Laura Cornelius, Serena Geldof, Kelsey Marshall
- > Turkey: Keyona Hayes, Jessica Thomas, Riguna Williams

Date Opponent

11/7 MD-Eastern Shore 11/10 Stetson 11/13 Boston U. 11/16 Florida Atlantic 11/20 DePaul 11/22 Loyola-Chicago 11/25 NC A&T 11/27 Columbia 12/1 Michigan 12/4 North Florida 12/11 Florida 12/21 Florida State 12/29 Notre Dame 1/1 Pittsburgh North Carolina 1/5 1/8 Virginia Tech Georgia Tech 1/12 1/15 Wake Forest 1/19 NC State 1/26 **Boston College** 1/29 Wake Forest 2/2 Clemson 2/5 Georgia Tech 2/9 Florida State 2/12 Duke 2/16 Clemson Syracuse 2/19 2/23 Louisville 2/26 Virginia

<u>MEIER'S LEGACY</u>

• Head Coach Katie Meier reached 400 career wins with the victory over South Florida in the first round of the NCAA Tournament last season.

• Meier is one of 57 active Division I coaches to eclipse the 400-win mark and one of just 17 Power 5 coaches to do so.

• With 324 career victories at the University of Miami, Meier is the Hurricanes' all-time winningest coach -- men's or women's basketball.

STANDIN' IN THE HALL OF FAME

• The Miami women's basketball program recently had another addition announced to the UM Sports Hall of Fame as 2012 graduate Riquna Williams was named a Class of 2023 inductee.


• One of the most prolific scorers in Miami program history, Williams ranks fifth all-time in program history in scoring (2,148) and was an All-American in 2012.

• Williams will join current head coach Katie Meier and current assistant coach Shenise Johnson, among numerous other Miami greats, in the Hall of Fame.

4

STARTING LINEUPS

1	2	3
Erjavec	Cavinder, Hal.	Williams



Pendande Harden Pendande Harden Pendande Pendande Harden Harden Pendande Harden Pendande Harden Pendande Harden Pendande Harden Pendande

5

NET TRACKER

MIAMI BY WEEK*

NET

*note: Miami finished 2020-21 with a 40 NET ranking

OPPONENT NET RANKING

Previously Played	NET then	NET now
Maryland Eastern Shore	-	-
Stetson	-	-
Boston U.	-	-
Florida Atlantic	-	-
DePaul	-	-
Loyola-Chicago	-	-
NC A&T	-	-
Columbia	-	-
Michigan	-	-
To Be Played	Date	NET now
North Florida	12/4	
Florida	12/11	
Florida State	12/21	
Notre Dame	12/29	
Pittsburgh	1/1	
North Carolina	1/5	
Virginia Tech	1/8	
Georgia Tech	1/12	
Wake Forest	1/15	
NC State	1/19	
Boston College	1/26	
Wake Forest	1/29	
Clemson	2/2	
Georgia Tech	2/5	
Florida State	2/9	
Duke	2/12	
Clemson	2/16	
Syracuse	2/19	
Louisville	2/23	



SPECIALTY STATS

			UM Big	Opp Big			UM in	Opp in		Pts O	ff TOs	Р	aint	2nc	d Ch	Fast	Brk	Be	nch
Date	Opponent	W/L	Lead	Lead	Ties	Chg	Lead	Lead	Tied	UM	Орр	UM	Орр	UM	Орр	UM	Орр	UM	Орр
11/7	UMES	W	37 (4th)	4 (1st)	1	1	35:48	2:40	1:32	37	15	42	16	25	7	13	4	42	15
11/10	Stetson	W	26 (4th)	1 (1st)	0	1	38:58	1:02	-	26	10	34	18	16	2	12	6	16	20
11/13	Boston U.	W	45 (4th)	-	-	-	38:47	-	1:13	27	12	40	20	19	6	11	8	46	21
11/16	Florida Atlantic	W	37 (4th)	2 (1st)	1	3	36:08	2:22	1:32	25	6	50	22	12	8	22	2	42	14
11/20	DePaul	L	3 (1st)	20 (3rd)	6	6	1:22	35:35	3:03	19	17	36	32	17	15	18	7	33	9
11/22	Loyola-Chicago	W	24 (4th)	-	-	-	37:03	-	2:57	17	6	44	24	10	11	15	5	28	6
11/25	NC A&T	W	46 (4th)	3 (1st)	-	1	38:12	1:22	00:26	36	4	36	26	17	7	12	2	51	12
11/27	Columbia	L	6 (2nd)	9 (4th)	5	14	9:02	29:14	1:34	7	6	42	30	6	8	17	9	18	9
12/1	Michigan	L	2 (2nd)	16 (4th)	5	2	00:17	36:12	3:31	11	28	32	28	16	4	2	3	24	8
12/4	North Florida																		
12/11	Florida																		
12/21	Florida State																		
1/1	Pittsburgh																		
1/5	North Carolina																		
1/8	Virginia Tech																		
1/12	Georgia Tech																		
1/15	Wake Forest																		
1/19	NC State																		
1/26	Boston College																		
1/29	Wake Forest																		
2/2	Clemson																		
2/5	Georgia Tech																		
2/9	Florida State																		
2/12	Duke																		
2/16	Clemson																		
2/19	Syracuse																		
2/23	Louisville																		

2/27 Clemson

QUARTER-BY-QUARTER BREAKDOWN

Quarter	PTS	Opp PTS	Margin	FG%	Opp FG%	3FG%	Opp 3FG%	FT%	Opp FT%	REB	AST	то	STL	BLK
First	187	131	+56	.529	.390	.586	.341	.649	.724	78	12	42	29	10
Second	167	114	+53	.404	.376	.209	.222	.741	.400	116	29	43	26	6
Third	192	147	+45	.493	.415	.333	.306	.756	.714	94	35	36	23	5
Fourth	152	154	-2	.358	.413	.197	.333	.647	.803	103	35	32	19	6
Overtime														

MONTH-BY-MONTH BREAKDOWN

Month November	Record 6-2	PPG 79.1	Opp PPG 58.8	Margin +20.4	FG% .448	Opp FG% .389	3FG% .304	Opp 3FG% .299	RPG 42.6	APG 16.3	SPG 11.0	BPG 3.0
December	0-1	64.0	76.0	-12.0	.421	.511	.214	.364	39.0	11.0	9.0	3.0
January February												
March												

MIAMI HURRICANES ROSTER

NUMERICAL

#	NAME	POS.	HT.	CL.	HOMETOWN / HS / LAST SCHOOL
0	Kenza Salgues	G	5-9	Sr.	Montpellier, France / INSEP
1	Moulayna Johnson Sidi Baba	G/F	6-1	Sr.	Stockholm, Sweden / Solna Gymnasium
3	Destiny Harden	F	6-0	Gr.	Chicago, III. / Morgan Park / West Virginia
4	Jasmyne Roberts	G	5-10	So.	Jacksonville, Fla. / Bishop Kenny
5	Karla Erjavec	G	5-10	Gr.	Zagreb, Croatia / Sport Gymnasium / Wyoming
12	Ja'Leah Williams	G	5-9	So.	Pompano Beach, Fla. / Blanche Ely
13	Lashae Dwyer	G	5-8	So.	Toronto, Ontario, Canada / Webb School
14	Haley Cavinder	G	5-6	Sr.	Gilbert, Ariz. / Gilbert / Fresno State
15	Hanna Cavinder	G	5-6	Sr.	Gilbert, Ariz. / Gilbert, Fresno State
21	Lola Pendande	F	6-4	Sr.	Almeria, Spain / Ribet Academy / Utah
22	Chiso Okafor	F	6-1	So.	Mataró, Spain / IES Llavaneres
32	Lazaria Spearman	F	6-4	Fr.	Dacula, Ga. / Dacula
35	Latasha Lattimore	F	6-4	So.	Toronto, Ontario, Canada / Royal Crown / Texas
44	Kyla Oldacre	С	6-6	Fr.	Mason, Ohio / Mason

ALPHABETICAL

#	NAME	POS.	HT.	CL.	HOMETOWN / HS / LAST SCHOOL
14	Haley Cavinder	G	5-6	Sr.	Gilbert, Ariz. / Gilbert / Fresno State
15	Hanna Cavinder	G	5-6	Sr.	Gilbert, Ariz. / Gilbert, Fresno State
13	Lashae Dwyer	G	5-8	So.	Toronto, Ontario, Canada / Webb School
5	Karla Erjavec	G	5-10	Gr.	Zagreb, Croatia / Sport Gymnasium / Wyoming
3	Destiny Harden	F	6-0	Gr.	Chicago, III. / Morgan Park / West Virginia
1	Moulayna Johnson Sidi Baba	G/F	6-1	Sr.	Stockholm, Sweden / Solna Gymnasium
35	Latasha Lattimore	F	6-4	So.	Toronto, Ontario, Canada / Royal Crown / Texas
22	Chiso Okafor	F	6-1	So.	Mataró, Spain / IES Llavaneres
44	Kyla Oldacre	С	6-6	Fr.	Mason, Ohio / Mason
21	Lola Pendande	F	6-4	Sr.	Almeria, Spain / Ribet Academy / Utah
4	Jasmyne Roberts	G	5-10	So.	Jacksonville, Fla. / Bishop Kenny
0	Kenza Salgues	G	5-9	Sr.	Montpellier, France / INSEP
32	Lazaria Spearman	F	6-4	Fr.	Dacula, Ga. / Dacula
12	Ja'Leah Williams	G	5-9	So.	Pompano Beach, Fla. / Blanche Ely

BASKETBALL STAFF

Head Coach: Katie Meier (Duke '89 [B.A] & '90 [M.A.], 18th season) Assistant Head Coach: Fitzroy Anthony (Palm Beach Atlantic '08, eighth season) Assistant Coach: Shenise Johnson (Miami '12, second season) Assistant Coach: Josh Petersen (Florida Sate '12, first season) Director of Ops. / Recruiting: Lonnette Hall (CSU-Northridge '94, 16th season) Director of Ops. / Special Projects: Margie Gill (Florida '03, ninth season) Assistant Director of Ops.: Maria Brown (Miami '14, first season) Director of Scouting / Analytics: Logan Hogrefe (Ohio State '20, second season) Creative Content Specialist: Teren Hart (Miami '16, second season) Strength Coach: Brianne Brown (Southern Utah '15, first season) Athletic Trainer: Silver Harris (Miami '18, second season)

PRONUNCIATION GUIDE

NAME	FIRST	LAST	HOMETOWN
Lashae Dwyer	lah-SHAY	Dw-eye-ur	
Karla Erjavec	CAR-lah	AIR-yeh-vets	ZAH-greb
Latasha Lattimore	luh-TASH-uh	LAT-ih-more	
Katie Meier		MY-urr	
Chiso Okafor	CHEE-so	oh-kah-FOR	mah-tah-ROE
Kyla Oldacre	KYE-luh	OLD-ay-curr	
Lola Pendande		pen-DAHN-day	
Kenza Salgues		SAHL-guh	MOHN-pill-ee-AY
Moulayna Johnson Sidi Baba	Moo-LAY-nah	See-dee Bah-bah	
Ja'Leah Williams	juh-LEE-ah		

CLASS BREAKDOWN	
Freshmen 2	,
Kyla Oldacre	-
Lazaria Spearman	
Sophomores 5	
Lashae Dwyer	_
Latasha Lattimore	
Chiso Okafor	
Jasmyne Roberts	
Ja'Leah Williams	
Seniors 5	
Haley Cavinder	
Hanna Cavinder	
Moulayna Johnson Sidi Baba	
Lola Pendande	
Kenza Salgues	
Graduate 2	
Karla Erjavec	_
Destiny Harden	
GEOGRAPHIC BREAKDOWN	
Arizona 2	
Arizona 2 Haley Cavinder	
Arizona 2	
Arizona 2 Haley Cavinder Hanna Cavinder	
Arizona2Haley CavinderHanna CavinderCanada2	
Arizona2Haley CavinderHanna CavinderCanada2Lashae Dwyer	
Arizona2Haley CavinderHanna CavinderCanada2	
Arizona2Haley CavinderHanna CavinderCanadaLashae DwyerLatasha Lattimore	
Arizona2Haley CavinderHanna CavinderCanada2Lashae DwyerLatasha LattimoreCroatia1	
Arizona2Haley CavinderHanna CavinderCanadaLashae DwyerLatasha Lattimore	
Arizona2Haley CavinderHanna CavinderCanada2Lashae DwyerLatasha LattimoreCroatia1Karla Erjavec	
Arizona2Haley CavinderHanna CavinderCanada2Lashae DwyerLatasha LattimoreCroatia1Karla ErjavecFlorida2	
Arizona2Haley CavinderHanna CavinderCanada2Lashae DwyerLatasha LattimoreCroatia1Karla ErjavecFlorida2Jasmyne Roberts	
Arizona2Haley CavinderHanna CavinderCanada2Lashae DwyerLatasha LattimoreCroatia1Karla ErjavecFlorida2	
Arizona2Haley CavinderHanna CavinderCanada2Lashae DwyerLatasha LattimoreCroatia1Karla ErjavecFlorida2Jasmyne RobertsJa'Leah Williams	
Arizona2Haley CavinderHanna CavinderCanada2Lashae DwyerLatasha LattimoreCroatia1Karla ErjavecFlorida2Jasmyne RobertsJa'Leah WilliamsFrance1	
Arizona2Haley CavinderHanna CavinderCanada2Lashae DwyerLatasha LattimoreCroatia1Karla ErjavecFlorida2Jasmyne RobertsJa'Leah Williams	

Georgia 1 Lazaria Spearman

Illinois 1 **Destiny Harden**

Ohio Kyla Oldacre

Spain 2 Chiso Okafor Lola Pendande

Sweden 1 Moulayna Johnson Sidi Baba

RECORD WHEN

At home 5.2
At home
Neutral site0-0
Scoring 90-plus points1-0
Scoring 80-plus points4-1
Scoring 70-plus points5-2
Scoring 60-plus points
Scoring under 60 points0-0 Allowing under 60 points6-0
Allowing under 50 points
Allowing under 40 points0-0
Leading at halftime6-0
Trailing at halftime0-3
Tied at halftime0-0
Outrebounding opponent6-1 Outrebounded by opponent0-1
Rebounds tied0-1
Higher field goal percentage6-0
Lower field goal percentage0-3
Field goal percentage tied0-0
Fewer turnovers
Turnovers tied0-0
40-plus field goal percentage
Under 40 field goal percentage1-0
30-plus 3-point field goal percentage3-2
Under 30 3-point field goal percentage3-1
90-plus free throw percentage1-0 80-plus free throw percentage1-0
70-plus free throw percentage
Under 70 free throw percentage
20-plus 3-point attempts4-0
Under 20 3-point attempts2-2
More free throw attempts
Fewer free throw attempts1-2 Free throw attempts tied0-0
More made free throws
Fewer made free throws1-2
Made free throws tied0-0
40-plus free throw attempts0-0
30-plus free throw attempts
20-plus free throw attempts
20-plus turnovers forced4-1
15-plus turnovers forced
10-plus turnovers forced6-3
Under 10 turnovers forced0-0
15-plus turnovers4-2 Under 15 turnovers2-1
20-plus assists
15-plus assists
Under 15 assists1-3
More 3-pointers made4-0
Fewer 3-pointers made1-3
3-pointers made tied1-0 One possession games0-0
Final margin 10 or more points
Final margin fewer than 10 points0-1
Final margin fewer than 5 points0-0
Overtime game0-0
With a 30-point scorer0-0
With a 20-point scorer1-1 With a 10-plus rebounder3-1
Versus ranked opponents0-1
Wearing white jerseys
Wearing orange jerseys1-0
Wearing green jerseys0-1
Wearing black jerseys0-0
Wearing pink jerseys0-0 On Sundays1-2
On Mondays
On Tuesdays
On Wednesdays1-0
On Thursdays
On Fridays
On Saturdays0-0 Day games4-2
Night games2-1

last time it happened

MIAMI INDIVIDUAL Scored 20-29 points Ja'Leah Williams (28) vs. Columbia (11/27/22) Scored 30-39 points Beatrice Mompremier (31) at [19/20] DePaul (11/23/19) Scored 40+ points Renee Taylor (42) at Houston (12/19/05) Consecutive 20-point games Kelsey Marshall (20 vs. [4/6] Indiana, 24 vs. [8/8] Maryland) (11/27-12/2/21) Made 10-14 field goals Ja'Leah Williams (10) vs. Columbia (11/27/22) Made 15+ field goals Ja'Leah Williams (10) vs. Fairfield (12/28/04) Made six 3-point field goals Kelsey Marshall (6) at [18/19] Notre Dame (2/10/22) Made seven-plus 3-point field goals Kelsey Marshall (6) at [18/19] Notre Dame (2/10/22) Made 10-14 free throws Desma Thomas (16) vs. Georgetown (2/25/97) Made 15+ free throws Desma Thomas (16) vs. Syracuse (1/23/29) Made 15+ ree bunds Beatrice Mompremier (22) vs. [22/20] Arizona State (3/24/19) Had 10+ assists Laura Cornelius (10) at [13/14] Syracuse (1/23/19) Had 5-9 steals Lashae Dwyer (5) vs. NC A&T (11/25/22) Had 5+ blocks Brianna Jackson (5) at [14/14] Florida State (1/26/20) Had 5+ blocks Destiny Harden (11 th 10 reh) vs. Columbia (11/27/27)	
Had a double-double Destiny Harden (11 pts, 10 reb) vs. Columbia (11/27/22))
20 points and 20 rebounds Beatrice Mompremier (24 pts, 21 reb) vs. [11/11] Marquette (11/15/18))

MIAMI TEAM

<u>MIAMI TEAM</u>	
Scored 80-89 points	
Scored 90-99 points	
Scored 100+ points	
Scored 100+ points in a conference game	100 vs. North Carolina (1/26/17)
Had 50-59 rebounds	
Made 30-34 field goals	
Made 35-39 field goals	
Made 40+ field goals	
Made 10-14 3-point field goals	
Made 15+ 3-point field goals	
Made 20-29 free throws	
Made 30+ free throws	
Dished 20-25 assists	
Dished 25-29 assists	
Dished 30+ assists	
Recorded 15-19 steals	
Recorded 20+ steals	
Posted 10+ blocks	
Four players with 10+ pointsSpearman (12), Cavinder (11),	
Five players with 10+ points Djaldi-Tabdi (10), Erjavec (14), Mars	hall (12), Pendande (11), Williams (10) vs. USF (2/18/22)
Two players with 20+ points Endia Banks (23)	
Two players with double-figure rebounds Emese Hof (12)	
Two players with double-doublesMompremier (21 pts,	10 reb), Hof (10 pts, 12 reb) vs. FGCU (3/22/19)
Won by 30-39 points	
Won by 40-49 points	
Won by 50+ points	
Won in overtime	54-49 (OT) vs. Georgia Tech (1/30/20)
Lost in overtime	
Defeated a ranked opponent	
Lost to a ranked opponent	
Defeated a top 6-10 opponent	
Lost to a top 6-10 opponent	
Defeated a top-5 opponent	
Lost to a top-5 opponent	

MIAMI OPPONENT

Scored 80-89 points	
Scored 100+ points	
Won by 30-39 points	
Won by 40-49 points	
Won by 50+ points	
Individual scored 30-39 points	Darrione Rogers (36) & Aneesah Morrow (35) at DePaul (11/20/22)
Individual scored 40+ points	
Individual had 15-19 rebounds	Angel REese (15) at [8/8] Maryland (12/2/21)
	Crystal Langhorne (22) vs. Maryland (2/17/05)
Individual had 10+ assists	Arsula Clark (10) vs. Tulane (12/5/21)
Individual had 5+ steals	
Individual had 5+ blocks	Khadijah Brown (5) vs. Arkansas-Pine Bluff (12/6/21)



MEIER'S CAREER

Assistant Coach	
1993-94	UNC Asheville
1994-99	Tulane
Associate Head Coach	
1999-2001	Tulane
Head Coach	
2001-05	Charlotte
2005-pres.	Miami

EDUCATION

Wheaton Central High School, 1985 Duke University B.A. English (Literature), 1989

M.A. English (Teaching English), 1990

NCAA APPEARANCES

2003 - Charlotte - First Round
2011 - Miami - Second Round
2012 - Miami - Second Round
2013 - Miami - First Round
2015 - Miami - Second Round
2016 - Miami - First Round
2017 - Miami - Second Round
2018 - Miami - First Round
2019 - Miami - Second Round
2022 - Miami Second Round

WNIT APPEARANCES

2004 - Charlotte - Second Round 2005 - Charlotte - First Round 2006 - Miami - Second Round 2010 - Miami - Finals 2014 - Miami - First Round

PLAYING CAREER

Wheaton Central High School, 1981-85 Duke University, 1985-90 BBC Mini-Flat Waregem (Belgium), 1990-93

MISCELLANEOUS

ACC Rookie of the Year, 1986 GTE Academic All-American, 1988 First Team All-ACC, 1990 Kodak/WBCA District All-American, 1990 Duke Hall of Honor Inductee, 2002 ACC 50th Anniversary Team, 2002 C-USA Coach of the Year, 2003 WBCA Regional Coach of the Year, 2003 ACC Legend, 2006 Wheaton Central HS HOF Inductee, 2009 ACC Coach of the Year, 2011 WBCA Region 2 Coach of the Year, 2011 WBCA Region 2 Coach of the Year, 2011 USA Basketball Coach of the Year, 2013 UM Sports HOF Inductee, 2017

HEAD COACH KATIE MEIER 18TH SEASON | DUKE, 1989 (B.A.) | DUKE, 1990 (M.A.)

Career Record: 403-259 | UM Record: 327-214 | ACC Record: 136-132

Katie Meier completed her 17th season at the helm of the Hurricanes' women's basketball program in 2021-22. A well-known and respected figure in women's basketball with 21 years of head coaching experience, Meier has worked tirelessly to put her mark on Miami's program and to build a winning tradition.

In her 17 seasons leading the Canes, Meier has amassed 10 20-win seasons and coached the team to 12 postseason appearances, including 10 straight from 2009-2019. Meier is the all-time winningest basketball coach – men's or women's – at Miami with 324 career victories.

Through the 2021-22 campaign, Meier boasts a career record of 400-256 and holds a 324-211 mark during her time heading up the Miami program

Honors and Accolades

Meier has been recognized for her coaching success numerous times throughout her career. From being named a co-recipient of the 2013 USA Basketball National Coach of the Year award following a 9-0 record and gold medal at the 2013 FIBA U19 World Championship, to being inducted into the University of Miami Sports Hall of Fame in 2017, Meier's name has become synonymous with elite basketball.

One of the most prestigious honors bestowed on Meier came at the conclusion of the 2010-11 season when she was named the Associated Press National Coach of the Year - sharing the award with Connecticut's Geno Auriemma and Stanford's Tara VanDerveer. That season, Meier led the Hurricanes into the NCAA tournament for the first time since 2004 and coached the Canes to their first NCAA Tournament win since 1993.

The Canes entered the 2010-11 season with high internal expectations, but were picked eighth in the Preseason ACC Poll. Miami exceeded all outside expectations posting a perfect 20-0 record inside BankUnited Center and finished conference play with a 12-2 record, earning their first regular season conference title since joining the league in 2004. As a result, Meier was named the ACC Coach of the Year and later would be selected as the WBCA/RUSSELL ATHLETIC Region 2 Coach of the Year, as voted on by her peers.

During the 2011-12 season, Meier coached the Canes to their highest ranking in program history at No. 5. Miami went undefeated at home for the second consecutive season, pushing the home win streak to 40 games.

Six coaches who have been assistants for Meier during her head coaching career have gone on to earn Division I head coaching positions: Octavia Blue (Kennesaw State), Lynn Bria (Stetson), Amanda Butler (Florida and Clemson), Darrick Gibbs (North Florida), Carolyn Kieger (Penn State) and Stephanie McCormick (Western Carolina).

All About the Players

Meier has developed Miami into a program committed to its players and said players have flourished over the last 15 years.

Five All-Americans have emerged under Meier's tutelage: Tamara James (2006), Shenise Johnson (2011, 2012), Riquna Williams (2011, 2012), Adrienne Motley (2016) and Beatrice Mompremier (2019, 2020).

All five of those players were drafted into the WNBA following their time at Miami, most recently being Mompremier who was selected 20th overall by the Los Angeles Sparks in the 2020 WNBA Draft. In total, Meier has coached 24 players that have gone on to play professionally, whether that is in the WNBA or overseas.

Under Meier's direction, 12 players have earned All-ACC Team postseason accolades, including Shenise Johnson who earned ACC Player of the Year (2011). Five Canes have been tabbed to the ACC All-Defensive Team, while four rookies have made an appearance on the ACC All-Freshman Team. Emese Hof ('18), earned the first ACC Most Improved Player for Miami in program history.

Meier's players have also excelled in the classroom as 12 players have earned a spot on the ACC All-Academic team, with four players earning multi-year bids. Additionally, Miami has placed someone on the ACC Honor Roll in 15 of Meier's 15 seasons.

A New Era

Hired April 19, 2005, Meier was appointed by then-Miami AD Paul Dee in front of national and local media, fans, alumni and support staff, signifying the beginning of a new era.

Following an unprecedented career as one of the greatest athletes to ever play in the Atlantic Coast Conference, Meier quickly established herself in the coaching ranks. Following an impressive four-year tenure as the head coach at Charlotte where she helped bring the 49er program into national prominence, Meier made it clear that her goal was to make Miami one of the premier women's basketball programs in the country.

Creating a Winning Program

In her first season, Meier wasted little time in making the first steps towards those goals. The Hurricanes posted an impressive overall record of 17-13 and earned a berth into the second round of the 2006 WNIT. Standout Tamara James produced one of the greatest seasons ever seen by a UM player, becoming Miami's all-time leading scorer. James was selected with the eighth overall pick in the 2006 WNBA Draft by the Washington Mystics.

Over the next two years, the Hurricanes continued to develop under Meier's direction. Miami's Renee Taylor emerged as the ACC's leading scorer in 2006-07, while Maurita Reid finished the 2007-08 campaign with 110 steals (second in the ACC and fifth in the NCAA).

With the No. 21-ranked incoming recruiting class, Meier and the Hurricanes saw significant improvement during



the 2008-09 season. The freshman class was highlighted by McDonald's All-American Shenise Johnson of Henrietta, N.Y., and Riquna Williams from nearby Pahokee, Fla. Under Meier's guidance, Johnson was named the ACC Rookie of the Week on three occasions and was named to the ACC All-Freshmen team as well as ACC Honorable Mention. The versatile guard/forward also led the U19 USA team to a gold medal finish in the 2009 World Championships in Bangkok, Thailand.

The 2009-10 season was one of the most successful in program history. Under Meier's vision, the Hurricanes advanced to the WNIT Championship game. Miami posted a 22-14 overall record - the first 20-win campaign since the 2002-03 season and just the eighth all-time in history. In her sophomore season, Johnson was named first team All-ACC, while a healthy Riquna Williams garnered second-team honors. The tandem led Miami to a 5-1 WNIT record - the deepest postseason run in team history, with both earning all-tournament honors along the way.

Following the success of the 2009-10 campaign, Meier signed a contract extension through 2015 and the Hurricanes continued their rise in the ACC. Miami earned a conference regular season title in 2010-11 and returned to the NCAA Tournament for the first time in seven seasons. Johnson was named to four different All-America squads and became the second player in program history to be named the conference player of the year (Frances Savage - BIG EAST - 1992). Williams, along with Johnson, was named First Team All-ACC and was the conference scoring leader, posting 21.7 points per game.

Miami's dominance continued into the 2011-12 season. The Canes finished second in the conference standings with a record of 14-2 and were 26-6 overall, earning a No. 3 seed in the NCAA Tournament.

Seniors Shenise Johnson and Riquna Williams continued to shine in the ACC as the duo were second and third in the league in scoring and each were again named First Team All-ACC. Johnson was also named to the All-ACC Defensive Team for the third consecutive season and earned a place on five different All-America teams, including the WBCA squad for the second straight year. Williams earned AP All-America third team recognition in her final collegiate campaign as well.

After reaching the WNIT in 2014, Meier guided the Hurricanes back to the NCAA Tournament in 2015 and the 11th-seeded Hurricanes defeated No. 6 seed Washington in the first round, before drapping their accord round matching accord hours, the little accord hours the little accord hours and hours and hours accord hours and hours accord hours and hours accord hours and hours accord hours accord

the first round, before dropping their second round matchup against third-seeded lowa, the host school.

Earlier in the 2014-15 season, Meier also led the Hurricanes to the program's first win over a team in the top four of the AP Poll. They defeated No. 4/4 Notre Dame, 78-63, the Fighting Irish's only loss in their first two years in the ACC. Sophomore guard Adrienne Motley went on to be named a consensus First Team All-ACC pick after averaging 16.9 points on 49.2 percent shooting. Meier also earned her 250th career win during the season.

In 2015-16, Meier led Miami to a 24-9 record to tie for the fifth-most wins in a season in program history. Miami received a No. 5 seed the NCAA Tournament and made its fifth appearance in the field in the past six years. The 2015-16 campaign also saw the Hurricanes beat both Duke and North Carolina in the same year for the first time. The victory at North Carolina was good for the 200th of Meier's tenure at Miami. Adrienne Motley was also tabbed as a consensus First Team All-ACC honoree for the second straight year, in addition to garnering WBCA All-America Team Honorable Mention recognition.

In 2016-17, Meier guided the Hurricanes to a second straight 24-9 record. In the quarterfinals of the ACC Tournament, Miami again defeated a Florida State team ranked in the top 10, downing the No. 8/12 Seminoles, 56-54, to earn back-to-back semifinal appearances for the first time. The Hurricanes beat four top-25 teams, defeating three ranked teams – two of which were in the top 10 – away from home for the first time in the ACC era. Miami earned a No. 4 seed in the NCAA Tournament, hosting the first two rounds of play, and reached the second round for the fourth time in seven years.

Adrienne Motley and Jessica Thomas were both Second Team All-ACC picks in 2016-17, with Motley becoming Miami's fifth WNBA Draft pick. In addition, Motley, Thomas and Keyona Hayes formed the second Miami teammate trio to all reach 1,000 points and each signed a WNBA contract, the first time three Hurricanes in the same class did so.

Despite losing many talented players to graduation and injuries, Meier led the Hurricanes to a 21-11 finish in 2017-18 and surpassed 250 wins in her tenure with the program. Erykah Davenport, a Second Team All-ACC honoree, and Keyanna Harris became the first Miami seniors to make four straight NCAA Tournaments. Miami had two freshman all-league honorees for the first time since 1992-93 in the BIG EAST, as Mykea Gray and Kelsey Marshall both made the cut.

In 2018-19, Meier guided her team to a 10th consecutive postseason appearance, including an eighth trip to the NCAA Tournament in the last nine years and fifth straight NCAA Tournament bid. Miami also reached 20-plus wins for the ninth time in 10 years and double-digit ACC victories for the seventh time in nine years.

Establishing Her Legacy as a Player

Meier's success as a coach is a direct reflection of her playing career as a standout at Duke University. A four-year letter winner for the Blue Devils under head coach Debbie Leonard from 1986-90, Meier's name is scattered throughout the Duke record books.

She currently ranks among the school's all-time career leaders in scoring average (16.2 points per game), steals (232), free throws made (447) and free throws attempted (624). She is also listed among Duke's leaders in career points (1,761), field goals made (653), field goals attempted (1,283), assists (409) and rebounding average (6.1 rebounds per game).

Meier wasted no time making her mark at Duke, earning ACC Rookie of the Year and Basketball Yearbook Freshman All-America honors in 1986. Meier injured her knee in 1988 during her junior season and ultimately missed the entire 1988-89 campaign while recovering.

Meier returned to Duke for her senior season in 1990 without missing a beat, earning Kodak/WBCA District 2 All-America and All-ACC first team accolades while being named the Blue Devils' most valuable player.

In 2002, Meier was honored by Duke for her efforts as a player when she was named to the inaugural induction class in the Blue Devils' Hall of Honor. That same year, Meier was named to the ACC's 50th Anniversary Team. In 2006, she was once again honored by the conference when she was named an ACC Legend at the 2006 ACC Women's Basketball Tournament.

Meier's success on the court was only outdone by her accomplishments in the classroom. She was named to the Dean's List from 1986-88. In 1988 she also earned GTE Academic All-America Second Team honors.

After receiving a bachelor's degree in English with cum laude honors in 1989, Meier went on to earn a master's degree in teaching English from Duke in 1990.

Following her career at Duke, Meier moved overseas to play three seasons with BBC Mini-Flat Waregem in Belgium from 1990-93. There, she helped lead her team to three First Division regular season titles and one Belgian Cup Championship. While in Belgium, Meier also spent time teaching classes of conversational English while coaching teams of 15- to 17-year-olds.

A native of Wheaton, III., Meier graduated from Wheaton Central High School in 1985 and in October 2009 was inducted into her high school's athletic hall of fame.

MEIER YEAR-BY-YEAR											
		Overall	Conf.	Post-							
Year	School	W-L	W-L Finis	h Season							
2001-02	Charlotte	16-13	7-7 t-7								
2002-03	Charlotte	21-9	12-2 1	NCAA 0-1							
2003-04	Charlotte	17-14	8-6 7	WNIT 1-1							
2004-05	Charlotte	22-9	9-5 t-5	WNIT 0-1							
2005-06	Miami	17-13	6-8 6	WNIT 1-1							
2006-07	Miami	11-19	2-12 11								
2007-08	Miami	9-21	2-12 12								
2008-09	Miami	13-17	2-12 t-10								
2009-10	Miami	22-14	4-10 t-10	WNIT 5-1							
2010-11	Miami	28-5	12-2 t-1	NCAA 1-1							
2011-12	Miami	26-6	14-2 2	NCAA 1-1							
2012-13	Miami	21-11	11-7 t-4	NCAA 0-1							
2013-14	Miami	16-15	8-8 8	WNIT 0-1							
2014-15	Miami	20-13	8-8 8	NCAA 1-1							
2015-16	Miami	24-9	10-6 t-5	NCAA 0-1							
2016-17	Miami	24-9	10-6 7	NCAA 1-1							
2017-18	Miami	21-11	10-6 t-6	NCAA 0-1							
2018-19	Miami	25-9	12-4 4	NCAA 1-1							
2019-20	Miami	15-15	7-11 t-11	-							
2020-21	Miami	11-11	8-10 -	-							
2021-22	Miami	21-13	10-8 t-7	NCAA 1-1							
2022-23	Miami	3-3		-							
	Overall	403-259	174-151	14-15							



G • Kenza Salgues Sr. • 5-9 • Montpellier, France

PLAYER HIGHS Minutes

Career......24, vs. Florida State (1/5/20)

.... 8, vs. UMES (11/7/22)

· Has represented France at multiple FIBA events, including the U18 Women's European Championship (Division A) in Udine, Italy

ProspectsNations.com

· Graduated from INSEP, a French training institute for the nation's elite athletes between 15-18 (alums include Tony Parker and Clint Capela)



2022-23 game-by-game

· Missed the 2021-22 season with a lower body injury · Has appeared in 32 games for the Hurricanes

· Led all freshmen in 3-pointers made with 11 in 2019-20 · Ranked the No. 20 international player in the 2018 class by

		Total		3-Pointers		Free throws		Rebounds		5										
Opponent	Date	GS	MIN	FG-FGA	РСТ	3FG-3FGA	РСТ	FT-FTA	РСТ	OFF	DEF	тот	AVG	PF	A	то	BLK	STL	PTS	AVG
UMES	11/07/2022		08:13	0-5	.000	0-4	.000	0-0	.000	1	0	1	1.0	1	0	1	0	0	0	0.0
Boston U.	11/13/2022		05:10	0-2	.000	0-2	.000	0-0	.000	0	0	0	0.5	0	2	0	0	0	0	0.0
Fla. Atlantic	11/16/2022		06:09	0-3	.000	0-2	.000	0-0	.000	1	1	2	1.0	0	0	0	0	0	0	0.0
at Loyola Chicago	11/22/2022		02:24	0-1	.000	0-1	.000	0-0	.000	0	1	1	1.0	1	0	0	0	0	0	0.0
N.C. A&T	11/25/2022		05:21	1-3	.333	1-3	.333	0-0	.000	0	0	0	0.8	0	0	0	0	0	3	0.6
Totals		0	27:17	1-14	.071	1-12	.083	0-0	.000	2	2	4	0.8	2	2	1	0	0	3	0.6

Player Averages

Games Played	Minutes/ game	Points/ game	FG Pct	3FG Pct	FT Pct	Rebounds/ game	Assists/ game	Turnovers/ game	Assist/Turnover ratio	Steals/ game	Blocks/ game
5	5.5	0.6	7.1	8.3	0.0	0.8	0.4	0.2	2.0	0.0	0.0



3-Point Field Goals Attempted

Free Throws Made

22-23

Field Goals Made

Points

22-23 Career......2, vs. Binghamton (12/17/19)

Free Throws Attempted

22-23 Career.......2, 2x, last vs. UNCA (12/20/19)

Rebounds

22-232, vs. FAU (11/17/22) Career......2, 4x, last vs. FAU (11/17/22)

Assists 22-232, vs. Boston U (11/13/22) Career....2, 2x, last vs. Boston U (11/13/22)

Blocks

22-23 Career.....

Steals

22-23 Career.....

Double-Doubles

22-23 Career.....

Double-Digit Game

22-23

Career.....

CAREER STATS

				Field G	ioals	3-Poi	nt	F-Thr	ows	I	Rebo	unds	5						Sco	ring
SEASON	TEAM	GP-GS	MIN/AVG	FG-FGA	FG%	3FG-3FGA	3FG%	FT-FTA	FT%	OFF	DEF	тот	AVG	PF-FO	Α	то	BLK	STL	PTS	AVG
2019-20	UM	25-0	205/8.2	11-49	.224	STATS	.239	4-6	.667	1	12	13	0.5	10-0	9	18	0	0	37	1.5
2020-21	UM	4-0	12/3.0	0-1 🗠	BV-GENEUS	SIA15	.000	0-0	.000	0	0	0	0.0	1-0	0	1	0	0	0	0.0
2022-23	UM	5-0	27/5.5	1-14	.071	1-12	.083	0-0	.000	2	2	4	0.8	2-0	2	1	0	0	3	0.6
TOTA	۱L	34-0	244/7.2	12-64	.188	12-59	.203	4-6	.667	3	14	17	0.5	13-0	11	20	0	0	40	1.2



F • Moulayna Johnson Sidi Baba Sr. • 6-1 • Stockholm, Sweden

PLAYER HIGHS

2022-23 game-by-game

				Tot	al	3-Pointe	ers	Free t	hrows		Rebo	unds	5						
Opponent	Date	GS	MIN	FG-FGA	РСТ	3FG-3FGA	РСТ	FT-FTA	РСТ	OFF	DEF	тот	AVG	PF /	а то) BLI	к ѕті	. PT	S AVG
N.C. A&T	11/25/2022		07:41	1-1	1.000	0-0	.000	1-1	1.000	0	1	1	1.0	0	0 0) () 0	:	3 3.0
Columbia	11/27/2022		05:53	0-1	.000	0-0	.000	0-0	.000	1	0	1	1.0	0	0 0) () 0	(0 1.5
Totals		0	13:34	1-2	.500	0-0	.000	1-1	1.000	1	1	2	1.0	0	0 0) () 0	1	3 1.5

Player Averages

NCAA

Games Played	Minutes/ game	Points/ game	FG Pct	3FG Pct	FT Pct	Rebounds/ game	Assists/ game	Turnovers/ game	Assist/Turnover ratio	Steals/ game	Blocks/ game
2	6.8	1.5	50.0	0.0	100.0	1.0	0.0	0.0	0.0	0.0	0.0

Assists

Rebounds

Minutes

Points

Steals 22-23 Career..... 2, 2x, last vs. NC A&T (11/22/19)

Field Goals Attempted 22-23 1, 2x, last vs. Columbia (11/27/22) Career...... 13, vs. North Florida (11/28/20)

3-Point Field Goals Made 22-23 Career......3, vs. North Florida (11/28/20)

3-Point Field Goals Attempted

22-23 Career..5, 2x, last vs. Virginia Tech (3/4/21)

Free Throws Made 22-231, vs. NC A&T (11/25/22) Career..4, 4x, last vs. S. Carolina (03/20/22)

Free Throws Attempted 22-231, vs. NC A&T (11/25/22) Career... 5, 2x, last at Wake Forest (1/7/21)

oubles



CAREER STATS

				Field G	ioals	3-Poir	nt	F-Thr	ows		Rebo	unds							Scor	ring
SEASO		GP-GS	MIN/AVG	FG-FGA	FG%	3FG-3FGA	3FG%	FT-FTA	FT%	OFF	DEF	тот	AVG	PF-FO	Α	то	BLK	STL	PTS	AVG
2019-20) UM	25-3	396/15.8	20-77	.260	10-44	.227	8-16	.500	22	36	58	2.3	19-0	20	24	1	9	58	2.3
2020-23	L UM	19-6	359/18.9	22-79	278		.243	16-22	.727	18	50	68	3.6	20-0	7	14	2	4	69	3.6
2021-22	2 UM	31-0	445/14.3	14-200	BY GENDUS S	PORTS 4-31	.129	16-24	.667	22	87	109	3.5	21-0	14	21	3	9	48	1.5
2022-23	B UM	2-0	14/6.8	1-2	.500	0-0	.000	1-1	1.000	1	1	2	1.0	0-0	0	0	0	0	3	1.5
то	TAL	77-9	1213/15.7	57-228	.250	23-112	.205	41-63	.651	63	174	237	3.1	60-0	41	59	6	22	178	2.3

- Made her first appearance in 2022-23 on Friday, recording three points and a rebound against NC A&T
- Consistent rebounder for the Hurricanes, tallying 22 games with five-plus rebounds -- including two with 10 or more boards
- Four-star international prospect according to Keil Moore Basketball
- Represented Sweden in August 2018 at the FIBA U18 Women's European Championship in Udine, Italy
- The second Swedish player to sign with Miami during Katie Meier's tenure





G • Destiny Harden Gr. • 6-0 • Chicago, Ill.

PLAYER HIGHS

......31, at DePaul (11/20/22)

2022-23 game-by-game

by espnW HoopGurlz

2022 ACC All-Tournament team member

· Has scored in double-figures in seven of nine game this season

down No. 4 Louisville in the ACC Tournament quarterfinals

Sat out the 2018-19 season due to NCAA transfer rules

· Miami's leading returning scorer, having averaged 7.7 points per game in

· Scored 15 straight points, including the game-winning buzzer-beater, to take

· Listed as a four-star recruit by ProspectsNation.com and a three-star prospect

Career
Points 22-2318, at DePaul (11/20/22) Career27, 2x, last vs. Louisville (3/4/22)
Rebounds 22-23 10, 2x, last vs. Columbia (11/27/22) Career 13, vs. Jacksonville (11/25/20)
Assists 22-234, vs. Boston U (11/13/22) Career4, 4x, last vs. Boston U (11/13/22)
Steals

22-234, vs. Boston U (11/13/22) Career......5, at Notre Dame (2/10/22)

Blocks

Minutes

22-23

Field Goals Made

Field Goals Attempted

3-Point Field Goals Made

22-234, vs. Boston U (11/13/22) Career....4, 3x, last vs. Boston U (11/13/22)

3-Point Field Goals Attempted

22-236, 3x, last vs. Michigan (12/1/22) Career......7, vs. NC State (2/20/20)

Free Throws Made

Free Throws Attempted

ubles

2, last vs. Columbia (11/27/22) 7, last vs. Columbia (11/27/22) Dous-o-Digit Game

31

22-23 Career

CAREER STATS

				Field G	oals	3-Poi	nt	F-Thro	ws		Rebo	unds							Sco	ring
SEASON	TEAM	GP-GS	MIN/AVG	FG-FGA	FG%	3FG-3FGA	3FG%	FT-FTA	FT%	OFF	DEF	тот	AVG	PF-FO	A	то	BLK	STL	PTS	AVG
2017-18	WVU	35-0	286/8.2	35-79	.443	0-0	.000	18-41	.439	25	26	51	1.5	34-1	12	23	10	19	88	2.5
2019-20	UM	25-15	415/16.6	46-127	.362	12-41	.293	18-31	.581	35	63	98	3.9	58-1	15	39	9	22	122	4.9
2020-21	UM	22-21	519/23.6	89-178	.500	19-61	.311	39-61	.639	32	86	118	5.4	42-0	29	38	9	27	236	10.7
2021-22	UM	24-21	497/20.7	71-162	HAR	TÁTŚ 4	.341	27-39	.692	27	73	100	4.2	43-0	19	43	6	32	184	7.7
2022-23	UM	9-9	209/23.2	37-75	сенцид зра	^{RTS} 13-31	.419	17-24	.708	15	31	46	5.1	20-0	21	15	3	15	104	11.6
TOTAL FO	OR UM	80-66	1640/20.5	243-542	.448	59-177	.333	101-155	.652	109	253	362	4.5	163-1	84	135	27	96	646	8.1
тоти	4L	115-66	1926/16.7	278-621	.448	59-177	.333	119-196	.607	134	279	413	3.6	197-2	96	158	37	115	734	6.4

Total **3-Pointers** Free throws Rebounds Opponent Date GS MIN FG-FGA PCT 3FG-3FGA PCT FT-FTA PCT OFF DEF TOT AVG PF A TO BLK STL PTS AVG UMES 11/07/2022 * 20:39 5-11 .455 0-2 .000 3-4 .750 5 5 10 10.0 0 3 0 2 1 13 13.0 Stetson 11/10/2022 * 20:30 2-4 .500 .000 8-11 .727 2 4 6 8.0 2 2 0 0 2 12 12.5 0-1 11/13/2022 4 Boston U. * 22:53 5-10 .500 4-6 .667 0-0 .000 0 4 6.7 2 4 1 0 4 14 13.0 Fla. Atlantic 11/16/2022 * 16:17 1-5 .200 0-2 .000 1-2 .500 1 1 2 5.5 2 1 0 0 1 3 10.5 at DePaul 11/20/2022 * 31:14 .462 .500 .750 6 5.6 4 0 2 0 2 6-13 3-6 3-4 2 4 18 12.0 at Loyola Chicago 11/22/2022 * 26:20 5-7 .714 1-2 .500 1-1 1.000 1 3 4 5.3 0 3 3 0 1 12 12.0 N.C. A&T 11/25/2022 16:24 .750 1-2 .500 1-2 .500 0 4.6 2 2 0 8 11.4 3-4 0 0 1 1 11/27/2022 * Columbia .250 0-0 2 8 10 5.3 4 3 4 1 1 11 11.4 28:54 5-11 .455 1-4 .000 12/01/2022 * Michigan 25:44 5-10 .500 3-6 .500 0-0 .000 4 5.1 4 3 4 2 2 0 2 13 11.6 Totals 9 208:55 37-75 .493 13-31 .419 17-24 .708 15 31 46 5.1 20 21 15 3 15 104 11.6

Earned Chicago Tribune Second Team All-State and USA TODAY All-USA Illinois Second Team honors

Player Averages

2021-22

NCAA

2	· · • · , • · · ·	y										
	Games Played	Minutes/ game	Points/ game	FG Pct	3FG Pct	FT Pct	Rebounds/ game	Assists/ game	Turnovers/ game	Assist/Turnover ratio	Steals/ game	Blocks/ game
	9	23.2	11.6	49.3	41.9	70.8	5.1	2.3	1.7	1.4	1.7	0.3





G • Jasmyne Roberts So. • 5-10 • Jacksonville, Fla.

PLAYER HIGHS

Minutes

2022-23 game-by-game

steals per game as a senior

was named District Champions

3-Point Field Goals Made 22-23 1, 4x, last vs. Columbia (11/27/22) Career... 1, 8x, last vs. Columbia (11/27/22)

3-Point Field Goals Attempted 22-23 4, vs. UMĖS (11/7/22) Career...... 4, vs. UMES (11/7/22)

Free Throws Made 22-233, 3x, last vs. Michigan (12/1/22) Career.....3, 3x, last vs. Michigan (12/1/22)

Free Throws Attempted 22-234, 3x, last vs. Michigan (12/1/22) Career.....4, 3x, last vs. Michigan (12/1/22)

Double-Doubles

22-23 Caree it Game

CAREER STATS

Opponent Date GS MIN FG-FGA PCT 3FG-3FGA PCT FT-FTA PCT OFF DEF TOT AVG PF A TO BLK STL PTS AVG UMES 11/07/2022 3-4 5 1 1 4 20:16 4-10 .400 1-4 250 .750 3 2 5.0 1 0 12 12.0 Stetson 11/10/2022 15:00 1-3 .333 1-2 .500 2-2 1.000 2 3 4.0 1 0 0 1 0 5 8.5 1 Boston U. 11/13/2022 4 4.0 20:31 0-2 .000 .000 0 0 1-6 .167 0-0 2 2 2 1 0 2 6.3 Fla. Atlantic 11/16/2022 14:15 1-5 .200 0-2 .000 0-0 .000 0 6 6 4.5 4 2 1 0 0 2 5.3 3 4.2 at DePaul 11/20/2022 08:27 1-1 1.000 1 - 11.000 3-4 .750 0 3 1 0 0 0 1 6 5.4 at Loyola Chicago 11/22/2022 11:56 2-4 .500 0-1 .000 0-0 .000 0 3 3 4.0 1 1 0 1 0 4 5.2 N.C. A&T 11/25/2022 16:15 4-8 .500 1-1 1.000 0-1 .000 1 4 5 4.1 3 2 1 0 2 9 5.7 Columbia 11/27/2022 12:14 2-5 .400 1-1 1.000 0-1 .000 2 1 3 4.0 1 1 0 0 0 5 5.6 Michigan 12/01/2022 07:09 0-1 .000 0-1 .000 3-4 .750 0 1 3.7 1 0 1 0 0 3 5.3 1 Totals 0 126:03 16-43 .372 5-15 .333 11-16 .688 9 24 33 3.7 15 8 7 3 3 48 5.3

3-Pointers

Free throws

Rebounds

Player Averages

NCAA

Games Played	Minutes/ game	Points/ game	FG Pct	3FG Pct	FT Pct	Rebounds/ game	Assists/ game	Turnovers/ game	Assist/Turnover ratio	Steals/ game	Blocks/ game
9	14.0	5.3	37.2	33.3	68.8	3.7	0.9	0.8	1.1	0.3	0.3



				Field G	ioals	3-Poii	nt	F-Thr	ows		Rebo	unds	5						Sco	ring
SEASON	TEAM	GP-GS				3FG-3FGA	3FG%	FT-FTA	FT%	OFF	DEF	тот	AVG	PF-FO	Α	то	BLK	STL	PTS	AVG
2021-22	UM	28-0	225/8.0	22-4	BY GENIUS	51415	.385	5-9	.556	11	30	41	1.5	29-0	11	22	2	21	54	1.9
2022-23	UM	9-0	126/14.0	16-43	.372	5-15	.333	11-16	.688	9	24	33	3.7	15-0	8	7	3	3	48	5.3
тоти	AL	37-0	351/9.5	38-90	.422	10-28	.357	16-25	.640	20	54	74	2.0	44-0	19	29	5	24	102	2.8


• Tabbed the Florida Times-Union All-First Coast Player of the Year and News4Jax Player of the Year two years in a row Named 2021 USA TODAY Greater Jacksonville Female Athlete of the Year

· Tallied the second double-digit game of her career with 12 points vs. UMES • In high school, averaged 18.6 points and 8.5 rebounds, 3.0 assists and 3.3

• Led her team to the Florida High School Athletic Association's Final Four, team

Total





G • Karla Erjavec Sr. • 5-10 • Zagreb, Croatia

PLAYER HIGHS Minutes

Career..... 42, at San Diego State (1/8/20)?

.23, vs. Stetson (11/10/22)

2022-23 game-by-game

12/01/2022 *

assist/turnover ratio

in seven games

NCAA

In ACC play last season, averaged 3.2 assists per game and a 1.6

 Transferred to Miami in 2020 after playing two seasons at Wyoming Named to the Mountain West All-Freshman Team in 2018-19 Member of the U18 and U20 National Women's Team in Croatia

coach for the Croatian national team from 2009-11; 2013

27:54

9 208:01 14-50

2-4

.500

.280

· Tallied 22 multi-assist games last season and recorded five or more assists

· Represented Croatia at the FIBA Women's Eurobasket Qualifiers in Nov. 2020

Rebounds 22-23 4, 3x, last vs. Columbia (11/27/22) Assists 4, 3x, last at Loyola (11/22/22) Steals 22-233, at DePaul (11/20/22)

Blocks

22-23

Points

22-231, vs. Stetson (11/10/22) Career......2, vs. Duke (3/3/22)

Field Goals Made 22-234, vs. FAU (11/17/22) Career..7, 2x, last at New Mexico (12/7/19)*

Field Goals Attempted

3-Point Field Goals Made

3-Point Field Goals Attempted

22-23 5, 2x, last vs. NC A&T (11/25/22) Career...... 7, 2x, last vs. Tulane (12/5/21)

Free Throws Made 22-232, vs. Stetson (11/10/22) Career......6, vs. Colorado (11/17/19)*

Free Throws Attempted

28

ubles

C111

Dousse-Digit Game

22-23 Career.....

CARFER STATS

GUILE																				
				Field G	oals	3-Poi	nt	F-Thr	ows		Rebo	ounds							Sco	ring
SEASON	TEAM	GP-GS	MIN/AVG	FG-FGA	FG%	3FG-3FGA	3FG%	FT-FTA	FT%	OFF	DEF	тот	AVG	PF-FO	Α	то	BLK	STL	PTS	AVG
2018-19	UW	34-34	1073/31.5	117-297	.394	33-99	.333	35-46	.761	7	82	89	2.6	58-0	124	90	6	28	302	8.9
2019-20	UW	22-18	592/26.9	49-148	.331	17-55	.309	23-28	.821	4	63	67	3.0	31-0	70	44	3	9	138	6.3
2020-21	UM	17-6	365/21.5	27-81	.333	15-47	.319	3-4	.750	3	18	21	1.2	22-0	34	20	0	9	72	4.2
2021-22	UM	34-34	974/28.7	79-205	ı ACE	TATS ¹⁰³	.359	35-44	.795	10	82	92	2.7	43-0	94	74	5	26	230	6.8
2022-23	UM	9-9	208/23.1	14-0BY 6	ENILLE SPOR	s 7-30	.233	2-2	1.000	0	21	21	2.3	9-0	22	21	1	10	37	4.1
TOTAL F	OR UM	60-49	1548/25.8	120-336	.357	59-180	.328	40-50	.800	13	121	134	2.2	74-0	150	115	6	45	339	5.7
тот	AL	116-101	3212/27.7	286-781	.366	109-334	.326	98-124	.790	24	266	290	2.5	163-0	344	249	15	82	779	6.7

Total **3-Pointers** Free throws Rebounds Opponent Date GS MIN FG-FGA PCT 3FG-3FGA PCT FT-FTA PCT OFF DEF TOT AVG PF A TO BLK STL PTS AVG UMES 11/07/2022 3 3.0 0 2 4 0 * 22:05 0-6 .000 0-5 .000 0-0 .000 0 3 2 0 0.0 11/10/2022 * Stetson 22:41 .000 0 4 4 3.5 1 2 2 1 2 6 3.0 2-7 .286 0-3 2-2 1.000 11/13/2022 Boston U. 21:51 .000 .000 2 0-2 .000 0-2 0-0 0 2 3.0 1 4 2 0 1 0 2.0 11/16/2022 * Fla. Atlantic 18:29 4-9 .444 3-4 .750 0-0 .000 0 1 1 2.5 0 2 1 0 0 11 4.3 at DePaul 11/20/2022 * 30.09 0-4 000 0-2 000 0-0 000 0 0 0 2.0 1 4 5 0 3 0 3.4 at Loyola Chicago 11/22/2022 * 2 2.0 1 4 0 25:22 2-6 .333 1-4 .250 0-0 .000 0 2 0 1 5 3.7 11/25/2022 * N.C. A&T 21:33 3-8 .375 2-5 .400 0-0 .000 0 4 4 2.3 1 3 2 0 1 8 4.3 Columbia 11/27/2022 * 17:57 1-4 .250 1-3 .333 0-0 .000 0 4 4 2.5 3 1 0 0 0 3 4.1

0-2

7-30

· Both parents, Mlhaden and Ivana, played basketball professionally and father served as an assistant

Player Averages

Michigan

Totals

Games Played	Minutes/ game	Points/ game	FG Pct	3FG Pct	FT Pct	Rebounds/ game	Assists/ game	Turnovers/ game	Assist/Turnover ratio	Steals/ game	Blocks/ game
9	23.1	4.1	28.0	23.3	100.0	2.3	2.4	2.3	1.0	1.1	0.1

.000 0-0

.233 2-2 .000

1.000

0 1 1 2.3 1 0 5

0 21 21 2.3 9 22 21 1 10 37 4.1

0 0

4 4.1



G • Ja'Leah Williams So. • 5-9 • Pompano Beach, Fla

PLAYER HIGHS -

2022-23 game-by-game



Double-Digit Game	
22-23	5
Career	

UNF • GAME 10

				Tota	al	3-Pointe	ers	Free th	nrows		Rebo	unds	5							
Opponent	Date	GS	MIN	FG-FGA	РСТ	3FG-3FGA	РСТ	FT-FTA	РСТ	OFF	DEF	тот	AVG	PF	Α	то	BLK	STL	PTS	AVG
UMES	11/07/2022	*	22:19	6-7	.857	1-2	.500	1-1	1.000	0	5	5	5.0	2	3	2	1	5	14	14.0
Stetson	11/10/2022	*	21:20	5-12	.417	2-3	.667	2-5	.400	3	0	3	4.0	2	1	1	0	1	14	14.0
Boston U.	11/13/2022	*	22:01	3-8	.375	0-0	.000	0-0	.000	2	2	4	4.0	1	2	1	0	2	6	11.3
Fla. Atlantic	11/16/2022	*	21:24	3-10	.300	0-1	.000	0-0	.000	1	3	4	4.0	1	4	1	1	3	6	10.0
at DePaul	11/20/2022	*	27:18	5-12	.417	0-2	.000	4-7	.571	0	3	3	3.8	3	3	3	0	4	14	10.8
at Loyola Chicago	11/22/2022	*	26:14	3-6	.500	0-0	.000	0-0	.000	2	2	4	3.8	1	3	2	0	0	6	10.0
N.C. A&T	11/25/2022	*	18:12	3-5	.600	0-1	.000	4-4	1.000	2	1	3	3.7	1	3	3	0	0	10	10.0
Columbia	11/27/2022	*	37:54	10-14	.714	1-2	.500	7-11	.636	2	0	2	3.5	3	4	3	0	3	28	12.3
Michigan	12/01/2022	*	21:37	0-6	.000	0-1	.000	0-0	.000	3	0	3	3.4	4	2	7	0	1	0	10.9
Totals		9	218:18	38-80	.475	4-12	.333	18-28	.643	15	16	31	3.4	18	25	23	2	19	98	10.9
	UMES Stetson Boston U. Fla. Atlantic at DePaul at Loyola Chicago N.C. A&T Columbia Michigan	UMES 11/07/2022 Stetson 11/10/2022 Boston U. 11/13/2022 Fla. Atlantic 11/16/2022 at DePaul 11/20/2022 at Loyola Chicago 11/22/2022 N.C. A&T 11/25/2022 Columbia 11/27/2022 Michigan 12/01/2022	UMES 11/07/2022 * Stetson 11/10/2022 * Boston U. 11/13/2022 * Fla. Atlantic 11/16/2022 * at DePaul 11/20/2022 * at Loyola Chicago 11/25/2022 * N.C. A&T 11/25/2022 * Columbia 11/27/2022 * Michigan 12/01/2022 *	UMES 11/07/2022 * 22:19 Stetson 11/10/2022 * 21:20 Boston U. 11/13/2022 * 22:01 Fla. Atlantic 11/16/2022 * 22:01 at DePaul 11/20/2022 * 21:24 at Loyola Chicago 11/22/2022 * 26:14 N.C. A&T 11/25/2022 * 18:12 Columbia 11/27/2022 * 37:54 Michigan 12/01/2022 * 21:37	UMES 11/07/2022 * 22:19 6-7 Stetson 11/10/202 * 21:20 5-12 Boston U. 11/13/2022 * 22:01 3-8 Fla. Atlantic 11/16/2022 * 21:24 3-10 at DePaul 11/20/2022 * 21:24 3-10 at Loyola Chicago 11/22/2022 * 26:14 3-6 N.C. A&T 11/25/2022 * 18:12 3-5 Columbia 11/27/2022 * 37:54 10-14 Michigan 12/01/2022 * 21:37 0-6	UMES 11/07/2022 * 22:19 6-7 .857 Stetson 11/10/2022 * 21:20 5-12 .417 Boston U. 11/13/2022 * 22:01 3-8 .375 Fla. Atlantic 11/16/2022 * 22:01 3-8 .375 rla. Atlantic 11/16/2022 * 21:24 3-10 .300 at DePaul 11/20/2022 * 26:14 3-6 .500 N.C. A&T 11/25/2022 * 18:12 .3-5 .600 Columbia 11/27/2022 * 37:54 10-14 .714 Michigan 12/01/2022 * 21:37 0-66 .000	UMES 11/07/2022 * 22:19 6-7 .857 1-2 Stetson 11/10/2022 * 21:20 5-12 .417 2-3 Boston U. 11/13/2022 * 22:01 3-8 .375 0-0 Fla. Atlantic 11/16/2022 * 21:24 3-10 .300 0-1 at DePaul 11/20/2022 * 26:14 3-6 .500 0-0 N.C. A&T 11/25/2022 * 26:14 3-6 .500 0-0 N.C. A&T 11/25/2022 * 18:12 3-5 .600 0-1 Columbia 11/27/2022 * 37:54 10-14 .714 1-2 Michigan 12/01/2022 * 37:57 0-6 .000 0-1	UMES 11/07/202 * 22:19 6-7 .857 1-2 .500 Stetson 11/10/202 * 21:20 5-12 .417 2-3 .667 Boston U. 11/13/202 * 22:01 3-8 .375 0-0 .000 Fla. Atlantic 11/16/202 * 21:24 3-10 .300 0-1 .000 at DePaul 11/20/202 * 26:14 3-6 .500 0-0 .000 At Loyola Chicago 11/25/202 * 18:12 3-5 .600 0-1 .000 N.C. A&T 11/25/2022 * 18:12 3-5 .600 0-1 .000 Columbia 11/27/202 * 37:54 10-14 .714 1-2 .500 Michigan 12/01/202 * 21:37 0-6 .000 0-1 .000	UMES 11/07/202 * 22:19 6-7 .857 1-2 .500 1-1 Stetson 11/10/202 * 21:20 5-12 .417 2-3 .667 2-5 Boston U. 11/13/202 * 22:01 3-8 .375 0-0 .000 0-0 Fla. Atlantic 11/26/202 * 21:24 3-10 .300 0-1 .000 0-0 at DePaul 11/20/202 * 26:14 3-6 .500 0-01 .000 4-7 at Loyola Chicago 11/25/202 * 18:12 3-5 .600 0-1 .000 4-7 Olumbia 11/25/202 * 18:12 3-5 .600 0-1 .000 4-4 Columbia 11/27/202 * 37:54 10-14 .714 1-2 .500 7-11 Michigan 12/01/202 * 21:37 0-6 .000 0-1 .000 0-0	UMES 11/07/202 * 22:19 6-7 .857 1-2 .500 1-1 1.000 Stetson 11/10/202 * 21:20 5-12 .417 2-3 .667 2-5 .400 Boston U. 11/13/2022 * 22:01 3-8 .375 0-0 .000 0-0 .000 Fla. Atlantic 11/16/2022 * 21:24 3-10 .300 0-1 .000 0-0 .000 at DePaul 11/20/2022 * 26:14 3-6 .500 0-0 .000 0-7 .571 at Loyola Chicago 11/2/2022 * 26:14 3-6 .500 0-0 .000 0-0 .000 N.C. A&T 11/25/2022 * 18:12 3-5 .600 0-1 .000 4-4 1.000 Columbia 11/27/2022 * 37:54 10-14 .714 1-2 .500 7-11 .636 Michigan 12/01/202 * </td <td>UMES 11/07/2022 * 22:19 6-7 .857 1-2 .500 1-1 1.000 0 Stetson 11/10/2022 * 21:20 5-12 .417 2-3 .667 2-5 .400 3 Boston U. 11/13/2022 * 22:01 3-8 .375 0-0 .000 0-0 .000 1 Fla. Atlantic 11/16/2022 * 22:01 3-8 .375 0-0 .000 0-0 .000 1 at DePaul 11/20/2022 * 22:14 3-10 .300 0-1 .000 0-0 .000 1 at Loyola Chicago 11/22/2022 * 26:14 3-6 .500 0-0 .000 4-7 .571 0 AC. A&T 11/25/2022 * 18:12 3-5 .600 0-1 .000 4-4 1.000 2 Columbia 11/27/2022 * 37:54 10-14 .714 1-2 .500<!--</td--><td>UMES 11/07/2022 * 22:19 6-7 .857 1-2 .500 1-1 1.000 0 5 Stetson 11/10/2022 * 21:20 5-12 .417 2-3 .667 2-5 .400 3 0 Boston U. 11/13/2022 * 22:01 3-8 .375 0-0 .000 0-0 .000 2 2 Fla. Atlantic 11/16/2022 * 21:24 3-10 .300 0-1 .000 0-0 .000 1 3 at DePaul 11/20/2022 * 26:14 3-6 .500 0-0 .000 4-7 .571 0 3 at Loyola Chicago 11/25/2022 * 26:14 3-6 .500 0-0 .000 4-7 .571 0 3 N.C. A&T 11/25/2022 * 18:12 3-5 .600 0-1 .000 4-4 1.000 2 1 Columbia 11/27/20</td><td>UMES 11/07/2022 * 22:19 6-7 .857 1-2 .500 1-1 1.000 0 5 5 Stetson 11/10/2022 * 21:20 5-12 .417 2-3 .667 2.5 .400 3 0 3 Boston U. 11/13/2022 * 22:01 3-8 .375 0-0 .000 0-0 .000 2 2 4 Fla. Atlantic 11/16/2022 * 21:24 3-10 .300 0-1 .000 0-0 .000 1 3 4 at DePaul 11/20/2022 * 26:14 3-6 .500 0-0 .000 4-7 .571 0 3</td><td>UMES 11/07/202 * 22:19 6-7 .857 1-2 .500 1-1 1.000 0 5 5 5.0 Stetson 11/10/2022 * 21:20 5-12 .417 2-3 .667 2-5 .400 3 0 3 4.0 Boston U. 11/13/2022 * 22:01 3-8 .375 0-0 .000 0-0 .000 2 2 4 4.0 Fla. Atlantic 11/26/2022 * 21:24 3-10 .300 0-1 .000 0-0 .000 1 3 4 4.0 at DePaul 11/22/2022 * 26:14 3-6 .500 0-0 .000 4-7 .571 0 3 3 3.8 at Loyola Chicago 11/25/2022 * 26:14 3-6 .500 0-0 .000 4-4 1.000 2 2 4 3.8 NC. A&T 11/25/2022 * 18:12</td><td>UMES 11/07/2022 * 22:19 6-7 .857 1-2 .500 1-1 1.000 0 5 5 0 2 Stetson 11/10/2022 * 21:20 5-12 .417 2-3 .667 2-5 .400 3 0 3 4.0 2 Boston U. 11/13/2022 * 22:01 3-8 .375 0-0 .000 0-0 .000 2 2 4 4.0 1 Fla. Atlantic 11/16/2022 * 21:24 3-10 .300 0-1 .000 0-0 .000 1 3 4 4.0 1 at DePaul 11/26/202 * 26:14 3-6 .500 0-00 .000 4-7 .571 0 3 3.8 3 at Loyola Chicago 11/25/202 * 18:12 .55 .600 0-1 .000 4-4 1.000 2 2 4 3.8 1 <</td><td>UMES 11/07/2022 * 22:19 6-7 .857 1-2 .500 1-1 1.000 0 5 5 0 2 3 Stetson 11/10/2022 * 21:20 5-12 .417 2-3 .667 2-5 .400 3 0 3 4.0 2 1 Boston U. 11/13/2022 * 22:01 3-8 .375 0-0 .000 0-0 .000 2 2 4 4.0 1 2 Fla. Atlantic 11/16/2022 * 21:24 3-10 .300 0-1 .000 0-0 .000 1 3 4 4.0 1 4 at DePaul 11/26/2022 * 26:14 3-6 .500 0-00 .000 4-7 .571 0 3 3.8 1 3 at Loyola Chicago 11/25/2022 * 18:12 3-5 .600 0-1 .000 4-4 1.000 2<!--</td--><td>UMES 11/07/2022 * 22:19 6-7 .857 1-2 .500 1-1 1.00 0 5 5 0 2 3 2 Stetson 11/10/2022 * 21:20 5-12 .417 2-3 .667 2-5 .400 3 0 3 4.0 2 1 1 Boston U. 11/13/2022 * 22:01 3-8 .375 0-0 .000 0-0 .000 2 2 4 4.0 1 2 1 Fla. Atlantic 11/16/2022 * 21:24 3-10 .300 0-1 .000 0-0 .000 1 3 4 4.0 1 4 1 at DePaul 11/26/2022 * 26:14 3-6 .500 .000 4-7 .571 0 3 3.8 3 3 at Loyola Chicago 11/25/2022 * 26:14 3-6 .500 .000 .000</td><td>UMES 11/07/2022 * 22:19 6-7 .857 1-2 .500 1-11 1.000 0 5 5.0 2 3 2 1 Stetson 11/10/2022 * 21:20 5-12 .417 2-3 .667 2.5 .400 3 40 3 4.0 2 1 1 0 Boston U. 11/13/2022 * 22:01 3-8 .375 0-0 .000 0-0 .000 2 2 4 4.0 1 2 1 1 Fla. Atlantic 11/16/2022 * 21:24 3-10 .300 0-1 .000 0-0 .000 1 3 4 4.0 1 4 1 1 at DePaul 11/20/2022 * 26:14 3-6 .500 0-0 .000 4-7 .571 0 3 3 3 3 3 0 at Loyola Chicago 11/22/2022 *<!--</td--><td>UMES 11/07/202 * 22:19 6-7 .857 1-2 .500 1-1 1.000 0 5 5 5.0 2 3 2 1 5 Stetson 11/10/2022 * 21:20 5-12 .417 2-3 .667 2-5 .400 3 0 3 4.0 2 1 1 0 1 Boston U. 11/13/2022 * 22:01 3-8 .375 0-0 .000 0-0 .000 2 2 4 4.0 1 2 1 0 2 Fla. Atlantic 11/16/2022 * 21:24 3-10 .300 0-1 .000 0-0 .000 1 3 4 4.0 1 4 1 1 3 at DePaul 11/20/2022 * 26:14 3-6 .500 0-0 .000 4-7 .571 0 3 8.8 1 3 3 0 0 NC. A&T 11/22/2022 * 18:12 3-5 6.00 0-1<td>UMES 11/07/2022 * 22:19 6-7 .857 1-2 .500 1-1 1.000 0 5 5 0 2 3 2 1 5 14 Stetson 11/10/2022 * 21:20 5-12 .417 2-3 .667 2-5 .400 3 0 3 4.0 2 1 1 0 1 1 Boston U. 11/13/2022 * 22:01 3-8 .375 0-0 .000 0-0 .000 2 2 4 4.0 1 4 1 1 3 6 Fla. Atlantic 11/26/2022 * 21:24 3-10 .300 0-1 .000 0-0 .000 1 3 4 4.0 1 4 1 1 3 6 at Loyola Chicago 11/22/2022 * 26:14 3-6 .500 0-0 .000 4.7 .571 0 3 8 1 3 2 0 0 10 C.A.&T 11/22/2022</td></td></td></td></td>	UMES 11/07/2022 * 22:19 6-7 .857 1-2 .500 1-1 1.000 0 Stetson 11/10/2022 * 21:20 5-12 .417 2-3 .667 2-5 .400 3 Boston U. 11/13/2022 * 22:01 3-8 .375 0-0 .000 0-0 .000 1 Fla. Atlantic 11/16/2022 * 22:01 3-8 .375 0-0 .000 0-0 .000 1 at DePaul 11/20/2022 * 22:14 3-10 .300 0-1 .000 0-0 .000 1 at Loyola Chicago 11/22/2022 * 26:14 3-6 .500 0-0 .000 4-7 .571 0 AC. A&T 11/25/2022 * 18:12 3-5 .600 0-1 .000 4-4 1.000 2 Columbia 11/27/2022 * 37:54 10-14 .714 1-2 .500 </td <td>UMES 11/07/2022 * 22:19 6-7 .857 1-2 .500 1-1 1.000 0 5 Stetson 11/10/2022 * 21:20 5-12 .417 2-3 .667 2-5 .400 3 0 Boston U. 11/13/2022 * 22:01 3-8 .375 0-0 .000 0-0 .000 2 2 Fla. Atlantic 11/16/2022 * 21:24 3-10 .300 0-1 .000 0-0 .000 1 3 at DePaul 11/20/2022 * 26:14 3-6 .500 0-0 .000 4-7 .571 0 3 at Loyola Chicago 11/25/2022 * 26:14 3-6 .500 0-0 .000 4-7 .571 0 3 N.C. A&T 11/25/2022 * 18:12 3-5 .600 0-1 .000 4-4 1.000 2 1 Columbia 11/27/20</td> <td>UMES 11/07/2022 * 22:19 6-7 .857 1-2 .500 1-1 1.000 0 5 5 Stetson 11/10/2022 * 21:20 5-12 .417 2-3 .667 2.5 .400 3 0 3 Boston U. 11/13/2022 * 22:01 3-8 .375 0-0 .000 0-0 .000 2 2 4 Fla. Atlantic 11/16/2022 * 21:24 3-10 .300 0-1 .000 0-0 .000 1 3 4 at DePaul 11/20/2022 * 26:14 3-6 .500 0-0 .000 4-7 .571 0 3</td> <td>UMES 11/07/202 * 22:19 6-7 .857 1-2 .500 1-1 1.000 0 5 5 5.0 Stetson 11/10/2022 * 21:20 5-12 .417 2-3 .667 2-5 .400 3 0 3 4.0 Boston U. 11/13/2022 * 22:01 3-8 .375 0-0 .000 0-0 .000 2 2 4 4.0 Fla. Atlantic 11/26/2022 * 21:24 3-10 .300 0-1 .000 0-0 .000 1 3 4 4.0 at DePaul 11/22/2022 * 26:14 3-6 .500 0-0 .000 4-7 .571 0 3 3 3.8 at Loyola Chicago 11/25/2022 * 26:14 3-6 .500 0-0 .000 4-4 1.000 2 2 4 3.8 NC. A&T 11/25/2022 * 18:12</td> <td>UMES 11/07/2022 * 22:19 6-7 .857 1-2 .500 1-1 1.000 0 5 5 0 2 Stetson 11/10/2022 * 21:20 5-12 .417 2-3 .667 2-5 .400 3 0 3 4.0 2 Boston U. 11/13/2022 * 22:01 3-8 .375 0-0 .000 0-0 .000 2 2 4 4.0 1 Fla. Atlantic 11/16/2022 * 21:24 3-10 .300 0-1 .000 0-0 .000 1 3 4 4.0 1 at DePaul 11/26/202 * 26:14 3-6 .500 0-00 .000 4-7 .571 0 3 3.8 3 at Loyola Chicago 11/25/202 * 18:12 .55 .600 0-1 .000 4-4 1.000 2 2 4 3.8 1 <</td> <td>UMES 11/07/2022 * 22:19 6-7 .857 1-2 .500 1-1 1.000 0 5 5 0 2 3 Stetson 11/10/2022 * 21:20 5-12 .417 2-3 .667 2-5 .400 3 0 3 4.0 2 1 Boston U. 11/13/2022 * 22:01 3-8 .375 0-0 .000 0-0 .000 2 2 4 4.0 1 2 Fla. Atlantic 11/16/2022 * 21:24 3-10 .300 0-1 .000 0-0 .000 1 3 4 4.0 1 4 at DePaul 11/26/2022 * 26:14 3-6 .500 0-00 .000 4-7 .571 0 3 3.8 1 3 at Loyola Chicago 11/25/2022 * 18:12 3-5 .600 0-1 .000 4-4 1.000 2<!--</td--><td>UMES 11/07/2022 * 22:19 6-7 .857 1-2 .500 1-1 1.00 0 5 5 0 2 3 2 Stetson 11/10/2022 * 21:20 5-12 .417 2-3 .667 2-5 .400 3 0 3 4.0 2 1 1 Boston U. 11/13/2022 * 22:01 3-8 .375 0-0 .000 0-0 .000 2 2 4 4.0 1 2 1 Fla. Atlantic 11/16/2022 * 21:24 3-10 .300 0-1 .000 0-0 .000 1 3 4 4.0 1 4 1 at DePaul 11/26/2022 * 26:14 3-6 .500 .000 4-7 .571 0 3 3.8 3 3 at Loyola Chicago 11/25/2022 * 26:14 3-6 .500 .000 .000</td><td>UMES 11/07/2022 * 22:19 6-7 .857 1-2 .500 1-11 1.000 0 5 5.0 2 3 2 1 Stetson 11/10/2022 * 21:20 5-12 .417 2-3 .667 2.5 .400 3 40 3 4.0 2 1 1 0 Boston U. 11/13/2022 * 22:01 3-8 .375 0-0 .000 0-0 .000 2 2 4 4.0 1 2 1 1 Fla. Atlantic 11/16/2022 * 21:24 3-10 .300 0-1 .000 0-0 .000 1 3 4 4.0 1 4 1 1 at DePaul 11/20/2022 * 26:14 3-6 .500 0-0 .000 4-7 .571 0 3 3 3 3 3 0 at Loyola Chicago 11/22/2022 *<!--</td--><td>UMES 11/07/202 * 22:19 6-7 .857 1-2 .500 1-1 1.000 0 5 5 5.0 2 3 2 1 5 Stetson 11/10/2022 * 21:20 5-12 .417 2-3 .667 2-5 .400 3 0 3 4.0 2 1 1 0 1 Boston U. 11/13/2022 * 22:01 3-8 .375 0-0 .000 0-0 .000 2 2 4 4.0 1 2 1 0 2 Fla. Atlantic 11/16/2022 * 21:24 3-10 .300 0-1 .000 0-0 .000 1 3 4 4.0 1 4 1 1 3 at DePaul 11/20/2022 * 26:14 3-6 .500 0-0 .000 4-7 .571 0 3 8.8 1 3 3 0 0 NC. A&T 11/22/2022 * 18:12 3-5 6.00 0-1<td>UMES 11/07/2022 * 22:19 6-7 .857 1-2 .500 1-1 1.000 0 5 5 0 2 3 2 1 5 14 Stetson 11/10/2022 * 21:20 5-12 .417 2-3 .667 2-5 .400 3 0 3 4.0 2 1 1 0 1 1 Boston U. 11/13/2022 * 22:01 3-8 .375 0-0 .000 0-0 .000 2 2 4 4.0 1 4 1 1 3 6 Fla. Atlantic 11/26/2022 * 21:24 3-10 .300 0-1 .000 0-0 .000 1 3 4 4.0 1 4 1 1 3 6 at Loyola Chicago 11/22/2022 * 26:14 3-6 .500 0-0 .000 4.7 .571 0 3 8 1 3 2 0 0 10 C.A.&T 11/22/2022</td></td></td></td>	UMES 11/07/2022 * 22:19 6-7 .857 1-2 .500 1-1 1.000 0 5 Stetson 11/10/2022 * 21:20 5-12 .417 2-3 .667 2-5 .400 3 0 Boston U. 11/13/2022 * 22:01 3-8 .375 0-0 .000 0-0 .000 2 2 Fla. Atlantic 11/16/2022 * 21:24 3-10 .300 0-1 .000 0-0 .000 1 3 at DePaul 11/20/2022 * 26:14 3-6 .500 0-0 .000 4-7 .571 0 3 at Loyola Chicago 11/25/2022 * 26:14 3-6 .500 0-0 .000 4-7 .571 0 3 N.C. A&T 11/25/2022 * 18:12 3-5 .600 0-1 .000 4-4 1.000 2 1 Columbia 11/27/20	UMES 11/07/2022 * 22:19 6-7 .857 1-2 .500 1-1 1.000 0 5 5 Stetson 11/10/2022 * 21:20 5-12 .417 2-3 .667 2.5 .400 3 0 3 Boston U. 11/13/2022 * 22:01 3-8 .375 0-0 .000 0-0 .000 2 2 4 Fla. Atlantic 11/16/2022 * 21:24 3-10 .300 0-1 .000 0-0 .000 1 3 4 at DePaul 11/20/2022 * 26:14 3-6 .500 0-0 .000 4-7 .571 0 3	UMES 11/07/202 * 22:19 6-7 .857 1-2 .500 1-1 1.000 0 5 5 5.0 Stetson 11/10/2022 * 21:20 5-12 .417 2-3 .667 2-5 .400 3 0 3 4.0 Boston U. 11/13/2022 * 22:01 3-8 .375 0-0 .000 0-0 .000 2 2 4 4.0 Fla. Atlantic 11/26/2022 * 21:24 3-10 .300 0-1 .000 0-0 .000 1 3 4 4.0 at DePaul 11/22/2022 * 26:14 3-6 .500 0-0 .000 4-7 .571 0 3 3 3.8 at Loyola Chicago 11/25/2022 * 26:14 3-6 .500 0-0 .000 4-4 1.000 2 2 4 3.8 NC. A&T 11/25/2022 * 18:12	UMES 11/07/2022 * 22:19 6-7 .857 1-2 .500 1-1 1.000 0 5 5 0 2 Stetson 11/10/2022 * 21:20 5-12 .417 2-3 .667 2-5 .400 3 0 3 4.0 2 Boston U. 11/13/2022 * 22:01 3-8 .375 0-0 .000 0-0 .000 2 2 4 4.0 1 Fla. Atlantic 11/16/2022 * 21:24 3-10 .300 0-1 .000 0-0 .000 1 3 4 4.0 1 at DePaul 11/26/202 * 26:14 3-6 .500 0-00 .000 4-7 .571 0 3 3.8 3 at Loyola Chicago 11/25/202 * 18:12 .55 .600 0-1 .000 4-4 1.000 2 2 4 3.8 1 <	UMES 11/07/2022 * 22:19 6-7 .857 1-2 .500 1-1 1.000 0 5 5 0 2 3 Stetson 11/10/2022 * 21:20 5-12 .417 2-3 .667 2-5 .400 3 0 3 4.0 2 1 Boston U. 11/13/2022 * 22:01 3-8 .375 0-0 .000 0-0 .000 2 2 4 4.0 1 2 Fla. Atlantic 11/16/2022 * 21:24 3-10 .300 0-1 .000 0-0 .000 1 3 4 4.0 1 4 at DePaul 11/26/2022 * 26:14 3-6 .500 0-00 .000 4-7 .571 0 3 3.8 1 3 at Loyola Chicago 11/25/2022 * 18:12 3-5 .600 0-1 .000 4-4 1.000 2 </td <td>UMES 11/07/2022 * 22:19 6-7 .857 1-2 .500 1-1 1.00 0 5 5 0 2 3 2 Stetson 11/10/2022 * 21:20 5-12 .417 2-3 .667 2-5 .400 3 0 3 4.0 2 1 1 Boston U. 11/13/2022 * 22:01 3-8 .375 0-0 .000 0-0 .000 2 2 4 4.0 1 2 1 Fla. Atlantic 11/16/2022 * 21:24 3-10 .300 0-1 .000 0-0 .000 1 3 4 4.0 1 4 1 at DePaul 11/26/2022 * 26:14 3-6 .500 .000 4-7 .571 0 3 3.8 3 3 at Loyola Chicago 11/25/2022 * 26:14 3-6 .500 .000 .000</td> <td>UMES 11/07/2022 * 22:19 6-7 .857 1-2 .500 1-11 1.000 0 5 5.0 2 3 2 1 Stetson 11/10/2022 * 21:20 5-12 .417 2-3 .667 2.5 .400 3 40 3 4.0 2 1 1 0 Boston U. 11/13/2022 * 22:01 3-8 .375 0-0 .000 0-0 .000 2 2 4 4.0 1 2 1 1 Fla. Atlantic 11/16/2022 * 21:24 3-10 .300 0-1 .000 0-0 .000 1 3 4 4.0 1 4 1 1 at DePaul 11/20/2022 * 26:14 3-6 .500 0-0 .000 4-7 .571 0 3 3 3 3 3 0 at Loyola Chicago 11/22/2022 *<!--</td--><td>UMES 11/07/202 * 22:19 6-7 .857 1-2 .500 1-1 1.000 0 5 5 5.0 2 3 2 1 5 Stetson 11/10/2022 * 21:20 5-12 .417 2-3 .667 2-5 .400 3 0 3 4.0 2 1 1 0 1 Boston U. 11/13/2022 * 22:01 3-8 .375 0-0 .000 0-0 .000 2 2 4 4.0 1 2 1 0 2 Fla. Atlantic 11/16/2022 * 21:24 3-10 .300 0-1 .000 0-0 .000 1 3 4 4.0 1 4 1 1 3 at DePaul 11/20/2022 * 26:14 3-6 .500 0-0 .000 4-7 .571 0 3 8.8 1 3 3 0 0 NC. A&T 11/22/2022 * 18:12 3-5 6.00 0-1<td>UMES 11/07/2022 * 22:19 6-7 .857 1-2 .500 1-1 1.000 0 5 5 0 2 3 2 1 5 14 Stetson 11/10/2022 * 21:20 5-12 .417 2-3 .667 2-5 .400 3 0 3 4.0 2 1 1 0 1 1 Boston U. 11/13/2022 * 22:01 3-8 .375 0-0 .000 0-0 .000 2 2 4 4.0 1 4 1 1 3 6 Fla. Atlantic 11/26/2022 * 21:24 3-10 .300 0-1 .000 0-0 .000 1 3 4 4.0 1 4 1 1 3 6 at Loyola Chicago 11/22/2022 * 26:14 3-6 .500 0-0 .000 4.7 .571 0 3 8 1 3 2 0 0 10 C.A.&T 11/22/2022</td></td></td>	UMES 11/07/2022 * 22:19 6-7 .857 1-2 .500 1-1 1.00 0 5 5 0 2 3 2 Stetson 11/10/2022 * 21:20 5-12 .417 2-3 .667 2-5 .400 3 0 3 4.0 2 1 1 Boston U. 11/13/2022 * 22:01 3-8 .375 0-0 .000 0-0 .000 2 2 4 4.0 1 2 1 Fla. Atlantic 11/16/2022 * 21:24 3-10 .300 0-1 .000 0-0 .000 1 3 4 4.0 1 4 1 at DePaul 11/26/2022 * 26:14 3-6 .500 .000 4-7 .571 0 3 3.8 3 3 at Loyola Chicago 11/25/2022 * 26:14 3-6 .500 .000 .000	UMES 11/07/2022 * 22:19 6-7 .857 1-2 .500 1-11 1.000 0 5 5.0 2 3 2 1 Stetson 11/10/2022 * 21:20 5-12 .417 2-3 .667 2.5 .400 3 40 3 4.0 2 1 1 0 Boston U. 11/13/2022 * 22:01 3-8 .375 0-0 .000 0-0 .000 2 2 4 4.0 1 2 1 1 Fla. Atlantic 11/16/2022 * 21:24 3-10 .300 0-1 .000 0-0 .000 1 3 4 4.0 1 4 1 1 at DePaul 11/20/2022 * 26:14 3-6 .500 0-0 .000 4-7 .571 0 3 3 3 3 3 0 at Loyola Chicago 11/22/2022 * </td <td>UMES 11/07/202 * 22:19 6-7 .857 1-2 .500 1-1 1.000 0 5 5 5.0 2 3 2 1 5 Stetson 11/10/2022 * 21:20 5-12 .417 2-3 .667 2-5 .400 3 0 3 4.0 2 1 1 0 1 Boston U. 11/13/2022 * 22:01 3-8 .375 0-0 .000 0-0 .000 2 2 4 4.0 1 2 1 0 2 Fla. Atlantic 11/16/2022 * 21:24 3-10 .300 0-1 .000 0-0 .000 1 3 4 4.0 1 4 1 1 3 at DePaul 11/20/2022 * 26:14 3-6 .500 0-0 .000 4-7 .571 0 3 8.8 1 3 3 0 0 NC. A&T 11/22/2022 * 18:12 3-5 6.00 0-1<td>UMES 11/07/2022 * 22:19 6-7 .857 1-2 .500 1-1 1.000 0 5 5 0 2 3 2 1 5 14 Stetson 11/10/2022 * 21:20 5-12 .417 2-3 .667 2-5 .400 3 0 3 4.0 2 1 1 0 1 1 Boston U. 11/13/2022 * 22:01 3-8 .375 0-0 .000 0-0 .000 2 2 4 4.0 1 4 1 1 3 6 Fla. Atlantic 11/26/2022 * 21:24 3-10 .300 0-1 .000 0-0 .000 1 3 4 4.0 1 4 1 1 3 6 at Loyola Chicago 11/22/2022 * 26:14 3-6 .500 0-0 .000 4.7 .571 0 3 8 1 3 2 0 0 10 C.A.&T 11/22/2022</td></td>	UMES 11/07/202 * 22:19 6-7 .857 1-2 .500 1-1 1.000 0 5 5 5.0 2 3 2 1 5 Stetson 11/10/2022 * 21:20 5-12 .417 2-3 .667 2-5 .400 3 0 3 4.0 2 1 1 0 1 Boston U. 11/13/2022 * 22:01 3-8 .375 0-0 .000 0-0 .000 2 2 4 4.0 1 2 1 0 2 Fla. Atlantic 11/16/2022 * 21:24 3-10 .300 0-1 .000 0-0 .000 1 3 4 4.0 1 4 1 1 3 at DePaul 11/20/2022 * 26:14 3-6 .500 0-0 .000 4-7 .571 0 3 8.8 1 3 3 0 0 NC. A&T 11/22/2022 * 18:12 3-5 6.00 0-1 <td>UMES 11/07/2022 * 22:19 6-7 .857 1-2 .500 1-1 1.000 0 5 5 0 2 3 2 1 5 14 Stetson 11/10/2022 * 21:20 5-12 .417 2-3 .667 2-5 .400 3 0 3 4.0 2 1 1 0 1 1 Boston U. 11/13/2022 * 22:01 3-8 .375 0-0 .000 0-0 .000 2 2 4 4.0 1 4 1 1 3 6 Fla. Atlantic 11/26/2022 * 21:24 3-10 .300 0-1 .000 0-0 .000 1 3 4 4.0 1 4 1 1 3 6 at Loyola Chicago 11/22/2022 * 26:14 3-6 .500 0-0 .000 4.7 .571 0 3 8 1 3 2 0 0 10 C.A.&T 11/22/2022</td>	UMES 11/07/2022 * 22:19 6-7 .857 1-2 .500 1-1 1.000 0 5 5 0 2 3 2 1 5 14 Stetson 11/10/2022 * 21:20 5-12 .417 2-3 .667 2-5 .400 3 0 3 4.0 2 1 1 0 1 1 Boston U. 11/13/2022 * 22:01 3-8 .375 0-0 .000 0-0 .000 2 2 4 4.0 1 4 1 1 3 6 Fla. Atlantic 11/26/2022 * 21:24 3-10 .300 0-1 .000 0-0 .000 1 3 4 4.0 1 4 1 1 3 6 at Loyola Chicago 11/22/2022 * 26:14 3-6 .500 0-0 .000 4.7 .571 0 3 8 1 3 2 0 0 10 C.A.&T 11/22/2022

Player Averages

1	i layer r	Terages										
	Games Played	Minutes/ game	Points/ game	FG Pct	3FG Pct	FT Pct	Rebounds/ game	Assists/ game	Turnovers/ game	Assist/Turnover ratio	Steals/ game	Blocks/ game
	9	24.3	10.9	47.5	33.3	64.3	3.4	2.8	2.6	1.1	2.1	0.2

CAREER STATS

			Field Go		3-Poir		F-Thr				ounds								ring
SEASON TEAN	1 GP-GS	MIN/AVG	FG-FGA	FG	TATS	3FG%	FT-FTA	FT%	OFF	DEF	тот	AVG	PF-FO	Α	то	BLK	STL	PTS	AVG
2021-22 UM	34-28	915/26.9	97-200	GENAUS STO	HLJ RTS 5-30	.167	49-70	.700	60	80	140	4.1	59-0	75	69	7	65	248	7.3
2022-23 UM	9-9	218/24.3	38-80	.475	4-12	.333	18-28	.643	15	16	31	3.4	18-0	25	23	2	19	98	10.9
TOTAL	43-37	1133/26.4	135-313	.431	9-42	.214	67-98	.684	75	96	171	4.0	77-0	100	92	9	84	346	8.0

- Played the best game of her career against Columbia, totaling a career-high 28 points, 10 made field goals and seven made free throws
- Became the fifth Hurricane in program history to earn ACC All-Freshman Team honors
- · 2022 Bob Bradley Spirit and Courage Award recipient
- · Has tallied 14 double-digit outings in her career
- Named the Sun Sentinel Broward County Class 7A-6A Player of the Year in 201
- Earned a spot on the Miami Herald's First Team and Sun Sentinel's First Team for two years straight
- As a senior, served as team captain and led her team to its first state championship since 1992





G • Lashae Dwyer So. • 5-6 • Toronto, Ontario, Canada

– PLAYER HIGHS -

Г

Recorded the seventh double-digit game of her career against Michigan (12/1)

- Set new career highs in field goals made (seven) and assists (five) vs. FAU
- Ranked third in steals (1.3), eighth in assists (0.7) and ninth in scoring (3.6) among ACC freshmen last season
- Named ACC Freshman of the Week last year after averaging 11.5 points and 5.5 rebounds in Miami's last two games, shooting 56.3 percent
- Helped the Webb School to a 32-2 record and the Division II-Class A State Title
- Ranked the No. 79 overall player in the class of 2021 by espnW HoopGurlz
- Named a BioSteel All Canadian Basketball Games nominee in 2020



NCAA

2022-23 game-by-game –

Minutes 22-23	Opj UM
Points 22-2314, vs. FAU (11/17/22) Career15, vs. Robert Morris (12/12/21)	Ste Bos Fla at I
Reference 15, vs. Michigan (12/1/22) NC44 22- 5, vs. FAU (11/17/22) Career 5, 2x, last vs. FAU (11/17/22)	at I N.C Col Mic Tol
Steals 22-235, vs. NC A&T (11/25/22) Career8, vs. FAU (11/18/21)	Pla Ga Pl
Blocks 22-23 Career1, 2x, last vs. USF (3/18/22)	
Field Goals Made 22-237, vs. FAU (11/17/22) Career7, vs. FAU (11/17/22)	
Field Goals Attempted 22-238, vs. FAU (11/17/22) Career12, vs. FAU (11/18/21)	
3-Point Field Goals Made 22-231, vs. NC A&T (11/25/22) Career2, vs. Robert Morris (12/12/21)	
3-Point Field Goals Attempted 22-23 1, 3x, last vs. NC A&T (11/25/22) Career4, 2x, last vs. RMU (12/12/21)	
Free Throws Made 22-234, vs. NC A&T (11/25/22) Career7, at Maryland (12/2/21)	
Free Throws Attempted 22-234, 2x, last vs. Columbia (11/27/22) Career7, at Maryland (12/2/21)	
Double-Doubles 22-23 Career	
Double-Digit Game	

Double Digit Guille	
22-23	2
Career	6

				Tota	al	3-Point	ers	Free t	irows	1	Rebo	unds	5							
Opponent	Date	GS	MIN	FG-FGA	РСТ	3FG-3FGA	РСТ	FT-FTA	РСТ	OFF	DEF	гот	AVG	PF	Α	то	BLK	STL	PTS	AVC
UMES	11/07/2022		14:24	2-5	.400	0-1	.000	1-2	.500	0	2	2	2.0	3	1	1	0	1	5	5.0
Stetson	11/10/2022		13:45	1-3	.333	0-1	.000	0-0	.000	0	1	1	1.5	1	0	1	0	0	2	3.5
Boston U.	11/13/2022		16:17	2-6	.333	0-0	.000	0-0	.000	1	1	2	1.7	0	0	1	0	1	4	3.7
Fla. Atlantic	11/16/2022		20:27	7-8	.875	0-0	.000	0-1	.000	1	3	4	2.3	4	5	1	1	3	14	6.3
at DePaul	11/20/2022		22:33	2-4	.500	0-1	.000	2-2	1.000	5	0	5	2.8	3	1	4	0	1	6	6.2
at Loyola Chicago	11/22/2022		17:13	3-5	.600	0-1	.000	0-0	.000	1	4	5	3.2	1	1	2	0	0	6	6.2
N.C. A&T	11/25/2022		18:33	3-5	.600	1-1	1.000	4-4	1.000	0	1	1	2.9	1	2	3	0	5	11	6.9
Columbia	11/27/2022		27:00	3-6	.500	0-0	.000	3-4	.750	1	5	6	3.3	2	2	4	0	1	9	7.:
Michigan	12/01/2022		29:21	5-10	.500	0-1	.000	2-6	.333	4	4	8	3.8	4	0	3	1	3	12	7.7
Totals		0	179:33	28-52	.538	1-6	.167	12-19	.632	13	21	34	3.8	19	12	20	2	15	69	7.7

Player Averages

Games Played	Minutes/ game	Points/ game	FG Pct	3FG Pct	FT Pct	Rebounds/ game	Assists/ game	Turnovers/ game	Assist/Turnover ratio	Steals/ game	Blocks/ game
9	20.0	7.7	53.8	16.7	63.2	3.8	1.3	2.2	0.6	1.7	0.2

CAREER STATS

				Field G	ioals	3-Poii	nt	F-Thr	ows		Rebo	unds	5						Scor	ring
SEASON	TEAM	GP-GS	MIN/AVG	FG-FGA	FG%	3FG-3FGA	3FG%	FT-FTA	FT%	OFF	DEF	тот	AVG	PF-FO	Α	то	BLK	STL	PTS	AVG
2021-22	UM	30-0	341/11.4	35-1	BY GENERSS	DRTS 3-24		30-47												
2022-23	UM	9-0	180/20.0	28-52	.538	1-6	.167	12-19	.632	13	21	34	3.8	19-0	12	20	2	15	69	7.7
тоти	AL	39-0	520/13.3	63-152	.414	6-30	.200	42-66	.636	39	47	86	2.2	75-1	33	47	4	53	174	4.5



G • Haley Cavinder Sr. • 5-6 • Gilbert, Ariz.

PLAYER HIGHS -

Minutes

22-2332, at DePaul (11/20/22) Career......45, vs. Boise State (3/4/20)*

Points 22-2318, vs. Stetson (11/10/22)

Rebounds

22-23 6, 2x, last at Loyola (11/22/22) Career....... 15, at San Jose State (1/4/20)*

Assists

22-235, vs. Boston U (11/13/22) Career...... 13, vs. San Jose State (1/15/22)*

Steals 22-232, vs. Boston U (11/13/22) Career......6, at UNLV (12/3/19)*

Blocks

Field Goals Made

Field Goals Attempted

3-Point Field Goals Made

22-23 3, 4x, last vs. NC A&T (11/25/22) Career.. 7, vs. Northern Arizona (11/24/19)*

3-Point Field Goals Attempted

Free Throws Made 22-233, 2x, last vs. Boston U (11/13/22) Career..... 11, 2x, last vs. CSUN (11/23/21)*

Free Throws Attempted



CAREER STATS

				Field Go	als	3-Poi	nt	F-Thro	ws		Rebo	unds	5						Sco	ring
SEASON	TEAM	GP-GS	MIN/AVG	FG-FGA	FG%	3FG-3FGA	3FG%	FT-FTA	FT%	OFF	DEF	тот	AVG	PF-FO	Α	то	BLK	STL	PTS	AVG
2019-20	Fresno	32-31	1100/34.4	189-491	.385	85-248	.343	49-72	.681	38	195	233	7.3	58-0	117	77	7	47	512	16.0
2020-21	Fresno	28-27	1027/36.7	204-479	.426	58-177	.328	88-104	.846	34	177	211	7.5	36-0	105	71	13	47	554	19.8
2021-22	Fresno	29-29	1105/38.1	204-4	.##F	STAT s	.373	109-112	.973	40	234	274	9.4	47-2	166	84	4	43	573	19.8
2022-23	UM	9-9	233/25.9			PORT916-43	.372	11-12	.917	10	32	42	4.7	14-0	21	10	1	7	91	10.1
TOTAL F	OR UM	9-9	233/25.9	32-81	.395	16-43	.372	11-12	.917	10	32	42	4.7	14-0	21	10	1	7	91	10.1
тот	AL	98-96	3465/35.4	629-1508	.417	215-618	.348	257-300	.857	122	638	760	7.8	155-2	409	242	25	144	1730	17.7

- Three-time All-Mountain West Team member, 2021 Mountain West Player of the Year and 2020 Freshman of the Year
- Two-time All-Mountain West Tournament Team honoree
- Set NCAA record for free-throw percentage in a season at 97.3 percent, making 109-of-112 free throws
- · Third player in Mountain West history to lead the league in scoring and rebounding
- · Recorded three triple-doubles in 2021-22, becoming the 20th player in NCAA history to tally three-plus in a season
- · Has scored 20-plus points in 42 games and has tallied 22 double-doubles in her career
 - d Arizona 5A Player of the Year as a senior in high school
- NC44 Tom, played basketball at Nova Southeastern

____ 2022-23 game-by-game

				Tota	al	3-Pointe	ers	Free t	hrows	F	Rebo	und	5							
Opponent	Date	GS	MIN	FG-FGA	РСТ	3FG-3FGA	РСТ	FT-FTA	РСТ	OFF	DEF	тот	AVG	PF	A	то	BLK	STL	PTS	AVG
UMES	11/07/2022	*	17:57	3-6	.500	3-6	.500	0-0	.000	4	0	4	4.0	1	1	2	0	1	9	9.0
Stetson	11/10/2022	*	25:54	6-9	.667	3-4	.750	3-3	1.000	1	3	4	4.0	1	2	0	0	1	18	13.
Boston U.	11/13/2022	*	23:20	2-5	.400	2-5	.400	3-3	1.000	1	4	5	4.3	2	5	0	0	2	9	12.0
Fla. Atlantic	11/16/2022	*	24:23	3-9	.333	1-6	.167	0-0	.000	1	5	6	4.8	2	4	2	0	1	7	10.
at DePaul	11/20/2022	*	32:00	4-12	.333	3-7	.429	0-0	.000	1	3	4	4.6	2	2	3	0	0	11	10.
at Loyola Chicago	11/22/2022	*	29:57	1-7	.143	0-2	.000	0-0	.000	0	6	6	4.8	0	3	0	1	1	2	9.
N.C. A&T	11/25/2022	*	17:01	4-7	.571	3-4	.750	0-0	.000	0	2	2	4.4	2	1	0	0	0	11	9.0
Columbia	11/27/2022	*	25:46	3-13	.231	1-6	.167	0-0	.000	2	3	5	4.5	2	0	1	0	0	7	9.
Michigan	12/01/2022	*	36:26	6-13	.462	0-3	.000	5-6	.833	0	6	6	4.7	2	3	2	0	1	17	10.
Totals		9	232:44	32-81	.395	16-43	.372	11-12	.917	10	32	42	4.7	14	21	10	1	7	91	10.

Player Averages

Games Played	Minutes/ game	Points/ game	FG Pct	3FG Pct	FT Pct	Rebounds/ game	Assists/ game	Turnovers/ game	Assist/Turnover ratio	Steals/ game	Blocks/ game
9	25.9	10.1	39.5	37.2	91.7	4.7	2.3	1.1	2.1	0.8	0.1



G • Hanna Cavinder Sr. • 5-6 • Gilbert, Ariz.

PLAYER HIGHS

Minutes

Points 22-239, at Loyola (11/22/22) Career.....32, vs. UNLV (2/27/21)*

Rebounds

22-235, at Loyola (11/22/22) Career..9, 2x, last at CSU Bakersfield (12/11/21)*

Assists

22-235, vs. Boston U (11/13/22) Career...9, 2x, last vs. UC Merced (12/28/19)*

Steals

22-23 2, 2x, last vs. NC A&T (11/25/22) Career........6, vs .UC Merced (12/28/19)*

Blocks

22-23 Career......1, 9x, last vs. Nevada (2/14/22)*

Field Goals Made

22-234, at Loyola (11/22/22) Career.....13, vs. UNLV (2/27/21)

Field Goals Attempted

3-Point Field Goals Made

3-Point Field Goals Attempted

Free Throws Made 22-236, vs. NC A&T (11/25/22) Career...10, 2x, last vs. San Jose State (1/15/22)*

Free Throws Attempted

Description Displayers Displayers

Three-time Mountain West Player of the Week Has recorded 20-plus points in a game 25 times in her career

2022-23 game-by-game

Recorded seven 20-point games in 2021-22

assists per game

• Named Arizona 5A Offensive Player of the year as a high school senior

· Ranked 10th in the Mountain West in scoring, sixth in steals and seventh in

Father, Tom, played basketball at Nova Southeastern

Two-time All-Mountain West Team member (2020, 2021)



				Tota	al	3-Pointe	ers	Free th	rows		Rebo	und	5							
Opponent	Date	GS	MIN	FG-FGA	РСТ	3FG-3FGA	PCT	FT-FTA	РСТ	OFF	DEF	тот	AVG	PF	Α	то	BLK	STL	PTS	AVG
UMES	11/07/2022		23:21	2-6	.333	1-5	.200	3-4	.750	0	2	2	2.0	0	2	1	0	1	8	8.0
Stetson	11/10/2022		25:34	0-4	.000	0-4	.000	0-0	.000	0	3	3	2.5	2	4	2	0	0	0	4.0
Boston U.	11/13/2022		21:37	2-5	.400	1-2	.500	0-0	.000	0	1	1	2.0	1	5	2	0	2	5	4.3
Fla. Atlantic	11/16/2022		22:32	2-5	.400	0-2	.000	0-0	.000	0	2	2	2.0	1	0	1	0	0	4	4.3
at DePaul	11/20/2022		04:24	0-1	.000	0-0	.000	0-0	.000	0	0	0	1.6	0	1	1	0	0	0	3.4
at Loyola Chicago	11/22/2022		18:29	4-9	.444	1-5	.200	0-0	.000	2	3	5	2.2	1	1	1	0	0	9	4.3
N.C. A&T	11/25/2022		23:09	0-2	.000	0-2	.000	6-8	.750	0	3	3	2.3	1	3	1	0	2	6	4.6
Columbia	11/27/2022		01:03	0-0	.000	0-0	.000	0-0	.000	0	0	0	2.0	0	0	0	0	0	0	4.0
Michigan	12/01/2022		03:25	0-0	.000	0-0	.000	0-0	.000	0	0	0	1.8	1	0	0	0	0	0	3.6
Totals		0	143:34	10-32	.313	3-20	.150	9-12	.750	2	14	16	1.8	7	16	9	0	5	32	3.6

Player Averages

1												
	Games Played	Minutes/ game	Points/ game	FG Pct	3FG Pct	FT Pct	Rebounds/ game	Assists/ game	Turnovers/ game	Assist/Turnover ratio	Steals/ game	Blocks/ game
ĺ	9	16.0	3.6	31.3	15.0	75.0	1.8	1.8	1.0	1.8	0.6	0.0



				Field Go	bals	3-Poi	nt	F-Thro	ws		Rebo	unds	5						Sco	ring
SEASON	TEAM	GP-GS	MIN/AVG	FG-FGA	FG%	3FG-3FGA	3FG%	FT-FTA	FT%	OFF	DEF	тот	AVG	PF-FO	A	то	BLK	STL	PTS	AVG
2019-20	Fresno	32-31	1123/35.1	182-418	.435	22-103	.214	116-141	.823	21	58	79	2.5	41-1	118	79	3	56	502	15.7
2020-21	Fresno	28-27	985/35.2	191-412	.464	26-87	.299	69-99	.697	22	79	101	3.6	52-0	109	75	4	50	477	17.0
2021-22	Fresno	29-29	1075/37.1	157-401	ı ANE	STATS	.362	66-82	.805	14	97	111	3.8	48-1	107	74	2	51	422	14.6
2022-23	UM	9-0	144/16.0	10-32	ev çênîu3s	PORTS 3-20	.150	9-12	.750	2	14	16	1.8	7-0	16	9	0	5	32	3.6
TOTAL F	OR UM	9-0	144/16.0	10-32	.313	3-20	.150	9-12	.750	2	14	16	1.8	7-0	16	9	0	5	32	3.6
тот	AL	98-87	3326/33.9	540-1263	.428	93-326	.285	260-334	.778	59	248	307	3.1	148-2	350	237	9	162	1433	14.6

UNF • GAME 10



F • Lola Pendande Sr. • 6-4 • Almeria, Spain

PLAYER HIGHS

Minutes

Points Rebounds7, vs. Stetson (11/10/22) 22-23 Career......15, vs. Robert Morris (12/12/21)

22-

Assists 3*, vs. Stanford (2/14/20)

NCAA.....3, vs. Columbia (11/27/22) δ, last vs. Columbia (11/27/22)

Blocks

......2, vs. Columbia (11/27/22)

22-23 Career.. 4, 4x, last at Boston Coll. (1/23/22)

Field Goals Made

22-237, vs. Stetson (11/10/22) Career......9, vs. Colorado (12/29/19)

Field Goals Attempted

22-23 9, 2x, last vs. Columbia (11/27/22) Career...... 15, vs. Providence (12/16/19)

3-Point Field Goals Made 22-23

Career.....

3-Point Field Goals Attempted

22-23 Career...... 2, vs. Washington St (11/25/21)

Free Throws Made 22-234, vs. FAU (11/17/22) Career.....9, vs. Oregon State (2/1/20)

Free Throws Attempted 22-235, vs. FAU (11/17/22) Career.....11, at Stanford (2/7/21)

Double-Doubles

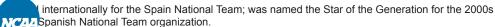
22-23 Career...4, last vs. Robert Morris (12/12/21)

Double-Digit Game

22-23

- · Set a new season-high in scoring with 16 points at Clemson in 2022
- Tallied her first double-double as a Cane with 11 points and a career-high 15 rebounds against Robert Morris last season
- Led the Canes in rebounding with 4.9 boards per game last year
- · Transferred to Miami from Utah after her sophomore year
- Earned PAC-12 All-Freshman honorable mention status in 2019-20 season
- Named the John R. Wooden Southern California High School Player of the Year in 2018





2022-23 game-by-game

				Tota	al	3-Pointe	ers	Free th	irows		Rebo	unds	5							
Opponent	Date	GS	MIN	FG-FGA	PCT	3FG-3FGA	РСТ	FT-FTA	PCT	OFF	DEF	тот	AVG	PF	A	то	BLK	STL	PTS	AVG
UMES	11/07/2022	*	22:14	2-7	.286	0-0	.000	1-2	.500	4	2	6	6.0	4	1	1	0	2	5	5.0
Stetson	11/10/2022	*	20:52	7-9	.778	0-0	.000	0-1	.000	4	3	7	6.5	0	2	2	1	1	14	9.5
Boston U.	11/13/2022	*	10:16	2-4	.500	0-0	.000	2-2	1.000	0	2	2	5.0	2	0	3	0	0	6	8.3
Fla. Atlantic	11/16/2022	*	14:33	1-2	.500	0-0	.000	4-5	.800	2	4	6	5.3	0	0	1	1	0	6	7.8
at DePaul	11/20/2022	*	18:48	2-4	.500	0-0	.000	3-4	.750	2	0	2	4.6	3	1	3	0	0	7	7.6
at Loyola Chicago	11/22/2022	*	14:46	5-8	.625	0-0	.000	0-0	.000	0	2	2	4.2	4	1	2	1	1	10	8.0
N.C. A&T	11/25/2022	*	17:48	4-7	.571	0-0	.000	1-2	.500	3	1	4	4.1	3	0	1	1	1	9	8.1
Columbia	11/27/2022	*	27:41	2-9	.222	0-0	.000	0-2	.000	4	2	6	4.4	5	1	1	2	3	4	7.6
Michigan	12/01/2022	*	17:52	2-4	.500	0-0	.000	2-4	.500	4	0	4	4.3	5	1	2	0	2	6	7.4
Totals		9	164:50	27-54	.500	0-0	.000	13-22	.591	23	16	39	4.3	26	7	16	6	10	67	7.4

Player Averages

Games Played	Minutes/ game	Points/ game	FG Pct	3FG Pct	FT Pct	Rebounds/ game	Assists/ game	Turnovers/ game	Assist/Turnover ratio	Steals/ game	Blocks/ game
9	18.3	7.4	50.0	0.0	59.1	4.3	0.8	1.8	0.4	1.1	0.7

.000 143-212 .675 178 295 473 5.0 285-11 74 181 80 69

CARE	ER S	STAT	IS														
				Field G	oals	3-Poir	nt	F-Thro	ows		Rebo	unds					
SEASON	TEAM	GP-GS	MIN/AVG	FG-FGA	FG%	3FG-3FGA	3FG%	FT-FTA	FT%	OFF	DEF	тот	AVG	PF-FO	A	то	BLK S
2019-20	Utah	31-29	722/23.3	136-236	.576	0-0	.000	62-85	.729	63	119	182	5.9	108-3	38	68	34
2020-21	Utah	21-9	315/15.0	35-91	.385	0-2	.000	28-47	.596	33	54	87	4.1	56-3	9	36	12
2021-22	UM	34-34	661/19.5	99-187	n 1572		.000	40-58	.690	59	106	165	4.9	95-3	20	61	28
2022-23	UM	9-9	165/18.3	27-52	y gebruilige	DRTS 0-0	.000	13-22	.591	23	16	39	4.3	26-2	7	16	6
TOTAL FO	OR UM	43-43	826/19.2	126-241	.523	0-3	.000	53-80	.663	82	122	204	4.7	121-5	27	77	34

0-5

95-81 1863/19.6 297-568 .523

BLK STL

34 25

12 10 98 4.7

28 24

10

34 305

Scoring

PTS AVG

334 10.8

238

67

737

7.0

7.4

7.1

7.8

TOTAL





F • Chiso Okafor So. • 6-1 • Mataró, Spain

PLAYER HIGHS

Minutes 22-23 Career...... 7, 2x, last vs. Indiana (11/27/21)

Rebounds

22-23 Career...... 2, 2x, last vs. Indiana (11/27/21)

Assists 22-23 Career.....1, vs. Stetson (11/14/21)

Steals 22-23 Career.....1, vs. FAU (11/18/21)

Blocks 22-23 Career.....1, vs. Beth-Cook (11/12/21)

Field Goals Made 22-23 Career...... 1, vs. Jackson State (11/9/21)

Field Goals Attempted 22-23 Career..... 2, 2x, last vs. Indiana (11/27/21)

3-Point Field Goals Made 22-23 Career.....

3-Point Field Goals Attempted 22-23 Career.....

Free Throws Made 22-23 Career.....1, vs. Indiana (11/27/21)

Free Throws Attempted 22-23 Career.....4, vs. Indiana (11/27/21)

Double-Doubles 22-23 Career

Double-Digit Game



CAREER STATS

				Field G	ioals	3-Poir	nt	F-Thr	ows	F	lebo	unds							Sco	ring
SEASON	TEAM	GP-GS	MIN/AVG	FG-FGA	FG%	3FG-3FGA	3FG%	FT-FTA	FT%	OFF	DEF	ΤΟΤ Α	VG	PF-FO	Α	то	BLK	STL	PTS	AVG
2021-22	UM	7-0	26/3.7	1-4	.250	0-0	.000	1-4	.250	2	4	6 ().9	4-0	1	6	1	1	3	0.4
ΤΟΤΑ	۹L	7-0	26/3.7	1-4	.250	0-0	.000	1-4	.250	2	4	6 0	.9	4-0	1	6	1	1	3	0.4

- Will miss the 2022-23 season due to offseason surgery
- Recorded her first points as a Cane in the 2021-22 season opener against Jackson State
- Competed at the 2019 FIBA U16 Women's European Championship in Skopje, Macedonia; averaged 11.6 points and 7.3 rebounds over seven games
- In a victory over France, tallied 23 points and 10 rebounds for second double-double of the tournament

2022-23 game-by-game



F • Lazaria Spearman Fr. • 6-4 • Dacula, Ga.

PLAYER HIGHS Minutes

22-23 19, 2x, last vs. FAU (11/17/22) Career...... 19, 2x, last vs. FAU (11/17/22)

2022-23 game-by-game

against FAU (11/16)

Recorded her first career double-double with 15 points and 10 rebounds

No. 26 recruit (ASGR Basketball) and No. 30 recruit (espnW HoopGurlz)

· Named to Naismith High School Trophy Underclassmen Girls Watch List

Gwinnett Daily Post All Region 8-AAAAAA Player of the Year

· Dacula's all-time leading scorer and rebounder

 Invited to 2022 U.S. U18 National Team Trials Two-time Gwinnett Daily Post Super Six honoree Second-best player from Georgia in 2022 class

22-23
Rebounds 22-2310, vs. FAU (11/17/22) Career10, vs. FAU (11/17/22)
Assists 22-23
Steals 22-23 2, 3x, last vs. NC A&T (11/25/22) Career 2, 3x, last vs. NC A&T (11/25/22)

Dointo

Blocks

22-23 1, 2x, last vs. Columbia (11/27/22) Career... 1, 2x, last vs. Columbia (11/27/22)

Career.....7, at DePaul (11/20/22)

Field Goals Attempted 22-23 11, vs. FAU (11/17/22) Career...... 11, vs. FAU (11/17/22)

3-Point Field Goals Made

22-23 Career.....

3-Point Field Goals Attempted 22-231, 2x, last vs. Boston U (11/13/22) Career....1, 2x, last vs. Boston U (11/13/22)

Free Throws Made 22-235, at DePaul (11/20/22) Career......5, at DePaul (11/20/22)

Free Throws Attempted

Double-Doubles 22-23 Career.....1, vs. FAU (11/17/22)

Double Digit Game

C-1/1

22

CAREER STATS

			Field G	ioals	3-Poi	nt	F-Thr	ows		Rebo	unds	5						Scorin
SEASON TEAM	GP-GS	MIN/AVG	FG-FGA	FG%	3FG-3FGA	3FG%	FT-FTA	FT%	OFF	DEF	тот	AVG	PF-FO	A	то	BLK	STL	PTS AV
2022-23 UM	9-0	149/16.5	28-52	.538	0-2	.000	20-29	.690	20	26	46	5.1	23-0	3	15	2	8	76 8.
TOTAL	9-0	149/16.5	28-52	.538	0-2	.000	20-29	.690	20	26	46	5.1	23-0	3	15	2	8	76 8.

				Tot	al	3-Point	ers	Free tl	nrows	1	Rebo	unds	5							
Opponent	Date	GS	MIN	FG-FGA	РСТ	3FG-3FGA	РСТ	FT-FTA	РСТ	OFF	DEF	тот	AVG	PF	A	то	BLK	STL	PTS	AV
UMES	11/07/2022		18:21	2-7	.286	0-1	.000	2-3	.667	3	1	4	4.0	3	1	3	0	2	6	6.
Stetson	11/10/2022		19:08	2-4	.500	0-0	.000	3-5	.600	1	7	8	6.0	2	0	2	0	1	7	6.
Boston U.	11/13/2022		14:09	4-8	.500	0-1	.000	2-2	1.000	3	5	8	6.7	4	0	3	0	0	10	7.
Fla. Atlantic	11/16/2022		19:16	6-11	.545	0-0	.000	3-5	.600	6	4	10	7.5	0	0	1	1	2	15	9.
at DePaul	11/20/2022		17:33	7-7	1.000	0-0	.000	5-5	1.000	0	1	1	6.2	3	0	0	0	0	19	11.
at Loyola Chicago	11/22/2022		12:59	1-3	.333	0-0	.000	1-2	.500	0	2	2	5.5	4	0	1	0	1	3	10.
N.C. A&T	11/25/2022		19:56	4-6	.667	0-0	.000	4-7	.571	4	1	5	5.4	2	0	1	0	2	12	10.
Columbia	11/27/2022		05:27	0-1	.000	0-0	.000	0-0	.000	0	1	1	4.9	1	0	1	1	0	0	9.
Michigan	12/01/2022		22:08	2-5	.400	0-0	.000	0-0	.000	3	4	7	5.1	4	2	3	0	0	4	8.
Totals		0	148:56	28-52	.538	0-2	.000	20-29	.690	20	26	46	5.1	23	3	15	2	8	76	8.

Player Averages

NCAA

Games Played	Minutes/ game	Points/ game	FG Pct	3FG Pct	FT Pct	Rebounds/ game	Assists/ game	Turnovers/ game	Assist/Turnover ratio	Steals/ game	Blocks/ game
9	16.5	8.4	53.8	0.0	69.0	5.1	0.3	1.7	0.2	0.9	0.2





F • Latasha Lattimore So. • 6-4 • Toronto, Ontario, Canada

- PLAYER HIGHS -

2022-23 game-by-game

her second career double-double

Top-ranked Canadian player per ESPN

· Played in all 32 games as a freshman at Texas Totaled three double-digit games in 2021-22

Minutes 22-23	Oppor UMES
Points 22-2325, vs. Boston U (11/13/22) Career25, vs. Boston U (11/13/22)	Stetso Bostor Fla. At at DeP
	at Loye N.C. A Colum Michig Totals
Steals 22-23	Playe Game Playe
Blocks 22-232, at Loyola (11/22/22) Career3, at Texas Tech (2/9/22)*	
Field Goals Made 22-23	
Field Goals Attempted 22-23	
3-Point Field Goals Made 22-23 1, 2x, last vs. NC A&T (11/25/22) Career 1, 2x, last vs. NC A&T (11/25/22)	
3-Point Field Goals Attempted 22-23 1, 4x, last vs. NC A&T (11/25/22) Career 1, 8x, last vs. NC A&T (11/25/22)	
Free Throws Made 22-23	
Free Throws Attempted 22-237, vs. UMES (11/7/22) Career6, vs. Idaho (12/11/21)	
Double-Doubles 1 22-23 1 Career	
Double-Digit Game 22-23 2 Career 5	

CAREER STATS LATTIMORE, Latasha

				Field G	oals	3-Poir	nt	F-Thr	ows		Rebo	ounds							Sco	ring
SEASON	TEAM	GP-GS	MIN/AVG	FG-FGA	FG%	3FG-3FGA	3FG%	FT-FTA	FT%	OFF	DEF	тот	AVG	PF-FO	Α	то	BLK	STL	PTS	AVG
2021-22	UT	32-1	330/10.3	44-87 27-27-8	.506	TATC	.000	15-39	.385	38	51	89	2.8	32-0	8	30	20	10	103	3.2
2022-23	UM	9-0	128/14.2	27 × B	GEIQUÉ SPO	IAI,5 RTS 2-4	.500	13-18	.722	11	18	29	3.2	6-0	4	9	7	5	69	7.7
TOTAL FO	OR UM	9-0	128/14.2	27-47	.574	2-4	.500	13-18	.722	11	18	29	3.2	6-0	4	9	7	5	69	7.7
тоти	AL	41-1	458/11.2	71-134	.530	2-9	.222	28-57	.491	49	69	118	2.9	38-0	12	39	27	15	172	4.2

Total **3-Pointers** Free throws Rebounds nent Date GS MIN FG-FGA PCT 3FG-3FGA PCT FT-FTA PCT OFF DEF TOT AVG PF A TO BLK STL PTS AVG 11/07/2022 10:11 3-5 .600 0-0 .000 5-7 .714 4 1 5 5.0 1 1 1 1 0 11 11.0 2 3.5 2 1 4 0 0 2 6.5 n 11/10/2022 15:16 0-1 .000 0-1 .000 2-2 0 2 1.000 11/13/2022 21:55 n U. 1.000 10 5.7 10-14 .714 1-1 4-5 .800 4 6 101 1 0 25 12.7 tlantic 11/16/2022 22:15 3-6 .500 0-1 .000 1-2 .500 0 1 1 4.5 1 1 1 1 1 7 11.3 Paul 11/20/2022 07.34 1-1 1.000 0-0 000 0-0 000 0 0 0 3.6 0 0 0 0 0 2 9.4 ola Chicago 11/22/2022 14:20 3-6 .500 0-0 .000 0-0 .000 0 2 2 3.3 1 0 1 2 1 6 8.8 ωT 11/25/2022 18:07 3-6 .500 1-1 1.000 0-1 .000 2 4 6 3.7 0 1 0 0 3 7 8.6 nbia 11/27/2022 10:12 2-4 .500 0-0 .000 0-0 .000 0 1 1 3.4 0 0 0 0 0 4 8.0 2-4 .500 0-0 .000 1-1 2 3.2 0 0 1 0 5 7.7 gan 12/01/2022 08:24 1.000 1 1 2 0 128:14 27-47 .574 2-4 .500 13-18 .722 11 18 29 3.2 6 4 9 7 5 69 7.7 s

· Posted a breakout game against BU, totaling 25 points and 10 rebounds for

· Helped Texas to the 2022 Big 12 Championship title and NCAAT Elite Eight

• Played on the Canadian U23 Women's National Team at GLOBL JAM in 2022

• No. 38 prospect coming out of high school in the class of 2021

er Averages

NC44

Games Played	Minutes/ game	Points/ game	FG Pct	3FG Pct	FT Pct	Rebounds/ game	Assists/ game	Turnovers/ game	Assist/Turnover ratio	Steals/ game	Blocks/ game
9	14.2	7.7	57.4	50.0	72.2	3.2	0.4	1.0	0.4	0.6	0.8





C • Kyla Oldacre Fr. • 6-6 • Mason, Ohio

PLAYER HIGHS

Minutes

Career.....
Points

Rebounds

22-23 Career.....

Assists 22-23

Career..... Steals

22-23 Career.....

Blocks 22-23 Career

Field Goals Made 22-23 Career.....

Field Goals Attempted 22-23 Career

3-Point Field Goals Made 22-23 Career.....

3-Point Field Goals Attempted 22-23 Career......

Free Throws Made 22-23 Career.....

Free Throws Attempted 22-23 Career.....

Double-Doubles 22-23 Career

Double-Digit Game

Career.....

24

- 2022 McDonald's All-American
- No. 25 recruit in the country, according to espnW HoopGurlz
- Fifth-best post player in the 2022 class
- All-Ohio first-team honoree as a senior
- Helped Mason to a state runner-up finish in 2022 Division I championship
- Invited to 2022 U.S. U18 National Team Trials
- Earned MVP honors at Nike Nationals in 2021 after registering two 20-point outings

2022-23 game-by-game

2022-23 OVERALL STATS

Game Records					Score by Periods						
Record	Overall	Home	Away	Neutral	Team	1st	2nd	3rd	4th	ОТ	тот
ALL GAMES	6-3	5-2	1-1	0-0	Miami (FL)	187	167	192	151	0	697
CONFERENCE	0-0	0-0	0-0	0-0		-		-	151	0	
NON-CONFERENCE	6-3	5-2	1-1	0-0	Opponents	131	114	147	154	0	546

Теа	m Box Score																					
No	Player				Tota	I	3-Poir	nt	F-Thr	ow		Rebo	ounds	5								
NO.	Flayer	GP-GS	MIN	AVG	FG-FGA	FG%	3FG-3FGA	3FG%	FT-FTA	FT%	OFF	DEF	тот	AVG	PF	DQ	Α	то	BLK	STL	PTS	AVG
3	HARDEN, Destiny	9-9	208:55	23.2	37-75	.493	13-31	.419	17-24	.708	15	31	46	5.1	20	0	21	15	3	15	104	11.6
12	WILLIAMS, Ja'Leah	9-9	218:18	24.3	38-80	.475	4-12	.333	18-28	.643	15	16	31	3.4	18	0	25	23	2	19	98	10.9
14	CAVINDER, Haley	9-9	232:44	25.9	32-81	.395	16-43	.372	11-12	.917	10	32	42	4.7	14	0	21	10	1	7	91	10.1
32	SPEARMAN, Lazaria	9-0	148:56	16.5	28-52	.538	0-2	.000	20-29	.690	20	26	46	5.1	23	0	3	15	2	8	76	8.4
35	LATTIMORE, Latasha	9-0	128:14	14.2	27-47	.574	2-4	.500	13-18	.722	11	18	29	3.2	6	0	4	9	7	5	69	7.7
13	DWYER, Lashae	9-0	179:33	20.0	28-52	.538	1-6	.167	12-19	.632	13	21	34	3.8	19	0	12	20	2	15	69	7.7
21	PENDANDE, Lola	9-9	164:50	18.3	27-54	.500	0-0	.000	13-22	.591	23	16	39	4.3	26	2	7	16	6	10	67	7.4
4	ROBERTS, Jasmyne	9-0	126:03	14.0	16-43	.372	5-15	.333	11-16	.688	9	24	33	3.7	15	0	8	7	3	3	48	5.3
5	ERJAVEC, Karla	9-9	208:01	23.1	14-50	.280	7-30	.233	2-2	1.000	0	21	21	2.3	9	0	22	21	1	10	37	4.1
15	CAVINDER, Hanna	9-0	143:34	16.0	10-32	.313	3-20	.150	9-12	.750	2	14	16	1.8	7	0	16	9	0	5	32	3.6
1	JOHNSON SIDI BABA, Moulayna	2-0	13:34	6.8	1-2	.500	0-0	.000	1-1	1.000	1	1	2	1.0	0	0	0	0	0	0	3	1.5
0	SALGUES, Kenza	5-0	27:17	5.5	1-14	.071	1-12	.083	0-0	.000	2	2	4	0.8	2	0	2	1	0	0	3	0.6
Теа	im										18	19	37					7				
Tot	al	9	1800		259-582	.445	52-175	.297	127-183	.694	139	241	380	42.2	159	2	141	153	27	97	697	77.4
Op	ponents	9	1800		197-492	.400	50-165	.303	102-148	.689	76	207	283	31.4	170	5	125	188	26	55	546	60.7

	UM	OPP	Date	Opponent		Score	Att
Scoring	697	546	11/07/2022	UMES	W	83-51	1548
Points per game	77.4	60.7	11/10/2022	Stetson	W	80-56	3068
Scoring margin	+16.8	-	11/13/2022	Boston U.	W	81-46	1708
Field goals-att	259-582	197-492	11/16/2022	Fla. Atlantic	W	75-42	1585
Field goal pct	.445	.400	11/20/2022	at DePaul	L	83-98	1237
3 point fg-att	52-175	50-165	11/22/2022	at Loyola Chicago	w	63-45	391
3-point FG pct	.297	.303	11/25/2022	N.C. A&T	W	97-54	1605
3-pt FG made per game	5.8	5.6	11/27/2022	Columbia	L	71-78	1658
Free throws-att	127-183	102-148	12/01/2022	Michigan	L	64-76	1830
Free throw pct	.694	.689					
F-Throws made per game	14.1	11.3					
Rebounds	380	283					
Rebounds per game	42.2	31.4					
Rebounding margin	+10.8	-					
Assists	141	125					
Assists per game	15.7	13.9					
Turnovers	153	188					
Turnovers per game	17.0	20.9					
Turnover margin	+3.9	-					
Assist/turnover ratio	0.9	0.7					
Steals	97	55					
Steals per game	10.8	6.1					
Blocks	27	26					
Blocks per game	3.0	2.9					
Winning streak	0	-					
Home win streak	0	-					
Attendance	13002	1628					
Home games-Avg/Game	7-1857	2-814					
Neutral site-Avg/Game	-	0-0					



- MIAMI GAME-BY-GAME -

				Tota	I	3-Point	ers	Free th	ows		Rebo	ounds								
Opponent	Date	Score		FG-FGA	РСТ	3FG-3FGA	РСТ	FT-FTA	РСТ	OFF	DEF	тот	AVG	PF	Α	то	BLK	STL	PTS	AVG
UMES	11/07/2022	83-51	W	29-75	.387	6-30	.200	19-27	.704	26	26	52	52.0	16	16	20	5	15	83	83.0
Stetson	11/10/2022	80-56	W	26-56	.464	6-19	.316	22-31	.710	12	32	44	48.0	14	14	16	3	8	80	81.5
Boston U.	11/13/2022	81-46	W	31-70	.443	8-21	.381	11-12	.917	15	29	44	46.7	16	23	15	1	12	81	81.3
Fla. Atlantic	11/16/2022	75-42	W	31-73	.425	4-20	.200	9-15	.600	18	32	50	47.5	15	19	12	5	11	75	79.8
at DePaul	11/20/2022	83-98	L	28-59	.475	7-19	.368	20-26	.769	13	16	29	43.8	20	12	21	0	11	83	80.4
at Loyola Chicago	11/22/2022	63-45	W	29-62	.468	3-16	.188	2-3	.667	8	33	41	43.3	15	17	12	5	6	63	77.5
N.C. A&T	11/25/2022	97-54	W	33-62	.532	10-20	.500	21-30	.700	14	24	38	42.6	16	17	15	1	17	97	80.3
Columbia	11/27/2022	71-78	L	28-68	.412	5-16	.313	10-18	.556	14	29	43	42.6	21	12	14	4	8	71	79.1
Michigan	12/01/2022	64-76	L	24-57	.421	3-14	.214	13-21	.619	19	20	39	42.2	26	11	28	3	9	64	77.4
Total		697		259-582	.445	52-175	.297	127-183	.694	139	241	380	42.2	159	141	153	27	97	697	77.4
Opponents		546		197-492	.400	50-165	.303	102-148	.689	76	207	283	31.4	170	125	188	26	55	546	60.7

Miami (FL) Averages

Games Played	Points/ game	FG Pct	3FG Pct	FT Pct	Rebounds/ game	Assists/ game	Turnovers/ game	Assist/Turnover ratio	Steals/ game	Blocks/ game
9	77.4	44.5	29.7	69.4	42.2	15.7	17.0	0.9	10.8	3.0



NC44 - OPPONENT GAME-BY-GAME -

				Tota	I	3-Pointe	ers	Free thr	ows		Rebo	ounds	5							
Opponent	Date	Score		FG-FGA	РСТ	3FG-3FGA	РСТ	FT-FTA	РСТ	OFF	DEF	тот	AVG	PF	Α	то	BLK	STL	PTS	AVG
UMES	11/07/2022	83-51	W	18-51	.353	4-17	.235	11-16	.688	8	26	34	34.0	24	10	29	0	9	51	51.0
Stetson	11/10/2022	80-56	W	19-55	.345	8-25	.320	10-12	.833	5	21	26	30.0	23	17	17	0	4	56	53.5
Boston U.	11/13/2022	81-46	W	17-56	.304	4-14	.286	8-10	.800	10	21	31	30.3	15	12	23	5	3	46	51.0
Fla. Atlantic	11/16/2022	75-42	W	18-55	.327	2-16	.125	4-11	.364	8	28	36	31.8	18	8	21	3	4	42	48.8
at DePaul	11/20/2022	83-98	L	35-60	.583	11-23	.478	17-25	.680	12	21	33	32.0	20	18	20	2	9	98	58.6
at Loyola Chicago	11/22/2022	63-45	W	18-57	.316	3-14	.214	6-11	.545	11	24	35	32.5	13	9	16	4	5	45	56.3
N.C. A&T	11/25/2022	97-54	W	22-48	.458	5-19	.263	5-11	.455	6	18	24	31.3	21	14	30	3	4	54	56.0
Columbia	11/27/2022	71-78	L	26-63	.413	9-26	.346	17-26	.654	13	30	43	32.8	19	20	13	5	7	78	58.8
Michigan	12/01/2022	64-76	L	24-47	.511	4-11	.364	24-26	.923	3	18	21	31.4	17	17	19	4	10	76	60.7
Total		546		197-492	.400	50-165	.303	102-148	.689	76	207	283	31.4	170	125	188	26	55	546	60.7
Miami (FL)		697		259-582	.445	52-175	.297	127-183	.694	139	241	380	42.2	159	141	153	27	97	697	77.4

Opponents Averages

Games Played	Points/ game	FG Pct	3FG Pct	FT Pct	Rebounds/ game	Assists/ game	Turnovers/ game	Assist/Turnover ratio	Steals/ game	Blocks/ game
9	60.7	40.0	30.3	68.9	31.4	13.9	20.9	0.7	6.1	2.9



🚧 INDIVIDUAL GAME HIGHS 🛛 -

Miami (FL) - Individual Game Highs

POINTS	28		Ja'Leah Williams vs Columbia (11/27/2022)
	25		Latasha Lattimore vs Boston U. (11/13/2022)
	19		Lazaria Spearman at DePaul (11/20/2022)
	18		Destiny Harden at DePaul (11/20/2022)
	18		Haley Cavinder vs Stetson (11/10/2022)
FIELD GOALS MADE	10		Ja'Leah Williams vs Columbia (11/27/2022)
	10		Latasha Lattimore vs Boston U. (11/13/2022)
FIELD GOAL ATTEMPTS	14		Ja'Leah Williams vs Columbia (11/27/2022)
	14		Latasha Lattimore vs Boston U. (11/13/2022)
FIELD GOAL PERCENTAGE (min 5 made)	1.000	(7-7)	Lazaria Spearman at DePaul (11/20/2022)
TIELD GOAL FERCENTAGE (IIIII 5 IIIade)	.875	(7-8)	Lashae Dwyer vs Fla. Atlantic (11/16/2022)
3 PT FG MADE	.075	(7-0)	Destiny Harden vs Boston U. (11/13/2022)
S FI FO MADE	3		Destiny Harden vs Michigan (12/01/2022)
	3		Haley Cavinder vs N.C. A&T (11/25/2022)
	3		
	3		Destiny Harden at DePaul (11/20/2022)
			Haley Cavinder at DePaul (11/20/2022)
	3		Karla Erjavec vs Fla. Atlantic (11/16/2022)
	3		Haley Cavinder vs Stetson (11/10/2022)
	3		Haley Cavinder vs UMES (11/07/2022)
3 PT FG ATTEMPTS	7		Haley Cavinder at DePaul (11/20/2022)
	6		Destiny Harden vs Michigan (12/01/2022)
	6		Haley Cavinder vs Columbia (11/27/2022)
	6		Destiny Harden at DePaul (11/20/2022)
	6		Haley Cavinder vs Fla. Atlantic (11/16/2022)
	6		Destiny Harden vs Boston U. (11/13/2022)
	6		Haley Cavinder vs UMES (11/07/2022)
3 PT FG PERCENTAGE (min 2 made)	.750	(3-4)	Haley Cavinder vs N.C. A&T (11/25/2022)
	.750	(3-4)	Karla Erjavec vs Fla. Atlantic (11/16/2022)
	.750	(3-4)	Haley Cavinder vs Stetson (11/10/2022)
FREE THROWS MADE	8		Destiny Harden vs Stetson (11/10/2022)
	7		Ja'Leah Williams vs Columbia (11/27/2022)
FREE THROW ATTEMPTS	11		Ja'Leah Williams vs Columbia (11/27/2022)
	11		Destiny Harden vs Stetson (11/10/2022)
FREE THROW PERCENTAGE (min 3 made)	1.000	(5-5)	Lazaria Spearman at DePaul (11/20/2022)
	1.000	(4-4)	Ja'Leah Williams vs N.C. A&T (11/25/2022)
	1.000	(4-4)	Lashae Dwyer vs N.C. A&T (11/25/2022)
	1.000	(3-3)	Haley Cavinder vs Boston U. (11/13/2022)
	1.000	(3-3)	Haley Cavinder vs Stetson (11/10/2022)
REBOUNDS	1.000	(3 3)	Destiny Harden vs Columbia (11/27/2022)
	10		Lazaria Spearman vs Fla. Atlantic (11/16/2022)
	10		Latasha Lattimore vs Boston U. (11/13/2022)
	10		Destiny Harden vs UMES (11/07/2022)
ASSISTS	5		Lashae Dwyer vs Fla. Atlantic (11/16/2022)
A331313	5		Hanna Cavinder vs Boston U. (11/13/2022)
	5		
			Haley Cavinder vs Boston U. (11/13/2022)
STEALS	5		Lashae Dwyer vs N.C. A&T (11/25/2022)
	5		Ja'Leah Williams vs UMES (11/07/2022)
BLOCKED SHOTS	2		Latasha Lattimore vs Michigan (12/01/2022)
	2		Lola Pendande vs Columbia (11/27/2022)
	2		Latasha Lattimore at Loyola Chicago (11/22/2022)
			Destiny Harden vs UMES (11/07/2022)
NCAA	2		
TUNNOVERS	7		Ja'Leah Williams vs Michigan (12/01/2022)
			Ja'Leah Williams vs Michigan (12/01/2022) Karla Erjavec vs Michigan (12/01/2022)
	7		
	75		Karla Erjavec vs Michigan (12/01/2022)
TUNIEVERS	7 5 5		Karla Erjavec vs Michigan (12/01/2022) Karla Erjavec at DePaul (11/20/2022)

POINTS	36		Darrione Rogers at DePaul (11/20/2022)
	35		Aneesah Morrow at DePaul (11/20/2022)
	26		Leigha Brown vs Michigan (12/01/2022)
	25		Jaida Patrick vs Columbia (11/27/2022)
	20		Emily Kiser vs Michigan (12/01/2022)
FIELD GOALS MADE	13		Aneesah Morrow at DePaul (11/20/2022)
	12		Darrione Rogers at DePaul (11/20/2022)
FIELD GOAL ATTEMPTS	28		Aneesah Morrow at DePaul (11/20/2022)
	17		Abbey Hsu vs Columbia (11/27/2022)
FIELD GOAL PERCENTAGE (min 5 made)	.857	(12-14)	Darrione Rogers at DePaul (11/20/2022)
	.818	(9-11)	Jazmin Harris vs N.C. A&T (11/25/2022)
3 PT FG MADE	7		Darrione Rogers at DePaul (11/20/2022)
	3		Hannah Pratt vs Columbia (11/27/2022)
	3		Jaida Patrick vs Columbia (11/27/2022)
	3		Kelsi Mingo vs Boston U. (11/13/2022)
	3		Khamya McNeal vs Stetson (11/10/2022)
3 PT FG ATTEMPTS	10		Abbey Hsu vs Columbia (11/27/2022)
	8		Darrione Rogers at DePaul (11/20/2022)
3 PT FG PERCENTAGE (min 2 made)	.875	(7-8)	Darrione Rogers at DePaul (11/20/2022)
	.750	(3-4)	Hannah Pratt vs Columbia (11/27/2022)
	.750	(3-4)	Jaida Patrick vs Columbia (11/27/2022)
	.750	(3-4)	Kelsi Mingo vs Boston U. (11/13/2022)
	.750	(3-4)	Khamya McNeal vs Stetson (11/10/2022)
FREE THROWS MADE	12		Leigha Brown vs Michigan (12/01/2022)
	8		Jaida Patrick vs Columbia (11/27/2022)
FREE THROW ATTEMPTS	12		Leigha Brown vs Michigan (12/01/2022)
	9		Jaida Patrick vs Columbia (11/27/2022)
	9		Aneesah Morrow at DePaul (11/20/2022)
FREE THROW PERCENTAGE (min 3 made)	1.000	(12-12)	Leigha Brown vs Michigan (12/01/2022)
	1.000	(5-5)	Jaelyn Talley vs Stetson (11/10/2022)
	1.000	(4-4)	Laila Phelia vs Michigan (12/01/2022)
REBOUNDS	10		Kaitlyn Davis vs Columbia (11/27/2022)
	9		Sitori Tanin at Loyola Chicago (11/22/2022)
ASSISTS	7		Darrione Rogers at DePaul (11/20/2022)
	6		Kaitlyn Davis vs Columbia (11/27/2022)
STEALS	4		Aneesah Morrow at DePaul (11/20/2022)
	4		Anaya Peoples at DePaul (11/20/2022)
BLOCKED SHOTS	2		Laila Phelia vs Michigan (12/01/2022)
	2		Hannah Pratt vs Columbia (11/27/2022)
	2		Kaitlyn Davis vs Columbia (11/27/2022)
	2		Sitori Tanin at Loyola Chicago (11/22/2022)
	2		Aneesah Morrow at DePaul (11/20/2022)
	2		Aniya Hubbard vs Fla. Atlantic (11/16/2022)
	2		Lauren Davenport vs Boston U. (11/13/2022)
	2		Caitlin Weimar vs Boston U. (11/13/2022)
TURNOVERS	11		Zamara Haynes vs UMES (11/07/2022)
	8		Sydney Johnson vs Boston U. (11/13/2022)
FOULS	5		Maleia Bracone vs N.C. A&T (11/25/2022)
	5		Dyllan Hanna vs Fla. Atlantic (11/16/2022)
	5		Maren Durant vs Boston U. (11/13/2022)
	5		Jordan Peete vs Stetson (11/10/2022)
	5		Khamya McNeal vs Stetson (11/10/2022)

UIVESTATS

NC44

BY GENILUS SPORTS

🚾 TEAM GAME HIGHS/LOWS -

Miami (FL) - Game Highs POINTS

Miami (FL) - Game Highs			
POINTS	97		N.C. A&T (11/25/2022)
	83		at DePaul (11/20/2022)
	83		UMES (11/07/2022)
	81		Boston U. (11/13/2022)
	80		Stetson (11/10/2022)
FIELD GOALS MADE	33		N.C. A&T (11/25/2022)
	31		Fla. Atlantic (11/16/2022)
	31		Boston U. (11/13/2022)
FIELD GOAL ATTEMPTS	75		UMES (11/07/2022)
	73		Fla. Atlantic (11/16/2022)
FIELD GOAL PERCENTAGE	.532	(33-62)	N.C. A&T (11/25/2022)
	.475	(28-59)	at DePaul (11/20/2022)
3 PT FG MADE	10		N.C. A&T (11/25/2022)
	8		Boston U. (11/13/2022)
3 PT FG ATTEMPTS	30		UMES (11/07/2022)
	21		Boston U. (11/13/2022)
3 PT FG PERCENTAGE	.500	(10-20)	N.C. A&T (11/25/2022)
	.381	(8-21)	Boston U. (11/13/2022)
FREE THROWS MADE	22		Stetson (11/10/2022)
	21		N.C. A&T (11/25/2022)
FREE THROW ATTEMPTS	31		Stetson (11/10/2022)
	30		N.C. A&T (11/25/2022)
FREE THROW PERCENTAGE	.917	(11-12)	Boston U. (11/13/2022)
	.769	(20-26)	at DePaul (11/20/2022)
REBOUNDS	52		UMES (11/07/2022)
	50		Fla. Atlantic (11/16/2022)
ASSISTS	23		Boston U. (11/13/2022)
	19		Fla. Atlantic (11/16/2022)
STEALS	17		N.C. A&T (11/25/2022)
	15		UMES (11/07/2022)
BLOCKED SHOTS	5		at Loyola Chicago (11/22/2022)
	5		Fla. Atlantic (11/16/2022)
	5		UMES (11/07/2022)
TURNOVERS	28		Michigan (12/01/2022)
	21		at DePaul (11/20/2022)
FOULS	26		Michigan (12/01/2022)
	21		Columbia (11/27/2022)

POINTS	98		at DePaul (11/20/2022)
	78		Columbia (11/27/2022)
	76		Michigan (12/01/2022)
	56		Stetson (11/10/2022)
	54		N.C. A&T (11/25/2022)
FIELD GOALS MADE	35		at DePaul (11/20/2022)
	26		Columbia (11/27/2022)
FIELD GOAL ATTEMPTS	63		Columbia (11/27/2022)
	60		at DePaul (11/20/2022)
FIELD GOAL PERCENTAGE	.583	(35-60)	at DePaul (11/20/2022)
	.511	(24-47)	Michigan (12/01/2022)
3 PT FG MADE	11		at DePaul (11/20/2022)
	9		Columbia (11/27/2022)
3 PT FG ATTEMPTS	26		Columbia (11/27/2022)
	25		Stetson (11/10/2022)
3 PT FG PERCENTAGE	.478	(11-23)	at DePaul (11/20/2022)
	.364	(4-11)	Michigan (12/01/2022)
FREE THROWS MADE	24		Michigan (12/01/2022)
	17		Columbia (11/27/2022)
	17		at DePaul (11/20/2022)
FREE THROW ATTEMPTS	26		Michigan (12/01/2022)
	26		Columbia (11/27/2022)
FREE THROW PERCENTAGE	.923	(24-26)	Michigan (12/01/2022)
	.833	(10-12)	
REBOUNDS	43		Columbia (11/27/2022)
	36		Fla. Atlantic (11/16/2022)
ASSISTS	20		Columbia (11/27/2022)
	18		at DePaul (11/20/2022)
STEALS	10		Michigan (12/01/2022)
	9		at DePaul (11/20/2022)
	9		UMES (11/07/2022)
BLOCKED SHOTS	5		Columbia (11/27/2022)
	5		Boston U. (11/13/2022)
TURNOVERS	30		N.C. A&T (11/25/2022)
	29		UMES (11/07/2022)
FOULS	24		UMES (11/07/2022)
	23		Stetson (11/10/2022)

NC44

NCAA



NCAA	

POINTS	63		at Loyola Chicago (11/22/2022)
	64		Michigan (12/01/2022)
	71		Columbia (11/27/2022)
	75		Fla. Atlantic (11/16/2022)
	80		Stetson (11/10/2022)
FIELD GOALS MADE	24		Michigan (12/01/2022)
	26		Stetson (11/10/2022)
FIELD GOAL ATTEMPTS	56		Stetson (11/10/2022)
	57		Michigan (12/01/2022)
FIELD GOAL PERCENTAGE	.387	(29-75)	UMES (11/07/2022)
	.412	(28-68)	Columbia (11/27/2022)
3 PT FG MADE	3		Michigan (12/01/2022)
	3		at Loyola Chicago (11/22/2022)
3 PT FG ATTEMPTS	14		Michigan (12/01/2022)
	16		Columbia (11/27/2022)
	16		at Loyola Chicago (11/22/2022)
3 PT FG PERCENTAGE	.188	(3-16)	at Loyola Chicago (11/22/2022)
	.200	(6-30)	UMES (11/07/2022)
	.200	(4-20)	Fla. Atlantic (11/16/2022)
FREE THROWS MADE	2		at Loyola Chicago (11/22/2022)
	9		Fla. Atlantic (11/16/2022)
FREE THROW ATTEMPTS	3		at Loyola Chicago (11/22/2022)
	12		Boston U. (11/13/2022)
FREE THROW PERCENTAGE	.556	(10-18)	Columbia (11/27/2022)
	.600	(9-15)	Fla. Atlantic (11/16/2022)
REBOUNDS	29		at DePaul (11/20/2022)
	38		N.C. A&T (11/25/2022)
ASSISTS	11		Michigan (12/01/2022)
	12		Columbia (11/27/2022)
	12		at DePaul (11/20/2022)
STEALS	6		at Loyola Chicago (11/22/2022)
	8		Columbia (11/27/2022)
	8		Stetson (11/10/2022)
BLOCKED SHOTS	0		at DePaul (11/20/2022)
	1		N.C. A&T (11/25/2022)
	1		Boston U. (11/13/2022)
TURNOVERS	12		at Loyola Chicago (11/22/2022)
	12		Fla. Atlantic (11/16/2022)
FOULS	14		Stetson (11/10/2022)
	15		at Loyola Chicago (11/22/2022)
	15		Fla. Atlantic (11/16/2022)

Opponent - Game Lows			
POINTS	42		Fla. Atlantic (11/16/2022)
	45		at Loyola Chicago (11/22/2022)
	46		Boston U. (11/13/2022)
	51		UMES (11/07/2022)
	54		N.C. A&T (11/25/2022)
FIELD GOALS MADE	17		Boston U. (11/13/2022)
	18		at Loyola Chicago (11/22/2022)
	18		Fla. Atlantic (11/16/2022)
	18		UMES (11/07/2022)
FIELD GOAL ATTEMPTS	47		Michigan (12/01/2022)
	48		N.C. A&T (11/25/2022)
FIELD GOAL PERCENTAGE	.304	(17-56)	Boston U. (11/13/2022)
	.316	(18-57)	at Loyola Chicago (11/22/2022)
3 PT FG MADE	2		Fla. Atlantic (11/16/2022)
	3		at Loyola Chicago (11/22/2022)
3 PT FG ATTEMPTS	11		Michigan (12/01/2022)
	14		at Loyola Chicago (11/22/2022)
	14		Boston U. (11/13/2022)
3 PT FG PERCENTAGE	.125	(2-16)	Fla. Atlantic (11/16/2022)
	.214	(3-14)	at Loyola Chicago (11/22/2022)
FREE THROWS MADE	4		Fla. Atlantic (11/16/2022)
	5		N.C. A&T (11/25/2022)
FREE THROW ATTEMPTS	10		Boston U. (11/13/2022)
	11		N.C. A&T (11/25/2022)
	11		at Loyola Chicago (11/22/2022)
	11		Fla. Atlantic (11/16/2022)
FREE THROW PERCENTAGE	.364	(4-11)	Fla. Atlantic (11/16/2022)
	.455	(5-11)	N.C. A&T (11/25/2022)
REBOUNDS	21		Michigan (12/01/2022)
	24		N.C. A&T (11/25/2022)
ASSISTS	8		Fla. Atlantic (11/16/2022)
	9		at Loyola Chicago (11/22/2022)
STEALS	3		Boston U. (11/13/2022)
	4		N.C. A&T (11/25/2022)
	4		Fla. Atlantic (11/16/2022)
	4		Stetson (11/10/2022)
BLOCKED SHOTS	0		Stetson (11/10/2022)
	0		UMES (11/07/2022)
TURNOVERS	13		Columbia (11/27/2022)
	16		at Loyola Chicago (11/22/2022)
FOULS	13		at Loyola Chicago (11/22/2022)
	15		Boston U. (11/13/2022)



POINTS-REBOUNDS-ASSISTS

11/13/2022 81-46 W

11/16/2022 75-42 W

11/22/2022 63-45 W

 11/25/2022
 97-54
 W

 11/27/2022
 71-78
 L

 12/01/2022
 64-76
 L

11/20/2022 83-98

25-10-0

7-1-1

2-0-0

6-2-0 7-6-1

4-1-0

5-2-0

L

0	Data	Score		0	1	3	4	5	12	13	14	15	21	32
Opponent	Date	score		SALGUES, KE	JOHNSON S	I HARDEN, DES	ROBERTS, JA	ERJAVEC,KA	WILLIAMS,J	DWYER,LASH	CAVINDER,H	CAVINDER,H	PENDANDE,L	SPEARMAN,L
UMES	11/07/2022	83-51	W	0-1-0	DNP	13-10-3	12-5-1	0-3-2	14-5-3	5-2-1	9-4-1	8-2-2	5-6-1	6-4-1
Stetson	11/10/2022	80-56	W	DNP	DNP	12-6-2	5-3-0	6-4-2	14-3-1	2-1-0	18-4-2	0-3-4	14-7-2	7-8-0
Boston U.	11/13/2022	81-46	W	0-0-2	DNP	14-4-4	2-4-1	0-2-4	6-4-2	4-2-0	9-5-5	5-1-5	6-2-0	10-8-0
Fla. Atlantic	11/16/2022	75-42	W	0-2-0	DNP	3-2-1	2-6-2	11-1-2	6-4-4	14-4-5	7-6-4	4-2-0	6-6-0	15-10-0
at DePaul	11/20/2022	83-98	L	DNP	DNP	18-6-0	6-3-0	0-0-4	14-3-3	6-5-1	11-4-2	0-0-1	7-2-1	19-1-0
at Loyola Chicago	11/22/2022	63-45	W	0-1-0	DNP	12-4-3	4-3-1	5-2-4	6-4-3	6-5-1	2-6-3	9-5-1	10-2-1	3-2-0
N.C. A&T	11/25/2022	97-54	W	3-0-0	3-1-0	8-0-2	9-5-2	8-4-3	10-3-3	11-1-2	11-2-1	6-3-3	9-4-0	12-5-0
Columbia	11/27/2022	71-78	L	DNP	0-1-0	11-10-3	5-3-1	3-4-1	28-2-4	9-6-2	7-5-0	0-0-0	4-6-1	0-1-0
Michigan	12/01/2022	64-76	L	DNP	DNP	13-4-3	3-1-0	4-1-0	0-3-2	12-8-0	17-6-3	0-0-0	6-4-1	4-7-2
Opponent	Date	Score		35 LATTIMORE,										
UMES	11/07/2022	83-51	W	11-5-1										
Stetson	11/10/2022	80-56	W	2-2-1										



Boston U.

Fla. Atlantic

at Loyola Chicago

at DePaul

N.C. A&T

Columbia Michigan

- BOX SCORES

NC	AA.					11/)7/22 V	WES Watsco 22-23 V	Center	Coral	Gable	is, Fla.				Offic	cials: E	ric Brewton, Tim		dance: 1,
JMES	6 - 51		Re	cord: 0-	1															
				FG	3P	FT	Ret	ound	s F	ouls	ΤР	AS	то	ST	Blo	icks	+/-		ng By P	eriod
NO.	Name		Min	M-A	M-A	M-A	OR			F FD		-		-	BS	BA		1 st FG%	6-14	42.9
2	Mahogany Lester	С		2-3	0-0	0-0	0	0 (-	4	0	1	2	0	0	-11	3PT%	1-2	50.0
21	Ariana Seawell	С	19:00	4-5	0-0	0-0	1	6			8	0	2	1	0	0	-12	FT%	4-4	100
5	Mya Thomas	G	28:31	4-12	1-3	0-0	0	4	10	1	9	4	2	0	0	2	-13	2 nd FG%	3-12	25.0
11	Zamara Haynes	G	28:26	2-13	1-5	6-8	0	1 1	4	- 7	11	3	11	2	0	0	-28	3PT%	0-4	0.0
25	Ashanti Lynch	G	25:58	2-5	0-3	0-0	0	4 4	4	1	4	1	2	1	0	0	-17	FT%	1-2	50
4	Ja'la Bannerman		23:54	1-5	1-2	4-6	0	2 2	2	3	7	0	4	1	0	2	-27	3rd FG%	4-14	28.6
33	Lainey Allen		17:36	0-1	0-0	0-0	1	1 3	2 1	0	0	0	1	0	0	1	-21	- 3PT%	2-7	28.6
44	Japria Grady		03:23	0-0	0-0	0-0	0	0 0		0	0	0	0	0	0	0	0	FT%	3-4	75
14	Makayla Adams		08:46	1-4	1-4	0-0	0	0 () 2	0	3	0	2	0	0	0	-20	4th FG%	5-11	45.5
24	Lesley Thomas		12:31	1-2	0-0	0-0	1	1 3	2 3	1	2	0	0	1	0	0	-13	3PT%	1-4	25.0
30	Kiarra Kennedy		03:24	0-0	0-0	1-2	0	0 0	1	1	1	0	0	1	0	0	1	FT%	3-6	50
35	Dakieren Turner		03:24	1-1	0-0	0-0	0	1 1	0	0	2	1	1	0	0	0	1	GM FG%	18-51	35.3
12	Asia Pearly		02:43	0-0	0-0	0-0	0	0 0) (0	0	0	0	0	0	0	0	3PT%	4-17	23.5
00	Amiaya Morgan		02:43	0-0	0-0	0-0	0	0 0		0	0	1	0	0	0	0	0	ET%	11-16	68.8
22																				
	n						5	6 1		0	0		3							
Tear				18-51	4-17	11-16			1		•	10	3 29	9	0	5	-32		Ball Reb	
Tear Tota	ls					11-16		6 1	1		0		29		-		-32 ONE			
Tear Tota			Re	cord: 1-	0		8	6 1 26 3	1 2	16	0		29		Fou	ls::N		Dead	Ball Reb	ounds: S
Tear Tota Nam	ls i (FL) - 83			cord: 1-	0 3P	FT	8 : Rel	6 1 26 3	1 4 2 Is F	4 16	0	Te	29		Fou	ls::N		Dead	Ball Reb	ounds: 3
Tear Tota liam	ls i (FL) - 83 Name		Min	FG M-A	0 3P M-A	FT M-A	8 Rel OR	6 1 26 3 500000	1 4 2 Is F DT P	1 16 Ouls	0 51 TP	T	29 echn	ical ST	Fou Blo BS	IS::N DCKS BA	•/-	Dead Shooti 1 st FG%	Ball Rebo ng By Po 7-20	eriod 35.0
Tear Tota tiam NO.	ls i (FL) - 83 Name Destiny Harden	F	Min 20:39	FG M-A 5-11	0 3P M-A 0-2	FT M-A 3-4	8 Rel OR 5	6 1 26 3 5 1	1 4 2 Is F DT F	4 16 ouls F FD	0 51 TP 13	Te AS 3	29 echn TO 0	ical ST	Fou Blo BS 2	IS::N DCKS BA 0	+/- 20	Dead Shooti 1 st FG% 3PT%	ng By Pr 7-20 3-9	eriod 35.0 33.3
Tear Tota Tiam NO. 3 21	ls i (FL) - 83 Name Destiny Harden Lola Pendande	F	Min 20:39 22:14	Cord: 1- FG M-A 5-11 2-7	0 3P M-A 0-2 0-0	FT M-A 3-4 1-2	8 Rel OR 5 4	6 1 26 3 000000 0R T 5 1 2	1 2 1 2 1 2 1 2 1 2 1 2 1 2 1 2 1 2 1 2	4 16 F FD 0 4	0 51 13 5	Te AS 3 1	29 echn 0 1	ical ST	Fou Blo BS 2 0	Is::N Docks BA 0 0	+/- 20 16	Dead Shooti 1 st FG% 3PT% FT%	ng By Pr 7-20 3-9 3-7	eriod 35.0 33.3 42.9
Tear Tota liam NO. 3 21 5	Is i (FL) - 83 Name Destiny Harden Lola Pendande Karla Erjavec	F	Min 20:39 22:14 22:05	5-11 2-7 0-6	0 3P M-A 0-2 0-0 0-5	FT M-A 3-4 1-2 0-0	8 3 Rel OR 5 4 0	6 1 26 3 Dound DR T 5 1 2 3	1 2 1 2 1 2 1 2 1 2 1 2 1 2 1 2	1 16 F FD 4 1 4 1 0 0	0 51 13 5 0	To AS 3 1 2	29 echn 0 1 4	ical ST 1 2 2	Fou Blo BS 2 0 0	Is::N Docks BA 0 0 0	+/- 20 16 21	Dead Shooti 1 st FG% 3PT% FT% 2 nd FG%	ng By Pr 7-20 3-9 3-7 7-19	eriod 35.0 33.3 42.9 36.8
Tear Tota Iiam 3 21 5 12	ls i (FL) - 83 Name Destiny Harden Lola Pendande Karla Erjavec Ja'Leah Williams	F G G	Min 20:39 22:14 22:05 22:19	FG M-A 5-11 2-7 0-6 6-7	0 3P M-A 0-2 0-0 0-5 1-2	FT M-A 3-4 1-2 0-0 1-1	8 8 8 8 8 8 8 8 8 8 8 8 8 8 8 8 8 8 8	6 1 26 3 00000 DR T 5 1 2 3 5	1 2 1 2 1 2 1 2 1 2 1 2 1 2 1 2	iouls F FD 4 1 1 0 2 1	0 51 13 5 0 14	To AS 3 1 2 3	29 echn 0 1 4 2	ical ST 1 2 5	Fou Blc BS 2 0 0 1	DCks BA 0 0 0 0	+/- 20 16 21 27	Dead Shooti 1 st FG% 3PT% FT% 2 nd FG% 3PT%	Ball Rebo ng By Pe 7-20 3-9 3-7 7-19 1-8	eriod 35.0 33.3 42.9 36.8 12.5
Tear Tota Iiam NO. 3 21 5 12 14	Is i (FL) - 83 Name Destiny Harden Lola Pendande Karla Erjavec JačLeah Williams Haley Cavinder	F	Min 20:39 22:14 22:05 22:19 17:57	Cord: 1- FG M-A 5-11 2-7 0-6 6-7 3-6	0 3P M-A 0-2 0-0 0-5 1-2 3-6	FT M-A 3-4 1-2 0-0 1-1 0-0	8 Rel OR 5 4 0 0 4	6 1 26 3 00000 08 T 5 1 2 3 5 0	1 2 1 2 1 2 1 2 1 2 1 2 1 2 1 2	F FD 4 16 5 00ls F FD 4 1 0 0 2 1 2	0 51 13 5 0 14 9	To AS 3 1 2 3 1	29 echn 0 1 4 2 2	ical ST 1 2 5 1	Fou Blc BS 2 0 0 1 0	DCks BA 0 0 0 0 0 0	+/- 20 16 21 27 21	Dead Shooti 1 st FG% 3PT% FT% 2 nd FG% 3PT% FT%	Ball Rebr ng By Pe 7-20 3-9 3-7 7-19 1-8 8-8	eriod 35.0 33.3 42.9 36.8 12.5 100
Tear Tota Iiam NO. 3 21 5 12 12 14 32	ls Name Destiny Harden Lola Pendande Karla Erjavec Ja'Leah Williams Haley Cavinder Lazaria Spearman	F G G	Min 20:39 22:14 22:05 22:19 17:57 18:21	Cord: 1- FG M-A 5-11 2-7 0-6 6-7 3-6 2-7	0 3P M-A 0-2 0-0 0-5 1-2 3-6 0-1	FT M-A 3-4 1-2 0-0 1-1 0-0 2-3	8 Rel OR 5 4 0 0 4 3	6 1 26 3 00000 00 T 5 1 2 3 5 0 1	1 2 1 2 1 2 1 2 1 2 1 2 1 2 1 2	F FD 0 4 1 10 2 1 2 4	0 51 13 5 0 14 9 6	To AS 3 1 2 3 1 1 1	29 echn 0 1 4 2 2 3	ical ST 1 2 5 1 2	Fou Blc BS 2 0 0 1 0 1 0 0	0 0 0 0 0 0 0 0 0 0 0 0	+/- 20 16 21 27 21 20	Dead Shooti 1 st FG% 3PT% FT% 2 nd FG% 3PT% FT% 3 rd FG%	ng By Po 7-20 3-9 3-7 7-19 1-8 8-8 10-19	eriod 35.0 33.3 42.9 36.8 12.5 100 52.6
Tean Tota Iiam NO. 3 21 5 12 12 12 14 32 4	Is i (FL) - 83 Name Destiny Harden Lola Pendande Karla Erjavec JaïLeah Williams Haley Cavinder Lazaria Spearman Jasmyne Roberts	F G G	Min 20:39 22:14 22:05 22:19 17:57 18:21 20:16	Cord: 1- FG M-A 5-11 2-7 0-6 6-7 3-6 2-7 4-10	0 3P M-A 0-2 0-0 0-5 1-2 3-6 0-1 1-4	FT M-A 3-4 1-2 0-0 1-1 0-0 2-3 3-4	8 Rel 0 7 4 0 0 4 3 3	6 1 26 3 00000 08 T 5 1 2 3 5 0 1 2	Is F F OT F OO (3 3 4 4 5 5 5	4 16 F FD 0 4 1 0 2 1 2 1 2 4 4 4	0 51 13 5 0 14 9 6 12	AS 3 1 2 3 1 1 1	29 echn 0 1 4 2 3 4	ical ST 1 2 5 1 2 0	Fou Blc BS 2 0 0 1 0 1 0 1	DCks BA 0 0 0 0 0 0 0 0 0 0	+/- 20 16 21 27 21 20 6	Dead Shooti 1 st FG% 3PT% FT% 2 nd FG% 3PT% 3 rd FG% 3PT%	ng By Po 7-20 3-9 3-7 7-19 1-8 8-8 10-19 1-5	eriod 35.0 33.3 42.9 36.8 12.5 100 52.6 20.0
Tear Tota Iiam NO. 3 21 5 12 14 32 4 15	Is I (FL) - 83 Destiny Harden Lola Pendande Karla Erjavec Ja'Leah Williams Haley Cavinder Lazaria Spearman Jasmyne Roberts Hanna Cavinder	F G G	Min 20:39 22:14 22:05 22:19 17:57 18:21 20:16 23:21	Cord: 1- FG M-A 5-11 2-7 0-6 6-7 3-6 2-7 4-10 2-6	0 3P M-A 0-2 0-0 0-5 1-2 3-6 0-1 1-4 1-5	FT M-A 3-4 1-2 0-0 1-1 0-0 2-3 3-4 3-4	8 8 8 8 8 8 8 8 8 8 8 8 8 8 8 8 8 8 8	6 1 26 3 00000 08 T 5 1 2 3 5 0 1 2 2	IS F F DT F 0 (3 4 3 (5 4 4 1 5 1 2 1	F FD 0 4 1 16 0 4 1 1 0 0 2 1 2 1 4 4 4 1 0 3	0 51 13 5 0 14 9 6 12 8	AS 3 1 2 3 1 1 1 1 2	29 echn 0 1 4 2 2 3 4 1	ical ST 1 2 5 1 2 0 1	Fou BIC BS 2 0 0 1 0 1 0 1 0 1 0	DCks BA 0 0 0 0 0 0 0 0 0 0 0 0 0 0	+/- 20 16 21 27 21 20 6 10	Dead Shooti 1st FG% 3PT% FT% 2 nd FG% 3PT% FT% FT%	ng By Pr 7-20 3-9 3-7 7-19 1-8 8-8 10-19 1-5 7-10	eriod 35.0 33.3 42.9 36.8 12.5 100 52.6 20.0 70
Tear Tota Miam 21 5 12 14 32 4 15 35	Is i (FL) - 83 Name Destiny Harden Lola Pendande Karla Erjavec Ja'Leah Williams Haley Cavinder Lazaría Spearman Jasmyne Roberts Hanna Cavinder Latasha Lattimore	F G G	Min 20:39 22:14 22:05 22:19 17:57 18:21 20:16 23:21 10:11	Cord: 1- FG M-A 5-11 2-7 0-6 6-7 3-6 2-7 4-10 2-6 3-5	0 3P M-A 0-2 0-0 0-5 1-2 3-6 0-1 1-4 1-5 0-0	FT M-A 3-4 1-2 0-0 1-1 0-0 2-3 3-4 3-4 3-4 5-7	8 Rel OR 5 4 0 0 4 3 3 0 4	6 1 26 3 DR T 5 1 3 5 1 2 2 1 2 1 2 1 1	Is F F DT F 0 (3 4 3 (5 4 4 1 4 2 1 4 2 1 4 2 1 5 1 1 1 1 1 1 1 1 1 1 1 1 1 1 1 1 1 1	F FD 0 4 1 16 0 4 1 1 0 0 2 1 2 1 2 1 2 1 2 1 4 4 1 3 4	0 51 13 5 0 14 9 6 12 8 11	AS 3 1 2 3 1 1 1 2 1 1 1 2 1	29 echn 0 1 4 2 2 3 4 1 1	ical ST 1 2 5 1 2 0 1 0 1 0	Bic Bic Bic Bic Bic Bic Bic Bic Bic Bic Bic Bic Bic Bic Bic Bic Bic Bic Bic Bic Bic Bic Bic Bic Bic Bic Bic Bic Bic Bic Bic Bic Bic Bic Bic Bic Bic Bic Bic Bic Bic Bic Bic Bic Bic Bic Bic Bic Bic Bic Bic Bic Bic Bic Bic Bic Bic Bic Bic Bic Bic Bic Bic Bic Bic Bic Bic Bic Bic Bic Bic Bic Bic Bic Bic Bic Bic Bic Bic Bic Bic Bic Bic Bic Bic Bic Bic Bic Bic Bic Bic Bic Bic Bic Bic Bic Bic Bic Bic Bic Bic Bic Bic Bic Bic Bic Bic Bic Bic Bic Bic Bic Bic Bic Bic Bic Bic Bic Bic Bic Bic Bic Bic Bic Bic Bic Bic Bic Bic Bic Bic Bic Bic Bic Bic Bic Bic Bic Bic Bic Bic Bic Bic Bic Bic Bic Bic Bic Bic Bic Bic Bic Bic Bic Bic Bic Bic Bic Bic Bic Bic Bic Bic Bic Bic Bic Bic Bic Bic Bic Bic Bic Bic Bic Bic Bic Bic Bic Bic Bic Bic Bic Bic Bic Bic Bic Bic Bic Bic Bic Bic Bic Bic Bic Bic Bic Bic Bic Bic Bic Bic Bic Bic Bic Bic Bic Bic Bic Bic Bic Bic Bic Bic Bic Bic Bic Bic Bic Bic Bic Bic Bic Bic Bic Bic Bic Bic Bic Bic Bic Bic Bic Bic Bic Bic Bic Bic Bic Bic Bic Bic Bic Bic Bic Bic Bic Bic Bic Bic Bic Bic Bic Bic Bic Bic Bic Bic Bic Bic Bic Bic Bic Bic Bic Bic Bic Bic Bic Bic Bic Bic Bic Bic Bic Bic Bic Bic Bic Bic Bic Bic Bic Bic Bic Bic Bic Bic Bic Bic Bic Bic Bic B	DCks BA 0 0 0 0 0 0 0 0 0 0 0 0 0 0 0 0 0 0	+/- 20 16 21 27 21 20 6 10 15	Dead Shooti 1 st FG% 3PT% FT% 2 nd FG% 3PT% 3 rd FG% 3PT%	ng By Po 7-20 3-9 3-7 7-19 1-8 8-8 10-19 1-5	eriod 35.0 33.3 42.9 36.8 12.5 100 52.6 20.0 70
Tear Tota Miam NO. 3 21 5 12 14 32 4 15 35 13	Is I (FL) - 83 Name Destiny Harden Lola Pendande Karla Erjavec Ja'Leah Williams Haley Cavinder Lazaria Spearman Jasmyne Roberts Hanna Cavinder Latasha Lattimore Latshae Dwyer	F G G	Min 20:39 22:14 22:05 22:19 17:57 18:21 20:16 23:21 10:11 14:24	Cord: 1- FG M-A 5-11 2-7 0-6 6-7 3-6 2-7 4-10 2-6 3-5 2-5	0 3P M-A 0-2 0-0 0-5 1-2 3-6 0-1 1-4 1-5 0-0 0-1	FT M-A 3-4 1-2 0-0 1-1 0-0 2-3 3-4 3-4 3-4 5-7 1-2	8 Rel OR 5 4 0 0 4 3 3 0 4 0 4 0	6 1 26 3 000000 000000 000000 000000 000000	Is F Is F DT F 00 (33 (55 2 4 (55 2 14 (15 2 15 2 1	F FD 0 4 1 0 0 2 1 2 4 4 0 3 4 4 1 1 1 1 1 1 1 1 1 1 1 1 1	0 51 13 5 0 14 9 6 12 8 11 5	AS 3 1 2 3 1 1 1 1 2 1 1 1 1	29 echn 0 1 4 2 2 3 4 1 1 1	ical ST 1 2 5 1 2 0 1 0 1 0	Bid BS 2 0 0 1 0 1 0 1 0 1 0 1 0	BA 0 0 0 0 0 0 0 0 0 0 0 0 0	+/- 20 16 21 27 21 20 6 10 15 8	Dead Shooti 1 st FG% 3PT% FT% 2 nd FG% 3PT% FT% 4 th FG% 3PT%	Ball Reb 7-20 3-9 3-7 7-19 1-8 8-8 10-19 1-5 7-10 5-17 1-8	eriod 35.0 33.3 42.9 36.8 12.5 100 52.6 20.0 70 29.4 12.5
Tear Tota Iiam 3 21 5 12 14 32 14 32 4 15 35 13 0	Is ((FL) - 83 (FL) - 83 Dostiny Harden Lola Pendande Karla Erjavec Ja'Leah Williams Haley Cavinder Lazaria Spearman Jasmyne Roberts Hanna Cavinder Latasha Lattimore Lashae Dwyer Kenza Sajues	F G G	Min 20:39 22:14 22:05 22:19 17:57 18:21 20:16 23:21 10:11	Cord: 1- FG M-A 5-11 2-7 0-6 6-7 3-6 2-7 4-10 2-6 3-5	0 3P M-A 0-2 0-0 0-5 1-2 3-6 0-1 1-4 1-5 0-0	FT M-A 3-4 1-2 0-0 1-1 0-0 2-3 3-4 3-4 3-4 5-7	8 Rel 0R 5 4 0 0 4 3 3 0 4 0 1	0000000 0000000 000000 000000 5 5 3 5 5 0 4 2 2 2 1 2 2 1 2 0	Is F IS F IS F IS I	F FD 0 4 1 0 0 2 1 2 4 4 0 3 4 4 1 1 1 1 1 1 1 1 1 1 1 1 1	0 51 13 5 0 14 9 6 12 8 11 5 0	AS 3 1 2 3 1 1 1 2 1 1 1 2 1	29 echn 0 1 4 2 2 3 4 1 1 1 1 1	ical ST 1 2 5 1 2 0 1 0 1 0	Bic Bic Bic Bic Bic Bic Bic Bic Bic Bic Bic Bic Bic Bic Bic Bic Bic Bic Bic Bic Bic Bic Bic Bic Bic Bic Bic Bic Bic Bic Bic Bic Bic Bic Bic Bic Bic Bic Bic Bic Bic Bic Bic Bic Bic Bic Bic Bic Bic Bic Bic Bic Bic Bic Bic Bic Bic Bic Bic Bic Bic Bic Bic Bic Bic Bic Bic Bic Bic Bic Bic Bic Bic Bic Bic Bic Bic Bic Bic Bic Bic Bic Bic Bic Bic Bic Bic Bic Bic Bic Bic Bic Bic Bic Bic Bic Bic Bic Bic Bic Bic Bic Bic Bic Bic Bic Bic Bic Bic Bic Bic Bic Bic Bic Bic Bic Bic Bic Bic Bic Bic Bic Bic Bic Bic Bic Bic Bic Bic Bic Bic Bic Bic Bic Bic Bic Bic Bic Bic Bic Bic Bic Bic Bic Bic Bic Bic Bic Bic Bic Bic Bic Bic Bic Bic Bic Bic Bic Bic Bic Bic Bic Bic Bic Bic Bic Bic Bic Bic Bic Bic Bic Bic Bic Bic Bic Bic Bic Bic Bic Bic Bic Bic Bic Bic Bic Bic Bic Bic Bic Bic Bic Bic Bic Bic Bic Bic Bic Bic Bic Bic Bic Bic Bic Bic Bic Bic Bic Bic Bic Bic Bic Bic Bic Bic Bic Bic Bic Bic Bic Bic Bic Bic Bic Bic Bic Bic Bic Bic Bic Bic Bic Bic Bic Bic Bic Bic Bic Bic Bic Bic Bic Bic Bic Bic Bic Bic Bic Bic Bic Bic Bic Bic Bic Bic Bic Bic Bic Bic Bic Bic Bic Bic Bic Bic Bic Bic Bic Bic Bic Bic Bic Bic Bic Bic Bic Bic Bic Bic Bic Bic Bic Bic Bic Bic Bic Bic Bic Bic Bic Bic Bic B	DCks BA 0 0 0 0 0 0 0 0 0 0 0 0 0 0 0 0 0 0	+/- 20 16 21 27 21 20 6 10 15	Dead 1st FG% 3PT% FT% 2 nd FG% 3rd FG% 3rd FG% 4 th FG%	ng By P 7-20 3-9 3-7 7-19 1-8 8-8 10-19 1-5 7-10 5-17	eriod 35.0 33.3 42.9 36.8 12.5 100 52.6 20.0 70 29.4 12.5
Tear Tota NO. 3 21 5 12 14 32 4 15 35 13 0 Tear	Is I (FL) - 83 Name Destiny Hardon Lola Pendande Karla Erjavec JaLeah Williams Hanya Cavinder Lazaria Spearman Jasmyre Robaront Jasmyre Robaront Jasmyre Robaront Latasha Lattimore Latasha Lattimore Latasha Dunyer Kenza Salgues n	F G G	Min 20:39 22:14 22:05 22:19 17:57 18:21 20:16 23:21 10:11 14:24	Cord: 1- FG M-A 5-11 2-7 0-6 6-7 3-6 2-7 4-10 2-6 3-5 2-5 0-5	0 3P M-A 0-2 0-0 0-5 1-2 3-6 0-1 1-4 1-5 0-0 0-1 0-1 0-4	FT M-A 3-4 1-2 0-0 1-1 0-0 2-3 3-4 3-4 3-4 5-7 1-2 0-0	8 Rel 0R 5 4 0 0 4 3 0 4 0 1 2	6 1 26 3 DOULDED T 5 1 2 3 5 0 1 2 2 1 2 0 3 3 3 3 5 0 1 2 3 3 5 0 1 2 3 3 5 0 1 2 3 3 5 5 0 1 2 3 3 5 5 1 2 3 3 5 5 1 2 3 3 5 5 1 2 3 3 5 5 1 2 3 3 5 5 1 2 3 3 5 5 1 2 3 3 5 5 1 2 3 3 5 5 1 2 3 3 5 5 1 2 3 3 5 5 1 2 3 3 5 5 1 2 3 3 5 5 1 2 3 3 5 5 1 2 3 3 5 5 1 2 3 3 5 5 1 2 3 3 5 5 1 5	Is F 00 0 05 4 05 4 14 2 15 4 14 2 15 4 16 4 17 1 18 1 19 1 10 1 10 1 10 1 10 1	F FD 0 4 16 0 4 1 0 0 2 1 2 1 2 1 2 1 2 4 4 4 0 3 4 1 0	0 51 13 5 0 14 9 6 12 8 11 5 0 0 0	AS 3 1 2 3 1 1 1 2 1 1 0	29 echn 0 1 4 2 2 3 4 1 1 1 1 0	ical ST 1 2 5 1 2 0 1 0 1 0 1 0	Bic Bic Bic Bic Bic Bic Bic Bic Bic Bic Bic Bic Bic Bic Bic Bic Bic Bic Bic Bic C D D D D D D D D	Docks BA 0 0 0 0 0 0 0 0 0 0 0 0 0 0 0 0 0 0	+/- 20 16 21 27 21 20 6 10 15 8 -4	Dead Shooti 1 st FG% 3PT% FT% 2 nd FG% 3 rd FG% 3 rd FG% 3 rd FG% 3 rd FG% 3PT% FT% GM FG%	Ball Reb 7-20 3-9 3-7 7-19 1-8 8-8 10-19 1-5 7-10 5-17 1-8 1-2 29-75	eriod 35.0 34.2 9 36.8 12.5 100 52.6 20.0 70 29.4 12.5 50 38.7
Tear Tota Iiam NO. 3 21 5 12 14 32 4 15 35 13	Is I (FL) - 83 Name Destiny Hardon Lola Pendande Karla Erjavec JaLeah Williams Hanya Cavinder Lazaria Spearman Jasmyre Robaront Jasmyre Robaront Jasmyre Robaront Latasha Lattimore Latasha Lattimore Latasha Dunyer Kenza Salgues n	F G G	Min 20:39 22:14 22:05 22:19 17:57 18:21 20:16 23:21 10:11 14:24	Cord: 1- FG M-A 5-11 2-7 0-6 6-7 3-6 2-7 4-10 2-6 3-5 2-5	0 3P M-A 0-2 0-0 0-5 1-2 3-6 0-1 1-4 1-5 0-0 0-1	FT M-A 3-4 1-2 0-0 1-1 0-0 2-3 3-4 3-4 3-4 5-7 1-2	8 Rel 0R 5 4 0 0 4 3 0 4 0 1 2	6 1 26 3 DOULDED T 5 1 2 3 5 0 1 2 2 1 2 0 3 3 3 3 5 0 1 2 3 3 5 0 1 2 3 3 5 0 1 2 3 3 5 5 0 1 2 3 3 5 5 1 2 3 3 5 5 1 2 3 3 5 5 1 2 3 3 5 5 1 2 3 3 5 5 1 2 3 3 5 5 1 2 3 3 5 5 1 2 3 3 5 5 1 2 3 3 5 5 1 2 3 3 5 5 1 2 3 3 5 5 1 2 3 3 5 5 1 2 3 3 5 5 1 2 3 3 5 5 1 2 3 3 5 5 1 2 3 3 5 5 1 5	Is F 00 0 05 4 05 4 14 2 15 4 14 2 15 2 14 2 15 2 1 2 1 3	4 16 F FD 0 4 1 0 2 1 2 1 2 4 4 3 4 3	0 51 13 5 0 14 9 6 12 8 11 5 0	AS 3 1 2 3 1 1 1 1 2 1 1 1 1	29 echn 0 1 4 2 2 3 4 1 1 1 1 1	ical ST 1 2 5 1 2 0 1 0 1 0	Bid BS 2 0 0 1 0 1 0 1 0 1 0 1 0	BA 0 0 0 0 0 0 0 0 0 0 0 0 0	+/- 20 16 21 27 21 20 6 10 15 8	Dead Shooti 1st FG% 3PT% FT% 2nd FG% 3rd FG% 3pT% FT% 4 th FG% 3PT% FT%	Ball Reb 7-20 3-9 3-7 7-19 1-8 8-8 10-19 1-5 7-10 5-17 1-8 1-2	ounds: S

	MES	MIA									
	-		Points from	MES	MIA	Perio	nd h	v Pe	riod	Sco	nina
Biggest lead	4 (1 st 8:13)	37 (4 th 9:37)	Turnovers	15	37						TOT
Best Scoring Run	5(1 st 1:50)	10(2 nd 2:10)	Paint	16	42						
Lead Changes		1	Second Chance	7	25	MES	17	1	13	14	51
Times Tied		1	Fast Breaks	4	13	МІА	20	23	28	12	83
Time with Lead	02:40	35:48	Bench	15	42	Allw	20	23	20	12	03

NC	ZAA.						BC	sto 2 Wat	sketba n U. sco Ce 23 Wor	at N	lian Coral	ni (F Gable	L)			01	ficials	: Josep	h Vasz		Game Du Attend	ne: 1:00 P ration: 1:4 ance: 1,70 shlee Good
Bosto	n U 46		Re	cord: 0-2	2 3P	FT	Pe	hou	inds	Fo	uls					Blo	oko		_	Shootir	ng By Pe	riod
NO.	Name		Min	M-A	M-A	M-A			TOT	-	FD	TP	AS	то	ST	BS	BA	+/-	151	FG%	4-12	33.3%
11	Caitlin Weimar	F	31:59	3-10	0-0	1-2	3	4	7	2	5	7	4	3	0	2	0	-38	1.	3PT%	0-3	0.0%
33	Maren Durant	F	18:49	1-7	0-0	0-0	3	4	7	5	1	2	0	3	0	0	1	-24		FT%	0-0	0%
14	Sydney Johnson	G	30:01	4-14	1-3	2-2	1	1	2	1	2	11	3	8	0	0	0	-35	2nd	FG%	4-15	26.7%
22	Maggie Pina	G	27:01	1-7	0-5	3-4	0	2	2	3	4	5	1	3	1	0	0	-40	-	3PT%	2-3	66.7%
30	Lauren Davenport	G	16:03	0-2	0-1	0-0	0	2	2	0	0	0	2	1	0	2	0	-10		FT%	3-4	75%
4	Liz Shean		13:07	1-1	0-0	0-0	0	2	2	1	1	2	0	1	0	0	0	-9	3rd	FG%	2-13	15.4%
40	Sophie Beneventine		19:34	0-1	0-0	2-2	0	0	0	0	1	2	1	1	0	0	0	-5	-	3PT%	0-2	0.0%
44	Sam Crispe		21:10	3-7	0-1	0-0	1	5	6	1	0	6	1	1	1	0	0	-18		FT%	3-4	75%
2	Anastasiia Semenova		08:02	0-0	0-0	0-0	0	0	0	2	0	0	0	0	0	0	0	10	4 th	FG%	7-16	43.8%
3	Kelsi Mingo		14:14	4-7	3-4	0-0	1	1	2	0	2	11	0	2	1	1	0	-6		3PT%	2-6	33.3%
Tear	n						1	0	1			0		0						FT%	2-2	100%
Гota	ls			17-56	4-14	8-10	10	21	31	15	16	46	12	23	3	5	1	-35	GM	FG%	17-56	30.4%
													Т	echr	ical	Fou	Is::N	ONE		3PT%	4-14	28.6%
																				FT%	8-10	80.0%

Miam	i (FL) - 81		Re	cord: 3-	0																
				FG	3P	FT	Re	bou	Inds	Fo	uls	то	AS	то	ст	Blo	cks	+/-	Sho	oting By	Period
NO.	Name		Min	M-A	M-A	M-A	OR	DR	тот	PF	FD	IP	AS	10	51	BS	BA	+/-	1 st FG%	9-1	7 52.9%
3	Destiny Harden	F	22:53	5-10	4-6	0-0	0	4	4	2	1	14	4	1	4	0	1	30	3PT	% 1-2	50.0%
21	Lola Pendande	F	10:16	2-4	0-0	2-2	0	2	2	2	2	6	0	3	0	0	1	12	FT%	3-3	1009
5	Karla Erjavec	G	21:51	0-2	0-2	0-0	0	2	2	1	0	0	4	2	1	0	0	21	2nd FG?	6 6-1	7 35.39
12	Ja'Leah Williams	G	22:01	3-8	0-0	0-0	2	2	4	1	3	6	2	1	2	0	0	32	3PT	% 2-6	33.39
14	Haley Cavinder	G	23:20	2-5	2-5	3-3	1	4	5	2	3	9	5	0	2	0	0	28	FT9	4-5	809
15	Hanna Cavinder		21:37	2-5	1-2	0-0	0	1	1	1	1	5	5	2	2	0	0	14	3rd FGS	6 10-1	7 58.89
32	Lazaria Spearman		14:09	4-8	0-1	2-2	3	5	8	4	1	10	0	3	0	0	1	4	3PT	% 4-7	57.19
4	Jasmyne Roberts		20:31	1-6	0-2	0-0	2	2	4	2	1	2	1	0	0	0	0	11	FT9	0-0	09
35	Latasha Lattimore		21:55	10-14	1-1	4-5	4	6	10	1	3	25	0	1	0	1	1	23	4th FG9	6 -1	31.6%
13	Lashae Dwyer		16:17	2-6	0-0	0-0	1	1	2	0	0	4	0	1	1	0	1	3	3PT		
0	Kenza Salgues		05:10	0-2	0-2	0-0	0	0	0	0	0	0	2	0	0	0	0	-3	ET 2		
Tear	n						2	0	2			0		1					GM FG		
Tota	ls			31-70	8-21	11-12	15	29	44	16	15	81	23	15	12	1	5	35	3PT	% 8-2	1 38.19
													τ.	-	in al	E aud	ou hl	ONE	ET%	11.1	2 91.7%

Dead Ball Rebounds: 3, 0

	BOS	MIA									
			Points from	BOS	MIA	Perio	od h	v Do	riod	Ser	vring
Biggest lead	0 (1 st 10:00)	45 (4 th 3:43)	Turnovers	12	27	ron					TOT
Best Scoring Run	7(4 th 0:02)	20(3rd 4:26)	Paint	20	40				_		-
Lead Changes		Ď.	Second Chance	6	19	BOS	8	13	7	18	46
Times Tied		0	Fast Breaks	8	11	МІА	22	18	24	17	81
Time with Lead	00:00	38:47	Bench	21	46	WIIA	~~	10	24	17	01

Stetson - 56		Re	cord: 1-	4														a Cruse, Mar	
			FG	3P	FT	Re	bou	nds	Fou	IS TF	AS	то	ST	Blo	cks	+/-	Shoo	ting By P	eriod
NO. Name		Min	M-A	M-A	M-A	OR	DR	тот	PF	ъ II	AS	10	31	BS	BA	+/-	1 st FG%	3-13	23.1
11 Skylar Treadwell	F	34:27	2-6	0-4	0-0	0	8	8		0 4	2	0	0	0	0	-26	3PT%	6 3-8	37.5
33 Jaelyn Talley	F	35:32	5-14	0-2	5-5	0	з	3	2	6 15	3	2	0	0	1	-26	FT%	1-1	10
1 Jordan Peete	G	19:13	2-4	2-3	0-0	1	1	2	5	0 6	0	0	0	0	0	-8	2 nd FG%	5-13	38.5
4 Alyssa Hargrove	G	21:37	2-9	0-3	1-1	0	2	2	1	2 5	2	1	1	0	1	-14	3PT9	6 0-2	0.0
5 Kiya Turner	G	22:06	2-8	2-4	0-0	0	2	2	4	1 6	3	3	0	0	1	-8	FT%	1-2	50
23 Khamya McNeal		24:04	4-7	3-4	4-6	0	3	3	5	3 15	2	3	3	0	0	-21	3rd FG%	7-16	43.8
2 Sydney Gouard		12:33	1-2	0-0	0-0	1	1	2	1	2 2	2	1	0	0	0	0	3PT9	6 2-8	25.0
22 Anabel Ellison		21:21	1-5	1-5	0-0	0	1	1	2	0 3	2	3	0	0	0	-16	FT%	2-3	66.7
		09:07	0-0	0-0	0-0	0	0	0	1	0 0	1	0	0	0	0	-1	₄th FG%	4-13	30.8
25 Dejaan Schuler																			
		00.07	00	00		3	0	3		0		4							42 9
Team		00.07	19-55	8-25	10-12	3 5	0 21	3 26	23		17	4 17	4	0	3	-24	4*** PG% 3PT% FT%		
leam (00.07			10-12				23					-	•	_	3PT% FT% GM FG% 3PT% FT%	6 3-7 6-6 19-55	10 34. 32. 83.
Team Totals				8-25	10-12				23			17		-	•	_	3PT% FT% GM FG% 3PT% FT%	6 3-7 6-6 19-55 6 8-25 10-12	10 34. 32. 83.
Team Totals Nami (FL) - 80		Re	19-55 cord: 2-	8-25 0 3P	FT	5	21 2bou	26 nds	Fou	14 56	Т	17 echn		Fou	s::N	_	3PT% FT% GM FG% 3PT% FT% Des	6 3-7 6-6 19-55 6 8-25 10-12 id Ball Reb	100 34.9 32.0 83.3 iounds:
Team Totals Iiami (FL) - 80 NO. Name		Re	19-55 cord: 2- FG M-A	8-25 0 M-A	FT M-A	5 5 OR	21 21 DR	26 nds TOT	Fou	IA 56	P AS	17 echn	ical	Foul	S::N	ONE	3PT% FT% GM FG% 3PT% FT% Des Shoc 1 st FG%	6 3-7 6-6 19-55 6 8-25 10-12 id Ball Reb oting By P 7-12	101 34.9 32.0 83.3 iounds: 'eriod 58.3
Team Totals Nami (FL) - 80 NO. Name 3 Destiny Harden	F	Re Min 20:30	19-55 cord: 2- FG M-A 2-4	8-25 0 3P M-A 0-1	FT M-A 8-11	5 5 0R 2	21 21 DR 4	26 nds TOT 6	Fou PF	14 56	P AS	17 echn TO 0	ical ST 2	Foul Blo BS 0	ocks BA 0	+/-	3PT% FT% GM FG% 3PT% FT% Dec Shoc 1 st FG% 3PT%	6 3-7 6-6 19-55 6 8-25 10-12 d Ball Reb ting By P 7-12 6 2-3	100 34.5 32.0 83.3 rounds: Period 58.3 66.7
Team Totals tiami (FL) - 80 NO. Name 3 Destiny Harden 21 Lola Pendande	F	Re Min 20:30 20:52	19-55 cord: 2- FG M-A 2-4 7-9	8-25 0 3P M-A 0-1 0-0	FT M-A 8-11 0-1	5 5 0R 2 4	21 21 DR 4 3	26 nds TOT 6 7	Fou PF 2 0	14 56 15 TF 6 12 2 14	P AS	17 echn 0 2	ical ST 2 1	Foul Blo BS 0 1	ocks BA 0	+/- 17 15	3PT% FT% GM FG% 3PT% FT% Dea Shoc 1 st FG% 3PT% FT%	6 3-7 6-6 19-55 6 8-25 10-12 d Ball Reb oting By P 7-12 6 2-3 3-4	101 34.5 32.0 83.3 iounds: 'eriod 58.0 66.7 75
Team Totals Totals No. Name 3 Destiny Harden 31 Lola Pendande 5 Karla Erjavec	F	Re Min 20:30 20:52 22:41	19-55 cord: 2- FG M-A 2-4 7-9 2-7	8-25 8-25 0 3P M-A 0-1 0-0 0-3	FT M-A 8-11 0-1 2-2	5 5 0R 2 4 0	21 DR 4 3 4	26 nds TOT 6 7 4	Fol PF 2 0 1	14 56 FD TF 6 12 2 14 2 6	P AS	17 echn 0 2 2	st 2 1 2	Foul Blo BS 0 1	0 0 0 0 0 0	+/- 17 15 24	3PT% FT% GM FG% 3PT% FT% Dec Shoc 1 st FG% 3PT%	6 3-7 6-6 19-55 6 8-25 10-12 d Ball Reb oting By P 7-12 6 2-3 3-4	101 34.5 32.0 83.3 iounds: 'eriod 58.0 66.7 75
Team Totals Itiami (FL) - 80 NO. Name 3 Destiny Harden 21 Lola Pendande 5 Karta Erjavec 12 Jat-Leah Williams	F G G	Re 20:30 20:52 22:41 21:20	19-55 cord: 2- FG M-A 2-4 7-9 2-7 5-12	8-25 0 3P M-A 0-1 0-0 0-3 2-3	FT M-A 8-11 0-1 2-2 2-5	5 5 0R 2 4 0 3	21 21 0 21	26 nds TOT 6 7 4 3	Fot PF 2 0 1 2	14 56 14 56 15 TF 6 12 2 14 2 6 3 14	P AS 2 2 4 2 2 1	17 echn 0 2 2 1	ST 2 1 2 1	Bic BS 0 1 1 0	0 0 0 0 0 0 0 0	+/- 17 15 24 18	3PT% FT% GM FG% 3PT% FT% Dec Shoc 1 st FG% 3PT% FT% 2 nd FG% 3PT%	6 3.7 6-6 19-55 6 8-25 10-12 d Ball Reb ting By P 7-12 6 2-3 3-4 5-10 6 0-3	100 34.9 32.0 83.3 rounds: 7 reriod 58.3 66.7 7 50.0 0.0
Team Totals No. Name 3 Destiny Harden 21 Lola Pendande 5 Karla Erjavec 12 JatLeah Williams 14 Haley Cavinder	F	Re 20:30 20:52 22:41 21:20 25:54	19-55 FG M-A 2-4 7-9 2-7 5-12 6-9	8-25 0 3P M-A 0-1 0-0 0-3 2-3 3-4	FT M-A 8-11 0-1 2-2 2-5 3-3	5 5 0R 2 4 0 3 1	21 21 21 21 0 3 4 0 3	26 nds TOT 6 7 4 3 4	Fol PF 2 0 1 2 1	14 56 FD TF 6 12 2 14 2 6 3 14 3 18	T AS 2 2 4 2 2 4 1 5 2	17 echn 0 2 2 1 0	ical 2 1 2 1	Bio BS 0 1 1 0	0 0 0 0 0 0 0 0 0 0	+/- 17 15 24 18 18	3PT9 FT% GM FG% 3PT9 FT% Dee Shoc 1 st FG% 3PT9 FT% 2 nd FG% 3PT9 FT%	6 3.7 6-6 19-55 8-25 10-12 d Ball Reb ting By P 7-12 6 2-3 3-4 5-10 6 0-3 5-8	100 34.5 32.0 83.3 rounds: 7 9eriod 58.3 66.7 7 50.0 0.0 62.5
Team Totals Itiami (FL) - 60 NO. Name 3 Destiny Harden 21 Lola Pendande 5 Karla Erjavec 12 Ja'Leah Williams 14 Haley Cavinder 4 Jasmyne Roberts	F G G	Re 20:30 20:52 22:41 21:20 25:54 15:00	19-55 FG M-A 2-4 7-9 2-7 5-12 6-9 1-3	8-25 8-25 0 3P M-A 0-1 0-0 0-3 2-3 3-4 1-2	FT M-A 8-11 0-1 2-2 2-5 3-3 2-2	5 5 0 7 2 4 0 3 1 1	21 21 21 21 21 21 21 21 21 21	26 nds TOT 6 7 4 3 4 3	Fol PF 2 0 1 2 1 1	14 56 14 56 15 14 56 12 14 14 14 14 14 14 15 14 15 14 15 14 15 14 15 14 14 14 14 14 14 14 14 14 14	T AS 2 2 2 2 2 2 1 2 2 1 1 2 0	17 echn 0 2 2 1 0 0	ical ST 2 1 2 1 1 0	Bic BS 0 1 1 0 0 1	0 0 0 0 0 0 0 0 0 0 0 0 0	+/- 17 15 24 18 18 -3	3PT% FT% GM FG% 3PT% FT% Dec Shoc 1 st FG% 3PT% FT% 2 nd FG% 3PT%	6 3.7 6-6 19-55 8-25 10-12 d Ball Reb ting By P 7-12 6 2-3 3-4 5-10 6 0-3 5-8	100 34.5 32.0 83.3 rounds: 7 9eriod 58.3 66.7 7 50.0 0.0 62.5
Team Totals Totals NO. Name 3 Destiny Harden 21 Lola Pendande 5 Karla Erjavec 12 Jackeah Williams 14 Haley Cavinder 4 Jasmyne Roberts 15 Hanna Cavinder	F G G	Re 20:30 20:52 22:41 21:20 25:54 15:00 25:34	19-55 FG M-A 2-4 7-9 2-7 5-12 6-9 1-3 0-4	8-25 8-25 0 M-A 0-1 0-0 0-3 2-3 3-4 1-2 0-4	FT M-A 8-11 0-1 2-2 2-5 3-3 2-2 0-0	5 0R 2 4 0 3 1 1 0	21 21 21 DR 4 3 4 0 3 2 3	26 10 10 10 10 10 10 10 10 10 10	Fot PF 2 0 1 2 1 1 2	14 56 FD TF 6 12 2 14 2 6 3 14 3 18 1 5 2 0	T AS 2 2 2 2 2 2 2 2 2 2 2 4 1 3 2 0 4	17 echn 0 2 2 1 0 0 2	ical ST 2 1 2 1 1 0 0	Blc BS 0 1 1 0 0 1 0 0	00000000000000000000000000000000000000	+/- 17 15 24 18 18 -3 10	3PT9 FT% GM FG% 3PT9 FT% Dea Shoc 1 st FG% 3PT9 FT% 3 rd FG% 3 rd FG% 3PT9	6 3.7 6-6 19-55 8-25 10-12 dd Ball Reb 7-12 6 2.3 3-4 5-10 6 0.3 5-8 7-20	100 34.5 32.0 83.3 iounds: 'eriod 58.3 66.3 79 50.0 0.0 62.5 35.0 16.3
Team Totals Mami (FL) - 80 NO. Name 3 Destiny Harden 21 Lola Pendande 5 Karla Erjavec 12 JaLeah Williams 14 Haley Cavinder 14 Jaamyne Roberts 15 Hanna Cavinder 15 Lazaria Spearman	F G G	Re 20:30 20:52 22:41 21:20 25:54 15:00 25:34 19:08	19-55 FG M-A 2-4 7-9 2-7 5-12 6-9 1-3 0-4 2-4	8-25 0 3P M-A 0-1 0-0 0-3 2-3 3-4 1-2 0-4 0-0	FT M-A 8-11 0-1 2-2 2-5 3-3 2-2 0-0 3-5	5 5 7 7 7 8 8 8 8 8 8 8 8 8 8 8 8 8 8 8	21 21 21 21 21 0 0 3 2 3 7	26 nds TOT 6 7 4 3 4 3 3 8	Fot PF 2 0 1 2 1 1 2 2 2	IIS FD 6 12 2 14 2 6 3 14 3 18 1 5 2 0 3 7	T AS 2 2 2 4 2 2 2 4 1 5 2 0 4 0	17 echn 0 2 2 1 0 0 2 2 2	ical ST 2 1 2 1 1 0 0 1	Bic Bic Bic Bic Bic Bic Bic Bic Bic Bic Bic Bic Bic Bic Bic Bic Bic Bic Bic Bic Bic Bic Distance Distance Distance Distance Distance Distance Distance Distance Distance Distance Distance Distance Distance Distance Distance Distance Distance Distance Distance Distance Distance Distance Distance Distance Distance Distance Distance Distance Distance Distance Distance Distance Distance Distance Distance Distance Distance Distance Distance Distance Distance Distance Distance Distance Distance Distance Distance Distance Distance Distance Distance Distance Distance Distance Distance Distance Distance Distance Distance Distance Distance Distance Distance Distance Distance Distance Distance Distance Distance Distance Distance Distance Distance Distance Distance Distance Distance Distance Distance Distance Distance Distance Distance Distance Distance Distance Distance Distance Distance Distance Distance Distance Distance Distance Distance Distance Distance Distance Distance Distance Distance Distance Distance Distance Distance Distance Distance Distance Distance Distance Distance Distance Distance Distance Distance Distance Distance Distance Distance Distance Distance Distance Distance Distance Distance Distance Distance Distance Distance Distance Distance Distance Distance Distance Distance Distance Distance Distance Distance Distance Distance Distance Distance Distance Distance Distance Distance Distance Distance Distance Distance Distance Distance Distance Distance Distance Distance Distanc	00000000000000000000000000000000000000	+/- 17 15 24 18 18 -3 10 9	3PT9 FT% GM FG% 3PT9 FT% Dee 1st FG% 3PT9 FT% 2nd FG% 3PT9 FT% 3rd FG%	6 3.7 6-6 19-55 8-25 10-12 dd Ball Reb 7-12 6 2.3 3-4 5-10 6 0.3 5-8 7-20	100 34.5 32.0 83.3 iounds: 'eriod 58.3 66.3 79 50.0 0.0 62.5 35.0 16.3
Team Totals NO. Name 3 Destiny Harden 21 Lola Pendande 5 Karla Erjavec 12 JaLeah Williams 14 Haley Cavinder 4 Jaamyno Robert 15 Hanna Cavinder 32 Lazaria Spearman 35 Latasha Lattimore	F G G	Re Min 20:30 20:52 22:41 21:20 25:54 15:00 25:34 19:08 15:16	19-55 FG M-A 2-4 7-9 2-7 5-12 6-9 1-3 0-4 2-4 0-1	8-25 0 3P M-A 0-1 0-0 0-3 2-3 3-4 1-2 0-4 0-0 0-1	FT M-A 8-11 2-2 2-5 3-3 2-2 0-0 3-5 2-2	5 5 8 6 0 7 2 4 0 3 1 1 0 1 0 1 0	21 21 21 0 0 3 4 0 3 2 3 7 2	26 nds TOT 6 7 4 3 4 3 4 3 8 2	Fot PF 2 0 1 2 1 2 1 2 2 2 2 2	IIS TF FD TF 6 12 2 14 2 6 3 14 3 18 1 5 2 0 3 7 1 2	T AS 2 2 2 4 2 2 2 4 1 2 2 4 1 3 2 0 4 0 1	17 echn 0 2 2 1 0 0 2 2 4	ical ST 2 1 2 1 1 0 0 1 0	Bic BS 0 1 1 0 0 1 0 0 0 0	0 0 0 0 0 0 0 0 0 0 0 0 0 0 0 0 0 0 0	+/- 17 15 24 18 18 -3 10 9 4	3PT9 FT% GM FG% 3PT9 FT% Dea Shoc 1 st FG% 3PT9 FT% 3 rd FG% 3 rd FG% 3PT9	6 3-7 6-6 19-55 8-25 10-12 d Ball Reb tring By P 7-12 6 2-3 3-4 5-10 6 0-3 5-8 7-20 6 1-6 8-11	100 34.9 32.0 83.3 founds: *eriod 58.3 66.1 79 50.0 0.0 62.9 35.0 16.1 72.1
Team Totals Totals NO. Name 3 Destiny Harden 21 Lola Pendande 5 Karla Erjavec 12 JaLeah Williams 12 HaleQ curider 4 Haley Cavinder 4 Haley Cavinder 13 HaneQ cuvinder 32 Lazaria Spearman 35 Latasha Lattimore 13 Lasha Dwyer	F G G	Re 20:30 20:52 22:41 21:20 25:54 15:00 25:34 19:08	19-55 FG M-A 2-4 7-9 2-7 5-12 6-9 1-3 0-4 2-4	8-25 0 3P M-A 0-1 0-0 0-3 2-3 3-4 1-2 0-4 0-0	FT M-A 8-11 0-1 2-2 2-5 3-3 2-2 0-0 3-5	5 5 8 6 0 7 2 4 0 3 1 1 0 1 0 0 0	21 21 21 21 21 21 21 21 21 21	26 nds TOT 6 7 4 3 4 3 8 2 1	Fot PF 2 0 1 2 1 1 2 2 2	IIS TF FD TF 6 12 2 14 2 6 3 14 3 18 1 5 2 0 3 7 1 2 0 2	T AS 2 2 2 4 2 2 2 4 1 5 2 0 4 0	17 echn 0 2 2 1 0 0 2 2 4 1	ical ST 2 1 2 1 1 0 0 1	Bic Bic Bic Bic Bic Bic Bic Bic Bic Bic Bic Bic Bic Bic Bic Bic Bic Bic Bic Bic Bic Bic Distance Distance Distance Distance Distance Distance Distance Distance Distance Distance Distance Distance Distance Distance Distance Distance Distance Distance Distance Distance Distance Distance Distance Distance Distance Distance Distance Distance Distance Distance Distance Distance Distance Distance Distance Distance Distance Distance Distance Distance Distance Distance Distance Distance Distance Distance Distance Distance Distance Distance Distance Distance Distance Distance Distance Distance Distance Distance Distance Distance Distance Distance Distance Distance Distance Distance Distance Distance Distance Distance Distance Distance Distance Distance Distance Distance Distance Distance Distance Distance Distance Distance Distance Distance Distance Distance Distance Distance Distance Distance Distance Distance Distance Distance Distance Distance Distance Distance Distance Distance Distance Distance Distance Distance Distance Distance Distance Distance Distance Distance Distance Distance Distance Distance Distance Distance Distance Distance Distance Distance Distance Distance Distance Distance Distance Distance Distance Distance Distance Distance Distance Distance Distance Distance Distance Distance Distance Distance Distance Distance Distance Distance Distance Distance Distance Distance Distance Distance Distance Distance Distance Distance Distance Distance Distance Distance Distance Distanc	00000000000000000000000000000000000000	+/- 17 15 24 18 18 -3 10 9	3PT9 FT% GM FG% 3PT9 FT% Dec Shoc 1 st FG% 3PT9 FT% 3 rd FG% 3PT9 FT%	6 3-7 6-6 19-55 8-25 10-12 dd Ball Reb tting By P 7-12 6 2-3 3-4 5-10 6 0-3 5-8 7-20 6 1-6 8-11 7-14	100 34.9 32.0 83.3 founds: *eriod 58.3 66.3 79 50.0 0.0 62.9 35.0 16.3 72.3 50.0
Team Totals Totals NO. Name 3 Destiny Harden 21 Lola Pendande 5 Karla Erjavec 12 JaLeah Williams 12 Haley Cavinder 4 Jasmyne Roberts 15 Hanca Cavinder 32 Lazaria Spearman 35 Latasha Lattimore 13 Lasha Dwyer	F G G	Re Min 20:30 20:52 22:41 21:20 25:54 15:00 25:34 19:08 15:16	19-55 FG M-A 2-4 7-9 2-7 5-12 6-9 1-3 0-4 2-4 0-1 1-3	8-25 0 3P M-A 0-1 0-0 0-3 2-3 3-4 1-2 0-4 0-0 0-1 0-1 0-1	FT M-A 8-11 0-1 2-2 2-5 3-3 2-2 0-0 3-5 2-2 0-0 3-5 2-2 0-0	5 5 7 7 7 7 7 7 7 7 7 7 7 7 7 7 7 7 7 7	21 21 DR 4 3 4 0 3 2 3 7 2 1 3	26 26 TOT 6 7 4 3 4 3 4 3 8 2 1 3	Fot PF 2 0 1 2 1 2 2 2 2 1	Is TF 6 12 2 14 3 12 3 12 1 5 2 0 3 7 1 2 0 2 0 2	As 2 2 2 2 2 2 4 1 0 1 0 1	17 echn 0 2 2 1 0 0 2 2 1 0 0 2 2 4 1 2 2 4 1 2	ical ST 2 1 2 1 1 0 0 1 0 0	Bic Bic Bic Bic Bic Bic Bic Bic Bic Bic Bic Bic Bic Bic Bic Bic Bic Bic Bic Bic Bic Bic Bic Control Control Control Control Control Control Control Control Control Control Control Control Control Control Control Control Control Control Control Control Control Control Control Control Control Control Control Control Control Control Control Control Control Control Control Control Control Control Control Control Control Control Control Control Control Control Control Control Control Control Control Control Control Control Control Control Control Control Control Control Control Control Control Control Control Control Control Control Control Control Control Control Control Control Control Control Control Control Control Control Control Control Control Control Control Control Control Control Control Control Control Control Control Control Control Control Control Control Control Control Control Control Control Control Control Control Control Control Control Control Control Control Control Control Control Control Control Control Control Control Control Control Control Control Control Control Control Control Control Control Control Control Control Control Control Control Control Control Control Control Control Control Control Control Control Control Control Control Control Control Control Control Control Control Control Control Control Control Control Control Control Control Control Control Control Control Control Control Control Control Control Con	0 0 0 0 0 0 0 0 0 0 0 0 0 0 0 0 0 0 0	+/- 17 15 24 18 18 18 -3 10 9 4 8	3PT9 FT% GM FG% 3PT3 FT% Dee Shoc 1st FG% 3PT9 FT% 2 nd FG% 3PT9 FT% 4 th FG%	6 3-7 6-6 19-55 8-25 10-12 dd Ball Reb tting By P 7-12 6 2-3 3-4 5-10 6 0-3 5-8 7-20 6 1-6 8-11 7-14	
Team Totals NO. Name 3 Destiny Harden 21 Lola Pendande 5 Karla Erjavec 12 JaLeah Williams 14 Haley Cavinder 4 Jaamyno Robert 15 Hanna Cavinder 32 Lazaria Spearman 35 Latasha Lattimore	F G G	Re Min 20:30 20:52 22:41 21:20 25:54 15:00 25:34 19:08 15:16	19-55 FG M-A 2-4 7-9 2-7 5-12 6-9 1-3 0-4 2-4 0-1	8-25 0 3P M-A 0-1 0-0 0-3 2-3 3-4 1-2 0-4 0-0 0-1 0-1 0-1	FT M-A 8-11 2-2 2-5 3-3 2-2 0-0 3-5 2-2	5 5 7 7 7 7 7 7 7 7 7 7 7 7 7 7 7 7 7 7	21 21 21 21 21 21 21 21 21 21	26 nds TOT 6 7 4 3 4 3 8 2 1	Fot PF 2 0 1 2 1 2 2 2 2 1	IIS TF FD TF 6 12 2 14 2 6 3 14 3 18 1 5 2 0 3 7 1 2 0 2	As 2 2 2 2 2 2 4 1 0 1 0 1	17 echn 0 2 2 1 0 0 2 2 4 1	ical ST 2 1 2 1 1 0 0 1 0	Bic BS 0 1 1 0 0 1 0 0 0 0	0 0 0 0 0 0 0 0 0 0 0 0 0 0 0 0 0 0 0	+/- 17 15 24 18 18 -3 10 9 4	3PT% FT% GM FG% 3PT% FT% Dec Shoc 1st FG% 3PT% FT% 2nd FG% 3PT% FT% 4 th FG% 3PT%	6 3-7 6-6 19-55 8-25 10-12 dd Ball Reb tting By P 7-12 6 2-3 3-4 5-10 6 0-3 5-8 7-20 6 1-6 8-11 7-14 6 3-7	100 34.5 32.0 83.3 oounds: 'eriod 58.3 66.7 750.0 0.0 62.5 35.0 16.7 72.7 50.0 42.5

012										
4 (481 40.00)	on (the to)	r onna nom	-		Peri	oar	у ге	rioa	SCO	oring
		Turnovers	10	26		1st	2nd	3rd	4th	TOT
9(3 rd 2:29)	10(1st 3:32)	Paint	18	34	+					
1	1	Second Chance	2	16	SIE	10	11	18	17	56
(D	Fast Breaks	6	12		10	45	00	00	00
01:02	38:58	Bench	20	16	MIA	19	15	23	23	80
	1 (1 st 10:00) 9(3 rd 2:29)	1 (1 st 10:00) 26 (4 th 1:14) 9(3 rd 2:29) 10(1 st 3:32) 1 0	Points from 1 (1 st 10:00) 26 (4 th 1:14) 9(3'd 2:29) 10(1 st 3:32) 1 Second Chance 0 Fast Breaks	Points from STE 1 (1 ^{s1} 10:00) 26 (4 th 1:14) Turnovers 10 9(3'd'2:29) 10(1 ^{s1} 3:32) Paint 18 1 Second Chance 2 0 Fast Breaks 6	Points from STE MIA 1 (1 st 10:00) 26 (4 th 1:14) Turnovers 10 26 9(3 rd 2:29) 10(1 st 3:32) Paint 18 34 1 5 Second Chance 2 16 0 Fast Breaks 6 12	I (1 st 10.00) 26 (4 th 1:14) Points from STE MIA Peri 9(3 rd 2:29) 10(1 st 3:32) Paint 18 34 1 Second Chance 2 16 STE 0 Fast Breaks 6 12 16	Image: Points from STE MIA Period 1 (1 ^{ex} 10::00) 26 (4 th) 1::40) Turnovers 10 26 9(3 ^{ext} 2::29) 10(1 ^{ext} 3::32) Paint 18 34 Stell 1 Second Chance 2 16 Stell 5Te 10 0 Fast Breaks 6 12 10 10 5	1 (1 st 10:00 26 (4 th 1:14) Points from STE MIA Period by Pe 9(3 rd 2:29) 10(1 st 3:32) Paint 18 24 1 1 Second Chance 2 16 STE 10 11 0 Fast Breaks 6 12 MIA 10 5	Image: Provide state state Period by Period by Period by Period by Period state 9(3'd'2:29) 10(1'd'3:32) Paint 18 34 1 1 Second Chance 2 16 STE 10 11 18 0 Fast Breaks 6 12 Muldit 10 15 23	Interface Points from STE MIA Period by Period Soc 9(3*2:29) 10(1*3:32) Paint 16 34 1st 2nd 3rd 4th 9 4 Second Chance 2 16 STE 10 11 18 1 0 Fast Breaks 6 12 MIA 19 15 27 27

NC	-					11	/16/2	2 Wats	antic sco Ce 23 Wor	nter,	Coral	Gable									ouration: ndance:
	Atlantic - 42		Po	ord: 1-												Offic	ials: J	effrey S	mith, Kevin S	parrock, Ke	lsey Rey
-1a. <i>x</i>	40800 - 42		nee	FG	3P	FT	Be	bou	nds	Fo	uls	_		-		Blo	cks		Sho	oting By F	Period
NO.	Name		Min	M-A	M-A	M-A		DR		PF	FD	ΤР	AS	то	ST	BS	BA	+/-	1 st FG%	4-11	36.
30	Janeta Rozentale	F	18:27	5-8	1-2	0-0	0	1	1	2	2	11	0	3	1	1	0	-13	3PT	6 0-2	0.
22	Dyllan Hanna	С	18:06	1-1	0-0	0-0	1	1	2	5	1	2	0	2	1	0	0	-21	FT%	2-2	10
1	Devyn Scott	G	22:59	2-6	0-1	0-4	0	4	4	0	4	4	2	5	1	0	1	-25	2nd FG%	4-15	26.
20	Joiya Maddox	G	19:14	1-8	0-4	1-1	0	4	4	2	1	3	1	1	0	0	0	-14		6 0-6	0.
34	Alexa Zaph	G	28:42	3-11	0-3	2-2	0	6	6	1	2	8	2	1	1	0	1	-11	FT%	0-6	
15	Sofia Galeron		20:00	1-1	1-1	0-0	1	1	2	1	1	3	0	4	0	0	0	-9	3rd FG%	4-12	33.
2	Aniya Hubbard		20:57	3-11	0-2	1-2	1	7	8	4	2	7	2	2	0	2	1	-12	- 3PT	6 1-4	25.
5	Nikola Ozola		03:40	0-1	0-0	0-0	0	0	0	0	0	0	0	0	0	0	1	-2	FT%	0-0	
3	Simona Henshaw		09:37	0-0	0-0	0-0	0	0	0	0	0	0	0	1	0	0	0	-13	4th FG%	6-17	35.
23	Jada Moore		18:50	2-7	0-2	0-2	2	2	4	2	2	4	0	1	0	0	1	-23	3PT	6 1-4	25.
33	Carlie Vick		07:03	0-0	0-0	0-0	0	0	0	1	0	0	0	0	0	0	0	-8	FT%	2-3	66
10	Ajalon Gillard		12:25	0-1	0-1	0-0	0	0	0	0	0	0	1	0	0	0	0	-14	GM EG%	18-55	32
Ŧ	m						3	2	5			0		1							
Tear							з	2	5			0							3PT ^o	6 2-16	12.
				18-55	2-16	4-11	8	28	5 36	18	15	42	8 T	21	4 nical	3 Fou	5 Is: :N	-33 ONE	FT%	% 2-16 4-11 ad Ball Rel	12. 36. bounds:
Tota			Rei	cord: 4-)		8	28	36			-		21	nical	Fou	ls::N		FT% Des	4-11 ad Ball Rel	36. bounds
Tota	als ni (FL) - 75			FG	3P	FT	8 Re	28 bou	36 Inds	Fo	uls	-		21 echn		Fou	ls::N		FT% Dec Shore	4-11 ad Ball Rel	36. bounds Period
Tota Aiam NO.	ni (FL) - 75 . Name	F	Min	FG M-A	3P M-A	FT M-A	8 Re	28 ebou	36 nds TOT	Fo	uls FD	42 TP	т	21 echn	nical ST	Fou Blo BS	IS::N ocks BA	ONE +/-	FT% Dea Show	4-11 ad Ball Rel oting By F 7-16	36. bounds Period 43.
Tota Miam NO. 3	ni (FL) - 75 . Name Destiny Harden	F	Min 16:17	FG M-A 1-5	3P M-A 0-2	FT M-A 1-2	8 Re OR	28 bou DR 1	36 Inds TOT 2	Fo PF 2	uls FD 4	42 TP 3	T AS 1	21 echn TO 0	sT	Fou Blo BS 0	IS::N DCKS BA 0	ONE +/- 24	FT% Des Short 1 st FG% 3PT	4-11 ad Ball Rel oting By F 7-16	36 bounds Period 43 50
NO. 3 21	ni (FL) - 75 Name Destiny Harden Lola Pendande	F	Min 16:17 14:33	FG M-A	3P M-A 0-2 0-0	FT M-A 1-2 4-5	8 Re OR	28 ebou	36 nds TOT	Fo PF 2 0	uls FD	42 TP 3 6	T AS 1 0	21 echn	ST	Fou Blo BS 0 1	IS::N ocks BA	ONE +/- 24 15	FT% Des Show 1 st FG% 3PT% FT%	4-11 ad Ball Rel oting By F 7-16 6 2-4 2-2	36. counds Period 43 50. 10
Tota Miam NO. 3	ni (FL) - 75 . Name Destiny Harden	F F G	Min 16:17 14:33 18:29	FG M-A 1-5 1-2	3P M-A 0-2 0-0 3-4	FT M-A 1-2	8 0R 1 2	28 bou DR 1 4	36 Inds TOT 2 6	F0 PF 2 0 0	uls FD 4 4	42 TP 3 6 11	T AS 1	21 echn TO 0 1	1 0 0	Fou Blo BS 0	Is::N DCks BA 0 0 0	+/- 24 15 18	FT% Des Show 1 st FG% 3PT% FT% 2 nd FG%	4-11 ad Ball Rel oting By F 7-16 6 2-4 2-2 5 7-19	36. counds Period 43. 50. 10 36.
NO. 3 21 5 12	ai (FL) - 75 Name Destiny Harden Lola Pendande Karla Erjavec Ja'Leah Williams	F	Min 16:17 14:33 18:29 21:24	FG M-A 1-5 1-2 4-9	3P M-A 0-2 0-0	FT M-A 1-2 4-5 0-0	8 0R 1 2 0	28 bou DR 1 4 1	36 Inds TOT 2 6 1	F0 PF 2 0 0	uls FD 4 4	42 3 6 11 6	AS 1 2	21 echn 0 1 1	ST	Fou BS 0 1 0 1	Is::N DCks BA 0 0	ONE +/- 24 15	FT% Der Shor 1 st FG% 3PT% FT% 2 nd FG% 3PT%	4-11 ad Ball Rel 7-16 6 2-4 2-2 7-19 % 1-6	36. counds Period 43. 50. 10 36. 16.
NO. 3 21 5 12 14	ii (FL) - 75 Name Destiny Harden Lola Pendande Karla Erjavec Ja'Leah Williams Haley Cavinder	F G G	Min 16:17 14:33 18:29 21:24 24:23	FG M-A 1-5 1-2 4-9 3-10 3-9	3P M-A 0-2 0-0 3-4 0-1 1-6	FT M-A 1-2 4-5 0-0 0-0 0-0	8 Re 0R 1 2 0 1 1 1	28 bou DR 1 4 1 3	36 Inds TOT 2 6 1 4	F0 PF 2 0 0 1 2	uls FD 4 4 1 1 0	42 3 6 11 6 7	T AS 1 0 2 4 4 4	21 echn 0 1	ST 1 0 3 1	Fou BS 0 1 0 1 0	Is: :N BA 0 0 0 0 0 0 0 0	+/- 24 15 18 1 24	FT% Des Shou 1 st FG% 3PT% FT% 2 nd FG% 3PT%	4-11 ad Ball Rel 7-16 6 2-4 2-2 7-19 % 1-6 3-5	36. Dounds Period 43. 50. 10 36. 16. 6
NO. 3 21 5 12	ai (FL) - 75 Name Destiny Harden Lola Pendande Karla Erjavec Ja'Leah Williams	F G G	Min 16:17 14:33 18:29 21:24	FG M-A 1-5 1-2 4-9 3-10	3P M-A 0-2 0-0 3-4 0-1	FT M-A 1-2 4-5 0-0 0-0	8 0R 1 2 0 1	28 bou DR 1 4 1 3 5	36 mds TOT 2 6 1 4 6	F0 PF 2 0 0	uls FD 4 4 1	42 3 6 11 6	AS 1 0 2 4	21 echn 0 1 1 2	ST 1 0 3	Fou BS 0 1 0 1	Is::N DCks BA 0 0 0 0 0 0	+/- 24 15 18 1	FT% Des Show 1 st FG% 3PT% FT% 2 nd FG% 3 rd FG%	4-11 ad Ball Rel 7-16 6 2-4 2-2 7-19 % 1-6 3-5 11-19	36 bounds Period 43 50 10 36 16 6 57
NO. 3 21 5 12 14 32	ai (FL) - 75 Name Destiny Harden Lola Pendande Karla Erjavec Ja'Leah Williams Haley Cavinder Lazaria Spearman	F G G	Min 16:17 14:33 18:29 21:24 24:23 19:16	FG M-A 1-5 1-2 4-9 3-10 3-9 6-11	3P M-A 0-2 0-0 3-4 0-1 1-6 0-0	FT M-A 1-2 4-5 0-0 0-0 0-0 3-5	8 Re 0R 1 2 0 1 1 6	28 DR 1 4 1 3 5 4	36 mds TOT 2 6 1 4 6 10	Fo PF 2 0 1 2 0	uls FD 4 1 1 0 5	42 3 6 11 6 7 15	T AS 1 0 2 4 4 4 0	21 echn 0 1 1 1 2 1	ST 1 0 3 1 2	Fou BS 0 1 0 1 0 1 0 1	Is::N DCks BA 0 0 0 0 0 0 0 0	+/- 24 15 18 1 24 12	FT% Der Shou 1 st FG% 3PT' FT% 3 rd FG% 3 rd FG% 3 rd FG%	4-11 ad Ball Rel 7-16 6 2-4 2-2 7-19 % 1-6 3-5 11-19 % 1-4	36. counds Period 43. 50. 10. 36. 16. 6 57. 25.
NO. 3 21 5 12 14 32 35	is ii (FL) - 75 Destiny Harden Lola Pendande Karla Erjavec Ja'Leah Williams Haley Cavinder Lazaria Spearman Latasha Lattimore	F G G	Min 16:17 14:33 18:29 21:24 24:23 19:16 22:15	FG M-A 1-5 1-2 4-9 3-10 3-9 6-11 3-6	3P M-A 0-2 0-0 3-4 0-1 1-6 0-0 0-1	FT M-A 1-2 4-5 0-0 0-0 0-0 3-5 1-2	8 Re 0R 1 2 0 1 1 6 0	28 bou DR 1 4 1 3 5 4 1	36 mds TOT 2 6 1 4 6 10 1 1	F0 PF 2 0 1 2 0 1 2 0 1	uls FD 4 1 1 0 5 1	42 3 6 11 6 7 15 7	T AS 1 0 2 4 4 0 1	21 echn 0 1 1 2 1 1 1	ST 1 0 3 1 2 1	Fou BS 0 1 0 1 0 1 0 1 1	Is::N BA 0 0 0 0 0 0 0 1	+/- 24 15 18 1 24 12 3	FT% FT% Shou 1 st FG% 3PT FT% 2 nd FG% 3 rd FG% 3 rd FG%	4-11 ad Ball Rel 7-16 6 2-4 2-2 7-19 % 1-6 3-5 11-19 % 1-4 2-3	36. bounds Period 43. 50. 10 36. 16. 57. 25. 66.
NO. 3 21 5 12 14 32 35 15	ii (FL) - 75 Name Destiny Harden Lola Pendande Karla Erjavec Ja'Leah Williams Haley Cavinder Lazaria Spearman Latasha Lattimore Hanna Cavinder	F G G	Min 16:17 14:33 18:29 21:24 24:23 19:16 22:15 22:32	Cord: 44 FG M-A 1-5 1-2 4-9 3-10 3-9 6-11 3-6 2-5	3P M-A 0-2 0-0 3-4 0-1 1-6 0-0 0-1 0-2	FT M-A 1-2 4-5 0-0 0-0 0-0 0-0 3-5 1-2 0-0	8 Re 0R 1 2 0 1 1 6 0 0	28 bou DR 1 4 1 3 5 4 1 2	36 mds TOT 2 6 1 4 6 10 1 2	Fo PF 2 0 1 2 0 1 2 0 1	uls FD 4 4 1 1 0 5 1 0	42 3 6 11 6 7 15 7 4	AS 1 0 2 4 4 4 0 1 0	21 echn 0 1 1 2 1 1 1 1	st 1 0 3 1 2 1 0	Fou BS 0 1 0 1 0 1 1 0 1 1 0	IS::N BA 0 0 0 0 0 0 0 1 0	+/- 24 15 18 1 24 12 3 15	FT% Der Shou 1 st FG% 3PT FT% 2 nd FG% 3 rd FG% 3 rd FG% 4 th FG%	4-11 ad Ball Rel 7-16 6 2-4 2-2 7-19 % 1-6 3-5 11-19 % 1-4 2-3 6-19	36. oounds Period 43. 50. 10. 36. 16. 66. 57. 25. 66. 31.
Miam NO. 3 21 5 12 14 32 35 15 13	Is In (FL) - 75 Name Destiny Harden Lola Pendande Karla Erjavec Ja'Leah Williams Haley Cavinder Lazaria Speaman Latasha Lattimore Hanna Gavinder Lashae Dwyer	F G G	Min 16:17 14:33 18:29 21:24 24:23 19:16 22:15 22:32 20:27	Cord: 44 FG M-A 1-5 1-2 4-9 3-10 3-9 6-11 3-6 2-5 7-8	3P M-A 0-2 0-0 3-4 0-1 1-6 0-0 0-1 0-2 0-0	FT M-A 1-2 4-5 0-0 0-0 0-0 3-5 1-2 0-0 0-1	8 Re 0R 1 2 0 1 1 6 0 1 1 1 1 1 1 1 1 1 1 1 1 1	28 28 DR 1 4 1 3 5 4 1 2 3	36 TOT 2 6 1 4 6 10 1 2 4	Fo PF 2 0 1 2 0 1 2 0 1 1 1 4	uls FD 4 4 1 1 0 5 1 0 1	42 TP 3 6 11 6 7 15 7 4 14	AS 1 0 2 4 4 0 1 0 5	21 echn 0 1 1 1 2 1 1 1 1 1	ST 1 0 3 1 2 1 0 3	Fou BS 0 1 0 1 0 1 0 1 1 0 1 1 0 1	Is::N BA 0 0 0 0 0 0 0 0 1 0 0 0 0 0 0 0 0 0 0 0 0 0	<pre>>NE +/- 24 15 18 1 24 12 3 15 30</pre>	FT% Der Shoo 1 st FG% 3PT FT% 2 nd FG% 3PT FT% 4 th FG% 3PT	4-11 ad Ball Rel ting By F 7-16 6 2-4 2-2 7-19 % 1-6 3-5 11-19 % 1-4 2-3 6-19 % 0-6	36. bounds 43. 50. 10 36 16 6 57 25 66 31. 0.
Miam NO. 3 21 5 12 14 32 35 15 13 4	is ii (FL) - 75 Name Destiny Harden Lola Pendande Karla Erjavec Ja'Leah Williams Haley Cavinder Lazaria Speaman Latasha Lattimore Hanna Cavinder Lashae Dwyer Jasmyne Roberts Kenza Salgues	F G G	Min 16:17 14:33 18:29 21:24 24:23 19:16 22:15 22:32 20:27 14:15	Cord: 44 FG M-A 1-5 1-2 4-9 3-10 3-9 6-11 3-6 2-5 7-8 1-5	3P M-A 0-2 0-0 3-4 0-1 1-6 0-0 0-1 0-2 0-0 0-2	FT M-A 1-2 4-5 0-0 0-0 0-0 3-5 1-2 0-0 0-1 0-1 0-0	8 Re 0R 1 2 0 1 1 6 0 0 1 0 1 0 1 0 0 1 0 0 1 0 0 0 0 0 0 0 0 0 0 0 0 0	28 bou DR 1 4 1 3 5 4 1 2 3 6	36 TOT 2 6 1 4 6 10 1 2 4 6	Fo PF 2 0 1 2 0 1 1 2 0 1 1 4 4	uls FD 4 4 1 1 1 0 5 1 0 1 1 1	42 3 6 11 6 7 15 7 4 14 2	AS 1 0 2 4 4 4 0 1 0 5 2	21 echn 0 1 1 1 2 1 1 1 1 1 1 1 1	ST 1 0 3 1 2 1 0 3 0 3 0	Fou Blc BS 0 1 0 1 0 1 1 0 1 1 0 1 0	Is::N DCks BA 0 0 0 0 0 0 0 0 0 1 0 0 2	<pre>>>>>>>>>>>>>>>>>>>>>>>>>>>>>>>>>>>></pre>	FT% Der Shoo 1 st FG% 3PT FT% 2 nd FG% 3 rd FG% 3 rd FG% 3 rd FG% 3PT FT%	4-11 ad Ball Rel 7-16 6 2-4 2-2 7-19 % 1-6 3-5 11-19 % 1-4 2-3 6-19 % 0-6 2-5	36. 2eriod 43. 50. 10 36. 16. 57. 25. 66. 31. 0. 4
NO. 3 21 5 12 14 32 35 15 13 4 0	Is II (FL) - 75 Name Destiny Harden Loia Pendande Karla Eŋavec Ja'Leah Williams Haley Cavinder Lazaria Spearman Latasha Latimore Hanna Cavinder Lashae Dwyer Jasmyne Roberts Kenza Salgues m	F G G	Min 16:17 14:33 18:29 21:24 24:23 19:16 22:15 22:32 20:27 14:15	Cord: 44 FG M-A 1-5 1-2 4-9 3-10 3-9 6-11 3-6 2-5 7-8 1-5	3P M-A 0-2 0-0 3-4 0-1 1-6 0-0 0-1 0-2 0-0 0-2	FT M-A 1-2 4-5 0-0 0-0 0-0 3-5 1-2 0-0 0-1 0-1 0-0	8 Re 0R 1 2 0 1 1 6 0 0 1 0 1 0 1 0 1 0 1 1 1 1 1 2 0 1 1 1 1 1 1 1 1 1 1 1 1 1	28 bou DR 1 4 1 3 5 4 1 2 3 6	36 TOT 2 6 1 4 6 10 1 2 4 6 2	Fo PF 2 0 1 2 0 1 1 2 0 1 1 4 4	uls FD 4 4 1 1 1 0 5 1 0 1 1 1	42 3 6 11 6 7 15 7 4 14 2 0	AS 1 0 2 4 4 4 0 1 0 5 2	21 echn 0 1 1 1 2 1 1 1 1 1 1 1 0	ST 1 0 3 1 2 1 0 3 0 3 0	Fou Blc BS 0 1 0 1 0 1 1 0 1 1 0 1 0	Is::N DCks BA 0 0 0 0 0 0 0 0 0 1 0 0 2	<pre>>>>>>>>>>>>>>>>>>>>>>>>>>>>>>>>>>>></pre>	FT% Der Shoo 1 st FG% 3PT FT% 2 nd FG% 3PT FT% 4 th FG% 3PT	4-11 ad Ball Rel 7-16 2-4 2-2 7-19 % 1-6 3-5 11-19 % 1-4 2-3 6-19 % 0-6 2-5 31-73	36. bounds

FAU	MIA									
		Points from	FAU	MIA	Perio	od b	v Pe	riod	Sco	orina
2 (1 st 8:54)	37 (4 ⁱⁿ 9:05)	Turnovers	6	25		1st	2nd	3rd	4th	TOT
7(4 th 4:03)	17(2nd 5:36)	Paint	22	50						
	3	Second Chance	8	12	FAU	10	8	9	15	42
	1	Fast Breaks	2	22		10	10	05		75
02:22	36:08	Bench	14	42	AIM	18	18	25	14	/5
	7(4 th 4:03)	2 (1 st 8:54) 37 (4 th 9:05) 7(4 th 4:03) 17(2 nd 5:36) 3 1	2 (1 st 8:54) 37 (4 th 9:05) Points from 7(4 th 4:03) 17(2 nd 5:36) Paint 3 Second Chance 1 Fast Breaks	2 (1 st 8:54) 37 (4 th 9:05) Points from FAU 7(4 th 4:03) 17(2 nd 5:36) Paint 22 Second Chance 8 3 5 Second Chance 8 1 Fast Breaks 2	2 (1 st 8:54) 37 (4 th 9:05) Turnovers 6 25 7(4 th 4:03) 17(2 nd 5:36) Paint 22 50 3 Second Chance 8 12 1 Fast Breaks 2 22	2 (1 st 8.54) 37 (4 th 9.05) Points from FAU MIA Periodic 1000 7(4 th 4.03) 17 (2 ^{td} 5.36) Paint 22 50 3 Second Chance 8 12 FAU 1 Fast Breaks 2 22	2 (1 st 8.54) 37 (4 th 9.05) Points from FAU MIA Period E 7(4 th 4.03) 17(2 nd 5.36) Paint 22 50 3 Second Chance 8 12 1 FAU MIA 1 Fast Breaks 2 22	2 (1 ⁴ 8.54) 37 (4 th 9.05) Points from FAU [MIA] Period by	2 (1 ⁴ 8:54) 37 (4 th 9:05) Furnovers 6 25 7(4 th 4:03) 17(2 nd 5:36) Paint 22 50 3 Second Chance 8 12 FdU 10 8 9 1 Fast Breaks 2 22 Muld 19 75	2 (1 ⁴ 8:54) 37 (4 ^{5h} 9:05) Points from FAU MIA Period by Period Sco 7 (4 th 4:03) 17 (2 ^{td} 5:36) Turnovers 6 22 1st 2nd 3rd 4th 3 Second Chance 8 12 1 FAU 10 8 9 15 1 Fast Breaks 2 22 MIA 19 18 25 1

- BOX SCORES

	Mamivs. DePaul Officials ni (FL) - 83 Record: 4-1 Officials Nume Min 66 3P FT Rebounds Fouls TD ST Blocks Nume Min 66 3P FT Rebounds Fouls TD ST Blocks															isle 🛙	od Cri	uach Ruse	n Durham	Alexie Dere	
liam	(FL)-83 Report: 4-1 FG SP FT Rebounds FOULS TP AS OS BIS EA Destiny Harden F 31:14 61-63 3-6 2																	icon, riyu	n buman,	Packo I ch	
				-	-						TP	AS	то	ST			+/-			ng By P	
									_			-	-	-				1 st		10-12	83.3%
3																	-10		3PT%	4-4	100.0%
21	Lola Pendande			2-4	0-0	3-4	2			3 3	7	1	3	0	0	0	-9		FT%	2-4	50%
5	Karla Erjavec	G	30:09	0-4	0-2	0-0	0	0 0		1 1	0	4	5	3	0	0	-19	2 ⁿ	FG%	7-17	41.2%
12	Ja'Leah Williams	G	27:17	5-12	0-2	4-7	0	3 3		3 5	14	3	3	4	0	1	-17		3PT%	0-3	0.0%
14	Haley Cavinder	G	32:00	4-12	3-7	0-0	1	3 4		2 0	11	2	3	0	0	1	-8		FT%	3-3	100%
32	Lazaria Spearman		17:33	7-7	0-0	5-5	0	1 1		3 4	19	0	0	0	0	0	-5	3rd	FG%	7-14	50.0%
13	Lashae Dwyer		22:33	2-4	0-1	2-2	5	0 5		3 2	6	1	4	1	0	0	-4		3PT%	1-3	33.3%
35	Latasha Lattimore		07:35	1-1	0-0	0-0	0	0 0		0 0	2	0	0	0	0	0	-4		FT%	6-8	75%
4	Jasmyne Roberts		08:27	1-1	1-1	3-4	0	3 3		1 2	6	0	0	1	0	0	3	ath	FG%	4-16	25.0%
15	Hanna Cavinder		04:24	0-1	0-0	0-0	0	0 0		0 0	0	1	1	0	0	0	-2		3PT%	2-9	22.2%
ear	n						3	2 5	1		0		0						FT%	9-11	81.8%
ota	ls			28-59	7-19	20-26	13	16 2	Э	20 20	83	12	21	11	0	2	-15	GN	I FG%	28-59	47.5%
												Te	chn	ical	Fou	le…N	ONE		3PT%	7-19	36.8%
												Te	echn	ical	Fou	ls::N	ONE		3PT% FT%	7-19 20-26	36.8% 76.9%
												Te	echn	ical	Fou	ls::N	ONE		FT%	20-26	76.9%
ePa	ul - 98		Re	cord: 2-						-		Те	echn	ical			ONE		FT% Dead	20-26 Ball Reb	76.9% ounds: 3,
				FG	3P	FT		boun		Foul	- TF	_	TO	1	Blo	ocks	_		FT% Dead Shooti	20-26 Ball Reb	76.9% ounds: 3, eriod
٩O.	Name		Min	FG M-A	3P M-A	M-A	OR	DR 1	от	PFF	D	P AS	то	ST	Blo	DCKS BA	+/-	15	FT% Dead Shooti FG%	20-26 Ball Reb ng By P 12-20	76.9% ounds: 3, eriod 60.0%
٩O.	Name Aneesah Morrow	F	Min 37:37	FG M-A 13-28	3P M-A 2-7	M-A 7-9	0R	DR 1	от 7	PF F	- TF - 35	AS	TO 6	ST 4	Blo BS 2	DCKS BA 0	+/- 18	1 ^{s1}	FT% Dead Shooti FG% 3PT%	20-26 Ball Reb ng By P 12-20 3-6	76.9% ounds: 3, eriod 60.0% 50.0%
10 . 24	Name Aneesah Morrow Keke Rimmer	G	Min 37:37 19:39	FG M-A 13-28 1-3	3P M-A 2-7 0-1	M-A 7-9 1-2	0R 2 2	DR 1 5 4	от 7 6	PF F 4 9 4	9 35 3	AS	TO 6 3	ST	Blo BS 2 0	DCKS BA 0 0	+/- 18 6	Ĺ	FT% Dead Shooti FG% 3PT% FT%	20-26 Ball Reb ng By P 12-20 3-6 1-2	76.9% ounds: 3, eriod 60.0% 50.0% 50%
VO . 24 1 21	Name Aneesah Morrow Keke Rimmer Darrione Rogers	G	Min 37:37 19:39 40:00	FG M-A 13-28 1-3 12-14	3P M-A 2-7 0-1 7-8	M-A 7-9 1-2 5-6	0R 2 2 1	DR 1 5 4 4	от 7 6 5	PF F 4 9 4 2	- TF - 35 - 36 - 36	AS	TO 6 3 5	ST 4 0	Blo BS 2 0 0	DCKS BA 0 0 0	+/- 18 6 15	Ĺ	FT% Dead Shooti FG% 3PT% FT% FG%	20-26 Ball Reb 12-20 3-6 1-2 9-16	76.9% ounds: 3, eriod 60.0% 50.0% 50% 56.3%
10 . 24 1 21 22	Name Aneesah Morrow Keke Rimmer Darrione Rogers Anaya Peoples	G G G	Min 37:37 19:39 40:00 30:36	FG M-A 13-28 1-3 12-14 5-7	3P M-A 2-7 0-1 7-8 0-2	M-A 7-9 1-2 5-6 2-6	0R 2 2 1 2	DR 1 5 4 4 5	от 7 6 5 7	PF F 4 9 4 2 4 3	9 35 36 36 36 312	AS 5 3 3 3 7 1	TO 6 3 5 3	ST 4 0 1 4	Blo BS 2 0 0 0	0 0 0 0 0 0	+/- 18 6 15 7	Ĺ	FT% Dead Shooti FG% 3PT% FT% FG% 3PT%	20-26 Ball Reb 12-20 3-6 1-2 9-16 4-7	76.9% ounds: 3, eriod 60.0% 50.0% 50.0% 50% 56.3% 57.1%
1 24 21 21 22 35	Name Aneesah Morrow Keke Rimmer Darrione Rogers Anaya Peoples Kendall Holmes	G	Min 37:37 19:39 40:00 30:36 39:13	FG M-A 13-28 1-3 12-14 5-7 1-2	3P M-A 2-7 0-1 7-8 0-2 1-2	M-A 7-9 1-2 5-6 2-6 0-0	0R 2 2 1 2 0	DR 1 5 4 4 5 0	от 7 6 5 7 0	PF F 4 9 4 2 4 3 3	D 7F D 35 1 3 5 36 3 12 1 3	P AS 3 3 7 1 1	TO 6 3 5 3 1	ST 4 0 1 4 0	Blo BS 2 0 0 0 0	0 0 0 0 0 0 0 0	+/- 18 6 15 7 13	2 ⁿ	FT% Dead Shooti FG% 3PT% FT% 3PT% FT%	20-26 Ball Reb 12-20 3-6 1-2 9-16	76.9% ounds: 3, eriod 60.0% 50.0% 50.0% 50% 56.3% 57.1%
1 24 21 22 35 33	Name Aneesah Morrow Keke Rimmer Darrione Rogers Anaya Peoples Kendal Holmes Jorie Allen	G G G	Min 37:37 19:39 40:00 30:36 39:13 32:08	FG M-A 13-28 1-3 12-14 5-7 1-2 3-6	3P M-A 2-7 0-1 7-8 0-2 1-2 1-3	M-A 7-9 1-2 5-6 2-6 0-0 2-2	0R 2 2 1 2 0 1	DR 1 5 4 4 5 0 2	0T 7 6 5 7 0 3	PF F 4 9 4 9 4 9 4 9 3 9 3 9	TF 9 35 1 3 5 36 3 12 1 3 1 9	AS 3 3 7 1 1 3	TO 6 3 5 3 1 2	ST 4 0 1 4 0 0	Blo BS 2 0 0 0 0 0 0	0 BA 0 0 0 0 0 0 0 0	+/- 18 6 15 7 13 14	2 ⁿ	FT% Dead Shooti FG% 3PT% FT% FG% 3PT%	20-26 Ball Reb 12-20 3-6 1-2 9-16 4-7	76.9% ounds: 3, eriod 60.0% 50.0% 50.9% 56.3% 57.1% 50%
1 24 21 21 22 35	Name Aneesah Morrow Keke Rimmer Darrione Rogers Anaya Peoples Kendall Holmes	G G G	Min 37:37 19:39 40:00 30:36 39:13	FG M-A 13-28 1-3 12-14 5-7 1-2	3P M-A 2-7 0-1 7-8 0-2 1-2	M-A 7-9 1-2 5-6 2-6 0-0	0R 2 2 1 2 0	DR 1 5 4 4 5 0 2	от 7 6 5 7 0	PF F 4 9 4 2 4 3 3	TF 9 35 1 3 5 36 3 12 1 3 1 9	P AS 3 3 7 1 1	TO 6 3 5 3 1	ST 4 0 1 4 0	Blo BS 2 0 0 0 0	0 0 0 0 0 0 0 0	+/- 18 6 15 7 13	2 ⁿ	FT% Dead Shooti FG% 3PT% FT% 3PT% FT%	20-26 Ball Reb 12-20 3-6 1-2 9-16 4-7 3-6	76.9% ounds: 3, eriod 60.0% 50.0% 50.0% 50.3% 56.3% 57.1% 50% 64.3%
NO . 24 1 21 22 35 33 0	Name Aneesah Morrow Keke Rimmer Darrione Rogers Anaya Peoples Kendall Holmes Jorie Allen Tara Daye	G G G	Min 37:37 19:39 40:00 30:36 39:13 32:08	FG M-A 13-28 1-3 12-14 5-7 1-2 3-6	3P M-A 2-7 0-1 7-8 0-2 1-2 1-3	M-A 7-9 1-2 5-6 2-6 0-0 2-2	0R 2 2 1 2 0 1	DR 1 5 4 4 5 0 2	0T 7 6 5 7 0 3	PF F 4 9 4 9 4 9 4 9 3 9 3 9	TF 9 35 1 3 5 36 3 12 1 3 1 9	AS 3 3 7 1 1 3	TO 6 3 5 3 1 2	ST 4 0 1 4 0 0	Blo BS 2 0 0 0 0 0 0	0 BA 0 0 0 0 0 0 0 0	+/- 18 6 15 7 13 14	2 ⁿ	FT% Dead Shooti FG% 3PT% FT% FG% FT% FG%	20-26 Ball Reb 12-20 3-6 1-2 9-16 4-7 3-6 9-14	76.9% ounds: 3, eriod 60.0% 50.0% 50.0% 50.3% 56.3% 56.3% 50% 64.3% 20.0%
10. 24 1 21 22 35 33 0	Name Aneesah Morrow Keke Rimmer Darrione Rogers Anaya Peoples Kendal Holmes Jorie Allen Tara Daye n	G G G	Min 37:37 19:39 40:00 30:36 39:13 32:08	FG M-A 13-28 1-3 12-14 5-7 1-2 3-6	3P M-A 2-7 0-1 7-8 0-2 1-2 1-3	M-A 7-9 1-2 5-6 2-6 0-0 2-2 0-0	0R 2 2 1 2 1 2 0 1 0 1 0 4	DR 1 5 4 5 0 2 0 1	от 7 6 5 7 0 3 0	PF F 4 9 4 9 4 9 4 9 3 9 3 9	TF 9 35 1 3 5 36 3 12 1 3 1 9 0 0 0 0	AS 3 3 7 1 1 3 0	TO 6 3 5 3 1 2 0	ST 4 0 1 4 0 0	Blo BS 2 0 0 0 0 0 0	0 BA 0 0 0 0 0 0 0 0	+/- 18 6 15 7 13 14	2 ⁿ	FT% Dead Shooti FG% 3PT% FG% 3PT% FG% 3PT%	20-26 Ball Reb 12-20 3-6 1-2 9-16 4-7 3-6 9-14 1-5	76.9% ounds: 3, eriod 60.0% 50.0% 56.3% 57.1% 50% 64.3% 20.0% 57.1%
NO. 24 1 21 22 35 33 0 0	Name Aneesah Morrow Keke Rimmer Darrione Rogers Anaya Peoples Kendal Holmes Jorie Allen Tara Daye n	G G G	Min 37:37 19:39 40:00 30:36 39:13 32:08	FG M-A 13-28 1-3 12-14 5-7 1-2 3-6 0-0	3P M-A 2-7 0-1 7-8 0-2 1-2 1-2 1-3 0-0	M-A 7-9 1-2 5-6 2-6 0-0 2-2 0-0	0R 2 2 1 2 1 2 0 1 0 1 0 4	DR 1 5 4 5 0 2 0 1	ot 7 6 5 7 0 3 0 5	PF F 4 9 4 2 4 3 3 7 0 0	TF 9 35 1 3 5 36 3 12 1 3 1 9 0 0 0 0	AS 3 3 7 1 1 3 0 8 18	TO 6 3 5 3 1 2 0 0 20	ST 4 0 1 4 0 0 0 0 9	Blo BS 2 0 0 0 0 0 0 0 0 2	DCks BA 0 0 0 0 0 0 0 0 0 0	+/- 18 6 15 7 13 14 2	2 ⁿ	FT% Dead Shooti FG% 3PT% FT% FG% 3PT% FT% FT%	20-26 Ball Reb 12-20 3-6 1-2 9-16 4-7 3-6 9-14 1-5 4-7	76.9% ounds: 3, eriod 60.0% 50.0% 56.3% 57.1% 50.% 64.3% 20.0% 57.1% 50.0%
NO. 24 1 21 22 35 33 0 Tear	Name Aneesah Morrow Keke Rimmer Darrione Rogers Anaya Peoples Kendal Holmes Jorie Allen Tara Daye n	G G G	Min 37:37 19:39 40:00 30:36 39:13 32:08	FG M-A 13-28 1-3 12-14 5-7 1-2 3-6 0-0	3P M-A 2-7 0-1 7-8 0-2 1-2 1-2 1-3 0-0	M-A 7-9 1-2 5-6 2-6 0-0 2-2 0-0	0R 2 2 1 2 1 2 0 1 0 1 0 4	DR 1 5 4 5 0 2 0 1	ot 7 6 5 7 0 3 0 5	PF F 4 9 4 2 4 3 3 7 0 0	TF 9 35 1 3 5 36 3 12 1 3 1 9 0 0 0 0	AS 3 3 7 1 1 3 0 8 18	TO 6 3 5 3 1 2 0 0 20	ST 4 0 1 4 0 0 0 0 9	Blo BS 2 0 0 0 0 0 0 0 0 2	DCks BA 0 0 0 0 0 0 0 0 0 0	+/- 18 6 15 7 13 14 2	2 ⁿ	FT% Dead Shooti FG% 3PT% FT% FG% 3PT% FG% 3PT% FT% FG% FT%	20-26 Ball Reb 12-20 3-6 1-2 9-16 4-7 3-6 9-14 1-5 4-7 5-10	76.9% ounds: 3, eriod 60.0% 50.0% 50.0% 56.3% 57.1% 50.% 64.3% 20.0% 57.1% 50.0% 60.0%
NO. 24 1 21 22 35 33 0 Tear	Name Aneesah Morrow Keke Rimmer Darrione Rogers Anaya Peoples Kendal Holmes Jorie Allen Tara Daye n	G G G	Min 37:37 19:39 40:00 30:36 39:13 32:08	FG M-A 13-28 1-3 12-14 5-7 1-2 3-6 0-0	3P M-A 2-7 0-1 7-8 0-2 1-2 1-2 1-3 0-0	M-A 7-9 1-2 5-6 2-6 0-0 2-2 0-0	0R 2 2 1 2 1 2 0 1 0 1 0 4	DR 1 5 4 5 0 2 0 1	ot 7 6 5 7 0 3 0 5	PF F 4 9 4 2 4 3 3 7 0 0	TF 9 35 1 3 5 36 3 12 1 3 1 9 0 0 0 0	AS 3 3 7 1 1 3 0 8 18	TO 6 3 5 3 1 2 0 0 20	ST 4 0 1 4 0 0 0 0 9	Blo BS 2 0 0 0 0 0 0 0 0 2	DCks BA 0 0 0 0 0 0 0 0 0 0	+/- 18 6 15 7 13 14 2	2 ⁿ 3 ^{rc} 4 th	FT% Dead Shooti FG% 3PT% FG% 3PT% FG% 3PT% FG% 3PT% FG% 3PT%	20-26 Ball Reb 12-20 3-6 1-2 9-16 4-7 3-6 9-14 1-5 4-7 5-10 3-5	76.9% ounds: 3, eriod 60.0% 50.0% 50.0% 56.3% 57.1% 50.% 64.3% 20.0% 57.1% 50.0% 60.0% 90%
NO. 24 1 21 22 35 33	Name Aneesah Morrow Keke Rimmer Darrione Rogers Anaya Peoples Kendal Holmes Jorie Allen Tara Daye n	G G G	Min 37:37 19:39 40:00 30:36 39:13 32:08	FG M-A 13-28 1-3 12-14 5-7 1-2 3-6 0-0	3P M-A 2-7 0-1 7-8 0-2 1-2 1-2 1-3 0-0	M-A 7-9 1-2 5-6 2-6 0-0 2-2 0-0	0R 2 2 1 2 1 2 0 1 0 1 0 4	DR 1 5 4 5 0 2 0 1	ot 7 6 5 7 0 3 0 5	PF F 4 9 4 2 4 3 3 7 0 0	TF 9 35 1 3 5 36 3 12 1 3 1 9 0 0 0 0	AS 3 3 7 1 1 3 0 8 18	TO 6 3 5 3 1 2 0 0 20	ST 4 0 1 4 0 0 0 0 9	Blo BS 2 0 0 0 0 0 0 0 0 2	DCks BA 0 0 0 0 0 0 0 0 0 0	+/- 18 6 15 7 13 14 2	2 ⁿ 3 ^{rc} 4 th	FT% Dead Shooti FG% 3PT% FT% FG% 3PT% FT% FG% 3PT% FT% FT%	20-26 Ball Reb ng By P 12-20 3-6 1-2 9-16 4-7 3-6 9-14 1-5 4-7 5-10 3-5 9-10	76.9% ounds: 3, eriod 60.0% 50.0% 50.0% 56.3% 57.1% 50.% 64.3% 20.0% 57.1% 50.0% 60.0%

	MIA	DePaul									
D :			Points from	MIA	DePaul	Period	i by	Peri	iod S	Scor	ing
		20 (3 rd 3:51)	Turnovers	19	17		1st	2nd	3rd	4th	TOT
Best Scoring Run	8(3 rd 0:03)	8(2nd 8:40)	Paint	36	32						
Lead Changes		6	Second Chance	17	15	MIA	26	17	21	19	83
Times Tied		6	Fast Breaks	18	7	DePaul	00	05	00	00	98
Time with Lead	01:22	35:35	Bench	33	9	DePaul	28	25	23	22	38

N	TAA.						N.	C. A	sketba & T & Ico Ce 3 Wor	at Mi	ami oral ((FL Gable	.)			Offici	als: Ti	iomas I	Donaher	r, Mark F	Game D Atten	ime: 3:00 Pl uration: 2:0 dance: 1,60 gelica Suffre
N.C.	A&T - 54		Re	cord: 3-	2																	-
				FG	3P	FT	Re	bou	nds	Fou	ls .	ΤР	AS	то	ST	Blo	cks	+/-	:	Shooti	ng By P	eriod
NO	. Name		Min	M-A	M-A	M-A	OR	DR	тот	PF I	FD	IP	AS	10	51	BS	BA	+/-	1 st	FG%	3-8	37.5%
20	Talia Davis	F	21:07	2-3	2-3	0-0	0	0	0	3	1	6	3	1	0	0	0	-17		3PT%	2-4	50.0%
40	Jazmin Harris	С	26:11	9-11	0-0	0-1	0	5	5	2	2	18	0	2	0	1	0	-25	1	FT%	1-4	25%
10	D'Mya Tucker	G	19:07	0-4	0-2	0-0	0	1	1	0	2	0	0	3	0	0	0	-24	2nd	FG%	5-15	33.3%
21	Jordyn Dorsey	G	33:51	1-6	0-2	0-0	2	2	4	2	3	2	4	7	0	1	0	-32		ЗРТ%	0-3	0.0%
24	Maleia Bracone	G	31:21	7-12	2-6	0-0	1	4	5	5	0	16	5	6	0	0	0	-24		FT%	2-3	66.7%
0	Laila Acox		10:20	1-3	0-2	0-0	0	0	0	3	0	2	1	3	1	0	0	-10	ord	FG%	11-14	78.6%
22	Nyah Willis		27:18	0-2	0-0	2-6	0	0	0	2	5	2	1	3	2	0	0	-35	~	3PT%	3-6	50.0%
1	Ashuntee Weems		02:53	0-0	0-0	0-0	0	0	0	0	1	0	0	0	0	0	0	-9		FT%	0-0	0%
33	Chaniva Clark		13:49	1-3	0-1	3-4	2	2	4	3	2	5	0	3	0	1	0	-18		FG%	3-11	27.3%
32	Keona Curtis		08:33	1-3	1-3	0-0	0	0	0	1	0	3	0	0	0	0	0	-16		3PT%	0-6	0.0%
2	Taliya Council		05:30	0-1	0-0	0-0	0	1	1	0	0	0	0	1	1	0	1	-5		5P1%	2-4	50%
Tea	m						1	3	4			0		1						FG%	22-48	45.8%
Tota	als			22-48	5-19	5-11	6	18	24	21	16	54	14	30	4	3	1	-43		3PT%	5-19	45.8%
					• ••	• • •	-							oobr			is::N			FT%	5-11	45.5%
														BCIIII	icai	FOU	15	ONE	_			
Miam	ni (FL) - 97		Bei	cord: 6-																		
-	() -				1															Dead	Ball Reb	ounds: 2, 1
				FG	1 3P	FT	B	lebo	und	Fo	uls					Bl	ocks				Ball Reb	
NO	. Name		Min			FT M-A	F				uls FD	TP	AS	то	ST	BI BS		+/-				
NO. 3		F	Min 16:24	FG	3P		1.5	R DF				ТР 8	AS	то	ST			+/-	1 st	Shooti	ng By P	eriod
3	Destiny Harden		16:24	FG M-A	3P M-A	M-A	0	R DF	R TO	r PF	FD 1	8	2		1	BS	ва 0		1 st :	Shooti FG%	ng By P 11-18	eriod 61.1%
3 21	Destiny Harden Lola Pendande	F	16:24 17:48	FG M-A 3-4	3P M-A 1-2	M-A 1-2	0	R DF	а то 0 4	r PF	FD	8 9	2 0	1	-	BS 0	BA	2 4	1 st :	Shootii FG% 3PT% FT%	ng By P 11-18 2-2 3-5	eriod 61.1% 100.0% 60%
3 21 5	Destiny Harden Lola Pendande Karla Erjavec	F	16:24 17:48 21:33	FG M-A 3-4 4-7	3P M-A 1-2 0-0	M-A 1-2 1-2	0	R DF 0 0 1 1 0 4	а то 0 4	r PF 2 3	FD 1 2 0	8 9 8	2 0 3	1 1 2	1 1 1	BS 0 1 0	BA 0 0	2 4 24	1 st 2 nd	Shooti FG% 3PT% FT% FG%	ng By P 11-18 2-2 3-5 9-19	eriod 61.1% 100.0% 60% 47.4%
3 21 5 12	Destiny Harden Lola Pendande Karla Erjavec Ja'Leah Williams	F	16:24 17:48 21:33 18:12	FG M-A 3-4 4-7 3-8	3P M-A 1-2 0-0 2-5	M-A 1-2 1-2 0-0	0 0 3 0 2	R DF 0 0 1 1 0 4	0 4 4 3	r PF 2 3 1	FD 1 2	8 9	2 0 3 3	1 1 2 3	1 1 1 0	BS 0 1 0 0	ва 0 0	2 4 24 24	1 st	Shootin FG% 3PT% FT% FG% 3PT%	ng By P 11-18 2-2 3-5 9-19 3-7	eriod 61.1% 100.0% 60% 47.4% 42.9%
3 21 5 12 14	Destiny Harden Lola Pendande Karla Erjavec Ja'Leah Williams Haley Cavinder	F G G	16:24 17:48 21:33 18:12 17:01	FG M-A 3-4 4-7 3-8 3-5	3P M-A 1-2 0-0 2-5 0-1	M-A 1-2 1-2 0-0 4-4	0 0 3 0 2 0	R DF 0 0 1 1 1 4 2 1	0 4 4 3	F PF 2 3 1 1 1 2 2	FD 1 2 0 2	8 9 8 10	2 0 3 3 1	1 1 2	1 1 1 0 0	BS 0 1 0 0 0	BA 0 0 1 0	2 4 24 24 13	1 st 2 nd	Shootii FG% 3PT% FT% FG% 3PT% FT%	ng By P 11-18 2-2 3-5 9-19 3-7 8-10	eriod 61.1% 100.0% 60% 47.4% 42.9% 80%
3 21 5 12 14 32	Destiny Harden Lola Pendande Karla Erjavec Ja'Leah Williams Haley Cavinder Lazaria Spearman	F G G	16:24 17:48 21:33 18:12 17:01 19:56	FG M-A 3-4 4-7 3-8 3-5 4-7 4-6	3P M-A 1-2 0-0 2-5 0-1 3-4 0-0	M-A 1-2 1-2 0-0 4-4 0-0	0 3 0 2 0 4	R DF 0 0 1 1 0 4 2 1 0 2 1 1	а то 0 4 4 3 2	r PF 2 3 1 1 2 2 2	FD 1 2 0 2 0 4	8 9 8 10 11 12	2 0 3 3 1 0	1 1 2 3 0 1	1 1 1 0 0 2	BS 0 1 0 0 0 0 0	BA 0 1 0 1 0	2 4 24 24 13 31	1 st 2 nd 3 rd	Shootii FG% 3PT% FT% SPT% FT% FT% FG%	ng By P 11-18 2-2 3-5 9-19 3-7 8-10 8-14	eriod 61.1% 100.0% 60% 47.4% 42.9% 80% 57.1%
3 21 5 12 14 32 13	Destiny Harden Lola Pendande Karla Erjavec Ja'Leah Williams Haley Cavinder Lazaria Spearman Lashae Dwyer	F G G	16:24 17:48 21:33 18:12 17:01 19:56 18:33	FG M-A 3-4 4-7 3-8 3-5 4-7	3P M-A 1-2 0-0 2-5 0-1 3-4	M-A 1-2 1-2 0-0 4-4 0-0 4-7	0 0 3 0 2 0	R DF 0 0 1 1 0 4 2 1 0 2 1 1	0 4 4 3 2 5	r PF 2 3 1 1 2 2 2 1	FD 1 2 0 2 0	8 9 8 10	2 0 3 3 1 0 2	1 1 2 3 0	1 1 1 0 0 2 5	BS 0 1 0 0 0	BA 0 1 0 1 0 1 0 1	2 4 24 24 13 31 28	1 st 2 nd 3 rd	Shootii FG% 3PT% FT% FG% 3PT% FG% 3PT%	ng By P 11-18 2-2 3-5 9-19 3-7 8-10 8-14 4-9	eriod 61.1% 100.0% 60% 47.4% 42.9% 80% 57.1% 44.4%
3 21 5 12 14 32	Destiny Harden Lola Pendande Karla Erjavec Ja'Leah Williams Haley Cavinder Lazaria Spearman	F G G	16:24 17:48 21:33 18:12 17:01 19:56	FG M-A 3-4 4-7 3-8 3-5 4-7 4-6 3-5	3P M-A 1-2 0-0 2-5 0-1 3-4 0-0 1-1	M-A 1-2 1-2 0-0 4-4 0-0 4-7 4-4	0 3 0 2 0 4 0 4	R DF 0 0 1 1 0 4 2 1 0 2 1 1 0 1 1 4	а то 0 4 4 3 2 5 1 5	r PF 2 3 1 1 2 2 2	FD 1 2 0 2 0 4 2	8 9 10 11 12 11 9	2 0 3 1 0 2 2	1 1 2 3 0 1 3	1 1 1 0 2 5 2	BS 0 1 0 0 0 0 0 0	BA 0 1 0 1 0	2 4 24 13 31 28 15	1 st 2 nd 3 rd	Shootii FG% 3PT% FT% FG% 3PT% FG% 3PT% FT%	ng By P 11-18 2-2 3-5 9-19 3-7 8-10 8-14 4-9 3-4	eriod 61.1% 100.0% 60% 47.4% 42.9% 80% 57.1% 44.4% 75%
3 21 5 12 14 32 13 4 15	Destiny Harden Lola Pendande Karla Erjavec Ja'Leah Williams Haley Cavinder Lazaria Spearman Lashae Dwyer Jasmyne Roberts Hanna Cavinder	F G G	16:24 17:48 21:33 18:12 17:01 19:56 18:33 16:15 23:09	FG M-A 3-4 4-7 3-8 3-5 4-7 4-6 3-5 4-8 0-2	3P M-A 1-2 0-0 2-5 0-1 3-4 0-0 1-1 1-1 0-2	M-A 1-2 1-2 0-0 4-4 0-0 4-7 4-4 0-1 6-8	0 3 2 2 4 0 4 0 1 0	R DF 0 0 1 1 0 4 2 1 0 2 1 1 0 2 1 1 0 1 1 1 0 3	а то 0 4 4 3 2 5 1 5 3	F PF 2 3 1 1 2 2 1 3 1 3 1	FD 1 2 0 2 0 4 2 2 5	8 9 10 11 12 11 9 6	2 0 3 1 0 2 2 3	1 1 2 3 0 1 3 1 3 1 1	1 1 1 0 2 5 2 2 2	BS 0 1 0 0 0 0 0 0 0 0 0 0 0	BA 0 1 0 1 0 1 0 1 0 0	2 4 24 13 31 28 15 22	1 st 2 nd 3 rd	Shootii FG% 3PT% FG% 3PT% FT% FG% 3PT% FT% FG%	ng By P 11-18 2-2 3-5 9-19 3-7 8-10 8-14 4-9 3-4 5-11	eriod 61.1% 100.0% 60% 47.4% 42.9% 80% 57.1% 44.4% 75% 45.5%
3 21 5 12 14 32 13 4 15 35	Destiny Harden Lola Pendande Karla Erjavec Ja'Leah Williams Haley Cavinder Lazaria Spearman Lashae Dwyer Jasmyne Roberts Hanna Cavinder Latasha Lattimore	F G G	16:24 17:48 21:33 18:12 17:01 19:56 18:33 16:15 23:09 18:07	FG M-A 3-4 4-7 3-8 3-5 4-7 4-6 3-5 4-8 0-2 3-6	3P M-A 1-2 0-0 2-5 0-1 3-4 0-0 1-1 1-1 0-2 1-1	M-A 1-2 1-2 0-0 4-4 0-0 4-7 4-4 0-1 6-8 0-1	0 3 0 2 0 4 0 1 0 0 1 0 0 2 0 0 1 0 0 0 0 0 0 0 0 0	R DF 0 0 1 1 2 1 1 1 1 1 1 3 2 4	а то 0 4 4 3 2 5 1 5 3 6	PF 2 3 1 1 2 2 1 3 1 3 1 0	FD 1 2 0 2 0 4 2 2 5 2	8 9 10 11 12 11 9 6 7	2 0 3 1 0 2 2 3 1	1 1 2 3 0 1 3 1 1 1 0	1 1 1 0 2 5 2 2 2 3	BS 0 1 0 0 0 0 0 0 0 0 0 0 0 0 0	BA 0 0 1 0 1 0 1 0 0 0 0 0	2 4 24 13 31 28 15 22 29	1 st 2 nd 3 rd	Shooti FG% 3PT% FG% 3PT% FG% 3PT% FT% FG% 3PT% SPT%	ng By P 11-18 2-2 3-5 9-19 3-7 8-10 8-14 4-9 3-4 5-11 1-2	eriod 61.1% 100.0% 60% 47.4% 42.9% 80% 57.1% 44.4% 75% 45.5% 50.0%
3 21 5 12 14 32 13 4 15 35 0	Destiny Harden Lola Pendande Karla Erjavec Ja'Leah Williams Haley Cavinder Lashae Dwyer Jasmyne Roberts Hanna Cavinder Latasha Lattimore Kenza Salgues	F G G	16:24 17:48 21:33 18:12 17:01 19:56 18:33 16:15 23:09 18:07 05:21	FG M-A 3-4 4-7 3-8 3-5 4-7 4-6 3-5 4-7 4-6 3-5 4-8 0-2 3-6 1-3	3P M-A 1-2 0-0 2-5 0-1 3-4 0-0 1-1 1-1 1-1 0-2 1-1 1-3	M-A 1-2 1-2 0-0 4-4 0-0 4-7 4-4 0-1 6-8 0-1 0-0	0 0 3 0 2 2 0 0 4 4 0 0 1 1 0 0 2 0 0 0 0 0 0 0 0 0 0 0 0 0	R DF 0 0 1 1 2 1 1 2 4 1 1 4 2 4 3 2 4 0 1 0 1 0 1 0 1 0 1 0 1 0 1 0 1 0 1 0 1 0 1 0 1 0 1 0 1 0 1 0 1 0	а то 0 4 3 2 5 1 5 3 6 0	r PF 2 3 1 1 2 2 1 3 1 3 1 0 0 0	FD 1 2 0 2 0 4 2 2 5 2 0	8 9 10 11 12 11 9 6 7 3	2 0 3 1 0 2 2 3 1 0	1 1 2 3 0 1 3 1 1 1 0 0	1 1 1 0 2 5 2 2 2 3 0	BS 0 1 0 0 0 0 0 0 0 0 0 0 0 0 0 0 0 0 0	BA 0 0 1 0 1 0 1 0 0 0 0 0 0	2 4 24 13 31 28 15 22 29 13	1 st 2 nd 3 rd 4 th	Shootii FG% 3PT% FG% 3PT% FG% 3PT% FG% 3PT% FG% 3PT% FT%	ng By P 11-18 2-2 3-5 9-19 3-7 8-10 8-14 4-9 3-4 5-11 1-2 7-11	eriod 61.1% 100.0% 60% 47.4% 42.9% 80% 57.1% 44.4% 75% 45.5% 50.0% 63.6%
3 21 5 12 14 32 13 4 15 35	Destiny Harden Lola Pendande Karla Erjavec Ja'Leah Williams Haley Cavinder Lazaria Spearman Lashae Dwyer Jasmyne Roberts Hanna Cavinder Latasha Lattimore	F G G	16:24 17:48 21:33 18:12 17:01 19:56 18:33 16:15 23:09 18:07	FG M-A 3-4 4-7 3-8 3-5 4-7 4-6 3-5 4-8 0-2 3-6	3P M-A 1-2 0-0 2-5 0-1 3-4 0-0 1-1 1-1 0-2 1-1	M-A 1-2 1-2 0-0 4-4 0-0 4-7 4-4 0-1 6-8 0-1	0 3 0 2 0 4 0 1 0 0 1 0 0 2 0 0 1 0 0 0 0 0 0 0 0 0	R DF 0 0 1 1 2 1 1 2 4 1 1 4 2 4 3 2 4 0 1 0 1 0 1 0 1 0 1 0 1 0 1 0 1 0 1 0 1 0 1 0 1 0 1 0 1 0 1 0 1 0	а то 0 4 4 3 2 5 1 5 3 6	PF 2 3 1 1 2 2 1 3 1 3 1 0	FD 1 2 0 2 0 4 2 2 5 2	8 9 10 11 12 11 9 6 7	2 0 3 1 0 2 2 3 1	1 1 2 3 0 1 3 1 1 1 0	1 1 1 0 2 5 2 2 2 3	BS 0 1 0 0 0 0 0 0 0 0 0 0 0 0 0	BA 0 0 1 0 1 0 1 0 0 0 0 0	2 4 24 13 31 28 15 22 29	1 st 2 nd 3 rd 4 th	Shootii FG% 3PT% FG% 3PT% FG% 3PT% FG% 3PT% FG% 3PT% FG% FF% FG%	ng By P 11-18 2-2 3-5 9-19 3-7 8-10 8-14 4-9 3-4 5-11 1-2 7-11 33-62	eriod 61.1% 100.0% 60% 47.4% 42.9% 80% 57.1% 44.4% 75% 45.5% 50.0% 63.6% 53.2%
3 21 5 12 14 32 13 4 15 35 0	Destiny Harden Lola Pendande Karla Erjavec Ja'Leah Williams Haley Cavinder Lazaria Spearman Lashae Dwyer Jasmyne Roberts Hanna Cavinder Latasha Latimore Kenza Salgues Moulayna Johnson Sidi Baba	F G G	16:24 17:48 21:33 18:12 17:01 19:56 18:33 16:15 23:09 18:07 05:21	FG M-A 3-4 4-7 3-8 3-5 4-7 4-6 3-5 4-7 4-6 3-5 4-8 0-2 3-6 1-3	3P M-A 1-2 0-0 2-5 0-1 3-4 0-0 1-1 1-1 1-1 0-2 1-1 1-3	M-A 1-2 1-2 0-0 4-4 0-0 4-7 4-4 0-1 6-8 0-1 0-0	0 0 3 0 2 2 0 0 4 4 0 0 1 1 0 0 2 2 0 0 1 0 0 0 0 0 0 0 0 0	R DF 0 0 1 1 0 4 1 2 1 1 1 4 1 3 2 4 0 3 2 4 0 0 1 1	а то 0 4 3 2 5 1 5 3 6 0	r PF 2 3 1 1 2 2 1 3 1 3 1 0 0 0	FD 1 2 0 2 0 4 2 2 5 2 0	8 9 10 11 12 11 9 6 7 3	2 0 3 1 0 2 2 3 1 0	1 1 2 3 0 1 3 1 1 1 0 0	1 1 1 0 2 5 2 2 2 3 0	BS 0 1 0 0 0 0 0 0 0 0 0 0 0 0 0 0 0 0 0	BA 0 0 1 0 1 0 1 0 0 0 0 0 0	2 4 24 13 31 28 15 22 29 13	1 st 2 nd 3 rd 4 th GM	Shootii FG% 3PT% FT% FG% 3PT% FT% FG% 3PT% FT% FG% 3PT% FG% 3PT%	ng By P 11-18 2-2 3-5 9-19 3-7 8-10 8-14 4-9 3-4 5-11 1-2 7-11 33-62 10-20	eriod 61.1% 100.0% 60% 47.4% 42.9% 80% 57.1% 44.4% 75% 45.5% 63.6% 63.6% 53.2% 50.0%
3 21 5 12 14 32 13 4 15 35 0 1	Destiny Harden Lola Pendande Karla Erjavec Ja'Leah Williams Haley Cavinder Lazaria Spearman Lashae Dwyer Jasmyne Roberts Hanna Cavinder Latasha Lattimore Kenza Salgues Moulayna Johnson Sidi Baba m	F G G	16:24 17:48 21:33 18:12 17:01 19:56 18:33 16:15 23:09 18:07 05:21	FG M-A 3-4 4-7 3-8 3-5 4-7 4-6 3-5 4-7 4-6 3-5 4-8 0-2 3-6 1-3	3P M-A 1-2 0-0 2-5 0-1 3-4 0-0 1-1 1-1 1-1 0-2 1-1 1-3	M-A 1-2 1-2 0-0 4-4 0-0 4-7 4-4 0-1 6-8 0-1 0-0	0 0 3 0 2 2 0 0 4 4 0 0 1 1 0 0 2 2 0 0 0 1 1 0 0 0 0 2 2 0 0 0 0	R DF 0 0 1 1 2 1 1 2 1 1 2 1 1 3 2 4 0 3 2 4 0 0 1 1	a to 0 4 4 3 2 5 1 5 3 6 0 1 4 4	r PF 2 3 1 1 2 2 1 3 1 0 0 0	FD 1 2 0 2 0 4 2 2 5 2 0	8 9 8 10 11 12 11 9 6 7 3 3	2 0 3 1 0 2 2 3 1 0	1 1 2 3 0 1 3 1 1 0 0 0 0	1 1 1 0 2 5 2 2 2 3 0	BS 0 1 0 0 0 0 0 0 0 0 0 0 0 0 0 0 0 0 0	BA 0 0 1 0 1 0 1 0 0 0 0 0 0	2 4 24 13 31 28 15 22 29 13	1 st 2 nd 3 rd 4 th GM	Shootii FG% 3PT% FT% FG% 3PT% FG% 3PT% FT% FG% 3PT% FG% 3PT% FT%	ng By P 11-18 2-2 3-5 9-19 3-7 8-10 8-14 4-9 3-4 5-11 1-2 7-11 33-62 10-20 21-30	eriod 61.1% 100.0% 60% 47.4% 42.9% 80% 57.1% 44.4% 75% 45.5% 50.0% 63.6% 53.2%

	NCT	MIA									
Discussion in a set	et	a suth a set		NCT		Perie	od b	y Pe	riod	Sco	oring
Biggest lead	3 (15, 9:34)	46 (4 th 0:25)	Turnovers	4	36		1st	2nd	3rd	4th	TOT
Best Scoring Run	5(3rd 2:04)	14(1st 1:27)	Paint	26	36			40	25		
Lead Changes		1	Second Chance	7	17	NCT	9	12	25	8	54
Times Tied		0	Fast Breaks	2	12		07		23	10	97
Time with Lead	01:22	38:12	Bench	12	51	MIA	21	29	23	18	9/

NC	ал					М	iam	i (F	isketba L) at seph J. 23 Wor	Loy Genti	ola le Are	Chi ana, C	cage		cials:	Puala	ni Spur	lock-W	elsh, I	Mark McCl	Game Du Atte	ime: 6:00 P uration: 1:4 ndance: 35 nnifer Wast
Miam	i (FL) - 63		Rec	ord: 5-1																		
				FG	3P	FT	Re	bou	nds	Fo	uls	ΤР	AS	то	ST	Blo	cks	. 1		Shooti	ng By P	eriod
NO.	Name		Min	M-A	M-A	M-A	OR	DR	тот	PF	FD	IP	AS	10	SI	BS	ва	+/-	1 st	t FG%	9-15	60.0%
3	Destiny Harden	F	26:20	5-7	1-2	1-1	1	3	4	0	3	12	3	3	1	0	0	20		3PT%	1-2	50.0%
21	Lola Pendande	F	14:46	5-8	0-0	0-0	0	2	2	4	2	10	1	2	1	1	2	19		FT%	1-1	100%
5	Karla Erjavec	G	25:22	2-6	1-4	0-0	0	2	2	1	1	5	4	0	1	0	0	17	2n	d FG%	7-15	46.7%
12	Ja'Leah Williams	G	26:14	3-6	0-0	0-0	2	2	4	1	2	6	3	2	0	0	1	9		3PT%	0-3	0.0%
14	Haley Cavinder	G	29:57	1-7	0-2	0-0	0	6	6	0	0	2	3	0	1	1	1	17		FT%	0-0	0%
13	Lashae Dwyer		17:13	3-5	0-1	0-0	1	4	5	1	1	6	1	2	0	0	0	7	310	fG%	7-14	50.0%
32	Lazaria Spearman		12:59	1-3	0-0	1-2	0	2	2	4	1	з	0	1	1	0	0	-4	Ŭ	3PT%	1-4	25.0%
15	Hanna Cavinder		18:29	4-9	1-5	0-0	2	3	5	1	2	9	1	1	0	0	0	9		FT%	0-0	0%
4	Jasmyne Roberts		11:56	2-4	0-1	0-0	0	3	3	1	0	4	1	0	0	1	0	-1	att	FG%	6-18	33.3%
35	Latasha Lattimore		14:20	3-6	0-0	0-0	0	2	2	1	1	6	0	1	1	2	0	-1	*	3PT%	1-7	14.3%
0	Kenza Salgues		02:24	0-1	0-1	0-0	0	1	1	1	0	0	0	0	0	0	0	-2		FT%	1-2	50%
							-	-	-			•		0								0070
Tear	n						2	3	5			0		0					G	A EC%	20.62	46 90/
				29-62	3-16	2-3	2	3 33	5 41	15	13	0 63	17	12	6	5	4	18	GI	M FG% 3PT%	29-62 3-16	46.8%
				29-62	3-16	2-3			-	15		63		12				-	GI			
Tota			Rec	ord: 1-4	1		8	33	41		1	63				/illian	ns 4 ^{ti}	-	GI	3PT% FT% Dead	3-16 2-3 Ball Reb	18.8% 66.7% ounds: 2, 0
Tota	ls a Chicago - 45			ord: 1-4	3P	FT	8 Re	33 ebou	41 unds	Fo	l uls	63		12 Fou		/illian Blo	ns 4 ^{ti} cks	¹ 2:24		3PT% FT% Dead Shooti	3-16 2-3 Ball Reb	18.8% 66.7% ounds: 2, 0 eriod
Tota .oyol NO.	ls a Chicago - 45 Name		Min	FG M-A	3P M-A	FT M-A	8 Re	33 ebou	41 Inds TOT	Fo	uls FD	63 Tech	nical	12 Fou	ls:W	/illian Blo BS	ns 4 ⁸ cks BA	12:24 +/-		3PT% FT% Dead Shooti	3-16 2-3 Ball Reb ng By P 2-11	18.8% 66.7% ounds: 2, eriod 18.2%
NO.	Is a Chicago - 45 Name Sophia Nolan	F	Min 21:33	FG M-A 5-9	3P M-A 1-2	FT M-A 1-1	8 Re OR 2	33 bou DR 2	41 Inds TOT 4	Fo PF	uls FD 2	63 Tech TP 12	nical AS	12 Fou TO 1	Is:W	/illian Blo BS	cks BA	+/- -10		3PT% FT% Dead Shooti ^t FG% 3PT%	3-16 2-3 Ball Reb ng By P 2-11 0-4	18.8% 66.7% ounds: 2, eriod 18.2% 0.0%
NO. 14	Is a Chicago - 45 Name Sophia Nolan Sitori Tanin	F	Min 21:33 28:17	FG M-A 5-9 4-14	3P M-A 1-2 0-0	FT M-A 1-1 2-6	8 0R 2 1	33 bou DR 2 8	41 Inds TOT 4 9	Fo PF 1	uls FD 2 8	63 Tech 12 10	AS	12 Fou 1 1	1 1 2	/illian Blo BS 1 2	cks BA 1 1	+/- -10 -2	15	3PT% FT% Dead Shooti ^t FG% 3PT% FT%	3-16 2-3 Ball Reb ng By P 2-11 0-4 0-0	18.8% 66.7% ounds: 2, eriod 18.2% 0.0% 0%
NO. 14 15 10	Is a Chicago - 45 Name Sophia Nolan Sitori Tanin Maya Chandler	F	Min 21:33 28:17 29:21	FG M-A 5-9 4-14 3-4	3P M-A 1-2 0-0 2-3	FT M-A 1-1 2-6 0-0	8 0R 2 1 0	33 bou DR 2 8 3	41 Inds TOT 4 9 3	Fo PF 1 1 0	1 uls FD 2 8 0	63 Tech 12 10 8	AS 1 1 0	12 Fou 1 1 3	Is:W	/illian Blo BS 1 2 0	cks BA 1 0	+/- -10 -2 -18	15	3PT% FT% Dead Shooti ^t FG% 3PT%	3-16 2-3 Ball Reb ng By P 2-11 0-4	18.8% 66.7% ounds: 2, eriod 18.2% 0.0%
NO. 14 15 10 12	Is a Chicago - 45 Name Sophia Nolan Sitori Tanin Maya Chandler Sam Galanopoulos	F G G	Min 21:33 28:17 29:21 34:27	FG M-A 5-9 4-14 3-4 3-12	3P M-A 1-2 0-0 2-3 0-2	FT M-A 1-1 2-6 0-0 1-2	8 0R 2 1 0 0	33 bou DR 2 8 3 2	41 Inds TOT 4 9 3 2	Fo PF 1 1 0	uls FD 2 8 0	63 TP 12 10 8 7	nical AS 1 1 3	12 Fou 1 1 3 3	Is:W	/illian Blo BS 1 2 0 0	cks BA 1 1 0 1	+/- -10 -2 -18 -19	15	3PT% FT% Dead Shooti ^t FG% 3PT% FT%	3-16 2-3 Ball Reb ng By P 2-11 0-4 0-0	18.8% 66.7% ounds: 2, eriod 18.2% 0.0%
NO. 14 15 10 12 22	Is a Chicago - 45 Name Sophia Nolan Sitori Tanin Maya Chandler Sam Galanopoulos Anna Brown	F	Min 21:33 28:17 29:21 34:27 15:25	FG M-A 5-9 4-14 3-4 3-12 0-4	3P M-A 1-2 0-0 2-3 0-2 0-2	FT M-A 1-1 2-6 0-0 1-2 2-2	8 0R 2 1 0 0 1	33 DR 2 8 3 2 1	41 Inds TOT 4 9 3 2 2	Fo PF 1 1 0 1 3	1 1 2 8 0 1 0	63 TP 12 10 8 7 2	AS 1 1 0 3 1	12 Fou 1 1 3 3 4	ST 1 2 0 1 0	/illian Blo BS 1 2 0 0 0 0	cks BA 1 1 0 1 1	+/- -10 -2 -18 -19 -7	1 ^s	3PT% FT% Dead Shooti ¹ FG% 3PT% FT% d FG% 3PT% FT%	3-16 2-3 Ball Reb 2-11 0-4 0-0 3-15	18.8% 66.7% ounds: 2, eriod 18.2% 0.0% 20.0% 0.0%
NO. 14 15 10 12 22	Is a Chicago - 45 Name Sophia Nolan Sitori Tanin Maya Chandler Sam Galanopoulos	F G G	Min 21:33 28:17 29:21 34:27 15:25 35:17	FG M-A 5-9 4-14 3-4 3-12	3P M-A 1-2 0-0 2-3 0-2 0-2 0-2 0-1	FT M-A 1-1 2-6 0-0 1-2	8 0R 2 1 0 0	33 bou DR 2 8 3 2	41 Inds TOT 4 9 3 2 2 2 3	Fo PF 1 1 0 1 3 2	uls FD 2 8 0 1 0 2	63 Tech 12 10 8 7 2 2	AS 1 1 0 3 1 3	12 Fou 1 1 3 4 1	Is:W	/illian Blo BS 1 2 0 0	cks BA 1 1 0 1 1 1	+/- -10 -2 -18 -19 -7 -16	1 ^s	3PT% FT% Dead Shooti ¹ FG% 3PT% FT% ^d FG% 3PT%	3-16 2-3 Ball Reb 2-11 0-4 0-0 3-15 0-4	18.8% 66.7% ounds: 2, eriod 18.2% 0.0% 0% 20.0%
NO. 14 15 10 12 22	Is a Chicago - 45 Name Sophia Nolan Sitori Tanin Maya Chandler Sam Galanopoulos Anna Brown	F G G	Min 21:33 28:17 29:21 34:27 15:25 35:17 08:44	FG M-A 5-9 4-14 3-4 3-12 0-4	3P M-A 1-2 0-0 2-3 0-2 0-2 0-2 0-1 0-0	FT M-A 1-1 2-6 0-0 1-2 2-2	8 0R 2 1 0 0 1	33 bbou DR 2 8 3 2 1 3 1	41 Inds TOT 4 9 3 2 2 3 1	Fo PF 1 1 1 0 1 3 2 2	uls FD 2 8 0 1 0 2 0	63 TP 12 10 8 7 2 2 2	AS 1 1 1 0 3 1 3 0	12 Fou 1 1 3 3 4 1 0	ST 1 2 0 1 0	/illian Blo BS 1 2 0 0 0 1 1	cks BA 1 1 0 1 1 1 1 0	+/- -10 -2 -18 -19 -7	1 ^s	3PT% FT% Dead Shooti ¹ FG% 3PT% FT% d FG% 3PT% FT%	3-16 2-3 Ball Reb 2-11 0-4 0-0 3-15 0-4 1-3	18.8% 66.7% ounds: 2, / eriod 18.2% 0.0% 20.0% 20.0% 33.3%
NO. 14 15 10 12 22 13	Is A Chicago - 45 Name Sophia Nolan Sitori Tanin Maya Chandler Sam Galanopoulos Anna Brown Kira Chivers Emma Nolan Mallory Ramage	F G G	Min 21:33 28:17 29:21 34:27 15:25 35:17 08:44 13:53	FG M-A 5-9 4-14 3-4 3-12 0-4 1-4 1-1 1-6	3P M-A 1-2 0-0 2-3 0-2 0-2 0-2 0-1 0-0 0-3	FT M-A 1-1 2-6 0-0 1-2 2-2 0-0	8 0R 2 1 0 0 1 0	33 bou DR 2 8 3 2 1 3 1 0	41 Inds TOT 4 9 3 2 2 3 1 1	Fo PF 1 1 1 1 3 2 2 0	uls FD 2 8 0 1 0 2	63 TP 12 10 8 7 2 2 2 2 2	AS 1 1 1 0 3 1 3 0 0	12 Fou 1 1 1 3 3 4 1 0 0	ST 1 2 0 1 0 1	/illian Blo BS 1 2 0 0 0 1 0 1 0 1 0 0 0 0 0 0 0 0 0 0	cks BA 1 1 1 1 1 1 1 0 0	+/- -10 -2 -18 -19 -7 -16 -8 -1	1 ^s	3PT% FT% Dead Shooti t FG% 3PT% FT% d FG% 3PT% FT% d FG%	3-16 2-3 Ball Reb 2-11 0-4 0-0 3-15 0-4 1-3 9-21	18.8% 66.7% ounds: 2, 18.2% 0.0% 20.0% 0.0% 33.3% 42.9%
NO. 14 15 10 12 22 13 41	Is a Chicago - 45 Name Sophia Nolan Sitoi Tanin Maya Chandier Sam Galanopoulos Anna Brown Kira Chivers Emma Nolan Mallory Ramage Whitney Dunn	F G G	Min 21:33 28:17 29:21 34:27 15:25 35:17 08:44 13:53 09:10	FG M-A 5-9 4-14 3-4 3-12 0-4 1-4 1-1 1-6 0-3	3P M-A 1-2 0-0 2-3 0-2 0-2 0-2 0-1 0-0 0-3 0-3 0-1	FT 1-1 2-6 0-0 1-2 2-2 0-0 0-0 0-0 0-0 0-0	8 0R 2 1 0 0 1 0 0	33 bbou DR 2 8 3 2 1 3 1 0 3	41 TOT 4 9 3 2 2 3 1 1 3	Fo PF 1 1 1 3 2 2 0 3	uls FD 2 8 0 1 0 2 0 0 0 1	63 ech 12 10 8 7 2 2 2 2 2 0	AS 1 1 1 0 3 1 3 0 0 0 0	12 Fou 1 1 1 3 3 4 1 0 0 2	Is:W ST 1 2 0 1 0 1 0 0 0 0	Blo BS 1 2 0 0 0 1 0 0 0 0 0 0 0 0 0 0	cks BA 1 1 1 1 1 1 1 0 1 1 0 0 0	+/- -10 -2 -18 -19 -7 -16 -8 -1 -3	1 st 2 ⁿ 3 ^{rc}	3PT% FT% Dead Shooti ¹ FG% 3PT% FT% ^d FG% 3PT% ^d FG% 3PT%	3-16 2-3 Ball Reb 2-11 0-4 0-0 3-15 0-4 1-3 9-21 2-5	18.8% 66.7% ounds: 2, 18.2% 0.0% 20.0% 0.0% 33.3% 42.9% 40.0%
NO. 14 15 10 12 22 13 41 25	Is A Chicago - 45 Name Sophia Nolan Sitori Tanin Maya Chandler Sam Galanopoulos Anna Brown Kira Chivers Emma Nolan Mallory Ramage	F G G	Min 21:33 28:17 29:21 34:27 15:25 35:17 08:44 13:53	FG M-A 5-9 4-14 3-4 3-12 0-4 1-4 1-1 1-6	3P M-A 1-2 0-0 2-3 0-2 0-2 0-2 0-1 0-0 0-3	FT M-A 1-1 2-6 0-0 1-2 2-2 0-0 0-0 0-0 0-0	8 0R 2 1 0 0 1 0 0 1 0 0 1 0 0 0	33 bou DR 2 8 3 2 1 3 1 0 3 0	41 unds TOT 4 9 3 2 2 3 1 1 3 0	Fo PF 1 1 1 1 3 2 2 0	UIS FD 2 8 0 1 0 2 0 0 0	63 TP 12 10 8 7 2 2 2 2 0 0 0	AS 1 1 1 0 3 1 3 0 0	12 Fou 1 1 1 3 3 4 1 0 0 2 0	ST 1 2 0 1 0 1 0 0	/illian Blo BS 1 2 0 0 0 1 0 1 0 1 0 0 0 0 0 0 0 0 0 0	cks BA 1 1 1 1 1 1 1 0 0	+/- -10 -2 -18 -19 -7 -16 -8 -1	1 st 2 ⁿ 3 ^{rc}	3PT% FT% Dead Shooti t FG% 3PT% FT% d FG% 3PT% FT% d FG% 3PT% FT%	3-16 2-3 Ball Reb 2-11 0-4 0-0 3-15 0-4 1-3 9-21 2-5 1-2	18.8% 66.7% ounds: 2, 18.2% 0.0% 20.0% 33.3% 42.9% 40.0% 50%
NO. 14 15 10 12 22 13 41 25 24	Is a Chicago - 45 Name Sophia Nolan Sitori Tanin Maya Chandler Sam Galanopoulos Anna Brown Kira Chivers Emma Nolan Mailory Ramage Whitney Dunn Maddio Scatorough	F G G	Min 21:33 28:17 29:21 34:27 15:25 35:17 08:44 13:53 09:10	FG M-A 5-9 4-14 3-4 3-12 0-4 1-4 1-1 1-6 0-3	3P M-A 1-2 0-0 2-3 0-2 0-2 0-2 0-1 0-0 0-3 0-3 0-1	FT 1-1 2-6 0-0 1-2 2-2 0-0 0-0 0-0 0-0 0-0	8 0R 2 1 0 0 1 0 0 1 0 0 1 0	33 bbou DR 2 8 3 2 1 3 1 0 3	41 TOT 4 9 3 2 2 3 1 1 3	Fo PF 1 1 1 3 2 2 0 3	uls FD 2 8 0 1 0 2 0 0 0 1	63 ech 12 10 8 7 2 2 2 2 2 0	AS 1 1 1 0 3 1 3 0 0 0 0	12 Fou 1 1 1 3 3 4 1 0 0 2	Is:W ST 1 2 0 1 0 1 0 0 0 0	Blo BS 1 2 0 0 0 1 0 0 0 0 0 0 0 0 0 0	cks BA 1 1 1 1 1 1 1 0 1 1 0 0 0	+/- -10 -2 -18 -19 -7 -16 -8 -1 -3	1 st 2 ⁿ 3 ^{rc}	3PT% FT% Dead Shooti t FG% 3PT% FT% d FG% 3PT% FT% d FG% 3PT% FT%	3-16 2-3 Ball Reb 2-11 0-4 0-0 3-15 0-4 1-3 9-21 2-5 1-2 4-10	18.8% 66.7% ounds: 2, 1 eriod 18.2% 0.0% 20.0% 20.0% 33.3% 42.9% 40.0% 50%
NO. 14 15 10 12 22 13 41 25 24 35 Tear	is a Chicago - 45 Name Stori Tanin Maya Chandler Sam Galanopoulos Anna Brown Kira Chivers Emma Nolan Mallory Ramage Whitney Dunn Maddie Scarborough n	F G G	Min 21:33 28:17 29:21 34:27 15:25 35:17 08:44 13:53 09:10	FG M-A 5-9 4-14 3-4 3-12 0-4 1-4 1-1 1-6 0-3 0-0	3P M-A 1-2 0-0 2-3 0-2 0-2 0-2 0-1 0-0 0-3 0-3 0-1	FT 1-1 2-6 0-0 1-2 2-2 0-0 0-0 0-0 0-0 0-0	8 0R 2 1 0 0 1 0 0 1 0 0 1 0 0 0	33 bou DR 2 8 3 2 1 3 1 0 3 0	41 unds TOT 4 9 3 2 2 3 1 1 3 0	Fo PF 1 1 1 3 2 2 0 3	uls FD 2 8 0 1 0 2 0 0 0 1	63 TP 12 10 8 7 2 2 2 2 0 0 0	AS 1 1 1 0 3 1 3 0 0 0 0	12 Fou 1 1 1 3 3 4 1 0 0 2 0	Is:W ST 1 2 0 1 0 1 0 0 0 0	Blo BS 1 2 0 0 0 1 0 0 0 0 0 0 0 0 0 0	cks BA 1 1 1 1 1 1 1 0 1 1 0 0 0	+/- -10 -2 -18 -19 -7 -16 -8 -1 -3	1 st 2 ⁿ 3 ^{rc} 4 ^{tt}	3PT% FT% Dead Shooti t FG% 3PT% FT% d FG% 3PT% FT% d FG% 3PT% FT%	3-16 2-3 Ball Reb 2-11 0-4 0-0 3-15 0-4 1-3 9-21 2-5 1-2 4-10 1-1	18.8% 66.7% ounds: 2, 1 18.2% 0.0% 20.0% 20.0% 3.3% 42.9% 40.0% 50% 100.0%
NO. 14 15 10 12 22 13 41 25 24 35	is a Chicago - 45 Name Stori Tanin Maya Chandler Sam Galanopoulos Anna Brown Kira Chivers Emma Nolan Mallory Ramage Whitney Dunn Maddie Scarborough n	F G G	Min 21:33 28:17 29:21 34:27 15:25 35:17 08:44 13:53 09:10	FG M-A 5-9 4-14 3-4 3-12 0-4 1-4 1-1 1-6 0-3 0-0	3P M-A 1-2 0-0 2-3 0-2 0-2 0-2 0-1 0-0 0-3 0-1 0-0 0-3 0-1 0-0	FT M-A 1-1 2-6 0-0 1-2 2-2 0-0 0-0 0-0 0-0 0-0 0-0	8 0R 2 1 0 0 1 0 0 1 0 0 1 0 0 6	33 boo DR 2 8 3 2 1 3 1 0 3 0 1 1	41 unds TOT 4 9 3 2 2 3 1 1 3 0 7	Fo PF 1 1 1 1 3 2 2 0 3 0 0	uls FD 2 8 0 1 0 2 0 0 1 0 0 1 0	63 Tech 12 10 8 7 2 2 2 2 2 0 0 0 0	AS 1 1 1 0 3 1 3 0 0 0 0 9	12 Four 1 1 1 3 3 4 1 0 0 2 0 1	ST 1 2 0 1 0 1 0 0 0 0 0 5	/illian Blo BS 1 2 0 0 0 1 0 0 4	cks BA 1 1 1 0 1 1 1 1 0 0 0 0 0 5	+/- -10 -2 -18 -19 -7 -16 -8 -1 -3 -6 -18	1 st 2 ⁿ 3 ^{rc} 4 ^{tt}	3PT% FT% Dead Shooti t FG% 3PT% FT% d FG% 3PT% FT% d FG% 3PT% FT%	3-16 2-3 Ball Reb 2-11 0-4 0-0 3-15 0-4 1-3 9-21 2-5 1-2 4-10 1-1 4-6	18.8% 66.7% ounds: 2, 0 18.2% 0.0% 20.0% 20.0% 33.3% 42.9% 40.0% 50% 40.0% 100.0% 66.7%

	MIA	LUC	Points from		LUC						
Biggest lead	ou (ath outs) ou (ast up on)			MIA		Perio					
		. ,	Turnovera	1/	6		1st	2nd	3rd	4th	TOT
Best Scoring Run	17(1541:38)	7(310 3:33)	Paint	44	24	MIA	20	14	15	14	63
Lead Changes	()	Second Chance	10	11	min	20		15		00
Times Tied	()	Fast Breaks	15	5	LUC		7	21	13	45
Time with Lead	37:03	00:00	Bench	28	6	LUC	4		21	13	45

NC	aa,					-	Col	uml 12 Wa	ketbal bia a tsco C 3 Wom	t Mi enter	am Cor	i (FL al Gat	.)		_					Game Du Attend	me: 2:00 PN iration: 2:0 lance: 1,65
olun	nbia - 78		Re	cord: 5-	2										0	fficial	s: Maj	Forsbe	rg, Thomas Da	naher, Kry	tte Apelani
				FG	3P	FT	Re	bou	nds		uls	тр	AS	то	ST	Blo	cks	+/-		ng By Pe	eriod
NO.	Name		Min	M-A	M-A	M-A	OR	DR	тот	PF	FD		2	10	5	BS	BA	T /-	1 st FG%	8-21	38.1%
4	Kaitlyn Davis	F	35:00	4-12	0-4	4-6	3	7	10	2	6	12	6	0	3	2	2	6	3PT%	4-9	44.4%
12	Hannah Pratt	F	26:21	4-9	3-4	1-2	2	3	5	4	2	12	2	3	1	2	1	15	FT%	4-8	50%
5	Jaida Patrick	G	32:19	7-13	3-4	8-9	1	4	5	3	5	25	1	3	0	1	0	5	2nd FG%	8-13	61.5%
10	Kitty Henderson	G	40:00	2-6	1-2	3-6	1	2	3	4	4	8	4	5	2	0	1	7	3PT%	2-5	40.0%
35	Abbey Hsu	G	35:19	5-17	1-10	1-3	2	5	7	0	3	12	4	1	0	0	0	7	FT%	0-2	0%
23	Lilian Kennedy		09:10	2-2	0-0	0-0	0	1	1	3	1	4	1	0	0	0	0	-5	3rd FG%	4-17	23.5%
34	Paige Lauder		09:29	2-3	1-1	0-0	1	2	3	2	0	5	1	1	0	0	0	0	3PT%	2-7	28.6%
15	Carly Rivera		03:00	0-1	0-1	0-0	0	0	0	1	0	0	0	0	0	0	0	-4	FT%	2-2	100%
1	Perri Page		07:58	0-0	0-0	0-0	0	2	2	0	0	0	1	0	1	0	0	8	4th FG%	6-12	50.0%
21	Nicole Stephens		01:24	0-0	0-0	0-0	0	0	0	0	0	0	0	0	0	0	0	-4	3PT%	1-5	20.0%
Tean	1						3	4	7			0		0					FT%	11-14	78.6%
Tota	s			26-63	9-26	17-26	13	30	43	19	21	78	20	13	7	5	4	7	GM FG%	26-63	41.3%
													Te	chn	ical	Foul	s::N	ONE	3PT%	9-26	34.6%
																			ET%	17-26	65.4%

 1
 0
 0
 0
 0
 0

 0
 0
 0
 0
 0
 -4

 1
 0
 1
 0
 0
 8

 0
 0
 0
 0
 -4

 0
 0
 0
 0
 -4

 3
 4
 7
 0
 0
 0

 26-63
 9-26
 17-26
 13
 30
 43
 19
 21
 78
 20
 13
 7
 5
 4
 7

 Technical Fouls::NONE
 Totals
 Noise
 FG
 3PA

 F
 28:53
 57:11
 1-4

 F
 28:53
 57:11
 1-4

 F
 27:40
 2-9
 0-0

 G
 17:57
 1-4
 1-3

 G
 37:54
 10-14
 1-2

 G
 27:00
 3-6
 0-0

 05:27
 0-1
 0-0

 12:14
 25
 1-1

 01:03
 0-0
 0-0

 02:7
 0-1
 0-0

 01:21:4
 25
 1-1

 01:03
 0-0
 0-0

 01:21:4
 2-5
 1-1

 01:03
 0-0
 0-0

 00:55:0
 0-1
 0-0
 Dead Ball Rebo unds: 4, 0
 FT
 Rebounds
 Fouls
 TP
 AS
 TO
 ST
 Blocks BS
 Blocks
 Blocks
 Miami (FL) - 71
 NO. Name

 3 Destiny Harden

 21 Lola Pendande

 5 Karta Erjavec

 12 Ja'Leah Williams

 14 Haley Cavinder

 13 Lasha Dwyer

 13 Lasha Dwyer

 13 Lasha Dwyer

 14 Jasmyen Roberts

 15 Hanna Cavinder

 15 Latasha Latimore

 1 Baba

 Team
 Shooting By
 Shooting By P

 1ª
 FG%
 7.14

 3PT%
 2.3
 FT%
 6.9

 2nd FG%
 6.19
 2.5
 FT%
 1.4

 3rd FG%
 9.17
 2.3
 FT%
 0.1

 FT%
 0.1
 FT%
 0.1
 FT%
 0.1

 FT%
 0.4
 FG%
 6.18
 3PT%
 1.7

 FT%
 1.2
 GM FG%
 28-68
 3PT%
 5.16

 FT%
 1.01
 Dead Hall
 Dead Ball Rock
 Dead Ball Rock
 Dead Ball
 riod +/-50.0% 66.7% 66.7% 31.6% 40.0% 25% 52.9% 0.0% 66.7% 33.3% 14.3% 50% 41.2% 31.3% 55.6% -6 -4 -3 -6 -10 -2 1 2 -1 -1 05:53 0-1 0-0 0-0 -5 28-68 5-16 10-18 14 29 43 21 19 71 12 14 8 4 5 -7 Technical Fouls::NONE COL MIA 001 1014

			Points from	COL	MIA	Der	and h			C	oring
Biggest lead	a with a arry	6 (2 nd 4:22)		001		Per		у ге	rioa	200	ring
Biggest leau	9 (4*** 0:35)	6 (2 4:22)	Turnovers	6	7		1st	2nd	3rd	4th	TOT
Best Scoring Run	8(4 th 6:55)	7(3rd 7:30)	Paint	30	42	-					-
Lead Changes	1	14	Second Chance	8	6	co	- 24	18	12	24	78
Times Tied		5	Fast Breaks	9	17	MIA	22	15	20		71
Time with Lead	29:14	09:02	Bench	9	18	MIA	22	15	20	14	/1
			-			_					

- BOX SCORES -

NC	ZAA.						Mic 01/22	hig Wats	ketbal an a co Cen 3 Wom	t Mi iter, C	ami Coral (i (FL Gable	.)				Officia	ls: Kar	en Preato. Ka	Atter	Ouration: Indance: 1
lichi	gan - 76		Re	cord: 8-	0																
	-			FG	3P	FT	Re	bou	nds	Fo	uls	ΤР	AS	то	ST	Blo	icks		Sho	oting By F	eriod
NO.	Name		Min	M-A	M-A	M-A	OR	DR	тот	PF	FD	IP	AS	10	SI	BS	BA	+/-	1 st FG%	6-13	46.2
33	Emily Kiser	F	37:06	6-11	1-3	7-8	0	4	4	2	10	20	3	3	1	1	0	13	3PT ^o	6 1-3	33.3
44	Cameron Williams	F	14:14	2-5	0-0	0-0	0	1	1	2	1	4	0	3	0	0	0	1	FT%	8-8	10
3	Maddie Nolan	G	36:44	2-5	2-4	0-0	0	3	3	3	0	6	2	1	2	0	0	5	2nd FG%	6-11	54.
5	Laila Phelia	G	38:59	4-11	0-1	4-4	0	0	0	1	2	12	5	2	3	2	3	14	3PT	6 0-2	0.
32	Leigha Brown	G	34:44	7-11	0-1	12-12	0	4	4	1	9	26	4	5	2	0	0	9	FT%	1-2	5
30	Elise Stuck		04:04	0-0	0-0	0-0	0	0	0	0	0	0	0	0	0	0	0	6	3rd FG%	6-14	42
11	Greta Kampschroeder		17:34	1-2	1-2	0-0	0	0	0	4	3	3	3	3	1	0	0	11	3PT		40
20	Alyssa Crockett		15:46	2-2	0-0	1-2	0	1	1	3	1	5	0	0	1	1	0	2	FT%		83
10	Jordan Hobbs		00:49	0-0	0-0	0-0	0	0	0	1	0	0	0	0	0	0	0	-1	4th FG%		66.
Tear	n						3	5	8		-	0		2			-		3PT		100.
ota	le			24-47	4-11	24-26	3	18	21	17	26	76	17	19	10	4	3	12	ET%	10-10	100.
Ula					1						1	Tech	inica	l Foi	uls:(Coac	h 2 ⁿ	¹ 4:37	GM FG% 3PT FT%	% 4-11 24-26	36. 92
	i (FL) - 64		Re	cord: 6-	-	FT	Po	bou	nde	Eo				l Fo				_	3PT FT% De	% 4-11 24-26 ad Ball Reb	36. 92. bounds:
iam	i (FL) - 64			cord: 6- FG M-A	3 3P M-A	FT M-A		bou	nds TOT		uls FD	TP	AS	I For	uls:(Blo BS		¹ 4:37 +/-	3PT FT% De	% 4-11 24-26 ad Ball Ret	36. 92. bounds: Period
liam NO.	i (FL) - 64 Name	F	Re Min 25:44	FG	3P		OR				uls	TP	AS		ST	Blo	cks	_	3PT FT% De Sho 1 st FG%	6-14	36. 92. bounds: Period 42.
iam 10.	i (FL) - 64 Name Destiny Harden	F	Min 25:44	FG M-A	3P M-A	M-A		DR	тот	PF 4	uls FD 2	TP	AS 3	TO 4	ST 2	Blo BS 0	cks BA	+/-	3PT FT% De Sho	6-14	36. 92. Dounds: Period 42. 0.
liam NO. 3 21	i (FL) - 64 Name Destiny Harden Lola Pendande	F	Min 25:44 17:52	FG M-A 5-10	3P M-A 3-6	M-A 0-0	OR 2 4	DR 2	тот 4	PF	uls FD	TP	AS	TO 4 2	ST	Blo BS	CKS BA	+/-	3PT FT% De Sho 1 st FG% 3PT FT%	 4-11 24-26 ad Ball Reb bting By F 6-14 0-0 1-2 	36. 92. bounds: Period 42. 0. 5
liam NO. 3	i (FL) - 64 Name Destiny Harden Lola Pendande Karla Erjavec	F	Min 25:44 17:52 27:54	FG M-A 5-10 2-4	3P M-A 3-6 0-0	M-A 0-0 2-4	0R 2 4 0	DR 2 0	тот 4 4	РF 4 5	uls FD 2 2	TP 13 6 4	AS 3 1 0	TO 4 2 5	ST	Blo BS 0 0	Cks BA 0 0	+/- -11 -3 -15	3PT FT% De Sho 1 st FG% 3PT FT% 2 nd FG%	% 4-11 24-26 24-26 ad Ball Ret 6-14 % 0-0 1-2 5-11	36. 92. bounds: Period 42. 0. 5 45.
NO. 3 21 5	i (FL) - 64 Name Destiny Harden Lola Pendande Karla Erjavec Ja'Leah Williams	F	Min 25:44 17:52 27:54 21:37	FG M-A 5-10 2-4 2-4	3P M-A 3-6 0-0 0-2	M-A 0-0 2-4 0-0	OR 2 4	DR 2 0 1	тот 4 4 1	PF 4 5 1	uls FD 2 2	TP 13 6	AS 3 1	TO 4 2	ST 2 2 0	Blo BS 0	cks BA 0	+/- -11 -3	3PT FT% De Sho 1 st FG% 3PT FT%	% 4-11 24-26 24-26 ad Ball Ret 6-14 % 0-0 1-2 5-11 % 0-2	36. 92. Doounds: Period 42. 0. 5 45. 0.
NO. 3 21 5 12 14	i (FL) - 64 Destiny Harden Lola Pendande Karla Erjavec Ja'Leah Williams Haley Cavinder	F G G	Min 25:44 17:52 27:54 21:37 36:26	FG M-A 5-10 2-4 2-4 0-6 6-13	3P M-A 3-6 0-0 0-2 0-1	M-A 0-0 2-4 0-0 0-0	OR 2 4 0 3	DR 2 0 1 0	тот 4 4 1 3	PF 4 5 1 4	UIS FD 2 2 1 0	TP 13 6 4 0 17	AS 3 1 2 3	TO 4 2 5 7 2	ST 2 0 1	Blo BS 0 0 0 0 0	cks BA 0 0 2	+/- -11 -3 -15 0 -6	3PT FT% De Sho 1 st FG% 3PT FT% 2 nd FG% 3PT FT%	Mode 4-11 24-26 24-26 and Ball Reb 6-14 Mode 0-0 1-2 5-11 Mode 0-2 8-11	36. 92. Dounds: Period 42. 0. 5 45. 0. 72.
NO. 3 21 5 12	i (FL) - 64 Name Destiny Harden Lola Pendande Karla Erjavec Ja'Leah Williams	F G G	Min 25:44 17:52 27:54 21:37	FG M-A 5-10 2-4 2-4 0-6	3P M-A 3-6 0-0 0-2 0-1 0-3	M-A 0-0 2-4 0-0 0-0 5-6	OR 2 4 0 3 0	DR 2 0 1 0 6	тот 4 4 1 3 6	PF 4 5 1 4 2	uls FD 2 1 0 5	TP 13 6 4 0	AS 3 1 0 2	TO 4 2 5 7	ST 2 2 0 1	Blo BS 0 0 0 0	cks BA 0 0 2 0	+/- -11 -3 -15 0	3PT' FT% De Sho 1 st FG% 3PT' FT% 2 nd FG% 3PT' FT% 3 rd FG%	A-11 24-26 ad Ball Reb bting By F 6-14 % 0-0 1-2 5-11 % 0-2 8-11 5-16	36. 92. oounds: Period 42. 0. 5 45. 0. 72. 31.
NO. 3 21 5 12 14 13	I (FL) - 64 Name Destiny Harden Lola Pendande Karla Erjavec Ja'Leah Williams Haley Cavinder Lashae Dwyer	F G G	Min 25:44 17:52 27:54 21:37 36:26 29:21	FG M-A 5-10 2-4 2-4 0-6 6-13 5-10	3P M-A 3-6 0-0 0-2 0-1 0-3 0-1	M-A 0-0 2-4 0-0 0-0 5-6 2-6	OR 2 4 0 3 0 4	DR 2 0 1 0 6 4	TOT 4 4 1 3 6 8	PF 4 5 1 4 2 4	uls FD 2 1 0 5 4	TP 13 6 4 0 17 12	AS 3 1 2 3 0	TO 4 2 5 7 2 3	ST 2 2 0 1 3	Blo BS 0 0 0 0 0 1	cks BA 0 0 2 0 1	+/- -11 -3 -15 0 -6 -5	3PT FT% De Sho 1 st FG% 3PT FT% 2 nd FG% 3 rd FG% 3 rd FG%	 6 4-11 24-26 ad Ball Reb 6-14 6-0 1-2 5-11 6-2 8-11 5-16 1-3 	36. 92. bounds: Period 42. 0. 5 45. 0. 72. 31. 33.
NO. 3 21 5 12 14 13 32	i (FL) - 64 Name Destiny Harden Lola Pendande Karla Erjavec Ja'Leah Wiliams Haley Cavinder Lashae Dwyer Lasaria Spearman	F G G	Min 25:44 17:52 27:54 21:37 36:26 29:21 22:08	FG M-A 5-10 2-4 2-4 0-6 6-13 5-10 2-5	3P M-A 3-6 0-0 0-2 0-1 0-3 0-1 0-3 0-1 0-0	M-A 0-0 2-4 0-0 0-0 5-6 2-6 0-0	OR 2 4 0 3 0 4 3	DR 2 0 1 0 6 4 4	TOT 4 4 1 3 6 8 7	PF 4 5 1 4 2 4 4 4	UIS FD 2 2 1 0 5 4 0	TP 13 6 4 0 17 12 4	AS 3 1 0 2 3 0 2	TO 4 2 5 7 2 3 3	ST 2 2 0 1 1 3 0	Blo BS 0 0 0 0 0 0 1 0	cks BA 0 0 2 0 1 1	+/- -11 -3 -15 0 -6 -5 -11	3PT FT% De Sho 1 st FG% 3PT FT% 3 rd FG% 3 rd FG% 3PT FT%	No. 4-11 24-26 24-26 ad Ball Reb 5000000000000000000000000000000000000	36. 92. oounds: Period 42. 0. 5 45. 0. 72. 31. 33. 10
NO. 3 21 5 12 14 13 32 35	I (FL) - 64 Destiny Harden Lola Pendande Karla Erjavec Jaïteah Williams Haley Cavinder Lashae Dwyer Lashae Dwyer Lashas Lattimore Hanna Cavinder	F G G	Min 25:44 17:52 27:54 21:37 36:26 29:21 22:08 08:24	FG M-A 5-10 2-4 0-6 6-13 5-10 2-5 2-4	3P M-A 3-6 0-0 0-2 0-1 0-3 0-1 0-3 0-1 0-0 0-0	M-A 0-0 2-4 0-0 0-0 5-6 2-6 0-0 1-1	OR 2 4 0 3 0 4 3 1	DR 2 0 1 0 6 4 4 1	TOT 4 4 1 3 6 8 7 2	PF 4 5 1 4 2 4 4 0	UIS FD 2 2 1 0 5 4 0 1	TP 13 6 4 0 17 12 4 5	AS 3 1 2 3 0 2 0 2 0	TO 4 2 5 7 2 3 3 3 1	ST 2 2 0 1 1 3 0 0	Blo BS 0 0 0 0 0 1 0 2	cks BA 0 0 2 0 1 1 1 0	+/- -11 -3 -15 0 -6 -5 -11 0	3PT FT% De Sho 1st FG% 3PT FT% 2nd FG% 3PT FT% 3rd FG% 3PT FT% 4 th FG%	A 4-11 24-26 24-26 ad Ball Ret 24-26 ad Ball Ret - ad Fall - ad Ball Ret - b - b - b - b - b - c - b - b - b - b - c - c - c - c - c - c - c - c - c	Period 42. 0. 5 45. 0. 72. 31. 33. 10 50.
NO. 3 21 5 12 14 13 32 35 15 4	i (FL) - 64 Name Destiny Harden Lola Pendande Karla Erjavec Ja'Leah Williams Haley Cavinder Lashae Dwyer Lasha Dwyer Lasha Dwyer Latasha Lattimore Harna Cavinder Jasmyne Roberts	F G G	Min 25:44 17:52 27:54 21:37 36:26 29:21 22:08 08:24 03:25	FG M-A 5-10 2-4 2-4 0-6 6-13 5-10 2-5 2-4 0-0	3P M-A 3-6 0-0 0-2 0-1 0-3 0-1 0-3 0-1 0-0 0-0 0-0 0-0	M-A 0-0 2-4 0-0 0-0 5-6 2-6 0-0 1-1 0-0	0R 2 4 0 3 0 4 3 1 0	DR 2 0 1 0 6 4 4 1 0	TOT 4 4 1 3 6 8 7 2 0	PF 4 5 1 4 2 4 4 0 1	uls FD 2 2 1 0 5 4 0 1 0	TP 13 6 4 0 17 12 4 5 0	AS 3 1 0 2 3 0 2 0 0 0	TO 4 2 5 7 2 3 3 3 1 0	ST 2 2 0 1 1 3 0 0 0	Blo BS 0 0 0 0 0 1 0 2 0	cks BA 0 0 0 2 0 1 1 0 0 0	+/- -11 -3 -15 0 -6 -5 -11 0 -6	3PT FT% De Shoo 1st FG% 3PT FT% 2 nd FG% 3 rd FG% 3 rd FG% 3 rd FG% 3PT FT% 4 th FG%	% 4-11 24-26 ad Ball Ret ad Ball Ret - ad Fall - ad Ball Ret - - - - - - - - - - - - - - - - - - - - - - - - - - - - - - - - - - - - - <td< td=""><td>36. 92. oounds: Period 42. 0. 5 45. 0. 72. 31. 33. 10 50. 22.</td></td<>	36. 92. oounds: Period 42. 0. 5 45. 0. 72. 31. 33. 10 50. 22.
NO. 3 21 5 12 14 13 32 35 15 4 Fear	I (FL) - 64 Destiny Harden Lola Pendande Lola Pendande Xarla Erjavec Jal'Leah Williams Haley Cavinder Lashae Dwyer Lazaria Spearman Latasha Latimore Hama Cavinder Jasmyne Roberts n	F G G	Min 25:44 17:52 27:54 21:37 36:26 29:21 22:08 08:24 03:25	FG M-A 5-10 2-4 2-4 0-6 6-13 5-10 2-5 2-4 0-0 0-1	3P M-A 3-6 0-0 0-2 0-1 0-3 0-1 0-0 0-0 0-0 0-0 0-0 0-1	M-A 0-0 2-4 0-0 0-0 5-6 2-6 0-0 1-1 0-0 3-4	OR 2 4 0 3 0 4 3 1 0 0 0 2	DR 2 0 1 0 6 4 4 4 1 0 1 1	TOT 4 4 1 3 6 8 7 2 0 1 3	PF 4 5 1 4 2 4 4 4 0 1 1	PD 2 2 1 0 5 4 0 1 0 2 2	TP 13 6 4 0 17 12 4 5 0 3 0	AS 3 1 0 2 3 0 2 0 0 0 0	TO 4 2 5 7 2 3 3 1 0 1 0	ST 2 2 0 1 1 3 0 0 0 0 0	Blo BS 0 0 0 0 0 0 1 0 2 0 0	cks BA 0 0 2 0 1 1 0 0 0 0	+/- -11 -3 -15 0 -6 -5 -11 0 -6 -3	3PT FT% De Shoo 1st FG% 3PT FT% 2 nd FG% 3PT FT% 4 th FG% 3PT FT%	% 4-11 24-26 ad Ball Ret ad Ball Ret 6-14 bing By F 6-14 6 6-14 % 0-0 1-2 5-11 % 0-2 8-11 5-16 % 1-3 2-2 8-16 % 2-9 8-16 2-9 2-6 2-6	20000000000000000000000000000000000000
NO. 3 21 5 12 14 13 32 35 15	I (FL) - 64 Destiny Harden Lola Pendande Lola Pendande Xarla Erjavec Jal'Leah Williams Haley Cavinder Lashae Dwyer Lazaria Spearman Latasha Latimore Hama Cavinder Jasmyne Roberts n	F G G	Min 25:44 17:52 27:54 21:37 36:26 29:21 22:08 08:24 03:25	FG M-A 5-10 2-4 2-4 0-6 6-13 5-10 2-5 2-4 0-0	3P M-A 3-6 0-0 0-2 0-1 0-3 0-1 0-3 0-1 0-0 0-0 0-0 0-0	M-A 0-0 2-4 0-0 0-0 5-6 2-6 0-0 1-1 0-0	OR 2 4 0 3 0 4 3 1 0 0 0 2	DR 2 0 1 0 6 4 4 1 0 1	TOT 4 4 1 3 6 8 7 2 0 1	PF 4 5 1 4 2 4 4 0 1	PD 2 2 1 0 5 4 0 1 0 2 2	TP 13 6 4 0 17 12 4 5 0 3	AS 3 1 0 2 3 0 2 0 0 0 0 11	TO 4 2 5 7 2 3 3 1 0 1 0 1 0 28	ST 2 2 0 1 1 3 0 0 0 0 9	Blo BS 0 0 0 0 1 0 2 0 0 0 3	cks BA 0 0 2 0 1 1 0 0 0 0 4	+/- -11 -3 -15 0 -6 -5 -11 0 -6 -3 -12	3PT FT% De Sho 1st FG% 3PT FT% 2 nd FG% 3 rd FG% 3 rd FG% 3PT FT% 4 th FG% 3PT FT% GM FG%	A-11 24-26 ad Ball Ret bing By F 6 6 0 1-2 5-11 % 0-2 8-11 5-16 % 1.3 2-2 8-16 % 2-6 2-6 2-457	366. 92. 92. 92. 92. 92. 92. 92. 92. 0. 52. 33. 10 50. 22. 33. 42.
NO. 3 21 5 12 14 13 32 35 15 4 Fear	I (FL) - 64 Destiny Harden Lola Pendande Lola Pendande Xarla Erjavec Jal'Leah Williams Haley Cavinder Lashae Dwyer Lazaria Spearman Latasha Latimore Hama Cavinder Jasmyne Roberts n	F G G	Min 25:44 17:52 27:54 21:37 36:26 29:21 22:08 08:24 03:25	FG M-A 5-10 2-4 2-4 0-6 6-13 5-10 2-5 2-4 0-0 0-1	3P M-A 3-6 0-0 0-2 0-1 0-3 0-1 0-0 0-0 0-0 0-0 0-0 0-1	M-A 0-0 2-4 0-0 0-0 5-6 2-6 0-0 1-1 0-0 3-4	OR 2 4 0 3 0 4 3 1 0 0 0 2	DR 2 0 1 0 6 4 4 4 1 0 1 1	TOT 4 4 1 3 6 8 7 2 0 1 3	PF 4 5 1 4 2 4 4 4 0 1 1	PD 2 2 1 0 5 4 0 1 0 2 2	TP 13 6 4 0 17 12 4 5 0 3 0	AS 3 1 0 2 3 0 2 0 0 0 0 11	TO 4 2 5 7 2 3 3 1 0 1 0 1 0 28	ST 2 2 0 1 1 3 0 0 0 0 9	Blo BS 0 0 0 0 1 0 2 0 0 0 3	cks BA 0 0 2 0 1 1 0 0 0 0	+/- -11 -3 -15 0 -6 -5 -11 0 -6 -3 -12	3PT FT% De Shoo 1st FG% 3PT FT% 2 nd FG% 3PT FT% 4 th FG% 3PT FT%	K 4-11 24-26 ad Ball Ret ating By F 6-14 % 0-0 1-2 5-11 % 5-16 % 1-3 2-2 8-16 % 2-9 2-6 24-57 % 3-14	36. 92 20000005 20000005 42. 0. 55 45. 0. 72. 31. 33. 10 50. 22. 33.

	MIC	MIA	·								
	-		Points from	MIC	MIA	Peri	od b	ov Pe	eriod	Sc	orina
	16 (4 th 5:29)	(-)	Turnovers	28	11						TOT
Best Scoring Run	8(2nd 2:00)	11(2 nd 4:37)	Paint	28	32						
Lead Changes	2	2	Second Chance	4	16	MIC	21	13	19	23	76
Times Tied	ť	5	Fast Breaks	3	2	міа	10	10	13	00	64
Time with Lead	36:12	00:17	Bench	8	24	MIA	13	10	13	20	64

TV/RADIO PHOTO ROSTER



KENZA SALGUES Sr. | G | 5-9 MONTPELLIER, FRANCE (INSEP)



MOULAYNA JOHNSON SIDI BABA Sr. | G/F | 6-1 STOCKHOLM, SWEDEN (Solna Gymnasium)



DESTINY HARDEN Gr. | F | 6-0 CHICAGO, ILL. (West Virginia/Morgan Park)



JASMYNE ROBERTS So. | G | 5-10 JACKSONVILLE, FLA. (Bishop Kenny)



KARLA ERJAVEC Gr. | G | 5-10 ZAGREB, CROATIA (Wyoming/Sport Gymnasium)



JA'LEAH WILLIAMS So. | G | 5-9 POMPANO BEACH, FLA. (Blanche Ely)



LASHAE DWYER So. | G | 5-6 TORONTO, CANADA (The Webb School)



HALEY CAVINDER Sr. | G | 5-6 GILBERT, ARIZ. (Fresno State/Gilbert)



HANNA CAVINDER Sr. | G | 5-6 GILBERT, ARIZ. (Fresno State/Gilbert)



LOLA PENDANDE Sr. | F | 6-4 ALMERIA, SPAIN (Utah/Ribet Academy)



CHISO OKAFOR Fr. | F | 6-1 MATARÓ, SPAIN (IES Llavaneres)



LAZARIA SPEARMAN Fr. | F | 6-4 DACULA, GA. (Dacula)



LATASHA LATTIMORE So. | F | 6-4 TORONTO, CANADA (Texas/Royal Crown Academic)



KYLA OLDACRE Fr. | C | 6-6 MASON, OHIO (Randolph Mason)



KATIE MEIER HEAD COACH 18TH SEASON

34



FITZROY ANTHONY ASSOCIATE HEAD COACH EIGHTH SEASON



SHENISE JOHNSON ASSISTANT COACH SECOND SEASON



JOSH PETERSEN ASSISTANT COACH FIRST SEASON