

MIAMI HURRICANES

GAME INFO

Date: Sun., Dec. 11, 2022

Time: 4 p.m. ET

Location: Coral Gables, Fla. Arena: Watsco Center

Live Stats: miami.statbroadcast.com

Television: ACC Network Radio: WVUM 90.5 Series: 28-14, Florida at Miami: 11-6 at Florida: 2-15 Neutral: 1-7

Last Meeting: 77-64, Miami (3/21/10)

THE MATCHUP

Miami (7-3, 0-0 ACC)

Head Coach: Katie Meier (Duke '89, '90)

Record at UM: 328-214 Career Record: 404-259

Record vs. UF: 1-0



Florida (9-1, 0-0 SEC)

Head Coach: Kelly Rae Finley (Colorado St '08)

-VS- Record at UF: 30-12 Career Record: 30-12 Record vs. UM: N/A



SCHEDULE (H: 5-2, A: 1-1, N: 0-0)

UL	HILDOLL (U: 3-	Z, A: I-I, I	N: U-UJ
	E OPPONENT	TV TIM	E/RESULT
	ember		
7	MD-EASTERN SHORE	ACCNX	W, 83-51
10	STETSON	ACCNX	W, 80-56
13	BOSTON UNIVERSITY	ACCNX	W, 81-46
16	FLORIDA ATLANTIC	ACCNX	W, 75-42
20	at DePaul	FloHoops	L, 98-83
22	at Loyola-Chicago	ESPN+	W, 63-45
25	NC A&T\$	ACCNX	W, 97-54
27	COLUMBIA	ACCNX	L, 78-71
Dece	ember		
1	#17/20 MICHIGAN^	ACCN	L, 76-64
4	NORTH FLORIDA	ACCNX	W, 85-45
11	FLORIDA	ACCN	4 p.m.
21	at Florida State*	ACCNX	12 p.m.
29	NOTRE DAME*	ACCN	6 p.m.
Janu	ıarv		
1	at Pittsburgh*	ACCNX	2 p.m.
5	NORTH CAROLINA*	ACCNX	6 p.m.
8	VIRGINIA TECH*	RSN	1 p.m.
12	at Georgia Tech*	ACCN	8 p.m.
15	WAKE FOREST*	ACCNX	2 p.m.
19	at NC State*	ACCN	6 p.m.
26	BOSTON COLLEGE*	RSN	6 p.m.
29	at Wake Forest*	ACCNX	2 p.m.
Fehr	ruary		
2	at Clemson*	RSN	8 p.m.
5	GEORGIA TECH*	ACCN	12 p.m.
9	FLORIDA STATE*	RSN	6 p.m.
12	at Duke*	RSN	2 p.m.
16	CLEMSON*	ACCNX	6 p.m.
19	at Syracuse*	RSN	1 p.m.
23	at Louisville*	ACCN	6 p.m.
26	VIRGINIA*	ACCN	12 p.m.
20	AIIZOIMIA	ACCIN	12 p.111.

BOLD CAPS - home game

- ACC game
- ^ ACC/Big Ten Challenge
- \$ Miami Thanksgiving Tournament

All times are Eastern

ATHLETIC COMMUNICATIONS

WBB Contact: Megan Barnes Email: meganbarnes@miami.edu Office Phone: 305-284-6797 Cell Phone: 630-651-8801

OUICK HITS

RENEWING A RIVALRY

The Miami/Florida rivalry dates all the way back to the 1974-75 season when the teams met for the first time. The Gators have won eight of the last 10 meetings, (and are 28-14 all-time) but only three of the 42 games played have occurred in this millennia. Since 2000, Miami is 2-1 against Florida, having won the last two meetings.

PLAYING MIAMI BASKETBALL

As a team. Miami recorded an assist on 21 of its 31 made baskets against North Florida. On defense, Miami totaled 15 steals, marking the first time since Dec. 18, 2018, that the Hurricanes recorded 20-plus assists and 15-plus steals in the same game.

RAINING THREES

The Hurricanes were dominant from the 3-point arc against North Florida, tallying 12 threes in the game. Seven Miami players hit a three in the game for the second time this season (Nov. 25, NC A&T). Prior to the NC A&T game, it was the first time seven Hurricanes have recorded a 3-pointer in a game since Nov. 28, 2014. As a team, Miami's 12 threes against North Florida are the most by the Hurricanes since Feb. 16, 2020, when Miami knocked down 13 at Clemson.

BIG-TIME BENCH

The Miami bench continues to dominate, accounting for 51 points against North Florida last game, matching it's season high. The Hurricane reserves are averaging 35.1 points per contest and have totaled 40-plus points in five of 10 games this season. A Miami bench player has also led the team in scoring in five of 10 games played.

- The Hurricanes sit in first in the ACC in steals per game, averaging 11.5 takeaways per contest.
- Sunday's game marks the final 3 of three straight games against opponents from the state of Florida.
- The Hurricanes are 7-0 this season 7 when holding their opponents to 60 points or fewer.
- This is the first meeting between 12 the Hurricanes and the Gators in over 12 years.
- Miami is 25-50 all-time against 25 teams from the SEC and 9-10 since Katie Meier became head coach.

HEAD-TO-HEAD

Miami		Florida
78.2	Points/Game	75.8
45.0	Field-Goal %	42.2
30.9	3-Point %	33.5
69.7	Free-Throw %	71.7
41.5	Rebounds/Game	42.6
16.2	Assists/Game	14.7
2.8	Blocks/Game	3.8
11.5	Steals/Game	10.3
59.1	Scoring Defense	60.5
40.5	FG% Defense	35.8
30.2	3FG% Defense	26.8
+10.8	Rebound Margin	+7.2
1.0	AST-TO Ratio	0.8

PROBABLE STARTERS (FROM LAST GAME)

Miami Hurricanes

IVIIC	IIIII HUITICAIIES										
No.	Player	Pos.	Yr.	Ht.	Hometown	PPG	RPG	APG	FG%	3FG%	FT%
3	Destiny Harden	F	Gr.	6-0	Chicago, III.	11.3	5.0	2.3	.494	.441	.692
12	Ja'Leah Williams	G	So.	5-9	Pompano Beach, Fla.	10.6	3.5	2.6	.477	.357	.633
14	Haley Cavinder	G	Sr.	5-6	Gilbert, Ariz.	10.1	4.7	2.5	.389	.367	.867
21	Lola Pendande	F	Sr.	6-4	Almeria, Spain	7.4	4.2	0.9	.517	.000	.583
25	Karla Erjavec	G	Gr.	5-10	Zagreb, Croatia	3.7	2.1	2.3	.250	.206	1.000

Florida Gators

No.	Player	Pos.	Yr.	Ht.	Hometown	PPG	RPG	APG	FG%	3FG%	FT%
3	KK Deans	G	Sr.	5-8	Greensboro, N.C.	12.9	3.3	3.7	.404	.489	.880
5	Alberte Rimdal	G	So.	5-9	Koge, Denmark	8.6	1.8	2.7	.424	.366	.938
15	Nina Rickards	G	Sr.	5-9	Queens, N.Y.	13.0	6.3	2.5	.400	.263	.805
24	Ra Shaya Kyle	С	Jr.	6-6	Marion, Ind.	8.4	5.5	0.5	.471	.000	.750
25	Faith Dut	F	Sr.	6-4	Vancouver, B.C.	5.5	3.7	0.6	.396	.222	.714

QUICK FACTS

UNIVERSITY INFORMATION

Location	Coral Gables, Fla.
Enrollment	19,096
Founded	1925
Nickname	Hurricanes
Colors	Orange, Green and White
President	Dr. Julio Frenk
Vice President / Director of Athletics	Dan Radakovich
Faculty Athletics Representative	Dr. Marvin Dawkins
Conference	Atlantic Coast Conference
Arena / Capacity	Watsco Center / 7,972
Ticket Office Phone	1-800-GO-CANES
Press Row Phone	305-284-2111
Website	MiamiHurricanes.com
Mailing Address 5821 San Amaro D	rive, Coral Gables, FL 33146

COACHING STAFF

Head Coach Katie Meier (Duke, '89 [B.A.], '90 [M.A.]) Record at Miami 328-214 (18th season) 404-259 (22nd season) Career Record Assistant Head Coach Fitzroy Anthony (Palm Beach Atlantic '08) **Assistant Coach** Shenise Johnson (Miami '12) **Assistant Coach** Josh Petersen (Florida State '12) Dir. of Ops / Coord. of Recruiting Lonnette Hall (CSU-Northridge '94) Director of Ops / Special Projects Margie Gill (Florida '03) Assistant Director of Ops Maria Brown (Miami '14) Director of Scouting/Analytics Logan Hogrefe (Ohio State '20) Creative Content Specialist Teren Hart (Miami '16)

PROGRAM INFORMATION

PROGRAM HISTORY

First Year of Basketball	1972-73 (51st season)
All-Time Record	837-588 (.586)
All-Time ACC Record	140-142 (.491)
NCAA Tournament Apps.	15 (last, 2022)
Last NCAAT Opponent S. Carolin	na, 2022 (L, 49-33, 2nd Round)
WNIT Appearances	Six (last, 2014)
Last WNIT Opponent Stets	on, 2014 (L, 70-63, First Round)

TEAM INFORMATION

2021-22 Overall Record	21-13 (12-4 H, 5-6 A, 4-3 N)
ACC Record / Finish	10-8/ T-7th
Players Returning / Lost	9/5
Starters Returning / Lost	4 / 1
Newcomers	5

RETURNING STARTERS	POS	PPG	RPG	APG
Destiny Harden	F	7.7	4.2	8.0
Ja'Leah Williams	G	7.3	4.1	2.2
Lola Pendande	F	7.0	4.9	0.6
Karla Erjavec	G	6.8	2.7	2.8
-				

KEY LOSSES (5.0+ PPG)	POS	PPG	RPG	APG
Kelsey Marshall (graduation)	G	13.	7 3.4	2.7
Maeva Djaldi-Tabdi (graduation)	F	6.4	3.4	0.6

RETURNING NUMBERS	AVG	PCT
Points	32.6	.535
Rebounds (includes team rebounds)	19.0	.526
Assists	7.5	.576
Blocks	1.6	.482
Steals	5.6	.623
Starts	117 of 170	.688

THE MATCHUP

- Miami renews its rivalry with the Florida on Sunday when it hosts the Gators at 4 p.m. in the Watsco Center. The game is set to air on ACC Network with Roy Philpott and Brooke Weisbrod on the call. Fans can also listen to the game on WVUM 90.5.
- While the Hurricanes and the Gators have a rivalry dating back to the 1974-75 season, the two teams have not met since facing off in the 2010 WNIT semifinals. Current Miami assistant coach and then-sophomore Shenise Johnson totaled a career-high 33 points and 10 rebounds to lift the Hurricanes over the Gators.
- Miami has won the last two meetings between the programs, but Florida holds the 28-14 overall advantage in the series. The last time Miami and Florida met in the regular season came on Dec. 12, 2003, an 80-75 victory for the Hurricanes at home.

LAST TIME OUT

- Miami got back in the win column last Sunday when it posted a resounding 85-45 victory over the North Florida Ospreys. Sophomore Lashae Dwyer played the best game of her career Sunday, setting new career highs in points (20) and steals (eight), narrowly missing a double-double.
- As a team, Miami (7-3) recorded an assist on 21 of its 31 made baskets, eclipsing the 20-assist plateau for the second time this season.

SCOUTING THE GATORS

- Florida enters Sunday's game on a seven-game win streak and holds a 9-1 overall record this season. The Gators only loss of the season came at Florida State on Nov. 16, a 92-77 defeat.
- The Gators are led in scoring by Leilani Correa, who is averaging 16.2 points per game. Nina Rickards and Jordyn Merritt pace Florida on the boards, averaging 6.3 rebounds per contest.

Career

Season

HURRICANE LEADERS

Led Team in Points		
	Season	Career
Haley Cavinder	2	46
Hanna Cavinder		31
Destiny Harden	1	9
Karla Érjavec		4
Lola Pendande		3
Ja'Leah Williams	2	4
Lazaria Spearman	3	3
Lashae Dwyer	1	2
Latasha Lattimore	1	1
Moulayna Johnson Sidi Ba	aba	1
•		

Led Team in Rebounds

	Se	ason	Career
Haley Cavino	der	2	45
Destiny Hard		3	18
Moulavna Jo	hnson Sidi Baba	a	8
Lola Pendan			7
Ja'Leah Willi			4
Latasha Latti		2	2
Lazaria Spea		2	2
Lashae Dwy		1	1
Hanna Cavin		•	1
Karla Erjaved			i
Jasmyne Rol			i
odomyno rto	DOILO		

Double-Figure Scoring Games

	Jeason	Oai cci
Haley Cavinder	4	81
Hanna Cavinder	1	79
Karla Erjavec	1	29
Destiny Harden	5	29
Lola Pendande	2	29
Ja'Leah Williams	5	14
Lashae Dwyer	3	
Latasha Lattimore	2	5
Lazaria Spearman	4	4
Moulayna Johnson Sidi Ba	aba	3
Jasmyne Roberts	1	2
•		

Consecutive Games in Double Figures			
	Season	Career	
Haley Cavinder	2	32	
Destiny Harden	3	4	
Lazaria Spearman	3	3	
Karla Erjavec		2	
Ja'Leah Williams	2	2	
Lashae Dwyer	2	2	

20-Point Games Haley Cavinder 42 Hanna Cavinder 25 Destiny Harden 6 Lola Pendande 2 Lashae Dwyer 1 1 Ja'Leah Williams 1 1 Latasha Lattimore 1 1

Season Career Haley Cavinder 23 Destiny Harden 2 8 Lola Pendande 4 Hanna Cavinder 3 Latasha Lattimore 1 2 Moulayna Johnson Sidi Baba 2 Ja'Leah Williams 1

1

Double-Figure Rebounding Games

Lazaria Spearman

Daubla Daublaa

Season	Career
	22
2	7
	4
	3
1	2
	1
1	1
	Season 2 1

SUPERSTAR SHAE

- Sophomore Lashae Dwyer played the best game of her career on Sunday, setting new career highs in points (20) and field goals made (eight) and tying her career high in steals (eight).
- · Dwyer has recorded double-digit outings in three of the last four games and is averaging 13.0 points, 4.3 steals and 4.0 rebounds across those four games.
- The Toronto native currently ranks eighth in the ACC in steals per game (2.3) but holds the single-game season high among conference players after tallying eight steals against North Florida.

PUT THE PRESSURE ON

- Miami has always been known for its aggressive, pressure defense and the 2022-23 Hurricanes are no different. Miami currently ranks first in the ACC in both turnovers forced (21.8) and steals per game (11.5).
- The Hurricanes sit 29th and 33rd among Division I programs in turnovers forced and steals per game, respectively. Against North Florida, Miami totaled a season-best 18 steals and recorded 34 points off 30 turnovers forced.

THE NET IS HERE

- The first NET rankings were announced on Dec. 4 and the Hurricanes currently (Dec. 9) check in at No. 53 among Division I schools. Seventeen of Miami's 25 opponents rank in the NET Top 100 and 10 are among the Top 50.
- Six ACC teams sit in the NET Top 25, the most of any of the Power Five conferences. Below is a breakdown of the top conferences.

Conference	Top 25	Top 50	<u>Top 100</u>
ACC	6	8	14
Big Ten	5	10	10
Pac-12	4	8	10
SEC	2	8	13
Big 12	3	5	9
Big East	3	5	7

WRAPPING UP NON-CON PLAY

- The Hurricanes close out non-conference play on Sunday when they host the Florida Gators. Miami is 19-12 in the final non-conference game of the schedule since the 1990-91 season when they first played conference opponents in the NWSAC.
- When playing the final non-conference game at home, Miami holds a 17-8 record. Since joining the ACC, Miami is 13-4 in the last non-conference contest.

THE EXTRA PASS

- For the second time this season, the Hurricane eclipsed the 20-assist mark, with 21 dimes against North Florida. Nine of the 10 Hurricanes who saw game action tallied an assist and senior Haley Cavinder led the way with four.
- The 15-assist mark is key for the Hurricanes as Miami is 6-0 when recording 15 or more assists. As a unit. Miami currently ranks fifth in the ACC and 54th in the nation in assists per game at 16.2

BIG-TIME IMPROVEMENT

Heading into the final non-conference game, Miami has shown marked leaps from last season in several categories:

Category	2021-22	2022-23
Points Per Game	64.3	78.2
Scoring Margin	+7.8	+19.1
Field Goal Percentage	.388	.450
Rebounds Per Game	40.1	41.5
Rebound Margin	+5.0	+10.8
Assists Per Game	14.0	16.2
Assist/Turnover Ratio	8.0	1.0

DECEMBER DARLINGS

- Since the beginning of the 1979-80 season, Miami has historically been successful in December games. The Hurricanes boast a .663 win-percentage in December contests with a 203-103 overall record.
- When playing at home, the Canes are 164-60 (.434). Under Meier, Miami is 80-29 (.738) in December games.

THE POLLS

Associated Press				
Rk.	Team (No. 1 votes)	Rec.	Pts.	
1	South Carolina (29)	8-0	725	
2	Stanford	10-1	696	
	Ohio State	8-0	646	
4 5	Indiana	9-0	643	
5	Notre Dame	7-1	586	
6	UConn	6-1	573	
7	Virginia Tech	8-0	530	
T-8	North Carolina	6-1	487	
T-8	NC State	7-1	487	
10	Iowa State	6-1	479	
11	LSU	9-0	416	
12	Arizona	7-0	387	
13	UCLA	8-1	264	
14	Michigan	9-0	337	
15	Utah	7-0	332	
16	lowa	6-3	291	
17	Oregon	6-1	248	
18	Creighton	7-1	244	
19	Baylor	6-2	180	
20	Maryland	7-3	165	
21	Arkansas	10-0	121	
22	Gonzaga	7-2	106	
23	Oklahoma	7-1	99	
24	Kansas State	8-1	57	

Others receiving votes: Kansas 37, Marquette 30, Louisville 28, Texas 17, St. John's (NY) 14, South Florida 12, Miami (FL) 12, Virginia 8, Duke 5, Florida State 4, Rice 4, Purdue 3, Nebraska 2, Missouri 2, Seton Hall 1, Middle Tennessee 1

7-2

45

IISA Today Coaches Poll

Villanova

25

USA Today Coaches Poli			
Team (No. 1 votes)	Rec.	Pts.	
South Carolina (32)	8-0	800	
Stanford	10-1	768	
Indiana	9-0	722	
Ohio St.	8-0	695	
Notre Dame	7-1	619	
Connecticut	6-1	610	
Virginia Tech	8-0	604	
Iowa State	6-1	561	
North Carolina	6-1	529	
NC State	8-1	514	
	9-0	465	
Arizona	7-0	435	
lowa		409	
		381	
		342	
		304	
		272	
Creighton	7-1	248	
		194	
		188	
Maryland		155	
		132	
Gonzaga		86	
		66	
Kansas State	8-1	58	
	Team (No. 1 votes) South Carolina (32) Stanford Indiana Ohio St. Notre Dame Connecticut Virginia Tech Iowa State North Carolina NC State Louisiana State Arizona Iowa Utah UCLA Michigan Oregon Creighton Baylor Oklahoma Maryland Arkansas	Team (No. 1 votes) Rec. South Carolina (32) 8-0 Stanford 10-1 Indiana 9-0 Ohio St. 8-0 Notre Dame 7-1 Connecticut 6-1 Virginia Tech 8-0 lowa State 6-1 North Carolina 6-1 NC State 8-1 Louisiana State 9-0 Arizona 7-0 lowa 6-3 Utah 7-0 UCLA 8-1 Michigan 9-0 Oregon 6-1 Creighton 7-1 Baylor 6-2 Oklahoma 7-1 Maryland 7-3 Arkansas 10-0 Gonzaga 7-2 Louisville 5-4	

Others receiving votes: Florida Gulf Coast 55; Texas 50; South Florida 37; Villanova 34; Marquette 25; St. John's 8; Oregon St. 6; Virginia 5; Massachusetts 4; Kansas 4; Nebraska 3; Florida State 3; Duke 2; DePaul 2; Tennessee 1; South Dakota State 1; Saint Joseph's 1; Rice 1; Middle Tennessee St. 1

*updated 12/7/22

ACC STANDINGS

		99 9 IA			
Team	ACC Rec.	ACC Pct.	Overall Rec.	Overall Pct.	Win Streak
Virginia	1-0	1.000	11-0	1.000	W11
Virginia Tech	1-0	1.000	9-0	1.000	W9
Duke	0-0	.000	9-1	.900	W4
Florida State	0-0	.000	9-1	.900	W4
NC State	0-0	.000	8-1	.889	W4
North Carolina	0-0	.000	7-1	.875	W1
Notre Dame	0-0	.000	7-1	.875	W1
Georgia Tech	0-0	.000	7-2	.778	W4
Syracuse	0-0	.000	7-2	.778	W2
Clemson	0-0	.000	7-3	.700	W4
Miami	0-0	.000	7-3	.700	W1
Pittsburgh	0-0	.000	6-3	.667	W1
Louisville	0-0	.000	6-4	.600	W1
Wake Forest	0-1	.000	6-3	.667	W3
Boston College	0-1	.000	7-4	.636	L1
	Virginia Virginia Tech Duke Florida State NC State North Carolina Notre Dame Georgia Tech Syracuse Clemson Miami Pittsburgh Louisville Wake Forest	Virginia 1-0 Virginia Tech 1-0 Duke 0-0 Florida State 0-0 NC State 0-0 North Carolina 0-0 Notre Dame 0-0 Georgia Tech 0-0 Syracuse 0-0 Clemson 0-0 Miami 0-0 Pittsburgh 0-0 Louisville 0-0 Wake Forest 0-1	Virginia 1-0 1.000 Virginia Tech 1-0 1.000 Duke 0-0 .000 Florida State 0-0 .000 NC State 0-0 .000 North Carolina 0-0 .000 Notre Dame 0-0 .000 Georgia Tech 0-0 .000 Syracuse 0-0 .000 Clemson 0-0 .000 Miami 0-0 .000 Pittsburgh 0-0 .000 Louisville 0-0 .000 Wake Forest 0-1 .000	Virginia 1-0 1.000 11-0 Virginia Tech 1-0 1.000 9-0 Duke 0-0 .000 9-1 Florida State 0-0 .000 9-1 NC State 0-0 .000 8-1 North Carolina 0-0 .000 7-1 Notre Dame 0-0 .000 7-1 Georgia Tech 0-0 .000 7-2 Syracuse 0-0 .000 7-2 Clemson 0-0 .000 7-3 Miami 0-0 .000 7-3 Pittsburgh 0-0 .000 6-3 Louisville 0-0 .000 6-4 Wake Forest 0-1 .000 6-3	Virginia 1-0 1.000 11-0 1.000 Virginia Tech 1-0 1.000 9-0 1.000 Duke 0-0 .000 9-1 .900 Florida State 0-0 .000 9-1 .900 NC State 0-0 .000 8-1 .889 North Carolina 0-0 .000 7-1 .875 Notre Dame 0-0 .000 7-1 .875 Georgia Tech 0-0 .000 7-2 .778 Syracuse 0-0 .000 7-2 .778 Clemson 0-0 .000 7-3 .700 Miami 0-0 .000 7-3 .700 Pittsburgh 0-0 .000 6-3 .667 Louisville 0-0 .000 6-4 .600 Wake Forest 0-1 .000 6-3 .667

NCAA STATS

Team		
Category (Value)	NCAA	ACC
Assist/Turnover Ratio (0.97)		
Assists Per Game (16.2)		
Blocks Per Game (2.8)		
Field Goal Percentage (45)		
FG Percentage Defense (40.5)	210	14
Fouls Per Game (17.2)	172	7
FT Attempts Per Game (19.8)		
Free Throw Percentage (69.7)		
Free Throws Made Per Game (13.8)	83	6
Rebound Margin (10.8)		
Rebounds (Defensive) (26.1)		
Rebounds (Offensive) (15.4)		
Rebounds Per Game (41.5)		
Scoring Defense (59.1)		
Scoring Margin (19.1)		
Scoring Offense (78.2)		
Steals Per Game (11.5)		
3-Point Attempts Per Game (20.7)		
3-Point Percentage (30.9)		
3-Point Percentage Defense (30.2)		
3-Pointers Per Game (6.4)		
Turnover Margin (5.1)		
Turnovers Forced Per Game (21.8).		
Turnovers Per Game (16.7)		
Winning Percentage (70)	100	10

Individual (Top	<u>/5 Nationally)</u>	
Category (Valu	e)NCAAAC	С

Steals		
Lashae Dwyer (23)	45	Į

^{*}updated 12/9/22

HOME SWEET HOME

- Miami has always excelled in front of the home crowd, posting a 528-210 (.716) all-time record.
 Since the inception of the program, Miami has only finished the season with a losing home record four times.
- The Hurricanes have been particularly good at defending their home court under head coach Katie Meier, totaling a 223-87 (.721) record at home since she took over in 2005-06.

AN INTERNATIONAL ROSTER

- With the international flavor to the Miami roster, it comes as no surprise that seven Hurricanes have played on the world stage with their respective national teams.
- This summer, both Lashae Dwyer and Latasha Lattimore suited up with the U23 Canadian Team at GLOBL JAM. Lola Pendande was named the Star of the Generation (2000s) by the Spanish National Team organization, while Karla Erjavec has made numerous appearances with the Croatian National Team.
- In 2019, Chiso Okafor took home a bronze medal as Spain finished third at the FIBA U16 Women's European Championship. Moulayna Johnson Sidi Baba and Kenza Salgues also spent time with the Swedish and French national programs, respectively.

VS. 2022-23 OPPONENTS

OPPONENT	REC.	STRK	LAST MEETING
Ark-Pine Bluff	1-0	W1	W, 78-65 (12/6/21)
Boston College	29-19	L1	L, 79-66 (1/23/22)
Boston University	1-0	W1	W, 87-69 (1/11/90)
Clemson	17-8	W4	W, 76-40 (2/27/22)
Columbia	N/A	N/A	N/A
DePaul	0-1	L1	L, 89-83 (11/23/19)
Duke	5-16	W1	W, 61-55 (3/3/22)
Florida	14-28	W2	W, 77-64 (3/21/10)
Florida Atlantic	19-0	W19	W, 56-46 (11/18/21)
Florida State	18-48	W2	W, 76-59 (2/13/22)
Georgia Tech	19-17	W2	W, 51-39 (2/20/22)
Louisville	3-7	W1	W, 61-59 (3/4/22)
Loyola Chicago	2-0	W2	W, 81-43 (12/6/16)
MdEastern Shore	5-11	L3	L, 79-71 (11/26/17)
Michigan	2-2	W1	W, 76-59 (3/31/10)
North Carolina	12-15	L1	L, 85-38 (2/6/22)
North Carolina A&T	3-0	W3	W, 68-67 (11/22/19)
NC State	11-14	L4	L, 60-47 (3/6/22)
North Florida	6-0	W6	W, 81-39 (11/28/20)
Notre Dame	6-22	W1	W, 57-54 (3/5/22)
Pittsburgh	25-9	W8	W, 60-50 (2/17/22)
Stetson	20-4	W1	W, 54-39 (11/14/21)
Syracuse	22-12	W1	W, 71-65 (2/3/22)
Virginia	11-10	W1	W, 71-55 (2/15/22)
Virginia Tech	21-11	L5	L, 70-63 (2/24/22)
Wake Forest	16-11	W1	W, 66-59 (1/27/22)

^{*}All information is as of the start of the 2022-23 season

GAME-BY-GAME BREAKDOWN

Date	Opponent	Site	Time	TV	Jersey	Tip-off	Attend.	Result
11/7	MD-Eastern Shore	Coral Gables, Fla.	4 p.m.	ACCNX	White	Miami	1,548	W, 83-51
11/10	Stetson	Coral Gables, Fla.	11 a.m.	ACCNX	White	Miami	3,068	W, 80-56
11/13	Boston U.	Coral Gables, Fla.	1 p.m.	ACCNX	White	BU	1,708	W, 81-46
11/16	Florida Atlantic	Coral Gables, Fla.	6 p.m.	ACCNX	White	Miami	1,585	W, 75-42
11/20	DePaul	Chicago, III.	5 p.m.	FloHoops	Green	DePaul	1,237	L, 98-83
11/22	Loyola-Chicago	Chicago, III.	7 p.m.	ESPN+	Orange	Loyola	391	W, 63-45
11/25	NC A&T	Coral Gables, Fla.	3 p.m.	ACCNX	White	NC A&T	1,605	W, 97-54
11/27	Columbia	Coral Gables, Fla.	2 p.m.	ACCNX	White	CU	1,658	L, 78-71
12/1	Michigan	Coral Gables, Fla.	9 p.m.	ACCN	White	Mich.	1, 830	L, 76-64
12/4	North Florida	Coral Gables, Fla.	2 p.m.	ACCNX	White	UM	1,591	W, 85-45
12/11	Florida	Coral Gables, Fla.	4 p.m.	ACCN				
12/21	Florida State	Tallahassee, Fla.	12 p.m.	ACCNX				
	Notre Dame	Coral Gables, Fla.	6 p.m.	ACCNX				
1/1	Pittsburgh	Pittsburgh, Pa.	2 p.m.	ACCNX				
1/5	North Carolina	Coral Gables, Fla.	6 p.m.	ACCNX				
1/8	Virginia Tech	Coral Gables, Fla.	1 p.m.	RSN				
1/12	Georgia Tech	Atlanta, Ga.	8 p.m.	ACCN				
1/15	Wake Forest	Coral Gables, Fla.	2 p.m.	ACCNX				
1/19	NC State	Raleigh, N.C.	6 p.m.	ACCN				
1/26	Boston College	Coral Gables, Fla.	6 p.m.	RSN				
1/29	Wake Forest	Winston-Salem, N.C	. 2 p.m.	ACCNX				
2/2	Clemson	Clemson, S.C.	8 p.m.	RSN				
2/5	Georgia Tech	Coral Gables, Fla.	12 p.m.	ACCN				
2/9	Florida State	Coral Gables, Fla.	6 p.m.	RSN				
2/12	Duke	Durham, N.C.	2 p.m.	RSN				
2/16	Clemson	Coral Gables, Fla.	6 p.m.	ACCNX				
2/19	Syracuse	Syracuse, N.Y.	1 p.m.	RSN				
2/23	Louisville	Louisville, Ky.	6 p.m.	ACCN				
2/26	Virginia	Coral Gables, Fla.	12 p.m.	ACCN				

IT'S A FAMILY TRADITION

Basketball is a family affair for several Canes:

- Parents: Both Karla Erjavec's mother and father played professional basketball in Croatia and her dad served as an assistant coach for the Croatian national team from 2009-11. Haley and Hanna Cavinder's dad played basketball at Nova Southeastern from 1992-94.
- Cousins: Jasmyne Roberts has two cousins who played college basketball Shaneese Bailey suited up for the Canes from 2016-18 and Courtney Williams played at South Florida (2012-16). Williams was drafted eighth overall in the 2016 WNBA Draft and has played for Connecticut, Phoenix and Atlanta.

CANES OVERSEAS

- Miami currently has 14 alumni playing professional basketball overseas:
- > Czech Republic: Emese Hof
- > England: Hannah Shaw
- > France: Maeva Djaldi-Tabdi, Naomi Mbandu, Laura Quevedo
- > Hungary: Beatrice Mompremier
- > Puerto Rico: Mykea Gray
- > Romania: Adrienne Motley
- > Spain: Laura Cornelius, Serena Geldof, Kelsey Marshall
- > Turkey: Keyona Hayes, Jessica Thomas, Riguna Williams

MEIER'S LEGACY

- Head Coach Katie Meier reached 400 career wins with the victory over South Florida in the first round of the NCAA Tournament last season.
- Meier is one of 57 active Division I coaches to eclipse the 400-win mark and one of just 17 Power 5 coaches to do so.
- With 324 career victories at the University of Miami, Meier is the Hurricanes' all-time winningest coach -- men's or women's basketball.

OFFSEASON PROMOTION

- Fitzroy Anthony was elevated to the role of associate head coach during the offseason, after spending the 2021-22 season in the role of assistant head coach.
- Anthony enters his eighth season at Miami in 2022-23 and, during that time, has coached six All-ACC performers and helped Miami to the NCAA Tournament in five of the seven years he has been on staff.

STANDIN' IN THE HALL OF FAME

 The Miami women's basketball program recently had another addition announced to the UM Sports Hall of Fame as 2012 graduate Riquna Williams was named a Class of 2023 inductee.

STARTING LINEUPS

Date	Opponent
11/7	MD-Eastern Shore
11/10	Stetson
11/13	Boston U.
11/16	Florida Atlantic
11/20	DePaul
11/22	Loyola-Chicago
	NC A&T
11/27	Columbia
12/1	Michigan
12/4	North Florida
12/11	Florida
12/21	Florida State
12/29	Notre Dame
1/1	Pittsburgh
1/5	North Carolina
1/8	Virginia Tech
1/12	Georgia Tech
1/15	Wake Forest
1/19	NC State
1/26	Boston College
1/29	Wake Forest
2/2	Clemson
2/5	Georgia Tech
2/9	Florida State
2/12	Duke
2/16	Clemson

1	2	3	4	5
Erjavec	Cavinder, Hal.	Williams	Harden	Pendande
Erjavec	Cavinder, Hal.	Williams	Harden	Pendande
Erjavec	Cavinder, Hal.	Williams	Harden	Pendande
Erjavec	Cavinder, Hal.	Williams	Harden	Pendande
Erjavec	Cavinder, Hal.	Williams	Harden	Pendande
Erjavec	Cavinder, Hal.	Williams	Harden	Pendande
Erjavec	Cavinder, Hal.	Williams	Harden	Pendande
Erjavec	Cavinder, Hal.	Williams	Harden	Pendande
Erjavec	Cavinder, Hal.	Williams	Harden	Pendande
Erjavec	Cavinder, Hal.	Williams	Harden	Pendande

NET TRACKER

MIAMI BY WEEK	
Date	NET
12/5	49
12/12	
12/19	
12/26	
1/2	
1/9	
1/16	
1/23	
1/30	
2/6	
2/13	
2/20	
2/27	
3/6	

OPPONENT NET RANKING

Previously Played	NET then	NET now
Maryland Eastern Shore	-	314
Stetson	-	237
Boston U.	-	171
Florida Atlantic	-	218
DePaul	-	64
Loyola-Chicago	-	280
NC A&T	-	243
Columbia	-	33
Michigan	-	19
North Florida	-	330

To Be Played	Date	NET now
Florida	12/11	93
Florida State	12/21 & 2/9	43
Notre Dame	12/29	9
Pittsburgh	1/1	91
North Carolina	1/5	16
Virginia Tech	1/8	8
Georgia Tech	1/12 & 2/5	69
Wake Forest	1/15 & 1/29	83
NC State	1/19	6
Boston College	1/26	105
Clemson	2/2 & 2/16	73
Duke	2/12	12
Syracuse	2/19	79
Louisville	2/23	45
Virginia	2/26	24

^{*}updated 12/9/22

2/19 Syracuse2/23 Louisville2/26 Virginia



SPECIALTY STATS

			UM Big	Opp Big			UM in	Opp in		Pts 0	ff TOs	Р	aint	2nd	d Ch	Fast	Brk	Be	nch
Date	Opponent	W/L	Lead	Lead	Ties	Chg	Lead	Lead	Tied	UM	Opp	UM	Opp	UM	Opp	UM	Opp	UM	Opp
11/7	UMES	W	37 (4th)	4 (1st)	1	1	35:48	2:40	1:32	37	15	42	16	25	7	13	4	42	15
11/10	Stetson	W	26 (4th)	1 (1st)	0	1	38:58	1:02	-	26	10	34	18	16	2	12	6	16	20
11/13	Boston U.	W	45 (4th)	-	-	-	38:47	-	1:13	27	12	40	20	19	6	11	8	46	21
11/16	Florida Atlantic	W	37 (4th)	2 (1st)	1	3	36:08	2:22	1:32	25	6	50	22	12	8	22	2	42	14
11/20	DePaul	L	3 (1st)	20 (3rd)	6	6	1:22	35:35	3:03	19	17	36	32	17	15	18	7	33	9
11/22	Loyola-Chicago	W	24 (4th)	-	-	-	37:03	-	2:57	17	6	44	24	10	11	15	5	28	6
11/25	NC A&T	W	46 (4th)	3 (1st)	-	1	38:12	1:22	00:26	36	4	36	26	17	7	12	2	51	12
11/27	Columbia	L	6 (2nd)	9 (4th)	5	14	9:02	29:14	1:34	7	6	42	30	6	8	17	9	18	9
12/1	Michigan	L	2 (2nd)	16 (4th)	5	2	00:17	36:12	3:31	11	28	32	28	16	4	2	3	24	8
12/4	North Florida	W	43 (4th)	3 (1st)	3	2	32:22	4:28	3:10	34	10	30	22	15	2	18	5	51	16
19/11	Elorido																		

12/11 Florida

12/21 Florida State

1/1 Pittsburgh

1/5 North Carolina1/8 Virginia Tech

1/12 Georgia Tech

1/15 Wake Forest

1/19 NC State

1/26 Boston College

1/29 Wake Forest

2/2 Clemson

2/5 Georgia Tech

2/9 Florida State

2/12 Duke

2/16 Clemson

2/19 Syracuse

2/23 Louisville

2/27 Clemson

QUARTER-BY-QUARTER BREAKDOWN

Quarter	PTS	Opp PTS	Margin	FG%	Opp FG%	3FG%	Opp 3FG%	FT%	Opp FT%	REB	AST	TO	STL	BLK
First	206	143	+63	.526	.406	.545	.326	.651	.700	84	16	47	35	11
Second	193	125	+68	.418	.380	.255	.214	.750	.400	123	36	44	33	6
Third	207	156	+51	.476	.407	.321	.321	.745	.677	107	39	40	25	5
Fourth	177	167	+10	.384	.421	.229	.341	.654	.803	112	41	36	22	6
Overtime														

MONTH-BY-MONTH BREAKDOWN

Month November	Record 6-2	PPG 79.1	Opp PPG 58.8	Margin +20.4	FG% .448	Opp FG% .389	3FG% .304	Opp 3FG% .299	RPG 42.6	APG 16.3	SPG 11.0	BPG 3.0
December	1-1	74.5	60.5	+14.0	.458	.484	.326	.320	37.0	16.0	13.5	2.0
January												
February												

March

MIAMI HURRICANES ROSTER

NUMERICAL

#	NAME	POS.	HT.	CL.	HOMETOWN / HS / LAST SCHOOL
0	Kenza Salgues	G	5-9	Sr.	Montpellier, France / INSEP
1	Moulayna Johnson Sidi Baba	G/F	6-1	Sr.	Stockholm, Sweden / Solna Gymnasium
3	Destiny Harden	F	6-0	Gr.	Chicago, III. / Morgan Park / West Virginia
4	Jasmyne Roberts	G	5-10	So.	Jacksonville, Fla. / Bishop Kenny
5	Karla Erjavec	G	5-10	Gr.	Zagreb, Croatia / Sport Gymnasium / Wyoming
12	Ja'Leah Williams	G	5-9	So.	Pompano Beach, Fla. / Blanche Ely
13	Lashae Dwyer	G	5-8	So.	Toronto, Ontario, Canada / Webb School
14	Haley Cavinder	G	5-6	Sr.	Gilbert, Ariz. / Gilbert / Fresno State
15	Hanna Cavinder	G	5-6	Sr.	Gilbert, Ariz. / Gilbert, Fresno State
21	Lola Pendande	F	6-4	Sr.	Almeria, Spain / Ribet Academy / Utah
22	Chiso Okafor	F	6-1	So.	Mataró, Spain / IES Llavaneres
32	Lazaria Spearman	F	6-4	Fr.	Dacula, Ga. / Dacula
35	Latasha Lattimore	F	6-4	So.	Toronto, Ontario, Canada / Royal Crown / Texas
44	Kyla Oldacre	С	6-6	Fr.	Mason, Ohio / Mason

ALPHABETICAL

#	NAME	POS.	HT.	CL.	HOMETOWN / HS / LAST SCHOOL
14	Haley Cavinder	G	5-6	Sr.	Gilbert, Ariz. / Gilbert / Fresno State
15	Hanna Cavinder	G	5-6	Sr.	Gilbert, Ariz. / Gilbert, Fresno State
13	Lashae Dwyer	G	5-8	So.	Toronto, Ontario, Canada / Webb School
5	Karla Erjavec	G	5-10	Gr.	Zagreb, Croatia / Sport Gymnasium / Wyoming
3	Destiny Harden	F	6-0	Gr.	Chicago, III. / Morgan Park / West Virginia
1	Moulayna Johnson Sidi Baba	G/F	6-1	Sr.	Stockholm, Sweden / Solna Gymnasium
35	Latasha Lattimore	F	6-4	So.	Toronto, Ontario, Canada / Royal Crown / Texas
22	Chiso Okafor	F	6-1	So.	Mataró, Spain / IES Llavaneres
44	Kyla Oldacre	С	6-6	Fr.	Mason, Ohio / Mason
21	Lola Pendande	F	6-4	Sr.	Almeria, Spain / Ribet Academy / Utah
4	Jasmyne Roberts	G	5-10	So.	Jacksonville, Fla. / Bishop Kenny
0	Kenza Salgues	G	5-9	Sr.	Montpellier, France / INSEP
32	Lazaria Spearman	F	6-4	Fr.	Dacula, Ga. / Dacula
12	Ja'Leah Williams	G	5-9	So.	Pompano Beach, Fla. / Blanche Ely

BASKETBALL STAFF

Head Coach: Katie Meier (Duke '89 [B.A] & '90 [M.A.], 18th season)

Assistant Head Coach: Fitzroy Anthony (Palm Beach Atlantic '08, eighth season)

Assistant Coach: Shenise Johnson (Miami '12, second season) **Assistant Coach:** Josh Petersen (Florida Sate '12, first season)

Director of Ops. / Recruiting: Lonnette Hall (CSU-Northridge '94, 16th season) Director of Ops. / Special Projects: Margie Gill (Florida '03, ninth season) Assistant Director of Ops.: Maria Brown (Miami '14, first season)

Director of Scouting / Analytics: Logan Hogrefe (Ohio State '20, second season)

Creative Content Specialist: Teren Hart (Miami '16, second season) Strength Coach: Brianne Brown (Southern Utah '15, first season) Athletic Trainer: Silver Harris (Miami '18, second season)

PRONUNCIATION GUIDE

NAME	FIRST	LAST	HOMETOWN
Lashae Dwyer	lah-SHAY	Dw-eye-ur	
Karla Erjavec	CAR-lah	AIR-yeh-vets	ZAH-greb
Latasha Lattimore	luh-TASH-uh	LAT-ih-more	
Katie Meier		MY-urr	
Chiso Okafor	CHEE-so	oh-kah-FOR	mah-tah-ROE
Kyla Oldacre	KYE-luh	OLD-ay-curr	
Lola Pendande		pen-DAHN-day	
Kenza Salgues		SAHL-guh	MOHN-pill-ee-AY
Moulayna Johnson Sidi Baba	Moo-LAY-nah	See-dee Bah-bah	
Ja'Leah Williams	juh-LEE-ah		

CLASS BREAKDOWN

Freshmen	2
Kyla Oldacre	
Lazaria Spearman	
Sophomores	5
Lashae Dwyer	
Latasha Lattimore	
Chiso Okafor	
Jasmyne Roberts	
Ja'Leah Williams	
Seniors	5
Seniors Haley Cavinder	5_
	5
Haley Cavinder	5
Haley Cavinder Hanna Cavinder	5
Haley Cavinder Hanna Cavinder Moulayna Johnson Sidi Baba	5
Haley Cavinder Hanna Cavinder Moulayna Johnson Sidi Baba Lola Pendande	5
Haley Cavinder Hanna Cavinder Moulayna Johnson Sidi Baba Lola Pendande	5
Haley Cavinder Hanna Cavinder Moulayna Johnson Sidi Baba Lola Pendande Kenza Salgues	
Haley Cavinder Hanna Cavinder Moulayna Johnson Sidi Baba Lola Pendande Kenza Salgues Graduate	

GEOGRAPHIC BREAKDOWN

Arizona
Haley Cavinder
Hanna Cavinder

Canada 2
Lashae Dwyer
Latasha Lattimore
Croatia 1
Karla Erjavec
Florida 2
Jasmyne Roberts
Ja'Leah Williams
France 1
Kenza Salgues
Georgia 1
Lazaria Spearman
Illinois 1
Destiny Harden
Ohio 1
Kyla Oldacre
Spain 2
Chiso Okafor
Lola Pendande
Sweden 1
Moulayna Johnson Sidi Baba

U

RECORD WHEN

- KEPOKD MUEN -
At home6-2
On the road1-1
Neutral site0-0
Scoring 90-plus points1-0
Scoring 80-plus points5-1
Scoring 70-plus points6-2
Scoring 60-plus points
Scoring under 60 points0-0
Allowing under 60 points7-0 Allowing under 50 points4-0
Allowing under 40 points
Leading at halftime
Trailing at halftime0-3
Tied at halftime0-0
Outrebounding opponent7-1
Outrebounded by opponent0-1
Rebounds tied0-1
Higher field goal percentage7-0
Lower field goal percentage0-3
Field goal percentage tied0-0
Fewer turnovers
Turnovers tied
40-plus field goal percentage
Under 40 field goal percentage1-0
30-plus 3-point field goal percentage4-2
Under 30 3-point field goal percentage3-1
90-plus free throw percentage1-0
80-plus free throw percentage1-0
70-plus free throw percentage5-1
Under 70 free throw percentage2-2 20-plus 3-point attempts5-0
Under 20 3-point attempts
More free throw attempts6-1
Fewer free throw attempts1-2
Free throw attempts tied0-0
More made free throws6-1
Fewer made free throws1-2
Made free throws tied0-0
40-plus free throw attempts
30-plus free throw attempts
Under 20 free throw attempts4-1
20-plus turnovers forced5-1
15-plus turnovers forced7-2
10-plus turnovers forced7-3
Under 10 turnovers forced0-0
15-plus turnovers4-2
Under 15 turnovers
20-plus assists2-0 15-plus assists
Under 15 assists
More 3-pointers made
Fewer 3-pointers made1-3
3-pointers made tied1-0
One possession games0-0
Final margin 10 or more points7-2
Final margin fewer than 10 points0-1
Final margin fewer than 5 points0-0
Overtime game
With a 20-point scorer2-1
With a 10-plus rebounder
Versus ranked opponents0-1
Wearing white jerseys6-2
Wearing orange jerseys1-0
Wearing green jerseys0-1
Wearing black jerseys0-0
Wearing pink jerseys
On Sundays2-2 On Mondays1-0
On Tuesdays
On Wednesdays
On Thursdays1-1
On Fridays1-0
On Saturdays0-0
Day games5-2
Night games2-1

— last time it happened

MIAMI INDIVIDUAL	
	Lashae Dwyer (20) vs. North Florida (12/4/22)
Scored 30-39 points	Beatrice Mompremier (31) at [19/20] DePaul (11/23/19)
Scored 40+ points	Renee Taylor (42) at Houston (12/19/05)
	arshall (20 vs. [4/6] Indiana, 24 vs. [8/8] Maryland) (11/27-12/2/21)
	Ja'Leah Williams (10) vs. Columbia (11/27/22)
Made 15+ field goals	
Made 10 14 free throws	
	Moulayna Johnson Sidi Baba (16) vs. Syracuse (2/3/22)
	Beatrice Mompremier (22) vs. [22/20] Arizona State (3/24/19)
Had 10+ assists	Laura Cornelius (10) at [13/14] Syracuse (1/23/19)
Had 5-9 steals	
	Brianna Jackson (5) at [14/14] Florida State (1/26/20)
	Destiny Harden (11 pts, 10 reb) vs. Columbia (11/27/22)
20 points and 20 rebounds Beat	rice Mompremier (24 pts, 21 reb) vs. [11/11] Marquette (11/15/18)
MIAMI TEAM	
	85 vs. North Florida (12/4/22)
	97 vs. NC A&T (11/25/22)
Scored 100+ points	
Had 50-59 rebounds	50 vs. FAU (11/16/22)
Made 30-34 field goals	
Made 15 2 point field goals	
Made 20 20 frog throws	
Dished 25-29 assists	
Dished 30+ assists	
Posted 10+ blocks	10 vs. NC A&T (11/22/19)
Four players with 10+ pointsSpearman (1)	2), Cavinder (11), Dwyer (11), Williams (10) vs. NC A&T (11/25/22)
Five players with 10+ points Djaldi-Tabdi (10), Erjavec (14), Marshall (12), Pendande (11), Williams (10) vs. USF (2/18/22)
Two players with 20+ points	Endia Banks (23), Beatrice Mompremier (20) vs. IUPUI (11/17/19)
	Emese Hof (12), Beatrice Mompremier (10) vs. FGCU (3/22/19)
Iwo players with double-doublesMon	npremier (21 pts, 10 reb), Hof (10 pts, 12 reb) vs. FGCU (3/22/19)
Won by 40, 40 noints	
Won in overtime	
Lost to a ranked opponent	76-64 vs. [17/20] Michigan (12/1/22)
Lost to a top 6-10 opponent	82-74 at [8/8] Maryland (12/2/21)
	61-59 vs. [4/4] Louisville (3/4/22)
Lost to a top-5 opponent	
MIAMI OPPONENT	
Scored 80-89 points	85 at [24/23] North Carolina (2/6/22)
Scored 90-99 points	98 at DePaul (11/20/22)
Scored 100+ points	
Won by 30-39 points	
Won by 40-49 points	
Won by 50+ points	
	arrione Rogers (36) & Aneesah Morrow (35) at DePaul (11/20/22)
Individual had 5+ blocks	Khadijah Brown (5) vs. Arkansas-Pine Bluff (12/6/21)
martidadi naa o' biooks	



MEIER'S CAREER

Assistant Coach 1993-94

1993-94 UNC Asheville 1994-99 Tulane

Associate Head Coach

1999-2001 Tulane

Head Coach

2001-05 Charlotte 2005-pres. Miami

EDUCATION

Wheaton Central High School, 1985 Duke University

> B.A. English (Literature), 1989 M.A. English (Teaching English), 1990

NCAA APPEARANCES

2003 - Charlotte - First Round

2011 - Miami - Second Round

2012 - Miami - Second Round

2013 - Miami - First Round

2015 - Miami - Second Round

2016 - Miami - First Round

2017 - Miami - Second Round

2018 - Miami - First Round

2019 - Miami - Second Round

2022 - Miami Second Round

WNIT APPEARANCES

2004 - Charlotte - Second Round

2005 - Charlotte - First Round

2006 - Miami - Second Round

2010 - Miami - Finals

2014 - Miami - First Round

PLAYING CAREER

Wheaton Central High School, 1981-85 Duke University, 1985-90 BBC Mini-Flat Waregem (Belgium), 1990-93

MISCELLANEOUS

ACC Rookie of the Year, 1986
GTE Academic All-American, 1988
First Team All-ACC, 1990
Kodak/WBCA District All-American, 1990
Duke Hall of Honor Inductee, 2002
ACC 50th Anniversary Team, 2002
C-USA Coach of the Year, 2003
WBCA Regional Coach of the Year, 2003
ACC Legend, 2006
Wheaton Central HS HOF Inductee, 2009
ACC Coach of the Year, 2011
WBCA Region 2 Coach of the Year, 2011
AP National Coach of the Year, 2011
USA Basketball Coach of the Year, 2013

HEAD COACH KATIE MEIER

18th Season | Duke, 1989 (B.A.) | Duke, 1990 (M.A.)

Career Record: 404-259 | UM Record: 328-214 | ACC Record: 136-132

Katie Meier completed her 17th season at the helm of the Hurricanes' women's basketball program in 2021-22. A well-known and respected figure in women's basketball with 21 years of head coaching experience, Meier has worked tirelessly to put her mark on Miami's program and to build a winning tradition.

In her 17 seasons leading the Canes, Meier has amassed 10 20-win seasons and coached the team to 12 postseason appearances, including 10 straight from 2009-2019. Meier is the all-time winningest basketball coach – men's or women's – at Miami with 324 career victories.

Through the 2021-22 campaign, Meier boasts a career record of 400-256 and holds a 324-211 mark during her time heading up the Miami program

Honors and Accolades

Meier has been recognized for her coaching success numerous times throughout her career. From being named a co-recipient of the 2013 USA Basketball National Coach of the Year award following a 9-0 record and gold medal at the 2013 FIBA U19 World Championship, to being inducted into the University of Miami Sports Hall of Fame in 2017, Meier's name has become synonymous with elite basketball.

One of the most prestigious honors bestowed on Meier came at the conclusion of the 2010-11 season when she was named the Associated Press National Coach of the Year - sharing the award with Connecticut's Geno Auriemma and Stanford's Tara VanDerveer. That season, Meier led the Hurricanes into the NCAA tournament for the first time since 2004 and coached the Canes to their first NCAA Tournament win since 1993.

The Canes entered the 2010-11 season with high internal expectations, but were picked eighth in the Preseason ACC Poll. Miami exceeded all outside expectations posting a perfect 20-0 record inside BankUnited Center and finished conference play with a 12-2 record, earning their first regular season conference title since joining the league in 2004. As a result, Meier was named the ACC Coach of the Year and later would be selected as the WBCA/RUSSELL ATHLETIC Region 2 Coach of the Year, as voted on by her peers.

During the 2011-12 season, Meier coached the Canes to their highest ranking in program history at No. 5. Miami went undefeated at home for the second consecutive season, pushing the home win streak to 40 games.

Six coaches who have been assistants for Meier during her head coaching career have gone on to earn Division I head coaching positions: Octavia Blue (Kennesaw State), Lynn Bria (Stetson), Amanda Butler (Florida and Clemson), Darrick Gibbs (North Florida), Carolyn Kieger (Penn State) and Stephanie McCormick (Western Carolina).

All About the Players

Meier has developed Miami into a program committed to its players and said players have flourished over the last 15 years.

Five All-Americans have emerged under Meier's tutelage: Tamara James (2006), Shenise Johnson (2011, 2012), Riquna Williams (2011, 2012), Adrienne Motley (2016) and Beatrice Mompremier (2019, 2020).

All five of those players were drafted into the WNBA following their time at Miami, most recently being Mompremier who was selected 20th overall by the Los Angeles Sparks in the 2020 WNBA Draft. In total, Meier has coached 24 players that have gone on to play professionally, whether that is in the WNBA or overseas.

Under Meier's direction, 12 players have earned All-ACC Team postseason accolades, including Shenise Johnson who earned ACC Player of the Year (2011). Five Canes have been tabbed to the ACC All-Defensive Team, while four rookies have made an appearance on the ACC All-Freshman Team. Emese Hof ('18), earned the first ACC Most Improved Player for Miami in program history.

Meier's players have also excelled in the classroom as 12 players have earned a spot on the ACC All-Academic team, with four players earning multi-year bids. Additionally, Miami has placed someone on the ACC Honor Roll in 15 of Meier's 15 seasons.

A New Era

Hired April 19, 2005, Meier was appointed by then-Miami AD Paul Dee in front of national and local media, fans, alumni and support staff, signifying the beginning of a new era.

Following an unprecedented career as one of the greatest athletes to ever play in the Atlantic Coast Conference, Meier quickly established herself in the coaching ranks. Following an impressive four-year tenure as the head coach at Charlotte where she helped bring the 49er program into national prominence, Meier made it clear that her goal was to make Miami one of the premier women's basketball programs in the country.

Creating a Winning Program

In her first season, Meier wasted little time in making the first steps towards those goals. The Hurricanes posted an impressive overall record of 17-13 and earned a berth into the second round of the 2006 WNIT. Standout Tamara James produced one of the greatest seasons ever seen by a UM player, becoming Miami's all-time leading scorer. James was selected with the eighth overall pick in the 2006 WNBA Draft by the Washington Mystics.

Over the next two years, the Hurricanes continued to develop under Meier's direction. Miami's Renee Taylor emerged as the ACC's leading scorer in 2006-07, while Maurita Reid finished the 2007-08 campaign with 110 steals (second in the ACC and fifth in the NCAA).

With the No. 21-ranked incoming recruiting class, Meier and the Hurricanes saw significant improvement during

UM Sports HOF Inductee, 2017

the 2008-09 season. The freshman class was highlighted by McDonald's All-American Shenise Johnson of Henrietta, N.Y., and Riquna Williams from nearby Pahokee, Fla. Under Meier's guidance, Johnson was named the ACC Rookie of the Week on three occasions and was named to the ACC All-Freshmen team as well as ACC Honorable Mention. The versatile guard/forward also led the U19 USA team to a gold medal finish in the 2009 World Championships in Bangkok, Thailand.

The 2009-10 season was one of the most successful in program history. Under Meier's vision, the Hurricanes advanced to the WNIT Championship game. Miami posted a 22-14 overall record - the first 20-win campaign since the 2002-03 season and just the eighth all-time in history. In her sophomore season, Johnson was named first team All-ACC, while a healthy Riquna Williams garnered second-team honors. The tandem led Miami to a 5-1 WNIT record - the deepest postseason run in team history, with both earning all-tournament honors along the way.

Following the success of the 2009-10 campaign, Meier signed a contract extension through 2015 and the Hurricanes continued their rise in the ACC. Miami earned a conference regular season title in 2010-11 and returned to the NCAA Tournament for the first time in seven seasons. Johnson was named to four different All-America squads and became the second player in program history to be named the conference player of the year (Frances Savage - BIG EAST - 1992). Williams, along with Johnson, was named First Team All-ACC and was the conference scoring leader, posting 21.7 points per game.

Miami's dominance continued into the 2011-12 season. The Canes finished second in the conference standings with a record of 14-2 and were 26-6 overall, earning a No. 3 seed in the NCAA Tournament.

Seniors Shenise Johnson and Riquna Williams continued to shine in the ACC as the duo were second and third in the league in scoring and each were again named First Team All-ACC. Johnson was also named to the All-ACC Defensive Team for the third consecutive season and earned a place on five different All-America teams, including the WBCA squad for the second straight year. Williams earned AP All-America third team recognition in her final collegiate campaign as well.

After reaching the WNIT in 2014, Meier guided the Hurricanes back to the NCAA

Tournament in 2015 and the 11th-seeded Hurricanes defeated No. 6 seed Washington in the first round, before dropping their second round matchup against third-seeded lowa, the host school.

Earlier in the 2014-15 season, Meier also led the Hurricanes to the program's first win over a team in the top four of the AP Poll. They defeated No. 4/4 Notre Dame, 78-63, the Fighting Irish's only loss in their first two years in the ACC. Sophomore guard Adrienne Motley went on to be named a consensus First Team All-ACC pick

after averaging 16.9 points on 49.2 percent shooting. Meier also earned her 250th career win during the season.

In 2015-16, Meier led Miami to a 24-9 record to tie for the fifth-most wins in a season in program history. Miami received a No. 5 seed the NCAA Tournament and made its fifth appearance in the field in the past six years. The 2015-16 campaign also saw the Hurricanes beat both Duke and North Carolina in the same year for the first time. The victory at North Carolina was good for the 200th of Meier's tenure at Miami. Adrienne Motley was also tabbed as a consensus First Team All-ACC honoree for the second straight year, in addition to garnering WBCA All-America Team Honorable Mention recognition.

In 2016-17, Meier guided the Hurricanes to a second straight 24-9 record. In the quarterfinals of the ACC Tournament, Miami again defeated a Florida State team ranked in the top 10, downing the No. 8/12 Seminoles, 56-54, to earn back-to-back semifinal appearances for the first time. The Hurricanes beat four top-25 teams, defeating three ranked teams – two of which were in the top 10 – away from home for the first time in the ACC era. Miami earned a No. 4 seed in the NCAA Tournament, hosting the first two rounds of play, and reached the second round for the fourth time in seven years.

Adrienne Motley and Jessica Thomas were both Second Team All-ACC picks in 2016-17, with Motley becoming Miami's fifth WNBA Draft pick. In addition, Motley, Thomas and Keyona Hayes formed the second Miami teammate trio to all reach 1,000 points and each signed a WNBA contract, the first time three Hurricanes in the same class did so.

Despite losing many talented players to graduation and injuries, Meier led the Hurricanes to a 21-11 finish in 2017-18 and surpassed 250 wins in her tenure with the program. Erykah Davenport, a Second Team All-ACC honoree, and Keyanna Harris became the first Miami seniors to make four straight NCAA Tournaments. Miami had two freshman all-league honorees for the first time since 1992-93 in the BIG EAST, as Mykea Gray and Kelsey Marshall both made the cut.

In 2018-19, Meier guided her team to a 10th consecutive postseason appearance, including an eighth trip to the NCAA Tournament in the last nine years and fifth straight NCAA Tournament bid. Miami also reached 20-plus wins for the ninth time in 10 years and double-digit ACC victories for the seventh time in nine years.

Establishing Her Legacy as a Player

10

Meier's success as a coach is a direct reflection of her playing career as a standout at Duke University. A four-year letter winner for the Blue Devils under head coach Debbie Leonard from 1986-90, Meier's name is scattered throughout the Duke record books.

She currently ranks among the school's all-time career leaders in scoring average (16.2 points per game), steals (232), free throws made (447) and free throws attempted (624). She is also listed among Duke's leaders in career points (1,761), field goals made (653), field goals attempted (1,283), assists (409) and rebounding average (6.1 rebounds per game).

Meier wasted no time making her mark at Duke, earning ACC Rookie of the Year and Basketball Yearbook Freshman All-America honors in 1986. Meier injured her knee in 1988 during her junior season and ultimately missed the entire 1988-89 campaign while recovering.

Meier returned to Duke for her senior season in 1990 without missing a beat, earning Kodak/WBCA District 2 All-America and All-ACC first team accolades while being named the Blue Devils' most valuable player.

In 2002, Meier was honored by Duke for her efforts as a player when she was named to the inaugural induction class in the Blue Devils' Hall of Honor. That same year, Meier was named to the ACC's 50th Anniversary Team. In 2006, she was once again honored by the conference when she was named an ACC Legend at the 2006 ACC Women's Basketball Tournament.

Meier's success on the court was only outdone by her accomplishments in the classroom. She was named to the Dean's List from 1986-88. In 1988 she also earned GTE Academic All-America Second Team honors.

After receiving a bachelor's degree in English with cum laude honors in 1989, Meier went on to earn a master's degree in teaching English from Duke in 1990.

Following her career at Duke, Meier moved overseas to play three seasons with BBC Mini-Flat Waregem in Belgium from 1990-93. There, she helped lead her team to three First Division regular season titles and one Belgian Cup Championship. While in Belgium, Meier also spent time teaching classes of conversational English while coaching teams of 15- to 17-year-olds.

A native of Wheaton, Ill., Meier graduated from Wheaton Central High School in 1985 and in October 2009 was inducted into her high school's athletic hall of fame.





Sr. • 5-9 • Montpellier, France

- · Missed the 2021-22 season with a lower body injury
- · Has appeared in 32 games for the Hurricanes
- Led all freshmen in 3-pointers made with 11 in 2019-20
- Ranked the No. 20 international player in the 2018 class by ProspectsNations.com
- Has represented France at multiple FIBA events, including the U18 Women's European Championship (Division A) in Udine, Italy
- Graduated from INSEP, a French training institute for the nation's elite athletes between 15-18 (alums include Tony Parker and Clint Capela)





PLAYER HIGHS

Minutes	
	8, vs. UMES (11/7/22)
Career	24, vs. Florida State (1/5/20)

Points	
22-23	3, vs. NC A&T (11/25/22)
Career	7, vs. UNCA (12/20/19)

i leiu Go	ais iviaut
22-23	
	2, 3x, last at Virginia (2/13/20)

Field Goals Made

Pohounde

	Attempted
NCAA	5, vs. UMES (11/7/22) last vs. Florida State (1/5/20)
	last vs. i lolida State (1/3/20)

3-Pont Field	d Goals Made
22-23	1, vs. NC A&T (11/25/22)
Career2	, 3x, last at Virginia (2/13/20)

1100 111101	vs made
22.22	
22-23	
	2, vs. Binghamton (12/17/19)
Oui 001	2, vo. binghamon (12, 17, 10)

Free Throws Attempted	
22-23	
Career2, 2x, last vs. UNCA (12/20/19)	

Rebouilus	
22-23	2, vs. FAU (11/17/22)
	last vs. FAU (11/17/22)

Career 2, 4x, last vs. FAU (11/17/22)
Assists
22-232, vs. Boston U (11/13/22)
Career2, 2x, last vs. Boston U (11/13/22)

Blocks	
22-23	
Career	

Double-Doubles
Steals 22-23 Career
Career

22-23	
Career	

Double-Digit Game
22-23
Career

2022-23 game-by-game

				Tota	al	3-Point	ers	Free th	rows		Rebo	unds	5							
Opponent	Date	GS	MIN	FG-FGA	PCT	3FG-3FGA	PCT	FT-FTA	PCT	OFF	DEF	тот	AVG	ΡF	Α.	го в	BLK S	STL P	TS	AVG
UMES	11/07/2022		08:13	0-5	.000	0-4	.000	0-0	.000	1	0	1	1.0	1	0	1	0	0	0	0.0
Boston U.	11/13/2022		05:10	0-2	.000	0-2	.000	0-0	.000	0	0	0	0.5	0	2	0	0	0	0	0.0
Fla. Atlantic	11/16/2022		06:09	0-3	.000	0-2	.000	0-0	.000	1	1	2	1.0	0	0	0	0	0	0	0.0
at Loyola Chicago	11/22/2022		02:24	0-1	.000	0-1	.000	0-0	.000	0	1	1	1.0	1	0	0	0	0	0	0.0
N.C. A&T	11/25/2022		05:21	1-3	.333	1-3	.333	0-0	.000	0	0	0	0.8	0	0	0	0	0	3	0.6
North Florida	12/04/2022		10:27	3-6	.500	2-5	.400	0-0	.000	0	1	1	0.8	1	0	1	0	0	8	1.8
Totals		0	37:44	4-20	.200	3-17	.176	0-0	.000	2	3	5	0.8	3	2	2	0	0	11	1.8

Player Averages

Games Played	Minutes/ game	Points/ game	FG Pct	3FG Pct	FT Pct	Rebounds/ game	Assists/ game	Turnovers/ game	Assist/Turnover ratio	Steals/ game	Blocks/ game
6	6.3	1.8	20.0	17.6	0.0	0.8	0.3	0.3	1.0	0.0	0.0

	PRINEER GIRIG																			
			Field G	ioals	3-Poii	nt	F-Thr	ows		Rebo	unds							Sco	ring	
SEASON	TEAM	GP-GS	MIN/AVG	FG-FGA	FG%	3FG-3FGA	3FG%	FT-FTA	FT%	OFF	DEF	TOT	AVG	PF-FO	Α	то	BLK	STL	PTS	AVG
2019-20	UM	25-0	205/8.2	11-49	.224	11-46	.239	4-6	.667	1	12	13	0.5	10-0	9	18	0	0	37	1.5
2020-21	UM	4-0	12/3.0	0-1 🚾	BVCENTUS	11-46 E STATS SPORTS 0 1	.000	0-0	.000	0	0	0	0.0	1-0	0	1	0	0	0	0.0
2022-23	UM	6-0	38/6.3	4-20	.200	3-17	.176	0-0	.000	2	3	5	8.0	3-0	2	2	0	0	11	1.8
TOTA	AL	35-0	255/7.3	15-70	.214	14-64	.219	4-6	.667	3	15	18	0.5	14-0	11	21	0	0	48	1.4





F • Moulayna Johnson Sidi Baba Sr. • 6-1 • Stockholm, Sweden

- Made her first appearance in 2022-23 on Friday, recording three points and a rebound against NC A&T
- · Consistent rebounder for the Hurricanes, tallying 22 games with five-plus rebounds -- including two with 10 or more boards
- Four-star international prospect according to Keil Moore Basketball
- Represented Sweden in August 2018 at the FIBA U18 Women's European Championship in Udine, Italy
- The second Swedish player to sign with Miami during Katie Meier's tenure





PLAYER HIGHS

Minutes	
22-238,	vs. NC A&T (11/25/22)
Career33	vs. DePaul (11/23/19)

Points				
22-23		3, vs.	NC A&T	(11/25/22
Caroor	17 vc	Nor	h Elorida	(11/28/20

Rebounds	
22-23 1, 2x, I	ast vs. Columbia (11/27/22)
Caroor	16 ve Syracuso (2/3/22)

Career16, vs. Syracus	se (2/3/22)
Assists	

22-23				
Career	.4, vs	. DePaul	(11/23/1	9)

Oteais				
22-23	 	 	 	
Carper				

22-23		
Career	1. 6x. last vs.	RMU (12/12/21)

Field Goals	Made
22-23	1, vs. NC A&T (11/25/22)
Career	6, vs. North Florida (11/28/20)

Field Goals Attempted

22-23 1, 2x, last vs. Col	iumbia (11/27/22)
Career 13, vs. North F	Florida (11/28/20)

3-Point Field Goals Made

3-Point Field Goals Attempted

Career..5, 2x, last vs. Virginia Tech (3/4/21)

Blocks

Career.. 4, 4x, last vs. S. Carolina (03/20/22)

Free Throws Attempted 22-231, vs. NC A&T (11/25/22) Career... 5, 2x, last at Wake Forest (1/7/21)



2022-23 game-by-game

	1 1 1			Tot				Free throws												
Opponent	Date	GS	MIN	FG-FGA	PCT	3FG-3FGA	PCT	FT-FTA	PCT	OFF	DEF	TOT	AVG	PF	A	то	BLK	STL	PTS	AVG
N.C. A&T	11/25/2022		07:41	1-1	1.000	0-0	.000	1-1	1.000	0	1	1	1.0	0	0	0	0	0	3	3.0
Columbia	11/27/2022		05:53	0-1	.000	0-0	.000	0-0	.000	1	0	1	1.0	0	0	0	0	0	0	1.5
Totals		0	13:34	1-2	.500	0-0	.000	1-1	1.000	1	1	2	1.0	0	0	0	0	0	3	1.5


Player Averages

Games Played	Minutes/ game	Points/ game	FG Pct	3FG Pct	FT Pct	Rebounds/ game	Assists/ game	Turnovers/ game	Assist/Turnover ratio	Steals/ game	Blocks/ game
2	6.8	1.5	50.0	0.0	100.0	1.0	0.0	0.0	0.0	0.0	0.0

CARFFR STATS

	JAKELK GIAIG																				
					Field G	ioals	3-Point		F-Throws		Rebounds					Scoring					
SEA	SON	TEAM	GP-GS	MIN/AVG	FG-FGA	FG%	3FG-3FGA	3FG%	FT-FTA	FT%	OFF	DEF	TOT	AVG	PF-FO	Α	то	BLK	STL	PTS	AVG
201	9-20	UM	25-3	396/15.8	20-77	.260	10-44	.227	8-16	.500	22	36	58	2.3	19-0	20	24	1	9	58	2.3
202	0-21	UM	19-6	359/18.9	22-79	.278	STATS	.243	16-22	.727	18	50	68	3.6	20-0	7	14	2	4	69	3.6
202	1-22	UM	31-0	445/14.3	14-700	BY GENDUS S	PORTS 4-31	.129	16-24	.667	22	87	109	3.5	21-0	14	21	3	9	48	1.5
202	2-23	UM	2-0	14/6.8	1-2	.500	0-0	.000	1-1	1.000	1	1	2	1.0	0-0	0	0	0	0	3	1.5
	TOT	AL.	77-9	1213/15.7	57-228	.250	23-112	.205	41-63	.651	63	174	237	3.1	60-0	41	59	6	22	178	2.3





Gr. • 6-0 • Chicago, III.

· Has scored in double-figures in seven of 10 game this season

- Miami's leading returning scorer, having averaged 7.7 points per game in 2021-22
- Scored 15 straight points, including the game-winning buzzer-beater, to take down No. 4 Louisville in the ACC Tournament quarterfinals
- 2022 ACC All-Tournament team member
- Sat out the 2018-19 season due to NCAA transfer rules
- Listed as a four-star recruit by ProspectsNation.com and a three-star prospect by espnW HoopGurlz
- Earned Chicago Tribune Second Team All-State and USA TODAY All-USA Illinois Second Team honors



PLAYER HIGHS

	31, at DePaul (11/20/22) 39, vs. Virginia Tech (3/4/21)
Points	

Rebounds 22-23 .. 10, 2x, last vs. Columbia (11/27/22) Career....... 13, vs. Jacksonville (11/25/20)

Assists 22-234, vs. Boston U (11/13/22) Career....4, 4x, last vs. Boston U (11/13/22)

Steals 22-234, vs. Boston U (11/13/22) Career............5, at Notre Dame (2/10/22)

Field Goals Made 22-236, at DePaul (11/20/22) Career.....11, 2x, last vs. Louisville (3/4/22)

Career.....11, 2x, last vs. Louisville (3/4/22) Field Goals Attempted

22-2313, at DePaul (11/20/22) Career......19, vs. Virginia Tech (3/4/21)

3-Point Field Goals Made 22-234, vs. Boston U (11/13/22) Career...4, 3x, last vs. Boston U (11/13/22)

3-Point Field Goals Attempted 22-236, 3x, last vs. Michigan (12/1/22) Career......7, vs. NC State (2/20/20)

Free Throws Made

22-238, vs. Stetson (11/10/22) Career.....8, vs. Stetson (11/10/22)

Free Throws Attempted 22-2311, vs. Stetson (11/10/22) Career11, vs. Stetson (11/10/22)

ubles 2, last vs. Columbia (11/27/22) 7, last vs. Columbia (11/27/22)

Double-Digit Game

Career.....

2022-23 game-by-game


			Total 3-Pointers			Free throws Rebounds														
Opponent	Date	GS	MIN	FG-FGA	PCT	3FG-3FGA	PCT	FT-FTA	PCT	OFF	DEF	тот	AVG	PF	Α	то	BLK	STL	PTS	AVG
UMES	11/07/2022	*	20:39	5-11	.455	0-2	.000	3-4	.750	5	5	10	10.0	0	3	0	2	1	13	13.0
Stetson	11/10/2022	*	20:30	2-4	.500	0-1	.000	8-11	.727	2	4	6	8.0	2	2	0	0	2	12	12.5
Boston U.	11/13/2022	*	22:53	5-10	.500	4-6	.667	0-0	.000	0	4	4	6.7	2	4	1	0	4	14	13.0
Fla. Atlantic	11/16/2022	*	16:17	1-5	.200	0-2	.000	1-2	.500	1	1	2	5.5	2	1	0	0	1	3	10.5
at DePaul	11/20/2022	*	31:14	6-13	.462	3-6	.500	3-4	.750	2	4	6	5.6	4	0	2	0	2	18	12.0
at Loyola Chicago	11/22/2022	*	26:20	5-7	.714	1-2	.500	1-1	1.000	1	3	4	5.3	0	3	3	0	1	12	12.0
N.C. A&T	11/25/2022	*	16:24	3-4	.750	1-2	.500	1-2	.500	0	0	0	4.6	2	2	1	0	1	8	11.4
Columbia	11/27/2022	*	28:54	5-11	.455	1-4	.250	0-0	.000	2	8	10	5.3	4	3	4	1	1	11	11.4
Michigan	12/01/2022	*	25:44	5-10	.500	3-6	.500	0-0	.000	2	2	4	5.1	4	3	4	0	2	13	11.6
North Florida	12/04/2022	*	21:46	3-6	.500	2-3	.667	1-2	.500	0	4	4	5.0	1	2	3	0	1	9	11.3
Totals		10	230:41	40-81	.494	15-34	.441	18-26	.692	15	35	50	5.0	21	23	18	3	16	113	11.3

Player Averages

Games Played	Minutes/ game	Points/ game	FG Pct	3FG Pct	FT Pct	Rebounds/ game	Assists/ game	Turnovers/ game	Assist/Turnover ratio	Steals/ game	Blocks/ game
10	23.1	11.3	49.4	44.1	69.2	5.0	2.3	1.8	1.3	1.6	0.3

				Field G	oals	3-Poi	nt	F-Thro	ws		Rebo	unds							Sco	ring
SEASON	TEAM	GP-GS	MIN/AVG	FG-FGA	FG%	3FG-3FGA	3FG%	FT-FTA	FT%	OFF	DEF	TOT	AVG	PF-FO	Α	TO	BLK	STL	PTS	AVG
2017-18	WVU	35-0	286/8.2	35-79	.443	0-0	.000	18-41	.439	25	26	51	1.5	34-1	12	23	10	19	88	2.5
2019-20	UM	25-15	415/16.6	46-127	.362	12-41	.293	18-31	.581	35	63	98	3.9	58-1	15	39	9	22	122	4.9
2020-21	UM	22-21	519/23.6	89-178	.500	19-61	.311	39-61	.639	32	86	118	5.4	42-0	29	38	9	27	236	10.7
2021-22	UM	24-21	497/20.7	71-162	M	TĀ T\$ 4	.341	27-39	.692	27	73	100	4.2	43-0	19	43	6	32	184	7.7
2022-23	UM	10-10	231/23.1			^{RTS} 15-34	.441	18-26	.692	15	35	50	5.0	21-0	23	18	3	16	113	11.3
TOTAL FO	OR UM	81-67	1662/20.5	246-548	.449	61-180	.339	102-157	.650	109	257	366	4.5	164-1	86	138	27	97	655	8.1
тот	AL	116-67	1948/16.8	281-627	.448	61-180	.339	120-198	.606	134	283	417	3.6	198-2	98	161	37	116	743	6.4





So. • 5-10 • Jacksonville, Fla.

- Tallied the second double-digit game of her career with 12 points vs. UMES
- In high school, averaged 18.6 points and 8.5 rebounds, 3.0 assists and 3.3 steals per game as a senior
- Led her team to the Florida High School Athletic Association's Final Four, team was named District Champions
- Tabbed the Florida Times-Union All-First Coast Player of the Year and News4Jax Player of the Year two years in a row
- Named 2021 USA TODAY Greater Jacksonville Female Athlete of the Year





PLAYER HIGHS

Minutes	
22-2320, 2x,	last vs. Boston U (11/13/22)
Career	24, at Clemson (1/13/22)

Points	
22-23	12, vs. UMES (11/7/22)
Career	12, vs. UMES (11/7/22)

Rebounds	
22-23	6, vs. FAU (11/17/22)
	', at Clemson` (1/13/22)

Assists	
22-23 4, vs. UNF	(12/4/22)
Career 4, vs. UNF	(12/4/22)

Steals	
22-23	2, vs. NC A&T (11/25/22)
Career	4, at Virginia (2/15/22)

Blocks	
22-23 1, 3	x, last at Loyola (11/22/22)
Career	2 at Virginia (2/15/22)

Career	. ∠, aı	viigiilia	(2/13/22)
Field Goals Made	e		

22-23 4, 2x, last vs. NC A&T (11/25/22) Career.... 4, 4x, last vs. NC A&T (11/25/22)

rielu Goals Alle	mpteu
22-23	10, vs. UMES (11/7/22)
Career	10 vs UMFS (11/7/22)

Field Cools Attempted

22-231,	5x, last vs.	UNF (12/4/22)
Career1,	9x, last vs.	UNF (12/4/22)

3-Point	Field Goals A	ttempte	d
22-23	4, vs	s. UMĖS (1	11/7/22)

Career...... 4, vs. UMES (11/7/22)

Free Throws Made 22-233, 3x, last vs. Michigan (12/1/22) Career.....3, 3x, last vs. Michigan (12/1/22)

Free Throws Attempted 22-234, 3x, last vs. Michigan (12/1/22) Career.....4, 3x, last vs. Michigan (12/1/22)

Double-Doubles



2022-23 game-by-game

				Tot	al	3-Point	ers	Free tl	nrows		Rebo	unds	5							
Opponent	Date	GS	MIN	FG-FGA	PCT	3FG-3FGA	PCT	FT-FTA	PCT	OFF	DEF	тот	AVG	PF	Α	то	BLK	STL	PTS	AVG
UMES	11/07/2022		20:16	4-10	.400	1-4	.250	3-4	.750	3	2	5	5.0	1	1	4	1	0	12	12.0
Stetson	11/10/2022		15:00	1-3	.333	1-2	.500	2-2	1.000	1	2	3	4.0	1	0	0	1	0	5	8.5
Boston U.	11/13/2022		20:31	1-6	.167	0-2	.000	0-0	.000	2	2	4	4.0	2	1	0	0	0	2	6.3
Fla. Atlantic	11/16/2022		14:15	1-5	.200	0-2	.000	0-0	.000	0	6	6	4.5	4	2	1	0	0	2	5.3
at DePaul	11/20/2022		08:27	1-1	1.000	1-1	1.000	3-4	.750	0	3	3	4.2	1	0	0	0	1	6	5.4
at Loyola Chicago	11/22/2022		11:56	2-4	.500	0-1	.000	0-0	.000	0	3	3	4.0	1	1	0	1	0	4	5.2
N.C. A&T	11/25/2022		16:15	4-8	.500	1-1	1.000	0-1	.000	1	4	5	4.1	3	2	1	0	2	9	5.7
Columbia	11/27/2022		12:14	2-5	.400	1-1	1.000	0-1	.000	2	1	3	4.0	1	1	0	0	0	5	5.6
Michigan	12/01/2022		07:09	0-1	.000	0-1	.000	3-4	.750	0	1	1	3.7	1	0	1	0	0	3	5.3
North Florida	12/04/2022		18:46	3-7	.429	1-3	.333	1-1	1.000	1	1	2	3.5	0	4	0	0	4	8	5.6
Totals		0	144:49	19-50	.380	6-18	.333	12-17	.706	10	25	35	3.5	15	12	7	3	7	56	5.6

Player Averages

Games Played	Minutes/ game	Points/ game	FG Pct	3FG Pct	FT Pct	Rebounds/ game	Assists/ game	Turnovers/ game	Assist/Turnover ratio	Steals/ game	Blocks/ game
10	14.5	5.6	38.0	33.3	70.6	3.5	1.2	0.7	1.7	0.7	0.3

				Field Goals		3-Point		F-Throws		Rebounds								Scoring		
SEASON	TEAM					3FG-3FG/	3FG%	FT-FTA	FT%	OFF	DEF	тот	AVG	PF-FO	Α	то	BLK	STL	PTS	AVG
2021-22	UM	28-0	225/8.0	22-4	BY GENIUS	STATS	.385	5-9	.556	11	30	41	1.5	29-0	11	22	2	21	54	1.9
2022-23	UM	10-0	145/14.5	19-50	.380	6-18	.333	12-17	.706	10	25	35	3.5	15-0	12	7	3	7	56	5.6
тот	AL	38-0	370/9.7	41-97	.423	11-31	.355	17-26	.654	21	55	76	2.0	44-0	23	29	5	28	110	2.9





Sr. • 5-10 • Zagreb, Croatia

- In ACC play last season, averaged 3.2 assists per game and a 1.6 assist/turnover ratio
- Tallied 22 multi-assist games last season and recorded five or more assists in seven games
- · Transferred to Miami in 2020 after playing two seasons at Wyoming
- Named to the Mountain West All-Freshman Team in 2018-19
- Member of the U18 and U20 National Women's Team in Croatia
- Represented Croatia at the FIBA Women's Eurobasket Qualifiers in Nov. 2020
- · Both parents, Mlhaden and Ivana, played basketball professionally and father served as an assistant coach for the Croatian national team from 2009-11; 2013



winutes	
22-23	.23, vs. Stetson (11/10/22)
Career 42, at	: San Diego State (1/8/20)*

22-2311, vs. FAU (11/17/22) Career....19, vs. South Alabama (3/24/19)*

Rebounds

22-23 4, 3x, last vs. Columbia (11/27/22) Career........... 8, at New Mexico (12/7/19)*

Assists

22-23 4, 3x, last at Loyola (11/22/22) Career......10, vs. San Jose State (3/4/19)*

22-233, at DePaul (11/20/22) Career......6, vs. Chadron State (11/8/18)*

Blocks

Field Goals Made 22-234, vs. FAU (11/17/22) Career..7, 2x, last at New Mexico (12/7/19)*

3-Point Field Goals Made

3-Point Field Goals Attempted 22-23 5, 2x, last vs. NC A&T (11/25/22) Career....... 7, 2x, last vs. Tulane (12/5/21)

Free Throws Made

22-232, vs. Stetson (11/10/22) Career.....6, vs. Colorado (11/17/19)*

Free Throws Attempted

22-232, vs. Stetson (11/10/22) Caros7, vs. Colorado (11/17/19)*

ubles

Double-Digit Game

2022-23 game-by-game

_				Tota	al	3-Point	ers	Free t	hrows	l	Rebo	und	5							
Opponent	Date	GS	MIN	FG-FGA	PCT	3FG-3FGA	PCT	FT-FTA	PCT	OFF	DEF	тот	AVG	PF	Α	то	BLK	STL	PTS	AVG
UMES	11/07/2022	*	22:05	0-6	.000	0-5	.000	0-0	.000	0	3	3	3.0	0	2	4	0	2	0	0.0
Stetson	11/10/2022	*	22:41	2-7	.286	0-3	.000	2-2	1.000	0	4	4	3.5	1	2	2	1	2	6	3.0
Boston U.	11/13/2022	*	21:51	0-2	.000	0-2	.000	0-0	.000	0	2	2	3.0	1	4	2	0	1	0	2.0
Fla. Atlantic	11/16/2022	*	18:29	4-9	.444	3-4	.750	0-0	.000	0	1	1	2.5	0	2	1	0	0	11	4.3
at DePaul	11/20/2022	*	30:09	0-4	.000	0-2	.000	0-0	.000	0	0	0	2.0	1	4	5	0	3	0	3.4
at Loyola Chicago	11/22/2022	*	25:22	2-6	.333	1-4	.250	0-0	.000	0	2	2	2.0	1	4	0	0	1	5	3.7
N.C. A&T	11/25/2022	*	21:33	3-8	.375	2-5	.400	0-0	.000	0	4	4	2.3	1	3	2	0	1	8	4.3
Columbia	11/27/2022	*	17:57	1-4	.250	1-3	.333	0-0	.000	0	4	4	2.5	3	1	0	0	0	3	4.1
Michigan	12/01/2022	*	27:54	2-4	.500	0-2	.000	0-0	.000	0	1	1	2.3	1	0	5	0	0	4	4.1
North Florida	12/04/2022	*	20:55	0-6	.000	0-4	.000	0-0	.000	0	0	0	2.1	0	1	0	0	0	0	3.7
Totals		10	228:57	14-56	.250	7-34	.206	2-2	1.000	0	21	21	2.1	9	23	21	1	10	37	3.7

Player Averages

Games Played	Minutes/ game	Points/ game	FG Pct	3FG Pct	FT Pct	Rebounds/ game	Assists/ game	Turnovers/ game	Assist/Turnover ratio	Steals/ game	Blocks/ game
10	22.9	3.7	25.0	20.6	100.0	2.1	2.3	2.1	1.1	1.0	0.1

				Field Goals		3-Point		F-Throws									Scoring			
SEASON	TEAM	GP-GS	MIN/AVG	FG-FGA	FG%	3FG-3FGA	3FG%	FT-FTA	FT%	OFF	DEF	TOT	AVG	PF-FO	Α	то	BLK	STL	PTS	AVG
2018-19	UW	34-34	1073/31.5	117-297	.394	33-99	.333	35-46	.761	7	82	89	2.6	58-0	124	90	6	28	302	8.9
2019-20	UW	22-18	592/26.9	49-148	.331	17-55	.309	23-28	.821	4	63	67	3.0	31-0	70	44	3	9	138	6.3
2020-21	UM	17-6	365/21.5	27-81	.333	15-47	.319	3-4	.750	3	18	21	1.2	22-0	34	20	0	9	72	4.2
2021-22	UM	34-34	974/28.7	79-205	ÆĒ	TATS 103	.359	35-44	.795	10	82	92	2.7	43-0	94	74	5	26	230	6.8
2022-23	UM	10-10	229/22.9	14 68Y 6	ENŢŪ <u>B</u> 59°0R	s 7-34	.206	2-2	1.000	0	21	21	2.1	9-0	23	21	1	10	37	3.7
TOTAL FO	OR UM	61-50	1569/25.7	120-342	.351	59-184	.321	40-50	.800	13	121	134	2.2	74-0	151	115	6	45	339	5.6
TOTA	AL	117-102	3233/27.6	286-787	.363	109-338	.322	98-124	.790	24	266	290	2.5	163-0	345	249	15	82	779	6.7





So. • 5-9 • Pompano Beach, Fla

- Played the best game of her career against Columbia, totaling a career-high 28 points, 10 made field goals and seven made free throws
- Became the fifth Hurricane in program history to earn ACC All-Freshman Team
- 2022 Bob Bradley Spirit and Courage Award recipient
- · Has tallied 14 double-digit outings in her career
- Named the Sun Sentinel Broward County Class 7A-6A Player of the Year in 2019-20
- · Earned a spot on the Miami Herald's First Team and Sun Sentinel's First Team for two years straight
- · As a senior, served as team captain and led her team to its first state championship since 1992



PLAYER HIGHS

Minutes			
22-23	.38, vs.	Columbia	(11/27/22)
Career			

Points 22-2328, vs. Columbia (11/27/22) Career......28, vs. Columbia (11/27/22)

Rebounds	
22-23	5, vs. UMES (11/7/22)
	at Wake Forest (1/27/22)

Assists 22-23 4, 2x, last vs. Columbia (11/27/22) Career......7, vs. UAPB (12/6/21)

5"	
7	5, vs. UMES (11/7/22)
	6, vs. UAPB (12/6/21)
NCAA	, , ,
	Pi

22-2	1, 3X,	iast vs.	UNF	(12/4/22)
Career1	, 10x,	last vs.	UNF	(12/4/22)

Field Goals Made

22-2310), VS.	Columbia	(11/2//22)
Career10), vs.	Columbia	(11/27/22)

Field Goals Attempted

22-23	14, ۱	/s.	Columbia	(11/27/22)
Career	14, ۱	/S.	Columbia	(11/27/22)

3-Point Field Goals Made

22-23	2, vs. Stetsor	n (11/10/22)
Career	2, vs. Stetsor	n (11/10/22)

3-Point Field Goals Attempted 22-233, vs. Stetson (11/10/22) Career.....3, 2x, last vs. Stetson (11/10/22)

Free Throws Made

22-237,	VS.	Columbia	(11/27/22))
Career7,	VS.	Columbia	(11/27/22))

Free Throws Attempted

22-23	11 vs Colum	hia (11/27/22)
Career	vs. Colum	bia (11/27/22)

Double-Doubles

22-23
Career
Career

Double-Digit Game

22-23	5
Career	14

2022-23 game-by-game

		Tota	al	3-Point	ers	Free ti	hrows	ı	Rebo	unds	5									
Opponent	Date	GS	MIN	FG-FGA	PCT	3FG-3FGA	PCT	FT-FTA	PCT	OFF	DEF	тот	AVG	PF	Α	то	BLK	STL	PTS	AVG
UMES	11/07/2022	*	22:19	6-7	.857	1-2	.500	1-1	1.000	0	5	5	5.0	2	3	2	1	5	14	14.0
Stetson	11/10/2022	*	21:20	5-12	.417	2-3	.667	2-5	.400	3	0	3	4.0	2	1	1	0	1	14	14.0
Boston U.	11/13/2022	*	22:01	3-8	.375	0-0	.000	0-0	.000	2	2	4	4.0	1	2	1	0	2	6	11.3
Fla. Atlantic	11/16/2022	*	21:24	3-10	.300	0-1	.000	0-0	.000	1	3	4	4.0	1	4	1	1	3	6	10.0
at DePaul	11/20/2022	*	27:18	5-12	.417	0-2	.000	4-7	.571	0	3	3	3.8	3	3	3	0	4	14	10.8
at Loyola Chicago	11/22/2022	*	26:14	3-6	.500	0-0	.000	0-0	.000	2	2	4	3.8	1	3	2	0	0	6	10.0
N.C. A&T	11/25/2022	*	18:12	3-5	.600	0-1	.000	4-4	1.000	2	1	3	3.7	1	3	3	0	0	10	10.0
Columbia	11/27/2022	*	37:54	10-14	.714	1-2	.500	7-11	.636	2	0	2	3.5	3	4	3	0	3	28	12.3
Michigan	12/01/2022	*	21:37	0-6	.000	0-1	.000	0-0	.000	3	0	3	3.4	4	2	7	0	1	0	10.9
North Florida	12/04/2022	*	18:35	3-6	.500	1-2	.500	1-2	.500	2	2	4	3.5	3	1	5	1	0	8	10.6
Totals		10	236:52	41-86	.477	5-14	.357	19-30	.633	17	18	35	3.5	21	26	28	3	19	106	10.6

Player Averages

Games Played	Minutes/ game	Points/ game	FG Pct	3FG Pct	FT Pct	Rebounds/ game	Assists/ game	Turnovers/ game	Assist/Turnover ratio	Steals/ game	Blocks/ game
10	23.7	10.6	47.7	35.7	63.3	3.5	2.6	2.8	0.9	1.9	0.3

				Field G	oals	3-Point		F-Throws		Rebounds							Scoring			
SEASOI	N TEAM	GP-GS	MIN/AVG 915/26.9	FG-FGA	FG%	3FG-3FGA	3FG%	FT-FTA	FT%	OFF	DEF	TOT	AVG	PF-FO	Α	то	BLK	STL	PTS	AVG
2021-22	2 UM	34-28	915/26.9	97-25	y GEALUS SPO	rts 5-30	.167	49-70	.700	60	80	140	4.1	59-0	75	69	7	65	248	7.3
2022-23	3 UM	10-10	237/23.7	41-86	.477	5-14	.357	19-30	.633	17	18	35	3.5	21-0	26	28	3	19	106	10.6
тот	ΓAL	44-38	1152/26.2	138-319	.433	10-44	.227	68-100	.680	77	98	175	4.0	80-0	101	97	10	84	354	8.0





So. • 5-6 • Toronto, Ontario, Canada

- Set new career highs in points (20), field goals made (eight) and steals (eight) against North Florida (12/4)
- Ranks eighth among ACC players in steals per game (2.3)
- Helped the Webb School to a 32-2 record and the Division II-Class A State Title
- Ranked the No. 79 overall player in the class of 2021 by espnW HoopGurlz
- Named a BioSteel All Canadian Basketball Games nominee in 2020
- Tabbed the 2020-21 Tennessee Gatorade Player of the Year





PLAYER HIGHS

wimutes	5			
22-23		.29, vs.	Michigan	(12/1/22)
Career	29 2x	last vs	Michigan	(12/1/22)

Points

22-23	20, vs	. UNF	(12/4/22)
Career	20, vs	. UNF	(12/4/22)



Ctoolo	
Stears	

22-23	8,	vs. l	JNF (12/4/22)
Career8	, 2x, last	vs. l	JNF (12/4/22)

22-231, 2x, last vs. Michigan (12/1/22) Career......1, 2x, last vs. USF (3/18/22)

Field Goals Made

22-23	. 8, vs.	UNF	(12/4/22)
Career	. 8, vs.	UNF	(12/4/22)

Field Goals Attempted

22-23	. 11, v	s. UNF	(12/4/22)
Career	12, vs	s. FAU (*	11/18/21)

3-Point Field Goals Made

Career2, 2x, last vs. UNF (12/4/22)	22-23	2, VS.	UNF	(12/4/22)
	Career2, 2x,	last vs.	UNF	(12/4/22)

3-Point Field Goals Attempted

22-23	. 5,	VS.	UNF	(12/4/22)
Career	. 5,	VS.	UNF	(12/4/22)

Free Throws Made

Double-Doubles

Career.....

Double-Digit Game

22-23 4 Career 8

2022-23 game-by-game

	Tota	al	3-Point	ers	Free ti	nrows	ı	Rebo	unds	5										
Opponent	Date	GS	MIN	FG-FGA	PCT	3FG-3FGA	PCT	FT-FTA	PCT	OFF	DEF	тот	AVG	PF	Α	то	BLK	STL	PTS	AVG
UMES	11/07/2022		14:24	2-5	.400	0-1	.000	1-2	.500	0	2	2	2.0	3	1	1	0	1	5	5.0
Stetson	11/10/2022		13:45	1-3	.333	0-1	.000	0-0	.000	0	1	1	1.5	1	0	1	0	0	2	3.5
Boston U.	11/13/2022		16:17	2-6	.333	0-0	.000	0-0	.000	1	1	2	1.7	0	0	1	0	1	4	3.7
Fla. Atlantic	11/16/2022		20:27	7-8	.875	0-0	.000	0-1	.000	1	3	4	2.3	4	5	1	1	3	14	6.3
at DePaul	11/20/2022		22:33	2-4	.500	0-1	.000	2-2	1.000	5	0	5	2.8	3	1	4	0	1	6	6.2
at Loyola Chicago	11/22/2022		17:13	3-5	.600	0-1	.000	0-0	.000	1	4	5	3.2	1	1	2	0	0	6	6.2
N.C. A&T	11/25/2022		18:33	3-5	.600	1-1	1.000	4-4	1.000	0	1	1	2.9	1	2	3	0	5	11	6.9
Columbia	11/27/2022		27:00	3-6	.500	0-0	.000	3-4	.750	1	5	6	3.3	2	2	4	0	1	9	7.1
Michigan	12/01/2022		29:21	5-10	.500	0-1	.000	2-6	.333	4	4	8	3.8	4	0	3	1	3	12	7.7
North Florida	12/04/2022		22:19	8-11	.727	2-5	.400	2-2	1.000	1	0	1	3.5	3	3	2	0	8	20	8.9
Totals		0	201:52	36-63	.571	3-11	.273	14-21	.667	14	21	35	3.5	22	15	22	2	23	89	8.9

Player Averages

Games Played	Minutes/ game	Points/ game	FG Pct	3FG Pct	FT Pct	Rebounds/ game	Assists/ game	Turnovers/ game	Assist/Turnover ratio	Steals/ game	Blocks/ game
10	20.2	8.9	57.1	27.3	66.7	3.5	1.5	2.2	0.7	2.3	0.2

			Field G	ioals	3-Point		F-Throws		Rebounds							Scoring				
SEASON	TEAM	GP-GS				3FG-3FGA		FT-FTA	FT%	OFF	DEF	тот	AVG	PF-FO	Α	то	BLK	STL	PTS	AVG
2021-22	UM	30-0	341/11.4	35-1	BY GENERALS SP	ORTS 3-54	.208	30-47	.638	26	26	52	1.7	56-1	21	27	2	38	105	3.5
2022-23	UM	10-0	202/20.2	36-63	.571	3-11	.273	14-21	.667	14	21	35	3.5	22-0	15	22	2	23	89	8.9
TOTA	۱L	40-0	543/13.6	71-163	.436	8-35	.229	44-68	.647	40	47	87	2.2	78-1	36	49	4	61	194	4.9





- Three-time All-Mountain West Team member, 2021 Mountain West Player of the Year and 2020 Freshman of the Year
- Two-time All-Mountain West Tournament Team honoree
- Set NCAA record for free-throw percentage in a season at 97.3 percent, making 109-of-112 free throws
- Third player in Mountain West history to lead the league in scoring and rebounding
- Recorded three triple-doubles in 2021-22, becoming the 20th player in NCAA history to tally three-plus in a season
- Has scored 20-plus points in 42 games and has tallied 22 double-doubles in her career

d Arizona 5A Player of the Year as a senior in high school

NC44 Tom, played basketball at Nova Southeastern

PLAYER HIGHS

Minutes 22-2332, at DePaul (11/20/22) Career45, vs. Boise State (3/4/20)*
Points 22-23
Rebounds 22-23 6, 2x, last at Loyola (11/22/22) Career 15, at San Jose State (1/4/20)*
Assists 22-23
Steals

22-232, 2	²x, las	it vs. l	JNF (12/4/22)
Career	6,	at UN	JLV (1	2/3/19)*

Blocks 22-231, at Loyola (11/22/22) Career.. 2, 2x, last at San Diego State (2/21/21)*

Field Goals Made 22-236, vs. Stetson (11/10/22) Career... 12, 2x, last at Utah State (3/2/22)*

Field Goals Attempted 22-2313, vs. Columbia (11/27/22) Career... 23, 2x, last at Utah State (3/2/22)*

3-Point Field Goals Made

22-23 3, 4x, last vs. NC A&T (11/25/22) Career.. 7, vs. Northern Arizona (11/24/19)*

3-Point Field Goals Attempted 22-237, at DePaul (11/20/22) Career......14, at New Mexico (2/1/20)*

Free Throws Made 22-233, 2x, last vs. Boston U (11/13/22) Career..... 11, 2x, last vs. CSUN (11/23/21)*

Free Throws Attempted 22-233, 2x, last vs. Boston U (11/13/22) Career......12, vs. Nevada (1/14/21)

Career	12, vs. Nevada (1/14/21)
T C	ubles
	ubles

	ubles
NCAA	22
Do. 210	® jit Game 5
	82

2022-23 game-by-game


					Total		ers	Free t	hrows		Rebo	und	5							
Opponent	Date	GS	MIN	FG-FGA	PCT	3FG-3FGA	PCT	FT-FTA	PCT	OFF	DEF	тот	AVG	PF	Α	то	BLK	STL	PTS	AVG
UMES	11/07/2022	*	17:57	3-6	.500	3-6	.500	0-0	.000	4	0	4	4.0	1	1	2	0	1	9	9.0
Stetson	11/10/2022	*	25:54	6-9	.667	3-4	.750	3-3	1.000	1	3	4	4.0	1	2	0	0	1	18	13.5
Boston U.	11/13/2022	*	23:20	2-5	.400	2-5	.400	3-3	1.000	1	4	5	4.3	2	5	0	0	2	9	12.0
Fla. Atlantic	11/16/2022	*	24:23	3-9	.333	1-6	.167	0-0	.000	1	5	6	4.8	2	4	2	0	1	7	10.8
at DePaul	11/20/2022	*	32:00	4-12	.333	3-7	.429	0-0	.000	1	3	4	4.6	2	2	3	0	0	11	10.8
at Loyola Chicago	11/22/2022	*	29:57	1-7	.143	0-2	.000	0-0	.000	0	6	6	4.8	0	3	0	1	1	2	9.3
N.C. A&T	11/25/2022	*	17:01	4-7	.571	3-4	.750	0-0	.000	0	2	2	4.4	2	1	0	0	0	11	9.6
Columbia	11/27/2022	*	25:46	3-13	.231	1-6	.167	0-0	.000	2	3	5	4.5	2	0	1	0	0	7	9.3
Michigan	12/01/2022	*	36:26	6-13	.462	0-3	.000	5-6	.833	0	6	6	4.7	2	3	2	0	1	17	10.1
North Florida	12/04/2022	*	26:32	3-9	.333	2-6	.333	2-3	.667	4	1	5	4.7	1	4	1	0	2	10	10.1
Totals		10	259:16	35-90	.389	18-49	.367	13-15	.867	14	33	47	4.7	15	25	11	1	9	101	10.1

Player Averages

Games Played	Minutes/ game	Points/ game	FG Pct	3FG Pct	FT Pct	Rebounds/ game	Assists/ game	Turnovers/ game	Assist/Turnover ratio	Steals/ game	Blocks/ game
10	25.9	10.1	38.9	36.7	86.7	4.7	2.5	1.1	2.3	0.9	0.1

				Field Go	oals	3-Point		F-Throws			Rebo	unds							Scoring	
SEASON	TEAM	GP-GS	MIN/AVG	FG-FGA	FG%	3FG-3FGA	3FG%	FT-FTA	FT%	OFF	DEF	TOT	AVG	PF-FO	Α	то	BLK	STL	PTS	AVG
2019-20	Fresno	32-31	1100/34.4	189-491	.385	85-248	.343	49-72	.681	38	195	233	7.3	58-0	117	77	7	47	512	16.0
2020-21	Fresno	28-27	1027/36.7	204-479	.426	58-177	.328	88-104	.846	34	177	211	7.5	36-0	105	71	13	47	554	19.8
2021-22	Fresno	29-29	1105/38.1	204-4	IHVF	STATS	.373	109-112	.973	40	234	274	9.4	47-2	166	84	4	43	573	19.8
2022-23	UM	10-10	259/25.9			PORTS 18-49	.367	13-15	.867	14	33	47	4.7	15-0	25	11	1	9	101	10.1
TOTAL F	OR UM	10-10	259/25.9	35-90	.389	18-49	.367	13-15	.867	14	33	47	4.7	15-0	25	11	1	9	101	10.1
тот	AL	99-97	3491/35.3	632-1517	.417	217-624	.348	259-303	.855	126	639	765	7.7	156-2	413	243	25	146	1740	17.6





G • Hanna Cavinder Sr. • 5-6 • Gilbert, Ariz.

- Tallied her first double-digit game as a Hurricane against North Florida (12/4)
- Recorded seven 20-point games in 2021-22
- Two-time All-Mountain West Team member (2020, 2021)
- Three-time Mountain West Player of the Week
- · Has recorded 20-plus points in a game 25 times in her career
- · Named Arizona 5A Offensive Player of the year as a high school senior
- Father, Tom, played basketball at Nova Southeastern





PLAYER HIGHS

Minutes	
22-23	26, vs. Stetson (11/10/22)
Career 45, 2x,	last at Utah State (3/2/22)*

Points	
22-23	11, vs. UNF (12/4/22)
	32, vs. UNLV (2/27/21)*

Rebounds 22-235, at Loyola (11/22/22)

Career9, 2x, last at CSU Bakersfield (12/11/21)*
Assists

22-23	5, vs. Boston U (11/13/22)
Career9, 2x	, last vs. UC Merced (12/28/19)*

Steals					
22-23	2, 3x	, last vs.	UNF	(12/4/22)	2)
Career					

BIOCKS
22-23
C 4 O. I+ N (0/44/00)
Career1, 9x, last vs. Nevada (2/14/22)

Field Goal	s Made
22-23	4, 2x, last vs. UNF (12/4/22)
Career	13, vs. UNLV (2/27/21)

Field Goals Attempted 22-239, at Loyola (11/22/22) Career...... 20, 4x, last vs. Rice (3/20/21)*

3-Point Field Goals Attempted 22-23 5, 2x, last at Loyola (11/22/22) Career........ 8, at New Mexico (1/22/22)*

Free Throws Made

Free Throws Attempted

r	ubles	(- ,
NC	44		3
Dc.	igit Game		
22-23			1

2022-23 game-by-game

				Total		3-Pointe	ers	Free th	nrows	I	Rebo	unds	5							
Opponent	Date	GS	MIN	FG-FGA	PCT	3FG-3FGA	PCT	FT-FTA	PCT	OFF	DEF	тот	AVG	PF	Α	то	BLK	STL	PTS	AVG
UMES	11/07/2022		23:21	2-6	.333	1-5	.200	3-4	.750	0	2	2	2.0	0	2	1	0	1	8	8.0
Stetson	11/10/2022		25:34	0-4	.000	0-4	.000	0-0	.000	0	3	3	2.5	2	4	2	0	0	0	4.0
Boston U.	11/13/2022		21:37	2-5	.400	1-2	.500	0-0	.000	0	1	1	2.0	1	5	2	0	2	5	4.3
Fla. Atlantic	11/16/2022		22:32	2-5	.400	0-2	.000	0-0	.000	0	2	2	2.0	1	0	1	0	0	4	4.3
at DePaul	11/20/2022		04:24	0-1	.000	0-0	.000	0-0	.000	0	0	0	1.6	0	1	1	0	0	0	3.4
at Loyola Chicago	11/22/2022		18:29	4-9	.444	1-5	.200	0-0	.000	2	3	5	2.2	1	1	1	0	0	9	4.3
N.C. A&T	11/25/2022		23:09	0-2	.000	0-2	.000	6-8	.750	0	3	3	2.3	1	3	1	0	2	6	4.6
Columbia	11/27/2022		01:03	0-0	.000	0-0	.000	0-0	.000	0	0	0	2.0	0	0	0	0	0	0	4.0
Michigan	12/01/2022		03:25	0-0	.000	0-0	.000	0-0	.000	0	0	0	1.8	1	0	0	0	0	0	3.6
North Florida	12/04/2022		20:40	4-7	.571	2-4	.500	1-1	1.000	1	3	4	2.0	1	2	0	0	2	11	4.3
Totals		0	164:14	14-39	.359	5-24	.208	10-13	.769	3	17	20	2.0	8	18	9	0	7	43	4.3

Player Averages

	· ·uyo. ·	c.uges										
	Games Played	Minutes/ game	Points/ game	FG Pct	3FG Pct	FT Pct	Rebounds/ game	Assists/ game	Turnovers/ game	Assist/Turnover ratio	Steals/ game	Blocks/ game
ı	10	16.4	4.3	35.9	20.8	76.9	2.0	1.8	0.9	2.0	0.7	0.0

		Field Go	als	3-Point		F-Throws		Rebounds										ring		
SEASON	TEAM	GP-GS	MIN/AVG	FG-FGA	FG%	3FG-3FGA	3FG%	FT-FTA	FT%	OFF	DEF	TOT	AVG	PF-FO	Α	то	BLK	STL	PTS	AVG
2019-20	Fresno	32-31	1123/35.1	182-418	.435	22-103	.214	116-141	.823	21	58	79	2.5	41-1	118	79	3	56	502	15.7
2020-21	Fresno	28-27	985/35.2	191-412	.464	26-87	.299	69-99	.697	22	79	101	3.6	52-0	109	75	4	50	477	17.0
2021-22	Fresno	29-29	1075/37.1	157-401	ı ANE	stats	.362	66-82	.805	14	97	111	3.8	48-1	107	74	2	51	422	14.6
2022-23	UM	10-0	164/16.4	14-3	BY GEVEVS	PORTS 5-24	.208	10-13	.769	3	17	20	2.0	8-0	18	9	0	7	43	4.3
TOTAL F	OR UM	10-0	164/16.4	14-39	.359	5-24	.208	10-13	.769	3	17	20	2.0	8-0	18	9	0	7	43	4.3
тот	AL	99-87	3346/33.8	544-1270	.428	95-330	.288	261-335	.779	60	251	311	3.1	149-2	352	237	9	164	1444	14.6





Sr. • 6-4 • Almeria, Spain

- Set a new season-high in scoring with 16 points at Clemson in 2022
- Tallied her first double-double as a Cane with 11 points and a career-high 15 rebounds against Robert Morris last season
- · Led the Canes in rebounding with 4.9 boards per game last year
- · Transferred to Miami from Utah after her sophomore year
- Earned PAC-12 All-Freshman honorable mention status in 2019-20 season
- · Named the John R. Wooden Southern California High School Player of the Year in 2018
- In High school, was named MaxPreps California All-State honorable mention as a senior after being MaxPreps Player of the Game 14 times at Ribet Academy.

internationally for the Spain National Team; was named the Star of the Generation for the 2000s NCAA Spanish National Team organization.

2022-23 game-by-game

	Total		3-Pointers		Free ti															
Opponent	Date	GS	MIN	FG-FGA	PCT	3FG-3FGA	PCT	FT-FTA	PCT	OFF	DEF	тот	AVG	PF	Α	то	BLK	STL	PTS	AVG
UMES	11/07/2022	*	22:14	2-7	.286	0-0	.000	1-2	.500	4	2	6	6.0	4	1	1	0	2	5	5.0
Stetson	11/10/2022	*	20:52	7-9	.778	0-0	.000	0-1	.000	4	3	7	6.5	0	2	2	1	1	14	9.5
Boston U.	11/13/2022	*	10:16	2-4	.500	0-0	.000	2-2	1.000	0	2	2	5.0	2	0	3	0	0	6	8.3
Fla. Atlantic	11/16/2022	*	14:33	1-2	.500	0-0	.000	4-5	.800	2	4	6	5.3	0	0	1	1	0	6	7.8
at DePaul	11/20/2022	*	18:48	2-4	.500	0-0	.000	3-4	.750	2	0	2	4.6	3	1	3	0	0	7	7.6
at Loyola Chicago	11/22/2022	*	14:46	5-8	.625	0-0	.000	0-0	.000	0	2	2	4.2	4	1	2	1	1	10	8.0
N.C. A&T	11/25/2022	*	17:48	4-7	.571	0-0	.000	1-2	.500	3	1	4	4.1	3	0	1	1	1	9	8.1
Columbia	11/27/2022	*	27:41	2-9	.222	0-0	.000	0-2	.000	4	2	6	4.4	5	1	1	2	3	4	7.6
Michigan	12/01/2022	*	17:52	2-4	.500	0-0	.000	2-4	.500	4	0	4	4.3	5	1	2	0	2	6	7.4
North Florida	12/04/2022	*	23:47	3-4	.750	0-0	.000	1-2	.500	1	2	3	4.2	0	2	1	0	1	7	7.4
Totals		10	188:37	30-58	.517	0-0	.000	14-24	.583	24	18	42	4.2	26	9	17	6	11	74	7.4

Player Averages

	Games Played	Minutes/ game	Points/ game	FG Pct	3FG Pct	FT Pct	Rebounds/ game	Assists/ game	Turnovers/ game	Assist/Turnover ratio	Steals/ game	Blocks/ game
ı	10	18.9	7.4	51.7	0.0	58.3	4.2	0.9	1.7	0.5	1.1	0.6

PLAYER HIGHS

Minutes 22-2328, vs. Columbia (11/27/22) Career33, at Oregon (1/5/20)
Points 22-2314, vs. Stetson (11/10/22) Career21, vs Providence (12/16/19)
Rebounds 22-237, vs. Stetson (11/10/22) Career15, vs. Robert Morris (12/12/21)
Assists 2 2x last vs. LINF (12/4/22)

NCAA3, vs. Columbia (11/27/22) 6x, last vs. Columbia (11/27/22)

..... 3*, vs. Stanford (2/14/20)

Blocks

22-232, vs. Columbia (11/27/22) Career.. 4, 4x, last at Boston Coll. (1/23/22)

Field Goals Made

Field Goals Attempted

22-23 9, 2x, last vs. Columbia (11/27/22) Career....... 15, vs. Providence (12/16/19)

3-Point Field Goals Made

3-Point Field Goals Attempted

Free Throws Made

Free Throws Attempted 22-235, vs. FAU (11/17/22) Career.....11, at Stanford (2/7/21)

Double-Doubles

Double-Digit Game

CARFFR STATS

					oals	3-Poir	nt	F-Thro	ws		Rebo	unds							Sco	ring
SEASON	TEAM	GP-GS	MIN/AVG	FG-FGA	FG%	3FG-3FGA	3FG%	FT-FTA	FT%	OFF	DEF	TOT	AVG	PF-FO	Α	то	BLK	STL	PTS	AVG
2019-20	Utah	31-29	722/23.3	136-236	.576	0-0	.000	62-85	.729	63	119	182	5.9	108-3	38	68	34	25	334	10.8
2020-21	Utah	21-9	315/15.0	35-91	.385	0-2	.000	28-47	.596	33	54	87	4.1	56-3	9	36	12	10	98	4.7
2021-22	UM	34-34	661/19.5	99-187	, 52 2	etatê	.000	40-58	.690	59	106	165	4.9	95-3	20	61	28	24	238	7.0
2022-23	UM	10-10	189/18.9	30-SCA	Y GENTÚS ÉP	STATS	.000	14-24	.583	24	18	42	4.2	26-2	9	17	6	11	74	7.4
TOTAL F	OR UM	44-44	850/19.3	129-245	.527	0-3	.000	54-82	.659	83	124	207	4.7	121-5	29	78	34	35	312	7.1
TOT	AL	96-82	1887/19.7	300-572	.524	0-5	.000	144-214	.673	179	297	476	5.0	285-11	76	182	80	70	744	7.8





So. • 6-1 • Mataró, Spain DI AVED IJICHE

- · Will miss the 2022-23 season due to offseason surgery
- Recorded her first points as a Cane in the 2021-22 season opener against Jackson State
- Competed at the 2019 FIBA U16 Women's European Championship in Skopje, Macedonia; averaged 11.6 points and 7.3 rebounds over seven
- In a victory over France, tallied 23 points and 10 rebounds for second double-double of the tournament



2022-23 game-by-game -

- PLAYER HIGHS $-$
Minutes 22-23 Career 7, 2x, last vs. Indiana (11/27/21)
Points 22-23
Rebounds 22-23
Assists 22-23
Steals 22-23
Blocks 22-23
Field Goals Made 22-23
Field Goals Attempted 22-23
3-Point Field Goals Made 22-23
3-Point Field Goals Attempted 22-23
Free Throws Made 22-23
Free Throws Attempted 22-23
Double-Doubles 22-23
Double-Digit Game

CAPFED STATS

UNITE																				
			Field G	ioals	3-Poii	nt	F-Thr	ows	F	Rebo	unds	5						Sco	ring	
SEASON	TEAM	GP-GS	MIN/AVG	FG-FGA	FG%	3FG-3FGA	3FG%	FT-FTA	FT%	OFF	DEF	тот	AVG	PF-FO	Α	то	BLK	STL	PTS	AVG
2021-22	UM	7-0	26/3.7	1-4	.250	0-0	.000	1-4	.250	2	4	6	0.9	4-0	1	6	1	1	3	0.4
TOTA	AL	7-0	26/3.7	1-4	.250	0-0	.000	1-4	.250	2	4	6	0.9	4-0	1	6	1	1	3	0.4





Fr. • 6-4 • Dacula, Ga.

Recorded her first career double-double with 15 points and 10 rebounds against FAU (11/16)

- No. 26 recruit (ASGR Basketball) and No. 30 recruit (espnW HoopGurlz)
- Gwinnett Daily Post All Region 8-AAAAA Player of the Year
- · Dacula's all-time leading scorer and rebounder
- Named to Naismith High School Trophy Underclassmen Girls Watch List
- Invited to 2022 U.S. U18 National Team Trials
- Two-time Gwinnett Daily Post Super Six honoree
- Second-best player from Georgia in 2022 class



PLAYER HIGHS

Minutes		
22-23	19, 2x, last vs. FAU (11/17/2	22)
	19, 2x, last vs. FAU (11/17/2	

Points		
22-23	.19,	at DePaul (11/20/22)
Career	.19,	, at DePaul (11/20/22)

Rebounds				
22-23	10,	VS.	FAU	(11/17/22)
Career	10,	VS.	FAU	(11/17/22)

Assists		
22-23	2, vs. UNF (12/4/22))
	2, vs. UNF (12/4/22)	

Steals					
22-23	2,	3x,	last vs.	NC A&T	(11/25/22)
Career	2	3v	last vs	NC A&T	(11/25/22)

Blocks 22-23 1, 2x, last vs. Columbia (11/27/22) Career... 1, 2x, last vs. Columbia (11/27/22)

Field Goals	Made
22-23	7 at DePaul (11/20/22)

Career7	, at DePaul	(11/20/22)
Field Goals Attem	pted	

22-23		FAU (11/17/22)
Career	.11, vs.	FAU (11/17/22)

3-Point Field Goals Made	
22-23	
Career	

3-Point Field Goals Attempted 22-231, 2x, last vs. Boston U (11/13/22)

22-23	5, at DePaul	(11/20/22)
Career	5, at DePaul	(11/20/22)
		` '

Free Throws	Attempted	
22-23	7, vs. NC A&T (11/25/22	2)

Career	7, vs. NC A&T (11/25	5/22)
Double-Dou	bles	

Double-Doubles		
22-23		1
	1. vs. FAU (11/17/22	

Double Die	git Game
2	4

2022-23 game-by-game

				Tot	al	3-Point	ers	Free throws			Free throws Rebounds											
Opponent	Date	GS	MIN	FG-FGA	PCT	3FG-3FGA	PCT	FT-FTA	PCT	OFF	DEF	тот	AVG	PF	Α	то	BLK	STL	PTS	AVG		
UMES	11/07/2022		18:21	2-7	.286	0-1	.000	2-3	.667	3	1	4	4.0	3	1	3	0	2	6	6.0		
Stetson	11/10/2022		19:08	2-4	.500	0-0	.000	3-5	.600	1	7	8	6.0	2	0	2	0	1	7	6.5		
Boston U.	11/13/2022		14:09	4-8	.500	0-1	.000	2-2	1.000	3	5	8	6.7	4	0	3	0	0	10	7.7		
Fla. Atlantic	11/16/2022		19:16	6-11	.545	0-0	.000	3-5	.600	6	4	10	7.5	0	0	1	1	2	15	9.5		
at DePaul	11/20/2022		17:33	7-7	1.000	0-0	.000	5-5	1.000	0	1	1	6.2	3	0	0	0	0	19	11.4		
at Loyola Chicago	11/22/2022		12:59	1-3	.333	0-0	.000	1-2	.500	0	2	2	5.5	4	0	1	0	1	3	10.0		
N.C. A&T	11/25/2022		19:56	4-6	.667	0-0	.000	4-7	.571	4	1	5	5.4	2	0	1	0	2	12	10.3		
Columbia	11/27/2022		05:27	0-1	.000	0-0	.000	0-0	.000	0	1	1	4.9	1	0	1	1	0	0	9.0		
Michigan	12/01/2022		22:08	2-5	.400	0-0	.000	0-0	.000	3	4	7	5.1	4	2	3	0	0	4	8.4		
North Florida	12/04/2022		16:13	1-1	1.000	0-0	.000	2-2	1.000	2	2	4	5.0	3	2	0	0	0	4	8.0		
Totals		0	165:09	29-53	.547	0-2	.000	22-31	.710	22	28	50	5.0	26	5	15	2	8	80	8.0		

Player Averages

Games Played	Minutes/ game	Points/ game	FG Pct	3FG Pct	FT Pct	Rebounds/ game	Assists/ game	Turnovers/ game	Assist/Turnover ratio	Steals/ game	Blocks/ game
10	16.5	8.0	54.7	0.0	71.0	5.0	0.5	1.5	0.3	0.8	0.2

				Field G	ioals	3-Poir	nt	F-Thre	ows		Rebo	unds	;						Sco	ring
SEASON	TEAM	GP-GS	MIN/AVG	FG-FGA	FG%	3FG-3FGA	3FG%	FT-FTA	FT%	OFF	DEF	тот	AVG	PF-FO	Α	то	BLK	STL	PTS	AVG
2022-23	UM	10-0	165/16.5	29-53	.547	0-2	.000	22-31	.710	22	28	50	5.0	26-0	5	15	2	8	80	8.0
тот	AL	10-0	165/16.5	29-53	.547	0-2	.000	22-31	.710	22	28	50	5.0	26-0	5	15	2	8	80	8.0





So. • 6-4 • Toronto, Ontario, Canada

- · Posted a breakout game against BU, totaling 25 points and 10 rebounds for her second career double-double
- Played in all 32 games as a freshman at Texas
- Totaled three double-digit games in 2021-22
- Helped Texas to the 2022 Big 12 Championship title and NCAAT Elite Eight
- · No. 38 prospect coming out of high school in the class of 2021
- Top-ranked Canadian player per ESPN
- Played on the Canadian U23 Women's National Team at GLOBL JAM in 2022





PLAYER HIGHS -

	22, vs. Boston U (11/13/22) 30, at Texas Tech (2/9/22)*
Points	25. vs. Boston U (11/13/22)

Career......25, vs. Boston U (11/13/22) ... 10, vs. Boston U (11/13/22) k, last vs. Boston U (11/13/22)

22-23 1, 4x, last vs. NC A&T (11/25/22)

Career......3, vs. New Orleans (11/9/21)*

Steals 22-233, vs. NC A&T (11/25/22)

Blocks

Field Goals Made

Field Goals Attempted 22-2314, vs. Boston U (11/13/22) Career......14, vs. Boston U (11/13/22)

3-Point Field Goals Made 22-23 1, 2x, last vs. NC A&T (11/25/22) Career..... 1, 2x, last vs. NC A&T (11/25/22)

3-Point Field Goals Attempted 22-23 1, 4x, last vs. NC A&T (11/25/22) Career..... 1, 8x, last vs. NC A&T (11/25/22)

Free Throws Made 22-23 5, vs. UMES (11/7/22) Career.. 2, 4x, last vs. Oklahoma St. (3/5/22)*

Free Throws Attempted 22-23 7, vs. UMES (11/7/22)

Career.....6, vs. Idaho (12/11/21) **Double-Doubles**

22-23 Career...... 2, last vs. Boston U (11/13/22)

Double-Digit Game 22-232 2022-23 game-by-game

				Tot	al	3-Point	ers	Free ti	hrows	F	lebo	unds	5							
Opponent	Date	GS	MIN	FG-FGA	PCT	3FG-3FGA	PCT	FT-FTA	PCT	OFF	DEF	тот	AVG	PF	Α	то	BLK	STL	PTS	AVG
UMES	11/07/2022		10:11	3-5	.600	0-0	.000	5-7	.714	4	1	5	5.0	1	1	1	1	0	11	11.0
Stetson	11/10/2022		15:16	0-1	.000	0-1	.000	2-2	1.000	0	2	2	3.5	2	1	4	0	0	2	6.5
Boston U.	11/13/2022		21:55	10-14	.714	1-1	1.000	4-5	.800	4	6	10	5.7	1	0	1	1	0	25	12.7
Fla. Atlantic	11/16/2022		22:15	3-6	.500	0-1	.000	1-2	.500	0	1	1	4.5	1	1	1	1	1	7	11.3
at DePaul	11/20/2022		07:34	1-1	1.000	0-0	.000	0-0	.000	0	0	0	3.6	0	0	0	0	0	2	9.4
at Loyola Chicago	11/22/2022		14:20	3-6	.500	0-0	.000	0-0	.000	0	2	2	3.3	1	0	1	2	1	6	8.8
N.C. A&T	11/25/2022		18:07	3-6	.500	1-1	1.000	0-1	.000	2	4	6	3.7	0	1	0	0	3	7	8.6
Columbia	11/27/2022		10:12	2-4	.500	0-0	.000	0-0	.000	0	1	1	3.4	0	0	0	0	0	4	8.0
Michigan	12/01/2022		08:24	2-4	.500	0-0	.000	1-1	1.000	1	1	2	3.2	0	0	1	2	0	5	7.7
Totals		0	128:14	27-47	.574	2-4	.500	13-18	.722	11	18	29	3.2	6	4	9	7	5	69	7.7

Player Averages

	Games Played	Minutes/ game	Points/ game	FG Pct	3FG Pct	FT Pct	Rebounds/ game	Assists/ game	Turnovers/ game	Assist/Turnover ratio	Steals/ game	Blocks/ game
l	9	14.2	7.7	57.4	50.0	72.2	3.2	0.4	1.0	0.4	0.6	0.8

CAREER STATS LATTIMORE, Latasha

	, -																			
				Field G	ioals	3-Poii	nt	F-Thr	ows		Rebo	ounds	5						Sco	ring
SEASON	TEAM	GP-GS	MIN/AVG	FG-FGA	FG%	3FG-3FGA	3FG%	FT-FTA	FT%	OFF	DEF	TOT	AVG	PF-FO	Α	то	BLK	STL	PTS	AVG
2021-22	UT	32-1	330/10.3	44-87	506	0-5 TAT S PRIS 2-4	.000	15-39	.385	38	51	89	2.8	32-0	8	30	20	10	103	3.2
2022-23	UM	9-0	128/14.2	27 NC44 B	Y GENZUS SPO	RTS 2-4	.500	13-18	.722	11	18	29	3.2	6-0	4	9	7	5	69	7.7
TOTAL FO	OR UM	9-0	128/14.2	27-47	.574	2-4	.500	13-18	.722	11	18	29	3.2	6-0	4	9	7	5	69	7.7
TOTA	AL	41-1	458/11.2	71-134	.530	2-9	.222	28-57	.491	49	69	118	2.9	38-0	12	39	27	15	172	4.2





- 2022 McDonald's All-American
- No. 25 recruit in the country, according to espnW HoopGurlz
- Fifth-best post player in the 2022 class
- · All-Ohio first-team honoree as a senior
- Helped Mason to a state runner-up finish in 2022 Division I championship
- Invited to 2022 U.S. U18 National Team Trials
- Earned MVP honors at Nike Nationals in 2021 after registering two 20-point outings



PLAYER HIGHS

Minutes Career..... **Points** 22-23 Career..... Rebounds 22-23 **Assists** Career..... Steals 22-23 Career..... **Blocks** 22-23 Career..... Field Goals Made 22-23 Career..... Field Goals Attempted 22-23 Career..... 3-Point Field Goals Made 22-23 3-Point Field Goals Attempted 22-23 Career..... Free Throws Made 22-23 Career..... Free Throws Attempted 22-23 Career..... **Double-Doubles** 22-23 Career..... **Double-Digit Game** 22-23 Career.....

2022-23 game-by-game

NC44 2022-23 OVERALL STATS

Game Records

Overall	Home	Away	Neutral
7-3	6-2	1-1	0-0
0-0	0-0	0-0	0-0
7-3	6-2	1-1	0-0
	7-3 0-0	7-3 6-2 0-0 0-0	7-3 6-2 1-1 0-0 0-0 0-0

Score by Periods

ocoic by i cilous						
Team	1st	2nd	3rd	4th	ОТ	тот
Miami (FL)	206	193	207	176	0	782
Opponents	143	125	156	167	0	591

Team Box Score

	III BOX SCOTE				T.4-		2.0-1		F TI		ı	D . l										
No	Player				Tota	1	3-Poii	nt	F-Thr	ow		Kebo	unds	•								
110.	layer	GP-GS	MIN	AVG	FG-FGA	FG%	3FG-3FGA	3FG%	FT-FTA	FT%	OFF	DEF	TOT	AVG	PF	DQ	Α	то	BLK	STL	PTS	AVG
3	HARDEN, Destiny	10-10	230:41	23.1	40-81	.494	15-34	.441	18-26	.692	15	35	50	5.0	21	0	23	18	3	16	113	11.3
12	WILLIAMS, Ja'Leah	10-10	236:52	23.7	41-86	.477	5-14	.357	19-30	.633	17	18	35	3.5	21	0	26	28	3	19	106	10.6
14	CAVINDER, Haley	10-10	259:16	25.9	35-90	.389	18-49	.367	13-15	.867	14	33	47	4.7	15	0	25	11	1	9	101	10.1
13	DWYER, Lashae	10-0	201:52	20.2	36-63	.571	3-11	.273	14-21	.667	14	21	35	3.5	22	0	15	22	2	23	89	8.9
32	SPEARMAN, Lazaria	10-0	165:09	16.5	29-53	.547	0-2	.000	22-31	.710	22	28	50	5.0	26	0	5	15	2	8	80	8.0
35	LATTIMORE, Latasha	9-0	128:14	14.2	27-47	.574	2-4	.500	13-18	.722	11	18	29	3.2	6	0	4	9	7	5	69	7.7
21	PENDANDE, Lola	10-10	188:37	18.9	30-58	.517	0-0	.000	14-24	.583	24	18	42	4.2	26	2	9	17	6	11	74	7.4
4	ROBERTS, Jasmyne	10-0	144:49	14.5	19-50	.380	6-18	.333	12-17	.706	10	25	35	3.5	15	0	12	7	3	7	56	5.6
15	CAVINDER, Hanna	10-0	164:14	16.4	14-39	.359	5-24	.208	10-13	.769	3	17	20	2.0	8	0	18	9	0	7	43	4.3
5	ERJAVEC, Karla	10-10	228:57	22.9	14-56	.250	7-34	.206	2-2	1.000	0	21	21	2.1	9	0	23	21	1	10	37	3.7
0	SALGUES, Kenza	6-0	37:44	6.3	4-20	.200	3-17	.176	0-0	.000	2	3	5	0.8	3	0	2	2	0	0	11	1.8
1	JOHNSON SIDI BABA, Moulayna	2-0	13:34	6.8	1-2	.500	0-0	.000	1-1	1.000	1	1	2	1.0	0	0	0	0	0	0	3	1.5
Tea	am										21	23	44					8				
Tot	tal	10	2000		290-645	.450	64-207	.309	138-198	.697	154	261	415	41.5	172	2	162	167	28	115	782	78.2
Op	ponents	10	2000		217-536	.405	54-179	.302	103-152	.678	82	225	307	30.7	186	5	134	218	27	62	591	59.1

Team Statistics

	UM	OPF
Scoring	782	591
Points per game	78.2	59.1
Scoring margin	+19.1	-
Field goals-att	290-645	217-536
Field goal pct	.450	.405
3 point fg-att	64-207	54-179
3-point FG pct	.309	.302
3-pt FG made per game	6.4	5.4
Free throws-att	138-198	103-152
Free throw pct	.697	.678
F-Throws made per game	13.8	10.3
Rebounds	415	307
Rebounds per game	41.5	30.7
Rebounding margin	+10.8	-
Assists	162	134
Assists per game	16.2	13.4
Turnovers	167	218
Turnovers per game	16.7	21.8
Turnover margin	+5.1	-
Assist/turnover ratio	1.0	0.6
Steals	115	62
Steals per game	11.5	6.2
Blocks	28	27
Blocks per game	2.8	2.7
Winning streak	1	-
Home win streak	1	-
Attendance	14593	1628
Home games-Avg/Game	8-1824	2-814
Neutral site-Avg/Game	-	0-0

Team Results

Date	Opponent		Score	Att.
11/07/2022	UMES	W	83-51	1548
11/10/2022	Stetson	W	80-56	3068
11/13/2022	Boston U.	W	81-46	1708
11/16/2022	Fla. Atlantic	W	75-42	1585
11/20/2022	at DePaul	L	83-98	1237
11/22/2022	at Loyola Chicago	W	63-45	391
11/25/2022	N.C. A&T	W	97-54	1605
11/27/2022	Columbia	L	71-78	1658
12/01/2022	Michigan	L	64-76	1830
12/04/2022	North Florida	W	85-45	1591



				Tota	I	3-Point	ers	Free thr	ows		Rebo	unds								
Opponent	Date	Score		FG-FGA	PCT	3FG-3FGA	PCT	FT-FTA	PCT	OFF	DEF	TOT	AVG	PF	Α	то	BLK	STL	PTS	AVG
UMES	11/07/2022	83-51	W	29-75	.387	6-30	.200	19-27	.704	26	26	52	52.0	16	16	20	5	15	83	83.0
Stetson	11/10/2022	80-56	W	26-56	.464	6-19	.316	22-31	.710	12	32	44	48.0	14	14	16	3	8	80	81.5
Boston U.	11/13/2022	81-46	W	31-70	.443	8-21	.381	11-12	.917	15	29	44	46.7	16	23	15	1	12	81	81.3
Fla. Atlantic	11/16/2022	75-42	W	31-73	.425	4-20	.200	9-15	.600	18	32	50	47.5	15	19	12	5	11	75	79.8
at DePaul	11/20/2022	83-98	L	28-59	.475	7-19	.368	20-26	.769	13	16	29	43.8	20	12	21	0	11	83	80.4
at Loyola Chicago	11/22/2022	63-45	W	29-62	.468	3-16	.188	2-3	.667	8	33	41	43.3	15	17	12	5	6	63	77.5
N.C. A&T	11/25/2022	97-54	W	33-62	.532	10-20	.500	21-30	.700	14	24	38	42.6	16	17	15	1	17	97	80.3
Columbia	11/27/2022	71-78	L	28-68	.412	5-16	.313	10-18	.556	14	29	43	42.6	21	12	14	4	8	71	79.1
Michigan	12/01/2022	64-76	L	24-57	.421	3-14	.214	13-21	.619	19	20	39	42.2	26	11	28	3	9	64	77.4
North Florida	12/04/2022	85-45	W	31-63	.492	12-32	.375	11-15	.733	15	20	35	41.5	13	21	14	1	18	85	78.2
Total		782		290-645	.450	64-207	.309	138-198	.697	154	261	415	41.5	172	162	167	28	115	782	78.2
Opponents		591		217-536	.405	54-179	.302	103-152	.678	82	225	307	30.7	186	134	218	27	62	591	59.1

Miami (FL) Averages

Games Played	Points/ game	FG Pct	3FG Pct	FT Pct	Rebounds/ game	Assists/ game	Turnovers/ game	Assist/Turnover ratio	Steals/ game	Blocks/ game
10	78.2	45.0	30.9	69.7	41.5	16.2	16.7	1.0	11.5	2.8





				Tota	I	3-Pointe	ers	Free thr	ows		Reb	ounds								
Opponent	Date	Score		FG-FGA	PCT	3FG-3FGA	PCT	FT-FTA	PCT	OFF	DEF	TOT	AVG	PF	Α	TO	BLK	STL	PTS	AVG
UMES	11/07/2022	83-51	W	18-51	.353	4-17	.235	11-16	.688	8	26	34	34.0	24	10	29	0	9	51	51.0
Stetson	11/10/2022	80-56	W	19-55	.345	8-25	.320	10-12	.833	5	21	26	30.0	23	17	17	0	4	56	53.5
Boston U.	11/13/2022	81-46	W	17-56	.304	4-14	.286	8-10	.800	10	21	31	30.3	15	12	23	5	3	46	51.0
Fla. Atlantic	11/16/2022	75-42	W	18-55	.327	2-16	.125	4-11	.364	8	28	36	31.8	18	8	21	3	4	42	48.8
at DePaul	11/20/2022	83-98	L	35-60	.583	11-23	.478	17-25	.680	12	21	33	32.0	20	18	20	2	9	98	58.6
at Loyola Chicago	11/22/2022	63-45	W	18-57	.316	3-14	.214	6-11	.545	11	24	35	32.5	13	9	16	4	5	45	56.3
N.C. A&T	11/25/2022	97-54	W	22-48	.458	5-19	.263	5-11	.455	6	18	24	31.3	21	14	30	3	4	54	56.0
Columbia	11/27/2022	71-78	L	26-63	.413	9-26	.346	17-26	.654	13	30	43	32.8	19	20	13	5	7	78	58.8
Michigan	12/01/2022	64-76	L	24-47	.511	4-11	.364	24-26	.923	3	18	21	31.4	17	17	19	4	10	76	60.7
North Florida	12/04/2022	85-45	W	20-44	.455	4-14	.286	1-4	.250	6	18	24	30.7	16	9	30	1	7	45	59.1
Total		591		217-536	.405	54-179	.302	103-152	.678	82	225	307	30.7	186	134	218	27	62	591	59.1
Miami (FL)		782		290-645	.450	64-207	.309	138-198	.697	154	261	415	41.5	172	162	167	28	115	782	78.2

Opponents Averages

Games Played	Points/ game	FG Pct 3FG Pct FT Pct Rebounds/ Game Game		Turnovers/ game	Assist/Turnover ratio	Steals/ game	Blocks/ game			
10	59.1	40.5	30.2	67.8	30.7	13.4	21.8	0.6	6.2	2.7





INDIVIDUAL GAME HIGHS -



Miami (FL) - Individual Game Highs			
POINTS	28		Ja'Leah Williams vs Columbia (11/27/2022)
	25		Latasha Lattimore vs Boston U. (11/13/2022)
	20		Lashae Dwyer vs North Florida (12/04/2022)
	19		Lazaria Spearman at DePaul (11/20/2022)
	18		Destiny Harden at DePaul (11/20/2022)
	18		Haley Cavinder vs Stetson (11/10/2022)
FIELD GOALS MADE	10		Ja'Leah Williams vs Columbia (11/27/2022)
	10		Latasha Lattimore vs Boston U. (11/13/2022)
FIELD GOAL ATTEMPTS	14		la'Leah Williams vs Columbia (11/27/2022)
	14		Latasha Lattimore vs Boston U. (11/13/2022)
FIELD GOAL PERCENTAGE (min 5 made)	1.000	(7-7)	Lazaria Spearman at DePaul (11/20/2022)
· · · · · · · · · · · · · · · · · · ·	.875	(7-8)	Lashae Dwyer vs Fla. Atlantic (11/16/2022)
3 PT FG MADE	4	, .,	Destiny Harden vs Boston U. (11/13/2022)
	3		Destiny Harden vs Michigan (12/01/2022)
	3		Haley Cavinder vs N.C. A&T (11/25/2022)
	3		Destiny Harden at DePaul (11/20/2022)
	3		Haley Cavinder at DePaul (11/20/2022)
	3		Karla Erjavec vs Fla. Atlantic (11/16/2022)
	3		Haley Cavinder vs Stetson (11/10/2022)
	3		Haley Cavinder vs UMES (11/07/2022)
3 PT FG ATTEMPTS	7		Haley Cavinder vs OMES (11/07/2022) Haley Cavinder at DePaul (11/20/2022)
3 FI FG ATTEMPTS	6		Haley Cavinder vs North Florida (12/04/2022)
	6		Destiny Harden vs Michigan (12/01/2022)
	6		Haley Cavinder vs Columbia (11/27/2022)
	6		
	6		Destiny Harden at DePaul (11/20/2022)
	1 1		Haley Cavinder vs Fla. Atlantic (11/16/2022)
	6		Destiny Harden vs Boston U. (11/13/2022)
	6	(2.4)	Haley Cavinder vs UMES (11/07/2022)
3 PT FG PERCENTAGE (min 2 made)	.750	(3-4)	Haley Cavinder vs N.C. A&T (11/25/2022)
	.750	(3-4)	Karla Erjavec vs Fla. Atlantic (11/16/2022)
	.750	(3-4)	Haley Cavinder vs Stetson (11/10/2022)
FREE THROWS MADE	8		Destiny Harden vs Stetson (11/10/2022)
	7		Ja'Leah Williams vs Columbia (11/27/2022)
FREE THROW ATTEMPTS	11		Ja'Leah Williams vs Columbia (11/27/2022)
	11		Destiny Harden vs Stetson (11/10/2022)
FREE THROW PERCENTAGE (min 3 made)	1.000	(5-5)	Lazaria Spearman at DePaul (11/20/2022)
	1.000	(4-4)	Ja'Leah Williams vs N.C. A&T (11/25/2022)
	1.000	(4-4)	Lashae Dwyer vs N.C. A&T (11/25/2022)
	1.000	(3-3)	Haley Cavinder vs Boston U. (11/13/2022)
	1.000	(3-3)	Haley Cavinder vs Stetson (11/10/2022)
REBOUNDS	10		Destiny Harden vs Columbia (11/27/2022)
	10		Lazaria Spearman vs Fla. Atlantic (11/16/2022)
	10		Latasha Lattimore vs Boston U. (11/13/2022)
	10		Destiny Harden vs UMES (11/07/2022)
ASSISTS	5		Lashae Dwyer vs Fla. Atlantic (11/16/2022)
	5		Hanna Cavinder vs Boston U. (11/13/2022)
	5		Haley Cavinder vs Boston U. (11/13/2022)
STEALS	8		Lashae Dwyer vs North Florida (12/04/2022)
	5		Lashae Dwyer vs N.C. A&T (11/25/2022)
	5		Ja'Leah Williams vs UMES (11/07/2022)
NC44 shors	2		Latasha Lattimore vs Michigan (12/01/2022)
	2		Lola Pendande vs Columbia (11/27/2022)
	2		Latasha Lattimore at Loyola Chicago (11/22/2022)
	2		Destiny Harden vs UMES (11/07/2022)
TURNOVERS	7		Ja'Leah Williams vs Michigan (12/01/2022)
	5		Ja'Leah Williams vs North Florida (12/04/2022)
	5		Karla Erjavec vs Michigan (12/01/2022)
	5		Karla Erjavec at DePaul (11/20/2022)
FOULS	5		Lola Pendande vs Michigan (12/01/2022)
	5		Lola Pendande vs Michigan (12/01/2022)
	, ,		

Opponent - Individual Game Highs			
POINTS	36		Darrione Rogers at DePaul (11/20/2022)
	35		Aneesah Morrow at DePaul (11/20/2022)
	26		Leigha Brown vs Michigan (12/01/2022)
	25		Jaida Patrick vs Columbia (11/27/2022)
	20		Emily Kiser vs Michigan (12/01/2022)
FIELD GOALS MADE	13		Aneesah Morrow at DePaul (11/20/2022)
	12		Darrione Rogers at DePaul (11/20/2022)
FIELD GOAL ATTEMPTS	28		Aneesah Morrow at DePaul (11/20/2022)
	17		Abbey Hsu vs Columbia (11/27/2022)
FIELD GOAL PERCENTAGE (min 5 made)	.857	(12-14)	Darrione Rogers at DePaul (11/20/2022)
	.818	(9-11)	Jazmin Harris vs N.C. A&T (11/25/2022)
3 PT FG MADE	7		Darrione Rogers at DePaul (11/20/2022)
	3		Jaida Patrick vs Columbia (11/27/2022)
	3		Hannah Pratt vs Columbia (11/27/2022)
	3		Kelsi Mingo vs Boston U. (11/13/2022)
	3		Khamya McNeal vs Stetson (11/10/2022)
3 PT FG ATTEMPTS	10		Abbey Hsu vs Columbia (11/27/2022)
	8		Darrione Rogers at DePaul (11/20/2022)
3 PT FG PERCENTAGE (min 2 made)	1.000	(2-2)	Jaelyn Swann vs North Florida (12/04/2022)
5 1 1 0 1 Encentrace (mm 2 made)	.875	(7-8)	Darrione Rogers at DePaul (11/20/2022)
FREE THROWS MADE	12	(, 0,	Leigha Brown vs Michigan (12/01/2022)
TREE THROWS MADE	8		Jaida Patrick vs Columbia (11/27/2022)
FREE THROW ATTEMPTS	12		Leigha Brown vs Michigan (12/01/2022)
TREE TIMOW ATTEMPTS	9		laida Patrick vs Columbia (11/27/2022)
	9		Aneesah Morrow at DePaul (11/20/2022)
FREE THROW PERCENTAGE (min 3 made)	1.000	(12-12)	Leigha Brown vs Michigan (12/01/2022)
TREE THROW PERCENTAGE (IIIII 3 IIIade)	1.000	(5-5)	Jaelyn Talley vs Stetson (11/10/2022)
	1.000	(4-4)	Laila Phelia vs Michigan (12/01/2022)
REBOUNDS	1.000	(4-4)	Kaitlyn Davis vs Columbia (11/27/2022)
KEBOUNDS	9		Sitori Tanin at Loyola Chicago (11/22/2022)
ASSISTS	7		Darrione Rogers at DePaul (11/20/2022)
A331313	6		Lyric Swann vs North Florida (12/04/2022)
	6		Kaitlyn Davis vs Columbia (11/27/2022)
STEALS	4		Aneesah Morrow at DePaul (11/20/2022)
STEALS	4		Anaya Peoples at DePaul (11/20/2022)
BLOCKED SHOTS	2		Laila Phelia vs Michigan (12/01/2022)
BLUCKED SHUTS	2		Kaitlyn Davis vs Columbia (11/27/2022)
	2		Hannah Pratt vs Columbia (11/27/2022)
	2		Sitori Tanin at Loyola Chicago (11/22/2022)
	2		Aneesah Morrow at DePaul (11/20/2022)
	2		Aniya Hubbard vs Fla. Atlantic (11/16/2022)
	2		Lauren Davenport vs Boston U. (11/13/2022)
	2		Caitlin Weimar vs Boston U. (11/13/2022)
TURNOVERS	11		Zamara Haynes vs UMES (11/07/2022)
IOUMOAEU2	8		
FOULS	5		Sydney Johnson vs Boston U. (11/13/2022) Maleia Bracone vs N.C. A&T (11/25/2022)
FUULS	5		
			Dyllan Hanna vs Fla. Atlantic (11/16/2022)
	5		Maren Durant vs Boston U. (11/13/2022)
	5		Jordan Peete vs Stetson (11/10/2022)
	5		Khamya McNeal vs Stetson (11/10/2022)







NCA. TEAM GAME HIGHS/LOWS -

NC44

Miami (FL) - Game Highs	97		N.C. A&T (11/25/2022)
POINTS	85		North Florida (12/04/2022)
	83		at DePaul (11/20/2022)
	83		UMES (11/07/2022)
	81		Boston U. (11/13/2022)
FIELD GOALS MADE	33		N.C. A&T (11/25/2022)
	31		North Florida (12/04/2022)
	31		Fla. Atlantic (11/16/2022)
	31		Boston U. (11/13/2022)
FIELD GOAL ATTEMPTS	75		UMES (11/07/2022)
	73		Fla. Atlantic (11/16/2022)
FIELD GOAL PERCENTAGE	.532		N.C. A&T (11/25/2022)
	.492		North Florida (12/04/2022)
3 PT FG MADE	12		North Florida (12/04/2022)
	10		N.C. A&T (11/25/2022)
3 PT FG ATTEMPTS	32		North Florida (12/04/2022)
	30		UMES (11/07/2022)
3 PT FG PERCENTAGE	.500		N.C. A&T (11/25/2022)
	.381	(8-21)	Boston U. (11/13/2022)
FREE THROWS MADE	22		Stetson (11/10/2022)
	21		N.C. A&T (11/25/2022)
FREE THROW ATTEMPTS	31		Stetson (11/10/2022)
	30		N.C. A&T (11/25/2022)
FREE THROW PERCENTAGE	.917	(11-12)	Boston U. (11/13/2022)
	.769	(20-26)	at DePaul (11/20/2022)
REBOUNDS	52		UMES (11/07/2022)
	50		Fla. Atlantic (11/16/2022)
ASSISTS	23		Boston U. (11/13/2022)
	21		North Florida (12/04/2022)
STEALS	18		North Florida (12/04/2022)
	17		N.C. A&T (11/25/2022)
BLOCKED SHOTS	5		at Loyola Chicago (11/22/2022)
	5		Fla. Atlantic (11/16/2022)
	5		UMES (11/07/2022)
TURNOVERS	28		Michigan (12/01/2022)
	21		at DePaul (11/20/2022)
FOULS	26		Michigan (12/01/2022)
	21		Columbia (11/27/2022)

AN	7,	27
4		•

Miami (FL) - Game Lows			
POINTS	63		at Loyola Chicago (11/22/2022)
	64		Michigan (12/01/2022)
	71		Columbia (11/27/2022)
	75		Fla. Atlantic (11/16/2022)
	80		Stetson (11/10/2022)
FIELD GOALS MADE	24		Michigan (12/01/2022)
	26		Stetson (11/10/2022)
FIELD GOAL ATTEMPTS	56		Stetson (11/10/2022)
	57		Michigan (12/01/2022)
FIELD GOAL PERCENTAGE	.387	(29-75)	UMES (11/07/2022)
	.412	(28-68)	Columbia (11/27/2022)
3 PT FG MADE	3		Michigan (12/01/2022)
	3		at Loyola Chicago (11/22/2022)
3 PT FG ATTEMPTS	14		Michigan (12/01/2022)
	16		Columbia (11/27/2022)
	16		at Loyola Chicago (11/22/2022)
3 PT FG PERCENTAGE	.188	(3-16)	at Loyola Chicago (11/22/2022)
	.200	(6-30)	UMES (11/07/2022)
	.200	(4-20)	Fla. Atlantic (11/16/2022)
FREE THROWS MADE	2		at Loyola Chicago (11/22/2022)
	9		Fla. Atlantic (11/16/2022)
FREE THROW ATTEMPTS	3		at Loyola Chicago (11/22/2022)
	12		Boston U. (11/13/2022)
FREE THROW PERCENTAGE	.556	(10-18)	Columbia (11/27/2022)
	.600	(9-15)	Fla. Atlantic (11/16/2022)
REBOUNDS	29		at DePaul (11/20/2022)
	35		North Florida (12/04/2022)
ASSISTS	11		Michigan (12/01/2022)
	12		Columbia (11/27/2022)
	12		at DePaul (11/20/2022)
STEALS	6		at Loyola Chicago (11/22/2022)
	8		Columbia (11/27/2022)
	8		Stetson (11/10/2022)
BLOCKED SHOTS	0		at DePaul (11/20/2022)
	1		North Florida (12/04/2022)
	1		N.C. A&T (11/25/2022)
	1		Boston U. (11/13/2022)
TURNOVERS	12		at Loyola Chicago (11/22/2022)
	12		Fla. Atlantic (11/16/2022)
FOULS	13		North Florida (12/04/2022)
	14		Stetson (11/10/2022)

Opponent - Game Highs			
POINTS	98		at DePaul (11/20/2022)
	78		Columbia (11/27/2022)
	76		Michigan (12/01/2022)
	56		Stetson (11/10/2022)
	54		N.C. A&T (11/25/2022)
FIELD GOALS MADE	35		at DePaul (11/20/2022)
	26		Columbia (11/27/2022)
FIELD GOAL ATTEMPTS	63		Columbia (11/27/2022)
	60		at DePaul (11/20/2022)
FIELD GOAL PERCENTAGE	.583	(35-60)	at DePaul (11/20/2022)
	.511	(24-47)	Michigan (12/01/2022)
3 PT FG MADE	11		at DePaul (11/20/2022)
	9		Columbia (11/27/2022)
3 PT FG ATTEMPTS	26		Columbia (11/27/2022)
	25		Stetson (11/10/2022)
3 PT FG PERCENTAGE	.478	(11-23)	at DePaul (11/20/2022)
	.364	(4-11)	Michigan (12/01/2022)
FREE THROWS MADE	24		Michigan (12/01/2022)
	17		Columbia (11/27/2022)
	17		at DePaul (11/20/2022)
FREE THROW ATTEMPTS	26		Michigan (12/01/2022)
	26		Columbia (11/27/2022)
FREE THROW PERCENTAGE	.923	(24-26)	Michigan (12/01/2022)
	.833	(10-12)	Stetson (11/10/2022)
REBOUNDS	43		Columbia (11/27/2022)
	36		Fla. Atlantic (11/16/2022)
ASSISTS	20		Columbia (11/27/2022)
	18		at DePaul (11/20/2022)
STEALS	10		Michigan (12/01/2022)
	9		at DePaul (11/20/2022)
	9		UMES (11/07/2022)
BLOCKED SHOTS	5		Columbia (11/27/2022)
	5		Boston U. (11/13/2022)
TURNOVERS	30		North Florida (12/04/2022)
	30		N.C. A&T (11/25/2022)
FOULS	24		UMES (11/07/2022)
	22		Stotcon (11/10/2022)

Stetson (11/10/2022)



Opponent - Game Lows			
POINTS	42		Fla. Atlantic (11/16/2022)
	45		North Florida (12/04/2022)
	45		at Loyola Chicago (11/22/2022)
	46		Boston U. (11/13/2022)
	51		UMES (11/07/2022)
FIELD GOALS MADE	17		Boston U. (11/13/2022)
	18		at Loyola Chicago (11/22/2022)
	18		Fla. Atlantic (11/16/2022)
	18		UMES (11/07/2022)
FIELD GOAL ATTEMPTS	44		North Florida (12/04/2022)
	47		Michigan (12/01/2022)
FIELD GOAL PERCENTAGE	.304	(17-56)	Boston U. (11/13/2022)
	.316	(18-57)	at Loyola Chicago (11/22/2022)
3 PT FG MADE	2		Fla. Atlantic (11/16/2022)
	3		at Loyola Chicago (11/22/2022)
3 PT FG ATTEMPTS	11		Michigan (12/01/2022)
	14		North Florida (12/04/2022)
	14		at Loyola Chicago (11/22/2022)
	14		Boston U. (11/13/2022)
3 PT FG PERCENTAGE	.125	(2-16)	Fla. Atlantic (11/16/2022)
	.214	(3-14)	at Loyola Chicago (11/22/2022)
FREE THROWS MADE	1		North Florida (12/04/2022)
	4		Fla. Atlantic (11/16/2022)
FREE THROW ATTEMPTS	4		North Florida (12/04/2022)
	10		Boston U. (11/13/2022)
FREE THROW PERCENTAGE	.250	(1-4)	North Florida (12/04/2022)
	.364	(4-11)	Fla. Atlantic (11/16/2022)
REBOUNDS	21		Michigan (12/01/2022)
	24		North Florida (12/04/2022)
	24		N.C. A&T (11/25/2022)
ASSISTS	8		Fla. Atlantic (11/16/2022)
	9		North Florida (12/04/2022)
	9		at Loyola Chicago (11/22/2022)
STEALS	3		Boston U. (11/13/2022)
	4		N.C. A&T (11/25/2022)
	4		Fla. Atlantic (11/16/2022)
	4		Stetson (11/10/2022)
BLOCKED SHOTS	0		Stetson (11/10/2022)
	0		UMES (11/07/2022)
TURNOVERS	13		Columbia (11/27/2022)
	16		at Loyola Chicago (11/22/2022)
FOULS	13		at Loyola Chicago (11/22/2022)
	15		Boston U. (11/13/2022)







Opponent	Date	Score		0	1	3	4	5	12	13	14	15	21	32
Opponent	Date	Score		SALGUES,KE	JOHNSON SI	HARDEN,DES	ROBERTS,JA	ERJAVEC,KA	WILLIAMS,J	DWYER,LASH	CAVINDER,H	CAVINDER,H	PENDANDE,L	SPEARMAN,L
UMES	11/07/2022	83-51	W	0-1-0	DNP	13-10-3	12-5-1	0-3-2	14-5-3	5-2-1	9-4-1	8-2-2	5-6-1	6-4-1
Stetson	11/10/2022	80-56	W	DNP	DNP	12-6-2	5-3-0	6-4-2	14-3-1	2-1-0	18-4-2	0-3-4	14-7-2	7-8-0
Boston U.	11/13/2022	81-46	W	0-0-2	DNP	14-4-4	2-4-1	0-2-4	6-4-2	4-2-0	9-5-5	5-1-5	6-2-0	10-8-0
Fla. Atlantic	11/16/2022	75-42	W	0-2-0	DNP	3-2-1	2-6-2	11-1-2	6-4-4	14-4-5	7-6-4	4-2-0	6-6-0	15-10-0
at DePaul	11/20/2022	83-98	L	DNP	DNP	18-6-0	6-3-0	0-0-4	14-3-3	6-5-1	11-4-2	0-0-1	7-2-1	19-1-0
at Loyola Chicago	11/22/2022	63-45	W	0-1-0	DNP	12-4-3	4-3-1	5-2-4	6-4-3	6-5-1	2-6-3	9-5-1	10-2-1	3-2-0
N.C. A&T	11/25/2022	97-54	W	3-0-0	3-1-0	8-0-2	9-5-2	8-4-3	10-3-3	11-1-2	11-2-1	6-3-3	9-4-0	12-5-0
Columbia	11/27/2022	71-78	L	DNP	0-1-0	11-10-3	5-3-1	3-4-1	28-2-4	9-6-2	7-5-0	0-0-0	4-6-1	0-1-0
Michigan	12/01/2022	64-76	L	DNP	DNP	13-4-3	3-1-0	4-1-0	0-3-2	12-8-0	17-6-3	0-0-0	6-4-1	4-7-2
North Florida	12/04/2022	85-45	W	8-1-0	DNP	9-4-2	8-2-4	0-0-1	8-4-1	20-1-3	10-5-4	11-4-2	7-3-2	4-4-2

1401 cm 1 forfida	12,01,2022			
Opponent	Date	Score		35 LATTIMORE,
UMES	11/07/2022	83-51	W	11-5-1
Stetson	11/10/2022	80-56	W	2-2-1
Boston U.	11/13/2022	81-46	W	25-10-0
Fla. Atlantic	11/16/2022	75-42	W	7-1-1
at DePaul	11/20/2022	83-98	L	2-0-0
at Loyola Chicago	11/22/2022	63-45	W	6-2-0
N.C. A&T	11/25/2022	97-54	W	7-6-1
Columbia	11/27/2022	71-78	L	4-1-0
Michigan	12/01/2022	64-76	L	5-2-0
North Florida	12/04/2022	85-45	W	DNP



BOX SCORES



Official Basketball Box Score - Final UMES at Miami (FL)

NC44

NO. Name

NC44

3 Destiny Harden 21 Lola Pendande

21 Lola Pendande
5 Karla Erjave 12 Jal'Leah Williams
14 Haley Cavinder
4 Jasmyne Roberts
15 Hanna Cavinder
32 Lazaria Spearman
35 Latasha Lattimore
13 Lashae Dwyer
Team

Official Basketball Box Score - Final Stetson at Miami (FL)

																Offi	cials: I	iric I
UME	S - 51	Re	cord: 0-	1														_
			FG	3P	FT	Re	ebou	ınds	Fo	uls	TP	40	то	ст	Blo	cks	+/-	ıſ
NO.	. Name	Min	M-A	M-A	M-A	OR	DR	TOT	PF	FD	11	AS	10	31	BS	BA	+/-	ŀ
2	Mahogany Lester	19:41	2-3	0-0	0-0	0	0	0	3	2	4	0	1	2	0	0	-11	Н
21	Ariana Seawell	19:00	4-5	0-0	0-0	1	6	7	4	0	8	0	2	1	0	0	-12	Н
5	Mya Thomas	3 28:31	4-12	1-3	0-0	0	4	4	0	1	9	4	2	0	0	2	-13	ŀ
11	Zamara Haynes	3 28:26	2-13	1-5	6-8	0	1	1	4	7	11	3	11	2	0	0	-28	П
25	Ashanti Lynch	3 25:58	2-5	0-3	0-0	0	4	4	4	1	4	1	2	1	0	0	-17	П
4	Ja'la Bannerman	23:54	1-5	1-2	4-6	0	2	2	2	3	7	0	4	1	0	2	-27	П
33	Lainey Allen	17:36	0-1	0-0	0-0	1	1	2	1	0	0	0	1	0	0	1	-21	П
44	Japria Grady	03:23	0-0	0-0	0-0	0	0	0	0	0	0	0	0	0	0	0	0	П
14	Makayla Adams	08:46	1-4	1-4	0-0	0	0	0	2	0	3	0	2	0	0	0	-20	П
24	Lesley Thomas	12:31	1-2	0-0	0-0	1	1	2	3	1	2	0	0	1	0	0	-13	П
30	Kiarra Kennedy	03:24	0-0	0-0	1-2	0	0	0	1	1	1	0	0	1	0	0	1	П
35	Dakieren Turner	03:24	1-1	0-0	0-0	0	1	1	0	0	2	1	1	0	0	0	1	П
12	Asia Pearly	02:43	0-0	0-0	0-0	0	0	0	0	0	0	0	0	0	0	0	0	П
22	Amiaya Morgan	02:43	0-0	0-0	0-0	0	0	0	0	0	0	1	0	0	0	0	0	П
Tea	m					5	6	11			0		3					
Tota	als		18-51	4-17	11-16	8	26	34	24	16	51	10	29	9	0	5	-32	ı

Shooti	ng By Pe	riod
1 st FG%	6-14	42.9%
3PT%	1-2	50.0%
FT%	4-4	100%
2 nd FG%	3-12	25.0%
3PT%	0-4	0.0%
FT%	1-2	50%
3rd FG%	4-14	28.6%
3PT%	2-7	28.6%
FT%	3-4	75%
4th FG%	5-11	45.5%
3PT%	1-4	25.0%
FT%	3-6	50%
GM FG%	18-51	35.3%
3PT%	4-17	23.5%
FT%	11-16	68.8%

Stets	on - 56		Re	cord: 1-	1													
				FG	3P	FT	Re	bοι	ınds	Fo	uls	TP	40	то	СТ	Blo	cks	+/-
NO.	Name		Min	M-A	M-A	M-A	OR	DR	TOT	PF	FD	IP	AS	10	31	BS	BA	+/-
11	Skylar Treadwell	F	34:27	2-6	0-4	0-0	0	8	8	2	0	4	2	0	0	0	0	-26
33	Jaelyn Talley	F	35:32	5-14	0-2	5-5	0	3	3	2	6	15	3	2	0	0	1	-26
1	Jordan Peete	G	19:13	2-4	2-3	0-0	1	1	2	5	0	6	0	0	0	0	0	-8
4	Alyssa Hargrove	G	21:37	2-9	0-3	1-1	0	2	2	1	2	5	2	1	1	0	1	-14
5	Kiya Turner	G	22:06	2-8	2-4	0-0	0	2	2	4	1	6	3	3	0	0	1	-8
23	Khamya McNeal		24:04	4-7	3-4	4-6	0	3	3	5	3	15	2	3	3	0	0	-21
2	Sydney Gouard		12:33	1-2	0-0	0-0	1	1	2	1	2	2	2	1	0	0	0	0
22	Anabel Ellison		21:21	1-5	1-5	0-0	0	1	-1	2	0	3	2	3	0	0	0	-16
25	Dejaan Schuler		09:07	0-0	0-0	0-0	0	0	0	1	0	0	1	0	0	0	0	-1
Tear	n						3	0	3			0		4				
Tota	ls			19-55	8-25	10-12	5	21	26	23	14	56	17	17	4	0	3	-24
													T	echn	ical	Fou	ls::N	ONE

8-11 0-1 2-2 2-5 3-3 2-2 0-0 3-5 2-2

| Second | S

	Shooti	ng By Pe	riod
1 st	FG%	3-13	23.1%
	3PT%	3-8	37.5%
	FT%	1-1	100%
2 nd	FG%	5-13	38.5%
	3PT%	0-2	0.0%
	FT%	1-2	50%
3 rd	FG%	7-16	43.8%
	3PT%	2-8	25.0%
	FT%	2-3	66.7%
4 th	FG%	4-13	30.8%
	3PT%	3-7	42.9%
	FT%	6-6	100%
GM	FG%	19-55	34.5%
	зрт%	8-25	32.0%
	FT%	10-12	83.3%

7-12 2-3 3-4

66.7% 75%

50.0% 0.0% 62.5% 35.0%

16.7% 72.7%

72.7% 50.0% 42.9% 75% 46.4% 31.6% 71.0%

3PT% FT%

nd FG% 5-10 3PT% FT% rd FG% 0-3 5-8 7-20 1-6 8-11

3PT% FT%

FT% 8-11 4th FG% 7-14 3PT% 3-7 FT% 6-8 GM FG% 26-56 3PT% 6-19 FT% 22-31

Miam	i (FL) - 83		Re	cord: 1-	0													
				FG	3P	FT	Re	bou	ınds	Fo	uls	ΤP	AS	то	ет	Blo	cks	+/-
NO.	Name		Min	M-A	M-A	M-A	OR	DR	TOT	PF	FD	11-	AS	10	31	BS	BA	+/-
3	Destiny Harden	П	20:39	5-11	0-2	3-4	5	5	10	0	4	13	3	0	1	2	0	20
21	Lola Pendande	F	22:14	2-7	0-0	1-2	4	2	6	4	1	5	1	1	2	0	0	16
5	Karla Erjavec	G	22:05	0-6	0-5	0-0	0	3	3	0	0	0	2	4	2	0	0	21
12	Ja'Leah Williams	G	22:19	6-7	1-2	1-1	0	5	5	2	1	14	3	2	5	1	0	27
14	Haley Cavinder	G	17:57	3-6	3-6	0-0	4	0	4	1	2	9	1	2	1	0	0	21
32	Lazaria Spearman		18:21	2-7	0-1	2-3	3	1	4	3	4	6	1	3	2	0	0	20
4	Jasmyne Roberts		20:16	4-10	1-4	3-4	3	2	5	1	4	12	1	4	0	1	0	6
15	Hanna Cavinder		23:21	2-6	1-5	3-4	0	2	2	0	3	8	2	1	1	0	0	10
35	Latasha Lattimore		10:11	3-5	0-0	5-7	4	1	5	1	4	11	1	1	0	1	0	15
13	Lashae Dwyer		14:24	2-5	0-1	1-2	0	2	2	3	1	5	1	1	1	0	0	8
0	Kenza Salgues		08:13	0-5	0-4	0-0	1	0	1	1	0	0	0	1	0	0	0	-4
Tear	n				•		2	3	5			0		0				
Tota	ıls			29-75	6-30	19-27	26	26	52	16	24	83	16	20	15	5	0	32

Ш.	Shooti	ng By Pe	riod
1 st	FG%	7-20	35.0%
	зрт%	3-9	33.3%
	FT%	3-7	42.9%
2 nd	FG%	7-19	36.8%
	3PT%	1-8	12.5%
	FT%	8-8	100%
3 rd	FG%	10-19	52.6%
	3PT%	1-5	20.0%
	FT%	7-10	70%
4 th	FG%	5-17	29.4%
	3PT%	1-8	12.5%
	FT%	1-2	50%
GM	FG%	29-75	38.7%
	зрт%	6-30	20.0%
≣	FT%	19-27	70.4%
	Dead	Ball Rebo	unds: 2, 1

Totals			26-56	6-19	22-31	12	32	44	14	23	80	14	16	8	3	
										7	Tech	nica	Fo	ıls:T	eam	
	STE	MIA														
Biggest lead				oints	from		STE	MIA	١	Peri	od l	у Ре	rioc	Sco	oring	ī
	1 (1 st 10:00)	26 (4"' 1:	14)	urno	vers		10	26	- 1 *		1st	2nd	3rd	4th	TOT	1
Best Scoring Run	9(3 rd 2:29)	10(1st 3:3	32) F	aint			18	34	٦.							1
Lead Changes		1	5	econ	d Chan	се	2	16	7	STE	10	11	18	17	56	ı
Times Tied		0	F	ast B	reaks		6	12	٦.		19	15		23	80	1
Time with Lead	01:02	38:58	E	Bench			20	16	7	MIA	19	15	23	23	80	

2-3 3-4 1-2 0-4 0-0 0-1

Min M-A F 20:30 2-4 F 20:52 7-9 G 22:41 2-7 G 21:20 5-12 G 25:54 6-9 15:00 1-3 25:34 0-4 19:08 2-4 15:16 0-1 13:45 1-3

4 (1st 8:13) 37 (4th 9:37) Best Scoring Run 5(1st 1:50) 10(2nd 2:10)

Biggest lead

NC44

Lead Changes

Official Basketball Box Score - Fina **Boston U. at Miami (FL)** 11/13/22 Watsco Center, Coral Gables, F 2022-23 Women's Basketball

| Points from | MES | MIA | Turnovers | 15 | 37 | | Paint | 16 | 42 | | Second Chance | 7 | 25 | | Fast Breaks | 4 | 13 | Bench | 15 | 42 | | MIA | 20 | 23 | 28 | 12 | 83 |

Official Basketball Box Score - Final Fla. Atlantic at Miami (FL) 1/16/22 Watsco Center, Coral Gables, Fi: 2022-23 Women's Basketball

																Of	ficials	: Josep	oh Va
	n U 46			FG	3P	FT				Fo		TP	AS	то	ST		cks	+/-	Γ
NO.	Name		Min	M-A	M-A	M-A	OR	DR	TOT	PF	FD		_	-	-	BS	BA		1
11	Caitlin Weimar	F	31:59	3-10	0-0	1-2	3	4	7	2	5	7	4	3	0	2	0	-38	
33	Maren Durant	F	18:49	1-7	0-0	0-0	3	4	7	5	1	2	0	3	0	0	1	-24	
14	Sydney Johnson	G	30:01	4-14	1-3	2-2	1	1	2	1	2	11	3	8	0	0	0	-35	2
22	Maggie Pina	G	27:01	1-7	0-5	3-4	0	2	2	3	4	5	1	3	1	0	0	-40	П
30	Lauren Davenport	G	16:03	0-2	0-1	0-0	0	2	2	0	0	0	2	1	0	2	0	-10	
4	Liz Shean		13:07	1-1	0-0	0-0	0	2	2	1	1	2	0	1	0	0	0	-9	3
40	Sophie Beneventine		19:34	0-1	0-0	2-2	0	0	0	0	1	2	1	1	0	0	0	-5	ľ
44	Sam Crispe		21:10	3-7	0-1	0-0	1	5	6	1	0	6	1	1	1	0	0	-18	
2	Anastasiia Semenova		08:02	0-0	0-0	0-0	0	0	0	2	0	0	0	0	0	0	0	10	4
3	Kelsi Mingo		14:14	4-7	3-4	0-0	1	1	2	0	2	11	0	2	1	1	0	-6	
Tear	n						1	0	1			0		0					
Tota	ls			17-56	4-14	8-10	10	21	31	15	16	46	12	23	3	5	1	-35	G
													Т	echi	nical	Fou	ls::N	ONE	

3	+/-		Shooti	ng By Pe	eriod
ı	+	15	# FG%	4-12	33.3%
	-38		3PT%	0-3	0.0%
	-24		FT%	0-0	0%
	-35	2 ^r	nd FG%	4-15	26.7%
	-40		3PT%	2-3	66.7%
	-10	Ш	FT%	3-4	75%
	-9	3 ^t	d FG%	2-13	15.4%
	-5	Ш	3PT%	0-2	0.0%
	-18		FT%	3-4	75%
	10	4 ^t	h FG%	7-16	43.8%
	-6		3PT%	2-6	33.3%
			FT%	2-2	100%
	-35	G	M FG%	17-56	30.4%
N	ONE		3PT%	4-14	28.6%
			FT%	8-10	80.0%
			Dead	Ball Rebo	unds: 2, 1

la. A	itlantic - 42	Re	cord: 1-	1																
			FG	3P	FT	Re	bou	nds	Fo	uls	TP	۸c	то	ет	Blo	cks	+/-	Shootin	ng By P	eriod
NO.	Name	Min	M-A	M-A	M-A	OR	DR	TOT	PF	FD	11-	AS	10	31	BS	BA	+/-	1st FG%	4-11	36.4%
30	Janeta Rozentale	18:27	5-8	1-2	0-0	0	1	1	2	2	11	0	3	1	1	0	-13	3PT%	0-2	0.0%
22	Dyllan Hanna (18:06	1-1	0-0	0-0	1	1	2	5	1	2	0	2	1	0	0	-21	FT%	2-2	100%
1	Devyn Scott C	22:59	2-6	0-1	0-4	0	4	4	0	4	4	2	5	1	0	1	-25	2 nd FG%	4-15	26.7%
20	Joiya Maddox C	19:14	1-8	0-4	1-1	0	4	4	2	1	3	1	1	0	0	0	-14	3PT%	0-6	0.0%
34	Alexa Zaph C	28:42	3-11	0-3	2-2	0	6	6	1	2	8	2	1	1	0	1	-11	FT%	0-6	0%
15	Sofia Galeron	20:00	1-1	1-1	0-0	1	1	2	1	1	3	0	4	0	0	0	-9	3rd FG%	4-12	33.3%
2	Aniya Hubbard	20:57	3-11	0-2	1-2	1	7	8	4	2	7	2	2	0	2	1	-12	3PT%	1-4	25.0%
5	Nikola Ozola	03:40	0-1	0-0	0-0	0	0	0	0	0	0	0	0	0	0	1	-2	FT%	0-0	0%
3	Simona Henshaw	09:37	0-0	0-0	0-0	0	0	0	0	0	0	0	1	0	0	0	-13	4th FG%	6-17	35.3%
23	Jada Moore	18:50	2-7	0-2	0-2	2	2	4	2	2	4	0	1	0	0	1	-23	3PT%	1-4	25.0%
33	Carlie Vick	07:03	0-0	0-0	0-0	0	0	0	1	0	0	0	0	0	0	0	-8	FT%	2-3	66.7%
10	Ajalon Gillard	12:25	0-1	0-1	0-0	0	0	0	0	0	0	1	0	0	0	0	-14	GM FG%	18-55	32.7%
Tear	n					3	2	5			0		1					3PT%	2-16	12.5%
Tota	ls		18-55	2-16	4-11	8	28	36	18	15	42	8	21	4	3	5	-33	FT%	4-11	36.4%

Miam	i (FL) - 81		Re	cord: 3-0)													
				FG	3P	FT	Re	bou	nds	Fo	uls	TP	40	то	ст	Blo	cks	+/-
NO.	Name		Min	M-A	M-A	M-A	OR	DR	TOT	PF	FD	11-	AS	10	31	BS	BA	+/-
3	Destiny Harden	П	22:53	5-10	4-6	0-0	0	4	4	2	1	14	4	1	4	0	1	30
21	Lola Pendande	F	10:16	2-4	0-0	2-2	0	2	2	2	2	6	0	3	0	0	1	12
5	Karla Erjavec	G	21:51	0-2	0-2	0-0	0	2	2	1	0	0	4	2	1	0	0	21
12	Ja'Leah Williams	G	22:01	3-8	0-0	0-0	2	2	4	1	3	6	2	1	2	0	0	32
14	Haley Cavinder	G	23:20	2-5	2-5	3-3	1	4	5	2	3	9	5	0	2	0	0	28
15	Hanna Cavinder		21:37	2-5	1-2	0-0	0	1	1	1	1	5	5	2	2	0	0	14
32	Lazaria Spearman		14:09	4-8	0-1	2-2	3	5	8	4	1	10	0	3	0	0	1	4
4	Jasmyne Roberts		20:31	1-6	0-2	0-0	2	2	4	2	1	2	1	0	0	0	0	11
35	Latasha Lattimore		21:55	10-14	1-1	4-5	4	6	10	1	3	25	0	1	0	1	1	23
13	Lashae Dwyer		16:17	2-6	0-0	0-0	1	1	2	0	0	4	0	1	1	0	1	3
0	Kenza Salgues		05:10	0-2	0-2	0-0	0	0	0	0	0	0	2	0	0	0	0	-3
Tear	n						2	0	2			0		1				
Tota	ls			31-70	8-21	11-12	15	29	44	16	15	81	23	15	12	1	5	35

	Shooti	ng By Pe	riod
1 st	FG%	9-17	52.9%
	3PT%	1-2	50.0%
	FT%	3-3	100%
2 nd	FG%	6-17	35.3%
	3PT%	2-6	33.3%
	FT%	4-5	80%
3 rd	FG%	10-17	58.8%
	3PT%	4-7	57.1%
	FT%	0-0	0%
4 th	FG%	6-19	31.6%
	3PT%	1-6	16.7%
	FT%	4-4	100%
GM	FG%	31-70	44.3%
			38.1%
	FT%	11-12	91.7%

	(FL) - 75		nec	ord: 4-0	3P	гт	n-	L	nds	F-	uls					Blo	-1	
					-	FT					-	ΤP	AS	то	ST			+/-
NO.	Name		Min	M-A	M-A	M-A	OR	DR	TOT	PF	FD					BS	BA	
3	Destiny Harden	F	16:17	1-5	0-2	1-2	1	1	2	2	4	3	1	0	1	0	0	24
21	Lola Pendande	F	14:33	1-2	0-0	4-5	2	4	6	0	4	6	0	1	0	1	0	15
5	Karla Erjavec	G	18:29	4-9	3-4	0-0	0	1	1	0	1	11	2	1	0	0	0	18
12	Ja'Leah Williams	G	21:24	3-10	0-1	0-0	1	3	4	1	1	6	4	1	3	1	0	1
14	Haley Cavinder	G	24:23	3-9	1-6	0-0	1	5	6	2	0	7	4	2	1	0	0	24
32	Lazaria Spearman		19:16	6-11	0-0	3-5	6	4	10	0	5	15	0	1	2	1	0	12
35	Latasha Lattimore		22:15	3-6	0-1	1-2	0	1	1	1	1	7	1	1	1	1	1	3
15	Hanna Cavinder		22:32	2-5	0-2	0-0	0	2	2	1	0	4	0	1	0	0	0	15
13	Lashae Dwyer		20:27	7-8	0-0	0-1	1	3	4	4	1	14	5	1	3	1	0	30
4	Jasmyne Roberts		14:15	1-5	0-2	0-0	0	6	6	4	1	2	2	1	0	0	2	21
0	Kenza Salgues		06:09	0-3	0-2	0-0	1	1	2	0	0	0	0	0	0	0	0	2
Tean	1						5	1	6			0		2				
Tota	ls			31-73	4-20	9-15	18	32	50	15	18	75	19	12	11	5	3	33

Τ.	./-		Shooti	ng By Pe	eriod
*	,-	1 st	FG%	7-16	43.8%
2	24	ĺ	3PT%	2-4	50.0%
1	5		FT%	2-2	100%
1	8	2 nd	FG%	7-19	36.8%
1	1		3PT%	1-6	16.7%
	24		FT%	3-5	60%
1	2	3rd	FG%	11-19	57.9%
1	3		зрт%	1-4	25.0%
	15		FT%	2-3	66.7%
	80	4 th	FG%	6-19	31.6%
2	21		3PT%	0-6	0.0%
:	2	Ш	FT%	2-5	40%
		GM	FG%	31-73	42.5%
3	33	П	3PT%	4-20	20.0%
10	ΝE		FT%	9-15	60.0%

	BOS	MIA	F
Biggest lead	0 (1st 10:00)	45 (4 th 3:43)	
Best Scoring Run	7(4 th 0:02)	20(3 rd 4:26)	F
Lead Changes	()	S
Times Tied	()	F
Time with Lead	00.00	38-47	E

Points from	BOS	MIA	Perio	od b	y Pe	riod	Sco	ring
Turnovers	12	27		1st	2nd	3rd	4th	TOT
Paint	20	40		-		_	-	
Second Chance	6	19	BOS	8	13	7	18	46
ast Breaks	8	11	MIA	22	10	24	17	01
Bench	21	46	IVIIA	22	10	24	1/	01

	FAU	MIA	Poi
Biggest lead	2 (1 st 8:54)	37 (4 th 9:05)	Tur
Best Scoring Run	7(4th 4:03)	17(2 nd 5:36)	Pair
Lead Changes		3	Sec
Times Tied		1	Fas
Time with Lead	02:22	36:08	Ber

ints from	FAU	MIA	Perio	od b	y Pe	riod	Sco	oring
novers	6	25		1st	2nd	3rd	4th	TOT
nt	22	50	FAU			9		42
cond Chance	8	12	FAU	10	8	9	15	42
st Breaks	2	22	MIA	4		٥.		7-
nch	14	42	MIA	18	18	25	14	/5

BOX SCORES



Official Basketball Box Score - Final Miami (FL) at DePaul

NC44

Official Basketball Box Score - Final Miami (FL) at Loyola Chicago

																	Ome	iais: H	ba
Miam	i (FL) - 83		Re	cord: 4-	1														
				FG	3P	FT	Re	bou	nds	Fo	uls	ΤP	AS	τ0	СТ	Blo	cks	+/-	. [
NO.	Name		Min	M-A	M-A	M-A	OR	DR	TOT	PF	FD	11	АЗ	10	31	BS	BA	+/-	П
3	Destiny Harden	F	31:14	6-13	3-6	3-4	2	4	6	4	3	18	0	2	2	0	0	-10	П
21	Lola Pendande	F	18:48	2-4	0-0	3-4	2	0	2	3	3	7	1	3	0	0	0	-9	П
5	Karla Erjavec	G	30:09	0-4	0-2	0-0	0	0	0	1	1	0	4	5	3	0	0	-19	П
12	Ja'Leah Williams	G	27:17	5-12	0-2	4-7	0	3	3	3	5	14	3	3	4	0	1	-17	П
14	Haley Cavinder	G	32:00	4-12	3-7	0-0	1	3	4	2	0	11	2	3	0	0	1	-8	ı
32	Lazaria Spearman		17:33	7-7	0-0	5-5	0	1	1	3	4	19	0	0	0	0	0	-5	
13	Lashae Dwyer		22:33	2-4	0-1	2-2	5	0	5	3	2	6	1	4	1	0	0	-4	ı
35	Latasha Lattimore		07:35	1-1	0-0	0-0	0	0	0	0	0	2	0	0	0	0	0	-4	ı
4	Jasmyne Roberts		08:27	1-1	1-1	3-4	0	3	3	1	2	6	0	0	1	0	0	3	ı
15	Hanna Cavinder		04:24	0-1	0-0	0-0	0	0	0	0	0	0	1	1	0	0	0	-2	ı
Tear	n						3	2	5			0		0					ı
Tota	ls			28-59	7-19	20-26	13	16	29	20	20	83	12	21	11	0	2	-15	

Shoo 1st FG% 3PT% FT% 2nd FG% 3PT% FT% 3rd FG% 3PT% FT% 4th FG% 3PT% GM FG% 3PT% FT% Technical Fouls::NONE

oti	ng By Pe	eriod				FG	3P	FT	Re	bou	nds	Fo	uls	TP	40	то	ет	Blo	cks	+/-
%	10-12	83.3%	NO	. Name	Min	M-A	M-A	M-A	OR	DR	TOT	PF	FD	11-	АЗ	10	31	BS	BA	+/-
%	4-4	100.0%	3	Destiny Harden I	26:20	5-7	1-2	1-1	1	3	4	0	3	12	3	3	1	0	0	20
6	2-4	50%	21	Lola Pendande I	14:46	5-8	0-0	0-0	0	2	2	4	2	10	1	2	1	1	2	19
%	7-17	41.2%	5	Karla Erjavec 0	25:22	2-6	1-4	0-0	0	2	2	1	1	5	4	0	1	0	0	17
%	0-3	0.0%	12	Ja'Leah Williams (26:14	3-6	0-0	0-0	2	2	4	1	2	6	3	2	0	0	1	9
6	3-3	100%	14	Haley Cavinder C	29:57	1-7	0-2	0-0	0	6	6	0	0	2	3	0	1	1	1	17
%	7-14	50.0%	13	Lashae Dwyer	17:13	3-5	0-1	0-0	1	4	5	1	1	6	1	2	0	0	0	7
7%	1-3	33.3%	32	Lazaria Spearman	12:59	1-3	0-0	1-2	0	2	2	4	1	3	0	1	1	0	0	-4
6	6-8	75%	15	Hanna Cavinder	18:29	4-9	1-5	0-0	2	3	5	1	2	9	1	1	0	0	0	9
%	4-16	25.0%	4	Jasmyne Roberts	11:56	2-4	0-1	0-0	0	3	3	1	0	4	1	0	0	1	0	-1
%	2-9	22.2%	35	Latasha Lattimore	14:20	3-6	0-0	0-0	0	2	2	1	1	6	0	1	1	2	0	-1
6	9-11	81.8%		Kenza Salgues	02:24	0-1	0-1	0-0	0	1	1	1	0	0	0	0	0	0	0	-2
%	28-59	47.5%	Tea	m					2	3	5			0		0				
%	7-19	36.8%		als		29-62	3-16	2-3	8	33	41	15	13	63	17	12	6	5	4	18
6	20-26	76.9%					•	•						Tach	nical	Eou	le·\\	/illiam	e 4th	12.2

ms 4th2:24

	011001	g,	
1 st	FG%	9-15	60.0%
	3PT%	1-2	50.0%
	FT%	1-1	100%
2 nd	FG%	7-15	46.7%
	зрт%	0-3	0.0%
	FT%	0-0	0%
3 rd	FG%	7-14	50.0%
	3PT%	1-4	25.0%
	FT%	0-0	0%
4 th	FG%	6-18	33.3%
	зрт%	1-7	14.3%
	FT%	1-2	50%
GM	FG%	29-62	46.8%
	3PT%	3-16	18.8%

DePa	ul - 98		Re	cord: 2-	2													
				FG	3P	FT	Re	bου	ınds	Fo	uls	TP	40	то	ет	Blo	cks	+/-
NO.	Name		Min	M-A	M-A	M-A	OR	DR	TOT	PF	FD	11-	AS	10	31	BS	BA	+/-
24	Aneesah Morrow	F	37:37	13-28	2-7	7-9	2	5	7	4	9	35	3	6	4	2	0	18
1	Keke Rimmer	G	19:39	1-3	0-1	1-2	2	4	6	4	1	3	3	3	0	0	0	6
21	Darrione Rogers	G	40:00	12-14	7-8	5-6	1	4	5	2	5	36	7	5	1	0	0	15
22	Anaya Peoples	G	30:36	5-7	0-2	2-6	2	5	7	4	3	12	1	3	4	0	0	7
35	Kendall Holmes	G	39:13	1-2	1-2	0-0	0	0	0	3	1	3	1	1	0	0	0	13
33	Jorie Allen		32:08	3-6	1-3	2-2	1	2	3	3	1	9	3	2	0	0	0	14
0	Tara Daye		00:47	0-0	0-0	0-0	0	0	0	0	0	0	0	0	0	0	0	2
Tear	n						4	1	5			0		0				
Tota	otals			35-60	11-23	17-25	12	21	33	20	20	98	18	20	9	2	0	15
													-				. 110	0115

Technical Fouls::NON

	Shooti	ng By Pe	riod
1 st	FG%	12-20	60.0%
	зрт%	3-6	50.0%
	FT%	1-2	50%
2 nd	FG%	9-16	56.3%
	зрт%	4-7	57.1%
	FT%	3-6	50%
3 rd	FG%	9-14	64.3%
	зрт%	1-5	20.0%
	FT%	4-7	57.1%
4 th	FG%	5-10	50.0%
	зрт%	3-5	60.0%
	FT%	9-10	90%
GM	FG%	35-60	58.3%
1	зрт%	11-23	47.8%

PT% 11-23 47.8% FT% 17-25 68.0% Dead Ball Rebounds: 5, 0

Loyol	a Chicago - 45	oyola Chicago - 45 Record: 1-4																
				FG	3P	FT	Re	bou	nds	Fo	uls	TP	۸.	то	ст	Blo	cks	+/-
NO.	Name		Min	M-A	M-A	M-A	OR	DR	TOT	PF	FD	11-	AS	10	31	BS	BA	+/-
14	Sophia Nolan	F	21:33	5-9	1-2	1-1	2	2	4	1	2	12	1	1	1	1	1	-10
15	Sitori Tanin	F	28:17	4-14	0-0	2-6	1	8	9	1	8	10	1	1	2	2	1	-2
10	Maya Chandler	G	29:21	3-4	2-3	0-0	0	3	3	0	0	8	0	3	0	0	0	-18
12	Sam Galanopoulos	G	34:27	3-12	0-2	1-2	0	2	2	1	1	7	3	3	1	0	1	-19
22	Anna Brown	G	15:25	0-4	0-2	2-2	1	1	2	3	0	2	1	4	0	0	1	-7
13	Kira Chivers		35:17	1-4	0-1	0-0	0	3	3	2	2	2	3	1	1	0	1	-16
41	Emma Nolan		08:44	1-1	0-0	0-0	0	1	1	2	0	2	0	0	0	1	0	-8
25	Mallory Ramage		13:53	1-6	0-3	0-0	1	0	1	0	0	2	0	0	0	0	0	-1
24	Whitney Dunn		09:10	0-3	0-1	0-0	0	3	3	3	1	0	0	2	0	0	0	-3
35	Maddie Scarborough		03:53	0-0	0-0	0-0	0	0	0	0	0	0	0	0	0	0	0	-6
Team 6 1 7 0 1								1										
Tota	ls			18-57	3-14	6-11	11	24	35	13	14	45	9	16	5	4	5	-18
													Т	echr	ical	Fou	ls::N	ONE

-/-		Shooti	ng By Pe	eriod
	1 st	FG%	2-11	18.2%
10		3PT%	0-4	0.0%
2		FT%	0-0	0%
18	2 nd	FG%	3-15	20.0%
19		зрт%	0-4	0.0%
7		FT%	1-3	33.3%
16	3 rd	FG%	9-21	42.9%
8		зрт%	2-5	40.0%
1		FT%	1-2	50%
3	4 th	FG%	4-10	40.0%
6		зрт%	1-1	100.0%
		FT%	4-6	66.7%
18	GM	FG%	18-57	31.6%
NE		3PT%	3-14	21.4%
		FT%	6-11	54.5%
		Dead	Ball Rebo	ounds: 0, 0

	MIA	DePaul	l le
Biggest lead	3 (1 st 5:42)	20 (3 rd 3:51)	T
Best Scoring Run	8(3 rd 0:03)	8(2 nd 8:40)	P
Lead Changes		6	S
Times Tied		6	F
Time with Lead	01:22	35:35	Е

Points from	MIA	DePaul	Period by Period Scoring										
urnovers	19	17		1st	2nd	3rd	4th	TOT					
Paint	36	32		00	17	- 1	- 1	83					
Second Chance	17	15	MIA	26	17	21	19	83					
ast Breaks	18	7	DePaul	00	OF.	00	00	98					
Bench	33	9	DePaul	28	25	23	22	96					

	MIA	LUC	Poi
Biggest lead	24 (4 th 6:45)	0 (1 st 10:00)	Tui
Best Scoring Run	17(1st 1:38)	7(3rd 3:33)	Pai
Lead Changes)	Se
Times Tied)	Fas
Time with Lead	37:03	00:00	Bei

Points from	MIA	LUC	Perio	od b	y Pe	riod	Sco	oring
Turnovers	17	6		1st	2nd	3rd	4th	TOT
Paint	44	24	MIA			,		-00
Second Chance	10	11	MIA	20	14	15	14	63
Fast Breaks	15	5	LUC		-	01	40	45
Rench	28	6	LUC	4	/	21	13	45

Official Basketball Box Score - Final N.C. A&T at Miami (FL) /25/22 Watsco Center, Coral Gables, Fla. 2022-23 Women's Basketball

Official Basketball Box Score - Fina Columbia at Miami (FL) 11/27/22 Watsco Center, Coral Gables 2022-23 Women's Basketball

N.C.	A&T - 54		Re	cord: 3-2	2														Jonathor, mark tr		,
				FG	3P	FT	Re	bou	ınds	Fo	uls	ТР	4.0	то	СТ	Blo	cks	+/-	Shootin	ng By Pe	eriod
NO.	. Name		Min	M-A	M-A	M-A	OR	DR	TOT	PF	FD	IP	AS	10	31	BS	BA	+/-	1 st FG%	3-8	37.5%
20	Talia Davis	F	21:07	2-3	2-3	0-0	0	0	0	3	1	6	3	1	0	0	0	-17	3PT%	2-4	50.0%
40	Jazmin Harris	С	26:11	9-11	0-0	0-1	0	5	5	2	2	18	0	2	0	1	0	-25	FT%	1-4	25%
10	D'Mya Tucker	G	19:07	0-4	0-2	0-0	0	1	1	0	2	0	0	3	0	0	0	-24	2 nd FG%	5-15	33.3%
21	Jordyn Dorsey	G	33:51	1-6	0-2	0-0	2	2	4	2	3	2	4	7	0	1	0	-32	3PT%	0-3	0.0%
24	Maleia Bracone	G	31:21	7-12	2-6	0-0	1	4	5	5	0	16	5	6	0	0	0	-24	FT%	2-3	66.7%
0	Laila Acox		10:20	1-3	0-2	0-0	0	0	0	3	0	2	1	3	1	0	0	-10	3rd FG%	11-14	78.6%
22	Nyah Willis		27:18	0-2	0-0	2-6	0	0	0	2	5	2	1	3	2	0	0	-35	3PT%	3-6	50.0%
1	Ashuntee Weems		02:53	0-0	0-0	0-0	0	0	0	0	1	0	0	0	0	0	0	-9	FT%	0-0	0%
33	Chaniya Clark		13:49	1-3	0-1	3-4	2	2	4	3	2	5	0	3	0	1	0	-18	4th FG%	3-11	27.3%
32	Keona Curtis		08:33	1-3	1-3	0-0	0	0	0	1	0	3	0	0	0	0	0	-16	3PT%	0-6	0.0%
2	Taliya Council		05:30	0-1	0-0	0-0	0	1	1	0	0	0	0	1	1	0	1	-5	FT%	2-4	50%
Tean	n						1	3	4	Γ		0	Г	1	Г				GM FG%	22-48	45.8%
Tota	ıls			22-48	5-19	5-11	6	18	24	21	16	54	14	30	4	3	1	-43	3PT%	5-19	26.3%
													-	oobr	iool	East	In. N	ONE	FT%	5-11	45.5%

																	J 1 41				
			_																Dead	Ball Reb	ounds: 2, 1
Miam	i (FL) - 97		Re	cord: 6			-			-						D.			01	D D	
				FG	3P	FT	He	DOU	nds	FO	uis	TP	ΔS	то	ST	BIC	cks	+/-		ing By P	erioa
NO.	Name		Min	M-A	M-A	M-A	OR	DR	TOT	PF	FD		~~		٠.	BS	BA	• /	1st FG%	11-18	61.1%
3	Destiny Harden	H	16:24	3-4	1-2	1-2	0	0	0	2	1	8	2	1	1	0	0	2	3PT%	2-2	100.0%
21	Lola Pendande	F	17:48	4-7	0-0	1-2	3	1	4	3	2	9	0	1	1	1	0	4	FT%	3-5	60%
5	Karla Erjavec	G	21:33	3-8	2-5	0-0	0	4	4	1	0	8	3	2	1	0	1	24	2 nd FG%	9-19	47.4%
12	Ja'Leah Williams	G	18:12	3-5	0-1	4-4	2	1	3	1	2	10	3	3	0	0	0	24	3PT%	3-7	42.9%
14	Haley Cavinder	G	17:01	4-7	3-4	0-0	0	2	2	2	0	11	1	0	0	0	1	13	FT%	8-10	80%
32	Lazaria Spearman		19:56	4-6	0-0	4-7	4	1	5	2	4	12	0	1	2	0	0	31	3rd FG%	8-14	57.1%
13	Lashae Dwyer		18:33	3-5	1-1	4-4	0	1	1	1	2	11	2	3	5	0	1	28	3PT%	4-9	44.4%
4	Jasmyne Roberts		16:15	4-8	1-1	0-1	1	4	5	3	2	9	2	1	2	0	0	15	FT%	3-4	75%
15	Hanna Cavinder		23:09	0-2	0-2	6-8	0	3	3	1	5	6	3	1	2	0	0	22	4th FG%	5-11	45.5%
35	Latasha Lattimore		18:07	3-6	1-1	0-1	2	4	6	0	2	7	1	0	3	0	0	29	3PT%	1-2	50.0%
0	Kenza Salgues		05:21	1-3	1-3	0-0	0	0	0	0	0	3	0	0	0	0	0	13	FT%	7-11	63.6%
1	Moulayna Johnson Sidi Baba		07:41	1-1	0-0	1-1	0	1	1	0	1	3	0	0	0	0	0	10	GM FG%	33-62	53.2%
Tear	n						2	2	4			0		2					3PT%	10-20	50.0%
Tota	ls			33-62	10-20	21-30	14	24	38	16	21	97	17	15	17	1	3	43	FT%	21-30	70.0%
													T-	-			01:01	_	Dead	Ball Reb	ounds: 5, 0

	NCT	MIA
Biggest lead	3 (1 st 9:34)	46 (4 th 0:25)
Best Scoring Run	5(3 rd 2:04)	14(1st 1:27)
Lead Changes		1
Times Tied		0
Time with Lead	01:22	38:12

Points from	NCT	MIA	Perio	od b	y Pe	riod	Sco	oring
urnovers	4	36		1st	2nd	3rd	4th	TOT
Paint	26	36	NCT			0.5		
Second Chance	7	17	NCI	9	12	25	8	54
ast Breaks	2	12	MIA	07	6	00	40	07
Bench	12	51	MIA	21	29	23	10	97

Technical Fouls::NONE

colui	IIDIA - 70		ne	coru: 5-	~													
				FG	3P	FT	Re	bou	nds	Fo	uls	тп	AS	то	ет	Blo	cks	+/-
NO.	Name		Min	M-A	M-A	M-A	OR	DR	TOT	PF	FD	11-	АЗ	10	31	BS	BA	+/-
4	Kaitlyn Davis	F	35:00	4-12	0-4	4-6	3	7	10	2	6	12	6	0	3	2	2	6
12	Hannah Pratt	F	26:21	4-9	3-4	1-2	2	3	5	4	2	12	2	3	1	2	1	15
5	Jaida Patrick	G	32:19	7-13	3-4	8-9	1	4	5	3	5	25	1	3	0	1	0	5
10	Kitty Henderson	G	40:00	2-6	1-2	3-6	1	2	3	4	4	8	4	5	2	0	1	7
35	Abbey Hsu	G	35:19	5-17	1-10	1-3	2	5	7	0	3	12	4	1	0	0	0	7
23	Lilian Kennedy		09:10	2-2	0-0	0-0	0	1	1	3	1	4	1	0	0	0	0	-5
34	Paige Lauder		09:29	2-3	1-1	0-0	1	2	3	2	0	5	1	1	0	0	0	0
15	Carly Rivera		03:00	0-1	0-1	0-0	0	0	0	1	0	0	0	0	0	0	0	-4
1	Perri Page		07:58	0-0	0-0	0-0	0	2	2	0	0	0	1	0	1	0	0	8
21	Nicole Stephens		01:24	0-0	0-0	0-0	0	0	0	0	0	0	0	0	0	0	0	-4
Tear	n						3	4	7			0		0				
Tota	ls			26-63	9-26	17-26	13	30	43	19	21	78	20	13	7	5	4	7
													Τe	chn	ical	Foul	s::N	ONE

Colur	nbia - 78		Re	cord: 5-															_			
				FG	3P	FT	Re	ebou	nds	Fo	uls	TP	AS	то	ST	Blo	cks	+/-			ng By Pe	eriod
NO.	Name		Min	M-A	M-A	M-A	OR	DR	TOT	PF	FD	11-	АЗ	10	31	BS	BA	+/-	15	t FG%	8-21	38.1%
4	Kaitlyn Davis	F	35:00	4-12	0-4	4-6	3	7	10	2	6	12	6	0	3	2	2	6		3PT%	4-9	44.4%
12	Hannah Pratt	F	26:21	4-9	3-4	1-2	2	3	5	4	2	12	2	3	1	2	1	15		FT%	4-8	50%
5	Jaida Patrick	G	32:19	7-13	3-4	8-9	1	4	5	3	5	25	1	3	0	1	0	5	2r	d FG%	8-13	61.5%
10	Kitty Henderson	G	40:00	2-6	1-2	3-6	1	2	3	4	4	8	4	5	2	0	1	7		3PT%	2-5	40.0%
35	Abbey Hsu		35:19	5-17	1-10	1-3	2	5	7	0	3	12	4	1	0	0	0	7		FT%	0-2	0%
23	Lilian Kennedy		09:10	2-2	0-0	0-0	0	1	1	3	1	4	1	0	0	0	0	-5	3 ^r	FG%	4-17	23.5%
34	Paige Lauder		09:29	2-3	1-1	0-0	1	2	3	2	0	5	1	1	0	0	0	0	Г	3PT%	2-7	28.6%
15	Carly Rivera		03:00	0-1	0-1	0-0	0	0	0	1	0	0	0	0	0	0	0	-4		FT%	2-2	100%
1	Perri Page		07:58	0-0	0-0	0-0	0	2	2	0	0	0	1	0	1	0	0	8	4t	FG%	6-12	50.0%
21	Nicole Stephens		01:24	0-0	0-0	0-0	0	0	0	0	0	0	0	0	0	0	0	-4	l.	3PT%	1-5	20.0%
Tear	n						3	4	7			0		0						FT%	11-14	78.6%
Tota	ls			26-63	9-26	17-26	13	30	43	19	21	78	20	13	7	5	4	7	GI	M FG%	26-63	41.3%
													Τe	echn	ical	Foul	s::N	ONE		3PT%	9-26	34.6%
1018																						
1018																				FT%	17-26	65.4%
																			L			65.4% unds: 4, 0
	i (FL) - 71		Re	cord: 6-															L	Dead	Ball Rebo	unds: 4, 0
Miam				FG	3P	FT		bou		Foi		ΤP	AS	то	ST	Blo		+/-		Dead	Ball Rebo	eriod
Miam NO.	Name		Min	FG M-A	3P M-A	M-A	OR	DR	тот	PF	FD	•••	AS			BS	ВА	+/-	15	Dead Shootii	Ball Rebo	eriod 50.0%
Miam NO.	Name Destiny Harden		Min 28:53	FG M-A 5-11	3P M-A 1-4	M-A 0-0	OR 2	DR 8	тот 10	PF 4	FD 1	11	AS	4	1	BS 1	BA 1	-6	15	Shootii FG% 3PT%	Ball Rebo ng By Pe 7-14 2-3	punds: 4, 0 priod 50.0% 66.7%
NO.	Name Destiny Harden Lola Pendande	F	Min 28:53 27:40	FG M-A 5-11 2-9	3P M-A 1-4 0-0	M-A 0-0 0-2	OR 2	DR 8 2	тот 10 6	PF 4 5	FD 1 2	11		4	1	1 2	BA 1 1	-6 -4	15	Dead Shootii	Ball Rebo	eriod 50.0%
NO. 3 21 5	Name Destiny Harden Lola Pendande Karla Erjavec	F G	Min 28:53 27:40 17:57	FG M-A 5-11 2-9 1-4	3P M-A 1-4 0-0 1-3	M-A 0-0 0-2 0-0	OR 2 4 0	8 2 4	10 6 4	PF 4 5 3	1 2 0	11 4 3	3 1 1	4 1 0	1 3 0	1 2 0	BA 1 1 1 1	-6 -4 -3	Ľ	Shootii FG% 3PT%	Ball Rebo ng By Pe 7-14 2-3	punds: 4, 0 priod 50.0% 66.7%
NO. 3 21 5	Name Destiny Harden Lola Pendande Karla Erjavec Ja'Leah Williams	F G	Min 28:53 27:40 17:57 37:54	FG M-A 5-11 2-9 1-4 10-14	3P M-A 1-4 0-0 1-3 1-2	M-A 0-0 0-2 0-0 7-11	OR 2 4 0 2	B 2 4 0	10 6 4 2	PF 4 5 3 3	1 2 0 9	11 4 3 28	3 1 1 4	4 1 0 3	1 3 0 3	1 2 0 0	1 1 1 0	-6 -4 -3 -6	Ľ	Shootii FG% 3PT% FT%	7-14 2-3 6-9	sunds: 4, 0 eriod 50.0% 66.7% 66.7%
NO. 3 21 5 12	Name Destiny Harden Lola Pendande Karla Erjavec Ja'Leah Williams Haley Cavinder	F G G	Min 28:53 27:40 17:57 37:54 25:46	FG M-A 5-11 2-9 1-4 10-14 3-13	3P M-A 1-4 0-0 1-3 1-2 1-6	M-A 0-0 0-2 0-0 7-11 0-0	OR 2 4 0 2 2	8 2 4 0 3	10 6 4 2 5	PF 4 5 3 3 2	1 2 0 9	11 4 3 28 7	3 1 1 4 0	4 1 0 3	1 3 0 3 0	1 2 0 0 0 0	BA 1 1 1 1 0 1 1	-6 -4 -3 -6 -10	Ľ	Shootin t FG% 3PT% FT% d FG%	7-14 2-3 6-9 6-19	sunds: 4, 0 eriod 50.0% 66.7% 66.7% 31.6%
NO. 3 21 5 12 14	Name Destiny Harden Lola Pendande Karla Erjavec Ja'teah Williams Haley Cavinder Lashae Dwyer	F G G	Min 28:53 27:40 17:57 37:54 25:46 27:00	FG M-A 5-11 2-9 1-4 10-14 3-13 3-6	3P M-A 1-4 0-0 1-3 1-2 1-6 0-0	M-A 0-0 0-2 0-0 7-11 0-0 3-4	OR 2 4 0 2 2 1	DR 8 2 4 0 3 5	10 6 4 2 5 6	PF 4 5 3 2 2 2	1 2 0 9 2 4	11 4 3 28 7 9	3 1 1 4 0 2	4 1 0 3 1 4	1 3 0 3 0 1	1 2 0 0 0 0 0 0 0	BA 1 1 1 1 0 1 1 1 1	-6 -4 -3 -6 -10 -2	2r	Shootint FG% 3PT% FT% d FG% 3PT%	7-14 2-3 6-9 6-19 2-5	sunds: 4, 0 50.0% 66.7% 66.7% 31.6% 40.0%
NO. 3 21 5 12	Name Destiny Harden Lola Pendande Karla Erjavec Ja't Leah Williams Haley Cavinder Lashae Dwyer Lazaria Spearman	F G G	Min 28:53 27:40 17:57 37:54 25:46 27:00 05:27	FG M-A 5-11 2-9 1-4 10-14 3-13 3-6 0-1	3P M-A 1-4 0-0 1-3 1-2 1-6 0-0 0-0	M-A 0-0 0-2 0-0 7-11 0-0 3-4 0-0	OR 2 4 0 2 2 1 0	DR 8 2 4 0 3 5 1	10 6 4 2 5 6	PF 4 5 3 3 2 2 1	FD 1 2 0 9 2 4 0	11 4 3 28 7 9	3 1 1 4 0	4 1 0 3 1 4	1 3 0 3 0 1 0	1 2 0 0 0 0 0 1	BA 1 1 1 1 0 1 1 1 0 0 1 1 0 0	-6 -4 -3 -6 -10 -2 1	2r	Shootint FG% 3PT% FT% d FG% 3PT% FT%	7-14 2-3 6-9 6-19 2-5 1-4	50.0% 66.7% 66.7% 31.6% 40.0% 25%
NO. 3 21 5 12 14	Name Destiny Harden Lola Pendande Karla Erjavec Ja'Leah Williams Haley Cavinder Lashae Dwyer Lazaria Spearman Jasmyne Roberts	F G G	Min 28:53 27:40 17:57 37:54 25:46 27:00 05:27 12:14	FG M-A 5-11 2-9 1-4 10-14 3-13 3-6 0-1 2-5	3P M-A 1-4 0-0 1-3 1-2 1-6 0-0 0-0 1-1	M-A 0-0 0-2 0-0 7-11 0-0 3-4 0-0 0-1	OR 2 4 0 2 2 1 0 2	DR 8 2 4 0 3 5 1 1	10 6 4 2 5 6 1 3	PF 4 5 3 3 2 2 1 1	1 2 0 9 2 4 0	11 4 3 28 7 9 0 5	3 1 1 4 0 2	4 1 0 3 1 4 1	1 3 0 3 0 1 0	1 2 0 0 0 0 0 1 0 0	BA 1 1 1 0 1 1 0 0 0	-6 -4 -3 -6 -10 -2 1	2r	Dead Shootint FG% 3PT% FT% d FG% 3PT% FT% d FG%	7-14 2-3 6-9 6-19 2-5 1-4 9-17	50.0% 66.7% 66.7% 31.6% 40.0% 25% 52.9%
NO. 3 21 5 12 14	Name Destiny Harden Lola Pendande Karla Erjavec Ja'Leah Williams Haley Cavinder Lashae Dwyer Lazaria Spearman Jasmyne Roberts Hanna Cavinder	F G G	Min 28:53 27:40 17:57 37:54 25:46 27:00 05:27 12:14 01:03	FG M-A 5-11 2-9 1-4 10-14 3-13 3-6 0-1 2-5 0-0	3P M-A 1-4 0-0 1-3 1-2 1-6 0-0 0-0 1-1 0-0	M-A 0-0 0-2 0-0 7-11 0-0 3-4 0-0 0-1 0-0	OR 2 4 0 2 2 1 0	DR 8 2 4 0 3 5 1 1 0	10 6 4 2 5 6	PF 4 5 3 3 2 2 1 1 0	FD 1 2 0 9 2 4 0 1 0	11 4 3 28 7 9	3 1 1 4 0 2 0 1	4 1 0 3 1 4 1 0	1 3 0 3 0 1 0 0	1 2 0 0 0 0 0 1 0 0 0 0 0 0 0 0 0 0 0 0	BA 1 1 1 0 1 1 0 0 0 0 0	-6 -4 -3 -6 -10 -2 1	2r	Dead Shootin FG% 3PT% FT% d FG% 3PT% FT% 4 FG% 3PT% FT% 5 FG% 3PT% FT%	7-14 2-3 6-9 6-19 2-5 1-4 9-17 0-1	50.0% 66.7% 66.7% 31.6% 40.0% 25% 52.9% 0.0%
NO. 3 21 5 12 14 13 32 4	Name Destiny Harden Lola Pendande Karla Erjavec Ja'Leah Williams Haley Cavinder Lashae Dwyer Lazaria Spearman Jasmyne Roberts Hanna Cavinder Latasha Lattimore	F G G	Min 28:53 27:40 17:57 37:54 25:46 27:00 05:27 12:14	FG M-A 5-11 2-9 1-4 10-14 3-13 3-6 0-1 2-5	3P M-A 1-4 0-0 1-3 1-2 1-6 0-0 0-0 1-1	M-A 0-0 0-2 0-0 7-11 0-0 3-4 0-0 0-1	OR 2 4 0 2 2 1 0 2	DR 8 2 4 0 3 5 1 1	10 6 4 2 5 6 1 3	PF 4 5 3 3 2 2 1 1	1 2 0 9 2 4 0	11 4 3 28 7 9 0 5	3 1 1 4 0 2 0	4 1 0 3 1 4 1	1 3 0 3 0 1 0	1 2 0 0 0 0 0 1 0 0	BA 1 1 1 0 1 1 0 0 0	-6 -4 -3 -6 -10 -2 1	2 ^r	Dead Shootin FG% 3PT% FT% d FG% 3PT% FT% 4 FG% 3PT% FT% 5 FG% 3PT% FT%	7-14 2-3 6-9 6-19 2-5 1-4 9-17 0-1 2-3	seriod 50.0% 66.7% 66.7% 31.6% 40.0% 25% 52.9% 0.0% 66.7%
NO. 3 21 5 12 14 13 32 4 15	Name Destiny Harden Lola Pendande Karla Erjavec Ja'Leah Williams Haley Cavinder Lashae Dwyer Lazaria Spearman Jasmyne Roberts Hanna Cavinder	F G G	Min 28:53 27:40 17:57 37:54 25:46 27:00 05:27 12:14 01:03	FG M-A 5-11 2-9 1-4 10-14 3-13 3-6 0-1 2-5 0-0	3P M-A 1-4 0-0 1-3 1-2 1-6 0-0 0-0 1-1 0-0	M-A 0-0 0-2 0-0 7-11 0-0 3-4 0-0 0-1 0-0	OR 2 4 0 2 2 1 0 2 0	DR 8 2 4 0 3 5 1 1 0	10 6 4 2 5 6 1 3	PF 4 5 3 3 2 2 1 1 0	FD 1 2 0 9 2 4 0 1 0	11 4 3 28 7 9 0 5	3 1 1 4 0 2 0 1	4 1 0 3 1 4 1 0	1 3 0 3 0 1 0 0	1 2 0 0 0 0 0 1 0 0 0 0 0 0 0 0 0 0 0 0	BA 1 1 1 0 1 1 0 0 0 0 0	-6 -4 -3 -6 -10 -2 1 2	2 ^r 3 ^r	Dead Shootint FG% 3PT% FT% d FG% 3PT% FT% d FG% 3PT% FT% 3PT% FT% TFG% 3PT% FT%	Rebord Reb	50.0% 66.7% 66.7% 31.6% 40.0% 25% 52.9% 66.7% 33.3% 14.3% 50%
NO. 3 21 5 12 14 13 32 4 15 35	Name Destiny Harden Lola Pendande Karla Erjavec Jal Leah Williams Haley Cavinder Lashae Dwyer Lazaria Spearman Jasmyne Roberts Hanna Cavinder Latasha Lattimore Moulayna Johnson Sidi Baba	F G G	Min 28:53 27:40 17:57 37:54 25:46 27:00 05:27 12:14 01:03 10:13	FG M-A 5-11 2-9 1-4 10-14 3-13 3-6 0-1 2-5 0-0 2-4	3P M-A 1-4 0-0 1-3 1-2 1-6 0-0 0-0 1-1 0-0 0-0	M-A 0-0 0-2 0-0 7-11 0-0 3-4 0-0 0-1 0-0	OR 2 4 0 2 2 1 0 2 0 0	B 2 4 0 3 5 1 1 0 1	10 6 4 2 5 6 1 3 0	PF 4 5 3 2 2 1 1 0 0	1 2 0 9 2 4 0 1 0	11 4 3 28 7 9 0 5 0 4	3 1 1 4 0 2 0 1 0	4 1 0 3 1 4 1 0 0	1 3 0 3 0 1 0 0 0	BS 1 2 0 0 0 0 1 0 0 0 0 0 0 0 0 0 0 0 0 0	BA 1 1 1 0 1 1 0 0 0 0 0 0	-6 -4 -3 -6 -10 -2 1 2 -1	2 ^r 3 ^r	Dead Shootin FG% 3PT% FT% d FG% 3PT% FT% d FG% 3PT% FT% d FG% 3PT% FT% M FG% M FG%	Ball Rebo 7-14 2-3 6-9 6-19 2-5 1-4 9-17 0-1 2-3 6-18 1-7 1-2 28-68	seriod 50.0% 66.7% 66.7% 31.6% 40.0% 25% 52.9% 0.0% 66.7% 33.3% 14.3% 50% 41.2%
NO. 3 21 5 12 14 13 32 4 15 35 1	Name Destiny Harden Lola Pendande Karla Erjavec Ja'Leah Williams Haley Cavinder Lazaria Spearman Jasmyne Roberts Hanna Cavinder Latasha Lattimore Moulayna Johnson Sidl Baba	F G G	Min 28:53 27:40 17:57 37:54 25:46 27:00 05:27 12:14 01:03 10:13	FG M-A 5-11 2-9 1-4 10-14 3-13 3-6 0-1 2-5 0-0 2-4 0-1	3P M-A 1-4 0-0 1-3 1-2 1-6 0-0 0-0 1-1 0-0 0-0 0-0	M-A 0-0 0-2 0-0 7-11 0-0 3-4 0-0 0-1 0-0	OR 2 4 0 2 2 1 0 2 0 0 1	DR 8 2 4 0 3 5 1 1 0 1 0 4	TOT 10 6 4 2 5 6 1 3 0 1	PF 4 5 3 3 2 2 1 1 0 0 0	1 2 0 9 2 4 0 1 0	11 4 3 28 7 9 0 5 0 4	3 1 1 4 0 2 0 1 0	4 1 0 3 1 4 1 0 0 0	1 3 0 3 0 1 0 0 0	BS 1 2 0 0 0 0 1 0 0 0 0 0 0 0 0 0 0 0 0 0	BA 1 1 1 0 1 1 0 0 0 0 0 0	-6 -4 -3 -6 -10 -2 1 2 -1	2 ^r 3 ^r	Dead Shootint FG% 3PT% FT% d FG% 3PT% FT% d FG% 3PT% FT% 3PT% FT% TFG% 3PT% FT%	Rebord Reb	50.0% 66.7% 66.7% 31.6% 40.0% 25% 52.9% 66.7% 33.3% 14.3% 50%

								- 1	ecnr	nica	Foul
	COL	MIA	Points from	COL	МΙΔ	David		D-		٥	oring
Biggest lead	9 (4 th 0:35)	6 (2 nd 4:22)	Turnovers	6	7	Perio					TOT
Best Scoring Run	8(4 th 6:55)	7(3 rd 7:30)	Paint	30	42				12		
Lead Changes	1	14	Second Chance	8	6	COL	24	18	12	24	78
Times Tied		5	Fast Breaks	9	17	MIA	22	15	20	14	71
Time with Lead	29:14	09:02	Bench	9	18	MIA	22	15	20	14	71

50.0% 66.7% 66.7% 31.6% 40.0% 25% 52.9% 0.0% 66.7% 33.3% 14.3% 50% 41.2% 31.3% 55.6% uls::NONE

BOX SCORES



Official Basketball Box Score - Final **Michigan at Miami (FL)** 12/01/22 Watsco Center, Coral Gables, Fit 2022-23 Women's Basketball

Game Time: 9:00 PM Game Duration: 2:10 Attendance: 1,830

NC44

Official Basketball Box Score - Final North Florida at Miami (FL)

Michi	gan - 76		Re	cord: 8-	0													
	-			FG	3P	FT	Re	bou	ınds	Fo	uls	TP	AS	Τ0	СТ	Blo	cks	+/-
NO.	Name		Min	M-A	M-A	M-A	OR	DR	TOT	PF	FD	IP	AS	10	31	BS	BA	+/-
33	Emily Kiser	П	37:06	6-11	1-3	7-8	0	4	4	2	10	20	3	3	1	1	0	13
44	Cameron Williams	F	14:14	2-5	0-0	0-0	0	1	1	2	1	4	0	3	0	0	0	1
3	Maddie Nolan	G	36:44	2-5	2-4	0-0	0	3	3	3	0	6	2	1	2	0	0	5
5	Laila Phelia	G	38:59	4-11	0-1	4-4	0	0	0	1	2	12	5	2	3	2	3	14
32	Leigha Brown	G	34:44	7-11	0-1	12-12	0	4	4	1	9	26	4	5	2	0	0	9
30	Elise Stuck		04:04	0-0	0-0	0-0	0	0	0	0	0	0	0	0	0	0	0	6
11	Greta Kampschroeder		17:34	1-2	1-2	0-0	0	0	0	4	3	3	3	3	1	0	0	11
20	Alyssa Crockett		15:46	2-2	0-0	1-2	0	1	-1	3	1	5	0	0	1	1	0	2
10	Jordan Hobbs		00:49	0-0	0-0	0-0	0	0	0	1	0	0	0	0	0	0	0	-1
Tean	n						3	5	8			0		2				
Tota	ls			24-47	4-11	24-26	3	18	21	17	26	76	17	19	10	4	3	12

Technical Fouls:Coach 2 nd 4:	т	echnical	Fouls:Coach	2 nd 4:3
--	---	----------	-------------	---------------------

Shooti	ng By P	eriod
1 st FG%	6-13	46.2%
3PT%	1-3	33.3%
FT%	8-8	100%
2 nd FG%	6-11	54.5%
3PT%	0-2	0.0%
FT%	1-2	50%
3rd FG%	6-14	42.9%
3PT%	2-5	40.0%
FT%	5-6	83.3%
4th FG%	6-9	66.7%
3PT%	1-1	100.0%
FT%	10-10	100%
GM FG%	24-47	51.1%
3PT%	4-11	36.4%
FT%	24-26	92.3%

1 /0	24-20	02.07

	Florida - 45		nec	ord: 2-5		_						_	_	_	_	_
				FG	3P	FT	Re	bou	nds	Fo	uls	ТР	AS	то	ςт	ы
NO.	Name		Min	M-A	M-A	M-A	OR	DR	TOT	PF	FD		70		٥.	BS
40	Emma Broermann	П	20:24	2-3	0-0	0-1	2	2	4	4	2	4	0	3	3	0
3	Brianna Livingston	G	20:18	5-8	0-1	0-0	0	3	3	0	0	10	1	2	1	1
5	Helena Rafnsdottir	G	16:35	0-1	0-1	0-0	2	2	4	4	1	0	0	2	0	0
12	Kaila Rougier	G	28:15	1-8	0-2	1-3	0	3	3	1	4	3	1	7	0	0
22	Lyric Swann	G	36:16	6-13	0-5	0-0	0	0	0	0	3	12	6	7	2	0
4	Sarah Taub		20:10	0-2	0-0	0-0	0	1	1	2	1	0	1	1	0	0
21	Elysa Wesolek		16:52	2-3	1-2	0-0	1	2	3	4	1	5	0	2	1	0
10	Maddie Millar		11:05	1-1	1-1	0-0	0	0	0	0	0	3	0	1	0	0
23	Jaelyn Swann		17:21	3-4	2-2	0-0	0	3	3	1	0	8	0	2	0	0
13	Selma Eklund		06:30	0-1	0-0	0-0	0	0	0	0	1	0	0	0	0	0
1	Kristy Hamze		06:14	0-0	0-0	0-0	0	0	0	0	0	0	0	0	0	0
Tear	n				•	•	1	2	3			0		3		
Tota	ls			20-44	4-14	1-4	6	18	24	16	13	45	9	30	7	1
													т	echr	nical	Εo

				Donig	. 1100	.a, 110y 01	conson, E	
О	ST	Blo	cks	+/-		Shooti	ng By Pe	ė
U	31	BS	BA	+/-	1 st	FG%	6-10	
3	3	0	0	-17		3PT%	0-2	
2	1	1	0	-17		FT%	0-1	
2	0	0	0	-7	2 nd	FG%	5-12	
7	0	0	1	-15		3PT%	1-6	
7	2	0	0	-35		FT%	0-0	
1	0	0	0	-29	3 rd	FG%	3-10	
2	1	0	0	-11	Г	3PT%	2-4	
1	0	0	0	-20		FT%	1-3	
2	0	0	0	-25	4th	FG%	6-12	
0	0	0	0	-12		3PT%	1-2	
0	0	0	0	-12		FT%	0-0	
3					GM	FG%	20-44	
0	7	1	1	-40	1	зрт%	4-14	
chr	nical	Fou	ls::N	ONE		FT%	1-4	
						D	Dall Dak	•

000		
FG%	6-10	60.0%
3PT%	0-2	0.0%
FT%	0-1	0%
FG%	5-12	41.7%
3PT%	1-6	16.7%
FT%	0-0	0%
FG%	3-10	30.0%
3PT%	2-4	50.0%
FT%	1-3	33.3%
FG%	6-12	50.0%
3PT%	1-2	50.0%
FT%	0-0	0%
FG%	20-44	45.5%
3PT%	4-14	28.6%
FT%	1-4	25.0%
Dead	Ball Rebo	unds: 1, 0

Miam	i (FL) - 64		Re	cord: 6-	3														
				FG	3P	FT	Re	bou	nds	Fo	uls	TP	۸c	то	ет	Blo	cks	+/-	ı
NO.	Name		Min	M-A	M-A	M-A	OR	DR	TOT	PF	FD	11-	AS	10	31	BS	BA	+/-	П
3	Destiny Harden	F	25:44	5-10	3-6	0-0	2	2	4	4	2	13	3	4	2	0	0	-11	П
21	Lola Pendande	F	17:52	2-4	0-0	2-4	4	0	4	5	2	6	1	2	2	0	0	-3	П
5	Karla Erjavec	G	27:54	2-4	0-2	0-0	0	1	1	1	1	4	0	5	0	0	0	-15	П
12	Ja'Leah Williams	G	21:37	0-6	0-1	0-0	3	0	3	4	0	0	2	7	1	0	2	0	П
14	Haley Cavinder	G	36:26	6-13	0-3	5-6	0	6	6	2	5	17	3	2	1	0	0	-6	П
13	Lashae Dwyer		29:21	5-10	0-1	2-6	4	4	8	4	4	12	0	3	3	1	1	-5	
32	Lazaria Spearman		22:08	2-5	0-0	0-0	3	4	7	4	0	4	2	3	0	0	1	-11	Н
35	Latasha Lattimore		08:24	2-4	0-0	1-1	1	1	2	0	1	5	0	1	0	2	0	0	П
15	Hanna Cavinder		03:25	0-0	0-0	0-0	0	0	0	1	0	0	0	0	0	0	0	-6	ı
4	Jasmyne Roberts		07:09	0-1	0-1	3-4	0	1	1	1	2	3	0	1	0	0	0	-3	П
Tear	n			•		•	2	1	3			0		0					П
Tota	ls			24-57	3-14	13-21	19	20	39	26	17	64	11	28	9	3	4	-12	
																		ONE	

ouls::NO

Shooti	ng By Pe	riod
1st FG%	6-14	42.9%
3PT%	0-0	0.0%
FT%	1-2	50%
2 nd FG%	5-11	45.5%
3PT%	0-2	0.0%
FT%	8-11	72.7%
3rd FG%	5-16	31.3%
3PT%	1-3	33.3%
FT%	2-2	100%
4 th FG%	8-16	50.0%
3PT%	2-9	22.2%
FT%	2-6	33.3%
GM FG%	24-57	42.1%
3PT%	3-14	21.4%
FT%	13-21	61.9%

Miam	i (FL) - 85	Re	cord: 7-	3														
			FG	3P	FT	Re	bοι	nds	Fo	uls	тп	AS	то	ет	Blo	cks	+/-	Shoot
NO.	Name	Min	M-A	M-A	M-A	OR	DR	TOT	PF	FD	11-	AS	10	31	BS	BA	+/-	1st FG%
3	Destiny Harden F	21:46	3-6	2-3	1-2	0	4	4	1	1	9	2	3	1	0	0	12	3PT%
21	Lola Pendande F	23:47	3-4	0-0	1-2	1	2	3	0	4	7	2	1	1	0	0	21	FT%
5	Karla Erjavec G	20:55	0-6	0-4	0-0	0	0	0	0	0	0	1	0	0	0	0	9	2 nd FG%
12	Ja'Leah Williams G	18:35	3-6	1-2	1-2	2	2	4	3	1	8	1	5	0	1	0	8	3PT%
14	Haley Cavinder G	26:32	3-9	2-6	2-3	4	1	5	1	3	10	4	1	2	0	0	26	FT%
32	Lazaria Spearman	16:13	1-1	0-0	2-2	2	2	4	3	3	4	2	0	0	0	0	19	3rd FG%
13	Lashae Dwyer	22:19	8-11	2-5	2-2	1	0	1	3	2	20	3	2	8	0	0	31	3PT%
15	Hanna Cavinder	20:40	4-7	2-4	1-1	1	3	4	1	1	11	2	0	2	0	0	31	FT%
4	Jasmyne Roberts	18:46	3-7	1-3	1-1	1	1	2	0	1	8	4	0	4	0	0	29	4th FG%
0	Kenza Salgues	10:27	3-6	2-5	0-0	0	1	1	1	0	8	0	1	0	0	1	14	3PT%
Tear	n					3	4	7			0		1					FT%
Tota	ls		31-63	12-32	11-15	15	20	35	13	16	85	21	14	18	1	1	40	GM FG%
												Te	chni	ical	Foul	s::N	ONE	3PT%

		ng By Pe	riod
1 st	FG%	7-14	50.0%
	3PT%	1-4	25.0%
	FT%	4-6	66.7%
2 nd	FG%	10-19	52.6%
	3PT%	4-8	50.0%
	FT%	2-2	100%
3 rd	FG%	4-14	28.6%
	3PT%	3-11	27.3%
	FT%	4-6	66.7%
4 th	FG%	10-16	62.5%
	3PT%	4-9	44.4%
	FT%	1-1	100%
GM	FG%	31-63	49.2%
	3PT%	12-32	37.5%
	FT%	11-15	73.3%

	MIC	MIA	Ì	
Biggest lead	16 (4 th 5:29)	2 (2 nd 4:37)	i	
Best Scoring Run	8(2 nd 2:00)	11(2 nd 4:37)		
Lead Changes	2			
Times Tied	5			
Time with Lead	36:12	00:17		

Points from	MIC	MIA	Period by Period Scoring							
Turnovers	28	11		1st	2nd	3rd	4th	TOT		
Paint	28	32			13			76		
Second Chance	4	16	MIC							
Fast Breaks	3	2		13	18	13	20	64		
Bench	8	24	MIA							

IINE	AIIA									
		Points from UNF MIA Period by Period						Scoring		
3 (1 st 6:52)	43 (411 0:33)	Turnovers	10	34		1st	2nd	3rd	4th	TOT
4(1st 7:25)	15(2 nd 7:37)	Paint	22	30						
	2	Second Chance	2	15	UNF	12	11	9	13	45
	3	Fast Breaks	5	18		10	00	4.5	or.	85
04:28	32:22	Bench	16	51	WIIA	19	20	15	25	85
	I(1 st 7:25)	(1 st 6:52) 43 (4 th 0:33) (1 st 7:25) 15(2 nd 7:37) 2 3	(1 st 6:52) 43 (4 th 0:33) Turnovers (1 st 7:25) 15(2 nd 7:37) Paint 2 3 Fast Breaks	(1st 6:52) 43 (4th 0:33) Turnovers 10 (1st 7:25) 15(2nd 7:37) Paint 22 Second Chance 2 Fast Breaks 5	Company Comp	Points from UNF MIA Period Victor Victor	Points from UNF MIA Period t	Points from	Points from UNF MIA Period by Period	(1 st 6.52) 43 (4 ^m 0.33) Foints from Tom UNF IMA UNF IMA Period by Period Sc 4(1 st 7.25) 15(2 nd 7.37) 4 1 st 2nd 3rd 4th Paint 2 30 UNF IMA 10 UNF IMA 10 UNF IMA 11 to 2nd 3rd 4th Fast Breaks 5 18 UNF IMA 10 UNF IMA <

TV/RADIO PHOTO ROSTER



KENZA SALGUES Sr. | G | 5-9 MONTPELLIER, FRANCE (INSEP)



MOULAYNA JOHNSON SIDI BABA Sr. | G/F | 6-1 STOCKHOLM, SWEDEN (Solna Gymnasium)



Gr. | F | 6-0 CHICAGO, ILL. (West Virginia/Morgan Park)



JASMYNE ROBERTS
So. | G | 5-10

JACKSONVILLE, FLA.
(Bishop Kenny)



KARLA ERJAVEC
Gr. | G | 5-10
ZAGREB, CROATIA
(Wyoming/Sport Gymnasium)



JA'LEAH WILLIAMS So. | G | 5-9 POMPANO BEACH, FLA. (Blanche Ely)



LASHAE DWYER
So. | G | 5-6
TORONTO, CANADA
(The Webb School)



HALEY CAVINDER
Sr. | G | 5-6
GILBERT, ARIZ.
(Fresno State/Gilbert)



HANNA CAVINDER
Sr. | G | 5-6
GILBERT, ARIZ.
(Fresno State/Gilbert)



LOLA PENDANDE Sr. | F | 6-4 ALMERIA, SPAIN (Utah/Ribet Academy)



CHISO OKAFOR Fr. | F | 6-1 MATARÓ, SPAIN (IES Llavaneres)



LAZARIA SPEARMAN Fr. | F | 6-4 DACULA, GA. (Dacula)



LATASHA LATTIMORE
So. | F | 6-4
TORONTO, CANADA
(Texas/Royal Crown Academic)



KYLA OLDACRE Fr. | C | 6-6 MASON, OHIO (Randolph Mason)



KATIE MEIER HEAD COACH 18TH SEASON



FITZROY ANTHONY
ASSOCIATE HEAD COACH
EIGHTH SEASON



SHENISE JOHNSON ASSISTANT COACH SECOND SEASON



JOSH PETERSEN ASSISTANT COACH FIRST SEASON