

NOTRE DAME

FIGHTING IRISH MEDIA

Primary Men's Basketball Contact

Josh Bates
@Josh13Bates

jbates2@nd.edu 574-310-9954

MEN'S BASKETBALL

GAME 14

#14/16 MIAMI (12-1, 3-0)

Date	Opponent	TV	Time/Result
11/10	Radford	ACCN	W, 79-76
11/13	Youngstown State	RSN	W, 88-81
11/16	Southern Indiana+	ACCN	W, 82-70
11/18	Lipscomb	ACCNX	W, 66-65
11/22	Bowling Green+	ACCN	W, 82-66
11/25	vs St. Bonaventure+ (Elmon, NY)	ESPN+	L, 63-51
11/30	#20/20 Michigan State	ESPN2	W, 70-52
12/3	Syracuse*	ESPN2	L, 62-61
12/7	Boston	ACCNX	W, 81-75
12/11	Marquette	ESPN2	L, 79-64
12/18	vs Georgia (Atlanta)	ESPN2	L, 77-62
12/21	@ Florida State*	ACCN	L, 73-72
12/27	Jacksonville	ACCN	W, 59-43
12/30	Miami*	ACCN	2 pm
1/3	@ Boston College*	ACCN	7 pm
1/7	@ North Carolina*	ESPN2	11:30 am
1/10	Georgia Tech*	ACCN	7 pm
1/14	@ Syracuse*	ACCN	7 pm
1/17	Florida State*	ESPN/2/U	7 pm
1/21	Boston College*	RSN	2 pm
1/24	@ NC State*	ACCN	7 pm
1/28	Louisville*	ESPN/2	Noon
2/4	Wake Forest*	RSN	1 pm
2/8	@ Georgia Tech*	RSN	7 pm
2/11	Virginia Tech*	RSN	2 pm
2/14	@ Duke*	ESPN/2	7 pm
2/18	@ Virginia*	ESPN/2/U	Noon
2/22	North Carolina*	ESPN/2	9 pm
2/25	@ Wake Forest*	ACCN	7 pm
3/1	Pitt*	ESPN/2/U	7 pm
3/4	@ Clemson*	ACCN	8 pm
3/7-11	ACC Tournament (Greensboro, NC)	TBD	TBD

- + Gotham Classic
- * Atlantic Coast Conference game
- # ACC Tournament (Greensboro, N.C.)
- ! NCAA Championship

	GAME INFO				
	Friday, Dec. 30 2 pm ET	South Bend, IN Purcell Pavilion			
Ğ	ACC Network	Jay Atler, Malcolm Huckaby			
	Notre Dame Radio Network	Tony Simeone			
	StatBroadcast				
	@NDMBB #Golrish				

vs Miami	ND leads, 13-12	Last: W, 68-65, at Miami, on 2/2/22	Streak: W4
at Home	ND leads, 6-5	Last: W, 71-61, on 2/14/21	Streak: W2

THE COACHES						
	Head Coach At School Overall					
ND	Mike Brey	480-264 (23rd year)	579-316 (28th year)			
MIAMI	Jim Larranaga	238-142 (12th)	708-476 (39th)			

	BY THE NUMBERS
5849	combined career points on the 2022-23 squad entering the year - most ever in Brey Era to start a season
1,287	combined wins between the two head coaches on Friday
68	three-pointers made over last 7 games -> leads all Power-Five schools since Nov. 30
43	points allowed in Jacksonville game – fewest surrendered since the 2014–15 season vs Chicago State
40%	three Irish are all shooting above 40 percent from three - Nate, Dane and Cormac. All rank within top-10 of ACC
30th of Nov	Ryan is 22-of-40 from three, as his .550 three-point shooting percentage tops any ACC player since that date. In addition his 22 made threes are tied for the most in the ACC (alongside FSU's Darin Green Jr) since Nov. 30. In fact, they are tied for the most of any Power-Five conference player.
22-3	at home over the past two seasons
14.3	ppg – a career best for Nate Laszewski
15	NCAA Tournament victories for Coach Brey – Ties Digger Phelps for the most at ND
13.1	ppg for Starling – ranks 3rd amongst ACC freshmen
9-5	record against Miami for Coach Brey, including a current four-game win streak
7th	in the country in free-throw percentage - 79.7 percent
6	graduate students on the roster – most of any Power–5 team. Average age of team is 21.4.
5	All 5 Irish starters are averaging double-digit points
5	straight games in double figures for Starling – a career best – averaging 14.4 ppg in that span.
T-3rd	for most 1,000-point scorers of and D-I program
2nd	in the country in least amount of turnovers per game – 9.1
1st	in the country in least fouls per game – 11.6
1	Nate only player in the country averaging at least 14 points and 7.5 rebounds, while shooting above .500 overall, .400 from three and .850 from the free-throw line.

	NOTRE DAME ROSTER						
<u>No.</u>	<u>Name</u>	<u>Position</u>	<u>Height</u>	<u>Year</u>	<u>Hometown</u>	Previous School	
1	JJ Starling	G	6-4	Fr.	Baldwinsville, NY	La Lumiere	
2	Ven-Allen Lubin	F	6-8	Fr.	Orlando, FL	Orlando Christian Prep	
3	Trey Wertz	G	6-5	Gr.	Charlotte, NC	Providence Day / Santa Clara	
5	Cormac Ryan	G	6-5	Gr.	New York, NY	Milton Academy / Stanford	
10	Marcus Hammond	G	6-4	Gr.	Queens, NY	Cardozo / Niagara	
12	Tony Sandrers Jr.	G	6-7	Jr.	Miami, FL	Gulliver Prep	
13	Dom Campbell	F	6-9	Fr.	Scarborough, ME	Phillips Exeter Academy	
14	Nate Laszewski	F	6-10	Gr.	Jupiter, FL	Northfield Mount Herman	
20	J.R. Konieczny	G	6-7	So.	South Bend, IN	St. Joseph	
23	Dane Goodwin	G	6-6	Gr.	Upper Arlington, OH	Upper Arlington	
24	Robby Carmody	G	6-4	Gr.	Mars, PA	Mars Area	
25	Matt Zona	F	6-9	Jr.	Blauvelt, NY	Bergen Catholic	

Glenn & Stacey Murphyl Head Coach	Mike Brey	George Washington '82	23rd year
Associate Head Coach	Anthony Solomon	Virginia '87	13th year
Assistant Coach	Antoni Wyche	Notre Dame '99	2nd year
Assistant Coach	Hamlet Tibbs	West Virginia '07	1st year
Director of Operations	Pat Rogers	Notre Dame '10	2nd year
Development of Basketball Operations	Ryan Greer	Northwestern'22	1st year
Sport Administrator	Jim Fraleigh		

<u>STATISTIC</u>	<u>GS</u>	<u>MP</u>	<u>FG</u>	3PT FG	<u>FT</u>	REB	<u>POINTS</u>
2022-23 Squad	338	16,029	1,951	828	910	2,340	5,849
2021-22 Squad	350	14,389	1,879	641	895	2,111	5,294
Prior High to 2021	257	11,083	1,355	456	843	1,784	3,933
Prior High to 2021 Year	2001-02	2019-20	2000-01	2019-20	2000-01	2008-09	2000-01

BREY'S MOST VETERAN TEAM

No other Power-Five program this year can say that they have six players earning their Master's Degree (Goodwin, Carmody, Ryan, Laszewski, Wertz, Hammond). Then you dive deeper and the stats show that this is Coach Brey's most experienced team to date to start a season, even topping last year's team. New highs in minutes, made field goals, three-pointers, free throws, rebounds and points. See the table above for the numbers.

Furthermore, the average age of Brey's seven-man rotation this year is 21.4. JJ and Ven bring the youth at 18, while on the flipside is Cormac at 24, Nate, Trey and Dane at 23 and Marcus at 22.

NOTRE NOTABLES

The Irish currently rank in the top-10 in three different statistical categories. Their highest ranking - 1st in fouls per game - only committing 11.6. That has been a Coach Brey staple. In the last 12 years, Notre Dame has only failed to finish among the top 10 in least amount of personal fouls committed just once. They have also led

the country in least amount of personal fouls five times.

Next, they rank 2nd in the country in turnovers per game, only surrendering 9.1.

Furthermore, if the Irish can get to the free-throw line in late-game situations, look out. They rank 7th in free-throw percentage, converting 79.7 percent from the stripe - leads the ACC as well. Goodwin, Ryan and Laszewski are all shooting above .850 from the stripe.

THREAT FROM THREE

Notre Dame has recorded double-digit three-pointers in 4 of the last 7 games, and in two of the contests they didn't reach it - Boston U and Florida State - they connected on nine. Over that 7-game stretch, they've knocked down 68 three-pointers (9.7 per game) which leads all Power-Five schools since Nov. 30. When looking at all D-I schools, it ranks 11th.

Overall on the season, they are averaging 8.9 three's per game, which would crack the program's all-time top-10. The program record is 9.7 set by the 19-20

PRONUNCIATION

Robby Carmody – Car–muh–dee Nixon Dorvilien – Door–VILL–ee-an J.R. Konieczny – ko–NEZZ–knee Nate Laszewski – La–SHEH–skee Ven–Allen Lubin — Lew–bin Antoni Wyche – An–TONE–ee Why–shh

TEAM INFORMATION

Conference Atlantic Coast
Home Arena (Capacity) Purcell Pavilion (9,149)
Starters Returning/Lost 2/3
Total Returning/Lost 8/4
Newcomers 4
First Season 1897
Full Seasons 119

All-Time Record 1,948-1075-2 (.643)
NCAA Appearances/Record 37 / 41-42 (.494)
First/Last NCAA Appearance 1953 / 2022
ACC Member 2013-14 - present
ACC Regular Season 86-82 (.512)
ACC Tournament 11-7 (.611)
ACC Tournament Championships 1 - 2015

NATIONAL RANKINGS

AP TOP 25 (Week 8)

1. Purdue
2. UConn
3. Houston
4. Kansas
5. Arizona

Texas
 Tennessee
 Alabama
 Arkansas

10. Gonzaga11. UCLA12. Baylor13. Virginia

14. Miami15. Wisconsin16. Indiana17. Duke

18. TCU 19. Kentucky 20. Auburn

21. Miss St 22. Xavier 23. New Mexico

24. West Va 25. UNC

Receiving Votes: Charleston 102, Maryland 87, Memphis 74, Illinois 65, Ohio State 59, Virginia Tech 57, Missouri 57, San Diego State 39, Iowa State 19, Marquette 12, Texas Tech 10, Michigan State 7, Providence 6, Kansas State 5, USC 4, San Francisco 1

COACHES (Week 8)

1. Purdue
2. UConn
3. Houston
4. Kansas
5. Arizona
6. Texas
7. Arkansas
8. UCLA

8. UCLA
9. Alabama
10. Tennessee
11. Gonzaga
12. Virginia

12. Virginia13. Baylor14. Duke15. Wisconsin16. Miami17. Kentucky

18. Indiana19. TCU20. Miss St21. Maryland

22. Illinois23. Auburn24. West Va25. Xavier

Receiving Votes:
Ohio State 70, North Carolina
56, Virginia Tech 50, Memphis
27, New Mexico 26, Missouri 19,
Iowa State 17, Kansas State 15,
San Diego State 13, Charleston
12, Arizona State 9, Providence 7,
USC 7, Marquette 6, Saint Mary's
5, Florida Atlantic 5, Texas Tech 4,
Rutgers 4, Michigan State 4, Iowa
2, Utah State 2

NOTRE DA	ME ACC S	TATS
Team Stats	ACC Games	All Games (Rk)
Scoring Offense		70.5 (11)
Scoring Defense		67.9 (8)
Scoring Margin		+2.7 (12)
FT Percentage		.797 (1)
FG Percentage		.465 (4)
FG Pct. Defense		.454 (14)
3-FG Percentage		.380 (2)
3-FG Pct. Defense		.327 (9)
Rebounding Offense		30.9 (15)
Rebounding Defense		32.7 (4)
Rebounding Margin		-1.9 (13)
Blocked Shots		3.3 (12)
Assists		12.2 (13)
Steals		4.5 (15)
Turnover Margin		-0.4 (13)
Assist/TO Ratio		1.3 (5)
Offensive Rebounds		6.2 (15)
Defensive Rebounds		24.6 (10)
3-FG Made		8.8 (3)

INDIV	IDUAL A	CC STAT	S
Individual Leaders	Stat	ACC (Rk)	All (Rk)
Laszewski			
	Reb		7.7 (7)
	3PT FG%		.404 (10)
	FT%		.872 (3)
	D-Reb		6.9 (3)
	Min		35.1 (3)
Goodwin	3PT FG%		.455 (4)
	Min		36.2 (2)
Ryan	3PT FG%		.429 (6)
	Min		34.1 (9)
Wertz	Assists		3.7 (12)
	A/TO Ratio		2.18 (6)

squad.

Now, the big reason for that - the squad's big three who are all shooting above 40 percent. The trio all rank in the top-10 in the ACC in three-point field goal percentage.

Goodwin - .455 - 4th in the ACC Ryan - .429 - 6th in the ACC Laszewski - .404 - 10th in the ACC *Hammond - coming along at .412

BREY VS MIAMI + RANKED TEAMS

The overall series might be just about even with the Irish having a slight edge, 13-12, but Coach Brey has definitely found success against Miami during his tenure at ND. Brey is 9-5 against the Hurricanes and is currently riding a four-match win streak. A win Friday would mark the longest win streak in the series which started back in 1986.

The game will be no easy feat, with Miami rolling into town with a No. 14 national ranking and a 12-1 record.

Notre Dame is 3-5 at home against ranked teams over the last 3 seasons. This year they have knocked off No. 20 Michigan State. Last season, all ND fans remember the upset over No. 10 Kentucky.

Overall, Coach Brey is 70-122 against ranked opposition. A win Friday would mark his second ranked win on the year which hasn't been achieved since the 2016-17 season (when ND earned 4 ranked wins).

"THAT WAS MARCUS HAMMOND"

The Hammond breakout game was Dec. 27 vs Jacksonville when he poured in a team best 15 points in the win. He shot 6-of-11 from the field and 3-of-7 from deep, taking control of the Irish offense and pushing the tempo.

"That was Marcus Hammond," said Coach Brey. "He's a scorer. He's really gifted. Coach Slo spent some time with him; I think he was thinking too much. He's really gifted. Man, he's played a lot of basketball and I'm thrilled for him. He deserved that."

Hammond sprained his MCL during the preseason. He then made his Irish debut for the ACC opener on Dec. 3 vs Syracuse. Next, he was able to remove his knee brace for Dec. 18 game vs Georgia.

JJ TAKING OFF

Starling is riding a season-best five straight games in double figures, averaging a team best 14.4 ppg in that span.

One of the main differences -- in what was an achilles heel at the beginning of the season is now a strong point as of late - that's JJ's three-point shooting. He's

ACC 2022-23					
	Team	ACC Record	Overall Record		
	Miami	3-0	12-1		
	Clemson	2-0	10-3		
	Pitt	2-0	9-4		
	Florida St	2-1	4-10		
	Virginia Tech	1-1	11-2		
	Virginia	1-1	8-2		
	Duke	1-1	10-3		
	North Carolina	1-1	9-4		
	Wake Forest	1-1	9-4		
	Syracuse	1-1	8-5		
	Boston College	1-1	7-6		
	NC State	1-2	11-3		
	Notre Dame	0-2	8-5		
	Georgia Tech	0-2	7-5		
	Louisville	0-3	2-11		

Louisville	0.3	
ACC 1	PLAYERS OF THE WEEK	
Nov. 15	Nate Laszewski, ND	
Nov. 21	Reece Beekman, Virginia	
Nov. 28	Jarkel Joiner, NC State	
Dec. 5	Justyn Mutts, Virginia Tech	
Dec. 12	Isaiah Wong, Miami	
Dec. 19	Armando Bacot, UNC	
Dec. 27	Isaiah Wong, Miami Blake Hinson, Pitt	

ACC I	ROOKIES OF THE WEEK			
Nov. 15	Kyle Filipowski, Duke			
Nov. 21	Kyle Filipowski, Duke			
Nov. 28	Kyle Filipowski, Duke			
Dec. 5	Kyle Filipowski, Duke			
Dec. 12	Judah Mintz, Syracuse			
Dec. 19	Judah Mintz, Syracuse			
Dec. 27	Cam Corhen, FSU			

8-of-17 from beyond the arc over the last 5 games aka 47.1 percent.

Last game out, JJ scored all 11 of his points in the 2nd half vs. Jacksonville on Jan. 27. More impressively, he impacted the game elsewhere, grabbing a season high 8 rebounds.

"JJ is getting better," Brey said. "And more comfortable, in a good rhythm. He's improved defensively. He's moving the ball and playing. I'm excited about where he's at. He has just been really good. To shake off a tough 1st half and say, 'I'm going to keep playing.' When he can square his shoulders and we get some cutters and we move and he can turn a corner, we don't have anybody like that. He's the quy."

JJ almost singlehandedly won the Irish the game at Florida State on Dec. 21 - recording his 2nd 20-point performance of the season. Starling went on a 6-0 run to end the game to pull the Irish within one, giving them an opportunity to win with 6 seconds left.

DEFENSE SHOWS UP AGAINST J-VILLE

On Dec. 27, the Irish defense had its best game of the season, holding Jacksonville to 43 points in the 59-43 win. Not only was it the fewest points allowed all season, but also the fewest allowed since the 2014-15 season when Notre Dame defeated Chicago State 90-42.

Furthermore, ND forced a season high 17 turnovers.

LET CORMAC COOK

A phrase you may have heard a lot lately - let Cormac cook. He's averaging a career best 12.5 ppg and shooting a career best 42.9 percent from three, which ranks 6th in the ACC. He has really come into his own since his breakout performance vs No. 20 Michigan State back on Nov. 30.

MSU game and on - Ryan is 22-of-40 from three, as his .550 three-point shooting percentage tops any ACC player since that date. In addition his 22 made threes are tied for the most in the ACC (alongside FSU's Darin Green Jr) since Nov. 30. In fact, they are tied for the most of any Power-Five conference player.

And for those wondering, he's averaging 14.7 ppg over the last 7 games, which has included two 20+ point performances.

NATE'S GREAT START

Nate Laszewski is averaging a career best 14.3 ppg and a career high 7.7 rpg.

With four years under his belt, he entered the year with nine career double-doubles to his name and six 20-point performances. Already this season he has three double-doubles and four 20+ point efforts.

Laszewski is doing it all for the Irish, simply look at his ACC individual rankings - 7th in rebounds (7.7), 10th in 3PT FG% (.404), 3rd in FT% (.872) and 3rd in defensive rebounds (6.9). In fact, his D-Reb average ranks 20th in the country.

To further illustrate how unique of a player Laszewski is, take this -- he's the only player in the country averaging at least 14 points and 7.5 rebounds, while shooting above .500 overall, .400 from three and .850 from the free-throw line.

#PROTECTPURCELL

Last season, the Irish went 14-1 inside Purcell Pavilion, and this year they are off to an 8-2 start which includes a ranked win over No. 20 Michigan State. Thus, they are 22-3 at home over their last 25 home games.

STAR(LING) FRESHMAN

All the talk about the grad school vets but there's a freshmen named JJ Starling looking to make a name for himself in the collegiate landscape.

Starling, who was ranked 18th by ESPN and was the highest ranked ND recruit since at least 2007 (when ESPN recruiting database began), is off to a solid start - averaging 13.1 ppg. In fact, if the season ended today, JJ's 13.1 ppg would rank 8th all-time at ND for a freshmen.

He ranks 3rd in scoring amongst ACC freshmen. The top two spots belong to Duke's Kyle Filipowski and Syracuse's Judah Mintz. All-in-all, they're the only 3 ACC freshmen in double figures.

SEVEN-MAN ROTATION

As of Christmas Day, Notre Dame was one of only six Power-Five teams with seven or fewer players recording double-digit minutes per game. Miami was the only team with six players among the aforementioned. Interesting to note, three of the six teams were from the ACC.

BREY ERA - STILL TOPS IN A/TO RATIO

Since 2000-01 (first year of the Mike Brey era), Notre Dame has led the NCAA in assist/turnover ratio (1.44).

In his now 23 years patrolling the sidelines, Coach Brey's teams have developed certain tenets they can be counted on to display — take care of the ball, defend without fouling, shot making and free throw percentage. Those traits are reflected in Notre Dame's statistical rankings, compared to all NCAA teams and the ACC, since the Brey era began. See the table below.

NCAA Statistical	ACC	Statistic	ND
Ranking Since	Rank		Number
2000-01			

1	1	Assist/Turnover Ratio	1.44
1	1	Least Amount Of Fouls Per Game	14.9
3	1	Least Amount Of Turnovers Per Game	10.9
6	2	Assists Per Game	15.7
9	1	Free Throw Percentage	.733
9	2	Assists Per Field Goals Made	.602
10	1	Three Point Field Goals Made Per Game	8.2

EXPERIENCE IN THE BACKCOURT

Most Productive Backcourts in NCAA - Scholarship Guards only edition (courtesy of Matt Plizga from Pitt). Below is a list of backcourts with:

- 1) career totals of 4,000+ points and 500+ 3FG at the Division I level
- 2) three or more 1,000-point scorers in the backcourt

Rank	Player	3FG	Points
1.	UAB	578	5,170
	Ledarrius Brewer Tavin Lovan Jordan Walker Tyler Bertram Eric Gaines Tony Toney	238 12 189 100 25 12	1,667 1,280 1,260 462 379 108
	Jon Coleman	2	14
2.	Missouri	524	5,069
	Isiaih Mosley Tre Gormillion DeAndre Gholston D'Moi Hodge Nick Honor Sean East	133 29 102 102 110 48	1,434 864 832 751 684 504
3.	Notre Dame	700	4,694
	Marcus Hammond Dane Goodwin Trey Wertz Cormac Ryan Robby Carmody Tony Sanders Jr J.R. Konieczny	213 184 148 149 1 4	1,422 1,341 1,058 780 71 21
4.	Pitt	516	4,329
	Nike Sibande Nelly Cummings Jamarius Burton Greg Elliott	203 149 70 94	1,570 1,112 1,003 644

IRISH CLIMBING 1.000-POINT SCOREERS LIST

With the additions of Dane Goodwin and Nate Laszewski to Notre Dame's 1,000-point scorers club, the Irish program total bumped to 67. Notre Dame is now in a three-way tie alongside Duke and Villanova for

	E DAME
Day of the Week	
Sunday	1-2
Monday	
Tuesday	2-0
Wednesday	3-1
Thursday	1-0
Friday	1-1
Saturday	0-1
Time of Game	
Day games (before 6 pm local time)	1-4
Night games (6 pm or later local time)	7-1
Location	
Home games	8-2
Road games	0-1
Neutral site	0-2
Halftime Score	
Leading at the half	8-1
Tied at the half	0-1
Trailing at the half	0-3
Individual Scoring	
Two or fewer double-figure scorers	0-2
Three double-figure scorers	5-2
Four double-figure scorers	1-1
Five or more double-figure scorers	2-0
Rebounding margin	
More rebounds than opponent	4-1
Same number of rebounds	1-0
Fewer rebounds than opponent	3-4
Field goal shooting	
Shot higher percentage than opponent	7-1
Shot same percentage as opponent	
Shot lower percentage than opponent	1-4
Shot 45% or better	6-1
Shoot less than 45%	2-4
Hold opponent under 40%	2-0
Free-throw margin	
Make more free-throws than opponent	6-2
Make same number of free-throws	
Make fewer free-throws than opponent	2-3
Turnovers	
Commit fewer turnovers	5-1
Commit same number of turnovers	
Commit more turnovers	3-4
Uniform Combinations	
White jerseys with gold	3-0
Green Jerseys	- v
White jerseys with navy trim	5-2
	J 4

Miscellaneous	
Vs. top-25	1-0
Vs. top-10	
When ranked higher	
When ranked lower	1-0
Both unranked	7-5
In overtime games	
Margin of Victory	
1-5 points	2-2
6-10 points	2-0
11-15 points	1-3
16-20 points	3-0
21+ points	
Month	
November	6-1
December	2-4
January	
February	
March	

NCAA NATIONAL RANKINGS					
Statistic	Nat'l Rank	Conf Rank	Value	National Leader	Value
A/TO Ratio	46	5	1.34	Penn St	1.87
Fouls/Game	1	1	11.6		
FT%	7	1	.797	Villanova	.833
3PT Attempts/Game	41	2	38.0	Utah St	43.5
Turnovers/Game	2	1	9.1	Penn St	8.6
Statistic	Player	Nat'l Rank	Value	National Leader	Value
Def Reb/Game	Nate Laszewski	20	6.9		
Minutes/Game	Dane Goodwin	18	36:10		
	Nate Laszewski	41	35:08		

	G <i>A</i>	ME BY G	AME S	L'ARTIN	G LINEU	PS	
DATE	<u>OPPONENT</u>	LINEUP					RECORD
11/10	Radford	Wertz	Starling	Ryan	Goodwin	Laszewski	1-0
11/13	Youngstown St	Wertz	Starling	Ryan	Goodwin	Laszweski	2-0
11/16	Southern Indiana	Wertz	Starling	Ryan	Goodwin	Laszewski	3-0
11/18	Lipscomb	Wertz	Starling	Ryan	Goodwin	Laszewski	4-0
11/22	Bowling Green	Wertz	Starling	Ryan	Goodwin	Laszewski	5-0
11/25	St Bonaventure	Wertz	Starling	Ryan	Goodwin	Laszewski	5-1
11/30	Michigan St	Wertz	Starling	Ryan	Goodwin	Laszewski	6-1
12/3	Syracuse	Wertz	Starling	Ryan	Goodwin	Laszewski	6-2
12/7	Boston U	Wertz	Starling	Ryan	Goodwin	Laszewski	7-2
12/11	Marquette	Wertz	Starling	Ryan	Goodwin	Laszewski	7-3
12/18	Georgia	Wertz	Starling	Ryan	Goodwin	Laszewski	7-4
12/21	Florida St	Wertz	Starling	Ryan	Goodwin	Laszewski	7-5
12/27	Jacksonville	Wertz	Starling	Ryan	Goodwin	Laszewski	8-5

Season/Career Start Totals

Jeasun/Career Ju	ii t iutais		
Player	2022-23	Career	Streak
Goodwin	13	77	
Laszewski	13	71	
Ryan	13	68	
Wertz	13	27	
Starling	13	13	13

Record When Starting

Player	2022-23	ND Career
Goodwin	8-5	
Laszewski	8-5	
Ryan	8-5	
Wertz	8-5	
Starling	8-5	8-5

NOTRE DAME CAREER GAMES PLAYED

Rank	Player	Year	Number
1.	Rex Pflueger	2015-20	141
2.	Dane Goodwin	2018-present	139
	Pat Connaughton	2011-15	139
4.	Nate Laszewski	2018-present	138
5.	Steve Vasturia	2013-17	137

NOTRE DAME CAREER 3FGM LEADERBOARD

Rank	Player	Year	Number
5.	Pat Connaughton	2011-15	268
6.	David Graves	1998-02	259
7.	Ryan Hoover	1992-96	248
8.	T.J. Gibbs	2016-20	241
9.	Chris Quinn	2002-05	239
10.	Prentiss Hubb	2018-22	236
11.	V.J. Beachem	2013-17	228
12.	Dane Goodwin	2018-22	204
13.	Nate Laszewski	2018-22	198
14.	Matt Farrell	2014-18	191

producing the most 1000-point scorers of any program. Louisville sits in second with 69 and UNC the top spot with 79.

Of those 67, 26 of those players having been recruited by Mike Brey and exhausted their eligibility (or turned professional early).

Also fun to note: if Notre Dame were to play 35 games again in 2022-23, Ryan would have to average 12.2 ppg to reach the 1,000-point ND milestone.

School	All-Time 1,000 Point Scorers
North Carolina	79
Louisville	69
NOTRE DAME	67
Duke	67
Villanova	67
Syracuse	65
Kansas	65
Kentucky	60
Ohio St	60

CAREER RECORDS ABOUT TO BE SET

Dane Goodwin is set to claim the Notre Dame Ironman award by midway through the season. The graduate sits at 139 career games played, which is 2 games shy of the program record of 141 set by Rex Pflueger. Also important to note that Nate Laszewski is one behind Goodwin at 138.

Leading Scorer - seas	son	
Nate Laszewski	4	
Dane Goodwin	3	
Cormac Ryan	2	
JJ Starling	2	
Trey Wertz	1	
Marcus Hammond	1	

Leading Rebounder

Nate Laszewski	8	
Cormac Ryan	3	
Dane Goodwin	2	
Ven-Allen Lubin	2	
II Starling	7	

Leader in Assists

Trey Wertz	9	
Dane Goodwin	5	
Cormac Ryan	4	
Marcus Hammond	2	
Nate Laszewski	1	
JJ Starling	1	

20-Point Scoring Games

Opponents	6	
Notre Dame	11	
Nate Laszewski	4	
Cormac Ryan	2	
Dane Goodwin	2	
JJ Starling	2	
Trey Wertz	1	

30-Point Scoring Games

Opponents	0
Notre Dame	0

Tip-Offs Controlled

Opponents	8	
Notre Dame	5	
Nato Laczowski	5_13	

First Score

Opponents	10	
Notre Dame	3	
Nate Laszewski	2	
Cormac Ryan	1	

Runs of 10 or Better

Opponents	2	
Notre Dame	5	

Largest Halftime Lead

18, vs #20 Michigan St, 11/30/22

Largest Halftime Deficit

11 vs St. Bonaventure, 11/25/22

Largest Lead

23 vs #20 Michigan St (1:08 in 2H), 11/30/22

Largest Deficit

20 vs Marquette (2:57 in 2H), 12/11/22

Largest Deficit Overcome to Win

9 vs Radford (10:23 in 2H), 11/10/22

Largest Lead Given Out in Loss

11 at Florida State (10:41 in 1H), 12/21/22

Most Consecutive Points

17 vs Bowling Green, 11/22/22

Most Consecutive Points (Opponent)

11 vs Marquette, 12/11/22 11 vs Georgia, 12/18/22

Double-Figure Points

Player	2022-23	Career	
JJ Starling	10	10	
Nate Laszewski	9	62	
Cormac Ryan	8	44	
Dane Goodwin	7	80	
Trey Wertz	5	51	
Ven-Allen Lubin	3	3	
Marcus Hammond	1	1	

Double-Figure Rebounds

2022-23	Career	
3	14	
1	1	
	3	3 14 1 1

5-5-5 Games

(aka "Stat Sheet Stuffers")

Player	2022-23	Career	

Double-Doubles

Player	2022-23	Career	
Nate Laszewski	3	12	
Ven-Allen Lubin	1	1	

Season Point Totals

Date	Opp.	OffT0	Paint	2ndCh	FBreak	Bench
11/10	Radford	6 / 18	32 / 36	5/8	2/2	6/35
11/13	Youngstown St	11 / 16	44 / 48	6 / 11	4/6	9 / 20
11/16	Southern Ind	10 / 14	26/30	10 / 12	0/7	7 / 22
11/18	Lipscomb	13 / 5	22 / 42	6/4	0/0	0 / 19
11/22	Bowling Green	13 / 4	44/34	5/9	11/9	13 / 17
11/25	St Bonaventure	8/8	30 / 18	9/9	0/6	10/8
11/30	Michigan St	10/6	26 / 26	0/6	5/4	4/6
12/3	Syracuse	6 / 13	18 / 34	17 / 8	0/4	16 / 7
12/7	Boston	14 / 12	22 / 24	14/6	11/5	11 / 32
12/11	Marquette	7 / 10	22/50	7/22	2/2	12 / 7
12/18	Georgia	17 / 17	22 / 40	5 / 11	10 / 14	4 / 27
12/21	Florida St	7/8	34/36	4/8	8/6	11 / 1
12/27	Jacksonville	17 / 5	34 / 20	6/4	7/2	19 / 15

* Notre Dame is listed first in each column

Points Off Turnovers

	Total	Average	
Notre Dame	135	10.4	
Opponents	148	11.4	

Points in the Paint

	Total	Average	
Notre Dame	376	28.9	
Opponents	438	33.7	

Second Chance Points

	Total	Average	
Notre Dame	94	7.2	
Opponents	118	9.1	

Fast Break Points

	Total	Average	
Notre Dame	60	4.6	
Opponents	67	5.2	

Bench Scoring

	Total	Average					
Notre Dame	122	9.4					
Opponents	220	16.9					



MIKE BREY

GLENN & STACEY MURHPY HEAD COACH
23RD SEASON AT NOTRE DAME
28TH OVERALL AS HEAD COACH

BREY BIO

"He is so normal, he is abnormal," ESPN analyst Seth Greenberg often says about Glenn and Stacey Murphy Head Men's Basketball Coach Mike Brey. Perennially voted as one of the most likeable and easy-to-work-with coaches in college basketball, Brey's accomplishments — both on and off the court — are anything but normal.

Entering his 23rd year on the Notre Dame sidelines for the 2022-23 season, Brey is the all-time winningest men's basketball coach in school history while becoming the only Irish head coach to reach 400 victories under the Golden Dome.

Brey has accumulated 480 wins at Notre Dame and 578 in his career. His 480 ND victories ranks sixth among NCAA active coaches for wins at current Division I school. Overall, his 579 career wins ranks 17th among active Division I head coaches.

Brey has led the Irish through the program's most sustained period of excellence since his hiring in July 2000. Under his leadership, Notre Dame has competed in the postseason 18 of 21 seasons with 13 NCAA tournament berths, three Sweet 16 trips, two Elite Eight appearances and a 2015 ACC Championship.

The Irish have sustained a lot of success over the last decade. Notre Dame was the only school in the nation to make back-to-back appearances in the NCAA Championship Elite Eight at the end of the 2015 and 2016 seasons, claimed an Atlantic Coast Conference title in 2015 and has made two ACC title game appearances since joining the league at the start of the 2013-14 season.

Brey is coming off a big year in which the 2021-22 squad put Notre Dame back in the spotlight, finishing 2nd in the ACC with a 15-5 mark and earning an at-large bid to the NCAA Tournament. With two victories in the Big Dance, Brey now boasts 15 for his career at Notre Dame, which ties Digger Phelps for the most. Brey also recruited his first one-and-done in Blake Wesley, who was drafted in the first round of the 2022 NBA Draft. The recruiting momentum continued with landing the 15th best class in the country and the program's highest-ranked recruit ever in JJ Starling.

Brey was named head coach at Notre Dame on July 14, 2000. In his first season with the Irish, he led the team to the 2001 BIG EAST West Division championship and quickly established his program as one of the best in the BIG EAST.

Notre Dame finished in the top five of the final BIG EAST conference standings eight times in 13 seasons, advancing to the conference tournament semifinals six times. Brey finished his time in the BIG EAST Conference fourth on the all-time wins list (he is currently tied for fifth).

Notre Dame moved to the Atlantic Coast Conference for the 2013-14 season and after a single season of adjustment, Brey quickly established that the Irish were ready to compete in the best basketball conference in the nation.

The 2014-15 team compiled a program-best 32-6 overall record, eventually advancing to the NCAA Elite Eight. It was on 'Tobacco Road,' however, that the Irish announced their presence to the new league by defeating Miami (FL), Duke and North Carolina in the Greensboro Coliseum to claim the 2015 ACC Championship.

Since that first 2015 ACC crown, Notre Dame appeared in the conference tournament final (2017) and semifinal (2016) to further reinforce its position as a yearly contender.

In 2011, Brey was the recipient of both the Associated Press and the Henry Iba/USBWA National Coach of the Year award after leading the Irish to a 27-7 record, perfect 17-0 record at home and finishing second in the BIG EAST. Brey also was named the BIG EAST Coach of the Year in 2007 and 2008.

Before arriving at Notre Dame, Brey was the head basketball coach at the University of Delaware, where he compiled a 99-52 mark from 1995-2000 and won America East Co-Coach of the Year honors in 1998.

Leading into his time at Delaware, he was an assistant coach at Duke University. During his eight years at Duke, the Blue Devils advanced to the Final Four six times and won back-to-back national championships in 1991 and 1992.



Prior to entering the collegiate ranks, Brey played for and coached with legendary high school coach Morgan Wootten at DeMatha High School. He played two years at DeMatha, helping the Stags to a 55-9 record. After his graduation from George Washington, Brey spent five seasons as an assistant coach at his high school alma mater, helping DeMatha compile a 139-22 record, four league titles and a No. 1 ranking by USA Today in 1984.

Brey serves on the Coaches vs. Cancer National Council and has helped raise over three million dollars for the organization. He also has partnered with the American Heart Association to create the Men of Heart initiative, raising funds and awareness for men's heart health. Brey is on the National Advisory Board of the Positive Coaching Alliance. He has also been inducted into the University of Delaware and the George Washington University Athletics Halls of Fame.

In 2019-20, Brey assumed the presidency of the National Association of Basketball Coaches.

AN ATHLETIC FAMILY

Brey was a standout guard in his collegiate playing days, competing for three seasons at Northwestern Louisiana State (now Northwestern State) from 1977-80. He led the team in assists and steals all three years and still ranks among the top 10 in career assists at Northwestern State. He played his final collegiate season at George Washington in 1980-81 after sitting out the 1979-80 season as a transfer. He averaged 5.0 points and 4.8 rebounds per game for the Colonials, serving as team captain and eventually earning the team's Most Valuable Player Award.

Brey comes from an athletic family of educators. His late father, Paul, was a high school athletics director in Maryland while his mother, the late Betty Mullen, was the women's swimming coach at George Washington.

Betty was perhaps the family's most accomplished athlete, as she attended Purdue University and swam for the AAU team in West Lafayette, Indiana. For a time, she held a world record in the butterfly events and competed for the United States at the 1956 Olympics in Melbourne, Australia. Betty's brother, Jack Mullen, played guard at Duke University and was a member of the school's first ACC championship team in 1950.

Brey's mother passed away on March 21, 2015, hours before Notre Dame defeated Butler 67-64 in overtime of the NCAA Tournament in Pittsburgh. He coached the game that night as a tribute to his mother and the inspiration she provided to him throughout his career, with the Irish team only learning of his mother's passing after the conclusion of the game. Brey's father, Paul, passed away on Dec. 20, 2015.

Brey's younger sister, Brenda, swam competitively at LSU and is a physical education teacher in the Rockville, Maryland, area. His younger brother, Shane, was a high school standout at Walter Johnson High School in Bethesda, Maryland.

Born March 22, 1959, Brey is a 1982 graduate of George Washington with a degree in physical education. He has two children — Kyle and Callie — a granddaughter, Olivia Marie, and two grandsons, Jude and Wes. Kyle was a tight end and fullback for the University of Buffalo from 2006-09, then moved into the coaching ranks as a quality control coach at Kansas, Youngstown State and Ohio State. He is currently the head football coach of the Varsity Team at IMG Academy in Bradenton, Florida.

MIKE BREY, GLENN AND STACEY MURPHY HEAD MEN'S BASKETBALL COACH

22nd Season at ND | George Washington '82 | Career Record: 579-316 | ND Record: 480-264

IN OVERTIME

HONORS AND AWARDS

- 2011 AP, Henry Iba, Basketball Times, CollegeInsider.com National Coach of the Year
- 2007, 2008 & 2011 BIG EAST Coach of the Year
- 2008 Inaugural Skip Prosser Award
- 2006 University of Notre Dame Honorary Monogram
- George Washington and Delaware Athletics Hall of Fame

TEAM ACCOMPLISHMENTS

- 2015 ACC Champions
- 2015 & 2016 NCAA Elite Eight
- 15 NCAA Championship Appearances (13 at Notre Dame)
- 21 Postseason Appearances Notre Dame: 13 NCAA, 5 NIT | Delaware: 2 NCAA, 1 NIT
- 3 Conference Players of the Year

NCAA STATISTICAL SINGLE-SEASON CHAMPION

Assists	18.4
Assist/Turnover	1.75
Fewest Turnovers	9.53
Fewest Personal Fouls	13.82
Free Throw %	80.0
Fewest Personal Fouls	13.06
Fewest Personal Fouls	13.80
Fewest Personal Fouls	12.4
Assist/Turnover	1.68
Fewest Total Fouls	394
	Assist/Turnover Fewest Turnovers Fewest Personal Fouls Free Throw % Fewest Personal Fouls Fewest Personal Fouls Fewest Personal Fouls Fewest Personal Fouls Assist/Turnover

IN GAMES DECIDED BY ...

1 point	23-21
2 points	16-23
3 points	28-26
4 points	23-16
5 points	21-17
6 points	22-15
7 points	28-20
8 points	22-16
9 points	18-8
10 points	23-12
11-15 points	83-79
16-20 points	49-22
21-30 points	66-14
31-40 points	42-1
41-50 points	14-1
50+points	1-0
Total	480-264

Team	Date	W/L	ND	Орр	OTs
at Georgetown	2/9/02	W	116	111	4
at Boston College	1/25/03	W	101	96	1
Georgetown	2/1/03	W	93	92	2
at Pittsburgh	1/4/06	L	97	100	2
Georgetown	1/24/06	L	82	85	2
at Louisville	2/4/06	L	86	89	1
at Connecticut	2/21/06	L	74	75	1
at Michigan	3/20/06	L	84	87	2
Providence	1/31/08	W	81	74	1
at Louisville	1/12/09	L	73	87	1
at Louisville	2/17/10	L	89	91	2
at Marquette	3/6/10	W	63	60	1
vs. Georgia	11/25/10	W	89	83	2
Louisville	2/9/11	W	89	79	1
vs. Louisville	3/11/11	L	77	83	1
at Louisville	1/7/12	W	67	65	2
at Villanova	2/18/12	W	74	70	1
vs. USF	3/8/12	W	57	53	1
vs. Saint Joseph's	11/16/12	L	70	79	1
at DePaul	2/2/13	W	79	71	1
Louisville	2/9/13	W	104	101	5
DePaul	2/13/13	W	82	78	1
Canisius	12/29/13	W	87	81	1
Boston College	2/1/14	W	76	73	1
Clemson	2/11/14	W	68	64	2
Pittsburgh	3/1/14	L	81	85	1
Michigan State	12/3/14	W	79	78	1
Georgia Tech	1/3/15	W	83	76	2
at NC State	1/25/15	W	81	78	1
vs. Butler	3/21/15	W	67	64	1
vs. Duke	3/10/16	W	84	79	1
at Pittsburgh	12/31/16	W	78	77	1
vs. Indiana	12/16/17	L	77	80	1
Louisville	1/16/18	L	78	82	2
Toledo	1/21/19	W	64	62	1
at Virginia	2/11/20	L	49	50	1
at Georgia Tech	1/8/22	W	72	68	1
Boston College	2/16/22	W	99	95	1
vs. Rutgers	3/16/22	W	89	87	2
Total		25-13	.658		

MIKE BREY YEAR-BY-YEAR AT NOTRE DAME - QF - Quarterfinals | SF - Semifinals | F - Finalist | C - Champion

Year	Conference	Overall	Home	Away	Neutral	Conference	Ranked Teams	As Ranked Team	Conf. Finish	Conference Tournament	Post Season
2000-01	Big East	20-10	12-4	6-4	2-2	11-5	4-2	16-10	1st - West	0-1 - QF	NCAA: 1-1 - 2nd Round
2001-02	Big East	22-11	9-4	8-4	5-3	10-6	3-6	0-0	2nd - West	1-1 - SF	NCAA: 1-1 - 2nd Round
2002-03	Big East	24-10	14-2	4-5	6-3	10-6	5-6	16-9	t-3rd - West	0-1 - QF	NCAA: 2-1 - Sweet 16
2003-04	Big East	19-13	11-7	6-5	2-1	9-7	2-7	2-2	7th	1-1 - QF	NIT: 2-1 - QF
2004-05	Big East	17-12	13-5	4-6	0-1	9-7	2-5	3-1	6th	0-1	NIT: 0-1
2005-06	Big East	16-14	12-5	4-7	0-2	6-10	1-7	0-0	t-11th	0-1	NIT: 1-1 - 2nd Round
2006-07	Big East	24-8	18-0	3-5	3-3	11-5	3-2	15-7	4th	1-1 - SF	NCAA: 0-1
2007-08	Big East	25-8	17-0	5-4	3-4	14-4	2-6	10-4	t-2nd	0-1 - QF	NCAA: 1-1 - 2nd Round
2008-09	Big East	21-15	15-3	3-8	3-4	8-10	3-9	12-8	t-9th	1-1 - QF	NIT: 3-1 - SF
2009-10	Big East	23-12	17-3	3-6	3-3	10-8	4-4	2-1	t-7th	2-1 - SF	NCAA: 0-1
2010-11	Big East	27-7	17-0	5-4	5-3	14-4	8-3	19-6	2nd	1-1 - SF	NCAA: 1-1 - 2nd Round
2011-12	Big East	22-12	16-1	5-5	1-6	13-5	5-5	5-3	3rd	1-1 - SF	NCAA: 0-1
2012-13	Big East	25-10	17-2	4-5	4-3	11-7	5-4	19-10	t-5th	2-1 - SF	NCAA: 0-1
2013-14	ACC	15-17	13-6	1-9	1-2	6-12	1-5	2-1	t-11th	0-1	=
2014-15	ACC	32-6	17-2	7-2	8-2	14-4	8-3	24-5	3rd	3-0 - C	NCAA: 3-1 - Elite Eight
2015-16	ACC	24-12	14-2	5-5	5-5	11-7	4-6	6-5	4th	1-1 - SF	NCAA: 3-1 - Elite Eight
2016-17	ACC	26-10	16-2	5-4	5-4	12-6	4-11	18-10	t-2nd	2-1 - F	NCAA: 1-1 - 2nd Round
2017-18	ACC	21-15	11-6	5-7	5-2	8-10	1-6	8-5	10th	2-1 - QF	NIT: 1-1 - 2nd Round
2018-19	ACC	14-19	11-8	1-9	2-2	3-15	0-9	0-0	15th	1-1 - 2nd Round	_
2019-20	ACC	20-12	15-4	4-7	1-1	10-10	0-2	0-0	7th	1-0	N/A
2020-21	ACC	11-15	6-5	4-8	1-2	7-11	1-7	0-0	11th	1-1	-
2021-22	ACC	24-11	14-1	7-5	3-5	15-5	1-2	0-0	2nd	0-1 - QF	NCAA: 2-1 - Second Round
2022-23	ACC	8-5	8-2	0-1	0-2	0-2	1-0				
Totals		480-264 (.645)	313-74 (.809)	99-123 (.446)	68-66 (.508)	ACC: 86-82 (.512)	70-112 (.385)	177-87 (.661)		ACC: 11-7 (.611)	NCAA: 15-13 (.536)

NOTRE DAME MEN'S BASKETBALL COACHING HISTORY

Coach	Wins	Losses	Ties	%	Games	NCAA App	NCAA Ws	Seasons	Seasons Coached
MIKE BREY	480	264	0	.645	744	13	15	23	2000-01 — current
Digger Phelps	393	197	0	.666	590	14	15	20	1971-72 — 1990-91
George E. Keogan	332	100	1	.767	433	0	0	20	1923-24 — 1942-43
John Jordan	199	131	0	.603	330	6	8	13	1951-52 — 1963-64
John Dee	116	80	0	.592	196	4	2	7	1964-65 — 1970-71
John MacLeod	106	124	0	.461	230	0	0	8	1991-92 —1998-99
Moose Krause	87	48	0	.644	135	0	0	6	1943-44, 1946-47 — 1950-51
Bertram Maris	78	20	0	.780	98	0	0	5	1907-08 1911-12
Jesse Harper	46	30	0	.605	76	0	0	6	1913-14 — 1918-19

NCAA ACTIVE COACHING WINS AT CURRENT DIVISION I SCHOOL

as of Oct. 31, 2022

	Wins	Coach	School
1.	997	Jim Boeheim	Syracuse
2.	662	Greg Kampe	Oakland
3.	662	Tom Izzo	Michigan State
4.	654	Mark Few	Gonzaga
5.	545	Bill Self	Kansas
6.	472	MIKE BREY	Notre Dame

NCAA DIVISION I ACTIVE COACHING WINS

as of Oct. 31, 2022

	Wins	Coach	School
1.	997	Jim Boeheim	Syracuse
2.	914	Bob Huggins	Akron, Cincinnati, Kansas State, West Virginia
3.	814	Cliff Ellis	Coastal Carolina, Clemson, Auburn, South Alabama
4.	766	John Calipari	Kentucky, Massachusetts, Memphis
5.	752	Bill Self	Illinois (78), Kansas, Oral Roberts (55), Tulsa (74)
6.	749	Rick Barnes	Clemson, George Mason, Providence, Tennessee , Texas
7.	708	Dana Altman	Creighton, Kansas State, Marshall, Oregon
8.	693	Kelvin Sampson	Houston, Indiana, Oklahoma, Washington State, Montana Tech
9.	691	Jim Larranaga	American International, Bowling Green, George Mason, Miami (FL)
10.	683	Rick Pitino	Hawaii (2), Boston U (91), Providence (42), Kentucky (209), Louisville (293), Iona
11.	662	Tom Izzo	Michigan State
	662	Greg Kampe	Oakland
13.	654	Mark Few	Gonzaga
14.	634	Steve Alford	Manchester, Iowa, Missouri State, New Mexico, UCLA, Nevada
15.	626	Bruce Pearl	Southern Indiana, Milwaukee, Tennessee, Auburn
16.	595	Leonard Hamilton	Florida State, Miami (FL), Oklahoma State
17.	571	MIKE BREY	Delaware, Notre Dame

NCAA DIVISION I ACTIVE GAMES COACHED

as of Oct. 31, 2022

	Games	Coach	School
1.	1421	Jim Boeheim	Syracuse
2.	1352	Cliff Ellis	Coastal Carolina
3.	1312	Bob Huggins	West Virginia
4.	1168	Greg Kampe	Oakland
5.	1164	Jim Larranaga	Miami (FL)
6.	1143	Rick Barnes	Tennessee
7.	1072	Dana Altman	Oregon
8.	1045	Leonard Hamilton	Florida State
9.	1031	Kelvin Sampson	Houston
10.	1003	John Calipari	Kentucky
11.	981	Bill Self	Kansas
12.	970	Steve Alford	Nevada
13.	962	Rick Pitino	lona
14.	974	Ron Cottrell	Houston Baptist
15.	936	Jeff Jones	Old Dominion
16.	927	Tom Izzo	Michigan State
17.	905	Bill Herrion	New Hampshire
18.	886	Herb Sendek	Santa Clara
19.	882	Greg McDermott	Creighton
20.	882	MIKE BREY	Notre Dame



JJ STARLING

6-4 // FRESHMAN // GUARD

BALDWINSVILLE, NY

LA LUMIERE

2022-23 UPDATE

- Started all 13 games, averaging 32.7 minutes for the Irish.
- He's the first McDonald's All-American at Notre Dame since Demetrius Jackson arrived in 2013. In addition, he was the first McDonald's All-American to start right away for Notre Dame since Torin Francis in 2002.
- Ranked 18th by ESPN and was the highest ranked ND recruit since at least 2007 (when ESPN recruiting database began). That spot wwas previously held by Demetrius Jackson, who was ranked No. 24 in 2013.
- Ranks 2nd in the team in scoring with his 13.1 ppg. That number ranks 3rd amongst ACC freshmen, with the top two spots belonging to Duke's Kyle Filipowski and Syracuse's Judah Mintz. They are the only 3 ACC freshmen in double figures. JJ does boast the best shooting percentage amongst ACC freshmen.
- If season ended today, JJ's 13.1 ppg would rank 8th all-time at ND for a freshmen.
- Riding a season-best five straight games in double figures. Over the last 5 games, he's averaging a team best 14.4 ppg
- Which also correlates to him heating up from three 8-of-17 over the last 5 games aka 47.1 percent.
- Scored all 11 of his points in the 2nd half vs. Jacksonville on Jan. 27. Also grabbed a season high 8 rebounds.
- "JJ is getting better," Brey said. "And more comfortable, in a good rhythm. He's improved defensively. He's moving the ball and playing. I'm excited about where he's at. He has just been really good. To shake off a tough 1st half and say, 'I'm going to keep playing.' When he can square his shoulders and we get some cutters and we move and he can turn a corner, we don't have anybody like that. He's the guy."
- Did what he could in Florida State matchup on Dec. 21 recording his 2nd 20-point performance of the season. Starling went on a 6-0 run to end the game to pull the Irish within one and give them an opportunity to win the game with 6 seconds left.
- $\bullet \ \ Helped \ bring \ home \ the \ Michigan \ State \ win \ on \ Nov. \ 30, scoring \ 9 \ of \ his \ 14 \ points \ in \ the \ 2nd \ half.$
- Took over the Bowling Green game on Nov. 22 pouring in 23 points on a near-perfect 10-for-11 shooting night. He joins Torin Francis (10-11 vs Arizona on 3/27/2003) as the only other freshman in ND history to make at least 10 field goals while only missing one from the floor.
- 17-point breakout performance vs Youngstown State on Nov. 13. Starling went clutch mode, making back-to-back treys under the two-minute mark to help clinch the win.

SEASON BESTS

Pts: 23 (vs Bowling Green, 11/22/22)
Rebs: 8 (vs Jacksonville, 12/27/22)
FGM: 10 (vs Bowling Green, 11/22/22)
FGA: 14, 2x (last vs Georgia, 12/18/22)
3FGM: 3 (vs Youngstown St, 11/13/22)
3FGA: 7 (vs Michigan St, 11/30/22)
FTM: 6 (vs Boston, 12/7/22)
FTA: 6 (vs Boston, 12/7/22)
Ast: 3, 2x (last vs Jacksonville, 12/27/2

FTA: 6 (vs Boston, 12/7/22)
Ast: 3, 2x (last vs Jacksonville, 12/27/22)
Blk: 2, 2x (last vs Marquette, 12/11/22)
Sti: 3 (vs Bowling Green, 11/22/22)
Min: 37 (vs Youngstown St, 11/13/22)

CAREER BESTS
Pts: 23 (vs Bowling Green, 11/22/22)
Rebs: 8 (vs Jacksonville, 12/27/22)

8 (vs Jacksonville, 12/27/22) 10 (vs Bowling Green, 11/22/22) FGM: 14, 2x (last vs Georgia, 12/18/22) FGA. 3 (vs Youngstown St, 11/13/22) 7 (vs Michigan St, 11/30/22) 3FGM: 3FGA: 2, 4x (last vs Michigan St, 11/30/22) FTM: FTA: 4 (vs Bowling Green, 11/22/22) 3, 2x (last vs Jacksonville, 12/27/22) Ast: Blk: 2, 2x (last vs Marquette, 12/11/22) Stl: 3 (vs Bowling Green, 11/22/22)

37 (vs Youngstown St, 11/13/22)

SEASON		CAREER
10	Double-Figure Scoring	10
2	20+ Points	2

Date	Opponent	GS	MIN	FG-A	3P-A	FT-A	RB	PF	Α	TO	ST	BL	PT
11/10	Radford	*	32	3-7	2-4	1-2	1-2-3	2	0	3	0	0	9
11/13	Youngstown St	*	37	6-13	3-4	2-3	1-3-4	2	1	2	0	0	17
11/16	Southern Indiana	*	34	4-12	0-4	2-2	0-5-5	2	1	1	1	0	10
11/18	Lipscomb	*	30	5-11	1-3	0-0	0-1-1	2	0	1	1	0	11
11/22	Bowling Green	*	33	10-11	1-1	2-4	0-6-6	2	3	2	3	1	23
11/25	vs St Bonaventure	*	33	3-13	0-3	1-3	0-1-1	2	0	1	1	1	7
11/30	Michigan St	*	32	6-14	0-7	2-3	1-3-4	1	2	0	1	2	14
12/3	Syracuse	*	28	3-9	1-6	0-0	0-1-1	1	1	0	1	0	7
12/7	Boston	*	35	4-11	1-3	6-6	0-0-0	2	2	0	0	0	15
12/11	Marquette	*	33	4-12	2-3	2-4	2-2-4	1	1	2	0	2	12
12/18	vs Georgia	*	36	6-14	2-5	0-0	0-3-3	2	1	4	2	0	14
12/21	@ Florida St	*	32	7-11	2-3	4-4	0-3-3	0	0	2	2	0	20
12/27	Jacksonville	*	30	5-12	1-3	0-1	3-5-8	2	3	3	0	0	11
12/30	Miami												
1/3	@ BC												
1/7	@ UNC												
1/10	Georgia Tech												
1/14	@ Syracuse												
1/17	Florida St												
1/21	BC												
1/24	@ NC St												
1/28	Louisville												
2/4	Wake Forest												
2/8	@ GT												
2/11	VT												
2/14	@ Duke												
2/18	@ Virginia												
2/22	UNC												
2/25	@ Wake Forest												
3/1	Pitt												
3/4	@ Clemson												

STARLING'S OVERALL CAREER STATISTICS

SEASON TEAM	GP-GS	MIN/AVG	FG-FGA	FG%	3FG-3FGA	3FG%	FT-FTA FT%	OFF DEF	TOT AVG	PF-FO A	\ TO	BLK STL	PTS AVG
2022-23 ND	13-13	424/32.7	66-150	.440	16-49	.327	22-32 .68	8 35	43 3.3	21-0 1	5 21	6 12	170 13.1
TOTAL	13-13	424/32.7	66-150	.440	16-49	.327	22-32 .68	8 35	43 3.3	21-0 1	5 21	6 12	170 13.1



VEN-ALLEN LUBIN

6-8 // FRESHMAN // FORWARD

ORLANDO, FL

ORLANDO CHRISTIAN PREP

SEASON BESTS

CAREER BESTS 12 (vs Bowling Green, 11/22/22) Pts: 12 (vs Bowling Green, 11/22/22) Pts: 13 (vs St Bonaventure, 11/25/22) 13 (vs St Bonaventure, 11/25/22) FGM: 6 (vs Bowling Green, 11/22/22) FGM: 6 (vs Bowling Green, 11/22/22) 9 (vs Bowling Green, 11/22/22) 9 (vs Bowling Green, 11/22/22) 3FGM: 1 (vs Youngstown St, 11/13/22) 3FGM: 1 (vs Youngstown St, 11/13/22) 3FGA: 2, 2x (last vs Lipscomb, 11/18/22) 3FGA: 2, 2x (last vs Lipscomb, 11/18/22) FTM: 3 (vs Boston, 12/7/22) FTM: 3 (vs Boston, 12/7/22) FTA: 4 (vs Boston, 12/7/22) 4 (vs Boston, 12/7/22) 2 (vs Bowling Green, 11/22/22) 2 (vs Bowling Green, 11/22/22) 3 (vs Boston, 12/7/22) 3 (vs Boston, 12/7/22) Stl: Stl: 2 (vs St Bonaventure, 11/25/22) 2 (vs St Bonaventure, 11/25/22) 24, 2x (last vs St Bonaventure, 11/25/22) 24, 2x (last vs St Bonaventure, 11/25/22)

SEASON		CAREER
3	Double-Figure Scoring	3
1	Double-Double	1

		202	22-23	GAM	E-BY-	GAME	STATI	STIC	.S				
Date	Opponent	GS			3P-A		RB	PF	Α	TO	ST	BL	PT:
11/10	Radford		16	3-4	0-1	0-0	1-1-2	2	1	1	0	1	6
11/13	Youngstown St		24	4-4	1-1	0-0	2-2-4	1	1	3	0	2	9
11/16	Southern Indiana		23	2-4	0-2	2-2	1-3-4	2	1	3	0	1	6
11/18	Lipscomb		13	0-3	0-2	0-0	0-3-3	0	0	1	0	0	0
11/22	Bowling Green		16	6-9	0-1	0-0	1-3-4	0	2	0	0	0	12
11/25	vs St Bonaventure		24	5-6	0-0	0-0	3-10-13	2	0	1	2	1	10
11/30	Michigan St		15	2-5	0-0	0-1	1-3-4	2	1	1	0	0	4
12/3	Syracuse		18	4-6	0-0	2-3	4-4-8	0	1	0	0	0	10
12/7	Boston		18	3-4	0-0	3-4	1-4-5	3	0	0	1	3	9
12/11	Marquette		16	2-3	0-0	0-0	2-2-4	4	0	0	1	1	4
12/18	vs Georgia		18	1-5	0-1	0-0	2-2-4	2	0	0	0	2	2
12/21	@ Florida St		17	3-6	0-0	0-0	4-2-6	0	1	1	0	0	6
12/27	Jacksonville		16	1-4	0-0	0-0	0-3-3	1	1	0	1	1	2
12/30	Miami												
1/3	@ BC												
1/7	@ UNC												
1/10	Georgia Tech												
1/14	@ Syracuse												
1/17	Florida St												
1/21	BC												
1/24	@ NC St												
1/28	Louisville												
2/4	Wake Forest												
2/8	@ GT												
2/11	VT												
2/14	@ Duke												
2/18	@ Virginia												
	unic -												
2/22	UNC												

2022-23 UPDATE

- Played all 13 games, averaging 18.1 minutes off the bench.
- Averaging 6.2 points and 4.9 rebounds -- the latter ranks 2nd on the team.
- Shooting 63.6 percent from two and knocking down 59.3 percent from the floor overall, which leads the team. That would rank 5th all-time for a ND freshman if the season ended today. Top spot is Harold Swanagan's .645 in 98-99.
- Was subbed in for his defense with under a minute left in the Boston U game and it paid off, earning a pivotal block and rebound, then converting a free throw on the other end. He finished with nine points, 5 rebounds and a career best 3 blocks.
- First career double-double on Nov. 25 vs St. Bonaventure, posting 10 points and 13 rebounds.
- First double-digit performance against Bowling Green on Nov. 22. Lubin had 10 points at the half and finished with a career high of 12 on 6-of-9 shooting. Also dished out a career high 2 assists.
- Flashed his athletic prowess in game two vs Youngstown St on Nov. 13. Whether it was running down a Penguin player to record a big block, draining his first career three, or simply going 4-for-4 from the field

Prep:

Rivals 4 Star – 63rd overall, 8th power forward // 24/7 4 Star – 114th overall, 22nd power forward, 18th state // ESPN 4 star - 75th overall, 12th power forward, 14th state

Invited to the Pangos All-American and National Basketball Players Association Top 100 Camp in the summer of 2021

Helped lead Orlando Christian Prep to the 2020 Class 2A State Championship and was a first-team all-state selection by SourceHoops.com/Florida Association of Basketball Coaches

Ranked by Florida Hoops Report as the 10th-rated prospect in the state

The Rise League Most Valuable Player as a member of the Southeast Elite Grassroots Academy AAU team, coached by Anthony Ricks

Coached by Treig Burke at Orlando Christian Academy

Father, Lubenique and Mother, Carmee Francois, emigrated from Haiti to the United States when they were 17 years old

LUBIN'S OVERALL CAREER STATISTICS

3/1

3/4

Pitt

@ Clemson

SEASON	TEAM	GP-GS	MIN/AVG	FG-FGA	FG%	3FG-3FGA	3FG%	FT-FTA	FT%	OFF	DEF	тот	AVG	PF-FO	Α	то	BLK	STL	PTS	AVG
2022-23	ND	13-0	235/18.1	36-63	.571	1-8	.125	7-10	.700	22	42	64	4.9	19-0	9	11	12	5	80	6.2
тот	AL	13-0	235/18.1	36-63	.571	1-8	.125	7-10	.700	22	42	64	4.9	19-0	9	11	12	5	80	6.2



TREY WERTZ

3

6-5 // GRADUATE // GUARD

CHARLOTTE, NC

PROVIDENCE DAY / SANTA CLARA

2022-23 UPDATE

- Started all 13 games, averaging 33.3 minutes.
- Averaging 10.3 ppg and a team best 3.7 apg latter ranks 12th in the ACC.
- His 2.2 assist-to-turnover ratio ranks 6th in the ACC.
- Leads the team in steals, averaging 1.2 per game.
- Tied his career high of 3 steals vs Georgia on Dec. 18.
- Got back in double figures against Boston U on Dec. 7. In fact, he recorded a stretch in the 2nd half in which he made 12 of the team's next 16 points, recording three three-pointers in that stretch.
- Season high 7 assists, plus 8 points, in Michigan St win on Nov. 30.
- Recorded 3 straight games in double figures for the first time of his Irish career. It marked the 5th time over his collegiate career.
- Season high 20 points against Southern Indiana (11/16), including 12 in the 2nd half. It marked his 2nd highest scoring output in an Irish uniform, second to his 27 vs Purdeu back on Dec. 19, 2020.
- Wertz helped power the offense in the season-opening win over Radford. He had 10 points at the half and finished with 18. In fact, Wertz connected on three treys in a row from 8:22-6:51 in the second half.

SEASON BESTS

 Pts:
 20 (vs Southern Indiana, 11/16/22)

 Rebs:
 4 (vs Michigan St, 11/30/22)

 FGM:
 7 (vs Radford, 11/10/22)

 FGA:
 12, 2x (last vs Boston, 12/7/22)

 3FGM:
 4 (vs Radford, 11/10/22)

 3FG:
 9, 2x (last vs Syracuse, 12/3/22)

 FTM:
 5 (vs Southern Indiana, 11/16/22)

FTA: 6 (vs Southern Indiana, 11/16/22) Ast: 7 (vs Michigan St, 11/30/22) Blk: 1 (vs Jacksonville, 12/27/22)

Stl: 3 (vs Georgia, 12/18/22) Min: 39 (vs Lipscomb, 11/18/22)

CAREER BESTS

Pts: 33 (vs Jackson State, 11/29/18) Rebs: 9, 2x FGM: 11 (vs Miss. Valley, 12/20/19) FGA: 3FGM: 6 (vs Miss. Valley, 12/20/19)

3FGA: FTM: 11 (vs Jackson St, 11/29/18) FTA:

Ast: 10, 2x

Blk: 1, 10 (last vs Jacksonville, 12/27/22)
Stl: 3, 6x (last vs Georgia, 12/18/22)
Min: 39 (vs Lipscomb, 11/18/22)

<u>SEASON</u>		CAREER
5	Double-Figure Scoring	51
1	20+ Points	8
)	30+ Points	1

		202	22-23	GAM	E-BY-	GAME	STATI	STIC	S				
Date	Opponent				3P-A		RB	PF	Α	ТО	ST	BL	
11/10	Radford	*	36	7-9	4-5	0-0	0-3-3	2	4	2	2	0	18
11/13	Youngstown St	*	31	6-9	1-4	2-2	0-3-3	2	3	2	2	0	15
11/16	Southern Indiana	*	36	6-12	3-9	5-6	0-2-2	2	3	0	1	0	20
11/18	Lipscomb	*	39	3-9	2-7	0-1	1-1-2	2	4	2	1	0	8
11/22	Bowling Green	*	36	2-8	1-5	0-0	0-3-3	2	6	1	2	0	5
11/25	vs St Bonaventure	*	36	1-9	0-4	3-4	0-2-2	2	6	1	1	0	5
11/30	Michigan St	*	38	2-6	2-4	2-2	0-4-4	2	7	3	0	0	8
12/3	Syracuse	*	30	2-9	2-9	0-0	1-2-3	2	1	4	1	0	6
12/7	Boston	*	36	6-12	3-6	1-1	0-2-2	2	4	0	1	0	16
12/11	Marquette	*	30	2-6	2-5	1-2	0-3-3	2	3	2	0	0	7
12/18	vs Georgia	*	28	2-5	1-3	1-1	0-2-2	2	1	3	3	0	6
12/21	@ Florida St	*	30	4-9	1-2	1-2	0-2-2	2	4	2	0	0	10
12/27	Jacksonville	*	28	3-7	0-3	0-0	0-3-3	0	2	0	2	1	6
12/30	Miami												
1/3	@ BC												
1/7	@ UNC												
1/10	Georgia Tech												
1/14	@ Syracuse												
1/17	Florida St												
1/21	BC												
1/24	@ NC St												
1/28	Louisville												
2/4	Wake Forest												
2/8	@ GT												
2/11	VT												
2/14	@ Duke												
2/18	@ Virginia												
2/22	UNC												
2/25	@ Wake Forest												
3/1	Pitt												
3/4	@ Clemson												

WERTZ'S OVERALL CAREER STATISTICS

SEASON	TEAM	GP-GS	MIN/AVG	FG-FGA	FG%	3FG-3FGA	3FG%	FT-FTA	FT%	OFF	DEF	TOT	AVG	PF-FO	Α	то	BLK	STL	PTS	AVG
2018-19	SCU	31-29	1012/32.7	134-301	.445	39-123	.317	72-95	.758	12	79	91	2.9	93-6	146	118	3	28	379	12.2
2019-20	SCU	31-29	883/28.5	131-268	.489	50-125	.400	56-74	.757	12	95	107	3.5	85-0	122	78	4	28	368	11.9
2020-21	ND	21-14	553/26.3	59-146	.404	33-77	.429	23-28	.821	4	52	56	2.7	37-0	49	36	2	8	174	8.3
2021-22	ND	34-0	641/18.8	47-122	.385	26-66	.394	17-21	.810	2	58	60	1.8	47-1	69	33	0	13	137	4.0
2022-23	ND	13-13	433/33.3	46-110	.418	22-66	.333	16-21	.762	2	32	34	2.6	24-0	48	22	1	16	130	10.0
TOTAL FO	OR ND	68-27	1627/23.9	152-378	.402	81-209	.388	56-70	.800	8	142	150	2.2	108-1	166	91	3	37	441	6.5
TOTA	AL.	130-85	3522/27.1	417-947	.440	170-457	.372	184-239	.770	32	316	348	2.7	286-7	434	287	10	93	1188	9.1



ALEX

限				•		445
	6-0 // SOPHOMORE // GUARD SAN DIEGO, CA CATHEDRAL CATHOLIC		FTM: FTA: Ast: Blk: Stl: Min:	1 (vs Southern Indiana, 11/16/22) 3 (vs Southern Indiana, 11/16/22)	FTM: FTA: Ast: Blk: Stl: Min:	1 (vs Southern Indiana, 11/16/22) 3 (vs Southern Indiana, 11/16/22)
Q.	WADL	-	3FGM: 3FGA:		3FGM: 3FGA:	

SEASON BESTS

1 (vs Southern Indiana, 11/16/22)

Pts:

Rebs:

FGM:

FGA:

2022-23 UPDATE

• Played in the final minute of the Southern Indiana win (11/16). Registered his first collegiate point via the free-throw line.

HIGH SCHOOL:

- The 2021 Western League Player of the Year, competing in a truncated senior season due to the COVID-19 pandemic. Previous winners of the award include Norman Powell, Bookie Ellis and Chibuzo Agbo.
- Finished his career as the all-time leader in assists in Cathedral Catholic history and top-five all-time in San Diego County, eventually scoring over 1,000 points in his career.
- Helped lead Central Catholic to a 68-59 victory over St. Augustine to claim the team's third consecutive Western League Championship (2019, 2020, 2021).
- Scored 12 points with 15 assists in his final game for Cathedral Catholic.
- Also hit a game-winning free-throw line jumper to defeat Mission Hills 56-54 on April 20, 2021.
- Served as a four-year varsity captain and started all four seasons at Cathedral Catholic.
- · Played for Dream Vision on the AAU circuit, helping the team claim an AAU Division 1 National Championship.
- Also helped Dream Vision finish in the top gold division at the 17-under Adidas Gauntlet.
- A member of the San Diego Select, which captured the 2016 AAU Division I National Championship.

0

CAREER BESTS

1 (vs Southern Indiana, 11/16/22)

Pts:

Rehs:

FGM:

FGA:

Date	Opponent	GS MIN	FG-A	3P-A	FT-A	RB	PF	Α	TO	ST	BL	PTS
11/10	Radford	DNP										
11/13	Youngstown St	DNP										
11/16	Southern Indiana	1	0-0	0-0	1-3	0-0-0	0	0	1	0	0	1
11/18	Lipscomb	DNP										
11/22	Bowling Green	DNP										
11/25	vs St Bonaventure	DNP										
11/30	Michigan St	DNP										
12/3	Syracuse	DNP										
12/7	Boston	DNP										
12/11	Marquette	DNP										
12/18	vs Georgia	DNP										
12/21	@ Florida St	DNP										
12/27	Jacksonville	2	0-1	0-0	0-0	0-0-0	0	0	0	0	0	0
12/30	Miami											
1/3	@ BC											
1/7	@ UNC											
1/10	Georgia Tech											
1/14	@ Syracuse											
1/17	Florida St											
1/21	BC											
1/24	@ NC St											
1/28	Louisville											
2/4	Wake Forest											
2/8	@ GT											
2/11	VT											
2/14	@ Duke											
2/18	@ Virginia											
2/22	UNC											
2/25	@ Wake Forest											
3/1	Pitt											
	@ Clemson											

WADE'S OVERALL CAREER STATISTICS

				Field G	ioals	3-Poii	nt	F-Thr	ows	F	Rebo	unds							Sco	ring
SEASON	I TEAM	GP-GS	MIN/AVG	FG-FGA	FG%	3FG-3FGA	3FG%	FT-FTA	FT%	OFF	DEF	TOT	AVG	PF-FO	Α	то	BLK	STL	PTS	AVG
2022-23	ND	3-0	3/1.2	0-1	.000	0-0	.000	1-3	.333	0	0	0	0.0	0-0	0	1	0	0	1	0.3
тот	AL	3-0	3/1.2	0-1	.000	0-0	.000	1-3	.333	0	0	0	0.0	0-0	0	1	0	0	1	0.3



CORMAC RYAN

6-5 // GRADUATE // GUARD

NEW YORK, NY

MILTON ACADEMY / STANFORD

SEASON BESTS

Pts: 23 (vs Michigan St, 11/30/22) 6, 4x (last at Florida St, 12/21/22) FGM: 8 (vs Michigan St, 11/30/22) 13 (at Florida St, 12/21/22)

3FGM: 6 (vs Michigan St, 11/30/22) 3FGA: 8 (vs Syracuse, 12/3/22) FTM: 7 (vs Southern Indiana, 11/16/22) 8 (vs Southern Indiana, 11/16/22)

Ast: 4, 2x (last vs Georgia, 12/18/22) 1, 4x (last vs Boston, 12/7/22)

4 (vs Boston, 12/7/22) 40 (vs Michigan St, 11/30/22)

CAREER BESTS

Pts: 29 (vs Alabama, 3/18/22) Rebs: 10 (vs Georgia Tech, 2/26/22)

FGM: 10, 2x

3FGM: 7 (vs Alabama, 3/18/22) 3FGA:

FTM: 8 (vs Virginia Tech, 3/10/22)

Ast: 3 (vs Western Michigan, 12/20/21)

4 (vs Boston, 12/7/22)

SEASON		CAREER
8	Double-Figure Scoring	44
2	20+ Point Games	5

											_	_	
		202	22-23	GAM	E-BY-	GAME	STATI	STIC	S				
Date	Opponent	GS	MIN	FG-A	3P-A	FT-A	RB	PF	Α	ТО	ST	BL	PTS
11/10	Radford	*	38	4-9	0-5	2-2	3-3-6	3	2	3	1	0	10
11/13	Youngstown St	*	30	3-7	1-3	6-6	1-2-3	3	2	1	2	0	13
11/16	Southern Indiana	*	29	2-7	2-3	7-8	0-5-5	3	3	2	0	0	13
11/18	Lipscomb	*	38	3-9	1-5	0-0	2-1-3	1	4	1	3	1	7
11/22	Bowling Green	*	39	3-9	0-4	2-2	0-6-6	2	1	0	0	1	8
11/25	vs St Bonaventure	*	34	4-8	1-3	0-0	1-3-4	3	0	3	0	0	9
11/30	Michigan St	*	40	8-11	6-7	1-2	0-3-3	3	0	2	0	0	23
12/3	Syracuse	*	35	5-11	4-8	0-0	0-3-3	0	3	2	1	1	14
12/7	Boston	*	31	6-7	4-4	5-6	2-3-5	4	3	1	4	1	21
12/11	Marquette	*	26	2-5	1-4	2-2	0-3-3	3	2	1	0	0	7
12/18	vs Georgia	*	33	5-9	3-5	2-3	1-5-6	1	4	2	1	0	15
12/21	@ Florida St	*	38	6-13	3-6	2-3	0-6-6	1	2	1	0	0	17
12/27	Jacksonville	*	32	2-9	1-6	1-1	0-0-0	2	1	1	1	0	6
12/30	Miami												
1/3	@ BC												
1/7	@ UNC												
1/10	Georgia Tech												
1/14	@ Syracuse												
1/17	Florida St												
1/21	BC												
1/24	@ NC St												
1/28	Louisville												

2022-23 UPDATE

- 2022-23 Team Captain, 3x Team Captain vocal leader of the team
- Two-Time ACC Academic Honor Roll
- Started all 13 games, averaging 34.1 minutes. Averaging a career best 12.5 ppg.
- Since Nov. 30 vs MSU Ryan is 22-of-40 from three, as his .550 three-point shooting percentage tops any ACC player since that date. In addition his 22 made threes are tied for the most in the ACC (alongside FSU's Darin Green Jr) since Nov. 30. In fact, they are tied for the most of any Power-Five conference player.
- And for those wondering, he's averaging 14.7 ppg over the last 7 games, which has included two 20+ point performances.
- Shooting a career best .429 from three, which ranks 6th in the ACC.
- Shooting a career best 85.7 perecent from the free-throw line.
- Led the team in scoring with 21 points in the win over Boston U on Dec. 7 converted 5 critical free throws with under three min remaining.
- Scoremac unleased on Michigan St (Nov. 30) Had one of the best halves of basketball you could ask for - going 5-for-5 from deep, 7-for-8 overall, to score 20 of the team's 42 halftime points. Ryan finished 6-for-6 from deep to tally a season high 23 points.
- Ryan is 266 points away from 1,000 in his ND career. If he were to play a 32-game season, he would have to average 14.0 ppg here on out.
- Scored 10 points in the 79-76 season-opening win over Radford and delivered on the game-winning basket. Down one with 9.5 seconds on the clock, Ryan drove the lane and converted.
- Since joining the starting lineup back on Feb. 9, 2022, Ryan has averaged 12.9 ppg (322 points over 25 games - extending into/counting this season's games)

RYAN'S OVERALL CAREER STATISTICS

2/4

2/8

2/11 VT

2/14

2/18

2/22 HNC

2/25

3/1

3/4

Wake Forest

@ GT

@ Duke

Pitt

@ Virginia

@ Clemson

@ Wake Forest

SEASON	TEAM	GP-GS	MIN/AVG	FG-FGA	FG%	3FG-3FGA	3FG%	FT-FTA	FT%	OFF	DEF	TOT	AVG	PF-FO	Α	TO	BLK	STL	PTS	AVG
2018-19	Stan	24-17	685/28.5	66-198	.333	49-155	.316	28-38	.737	8	75	83	3.5	60-0	45	38	4	24	209	8.7
2020-21	ND	25-16	737/29.5	84-217	.387	43-125	.344	37-45	.822	22	89	111	4.4	47-0	63	42	9	26	248	9.9
2021-22	ND	35-22	1048/30.0	108-238	.454	57-140	.407	50-62	.806	24	143	167	4.8	68-0	65	38	7	31	323	9.2
2022-23	ND	13-13	443/34.1	53-114	.465	27-63	.429	30-35	.857	10	43	53	4.1	29-0	27	20	4	13	163	12.5
TOTAL FO	OR ND	73-51	2228/30.5	245-569	.431	127-328	.387	117-142	.824	56	275	331	4.5	144-0	155	100	20	70	734	10.1
TOTA	۸L	97-68	2913/30.0	311-767	.405	176-483	.364	145-180	.806	64	350	414	4.3	204-0	200	138	24	94	943	9.7



MARCUS HAMMOND

10

6-4 // GRADUATE // GUARD

QUEENS, NY

CARDOZO / NIAGARA

2022-23 UPDATE

- Sprained his MCL during preseason. Made his Irish debut for the ACC opener on Dec. 3 vs Syracuse. Was able to remove the knee brace for Dec. 18 game vs Georgia.
- The Hammond breakout game was Dec. 27 vs Jacksonville when he poured in a team best 15 points in the win. He shot 6-of-11 from the field and 3-of-7 from deep. "That was Marcus Hammond," said Coach Brey. "He's a scorer. He's really gifted. Coach Slo spent some time with him (Tuesday); I think he was thinking too much. He's really gifted. Man, he's played a lot of basketball and I'm thrilled for him. He deserved that."
- Tallied 6 points and 3 assists in his debut vs Syracuse, which included what could have been the game-winning go-ahead and-one basket with less than 30 seconds left.
- Working his way into the rotation after securing 8 points, 4 boards and 3 assists vs. Marquette on Dec. 11.
- Brey on Hammond "Marcus brings an elite and balanced skill set to our back court. He can handle it, shoot it and defend and knows how to play the game. Marcus will fit in perfectly with what we have coming back on the perimeter next season as we push for an ACC title and a deep run in the NCAA tournament."

Career Honors

Three-time All-Metro Atlantic Athletic Conference selection (two-time First Team selection)

At Niagara Last Season

2021-22 (Senior)

Eighth player in NU history to earn all-conference honors three or more times. Was a First-Team selection in 2021-22.

Led the Purple Eagles in scoring, averaging 18.1 ppg - also ranked second in the MAAC

Scored in double figures in his 29 games played and scored 20 or more points in 12 games

Scored a season high 28 points twice — versus Canisius on Jan. 13 and Siena on March 3

Surpassed 1,000 career points in Niagara's 70-59 win over Colgate on Nov. 29. He finished his senior season with 1.422 career points

SEASON BESTS

Stl:

1, 2x (last vs Jacksonville, 12/27/22)

24, 2x (last vs Jacksonville, 12/27/22)

15 (vs Jacksonville, 12/27/22) 36 (at Quinnipiac, 1/10/20) Pts: Pts: 12 (vs Monmouth, 2/16/20) 14 (at Quinnipiac, 1/10/20) Rehs: 4 (vs Marquette, 12/11/22) Rehs: FGM: 6 (vs Jacksonville, 12/27/22) FGM: 11 (vs Jacksonville, 12/27/22) FGA: FGA: 22, 2x 3FGM: 3 (vs Jacksonville, 12/27/22) 3FGM: 5, 2x 3FGA: 3FGA: 7 (vs Jacksonville, 12/27/22) 11, 2x FTM: 1 (vs Syracuse, 12/3/22) FTM: 9, 2x 1, 2x (last vs Jacksonville, 12/27/22) FTA: FTA: 8, 2x Ast: 3, 3x (last vs Jacksonville, 12/27/22) Ast: Blk: 1, 3x (last vs Jacksonville, 12/27/22) Blk: 1, 18x

CAREER BESTS

SEASON		CAREER
1	Double-Figure Scoring	68
0		25
0		1
0	Double-Figure Rebounding	5
	Double-Doubles	

Stl:

40

Date	Opponent	GS	MIN	FG-A	3P-A	FT-A	RB	PF	Α	TO	ST	BL	PT:
11/10	Radford		DNP										
11/13	Youngstown St		DNP										
11/16	Southern Indiana		DNP										
11/18	Lipscomb		DNP										
11/22	Bowling Green		DNP										
11/25	vs St Bonaventure		DNP										
11/30	Michigan St		DNP										
12/3	Syracuse		19	2-6	1-4	1-1	0-2-2	1	3	0	0	1	6
12/7	Boston		16	1-4	0-0	0-0	0-1-1	0	1	2	1	0	2
12/11	Marquette		24	3-5	2-3	0-0	1-3-4	2	3	1	0	0	8
12/18	vs Georgia		14	1-3	0-0	0-0	0-2-2	2	0	3	0	1	2
12/21	@ Florida St		12	2-5	1-3	0-0	0-1-1	1	1	1	0	0	5
12/27	Jacksonville		24	6-11	3-7	0-1	0-3-3	1	3	0	1	1	15
12/30	Miami												
1/3	@ BC												
1/7	@ UNC												
1/10	Georgia Tech												
1/14	@ Syracuse												
1/17	Florida St												
1/21	BC												
1/24	@ NC St												
1/28	Louisville												
2/4	Wake Forest												
2/8	@ GT VT												
2/11 2/14	Ø Duke												
2/14 2/18	~ · · ·												
2/18 2/22	@ Virginia UNC												
2/22 2/25	@ Wake Forest												
2/23 3/1	Pitt												
3/4	@ Clemson												
J/ T	@ Cicinson												

HAMMOND'S OVERALL CAREER STATISTICS

SEASON	TEAM	GP-GS	MIN/AVG	FG-FGA	FG%	3FG-3FGA	3FG%	FT-FTA	FT%	OFF	DEF	TOT	AVG	PF-FO	Α	то	BLK	STL	PTS	AVG
2018-19	Niag	32-4	623/19.5	59-123	.480	36-69	.522	32-38	.842	15	50	65	2.0	42-1	43	25	4	13	186	5.8
2019-20	Niag	32-32	992/31.0	166-377	.440	74-174	.425	53-66	.803	15	132	147	4.6	48-0	92	49	4	33	459	14.3
2020-21	Niag	20-20	692/34.6	83-247	.336	35-120	.292	52-68	.765	10	106	116	5.8	38-0	60	36	0	21	253	12.7
2021-22	Niag	29-29	988/34.1	174-405	.430	68-184	.370	108-130	.831	21	116	137	4.7	58-1	84	64	8	24	524	18.1
2022-23	ND	6-0	109/18.2	15-34	.441	7-17	.412	1-2	.500	1	12	13	2.2	7-0	11	7	3	2	38	6.3
TOTAL F	OR ND	6-0	109/18.2	15-34	.441	7-17	.412	1-2	.500	1	12	13	2.2	7-0	11	7	3	2	38	6.3
тот	AL	119-85	3404/28.6	497-1186	.419	220-564	.390	246-304	.809	62	416	478	4.0	193-2	290	181	19	93	1460	12.3



TONY SANDERS JR. 12

6-7 // JUNIOR // GUARD

MIAMI, FL

GULLIVER PREP

SEASON BESTS CAREER BESTS 6 (vs UNC, 3/10/21) 3 (vs UNC, 3/10/21) Pts: Rebs: Rehs: FGM: FGM: FGA: FGA: 3FGM: 3FGM: 2 (vs UNC, 3/10/21) 3FGA: 3FGA: FTM: FTM: 3 (vs Pitt, 3/5/22) FTA: FTA: Ast: Ast: Blk: Blk: 1 (vs UNC, 3/10/21) 1 (vs Virginia Tech, 1/27/21) Stl: Stl: 15 (vs Ohio St, 12/8/20) 2 (vs Jacksonville, 12/27/22)

<u>SEASON</u>	CAREER
0 Double-Figure Scoring	0

Date	Opponent	GS	MIN	FG-A	3P-A	FT-A	RB	PF	Α	TO	ST	BL	Ρ
11/10	Radford		DNP										
11/13	Youngstown St		DNP										
11/16	Southern Indiana		DNP										
11/18	Lipscomb		DNP										
11/22	Bowling Green		DNP										
11/25	vs St Bonaventure		DNP										
11/30	Michigan St		DNP										
12/3	Syracuse		DNP										
12/7	Boston		DNP										
12/11	Marquette		DNP										
12/18	vs Georgia		DNP										
12/21	@ Florida St		DNP										
12/27	Jacksonville		2	0-0	0-0	0-0	0-0-0	0	0	1	0	0	
12/30	Miami												
1/3	@ BC												
1/7	@ UNC												
1/10	Georgia Tech												
1/14	@ Syracuse												
1/17	Florida St												
1/21	BC												
1/24	@ NC St												
1/28	Louisville												
2/4	Wake Forest												
2/8	@ GT												
2/11	VT												
2/14	@ Duke												
2/18	@ Virginia												
2/22	UNC												
2/25	@ Wake Forest												
3/1	Pitt												
3/ I	@ Clemson												

2022-23 UPDATE

- Suffered an ankle injury and has missed the first couple weeks of the season
- Returned to full practices before the Marquette game.
- Saw his first action of the season in the final 2 minutes of the Jacksonville win on Dec. 27.

2021-22

Played six games averaging 2.7 minutes off the bench

Connected on a career high three free-throws against Pittsburgh on March 5

Also tallied three points via a trey in the Duke matchup on Jan. 31.

2020-21

Gave the Irish a spark off the bench against No. 20/19 Virginia Tech, getting a put-back score, grabbing two rebounds and getting his first career steal in 11 minutes of action.

After a focused effort in practice leading up to his first game back in his hometown of Miami, earned a start against the Hurricanes (1/24/21), playing the first 4:03 of the game and grabbing a rebound.

Played a key role off of Notre Dame's limited bench in the 2020 home opener with Detroit Mercy (12/6/20), connecting on his first two career field goals, a three pointer in the first half and a baseline jumper in the second half

Made his Notre Dame debut at No. 13/12 Michigan State (11/28/20), logging six minutes of action.

HIGH SCHOOL

The No. 198 ranked prospect by 247Sports in the class of 2020.

Played for head coach Gary DeCesare at Gulliver Prep.

Averaged 20.6 points and 7.2 rebounds per game as a senior at Gulliver Prep and finished his career with 1,966 points and over 500 rebounds.

Helped lead Gulliver Prep to three Class 4A District 16 championships.

Competed for Game Elite on the AAU circuit.

Earned a nomination for the McDonald's All-America game during his senior season.

SANDERS JR OVERALL CAREER STATISTICS

						I .				l .										_
SEASON	TEAM	GP-GS	MIN/AVG	FG-FGA	FG%	3FG-3FGA	3FG%	FT-FTA	FT%	OFF	DEF	TOT	AVG	PF-FO	A	ΤO	BLK	STL	PTS	AVG
2020-21	ND	15-1	80/5.3	6-16	.375	3-6	.500	0-0	.000	5	4	9	0.6	9-0	0	7	1	1	15	1.0
2021-22	ND	6-0	16/2.7	1-3	.333	1-3	.333	3-4	.750	0	1	1	0.2	0-0	0	0	0	0	6	1.0
2022-23	ND	2-0	2/1.1	0-0	.000	0-0	.000	0-0	.000	0	0	0	0.0	0-0	0	1	0	0	0	0.0



DOM **CAMPBELL**

6-9 // FRESHMAN // FORWARD

SCARBOROUGH, ME

PHILLIPS EXETER ACADEMY

CAREER BESTS **SEASON BESTS** Pts: 1 (vs Bowling Green, 11/22/22) Pts: 1 (vs Bowling Green, 11/22/22) Rebs: 2 (vs Jacksonville, 12/27/22) 2 (vs Jacksonville, 12/27/22) FGM: FGM: FGA: 1 (vs Georgia, 12/18/22) FGA: 1 (vs Georgia, 12/18/22) 3FGM: 3FGM: 3FGA: 3FGA: FTM: 1 (vs Bowling Green, 11/22/22) FTM: 1 (vs Bowling Green, 11/22/22) FTA: 2 (vs Bowling Green, 11/22/22) FTA: 2 (vs Bowling Green, 11/22/22) Ast: 1 (vs Southern Indiana, 11/16/22) 1 (vs Southern Indiana, 11/16/22) 1 (vs Marquette, 12/11/22) 1 (vs Marquette, 12/11/22) 3, 2x (last vs Georgia, 12/18/22) 3, 2x (last vs Georgia, 12/18/22)

<u>SEASON</u>		CAREER
0	Double-Figure Scoring	0
0	Double-Figure Rebounding	0
	, ,	

ı				_	_							
		2022-23	B GAM	E-BY-	GAME	STATI	STIC	:S				
<u>Date</u> 11/10 11/13	Opponent Radford Youngstown St	GS MIN DNP DNP	FG-A	3P-A	FT-A	RB	PF	Α	ТО	ST	BL	PTS
11/16	Southern Indiana	3	0-0	0-0	0-0	0-0-0	0	1	0	0	0	0

		2022-23	GAM	E-BY-	GAME	STATI	STIC	S				
Date	Opponent	GS MIN	FG-A	3P-A	FT-A	RB	PF	Α	ТО	ST	BL	PTS
11/10	Radford	DNP										
11/13	Youngstown St	DNP										
11/16	Southern Indiana	3	0-0	0-0	0-0	0-0-0	0	1	0	0	0	0
11/18	Lipscomb	DNP										
11/22	Bowling Green	1	0-0	0-0	1-2	0-0-0	0	0	0	0	0	1
11/25	vs St Bonaventure	DNP										
11/30	Michigan St	DNP										
12/3	Syracuse	DNP										
12/7	Boston	DNP										
2/11	Marquette	1	0-0	0-0	0-0	0-1-1	0	0	0	0	1	0
2/18	vs Georgia	3	0-1	0-0	0-0	0-0-0	1	0	0	0	0	0
2/21	@ Florida St	DNP										
2/27	Jacksonville	2	0-0	0-0	0-0	0-2-2	0	0	0	0	0	0
2/30	Miami											
1/3	@ BC											
1/7	@ UNC											
1/10	Georgia Tech											
/14	@ Syracuse											
1/17	Florida St											
1/21	BC											
1/24	@ NC St											
1/28	Louisville											
2/4	Wake Forest											
2/8	@ GT											
2/11	VT											
2/14	@ Duke											
2/18	@ Virginia											

2022-23 UPDATE:

- Played in 5 games, averaging 1.9 minutes off the bench.
- Saw his first minutes against Southern Indiana on Nov. 16, dishing out his first collegiate assist.
- Scored his first collegiate point against Bowling Green on Nov. 22.
- Was able to grab 2 boards in just 2 minutes of play vs Jacksonville on Dec. 27.

Prep

Rivals 4 Star – 96th overall, 11th power forward

24/7 4 star - 120th overall, 17th power forward, 2nd state

Played three years at The Wynflete School in Portland, Maine, before enrolling at Phillips Exeter Academy in New Hampshire to repeat his junior year. Phillips Exeter did not compete in 2020-21 due to the coronavirus pandemic

In his final season at Wynflete, scored 17 points with 11 rebounds while helping the team advance to the Class C South regional final

Garnered accolades on the AAU circuit in the summer of 2021 as a member of the Middlesex Magic, earning second team honors on The Circuit awards by averaging 17.3 points and 9.0 rebounds during the event

Middlesex Magic, coached by Michael Crotty, also featured former Irish captain and NBA Champion Pat Connaughton and current senior guard Cormac Ryan

The third player from Maine to sign with the Irish under Mike Brey (Chris Markwood, Tom Knight)

CAMPBELL'S OVERALL CAREER STATISTICS

2/22 UNC @ Wake Forest

2/25 3/1 3/4

@ Clemson

SEASON TEAM	1 GP-GS	MIN/AVG	FG-FGA	FG%	3FG-3FGA	3FG%	FT-FTA	FT%	OFF DEI	TOT AVG	PF-FO A	TO B	LK STL	PTS AVG
2022-23 ND	5-0	9/1.9	0-1	.000	0-0	.000	1-2	.500	0 3	3 0.6	1-0 1	0	1 0	1 0.2
TOTAL	5-0	9/1.9	0-1	.000	0-0	.000	1-2	.500	0 3	3 0.6	1-0 1	0	1 0	1 0.2



NATE LASZEWSKI

14

6-10 // GRADUATE // FORWARD

JUPITER, FL

NORTHFIELD MOUNT HERMAN

SEASON BESTS

Pts: 28 (vs Radford, 11/10/22) Rebs: 12 (vs Radford, 11/10/22) FGM: 7, 3x (vs Georgia, 12/18/22) FGA: 15 (vs Marquette, 12/11/22)

3FGM: 4, 2x (last vs Georgia, 12/18/22)
3FGA: 7, 2x (last vs Georgia, 12/18/22)
FTM: 12 (vs Radford, 11/10/22)
FTA: 15 (vs Radford, 11/10/22)
Ast: 3, 3x (last vs Syracuse, 12/3/22)

Blk: 2, 3x (last at Florida St, 12/21/22)
Stl: 1, 3x (last vs Georgia, 12/18/22)
Min: 40 (vs Lipscomb, 11/18/22)

CAREER BESTS

Pts: 28, 2x (last vs Radford, 11/10/22) Rebs: 16 (vs High Point, 11/16/21) FGM: 9 (at UNC, 1/2/21)

FGM: 9 (at UNC, 1/2/21) FGA: 3FGM: 7 (at UNC, 1/2/21)

FTM: 12 (vs Radford, 11/10/22) FTA: 15 (vs Radford, 11/10/22) Ast: 3, 6x (last vs Syracuse, 12/3/22)

Blk: 3, 2x Stl: 3, 3x

3FGA:

SEASON		CAREER
9	Double-Figure Scoring	62
3	Double-Figure Rebounding	14
	Double-Doubles	
4	20-Point Games	10

Date	Opponent	GS	MIN	FG-A	3P-A	FT-A	RB	PF	Α	TO	ST	BL	PT
11/10	Radford	*	39	7-11	2-5	12-15	0-12-12	3	3	0	0	0	28
11/13	Youngstown St	*	38	5-8	1-1	3-3	1-9-10	2	0	2	0	1	14
11/16	Southern Indiana	*	34	6-10	2-4	4-5	0-10-10	3	1	1	0	2	18
11/18	Lipscomb	*	40	5-11	2-5	4-4	2-7-9	0	2	1	0	2	16
11/22	Bowling Green	*	38	6-10	4-6	6-6	0-3-3	0	3	1	0	0	2
11/25	vs St Bonaventure	*	37	3-7	0-3	5-6	2-6-8	3	0	3	0	0	1
11/30	Michigan St	*	39	4-9	1-4	0-0	1-7-8	2	2	0	1	0	9
12/3	Syracuse	*	34	1-6	0-2	0-0	1-6-7	1	3	2	1	1	2
12/7	Boston	*	26	4-5	0-1	1-1	0-9-9	2	2	2	0	0	9
12/11	Marguette	*	33	7-15	3-7	3-4	3-4-7	1	0	0	0	0	20
12/18	vs Georgia	*	34	7-10	4-7	2-2	0-4-4	3	2	1	1	1	2
12/21	@ Florida St	*	34	5-7	2-4	0-0	0-6-6	4	2	0	0	2	1.
12/27	Jacksonville	*	32	2-5	0-3	1-1	0-7-7	1	0	2	0	1	5
12/30	Miami												
1/3	@ BC												
1/7	@ UNC												
1/10	Georgia Tech												
1/14	@ Syracuse												
1/17	Florida St												
1/21	BC												
1/24	@ NC St												
1/28	Louisville												
2/4	Wake Forest												
2/8	@ GT												
2/11	VT												
2/14	@ Duke												
2/18	@ Virginia												
2/22	UNC												
2/25	@ Wake Forest												
	Pitt												
3/1	@ Clemson												

2022-23 UPDATE

Career Honors

- 2022-23 Team Captain, 2x Team Captain
- ACC Player of the Week (Nov. 15, 2022)
- 2021-22 All-ACC Academic Team
- 2021 NABC District II All-District Team
- 2020-21 All-ACC Honorable Mention
- · Started all 13 games, averaging 35.1 minutes.
- Averaging a career best 14.3 ppg and a career high 7.7 rpg.
- Entered the year with six 20-point scoring games has 4 on the season.
- ACC individual rankings Laszewski ranks 7th in rebounds (7.7), 10th in 3PT FG% (.404), 3rd in FT% (.872) and 3rd in defensive rebounds (6.9).
- Only player in the country averaging at least 14 points and 7.5 rebounds, while shooting above .500 overall, .400 from three and .850 from the free-throw line.
- In fact his 6.9 defensive rebounds per game rank 20th in the country.
- Leads the team in effective FG&% -- 63.6 percent.
- Recorded 3 straight double-doubles to start the year and was one rebound shy against Lipscomb for making it 4-for-4.
- ACC Player of the Week (Nov. 15) after averaging 21 points and 11 rebounds in back-to-back wins over Radford and Youngstown St. Lazewski recorded back-to-back double-doubles. For reference he entered his grad year with nine career double-doubles.
- Tied his career high of 28 points, powering the Irish to a season-opening victory over Radford. He scored the first nine points of the game. Also scored 10 of the team's last 15 points. Nate also achieved a double-double with 12 rebounds.

LASZEWSKI'S OVERALL CAREER STATISTICS

	EIGH WORLD O'FEIGHE GIRLEN CHILLOTTE																			
SEASON	TEAM	GP-GS	MIN/AVG	FG-FGA	FG%	3FG-3FGA	3FG%	FT-FTA	FT%	OFF	DEF	TOT	AVG	PF-FO	Α	то	BLK	STL	PTS	AVG
2018-19	ND	33-7	626/19.0	74-189	.392	44-130	.338	36-50	.720	45	83	128	3.9	55-0	7	18	12	7	228	6.9
2019-20	ND	32-1	670/21.0	80-195	.410	40-129	.310	38-52	.731	24	124	148	4.6	44-0	16	19	10	7	238	7.4
2020-21	ND	26-25	811/31.2	119-202	.589	36-83	.434	71-100	.710	33	157	190	7.3	54-1	21	29	15	14	345	13.3
2021-22	ND	34-25	985/29.0	109-212	.514	57-125	.456	40-47	.851	24	198	222	6.5	72-0	26	37	18	17	315	9.3
2022-23	ND	13-13	457/35.1	62-114	.544	21-52	.404	41-47	.872	10	90	100	7.7	25-0	20	15	10	3	186	14.3
TOTA	AL	138-71	3548/25.7	444-912	.487	198-519	.382	226-296	.764	136	652	788	5.7	250-1	90	118	65	48	1312	9.5



J.R. 20

6-7 // SOPHOMORE // GUARD

SOUTH BEND, IN

ST. JOSEPH

SEASON BESTS	CAREER BESTS
Pts:	Pts: 4 (vs Georgia Tech, 2/26/22)
Rebs:	Rebs: 1 (vs Pitt, 3/5/22)
FGM:	FGM: 2 (vs Georgia Tech, 2/26/22)
FGA:	FGA:
3FGM:	3FGM: 1 (vs Pitt, 3/5/22)
3FGA:	3FGA:
FTM:	FTM:
FTA:	FTA:
Ast:	Ast:
Blk:	Blk: 1 (vs Duke, 1/31/22)
Stl:	Stl: 1, 3x
Min:	Min: 5, 2x

<u>SEASON</u>		CAREER
0	Double-Figure Scoring	0

2022-23 UPDATE

• Redshirting the 2022-23 season

2021-22

Played in seven games for the Irish, averaging 3.3 minutes off the bench.

Scored in four games, including a season high four points against Georgia Tech on Feb. 26.

Tallied his first collegiate three-pointer against Pittsburgh on March 5.

HIGH SCHOOL

2021 McDonald's All-America Game Nominee // 2021 Northern Indiana Conference Most Valuable Player // 2021 Associated Press Second Team All-State // 2021 Indiana All-Star Selection // 2020 IndyStar Third Team All-State // 2020 IndyStar Indiana Junior All-Star Team // 2020 Indiana Basketball Coaches Association/ Subway "Supreme 15" Underclass Team // 2020 Northern Indiana Conference First-Team

Finished his career as the all-time leading scorer in St. Joseph High School and St. Joseph County history with 1,996 points, surpassing former St. Joseph stand out Chris Quinn (1993) who went on to play at Evansville.

Ended up fifth in Indiana Mr. Basketball voting in 2021.

Averaged 28.3 points, 7.7 rebonds, 3.5 assists and 2.4 steals as a senior (2020-21), leading St. Joseph High School to its first Indiana 3A Regional Title since 1993.

Broke St. Joseph's single-season scoring record of 648 points that stood for 49 years.

An ESPN.com four-star prospect, ranked 81st nationally, 25th small forward, 22nd in the region and fifth in the state.

Played for Mike Adams and the Indiana Elite on the AAU circuit.

Played for Mark Johnson at St. Joseph High School.

Joins classmate Blake Wesley as the first Northern Indiana Conference players to sign to play at Notre Dame since Demetrius Jackson (Marian) and Austin Torres (Penn) in 2012.

First St. Joseph basketball player on the Notre Dame roster since Pete Miller, who joined the Irish in 1993 as a walk on and eventually earned a scholarship and served as team captain his senior season.

KONIECZNY'S OVERALL CAREER STATISTICS

					-														
SEASON	TEAM	GP-GS	MIN/AVG	FG-FGA	FG%	3FG-3FGA	3FG%	FT-FTA	FT%	OFF I	DEF	TOT	AVG	PF-FO	Α	то	BLK	STL	PTS AVG
2021-22	ND	7-0	23/3.3	5-6	.833	1-1	1.000	0-0	.000	0	1	1	0.1	4-0	1	2	1	3	11 1.6
TOTA	AL	7-0	23/3.3	5-6	.833	1-1	1.000	0-0	.000	0	1	1	0.1	4-0	1	2	1	3	11 1.6



DANE GOODWIN

23

6-6 // GRADUATE // GUARD

UPPER ARLINGTON, OH

UPPER ARLINGTON

2022-23 UPDATE

Honors

- 2022-23 Team Captain, 2x Team Captain
- 2022 All-ACC Third Team
- 2022 NABC All-District 2 Second Team
- 2021-22 ACC Co-Player of the Week (12/27/21)
- Started all 13 games, averaging 36.2 minutes ranks 2nd in the ACC and 18th in nation.
- Entered the year with 8 20+ point scoring performances. Has 2 on the season.
- Connecting on 45.5 percent from deep ranks 4th in the ACC.
- Back in double figures for the first time in 5 games (Dec. 3 vs Syracuse) with a 12-point performance vs Jacksonville. Goodwin also tacked on 3 assists, 2 steals and 2 rebounds.
- Season high 9 rebounds vs Syracuse on Dec. 3. Also tallied 16 points.
- Carried the Irish to a 66-65 victory over Lipscomb, hitting the go-ahead three and game-winner with 14 seconds left. Goodwin tied his career high in made three-pointers, converting 6-of-8 from deep. He finished with 24 points on 9-of-13 shooting.
- Led the Irish in scoring with a 20-point performance in the 88-81 win over Youngstown St on Nov. 13. It was the 9th 20-point scoring effort of his career.
- One of ND's best from the free-throw line if he can get there, converting 18-of-20 this season.

SEASON BESTS

Pts: 24 (vs Lipscomb, 11/18/22)
Rebs: 9 (vs Syracuse, 12/3/22)
FGM: 9, 2x (last vs Lipscomb, 11/18/22)
FGA: 14 (vs Youngstown St, 11/13/22)
3FGM: 6 (vs Lipscomb, 11/18/22)

FGA: 14 (vs Foungstown St, 11/13/22)
3FGM: 6 (vs Lipscomb, 11/18/22)
3FGA: 8 (vs Lipscomb, 11/18/22)
FTM: 6 (vs Radford, 11/10/22)

FTA: 6, 2x (last vs Boston, 12/7/22)
Ast: 4, 2x (last vs Georgia, 12/18/22)
Blk: 2, 2x (last vs Boston, 12/7/22)
Stl: 2, 2x (last vs Jacksonville, 12/27/22)
Min: 40 (vs Lipscomb, 11/18/22)

CAREER BESTS

Pts: 27, 2x Rebs: 11, 2x FGM: 10, 2x FGA:

3FGM: 6, 2x (last vs Lipscomb, 11/18/22) 3FGA: FTM: 11 (vs Bellarmine, 12/23/20)

FTA:
Ast: 5 (at Syracuse, 1/4/20)
Blk: 2, 2x (last vs Boston, 12/7/22)
Stl: 4 (at Georgia Tech, 1/22/19)
Min: 42 (vs Boston College, 2/16/22)

SEASON		CAREER
7	Double-Figure Scoring	80
0	Double-Figure Rebounds	4
0	Double-Doubles	4
2	20-Point Games	10

Date	Opponent	GS	MIN	FG-A	3P-A	FT-A	RB	PF	Α	ТО	ST	BL	PT:
11/10	Radford	*	39	1-8	0-2	6-6	1-4-5	3	1	1	0	0	8
11/13	Youngstown St	*	38	9-14	1-2	1-1	1-6-7	1	3	3	0	0	20
11/16	Southern Indiana	*	34	5-7	2-4	2-2	1-2-3	2	2	1	1	0	14
11/18	Lipscomb	*	40	9-13	6-8	0-0	0-5-5	1	1	1	0	0	24
11/22	Bowling Green	*	38	4-9	1-3	2-2	0-6-6	2	1	0	2	2	11
11/25	vs St Bonaventure	*	34	3-12	1-4	2-2	1-1-2	0	0	0	1	0	9
11/30	Michigan St	*	36	5-9	2-4	0-0	0-5-5	2	1	0	0	1	12
12/3	Syracuse	*	36	6-13	3-4	1-1	4-5-9	1	3	0	0	0	16
12/7	Boston	*	37	2-10	1-3	4-6	0-5-5	3	1	1	1	2	9
12/11	Marquette	*	37	3-8	0-2	0-0	0-2-2	3	4	2	0	0	6
12/18	vs Georgia	*	34	1-7	1-2	0-0	1-2-3	5	4	2	0	0	3
12/21	@ Florida St	*	37	1-4	0-1	0-0	0-3-3	1	2	0	0	0	2
12/27	Jacksonville	*	30	5-12	2-5	0-0	1-1-2	1	3	0	2	0	12
12/30	Miami												
1/3	@ BC												
1/7	@ UNC												
1/10	Georgia Tech												
1/14	@ Syracuse												
1/17	Florida St												
1/21	ВС												
1/24	@ NC St												
1/28	Louisville												
2/4	Wake Forest												
2/8	@ GT												
2/11	VT												
2/14	@ Duke												
2/18	@ Virginia												
2/22	UNC												
2/25 3/1	@ Wake Forest Pitt												
3/4	@ Clemson												
J/4	@ CIEIII30II												

GOODWIN'S OVERALL CAREER STATISTICS

SEASON	TEAM	GP-GS	MIN/AVG	FG-FGA	FG%	3FG-3FGA	3FG%	FT-FTA	FT%	OFF	DEF	TOT	AVG	PF-FO	Α	TO	BLK	STL	PTS	AVG
2018-19	ND	33-9	813/24.6	70-186	.376	24-70	.343	47-61	.770	39	68	107	3.2	38-0	36	27	5	14	211	6.4
2019-20	ND	32-2	837/26.2	125-289	.433	52-138	.377	45-54	.833	27	96	123	3.8	37-0	42	26	5	13	347	10.8
2020-21	ND	26-19	867/33.4	110-255	.431	38-108	.352	50-58	.862	21	113	134	5.2	32-0	43	26	5	13	308	11.8
2021-22	ND	35-34	1170/33.4	177-351	.504	70-153	.458	51-62	.823	32	133	165	4.7	58-0	44	35	3	22	475	13.6
2022-23	ND	13-13	470/36.2	54-126	.429	20-44	.455	18-20	.900	10	47	57	4.4	25-1	26	11	5	7	146	11.2
TOTA	ΔL	139-77	4158/29.9	536-1207	.444	204-513	.398	211-255	.827	129	457	586	4.2	190-1	191	125	23	69	1487	10.7



ROBBY CARMODY

24

6-3 // GRADUATE // GUARD

MARS, PA

MARS AREA

SEASON BESTS CAREER BESTS 13 (vs Robert Morris, 11/9/19) Pts: Pts: Rebs: 4 (vs UIC, 11/6/18) Rebs: FGM: 4 (vs Robert Morris, 11/9/19) FGM: FGA: 1 (vs Southern Indiana, 11/16/22) FGA: 3FGM: 3FGM: 1 (vs Radford, 11/14/18) 3FGA: 3FGA: FTM: FTM: FTA: FTA: Ast: Ast: 2 (vs Howard, 11/12/19) 1 (vs Robert Morris, 11/9/19) 4 (at UNC, 11/6/19) Blk: Blk: Stl: Stl: 22 (vs Howard, 11/12/19) 2 (vs Jacksonville, 12/27/22)

SEASON	CAREER	
0	Double-Figure Scoring0	

2022-23 UPDATE

Honors

2020 ACC Academic Honor Roll

• Played the final minute of the Southern Indiana win on Nov. 16. Then saw action in the final 2 minutes of the Jacksonville win on Dec. 27.

Carmody has battled back from numerous injuries over his Irish career. Below is a timeline:

2018-19

An MRI conducted on December 14, 2018, revealed a partial labrum tear in his left shoulder that required season-ending surgery.

2019-20

Underwent successful surgery on Monday, December 9, 2019, on his left ACL

2020-21

Had a set back in his recovery from ACL surgery, suffering a broken knee cap in his surgically repaired knee in September. Underwent surgery to repair the fracture on September 23, 2020. Did not compete during the 2020-21 season.

2021-22

Made his first appearance in a game in over two years, checking in for the final six seconds of the victory over Pittsburgh (3/5/22). Continuing to rehab from his knee injuries, he still wasn't cleared for full basketball participation.

Date	Opponent	GS MIN	FG-A	3P-A	FT-A	RB	PF	Α	TO	ST	BL	PT:
11/10	Radford	DNF										
11/13	Youngstown St	DNF)									
11/16	Southern Indiana	1		0-0	0-0	0-0-0	0	0	0	0	0	0
11/18	Lipscomb	DNF										
11/22	Bowling Green	DNF										
11/25	vs St Bonaventure	DNF										
11/30	Michigan St	DNF										
12/3	Syracuse	DNF										
12/7	Boston	DNF										
12/11	Marquette	DNF										
12/18	vs Georgia	DNF)									
12/21	@ Florida St	DNF)									
12/27	Jacksonville	2	0-0	0-0	0-0	0-0-0	0	0	0	0	0	0
12/30	Miami											
1/3	@ BC											
1/7	@ UNC											
1/10	Georgia Tech											
1/14	@ Syracuse											
1/17	Florida St											
1/21	BC											
1/24	@ NC St											
1/28	Louisville											
2/4	Wake Forest											
2/8	@ GT											
2/11	VT											
2/14	@ Duke											
2/18	@ Virginia											
2/22	UNC											
2/25	@ Wake Forest											
3/1	Pitt											
3/4	@ Clemson											
J T	@ CICIIIJOII											

CARMODY'S OVERALL CAREER STATISTICS

SEASON	TEAM	GP-GS	MIN/AVG	FG-FGA	FG%	3FG-3FGA	3FG%	FT-FTA	FT%	OFF	DEF	тот	AVG	PF-FO	A	то	BLK	STL	PTS	AVG
2018-19	ND	9-2	89/9.9	11-34	.324	1-11	.091	10-13	.769	9	6	15	1.7	11-0	2	11	1	4	33	3.7
2019-20	ND	7-0	96/13.8	13-26	.500	0-6	.000	12-17	.706	2	9	11	1.6	14-0	4	6	1	6	38	5.4
2021-22	ND	1-0	0/0.1	0-0	.000	0-0	.000	0-0	.000	0	0	0	0.0	0-0	0	0	0	0	0	0.0
2022-23	ND	2-0	3/1.5	0-1	.000	0-0	.000	0-0	.000	0	0	0	0.0	0-0	0	0	0	0	0	0.0
TOTA	\L	19-2	189/9.9	24-61	.393	1-17	.059	22-30	.733	11	15	26	1.4	25-0	6	17	2	10	71	3.7



MATT ZONA

6-9 // JUNIOR // FORWARD

BLAUVELT, NY

BERGEN CATHOLIC

2022-23 UPDATE

- Saw his first minutes of the 2022-23 season against Youngstown St on Nov. 13. Recorded an assist in two minutes of action.
- Recorded his first block and rebound of the season in three minutes of action vs Southern Indiana (11/16).
- In the final 2 minutes of the Jacksonville win on Dec. 27, Zona got an O-board and putback for 2 points.

2021-22

Played in eight games, averaging 2.3 minutes off the bench.

Scored a season-high three points against Western Michigan on Dec. 20.

Also tallied points against Duke on Jan. 31 and Pittsburgh on March 5.

Reeled in a season-high four rebounds vs Georgia Tech on Feb. 26.

2020-21

Focused effort in practice leading up to the game at Miami (1/24/21) earned him his first career start, pulling down two rebounds in the game's first four minutes.

Scored his first career field goal in the second half against No. 22/20 Ohio State (12/8/20), putting back an offensive rebound.

Made his Notre Dame debut at No. 13/12 Michigan State (11/28/20), hitting a free throw, blocking a shot and recording a steal in six minutes of action.

HIGH SCHOOL

The 64th-ranked center and 15th-ranked player in New Jersey by 247Sports.

The 2019-20 North Jersey Basketball Player of the Year after leading Bergen Catholic to a 22-7 record, scoring 14.8 points per game with 11.4 rebounds and 2.5 blocks.

Finished his career at Bergen Catholic by logging 1,237 points, second-most all-time in the boys basketball

Named the New Jersey Scholar-Athlete of the Year in 2020.

Earned first-team all-Bergen County honors in 2018, 2019 and 2020.

Competed for NJ Shoreshots on the AAU circuit.

SEASON BESTS

Pts: 2 (vs Jacksonville, 12/27/22) Rebs: 1, 2x (last vs Jacksonville, 12/27/22) FGM:

1 (vs Jacksonville, 12/27/22) 1, 2x (last vs Jacksonville, 12/27/22) FGA: 3FGM:

3FGA: 1 (vs Marquette, 12/11/22)

FTM: FTA:

Ast: 1 (vs Youngstown St, 11/13/22) 1 (vs Southern Indiana, 11/16/22)

Blk: Stl: 3 (vs Southern Indiana, 11/16/22)

CAREER BESTS

Pts: 3, 3x 5 (at UNC, 1/2/21) Rebs:

FGM: 1, 3x FGA: 3FGM: 3FGA:

FTM: 2 (vs Duke, 1/31/22)

1, 3x (last vs Youngstown St, 11/13/22) Ast: 1, 6x (last vs Southern Indiana, 11/16/22)

Stl:

18 (at UNC, 1/2/21)

0	Double-Figure Scoring	(
0	Double-Figure Rebounds	(

	Opponent	GS	MIN	FG-A	3P-A	FT-A	RB	PF	Α	TO	ST	BL	Р
11/10	Radford		DNP										
11/13	Youngstown St		2	0-0	0-0	0-0	0-0-0	0	1	0	0	0	-
11/16	Southern Indiana		3	0-0	0-0	0-0	0-1-1	0	0	1	0	1	
11/18	Lipscomb		DNP										
11/22	Bowling Green		DNP										
11/25	vs St Bonaventure		DNP										
11/30	Michigan St		DNP										
12/3	Syracuse		DNP										
12/7	Boston		DNP										
12/11	Marquette		2	0-1	0-1	0-0	0-0-0	0	0	0	0	0	
12/18	vs Georgia		2	0-0	0-0	0-0	0-0-0	0	0	0	0	0	
12/21	@ Florida St		DNP										
12/27	Jacksonville		2	1-1	0-0	0-0	1-0-1	0	0	0	0	0	
12/30	Miami												
1/3	@ BC												
1/7	@ UNC												
1/10	Georgia Tech												
1/14	@ Syracuse												
1/17	Florida St												
1/21	BC												
1/24	@ NC St												
1/28	Louisville												
2/4	Wake Forest												
2/8	@ GT												
2/11	VT												
2/14	@ Duke												
2/18	@ Virginia												
2/22	UNC												
2/25	@ Wake Forest												
	Pitt												
3/1 3/4	@ Clemson												

ZONA'S OVERALL CAREER STATISTICS

SEASON	TEAM	GP-GS	MIN/AVG	FG-FGA	FG%	3FG-3FGA	3FG%	FT-FTA	FT%	OFF	DEF	TOT	AVG	PF-FO	Α	то	BLK	STL	PTS	AVG
2020-21	ND	15-1	75/5.0	5-20	.250	0-3	.000	3-6	.500	11	11	22	1.5	11-0	4	0	3	2	13	0.9
2021-22	ND	8-0	19/2.3	1-2	.500	0-0	.000	4-5	.800	1	6	7	0.9	2-0	0	1	3	1	6	8.0
2022-23	ND	6-0	10/1.7	1-2	.500	0-1	.000	0-0	.000	1	1	2	0.3	0-0	1	1	1	0	2	0.3
TOTA	\L	29-1	104/3.6	7-24	.292	0-4	.000	7-11	.636	13	18	31	1.1	13-0	5	2	7	3	21	0.7

			I	AST T	IME N	OTRE DA	ME					
NOTRE DAME RECORED A						NOTRE DAME HAI						
	Score		ponent	Date	Note			Oppone	nt	Date	Player	Stat
1-Point win	66-65		Lipscomb	11/18/22		5 double-figure so	orers	Southern		11/16/22	Naté Laszewski	18
20-Point win	78-54		tsburgh	3/5/22							Cormac Ryan	13
Consecutive 20-Point wins	79-58		ike Forest	2/2/21							JJ Starling	10
	84-58		Pittsburgh	1/30/21							Dane Goodwin	14
30-Point win	90-56		orgia Tech	2/26/22							Trey Wertz	20
30-Point ACC win	90-56		orgia Tech	2/26/22		6 double-figure sco	orers	Boston C	ollege (OT)	2/16/22	Dane Goodwin	23
40-Point win	92-49		attle	11/16/16	0						Blake Wesley	18
50-Point win	107-5 59-10		rth Carolina A&T North Carolina	12/4/16 3/10/21	& #						Nate Laszewski	16
30-Point loss 15-Point rally	93-89		North Calonna Duke	2/9/21	#						Paul Atkinson Jr.	13
20-Point rally	71-65		Рике Virginia Tech (2nd half)	3/17/18	#						Prentiss Hubb	13
last-second shot win	89-87		Rutgers (Atkinson Jr. lay up, 1.4)		\$	7 dauble 6 mm eees	0	Nauth Car	ulina AOT	12/4/16	Cormac Ryan	12
last-10-second win	79-76		Radford (Ryan layup 9.5 sec)	11/10/22	J.	7 double-figure scor	ers &	IVOT UT Cal	rolina A&T	12/4/16	V.J. Beachem	19 17
overtime game	89-87		Rutgers (20T)	3/16/22	\$						Matt Ryan Matt Farrell	15
multi-overtime game	89-87		Rutgers (20T)	3/16/22	Š						Steve Vasturia	13
overtime victory	89-87		Rutgers (20T)	3/16/22	Š						T.J. Gibbs	12
5-game win streak	5 gan		/10/22 to present	37 10722	4						Rex Pflueger	10
10-game win streak			/26/14 through 1/5/15								Bonzie Colson	10
15-game win streak			/31/53 through 3/9/54			4 players score 15	noints	Ohio Sta	te	12/8/20	Prentiss Hubb	26
5-game loss streak	7		16/19 through 3/12/19			i pidyers score is	politics	01110 510	ite.	12/0/20	Nate Laszewski	17
win over a ranked team	70-52		0/20 Michigan St	11/30/22							Dane Goodwin	16
			J	•							Cormac Ryan	15
NOTRE DAME SHOT						2 double-figure reb	ounders	Detroit A	Mercy	12/6/20	Nate Laszewski	11
	%	FGM-FG4	A Opponent	Date	Note	Sale in			7	, 20	Dane Goodwin	10
55% on FGs		31-56	Bowling Green	11/22/22	Hote	2 players with 10 c	or more assists	Chicago	State	11/26/12	Eric Atkins	11
55% on FGs, consecutive games		32-58	at Duke	2/9/21				,			Jerian Grant	10
, games	.593		at Georgia Tech	2/6/21		3 players with 5 or	more assists	Fairleigh	Dickinson	11/26/29	T.J. Gibbs	5
60% on FGs		33-55	Youngstown State	11/13/22							Rex Pflueger	5
65% on FGs	.660	35-53	at Boston College	2/21/15							Prentiss Hubb	5
65% on FGs, first half	.667	18-27	Georgia Tech	2/26/22		2 players with dou	ble-doubles	at NC St	ate	2/5/22	Paul Atkinson Jr.	15 pts, 10 reb
55% on 3FGs (10+ att)	.583	14-24	Pittsburgh	3/5/22							Dane Goodwin	12 pts, 10 reb
60% on 3FGs (10+ att)	.625	10-16	vs. Alabama	3/18/22	\$	3 players with dou	ble-doubles	High Poi	nt	11/16/21	Paul Atkinson Jr.	19 pts, 11 reb
70% on 3FGs (10+ att)	.714	15-21	at Florida State	1/18/17							Nate Laszewski	10 pts, 16 reb
90% on FTs (10+ att)	.909	10-11	vs. Alabama	3/18/22	\$						Dane Goodwin	12 pts, 11 reb
100% on FTs (10+ att)	1.000		North Carolina A&T	12/4/16		2 players with 5 or	more 3FGM	at Syracı	use	1/30/21	Prentiss Hubb	5-7
100% on FTs	1.000	7-7	at Boston College	12/3/21			25614			4 (22 (22	Cormac Ryan	5-6
NOTRE DAME						3 players with 3 or	more 3FGM	at Lousiv	/ille	1/22/22	Blake Wesley	3-4
	Pts	ND-Opp	Opponent	Date	Note						Prentiss Hubb	3-5
Scored 100 points	110	110-71	Detroit Mercy	12/10/19							Dane Goodwin	3-5
Scored 110 points	110	110-71	Detroit Mercy	12/10/19		2.20		V/II	_	2/20/11	Trey Wertz	3-3
Scored 100 points on the road	103	103-84	at Providence	2/21/09		2 30-point scorers		Villanov	a	2/28/11	Ben Hansbrough Tim Abromaitis	30 30
Scored 100 points at a neutral site		100-77	vs. Houston	3/12/78	\$	2.20 point scorors		Bowling	Croon	11/22/22	Nate Laszewski	22
Scored 100 points and lost			vs. Houston	3/20/71	\$	2 20-point scorers		DOWIIII	dieen	11/22/22	JJ Starling	23
Allowed 100 points		59-101	vs. North Carolina	3/10/21	#	3 20-point scorers		at Syraci	ICO	1/4/20	John Mooney	28
Scored less than 50 points		40-50	at Virginia (OT)	2/11/20		J 20 point scorers		at Sylaci	usc	1/ 1/ 20	Prentiss Hubb	22
Allowed less than 40 points		82-39	Binghamton	11/14/14							T.J. Gibbs	21
Allowed less than 50 points		59-43	Jacksonville	12/27/22	Missi	A player ejected		St Franc	is Brooklyn	12/3/17	Bonzie Colson	Flagrant 2 elbow
Made 40 FGs		Md-Att	Opponent Detroit Marcu	Date	Note	A coach ejected			is Brooklyn	12/3/17	Mike Brey	riagiani 2 cibori
		41-59	Detroit Mercy	12/10/19					,	, .,		
Made 10 or more 3FGs Made 15 or more 3FGs in consecutive	.478		Georgia	12/18/22								
games		20-39	Detroit Mercy	12/10/19		AN OPPOSING PI	LAYER HAD					
		15-39	UCLA	12/14/19			Stat		Player	Oppone	ent	Date
Made 10 3FGs in a half		10-18	Miami (FL) First Half	2/23/20		25+ points	27		Adrian Nelson		town St	11/13/22
Made 20 3FGs		20-39	Detroit Mercy	12/10/19	&	30+ points	30		Olivier Sarr	at Wake		2/29/20
Made 30 free throws	94.7%	36-38	UIC	11/6/18		35+ points	46		Jerome Robinson	Boston		2/6/18
Had 15 or more assists in 1st half	15		at Syracuse	2/20/21		40+ points	46		Jerome Robinson	Boston		2/6/18
Had 15 or more assists in 2nd half	16		Detroit Mercy	12/10/19		45+ points	46		Jerome Robinsoin	Boston		2/6/18
Had 20 or more assists	21		Pittsburgh	3/5/22		50+ points	52		Marshon Brooks	Provide		2/23/11
Had 25 or more assists	26		at Syracuse	1/4/20	0	15 rebounds	16		Ky Bowman	Boston		1/12/19
Had 30 or more assists	33		Detroit Mercy	12/10/19	&	20 rebounds	22		DeJuan Blair	Pittsbur		1/31/09
Had 15 offensive rebounds	19		High Point	11/16/21		2 players w/	11 points, 1	4 reb	Yann Faarell	C+ Dan	aventure	
Had 20 offensive rebounds	22		Marshall	11/15/19	0.	double-double	14 points, 1	1 reb	Chad Venning	3t. B0Da	averiture	11/25/22
Had 25 offensive rebounds Had 45 total rebounds	26 54		Louisville (2 OT) High Point	1/16/18 11/16/21	&	a triple-double	18 pts, 10 re			Connec	ticut	2/21/06
Had 50 total rebounds	54 54		High Point	11/16/21		20 pts, 10 reb	22 pts, 14 re	b	Jesse Edwards	Syracus		12/3/22
Doubled opponent rebound total	34/15		Bellarmine	12/23/20		20 pts, 20 reb	23 pts, 22 re	b	DeJuan Blair	Pittsbur		1/31/09
Allowed zero offensive rebounds	0		Bellarmine	12/23/20	&	10 assists	10		Markell Johnson	at NC St		2/3/18
Committed 5 turnovers or less	5		Bowling Green	11/22/22	u	10 blocks	10		Hasheem Thabeet	Connec		1/5/08
Committed 25 turnovers	26		at Villanova	2/8/00		10 steals	11		Mark Macon	Temple		1/29/89
Forced 15 turnovers	17		Jacksonville	12/27/22								
Forced 20 turnovers	21			11/21/2019								
Forced 25 turnovers	30		New Hampshire	11/16/01								
\$ - NCAA Tournament # - ACC Tourna		- Prograi			ii)							
		,	,									
						I						

LAST TIME A PLAYER ...

AN IRISH PLAYER HA	AD			
	Stat	Player	Opponent	Date
20 or more pts in a half	20 (1st)	Cormac Ryan	#20 Michigan St	11/30/22
20 or more pts in 1st half	20	Cormac Ryan	#20 Michigan St	11/30/22
20 or more pts in 2nd half	23	Prentiss Hubb	at Boston College	2/27/21
25-29 points	28	Nate Laszewski	Radford	11/10/22
30-39 points	37	Matt Farrell	at Boston College	2/17/18
40-49 points	40	Luke Harangody	at Louisville	2/28/08
50+ points	52	Austin Carr	vs. TCU	3/13/71
15-19 rebounds	17	Paul Atkinson Jr.	Syracuse	2/23/22
20+ rebounds	20	John Mooney	Clemson	3/6/19
a double-double off the bench	16 pts, 10 reb	Nate Laszewski	at Miami	1/24/21
consecutive double-doubles	28 pts, 12 reb	Nate Laszewski	Radford	11/10/22
-	14 pts, 10 reb		Youngstown St	11/13/22
	18 pts, 10 reb		Southern Indiana	11/16/22
			FDU, MD, BC, Det Mercy,	
12 consecutive double-doubles	12	John Mooney	UCLA, Indiana, AA&M, Syracuse, NC State, Lville, at GT, Syracuse	11/26/19 - 1/22/20
a triple-double	24 pts, 11 ast, 11 stls		New Hampshire	11/16/01
20 pts, 10 reb	28 pts, 12 reb	Nate Laszewski	Radford	11/10/22
25 pts, 15 reb	28 pts, 16 reb	John Mooney	Marshall	11/15/19
20 pts, 20 reb	25 pts, 20 reb	Troy Murphy	at Seton Hall	1/8/01
20 pts, 10 ast	22 pts, 10 ast	Matt Farrell	vs. Purdue	12/17/16
10+ assists	10	Prentiss Hubb	Syracuse	2/23/22
5-9 blocks	5	Juwan Durham	Alabama A&M	12/29/19
10+ blocks	11	Jordan Cornette	Belmont	11/17/02
5-9 steals	6	Rex Pflueger	Toledo (OT)	11/21/19
10+ steals		Chris Thomas	New Hampshire	11/16/01
10+ offensive rebounds	11	Martinas Geben #	Louisville (20T)	1/13/16
6 3FGs	6-7	Cormac Ryan	#20 Michigan St	11/30/22
7 3FGs	7-9	Cormac Ryan	vs. Alabama	3/18/22
8 3FGs	8-15	Colin Falls	vs. Syracuse	3/8/07
9 3FGs	9-13	Tim Abromaitis	Villanova	2/28/11
10 3FGs	10-12	Matt Farrell	at Boston College	2/17/18
5 consecutive 3FGs without a miss	6 (went 6-6)	Cormac Ryan	#20 Michigan St	11/30/22
9 consecutive 3FGs without a miss	9-9	Matt Farrell	at Boston College	2/17/18
2 consecutive 20-pt games	20	Nate Laszewski	vs Georgia	12/18/22
2	20		Marquette	12/11/22
3 consecutive 20-pt games	27	Bonzie Colson	Wake Forest	2/7/17
	33		Florida State	2/11/17
4 consecutive 20-pt	20		at Boston College	2/14/17
games 20-pt	32	Ben Hansbrough (5)		2/23/11
	21		Seton Hall	2/26/11
	30		Villanova	2/28/11
	21		Connecticut	3/5/11
<u></u>	23	D. LA.L.	Cincinnati	3/10/11
fouled out # school record; @ Pr	5 urcell Pavilion record; 8	Paul Atkinson Jr. only triple-double in	at Virginia Tech school history	1/15/22

TURNOVERS

NOTRE DAME HIGHS Notre Dame - Game Highs **POINTS** 88 Youngstown St. (11/13/202 82 Bowling Green (11/22/2022 82 Southern Ind. (11/16/2022) Boston U. (12/07/2022) 81 Radford (11/10/2022) FIELD GOALS MADE 33 Youngstown St. (11/13/202 31 Bowling Green (11/22/2022 FIELD GOAL ATTEMPTS Jacksonville (12/27/2022) 60 Syracuse (12/03/2022) FIELD GOAL PERCENTAGE .600 (33-55) Youngstown St. (11/13/202 .554 (31-56) Bowling Green (11/22/2022 3 PT FG MADE 12 Lipscomb (11/18/2022) vs Georgia (N) (12/18/2022 11 Syracuse (12/03/2022) 11 Michigan St. (11/30/2022) **3 PT FG ATTEMPTS** 33 Syracuse (12/03/2022) 30 Lipscomb (11/18/2022) **3 PT FG PERCENTAGE** .533 (8-15) Youngstown St. (11/13/202 .529 (9-17)Boston U. (12/07/2022) FREE THROWS MADE 23 Southern Ind. (11/16/2022) 21 Radford (11/10/2022) FREE THROW ATTEMPTS 28 Southern Ind. (11/16/2022) 25 Radford (11/10/2022) FREE THROW PERCENTAGE Youngstown St. (11/13/202 .933 (14-15) .840 (21-25) Radford (11/10/2022) REBOUNDS Syracuse (12/03/2022) 37 Southern Ind. (11/16/2022) ASSISTS 16 Bowling Green (11/22/2022 15 Syracuse (12/03/2022) STEALS Boston U. (12/07/2022) lacksonville (12/27/2022) 7 vs Georgia (N) (12/18/2022 Bowling Green (11/22/2022 **BLOCKED SHOTS** Boston U. (12/07/2022) Jacksonville (12/27/2022) vs Georgia (N) (12/18/2022

Marquette (12/11/2022) Bowling Green (11/22/2022 Southern Ind. (11/16/2022)

vs Georgia (N) (12/18/2022 Youngstown St. (11/13/202

OPPO	NENT HIG	HS	
Opponent - Game Highs			
POINTS	81		Youngstown St. (11/13/2022)
	79		Marquette (12/11/2022)
	77		vs Georgia (N) (12/18/2022)
	76		Radford (11/10/2022)
	75		Boston U. (12/07/2022)
FIELD GOALS MADE	33		Youngstown St. (11/13/2022)
	32		Marquette (12/11/2022)
FIELD GOAL ATTEMPTS	67		Marquette (12/11/2022)
	65		Youngstown St. (11/13/2022)
	65		Radford (11/10/2022)
FIELD GOAL PERCENTAGE	.547	(29-53)	Lipscomb (11/18/2022)
	.508	(33-65)	Youngstown St. (11/13/2022)
3 PT FG MADE	12		Boston U. (12/07/2022)
	10		vs St. Bonaventure (N) (11/25/2
3 PT FG ATTEMPTS	29		Boston U. (12/07/2022)
	24		vs St. Bonaventure (N) (11/25/2
3 PT FG PERCENTAGE	.462	(6-13)	Lipscomb (11/18/2022)
	.417	(10-24)	vs St. Bonaventure (N) (11/25/2
FREE THROWS MADE	19		vs Georgia (N) (12/18/2022)
	12		at Florida St. (12/21/2022)
FREE THROW ATTEMPTS	22		vs Georgia (N) (12/18/2022)
	16		Boston U. (12/07/2022)
FREE THROW PERCENTAGE	1.000	(6-6)	Michigan St. (11/30/2022)
	1.000	(1-1)	Lipscomb (11/18/2022)
REBOUNDS	41		Marquette (12/11/2022)
	39		Jacksonville (12/27/2022)
ASSISTS	15		at Florida St. (12/21/2022)
	15		Boston U. (12/07/2022)
	15		vs St. Bonaventure (N) (11/25/2
STEALS	8		vs Georgia (N) (12/18/2022)
	7		Syracuse (12/03/2022)
	7		Southern Ind. (11/16/2022)
BLOCKED SHOTS	4		Jacksonville (12/27/2022)
	4		Youngstown St. (11/13/2022)
TURNOVERS	17		Jacksonville (12/27/2022)
	14		vs Georgia (N) (12/18/2022)
FOULS	21		Southern Ind. (11/16/2022)
	21		Radford (11/10/2022)

FOULS			10	vs Georgia (N) (12/18/2022
17.0	mpp ps	ME	T CIATO	•
NL	TRE DA	ME	TUMS	
Notre Dame - Game Lows				
POINTS	51		ve St. Ronavent	ure (N) (11/25/2022)
POINTS	59		lacksonville (12	
	61		Syracuse (12/03	
	62		vs Georgia (N) (
	64		Marquette (12/1	
FIELD GOALS MADE	19			ure (N) (11/25/2022)
	23		vs Georgia (N) (
	23		Marquette (12/1	
	23		Syracuse (12/03	
FIELD GOAL ATTEMPTS	48		Radford (11/10/	
TIEED GOAL ATTEM 15	53		Boston U. (12/0)	
	53		Southern Ind. (1	
FIELD GOAL PERCENTAGE	.345	(19-55)		ure (N) (11/25/2022)
	.383	(23-60)	Syracuse (12/03	
3 PT FG MADE	2	(20 00)		ure (N) (11/25/2022)
	7		lacksonville (12	
	7		Bowling Green (
3 PT FG ATTEMPTS	15		Youngstown St.	
3111041121113	17		Boston U. (12/0)	
	17			ure (N) (11/25/2022)
3 PT FG PERCENTAGE	.118	(2-17)		ure (N) (11/25/2022)
STITOTERCENTAGE	.259	(7-27)	Jacksonville (12	
FREE THROWS MADE	2	(, =,,	Jacksonville (12,	
TREE TIMONS PIADE	4		Syracuse (12/03	
	4		Lipscomb (11/18	
FREE THROW ATTEMPTS	4		Jacksonville (12)	
THEE TIMOU ATTEND TO	5		Syracuse (12/03	
	5		Lipscomb (11/18	
FREE THROW PERCENTAGE	.500	(2-4)	Jacksonville (12	
THE THOU TENEENTAGE	.625	(5-8)	Michigan St. (11	
REBOUNDS	24	(0.0)	Lipscomb (11/18	
	25		vs Georgia (N) (
ASSISTS	6			ure (N) (11/25/2022)
	11		Lipscomb (11/18	
	11		Youngstown St.	
	11		Radford (11/10/	
STEALS	1		Marguette (12/1	
	2		at Florida St. (1:	
	2		Michigan St. (11	
BLOCKED SHOTS	1		Radford (11/10/	
	2		at Florida St. (1:	
	2			ure (N) (11/25/2022)
TURNOVERS	5		Bowling Green (
	6		Michigan St. (11	
FOULS	6		Syracuse (12/03	
	6		Lipscomb (11/18	

15

14

POINTS	43		Jacksonville (12/27/2022)
	52		Michigan St. (11/30/2022)
	62		Syracuse (12/03/2022)
	63		vs St. Bonaventure (N) (11/25/2022)
	65		Lipscomb (11/18/2022)
FIELD GOALS MADE	17		Jacksonville (12/27/2022)
	21		Michigan St. (11/30/2022)
FIELD GOAL ATTEMPTS	49		Jacksonville (12/27/2022)
	53		Lipscomb (11/18/2022)
FIELD GOAL PERCENTAGE	.347	(17-49)	
	.389	(21-54)	Michigan St. (11/30/2022)
3 PT FG MADE	3		Syracuse (12/03/2022)
	4		Jacksonville (12/27/2022)
	4		vs Georgia (N) (12/18/2022)
	4		Michigan St. (11/30/2022)
3 PT FG ATTEMPTS	12		Michigan St. (11/30/2022)
	13		Lipscomb (11/18/2022)
3 PT FG PERCENTAGE	.167	(3-18)	Syracuse (12/03/2022)
	.235	(4-17)	vs Georgia (N) (12/18/2022)
FREE THROWS MADE	1		Lipscomb (11/18/2022)
	3		Syracuse (12/03/2022)
FREE THROW ATTEMPTS	1		Lipscomb (11/18/2022)
	4		Syracuse (12/03/2022)
FREE THROW PERCENTAGE	.667	(8-12)	Radford (11/10/2022)
	.688	(11-16)	Boston U. (12/07/2022)
REBOUNDS	24		Youngstown St. (11/13/2022)
	29		at Florida St. (12/21/2022)
	29		Michigan St. (11/30/2022)
	29		Radford (11/10/2022)
ASSISTS	6		Jacksonville (12/27/2022)
	8		Michigan St. (11/30/2022)
	8		Bowling Green (11/22/2022)
STEALS	3		Marquette (12/11/2022)
	3		vs St. Bonaventure (N) (11/25/2022)
	3		Bowling Green (11/22/2022)
	3		Lipscomb (11/18/2022)
BLOCKED SHOTS	0		Syracuse (12/03/2022)
	0		Southern Ind. (11/16/2022)
TURNOVERS	3		Marquette (12/11/2022)
	4		Syracuse (12/03/2022)
FOULS	9		at Florida St. (12/21/2022)
	9		Syracuse (12/03/2022)

OPPONENT LOWS

NOTRE DAME INDIVIDUAL HIGHS

POINTS	28		Nate Laszewski vs Radford (11/10/2022)
	24		Dane Goodwin vs Lipscomb (11/18/2022)
	23		Cormac Ryan vs Michigan St. (11/30/2022)
	23		JJ Starling vs Bowling Green (11/22/2022)
	22		Nate Laszewski vs Bowling Green (11/22/2022)
FIELD GOALS MADE	10		JJ Starling vs Bowling Green (11/22/2022)
	9	1	Dane Goodwin vs Lipscomb (11/18/2022)
	9	Ē	Dane Goodwin vs Youngstown St. (11/13/2022)
FIELD GOAL ATTEMPTS	15		Nate Laszewski vs Marquette (12/11/2022)
	14		JJ Starling vs Georgia (N) (12/18/2022)
	14		JJ Starling vs Michigan St. (11/30/2022)
	14		Dane Goodwin vs Youngstown St. (11/13/2022)
FIELD GOAL PERCENTAGE (min 5 made)	.909	(10-11)	JJ Starling vs Bowling Green (11/22/2022)
	.857	(6-7)	Cormac Ryan vs Boston U. (12/07/2022)
3 PT FG MADE	6		Cormac Ryan vs Michigan St. (11/30/2022)
	6	i i	Dane Goodwin vs Lipscomb (11/18/2022)
3 PT FG ATTEMPTS	9		Trey Wertz vs Syracuse (12/03/2022)
	9		Trey Wertz vs Southern Ind. (11/16/2022)
3 PT FG PERCENTAGE (min 2 made)	1.000	(4-4)	Cormac Ryan vs Boston U. (12/07/2022)
	.857	(6-7)	Cormac Ryan vs Michigan St. (11/30/2022)
FREE THROWS MADE	12		Nate Laszewski vs Radford (11/10/2022)
	7		Cormac Ryan vs Southern Ind. (11/16/2022)
FREE THROW ATTEMPTS	15		Nate Laszewski vs Radford (11/10/2022)
	8		Cormac Ryan vs Southern Ind. (11/16/2022)
FREE THROW PERCENTAGE (min 3 made)	1.000	(6-6)	JJ Starling vs Boston U. (12/07/2022)
	1.000	(6-6)	Nate Laszewski vs Bowling Green (11/22/2022)
	1.000	(6-6)	Cormac Ryan vs Youngstown St. (11/13/2022)
	1.000	(6-6)	Dane Goodwin vs Radford (11/10/2022)
	1.000	(4-4)	JJ Starling at Florida St. (12/21/2022)
	1.000	(4-4)	Nate Laszewski vs Lipscomb (11/18/2022)
	1.000	(3-3)	Nate Laszewski vs Youngstown St. (11/13/2022)
REBOUNDS	13		Ven-Allen Lubin vs St. Bonaventure (N) (11/25/2022)
	12		Nate Laszewski vs Radford (11/10/2022)
ASSISTS	7		Trey Wertz vs Michigan St. (11/30/2022)
	6	1	Trey Wertz vs St. Bonaventure (N) (11/25/2022)
	6		Trey Wertz vs Bowling Green (11/22/2022)
STEALS	4		Cormac Ryan vs Boston U. (12/07/2022)
	3		Trey Wertz vs Georgia (N) (12/18/2022)
	3		JJ Starling vs Bowling Green (11/22/2022)
	3	L PARTY AND A STATE OF THE PARTY AND A STATE O	Cormac Ryan vs Lipscomb (11/18/2022)
BLOCKED SHOTS	3		Ven-Allen Lubin vs Boston U. (12/07/2022)
	2		Nate Laszewski at Florida St. (12/21/2022)
	2		Ven-Allen Lubin vs Georgia (N) (12/18/2022)
	2	The Law	JJ Starling vs Marquette (12/11/2022)
	2	t out out	Dane Goodwin vs Boston U. (12/07/2022)
	2		JJ Starling vs Michigan St. (11/30/2022)
	2		Dane Goodwin vs Bowling Green (11/22/2022)
	2		Nate Laszewski vs Lipscomb (11/18/2022)
	2	1	Nate Laszewski vs Southern Ind. (11/16/2022)
	2		Ven-Allen Lubin vs Youngstown St. (11/13/2022)
TURNOVERS	4		JJ Starling vs Georgia (N) (12/18/2022)
	4	Ę.	Trey Wertz vs Syracuse (12/03/2022)

OPPONENT INDIVIDUAL HIGHS

Opponent - Individual Game Highs			
POINTS	27		Adrian Nelson vs Youngstown St. (11/13/2022)
	25		Kam Jones vs Marquette (12/11/2022)
	22		Jesse Edwards vs Syracuse (12/03/2022)
	21		Trevor Lakes vs Southern Ind. (11/16/2022)
	20		Joseph Girard III vs Syracuse (12/03/2022)
	20		Kenyon Giles vs Radford (11/10/2022)
FIELD GOALS MADE	12		Adrian Nelson vs Youngstown St. (11/13/2022)
	10		Kam Jones vs Marquette (12/11/2022)
	10		Jesse Edwards vs Syracuse (12/03/2022)
FIELD GOAL ATTEMPTS	20		Kam Jones vs Marquette (12/11/2022)
	18		Joseph Girard III vs Syracuse (12/03/2022)
	18		Adrian Nelson vs Youngstown St. (11/13/2022)
FIELD GOAL PERCENTAGE (min 5 made)	1.000	(9-9)	Braelen Bridges vs Georgia (N) (12/18/2022)
	1.000	(6-6)	Matthew-Alexander Moncrieffe vs Georgia (N) (12/18/2022)
3 PT FG MADE	5		Ethan Brittain-Watts vs Boston U. (12/07/2022)
	5		Trevor Lakes vs Southern Ind. (11/16/2022)
3 PT FG ATTEMPTS	12		Kam Jones vs Marquette (12/11/2022)
	10		Ethan Brittain-Watts vs Boston U. (12/07/2022)
	10		Joseph Girard III vs Syracuse (12/03/2022)
3 PT FG PERCENTAGE (min 2 made)	1.000	(2-2)	Anthony Morales vs Boston U. (12/07/2022)
	.750	(3-4)	Matthew Cleveland at Florida St. (12/21/2022)
FREE THROWS MADE	6		Olivier-Maxence Prosper vs Marquette (12/11/2022)
	6		Gary Solomon vs Southern Ind. (11/16/2022)
FREE THROW ATTEMPTS	6		Kario Oquendo vs Georgia (N) (12/18/2022)
	6		Olivier-Maxence Prosper vs Marquette (12/11/2022)
	6		Gary Solomon vs Southern Ind. (11/16/2022)
FREE THROW PERCENTAGE (min 3 made)	1.000	(6-6)	Olivier-Maxence Prosper vs Marquette (12/11/2022)
	1.000	(6-6)	Gary Solomon vs Southern Ind. (11/16/2022)
	1.000	(5-5)	Jabri Abdur-Rahim vs Georgia (N) (12/18/2022)
	1.000	(4-4)	Gyasi Powell vs Jacksonville (12/27/2022)
	1.000	(4-4)	Caleb Mills at Florida St. (12/21/2022)
	1.000	(4-4)	Justin Hill vs Georgia (N) (12/18/2022)
	1.000	(4-4)	A.J. Hoggard vs Michigan St. (11/30/2022)
	1.000	(4-4)	Kyrell Luc vs St. Bonaventure (N) (11/25/2022)
	1.000	(4-4)	Samari Curtis vs Bowling Green (11/22/2022)
	1.000	(3-3)	Rashaun Agee vs Bowling Green (11/22/2022)
REBOUNDS	18		Oso Ighodaro vs Marquette (12/11/2022)
	16		Jesse Edwards vs Syracuse (12/03/2022)
ASSISTS	6		Tyler Kolek vs Marquette (12/11/2022)
	6		Kyrell Luc vs St. Bonaventure (N) (11/25/2022)
	6		Dwayne Cohill vs Youngstown St. (11/13/2022)
STEALS	3		Kevion Nolan vs Jacksonville (12/27/2022)
	3		Terry Roberts vs Georgia (N) (12/18/2022)
	3		Judah Mintz vs Syracuse (12/03/2022)
	3		Isaiah Swope vs Southern Ind. (11/16/2022)
BLOCKED SHOTS	3		Rashaun Agee vs Bowling Green (11/22/2022)
	2		Omar Payne vs Jacksonville (12/27/2022)
	2		Frank Anselem vs Georgia (N) (12/18/2022)
	2		A.J. Hoggard vs Michigan St. (11/30/2022)
	2		Chad Venning vs St. Bonaventure (N) (11/25/2022)
	2		Adrian Nelson vs Youngstown St. (11/13/2022)
TURNOVERS	5		Samari Curtis vs Bowling Green (11/22/2022)
	4		Braelen Bridges vs Georgia (N) (12/18/2022)
	4		Nevin Zink vs Boston U. (12/07/2022)

Nov. 10, 2022 Purcell Pavilion (South Bend, IN)

NC44

Radfo	rd - 76		Red	ord: 0-2	2													
				FG	3P	FT	Re	bou	nds	Fo	uls	TP	AS	τ0	от.	Blo	cks	+/-
NO.	Name		Min	M-A	M-A	M-A	OR	DR	TOT	PF	FD	IP	AS	10	51	BS	BA	+/-
13	Shaquan Jules	F	19:23	2-4	0-0	1-2	2	6	8	4	2	5	1	2	0	0	0	2
1	DaQuan Smith	G	33:27	7-16	2-6	2-3	1	2	3	0	2	18	2	1	0	0	0	-2
2	Josiah Jeffers	G	32:44	6-15	1-2	0-0	1	4	5	0	3	13	5	0	2	0	0	-6
12	Onyebuchi Ezeakudo	G	21:33	2-3	1-2	0-0	0	1	1	5	0	5	1	2	1	0	0	-2
14	Bryan Antoine	G	30:33	0-4	0-3	0-0	0	3	3	3	1	0	1	0	0	0	0	-4
15	Madiaw Niang		15:50	3-4	0-0	3-4	2	1	3	2	3	9	0	0	0	0	0	5
3	Kenyon Giles		31:55	7-15	4-7	2-3	0	1	1	4	2	20	2	0	2	1	0	-4
5	Souleymane Koureissi		01:54	0-0	0-0	0-0	0	1	1	1	0	0	0	1	0	0	0	-6
0	Justin Archer		11:11	3-3	0-0	0-0	3	0	3	2	2	6	0	0	1	0	0	4
54	Ibu Yamazaki		01:30	0-1	0-0	0-0	0	0	0	0	0	0	0	0	0	0	1	-2
Tear	n						1	0	1			0		0				
Tota	ls			30-65	8-20	8-12	10	19	29	21	15	76	12	6	6	1	1	-3

Shooting By Period

1st FG% 16-34 47.1%
3PT% 6-14 42.9%
FT% 1-2 50%
2nd FG% 14-31 45.2%
3PT% 2-6 33.3%
FT% 7-10 70%
GM FG% 30-65 46.2%
M FP% 8-12 66.7%
Dead Ball Rebounds: 3,0

												Τe	chn	ical	Foul	s::NO	DNE
lotre	Dame - 79	Re	cord: 1-)													
			FG	3P	FT	Re	bou	ınds	Fo	uls	TP	۸.	то	от	Blo	cks	+/-
NO.	Name	Min	M-A	M-A	M-A	OR	DR	TOT	PF	FD	11-	АЗ	10	31	BS	BA	+/-
14	Nate Laszewski F	38:44	7-11	2-5	12-15	0	12	12	3	11	28	3	0	0	0	0	-2
1	JJ Starling G	31:44	3-7	2-4	1-2	1	2	3	2	1	9	0	3	0	0	1	4
3	Trey Wertz G	36:05	7-9	4-5	0-0	0	3	3	2	1	18	4	2	2	0	0	16
5	Cormac Ryan G	38:14	4-9	0-5	2-2	3	3	6	3	2	10	2	3	1	0	0	0
23	Dane Goodwin G	39:07	1-8	0-2	6-6	1	4	5	3	6	8	1	1	0	0	0	1
2	Ven-Allen Lubin	16:06	3-4	0-1	0-0	1	1	2	2	0	6	1	1	0	1	0	-4
Tear	n					0	1	1			0		0				

RAD ND 9 (2nd 13:22) 7 (1st 5:10)

07:21

 Best Scoring Run
 8(1st 2:47)
 7(1st 9:57)

 Lead Changes
 7

 Times Tied
 8

Time with Lead 29:19

Shoot	ing By Pe	eriod
1 st FG%	15-25	60.0%
3PT%	5-11	45.5%
FT%	5-7	71.4%
2 nd FG%	10-23	43.5%
3PT%	3-11	27.3%
FT%	16-18	88.9%
GM FG%	25-48	52.1%
3PT%	8-22	36.4%
FT%	21-25	84.0%

				0 1	1		0		0				
	25-48	8-22	21-25	6 26	32	15 21	79	11	10	3	1	1	3
								Te	echnic	cal	Fouls	::N	ONE
4D						- —							
		oints	from	RAD	ND	Per	iod I	ον Ρε	eriod :	Sco	ring		
15:	10)	Turnov	ers	18	6			1st	2nd	ĪΤ	ОТ		
9:5	57) F	Paint		36	32	1 =	_			T			
	5	Secono	Chance	8	5	R/	עט	39	37	1	76		
	F	ast Br	eaks	2	2	N	n	40	39	Т	79		
7.04		Donoh		٥٢	^	14	_	40	33		19		

2

YOUNGSTOWN ST, 81

(RV) NOTRE DAME, 88

Nov. 13, 2022 Purcell Pavilion (South Bend, IN)

NC44

GAME

Official Basketball Box Score - Final Youngstown St. at Notre Dame

Officials: Ted Valentine, Lee Cassel, Lamar Simpson

Youn	gstown St 81		Re	cord: 2-	1																
				FG	3P	FT	Re	bou	nds	Fo	uls	ŦD.	AS	то.	от.	Blo	ocks	+/-	Shooti	ng By Pe	riod
NO.	Name		Min	M-A	M-A	M-A	OR	DR	TOT	PF	FD	IP	AS	10	31	BS	BA	+/-	1st FG%	15-31	48.4%
1	Adrian Nelson	F	34:29	12-18	2-4	1-1	3	7	10	2	1	27	1	0	0	2	0	-2	3PT%	3-9	33.3%
2	Malek Green	F	23:35	3-8	1-4	0-1	1	3	4	2	1	7	0	1	0	0	0	-10	FT%	3-5	60%
5	Dwayne Cohill	G	32:57	7-13	1-2	3-4	0	0	0	2	4	18	6	2	0	1	1	3	2 nd FG%	18-34	52.9%
22	Shemar Rathan-Mayes	G	18:24	2-3	0-1	0-0	0	0	0	1	0	4	3	0	1	0	0	2	3PT%	4-13	30.8%
32	Garrett Covington	G	24:05	1-3	1-3	2-2	0	2	2	1	2	5	2	1	1	0	0	-9	FT%	5-5	100%
3	Bryce McBride		15:14	1-5	1-3	2-2	0	0	0	2	3	5	0	1	1	0	0	-7	GM FG%	33-65	50.8%
10	John Lovelace, Jr.		13:46	2-2	0-0	0-0	1	0	1	3	0	4	0	2	1	0	0	-10	3PT%	7-22	31.8%
0	Brandon Rush		16:50	4-11	1-4	0-0	0	0	0	2	0	9	0	0	1	0	2	0	FT%	8-10	80.0%
15	Myles Hunter		03:25	0-0	0-0	0-0	0	0	0	1	0	0	2	0	0	0	0	-2	Dead	Ball Rebo	ounds: 1, 0
11	Will Dunn		17:15	1-2	0-1	0-0	2	1	3	1	0	2	0	2	1	1	0	0			
Tear	n						1	3	4			0		0							
Tota	İs			33-65	7-22	8-10	8	16	24	17	11	81	14	9	6	4	3	-7			
_							_			_		•		oob	iool	Ear	dou:N	ONE			

Notre	Dame - 88		Re	cord: 2-	0																
				FG	3P	FT	Re	bou	ınds	Fo	uls	Ŧ.		то	ОТ.	Blo	cks	+/-		Shootii	n
NO.	Name		Min	M-A	M-A	M-A	OR	DR	TOT	PF	FD	IP	AS	10	51	BS	BA	+/-	1 st i	FG%	
14	Nate Laszewski	F 3	37:38	5-8	1-1	3-3	1	9	10	2	6	14	0	2	0	1	2	5		3PT%	
1	JJ Starling	G 3	37:16	6-13	3-4	2-3	1	3	4	2	3	17	1	2	0	0	1	6		FT%	
3	Trey Wertz	G S	31:04	6-9	1-4	2-2	0	3	3	2	1	15	3	2	2	0	0	10	2 nd I	FG%	
5	Cormac Ryan	G 3	30:12	3-7	1-3	6-6	1	2	3	3	4	13	2	1	2	0	0	-3	3	3PT%	
23	Dane Goodwin	G 3	38:08	9-14	1-2	1-1	1	6	7	1	2	20	3	3	0	0	1	9		FT%	
2	Ven-Allen Lubin	2	23:42	4-4	1-1	0-0	2	2	4	1	0	9	1	3	0	2	0	8	GM I	FG%	
25	Matt Zona	0	02:00	0-0	0-0	0-0	0	0	0	0	1	0	1	0	0	0	0	0		зрт%	
Tear	n				•	•	1	0	1			0		1		•				FT%	
Tota	ils			33-55	8-15	14-15	7	25	32	11	17	88	11	14	4	3	4	7		Dead	3
													Te	echn	ical	Foul	s::N	ONE			

Shooti	ng By Pe	riod
1 st FG%	17-27	63.0%
3PT%	4-7	57.1%
FT%	5-6	83.3%
2 nd FG%	16-28	57.1%
3PT%	4-8	50.0%
FT%	9-9	100%
GM FG%	33-55	60.0%
3PT%	8-15	53.3%
FT%	14-15	93.3%

							Tecl	nnical	Fouls::
	YSU	ND	Points from	YSU	ND	r=			
Biggest lead	2 (1st 19:33)	10 (2 nd 14:46)	Turnovers	16	11	Period	by Po	2nd	TOT
Best Scoring Run	6(2 nd 10:30)	6(2 nd 3:05)	Paint	48	44	-			
Lead Changes		3	Second Chance	11	6	YSU	36	45	81
Times Tied		4	Fast Breaks	6	4	ND	43	45	88
Time with Lead	01:28	35:55	Bench	20	9	ND	43	45	00

SOUTHERN INDIANA, 70 NOTRE DAME, 82 Nov. 16, 2022 Purcell Pavilion (South Bend, IN)

NC44 Southern Ind. - 70

Official Basketball Box Score - Final Southern Ind. at Notre Dame 11/16/22 Purcell Pavilion at the Joyce Center, Notre Dame 2022-23 Men's Basketball

FG 3P FT Rebounds Fouls
Min M-A M-A M-A OR DR TOT PF FD

FG 3P FT Rebounds Fouls
TP AS TO ST Blocks
BS BA

+/-	Shooti	ng By Pe	eriod
+/-	1st FG%	11-32	34.4%
-9	3PT%	2-9	22.2%
-17	FT%	1-4	25%
-7	2 nd FG%	15-31	48.4%
-8	3PT%	5-12	41.7%
-5	FT%	10-11	90.9%
6	GM FG%	26-63	41.3%
-8	3PT%	7-21	33.3%

													Te	echn	ical	Fou	ls::N	ONI
Tota	ıls			26-63	7-21	11-15	8	27	35	21	14	70	14	7	7	0	4	-12
Tear	n						0	1	1			0		0				
21	AJ Smith		02:19	1-1	0-0	0-0	0	0	0	1	0	2	0	0	0	0	0	-3
3	Tyler Henry		23:02	1-5	0-3	0-0	0	0	0	1	3	2	2	0	1	0	0	2
50	Nick Hittle		02:05	1-1	0-0	0-0	0	0	0	2	0	2	0	0	0	0	0	-5
13	Jeremiah Hernandez		03:23	0-2	0-0	0-0	1	0	1	0	0	0	0	0	0	0	0	-6
24	Jack Campion		11:21	0-3	0-0	0-0	0	0	0	1	0	0	1	0	0	0	0	-8
32	Jacob Polakovich		22:03	7-10	0-0	2-2	3	7	10	3	3	16	0	1	2	0	1	6
2	Gary Solomon	G	25:17	2-5	1-1	6-6	0	3	3	5	4	11	5	2	0	0	0	-5
1	Isaiah Swope	G	27:27	4-10	0-4	0-0	1	4	5	1	0	8	3	1	3	0	2	-8
0	Jelani Simmons	G	30:54	2-10	1-6	0-0	0	5	5	1	1	5	1	2	1	0	0	-7
52	Kiyron Powell	C	14:28	1-5	0-0	1-4	2	3	5	3	2	3	1	1	0	0	1	-17
33	Trevor Lakes	F	37:41	7-11	5-7	2-3	1	4	5	3	1	21	1	0	0	0	0	-9

	11-	1 0 /6	11-02	34.470	
9		3PT%	2-9	22.2%	L
17		FT%	1-4	25%	L
7	2 ⁿ	FG%	15-31	48.4%	ı
8		3PT%	5-12	41.7%	L
5		FT%	10-11	90.9%	L
3	GN	IFG%	26-63	41.3%	L
8		3PT%	7-21	33.3%	L
6		FT%	11-15	73.3%	L
5	_	Dead	Ball Rebo	unds: 3, 0	L
2					L
3					L

	Desired Co.																
Notre	otre Dame - 82 Record: 3-0																
			FG	3P	FT	Re	bou	ınds	Fo	uls	ΤP	AS	то.	СТ	Blo	cks	+/-
NO.	Name	Min	M-A	M-A	M-A	OR	DR	TOT	PF	FD	IP	AS	10	31	BS	BA	+/-
14	Nate Laszewski F	34:21	6-10	2-4	4-5	0	10	10	3	6	18	1	1	0	2	0	11
1	JJ Starling G	33:49	4-12	0-4	2-2	0	5	5	2	2	10	1	1	1	0	0	16
3	Trey Wertz G	35:30	6-12	3-9	5-6	0	2	2	2	4	20	3	0	1	0	0	10
5	Cormac Ryan G	29:25	2-7	2-3	7-8	0	5	5	3	3	13	3	2	0	0	0	17
23	Dane Goodwin G	34:27	5-7	2-4	2-2	1	2	3	2	3	14	2	1	1	0	0	14
2	Ven-Allen Lubin	23:26	2-4	0-2	2-2	1	3	4	2	1	6	1	3	0	1	0	5
13	Dom Campbell	03:29	0-0	0-0	0-0	0	0	0	0	0	0	1	0	0	0	0	1
25	Matt Zona	02:45	0-0	0-0	0-0	0	1	1	0	0	0	0	1	0	1	0	-6
4	Alex Wade	01:24	0-0	0-0	1-3	0	0	0	0	2	1	0	1	0	0	0	-4
24	Robby Carmody	01:24	0-1	0-0	0-0	0	0	0	0	0	0	0	0	0	0	0	-4
Tear	n					3	2	5			0		0				
Tota	ls		25-53	9-26	23-28	5	30	35	14	21	82	12	10	3	4	0	12
												Te	chn	ical	Foul	s::N	ONE

1	Shooti	ng By Pe	eriod
П	1 st FG%	12-28	42.9%
1	3PT%	6-16	37.5%
L	FT%	12-13	92.3%
l	2 nd FG%	13-25	52.0%
ı	3PT%	3-10	30.0%
ı	FT%	11-15	73.3%
ı	GM FG%	25-53	47.2%
ı	3PT%	9-26	34.6%
ı	FT%	23-28	82.1%
ı	Dead	Ball Rebo	unds: 1, 0

8 42.9%	1
37.5%	•
3 92.3%	3
5 52.0%	
30.0%	2
5 73.3%	2
3 47.2%	Ге
34.6%	Го
8 82.1%	

.9%		14	Nate Laszew
.5%		1	JJ Starling
3%		3	Trey Wertz
.0%		5	Cormac Ryan
.0%		23	Dane Goodwi
.3%		2	Ven-Allen Lub
2%		Tear	n
6%		Tota	ls
1%			
	ч		
:1,0	'		

4	LIPSCOMB, 65
GA 🗖	NOTRE DAME, 66
Nov. 18, 2022 Purcell Pavilion (South Bend	d, IN)

NC44

Lipscomb at Notre Dame
Purcel Pavilion at the Joyce Center, No
2022-23 Men's Basketball

Officials: Rogers Ayers, Bill Covington Jr, Matt Potter

Lipso	omb - 65		Red	ord: 2-2	2																
				FG	3P	FT	Re	bou	ınds	Fo	uls	TP	40	то	СТ	Blo	cks	+/-	Shoot	ing By P	eriod
NO.	Name		Min	M-A	M-A	M-A	OR	DR	TOT	PF	FD	IP	AS	10	31	BS	BA	+/-	1 st FG%	10-28	35.7%
23	Ahsan Asadullah	С	25:19	5-9	0-0	0-0	1	2	3	4	0	10	2	2	0	0	0	2	3PT%	3-9	33.3%
2	Will Pruitt	G	30:41	1-3	0-0	0-0	0	4	4	2	2	2	2	0	0	0	0	3	FT%	0-0	0%
3	Trae Benham	G	32:25	7-13	4-7	1-1	1	4	5	1	1	19	1	3	1	0	1	1	2nd FG%	19-25	76.0%
4	Derrin Boyd	G	34:12	4-7	1-1	0-0	0	5	5	0	1	9	3	0	1	0	0	-4	3PT%	3-4	75.0%
32	Matthew Schner	G	28:51	3-6	0-2	0-0	2	6	8	1	0	6	2	2	0	1	0	5	FT%	1-1	100%
0	A.J. McGinnis		12:44	0-2	0-1	0-0	0	1	1	1	1	0	0	0	0	0	1	-10	GM FG%	29-53	54.7%
41	Jacob Ognacevic		26:49	9-12	1-1	0-0	0	3	3	1	1	19	1	3	1	0	1	0	3PT%	6-13	46.2%
35	Grant Asman		02:59	0-0	0-0	0-0	0	0	0	0	0	0	0	0	0	1	0	-4	FT%	1-1	100.0%
11	Quincy Clark		02:06	0-0	0-0	0-0	0	0	0	0	0	0	0	0	0	0	0	-3	Dead	Ball Reb	ounds: 0,
14	Tommy Murr		03:54	0-1	0-1	0-0	0	2	2	0	0	0	2	0	0	0	0	5			
Tear	n						1	0	1			0		0							
Tota	ls			29-53	6-13	1-1	5	27	32	10	6	65	13	10	3	2	3	-1			
													1	echr	nical	Fou	ls::N	IONE			

Notre	Dame - 66		Red	ord: 4-0)																
	FG 3P FT Rebounds Fouls TP AS TO ST Blocks							+/-	Shooti	ing By Pe	riod										
NO.	Name		Min	M-A	M-A	M-A	OR	DR	TOT	PF	FD	11-	AS	10	31	BS	BA	+/-	1 st FG%	12-31	38.7%
14	Nate Laszewski	T	40:00	5-11	2-5	4-4	2	7	9	0	6	16	2	1	0	2	1	1	3PT%	5-20	25.0%
1	JJ Starling	G	30:07	5-11	1-3	0-0	0	1	1	2	0	11	0	1	1	0	1	-6	FT%	0-0	0%
3	Trey Wertz	G	38:56	3-9	2-7	0-1	1	1	2	2	4	8	4	2	1	0	0	1	2 nd FG%	13-25	52.0%
5	Cormac Ryan	G	37:50	3-9	1-5	0-0	2	1	3	1	0	7	4	1	3	1	0	-2	3PT%	7-10	70.0%
23	Dane Goodwin	G	40:00	9-13	6-8	0-0	0	5	5	1	0	24	1	1	0	0	0	1	FT%	4-5	80%
2	Ven-Allen Lubin		13:07	0-3	0-2	0-0	0	3	3	0	0	0	0	1	0	0	0	10	GM FG%	25-56	44.6%
Tear	n						0	1	1			0		0					3PT%	12-30	40.0%
Tota	ls			25-56	12-30	4-5	5	19	24	6	10	66	11	7	5	3	2	1	FT%	4-5	80.0%
						•							Te	echn	ical	Foul	s::N	ONE	Dead	Ball Rebo	ounds: 0, 0

	LIP	ND							
			Points from	LIP	ND	Perio	d by F	eriod !	Scorina
Biggest lead	5 (1 st 19:07)	11 (1 st 4:27)	Turnovers	5	13		1st	2nd	TOT
Best Scoring Run	8(2 nd 2:11)	10(1st 4:27)	Paint	42	22				
Lead Changes		3	Second Chance	4	6	LIP	23	42	65
Times Tied	- 2	2	Fast Breaks	0	0	ND	29	37	66
Time with Lead	10:18	28:22	Bench	19	0	ND	29	3/	00

	USI	ND
Biggest lead	0 (1st 20:00)	21 (2 nd 19:46)
Best Scoring Run	9(2 nd 14:03)	9(1 st 8:26)
Lead Changes		0
Times Tied		0
Time with Lead	00:00	39:43

Points from	USI	ND	Period	by P	Period S	Scoring
Turnovers	14	10		1st	2nd	TOT
Paint	30	26		25		70
Second Chance	12	10	USI	25	45	70
Fast Breaks	7	0	ND	42	40	82
Bench	22	7	ND	42	40	02

BOWLING GREEN, 66

NOTRE DAME, 82

Nov. 22, 2022 Purcell Pavilion (South Bend, IN)



Bowling Green at Notre Dame

Bowli	ng Green - 66		Rec	ord: 2-3															
				FG	3P	FT	Re	bou	nds	Fo	uls	TP	•	то	ОТ.	Blo	cks	+/-	H
NO.	Name		Min	M-A	M-A	M-A	OR	DR	тот	PF	FD	IP	AS	10	51	BS	BA	+/-	
14	Sam Towns	F	19:08	4-6	1-2	0-0	1	3	4	1	0	9	0	0	0	0	0	-12	ı
2	Leon Ayers III	G	32:28	6-14	0-2	1-2	1	2	3	2	1	13	2	0	0	0	2	-11	
3	Kaden Metheny	G	29:21	2-6	2-4	0-0	0	1	1	2	0	6	3	1	2	0	1	-8	ı
13	Chandler Turner	G	29:57	3-6	1-3	0-0	0	4	4	2	1	7	2	1	0	0	0	-6	ı
15	Samari Curtis	G	35:25	4-9	2-4	4-4	0	3	3	1	3	14	1	5	1	0	0	-9	ı
5	Rashaun Agee		20:52	5-12	0-2	3-3	1	8	9	1	2	13	0	0	0	3	-1	-4	ı
1	Brenton Mills		09:43	0-2	0-1	0-0	0	2	2	3	0	0	0	1	0	0	0	-9	ı
12	Isaac Elsasser		10:20	0-1	0-1	0-0	0	1	1	0	0	0	0	0	0	0	0	-13	ı
4	Willie Lightfoot		10:22	1-3	0-2	0-0	0	0	0	1	1	2	0	0	0	0	0	-6	ľ
10	Anthony McComb III		01:12	0-0	0-0	0-0	0	0	0	0	0	0	0	0	0	0	0	-1	ı
33	Jackson Watson		01:12	1-1	0-0	0-0	0	0	0	0	0	2	0	0	0	0	0	-1	l
Tear	n						3	0	3			0		0					l
Tota	ls			26-60	6-21	8-9	6	24	30	13	8	66	8	8	3	3	4	-16	l

Shooting By Period

1st FG% 16:30 53.3%

3PT% 4:10 40.0%

FF% 4:5 80%

2nd FG% 10:30 33.3%

3PT% 2:11 18.2%

FF% 4:4 100%

GM FG% 26:56 43.3%

3PT% 6:21 22.6%

FF% 8:9 88.9%

Dead Ball Rebounds:1,0

Dead Ball Rebounds:1,0

Technical Fouls::NONE

lotre	Dame - 82		Re	cord: 5-4)
				FG	
NO.	Name			M-A	
14	Nate Laszewski	F	38:01	6-10	4-6

			FG	3P	FT	Re	bou	ınds	Fo	uls	TP	۸s	то	ет	Blo	cks	+/-
NO.	Name	Min	M-A	M-A	M-A	OR	DR	TOT	PF	FD	11-	AS	10	31	BS	BA	+/-
14	Nate Laszewski	38:01	6-10	4-6	6-6	0	3	3	0	4	22	3	1	0	0	0	17
1	JJ Starling (32:44	10-11	1-1	2-4	0	6	6	2	2	23	3	2	3	1	1	22
3	Trey Wertz (36:00	2-8	1-5	0-0	0	3	3	2	2	5	6	1	2	0	1	21
5	Cormac Ryan (38:42	3-9	0-4	2-2	0	6	6	2	1	8	1	0	0	1	0	16
23	Dane Goodwin (37:36	4-9	1-3	2-2	0	6	6	2	2	11	1	0	2	2	0	11
2	Ven-Allen Lubin	16:10	6-9	0-1	0-0	1	3	4	0	1	12	2	0	0	0	1	-5
13	Dom Campbell	00:47	0-0	0-0	1-2	0	0	0	0	1	1	0	0	0	0	0	-2
Tear	n					2	1	3			0		1				
Tota	ls		31-56	7-20	13-16	3	28	31	8	13	82	16	5	7	4	3	16
			•	•								Τe	chn	ical	Foul	s::N	ONE

3PT% FT% nd FG% 3PT% FT% iM FG% 3PT% FT% 5-14 9-10 17-26 2-6 4-6 31-56 7-20 13-16 35.7% 90% 65.4% 33.3% 66.7% 55.4% 35.0% 81.3%

	BG	ND
	-	
Biggest lead	2 (1 st 19:42)	18 (2 nd 0:25)
Best Scoring Run	7(2 nd 10:55)	17(2 nd 0:25)
Lead Changes	1	1
Times Tied		6
Time with Lead	03:40	33:29

oints from	BG	ND	l	Perio	d by F	eriod \$	Scoring
urnovers	4	13			1st	2nd	TOT
aint	34	44		BG	40		
econd Chance	9	5		BG	40	26	66
ast Breaks	9	11		ND	42	40	82
ench	17	13	1	ND	42	40	02

7

ST. BONAVENTURE, 63

NOTRE DAME, 51 Nov. 25, 2022 UBS Arena (Elmont, NY)



GAME

Official Basketball Box Score - Final

Notre Dame at St. Bonaventure

11/25/22 UBS Arena, Elmont

2022-23 Men's Basketball

Notre	Dame - 51		Re	cord: 5-	1																
				FG	3P	FT	Re	bou	nds	Fo	uls	TР	40	то	от.	Blo	cks	+/-	Shooti	ng By Pe	eriod
NO.	Name		Min	M-A	M-A	M-A	OR	DR	TOT	PF	FD	IP	AS	10	31	BS	BA	+/-	1st FG%	9-29	31.0%
14	Nate Laszewski	F	36:39	3-7	0-3	5-6	2	6	8	3	4	11	0	3	0	0	0	-11	3PT%	2-8	25.0%
1	JJ Starling	G	33:16	3-13	0-3	1-3	0	1	1	2	2	7	0	1	1	1	0	-11	FT%	0-1	0%
3	Trey Wertz	G	35:49	1-9	0-4	3-4	0	2	2	2	3	5	6	1	1	0	0	-6	2 nd FG%	10-26	38.5%
5	Cormac Ryan	G	34:26	4-8	1-3	0-0	1	3	4	3	2	9	0	3	0	0	- 1	-15	3PT%	0-9	0.0%
23	Dane Goodwin	G	34:15	3-12	1-4	2-2	1	1	2	0	2	9	0	0	1	0	1	-15	FT%	11-14	78.6%
2	Ven-Allen Lubin		24:27	5-6	0-0	0-0	3	10	13	2	1	10	0	1	2	1	0	-1	GM FG%	19-55	34.5%
25	Matt Zona		00:41	0-0	0-0	0-0	0	0	0	0	0	0	0	0	0	0	0	-1	3PT%	2-17	11.8%
4	Alex Wade		00:27	0-0	0-0	0-0	0	0	0	0	0	0	0	0	0	0	0	0	FT%	11-15	73.3%
Tea	m						2	0	2			0		0					Dead	Ball Rebo	ounds: 2, 0
Tota	ils			19-55	2-17	11-15	9	23	32	12	14	51	6	9	5	2	2	-12			
													T	achn	ical	Fou	le··N	ONE			

St. Bo	onaventure - 63	Re	cord: 4-	2																	
			FG	3P	FT	Re	bou	ınds	Fo	uls	TP	AS	то	от	Blo	cks	+/-		Shooti	ng By Pe	riod
NO.	Name	Min	M-A	M-A	M-A	OR	DR	TOT	PF	FD	IP	AS	10	31	BS	BA	+/-	1 St	FG%	12-26	46.2%
0	Barry Evans F	16:53	3-5	0-1	0-0	1	0	1	5	0	6	0	2	1	0	0	11		3PT%	5-10	50.0%
2	Yann Farell F	30:56	3-9	2-7	3-4	4	10	14	3	4	11	2	1	0	0	0	11		FT%	2-2	100%
32	Chad Venning F	36:50	7-12	0-0	0-0	4	7	11	3	1	14	2	0	1	2	0	13	2 ⁿ	FG%	10-28	35.7%
1	Kyrell Luc G	40:00	4-13	4-6	4-4	0	4	4	1	3	16	6	2	0	0	1	12		3PT%	5-14	35.7%
5	Daryl Banks III G	40:00	2-8	2-5	2-2	0	3	3	2	3	8	3	3	0	0	0	12		FT%	7-8	87.5%
4	Moses Flowers	23:07	2-6	1-4	0-0	0	0	0	0	0	5	2	1	1	0	1	1	GM	IFG%	22-54	40.7%
11	Anouar Mellouk	03:10	0-0	0-0	0-0	0	0	0	0	1	0	0	0	0	0	0	-1		3PT%	10-24	41.7%
35	Anquan Hill	09:04	1-1	1-1	0-0	0	3	3	0	0	3	0	0	0	0	0	1		FT%	9-10	90.0%
Tear	n					0	2	2			0		2						Dead	Ball Rebo	unds: 1, 0
Tota	ls		22-54	10-24	9-10	9	29	38	14	12	63	15	11	3	2	2	12				
												Te	chn	ical	Foul	e··N	ONE				

	UND	SBU	Points from	HND	SBU	E			
Biggest lead	0 (48) 00 00)	13 (1 st 8:48)		OIAD	360	Period	by Pe	eriod S	coring
	,	13 (15 8:48)	Turnovers	8	8		1st	2nd	TOT
Best Scoring Run	4(1st 6:31)	6(1st 13:54)	Paint	30	18				
Lead Changes	()	Second Chance	9	9	UND	20	31	51
Times Tied	()	Fast Breaks	0	6	SBU	31	32	63
Time with Lead	00:00	39:23	Bench	10	8	380	31	32	63

#20/20 MICHIGAN ST, 52

NOTRE DAME, 70

Nov. 30, 2022 Purcell Pavilion (South Bend, IN)



Michigan St. at Notre Dame

Officials: Ted Valentine, Lee Cassell, Tony Her

MICHI	gan St 52		Hec	cora: 5-3																	
				FG	3P	FT	Re	bou	nds	Fo	uls	TD	AS	Τ0	СТ	Blo	cks		Shoo	ting By P	eriod
NO.	Name		Min	M-A	M-A	M-A	OR	DR	TOT	PF	FD	IP	AS	10	31	BS	BA	+/-	1st FG%	10-27	37.0
10	Joey Hauser	F	35:48	6-13	0-1	0-0	0	7	7	0	1	12	1	0	1	0	0	-20	3PT%	2-7	28.6
22	Mady Sissoko	С	22:20	2-5	0-0	0-0	2	6	8	2	1	4	1	1	0	0	0	-6	FT%	2-2	10
1	Pierre Brooks	G	28:49	1-4	1-3	0-0	0	3	3	1	2	3	0	0	0	0	1	-12	2 nd FG%	11-27	40.7
2	Tyson Walker	G	36:32	4-13	2-4	2-2	0	4	4	2	1	12	2	2	2	0	1	-21	3PT%	2-5	40.0
11	A.J. Hoggard	G	32:18	5-13	1-4	4-4	0	3	3	4	5	15	3	3	0	2	1	-16	FT%	4-4	100
0	Jaxon Kohler		07:18	1-2	0-0	0-0	0	1	1	1	1	2	0	1	0	0	0	-5	GM FG%	21-54	38.9
43	Jason Whitens		13:52	0-0	0-0	0-0	0	1	1	0	0	0	0	0	1	0	0	-2	3PT%	4-12	33.3
5	Tre Holloman		11:21	1-2	0-0	0-0	0	1	1	1	0	2	1	0	0	0	0	-6	FT%	6-6	100.0
15	Carson Cooper		08:31	1-2	0-0	0-0	0	0	0	1	1	2	0	0	0	0	0	-8	Dea	d Ball Reb	ounds:
14	Davis Smith		03:11	0-0	0-0	0-0	0	0	0	0	0	0	0	0	0	0	0	6			
Tear	n						1	0	1			0		1							
Tota	lo.			21 54	4 12	66	0	20	20	10	10	5	0	0	4	2	2	10			

+/-	1 st	FG%	10-27	37.0%		
-20		3PT%	2-7	28.6%	П	
-6		FT%	2-2	100%	П	
-12	2 nd	FG%	11-27	40.7%	П	
-21		зрт%	2-5	40.0%		
-16		FT%	4-4	100%	П	
-5	GM	FG%	21-54	38.9%	П	
-2		3PT%	4-12	33.3%	П	
-6		FT%	6-6	100.0%		
-8		Dead	Ball Reb	ounds: 3, 0		
6						
					- 1	

												Te	echn	ical	Foul	s::N	ONE				
Votre	Dame - 70		Record: 6-	1																	
			FG	3P	FT	Re	ebou	nds	Fo	uls	TP	40	то	СТ.	Blo	cks			Shooti	ng By Pe	riod
NO.	Name	Mi	n M-A	M-A	M-A	OR	DR	TOT	PF	FD	IP	AS	10	31	BS	BA	+/-	15	t FG%	16-29	55.2%
14	Nate Laszewski	F 38:	31 4-9	1-4	0-0	1	7	8	2	4	9	2	0	1	0	0	18		3PT%	8-13	61.5%
1	JJ Starling (32:0	03 6-14	0-7	2-3	1	3	4	1	2	14	2	0	1	2	0	14		FT%	2-5	40%
3	Trey Wertz	38:	26 2-6	2-4	2-2	0	4	4	2	1	8	7	3	0	0	0	18	2	nd FG%	11-25	44.0%
5	Cormac Ryan	G 40:0	00 8-11	6-7	1-2	0	3	3	3	2	23	0	2	0	0	1	18		3PT%	3-13	23.1%
23	Dane Goodwin	36:	16 5-9	2-4	0-0	0	5	5	2	2	12	1	0	0	1	0	13		FT%	3-3	100%
2	Ven-Allen Lubin	14:4	14 2-5	0-0	0-1	1	3	4	2	1	4	1	1	0	0	1	9	G	M FG%	27-54	50.0%
Tear	n					1	1	2			0		0						3PT%	11-26	42.3%
Tota	ls		27-54	11-26	5-8	4	26	30	12	12	70	13	6	2	3	2	18		FT%	5-8	62.5%
												Te	echn	ical	Foul	s::N	ONE		Dead	Ball Rebo	unds: 0, 1

	MSU	ND							
L			Points from	MSU	ND	Period	by Pr	eriod S	coring
Biggest lead	2 (1 st 18:15)	23 (1 st 4:33)	Turnovers	6	10		1st	2nd	TOT
Best Scoring Run	6(1st 0:36)	10(1st 13:23)	Paint	26	26				
Lead Changes		1	Second Chance	6	0	MSU	24	28	52
Times Tied		1	Fast Breaks	4	5	ND	42	28	70
Time with Lead	00:07	36:44	Bench	6	4	ND	42	28	70

SYRACUSE, 62

NOTRE DAME, 61

Dec. 3, 2022 Purcell Pavilion (South Bend, IN)

NC44

GAME

Syracuse at Notre Dame

12/03/22 Purcell Pavison at the Joyce Center, Notre Dame

50.0% 30.0% 100% 46.4% 0.0% 50% 48.3% 16.7% 75.0%

FG 3P FT Rebounds Fouls
M-A M-A M-A OR DR TOT PF FD TP NO. Name

0 Chris Bell

13 Benny Williams

14 Jesse Edwards

3 Judah Mintz

11 Joseph Girard III

5 Justin Taylor

2 John Bol Ajak

10 Symir Torrence AS TO ST Blocks Shootir 1st FG% 3PT% FT% 2nd FG% 3PT% FT% GM FG% 3PT% FT% 15-30 3-10 2-2 BS BA
0 0 0 0
0 0 0
1 0 1
3 0 0
2 0 1
1 0 1
0 0 0 2 0 14 2 5 4 0 2-2 13-28 0-8 1-2 28-58 3-18 3-4

											Te	chn	ical F	ouls	s:Gii	rard	II 2"	'8:18					
Votre	Dame - 61		Red	ord: 6-2	2 (0-1)														_				
				FG	3P	FT	Re	bou	nds	Fo	uls	TD	AS	то	ст	Blo	cks	+/-		Shooti	ng By Pe	riod	
NO.	Name		Min	M-A	M-A	M-A	OR	DR	TOT	PF	FD	11	АЗ	10	31	BS	BA	+/-	1 st	FG%	13-29	44.8%	
14	Nate Laszewski	Т	33:50	1-6	0-2	0-0	1	6	7	1	0	2	3	2	1	1	0	0		3PT%	8-18	44.4%	
1	JJ Starling	G	27:54	3-9	1-6	0-0	0	1	1	1	1	7	1	0	1	0	0	-4		FT%	1-2	50%	
3	Trey Wertz	G	30:15	2-9	2-9	0-0	1	2	3	2	1	6	1	4	1	0	0	6	2 ^{no}	FG%	10-31	32.3%	
5	Cormac Ryan	G	35:10	5-11	4-8	0-0	0	3	3	0	1	14	3	2	1	1	0	-4		3PT%	3-15	20.0%	
23	Dane Goodwin	G	35:49	6-13	3-4	1-1	4	5	9	1	1	16	3	0	0	0	0	-3		FT%	3-3	100%	
2	Ven-Allen Lubin		18:16	4-6	0-0	2-3	4	4	8	0	2	10	1	0	0	0	0	-3	GN	IFG%	23-60	38.3%	
10	Marcus Hammond		18:46	2-6	1-4	1-1	0	2	2	1	3	6	3	0	0	1	0	3		3PT%	11-33	33.3%	
Tear	n				•		2	2	4			0		2					FT% 4-5 80.0%				
Tota	ls			23-60	11-33	4-5	12	25	37	6	9	61	15	10	4	3	0	-1	Dead Ball Rebounds: 0,				

	SYR	UND							
			Points from	SYR	UND	Period	hy Pe	eriod S	coring
iggest lead	5 (2 nd 2:28)	5 (1 st 16:04)	Turnovers	13	6		1st	2nd	TOT
est Scoring Run	7(1st 6:20)	6(2 nd 0:29)	Paint	34	18				
ead Changes	1	2	Second Chance	8	17	SYR	35	27	62
imes Tied	1	2	Fast Breaks	4	0	UND	or.	00	C4
ime with Lead	19:04	12:15	Bench	7	16	UND	35	26	61
							•		

SYR 35 27 62 UND 35 26 61

Technical Fouls::NONE

Bi Le Ti

23 Dane Goodwin 10 Marcus Hammond 2 Ven-Allen Lubin

Biggest lead

Biggest lead

Lead Changes

6 (1st 14:17) 18 (2nd 1:32)

Best Scoring Run 7(2nd 7:43) 11(2nd 4:25)

Time with Lead 12:30 23:50

ead Changes

G 37:22 15:34

BOS ND

Best Scoring Run 9(2nd 18:58) 11(1st 7:24)

2 (2nd 17:40) 16 (2nd 11:22)

18:16

Turnovers

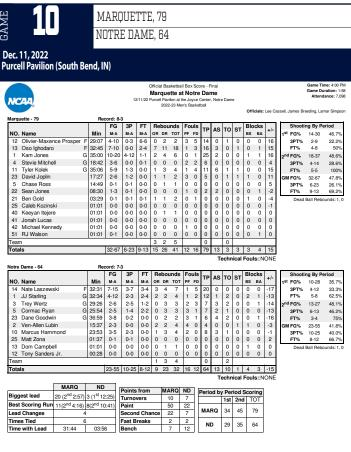
Paint Second Chance Fast Breaks

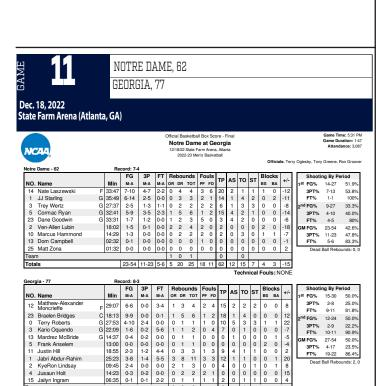
;	+/-		Shooti	ng By Pe	eriod
	+/-	1 st	FG%	13-28	46.4%
	14		3PT%	5-10	50.0%
	6		FT%	5-5	100%
	4	2 nd	FG%	13-25	52.0%
	9		3PT%	4-7	57.1%
	2		FT%	15-19	78.9%
		GM	FG%	26-53	49.1%
	-5		3PT%	9-17	52.9%
			FT%	20-24	83.3%
	6		Dead	Ball Rebo	unds:1,0
10	ONE				

2 2 0 0 2 0 0 0 4 0 1 0 3 1 4 1 1 1 1 2 1 2 1 0 0 0 1 3 2 2 2 1 4 4 3 4 0 1 0 1 0 0 0 BOS ND
12 14
24 22
e 6 14
5 11
32 11

BOS 29 46 75

GAME 35.5% 30.8% 75% 53.6% 50.0% 66.7% 44.1% 41.4% 68.8%





 Points from
 ND
 UGA

 Turnovers
 17
 17

 Paint
 22
 40

 Second Chance
 5
 11

 Fast Breaks
 10
 14

4 27

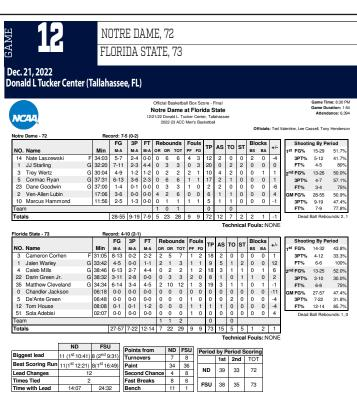
Bench

1st 2nd TOT

36

ND 36 26 62

UGA 41



ND 39 33

Lead Changes

JACKSONVILLE, 43 NOTRE DAME, 59

Dec. 27, 2022 Purcell Pavilion (South Bend, IN)



Official Basketball Box Score - Final **Jacksonville at Notre Dame** 12/27/22 Purcell Pavilion at the Joyce Center, Notre Dame 2022-23 Men's Basketball

acks	onville - 43		Rei	cord: 7-4														
				FG	3P	FT	Re	bou	nds	Fo	uls	TP	•	то	от.	Blo	cks	+/-
NO.	Name		Min	M-A	M-A	M-A	OR	DR	TOT	PF	FD	IP	AS	10	51	BS	BA	+/-
15	Osayi Osifo	F	13:51	0-1	0-0	0-0	0	4	4	4	0	0	0	3	0	1	1	-8
3	Kevion Nolan	G	36:53	3-14	2-6	1-2	1	8	9	1	5	9	3	3	3	0	2	-8
10	Gyasi Powell	G	34:35	4-9	0-2	4-4	0	2	2	1	2	12	1	3	0	0	0	-12
11	Jordan Davis	G	37:44	3-8	1-2	0-0	0	5	5	0	0	7	2	2	0	0	1	-14
20	Jarius Cook	G	02:47	0-1	0-0	0-0	0	0	0	0	0	0	0	0	1	0	0	1
0	Omar Payne		23:53	5-6	0-0	0-0	1	8	9	3	1	10	0	2	1	2	0	-6
2	Dylan O'Hearn		34:29	2-7	1-4	0-0	2	5	7	1	0	5	0	2	0	1	0	-18
23	Sejr Deans		05:29	0-2	0-0	0-0	1	0	1	1	0	0	0	0	0	0	0	-8
22	Jalen Nesmith		06:25	0-0	0-0	0-0	0	0	0	0	0	0	0	1	0	0	0	-3
1	Oumar Koureissi		02:16	0-0	0-0	0-0	0	0	0	0	0	0	0	0	0	0	0	-2
14	Carson Brown		01:38	0-1	0-1	0-0	0	0	0	0	0	0	0	0	0	0	0	-2
Tean	n			•		•	1	1	2			0		1				
Tota	ls			17-49	4-15	5-6	6	33	39	11	8	43	6	17	5	4	4	-1

Shooting By Period

1st FG% 8-27 29.6%
3PT% 3-9 33.3%
FT% 0-0 0%
975 9-22 40.9%
3PT% 1-6 16.7%
FT% 5-6 83.3%
GM FG% 17-49 34.7%
FT% 5-6 83.3%
FT% 4-15 26.7%
FT% 5-6 83.3%

lotre	Dame - 59		Red	ord: 8-5	i													
				FG	3P	FT	Re	bou	nds	Fo	uls	ΤP	•	то	ОТ.	Blo	cks	+/
NO.	Name		Min	M-A	M-A	M-A	OR	DR	TOT	PF	FD	IP	AS	10	51	BS	BA	+/-
14	Nate Laszewski	F	32:06	2-5	0-3	1-1	0	7	7	1	5	5	0	2	0	1	0	12
1	JJ Starling	G	30:19	5-12	1-3	0-1	3	5	8	2	1	11	3	3	0	0	1	13
3	Trey Wertz	G	27:50	3-7	0-3	0-0	0	3	3	0	1	6	2	0	2	1	0	4
5	Cormac Ryan	G	31:48	2-9	1-6	1-1	0	0	0	2	1	6	1	1	1	0	0	5
23	Dane Goodwin	G	29:46	5-12	2-5	0-0	1	1	2	1	2	12	3	0	2	0	2	4
2	Ven-Allen Lubin		15:42	1-4	0-0	0-0	0	3	3	1	0	2	1	0	1	1	1	13
10	Marcus Hammond		24:19	6-11	3-7	0-1	0	3	3	1	1	15	3	0	1	1	0	19
4	Alex Wade		01:38	0-1	0-0	0-0	0	0	0	0	0	0	0	0	0	0	0	2
12	Tony Sanders Jr.		01:38	0-0	0-0	0-0	0	0	0	0	0	0	0	1	0	0	0	2
13	Dom Campbell		01:38	0-0	0-0	0-0	0	2	2	0	0	0	0	0	0	0	0	2
24	Robby Carmody		01:38	0-0	0-0	0-0	0	0	0	0	0	0	0	0	0	0	0	2
25	Matt Zona		01:38	1-1	0-0	0-0	1	0	1	0	0	2	0	0	0	0	0	2
Tean	n						1	2	3			0		0				
Tota	ls			25-62	7-27	2-4	6	26	32	8	11	59	13	7	7	4	4	16
													Т	echr	ical	Fou	ls::N	ONE

Shooti	ng By Pe	eriod
1st FG%	9-31	29.0%
3PT%	2-16	12.5%
FT%	1-2	50%
2 nd FG%	16-31	51.6%
3PT%	5-11	45.5%
FT%	1-2	50%
GM FG%	25-62	40.3%
3PT%	7-27	25.9%
FT%	2-4	50.0%
Dead	Ball Rebo	unds: 0, 0

Points from	IJ	ND		Perio	d by F	Period S	Scoring
Turnovers	5	17	l		1st	2nd	TOT
Paint	20	34		JU	19	24	43
Second Chance	4	6	ĺ	JU	19	24	43
Fast Breaks	2	7	ĺ	ND	21	38	59
Bench	15	19	ĺ	ND	21	30	39

#14/16 MIAMI

NOTRE DAME

GAME

Dec. 30, 2022 Purcell Pavilion (South Bend, IN)	

NOTRE DAME GAME BY GAME COMPARISON

				Tota	I	3-Pointe	ers	Free thi	ows		Rebo	ounds	3							
Opponent	Date	Score		FG-FGA	PCT	3FG-3FGA	PCT	FT-FTA	PCT	OFF	DEF	TOT	AVG	PF	Α	то	BLK	STL	PTS	AVG
Radford	11/10/2022	79-76	W	25-48	.521	8-22	.364	21-25	.840	6	26	32	32.0	15	11	10	1	3	79	79.0
Youngstown St.	11/13/2022	88-81	W	33-55	.600	8-15	.533	14-15	.933	7	25	32	32.0	11	11	14	3	4	88	83.5
Southern Ind.	11/16/2022	82-70	W	25-53	.472	9-26	.346	23-28	.821	5	30	35	33.0	14	12	10	4	3	82	83.0
Lipscomb	11/18/2022	66-65	W	25-56	.446	12-30	.400	4-5	.800	5	19	24	30.8	6	11	7	3	5	66	78.8
Bowling Green	11/22/2022	82-66	W	31-56	.554	7-20	.350	13-16	.813	3	28	31	30.8	8	16	5	4	7	82	79.4
vs St. Bonaventure	11/25/2022	51-63	L	19-55	.345	2-17	.118	11-15	.733	9	23	32	31.0	12	6	9	2	5	51	74.7
Michigan St.	11/30/2022	70-52	W	27-54	.500	11-26	.423	5-8	.625	4	26	30	30.9	12	13	6	3	2	70	74.0
Syracuse	12/03/2022	61-62	L	23-60	.383	11-33	.333	4-5	.800	12	25	37	31.6	6	15	10	3	4	61	72.4
Boston U.	12/07/2022	81-75	W	26-53	.491	9-17	.529	20-24	.833	5	26	31	31.6	16	13	8	6	8	81	73.3
Marquette	12/11/2022	64-79	L	23-55	.418	10-25	.400	8-12	.667	9	23	32	31.6	16	13	10	4	1	64	72.4
vs Georgia	12/18/2022	62-77	L	23-54	.426	11-23	.478	5-6	.833	5	20	25	31.0	18	12	15	4	7	62	71.5
at Florida St.	12/21/2022	72-73	L	28-55	.509	9-19	.474	7-9	.778	5	23	28	30.8	9	12	7	2	2	72	71.5
Jacksonville	12/27/2022	59-43	W	25-62	.403	7-27	.259	2-4	.500	6	26	32	30.8	8	13	7	4	7	59	70.5
Total		917		333-716	.465	114-300	.380	137-172	.797	81	320	401	30.8	151	158	118	43	58	917	70.5
Opponents		882		344-758	.454	84-257	.327	110-138	.797	100	326	426	32.8	179	161	113	27	65	882	67.8

Notre Dame Averages

Games Played	Points/ game	FG Pct	3FG Pct	FT Pct	Rebounds/ game	Assists/ game	Turnovers/ game	Assist/Turnover ratio	Steals/ game	Blocks/ game
13	70.5	46.5	38.0	79.7	30.8	12.2	9.1	1.3	4.5	3.3

OPPONENT GAME BY GAME COMPARISON

				Tota	l	3-Pointe	ers	Free th	rows		Rebo	ounds	;							
Opponent	Date	Score		FG-FGA	PCT	3FG-3FGA	PCT	FT-FTA	PCT	OFF	DEF	TOT	AVG	PF	Α	то	BLK	STL	PTS	AVG
Radford	11/10/2022	79-76	W	30-65	.462	8-20	.400	8-12	.667	10	19	29	29.0	21	12	6	1	6	76	76.0
Youngstown St.	11/13/2022	88-81	W	33-65	.508	7-22	.318	8-10	.800	8	16	24	26.5	17	14	9	4	6	81	78.5
Southern Ind.	11/16/2022	82-70	W	26-63	.413	7-21	.333	11-15	.733	8	27	35	29.3	21	14	7	0	7	70	75.7
Lipscomb	11/18/2022	66-65	W	29-53	.547	6-13	.462	1-1	1.000	5	27	32	30.0	10	13	10	2	3	65	73.0
Bowling Green	11/22/2022	82-66	W	26-60	.433	6-21	.286	8-9	.889	6	24	30	30.0	13	8	8	3	3	66	71.6
vs St. Bonaventure	11/25/2022	51-63	L	22-54	.407	10-24	.417	9-10	.900	9	29	38	31.3	14	15	11	2	3	63	70.2
Michigan St.	11/30/2022	70-52	W	21-54	.389	4-12	.333	6-6	1.000	3	26	29	31.0	12	8	8	2	4	52	67.6
Syracuse	12/03/2022	61-62	L	28-58	.483	3-18	.167	3-4	.750	5	25	30	30.9	9	14	4	0	7	62	66.9
Boston U.	12/07/2022	81-75	W	26-59	.441	12-29	.414	11-16	.688	10	25	35	31.3	19	15	11	2	5	75	67.8
Marquette	12/11/2022	64-79	L	32-67	.478	6-23	.261	9-13	.692	15	26	41	32.3	12	13	3	3	3	79	68.9
vs Georgia	12/18/2022	62-77	L	27-54	.500	4-17	.235	19-22	.864	8	27	35	32.5	11	14	14	3	8	77	69.6
at Florida St.	12/21/2022	72-73	L	27-57	.474	7-22	.318	12-14	.857	7	22	29	32.3	9	15	5	1	5	73	69.9
Jacksonville	12/27/2022	59-43	W	17-49	.347	4-15	.267	5-6	.833	6	33	39	32.8	11	6	17	4	5	43	67.8
Total		882		344-758	.454	84-257	.327	110-138	.797	100	326	426	32.8	179	161	113	27	65	882	67.8
Notre Dame		917		333-716	.465	114-300	.380	137-172	.797	81	320	401	30.8	151	158	118	43	58	917	70.5

Opponents Averages

Games Played	Points/ game	FG Pct	3FG Pct	FT Pct	Rebounds/ game	Assists/ game	Turnovers/ game	Assist/Turnover ratio	Steals/ game	Blocks/ game
13	67.8	45.4	32.7	79.7	32.8	12.4	8.7	1.4	5.0	2.1



2022-23 Notre Dame Men's Basketball Combined Team Statistics All games

Page 1/1 as of Dec 28, 2022

Game Records				
Record	Overall	Home	Away	Neutral
ALL GAMES	8-5	8-2	0-1	0-2
CONFERENCE	0-2	0-1	0-1	0-0
NON-CONFERENCE	8-3	8-1	0-0	0-2

Score by Periods				
Team	1st	2nd	ОТ	тот
Notre Dame	454	463	0	917
Opponents	414	468	0	882

Team Box Score

.	DI				Tota	ı	3-Poir	nt	F-Thro	ow		Rebo	ounds	3								
NO.	Player	GP-GS	MIN	AVG	FG-FGA	FG%	3FG-3FGA	3FG%	FT-FTA	FT%	OFF	DEF	TOT	AVG	PF	DQ	Α	то	BLK	STL	PTS	AVG
14	LASZEWSKI, Nate	13-13	456:40	35.1	62-114	.544	21-52	.404	41-47	.872	10	90	100	7.7	25	0	20	15	10	3	186	14.3
1	STARLING, JJ	13-13	424:27	32.7	66-150	.440	16-49	.327	22-32	.688	8	35	43	3.3	21	0	15	21	6	12	170	13.1
5	RYAN, Cormac	13-13	443:20	34.1	53-114	.465	27-63	.429	30-35	.857	10	43	53	4.1	29	0	27	20	4	13	163	12.5
23	GOODWIN, Dane	13-13	470:16	36.2	54-126	.429	20-44	.455	18-20	.900	10	47	57	4.4	25	1	26	11	5	7	146	11.2
3	WERTZ, Trey	13-13	433:21	33.3	46-110	.418	22-66	.333	16-21	.762	2	32	34	2.6	24	0	48	22	1	16	130	10.0
10	HAMMOND, Marcus	6-0	108:58	18.2	15-34	.441	7-17	.412	1-2	.500	1	12	13	2.2	7	0	11	7	3	2	38	6.3
2	LUBIN, Ven-Allen	13-0	234:41	18.1	36-63	.571	1-8	.125	7-10	.700	22	42	64	4.9	19	0	9	11	12	5	80	6.2
25	ZONA, Matt	6-0	10:12	1.7	1-2	.500	0-1	.000	0-0	.000	1	1	2	0.3	0	0	1	1	1	0	2	0.3
4	WADE, Alex	3-0	03:29	1.2	0-1	.000	0-0	.000	1-3	.333	0	0	0	0.0	0	0	0	1	0	0	1	0.3
13	CAMPBELL, Dom	5-0	09:27	1.9	0-1	.000	0-0	.000	1-2	.500	0	3	3	0.6	1	0	1	0	1	0	1	0.2
12	SANDERS JR., Tony	2-0	02:06	1.1	0-0	.000	0-0	.000	0-0	.000	0	0	0	0.0	0	0	0	1	0	0	0	0.0
24	CARMODY, Robby	2-0	03:02	1.5	0-1	.000	0-0	.000	0-0	.000	0	0	0	0.0	0	0	0	0	0	0	0	0.0
Tea	ım										17	15	32					8				
Tot	:al	13	2600		333-716	.465	114-300	.380	137-172	.797	81	320	401	30.8	151	1	158	118	43	58	917	70.5
Op	ponents	13	2600		344-758	.454	84-257	.327	110-138	.797	100	326	426	32.8	179	3	161	113	27	65	882	67.8

Team Statistics

	ND	OPF
Scoring	917	882
Points per game	70.5	67.8
Scoring margin	+2.7	-
Field goals-att	333-716	344-758
Field goal pct	.465	.454
3 point fg-att	114-300	84-257
3-point FG pct	.380	.327
3-pt FG made per game	8.8	6.5
Free throws-att	137-172	110-138
Free throw pct	.797	.797
F-Throws made per game	10.5	8.5
Rebounds	401	426
Rebounds per game	30.8	32.8
Rebounding margin	-1.9	-
Assists	158	161
Assists per game	12.2	12.4
Turnovers	118	113
Turnovers per game	9.1	8.7
Turnover margin	-0.4	-
Assist/turnover ratio	1.3	1.4
Steals	58	65
Steals per game	4.5	5.0
Blocks	43	27
Blocks per game	3.3	2.1
Winning streak	1	
Home win streak	1	-
Attendance	57277	6394
Home games-Avg/Game	10-5728	1-6394
Neutral site-Avg/Game	-	2-4133

Team Results

Date	Opponent		Score	Att.
11/10/2022	Radford	W	79-76	4698
11/13/2022	Youngstown St.	W	88-81	4940
11/16/2022	Southern Ind.	w	82-70	4433
11/18/2022	Lipscomb	W	66-65	6552
11/22/2022	Bowling Green	l w	82-66	4863
11/25/2022	vs St. Bonaventure	vs St. Bonaventure L		5178
11/30/2022	Michigan St.	w	70-52	7854
12/03/2022	Syracuse	L	61-62	5702
12/07/2022	Boston U.	w	81-75	4986
12/11/2022	Marquette	L	64-79	7098
12/18/2022	vs Georgia	vs Georgia L		3087
12/21/2022	at Florida St.	at Florida St. L		6394
12/27/2022	Jacksonville	Jacksonville W		6151



2022-23 Notre Dame Men's Basketball Combined Team Statistics In Conference games

Page 1/1 **as of Dec 28, 2022**

Game Records

Record	Overall	Home	Away	Neutral
ALL GAMES	0-2	0-1	0-1	0-0
CONFERENCE	0-2	0-1	0-1	0-0
NON-CONFERENCE	0-0	0-0	0-0	0-0

Score	by	Periods	5
-------	----	---------	---

Team	1st	2nd	ОТ	тот
Notre Dame	74	59	0	133
Opponents	73	62	0	135

Team Box Score

Na	Player				Tota	al	3-Poi	nt	F-Th	row	ı	Rebo	ound	s								
NO	Player	GP-GS	MIN	AVG	FG-FGA	FG%	3FG-3FGA	3FG%	FT-FTA	FT%	OFF I	DEF	тот	AVG	PF	DQ	Α	то	BLK	STL	PTS	AVG
5	RYAN, Cormac	2-2	72:41	36.3	11-24	.458	7-14	.500	2-3	.667	0	9	9	4.5	1	0	5	3	1	1	31	15.5
1	STARLING, JJ	2-2	60:14	30.1	10-20	.500	3-9	.333	4-4	1.000	0	4	4	2.0	1	0	1	2	0	3	27	13.5
23	GOODWIN, Dane	2-2	72:49	36.4	7-17	.412	3-5	.600	1-1	1.000	4	8	12	6.0	2	0	5	0	0	0	18	9.0
3	WERTZ, Trey	2-2	60:19	30.2	6-18	.333	3-11	.273	1-2	.500	1	4	5	2.5	4	0	5	6	0	1	16	8.0
2	LUBIN, Ven-Allen	2-0	35:23	17.7	7-12	.583	0-0	.000	2-3	.667	8	6	14	7.0	0	0	2	1	0	0	16	8.0
14	LASZEWSKI, Nate	2-2	67:53	33.9	6-13	.462	2-6	.333	0-0	.000	1	12	13	6.5	5	0	5	2	3	1	14	7.0
10	HAMMOND, Marcus	2-0	30:42	15.4	4-11	.364	2-7	.286	1-1	1.000	0	3	3	1.5	2	0	4	1	1	0	11	5.5
Tea	am										3	2	5					2				
To	tal	2	400		51-115	.443	20-52	.385	11-14	.786	17	48	65	32.5	15	0	27	17	5	6	133	66.5
Op	ponents	2	400		55-115	.478	10-40	.250	15-18	.833	12	47	59	29.5	18	0	29	9	1	12	135	67.5

Team Statistics

	ND	OPI
Scoring	133	135
Points per game	66.5	67.5
Scoring margin	-1.0	
Field goals-att	51-115	55-115
Field goal pct	.443	.478
3 point fg-att	20-52	10-40
3-point FG pct	.385	.250
3-pt FG made per game	10.0	5.0
Free throws-att	11-14	15-18
Free throw pct	.786	.833
F-Throws made per game	5.5	7.5
Rebounds	65	59
Rebounds per game	32.5	29.5
Rebounding margin	+3.0	
Assists	27	29
Assists per game	13.5	14.5
Turnovers	17	9
Turnovers per game	8.5	4.5
Turnover margin	-4.0	
Assist/turnover ratio	1.6	3.2
Steals	6	12
Steals per game	3.0	6.0
Blocks	5	1
Blocks per game	2.5	0.5
Winning streak	0	
Home win streak	0	
Attendance	5702	6394
Home games-Avg/Game	1-5702	1-6394
Neutral site-Avg/Game	-	0-0

Team Results

Date	Opponent		Score	Att.
12/03/2022	Syracuse	L	61-62	5702
12/21/2022	at Florida St.	L	72-73	6394



2022-23 Notre Dame Men's Basketball Combined Team Statistics Home games

Page 1/1 as of Dec 28, 2022

Game Records				
Record	Overall	Home	Away	Neutral
ALL GAMES	8-2	8-2	0-0	0-0
CONFERENCE	0-1	0-1	0-0	0-0
NON-CONFERENCE	8-1	8-1	0-0	0-0

1	Score by Periods				
	Team	1st	2nd	ОТ	тот
	Notre Dame	359	373	0	732
	Opponents	304	365	0	669

Team Box Score																						
NI.	o. Player			Total		3-Point		F-Throw		Rebounds												
NO.		GP-GS	MIN	AVG	FG-FGA	FG%	3FG-3FGA	3FG%	FT-FTA	FT%	OFF	DEF	TOT	AVG	PF	DQ	Α	то	BLK	STL	PTS	AVG
14	LASZEWSKI, Nate	10-10	352:11	35.2	47-90	.522	15-38	.395	34-39	.872	8	74	82	8.2	15	0	16	11	7	2	143	14.3
23	GOODWIN, Dane	10-10	365:30	36.6	49-103	.476	18-37	.486	16-18	.889	8	41	49	4.9	19	0	20	9	5	6	132	13.2
1	STARLING, JJ	10-10	323:03	32.3	50-112	.446	12-38	.316	17-25	.680	8	28	36	3.6	17	0	14	14	5	7	129	12.9
5	RYAN, Cormac	10-10	338:42	33.9	38-84	.452	20-49	.408	26-29	.897	8	29	37	3.7	24	0	21	14	4	12	122	12.2
3	WERTZ, Trey	10-10	339:51	34.0	39-87	.448	20-57	.351	11-14	.786	2	26	28	2.8	18	0	37	16	1	12	109	10.9
10	HAMMOND, Marcus	4-0	82:33	20.6	12-26	.462	6-14	.429	1-2	.500	1	9	10	2.5	4	0	10	3	2	2	31	7.8
2	LUBIN, Ven-Allen	10-0	175:06	17.5	27-46	.587	1-7	.143	7-10	.700	13	28	41	4.1	15	0	8	9	9	3	62	6.2
25	ZONA, Matt	4-0	08:00	2.0	1-2	.500	0-1	.000	0-0	.000	1	1	2	0.5	0	0	1	1	1	0	2	0.5
4	WADE, Alex	2-0	03:02	1.5	0-1	.000	0-0	.000	1-3	.333	0	0	0	0.0	0	0	0	1	0	0	1	0.5
13	CAMPBELL, Dom	4-0	06:55	1.7	0-0	.000	0-0	.000	1-2	.500	0	3	3	0.8	0	0	1	0	1	0	1	0.3
12	SANDERS JR., Tony	2-0	02:06	1.1	0-0	.000	0-0	.000	0-0	.000	0	0	0	0.0	0	0	0	1	0	0	0	0.0
24	CARMODY, Robby	2-0	03:02	1.5	0-1	.000	0-0	.000	0-0	.000	0	0	0	0.0	0	0	0	0	0	0	0	0.0
Tea	m										13	15	28					8				
Total		10	2000		263-552	.476	92-241	.382	114-142	.803	62	254	316	31.6	112	0	128	87	35	44	732	73.2
Opponents		10	2000		268-593	.452	63-194	.325	70-92	.761	76	248	324	32.4	145	2	117	83	21	49	669	66.9

	ND	OPP
Scoring	732	669
Points per game	73.2	66.9
Scoring margin	+6.3	-
Field goals-att	263-552	268-593
Field goal pct	.476	.452
3 point fg-att	92-241	63-194
3-point FG pct	.382	.325
3-pt FG made per game	9.2	6.3
Free throws-att	114-142	70-92
Free throw pct	.803	.761
F-Throws made per game	11.4	7.0
Rebounds	316	324
Rebounds per game	31.6	32.4
Rebounding margin	-0.8	-
Assists	128	117
Assists per game	12.8	11.7
Turnovers	87	83
Turnovers per game	8.7	8.3
Turnover margin	-0.4	-
Assist/turnover ratio	1.5	1.4
Steals	44	49
Steals per game	4.4	4.9
Blocks	35	21
Blocks per game	3.5	2.1
Winning streak	1	-
Home win streak	1	-
Attendance	57277	0
Home games-Avg/Game	10-5728	0-0
Neutral site-Avg/Game	-	0-0

Team Results										
Date	Opponent	Score	Att.							
11/10/2022	Radford	W	79-76	4698						
11/13/2022	Youngstown St.	W	88-81	4940						
11/16/2022	Southern Ind.	W	82-70	4433						
11/18/2022	Lipscomb	W	66-65	6552						
11/22/2022	Bowling Green	W	82-66	4863						
11/30/2022	Michigan St.	W	70-52	7854						
12/03/2022	Syracuse	L	61-62	5702						
12/07/2022	Boston U.	W	81-75	4986						
12/11/2022	Marquette	L	64-79	7098						
12/27/2022	Jacksonville	W	59-43	6151						

TV/RADIO ROSTER



#1 JJ Starling
Fr. // G // 6-4
Baldwinsville, NY
La Lumiere



#2 Ven-Allen Lubin Fr. // F // 6-8 Orlando, FL Orlando Christian Prep



#3 Trey Wertz Gr. // G // 6-5 Charlotte, NC Providence Day/Santa Clara



#4 Alex Wade So. // G // 6-0 San Diego, CA Cathedral Catholic



#5 Cormac Ryan Gr. // G // 6-5 New York, NY Milton Academy/Stanford



#10 Marcus Hammond Gr. // G // 6-4 Queens, NY Cardozo/Niagara



#12 Tony Sanders Jr Jr. // G // 6-7 Miami, FL Gulliver Prep



#13 Dom Campbell Fr. // F // 6-9 Scarborough, ME Phillips Exeter Academy



#14 Nate Laszewski Gr. // F // 6-10 Jupiter, FL Northfield Mount Herman



#20 J.R. Konieczny So. // G // 6-7 South Bend, IN St. Joseph



#23 Dane Goodwin Gr. // G // 6-6 Upper Arlington, OH Upper Arlington



#24 Robby Carmody Gr. // G // 6-4 Mars, PA Mars Area



#25 Matt Zona Jr. // F // 6-9 Blauvelt, NY Bergen Catholic



Glenn & Stacey Murphy Head Coach 23rd Overall Season at ND 28th Season as Head Coach



Anthony Solomon Associate Head Coach 13th Season at ND



Antoni Wyche Assistant Coach 2nd Season at ND



Hamlet Tibbs Assistant Coach 1st Season



Pat Rogers Director of Ops 2nd Season 5th year at ND



Ryan GreerDevelopment & Recruiting
Coordinator
1st Season