

MIAMI HURRICANES

GAME INFO

Date: Thurs., Dec. 29, 2022

Time: 6 p.m. ET

Location: Coral Gables, Fla. Arena: Watsco Center

Live Stats: miami.statbroadcast.com

Television: ACC Network Radio: WVUM 90.5 Series: 23-6, ND at Miami: 3-9 at Notre Dame: 2-12

Neutral: 1-2

Last Meeting: 57-54, Miami (3/5/22)

SCHEDULE (H: 6-3, A: 1-2, N: 0-0)

| | • | | • |
|-------|--------------------------|--------------|--------------|
| DATE | OPPONENT | TV TII | ME/RESUL1 |
| Nove | mber | | |
| 7 | MD-EASTERN SHORE | ACCNX | W, 83-51 |
| 10 | STETSON | ACCNX | W, 80-56 |
| 13 | BOSTON UNIVERSITY | ACCNX | W, 81-46 |
| 16 | FLORIDA ATLANTIC | ACCNX | W, 75-42 |
| 20 | at DePaul | FloHoops | |
| 22 | at Loyola-Chicago | ESPN+ | W, 63-45 |
| 25 | NC A&T\$ | ACCNX | W, 97-54 |
| 27 | COLUMBIA | ACCNX | L, 78-71 |
| Dece | mber | | |
| 1 | #17/20 MICHIGAN^ | ACCN | L, 76-64 |
| 4 | NORTH FLORIDA | ACCNX | W, 85-45 |
| 11 | FLORIDA | ACCN | L, 76-73 (OT |
| 21 | at Florida State* | ACCNX | L, 92-85 |
| 29 | #5/5 NOTRE DAME* | ACCN | 6 p.m. |
| Janu | arv | | |
| 1 | at Pittsburgh* | ACCNX | 2 p.m. |
| 5 | NORTH CAROLINA* | ACCNX | 6 p.m. |
| 8 | VIRGINIA TECH* | RSN | 1 p.m. |
| 12 | at Georgia Tech* | ACCN | 8 p.m. |
| 15 | WAKE FOREST* | ACCNX | 2 p.m. |
| 19 | at NC State* | ACCN | 6 p.m. |
| 26 | BOSTON COLLEGE* | RSN | 6 p.m. |
| 29 | at Wake Forest* | ACCNX | 2 p.m. |
| Febru | uary | | |
| 2 | at Clemson* | RSN | 8 p.m. |
| 5 | GEORGIA TECH* | ACCN | 12 p.m. |
| 9 | FLORIDA STATE* | RSN | 6 p.m. |
| 12 | at Duke* | RSN | 2 p.m. |
| 16 | CLEMSON* | ACCNX | 6 p.m. |
| 19 | at Syracuse* | RSN | 1 p.m. |
| 23 | at Louisville* | ACCN | 6 p.m. |
| 26 | VIRGINIA* | ACCN | 12 p.m. |

BOLD CAPS - home game

- ACC game

^ - ACC/Big Ten Challenge

\$ - Miami Thanksgiving Tournament

All times are Eastern

ATHLETIC COMMUNICATIONS

WBB Contact: Megan Barnes Email: meganbarnes@miami.edu Office Phone: 305-284-6797 Cell Phone: 630-651-8801

THE MATCHUP

Miami (7-5, 0-1 ACC)

Head Coach: Katie Meier (Duke '89, '90)

Record at UM: 328-215 Career Record: 404-261 Record vs. ND: 3-9



#5 Notre Dame (10-1, 1-0 ACC)

Head Coach: Niele Ivey (Notre Dame '00)

-VS- Record at ND: 44-20 Career Record: 44-20 Record vs. UM: 2-1



OUICK HITS

GOING UP AGAINST THE BEST

Miami will face its second top-25 opponent of the season on Thursday when it hosts No. 5/5 Notre Dame. Five of Miami's 25 opponents on the 2022-23 schedule are currently ranked in the Associated Top 25 and three others are receiving votes. The Hurricanes' last victory over a top-25 opponent came on March 5, 2022, when they defeated No. 20 Notre Dame in the ACC Tournament semifinals. Miami is 51-174 all-time against AP Top-25 teams and 32-68 when playing those teams at home.

20-PIECE x2

Sophomore Lashae Dwyer and graduate student Destiny Harden each eclipsed the 20-point mark at Florida State, pouring in 23 and 20 points, respectively. This was the first time since Nov. 17, 2019 that two Miami players scored 20-plus points in the same game (Endia Banks (23) and Beatrice Mompremier (20) vs. IUPUI).

RAINING THREES

Graduate student Destiny Harden has been putting in the work in the gym and it is showing in her 3-point shot this season. Harden currently leads the team in 3-point field goal percentage (min. 20 attempts) at 42 percent (21-of-50). This is a jump of seven percentage points from last season (34 percent; 15-of-44).

ACC HOME OPENER

Miami is 9-9 all-time in ACC home openers but has never faced Notre Dame in the first ACC home game of the season. Eight of the 18 games have come against ranked opponents, with Miami holding a 2-6 record in those eight contests.

- Half (three) of Miami's wins against Notre Dame have come when playing at home.
- Six different Hurricanes have led the team in scoring across 12 games this season.
- The countdown to 2,000 points is 13 on for Haley Cavinder -- needs to average 12.8 ppg to reach the mark.
- Fourteen of the 15 ACC teams sit in 14 the NET Top 100, the most of any Division I conference.
- Miami reached the 80-point mark 80 for the seventh time this season after doing so only once in 2021-22.

HEAD-TO-HEAD

| Miami | Notr | e Dame |
|-------|-----------------|--------|
| 78.3 | Points/Game | 85.6 |
| 44.2 | Field-Goal % | 49.8 |
| 32.0 | 3-Point % | 37.5 |
| 70.2 | Free-Throw % | 74.7 |
| 41.3 | Rebounds/Game | 45.9 |
| 16.1 | Assists/Game | 18.5 |
| 2.7 | Blocks/Game | 5.8 |
| 10.8 | Steals/Game | 8.1 |
| 63.3 | Scoring Defense | 60.2 |
| 41.7 | FG% Defense | 35.3 |
| 31.6 | 3FG% Defense | 31.1 |
| +9.8 | Rebound Margin | +15.2 |
| 1.0 | AST-TO Ratio | 1.2 |

PROBABLE STARTERS (FROM LAST GAME)

Miami Hurricanes

| No. | Player | Pos. | Yr. | Ht. | Hometown | PPG | RPG | APG | FG% | 3FG% | FT% |
|-----|------------------|------|-----|------|---------------------|------|-----|-----|------|------|-------|
| 3 | Destiny Harden | F | Gr. | 6-0 | Chicago, III. | 12.6 | 5.2 | 2.2 | .481 | .420 | .743 |
| 12 | Ja'Leah Williams | G | So. | 5-9 | Pompano Beach, Fla. | 10.6 | 3.8 | 2.8 | .455 | .353 | .618 |
| 14 | Haley Cavinder | G | Sr. | 5-6 | Gilbert, Ariz. | 11.9 | 4.9 | 2.8 | .437 | .413 | .867 |
| 21 | Lola Pendande | F | Sr. | 6-4 | Almeria, Spain | 6.9 | 4.7 | 0.9 | .451 | .000 | .633 |
| 25 | Karla Erjavec | G | Gr. | 5-10 | Zagreb, Croatia | 3.7 | 1.8 | 2.1 | .250 | .190 | 1.000 |
| | | | | | | | | | | | |

Notre Dame Fighting Irish

| Notice Danie Fighting Irish | | | | | | | | | | | | | |
|-----------------------------|-----|----------------|------|-----|------|--------------------|------|-----|-----|------|------|------|--|
| | No. | Player | Pos. | Yr. | Ht. | Hometown | PPG | RPG | APG | FG% | 3FG% | FT% | |
| | 1 | Dara Mabrey | G | Gr. | 5-7 | Belmar, N.J. | 11.5 | 2.9 | 2.5 | .408 | .388 | .850 | |
| ļ | 5 | Olivia Miles | G | So. | 5-10 | Phillipsburg, N.J. | 15.3 | 8.2 | 7.6 | .500 | .259 | .796 | |
| | 11 | Sonia Citron | G | So. | 6-1 | Scarsdale, N.Y. | 15.1 | 7.0 | 2.0 | .518 | .433 | .897 | |
| | 21 | Maddy Westbeld | F | Jr. | 6-3 | Kettering, Ohio | 10.3 | 6.7 | 2.2 | .495 | .455 | .688 | |
| - | 22 | Kylee Watson | F | Jr. | 6-4 | Linwood, N.J. | 7.9 | 4.1 | 1.5 | .603 | .000 | .478 | |

OUICK FACTS

UNIVERSITY INFORMATION

| Location | | Coral Gables, Fla. |
|-------------------------|-----------------|------------------------------|
| Enrollment | | 19,096 |
| Founded | | 1925 |
| Nickname | | Hurricanes |
| Colors | | Orange, Green and White |
| President | | Dr. Julio Frenk |
| Vice President / Direct | or of Athletics | Dan Radakovich |
| Faculty Athletics Repre | esentative | Dr. Marvin Dawkins |
| Conference | | Atlantic Coast Conference |
| Arena / Capacity | | Watsco Center / 7,972 |
| Ticket Office Phone | | 1-800-GO-CANES |
| Press Row Phone | | 305-284-2111 |
| Website | | MiamiHurricanes.com |
| Mailing Address 582 | 1 San Amaro D | rive, Coral Gables, FL 33146 |
| | | |

COACHING STAFF

Head Coach Katie Meier (Duke, '89 [B.A.], '90 [M.A.]) Record at Miami 328-216 (18th season) 404-261 (22nd season) Career Record Assistant Head Coach Fitzroy Anthony (Palm Beach Atlantic '08) **Assistant Coach** Shenise Johnson (Miami '12) Assistant Coach Josh Petersen (Florida State '12) Dir. of Ops / Coord. of Recruiting Lonnette Hall (CSU-Northridge '94) Director of Ops / Special Projects Margie Gill (Florida '03) Assistant Director of Ops Maria Brown (Miami '14) Director of Scouting/Analytics Logan Hogrefe (Ohio State '20) Creative Content Specialist Teren Hart (Miami '16)

PROGRAM INFORMATION

PROGRAM HISTORY

| First Year of Basketball | 1972-73 (51st season) |
|---------------------------------|---------------------------------|
| All-Time Record | 837-590 (.586) |
| All-Time ACC Record | 140-143 (.491) |
| NCAA Tournament Apps. | 15 (last, 2022) |
| Last NCAAT Opponent S. Carolina | a, 2022 (L, 49-33, 2nd Round) |
| WNIT Appearances | Six (last, 2014) |
| Last WNIT Opponent Stetson | n, 2014 (L, 70-63, First Round) |
| | |

TEAM INFORMATION

| 2021-22 Overall Record | 21-13 (12-4 H, 5-6 A, 4-3 N) |
|---------------------------|------------------------------|
| ACC Record / Finish | 10-8/ T-7th |
| Players Returning / Lost | 9/5 |
| Starters Returning / Lost | 4 / 1 |
| Newcomers | 5 |

| RETURNING STARTERS | POS | PPG | RPG | APG |
|--------------------|-----|-----|-----|-----|
| Destiny Harden | F | 7.7 | 4.2 | 0.8 |
| Ja'Leah Williams | G | 7.3 | 4.1 | 2.2 |
| Lola Pendande | F | 7.0 | 4.9 | 0.6 |
| Karla Erjavec | G | 6.8 | 2.7 | 2.8 |
| - | | | | |

| KEY LOSSES (5.0+ PPG) | POS | PPG | RPG | APG |
|---------------------------------|-----|-----|-------|-----|
| Kelsey Marshall (graduation) | G | 13. | 7 3.4 | 2.7 |
| Maeva Djaldi-Tabdi (graduation) | F | 6.4 | 3.4 | 0.6 |

| RETURNING NUMBERS | AVG | PCT |
|-----------------------------------|------------|------|
| Points | 32.6 | .535 |
| Rebounds (includes team rebounds) | 19.0 | .526 |
| Assists | 7.5 | .576 |
| Blocks | 1.6 | .482 |
| Steals | 5.6 | .623 |
| Starts | 117 of 170 | .688 |

THE MATCHUP

- Miami hosts Notre Dame on Thursday for its second conference game of the season. Tipoff is set for 6 p.m. and the game will air on ACC Network with Sam Ravech and Kelly Gramlich on the call. Fans can also listen to the game on WVUM 90.5.
- · Notre Dame has dominated the all-time series between the two schools, holding a 22-6 advantage and winning eight of the last 10 meetings. Of the Hurricanes' six wins against the Fighting Irish, three have occurred under the direction of head coach Katie Meier and two of those three have come at the Watsco Center.
- The Fighting Irish won the regular season contest between Miami and Notre Dame in 2021-22, but the Hurricanes found redemption in the ACC Tournament. Miami knocked off then-No. 20 Notre Dame in the semifinals game, 57-54, to advance to the title game for the first time in school history.

LAST TIME OUT

- Two Hurricane scored 20-plus points for the first time since 2019, but Miami could not overcome Florida State, falling, 92-85, on Dec. 21 in Tallahassee, Fla.
- Sophomore Lashae Dwyer and graduate student Destiny Harden both recorded 20-point games, pouring in 23 and 20 points, respectively.

SCOUTING THE FIGHTING IRISH

- Notre Dame enters Thursday's game with a 10-1 overall record, with its only loss coming to Maryland, a narrow 74-72 defeat.
- Five Fighting Irish are averaging double-figure points this season, paced by sophomore Olivia Miles at 15.3 points per game. Miles also leads the team in rebounding, averaging 8.2 boards per contest.

HURRICANE LEADERS

| Led Team in Points | | |
|-------------------------|----------|--------|
| | Season | Career |
| Haley Cavinder | 3 | 47 |
| Hanna Cavinder | | 31 |
| Destiny Harden | 1 | 9 |
| Karla Érjavec | | 4 |
| Lola Pendande | | 4 |
| Ja'Leah Williams | 2 | 4 |
| Lazaria Spearman | 3 | |
| Lashae Dwyer | 2 | 3 |
| Latasha Lattimore | <u>-</u> | 1 |
| Moulayna Johnson Sidi B | aba | 1 |
| | | |

Led Team in Rebounds

| Seas | son | Career |
|----------------------------|-----|--------|
| Haley Cavinder | 3 | 46 |
| Destiny Harden | 3 | 18 |
| Moulayna Johnson Sidi Baba | | 8 |
| Lola Pendande | 1 | 8 |
| Ja'Leah Williams | | 4 |
| Lazaria Spearman | 3 | 3 |
| Latasha Lattimore | 2 | 2 |
| Lashae Dwyer | 1 | 1 |
| Hanna Cavinder | | 1 |
| Karla Erjavec | | 1 |
| Jasmyne Roberts | | 1 |
| 323, | | |

Double-Figure Scoring Games

| | Jeason | Cai cci |
|--------------------------|--------|-------------|
| Haley Cavinder | 7 | 84 |
| Hanna Cavinder | 1 | 79 |
| Destiny Harden | 7 | 31 |
| Karla Érjavec | 1 | 29 |
| Lola Pendande | 2 | 29 |
| Ja'Leah Williams | 7 | 16 |
| Lashae Dwyer | 4 | 8 |
| Lazaria Spéarman | 5 | 5 |
| Latasha Lattimore | 2 | 5 |
| Moulayna Johnson Sidi Ba | aba | 5 3 2 |
| Jasmyne Roberts | 1 | 2 |
| • | | |

Career

| Consecutive Games in Double Figures | | |
|-------------------------------------|--------|--------|
| | Season | Career |
| Haley Cavinder | 4 | 32 |
| Destiny Harden | 3 | 4 |
| Lazaria Spearman | 3 | 3 |
| Karla Erjavec | | 2 |
| Ja'Leah Williams | 2 | 2 |
| Lashae Dwyer | 2 | 2 |

| LU-I OIIIL GUIIICS | | |
|--------------------|--------|--------|
| | Season | Career |
| Haley Cavinder | 1 | 43 |
| Hanna Cavinder | | 25 |
| Destiny Harden | 1 | 7 |
| Lola Pendande | | 2 |
| Lashae Dwyer | 2 | 2 |
| Ja'Leah Williams | 1 | 1 |
| Latasha Lattimore | 1 | 1 |
| | | |

20-Point Games

Double Doubles

| Double-Liquie Meboullul | nu Game | 3 |
|--------------------------|---------|--------|
| • | Season | Career |
| Haley Cavinder | | 23 |
| Destiny Harden | 2 | 8 |
| Lola Pendande | | 4 |
| Hanna Cavinder | | 3 |
| Lazaria Spearman | 2 | 2 |
| Latasha Lattimore | 1 | 2 |
| Moulayna Johnson Sidi Ba | aba | 2 |
| Ja'Leah Williams | | 1 |

Double-Figure Rehounding Games

| Double-Doubles | | |
|-------------------|--------|--------|
| | Season | Career |
| Haley Cavinder | | 22 |
| Destiny Harden | 2 | 7 |
| Lola Pendande | | 4 |
| Hanna Cavinder | | 3 |
| Lazaria Spearman | 2 | 2 |
| Latasha Lattimore | 1 | 2 |
| Karla Erjavec | | 1 |
| , | | |

DWYER DOMINATION

- Sophomore Lashae Dwyer played one of the best games of her career against Florida State, tallying a career-high 23 points to go along with four rebounds, four assists and three steals.
- Dwyer has now recorded two 20-point outings in the last three games. In games when Dwyer plays 20 or more minutes, she is averaging 14.0 points, 4.7 steals and 3.2 steals per game.

SMALL GUARD, BIG BOARDS

- Despite standing at a height of just 5-foot-6, Haley Cavinder does not let her shorter stature deter her from hitting the glass. Cavinder currently ranks third on the team in rebounding, averaging 4.9 boards per game (narrowly behind Lazaria Spearman (5.3) and Destiny Harden (5.2)).
- Cavinder has led the team in rebounding in three games this season, including last game where she tallied a season-best eight rebounds.

BIG-TIME BENCH

- The Miami bench continues to show up on a consistent basis, averaging 32.6 points per game this season. A reserve player has led the Hurricanes in scoring in six of Miami's 12 games this season.
- Sophomore Lashae Dwyer currently ranks first among ACC bench players in steals (2.2) and second in scoring (9.3), while freshman Lazaria Spearman sits in third and seventh in rebounding (5.3) and scoring (7.5), respectively.

CLOSING OUT THE YEAR

- Miami will play its final game of the calendar year on Thursday when Notre Dame comes to town. The Hurricanes are 24-19 all-time in the final contest of the year since 1979-80.
- Forty-two of the 43 games played have taken place in Coral Gables, Fla. Miami and Notre Dame met in the final contest of the 2020 calendar year, with the Fighting Irish coming out on top, 71-60.

TOP-FIVE AWAITS

- In the best conference in the nation, competing against top-five teams is the norm. No. 5 Notre Dame is Miami's first top-five opponent of the season. The Hurricanes are 6-55 overall against the top five teams in the Associated Press poll.
- All six of Miami's wins have come under the direction of head coach Katie Meier, including three in the last three years. Two of the six wins came against No. 4 Notre Dame at the Watsco Center (78-63 1/8/15; 72-65 2/7/19).
- The Hurricanes' last top-five victory came last season in the ACC Tournament against No. 4 Louisville (W, 61-59 3/4/22).

DECEMBER DARLINGS

• Since the beginning of the 1979-80 season, Miami has historically been successful in December games. The Hurricanes boast a .663 win-percentage in December contests with a 203-105 overall record.

GODD TO BE HOME

- Miami has always excelled in front of the home crowd, posting a 528-212 (.716) all-time record. Since the inception of the program, Miami has only finished the season with a losing home record four times.
- The Hurricanes have been particularly good at defending their home court under head coach Katie Meier, totaling a 223-89 (.721) record at home since she took over in 2005-06.

ACC POINTS OF PRIDE

- In the latest NET rankings, the ACC has seven teams in the top 30, the most among any conference.
- The ACC landed four teams in the Associated Press Top 10: Notre Dame (5th), North Carolina (6th), NC State (7th) and Virginia Tech (8th).
- Four of the top 20 scoring defenses in the country are in the ACC -- Duke, Georgia Tech, Virginia and Virginia Tech.

Associated Press

| Asso | ociated Press | | |
|------|---------------------|------|------|
| Rk. | Team (No. 1 votes) | Rec. | Pts. |
| 1 | South Carolina (28) | 12-0 | 700 |
| 2 | Stanford | 13-1 | 672 |
| 3 | Ohio State | 13-0 | 632 |
| 4 | Indiana | 12-0 | 620 |
| 5 | Notre Dame | 10-1 | 591 |
| 6 | NC State | 11-1 | 531 |
| 7 | Virginia Tech | 11-1 | 508 |
| 8 | UConn | 9-2 | 499 |
| 9 | LSU | 12-0 | 442 |
| 10 | UCLA | 12-1 | 433 |
| 11 | Utah | 12-0 | 398 |
| 12 | lowa | 10-3 | 374 |
| 13 | North Carolina | 9-2 | 373 |
| 14 | Michigan | 11-1 | 342 |
| 15 | Iowa State | 8-2 | 337 |
| 16 | Maryland | 10-3 | 304 |
| 17 | Oregon | 10-2 | 260 |
| 18 | Arizona | 10-1 | 238 |
| 19 | Gonzaga | 12-2 | 155 |
| 20 | Oklahoma | 10-1 | 139 |
| 21 | Creighton | 8-3 | 108 |
| 22 | Kansas | 10-1 | 94 |
| 23 | Baylor | 9-3 | 93 |
| 24 | Arkansas | 13-2 | 90 |
| 25 | St. John's | 12-0 | 75 |

Others receiving votes: Louisville 19, Duke 18, Villanova 13, Nebraska 10, South Florida 7, Columbia 6, Middle Tennessee 6, Texas 5, Marquette 4, Alabama 4

USA Today Coaches Poll

| 00/ | Today obuonico i | OII | |
|--------|---------------------|------|------|
| Rk. | Team (No. 1 votes) | Rec. | Pts. |
| 1 | South Carolina (32) | 12-0 | 800 |
| 2 | Stanford | 13-1 | 767 |
| 2 | Indiana | 12-0 | 727 |
| 4 5 | Ohio St. | 13-0 | 710 |
| 5 | Notre Dame | 10-1 | 666 |
| 6 | NC State | 11-1 | 628 |
| 7 | Virginia Tech | 11-1 | 588 |
| 8 | Connecticut | 9-2 | 551 |
| 9 | Louisiana State | 12-0 | 521 |
| 10 | lowa | 10-3 | 470 |
| 11 | Utah | 12-0 | 466 |
| 12 | North Carolina | 9-2 | 431 |
| 13 | UCLA | 12-1 | 425 |
| 14 | Iowa State | 8-2 | 397 |
| 15 | Arizona | 10-1 | 321 |
| 16 | Oregon | 10-2 | 288 |
| 17 | Maryland | 10-3 | 286 |
| 18 | Oklahoma | 10-1 | 266 |
| 19 | Michigan | 11-1 | 260 |
| 20 | Gonzaga | 12-2 | 161 |
| 21 | Creighton | 8-3 | 125 |
| 22 | Baylor | 9-3 | 119 |
| 23 | Arkansas | 13-2 | 86 |
| 24 | St. John's | 12-0 | 61 |
| 25 | Kansas | 10-1 | 54 |

Others receiving votes: Louisville 47; Florida Gulf Coast 29; Duke 29; South Florida 26; Virginia 18; Middle Tennessee St. 11; Kansas State 11; Nebraska 10; Texas 8; Arizona State 8; Florida 7; Villanova 5; Oregon St. 5; Southern California 4; Marquette 3; Florida State 2; Texas Tech 1; South Dakota State 1; Illinois 1

*updated 12/27/22

ACC STANDINGS

| Team | ACC Rec. | ACC Pct. | Overall Rec. | Overall Pct. | Win Streak |
|----------------|---|---|---|--|--|
| Duke | 1-0 | 1.000 | 11-1 | .917 | W6 |
| NC State | 1-0 | 1.000 | 11-1 | .917 | W7 |
| Notre Dame | 1-0 | 1.000 | 10-1 | .909 | W4 |
| Florida State | 1-0 | 1.000 | 12-2 | .857 | W1 |
| Syracuse | 1-0 | 1.000 | 10-2 | .833 | W5 |
| Louisville | 1-0 | 1.000 | 10-4 | .714 | W5 |
| Virginia Tech | 1-1 | .500 | 11-1 | .917 | W1 |
| Virginia | 1-1 | .500 | 12-1 | .923 | L1 |
| Boston College | 1-1 | .500 | 11-4 | .733 | W4 |
| North Carolina | 0-0 | .000 | 9-2 | .818 | L1 |
| Georgia Tech | 0-1 | .000 | 9-3 | .750 | W1 |
| Clemson | 0-1 | .000 | 9-4 | .692 | W1 |
| Miami | 0-1 | .000 | 7-5 | .583 | L2 |
| Pittsburgh | 0-1 | .000 | 7-5 | .583 | W1 |
| Wake Forest | 0-2 | .000 | 9-4 | .692 | W1 |
| | Duke NC State Notre Dame Florida State Syracuse Louisville Virginia Tech Virginia Boston College North Carolina Georgia Tech Clemson Miami Pittsburgh | Duke 1-0 NC State 1-0 Notre Dame 1-0 Florida State 1-0 Syracuse 1-0 Louisville 1-0 Virginia Tech 1-1 Virginia 1-1 Boston College 1-1 North Carolina 0-0 Georgia Tech 0-1 Clemson 0-1 Miami 0-1 Pittsburgh 0-1 | Duke 1-0 1.000 NC State 1-0 1.000 Notre Dame 1-0 1.000 Florida State 1-0 1.000 Syracuse 1-0 1.000 Louisville 1-0 1.000 Virginia Tech 1-1 .500 Virginia 1-1 .500 Boston College 1-1 .500 North Carolina 0-0 .000 Georgia Tech 0-1 .000 Clemson 0-1 .000 Miami 0-1 .000 Pittsburgh 0-1 .000 | Duke 1-0 1.000 11-1 NC State 1-0 1.000 11-1 Notre Dame 1-0 1.000 10-1 Florida State 1-0 1.000 12-2 Syracuse 1-0 1.000 10-2 Louisville 1-0 1.000 10-4 Virginia Tech 1-1 .500 11-1 Virginia 1-1 .500 12-1 Boston College 1-1 .500 11-4 North Carolina 0-0 .000 9-2 Georgia Tech 0-1 .000 9-3 Clemson 0-1 .000 9-4 Miami 0-1 .000 7-5 Pittsburgh 0-1 .000 7-5 | Duke 1-0 1.000 11-1 .917 NC State 1-0 1.000 11-1 .917 Notre Dame 1-0 1.000 10-1 .909 Florida State 1-0 1.000 12-2 .857 Syracuse 1-0 1.000 10-2 .833 Louisville 1-0 1.000 10-4 .714 Virginia Tech 1-1 .500 11-1 .917 Virginia 1-1 .500 12-1 .923 Boston College 1-1 .500 11-4 .733 North Carolina 0-0 .000 9-2 .818 Georgia Tech 0-1 .000 9-3 .750 Clemson 0-1 .000 9-4 .692 Miami 0-1 .000 7-5 .583 Pittsburgh 0-1 .000 7-5 .583 |

NCAA STATS

| <u>Team</u> | | |
|------------------------------------|-------|-----|
| Category (Value) | .NCAA | ACC |
| Assist/Turnover Ratio (0.97) | | |
| Assists Per Game (16.1) | 57 | 5 |
| Blocks Per Game (2.7) | 218 | 15 |
| Field Goal Percentage (44.2) | 60 | 8 |
| FG Percentage Defense (41.7) | 255 | 15 |
| Fouls Per Game (17.8) | | |
| FT Attempts Per Game (19.83) | 74 | 5 |
| Free Throw Percentage (70.2) | 170 | 8 |
| FT Made Per Game (13.92) | | |
| Rebound Margin (9.8) | 26 | 6 |
| Rebounds (Defensive) (25.5) | 180 | 14 |
| Rebounds (Offensive) (15.8) | 21 | 2 |
| Rebounds Per Game (41.33) | 61 | 8 |
| Scoring Defense (63.2) | 169 | 13 |
| Scoring Margin (15.1) | 50 | 9 |
| Scoring Offense (78.3) | 30 | 5 |
| Steals Per Game (10.8) | 37 | 2 |
| 3-Point Attempts Per Game (21.1) | | |
| 3-Point Percentage (32) | | |
| 3-Point Percentage Defense (31.6). | | |
| 3-Pointers Per Game (6.8) | | |
| Turnover Margin (4.25) | | |
| Turnovers Forced Per Game (20.83 | | |
| Turnovers Per Game (16.6) | | |
| Winning Percentage (58.3) | 144 | 14 |

| Individual (Top-7 | 5 Nationally) |
|-------------------|---------------|
| Category (Value) | NCAAACC |

Category (value)NOAA ..AC

NET TRACKER PT. II

• The ACC continues to prove that it is the best women's basketball conference. Below is a breakdown of the top conferences' NET rankings:

| Conference | Top 25 | Top 50 | Top 100 |
|------------|--------|--------|---------|
| ACC | 5 | 8 | 14 |
| SEC | 4 | 9 | 12 |
| Big Ten | 4 | 9 | 10 |
| Pac-12 | 4 | 8 | 10 |
| Big 12 | 4 | 6 | 9 |
| Big East | 3 | 4 | 8 |

AN INTERNATIONAL ROSTER

- With the international flavor to the Miami roster, it comes as no surprise that seven Hurricanes have played on the world stage with their respective national teams.
- Lashae Dwyer and Latasha Lattimore suited up with the U23 Canadian Team at GLOBL JAM this summer. Lola Pendande was named the Star of the Generation (2000s) by the Spanish National Team organization, while Karla Erjavec has played on the Croatian National Team.
- In 2019, Chiso Okafor took home a bronze medal as Spain finished third at the FIBA U16 Women's European Championship. Moulayna Johnson Sidi Baba and Kenza Salgues also spent time with the Swedish and French national programs, respectively.

VS. 2022-23 OPPONENTS

| OPPONENT | REC. | STRK | LAST MEETING |
|--------------------------|-------|------|---------------------|
| Ark-Pine Bluff | 1-0 | W1 | W, 78-65 (12/6/21) |
| Boston College | 29-19 | L1 | L, 79-66 (1/23/22) |
| Boston University | 1-0 | W1 | W, 87-69 (1/11/90) |
| Clemson | 17-8 | W4 | W, 76-40 (2/27/22) |
| Columbia | N/A | N/A | N/A |
| DePaul | 0-1 | L1 | L, 89-83 (11/23/19) |
| Duke | 5-16 | W1 | W, 61-55 (3/3/22) |
| Florida | 14-28 | W2 | W, 77-64 (3/21/10) |
| Florida Atlantic | 19-0 | W19 | W, 56-46 (11/18/21) |
| Florida State | 18-48 | W2 | W, 76-59 (2/13/22) |
| Georgia Tech | 19-17 | W2 | W, 51-39 (2/20/22) |
| Louisville | 3-7 | W1 | W, 61-59 (3/4/22) |
| Loyola Chicago | 2-0 | W2 | W, 81-43 (12/6/16) |
| MdEastern Shore | 5-11 | L3 | L, 79-71 (11/26/17) |
| Michigan | 2-2 | W1 | W, 76-59 (3/31/10) |
| North Carolina | 12-15 | L1 | L, 85-38 (2/6/22) |
| North Carolina A&T | 3-0 | W3 | W, 68-67 (11/22/19) |
| NC State | 11-14 | L4 | L, 60-47 (3/6/22) |
| North Florida | 6-0 | W6 | W, 81-39 (11/28/20) |
| Notre Dame | 6-22 | W1 | W, 57-54 (3/5/22) |
| Pittsburgh | 25-9 | W8 | W, 60-50 (2/17/22) |
| Stetson | 20-4 | W1 | W, 54-39 (11/14/21) |
| Syracuse | 22-12 | W1 | W, 71-65 (2/3/22) |
| Virginia | 11-10 | W1 | W, 71-55 (2/15/22) |
| Virginia Tech | 21-11 | L5 | L, 70-63 (2/24/22) |
| Wake Forest | 16-11 | W1 | W, 66-59 (1/27/22) |

^{*}All information is as of the start of the 2022-23 season

GAME-BY-GAME BREAKDOWN

| Date | Opponent | Site | Time | TV | Jersey | Tip-off | Attend. | Result |
|-------|------------------|--------------------|----------|----------|--------|---------|---------|----------|
| 11/7 | MD-Eastern Shore | Coral Gables, Fla. | 4 p.m. | ACCNX | White | Miami | 1,548 | W, 83-51 |
| 11/10 | Stetson | Coral Gables, Fla. | 11 a.m. | ACCNX | White | Miami | 3,068 | W, 80-56 |
| 11/13 | Boston U. | Coral Gables, Fla. | 1 p.m. | ACCNX | White | BU | 1,708 | W, 81-46 |
| 11/16 | Florida Atlantic | Coral Gables, Fla. | 6 p.m. | ACCNX | White | Miami | 1,585 | W, 75-42 |
| 11/20 | DePaul | Chicago, III. | 5 p.m. | FloHoops | Green | DePaul | 1,237 | L, 98-83 |
| 11/22 | Loyola-Chicago | Chicago, III. | 7 p.m. | ESPN+ | Orange | Loyola | 391 | W, 63-45 |
| 11/25 | NC A&T | Coral Gables, Fla. | 3 p.m. | ACCNX | White | NC A&T | 1,605 | W, 97-54 |
| 11/27 | Columbia | Coral Gables, Fla. | 2 p.m. | ACCNX | White | CU | 1,658 | L, 78-71 |
| 12/1 | Michigan | Coral Gables, Fla. | 9 p.m. | ACCN | White | Mich. | 1, 830 | L, 76-64 |
| 12/4 | North Florida | Coral Gables, Fla. | 2 p.m. | ACCNX | White | UM | 1,591 | W, 85-45 |
| 12/11 | Florida | Coral Gables, Fla. | 4 p.m. | ACCN | White | Florida | 3,251 | L, 76-73 |
| 12/21 | Florida State | Tallahassee, Fla. | 12 p.m. | ACCNX | Green | FSU | 3,022 | L, 92-85 |
| 12/29 | Notre Dame | Coral Gables, Fla. | 6 p.m. | ACCNX | | | | |
| 1/1 | Pittsburgh | Pittsburgh, Pa. | 2 p.m. | ACCNX | | | | |
| 1/5 | North Carolina | Coral Gables, Fla. | 6 p.m. | ACCNX | | | | |
| 1/8 | Virginia Tech | Coral Gables, Fla. | 1 p.m. | RSN | | | | |
| 1/12 | Georgia Tech | Atlanta, Ga. | 8 p.m. | ACCN | | | | |
| 1/15 | Wake Forest | Coral Gables, Fla. | 2 p.m. | ACCNX | | | | |
| 1/19 | NC State | Raleigh, N.C. | 6 p.m. | ACCN | | | | |
| 1/26 | Boston College | Coral Gables, Fla. | 6 p.m. | RSN | | | | |
| 1/29 | Wake Forest | Winston-Salem, N.C | . 2 p.m. | ACCNX | | | | |
| 2/2 | Clemson | Clemson, S.C. | 8 p.m. | RSN | | | | |
| 2/5 | Georgia Tech | Coral Gables, Fla. | 12 p.m. | ACCN | | | | |
| 2/9 | Florida State | Coral Gables, Fla. | 6 p.m. | RSN | | | | |
| 2/12 | Duke | Durham, N.C. | 2 p.m. | RSN | | | | |
| 2/16 | Clemson | Coral Gables, Fla. | 6 p.m. | ACCNX | | | | |
| 2/19 | Syracuse | Syracuse, N.Y. | 1 p.m. | RSN | | | | |
| 2/23 | Louisville | Louisville, Ky. | 6 p.m. | ACCN | | | | |
| 2/26 | Virginia | Coral Gables, Fla. | 12 p.m. | ACCN | | | | |

^{*}updated 12/27/22

IT'S A FAMILY TRADITION

Basketball is a family affair for several Canes:

- Parents: Both Karla Erjavec's mother and father played professional basketball in Croatia and her dad served as an assistant coach for the Croatian national team from 2009-11. Haley and Hanna Cavinder's dad played basketball at Nova Southeastern from 1992-94.
- Cousins: Jasmyne Roberts has two cousins who played college basketball Shaneese Bailey suited up for the Canes from 2016-18 and Courtney Williams played at South Florida (2012-16). Williams was drafted eighth overall in the 2016 WNBA Draft and has played for Connecticut, Phoenix and Atlanta.

CANES OVERSEAS

- Miami currently has 13 alumni playing professional basketball overseas:
- > Czech Republic: Emese Hof
- > England: Hannah Shaw
- > France: Maeva Djaldi-Tabdi, Naomi Mbandu, Laura Quevedo
- > Hungary: Beatrice Mompremier
- > Puerto Rico: Mykea Gray
- > Romania: Adrienne Motley

Date Opponent

- > Spain: Laura Cornelius, Serena Geldof
- > Turkey: Keyona Hayes, Jessica Thomas, Riguna Williams

MEIER'S LEGACY

- Head Coach Katie Meier reached 400 career wins with the victory over South Florida in the first round of the NCAA Tournament last season.
- Meier is one of 57 active Division I coaches to eclipse the 400-win mark and one of just 17 Power 5 coaches to do so.
- With 324 career victories at the University of Miami, Meier is the Hurricanes' all-time winningest coach -- men's or women's basketball.

OFFSEASON PROMOTION

- Fitzroy Anthony was elevated to the role of associate head coach during the offseason, after spending the 2021-22 season in the role of assistant head coach.
- Anthony enters his eighth season at Miami in 2022-23 and, during that time, has coached six All-ACC performers and helped Miami to the NCAA Tournament in five of the seven years he has been on staff.

STANDIN' IN THE HALL OF FAME

 The Miami women's basketball program recently had another addition announced to the UM Sports Hall of Fame as 2012 graduate Riquna Williams was named a Class of 2023 inductee.

STARTING LINEUPS

| Opponent |
|------------------|
| MD-Eastern Shore |
| Stetson |
| Boston U. |
| Florida Atlantic |
| DePaul |
| Loyola-Chicago |
| NC A&T |
| Columbia |
| Michigan |
| North Florida |
| Florida |
| Florida State |
| Notre Dame |
| Pittsburgh |
| North Carolina |
| Virginia Tech |
| Georgia Tech |
| Wake Forest |
| NC State |
| Boston College |
| Wake Forest |
| Clemson |
| Georgia Tech |
| Florida State |
| Duke |
| Clemson |
| Syracuse |
| |

2/23 Louisville2/26 Virginia

| 1 | 2 | 3 | 4 | 5 |
|---------|----------------|----------|--------|----------|
| Erjavec | Cavinder, Hal. | Williams | Harden | Pendande |
| Erjavec | Cavinder, Hal. | Williams | Harden | Pendande |
| Erjavec | Cavinder, Hal. | Williams | Harden | Pendande |
| Erjavec | Cavinder, Hal. | Williams | Harden | Pendande |
| Erjavec | Cavinder, Hal. | Williams | Harden | Pendande |
| Erjavec | Cavinder, Hal. | Williams | Harden | Pendande |
| Erjavec | Cavinder, Hal. | Williams | Harden | Pendande |
| Erjavec | Cavinder, Hal. | Williams | Harden | Pendande |
| Erjavec | Cavinder, Hal. | Williams | Harden | Pendande |
| Erjavec | Cavinder, Hal. | Williams | Harden | Pendande |
| Erjavec | Cavinder, Hal. | Williams | Harden | Pendande |
| Erjavec | Cavinder, Hal. | Williams | Harden | Pendande |

NET TRACKER

| MIAMI BY WEEK | |
|---------------|-----|
| Date | NET |
| 12/5 | 49 |
| 12/12 | 62 |
| 12/19 | 62 |
| 12/26 | 63 |
| 1/2 | |
| 1/9 | |
| 1/16 | |
| 1/23 | |
| 1/30 | |
| 2/6 | |
| 2/13 | |
| 2/20 | |
| 2/27 | |
| 3/6 | |

OPPONENT NET RANKING

| Previously Played | NET then | NET now |
|------------------------|----------|---------|
| Maryland Eastern Shore | - | 313 |
| Stetson | - | 269 |
| Boston U. | - | 205 |
| Florida Atlantic | - | 216 |
| DePaul | - | 67 |
| Loyola Chicago | - | 235 |
| NC A&T | - | 239 |
| Columbia | - | 32 |
| Michigan | - | 20 |
| North Florida | - | 341 |
| Florida | 93 | 86 |
| Florida State | 31 | 34 |
| | | |

| To Be Played | Date | NET now |
|----------------|-------------|---------|
| Notre Dame | 12/29 | 8 |
| Pittsburgh | 1/1 | 106 |
| North Carolina | 1/5 | 19 |
| Virginia Tech | 1/8 | 13 |
| Georgia Tech | 1/12 & 2/5 | 65 |
| Wake Forest | 1/15 & 1/29 | 77 |
| NC State | 1/19 | 7 |
| Boston College | 1/26 | 91 |
| Clemson | 2/2 & 2/16 | 66 |
| Florida State | 2/9 | 34 |
| Duke | 2/12 | 11 |
| Syracuse | 2/19 | 76 |
| Louisville | 2/23 | 30 |
| Virginia | 2/26 | 26 |

^{*}updated 12/27/22



SPECIALTY STATS

| Bench |
|--|
| UM Opp |
| 42 15 |
| 16 20 |
| 46 21 |
| 42 14 |
| 33 9 |
| 28 6 |
| 51 12 |
| 18 9 |
| 24 8 |
| 51 16 |
| 14 22 |
| 27 22 |
| 46 2 42 1 33 9 28 6 51 1 18 9 24 6 51 1 14 2 |

- 1/1 Pittsburgh
- 1/5 North Carolina
- 1/8 Virginia Tech
- 1/12 Georgia Tech
- 1/15 Wake Forest
- 1/19 NC State
- 1/26 Boston College
- 1/29 Wake Forest
- 2/2 Clemson
- 2/5 Georgia Tech
- 2/9 Florida State
- 2/12 Duke
- 2/16 Clemson
- 2/19 Syracuse
- 2/23 Louisville 2/27 Clemson

March

6

QUARTER-BY-QUARTER BREAKDOWN

| Quarter | PTS | Opp PTS | Margin | FG% | Opp FG% | 3FG% | Opp 3FG% | FT% | Opp FT% | REB | AST | то | STL | BLK |
|----------|-----|---------|--------|------|---------|------|----------|------|---------|-----|-----|----|-----|-----|
| First | 239 | 184 | +55 | .511 | .426 | .511 | .357 | .651 | .722 | 102 | 26 | 57 | 39 | 11 |
| Second | 223 | 149 | +74 | .406 | .367 | .254 | .255 | .727 | .438 | 148 | 38 | 52 | 36 | 6 |
| Third | 250 | 197 | +53 | .462 | .428 | .364 | .322 | .762 | .667 | 125 | 48 | 45 | 30 | 6 |
| Fourth | 211 | 218 | -7 | .401 | .447 | .238 | .333 | .672 | .835 | 126 | 51 | 44 | 25 | 9 |
| Overtime | 8 | 11 | -3 | .286 | .250 | .000 | .000 | .667 | .900 | 6 | 0 | 1 | 0 | 0 |

MONTH-BY-MONTH BREAKDOWN

| Month November | Record 6-2 | PPG 79.1 | Opp PPG 58.8 | Margin +20.4 | FG% .448 | Opp FG% .389 | 3FG% .304 | Opp 3FG% .299 | RPG 42.6 | APG 16.3 | SPG 11.0 | BPG 3.0 |
|--------------------------|---------------|-----------------|---------------------|-----------------|--------------------|------------------------|------------------|-------------------------|-----------------|-----------------|-----------------|----------------|
| December | 1-3 | 76.8 | 72.3 | +4.5 | .432 | .476 | .348 | .361 | 38.8 | 15.8 | 10.5 | 2.0 |
| January | | | | | | | | | | | | |
| February | | | | | | | | | | | | |

MIAMI HURRICANES ROSTER

NUMERICAL

| # | NAME | POS. | HT. | CL. | HOMETOWN / HS / LAST SCHOOL |
|----|----------------------------|------|------|-----|--|
| 0 | Kenza Salgues | G | 5-9 | Sr. | Montpellier, France / INSEP |
| 1 | Moulayna Johnson Sidi Baba | G/F | 6-1 | Sr. | Stockholm, Sweden / Solna Gymnasium |
| 3 | Destiny Harden | F | 6-0 | Gr. | Chicago, III. / Morgan Park / West Virginia |
| 4 | Jasmyne Roberts | G | 5-10 | So. | Jacksonville, Fla. / Bishop Kenny |
| 5 | Karla Erjavec | G | 5-10 | Gr. | Zagreb, Croatia / Sport Gymnasium / Wyoming |
| 12 | Ja'Leah Williams | G | 5-9 | So. | Pompano Beach, Fla. / Blanche Ely |
| 13 | Lashae Dwyer | G | 5-8 | So. | Toronto, Ontario, Canada / Webb School |
| 14 | Haley Cavinder | G | 5-6 | Sr. | Gilbert, Ariz. / Gilbert / Fresno State |
| 15 | Hanna Cavinder | G | 5-6 | Sr. | Gilbert, Ariz. / Gilbert, Fresno State |
| 21 | Lola Pendande | F | 6-4 | Sr. | Almeria, Spain / Ribet Academy / Utah |
| 22 | Chiso Okafor | F | 6-1 | So. | Mataró, Spain / IES Llavaneres |
| 32 | Lazaria Spearman | F | 6-4 | Fr. | Dacula, Ga. / Dacula |
| 35 | Latasha Lattimore | F | 6-4 | So. | Toronto, Ontario, Canada / Royal Crown / Texas |
| 44 | Kyla Oldacre | С | 6-6 | Fr. | Mason, Ohio / Mason |

ALPHABETICAL

| # | NAME | POS. | HT. | CL. | HOMETOWN / HS / LAST SCHOOL |
|----|----------------------------|------|------|-----|--|
| 14 | Haley Cavinder | G | 5-6 | Sr. | Gilbert, Ariz. / Gilbert / Fresno State |
| 15 | Hanna Cavinder | G | 5-6 | Sr. | Gilbert, Ariz. / Gilbert, Fresno State |
| 13 | Lashae Dwyer | G | 5-8 | So. | Toronto, Ontario, Canada / Webb School |
| 5 | Karla Erjavec | G | 5-10 | Gr. | Zagreb, Croatia / Sport Gymnasium / Wyoming |
| 3 | Destiny Harden | F | 6-0 | Gr. | Chicago, III. / Morgan Park / West Virginia |
| 1 | Moulayna Johnson Sidi Baba | G/F | 6-1 | Sr. | Stockholm, Sweden / Solna Gymnasium |
| 35 | Latasha Lattimore | F | 6-4 | So. | Toronto, Ontario, Canada / Royal Crown / Texas |
| 22 | Chiso Okafor | F | 6-1 | So. | Mataró, Spain / IES Llavaneres |
| 44 | Kyla Oldacre | С | 6-6 | Fr. | Mason, Ohio / Mason |
| 21 | Lola Pendande | F | 6-4 | Sr. | Almeria, Spain / Ribet Academy / Utah |
| 4 | Jasmyne Roberts | G | 5-10 | So. | Jacksonville, Fla. / Bishop Kenny |
| 0 | Kenza Salgues | G | 5-9 | Sr. | Montpellier, France / INSEP |
| 32 | Lazaria Spearman | F | 6-4 | Fr. | Dacula, Ga. / Dacula |
| 12 | Ja'Leah Williams | G | 5-9 | So. | Pompano Beach, Fla. / Blanche Ely |

BASKETBALL STAFF

Head Coach: Katie Meier (Duke '89 [B.A] & '90 [M.A.], 18th season)

Assistant Head Coach: Fitzroy Anthony (Palm Beach Atlantic '08, eighth season)

Assistant Coach: Shenise Johnson (Miami '12, second season) **Assistant Coach:** Josh Petersen (Florida Sate '12, first season)

Director of Ops. / Recruiting: Lonnette Hall (CSU-Northridge '94, 16th season) Director of Ops. / Special Projects: Margie Gill (Florida '03, ninth season) Assistant Director of Ops.: Maria Brown (Miami '14, first season)

Director of Scouting / Analytics: Logan Hogrefe (Ohio State '20, second season)

Creative Content Specialist: Teren Hart (Miami '16, second season) Strength Coach: Brianne Brown (Southern Utah '15, first season) Athletic Trainer: Silver Harris (Miami '18, second season)

PRONUNCIATION GUIDE

| NAME | FIRST | LAST | HOMETOWN |
|----------------------------|-------------|-----------------|-----------------|
| Lashae Dwyer | lah-SHAY | Dw-eye-ur | |
| Karla Erjavec | CAR-lah | AIR-yeh-vets | ZAH-greb |
| Latasha Lattimore | luh-TASH-uh | LAT-ih-more | |
| Katie Meier | | MY-urr | |
| Chiso Okafor | CHEE-so | oh-kah-FOR | mah-tah-ROE |
| Kyla Oldacre | KYE-luh | OLD-ay-curr | |
| Lola Pendande | | pen-DAHN-day | |
| Kenza Salgues | | SAHL-guh | MOHN-pill-ee-AY |
| Moulayna Johnson Sidi Baba | Moo-LAY-nah | See-dee Bah-bah | |
| Ja'Leah Williams | juh-LEE-ah | | |

CLASS BREAKDOWN

| Freshmen 2 |
|----------------------------|
| Kyla Oldacre |
| Lazaria Spearman |
| |
| Sophomores 5 |
| Lashae Dwyer |
| Latasha Lattimore |
| Chiso Okafor |
| Jasmyne Roberts |
| Ja'Leah Williams |
| |
| Seniors 5 |
| Haley Cavinder |
| Hanna Cavinder |
| Moulayna Johnson Sidi Baba |
| Lola Pendande |
| Kenza Salgues |
| |
| Graduate 2 |
| Karla Erjavec |
| Destiny Harden |

GEOGRAPHIC BREAKDOWN

Arizona
Haley Cavinder
Hanna Cavinder

| Canada | 2 |
|----------------------------|-----|
| Lashae Dwyer | |
| Latasha Lattimore | |
| | |
| Croatia | 1_ |
| Karla Erjavec | |
| Florida | 2 |
| Jasmyne Roberts | |
| Ja'Leah Williams | |
| oa Ecan Williams | |
| France | _1_ |
| Kenza Salgues | |
| | |
| Georgia | _1_ |
| Lazaria Spearman | |
| Illinois | 1 |
| Destiny Harden | · |
| Destiny Harden | |
| Ohio | _1_ |
| Kyla Oldacre | |
| • | • |
| Spain | |
| Chiso Okafor | |
| Lola Pendande | |
| Sweden | 1 |
| Moulayna Johnson Sidi Baba | |
| Modiayna Johnson Sidi Daba | |

U

RECORD WHEN

| RECORD WHEN | |
|---|--|
| At home6 | -3 |
| On the road1 | |
| Neutral site0 | |
| Scoring 90-plus points1 | -0 |
| Scoring 80-plus points5 | -2 |
| Scoring 70-plus points6 | -4 |
| Scoring 60-plus points7 | -5 |
| Scoring under 60 points0 | -0 |
| Allowing under 60 points7 | -0 |
| Allowing under 50 points4 | -0 |
| Allowing under 40 points0 | |
| Leading at halftime | -1 |
| Tied at halftime | |
| Outrebounding opponent | -0 -2 |
| Outrebounded by opponent | - <u>-</u> -1 |
| Rebounds tied | |
| Higher field goal percentage7 | -0 |
| Lower field goal percentage0 | -5 |
| Field goal percentage tied0 | -0 |
| Fewer turnovers7 | |
| More turnovers0 | |
| Turnovers tied0 | |
| 40-plus field goal percentage6 | -4 |
| Under 40 field goal percentage1 | -1 |
| 30-plus 3-point field goal percentage4 | -4 |
| Under 30 3-point field goal percentage | -1 |
| 90-plus free throw percentage1 | -0 |
| 80-plus free throw percentage | -1 |
| 70-plus free throw percentage | -2 |
| Under 70 free throw percentage | -ა ი |
| Under 20 3-point attempts | -2 -2 |
| More free throw attempts | - <u>-</u> -1 |
| Fewer free throw attempts1 | -4 |
| Free throw attempts tied0 | -0 |
| More made free throws6 | -1 |
| Fewer made free throws1 | |
| Made free throws tied0 | -0 |
| 40-plus free throw attempts0 | -0 |
| 30-plus free throw attempts2 | -0 |
| 20-plus free throw attempts3 | -3 |
| Under 20 free throw attempts4 | -2 |
| 20-plus turnovers forced5 | -1 |
| 15-plus turnovers forced | |
| 10-plus turnovers forced | -5 ^ |
| Under 10 turnovers forced | |
| 15-plus turnovers | |
| 20-plus assists 2 | |
| 15-plus assists 6 | -U -2 |
| Under 15 assists | |
| More 3-pointers made | |
| Fewer 3-pointers made1 | |
| | |
| 3-pointers made tied1 | |
| 3-pointers made tied | -1 -1 |
| 3-pointers made tied | -1 -1 |
| 3-pointers made tied | -1 -1 -2 -3 |
| 3-pointers made tied | -1 -1 -2 -3 -1 |
| 3-pointers made tied | -1 -2 -3 -1 |
| 3-pointers made tied 1 One possession games 0 Final margin 10 or more points 7 Final margin fewer than 10 points 0 Final margin fewer than 5 points 0 Overtime game 0 With a 30-point scorer 0 | -1 -2 -3 -1 -1 |
| 3-pointer's made tied 1 One possession games 0 Final margin 10 or more points 7 Final margin fewer than 10 points 0 Final margin fewer than 5 points 0 Overtime game 0 With a 30-point scorer 0 With a 20-point scorer 2 | -1 -2 -3 -1 -1 -0 |
| 3-pointer's made tied 1 One possession games 0 Final margin 10 or more points 7 Final margin fewer than 10 points 0 Final margin fewer than 5 points 0 Overtime game 0 With a 30-point scorer 0 With a 20-point scorer 2 With a 10-plus rebounder 3 | -1 -2 -3 -1 -1 -0 -3 -2 |
| 3-pointer's made tied 1 One possession games 0 Final margin 10 or more points 7 Final margin fewer than 10 points 0 Final margin fewer than 5 points 0 Overtime game 0 With a 30-point scorer 0 With a 20-point scorer 2 With a 10-plus rebounder 3 Versus ranked opponents 0 | -1 -2 -3 -1 -1 -0 -3 -2 -1 |
| 3-pointers made tied | -1 -1 -2 -3 -1 -1 -0 -3 -2 -1 -3 |
| 3-pointers made tied | -1 -1 -2 -3 -1 -1 -0 -3 -2 -1 -3 -0 |
| 3-pointer's made tied 1 One possession games 0 Final margin 10 or more points 7 Final margin fewer than 10 points 0 Final margin fewer than 5 points 0 Overtime game 0 With a 30-point scorer 0 With a 10-plus rebounder 3 Versus ranked opponents 0 Wearing white jerseys 6 Wearing orange jerseys 1 Wearing green jerseys 0 | -1 -1 -2 -3 -1 -1 -0 -3 -2 -1 -3 -0 -2 |
| 3-pointer's made tied 1 One possession games 0 Final margin 10 or more points 7 Final margin fewer than 10 points 0 Final margin fewer than 5 points 0 Overtime game 0 With a 30-point scorer 2 With a 20-point scorer 2 With a 10-plus rebounder 3 Versus ranked opponents 0 Wearing white jerseys 6 Wearing orange jerseys 1 Wearing green jerseys 0 Wearing black jerseys 0 | -1 -2 -3 -1 -0 -3 -2 -1 -3 -0 -2 -0 -2 -0 |
| 3-pointer's made tied 1 One possession games 0 Final margin 10 or more points 7 Final margin fewer than 10 points 0 Final margin fewer than 5 points 0 Overtime game 0 With a 30-point scorer 2 With a 20-point scorer 2 With a 10-plus rebounder 3 Versus ranked opponents 0 Wearing white jerseys 6 Wearing orange jerseys 1 Wearing green jerseys 0 Wearing black jerseys 0 Wearing pink jerseys 0 | -1 -1 -2 -3 -1 -1 -0 -3 -2 -1 -3 -0 -2 -0 -0 -0 -0 -0 -0 -0 -0 -0 -0 -0 -0 -0 |
| 3-pointer's made tied 1 One possession games 0 Final margin 10 or more points 7 Final margin fewer than 10 points 0 Final margin fewer than 5 points 0 Overtime game 0 With a 30-point scorer 2 With a 20-point scorer 2 With a 10-plus rebounder 3 Versus ranked opponents 0 Wearing white jerseys 6 Wearing orange jerseys 1 Wearing green jerseys 0 Wearing black jerseys 0 Wearing pink jerseys 0 On Sundays 2 | -1 -1 -2 -3 -1 -1 -0 -3 -2 -1 -3 -0 -2 -0 -0 -0 -0 -0 -0 -0 -0 -0 -0 -0 -0 -0 |
| 3-pointer's made tied 1 One possession games 0 Final margin 10 or more points 7 Final margin fewer than 10 points 0 Overtime game 0 With a 30-point scorer 0 With a 20-point scorer 2 With a 10-plus rebounder 3 Versus ranked opponents 0 Wearing white jerseys 6 Wearing orange jerseys 1 Wearing black jerseys 0 Wearing pink jerseys 0 On Sundays 2 On Mondays 1 | -1 -1 -2 -3 -1 -1 -0 -3 -2 -1 -3 -0 -2 -0 -0 -3 -0 -0 -0 -0 -0 -0 -0 -0 -0 -0 -0 -0 -0 |
| 3-pointer's made tied 1 One possession games 0 Final margin 10 or more points 7 Final margin fewer than 10 points 0 Final margin fewer than 5 points 0 Overtime game 0 With a 30-point scorer 2 With a 20-point scorer 2 With a 10-plus rebounder 3 Versus ranked opponents 0 Wearing white jerseys 6 Wearing orange jerseys 1 Wearing green jerseys 0 Wearing black jerseys 0 Wearing pink jerseys 0 On Sundays 2 | -1 -2 -3 -1 -1 -0 -3 -2 -1 -3 -0 -2 -0 -0 -0 -0 -0 -0 -0 -0 -0 -0 -0 -0 -0 |
| 3-pointers made tied 1 One possession games 0 Final margin 10 or more points 7 Final margin fewer than 10 points 0 Overtime game 0 With a 30-point scorer 0 With a 20-point scorer 2 With a 10-plus rebounder 3 Versus ranked opponents 0 Wearing white jerseys 6 Wearing orange jerseys 1 Wearing black jerseys 0 Wearing pink jerseys 0 On Sundays 2 On Mondays 1 On Tuesdays 1 | -1 -2 -3 -1 -0 -3 -2 -1 -3 -0 -2 -0 -0 -0 -0 -1 |
| 3-pointer's made tied 1 One possession games 0 Final margin 10 or more points 7 Final margin fewer than 10 points 0 Final margin fewer than 5 points 0 Overtime game 0 With a 30-point scorer 2 With a 10-plus rebounder 3 Versus ranked opponents 0 Wearing white jerseys 6 Wearing orange jerseys 1 Wearing plack jerseys 0 Wearing pink jerseys 0 On Sundays 2 On Mondays 1 On Tuesdays 1 On Wednesdays 1 | -1 -2 -3 -1 -0 -3 -2 -1 -3 -0 -2 -0 -0 -0 -1 -1 -1 -1 -1 -1 -1 -1 -1 -1 -1 -1 -1 |
| 3-pointer's made tied 1 One possession games 0 Final margin 10 or more points 7 Final margin fewer than 10 points 0 Final margin fewer than 5 points 0 Overtime game 0 With a 30-point scorer 2 With a 20-point scorer 2 Wearing very beaunder 3 Versus ranked opponents 0 Wearing white jerseys 6 Wearing orange jerseys 1 Wearing black jerseys 0 Wearing pink jerseys 0 On Sundays 2 On Mondays 1 On Tuesdays 1 On Wednesdays 1 On Fridays 1 On Fridays 1 On Saturdays 0 | -1 -1 -2 -3 -1 -0 -3 -2 -1 -3 -0 -2 -0 -0 -3 -0 -0 -0 -0 -0 -0 -0 -0 -0 -0 -0 -0 -0 |
| 3-pointers made tied 1 One possession games 0 Final margin 10 or more points 7 Final margin fewer than 10 points 0 Final margin fewer than 5 points 0 Overtime game 0 With a 30-point scorer 2 With a 10-plus rebounder 3 Versus ranked opponents 0 Wearing white jerseys 6 Wearing orange jerseys 1 Wearing green jerseys 0 Wearing pink jerseys 0 On Sundays 2 On Mondays 1 On Tuesdays 1 On Wednesdays 1 On Thursdays 1 On Fridays 1 | -1 -1 -2 -3 -1 -1 -0 -3 -2 -1 -3 -0 -0 -0 -0 -1 -1 -0 -0 -0 -0 -0 -0 -0 -0 -0 -0 -0 -0 -0 |

last time it happened

| MIAMI INDIVIDUAL | |
|---|--|
| MIAMI INDIVIDUAL | Destiny Handen (20) at Florida Otata (10/01/20) |
| Scored 20-29 pointsLashae Dwyer (23) & | Management (24) at Florida State (12/21/22) |
| Scored 30-39 points | Penne Teylor (42) at Houston (12/10/05) |
| Scored 40+ points | |
| Consecutive 20-point gamesKelsey Marshall (20 vs. [4/6 | Indiana, 24 vs. [6/6] Maryland) (11/2/-12/2/1) |
| Made 10-14 field goals | |
| Made 15+ field goals | Iamara James (17) vs. Faimeid (12/28/04) |
| Made six 3-point field goals | ey Marshall (6) at [18/19] Notre Dame (2/10/22) |
| Made seven-plus 3-point field goals | |
| Made 10-14 free throws | Emese Hor (11) at [13/14] Syracuse (1/23/19) |
| Made 15+ free throws | |
| Had 15-19 rebounds | |
| Had 20+ rebounds | |
| Had 10+ assistsLat | Jra Comeilus (10) at [13/14] Syracuse (1/23/19) |
| Had 5-9 steals | |
| Had 5+ blocksBriant | |
| Had a double-double | |
| 20 points and 20 repounds Beatifice Montprenier | (24 pts, 21 reb) vs. [11/11] Marquette (11/15/16) |
| | |
| MIAMI TEAM | |
| Scored 80-89 points | 85 at Florida State (12/21/22) |
| Scored 90-99 points | |
| Scored 100+ points | |
| Scored 100+ points in a conference game | |
| Had 50-59 rebounds | 50 vs. FAU (11/16/22) |
| Made 30-34 field goals | 31 at Florida State (12/21/22) |
| Made 35-39 field goals | 35 vs. Robert Morris (12/12/21) |
| Made 40+ field goals | 41 vs. UL-Monroe (12/16/11) |
| Made 10-14 3-point field goals | |
| Made 15+ 3-point field goals | |
| Made 20-29 free throws | |
| Made 30+ free throws | |
| Dished 20-25 assists | |
| Dished 25-29 assists | |
| Dished 30+ assists | |
| Recorded 15-19 steals | |
| Recorded 20+ steals | |
| Posted 10+ blocks | |
| Four players with 10+ pointsDwyer (23), Harden (20), Cavil | nder (17), Williams (11) at Florida St. (12/21/22) |
| Five players with 10+ points Djaldi-Tabdi (10), Erjavec (14), Marsh | Destiny Harden (20) at Florida State (12/21/22) |
| Two players with 20+ points Lashae Dwyer (23), | |
| Two players with double-figure rebounds Emese Hof (12) | Deathice Monipreniler (10) vs. FGCU (3/22/19) |
| Two players with double-doublesMompremier (21 pts, 'Won by 30-39 points | 10 feb), not (10 pts, 12 feb) vs. FGC0 (3/22/19) |
| Won by 40-49 points | 40 vo. North Florida (12/4/22) |
| Won by 50+ points | |
| Won in overtime | 54 40 (OT) vs. Goorgia Toob (1/30/20) |
| Lost in overtime | |
| Defeated a ranked opponent | |
| Lost to a ranked opponent | 76-64 vs. [17/20] Notice Datric (3/3/22) |
| Defeated a top 6-10 opponent | 56.51 vs. [8/12] Florida State (3/3/17) |
| Lost to a top 6-10 opponent | 82-7/ at [8/8] Manyland (12/2/21) |
| Defeated a top-5 opponent | |
| Lost to a top-5 opponent | 49-33 at [1/1] South Carolina (3/20/22) |
| 2001 10 11 100 10 000000000000000000000 | |
| MIAMI OPPONENT | |
| MIAMI OPPONENT Scored 80-89 points | 85 at [2//23] North Carolina (2/6/22) |
| Scored 90-99 points | |
| Scored 100+ points | 105 vs. [13/12] Florida State (1/11/18) |
| Wan by 30-30 noints | 35 at [24/21] Syracuse (1/17/21) |
| Won by 30-39 points | 77 at [24/21] SyldCube (1/1//21) |
| Won by 50+ points | 1/11 Maryland (1/10/07) |
| Individual scored 30-39 points | 6) & Angesah Morrow (35) at DePaul (11/20/22) |
| Individual scored 30-39 points | |
| Individual had 15-19 rebounds | |
| Individual had 20+ rebounds | |
| Individual had 10+ assists | Argula Clark (10) vs. Tulana (17/5/21) |
| Individual had 5+ steals | Taylor Koenen (5) at North Carolina (1/16/20) |
| Individual had 5+ blocks | ijah Brown (5) vs. Arkansas-Pine Bluff (12/6/21) |
| | |



MEIER'S CAREER

Assistant Coach 1993-94 1994-99

UNC Asheville Tulane

Associate Head Coach

1999-2001 Tulane

Head Coach

2001-05 Charlotte 2005-pres. Miami

EDUCATION

Wheaton Central High School, 1985 Duke University

> B.A. English (Literature), 1989 M.A. English (Teaching English), 1990

NCAA APPEARANCES

2003 - Charlotte - First Round

2011 - Miami - Second Round

2012 - Miami - Second Round

2013 - Miami - First Round

2015 - Miami - Second Round

2016 - Miami - First Round

2017 - Miami - Second Round

2018 - Miami - First Round

2019 - Miami - Second Round

2022 - Miami Second Round

WNIT APPEARANCES

2004 - Charlotte - Second Round

2005 - Charlotte - First Round

2006 - Miami - Second Round

2010 - Miami - Finals

2014 - Miami - First Round

PLAYING CAREER

Wheaton Central High School, 1981-85 Duke University, 1985-90 BBC Mini-Flat Waregem (Belgium), 1990-93

MISCELLANEOUS

ACC Rookie of the Year, 1986
GTE Academic All-American, 1988
First Team All-ACC, 1990
Kodak/WBCA District All-American, 1990
Duke Hall of Honor Inductee, 2002
ACC 50th Anniversary Team, 2002
C-USA Coach of the Year, 2003
WBCA Regional Coach of the Year, 2003
ACC Legend, 2006
Wheaton Central HS HOF Inductee, 2009
ACC Coach of the Year, 2011
WBCA Region 2 Coach of the Year, 2011
AP National Coach of the Year, 2011
USA Basketball Coach of the Year, 2013
UM Sports HOF Inductee, 2017

HEAD COACH KATIE MEIER

18th Season | Duke, 1989 (B.A.) | Duke, 1990 (M.A.)

Career Record: 404-261 | UM Record: 328-216 | ACC Record: 136-133

Katie Meier completed her 17th season at the helm of the Hurricanes' women's basketball program in 2021-22. A well-known and respected figure in women's basketball with 21 years of head coaching experience, Meier has worked tirelessly to put her mark on Miami's program and to build a winning tradition.

In her 17 seasons leading the Canes, Meier has amassed 10 20-win seasons and coached the team to 12 postseason appearances, including 10 straight from 2009-2019. Meier is the all-time winningest basketball coach – men's or women's – at Miami with 324 career victories.

Through the 2021-22 campaign, Meier boasts a career record of 400-256 and holds a 324-211 mark during her time heading up the Miami program

Honors and Accolades

Meier has been recognized for her coaching success numerous times throughout her career. From being named a co-recipient of the 2013 USA Basketball National Coach of the Year award following a 9-0 record and gold medal at the 2013 FIBA U19 World Championship, to being inducted into the University of Miami Sports Hall of Fame in 2017, Meier's name has become synonymous with elite basketball.

One of the most prestigious honors bestowed on Meier came at the conclusion of the 2010-11 season when she was named the Associated Press National Coach of the Year - sharing the award with Connecticut's Geno Auriemma and Stanford's Tara VanDerveer. That season, Meier led the Hurricanes into the NCAA tournament for the first time since 2004 and coached the Canes to their first NCAA Tournament win since 1993.

The Canes entered the 2010-11 season with high internal expectations, but were picked eighth in the Preseason ACC Poll. Miami exceeded all outside expectations posting a perfect 20-0 record inside BankUnited Center and finished conference play with a 12-2 record, earning their first regular season conference title since joining the league in 2004. As a result, Meier was named the ACC Coach of the Year and later would be selected as the WBCA/RUSSELL ATHLETIC Region 2 Coach of the Year, as voted on by her peers.

During the 2011-12 season, Meier coached the Canes to their highest ranking in program history at No. 5. Miami went undefeated at home for the second consecutive season, pushing the home win streak to 40 games.

Six coaches who have been assistants for Meier during her head coaching career have gone on to earn Division I head coaching positions: Octavia Blue (Kennesaw State), Lynn Bria (Stetson), Amanda Butler (Florida and Clemson), Darrick Gibbs (North Florida), Carolyn Kieger (Penn State) and Stephanie McCormick (Western Carolina).

All About the Players

Meier has developed Miami into a program committed to its players and said players have flourished over the last 15 years.

Five All-Americans have emerged under Meier's tutelage: Tamara James (2006), Shenise Johnson (2011, 2012), Riquna Williams (2011, 2012), Adrienne Motley (2016) and Beatrice Mompremier (2019, 2020).

All five of those players were drafted into the WNBA following their time at Miami, most recently being Mompremier who was selected 20th overall by the Los Angeles Sparks in the 2020 WNBA Draft. In total, Meier has coached 24 players that have gone on to play professionally, whether that is in the WNBA or overseas.

Under Meier's direction, 12 players have earned All-ACC Team postseason accolades, including Shenise Johnson who earned ACC Player of the Year (2011). Five Canes have been tabbed to the ACC All-Defensive Team, while four rookies have made an appearance on the ACC All-Freshman Team. Emese Hof ('18), earned the first ACC Most Improved Player for Miami in program history.

Meier's players have also excelled in the classroom as 12 players have earned a spot on the ACC All-Academic team, with four players earning multi-year bids. Additionally, Miami has placed someone on the ACC Honor Roll in 15 of Meier's 15 seasons.

A New Era

Hired April 19, 2005, Meier was appointed by then-Miami AD Paul Dee in front of national and local media, fans, alumni and support staff, signifying the beginning of a new era.

Following an unprecedented career as one of the greatest athletes to ever play in the Atlantic Coast Conference, Meier quickly established herself in the coaching ranks. Following an impressive four-year tenure as the head coach at Charlotte where she helped bring the 49er program into national prominence, Meier made it clear that her goal was to make Miami one of the premier women's basketball programs in the country.

Creating a Winning Program

In her first season, Meier wasted little time in making the first steps towards those goals. The Hurricanes posted an impressive overall record of 17-13 and earned a berth into the second round of the 2006 WNIT. Standout Tamara James produced one of the greatest seasons ever seen by a UM player, becoming Miami's all-time leading scorer. James was selected with the eighth overall pick in the 2006 WNBA Draft by the Washington Mystics.

Over the next two years, the Hurricanes continued to develop under Meier's direction. Miami's Renee Taylor emerged as the ACC's leading scorer in 2006-07, while Maurita Reid finished the 2007-08 campaign with 110 steals (second in the ACC and fifth in the NCAA).

With the No. 21-ranked incoming recruiting class, Meier and the Hurricanes saw significant improvement during

the 2008-09 season. The freshman class was highlighted by McDonald's All-American Shenise Johnson of Henrietta, N.Y., and Riguna Williams from nearby Pahokee, Fla. Under Meier's guidance, Johnson was named the ACC Rookie of the Week on three occasions and was named to the ACC All-Freshmen team as well as ACC Honorable Mention. The versatile guard/forward also led the U19 USA team to a gold medal finish in the 2009 World Championships in Bangkok, Thailand.

The 2009-10 season was one of the most successful in program history. Under Meier's vision, the Hurricanes advanced to the WNIT Championship game. Miami posted a 22-14 overall record - the first 20-win campaign since the 2002-03 season and just the eighth all-time in history. In her sophomore season, Johnson was named first team All-ACC, while a healthy Riguna Williams garnered second-team honors. The tandem led Miami to a 5-1 WNIT record - the deepest postseason run in team history, with both earning all-tournament honors along the way.

Following the success of the 2009-10 campaign, Meier signed a contract extension through 2015 and the Hurricanes continued their rise in the ACC. Miami earned a conference regular season title in 2010-11 and returned to the NCAA Tournament for the first time in seven seasons. Johnson was named to four different All-America squads and became the second player in program history to be named the conference player of the year (Frances Savage - BIG EAST - 1992). Williams, along with Johnson, was named First Team All-ACC and was the conference scoring leader, posting 21.7 points per game.

Miami's dominance continued into the 2011-12 season. The Canes finished second in the conference standings with a record of 14-2 and were 26-6 overall, earning a No. 3 seed in the NCAA Tournament.

Seniors Shenise Johnson and Riguna Williams continued to shine in the ACC as the duo were second and third in the league in scoring and each were again named First Team All-ACC. Johnson was also named to the All-ACC Defensive Team for the third consecutive season and earned a place on five different All-America teams, including the WBCA squad for the second straight year. Williams earned AP All-America third team recognition in her final collegiate campaign as well.

After reaching the WNIT in 2014, Meier guided the Hurricanes back to the NCAA Tournament in 2015 and the 11th-seeded Hurricanes defeated No. 6 seed Washington in

the first round, before dropping their second round matchup against third-seeded lowa, the host school.

Earlier in the 2014-15 season, Meier also led the Hurricanes to the program's first win over a team in the top four of the AP Poll. They defeated No. 4/4 Notre Dame, 78-63, the Fighting Irish's only loss in their first two years in the ACC. Sophomore guard Adrienne Motley went on to be named a consensus First Team All-ACC pick after averaging 16.9 points on 49.2 percent shooting. Meier also earned her 250th career win during the season.

In 2015-16, Meier led Miami to a 24-9 record to tie for the fifth-most wins in a season in program history. Miami received a No. 5 seed the NCAA Tournament and made its fifth appearance in the field in the past six years. The 2015-16 campaign also saw the Hurricanes beat both Duke and North Carolina in the same year for the first time. The victory at North Carolina was good for the 200th of Meier's tenure at Miami. Adrienne Motley was also tabbed as a consensus First Team All-ACC honoree for the second straight year, in addition to garnering WBCA All-America Team Honorable Mention recognition.

In 2016-17, Meier guided the Hurricanes to a second straight 24-9 record. In the guarterfinals of the ACC Tournament, Miami again defeated a Florida State team ranked in the top 10, downing the No. 8/12 Seminoles, 56-54, to earn back-to-back semifinal appearances for the first time. The Hurricanes beat four top-25 teams, defeating three ranked teams – two of which were in the top 10 – away from home for the first time in the ACC era. Miami earned a No. 4 seed in the NCAA Tournament, hosting the first two rounds of play, and reached the second round for the fourth time in seven years.

Adrienne Motley and Jessica Thomas were both Second Team All-ACC picks in 2016-17, with Motley becoming Miami's fifth WNBA Draft pick. In addition, Motley, Thomas and Keyona Hayes formed the second Miami teammate trio to all reach 1,000 points and each signed a WNBA contract, the first time three Hurricanes in the same class did so.

Despite losing many talented players to graduation and injuries, Meier led the Hurricanes to a 21-11 finish in 2017-18 and surpassed 250 wins in her tenure with the program. Erykah Davenport, a Second Team All-ACC honoree, and Keyanna Harris became the first Miami seniors to make four straight NCAA Tournaments. Miami had two freshman all-league honorees for the first time since 1992-93 in the BIG EAST, as Mykea Gray and Kelsey Marshall both made the cut.

In 2018-19, Meier guided her team to a 10th consecutive postseason appearance, including an eighth trip to the NCAA Tournament in the last nine years and fifth straight NCAA Tournament bid. Miami also reached 20-plus wins for the ninth time in 10 years and double-digit ACC victories for the seventh time in nine years.

Establishing Her Legacy as a Player

Meier's success as a coach is a direct reflection of her playing career as a standout at Duke University. A four-year letter winner for the Blue Devils under head coach Debbie Leonard from 1986-90, Meier's name is scattered throughout the Duke record books.

She currently ranks among the school's all-time career leaders in scoring average (16.2 points per game), steals (232), free throws made (447) and free throws attempted (624). She is also listed among Duke's leaders in career points (1,761), field goals made (653), field goals attempted (1,283), assists (409) and rebounding average (6.1 rebounds per game).

Meier wasted no time making her mark at Duke, earning ACC Rookie of the Year and Basketball Yearbook Freshman All-America honors in 1986. Meier injured her knee in 1988 during her junior season and ultimately missed the entire 1988-89 campaign while recovering.

Meier returned to Duke for her senior season in 1990 without missing a beat, earning Kodak/WBCA District 2 All-America and All-ACC first team accolades while being named the Blue Devils' most valuable player.

In 2002, Meier was honored by Duke for her efforts as a player when she was named to the inaugural induction class in the Blue Devils' Hall of Honor. That same year. Meier was named to the ACC's 50th Anniversary Team. In 2006, she was once again honored by the conference when she was named an ACC Legend at the 2006 ACC Women's Basketball Tournament.

Meier's success on the court was only outdone by her accomplishments in the classroom. She was named to the Dean's List from 1986-88. In 1988 she also earned GTE Academic All-America Second Team honors.

After receiving a bachelor's degree in English with cum laude honors in 1989, Meier went on to earn a master's degree in teaching English from Duke in 1990.

Following her career at Duke, Meier moved overseas to play three seasons with BBC Mini-Flat Waregem in Belgium from 1990-93. There, she helped lead her team to three First Division regular season titles and one Belgian Cup Championship. While in Belgium, Meier also spent time teaching classes of conversational English while coaching teams of 15- to 17-year-olds.

A native of Wheaton, Ill., Meier graduated from Wheaton Central High School in 1985 and in October 2009 was inducted into her high school's athletic hall of fame.

| MEIER | /EAR-BY-Y | EAR | | | |
|---------|-----------|------------|--------|--------|----------|
| | | Overall | Conf. | | Post- |
| Year | School | W-L | W-L I | Finish | Season |
| 2001-02 | Charlotte | 16-13 | 7-7 1 | t-7 | |
| 2002-03 | Charlotte | 21-9 | 12-2 | 1 | NCAA 0-1 |
| 2003-04 | Charlotte | 17-14 | 8-6 | 7 | WNIT 1-1 |
| 2004-05 | Charlotte | 22-9 | 9-5 1 | t-5 | WNIT 0-1 |
| 2005-06 | Miami | 17-13 | 6-8 | 6 | WNIT 1-1 |
| 2006-07 | Miami | 11-19 | 2-12 | 11 | |
| 2007-08 | Miami | 9-21 | 2-12 | 12 | |
| 2008-09 | Miami | 13-17 | 2-12 1 | t-10 | |
| 2009-10 | Miami | 22-14 | 4-10 1 | t-10 | WNIT 5-1 |
| 2010-11 | Miami | 28-5 | 12-2 1 | t-1 | NCAA 1-1 |
| 2011-12 | Miami | 26-6 | 14-2 | 2 | NCAA 1-1 |
| 2012-13 | Miami | 21-11 | 11-7 1 | t-4 | NCAA 0-1 |
| 2013-14 | Miami | 16-15 | 8-8 | 8 | WNIT 0-1 |
| 2014-15 | Miami | 20-13 | 8-8 | 8 | NCAA 1-1 |
| 2015-16 | Miami | 24-9 | 10-6 1 | t-5 | NCAA 0-1 |
| 2016-17 | Miami | 24-9 | 10-6 | 7 | NCAA 1-1 |
| 2017-18 | Miami | 21-11 | 10-6 1 | t-6 | NCAA 0-1 |
| 2018-19 | Miami | 25-9 | 12-4 | 4 | NCAA 1-1 |
| 2019-20 | Miami | 15-15 | 7-11 1 | t-11 | - |
| 2020-21 | Miami | 11-11 | 8-10 - | - | - |
| 2021-22 | Miami | 21-13 | 10-8 1 | t-7 | NCAA 1-1 |
| 2022-23 | Miami | 4-5 | 0-1 - | | - |
| | Overall | 404-261 | 174-15 | 52 | 14-15 |

10





Sr. • 5-9 • Montpellier, France

- · Missed the 2021-22 season with a lower body injury
- · Has appeared in 32 games for the Hurricanes
- Led all freshmen in 3-pointers made with 11 in 2019-20
- Ranked the No. 20 international player in the 2018 class by ProspectsNations.com
- Has represented France at multiple FIBA events, including the U18 Women's European Championship (Division A) in Udine, Italy
- Graduated from INSEP, a French training institute for the nation's elite athletes between 15-18 (alums include Tony Parker and Clint Capela)





PLAYER HIGHS

| Minutes 22-23 |
|----------------------|
| Points |

| Politis | |
|---------|-------------------------|
| 22-233 | , vs. NC A&T (11/25/22) |
| Career | 7, vs. UNCA (12/20/19) |

| rieid Goals | s wade |
|-------------|-----------------------------------|
| 22-23 | 1, vs. NC A&T (11/25/22) |
| Career | 2, 3x, last at Virginia (2/13/20) |

| Field Goals Attem | iptea |
|-----------------------|------------------------|
| 22-23 | 5, vs. UMES (11/7/22) |
| Career7, 2x, last vs. | Florida State (1/5/20) |

| 3-Point Field | Goals | Made | |
|---------------|----------|-------------|-----------|
| 22-23 | 1, vs. | NC A&T (| 11/25/22) |
| Career2. | 3x. last | at Virginia | (2/13/20) |

3-Point Field Goals Attempted 22-23 4, vs. UMES (11/7/22) Career..7, 2x, last vs. Florida State (1/5/20)

| Free Throws Ma | ıde |
|----------------|-----|
| 22-23 | |

| | 2, vs. Binghamton (12/17/19) |
|------------|------------------------------|
| Free Throw | s Attempted |

| 22-23 | • |
|-------|-----------------------|
| | t vs. UNCA (12/20/19) |

| Repound | S | | | |
|---------|---|---------|-----|------------|
| 22-23 | | .2, vs. | FAU | (11/17/22) |
| Career | | | | 11/17/22 |

| Acciete | |
|---------|----------------------------|
| Assists | |
| 22-23 | 2 vs. Boston II (11/13/22) |

| Career2, 2x, last vs. Boston U (11/13/22) |
|---|
| |

| Sicolo | |
|--------|--|
| 2-23 | |
| Career | |
| | |



2022-23 game-by-game

| | | | | Tota | al | 3-Pointe | ers | Free th | rows | ı | Rebo | und | s | | | | | | | |
|-------------------|------------|----|-------|--------|------|----------|------|---------|------|-----|------|-----|-----|----|---|----|-----|-----|-----|-----|
| Opponent | Date | GS | MIN | FG-FGA | PCT | 3FG-3FGA | PCT | FT-FTA | PCT | OFF | DEF | тот | AVG | PF | A | то | BLK | STL | PTS | AVG |
| UMES | 11/07/2022 | | 08:13 | 0-5 | .000 | 0-4 | .000 | 0-0 | .000 | 1 | 0 | 1 | 1.0 | 1 | 0 | 1 | 0 | 0 | 0 | 0.0 |
| Boston U. | 11/13/2022 | | 05:10 | 0-2 | .000 | 0-2 | .000 | 0-0 | .000 | 0 | 0 | 0 | 0.5 | 0 | 2 | 0 | 0 | 0 | 0 | 0.0 |
| Fla. Atlantic | 11/16/2022 | | 06:09 | 0-3 | .000 | 0-2 | .000 | 0-0 | .000 | 1 | 1 | 2 | 1.0 | 0 | 0 | 0 | 0 | 0 | 0 | 0.0 |
| at Loyola Chicago | 11/22/2022 | | 02:24 | 0-1 | .000 | 0-1 | .000 | 0-0 | .000 | 0 | 1 | 1 | 1.0 | 1 | 0 | 0 | 0 | 0 | 0 | 0.0 |
| N.C. A&T | 11/25/2022 | | 05:21 | 1-3 | .333 | 1-3 | .333 | 0-0 | .000 | 0 | 0 | 0 | 0.8 | 0 | 0 | 0 | 0 | 0 | 3 | 0.6 |
| North Florida | 12/04/2022 | | 10:27 | 3-6 | .500 | 2-5 | .400 | 0-0 | .000 | 0 | 1 | 1 | 0.8 | 1 | 0 | 1 | 0 | 0 | 8 | 1.8 |
| at Florida St. | 12/21/2022 | | 00:22 | 0-1 | .000 | 0-1 | .000 | 0-0 | .000 | 0 | 0 | 0 | 0.7 | 0 | 0 | 0 | 0 | 0 | 0 | 1.6 |
| Totals | | 0 | 38:07 | 4-21 | .190 | 3-18 | .167 | 0-0 | .000 | 2 | 3 | 5 | 0.7 | 3 | 2 | 2 | 0 | 0 | 11 | 1.6 |

Player Averages

| Games Played | Minutes/ game | Points/ game | FG Pct | 3FG Pct | FT Pct | Rebounds/ game | Assists/ game | Turnovers/ game | Assist/Turnover ratio | Steals/ game | Blocks/ game |
|-----------------|------------------|-----------------|--------|------------|-----------|-------------------|------------------|--------------------|-----------------------|-----------------|-----------------|
| 7 | 5.4 | 1.6 | 19.0 | 16.7 | 0.0 | 0.7 | 0.3 | 0.3 | 1.0 | 0.0 | 0.0 |

| CHILL | | | | | | | | | | | | | | | | | | | | |
|---------|-----------|-------|---------|---------|-----------|----------|------|--------|------|-----|------|------|-----|-------|----|----|-----|-----|-------|-----|
| | | | | Field G | ioals | 3-Poii | nt | F-Thr | ows | | Rebo | unds | 5 | | | | | | Scor | ing |
| SEASON | TEAM | GP-GS | MIN/AVG | FG-FGA | FG% | 3FG-3FGA | 3FG% | FT-FTA | FT% | OFF | DEF | тот | AVG | PF-FO | Α | то | BLK | STL | PTS A | AVG |
| 2019-20 | UM | 25-0 | 205/8.2 | 11-49 | .224 | 11-46 | .239 | 4-6 | .667 | 1 | 12 | 13 | 0.5 | 10-0 | 9 | 18 | 0 | 0 | 37 | 1.5 |
| 2020-21 | UM | 4-0 | 12/3.0 | 0-1 🚾 | BV BENDUS | STATS | .000 | 0-0 | .000 | 0 | 0 | 0 | 0.0 | 1-0 | 0 | 1 | 0 | 0 | 0 | 0.0 |
| 2022-23 | UM | 7-0 | 38/5.4 | 4-21 | .190 | 3-18 | .167 | 0-0 | .000 | 2 | 3 | 5 | 0.7 | 3-0 | 2 | 2 | 0 | 0 | 11 | 1.6 |
| TOTA | AL | 36-0 | 255/7.1 | 15-71 | .211 | 14-65 | .215 | 4-6 | .667 | 3 | 15 | 18 | 0.5 | 14-0 | 11 | 21 | 0 | 0 | 48 | 1.3 |





F • Moulayna Johnson Sidi Baba Sr. • 6-1 • Stockholm, Sweden

- Made her first appearance in 2022-23 on Friday, recording three points and a rebound against NC A&T
- · Consistent rebounder for the Hurricanes, tallying 22 games with five-plus rebounds -- including two with 10 or more boards
- Four-star international prospect according to Keil Moore Basketball
- Represented Sweden in August 2018 at the FIBA U18 Women's European Championship in Udine, Italy
- The second Swedish player to sign with Miami during Katie Meier's tenure





| Minutes | |
|---------|---------------------------|
| 22-23 | 8, vs. NC A&T (11/25/22) |
| Career | 33, vs. DePaul (11/23/19) |

| Points | |
|--------|--------------------------------|
| 22-23 | 3, vs. NC A&T (11/25/22) |
| Career | 17 vs North Florida (11/28/20) |

| Rebounds | |
|--------------|------------------------------|
| 22-23 1, 2x, | last vs. Columbia (11/27/22) |
| Career | 16 ve Syracusa (2/3/22) |

| Assists | |
|---------|-----------------------|
| 22-23 | |
| Career | 4 vs DePaul (11/23/19 |

| Career | 4, vs. DePaul (11/23/19 |
|--------|-------------------------|
| Steals | |

| 22-23 | | |
|--------------|-----------------|---------------|
| Career 2, 2x | , last vs. NC A | &T (11/22/19) |

| 22-23 | | | |
|------------|--------------|--------|---------|
| Career1, 6 | Sx, last vs. | RMU (1 | 2/12/21 |

| Field Goa | ls Made |
|-----------|---------------------------------|
| 22-23 | |
| | 6. vs. North Florida (11/28/20) |

Field Goals Attempted 22-23 1, 3x, last at Florida St. (12/21/22) Career....... 13, vs. North Florida (11/28/20)

3-Point Field Goals Made

3-Point Field Goals Attempted

Career..5, 2x, last vs. Virginia Tech (3/4/21)

Blocks

Career.. 4, 4x, last vs. S. Carolina (03/20/22)

Free Throws Attempted 22-231, vs. NC A&T (11/25/22) Career... 5, 2x, last at Wake Forest (1/7/21)



2022-23 game-by-game

| | | | | Tot | al | 3-Pointers Free | | | Free throws | | | Rebounds | | | | | | | | |
|----------------|------------|----|-------|--------|-------|-----------------|------|--------|-------------|-----|-----|----------|-----|----|----|------|-----|-----|-----|-----|
| Opponent | Date | GS | MIN | FG-FGA | PCT | 3FG-3FGA | PCT | FT-FTA | PCT | OFF | DEF | TOT | AVG | PF | A٦ | го в | BLK | STL | PTS | AVG |
| N.C. A&T | 11/25/2022 | | 07:41 | 1-1 | 1.000 | 0-0 | .000 | 1-1 | 1.000 | 0 | 1 | 1 | 1.0 | 0 | 0 | 0 | 0 | 0 | 3 | 3.0 |
| Columbia | 11/27/2022 | | 05:53 | 0-1 | .000 | 0-0 | .000 | 0-0 | .000 | 1 | 0 | 1 | 1.0 | 0 | 0 | 0 | 0 | 0 | 0 | 1.5 |
| Florida | 12/11/2022 | | 03:53 | 0-0 | .000 | 0-0 | .000 | 0-0 | .000 | 0 | 0 | 0 | 0.7 | 0 | 0 | 1 | 0 | 0 | 0 | 1.0 |
| at Florida St. | 12/21/2022 | | 07:02 | 0-1 | .000 | 0-0 | .000 | 0-0 | .000 | 0 | 0 | 0 | 0.5 | 1 | 0 | 1 | 0 | 0 | 0 | 8.0 |
| Totals | | 0 | 24:29 | 1-3 | .333 | 0-0 | .000 | 1-1 | 1.000 | 1 | 1 | 2 | 0.5 | 1 | 0 | 2 | 0 | 0 | 3 | 0.8 |


Player Averages

| , | | | | | | | | | | | |
|-----------------|------------------|-----------------|--------|------------|--------|-------------------|--|-----|-----------------|-----------------|-----|
| Games Played | Minutes/ game | Points/ game | FG Pct | 3FG Pct | FT Pct | Rebounds/ game | ounds/ Assists/ Turnovers/ Assist/Turnover Steal game ratio game | | Steals/ game | Blocks/ game | |
| 4 | 6.1 | 0.8 | 33.3 | 0.0 | 100.0 | 0.5 | 0.0 | 0.5 | 0.0 | 0.0 | 0.0 |

CARFFR STATS

| | JANLEN GIAIG | | | | | | | | | | | | | | | | | | | |
|---------|--------------|-------|-----------|---------|-------------|--------------|---------|--------|-------|----------|-----|-----|-----|-------|---------|----|-----|-----|-----|-----|
| | | | | Field G | ioals | 3-Poi | 3-Point | | | Rebounds | | | | | Scoring | | | | | |
| SEASON | I TEAM | GP-GS | MIN/AVG | FG-FGA | FG% | 3FG-3FGA | 3FG% | FT-FTA | FT% | OFF | DEF | TOT | AVG | PF-FO | Α | то | BLK | STL | PTS | AVG |
| 2019-20 | UM | 25-3 | 396/15.8 | 20-77 | .260 | 10-44 | .227 | 8-16 | .500 | 22 | 36 | 58 | 2.3 | 19-0 | 20 | 24 | 1 | 9 | 58 | 2.3 |
| 2020-21 | UM | 19-6 | 359/18.9 | 22-79 | .278 | 9-37 | .243 | 16-22 | .727 | 18 | 50 | 68 | 3.6 | 20-0 | 7 | 14 | 2 | 4 | 69 | 3.6 |
| 2021-22 | UM | 31-0 | 445/14.3 | 14-700 | BY GENDUS S | STATS | .129 | 16-24 | .667 | 22 | 87 | 109 | 3.5 | 21-0 | 14 | 21 | 3 | 9 | 48 | 1.5 |
| 2022-23 | UM | 4-0 | 24/6.1 | 1-3 | .333 | 0-0 | .000 | 1-1 | 1.000 | 1 | 1 | 2 | 0.5 | 1-0 | 0 | 2 | 0 | 0 | 3 | 0.8 |
| тот | AL | 79-9 | 1224/15.5 | 57-229 | .249 | 23-112 | .205 | 41-63 | .651 | 63 | 174 | 237 | 3.0 | 61-0 | 41 | 61 | 6 | 22 | 178 | 2.3 |





Gr. • 6-0 • Chicago, III.

- · Has scored in double-figures in nine of 12 game this season
- · Miami's leading returning scorer, having averaged 7.7 points per game in 2021-22
- Scored 15 straight points, including the game-winning buzzer-beater, to take down No. 4 Louisville in the ACC Tournament quarterfinals
- 2022 ACC All-Tournament team member
- Sat out the 2018-19 season due to NCAA transfer rules
- · Listed as a four-star recruit by ProspectsNation.com and a three-star prospect by espnW HoopGurlz
- · Earned Chicago Tribune Second Team All-State and USA TODAY All-USA Illinois Second Team honors



| Minutes | | |
|---------|------------------|---------------|
| 22-23 | 35, vs. Florid | da (12/11/22) |
| Career | 39, vs. Virginia | Tech (3/4/21) |

Points 22-2320, at Florida St. (12/21/22) Career.....27, 2x, last vs. Louisville (3/4/22)

Rebounds 22-23 .. 10, 2x, last vs. Columbia (11/27/22) Career....... 13, vs. Jacksonville (11/25/20)

| Assists 22-234, vs. Boston U (11/13/22 Career4, 4x, last vs. Boston U (11/13/22 |
|--|
| Stoolo |

22-234, vs. Boston U (11/13/22)

Field Goals Made 22-237, at Florida St. (12/21/22) Career.....11, 2x, last vs. Louisville (3/4/22)

Field Goals Attempted

3-Point Field Goals Made 22-23 4, 2x, last at Florida St. (12/21/22) Career... 4, 4x, last at Florida St. (12/21/22)

3-Point Field Goals Attempted

22-23 8, 2x, last at Florida St. (12/21/22) Career... 8, 2x, last at Florida St. (12/21/22)

Free Throws Made

22-238, vs. Stetson (11/10/22) Career.....8, vs. Stetson (11/10/22)

Free Throws Attempted

22-2311, vs. Stetson (11/10/22) Career11, vs. Stetson (11/10/22)

ubles 2, last vs. Columbia (11/27/22) 7, last vs. Columbia (11/27/22)

-Digit Game

22-23

2022-23 game-by-game


| | | | | Tota | ıl | 3-Pointe | ers | Free ti | nrows | | Rebo | ound | s | | | | | | | |
|-------------------|------------|----|--------|--------|------|----------|------|---------|-------|-----|------|------|------|----|----|----|-----|-----|-----|------|
| Opponent | Date | GS | MIN | FG-FGA | PCT | 3FG-3FGA | PCT | FT-FTA | PCT | OFF | DEF | тот | AVG | PF | Α | то | BLK | STL | PTS | AVG |
| UMES | 11/07/2022 | * | 20:39 | 5-11 | .455 | 0-2 | .000 | 3-4 | .750 | 5 | 5 | 10 | 10.0 | 0 | 3 | 0 | 2 | 1 | 13 | 13.0 |
| Stetson | 11/10/2022 | * | 20:30 | 2-4 | .500 | 0-1 | .000 | 8-11 | .727 | 2 | 4 | 6 | 8.0 | 2 | 2 | 0 | 0 | 2 | 12 | 12.5 |
| Boston U. | 11/13/2022 | * | 22:53 | 5-10 | .500 | 4-6 | .667 | 0-0 | .000 | 0 | 4 | 4 | 6.7 | 2 | 4 | 1 | 0 | 4 | 14 | 13.0 |
| Fla. Atlantic | 11/16/2022 | * | 16:17 | 1-5 | .200 | 0-2 | .000 | 1-2 | .500 | 1 | 1 | 2 | 5.5 | 2 | 1 | 0 | 0 | 1 | 3 | 10.5 |
| at DePaul | 11/20/2022 | * | 31:14 | 6-13 | .462 | 3-6 | .500 | 3-4 | .750 | 2 | 4 | 6 | 5.6 | 4 | 0 | 2 | 0 | 2 | 18 | 12.0 |
| at Loyola Chicago | 11/22/2022 | * | 26:20 | 5-7 | .714 | 1-2 | .500 | 1-1 | 1.000 | 1 | 3 | 4 | 5.3 | 0 | 3 | 3 | 0 | 1 | 12 | 12.0 |
| N.C. A&T | 11/25/2022 | * | 16:24 | 3-4 | .750 | 1-2 | .500 | 1-2 | .500 | 0 | 0 | 0 | 4.6 | 2 | 2 | 1 | 0 | 1 | 8 | 11.4 |
| Columbia | 11/27/2022 | * | 28:54 | 5-11 | .455 | 1-4 | .250 | 0-0 | .000 | 2 | 8 | 10 | 5.3 | 4 | 3 | 4 | 1 | 1 | 11 | 11.4 |
| Michigan | 12/01/2022 | * | 25:44 | 5-10 | .500 | 3-6 | .500 | 0-0 | .000 | 2 | 2 | 4 | 5.1 | 4 | 3 | 4 | 0 | 2 | 13 | 11.6 |
| North Florida | 12/04/2022 | * | 21:46 | 3-6 | .500 | 2-3 | .667 | 1-2 | .500 | 0 | 4 | 4 | 5.0 | 1 | 2 | 3 | 0 | 1 | 9 | 11.3 |
| Florida | 12/11/2022 | * | 34:43 | 5-13 | .385 | 2-8 | .250 | 6-7 | .857 | 2 | 5 | 7 | 5.2 | 4 | 2 | 0 | 0 | 2 | 18 | 11.9 |
| at Florida St. | 12/21/2022 | * | 31:05 | 7-14 | .500 | 4-8 | .500 | 2-2 | 1.000 | 1 | 4 | 5 | 5.2 | 2 | 1 | 5 | 0 | 3 | 20 | 12.6 |
| Totals | | 12 | 296:29 | 52-108 | .481 | 21-50 | .420 | 26-35 | .743 | 18 | 44 | 62 | 5.2 | 27 | 26 | 23 | 3 | 21 | 151 | 12.6 |

Player Averages

| Games Played | Minutes/ game | Points/ game | FG Pct | 3FG Pct | FT Pct | Rebounds/ game | Assists/ game | Turnovers/ game | Assist/Turnover ratio | Steals/ game | Blocks/ game |
|-----------------|------------------|-----------------|--------|------------|--------|-------------------|------------------|--------------------|-----------------------|-----------------|-----------------|
| 12 | | 12.6 | 48.1 | 42.0 | 74.3 | 5.2 | 2.2 | 1.9 | 1.1 | 1.8 | 0.3 |

| | | | | Field G | oals | 3-Poi | nt | F-Thro | ws | | Rebo | unds | | | | | | | Sco | ring |
|----------|-------|--------|-----------|---------|-------|-----------------------|------|---------|------|-----|------|------|-----|-------|-----|-----|-----|-----|-----|------|
| SEASON | TEAM | GP-GS | MIN/AVG | FG-FGA | FG% | 3FG-3FGA | 3FG% | FT-FTA | FT% | OFF | DEF | TOT | AVG | PF-FO | Α | то | BLK | STL | PTS | AVG |
| 2017-18 | WVU | 35-0 | 286/8.2 | 35-79 | .443 | 0-0 | .000 | 18-41 | .439 | 25 | 26 | 51 | 1.5 | 34-1 | 12 | 23 | 10 | 19 | 88 | 2.5 |
| 2019-20 | UM | 25-15 | 415/16.6 | 46-127 | .362 | 12-41 | .293 | 18-31 | .581 | 35 | 63 | 98 | 3.9 | 58-1 | 15 | 39 | 9 | 22 | 122 | 4.9 |
| 2020-21 | UM | 22-21 | 519/23.6 | 89-178 | .500 | 19-61 | .311 | 39-61 | .639 | 32 | 86 | 118 | 5.4 | 42-0 | 29 | 38 | 9 | 27 | 236 | 10.7 |
| 2021-22 | UM | 24-21 | 497/20.7 | 71- | LIVE! | STATS | .341 | 27-39 | .692 | 27 | 73 | 100 | 4.2 | 43-0 | 19 | 43 | 6 | 32 | 184 | 7.7 |
| 2022-23 | UM | 12-12 | 296/24.7 | | | ^{октя} 21-50 | .420 | 26-35 | .743 | 18 | 44 | 62 | 5.2 | 27-0 | 26 | 23 | 3 | 21 | 151 | 12.6 |
| TOTAL FO | OR UM | 83-69 | 1728/20.8 | 258-575 | .449 | 67-196 | .342 | 110-166 | .663 | 112 | 266 | 378 | 4.6 | 170-1 | 89 | 143 | 27 | 102 | 693 | 8.3 |
| TOT | AL | 118-69 | 2014/17.1 | 293-654 | .448 | 67-196 | .342 | 128-207 | .618 | 137 | 292 | 429 | 3.6 | 204-2 | 101 | 166 | 37 | 121 | 781 | 6.6 |





So. • 5-10 • Jacksonville, Fla.

- Tallied the second double-digit game of her career with 12 points vs. UMES
- In high school, averaged 18.6 points and 8.5 rebounds, 3.0 assists and 3.3 steals per game as a senior
- Led her team to the Florida High School Athletic Association's Final Four, team was named District Champions
- Tabbed the Florida Times-Union All-First Coast Player of the Year and News4Jax Player of the Year two years in a row
- Named 2021 USA TODAY Greater Jacksonville Female Athlete of the Year





| Minutes | | | | |
|---------|-----------|----------|-----------|-----------|
| 22-23 | 20, 3x, I | last vs. | Florida (| 12/11/22) |
| Career | | 24, at 0 | Clemson | (1/13/22) |
| | | | | |

| Points | |
|--------|------------------------|
| 22-23 | 12, vs. UMES (11/7/22) |
| Career | 12, vs. UMES (11/7/22) |

| Rebounds | |
|----------|--|
| NC44 | |

| Steals | |
|--------|---------------------------|
| 22-23 | .2, vs. NC A&T (11/25/22) |
| Career | 4, at Virginia (2/15/22) |

| Blocks | |
|-------------|------------------------------|
| 22-23 1, 32 | x, last at Loyola (11/22/22) |
| | 2. at Virginia (2/15/22) |

| Field Go | al | s N | lade | | |
|----------|----|-----|----------|--------|------------|
| 22-23 | 4, | 2x, | last vs. | NC A&T | (11/25/22) |
| Caroar | | | | | |

| Career 4, 4x, 1 | asi vs. IVC AXI | (11/23/22) |
|-----------------|-----------------|------------|
| Field Goals At | | |

| 22-23 | 10, v | s. UMES | (11/7/22) |
|--------|-------|---------|-----------|
| Career | 10, v | s. UMES | (11/7/22) |
| | | | |

| 3-Point Field Go | als Made |
|------------------|--------------------------|
| 22-231, 5x | , last vs. UNF (12/4/22) |
| Career1, 9x | , last vs. UNF (12/4/22) |

| 3-Point Field | Goals Attempted |
|---------------|-----------------------|
| 22-23 | 4, vs. UMĖS (11/7/22) |

| 22-23 | 4, V | S. UIVIES | (11///22) |
|--------|------|-----------|-----------|
| Career | 4, v | s. UMES | (11/7/22) |
| | | | , |

| riee ii | irows iviau | e | | |
|---------|-------------|-----|---------|------------|
| 22-23 | 4, | VS. | Florida | (12/11/22) |
| Career | 4 | 1/9 | Florida | (12/11/22) |

| | | | • | , |
|-------------|--------|-----|---|---|
| Free Throws | Attemp | ted | | |
| | | | | |

| 22-23 | .6, vs. | Florida | (12/11/22) |
|--------|---------|---------|------------|
| Career | .6, vs. | Florida | (12/11/22) |

| Double-Doubles 22-23 Career |
|-----------------------------------|
| 22-23 |
| Career |

| Double-Digit Game | |
|-------------------|---|
| 22-23 | 1 |
| Career | 2 |

2022-23 game-by-game

| | | Tot | al | I 3-Pointers Fre | | | Free throws | | | unds | | | | | | | | | | |
|-------------------|------------|-----|--------|------------------|-------|----------|-------------|--------|-------|------|----|----|-----|----|----|----|-----|-----|-----|------|
| Opponent | Date | GS | MIN | FG-FGA | | 3FG-3FGA | | FT-FTA | | OFF | | | | PF | Α | то | BLK | STL | PTS | AVG |
| UMES | 11/07/2022 | | 20:16 | 4-10 | .400 | 1-4 | .250 | 3-4 | .750 | 3 | 2 | 5 | 5.0 | 1 | 1 | 4 | 1 | 0 | 12 | 12.0 |
| Stetson | 11/10/2022 | | 15:00 | 1-3 | .333 | 1-2 | .500 | 2-2 | 1.000 | 1 | 2 | 3 | 4.0 | 1 | 0 | 0 | 1 | 0 | 5 | 8.5 |
| Boston U. | 11/13/2022 | | 20:31 | 1-6 | .167 | 0-2 | .000 | 0-0 | .000 | 2 | 2 | 4 | 4.0 | 2 | 1 | 0 | 0 | 0 | 2 | 6.3 |
| Fla. Atlantic | 11/16/2022 | | 14:15 | 1-5 | .200 | 0-2 | .000 | 0-0 | .000 | 0 | 6 | 6 | 4.5 | 4 | 2 | 1 | 0 | 0 | 2 | 5.3 |
| at DePaul | 11/20/2022 | | 08:27 | 1-1 | 1.000 | 1-1 | 1.000 | 3-4 | .750 | 0 | 3 | 3 | 4.2 | 1 | 0 | 0 | 0 | 1 | 6 | 5.4 |
| at Loyola Chicago | 11/22/2022 | | 11:56 | 2-4 | .500 | 0-1 | .000 | 0-0 | .000 | 0 | 3 | 3 | 4.0 | 1 | 1 | 0 | 1 | 0 | 4 | 5.2 |
| N.C. A&T | 11/25/2022 | | 16:15 | 4-8 | .500 | 1-1 | 1.000 | 0-1 | .000 | 1 | 4 | 5 | 4.1 | 3 | 2 | 1 | 0 | 2 | 9 | 5.7 |
| Columbia | 11/27/2022 | | 12:14 | 2-5 | .400 | 1-1 | 1.000 | 0-1 | .000 | 2 | 1 | 3 | 4.0 | 1 | 1 | 0 | 0 | 0 | 5 | 5.6 |
| Michigan | 12/01/2022 | | 07:09 | 0-1 | .000 | 0-1 | .000 | 3-4 | .750 | 0 | 1 | 1 | 3.7 | 1 | 0 | 1 | 0 | 0 | 3 | 5.3 |
| North Florida | 12/04/2022 | | 18:46 | 3-7 | .429 | 1-3 | .333 | 1-1 | 1.000 | 1 | 1 | 2 | 3.5 | 0 | 4 | 0 | 0 | 4 | 8 | 5.6 |
| Florida | 12/11/2022 | | 20:18 | 0-1 | .000 | 0-1 | .000 | 4-6 | .667 | 2 | 2 | 4 | 3.5 | 2 | 1 | 0 | 0 | 0 | 4 | 5.5 |
| at Florida St. | 12/21/2022 | | 09:45 | 1-2 | .500 | 0-0 | .000 | 0-0 | .000 | 1 | 2 | 3 | 3.5 | 0 | 1 | 0 | 0 | 0 | 2 | 5.2 |
| Totals | | 0 | 174:53 | 20-53 | .377 | 6-19 | .316 | 16-23 | .696 | 13 | 29 | 42 | 3.5 | 17 | 14 | 7 | 3 | 7 | 62 | 5.2 |

Player Averages

| Games Played | Minutes/ game | Points/ game | FG Pct | 3FG Pct | FT Pct | Rebounds/ game | Assists/ game | Turnovers/ game | Assist/Turnover ratio | Steals/ game | Blocks/ game |
|-----------------|------------------|-----------------|--------|------------|--------|-------------------|------------------|--------------------|-----------------------|-----------------|-----------------|
| 12 | 14.6 | 5.2 | 37.7 | 31.6 | 69.6 | 3.5 | 1.2 | 0.6 | 2.0 | 0.6 | 0.3 |

| | | | Field Goals | | | 3-Poi | nt | F-Thr | ows | | Rebo | unds | 5 | | | | | | | Scoring | | |
|-------|-----|------|-------------|----------|---------|-----------------------|----------|-------|--------|------|------|------|-----|-----|-------|----|----|-----|-----|---------|-----|--|
| SEAS | ON | TEAM | GP-GS | | | | 3FG-3FGA | 3FG% | FT-FTA | FT% | OFF | DEF | TOT | AVG | PF-FO | Α | то | BLK | STL | PTS | AVG | |
| 2021- | 22 | UM | 28-0 | 225/8.0 | 22-Acad | LAKE: By Gentus Si | STATS | .385 | 5-9 | .556 | 11 | 30 | 41 | 1.5 | 29-0 | 11 | 22 | 2 | 21 | 54 | 1.9 | |
| 2022- | 23 | UM | 12-0 | 175/14.6 | 20-53 | .377 | 6-19 | .316 | 16-23 | .696 | 13 | 29 | 42 | 3.5 | 17-0 | 14 | 7 | 3 | 7 | 62 | 5.2 | |
| T | ОТА | ۱L | 40-0 | 400/10.0 | 42-100 | .420 | 11-32 | .344 | 21-32 | .656 | 24 | 59 | 83 | 2.1 | 46-0 | 25 | 29 | 5 | 28 | 116 | 2.9 | |





G • Karla Erjavec Sr. • 5-10 • Zagreb, Croatia

- In ACC play last season, averaged 3.2 assists per game and a 1.6 assist/turnover ratio
- Tallied 22 multi-assist games last season and recorded five or more assists in seven games
- · Transferred to Miami in 2020 after playing two seasons at Wyoming
- Named to the Mountain West All-Freshman Team in 2018-19
- Member of the U18 and U20 National Women's Team in Croatia
- Represented Croatia at the FIBA Women's Eurobasket Qualifiers in Nov. 2020
- · Both parents, Mlhaden and Ivana, played basketball professionally and father served as an assistant coach for the Croatian national team from 2009-11; 2013



| Minutes | 8 |
|---------|---------------------------------|
| 22-23 | 23, vs. Stetson (11/10/22) |
| Career | 42 at San Diego State (1/8/20)* |

Points

22-2311, vs. FAU (11/17/22) Career....19, vs. South Alabama (3/24/19)*

Rebounds

22-23 ... 4, 3x, last vs. Columbia (11/27/22) Career......... 8, at New Mexico (12/7/19)*

Assists

22-23 4, 3x, last at Loyola (11/22/22) Career......10, vs. San Jose State (3/4/19)*

22-233, at DePaul (11/20/22) Career......6, vs. Chadron State (11/8/18)*

Blocks

22-231, vs. Stetson (11/10/22) Career......2, vs. Duke (3/3/22)

Field Goals Made 22-234, vs. FAU (11/17/22) Career..7, 2x, last at New Mexico (12/7/19)*

3-Point Field Goals Made

3-Point Field Goals Attempted 22-23 5, 2x, last vs. NC A&T (11/25/22) Career....... 7, 2x, last vs. Tulane (12/5/21)

Free Throws Made

22-232, vs. Stetson (11/10/22) Career.....6, vs. Colorado (11/17/19)*

Free Throws Attempted

22-232, vs. Stetson (11/10/22) Caros7, vs. Colorado (11/17/19)*

ubles

Double-Digit Game

2022-23 game-by-game

| | Total | | 3-Pointers | | Free t | | | | | | | | | | | | | | | |
|-------------------|------------|----|------------|--------|--------|----------|------|--------|-------|-----|-----|-----|-----|----|----|----|-----|-----|-----|-----|
| Opponent | Date | GS | MIN | FG-FGA | PCT | 3FG-3FGA | PCT | FT-FTA | PCT | OFF | DEF | тот | AVG | PF | Α | то | BLK | STL | PTS | AVG |
| UMES | 11/07/2022 | * | 22:05 | 0-6 | .000 | 0-5 | .000 | 0-0 | .000 | 0 | 3 | 3 | 3.0 | 0 | 2 | 4 | 0 | 2 | 0 | 0.0 |
| Stetson | 11/10/2022 | * | 22:41 | 2-7 | .286 | 0-3 | .000 | 2-2 | 1.000 | 0 | 4 | 4 | 3.5 | 1 | 2 | 2 | 1 | 2 | 6 | 3.0 |
| Boston U. | 11/13/2022 | * | 21:51 | 0-2 | .000 | 0-2 | .000 | 0-0 | .000 | 0 | 2 | 2 | 3.0 | 1 | 4 | 2 | 0 | 1 | 0 | 2.0 |
| Fla. Atlantic | 11/16/2022 | * | 18:29 | 4-9 | .444 | 3-4 | .750 | 0-0 | .000 | 0 | 1 | 1 | 2.5 | 0 | 2 | 1 | 0 | 0 | 11 | 4.3 |
| at DePaul | 11/20/2022 | * | 30:09 | 0-4 | .000 | 0-2 | .000 | 0-0 | .000 | 0 | 0 | 0 | 2.0 | 1 | 4 | 5 | 0 | 3 | 0 | 3.4 |
| at Loyola Chicago | 11/22/2022 | * | 25:22 | 2-6 | .333 | 1-4 | .250 | 0-0 | .000 | 0 | 2 | 2 | 2.0 | 1 | 4 | 0 | 0 | 1 | 5 | 3.7 |
| N.C. A&T | 11/25/2022 | * | 21:33 | 3-8 | .375 | 2-5 | .400 | 0-0 | .000 | 0 | 4 | 4 | 2.3 | 1 | 3 | 2 | 0 | 1 | 8 | 4.3 |
| Columbia | 11/27/2022 | * | 17:57 | 1-4 | .250 | 1-3 | .333 | 0-0 | .000 | 0 | 4 | 4 | 2.5 | 3 | 1 | 0 | 0 | 0 | 3 | 4.1 |
| Michigan | 12/01/2022 | * | 27:54 | 2-4 | .500 | 0-2 | .000 | 0-0 | .000 | 0 | 1 | 1 | 2.3 | 1 | 0 | 5 | 0 | 0 | 4 | 4.1 |
| North Florida | 12/04/2022 | * | 20:55 | 0-6 | .000 | 0-4 | .000 | 0-0 | .000 | 0 | 0 | 0 | 2.1 | 0 | 1 | 0 | 0 | 0 | 0 | 3.7 |
| Florida | 12/11/2022 | * | 14:24 | 1-5 | .200 | 1-4 | .250 | 0-0 | .000 | 0 | 1 | 1 | 2.0 | 0 | 0 | 1 | 0 | 1 | 3 | 3.6 |
| at Florida St. | 12/21/2022 | * | 11:29 | 2-7 | .286 | 0-4 | .000 | 0-0 | .000 | 0 | 0 | 0 | 1.8 | 1 | 2 | 1 | 0 | 0 | 4 | 3.7 |
| Totals | | 12 | 254:50 | 17-68 | .250 | 8-42 | .190 | 2-2 | 1.000 | 0 | 22 | 22 | 1.8 | 10 | 25 | 23 | 1 | 11 | 44 | 3.7 |

Player Averages

| Games Played | Minutes/ game | Points/ game | FG Pct | 3FG Pct | FT Pct | Rebounds/ game | Assists/ game | Turnovers/ game | Assist/Turnover ratio | Steals/ game | Blocks/ game |
|-----------------|------------------|-----------------|--------|------------|--------|-------------------|------------------|--------------------|-----------------------|-----------------|-----------------|
| 12 | 21.2 | 3.7 | 25.0 | 19.0 | 100.0 | 1.8 | 2.1 | 1.9 | 1.1 | 0.9 | 0.1 |

CARFFR STATS

| | | | | Field G | oals | 3-Poii | nt | F-Thr | ows | | Rebo | unds | | | | | | | Sco | ring |
|---------|-----------|---------|-----------|-----------|---------------------|-----------------------------|------|--------|-------|-----|------|------|-----|-------|-----|-----|-----|-----|-----|------|
| SEASON | TEAM | GP-GS | MIN/AVG | FG-FGA | FG% | 3FG-3FGA | 3FG% | FT-FTA | FT% | OFF | DEF | TOT | AVG | PF-FO | Α | то | BLK | STL | PTS | AVG |
| 2018-19 | UW | 34-34 | 1073/31.5 | 117-297 | .394 | 33-99 | .333 | 35-46 | .761 | 7 | 82 | 89 | 2.6 | 58-0 | 124 | 90 | 6 | 28 | 302 | 8.9 |
| 2019-20 | UW | 22-18 | 592/26.9 | 49-148 | .331 | 17-55 | .309 | 23-28 | .821 | 4 | 63 | 67 | 3.0 | 31-0 | 70 | 44 | 3 | 9 | 138 | 6.3 |
| 2020-21 | UM | 17-6 | 365/21.5 | 27-81 | .333 | 15-47 | .319 | 3-4 | .750 | 3 | 18 | 21 | 1.2 | 22-0 | 34 | 20 | 0 | 9 | 72 | 4.2 |
| 2021-22 | UM | 34-34 | 974/28.7 | 79-205 | ıÆ€ | TATS ¹⁰³ 8-42 | .359 | 35-44 | .795 | 10 | 82 | 92 | 2.7 | 43-0 | 94 | 74 | 5 | 26 | 230 | 6.8 |
| 2022-23 | UM | 12-12 | 255/21.2 | 1 7 88Y 6 | ENŢŪ <u>B</u> 59'0R | s 8-42 | .190 | 2-2 | 1.000 | 0 | 22 | 22 | 1.8 | 10-0 | 25 | 23 | 1 | 11 | 44 | 3.7 |
| TOTAL F | OR UM | 63-52 | 1595/25.3 | 123-354 | .347 | 60-192 | .313 | 40-50 | .800 | 13 | 122 | 135 | 2.1 | 75-0 | 153 | 117 | 6 | 46 | 346 | 5.5 |
| тот | AL | 119-104 | 3259/27.4 | 289-799 | .362 | 110-346 | .318 | 98-124 | .790 | 24 | 267 | 291 | 2.4 | 164-0 | 347 | 251 | 15 | 83 | 786 | 6.6 |





So. • 5-9 • Pompano Beach, Fla

- Played the best game of her career against Columbia, totaling a career-high 28 points, 10 made field goals and seven made free throws
- Became the fifth Hurricane in program history to earn ACC All-Freshman Team honors
- 2022 Bob Bradley Spirit and Courage Award recipient
- · Has tallied 14 double-digit outings in her career
- Named the Sun Sentinel Broward County Class 7A-6A Player of the Year in 2019-20
- · Earned a spot on the Miami Herald's First Team and Sun Sentinel's First Team for two years straight
- · As a senior, served as team captain and led her team to its first state championship since 1992



| | 40, vs. Florida (12/11/22) 40, vs. Florida (12/11/22) |
|--------|--|
| Points | |

22-2328, vs. Columbia (11/27/22) Career.....28, vs. Columbia (11/27/22)

Rebounds 22-237, at Florida St. (12/21/22) Career......10, at Wake Forest (1/27/22)

22-23 4, 4x, last at Florida St. (12/21/22) Career......7, vs. UAPB (12/6/21)

Blocks 22-231, 3x, last vs. UNF (12/4/22) Career......1, 10x, last vs. UNF (12/4/22)

Field Goals Made 22-2310, vs. Columbia (11/27/22)

Career......10, vs. Columbia (11/27/22)

Field Goals Attempted 22-2314, vs. Columbia (11/27/22) Career.....14, vs. Columbia (11/27/22)

3-Point Field Goals Made 22-232, vs. Stetson (11/10/22) Career.....2, vs. Stetson (11/10/22)

3-Point Field Goals Attempted 22-233, vs. Stetson (11/10/22)

Career.....3, 2x, last vs. Stetson (11/10/22)

Free Throws Made 22-237, vs. Columbia (11/27/22) Career.....7, vs. Columbia (11/27/22)

Career......11, vs. Columbia (11/27/22) **Double-Doubles**

 Double-Doubles

 22-23

 Career

2022-23 game-by-game

| | | | | Tota | al | 3-Point | ers | Free ti | hrows | | Rebo | unds | 5 | | | | | | | |
|-------------------|------------|----|--------|--------|------|----------|-------|---------|-------|-----|------|------|-----|----|----|----|-----|-----|-----|------|
| Opponent | Date | GS | MIN | FG-FGA | PCT | 3FG-3FGA | PCT | FT-FTA | PCT | OFF | DEF | тот | AVG | PF | Α | то | BLK | STL | PTS | AVG |
| UMES | 11/07/2022 | * | 22:19 | 6-7 | .857 | 1-2 | .500 | 1-1 | 1.000 | 0 | 5 | 5 | 5.0 | 2 | 3 | 2 | 1 | 5 | 14 | 14.0 |
| Stetson | 11/10/2022 | * | 21:20 | 5-12 | .417 | 2-3 | .667 | 2-5 | .400 | 3 | 0 | 3 | 4.0 | 2 | 1 | 1 | 0 | 1 | 14 | 14.0 |
| Boston U. | 11/13/2022 | * | 22:01 | 3-8 | .375 | 0-0 | .000 | 0-0 | .000 | 2 | 2 | 4 | 4.0 | 1 | 2 | 1 | 0 | 2 | 6 | 11.3 |
| Fla. Atlantic | 11/16/2022 | * | 21:24 | 3-10 | .300 | 0-1 | .000 | 0-0 | .000 | 1 | 3 | 4 | 4.0 | 1 | 4 | 1 | 1 | 3 | 6 | 10.0 |
| at DePaul | 11/20/2022 | * | 27:18 | 5-12 | .417 | 0-2 | .000 | 4-7 | .571 | 0 | 3 | 3 | 3.8 | 3 | 3 | 3 | 0 | 4 | 14 | 10.8 |
| at Loyola Chicago | 11/22/2022 | * | 26:14 | 3-6 | .500 | 0-0 | .000 | 0-0 | .000 | 2 | 2 | 4 | 3.8 | 1 | 3 | 2 | 0 | 0 | 6 | 10.0 |
| N.C. A&T | 11/25/2022 | * | 18:12 | 3-5 | .600 | 0-1 | .000 | 4-4 | 1.000 | 2 | 1 | 3 | 3.7 | 1 | 3 | 3 | 0 | 0 | 10 | 10.0 |
| Columbia | 11/27/2022 | * | 37:54 | 10-14 | .714 | 1-2 | .500 | 7-11 | .636 | 2 | 0 | 2 | 3.5 | 3 | 4 | 3 | 0 | 3 | 28 | 12.3 |
| Michigan | 12/01/2022 | * | 21:37 | 0-6 | .000 | 0-1 | .000 | 0-0 | .000 | 3 | 0 | 3 | 3.4 | 4 | 2 | 7 | 0 | 1 | 0 | 10.9 |
| North Florida | 12/04/2022 | * | 18:35 | 3-6 | .500 | 1-2 | .500 | 1-2 | .500 | 2 | 2 | 4 | 3.5 | 3 | 1 | 5 | 1 | 0 | 8 | 10.6 |
| Florida | 12/11/2022 | * | 40:07 | 5-12 | .417 | 0-2 | .000 | 0-2 | .000 | 2 | 1 | 3 | 3.5 | 3 | 4 | 3 | 0 | 1 | 10 | 10.5 |
| at Florida St. | 12/21/2022 | * | 35:06 | 4-12 | .333 | 1-1 | 1.000 | 2-2 | 1.000 | 3 | 4 | 7 | 3.8 | 2 | 4 | 2 | 0 | 1 | 11 | 10.6 |
| Totals | | 12 | 312:05 | 50-110 | .455 | 6-17 | .353 | 21-34 | .618 | 22 | 23 | 45 | 3.8 | 26 | 34 | 33 | 3 | 21 | 127 | 10.6 |

Player Averages

| Games Played | Minutes/ game | Points/ game | FG Pct | 3FG Pct | FT Pct | Rebounds/ game | Assists/ game | Turnovers/ game | Assist/Turnover ratio | Steals/ game | Blocks/ game |
|-----------------|------------------|-----------------|--------|------------|--------|-------------------|------------------|--------------------|-----------------------|-----------------|-----------------|
| 12 | 26.0 | 10.6 | 45.5 | 35.3 | 61.8 | 3.8 | 2.8 | 2.8 | 1.0 | 1.8 | 0.3 |

| | | | | Field Goals 3-Point F-Throws Rebounds | | | | | | | | ring | | | | | | | | |
|---------|------|-------|---------------------|---------------------------------------|-------------|-----------|------|--------|------|-----|-----|------|-----|-------|-----|-----|-----|-----|-----|------|
| SEASON | TEAM | GP-GS | MIN/AVG 915/26.9 | FG-FGA | FG% | 3EG-3EGA | 3FG% | FT-FTA | FT% | OFF | DEF | TOT | AVG | PF-FO | Α | то | BLK | STL | PTS | AVG |
| 2021-22 | UM | 34-28 | 915/26.9 | 97-2 | BY GENJUSSI | orts 5-30 | .167 | 49-70 | .700 | 60 | 80 | 140 | 4.1 | 59-0 | 75 | 69 | 7 | 65 | 248 | 7.3 |
| 2022-23 | UM | 12-12 | 312/26.0 | 50-110 | .455 | 6-17 | .353 | 21-34 | .618 | 22 | 23 | 45 | 3.8 | 26-0 | 34 | 33 | 3 | 21 | 127 | 10.6 |
| TOT | AL | 46-40 | 1227/26.7 | 147-343 | .429 | 11-47 | .234 | 70-104 | .673 | 82 | 103 | 185 | 4.0 | 85-0 | 109 | 102 | 10 | 86 | 375 | 8.2 |





So. • 5-6 • Toronto, Ontario, Canada

- Set new career highs in points (23) against Florida State
- · Has tallied 20-plus points in two of her last three games
- Ranks eighth among ACC players in steals per game (2.2)
- Helped the Webb School to a 32-2 record and the Division II-Class A State Title
- Ranked the No. 79 overall player in the class of 2021 by espnW HoopGurlz
- Named a BioSteel All Canadian Basketball Games nominee in 2020
- Tabbed the 2020-21 Tennessee Gatorade Player of the Year





| winutes | | |
|-------------|-----------------------------|---|
| 22-23 | 29, vs. Michigan (12/1/22) | , |
| Career 29 2 | last vs. Michigan (12/1/22) | ١ |

Points

| 22-23 | 23, | at | Florida | St. | (12/21/22) |
|--------|------|----|---------|-----|------------|
| Career | .23, | at | Florida | St. | (12/21/22) |



Steals

| 22-23 | 8, vs | . UNF | (12/4/22) |
|---------|-----------|-------|-----------|
| Career8 | | | |

Blocks

22-23 1, 3x, last vs. Florida (12/11/22) Career........ 1, 3x, last vs. Florida (12/11/22)

Field Goals Made

| 22-23 | . 8, vs. | UNF | (12/4/22) |
|--------|----------|-----|-----------|
| Career | .8, vs. | UNF | (12/4/22) |

Field Goals Attempted 22-23 ...11, 2x, last at Florida St. (12/21/22) Career......12, vs. FAU (11/18/21)

3-Point Field Goals Made

3-Point Field Goals Attempted

Free Throws Made 22-238, at Florida St. (12/21/22) Career.....8, at Florida St. (12/21/22)

Free Throws Attempted 22-239, at Florida St. (12/21/22) Career.....9, at Florida St. (12/21/22)

Double-Doubles

22-23 Career.....

Double-Digit Game

22-23 5 Career 9

2022-23 game-by-game

| | | | | Tota | al | 3-Point | ers | Free t | irows | I | Rebo | unds | 5 | | | | | | | |
|-------------------|------------|----|--------|--------|------|----------|-------|--------|-------|-----|------|------|-----|----|----|----|-----|-----|-----|-----|
| Opponent | Date | GS | MIN | FG-FGA | PCT | 3FG-3FGA | PCT | FT-FTA | PCT | OFF | DEF | тот | AVG | PF | Α | то | BLK | STL | PTS | AVG |
| UMES | 11/07/2022 | | 14:24 | 2-5 | .400 | 0-1 | .000 | 1-2 | .500 | 0 | 2 | 2 | 2.0 | 3 | 1 | 1 | 0 | 1 | 5 | 5.0 |
| Stetson | 11/10/2022 | | 13:45 | 1-3 | .333 | 0-1 | .000 | 0-0 | .000 | 0 | 1 | 1 | 1.5 | 1 | 0 | 1 | 0 | 0 | 2 | 3.5 |
| Boston U. | 11/13/2022 | | 16:17 | 2-6 | .333 | 0-0 | .000 | 0-0 | .000 | 1 | 1 | 2 | 1.7 | 0 | 0 | 1 | 0 | 1 | 4 | 3.7 |
| Fla. Atlantic | 11/16/2022 | | 20:27 | 7-8 | .875 | 0-0 | .000 | 0-1 | .000 | 1 | 3 | 4 | 2.3 | 4 | 5 | 1 | 1 | 3 | 14 | 6.3 |
| at DePaul | 11/20/2022 | | 22:33 | 2-4 | .500 | 0-1 | .000 | 2-2 | 1.000 | 5 | 0 | 5 | 2.8 | 3 | 1 | 4 | 0 | 1 | 6 | 6.2 |
| at Loyola Chicago | 11/22/2022 | | 17:13 | 3-5 | .600 | 0-1 | .000 | 0-0 | .000 | 1 | 4 | 5 | 3.2 | 1 | 1 | 2 | 0 | 0 | 6 | 6.2 |
| N.C. A&T | 11/25/2022 | | 18:33 | 3-5 | .600 | 1-1 | 1.000 | 4-4 | 1.000 | 0 | 1 | 1 | 2.9 | 1 | 2 | 3 | 0 | 5 | 11 | 6.9 |
| Columbia | 11/27/2022 | | 27:00 | 3-6 | .500 | 0-0 | .000 | 3-4 | .750 | 1 | 5 | 6 | 3.3 | 2 | 2 | 4 | 0 | 1 | 9 | 7.1 |
| Michigan | 12/01/2022 | | 29:21 | 5-10 | .500 | 0-1 | .000 | 2-6 | .333 | 4 | 4 | 8 | 3.8 | 4 | 0 | 3 | 1 | 3 | 12 | 7.7 |
| North Florida | 12/04/2022 | | 22:19 | 8-11 | .727 | 2-5 | .400 | 2-2 | 1.000 | 1 | 0 | 1 | 3.5 | 3 | 3 | 2 | 0 | 8 | 20 | 8.9 |
| Florida | 12/11/2022 | | 11:52 | 0-2 | .000 | 0-1 | .000 | 0-0 | .000 | 0 | 0 | 0 | 3.2 | 1 | 0 | 3 | 1 | 0 | 0 | 8.1 |
| at Florida St. | 12/21/2022 | | 25:29 | 7-11 | .636 | 1-1 | 1.000 | 8-9 | .889 | 3 | 1 | 4 | 3.3 | 5 | 4 | 2 | 0 | 3 | 23 | 9.3 |
| Totals | | 0 | 239:13 | 43-76 | .566 | 4-13 | .308 | 22-30 | .733 | 17 | 22 | 39 | 3.3 | 28 | 19 | 27 | 3 | 26 | 112 | 9.3 |

Player Averages

| Games Played | Minutes/ game | Points/ game | FG Pct | 3FG Pct | FT Pct | Rebounds/ game | Assists/ game | Turnovers/ game | Assist/Turnover ratio | Steals/ game | Blocks/ game |
|-----------------|------------------|-----------------|--------|------------|--------|-------------------|------------------|--------------------|-----------------------|-----------------|-----------------|
| 12 | 19.9 | 9.3 | 56.6 | 30.8 | 73.3 | 3.3 | 1.6 | 2.3 | 0.7 | 2.2 | 0.3 |

| | | | | Field G | ioals | 3-Poii | nt | F-Thr | ows | Rebounds | | | | | | | | | Sco | ring |
|---------|------|-------|----------|----------------------|--------------|--------------------|------|--------|------|----------|-----|-----|-----|-------|----|----|-----|-----|-----|------|
| SEASON | TEAM | GP-GS | MIN/AVG | FG-FGA | FG% | 3FG-3FGA | 3FG% | FT-FTA | FT% | OFF | DEF | тот | AVG | PF-FO | Α | то | BLK | STL | PTS | AVG |
| 2021-22 | UM | 30-0 | 341/11.4 | 35-1 _{NC44} | BY GENTÚS SP | STATS ₄ | .208 | 30-47 | .638 | 26 | 26 | 52 | 1.7 | 56-1 | 21 | 27 | 2 | 38 | 105 | 3.5 |
| 2022-23 | UM | 12-0 | 239/19.9 | 43-76 | .566 | 4-13 | .308 | 22-30 | .733 | 17 | 22 | 39 | 3.3 | 28-1 | 19 | 27 | 3 | 26 | 112 | 9.3 |
| тот | AL | 42-0 | 580/13.8 | 78-176 | .443 | 9-37 | .243 | 52-77 | .675 | 43 | 48 | 91 | 2.2 | 84-2 | 40 | 54 | 5 | 64 | 217 | 5.2 |





- Three-time All-Mountain West Team member, 2021 Mountain West Player of the Year and 2020 Freshman of the Year
- Two-time All-Mountain West Tournament Team honoree
- Set NCAA record for free-throw percentage in a season at 97.3 percent, making 109-of-112 free throws
- Third player in Mountain West history to lead the league in scoring and rebounding
- Recorded three triple-doubles in 2021-22, becoming the 20th player in NCAA history to tally three-plus in a season
- · Has scored 20-plus points in 42 games and has tallied 22 double-doubles in her career

d Arizona 5A Player of the Year as a senior in high school

NC44 Tom, played basketball at Nova Southeastern

UI VAED RIGHS

| — PLATEK NIUNS — |
|--|
| Minutes 22-2342, vs. Florida (12/11/22) Career45, vs. Boise State (3/4/20)* |
| Points 22-2325, vs. Florida (12/11/22) Career31, at New Mexico (2/10/20)* |
| Rebounds 22-23 |
| Assists 22-23 |
| Steals 22-232, 2x, last vs. UNF (12/4/22) Career6, at UNLV (12/3/19)* |
| Blocks 22-23 |

Career.. 2, 2x, last at San Diego State (2/21/21)*

Field Goals Made 22-2310, vs. Florida (12/11/22) Career... 12, 2x, last at Utah State (3/2/22)* Field Goals Attempted

3-Point Field Goals Attempted

Free Throws Made

22-233, 2x, last vs. Boston U (11/13/22) Career.....11, 2x, last vs. CSUN (11/23/21)*

Free Throws Attempted 22-233, 2x, last vs. Boston U (11/13/22) Career......12, vs. Nevada (1/14/21)

| Carcer | 12, vs. ivev | aua (1/14/21) |
|--------|--------------|---------------|
| 7 | ubles | |
| MC | 14 | 22 |
| | git Game | |
| | igit Game | 7 |
| | | |

2022-23 game-by-game


| | | | | Tota | al | 3-Pointe | ers | Free th | hrows | | Rebo | unds | 5 | | | | | | | |
|-------------------|------------|----|--------|--------|------|----------|------|---------|-------|-----|------|------|-----|----|----|----|-----|-----|-----|------|
| Opponent | Date | GS | MIN | FG-FGA | PCT | 3FG-3FGA | PCT | FT-FTA | PCT | OFF | DEF | тот | AVG | PF | Α | то | BLK | STL | PTS | AVG |
| UMES | 11/07/2022 | * | 17:57 | 3-6 | .500 | 3-6 | .500 | 0-0 | .000 | 4 | 0 | 4 | 4.0 | 1 | 1 | 2 | 0 | 1 | 9 | 9.0 |
| Stetson | 11/10/2022 | * | 25:54 | 6-9 | .667 | 3-4 | .750 | 3-3 | 1.000 | 1 | 3 | 4 | 4.0 | 1 | 2 | 0 | 0 | 1 | 18 | 13.5 |
| Boston U. | 11/13/2022 | * | 23:20 | 2-5 | .400 | 2-5 | .400 | 3-3 | 1.000 | 1 | 4 | 5 | 4.3 | 2 | 5 | 0 | 0 | 2 | 9 | 12.0 |
| Fla. Atlantic | 11/16/2022 | * | 24:23 | 3-9 | .333 | 1-6 | .167 | 0-0 | .000 | 1 | 5 | 6 | 4.8 | 2 | 4 | 2 | 0 | 1 | 7 | 10.8 |
| at DePaul | 11/20/2022 | * | 32:00 | 4-12 | .333 | 3-7 | .429 | 0-0 | .000 | 1 | 3 | 4 | 4.6 | 2 | 2 | 3 | 0 | 0 | 11 | 10.8 |
| at Loyola Chicago | 11/22/2022 | * | 29:57 | 1-7 | .143 | 0-2 | .000 | 0-0 | .000 | 0 | 6 | 6 | 4.8 | 0 | 3 | 0 | 1 | 1 | 2 | 9.3 |
| N.C. A&T | 11/25/2022 | * | 17:01 | 4-7 | .571 | 3-4 | .750 | 0-0 | .000 | 0 | 2 | 2 | 4.4 | 2 | 1 | 0 | 0 | 0 | 11 | 9.6 |
| Columbia | 11/27/2022 | * | 25:46 | 3-13 | .231 | 1-6 | .167 | 0-0 | .000 | 2 | 3 | 5 | 4.5 | 2 | 0 | 1 | 0 | 0 | 7 | 9.3 |
| Michigan | 12/01/2022 | * | 36:26 | 6-13 | .462 | 0-3 | .000 | 5-6 | .833 | 0 | 6 | 6 | 4.7 | 2 | 3 | 2 | 0 | 1 | 17 | 10.1 |
| North Florida | 12/04/2022 | * | 26:32 | 3-9 | .333 | 2-6 | .333 | 2-3 | .667 | 4 | 1 | 5 | 4.7 | 1 | 4 | 1 | 0 | 2 | 10 | 10.1 |
| Florida | 12/11/2022 | * | 42:13 | 10-14 | .714 | 5-8 | .625 | 0-0 | .000 | 1 | 3 | 4 | 4.6 | 1 | 6 | 2 | 0 | 0 | 25 | 11.5 |
| at Florida St. | 12/21/2022 | * | 36:56 | 7-15 | .467 | 3-6 | .500 | 0-0 | .000 | 3 | 5 | 8 | 4.9 | 1 | 3 | 3 | 0 | 1 | 17 | 11.9 |
| Totals | | 12 | 338:25 | 52-119 | .437 | 26-63 | .413 | 13-15 | .867 | 18 | 41 | 59 | 4.9 | 17 | 34 | 16 | 1 | 10 | 143 | 11.9 |

Player Averages

| Games Played | Minutes/ game | Points/ game | FG Pct | 3FG Pct | FT Pct | Rebounds/ game | Assists/ game | Turnovers/ game | Assist/Turnover ratio | Steals/ game | Blocks/ game |
|-----------------|------------------|-----------------|--------|------------|--------|-------------------|------------------|--------------------|-----------------------|-----------------|-----------------|
| 12 | 28.2 | 11.9 | 43.7 | 41.3 | 86.7 | 4.9 | 2.8 | 1.3 | 2.1 | 0.8 | 0.1 |

| | | | | Field Go | als | 3-Poi | nt | F-Thro | ws | | Rebo | unds | | | | | | | Sco | ring |
|---------|--------|--------|-----------|----------|------|-----------------------|------|---------|------|-----|------|------|-----|-------|-----|-----|-----|-----|------|------|
| SEASON | TEAM | GP-GS | MIN/AVG | FG-FGA | FG% | 3FG-3FGA | 3FG% | FT-FTA | FT% | OFF | DEF | TOT | AVG | PF-FO | Α | то | BLK | STL | PTS | AVG |
| 2019-20 | Fresno | 32-31 | 1100/34.4 | 189-491 | .385 | 85-248 | .343 | 49-72 | .681 | 38 | 195 | 233 | 7.3 | 58-0 | 117 | 77 | 7 | 47 | 512 | 16.0 |
| 2020-21 | Fresno | 28-27 | 1027/36.7 | 204-479 | .426 | 58-177 | .328 | 88-104 | .846 | 34 | 177 | 211 | 7.5 | 36-0 | 105 | 71 | 13 | 47 | 554 | 19.8 |
| 2021-22 | Fresno | 29-29 | 1105/38.1 | 204-4 | INF! | 5 TATS 0 | .373 | 109-112 | .973 | 40 | 234 | 274 | 9.4 | 47-2 | 166 | 84 | 4 | 43 | 573 | 19.8 |
| 2022-23 | UM | 12-12 | 338/28.2 | | | ^{ORTS} 26-63 | .413 | 13-15 | .867 | 18 | 41 | 59 | 4.9 | 17-0 | 34 | 16 | 1 | 10 | 143 | 11.9 |
| TOTAL F | OR UM | 12-12 | 338/28.2 | 52-119 | .437 | 26-63 | .413 | 13-15 | .867 | 18 | 41 | 59 | 4.9 | 17-0 | 34 | 16 | 1 | 10 | 143 | 11.9 |
| тот | AL | 101-99 | 3571/35.4 | 649-1546 | .420 | 225-638 | .353 | 259-303 | .855 | 130 | 647 | 777 | 7.7 | 158-2 | 422 | 248 | 25 | 147 | 1782 | 17.6 |





G • Hanna Cavinder Sr. • 5-6 • Gilbert, Ariz.

- Tallied her first double-digit game as a Hurricane against North Florida (12/4)
- Recorded seven 20-point games in 2021-22
- Two-time All-Mountain West Team member (2020, 2021)
- Three-time Mountain West Player of the Week
- · Has recorded 20-plus points in a game 25 times in her career
- · Named Arizona 5A Offensive Player of the year as a high school senior
- Father, Tom, played basketball at Nova Southeastern





| Minutes | |
|----------------|------------------------------|
| 22-23 | 26, vs. Stetson (11/10/22) |
| Career 45, 2x, | last at Utah State (3/2/22)* |

Points

Rebounds

22-235, vs. Boston U (11/13/22) Career...9, 2x, last vs. UC Merced (12/28/19)*

22-232, 3x, last vs. UNF (12/4/22) Career......6, vs. UC Merced (12/28/19)*

Career......1, 9x, last vs. Nevada (2/14/22)*

Field Goals Made

22-234, 2x, last vs. UNF (12/4/22) Career......13, vs. UNLV (2/27/21)

Field Goals Attempted

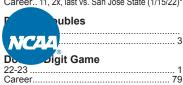
22-239, at Loyola (11/22/22) Career....... 20, 4x, last vs. Rice (3/20/21)*

3-Point Field Goals Attempted

22-23 5, 2x, last at Loyola (11/22/22) Career............ 8, at New Mexico (1/22/22)*

Free Throws Made

Free Throws Attempted



CAREER STATS

| | | _ | | | | | | | | | | | | | | | | | |
|----------------|--------|-----------|----------|--------------------|--------------------|------|---------|------|-----|------|------|-----|-------|-----|-----|-----|-----|------|------|
| | | | Field Go | oals | 3-Poi | nt | F-Thro | ws | | Rebo | unds | 3 | | | | | | Scor | ring |
| SEASON TEAM | GP-GS | MIN/AVG | FG-FGA | FG% | 3FG-3FGA | 3FG% | FT-FTA | FT% | OFF | DEF | TOT | AVG | PF-FO | Α | то | BLK | STL | PTS | AVG |
| 2019-20 Fresno | 32-31 | 1123/35.1 | 182-418 | .435 | 22-103 | .214 | 116-141 | .823 | 21 | 58 | 79 | 2.5 | 41-1 | 118 | 79 | 3 | 56 | 502 | 15.7 |
| 2020-21 Fresno | 28-27 | 985/35.2 | 191-412 | .464 | 26-87 | .299 | 69-99 | .697 | 22 | 79 | 101 | 3.6 | 52-0 | 109 | 75 | 4 | 50 | 477 | 17.0 |
| 2021-22 Fresno | 29-29 | 1075/37.1 | 157-401 | ri ne c | STATS ⁶ | .362 | 66-82 | .805 | 14 | 97 | 111 | 3.8 | 48-1 | 107 | 74 | 2 | 51 | 422 | 14.6 |
| 2022-23 UM | 12-0 | 180/15.0 | 14-4-B | Y GEVOUS SP | erts 5-25 | .200 | 10-13 | .769 | 3 | 20 | 23 | 1.9 | 9-0 | 19 | 9 | 0 | 7 | 43 | 3.6 |
| TOTAL FOR UN | 12-0 | 180/15.0 | 14-42 | .333 | 5-25 | .200 | 10-13 | .769 | 3 | 20 | 23 | 1.9 | 9-0 | 19 | 9 | 0 | 7 | 43 | 3.6 |
| TOTAL | 101-87 | 3363/33.3 | 544-1273 | .427 | 95-331 | .287 | 261-335 | .779 | 60 | 254 | 314 | 3.1 | 150-2 | 353 | 237 | 9 | 164 | 1444 | 14.3 |

2022-23 game-by-game

| | | | | Tota | al | 3-Pointe | ers | Free ti | hrows | ı | Rebo | unds | 6 | | | | | | | |
|-------------------|------------|----|--------|--------|------|----------|------|---------|-------|-----|------|------|-----|----|----|-----|-------|-----|-----|-----|
| Opponent | Date | GS | MIN | FG-FGA | PCT | 3FG-3FGA | PCT | FT-FTA | PCT | OFF | DEF | тот | AVG | PF | Α | тοι | BLK : | STL | PTS | AVG |
| UMES | 11/07/2022 | | 23:21 | 2-6 | .333 | 1-5 | .200 | 3-4 | .750 | 0 | 2 | 2 | 2.0 | 0 | 2 | 1 | 0 | 1 | 8 | 8.0 |
| Stetson | 11/10/2022 | | 25:34 | 0-4 | .000 | 0-4 | .000 | 0-0 | .000 | 0 | 3 | 3 | 2.5 | 2 | 4 | 2 | 0 | 0 | 0 | 4.0 |
| Boston U. | 11/13/2022 | | 21:37 | 2-5 | .400 | 1-2 | .500 | 0-0 | .000 | 0 | 1 | 1 | 2.0 | 1 | 5 | 2 | 0 | 2 | 5 | 4.3 |
| Fla. Atlantic | 11/16/2022 | | 22:32 | 2-5 | .400 | 0-2 | .000 | 0-0 | .000 | 0 | 2 | 2 | 2.0 | 1 | 0 | 1 | 0 | 0 | 4 | 4.3 |
| at DePaul | 11/20/2022 | | 04:24 | 0-1 | .000 | 0-0 | .000 | 0-0 | .000 | 0 | 0 | 0 | 1.6 | 0 | 1 | 1 | 0 | 0 | 0 | 3.4 |
| at Loyola Chicago | 11/22/2022 | | 18:29 | 4-9 | .444 | 1-5 | .200 | 0-0 | .000 | 2 | 3 | 5 | 2.2 | 1 | 1 | 1 | 0 | 0 | 9 | 4.3 |
| N.C. A&T | 11/25/2022 | | 23:09 | 0-2 | .000 | 0-2 | .000 | 6-8 | .750 | 0 | 3 | 3 | 2.3 | 1 | 3 | 1 | 0 | 2 | 6 | 4.6 |
| Columbia | 11/27/2022 | | 01:03 | 0-0 | .000 | 0-0 | .000 | 0-0 | .000 | 0 | 0 | 0 | 2.0 | 0 | 0 | 0 | 0 | 0 | 0 | 4.0 |
| Michigan | 12/01/2022 | | 03:25 | 0-0 | .000 | 0-0 | .000 | 0-0 | .000 | 0 | 0 | 0 | 1.8 | 1 | 0 | 0 | 0 | 0 | 0 | 3.6 |
| North Florida | 12/04/2022 | | 20:40 | 4-7 | .571 | 2-4 | .500 | 1-1 | 1.000 | 1 | 3 | 4 | 2.0 | 1 | 2 | 0 | 0 | 2 | 11 | 4.3 |
| Florida | 12/11/2022 | | 11:16 | 0-2 | .000 | 0-1 | .000 | 0-0 | .000 | 0 | 1 | 1 | 1.9 | 1 | 0 | 0 | 0 | 0 | 0 | 3.9 |
| at Florida St. | 12/21/2022 | | 04:59 | 0-1 | .000 | 0-0 | .000 | 0-0 | .000 | 0 | 2 | 2 | 1.9 | 0 | 1 | 0 | 0 | 0 | 0 | 3.6 |
| Totals | | 0 | 180:29 | 14-42 | .333 | 5-25 | .200 | 10-13 | .769 | 3 | 20 | 23 | 1.9 | 9 | 19 | 9 | 0 | 7 | 43 | 3.6 |

Player Averages

| Games Played | Minutes/ game | Points/ game | FG Pct | 3FG Pct | FT Pct | Rebounds/ game | Assists/ game | Turnovers/ game | Assist/Turnover ratio | Steals/ game | Blocks/ game |
|-----------------|------------------|-----------------|--------|------------|--------|-------------------|------------------|--------------------|-----------------------|-----------------|-----------------|
| 12 | 15.0 | 3.6 | 33.3 | 20.0 | 76.9 | 1.9 | 1.6 | 0.8 | 2.1 | 0.6 | 0.0 |





Sr. • 6-4 • Almeria, Spain

- Set a new season-high in scoring with 16 points at Clemson in 2022
- Tallied her first double-double as a Cane with 11 points and a career-high 15 rebounds against Robert Morris last season
- Led the Canes in rebounding with 4.9 boards per game last year
- Transferred to Miami from Utah after her sophomore year
- Earned PAC-12 All-Freshman honorable mention status in 2019-20 season
- Named the John R. Wooden Southern California High School Player of the Year in 2018
- In High school, was named MaxPreps California All-State honorable mention as a senior after being MaxPreps Player of the Game 14 times at Ribet Academy.

internationally for the Spain National Team; was named the Star of the Generation for the 2000s Spanish National Team organization.

PLAYER HIGHS

| | 31, vs. Florida (12/11/22) 33, at Oregon (1/5/20) |
|--------|--|
| Points | |

22-2314, vs. Stetson (11/10/22) Career...............21, vs Providence (12/16/19)

Rebounds 22-238, at Florida State (12/21/22) Career.....15, vs. Robert Morris (12/12/21)

Assists 22-23 2, 3x, last vs. Florida (12/11/22) Career...... 3*, vs. Stanford (2/14/20)

22-233, vs. Columbia (11/27/22) Career...3, 6x, last vs. Columbia (11/27/22)

Blocks 22-23 .. 2, 2x, last at Florida State (12/21/22) Career.. 4, 4x, last at Boston Coll. (1/23/22)

Field Goals Made 22-237, vs. Stetson (11/10/22)

Career......9, vs. Colorado (12/29/19)
Field Goals Attempted

22-23 9, 2x, last vs. Columbia (11/27/22) Career....... 15, vs. Providence (12/16/19)

3-Point Field Goals Made 22-23 Career.....

3-Point Field Goals Attempted 22-23 Career...... 2, vs. Washington St (11/25/21)

oubles st vs. Robert Morris (12/12/21) git Game

2022-23 game-by-game

| | | | | Tota | al | 3-Point | ers | Free th | irows | | Rebo | unds | ; | | | | | | | |
|-------------------|------------|----|--------|--------|------|----------|------|---------|-------|-----|------|------|-----|----|----|----|-----|-----|-----|-----|
| Opponent | Date | GS | MIN | FG-FGA | PCT | 3FG-3FGA | PCT | FT-FTA | PCT | OFF | DEF | тот | AVG | PF | Α | то | BLK | STL | PTS | AVG |
| UMES | 11/07/2022 | * | 22:14 | 2-7 | .286 | 0-0 | .000 | 1-2 | .500 | 4 | 2 | 6 | 6.0 | 4 | 1 | 1 | 0 | 2 | 5 | 5.0 |
| Stetson | 11/10/2022 | * | 20:52 | 7-9 | .778 | 0-0 | .000 | 0-1 | .000 | 4 | 3 | 7 | 6.5 | 0 | 2 | 2 | 1 | 1 | 14 | 9.5 |
| Boston U. | 11/13/2022 | * | 10:16 | 2-4 | .500 | 0-0 | .000 | 2-2 | 1.000 | 0 | 2 | 2 | 5.0 | 2 | 0 | 3 | 0 | 0 | 6 | 8.3 |
| Fla. Atlantic | 11/16/2022 | * | 14:33 | 1-2 | .500 | 0-0 | .000 | 4-5 | .800 | 2 | 4 | 6 | 5.3 | 0 | 0 | 1 | 1 | 0 | 6 | 7.8 |
| at DePaul | 11/20/2022 | * | 18:48 | 2-4 | .500 | 0-0 | .000 | 3-4 | .750 | 2 | 0 | 2 | 4.6 | 3 | 1 | 3 | 0 | 0 | 7 | 7.6 |
| at Loyola Chicago | 11/22/2022 | * | 14:46 | 5-8 | .625 | 0-0 | .000 | 0-0 | .000 | 0 | 2 | 2 | 4.2 | 4 | 1 | 2 | 1 | 1 | 10 | 8.0 |
| N.C. A&T | 11/25/2022 | * | 17:48 | 4-7 | .571 | 0-0 | .000 | 1-2 | .500 | 3 | 1 | 4 | 4.1 | 3 | 0 | 1 | 1 | 1 | 9 | 8.1 |
| Columbia | 11/27/2022 | * | 27:41 | 2-9 | .222 | 0-0 | .000 | 0-2 | .000 | 4 | 2 | 6 | 4.4 | 5 | 1 | 1 | 2 | 3 | 4 | 7.6 |
| Michigan | 12/01/2022 | * | 17:52 | 2-4 | .500 | 0-0 | .000 | 2-4 | .500 | 4 | 0 | 4 | 4.3 | 5 | 1 | 2 | 0 | 2 | 6 | 7.4 |
| North Florida | 12/04/2022 | * | 23:47 | 3-4 | .750 | 0-0 | .000 | 1-2 | .500 | 1 | 2 | 3 | 4.2 | 0 | 2 | 1 | 0 | 1 | 7 | 7.4 |
| Florida | 12/11/2022 | * | 30:41 | 0-6 | .000 | 0-0 | .000 | 3-4 | .750 | 3 | 3 | 6 | 4.4 | 4 | 2 | 2 | 0 | 1 | 3 | 7.0 |
| at Florida St. | 12/21/2022 | * | 26:38 | 2-7 | .286 | 0-0 | .000 | 2-2 | 1.000 | 5 | 3 | 8 | 4.7 | 4 | 0 | 2 | 2 | 1 | 6 | 6.9 |
| Totals | | 12 | 245:57 | 32-71 | .451 | 0-0 | .000 | 19-30 | .633 | 32 | 24 | 56 | 4.7 | 34 | 11 | 21 | 8 | 13 | 83 | 6.9 |

Player Averages

| | Games Played | Minutes/ game | Points/ game | FG Pct | 3FG Pct | FT Pct | Rebounds/ game | Assists/ game | Turnovers/ game | Assist/Turnover ratio | Steals/ game | Blocks/ game |
|---|-----------------|------------------|-----------------|--------|------------|--------|-------------------|------------------|--------------------|-----------------------|-----------------|-----------------|
| ı | 12 | 20.5 | 6.9 | 45.1 | 0.0 | 63.3 | 4.7 | 0.9 | 1.8 | 0.5 | 1.1 | 0.7 |

| | | | | Field G | oals | 3-Poii | nt | F-Thro | ws | | Rebo | unds | | | | | | | Sco | ring |
|---------|-------|-------|-----------|---------|---------------|--------------------|------|---------|------|-----|------|------|-----|--------|----|-----|-----|-----|-----|------|
| SEASON | TEAM | GP-GS | MIN/AVG | FG-FGA | FG% | 3FG-3FGA | 3FG% | FT-FTA | FT% | OFF | DEF | TOT | AVG | PF-FO | Α | то | BLK | STL | PTS | AVG |
| 2019-20 | Utah | 31-29 | 722/23.3 | 136-236 | .576 | 0-0 | .000 | 62-85 | .729 | 63 | 119 | 182 | 5.9 | 108-3 | 38 | 68 | 34 | 25 | 334 | 10.8 |
| 2020-21 | Utah | 21-9 | 315/15.0 | 35-91 | .385 | 0-2 | .000 | 28-47 | .596 | 33 | 54 | 87 | 4.1 | 56-3 | 9 | 36 | 12 | 10 | 98 | 4.7 |
| 2021-22 | UM | 34-34 | 661/19.5 | 99-187 | . 52 <u>9</u> | eta t è | .000 | 40-58 | .690 | 59 | 106 | 165 | 4.9 | 95-3 | 20 | 61 | 28 | 24 | 238 | 7.0 |
| 2022-23 | UM | 12-12 | 246/20.5 | 32- | Y GENEÜS EP | TATS | .000 | 19-30 | .633 | 32 | 24 | 56 | 4.7 | 34-2 | 11 | 21 | 8 | 13 | 83 | 6.9 |
| TOTAL F | OR UM | 46-46 | 907/19.7 | 131-258 | .508 | 0-3 | .000 | 59-88 | .670 | 91 | 130 | 221 | 4.8 | 129-5 | 31 | 82 | 36 | 37 | 321 | 7.0 |
| TOT | AL | 98-84 | 1944/19.8 | 302-585 | .516 | 0-5 | .000 | 149-220 | .677 | 187 | 303 | 490 | 5.0 | 293-11 | 78 | 186 | 82 | 72 | 753 | 7.7 |





So. • 6-1 • Mataró, Spain

· Will miss the 2022-23 season due to offseason surgery

- Recorded her first points as a Cane in the 2021-22 season opener against Jackson State
- Competed at the 2019 FIBA U16 Women's European Championship in Skopje, Macedonia; averaged 11.6 points and 7.3 rebounds over seven
- In a victory over France, tallied 23 points and 10 rebounds for second double-double of the tournament



DI AYFD HIGHS — 2022-23 game-by-game -

| — PLAYER HIGHS — |
|--|
| Minutes 22-23 |
| Career 7, 2x, last vs. Indiana (11/27/21) |
| Points 22-23 |
| Rebounds 22-23 Career 2, 2x, last vs. Indiana (11/27/21) |
| Assists 22-23 |
| Steals 22-23 Career |
| Blocks 22-23 |
| Field Goals Made 22-23 |
| Field Goals Attempted 22-23 |
| 3-Point Field Goals Made 22-23 Career |
| 3-Point Field Goals Attempted 22-23 Career |
| Free Throws Made 22-23 |
| Free Throws Attempted 22-23 |
| Double-Doubles 22-23 |
| Double-Digit Game |
| |

CARFFR STATS

| UNITE | | <i>-</i> 1 | | | | | | | | | | | | | | | | | | |
|---------|------|-------------|---------|--------|---------------|----------|------------|--------|--------|-----|-----|-----|-----|---------|-----|----|----|-----|-------|-----|
| | | Field Goals | | 3-Poi | 3-Point F-Thr | | rows Rebou | | oounds | | | | | Scoring | | | | | | |
| SEASON | TEAM | GP-GS | MIN/AVG | FG-FGA | FG% | 3FG-3FGA | 3FG% | FT-FTA | FT% | OFF | DEF | TOT | AVG | PF-FO | A T | ОВ | LK | STL | PTS / | AVG |
| 2021-22 | UM | 7-0 | 26/3.7 | 1-4 | .250 | 0-0 | .000 | 1-4 | .250 | 2 | 4 | 6 | 0.9 | 4-0 | 1 | 6 | 1 | 1 | 3 | 0.4 |
| TOTA | 4L | 7-0 | 26/3.7 | 1-4 | .250 | 0-0 | .000 | 1-4 | .250 | 2 | 4 | 6 | 0.9 | 4-0 | 1 | 6 | 1 | 1 | 3 | 0.4 |





Fr. • 6-4 • Dacula, Ga.

Recorded her second career double-double with 10 points and 11 rebounds against Florida (12/11)

- No. 26 recruit (ASGR Basketball) and No. 30 recruit (espnW HoopGurlz)
- Gwinnett Daily Post All Region 8-AAAAA Player of the Year
- · Dacula's all-time leading scorer and rebounder
- Named to Naismith High School Trophy Underclassmen Girls Watch List
- Invited to 2022 U.S. U18 National Team Trials
- Two-time Gwinnett Daily Post Super Six honoree
- · Second-best player from Georgia in 2022 class



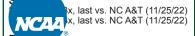
PLAYER HIGHS

| Points | . 19, 2x, last vs. | FAU (11/17/22) |
|--------|--------------------|----------------|
| | | FAU (11/17/22) |

| romis | |
|--------|--------------------------|
| 22-23 | 19, at DePaul (11/20/22) |
| Career | 19, at DePaul (11/20/22) |
| | |

| Rebounds | |
|-----------|--------------------------|
| 22-23 11, | , vs. Florida (12/11/22) |
| Career11, | , vs. Florida (12/11/22) |

| Assists | | |
|---------|--------------------|----|
| 22-23 | 2, vs. UNF (12/4/2 | 2) |
| Career | | |



| 22-23 1 | , 3X, | last vs. | Fiorida | (12/11/22) |
|----------|-------|----------|---------|------------|
| Career 1 | . 3x. | last vs. | Florida | (12/11/22) |
| | , - , | | | ` , |

| Field Goals | Made | |
|-------------|--------------|-----------|
| 22-23 | 7, at DePaul | (11/20/22 |

| Career7, at DePaul (11/20/22) |
|-------------------------------|
| |

| 22-23 | 11, vs. | FAU | (11/17/22) |
|--------|---------|-----|------------|
| Career | 11, vs. | FAU | (11/17/22) |
| | | | |

3-Point Field Goals Made 22-23

3-Point Field Goals Attempted 22-231, 2x, last vs. Boston U (11/13/22) Career....1, 2x, last vs. Boston U (11/13/22)

Free Throws Made 22-235, at DePaul (11/20/22) Career.....5, at DePaul (11/20/22)

| Free Throws | Attempted |
|-------------|------------------------|
| 22-23 | 7 vs NC Δ&T (11/25/22) |

| ZZ-ZJ | ٧5. | NO AQI | (11/23/22) |
|----------|-----|--------|------------|
| Career7, | VS. | NC A&T | (11/25/22) |
| | | | |

| Double-Doubl | es | |
|--------------|--------------------|------------|
| 22-23 | | 2 |
| Career2 | , last vs. Florida | (12/11/22) |

| Double-Digit Game | |
|-------------------|---|
| 22-23 | 5 |
| Career | 5 |

2022-23 game-by-game

| | | | | Tot | al | 3-Point | ers | Free th | irows | | Rebo | unds | 5 | | | | | | | |
|-------------------|------------|----|--------|--------|-------|----------|------|---------|-------|-----|------|------|-----|----|---|----|-----|-----|-----|------|
| Opponent | Date | GS | MIN | FG-FGA | PCT | 3FG-3FGA | PCT | FT-FTA | PCT | OFF | DEF | тот | AVG | PF | A | то | BLK | STL | PTS | AVG |
| UMES | 11/07/2022 | | 18:21 | 2-7 | .286 | 0-1 | .000 | 2-3 | .667 | 3 | 1 | 4 | 4.0 | 3 | 1 | 3 | 0 | 2 | 6 | 6.0 |
| Stetson | 11/10/2022 | | 19:08 | 2-4 | .500 | 0-0 | .000 | 3-5 | .600 | 1 | 7 | 8 | 6.0 | 2 | 0 | 2 | 0 | 1 | 7 | 6.5 |
| Boston U. | 11/13/2022 | | 14:09 | 4-8 | .500 | 0-1 | .000 | 2-2 | 1.000 | 3 | 5 | 8 | 6.7 | 4 | 0 | 3 | 0 | 0 | 10 | 7.7 |
| Fla. Atlantic | 11/16/2022 | | 19:16 | 6-11 | .545 | 0-0 | .000 | 3-5 | .600 | 6 | 4 | 10 | 7.5 | 0 | 0 | 1 | 1 | 2 | 15 | 9.5 |
| at DePaul | 11/20/2022 | | 17:33 | 7-7 | 1.000 | 0-0 | .000 | 5-5 | 1.000 | 0 | 1 | 1 | 6.2 | 3 | 0 | 0 | 0 | 0 | 19 | 11.4 |
| at Loyola Chicago | 11/22/2022 | | 12:59 | 1-3 | .333 | 0-0 | .000 | 1-2 | .500 | 0 | 2 | 2 | 5.5 | 4 | 0 | 1 | 0 | 1 | 3 | 10.0 |
| N.C. A&T | 11/25/2022 | | 19:56 | 4-6 | .667 | 0-0 | .000 | 4-7 | .571 | 4 | 1 | 5 | 5.4 | 2 | 0 | 1 | 0 | 2 | 12 | 10.3 |
| Columbia | 11/27/2022 | | 05:27 | 0-1 | .000 | 0-0 | .000 | 0-0 | .000 | 0 | 1 | 1 | 4.9 | 1 | 0 | 1 | 1 | 0 | 0 | 9.0 |
| Michigan | 12/01/2022 | | 22:08 | 2-5 | .400 | 0-0 | .000 | 0-0 | .000 | 3 | 4 | 7 | 5.1 | 4 | 2 | 3 | 0 | 0 | 4 | 8.4 |
| North Florida | 12/04/2022 | | 16:13 | 1-1 | 1.000 | 0-0 | .000 | 2-2 | 1.000 | 2 | 2 | 4 | 5.0 | 3 | 2 | 0 | 0 | 0 | 4 | 8.0 |
| Florida | 12/11/2022 | | 15:33 | 4-9 | .444 | 0-0 | .000 | 2-4 | .500 | 6 | 5 | 11 | 5.5 | 3 | 0 | 1 | 1 | 1 | 10 | 8.2 |
| at Florida St. | 12/21/2022 | | 07:00 | 0-1 | .000 | 0-0 | .000 | 0-2 | .000 | 2 | 0 | 2 | 5.3 | 4 | 0 | 0 | 0 | 0 | 0 | 7.5 |
| Totals | | 0 | 187:42 | 33-63 | .524 | 0-2 | .000 | 24-37 | .649 | 30 | 33 | 63 | 5.3 | 33 | 5 | 16 | 3 | 9 | 90 | 7.5 |

Player Averages

| | Games Played | Minutes/ game | Points/ game | FG Pct | 3FG Pct | FT Pct | Rebounds/ game | Assists/ game | Turnovers/ game | Assist/Turnover ratio | Steals/ game | Blocks/ game |
|---|-----------------|------------------|-----------------|--------|------------|--------|-------------------|------------------|--------------------|-----------------------|-----------------|-----------------|
| L | 12 | 15.6 | 7.5 | 52.4 | 0.0 | 64.9 | 5.3 | 0.4 | 1.3 | 0.3 | 0.8 | 0.3 |

| | | | Field G | ioals | 3-Poir | nt | F-Thr | ows | ı | Rebo | unds | | | | | | | Sco | ring |
|--------------------|-------|----------|---------|-------|----------|------|--------|------|-----|------|------|-----|-------|---|----|-----|-----|-----|------|
| SEASON TEAM | GP-GS | MIN/AVG | FG-FGA | FG% | 3FG-3FGA | 3FG% | FT-FTA | FT% | OFF | DEF | TOT | AVG | PF-FO | Α | то | BLK | STL | PTS | AVG |
| 2022-23 UM | 12-0 | 188/15.6 | 33-63 | .524 | 0-2 | .000 | 24-37 | .649 | 30 | 33 | 63 | 5.3 | 33-0 | 5 | 16 | 3 | 9 | 90 | 7.5 |
| TOTAL | 12-0 | 188/15.6 | 33-63 | .524 | 0-2 | .000 | 24-37 | .649 | 30 | 33 | 63 | 5.3 | 33-0 | 5 | 16 | 3 | 9 | 90 | 7.5 |





So. • 6-4 • Toronto, Ontario, Canada

- Will miss the remainder of the 2022-23 season with an ACL injury sustained in early December
- · Posted a breakout game against BU, totaling 25 points and 10 rebounds for her second career double-double
- Played in all 32 games as a freshman at Texas
- Totaled three double-digit games in 2021-22
- Helped Texas to the 2022 Big 12 Championship title and NCAAT Elite Eight
- No. 38 prospect coming out of high school in the class of 2021
- Top-ranked Canadian player per ESPN
- Played on the Canadian U23 Women's National Team at GLOBL JAM in 2022



2022-23 game-by-game

| | | | | Tot | al | 3-Point | ers | Free ti | hrows | F | Rebo | unds | ; | | | | | | | |
|-------------------|------------|----|--------|--------|-------|----------|-------|---------|-------|-----|------|------|-----|----|---|------|-----|-----|-----|------|
| Opponent | Date | GS | MIN | FG-FGA | PCT | 3FG-3FGA | PCT | FT-FTA | PCT | OFF | DEF | тот | AVG | PF | Α | тο І | BLK | STL | PTS | AVG |
| UMES | 11/07/2022 | | 10:11 | 3-5 | .600 | 0-0 | .000 | 5-7 | .714 | 4 | 1 | 5 | 5.0 | 1 | 1 | 1 | 1 | 0 | 11 | 11.0 |
| Stetson | 11/10/2022 | | 15:16 | 0-1 | .000 | 0-1 | .000 | 2-2 | 1.000 | 0 | 2 | 2 | 3.5 | 2 | 1 | 4 | 0 | 0 | 2 | 6.5 |
| Boston U. | 11/13/2022 | | 21:55 | 10-14 | .714 | 1-1 | 1.000 | 4-5 | .800 | 4 | 6 | 10 | 5.7 | 1 | 0 | 1 | 1 | 0 | 25 | 12.7 |
| Fla. Atlantic | 11/16/2022 | | 22:15 | 3-6 | .500 | 0-1 | .000 | 1-2 | .500 | 0 | 1 | 1 | 4.5 | 1 | 1 | 1 | 1 | 1 | 7 | 11.3 |
| at DePaul | 11/20/2022 | | 07:34 | 1-1 | 1.000 | 0-0 | .000 | 0-0 | .000 | 0 | 0 | 0 | 3.6 | 0 | 0 | 0 | 0 | 0 | 2 | 9.4 |
| at Loyola Chicago | 11/22/2022 | | 14:20 | 3-6 | .500 | 0-0 | .000 | 0-0 | .000 | 0 | 2 | 2 | 3.3 | 1 | 0 | 1 | 2 | 1 | 6 | 8.8 |
| N.C. A&T | 11/25/2022 | | 18:07 | 3-6 | .500 | 1-1 | 1.000 | 0-1 | .000 | 2 | 4 | 6 | 3.7 | 0 | 1 | 0 | 0 | 3 | 7 | 8.6 |
| Columbia | 11/27/2022 | | 10:12 | 2-4 | .500 | 0-0 | .000 | 0-0 | .000 | 0 | 1 | 1 | 3.4 | 0 | 0 | 0 | 0 | 0 | 4 | 8.0 |
| Michigan | 12/01/2022 | | 08:24 | 2-4 | .500 | 0-0 | .000 | 1-1 | 1.000 | 1 | 1 | 2 | 3.2 | 0 | 0 | 1 | 2 | 0 | 5 | 7.7 |
| Totals | | 0 | 128:14 | 27-47 | .574 | 2-4 | .500 | 13-18 | .722 | 11 | 18 | 29 | 3.2 | 6 | 4 | 9 | 7 | 5 | 69 | 7.7 |

Player Averages

| Games Played | Minutes/ game | Points/ game | FG Pct | 3FG Pct | FT Pct | Rebounds/ game | Assists/ game | Turnovers/ game | Assist/Turnover ratio | Steals/ game | Blocks/ game |
|-----------------|------------------|-----------------|--------|------------|--------|-------------------|------------------|--------------------|-----------------------|-----------------|-----------------|
| 9 | 14.2 | 7.7 | 57.4 | 50.0 | 72.2 | 3.2 | 0.4 | 1.0 | 0.4 | 0.6 | 0.8 |

PLAYER HIGHS

| Minutes 22-23 |
|--|
| Points 22-2325, vs. Boston U (11/13/22) Career25, vs. Boston U (11/13/22) |
| 10, vs. Boston U (11/13/22) k, last vs. Boston U (11/13/22) |
| Ass |

| | | • | , |
|--------|---------------|-----------------|--------|
| Steals | | | |
| 22-23 | 3, vs. NC A&7 | $\Gamma (11/2)$ | 25/22) |
| Career | 4, vs. UTRO | 3V (1/9 | 9/22)* |

| 04.00 | , , , , , , , , , , , , , , , , , |
|--------|-----------------------------------|
| Blocks | |
| 22-23 | 2, at Loyola (11/22/22) |
| Career | 3, at Texas Tech (2/9/22)* |

| Field Go | als Made |
|----------|----------------------------|
| 22-23 | 10 vs. Boston U (11/13/22) |

| Career | 10, vs. Boston U (11/13/22) |
|-------------|-----------------------------|
| Field Goals | Attempted |

| 22-231 | 14, v | s. B | oston | U (| 11/13/22) |
|---------|-------|------|-------|-----|-----------|
| Career1 | 14, v | s. B | oston | U (| 11/13/22) |
| | | | | | |

3-Point Field Goals Made 22-23 1, 2x, last vs. NC A&T (11/25/22) Career..... 1, 2x, last vs. NC A&T (11/25/22)

3-Point Field Goals Attempted 22-23 1, 4x, last vs. NC A&T (11/25/22) Career..... 1, 8x, last vs. NC A&T (11/25/22)

Free Throws Attempted

| 22-23 | 7, vs. UMES (11/7/22) |
|--------|-------------------------|
| Career | 6, vs. Idaho (12/11/21) |

Double-Doubles

| Career 2, IdSt VS. BUSTOIT U (11/13/22) |
|--|
| Double-Digit Game 22-23 2 Career 5 |
| |

| | | | _ | | | | | | | | | | | | | | | | | |
|----------|-----------|-------|----------|---------|--------------|-----------------------------|------|--------|------|-----|------|------|-----|-------|----|----|-----|-----|-----|------|
| | | | | Field G | ioals | 3-Poir | nt | F-Thr | ows | | Rebo | unds | 3 | | | | | | Sco | ring |
| SEASON | TEAM | GP-GS | MIN/AVG | FG-FGA | FG% | 3FG-3FGA | 3FG% | FT-FTA | FT% | OFF | DEF | TOT | AVG | PF-FO | Α | то | BLK | STL | PTS | AVG |
| 2021-22 | UT | 32-1 | 330/10.3 | 44-87 | .506 | 0-5 | .000 | 15-39 | .385 | 38 | 51 | 89 | 2.8 | 32-0 | 8 | 30 | 20 | 10 | 103 | 3.2 |
| 2022-23 | UM | 9-0 | 128/14.2 | 27 NC44 | Y GENTUS SPO | 0-5 TAT<u>S</u> 4 | .500 | 13-18 | .722 | 11 | 18 | 29 | 3.2 | 6-0 | 4 | 9 | 7 | 5 | 69 | 7.7 |
| TOTAL FO | OR UM | 9-0 | 128/14.2 | 27-47 | .574 | 2-4 | .500 | 13-18 | .722 | 11 | 18 | 29 | 3.2 | 6-0 | 4 | 9 | 7 | 5 | 69 | 7.7 |
| TOTA | AL | 41-1 | 458/11.2 | 71-134 | .530 | 2-9 | .222 | 28-57 | .491 | 49 | 69 | 118 | 2.9 | 38-0 | 12 | 39 | 27 | 15 | 172 | 4.2 |





- Played her first game as a Hurricane at Florida State (12/21)
- 2022 McDonald's All-American
- No. 25 recruit in the country, according to espnW HoopGurlz
- Fifth-best post player in the 2022 class
- · All-Ohio first-team honoree as a senior
- Helped Mason to a state runner-up finish in 2022 Division I championship
- Invited to 2022 U.S. U18 National Team Trials
- Earned MVP honors at Nike Nationals in 2021 after registering two 20-point outings



Fr. • 6-6 • Mason, Ohio

| VI | İ | n | u | te | 98 | 3 |
|----|---|---|---|----|----|---|
| 1 | | 0 | 2 | | | |

22-234, at Florida State (12/21/22) Career.....4, at Florida State (12/21/22)

22-232, at Florida State (12/21/22) Career.....2, at Florida State (12/21/22)

Rebounds

22-23

Assists

22-23

Steals

22-23



Jals Made

22-231, at Florida State (12/21/22)

3-Point Field Goals Made

22-23 Career.....

3-Point Field Goals Attempted

22-23 Career.....

Free Throws Made

22-23 Career.....

Free Throws Attempted

22-23 Career.....

Double-Doubles

22-23 Career.....

Double-Digit Game

22-23

Career.....

2022-23 game-by-game

| | | | | Tot | al | 3-Point | ers | Free th | rows | F | Rebo | unds | | | | | | |
|----------------|------------|----|-------|--------|-------|----------|------|---------|------|-----|------|---------|----|-----|------|-------|-------|-----|
| Opponent | Date | GS | MIN | FG-FGA | PCT | 3FG-3FGA | PCT | FT-FTA | PCT | OFF | DEF | TOT AVG | PF | A 1 | O BL | K STI | . PTS | AVG |
| at Florida St. | 12/21/2022 | | 04:09 | 1-1 | 1.000 | 0-0 | .000 | 0-0 | .000 | 0 | 0 | 0.0 | 2 | 0 | 1 | 0 0 | 2 | 2.0 |
| Totals | | 0 | 04:09 | 1-1 | 1.000 | 0-0 | .000 | 0-0 | .000 | 0 | 0 | 0.0 | 2 | 0 | 1 | 0 0 | 2 | 2.0 |

Player Averages

| Games Played | Minutes/ game | Points/ game | FG Pct | 3FG Pct | FT Pct | Rebounds/ game | Assists/ game | Turnovers/ game | Assist/Turnover ratio | Steals/ game | Blocks/ game |
|-----------------|------------------|-----------------|--------|------------|-----------|-------------------|------------------|--------------------|--------------------------|-----------------|-----------------|
| 1 | 4.1 | 2.0 | 100.0 | 0.0 | 0.0 | 0.0 | 0.0 | 1.0 | 0.0 | 0.0 | 0.0 |

CARFFR STATS

| OMILE | | | • | | | | | | | | | | | | | | | | |
|-----------------|-----|-------|---------|---------|-------|----------|------|--------|------|-----|------|-------|-----|---------|----|-----|-----|-------|-----|
| | | | | Field (| Goals | 3-Poi | nt | F-Thr | ows | ı | Rebo | unds | | | | | | Scor | ing |
| SEASON T | EAM | GP-GS | MIN/AVG | FG-FGA | FG% | 3FG-3FGA | 3FG% | FT-FTA | FT% | OFF | DEF | TOT A | ٩VG | PF-FO A | то | BLK | STL | PTS A | ٩VG |
| 2022-23 | UM | 1-0 | 4/4.1 | 1-1 | 1.000 | 0-0 | .000 | 0-0 | .000 | 0 | 0 | 0 | 0.0 | 2-0 0 | 1 | 0 | 0 | 2 | 2.0 |
| TOTAL | L | 1-0 | 4/4.1 | 1-1 | 1.000 | 0-0 | .000 | 0-0 | .000 | 0 | 0 | 0 | 0.0 | 2-0 0 | 1 | 0 | 0 | 2 | 2.0 |





Game Records

| Overall | Home | Away | Neutral |
|---------|------------|--------------------|----------------------------|
| 7-5 | 6-3 | 1-2 | 0-0 |
| 0-1 | 0-0 | 0-1 | 0-0 |
| 7-4 | 6-3 | 1-1 | 0-0 |
| | 7-5 0-1 | 7-5 6-3 0-1 0-0 | 7-5 6-3 1-2 0-1 0-0 0-1 |

Score by Periods

| Score by remous | | | | | | |
|-----------------|-----|-----|-----|-----|----|-----|
| Team | 1st | 2nd | 3rd | 4th | ОТ | тот |
| Miami (FL) | 239 | 223 | 250 | 220 | 8 | 940 |
| Opponents | 184 | 149 | 197 | 218 | 11 | 759 |

Team Box Score

| | III BOX SCOIE | | | | Tota | al | 3-Poir | nt | F-Thr | ow | | Reho | ounds | | | | | | | | | |
|-----|-----------------------------|-------|--------|------|---------|-------|----------|------|---------|-------|-----|------|-------|------|-----|----|-----|-----|-----|-----|-----|------|
| No. | Player | GP-GS | MIN | AVG | FG-FGA | FG% | 3FG-3FGA | | FT-FTA | FT% | | | | AVG | PF | DQ | Α | то | BLK | STL | PTS | AVG |
| 3 | HARDEN, Destiny | 12-12 | 296:29 | 24.7 | 52-108 | .481 | 21-50 | .420 | 26-35 | .743 | 18 | 44 | 62 | 5.2 | 27 | 0 | 26 | 23 | 3 | 21 | 151 | 12.6 |
| 14 | CAVINDER, Haley | 12-12 | 338:25 | 28.2 | 52-119 | .437 | 26-63 | .413 | 13-15 | .867 | 18 | 41 | 59 | 4.9 | 17 | 0 | 34 | 16 | 1 | 10 | 143 | 11.9 |
| 12 | WILLIAMS, Ja'Leah | 12-12 | 312:05 | 26.0 | 50-110 | .455 | 6-17 | .353 | 21-34 | .618 | 22 | 23 | 45 | 3.8 | 26 | 0 | 34 | 33 | 3 | 21 | 127 | 10.6 |
| 13 | DWYER, Lashae | 12-0 | 239:13 | 19.9 | 43-76 | .566 | 4-13 | .308 | 22-30 | .733 | 17 | 22 | 39 | 3.3 | 28 | 1 | 19 | 27 | 3 | 26 | 112 | 9.3 |
| 35 | LATTIMORE, Latasha | 9-0 | 128:14 | 14.2 | 27-47 | .574 | 2-4 | .500 | 13-18 | .722 | 11 | 18 | 29 | 3.2 | 6 | 0 | 4 | 9 | 7 | 5 | 69 | 7.7 |
| 32 | SPEARMAN, Lazaria | 12-0 | 187:42 | 15.6 | 33-63 | .524 | 0-2 | .000 | 24-37 | .649 | 30 | 33 | 63 | 5.3 | 33 | 0 | 5 | 16 | 3 | 9 | 90 | 7.5 |
| 21 | PENDANDE, Lola | 12-12 | 245:57 | 20.5 | 32-71 | .451 | 0-0 | .000 | 19-30 | .633 | 32 | 24 | 56 | 4.7 | 34 | 2 | 11 | 21 | 8 | 13 | 83 | 6.9 |
| 4 | ROBERTS, Jasmyne | 12-0 | 174:53 | 14.6 | 20-53 | .377 | 6-19 | .316 | 16-23 | .696 | 13 | 29 | 42 | 3.5 | 17 | 0 | 14 | 7 | 3 | 7 | 62 | 5.2 |
| 5 | ERJAVEC, Karla | 12-12 | 254:50 | 21.2 | 17-68 | .250 | 8-42 | .190 | 2-2 | 1.000 | 0 | 22 | 22 | 1.8 | 10 | 0 | 25 | 23 | 1 | 11 | 44 | 3.7 |
| 15 | CAVINDER, Hanna | 12-0 | 180:29 | 15.0 | 14-42 | .333 | 5-25 | .200 | 10-13 | .769 | 3 | 20 | 23 | 1.9 | 9 | 0 | 19 | 9 | 0 | 7 | 43 | 3.6 |
| 44 | OLDACRE, Kyla | 1-0 | 04:09 | 4.1 | 1-1 | 1.000 | 0-0 | .000 | 0-0 | .000 | 0 | 0 | 0 | 0.0 | 2 | 0 | 0 | 1 | 0 | 0 | 2 | 2.0 |
| 0 | SALGUES, Kenza | 7-0 | 38:07 | 5.4 | 4-21 | .190 | 3-18 | .167 | 0-0 | .000 | 2 | 3 | 5 | 0.7 | 3 | 0 | 2 | 2 | 0 | 0 | 11 | 1.6 |
| 1 | JOHNSON SIDI BABA, Moulayna | 4-0 | 24:29 | 6.1 | 1-3 | .333 | 0-0 | .000 | 1-1 | 1.000 | 1 | 1 | 2 | 0.5 | 1 | 0 | 0 | 2 | 0 | 0 | 3 | 0.8 |
| Tea | im | | | | | | | | | | 23 | 26 | 49 | | | | | 10 | | | | |
| Tot | al | 12 | 2425 | | 346-782 | .442 | 81-253 | .320 | 167-238 | .702 | 190 | 306 | 496 | 41.3 | 213 | 3 | 193 | 199 | 32 | 130 | 940 | 78.3 |
| Op | ponents | 12 | 2425 | | 273-655 | .417 | 68-215 | .316 | 145-202 | .718 | 105 | 274 | 379 | 31.6 | 226 | 5 | 164 | 250 | 40 | 73 | 759 | 63.3 |

Team Statistics

| | UM | OPP |
|------------------------|---------|---------|
| Scoring | 940 | 759 |
| Points per game | 78.3 | 63.3 |
| Scoring margin | +15.1 | - |
| Field goals-att | 346-782 | 273-655 |
| Field goal pct | .442 | .417 |
| 3 point fg-att | 81-253 | 68-215 |
| 3-point FG pct | .320 | .316 |
| 3-pt FG made per game | 6.8 | 5.7 |
| Free throws-att | 167-238 | 145-202 |
| Free throw pct | .702 | .718 |
| F-Throws made per game | 13.9 | 12.1 |
| Rebounds | 496 | 379 |
| Rebounds per game | 41.3 | 31.6 |
| Rebounding margin | +9.8 | - |
| Assists | 193 | 164 |
| Assists per game | 16.1 | 13.7 |
| Turnovers | 199 | 250 |
| Turnovers per game | 16.6 | 20.8 |
| Turnover margin | +4.3 | - |
| Assist/turnover ratio | 1.0 | 0.7 |
| Steals | 130 | 73 |
| Steals per game | 10.8 | 6.1 |
| Blocks | 32 | 40 |
| Blocks per game | 2.7 | 3.3 |
| Winning streak | 0 | - |
| Home win streak | 0 | - |
| Attendance | 17844 | 4650 |
| Home games-Avg/Game | 9-1983 | 3-1550 |
| Neutral site-Avg/Game | - | 0-0 |

Team Results

| Date | Opponent | | Score | Att. |
|------------|-------------------|-----|-------|------|
| 11/07/2022 | UMES | w | 83-51 | 1548 |
| 11/10/2022 | Stetson | w | 80-56 | 3068 |
| 11/13/2022 | Boston U. | l w | 81-46 | 1708 |
| 11/16/2022 | Fla. Atlantic | l w | 75-42 | 1585 |
| 11/20/2022 | at DePaul | L | 83-98 | 1237 |
| 11/22/2022 | at Loyola Chicago | w | 63-45 | 391 |
| 11/25/2022 | N.C. A&T | l w | 97-54 | 1605 |
| 11/27/2022 | Columbia | L | 71-78 | 1658 |
| 12/01/2022 | Michigan | L | 64-76 | 1830 |
| 12/04/2022 | North Florida | l w | 85-45 | 1591 |
| 12/11/2022 | Florida | Lot | 73-76 | 3251 |
| 12/21/2022 | at Florida St. | L | 85-92 | 3022 |





Game Records

| Overall | Home | Away | Neutral |
|---------|------------|--------------------|----------------------------|
| 0-1 | 0-0 | 0-1 | 0-0 |
| 0-1 | 0-0 | 0-1 | 0-0 |
| 0-0 | 0-0 | 0-0 | 0-0 |
| | 0-1 0-1 | 0-1 0-0 0-1 0-0 | 0-1 0-0 0-1 0-1 0-0 0-1 |

Score by Periods

| Score by Ferrous | | | | | | |
|------------------|-----|-----|-----|-----|----|-----|
| Team | 1st | 2nd | 3rd | 4th | ОТ | тот |
| Miami (FL) | 13 | 20 | 24 | 28 | 0 | 85 |
| Opponents | 24 | 14 | 25 | 29 | 0 | 92 |

Team Box Score

| NI. | Blasser | | | | Tot | al | 3-Point | | F-Throw | | Rebounds | | s | | | | | | | | | |
|-----|-----------------------------|-------|-------|------|--------|-------|----------|-------|---------|-------|----------|-----|-----|------|----|----|----|----|-----|-----|-----|------|
| NO. | Player | GP-GS | MIN | AVG | FG-FGA | FG% | 3FG-3FGA | 3FG% | FT-FTA | FT% | OFF | DEF | тот | AVG | PF | DQ | Α | то | BLK | STL | PTS | AVG |
| 13 | DWYER, Lashae | 1-0 | 25:29 | 25.5 | 7-11 | .636 | 1-1 | 1.000 | 8-9 | .889 | 3 | 1 | 4 | 4.0 | 5 | 1 | 4 | 2 | 0 | 3 | 23 | 23.0 |
| 3 | HARDEN, Destiny | 1-1 | 31:05 | 31.1 | 7-14 | .500 | 4-8 | .500 | 2-2 | 1.000 | 1 | 4 | 5 | 5.0 | 2 | 0 | 1 | 5 | 0 | 3 | 20 | 20.0 |
| 14 | CAVINDER, Haley | 1-1 | 36:56 | 36.9 | 7-15 | .467 | 3-6 | .500 | 0-0 | .000 | 3 | 5 | 8 | 8.0 | 1 | 0 | 3 | 3 | 0 | 1 | 17 | 17.0 |
| 12 | WILLIAMS, Ja'Leah | 1-1 | 35:06 | 35.1 | 4-12 | .333 | 1-1 | 1.000 | 2-2 | 1.000 | 3 | 4 | 7 | 7.0 | 2 | 0 | 4 | 2 | 0 | 1 | 11 | 11.0 |
| 21 | PENDANDE, Lola | 1-1 | 26:38 | 26.6 | 2-7 | .286 | 0-0 | .000 | 2-2 | 1.000 | 5 | 3 | 8 | 8.0 | 4 | 0 | 0 | 2 | 2 | 1 | 6 | 6.0 |
| 5 | ERJAVEC, Karla | 1-1 | 11:29 | 11.5 | 2-7 | .286 | 0-4 | .000 | 0-0 | .000 | 0 | 0 | 0 | 0.0 | 1 | 0 | 2 | 1 | 0 | 0 | 4 | 4.0 |
| 4 | ROBERTS, Jasmyne | 1-0 | 09:45 | 9.8 | 1-2 | .500 | 0-0 | .000 | 0-0 | .000 | 1 | 2 | 3 | 3.0 | 0 | 0 | 1 | 0 | 0 | 0 | 2 | 2.0 |
| 44 | OLDACRE, Kyla | 1-0 | 04:09 | 4.1 | 1-1 | 1.000 | 0-0 | .000 | 0-0 | .000 | 0 | 0 | 0 | 0.0 | 2 | 0 | 0 | 1 | 0 | 0 | 2 | 2.0 |
| 32 | SPEARMAN, Lazaria | 1-0 | 07:00 | 7.0 | 0-1 | .000 | 0-0 | .000 | 0-2 | .000 | 2 | 0 | 2 | 2.0 | 4 | 0 | 0 | 0 | 0 | 0 | 0 | 0.0 |
| 1 | JOHNSON SIDI BABA, Moulayna | 1-0 | 07:02 | 7.0 | 0-1 | .000 | 0-0 | .000 | 0-0 | .000 | 0 | 0 | 0 | 0.0 | 1 | 0 | 0 | 1 | 0 | 0 | 0 | 0.0 |
| 0 | SALGUES, Kenza | 1-0 | 00:22 | 0.4 | 0-1 | .000 | 0-1 | .000 | 0-0 | .000 | 0 | 0 | 0 | 0.0 | 0 | 0 | 0 | 0 | 0 | 0 | 0 | 0.0 |
| 15 | CAVINDER, Hanna | 1-0 | 04:59 | 5.0 | 0-1 | .000 | 0-0 | .000 | 0-0 | .000 | 0 | 2 | 2 | 2.0 | 0 | 0 | 1 | 0 | 0 | 0 | 0 | 0.0 |
| Tea | am | | | | | | | | | | | 1 | 1 | | | | | | | | | |
| Tot | tal | 1 | 200 | | 31-73 | .425 | 9-21 | .429 | 14-17 | .824 | 18 | 22 | 40 | 40.0 | 22 | 1 | 16 | 17 | 2 | 9 | 85 | 85.0 |
| Op | ponents | 1 | 200 | | 30-58 | .517 | 9-15 | .600 | 23-25 | .920 | 7 | 24 | 31 | 31.0 | 17 | 0 | 18 | 16 | 6 | 6 | 92 | 92.0 |

Team Statistics

| | UM | OPF | | |
|------------------------|-------|--------|--|--|
| Scoring | 85 | 92 | | |
| Points per game | 85.0 | 92.0 | | |
| Scoring margin | -7.0 | - | | |
| Field goals-att | 31-73 | 30-58 | | |
| Field goal pct | .425 | .517 | | |
| 3 point fg-att | 9-21 | 9-15 | | |
| 3-point FG pct | .429 | .600 | | |
| 3-pt FG made per game | 9.0 | 9.0 | | |
| Free throws-att | 14-17 | 23-25 | | |
| Free throw pct | .824 | .920 | | |
| F-Throws made per game | 14.0 | 23.0 | | |
| Rebounds | 40 | 31 | | |
| Rebounds per game | 40.0 | 31.0 | | |
| Rebounding margin | +9.0 | - | | |
| Assists | 16 | 18 | | |
| Assists per game | 16.0 | 18.0 | | |
| Turnovers | 17 | 16 | | |
| Turnovers per game | 17.0 | 16.0 | | |
| Turnover margin | -1.0 | - | | |
| Assist/turnover ratio | 0.9 | 1.1 | | |
| Steals | 9 | 6 | | |
| Steals per game | 9.0 | 6.0 | | |
| Blocks | 2 | 6 | | |
| Blocks per game | 2.0 | 6.0 | | |
| Winning streak | 0 | - | | |
| Home win streak | 0 | - | | |
| Attendance | 0 | 3022 | | |
| Home games-Avg/Game | 0-0 | 1-3022 | | |
| Neutral site-Avg/Game | - | 0-0 | | |

Team Results

| Date | Opponent | | Score | Att. |
|------------|----------------|---|-------|------|
| 12/21/2022 | at Florida St. | L | 85-92 | 3022 |



| | | | | Tota | I | 3-Point | ers | Free thi | ows | | Rebo | ounds | | | | | | | | |
|-------------------|------------|-------|-----|---------|------|----------|------|----------|------|-----|------|-------|------|-----|-----|-----|-----|-----|-----|------|
| Opponent | Date | Score | | FG-FGA | PCT | 3FG-3FGA | PCT | FT-FTA | PCT | OFF | DEF | TOT | AVG | PF | Α | то | BLK | STL | PTS | AVG |
| UMES | 11/07/2022 | 83-51 | W | 29-75 | .387 | 6-30 | .200 | 19-27 | .704 | 26 | 26 | 52 | 52.0 | 16 | 16 | 20 | 5 | 15 | 83 | 83.0 |
| Stetson | 11/10/2022 | 80-56 | W | 26-56 | .464 | 6-19 | .316 | 22-31 | .710 | 12 | 32 | 44 | 48.0 | 14 | 14 | 16 | 3 | 8 | 80 | 81.5 |
| Boston U. | 11/13/2022 | 81-46 | W | 31-70 | .443 | 8-21 | .381 | 11-12 | .917 | 15 | 29 | 44 | 46.7 | 16 | 23 | 15 | 1 | 12 | 81 | 81.3 |
| Fla. Atlantic | 11/16/2022 | 75-42 | W | 31-73 | .425 | 4-20 | .200 | 9-15 | .600 | 18 | 32 | 50 | 47.5 | 15 | 19 | 12 | 5 | 11 | 75 | 79.8 |
| at DePaul | 11/20/2022 | 83-98 | L | 28-59 | .475 | 7-19 | .368 | 20-26 | .769 | 13 | 16 | 29 | 43.8 | 20 | 12 | 21 | 0 | 11 | 83 | 80.4 |
| at Loyola Chicago | 11/22/2022 | 63-45 | W | 29-62 | .468 | 3-16 | .188 | 2-3 | .667 | 8 | 33 | 41 | 43.3 | 15 | 17 | 12 | 5 | 6 | 63 | 77.5 |
| N.C. A&T | 11/25/2022 | 97-54 | W | 33-62 | .532 | 10-20 | .500 | 21-30 | .700 | 14 | 24 | 38 | 42.6 | 16 | 17 | 15 | 1 | 17 | 97 | 80.3 |
| Columbia | 11/27/2022 | 71-78 | L | 28-68 | .412 | 5-16 | .313 | 10-18 | .556 | 14 | 29 | 43 | 42.6 | 21 | 12 | 14 | 4 | 8 | 71 | 79.1 |
| Michigan | 12/01/2022 | 64-76 | L | 24-57 | .421 | 3-14 | .214 | 13-21 | .619 | 19 | 20 | 39 | 42.2 | 26 | 11 | 28 | 3 | 9 | 64 | 77.4 |
| North Florida | 12/04/2022 | 85-45 | W | 31-63 | .492 | 12-32 | .375 | 11-15 | .733 | 15 | 20 | 35 | 41.5 | 13 | 21 | 14 | 1 | 18 | 85 | 78.2 |
| Florida | 12/11/2022 | 73-76 | Lot | 25-64 | .391 | 8-25 | .320 | 15-23 | .652 | 18 | 23 | 41 | 41.5 | 19 | 15 | 15 | 2 | 6 | 73 | 77.7 |
| at Florida St. | 12/21/2022 | 85-92 | L | 31-73 | .425 | 9-21 | .429 | 14-17 | .824 | 18 | 22 | 40 | 41.3 | 22 | 16 | 17 | 2 | 9 | 85 | 78.3 |
| Total | | 940 | | 346-782 | .442 | 81-253 | .320 | 167-238 | .702 | 190 | 306 | 496 | 41.3 | 213 | 193 | 199 | 32 | 130 | 940 | 78.3 |
| Opponents | | 759 | | 273-655 | .417 | 68-215 | .316 | 145-202 | .718 | 105 | 274 | 379 | 31.6 | 226 | 164 | 250 | 40 | 73 | 759 | 63.3 |

Miami (FL) Averages

| Games Played | Points/ game | FG Pct | 3FG Pct | FT Pct | Rebounds/ game | Assists/ game | Turnovers/ game | Assist/Turnover ratio | Steals/ game | Blocks/ game |
|-----------------|-----------------|--------|------------|--------|-------------------|------------------|--------------------|-----------------------|-----------------|-----------------|
| 12 | 78.3 | 44.2 | 32.0 | 70.2 | 41.3 | 16.1 | 16.6 | 1.0 | 10.8 | 2.7 |





| | | | | Tota | I | 3-Pointe | ers | Free thi | ows | | Rebo | unds | | | | | | | | |
|-------------------|------------|-------|-----|---------|------|----------|------|----------|------|-----|------|------|------|-----|-----|-----|-----|-----|-----|------|
| Opponent | Date | Score | | FG-FGA | PCT | 3FG-3FGA | PCT | FT-FTA | PCT | OFF | DEF | TOT | AVG | PF | Α | то | BLK | STL | PTS | AVG |
| UMES | 11/07/2022 | 83-51 | W | 18-51 | .353 | 4-17 | .235 | 11-16 | .688 | 8 | 26 | 34 | 34.0 | 24 | 10 | 29 | 0 | 9 | 51 | 51.0 |
| Stetson | 11/10/2022 | 80-56 | W | 19-55 | .345 | 8-25 | .320 | 10-12 | .833 | 5 | 21 | 26 | 30.0 | 23 | 17 | 17 | 0 | 4 | 56 | 53.5 |
| Boston U. | 11/13/2022 | 81-46 | W | 17-56 | .304 | 4-14 | .286 | 8-10 | .800 | 10 | 21 | 31 | 30.3 | 15 | 12 | 23 | 5 | 3 | 46 | 51.0 |
| Fla. Atlantic | 11/16/2022 | 75-42 | W | 18-55 | .327 | 2-16 | .125 | 4-11 | .364 | 8 | 28 | 36 | 31.8 | 18 | 8 | 21 | 3 | 4 | 42 | 48.8 |
| at DePaul | 11/20/2022 | 83-98 | L | 35-60 | .583 | 11-23 | .478 | 17-25 | .680 | 12 | 21 | 33 | 32.0 | 20 | 18 | 20 | 2 | 9 | 98 | 58.6 |
| at Loyola Chicago | 11/22/2022 | 63-45 | W | 18-57 | .316 | 3-14 | .214 | 6-11 | .545 | 11 | 24 | 35 | 32.5 | 13 | 9 | 16 | 4 | 5 | 45 | 56.3 |
| N.C. A&T | 11/25/2022 | 97-54 | W | 22-48 | .458 | 5-19 | .263 | 5-11 | .455 | 6 | 18 | 24 | 31.3 | 21 | 14 | 30 | 3 | 4 | 54 | 56.0 |
| Columbia | 11/27/2022 | 71-78 | L | 26-63 | .413 | 9-26 | .346 | 17-26 | .654 | 13 | 30 | 43 | 32.8 | 19 | 20 | 13 | 5 | 7 | 78 | 58.8 |
| Michigan | 12/01/2022 | 64-76 | L | 24-47 | .511 | 4-11 | .364 | 24-26 | .923 | 3 | 18 | 21 | 31.4 | 17 | 17 | 19 | 4 | 10 | 76 | 60.7 |
| North Florida | 12/04/2022 | 85-45 | W | 20-44 | .455 | 4-14 | .286 | 1-4 | .250 | 6 | 18 | 24 | 30.7 | 16 | 9 | 30 | 1 | 7 | 45 | 59.1 |
| Florida | 12/11/2022 | 73-76 | Lot | 26-61 | .426 | 5-21 | .238 | 19-25 | .760 | 16 | 25 | 41 | 31.6 | 23 | 12 | 16 | 7 | 5 | 76 | 60.6 |
| at Florida St. | 12/21/2022 | 85-92 | L | 30-58 | .517 | 9-15 | .600 | 23-25 | .920 | 7 | 24 | 31 | 31.6 | 17 | 18 | 16 | 6 | 6 | 92 | 63.3 |
| Total | | 759 | | 273-655 | .417 | 68-215 | .316 | 145-202 | .718 | 105 | 274 | 379 | 31.6 | 226 | 164 | 250 | 40 | 73 | 759 | 63.3 |
| Miami (FL) | | 940 | | 346-782 | .442 | 81-253 | .320 | 167-238 | .702 | 190 | 306 | 496 | 41.3 | 213 | 193 | 199 | 32 | 130 | 940 | 78.3 |

Opponents Averages

| Games Played | Points/ game | FG Pct | 3FG Pct | FT Pct | Rebounds/ game | Assists/ game | Turnovers/ game | Assist/Turnover ratio | Steals/ game | Blocks/ game |
|-----------------|-----------------|--------|------------|--------|-------------------|------------------|--------------------|-----------------------|-----------------|-----------------|
| 12 | | 41.7 | 31.6 | 71.8 | 31.6 | 13.7 | 20.8 | 0.7 | 6.1 | 3.3 |





INDIVIDUAL GAME HIGHS -



| Miami (FL) - Individual Game Highs | | | |
|------------------------------------|-------|-------|---|
| POINTS | 28 | | Ja'Leah Williams vs Columbia (11/27/2022) |
| | 25 | | Haley Cavinder vs Florida (12/11/2022) |
| | 25 | | Latasha Lattimore vs Boston U. (11/13/2022) |
| | 23 | | Lashae Dwyer at Florida St. (12/21/2022) |
| | 20 | | Destiny Harden at Florida St. (12/21/2022) |
| | 20 | | Lashae Dwyer vs North Florida (12/04/2022) |
| FIELD GOALS MADE | 10 | | Haley Cavinder vs Florida (12/11/2022) |
| | 10 | | Ja'Leah Williams vs Columbia (11/27/2022) |
| | 10 | | Latasha Lattimore vs Boston U. (11/13/2022) |
| FIELD GOAL ATTEMPTS | 15 | | Haley Cavinder at Florida St. (12/21/2022) |
| | 14 | | Destiny Harden at Florida St. (12/21/2022) |
| | 14 | | Haley Cavinder vs Florida (12/11/2022) |
| | 14 | | Ja'Leah Williams vs Columbia (11/27/2022) |
| | 14 | | Latasha Lattimore vs Boston U. (11/13/2022) |
| FIELD GOAL PERCENTAGE (min 5 made) | 1.000 | (7-7) | Lazaria Spearman at DePaul (11/20/2022) |
| | .875 | (7-8) | Lashae Dwyer vs Fla. Atlantic (11/16/2022) |
| 3 PT FG MADE | 5 | | Haley Cavinder vs Florida (12/11/2022) |
| | 4 | | Destiny Harden at Florida St. (12/21/2022) |
| | 4 | | Destiny Harden vs Boston U. (11/13/2022) |
| 3 PT FG ATTEMPTS | 8 | | Destiny Harden at Florida St. (12/21/2022) |
| | 8 | | Haley Cavinder vs Florida (12/11/2022) |
| | 8 | | Destiny Harden vs Florida (12/11/2022) |
| 3 PT FG PERCENTAGE (min 2 made) | .750 | (3-4) | Haley Cavinder vs N.C. A&T (11/25/2022) |
| | .750 | (3-4) | Karla Erjavec vs Fla. Atlantic (11/16/2022) |
| | .750 | (3-4) | Haley Cavinder vs Stetson (11/10/2022) |
| FREE THROWS MADE | 8 | | Lashae Dwyer at Florida St. (12/21/2022) |
| | 8 | | Destiny Harden vs Stetson (11/10/2022) |
| FREE THROW ATTEMPTS | 11 | | Ja'Leah Williams vs Columbia (11/27/2022) |
| | 11 | | Destiny Harden vs Stetson (11/10/2022) |
| FREE THROW PERCENTAGE (min 3 made) | 1.000 | (5-5) | Lazaria Spearman at DePaul (11/20/2022) |
| | 1.000 | (4-4) | Ja'Leah Williams vs N.C. A&T (11/25/2022) |
| | 1.000 | (4-4) | Lashae Dwyer vs N.C. A&T (11/25/2022) |
| | 1.000 | (3-3) | Haley Cavinder vs Boston U. (11/13/2022) |
| REBOUNDS | 1.000 | (3-3) | Haley Cavinder vs Stetson (11/10/2022) |
| KEROUNDS | 10 | | Lazaria Spearman vs Florida (12/11/2022) |
| | 10 | | Destiny Harden vs Columbia (11/27/2022) Lazaria Spearman vs Fla. Atlantic (11/16/2022) |
| | 10 | | |
| | 10 | | Latasha Lattimore vs Boston U. (11/13/2022) |
| ASSISTS | 6 | | Destiny Harden vs UMES (11/07/2022) Haley Cavinder vs Florida (12/11/2022) |
| A551515 | 5 | | Lashae Dwyer vs Fla. Atlantic (11/16/2022) |
| | 5 | | Hanna Cavinder vs Boston U. (11/13/2022) |
| | 5 | | Haley Cavinder vs Boston U. (11/13/2022) |
| STEALS | 8 | | Lashae Dwyer vs North Florida (12/04/2022) |
| JIEREJ | 5 | | Lashae Dwyer vs N.C. A&T (11/25/2022) |
| | 5 | | Ja'Leah Williams vs UMES (11/07/2022) |
| THOTE | 2 | | Lola Pendande at Florida St. (12/21/2022) |
| NC44 SHOTS | 2 2 | | Latasha Lattimore vs Michigan (12/01/2022) |
| | 2 | | Lola Pendande vs Columbia (11/27/2022) |
| | 2 | | Latasha Lattimore at Loyola Chicago (11/22/2022) |
| | 2 | | Destiny Harden vs UMES (11/07/2022) |
| TURNOVERS | 7 | | Ja'Leah Williams vs Michigan (12/01/2022) |
| IUNITOTENS | 5 | | Destiny Harden at Florida St. (12/21/2022) |
| | 5 | | Ja'Leah Williams vs North Florida (12/04/2022) |
| | 5 | | Karla Erjavec vs Michigan (12/01/2022) |
| | 5 | | Karla Erjavec vs Michigan (12/01/2022) Karla Erjavec at DePaul (11/20/2022) |
| FOULS | 5 | | Lashae Dwyer at Florida St. (12/21/2022) |
| 10013 | 5 | | Lola Pendande vs Michigan (12/01/2022) |
| | 5 | | Lola Pendande vs Michigan (12/01/2022) Lola Pendande vs Columbia (11/27/2022) |
| | 3 | | Loia renuanue vs Columbia (11/27/2022) |

| Opponent - Individual Game Highs | 36 | | Darrione Rogers at DePaul (11/20/2022) |
|------------------------------------|-------|-----------|---|
| | 35 | | Aneesah Morrow at DePaul (11/20/2022) |
| | 26 | | Leigha Brown vs Michigan (12/01/2022) |
| | 25 | | Makayla Timpson at Florida St. (12/21/2022) |
| | 25 | | laida Patrick vs Columbia (11/27/2022) |
| FIELD GOALS MADE | 13 | | Aneesah Morrow at DePaul (11/20/2022) |
| FIELD GOALS MADE | 12 | | Darrione Rogers at DePaul (11/20/2022) |
| FIELD GOAL ATTEMPTS | 28 | | Aneesah Morrow at DePaul (11/20/2022) |
| FIELD GOAL ATTEMPTS | | | |
| | 17 | (0.0.0.4) | Abbey Hsu vs Columbia (11/27/2022) |
| FIELD GOAL PERCENTAGE (min 5 made) | .857 | (12-14) | Darrione Rogers at DePaul (11/20/2022) |
| | .818 | (9-11) | Jazmin Harris vs N.C. A&T (11/25/2022) |
| 3 PT FG MADE | 7 | | Darrione Rogers at DePaul (11/20/2022) |
| | - | | Mariana Valenzuela at Florida St. (12/21/2022) |
| | 3 | | Kirsten Deans vs Florida (12/11/2022) |
| | 3 | | Jaida Patrick vs Columbia (11/27/2022) |
| | 3 | | Hannah Pratt vs Columbia (11/27/2022) |
| | 3 | | Kelsi Mingo vs Boston U. (11/13/2022) |
| | 3 | | Khamya McNeal vs Stetson (11/10/2022) |
| 3 PT FG ATTEMPTS | 10 | | Abbey Hsu vs Columbia (11/27/2022) |
| | 9 | | Kirsten Deans vs Florida (12/11/2022) |
| 3 PT FG PERCENTAGE (min 2 made) | 1.000 | (2-2) | O'Mariah Gordon at Florida St. (12/21/2022) |
| | 1.000 | (2-2) | Jaelyn Swann vs North Florida (12/04/2022) |
| FREE THROWS MADE | 12 | | Leigha Brown vs Michigan (12/01/2022) |
| | 10 | | Ta'Niya Latson at Florida St. (12/21/2022) |
| FREE THROW ATTEMPTS | 12 | | Leigha Brown vs Michigan (12/01/2022) |
| | 10 | | Ta'Niya Latson at Florida St. (12/21/2022) |
| | 10 | | Kirsten Deans vs Florida (12/11/2022) |
| FREE THROW PERCENTAGE (min 3 made) | 1.000 | (12-12) | Leigha Brown vs Michigan (12/01/2022) |
| | 1.000 | (10-10) | Ta'Niya Latson at Florida St. (12/21/2022) |
| | 1.000 | (6-6) | Sara Bejedi at Florida St. (12/21/2022) |
| | 1.000 | (5-5) | Makayla Timpson at Florida St. (12/21/2022) |
| | 1.000 | (5-5) | Leilani Correa vs Florida (12/11/2022) |
| | 1.000 | (5-5) | Jaelyn Talley vs Stetson (11/10/2022) |
| | 1.000 | (4-4) | Laila Phelia vs Michigan (12/01/2022) |
| REBOUNDS | 10 | | Kaitlyn Davis vs Columbia (11/27/2022) |
| | 9 | | Makayla Timpson at Florida St. (12/21/2022) |
| | 9 | | Sitori Tanin at Loyola Chicago (11/22/2022) |
| ASSISTS | 7 | | Darrione Rogers at DePaul (11/20/2022) |
| | 6 | | Ta'Niya Latson at Florida St. (12/21/2022) |
| | 6 | | Lyric Swann vs North Florida (12/04/2022) |
| | 6 | | Kaitlyn Davis vs Columbia (11/27/2022) |
| STEALS | 4 | | Aneesah Morrow at DePaul (11/20/2022) |
| | 4 | | Anaya Peoples at DePaul (11/20/2022) |
| BLOCKED SHOTS | 4 | | Makayla Timpson at Florida St. (12/21/2022) |
| | 3 | | Tatyana Wyche vs Florida (12/11/2022) |
| | 11 | | Zamara Haynes vs UMES (11/07/2022) |
| TURNOVERS | | | Sydney Johnson vs Boston U. (11/13/2022) |
| TURNOVERS | 8 | | |
| TURNOVERS | 8 | | Maleia Bracone vs N.C. A&T (11/25/2022) |
| | | | Maleia Bracone vs N.C. A&T (11/25/2022) Dyllan Hanna vs Fla. Atlantic (11/16/2022) |
| | 5 | | |
| | 5 | | Dyllan Hanna vs Fla. Atlantic (11/16/2022) |







| POINTS | 97 | | N.C. A&T (11/25/2022) |
|-----------------------|------|---------|--------------------------------|
| FOINTS | 85 | | at Florida St. (12/21/2022) |
| | 85 | | North Florida (12/04/2022) |
| | 83 | | at DePaul (11/20/2022) |
| | 83 | | UMES (11/07/2022) |
| FIELD GOALS MADE | 33 | | N.C. A&T (11/25/2022) |
| TELD GOALS FIADE | 31 | | at Florida St. (12/21/2022) |
| | 31 | | North Florida (12/04/2022) |
| | 31 | | Fla. Atlantic (11/16/2022) |
| | 31 | | Boston U. (11/13/2022) |
| FIELD GOAL ATTEMPTS | 75 | | UMES (11/07/2022) |
| | 73 | | at Florida St. (12/21/2022) |
| | 73 | | Fla. Atlantic (11/16/2022) |
| FIELD GOAL PERCENTAGE | .532 | (33-62) | N.C. A&T (11/25/2022) |
| | .492 | (31-63) | North Florida (12/04/2022) |
| PT FG MADE | 12 | | North Florida (12/04/2022) |
| | 10 | | N.C. A&T (11/25/2022) |
| PT FG ATTEMPTS | 32 | | North Florida (12/04/2022) |
| | 30 | | UMES (11/07/2022) |
| 3 PT FG PERCENTAGE | .500 | (10-20) | N.C. A&T (11/25/2022) |
| | .429 | (9-21) | at Florida St. (12/21/2022) |
| FREE THROWS MADE | 22 | | Stetson (11/10/2022) |
| | 21 | | N.C. A&T (11/25/2022) |
| FREE THROW ATTEMPTS | 31 | | Stetson (11/10/2022) |
| | 30 | | N.C. A&T (11/25/2022) |
| FREE THROW PERCENTAGE | .917 | (11-12) | Boston U. (11/13/2022) |
| | .824 | (14-17) | at Florida St. (12/21/2022) |
| REBOUNDS | 52 | | UMES (11/07/2022) |
| | 50 | | Fla. Atlantic (11/16/2022) |
| ASSISTS | 23 | | Boston U. (11/13/2022) |
| | 21 | | North Florida (12/04/2022) |
| STEALS | 18 | | North Florida (12/04/2022) |
| | 17 | | N.C. A&T (11/25/2022) |
| BLOCKED SHOTS | 5 | | at Loyola Chicago (11/22/2022) |
| | 5 | | Fla. Atlantic (11/16/2022) |
| | 5 | | UMES (11/07/2022) |
| TURNOVERS | 28 | | Michigan (12/01/2022) |
| | 21 | | at DePaul (11/20/2022) |
| FOULS | 26 | | Michigan (12/01/2022) |
| | 1 22 | | at Flavida Ct. (10/01/0000) |

| NC | 74 |
|----|----|

| Miami (FL) - Game Lows | | | |
|------------------------|------|---------|--------------------------------|
| POINTS | 63 | | at Loyola Chicago (11/22/2022) |
| | 64 | | Michigan (12/01/2022) |
| | 71 | | Columbia (11/27/2022) |
| | 73 | | Florida (12/11/2022) |
| | 75 | | Fla. Atlantic (11/16/2022) |
| FIELD GOALS MADE | 24 | | Michigan (12/01/2022) |
| | 25 | | Florida (12/11/2022) |
| FIELD GOAL ATTEMPTS | 56 | | Stetson (11/10/2022) |
| | 57 | | Michigan (12/01/2022) |
| FIELD GOAL PERCENTAGE | .387 | (29-75) | UMES (11/07/2022) |
| | .391 | (25-64) | Florida (12/11/2022) |
| 3 PT FG MADE | 3 | | Michigan (12/01/2022) |
| | 3 | | at Loyola Chicago (11/22/2022) |
| 3 PT FG ATTEMPTS | 14 | | Michigan (12/01/2022) |
| | 16 | | Columbia (11/27/2022) |
| | 16 | | at Loyola Chicago (11/22/2022) |
| 3 PT FG PERCENTAGE | .188 | (3-16) | at Loyola Chicago (11/22/2022) |
| | .200 | (6-30) | UMES (11/07/2022) |
| | .200 | (4-20) | Fla. Atlantic (11/16/2022) |
| FREE THROWS MADE | 2 | | at Loyola Chicago (11/22/2022) |
| | 9 | | Fla. Atlantic (11/16/2022) |
| FREE THROW ATTEMPTS | 3 | | at Loyola Chicago (11/22/2022) |
| | 12 | | Boston U. (11/13/2022) |
| FREE THROW PERCENTAGE | .556 | (10-18) | Columbia (11/27/2022) |
| | .600 | (9-15) | Fla. Atlantic (11/16/2022) |
| REBOUNDS | 29 | | at DePaul (11/20/2022) |
| | 35 | | North Florida (12/04/2022) |
| ASSISTS | 11 | | Michigan (12/01/2022) |
| | 12 | | Columbia (11/27/2022) |
| | 12 | | at DePaul (11/20/2022) |
| STEALS | 6 | | Florida (12/11/2022) |
| | 6 | | at Loyola Chicago (11/22/2022) |
| BLOCKED SHOTS | 0 | | at DePaul (11/20/2022) |
| | 1 | | North Florida (12/04/2022) |
| | 1 | | N.C. A&T (11/25/2022) |
| | 1 | | Boston U. (11/13/2022) |
| TURNOVERS | 12 | | at Loyola Chicago (11/22/2022) |
| | 12 | | Fla. Atlantic (11/16/2022) |
| FOULS | 13 | | North Florida (12/04/2022) |
| | 14 | | Stetson (11/10/2022) |



| Opponent - Game Highs | | | |
|-----------------------|------|---------|-----------------------------|
| POINTS | 98 | | at DePaul (11/20/2022) |
| | 92 | | at Florida St. (12/21/2022) |
| | 78 | | Columbia (11/27/2022) |
| | 76 | | Florida (12/11/2022) |
| | 76 | | Michigan (12/01/2022) |
| FIELD GOALS MADE | 35 | | at DePaul (11/20/2022) |
| | 30 | | at Florida St. (12/21/2022) |
| FIELD GOAL ATTEMPTS | 63 | | Columbia (11/27/2022) |
| | 61 | | Florida (12/11/2022) |
| FIELD GOAL PERCENTAGE | .583 | (35-60) | at DePaul (11/20/2022) |
| | .517 | (30-58) | at Florida St. (12/21/2022) |
| 3 PT FG MADE | 11 | | at DePaul (11/20/2022) |
| | 9 | | at Florida St. (12/21/2022) |
| | 9 | | Columbia (11/27/2022) |
| 3 PT FG ATTEMPTS | 26 | | Columbia (11/27/2022) |
| | 25 | | Stetson (11/10/2022) |
| 3 PT FG PERCENTAGE | .600 | (9-15) | at Florida St. (12/21/2022) |
| | .478 | (11-23) | at DePaul (11/20/2022) |
| FREE THROWS MADE | 24 | | Michigan (12/01/2022) |
| | 23 | | at Florida St. (12/21/2022) |
| FREE THROW ATTEMPTS | 26 | | Michigan (12/01/2022) |
| | 26 | | Columbia (11/27/2022) |
| FREE THROW PERCENTAGE | .923 | (24-26) | Michigan (12/01/2022) |
| | .920 | (23-25) | at Florida St. (12/21/2022) |
| REBOUNDS | 43 | | Columbia (11/27/2022) |
| | 41 | | Florida (12/11/2022) |
| ASSISTS | 20 | | Columbia (11/27/2022) |
| | 18 | | at Florida St. (12/21/2022) |
| | 18 | | at DePaul (11/20/2022) |
| STEALS | 10 | | Michigan (12/01/2022) |
| | 9 | | at DePaul (11/20/2022) |
| | 9 | | UMES (11/07/2022) |
| BLOCKED SHOTS | 7 | | Florida (12/11/2022) |
| | 6 | | at Florida St. (12/21/2022) |
| TURNOVERS | 30 | | North Florida (12/04/2022) |
| | 30 | | N.C. A&T (11/25/2022) |
| FOULS | 24 | | UMES (11/07/2022) |
| | 23 | | Florida (12/11/2022) |
| | 23 | | Stetson (11/10/2022) |



| Opponent - Game Lows | | | |
|-----------------------|------|---------|---------------------------------|
| POINTS | 42 | | Fla. Atlantic (11/16/2022) |
| | 45 | | North Florida (12/04/2022) |
| | 45 | | at Loyola Chicago (11/22/2022) |
| | 46 | | Boston U. (11/13/2022) |
| | 51 | | UMES (11/07/2022) |
| FIELD GOALS MADE | 17 | | Boston U. (11/13/2022) |
| | 18 | | at Loyola Chicago (11/22/2022) |
| | 18 | | Fla. Atlantic (11/16/2022) |
| | 18 | | UMES (11/07/2022) |
| FIELD GOAL ATTEMPTS | 44 | | North Florida (12/04/2022) |
| | 47 | | Michigan (12/01/2022) |
| FIELD GOAL PERCENTAGE | .304 | (17-56) | |
| TIELD GOAL TERCENTAGE | .316 | (18-57) | |
| 3 PT FG MADE | .510 | (10-57) | Fla. Atlantic (11/16/2022) |
| 3 FT FG MADE | 3 | | at Loyola Chicago (11/22/2022) |
| 3 PT FG ATTEMPTS | 11 | | Michigan (12/01/2022) |
| 3 PI FG ATTEMPTS | 14 | | North Florida (12/04/2022) |
| | 14 | | at Loyola Chicago (11/22/2022) |
| | | | |
| | 14 | (0.40) | Boston U. (11/13/2022) |
| 3 PT FG PERCENTAGE | .125 | (2-16) | Fla. Atlantic (11/16/2022) |
| | .214 | (3-14) | at Loyola Chicago (11/22/2022) |
| FREE THROWS MADE | 1 | | North Florida (12/04/2022) |
| | 4 | | Fla. Atlantic (11/16/2022) |
| FREE THROW ATTEMPTS | 4 | | North Florida (12/04/2022) |
| | 10 | | Boston U. (11/13/2022) |
| FREE THROW PERCENTAGE | .250 | (1-4) | North Florida (12/04/2022) |
| | .364 | (4-11) | Fla. Atlantic (11/16/2022) |
| REBOUNDS | 21 | | Michigan (12/01/2022) |
| | 24 | | North Florida (12/04/2022) |
| | 24 | | N.C. A&T (11/25/2022) |
| ASSISTS | 8 | | Fla. Atlantic (11/16/2022) |
| | 9 | | North Florida (12/04/2022) |
| | 9 | | at Loyola Chicago (11/22/2022) |
| STEALS | 3 | | Boston U. (11/13/2022) |
| | 4 | | N.C. A&T (11/25/2022) |
| | 4 | | Fla. Atlantic (11/16/2022) |
| | 4 | | Stetson (11/10/2022) |
| BLOCKED SHOTS | 0 | | Stetson (11/10/2022) |
| | 0 | | UMES (11/07/2022) |
| TURNOVERS | 13 | | Columbia (11/27/2022) |
| | 16 | | at Florida St. (12/21/2022) |
| | 16 | | Florida (12/11/2022) |
| | 16 | | at Loyola Chicago (11/22/2022) |
| FOULS | 13 | | at Loyola Chicago (11/22/2022) |
| | | | at Loyola Cilicago (II/ZZ/ZOZZ/ |







| Data | Scoro | Score | Score | | 0 | 1 | 3 | 4 | 5 | 12 | 13 | 14 | 15 | 21 | 32 |
|------------|--|--|--|--|---|---|---|--|--|---|--|--|--|----|----|
| Date | Score | | SALGUES, KE | JOHNSON SI | HARDEN,DES | ROBERTS,JA | ERJAVEC,KA | WILLIAMS, | DWYER,LASH | CAVINDER, | CAVINDER,H | PENDANDE,L | SPEARMAN,L | | |
| 11/07/2022 | 83-51 | W | 0-1-0 | DNP | 13-10-3 | 12-5-1 | 0-3-2 | 14-5-3 | 5-2-1 | 9-4-1 | 8-2-2 | 5-6-1 | 6-4-1 | | |
| 11/10/2022 | 80-56 | W | DNP | DNP | 12-6-2 | 5-3-0 | 6-4-2 | 14-3-1 | 2-1-0 | 18-4-2 | 0-3-4 | 14-7-2 | 7-8-0 | | |
| 11/13/2022 | 81-46 | W | 0-0-2 | DNP | 14-4-4 | 2-4-1 | 0-2-4 | 6-4-2 | 4-2-0 | 9-5-5 | 5-1-5 | 6-2-0 | 10-8-0 | | |
| 11/16/2022 | 75-42 | W | 0-2-0 | DNP | 3-2-1 | 2-6-2 | 11-1-2 | 6-4-4 | 14-4-5 | 7-6-4 | 4-2-0 | 6-6-0 | 15-10-0 | | |
| 11/20/2022 | 83-98 | L | DNP | DNP | 18-6-0 | 6-3-0 | 0-0-4 | 14-3-3 | 6-5-1 | 11-4-2 | 0-0-1 | 7-2-1 | 19-1-0 | | |
| 11/22/2022 | 63-45 | W | 0-1-0 | DNP | 12-4-3 | 4-3-1 | 5-2-4 | 6-4-3 | 6-5-1 | 2-6-3 | 9-5-1 | 10-2-1 | 3-2-0 | | |
| 11/25/2022 | 97-54 | W | 3-0-0 | 3-1-0 | 8-0-2 | 9-5-2 | 8-4-3 | 10-3-3 | 11-1-2 | 11-2-1 | 6-3-3 | 9-4-0 | 12-5-0 | | |
| 11/27/2022 | 71-78 | L | DNP | 0-1-0 | 11-10-3 | 5-3-1 | 3-4-1 | 28-2-4 | 9-6-2 | 7-5-0 | 0-0-0 | 4-6-1 | 0-1-0 | | |
| 12/01/2022 | 64-76 | L | DNP | DNP | 13-4-3 | 3-1-0 | 4-1-0 | 0-3-2 | 12-8-0 | 17-6-3 | 0-0-0 | 6-4-1 | 4-7-2 | | |
| 12/04/2022 | 85-45 | W | 8-1-0 | DNP | 9-4-2 | 8-2-4 | 0-0-1 | 8-4-1 | 20-1-3 | 10-5-4 | 11-4-2 | 7-3-2 | 4-4-2 | | |
| 12/11/2022 | 73-76 | Lot | DNP | 0-0-0 | 18-7-2 | 4-4-1 | 3-1-0 | 10-3-4 | 0-0-0 | 25-4-6 | 0-1-0 | 3-6-2 | 10-11-0 | | |
| 12/21/2022 | 85-92 | L | 0-0-0 | 0-0-0 | 20-5-1 | 2-3-1 | 4-0-2 | 11-7-4 | 23-4-4 | 17-8-3 | 0-2-1 | 6-8-0 | 0-2-0 | | |
| | 11/10/2022 11/13/2022 11/16/2022 11/20/2022 11/22/2022 11/25/2022 11/27/2022 12/01/2022 12/04/2022 12/11/2022 | 11/07/2022 83-51 11/10/2022 80-56 11/13/2022 81-46 11/16/2022 75-42 11/20/2022 83-98 11/22/2022 63-45 11/25/2022 77-58 11/27/2022 71-78 12/01/2022 64-76 12/04/2022 85-45 12/11/2022 73-76 | 11/07/2022 83-51 W 11/10/2022 80-56 W 11/13/2022 81-46 W 11/16/2022 75-42 W 11/20/2022 83-98 L 11/22/2022 63-45 W 11/25/2022 97-54 W 11/27/2022 71-78 L 12/01/2022 64-76 L 12/04/2022 85-45 W | Date Score SALGUES,KE 11/07/2022 83-51 W 0-1-0 11/10/2022 80-56 W DNP 11/13/2022 81-46 W 0-0-2 11/16/2022 75-42 W 0-2-0 11/20/2022 83-98 L DNP 11/22/2022 63-45 W 0-1-0 11/27/2022 97-54 W 3-0-0 11/27/2022 71-78 L DNP 12/01/2022 64-76 L DNP 12/04/2022 85-45 W 8-1-0 12/11/2022 73-76 Lot DNP | Date Score SALGUES,KE JOHNSON SI 11/07/2022 83-51 W 0-1-0 DNP 11/10/2022 83-51 W 0-1-0 DNP 11/13/2022 81-46 W DNP DNP 11/13/2022 75-42 W 0-2-0 DNP 11/20/2022 83-98 L DNP DNP 11/22/2022 63-45 W 0-1-0 DNP 11/27/2022 71-78 L DNP 0-1-0 12/01/2022 64-76 L DNP DNP 12/04/2022 85-45 W 81-0 DNP 12/11/2022 73-76 Lot DNP 0-0-0 | Date Score SALGUES,KE JOHNSON SI HARDEN,DES 11/07/2022 83-51 W 0-1-0 DNP 13-10-3 11/10/2022 80-56 W DNP DNP 12-6-2 11/13/2022 81-46 W 0-0-2 DNP 14-4-4 11/20/2022 75-42 W 0-0-2 DNP 3-2-1 11/20/2022 83-98 L DNP DNP 18-6-0 11/22/2022 63-45 W 0-1-0 DNP 12-4-3 11/27/2022 71-78 L DNP 0-1-0 8-0-2 12/01/2022 64-76 L DNP DNP 13-4-3 12/04/2022 58-45 W 8-1-0 DNP 9-4-2 12/11/2022 73-76 Lot DNP 0-0-0 18-7-2 | Date Score SALGUES, KE JOHNSON SI HARDEN, DES ROBERTS, JA 11/07/2022 83-51 W 0-1-0 DNP 13-10-3 12-5-1 11/10/2022 80-56 W DNP DNP 12-6-2 5-3-0 11/13/2022 81-46 W 0-0-2 DNP 14-4-4 2-4-1 11/12/2022 75-42 W 0-2-0 DNP 3-2-1 2-6-2 11/20/2022 83-98 L DNP DNP 18-6-0 6-3-0 11/22/2022 63-45 W 0-1-0 DNP 12-4-3 4-3-1 11/25/2022 97-54 W 3-0-0 3-1-0 8-0-2 9-5-2 11/27/2022 71-78 L DNP 0-1-0 11-10-3 5-3-1 12/01/2022 64-76 L DNP DNP 13-4-3 3-1-0 12/04/2022 85-45 W 8-1-0 DNP 9-4-2 8-2-4 12/11/2022 73-76 Lot DNP 0-0-0 18-7-2 4-4-1 | Date Score SALGUES,KE JOHNSON SI HARDEN,DES ROBERTS,JA ERJAVEC,KA 11/07/2022 83-51 W 0-1-0 DNP 13-10-3 12-5-1 0-3-2 11/10/2022 80-56 W DNP DNP 12-6-2 5-3-0 6-4-2 11/13/2022 81-46 W 0-0-2 DNP 14-4-4 2-4-1 0-2-4 11/20/2022 75-42 W 0-2-0 DNP 3-2-1 2-6-2 11-1-2 11/20/2022 83-98 L DNP DNP 18-6-0 6-3-0 0-0-4 11/25/2022 97-54 W 0-1-0 DNP 12-4-3 4-3-1 5-2-4 11/27/2022 97-54 W 3-0-0 3-1-0 8-0-2 9-5-2 8-4-3 11/27/2022 71-78 L DNP 0-1-0 11-10-3 5-3-1 3-4-1 12/01/2022 64-76 L DNP DNP 13-4-3 3-1-0 4-1-0 12/04/2022 73-76 b | Date Score SALGUES,KE JOHNSON SI HARDEN,DES ROBERTS,JA ERJAVEC,KA WILLIAMS,J 11/07/2022 83-51 W 0-1-0 DNP 13-10-3 12-5-1 0-3-2 14-5-3 11/10/2022 80-56 W DNP DNP 12-6-2 5-3-0 6-4-2 14-3-1 11/15/2022 75-42 W 0-0-2 DNP 14-4-4 2-4-1 0-2-4 6-4-2 11/12/2022 75-42 W 0-2-0 DNP 18-6-0 6-3-0 0-0-4 14-3-3 11/22/2022 63-45 W 0-1-0 DNP 12-4-3 4-3-1 5-2-4 6-4-3 11/25/2022 97-54 W 3-0-0 3-1-0 8-0-2 9-5-2 8-4-3 10-3-3 11/27/2022 71-78 L DNP 0-1-0 11-10-3 5-3-1 3-4-1 28-2-4 12/014/2022 68-76 L DNP DNP 13-4-3 3-1-0 4-1-0 0-3-2 12/014/2022 85-45 W | Date Score SALGUES,KE JOHNSON SI HARDEN,DES ROBERTS,JA ERJAVEC,KA WILLIAMS,J DWYER,LASH 11/07/2022 83-51 W 0-1-0 DNP 13-10-3 12-5-1 0-3-2 14-5-3 5-2-1 11/10/2022 80-56 W DNP DNP 12-6-2 5-3-0 6-4-2 14-3-1 2-1-0 11/16/2022 75-42 W 0-0-2 DNP 14-4-4 2-4-1 0-2-4 6-4-2 4-2-0 11/16/2022 75-42 W 0-2-0 DNP 18-6-0 6-3-0 0-0-4 14-3-3 6-5-1 11/20/2022 83-98 L DNP DNP 18-6-0 6-3-0 0-0-4 14-3-3 6-5-1 11/25/2022 97-54 W 0-1-0 DNP 12-4-3 4-3-1 5-2-4 6-4-3 6-5-1 11/27/2022 71-54 W 3-0-0 3-1-0 8-0-2 9-5-2 8-4-3 10-3-3 11-1-2 12/01/2022 71-78 L DNP DNP 13-4- | Date Score SALGUES,KE JOHNSON SI HARDEN,DES ROBERTS,JA ERJAVEC,KA WILLIAMS,J DWYER,LASH CAVINDER,H 11/07/2022 83-51 W 0-1-0 DNP 13-10-3 12-5-1 0-3-2 14-5-3 5-2-1 9-4-1 11/10/2022 80-56 W DNP DNP 12-6-2 5-3-0 6-4-2 14-3-1 2-1-0 18-4-2 11/15/2022 81-46 W 0-0-2 DNP 14-4-4 2-4-1 0-2-4 6-4-2 4-2-0 95-5 11/16/2022 75-42 W 0-2-0 DNP 18-6-0 6-3-0 0-0-4 14-3-3 6-5-1 11-4-2 11/20/2022 63-45 W 0-1-0 DNP 12-4-3 4-3-1 5-2-4 6-4-3 6-5-1 11-4-2 11/25/2022 95-54 W 3-0-0 3-1-0 8-0-2 9-5-2 8-4-3 10-3-3 11-1-2 11-2-1 11/27/2022 71-78 L DNP 0-1-0 11-10-3 5-3-1 3-4-1 28-2-4 9-6- | Date Score SALGUES,KE JOHNSON SI HARDEN,DES ROBERTS,JA ERJAVEC,KA WILLIAMS,J DWYER,LASH CAVINDER,H CAVINDER,H 11/07/2022 CAVINDER,H CAV | Date Score SALGUES,KE JOHNSON SI HARDEN,DES ROBERTS,JA ERJAVEC,KA WILLIAMS,J DWYER,LASH CAVINDER,H CAVINDER,H PENDANDE,L 11/07/2022 83-51 W 0-1-0 DNP 13-10-3 12-5-1 0-3-2 14-5-3 5-2-1 9-4-1 8-2-2 5-6-1 11/10/2022 81-46 W DNP DNP 12-6-2 5-3-0 6-4-2 14-3-1 2-1-0 18-4-2 0-3-4 14-7-2 11/16/2022 75-42 W 0-0-2 DNP 14-4-4 2-4-1 0-2-4 6-4-2 4-2-0 9-5-5 5-1-5 6-2-0 11/16/2022 75-42 W 0-2-0 DNP 18-6-0 6-3-0 0-0-4 14-3-3 6-5-1 11-4-2 0-0-1 7-2-1 11/20/2022 63-45 W 0-1-0 DNP 12-4-3 4-3-1 5-2-4 6-4-3 6-5-1 11-4-2 0-0-1 7-2-1 11/25/2022 97-54 W 3-0-0 3-1-0 | | |

| Opponent | Date | Score | | 35 LATTIMORE, | 44 OLDACRE,KY |
|-------------------|------------|-------|-----|------------------|------------------|
| UMES | 11/07/2022 | 83-51 | W | 11-5-1 | DNP |
| Stetson | 11/10/2022 | 80-56 | W | 2-2-1 | DNP |
| Boston U. | 11/13/2022 | 81-46 | W | 25-10-0 | DNP |
| Fla. Atlantic | 11/16/2022 | 75-42 | W | 7-1-1 | DNP |
| at DePaul | 11/20/2022 | 83-98 | L | 2-0-0 | DNP |
| at Loyola Chicago | 11/22/2022 | 63-45 | W | 6-2-0 | DNP |
| N.C. A&T | 11/25/2022 | 97-54 | W | 7-6-1 | DNP |
| Columbia | 11/27/2022 | 71-78 | L | 4-1-0 | DNP |
| Michigan | 12/01/2022 | 64-76 | L | 5-2-0 | DNP |
| North Florida | 12/04/2022 | 85-45 | W | DNP | DNP |
| Florida | 12/11/2022 | 73-76 | Lot | DNP | DNP |
| at Florida St. | 12/21/2022 | 85-92 | L | DNP | 2-0-0 |



BOX SCORES



Official Basketball Box Score - Final UMES at Miami (FL)

25.09 0.09 509 3-12 0-4 1-2 4-14 2-7 3-4 5-11 28.69 NC44

NO. Name

3 Destiny Harden 21 Lola Pendande

21 Lola Pendande
5 Karla Erjave 12 Jai*Leah Williams
14 Haley Cavinder
4 Jasmyne Roberts
15 Hanna Cavinder
32 Lazaria Spearman
35 Latasha Lattimore
13 Lashae Dwyer

Official Basketball Box Score - Final Stetson at Miami (FL)

| | Officials: Eric Bre | | | | | | | | | | | | | aric Brewton, Tim | | | | | |
|------|---------------------|---|-------|-----------|-----------|-----------|----|----|------------|----|-----------|----|----|-------------------|----|-----|-----------|-----|-------------------------------|
| NO. | Name | | Min | FG M-A | 3P M-A | FT M-A | Re | | nds TOT | | uls FD | TP | AS | то | ST | Blo | cks BA | +/- | Shooti 1 st FG% |
| 2 | Mahogany Lester | С | 19:41 | 2-3 | 0-0 | 0-0 | 0 | 0 | 0 | 3 | 2 | 4 | 0 | 1 | 2 | 0 | 0 | -11 | 3PT% |
| 21 | Ariana Seawell | С | 19:00 | 4-5 | 0-0 | 0-0 | 1 | 6 | 7 | 4 | 0 | 8 | 0 | 2 | 1 | 0 | 0 | -12 | FT% |
| 5 | Mya Thomas | G | 28:31 | 4-12 | 1-3 | 0-0 | 0 | 4 | 4 | 0 | 1 | 9 | 4 | 2 | 0 | 0 | 2 | -13 | 2 nd FG% |
| 11 | Zamara Haynes | G | 28:26 | 2-13 | 1-5 | 6-8 | 0 | 1 | 1 | 4 | 7 | 11 | 3 | 11 | 2 | 0 | 0 | -28 | 3PT% |
| 25 | Ashanti Lynch | G | 25:58 | 2-5 | 0-3 | 0-0 | 0 | 4 | 4 | 4 | 1 | 4 | 1 | 2 | 1 | 0 | 0 | -17 | FT% |
| 4 | Ja'la Bannerman | | 23:54 | 1-5 | 1-2 | 4-6 | 0 | 2 | 2 | 2 | 3 | 7 | 0 | 4 | 1 | 0 | 2 | -27 | 3rd FG% |
| 33 | Lainey Allen | | 17:36 | 0-1 | 0-0 | 0-0 | 1 | 1 | 2 | 1 | 0 | 0 | 0 | 1 | 0 | 0 | 1 | -21 | 3PT% |
| 44 | Japria Grady | | 03:23 | 0-0 | 0-0 | 0-0 | 0 | 0 | 0 | 0 | 0 | 0 | 0 | 0 | 0 | 0 | 0 | 0 | FT% |
| 14 | Makayla Adams | | 08:46 | 1-4 | 1-4 | 0-0 | 0 | 0 | 0 | 2 | 0 | 3 | 0 | 2 | 0 | 0 | 0 | -20 | ₄th FG% |
| 24 | Lesley Thomas | | 12:31 | 1-2 | 0-0 | 0-0 | 1 | 1 | 2 | 3 | 1 | 2 | 0 | 0 | 1 | 0 | 0 | -13 | 3PT% |
| 30 | Kiarra Kennedy | | 03:24 | 0-0 | 0-0 | 1-2 | 0 | 0 | 0 | 1 | 1 | 1 | 0 | 0 | 1 | 0 | 0 | 1 | FT% |
| 35 | Dakieren Turner | | 03:24 | 1-1 | 0-0 | 0-0 | 0 | 1 | 1 | 0 | 0 | 2 | 1 | 1 | 0 | 0 | 0 | 1 | GM FG% |
| 12 | Asia Pearly | | 02:43 | 0-0 | 0-0 | 0-0 | 0 | 0 | 0 | 0 | 0 | 0 | 0 | 0 | 0 | 0 | 0 | 0 | 3PT% |
| 22 | Amiaya Morgan | | 02:43 | 0-0 | 0-0 | 0-0 | 0 | 0 | 0 | 0 | 0 | 0 | 1 | 0 | 0 | 0 | 0 | 0 | FT% |
| Tear | n | | | | | | 5 | 6 | 11 | | | 0 | | 3 | | | | | Dead |
| Tota | ıls | | | 18-51 | 4-17 | 11-16 | 8 | 26 | 34 | 24 | 16 | 51 | 10 | 29 | 9 | 0 | 5 | -32 | l |

| 3PT% | 1-4 | 25.0% |
|--------|-------|-------|
| FT% | 3-6 | 50% |
| GM FG% | 18-51 | 35.3% |
| 3PT% | 4-17 | 23.5% |
| FT% | 11-16 | 68.8% |

6-14 42.99

| stets | on - 56 | . не | cora: 1- | 4 | | | | | | | | | | | | | | | | | |
|-------|-------------------|-------|----------|------|-------|----|-----|------|----|-----|----|----|------|------|-----|-------|-----|--------------------|------|-------|-------|
| | | | FG | 3P | FT | Re | bοι | ınds | Fo | uls | TP | 40 | то | ст | Blo | cks | +/- | Shooting By Period | | | riod |
| NO. | Name | Min | M-A | M-A | M-A | OR | DR | TOT | PF | FD | IP | AS | 10 | 31 | BS | BA | +/- | 1 st I | FG% | 3-13 | 23.1% |
| 11 | Skylar Treadwell | 34:27 | 2-6 | 0-4 | 0-0 | 0 | 8 | 8 | 2 | 0 | 4 | 2 | 0 | 0 | 0 | 0 | -26 | | 3PT% | 3-8 | 37.5% |
| 33 | Jaelyn Talley | 35:32 | 5-14 | 0-2 | 5-5 | 0 | 3 | 3 | 2 | 6 | 15 | 3 | 2 | 0 | 0 | 1 | -26 | | FT% | 1-1 | 100% |
| 1 | Jordan Peete 0 | 19:13 | 2-4 | 2-3 | 0-0 | 1 | 1 | 2 | 5 | 0 | 6 | 0 | 0 | 0 | 0 | 0 | -8 | 2 nd | FG% | 5-13 | 38.5% |
| 4 | Alyssa Hargrove 0 | 21:37 | 2-9 | 0-3 | 1-1 | 0 | 2 | 2 | 1 | 2 | 5 | 2 | 1 | 1 | 0 | 1 | -14 | | 3PT% | 0-2 | 0.0% |
| 5 | Kiya Turner (| 22:06 | 2-8 | 2-4 | 0-0 | 0 | 2 | 2 | 4 | 1 | 6 | 3 | 3 | 0 | 0 | 1 | -8 | - 1 | FT% | 1-2 | 50% |
| 23 | Khamya McNeal | 24:04 | 4-7 | 3-4 | 4-6 | 0 | 3 | 3 | 5 | 3 | 15 | 2 | 3 | 3 | 0 | 0 | -21 | 3rd | FG% | 7-16 | 43.8% |
| 2 | Sydney Gouard | 12:33 | 1-2 | 0-0 | 0-0 | 1 | 1 | 2 | 1 | 2 | 2 | 2 | 1 | 0 | 0 | 0 | 0 | | 3PT% | 2-8 | 25.0% |
| 22 | Anabel Ellison | 21:21 | 1-5 | 1-5 | 0-0 | 0 | 1 | 1 | 2 | 0 | 3 | 2 | 3 | 0 | 0 | 0 | -16 | - 1 | FT% | 2-3 | 66.7% |
| 25 | Dejaan Schuler | 09:07 | 0-0 | 0-0 | 0-0 | 0 | 0 | 0 | 1 | 0 | 0 | 1 | 0 | 0 | 0 | 0 | -1 | 4th | FG% | 4-13 | 30.8% |
| Tear | n | | | | | 3 | 0 | 3 | | | 0 | | 4 | | | | | Ι, | 3PT% | 3-7 | 42.9% |
| Tota | ls | | 19-55 | 8-25 | 10-12 | 5 | 21 | 26 | 23 | 14 | 56 | 17 | 17 | 4 | 0 | 3 | -24 | | FT% | 6-6 | 100% |
| | | | | | | | | | | | | T | echn | ical | Fou | ls::N | ONE | GM | FG% | 19-55 | 34.5% |
| | | | | | | | | | | | | | | | | | | | 3PT% | 8-25 | 32.0% |

| 1 st | FG% | 3-13 | 23.1% | | | | | |
|-----------------|------|-------|-------|--|--|--|--|--|
| | 3PT% | 3-8 | 37.5% | | | | | |
| | FT% | 1-1 | 100% | | | | | |
| 2 nd | FG% | 5-13 | 38.5% | | | | | |
| | 3PT% | 0-2 | 0.0% | | | | | |
| | FT% | 1-2 | 50% | | | | | |
| 3 rd | FG% | 7-16 | 43.8% | | | | | |
| | зрт% | 2-8 | 25.0% | | | | | |
| | FT% | 2-3 | 66.7% | | | | | |
| 4 th | FG% | 4-13 | 30.8% | | | | | |
| | 3PT% | 3-7 | 42.9% | | | | | |
| | FT% | 6-6 | 100% | | | | | |
| GM | FG% | 19-55 | 34.5% | | | | | |
| | 3PT% | 8-25 | 32.0% | | | | | |
| | FT% | 10-12 | 83.3% | | | | | |

| Dead Ball Rebounds: 1 | , | |
|-----------------------|---|--|
|-----------------------|---|--|

7-12 2-3 3-4

3PT% FT%

nd FG% 5-10

3PT% FT% rd FG% 3PT% FT% 0-3 5-8 7-20 1-6 8-11

FT% 8-11
4th FG% 7-14
3PT% 3-7
FT% 6-8
GM FG% 26-56
3PT% 6-19
FT% 22-31

58.3% 66.7% 75%

75% 50.0% 0.0% 62.5% 35.0% 16.7% 72.7%

72.7% 50.0% 42.9% 75% 46.4% 31.6% 71.0%

| Miam | i (FL) - 83 | | Re | cord: 1- | 0 | | | | | | | | | | | | | |
|------|-------------------|---|-------|----------|------|-------|----|-----|------|----|-----|-----|----|----|----|-----|-----|-----|
| | | | | FG | 3P | FT | Re | bou | ınds | Fo | uls | ΤP | AS | то | ет | Blo | cks | +/- |
| NO. | Name | | Min | M-A | M-A | M-A | OR | DR | TOT | PF | FD | 11- | АЗ | 10 | 31 | BS | BA | +/- |
| 3 | Destiny Harden | П | 20:39 | 5-11 | 0-2 | 3-4 | 5 | 5 | 10 | 0 | 4 | 13 | 3 | 0 | 1 | 2 | 0 | 20 |
| 21 | Lola Pendande | F | 22:14 | 2-7 | 0-0 | 1-2 | 4 | 2 | 6 | 4 | 1 | 5 | 1 | 1 | 2 | 0 | 0 | 16 |
| 5 | Karla Erjavec | G | 22:05 | 0-6 | 0-5 | 0-0 | 0 | 3 | 3 | 0 | 0 | 0 | 2 | 4 | 2 | 0 | 0 | 21 |
| 12 | Ja'Leah Williams | G | 22:19 | 6-7 | 1-2 | 1-1 | 0 | 5 | 5 | 2 | 1 | 14 | 3 | 2 | 5 | 1 | 0 | 27 |
| 14 | Haley Cavinder | G | 17:57 | 3-6 | 3-6 | 0-0 | 4 | 0 | 4 | 1 | 2 | 9 | 1 | 2 | 1 | 0 | 0 | 21 |
| 32 | Lazaria Spearman | | 18:21 | 2-7 | 0-1 | 2-3 | 3 | 1 | 4 | 3 | 4 | 6 | 1 | 3 | 2 | 0 | 0 | 20 |
| 4 | Jasmyne Roberts | | 20:16 | 4-10 | 1-4 | 3-4 | 3 | 2 | 5 | 1 | 4 | 12 | 1 | 4 | 0 | 1 | 0 | 6 |
| 15 | Hanna Cavinder | | 23:21 | 2-6 | 1-5 | 3-4 | 0 | 2 | 2 | 0 | 3 | 8 | 2 | 1 | 1 | 0 | 0 | 10 |
| 35 | Latasha Lattimore | | 10:11 | 3-5 | 0-0 | 5-7 | 4 | 1 | 5 | 1 | 4 | 11 | 1 | 1 | 0 | 1 | 0 | 15 |
| 13 | Lashae Dwyer | | 14:24 | 2-5 | 0-1 | 1-2 | 0 | 2 | 2 | 3 | 1 | 5 | 1 | 1 | 1 | 0 | 0 | 8 |
| 0 | Kenza Salgues | | 08:13 | 0-5 | 0-4 | 0-0 | 1 | 0 | 1 | 1 | 0 | 0 | 0 | 1 | 0 | 0 | 0 | -4 |
| Tear | n | | 2 | 3 | 5 | | | 0 | | 0 | | | | | | | | |
| Tota | ls | | | 29-75 | 6-30 | 19-27 | 26 | 26 | 52 | 16 | 24 | 83 | 16 | 20 | 15 | 5 | 0 | 32 |

| 16 | | FT% | 3-7 | 42.9% |
|----|-----------------|-------|-----------|------------|
| 21 | 2 ^{rr} | d FG% | 7-19 | 36.8% |
| 27 | | 3PT% | 1-8 | 12.5% |
| 21 | | FT% | 8-8 | 100% |
| 20 | 3 ^r | d FG% | 10-19 | 52.6% |
| 6 | П | 3PT% | 1-5 | 20.0% |
| 10 | | FT% | 7-10 | 70% |
| 15 | 4 ^t | h FG% | 5-17 | 29.4% |
| 8 | | 3PT% | 1-8 | 12.5% |
| -4 | | FT% | 1-2 | 50% |
| | G | M FG% | 29-75 | 38.7% |
| 32 | | 3PT% | 6-30 | 20.0% |
| NE | | FT% | 19-27 | 70.4% |
| | | Dead | Ball Rebo | unds: 2, 1 |

| | STE | MIA |
|------------------|---------------------------|--------------------------|
| Biggest lead | 1 (1 st 10:00) | 26 (4 th 1:14 |
| Best Scoring Run | 9(3 rd 2:29) | 10(1st 3:32 |
| Lead Changes | | 1 |
| Times Tied | |) |
| Time with Lead | 01:02 | 38:58 |

F 20:30 F 20:52 G 22:41 G 21:20 G 25:54 15:00 25:34 19:08 15:16 13:45

2-4 7-9 2-7 5-12 6-9 1-3 0-4 2-4 0-1

2-3 3-4 1-2 0-4 0-0 0-1

| Points from | STE | MIA | Perio | nd b | v Pe | riod | Sco | orina |
|---------------|-----|-----|-------|------|------|------|-----|-------|
| Turnovers | 10 | 26 | | | | | | TOT |
| Paint | 18 | 34 | | | | | | |
| Second Chance | 2 | 16 | STE | 10 | 11 | 18 | 17 | 56 |
| Fast Breaks | 6 | 12 | MIA | | | | | |
| Damah | 00 | 10 | MIA | 19 | 15 | 23 | 23 | 80 |

8-11 0-1 2-2 2-5 3-3 2-2 0-0 3-5 2-2

| | STE | MIA | Points from | STE | BALA | - | | _ | | _ | |
|-----------------|-------------------------|---------------------------|---------------|-----|------|------|------|------|------|-----|------|
| ggest lead | 4 (48) 40 00) | 26 (4 th 1:14) | | SIE | | Peri | od b | y Pe | riod | Sco | ring |
| | (, | - (/ | Turnovers | 10 | 26 | | 1st | 2nd | 3rd | 4th | TOT |
| est Scoring Run | 9(3 rd 2:29) | 10(1st 3:32) | Paint | 18 | 34 | | | | | | |
| ad Changes | | 1 | Second Chance | 2 | 16 | STE | 10 | 11 | 18 | 17 | 56 |
| mes Tied | | 0 | Fast Breaks | 6 | 12 | MIA | 19 | 45 | 23 | 00 | 00 |
| me with Lead | 01:02 | 38:58 | Bench | 20 | 16 | WIIA | 19 | 15 | 23 | 23 | 80 |
| | | | | | | | | | _ | | |



mi (FL) - 81

Biggest lead

Lead Changes

4 (1st 8:13) 37 (4th 9:37) Best Scoring Run 5(1st 1:50) 10(2nd 2:10)

Official Basketball Box Score - Fina **Boston U. at Miami (FL)** 11/13/22 Watsco Center, Coral Gables, F 2022-23 Women's Basketball

Game Time: 1:00 PM Game Duration: 1:43 Attendance: 1.708

| Officials: Joseph Vaszily, Teresa Stuck, Ashlee Goode | |
|---|--|
| | |

| | | | | FG | 3P | FT | OR DR TOT PE | | Fo | | | AS | то | ет | Blo | cks | +/- | | Shootir | ng By Pe | riod | |
|------|---------------------|---|-------|-------|------|------|--------------|----|-----|----|----|----|----|------|-------|-----|-------|-----|-----------------|----------|-------|-------|
| NO. | Name | | Min | M-A | M-A | M-A | OR | DR | TOT | PF | FD | TP | АЗ | 10 | 31 | BS | BA | +/- | 1 st | FG% | 4-12 | 33.3% |
| 11 | Caitlin Weimar | П | 31:59 | 3-10 | 0-0 | 1-2 | 3 | 4 | 7 | 2 | 5 | 7 | 4 | 3 | 0 | 2 | 0 | -38 | | 3PT% | 0-3 | 0.0% |
| 33 | Maren Durant | F | 18:49 | 1-7 | 0-0 | 0-0 | 3 | 4 | 7 | 5 | 1 | 2 | 0 | 3 | 0 | 0 | 1 | -24 | | FT% | 0-0 | 0% |
| 14 | Sydney Johnson | G | 30:01 | 4-14 | 1-3 | 2-2 | 1 | 1 | 2 | 1 | 2 | 11 | 3 | 8 | 0 | 0 | 0 | -35 | 2 ^{nc} | FG% | 4-15 | 26.7% |
| 22 | Maggie Pina | G | 27:01 | 1-7 | 0-5 | 3-4 | 0 | 2 | 2 | 3 | 4 | 5 | 1 | 3 | 1 | 0 | 0 | -40 | | 3PT% | 2-3 | 66.7% |
| 30 | Lauren Davenport | G | 16:03 | 0-2 | 0-1 | 0-0 | 0 | 2 | 2 | 0 | 0 | 0 | 2 | 1 | 0 | 2 | 0 | -10 | | FT% | 3-4 | 75% |
| 4 | Liz Shean | | 13:07 | 1-1 | 0-0 | 0-0 | 0 | 2 | 2 | 1 | 1 | 2 | 0 | 1 | 0 | 0 | 0 | -9 | 3 rd | FG% | 2-13 | 15.4% |
| 40 | Sophie Beneventine | | 19:34 | 0-1 | 0-0 | 2-2 | 0 | 0 | 0 | 0 | 1 | 2 | 1 | 1 | 0 | 0 | 0 | -5 | ľ | 3PT% | 0-2 | 0.0% |
| 44 | Sam Crispe | | 21:10 | 3-7 | 0-1 | 0-0 | 1 | 5 | 6 | 1 | 0 | 6 | 1 | 1 | 1 | 0 | 0 | -18 | | FT% | 3-4 | 75% |
| 2 | Anastasiia Semenova | | 08:02 | 0-0 | 0-0 | 0-0 | 0 | 0 | 0 | 2 | 0 | 0 | 0 | 0 | 0 | 0 | 0 | 10 | 4th | FG% | 7-16 | 43.8% |
| 3 | Kelsi Mingo | | 14:14 | 4-7 | 3-4 | 0-0 | 1 | 1 | 2 | 0 | 2 | 11 | 0 | 2 | 1 | 1 | 0 | -6 | ~ | 3PT% | 2-6 | 33.3% |
| Tear | n | | | | | | 1 | 0 | 1 | | | 0 | | 0 | | | | | | FT% | 2-2 | 100% |
| Tota | Totals | | | 17-56 | 4-14 | 8-10 | 10 | 21 | 31 | 15 | 16 | 46 | 12 | 23 | 3 | 5 | 1 | -35 | GM | FG% | 17-56 | 30.4% |
| | _ | | | | | | | | | | | | Т | echr | nical | Fou | ls::N | ONE | | зрт% | 4-14 | 28.6% |
| | | | | | | | | | | | | | | | | | | | | FT% | 8-10 | 80.0% |

| . / | | | 0001 | g, | |
|-----|---|--|--|--|-----------------|
| 7 | ĺ | 1 st | FG% | 4-12 | 33.3% |
| -38 | | | 3PT% | 0-3 | 0.0% |
| -24 | | | FT% | 0-0 | 0% |
| | | 2 nd | FG% | 4-15 | 26.7% |
| | | | 3PT% | 2-3 | 66.7% |
| -10 | ĺ | | FT% | 3-4 | 75% |
| -9 | ĺ | 3 rd | FG% | 2-13 | 15.4% |
| | | | 3PT% | 0-2 | 0.0% |
| | ĺ | l | FT% | 3-4 | 75% |
| | | 4 th | FG% | 7-16 | 43.8% |
| -6 | | | 3PT% | 2-6 | 33.3% |
| | | | FT% | 2-2 | 100% |
| -35 | | GM | FG% | 17-56 | 30.4% |
| ONE | | l | зрт% | 4-14 | 28.6% |
| | | l | FT% | 8-10 | 80.0% |
| | | | Dead | Ball Rebo | unds: 2, 1 |
| | -24 -35 -40 -10 -9 -5 -18 10 -6 | -38 -24 -35 -40 -10 -9 -5 -18 10 -6 | -38 -24 -35 -40 -10 -9 -5 -18 10 -6 -35 GM | +/- 38 38 397% 57% 40 397% 67% 40 397% 67% 67% 67% 67% 67% 67% 67% 67% 67% 6 | 38 F0% 4-12 |

9-17 1-2 3-3 6-17 2-6 4-5

10-17 4-7 0-0 6-19 1-6 4-4 31-70 8-21 11-12 58.89 57.19 09 31.69 16.79 1009

50.09 1009 35.39 33.39 809

st FG%
3PT%
FT%
and FG%
3PT%
FT%
rd FG%
3PT%
FT%
th FG%
3PT%
FT%

| NC44 |
|--------------------|
| Fla. Atlantic - 42 |
| NO. Name |
| 30 Janeta Bozeni |

Official Basketball Box Score - Final Fla. Atlantic at Miami (FL) 1/16/22 Watsco Center, Coral Gables, Fi: 2022-23 Women's Basketball

| Fla. A | tlantic - 42 | | Red | ord: 1- | 1 | | | | | | | | | | | | | | | | |
|--------|------------------|---|-------|---------|------|------|----|-----|-----|----|-----|-----|----|----|----|-----|-----|-----|---------------------|---------|-------|
| | | | | FG | 3P | FT | Re | bou | nds | Fo | uls | TP | 40 | то | ст | Blo | cks | +/- | Shoot | ng By P | eriod |
| NO. | Name | | Min | M-A | M-A | M-A | OR | DR | TOT | PF | FD | 11- | AS | 10 | 31 | BS | BA | +/- | 1st FG% | 4-11 | 36.4% |
| 30 | Janeta Rozentale | Ŧ | 18:27 | 5-8 | 1-2 | 0-0 | 0 | 1 | 1 | 2 | 2 | 11 | 0 | 3 | 1 | 1 | 0 | -13 | 3PT% | 0-2 | 0.0% |
| 22 | Dyllan Hanna | C | 18:06 | 1-1 | 0-0 | 0-0 | 1 | 1 | 2 | 5 | 1 | 2 | 0 | 2 | 1 | 0 | 0 | -21 | FT% | 2-2 | 100% |
| 1 | Devyn Scott | G | 22:59 | 2-6 | 0-1 | 0-4 | 0 | 4 | 4 | 0 | 4 | 4 | 2 | 5 | 1 | 0 | 1 | -25 | 2 nd FG% | 4-15 | 26.7% |
| 20 | Joiya Maddox | G | 19:14 | 1-8 | 0-4 | 1-1 | 0 | 4 | 4 | 2 | 1 | 3 | 1 | 1 | 0 | 0 | 0 | -14 | 3PT% | 0-6 | 0.0% |
| 34 | Alexa Zaph | G | 28:42 | 3-11 | 0-3 | 2-2 | 0 | 6 | 6 | 1 | 2 | 8 | 2 | 1 | 1 | 0 | 1 | -11 | FT% | 0-6 | 0% |
| 15 | Sofia Galeron | | 20:00 | 1-1 | 1-1 | 0-0 | 1 | 1 | 2 | 1 | 1 | 3 | 0 | 4 | 0 | 0 | 0 | -9 | 3rd FG% | 4-12 | 33.3% |
| 2 | Aniya Hubbard | | 20:57 | 3-11 | 0-2 | 1-2 | 1 | 7 | 8 | 4 | 2 | 7 | 2 | 2 | 0 | 2 | 1 | -12 | 3PT% | 1-4 | 25.0% |
| 5 | Nikola Ozola | | 03:40 | 0-1 | 0-0 | 0-0 | 0 | 0 | 0 | 0 | 0 | 0 | 0 | 0 | 0 | 0 | 1 | -2 | FT% | 0-0 | 0% |
| 3 | Simona Henshaw | | 09:37 | 0-0 | 0-0 | 0-0 | 0 | 0 | 0 | 0 | 0 | 0 | 0 | 1 | 0 | 0 | 0 | -13 | 4th FG% | 6-17 | 35.3% |
| 23 | Jada Moore | | 18:50 | 2-7 | 0-2 | 0-2 | 2 | 2 | 4 | 2 | 2 | 4 | 0 | 1 | 0 | 0 | 1 | -23 | 3PT% | 1-4 | 25.0% |
| 33 | Carlie Vick | | 07:03 | 0-0 | 0-0 | 0-0 | 0 | 0 | 0 | 1 | 0 | 0 | 0 | 0 | 0 | 0 | 0 | -8 | FT% | 2-3 | 66.7% |
| 10 | Ajalon Gillard | | 12:25 | 0-1 | 0-1 | 0-0 | 0 | 0 | 0 | 0 | 0 | 0 | 1 | 0 | 0 | 0 | 0 | -14 | GM FG% | 18-55 | 32.7% |
| Tear | n | | | | | | 3 | 2 | 5 | | | 0 | | 1 | | | | | 3PT% | 2-16 | 12.5% |
| Tota | ls | | | 18-55 | 2-16 | 4-11 | 8 | 28 | 36 | 18 | 15 | 42 | 8 | 21 | 4 | 3 | 5 | -33 | FT% | 4-11 | 36.4% |

| | | | FG | 3P | FT | Re | ebou | ınds | Fo | uls | TP | ۸. | то | ст | Blo | cks | +/- | Shooti | ng By P | eriod |
|-----------------------|--------------------|-------|----------|------|------|----|------|------|----|-----|-----|----|------|----------|-------------|-----|-----|---------------------|---------|-------|
| NO. | Name | Min | M-A | M-A | M-A | OR | DR | TOT | PF | FD | 11- | AS | 10 | 31 | BS | BA | +/- | 1st FG% | 4-11 | 36.4% |
| 30 | Janeta Rozentale F | 18:27 | 5-8 | 1-2 | 0-0 | 0 | 1 | 1 | 2 | 2 | 11 | 0 | 3 | 1 | 1 | 0 | -13 | 3PT% | 0-2 | 0.0% |
| 22 | Dyllan Hanna C | 18:06 | 1-1 | 0-0 | 0-0 | 1 | 1 | 2 | 5 | 1 | 2 | 0 | 2 | 1 | 0 | 0 | -21 | FT% | 2-2 | 100% |
| 1 | Devyn Scott G | 22:59 | 2-6 | 0-1 | 0-4 | 0 | 4 | 4 | 0 | 4 | 4 | 2 | 5 | 1 | 0 | 1 | -25 | 2 nd FG% | 4-15 | 26.7% |
| 20 | Joiya Maddox G | 19:14 | 1-8 | 0-4 | 1-1 | 0 | 4 | 4 | 2 | 1 | 3 | 1 | 1 | 0 | 0 | 0 | -14 | 3PT% | 0-6 | 0.0% |
| 34 | Alexa Zaph G | 28:42 | 3-11 | 0-3 | 2-2 | 0 | 6 | 6 | 1 | 2 | 8 | 2 | 1 | 1 | 0 | 1 | -11 | FT% | 0-6 | 0% |
| 15 | Sofia Galeron | 20:00 | 1-1 | 1-1 | 0-0 | 1 | 1 | 2 | 1 | 1 | 3 | 0 | 4 | 0 | 0 | 0 | -9 | 3rd FG% | 4-12 | 33.3% |
| 2 | Aniya Hubbard | 20:57 | 3-11 | 0-2 | 1-2 | 1 | 7 | 8 | 4 | 2 | 7 | 2 | 2 | 0 | 2 | 1 | -12 | 3PT% | 1-4 | 25.0% |
| 5 | Nikola Ozola | 03:40 | 0-1 | 0-0 | 0-0 | 0 | 0 | 0 | 0 | 0 | 0 | 0 | 0 | 0 | 0 | 1 | -2 | FT% | 0-0 | 0% |
| 3 | Simona Henshaw | 09:37 | 0-0 | 0-0 | 0-0 | 0 | 0 | 0 | 0 | 0 | 0 | 0 | 1 | 0 | 0 | 0 | -13 | 4 th FG% | 6-17 | 35.3% |
| 23 | Jada Moore | 18:50 | 2-7 | 0-2 | 0-2 | 2 | 2 | 4 | 2 | 2 | 4 | 0 | 1 | 0 | 0 | 1 | -23 | 3PT% | 1-4 | 25.0% |
| 33 | Carlie Vick | 07:03 | 0-0 | 0-0 | 0-0 | 0 | 0 | 0 | 1 | 0 | 0 | 0 | 0 | 0 | 0 | 0 | -8 | FT% | 2-3 | 66.7% |
| 10 | Ajalon Gillard | 12:25 | 0-1 | 0-1 | 0-0 | 0 | 0 | 0 | 0 | 0 | 0 | 1 | 0 | 0 | 0 | 0 | -14 | GM FG% | 18-55 | 32.7% |
| Tear | n | | | | | 3 | 2 | 5 | | | 0 | | 1 | | | | | 3PT% | 2-16 | 12.5% |
| Tota | ls | | 18-55 | 2-16 | 4-11 | 8 | 28 | 36 | 18 | 15 | 42 | 8 | 21 | 4 | 3 | 5 | -33 | FT% | 4-11 | 36.4% |
| Technical Fouls::NONE | | | | | | | | | | | | | Dead | Ball Reb | ounds: 3, 0 | | | | | |
| Miam | i (FL) - 75 | Re | cord: 4- | | | | | | | | | | | | | | | | | |
| | | | | | | | | | | | | | | | | | | | | |

| Miam | i (FL) - 75 | Re | cord: 4-0 |) | | | | | | | | | | | | | | | | |
|------|--------------------|-------|-----------|------|------|----|-----|-----|----|-----|----|----|----|----|-----|-----|-----|---------------------|-----------|-------|
| | | | FG | 3P | FT | Re | bou | nds | Fo | uls | TD | 46 | то | СТ | Blo | cks | +/- | Shoot | ing By Pe | eriod |
| NO. | Name | Min | M-A | M-A | M-A | OR | DR | TOT | PF | FD | IP | AS | 10 | 31 | BS | BA | +/- | 1 st FG% | 7-16 | 43.8% |
| 3 | Destiny Harden F | 16:17 | 1-5 | 0-2 | 1-2 | 1 | 1 | 2 | 2 | 4 | 3 | 1 | 0 | 1 | 0 | 0 | 24 | 3PT% | 2-4 | 50.0% |
| 21 | Lola Pendande F | 14:33 | 1-2 | 0-0 | 4-5 | 2 | 4 | 6 | 0 | 4 | 6 | 0 | 1 | 0 | 1 | 0 | 15 | FT% | 2-2 | 100% |
| 5 | Karla Erjavec G | 18:29 | 4-9 | 3-4 | 0-0 | 0 | 1 | 1 | 0 | 1 | 11 | 2 | 1 | 0 | 0 | 0 | 18 | 2 nd FG% | 7-19 | 36.8% |
| 12 | Ja'Leah Williams G | 21:24 | 3-10 | 0-1 | 0-0 | 1 | 3 | 4 | 1 | 1 | 6 | 4 | 1 | 3 | 1 | 0 | 1 | 3PT% | 1-6 | 16.7% |
| 14 | Haley Cavinder G | 24:23 | 3-9 | 1-6 | 0-0 | 1 | 5 | 6 | 2 | 0 | 7 | 4 | 2 | 1 | 0 | 0 | 24 | FT% | 3-5 | 60% |
| 32 | Lazaria Spearman | 19:16 | 6-11 | 0-0 | 3-5 | 6 | 4 | 10 | 0 | 5 | 15 | 0 | 1 | 2 | 1 | 0 | 12 | 3rd FG% | 11-19 | 57.9% |
| 35 | Latasha Lattimore | 22:15 | 3-6 | 0-1 | 1-2 | 0 | 1 | 1 | 1 | 1 | 7 | 1 | 1 | 1 | 1 | 1 | 3 | 3PT% | 1-4 | 25.0% |
| 15 | Hanna Cavinder | 22:32 | 2-5 | 0-2 | 0-0 | 0 | 2 | 2 | 1 | 0 | 4 | 0 | 1 | 0 | 0 | 0 | 15 | FT% | 2-3 | 66.7% |
| 13 | Lashae Dwyer | 20:27 | 7-8 | 0-0 | 0-1 | 1 | 3 | 4 | 4 | 1 | 14 | 5 | 1 | 3 | 1 | 0 | 30 | 4th FG% | 6-19 | 31.6% |
| 4 | Jasmyne Roberts | 14:15 | 1-5 | 0-2 | 0-0 | 0 | 6 | 6 | 4 | 1 | 2 | 2 | 1 | 0 | 0 | 2 | 21 | 3PT% | 0-6 | 0.0% |
| 0 | Kenza Salgues | 06:09 | 0-3 | 0-2 | 0-0 | 1 | 1 | 2 | 0 | 0 | 0 | 0 | 0 | 0 | 0 | 0 | 2 | FT% | 2-5 | 40% |
| Tear | n | | | | | 5 | 1 | 6 | | | 0 | | 2 | | | | | GM FG% | 31-73 | 42.5% |
| Tota | ls | | 31-73 | 4-20 | 9-15 | 18 | 32 | 50 | 15 | 18 | 75 | 19 | 12 | 11 | 5 | 3 | 33 | 3PT% | 4-20 | 20.0% |
| | | | | | • | | | | | | | Τ. | | | F | NI | ONE | ETW. | 0.15 | 60.0% |

| ream | | | | | | 5 | 1 | ь | | | U | | 2 | | | | | llo | GM FG% | 31-73 | 42.5 |
|------------------|-------------------------|-------------------------|-------|---------|-------|----|----|-----|-----|-------|----|----|------|------|-------|------|-----|-----|--------|----------|----------|
| Totals | | | 31-73 | 4-20 | 9-15 | 18 | 32 | 50 | 15 | 18 | 75 | 19 | 12 | 11 | 5 | 3 | 33 | | 3PT% | 4-20 | 20.0 |
| | | | | | | | | | | | | Te | echr | ical | Foul | s::N | ONE | 1 | FT% | 9-15 | 60.0 |
| | | | | | | | | | | | | | | | | | | | Dead | Ball Reb | ounds: 2 |
| | FAU | MIA | Pr | oints f | rom | IF | ΔΠ | MIA | a n | Di- | | D. | -1 | ٥ | orina | ì | | | | | |
| Biggest lead | 2 (1st 8:54) | 37 (4 th 9:0 | | irnove | | Ť | 6 | 25 | Ήť | Perio | | | | | TOT | | | | | | |
| Best Scoring Run | 7(4 th 4:03) | 17(2 nd 5: | | int | | T | 22 | 50 | ٦ŀ | | | | | Ė | | | | | | | |
| Lead Changes | | 3 | Se | cond | Chanc | e | 8 | 12 | ۱! | FAU | 10 | 8 | 9 | 15 | 42 | | | | | | |
| Times Tied | | 1 | Fa | st Bre | eaks | T | 2 | 22 | ٦t | | | 40 | 0.5 | 14 | 75 | | | | | | |
| Time with Lead | 02:22 | 36:08 | Be | ench | | T | 14 | 42 | ٦ ا | MIA | 18 | 18 | 25 | 14 | /5 | | | | | | |
| | | | | | | | | | | | | | | | | | | | | | |

| | | | FG | 3P | FT | Re | bou | nds | Fo | uls | TP | 40 | то | СТ | Blo | cks | +/- | |
|------|-----------------------|-------|-------|------|-------|----|-----|-----|----|-----|----|----|----|--------------|-----|-----|-----|--|
| NO. | Name | Min | M-A | M-A | M-A | OR | DR | TOT | PF | FD | IP | AS | 10 | 31 | BS | BA | +/- | |
| 3 | Destiny Harden F | 22:53 | 5-10 | 4-6 | 0-0 | 0 | 4 | 4 | 2 | 1 | 14 | 4 | 1 | 4 | 0 | 1 | 30 | |
| 21 | Lola Pendande F | 10:16 | 2-4 | 0-0 | 2-2 | 0 | 2 | 2 | 2 | 2 | 6 | 0 | 3 | 0 | 0 | 1 | 12 | |
| 5 | Karla Erjavec G | 21:51 | 0-2 | 0-2 | 0-0 | 0 | 2 | 2 | 1 | 0 | 0 | 4 | 2 | 1 | 0 | 0 | 21 | |
| 12 | Ja'Leah Williams G | 22:01 | 3-8 | 0-0 | 0-0 | 2 | 2 | 4 | 1 | 3 | 6 | 2 | 1 | 2 | 0 | 0 | 32 | |
| 14 | Haley Cavinder G | 23:20 | 2-5 | 2-5 | 3-3 | 1 | 4 | 5 | 2 | 3 | 9 | 5 | 0 | 2 | 0 | 0 | 28 | |
| 15 | Hanna Cavinder | 21:37 | 2-5 | 1-2 | 0-0 | 0 | 1 | 1 | 1 | 1 | 5 | 5 | 2 | 2 | 0 | 0 | 14 | |
| 32 | Lazaria Spearman | 14:09 | 4-8 | 0-1 | 2-2 | 3 | 5 | 8 | 4 | 1 | 10 | 0 | 3 | 0 | 0 | 1 | 4 | |
| 4 | Jasmyne Roberts | 20:31 | 1-6 | 0-2 | 0-0 | 2 | 2 | 4 | 2 | 1 | 2 | 1 | 0 | 0 | 0 | 0 | 11 | |
| 35 | Latasha Lattimore | 21:55 | 10-14 | 1-1 | 4-5 | 4 | 6 | 10 | 1 | 3 | 25 | 0 | 1 | 0 | 1 | 1 | 23 | |
| 13 | Lashae Dwyer | 16:17 | 2-6 | 0-0 | 0-0 | 1 | 1 | 2 | 0 | 0 | 4 | 0 | 1 | 1 | 0 | 1 | 3 | |
| 0 | Kenza Salgues | 05:10 | 0-2 | 0-2 | 0-0 | 0 | 0 | 0 | 0 | 0 | 0 | 2 | 0 | 0 | 0 | 0 | -3 | |
| Tean | n | | | | | 2 | 0 | 2 | | | 0 | | 1 | | | | | |
| Tota | ls | | 31-70 | 8-21 | 11-12 | 15 | 29 | 44 | 16 | 15 | 81 | 23 | 15 | 15 12 1 5 35 | | | | |
| | Technical Foule: NONE | | | | | | | | | | | | | | | | | |

| | | | | | | | | | | | ou.o. |
|------------------|---------------------------|---------------------------|---------------|-----|-----|-------|----|----|----|----|-------|
| | BOS | MIA | Points from | ROS | MIA | Perio | | D- | | ٥ | |
| Biggest lead | 0 (1 st 10:00) | 45 (4 th 3:43) | Turnovers | 12 | 27 | Perio | | | | | TOT |
| Best Scoring Run | 7(4 th 0:02) | 20(3 rd 4:26) | Paint | 20 | 40 | | | | | | |
| Lead Changes | (| Ď | Second Chance | 6 | 19 | BOS | 8 | 13 | 7 | 18 | 46 |
| Times Tied | (| 0 | Fast Breaks | 8 | 11 | MIA | 22 | 10 | 24 | 17 | 81 |
| Time with Lead | 00:00 | 38:47 | Bench | 21 | 46 | IVIIA | | 10 | 4 | 17 | 01 |

NOTRE DAME • GAME 13

BOX SCORES



NO. Name

24 Aneesah Morrow 1 Keke Rimmer 21 Darrione Rogers

22 Anaya Peoples 35 Kendall Holmes 33 Jorie Allen 0 Tara Daye

Official Basketball Box Score - Final Miami (FL) at DePaul

Game Time: 4:00 PM Game Duration: 2:10 Attendance: 1,237

NC44 Miami (FL) - 63

NO. Name

3 Destiny Harden
21 Lola Pendande
5 Karla Erjavec
12 Ja'Leah Williams
14 Haley Cavinder
13 Lashae Dwyer
24 Jazaria Spearma

32 Lazaria Spearman 15 Hanna Cavinder 4 Jasmyne Roberts 35 Latasha Lattimore 0 Kenza Salgues Min

14:46

25:22 26:14 29:57 17:13 12:59 18:29 11:56 14:20

5-7 5-8 2-6 3-6 1-7 3-5 1-3 4-9 2-4 3-6 0-1

Official Basketball Box Score - Final Miami (FL) at Loyola Chicago

29-62 3-16 2-3 8 33 41 15 13 63 17 12 6 5 4 18

M-A M-A OR DR TOT

1-2 1-1 1 3 0-0 0-0 0 2 1-4 0-0 0 2 0-0 0-0 2 2 0-2 0-0 0 6 0-1 0-0 1 4 0-0 1-2 0 2 1-5 0-0 2 3 0-0 0-0 0 2 0-1 0-0 0 3

TP AS TO ST

BS BA

Technical Fouls:Williams 4th 2:24

60.0%

50.0%

46.7% 0.0% 0% 50.0% 25.0% 0% 33.3% 14.3% 50% 46.8% 18.8% 66.7%

18.2% 0.0% 0% 20.0% 0.0% 33.3% 42.9% 40.0% 50%

7-14 1-4 0-0 6-18 1-7 1-2

3-15 0-4 1-3 9-21 2-5 1-2

Dead Ball R

FT% 3PT% FT% FG% 7-15 0-3 0-0

3PT% FT% FG%

3PT% FT% GM FG% 3PT% FT% 29-62 3-16 2-3

3PT% FT%

nd FG%

3PT% FT% rd FG% 3PT% FT%

| /liam | i (FL) - 83 | | Re | cord: 4- | 1 | | | | | | | | | | | | | |
|-------|-------------------|---|-------|----------|------|-------|----|-----|-----|----|-----|-----|----|----|----|-----|-----|-----|
| | | | | FG | 3P | FT | Re | bou | nds | Fo | uls | TP | AS | то | ет | Blo | cks | +/- |
| NO. | Name | | Min | M-A | M-A | M-A | OR | DR | TOT | PF | FD | 11- | AS | 10 | 31 | BS | BA | +/- |
| 3 | Destiny Harden | F | 31:14 | 6-13 | 3-6 | 3-4 | 2 | 4 | 6 | 4 | 3 | 18 | 0 | 2 | 2 | 0 | 0 | -10 |
| 21 | Lola Pendande | F | 18:48 | 2-4 | 0-0 | 3-4 | 2 | 0 | 2 | 3 | 3 | 7 | 1 | 3 | 0 | 0 | 0 | -9 |
| 5 | Karla Erjavec | G | 30:09 | 0-4 | 0-2 | 0-0 | 0 | 0 | 0 | 1 | 1 | 0 | 4 | 5 | 3 | 0 | 0 | -19 |
| 12 | Ja'Leah Williams | G | 27:17 | 5-12 | 0-2 | 4-7 | 0 | 3 | 3 | 3 | 5 | 14 | 3 | 3 | 4 | 0 | -1 | -17 |
| 14 | Haley Cavinder | G | 32:00 | 4-12 | 3-7 | 0-0 | 1 | 3 | 4 | 2 | 0 | 11 | 2 | 3 | 0 | 0 | 1 | -8 |
| 32 | Lazaria Spearman | | 17:33 | 7-7 | 0-0 | 5-5 | 0 | 1 | 1 | 3 | 4 | 19 | 0 | 0 | 0 | 0 | 0 | -5 |
| 13 | Lashae Dwyer | | 22:33 | 2-4 | 0-1 | 2-2 | 5 | 0 | 5 | 3 | 2 | 6 | 1 | 4 | 1 | 0 | 0 | -4 |
| 35 | Latasha Lattimore | | 07:35 | 1-1 | 0-0 | 0-0 | 0 | 0 | 0 | 0 | 0 | 2 | 0 | 0 | 0 | 0 | 0 | -4 |
| 4 | Jasmyne Roberts | | 08:27 | 1-1 | 1-1 | 3-4 | 0 | 3 | 3 | 1 | 2 | 6 | 0 | 0 | 1 | 0 | 0 | 3 |
| 15 | Hanna Cavinder | | 04:24 | 0-1 | 0-0 | 0-0 | 0 | 0 | 0 | 0 | 0 | 0 | 1 | 1 | 0 | 0 | 0 | -2 |
| Tean | n | | | | | | 3 | 2 | 5 | | | 0 | | 0 | | | | |
| Tota | ls | | | 28-59 | 7-19 | 20-26 | 13 | 16 | 29 | 20 | 20 | 83 | 12 | 21 | 11 | 0 | 2 | -15 |

13-28 1-3 12-14 5-7 1-2 3-6 0-0 2-7 0-1 7-8 0-2 1-2 1-3 7-9 1-2 5-6 2-6 0-0 2-2 0-0

G 19:39 G 40:00 G 30:36 G 39:13 32:08 00:47

| chnical Fouls::NONE | 3PT% | 7-19 | 3 |
|---------------------|------|-------|---|
| | FT% | 20-26 | 7 |

35 3 6 4 2 0 3 3 3 0 0 0 0 36 7 5 1 0 0 12 1 3 4 0 0 9 3 2 0 0 0 0 0 0 0 0 0

| 3PT% 44 100.0% 1-19 2nd Fg/% 7-17 41.2% 1-7 3PT% 0-3 0.0% 1-5 3rd Fg/% 7-14 50.0% 1-5 3rd Fg/% 7-14 50 | | | | |
|--|-----|---------------------|----------|--------|
| -10 3PT% 2-4 50% 1-12 2PT% 2-1 50% 1-12 2PT% 2-4 50% 1-12 2PT% 2-4 50% 1-12 2PT% 2-12 2PT% 2-12 2PT% 2-12 2PT% 2-12 2PT% 1-3 3.3 3/4 2PT% 1-3 3.2 3PT% 1-3 3.2 3PT% 1-3 2PT% 1-3 3.2 3PT% 1-3 2PT% 1-3 3.2 3PT% 1-3 2PT% 1- | ., | Shootii | ng By Pe | eriod |
| 9 FF% 2-4 50% 1-77 3PT% 0-3 0.0% 5 grd Fe% 7-17 41.2% 5 grd Fe% 7-14 50% 4 FF% 3-3 100% 4 FF% 3-3 3.33% 4 FF% 4-6 25.0% 2 gPT% 2-9 22.2% FF% 9-11 81.3% 5 GMFG% 28.59 47.5% 5 GMFG% 28.59 47.5% 5 GMFG% 28.59 47.5% | | 1 st FG% | 10-12 | 83.3% |
| 2nd FG% 7-17 41.2% 3PT% 0.3 0.0% 0.5 0.5 0.0% 0.5 0.5 0.0% 0.5 0.5 0.0% 0.5 0.0% 0.5 0.0% | -10 | 3PT% | 4-4 | 100.0% |
| -17 3PT% 0-3 0.0% -8 FT% 3-3 100% -7 FT% 3-3 100% -4 3PT% 1-3 33.5% -4 FT% 6-8 75% -4 4 FFW 6-8 75% -2 3PT% 2-9 22.2% -15 GM FG% 28-59 47.5% DNE 3PT% 7-19 36.8% | -9 | FT% | 2-4 | 50% |
| -8 FF% 3-3 100% 5-5 3" FG% 7-14 50.0% 4 4 FG% 7-14 50.0% 4 FG% 7-14 50.0% 5 FG% 7-14 50.0% 5 FG% 7-15 -19 | 2 nd FG% | 7-17 | 41.2% |
| -5 gr ⁴ FG% 7-14 50.0% -4 3PT% 1-3 33.3% -4 FT% 6-8 75% -2 3PT% 2-9 22.2% -5 FT% 9-11 81.9% -15 GM FG% 28-59 47.5% DNE 3PT% 7-19 36.8% | -17 | 3PT% | 0-3 | 0.0% |
| -4 3FT% 1-3 33.3% -4 5FT% 6-8 75% -2 3FT% 2-9 22.2% -15 ONE 3FT% 7-19 36.8% | | FT% | 3-3 | 100% |
| -4 3 4th FG% 4-16 25.0% 3PT% 2-9 22.2% FT% 9-11 81.8% ONE 3PT% 7-19 36.8% | | 3rd FG% | 7-14 | 50.0% |
| 3 4th FG% 4-16 25.0% 3PT% 2-9 22.2% FT% 9-11 81.8% ONE 3PT% 7-19 36.8% | | 3PT% | 1-3 | 33.3% |
| FT% 9-11 81.8% -15 GM FG% 28-59 47.5% DNE 3PT% 7-19 36.8% | | FT% | 6-8 | 75% |
| FT% 9-11 81.8% -15 GM FG% 28-59 47.5% DNE 3PT% 7-19 36.8% | 3 | 4th FG% | 4-16 | 25.0% |
| -15 GM FG% 28-59 47.5% ONE 3PT% 7-19 36.8% | -2 | 3PT% | 2-9 | 22.2% |
| ONE 3PT% 7-19 36.8% | | FT% | 9-11 | 81.8% |
| | -15 | GM FG% | 28-59 | 47.5% |
| FT% 20-26 76.9% | ONE | 3PT% | 7-19 | 36.8% |
| | | FT% | 20-26 | 76.9% |

| FI% | 20 | -26 | 76.9% |
|------|------|------|------------|
| Dead | Ball | Rebo | unds: 3, 0 |

| | | Dead | Ball Rebo | unds: 3, 0 |
|-----|-----------------|--------|-----------|------------|
| +/- | | Shooti | ng By Pe | riod |
| | 1 st | FG% | 12-20 | 60.0% |
| 18 | | зрт% | 3-6 | 50.0% |
| 6 | | FT% | 1-2 | 50% |
| 15 | 2 nd | FG% | 9-16 | 56.3% |
| 7 | | зрт% | 4-7 | 57.1% |
| 13 | | FT% | 3-6 | 50% |
| 14 | 3 rd | FG% | 9-14 | 64.3% |
| 2 | | зрт% | 1-5 | 20.0% |
| | | FT% | 4-7 | 57.1% |
| 15 | 4 th | FG% | 5-10 | 50.0% |
| NE | | зрт% | 3-5 | 60.0% |
| | | FT% | 9-10 | 90% |
| | GM | FG% | 35-60 | 58.3% |
| | 1 | 3PT% | 11.23 | 47.8% |

3PT% 11-23 47.8% FT% 17-25 68.0% Dead Ball Rebounds: 5, 0

| Loyoi | a Chicago - 45 | | Hel | ord: 1- | _ | | _ | | | _ | | _ | _ | _ | _ | | | |
|-------|--------------------|---|-------|---------|------|------|----|-----|-----|----|-----|----|----|------|------|-----|-------|------|
| | | | | FG | 3P | FT | Re | bοι | nds | Fo | uls | TP | ۸s | то | ςт | Blo | cks | +/- |
| NO. | Name | | Min | M-A | M-A | M-A | OR | DR | TOT | PF | FD | | 70 | | ٥. | BS | BA | T/- |
| 14 | Sophia Nolan | F | 21:33 | 5-9 | 1-2 | 1-1 | 2 | 2 | 4 | 1 | 2 | 12 | 1 | 1 | 1 | 1 | 1 | -10 |
| 15 | Sitori Tanin | F | 28:17 | 4-14 | 0-0 | 2-6 | 1 | 8 | 9 | 1 | 8 | 10 | 1 | 1 | 2 | 2 | 1 | -2 |
| 10 | Maya Chandler | G | 29:21 | 3-4 | 2-3 | 0-0 | 0 | 3 | 3 | 0 | 0 | 8 | 0 | 3 | 0 | 0 | 0 | -18 |
| 12 | Sam Galanopoulos | G | 34:27 | 3-12 | 0-2 | 1-2 | 0 | 2 | 2 | 1 | 1 | 7 | 3 | 3 | 1 | 0 | 1 | -19 |
| 22 | Anna Brown | G | 15:25 | 0-4 | 0-2 | 2-2 | 1 | 1 | 2 | 3 | 0 | 2 | 1 | 4 | 0 | 0 | 1 | -7 |
| 13 | Kira Chivers | | 35:17 | 1-4 | 0-1 | 0-0 | 0 | 3 | 3 | 2 | 2 | 2 | 3 | 1 | 1 | 0 | 1 | -16 |
| 41 | Emma Nolan | | 08:44 | 1-1 | 0-0 | 0-0 | 0 | 1 | 1 | 2 | 0 | 2 | 0 | 0 | 0 | 1 | 0 | -8 |
| 25 | Mallory Ramage | | 13:53 | 1-6 | 0-3 | 0-0 | 1 | 0 | 1 | 0 | 0 | 2 | 0 | 0 | 0 | 0 | 0 | -1 |
| 24 | Whitney Dunn | | 09:10 | 0-3 | 0-1 | 0-0 | 0 | 3 | 3 | 3 | 1 | 0 | 0 | 2 | 0 | 0 | 0 | -3 |
| 35 | Maddie Scarborough | | 03:53 | 0-0 | 0-0 | 0-0 | 0 | 0 | 0 | 0 | 0 | 0 | 0 | 0 | 0 | 0 | 0 | -6 |
| Tean | n | | | | | | 6 | 1 | 7 | | | 0 | | 1 | | | | |
| Tota | ls | | | 18-57 | 3-14 | 6-11 | 11 | 24 | 35 | 13 | 14 | 45 | 9 | 16 | 5 | 4 | 5 | -18 |
| | | | | | | | | | | | | | Т | echr | ical | Fou | ls::N | IONI |

| | | | | | | 0 11 0 1 | 1 0 0 |
|-----|-----|-------|-----|-----------------|------|----------|--------|
| | | | | | FT% | 6-11 | 54.5% |
| cal | Fou | ls::N | ONE | | 3PT% | 3-14 | 21.4% |
| 5 | 4 | 5 | -18 | GM | FG% | 18-57 | 31.6% |
| | | | | | FT% | 4-6 | 66.7% |
| 0 | 0 | 0 | -6 | | 3PT% | 1-1 | 100.0% |
| - | 0 | 0 | -3 | 4 th | FG% | 4-10 | 40.0% |
| 0 | | 0 | | | | | |
| U | | U | -1 | | FT% | 1-2 | 50% |

| • | MIA | DePaul | Te. |
|------------------|--------------------------|---------------------------|-----|
| Biggest lead | 3 (1 st 5:42) | 20 (3 rd 3:51) | F |
| Best Scoring Run | 8(3 rd 0:03) | 8(2 nd 8:40) | F |
| Lead Changes | | 6 | 5 |
| Times Tied | | 6 | F |
| Time with Lead | 01:22 | 35:35 | E |

| Points from | MIA | DePaul | Period by Period Scoring | | | | | | | |
|---------------|-----|--------|--------------------------|-----|-----|-----|-----|-----|--|--|
| Turnovers | 19 | 17 | | 1st | 2nd | 3rd | 4th | TOT | | |
| Paint | 36 | 32 | MIA | 00 | 17 | - 1 | - 1 | 83 | | |
| Second Chance | 17 | 15 | MIA | 26 | 17 | 21 | 19 | 83 | | |
| Fast Breaks | 18 | 7 | DePaul | 00 | 0.5 | 00 | 00 | 98 | | |
| Bench | 33 | 9 | DePaul | 28 | 25 | 23 | 22 | 96 | | |

35-60 11-23 17-25 12 21 33 20 20 98 18 20 9 2 0 Technical Fouls::NO

| | MIA | LUC | 1 |
|------------------|---------------------------|---------------------------|---|
| Biggest lead | 24 (4 th 6:45) | 0 (1 st 10:00) | |
| Best Scoring Run | 17(1st 1:38) | 7(3 rd 3:33) | |
| Lead Changes | |) | |
| Times Tied | |) | |
| Time with Lead | 37:03 | 00:00 | |

| Points from | MIA | LUC | Perio | od b | y Pe | riod | Sco | oring |
|---------------|-----|-----|-------|------|------|------|-----|-------|
| Turnovers | 17 | 6 | | 1st | 2nd | 3rd | 4th | TOT |
| Paint | 44 | 24 | MIA | - | | , | | 63 |
| Second Chance | 10 | 11 | MIA | 20 | 14 | 15 | 14 | 63 |
| Fast Breaks | 15 | 5 | LUC | | 7 | 01 | 40 | 45 |
| Bench | 28 | 6 | LUC | 4 | / | 21 | 13 | 45 |

NC44

Official Basketball Box Score - Fina N.C. A&T at Miami (FL) /25/22 Watsco Center, Coral Gables, F 2022-23 Women's Basketball

Official Basketball Box Score - Fina Columbia at Miami (FL) 11/27/22 Watsco Center, Coral Gables 2022-23 Women's Basketball

38.1% 44.4% 50% 61.5% 40.0% 0% 23.5% 28.6% 100% 50.0% 78.6% 41.3% 34.6% 65.4%

N.C. A&T - 54

AS TO ST FG% 3PT% FT% 37.5% 50.0% 25% NO. Name
20 Talia Davis
40 Jazmin Harris
10 D'Mya Tucker -17 -25 -24 -32 -24 -10 -35 -9 -18 -16 -5 F 21:07 C 26:11 G 19:07 G 33:51 G 31:21 10:20 27:18 02:53 13:49 08:33 05:30 1 2 3 7 6 3 3 0 3 0 5-15 33.3% 3PT% FT% FG% 3PT% FT% 0-3 2-3 11-14 3-6 0-0 21 Jordyn Dorsey 24 Maleia Bracone 0.0% 66.7% 78.6% 50.0% 0% 27.3% 0.0% 50% 45.8% 45.5% 0 Laila Acox 0 Laila Acox 22 Nyah Willis 1 Ashuntee Weei 33 Chaniya Clark 32 Keona Curtis 2 Taliya Council h FG% 3-11 3PT% FT% M FG% 3PT% FT% 0-6 2-4 22-48 5-19 5-11

| | | | | | | | Tec | hnica | I Fouls::N | 0 |
|-----------|-----------|----|----|----------|-------|----|-----|-------|------------|----|
| (FL) - 97 | Record: 6 | -1 | | | | | | | | |
| | FG | 3P | FT | Rebounds | Fouls | TD | 40 | TO 0 | Blocks | Ī. |

| miam | i (FL) - 97 | | He | cord: 6- | _ | | | | | | | | | | | | | | | | |
|------|-------------------------------|---|-------|----------|-------|-------|----|-----|-----|----|-----|----|----|------|-----|------|------|-----|---------------------|----------------|----------------|
| | | | | FG | 3P | FT | Re | bou | nds | Fo | uls | тр | AS | то | ст | Blo | cks | +/- | Shooti | ng By P | eriod |
| NO. | Name | | Min | M-A | M-A | M-A | OR | DR | TOT | PF | FD | 11 | AS | 10 | 31 | BS | BA | +/- | 1st FG% | 11-18 | 61.1% |
| 3 | Destiny Harden | F | 16:24 | 3-4 | 1-2 | 1-2 | 0 | 0 | 0 | 2 | 1 | 8 | 2 | 1 | 1 | 0 | 0 | 2 | 3PT% | 2-2 | 100.0% |
| 21 | Lola Pendande | F | 17:48 | 4-7 | 0-0 | 1-2 | 3 | 1 | 4 | 3 | 2 | 9 | 0 | 1 | 1 | 1 | 0 | 4 | FT% | 3-5 | 60% |
| 5 | Karla Erjavec | G | 21:33 | 3-8 | 2-5 | 0-0 | 0 | 4 | 4 | 1 | 0 | 8 | 3 | 2 | 1 | 0 | 1 | 24 | 2 nd FG% | 9-19 | 47.4% |
| 12 | Ja'Leah Williams | G | 18:12 | 3-5 | 0-1 | 4-4 | 2 | 1 | 3 | 1 | 2 | 10 | 3 | 3 | 0 | 0 | 0 | 24 | 3PT% | 3-7 | 42.9% |
| 14 | Haley Cavinder | G | 17:01 | 4-7 | 3-4 | 0-0 | 0 | 2 | 2 | 2 | 0 | 11 | 1 | 0 | 0 | 0 | 1 | 13 | FT% | 8-10 | 80% |
| 32 | Lazaria Spearman | | 19:56 | 4-6 | 0-0 | 4-7 | 4 | 1 | 5 | 2 | 4 | 12 | 0 | 1 | 2 | 0 | 0 | 31 | 3rd FG% | 8-14 | 57.1% |
| 13 | Lashae Dwyer | | 18:33 | 3-5 | 1-1 | 4-4 | 0 | 1 | 1 | 1 | 2 | 11 | 2 | 3 | 5 | 0 | 1 | 28 | 3PT% | 4-9 | 44.4% |
| 4 | Jasmyne Roberts | | 16:15 | 4-8 | 1-1 | 0-1 | 1 | 4 | 5 | 3 | 2 | 9 | 2 | 1 | 2 | 0 | 0 | 15 | FT% | 3-4 | 75% |
| 15 | Hanna Cavinder | | 23:09 | 0-2 | 0-2 | 6-8 | 0 | 3 | 3 | 1 | 5 | 6 | 3 | 1 | 2 | 0 | 0 | 22 | 4th FG% | 5-11 | 45.5% |
| 35 | Latasha Lattimore | | 18:07 | 3-6 | 1-1 | 0-1 | 2 | 4 | 6 | 0 | 2 | 7 | 1 | 0 | 3 | 0 | 0 | 29 | 3PT% | 1-2 | 50.0% |
| 0 | Kenza Salgues | | 05:21 | 1-3 | 1-3 | 0-0 | 0 | 0 | 0 | 0 | 0 | 3 | 0 | 0 | 0 | 0 | 0 | 13 | FT% | 7-11 | 63.6% |
| 1 | Moulayna Johnson Sidi Baba | | 07:41 | 1-1 | 0-0 | 1-1 | 0 | 1 | 1 | 0 | 1 | 3 | 0 | 0 | 0 | 0 | 0 | 10 | GM FG% 3PT% | 33-62 10-20 | 53.2% 50.0% |
| Tear | n | | | | | | 2 | 2 | 4 | | | 0 | | 2 | | | | | 5P1% FT% | 21-30 | 70.0% |
| Tota | ls | | | 33-62 | 10-20 | 21-30 | 14 | 24 | 38 | 16 | 21 | 97 | 17 | 15 | 17 | 1 | 3 | 43 | | | |
| | - | | | | | | | | | | | | Te | chni | cal | Foul | s::N | ONE | Dead | Ball Reb | ounds: 5, 0 |

| | | | Technical Foul |
|-----|-----|------|----------------|
| NCT | MIA | | |

| | NCT | MIA | Points from | NOT | MIA | _ | | | | | |
|------------------|---------------|---------------------------|---------------|-----|-----|-------|------|------|------|-----|-------|
| Biggest lead | 0 (48) 0 0 4) | 46 (4 th 0:25) | | NCI | | Perio | od b | y Pe | riod | Sco | oring |
| biggest lead | 3 (1**9:34) | 46 (4*** 0:25) | Turnovers | 4 | 36 | | 1st | 2nd | 3rd | 4th | TOT |
| Best Scoring Run | 5(3rd 2:04) | 14(1st 1:27) | Paint | 26 | 36 | | - | | | Ė | |
| Lead Changes | | 1 | Second Chance | 7 | 17 | NCT | 9 | 12 | 25 | 8 | 54 |
| Times Tied | | 0 | Fast Breaks | 2 | 12 | MIA | 07 | 29 | 23 | 18 | 97 |
| Time with Lead | 01:22 | 38:12 | Bench | 12 | 51 | MIA | 21 | 29 | 23 | 18 | 9/ |

| NCAA | |
|---------------|--|
| Columbia - 78 | |
| | |

Officials: Maj Forsberg, Thomas I

| | | | FG | 3P | FT | Re | bou | nds | Fo | uls | тп | AS | то | ет | Blo | cks | +/- | | Shootin | ıg By F |
|------|-------------------|-------|-------|------|-------|----|-----|-----|----|-----|-----|----|-----|------|------|------|-----|-------------------|---------|----------|
| NO. | Name | Min | M-A | M-A | M-A | OR | DR | TOT | PF | FD | 11- | AS | 10 | 31 | BS | BA | +/- | 1 st F | G% | 8-21 |
| 4 | Kaitlyn Davis F | 35:00 | 4-12 | 0-4 | 4-6 | 3 | 7 | 10 | 2 | 6 | 12 | 6 | 0 | 3 | 2 | 2 | 6 | 3 | PT% | 4-9 |
| 12 | Hannah Pratt F | 26:21 | 4-9 | 3-4 | 1-2 | 2 | 3 | 5 | 4 | 2 | 12 | 2 | 3 | 1 | 2 | 1 | 15 | F | T% | 4-8 |
| 5 | Jaida Patrick G | 32:19 | 7-13 | 3-4 | 8-9 | 1 | 4 | 5 | 3 | 5 | 25 | 1 | 3 | 0 | 1 | 0 | 5 | 2 nd F | G% | 8-13 |
| 10 | Kitty Henderson G | 40:00 | 2-6 | 1-2 | 3-6 | 1 | 2 | 3 | 4 | 4 | 8 | 4 | 5 | 2 | 0 | 1 | 7 | 3 | BPT% | 2-5 |
| 35 | Abbey Hsu G | 35:19 | 5-17 | 1-10 | 1-3 | 2 | 5 | 7 | 0 | 3 | 12 | 4 | 1 | 0 | 0 | 0 | 7 | F | -T% | 0-2 |
| 23 | Lilian Kennedy | 09:10 | 2-2 | 0-0 | 0-0 | 0 | 1 | 1 | 3 | 1 | 4 | 1 | 0 | 0 | 0 | 0 | -5 | 3rd F | G% | 4-17 |
| 34 | Paige Lauder | 09:29 | 2-3 | 1-1 | 0-0 | 1 | 2 | 3 | 2 | 0 | 5 | 1 | 1 | 0 | 0 | 0 | 0 | 3 | BPT% | 2-7 |
| 15 | Carly Rivera | 03:00 | 0-1 | 0-1 | 0-0 | 0 | 0 | 0 | 1 | 0 | 0 | 0 | 0 | 0 | 0 | 0 | -4 | F | -T% | 2-2 |
| 1 | Perri Page | 07:58 | 0-0 | 0-0 | 0-0 | 0 | 2 | 2 | 0 | 0 | 0 | 1 | 0 | 1 | 0 | 0 | 8 | ₄th F | G% | 6-12 |
| 21 | Nicole Stephens | 01:24 | 0-0 | 0-0 | 0-0 | 0 | 0 | 0 | 0 | 0 | 0 | 0 | 0 | 0 | 0 | 0 | -4 | | BPT% | 1-5 |
| Tean | n | | | | | 3 | 4 | 7 | | | 0 | | 0 | | | | | | -T% | 11-14 |
| Tota | ls | | 26-63 | 9-26 | 17-26 | 13 | 30 | 43 | 19 | 21 | 78 | 20 | 13 | 7 | 5 | 4 | 7 | GM F | G% | 26-63 |
| | | | | | | | | | | | | Te | chn | ical | Foul | s::N | ONE | 3 | BPT% | 9-26 |
| | | | | | | | | | | | | | | | | | | F | T% | 17-26 |
| | | | | | | | | | | | | | | | | | | | Dead F | Roll Rol |

| Miam | i (FL) - 71 | | Re | cord: 6- | 2 | | | | | | | | | | | | | | | | |
|------|-------------------------------|---|-------|----------|-------|-------|----|-----|-----|-----|-----|-----|----|----|----|-----|-----|-----|---------------------|----------|-------|
| | | | | FG | 3P | FT | Re | bou | nds | Fo | uls | TD | AS | то | ет | Blo | cks | +/- | Shooti | ng By Pe | eriod |
| NO. | Name | | Min | M-A | M-A | M-A | OR | DR | TOT | PF | FD | 11 | AS | 10 | 31 | BS | BA | +/- | 1st FG% | 7-14 | 50.0% |
| 3 | Destiny Harden | F | 28:53 | 5-11 | 1-4 | 0-0 | 2 | 8 | 10 | 4 | 1 | 11 | 3 | 4 | 1 | 1 | 1 | -6 | 3PT% | 2-3 | 66.7% |
| 21 | Lola Pendande | F | 27:40 | 2-9 | 0-0 | 0-2 | 4 | 2 | 6 | 5 | 2 | 4 | 1 | 1 | 3 | 2 | 1 | -4 | FT% | 6-9 | 66.7% |
| 5 | Karla Erjavec | G | 17:57 | 1-4 | 1-3 | 0-0 | 0 | 4 | 4 | 3 | 0 | 3 | 1 | 0 | 0 | 0 | 1 | -3 | 2 nd FG% | 6-19 | 31.6% |
| 12 | Ja'Leah Williams | G | 37:54 | 10-14 | 1-2 | 7-11 | 2 | 0 | 2 | 3 | 9 | 28 | 4 | 3 | 3 | 0 | 0 | -6 | 3PT% | 2-5 | 40.0% |
| 14 | Haley Cavinder | G | 25:46 | 3-13 | 1-6 | 0-0 | 2 | 3 | 5 | 2 | 2 | 7 | 0 | 1 | 0 | 0 | 1 | -10 | FT% | 1-4 | 25% |
| 13 | Lashae Dwyer | | 27:00 | 3-6 | 0-0 | 3-4 | 1 | 5 | 6 | 2 | 4 | 9 | 2 | 4 | 1 | 0 | 1 | -2 | 3rd FG% | 9-17 | 52.9% |
| 32 | Lazaria Spearman | | 05:27 | 0-1 | 0-0 | 0-0 | 0 | 1 | 1 | 1 | 0 | 0 | 0 | 1 | 0 | 1 | 0 | 1 | 3PT% | 0-1 | 0.0% |
| 4 | Jasmyne Roberts | | 12:14 | 2-5 | 1-1 | 0-1 | 2 | 1 | 3 | 1 | 1 | 5 | 1 | 0 | 0 | 0 | 0 | 2 | FT% | 2-3 | 66.7% |
| 15 | Hanna Cavinder | | 01:03 | 0-0 | 0-0 | 0-0 | 0 | 0 | 0 | 0 | 0 | 0 | 0 | 0 | 0 | 0 | 0 | -1 | 4th FG% | 6-18 | 33.3% |
| 35 | Latasha Lattimore | | 10:13 | 2-4 | 0-0 | 0-0 | 0 | 1 | 1 | 0 | 0 | 4 | 0 | 0 | 0 | 0 | 0 | -1 | 3PT% | 1-7 | 14.3% |
| 1 | Moulayna Johnson Sidi Baba | | 05:53 | 0-1 | 0-0 | 0-0 | 1 | 0 | 1 | 0 | 0 | 0 | 0 | 0 | 0 | 0 | 0 | -5 | FT% | 1-2 | 50% |
| Tear | | | | | | | 0 | 4 | 4 | | | 0 | | 0 | | | | | GM FG% | 28-68 | 41.2% |
| Tota | | | | 28-68 | 5-16 | 10-18 | | _ | 43 | 21 | 19 | , | 12 | 14 | 8 | 4 | 5 | -7 | 3PT% | 5-16 | 31.3% |
| 1010 | iio . | | | 20'00 | J- 10 | 10,10 | 14 | 23 | 70 | ۱ ـ | 13 | / ! | | | - | _ | - | -/ | FT% | 10-18 | 55.6% |

| | COL | MIA | Points from | COL | BALA | | | | | _ | |
|------------------|-------------------------|--------------------------|---------------|-----|------|-------|------|------|------|-----|-------|
| Biggest lead | o (ath o or) | 6 (2 nd 4:22) | | COL | MIA | Perio | od b | y Pe | riod | Scc | oring |
| | | | Turnovers | 6 | 7 | | 1st | 2nd | 3rd | 4th | TOT |
| Best Scoring Run | 8(4 th 6:55) | 7(3 rd 7:30) | Paint | 30 | 42 | | | 40 | 12 | | 70 |
| Lead Changes | 1 | 14 | Second Chance | 8 | 6 | COL | 24 | 18 | 12 | 24 | 78 |
| Times Tied | | 5 | Fast Breaks | 9 | 17 | MIA | 00 | 45 | 200 | | 71 |
| Time with Lead | 29:14 | 09:02 | Bench | 9 | 18 | WIIA | 22 | 15 | 20 | 14 | 71 |

BOX SCORES



Official Basketball Box Score - Final Michigan at Miami (FL)

NC44

Official Basketball Box Score - Final North Florida at Miami (FL)

| Michi | gan - 76 | | Re | cord: 8- | 0 | | | | | | | | | | | | | |
|-------|---------------------|---|-------|----------|------|-------|----|-----|-----|----|-----|-----|----|----|----|-----|-----|-----|
| | | | | FG | 3P | FT | Re | bou | nds | Fo | uls | ΤP | AS | то | ет | Blo | cks | +/- |
| NO. | Name | | Min | M-A | M-A | M-A | OR | DR | TOT | PF | FD | 11- | AS | 10 | 31 | BS | BA | +/- |
| 33 | Emily Kiser | F | 37:06 | 6-11 | 1-3 | 7-8 | 0 | 4 | 4 | 2 | 10 | 20 | 3 | 3 | 1 | 1 | 0 | 13 |
| 44 | Cameron Williams | F | 14:14 | 2-5 | 0-0 | 0-0 | 0 | 1 | 1 | 2 | 1 | 4 | 0 | 3 | 0 | 0 | 0 | 1 |
| 3 | Maddie Nolan | G | 36:44 | 2-5 | 2-4 | 0-0 | 0 | 3 | 3 | 3 | 0 | 6 | 2 | 1 | 2 | 0 | 0 | 5 |
| 5 | Laila Phelia | G | 38:59 | 4-11 | 0-1 | 4-4 | 0 | 0 | 0 | 1 | 2 | 12 | 5 | 2 | 3 | 2 | 3 | 14 |
| 32 | Leigha Brown | G | 34:44 | 7-11 | 0-1 | 12-12 | 0 | 4 | 4 | 1 | 9 | 26 | 4 | 5 | 2 | 0 | 0 | 9 |
| 30 | Elise Stuck | | 04:04 | 0-0 | 0-0 | 0-0 | 0 | 0 | 0 | 0 | 0 | 0 | 0 | 0 | 0 | 0 | 0 | 6 |
| 11 | Greta Kampschroeder | | 17:34 | 1-2 | 1-2 | 0-0 | 0 | 0 | 0 | 4 | 3 | 3 | 3 | 3 | 1 | 0 | 0 | 11 |
| 20 | Alyssa Crockett | | 15:46 | 2-2 | 0-0 | 1-2 | 0 | 1 | 1 | 3 | 1 | 5 | 0 | 0 | 1 | 1 | 0 | 2 |
| 10 | Jordan Hobbs | | 00:49 | 0-0 | 0-0 | 0-0 | 0 | 0 | 0 | 1 | 0 | 0 | 0 | 0 | 0 | 0 | 0 | -1 |
| Tear | n | | | | | | 3 | 5 | 8 | | | 0 | | 2 | | | | |
| Tota | ls | | | 24-47 | 4-11 | 24-26 | 3 | 18 | 21 | 17 | 26 | 76 | 17 | 19 | 10 | 4 | 3 | 12 |

Technical Fouls:Coach 2nd4:

|][| | Shooti | ng By P | eriod |
|-----|-----------------|--------|---------|--------|
| ш | 1 st | FG% | 6-13 | 46.2% |
| 11 | | 3PT% | 1-3 | 33.3% |
| Ш | | FT% | 8-8 | 100% |
| Ш | 2 nd | FG% | 6-11 | 54.5% |
| Ш | | 3PT% | 0-2 | 0.0% |
| Ш | | FT% | 1-2 | 50% |
| Ш | 3 rd | FG% | 6-14 | 42.9% |
| П | | 3PT% | 2-5 | 40.0% |
| Ш | | FT% | 5-6 | 83.3% |
| 11 | 4 th | FG% | 6-9 | 66.7% |
| IJ | | 3PT% | 1-1 | 100.0% |
|] [| | FT% | 10-10 | 100% |
| 7 | GM | FG% | 24-47 | 51.1% |
| | | 3PT% | 4-11 | 36.4% |
| | | | | |

FT% 24-26 92.3%

| MOLILI | Fiorida - 45 | | nec | :01u: 2-0 | , | | | | | | | | | | | | | | | |
|--------|--------------------|---|-------|-----------|------|-----|----|-----|------|----|-----|-----|----|------|-------|-----|-------|-----|--------------------|--------|
| | | | | FG | 3P | FT | Re | bou | ınds | Fo | uls | тп | AS | то | ст | Blo | cks | +/- | SI | hootir |
| NO. | Name | | Min | M-A | M-A | M-A | OR | DR | TOT | PF | FD | 11- | AS | 10 | 31 | BS | BA | +/- | 1 st FC | 3% |
| 40 | Emma Broermann | F | 20:24 | 2-3 | 0-0 | 0-1 | 2 | 2 | 4 | 4 | 2 | 4 | 0 | 3 | 3 | 0 | 0 | -17 | 3F | PT% |
| 3 | Brianna Livingston | G | 20:18 | 5-8 | 0-1 | 0-0 | 0 | 3 | 3 | 0 | 0 | 10 | 1 | 2 | 1 | 1 | 0 | -17 | FI | Γ% |
| 5 | Helena Rafnsdottir | G | 16:35 | 0-1 | 0-1 | 0-0 | 2 | 2 | 4 | 4 | 1 | 0 | 0 | 2 | 0 | 0 | 0 | -7 | 2 nd F | G% |
| 12 | Kaila Rougier | G | 28:15 | 1-8 | 0-2 | 1-3 | 0 | 3 | 3 | 1 | 4 | 3 | 1 | 7 | 0 | 0 | 1 | -15 | 3F | PT% |
| 22 | Lyric Swann | G | 36:16 | 6-13 | 0-5 | 0-0 | 0 | 0 | 0 | 0 | 3 | 12 | 6 | 7 | 2 | 0 | 0 | -35 | FI | Г% |
| 4 | Sarah Taub | | 20:10 | 0-2 | 0-0 | 0-0 | 0 | 1 | 1 | 2 | 1 | 0 | 1 | 1 | 0 | 0 | 0 | -29 | 3rd F0 | G% |
| 21 | Elysa Wesolek | | 16:52 | 2-3 | 1-2 | 0-0 | 1 | 2 | 3 | 4 | 1 | 5 | 0 | 2 | 1 | 0 | 0 | -11 | 3F | PT% |
| 10 | Maddie Millar | | 11:05 | 1-1 | 1-1 | 0-0 | 0 | 0 | 0 | 0 | 0 | 3 | 0 | 1 | 0 | 0 | 0 | -20 | FI | Г% |
| 23 | Jaelyn Swann | | 17:21 | 3-4 | 2-2 | 0-0 | 0 | 3 | 3 | 1 | 0 | 8 | 0 | 2 | 0 | 0 | 0 | -25 | ₄th F0 | G% |
| 13 | Selma Eklund | | 06:30 | 0-1 | 0-0 | 0-0 | 0 | 0 | 0 | 0 | 1 | 0 | 0 | 0 | 0 | 0 | 0 | -12 | 3F | PT% |
| 1 | Kristy Hamze | | 06:14 | 0-0 | 0-0 | 0-0 | 0 | 0 | 0 | 0 | 0 | 0 | 0 | 0 | 0 | 0 | 0 | -12 | | Г% |
| Tear | n | | | | | | 1 | 2 | 3 | | | 0 | | 3 | | | | | GM F | G% |
| Tota | ls | | | 20-44 | 4-14 | 1-4 | 6 | 18 | 24 | 16 | 13 | 45 | 9 | 30 | 7 | 1 | 1 | -40 | | PT% |
| | | | | | | | | | | • | | | 1 | echi | nical | Fou | ls::N | ONE | FI | Г% |
| | | | | | | | | | | | | | | | | | | | | Dead B |
| | | | | | | | | | | | | | | | | | | | | |

| | | | | FG | 3P | FT | Re | bou | nds | Fo | uls | | | | | Blo | cks | |
|------|-------------------|---|-------|-------|------|-------|----|-----|-----|----|-----|----|----|----|----|-----|-----|-----|
| NO. | Name | | Min | M-A | M-A | M-A | OR | DR | тот | PF | FD | TP | AS | то | ST | BS | ВА | +/- |
| 3 | Destiny Harden | F | 25:44 | 5-10 | 3-6 | 0-0 | 2 | 2 | 4 | 4 | 2 | 13 | 3 | 4 | 2 | 0 | 0 | -11 |
| 21 | Lola Pendande | F | 17:52 | 2-4 | 0-0 | 2-4 | 4 | 0 | 4 | 5 | 2 | 6 | 1 | 2 | 2 | 0 | 0 | -3 |
| 5 | Karla Erjavec | G | 27:54 | 2-4 | 0-2 | 0-0 | 0 | 1 | 1 | 1 | 1 | 4 | 0 | 5 | 0 | 0 | 0 | -15 |
| 12 | Ja'Leah Williams | G | 21:37 | 0-6 | 0-1 | 0-0 | 3 | 0 | 3 | 4 | 0 | 0 | 2 | 7 | 1 | 0 | 2 | 0 |
| 14 | Haley Cavinder | G | 36:26 | 6-13 | 0-3 | 5-6 | 0 | 6 | 6 | 2 | 5 | 17 | 3 | 2 | 1 | 0 | 0 | -6 |
| 13 | Lashae Dwyer | | 29:21 | 5-10 | 0-1 | 2-6 | 4 | 4 | 8 | 4 | 4 | 12 | 0 | 3 | 3 | 1 | 1 | -5 |
| 32 | Lazaria Spearman | | 22:08 | 2-5 | 0-0 | 0-0 | 3 | 4 | 7 | 4 | 0 | 4 | 2 | 3 | 0 | 0 | 1 | -11 |
| 35 | Latasha Lattimore | | 08:24 | 2-4 | 0-0 | 1-1 | 1 | 1 | 2 | 0 | 1 | 5 | 0 | 1 | 0 | 2 | 0 | 0 |
| 15 | Hanna Cavinder | | 03:25 | 0-0 | 0-0 | 0-0 | 0 | 0 | 0 | 1 | 0 | 0 | 0 | 0 | 0 | 0 | 0 | -6 |
| 4 | Jasmyne Roberts | | 07:09 | 0-1 | 0-1 | 3-4 | 0 | 1 | 1 | 1 | 2 | 3 | 0 | 1 | 0 | 0 | 0 | -3 |
| Tear | n | | | | | | 2 | 1 | 3 | | | 0 | | 0 | | | | |
| Tota | ıls | | | 24-57 | 3-14 | 13-21 | 19 | 20 | 39 | 26 | 17 | 64 | 11 | 28 | 9 | 3 | 4 | -12 |

MIC MIA

| | Shoot | ing By P | eriod |
|---|---------------------|----------|-------|
| | 1st FG% | 6-14 | 42.9% |
| 1 | 3PT% | 0-0 | 0.0% |
| | FT% | 1-2 | 50% |
| 5 | 2 nd FG% | 5-11 | 45.5% |
| ı | 3PT% | 0-2 | 0.0% |
| ı | FT% | 8-11 | 72.7% |
| | 3rd FG% | 5-16 | 31.3% |
| | 3PT% | 1-3 | 33.3% |
| ı | FT% | 2-2 | 100% |
| Т | 4 th FG% | 8-16 | 50.0% |
| | 3PT% | 2-9 | 22.2% |
| 1 | FT% | 2-6 | 33.3% |
| 2 | GM FG% | 24-57 | 42.1% |
| Ε | 3PT% | 3-14 | 21.4% |
| | FT% | 13-21 | 61.9% |

| 40 Emma Broermann | orun | Fiorida - 45 | ne | | | | | | | | | | | | | | | | | | | |
|--|---|---|---|--|---|---|---|--|--|---|---|---|--|--|--|---|---|---|-----------------|---|---|--|
| | | | | FG | 3P | FT | Re | bou | nds | Fou | uls | тр | | то | ет | Blo | cks | ., | | Shooti | ng By Pe | eriod |
| 3 Brianna Livingston G 29:18 5-8 0.1 0.0 0 3 3 0.0 10.1 1 0.1 0.17 | 10. | Name | Min | M-A | M-A | M-A | OR | DR | TOT | PF | FD | 11 | AS | .0 | 31 | BS | ВА | +/- | 1 st | FG% | 6-10 | 60.0% |
| 5 Helena Rafnadottir | 40 | Emma Broermann F | 20:24 | 2-3 | 0-0 | 0-1 | 2 | 2 | 4 | 4 | 2 | 4 | 0 | 3 | 3 | 0 | 0 | -17 | | 3PT% | 0-2 | 0.0% |
| 12 Kalla Rougier | 3 | Brianna Livingston G | 20:18 | 5-8 | 0-1 | 0-0 | 0 | 3 | 3 | 0 | 0 | 10 | 1 | 2 | 1 | 1 | 0 | -17 | | FT% | 0-1 | 0% |
| 22 Lyric Sweam | 5 | Helena Rafnsdottir G | 16:35 | 0-1 | 0-1 | 0-0 | 2 | 2 | 4 | 4 | 1 | 0 | 0 | 2 | 0 | 0 | 0 | -7 | 2 nd | FG% | 5-12 | 41.7% |
| 4. Sarah Taub 20:10 0.22 0.0 0.0 0.0 1 1 0.2 1 0.0 1 1 0.0 0 0.0 29 21 Elysa Wescleck 16:52 2.3 1 2.0 0.1 1 2.3 4 1 1 5 0 2 1 1 0 0 0 0.0 29 23 Jaeyin Swann 17:21 34 4 2.2 0.0 1 2 3 4 0 0 0 0 0 0 0 0 0 0 0 0 0 0 0 0 0 0 | 12 | Kaila Rougier G | 28:15 | 1-8 | 0-2 | 1-3 | 0 | 3 | 3 | 1 | 4 | 3 | 1 | 7 | 0 | 0 | 1 | -15 | | 3PT% | 1-6 | 16.7% |
| 21 Elysa Wesolek 16,52 2-3 1-2 0-0 1 2 3 4 1 5 0 2 1 0 0 0 1 3PT% 2-4 50.01 | 22 | Lyric Swann G | 36:16 | 6-13 | 0-5 | 0-0 | 0 | 0 | 0 | 0 | 3 | 12 | 6 | 7 | 2 | 0 | 0 | -35 | | FT% | 0-0 | 0% |
| 10 Maddid Milar | 4 | Sarah Taub | 20:10 | 0-2 | 0-0 | 0-0 | 0 | 1 | 1 | 2 | 1 | 0 | 1 | 1 | 0 | 0 | 0 | -29 | 3rd | FG% | 3-10 | 30.0% |
| 23 Jackyn Swann 17-21 3-4 2-2 0-0 0 3 3 1 0 8 0 2 0 0 0 0 25 3 Selma Eklund 06:30 0-1 0-0 0-0 0 0 0 0 0 0 0 | 21 | Elysa Wesolek | 16:52 | 2-3 | 1-2 | 0-0 | 1 | 2 | 3 | 4 | 1 | 5 | 0 | 2 | 1 | 0 | 0 | -11 | Γ | 3PT% | 2-4 | 50.0% |
| 13 Selma Eklund | 10 | Maddie Millar | 11:05 | 1-1 | 1-1 | 0-0 | 0 | 0 | 0 | 0 | 0 | 3 | 0 | 1 | 0 | 0 | 0 | -20 | | FT% | 1-3 | 33.3% |
| 13 Selma Eklund | 23 | Jaelyn Swann | 17:21 | 3-4 | 2-2 | 0-0 | 0 | 3 | 3 | 1 | 0 | 8 | 0 | 2 | 0 | 0 | 0 | -25 | 4th | FG% | 6-12 | 50.0% |
| 1 Kristy Hamze 06:14 0-0 0-0 0-0 0-0 0 0 0 0 | 13 | Selma Eklund | 06:30 | 0-1 | 0-0 | 0-0 | 0 | 0 | 0 | 0 | 1 | 0 | 0 | 0 | 0 | 0 | 0 | -12 | 7 | 3PT% | 1.2 | |
| | 1 | Kristy Hamze | 06:14 | 0-0 | 0-0 | 0-0 | 0 | 0 | 0 | 0 | 0 | 0 | 0 | 0 | 0 | 0 | 0 | -12 | | | | 0% |
| 20-44 4-14 1-4 6-18 24 16-13 45 9 30 7 1 1 40 26 3PT% 4-14 28.9 28.9 3 4 7 1 1 4 5 28.9 3 4 7 1 1 4 5 28.9 3 4 7 1 1 4 5 28.9 3 4 7 2 1 1 4 5 28.9 3 4 7 2 1 1 4 5 28.9 3 4 7 2 1 1 4 5 2 3 3 4 2 2 2 2 4 3 3 4 2 2 2 2 4 3 3 4 2 2 2 2 4 3 4 4 1 1 1 2 2 3 2 3 4 4 4 4 4 4 4 4 4 | | 1 | - | | | | 1 | 2 | 3 | | | 0 | | 3 | | | | | GN | | | |
| Technical Fouls::NONE FT% 1.4 25.09 25.00 | ean | | | 20-44 | 4-14 | 1-4 | 6 | 18 | 24 | 16 | 13 | 45 | 9 | 30 | 7 | 1 | 1 | -40 | · | | | 28.6% |
| Dead Heal Resourcies 1 Dead Heal Resourcie | | s | | | | | | | | | | | | | | | | | | | | |
| Name | | S | | | | | _ | | | | | | Te | echn | ical | Fou | s::N | ONE | | | 1-4 | 25.0% |
| | | S | | | | | _ | | | | | | Te | echn | ical | Foul | s::N | ONE | | FT% | | |
| O. Name | ota | - | Rec | cord: 7- | 3 | | | | | | | | Te | echn | ical | Foul | ls::N | ONE | L | FT% | | |
| 21 Lola Pendande F 23:47 3.4 0.0 1.2 1 2 3 0 4 7 2 1 1 1 0 0 2 1 FT% 4.6 66.79 5 2 4 4 4 5 1 4 5 1 5 1 5 1 5 1 5 1 5 1 5 1 | ota | - | Rec | | | FT | r I | Rebo | ound | s F | oul | S | | | | DI- | | | | FT% Dead | Ball Rebo | ounds: 1, 0 |
| 5 Karta Erjavec G 2055 0-6 0-4 0-0 0 0 0 0 0 0 0 0 0 0 0 0 0 0 0 0 | ota | (FL) - 85 | | FG | 3P | | | | | | | | | | | Blo | ocks | | 1 st | FT% Dead Shooti | Ball Rebo | ounds: 1, 0 |
| 12 Ja*Leah Williams | ota | (FL) - 85 Name | Min | FG M-A | 3P M-A | M-A | A (| OR D | R TO | T P | F F | TP | AS | то | ST | BIG | ocks BA | +/- | 1 st | FT% Dead Shooti FG% | ng By Pe | ounds: 1, 0 |
| 14 Haley Cavinder | iami | (FL) - 85 Name Destiny Harden F | Min 21:46 | FG M-A 3-6 | 3P M-A 2-3 | M-A | A (| OR D | R TO | T P | F FI | 9 | AS 2 | 3 | ST 1 | BIC BS | ocks BA | +/- | 1 st | PT% Dead Shooti FG% 3PT% | Ball Rebo ng By Pe 7-14 1-4 | ounds: 1, 0 eriod 50.0% |
| 32 Lazaria Spearman 16:13 1-1 0-0 2-2 2 2 2 4 3 3 3 4 2 0 0 0 0 0 19 3 4 5 5 5 5 5 5 5 5 5 5 5 5 5 5 5 5 5 5 | ota iami 10. 3 | (FL) - 85 Name Destiny Harden F Lola Pendande F | Min 21:46 23:47 | FG M-A 3-6 3-4 | 3P M-A 2-3 0-0 | M-A 1-2 1-2 | 2 2 | OR D | R TO | T P | F FI | 9 7 | AS 2 | 3 1 | ST 1 | BIG BS 0 | DCKS BA 0 0 | +/- 12 21 | ľ | Dead Shooti FG% 3PT% FT% | ng By Pe 7-14 1-4 4-6 | ounds: 1, 0 eriod 50.0% 25.0% |
| 32 Lashae Dwyer | ota iami 10. 3 21 5 | (FL) - 85 Name Destiny Harden F Lola Pendande F Karla Erjavec G | Min 21:46 23:47 20:55 | FG M-A 3-6 3-4 0-6 | 3P M-A 2-3 0-0 0-4 | M-A 1-2 1-2 0-0 | 2 2 | 0 4 1 2 0 (| R TO 4 4 2 3 0 0 | T P | F FI | 9 7 0 | 2 2 1 | 3 1 0 | 1 1 0 | BIC BS 0 0 0 0 | OCKS BA 0 0 | +/- 12 21 9 | ľ | FT% Dead Shooti FG% 3PT% FT% FT% | 7-14 1-4 4-6 10-19 | 50.0% 25.0% 66.7% |
| 15 Hanna Cavinder 20:40 4-7 2-4 1-1 1 3 4 1 1 1 2 0 2 0 0 31 4 66:77 4 Jasmyne Roberts 18:46 3-7 1-3 1-1 1 1 2 0 1 8 4 0 1 2 4 4 66:77 4 5 6 7 6 6 7 6 6 7 6 6 | iami 10. 3 21 5 | Name Destiny Harden F Lola Pendande F Karla Erjavec G Ja'Leah Williams G | Min 21:46 23:47 20:55 18:35 | FG M-A 3-6 3-4 0-6 3-6 | 3P M-A 2-3 0-0 0-4 1-2 | M-A 1-2 1-2 0-0 1-2 | 2 | 0 4 1 2 0 0 2 2 | 4 4 2 3 0 0 2 4 | T P | F FI 1 1 0 4 0 0 | 9 7 0 8 | 2 2 1 | 3 1 0 5 | 1 1 0 0 | BIC BS 0 0 0 | 0 0 0 0 | +/- 12 21 9 8 | ľ | Dead Shooti FG% 3PT% FT% FG% 3PT% | 7-14 1-4 4-6 10-19 4-8 | 50.0% 50.0% 66.7% 52.6% |
| 4 Jasmyne Roberts 18:46 3-7 1-3 1-1 1 1 2 0 1 8 4 0 4 0 0 29 4 6 FG% 10-16 62-50 0 Kenza Salgues 10:27 3-6 2-5 0-0 0 1 1 1 1 0 8 0 1 0 0 1 1 4 7 3 9 7 % 44.49 1 1 1 1 1 1 1 1 1 1 1 1 1 1 1 1 1 1 1 | iami 3 21 5 12 | (FL) - 85 Name Dostliny Harden F Lola Pendande F Karla Erjavec G Ja*(Leah Williams G Haley Cavinder G | Min 21:46 23:47 20:55 18:35 26:32 | FG M-A 3-6 3-4 0-6 3-6 3-9 | 3P M-A 2-3 0-0 0-4 1-2 2-6 | M-A 1-2 1-2 0-0 1-2 2-3 | 2 2 2 2 2 3 | 0 4 1 2 0 0 2 2 4 | # TO 4 4 2 3 0 0 2 4 1 5 | T P | F FI 1 1 0 4 0 0 3 1 1 3 | 9 7 0 8 10 | 2 2 1 1 4 | 3 1 0 5 | 1 1 0 0 2 | BIC BS 0 0 0 1 | 0 0 0 0 0 | +/- 12 21 9 8 26 | 2 ^{ne} | Dead Shooti FG% 3PT% FT% 4 FG% 3PT% 5 FT% 5 FT% | 7-14 1-4 4-6 10-19 4-8 2-2 | 50.0% 50.0% 50.0% 66.7% 52.6% 50.0% |
| 0 Kenza Salgues 10.27 3-6 2-5 0-0 0 1 1 1 0 8 0 1 0 0 1 14 8 2 1 1 1 1 0 8 8 0 1 0 0 1 1 14 8 2 1 1 1 1 1 1 1 1 1 1 1 1 1 1 1 1 1 1 | iami 3 21 5 12 14 32 | (FL) - 85 Name Destiny Harden F Lola Pendande F Karla Erjavec G Ja'Leah Williams G Haley Cavinder G Lazaria Spearman | Min 21:46 23:47 20:55 18:35 26:32 16:13 | FG M-A 3-6 3-4 0-6 3-6 3-9 1-1 | 3P M-A 2-3 0-0 0-4 1-2 2-6 0-0 | M-A 1-2 1-2 0-0 1-2 2-3 2-2 | 2 2 2 2 2 2 3 3 2 2 2 | 0 4 1 2 0 0 2 2 4 1 2 2 | R TO 4 4 2 3 0 0 2 4 1 5 2 4 | T P () | F FI 1 1 0 4 0 0 3 1 1 3 3 3 | 9 7 0 8 10 4 | 2 2 1 1 4 2 | 3 1 0 5 1 | 1 1 0 0 2 | Bic BS 0 0 0 1 0 | 0 0 0 0 0 0 | +/- 12 21 9 8 26 19 | 2 ^{ne} | Dead Shooti FG% 3PT% FT% 4 FG% 3PT% FT% FT% | 7-14 1-4 4-6 10-19 4-8 2-2 4-14 | 50.0% 50.0% 25.0% 66.7% 52.6% 50.0% 100% 28.6% |
| 0 Kenza Salgues 10.27 3-6 2-5 0-0 0 1 1 0 8 0 1 0 0 1 1 7 30T% 4.9 44.49 | iami 3 21 5 12 14 32 13 | Name Destiny Harden F Lola Pendande F Karla Erjavec G Ja'Laah Williams G Haley Cavinder G Lazaria Spearman Lashae Dwyer | Min 21:46 23:47 20:55 18:35 26:32 16:13 22:19 | FG M-A 3-6 3-4 0-6 3-6 3-9 1-1 8-11 | 3P M-A 2-3 0-0 0-4 1-2 2-6 0-0 2-5 | M-A 1-2 1-2 0-0 1-2 2-3 2-2 2-2 | 2 | 0 4 1 2 0 0 2 2 4 1 2 2 1 0 | R TO 4 4 2 3 0 0 2 4 1 5 2 4 0 1 | T P 1 0 0 0 0 0 0 0 0 0 0 0 0 0 0 0 0 0 0 | F FI 1 1 0 4 0 0 3 1 1 3 3 3 3 2 | 9 7 0 8 10 4 20 | 2 2 1 1 4 2 3 | 3 1 0 5 1 0 2 | 1 1 0 0 2 0 8 | 0 0 0 1 0 0 | 0 0 0 0 0 0 0 | +/- 12 21 9 8 26 19 31 | 2 ^{ne} | Dead Shooti FG% 3PT% FT% 4 FG% 3PT% FT% FT% 5 FG% 3PT% | 7-14 1-4 4-6 10-19 4-8 2-2 4-14 3-11 | 50.0% 50.0% 25.0% 66.7% 52.6% 50.0% |
| Baam 3 4 7 0 0 1 1 FT% 1-1 1009 totals 31-63 12-32 11-15 15 20 35 13 16 85 21 14 18 1 1 40 Technical Forus::NONE FT% 11-15 73-39 | ota 3 21 5 12 14 32 13 15 | (FL) - 85 Name Destiny Harden F Lola Pendande F Karla Erjavoc G Jat Leah Williams G Haley Cavinder G Lazaria Spearman Lashae Dwyer Hanna Cavinder | Min 21:46 23:47 20:55 18:35 26:32 16:13 22:19 20:40 | FG M-A 3-6 3-4 0-6 3-6 3-9 1-1 8-11 4-7 | 3P M-A 2-3 0-0 0-4 1-2 2-6 0-0 2-5 2-4 | M-A 1-2 1-2 0-0 1-2 2-3 2-2 2-2 1-1 | 2 2 2 3 2 2 1 1 | 0 4 1 2 0 0 2 2 4 1 2 2 1 0 | R TO 4 4 2 3 0 0 2 4 1 5 2 4 0 1 3 4 | T P 1 0 0 0 0 0 0 0 0 0 0 0 0 0 0 0 0 0 0 | F FI 1 1 0 4 0 0 3 1 1 3 3 3 3 2 1 1 | 9 7 0 8 10 4 20 | 2 2 1 1 4 2 3 2 | 3 1 0 5 1 0 2 | 1 1 0 0 2 0 8 2 | Bic BS 0 0 0 1 0 0 0 | 0 0 0 0 0 0 0 0 | +/- 12 21 9 8 26 19 31 31 | 2 ^{ne} | Dead Shooti FG% 3PT% FT% 4 FG% 3PT% FT% FG% 3PT% FF% FF% | 7-14 1-4 4-6 10-19 4-8 2-2 4-14 3-11 4-6 | 50.0% 50.0% 25.0% 66.7% 52.6% 50.0% 100% 28.6% 66.7% |
| plants 31-63 12-32 11-15 15 20 35 13 16 85 21 14 18 1 1 40 40 40 40 40 40 | ota 3 21 5 12 14 32 13 15 4 | (FL) - 85 Name Destiny Harden F Lola Pendande F Karla Ejravec Lal Lal Milliams G Haley Cavinder G Lazaria Spearman Lashae Dwyer Hanna Cavinder Jasmyne Roberts | Min 21:46 23:47 20:55 18:35 26:32 16:13 22:19 20:40 18:46 | FG M-A 3-6 3-4 0-6 3-6 3-9 1-1 8-11 4-7 3-7 | 3P M-A 2-3 0-0 0-4 1-2 2-6 0-0 2-5 2-4 1-3 | M-A 1-2 1-2 0-0 1-2 2-3 2-2 2-2 1-1 | 2 2 2 2 2 2 2 1 1 1 1 | 0 4 1 2 0 0 2 2 4 1 2 2 1 0 1 3 | NR TO 4 4 2 3 0 0 2 4 1 5 2 4 0 1 3 4 1 2 | 1 P | F FI 1 1 0 4 0 0 3 1 1 3 3 3 3 2 1 1 0 1 | 9 7 0 8 10 4 20 11 8 | 2 2 1 1 4 2 3 2 4 | 3 1 0 5 1 0 2 0 | ST 1 1 0 0 2 0 8 2 4 | Bic BS 0 0 0 1 0 0 0 0 | 0 0 0 0 0 0 0 0 | +/- 12 21 9 8 26 19 31 31 29 | 2 ^{ne} | Dead Shooti FG% 3PT% FT% 3PT% FT% 3PT% FT% 3PT% FG% 3PT% FG% 3PT% | 7-14 1-4 4-6 10-19 4-8 2-2 4-14 3-11 4-6 10-16 | 50.0% 50.0% 25.0% 66.7% 52.6% 50.0% 100% 28.6% 66.7% 62.5% |
| Technical Fouls::NONE 3FT% 12:32 37:59 FT% 11:15 73:39 | ota 10. 3 21 5 12 14 32 13 15 4 0 | (FL) - 85 Name Destiny Harden F Lola Pendande F Karla Erjavec G Jat Leah Williams Haley Cavinder G Lazaria Spearman Lashae Dwyer Hanna Cavinder Jasmyne Roberts Kenza Salgues | Min 21:46 23:47 20:55 18:35 26:32 16:13 22:19 20:40 18:46 | FG M-A 3-6 3-4 0-6 3-6 3-9 1-1 8-11 4-7 3-7 | 3P M-A 2-3 0-0 0-4 1-2 2-6 0-0 2-5 2-4 1-3 | M-A 1-2 1-2 0-0 1-2 2-3 2-2 2-2 1-1 | A 0 2 2 2 2 3 2 2 1 1 | 0 4 1 2 2 4 1 1 2 1 1 1 1 1 1 1 1 1 1 1 1 | R TO 4 4 2 3 0 0 2 4 1 5 2 4 0 1 3 4 1 2 1 1 | 1 P | F FI 1 1 0 4 0 0 3 1 1 3 3 3 3 2 1 1 0 1 | 9 7 0 8 10 4 20 11 8 8 | 2 2 1 1 4 2 3 2 4 | 3 1 0 5 1 0 2 0 0 | ST 1 1 0 0 2 0 8 2 4 | Bic BS 0 0 0 1 0 0 0 0 | 0 0 0 0 0 0 0 0 | +/- 12 21 9 8 26 19 31 31 29 | 2 ^{ne} | Dead Shooti FG% 3PT% FT% 3PT% FT% 3PT% FG% 3PT% FG% 3PT% FG% 3PT% | 7-14 1-4 4-6 10-19 4-8 2-2 4-14 3-11 4-6 10-16 4-9 | 50.0% 50.0% 25.0% 66.7% 52.6% 50.0% 100% 28.6% 66.7% 62.5% 44.4% |
| FT% 11-15 73.39 | ota iami 3 21 5 12 14 32 13 15 4 0 | (FL) - 85 Name Destiny Harden F Lola Pendande F Karla Erjavec G Jat Leah Williams G Halley Cavinder Lazaria Spearman Lashae Dwyer Hanna Cavinder Jasmyne Roberts Kenza Salgues | Min 21:46 23:47 20:55 18:35 26:32 16:13 22:19 20:40 18:46 10:27 | FG M-A 3-6 3-4 0-6 3-6 3-9 1-1 8-11 4-7 3-7 3-6 | 3P M-A 2-3 0-0 0-4 1-2 2-6 0-0 2-5 2-4 1-3 2-5 | M-A 1-2 1-2 0-0 1-2 2-3 2-2 2-2 1-1 1-1 0-0 | A (2 2 2 2 2 2 2 2 2 2 2 1 1 1 1 1 1 1 1 1 | 0 4 1 2 2 2 4 1 2 2 1 0 1 3 4 3 4 | R TO 4 4 2 3 0 0 2 4 1 5 2 4 0 1 3 4 1 2 1 1 4 7 | 1 (C) | F FI 1 1 1 1 1 1 1 1 1 1 1 1 1 1 1 1 1 1 | 9 7 0 8 10 4 20 11 8 8 | 2 2 1 1 4 2 3 2 4 0 | 3 1 0 5 1 0 2 0 0 1 | ST 1 1 0 0 2 0 8 2 4 0 | Bic BS 0 0 0 1 0 0 0 0 | 0 0 0 0 0 0 0 0 | +/- 12 21 9 8 26 19 31 31 29 14 | 2 nd | Dead Shooti FG% 3PT% FT% 4 FG% 3PT% FT% 4 FG% 3PT% FG% 3PT% FG% 3PT% FF% | ng By Pe 7-14 1-4 4-6 10-19 4-8 2-2 4-14 3-11 4-6 10-16 4-9 1-1 | 50.0% 50.0% 25.0% 66.7% 52.6% 50.0% 100% 28.6% 66.7% 62.5% 44.4% |
| | ota iami 3 21 5 12 14 32 13 15 4 0 | (FL) - 85 Name Destiny Harden F Lola Pendande F Karla Erjavec G Jat Leah Williams G Halley Cavinder Lazaria Spearman Lashae Dwyer Hanna Cavinder Jasmyne Roberts Kenza Salgues | Min 21:46 23:47 20:55 18:35 26:32 16:13 22:19 20:40 18:46 10:27 | FG M-A 3-6 3-4 0-6 3-6 3-9 1-1 8-11 4-7 3-7 3-6 | 3P M-A 2-3 0-0 0-4 1-2 2-6 0-0 2-5 2-4 1-3 2-5 | M-A 1-2 1-2 0-0 1-2 2-3 2-2 2-2 1-1 1-1 0-0 | A (2 2 2 2 2 2 2 2 2 2 2 1 1 1 1 1 1 1 1 1 | 0 4 1 2 2 2 4 1 2 2 1 0 1 3 4 3 4 | R TO 4 4 2 3 0 0 2 4 1 5 2 4 0 1 3 4 1 2 1 1 4 7 | 1 (C) | F FI 1 1 1 1 1 1 1 1 1 1 1 1 1 1 1 1 1 1 | 9 7 0 8 10 4 20 11 8 8 | 2 2 1 1 4 2 3 2 4 0 0 21 | 3 1 0 5 1 0 2 0 0 1 1 1 | ST 1 1 0 0 2 0 8 2 4 0 | Bld BS 0 0 0 0 0 0 0 0 0 0 0 0 0 | 0 0 0 0 0 0 0 0 0 0 1 | +/- 12 21 9 8 26 19 31 31 29 14 | 2 nd | Dead Shooti FG% 3PT% FT% d FG% 3PT% FT% FG% 3PT% FT% FG% 3PT% FT% FG% 3PT% FG% 3PT% | Ball Rebo ng By Pe 7-14 1-4 4-6 10-19 4-8 2-2 4-14 3-11 4-6 10-16 4-9 1-1 31-63 | 50.0% 50.0% 50.0% 66.7% 52.6% 50.0% 100% 28.6% 62.5% 64.4% 100% |
| | ota iami 3 21 5 12 14 32 13 15 4 0 | (FL) - 85 Name Destiny Harden F Lola Pendande F Karla Erjavec G Jat Leah Williams G Halley Cavinder Lazaria Spearman Lashae Dwyer Hanna Cavinder Jasmyne Roberts Kenza Salgues | Min 21:46 23:47 20:55 18:35 26:32 16:13 22:19 20:40 18:46 10:27 | FG M-A 3-6 3-4 0-6 3-6 3-9 1-1 8-11 4-7 3-7 3-6 | 3P M-A 2-3 0-0 0-4 1-2 2-6 0-0 2-5 2-4 1-3 2-5 | M-A 1-2 1-2 0-0 1-2 2-3 2-2 2-2 1-1 1-1 0-0 | A (2 2 2 2 2 2 2 2 2 2 2 1 1 1 1 1 1 1 1 1 | 0 4 1 2 2 2 4 1 2 2 1 0 1 3 4 3 4 | R TO 4 4 2 3 0 0 2 4 1 5 2 4 0 1 3 4 1 2 1 1 4 7 | 1 (C) | F FI 1 1 1 1 1 1 1 1 1 1 1 1 1 1 1 1 1 1 | 9 7 0 8 10 4 20 11 8 8 | 2 2 1 1 4 2 3 2 4 0 0 21 | 3 1 0 5 1 0 2 0 0 1 1 1 | ST 1 1 0 0 2 0 8 2 4 0 | Bld BS 0 0 0 0 0 0 0 0 0 0 0 0 0 | 0 0 0 0 0 0 0 0 0 0 1 | +/- 12 21 9 8 26 19 31 31 29 14 | 2 nd | Dead Shooti FG% 3PT% FT% d FG% 3PT% FG% 3PT% FG% 3PT% FG% 3PT% FG% 3PT% FG% 3PT% | Rebo ng By Pe 7-14 1-4 4-6 10-19 4-8 2-2 4-14 3-11 4-6 10-16 4-9 1-1 31-63 12-32 | 50.0% 50.0% 25.0% 66.7% 52.6% 50.0% 100% 28.6% 66.7% 62.5% 44.4% |

| | UNF | MIA | Points from | UN |
|------------------|-------------------------|--------------------------|---------------|----|
| Biggest lead | 3 (1st 6:52) | 43 (4th 0:33) | Turnovers | 10 |
| Best Scoring Run | 4(1 st 7:25) | 15(2 nd 7:37) | | 22 |
| Lead Changes | , | 2 | Second Chance | 2 |
| Times Tied | | 3 | Fast Breaks | 5 |
| Time with Lead | 04:28 | 32:22 | Bench | 16 |



Official Basketball Box Score - Final Florida at Miami (FL) 12/11/22 Watsco Center, Coral Gables, Fla. 2022-23 Women's Basketball

NC44

Officials: Maj Forsberg, Pualani Spurlock-Welsh, Jeffrey Smith

| Floric | la - 76 | | Re | cord: 10 |)-1 | | | | | | | | | | | | | | |
|--------|----------------|---|-------|----------|------|-------|----|-----|-----|----|-----|----|----|-----|------|------|------|-----|---|
| | | | | FG | 3P | FT | Re | bou | nds | Fo | uls | ΤP | AS | то | ет | Blo | cks | +/- | ı |
| NO. | Name | | Min | M-A | M-A | M-A | OR | DR | TOT | PF | FD | IP | AS | 10 | 31 | BS | BA | +/- | ı |
| 25 | Faith Dut | F | 16:31 | 2-3 | 0-1 | 1-2 | 0 | 1 | 1 | 3 | 2 | 5 | 1 | 0 | 0 | 0 | 0 | -2 | ı |
| 24 | Ra Shaya Kyle | C | 12:42 | 0-4 | 0-0 | 0-0 | 0 | 4 | 4 | 2 | 0 | 0 | 3 | 3 | 0 | 1 | 0 | -7 | ı |
| 3 | Kirsten Deans | G | 39:02 | 5-13 | 3-9 | 8-10 | 0 | 3 | 3 | 3 | 6 | 21 | 1 | 6 | 0 | 1 | 0 | 2 | ı |
| 5 | Alberte Rimdal | G | 43:03 | 2-9 | 1-5 | 0-0 | 4 | 2 | 6 | 1 | 0 | 5 | 3 | 0 | 1 | 2 | 1 | 9 | ı |
| 15 | Nina Rickards | G | 35:26 | 10-14 | 0-0 | 3-4 | 3 | 4 | 7 | 3 | 4 | 23 | 1 | 3 | 2 | 0 | 0 | 2 | ı |
| 2 | Tatyana Wyche | | 19:45 | 2-2 | 0-0 | 2-4 | 3 | 2 | 5 | 4 | 3 | 6 | 2 | 1 | 0 | 3 | 0 | 2 | ı |
| 23 | Leilani Correa | | 29:52 | 4-12 | 1-6 | 5-5 | 2 | 3 | 5 | 3 | 4 | 14 | 1 | 2 | 1 | 0 | 1 | 3 | ı |
| 00 | Taliyah Wyche | | 27:10 | 1-4 | 0-0 | 0-0 | 1 | 3 | 4 | 3 | 0 | 2 | 0 | 1 | 1 | 0 | 0 | 7 | ı |
| 20 | Jeriah Warren | | 01:29 | 0-0 | 0-0 | 0-0 | 0 | 1 | 1 | 1 | 0 | 0 | 0 | 0 | 0 | 0 | 0 | -1 | ı |
| Tear | n | | | • | • | • | 3 | 2 | 5 | | | 0 | | 0 | | | | | ı |
| Tota | ls | | | 26-61 | 5-21 | 19-25 | 16 | 25 | 41 | 23 | 19 | 76 | 12 | 16 | 5 | 7 | 2 | 3 | ı |
| | | | | | | | | | | | | | Te | chn | ical | Foul | s::N | ONE | |

| | Shootii | ng By Pe | eriod |
|-----------------|---------|----------|-------|
| 1 st | FG% | 7-13 | 53.8% |
| | 3PT% | 2-5 | 40.0% |
| | FT% | 1-2 | 50% |
| 2 nd | FG% | 4-13 | 30.8% |
| | 3PT% | 2-6 | 33.3% |
| | FT% | 0-0 | 0% |
| 3 rd | FG% | 6-15 | 40.0% |
| | 3PT% | 0-4 | 0.0% |
| | FT% | 4-7 | 57.1% |
| 4 th | FG% | 8-16 | 50.0% |
| | 3PT% | 1-5 | 20.0% |
| | FT% | 5-6 | 83.3% |
| :01 | FG% | 1-4 | 25.0% |
| | 3PT% | 0-1 | 0.0% |
| | FT% | 9-10 | 90% |
| GM | FG% | 26-61 | 42.6% |
| | 3PT% | 5-21 | 23.8% |
| | | | |

FT% 19-25 76.0% Dead Ball Rebounds: 2, 0

| Miam | i (FL) - 85 | | Re | cord: 7- | 5 (0-1) | | | | | | | | | | | | | | | |
|------|-------------------------------|---|-------|----------|---------|-------|----|-----|-----|----|-----|-----|-------|-------|------|-----|-------------------|-------|---------------------|----------|
| | | | | FG | 3P | FT | Re | bou | nds | Fo | uls | TP | AS | то | ст | Blo | cks | +/- | Shooti | ng E |
| NO. | Name | | Min | M-A | M-A | M-A | OR | DR | TOT | PF | FD | 11 | AS | 10 | 31 | BS | BA | +/- | 1 st FG% | 6- |
| 3 | Destiny Harden | F | 31:05 | 7-14 | 4-8 | 2-2 | 1 | 4 | 5 | 2 | 3 | 20 | 1 | 5 | 3 | 0 | 1 | -5 | 3PT% | 1- |
| 21 | Lola Pendande | F | 26:38 | 2-7 | 0-0 | 2-2 | 5 | 3 | 8 | 4 | 2 | 6 | 0 | 2 | 1 | 2 | 1 | -13 | FT% | 0 |
| 5 | Karla Erjavec | G | 11:29 | 2-7 | 0-4 | 0-0 | 0 | 0 | 0 | 1 | 0 | 4 | 2 | 1 | 0 | 0 | 1 | -12 | 2 nd FG% | 8- |
| 12 | Ja'Leah Williams | G | 35:06 | 4-12 | 1-1 | 2-2 | 3 | 4 | 7 | 2 | 2 | 11 | 4 | 2 | 1 | 0 | 1 | -9 | 3PT% | 1 |
| 14 | Haley Cavinder | G | 36:56 | 7-15 | 3-6 | 0-0 | 3 | 5 | 8 | 1 | 0 | 17 | 3 | 3 | 1 | 0 | 1 | -6 | FT% | 3 |
| 15 | Hanna Cavinder | | 04:59 | 0-1 | 0-0 | 0-0 | 0 | 2 | 2 | 0 | 1 | 0 | 1 | 0 | 0 | 0 | 0 | -6 | 3rd FG% | 7- |
| 32 | Lazaria Spearman | | 07:00 | 0-1 | 0-0 | 0-2 | 2 | 0 | 2 | 4 | 1 | 0 | 0 | 0 | 0 | 0 | 0 | -5 | 3PT% | 4 |
| 4 | Jasmyne Roberts | | 09:45 | 1-2 | 0-0 | 0-0 | 1 | 2 | 3 | 0 | 0 | 2 | 1 | 0 | 0 | 0 | 0 | -3 | FT% | 6 |
| 44 | Kyla Oldacre | | 04:09 | 1-1 | 0-0 | 0-0 | 0 | 0 | 0 | 2 | 1 | 2 | 0 | 1 | 0 | 0 | 0 | 10 | 4th FG% | 10 |
| 13 | Lashae Dwyer | | 25:29 | 7-11 | 1-1 | 8-9 | 3 | 1 | 4 | 5 | 6 | 23 | 4 | 2 | 3 | 0 | 1 | 14 | 3PT% | 3 |
| 1 | Moulayna Johnson Sidi Baba | | 07:02 | 0-1 | 0-0 | 0-0 | 0 | 0 | 0 | 1 | 0 | 0 | 0 | 1 | 0 | 0 | 0 | 0 | FT% | 5 |
| 0 | Kenza Salgues | | 00:22 | 0-1 | 0-1 | 0-0 | 0 | 0 | 0 | 0 | 0 | 0 | 0 | 0 | 0 | 0 | 0 | 0 | GM FG% | 31 |
| Tear | n | | | | | | 0 | 1 | 1 | | | 0 | | 0 | | | | | 3PT% FT% | 9- 14 |
| Tota | ils | | | 31-73 | 9-21 | 14-17 | 18 | 22 | 40 | 22 | 16 | 85 | 16 | 17 | 9 | 2 | 6 | -7 | Dead | |
| | | | | | | | | | | | | Tec | hnica | al Fo | uls: | Dwv | er 3 ⁿ | d0:44 | Deau | -an |

Official Basketball Box Score - Final **Miami (FL) at Florida State** 12/21/22 Donald L. Tucker Center, Tallahass 2022-23 ACC Women's Basketball

| | | Shooti | ng By Pe | eriod |
|-----|-----------------|--------|----------|-------|
| +/- | 1 st | FG% | 6-17 | 35.3% |
| -5 | | 3PT% | 1-4 | 25.0% |
| -13 | | FT% | 0-0 | 0% |
| -12 | 2 nd | FG% | 8-19 | 42.1% |
| -9 | | 3PT% | 1-4 | 25.0% |
| -6 | | FT% | 3-4 | 75% |
| -6 | 3 rd | FG% | 7-17 | 41.2% |
| -5 | | 3PT% | 4-6 | 66.7% |
| -3 | | FT% | 6-8 | 75% |
| 10 | 4 th | FG% | 10-20 | 50.0% |
| 14 | | 3PT% | 3-7 | 42.9% |
| 0 | | FT% | 5-5 | 100% |
| 0 | GM | FG% | 31-73 | 42.5% |
| ٥ | | 3PT% | 9-21 | 42.9% |
| _ | | FT% | 14-17 | 82.4% |

| Miam | i (FL) - 73 | | Re | cord: 7- | 4 | | | | | | | | | | | | | |
|------|-------------------------------|---|-------|----------|------|-------|----|-----|-----|----|-----|-----|----|-----|------|------|------|-----|
| | | | | FG | 3P | FT | Re | bou | nds | Fo | uls | TP | ۸. | то | ет | Blo | cks | +/- |
| NO. | Name | | Min | M-A | M-A | M-A | OR | DR | TOT | PF | FD | 115 | AS | 10 | 31 | BS | BA | +/ |
| 3 | Destiny Harden | F | 34:43 | 5-13 | 2-8 | 6-7 | 2 | 5 | 7 | 4 | 6 | 18 | 2 | 0 | 2 | 0 | 0 | 0 |
| 21 | Lola Pendande | F | 30:41 | 0-6 | 0-0 | 3-4 | 3 | 3 | 6 | 4 | 4 | 3 | 2 | 2 | 1 | 0 | 0 | -2 |
| 5 | Karla Erjavec | G | 14:24 | 1-5 | 1-4 | 0-0 | 0 | 1 | 1 | 0 | 1 | 3 | 0 | 1 | 1 | 0 | 0 | -2 |
| 12 | Ja'Leah Williams | G | 40:06 | 5-12 | 0-2 | 0-2 | 2 | 1 | 3 | 3 | 1 | 10 | 4 | 3 | 1 | 0 | 3 | -1 |
| 14 | Haley Cavinder | G | 42:13 | 10-14 | 5-8 | 0-0 | 1 | 3 | 4 | 1 | 2 | 25 | 6 | 2 | 0 | 0 | 1 | -2 |
| 13 | Lashae Dwyer | | 11:53 | 0-2 | 0-1 | 0-0 | 0 | 0 | 0 | 1 | 1 | 0 | 0 | 3 | 0 | 1 | 0 | 5 |
| 32 | Lazaria Spearman | | 15:33 | 4-9 | 0-0 | 2-4 | 6 | 5 | 11 | 3 | 4 | 10 | 0 | 1 | 1 | 1 | 3 | 0 |
| 15 | Hanna Cavinder | | 11:16 | 0-2 | 0-1 | 0-0 | 0 | 1 | 1 | 1 | 0 | 0 | 0 | 0 | 0 | 0 | 0 | 0 |
| 4 | Jasmyne Roberts | | 20:18 | 0-1 | 0-1 | 4-6 | 2 | 2 | 4 | 2 | 4 | 4 | 1 | 0 | 0 | 0 | 0 | -6 |
| 1 | Moulayna Johnson Sidi Baba | | 03:53 | 0-0 | 0-0 | 0-0 | 0 | 0 | 0 | 0 | 0 | 0 | 0 | 1 | 0 | 0 | 0 | -7 |
| Tear | n | | | | | | 2 | 2 | 4 | | | 0 | | 2 | | | | |
| Tota | ils | | | 25-64 | 8-25 | 15-23 | 18 | 23 | 41 | 19 | 23 | 73 | 15 | 15 | 6 | 2 | 7 | -3 |
| | | | | | | | | | | | | | Te | chn | ical | Foul | s::N | ONI |

| | FLA | MIA | F |
|------------------|--------------------------|---------------------------|---|
| Biggest lead | 6 (1 st 5:44) | 12 (2 nd 7:12) | |
| Best Scoring Run | 10(2 nd 2:46) | 9(2 nd 7:12) | Ī |
| Lead Changes | 1 | 2 | 5 |
| Times Tied | | 7 | F |
| Time with Lead | 08:27 | 33:57 | E |

| oints from | FLA | MIA | Pe | erio | d by | Peri | od S | Scori | | | | | |
|--------------|-----|-----|-------|------|------|------|------|-------|-----|--|--|--|--|
| urnovers | 17 | 21 | | 1st | 2nd | 3rd | 4th | OT1 | TOT | | | | |
| aint | 26 | 22 | FLA | 47 | 10 | 4.0 | 00 | | 76 | | | | |
| econd Chance | 17 | 17 | FLA | 17 | 10 | 10 | 22 | 11 | 76 | | | | |
| ast Breaks | 17 | 5 | MIA | 20 | 10 | 10 | 16 | 8 | 73 | | | | |
| ench | 22 | 14 | IVIIA | 20 | 10 | 19 | 10 | 0 | 13 | | | | |
| | | | | | | | | | | | | | |

| Shoo | ting By Pe | eriod |
|---------------------|------------|-------|
| 1st FG% | 8-15 | 53.3% |
| 3PT% | 4-8 | 50.0% |
| FT% | 0-0 | 0% |
| 2 nd FG% | 3-13 | 23.1% |
| 3PT% | 1-4 | 25.0% |
| FT% | 3-6 | 50% |
| 3rd FG% | 6-16 | 37.5% |
| 3PT% | 3-7 | 42.9% |
| FT% | 4-4 | 100% |
| 4 th FG% | 6-13 | 46.2% |
| 3PT% | 0-3 | 0.0% |
| FT% | 4-7 | 57.1% |
| OT FG% | 2-7 | 28.6% |
| 3PT% | 0-3 | 0.0% |
| FT% | 4-6 | 66.7% |
| GM FG% | 25-64 | 39.1% |
| 3PT% | 8-25 | 32.0% |
| FT% | 15-23 | 65.2% |

| ame | Min | FG | 3P | FT | Re | bou | nds | Fo | uls | | | | | Rio | cks | |
|---------------------|--|-------------|---|--|-------------|---|-------------|-------------|-------------|--|---|-------------|-------------|-------------|--|---|
| | Min | | | | | | | | | TP | | TO | | | una | +/- |
| | IVIIII | M-A | M-A | M-A | OR | DR | TOT | PF | FD | 11 | AS | 10 | 31 | BS | BA | +/* |
| akayla Timpson F | 33:41 | 10-13 | 0-0 | 5-5 | 2 | 7 | 9 | 2 | 5 | 25 | 0 | 1 | 2 | 4 | 0 | 8 |
| rin Howard F | 19:53 | 1-2 | 1-2 | 0-0 | 1 | 1 | 2 | 0 | 1 | 3 | 1 | 0 | 0 | 1 | 0 | -2 |
| a'Niya Latson G | 26:25 | 5-12 | 1-3 | 10-10 | 1 | 1 | 2 | 4 | 5 | 21 | 6 | 3 | 1 | 0 | 1 | 11 |
| azmine Massengill G | 31:37 | 3-8 | 0-2 | 0-2 | 0 | 5 | 5 | 4 | 1 | 6 | 4 | 2 | 1 | 0 | 0 | 7 |
| ara Bejedi G | 27:55 | 4-6 | 1-1 | 6-6 | 0 | 1 | 1 | 3 | 6 | 15 | 5 | 7 | 0 | 0 | 0 | 0 |
| ariana Valenzuela | 18:28 | 3-6 | 3-4 | 0-0 | 0 | 1 | 1 | 0 | 0 | 9 | 0 | 1 | 0 | 0 | 0 | 9 |
| 'Mariah Gordon | 15:29 | 2-5 | 2-2 | 0-0 | 0 | 2 | 2 | 1 | 1 | 6 | 1 | 2 | 1 | 1 | 0 | 11 |
| aylor O'Brien | 15:13 | 1-4 | 1-1 | 2-2 | 0 | 1 | 1 | 1 | 2 | 5 | 1 | 0 | 1 | 0 | 1 | -1 |
| rianna Turnage | 06:53 | 0-0 | 0-0 | 0-0 | 0 | 0 | 0 | 0 | 0 | 0 | 0 | 0 | 0 | 0 | 0 | -9 |
| alencia Myers | 04:26 | 1-2 | 0-0 | 0-0 | 1 | 0 | 1 | 2 | 0 | 2 | 0 | 0 | 0 | 0 | 0 | 1 |
| | | | | | 2 | 5 | 7 | | | 0 | | 0 | | | | |
| | | 30-58 | 9-15 | 23-25 | 7 | 24 | 31 | 17 | 21 | 92 | 18 | 16 | 6 | 6 | 2 | 7 |
| | | | | | | | | | | Tac | hnic | al Eo | ule: | Rojo | di arc | 0.4 |
| | 'Niya Latson G zmine Massengill G ira Bejedi G ariana Valenzuela Mariah Gordon iylor O'Brien ianna Turnage | Niya Latson | Niya Latson G 26.25 5.12 2mine Massengill G 31:37 3-8 4-6 4-7 5-7 | Niya Latson G 2625 5-12 1-3 27 27 27 27 27 27 27 2 | Nyya Latson | Niya Latson G 2625 5-12 1-3 10-10 1 2 2 1 2 1 2 1 2 1 2 2 | Nyya Latson | Niya Latson | Niya Latson | Nya Latson G 2625 5-12 1-3 10-10 1 1 2 4 5 2 2 2 2 2 5 5 4 1 1 3 3 3 3 3 3 3 3 | Nya Latson G 28:25 5-12 1-3 10-10 1 1 2 4 5 2 1 2 2 1 2 2 2 2 2 | Niya Latson | Niya Latson | Niya Latson | Niya Latson G 2625 5-12 1-3 10-10 1 1 2 4 5 21 6 3 1 0 1 2 1 2 3 6 3 1 0 2 2 2 2 0 5 5 4 1 6 6 4 2 1 0 0 2 2 2 2 2 2 2 2 | Niya Latson G 26.25 5-12 1-3 10-10 1 1 2 4 5 21 6 3 1 0 1 |

| echnical | Fouls:Bejedi 3 rd 0:44 |
|----------|-----------------------------------|
| | |

| | MIA | FSU | Points from | МІА | FSU | Perio | | _ | | • | |
|------------------|-------------------------|---------------------------|---------------|-----|-----|-------|----|----|----|----|-----|
| Biggest lead | 0 (1st 10:00) | 16 (4 th 4:43) | Turnovers | 18 | 23 | | _ | , | | | TOT |
| Best Scoring Run | 9(3 rd 6:30) | 10(1st 4:25) | Paint | 36 | 34 | - | | | | ì | |
| Lead Changes | (| 0 | Second Chance | 21 | 8 | MIA | 13 | 20 | 24 | 28 | 85 |
| Times Tied | | 0 | Fast Breaks | 18 | 19 | FSU | 04 | 14 | 25 | 6 | 92 |
| Time with Lead | 00:00 | 39:51 | Bench | 27 | 22 | FSU | 24 | 14 | 20 | 2 | 92 |

| | ng By Pe | eriod |
|---------------------|----------|--------|
| 1 st FG% | 8-16 | 50.0% |
| 3PT% | 4-8 | 50.0% |
| FT% | 4-4 | 100% |
| 2 nd FG% | 5-16 | 31.3% |
| 3PT% | 2-3 | 66.7% |
| FT% | 2-2 | 100% |
| 3rd FG% | 9-13 | 69.2% |
| 3PT% | 2-2 | 100.0% |
| FT% | 5-7 | 71.4% |
| 4th FG% | 8-13 | 61.5% |
| 3PT% | 1-2 | 50.0% |
| FT% | 12-12 | 100% |
| GM FG% | 30-58 | 51.7% |
| 3PT% | 9-15 | 60.0% |
| FT% | 23-25 | 92.0% |

TV/RADIO PHOTO ROSTER



KENZA SALGUES Sr. | G | 5-9 MONTPELLIER, FRANCE (INSEP)



MOULAYNA JOHNSON SIDI BABA Sr. | G/F | 6-1 STOCKHOLM, SWEDEN (Solna Gymnasium)



DESTINY HARDEN
Gr. | F | 6-0
CHICAGO, ILL.
(West Virginia/Morgan Park)



JASMYNE ROBERTS
So. | G | 5-10

JACKSONVILLE, FLA.
(Bishop Kenny)



KARLA ERJAVEC
Gr. | G | 5-10
ZAGREB, CROATIA
(Wyoming/Sport Gymnasium)



JA'LEAH WILLIAMS So. | G | 5-9 POMPANO BEACH, FLA. (Blanche Ely)



So. | G | 5-6
TORONTO, CANADA
(The Webb School)



HALEY CAVINDER
Sr. | G | 5-6
GILBERT, ARIZ.
(Fresno State/Gilbert)



HANNA CAVINDER
Sr. | G | 5-6
GILBERT, ARIZ.
(Fresno State/Gilbert)



LOLA PENDANDE Sr. | F | 6-4 ALMERIA, SPAIN (Utah/Ribet Academy)



CHISO OKAFOR Fr. | F | 6-1 MATARÓ, SPAIN (IES Llavaneres)



LAZARIA SPEARMAN Fr. | F | 6-4 DACULA, GA. (Dacula)



LATASHA LATTIMORE So. | F | 6-4 TORONTO, CANADA (Texas/Royal Crown Academic)



KYLA OLDACRE Fr. | C | 6-6 MASON, OHIO (Randolph Mason)



KATIE MEIER HEAD COACH 18TH SEASON



FITZROY ANTHONY ASSOCIATE HEAD COACH EIGHTH SEASON



SHENISE JOHNSON ASSISTANT COACH SECOND SEASON



JOSH PETERSEN ASSISTANT COACH FIRST SEASON