### 2022-23 WOMEN'S BASKETBALL

MIAMI HURRICANES

## **GAME INFO**

#1 Date: Sun., Jan. 1, 2023 Time: 2 p.m. ET Location: Pittsburgh, Pa. Arena: Petersen Events Center Live Stats: pitt.statbroadcast.com Television: ACC Network Extra Radio: WVUM 90.5 Series: 25-9. UM at Miami: 16-1 at Pittsburgh: 7-6 Neutral: 2-2 Last Meeting: 60-50, Miami (2/17/22)

# SCHEDULE (H: 6-4, A: 1-2, N: 0-0)

		-,,	N. 0 0j
	OPPONENT	TV TIM	E/RESULT
Nove 7 10 13 16 20 22 25 25 27	mber MD-EASTERN SHORE STETSON BOSTON UNIVERSITY FLORIDA ATLANTIC at DePaul at Loyola-Chicago NC A&T\$ COLUMBIA	ACCNX ACCNX ACCNX FloHoops ESPN+ ACCNX ACCNX	W, 83-51 W, 80-56 W, 81-46 W, 75-42 L, 98-83 W, 63-45 W, 97-54 L, 78-71
Dece 1 4 11 21 29	mber #17/20 MICHIGAN^ NORTH FLORIDA FLORIDA at Florida State* #5/5 NOTRE DAME*	ACCN ACCNX ACCN ACCNX ACCN	L, 76-64 W, 85-45 L, 76-73 <sup>(07)</sup> L, 92-85 L, 66-63
<b>Janu</b> 1 <b>5</b> <b>8</b> 12 <b>15</b> 19 <b>26</b> 29	ary at Pittsburgh* NORTH CAROLINA* VIRGINIA TECH* at Georgia Tech* WAKE FOREST* at NC State* BOSTON COLLEGE* at Wake Forest*	ACCNX ACCNX RSN ACCN ACCN ACCN RSN ACCNX	2 p.m. 6 p.m. 1 p.m. 8 p.m. 2 p.m. 6 p.m. 2 p.m. 2 p.m.
Febru 2 5 9 12 16 19 23 26	at Clemson* GEORGIA TECH* FLORIDA STATE* at Duke* CLEMSON* at Syracuse* at Louisville* VIRGINIA*	RSN ACCN RSN RSN ACCNX RSN ACCN ACCN	8 p.m. <b>12 p.m.</b> <b>6 p.m.</b> 2 p.m. <b>6 p.m.</b> 1 p.m. 6 p.m. <b>12 p.m.</b>

BOLD CAPS - home game

- ACC game ^ - ACC/Big Ten Challenge

\$ - Miami Thanksgiving Tournament

All times are Eastern

# ATHLETIC COMMUNICATIONS

WBB Contact: Megan Barnes Email: meganbarnes@miami.edu Office Phone: 305-284-6797 Cell Phone: 630-651-8801

# тне матснир

## Miami (7-6, 0-2 ACC)

Head Coach: Katie Meier (Duke '89, '90) Record at UM: 328-216 Career Record: 404-262 Record vs. UP: 9-1



### Pittsburgh (7-6, 0-2 ACC)

Head Coach: Lance White (Texas Tech '96) VS- Record at UP: 39-85 Career Record: 39-85 Record vs. UM: 0-4



# **OUICK HITS**

#### RING IN THE NEW YEAR

Miami is set to ring in the New Year in Pittsburgh, taking on the Panthers on Jan. 1, 2023. The Hurricanes have played on the first day of the new year five times before in program history and 3-2 in those five contests. The last time Miami played on Jan. 1, it fell, 67-66, to Penn in 2014. In the first game of the new year (not necessarily on Jan. 1), the Hurricanes are 31-19 all-time and an even 10-10 when playing on the road.

#### BATTLIN' THE BEST

Miami took No. 5 Notre Dame down to the wire on Thursday, falling one-possession shy of the Fighting Irish, 66-63. The Hurricanes are no strangers to giving top-five teams a challenge as five of the last eight games against top-five foes were decided by three points or less. The highlight of those eight contests was Miami's two-point victory over No. 4 Louisville in the 2022 ACC Tournament quarterfinals.

#### **STEALS ON STEALS**

The Hurricanes recorded 15 steals against Notre Dame, marking the seventh time this season that they totaled 15-plus takeaways in a game. Miami is 5-2 this season when tallying 15 or more steals in a game. The Hurricanes currently sit in second in the ACC in steals per game this season (11.2), trailing only Clemson (11.3).

#### **KEEPING CONSISTENT**

Grad student Destiny Harden has been extremely reliable for the Hurricanes this season, leading the team in both scoring (12.5) and rebounding (5.5). She has scored in double-figures in 10 of 13 games this year.

# **PROBABLE STARTERS** (FROM LAST GAME)

#### Miami Hurricanes

No.	Player	Pos.	Yr.	Ht.	Hometown	PPG	RPG	APG	FG%	3FG%	FT%
3	Destiny Harden	F	Gr.	6-0	Chicago, III.	12.5	5.5	2.2	.471	.375	.737
12	Ja'Leah Williams	G	So.	5-9	Pompano Beach, Fla.	9.8	3.6	2.8	.439	.353	.618
14	Haley Cavinder	G	Sr.	5-6	Gilbert, Ariz.	11.9	4.9	2.8	.424	.424	.882
21	Lola Pendande	F	Sr.	6-4	Almeria, Spain	7.0	4.5	0.8	.450	.000	.633
25	Karla Erjavec	G	Gr.	5-10	Zagreb, Croatia	3.8	1.9	2.2	.256	.178	1.000

#### **Pittsburgh Panthers**

Ν	lo. Player	Pos.	Yr.	Ht.	Hometown	PPG	RPG	APG	FG%	3FG%	FT%	
1	Dayshanette Harris	G	Sr.	5-7	Youngstown, Ohio	9.3	3.3	1.9	.402	.324	.700	
2	Liatu King	F	Jr.	6-0	Washington, D.C.	11.5	8.8	1.2	.458	.000	.625	
5	Amber Brown	F	Sr.	6-0	Monroe, La.	8.5	5.5	1.2	.520	.000	.727	
2	1 Maliyah Johnson	F	So.	6-0	Columbus, Ohio	8.5	3.4	1.1	.410	.333	.800	
2	3 Avery Strickland	G	Fr.	5-10	Knoxville, Tenn.	5.2	2.9	1.2	.397	.297	.429	

1	Both Miami and Pittsburgh are seeking their first ACC victory of the season on Sunday.
3	Three Canes sit in the top 15 in the ACC in steals/game – Dwyer (7th), Harden (t-10th) and Williams (15th).
13	Eight or more Hurricanes have scored in 12 of Miami's 13 games this season.
14	Fourteen of the 15 ACC teams sit in the NET Top 100, the most of any Division I conference.
21	Miami ranks first in the ACC in turnovers forced per game, forcing 21.0 giveaways per contest.

# HEAD-TO-HEAD

Miami	Pitt	sburgh
77.2	Points/Game	67.0
43.4	Field-Goal %	41.9
31.1	3-Point %	32.4
70.6	Free-Throw %	67.9
41.0	Rebounds/Game	38.8
15.8	Assists/Game	14.2
2.6	Blocks/Game	4.0
11.2	Steals/Game	8.5
63.5	Scoring Defense	64.3
42.1	FG% Defense	37.3
31.6	3FG% Defense	31.8
+8.6	Rebound Margin	+0.9
1.0	AST-TO Ratio	0.9

# **QUICK FACTS**

UNIVERSITY INF	ORMATION	
Location		Coral Gables, Fla.
Enrollment		19,096
Founded		1925
Nickname		Hurricanes
Colors		Orange, Green and White
President		Dr. Julio Frenk
Vice President / D	irector of Athletics	Dan Radakovich
Faculty Athletics F	Representative	Dr. Marvin Dawkins
Conference		Atlantic Coast Conference
Arena / Capacity		Watsco Center / 7,972
Ticket Office Phor	ne	1-800-GO-CANES
Press Row Phone		305-284-2111
Website		MiamiHurricanes.com
Mailing Address	5821 San Amaro D	rive, Coral Gables, FL 33146

#### **COACHING STAFF**

Head Coach	Katie Meier	(Duke, '89 [B.A.], '90 [M.A.
Record at Miami		328-217 (18th seasor
Career Record		404-262 (22nd seasor
Assistant Head Coach	Fitzroy Antho	ony (Palm Beach Atlantic '08
Assistant Coach	:	Shenise Johnson (Miami '12
Assistant Coach	Josh	n Petersen (Florida State '12
Dir. of Ops / Coord. of Re	cruiting Lor	nnette Hall (CSU-Northridge '94
Director of Ops / Special	Projects	Margie Gill (Florida '03
Assistant Director of Ops		Maria Brown (Miami '14
Director of Scouting/Anal	ytics Lo	gan Hogrefe (Ohio State '20
Creative Content Special	st	Teren Hart (Miami '16

#### THE MATCHUP

· Miami hits the road for its first ACC road contest of the season, traveling to Pittsburgh, Pa., to take on the Pittsburgh Panthers on Sunday afternoon. Tipoff is set for 2 p.m. and the game will air on ACC Network Extra. Fans can also listen to the game on WVUM 90.5.

· Miami holds a significant advantage in the all-time series between the Hurricanes and the Panthers, coming out on top in 25 of the 34 games played. Miami has won eight straight contests against Pittsburgh and is 12-1 over the last 20 years. However, when playing in Pittsburgh, the Hurricanes are 7-6 all-time.

· Last time the two teams met, Miami came away with the 60-50 victory in Coral Gables. A quartet of Hurricanes tallied double-digit outings, including Ja'Leah Williams (11), Destiny Harden (10) and Jasmyne Roberts (10).

#### LAST TIME OUT

. The Hurricanes took No. 5 Notre Dame down to the wire on Thursday, falling just short of the Fighting Irish, 66-63, at the Watsco Center. Miami rallied from down 10 points at halftime to take a 3-point lead in the third quarter, but could not fend off the fifth-best team in the country.

• Destiny Harden finished the night with 12 points, nine rebounds and five steals and was joined in double-figures by Haley Cavinder and Lashae Dwyer who totaled 12 and 10 points, respectively.

#### **SCOUTING THE PANTHERS**

• Pittsburgh enters Sunday's contest with an identical record to the Hurricanes at 7-6 overall and 0-2 in conference play.

 Junior Liatu King leads the Panthers in both scoring in rebounding, averaging 11.5 points and 8.8 rebounds per game, respectively.

## HURRICANE LEADERS

Led Team in Points		Consecutive Games in Double	
Season	Career	Seaso	
Haley Cavinder 4	48	Haley Cavinder	5 32
Hanna Cavinder	31	Destiny Harden	3 4
Destiny Harden 2	10	Lazaria Spearman	3 4 3 3 2 2 2 2 2
Karla Érjavec	4	Karla Erjavec	2
Lola Pendande	3	Ja'Leah Williams	2 2
	4	Lashae Dwyer	2 2 2 2
Lazaria Spearman 3	3		
Ja'Leah Williams2Lazaria Spearman3Lashae Dwyer2	3 4 3 3	20-Point Games	
Latasha Lattimore 1	1	Sease	on Career
Moulayna Johnson Sidi Baba	1	Haley Cavinder	1 43
Modiayna oonnson olar Baba		Hanna Cavinder	25
Led Team in Rebounds		Destiny Harden	1 7
Season	Career	Lola Pendande	2
Haley Cavinder 3	46	Lashae Dwyer	2 2
	19	Ja'Leah Williams	1 1
2000.0000000000000000000000000000000000			1 1
Moulayna Johnson Sidi Baba	8	Latasha Lattimore	1 1
Lola Pendande 1	8	Baukla Firmer Bakarnalian O	
Ja'Leah Williams	4 3 2	Double-Figure Rebounding Ga	ames
Lazaria Spearman 3	3	Sease	
Latasha Lattimore 2	2	Haley Cavinder	23
Lashae Dwyer 1	1	Destiny Harden	2 8
Hanna Cavinder	1	Lola Pendande	4
Karla Erjavec	1	Hanna Cavinder	3
Jasmyne Roberts	1	Lazaria Spearman	2 2
		Latasha Lattimore	1 2
Double-Figure Scoring Games		Moulayna Johnson Sidi Baba	4 3 2 1 2 2 1 2 1
Season	Career	Ja'Leah Williams	1
Haley Cavinder 8	85		
Hanna Cavinder 1	79	Double-Doubles	
Destiny Harden 8	32	Seaso	on Career
Karla Érjavec 1	29	Haley Cavinder	22
Lola Pendande 2	29	Destiny Harden	2 7
Lola Pendande 2 Ja'Leah Williams 7	16	Lola Pendande	
Lashae Dwyer 5	9	Hanna Cavinder	3
Lazaria Spearman 5	5	Lazaria Spearman	4 3 2 2 1 2
Lazaria Spearman 5 Latasha Lattimore 2	5 5	Latasha Lattimore	2 2 1 2
Moulayna Johnson Sidi Baba	3	Karla Erjavec	1
Jasmyne Roberts 1	2	Nana Lijavec	1
	Z		

# **PROGRAM INFORMATION**

#### **PROGRAM HISTORY**

First Year of Basketball		1972-	73 (51st s	
All-Time Record All-Time ACC Record				1 (.586) 4 (.491)
NCAA Tournament Apps.				t, 2022)
Last NCAAT Opponent S. (	arolina	2022 (1 40		
WNIT Appearances	Jaronna,	2022 (L, 40		t, 2014)
	Stetson	2014 (L, 70		,
	01010011,	2011 (2, 10	00,1100	rtounaj
TEAM INFORMATION				
2021-22 Overall Record		21-13 (12-4		,
ACC Record / Finish			10-	8/ T-7th
Players Returning / Lost				9/5
Starters Returning / Lost				4/1
Newcomers				5
RETURNING STARTERS	POS	PPG	RPG	APG
Destiny Harden	F	7.7	4.2	0.8
Ja'Leah Williams	G	7.3	4.1	2.2
Lola Pendande	F	7.0	4.9	0.6
Karla Erjavec	G	6.8	2.7	2.8
KEY LOSSES (5.0+ PPG)	POS	PPG	RPG	APG
Kelsey Marshall (graduation)	G	13.	7 3.4	2.7
Maeva Djaldi-Tabdi (graduation	) F	6.4	3.4	0.6
RETURNING NUMBERS		AVG	PC	т
Points		32.6	.53	
Rebounds (includes team reb	ounds)	19.0	.50	-
Assists		7.5	.57	
Blocks		1.6	.48	
Steals		5.6	.62	23
Starts		117 of 170	.68	88

#### MAKIN' A CASE

• Sophomore Lashae Dwyer is making a case for ACC Most Improved Player as she has made a huge jump in the offseason between her freshman and sophomore year. She has doubled her production in almost every statistical category and is the Hurricanes' leading bench performer.

• Dwyer already has six double-digit games under her belt, including two 20-point outings, after totaling just four double-figure contests all of last season.

Category	2021-22	2022-23
Points	3.5	9.4
Rebounds	1.7	3.4
Assists	0.7	1.6
Steals	1.3	2.2
Minutes	11.4	20.2
Field Goal %	.350	.553

### **TRANSITION BUCKETS**

• Getting out in transition is the bread and butter of Miami Basketball and the 2022-23 team does just that. The Hurricanes totaled 22 fastbreak points against Notre Dame on Thursday, tying their season high in transition points.

 As a team, Miami averages 14.2 fastbreak points per game and has tallied double-digit points in all but two games this season. Conversely, the Hurricanes have only allowed two opponents to record double-figure transition points this year (Florida and Florida State).

• Miami is limiting its opponents to an average of 7.2 fastbreak points per game this season.

#### **COMEBACK AT THE PETE**

• Last time the Hurricanes visited the Petersen Events Center, they put on a game for the ages, storming back from down 23 points at the 1:23 mark in the first quarter to win, 72-68.

• That game marked the largest comeback (at any point in a game) by a Miami team since the school joined the ACC ahead of the 2004-05 season.

## SMALL GUARD, BIG BOARDS

• Despite standing at a height of just 5-foot-6, Haley Cavinder does not let her shorter stature deter her from hitting the glass. Cavinder currently ranks tied for second on the team in rebounding, averaging 4.9 boards per game (narrowly behind leader Destiny Harden - 5.5).

• Cavinder has led the team in rebounding in three games this season, including against Florida State when she tallied a season-best eight rebounds.

#### **BIG-TIME BENCH**

• The Miami bench continues to show up on a consistent basis, averaging 32.0 points per game this season. A reserve player has led the Hurricanes in scoring in six of Miami's 13 games this season.

• Sophomore Lashae Dwyer currently ranks first among ACC bench players in steals (2.2) and second in scoring (9.3), while freshman Lazaria Spearman sits in fourth and seventh in rebounding (4.9) and sixth (7.2), respectively.

### **ON THE ROAD AGAIN**

• The Hurricanes are back on the road and seeking their first ACC victory this season. Miami is 1-2 in road contests this season and 0-1 in conference road games, falling to Florida State in December.

• Miami is 225-282 (.444) all-time when playing on the road and 85-104 (.452) since Coach Meier took over as head coach.

### ACC POINTS OF PRIDE

• In the latest NET rankings, the ACC has seven teams in the top 30, the most among any conference.

• The ACC landed four teams in the Associated Press Top 10: Notre Dame (5th), North Carolina (6th), NC State (7th) and Virginia Tech (8th).

• Four of the top 20 scoring defenses in the country are in the ACC -- Duke, Georgia Tech, Virginia and Virginia Tech.

# **ACC STANDINGS**

	Team	ACC Rec.	ACC Pct.	Overall Rec.	Overall Pct.	Win Streak
1.	Duke	2-0	1.000	12-1	.923	W7
2.	Notre Dame	2-0	1.000	11-1	.917	W5
3.	Florida State	2-0	1.000	13-2	.867	W2
4.	Louisville	2-0	1.000	11-4	.733	W6
5.	Virginia	2-1	.667	13-1	.929	W1
6.	NC State	1-1	.500	11-2	.846	L1
7.	Syracuse	1-1	.500	10-3	.769	L1
8.	Boston College	1-1	.500	11-4	.733	W4
9.	Clemson	1-1	.500	10-4	.714	W2
10.	Virginia Tech	1-2	.333	11-2	.846	L1
11.	Wake Forest	1-2	.333	10-4	.714	W2
12.	North Carolina	0-1	.000	9-3	.750	L2
13.	Georgia Tech	0-2	.000	9-4	.692	L1
14.	Miami	0-2	.000	7-6	.538	L3
15.	Pittsburgh	0-2	.000	7-6	.538	L1

# - THE POLLS

Asso	Associated Press						
Rk.	Team (No. 1 votes)	Rec.	Pts.				
1	South Carolina (28)	12-0	700				
2	Stanford	13-1	672				
2 3 4	Ohio State	13-0	632				
4	Indiana	12-0	620				
5	Notre Dame	10-1	591				
6	NC State	11-1	531				
7	Virginia Tech	11-1	508				
8	UConn	9-2	499				
9	LSU	12-0	442				
10	UCLA	12-1	433				
11	Utah	12-0	398				
12	lowa	10-3	374				
13	North Carolina	9-2	373				
14	Michigan	11-1	342				
15	Iowa State	8-2	337				
16	Maryland	10-3	304				
17	Oregon	10-2	260				
18	Arizona	10-1	238				
19	Gonzaga	12-2	155				
20	Oklahoma	10-1	139				
21	Creighton	8-3	108				
22	Kanšas	10-1	94				
23	Baylor	9-3	93				
24	Arkansas	13-2	90				
25	St. John's	12-0	75				

**Others receiving votes:** Louisville 19, Duke 18, Villanova 13, Nebraska 10, South Florida 7, Columbia 6, Middle Tennessee 6, Texas 5, Marquette 4, Alabama 4

#### USA Today Coaches Poll

00/1	Today obuonico i		
<u>Rk.</u>	Team (No. 1 votes)	Rec.	Pts.
1	South Carolina (32)	12-0	800
2	Stanford	13-1	767
2 3	Indiana	12-0	727
4	Ohio St.	13-0	710
5	Notre Dame	10-1	666
6	NC State	11-1	628
7	Virginia Tech	11-1	588
8	Connecticut	9-2	551
9	Louisiana State	12-0	521
10	lowa	10-3	470
11	Utah	12-0	466
12	North Carolina	9-2	431
13	UCLA	12-1	425
14	Iowa State	8-2	397
15	Arizona	10-1	321
16	Oregon	10-2	288
17	Maryland	10-3	286
18	Oklahoma	10-1	266
19	Michigan	11-1	260
20	Gonzaga	12-2	161
21	Creighton	8-3	125
22	Baylor	9-3	119
23	Arkansas	13-2	86
24	St. John's	12-0	61
25	Kansas	10-1	54

Others receiving votes: Louisville 47; Florida Gulf Coast 29; Duke 29; South Florida 26; Virginia 18; Middle Tennessee St. 11; Kansas State 11; Nebraska 10; Texas 8; Arizona State 8; Florida 7; Villanova 5; Oregon St. 5; Southern California 4; Marquette 3; Florida State 2; Texas Tech 1; South Dakota State 1; Illinois 1

\*updated 12/27/22

# **NCAA STATS**

## Team

leam		
Category (Value)	NCAA	ACC
Assist/Turnover Ratio (0.97)		
Assists Per Game (15.8)	63	6
Blocks Per Game (2.6)		
Field Goal Percentage (43.4)		
FG Percentage Defense (42.1)	273	15
Fouls Per Game (17.8)	220	13
FT Attempts Per Game (19.38)	82	6
Free Throw Percentage (70.6)	164	8
FT Made Per Game (13.69)	80	7
Rebound Margin (8.6)	36	6
Rebounds (Defensive) (25.3)		
Rebounds (Offensive) (15.7)		
Rebounds Per Game (41)		
Scoring Defense (63.5)		
Scoring Margin (13.7)	56	9
Scoring Offense (77.2)	42	7
Steals Per Game (11.2)	29	2
3-Point Attempts Per Game (20.5).	138	5
3-Point Percentage (31.1)		
3-Point Percentage Defense (31.6)		
3-Pointers Per Game (6.4)		
Turnover Margin (4.62)	42	2
Turnovers Forced Per Game (20.92		
Turnovers Per Game (16.3)		
Winning Percentage (53.8)		

## Individual (Top-75 Nationally)

.....

#### Steals

Lashae Dwyer (29)	
-------------------	--

#### 3-Point Field Goal Percentage

\*updated 12/30/22

#### **NET TRACKER PT. II**

• The ACC continues to prove that it is the best women's basketball conference. Below is a breakdown of the top conferences' NET rankings:

Conference	Top 25	Top 50	Top 100
ACC	5	8	14
	5	9	10
Big Ten	D A	č	
SEC	4	9	13
Pac-12	4	8	10
Big 12	4	6	9
Big East	2	5	8

#### **AN INTERNATIONAL ROSTER**

· With the international flavor to the Miami roster, it comes as no surprise that seven Hurricanes have played on the world stage with their respective national teams.

 Lashae Dwyer and Latasha Lattimore suited up with the U23 Canadian Team at GLOBL JAM this summer. Lola Pendande was named the Star of the Generation (2000s) by the Spanish National Team organization, while Karla Erjavec has played on the Croatian National Team.

• In 2019, Chiso Okafor took home a bronze medal as Spain finished third at the FIBA U16 Women's European Championship. Moulayna Johnson Sidi Baba and Kenza Salgues also spent time with the Swedish and French national programs, respectively.

# VS. 2022-23 OPPONENTS

OPPONENT	REC.	STRK	LAST MEETING
Ark-Pine Bluff	1-0	W1	W, 78-65 (12/6/21)
Boston College	29-19	L1	L, 79-66 (1/23/22)
Boston University	1-0	W1	W, 87-69 (1/11/90)
Clemson	17-8	W4	W, 76-40 (2/27/22)
Columbia	N/A	N/A	N/A
DePaul	0-1	L1	L, 89-83 (11/23/19)
Duke	5-16	W1	W, 61-55 (3/3/22)
Florida	14-28	W2	W, 77-64 (3/21/10)
Florida Atlantic	19-0	W19	W, 56-46 (11/18/21)
Florida State	18-48	W2	W, 76-59 (2/13/22)
Georgia Tech	19-17	W2	W, 51-39 (2/20/22)
Louisville	3-7	W1	W, 61-59 (3/4/22)
Loyola Chicago	2-0	W2	W, 81-43 (12/6/16)
MdEastern Shore	5-11	L3	L, 79-71 (11/26/17)
Michigan	2-2	W1	W, 76-59 (3/31/10)
North Carolina	12-15	L1	L, 85-38 (2/6/22)
North Carolina A&T	3-0	W3	W, 68-67 (11/22/19)
NC State	11-14	L4	L, 60-47 (3/6/22)
North Florida	6-0	W6	W, 81-39 (11/28/20)
Notre Dame	6-22	W1	W, 57-54 (3/5/22)
Pittsburgh	25-9	W8	W, 60-50 (2/17/22)
Stetson	20-4	W1	W, 54-39 (11/14/21)
Syracuse	22-12	W1	W, 71-65 (2/3/22)
Virginia	11-10	W1	W, 71-55 (2/15/22)
Virginia Tech	21-11	L5	L, 70-63 (2/24/22)
Wake Forest	16-11	W1	W, 66-59 (1/27/22)

\*All information is as of the start of the 2022-23 season

# **GAME-BY-GAME BREAKDOWN**

Date	Opponent	Site	Time	TV	Jersey	Tip-off	Attend.	Result
11/7	MD-Eastern Shore	Coral Gables, Fla.	4 p.m.	ACCNX	White	Miami	1,548	W, 83-51
11/10	Stetson	Coral Gables, Fla.	11 a.m.	ACCNX	White	Miami	3,068	W, 80-56
11/13	Boston U.	Coral Gables, Fla.	1 p.m.	ACCNX	White	BU	1,708	W, 81-46
11/16	Florida Atlantic	Coral Gables, Fla.	6 p.m.	ACCNX	White	Miami	1,585	W, 75-42
11/20	DePaul	Chicago, III.	5 p.m.	FloHoops	Green	DePaul	1,237	L, 98-83
11/22	Loyola-Chicago	Chicago, III.	7 p.m.	ESPN+	Orange	Loyola	391	W, 63-45
11/25	NC A&T	Coral Gables, Fla.	3 p.m.	ACCNX	White	NC A&T	1,605	W, 97-54
11/27	Columbia	Coral Gables, Fla.	2 p.m.	ACCNX	White	CU	1,658	L, 78-71
12/1	Michigan	Coral Gables, Fla.	9 p.m.	ACCN	White	Mich.	1, 830	L, 76-64
12/4	North Florida	Coral Gables, Fla.	2 p.m.	ACCNX	White	UM	1,591	W, 85-45
12/11	Florida	Coral Gables, Fla.	4 p.m.	ACCN	White	Florida	3,251	L, 76-73
12/21	Florida State	Tallahassee, Fla.	12 p.m.	ACCNX	Green	FSU	3,022	L, 92-85
12/29	Notre Dame	Coral Gables, Fla.	6 p.m.	ACCN	White	ND	2,153	L, 66-63
1/1	Pittsburgh	Pittsburgh, Pa.	2 p.m.	ACCNX				
1/5	North Carolina	Coral Gables, Fla.	6 p.m.	ACCNX				
1/8	Virginia Tech	Coral Gables, Fla.	1 p.m.	RSN				
1/12	Georgia Tech	Atlanta, Ga.	8 p.m.	ACCN				
1/15	Wake Forest	Coral Gables, Fla.	2 p.m.	ACCNX				
1/19	NC State	Raleigh, N.C.	6 p.m.	ACCN				
1/26	Boston College	Coral Gables, Fla.	6 p.m.	RSN				
1/29	Wake Forest	Winston-Salem, N.C	. 2 p.m.	ACCNX				
2/2	Clemson	Clemson, S.C.	8 p.m.	RSN				
2/5	Georgia Tech	Coral Gables, Fla.	12 p.m.					
2/9	Florida State	Coral Gables, Fla.	6 p.m.	RSN				
2/12	Duke	Durham, N.C.	2 p.m.	RSN				
2/16	Clemson	Coral Gables, Fla.	6 p.m.	ACCNX				
2/19	Syracuse	Syracuse, N.Y.	1 p.m.	RSN				
2/23	Louisville	Louisville, Ky.	6 p.m.	ACCN				
2/26	Virginia	Coral Gables, Fla.	12 p.m.	ACCN				

#### **IT'S A FAMILY TRADITION**

Basketball is a family affair for several Canes:

· Parents: Both Karla Erjavec's mother and father played professional basketball in Croatia and her dad served as an assistant coach for the Croatian national team from 2009-11. Haley and Hanna Cavinder's dad played basketball at Nova Southeastern from 1992-94.

· Cousins: Jasmyne Roberts has two cousins who played college basketball - Shaneese Bailey suited up for the Canes from 2016-18 and Courtney Williams played at South Florida (2012-16). Williams was drafted eighth overall in the 2016 WNBA Draft and has played for Connecticut, Phoenix and Atlanta.

#### CANES OVERSEAS

· Miami currently has 13 alumni playing professional basketball overseas:

- > Czech Republic: Emese Hof
- > England: Hannah Shaw
- > France: Maeva Djaldi-Tabdi, Naomi Mbandu, Laura Quevedo
- > Hungary: Beatrice Mompremier
- > Puerto Rico: Mykea Gray
- > Romania: Adrienne Motley

- > Spain: Laura Cornelius, Serena Geldof
- > Turkey: Keyona Hayes, Jessica Thomas, **Riguna Williams**

#### MEIER'S LEGACY

· Head Coach Katie Meier reached 400 career wins with the victory over South Florida in the first round of the NCAA Tournament last season.

 Meier is one of 57 active Division I coaches to eclipse the 400-win mark and one of just 17 Power 5 coaches to do so.

· With 324 career victories at the University of Miami, Meier is the Hurricanes' all-time winningest coach -- men's or women's basketball.

#### **OFFSEASON PROMOTION**

· Fitzroy Anthony was elevated to the role of associate head coach during the offseason, after spending the 2021-22 season in the role of assistant head coach.

• Anthony enters his eighth season at Miami in 2022-23 and, during that time, has coached six All-ACC performers and helped Miami to the NCAA Tournament in five of the seven years he has been on staff.

### STANDIN' IN THE HALL OF FAME

· The Miami women's basketball program recently had another addition announced to the UM Sports Hall of Fame as 2012 graduate Riguna Williams was named a Class of 2023 inductee.

## STARTING LINEUPS

Date	Opponent	1	2
11/7	MD-Eastern Shore	Erjavec	Cavinder, Hal.
11/10	Stetson	Erjavec	Cavinder, Hal.
11/13	Boston U.	Erjavec	Cavinder, Hal.
11/16	Florida Atlantic	Erjavec	Cavinder, Hal.
11/20	DePaul	Erjavec	Cavinder, Hal.
11/22	Loyola-Chicago	Erjavec	Cavinder, Hal.
11/25	NC A&T	Erjavec	Cavinder, Hal.
11/27	Columbia	Erjavec	Cavinder, Hal.
12/1	Michigan	Erjavec	Cavinder, Hal.
12/4	North Florida	Erjavec	Cavinder, Hal.
12/11	Florida	Erjavec	Cavinder, Hal.
12/21	Florida State	Erjavec	Cavinder, Hal.
12/29	Notre Dame	Erjavec	Cavinder, Hal.
1/1	Pittsburgh		
1/5	North Carolina		
1/8	Virginia Tech		
1/12	Georgia Tech		
1/15	Wake Forest		
1/19	NC State		
1/26	Boston College		
1/29	Wake Forest		
2/2	Clemson		
2/5	Georgia Tech		
2/9	Florida State		
2/12	Duke		

	Duito
2/16	Clemsor

- 2/19 Syracuse
- 2/23 Louisville 2/26 Virginia

3	4	5
Williams	Harden	Pendande

# NET TRACKER

#### MIAMI BY WFFK

Date	NET
12/5	49
12/12	62
12/19	62
12/26	63
1/2	
1/9	
1/16	
1/23	
1/30	
2/6	
2/13	
2/20	
2/27	
3/6	

#### **OPPONENT NET RANKING**

	10	
Previously Played	NET then	NET now
Maryland Eastern Shore	-	309
Stetson	-	273
Boston U.	-	196
Florida Atlantic	-	217
DePaul	-	63
Loyola Chicago	-	214
NC A&T	-	235
Columbia	-	36
Michigan	-	15
North Florida	-	342
Florida	93	85
Florida State	31	25
To Be Played	Date	NET now
Notre Dame	12/29	10
Pittsburgh	1/1	111
North Carolina	1/5	32
Virginia Tech	1/8	13
Georgia Tech	1/12 & 2/5	62
	1/12 0 2/5	02
Wake Forest	1/15 & 1/29	70
Wake Forest	1/15 & 1/29	70
Wake Forest NC State	1/15 & 1/29 1/19	70 9
Wake Forest NC State Boston College	1/15 & 1/29 1/19 1/26	70 9 89
Wake Forest NC State Boston College Clemson	1/15 & 1/29 1/19 1/26 2/2 & 2/16 2/9 2/12	70 9 89 61 25 7
Wake Forest NC State Boston College Clemson Florida State	1/15 & 1/29 1/19 1/26 2/2 & 2/16 2/9	70 9 89 61 25
Wake Forest NC State Boston College Clemson Florida State Duke Syracuse Louisville	1/15 & 1/29 1/19 1/26 2/2 & 2/16 2/9 2/12	70 9 89 61 25 7
Wake Forest NC State Boston College Clemson Florida State Duke Syracuse	1/15 & 1/29 1/19 1/26 2/2 & 2/16 2/9 2/12 2/19	70 9 61 25 7 68

\*updated 12/30/22



# **SPECIALTY STATS**

			UM Big	Opp Big			UM in	Opp in		Pts O	ff TOs		aint	2nc	d Ch	Fast	Brk	Be	nch
Date	Opponent	W/L	Lead	Lead	Ties	Chg	Lead	Lead	Tied	UM	Орр	UM	Орр	UM	Орр	UM	Орр	UM	Орр
11/7	UMES	W	37 (4th)	4 (1st)	1	1	35:48	2:40	1:32	37	15	42	16	25	7	13	4	42	15
11/10	Stetson	W	26 (4th)	1 (1st)	0	1	38:58	1:02	-	26	10	34	18	16	2	12	6	16	20
11/13	Boston U.	W	45 (4th)	-	-	-	38:47	-	1:13	27	12	40	20	19	6	11	8	46	21
11/16	Florida Atlantic	W	37 (4th)	2 (1st)	1	3	36:08	2:22	1:32	25	6	50	22	12	8	22	2	42	14
11/20	DePaul	L	3 (1st)	20 (3rd)	6	6	1:22	35:35	3:03	19	17	36	32	17	15	18	7	33	9
11/22	Loyola-Chicago	W	24 (4th)	-	-	-	37:03	-	2:57	17	6	44	24	10	11	15	5	28	6
11/25	NC A&T	W	46 (4th)	3 (1st)	-	1	38:12	1:22	00:26	36	4	36	26	17	7	12	2	51	12
11/27	Columbia	L	6 (2nd)	9 (4th)	5	14	9:02	29:14	1:34	7	6	42	30	6	8	17	9	18	9
12/1	Michigan	L	2 (2nd)	16 (4th)	5	2	00:17	36:12	3:31	11	28	32	28	16	4	2	3	24	8
12/4	North Florida	W	43 (4th)	3 (1st)	3	2	32:22	4:28	3:10	34	10	30	22	15	2	18	5	51	16
12/11	Florida	L	12 (2nd)	6 (1st)	7	12	33:57	8:27	2:36	21	17	22	26	17	17	5	17	14	22
12/21	Florida State	L	-	16 (4:43)	-	-	-	39:51	00:09	18	23	36	34	21	8	18	19	27	22
12/29	Notre Dame	L	3 (4th)	13 (1st)	7	3	2:37	30:20	7:03	19	10	36	32	12	7	22	6	25	17
1/1	Pittsburgh																		
1/5	North Carolina																		
1/8	Virginia Tech																		
1/12	Georgia Tech																		
1/15	Wake Forest																		
1/19	NC State																		
1/26	Boston College																		
1/29	Wake Forest																		
2/2	Clemson																		
2/5	Georgia Tech																		
2/9	Florida State																		
2/12	Duke																		
2/16	Clemson																		
2/10	Syraouco																		

- 2/19 Syracuse
- 2/23 Louisville
- 2/27 Clemson

# **QUARTER-BY-QUARTER BREAKDOWN**

Quarter	PTS	Opp PTS	Margin	FG%	Opp FG%	3FG%	Opp 3FG%	FT%	Opp FT%	REB	AST	TO	STL	BLK
First	252	205	+47	.498	.438	.479	.356	.644	.750	109	28	59	40	12
Second	241	169	+72	.404	.378	.258	.273	.736	.439	159	41	58	38	6
Third	272	209	+63	.468	.423	.353	.306	.769	.638	130	54	46	37	6
Fourth	221	231	-10	.378	.445	.233	.333	.676	.835	140	53	48	30	10
Overtime	8	11	-3	.286	.250	.000	.000	.667	.900	6	0	1	0	0

# **MONTH-BY-MONTH BREAKDOWN**

<b>Month</b>	Record	<b>PPG</b>	<b>Opp PPG</b>	<b>Margin</b>	<b>FG%</b>	<b>Opp FG%</b>	<b>3FG%</b>	<b>Opp 3FG%</b>	<b>RPG</b>	<b>APG</b>	<b>SPG</b>	<b>BPG</b>
November	6-2	79.1	58.8	+20.4	.448	.389	.304	.299	42.6	16.3	11.0	3.0
December January February March	1-4	74.0	71.0	+3.0	.413	.474	.321	.351	38.4	15.2	11.4	2.0

# MIAMI HURRICANES ROSTER

## **NUMERICAL**

#	NAME	POS.	HT.	CL.	HOMETOWN / HS / LAST SCHOOL
0	Kenza Salgues	G	5-9	Sr.	Montpellier, France / INSEP
1	Moulayna Johnson Sidi Baba	G/F	6-1	Sr.	Stockholm, Sweden / Solna Gymnasium
3	Destiny Harden	F	6-0	Gr.	Chicago, III. / Morgan Park / West Virginia
4	Jasmyne Roberts	G	5-10	So.	Jacksonville, Fla. / Bishop Kenny
5	Karla Erjavec	G	5-10	Gr.	Zagreb, Croatia / Sport Gymnasium / Wyoming
12	Ja'Leah Williams	G	5-9	So.	Pompano Beach, Fla. / Blanche Ely
13	Lashae Dwyer	G	5-8	So.	Toronto, Ontario, Canada / Webb School
14	Haley Cavinder	G	5-6	Sr.	Gilbert, Ariz. / Gilbert / Fresno State
15	Hanna Cavinder	G	5-6	Sr.	Gilbert, Ariz. / Gilbert, Fresno State
21	Lola Pendande	F	6-4	Sr.	Almeria, Spain / Ribet Academy / Utah
22	Chiso Okafor	F	6-1	So.	Mataró, Spain / IES Llavaneres
32	Lazaria Spearman	F	6-4	Fr.	Dacula, Ga. / Dacula
35	Latasha Lattimore	F	6-4	So.	Toronto, Ontario, Canada / Royal Crown / Texas
44	Kyla Oldacre	С	6-6	Fr.	Mason, Ohio / Mason

### **ALPHABETICAL**

#	NAME	POS.	HT.	CL.	HOMETOWN / HS / LAST SCHOOL
14	Haley Cavinder	G	5-6	Sr.	Gilbert, Ariz. / Gilbert / Fresno State
15	Hanna Cavinder	G	5-6	Sr.	Gilbert, Ariz. / Gilbert, Fresno State
13	Lashae Dwyer	G	5-8	So.	Toronto, Ontario, Canada / Webb School
5	Karla Erjavec	G	5-10	Gr.	Zagreb, Croatia / Sport Gymnasium / Wyoming
3	Destiny Harden	F	6-0	Gr.	Chicago, III. / Morgan Park / West Virginia
1	Moulayna Johnson Sidi Baba	G/F	6-1	Sr.	Stockholm, Sweden / Solna Gymnasium
35	Latasha Lattimore	F	6-4	So.	Toronto, Ontario, Canada / Royal Crown / Texas
22	Chiso Okafor	F	6-1	So.	Mataró, Spain / IES Llavaneres
44	Kyla Oldacre	С	6-6	Fr.	Mason, Ohio / Mason
21	Lola Pendande	F	6-4	Sr.	Almeria, Spain / Ribet Academy / Utah
4	Jasmyne Roberts	G	5-10	So.	Jacksonville, Fla. / Bishop Kenny
0	Kenza Salgues	G	5-9	Sr.	Montpellier, France / INSEP
32	Lazaria Spearman	F	6-4	Fr.	Dacula, Ga. / Dacula
12	Ja'Leah Williams	G	5-9	So.	Pompano Beach, Fla. / Blanche Ely

### **BASKETBALL STAFF**

Head Coach: Katie Meier (Duke '89 [B.A] & '90 [M.A.], 18th season) Assistant Head Coach: Fitzroy Anthony (Palm Beach Atlantic '08, eighth season) Assistant Coach: Shenise Johnson (Miami '12, second season) Assistant Coach: Josh Petersen (Florida Sate '12, first season) Director of Ops. / Recruiting: Lonnette Hall (CSU-Northridge '94, 16th season) Director of Ops. / Special Projects: Margie Gill (Florida '03, ninth season) Assistant Director of Ops.: Maria Brown (Miami '14, first season) Director of Scouting / Analytics: Logan Hogrefe (Ohio State '20, second season) Creative Content Specialist: Teren Hart (Miami '16, second season) Strength Coach: Brianne Brown (Southern Utah '15, first season) Athletic Trainer: Silver Harris (Miami '18, second season)

### **PRONUNCIATION GUIDE**

NAME	FIRST	LAST	HOMETOWN	1
Lashae Dwyer	lah-SHAY	Dw-eye-ur		
Karla Erjavec	CAR-lah	AIR-yeh-vets	ZAH-greb	
Latasha Lattimore	luh-TASH-uh	LAT-ih-more		
Katie Meier		MY-urr		
Chiso Okafor	CHEE-so	oh-kah-FOR	mah-tah-ROE	
Kyla Oldacre	KYE-luh	OLD-ay-curr		
Lola Pendande		pen-DAHN-day		, in
Kenza Salgues		SAHL-guh	MOHN-pill-ee-AY	
Moulayna Johnson Sidi Baba	Moo-LAY-nah	See-dee Bah-bah	·	
Ja'Leah Williams	juh-LEE-ah			

# 

CLASS BREAKDOWN	
Freshmen	2
Kyla Oldacre	-
Lazaria Spearman	
Sophomores	5
Lashae Dwyer	_
Latasha Lattimore	
Chiso Okafor	
Jasmyne Roberts	
Ja'Leah Williams	
Seniors	5
Haley Cavinder	
Hanna Cavinder	
Moulayna Johnson Sidi Baba	
Lola Pendande	
Kenza Salgues	
Graduate	2
Karla Erjavec	
Destiny Harden	
GEOGDADHIC RDEAKDOW	N
GEOGRAPHIC BREAKDOW	
Arizona	N 2
<u>Arizona</u> Haley Cavinder	
Arizona	
<mark>Arizona</mark> Haley Cavinder Hanna Cavinder	2
Arizona Haley Cavinder Hanna Cavinder Canada	
Arizona Haley Cavinder Hanna Cavinder Canada Lashae Dwyer	2
Arizona Haley Cavinder Hanna Cavinder Canada	2
Arizona Haley Cavinder Hanna Cavinder Canada Lashae Dwyer Latasha Lattimore	2
Arizona Haley Cavinder Hanna Cavinder Canada Lashae Dwyer Latasha Lattimore Croatia	2
Arizona Haley Cavinder Hanna Cavinder Canada Lashae Dwyer Latasha Lattimore	2
Arizona Haley Cavinder Hanna Cavinder Canada Lashae Dwyer Latasha Lattimore Croatia Karla Erjavec	<u>2</u> <u>2</u> <u>1</u>
Arizona Haley Cavinder Hanna Cavinder Canada Lashae Dwyer Latasha Lattimore Croatia	2
Arizona Haley Cavinder Hanna Cavinder Canada Lashae Dwyer Latasha Lattimore Croatia Karla Erjavec Florida	<u>2</u> <u>2</u> <u>1</u>
Arizona Haley Cavinder Hanna Cavinder Canada Lashae Dwyer Latasha Lattimore Croatia Karla Erjavec Florida Jasmyne Roberts	<u>2</u> <u>2</u> <u>1</u>
Arizona Haley Cavinder Hanna Cavinder Canada Lashae Dwyer Latasha Lattimore Croatia Karla Erjavec Florida Jasmyne Roberts	<u>2</u> <u>2</u> <u>1</u>
Arizona Haley Cavinder Hanna Cavinder Canada Lashae Dwyer Latasha Lattimore Croatia Karla Erjavec Florida Jasmyne Roberts Ja'Leah Williams	2 2 1 2
Arizona         Haley Cavinder         Hanna Cavinder         Canada         Lashae Dwyer         Latasha Lattimore         Croatia         Karla Erjavec         Florida         Jasmyne Roberts         Ja'Leah Williams         France	2 2 1 2
Arizona         Haley Cavinder         Hanna Cavinder         Canada         Lashae Dwyer         Latasha Lattimore         Croatia         Karla Erjavec         Florida         Jasmyne Roberts         Ja'Leah Williams         France	2 2 1 2

Illinois **Destiny Harden** 

Ohio Kyla Oldacre

Spain 2 Chiso Okafor Lola Pendande

Sweden 1 Moulayna Johnson Sidi Baba

1

## **RECORD WHEN**

At home
On the road1-2
Neutral site0-0 Scoring 90-plus points1-0
Scoring 80-plus points
Scoring 70-plus points
Scoring 60-plus points
Scoring under 60 points0-0
Allowing under 60 points
Allowing under 50 points4-0
Allowing under 40 points0-0
Leading at halftime7-1
Trailing at halftime0-5
Tied at halftime0-0
Outrebounding opponent7-2
Outrebounded by opponent0-2
Rebounds tied0-2
Higher field goal percentage7-0
Lower field goal percentage0-6
Field goal percentage tied0-0
Fewer turnovers
More turnovers0-4
Turnovers tied
40-plus field goal percentage6-4 Under 40 field goal percentage1-2
30-plus 3-point field goal percentage4-4
Under 30 3-point field goal percentage
90-plus free throw percentage
80-plus free throw percentage
70-plus free throw percentage
Under 70 free throw percentage2-3
20-plus 3-point attempts
Under 20 3-point attempts2-3
More free throw attempts6-1
Fewer free throw attempts1-5
Free throw attempts tied0-0
More made free throws6-2
Fewer made free throws1-4
Made free throws tied0-0
40-plus free throw attempts0-0
30-plus free throw attempts
20-plus free throw attempts
20-plus turnovers forced
15-plus turnovers forced
10-plus turnovers forced
Under 10 turnovers forced0-0
15-plus turnovers4-4
Under 15 turnovers
20-plus assists2-0
15-plus assists6-2
Under 15 assists1-4
More 3-pointers made5-1
Fewer 3-pointers made1-4
3-pointers made tied1-1
One possession games
Final margin 10 or more points
Final margin fewer than 10 points0-4
Final margin fewer than 5 points0-2
Overtime game         0-1           With a 30-point scorer         0-0
With a 20-point scorer2-3
With a 10-plus rebounder
Versus ranked opponents0-2
Wearing white jerseys
Wearing orange jerseys1-0
Wearing green jerseys0-2
Wearing green jerseys0-2 Wearing black jerseys0-0
Wearing green jerseys       0-2         Wearing black jerseys       0-0         Wearing pink jerseys       0-0
Wearing green jerseys       0-2         Wearing black jerseys       0-0         Wearing pink jerseys       0-0         On Sundays       2-3
Wearing green jerseys       0-2         Wearing black jerseys       0-0         Wearing pink jerseys       0-0         On Sundays       2-3         On Mondays       1-0
Wearing green jerseys       0-2         Wearing black jerseys       0-0         Wearing pink jerseys       0-0         On Sundays       2-3         On Mondays       1-0         On Tuesdays       1-0
Wearing green jerseys         0-2           Wearing black jerseys         0-0           Waring pink jerseys         0-0           On Sundays         2-3           On Mondays         1-0           On Tuesdays         1-0           On Wednesdays         1-1
Wearing green jerseys       0-2         Wearing black jerseys       0-0         Wearing pink jerseys       0-0         On Sundays       2-3         On Mondays       1-0         On Tuesdays       1-0         On Wednesdays       1-1         On Thursdays       1-2
Wearing green jerseys         0-2           Wearing black jerseys         0-0           Wearing pink jerseys         0-0           On Sundays         2-3           On Mondays         1-0           On Tuesdays         1-1           On Tursdays         1-2           On Tursdays         1-1           On Thursdays         1-2           On Fridays         1-0
Wearing green jerseys         0-2           Wearing black jerseys         0-0           Wearing pink jerseys         0-0           On Sundays         2-3           On Mondays         1-0           On Tuesdays         1-1           On Thursdays         1-2           On Thursdays         1-1           On Thursdays         1-2           On Fridays         1-2           On Faturdays         1-0           On Saturdays         0-0
Wearing green jerseys         0-2           Wearing black jerseys         0-0           Wearing pink jerseys         0-0           On Sundays         2-3           On Mondays         1-0           On Tuesdays         1-1           On Hursdays         1-2           On Furdays         1-1           On Thursdays         1-2           On Fridays         1-0

# last time it happened

#### MIAMI INDIVIDUAL

Scored 20-29 points	Lashae Dwyer (23) & Destiny Harden (20) at Florida State (12/21/22)
	Beatrice Mompremier (31) at [19/20] DePaul (11/23/19)
	sey Marshall (20 vs. [4/6] Indiana, 24 vs. [8/8] Maryland) (11/27-12/2/21)
	Tamara James (17) vs. Fairfield (12/28/04)
	Kelsey Marshall (6) at [18/19] Notre Dame (2/10/22)
	Emese Hof (11) at [13/14] Syracuse (1/23/19)
	Desma Thomas (16) vs. Georgetown (2/25/97)
Had 15-19 rebounds	Moulayna Johnson Sidi Baba (16) vs. Syracuse (2/3/22)
Had 20+ rebounds	Beatrice Mompremier (22) vs. [22/20] Árizona State (3/24/19)
Had 10+ assists	Laura Cornelius (10) at [13/14] Syracuse (1/23/19)
Had 5+ blocks	Brianna Jackson (5) at [14/14] Florida State (1/26/20)
Had a double-double	Destiny Harden (11 pts, 10 reb) vs. Columbia (11/27/22)
20 points and 20 rebounds	Beatrice Mompremier (24 pts, 21 reb) vs. [11/11] Marquette (11/15/18)

#### MIAMI TEAM

<u>MIAMI TEAM</u>	
Scored 80-89 points	
Scored 90-99 points	
Scored 100+ points	
Scored 100+ points in a conference game	100 vs. North Carolina (1/26/17)
Had 50-59 rebounds	
Made 30-34 field goals	
Made 35-39 field goals	
Made 40+ field goals	
Made 10-14 3-point field goals	
Made 15+ 3-point field goals	
Made 20-29 free throws	
Made 30+ free throws	
Dished 20-25 assists	
Dished 25-29 assists	
Dished 30+ assists	
Recorded 15-19 steals	
Recorded 20+ steals	
Posted 10+ blocks	
Four players with 10+ pointsDwyer (23), Harden (20), Car	vinder (17), Williams (11) at Florida St. (12/21/22)
Five players with 10+ points Djaldi-Tabdi (10), Erjavec (14), Mar	shall (12), Pendande (11), Williams (10) vs. USF (2/18/22)
Two players with 20+ points Lashae Dwyer (23	), Destiny Harden (20) at Florida State (12/21/22)
Two players with double-figure rebounds Emese Hof (12	
Two players with double-doubles Mompremier (21 pts,	, 10 reb), Hof (10 pts, 12 reb) vs. FGCU (3/22/19)
Won by 30-39 points	
Won by 40-49 points	
Won by 50+ points	
Won in overtime	
Lost in overtime	
Defeated a ranked opponent	
Lost to a ranked opponent	
Defeated a top 6-10 opponent	
Lost to a top 6-10 opponent	
Defeated a top-5 opponent	
Lost to a top-5 opponent	

#### **MIAMI OPPONENT**

Scored 80-89 points	
	58 vs. [1/1] Maryland (1/10/07)
	Darrione Rogers (36) & Aneesah Morrow (35) at DePaul (11/20/22)
Individual had 15-19 rebounds	Angel REese (15) at [8/8] Maryland (12/2/21)
	Crystal Langhorne (22) vs. Maryland (2/17/05)
	Arsula Clark (10) vs. Tulane (12/5/21)
	Taylor Koenen (5) at North Carolina (1/16/20)
	Khadijah Brown (5) vs. Arkansas-Pine Bluff (12/6/21)



#### **MEIER'S CAREER**

Assistant Coach	
1993-94	UNC Asheville
1994-99	Tulane
Associate Head Coach	
1999-2001	Tulane
Head Coach	
2001-05	Charlotte
2005-pres.	Miami

#### **EDUCATION**

Wheaton Central High School, 1985 Duke University B.A. English (Literature), 1989

M.A. English (Teaching English), 1990

#### NCAA APPEARANCES

2003 - Charlotte - First Round
2011 - Miami - Second Round
2012 - Miami - Second Round
2013 - Miami - First Round
2015 - Miami - Second Round
2016 - Miami - First Round
2017 - Miami - Second Round
2018 - Miami - First Round
2019 - Miami - Second Round
2022 - Miami Second Round

#### WNIT APPEARANCES

2004 - Charlotte - Second Round 2005 - Charlotte - First Round 2006 - Miami - Second Round 2010 - Miami - Finals 2014 - Miami - First Round

#### PLAYING CAREER

Wheaton Central High School, 1981-85 Duke University, 1985-90 BBC Mini-Flat Waregem (Belgium), 1990-93

#### MISCELLANEOUS

ACC Rookie of the Year, 1986 GTE Academic All-American, 1988 First Team All-ACC, 1990 Kodak/WBCA District All-American, 1990 Duke Hall of Honor Inductee, 2002 ACC 50th Anniversary Team, 2002 C-USA Coach of the Year, 2003 WBCA Regional Coach of the Year, 2003 ACC Legend, 2006 Wheaton Central HS HOF Inductee, 2009 ACC Coach of the Year, 2011 WBCA Region 2 Coach of the Year, 2011 WBCA Region 2 Coach of the Year, 2011 USA Basketball Coach of the Year, 2013 UM Sports HOF Inductee, 2017

# HEAD COACH KATIE MEIER 18TH SEASON | DUKE, 1989 (B.A.) | DUKE, 1990 (M.A.)

## Career Record: 404-262 | UM Record: 328-217 | ACC Record: 136-134

Katie Meier completed her 17th season at the helm of the Hurricanes' women's basketball program in 2021-22. A well-known and respected figure in women's basketball with 21 years of head coaching experience, Meier has worked tirelessly to put her mark on Miami's program and to build a winning tradition.

In her 17 seasons leading the Canes, Meier has amassed 10 20-win seasons and coached the team to 12 postseason appearances, including 10 straight from 2009-2019. Meier is the all-time winningest basketball coach – men's or women's – at Miami with 324 career victories.

Through the 2021-22 campaign, Meier boasts a career record of 400-256 and holds a 324-211 mark during her time heading up the Miami program

#### Honors and Accolades

Meier has been recognized for her coaching success numerous times throughout her career. From being named a co-recipient of the 2013 USA Basketball National Coach of the Year award following a 9-0 record and gold medal at the 2013 FIBA U19 World Championship, to being inducted into the University of Miami Sports Hall of Fame in 2017, Meier's name has become synonymous with elite basketball.

One of the most prestigious honors bestowed on Meier came at the conclusion of the 2010-11 season when she was named the Associated Press National Coach of the Year - sharing the award with Connecticut's Geno Auriemma and Stanford's Tara VanDerveer. That season, Meier led the Hurricanes into the NCAA tournament for the first time since 2004 and coached the Canes to their first NCAA Tournament win since 1993.

The Canes entered the 2010-11 season with high internal expectations, but were picked eighth in the Preseason ACC Poll. Miami exceeded all outside expectations posting a perfect 20-0 record inside BankUnited Center and finished conference play with a 12-2 record, earning their first regular season conference title since joining the league in 2004. As a result, Meier was named the ACC Coach of the Year and later would be selected as the WBCA/RUSSELL ATHLETIC Region 2 Coach of the Year, as voted on by her peers.

During the 2011-12 season, Meier coached the Canes to their highest ranking in program history at No. 5. Miami went undefeated at home for the second consecutive season, pushing the home win streak to 40 games.

Six coaches who have been assistants for Meier during her head coaching career have gone on to earn Division I head coaching positions: Octavia Blue (Kennesaw State), Lynn Bria (Stetson), Amanda Butler (Florida and Clemson), Darrick Gibbs (North Florida), Carolyn Kieger (Penn State) and Stephanie McCormick (Western Carolina).

#### All About the Players

Meier has developed Miami into a program committed to its players and said players have flourished over the last 15 years.

Five All-Americans have emerged under Meier's tutelage: Tamara James (2006), Shenise Johnson (2011, 2012), Riquna Williams (2011, 2012), Adrienne Motley (2016) and Beatrice Mompremier (2019, 2020).

All five of those players were drafted into the WNBA following their time at Miami, most recently being Mompremier who was selected 20th overall by the Los Angeles Sparks in the 2020 WNBA Draft. In total, Meier has coached 24 players that have gone on to play professionally, whether that is in the WNBA or overseas.

Under Meier's direction, 12 players have earned All-ACC Team postseason accolades, including Shenise Johnson who earned ACC Player of the Year (2011). Five Canes have been tabbed to the ACC All-Defensive Team, while four rookies have made an appearance on the ACC All-Freshman Team. Emese Hof ('18), earned the first ACC Most Improved Player for Miami in program history.

Meier's players have also excelled in the classroom as 12 players have earned a spot on the ACC All-Academic team, with four players earning multi-year bids. Additionally, Miami has placed someone on the ACC Honor Roll in 15 of Meier's 15 seasons.

#### A New Era

Hired April 19, 2005, Meier was appointed by then-Miami AD Paul Dee in front of national and local media, fans, alumni and support staff, signifying the beginning of a new era.

Following an unprecedented career as one of the greatest athletes to ever play in the Atlantic Coast Conference, Meier quickly established herself in the coaching ranks. Following an impressive four-year tenure as the head coach at Charlotte where she helped bring the 49er program into national prominence, Meier made it clear that her goal was to make Miami one of the premier women's basketball programs in the country.

#### Creating a Winning Program

In her first season, Meier wasted little time in making the first steps towards those goals. The Hurricanes posted an impressive overall record of 17-13 and earned a berth into the second round of the 2006 WNIT. Standout Tamara James produced one of the greatest seasons ever seen by a UM player, becoming Miami's all-time leading scorer. James was selected with the eighth overall pick in the 2006 WNBA Draft by the Washington Mystics.

Over the next two years, the Hurricanes continued to develop under Meier's direction. Miami's Renee Taylor emerged as the ACC's leading scorer in 2006-07, while Maurita Reid finished the 2007-08 campaign with 110 steals (second in the ACC and fifth in the NCAA).

With the No. 21-ranked incoming recruiting class, Meier and the Hurricanes saw significant improvement during

the 2008-09 season. The freshman class was highlighted by McDonald's All-American Shenise Johnson of Henrietta, N.Y., and Riquna Williams from nearby Pahokee, Fla. Under Meier's guidance, Johnson was named the ACC Rookie of the Week on three occasions and was named to the ACC All-Freshmen team as well as ACC Honorable Mention. The versatile guard/forward also led the U19 USA team to a gold medal finish in the 2009 World Championships in Bangkok, Thailand.

The 2009-10 season was one of the most successful in program history. Under Meier's vision, the Hurricanes advanced to the WNIT Championship game. Miami posted a 22-14 overall record - the first 20-win campaign since the 2002-03 season and just the eighth all-time in history. In her sophomore season, Johnson was named first team All-ACC, while a healthy Riquna Williams garnered second-team honors. The tandem led Miami to a 5-1 WNIT record - the deepest postseason run in team history, with both earning all-tournament honors along the way.

Following the success of the 2009-10 campaign, Meier signed a contract extension through 2015 and the Hurricanes continued their rise in the ACC. Miami earned a conference regular season title in 2010-11 and returned to the NCAA Tournament for the first time in seven seasons. Johnson was named to four different All-America squads and became the second player in program history to be named the conference player of the year (Frances Savage - BIG EAST - 1992). Williams, along with Johnson, was named First Team All-ACC and was the conference scoring leader, posting 21.7 points per game.

Miami's dominance continued into the 2011-12 season. The Canes finished second in the conference standings with a record of 14-2 and were 26-6 overall, earning a No. 3 seed in the NCAA Tournament.

Seniors Shenise Johnson and Riquna Williams continued to shine in the ACC as the duo were second and third in the league in scoring and each were again named First Team All-ACC. Johnson was also named to the All-ACC Defensive Team for the third consecutive season and earned a place on five different All-America teams, including the WBCA squad for the second straight year. Williams earned AP All-America third team recognition in her final collegiate campaign as well.

After reaching the WNIT in 2014, Meier guided the Hurricanes back to the NCAA Tournament in 2015 and the 11th-seeded Hurricanes defeated No. 6 seed Washington in the first round, before drapping their accord round matching accient third acceded lower, the b

#### the first round, before dropping their second round matchup against third-seeded lowa, the host school.

Earlier in the 2014-15 season, Meier also led the Hurricanes to the program's first win over a team in the top four of the AP Poll. They defeated No. 4/4 Notre Dame, 78-63, the Fighting Irish's only loss in their first two years in the ACC. Sophomore guard Adrienne Motley went on to be named a consensus First Team All-ACC pick after averaging 16.9 points on 49.2 percent shooting. Meier also earned her 250th career win during the season.

In 2015-16, Meier led Miami to a 24-9 record to tie for the fifth-most wins in a season in program history. Miami received a No. 5 seed the NCAA Tournament and made its fifth appearance in the field in the past six years. The 2015-16 campaign also saw the Hurricanes beat both Duke and North Carolina in the same year for the first time. The victory at North Carolina was good for the 200th of Meier's tenure at Miami. Adrienne Motley was also tabbed as a consensus First Team All-ACC honoree for the second straight year, in addition to garnering WBCA All-America Team Honorable Mention recognition.

In 2016-17, Meier guided the Hurricanes to a second straight 24-9 record. In the quarterfinals of the ACC Tournament, Miami again defeated a Florida State team ranked in the top 10, downing the No. 8/12 Seminoles, 56-54, to earn back-to-back semifinal appearances for the first time. The Hurricanes beat four top-25 teams, defeating three ranked teams – two of which were in the top 10 – away from home for the first time in the ACC era. Miami earned a No. 4 seed in the NCAA Tournament, hosting the first two rounds of play, and reached the second round for the fourth time in seven years.

Adrienne Motley and Jessica Thomas were both Second Team All-ACC picks in 2016-17, with Motley becoming Miami's fifth WNBA Draft pick. In addition, Motley, Thomas and Keyona Hayes formed the second Miami teammate trio to all reach 1,000 points and each signed a WNBA contract, the first time three Hurricanes in the same class did so.

Despite losing many talented players to graduation and injuries, Meier led the Hurricanes to a 21-11 finish in 2017-18 and surpassed 250 wins in her tenure with the program. Erykah Davenport, a Second Team All-ACC honoree, and Keyanna Harris became the first Miami seniors to make four straight NCAA Tournaments. Miami had two freshman all-league honorees for the first time since 1992-93 in the BIG EAST, as Mykea Gray and Kelsey Marshall both made the cut.

In 2018-19, Meier guided her team to a 10th consecutive postseason appearance, including an eighth trip to the NCAA Tournament in the last nine years and fifth straight NCAA Tournament bid. Miami also reached 20-plus wins for the ninth time in 10 years and double-digit ACC victories for the seventh time in nine years.

#### Establishing Her Legacy as a Player

Meier's success as a coach is a direct reflection of her playing career as a standout at Duke University. A four-year letter winner for the Blue Devils under head coach Debbie Leonard from 1986-90, Meier's name is scattered throughout the Duke record books.

She currently ranks among the school's all-time career leaders in scoring average (16.2 points per game), steals (232), free throws made (447) and free throws attempted (624). She is also listed among Duke's leaders in career points (1,761), field goals made (653), field goals attempted (1,283), assists (409) and rebounding average (6.1 rebounds per game).

Meier wasted no time making her mark at Duke, earning ACC Rookie of the Year and Basketball Yearbook Freshman All-America honors in 1986. Meier injured her knee in 1988 during her junior season and ultimately missed the entire 1988-89 campaign while recovering.

Meier returned to Duke for her senior season in 1990 without missing a beat, earning Kodak/WBCA District 2 All-America and All-ACC first team accolades while being named the Blue Devils' most valuable player.

In 2002, Meier was honored by Duke for her efforts as a player when she was named to the inaugural induction class in the Blue Devils' Hall of Honor. That same year, Meier was named to the ACC's 50th Anniversary Team. In 2006, she was once again honored by the conference when she was named an ACC Legend at the 2006 ACC Women's Basketball Tournament.

Meier's success on the court was only outdone by her accomplishments in the classroom. She was named to the Dean's List from 1986-88. In 1988 she also earned GTE Academic All-America Second Team honors.

After receiving a bachelor's degree in English with cum laude honors in 1989, Meier went on to earn a master's degree in teaching English from Duke in 1990.

Following her career at Duke, Meier moved overseas to play three seasons with BBC Mini-Flat Waregem in Belgium from 1990-93. There, she helped lead her team to three First Division regular season titles and one Belgian Cup Championship. While in Belgium, Meier also spent time teaching classes of conversational English while coaching teams of 15- to 17-year-olds.

A native of Wheaton, III., Meier graduated from Wheaton Central High School in 1985 and in October 2009 was inducted into her high school's athletic hall of fame.

MEIER `	YEAR-BY-Y	<b>EAR</b>		
		Overall	Conf.	Post-
Year	School	W-L	W-L Finish	Season
2001-02	Charlotte	16-13	7-7 t-7	
2002-03	Charlotte	21-9	12-2 1	NCAA 0-1
2003-04	Charlotte	17-14	8-6 7	WNIT 1-1
2004-05	Charlotte	22-9	9-5 t-5	WNIT 0-1
2005-06	Miami	17-13	6-8 6	WNIT 1-1
2006-07	Miami	11-19	2-12 11	
2007-08	Miami	9-21	2-12 12	
2008-09	Miami	13-17	2-12 t-10	
2009-10	Miami	22-14	4-10 t-10	WNIT 5-1
2010-11	Miami	28-5	12-2 t-1	NCAA 1-1
2011-12	Miami	26-6	14-2 2	NCAA 1-1
2012-13	Miami	21-11	11-7 t-4	NCAA 0-1
2013-14	Miami	16-15	8-8 8	WNIT 0-1
2014-15	Miami	20-13	8-8 8	NCAA 1-1
2015-16	Miami	24-9	10-6 t-5	NCAA 0-1
2016-17	Miami	24-9	10-6 7	NCAA 1-1
2017-18	Miami	21-11	10-6 t-6	NCAA 0-1
2018-19	Miami	25-9	12-4 4	NCAA 1-1
2019-20	Miami	15-15	7-11 t-11	-
2020-21	Miami	11-11	8-10 -	-
2021-22	Miami	21-13	10-8 t-7	NCAA 1-1
2022-23	Miami	4-6	0-2 -	-
	Overall	404-262	174-153	14-15



G • Kenza Salgues Sr. • 5-9 • Montpellier, France

## PLAYER HIGHS Minutes

22-23
Points 22-233, vs. NC A&T (11/25/22) Career7, vs. UNCA (12/20/19)
Field Goals Made 22-23

3-Point Field Goals Made 22-23 ......1, vs. NC A&T (11/25/22) Career......2, 3x, last at Virginia (2/13/20)

**3-Point Field Goals Attempted** 

Free Throws Made

22-23 ..... 

#### **Free Throws Attempted**

Rebounds

22-23 .....2, vs. FAU (11/17/22) Career......2, 4x, last vs. FAU (11/17/22)

Assists 22-23 ......2, vs. Boston U (11/13/22) Career....2, 2x, last vs. Boston U (11/13/22)

Blocks

22-23 ..... Career.....

Steals

22-23 ...... Career.....

**Double-Doubles** 2

it Game

**CAREER STATS** 

Missed the 2021-22 season with	a lower body injury
--------------------------------	---------------------

- · Has appeared in 32 games for the Hurricanes
- · Led all freshmen in 3-pointers made with 11 in 2019-20
- · Ranked the No. 20 international player in the 2018 class by ProspectsNations.com
- · Has represented France at multiple FIBA events, including the U18 Women's European Championship (Division A) in Udine, Italy
- · Graduated from INSEP, a French training institute for the nation's elite athletes between 15-18 (alums include Tony Parker and Clint Capela)



#### 2022-23 game-by-game

				Total		3-Pointers		Free throws												
Opponent	Date	GS	MIN	FG-FGA	РСТ	3FG-3FGA	РСТ	FT-FTA	РСТ	OFF	DEF	тот	AVG	PF	A	то	BLK S	STL	PTS	AVC
UMES	11/07/2022		08:13	0-5	.000	0-4	.000	0-0	.000	1	0	1	1.0	1	0	1	0	0	0	0.0
Boston U.	11/13/2022		05:10	0-2	.000	0-2	.000	0-0	.000	0	0	0	0.5	0	2	0	0	0	0	0.0
Fla. Atlantic	11/16/2022		06:09	0-3	.000	0-2	.000	0-0	.000	1	1	2	1.0	0	0	0	0	0	0	0.0
at Loyola Chicago	11/22/2022		02:24	0-1	.000	0-1	.000	0-0	.000	0	1	1	1.0	1	0	0	0	0	0	0.0
N.C. A&T	11/25/2022		05:21	1-3	.333	1-3	.333	0-0	.000	0	0	0	0.8	0	0	0	0	0	3	0.6
North Florida	12/04/2022		10:27	3-6	.500	2-5	.400	0-0	.000	0	1	1	0.8	1	0	1	0	0	8	1.8
at Florida St.	12/21/2022		00:22	0-1	.000	0-1	.000	0-0	.000	0	0	0	0.7	0	0	0	0	0	0	1.6
Totals		0	38:07	4-21	.190	3-18	.167	0-0	.000	2	3	5	0.7	3	2	2	0	0	11	1.6

#### Player Averages

ŝ												
	Games Played	Minutes/ game	Points/ game	FG Pct	3FG Pct	FT Pct	Rebounds/ game	Assists/ game	Turnovers/ game	Assist/Turnover ratio	Steals/ game	Blocks/ game
	7	5.4	1.6	19.0	16.7	0.0	0.7	0.3	0.3	1.0	0.0	0.0

				Field Goals		3-Point		F-Throws												
SEASON TEAN	1 GP-GS	MIN/AVG	FG-FGA	FG%	3FG-3FGA	3FG%	FT-FTA	FT%	OFF	DEF	тот	AVG	PF-FO	Α	то	BLK	STL	PTS	AVG	
2019-20 UM	25-0	205/8.2	11-49	.224	11-46	.239	4-6	.667	1	12	13	0.5	10-0	9	18	0	0	37	1.5	
2020-21 UM	4-0	12/3.0	0-1 🗠	BY DENGUS	SPORTS 0-1	.000	0-0	.000	0	0	0	0.0	1-0	0	1	0	0	0	0.0	
2022-23 UM	7-0	38/5.4	4-21	.190	3-18	.167	0-0	.000	2	3	5	0.7	3-0	2	2	0	0	11	1.6	
TOTAL	36-0	255/7.1	15-71	.211	14-65	.215	4-6	.667	3	15	18	0.5	14-0	11	21	0	0	48	1.3	



F • Moulayna Johnson Sidi Baba Sr. • 6-1 • Stockholm, Sweden

# **PLAYER HIGHS** -

22-23 ......8, vs. NC A&T (11/25/22) 

Career...... 17, vs. North Florida (11/28/20)

22-23 .... 1, 2x, last vs. Columbia (11/27/22)

Career......16, vs. Syracuse (2/3/22)

Career......4, vs. DePaul (11/23/19)

Minutes

Points

Rebounds

Assists 22-23 .....

Steals 22-23 .....

#### 2022-23 game-by-game

				Tot	al	3-Pointers		Free throws		I	Rebou	unds	5							
Opponent	Date	GS	MIN	FG-FGA	РСТ	3FG-3FGA	РСТ	FT-FTA	РСТ	OFF	DEF 1	гот	AVG	PF	A٦	ro I	BLK S	STL P	тs	AVG
N.C. A&T	11/25/2022		07:41	1-1	1.000	0-0	.000	1-1	1.000	0	1	1	1.0	0	0	0	0	0	3	3.0
Columbia	11/27/2022		05:53	0-1	.000	0-0	.000	0-0	.000	1	0	1	1.0	0	0	0	0	0	0	1.5
Florida	12/11/2022		03:53	0-0	.000	0-0	.000	0-0	.000	0	0	0	0.7	0	0	1	0	0	0	1.0
at Florida St.	12/21/2022		07:02	0-1	.000	0-0	.000	0-0	.000	0	0	0	0.5	1	0	1	0	0	0	0.8
Totals		0	24:29	1-3	.333	0-0	.000	1-1	1.000	1	1	2	0.5	1	0	2	0	0	3	0.8

· Made her first appearance in 2022-23 against NC A&T, recording three points

· Consistent rebounder for the Hurricanes, tallying 22 games with five-plus

The second Swedish player to sign with Miami during Katie Meier's tenure

· Four-star international prospect according to Keil Moore Basketball • Represented Sweden in August 2018 at the FIBA U18 Women's European

rebounds -- including two with 10 or more boards

#### **Player Averages**

NCAA

and a rebound

Championship in Udine, Italy

Games Played	Minutes/ game	Points/ game	FG Pct	3FG Pct	FT Pct	Rebounds/ game	Assists/ game	Turnovers/ game	Assist/Turnover ratio	Steals/ game	Blocks/ game
4	6.1	0.8	33.3	0.0	100.0	0.5	0.0	0.5	0.0	0.0	0.0

#### Career..... 2, 2x, last vs. NC A&T (11/22/19) Blocks

22-23 ..... Career...... 1, 6x, last vs. RMU (12/12/21)

Field Goals Attempted 22-23 .... 1, 3x, last at Florida St. (12/21/22) Career...... 13, vs. North Florida (11/28/20)

#### **3-Point Field Goals Made**

22-23 ..... Career......3, vs. North Florida (11/28/20)

#### **3-Point Field Goals Attempted**

22-23 .. Career..5, 2x, last vs. Virginia Tech (3/4/21)

Free Throws Made 22-23 ......1, vs. NC A&T (11/25/22) Career..4, 4x, last vs. S. Carolina (03/20/22)

Free Throws Attempted 22-23 ......1, vs. NC A&T (11/25/22)

Career... 5, 2x, last at Wake Forest (1/7/21)

#### oubles



# **CAREER STATS**

				Field G	ioals	oals 3-Point			F-Throws			Rebounds												
SEASON	TEAM	GP-GS	MIN/AVG	FG-FGA	FG%	3FG-3FGA	3FG%	FT-FTA	FT%	OFF	DEF	тот	AVG	PF-FO	A	то	BLK	STL	PTS	AVG				
2019-20	UM	25-3	396/15.8	20-77	.260	10-44	.227	8-16	.500	22	36	58	2.3	19-0	20	24	1	9	58	2.3				
2020-21	UM	19-6	359/18.9	22-79	278		.243	16-22	.727	18	50	68	3.6	20-0	7	14	2	4	69	3.6				
2021-22	UM	31-0	445/14.3	14-200	BY GENDUS S	PORTS 4-31	.129	16-24	.667	22	87	109	3.5	21-0	14	21	3	9	48	1.5				
2022-23	UM	4-0	24/6.1	1-3	.333	0-0	.000	1-1	1.000	1	1	2	0.5	1-0	0	2	0	0	3	0.8				
тот	AL	79-9	1224/15.5	57-229	.249	23-112	.205	41-63	.651	63	174	237	3.0	61-0	41	61	6	22	178	2.3				



G • Destiny Harden Gr. • 6-0 • Chicago, Ill.

# PLAYER HIGHS

Minutes 22-23 ..... ..35, vs. Florida (12/11/22) Points Rebounds 22-23 .. 10, 2x, last vs. Columbia (11/27/22) Career...... 13, vs. Jacksonville (11/25/20) Assists Steals ...5, vs. Notre Dame (12/29/22) 22-23 ..... Career..5, 2x, last vs. Notre Dame (12/29/22) Blocks Field Goals Made 22-23 ......7, at Florida St. (12/21/22) Career.....11, 2x, last vs. Louisville (3/4/22) **Field Goals Attempted 3-Point Field Goals Made** 22-23 .... 4, 2x, last at Florida St. (12/21/22) Career... 4, 4x, last at Florida St. (12/21/22) **3-Point Field Goals Attempted** 22-23 .... 8, 2x, last at Florida St. (12/21/22) Career... 8, 2x, last at Florida St. (12/21/22)

**Free Throws Made** 

**Free Throws Attempted** 

ubles 2, last vs. Columbia (11/27/22) 7, last vs. Columbia (11/27/22) Do igit Game 

CAREER STATS

<ul> <li>Has scored in double-figures in 10 of 13 game this season</li> </ul>	n
---	---

- · Miami's leading returning scorer, having averaged 7.7 points per game in 2021-22
- · Scored 15 straight points, including the game-winning buzzer-beater, to take down No. 4 Louisville in the ACC Tournament quarterfinals
- 2022 ACC All-Tournament team member
- Sat out the 2018-19 season due to NCAA transfer rules
- · Listed as a four-star recruit by ProspectsNation.com and a three-star prospect by espnW HoopGurlz
- Earned Chicago Tribune Second Team All-State and USA TODAY All-USA Illinois Second Team honors



#### 2022-23 game-by-game

				Tota	al	3-Pointe	ers	Free th	irows	1	Rebo	ound	5							
Opponent	Date	GS	MIN	FG-FGA	РСТ	3FG-3FGA	РСТ	FT-FTA	PCT	OFF	DEF	тот	AVG	PF	Α	то	BLK	STL	PTS	AVG
UMES	11/07/2022	*	20:39	5-11	.455	0-2	.000	3-4	.750	5	5	10	10.0	0	3	0	2	1	13	13.0
Stetson	11/10/2022	*	20:30	2-4	.500	0-1	.000	8-11	.727	2	4	6	8.0	2	2	0	0	2	12	12.5
Boston U.	11/13/2022	*	22:53	5-10	.500	4-6	.667	0-0	.000	0	4	4	6.7	2	4	1	0	4	14	13.0
Fla. Atlantic	11/16/2022	*	16:17	1-5	.200	0-2	.000	1-2	.500	1	1	2	5.5	2	1	0	0	1	3	10.5
at DePaul	11/20/2022	*	31:14	6-13	.462	3-6	.500	3-4	.750	2	4	6	5.6	4	0	2	0	2	18	12.0
at Loyola Chicago	11/22/2022	*	26:20	5-7	.714	1-2	.500	1-1	1.000	1	3	4	5.3	0	3	3	0	1	12	12.0
N.C. A&T	11/25/2022	*	16:24	3-4	.750	1-2	.500	1-2	.500	0	0	0	4.6	2	2	1	0	1	8	11.4
Columbia	11/27/2022	*	28:54	5-11	.455	1-4	.250	0-0	.000	2	8	10	5.3	4	3	4	1	1	11	11.4
Michigan	12/01/2022	*	25:44	5-10	.500	3-6	.500	0-0	.000	2	2	4	5.1	4	3	4	0	2	13	11.6
North Florida	12/04/2022	*	21:46	3-6	.500	2-3	.667	1-2	.500	0	4	4	5.0	1	2	3	0	1	9	11.3
Florida	12/11/2022	*	34:43	5-13	.385	2-8	.250	6-7	.857	2	5	7	5.2	4	2	0	0	2	18	11.9
at Florida St.	12/21/2022	*	31:05	7-14	.500	4-8	.500	2-2	1.000	1	4	5	5.2	2	1	5	0	3	20	12.6
Notre Dame	12/29/2022	*	26:31	5-13	.385	0-6	.000	2-3	.667	2	7	9	5.5	4	2	1	0	5	12	12.5
Totals		13	323:00	57-121	.471	21-56	.375	28-38	.737	20	51	71	5.5	31	28	24	3	26	163	12.5

#### Player Averages

i luyer P	weruges										
Games Played	Minutes/ game	Points/ game	FG Pct	3FG Pct	FT Pct	Rebounds/ game	Assists/ game	Turnovers/ game	Assist/Turnover ratio	Steals/ game	Blocks/ game
13	24.8	12.5	47.1	37.5	73.7	5.5	2.2	1.8	1.2	2.0	0.2

				Field G	oals	3-Poi	nt	F-Thro	ws		Rebo	unds							Sco	ring
SEASON	TEAM	GP-GS	MIN/AVG	FG-FGA	FG%	3FG-3FGA	3FG%	FT-FTA	FT%	OFF	DEF	тот	AVG	PF-FO	Α	то	BLK	STL	PTS	AVG
2017-18	WVU	35-0	286/8.2	35-79	.443	0-0	.000	18-41	.439	25	26	51	1.5	34-1	12	23	10	19	88	2.5
2019-20	UM	25-15	415/16.6	46-127	.362	12-41	.293	18-31	.581	35	63	98	3.9	58-1	15	39	9	22	122	4.9
2020-21	UM	22-21	519/23.6	89-178	.500	19-61	.311	39-61	.639	32	86	118	5.4	42-0	29	38	9	27	236	10.7
2021-22	UM	24-21	497/20.7	71-	LIHÆ.	STATS	.341	27-39	.692	27	73	100	4.2	43-0	19	43	6	32	184	7.7
2022-23	UM	13-13	323/24.8			<sup>DRTS</sup> 21-56	.375	28-38	.737	20	51	71	5.5	31-0	28	24	3	26	163	12.5
TOTAL FO	OR UM	84-70	1754/20.9	263-588	.447	67-202	.332	112-169	.663	114	273	387	4.6	174-1	91	144	27	107	705	8.4
тоти	۹L	119-70	2040/17.1	298-667	.447	67-202	.332	130-210	.619	139	299	438	3.7	208-2	103	167	37	126	793	6.7



G • Jasmyne Roberts So. • 5-10 • Jacksonville, Fla.

# **PLAYER HIGHS**

#### 2022-23 game-by-game

steals per game as a senior

was named District Champions

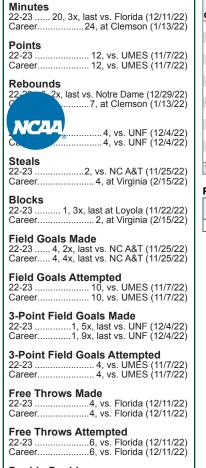
News4Jax Player of the Year two years in a row

· Tallied the second double-digit game of her career with 12 points vs. UMES • In high school, averaged 18.6 points and 8.5 rebounds, 3.0 assists and 3.3

• Led her team to the Florida High School Athletic Association's Final Four, team

• Tabbed the Florida Times-Union All-First Coast Player of the Year and

Named 2021 USA TODAY Greater Jacksonville Female Athlete of the Year



#### **Double-Doubles**

22-23 ..... Career..... **Double-Digit Game** 22-23 ..... 1

Career.....2

	onent Date GS I				al	3-Point	ers	Free t	hrows	I	Rebo	unds	5							
Opponent	Date	GS	MIN	FG-FGA	РСТ	3FG-3FGA	РСТ	FT-FTA	PCT	OFF	DEF	тот	AVG	PF	Α	то	BLK	STL	PTS	AVG
UMES	11/07/2022		20:16	4-10	.400	1-4	.250	3-4	.750	3	2	5	5.0	1	1	4	1	0	12	12.0
Stetson	11/10/2022		15:00	1-3	.333	1-2	.500	2-2	1.000	1	2	3	4.0	1	0	0	1	0	5	8.5
Boston U.	11/13/2022		20:31	1-6	.167	0-2	.000	0-0	.000	2	2	4	4.0	2	1	0	0	0	2	6.3
Fla. Atlantic	11/16/2022		14:15	1-5	.200	0-2	.000	0-0	.000	0	6	6	4.5	4	2	1	0	0	2	5.3
at DePaul	11/20/2022		08:27	1-1	1.000	1-1	1.000	3-4	.750	0	3	3	4.2	1	0	0	0	1	6	5.4
at Loyola Chicago	11/22/2022		11:56	2-4	.500	0-1	.000	0-0	.000	0	3	3	4.0	1	1	0	1	0	4	5.2
N.C. A&T	11/25/2022		16:15	4-8	.500	1-1	1.000	0-1	.000	1	4	5	4.1	3	2	1	0	2	9	5.7
Columbia	11/27/2022		12:14	2-5	.400	1-1	1.000	0-1	.000	2	1	3	4.0	1	1	0	0	0	5	5.6
Michigan	12/01/2022		07:09	0-1	.000	0-1	.000	3-4	.750	0	1	1	3.7	1	0	1	0	0	3	5.3
North Florida	12/04/2022		18:46	3-7	.429	1-3	.333	1-1	1.000	1	1	2	3.5	0	4	0	0	4	8	5.6
Florida	12/11/2022		20:18	0-1	.000	0-1	.000	4-6	.667	2	2	4	3.5	2	1	0	0	0	4	5.5
at Florida St.	12/21/2022		09:45	1-2	.500	0-0	.000	0-0	.000	1	2	3	3.5	0	1	0	0	0	2	5.2
Notre Dame	12/29/2022		13:29	2-8	.250	0-1	.000	3-4	.750	4	2	6	3.7	2	1	2	0	2	7	5.3
Totals		0	188:21	22-61	.361	6-20	.300	19-27	.704	17	31	48	3.7	19	15	9	3	9	69	5.3

#### Player Averages

NCAA

. iayoi r	weinages										
Games Played	Minutes/ game	Points/ game	FG Pct	3FG Pct	FT Pct	Rebounds/ game	Assists/ game	Turnovers/ game	Assist/Turnover ratio	Steals/ game	Blocks/ game
13	14.5	5.3	36.1	30.0	70.4	3.7	1.2	0.7	1.7	0.7	0.2

# **CAREER STATS**

			Field G	oals	3-Poi	int	F-Thr	ows		Rebo	unds	5						Sco	ring
SEASON TEAM	GP-GS	MIN/AVG				A 3FG%	FT-FTA	FT%	OFF	DEF	тот	AVG	PF-FO	Α	то	BLK	STL	PTS	AVG
2021-22 UM	28-0	225/8.0	22-4004	BY GENIUS SI	STATS	.385	5-9	.556	11	30	41	1.5	29-0	11	22	2	21	54	1.9
2022-23 UM	13-0	188/14.5	22-61	.361	6-20	.300	19-27	.704	17	31	48	3.7	19-0	15	9	3	9	69	5.3
TOTAL	41-0	414/10.1	44-108	.407	11-33	.333	24-36	.667	28	61	89	2.2	48-0	26	31	5	30	123	3.0



G • Karla Erjavec Sr. • 5-10 • Zagreb, Croatia

#### — PLAYER HIGHS Minutes

#### 

Points 22-23 ......11, vs. FAU (11/17/22) Career....19, vs. South Alabama (3/24/19)\*

#### Rebounds

#### Assists

Steals 22-23 ......3, at DePaul (11/20/22) Career......6, vs. Chadron State (11/8/18)\*

#### Blocks

22-23 ......1, vs. Stetson (11/10/22) Career.....2, vs. Duke (3/3/22) Field Goals Made 22-23 ......4, vs. FAU (11/17/22)

22-23 ......4, VS. FAU (11/17/22) Career..7, 2x, last at New Mexico (12/7/19)\*

#### Field Goals Attempted

22-23 ......9, vs. FAU (11/17/22) Career.....16, vs. San Diego State (1/9/19)\*

#### 3-Point Field Goals Made

#### 3-Point Field Goals Attempted

22-23 ...... 5, 2x, last vs. NC A&T (11/25/22) Career........ 7, 2x, last vs. Tulane (12/5/21)

Free Throws Made 22-23 .....2, vs. Stetson (11/10/22) Career.....6, vs. Colorado (11/17/19)\*

Free Throws Attempted

28

ubles

#### Doume-Digit Game

22-23 ..... Career.....

# CAREER STATS

				Field G	oals	3-Poi	nt	F-Thr	ows		Rebo	unds							Sco	ring
SEASON	TEAM	GP-GS	MIN/AVG	FG-FGA	FG%	3FG-3FGA	3FG%	FT-FTA	FT%	OFF	DEF	тот	AVG	PF-FO	Α	то	BLK	STL	PTS	AVG
2018-19	UW	34-34	1073/31.5	117-297	.394	33-99	.333	35-46	.761	7	82	89	2.6	58-0	124	90	6	28	302	8.9
2019-20	UW	22-18	592/26.9	49-148	.331	17-55	.309	23-28	.821	4	63	67	3.0	31-0	70	44	3	9	138	6.3
2020-21	UM	17-6	365/21.5	27-81	.333	15-47	.319	3-4	.750	3	18	21	1.2	22-0	34	20	0	9	72	4.2
2021-22	UM	34-34	974/28.7	79-205	ı APE	<b>TATS</b> <sup>103</sup> 8-45	.359	35-44	.795	10	82	92	2.7	43-0	94	74	5	26	230	6.8
2022-23	UM	13-13	293/22.5	20-78BY 6	ENIU <u>B</u> SPOR	s 8-45	.178	2-2	1.000	0	25	25	1.9	11-0	28	26	1	13	50	3.8
TOTAL F	OR UM	64-53	1633/25.5	126-364	.346	60-195	.308	40-50	.800	13	125	138	2.2	76-0	156	120	6	48	352	5.5
тот	۹L	120-105	3297/27.5	292-809	.361	110-349	.315	98-124	.790	24	270	294	2.5	165-0	350	254	15	85	792	6.6

- In ACC play last season, averaged 3.2 assists per game and a 1.6 assist/turnover ratio
- Tallied 22 multi-assist games last season and recorded five or more assists in seven games
- Transferred to Miami in 2020 after playing two seasons at Wyoming
- Named to the Mountain West All-Freshman Team in 2018-19

2022-23 game-by-game

- Member of the U18 and U20 National Women's Team in Croatia
- Represented Croatia at the FIBA Women's Eurobasket Qualifiers in Nov. 2020
- Both parents, MIhaden and Ivana, played basketball professionally and father served as an assistant coach for the Croatian national team from 2009-11; 2013



#### Total 3-Pointers Free throws Rebounds Opponent Date GS MIN FG-FGA PCT 3FG-3FGA PCT FT-FTA PCT OFF DEF TOT AVG PF A TO BLK STL PTS AVG 11/07/2022 22:05 .000 .000 3 3.0 0 2 4 0 UMES \* 0-6 .000 0-5 0-0 0 3 2 0 0.0 11/10/2022 \* 0 4 4 3.5 Stetson 22:41 2-7 .286 0-3 .000 2-2 1.000 1 2 2 1 2 6 3.0 Boston U. 11/13/2022 21:51 2 3.0 .000 0-2 .000 0-0 .000 0 2 4 2 0 0 2.0 0-2 1 1 18:29 Fla. Atlantic 11/16/2022 4-9 .444 .750 0-0 1 2.5 0 2 1 0 0 11 4.3 3-4 .000 0 1 at DePaul 11/20/2022 30:09 0-4 .000 0-2 .000 0-0 .000 0 0 0 2.0 1 4 5 0 3 0 3.4 at Loyola Chicago 11/22/2022 2 2.0 1 4 0 0 1 5 3.7 25:22 .250 0-0 .000 0 2 2-6 .333 1-4 N C A&T 11/25/2022 21.33 3-8 375 2-5 400 0-0 000 0 4 4 2 3 1 3 2 0 1 8 4 3 11/27/2022 \* 4 2.5 Columbia 17:57 1-4 .250 1-3 .333 0-0 .000 0 4 3 1 0 0 0 3 4.1 12/01/2022 \* Michigan 27:54 2-4 .500 0-2 000 0-0 .000 0 1 1 2.3 1 0 5 0 0 4 4.1 North Florida 12/04/2022 \* 20:55 0-6 .000 0-4 .000 0-0 .000 0 0 0 2.1 0 1 0 0 0 0 3.7 Florida 12/11/2022 \* 14:24 1-5 .200 1-4 250 0-0 .000 0 1 1 2.0 0 0 1 0 1 3 3.6 at Florida St. 12/21/2022 \* 11:29 2-7 .286 0-4 .000 0-0 .000 0 0 0 1.8 1 2 1 0 0 4 3.7 Notre Dame 12/29/2022 \* 37:56 3-10 .300 0-0 .000 3 1.9 1 3 3 0 0-3 .000 0 3 2 6 3.8 Totals 13 292:46 20-78 .256 8-45 .178 1.000 0 25 25 1.9 11 28 26 1 13 50 3.8 2-2

#### Player Averages

1	i la y ci P											
	Games Played	Minutes/ game	Points/ game	FG Pct	3FG Pct	FT Pct	Rebounds/ game	Assists/ game	Turnovers/ game	Assist/Turnover ratio	Steals/ game	Blocks/ game
	13	22.5	3.8	25.6	17.8	100.0	1.9	2.2	2.0	1.1	1.0	0.1





G • Ja'Leah Williams So. • 5-9 • Pompano Beach, Fla

# PLAYER HIGHS

honors

in 2019-20

NCAA

### Minutes 22-23 ......40, vs. Florida (12/11/22) Career......40, vs. Florida (12/11/22) Points Rebounds 22-23 ......7, at Florida St. (12/21/22) Career.....10, at Wake Forest (1/27/22) Assists 22-23 .... 4, 4x, last at Florida St. (12/21/22) Career.....7, vs. UAPB (12/6/21) Steals 22-23 ...... 5, vs. UMES (11/7/22) Career......6, vs. UAPB (12/6/21) Blocks 22-23 ......1, 3x, last vs. UNF (12/4/22) Career.....1, 10x, last vs. UNF (12/4/22) Field Goals Made Field Goals Attempted 22-23 ......14, vs. Columbia (11/27/22) Career.....14, vs. Columbia (11/27/22) **3-Point Field Goals Made** 22-23 ......2, vs. Stetson (11/10/22) Career.....2, vs. Stetson (11/10/22) **3-Point Field Goals Attempted**

Career...... 3, 2x, last vs. Stetson (11/10/22)

22-23 ..... Career..... git Game 

	ponent Date GS			Tota	al	3-Point	ers	Free t	nrows	1	Rebo	und	5							
Opponent	Date	GS	MIN	FG-FGA	РСТ	3FG-3FGA	РСТ	FT-FTA	РСТ	OFF	DEF	тот	AVG	PF	Α	то	BLK	STL	PTS	AVG
UMES	11/07/2022	*	22:19	6-7	.857	1-2	.500	1-1	1.000	0	5	5	5.0	2	3	2	1	5	14	14.0
Stetson	11/10/2022	*	21:20	5-12	.417	2-3	.667	2-5	.400	3	0	3	4.0	2	1	1	0	1	14	14.0
Boston U.	11/13/2022	*	22:01	3-8	.375	0-0	.000	0-0	.000	2	2	4	4.0	1	2	1	0	2	6	11.3
Fla. Atlantic	11/16/2022	*	21:24	3-10	.300	0-1	.000	0-0	.000	1	3	4	4.0	1	4	1	1	3	6	10.0
at DePaul	11/20/2022	*	27:18	5-12	.417	0-2	.000	4-7	.571	0	3	3	3.8	3	3	3	0	4	14	10.8
at Loyola Chicago	11/22/2022	*	26:14	3-6	.500	0-0	.000	0-0	.000	2	2	4	3.8	1	3	2	0	0	6	10.0
N.C. A&T	11/25/2022	*	18:12	3-5	.600	0-1	.000	4-4	1.000	2	1	3	3.7	1	3	3	0	0	10	10.0
Columbia	11/27/2022	*	37:54	10-14	.714	1-2	.500	7-11	.636	2	0	2	3.5	3	4	3	0	3	28	12.3
Michigan	12/01/2022	*	21:37	0-6	.000	0-1	.000	0-0	.000	3	0	3	3.4	4	2	7	0	1	0	10.9
North Florida	12/04/2022	*	18:35	3-6	.500	1-2	.500	1-2	.500	2	2	4	3.5	3	1	5	1	0	8	10.6
Florida	12/11/2022	*	40:07	5-12	.417	0-2	.000	0-2	.000	2	1	3	3.5	3	4	3	0	1	10	10.5
at Florida St.	12/21/2022	*	35:06	4-12	.333	1-1	1.000	2-2	1.000	3	4	7	3.8	2	4	2	0	1	11	10.6
Notre Dame	12/29/2022	*	23:28	0-4	.000	0-0	.000	0-0	.000	0	2	2	3.6	3	3	2	0	1	0	9.8
Totals		13	335:33	50-114	.439	6-17	.353	21-34	.618	22	25	47	3.6	29	37	35	3	22	127	9.8

· Earned a spot on the Miami Herald's First Team and Sun Sentinel's First Team for two years straight As a senior, served as team captain and led her team to its first state championship since 1992

#### **Player Averages**

Games Played	Minutes/ game	Points/ game	FG Pct	3FG Pct	FT Pct	Rebounds/ game	Assists/ game	Turnovers/ game	Assist/Turnover ratio	Steals/ game	Blocks/ game
13	25.8	9.8	43.9	35.3	61.8	3.6	2.8	2.7	1.1	1.7	0.2

82 105 187 4.0

Career......10, vs. Columbia (11/27/22)

**Free Throws Made** 

**Free Throws Attempted** 

### **Double-Doubles**

47-41 1251/26.6 147-347 .424

CARE	ER	<b>STA</b>	TS																	
				Field G		3-Poii		F-Thre			Rebo								Sco	
SEASON	TEAM	GP-GS	MIN/AVG	FG-FGA	FG%	<b>3EG-3EGA</b>	3FG%	FT-FTA	FT%	OFF	DEF	тот	AVG	PF-FO	Α	то	BLK	STL	PTS	AVG
2021-22	UM	34-28	915/26.9	97-2	BY GENTUS ST	orts 5-30	.167	49-70	.700	60	80	140	4.1	59-0	75	69	7	65	248	7.3
2022-23	UM	13-13	336/25.8	50-114	.439	6-17	.353	21-34	.618	22	25	47	3.6	29-0	37	35	3	22	127	9.8

.234 70-104 .673

11-47

### 2022-23 game-by-game

Played the best game of her career against Columbia, totaling a career-high

Became the fifth Hurricane in program history to earn ACC All-Freshman Team

· Named the Sun Sentinel Broward County Class 7A-6A Player of the Year

28 points, 10 made field goals and seven made free throws

· 2022 Bob Bradley Spirit and Courage Award recipient · Has tallied 14 double-digit outings in her career

88-0 112 104 10 87 375 8.0

TOTAL



G • Lashae Dwyer So. • 5-6 • Toronto, Ontario, Canada

# PLAYER HIGHS

State Title

NCAA

#### 2022-23 game-by-game

· Set new career highs in points (23) against Florida State · Has tallied 20-plus points in two of her last four games · Ranks eighth among ACC players in steals per game (2.2)

· Helped the Webb School to a 32-2 record and the Division II-Class A

· Ranked the No. 79 overall player in the class of 2021 by espnW HoopGurlz Named a BioSteel All Canadian Basketball Games nominee in 2020 Tabbed the 2020-21 Tennessee Gatorade Player of the Year



**Double-Doubles** 

22-23 ..... Career..... Double-Digit Game 6

```
22-23 .....
```

				Tota	al	3-Point	ers	Free t	hrows		Rebo	und	5							
Opponent	Date	GS	MIN	FG-FGA	РСТ	3FG-3FGA	PCT	FT-FTA	PCT	OFF	DEF	тот	AVG	PF	Α	то	BLK	STL	PTS	AVG
UMES	11/07/2022		14:24	2-5	.400	0-1	.000	1-2	.500	0	2	2	2.0	3	1	1	0	1	5	5.0
Stetson	11/10/2022		13:45	1-3	.333	0-1	.000	0-0	.000	0	1	1	1.5	1	0	1	0	0	2	3.5
Boston U.	11/13/2022		16:17	2-6	.333	0-0	.000	0-0	.000	1	1	2	1.7	0	0	1	0	1	4	3.7
Fla. Atlantic	11/16/2022		20:27	7-8	.875	0-0	.000	0-1	.000	1	3	4	2.3	4	5	1	1	3	14	6.3
at DePaul	11/20/2022		22:33	2-4	.500	0-1	.000	2-2	1.000	5	0	5	2.8	3	1	4	0	1	6	6.2
at Loyola Chicago	11/22/2022		17:13	3-5	.600	0-1	.000	0-0	.000	1	4	5	3.2	1	1	2	0	0	6	6.2
N.C. A&T	11/25/2022		18:33	3-5	.600	1-1	1.000	4-4	1.000	0	1	1	2.9	1	2	3	0	5	11	6.9
Columbia	11/27/2022		27:00	3-6	.500	0-0	.000	3-4	.750	1	5	6	3.3	2	2	4	0	1	9	7.1
Michigan	12/01/2022		29:21	5-10	.500	0-1	.000	2-6	.333	4	4	8	3.8	4	0	3	1	3	12	7.7
North Florida	12/04/2022		22:19	8-11	.727	2-5	.400	2-2	1.000	1	0	1	3.5	3	3	2	0	8	20	8.9
Florida	12/11/2022		11:52	0-2	.000	0-1	.000	0-0	.000	0	0	0	3.2	1	0	3	1	0	0	8.1
at Florida St.	12/21/2022		25:29	7-11	.636	1-1	1.000	8-9	.889	3	1	4	3.3	5	4	2	0	3	23	9.3
Notre Dame	12/29/2022		22:57	4-9	.444	0-1	.000	2-3	.667	2	3	5	3.4	1	2	1	0	3	10	9.4
Totals		0	262:10	47-85	.553	4-14	.286	24-33	.727	19	25	44	3.4	29	21	28	3	29	122	9.4

#### Player Averages

Games Played	Minutes/ game	Points/ game	FG Pct	3FG Pct	FT Pct	Rebounds/ game	Assists/ game	Turnovers/ game	Assist/Turnover ratio	Steals/ game	Blocks/ game
13	20.2	9.4	55.3	28.6	72.7	3.4	1.6	2.2	0.8	2.2	0.2

# **CAREER STATS**

				Field G	ioals	3-Poi	nt	F-Thr	ows	I	Rebo	unds	5						Sco	ring
SEASON	TEAM	GP-GS	MIN/AVG	FG-FGA	FG%	3FG-3FGA	3FG%	FT-FTA	FT%	OFF	DEF	тот	AVG	PF-FO	Α	то	BLK	STL	PTS	AVG
2021-22	UM	30-0	341/11.4	35-1	BY GENITO'S SP	STATS	.208	30-47	.638	26	26	52	1.7	56-1	21	27	2	38	105	3.5
2022-23	UM	13-0	262/20.2		.553			24-33	.727	19	25	44	3.4	29-1	21	28	3	29	122	9.4
тоти	AL	43-0	603/14.0	82-185	.443	9-38	.237	54-80	.675	45	51	96	2.2	85-2	42	55	5	67	227	5.3





G • Haley Cavinder Sr. • 5-6 • Gilbert, Ariz.

# **PLAYER HIGHS**

#### Minutes

22-23 ..... ..42, vs. Florida (12/11/22) Career......45, vs. Boise State (3/4/20)\* Points

22-23 ..... .....25, vs. Florida (12/11/22) 

#### Rebounds

#### Assists

22-23 ..... ......6, vs. Florida (12/11/22) Career...... 13, vs. San Jose State (1/15/22)\*

Steals 

#### Blocks

#### **Field Goals Made**

#### **Field Goals Attempted**

#### 3-Point Field Goals Made

**3-Point Field Goals Attempted** 

Free Throws Made 22-23 .....3, 2x, last vs. Boston U (11/13/22) Career..... 11, 2x, last vs. CSUN (11/23/21)\*

Free Throws Attempted



⊐igit Game 22-23 

- Three-time All-Mountain West Team member, 2021 Mountain West Player of the Year and 2020 Freshman of the Year
- Two-time All-Mountain West Tournament Team honoree
- Set NCAA record for free-throw percentage in a season at 97.3 percent, making 109-of-112 free throws
- · Third player in Mountain West history to lead the league in scoring and rebounding
- · Recorded three triple-doubles in 2021-22, becoming the 20th player in NCAA history to tally three-plus in a season
- · Has scored 20-plus points in 42 games and has tallied 22 double-doubles in her career
  - d Arizona 5A Player of the Year as a senior in high school
- NC44 Tom, played basketball at Nova Southeastern

#### 2022-23 game-by-game

	-			Tota	h	3-Pointe	ers	Free t	hrows	F	Rebo	unds	5							
Opponent	Date	GS	MIN	FG-FGA	РСТ	3FG-3FGA	РСТ	FT-FTA	РСТ	OFF	DEF	тот	AVG	PF	Α	то	BLK	STL	PTS	AVG
UMES	11/07/2022	*	17:57	3-6	.500	3-6	.500	0-0	.000	4	0	4	4.0	1	1	2	0	1	9	9.0
Stetson	11/10/2022	*	25:54	6-9	.667	3-4	.750	3-3	1.000	1	3	4	4.0	1	2	0	0	1	18	13.5
Boston U.	11/13/2022	*	23:20	2-5	.400	2-5	.400	3-3	1.000	1	4	5	4.3	2	5	0	0	2	9	12.0
Fla. Atlantic	11/16/2022	*	24:23	3-9	.333	1-6	.167	0-0	.000	1	5	6	4.8	2	4	2	0	1	7	10.8
at DePaul	11/20/2022	*	32:00	4-12	.333	3-7	.429	0-0	.000	1	3	4	4.6	2	2	3	0	0	11	10.8
at Loyola Chicago	11/22/2022	*	29:57	1-7	.143	0-2	.000	0-0	.000	0	6	6	4.8	0	3	0	1	1	2	9.3
N.C. A&T	11/25/2022	*	17:01	4-7	.571	3-4	.750	0-0	.000	0	2	2	4.4	2	1	0	0	0	11	9.6
Columbia	11/27/2022	*	25:46	3-13	.231	1-6	.167	0-0	.000	2	3	5	4.5	2	0	1	0	0	7	9.3
Michigan	12/01/2022	*	36:26	6-13	.462	0-3	.000	5-6	.833	0	6	6	4.7	2	3	2	0	1	17	10.1
North Florida	12/04/2022	*	26:32	3-9	.333	2-6	.333	2-3	.667	4	1	5	4.7	1	4	1	0	2	10	10.1
Florida	12/11/2022	*	42:13	10-14	.714	5-8	.625	0-0	.000	1	3	4	4.6	1	6	2	0	0	25	11.5
at Florida St.	12/21/2022	*	36:56	7-15	.467	3-6	.500	0-0	.000	3	5	8	4.9	1	3	3	0	1	17	11.9
Notre Dame	12/29/2022	*	35:39	4-13	.308	2-3	.667	2-2	1.000	2	3	5	4.9	0	2	1	0	0	12	11.9
Totals		13	374:04	56-132	.424	28-66	.424	15-17	.882	20	44	64	4.9	17	36	17	1	10	155	11.9

#### **Player Averages**

Games Played	Minutes/ game	Points/ game	FG Pct	3FG Pct	FT Pct	Rebounds/ game	Assists/ game	Turnovers/ game	Assist/Turnover ratio	Steals/ game	Blocks/ game
13	28.8	11.9	42.4	42.4	88.2	4.9	2.8	1.3	2.1	0.8	0.1



				Field Go	als	3-Poi	nt	F-Thro	ws		Rebo	unds							Sco	ring
SEASON	TEAM	GP-GS	MIN/AVG	FG-FGA	FG%	3FG-3FGA	3FG%	FT-FTA	FT%	OFF	DEF	тот	AVG	PF-FO	Α	то	BLK	STL	PTS	AVG
2019-20	Fresno	32-31	1100/34.4	189-491	.385	85-248	.343	49-72	.681	38	195	233	7.3	58-0	117	77	7	47	512	16.0
2020-21	Fresno	28-27	1027/36.7	204-479	.426	58-177	.328	88-104	.846	34	177	211	7.5	36-0	105	71	13	47	554	19.8
2021-22	Fresno	29-29	1105/38.1	204	11 <b>#F</b> S	TATS <sup>0</sup>	.373	109-112	.973	40	234	274	9.4	47-2	166	84	4	43	573	19.8
2022-23	UM	13-13	374/28.8		GENTYSE	<sup>RTS</sup> 28-66	.424	15-17	.882	20	44	64	4.9	17-0	36	17	1	10	155	11.9
TOTAL F	OR UM	13-13	374/28.8	56-132	.424	28-66	.424	15-17	.882	20	44	64	4.9	17-0	36	17	1	10	155	11.9
тот	AL	102-100	3606/35.4	653-1559	.419	227-641	.354	261-305	.856	132	650	782	7.7	158-2	424	249	25	147	1794	17.6





G • Hanna Cavinder Sr. • 5-6 • Gilbert, Ariz.

### **PLAYER HIGHS** Minutes

22-23 ..... ......26, vs. Stetson (11/10/22) Career... 45, 2x, last at Utah State (3/2/22)\*

**Points** 

#### Rebounds

22-23 ......5, at Loyola (11/22/22) Career..9, 2x, last at CSU Bakersfield (12/11/21)\*

#### Assists

22-23 ..... Career ... 9, 2x, last vs. UC Merced (12/28/19)\*

Steals 22-23 ......2, 3x, last vs. UNF (12/4/22) Career......6, vs .UC Merced (12/28/19)\*

#### Blocks

22-23 ..... Career.....1, 9x, last vs. Nevada (2/14/22)\*

#### Field Goals Made

#### Field Goals Attempted

**3-Point Field Goals Made** 22-23 .....2, vs. UNF (12/4/22) Career.4, 3x, last vs. Utah State (1/29/22)\*

**3-Point Field Goals Attempted** 22-23 ...... 5, 2x, last at Loyola (11/22/22) 

**Free Throws Made** 22-23 ......6, vs. NC A&T (11/25/22) Career...10, 2x, last vs. San Jose State (1/15/22)\*

Free Throws Attempted

1

# ubles

МСЛА Jigit Game De 22-23 ..... 

#### • Tallied her first double-digit game as a Hurricane against North Florida (12/4)

- Recorded seven 20-point games in 2021-22
- Two-time All-Mountain West Team member (2020, 2021)
- Three-time Mountain West Player of the Week
- · Has recorded 20-plus points in a game 25 times in her career
- · Named Arizona 5A Offensive Player of the year as a high school senior
- · Father, Tom, played basketball at Nova Southeastern



#### 2022-23 game-by-game

				Tota	al	3-Pointe	ers	Free th	nrows	I	Rebo	unds	5							
Opponent	Date	GS	MIN	FG-FGA	РСТ	3FG-3FGA	РСТ	FT-FTA	PCT	OFF	DEF	тот	AVG	PF	Α	то	BLK	STL	PTS	AVG
UMES	11/07/2022		23:21	2-6	.333	1-5	.200	3-4	.750	0	2	2	2.0	0	2	1	0	1	8	8.0
Stetson	11/10/2022		25:34	0-4	.000	0-4	.000	0-0	.000	0	3	3	2.5	2	4	2	0	0	0	4.0
Boston U.	11/13/2022		21:37	2-5	.400	1-2	.500	0-0	.000	0	1	1	2.0	1	5	2	0	2	5	4.3
Fla. Atlantic	11/16/2022		22:32	2-5	.400	0-2	.000	0-0	.000	0	2	2	2.0	1	0	1	0	0	4	4.3
at DePaul	11/20/2022		04:24	0-1	.000	0-0	.000	0-0	.000	0	0	0	1.6	0	1	1	0	0	0	3.4
at Loyola Chicago	11/22/2022		18:29	4-9	.444	1-5	.200	0-0	.000	2	3	5	2.2	1	1	1	0	0	9	4.3
N.C. A&T	11/25/2022		23:09	0-2	.000	0-2	.000	6-8	.750	0	3	3	2.3	1	3	1	0	2	6	4.6
Columbia	11/27/2022		01:03	0-0	.000	0-0	.000	0-0	.000	0	0	0	2.0	0	0	0	0	0	0	4.0
Michigan	12/01/2022		03:25	0-0	.000	0-0	.000	0-0	.000	0	0	0	1.8	1	0	0	0	0	0	3.6
North Florida	12/04/2022		20:40	4-7	.571	2-4	.500	1-1	1.000	1	3	4	2.0	1	2	0	0	2	11	4.3
Florida	12/11/2022		11:16	0-2	.000	0-1	.000	0-0	.000	0	1	1	1.9	1	0	0	0	0	0	3.9
at Florida St.	12/21/2022		04:59	0-1	.000	0-0	.000	0-0	.000	0	2	2	1.9	0	1	0	0	0	0	3.6
Totals		0	180:29	14-42	.333	5-25	.200	10-13	.769	3	20	23	1.9	9	19	9	0	7	43	3.6

#### Player Averages

i iuyci r	weituges										
Games Played	Minutes/ game	Points/ game	FG Pct	3FG Pct	FT Pct	Rebounds/ game	Assists/ game	Turnovers/ game	Assist/Turnover ratio	Steals/ game	Blocks/ game
12	15.0	3.6	33.3	20.0	76.9	1.9	1.6	0.8	2.1	0.6	0.0



				Field Go	bals	3-Poi	nt	F-Thro	ws		Rebo	unds							Sco	ring
SEASON	TEAM	GP-GS	MIN/AVG	FG-FGA	FG%	3FG-3FGA	3FG%	FT-FTA	FT%	OFF	DEF	тот	AVG	PF-FO	Α	то	BLK	STL	PTS	AVG
2019-20	Fresno	32-31	1123/35.1	182-418	.435	22-103	.214	116-141	.823	21	58	79	2.5	41-1	118	79	3	56	502	15.7
2020-21	Fresno	28-27	985/35.2	191-412	.464	26-87	.299	69-99	.697	22	79	101	3.6	52-0	109	75	4	50	477	17.0
2021-22	Fresno	29-29	1075/37.1	157-401	IPP20		.362	66-82	.805	14	97	111	3.8	48-1	107	74	2	51	422	14.6
2022-23	UM	12-0	180/15.0	14-4-2 B	, GEJ <b>प्रो</b> ध के क	rts 5-25	.200	10-13	.769	3	20	23	1.9	9-0	19	9	0	7	43	3.6
TOTAL F	OR UM	12-0	180/15.0	14-42	.333	5-25	.200	10-13	.769	3	20	23	1.9	9-0	19	9	0	7	43	3.6
тот	AL	101-87	3363/33.3	544-1273	.427	95-331	.287	261-335	.779	60	254	314	3.1	150-2	353	237	9	164	1444	14.3



**F • Lola Pendande** Sr. • 6-4 • Almeria, Spain

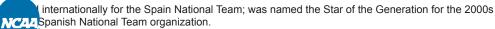
### — PLAYER HIGHS Minutes

#### Points Rebounds Career......15, vs. Robert Morris (12/12/21) Assists 22-23 ...... 2, 3x, last vs. Florida (12/11/22) Career...... 3\*, vs. Stanford (2/14/20) Steals Blocks 22-23..2, 2x, last at Florida State (12/21/22) Career.. 4, 4x, last at Boston Coll. (1/23/22) Field Goals Made 22-23 ......7, vs. Stetson (11/10/22) Career......9, vs. Colorado (12/29/19) **Field Goals Attempted** 22-23 ..9, 3x, last vs. Notre Dame (12/29/22) Career...... 15, vs. Providence (12/16/19) **3-Point Field Goals Made** 22-23 ..... Career..... 3-Point Field Goals Attempted 22-23 Career...... 2, vs. Washington St (11/25/21) Free Throws Made 22-23 ......4, vs. FAU (11/17/22) Career.....9, vs. Oregon State (2/1/20) Free Throws Attempted oubles st vs. Robert Morris (12/12/21) git Game 22 .....

- · Set a new season-high in scoring with 16 points at Clemson in 2022
- Tallied her first double-double as a Cane with 11 points and a career-high 15 rebounds against Robert Morris last season
- · Led the Canes in rebounding with 4.9 boards per game last year
- Transferred to Miami from Utah after her sophomore year
- Earned PAC-12 All-Freshman honorable mention status in 2019-20 season
- Named the John R. Wooden Southern California High School Player of the Year in 2018



• In High school, was named MaxPreps California All-State honorable mention as a senior after being MaxPreps Player of the Game 14 times at Ribet Academy.



#### 2022-23 game-by-game

				Tota	al	3-Pointe	ers	Free th	irows		Rebo	unds	5							
Opponent	Date	GS	MIN	FG-FGA	РСТ	3FG-3FGA	РСТ	FT-FTA	РСТ	OFF	DEF	тот	AVG	PF	Α	то	BLK	STL	PTS	AVO
UMES	11/07/2022	*	22:14	2-7	.286	0-0	.000	1-2	.500	4	2	6	6.0	4	1	1	0	2	5	5.0
Stetson	11/10/2022	*	20:52	7-9	.778	0-0	.000	0-1	.000	4	3	7	6.5	0	2	2	1	1	14	9.5
Boston U.	11/13/2022	*	10:16	2-4	.500	0-0	.000	2-2	1.000	0	2	2	5.0	2	0	3	0	0	6	8.3
Fla. Atlantic	11/16/2022	*	14:33	1-2	.500	0-0	.000	4-5	.800	2	4	6	5.3	0	0	1	1	0	6	7.8
at DePaul	11/20/2022	*	18:48	2-4	.500	0-0	.000	3-4	.750	2	0	2	4.6	3	1	3	0	0	7	7.6
at Loyola Chicago	11/22/2022	*	14:46	5-8	.625	0-0	.000	0-0	.000	0	2	2	4.2	4	1	2	1	1	10	8.0
N.C. A&T	11/25/2022	*	17:48	4-7	.571	0-0	.000	1-2	.500	3	1	4	4.1	3	0	1	1	1	9	8.1
Columbia	11/27/2022	*	27:41	2-9	.222	0-0	.000	0-2	.000	4	2	6	4.4	5	1	1	2	3	4	7.6
Michigan	12/01/2022	*	17:52	2-4	.500	0-0	.000	2-4	.500	4	0	4	4.3	5	1	2	0	2	6	7.4
North Florida	12/04/2022	*	23:47	3-4	.750	0-0	.000	1-2	.500	1	2	3	4.2	0	2	1	0	1	7	7.4
Florida	12/11/2022	*	30:41	0-6	.000	0-0	.000	3-4	.750	3	3	6	4.4	4	2	2	0	1	3	7.0
at Florida St.	12/21/2022	*	26:38	2-7	.286	0-0	.000	2-2	1.000	5	3	8	4.7	4	0	2	2	1	6	6.9
Notre Dame	12/29/2022	*	22:24	4-9	.444	0-0	.000	0-0	.000	0	2	2	4.5	3	0	2	1	2	8	7.0
Totals		13	268:21	36-80	.450	0-0	.000	19-30	.633	32	26	58	4.5	37	11	23	9	15	91	7.0

#### Player Averages

Games Played	Minutes/ game	Points/ game	FG Pct	3FG Pct	FT Pct	Rebounds/ game	Assists/ game	Turnovers/ game	Assist/Turnover ratio	Steals/ game	Blocks/ game
13	20.6	7.0	45.0	0.0	63.3	4.5	0.8	1.8	0.5	1.2	0.7

# CAREER STATS

					Field G	oals	3-Poi	nt	F-Thro	ws		Rebo	unds							Scol	ring
	SEASON	TEAM	GP-GS	MIN/AVG	FG-FGA	FG%	3FG-3FGA	3FG%	FT-FTA	FT%	OFF	DEF	тот	AVG	PF-FO	Α	то	BLK	STL	PTS	AVG
	2019-20	Utah	31-29	722/23.3	136-236	.576	0-0	.000	62-85	.729	63	119	182	5.9	108-3	38	68	34	25	334	10.8
	2020-21	Utah	21-9	315/15.0	35-91	.385	0-2	.000	28-47	.596	33	54	87	4.1	56-3	9	36	12	10	98	4.7
I	2021-22	UM	34-34	661/19.5	99-187 36-	-52 <del>2</del>	etate	.000	40-58	.690	59	106	165	4.9	95-3	20	61	28	24	238	7.0
	2022-23	UM	13-13	268/20.6	36-200	y gefieldsGP	DRTS 0-0	.000	19-30	.633	32	26	58	4.5	37-2	11	23	9	15	91	7.0
	TOTAL FO	OR UM	47-47	930/19.8	135-267	.506	0-3	.000	59-88	.670	91	132	223	4.7	132-5	31	84	37	39	329	7.0
	тоти	4L	99-85	1966/19.9	306-594	.515	0-5	.000	149-220	.677	187	305	492	5.0	296-11	78	188	83	74	761	7.7



**F • Chiso Okafor** So. • 6-1 • Mataró, Spain

## **PLAYER HIGHS**

Minutes 22-23 ...... Career...... 7, 2x, last vs. Indiana (11/27/21)

Rebounds

22-23 ...... Career...... 2, 2x, last vs. Indiana (11/27/21)

Assists 22-23 ...... Career.....1, vs. Stetson (11/14/21)

Steals 22-23 Career.....1, vs. FAU (11/18/21)

Blocks 22-23 ...... Career.....1, vs. Beth-Cook (11/12/21)

Field Goals Made 22-23 ..... Career...... 1, vs. Jackson State (11/9/21)

Field Goals Attempted 22-23 Career..... 2, 2x, last vs. Indiana (11/27/21)

3-Point Field Goals Made 22-23 ..... Career.

3-Point Field Goals Attempted 22-23 ...... Career.....

**Free Throws Made** 22-23 Career.....1, vs. Indiana (11/27/21)

Free Throws Attempted 22-23 ..... Career.....4, vs. Indiana (11/27/21)

Double-Doubles 22-23 Career

Double-Digit Game



# **CAREER STATS**

				Field G	ioals	3-Poir	nt	F-Thr	ows	F	lebo	unds							Sco	oring
SEASON	TEAM	GP-GS	MIN/AVG	FG-FGA	FG%	3FG-3FGA	3FG%	FT-FTA	FT%	OFF	DEF	ΤΟΤ Α\	'G PI	-FO	Α	то	BLK	STL	PTS	AVG
2021-22	UM	7-0	26/3.7	1-4	.250	0-0	.000	1-4	.250	2	4	60	9	4-0	1	6	1	1	3	0.4
тоти	AL	7-0	26/3.7	1-4	.250	0-0	.000	1-4	.250	2	4	6 0	9	4-0	1	6	1	1	3	0.4

- Will miss the 2022-23 season due to offseason surgery
- Recorded her first points as a Cane in the 2021-22 season opener against Jackson State
- Competed at the 2019 FIBA U16 Women's European Championship in Skopje, Macedonia; averaged 11.6 points and 7.3 rebounds over seven games
- In a victory over France, tallied 23 points and 10 rebounds for second double-double of the tournament

#### 2022-23 game-by-game



F • Lazaria Spearman Fr. • 6-4 • Dacula, Ga.

# **PLAYER HIGHS**

#### 2022-23 game-by-game



		,		`	
Do	uble-Do	ubles			
22-	23		 	 	 . 2
	reer				

## Double-Digit Game

13-0

**CAREER STATS** 

2022-23 UM

TOTAL

22

				Tot	al	3-Pointe	ers	Free th	nrows		Rebo	unds	5							
Opponent	Date	GS	MIN	FG-FGA	PCT	3FG-3FGA	РСТ	FT-FTA	PCT	OFF	DEF	тот	AVG	PF	A	то	BLK	STL	PTS	AVG
UMES	11/07/2022		18:21	2-7	.286	0-1	.000	2-3	.667	3	1	4	4.0	3	1	3	0	2	6	6.0
Stetson	11/10/2022		19:08	2-4	.500	0-0	.000	3-5	.600	1	7	8	6.0	2	0	2	0	1	7	6.5
Boston U.	11/13/2022		14:09	4-8	.500	0-1	.000	2-2	1.000	3	5	8	6.7	4	0	3	0	0	10	7.7
Fla. Atlantic	11/16/2022		19:16	6-11	.545	0-0	.000	3-5	.600	6	4	10	7.5	0	0	1	1	2	15	9.5
at DePaul	11/20/2022		17:33	7-7	1.000	0-0	.000	5-5	1.000	0	1	1	6.2	3	0	0	0	0	19	11.4
at Loyola Chicago	11/22/2022		12:59	1-3	.333	0-0	.000	1-2	.500	0	2	2	5.5	4	0	1	0	1	3	10.0
N.C. A&T	11/25/2022		19:56	4-6	.667	0-0	.000	4-7	.571	4	1	5	5.4	2	0	1	0	2	12	10.3
Columbia	11/27/2022		05:27	0-1	.000	0-0	.000	0-0	.000	0	1	1	4.9	1	0	1	1	0	0	9.0
Michigan	12/01/2022		22:08	2-5	.400	0-0	.000	0-0	.000	3	4	7	5.1	4	2	3	0	0	4	8.4
North Florida	12/04/2022		16:13	1-1	1.000	0-0	.000	2-2	1.000	2	2	4	5.0	3	2	0	0	0	4	8.0
Florida	12/11/2022		15:33	4-9	.444	0-0	.000	2-4	.500	6	5	11	5.5	3	0	1	1	1	10	8.2
at Florida St.	12/21/2022		07:00	0-1	.000	0-0	.000	0-2	.000	2	0	2	5.3	4	0	0	0	0	0	7.5
Notre Dame	12/29/2022		08:31	2-3	.667	0-0	.000	0-0	.000	1	0	1	4.9	2	0	1	1	0	4	7.2
Totals		0	196:13	35-66	.530	0-2	.000	24-37	.649	31	33	64	4.9	35	5	17	4	9	94	7.2

#### Player Averages

Games Played	Minutes/ game	Points/ game	FG Pct	3FG Pct	FT Pct	Rebounds/ game	Assists/ game	Turnovers/ game	Assist/Turnover ratio	Steals/ game	Blocks/ game
13	15.1	7.2	53.0	0.0	64.9	4.9	0.4	1.3	0.3	0.7	0.3

# No. 26 recruit (ASGR Basketball) and No. 30 recruit (espnW HoopGurlz) Gwinnett Daily Post All Region 8-AAAAAA Player of the Year

against Florida (12/11)

- Dacula's all-time leading scorer and rebounder
- Named to Naismith High School Trophy Underclassmen Girls Watch List

Recorded her second career double-double with 10 points and 11 rebounds

- Invited to 2022 U.S. U18 National Team Trials
- Two-time Gwinnett Daily Post Super Six honoree
- Second-best player from Georgia in 2022 class





196/15.1

13-0 196/15.1

**Field Goals** 

35-66 .530

.530

SEASON TEAM GP-GS MIN/AVG FG-FGA FG% 3FG-3FGA 3FG% FT-FTA FT%

35-66

3-Point

.000

0-2

0-2

**F-Throws** 

.649

.649

31 33 64

31 33

24-37

.000 24-37

Rebounds

OFF DEF TOT AVG PF-FO A TO BLK STL

35-0 5 17

35-0 5 17

4.9

64 4.9

4 9

4 9

Scoring

PTS AVG

94 7.2

94 7.2



F • Latasha Lattimore So. • 6-4 • Toronto, Ontario, Canada

# - PLAYER HIGHS -

#### • Will miss the remainder of the 2022-23 season with an ACL injury sustained in early December

- · Posted a breakout game against BU, totaling 25 points and 10 rebounds for her second career double-double
- Played in all 32 games as a freshman at Texas
- Totaled three double-digit games in 2021-22
- Helped Texas to the 2022 Big 12 Championship title and NCAAT Elite Eight
- No. 38 prospect coming out of high school in the class of 2021
- Top-ranked Canadian player per ESPN
- Played on the Canadian U23 Women's National Team at GLOBL JAM in 2022



#### 2022-23 game-by-game

Minutes 22-23	Opr UM
Points 22-2325, vs. Boston U (11/13/22) Career25, vs. Boston U (11/13/22)	Ste Bos Fla.
	at L N.C Col
Ass 22-23 1, 4x, last vs. NC A&T (11/25/22) Career3, vs. New Orleans (11/9/21)*	Mic Tot Pla
Steals 22-233, vs. NC A&T (11/25/22) Career4, vs. UTRGV (1/9/22)*	Ga
Blocks 22-232, at Loyola (11/22/22) Career3, at Texas Tech (2/9/22)*	
Field Goals Made 22-23	
Field Goals Attempted 22-23	
<b>3-Point Field Goals Made</b> 22-23 1, 2x, last vs. NC A&T (11/25/22) Career 1, 2x, last vs. NC A&T (11/25/22)	
<b>3-Point Field Goals Attempted</b> 22-23 1, 4x, last vs. NC A&T (11/25/22) Career 1, 8x, last vs. NC A&T (11/25/22)	
Free Throws Made 22-23	
Free Throws Attempted 22-23	
Double-Doubles           22-23         1           Career         2, last vs. Boston U (11/13/22)	
Double-Digit Game 22-23	

	Double-Digit Game
l	22-23
l	
l	22-23 Career
l	04.00

# **CAREER STATS**

			_																	
				Field G	ioals	3-Poir	nt	F-Thr	ows		Rebo	ounds							Sco	ring
SEASON	TEAM	GP-GS	MIN/AVG	FG-FGA	FG%	3FG-3FGA	3FG%	FT-FTA	FT%	OFF	DEF	тот	AVG	PF-FO	Α	то	BLK	STL	PTS	AVG
2021-22	UT	32-1	330/10.3	44-87	.506	0-5	.000	15-39	.385	38	51	89	2.8	32-0	8	30	20	10	103	3.2
2022-23	UM	9-0	128/14.2	27.004	Y GENTUS SPO	<b>TAT<u>5</u></b>	.500	13-18	.722	11	18	29	3.2	6-0	4	9	7	5	69	7.7
TOTAL FO	OR UM	9-0	128/14.2	27-47	.574	2-4	.500	13-18	.722	11	18	29	3.2	6-0	4	9	7	5	69	7.7
тоти	4L	41-1	458/11.2	71-134	.530	2-9	.222	28-57	.491	49	69	118	2.9	38-0	12	39	27	15	172	4.2

#### Total **3-Pointers** Free throws Rebounds ponent Date GS MIN FG-FGA PCT 3FG-3FGA PCT FT-FTA PCT OFF DEF TOT AVG PF A TO BLK STL PTS AVG ES 11/07/2022 10:11 3-5 .600 0-0 .000 5-7 .714 4 1 5 5.0 1 1 1 1 0 11 11.0 2 3.5 2 1 4 etson 11/10/2022 15:16 0-1 .000 0-1 .000 2-2 0 2 0 0 2 6.5 1.000 ston U. 11/13/2022 21:55 1.000 10 5.7 10-14 .714 1-1 4-5 .800 4 6 1 0 1 1 0 25 12.7 . Atlantic 11/16/2022 22:15 3-6 .500 0-1 .000 1-2 .500 0 1 1 4.5 1 1 1 1 1 7 11.3 DePaul 11/20/2022 07.34 1-1 1.000 0-0 000 0-0 000 0 0 0 3.6 0 0 0 0 0 2 9.4 Loyola Chicago 11/22/2022 14:20 3-6 .500 0-0 .000 0-0 .000 0 2 2 3.3 1 0 1 2 1 6 8.8 C. A&T 11/25/2022 18:07 3-6 .500 1-1 1.000 0-1 .000 2 4 6 3.7 0 1 0 0 3 7 8.6 lumbia 11/27/2022 10:12 2-4 .500 0-0 .000 0-0 .000 0 1 1 3.4 0 0 0 0 0 4 8.0 2-4 .500 0-0 .000 1-1 2 3.2 0 0 1 0 5 7.7 chigan 12/01/2022 08:24 1.000 1 1 2 otals 0 128:14 27-47 .574 2-4 .500 13-18 .722 11 18 29 3.2 6 4 9 7 5 69 7.7

#### ayer Averages

Games Played	Minutes/ game	Points/ game	FG Pct	3FG Pct	FT Pct	Rebounds/ game	Assists/ game	Turnovers/ game	Assist/Turnover ratio	Steals/ game	Blocks/ game
9	14.2	7.7	57.4	50.0	72.2	3.2	0.4	1.0	0.4	0.6	0.8



C • Kyla Oldacre Fr. • 6-6 • Mason, Ohio

## **PLAYER HIGHS**

22-23 ......9, vs. Notre Dame (12/29/22) Career......9, vs. Notre Dame (12/29/22)

Career.......4, vs. Notre Dame (12/29/22)

#### 2022-23 game-by-game

2022 McDonald's All-American

· Fifth-best post player in the 2022 class · All-Ohio first-team honoree as a senior

· Invited to 2022 U.S. U18 National Team Trials

· Played her first game as a Hurricane at Florida State (12/21)

· No. 25 recruit in the country, according to espnW HoopGurlz

· Helped Mason to a state runner-up finish in 2022 Division I championship

· Earned MVP honors at Nike Nationals in 2021 after registering two 20-point

				Tot	al	3-Point	ers	Free t	hrows		Rebou	nds	5							
Opponent	Date	GS	MIN	FG-FGA	РСТ	3FG-3FGA	РСТ	FT-FTA	РСТ	OFF	DEF T	от	AVG	PF	A	то	BLK	STL I	PTS	AVG
at Florida St.	12/21/2022		04:09	1-1	1.000	0-0	.000	0-0	.000	0	0	0	0.0	2	0	1	0	0	2	2.0
Notre Dame	12/29/2022		09:05	1-3	.333	0-0	.000	2-2	1.000	1	1	2	1.0	2	0	0	0	0	4	3.0
Totals		0	13:14	2-4	.500	0-0	.000	2-2	1.000	1	1	2	1.0	4	0	1	0	0	6	3.0

#### **Player Averages**

outings

NCAA

Games Played	Minutes/ game	Points/ game	FG Pct	3FG Pct	FT Pct	Rebounds/ game	Assists/ game	Turnovers/ game	Assist/Turnover ratio	Steals/ game	Blocks/ game
2	6.6	3.0	50.0	0.0	100.0	1.0	0.0	0.5	0.0	0.0	0.0

## Assists

Minutes

Points

Rebounds

22-23 ..... Career.....

#### Steals

22-23 Career

# NCAA.

Jals Made Fien 22-23 .. 1, 2x, last vs. Notre Dame (12/29/22) Career. 1, 2x, last vs. Notre Dame (12/29/22)

#### **3-Point Field Goals Made** 22-23 .....

Career..... **3-Point Field Goals Attempted** 22-23 ..... Career.....

**Free Throws Made** 22-23 ......2, vs. Notre Dame (12/29/22) Career......2, vs. Notre Dame (12/29/22)

## **Free Throws Attempted**

#### **Double-Doubles**

22-23 ..... Career.....

#### **Double-Digit Game**

22-23 ..... Career.....

# **CAREER STATS**

					Field G	oals	3-Poi	nt	F-Th	rows	R	ebo	unds						Sco	ring
SE	ASON	TEAM	GP-GS	MIN/AVG	FG-FGA	FG%	3FG-3FGA	3FG%	FT-FTA	FT%	OFF C	DEF '	TOT AVG	PF-FO	A	то	BLK	STL	PTS	AVG
20	)22-23	UM	2-0	13/6.6	2-4	.500	0-0	.000	2-2	1.000	1	1	2 1.0	4-0	0	1	0	0	6	3.0
	TOTA	۹L	2-0	13/6.6	2-4	.500	0-0	.000	2-2	1.000	1	1	2 1.0	4-0	0	1	0	0	6	3.0

#### @CANESWBB | MIAMIHURRICANES.COM



# **2022-23 OVERALL STATS**

				Score by Periods						
Overall	Home	Away	Neutral	Team	1st	2nd	3rd	4th	ОТ	тот
7-6	6-4	1-2	0-0		252				0	1003
0-2	0-1	0-1	0-0		2.52				0	
7-4	6-3	1-1	0-0	Opponents	205	169	209	231	11	825
	7-6 0-2	7-6 6-4 0-2 0-1	7-6         6-4         1-2           0-2         0-1         0-1	7-6         6-4         1-2         0-0           0-2         0-1         0-1         0-0	Overall         Home         Away         Neutral           7-6         6-4         1-2         0-0           0-2         0-1         0-1         0-0	Overall         Home         Away         Neutral           7-6         6-4         1-2         0-0           0-2         0-1         0-1         0-0	Overall         Home         Away         Neutral           7-6         6-4         1-2         0-0           0-2         0-1         0-1         0-0	Overall         Home         Away         Neutral           7-6         6-4         1-2         0-0           0-2         0-1         0-1         0-0	Overall         Home         Away         Neutral           7-6         6-4         1-2         0-0           0-2         0-1         0-1         0-0	Overall         Home         Away         Neutral           7-6         6-4         1-2         0-0           0-2         0-1         0-1         0-0

Team Box Score

	Blaver				Tota	ıl	3-Poi	nt	F-Thr	ow		Rebo	ounds	;								
NO.	Player	GP-GS	MIN	AVG	FG-FGA	FG%	3FG-3FGA	3FG%	FT-FTA	FT%	OFF	DEF	тот	AVG	PF	DQ	Α	то	BLK	STL	PTS	AVG
3	HARDEN, Destiny	13-13	323:00	24.8	57-121	.471	21-56	.375	28-38	.737	20	51	71	5.5	31	0	28	24	3	26	163	12.5
14	CAVINDER, Haley	13-13	374:04	28.8	56-132	.424	28-66	.424	15-17	.882	20	44	64	4.9	17	0	36	17	1	10	155	11.9
12	WILLIAMS, Ja'Leah	13-13	335:33	25.8	50-114	.439	6-17	.353	21-34	.618	22	25	47	3.6	29	0	37	35	3	22	127	9.8
13	DWYER, Lashae	13-0	262:10	20.2	47-85	.553	4-14	.286	24-33	.727	19	25	44	3.4	29	1	21	28	3	29	122	9.4
35	LATTIMORE, Latasha	9-0	128:14	14.2	27-47	.574	2-4	.500	13-18	.722	11	18	29	3.2	6	0	4	9	7	5	69	7.7
32	SPEARMAN, Lazaria	13-0	196:13	15.1	35-66	.530	0-2	.000	24-37	.649	31	33	64	4.9	35	0	5	17	4	9	94	7.2
21	PENDANDE, Lola	13-13	268:21	20.6	36-80	.450	0-0	.000	19-30	.633	32	26	58	4.5	37	2	11	23	9	15	91	7.0
4	ROBERTS, Jasmyne	13-0	188:21	14.5	22-61	.361	6-20	.300	19-27	.704	17	31	48	3.7	19	0	15	9	3	9	69	5.3
5	ERJAVEC, Karla	13-13	292:46	22.5	20-78	.256	8-45	.178	2-2	1.000	0	25	25	1.9	11	0	28	26	1	13	50	3.8
15	CAVINDER, Hanna	12-0	180:29	15.0	14-42	.333	5-25	.200	10-13	.769	3	20	23	1.9	9	0	19	9	0	7	43	3.6
44	OLDACRE, Kyla	2-0	13:14	6.6	2-4	.500	0-0	.000	2-2	1.000	1	1	2	1.0	4	0	0	1	0	0	6	3.0
0	SALGUES, Kenza	7-0	38:07	5.4	4-21	.190	3-18	.167	0-0	.000	2	3	5	0.7	3	0	2	2	0	0	11	1.6
1	JOHNSON SIDI BABA, Moulayna	4-0	24:29	6.1	1-3	.333	0-0	.000	1-1	1.000	1	1	2	0.5	1	0	0	2	0	0	3	0.8
Теа	im			-							25	26	51					10				
Tot	al	13	2625		371-854	.434	83-267	.311	178-252	.706	204	329	533	41.0	231	3	206	212	34	145	1003	77.2
Ор	ponents	13	2625		300-713	.421	72-228	.316	153-217	.705	114	307	421	32.4	237	5	187	272	47	77	825	63.5

	UM	OPP
Scoring	1003	825
Points per game	77.2	63.5
Scoring margin	+13.7	-
Field goals-att	371-854	300-713
Field goal pct	.434	.421
3 point fg-att	83-267	72-228
3-point FG pct	.311	.316
3-pt FG made per game	6.4	5.5
Free throws-att	178-252	153-217
Free throw pct	.706	.705
F-Throws made per game	13.7	11.8
Rebounds	533	421
Rebounds per game	41.0	32.4
Rebounding margin	+8.6	-
Assists	206	187
Assists per game	15.8	14.4
Turnovers	212	272
Turnovers per game	16.3	20.9
Turnover margin	+4.6	-
Assist/turnover ratio	1.0	0.7
Steals	145	77
Steals per game	11.2	5.9
Blocks	34	47
Blocks per game	2.6	3.6
Winning streak	0	-
Home win streak	0	-
Attendance	19997	4650
Home games-Avg/Game	10-2000	3-1550
Neutral site-Avg/Game	-	0-0

Team Results				
Date	Opponent		Score	Att.
11/07/2022	UMES	W	83-51	1548
11/10/2022	Stetson	W	80-56	3068
11/13/2022	Boston U.	W	81-46	1708
11/16/2022	Fla. Atlantic	W	75-42	1585
11/20/2022	at DePaul	L	83-98	1237
11/22/2022	at Loyola Chicago	W	63-45	391
11/25/2022	N.C. A&T	W	97-54	1605
11/27/2022	Columbia	L	71-78	1658
12/01/2022	Michigan	L	64-76	1830
12/04/2022	North Florida	W	85-45	1591
12/11/2022	Florida	Lot	73-76	3251
12/21/2022	at Florida St.	L	85-92	3022
12/29/2022	Notre Dame	L	63-66	2153



2-23 ACC STATS

Game Records					Score by Periods										
Record	Overall	Home	Away	Neutral	Team	1st	2nd	3rd	4th	ОТ	тот				
ALL GAMES	0-2	0-1	0-1	0-0	Miami (FL)	26	38	46	38	0	148				
CONFERENCE	0-2	0-1	0-1	0-0						0	-				
NON-CONFERENCE	0-0	0-0	0-0	0-0	Opponents	45	34	37	42	0	158				

**Team Box Score** 

Na	Disver				Tota	al	3-Poi	nt	F-Th	row		Rebo	ound	S								
NO.	Player	GP-GS	MIN	AVG	FG-FGA	FG%	3FG-3FGA	3FG%	FT-FTA	FT%	OFF	DEF	тот	AVG	PF	DQ	Α	το ι	BLK	STL	PTS	AVG
13	DWYER, Lashae	2-0	48:25	24.2	11-20	.550	1-2	.500	10-12	.833	5	4	9	4.5	6	1	6	3	0	6	33	16.5
3	HARDEN, Destiny	2-2	57:36	28.8	12-27	.444	4-14	.286	4-5	.800	3	11	14	7.0	6	0	3	6	0	8	32	16.0
14	CAVINDER, Haley	2-2	72:35	36.3	11-28	.393	5-9	.556	2-2	1.000	5	8	13	6.5	1	0	5	4	0	1	29	14.5
21	PENDANDE, Lola	2-2	49:02	24.5	6-16	.375	0-0	.000	2-2	1.000	5	5	10	5.0	7	0	0	4	3	3	14	7.0
12	WILLIAMS, Ja'Leah	2-2	58:34	29.3	4-16	.250	1-1	1.000	2-2	1.000	3	6	9	4.5	5	0	7	4	0	2	11	5.5
5	ERJAVEC, Karla	2-2	49:25	24.7	5-17	.294	0-7	.000	0-0	.000	0	3	3	1.5	2	0	5	4	0	2	10	5.0
4	ROBERTS, Jasmyne	2-0	23:14	11.6	3-10	.300	0-1	.000	3-4	.750	5	4	9	4.5	2	0	2	2	0	2	9	4.5
44	OLDACRE, Kyla	2-0	13:14	6.6	2-4	.500	0-0	.000	2-2	1.000	1	1	2	1.0	4	0	0	1	0	0	6	3.0
32	SPEARMAN, Lazaria	2-0	15:31	7.8	2-4	.500	0-0	.000	0-2	.000	3	0	3	1.5	6	0	0	1	1	0	4	2.0
1	JOHNSON SIDI BABA, Moulayna	1-0	07:02	7.0	0-1	.000	0-0	.000	0-0	.000	0	0	0	0.0	1	0	0	1	0	0	0	0.0
0	SALGUES, Kenza	1-0	00:22	0.4	0-1	.000	0-1	.000	0-0	.000	0	0	0	0.0	0	0	0	0	0	0	0	0.0
15	CAVINDER, Hanna	1-0	04:59	5.0	0-1	.000	0-0	.000	0-0	.000	0	2	2	2.0	0	0	1	0	0	0	0	0.0
Tea	im										2	1	3									
Tot	al	2	400		56-145	.386	11-35	.314	25-31	.806	32	45	77	38.5	40	1	29	30	4	24	148	74.0
Op	ponents	2	400		57-116	.491	13-28	.464	31-40	.775	16	57	73	36.5	28	0	41	38	13	10	158	79.0

	UM	OPP
Scoring	148	158
Points per game	74.0	79.0
Scoring margin	-5.0	-
Field goals-att	56-145	57-116
Field goal pct	.386	.491
3 point fg-att	11-35	13-28
3-point FG pct	.314	.464
3-pt FG made per game	5.5	6.5
Free throws-att	25-31	31-40
Free throw pct	.806	.775
F-Throws made per game	12.5	15.5
Rebounds	77	73
Rebounds per game	38.5	36.5
Rebounding margin	+2.0	-
Assists	29	41
Assists per game	14.5	20.5
Turnovers	30	38
Turnovers per game	15.0	19.0
Turnover margin	+4.0	-
Assist/turnover ratio	1.0	1.1
Steals	24	10
Steals per game	12.0	5.0
Blocks	4	13
Blocks per game	2.0	6.5
Winning streak	0	-
Home win streak	0	-
Attendance	2153	3022
Home games-Avg/Game	1-2153	1-3022
Neutral site-Avg/Game	-	0-0

## **Team Results**

	really neodated				
1	Date	Opponent		Score	Att.
1	12/21/2022	at Florida St.	L	85-92	3022
	12/29/2022	Notre Dame	L	63-66	2153





				Total		3-Pointers		Free throws		s Rebounds										
Opponent	Date	Score		FG-FGA	РСТ	3FG-3FGA	РСТ	FT-FTA	РСТ	OFF	DEF	тот	AVG	PF	Α	то	BLK	STL	PTS	AVG
UMES	11/07/2022	83-51	W	29-75	.387	6-30	.200	19-27	.704	26	26	52	52.0	16	16	20	5	15	83	83.0
Stetson	11/10/2022	80-56	W	26-56	.464	6-19	.316	22-31	.710	12	32	44	48.0	14	14	16	3	8	80	81.5
Boston U.	11/13/2022	81-46	W	31-70	.443	8-21	.381	11-12	.917	15	29	44	46.7	16	23	15	1	12	81	81.3
Fla. Atlantic	11/16/2022	75-42	W	31-73	.425	4-20	.200	9-15	.600	18	32	50	47.5	15	19	12	5	11	75	79.8
at DePaul	11/20/2022	83-98	L	28-59	.475	7-19	.368	20-26	.769	13	16	29	43.8	20	12	21	0	11	83	80.4
at Loyola Chicago	11/22/2022	63-45	W	29-62	.468	3-16	.188	2-3	.667	8	33	41	43.3	15	17	12	5	6	63	77.5
N.C. A&T	11/25/2022	97-54	W	33-62	.532	10-20	.500	21-30	.700	14	24	38	42.6	16	17	15	1	17	97	80.3
Columbia	11/27/2022	71-78	L	28-68	.412	5-16	.313	10-18	.556	14	29	43	42.6	21	12	14	4	8	71	79.1
Michigan	12/01/2022	64-76	L	24-57	.421	3-14	.214	13-21	.619	19	20	39	42.2	26	11	28	3	9	64	77.4
North Florida	12/04/2022	85-45	W	31-63	.492	12-32	.375	11-15	.733	15	20	35	41.5	13	21	14	1	18	85	78.2
Florida	12/11/2022	73-76	Lot	25-64	.391	8-25	.320	15-23	.652	18	23	41	41.5	19	15	15	2	6	73	77.7
at Florida St.	12/21/2022	85-92	L	31-73	.425	9-21	.429	14-17	.824	18	22	40	41.3	22	16	17	2	9	85	78.3
Notre Dame	12/29/2022	63-66	L	25-72	.347	2-14	.143	11-14	.786	14	23	37	41.0	18	13	13	2	15	63	77.2
Total		1003		371-854	.434	83-267	.311	178-252	.706	204	329	533	41.0	231	206	212	34	145	1003	77.2
Opponents		825		300-713	.421	72-228	.316	153-217	.705	114	307	421	32.4	237	187	272	47	77	825	63.5

### Miami (FL) Averages

Games Played	Points/ game	FG Pct	3FG Pct	FT Pct	Rebounds/ game	Assists/ game	Turnovers/ game	Assist/Turnover ratio	Steals/ game	Blocks/ game
13	77.2	43.4	31.1	70.6	41.0	15.8	16.3	1.0	11.2	2.6



# - OPPONENT GAME-BY-GAME -

				Tota	I	3-Point	ers	Free th	rows		Rebo	unds								
Opponent	Date	Score		FG-FGA	РСТ	3FG-3FGA	РСТ	FT-FTA	РСТ	OFF	DEF	тот	AVG	PF	Α	то	BLK	STL	PTS	AVG
UMES	11/07/2022	83-51	W	18-51	.353	4-17	.235	11-16	.688	8	26	34	34.0	24	10	29	0	9	51	51.0
Stetson	11/10/2022	80-56	W	19-55	.345	8-25	.320	10-12	.833	5	21	26	30.0	23	17	17	0	4	56	53.5
Boston U.	11/13/2022	81-46	W	17-56	.304	4-14	.286	8-10	.800	10	21	31	30.3	15	12	23	5	3	46	51.0
Fla. Atlantic	11/16/2022	75-42	W	18-55	.327	2-16	.125	4-11	.364	8	28	36	31.8	18	8	21	3	4	42	48.8
at DePaul	11/20/2022	83-98	L	35-60	.583	11-23	.478	17-25	.680	12	21	33	32.0	20	18	20	2	9	98	58.6
at Loyola Chicago	11/22/2022	63-45	W	18-57	.316	3-14	.214	6-11	.545	11	24	35	32.5	13	9	16	4	5	45	56.3
N.C. A&T	11/25/2022	97-54	W	22-48	.458	5-19	.263	5-11	.455	6	18	24	31.3	21	14	30	3	4	54	56.0
Columbia	11/27/2022	71-78	L	26-63	.413	9-26	.346	17-26	.654	13	30	43	32.8	19	20	13	5	7	78	58.8
Michigan	12/01/2022	64-76	L	24-47	.511	4-11	.364	24-26	.923	3	18	21	31.4	17	17	19	4	10	76	60.7
North Florida	12/04/2022	85-45	W	20-44	.455	4-14	.286	1-4	.250	6	18	24	30.7	16	9	30	1	7	45	59.1
Florida	12/11/2022	73-76	Lot	26-61	.426	5-21	.238	19-25	.760	16	25	41	31.6	23	12	16	7	5	76	60.6
at Florida St.	12/21/2022	85-92	L	30-58	.517	9-15	.600	23-25	.920	7	24	31	31.6	17	18	16	6	6	92	63.3
Notre Dame	12/29/2022	63-66	L	27-58	.466	4-13	.308	8-15	.533	9	33	42	32.4	11	23	22	7	4	66	63.5
Total		825		300-713	.421	72-228	.316	153-217	.705	114	307	421	32.4	237	187	272	47	77	825	63.5
Miami (FL)		1003		371-854	.434	83-267	.311	178-252	.706	204	329	533	41.0	231	206	212	34	145	1003	77.2

### **Opponents Averages**

Games Played	Points/ game	FG Pct	3FG Pct	FT Pct	Rebounds/ game	Assists/ game	Turnovers/ game	Assist/Turnover ratio	Steals/ game	Blocks/ game
13	63.5	42.1	31.6	70.5	32.4	14.4	20.9	0.7	5.9	3.6



# 🚧 INDIVIDUAL GAME HIGHS

#### Miami (FL) - Individual Game Highs

POINTS	28		Ja'Leah Williams vs Columbia (11/27/2022)
	25		Haley Cavinder vs Florida (12/11/2022)
	25		Latasha Lattimore vs Boston U. (11/13/2022)
	23		Lashae Dwyer at Florida St. (12/21/2022)
	20		Destiny Harden at Florida St. (12/21/2022)
	20		Lashae Dwyer vs North Florida (12/04/2022)
FIELD GOALS MADE	10		Haley Cavinder vs Florida (12/11/2022)
	10		Ja'Leah Williams vs Columbia (11/27/2022)
	10		Latasha Lattimore vs Boston U. (11/13/2022)
FIELD GOAL ATTEMPTS	15		Haley Cavinder at Florida St. (12/21/2022)
	14		Destiny Harden at Florida St. (12/21/2022)
	14		Haley Cavinder vs Florida (12/11/2022)
	14		Ja'Leah Williams vs Columbia (11/27/2022)
	14		Latasha Lattimore vs Boston U. (11/13/2022)
FIELD GOAL PERCENTAGE (min 5 made)	1.000	(7-7)	Lazaria Spearman at DePaul (11/20/2022)
	.875	(7-8)	Lashae Dwyer vs Fla. Atlantic (11/16/2022)
3 PT FG MADE	5	,	Haley Cavinder vs Florida (12/11/2022)
	4		Destiny Harden at Florida St. (12/21/2022)
	4		Destiny Harden vs Boston U. (11/13/2022)
3 PT FG ATTEMPTS	8		Destiny Harden vs boston C. (11/13/2022) Destiny Harden at Florida St. (12/21/2022)
SFIFGALLEMPIS			
	8		Haley Cavinder vs Florida (12/11/2022)
	8		Destiny Harden vs Florida (12/11/2022)
3 PT FG PERCENTAGE (min 2 made)	.750	(3-4)	Haley Cavinder vs N.C. A&T (11/25/2022)
	.750	(3-4)	Karla Erjavec vs Fla. Atlantic (11/16/2022)
	.750	(3-4)	Haley Cavinder vs Stetson (11/10/2022)
FREE THROWS MADE	8		Lashae Dwyer at Florida St. (12/21/2022)
	8		Destiny Harden vs Stetson (11/10/2022)
FREE THROW ATTEMPTS	11		Ja'Leah Williams vs Columbia (11/27/2022)
	11		Destiny Harden vs Stetson (11/10/2022)
FREE THROW PERCENTAGE (min 3 made)	1.000	(5-5)	Lazaria Spearman at DePaul (11/20/2022)
FREE THROW PERCENTAGE (IIIII 5 IIIdue)			
	1.000	(4-4)	Ja'Leah Williams vs N.C. A&T (11/25/2022)
	1.000	(4-4)	Lashae Dwyer vs N.C. A&T (11/25/2022)
	1.000	(3-3)	Haley Cavinder vs Boston U. (11/13/2022)
	1.000	(3-3)	Haley Cavinder vs Stetson (11/10/2022)
REBOUNDS	11		Lazaria Spearman vs Florida (12/11/2022)
	10		Destiny Harden vs Columbia (11/27/2022)
	10		Lazaria Spearman vs Fla. Atlantic (11/16/2022)
	10		Latasha Lattimore vs Boston U. (11/13/2022)
	10		Destiny Harden vs UMES (11/07/2022)
ASSISTS	6		Haley Cavinder vs Florida (12/11/2022)
	5		Lashae Dwyer vs Fla. Atlantic (11/16/2022)
	5		Hanna Cavinder vs Boston U. (11/13/2022)
	5		Haley Cavinder vs Boston U. (11/13/2022)
STEALS	8		Lashae Dwyer vs North Florida (12/04/2022)
JILALJ	5		Destiny Harden vs Notre Dame (12/04/2022)
	5		
	5		Lashae Dwyer vs N.C. A&T (11/25/2022)
NCAASHOTS			Ja'Leah Williams vs UMES (11/07/2022)
SHOTS	2		Lola Pendande at Florida St. (12/21/2022)
	2		Latasha Lattimore vs Michigan (12/01/2022)
	2		Lola Pendande vs Columbia (11/27/2022)
	2		Latasha Lattimore at Loyola Chicago (11/22/2022)
TURNOVERS	7		Ja'Leah Williams vs Michigan (12/01/2022)
	5		Destiny Harden at Florida St. (12/21/2022)
	5		Ja'Leah Williams vs North Florida (12/04/2022)
	5		Karla Erjavec vs Michigan (12/01/2022)
	5		Karla Erjavec vs Michigan (12/01/2022) Karla Erjavec at DePaul (11/20/2022)
FOULS	5		Lashae Dwyer at Florida St. (12/21/2022)
FUULS			Lasinae Dwyer at FIOTION St. (12/21/2022)
			Lala Dandanda ya Mishinga (12(01/2022)
	5		Lola Pendande vs Michigan (12/01/2022) Lola Pendande vs Columbia (11/27/2022)

POINTS	36		Darrione Rogers at DePaul (11/20/2022)
	35		Aneesah Morrow at DePaul (11/20/2022)
	26		Leigha Brown vs Michigan (12/01/2022)
	25		Makayla Timpson at Florida St. (12/21/2022)
	25		Jaida Patrick vs Columbia (11/27/2022)
FIELD GOALS MADE	13		Aneesah Morrow at DePaul (11/20/2022)
	12		Darrione Rogers at DePaul (11/20/2022)
FIELD GOAL ATTEMPTS	28		Aneesah Morrow at DePaul (11/20/2022)
	17		Abbey Hsu vs Columbia (11/27/2022)
FIELD GOAL PERCENTAGE (min 5 made)	.857	(12-14)	Darrione Rogers at DePaul (11/20/2022)
	.818	(9-11)	Jazmin Harris vs N.C. A&T (11/25/2022)
3 PT FG MADE	7		Darrione Rogers at DePaul (11/20/2022)
	3		Mariana Valenzuela at Florida St. (12/21/2022)
	3		Kirsten Deans vs Florida (12/11/2022)
	3		Jaida Patrick vs Columbia (11/27/2022)
	3		Hannah Pratt vs Columbia (11/27/2022)
	3		Kelsi Mingo vs Boston U. (11/13/2022)
	3		Khamya McNeal vs Stetson (11/10/2022)
3 PT FG ATTEMPTS	10		Abbey Hsu vs Columbia (11/27/2022)
	9		Kirsten Deans vs Florida (12/11/2022)
3 PT FG PERCENTAGE (min 2 made)	1.000	(2-2)	O'Mariah Gordon at Florida St. (12/21/2022)
	1.000	(2-2)	Jaelyn Swann vs North Florida (12/04/2022)
FREE THROWS MADE	12		Leigha Brown vs Michigan (12/01/2022)
	10		Ta'Niya Latson at Florida St. (12/21/2022)
FREE THROW ATTEMPTS	12		Leigha Brown vs Michigan (12/01/2022)
	10		Ta'Niya Latson at Florida St. (12/21/2022)
	10		Kirsten Deans vs Florida (12/11/2022)
FREE THROW PERCENTAGE (min 3 made)	1.000	(12-12)	Leigha Brown vs Michigan (12/01/2022)
	1.000	(10-10)	Ta'Niya Latson at Florida St. (12/21/2022)
	1.000	(6-6)	Sara Bejedi at Florida St. (12/21/2022)
	1.000	(5-5)	Makayla Timpson at Florida St. (12/21/2022)
	1.000	(5-5)	Leilani Correa vs Florida (12/11/2022)
	1.000	(5-5)	Jaelyn Talley vs Stetson (11/10/2022)
	1.000	(4-4)	Olivia Miles vs Notre Dame (12/29/2022)
	1.000	(4-4)	Laila Phelia vs Michigan (12/01/2022)
REBOUNDS	11		Maddy Westbeld vs Notre Dame (12/29/2022)
			Lauren Ebo vs Notre Dame (12/29/2022)
ASSISTS	10		Kaitlyn Davis vs Columbia (11/27/2022)
61515	9		Olivia Miles vs Notre Dame (12/29/2022) Darrione Rogers at DePaul (11/20/2022)
STEALS	4		Aneesah Morrow at DePaul (11/20/2022)
JIEALJ	4		Aneesan Morrow at DePaul (11/20/2022) Anaya Peoples at DePaul (11/20/2022)
BLOCKED SHOTS	4		Makayla Timpson at Florida St. (12/21/2022)
BLOCKED SHUTS	3		Maddy Westbeld vs Notre Dame (12/21/2022)
	3		Tatyana Wyche vs Florida (12/11/2022)
TURNOVERS	11		Zamara Haynes vs UMES (11/07/2022)
IUNIOVERJ	8		Sydney Johnson vs Boston U. (11/13/2022)
FOULS	5		Maleia Bracone vs N.C. A&T (11/15/2022)
FUULS			
	5		Dyllan Hanna vs Fla. Atlantic (11/16/2022)
	5		Maren Durant vs Boston U. (11/13/2022) Jordan Peete vs Stetson (11/10/2022)
	5		
			Khamya McNeal vs Stetson (11/10/2022)

### 

NCA

# TEAM GAME HIGHS/LOWS -

#### Miami (FL) - Game Highs

POINTS	97		N.C. A&T (11/25/2022)
	85		at Florida St. (12/21/2022)
	85		North Florida (12/04/2022)
	83		at DePaul (11/20/2022)
	83		UMES (11/07/2022)
FIELD GOALS MADE	33		N.C. A&T (11/25/2022)
	31		at Florida St. (12/21/2022)
	31		North Florida (12/04/2022)
	31		Fla. Atlantic (11/16/2022)
	31		Boston U. (11/13/2022)
FIELD GOAL ATTEMPTS	75		UMES (11/07/2022)
	73		at Florida St. (12/21/2022)
	73		Fla. Atlantic (11/16/2022)
FIELD GOAL PERCENTAGE	.532		N.C. A&T (11/25/2022)
	.492	(31-63)	North Florida (12/04/2022)
3 PT FG MADE	12		North Florida (12/04/2022)
	10		N.C. A&T (11/25/2022)
3 PT FG ATTEMPTS	32		North Florida (12/04/2022)
	30		UMES (11/07/2022)
3 PT FG PERCENTAGE	.500		N.C. A&T (11/25/2022)
	.429	(9-21)	at Florida St. (12/21/2022)
FREE THROWS MADE	22		Stetson (11/10/2022)
	21		N.C. A&T (11/25/2022)
FREE THROW ATTEMPTS	31		Stetson (11/10/2022)
	30		N.C. A&T (11/25/2022)
FREE THROW PERCENTAGE	.917	. ,	Boston U. (11/13/2022)
	.824	(14-17)	at Florida St. (12/21/2022)
REBOUNDS	52		UMES (11/07/2022)
	50		Fla. Atlantic (11/16/2022)
ASSISTS	23		Boston U. (11/13/2022)
	21		North Florida (12/04/2022)
STEALS	18		North Florida (12/04/2022)
	17		N.C. A&T (11/25/2022)
BLOCKED SHOTS	5		at Loyola Chicago (11/22/2022)
	5		Fla. Atlantic (11/16/2022)
	5		UMES (11/07/2022)
TURNOVERS	28		Michigan (12/01/2022)
	21		at DePaul (11/20/2022)
FOULS	26		Michigan (12/01/2022)
	22		at Florida St. (12/21/2022)

POINTS	98		at DePaul (11/20/2022)
	92		at Florida St. (12/21/2022)
	78		Columbia (11/27/2022)
	76		Florida (12/11/2022)
	76		Michigan (12/01/2022)
FIELD GOALS MADE	35		at DePaul (11/20/2022)
	30		at Florida St. (12/21/2022)
FIELD GOAL ATTEMPTS	63		Columbia (11/27/2022)
	61		Florida (12/11/2022)
FIELD GOAL PERCENTAGE	.583	(35-60)	at DePaul (11/20/2022)
	.517	(30-58)	at Florida St. (12/21/2022)
3 PT FG MADE	11		at DePaul (11/20/2022)
	9		at Florida St. (12/21/2022)
	9		Columbia (11/27/2022)
3 PT FG ATTEMPTS	26		Columbia (11/27/2022)
	25		Stetson (11/10/2022)
3 PT FG PERCENTAGE	.600	(9-15)	at Florida St. (12/21/2022)
	.478	(11-23)	at DePaul (11/20/2022)
FREE THROWS MADE	24		Michigan (12/01/2022)
	23		at Florida St. (12/21/2022)
FREE THROW ATTEMPTS	26		Michigan (12/01/2022)
	26		Columbia (11/27/2022)
FREE THROW PERCENTAGE	.923	(24-26)	Michigan (12/01/2022)
	.920	(23-25)	at Florida St. (12/21/2022)
REBOUNDS	43		Columbia (11/27/2022)
	42		Notre Dame (12/29/2022)
ASSISTS	23		Notre Dame (12/29/2022)
	20		Columbia (11/27/2022)
STEALS	10		Michigan (12/01/2022)
	9		at DePaul (11/20/2022)
	9		UMES (11/07/2022)
BLOCKED SHOTS	7		Notre Dame (12/29/2022)
	7		Florida (12/11/2022)
TURNOVERS	30		North Florida (12/04/2022)
	30		N.C. A&T (11/25/2022)
FOULS	24		UMES (11/07/2022)
	23		Florida (12/11/2022)
	23		Stetson (11/10/2022)

NC44

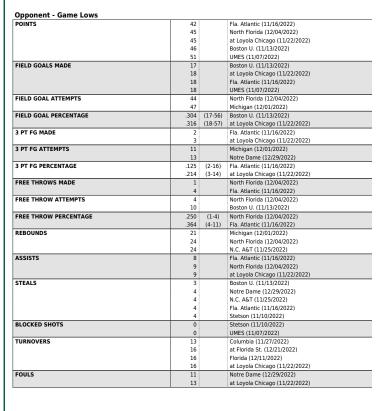
NCAA

LIVESTATS



NCAA	

POINTS	63		Notre Dame (12/29/2022)
	63		at Loyola Chicago (11/22/2022)
	64		Michigan (12/01/2022)
	71		Columbia (11/27/2022)
	73		Florida (12/11/2022)
FIELD GOALS MADE	24		Michigan (12/01/2022)
	25		Notre Dame (12/29/2022)
	25		Florida (12/11/2022)
FIELD GOAL ATTEMPTS	56		Stetson (11/10/2022)
	57		Michigan (12/01/2022)
FIELD GOAL PERCENTAGE	.347	(25-72)	Notre Dame (12/29/2022)
	.387	(29-75)	UMES (11/07/2022)
3 PT FG MADE	2		Notre Dame (12/29/2022)
	3		Michigan (12/01/2022)
	3		at Loyola Chicago (11/22/2022)
3 PT FG ATTEMPTS	14		Notre Dame (12/29/2022)
	14		Michigan (12/01/2022)
3 PT FG PERCENTAGE	.143	(2-14)	Notre Dame (12/29/2022)
	.188	(3-16)	at Loyola Chicago (11/22/2022)
FREE THROWS MADE	2		at Loyola Chicago (11/22/2022)
	9		Fla. Atlantic (11/16/2022)
FREE THROW ATTEMPTS	3		at Loyola Chicago (11/22/2022)
	12		Boston U. (11/13/2022)
FREE THROW PERCENTAGE	.556	(10-18)	Columbia (11/27/2022)
	.600	(9-15)	Fla. Atlantic (11/16/2022)
REBOUNDS	29		at DePaul (11/20/2022)
	35		North Florida (12/04/2022)
ASSISTS	11		Michigan (12/01/2022)
	12		Columbia (11/27/2022)
	12		at DePaul (11/20/2022)
STEALS	6		Florida (12/11/2022)
	6		at Loyola Chicago (11/22/2022)
BLOCKED SHOTS	0		at DePaul (11/20/2022)
	1		North Florida (12/04/2022)
	1		N.C. A&T (11/25/2022)
	1		Boston U. (11/13/2022)
TURNOVERS	12		at Loyola Chicago (11/22/2022)
	12		Fla. Atlantic (11/16/2022)
FOULS	13		North Florida (12/04/2022)
	14		Stetson (11/10/2022)



#### 



# POINTS-REBOUNDS-ASSISTS

<b>.</b>				0	1	3	4	5	12	13	14	15	21	32
Opponent	Date	Score		SALGUES, KE	JOHNSON SI	HARDEN, DES	ROBERTS, JA	ERJAVEC,KA	WILLIAMS,J	DWYER,LASH	CAVINDER,H	CAVINDER,H	PENDANDE,L	SPEARMAN,L
UMES	11/07/2022	83-51	W	0-1-0	DNP	13-10-3	12-5-1	0-3-2	14-5-3	5-2-1	9-4-1	8-2-2	5-6-1	6-4-1
Stetson	11/10/2022	80-56	W	DNP	DNP	12-6-2	5-3-0	6-4-2	14-3-1	2-1-0	18-4-2	0-3-4	14-7-2	7-8-0
Boston U.	11/13/2022	81-46	W	0-0-2	DNP	14-4-4	2-4-1	0-2-4	6-4-2	4-2-0	9-5-5	5-1-5	6-2-0	10-8-0
Fla. Atlantic	11/16/2022	75-42	W	0-2-0	DNP	3-2-1	2-6-2	11-1-2	6-4-4	14-4-5	7-6-4	4-2-0	6-6-0	15-10-0
at DePaul	11/20/2022	83-98	L	DNP	DNP	18-6-0	6-3-0	0-0-4	14-3-3	6-5-1	11-4-2	0-0-1	7-2-1	19-1-0
at Loyola Chicago	11/22/2022	63-45	W	0-1-0	DNP	12-4-3	4-3-1	5-2-4	6-4-3	6-5-1	2-6-3	9-5-1	10-2-1	3-2-0
N.C. A&T	11/25/2022	97-54	W	3-0-0	3-1-0	8-0-2	9-5-2	8-4-3	10-3-3	11-1-2	11-2-1	6-3-3	9-4-0	12-5-0
Columbia	11/27/2022	71-78	L	DNP	0-1-0	11-10-3	5-3-1	3-4-1	28-2-4	9-6-2	7-5-0	0-0-0	4-6-1	0-1-0
Michigan	12/01/2022	64-76	L	DNP	DNP	13-4-3	3-1-0	4-1-0	0-3-2	12-8-0	17-6-3	0-0-0	6-4-1	4-7-2
North Florida	12/04/2022	85-45	W	8-1-0	DNP	9-4-2	8-2-4	0-0-1	8-4-1	20-1-3	10-5-4	11-4-2	7-3-2	4-4-2
Florida	12/11/2022	73-76	Lot	DNP	0-0-0	18-7-2	4-4-1	3-1-0	10-3-4	0-0-0	25-4-6	0-1-0	3-6-2	10-11-0
at Florida St.	12/21/2022	85-92	L	0-0-0	0-0-0	20-5-1	2-3-1	4-0-2	11-7-4	23-4-4	17-8-3	0-2-1	6-8-0	0-2-0
Notre Dame	12/29/2022	63-66	L	DNP	DNP	12-9-2	7-6-1	6-3-3	0-2-3	10-5-2	12-5-2	DNP	8-2-0	4-1-0
				35	44									
Opponent	Date	Score		LATTIMORE,	OLDACRE,KY									
UMES	11/07/2022	83-51	W	11-5-1	DNP									
Stetson	11/10/2022	80-56	W	2-2-1	DNP									
Boston U.	11/13/2022	81-46	W	25-10-0	DNP									
Fla. Atlantic	11/16/2022	75-42	W	7-1-1	DNP									

0050011 0.	11/13/2022	01 40		23100	DIN
Fla. Atlantic	11/16/2022	75-42	W	7-1-1	DNP
at DePaul	11/20/2022	83-98	L	2-0-0	DNP
at Loyola Chicago	11/22/2022	63-45	W	6-2-0	DNP
N.C. A&T	11/25/2022	97-54	W	7-6-1	DNP
Columbia	11/27/2022	71-78	L	4-1-0	DNP
Michigan	12/01/2022	64-76	L	5-2-0	DNP
North Florida	12/04/2022	85-45	W	DNP	DNP
Florida	12/11/2022	73-76	Lot	DNP	DNP
at Florida St.	12/21/2022	85-92	L	DNP	2-0-0
Notre Dame	12/29/2022	63-66	L	DNP	4-2-0



## - BOX SCORES -

NC	ZAA						UN 07/22 W	lasketba IES at atsco Ce 2-23 Won	Mian Inter, C	mi (	FL) Gable									lance:
	5 - 51			cord: 0-												Offic	cials: E	ric Brewton, Tim	othy Bryar	it, Krist
JME:	5 - 51		не	FG	3P	FT	Reh	ounds	Fo	ils	-	_	-	-	Blo	rks		Shooti	na By Pe	eriod
NO.	Name		Min	M-A	M-A	M-A	ORE			FD	ΤР	AS	то	ST	BS	BA	+/-	1 <sup>st</sup> FG%	6-14	42
2	Mahogany Lester	С	19:41	2-3	0-0	0-0	0	0 (	3	2	4	0	1	2	0	0	-11	3PT%	1-2	50
21	Ariana Seawell	С	19:00	4-5	0-0	0-0	1 (	3 7	4	0	8	0	2	1	0	0	-12	FT%	4-4	10
5	Mva Thomas	G	28:31	4-12	1-3	0-0	0 4	4 4	0	1	9	4	2	0	0	2	-13	and FG%	3-12	25
11	Zamara Haynes	G	28:26	2-13	1-5	6-8	0	1 1	4	7	11	3	11	2	0	0	-28	3PT%	0-4	0
25	Ashanti Lynch	G	25:58	2-5	0-3	0-0	0 4	4 4	4	1	4	1	2	1	0	0	-17	ET%	1-2	
4	Ja'la Bannerman		23:54	1-5	1-2	4-6	0 3	2 2	2	3	7	0	4	1	0	2	-27	3rd FG%	4-14	28
33	Lainev Allen		17:36	0-1	0-0	0-0	1	12	1	0	0	0	1	0	0	1	-21	3PT%	2-7	28
44	Japria Grady		03:23	0-0	0-0	0-0	0 1	0 0	0	0	0	0	0	0	0	0	0	5P1%	3-4	20
14	Makavla Adams		08:46	1-4	1-4	0-0		0	2	0	3	õ	2	0	0	0	-20	4th FG%	5-11	45
24	Lesley Thomas		12:31	1-2	0-0	0-0	1	1 2	3	1	2	Ő	0	1	Ō	0	-13	4 PG% 3PT%	1-4	
30	Kiarra Kennedy		03:24	0-0	0-0	1-2	0 0	0 (	1	1	1	0	0	1	0	0	1	SP1% FT%	1-4 3-6	25
35	Dakieren Turner		03:24	1-1	0-0	0-0	0	1 1	0	0	2	1	1	0	0	0	1			
12	Asia Pearly		02:43	0-0	0-0	0-0	0 0	0	0	0	0	0	0	0	0	0	0	GM FG% 3PT%	18-51 4-17	35 23
22	Amiaya Morgan		02:43	0-0	0-0	0-0	0 (	0 0	0	0	0	1	0	0	0	0	0	3P1% FT%		
	n			00		00			U	0				Ū	-	0	•		11-16	
Геа							5 1	5 11		-	0		3	9	0	5			Ball Rebo	
Tea Tota				18-51	4-17	11-16	5 1	5 11	24	-		10	3 29	9	0	5	-32			68 ounds
rea rota	ls				4-17		5 1	5 11		-	0	10	3 29	9	0	5				
rea rota				18-51	4-17		5 0	5 11		16	0	10 Te	3 29 echn	9 ical	0 Fou	5	-32 ONE	Dead		ounds
Fear Fota	ls			18-51 cord: 1-	4-17 0	11-16	5 0	6 34	24	16 uls	0	10	3 29	9	0 Fou	5 I <b>s:</b> :N	-32	Dead	Ball Rebo	ounds
Fear Fota	i (FL) - 83	F	Re	18-51 cord: 1- FG	4-17 0 3P	11-16 FT	5 0 8 2 Reb OR E	6 34	24 Fo	16 uls	0	10 Te	3 29 echn	9 ical	0 Fou	5 Is::N	-32 ONE	Dead	Ball Rebo ng By Pe	eriod 35
Fear Fota liarr	i (FL) - 83 Name	F	Re	18-51 cord: 1- FG M-A	4-17 0 3P M-A	11-16 FT M-A	5 ( 8 2 Reb OR 1 5	6 34 6 34 ounds	24 Fo	16 uls FD	0 51 TP	10 To AS	3 29 echn	9 ical ST	0 Fou Blo BS	5 Is::N ocks BA	-32 ONE +/-	Dead Shooti 1 <sup>st</sup> FG%	ng By Pe 7-20	eriod 35 33
Fear Fota liarr NO. 3	i (FL) - 83 Name Destiny Harden		Re Min 20:39	18-51 FG M-A 5-11	4-17 0 3P M-A 0-2	11-16 FT м-а 3-4	5 6 8 2 <b>Reb</b> 0R 1 5 4	0 3 11 6 34 0 0 0 0 0 0 0 0 0 0 0 0 0	24 Fo PF 0	16 IIS FD 4	0 51 TP 13	10 Te AS 3	3 29 echn TO 0	9 ical ST	0 Fou Blo BS 2	5 Is::N DCks BA 0	-32 ONE +/- 20	Dead Shooti 1 <sup>st</sup> FG% 3PT%	ng By Pe 7-20 3-9	eriod 35 33 42
Tea Tota liam NO 3 21	i (FL) - 83 Name Destiny Harden Lola Pendande	F	Re Min 20:39 22:14	18-51 FG M-A 5-11 2-7	4-17 0 3P M-A 0-2 0-0	11-16 FT M-A 3-4 1-2	5 0 8 2 <b>Reb</b> 0R 0 5 4 0	00000000000000000000000000000000000000	24 Fo PF 0 4	16 FD 4 1	0 51 13 5	10 To AS 3 1	3 29 echn TO 0 1	9 ical ST 1 2	0 Fou BS 2 0	5 Is::N BA 0 0	-32 ONE +/- 20 16	Dead Shooti 1 <sup>st</sup> FG% 3PT% FT%	ng By Pe 7-20 3-9 3-7	ariod 35 33 42 36
Fear Fota liarr 3 21 5	i (FL) - 83 Name Destiny Harden Lola Pendande Karla Erjavec	F	Re Min 20:39 22:14 22:05	18-51 FG M-A 5-11 2-7 0-6	4-17 0 3P M-A 0-2 0-0 0-5	11-16 FT M-A 3-4 1-2 0-0	5 0 8 2 <b>Reb</b> 0R 1 5 4 0 0	00000000000000000000000000000000000000	24 PF 0 4 0	16 16 FD 4 1 0	0 51 13 5 0	10 Te AS 3 1 2	3 29 echn 0 1 4	9 ical ST 1 2 2	0 Fou BS 2 0 0	5 Is::N BA 0 0 0	-32 ONE +/- 20 16 21	Dead Shooti 1 <sup>st</sup> FG% 3PT% FT% 2 <sup>nd</sup> FG%	ng By Pe 7-20 3-9 3-7 7-19	ariod 35 33 42 36 12
Teal Tota Iian 3 21 5 12	is i (FL) - 83 Name Destiny Harden Lola Pendande Karla Erjavec Ja'Leah Williams	F G G	Re <u>Min</u> 20:39 22:14 22:05 22:19	18-51 FG M-A 5-11 2-7 0-6 6-7	4-17 3P M-A 0-2 0-0 0-5 1-2	11-16 FT M-A 3-4 1-2 0-0 1-1	5 0 8 2 <b>Reb</b> 0R 0 5 4 0 0 4	00000000000000000000000000000000000000	24 Fo PF 0 4 0 2	16 FD 4 1 0	0 51 13 5 0 14	10 To AS 3 1 2 3	3 29 echn 70 1 4 2	9 ical 5	0 Fou BS 2 0 0 1	5 Is::N BA 0 0 0 0	-32 ONE +/- 20 16 21 27	Dead Shooti 1 <sup>st</sup> FG% 3PT% FT% 2 <sup>nd</sup> FG% 3PT% FT%	ng By Pe 7-20 3-9 3-7 7-19 1-8	ariod 35 33 42 36 12
Teal Tota Iiam 3 21 5 12 14	i (FL) - 83 Name Destiny Harden Lola Pendande Karla Erjavec Ja'Leah Williams Haley Cavinder	F G G	Re 20:39 22:14 22:05 22:19 17:57	18-51 FG M-A 5-11 2-7 0-6 6-7 3-6	4-17 3P M-A 0-2 0-0 0-5 1-2 3-6	11-16 FT M-A 3-4 1-2 0-0 1-1 0-0	5 0 8 2 <b>Reb</b> 0 1 5 4 0 0 4 3	ounds ounds n ToT 5 10 2 6 3 3 5 5 0 4	24 <b>Fo</b> <b>PF</b> 0 4 0 2 1	16 FD 4 1 0 1 2	0 51 13 5 0 14 9	10 Te AS 3 1 2 3 1	3 29 echn 70 1 4 2 2	9 ical 5 1 2 5	0 Fou BS 2 0 0 1 0	5 Is::N BA 0 0 0 0 0 0	-32 ONE +/- 20 16 21 27 21	Dead Shooti 1 <sup>st</sup> FG% 3PT% FT% 2 <sup>nd</sup> FG% 3PT% FT% 3 <sup>rd</sup> FG%	ng By Pe 7-20 3-9 3-7 7-19 1-8 8-8 10-19	eriod 35 33 42 36 12 11 52
Tean Tota Iian 3 21 5 12 12 14 32	is (FL) - 83 Name Destiny Harden Lola Pendande Karla Erjavec Ja'Leah Williams Haley Cavinder Lazaria Spearman	F G G	Rev 20:39 22:14 22:05 22:19 17:57 18:21	18-51 FG M-A 5-11 2-7 0-6 6-7 3-6 2-7	4-17 3P M-A 0-2 0-0 0-5 1-2 3-6 0-1	11-16 FT M-A 3-4 1-2 0-0 1-1 0-0 2-3	5 0 8 2 <b>Reb</b> 0 1 5 4 0 0 4 3 3	ounds 000000000000000000000000000000000000	24 Fo PF 0 4 0 2 1 3	16 FD 4 1 0 1 2 4	0 51 13 5 0 14 9 6	10 To AS 3 1 2 3 1 1 1	3 29 chn TO 0 1 4 2 2 3	9 ical ST 1 2 5 1 2	0 Fou BS 2 0 0 1 0 0	5 Is::N BA 0 0 0 0 0 0	-32 ONE +/- 20 16 21 27 21 20	Dead Shooti 1 <sup>st</sup> FG% 3PT% FT% 2 <sup>nd</sup> FG% 3PT% FT%	ng By Pe 7-20 3-9 3-7 7-19 1-8 8-8	eriod 35 33 42 36 12 10 52 20
Teal Tota NO 3 21 5 12 14 32 4	Is i (FL) - 83 Name Destiny Harden Lola Pendande Karla Erjavec JaïLeah Williams Haley Cavinder Lazaria Spearman Jasmyne Roberts	F G G	Re 20:39 22:14 22:05 22:19 17:57 18:21 20:16	18-51 FG M-A 5-11 2-7 0-6 6-7 3-6 2-7 4-10	4-17 3P M-A 0-2 0-0 0-5 1-2 3-6 0-1 1-4	11-16 FT M-A 3-4 1-2 0-0 1-1 0-0 2-3 3-4	5 0 8 2 <b>Reb</b> 0R 1 5 4 0 0 4 3 3 0	ounds ounds ounds or ounds or ounds or ounds or ounds or ounds or ounds or ounds or ounds or ounds or ounds or ou or ou or ou or ou or ou or ou or ou or ou or ou ou or ou ou ou ou ou ou ou ou ou ou	24 Fo PF 0 4 0 2 1 3 1	16 FD 4 1 0 1 2 4 4	0 51 13 5 0 14 9 6 12	10 To AS 3 1 2 3 1 1 1 1	3 29 echn 0 1 4 2 2 3 4	9 ical 5 1 2 5 1 2 0	0 Fou Blc BS 2 0 0 1 0 0 1 0 1	5 bcks BA 0 0 0 0 0 0 0 0 0 0	-32 ONE 20 16 21 27 21 20 6	Dead Shooti 1 <sup>st</sup> FG% 3PT% FT% 2 <sup>nd</sup> FG% 3PT% FT%	ng By Pe 7-20 3-9 3-7 7-19 1-8 8-8 10-19 1-5 7-10	eriod 35 33 42 36 12 10 52 20
Teal Tota NO. 3 21 5 12 14 32 4 15	Is I (FL) - 83 Name Destiny Harden Lola Pendande Karla Erjavec Ja'Leah Williams Haley Cavinder Lazaria Spearman Jasmyne Roberts Hanna Cavinder	F G G	Re 20:39 22:14 22:05 22:19 17:57 18:21 20:16 23:21	18-51 FG M-A 5-11 2-7 0-6 6-7 3-6 2-7 4-10 2-6	4-17 3P M-A 0-2 0-0 0-5 1-2 3-6 0-1 1-4 1-5	11-16 FT M-A 3-4 1-2 0-0 1-1 0-0 2-3 3-4 3-4 3-4	5 0 8 2 <b>Reb</b> 0R 1 5 4 0 0 4 3 3 0 4	ounds           000000000000000000000000000000000000	24 Fo PF 0 4 0 2 1 3 1 0	16 FD 4 1 2 4 4 3	0 51 13 5 0 14 9 6 12 8	10 Te 3 1 2 3 1 1 1 2	3 29 echn 0 1 4 2 2 3 4 1	9 ical 5 1 2 5 1 2 0 1	0 Fou Blc BS 2 0 0 1 0 0 1 0 1 0 0	5 <b>bcks</b> <b>BA</b> 0 0 0 0 0 0 0 0 0 0 0 0 0	-32 ONE 20 16 21 27 21 20 6 10	Dead 1st FG% 3PT% 2 <sup>nd</sup> FG% 3Pt% FT% 3 <sup>rd</sup> FG% 3 <sup>rd</sup> FG% 4 <sup>th</sup> FG%	ng By Pe 7-20 3-9 3-7 7-19 1-8 8-8 10-19 1-5 7-10 5-17	eriod 35 33 42 36 12 10 52 20 ; 29
Tota Tota NO. 3 21 5 12 12 14 32 4 15 35	Is i (FL) - 83 Name Destiny Harden Lola Pendande Karla Erjavec Ja'Leah Williams Haley Cavinder Lazaría Spearman Jasmyne Roberts Hanna Cavinder Latasha Lattimore	F G G	Re 20:39 22:14 22:05 22:19 17:57 18:21 20:16 23:21 10:11	18-51 FG M-A 5-11 2-7 0-6 6-7 3-6 2-7 4-10 2-6 3-5	4-17 3P M-A 0-2 0-0 0-5 1-2 3-6 0-1 1-4 1-5 0-0	11-16 FT M-A 3-4 1-2 0-0 1-1 0-0 2-3 3-4 3-4 3-4 5-7	5 0 8 2 8 2 8 2 8 2 8 2 8 2 8 2 8 2 8 2 9 0 8 2 9 0 9 0 4 3 3 3 0 4 4 0 9 4 9 0	0         11           6         34           0         34           0         8           0         701           5         10           2         6           3         3           5         5           0         4           1         4           2         5           2         2           1         5           1         5           2         2           1         5	24 PF 0 4 0 2 1 3 1 0 1	16 FD 4 1 2 4 4 3 4 3 4	0 51 13 5 0 14 9 6 12 8 11	10 Te 3 1 2 3 1 1 1 1 2 1	3 29 echn 0 1 4 2 2 3 4 1 1	9 ical ST 1 2 5 1 2 0 1 0	0 Fou Blc BS 2 0 0 1 0 1 0 1 0 1	5 bocks BA 0 0 0 0 0 0 0 0 0 0 0 0 0 0 0	-32 ONE 20 16 21 27 21 20 6 10 15	Dead Shooti 1st FG% 3PT% FT% 2nd FG% 3PT% 57% 4 <sup>th</sup> FG% 3PT%	ng By Pe 7-20 3-9 3-7 7-19 1-8 8-8 10-19 1-5 7-10 5-17 1-8	eriod 35 33 42 36 12 11 52 20 
Tota Tota NO. 3 21 5 12 14 32 4 15 35 13	Is I (FL) - 83 Name Dostiny Harden Lola Pendande Karla Erjavec Ja'Leah Williams Haley Cavinder Lazria Spearman Jasmyne Roberts Hanna Cavinder Latasha Lattimore Lashae Dwyer Kanza Salgues	F G G	Re 20:39 22:14 22:05 22:19 17:57 18:21 20:16 23:21 10:11 14:24	18-51 FG M-A 5-11 2-7 0-6 6-7 3-6 2-7 4-10 2-6 3-5 2-5	4-17 3P M-A 0-2 0-0 0-5 1-2 3-6 0-1 1-4 1-5 0-0 0-1	11-16 FT M-A 3-4 1-2 0-0 1-1 0-0 2-3 3-4 3-4 3-4 5-7 1-2	5 0 8 2 8 2 8 2 8 2 8 2 8 2 9 0 8 2 9 0 9 4 9 0 4 3 3 3 9 0 4 0 1	ounds NR TOT 5 10 2 6 3 3 5 5 0 4 1 4 2 5 2 2 1 5 2 2	24 PF 0 4 0 2 1 3 1 0 1 3	16 FD 4 1 2 4 4 3 4 3 4 1	0 51 13 5 0 14 9 6 12 8 11 5	10 Te 3 1 2 3 1 1 1 1 2 1 1 1 1	3 29 echn 0 1 4 2 2 3 4 1 1 1	9 ical ST 1 2 2 5 1 2 0 1 0 1 0	0 Fou Blc BS 2 0 0 1 0 1 0 1 0 1 0	5 bcks BA 0 0 0 0 0 0 0 0 0 0 0 0 0	-32 ONE 20 16 21 27 21 20 6 10 15 8	Dead Shooti 1st FG% 3PT% FT% 2nd FG% 3PT% FT% 3rd FG% 3PT% FT%	ng By Pe 7-20 3-9 3-7 7-19 1-8 8-8 10-19 1-5 7-10 5-17 1-8 1-2	eriod 35 33 42 36 12 10 52 20 7 29 12 29
Tota Tota NO. 3 21 5 12 14 32 4 15 35 13 0 Teau	Is I (FL) - 83 Name Destiny Harden Lola Pendande Karla Erjavec Ja'Leah Williams Haley Cavinder Lazaria Spearman Jasmyre Robentor Jasmyre Robentor Jasmyre Robentor Latasha Latimore Latasha Latimore Latasha Latimore Latasha Sugues n	F G G	Re 20:39 22:14 22:05 22:19 17:57 18:21 20:16 23:21 10:11 14:24	18-51 FG M-A 5-11 2-7 0-6 6-7 3-6 2-7 4-10 2-6 3-5 2-5 0-5	4-17 <b>3P</b> <b>M-A</b> 0-2 0-0 0-5 1-2 3-6 0-1 1-4 1-5 0-0 0-1 0-4	11-16 FT M-A 3-4 1-2 0-0 1-1 0-0 2-3 3-4 3-4 3-4 5-7 1-2 0-0	5 0 8 2 8 2 8 2 8 2 8 2 8 2 9 0 7 1 9 0 4 3 3 3 9 0 4 0 1 1 2 0	ounds           00         34           01         6           08         TOT           5         10           2         3           3         3           5         5           0         4           2         5           2         2           1         4           2         5           2         2           1         5           2         2           1         5           2         2           0         1           3         5	24 Fo PF 0 4 0 2 1 3 1 0 1 3 1 0 1 3 1 0	16 FD 4 1 2 4 4 3 4 1 0	0 51 13 5 0 14 9 6 12 8 11 5 0 0 0	10 Te 3 1 2 3 1 1 1 1 2 1 1 1 0	3 29 echn 0 1 4 2 2 3 4 1 1 1 1 0	9 ical ST 1 2 5 1 2 0 1 0 1 0 1 0	0 Fou Blc BS 2 0 0 1 0 1 0 1 0 1 0 0 1 0 0	5 bcks BA 0 0 0 0 0 0 0 0 0 0 0 0 0	-32 ONE 20 16 21 27 21 20 6 10 15 8 -4	Dead Shooti 1st FG% 3PT% FT% 2nd FG% 3PT% FT% 3rd FG% 3PT% FT% GM FG%	ng By Pe 7-20 3-9 3-7 7-19 1-8 8-8 10-19 1-5 7-10 5-17 1-8 1-2 29-75	eriod 35 33 42 36 12 10 52 20 52 20 52 29 12 52 38
Tota Tota NO 3 21 5 12 14 32 4 15 35 13 0	Is I (FL) - 83 Name Destiny Harden Lola Pendande Karla Erjavec Ja'Leah Williams Haley Cavinder Lazaria Spearman Jasmyre Robentor Jasmyre Robentor Jasmyre Robentor Latasha Latimore Latasha Latimore Latasha Latimore Latasha Sugues n	F G G	Re 20:39 22:14 22:05 22:19 17:57 18:21 20:16 23:21 10:11 14:24	18-51 FG M-A 5-11 2-7 0-6 6-7 3-6 2-7 4-10 2-6 3-5 2-5	4-17 3P M-A 0-2 0-0 0-5 1-2 3-6 0-1 1-4 1-5 0-0 0-1	11-16 FT M-A 3-4 1-2 0-0 1-1 0-0 2-3 3-4 3-4 3-4 5-7 1-2	5 0 8 2 8 2 8 2 8 2 8 2 8 2 9 0 7 1 8 2 9 0 9 0 9 0 9 0 9 0 9 0 9 0 9 0 9 0 9 0	ounds           00         34           01         6           08         TOT           5         10           2         3           3         3           5         5           0         4           2         5           2         2           1         4           2         5           2         2           1         5           2         2           1         5           2         2           0         1           3         5	24 PF 0 4 0 2 1 3 1 0 1 3	16 FD 4 1 2 4 4 3 4 1 0	0 51 13 5 0 14 9 6 12 8 11 5 0	10 Te 3 1 2 3 1 1 1 1 2 1 1 1 2 1 1 1 0 16	3 29 echn 0 1 4 2 2 3 4 1 1 1 1 1 0 20	9 ical 5 1 2 5 1 2 0 1 0 1 0 1 0 1 5	0 Fou BIC BS 2 0 0 1 0 1 0 1 0 1 0 1 0 5	5 bcks BA 0 0 0 0 0 0 0 0 0 0 0 0 0	-32 ONE 20 16 21 27 21 20 6 10 15 8	Dead Shooti 1st FG% 3PT% FT% 2nd FG% 3PT% FT% 3rd FG% 3PT% FT%	ng By Pe 7-20 3-9 3-7 7-19 1-8 8-8 10-19 1-5 7-10 5-17 1-8 1-2	eriod 35 33 42 36 12 11 52 20 29 12

	MES	MIA									
	-		Points from	MES	MIA	Peri	nd h	v Pe	riod	Sco	rina
Biggest lead	4 (1 <sup>st</sup> 8:13)	37 (4 <sup>th</sup> 9:37)	Turnovers	15	37						тот
Best Scoring Run	5(1 <sup>st</sup> 1:50)	10(2 <sup>nd</sup> 2:10)	Paint	16	42						
Lead Changes		1	Second Chance	7	25	MES	17	1	13	14	51
Times Tied		1	Fast Breaks	4	13	MIA	20	23	28	12	83
Time with Lead	02:40	35:48	Bench	15	42	MIA	20	23	20	12	03

-	<b>100</b>		Be	cord: 0-	2		Bc	osto 2 Wa	isketba n U. Isco Ce 23 Wor	at N	<b>lian</b> Coral	ni (F Gable	L)			Of	licials	: Josep	h Vaszily, T	Ċ	Same Du Attend	ne: 1:00 P ration: 1:4 ance: 1,70 shlee Good
0010			110	FG	3P	FT	Re	bou	Inds	Fo	uls					Blo	cks		Sh	ootin	g By Pe	riod
NO.	Name		Min	M-A	M-A	M-A	OR	DR	тот	PF	FD	TP	AS	то	ST	BS	BA	+/-	1 <sup>st</sup> FG	%	4-12	33.3%
11	Caitlin Weimar	F	31:59	3-10	0-0	1-2	3	4	7	2	5	7	4	3	0	2	0	-38	3P	۳%	0-3	0.0%
33	Maren Durant	F	18:49	1-7	0-0	0-0	3	4	7	5	1	2	0	3	0	0	1	-24	FT	6	0-0	0%
14	Sydney Johnson	G	30:01	4-14	1-3	2-2	1	1	2	1	2	11	3	8	0	0	0	-35	2 <sup>nd</sup> FG	%	4-15	26.7%
22	Maggie Pina	G	27:01	1-7	0-5	3-4	0	2	2	3	4	5	1	3	1	0	0	-40	3P	۳%	2-3	66.7%
30	Lauren Davenport	G	16:03	0-2	0-1	0-0	0	2	2	0	0	0	2	1	0	2	0	-10	FT	%	3-4	75%
4	Liz Shean		13:07	1-1	0-0	0-0	0	2	2	1	1	2	0	1	0	0	0	-9	3rd FG	%	2-13	15.4%
40	Sophie Beneventine		19:34	0-1	0-0	2-2	0	0	0	0	1	2	1	1	0	0	0	-5	3P	<b>F%</b>	0-2	0.0%
44	Sam Crispe		21:10	3-7	0-1	0-0	1	5	6	1	0	6	1	1	1	0	0	-18	FT	%	3-4	75%
2	Anastasiia Semenova		08:02	0-0	0-0	0-0	0	0	0	2	0	0	0	0	0	0	0	10	4 <sup>th</sup> FG	%	7-16	43.8%
3	Kelsi Mingo		14:14	4-7	3-4	0-0	1	1	2	0	2	11	0	2	1	1	0	-6	3P	۳%	2-6	33.3%
Fear	n						1	0	1			0		0					FT	%	2-2	100%
Tota	ls			17-56	4-14	8-10	10	21	31	15	16	46	12	23	3	5	1	-35	GM FG	%	17-56	30.4%
													T	echr	nical	Fou	ls::N	ONE	3P	<b>r</b> %	4-14	28.6%
																			ET		8-10	80.0%

				FG	3P	FT	Re	bou	nds	Fo	uls	ΤР	AS		~	Blo	cks		Shootii	ng By Pe	riod
NO.	Name		Min	M-A	M-A	M-A	OR	DR	тот	PF	FD	IP	AS	10	SI	BS	BA	+/-	1 <sup>st</sup> FG%	9-17	52.99
3	Destiny Harden	F	22:53	5-10	4-6	0-0	0	4	4	2	1	14	4	1	4	0	1	30	3PT%	1-2	50.0%
21	Lola Pendande	F	10:16	2-4	0-0	2-2	0	2	2	2	2	6	0	3	0	0	1	12	FT%	3-3	1009
5	Karla Erjavec	G	21:51	0-2	0-2	0-0	0	2	2	1	0	0	4	2	1	0	0	21	2 <sup>nd</sup> FG%	6-17	35.39
12	Ja'Leah Williams	G	22:01	3-8	0-0	0-0	2	2	4	1	3	6	2	1	2	0	0	32	3PT%	2-6	33.39
14	Haley Cavinder	G	23:20	2-5	2-5	3-3	1	4	5	2	3	9	5	0	2	0	0	28	FT%	4-5	80%
15	Hanna Cavinder		21:37	2-5	1-2	0-0	0	1	1	1	1	5	5	2	2	0	0	14	3rd FG%	10-17	58.89
32	Lazaria Spearman		14:09	4-8	0-1	2-2	3	5	8	4	1	10	0	3	0	0	1	4	3PT%	4-7	57.19
4	Jasmyne Roberts		20:31	1-6	0-2	0-0	2	2	4	2	1	2	1	0	0	0	0	11	FT%	0-0	09
35	Latasha Lattimore		21:55	10-14	1-1	4-5	4	6	10	1	3	25	0	1	0	1	1	23	4th FG%	6-19	31.69
13	Lashae Dwyer		16:17	2-6	0-0	0-0	1	1	2	0	0	4	0	1	1	0	1	3	3PT%	1-6	16.79
0	Kenza Salgues		05:10	0-2	0-2	0-0	0	0	0	0	0	0	2	0	0	0	0	-3	FT%	4-4	1009
Tean	n						2	0	2			0		1					GM FG%	31-70	44.39
Tota	ls			31-70	8-21	11-12	15	29	44	16	15	81	23	15	12	1	5	35	3PT%	8-21	38.19
								-		-	-				_			ONE	FT%	11-12	91.79

Dead Ball Rebounds: 3, 0

ı B	BOS	MIA	Dorid	nd h		riod	Sec	ring
	12	27						
1	20	40			40	-	40	-
ance	6	19	BOS	8	13	1	18	46
5	8	11	MIA	22	10	24	17	81
1	21	46	WIIA	22	10	24	17	01
	ance s	12 20 ance 6	12 27 20 40 ance 6 19 s 8 11	12 27 20 40 ance 6 19 s 8 11	12         27         1st           20         40         BOS         8           ance         6         19         BOS         8           s         8         11         MIA         22	12         27         1st 2nd           20         40         BOS         8           ance         6         19         BOS         8           s         8         11         MIA         22         18	12         27         1st         2nd         3rd           20         40         BOS         8         13         7           s         8         11         MIA         22         18         24	12         27         1st 2nd 3rd 4th           20         40         80S 8         13         7         18           ance         6         19         80S 8         13         7         18           s         8         11         MIA         22         18         24         17

NC	ад																				ırk I
Stets	on - 56		Re	cord: 1																	
				FG	3P	FT			nds	Fou		ΤР	AS	то	sт	-	cks	+/-		ing By P	'er
_	Name		Min	M-A	M-A	M-A			тот		FD		-	-	-	BS	BA		1 <sup>st</sup> FG%	3-13	
11	Skylar Treadw			2-6	0-4	0-0	0	8	8	2	0	4	2	0	0	0	0	-26	3PT%	3-8	
33	Jaelyn Talley	F		5-14	0-2	5-5	0	3	3	2		15	3	2	0	0	1	-26	FT%	1-1	
1	Jordan Peete	G		2-4	2-3	0-0	1	1	2	5	0	6	0	0	0	0	0	-8	2nd FG%	5-13	
4	Alyssa Hargrov		21:37	2-9	0-3	1-1	0	2	2	1	2	5	2	1	1	0	1	-14	3PT%	0-2	
5	Kiya Turner	G		2-8	2-4	0-0	0	2	2	4	1	6	3	3	0	0	1	-8	FT%	1-2	
23	Khamya McNe		24:04	4-7	3-4	4-6	0	3	3	5		15	2	3	3	0	0	-21	3rd FG%	7-16	
2	Sydney Gouar	d	12:33	1-2	0-0	0-0	1	1	2	1	2	2	2	1	0	0	0	0	3PT%	2-8	
	Anabel Ellison		21:21	1-5	1-5	0-0	0	1	1	2	0	3	2	3	0	0	0	-16	FT%	2-3	
25	Dejaan Schule	r	09:07	0-0	0-0	0-0	0	0	0	1	0	0	1	0	0	0	0	-1	4th FG%	4-13	
Tean	n						3	0	3			0		4					3PT%	3-7	
1641																					
Tota	ls			19-55	8-25	10-12	5	21	26	23	14	56	17 Te	17 echn	4 ical	0 Fou	3 Is::N	-24 IONE	GM FG% 3PT% FT%	6-6 19-55 8-25 10-12	
Tota	ls i (FL) - 80		Re	cord: 2	-0							56				Fou	ls::N		FT% GM FG% 3PT% FT% Dead	6-6 19-55 8-25 10-12 Ball Reb	
Tota	i (FL) - 80			cord: 2	-0 3P	FT	Re	bou	inds	Fo	ıls	56 TP			ical	Fou	ls::N		FT% GM FG% 3PT% FT% Dead	6-6 19-55 8-25 10-12 Ball Reb	
Tota Miam NO.	i (FL) - 80 Name	- 1	Min	cord: 2 FG M-A	-0 3P M-A	FT M-A	Re	bou	Inds TOT	Fo	J <b>IS</b> FD	ТР	Te	TO	ical	Fou Blo BS	IS::N DCKS BA	+/-	FT% GM FG% 3PT% FT% Dead Shoot 1 <sup>st</sup> FG%	6-6 19-55 8-25 10-12 Ball Reb ing By F 7-12	
Miam NO.	i (FL) - 80 Name Destiny Harder		Min 20:30	Cord: 2 FG M-A 2-4	-0 3P M-A 0-1	FT M-A 8-11	Re OR 2	bou DR 4	Inds TOT 6	Fo PF 2	IIS FD 6	<b>TP</b> 12	<b>AS</b> 2	TO 0	ical ST	Fou Blo BS 0	IS::N DCks BA 0	+/- 17	FT% GM FG% 3PT% FT% Dead Shoot 1 <sup>st</sup> FG% 3PT%	6-6 19-55 8-25 10-12 Ball Reb ing By F 7-12 2-3	
Miam NO. 3 21	i (FL) - 80 Name Destiny Harder Lola Pendande	) F	Min 20:30 20:52	cord: 2 FG M-A 2-4 7-9	-0 3P M-A 0-1 0-0	FT M-A 8-11 0-1	Re OR 2 4	bou DR 4 3	Inds TOT 6 7	For PF 2 0	IIS FD 6 2	<b>TP</b> 12 14	<b>AS</b> 2 2	TO 2	ical	Fou Blo BS 0 1	IS::N	+/- 17 15	FT% GM FG% 3PT% FT% Dead Shoot 1 <sup>st</sup> FG% 3PT% FT%	6-6 19-55 8-25 10-12 Ball Reb 7-12 2-3 3-4	
Miam NO. 3 21 5	i (FL) - 80 Name Destiny Harder Lola Pendande Karla Erjavec	F F	Min 20:30 20:52 22:41	cord: 2 FG M-A 2-4 7-9 2-7	-0 3P M-A 0-1 0-0 0-3	FT M-A 8-11 0-1 2-2	Re or 2 4 0	bou DR 4 3 4	<b>Inds</b> TOT 6 7 4	<b>Fo</b> PF 2 0	1 <b>IS</b> FD 6 2 2	<b>TP</b> 12 14 6	<b>AS</b> 2 2 2	<b>TO</b> 0 2 2	ical ST 2 1 2	Fou Blo BS 0 1	DCks BA 0 0 0	+/- 17 15 24	FT% GM FG% 3PT% FT% Dead Shoot 1 <sup>st</sup> FG% 3PT% FT% 2 <sup>nd</sup> FG%	6-6 19-55 8-25 10-12 Ball Reb 7-12 2-3 3-4 5-10	
Miam NO. 3 21 5 12	i (FL) - 80 Name Destiny Harder Lola Pendande Karla Erjavec Ja'Leah Willian	e F G ns G	Min 20:30 20:52 22:41 21:20	cord: 2 FG M-A 2-4 7-9 2-7 5-12	-0 3P M-A 0-1 0-0 0-3 2-3	FT M-A 8-11 0-1 2-2 2-5	Re or 2 4 0 3	bou DR 4 3 4 0	<b>inds</b> TOT 6 7 4 3	For PF 2 0 1 2	IIS FD 6 2 2 3	<b>TP</b> 12 14 6 14	<b>AS</b> 2 2 2 1	0 2 1	ical 2 1 2 1	Fou Blc BS 0 1 1 0	DCks BA 0 0 0 0	+/- 17 15 24 18	FT% GM FG% 3PT% FT% Dead \$hoot 1 <sup>st</sup> FG% 3PT% 2 <sup>nd</sup> FG% 3PT%	6-6 19-55 8-25 10-12 Ball Reb 7-12 2-3 3-4 5-10 0-3	
Miam NO. 3 21 5 12 14	i (FL) - 80 Name Destiny Harder Lola Pendande Karla Erjavec Ja'Leah Willian Haley Cavinde	e F G ns G rr G	Min 20:30 20:52 22:41 21:20 25:54	cord: 2 FG M-A 2-4 7-9 2-7 5-12 6-9	-0 3P M-A 0-1 0-0 0-3 2-3 3-4	FT M-A 8-11 0-1 2-2 2-5 3-3	Re 0R 2 4 0 3 1	bou DR 4 3 4 0 3	<b>Inds</b> TOT 6 7 4 3 4	For PF 2 0 1 2 1	IIS FD 6 2 3 3	TP 12 14 6 14 18	<b>AS</b> 2 2 2 1 2	TO 0 2 1 0	ical 2 1 2 1	<b>Bio</b> BS 0 1 1 0 0	DCKS BA 0 0 0 0 0	+/- 17 15 24 18 18	FT% GM FG% 3PT% FT% Dead Shoot 1 <sup>st</sup> FG% 3PT% FT% 2 <sup>nd</sup> FG% 3PT% FT%	6-6 19-55 8-25 10-12 Ball Reb 7-12 2-3 3-4 5-10 0-3 5-8	
Miam NO. 3 21 5 12 14 4	i (FL) - 80 Name Destiny Hardel Lola Pendande Karla Erjavec Ja'Leah Willian Haley Cavinde Jasmyne Robe	e F G ns G er G erts	Min 20:30 20:52 22:41 21:20 25:54 15:00	cord: 2 FG M-A 2-4 7-9 2-7 5-12 6-9 1-3	-0 3P M-A 0-1 0-0 0-3 2-3 3-4 1-2	FT M-A 8-11 0-1 2-2 2-5 3-3 2-2	Re or 2 4 0 3 1 1	2000 0R 4 3 4 0 3 2	<b>Inds</b> TOT 6 7 4 3 4 3	For PF 2 0 1 2 1 1	<b>IIS</b> FD 6 2 3 3 1	<b>TP</b> 12 14 6 14 18 5	<b>AS</b> 2 2 2 1 2 0	TO 2 2 1 0 0	ical ST 2 1 2 1 1 0	<b>Bid</b> BS 0 1 1 0 0 1	DCks BA 0 0 0 0 0 0 0 0	+/- 17 15 24 18 18 -3	FT% GM FG% 3PT% FT% Dead Shoot 1st FG% 3PT% FT% 2 <sup>nd</sup> FG% 3PT% FT% 3 <sup>rd</sup> FG%	6-6 19-55 8-25 10-12 Ball Reb 7-12 2-3 3-4 5-10 0-3 5-8 7-20	
Miam NO. 3 21 5 12 14 4 15	I (FL) - 80 Name Destiny Harder Lola Pendande Karla Erjavec Ja"Leah Willian Haley Cavinde Jasmyne Robe Hanna Cavinde	e F G ns G er G erts erts	Min 20:30 20:52 22:41 21:20 25:54 15:00 25:34	cord: 2 FG M-A 2-4 7-9 2-7 5-12 6-9 1-3 0-4	-0 3P M-A 0-1 0-0 0-3 2-3 3-4 1-2 0-4	FT M-A 8-11 0-1 2-2 2-5 3-3 2-2 0-0	Re or 2 4 0 3 1 1 0	2 2 3	<b>Inds</b> TOT 6 7 4 3 4 3 3 3	For PF 2 0 1 2 1 1 2	IIS FD 6 2 3 3 1 2	<b>TP</b> 12 14 6 14 18 5 0	<b>AS</b> 2 2 2 1 2 0 4	TO 0 2 2 1 0 0 2	ical 2 1 2 1	<b>Bid</b> BS 0 1 1 0 0 1 0 0	DCks BA 0 0 0 0 0 0 0 0 0 0	+/- 17 15 24 18 18 -3 10	FT% GM FG% 3PT% FT% Dead Shoot 1 <sup>st</sup> FG% 3PT% FT% 3 <sup>rd</sup> FG% 3 <sup>rd</sup> FG% 3PT%	6-6 19-55 8-25 10-12 Ball Reb 7-12 2-3 3-4 5-10 0-3 5-8 7-20 1-6	
Miam NO. 3 21 5 12 14 4 15 32	i (FL) - 80 Name Destiny Harder Lola Pendande Karla Erjavec Ja'Leah Willian Haley Cavinde Jasmyne Robe Hanna Cavinde Lazaria Spearr	er Mannan Mar Mar Mar Man Man	Min 20:30 20:52 22:41 21:20 25:54 15:00 25:34 19:08	cord: 2 FG M-A 2-4 7-9 2-7 5-12 6-9 1-3 0-4 2-4	-0 M-A 0-1 0-0 0-3 2-3 3-4 1-2 0-4 0-0	FT M-A 8-11 2-2 2-5 3-3 2-2 0-0 3-5	Re or 2 4 0 3 1 1 0 1	2 bou DR 4 3 4 0 3 2 3 7	nds <u>TOT</u> 6 7 4 3 4 3 3 8	For PF 2 0 1 2 1 1 2 2 2	IIS FD 6 2 3 3 1 2 3	<b>TP</b> 12 14 6 14 18 5 0 7	<b>AS</b> 2 2 2 1 2 0 4 0	TO 0 2 1 0 0 2 2 1 0 0 2 2	ical ST 2 1 2 1 1 0 0 1	<b>Bid</b> BS 0 1 1 0 0 1 0 0 1 0 0	Is::N BA 0 0 0 0 0 0 0 0 0 0 0 0 0 0 0 0	+/- 17 15 24 18 18 18 -3 10 9	FT% GM FG% 3PT% FT% Dead 1st FG% 3PT% FT% 2 <sup>nd</sup> FG% 3PT% FT%	6-6 19-55 8-25 10-12 Ball Reb 7-12 2-3 3-4 5-10 0-3 5-8 7-20 1-6 8-11	
Miam NO. 3 21 5 12 14 4 15 32 35	i (FL) - 80 Name Destiny Hardei Lola Pendande Karla Erjavec Ja'Leah William Haley Cavinde Jasmyne Robe Hanna Cavinde Lazaria Spearn Latasha Lattim	er Bans Gans Gans Gans Gans Gans Gans Gans G	Min 20:30 20:52 22:41 21:20 25:54 15:00 25:34 19:08 15:16	cord: 2 FG M-A 2-4 7-9 2-7 5-12 6-9 1-3 0-4 2-4 0-1	-0 3P M-A 0-1 0-0 0-3 2-3 3-4 1-2 0-4 0-0 0-1	FT M-A 8-11 2-2 2-5 3-3 2-2 0-0 3-5 2-2	Re or 2 4 0 3 1 1 0 1 0	2 2 2 3 4 3 4 0 3 2 3 7 2	nnds TOT 6 7 4 3 4 3 4 3 3 8 2	Fo PF 2 0 1 2 1 1 2 2 2 2 2	IIS FD 6 2 3 3 1 2 3 1 2 3 1	<b>TP</b> 12 14 6 14 18 5 0 7 2	<b>AS</b> 2 2 2 1 2 0 4 0 1	TO 0 2 2 1 0 0 2 2 4	ical ST 2 1 2 1 1 0 0 1 0	<b>Bid</b> BS 0 1 1 0 0 1 0 0 0 0 0 0	Is::N BA 0 0 0 0 0 0 0 0 0 0 0 0 0 0 0 0 0 0	+/- 17 15 24 18 18 -3 10 9 4	FT% GM FG% 3PT% FT% Dead 5hoot 1st FG% 3PT% FT% 2nd FG% 3PT% FT% 3rd FG% 3PT% FT% 4 <sup>th</sup> FG%	6-6 19-55 8-25 10-12 Ball Reb 7-12 2-3 3-4 5-10 0-3 5-8 7-20 1-6 8-11 7-14	
Miam NO. 3 21 5 12 14 4 15 32 35 13	i (FL) - 80 Name Destiny Hardet Lola Pendande Karla Erjavec Ja'Leah Willian Haley Cavinde Jasmyne Robe Hanna Cavinde Lazaria Spearr Latasha Lattim Lashae Dwyer	er Bans Gans Gans Gans Gans Gans Gans Gans G	Min 20:30 20:52 22:41 21:20 25:54 15:00 25:34 19:08	cord: 2 FG M-A 2-4 7-9 2-7 5-12 6-9 1-3 0-4 2-4	-0 M-A 0-1 0-0 0-3 2-3 3-4 1-2 0-4 0-0	FT M-A 8-11 2-2 2-5 3-3 2-2 0-0 3-5	<b>Ве</b> ов 2 4 0 3 1 1 0 1 0 0 0	bou DR 4 3 4 0 3 2 3 7 2 1	nnds TOT 6 7 4 3 4 3 4 3 3 8 2 1	For PF 2 0 1 2 1 1 2 2 2	IIS FD 6 2 3 3 1 2 3	<b>TP</b> 12 14 6 14 18 5 0 7 2 2	<b>AS</b> 2 2 2 1 2 0 4 0	TO 0 2 2 1 0 0 2 2 4 1	ical ST 2 1 2 1 1 0 0 1	<b>Bid</b> BS 0 1 1 0 0 1 0 0 1 0 0	Is::N BA 0 0 0 0 0 0 0 0 0 0 0 0 0 0 0 0	+/- 17 15 24 18 18 18 -3 10 9	FT% GM FG% 3PT% FT% Dead 3PT% FT% 2 <sup>nd</sup> FG% 3PT% FT% 4 <sup>th</sup> FG% 3PT%	6-6 19-55 8-25 10-12 Ball Reb 7-12 2-3 3-4 5-10 0-3 5-8 7-20 1-6 8-11 7-14 3-7	
Miam NO. 3 21 5 12 14 4 15 32 35 13 Tear	I (FL) - 80 Destiny Harder Lola Pendande Karla Erjavec Ja'Leah Willian Haley Cavinde Jasmyne Robe Hanna Cavinde Lazaria Spearr Latasha Lattim Lashae Dwyer n	er Bans Gans Gans Gans Gans Gans Gans Gans G	Min 20:30 20:52 22:41 21:20 25:54 15:00 25:34 19:08 15:16	Cord: 2 FG M-A 2-4 7-9 2-7 5-12 6-9 1-3 0-4 2-4 0-1 1-3	-0 3P M-A 0-1 0-0 0-3 2-3 3-4 1-2 0-4 0-0 0-1 0-1 0-1	FT M-A 8-11 2-2 2-5 3-3 2-2 0-0 3-5 2-2 0-0	Re or 2 4 0 3 1 1 0 1 0 0 0 0	2 2 2 3 4 3 4 0 3 2 3 7 2 1 3	<b>Inds</b> TOT 6 7 4 3 4 3 4 3 8 2 1 3	For PF 2 0 1 2 1 2 2 2 2 1	IIS FD 6 2 3 3 1 2 3 1 0	<b>TP</b> 12 14 6 14 18 5 0 7 2 2 0	AS 2 2 2 2 1 2 2 1 2 0 4 0 1 0	TO 0 2 2 1 0 0 2 2 1 0 0 2 2 4 1 2 2 4 1 2	<b>ST</b> 2 1 2 1 1 0 0 1 0 0	<b>Fou</b> <b>Blo</b> <b>BS</b> 0 1 1 0 0 1 0 0 0 0	Is::N BA 0 0 0 0 0 0 0 0 0 0 0 0 0 0 0 0 0 0	+/- 17 15 24 18 18 18 -3 10 9 4 8	FT% GM FG% 3PT% FT% Dead 5hoot 1st FG% 3PT% FT% 2nd FG% 3PT% FT% 4 <sup>th</sup> FG% 3PT% FT%	6-6 19-55 8-25 10-12 Ball Reb 7-12 2-3 3-4 5-10 0-3 5-8 7-20 1-6 8-11 7-14 3-7 6-8	
Miam NO. 3 21 5 12 14 4 15 32 35 13	I (FL) - 80 Destiny Harder Lola Pendande Karla Erjavec Ja'Leah Willian Haley Cavinde Jasmyne Robe Hanna Cavinde Lazaria Spearr Latasha Lattim Lashae Dwyer n	er Bans Gans Gans Gans Gans Gans Gans Gans G	Min 20:30 20:52 22:41 21:20 25:54 15:00 25:34 19:08 15:16	cord: 2 FG M-A 2-4 7-9 2-7 5-12 6-9 1-3 0-4 2-4 0-1	0 3P M-A 0-1 0-0 0-3 2-3 3-4 1-2 0-4 0-0 0-1 0-1 0-1	FT M-A 8-11 2-2 2-5 3-3 2-2 0-0 3-5 2-2 0-0	<b>Ве</b> ов 2 4 0 3 1 1 0 1 0 0 0	bou DR 4 3 4 0 3 2 3 7 2 1	nnds TOT 6 7 4 3 4 3 4 3 3 8 2 1	Fo PF 2 0 1 2 1 1 2 2 2 2 2	IIS FD 6 2 2 3 1 2 3 1 2 3 1 0 23	<b>TP</b> 12 14 6 14 18 5 0 7 2 2 0 80	AS 2 2 2 2 1 2 2 1 2 0 4 0 1 0 1 0	TO 0 2 2 1 0 0 2 2 1 0 0 2 2 4 1 2 16	ST 2 1 2 1 1 0 0 1 0 0 8	<b>Bid</b> <b>Bs</b> 0 1 1 0 0 1 0 0 0 0 3	IS::N DCKS BA 0 0 0 0 0 0 0 0 0 0 0 0 0	+/- 17 15 24 18 18 -3 10 9 4	FT% GM FG% 3PT% FT% Dead 3PT% FT% 2 <sup>nd</sup> FG% 3PT% FT% 4 <sup>th</sup> FG% 3PT%	6-6 19-55 8-25 10-12 Ball Reb 7-12 2-3 3-4 5-10 0-3 5-8 7-20 1-6 8-11 7-14 3-7	

	SIE	INIA	Points from	STE	BALA.	-		-			
Biggest lead	4 (481 40.00)	oo (ath a a a)	Folines Irolli	SIE		Peri	od t	ру Ре	riod	Sco	oring
			Turnovers	10	26		1st	2nd	3rd	4th	TOT
Best Scoring Run	9(3 <sup>rd</sup> 2:29)	10(1st 3:32)	Paint	18	34						
Lead Changes		1	Second Chance	2	16	STE	10	11	18	17	56
Times Tied		0	Fast Breaks	6	12	міа	19	15	23	00	80
Time with Lead	01:02	38:58	Bench	20	16	MIA	19	15	23	23	60

NC	AA.						/16/22	Atla Watsc 022-23	o Cer	nter, (	Coral	Gable				Offic	ials: .lı	elfrev S	mith, Kevin Spa		dance:
la. A	tlantic - 42		Ree	ord: 1-	1																,,.
				FG	3P	FT	Re	boun	ds	For	uls	тр	AS	то	ст	Blo	cks	+/-	Shooti	ng By P	eriod
NO.	Name		Min	M-A	M-A	M-A	OR	DR T	тот	PF	FD		AB	10	31	BS	BA	+/-	1st FG%	4-11	36.4
30	Janeta Rozentale	F	18:27	5-8	1-2	0-0	0	1	1	2	2	11	0	3	1	1	0	-13	3PT%	0-2	0.0
22	Dyllan Hanna	С	18:06	1-1	0-0	0-0	1	1	2	5	1	2	0	2	1	0	0	-21	FT%	2-2	10
1	Devyn Scott	G	22:59	2-6	0-1	0-4	0	4	4	0	4	4	2	5	1	0	1	-25	2 <sup>nd</sup> FG%	4-15	26.7
20	Joiya Maddox	G	19:14	1-8	0-4	1-1	0	4	4	2	1	3	1	1	0	0	0	-14	- 3PT%	0-6	0.0
34	Alexa Zaph	G	28:42	3-11	0-3	2-2	0	6	6	1	2	8	2	1	1	0	1	-11	FT%	0-6	
15	Sofia Galeron		20:00	1-1	1-1	0-0	1	1	2	1	1	3	0	4	0	0	0	-9	ard FG%	4-12	33.3
2	Aniya Hubbard		20:57	3-11	0-2	1-2	1	7	8	4	2	7	2	2	0	2	1	-12	3PT%	1-4	25
5	Nikola Ozola		03:40	0-1	0-0	0-0	0	0	0	0	0	0	0	0	0	0	1	-2	FT%	0-0	20.
3	Simona Henshaw		09:37	0-0	0-0	0-0	0	0	0	0	0	0	0	1	0	0	0	-13	4 <sup>th</sup> FG%	6-17	35.3
23	Jada Moore		18:50	2-7	0-2	0-2	2		4	2	2	4	0	1	0	0	1	-23	4 FG% 3PT%	6-17 1-4	25.
33	Carlie Vick		07:03	0-0	0-0	0-0	0	0	0	1	0	0	0	0	0	0	0	-8	3P1% FT%	2-3	25.0
10	Aialon Gillard		12:25	0-1	0-1	0-0	0	0	0	0	0	0	1	0	0	0	0	-14			
											0		•		v	0	•		GM FG%	18-55	32.7
	n						3	2	5			0		1					on Tor	0.40	
Tear				18-55	2-16	4-11	3	_	5 36	18	15	0	8	1	4	3	5	-33	3PT% FT%	2-16	
				18-55	2-16	4-11	3 8	_	5 36	18	15	0 42	8	21	4	3	5	-33	FT%	4-11	12.5 36.4
Tear Tota	ls					4-11		_	÷	18	15	÷		21			5 Is::N		FT%		36.4
Tear Tota			Rei	cord: 4-	)		8	28	36			÷		21		Fou	ls::N		FT% Dead	4-11 Ball Reb	36.4 ounds:
Fear Fota	ils i (FL) - 75			FG	3P	FT	8 Re	28 : boun	36 Ids	Fo	uls	÷		21		Fou	ls::N	ONE	FT% Dead	4-11 Ball Reb	36.4 ounds: eriod
Tear Tota liam	ls i (FL) - 75 Name		Min	FG M-A	3P M-A	FT M-A	8 Re OR	28 3 boun	36 Ids	Fo	uls FD	42 TP	T AS	21 echr	ical	Fou Blo BS	IS::N ocks BA	ONE +/-	FT% Dead Shooti 1 <sup>st</sup> FG%	4-11 Ball Reb ng By P 7-16	36.4 ounds: eriod 43.8
Tear Tota liam NO. 3	ls i (FL) - 75 Name Destiny Harden	F	Min 16:17	FG M-A 1-5	3P M-A 0-2	FT M-A 1-2	8 Re OR 1	28 : boun DR 1	36 Ids TOT 2	Fo PF 2	uls FD 4	42 TP 3	T AS 1	21 echr TO 0	ical ST	Fou Blo BS 0	IS::N DCKS BA 0	ONE +/- 24	FT% Dead Shooti 1 <sup>st</sup> FG% 3PT%	4-11 Ball Reb ng By P 7-16 2-4	36.4 ounds: eriod 43.8 50.0
Tear Tota NO. 3 21	Is i (FL) - 75 Name Destiny Harden Lola Pendande	F	Min 16:17 14:33	FG M-A 1-5 1-2	3P M-A 0-2 0-0	FT M-A 1-2 4-5	8 0R 1 2	28 : boun DR 1 1 4	36 Ids TOT 2 6	<b>Fo</b> PF 2 0	uls FD 4 4	42 TP 3 6	T AS 1 0	21 echr TO 0 1	ical ST	Blo BS 0 1	Is::N DCks BA 0 0	+/- 24 15	FT% Dead Shooti 1 <sup>st</sup> FG% 3PT% FT%	4-11 Ball Reb <b>ng By P</b> 7-16 2-4 2-2	36.4 ounds: eriod 43.8 50.0 10
Tear Tota NO. 3 21 5	is i (FL) - 75 Name Destiny Harden Lola Pendande Karla Erjavec	F	Min 16:17 14:33 18:29	<b>FG</b> M-A 1-5 1-2 4-9	3P M-A 0-2 0-0 3-4	FT M-A 1-2 4-5 0-0	8 Re OR 1 2 0	28 3 boun DR 1 1 4 1	36 Ids TOT 2 6 1	<b>Fo</b> PF 2 0	uls FD 4 4 1	42 TP 3 6 11	T AS 1 0 2	21 echr 0 1 1	ical ST 1 0 0	Fou Blo BS 0 1 0	Is::N DCks BA 0 0 0	+/- 24 15 18	FT% Dead Shooti 1 <sup>st</sup> FG% 3PT% FT% 2 <sup>nd</sup> FG%	4-11 Ball Reb 7-16 2-4 2-2 7-19	36.4 ounds: eriod 43.8 50.0 100 36.8
Tear Tota Iiam NO. 3 21 5 12	Is i (FL) - 75 Name Destiny Harden Lola Pendande Karla Erjavec Ja'Leah Williams	F G G	Min 16:17 14:33 18:29 21:24	FG M-A 1-5 1-2 4-9 3-10	3P M-A 0-2 0-0 3-4 0-1	FT M-A 1-2 4-5 0-0 0-0	8 Re 0R 1 2 0 1	28 3 boun DR 1 1 4 1 3	36 ids rot 2 6 1 4	Fo PF 2 0 1	uls FD 4 4 1	42 TP 3 6 11 6	T AS 1 0 2 4	21 echr 0 1 1 1	ical ST 1 0 3	<b>Blo</b> BS 0 1 0 1	Is::N DCks BA 0 0 0 0 0	+/- 24 15 18 1	FT% Dead Shooti 1 <sup>st</sup> FG% 3PT% FT% 2 <sup>nd</sup> FG% 3PT%	4-11 Ball Reb 7-16 2-4 2-2 7-19 1-6	36.4 ounds: eriod 43.8 50.0 100 36.8 16.3
Tear Tota Iiam NO. 3 21 5 12 14	Is i (FL) - 75 Name Destiny Harden Lola Pendande Karla Erjavec Ja"Leah Williams Haley Cavinder	F	Min 16:17 14:33 18:29 21:24 24:23	FG M-A 1-5 1-2 4-9 3-10 3-9	3P M-A 0-2 0-0 3-4 0-1 1-6	FT M-A 1-2 4-5 0-0 0-0 0-0	8 Re 0R 1 2 0 1 1 1	28 : boun DR 1 1 4 1 3 5	36 105 1 4 6	Fo PF 2 0 1 2	uls FD 4 4 1 1 0	42 3 6 11 6 7	T AS 1 0 2 4 4 4	21 echr 0 1 1 2	ical ST 1 0 3 1	<b>Bid</b> BS 0 1 0 1 0	<b>Is:</b> :N <b>BA</b> 0 0 0 0 0 0 0	+/- 24 15 18 1 24	FT% Dead Shooti 1 <sup>st</sup> FG% 3PT% FT% 2 <sup>nd</sup> FG%	4-11 Ball Reb 7-16 2-4 2-2 7-19	36 ounds: eriod 43 50 10 36 16
Tear Tota NO. 3 21 5 12 14 32	Is i (FL) - 75 Name Destiny Harden Lola Pendande Karla Erjavec Ja'Leah Williams Haley Cavinder Lazaria Spearman	F G G	Min 16:17 14:33 18:29 21:24 24:23 19:16	<b>FG</b> <b>M-A</b> 1-5 1-2 4-9 3-10 3-9 6-11	3P M-A 0-2 0-0 3-4 0-1 1-6 0-0	FT M-A 1-2 4-5 0-0 0-0 0-0 3-5	8 Re OR 1 2 0 1 1 6	28 3 boun DR 1 1 4 1 3 5 4	36 107 2 6 1 4 6 10	Fo PF 2 0 1 2 0	uls FD 4 4 1 1 0 5	42 <b>TP</b> 3 6 11 6 7 15	T AS 1 0 2 4 4 0	21 echr 0 1 1 1 2 1	ical ST 1 0 3 1 2	Fou BS 0 1 0 1 0 1 0	DCKS BA 0 0 0 0 0 0 0 0	+/- 24 15 18 1 24 12	FT% Dead Shooti 1 <sup>st</sup> FG% 3PT% FT% 2 <sup>nd</sup> FG% 3PT%	4-11 Ball Reb 7-16 2-4 2-2 7-19 1-6	36.4 ounds: eriod 43.8 50.0 100 36.8 16.7 60
Tear Tota Iiam NO. 3 21 5 12 12 14 32 35	Is Name Destiny Harden Lola Pendande Karla Erjavec Ja"Leah Williams Haley Cavinder Lazaria Spearman Latasha Lattimore	F G G	Min 16:17 14:33 18:29 21:24 24:23 19:16 22:15	<b>FG</b> <b>M-A</b> 1-5 1-2 4-9 3-10 3-9 6-11 3-6	3P M-A 0-2 0-0 3-4 0-1 1-6 0-0 0-1	FT M-A 1-2 4-5 0-0 0-0 0-0 3-5 1-2	8 Re OR 1 2 0 1 1 6 0	28 : boun DR 1 1 4 1 3 5 4 1	ads rot 2 6 1 4 6 10 1	Fo PF 2 0 1 2 0 1 2 0 1	uls FD 4 4 1 1 0 5 1	42 3 6 11 6 7 15 7	T AS 1 0 2 4 4 4 0 1	21 echr 0 1 1 2 1 1 1	ical ST 1 0 3 1 2 1	<b>Bio</b> BS 0 1 0 1 0 1 0 1	BA 0 0 0 0 0 0 0 0 1	+/- 24 15 18 1 24 12 3	FT% Dead Shooti 1 <sup>st</sup> FG% 3PT% FT% 2 <sup>nd</sup> FG% 3PT% FT%	4-11 Ball Reb 7-16 2-4 2-2 7-19 1-6 3-5	36.4 ounds: eriod 43.8 50.0 100 36.8 16.7 60 57.9
Tear Tota Iiam NO. 3 21 5 12 14 32 35 15	Is Name Destiny Harden Lola Pendande Karla Erjavec Ja'Leah Williams Haley Cavinder Lazaria Spearman Latasha Lattimore Hanna Cavinder	F G G	Min 16:17 14:33 18:29 21:24 24:23 19:16 22:15 22:32	Cord: 44 FG M-A 1-5 1-2 4-9 3-10 3-9 6-11 3-6 2-5	3P M-A 0-2 0-0 3-4 0-1 1-6 0-0 0-1 0-2	FT M-A 1-2 4-5 0-0 0-0 0-0 3-5 1-2 0-0	8 Re 0R 1 2 0 1 1 6 0 0 0	28 : boun DR 1 1 4 1 3 5 4 1 2	ads rot 2 6 1 4 6 10 1 2	Fo PF 2 0 1 2 0 1 2 0 1 1	UIS FD 4 4 1 1 0 5 1 0	42 3 6 11 6 7 15 7 4	T AS 1 0 2 4 4 0 1 0	21 echr 0 1 1 1 2 1 1 1 1	ical ST 1 0 3 1 2 1 0	<b>Bid</b> BS 0 1 0 1 0 1 0 1 0	IS::N BA 0 0 0 0 0 0 0 0 1 0	+/- 24 15 18 1 24 12 3 15	FT% Dead Shooti 1 <sup>st</sup> FG% 3PT% FT% 2 <sup>nd</sup> FG% 3 <sup>rd</sup> FG%	4-11 Ball Reb 7-16 2-4 2-2 7-19 1-6 3-5 11-19	36.4 ounds: eriod 43.8 50.0 100 36.8 16.7 60 57.9 25.0
Tear Tota Iiam NO. 3 21 5 12 12 14 32 35	Is i (FL) - 75 Name Destiny Harden Lola Pendande Karla Erjavec Ja'Leah Williams Haley Cavinder Lazaria Spearman Latasha Lattimore Hanna Cavinder Lashae Dwyer	F G G	Min 16:17 14:33 18:29 21:24 24:23 19:16 22:15	Cord: 44 FG M-A 1-5 1-2 4-9 3-10 3-9 6-11 3-6 2-5 7-8	3P M-A 0-2 0-0 3-4 0-1 1-6 0-0 0-1 0-2 0-0	FT M-A 1-2 4-5 0-0 0-0 0-0 3-5 1-2	8 Re 0R 1 2 0 1 1 6 0 0 1 1 1 6 0 1 1 1 1 1 1 1 1 1 1 1 1 1	28 3 boun 1 4 1 3 5 4 1 2 3	ads rot 2 6 1 4 6 10 1 2 4	Fo PF 2 0 1 2 0 1 2 0 1	uls FD 4 4 1 1 0 5 1	42 <b>TP</b> 3 6 11 6 7 15 7 4 14	T AS 1 0 2 4 4 4 0 1 0 5	21 echr 0 1 1 2 1 1 1	ical ST 1 0 3 1 2 1 0 3	<b>Bid</b> BS 0 1 0 1 0 1 1 0 1 1 0	Is::N BA 0 0 0 0 0 0 0 0 1 0 0 0 0 0 0 0 0 0 0 0 0 0	+/- 24 15 18 1 24 12 3 15 30	FT% Dead Shooti 1 <sup>st</sup> FG% 3PT% FT% 2 <sup>nd</sup> FG% 3PT% 3 <sup>rd</sup> FG% 3PT%	4-11 Ball Reb 7-16 2-4 2-2 7-19 1-6 3-5 11-19 1-4	36.4 ounds: eriod 43.8 50.0 100 36.8 16.1 60 57.9 25.0 66.1
Tear Tota Iiam NO. 3 21 5 12 14 32 35 15	Is Name Destiny Harden Lola Pendande Karla Erjavec Ja'Leah Williams Haley Cavinder Lazaria Spearman Latasha Lattimore Hanna Cavinder	F G G	Min 16:17 14:33 18:29 21:24 24:23 19:16 22:15 22:32 20:27 14:15	Cord: 44 FG M-A 1-5 1-2 4-9 3-10 3-9 6-11 3-6 2-5 7-8 1-5	3P M-A 0-2 0-0 3-4 0-1 1-6 0-0 0-1 0-2 0-0 0-2	FT M-A 1-2 4-5 0-0 0-0 0-0 3-5 1-2 0-0	8 Re 0R 1 2 0 1 1 6 0 0 0	28 : boun DR 1 1 4 1 3 5 4 1 2	ads rot 2 6 1 4 6 10 1 2 4 6	Fo PF 2 0 1 2 0 1 2 0 1 1 4 4	UIS FD 4 4 1 1 0 5 1 0	42 <b>TP</b> 3 6 11 6 7 15 7 4 14 2	T AS 1 0 2 4 4 4 0 1 0 5 2	21 echr 0 1 1 1 2 1 1 1 1 1 1 1 1	ical ST 1 0 3 1 2 1 0 3 0	Blo BS 0 1 0 1 0 1 1 0 1 1 0 1 0 1 0	Is::N BA 0 0 0 0 0 0 0 1 0 0 2	+/- 24 15 18 1 24 12 3 15 30 21	FT% Dead Shooti 1 <sup>st</sup> FG% 3PT% FT% 2 <sup>nd</sup> FG% 3PT% 5T% FT%	4-11 Ball Reb 7-16 2-4 2-2 7-19 1-6 3-5 11-19 1-4 2-3	36.4 ounds: 43.8 50.0 100 36.8 16.1 60 57.9 25.0 66.1 31.6
Tear Tota Iiam NO. 3 21 5 12 14 32 35 15 13	Is i (FL) - 75 Name Destiny Harden Lola Pendande Karla Erjavec Ja'Leah Williams Haley Cavinder Lazaria Spearman Latasha Lattimore Hanna Cavinder Lashae Dwyer	F G G	Min 16:17 14:33 18:29 21:24 24:23 19:16 22:15 22:32 20:27	Cord: 44 FG M-A 1-5 1-2 4-9 3-10 3-9 6-11 3-6 2-5 7-8	3P M-A 0-2 0-0 3-4 0-1 1-6 0-0 0-1 0-2 0-0	FT M-A 1-2 4-5 0-0 0-0 0-0 3-5 1-2 0-0 0-1	8 Re 0R 1 2 0 1 1 6 0 0 1 1 1 6 0 1 1 1 1 1 1 1 1 1 1 1 1 1	28 3 boun 1 4 1 3 5 4 1 2 3	ads rot 2 6 1 4 6 10 1 2 4	Fo PF 2 0 1 2 0 1 1 4	uls FD 4 4 1 1 0 5 1 0 1	42 <b>TP</b> 3 6 11 6 7 15 7 4 14	T AS 1 0 2 4 4 4 0 1 0 5	21 echr 0 1 1 1 2 1 1 1 1 1	ical ST 1 0 3 1 2 1 0 3	<b>Bid</b> BS 0 1 0 1 0 1 1 0 1 1 0	Is::N BA 0 0 0 0 0 0 0 0 1 0 0 0 0 0 0 0 0 0 0 0 0 0	+/- 24 15 18 1 24 12 3 15 30	FT% Dead Shooti 1 <sup>st</sup> FG% 3PT% FT% 2 <sup>nd</sup> FG% 3 <sup>rd</sup> FG% 3 <sup>rd</sup> FG%	4-11 Ball Reb 7-16 2-4 2-2 7-19 1-6 3-5 11-19 1-4 2-3 6-19	36.4 ounds: 43.8 50.0 100 36.8 16.1 66 57.9 25.0 66.1 31.6 0.0
Tear Tota Iiam NO. 3 21 5 12 14 32 35 12 14 32 35 15 13 4	Is I (FL) - 75 Name Dostiny Harden Lola Pendande Karla Erjavec Ja'Leah Williams Haley Cavinder Lastash Lattimore Lashab Lattimore Lashab Dwyer Jasmyne Roberts Kanza Sagues	F G G	Min 16:17 14:33 18:29 21:24 24:23 19:16 22:15 22:32 20:27 14:15	Cord: 44 FG M-A 1-5 1-2 4-9 3-10 3-9 6-11 3-6 2-5 7-8 1-5	3P M-A 0-2 0-0 3-4 0-1 1-6 0-0 0-1 0-2 0-0 0-2	FT M-A 1-2 4-5 0-0 0-0 0-0 3-5 1-2 0-0 0-1 0-1 0-0	8 Re OR 1 2 0 1 1 6 0 0 1 0 1 0 1 0 1 0 1 0 1 0 1 0 0 1 0 0 1 0 0 0 0 0 0 0 0 0 0 0 0 0	28 : boun DR 1 1 4 1 3 5 4 1 2 3 6	ads rot 2 6 1 4 6 10 1 2 4 6	Fo PF 2 0 1 2 0 1 2 0 1 1 4 4	<b>FD</b> 4 4 1 1 0 5 1 0 1 1 1	42 <b>TP</b> 3 6 11 6 7 15 7 4 14 2	T AS 1 0 2 4 4 4 0 1 0 5 2	21 echr 0 1 1 1 2 1 1 1 1 1 1 1 1	ical ST 1 0 3 1 2 1 0 3 0	Blo BS 0 1 0 1 0 1 1 0 1 1 0 1 0 1 0	Is::N BA 0 0 0 0 0 0 0 1 0 0 2	+/- 24 15 18 1 24 12 3 15 30 21	ET% Dead Shooti 1 <sup>st</sup> FG% 3PT% FT% 2 <sup>nd</sup> FG% 3PT% FT% 3 <sup>rd</sup> FG% 3PT% 4 <sup>th</sup> FG% 3PT%	4-11 Ball Reb 7-16 2-4 2-2 7-19 1-6 3-5 11-19 1-4 2-3 6-19 0-6	36.4 ounds:
Tear Tota NO. 3 21 5 12 14 32 35 15 13 4 0	is I(FL)-75 Name Destiny Harden Lola Pendande Karla Erjavec Ja'Leah Williams Haley Cavinder Lazaria Spearman Latasha Latimor Latasha Dawyer Jasmyne Roberts Kenza Sagues n	F G G	Min 16:17 14:33 18:29 21:24 24:23 19:16 22:15 22:32 20:27 14:15	Cord: 44 FG M-A 1-5 1-2 4-9 3-10 3-9 6-11 3-6 2-5 7-8 1-5	3P M-A 0-2 0-0 3-4 0-1 1-6 0-0 0-1 0-2 0-0 0-2 0-2	FT M-A 1-2 4-5 0-0 0-0 0-0 3-5 1-2 0-0 0-1 0-1 0-0	8 Re 0R 1 2 0 1 1 6 0 0 1 0 1 0 1 0 1 0 1 1 1 2 0 1 1 1 2 0 1 1 1 1 2 0 1 1 1 1 1 1 1 1 1 1 1 1 1	28 : boun DR 1 1 4 1 3 5 4 1 2 3 6 1 1 1	36 36 10 36 707 2 6 1 4 6 10 1 2 4 6 2	F0 PF 2 0 1 2 0 1 2 0 1 1 4 4 0	FD 4 4 1 1 0 5 1 0 1 1	42 3 6 11 6 7 15 7 4 14 2 0	T AS 1 0 2 4 4 4 0 1 0 5 2	21 echr 0 1 1 1 1 1 1 1 1 1 0	ical ST 1 0 3 1 2 1 0 3 0	Blo BS 0 1 0 1 0 1 1 0 1 1 0 1 0 1 0	Is::N BA 0 0 0 0 0 0 0 1 0 0 2	+/- 24 15 18 1 24 12 3 15 30 21	ET% Dead 1st FG% 3PT% FT% 2nd FG% 3PT% FT% 3d FG% 3PT% FT%	4-11 Ball Reb 7-16 2-4 2-2 7-19 1-6 3-5 11-19 1-4 2-3 6-19 0-6 2-5	36.4 ounds: eriod 43.8 50.0 100 36.8 16.3 66 57.9 25.0 66.3 31.6 0.0 40

FAU	MIA									
, et .	th	Points from	FAU	MIA	Perio	od b	v Pe	riod	Sco	oring
2 (154 8:54)	37 (4" 9:05)	Turnovers	6	25		1st	2nd	3rd	4th	TOT
7(4 <sup>th</sup> 4:03)	17(2nd 5:36)	Paint	22	50			-			
	3	Second Chance	8	12	FAU	10	8	9	15	42
	1	Fast Breaks	2	22		10	10	05		75
02:22	36:08	Bench	14	42	AIM	18	18	25	14	15
	2 (1 <sup>st</sup> 8:54) 7(4 <sup>th</sup> 4:03)	2 (1 <sup>st</sup> 8:54) 37 (4 <sup>th</sup> 9:05) 7(4 <sup>th</sup> 4:03) 17(2 <sup>nd</sup> 5:36) 3 1	2 (1 <sup>st</sup> 8:54) 37 (4 <sup>th</sup> 9:05) 7(4 <sup>th</sup> 4:03) 17(2 <sup>nd</sup> 5:36) 3 Second Chance 1 Fast Breaks	2 (1 <sup>st</sup> 8:54) 37 (4 <sup>th</sup> 9:05)         Points from         FAU           7(4 <sup>th</sup> 4:03) 17(2 <sup>nd</sup> 5:36)         Paint         22           3         Second Chance         8           1         Fast Breaks         2	Points from         FAU MIA           2 (1 <sup>st</sup> 8:54) 37 (4 <sup>th</sup> 9:05)         Turnovers         6         25           7(4 <sup>th</sup> 4:03) 17(2 <sup>rd</sup> 5:36)         Paint         22         50           3         Second Chance         8         12           1         Fast Breaks         2         22	2 (1 <sup>st</sup> 8.54)         37 (4 <sup>th</sup> 9.05)         Turnovers         6         25           7(4 <sup>th</sup> 4.03)         17 (2 <sup>th</sup> 6.54)         Paint         22         50           3         Second Chance         8         12         FAU           1         Fast Breaks         2         22	2 (1 <sup>18</sup> 6.54)         37 (4 <sup>th</sup> 9.50)         Turnovers         6         25           7(4 <sup>th</sup> 4.03)         17(2 <sup>nd</sup> 5.36)         Paint         22         50           3         Second Chance 8         12         1         FAU MIA           1         Fast Breaks         2         22	2         (1 <sup>4</sup> 8.54)         37 (4 <sup>th</sup> 9.05)         Turnovers         6         25         1st 2nd           7(4 <sup>th</sup> 4.03)         17(2 <sup>th</sup> 5.56)         Paint         22         50         1st 2nd           3         Second Chance         8         12         74         10         8           1         Fast Breaks         2         2         10         1         1         1	2 (1 <sup>±8</sup> 8:54)         37 (4 <sup>th</sup> 9:05)         Turnovers         6         25           7(4 <sup>th</sup> 4:03)         17(2 <sup>rd</sup> 5:36)         Paint         22         50           3         Second Chance         8         12         Fdu         10         8         9           1         Fast Breaks         2         22         Multicity         10	2 (1% 8.54)         37 (4 <sup>h</sup> 9.05)         Points from         FAU         MIA         Period by Period Sco           7(4 <sup>h</sup> 4.03)         17 (2*d 5.36)         Turnovers         6         22         1st 2nd 3rd 4th           3         Second Chance         8         12         FAU         10         8         9         15           1         Fast Breaks         2         22         MIA         19         18         25         14

# - BOX SCORES

-			_													Onic	ials: Ho	d Crei	ecn, Hyar	i Dumam,	Alexis Per
liam	i (FL) - 83		Re	cord: 4- FG	1 3P	FT	Rah	ounds	Fou	le	-	1	1	1	Blo	cke	_		Shooti	ng By P	ariod
10	Name		Min	M-A	M-A			R TOT		FD 1	P	ST	0	ST	BS	BA	+/-	1st	FG%	10-12	83.3%
3	Destiny Harden	F	31:14	6-13	3-6	3-4	2	4 6	4	3 1	8	0 3	2	2	0	0	-10	Ľ.	3PT%	4-4	100.0%
21	Lola Pendande	F	18:48	2-4	0-0	3-4	2	0 2	3	3	7	1 3	3	0	0	0	-9		FT%	2-4	50%
5	Karla Eriavec	G	30:09	0-4	0-2	0-0	0	0 0	1	1	D	4 4	5	3	0	0	-19	ond	FG%	7-17	41.29
12	Ja'Leah Williams	G	27:17	5-12	0-2	4-7	0	3 3	3	5 1	4	3 3	3	4	0	1	-17	-	3PT%	0-3	0.09
14	Haley Cavinder	G	32:00	4-12	3-7	0-0	1	34	2	0 1	1	2 3	3	0	0	1	-8		FT%	3-3	1009
32	Lazaria Spearman		17:33	7-7	0-0	5-5	0	1 1	3	4 1	9	0 0	D	0	0	0	-5	3rd	FG%	7-14	50.09
13	Lashae Dwyer		22:33	2-4	0-1	2-2	5	05	3	2	6	1 4	1	1	0	0	-4	Ŭ	3PT%	1-3	33.39
35	Latasha Lattimore		07:35	1-1	0-0	0-0	0	0 0	0	0	2	0 0	D	0	0	0	-4		FT%	6-8	759
4	Jasmyne Roberts		08:27	1-1	1-1	3-4	0	3 3	1	2	6	0 0	С	1	0	0	3	4th	FG%	4-16	25.09
15	Hanna Cavinder		04:24	0-1	0-0	0-0	0	0 0	0	0	D	1 1	1	0	0	0	-2	~	3PT%	2-9	22.29
ear	n						3	25			0		D						FT%	9-11	81.89
ota	ls			28-59	7-19	20-26	13 1	6 29	20 3	20 8	3	2 2	1	11	0	2	-15	GM	FG%	28-59	47.5%
ota	lls			28-59	7-19	20-26	13 1	6 29	20 :	20 8	13		· ·			_	-15 ONE	GM	FG% 3PT%	28-59 7-19	
ota	ls			28-59	7-19	20-26	13 1	6 29	20 :	20 8	13		· ·			_		GM			36.89
	-					20-26	13 1	6 29	20 :	20 8	3		· ·			_		GМ	3PT% FT%	7-19 20-26	47.5% 36.8% 76.9% punds: 3,
	ul - 98		Re	cord: 2-	2						3		· ·		Foul	s::N		GМ	3PT% FT% Dead	7-19 20-26 Ball Reb	36.8% 76.9% ounds: 3,
ePa	ul - 98			cord: 2- FG	2 3P	FT	Re	bounds	Fo	uls		Tec	hni		Foul	s::N			3PT% FT% Dead	7-19 20-26 Ball Reb	36.89 76.99 ounds: 3, eriod
ePa	ul - 98 Name		Min	cord: 2- FG M-A	2 3P M-A	FT M-A	Rei	bound: DR TO	Fo PF	uls FD	TP	Tec	hni	cal I	Foul Blo BS	s::N icks BA	+/-		3PT% FT% Dead Shootii FG%	7-19 20-26 Ball Reb ng By P 12-20	36.8% 76.9% bunds: 3, eriod 60.0%
Pa 10. 24	ul - 98 Name Aneesah Morrow	F	Min 37:37	FG M-A 13-28	2 3P M-A 2-7	FT M-A 7-9	Re OR 2	bounds DR TO 5 7	FO PF	uls FD 9	<b>TP</b> 35	Tec AS 1 3	nni f <b>O</b>	cal I ST 4	Foul Blc BS 2	s::N ocks BA 0	+/- 18		3PT% FT% Dead Shootii FG% 3PT%	7-19 20-26 Ball Reb ng By P 12-20 3-6	36.89 76.99 bunds: 3 eriod 60.09 50.09
Pa 10. 24	ul - 98 Name Aneesah Morrow Keke Rimmer	G	Min 37:37 19:39	FG M-A 13-28 1-3	2 3P M-A 2-7 0-1	FT M-A 7-9 1-2	Re or 2 2	bounds DR TO 5 7 4 6	Fo PF 4 4	uls FD 9 1	<b>TP</b> 35 3	Tec AS 1 3 3	6 3	st 4 0	Blc BS 2 0	s::N bcks BA 0 0	+/- 18 6	1 <sup>st</sup>	3PT% FT% Dead Shootin FG% 3PT% FT%	7-19 20-26 Ball Reb ng By P 12-20 3-6 1-2	36.8% 76.9% bunds: 3, eriod 60.0% 50.0% 50%
Pa 10. 24 1 21	ul - 98 Name Aneesah Morrow Keke Rimmer Darrione Rogers	G	Min 37:37 19:39 40:00	Cord: 2- FG M-A 13-28 1-3 12-14	2 3P M-A 2-7 0-1 7-8	FT M-A 7-9 1-2 5-6	Rei 0R 2 2 1	bounds <u>DR TO</u> 5 7 4 6 4 5	Fo PF 4 2	uls FD 9 1 5	<b>TP</b> 35 3 36	<b>Tec</b> <b>AS</b> 3 7	6 3 5	<b>ST</b> 4 0 1	Blc BS 2 0 0	s::N bcks BA 0 0 0 0	+/- 18 6 15	1 <sup>st</sup>	3PT% FT% Dead Shootin FG% 3PT% FT% FG%	7-19 20-26 Ball Rebo ng By Pr 12-20 3-6 1-2 9-16	36.8% 76.9% ounds: 3, eriod 60.0% 50.0% 50% 56.3%
Pa 10. 24 1 21 22	ul - 98 Name Aneesah Morrow Keke Rimmer Darrione Rogers Anaya Peoples	G G G	Min 37:37 19:39 40:00 30:36	<b>FG</b> <b>M-A</b> 13-28 1-3 12-14 5-7	2 3P M-A 2-7 0-1 7-8 0-2	FT M-A 7-9 1-2 5-6 2-6	Rei 0R 2 2 1 2	bounds DR TO 5 7 4 6 4 5 5 7	Fo PF 4 4 2 4	uls FD 9 1 5 3	TP 35 3 36 12	<b>Tec</b> <b>AS</b> 1 3 7 1	nni f <b>O</b> 6 3 5 3	<b>ST</b> 4 0 1 4	Blo BS 2 0 0 0	s::N BA 0 0 0 0	+/- 18 6 15 7	1 <sup>st</sup>	3PT% FT% Dead Shootin FG% 3PT% FG% 3PT%	7-19 20-26 Ball Reb <b>ng By P</b> 12-20 3-6 1-2 9-16 4-7	36.89 76.99 bunds: 3, eriod 60.09 50.09 50.09 50.9 50.39 56.39 57.19
Pa 10. 24 1 21 22 35	ul - 98 Name Aneesah Morrow Keke Rimmer Darrione Rogers Anaya Peoples Kendall Holmes	G	Min 37:37 19:39 40:00 30:36 39:13	Cord: 2- FG M-A 13-28 1-3 12-14	2 3P M-A 2-7 0-1 7-8	FT M-A 7-9 1-2 5-6	Rei 0R 2 2 1	bounds <u>DR TO</u> 5 7 4 6 4 5	Fo PF 4 4 2 4 3	uls FD 9 1 5	<b>TP</b> 35 3 36	<b>AS</b> 1 3 7 1 1	<b>FO</b> 6 3 5 3 1	<b>ST</b> 4 0 1 4 0	Blc BS 2 0 0 0	s::N BA 0 0 0 0 0	+/- 18 6 15 7 13	1 <sup>st</sup> 2 <sup>nd</sup>	3PT% FT% Dead Shootin FG% 3PT% FG% 3PT% FG% 3PT% FT%	7-19 20-26 Ball Reb 12-20 3-6 1-2 9-16 4-7 3-6	36.89 76.99 bunds: 3, eriod 60.09 50.09 50.09 50.9 50.9 50, 50 57.19 50,
Pa 10. 24 1 21 22 35 33	ul - 98 Name Aneesah Morrow Keke Rimmer Darrione Rogers Anaya Peoples Kendal Holmes Jorie Allen	G G G	Min 37:37 19:39 40:00 30:36 39:13 32:08	Cord: 2- FG M-A 13-28 1-3 12-14 5-7 1-2 3-6	2 3P M-A 2-7 0-1 7-8 0-2 1-2 1-3	FT M-A 7-9 1-2 5-6 2-6 0-0 2-2	Re 0R 2 1 2 0 1	bounds <u>DR TO</u> 5 7 4 6 4 5 5 7 0 0 2 3	Fo PF 4 4 2 4 3 3	uls FD 9 1 5 3 1 1	TP 35 3 36 12 3 9	<b>AS</b> 1 3 7 1 3 3 7	nni 6 3 5 3 1 2	<b>ST</b> 4 0 1 4 0 0	<b>Bio</b> BS 2 0 0 0 0	s::N BA 0 0 0 0 0 0 0 0 0 0	+/- 18 6 15 7 13 14	1 <sup>st</sup> 2 <sup>nd</sup>	3PT% FT% Dead Shootin FG% 3PT% FG% 3PT% FT% FT% FG%	7-19 20-26 Ball Rebuind 12-20 3-6 1-2 9-16 4-7 3-6 9-14	36.89 76.99 bunds: 3, eriod 60.09 50.09 50.99 50 50 50 50 50 50 50 50 50 50 50 50 50
Pa 10. 24 1 21 22 35 33 0	Name Aneesah Morrow Keke Rimmer Darrione Rogers Anaya Peoples Kendal Holmes Jorie Allen Tara Daye	G G G	Min 37:37 19:39 40:00 30:36 39:13	<b>FG</b> <b>M-A</b> 13-28 1-3 12-14 5-7 1-2	2 3P M-A 2-7 0-1 7-8 0-2 1-2	FT M-A 7-9 1-2 5-6 2-6 0-0	Rei 0R 2 2 1 2 0 1 0	bounds DR TO 5 7 4 6 4 5 5 7 0 0 2 3 0 0	Fo PF 4 4 2 4 3	uls FD 9 1 5 3 1	TP 35 3 36 12 3 9 0	<b>AS</b> 1 3 3 7 1 1 3 0	<b>ro</b> 6 3 5 3 1 2 0	<b>ST</b> 4 0 1 4 0	Blc BS 2 0 0 0	s::N BA 0 0 0 0 0	+/- 18 6 15 7 13	1 <sup>st</sup> 2 <sup>nd</sup>	3PT% FT% Dead Shootin FG% 3PT% FG% 3PT% FG% 3PT%	7-19 20-26 Ball Rebuind 12-20 3-6 1-2 9-16 4-7 3-6 9-14 1-5	36.89 76.99 ounds: 3, eriod 60.09 50.09 50.09 50.9 50.9 57.19 50 64.39 20.09
Pa 10. 24 1 21 22 35 33 0 ear	ul - 98 Name Anessah Morrow Keke Rimmer Darrione Rogers Anaya Peoples Kendal Holmes Jorie Allen Tara Daye n	G G G	Min 37:37 19:39 40:00 30:36 39:13 32:08	<b>FG</b> <b>M-A</b> 13-28 1-3 12-14 5-7 1-2 3-6 0-0	2 3P M-A 2-7 0-1 7-8 0-2 1-2 1-3 0-0	FT M-A 7-9 1-2 5-6 2-6 0-0 2-2 0-0	Rei or 2 2 1 2 0 1 0 1 0 4	bounds DR TO 5 7 4 6 4 5 5 7 0 0 2 3 0 0 1 5	Fo PF 4 4 2 4 3 3 0	uls FD 9 1 5 3 1 1 0	TP 35 3 36 12 3 9 0	Tec AS 1 3 3 7 1 1 3 0	<b>FO</b> 6 3 5 3 1 2 0 0	<b>ST</b> 4 0 1 4 0 0 0	Bic Bic 0 0 0 0 0 0 0 0	s::N BA 0 0 0 0 0 0 0 0 0 0	+/- 18 6 15 7 13 14 2	1 <sup>st</sup> 2 <sup>nd</sup> 3 <sup>rd</sup>	3PT% FT% Dead Shootin FG% 3PT% FT% FG% 3PT% FT% FG% 3PT% FT%	7-19 20-26 Ball Reb 12-20 3-6 1-2 9-16 4-7 3-6 9-14 1-5 4-7	36.89 76.99 bunds: 3, eriod 60.09 50.09 50.9 56.39 57.19 509 64.39 20.09 57.19
Pa 10. 24 1 21 22 35 33 0 ear	ul - 98 Name Anessah Morrow Keke Rimmer Darrione Rogers Anaya Peoples Kendal Holmes Jorie Allen Tara Daye n	G G G	Min 37:37 19:39 40:00 30:36 39:13 32:08	Cord: 2- FG M-A 13-28 1-3 12-14 5-7 1-2 3-6	2 3P M-A 2-7 0-1 7-8 0-2 1-2 1-3	FT M-A 7-9 1-2 5-6 2-6 0-0 2-2 0-0	Rei or 2 2 1 2 0 1 0 1 0 4	bounds DR TO 5 7 4 6 4 5 5 7 0 0 2 3 0 0	Fo PF 4 4 2 4 3 3	uls FD 9 1 5 3 1 1 0	TP 35 3 36 12 3 9 0	Tec AS 1 3 3 7 1 1 3 0 118 3	hni 6 3 5 3 1 2 0 0 20	ST 4 0 1 4 0 0 9	<b>Bic</b> Bs 2 0 0 0 0 0 0 2	s::N BA 0 0 0 0 0 0 0 0 0 0	+/- 18 6 15 7 13 14 2	1 <sup>st</sup> 2 <sup>nd</sup> 3 <sup>rd</sup>	3PT% FT% Dead Shootin FG% 3PT% FT% FG% 3PT% FG% FF% FG%	7-19 20-26 Ball Reb 12-20 3-6 1-2 9-16 4-7 3-6 9-14 1-5 4-7 5-10	36.89 76.99 bunds: 3, eriod 60.09 50.09 50.9 56.39 57.19 509 64.39 20.09 57.19 50.09
Pa 10. 24 1 21 22 35 33 0 iear	ul - 98 Name Anessah Morrow Keke Rimmer Darrione Rogers Anaya Peoples Kendal Holmes Jorie Allen Tara Daye n	G G G	Min 37:37 19:39 40:00 30:36 39:13 32:08	<b>FG</b> <b>M-A</b> 13-28 1-3 12-14 5-7 1-2 3-6 0-0	2 3P M-A 2-7 0-1 7-8 0-2 1-2 1-3 0-0	FT M-A 7-9 1-2 5-6 2-6 0-0 2-2 0-0	Rei or 2 2 1 2 0 1 0 1 0 4	bounds DR TO 5 7 4 6 4 5 5 7 0 0 2 3 0 0 1 5	Fo PF 4 4 2 4 3 3 0	uls FD 9 1 5 3 1 1 0	TP 35 3 36 12 3 9 0	Tec AS 1 3 3 7 1 1 3 0 118 3	hni 6 3 5 3 1 2 0 0 20	ST 4 0 1 4 0 0 9	<b>Bic</b> Bs 2 0 0 0 0 0 0 2	s::N BA 0 0 0 0 0 0 0 0 0 0	+/- 18 6 15 7 13 14 2	1 <sup>st</sup> 2 <sup>nd</sup> 3 <sup>rd</sup>	3PT% FT% Dead Shootin FG% 3PT% FT% FG% 3PT% FG% 3PT% FG% 3PT%	7-19 20-26 Ball Reb 12-20 3-6 1-2 9-16 4-7 3-6 9-14 1-5 4-7 5-10 3-5	36.89 76.99 bunds: 3, eriod 60.09 50.09 50.99 50.99 50.99 56.39 57.19 50.99 64.39 20.09 57.19 50.09 60.09
ePa 10. 24 1 21 22 35 33 0 iear	ul - 98 Name Anessah Morrow Keke Rimmer Darrione Rogers Anaya Peoples Kendal Holmes Jorie Allen Tara Daye n	G G G	Min 37:37 19:39 40:00 30:36 39:13 32:08	<b>FG</b> <b>M-A</b> 13-28 1-3 12-14 5-7 1-2 3-6 0-0	2 3P M-A 2-7 0-1 7-8 0-2 1-2 1-3 0-0	FT M-A 7-9 1-2 5-6 2-6 0-0 2-2 0-0	Rei or 2 2 1 2 0 1 0 1 0 4	bounds DR TO 5 7 4 6 4 5 5 7 0 0 2 3 0 0 1 5	Fo PF 4 4 2 4 3 3 0	uls FD 9 1 5 3 1 1 0	TP 35 3 36 12 3 9 0	Tec AS 1 3 3 7 1 1 3 0 118 3	hni 6 3 5 3 1 2 0 0 20	ST 4 0 1 4 0 0 9	<b>Bic</b> Bs 2 0 0 0 0 0 0 2	s::N BA 0 0 0 0 0 0 0 0 0 0	+/- 18 6 15 7 13 14 2	1 <sup>st</sup> 2 <sup>nd</sup> 3 <sup>rd</sup> 4 <sup>th</sup>	3PT% FT% Dead Shootin FG% 3PT% FG% 3PT% FG% 3PT% FG% 3PT% FG% 3PT% FT%	7-19 20-26 Ball Reb 12-20 3-6 1-2 9-16 4-7 3-6 9-14 1-5 4-7 5-10 3-5 9-10	36.89 76.99 bunds: 3, eriod 60.09 50.99 50.99 50.99 50.99 57.19 50.99 64.39 20.09 57.19 50.09 60.09 909
24 1 21 22 35 33	ul - 98 Name Anessah Morrow Keke Rimmer Darrione Rogers Anaya Peoples Kendal Holmes Jorie Allen Tara Daye n	G G G	Min 37:37 19:39 40:00 30:36 39:13 32:08	<b>FG</b> <b>M-A</b> 13-28 1-3 12-14 5-7 1-2 3-6 0-0	2 3P M-A 2-7 0-1 7-8 0-2 1-2 1-3 0-0	FT M-A 7-9 1-2 5-6 2-6 0-0 2-2 0-0	Rei or 2 2 1 2 0 1 0 1 0 4	bounds DR TO 5 7 4 6 4 5 5 7 0 0 2 3 0 0 1 5	Fo PF 4 4 2 4 3 3 0	uls FD 9 1 5 3 1 1 0	TP 35 3 36 12 3 9 0	Tec AS 1 3 3 7 1 1 3 0 118 3	hni 6 3 5 3 1 2 0 0 20	ST 4 0 1 4 0 0 9	<b>Bic</b> Bs 2 0 0 0 0 0 0 2	s::N BA 0 0 0 0 0 0 0 0 0 0	+/- 18 6 15 7 13 14 2	1 <sup>st</sup> 2 <sup>nd</sup> 3 <sup>rd</sup> 4 <sup>th</sup>	3PT% FT% Dead Shootin FG% 3PT% FT% FG% 3PT% FG% 3PT% FG% 3PT%	7-19 20-26 Ball Reb 12-20 3-6 1-2 9-16 4-7 3-6 9-14 1-5 4-7 5-10 3-5	36.89 76.99 bunds: 3, eriod 60.09 50.99 50.99 50.99 50.99 56.39 57.19 50.99 64.39 20.09 57.19 50.09 60.09

0	MIA	DePaul	Points from	MIA	DePaul	Period	i hu	Dori	od 9	Scor	rina
Biggest lead	3 (1 <sup>st</sup> 5:42)	20 (3 <sup>rd</sup> 3:51)	Turnovers	19	17						TOT
Best Scoring Run	8(3 <sup>rd</sup> 0:03)	8(2 <sup>nd</sup> 8:40)	Paint	36	32						
Lead Changes		6	Second Chance	17	15	MIA	26	17	21	19	83
Times Tied		6	Fast Breaks	18	7	DePaul	20	25	22	22	98
Time with Lead	01:22	35:35	Bench	33	9	DePaul	20	25	23	22	90

NC	TAA.						N.	C.A Wats	sketba A&T a sco Ce 23 Wor	at Mi	ami Ioral G	(FL Gables	.)			Offici	als: Tř	iomas I	Donaher, Mark	Game D Atten	ime: 3:00 P uration: 2:0 dance: 1,60 gelica Suffre
I.C. /	A&T - 54	_	Re	cord: 3-	2 3P	FT	De	bou		Foi		-1	- 1		_	DIa	cks	_	Chas	ina By P	a si a d
NO	Name		Min	M-A	3P M-A	Г I М-А		DOU			FD T	TΡ	AS	то	ST	BS	RA	+/-	1 <sup>st</sup> FG%	ліц <b>Бу Р</b> 3-8	37.5%
20	Talia Davis	F	21:07	2-3	2-3	0-0	0	0	0	3		6	3	1	0	0	0	-17	3PT%	2-4	50.0%
40	Jazmin Harris	c	26:11	9-11	0-0	0-1	0	5	5	2		18	0	2	0	1	0	-25	FT%	1-4	25%
10	D'Mva Tucker	G	19:07	0-4	0-2	0-0	0	1	1	0		0	0	3	0	0	0	-24	2nd FG%	5-15	33.3%
21	Jordyn Dorsey	G	33:51	1-6	0-2	0-0	2	2	4	2		2	4	7	0	1	0	-32	2 <sup>nd</sup> FG% 3PT%	0-3	0.0%
24	Maleia Bracone	G	31:21	7-12	2-6	0-0	1	4	5	5		16	5	6	0	0	0	-24	5P1%	2-3	66.7%
0	Laila Acox	ŭ	10:20	1-3	0-2	0-0	0	0	0	3		2	1	3	1	0	0	-10	ard FG%	11-14	78.6%
22	Nyah Willis		27:18	0-2	0-0	2-6	0	0	0	2		2	1	3	2	0	0	-35	3 <sup>10</sup> FG% 3PT%		
1	Ashuntee Weems		02:53	0-0	0-0	0-0	0	0	0	0	~ 1	0	0	0	0	0	0	-9	3PT% FT%	3-6 0-0	50.0% 0%
33	Chaniva Clark		13:49	1-3	0-1	3-4	2	2	4	3		5	0	3	0	1	0	-18	4th EG%	3-11	
32	Keona Curtis		08:33	1-3	1-3	0-0	0	0	0	1		3	0	0	0	0	Ő	-16			27.3%
2	Taliva Council		05:30	0-1	0-0	0-0	0	1	1	0		0	0	1	1	0	1	-5	3PT%	0-6	0.0%
	ranja obanon		00.00	01	00	00		3	4	Ŭ	~	0	Ŭ	1			· ·		FT%	2-4	50%
	n																				
Tear	••			22.49	5 10	E 11	1			01		54	14	20	4	2	1	42	GM FG%	22-48	45.8%
Fear	••			22-48	5-19	5-11	1	18	4 24	21		54	14 Te	30 echn	4 ical	3 Fou	1 Is::N	-43 ONE	3PT% FT%	5-19 5-11	26.3% 45.5%
Tear Tota tiam	i (FL) - 97			cord: 6-	1 3P	FT	R	18 Rebo	24 ounds	s Fo	16 souls	54 TP		chn		Fou	ocks	ONE	3PT% FT% Dead	5-19 5-11	26.3% 45.5% ounds: 2,
Tear Tota NO.	i (FL) - 97 Name		Min	Cord: 6- FG M-A	1 3P M-A	FT M-A	F	18 Rebo	24 ounds	S FO	16 Suls	ТР	AS	TO	ical ST	Ble	OCKS BA	ONE +/-	3PT% FT% Dead Shoot 1 <sup>st</sup> FG%	5-19 5-11 I Ball Reb ing By P 11-18	26.3% 45.5% ounds: 2, eriod 61.1%
Tear Tota NO. 3	i (FL) - 97 Name Destiny Harden	F	Min 16:24	Cord: 6- FG M-A 3-4	1 3P M-A 1-2	FT M-A 1-2	Fi o	18 Rebo	24 ounds r to 0	s Fo T PF	ouls FD	<b>TP</b>	Te AS 2	TO 1	ical ST	Fou Bl BS 0	DCKS BA 0	ONE +/- 2	3PT% FT% Dear Shoot 1 <sup>st</sup> FG% 3PT%	5-19 5-11 I Ball Reb ing By P 11-18 2-2	26.3% 45.5% ounds: 2, eriod 61.1% 100.0%
Tear Tota liam	i (FL) - 97 Name Destiny Harden Lola Pendande	F	Min 16:24 17:48	Cord: 6- FG M-A 3-4 4-7	1 3P M-A 1-2 0-0	FT M-A 1-2	Fi o C	18 Rebo R DF 0 0 3 1	24 punds r to 0 4	s Fo T PF 2 3	16 FD 1 2	<b>TP</b> 8 9	<b>AS</b> 2 0	TO 1	ICAL	Fou Bloom	DCKS BA 0 0	+/- 2 4	3PT% FT% Dear Shool 1 <sup>st</sup> FG% 3PT% FT%	5-19 5-11 I Ball Reb ing By P 11-18	26.3% 45.5% ounds: 2, eriod 61.1% 100.0% 60%
Tota Tota Iiam NO. 3 21 5	i (FL) - 97 Name Destiny Harden Lola Pendande Karla Erjavec	F	Min 16:24 17:48 21:33	FG M-A 3-4 4-7 3-8	1 3P M-A 1-2 0-0 2-5	FT M-A 1-2 1-2 0-0	F o C C C	18 Rebo R DF 0 0 3 1 0 4	24 ounds R TO 0 4 4	s Fo T PF 2 3	0uls FD 1 2 0	<b>TP</b> 8 9 8	<b>AS</b> 2 0 3	TO	Incal	Fou Bl BS 0 1 0	OCKS BA 0 0 1	+/- 2 4 24	3PT% FT% Dear Shoot 1 <sup>st</sup> FG% 3PT%	5-19 5-11 I Ball Reb ing By P 11-18 2-2	26.3% 45.5% ounds: 2, eriod 61.1% 100.0%
Tear Tota Iiam 3 21 5 12	i (FL) - 97 Name Destiny Harden Lola Pendande Karla Erjavec Ja*Leah Williams	F G G	Min 16:24 17:48 21:33 18:12	Cord: 6- FG M-A 3-4 4-7 3-8 3-5	3P M-A 1-2 0-0 2-5 0-1	FT M-A 1-2 1-2 0-0 4-4	F 0 3 0 2	18 Rebo R DF 0 0 3 1 0 4 2 1	24 punds r To 0 4 4 3	s Fo T PF 2 3 1	0uls FD 1 2 0 2	<b>TP</b> 8 9 8 10	<b>AS</b> 2 0 3 3	TO 1 1 2 3	ical 5T 1 1 1 0	Fou Bl BS 0 1 0 0	0 0 0 1 0	+/- 2 4 24 24	3PT% FT% Dear Shool 1 <sup>st</sup> FG% 3PT% FT%	5-19 5-11 I Ball Reb ing By P 11-18 2-2 3-5	26.3% 45.5% ounds: 2, eriod 61.1% 100.0% 60%
Tear Tota NO. 3 21 5 12 14	is i (FL) - 97 Name Destiny Harden Lola Pendande Karla Erjavec Ja'Leah Williams Haley Cavinder	F	Min 16:24 17:48 21:33 18:12 17:01	<b>FG</b> <b>M-A</b> 3-4 4-7 3-8 3-5 4-7	1 3P M-A 1-2 0-0 2-5 0-1 3-4	FT M-A 1-2 1-2 0-0 4-4 0-0	F 0 3 0 2 0	18 Rebo R DF 0 0 3 1 0 4 2 1 0 2	24 <b>bunds</b> <b>r</b> TO 0 4 4 3 2 2	s Fo T PF 2 3 1 1 2	0uls FD 1 2 0 2 0	<b>TP</b> 8 9 8 10 11	<b>AS</b> 2 0 3 3 1	TO 1 1 2 3 0	ical 5T 1 1 1 0 0	Fou Bl BS 0 1 0 0 0 0	0 0 0 1 0 1	+/- 2 4 24 24 13	3PT% FT% Dead Shool 1 <sup>st</sup> FG% 3PT% FT% 2 <sup>nd</sup> FG% 3PT% FT%	5-19 5-11 d Ball Reb ing By P 11-18 2-2 3-5 9-19	26.3% 45.5% ounds: 2, eriod 61.1% 100.0% 60% 47.4%
Tear Tota NO. 3 21 5 12 12 14 32	Is Name Destiny Harden Lola Pendande Karla Erjavec Ja'Leah Williams Haley Cavinder Lazaria Spearman	F G G	Min 16:24 17:48 21:33 18:12 17:01 19:56	<b>FG</b> <b>M-A</b> 3-4 4-7 3-8 3-5 4-7 4-6	1 3P M-A 1-2 0-0 2-5 0-1 3-4 0-0	FT M-A 1-2 1-2 0-0 4-4 0-0 4-7	F 0 3 0 2 0 4	18 Rebo R DF 0 0 3 1 0 4 2 1 0 2 1 1	24 ounds R TO 0 4 4 3 2 5	s Fo 7 PF 2 3 1 1 2 2	0001s FD 1 2 0 2 0 4	TP 8 9 8 10 11 12	<b>AS</b> 2 0 3 1 0	TO 1 1 2 3 0 1	ical 5T 1 1 1 0 2	Fou BI BS 0 1 0 0 0 0 0 0	0 0 0 1 0 1 0	+/- 2 4 24 24 13 31	3PT% FT% Dear 1st FG% 3PT% FT% 2 <sup>nd</sup> FG% 3PT%	5-19 5-11 I Ball Reb 11-18 2-2 3-5 9-19 3-7	26.3% 45.5% ounds: 2, eriod 61.1% 100.0% 60% 47.4% 42.9% 80%
Tean Tota Iiam 3 21 5 12 12 14 32 13	Is I (FL) - 97 Name Destiny Harden Lola Pendande Karla Erjavec Jat'aah Wiliams Haley Cavinder Lazaria Spearman Lazaha Dwyer	F G G	Min 16:24 17:48 21:33 18:12 17:01 19:56 18:33	<b>FG</b> <b>M-A</b> 3-4 4-7 3-8 3-5 4-7 4-6 3-5	1 3P M-A 1-2 0-0 2-5 0-1 3-4 0-0 1-1	FT M-A 1-2 1-2 0-0 4-4 0-0 4-7 4-4	F 0 0 3 0 2 0 4 0	Rebo           R         DF           0         0           3         1           0         4           2         1           1         2           4         1           0         1	24 ounds R TO 0 0 4 3 2 5 1	s Fo T PF 2 3 1 1 2 2 1	16 FD 1 2 0 2 0 4 2	<b>TP</b> 8 9 8 10 11 12 11	<b>AS</b> 2 0 3 1 0 2	TO 1 1 2 3 0 1 3	<b>ST</b> 1 1 1 0 2 5	Fou BI BS 0 1 0 0 0 0 0 0	0 0 0 1 0 1 0 1 0 1	+/- 2 4 24 24 13 31 28	3PT% FT% Dead Shool 1 <sup>st</sup> FG% 3PT% FT% 2 <sup>nd</sup> FG% 3PT% FT%	5-19 5-11 I Ball Reb 11-18 2-2 3-5 9-19 3-7 8-10	26.3% 45.5% ounds: 2, eriod 61.1% 100.0% 60% 47.4% 42.9% 80%
Tean Tota NO. 3 21 5 12 12 12 12 12 13 4	is i (FL) - 97 Name Dostiny Harden Lola Pendande Karla Erjavec Ja'Leah Williams Haley Cavinder Lashae Dwyer Jasmyne Roberts	F G G	Min 16:24 17:48 21:33 18:12 17:01 19:56 18:33 16:15	<b>FG</b> <b>M-A</b> 3-4 4-7 3-8 3-5 4-7 4-6 3-5 4-8	1 3P M-A 1-2 0-0 2-5 0-1 3-4 0-0 1-1 1-1	FT M-A 1-2 1-2 0-0 4-4 0-0 4-7 4-4 0-1	Fi o 0 3 0 2 2 0 0 4 0 0 1	Rebc           R         DF           0         0           3         1           0         4           1         1	24 <b>bunds</b> <b>r</b> TO 0 4 4 3 2 5 1 5	s Fo T PF 2 3 1 1 2 2 1 3	16 FD 1 2 0 2 0 4 2 2	<b>TP</b> 8 9 8 10 11 12 11 9	AS 2 0 3 3 1 0 2 2	TO 1 1 2 3 0 1 3 1	<b>ST</b> 1 1 1 0 2 5 2	<b>Bi</b> BS 0 1 0 0 0 0 0 0 0 0	0 0 0 1 0 1 0 1 0 1 0 1 0	+/- 2 4 24 24 13 31 28 15	3PT% FT% Dead Shool 1 <sup>st</sup> FG% 3PT% FT% 2 <sup>nd</sup> FG% 3PT% FT% 3 <sup>rd</sup> FG%	5-19 5-11 I Ball Reb 11-18 2-2 3-5 9-19 3-7 8-10 8-14	26.3% 45.5% ounds: 2, eriod 61.1% 100.0% 60% 47.4% 42.9% 80% 57.1%
Tear Tota Iiam NO. 3 21 5 12 14 32 13 4 15	Is I (FL) - 97 Name Destiny Harden Lola Pendande Karla Erjavec JatLeah Williams Haley Cavinder Lazaria Spearman Lashae Dwyer Jasmyne Roberts Hanna Cavinder	F G G	Min 16:24 17:48 21:33 18:12 17:01 19:56 18:33 16:15 23:09	<b>FG</b> <b>M-A</b> 3-4 4-7 3-8 3-5 4-7 4-6 3-5 4-8 0-2	<b>3P</b> M-A 1-2 0-0 2-5 0-1 3-4 0-0 1-1 1-1 0-2	FT M-A 1-2 1-2 0-0 4-4 0-0 4-7 4-4 0-1 6-8	F 0 3 0 2 2 0 0 4 4 0 1 1 0	Rebo           R         DF           0         0           3         1           0         4           2         1           0         2           4         1           1         4           0         3	24 punds R TO 0 4 4 3 2 5 1 1 5 3	s Fr 2 3 1 1 2 2 1 3 1 3 1	16 FD 1 2 0 2 0 4 2 5	<b>TP</b> 8 9 8 10 11 12 11 9 6	AS 2 0 3 3 1 0 2 2 3	TO 1 1 2 3 0 1 3 1 1	<b>ST</b> 1 1 1 0 2 5 2 2 2	<b>Bi</b> BS 0 1 0 0 0 0 0 0 0 0 0 0	DCKS BA 0 1 0 1 0 1 0 1 0 1 0 0	+/- 2 4 24 24 13 31 28 15 22	3PT% FT% Dear Shool 1 <sup>st</sup> FG% 3PT% 2 <sup>nd</sup> FG% 3PT% 3 <sup>rd</sup> FG% 3PT%	5-19 5-11 il Ball Reb 11-18 2-2 3-5 9-19 3-7 8-10 8-14 4-9	26.3% 45.5% ounds: 2, eriod 61.1% 100.0% 60% 47.4% 42.9% 80% 57.1% 44.4%
Tear Tota Iiam NO. 3 21 5 12 14 32 13 4 15 35	is i (FL) - 97 Name Dostiny Harden Lola Pendande Karla Erjavec Ja'Leah Williams Haley Cavinder Lazaria Spearman Lashae Dwyer Jasmyne Roberts Hanna Cavinder Latasha Latimore	F G G	Min 16:24 17:48 21:33 18:12 17:01 19:56 18:33 16:15 23:09 18:07	Cord: 6- FG 3-4 4-7 3-8 3-5 4-7 4-6 3-5 4-8 0-2 3-6	<b>3P</b> <b>M-A</b> 1-2 0-0 2-5 0-1 3-4 0-0 1-1 1-1 0-2 1-1	FT M-A 1-2 1-2 0-0 4-4 0-0 4-7 4-4 0-1 6-8 0-1	F 0 3 0 2 2 0 0 4 4 0 0 1 1 0 0 2	Rebc           R         DF           0         0           3         1           0         2           10         2           11         4           11         4           11         4           11         4	24 <b>Dunds</b> <b>R</b> TO 0 4 4 3 2 5 1 5 1 5 6 3 6	s Fr 7 PPF 2 3 1 1 2 2 1 3 1 3 1 0	16 FD 1 2 0 4 2 5 2 2	<b>TP</b> 8 9 8 10 11 12 11 9 6 7	AS 2 0 3 3 1 0 2 2 3 1	TO 1 1 2 3 0 1 3 1 1 0	ical ST 1 1 1 1 0 0 2 5 2 2 3	<b>Bi</b> BS 0 1 0 0 0 0 0 0 0 0 0 0 0 0	DCKS BA 0 1 0 1 0 1 0 1 0 0 0 0	+/- 2 4 24 24 24 13 31 28 15 22 29	3PT% FT% Dear Shooi 1st FG% 3PT% FT% 3rd FG% 3rd FG% 3PT% FT%	5-19 5-11 il Ball Reb 11-18 2-2 3-5 9-19 3-7 8-10 8-14 4-9 3-4	26.3% 45.5% ounds: 2, eriod 61.1% 100.0% 60% 47.4% 42.9% 80% 57.1% 44.4% 75%
Tear Tota Iiam NO. 3 21 5 12 14 32 13 4 15	Is I (FL) - 97 Name Destiny Harden Lola Pendande Karla Erjavec Ja'Leah Williams Haley Cavinder Lasria Spearman Lashao Dwyer Jasmyne Roberts Hanna Cavinder Latasha Lattimore Kanza Salgues	F G G	Min 16:24 17:48 21:33 18:12 17:01 19:56 18:33 16:15 23:09	<b>FG</b> <b>M-A</b> 3-4 4-7 3-8 3-5 4-7 4-6 3-5 4-8 0-2	<b>3P</b> M-A 1-2 0-0 2-5 0-1 3-4 0-0 1-1 1-1 0-2	FT M-A 1-2 1-2 0-0 4-4 0-0 4-7 4-4 0-1 6-8	F 0 3 0 2 2 0 0 4 4 0 1 1 0	Rebc           R         DF           0         0           3         1           0         2           10         2           11         4           11         4           11         4           11         4	24 <b>Dunds</b> <b>R</b> TO 0 4 4 3 2 5 1 5 1 5 6 3 6	s Fr 2 3 1 1 2 2 1 3 1 3 1	16 FD 1 2 0 2 0 4 2 5	<b>TP</b> 8 9 8 10 11 12 11 9 6	AS 2 0 3 3 1 0 2 2 3	TO 1 1 2 3 0 1 3 1 1	<b>ST</b> 1 1 1 0 2 5 2 2 2	<b>Bi</b> BS 0 1 0 0 0 0 0 0 0 0 0 0	DCKS BA 0 1 0 1 0 1 0 1 0 1 0 0	+/- 2 4 24 24 13 31 28 15 22	3PT% FT% Deat Shoot 1st FG% 3PT% FT% 2 <sup>nd</sup> FG% 3 <sup>rd</sup> FG% 3 <sup>rd</sup> FG%	5-19 5-11 I Ball Reb 11-18 2-2 3-5 9-19 3-7 8-10 8-14 4-9 3-4 5-11	26.3% 45.5% ounds: 2, * eriod 61.1% 100.0% 60% 47.4% 42.9% 80% 57.1% 44.4% 75%
Tear Tota Iiam NO. 3 21 5 12 14 32 13 4 15 35	Is I (FL) - 97 Name Dostiny, Harden Lola Pendande Karla Erjavec Ja'Laeh Williams Haley Cavinder Lasria Spearman Lashae Dwyer Jasmyne Roberts Hanna Cavinder Latasha Latimore Kenza Salgues Moulayna Johnson Sidi	F G G	Min 16:24 17:48 21:33 18:12 17:01 19:56 18:33 16:15 23:09 18:07	Cord: 6- FG 3-4 4-7 3-8 3-5 4-7 4-6 3-5 4-8 0-2 3-6	<b>3P</b> <b>M-A</b> 1-2 0-0 2-5 0-1 3-4 0-0 1-1 1-1 0-2 1-1	FT M-A 1-2 1-2 0-0 4-4 0-0 4-7 4-4 0-1 6-8 0-1	F 0 3 0 2 2 0 0 4 4 0 0 1 1 0 0 2	18           Rebo           0         0           3         1           0         4           2         1           1         4           1         4           1         4           1         4           1         4           1         4           1         4           1         3           2         4           1         0           1         4           1         0         1           1         4         1         3           2         4         1         0         3	24 24 24 24 24 2 4 3 2 5 1 5 3 6 0 0	s Fr 7 PPF 2 3 1 1 2 2 1 3 1 3 1 0	16 FD 1 2 0 4 2 5 2 2	<b>TP</b> 8 9 8 10 11 12 11 9 6 7	AS 2 0 3 3 1 0 2 2 3 1	TO 1 1 2 3 0 1 3 1 1 0	ical ST 1 1 1 1 0 0 2 5 2 2 3	<b>Bi</b> BS 0 1 0 0 0 0 0 0 0 0 0 0 0 0	DCKS BA 0 1 0 1 0 1 0 1 0 0 0 0	+/- 2 4 24 24 24 13 31 28 15 22 29	3PT% FT% Deat Shoot 1st FG% 3PT% FT% 2 <sup>nd</sup> FG% 3PT% FT% 3 <sup>rd</sup> FG% 3PT% 4 <sup>th</sup> FG% 3PT%	5-19 5-11 1 Ball Reb 11-18 2-2 3-5 9-19 3-7 8-10 8-14 4-9 3-4 5-11 1-2	26.3% 45.5% ounds: 2, 61.1% 100.0% 60% 47.4% 42.9% 80% 57.1% 44.4% 75% 50.0%
Tear Tota NO. 3 21 5 12 13 32 13 4 15 35 0 1	Is I (FL) - 97 Name Destiny Harden Lola Pendande Karla Erjavec Jat'Leah Williams Haley Cavinder Lasha Dwyer Jasmyne Roberts Hanna Cavinder Latasha Lattimore Kenza Salgues Moulayna Johnson Sidi Baba	F G G	Min 16:24 17:48 21:33 18:12 17:01 19:56 18:33 16:15 23:09 18:07 05:21	<b>FG</b> <b>M-A</b> 3-4 4-7 3-8 3-5 4-7 4-6 3-5 4-7 4-6 3-5 4-8 0-2 3-6 1-3	<b>3P</b> <b>M-A</b> 1-2 0-0 2-5 0-1 3-4 0-0 1-1 1-1 0-2 1-1 1-3	FT M-A 1-2 1-2 0-0 4-4 0-0 4-7 4-4 0-1 6-8 0-1 0-0	F 0 3 0 2 0 2 0 0 4 4 0 0 2 2 0 0 0 0 0 0 0 0	18           R         DF           0         0           3         1           0         2           10         2           1         1           1         4           1         3           2         4           1         3           2         4           1         1           1         1           1         1           1         1           1         1           1         1           1         1           1         1	24 24 0 0 4 4 3 2 5 1 5 3 6 0 1 1	s Fc 7 PF 2 3 1 1 2 2 3 1 1 3 1 0 0 0 0	16 FD 1 2 0 4 2 2 5 2 0	<b>TP</b> 8 9 8 10 11 12 11 9 6 7 3 3	AS 2 0 3 1 0 2 2 3 1 0 2 1 0	TO 1 1 2 3 0 1 3 1 1 0 0 0 0 0	ical 1 1 1 1 0 2 5 2 2 3 0	<b>Bi</b> BS 0 1 0 0 0 0 0 0 0 0 0 0 0 0 0 0 0 0 0	00000000000000000000000000000000000000	+/- 2 4 24 24 24 13 31 28 15 22 29 13	3PT% FT% Dear Shool 1st FG% 3PT% FT% 2nd FG% 3PT% FT% 3rd FG% 3PT% FT% GM FG% 3PT%	5-19 5-11 I Ball Reb ing By P 11-18 2-2 3-5 9-19 3-7 8-10 8-14 4-9 3-4 5-11 1-2 7-11 33-62 10-20	26.3% 45.5% ounds: 2, 1 eriod 61.1% 100.0% 60% 47.4% 42.9% 80% 57.1% 44.4% 75% 45.5% 50.0% 63.6% 50.0%
Iiam           NO.           3           21           5           12           13           4           15           35           0	Is Name Dostiny Harden Lola Pendande Karla Erjavec Ja'Leah Williams Haley Cavinder Lasara Dwyer Jasmyen Roberts Hanna Cavinder Latasha Latimore Kenza Salgues Moulayna Johnson Sidi Baba n	F G G	Min 16:24 17:48 21:33 18:12 17:01 19:56 18:33 16:15 23:09 18:07 05:21	Cord: 6- FG 3-4 4-7 3-8 3-5 4-7 4-6 3-5 4-8 0-2 3-6 1-3 1-1	<b>3P</b> <b>M-A</b> 1-2 0-0 2-5 0-1 3-4 0-0 1-1 1-1 0-2 1-1 1-3	FT M-A 1-2 1-2 0-0 4-4 0-0 4-7 4-4 0-1 6-8 0-1 0-0 0 1-1	F 0 2 0 0 2 0 0 0 0 0 0 0 0 0 0 0 0 0 0	18           R         DF           0         0           3         1           0         2           10         2           1         1           1         4           1         3           2         4           1         3           2         4           1         1           1         1           1         1           1         1           1         1           1         1           1         1           1         1	24	s Fc T PP 2 3 1 1 2 2 1 3 1 0 0 0	16 FD 1 2 0 4 2 2 5 2 0	TP 8 9 8 10 11 12 11 9 6 7 3	AS 2 0 3 1 0 2 2 3 1 0 2 1 0	TO 1 1 2 3 0 1 3 1 1 0 0	ical 1 1 1 1 0 2 5 2 2 3 0	<b>Bi</b> BS 0 1 0 0 0 0 0 0 0 0 0 0 0 0 0 0 0 0 0	00000000000000000000000000000000000000	+/- 2 4 24 24 24 13 31 28 15 22 29 13	3PT% FT% Dear Shool 1st FG% 3PT% FT% 2nd FG% 3rd FG% 3rd FG% 3PT% FT% 4th FG% 3PT% FT% GM FG%	5-19 5-11 I Ball Reb 11-18 2-2 3-5 9-19 3-7 8-10 8-14 4-9 3-4 5-11 1-2 7-11 33-62	26.3% 45.5% ounds: 2, 100.0% 60% 47.4% 42.9% 80% 57.1% 44.4% 75% 45.5% 53.2%

F

	NCT	MIA									
Biggest lead	o usto ou	46 (4 <sup>th</sup> 0:25)	Points from	NCT		Perie	od b	y Pe	riod	Sco	oring
Biggest leau	3 (1**9:34)	46 (4*** 0:25)	Turnovers	4	36		1st	2nd	3rd	4th	TOT
Best Scoring Run	5(3rd 2:04)	14(1st 1:27)	Paint	26	36					-	
Lead Changes		1	Second Chance	7	17	NCT	9	12	25	8	54
Times Tied		0	Fast Breaks	2	12	міа	07	29	23	10	07
Time with Lead	01:22	38:12	Bench	12	51	MIA	21	29	23	10	97

NC	ал					м	iam	i (FL 2 Jos	sketba ) at eph J. 23 Wor	Loy Genti	ola le Are	Chi ana, C	cage								Game Du Atte	uration: ndance
	(FL) - 63		Dec	ord: 5-1										Offi	cials:	Puala	ni Spur	lock-W	elsh,	Mark McCl	enney, Je	nnifer W
liam	(FL) - 63		Rec	FG	3P	FT	Re	bou	nde	Fo	ule	-	_	_		Blo	ocks		Г	Shooti	ng By P	eriod
NO.	Name		Min	M-A	M-A	M-A	OR		тот		FD	TP	AS	то	ST	BS	BA	+/-	12	st FG%	9-15	60.
3	Destiny Harden	F	26:20	5-7	1-2	1-1	1	3	4	0	3	12	3	3	1	0	0	20	Τ.	3PT%	1-2	50
21	Lola Pendande	F	14:46	5-8	0-0	0-0	0	2	2	4	2	10	1	2	1	1	2	19		FT%	1-1	10
5	Karla Eriavec	G	25:22	2-6	1-4	0-0	0	2	2	1	1	5	4	0	1	0	0	17	2	nd FG%	7-15	46.
12	Ja'Leah Williams	G	26:14	3-6	0-0	0-0	2	2	4	1	2	6	3	2	0	0	1	9	1	3PT%	0-3	0
14	Haley Cavinder	G	29:57	1-7	0-2	0-0	0	6	6	0	0	2	3	0	1	1	1	17		FT%	0-0	
13	Lashae Dwyer		17:13	3-5	0-1	0-0	1	4	5	1	1	6	1	2	0	0	0	7	2	rd FG%	7-14	50
32	Lazaria Spearman		12:59	1-3	0-0	1-2	0	2	2	4	1	3	0	1	1	0	0	-4	3	3PT%	1-4	25
15	Hanna Cavinder		18:29	4-9	1-5	0-0	2	3	5	1	2	9	1	1	0	0	0	9		FT%	0-0	20
4	Jasmvne Roberts		11:56	2-4	0-1	0-0	0	3	3	1	0	4	1	0	0	1	0	-1		th FG%	6-18	33
35	Latasha Lattimore		14:20	3-6	0-0	0-0	0	2	2	1	1	6	0	1	1	2	0	-1	4	3PT%	1-7	14
0	Kenza Salgues		02:24	0-1	0-1	0-0	0	1	1	1	0	0	0	0	0	0	0	-2		5P1%	1-2	14
					4		2	3	5			0		0						/-		
Fear	1						2	3	5													
	-			29-62	3-16	2-3	2	33	5 41	15	13	63	17	12	6	5	4	18	G	M FG% 3PT%	29-62 3-16	
Tean Tota	-			29-62	3-16	2-3	_	-		15	-	63		12	-	-			G	M FG% 3PT% FT%	29-62 3-16 2-3	18.
rota	ls		Ber			2-3	_	-		15	-	63		12	-	-	4 ns 4 <sup>ti</sup>		G	3PT% FT%	3-16	46. 18. 66. ounds
ota	-		Rec	29-62		2-3	8	33			1	63 Tech	nical	12 Fou	ls:W	/illiar	ns 4 <sup>ti</sup>	<sup>1</sup> 2:24	G	3PT% FT% Dead	3-16 2-3 Ball Reb	18 66 ounds
Fota oyol	ls		Rec	ord: 1-4	1		8	33 8bou	41	Fo	-	63		12 Fou	-	/illiar				3PT% FT% Dead Shootin	3-16 2-3	18 66 ounds eriod
oyol	a Chicago - 45 Name	F		FG	1 3P	FT	8	33 8bou	41 Inds	Fo	uls	63 Tech	nical	12 Fou	ls:W	/illiar Blo	ns 4 <sup>ti</sup> cks	<sup>1</sup> 2:24		3PT% FT% Dead	3-16 2-3 Ball Rebi	18 66 ounds eriod 18
oyol	a Chicago - 45	F	Min	FG M-A	4 3P M-A	FT M-A	8 Re OR	33 ebou	41 Inds TOT	Fo	uls FD	63 Tech	nical	12 Fou	ls:W	Blo BS	ns 4 <sup>ti</sup> cks BA	12:24 +/-		3PT% FT% Dead Shootin	3-16 2-3 Ball Reb ng By P 2-11	18 66 ounds eriod 18
oyol NO.	a Chicago - 45 Name Sophia Nolan Sitori Tanin		Min 21:33	FG M-A 5-9	а 3Р м-а 1-2	FT M-A 1-1	8 Re OR 2	33 ebou DR 2	41 Inds TOT 4	Fo PF	uls FD 2	63 Tech	nical AS	12 Fou TO	Is:W	Blo BS 1	ns 4 <sup>th</sup> cks BA 1	+/- -10	1'	3PT% FT% Dead Shootin st FG% 3PT% FT%	3-16 2-3 Ball Rebo ng By Po 2-11 0-4	18 66 ounds eriod 18 0
oyol NO. 14 15	a Chicago - 45 Name Sophia Nolan	F	Min 21:33 28:17	FG M-A 5-9 4-14	3P M-A 1-2 0-0	FT M-A 1-1 2-6	8 Re 0R 2 1	33 bou DR 2 8	41 Inds TOT 4 9	Fo PF 1	uls FD 2 8	63 Tech 12 10	AS 1	12 Fou TO 1 1	1 2	/illian Blo BS 1 2	rcks BA 1	+/- -10 -2	1'	3PT% FT% Dead Shootin st FG% 3PT% FT% md FG%	3-16 2-3 Ball Reb 2-11 0-4 0-0 3-15	18 66 ounds eriod 18 0 20
oyol 14 15 10 12	is a Chicago - 45 Name Sophia Nolan Sitori Tanin Maya Chandler	F	Min 21:33 28:17 29:21	FG M-A 5-9 4-14 3-4	3P M-A 1-2 0-0 2-3	FT M-A 1-1 2-6 0-0	8 0R 2 1 0	33 bou DR 2 8 3	41 Inds TOT 4 9 3	Fo PF 1 1 0	uls FD 2 8	63 Tech 12 10 8	AS 1 1 0	12 Fou 1 1 3	Is:W	/illiar Blo BS 1 2 0	cks BA 1 0	+/- -10 -2 -18	1'	3PT% FT% Dead Shootin st FG% 3PT% FT%	3-16 2-3 Ball Reb <b>ng By P</b> 2-11 0-4 0-0	18 66 ounds eriod 18 0 20 0
oyol NO. 14 15 10	s a Chicago - 45 Name Sophia Nolan Sitori Tanin Maya Chandler Sam Galanopoulos	F G G	Min 21:33 28:17 29:21 34:27	FG M-A 5-9 4-14 3-4 3-12	3P M-A 1-2 0-0 2-3 0-2	FT M-A 1-1 2-6 0-0 1-2	8 0R 2 1 0 0	33 bou DR 2 8 3 2	41 Inds TOT 4 9 3 2	Fo PF 1 1 0	uls FD 2 8 0	63 Tech 12 10 8 7	nical AS 1 1 0 3	12 Fou 1 1 3 3	Is:W	/illian Blo BS 1 2 0 0	rcks BA 1 1 0 1	+/- -10 -2 -18 -19	1 <sup>1</sup> 2 <sup>1</sup>	3PT% FT% Dead Shootin at FG% 3PT% FT% ad FG% 3PT% FT%	3-16 2-3 Ball Reb 2-11 0-4 0-0 3-15 0-4	18 66 ounds eriod 18 0 20 20 33
oyol NO. 14 15 10 12 22	s a Chicago - 45 Name Sophia Nolan Sitori Tanin Maya Chandler Sam Galanopoulos Anna Brown	F G G	Min 21:33 28:17 29:21 34:27 15:25	FG M-A 5-9 4-14 3-4 3-12 0-4	3P M-A 1-2 0-0 2-3 0-2 0-2	FT M-A 1-1 2-6 0-0 1-2 2-2	8 Re 0R 2 1 0 0 1	33 bou DR 2 8 3 2 1	41 Inds TOT 4 9 3 2 2	Fo PF 1 1 0 1 3	uls FD 2 8 0 1 0	63 TP 12 10 8 7 2	AS 1 1 0 3 1	12 Fou 1 1 3 3 4	Is:W	/illian Blo BS 1 2 0 0 0	cks BA 1 1 0 1 1	+/- -10 -2 -18 -19 -7	1 <sup>1</sup> 2 <sup>1</sup>	3PT% FT% Dead Shootin st FG% 3PT% FT% nd FG% 3PT% FT% rd FG%	3-16 2-3 Ball Reb 2-11 0-4 0-0 3-15 0-4 1-3 9-21	18 66 ounds eriod 18 0 20 20 0 33 42
NO. 14 15 10 12 22 13	s a Chicago - 45 Sophia Nolan Sitori Tanin Maya Chandler Sam Galanopoulos Anna Brown Kira Chivers	F G G	Min 21:33 28:17 29:21 34:27 15:25 35:17	FG M-A 5-9 4-14 3-4 3-12 0-4 1-4	3P M-A 1-2 0-0 2-3 0-2 0-2 0-2 0-1	FT M-A 1-1 2-6 0-0 1-2 2-2 0-0	8 Re 0R 2 1 0 0 1 0	33 bou DR 2 8 3 2 1 3	41 Inds TOT 4 9 3 2 2 2 3	Fo PF 1 1 0 1 3 2	uls FD 2 8 0 1 0 2	63 TP 12 10 8 7 2 2	AS 1 1 0 3 1 3	12 Fou 1 1 3 4 1	Is:W ST 1 2 0 1 0 1	/illian Blo BS 1 2 0 0 0 0 0	cks BA 1 1 1 1 1 1 1	+/- -10 -2 -18 -19 -7 -16	1 <sup>1</sup> 2 <sup>1</sup>	3PT% FT% Dead Shootin at FG% 3PT% FT% ad FG% 3PT% FT%	3-16 2-3 Ball Reb 2-11 0-4 0-0 3-15 0-4 1-3	18 66 ounds eriod 18 0 20 20 33 42 40
oyol NO. 14 15 10 12 22 13 41	is a Chicago - 45 Name Sophia Nolan Sitori Tanin Maya Chandler Sam Galanopoulos Anna Brown Kira Chivers Emma Nolan	F G G	Min 21:33 28:17 29:21 34:27 15:25 35:17 08:44	FG M-A 5-9 4-14 3-4 3-12 0-4 1-4 1-1	4 3P M-A 1-2 0-0 2-3 0-2 0-2 0-2 0-1 0-0	FT M-A 1-1 2-6 0-0 1-2 2-2 0-0 0-0 0-0	8 Re 0R 2 1 0 0 1 0 0 0 1 0 0	33 33 2 8 3 2 1 3 1	41 Inds TOT 4 9 3 2 2 3 1	Fo PF 1 1 1 0 1 3 2 2	uls FD 2 8 0 1 0 2 0	63 Tech 12 10 8 7 2 2 2	AS 1 1 1 0 3 1 3 0	12 Fou 1 1 3 4 1 0	<b>ST</b> 1 2 0 1 0 1 0	/illian BIO BS 1 2 0 0 0 0 0 1	<b>cks</b> <b>BA</b> 1 1 1 1 1 1 1 1 0	+/- -10 -2 -18 -19 -7 -7 -16 -8	1 <sup>1</sup> 2 <sup>1</sup> 3 <sup>1</sup>	3PT% FT% Dead Shootin st FG% 3PT% FT% ad FG% 3PT% FT% FT%	3-16 2-3 Ball Reb 2-11 0-4 0-0 3-15 0-4 1-3 9-21 2-5 1-2	18 66 ounds 18 0 20 0 33 42 40 5
rota no. 14 15 10 12 22 13 41 25	s a Chicago - 45 Sophia Nolan Sitori Tanin Maya Chandler Sam Galanopoulos Anna Brown Kira Chivers Emma Nolan Mallory Ramage	F G G	Min 21:33 28:17 29:21 34:27 15:25 35:17 08:44 13:53	FG M-A 5-9 4-14 3-4 3-12 0-4 1-4 1-1 1-6	4 3P M-A 1-2 0-0 2-3 0-2 0-2 0-2 0-1 0-0 0-3	FT M-A 1-1 2-6 0-0 1-2 2-2 0-0 0-0 0-0 0-0	8 Re 0R 2 1 0 0 1 0 1 0 1	33 2 2 3 2 1 3 1 0	41 <b>Inds</b> TOT 4 9 3 2 2 3 1 1 1	Fo PF 1 1 1 0 1 3 2 2 0	uls FD 2 8 0 1 0 2 0 0	63 TP 12 10 8 7 2 2 2 2 2	AS 1 1 1 0 3 1 3 0 0	12 Fou 1 1 1 3 3 4 1 0 0	ST 1 2 0 1 0 1 0 0	filliar Blo BS 1 2 0 0 0 0 0 1 0	ns 4 <sup>8</sup> <b>BA</b> 1 1 1 1 1 1 0 0 0	+/- -10 -2 -18 -19 -7 -16 -8 -1	1 <sup>1</sup> 2 <sup>1</sup> 3 <sup>1</sup>	3PT% FT% Dead Shooti # FG% 3PT% FT% d FG% 3PT% FT% d FG% 3PT% FT%	3-16 2-3 Ball Reb 2-11 0-4 0-0 3-15 0-4 1-3 9-21 2-5 1-2 4-10	18 66 ounds eriod 18 0 20 0 20 0 33 3 42 40 5 5 40
NO. 14 15 10 12 22 13 41 25 24 35	s a Chicago - 45 Name Sophia Nolan Sitori Tanin Maya Chandler Sam Galanopoulos Anna Brown Kira Chivers Emma Nolan Mailory Ramage Whitney Dunn Madie Scarborough	F G G	Min 21:33 28:17 29:21 34:27 15:25 35:17 08:44 13:53 09:10	<b>FG</b> <b>FG</b> <b>5</b> -9 4-14 3-4 3-12 0-4 1-4 1-1 1-6 0-3	3P M-A 1-2 0-0 2-3 0-2 0-2 0-2 0-2 0-1 0-0 0-3 0-1	FT M-A 1-1 2-6 0-0 1-2 2-2 0-0 0-0 0-0 0-0 0-0	8 Re or 2 1 0 0 1 0 0 1 0 0 1 0 0 1 0 0 1 0 0 1 0 0 0 0 0 0 0 0 0 0 0 0 0	33 2 8 3 2 1 3 1 0 3	41 inds TOT 4 9 3 2 2 3 1 1 3	Fo PF 1 1 1 3 2 2 0 3	uls FD 2 8 0 1 0 2 0 0 0 1	63 TP 12 10 8 7 2 2 2 2 0	AS 1 1 1 0 3 1 3 0 0 0 0	12 Fou 1 1 1 3 4 1 0 0 2	ST 1 2 0 1 0 1 0 0 0 0	Filliar Blo BS 1 2 0 0 0 0 0 0 0 1 0 0 0 0 0 0 0 0 0 0	rcks BA 1 1 1 1 1 1 0 0 0 0	+/- -10 -2 -18 -19 -7 -7 -16 -8 -1 -3	1 <sup>1</sup> 2 <sup>1</sup> 3 <sup>1</sup>	3PT% FT% Dead Shooti # FG% 3PT% FT% 4 FG% 3PT% FT% 4 FG% 3PT% 5T%	3-16 2-3 Ball Reb 2-11 0-4 0-0 3-15 0-4 1-3 9-21 2-5 1-2 4-10 1-1	18 66 ounds 18 0 20 0 0 33 33 42 40 9 40 9 100
oyol 14 15 10 12 22 13 41 25 24 35 Fear	s a Chicago - 45 Name Sophia Nolan Sitori Tanin Maya Chardier Sam Galanopoulos Anna Brown Kira Chivers Emma Nolan Mallory Ramage Whitney Dunn Maddie Scarborough 1	F G G	Min 21:33 28:17 29:21 34:27 15:25 35:17 08:44 13:53 09:10	<b>FG</b> <b>FG</b> <b>5</b> -9 4-14 3-4 3-12 0-4 1-4 1-1 1-6 0-3	3P M-A 1-2 0-0 2-3 0-2 0-2 0-2 0-2 0-1 0-0 0-3 0-1	FT M-A 1-1 2-6 0-0 1-2 2-2 0-0 0-0 0-0 0-0 0-0	8 Re OR 2 1 0 0 1 0 0 1 0 0 1 0 0 0 1 0 0 0 1 0 0 0 0 0 0 0 0 0 0 0 0 0	33 2 2 8 3 2 1 3 1 0 3 0	41 inds TOT 4 9 3 2 2 3 1 1 3 0	Fo PF 1 1 1 1 3 2 2 0 3 0 0	uls FD 2 8 0 1 0 2 0 0 0 1	63 ech 12 10 8 7 2 2 2 0 0 0	AS 1 1 1 0 3 1 3 0 0 0 0	12 Fou 1 1 1 1 3 3 4 1 0 0 2 0	ST 1 2 0 1 0 1 0 0 0 0	Filliar Blo BS 1 2 0 0 0 0 0 0 0 1 0 0 0 0 0 0 0 0 0 0	rcks BA 1 1 1 1 1 1 0 0 0 0	+/- -10 -2 -18 -19 -7 -7 -16 -8 -1 -3	1 <sup>1</sup> 2 <sup>1</sup> 3 <sup>1</sup> 4 <sup>1</sup>	3PT%           FT%           Dead           Shootin           st           FG%           FT%           nd           FG%           3PT%           FT%           nd           FG%           3PT%           FT%           nd           FG%           3PT%           FT%           sprme           FT%           FG%           3PT%           FT%           FG%           SPT%           FT%           FG%           SPT%           FT%	3-16 2-3 Ball Reb 2-11 0-4 0-0 3-15 0-4 1-3 9-21 2-5 1-2 4-10 1-1 4-6	18 66 00unds 18 0 20 0 20 0 33 42 40 5 40 5 40 100 66
rota no. 14 15 10 12 22 13 41 25 24 35	s a Chicago - 45 Name Sophia Nolan Sitori Tanin Maya Chardier Sam Galanopoulos Anna Brown Kira Chivers Emma Nolan Mallory Ramage Whitney Dunn Maddie Scarborough 1	F G G	Min 21:33 28:17 29:21 34:27 15:25 35:17 08:44 13:53 09:10	<b>FG</b> <b>M-A</b> 5-9 4-14 3-4 3-12 0-4 1-4 1-1 1-6 0-3 0-0	4 3P M-A 1-2 0-0 2-3 0-2 0-2 0-2 0-1 0-0 0-3 0-1 0-0 0-3 0-1 0-0	FT M-A 1-1 2-6 0-0 1-2 2-2 0-0 0-0 0-0 0-0 0-0 0-0	8 Re OR 2 1 0 0 1 0 0 1 0 0 1 0 0 6	33 2 2 8 3 2 1 3 1 0 3 0 1 1	41 ands TOT 4 9 3 2 2 3 1 1 3 0 7	Fo PF 1 1 1 1 3 2 2 0 3 0 0	uls FD 2 8 0 1 0 2 0 0 1 0 0 1 0	63 Tech 12 10 8 7 2 2 2 2 2 0 0 0 0	AS 1 1 1 0 3 1 3 0 0 0 9	12 Four 1 1 1 3 3 4 1 0 0 2 0 1 1 16	ST 1 2 0 1 0 0 0 0 0 0 5	/illian Blo Bs 1 2 0 0 0 0 0 0 1 0 0 0 1 0 0 0 1 0 0 4	<b>cks</b> <b>BA</b> 1 1 1 1 1 1 1 0 0 0 0 0	+/- -10 -2 -18 -19 -7 -16 -8 -1 -3 -6 -18	1 <sup>1</sup> 2 <sup>1</sup> 3 <sup>1</sup> 4 <sup>1</sup>	3PT% FT% Dead Shooti # FG% 3PT% FT% 4 FG% 3PT% FT% 4 FG% 3PT% 5T%	3-16 2-3 Ball Reb 2-11 0-4 0-0 3-15 0-4 1-3 9-21 2-5 1-2 4-10 1-1	18 66 ounds 18 0 20 0 20 0 33 33 42 40 5 40 5 40 100

	MIA	LUC	Points from	ΜΙΔ	LUC	Perio			ni e el	C	
Biggest lead	24 (4 <sup>th</sup> 6:45)	0 (1 <sup>st</sup> 10:00)	Turnovers	17	6	Perio		2nd			
Best Scoring Run	17(1st 1:38)	7(3rd 3:33)	Paint	44	24						
Lead Changes	(	ò	Second Chance	10	11	MIA	20	14	15	14	63
Times Tied	(	)	Fast Breaks	15	5	LUC		7	21	13	45
Time with Lead	37:03	00:00	Bench	28	6	LUC	4		21	13	40

NC	ZAA.					-	Col	um 12 Wa	ketbal <b>bia a</b> itsco C 3 Wom	t M	iam	<b>i (FL</b> al Gat	.)		0	ficial	<b>is:</b> Maj	Forsb	erg, Th	omas Dar	Game Du Attend	ne: 2:00 PN ration: 2:09 lance: 1,650
	nbia - 78 Name		Re Min	FG M-A	2 3P M-A	FT M-A			Inds TOT	Fo PF	uls FD	ΤР	AS	то	ST	Blo	BA	+/-		Shootii FG%	ng By Pe 8-21	eriod 38.1%
4	Kaitlyn Davis	F	35:00	4-12	0-4	4-6	3	7	10	2	6	12	6	0	3	2	2	6		3PT%	4-9	44.4%
12	Hannah Pratt	F	26:21	4-9	3-4	1-2	2	3	5	4	2	12	2	3	1	2	1	15		FT%	4-8	50%
5	Jaida Patrick	G	32:19	7-13	3-4	8-9	1	4	5	3	5	25	1	3	0	1	0	5	2 <sup>nd</sup>	FG%	8-13	61.5%
10	Kitty Henderson	G	40:00	2-6	1-2	3-6	1	2	3	4	4	8	4	5	2	0	1	7		3PT%	2-5	40.0%
35	Abbey Hsu	G	35:19	5-17	1-10	1-3	2	5	7	0	3	12	4	1	0	0	0	7		FT%	0-2	0%
23	Lilian Kennedy		09:10	2-2	0-0	0-0	0	1	1	3	1	4	1	0	0	0	0	-5	3rd	FG%	4-17	23.5%
34	Paige Lauder		09:29	2-3	1-1	0-0	1	2	3	2	0	5	1	1	0	0	0	0		3PT%	2-7	28.6%
15	Carly Rivera		03:00	0-1	0-1	0-0	0	0	0	1	0	0	0	0	0	0	0	-4		FT%	2-2	100%
1	Perri Page		07:58	0-0	0-0	0-0	0	2	2	0	0	0	1	0	1	0	0	8	4 <sup>th</sup>	FG%	6-12	50.0%
21	Nicole Stephens		01:24	0-0	0-0	0-0	0	0	0	0	0	0	0	0	0	0	0	-4		3PT%	1-5	20.0%
Tear	n						3	4	7			0		0						FT%	11-14	78.6%
Tota	ls			26-63	9-26	17-26	13	30	43	19	21	78	20	13	7	5	4	7	GM	FG%	26-63	41.3%
													Te	echn	ical	Fou	Is::N	ONE		3PT%	9-26	34.6%
																				FT%	17-26	65.4%
Miam	i (FL) - 71		Re	cord: 6-	2															Dead	Ball Rebo	unds: 4, 0
				FG	3P	FT	Re	bou	nds	Fo	uls	тр	45	то	sт	Blo	cks	+/-		Shooti	ng By Pe	eriod

				FG	3P	FT	Re	bou	nds	Fo	uls					Blo	cks		Shoot	ing By Pe	eriod
NO.	Name		Min	M-A	M-A	M-A	OR		тот		FD	TP	AS	то	ST	BS	BA	+/-	1 <sup>st</sup> FG%	7-14	50.0%
3	Destiny Harden	F	28:53	5-11	1-4	0-0	2	8	10	4	1	11	3	4	1	1	1	-6	3PT%	2-3	66.75
21	Lola Pendande	F	27:40	2-9	0-0	0-2	4	2	6	5	2	4	1	1	3	2	1	-4	FT%	6-9	66.75
5	Karla Erjavec	G	17:57	1-4	1-3	0-0	0	4	4	3	0	3	1	0	0	0	1	-3	2 <sup>nd</sup> FG%	6-19	31.65
12	Ja'Leah Williams	G	37:54	10-14	1-2	7-11	2	0	2	3	9	28	4	3	3	0	0	-6	- 3PT%	2-5	40.05
14	Haley Cavinder	G	25:46	3-13	1-6	0-0	2	3	5	2	2	7	0	1	0	0	1	-10	FT%	1-4	25
13	Lashae Dwyer		27:00	3-6	0-0	3-4	1	5	6	2	4	9	2	4	1	0	1	-2	3rd FG%	9-17	52.9
32	Lazaria Spearman		05:27	0-1	0-0	0-0	0	1	1	1	0	0	0	1	0	1	0	1	3PT%	0-1	0.0
4	Jasmyne Roberts		12:14	2-5	1-1	0-1	2	1	3	1	1	5	1	0	0	0	0	2	FT%	2-3	66.7
15	Hanna Cavinder		01:03	0-0	0-0	0-0	0	0	0	0	0	0	0	0	0	0	0	-1	4 <sup>th</sup> FG%	6-18	33.3
35	Latasha Lattimore		10:13	2-4	0-0	0-0	0	1	1	0	0	4	0	0	0	0	0	-1	3PT%	1-7	14.3
1	Moulayna Johnson Sidi Baba		05:53	0-1	0-0	0-0	1	0	1	0	0	0	0	0	0	0	0	-5	FT%	1-2	50
Tear	n						0	4	4			0		0					GM FG%	28-68	41.2
Tota	ls			28-68	5-16	10-18	14	29	43	21	19	71	12	14	8	4	5	-7	3PT% FT%	5-16 10-18	31.3 <sup>4</sup> 55.6 <sup>4</sup>

	COL	MIA									
				COL	MIA	Perie	od b		riod	Sec	ning
Biggest lead	9 (4 <sup>th</sup> 0:35)	6 (2 <sup>nd</sup> 4:22)	Turnovers	6	7	T OT N					TOT
Best Scoring Run	8(4 <sup>th</sup> 6:55)	7(3 <sup>rd</sup> 7:30)	Paint	30	42						
Lead Changes	1	14	Second Chance	8	6	COL	24	18	12	24	78
Times Tied		5	Fast Breaks	9	17	ΜΙΑ	22	45	00		71
Time with Lead	29:14	09:02	Bench	9	18	MIA	22	15	20	14	/1

## **BOX SCORES**

VC	ад					12/0	)1/22	Wats	co Cer 3 Wom	iter, C	Coral	Gable				c	Officia	ls: Kari	en Pre	ato, Katie	Atten Lukanich,	dance: 1,8 Talisa Gre
lichi	gan - 76		Re	FG	0 3P	FT	<b>D</b> -		inds	5.		1	-	1	-	DI	ocks	-	-	Cheet		ariad
	Name		Min	FG M-A	3P M-A	FI M-A			TOT	PF	uls FD	ΤР	AS	то	ST	BIC	RA	+/-	. et	FG%	ng By P 6-13	eriod 46.2%
33	Emily Kiser	F	37:06	M-A 6-11	M-A	M-A 7-8	0	4	4	2	10	20	3	3	1	1	0	13	1~	PG%	1-3	46.29
33 44	Cameron Williams	F	14:14	2-5	0-0	0-0	0	4	4	2	1	4	0	3	0	0	0	13		SP1%	1-3	33.39
44 3	Maddie Nolan	G	36:44	2-5	2-4	0-0	0	3	3	2	0	4	2	1	2	0	0	5		FI%		
5	Laila Phelia	G	38:59	2-5 4-11	0-1	4-4	0	0	0	1	2	12	2	2	2	2	3	5 14	2 <sup>nd</sup>		6-11	54.5%
5 32	Leigha Brown	G	36:59	7-11	0-1	4-4	0	4	4	1	2	26	5 4	2	2	2	0	9		3PT%	0-2	0.0%
32	Elise Stuck	G	04:04	0-0	0-1	0-0	0	4	4	0	0	20	4	0	2	0	0	6		FT%	1-2	50%
11	Greta Kampschroeder		17:34	1-2	1-2	0-0	0	0	0	4	3	3	3	3	1	0	0	11	3rd	FG%	6-14	42.99
20				2-2	0-0	1-2		1	1	4	1	5	0	0		0	0			3PT%	2-5	40.09
20	Alyssa Crockett		15:46 00:49	0-0	0-0	0-0	0	0	0	3	0	0	0	0	1	0	0	2		FT%	5-6	83.39
			00:49	0+0	0+0	0-0	3	5	8	1	0	0	0	2	U	U	0	-1	4 <sup>th</sup>	FG%	6-9	66.7%
Fear					-							-								3PT%	1-1	100.09
Fota	s			24-47	4-11	24-26	3	18	21	17	26	76	17	19	10	4	3	12		FT%	10-10	100%
														I Foi		·	· • • • •	d	GN	IFG%	24-47	51.19
												Tech	nnica		uis:	~0ac	n 2	-4:37	Gill			
												Tech	nnica		uis:	-090	:n 2	-4:37	Cill	3PT%	4-11	36.49
												Tech	nica		uis:c	-0ac	:n 2	-4:37	City	3PT% FT%	4-11 24-26	36.49 92.39
li e m	(EL) 64				•							Tech	nica	11 FOI	uis:	-080	:n 2	-4:37		3PT% FT%	4-11 24-26	36.49 92.39
liam	i (FL) - 64		Re	cord: 6-		ET	Po	hou	ndo	Fo		Tech						-4:37		3PT% FT% Dead	4-11 24-26 Ball Reb	36.4% 92.3% ounds:2,
	i (FL) - 64 Name		Re	FG M-A	3 3P M-A	FT M-A	Rei		nds TOT	Fo		TP	AS		ST	Blo		+/-		3PT% FT% Dead	4-11 24-26	36.49 92.39 ounds:2,
NO.	Name	F		FG	3P						uls FD	ТР	AS	то	ST	Blo	cks			3PT% FT% Dead Shooti	4-11 24-26 Ball Reb	36.49 92.39 ounds: 2, eriod 42.99
NO. 3	Name Destiny Harden		Min 25:44	FG M-A 5-10	3P M-A	M-A	OR	DR	тот	PF 4	uls FD 2	<b>TP</b>		<b>TO</b> 4	<b>ST</b> 2	Blo BS 0	CKS BA	+/-		3PT% FT% Dead Shooti FG%	4-11 24-26 Ball Reb ng By P 6-14	36.49 92.39 ounds: 2, eriod 42.99 0.09
NO. 3 21	Name Destiny Harden Lola Pendande	F	Min 25:44 17:52	FG M-A	3P M-A 3-6	M-A	OR 2	DR 2	тот 4	PF	uls FD	ТР	<b>AS</b> 3	<b>TO</b> 4 2	<b>ST</b>	Blo BS 0	cks BA 0	+/- -11 -3	1 <sup>st</sup>	3PT% FT% Dead Shooti FG% 3PT% FT%	4-11 24-26 Ball Reb ng By P 6-14 0-0 1-2	36.49 92.39 ounds: 2, eriod 42.99 0.09 509
NO. 3	Name Destiny Harden	F	Min 25:44 17:52 27:54	FG M-A 5-10 2-4	3P M-A 3-6 0-0	M-A 0-0 2-4	оя 2 4 0	DR 2 0	тот 4 4	РF 4 5	<b>uls</b> FD 2 1	<b>TP</b> 13 6 4	<b>AS</b> 3 1 0	<b>TO</b> 4 2 5	<b>ST</b> 2	Blo BS 0 0	Cks BA 0 0	+/- -11 -3 -15	1 <sup>st</sup>	3PT% FT% Dead Shooti FG% 3PT% FT%	4-11 24-26 Ball Reb 6-14 0-0 1-2 5-11	36.49 92.39 ounds: 2, eriod 42.99 0.09 509 45.59
NO. 3 21 5 12	Name Destiny Harden Lola Pendande Karla Erjavec Ja'Leah Williams	F G G	Min 25:44 17:52 27:54 21:37	FG M-A 5-10 2-4 2-4 0-6	3P M-A 3-6 0-0 0-2 0-1	M-A 0-0 2-4 0-0 0-0	OR 2 4 0 3	DR 2 0 1	тот 4 1 3	PF 4 5 1 4	uls FD 2 1 0	<b>TP</b> 13 6 4 0	AS 3 1 0 2	<b>TO</b> 4 2 5 7	<b>ST</b> 2 2 0	Blo BS 0 0 0 0	<b>cks</b> BA 0 0 2	+/- -11 -3 -15 0	1 <sup>st</sup>	3PT% FT% Dead Shooti FG% 3PT% FT% FG% 3PT%	4-11 24-26 Ball Reb 6-14 0-0 1-2 5-11 0-2	36.49 92.39 ounds: 2, eriod 42.99 0.09 509 45.59 0.09
NO. 3 21 5 12 14	Name Destiny Harden Lola Pendande Karla Erjavec Ja'Leah Williams Haley Cavinder	F	Min 25:44 17:52 27:54 21:37 36:26	FG M-A 5-10 2-4 2-4 0-6 6-13	3P M-A 3-6 0-0 0-2 0-1 0-3	M-A 0-0 2-4 0-0 0-0 5-6	OR 2 4 0 3 0	DR 2 0 1 0 6	тот 4 4 1 3 6	PF 4 5 1 4 2	uls FD 2 1 0 5	<b>TP</b> 13 6 4 0 17	AS 3 1 0 2 3	<b>TO</b> 4 2 5 7 2	<b>ST</b> 2 2 0 1	Blo BS 0 0 0 0 0	<b>cks</b> BA 0 0 0 2 0	+/- -11 -3 -15 0 -6	1 <sup>st</sup> 2 <sup>nc</sup>	3PT% FT% Dead Shooti FG% 3PT% FT% 3PT% FT%	4-11 24-26 Ball Reb 6-14 0-0 1-2 5-11 0-2 8-11	36.49 92.39 ounds: 2, eriod 42.99 0.09 509 45.59 0.09 72.79
NO. 3 21 5 12 14 13	Name Destiny Harden Lola Pendande Karla Erjavec Ja'Leah Williams Haley Cavinder Lashae Dwyer	F G G	Min 25:44 17:52 27:54 21:37 36:26 29:21	FG M-A 5-10 2-4 2-4 0-6 6-13 5-10	3P M-A 3-6 0-0 0-2 0-1	M-A 0-0 2-4 0-0 0-0	OR 2 4 0 3 0 4	DR 2 0 1	тот 4 1 3	PF 4 5 1 4	uls FD 2 1 0	<b>TP</b> 13 6 4 0	AS 3 1 0 2 3 0	<b>TO</b> 4 2 5 7 2 3	<b>ST</b> 2 2 0 1 1 3	Blo BS 0 0 0 0 0 1	<b>cks</b> BA 0 0 2	+/- -11 -3 -15 0 -6 -5	1 <sup>st</sup> 2 <sup>nc</sup>	3PT% FT% Dead Shooti FG% 3PT% FT% 3PT% FG% FG%	4-11 24-26 Ball Reb 6-14 0-0 1-2 5-11 0-2 8-11 5-16	36.49 92.39 ounds: 2, eriod 42.99 0.09 509 45.59 0.09 72.79 31.39
NO. 3 21 5 12 14 13 32	Name Destiny Harden Lola Pendande Karla Erjavec Ja'Leah Williams Haley Cavinder Lashae Dwyer Lashae Dwyer Lazaria Spearman	F G G	Min 25:44 17:52 27:54 21:37 36:26 29:21 22:08	FG M-A 5-10 2-4 2-4 0-6 6-13 5-10 2-5	3P M-A 3-6 0-0 0-2 0-1 0-3 0-1 0-3 0-1	M-A 0+0 2-4 0+0 0+0 5-6 2+6 0+0	OR 2 4 0 3 0 4 3	DR 2 0 1 0 6 4	TOT 4 4 1 3 6 8 7	PF 4 5 1 4 2 4 4 4	uls FD 2 2 1 0 5 4 0	<b>TP</b> 13 6 4 0 17 12 4	AS 3 1 0 2 3 0 2	<b>TO</b> 4 2 5 7 2 3 3	ST 2 2 0 1 1 3 0	Blo BS 0 0 0 0 0 0 1 0	cks BA 0 0 2 0 1 1	+/- -11 -3 -15 0 -6 -5 -11	1 <sup>st</sup> 2 <sup>nc</sup>	3PT% FT% Dead Shooti FG% 3PT% FT% SPT% FG% 3PT%	4-11 24-26 Ball Reb 6-14 0-0 1-2 5-11 0-2 8-11 5-16 1-3	36.49 92.39 ounds: 2, eriod 42.99 0.09 509 45.59 0.09 72.79 31.39 33.39
NO. 3 21 5 12 14 13 32 35	Name Destiny Harden Lola Pendande Karla Erjavec Ja'Leah Williams Haley Cavinder Lashae Dwyer Lazaria Spearman Latasha Lattimore	F G G	Min 25:44 17:52 27:54 21:37 36:26 29:21 22:08 08:24	FG M-A 5-10 2-4 2-4 0-6 6-13 5-10 2-5 2-4	3P M-A 3-6 0-0 0-2 0-1 0-3 0-1 0-3 0-1 0-0 0-0	M-A 0-0 2+4 0-0 0-0 5-6 2-6 0-0 1-1	OR 2 4 0 3 0 4 3 1	DR 2 0 1 0 6 4 4 4 1	TOT 4 4 1 3 6 8 7 2	PF 4 5 1 4 2 4 4 0	<b>UIS</b> <b>FD</b> 2 2 1 0 5 4 0 1	TP 13 6 4 0 17 12 4 5	AS 3 1 0 2 3 0 2 0	TO 4 2 5 7 2 3 3 3 1	ST 2 2 0 1 1 3 0 0	Blo BS 0 0 0 0 0 0 1 0 2	cks BA 0 0 0 2 0 1 1 1 0	+/- -11 -3 -15 0 -6 -5 -11 0	1 <sup>st</sup> 2 <sup>nc</sup> 3 <sup>rd</sup>	3PT% FT% Dead Shooti FG% 3PT% FG% 3PT% FG% 3PT% FG% 3PT% FT%	4-11 24-26 Ball Reb 6-14 0-0 1-2 5-11 0-2 8-11 5-16 1-3 2-2	36.49 92.39 ounds: 2, 42.99 0.09 509 45.59 0.09 72.79 31.39 33.39 1009
NO. 3 21 5 12 14 13 32 35 15	Name Destiny Harden Lola Pendande Karla Erjavec Ja'Leah Williams Haley Cavinder Lashae Dwyer Lazaria Spearman Latasha Latimore Hanna Cavinder	F G G	Min 25:44 17:52 27:54 21:37 36:26 29:21 22:08 08:24 03:25	FG M-A 5-10 2-4 2-4 0-6 6-13 5-10 2-5 2-4 0-0	3P M-A 3-6 0-0 0-2 0-1 0-3 0-1 0-3 0-1 0-0 0-0 0-0	M-A 0-0 2-4 0-0 0-0 5-6 2-6 0-0 1-1 0-0	OR 2 4 0 3 0 4 3 1 0	DR 2 0 1 0 6 4 4 1 0	TOT 4 4 1 3 6 8 7 2 0	PF 4 5 1 4 2 4 4 0 1	<b>UIS</b> <b>FD</b> 2 2 2 1 0 5 4 0 1 0	TP 13 6 4 0 17 12 4 5 0	AS 3 1 0 2 3 0 2 0 0 0	<b>TO</b> 4 2 5 7 2 3 3 1 0	ST 2 2 0 1 1 3 0 0 0	Blo BS 0 0 0 0 0 0 1 0 2 0	<b>cks</b> <b>BA</b> 0 0 0 2 0 1 1 0 0	+/- -11 -3 -15 0 -6 -5 -11 0 -6 -5	1 <sup>st</sup> 2 <sup>nc</sup> 3 <sup>rd</sup>	3PT% FT% Dead Shooti FG% 3PT% FT% FG% 3PT% FG% FT% FG%	4-11 24-26 Ball Reb 6-14 0-0 1-2 5-11 0-2 8-11 5-16 1-3 2-2 8-16	36.49 92.39 ounds: 2, 42.99 0.09 509 45.59 0.09 72.79 31.39 33.39 1009 50.09
NO. 3 21 5 12 14 13 32 35 15 4	Name Dostiny Harden Lola Pendande Karla Erjavec JaYLeah Williams Haley Cavinder Lashae Dwyer Lashae Dwyer Lazaria Spearman Latasha Lattimore Hama Cavinder Jasmyne Roberts	F G G	Min 25:44 17:52 27:54 21:37 36:26 29:21 22:08 08:24	FG M-A 5-10 2-4 2-4 0-6 6-13 5-10 2-5 2-4	3P M-A 3-6 0-0 0-2 0-1 0-3 0-1 0-3 0-1 0-0 0-0	M-A 0-0 2+4 0-0 0-0 5-6 2-6 0-0 1-1	OR 2 4 0 3 0 4 3 1 0 0 0	DR 2 0 1 0 6 4 4 1 0 1	TOT 4 4 1 3 6 8 7 2 0 1	PF 4 5 1 4 2 4 4 0	<b>UIS</b> <b>FD</b> 2 2 1 0 5 4 0 1	TP 13 6 4 0 17 12 4 5 0 3	AS 3 1 0 2 3 0 2 0	TO 4 2 5 7 2 3 3 1 0 1	ST 2 2 0 1 1 3 0 0	Blo BS 0 0 0 0 0 0 1 0 2	cks BA 0 0 0 2 0 1 1 1 0	+/- -11 -3 -15 0 -6 -5 -11 0	1 <sup>st</sup> 2 <sup>nc</sup> 3 <sup>rd</sup>	3PT% FT% Dead Shooti FG% 3PT% FT% FG% 3PT% FT% FG% 3PT%	4-11 24-26 Ball Reb 6-14 0-0 1-2 5-11 0-2 8-11 5-16 1-3 2-2 8-16 2-9	36.49 92.39 ounds: 2, eriod 42.99 0.09 509 45.59 0.09 72.79 31.39 33.39 1009 50.09 22.29
NO. 3 21 5 12 14 13 32 35 15 4 Tear	Name Dostiny Harden Lola Pendande Karla Erjavec Ja'Leah Williams Haley Cavinder Lashae Dwyer Lazaria Spearman Latasha Latimore Hanna Cavinder Jasmyne Roberts n	F G G	Min 25:44 17:52 27:54 21:37 36:26 29:21 22:08 08:24 03:25	FG M-A 5-10 2-4 2-4 0-6 6-13 5-10 2-5 2-4 0-0 0-1	3P M-A 3-6 0-0 0-2 0-1 0-3 0-1 0-3 0-1 0-0 0-0 0-0 0-1	M-A 0-0 2-4 0-0 0-0 5-6 2-6 0-0 1-1 0-0 3-4	0R 2 4 0 3 0 4 3 1 0 0 0 2	DR 2 0 1 0 6 4 4 4 1 0 1 1	TOT 4 4 1 3 6 8 7 2 0 1 3	PF 4 5 1 4 2 4 4 4 0 1 1	<b>UIS</b> FD 2 2 1 0 5 4 0 1 0 2	TP 13 6 4 0 17 12 4 5 0 3 0	AS 3 1 0 2 3 0 2 0 0 0 0	<b>TO</b> 4 2 5 7 2 3 3 1 0 1 0	<b>ST</b> 2 2 0 1 1 3 0 0 0 0 0	Blo BS 0 0 0 0 0 0 1 0 2 0 0 0	<b>cks</b> <b>BA</b> 0 0 0 2 0 1 1 0 0 0	+/- -11 -3 -15 0 -6 -5 -11 0 -6 -3	1 <sup>st</sup> 2 <sup>nc</sup> 3 <sup>rd</sup> 4 <sup>th</sup>	3PT% FT% Dead Shooti FG% 3PT% FG% 3PT% FG% 3PT% FT% FG% 3PT% FT%	4-11 24-26 Ball Reb 6-14 0-0 1-2 5-11 0-2 8-11 5-16 1-3 2-2 8-16 2-9 2-6	36.49 92.39 ounds: 2, 42.99 0.09 509 45.59 72.79 31.39 33.39 1009 50.09 22.29 33.39
NO. 3 21 5 12 14 13 32 35 15 4 Tear	Name Dostiny Harden Lola Pendande Karla Erjavec Ja'Leah Williams Haley Cavinder Lashae Dwyer Lazaria Spearman Latasha Latimore Hanna Cavinder Jasmyne Roberts n	F G G	Min 25:44 17:52 27:54 21:37 36:26 29:21 22:08 08:24 03:25	FG M-A 5-10 2-4 2-4 0-6 6-13 5-10 2-5 2-4 0-0	3P M-A 3-6 0-0 0-2 0-1 0-3 0-1 0-3 0-1 0-0 0-0 0-0	M-A 0-0 2-4 0-0 0-0 5-6 2-6 0-0 1-1 0-0	0R 2 4 0 3 0 4 3 1 0 0 0 2	DR 2 0 1 0 6 4 4 1 0 1	TOT 4 4 1 3 6 8 7 2 0 1	PF 4 5 1 4 2 4 4 4 0 1 1	<b>UIS</b> <b>FD</b> 2 2 2 1 0 5 4 0 1 0	TP 13 6 4 0 17 12 4 5 0 3	AS 3 1 0 2 3 0 2 0 0 0 0 11	TO 4 2 5 7 2 3 3 1 0 1 0 1 0 28	ST 2 2 0 1 1 3 0 0 0 0 9	Blo BS 0 0 0 0 0 0 1 0 2 0 0 0 3	<b>cks</b> <b>BA</b> 0 0 0 2 0 1 1 1 0 0 0 0 1 4	+/- -11 -3 -15 0 -6 -5 -11 0 -6 -3 -12	1 <sup>st</sup> 2 <sup>nc</sup> 3 <sup>rd</sup> 4 <sup>th</sup>	3PT% FT% Dead FG% 3PT% FT% FG% 3PT% FG% 3PT% FG% 3PT% FT% FT%	4-11 24-26 Ball Reb 6-14 0-0 1-2 5-11 0-2 8-11 5-16 1-3 2-2 8-16 2-9 2-6 24-57	36.49 92.39 ounds: 2, 42.99 0.09 509 45.59 0.09 72.79 31.39 33.39 1009 50.09 22.29 33.39 42.19
NO. 3 21 5 12 14 13 32 35 15 4	Name Dostiny Harden Lola Pendande Karla Erjavec Ja'Leah Williams Haley Cavinder Lashae Dwyer Lazaria Spearman Latasha Latimore Hanna Cavinder Jasmyne Roberts n	F G G	Min 25:44 17:52 27:54 21:37 36:26 29:21 22:08 08:24 03:25	FG M-A 5-10 2-4 2-4 0-6 6-13 5-10 2-5 2-4 0-0 0-1	3P M-A 3-6 0-0 0-2 0-1 0-3 0-1 0-3 0-1 0-0 0-0 0-0 0-1	M-A 0-0 2-4 0-0 0-0 5-6 2-6 0-0 1-1 0-0 3-4	0R 2 4 0 3 0 4 3 1 0 0 0 2	DR 2 0 1 0 6 4 4 4 1 0 1 1	TOT 4 4 1 3 6 8 7 2 0 1 3	PF 4 5 1 4 2 4 4 4 0 1 1 1	<b>UIS</b> FD 2 2 1 0 5 4 0 1 0 2	TP 13 6 4 0 17 12 4 5 0 3 0	AS 3 1 0 2 3 0 2 0 0 0 0 11	TO 4 2 5 7 2 3 3 1 0 1 0 1 0 28	ST 2 2 0 1 1 3 0 0 0 0 9	Blo BS 0 0 0 0 0 0 1 0 2 0 0 0 3	<b>cks</b> <b>BA</b> 0 0 0 2 0 1 1 1 0 0 0 0 1 4	+/- -11 -3 -15 0 -6 -5 -11 0 -6 -3	1 <sup>st</sup> 2 <sup>nc</sup> 3 <sup>rd</sup> 4 <sup>th</sup>	3PT% FT% Dead Shooti FG% 3PT% FG% 3PT% FG% 3PT% FT% FG% 3PT% FT%	4-11 24-26 Ball Reb 6-14 0-0 1-2 5-11 0-2 8-11 5-16 1-3 2-2 8-16 2-9 2-6	36.49 92.39 ounds: 2, 42.99 0.09 509 45.59 72.79 31.39 33.39 1009 50.09 22.29 33.39

	MIC	MIA	i								
	-		Points from	MIC	MIA	Peri	od b	ov Pe	erioc	Sc	oring
Biggest lead	16 (4 <sup>th</sup> 5:29)	2 (2 <sup>nd</sup> 4:37)	Turnovers	28	11						TOT
Best Scoring Run	8(2nd 2:00)	11(2 <sup>nd</sup> 4:37)	Paint	28	32						
Lead Changes	1	2	Second Chance	4	16	міс	21	13	19	23	76
Times Tied		5	Fast Breaks	3	2	MIA	10	10	13	00	64
Time with Lead	36:12	00:17	Bench	8	24	MIA	13	18	13	20	64

NC	ад					12/1	1/22	Wats	la at co Cer 3 Worn	ter, C	oral	Gable	s, Fla.				Offic	ials: D	ee Ka	ntner, Eric		uration: 2 dance: 3, Talisa Gr
lori	la - 76		Re	cord: 10	-1																	
				FG	3P	FT	Re	bou	inds	Fo	uls	ΤР	AS	то	ST	Blo	ocks	+/-			ng By P	eriod
NO.	Name		Min	M-A	M-A	M-A	OR	DR	тот	PF	FD		2	10	5	BS	BA	<b>T</b> /-	1 <sup>st</sup>	FG%	7-13	53.8
25	Faith Dut	F	16:31	2-3	0-1	1-2	0	1	1	3	2	5	1	0	0	0	0	-2		3PT%	2-5	40.0
24	Ra Shaya Kyle	С	12:42	0-4	0-0	0-0	0	4	4	2	0	0	3	3	0	1	0	-7		FT%	1-2	50%
3	Kirsten Deans	G	39:02	5-13	3-9	8-10	0	3	3	3	6	21	1	6	0	1	0	2	2 <sup>n</sup>	FG%	4-13	30.8
5	Alberte Rimdal	G	43:03	2-9	1-5	0-0	4	2	6	1	0	5	3	0	1	2	1	9		3PT%	2-6	33.3
15	Nina Rickards	G	35:26	10-14	0-0	3-4	3	4	7	3	4	23	1	3	2	0	0	2		FT%	0-0	04
2	Tatyana Wyche		19:45	2-2	0-0	2-4	3	2	5	4	3	6	2	1	0	3	0	2	310	FG%	6-15	40.09
23	Leilani Correa		29:52	4-12	1-6	5-5	2	3	5	3	4	14	1	2	1	0	1	3	Ē	3PT%	0-4	0.09
00	Taliyah Wyche		27:10	1-4	0-0	0-0	1	3	4	3	0	2	0	1	1	0	0	7		FT%	4-7	57.1
20	Jeriah Warren		01:29	0-0	0-0	0-0	0	1	1	1	0	0	0	0	0	0	0	-1	att	FG%	8-16	50.09
Tea	n						3	2	5			0		0						3PT%	1-5	20.09
Tota	ls			26-61	5-21	19-25	16	25	41	23	19	76	12	16	5	7	2	3		FT%	5-6	83.39
								-			-		Te	chn	ical	Fou	le…NI	ONE	0	TFG%	1-4	25.09
														, cini	icai	100	10			3PT%	0-1	0.09
																				FT%	9-10	909
																			GI	EG%	26,61	42.69
																			GI	IFG% 3PT%	26-61	
																			GI	I FG% 3PT% FT%	26-61 5-21 19-25	23.8
																			GI	3PT% FT%	5-21 19-25	23.8 76.0
Miarr	i (FL) - 73		Re	cord: 7-	4														GI	3PT% FT%	5-21	42.6 23.8 76.0 ounds: 2
liam	i (FL) - 73		Re	cord: 7-	4 3P	FT	Re	bou	inds	Fo	uls	TD	40	TO	OT	Blo	ocks	. (	GI	3PT% FT% Dead	5-21 19-25	23.8 76.0 ounds:2
	i (FL) - 73 Name		Re		<u> </u>	FT M-A	Re	bou	Inds TOT	Fo	uls FD	ТР	AS	то	ST	BIC	ocks BA	+/-		3PT% FT% Dead	5-21 19-25 Ball Reb	23.89 76.09 ounds:2 eriod
	Name	F		FG	3P					-		<b>TP</b>	<b>AS</b>	<b>TO</b>	<b>ST</b>			+/-		3PT% FT% Dead Shooti	5-21 19-25 Ball Reb	23.89 76.09 ounds: 2 eriod 53.39
NO.	· ·	F	Min	FG M-A	3P M-A	M-A	OR	DR	тот	PF	FD			-	-	BS	BA			3PT% FT% Dead Shooti FG%	5-21 19-25 Ball Reb ng By P 8-15	23.89 76.09 ounds:2 eriod 53.39 50.09
NO. 3	Name Destiny Harden Lola Pendande		Min 34:43	FG M-A 5-13	3P M-A 2-8	M-A 6-7	оя 2	DR 5	тот 7	PF 4	FD 6	18	2	0	2	BS 0	ва 0	0 -2	15	3PT% FT% Dead Shooti FG% 3PT% FT%	5-21 19-25 Ball Reb ng By P 8-15 4-8 0-0	23.89 76.09 ounds: 2 eriod 53.39 50.09
NO. 3 21	Name Destiny Harden	F	Min 34:43 30:41	FG M-A 5-13 0-6	3P M-A 2-8 0-0	M-A 6-7 3-4	0R 2 3	DR 5 3	тот 7 6	PF 4 4	FD 6 4	18 3	2	0	2	вs 0 0	ва 0 0	0	15	3PT% FT% Dead Shooti FG% 3PT% FT% FT%	5-21 19-25 Ball Reb 8-15 4-8 0-0 3-13	23.8 76.0 ounds: 2 eriod 53.3 50.0 0 23.1
NO. 3 21 5 12	Name Destiny Harden Lola Pendande Karla Erjavec Ja'Leah Williams	F G	Min 34:43 30:41 14:24 40:06	FG M-A 5-13 0-6 1-5 5-12	3P M-A 2-8 0-0 1-4 0-2	M-A 6-7 3-4 0-0	OR 2 3 0 2	DR 5 3 1	тот 7 6 1	PF 4 4 0	FD 6 4 1	18 3 3	2 2 0 4	0 2 1 3	2 1 1	BS 0 0 0	ва 0 0	0 -2 -2 -1	15	3PT% FT% Dead Shooti FG% 3PT% FT% FG% 3PT%	5-21 19-25 Ball Reb <b>ng By P</b> 8-15 4-8 0-0 3-13 1-4	23.8 76.09 ounds: 2 eriod 53.39 50.09 23.19 23.19 25.09
NO 3 21 5 12 14	Name Destiny Harden Lola Pendande Karla Erjavec Ja'Leah Williams Haley Cavinder	F G G	Min 34:43 30:41 14:24 40:06 42:13	FG M-A 5-13 0-6 1-5 5-12 10-14	3P M-A 2-8 0-0 1-4 0-2 5-8	M-A 6-7 3-4 0-0 0-2	OR 2 3 0 2 1	DR 5 3 1	тот 7 6 1 3	PF 4 4 0 3	FD 6 4 1	18 3 3 10	2 2 0 4 6	0 2 1 3 2	2 1 1 1 0	BS 0 0 0 0 0	BA 0 0 0 3 1	0 -2 -2 -1 -2	1 <sup>si</sup> 2 <sup>n</sup>	3PT% FT% Dead Shooti FG% 3PT% FT% 3PT% FT%	5-21 19-25 Ball Reb 8-15 4-8 0-0 3-13 1-4 3-6	23.8 76.0 ounds: 2 eriod 53.3 50.0 0 23.1 25.0 50 50
NO 3 21 5 12 14 13	Name Destiny Harden Lola Pendande Karla Erjavec Ja'Leah Williams Haley Cavinder Lashae Dwyer	F G G	Min 34:43 30:41 14:24 40:06 42:13 11:53	FG M-A 5-13 0-6 1-5 5-12	3P M-A 2-8 0-0 1-4 0-2	M-A 6-7 3-4 0-0 0-2 0-0	OR 2 3 0 2 1 0	DR 5 3 1 1 3 0	тот 7 6 1 3 4	PF 4 4 0 3 1 1	FD 6 4 1 1 2	18 3 3 10 25	2 2 0 4	0 2 1 3 2 3	2 1 1	BS 0 0 0	BA 0 0 0 3 1 0	0 -2 -2 -1 -2 5	1 <sup>si</sup> 2 <sup>n</sup>	3PT% FT% Dead Shooti FG% 3PT% FT% 3PT% FG%	5-21 19-25 Ball Reb 8-15 4-8 0-0 3-13 1-4 3-6 6-16	23.8° 76.0° ounds:2 53.3° 50.0° 0° 23.1° 25.0° 50° 37.5°
NO 3 21 5 12 14 13 32	Name Destiny Harden Lola Pendande Karla Erjavec Ja'Leah Williams Haley Cavinder Lashae Dwyer Lasaria Spearman	F G G	Min 34:43 30:41 14:24 40:06 42:13 11:53 15:33	FG M-A 5-13 0-6 1-5 5-12 10-14 0-2 4-9	3P M-A 2-8 0-0 1-4 0-2 5-8 0-1 0-0	M-A 6-7 3-4 0-0 0-2 0-0 0-0 2-4	0R 2 3 0 2 1 0 6	DR 5 3 1 1 3 0 5	TOT 7 6 1 3 4 0 11	PF 4 4 0 3 1 1 3	FD 6 4 1 1 2 1 4	18 3 10 25 0 10	2 2 0 4 6 0 0	0 2 1 3 2 3 1	2 1 1 1 0 0	BS 0 0 0 0 0 1 1	BA 0 0 3 1 0 3	0 -2 -2 -1 -2 5 0	1 <sup>si</sup> 2 <sup>n</sup>	3PT% FT% Dead Shooti FG% 3PT% FT% FG% 3PT%	5-21 19-25 Ball Reb 8-15 4-8 0-0 3-13 1-4 3-6 6-16 3-7	23.8 76.0 ounds: 2 eriod 53.3 50.0 0 23.1 25.0 50 37.5 42.9
NO 3 21 5 12 14 13 32 15	Name Destiny Harden Lola Pendande Karla Erjavec Ja'Leah Williams Haley Cavinder Lashae Dwyer Lazaria Spearman Hanna Cavinder	F G G	Min 34:43 30:41 14:24 40:06 42:13 11:53 15:33 11:16	FG M-A 5-13 0-6 1-5 5-12 10-14 0-2 4-9 0-2	3P M-A 2-8 0-0 1-4 0-2 5-8 0-1 0-0 0-1	M-A 6-7 3-4 0-0 0-2 0-0 0-0 2-4 0-0	0R 2 3 0 2 1 0 6 0	DR 5 3 1 1 3 0 5 1	TOT 7 6 1 3 4 0 11 11 1	PF 4 4 0 3 1 1 3 1	FD 6 4 1 2 1 4 0	18 3 10 25 0 10 0	2 2 0 4 6 0 0 0	0 2 1 3 2 3 1 0	2 1 1 1 0 0 1 0	BS 0 0 0 0 1 1 1 0	BA 0 0 3 1 0 3 0 0	0 -2 -2 -1 -2 5 0 0	1 <sup>si</sup> 2 <sup>n</sup> 3 <sup>rc</sup>	3PT% FT% Dead FG% 3PT% FG% 3PT% FT% FG% 3PT% FT%	5-21 19-25 Ball Reb 8-15 4-8 0-0 3-13 1-4 3-6 6-16 3-7 4-4	23.8 76.0 ounds: 2 eriod 53.3 50.0 0 23.1 25.0 50 37.5 42.9 100
NO. 3 21 5 12 14 13 32 15 4	Name Destiny Harden Lola Pendande Karla Erjavec Ja'Leah Williams Haley Cavinder Lashae Dwyer Lazaria Spearman Hanna Cavinder Jasmyne Roberts	F G G	Min 34:43 30:41 14:24 40:06 42:13 11:53 15:33 11:16 20:18	FG M-A 5-13 0-6 1-5 5-12 10-14 0-2 4-9 0-2 0-1	3P M-A 2-8 0-0 1-4 0-2 5-8 0-1 0-0 0-1 0-1 0-1	M-A 6-7 3-4 0-0 0-2 0-0 0-0 2-4 0-0 4-6	OR 2 3 0 2 1 0 6 0 2	DR 5 3 1 1 3 0 5 1 2	TOT 7 6 1 3 4 0 11 1 1 4	PF 4 4 0 3 1 1 3 1 2	FD 6 4 1 1 2 1 4 0 4	18 3 10 25 0 10 0 4	2 2 0 4 6 0 0 0 0 1	0 2 1 3 2 3 1 0 0	2 1 1 0 0 1 0 0	BS 0 0 0 0 1 1 1 0 0	BA 0 0 3 1 0 3 0 0 0	0 -2 -2 -1 -2 5 0 0 -6	1 <sup>si</sup> 2 <sup>n</sup> 3 <sup>rc</sup>	3PT% FT% Dead Shooti FG% 3PT% FT% FG% 3PT% FT% FG% 3PT% FT% FT% FT%	5-21 19-25 Ball Reb 8-15 4-8 0-0 3-13 1-4 3-6 6-16 3-7 4-4 6-13	23.89 76.09 ounds: 2 eriod 53.39 50.09 23.19 25.09 509 37.59 42.99 1009 46.29
NO 3 21 5 12 14 13 32 15	Name Destiny Harden Lola Pendande Karla Erjavec Ja'Leah Williams Haley Cavinder Lashae Dwyer Lazaria Spearman Hanna Cavinder	F G G	Min 34:43 30:41 14:24 40:06 42:13 11:53 15:33 11:16	FG M-A 5-13 0-6 1-5 5-12 10-14 0-2 4-9 0-2	3P M-A 2-8 0-0 1-4 0-2 5-8 0-1 0-0 0-1	M-A 6-7 3-4 0-0 0-2 0-0 0-0 2-4 0-0	0R 2 3 0 2 1 0 6 0	DR 5 3 1 1 3 0 5 1	TOT 7 6 1 3 4 0 11 11 1	PF 4 4 0 3 1 1 3 1	FD 6 4 1 2 1 4 0	18 3 10 25 0 10 0	2 2 0 4 6 0 0 0	0 2 1 3 2 3 1 0	2 1 1 1 0 0 1 0	BS 0 0 0 0 1 1 1 0	BA 0 0 3 1 0 3 0 0	0 -2 -2 -1 -2 5 0 0	1 <sup>si</sup> 2 <sup>n</sup> 3 <sup>rc</sup>	3PT% FT% Dead Shooti FG% 3PT% FT% FG% 3PT% FG% 3PT% FG% 3PT%	5-21 19-25 Ball Reb 8-15 4-8 0-0 3-13 1-4 3-6 6-16 3-7 4-4 6-13 0-3	23.8° 76.0° ounds: 2 eriod 53.3° 50.0° 0° 23.1° 25.0° 50° 37.5° 42.9° 100° 46.2° 0.0°
NO. 3 21 5 12 14 13 32 15 4 1	Name Destiny Harden Lola Pendande Karla Erjavec Ja'Leah Williams Haley Cavinder Lazaria Spearman Hanna Cavinder Jasmyne Roberts Moulayna Johnson Sidi Baba	F G G	Min 34:43 30:41 14:24 40:06 42:13 11:53 15:33 11:16 20:18	FG M-A 5-13 0-6 1-5 5-12 10-14 0-2 4-9 0-2 0-1	3P M-A 2-8 0-0 1-4 0-2 5-8 0-1 0-0 0-1 0-1 0-1	M-A 6-7 3-4 0-0 0-2 0-0 0-0 2-4 0-0 4-6	OR 2 3 0 2 1 0 6 0 2	DR 5 3 1 1 3 0 5 1 2	TOT 7 6 1 3 4 0 11 1 1 4	PF 4 4 0 3 1 1 3 1 2	FD 6 4 1 1 2 1 4 0 4	18 3 10 25 0 10 0 4	2 2 0 4 6 0 0 0 0 1	0 2 1 3 2 3 1 0 0	2 1 1 0 0 1 0 0	BS 0 0 0 0 1 1 1 0 0	BA 0 0 3 1 0 3 0 0 0	0 -2 -2 -1 -2 5 0 0 -6	1 <sup>si</sup> 2 <sup>n</sup> 3 <sup>rc</sup> 4 <sup>tt</sup>	3PT% FT% Dead Shooti FG% 3PT% FT% FG% 3PT% FT% FG% 3PT% FT% FT%	5-21 19-25 Ball Reb 8-15 4-8 0-0 3-13 1-4 3-6 6-16 3-7 4-4 6-13 0-3 4-7	23.8° 76.0° ounds: 2 eriod 53.3° 50.0° 0° 23.1° 25.0° 37.5° 42.9° 100° 46.2° 0.0° 57.1°
NO. 3 21 5 12 14 13 32 15 4 1 Teal	Name Destiny Harden Lola Pendande Karla Erjavec Ja'Leah Williams Haley Cavinder Lashaa Dwyer Lashaa Dwyer Lashaa Dwyer Lashaa Dwyer Lasha Dwyer Lasha Dwyer Lasha Dwyer Alasmyne Roberts Moulayna Johnson Sidi Baba n	F G G	Min 34:43 30:41 14:24 40:06 42:13 11:53 15:33 11:16 20:18	FG M-A 5-13 0-6 1-5 5-12 10-14 0-2 4-9 0-2 0-1 0-0	3P M-A 2-8 0-0 1-4 0-2 5-8 0-1 0-0 0-1 0-1 0-1 0-0	M-A 6-7 3-4 0-0 0-2 0-0 0-0 2-4 0-0 4-6 0-0	0R 2 3 0 2 1 0 6 0 2 0 2 0 2	DR 5 3 1 1 3 0 5 1 2 0	TOT 7 6 1 3 4 0 11 1 1 4 0	PF 4 4 0 3 1 1 3 1 2 0	FD 6 4 1 1 2 1 4 0 4 0 4 0	18 3 10 25 0 10 0 4 0 0	2 2 0 4 6 0 0 0 1 0	0 2 1 3 2 3 1 0 0 1 2	2 1 1 1 0 0 1 0 0 0 0	BS 0 0 0 0 1 1 0 0 0	BA 0 0 3 1 0 3 0 0 0	0 -2 -2 -1 -2 5 0 0 -6 -7	1 <sup>si</sup> 2 <sup>n</sup> 3 <sup>rc</sup> 4 <sup>tt</sup>	3PT% FT% Dead Shooti FG% 3PT% FT% FG% 3PT% FT% FG% 3PT% FT% FT%	5-21 19-25 Ball Reb 8-15 4-8 0-0 3-13 1-4 3-6 6-16 3-7 4-4 6-13 0-3 4-7 2-7	23.8° 76.0° ounds: 2 eriod 53.3° 50.0° 0° 23.1° 25.0° 50° 37.5° 42.9° 100° 46.2° 0.0° 57.1° 28.6°
NO. 3 21 5 12 14 13 32 15 4 1 Teal	Name Destiny Harden Lola Pendande Karla Erjavec Ja'Leah Williams Haley Cavinder Lashaa Dwyer Lashaa Dwyer Lashaa Dwyer Lashaa Dwyer Lasha Dwyer Lasha Dwyer Lasha Dwyer Alasmyne Roberts Moulayna Johnson Sidi Baba n	F G G	Min 34:43 30:41 14:24 40:06 42:13 11:53 15:33 11:16 20:18	FG M-A 5-13 0-6 1-5 5-12 10-14 0-2 4-9 0-2 0-1	3P M-A 2-8 0-0 1-4 0-2 5-8 0-1 0-0 0-1 0-1 0-1	M-A 6-7 3-4 0-0 0-2 0-0 0-0 2-4 0-0 4-6	0R 2 3 0 2 1 0 6 0 2 0 2 0	DR 5 3 1 1 3 0 5 1 2 0 2	TOT 7 6 1 3 4 0 11 1 1 4 0 11 4 0 4	PF 4 4 0 3 1 1 3 1 2	FD 6 4 1 1 2 1 4 0 4 0 4 0	18 3 10 25 0 10 0 4 0	2 2 0 4 6 0 0 0 1 0 1 5	0 2 1 3 2 3 1 0 0 1 1 2 15	2 1 1 1 0 0 1 0 0 0 0 0 0 0 0	BS 0 0 0 0 1 1 1 0 0 0 0	BA 0 0 3 1 0 3 0 0 0 0 0 7	0 -2 -2 -1 -2 5 0 0 -6 -7 -7	1 <sup>si</sup> 2 <sup>n</sup> 3 <sup>rc</sup> 4 <sup>tt</sup>	3PT% FT% Dead Shooti FG% 3PT% FG% 3PT% FG% 3PT% FG% 3PT% FG% 3PT%	5-21 19-25 Ball Reb 8-15 4-8 0-0 3-13 1-4 3-6 6-16 3-7 4-4 6-13 0-3 4-7 2-7 0-3	23.8° 76.0° ounds:2 53.3° 50.0° 0° 23.1° 25.0° 37.5° 42.9° 100° 46.2° 0.0° 57.1° 28.6° 0.0°
NO. 3 21 5 12 14 13 32 15 4 1 Teal	Name Destiny Harden Lola Pendande Karla Erjavec Ja'Leah Williams Haley Cavinder Lashaa Dwyer Lashaa Dwyer Lashaa Dwyer Lashaa Dwyer Lasha Dwyer Lasha Dwyer Lasha Dwyer Alasmyne Roberts Moulayna Johnson Sidi Baba n	F G G	Min 34:43 30:41 14:24 40:06 42:13 11:53 15:33 11:16 20:18	FG M-A 5-13 0-6 1-5 5-12 10-14 0-2 4-9 0-2 0-1 0-0	3P M-A 2-8 0-0 1-4 0-2 5-8 0-1 0-0 0-1 0-1 0-1 0-0	M-A 6-7 3-4 0-0 0-2 0-0 0-0 2-4 0-0 4-6 0-0	0R 2 3 0 2 1 0 6 0 2 0 2 0 2	DR 5 3 1 1 3 0 5 1 2 0 2	TOT 7 6 1 3 4 0 11 1 1 4 0 11 4 0 4	PF 4 4 0 3 1 1 3 1 2 0	FD 6 4 1 1 2 1 4 0 4 0 4 0	18 3 10 25 0 10 0 4 0 0	2 2 0 4 6 0 0 0 1 0 1 0 15	0 2 1 3 2 3 1 0 0 1 1 2 15	2 1 1 1 0 0 1 0 0 0 0 0 0 0 0	BS 0 0 0 0 1 1 1 0 0 0 0	BA 0 0 3 1 0 3 0 0 0	0 -2 -2 -1 -2 5 0 0 -6 -7 -7	1 <sup>s1</sup> 2 <sup>n</sup> 3 <sup>rc</sup> 4 <sup>t1</sup>	3PT% FT% Dead Shooti FG% 3PT% FT% FT% FT% FT% FT% FT% FT% FT% FT% F	5-21 19-25 Ball Reb 8-15 4-8 0-0 3-13 1-4 3-6 6-16 3-7 4-4 6-13 0-3 4-7 2-7 0-3 4-6	23.8 76.0 76.0 53.3 50.0 0 70 25.0 0 23.1 25.0 0 37.5 50 37.5 50 37.5 9 42.9 0 0 0 46.2 2 0.0 0 5.1 1 00 5.1 10 50 50 50 50 50 50 50 50 50 50 50 50 50
NO. 3 21 5 12 14 13 32 15 4 1 Teal	Name Destiny Harden Lola Pendande Karla Erjavec Ja'Leah Williams Haley Cavinder Lashaa Dwyer Lashaa Dwyer Lashaa Dwyer Lashaa Dwyer Lasha Dwyer Lasha Dwyer Lasha Dwyer Alasmyne Roberts Moulayna Johnson Sidi Baba n	F G G	Min 34:43 30:41 14:24 40:06 42:13 11:53 15:33 11:16 20:18	FG M-A 5-13 0-6 1-5 5-12 10-14 0-2 4-9 0-2 0-1 0-0	3P M-A 2-8 0-0 1-4 0-2 5-8 0-1 0-0 0-1 0-1 0-1 0-0	M-A 6-7 3-4 0-0 0-2 0-0 0-0 2-4 0-0 4-6 0-0	0R 2 3 0 2 1 0 6 0 2 0 2 0 2	DR 5 3 1 1 3 0 5 1 2 0 2	TOT 7 6 1 3 4 0 11 1 1 4 0 11 4 0 4	PF 4 4 0 3 1 1 3 1 2 0	FD 6 4 1 1 2 1 4 0 4 0 4 0	18 3 10 25 0 10 0 4 0 0	2 2 0 4 6 0 0 0 1 0 1 0 15	0 2 1 3 2 3 1 0 0 1 1 2 15	2 1 1 1 0 0 1 0 0 0 0 0 0 0 0	BS 0 0 0 0 1 1 1 0 0 0 0	BA 0 0 3 1 0 3 0 0 0 0 0 7	0 -2 -2 -1 -2 5 0 0 -6 -7 -7	1 <sup>s1</sup> 2 <sup>n</sup> 3 <sup>rc</sup> 4 <sup>t1</sup>	3PT% FT% Dead Shooti FG% 3PT% FT% FG% 3PT% FT% FG% 3PT% FT% FT% SPT% FT% SPT% FT%	5-21 19-25 Ball Reb 8-15 4-8 0-0 3-13 1-4 3-6 6-16 3-7 4-4 6-13 0-3 4-7 2-7 0-3 4-6 25-64	23.8 76.0 75.0 53.3 50.0 0 23.1 25.0 50 50 37.5 42.9 100 50 50 50 50 50 50 50 50 50 50 50 50 5
NO. 3 21 5 12 14 13 32 15 4	Name Destiny Harden Lola Pendande Karla Erjavec Ja'Leah Williams Haley Cavinder Lashaa Dwyer Lashaa Dwyer Lashaa Dwyer Lashaa Dwyer Lasha Dwyer Lasha Dwyer Lasha Dwyer Alasmyne Roberts Moulayna Johnson Sidi Baba n	F G G	Min 34:43 30:41 14:24 40:06 42:13 11:53 15:33 11:16 20:18	FG M-A 5-13 0-6 1-5 5-12 10-14 0-2 4-9 0-2 0-1 0-0	3P M-A 2-8 0-0 1-4 0-2 5-8 0-1 0-0 0-1 0-1 0-1 0-0	M-A 6-7 3-4 0-0 0-2 0-0 0-0 2-4 0-0 4-6 0-0	0R 2 3 0 2 1 0 6 0 2 0 2 0 2	DR 5 3 1 1 3 0 5 1 2 0 2	TOT 7 6 1 3 4 0 11 1 1 4 0 11 4 0 4	PF 4 4 0 3 1 1 3 1 2 0	FD 6 4 1 1 2 1 4 0 4 0 4 0	18 3 10 25 0 10 0 4 0 0	2 2 0 4 6 0 0 0 1 0 1 0 15	0 2 1 3 2 3 1 0 0 1 1 2 15	2 1 1 1 0 0 1 0 0 0 0 0 0 0 0	BS 0 0 0 0 1 1 1 0 0 0 0	BA 0 0 3 1 0 3 0 0 0 0 0 7	0 -2 -2 -1 -2 5 0 0 -6 -7 -7	1 <sup>s1</sup> 2 <sup>n</sup> 3 <sup>rc</sup> 4 <sup>t1</sup>	3PT% FT% Dead Shooti FG% 3PT% FT% FT% FT% FT% FT% FT% FT% FT% FT% F	5-21 19-25 Ball Reb 8-15 4-8 0-0 3-13 1-4 3-6 6-16 3-7 4-4 6-13 0-3 4-7 2-7 0-3 4-6	23.8 76.0 76.0 76.0 76.0 75.0 75.3 75.0 70 75.0 70 75.0 70 75.0 70 70 70 70 70 70 70 70 70 70 70 70 70

Biggest lead         6 (1 <sup>st</sup> 5.44)         12 (2 <sup>sd</sup> 7.12)         Points from         FLA         MIA         Period Sy Period Scoring           Best Scoring Run 10(2 <sup>sd</sup> 2.46)         9(2 <sup>sd</sup> 7.12)         Turrovers         7         21           Lead Changes         12         9(2 <sup>sd</sup> 7.12)         Paint         28         22           Lead Changes         12         Second Chance         17         17         10         16         22         11         76           Times Tied         7         Fast Breaks         17         5         MIA         20         10         16         8         7		FLA	MIA										
Biggess tead         6 (1° 5.44)         12 (2° 7.12)         Turnovers         17         21           Best Scoring Run, 10(2°d 2.46)         9(2°d 7.12)         Paint         26         22         11         76           Lead Changes         12         2° 7.12)         Paint         26         22         11         76           Times Tied         7         FLA         17         10         16         22         11         76           Times Tied         7         Fast Breaks         17         5         MIA         20         10         19         16         8         73				Points from	FLA	MIA	P	erio	d bv	Peri	od S	Scori	na
Lead Changes         12         Second Chance         17         17         FLA         17         10         16         22         11         76           Times Tied         7         Fast Breaks         17         5         MIA         20         10         19         16         8         73		. ( )	1	Turnovers	17	21							
Lead Changes         12         Second Chance         17         17         12         16         17         17           Times Tied         7         Fast Breaks         17         5         MIA         20         10         19         16         8         73	Best Scoring Run	10(2 <sup>nd</sup> 2:46)	9(2 <sup>nd</sup> 7:12)	Paint	26	22	-						
MIA 20 10 19 16 8 73	Lead Changes	1	12	Second Chance	17	17	FLA	17	10	16	22	11	76
Time with Land 00:07 00:57 Bonoh 20 14 MIA 20 10 19 10 8 /3	Times Tied		7	Fast Breaks	17	5		00	10	10	10		70
Time with Lead 06:27 33:57 Bench 22 14	Time with Lead	08:27	33:57	Bench	22	14	MIA	20	10	19	10	0	13

	<sup>a</sup>															iciuis.					rika Hen
lorth	Florida - 45		Re	cord: 2-																	
				FG	3P	FT	-	bound		ouls	TP	AS	то	ST	Blo		+/-			ng By Pe	
	Name		Min	M-A	M-A	M-A	OR		-	FFE	'	-	-	-	BS	BA		1 <sup>st</sup> FG		6-10	60.
40	Emma Broermann	F		2-3	0-0	0-1	2	-		1 2	4	0	3	3	0	0	-17		т%	0-2	0.
3	Brianna Livingston	G	20:18	5-8	0-1	0-0	0			) (	10	1	2	1	1	0	-17	FT		0-1	
5	Helena Rafnsdottir	G	16:35	0-1	0-1	0-0	2	-		\$ 1	0	0	2	0	0	0	-7	2 <sup>nd</sup> FG		5-12	41.
12	Kaila Rougier	G	28:15	1-8	0-2	1-3	0		3 1		3	1	7	0	0	1	-15	3P	РТ%	1-6	16.
22	Lyric Swann	G		6-13	0-5	0-0	0	-		) 3	12	6	7	2	0	0	-35	FT	7%	0-0	
4	Sarah Taub		20:10	0-2	0-0	0-0	0			2 1	0	1	1	0	0	0	-29	3rd FG	3%	3-10	30.
21	Elysa Wesolek		16:52	2-3	1-2	0-0	1		3 4	\$ 1	5	0	2	1	0	0	-11	3P	РТ%	2-4	50.
10	Maddie Millar		11:05	1-1	1-1	0-0	0			0 0	3	0	1	0	0	0	-20	FT	۳%	1-3	33.
23	Jaelyn Swann		17:21	3-4	2-2	0-0	0		3 .	1 0	8	0	2	0	0	0	-25	4th FG	3%	6-12	50.
13	Selma Eklund		06:30	0-1	0-0	0-0	0	0	0 0	) 1	0	0	0	0	0	0	-12	3P	РТ%	1-2	50.
1	Kristy Hamze		06:14	0-0	0-0	0-0	0	0	0 0	0 0	0	0	0	0	0	0	-12	FT	1%	0-0	
· ·	,		06:14	0-0	0-0	0-0	0		0 (	0 0	0	0	0	0	0	0	-12				
Tean Tota	n IIS			20-44	4-14			2	3	6 13	0	9	-	7	1	1	-40	GM FG 3P FT	3% PT% F%	0-0 20-44 4-14 1-4 Ball Rebo	28 25
Tean Tota	n			20-44	4-14	1-4	1	2	3 24 1	6 13	0	9	3 30	7	1 Foul	1 Is::N	-40	GM FG 3P FT	3% PT% F% Dead B	20-44 4-14 1-4 Ball Rebo	45 28 25 ounds
Tean Tota Niam	n ils i (FL) - 85		Re	20-44 cord: 7-3	4-14 3 3P	1-4	1 6 T   I	2 18 2 Reboi	3 24 1 unds	6 10	0 45	9	3 30 Techr	7 nical	1 Foul	1 Is::N	-40	GM FG 3P FT C	3% PT% F% Dead B	20-44 4-14 1-4 Ball Rebo	45 28 25 ounds eriod
Tean Tota NO.	n IIS ii (FL) - 85 Name		Re	20-44 cord: 7-3 FG M-A	4-14 3 3P M-A	1-4 F1 M-	1 6 T I A C	2 18 2 Reboi	3 24 1 unds TOT	6 10 For	0 45 IIS FD	9 9 7 7 8	3 30 Techr	7 nical	1 Foul BS	1 Is::N DCks BA	-40 ONE +/-	GM FG 3P FT 0 Sh 1 <sup>st</sup> FG	3% PT% F% Dead B nootir 3%	20-44 4-14 1-4 Ball Rebo <b>ng By Pe</b> 7-14	45 28 25 ounds eriod 50
Tear Tota liam NO. 3	n Ils ii (FL) - 85 Name Destiny Harden	F	Re Min 21:46	20-44 cord: 7-3 FG M-A 3-6	4-14 3 3P M-A 2-3	1-4 F1 M-	1 6 T F A C 2	2 18 2 Rebor R DR 0 4	3 24 1 1005 1007 4	6 10 Foi PF 1	0 45 FD 1	9 7 7 9 2	3 30 Fechr S TC 2 3	7 nical	1 Foul Blo BS 0	1 Is::N DCks BA 0	-40 ONE +/- 12	GM FG 3P FT C Sh 1 <sup>st</sup> FG 3P	3% PT% F% Dead B nootir 3% PT%	20-44 4-14 1-4 Ball Rebo ng By Pe 7-14 1-4	45 28 25 ounds eriod 50 25
Tean Tota liam NO. 3 21	n ils ii (FL) - 85 Name Destiny Harden Lola Pendande	F	Re Min 21:46 23:47	20-44 cord: 7-3 FG M-A 3-6 3-4	4-14 3 3P M-A 2-3 0-0	1-4 F1 M-	1 6 7 1 A 0 2 1 2	2 18 2 Reboi R DR 0 4 1 2	3 24 1 24 1 1 24 1 24 1 2 3	6 10 PF 1 0	0 45 FD 1	9 7 7 2	3 30 Fechr S TC 2 3 2 1	7 nical	1 Foul BS 0 0	1 Is::N DCks BA 0 0	-40 ONE +/- 12 21	GM FG 3P FT 0 Sh 1 <sup>st</sup> FG 3P FT	3% PT% F% Dead B Dootir 3% PT%	20-44 4-14 1-4 Ball Rebo 7-14 1-4 4-6	45 28 25 ounds eriod 50 25 66
Tean Tota Iiam NO. 3 21 5	n ils il (FL) - 85 Name Destiny Harden Lola Pendande Karla Erjavec	F	Re Min 21:46 23:47 20:55	20-44 FG M-A 3-6 3-4 0-6	4-14 3 3P M-A 2-3 0-0 0-4	1-4 F1 M- 1-3 1-3	1 6 <b>T</b> 2 2	2 18 2 Reboi R DR 0 4 1 2 0 0	24 1 24 1 1 1 1 1 1 1 1 1 1 1 1 1 1 1 1 1 1 1	6 10 PF 1 0 0	0 45 FD 1 9 4	9 7 2 7 2 0 1	3 30 Fechr 2 3 2 1 0	7 nical 0 ST 1 1 0	1 Foul BS 0 0 0	1 Is::N BA 0 0 0	-40 ONE +/- 12 21 9	GM FG 3P FT 0 Sh 1 <sup>st</sup> FG 3P FT 2 <sup>nd</sup> FG	3% PT% Dead B Dootir 3% PT% 5% 3%	20-44 4-14 1-4 Ball Rebo 7-14 1-4 4-6 10-19	45. 28. 25. ounds eriod 50. 25. 66. 52.
Tean Tota liam NO. 3 21 5 12	n Ils ii (FL) - 85 Name Destiny Harden Lola Pendande Karla Erjavec Ja'Leah Williams	F G G	Re Min 21:46 23:47 20:55 18:35	20-44 FG M-A 3-6 3-4 0-6 3-6	4-14 3 3P M-A 2-3 0-0 0-4 1-2	1-4 F1 M- 1-: 0+ 1-:	1 6 7 8 2 1 2 1 2 1 2 1 2 1 2 1 2 1 2 1	2 18 2 Reboi R DR 0 4 1 2 0 0 2 2	3 24 1 1 1 1 1 1 1 1 1 1 1 1 1 1 1 1 1 1 1	6 10 PF 1 0 3	0 45 FD 1 4 5 0 1 1	9 7 9 2 7 2 0 1 8 1	3 30 Fechr S TC 2 3 2 1 0 5	7 nical	1 Foul Blc BS 0 0 0 1	1 Is::N BA 0 0 0 0	-40 ONE +/- 12 21 9 8	GM FG 3P FT 0 1 <sup>st</sup> FG 3P FT 2 <sup>nd</sup> FG 3P	3% PT% F% Dead B Dootir 3% PT% 5% 3% PT%	20-44 4-14 1-4 Ball Rebo 7-14 1-4 4-6 10-19 4-8	45. 28. 25. ounds eriod 50. 25. 66. 52. 50.
Tean Tota Iliam NO. 3 21 5 12 12	n IIS II (FL) - 85 Name Destiny Harden Lola Pendande Karla Erjavec Ja'Leah Williams Haley Cavinder	F	Re 21:46 23:47 20:55 18:35 26:32	20-44 FG M-A 3-6 3-4 0-6 3-6 3-9	4-14 3 3P M-A 2-3 0-0 0-4 1-2 2-6	1-4 F1 1-3 1-3 0-4 1-3 2-3	1 6 7 1 2 1 2 1 2 1 2 1 2 1 2 1 2 1 3 1	2 18 2 Rebou R DR 0 4 1 2 0 0 2 2 4 1	3 24 1 1 1 1 1 1 1 1 1 1 1 1 1 1	6 13 PF 1 0 3 1	0 45 FD 1 4 3 1	9 27 20 1 8 1 0 4	3 30 Fechr 5 1 5 1	7 nical	1 Foul BS 0 0 0 1 0	1 Is::N BA 0 0 0 0 0	-40 ONE +/- 12 21 9 8 26	GM FG 3P FT C Sh 1 <sup>st</sup> FG 3P FT 2 <sup>nd</sup> FG 3P FT	3% PT% Dead 8 Dootir 3% PT% 3% PT% F%	20-44 4-14 1-4 Ball Rebo 7-14 1-4 4-6 10-19 4-8 2-2	45. 28. 25. ounds eriod 50. 25. 66. 52. 50. 10
Tean Tota Iiam NO. 3 21 5 12 12 14 32	n IIS ii (FL) - 85 Name Destiny Harden Lola Pendande Karla Erjavac Ja'Leah Williams Haley Cavinder Lazaria Spearman	F G G	Re 21:46 23:47 20:55 18:35 26:32 16:13	20-44 FG M-A 3-6 3-6 3-6 3-6 3-9 1-1	4-14 3 3P M-A 2-3 0-0 0-4 1-2 2-6 0-0	1-4 F1 M- 1-3 0-1 1-3 0-1 1-3 2-3	1 6 7 1 2	2 18 2 Reboi 0 4 1 2 0 0 2 2 4 1 2 2	3 24 1 1 1 1 1 1 1 1 1 1 1 1 1 1 1 1 1 1 1	6 10 PF 1 0 3 1 3	0 45 FD 1 4 3 1 3 4	<b>P</b> A: 9 2 7 2 0 1 8 1 0 4 4 2	3 30 Fechr 5 1 5 1 2 3 1 0 5 1 2 0	7 hical 1 1 1 0 0 2 0	1 Foul BS 0 0 0 1 0 0 1 0 0	1 Is::N BA 0 0 0 0 0 0 0 0	-40 ONE +/- 12 21 9 8 26 19	GM FG 3P FT C Sh 1 <sup>st</sup> FG 3P FT 2 <sup>nd</sup> FG 3P FT 3 <sup>rd</sup> FG	3% PT% Dead B Dootir 3% PT% 3% PT% F% 3%	20-44 4-14 1-4 Ball Rebo 7-14 1-4 4-6 10-19 4-8 2-2 4-14	45 28 25 ounds eriod 50 25 66 52 50 10 28
Tean Tota NO. 3 21 5 12 12 14 32 13	n ii (FL) - 85 Name Destiny Harden Loka Pendande Karla Erjavec Ja"Leah Williams Haley Cavinder Lazaria Spearman Lashae Dwyer	F G G	Re 21:46 23:47 20:55 18:35 26:32 16:13 22:19	20-44 FG M-A 3-6 3-4 0-6 3-6 3-9 1-1 8-11	4-14 3 3P M-A 2-3 0-0 0-4 1-2 2-6 0-0 2-5	1-4 F1 1-3 1-3 1-3 1-3 1-3 1-3 1-3 1-3 1-3 1-	1 6 7 1 2 2 2 3 3 2 2	2 18 2 Reboi R DR 0 4 1 2 0 0 2 2 4 1 2 2 1 0	3 3 24 1 1 1 1 1 1 1 1 1 1 1 1 1	6 13 PF 1 0 3 1 3 3	0 45 FD 1 3 1 3 1 3 2 2	<b>P</b> A: 9 2 7 2 0 1 8 1 0 4 4 2 0 3	3 30 Fechr 5 1 0 5 1 0 5 1 0 2 3 2 3 2 1 0 5 5 1 0 5 5 1 0 5 5 1 0 5 5 1 0 5 5 1 0 1 1 1 1	7 iical ST 1 1 0 2 0 8	1 Foul BS 0 0 0 1 0 0 0 0 0 0 0 0 0 0 0 0 0 0 0	1 1 1 1 1 1 1 1 1 1 1 1 1 1	-40 ONE 12 21 9 8 26 19 31	GM FG 3P FT C Sh 1 <sup>st</sup> FG 3P FT 2 <sup>nd</sup> FG 3P FT 3 <sup>rd</sup> FG 3P	3% 7T% 7% Dead 8 7% 3% 7T% 3% 7T% 5% 3% 7T% 5% 3% 7T% 5% 77% 5% 77% 5% 77% 5% 77% 5% 7% 7% 7% 7% 7% 7% 7% 7% 7% 7	20-44 4-14 1-4 Ball Rebo 7-14 1-4 4-6 10-19 4-8 2-2 4-14 3-11	45 28 25 ounds 50 25 66 52 50 10 28 27
Tean Tota NO. 3 21 5 12 14 32 13 13 15	n Is (FL) - 85 Name Destiny Harden Lola Pendande Karla Erjavec Ja'Leah Williams Haley Cavinder Lazaria Spearman Lashae Dwyer Hanna Cavinder	F G G	Re 21:46 23:47 20:55 18:35 26:32 16:13 22:19 20:40	20-44 FG M-A 3-6 3-4 0-6 3-6 3-9 1-1 8-11 4-7	4-14 3 3P M-A 2-3 0-0 0-4 1-2 2-6 0-0 2-5 2-4	1-4 F1 M- 1-1 1-1 1-1 2-1 2-1 2-1 1-1	1 6 7 1 2 2 3 3 2 2 1	2 18 2 Reboi R DR 0 4 1 2 0 0 2 2 4 1 2 2 1 0 1 3	Image: 1	6 13 For PF 1 0 3 1 3 3 1	Ils         T           11         1           11         1           11         1           12         1           13         1           13         1           13         1           13         1           13         1           13         1           13         1           13         1           13         1	9 2 7 2 0 1 8 1 0 4 4 2 0 3 1 2	3 30 Fechr 2 3 2 3 2 3 2 3 2 3 2 3 2 3 2 3 2 3 3 0 5 5 1 0 5 5 1 2 2 2 0 2 2 0	7 iical ST 1 1 1 0 0 2 0 8 2	1 Foul Blc BS 0 0 0 0 1 0 0 0 0 0 0 0 0 0 0 0 0 0 0	1 is::N backs BA 0 0 0 0 0 0 0 0 0 0 0 0 0	-40 ONE 12 21 9 8 26 19 31 31 31	GM FG GM FG FT C Sh 1 <sup>st</sup> FG 3P FT 2 <sup>nd</sup> FG 3P FT 3 <sup>rd</sup> FG 3P FT	3% PT% [% Dead E Dead E C C C C C C C C C C C C C C C C C C C	20-44 4-14 1-4 Ball Rebo 7-14 1-4 4-6 10-19 4-8 2-2 4-14	45. 28. 25. ounds 50. 25. 66. 52. 50. 10 28. 27.
Tean Tota Iiam NO. 3 21 5 12 12 14 32 13 15 4	n is is Name Dostiny Harden Lola Pendande Karla Erjavec JaZueh Williams Haley Gavinder Lazria Spearman Lashae Dwyer Hanna Cavinder Jasmyne Roberts	F G G	Re 21:46 23:47 20:55 18:35 26:32 16:13 22:19 20:40 18:46	20-44 FG 3-6 3-6 3-6 3-9 1-1 8-11 4-7 3-7	4-14 3 3P M-A 2-3 0-0 0-4 1-2 2-6 0-0 2-5 2-4 1-3	1-4 F1 M-1 1-1 2-1 2-1 2-1 1- 1- 1-	1 6 7   1 2 2 2 2 2 2 2 1 1	2 18 2 18 2 18 2 1 2 1 2 2 2 4 1 2 2 4 1 2 2 1 0 1 3 1 1	<b>Inds</b> <b>TOT</b> 4 3 0 4 5 4 1 4 2	6 13 PF 1 0 0 3 1 3 3 1 0	Ils         T           IIs         45           1         9           4         1           0         0           1         1           3         1           3         1           2         2           1         1	P A: 9 2 9 2 7 2 0 1 1 8 1 4 2 20 3 11 2 8 4	3 30 Fechr 2 3 2 3 2 1 0 5 5 4 1 0 5 5 4 1 0 5 5 2 0 4 0 4 0	7 iical ST 1 1 1 0 0 2 0 8 2 4	1 Foul BIC BS 0 0 0 0 1 0 0 0 0 0 0 0 0 0 0 0 0 0 0	1 1 1 1 1 1 1 1 1 1 1 1 1 1	-40 ONE +/- 12 21 9 8 26 19 31 31 29	GM FG 3P FT C Sh 1 <sup>st</sup> FG 3P FT 2 <sup>nd</sup> FG 3P FT 3 <sup>rd</sup> FG 3P	3% PT% [% Dead E Dead E C C C C C C C C C C C C C C C C C C C	20-44 4-14 1-4 Ball Rebo 7-14 1-4 4-6 10-19 4-8 2-2 4-14 3-11	45. 28. 25. ounds 50. 25. 66. 52. 50. 10 28. 27. 66.
Tean Tota NO. 3 21 5 12 14 32 13 15 4 0	n is is Destiny Harden Lola Pendande Karla Erjavec Ja'Leah Williams Haley Cavinder Lazaria Spearmar Lashao Dwyar Hanna Cavinder Jasmyre Roberts Konza Salgues	F G G	Re 21:46 23:47 20:55 18:35 26:32 16:13 22:19 20:40	20-44 FG M-A 3-6 3-4 0-6 3-6 3-9 1-1 8-11 4-7	4-14 3 3P M-A 2-3 0-0 0-4 1-2 2-6 0-0 2-5 2-4	1-4 F1 M- 1-1 1-1 1-1 2-1 2-1 2-1 1-1	1 6 7 1 2 2 2 3 4 2 2 3 4 2 2 1 1 1 1	2           18         2           18         2           18         2           1         2           2         2           4         1           2         2           4         1           1         0           1         3           1         1           0         1	<b>Inds</b> <b>TOT</b> 4 3 0 4 5 4 1 4 2 1	6 13 For PF 1 0 3 1 3 3 1	Ils         T           IIs         45           1         9           4         1           0         0           1         1           3         1           3         1           1         1           1         1           1         1           1         1           1         1           1         1           1         1           1         1	<b>P</b> A: 9 2 9 2 7 2 0 1 8 1 0 4 4 2 0 3 11 2 8 4 8 4 8 0	3 30 Fechr 2 3 2 3 2 3 2 3 2 3 2 3 2 3 2 3 2 3 2	7 iical ST 1 1 1 0 0 2 0 8 2	1 Foul Blc BS 0 0 0 0 1 0 0 0 0 0 0 0 0 0 0 0 0 0 0	1 is::N backs BA 0 0 0 0 0 0 0 0 0 0 0 0 0	-40 ONE 12 21 9 8 26 19 31 31 31	GM FG GM FG FT C Sh 1 <sup>st</sup> FG 3P FT 2 <sup>nd</sup> FG 3P FT 3 <sup>rd</sup> FG 3P FT 4 <sup>th</sup> FG	3% PT% [% Dead E Dead E C C C C C C C C C C C C C C C C C C C	20-44 4-14 1-4 Ball Rebo 7-14 1-4 4-6 10-19 4-8 2-2 4-14 3-11 4-6	45. 28. 25. 00unds 66. 50. 25. 66. 52. 50. 10 28. 27. 66. 28. 27. 66. 28. 44.
Tean Tota Iiam NO. 3 21 5 12 12 14 32 13 15 4	n is is Destiny Harden Lola Pendande Karla Erjavec Ja'Leah Williams Haley Cavinder Lazaria Spearmar Lashao Dwyar Hanna Cavinder Jasmyre Roberts Konza Salgues	F G G	Re 21:46 23:47 20:55 18:35 26:32 16:13 22:19 20:40 18:46	20-44 FG M-A 3-6 3-4 0-6 3-9 1-1 8-11 4-7 3-7 3-6	4-14 3 3 3 7 4-14 3 2-3 0-0 0-4 1-2 2-6 0-0 2-5 2-4 1-3 2-5	1-4 F1 M- 1-: 1-: 2-: 2-: 2-: 1- 1- 1- 0-:	1 6 7 I 2 2 2 2 2 2 2 2 2 2 2 2 2 2 1 1 1 0 1	Image: Constraint of the second sec	Image: second	6 10 PF 1 0 3 1 3 3 1 0 1 0 1	Ils         T           1         45           1         4           0         0           1         4           2         2           1         1           3         1           3         1           1         1           2         2           1         1           1         4	<b>P</b> A: 9 2 7	3 3 30 Fechr S TC 2 3 2 1 0 5 4 1 2 0 4 0 1 1 1	7 hical 5 5 5 5 5 7 1 1 1 1 0 0 2 0 8 2 4 0 0	1 Foul BIC BS 0 0 0 0 1 0 0 0 0 0 0 0 0 0 0 0 0 0 0	1 1 1 1 1 1 1 1 1 1 1 1 1 1	-40 ONE +/- 12 21 9 8 26 19 31 31 31 29 14	GM FG GM FG FT C Sh 1 <sup>st</sup> FG 3P FT 2 <sup>nd</sup> FG 3P FT 3 <sup>rd</sup> FG 3P FT 4 <sup>th</sup> FG	3% PT% F% Dead E PT% F% 3% PT% F% 3% PT% F% 3% PT%	20-44 4-14 1-4 Ball Rebo 7-14 1-4 4-6 10-19 4-8 2-2 4-14 3-11 4-6 10-16	45. 28. 25. 00unds 66. 50. 25. 66. 52. 50. 10 28. 27. 66. 28. 27. 66. 28. 44.
Tean Tota NO. 3 21 5 12 14 32 13 15 4 0	n is Name Destiny Harden Lola Pendande Karla Erjavec Ja'Leah Williams Haley Cavinder Lashao Dwyer Hanna Cavinder Jasmyne Roberts Korza Salgues m	F G G	Re 21:46 23:47 20:55 18:35 26:32 16:13 22:19 20:40 18:46	20-44 FG M-A 3-6 3-4 0-6 3-9 1-1 8-11 4-7 3-7 3-6	4-14 3 3P M-A 2-3 0-0 0-4 1-2 2-6 0-0 2-5 2-4 1-3	1-4 F1 M- 1-: 1-: 2-: 2-: 2-: 1- 1- 1- 0-:	1 6 7 I 2 2 2 2 2 2 2 2 2 2 2 2 2 2 1 1 1 0 1	2           18         2           18         2           18         2           1         2           2         2           4         1           2         2           4         1           1         0           1         3           1         1           0         1	<b>Inds</b> <b>TOT</b> 4 3 0 4 5 4 1 4 2 1	6 13 PF 1 0 3 1 3 3 1 0	Ils         T           1         45           1         4           0         0           1         4           2         2           1         1           3         1           3         1           1         1           2         2           1         1           1         4	<b>P</b> A: 9 2 9 2 7 2 0 1 8 1 0 4 4 2 0 3 11 2 8 4 8 4 8 0	3 3 30 Fechr S TC 2 3 2 1 0 5 4 1 2 0 4 0 1 1 1	7 hical 5 5 5 5 5 7 1 1 1 1 0 0 2 0 8 2 4 0 0	1 Foul BIC BS 0 0 0 0 1 0 0 0 0 0 0 0 0 0 0 0 0 0 0	1 1 1 1 1 1 1 1 1 1 1 1 1 1	-40 ONE +/- 12 21 9 8 26 19 31 31 29	GM FG 3P FT 2 <sup>nd</sup> FG 3P FT 3 <sup>rd</sup> FG 3P FT 3 <sup>rd</sup> FG 3P FT 4 <sup>th</sup> FG 3P	3% PT% F% Dead B PT% F% 3% PT% F% 3% PT% F% 3% PT% F% F% F%	20-44 4-14 1-4 Ball Rebo 7-14 1-4 4-6 10-19 4-8 2-2 4-14 3-11 4-6 10-16 4-9	
Tean Tota NO. 3 21 5 12 12 12 12 12 12 12 12 12 12 12 12 12	n is Name Destiny Harden Lola Pendande Karla Erjavec Ja'Leah Williams Haley Cavinder Lashao Dwyer Hanna Cavinder Jasmyne Roberts Korza Salgues m	F G G	Re 21:46 23:47 20:55 18:35 26:32 16:13 22:19 20:40 18:46	20-44 FG M-A 3-6 3-4 0-6 3-9 1-1 8-11 4-7 3-7 3-6	4-14 3 3 3 7 4-14 3 2-3 0-0 0-4 1-2 2-6 0-0 2-5 2-4 1-3 2-5	1-4 F1 M- 1-: 1-: 2-: 2-: 2-: 1- 1- 1- 0-:	1 6 7 I 2 2 2 2 2 2 2 2 2 2 2 2 2 2 1 1 1 0 1	Image: Constraint of the second sec	Image: second	6 10 PF 1 0 3 1 3 3 1 0 1 0 1	Ils         T           1         45           1         4           0         0           1         4           2         2           1         1           3         1           3         1           1         1           2         2           1         1           1         4	9 9 2 7 2 7 2 7 2 7 2 7 2 0 1 8 1 2 8 4 4 2 20 3 1 1 2 8 8 4 8 0 0 5 2	3 3 30 Fechr S TC 2 3 2 1 0 5 4 1 2 0 4 0 1 1 1	7 nical 5 5 5 5 1 1 1 1 0 2 0 8 2 4 0 1 1 1 1 1 1 1 0 0 2 0 8 2 4 0 1 1 1 1 1 1 1 1 1 1 1 1 1	1 Foul Blc BS 0 0 0 0 1 0 0 0 1 0 0 0 0 0 0 0 0 1 0 0 0 0 1 1 0 0 0 0 1 1 0 0 0 0 1 1 0 0 0 0 0 1	1 1 1 1 1 1 1 1 1 1	-40 ONE +/- 12 21 9 8 26 19 31 31 29 14 40	GM FG GM FG 3P FT C Sh 1st FG 3P FT 2 <sup>nd</sup> FG 3P FT 4 <sup>th</sup> FG 3P FT GM FG	3% PT% F% Dead B PT% F% 3% PT% F% 3% PT% F% 3% PT% F% F% F%	20-44 4-14 1-4 Ball Rebo 7-14 1-4 4-6 10-19 4-8 2-2 4-14 3-11 4-6 10-16 4-9 1-1	45. 28. 25. 00unds eriod 50. 25. 66. 52. 50. 10 28. 27. 66. 62. 44. 10

	UNF	MIA	Points from	UNF	MIΔ	Devi	1	D.		C	oring
Biggest lead	3 (1 <sup>st</sup> 6:52)	43 (4 <sup>th</sup> 0:33)	Turnovers	10	34	Fell					TOT
							150	2na	3ra	4th	101
Best Scoring Run	4(1 <sup>st</sup> 7:25)	15(2 <sup>nu</sup> 7:37)	Paint	22	30	UNF				13	45
Lead Changes		2	Second Chance	2	15	UNF	12	11	9	13	45
Times Tied		3	Fast Breaks	5	18	MIA	19	26	4.5	25	85
Time with Lead	04:28	32:22	Bench	16	51	MIA	19	20	15	20	00
			-								

NC	-					N	lian /22 D	I Bask <b>ni (FL</b> onald L 2-23 AC	) at	Flc ker C	orida Center	a St	ate shasse	e							Game Du	e: 12:00 P iration: 2:1 lance: 3,02
<u> </u>															Off	icials:	Maj F	orsberg	, Puala	ni Spurloc	k-Welsh,	Jeffrey Sm
Miam	ii (FL) - 85		R	FG	-5 (0-1) 3P	FT	<b>D</b> -	boun	da	Fo		-	_	_	-	Die	cks	-	_	Cheati	ng By P	and and
NO	Name		Min	M-A	M-A	M-A			TOT		FD	TP	AS	то	ST	BS	BA	+/-	- st	FG%	6-17	35.3%
3	Destiny Harder	n F		7-14	4-8	2-2	1	4	5	2	3	20	1	5	3	0	1	-5	1	3PT%	1-4	25.0%
21	Lola Pendande			2-7	0-0	2-2	5	3	8	4	2	6	0	2	1	2	1	-13		FT%	0-0	20.0%
5	Karla Erjavec			2-7	0-0	0-0	0	0	0	1	0	4	2	1	0	0	1	-12	and	FG%	8-19	42.1%
12	Ja'Leah William			4-12	1-1	2-2	3	4	7	2	2	11	4	2	1	0	1	-9	2	3PT%	1-4	42.1%
14	Haley Cavinder			7-15	3-6	0-0	3	5	8	1	0	17	3	3	1	0	1	-6		5P1%	3-4	25.0%
15	Hanna Cavinde		04:59	0-1	0-0	0-0	0	2	2	0	1	0	1	0	0	0	0	-6		FG%	7-17	
32	Lazaria Spearn		07:00	0-1	0-0	0-2	2	0	2	4	1	0	0	0	0	0	0	-5	3''			41.2%
4	Jasmyne Robe		09:45	1-2	0-0	0-2	1	2	3	0	0	2	1	0	0	0	0	-3		3PT% FT%	4-6 6-8	66.7% 75%
44	Kyla Oldacre	3115	04:09	1-1	0-0	0-0	0	0	0	2	1	2	0	1	0	0	0	10				
13	Lashae Dwyer		25:29	7-11	1-1	8-9	3	1	4	5	6	23	4	2	3	0	1	14	4 <sup>th</sup>	FG%	10-20	50.0%
	Moulavna John	neon Sidi																		3PT%	3-7	42.9%
1	Baba	13011 0101	07:02	0-1	0-0	0-0	0	0	0	1	0	0	0	1	0	0	0	0		FT%	5-5	100%
0	Kenza Salques	6	00:22	0-1	0-1	0-0	0	0	0	0	0	0	0	0	0	0	0	0	GM	FG%	31-73	42.5%
Tear	n						0	1	1			0		0						3PT%	9-21	42.9%
																				ET%	14-17	82.4%
	lls da State - 92		R	31-73			18		40			85 Tecl	16 hnica	17 al Fo	9 uls:			-7 <sup>d</sup> 0:44				
	da State - 92			FG	2-2 (1-0 3P	) FT	Re	bour	nds	Fo	uls					Dwy	er 3 <sup>r</sup> ocks			Shooti	ng By P	eriod
lorio	da State - 92 Name		Min	FG M-A	2-2 (1-0 3P M-A	) FT M-A	Re	bour	nds TOT	Fo	uls FD	Tecl	AS	TO	uls:	Dwy Blo BS	er 3 <sup>r</sup> ocks	<sup>d</sup> 0:44 +/-		Shooti FG%	ng By P 8-16	eriod 50.0%
-lorio NO. 21	da State - 92 Name Makayla Timps		Min 33:41	FG M-A 10-13	2-2 (1-0 3P M-A 0-0	) FT M-A 5-5	Re or 2	bour DR	nds TOT 9	Fo PF	uls FD 5	Tecl TP 25	AS 0	TO	uls: ST	Blo BS 4	er 3 <sup>r</sup> ocks BA 0	<sup>d</sup> 0:44 +/- 8		Shootin FG% 3PT%	<b>ng By P</b> 8-16 4-8	eriod 50.0% 50.0%
NO. 21 23	da State - 92 Name Makayla Timps Erin Howard	F	Min 33:41 19:53	FG M-A 10-13 1-2	2-2 (1-0 3P M-A 0-0 1-2	) FT M-A 5-5 0-0	Re or 2	bour DR 7	<b>ids</b> тот 9 2	<b>Fo</b> PF 2 0	uls FD 5	TP 25 3	AS 0 1	TO 1 0	ST	Dwy Blo BS 4	er 3 <sup>r</sup> bcks BA 0 0	d0:44 +/- 8 -2		Shootii FG% 3PT% FT%	ng By P 8-16 4-8 4-4	50.0% 50.0% 50.0%
NO. 21 23 00	da State - 92 Name Makayla Timps Erin Howard Ta'Niya Latson	F n G	Min 33:41 19:53 26:25	FG M-A 10-13 1-2 5-12	2-2 (1-0 3P M-A 0-0 1-2 1-3	) FT M-A 5-5 0-0 10-10	Re or 2 1	bour DR 7 1	nds TOT 9 2 2	Fo PF 2 0 4	<b>FD</b> 5 1 5	TP 25 3 21	AS 0 1 6	TO 1 3	UIS: 2 0 1	Blo BS 4 1 0	er 3 <sup>r</sup> ocks BA 0 1	+/- 8 -2 11		Shootin FG% 3PT% FT% FG%	ng By P 8-16 4-8 4-4 5-16	eriod 50.0% 50.0% 100% 31.3%
NO. 21 23 00 1	da State - 92 Name Makayla Timps Erin Howard Ta'Niya Latson Jazmine Mass	F o G sengill G	Min 33:41 19:53 26:25 3 31:37	FG M-A 10-13 1-2 5-12 3-8	2-2 (1-0 3P M-A 0-0 1-2 1-3 0-2	) FT M-A 5-5 0-0 10-10 0-2	Re or 2 1 1 0	bour DR 7 1 1 5	1ds 10T 9 2 2 5	F0 PF 2 0 4 4	<b>FD</b> 5 1 5 1	TP 25 3 21 6	AS 0 1 6 4	TO 1 3 2	2 0 1	Dwy Blc BS 4 1 0 0	er 3 <sup>r</sup> <b>BA</b> 0 1 0	+/- 8 -2 11 7		Shootii FG% 3PT% FT% FG% 3PT%	ng By P 8-16 4-8 4-4 5-16 2-3	50.0% 50.0% 100% 31.3% 66.7%
NO. 21 23 00 1 4	da State - 92 Name Makayla Timps Erin Howard Ta'Niya Latson Jazmine Mass Sara Bejedi	F engill G G	Min 33:41 19:53 26:25 31:37 27:55	ecord: 12 FG M-A 10-13 1-2 5-12 3-8 4-6	2-2 (1-0 3P M-A 0-0 1-2 1-3 0-2 1-1	) FT M-A 5-5 0-0 10-10 0-2 6-6	Re or 2 1 1 0 0	bour DR 7 1 1 5 1	1015 101 9 2 2 5 1	Fo PF 2 0 4 4 3	<b>FD</b> 5 1 5 1 6	TP 25 3 21 6 15	AS 0 1 6 4 5	TO 1 0 3 2 7	2 0 1 0	Dwy Blc BS 4 1 0 0 0	er 3 <sup>r</sup> <b>BA</b> 0 1 0 0 1 0 0	+/- 8 -2 11 7 0	2 <sup>nd</sup>	Shootii FG% 3PT% FT% FG% 3PT% FT%	ng By P 8-16 4-8 4-4 5-16 2-3 2-2	eriod 50.0% 50.0% 100% 31.3% 66.7% 100%
NO. 21 23 00 1 4 5	da State - 92 Name Makayla Timps Erin Howard Ta'Niya Latson Jazmine Mass Sara Bejedi Mariana Valena	F engill G zuela	Min 33:41 19:53 26:25 31:37 327:55 18:28	ecord: 12 FG M-A 10-13 1-2 5-12 3-8 4-6 3-6	2-2 (1-0 3P M-A 0-0 1-2 1-3 0-2 1-1 3-4	) FT M-A 5-5 0-0 10-10 0-2 6-6 0-0	Re or 2 1 1 0 0 0	bour DR 7 1 1 5 1	nds TOT 9 2 2 5 1	F0 PF 2 0 4 4 3 0	FD 5 1 5 1 6 0	TP 25 3 21 6 15 9	AS 0 1 6 4 5 0	1 Fo	ST 2 0 1 1 0 0	Dwy Blc BS 4 1 0 0 0 0	er 3 <sup>r</sup> <b>BA</b> 0 1 0 0 0 0 0 0	+/- 8 -2 11 7 0 9	2 <sup>nd</sup>	Shootin FG% 3PT% FT% FG% 3PT% FT% FG%	ng By Pr 8-16 4-8 4-4 5-16 2-3 2-2 9-13	eriod 50.0% 50.0% 100% 31.3% 66.7% 100% 69.2%
NO 21 23 00 1 4 5 3	Ja State - 92 Name Makayla Timps Erin Howard Ta'Niya Latson Jazmine Mass Sara Bejedi Mariana Valenz O'Mariah Gord	F engill G zuela	Min 33:41 19:53 26:25 31:37 327:55 18:28 15:29	ecord: 12 FG M-A 10-13 1-2 5-12 3-8 4-6 3-6 2-5	2-2 (1-0 3P M-A 0-0 1-2 1-3 0-2 1-1 3-4 2-2	) FT M-A 5-5 0-0 10-10 0-2 6-6 0-0 0-0 0-0	Re 0R 2 1 1 0 0 0 0	bour DR 7 1 1 5 1 1 2	1015 101 101 101 101 101 101	F0 PF 2 0 4 4 3 0 1	FD 5 1 5 1 6 0	TP 25 3 21 6 15 9 6	AS 0 1 6 4 5 0 1	TO 1 3 2 7 1 2	ST 2 0 1 1 0 0 1	Dwy Blc BS 4 1 0 0 0 1	er 3 <sup>r</sup> <b>BA</b> 0 1 0 0 0 0 0 0 0	+/- 8 -2 11 7 0 9 11	2 <sup>nd</sup>	Shooti FG% 3PT% FT% FG% 3PT% FG% 3PT%	ng By Pr 8-16 4-8 4-4 5-16 2-3 2-2 9-13 2-2	eriod 50.0% 50.0% 100% 31.3% 66.7% 100% 69.2% 100.0%
NO. 21 23 00 1 4 5 3 11	Aa State - 92 Name Makayla Timps Erin Howard Ta'Niya Latson Jazmine Mass Sara Bejedi Mariana Valenz O'Mariah Gord Taylor O'Brien	F engill G zuela lon	Min 33:41 19:53 26:25 31:37 27:55 18:28 15:29 15:13	FG M-A 10-13 1-2 5-12 3-8 4-6 3-6 2-5 1-4	2-2 (1-0 3P M-A 0-0 1-2 1-3 0-2 1-1 3-4 2-2 1-1	FT M-A 5-5 0-0 10-10 0-2 6-6 0-0 0-0 2-2	Re 0R 2 1 1 0 0 0 0 0 0	bour DR 7 1 1 5 1 1 2 1	nds TOT 9 2 5 1 1 2 1	F0 PF 2 0 4 3 0 1 1	<b>PUIS</b> FD 5 1 5 1 6 0 1 2	TP 25 3 21 6 15 9 6 5	AS 0 1 6 4 5 0 1 1	TO 1 0 3 2 7 1 2 0	ST 2 0 1 1 0 0 1 1	Dwy Blc BS 4 1 0 0 0 0 1 0	er 3 <sup>r</sup> <b>BA</b> 0 0 1 0 0 0 0 0 1 1	+/- 8 -2 11 7 0 9 11 -1	2 <sup>nd</sup> 3 <sup>rd</sup>	Shootin FG% 3PT% FG% 3PT% FG% 3PT% FG% 3PT% FT%	8-16 4-8 4-4 5-16 2-3 2-2 9-13 2-2 5-7	eriod 50.0% 50.0% 100% 31.3% 66.7% 100% 69.2% 100.0% 71.4%
NO. 21 23 00 1 4 5 3 11 2	da State - 92 Name Makayla Timps Erin Howard Ta'Niya Latson Jazmine Mass Sara Bejedi Mariana Valena O'Mariah Gord Taylor O'Brien Brianna Turnag	F engill G zuela Ion	Min 33:41 19:53 26:25 31:37 27:55 18:28 15:29 15:13 06:53	<b>FG</b> <b>M-A</b> 10-13 1-2 5-12 3-8 4-6 3-6 2-5 1-4 0-0	2-2 (1-0 3P M-A 0-0 1-2 1-3 0-2 1-1 3-4 2-2 1-1 0-0	FT M-A 5-5 0-0 10-10 0-2 6-6 0-0 0-0 2-2 0-0	Re 0R 2 1 1 0 0 0 0 0 0 0 0	bour DR 7 1 1 5 1 1 2 1 2 1 0	nds rot 9 2 2 5 1 1 2 1 0	F0 PF 2 0 4 4 3 0 1 1 0	FD 5 1 5 1 6 0 1 2 0	TP 25 3 21 6 15 9 6 5 0	AS 0 1 6 4 5 0 1 1 0	1 Fo	ST 2 0 1 1 0 0 1 1 0 1 1 0	Dwy Blc BS 4 1 0 0 0 0 1 0 0 0	er 3 <sup>r</sup> bcks BA 0 0 1 0 0 0 0 1 0 0 1 0 0 0 1 0 0 0 0 0 0 0 0 0 0 0 0 0	+/- 8 -2 11 7 0 9 11 -1 -9	2 <sup>nd</sup> 3 <sup>rd</sup>	Shootin FG% 3PT% FG% 3PT% FG% 3PT% FG% FG%	8-16 4-8 4-4 5-16 2-3 2-2 9-13 2-2 5-7 8-13	eriod 50.0% 50.0% 100% 31.3% 66.7% 100% 69.2% 100.0% 71.4% 61.5%
NO. 21 23 00 1 4 5 3 11 2 32	da State - 92 Name Makayla Timps Erin Howard Ta'Niya Latson Jazmine Mass Sara Bejedi Mariana Valenz O'Mariah Gord Taylor O'Brien Brianna Turnag Valencia Myers	F engill G zuela Ion	Min 33:41 19:53 26:25 31:37 27:55 18:28 15:29 15:13	FG M-A 10-13 1-2 5-12 3-8 4-6 3-6 2-5 1-4	2-2 (1-0 3P M-A 0-0 1-2 1-3 0-2 1-1 3-4 2-2 1-1	FT M-A 5-5 0-0 10-10 0-2 6-6 0-0 0-0 2-2	Re OR 2 1 1 0 0 0 0 0 0 1	bour DR 7 1 1 5 1 1 2 1 0 0	nds rot 9 2 5 1 1 2 1 0 1	F0 PF 2 0 4 3 0 1 1	<b>PUIS</b> FD 5 1 5 1 6 0 1 2	TP 25 3 21 6 15 9 6 5 0 2	AS 0 1 6 4 5 0 1 1	1 7 1 2 7 1 2 0 0 0	ST 2 0 1 1 0 0 1 1	Dwy Blc BS 4 1 0 0 0 0 1 0	er 3 <sup>r</sup> <b>BA</b> 0 0 1 0 0 0 0 0 1 1	+/- 8 -2 11 7 0 9 11 -1	2 <sup>nd</sup> 3 <sup>rd</sup>	Shootin FG% 3PT% FG% 3PT% FG% 3PT% FG% 3PT%	8-16 4-8 4-4 5-16 2-3 2-2 9-13 2-2 5-7 8-13 1-2	eriod 50.0% 50.0% 100% 31.3% 66.7% 100% 69.2% 100.0% 71.4% 61.5% 50.0%
NO. 21 23 00 1 4 5 3 11 2 32 Tear	da State - 92 Name Makayla Timps Erin Howard Ta'Niya Latson Jazmine Mass Sara Bejedi Mariana Valenz O'Mariah Gord Taylor O'Brien Brianna Turnag Valencia Myers n	F engill G zuela Ion	Min 33:41 19:53 26:25 31:37 27:55 18:28 15:29 15:13 06:53	FG M-A 10-13 1-2 5-12 3-8 4-6 3-6 2-5 1-4 0-0 1-2	2-2 (1-0 3P M-A 0-0 1-2 1-3 0-2 1-1 3-4 2-2 1-1 0-0 0-0 0-0	) FT M-A 5-5 0-0 10-10 0-2 6-6 0-0 0-0 2-2 0-0 0-0 0-0	Re OR 2 1 1 0 0 0 0 0 0 1 2	bour DR 7 1 1 5 1 2 1 0 0 5	nds rot 9 2 2 5 1 1 2 1 0 1 7	F0 PF 2 0 4 4 3 0 1 1 1 0 2	Puls FD 5 1 5 1 6 0 1 2 0 0	TP 25 3 21 6 15 9 6 5 0 2 0	AS 0 1 6 4 5 0 1 1 1 0 0	TO 1 0 3 2 7 1 2 0 0 0 0 0 0	ST 2 0 1 1 0 0 1 1 0 0	Dwy Blc BS 4 1 0 0 0 0 1 0 0 0 0 0	er 3 <sup>r</sup> bcks BA 0 0 1 0 0 0 1 0 0 1 0 0 0 1 0 0 0 0 0 0 0 0 0 0 0 0 0	+/- 8 -2 111 7 0 9 111 -1 -9 1	2 <sup>nd</sup> 3 <sup>rd</sup> 4 <sup>th</sup>	Shootii FG% 3PT% FG% 3PT% FG% 3PT% FG% 3PT% FG% 3PT% FT%	<b>By Py</b> 8-16 4-8 4-4 5-16 2-3 2-2 9-13 2-2 5-7 8-13 1-2 12-12	eriod 50.0% 50.0% 100% 31.3% 66.7% 100% 69.2% 100.0% 71.4% 61.5% 50.0% 100%
NO. 21 23 00 1 4 5 3 11 2 32	da State - 92 Name Makayla Timps Erin Howard Ta'Niya Latson Jazmine Mass Sara Bejedi Mariana Valenz O'Mariah Gord Taylor O'Brien Brianna Turnag Valencia Myers n	F engill G zuela Ion	Min 33:41 19:53 26:25 31:37 27:55 18:28 15:29 15:13 06:53	<b>FG</b> <b>M-A</b> 10-13 1-2 5-12 3-8 4-6 3-6 2-5 1-4 0-0	2-2 (1-0 3P M-A 0-0 1-2 1-3 0-2 1-1 3-4 2-2 1-1 0-0 0-0 0-0	) FT M-A 5-5 0-0 10-10 0-2 6-6 0-0 0-0 2-2 0-0 0-0 0-0	Re OR 2 1 1 0 0 0 0 0 0 1	bour DR 7 1 1 5 1 2 1 0 0 5	nds rot 9 2 5 1 1 2 1 0 1	F0 PF 2 0 4 4 3 0 1 1 0	Puls FD 5 1 5 1 6 0 1 2 0 0 0 21	TP 25 3 21 6 15 9 6 5 0 2 0 92	AS 0 1 6 4 5 0 1 1 1 0 0 1 1 1 8	TO 1 0 3 2 7 1 2 0 0 0 0 0 0 1 6	ST 2 0 1 1 0 0 1 1 0 0 0 0 6	Dwy Blc BS 4 1 0 0 0 0 1 0 0 0 0 0 1 6	er 3 <sup>r</sup> <b>BA</b> 0 0 1 0 0 0 0 1 0 0 2	+/- 8 -2 111 7 0 9 111 -1 -9 1 7	2 <sup>nd</sup> 3 <sup>rd</sup> 4 <sup>th</sup>	Shootii FG% 3PT% FG% 3PT% FG% 3PT% FG% 3PT% FG%	<b>By Py</b> 8-16 4-8 4-4 5-16 2-3 2-2 9-13 2-2 5-7 8-13 1-2 12-12 30-58	eriod 50.0% 50.0% 100% 31.3% 66.7% 100% 69.2% 100.0% 71.4% 61.5% 50.0% 100% 51.7%
NO. 21 23 00 1 4 5 3 11 2 32 Tear	da State - 92 Name Makayla Timps Erin Howard Ta'Niya Latson Jazmine Mass Sara Bejedi Mariana Valenz O'Mariah Gord Taylor O'Brien Brianna Turnag Valencia Myers n	F engill G zuela Ion	Min 33:41 19:53 26:25 31:37 27:55 18:28 15:29 15:13 06:53	FG M-A 10-13 1-2 5-12 3-8 4-6 3-6 2-5 1-4 0-0 1-2	2-2 (1-0 3P M-A 0-0 1-2 1-3 0-2 1-1 3-4 2-2 1-1 0-0 0-0 0-0	) FT M-A 5-5 0-0 10-10 0-2 6-6 0-0 0-0 2-2 0-0 0-0 0-0	Re OR 2 1 1 0 0 0 0 0 0 1 2	bour DR 7 1 1 5 1 1 2 1 0 0 0 5	nds rot 9 2 2 5 1 1 2 1 0 1 7	F0 PF 2 0 4 4 3 0 1 1 1 0 2	Puls FD 5 1 5 1 6 0 1 2 0 0 0 21	TP 25 3 21 6 15 9 6 5 0 2 0 92	AS 0 1 6 4 5 0 1 1 1 0 0 1 1 1 8	TO 1 0 3 2 7 1 2 0 0 0 0 0 0 1 6	ST 2 0 1 1 0 0 1 1 0 0 0 0 6	Dwy Blc BS 4 1 0 0 0 0 1 0 0 0 0 0 1 6	er 3 <sup>r</sup> <b>BA</b> 0 0 1 0 0 0 0 1 0 0 2	+/- 8 -2 111 7 0 9 111 -1 -9 1	2 <sup>nd</sup> 3 <sup>rd</sup> 4 <sup>th</sup>	Shootii FG% 3PT% FG% 3PT% FG% 3PT% FG% 3PT% FG% 3PT%	<b>By Py</b> 8-16 4-8 4-4 5-16 2-3 2-2 9-13 2-2 5-7 8-13 1-2 12-12 30-58 9-15	eriod 50.0% 50.0% 100% 31.3% 66.7% 100% 69.2% 100.0% 71.4% 61.5% 50.0% 100% 51.7% 60.0%
NO. 21 23 00 1 4 5 3 11 2 32 Tear	da State - 92 Name Makayla Timps Erin Howard Ta'Niya Latson Jazmine Mass Sara Bejedi Mariana Valenz O'Mariah Gord Taylor O'Brien Brianna Turnag Valencia Myers n	F engill G zuela Ion	Min 33:41 19:53 26:25 31:37 27:55 18:28 15:29 15:13 06:53	FG M-A 10-13 1-2 5-12 3-8 4-6 3-6 2-5 1-4 0-0 1-2	2-2 (1-0 3P M-A 0-0 1-2 1-3 0-2 1-1 3-4 2-2 1-1 0-0 0-0 0-0	) FT M-A 5-5 0-0 10-10 0-2 6-6 0-0 0-0 2-2 0-0 0-0 0-0	Re OR 2 1 1 0 0 0 0 0 0 1 2	bour DR 7 1 1 5 1 1 2 1 0 0 0 5	nds rot 9 2 2 5 1 1 2 1 0 1 7	F0 PF 2 0 4 4 3 0 1 1 1 0 2	Puls FD 5 1 5 1 6 0 1 2 0 0 0 21	TP 25 3 21 6 15 9 6 5 0 2 0 92	AS 0 1 6 4 5 0 1 1 1 0 0 1 1 1 8	TO 1 0 3 2 7 1 2 0 0 0 0 0 0 1 6	ST 2 0 1 1 0 0 1 1 0 0 0 0 6	Dwy Blc BS 4 1 0 0 0 0 1 0 0 0 0 0 1 6	er 3 <sup>r</sup> <b>BA</b> 0 0 1 0 0 0 0 1 0 0 2	+/- 8 -2 111 7 0 9 111 -1 -9 1 7	2 <sup>nd</sup> 3 <sup>rd</sup> 4 <sup>th</sup>	Shootii FG% 3PT% FT% FG% 3PT% FG% 3PT% FG% 3PT% FG% 3PT% FG% 3PT% FG%	<b>By Py</b> 8-16 4-8 4-4 5-16 2-3 2-2 9-13 2-2 5-7 8-13 1-2 12-12 30-58 9-15 23-25	50.0% 50.0% 100% 31.3% 66.7% 100% 69.2% 100.0% 71.4% 61.5% 50.0% 100% 51.7% 60.0% 92.0%
NO. 21 23 00 1 4 5 3 11 2 32 Tear	da State - 92 Name Makayla Timps Erin Howard Ta'Niya Latson Jazmine Mass Sara Bejedi Mariana Valenz O'Mariah Gord Taylor O'Brien Brianna Turnag Valencia Myers n	r G eengill G zuela lon ge s	Min 33:41 19:53 26:25 31:37 27:55 18:26 15:29 15:13 06:53 04:26	FG M-A 10-13 1-2 5-12 3-8 4-6 3-6 2-5 1-4 0-0 1-2 30-58	2-2 (1-0 3P M-A 0-0 1-2 1-3 0-2 1-1 3-4 2-2 1-1 0-0 0-0 0-0	) FT M-A 5-5 0-0 10-10 0-2 6-6 0-0 0-0 2-2 0-0 0-0 0-0	Re OR 2 1 1 0 0 0 0 0 0 1 2	bour DR 7 1 1 5 1 1 2 1 0 0 0 5	nds rot 9 2 2 5 1 1 2 1 0 1 7	F0 PF 2 0 4 4 3 0 1 1 1 0 2	Puls FD 5 1 5 1 6 0 1 2 0 0 0 21	TP 25 3 21 6 15 9 6 5 0 2 0 92	AS 0 1 6 4 5 0 1 1 1 0 0 1 1 1 8	TO 1 0 3 2 7 1 2 0 0 0 0 0 0 1 6	ST 2 0 1 1 0 0 1 1 0 0 0 0 6	Dwy Blc BS 4 1 0 0 0 0 1 0 0 0 0 0 1 6	er 3 <sup>r</sup> <b>BA</b> 0 0 1 0 0 0 0 1 0 0 2	+/- 8 -2 111 7 0 9 111 -1 -9 1 7	2 <sup>nd</sup> 3 <sup>rd</sup> 4 <sup>th</sup>	Shootii FG% 3PT% FT% FG% 3PT% FG% 3PT% FG% 3PT% FG% 3PT% FG% 3PT% FG%	<b>By Py</b> 8-16 4-8 4-4 5-16 2-3 2-2 9-13 2-2 5-7 8-13 1-2 12-12 30-58 9-15 23-25	eriod 50.0% 50.0% 100% 31.3% 66.7% 100% 69.2% 100.0% 71.4% 61.5% 50.0% 100% 51.7% 60.0%
NO. 21 23 00 1 4 5 3 11 2 32 Tear Tota	Ja State - 92 Name Makayla Timps Erin Howard Ta'Niya Latson Jazmime Mass Sara Bejed Mariana Valenc Mariana Valenc O'Mariah Gord Taylor O'Brien Brianna Turma Valencia Myerr n Is	r G eengill C G zuela Ion ge s MIA	Min 33:41 19:53 26:25 31:37 27:55 18:28 15:29 15:13 06:53 04:26 FSI	Cord: 1: FG M-A 10-13 1-2 5-12 3-6 2-5 1-4 0-0 1-2 30-58	2-2 (1-0 3P M-A 0-0 1-2 1-3 0-2 1-1 3-4 2-2 1-1 0-0 0-0 0-0	) FT M-A 5-5 0-0 10-10 0-2 6-6 0-0 2-2 0-0 0-0 2-2 0-0 0-0 2-2 23-25	Re OR 2 1 1 0 0 0 0 0 0 1 2 7	bour DR 7 1 1 5 1 1 2 1 0 0 0 5	nds rot 9 2 5 1 2 5 1 2 1 0 1 7 31 FSL	F0 PF 2 0 4 3 0 1 1 0 2 17 J	Puls FD 5 1 5 1 5 1 6 0 1 2 0 0 2 1	TP 25 3 21 6 15 9 6 5 0 2 0 92 Tec	AS 0 1 6 4 5 0 1 1 1 0 0 1 1 1 8	TO 1 0 3 2 7 1 2 0 0 0 0 16 al Fo	ST 2 0 1 1 0 0 1 1 0 0 0 6 0 0	Blo BS 4 1 0 0 0 1 0 0 1 0 0 6 :Beje	er 3 <sup>r</sup> <b>BA</b> 0 0 1 0 0 0 0 0 1 0 0 0 2 edi 3 <sup>r</sup>	+/- 8 -2 111 7 0 9 111 -1 -9 1 7	2 <sup>nd</sup> 3 <sup>rd</sup> 4 <sup>th</sup>	Shootii FG% 3PT% FT% FG% 3PT% FG% 3PT% FG% 3PT% FG% 3PT% FG% 3PT% FG%	<b>By Py</b> 8-16 4-8 4-4 5-16 2-3 2-2 9-13 2-2 5-7 8-13 1-2 12-12 30-58 9-15 23-25	eriod 50.0% 50.0% 100% 31.3% 66.7% 100% 69.2% 100% 61.5% 50.0% 50.0% 92.0%
Florid 21 23 00 1 4 5 3 11 2 32 Tear Tota Bigg	Ja State - 92 Name Makayla Timps Erin Howard Ta'Niya Latson Jazmine Mass Sara Bejodi Mariana Yalene O'Mariah Gord Taylor O'Brien Brianna Tumag Valencia Myert n Is	n C ciengill C ciengil	Min 33:41 19:50 26:25 31:37 27:55 18:22 15:25 15:25 04:26 FSI 16 (4 <sup>th</sup>	acord: 12 FG M-A 10-13 1-2 5-12 3-8 4-6 3-6 2-5 1-4 0-0 1-2 30-58 J []	2-2 (1-0 3P M-A 0-0 1-2 1-3 0-2 1-1 3-4 2-2 1-1 0-0 0-0 0-0 9-15 Points Furnor	FT MA 5-5 0-0 10-10 0-2 6-6 0-0 0-0 0-0 2-2 0-0 0-0 2-2 2-25 from	Re OR 2 1 1 0 0 0 0 0 0 1 2 7	bour DR 7 1 1 5 1 1 2 1 0 0 5 24 MIA 18	nds ror 9 2 5 1 2 1 2 1 0 1 7 31 FSI 23	Fo PF 2 0 4 3 0 1 1 0 2 17 J	Puls FD 5 1 5 1 5 1 6 0 1 2 0 0 2 1	TP 25 3 21 6 15 9 6 5 0 2 0 92 Tec	AS 0 1 6 4 5 0 1 1 0 0 1 1 8 hnic	TO 1 0 3 2 7 1 2 0 0 0 0 16 al Fo	ST 2 0 1 1 0 0 1 1 1 0 0 6 0 0 0 0 0 0 0 0 0	Bld BS 4 1 0 0 0 1 0 0 0 5 8 eje	er 3 <sup>r</sup> bocks BA 0 0 1 0 0 0 0 1 0 0 0 1 0 0 0 1 0 0 0 1 0 0 0 1 0 0 0 1 0 0 0 0 0 0 0 0 0 0 0 0 0	+/- 8 -2 111 7 0 9 111 -1 -9 1 7	2 <sup>nd</sup> 3 <sup>rd</sup> 4 <sup>th</sup>	Shootii FG% 3PT% FT% FG% 3PT% FG% 3PT% FG% 3PT% FG% 3PT% FG% 3PT% FG%	<b>By Py</b> 8-16 4-8 4-4 5-16 2-3 2-2 9-13 2-2 5-7 8-13 1-2 12-12 30-58 9-15 23-25	eriod 50.0% 50.0% 100% 31.3% 66.7% 100% 69.2% 100% 61.5% 50.0% 50.0% 92.0%
Florid 21 23 00 1 4 5 3 11 2 32 Tear Tota Bigg Bes	Ja State - 92 Name Makayla Timpp Erin Howard Ta Niya Latson Jazmine Mass Sara Bejodi Mariana Valenci Mariana V	m         F           m         C           cenergill         C           czuela         C           loin         G           ge         S           MIA         0 (1 <sup>st</sup> 10:00)           g(3'd 6:30)         G(30)	Min 19:50 20:22 30:37 20:52 18:22 15:25 04:26 FSI 16:4 <sup>th</sup> 10(1 <sup>st</sup> ,	2007d: 11 FG M-A 10-13 1-2 5-12	2-2 (1-0 3P M-A 0-0 1-2 1-3 0-2 1-1 3-4 2-2 1-1 3-4 2-2 1-1 0-0 0-0 0-0 9-15 Points Furno	FT         M-A           5-5         0-0           10-10         0-2           6-6         0-0           0-0         2-2           0-0         0-0           23-25         5           from         vers	Re OR 2 1 1 0 0 0 0 0 0 0 1 2 7 7	bour pr 7 1 1 5 1 1 2 1 0 0 5 24 MIA 18 36	nds ror 9 2 5 1 2 1 2 1 0 1 7 31 <b>FSI</b> 23 34	Fo PF 2 0 4 3 0 1 1 0 2 17 J	Per	TP 25 3 21 6 5 0 2 0 92 Tec iod	AS 0 1 6 4 5 0 1 1 0 0 1 1 1 0 0 1 1 8 hnica	TO 1 0 3 2 7 1 2 0 0 0 0 16 al Fo eriod	ST 2 0 1 1 1 0 0 1 1 1 0 0 1 1 0 0 0 6 0 0 6 0 0 1 1 1 0 0 1 1 1 0 0 1 1 1 0 0 0 1 1 1 0 0 0 1 1 1 0 0 0 1 1 1 0 0 0 1 1 1 0 0 0 1 1 1 0 0 0 1 1 1 0 0 0 1 1 1 0 0 0 0 1 1 1 0 0 0 0 1 1 1 0 0 0 0 1 1 1 0 0 0 1 1 1 0 0 0 0 1 1 1 0	Dwy Bla BS 4 1 0 0 0 1 0 0 0 6 Beje corin	er 3 <sup>r</sup> <b>BA</b> 0 0 0 1 0 0 0 0 1 0 0 0 1 0 0 0 1 0 0 0 1 0 0 0 1 0 0 0 1 0 0 0 1 0 0 0 1 0 0 0 0 1 0 0 0 0 0 0 0 0 0 0 0 0 0	+/- 8 -2 111 7 0 9 111 -1 -9 1 7	2 <sup>nd</sup> 3 <sup>rd</sup> 4 <sup>th</sup>	Shootii FG% 3PT% FT% FG% 3PT% FG% 3PT% FG% 3PT% FG% 3PT% FG% 3PT% FG%	<b>By Py</b> 8-16 4-8 4-4 5-16 2-3 2-2 9-13 2-2 5-7 8-13 1-2 12-12 30-58 9-15 23-25	eriod 50.0% 50.0% 100% 31.3% 66.7% 100% 69.2% 100% 61.5% 50.0% 50.0% 92.0%
Florid 21 23 00 1 4 5 3 11 2 32 Tear Tota Bigg Bess Lead	A State - 92 Name Makayla Timpe Fin Howard Jazmine Mass Sara Bejedi Mariana Valenc O'Mariah Gord Taylor O'Brian I Valencia Myere th Issocring Run J Changes J Changes	m         F           n         C           cenergill         C           zuela         C           lon         S           0 (1 <sup>st</sup> 10:00)         9(3 <sup>rd</sup> 6:30)           9(3 <sup>rd</sup> 6:30)         C	Min 33:41 19:50 26:25 31:37 27:55 15:25 06:55 04:26 FSI 15:25 15:12 06:55 04:26 FSI 15:12 15:12 15:12 15:12 16:12 1	2007d: 11 FG M-A 10-13 1-2 5-12	2-2 (1-0 3P M-A 0-0 1-2 1-3 0-2 1-1 3-4 2-2 1-1 3-4 2-2 1-1 0-0 0-0 0-0 9-15 Points Furno	FT MA 5-5 0-0 10-10 0-2 6-6 0-0 0-0 0-0 2-2 0-0 0-0 2-2 2-25 from	Re OR 2 1 1 0 0 0 0 0 0 0 1 2 7 7	bour pr 7 1 1 5 1 1 2 1 0 0 5 24 MIA 18 36 21	nds rot 9 2 2 5 1 2 1 2 1 0 1 7 31 <b>FSI</b> 23 34 8	Fo PF 2 0 4 4 3 0 1 1 0 2 17 J	Puls FD 5 1 5 1 5 1 6 0 1 2 0 0 2 1	TP 25 3 21 6 5 0 2 0 92 Tec iod	AS 0 1 6 4 5 0 1 1 0 0 1 1 1 0 0 1 1 8 hnica	TO 1 0 3 2 7 1 2 0 0 0 0 16 al Fo erioo	ST 2 0 1 1 1 0 0 1 1 1 0 0 1 1 0 0 0 6 0 0 6 0 0 1 1 1 0 0 1 1 1 0 0 1 1 1 0 0 0 1 1 1 0 0 0 1 1 1 0 0 0 1 1 1 0 0 0 1 1 1 0 0 0 1 1 1 0 0 0 1 1 1 0 0 0 1 1 1 0 0 0 0 1 1 1 0 0 0 0 1 1 1 0 0 0 0 1 1 1 0 0 0 1 1 1 0 0 0 0 1 1 1 0	Dwy Bla BS 4 1 0 0 0 1 0 0 0 6 Beje corin	er 3 <sup>r</sup> <b>BA</b> 0 0 0 1 0 0 0 0 1 0 0 0 1 0 0 0 1 0 0 0 1 0 0 0 1 0 0 0 1 0 0 0 1 0 0 0 1 0 0 0 0 1 0 0 0 0 0 0 0 0 0 0 0 0 0	+/- 8 -2 111 7 0 9 111 -1 -9 1 7	2 <sup>nd</sup> 3 <sup>rd</sup> 4 <sup>th</sup>	Shootii FG% 3PT% FT% FG% 3PT% FG% 3PT% FG% 3PT% FG% 3PT% FG% 3PT% FG%	<b>By Py</b> 8-16 4-8 4-4 5-16 2-3 2-2 9-13 2-2 5-7 8-13 1-2 12-12 30-58 9-15 23-25	eriod 50.0% 50.0% 100% 31.3% 66.7% 100% 69.2% 100% 61.5% 50.0% 50.0% 92.0%
Elorid 21 23 00 1 4 5 3 11 2 32 Teal Tota Bigg Bess	Ja State - 92 Name Makayla Timpp Erin Howard Ta Niya Latson Jazmine Mass Sara Bejodi Mariana Valenci Mariana V	m         F           m         C           cenergill         C           czuela         C           loin         G           ge         S           MIA         0 (1 <sup>st</sup> 10:00)           g(3'd 6:30)         G(30)	Min 33:41 19:50 26:25 31:37 27:55 15:25 06:55 04:26 FSI 15:25 15:12 06:55 04:26 FSI 15:12 15:12 15:12 15:12 16:12 1	Accord: 11         FG           M-A         10-13           1-2         5-12           3-8         4-6           3-6         3-6           3-2-5         1-4           0-0         1-2           30-58         1-4           30-58         1	2-2 (1-0 3P M-A 0-0 1-2 1-3 0-2 1-1 3-4 2-2 1-1 3-4 2-2 1-1 0-0 0-0 0-0 9-15 Points Furno	FT         M-A           5-5         0-0           10-10         0-2           6-6         0-0           0-2         0-0           2-2         0-0           0-0         2-2           star         0-0           23-25         0-0           ifrom         vers	Re OR 2 1 1 0 0 0 0 0 0 0 1 2 7 7	bour pr 7 1 1 5 1 1 2 1 0 0 5 24 MIA 18 36	nds ror 9 2 5 1 2 1 2 1 0 1 7 31 <b>FSI</b> 23 34	F0 PF 2 0 4 4 3 0 1 1 0 2 17	Per	TP 25 3 21 6 15 9 6 5 0 2 0 92 Tec iod 15 9 15 9 15 9 15 15 9 15 15 15 15 15 15 15 15 15 15	AS 0 1 6 4 5 0 1 1 0 0 1 1 1 0 0 1 1 8 by P t 2no 3 20	TO 1 0 2 7 1 2 0 0 0 0 0 16 al Fo erion 2 2 3 rc 2 4 3 rc 4 4 4 5 1 1 1 1 1 1 1 1 1 1 1 1 1	ST 2 0 1 1 0 0 1 1 0 0 1 1 0 0 1 1 0 0 0 1 1 0 0 0 1 1 0 0 0 1 1 2 0 0 1 1 0 0 0 1 1 0 0 0 1 1 1 0 0 0 1 1 1 0 0 0 1 1 1 0 0 0 1 1 1 0 0 0 1 1 1 0 0 0 1 1 1 0 0 0 1 1 1 0 0 0 1 1 1 0 0 0 1 1 1 0 0 0 1 1 1 0 0 0 1 1 1 0 0 0 1 1 1 0 0 0 0 1 1 1 0 0 0 0 1 1 0 0 0 0 0 1 1 0 0 0 0 1 1 0	Blo BS 4 1 0 0 0 0 1 0 0 0 1 0 0 0 1 0 0 0 1 0 0 0 0 1 0 0 0 0 0 0 0 0 0 0 0 0 0	er 3 <sup>r</sup> bcks BA 0 0 1 0 0 0 0 1 0 0 0 1 0 0 0 1 0 0 0 1 0 0 0 1 0 0 0 1 0 0 0 1 0 0 0 1 0 0 0 0 0 0 0 0 0 0 0 0 0	+/- 8 -2 111 7 0 9 111 -1 -9 1 7	2 <sup>nd</sup> 3 <sup>rd</sup> 4 <sup>th</sup>	Shootii FG% 3PT% FT% FG% 3PT% FG% 3PT% FG% 3PT% FG% 3PT% FG% 3PT% FG%	<b>By Py</b> 8-16 4-8 4-4 5-16 2-3 2-2 9-13 2-2 5-7 8-13 1-2 12-12 30-58 9-15 23-25	eriod 50.0% 50.0% 100% 31.3% 66.7% 100% 69.2% 100% 61.5% 51.7% 60.0% 92.0%

# - BOX SCORES

Official Basketball Box Score - Final
Notre Dame at Miami (FL)
12/29/22 Watsco Center, Coral Gables, Fi

Game Time: 6:00 PM Game Duration: 1:56 Attendance: 2,153

NC	<u> 44</u>					12			Co Cei 3 Worr				s, ⊧la.								
														01	ficials	s: Eric	Brewt	on, Edv	vard Sidlasky,	Fatou Ciss	oko-Stepher
Notre	Dame - 66		Rec	ord: 11	-1 (2-0)																
				FG	3P	FT	Re	bou	nds	Fo	uls	ΤР	AS	то	ςт	Blo	ocks	+/-	Shoo	ting By F	eriod
NO.	Name		Min	M-A	M-A	M-A	OR	DR	тот	PF	FD		2	10	51	BS	BA	<b>T</b> /-	1 <sup>st</sup> FG%	8-14	57.1%
21	Maddy Westbeld	F	30:06	7-11	1-2	0-0	2	9	11	3	1	15	4	4	2	3	0	0	3PT%	1-3	33.3%
22	Kylee Watson	F	16:07	1-2	0-0	0-0	0	3	3	3	0	2	0	2	0	0	0	8	FT%	4-4	100%
1	Dara Mabrey	G	35:08	2-10	2-7	1-2	0	1	1	1	2	7	5	3	0	0	0	2	2 <sup>nd</sup> FG%	7-14	50.0%
5	Olivia Miles	G	36:58	4-10	0-1	4-4	0	8	8	2	5	12	9	5	0	0	2	2	3PT9	2-4	50.0%
11	Sonia Citron	G	35:11	5-8	1-3	2-3	0	1	1	0	2	13	3	3	2	2	0	7	FT%	4-9	44.4%
33	Lauren Ebo		28:58	5-10	0-0	1-4	3	7	10	2	6	11	1	2	0	1	0	0	3rd FG%	6-16	37.5%
14	KK Bransford		14:15	3-7	0-0	0-2	0	1	1	0	2	6	1	2	0	0	0	-2	3PT%	0-3	0.0%
4	Cassandre Prosper		03:17	0-0	0-0	0-0	0	1	1	0	0	0	0	1	0	1	0	-2	FT%	0-2	0%
Tear	n						4	2	6			0		0					4th FG%	6-14	42.9%
Tota	ls			27-58	4-13	8-15	9	33	42	11	18	66	23	22	4	7	2	3	3PT9	1-3	33.3%
													T	echn	ical	Fou	Is::N	ONE	FT%	0-0	0%
																			GM FG%	27-58	46.6%
																			3PT9	4-13	30.8%
																			FT%	8-15	53.3%

FT% ounds: 3, 1

Miam	i (FL) - 63		Re	cord: 7-	6 (0-2)														D	ead	Ball Rebo	ounds: 3,
				FG	3P	FT	Re	bou	nds	Fo	uls	ΤР	49	то	сτ	Blo	ocks	+/-	Sh	ootii	ng By Pe	eriod
NO.	Name		Min	M-A	M-A	M-A	OR	DR	тот	PF	FD		~5		51	BS	BA	<b>T</b> /-	1 <sup>st</sup> FG	%	6-17	35.3%
3	Destiny Harden	F	26:31	5-13	0-6	2-3	2	7	9	4	2	12	2	1	5	0	0	-9	3P	۳%	0-3	0.0%
21	Lola Pendande	F	22:24	4-9	0-0	0-0	0	2	2	3	1	8	0	2	2	1	0	-13	FT	16	1-2	50%
5	Karla Erjavec	G	37:56	3-10	0-3	0-0	0	3	3	1	0	6	3	3	2	0	1	-7	2 <sup>nd</sup> FG	%	6-16	37.5%
12	Ja'Leah Williams	G	23:28	0-4	0-0	0-0	0	2	2	3	0	0	3	2	1	0	2	-10	3P	۳%	1-3	33.3%
14	Haley Cavinder	G	35:39	4-13	2-3	2-2	2	3	5	0	1	12	2	1	0	0	1	5	FT	%	5-6	83.3%
13	Lashae Dwyer		22:57	4-9	0-1	2-3	2	3	5	1	2	10	2	1	3	0	0	3	3rd FG	%	10-19	52.6%
32	Lazaria Spearman		08:31	2-3	0-0	0-0	1	0	1	2	1	4	0	1	0	1	0	0	- 3P	<b>F%</b>	0-2	0.0%
4	Jasmyne Roberts		13:29	2-8	0-1	3-4	4	2	6	2	2	7	1	2	2	0	2	6	FT	%	2-2	100%
44	Kyla Oldacre		09:05	1-3	0-0	2-2	1	1	2	2	2	4	0	0	0	0	1	10	4 <sup>th</sup> FG	%	3-20	15.0%
Tean	n						2	0	2			0		0					3P	<b>F%</b>	1-6	16.7%
Tota	ls			25-72	2-14	11-14	14	23	37	18	11	63	13	13	15	2	7	-3	FT	%	3-4	75%
													Te	echn	ical	Fou	Is::N	ONE	GM FG	%	25-72	34.7%
																			3P	۳%	2-14	14.3%
																			FT	%	11-14	78.6%

 Technical Fouls::NONE
 GM FG%
 25-72

 3PT%
 2-14
 FT%
 11-14

 Dead Ball Rebou
 Dead Ball Rebou
 Dead Ball Rebou

	UND	MIA									
			Points from	UND	MIA	Perio	nd h	v Pe	riod	Sco	rina
Biggest lead	13 (1st 2:44)	3 (4 <sup>th</sup> 9:26)	Turnovers	10	19						TOT
Best Scoring Run	11(1st 5:08)	9(2 <sup>nd</sup> 9:08)	Paint	32	36						
Lead Changes	3	5	Second Chance	7	12	UND	21	20	12	13	66
Times Tied	7	,	Fast Breaks	6	22	міа	13	18	22	10	63
Time with Lead	30:20	02:37	Bench	17	25	MIA	13	10	22	10	63

## TV/RADIO PHOTO ROSTER



KENZA SALGUES Sr. | G | 5-9 MONTPELLIER, FRANCE (INSEP)



MOULAYNA JOHNSON SIDI BABA Sr. | G/F | 6-1 STOCKHOLM, SWEDEN (Solna Gymnasium)



DESTINY HARDEN Gr. | F | 6-0 CHICAGO, ILL. (West Virginia/Morgan Park)



JASMYNE ROBERTS So. | G | 5-10 JACKSONVILLE, FLA. (Bishop Kenny)



KARLA ERJAVEC Gr. | G | 5-10 ZAGREB, CROATIA (Wyoming/Sport Gymnasium)



JA'LEAH WILLIAMS So. | G | 5-9 POMPANO BEACH, FLA. (Blanche Ely)



LASHAE DWYER So. | G | 5-6 TORONTO, CANADA (The Webb School)



HALEY CAVINDER Sr. | G | 5-6 GILBERT, ARIZ. (Fresno State/Gilbert)



HANNA CAVINDER Sr. | G | 5-6 GILBERT, ARIZ. (Fresno State/Gilbert)



LOLA PENDANDE Sr. | F | 6-4 ALMERIA, SPAIN (Utah/Ribet Academy)



CHISO OKAFOR Fr. | F | 6-1 MATARÓ, SPAIN (IES Llavaneres)



LAZARIA SPEARMAN Fr. | F | 6-4 DACULA, GA. (Dacula)



LATASHA LATTIMORE So. | F | 6-4 TORONTO, CANADA (Texas/Royal Crown Academic)



KYLA OLDACRE Fr. | C | 6-6 MASON, OHIO (Randolph Mason)



KATIE MEIER HEAD COACH 18TH SEASON



FITZROY ANTHONY ASSOCIATE HEAD COACH EIGHTH SEASON



SHENISE JOHNSON ASSISTANT COACH SECOND SEASON



JOSH PETERSEN ASSISTANT COACH FIRST SEASON