

MIAMI HURRICANES

GAME INFO Date: Sun., Jan. 8, 2023

Time: 1 p.m. ET

Location: Coral Gables, Fla. Arena: Watsco Center

Live Stats: miami.statbroadcast.com Television: Bally Sports Sun

Radio: WVUM 90.5 Series: 21-11, Miami at Miami: 11-3 at VT: 9-7 Neutral: 1-1

Last Meeting: 70-63, VT (2/24/22)

SCHEDULE (H: 7-4, A: 2-2, N: 0-0)

UU	IIEBOEE (N: 1-4	+, M: Z-Z	, IV. U-UJ
DATE	OPPONENT	TV TIN	IE/RESULT
Nove	nber		
7	MD-EASTERN SHORE	ACCNX	W, 83-51
10	STETSON	ACCNX	W, 80-56
13	BOSTON UNIVERSITY	ACCNX	W, 81-46
16	FLORIDA ATLANTIC	ACCNX	W, 75-42
20	at DePaul	FloHoops	L, 98-83
22	at Loyola-Chicago	ESPN+	W, 63-45
25	NC A&T\$	ACCNX	W, 97-54
27	COLUMBIA	ACCNX	L, 78-71
21	COLUMBIA	ACCINA	L, 10-11
Decer	nber		
1	#17/20 MICHIGAN^	ACCN	L, 76-64
4	NORTH FLORIDA	ACCNX	W, 85-45
11	FLORIDA	ACCN	L, 76-73 (OT)
21	at Florida State*	ACCNX	L, 92-85
29	#5/5 NOTRE DAME*	ACCN	L, 66-63
	WOVE THE DAME	710011	_, 00 00
Janua	ıry		
1	at Pittsburgh*	ACCNX	W, 74-67
5	#22/18 NORTH CAROLINA*	ACCNX	W, 62-58
8	#9/10 VIRGINIA TECH*	RSN	1 p.m.
12	at Georgia Tech*	ACCN	8 p.m.
15	WAKE FOREST*	ACCNX	2 p.m.
19	at NC State*	ACCN	6 p.m.
26	BOSTON COLLEGE*	RSN	6 p.m.
29	at Wake Forest*	ACCNX	2 p.m.
20	at water orest	71001171	2 p.m.
Febru	arv		
2	at Clemson*	RSN	8 p.m.
5	GEORGIA TECH*	ACCN	12 p.m.
9	FLORIDA STATE*	RSN	6 p.m.
12	at Duke*	RSN	2 p.m.
16	CLEMSON*	ACCNX	6 p.m.
19	at Syracuse*	RSN	1 p.m.
23	at Louisville*	ACCN	6 p.m.
26	VIRGINIA*	ACCN	12 p.m.
20	VINGINIA	ACCIN	ız p.m.

BOLD CAPS - home game

- ACC game

^ - ACC/Big Ten Challenge

\$ - Miami Thanksgiving Tournament

All times are Eastern

ATHLETIC COMMUNICATIONS

WBB Contact: Megan Barnes Email: meganbarnes@miami.edu Office Phone: 305-284-6797 Cell Phone: 630-651-8801

THE MATCHUP

Miami (8-6, 1-2 ACC)

Head Coach: Katie Meier (Duke '89, '90)

Record at UM: 329-217 Career Record: 405-262 Record vs. VT: 17-8



#9/10 Virginia Tech (13-2, 3-2 ACC)

Head Coach: Kenny Brooks (JMU '92)

Record at VT: 137-71 Career Record: 474-193 Record vs. UM: 5-5



OUICK HITS

BATTLING THE BEST

Miami will face its fourth top-25 opponent of the season on Thursday when it hosts No. 22/18 North Carolina. Six of Miami's 25 opponents on the 2022-23 schedule are currently ranked in the Associated Top 25 and two others are receiving votes. The Hurricanes' last victory over a top-25 opponent came earlier this week when they took down No. 22 North Carolina, 62-58, at the Watsco Center. Miami is 52-174 all-time against AP Top-25 teams and 33-68 when playing those teams at home.

RAINING THREES

For the seventh time this season, the Hurricanes poured in eight-plus threes in a game, knocking down eight 3-pointers against North Carolina. Miami is 5-2 this season when recording eight or more threes in a game. The Hurricanes have hit eight-plus threes in four of the last five games. Hanna Cavinder paced Miami in 3-pointers, going 3-for-5 off the bench on Thursday.

DOMINANT DEFENSE

Miami's defense showed out on Thursday, holding North Carolina to just 58 points, 20 points below their season scoring average. When allowing 60 points or less, the Hurricanes are a perfect 8-0 this year.

DOUBLE-DOUBLE WATCH

Sophomore Jasmyne Roberts has been so close to a double-double over the last two games, falling just one rebound shy of her first career double-double on each occasion. She totaled 15 points and 9 rebounds at Pitt and 10 points and 9 rebounds against North Carolina. tallied 21 points and 9 rebounds.

- The Hurricanes are a perfect 2-0 in 2023 and are looking to extend their win streak on Sunday.
- No. 9/10 Virginia Tech is the fourth 4 top-25 opponent the Hurricanes will face this season.
- The Hurricanes are looking to halt 5 a five-game losing streak to the Hokies on Sunday.
- When outrebounding its opponent, 9 Miami boasts a 9-2 record this season
- Fourteen of the 15 ACC teams sit 14 in the NET Top 80, the most of any Division I conference.

HEAD-TO-HEAD

Miami		VT
75.9	Points/Game	75.5
43.4	Field-Goal %	44.5
32.0	3-Point %	34.0
70.6	Free-Throw %	76.4
40.8	Rebounds/Game	38.3
15.7	Assists/Game	15.9
2.3	Blocks/Game	3.7
10.9	Steals/Game	5.5
63.3	Scoring Defense	53.9
41.2	FG% Defense	36.9
31.4	3FG% Defense	24.9
+8.5	Rebound Margin	+6.7
0.9	AST-TO Ratio	1.2

PROBABLE STARTERS (FROM LAST GAME)

Miami Hurricanes

No.	Player	Pos.	Yr.	Ht.	Hometown	PPG	RPG	APG	FG%	3FG%	FT%
4	Jasmyne Roberts	G	So.	5-10	Jacksonville, Fla.	6.3	4.4	1.3	.382	.345	.743
12	Ja'Leah Williams	G	So.	5-9	Pompano Beach, Fla.	8.9	3.5	2.7	.417	.333	.618
14	Haley Cavinder	G	Sr.	5-6	Gilbert, Ariz.	12.8	5.1	3.0	.428	.432	.913
21	Lola Pendande	F	Sr.	6-4	Almeria, Spain	7.5	4.2	8.0	.479	.000	.657
25	Karla Erjavec	G	Gr.	5-10	Zagreb, Croatia	4.1	1.8	2.2	.261	.185	.750

Virginia Tech Hokies

No.	Player	Pos.	Yr.	Ht.	Hometown	PPG	RPG	APG	FG%	3FG%	FT%
5	Georgia Amoore	G	Jr.	5-6	Ballarat, Victoria, Aus.	14.0	2.9	5.5	.374	.309	.800
11	D'asia Gregg	F	Sr.	6-2	Florence, S.C.	5.1	5.5	1.2	.394	.333	.824
13	Taylor Soule	F	Gr.	5-11	West Lebanon, N.H.	11.4	5.9	1.9	.512	.313	.739
22	Cayla King	G	Sr.	6-0	Greensboro, N.C.	9.9	3.2	1.4	.425	.431	.615
23	Kayana Traylor	G	Sr.	5-9	Martinsville, Ind.	11.6	3.9	3.5	.398	.275	.770

QUICK FACTS

UNIVERSITY INFORMATION

Location	Coral Gables, Fla.
Enrollment	19,096
Founded	1925
Nickname	Hurricanes
Colors	Orange, Green and White
President	Dr. Julio Frenk
Vice President / Director of Athletics	Dan Radakovich
Faculty Athletics Representative	Dr. Marvin Dawkins
Conference	Atlantic Coast Conference
Arena / Capacity	Watsco Center / 7,972
Ticket Office Phone	1-800-GO-CANES
Press Row Phone	305-284-2111
Website	MiamiHurricanes.com
Mailing Address 5821 San Amaro D	rive, Coral Gables, FL 33146

COACHING STAFF

Head Coach K	(atie Meier (Duke, '89 [B.A.], '90 [M.A.])
Record at Miami	330-217 (18th season)
Career Record	406-262 (22nd season)
Assistant Head Coach Fit	zroy Anthony (Palm Beach Atlantic '08)
Assistant Coach	Shenise Johnson (Miami '12)
Assistant Coach	Josh Petersen (Florida State '12)
Dir. of Ops / Coord. of Recru	uiting Lonnette Hall (CSU-Northridge '94)
Director of Ops / Special Pro	ojects Margie Gill (Florida '03)
Assistant Director of Ops	Maria Brown (Miami '14)
Director of Scouting/Analytic	cs Logan Hogrefe (Ohio State '20)
Creative Content Specialist	Teren Hart (Miami '16)

PROGRAM INFORMATION

PROGRAM HISTORY

First Year of Basketball	1972-73 (51st season)
All-Time Record	839-591 (.586)
All-Time ACC Record	142-144 (.491)
NCAA Tournament Apps.	15 (last, 2022)
Last NCAAT Opponent S. Caroli	na, 2022 (L, 49-33, 2nd Round)
WNIT Appearances	Six (last, 2014)
Last WNIT Opponent Stets	on, 2014 (L, 70-63, First Round)

TEAM INFORMATION

2021-22 Overall Record	21-13 (12-4 H, 5-6 A, 4-3 N)
ACC Record / Finish	10-8/ T-7th
Players Returning / Lost	9/5
Starters Returning / Lost	4 / 1
Newcomers	5

RETURNING STARTERS	POS	PPG	RPG	APG
Destiny Harden	F	7.7	4.2	8.0
Ja'Leah Williams	G	7.3	4.1	2.2
Lola Pendande	F	7.0	4.9	0.6
Karla Erjavec	G	6.8	2.7	2.8

KEY LOSSES (5.0+ PPG)	POS	PPG	RPG	APG
Kelsey Marshall (graduation)	G	13.	7 3.4	2.7
Maeva Djaldi-Tabdi (graduation)	F	6.4	3.4	0.6

RETURNING NUMBERS	AVG	PCT
Points	32.6	.535
Rebounds (includes team rebounds)	19.0	.526
Assists	7.5	.576
Blocks	1.6	.482
Steals	5.6	.623
Starts	117 of 170	.688

THE MATCHUP

- Miami hosts its second straight top-25 opponent on Sunday when No. 9/10 Virginia Tech comes to town. Tipoff at the Watsco Center is set for 1 p.m. and the game will air on Bally Sports Sun with Tom Werme and Fallon Stokes on the call. Fans can also listen to the game on WVUM 90.5.
- Miami has been dominant in the series between the Hurricanes and the Hokies holding a 21-11 advantage, but Virginia Tech has come out on top in each of the last five meetings. Miami's last win over the Hokies came on Jan. 3, 2019, a 68-61 victory in Coral Gables.
- Fifteen of the 32 games played between the two programs have been decided by single-digits, including six of the last 10.

LAST TIME OUT

- Miami recorded its first top-25 win of the season, taking down No. 22/18 North Carolina, 62-58, Thursday night at the Watsco Center. This was the Hurricanes' first win over a ranked opponent since defeating No. 20 Notre Dame in the ACC Tournament semifinals on March 5, 2022.
- The Hurricanes held North Carolina to almost 20 points under its scoring average at 58, limiting the Tar Heels to just 35 percent shooting from the field.

SCOUTING THE HOKIES

- The Hokies head into Sunday's contest sitting in fifth in the ACC with a 3-2 conference record and a 13-2 overall mark. The Hokies won 10 straight games to open the season, but are 3-2 in their last five contests.
- Five Hokies are averaging double-figures this season, paced by Elizabeth Kitley at 18.3 points per game. Kitley also leads Virginia Tech in rebounding, hauling in 10.9 boards per game for a season double-double.

HURRICANE LEADERS

Led Team in Points Season Career Haley Cavinder 6 50 31 Hanna Cavinder 2 10 Destiny Harden Karla Érjavec 4 3 Lola Pendande 2 Ja'Leah Williams 4 3 3 2 Lazaria Spearman Lashae Dwyer Latasha Lattimore Moulayna Johnson Sidi Baba

Led Team in Rebounds

Se	eason	Caree
Haley Cavinder	4	47
Destiny Harden	4	19
Moulayna Johnson Sidi Baba	3	8
Lola Pendande	1	3
Ja'Leah Williams		4
Lazaria Spearman	3	3
Jasmyne Roberts	2	3
Latasha Lattimore	2	2
Lashae Dwyer	1	1
Hanna Cavinder		1
Karla Erjavec		1
· ·-···		

Double-Figure Scoring Games

	0003011	Our CC
Haley Cavinder	10	87
Hanna Cavinder	1	79
Destiny Harden	8	32
Karla Érjavec	1	29
Lola Pendande	3	30
Ja'Leah Williams	7	16
Lashae Dwyer	5	ç
Lazaria Spéarman	5	Ę
Latasha Lattimore	2	Ę
Moulayna Johnson Sidi Ba	aba	3
Jasmyne Roberts	3	4
•		

Consecutive Games in	Double Fig	gures
	Season	Career
Haley Cavinder	7	32
Destiny Harden	3	4
Lazaria Spearman	3	3
Jasmyne Roberts	2	2
Ja'Leah Williams	2	2
Lashae Dwyer	2	2
Karla Erjavéc		2

20-Point Games Haley Cavinder 2 44 Hanna Cavinder 25 25 Destiny Harden 1 7 Lola Pendande 2 2 Lashae Dwyer 2 2 Ja'Leah Williams 1 1 Latasha Lattimore 1 1

Double-Figure Rebounding	Game	S
Se		Career
Haley Cavinder		23
Destiny Harden	2	8
Lola Pendande		4
Hanna Cavinder		3
Lazaria Spearman	2	2
Latasha Lattimore	1	2
Moulayna Johnson Sidi Baba		2
Ja'Leah Williams		1

Double-Doubles		
	Season	Career
Haley Cavinder		22
Destiny Harden	2	7
Lola Pendande		4
Hanna Cavinder		3
Lazaria Spearman	2	2
Latasha Lattimore	1	2
Karla Erjavec		1

Season

Career

TOP OPPONENTS. CLOSE GAMES

- The Hurricanes consistently show up to compete against the best, especially in recent years. Of the last 18 games against Associated Press Top-25 opponents, 11 of them have been decided by single-digits and seven of those 11 were one-possession games.
- Miami has already played three top-25 teams this season and two of the three were decided by less than five points -- L, 66-63 to No. 5 Notre Dame and W, 62-58 over No. 22 North Carolina.

STACKING UP AMONG THE BEST

• Senior Haley Cavinder sits among the top performers in the conference so far this season. In ACC play, Cavinder ranks in the top 10 among conference players in six statistical categories.

Category	Rank	Statistic
Points Per Game	6th	16.5
Assists Per Game	T-9th	3.5
Assist/Turnover Ratio	T-4th	1.75
3-Point Field Goal %	T-3rd	.500
3-Pointers Per Game	4th	3.0

BIRTHDAY CANES

• January is a month of birthdays for the Hurricanes as six Miami players will/have celebrate(d) this month.

Player	Birthday	Age
Jasmyne Roberts	Jan. 1	20
Haley Cavinder	Jan. 13	22
Hanna Cavinder	Jan. 13	22
Latasha Lattimore	Jan. 23	20
Kyla Oldacre	Jan. 25	19
Lazaria Spearman	Jan. 25	19

TOP-10 FOES

- Miami has played a top-10 opponent 72 times in program history, holding a 14-58 overall record. Twentythree of the 72 games have been single-digit decisions.
- The Hurricanes' last victory over a top-10 opponent came on March 4, 2022, a 61-59, buzzer-beating victory over No. 4 Louisville.

A CAREER MOMENT

- After coming off the best performance as a Hurricane, sophomore Jasmyne Roberts earned her first career start on Thursday.
- The guard was dominant against North Carolina, tallying 10 points, nine rebounds, two assists and a steal. Roberts also led the Hurricanes in plus/minus as Miami was +10 when she was on the court.

BIG-TIME BENCH

- The Hurricane bench is one of the best in the ACC, averaging 30.9 points per game, almost half of Miami's scoring average (75.9). Three Miami players sit in the top 10 in scoring among ACC reserves Lashae Dwyer (8.3), Lazaria Spearman (6.9) and Jasmyne Roberts (6.0).
- Dwyer leads conference bench players in steals (2.0), while Spearman and Hanna Cavinder rank fifth for rebounding (5.1) and assists (1.6), respectively.

MOST IMPROVED PLAYER

 Sophomore Lashae Dwyer is making a case for ACC Most Improved Player, making a huge jump in the offseason between her freshman and sophomore years.

Category	2021-22	2022-23
Points	3.5	8.3
Rebounds	1.7	3.1
Assists	0.7	1.5
Steals	1.3	2.0
Minutes	11.4	28.4
Field Goal %	.350	.558

HOME SWEET HOME

- Miami has always excelled in front of the home crowd, posting a 529-213 (.716) all-time record. Since the inception of the program, Miami has only finished the season with a losing home record four times.
- The Hurricanes have been particularly good at defending their home court under head coach Katie Meier, totaling a 224-90 (.721) record at home since she took over in 2005-06.

Associated Press

Associated Press				
Rk.	Team (No. 1 votes)	Rec.	Pts.	
1	South Carolina (28)	13-0	700	
2 3 4 5 6	Stanford	14-1	672	
3	Ohio State	15-0	643	
4	Notre Dame	12-1	614	
5	UConn	11-2	567	
6	Indiana	13-1	540	
7	LSU	14-0	537	
8	Utah	14-0	499	
9	Virginia Tech	12-2	440	
10	NC State	12-2	438	
11	Iowa State	9-2	402	
12	UCLA	13-2	367	
13	Maryland	11-3	344	
14	Michigan	12-2	339	
15	Arizona	12-1	325	
16	lowa	11-4	244	
17	Oklahoma	11-1	216	
18	Oregon	11-3	183	
19	Duke	13-1	177	
20	Gonzaga	14-2	176	
21	Kansas	11-1	144	
22	North Carolina	9-4	127	
23	Baylor	10-3	110	
24	St. John's	13-0	105	
25	Creighton	9-4	48	

THE POLLS \cdot

Others receiving votes: Illinois 32, Florida State 29, Arkansas 24, Villanova 20, Middle Tennessee 12, Texas 9, Columbia 7, South Florida 7, Tennessee 2, Nebraska 1

USA Today Coaches Poll

Rk.	Team (No. 1 votes)	Rec.	Pts.
1	South Carolina (32)	14-0	800
2	Stanford	15-1	768
3	Ohio St.	15-0	729
4	Notre Dame	12-1	699
5	Connecticut	11-2	638
6	Louisiana State	14-0	619
7	Indiana	13-1	618
8	Utah	14-0	545
9	NC State	12-2	532
10	Virginia Tech	12-2	527
11	Iowa State	9-2	441
12	lowa	11-4	392
13	Arizona	12-2	372
14	Maryland	12-3	363
15	UCLA	13-2	349
16	Oklahoma	11-1	319
17	Oregon	11-3	262
18	North Carolina	9-4	235
19	Michigan	12-2	228
20	Gonzaga	14-2	212
21	Baylor	10-3	174
22	Duke	13-1	161
23	St. John's	13-0	91
24	Creighton	9-4	85
25	Kansas	11-1	68

Others receiving votes: Arkansas 44; Illinois 24; Florida Gulf Coast 20; Florida State 18; Virginia 13; South Florida 12; Texas 11; Middle Tennessee St. 9; Louisville 9; Villanova 4; Texas Tech 4: Columbia 4: Drexel 1

ACC STANDINGS

ACC CTAILDINGS						
	Team	ACC Rec.	ACC Pct.	Overall Rec.	Overall Pct.	Win Streak
1.	Duke	4-0	1.000	14-1	.933	W9
2.	Florida State	4-0	1.000	15-2	.882	W4
3.	Notre Dame	3-0	1.000	12-1	.923	W6
4.	Louisville	3-1	.750	12-5	.706	W1
5.	Virginia Tech	3-2	.600	13-2	.867	W2
6.	NC State	2-2	.500	12-3	.800	L1
7.	Boston College	2-2	.500	12-5	.706	W1
8.	Virginia	2-2	.500	13-2	.867	L1
9.	Syracuse	2-2	.500	11-4	.733	W1
10.	Clemson	2-2	.500	11-5	.688	L1
11.	Miami	2-2	.500	9-6	.600	W2
12.	Wake Forest	1-4	.200	10-6	.625	L2
13.	North Carolina	0-3	.000	9-5	.643	L4
14.	Georgia Tech	0-4	.000	9-6	.600	L3
15.	Pittsburgh	0-4	.000	7-8	.467	L3
	-					

^{*}updated 1/3/23

NCAA STATS

Team	_
Category (Value)	.NCAAACC
Assist/Turnover Ratio (0.92)	115 10
Assists Per Game (15.7)	
Blocks Per Game (2.3)	
Field Goal Percentage (43.4)	
FG Percentage Defense (41.2)	246 15
Fouls Per Game (17.9)	
FT Attempts Per Game (19.07)	91 6
Free Throw Percentage (70.6)	158 8
FT Made Per Game (13.47)	94 6
Rebound Margin (8.5)	36 6
Rebounds (25.8)	161 12
Rebounds (15)	
Rebounds Per Game (40.8)	63 7
Scoring Defense (63.3)	
Scoring Margin (12.6)	57 9
Scoring Offense (75.9)	46 7
Steals Per Game (10.9)	
3-Point Attempts Per Game (20.6)	
3-Point Percentage (32)	138 9
3-Point Percentage Defense (31.4)	21411
3-Pointers Per Game (6.6)	
Turnover Margin (3.4)	71 6
Turnovers Forced Per Game (20.47)35 1
Turnovers Per Game (17.1)	221 14
Winning Percentage (60)	136 13
Individual (Top-75 Nationally)	
Individual (Top-75 Nationally) Category (Value)	.NCAAACC
Assist/Turnover Ratio	
Haley Cavinder (2.14)	57 5
3-Pointers Haley Cavinder (35)	50 F
naley Gaviriuei (33)	5
3-Point Field Goal Percentage	
Haley Cavinder (43.2)	39 3

NET TRACKER PT. II

• The ACC continues to prove that it is the best women's basketball conference. Below is a breakdown of the top conferences' NET rankings:

Top 25	Top 50	Top 100
5	9	14
5	8	10
4	9	11
4	9	11
4	4	9
2	2	7
	5 5 4 4 4	5 9 5 8 4 9 4 9 4 4

AN INTERNATIONAL ROSTER

- With the international flavor to the Miami roster, it comes as no surprise that seven Hurricanes have played on the world stage with their respective national teams.
- Lashae Dwyer and Latasha Lattimore suited up with the U23 Canadian Team at GLOBL JAM this summer. Lola Pendande was named the Star of the Generation (2000s) by the Spanish National Team organization, while Karla Erjavec has played on the Croatian National Team.
- In 2019, Chiso Okafor took home a bronze medal as Spain finished third at the FIBA U16 Women's European Championship. Moulayna Johnson Sidi Baba and Kenza Salgues also spent time with the Swedish and French national programs, respectively.

VS. 2022-23 OPPONENTS

OPPONENT	REC.	STRK	LAST MEETING
Ark-Pine Bluff	1-0	W1	W, 78-65 (12/6/21)
Boston College	29-19	L1	L, 79-66 (1/23/22)
Boston University	1-0	W1	W, 87-69 (1/11/90)
Clemson	17-8	W4	W, 76-40 (2/27/22)
Columbia	N/A	N/A	N/A
DePaul	0-1	L1	L, 89-83 (11/23/19)
Duke	5-16	W1	W, 61-55 (3/3/22)
Florida	14-28	W2	W, 77-64 (3/21/10)
Florida Atlantic	19-0	W19	W, 56-46 (11/18/21)
Florida State	18-48	W2	W, 76-59 (2/13/22)
Georgia Tech	19-17	W2	W, 51-39 (2/20/22)
Louisville	3-7	W1	W, 61-59 (3/4/22)
Loyola Chicago	2-0	W2	W, 81-43 (12/6/16)
MdEastern Shore	5-11	L3	L, 79-71 (11/26/17)
Michigan	2-2	W1	W, 76-59 (3/31/10)
North Carolina	12-15	L1	L, 85-38 (2/6/22)
North Carolina A&T	3-0	W3	W, 68-67 (11/22/19)
NC State	11-14	L4	L, 60-47 (3/6/22)
North Florida	6-0	W6	W, 81-39 (11/28/20)
Notre Dame	6-22	W1	W, 57-54 (3/5/22)
Pittsburgh	25-9	W8	W, 60-50 (2/17/22)
Stetson	20-4	W1	W, 54-39 (11/14/21)
Syracuse	22-12	W1	W, 71-65 (2/3/22)
Virginia	11-10	W1	W, 71-55 (2/15/22)
Virginia Tech	21-11	L5	L, 70-63 (2/24/22)
Wake Forest	16-11	W1	W, 66-59 (1/27/22)

^{*}All information is as of the start of the 2022-23 season

GAME-BY-GAME BREAKDOWN

Date	Opponent	Site	Time	TV	Jersey	Tip-off	Attend.	Result
11/7	MD-Eastern Shore	Coral Gables, Fla.	4 p.m.	ACCNX	White	Miami	1,548	W, 83-51
11/10	Stetson	Coral Gables, Fla.	11 a.m.	ACCNX	White	Miami	3,068	W, 80-56
11/13	Boston U.	Coral Gables, Fla.	1 p.m.	ACCNX	White	BU	1,708	W, 81-46
11/16	Florida Atlantic	Coral Gables, Fla.	6 p.m.	ACCNX	White	Miami	1,585	W, 75-42
11/20	DePaul	Chicago, III.	5 p.m.	FloHoops	Green	DePaul	1,237	L, 98-83
11/22	Loyola-Chicago	Chicago, III.	7 p.m.	ESPN+	Orange	Loyola	391	W, 63-45
11/25	NC A&T	Coral Gables, Fla.	3 p.m.	ACCNX	White	NC A&T	1,605	W, 97-54
11/27	Columbia	Coral Gables, Fla.	2 p.m.	ACCNX	White	CU	1,658	L, 78-71
12/1	Michigan	Coral Gables, Fla.	9 p.m.	ACCN	White	Mich.	1, 830	L, 76-64
12/4	North Florida	Coral Gables, Fla.	2 p.m.	ACCNX	White	UM	1,591	W, 85-45
12/11	Florida	Coral Gables, Fla.	4 p.m.	ACCN	White	Florida	3,251	L, 76-73
12/21	Florida State	Tallahassee, Fla.	12 p.m.	ACCNX	Green	FSU	3,022	L, 92-85
12/29	Notre Dame	Coral Gables, Fla.	6 p.m.	ACCN	White	ND	2,153	L, 66-63
1/1	Pittsburgh	Pittsburgh, Pa.	2 p.m.	ACCNX	Orange	Miami	636	W, 74-67
1/5	North Carolina	Coral Gables, Fla.	6 p.m.	ACCNX	White	Miami	2,044	W, 62-58
1/8	Virginia Tech	Coral Gables, Fla.	1 p.m.	RSN				
1/12	Georgia Tech	Atlanta, Ga.	8 p.m.	ACCN				
1/15	Wake Forest	Coral Gables, Fla.	2 p.m.	ACCNX				
1/19	NC State	Raleigh, N.C.	6 p.m.	ACCN				
1/26	Boston College	Coral Gables, Fla.	6 p.m.	RSN				
1/29	Wake Forest	Winston-Salem, N.C.	. 2 p.m.	ACCNX				
2/2	Clemson	Clemson, S.C.	8 p.m.	RSN				
2/5	Georgia Tech	Coral Gables, Fla.	12 p.m.	ACCN				
2/9	Florida State	Coral Gables, Fla.	6 p.m.	RSN				
2/12	Duke	Durham, N.C.	2 p.m.	RSN				
2/16	Clemson	Coral Gables, Fla.	6 p.m.	ACCNX				
2/19	Syracuse	Syracuse, N.Y.	1 p.m.	RSN				
2/23	Louisville	Louisville, Ky.	6 p.m.	ACCN				
2/26	Virginia	Coral Gables, Fla.	12 p.m.	ACCN				

*updated 1/6/22

IT'S A FAMILY TRADITION

Basketball is a family affair for several Canes:

- · Parents: Both Karla Erjavec's mother and father played professional basketball in Croatia and her dad served as an assistant coach for the Croatian national team from 2009-11. Haley and Hanna Cavinder's dad played basketball at Nova Southeastern from 1992-94.
- Cousins: Jasmyne Roberts has two cousins who played college basketball - Shaneese Bailey suited up for the Canes from 2016-18 and Courtney Williams played at South Florida (2012-16). Williams was drafted eighth overall in the 2016 WNBA Draft and has played for Connecticut, Phoenix and Atlanta.

CANES OVERSEAS

- · Miami currently has 13 alumni playing professional basketball overseas:
- > Czech Republic: Emese Hof
- > England: Hannah Shaw
- > France: Maeva Djaldi-Tabdi, Naomi Mbandu, Laura Quevedo
- > Hungary: Beatrice Mompremier
- > Puerto Rico: Mykea Gray
- > Romania: Adrienne Motley
- > Spain: Laura Cornelius, Serena Geldof
- > Turkey: Keyona Hayes, Jessica Thomas, Riguna Williams

MEIER'S LEGACY

- · Head Coach Katie Meier reached 400 career wins with the victory over South Florida in the first round of the NCAA Tournament last season.
- · Meier is one of 57 active Division I coaches to eclipse the 400-win mark and one of just 17 Power 5 coaches to do so.
- · With 324 career victories at the University of Miami, Meier is the Hurricanes' all-time winningest coach -- men's or women's basketball.

OFFSEASON PROMOTION

- · Fitzroy Anthony was elevated to the role of associate head coach during the offseason, after spending the 2021-22 season in the role of assistant head coach.
- Anthony enters his eighth season at Miami in 2022-23 and, during that time, has coached six All-ACC performers and helped Miami to the NCAA Tournament in five of the seven years he has been on staff.

STANDIN' IN THE HALL OF FAME

• The Miami women's basketball program recently had another addition announced to the UM Sports Hall of Fame as 2012 graduate Riguna Williams was named a Class of 2023 inductee.

STARTING LINFUPS

		OIAI				
Date	Opponent	1	2	3	4	5
11/7	MD-Eastern Shore	Erjavec	Cavinder, Hal.	Williams	Harden	Pendande
11/10	Stetson	Erjavec	Cavinder, Hal.	Williams	Harden	Pendande
11/13	Boston U.	Erjavec	Cavinder, Hal.	Williams	Harden	Pendande
11/16	Florida Atlantic	Erjavec	Cavinder, Hal.	Williams	Harden	Pendande
11/20	DePaul	Erjavec	Cavinder, Hal.	Williams	Harden	Pendande
11/22	Loyola-Chicago	Erjavec	Cavinder, Hal.	Williams	Harden	Pendande
11/25	NC A&T	Erjavec	Cavinder, Hal.	Williams	Harden	Pendande
11/27	Columbia	Erjavec	Cavinder, Hal.	Williams	Harden	Pendande
12/1	Michigan	Erjavec	Cavinder, Hal.	Williams	Harden	Pendande
12/4	North Florida	Erjavec	Cavinder, Hal.	Williams	Harden	Pendande
12/11	Florida	Erjavec	Cavinder, Hal.	Williams	Harden	Pendande
12/21	Florida State	Erjavec	Cavinder, Hal.	Williams	Harden	Pendande
12/29	Notre Dame	Erjavec	Cavinder, Hal.	Williams	Harden	Pendande
1/1	Pittsburgh	Erjavec	Cavinder, Hal.	Williams	Harden	Pendande
1/5	North Carolina	Erjavec	Cavinder, Hal.	Williams	Harden	Pendande
1/8	Virginia Tech					
1/12	Georgia Tech					
1/15	Wake Forest					
1/19	NC State					
1/26	Boston College					

NET TRACKER

MIAMI BY WEEK	
Date	NET
12/5	49
12/12	62
12/19	62
12/26	63
1/2	53
1/9	
1/16	
1/23	
1/30	
2/6	
2/13	
2/20	
2/27	
3/6	

OPPONENT NET RANKING

Previously Played	NET then	NET now
Maryland Eastern Shore	-	303
Stetson	-	256
Boston U.	-	167
Florida Atlantic	-	238
DePaul	-	67
Loyola Chicago	-	233
NC A&T	-	237
Columbia	-	33
Michigan	-	18
North Florida	-	337
Florida	93	82
Florida State	31	15
Notre Dame	10	7
Pittsburgh	111	115
North Carolina	26	27

To Be Played	Date	NET now
Virginia Tech	1/8	14
Georgia Tech	1/12 & 2/5	70
Wake Forest	1/15 & 1/29	73
NC State	1/19	13
Boston College	1/26	75
Clemson	2/2 & 2/16	62
Florida State	2/9	15
Duke	2/12	9
Syracuse	2/19	63
Louisville	2/23	30
Virginia	2/26	29

^{*}updated 1/6/22

1/29

2/2

2/5

2/9

2/19

2/12 Duke 2/16

Wake Forest

Georgia Tech

Florida State

Clemson

Clemson

Syracuse 2/23 Louisville Virginia



SPECIALTY STATS

			UM Big	Opp Big			UM in	Opp in		Pts 0	ff TOs	Р	aint	2nd	l Ch	Fast	Brk	Ве	nch
Date	Opponent	W/L	Lead	Lead	Ties	Chg	Lead	Lead	Tied	UM	Opp	UM	Opp	UM	Орр	UM	Opp	UM	Opp
11/7	UMES	W	37 (4th)	4 (1st)	1	1	35:48	2:40	1:32	37	15	42	16	25	7	13	4	42	15
11/10	Stetson	W	26 (4th)	1 (1st)	0	1	38:58	1:02	-	26	10	34	18	16	2	12	6	16	20
11/13	Boston U.	W	45 (4th)	-	-	-	38:47	-	1:13	27	12	40	20	19	6	11	8	46	21
11/16	Florida Atlantic	W	37 (4th)	2 (1st)	1	3	36:08	2:22	1:32	25	6	50	22	12	8	22	2	42	14
11/20	DePaul	L	3 (1st)	20 (3rd)	6	6	1:22	35:35	3:03	19	17	36	32	17	15	18	7	33	9
11/22	Loyola-Chicago	W	24 (4th)	-	-	-	37:03	-	2:57	17	6	44	24	10	11	15	5	28	6
11/25	NC A&T	W	46 (4th)	3 (1st)	-	1	38:12	1:22	00:26	36	4	36	26	17	7	12	2	51	12
11/27	Columbia	L	6 (2nd)	9 (4th)	5	14	9:02	29:14	1:34	7	6	42	30	6	8	17	9	18	9
12/1	Michigan	L	2 (2nd)	16 (4th)	5	2	00:17	36:12	3:31	11	28	32	28	16	4	2	3	24	8
12/4	North Florida	W	43 (4th)	3 (1st)	3	2	32:22	4:28	3:10	34	10	30	22	15	2	18	5	51	16
12/11	Florida	L	12 (2nd)	6 (1st)	7	12	33:57	8:27	2:36	21	17	22	26	17	17	5	17	14	22
12/21	Florida State	L	-	16 (4:43)	-	-	-	39:51	00:09	18	23	36	34	21	8	18	19	27	22
12/29	Notre Dame	L	3 (4th)	13 (1st)	7	3	2:37	30:20	7:03	19	10	36	32	12	7	22	6	25	17
1/1	Pittsburgh	W	12 (1st)	2 (2nd)	3	4	36:19	1:34	2:07	18	17	38	28	17	8	17	20	27	13
1/5	North Carolina	W	1 (8:20)	10 (2nd)	10	1	36:47	2:16	00:57	11	13	22	16	7	9	8	5	19	6
1/8	Virginia Tech																		

- Vırgınia Tech
- 1/12 Georgia Tech
- 1/15 Wake Forest
- 1/19 NC State
- 1/26 Boston College
- 1/29 Wake Forest
- 2/2 Clemson
- 2/5 Georgia Tech
- 2/9 Florida State
- 2/12 Duke
- 2/16 Clemson
- 2/19 Syracuse
- 2/23 Louisville
- 2/27 Clemson

March

6

QUARTER-BY-QUARTER BREAKDOWN

Quarter	PTS	Opp PTS	Margin	FG%	Opp FG%	3FG%	Opp 3FG%	FT%	Opp FT%	REB	AST	TO	STL	BLK
First	290	232	+58	.502	.419	.466	.371	.647	.720	129	38	74	46	12
Second	271	204	+67	.396	.392	.278	.290	.744	.435	179	48	68	43	6
Third	303	234	+69	.456	.410	.337	.275	.768	.661	149	59	56	40	7
Fourth	258	269	-11	.390	.428	.258	.323	.671	.831	160	61	57	34	10
Overtime	8	11	-3	.286	.250	.000	.000	.667	.900	6	0	1	0	0

MONTH-BY-MONTH BREAKDOWN

Month November	Record 6-2	PPG 79.1	Opp PPG 58.8	Margin +20.4	FG% .448	Opp FG% .389	3FG% .304	Opp 3FG% .299	RPG 42.6	APG 16.3	SPG 11.0	BPG 3.0
December	1-4	74.0	71.0	+3.0	.413	.474	.321	.351	38.4	15.2	11.4	2.0
January	2-0	68.0	62.5	+5.5	.432	.364	.381	.304	39.5	15.0	9.0	0.5
February												

MIAMI HURRICANES ROSTER

NUMERICAL

#	NAME	POS.	HT.	CL.	HOMETOWN / HS / LAST SCHOOL
0	Kenza Salgues	G	5-9	Sr.	Montpellier, France / INSEP
1	Moulayna Johnson Sidi Baba	G/F	6-1	Sr.	Stockholm, Sweden / Solna Gymnasium
3	Destiny Harden	F	6-0	Gr.	Chicago, III. / Morgan Park / West Virginia
4	Jasmyne Roberts	G	5-10	So.	Jacksonville, Fla. / Bishop Kenny
5	Karla Erjavec	G	5-10	Gr.	Zagreb, Croatia / Sport Gymnasium / Wyoming
12	Ja'Leah Williams	G	5-9	So.	Pompano Beach, Fla. / Blanche Ely
13	Lashae Dwyer	G	5-8	So.	Toronto, Ontario, Canada / Webb School
14	Haley Cavinder	G	5-6	Sr.	Gilbert, Ariz. / Gilbert / Fresno State
15	Hanna Cavinder	G	5-6	Sr.	Gilbert, Ariz. / Gilbert, Fresno State
21	Lola Pendande	F	6-4	Sr.	Almeria, Spain / Ribet Academy / Utah
22	Chiso Okafor	F	6-1	So.	Mataró, Spain / IES Llavaneres
32	Lazaria Spearman	F	6-4	Fr.	Dacula, Ga. / Dacula
35	Latasha Lattimore	F	6-4	So.	Toronto, Ontario, Canada / Royal Crown / Texas
44	Kyla Oldacre	С	6-6	Fr.	Mason, Ohio / Mason

ALPHABETICAL

#	NAME	POS.	HT.	CL.	HOMETOWN / HS / LAST SCHOOL
14	Haley Cavinder	G	5-6	Sr.	Gilbert, Ariz. / Gilbert / Fresno State
15	Hanna Cavinder	G	5-6	Sr.	Gilbert, Ariz. / Gilbert, Fresno State
13	Lashae Dwyer	G	5-8	So.	Toronto, Ontario, Canada / Webb School
5	Karla Erjavec	G	5-10	Gr.	Zagreb, Croatia / Sport Gymnasium / Wyoming
3	Destiny Harden	F	6-0	Gr.	Chicago, III. / Morgan Park / West Virginia
1	Moulayna Johnson Sidi Baba	G/F	6-1	Sr.	Stockholm, Sweden / Solna Gymnasium
35	Latasha Lattimore	F	6-4	So.	Toronto, Ontario, Canada / Royal Crown / Texas
22	Chiso Okafor	F	6-1	So.	Mataró, Spain / IES Llavaneres
44	Kyla Oldacre	С	6-6	Fr.	Mason, Ohio / Mason
21	Lola Pendande	F	6-4	Sr.	Almeria, Spain / Ribet Academy / Utah
4	Jasmyne Roberts	G	5-10	So.	Jacksonville, Fla. / Bishop Kenny
0	Kenza Salgues	G	5-9	Sr.	Montpellier, France / INSEP
32	Lazaria Spearman	F	6-4	Fr.	Dacula, Ga. / Dacula
12	Ja'Leah Williams	G	5-9	So.	Pompano Beach, Fla. / Blanche Ely

BASKETBALL STAFF

Head Coach: Katie Meier (Duke '89 [B.A] & '90 [M.A.], 18th season)

Assistant Head Coach: Fitzroy Anthony (Palm Beach Atlantic '08, eighth season)

Assistant Coach: Shenise Johnson (Miami '12, second season)
Assistant Coach: Josh Petersen (Florida Sate '12, first season)

Director of Ops. / Recruiting: Lonnette Hall (CSU-Northridge '94, 16th season) Director of Ops. / Special Projects: Margie Gill (Florida '03, ninth season)
Assistant Director of Ops.: Maria Brown (Miami '14, first season)

Director of Scouting / Analytics: Logan Hogrefe (Ohio State '20, second season)

Creative Content Specialist: Teren Hart (Miami '16, second season) Strength Coach: Brianne Brown (Southern Utah '15, first season) Athletic Trainer: Silver Harris (Miami '18, second season)

PRONUNCIATION GUIDE

NAME	FIRST	LAST	HOMETOWN
Lashae Dwyer	lah-SHAY	Dw-eye-ur	
Karla Erjavec	CAR-lah	AIR-yeh-vets	ZAH-greb
Latasha Lattimore	luh-TASH-uh	LAT-ih-more	
Katie Meier		MY-urr	
Chiso Okafor	CHEE-so	oh-kah-FOR	mah-tah-ROE
Kyla Oldacre	KYE-luh	OLD-ay-curr	
Lola Pendande		pen-DAHN-day	
Kenza Salgues		SAHL-guh	MOHN-pill-ee-AY
Moulayna Johnson Sidi Baba	Moo-LAY-nah	See-dee Bah-bah	
Ja'Leah Williams	juh-LEE-ah		

CLASS BREAKDOWN

Freshmen	2
Kyla Oldacre	
Lazaria Spearman	
Sophomores	5
Lashae Dwyer	
Latasha Lattimore	
Chiso Okafor	
Jasmyne Roberts	
Ja'Leah Williams	
Seniors	5
Haley Cavinder	
Hanna Cavinder	
Moulayna Johnson Sidi Baba	
Lola Pendande	
Kenza Salgues	
Ç	
Graduate	2
Karla Erjavec	
Destiny Harden	
•	

GEOGRAPHIC BREAKDOWN

OLUGIKAI IIIO DIKLAKDUIII
Arizona
Haley Cavinder
Hanna Cavinder
Canada
Lashae Dwyer
Latasha Lattimore
Croatia
Karla Erjavec
Florida
Jasmyne Roberts
Ja'Leah Williams
France
Kenza Salgues
Georgia
Lazaria Spearman
Illinois
Destiny Harden
Ohio
Kyla Oldacre
Spain 2
Chiso Okafor
Lola Pendande

Moulayna Johnson Sidi Baba

Sweden

RECORD WHEN — last time it happened

- KEPOKD MUEN -
At home7-4
On the road2-2
Neutral site0-0
Scoring 90-plus points1-0
Scoring 80-plus points5-2
Scoring 70-plus points7-4
Scoring 60-plus points9-6
Scoring under 60 points0-0
Allowing under 60 points8-0
Allowing under 50 points4-0
Allowing under 40 points0-0
Leading at halftime9-1
Trailing at halftime0-5
Tied at halftime
Outrebounding opponent9-2
Outrebounded by opponent
Higher field goal percentage9-0
Lower field goal percentage0-6
Field goal percentage tied0-0
Fewer turnovers
More turnovers
Turnovers tied
40-plus field goal percentage8-4
Under 40 field goal percentage1-2
30-plus 3-point field goal percentage6-4
Under 30 3-point field goal percentage3-2
90-plus free throw percentage1-0
80-plus free throw percentage1-1
70-plus free throw percentage6-3
Under 70 free throw percentage3-3
20-plus 3-point attempts6-2
Under 20 3-point attempts
More free throw attempts7-1
Fewer free throw attempts2-5
Free throw attempts tied
Fewer made free throws
Made free throws tied
40-plus free throw attempts
30-plus free throw attempts
20-plus free throw attempts
Under 20 free throw attempts6-3
20-plus turnovers forced6-2
15-plus turnovers forced9-5
10-plus turnovers forced9-6
Under 10 turnovers forced0-0
15-plus turnovers6-4
Under 15 turnovers3-2
20-plus assists2-0
15-plus assists
Under 15 assists2-4
More 3-pointers made6-1
Fewer 3-pointers made1-4
3-pointers made tied2-1
One possession games0-2 Final margin 10 or more points7-2
Final margin fewer than 10 points24
Final margin fewer than 5 points1-2
Overtime game
With a 30-point scorer0-0
With a 20-point scorer3-3
With a 10-plus rebounder3-2
Versus ranked opponents1-2
Wearing white jerseys7-4
Wearing orange jerseys2-0
Wearing green jerseys0-2
Wearing black jerseys0-0
Wearing pink jerseys0-0
On Sundays
On Mondays1-0
On Tuesdays1-0
On Wednesdays1-1
On Thursdays
On Fridays1-0 On Saturdays0-0
Day games
Night games

MIAMI INDIVIDUAL	
Scored 20-29 points	Haley Cavinder (21) at Pittsburgh (1/3/23)
	Beatrice Mompremier (31) at [19/20] DePaul (11/23/19)
Scored 40+ points	
Consecutive 20-point gamesKelsey	Marshall (20 vs. [4/6] Indiana, 24 vs. [8/8] Maryland) (11/27-12/2/21)
Made 10-14 field goals	
Made 15+ field goals	Tamara James (17) vs. Fairfield (12/28/04)
Made six 3-point field goals	
Made seven-plus 3-point field goals	
Made 10-14 free throws	Emese Hof (11) at [13/14] Syracuse (1/23/19)
Made 15+ free throws	
Had 15-19 rebounds	Moulayna Johnson Sidi Baba (16) vs. Syracuse (2/3/22)
Had 20+ rebounds	Beatrice Mompremier (22) vs. [22/20] Arizona State (3/24/19)
Had 10+ assists	Laura Cornelius (10) at [13/14] Syracuse (1/23/19)
	Brianna Jackson (5) at [14/14] Florida State (1/26/20)
Had a double-double	
20 points and 20 rebounds E	leatrice Mompremier (24 pts, 21 reb) vs. [11/11] Marquette (11/15/18)
MIAMI TEAM	
Scored 80-89 points	85 at Florida State (12/21/22)
	97 vs. NC A&T (11/25/22)
Scored 100+ points	103 vs. Florida A&M (12/28/18)
	ne
Had 50-59 rebounds	50 vs. FAU (11/16/22)
Made 30-34 field goals	31 at Florida State (12/21/22)
	35 vs. Robert Morris (12/12/21)
	41 vs. UL-Monroe (12/16/11)
	12 vs. North Florida (12/4/22)
	16 vs. Alabama (12/21/18)
Made 20-29 free throws	21 vs. NC A&T (11/25/22)
	34 vs. Boston College (1/27/19)
	3), Harden (20), Cavinder (17), Williams (11) at Florida St. (12/21/22)
Five players with 10+ points Dialdi-Tabd	(10), Erjavec (14), Marshall (12), Pendande (11), Williams (10) vs. USF (2/18/22)
Two players with 20+ points	Lashae Dwyer (23), Destiny Harden (20) at Florida State (12/21/22)
	s Emese Hof (12), Beatrice Mompremier (10) vs. FGCU (3/22/19)
Two players with double-doubles	Mompremier (21 pts, 10 reb), Hof (10 pts, 12 reb) vs. FGCU (3/22/19)
Won by 10-19 points	
Won in overtime	
Defeated a ranked engagest	62-58 vs. [22/18] North Carolina (1/5/23)
Lost to a ranked engaged	
Defected a tan 6.10 appearant	EG E4 vo. [9/40] Florido Ctoto (2/2/47)
Lost to a ton 6 10 appoint	
Lost to a top-5 opportent	
MIAMI ODDONENT	
MIAMI OPPONENT	0E at [2//22] North Carolina (0/0/00)
Scored 90-99 points	92 at Florida State (12/21/22)
Won by 20, 20 noints	
Was by 40 40 points	
Won by 50 - points	
vvon by 50+ points	
individual scored 30-39 points	Darrione Rogers (36) & Aneesah Morrow (35) at DePaul (11/20/22)
Individual had 20+ rebounds	
	Taylor Koenen (5) at North Carolina (1/16/20)
Individual had 5+ blocks	Khadijah Brown (5) vs. Arkansas-Pine Bluff (12/6/21)



MEIER'S CAREER

Assistant Coach 1993-94 1994-99

UNC Asheville Tulane

Associate Head Coach

1999-2001 Tulane

Head Coach

Tulario

2001-05 2005-pres. Charlotte Miami

EDUCATION

Wheaton Central High School, 1985 Duke University

> B.A. English (Literature), 1989 M.A. English (Teaching English), 1990

NCAA APPEARANCES

2003 - Charlotte - First Round

2011 - Miami - Second Round

2012 - Miami - Second Round

2013 - Miami - First Round

2015 - Miami - Second Round

2016 - Miami - First Round

2017 - Miami - Second Round

2018 - Miami - First Round

2019 - Miami - Second Round

2022 - Miami Second Round

WNIT APPEARANCES

2004 - Charlotte - Second Round

2005 - Charlotte - First Round

2006 - Miami - Second Round

2010 - Miami - Finals

2014 - Miami - First Round

PLAYING CAREER

Wheaton Central High School, 1981-85 Duke University, 1985-90 BBC Mini-Flat Waregem (Belgium), 1990-93

MISCELLANEOUS

ACC Rookie of the Year, 1986
GTE Academic All-American, 1988
First Team All-ACC, 1990
Kodak/WBCA District All-American, 1990
Duke Hall of Honor Inductee, 2002
ACC 50th Anniversary Team, 2002
C-USA Coach of the Year, 2003
WBCA Regional Coach of the Year, 2003
ACC Legend, 2006
Wheaton Central HS HOF Inductee, 2009
ACC Coach of the Year, 2011
WBCA Region 2 Coach of the Year, 2011
AP National Coach of the Year, 2011
USA Basketball Coach of the Year, 2013
UM Sports HOF Inductee, 2017

HEAD COACH KATIE MEIER

18th Season | Duke, 1989 (B.A.) | Duke, 1990 (M.A.)

Career Record: 406-262 | UM Record: 330-217 | ACC Record: 138-134

Katie Meier completed her 17th season at the helm of the Hurricanes' women's basketball program in 2021-22. A well-known and respected figure in women's basketball with 21 years of head coaching experience, Meier has worked tirelessly to put her mark on Miami's program and to build a winning tradition.

In her 17 seasons leading the Canes, Meier has amassed 10 20-win seasons and coached the team to 12 postseason appearances, including 10 straight from 2009-2019. Meier is the all-time winningest basketball coach – men's or women's – at Miami with 324 career victories.

Through the 2021-22 campaign, Meier boasts a career record of 400-256 and holds a 324-211 mark during her time heading up the Miami program

Honors and Accolades

Meier has been recognized for her coaching success numerous times throughout her career. From being named a co-recipient of the 2013 USA Basketball National Coach of the Year award following a 9-0 record and gold medal at the 2013 FIBA U19 World Championship, to being inducted into the University of Miami Sports Hall of Fame in 2017, Meier's name has become synonymous with elite basketball.

One of the most prestigious honors bestowed on Meier came at the conclusion of the 2010-11 season when she was named the Associated Press National Coach of the Year - sharing the award with Connecticut's Geno Auriemma and Stanford's Tara VanDerveer. That season, Meier led the Hurricanes into the NCAA tournament for the first time since 2004 and coached the Canes to their first NCAA Tournament win since 1993.

The Canes entered the 2010-11 season with high internal expectations, but were picked eighth in the Preseason ACC Poll. Miami exceeded all outside expectations posting a perfect 20-0 record inside BankUnited Center and finished conference play with a 12-2 record, earning their first regular season conference title since joining the league in 2004. As a result, Meier was named the ACC Coach of the Year and later would be selected as the WBCA/RUSSELL ATHLETIC Region 2 Coach of the Year, as voted on by her peers.

During the 2011-12 season, Meier coached the Canes to their highest ranking in program history at No. 5. Miami went undefeated at home for the second consecutive season, pushing the home win streak to 40 games.

Six coaches who have been assistants for Meier during her head coaching career have gone on to earn Division I head coaching positions: Octavia Blue (Kennesaw State), Lynn Bria (Stetson), Amanda Butler (Florida and Clemson), Darrick Gibbs (North Florida), Carolyn Kieger (Penn State) and Stephanie McCormick (Western Carolina).

All About the Players

Meier has developed Miami into a program committed to its players and said players have flourished over the last 15 years.

Five All-Americans have emerged under Meier's tutelage: Tamara James (2006), Shenise Johnson (2011, 2012), Riquna Williams (2011, 2012), Adrienne Motley (2016) and Beatrice Mompremier (2019, 2020).

All five of those players were drafted into the WNBA following their time at Miami, most recently being Mompremier who was selected 20th overall by the Los Angeles Sparks in the 2020 WNBA Draft. In total, Meier has coached 24 players that have gone on to play professionally, whether that is in the WNBA or overseas.

Under Meier's direction, 12 players have earned All-ACC Team postseason accolades, including Shenise Johnson who earned ACC Player of the Year (2011). Five Canes have been tabbed to the ACC All-Defensive Team, while four rookies have made an appearance on the ACC All-Freshman Team. Emese Hof ('18), earned the first ACC Most Improved Player for Miami in program history.

Meier's players have also excelled in the classroom as 12 players have earned a spot on the ACC All-Academic team, with four players earning multi-year bids. Additionally, Miami has placed someone on the ACC Honor Roll in 15 of Meier's 15 seasons.

A New Era

Hired April 19, 2005, Meier was appointed by then-Miami AD Paul Dee in front of national and local media, fans, alumni and support staff, signifying the beginning of a new era.

Following an unprecedented career as one of the greatest athletes to ever play in the Atlantic Coast Conference, Meier quickly established herself in the coaching ranks. Following an impressive four-year tenure as the head coach at Charlotte where she helped bring the 49er program into national prominence, Meier made it clear that her goal was to make Miami one of the premier women's basketball programs in the country.

Creating a Winning Program

In her first season, Meier wasted little time in making the first steps towards those goals. The Hurricanes posted an impressive overall record of 17-13 and earned a berth into the second round of the 2006 WNIT. Standout Tamara James produced one of the greatest seasons ever seen by a UM player, becoming Miami's all-time leading scorer. James was selected with the eighth overall pick in the 2006 WNBA Draft by the Washington Mystics.

Over the next two years, the Hurricanes continued to develop under Meier's direction. Miami's Renee Taylor emerged as the ACC's leading scorer in 2006-07, while Maurita Reid finished the 2007-08 campaign with 110 steals (second in the ACC and fifth in the NCAA).

With the No. 21-ranked incoming recruiting class, Meier and the Hurricanes saw significant improvement during

the 2008-09 season. The freshman class was highlighted by McDonald's All-American Shenise Johnson of Henrietta, N.Y., and Riquna Williams from nearby Pahokee, Fla. Under Meier's guidance, Johnson was named the ACC Rookie of the Week on three occasions and was named to the ACC All-Freshmen team as well as ACC Honorable Mention. The versatile guard/forward also led the U19 USA team to a gold medal finish in the 2009 World Championships in Bangkok, Thailand.

The 2009-10 season was one of the most successful in program history. Under Meier's vision, the Hurricanes advanced to the WNIT Championship game. Miami posted a 22-14 overall record - the first 20-win campaign since the 2002-03 season and just the eighth all-time in history. In her sophomore season, Johnson was named first team All-ACC, while a healthy Riquna Williams garnered second-team honors. The tandem led Miami to a 5-1 WNIT record - the deepest postseason run in team history, with both earning all-tournament honors along the way.

Following the success of the 2009-10 campaign, Meier signed a contract extension through 2015 and the Hurricanes continued their rise in the ACC. Miami earned a conference regular season title in 2010-11 and returned to the NCAA Tournament for the first time in seven seasons. Johnson was named to four different All-America squads and became the second player in program history to be named the conference player of the year (Frances Savage - BIG EAST - 1992). Williams, along with Johnson, was named First Team All-ACC and was the conference scoring leader, posting 21.7 points per game.

Miami's dominance continued into the 2011-12 season. The Canes finished second in the conference standings with a record of 14-2 and were 26-6 overall, earning a No. 3 seed in the NCAA Tournament.

Seniors Shenise Johnson and Riquna Williams continued to shine in the ACC as the duo were second and third in the league in scoring and each were again named First Team All-ACC. Johnson was also named to the All-ACC Defensive Team for the third consecutive season and earned a place on five different All-America teams, including the WBCA squad for the second straight year. Williams earned AP All-America third team recognition in her final collegiate campaign as well.

After reaching the WNIT in 2014, Meier guided the Hurricanes back to the NCAA Tournament in 2015 and the 11th-seeded Hurricanes defeated No. 6 seed Washington in

the first round, before dropping their second round matchup against third-seeded lowa, the host school.

Earlier in the 2014-15 season, Meier also led the Hurricanes to the program's first win over a team in the top four of the AP Poll. They defeated No. 4/4 Notre Dame, 78-63, the Fighting Irish's only loss in their first two years in the ACC. Sophomore guard Adrienne Motley went on to be named a consensus First Team All-ACC pick after averaging 16.9 points on 49.2 percent shooting. Meier also earned her 250th career win during the season.

In 2015-16, Meier led Miami to a 24-9 record to tie for the fifth-most wins in a season in program history. Miami received a No. 5 seed the NCAA Tournament and made its fifth appearance in the field in the past six years. The 2015-16 campaign also saw the Hurricanes beat both Duke and North Carolina in the same year for the first time. The victory at North Carolina was good for the 200th of Meier's tenure at Miami. Adrienne Motley was also tabbed as a consensus First Team All-ACC honoree for the second straight year, in addition to garnering WBCA All-America Team Honorable Mention recognition.

In 2016-17, Meier guided the Hurricanes to a second straight 24-9 record. In the quarterfinals of the ACC Tournament, Miami again defeated a Florida State team ranked in the top 10, downing the No. 8/12 Seminoles, 56-54, to earn back-to-back semifinal appearances for the first time. The Hurricanes beat four top-25 teams, defeating three ranked teams – two of which were in the top 10 – away from home for the first time in the ACC era. Miami earned a No. 4 seed in the NCAA Tournament, hosting the first two rounds of play, and reached the second round for the fourth time in seven years.

Adrienne Motley and Jessica Thomas were both Second Team All-ACC picks in 2016-17, with Motley becoming Miami's fifth WNBA Draft pick. In addition, Motley, Thomas and Keyona Hayes formed the second Miami teammate trio to all reach 1,000 points and each signed a WNBA contract, the first time three Hurricanes in the same class did so.

Despite losing many talented players to graduation and injuries, Meier led the Hurricanes to a 21-11 finish in 2017-18 and surpassed 250 wins in her tenure with the program. Erykah Davenport, a Second Team All-ACC honoree, and Keyanna Harris became the first Miami seniors to make four straight NCAA Tournaments. Miami had two freshman all-league honorees for the first time since 1992-93 in the BIG EAST, as Mykea Gray and Kelsey Marshall both made the cut.

In 2018-19, Meier guided her team to a 10th consecutive postseason appearance, including an eighth trip to the NCAA Tournament in the last nine years and fifth straight NCAA Tournament bid. Miami also reached 20-plus wins for the ninth time in 10 years and double-digit ACC victories for the seventh time in nine years.

Establishing Her Legacy as a Player

Meier's success as a coach is a direct reflection of her playing career as a standout at Duke University. A four-year letter winner for the Blue Devils under head coach Debbie Leonard from 1986-90, Meier's name is scattered throughout the Duke record books.

She currently ranks among the school's all-time career leaders in scoring average (16.2 points per game), steals (232), free throws made (447) and free throws attempted (624). She is also listed among Duke's leaders in career points (1,761), field goals made (653), field goals attempted (1,283), assists (409) and rebounding average (6.1 rebounds per game).

Meier wasted no time making her mark at Duke, earning ACC Rookie of the Year and Basketball Yearbook Freshman All-America honors in 1986. Meier injured her knee in 1988 during her junior season and ultimately missed the entire 1988-89 campaign while recovering.

Meier returned to Duke for her senior season in 1990 without missing a beat, earning Kodak/WBCA District 2 All-America and All-ACC first team accolades while being named the Blue Devils' most valuable player.

In 2002, Meier was honored by Duke for her efforts as a player when she was named to the inaugural induction class in the Blue Devils' Hall of Honor. That same year, Meier was named to the ACC's 50th Anniversary Team. In 2006, she was once again honored by the conference when she was named an ACC Legend at the 2006 ACC Women's Basketball Tournament.

Meier's success on the court was only outdone by her accomplishments in the classroom. She was named to the Dean's List from 1986-88. In 1988 she also earned GTE Academic All-America Second Team honors.

After receiving a bachelor's degree in English with cum laude honors in 1989, Meier went on to earn a master's degree in teaching English from Duke in 1990.

Following her career at Duke, Meier moved overseas to play three seasons with BBC Mini-Flat Waregem in Belgium from 1990-93. There, she helped lead her team to three First Division regular season titles and one Belgian Cup Championship. While in Belgium, Meier also spent time teaching classes of conversational English while coaching teams of 15- to 17-year-olds.

A native of Wheaton, Ill., Meier graduated from Wheaton Central High School in 1985 and in October 2009 was inducted into her high school's athletic hall of fame.

MEIER YEAR-BY-YEAR									
		Overall	Conf.	Post-					
Year	School	W-L	W-L Finish	Season					
2001-02	Charlotte	16-13	7-7 t-7						
2002-03	Charlotte	21-9	12-2 1	NCAA 0-1					
2003-04	Charlotte	17-14	8-6 7	WNIT 1-1					
2004-05	Charlotte	22-9	9-5 t-5	WNIT 0-1					
2005-06	Miami	17-13	6-8 6	WNIT 1-1					
2006-07	Miami	11-19	2-12 11						
2007-08	Miami	9-21	2-12 12						
2008-09	Miami	13-17	2-12 t-10						
2009-10	Miami	22-14	4-10 t-10	WNIT 5-1					
2010-11	Miami	28-5	12-2 t-1	NCAA 1-1					
2011-12	Miami	26-6	14-2 2	NCAA 1-1					
2012-13	Miami	21-11	11-7 t-4	NCAA 0-1					
2013-14	Miami	16-15	8-8 8	WNIT 0-1					
2014-15	Miami	20-13	8-8 8	NCAA 1-1					
2015-16	Miami	24-9	10-6 t-5	NCAA 0-1					
2016-17	Miami	24-9	10-6 7	NCAA 1-1					
2017-18	Miami	21-11	10-6 t-6	NCAA 0-1					
2018-19	Miami	25-9	12-4 4	NCAA 1-1					
2019-20	Miami	15-15	7-11 t-11	-					
2020-21	Miami	11-11	8-10 -	-					
2021-22	Miami	21-13	10-8 t-7	NCAA 1-1					
2022-23	Miami	6-6	1-2 -						
<u> </u>	Overall	406-262	176-153	14-15					





Sr. • 5-9 • Montpellier, France

· Missed the 2021-22 season with a lower body injury

- · Has appeared in 32 games for the Hurricanes
- Led all freshmen in 3-pointers made with 11 in 2019-20
- Ranked the No. 20 international player in the 2018 class by ProspectsNations.com
- Has represented France at multiple FIBA events, including the U18 Women's European Championship (Division A) in Udine, Italy
- Graduated from INSEP, a French training institute for the nation's elite athletes between 15-18 (alums include Tony Parker and Clint Capela)





2022-23 game-by-game

Date 07/2022	GS	MIN	FG-FGA	DCT	l i														
07/2022				PCI	3FG-3FGA	PCT	FT-FTA	PCT	OFF	DEF 1	ГОТ	AVG	PF	Α	то	BLK	STL	PTS	AVG
01/2022		08:13	0-5	.000	0-4	.000	0-0	.000	1	0	1	1.0	1	0	1	0	0	0	0.0
13/2022		05:10	0-2	.000	0-2	.000	0-0	.000	0	0	0	0.5	0	2	0	0	0	0	0.0
16/2022		06:09	0-3	.000	0-2	.000	0-0	.000	1	1	2	1.0	0	0	0	0	0	0	0.0
22/2022		02:24	0-1	.000	0-1	.000	0-0	.000	0	1	1	1.0	1	0	0	0	0	0	0.0
25/2022		05:21	1-3	.333	1-3	.333	0-0	.000	0	0	0	8.0	0	0	0	0	0	3	0.6
04/2022		10:27	3-6	.500	2-5	.400	0-0	.000	0	1	1	8.0	1	0	1	0	0	8	1.8
21/2022		00:22	0-1	.000	0-1	.000	0-0	.000	0	0	0	0.7	0	0	0	0	0	0	1.6
	0	38:07	4-21	.190	3-18	.167	0-0	.000	2	3	5	0.7	3	2	2	0	0	11	1.6
1 2 0	6/2022 2/2022 5/2022 4/2022	6/2022 2/2022 5/2022 4/2022 1/2022	6/2022 06:09 2/2022 02:24 5/2022 05:21 4/2022 10:27	6/2022 06:09 0-3 2/2022 02:24 0-1 5/2022 05:21 1-3 4/2022 10:27 3-6 1/2022 00:22 0-1	6/2022 06:09 0-3 .000 2/2022 02:24 0-1 .000 5/2022 05:21 1-3 .333 4/2022 10:27 3-6 .500 1/2022 00:22 0-1 .000	6/2022 06:09 0-3 .000 0-2 2/2022 02:24 0-1 .000 0-1 5/2022 05:21 1-3 .333 1-3 4/2022 10:27 3-6 .500 2-5 1/2022 00:22 0-1 .000 0-1	6/2022 06:09 0-3 .000 0-2 .000 2/2022 02:24 0-1 .000 0-1 .000 5/2022 05:21 1-3 .333 1-3 .333 4/2022 10:27 3-6 .500 2-5 .400 1/2022 00:22 0-1 .000 0-1 .000	6/2022 06:09 0-3 .000 0-2 .000 0-0 2/2022 02:24 0-1 .000 0-1 .000 0-0 5/2022 05:21 1-3 .333 1-3 .333 0-0 4/2022 10:27 3-6 .500 2-5 .400 0-0 1/2022 00:22 0-1 .000 0-1 .000 0-0	6/2022 06:09 0-3 .000 0-2 .000 0-0 .000 2/2022 02:24 0-1 .000 0-1 .000 0-0 .000 5/2022 05:21 1-3 .333 1-3 .333 0-0 .000 4/2022 10:27 3-6 .500 2-5 .400 0-0 .000 1/2022 00:22 0-1 .000 0-1 .000 0-0 .000	6/2022 06:09 0-3 .000 0-2 .000 0-0 .000 1 2/2022 02:24 0-1 .000 0-1 .000 0-0 .000 0 5/2022 05:21 1-3 .333 1-3 .333 0-0 .000 0 4/2022 10:27 3-6 .500 2-5 .400 0-0 .000 0 1/2022 00:22 0-1 .000 0-1 .000 0-0 .000 0	6/2022 06:09 0-3 .000 0-2 .000 0-0 .000 1 1 2/2022 02:24 0-1 .000 0-1 .000 0-0 .000 0 1 5/2022 05:21 1-3 .333 1-3 .333 0-0 .000 0 0 4/2022 10:27 3-6 .500 2-5 .400 0-0 .000 0 1 1/2022 00:22 0-1 .000 0-1 .000 0-0 .000 0 0	6/2022 06:09 0-3 .000 0-2 .000 0-0 .000 1 1 2 2/2022 02:24 0-1 .000 0-1 .000 0-0 .000 0 1 1 1 5/2022 05:21 1-3 .333 1-3 .333 0-0 .000 0 0 0 0 0 4/2022 10:27 3-6 .500 2-5 .400 0-0 .000 0 0 0 1 1 1 1 1 1 1 1 1 1 1 1 1 1 2 1	6/2022 06:09 0-3 .000 0-2 .000 0-0 .000 1 1 2 1.0 2/2022 02:24 0-1 .000 0-1 .000 0-0 .000 0 1 <td< td=""><td>6/2022 06:09 0-3 .000 0-2 .000 0-0 .000 1 1 2 1.0 0 2/2022 02:24 0-1 .000 0-1 .000 0-0 .000 0 1 1 1 1 1 0 1 5/2022 05:21 1-3 .333 1-3 .333 0-0 .000 <td< td=""><td>6/2022 06:09 0-3 .000 0-2 .000 0-0 .000 1 1 2 1.0 0 0 2/2022 02:24 0-1 .000 0-1 .000 0-0 .000 0 1 1 1 1 0 0 5/2022 05:21 1-3 .333 1-3 .333 0-0 .000 <td< td=""><td>6/2022 06:09 0-3 .000 0-2 .000 0-0 .000 1 1 2 1.0 0 0 0 0 2 0.00 0-0 .000 0 1 1 2 1.0 0 0 0 0 0 1 1 1.0 0</td></td<><td>6/2022 06:09 0-3 .000 0-2 .000 0-0 .000 1 1 2 1.0 0</td><td>6/2022 06:09 0-3 .000 0-2 .000 0-0 .000 1 1 2 1.0 0 0 0 0 0 2/2022 02:24 0-1 .000 0-1 .000 0-0 .000 0 1 1 1 0 0 0 0 0 5/2022 05:21 1-3 .333 1-3 .333 0-0 .000 <td< td=""><td>6/2022 06:09 0-3 .000 0-2 .000 0-0 .000 1 1 2 1.0 0</td></td<></td></td></td<></td></td<>	6/2022 06:09 0-3 .000 0-2 .000 0-0 .000 1 1 2 1.0 0 2/2022 02:24 0-1 .000 0-1 .000 0-0 .000 0 1 1 1 1 1 0 1 5/2022 05:21 1-3 .333 1-3 .333 0-0 .000 0 <td< td=""><td>6/2022 06:09 0-3 .000 0-2 .000 0-0 .000 1 1 2 1.0 0 0 2/2022 02:24 0-1 .000 0-1 .000 0-0 .000 0 1 1 1 1 0 0 5/2022 05:21 1-3 .333 1-3 .333 0-0 .000 <td< td=""><td>6/2022 06:09 0-3 .000 0-2 .000 0-0 .000 1 1 2 1.0 0 0 0 0 2 0.00 0-0 .000 0 1 1 2 1.0 0 0 0 0 0 1 1 1.0 0</td></td<><td>6/2022 06:09 0-3 .000 0-2 .000 0-0 .000 1 1 2 1.0 0</td><td>6/2022 06:09 0-3 .000 0-2 .000 0-0 .000 1 1 2 1.0 0 0 0 0 0 2/2022 02:24 0-1 .000 0-1 .000 0-0 .000 0 1 1 1 0 0 0 0 0 5/2022 05:21 1-3 .333 1-3 .333 0-0 .000 <td< td=""><td>6/2022 06:09 0-3 .000 0-2 .000 0-0 .000 1 1 2 1.0 0</td></td<></td></td></td<>	6/2022 06:09 0-3 .000 0-2 .000 0-0 .000 1 1 2 1.0 0 0 2/2022 02:24 0-1 .000 0-1 .000 0-0 .000 0 1 1 1 1 0 0 5/2022 05:21 1-3 .333 1-3 .333 0-0 .000 0 <td< td=""><td>6/2022 06:09 0-3 .000 0-2 .000 0-0 .000 1 1 2 1.0 0 0 0 0 2 0.00 0-0 .000 0 1 1 2 1.0 0 0 0 0 0 1 1 1.0 0</td></td<> <td>6/2022 06:09 0-3 .000 0-2 .000 0-0 .000 1 1 2 1.0 0</td> <td>6/2022 06:09 0-3 .000 0-2 .000 0-0 .000 1 1 2 1.0 0 0 0 0 0 2/2022 02:24 0-1 .000 0-1 .000 0-0 .000 0 1 1 1 0 0 0 0 0 5/2022 05:21 1-3 .333 1-3 .333 0-0 .000 <td< td=""><td>6/2022 06:09 0-3 .000 0-2 .000 0-0 .000 1 1 2 1.0 0</td></td<></td>	6/2022 06:09 0-3 .000 0-2 .000 0-0 .000 1 1 2 1.0 0 0 0 0 2 0.00 0-0 .000 0 1 1 2 1.0 0 0 0 0 0 1 1 1.0 0	6/2022 06:09 0-3 .000 0-2 .000 0-0 .000 1 1 2 1.0 0	6/2022 06:09 0-3 .000 0-2 .000 0-0 .000 1 1 2 1.0 0 0 0 0 0 2/2022 02:24 0-1 .000 0-1 .000 0-0 .000 0 1 1 1 0 0 0 0 0 5/2022 05:21 1-3 .333 1-3 .333 0-0 .000 0 <td< td=""><td>6/2022 06:09 0-3 .000 0-2 .000 0-0 .000 1 1 2 1.0 0</td></td<>	6/2022 06:09 0-3 .000 0-2 .000 0-0 .000 1 1 2 1.0 0

Player <i>P</i>	werages										
Games Played	Minutes/ game	Points/ game	FG Pct	3FG Pct	FT Pct	Rebounds/ game	Assists/ game	Turnovers/ game	Assist/Turnover ratio	Steals/ game	Blocks/ game
7	5.4	1.6	19.0	16.7	0.0	0.7	0.3	0.3	1.0	0.0	0.0

PLAYER HIGHS

Minutes 22-23 8, vs. UMES (11/7/22) Career 24, vs. Florida State (1/5/20)
Points 22-23 3, vs. NC A&T (11/25/22) Career 7, vs. UNCA (12/20/19)
Field Goals Made 22-23
Field Goals Attempted 22-23
3-Point Field Goals Made 22-23
3-Point Field Goals Attempted 22-23

Free Throws Made

22-23		
Career	2, vs. Binghamton	(12/17/19)

Free Throws Attempted

Career2,	2x,	last vs.	UNCA	(12/20/19)
----------	-----	----------	-------------	------------

Rebounds

22-23	2, vs	FAU	(11/17/22)
Career 2	, 4x, last vs	. FAU	(11/17/22)

Assists

22-23			2, vs.	Boston I	U	(11/13/22)
Career	2	2x	last vs	Roston I	П	(11/13/22)

Blocks

22-23 Career.....

22-23 Career.....

Double-Doubles



CHILL																				
				Field G	ioals	3-Poii	nt	F-Thr	ows		Rebo	unds	5						Scor	ing
SEASON	TEAM	GP-GS	MIN/AVG	FG-FGA	FG%	3FG-3FGA	3FG%	FT-FTA	FT%	OFF	DEF	тот	AVG	PF-FO	Α	то	BLK	STL	PTS A	AVG
2019-20	UM	25-0	205/8.2	11-49	.224	11-46	.239	4-6	.667	1	12	13	0.5	10-0	9	18	0	0	37	1.5
2020-21	UM	4-0	12/3.0	0-1 🚾	BV BENDUS	STATS	.000	0-0	.000	0	0	0	0.0	1-0	0	1	0	0	0	0.0
2022-23	UM	7-0	38/5.4	4-21	.190	3-18	.167	0-0	.000	2	3	5	0.7	3-0	2	2	0	0	11	1.6
TOTA	AL	36-0	255/7.1	15-71	.211	14-65	.215	4-6	.667	3	15	18	0.5	14-0	11	21	0	0	48	1.3





F • Moulayna Johnson Sidi Baba Sr. • 6-1 • Stockholm, Sweden

- Made her first appearance in 2022-23 against NC A&T, recording three points and a rebound
- Consistent rebounder for the Hurricanes, tallying 22 games with five-plus rebounds -- including two with 10 or more boards
- Four-star international prospect according to Keil Moore Basketball
- Represented Sweden in August 2018 at the FIBA U18 Women's European Championship in Udine, Italy
- The second Swedish player to sign with Miami during Katie Meier's tenure





PLAYER HIGHS

Minutes	
22-238,	vs. NC A&T (11/25/22)
Career33	, vs. DePaul (11/23/19)

Points 22-233, vs. NC A&T (11/25/22) Career.....17, vs. North Florida (11/28/20)

Rebounds 22-23 1, 2x, last vs. Columbia (11/27/22) Career......16, vs. Syracuse (2/3/22)

Career.....4, vs. DePaul (11/23/19) **Steals**

Career..... 2, 2x, last vs. NC A&T (11/22/19)

Blocks

Field Goals Made 22-231, vs. NC A&T (11/25/22) Career......6, vs. North Florida (11/28/20)

3-Point Field Goals Made 22-23 Career......3, vs. North Florida (11/28/20)

3-Point Field Goals Attempted

Career..5, 2x, last vs. Virginia Tech (3/4/21)

Free Throws Made 22-231, vs. UNC (1/5/23) Career..4, 4x, last vs. S. Carolina (03/20/22)

Doubles

git Game

Career...... 3

2022-23 game-by-game


				Tot	al	3-Point			Free throws		Rebo	unds	5							
Opponent	Date	GS	MIN	FG-FGA	PCT	3FG-3FGA	PCT	FT-FTA	PCT	OFF	DEF	тот	AVG	PF	A	то	BLK	STL F	PΤS	AVG
N.C. A&T	11/25/2022		07:41	1-1	1.000	0-0	.000	1-1	1.000	0	1	1	1.0	0	0	0	0	0	3	3.0
Columbia	11/27/2022		05:53	0-1	.000	0-0	.000	0-0	.000	1	0	1	1.0	0	0	0	0	0	0	1.5
Florida	12/11/2022		03:53	0-0	.000	0-0	.000	0-0	.000	0	0	0	0.7	0	0	1	0	0	0	1.0
at Florida St.	12/21/2022		07:02	0-1	.000	0-0	.000	0-0	.000	0	0	0	0.5	1	0	1	0	0	0	0.8
at Pittsburgh	01/01/2023		03:40	0-1	.000	0-0	.000	0-0	.000	0	0	0	0.4	0	0	1	0	0	0	0.6
North Carolina	01/05/2023		04:49	0-0	.000	0-0	.000	1-2	.500	0	2	2	0.7	0	0	0	0	0	1	0.7
Totals		0	32:58	1-4	.250	0-0	.000	2-3	.667	1	3	4	0.7	1	0	3	0	0	4	0.7

Player Averages

,											
Games Played	Minutes/ game	Points/ game	FG Pct	3FG Pct	FT Pct	Rebounds/ game	Assists/ game	Turnovers/ game	Assist/Turnover ratio	Steals/ game	Blocks/ game
6	5.5	0.7	25.0	0.0	66.7	0.7	0.0	0.5	0.0	0.0	0.0

ш			UIA																		
					Field G	ioals	3-Point		F-Thr	ows		Rebo	unds							Sco	ring
S	EASON	TEAM	GP-GS	MIN/AVG	FG-FGA	FG%	3FG-3FGA	3FG%	FT-FTA	FT%	OFF	DEF	TOT	AVG	PF-FO	Α	то	BLK	STL	PTS	AVG
2	019-20	UM	25-3	396/15.8	20-77	.260	10-44	.227	8-16	.500	22	36	58	2.3	19-0	20	24	1	9	58	2.3
2	020-21	UM	19-6	359/18.9	22-79	278	STATS	.243	16-22	.727	18	50	68	3.6	20-0	7	14	2	4	69	3.6
2	021-22	UM	31-0	445/14.3	14-	BY GENTURE)S	OTALO PORTS 4-31	.129	16-24	.667	22	87	109	3.5	21-0	14	21	3	9	48	1.5
2	022-23	UM	6-0	33/5.5	1-4	.250	0-0	.000	2-3	.667	1	3	4	0.7	1-0	0	3	0	0	4	0.7
	TOT	AL	81-9	1232/15.2	57-230	.248	23-112	.205	42-65	.646	63	176	239	3.0	61-0	41	62	6	22	179	2.2





Gr. • 6-0 • Chicago, III.

· Has scored in double-figures in 10 of 14 games this season

- · Miami's leading returning scorer, having averaged 7.7 points per game in 2021-22
- Scored 15 straight points, including the game-winning buzzer-beater, to take down No. 4 Louisville in the ACC Tournament quarterfinals
- 2022 ACC All-Tournament team member
- Sat out the 2018-19 season due to NCAA transfer rules
- · Listed as a four-star recruit by ProspectsNation.com and a three-star prospect by espnW HoopGurlz
- Earned Chicago Tribune Second Team All-State and USA TODAY All-USA Illinois Second Team honors



PLAYER HIGHS

Minutes		
22-23	35, vs. Florida (12/11/22	2)
Career	39, vs. Virginia Tech (3/4/21	I)

Points 22-2320, at Florida St. (12/21/22) Career.....27, 2x, last vs. Louisville (3/4/22)

22-23 .. 10, 2x, last vs. Columbia (11/27/22) Career....... 13, vs. Jacksonville (11/25/20)

Assists

Steals

...5, vs. Notre Dame (12/29/22) Career..5, 2x, last vs. Notre Dame (12/29/22)

Field Goals Made 22-237, at Florida St. (12/21/22) Career.....11, 2x, last vs. Louisville (3/4/22)

Field Goals Attempted

22-2314, at Florida St. (12/21/22) Career......19, vs. Virginia Tech (3/4/21)

3-Point Field Goals Made

22-23 4, 2x, last at Florida St. (12/21/22) Career... 4, 4x, last at Florida St. (12/21/22)

3-Point Field Goals Attempted 22-23 8, 2x, last at Florida St. (12/21/22) Career... 8, 2x, last at Florida St. (12/21/22)

Free Throws Made

Free Throws Attempted

22-2311, vs. Stetson (11/10/22) Career11, vs. Stetson (11/10/22)

ubles 2, last vs. Columbia (11/27/22) 7, last vs. Columbia (11/27/22)

Do igit Game)

2022-23 game-by-game


				Tota	Total		3-Pointers		nrows	ı	Rebo	und	5							
Opponent	Date	GS	MIN	FG-FGA	PCT	3FG-3FGA	PCT	FT-FTA	PCT	OFF	DEF	тот	AVG	PF	Α	то	BLK	STL	PTS	AVG
UMES	11/07/2022	*	20:39	5-11	.455	0-2	.000	3-4	.750	5	5	10	10.0	0	3	0	2	1	13	13.0
Stetson	11/10/2022	*	20:30	2-4	.500	0-1	.000	8-11	.727	2	4	6	8.0	2	2	0	0	2	12	12.5
Boston U.	11/13/2022	*	22:53	5-10	.500	4-6	.667	0-0	.000	0	4	4	6.7	2	4	1	0	4	14	13.0
Fla. Atlantic	11/16/2022	*	16:17	1-5	.200	0-2	.000	1-2	.500	1	1	2	5.5	2	1	0	0	1	3	10.5
at DePaul	11/20/2022	*	31:14	6-13	.462	3-6	.500	3-4	.750	2	4	6	5.6	4	0	2	0	2	18	12.0
at Loyola Chicago	11/22/2022	*	26:20	5-7	.714	1-2	.500	1-1	1.000	1	3	4	5.3	0	3	3	0	1	12	12.0
N.C. A&T	11/25/2022	*	16:24	3-4	.750	1-2	.500	1-2	.500	0	0	0	4.6	2	2	1	0	1	8	11.4
Columbia	11/27/2022	*	28:54	5-11	.455	1-4	.250	0-0	.000	2	8	10	5.3	4	3	4	1	1	11	11.4
Michigan	12/01/2022	*	25:44	5-10	.500	3-6	.500	0-0	.000	2	2	4	5.1	4	3	4	0	2	13	11.6
North Florida	12/04/2022	*	21:46	3-6	.500	2-3	.667	1-2	.500	0	4	4	5.0	1	2	3	0	1	9	11.3
Florida	12/11/2022	*	34:43	5-13	.385	2-8	.250	6-7	.857	2	5	7	5.2	4	2	0	0	2	18	11.9
at Florida St.	12/21/2022	*	31:05	7-14	.500	4-8	.500	2-2	1.000	1	4	5	5.2	2	1	5	0	3	20	12.6
Notre Dame	12/29/2022	*	26:31	5-13	.385	0-6	.000	2-3	.667	2	7	9	5.5	4	2	1	0	5	12	12.5
at Pittsburgh	01/01/2023	*	30:35	2-6	.333	0-2	.000	0-0	.000	1	3	4	5.4	2	2	2	0	1	4	11.9
Totals		14	353:35	59-127	.465	21-58	.362	28-38	.737	21	54	75	5.4	33	30	26	3	27	167	11.9

Player Averages

Games Played	Minutes/ game	Points/ game	FG Pct	3FG Pct	FT Pct	Rebounds/ game	Assists/ game	Turnovers/ game	Assist/Turnover ratio	Steals/ game	Blocks/ game
14	25.3	11.9	46.5	36.2	73.7	5.4	2.1	1.9	1.2	1.9	0.2

				Field G	oals	3-Poi	nt	F-Thro	WS		Rebo	unds							Sco	ring
SEASON	TEAM	GP-GS	MIN/AVG	FG-FGA	FG%	3FG-3FGA	3FG%	FT-FTA	FT%	OFF	DEF	TOT	AVG	PF-FO	Α	то	BLK	STL	PTS	AVG
2017-18	WVU	35-0	286/8.2	35-79	.443	0-0	.000	18-41	.439	25	26	51	1.5	34-1	12	23	10	19	88	2.5
2019-20	UM	25-15	415/16.6	46-127	.362	12-41	.293	18-31	.581	35	63	98	3.9	58-1	15	39	9	22	122	4.9
2020-21	UM	22-21	519/23.6	89-178	.500	19-61	.311	39-61	.639	32	86	118	5.4	42-0	29	38	9	27	236	10.7
2021-22	UM	24-21	497/20.7	71-	LIAE!	STATS	.341	27-39	.692	27	73	100	4.2	43-0	19	43	6	32	184	7.7
2022-23	UM	14-14	354/25.3			^{октѕ} 21-58	.362	28-38	.737	21	54	75	5.4	33-0	30	26	3	27	167	11.9
TOTAL F	OR UM	85-71	1785/21.0	265-594	.446	67-204	.328	112-169	.663	115	276	391	4.6	176-1	93	146	27	108	709	8.3
тот	AL	120-71	2071/17.3	300-673	.446	67-204	.328	130-210	.619	140	302	442	3.7	210-2	105	169	37	127	797	6.6





So. • 5-10 • Jacksonville, Fla.

- Posted career highs in scoring (15), rebounding (nine), field goals made (five) and minutes (28) at Pitt (1/1)
- In high school, averaged 18.6 points and 8.5 rebounds, 3.0 assists and 3.3 steals per game as a senior
- Led her team to the Florida High School Athletic Association's Final Four, team was named District Champions
- Tabbed the Florida Times-Union All-First Coast Player of the Year and News4Jax Player of the Year two years in a row
- Named 2021 USA TODAY Greater Jacksonville Female Athlete of the Year





DI AYFD HIGHS -

PLAIER NIONS
Minutes 22-23 28, at Pitt (1/1/23) Career 28, at Pitt (1/1/23)
Points 22-23 15, at Pitt (1/1/23) Career 15, at Pitt (1/1/23)
Rebounds 22-26
Steals 22-23 4, vs. UNF (12/4/22) Career 4, 2x, last vs. UNF (12/4/22)
Blocks 22-23 1, 3x, last at Loyola (11/22/22) Career
Field Goals Made

Field Goals Attempted

22-23	10, vs. UMES (11/7/22)
Career	10, vs. UMES (11/7/22)
3-Point Field G 22-23	ioals Made 2x, last vs. UNC (1/5/23) 2x, last vs. UNC (1/5/23)

	,	,		,
3-Point Field	Gos	ale Δtta	mnted	
22-23		5	at Ditt /1/1/29	3 /
ZZ-ZJ			at F III (1/ 1/2)	J)

Career	5, at Pitt (1/1/23)
Free Throws	Made 4 2v last vs. LINC (1/5/23)

Care	er	4, 2x, I	ast vs.	UNC	(1/5/23)
					,

FIEE IIIIOWS AL	lempieu
22-23	6, vs. Florida (12/11/22)
Career	6, vs. Florida (12/11/22)

Double-Doubles	
22-23	
Career	

Double-Digit Game		
22-23	3	
Coroor	4	

2022-23 game-by-game

				Tot	al	3-Point	ers	Free throws Rebounds												
Opponent	Date	GS	MIN	FG-FGA	PCT	3FG-3FGA	PCT	FT-FTA	PCT	OFF	DEF	тот	AVG	PF	Α	то	BLK	STL	PTS	AVG
UMES	11/07/2022		20:16	4-10	.400	1-4	.250	3-4	.750	3	2	5	5.0	1	1	4	1	0	12	12.0
Stetson	11/10/2022		15:00	1-3	.333	1-2	.500	2-2	1.000	1	2	3	4.0	1	0	0	1	0	5	8.5
Boston U.	11/13/2022		20:31	1-6	.167	0-2	.000	0-0	.000	2	2	4	4.0	2	1	0	0	0	2	6.3
Fla. Atlantic	11/16/2022		14:15	1-5	.200	0-2	.000	0-0	.000	0	6	6	4.5	4	2	1	0	0	2	5.3
at DePaul	11/20/2022		08:27	1-1	1.000	1-1	1.000	3-4	.750	0	3	3	4.2	1	0	0	0	1	6	5.4
at Loyola Chicago	11/22/2022		11:56	2-4	.500	0-1	.000	0-0	.000	0	3	3	4.0	1	1	0	1	0	4	5.2
N.C. A&T	11/25/2022		16:15	4-8	.500	1-1	1.000	0-1	.000	1	4	5	4.1	3	2	1	0	2	9	5.7
Columbia	11/27/2022		12:14	2-5	.400	1-1	1.000	0-1	.000	2	1	3	4.0	1	1	0	0	0	5	5.6
Michigan	12/01/2022		07:09	0-1	.000	0-1	.000	3-4	.750	0	1	1	3.7	1	0	1	0	0	3	5.3
North Florida	12/04/2022		18:46	3-7	.429	1-3	.333	1-1	1.000	1	1	2	3.5	0	4	0	0	4	8	5.6
Florida	12/11/2022		20:18	0-1	.000	0-1	.000	4-6	.667	2	2	4	3.5	2	1	0	0	0	4	5.5
at Florida St.	12/21/2022		09:45	1-2	.500	0-0	.000	0-0	.000	1	2	3	3.5	0	1	0	0	0	2	5.2
Notre Dame	12/29/2022		13:29	2-8	.250	0-1	.000	3-4	.750	4	2	6	3.7	2	1	2	0	2	7	5.3
at Pittsburgh	01/01/2023		28:34	5-9	.556	2-5	.400	3-4	.750	2	7	9	4.1	3	2	1	0	3	15	6.0
North Carolina	01/05/2023	*	27:11	2-6	.333	2-4	.500	4-4	1.000	1	8	9	4.4	5	2	3	0	1	10	6.3
Totals		1	244:06	29-76	.382	10-29	.345	26-35	.743	20	46	66	4.4	27	19	13	3	13	94	6.3

Player Averages

Games Played	Minutes/ game	Points/ game	FG Pct	3FG Pct	FT Pct	Rebounds/ game	Assists/ game	Turnovers/ game	Assist/Turnover ratio	Steals/ game	Blocks/ game
15	16.3	6.3	38.2	34.5	74.3	4.4	1.3	0.9	1.5	0.9	0.2

				Field G	oals	3-Poi	nt	F-Thr	ows		Rebo	unds	3				Scoring			
SEASON	TEAM	GP-GS				3FG-3FGA	3FG%	FT-FTA	FT%	OFF	DEF	TOT	AVG	PF-FO	Α	то	BLK	STL	PTS	AVG
2021-22	UM	28-0	225/8.0	22-4 мсад	LAKE.	STATS	.385	5-9	.556	11	30	41	1.5	29-0	11	22	2	21	54	1.9
2022-23	UM	15-1	244/16.3		.382		.345	26-35	.743	20	46	66	4.4	27-1	19	13	3	13	94	6.3
тот	AL	43-1	469/10.9	51-123	.415	15-42	.357	31-44	.705	31	76	107	2.5	56-1	30	35	5	34	148	3.4





Sr. • 5-10 • Zagreb, Croatia

 In ACC play last season, averaged 3.2 assists per game and a 1.6 assist/turnover ratio

- Tallied 22 multi-assist games last season and recorded five or more assists in seven games
- Transferred to Miami in 2020 after playing two seasons at Wyoming
- Named to the Mountain West All-Freshman Team in 2018-19
- Member of the U18 and U20 National Women's Team in Croatia
- Represented Croatia at the FIBA Women's Eurobasket Qualifiers in Nov. 2020
- Both parents, Mlhaden and Ivana, played basketball professionally and father served as an assistant coach for the Croatian national team from 2009-11; 2013



PLAYER HIGHS — — 2022-2

wimutes	
22-23	38, vs. Notre Dame (12/29/22)
Career	. 42, at San Diego State (1/8/20)*

Points 22-2311, vs. FAU (11/17/22) Career....19, vs. South Alabama (3/24/19)*

Rebounds
22-23 4, 3x, last vs. Columbia (11/27/22)
Career

00.00	 ,	 (.=)
Assists		

22-23 4, 3x,	, last a	t Loyola (´	11/22/22)
Career10, vs.	San Jo	ose State	$(3/4/19)^*$

Stears	
22-23	3, at DePaul (11/20/22)
Career6,	vs. Chadron State (11/8/18)

Blocks
22-231, vs. Stetson (11/10/22)
Career

Field Goals Made	
22-234, vs. FAU ((11/17/22)
Caroon 7 2v last at Now Maying	

Career7, 2x,	last at New	Mexico	(12/7/19)*
Field Goals	Attempte	d	

22-23	9, vs. FAU (11/17/22)
Career16, vs. San	Diego State (1/9/19)*

3-Point Field	Goals Made	
22-23	3, vs. FAU (11/17/22)	
Career 3,	5x, last vs. FAU (11/17/22)	

		•	,
3-Point Field	Goals	Attempted	d t

Free Throws Made

ZZ ZO, VS. Ototson (11/10/2Z)	
Career6, vs. Colorado (11/17/19)*	
,	

Career	7, vs. Colorado (11/17/19)*
	ubles
NC44	1

Double-Digit Game

CAREER STATS

2022-23 game-by-game

		Tota	al	3-Point	ers	Free th	irows	F	Rebo	unds	5									
Opponent	Date	GS	MIN	FG-FGA	PCT	3FG-3FGA	PCT	FT-FTA	PCT	OFF	DEF	тот	AVG	PF	Α	то	BLK :	STL	PTS	AVG
UMES	11/07/2022	*	22:05	0-6	.000	0-5	.000	0-0	.000	0	3	3	3.0	0	2	4	0	2	0	0.0
Stetson	11/10/2022	*	22:41	2-7	.286	0-3	.000	2-2	1.000	0	4	4	3.5	1	2	2	1	2	6	3.0
Boston U.	11/13/2022	*	21:51	0-2	.000	0-2	.000	0-0	.000	0	2	2	3.0	1	4	2	0	1	0	2.0
Fla. Atlantic	11/16/2022	*	18:29	4-9	.444	3-4	.750	0-0	.000	0	1	1	2.5	0	2	1	0	0	11	4.3
at DePaul	11/20/2022	*	30:09	0-4	.000	0-2	.000	0-0	.000	0	0	0	2.0	1	4	5	0	3	0	3.4
at Loyola Chicago	11/22/2022	*	25:22	2-6	.333	1-4	.250	0-0	.000	0	2	2	2.0	1	4	0	0	1	5	3.7
N.C. A&T	11/25/2022	*	21:33	3-8	.375	2-5	.400	0-0	.000	0	4	4	2.3	1	3	2	0	1	8	4.3
Columbia	11/27/2022	*	17:57	1-4	.250	1-3	.333	0-0	.000	0	4	4	2.5	3	1	0	0	0	3	4.1
Michigan	12/01/2022	*	27:54	2-4	.500	0-2	.000	0-0	.000	0	1	1	2.3	1	0	5	0	0	4	4.1
North Florida	12/04/2022	*	20:55	0-6	.000	0-4	.000	0-0	.000	0	0	0	2.1	0	1	0	0	0	0	3.7
Florida	12/11/2022	*	14:24	1-5	.200	1-4	.250	0-0	.000	0	1	1	2.0	0	0	1	0	1	3	3.6
at Florida St.	12/21/2022	*	11:29	2-7	.286	0-4	.000	0-0	.000	0	0	0	1.8	1	2	1	0	0	4	3.7
Notre Dame	12/29/2022	*	37:56	3-10	.300	0-3	.000	0-0	.000	0	3	3	1.9	1	3	3	0	2	6	3.8
at Pittsburgh	01/01/2023	*	22:27	1-6	.167	1-5	.200	1-2	.500	1	1	2	1.9	2	2	1	0	1	4	3.9
North Carolina	01/05/2023	*	24:51	3-8	.375	1-4	.250	0-0	.000	0	0	0	1.8	2	3	3	0	0	7	4.1
Totals		15	340:04	24-92	.261	10-54	.185	3-4	.750	1	26	27	1.8	15	33	30	1	14	61	4.1

Player Averages

Games Played	Minutes/ game	Points/ game	FG Pct	3FG Pct	FT Pct	Rebounds/ game	Assists/ game	Turnovers/ game	Assist/Turnover ratio	Steals/ game	Blocks/ game
15	22.7	4.1	26.1	18.5	75.0	1.8	2.2	2.0	1.1	0.9	0.1

				Field G	oals	3-Poir	nt	F-Thre	ows		Rebo	unds							Scor	ring
SEASON	TEAM	GP-GS	MIN/AVG	FG-FGA	FG%	3FG-3FGA	3FG%	FT-FTA	FT%	OFF	DEF	TOT	AVG	PF-FO	Α	то	BLK	STL	PTS	AVG
2018-19	UW	34-34	1073/31.5	117-297	.394	33-99	.333	35-46	.761	7	82	89	2.6	58-0	124	90	6	28	302	8.9
2019-20	UW	22-18	592/26.9	49-148	.331	17-55	.309	23-28	.821	4	63	67	3.0	31-0	70	44	3	9	138	6.3
2020-21	UM	17-6	365/21.5	27-81	.333	15-47	.319	3-4	.750	3	18	21	1.2	22-0	34	20	0	9	72	4.2
2021-22	UM	34-34	974/28.7	79-205	<i>\}</i> ₹	TATS ¹⁰³	.359	35-44	.795	10	82	92	2.7	43-0	94	74	5	26	230	6.8
2022-23	UM	15-15	340/22.7	2 4 287 GE	NIŲ 🤁 🕞 ŪRI	10-54	.185	3-4	.750	1	26	27	1.8	15-0	33	30	1	14	61	4.1
TOTAL FO	OR UM	66-55	1680/25.5	130-378	.344	62-204	.304	41-52	.788	14	126	140	2.1	80-0	161	124	6	49	363	5.5
TOTA	TOTAL		3344/27.4	296-823	.360	112-358	.313	99-126	.786	25	271	296	2.4	169-0	355	258	15	86	803	6.6





So. • 5-9 • Pompano Beach, Fla

 Played the best game of her career against Columbia, totaling a career-high 28 points, 10 made field goals and seven made free throws

- Became the fifth Hurricane in program history to earn ACC All-Freshman Team honors
- 2022 Bob Bradley Spirit and Courage Award recipient
- · Has tallied 14 double-digit outings in her career
- Named the Sun Sentinel Broward County Class 7A-6A Player of the Year in 2019-20
- · Earned a spot on the Miami Herald's First Team and Sun Sentinel's First Team for two years straight
- · As a senior, served as team captain and led her team to its first state championship since 1992



PLAYER HIGHS

Minutes 22-23	40, vs. Florida (12/1	1/22)
	40, vs. Florida (12/1	
Points		

22-2328, vs. Columbia (11/27/22) Career..........28, vs. Columbia (11/27/22)

Rebounds 22-237, at Florida St. (12/21/22) Career......10, at Wake Forest (1/27/22)

22-23 4, 4x, last at Florida St. (12/21/22) Career......7, vs. UAPB (12/6/21)

Blocks 22-231, 3x, last vs. UNF (12/4/22) Career......1, 10x, last vs. UNF (12/4/22)

Field Goals Made 22-2310, vs. Columbia (11/27/22)

Career......10, vs. Columbia (11/27/22)

Field Goals Attempted 22-2314, vs. Columbia (11/27/22) Career......14, vs. Columbia (11/27/22)

3-Point Field Goals Made 22-232, vs. Stetson (11/10/22) Career.....2, vs. Stetson (11/10/22)

3-Point Field Goals Attempted 22-233, vs. Stetson (11/10/22) Career.....3, 2x, last vs. Stetson (11/10/22)

Career......3, 2x, last vs. Stetson (11/10/22)
Free Throws Made

Double-Doubles 22-23 Career.....

2022-23 game-by-game

				Tota	al	3-Point	ers	Free t	hrows		Rebo	und	5							
Opponent	Date	GS	MIN	FG-FGA	PCT	3FG-3FGA	PCT	FT-FTA	PCT	OFF	DEF	тот	AVG	PF	Α	то	BLK	STL	PTS	AVG
UMES	11/07/2022	*	22:19	6-7	.857	1-2	.500	1-1	1.000	0	5	5	5.0	2	3	2	1	5	14	14.0
Stetson	11/10/2022	*	21:20	5-12	.417	2-3	.667	2-5	.400	3	0	3	4.0	2	1	1	0	1	14	14.0
Boston U.	11/13/2022	*	22:01	3-8	.375	0-0	.000	0-0	.000	2	2	4	4.0	1	2	1	0	2	6	11.3
Fla. Atlantic	11/16/2022	*	21:24	3-10	.300	0-1	.000	0-0	.000	1	3	4	4.0	1	4	1	1	3	6	10.0
at DePaul	11/20/2022	*	27:18	5-12	.417	0-2	.000	4-7	.571	0	3	3	3.8	3	3	3	0	4	14	10.8
at Loyola Chicago	11/22/2022	*	26:14	3-6	.500	0-0	.000	0-0	.000	2	2	4	3.8	1	3	2	0	0	6	10.0
N.C. A&T	11/25/2022	*	18:12	3-5	.600	0-1	.000	4-4	1.000	2	1	3	3.7	1	3	3	0	0	10	10.0
Columbia	11/27/2022	*	37:54	10-14	.714	1-2	.500	7-11	.636	2	0	2	3.5	3	4	3	0	3	28	12.3
Michigan	12/01/2022	*	21:37	0-6	.000	0-1	.000	0-0	.000	3	0	3	3.4	4	2	7	0	1	0	10.9
North Florida	12/04/2022	*	18:35	3-6	.500	1-2	.500	1-2	.500	2	2	4	3.5	3	1	5	1	0	8	10.6
Florida	12/11/2022	*	40:07	5-12	.417	0-2	.000	0-2	.000	2	1	3	3.5	3	4	3	0	1	10	10.5
at Florida St.	12/21/2022	*	35:06	4-12	.333	1-1	1.000	2-2	1.000	3	4	7	3.8	2	4	2	0	1	11	10.6
Notre Dame	12/29/2022	*	23:28	0-4	.000	0-0	.000	0-0	.000	0	2	2	3.6	3	3	2	0	1	0	9.8
at Pittsburgh	01/01/2023	*	18:12	0-5	.000	0-1	.000	0-0	.000	1	2	3	3.6	1	1	4	0	0	0	9.1
North Carolina	01/05/2023	*	27:36	3-8	.375	0-0	.000	0-0	.000	0	2	2	3.5	1	2	2	0	2	6	8.9
Totals		15	381:21	53-127	.417	6-18	.333	21-34	.618	23	29	52	3.5	31	40	41	3	24	133	8.9

Player Averages

Games Played	Minutes/ game	Points/ game	FG Pct	3FG Pct	FT Pct	Rebounds/ game	Assists/ game	Turnovers/ game	Assist/Turnover ratio	Steals/ game	Blocks/ game
15	25.4	8.9	41.7	33.3	61.8	3.5	2.7	2.7	1.0	1.6	0.2

				Field G		3-Poi		F-Thre				unds							Sco	
SEASON	TEAM	GP-GS	MIN/AVG 915/26.9	FG-FGA	FG%	3EG-3EGA	3FG%	FT-FTA	FT%	OFF	DEF	TOT	AVG	PF-FO	Α	то	BLK	STL	PTS	AVG
2021-22	UM	34-28	915/26.9	97-2	BY GENTUS ST	ORTS 5-30	.167	49-70	.700	60	80	140	4.1	59-0	75	69	7	65	248	7.3
2022-23	UM	15-15	381/25.4	53-127	.417	6-18	.333	21-34	.618	23	29	52	3.5	31-0	40	41	3	24	133	8.9
тот	AL	49-43	1296/26.5	150-360	.417	11-48	.229	70-104	.673	83	109	192	3.9	90-0	115	110	10	89	381	7.8





G • Lashae Dwyer So. • 5-6 • Toronto, Ontario, Canada

- Set new career highs in points (23) against Florida State
- · Has tallied 20-plus points in two of her last four games
- Ranks eighth among ACC players in steals per game (2.2)
- Helped the Webb School to a 32-2 record and the Division II-Class A State Title
- Ranked the No. 79 overall player in the class of 2021 by espnW HoopGurlz
- Named a BioSteel All Canadian Basketball Games nominee in 2020
- Tabbed the 2020-21 Tennessee Gatorade Player of the Year






PLAYER HIGHS

IVIIIIU	เยอ		
22-23		.29, vs.	Michigan
_			

22-2329, vs. Michigan (12/1/22) Career...29, 2x, last vs. Michigan (12/1/22)

22-2323, at Florida St. (12/21/22) Career.....23, at Florida St. (12/21/22)



22-23 1, 3x, last vs. Florida (12/11/22) Career........ 1, 3x, last vs. Florida (12/11/22)

Field Goals Made

Field Goals Attempted 22-23 ...11, 2x, last at Florida St. (12/21/22) Career......12, vs. FAU (11/18/21)

3-Point Field Goals Made

3-Point Field Goals Attempted

Free Throws Made 22-238, at Florida St. (12/21/22) Career....8, at Florida St. (12/21/22)

Free Throws Attempted 22-239, at Florida St. (12/21/22) Career.....9, at Florida St. (12/21/22)

Double-Doubles

22-23 Career.....

Double-Digit Game

2022-23 game-by-game

				Tot	al	3-Point	ers	Free ti	nrows	l	Rebo	unds	5							
Opponent	Date	GS	MIN	FG-FGA	PCT	3FG-3FGA	PCT	FT-FTA	PCT	OFF	DEF	тот	AVG	PF	Α	то	BLK	STL	PTS	AVG
UMES	11/07/2022		14:24	2-5	.400	0-1	.000	1-2	.500	0	2	2	2.0	3	1	1	0	1	5	5.0
Stetson	11/10/2022		13:45	1-3	.333	0-1	.000	0-0	.000	0	1	1	1.5	1	0	1	0	0	2	3.5
Boston U.	11/13/2022		16:17	2-6	.333	0-0	.000	0-0	.000	1	1	2	1.7	0	0	1	0	1	4	3.7
Fla. Atlantic	11/16/2022		20:27	7-8	.875	0-0	.000	0-1	.000	1	3	4	2.3	4	5	1	1	3	14	6.3
at DePaul	11/20/2022		22:33	2-4	.500	0-1	.000	2-2	1.000	5	0	5	2.8	3	1	4	0	1	6	6.2
at Loyola Chicago	11/22/2022		17:13	3-5	.600	0-1	.000	0-0	.000	1	4	5	3.2	1	1	2	0	0	6	6.2
N.C. A&T	11/25/2022		18:33	3-5	.600	1-1	1.000	4-4	1.000	0	1	1	2.9	1	2	3	0	5	11	6.9
Columbia	11/27/2022		27:00	3-6	.500	0-0	.000	3-4	.750	1	5	6	3.3	2	2	4	0	1	9	7.1
Michigan	12/01/2022		29:21	5-10	.500	0-1	.000	2-6	.333	4	4	8	3.8	4	0	3	1	3	12	7.7
North Florida	12/04/2022		22:19	8-11	.727	2-5	.400	2-2	1.000	1	0	1	3.5	3	3	2	0	8	20	8.9
Florida	12/11/2022		11:52	0-2	.000	0-1	.000	0-0	.000	0	0	0	3.2	1	0	3	1	0	0	8.1
at Florida St.	12/21/2022		25:29	7-11	.636	1-1	1.000	8-9	.889	3	1	4	3.3	5	4	2	0	3	23	9.3
Notre Dame	12/29/2022		22:57	4-9	.444	0-1	.000	2-3	.667	2	3	5	3.4	1	2	1	0	3	10	9.4
at Pittsburgh	01/01/2023		10:35	1-1	1.000	0-0	.000	0-0	.000	0	2	2	3.3	1	2	1	0	1	2	8.9
North Carolina	01/05/2023		02:52	0-0	.000	0-0	.000	0-0	.000	0	0	0	3.1	2	0	1	0	0	0	8.3
Totals		0	275:36	48-86	.558	4-14	.286	24-33	.727	19	27	46	3.1	32	23	30	3	30	124	8.3

Player Averages

Games Played	Minutes/ game	Points/ game	FG Pct	3FG Pct	FT Pct	Rebounds/ game	Assists/ game	Turnovers/ game	Assist/Turnover ratio	Steals/ game	Blocks/ game
15	18.4	8.3	55.8	28.6	72.7	3.1	1.5	2.0	0.8	2.0	0.2

				Field G	oals	3-Poii	nt	F-Thr	ows		Rebo	unds	5						Sco	ring
SEASON	TEAM	GP-GS	MIN/AVG	FG-FGA	FG%	3FG-3FGA	3FG%	FT-FTA	FT%	OFF	DEF	тот	AVG	PF-FO	Α	то	BLK	STL	PTS	AVG
2021-22	UM	30-0	341/11.4	35-1×c4	BY GENTÚS SP	STATS ₄	.208	30-47	.638	26	26	52	1.7	56-1	21	27	2	38	105	3.5
2022-23	UM	15-0	276/18.4	48-86	.558	4-14	.286	24-33	.727	19	27	46	3.1	32-1	23	30	3	30	124	8.3
тот	AL	45-0	616/13.7	83-186	.446	9-38	.237	54-80	.675	45	53	98	2.2	88-2	44	57	5	68	229	5.1





• Three-time All-Mountain West Team member, 2021 Mountain West Player of the Year and 2020 Freshman of the Year

- Two-time All-Mountain West Tournament Team honoree
- Set NCAA record for free-throw percentage in a season at 97.3 percent, making 109-of-112 free throws
- Third player in Mountain West history to lead the league in scoring and rebounding
- Recorded three triple-doubles in 2021-22, becoming the 20th player in NCAA history to tally three-plus in a season
- · Has scored 20-plus points in 44 games and has tallied 22 double-doubles in her career

d Arizona 5A Player of the Year as a senior in high school

NC44 Tom, played basketball at Nova Southeastern

DI AYFR HIGHS

I EALEN IIIOIIO
Minutes 22-2342, vs. Florida (12/11/22) Career45, vs. Boise State (3/4/20)*
Points 22-2325, vs. Florida (12/11/22) Career31, at New Mexico (2/10/20)*
Rebounds 22-23
Assists 22-23 6, 2x, last at Pitt (1/1/23) Career 13, vs. San Jose State (1/15/22)*
Steals 22-23
Blocks

Field Goals Made 22-2310, vs. Florida (12/11/22) Career... 12, 2x, last at Utah State (3/2/22)*

3-Point Field Goals Made

22-23 5, 2x, last at Pitt (1/1/23) Career.. 7, vs. Northern Arizona (11/24/19)*

3-Point Field Goals Attempted

Free Throws Made

22-233, 2x, last vs. Boston U (11/13/22) Career.....11, 2x, last vs. CSUN (11/23/21)*

Free Throws Attempted

22-233, 2x, last vs. Boston U (11/13/22)

Career	12, vs. Nevaua (1/14/21)
r	ubles
	22
اک Ji	
22-23	
Career	87

2022-23 game-by-game

				Tota	ıl	3-Pointe	ers	Free ti	hrows		Rebo	unds	5							
Opponent	Date	GS	MIN	FG-FGA	PCT	3FG-3FGA	PCT	FT-FTA	PCT	OFF	DEF	тот	AVG	PF	Α	то	BLK	STL	PTS	AVG
UMES	11/07/2022	*	17:57	3-6	.500	3-6	.500	0-0	.000	4	0	4	4.0	1	1	2	0	1	9	9.0
Stetson	11/10/2022	*	25:54	6-9	.667	3-4	.750	3-3	1.000	1	3	4	4.0	1	2	0	0	1	18	13.5
Boston U.	11/13/2022	*	23:20	2-5	.400	2-5	.400	3-3	1.000	1	4	5	4.3	2	5	0	0	2	9	12.0
Fla. Atlantic	11/16/2022	*	24:23	3-9	.333	1-6	.167	0-0	.000	1	5	6	4.8	2	4	2	0	1	7	10.8
at DePaul	11/20/2022	*	32:00	4-12	.333	3-7	.429	0-0	.000	1	3	4	4.6	2	2	3	0	0	11	10.8
at Loyola Chicago	11/22/2022	*	29:57	1-7	.143	0-2	.000	0-0	.000	0	6	6	4.8	0	3	0	1	1	2	9.3
N.C. A&T	11/25/2022	*	17:01	4-7	.571	3-4	.750	0-0	.000	0	2	2	4.4	2	1	0	0	0	11	9.6
Columbia	11/27/2022	*	25:46	3-13	.231	1-6	.167	0-0	.000	2	3	5	4.5	2	0	1	0	0	7	9.3
Michigan	12/01/2022	*	36:26	6-13	.462	0-3	.000	5-6	.833	0	6	6	4.7	2	3	2	0	1	17	10.1
North Florida	12/04/2022	*	26:32	3-9	.333	2-6	.333	2-3	.667	4	1	5	4.7	1	4	1	0	2	10	10.1
Florida	12/11/2022	*	42:13	10-14	.714	5-8	.625	0-0	.000	1	3	4	4.6	1	6	2	0	0	25	11.5
at Florida St.	12/21/2022	*	36:56	7-15	.467	3-6	.500	0-0	.000	3	5	8	4.9	1	3	3	0	1	17	11.9
Notre Dame	12/29/2022	*	35:39	4-13	.308	2-3	.667	2-2	1.000	2	3	5	4.9	0	2	1	0	0	12	11.9
at Pittsburgh	01/01/2023	*	34:44	7-15	.467	5-11	.455	2-2	1.000	4	5	9	5.2	1	6	2	0	2	21	12.6
North Carolina	01/05/2023	*	39:34	5-12	.417	2-4	.500	4-4	1.000	1	3	4	5.1	2	3	2	0	1	16	12.8
Totals		15	448:22	68-159	.428	35-81	.432	21-23	.913	25	52	77	5.1	20	45	21	1	13	192	12.8

Player Averages

Games Played	Minutes/ game	Points/ game	FG Pct	3FG Pct	FT Pct	Rebounds/ game	Assists/ game	Turnovers/ game	Assist/Turnover ratio	Steals/ game	Blocks/ game
15	29.9	12.8	42.8	43.2	91.3	5.1	3.0	1.4	2.1	0.9	0.1

				Field Go	als	3-Poir	3-Point		F-Throws		Rebo	unds							Scoring	
SEASON	TEAM	GP-GS	MIN/AVG	FG-FGA	FG%	3FG-3FGA	3FG%	FT-FTA	FT%	OFF	DEF	TOT	AVG	PF-FO	Α	то	BLK	STL	PTS	AVG
2019-20	Fresno	32-31	1100/34.4	189-491	.385	85-248	.343	49-72	.681	38	195	233	7.3	58-0	117	77	7	47	512	16.0
2020-21	Fresno	28-27	1027/36.7	204-479	.426	58-177	.328	88-104	.846	34	177	211	7.5	36-0	105	71	13	47	554	19.8
2021-22	Fresno	29-29	1105/38.1	204	IHFG	TAT\$ 0	.373	109-112	.973	40	234	274	9.4	47-2	166	84	4	43	573	19.8
2022-23	UM	15-15	448/29.9	68-159 BY	еги таза во	^{RTS} 35-81	.432	21-23	.913	25	52	77	5.1	20-0	45	21	1	13	192	12.8
TOTAL F	OR UM	15-15	448/29.9	68-159	.428	35-81	.432	21-23	.913	25	52	77	5.1	20-0	45	21	1	13	192	12.8
тот	AL	104-102	3681/35.4	665-1586	.419	234-656	.357	267-311	.859	137	658	795	7.6	161-2	433	253	25	150	1831	17.6





G • Hanna Cavinder Sr. • 5-6 • Gilbert, Ariz.

- Tallied her first double-digit game as a Hurricane against North Florida (12/4)
- Recorded seven 20-point games in 2021-22
- Two-time All-Mountain West Team member (2020, 2021)
- Three-time Mountain West Player of the Week
- Has recorded 20-plus points in a game 25 times in her career
- Named Arizona 5A Offensive Player of the year as a high school senior
- Father, Tom, played basketball at Nova Southeastern





PLAYER HIGHS

Minutes	
22-23	26, vs. Stetson (11/10/22)
Career 45, 2x,	last at Utah State (3/2/22)*

Points	
22-23	11, vs. UNF (12/4/22)
Career	32, vs. UNLV (2/27/21)

Rebounds 5 at Lovel 2 (11/22/22

22-235, vs. Boston U (11/13/22) Career...9, 2x, last vs. UC Merced (12/28/19)*

Steals				
22-23	2, 3	k, last vs.	UNF (12/4/22)
Carpor	6 VC	IIC Mar	ć1) har	/28/10*

Field Goa	ls Made
22-23	4. 2x. last vs. UNF (12/4/22)

Career......13, vs. UNLV (2/27/21) Field Goals Attempted

	tttomptou
22-23	9, at Loyola (11/22/22)
	0, 4x, last vs. Řice (3/20/21)*

3-Point Field Goals Made 22-233, vs. UNC (1/5/23) Career..4, 3x, last vs. Utah State (1/29/22)*

3-Point Field Goals Attempted

Free Throws Attempted

Career II	, 2x, last vs. Sall Juse State (1/15/22)	
r	ubles	
NC4	7	3
Dc 22-23	vigit Game	1

CAREER STATS

			Field Go	als	3-Poi	nt	F-Throws		Rebounds									Scoring	
SEASON TEAM	GP-GS	MIN/AVG	FG-FGA	FG%	3FG-3FGA	3FG%	FT-FTA	FT%	OFF	DEF	TOT	AVG	PF-FO	Α	то	BLK	STL	PTS	AVG
2019-20 Fresno	32-31	1123/35.1	182-418	.435	22-103	.214	116-141	.823	21	58	79	2.5	41-1	118	79	3	56	502	15.7
2020-21 Fresno	28-27	985/35.2	191-412	.464	26-87	.299	69-99	.697	22	79	101	3.6	52-0	109	75	4	50	477	17.0
2021-22 Fresno	29-29	1075/37.1	157-401	HAZ	STATS 6	.362	66-82	.805	14	97	111	3.8	48-1	107	74	2	51	422	14.6
2022-23 UM	14-0	208/14.9	17-4-00 BI	GEVOUS ÅP	orts 8-30	.267	10-13	.769	3	23	26	1.9	12-0	22	10	0	7	52	3.7
TOTAL FOR UM	14-0	208/14.9	17-48	.354	8-30	.267	10-13	.769	3	23	26	1.9	12-0	22	10	0	7	52	3.7
TOTAL	103-87	3390/32.9	547-1279	.428	98-336	.292	261-335	.779	60	257	317	3.1	153-2	356	238	9	164	1453	14.1

2022-23 game-by-game

				Tota	al	3-Point	ers	Free th	irows		Rebo	unds	5							
Opponent	Date	GS	MIN	FG-FGA	PCT	3FG-3FGA	PCT	FT-FTA	PCT	OFF	DEF	тот	AVG	PF	Α	то	BLK	STL	PTS	AVG
UMES	11/07/2022		23:21	2-6	.333	1-5	.200	3-4	.750	0	2	2	2.0	0	2	1	0	1	8	8.0
Stetson	11/10/2022		25:34	0-4	.000	0-4	.000	0-0	.000	0	3	3	2.5	2	4	2	0	0	0	4.0
Boston U.	11/13/2022		21:37	2-5	.400	1-2	.500	0-0	.000	0	1	1	2.0	1	5	2	0	2	5	4.3
Fla. Atlantic	11/16/2022		22:32	2-5	.400	0-2	.000	0-0	.000	0	2	2	2.0	1	0	1	0	0	4	4.3
at DePaul	11/20/2022		04:24	0-1	.000	0-0	.000	0-0	.000	0	0	0	1.6	0	1	1	0	0	0	3.4
at Loyola Chicago	11/22/2022		18:29	4-9	.444	1-5	.200	0-0	.000	2	3	5	2.2	1	1	1	0	0	9	4.3
N.C. A&T	11/25/2022		23:09	0-2	.000	0-2	.000	6-8	.750	0	3	3	2.3	1	3	1	0	2	6	4.6
Columbia	11/27/2022		01:03	0-0	.000	0-0	.000	0-0	.000	0	0	0	2.0	0	0	0	0	0	0	4.0
Michigan	12/01/2022		03:25	0-0	.000	0-0	.000	0-0	.000	0	0	0	1.8	1	0	0	0	0	0	3.6
North Florida	12/04/2022		20:40	4-7	.571	2-4	.500	1-1	1.000	1	3	4	2.0	1	2	0	0	2	11	4.3
Florida	12/11/2022		11:16	0-2	.000	0-1	.000	0-0	.000	0	1	1	1.9	1	0	0	0	0	0	3.9
at Florida St.	12/21/2022		04:59	0-1	.000	0-0	.000	0-0	.000	0	2	2	1.9	0	1	0	0	0	0	3.6
at Pittsburgh	01/01/2023		04:39	0-0	.000	0-0	.000	0-0	.000	0	0	0	1.8	3	1	1	0	0	0	3.3
North Carolina	01/05/2023		22:59	3-6	.500	3-5	.600	0-0	.000	0	3	3	1.9	0	2	0	0	0	9	3.7
Totals		0	208:07	17-48	.354	8-30	.267	10-13	.769	3	23	26	1.9	12	22	10	0	7	52	3.7

Player Averages

Games Played	Minutes/ game	Points/ game	FG Pct	3FG Pct	FT Pct	Rebounds/ game	Assists/ game	Turnovers/ game	Assist/Turnover ratio	Steals/ game	Blocks/ game
14	14.9	3.7	35.4	26.7	76.9	1.9	1.6	0.7	2.2	0.5	0.0





F • Lola Pendande Sr. • 6-4 • Almeria, Spain

- Set a new scoring as a Hurricane with 18 points at Pitt (1/1)
- Tallied her first double-double as a Cane with 11 points and a career-high 15 rebounds against Robert Morris last season
- · Led the Canes in rebounding with 4.9 boards per game last year
- · Transferred to Miami from Utah after her sophomore year

2022-23 game-by-game

- Earned PAC-12 All-Freshman honorable mention status in 2019-20 season
- Named the John R. Wooden Southern California High School Player of the Year in 2018
- In High school, was named MaxPreps California All-State honorable mention as a senior after being MaxPreps Player of the Game 14 times at Ribet Academy.

internationally for the Spain National Team; was named the Star of the Generation for the 2000s NCLL Spanish National Team organization.

PLAYER HIGHS

	31, vs. Florida (12/11/22) 33, at Oregon (1/5/20)
Points	

Rebounds 22-238, at Florida State (12/21/22) Career.....15, vs. Robert Morris (12/12/21)

Assists 22-23 2, 3x, last vs. Florida (12/11/22) Career...... 3*, vs. Stanford (2/14/20)

Steals 22-233, vs. Columbia (11/27/22) Career...3, 6x, last vs. Columbia (11/27/22)

Blocks 22-23..2, 2x, last at Florida State (12/21/22) Career..4, 4x, last at Boston Coll. (1/23/22)

Field Goals Attempted

st vs. Robert Morris (12/12/21)
it Game

CAREER STATS

eer-high 15	21
20 season	
vor of the	

				Tota	al	3-Point	ers	Free ti	nrows		Rebo	und	5							
Opponent	Date	GS	MIN	FG-FGA	PCT	3FG-3FGA	PCT	FT-FTA	PCT	OFF	DEF	тот	AVG	PF	Α	то	BLK	STL	PTS	AVG
UMES	11/07/2022	*	22:14	2-7	.286	0-0	.000	1-2	.500	4	2	6	6.0	4	1	1	0	2	5	5.0
Stetson	11/10/2022	*	20:52	7-9	.778	0-0	.000	0-1	.000	4	3	7	6.5	0	2	2	1	1	14	9.5
Boston U.	11/13/2022	*	10:16	2-4	.500	0-0	.000	2-2	1.000	0	2	2	5.0	2	0	3	0	0	6	8.3
Fla. Atlantic	11/16/2022	*	14:33	1-2	.500	0-0	.000	4-5	.800	2	4	6	5.3	0	0	1	1	0	6	7.8
at DePaul	11/20/2022	*	18:48	2-4	.500	0-0	.000	3-4	.750	2	0	2	4.6	3	1	3	0	0	7	7.6
at Loyola Chicago	11/22/2022	*	14:46	5-8	.625	0-0	.000	0-0	.000	0	2	2	4.2	4	1	2	1	1	10	8.0
N.C. A&T	11/25/2022	*	17:48	4-7	.571	0-0	.000	1-2	.500	3	1	4	4.1	3	0	1	1	1	9	8.1
Columbia	11/27/2022	*	27:41	2-9	.222	0-0	.000	0-2	.000	4	2	6	4.4	5	1	1	2	3	4	7.6
Michigan	12/01/2022	*	17:52	2-4	.500	0-0	.000	2-4	.500	4	0	4	4.3	5	1	2	0	2	6	7.4
North Florida	12/04/2022	*	23:47	3-4	.750	0-0	.000	1-2	.500	1	2	3	4.2	0	2	1	0	1	7	7.4
Florida	12/11/2022	*	30:41	0-6	.000	0-0	.000	3-4	.750	3	3	6	4.4	4	2	2	0	1	3	7.0
at Florida St.	12/21/2022	*	26:38	2-7	.286	0-0	.000	2-2	1.000	5	3	8	4.7	4	0	2	2	1	6	6.9
Notre Dame	12/29/2022	*	22:24	4-9	.444	0-0	.000	0-0	.000	0	2	2	4.5	3	0	2	1	2	8	7.0
at Pittsburgh	01/01/2023	*	29:02	7-10	.700	0-0	.000	4-5	.800	1	2	3	4.4	2	1	4	0	0	18	7.8
North Carolina	01/05/2023	*	16:45	2-4	.500	0-0	.000	0-0	.000	2	0	2	4.2	2	0	6	0	1	4	7.5
Totals		15	314:07	45-94	.479	0-0	.000	23-35	.657	35	28	63	4.2	41	12	33	9	16	113	7.5

Player Averages

	Games Played	Minutes/ game	Points/ game	FG Pct	3FG Pct	FT Pct	Rebounds/ game	Assists/ game	Turnovers/ game	Assist/Turnover ratio	Steals/ game	Blocks/ game
П	15	20.9	7.5	47.9	0.0	65.7	4.2	0.8	2.2	0.4	1.1	0.6

				Field G	oals	3-Poir	nt	F-Thro	ws		Rebo	unds							Sco	ring
SEASON	TEAM	GP-GS	MIN/AVG	FG-FGA	FG%	3FG-3FGA	3FG%	FT-FTA	FT%	OFF	DEF	TOT	AVG	PF-FO	Α	TO	BLK	STL	PTS	AVG
2019-20	Utah	31-29	722/23.3	136-236	.576	0-0	.000	62-85	.729	63	119	182	5.9	108-3	38	68	34	25	334	10.8
2020-21	Utah	21-9	315/15.0	35-91	.385	0-2	.000	28-47	.596	33	54	87	4.1	56-3	9	36	12	10	98	4.7
2021-22	UM	34-34	661/19.5	99-187	. 529	TATS	.000	40-58	.690	59	106	165	4.9	95-3	20	61	28	24	238	7.0
2022-23	UM	15-15	314/20.9	45 NC44 BY	GENTOS/SPO	THI 3	.000	23-35	.657	35	28	63	4.2	41-2	12	33	9	16	113	7.5
TOTAL F	OR UM	49-49	976/19.9	144-281	.512	0-3	.000	63-93	.677	94	134	228	4.7	136-5	32	94	37	40	351	7.2
TOT	AL	101-87	2012/19.9	315-608	.518	0-5	.000	153-225	.680	190	307	497	4.9	300-11	79	198	83	75	783	7.8





So. • 6-1 • Mataró, Spain

- · Will miss the 2022-23 season due to offseason surgery
- Recorded her first points as a Cane in the 2021-22 season opener against Jackson State
- Competed at the 2019 FIBA U16 Women's European Championship in Skopje, Macedonia; averaged 11.6 points and 7.3 rebounds over seven games
- In a victory over France, tallied 23 points and 10 rebounds for second double-double of the tournament



2022-23 game-by-game

PLAYER HIGHS

Minutes

Points

Rebounds

Assists

Steals

Blocks

Field Goals Made

Field Goals Attempted

Career..... 2, 2x, last vs. Indiana (11/27/21)

3-Point Field Goals Made

22-23 Career.....

3-Point Field Goals Attempted 22-23

Career.....

Free Throws Made

Free Throws Attempted

22-234, vs. Indiana (11/27/21)

Double-Doubles

22-23 Career.....

Double-Digit Game



UNITE																				
	Field Goals			3-Point F-Throws			Rebounds							Scoring						
SEASON	TEAM	GP-GS	MIN/AVG	FG-FGA	FG%	3FG-3FGA	3FG%	FT-FTA	FT%	OFF	DEF	тот	AVG	PF-FO	Α	то	BLK	STL	PTS	AVG
2021-22	UM	7-0	26/3.7	1-4	.250	0-0	.000	1-4	.250	2	4	6	0.9	4-0	1	6	1	1	3	0.4
TOTA	AL	7-0	26/3.7	1-4	.250	0-0	.000	1-4	.250	2	4	6	0.9	4-0	1	6	1	1	3	0.4





Recorded her second career double-double with 10 points and 11 rebounds against Florida (12/11)

- No. 26 recruit (ASGR Basketball) and No. 30 recruit (espnW HoopGurlz)
- Gwinnett Daily Post All Region 8-AAAAA Player of the Year
- · Dacula's all-time leading scorer and rebounder
- Named to Naismith High School Trophy Underclassmen Girls Watch List
- Invited to 2022 U.S. U18 National Team Trials
- Two-time Gwinnett Daily Post Super Six honoree
- · Second-best player from Georgia in 2022 class

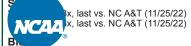


PLAYER HIGHS

22-23	19, at DePaul (11/20)/22)
Career	19, at DePaul (11/20)/22)

Rebounds 22-2311, vs. Florida (12/11/22 Career11, vs. Florida (12/11/22
Assists

22-23	2,	VS.	UNF	(12/4/22)
Career				



22-23 .. 1, 4x, last vs. Notre Dame (12/29/22) Career.. 1, 4x, last vs. Notre Dame (12/29/22)

Field Goals	Made
22-23	7, at DePaul (11/20/22
	7. at DePaul (11/20/22)

Field Goals At	ttempted		
22-23	11, vs.	FAU	(11/17/22)
Caroor	11 10		111/17/22)

Career	11, vs. FAU (11/17/22)
3-Point Field Goa	als Made

22-23 Career	
3-Point Field Goals Attempted	

22-231, 2x, last vs. Boston Ü (11/13/22) Career....1, 2x, last vs. Boston Ü (11/13/22)

Free Throws Made 22-235, at DePaul (11/20/22) Career.....5, at DePaul (11/20/22)

Free Throws Attempted

Double-Doubles 22-23 _____ 2, last vs. Florida (12/11/22)

Double-Digit Game 22-23 5

2022-23 game-by-game

				Tot	al	3-Pointe	ers	Free th	irows	l	Rebo	unds	5							
Opponent	Date	GS	MIN	FG-FGA	PCT	3FG-3FGA	PCT	FT-FTA	PCT	OFF	DEF	тот	AVG	PF	Α	то	BLK	STL	PTS	AVG
UMES	11/07/2022		18:21	2-7	.286	0-1	.000	2-3	.667	3	1	4	4.0	3	1	3	0	2	6	6.0
Stetson	11/10/2022		19:08	2-4	.500	0-0	.000	3-5	.600	1	7	8	6.0	2	0	2	0	1	7	6.5
Boston U.	11/13/2022		14:09	4-8	.500	0-1	.000	2-2	1.000	3	5	8	6.7	4	0	3	0	0	10	7.7
Fla. Atlantic	11/16/2022		19:16	6-11	.545	0-0	.000	3-5	.600	6	4	10	7.5	0	0	1	1	2	15	9.5
at DePaul	11/20/2022		17:33	7-7	1.000	0-0	.000	5-5	1.000	0	1	1	6.2	3	0	0	0	0	19	11.4
at Loyola Chicago	11/22/2022		12:59	1-3	.333	0-0	.000	1-2	.500	0	2	2	5.5	4	0	1	0	1	3	10.0
N.C. A&T	11/25/2022		19:56	4-6	.667	0-0	.000	4-7	.571	4	1	5	5.4	2	0	1	0	2	12	10.3
Columbia	11/27/2022		05:27	0-1	.000	0-0	.000	0-0	.000	0	1	1	4.9	1	0	1	1	0	0	9.0
Michigan	12/01/2022		22:08	2-5	.400	0-0	.000	0-0	.000	3	4	7	5.1	4	2	3	0	0	4	8.4
North Florida	12/04/2022		16:13	1-1	1.000	0-0	.000	2-2	1.000	2	2	4	5.0	3	2	0	0	0	4	8.0
Florida	12/11/2022		15:33	4-9	.444	0-0	.000	2-4	.500	6	5	11	5.5	3	0	1	1	1	10	8.2
at Florida St.	12/21/2022		07:00	0-1	.000	0-0	.000	0-2	.000	2	0	2	5.3	4	0	0	0	0	0	7.5
Notre Dame	12/29/2022		08:31	2-3	.667	0-0	.000	0-0	.000	1	0	1	4.9	2	0	1	1	0	4	7.2
at Pittsburgh	01/01/2023		09:51	1-2	.500	0-0	.000	1-3	.333	1	4	5	4.9	1	0	2	0	0	3	6.9
North Carolina	01/05/2023		20:52	2-4	.500	0-1	.000	3-6	.500	2	5	7	5.1	2	0	1	0	1	7	6.9
Totals		0	226:56	38-72	.528	0-3	.000	28-46	.609	34	42	76	5.1	38	5	20	4	10	104	6.9

Player Averages

Games Played	Minutes/ game	Points/ game	FG Pct	3FG Pct	FT Pct	Rebounds/ game	Assists/ game	Turnovers/ game	Assist/Turnover ratio	Steals/ game	Blocks/ game
15	15.1	6.9	52.8	0.0	60.9	5.1	0.3	1.3	0.3	0.7	0.3

					Field G	oals	3-Poir	nt	F-Thr	ows	I	Rebo	unds	5						Sco	ring
SE	ASON	TEAM	GP-GS	MIN/AVG	FG-FGA	FG%	3FG-3FGA	3FG%	FT-FTA	FT%	OFF	DEF	тот	AVG	PF-FO	Α	то	BLK	STL	PTS	AVG
20)22-23	UM	15-0	227/15.1	38-72	.528	0-3	.000	28-46	.609	34	42	76	5.1	38-0	5	20	4	10	104	6.9
	TOT	4L	15-0	227/15.1	38-72	.528	0-3	.000	28-46	.609	34	42	76	5.1	38-0	5	20	4	10	104	6.9





So. • 6-4 • Toronto, Ontario, Canada

- Will miss the remainder of the 2022-23 season with an ACL injury sustained in early December
- · Posted a breakout game against BU, totaling 25 points and 10 rebounds for her second career double-double
- Played in all 32 games as a freshman at Texas
- Totaled three double-digit games in 2021-22
- Helped Texas to the 2022 Big 12 Championship title and NCAAT Elite Eight
- No. 38 prospect coming out of high school in the class of 2021
- Top-ranked Canadian player per ESPN
- Played on the Canadian U23 Women's National Team at GLOBL JAM in 2022



PLAYER HIGHS

	22, vs. Boston U (11/13/22) 30, at Texas Tech (2/9/22)*
Points	

22-2325, vs. Boston U (11/13/22)25, vs. Boston U (11/13/22)

...10, vs. Boston U (11/13/22) x, last vs. Boston U (11/13/22)

22-23 1, 4x, last vs. NC A&T (11/25/22) Career......3, vs. New Orleans (11/9/21)*

Steals 22-233, vs. NC A&T (11/25/22)

Blocks

Field Goals Made

Field Goals Attempted 22-2314, vs. Boston U (11/13/22) Career......14, vs. Boston U (11/13/22)

3-Point Field Goals Made 22-23 1, 2x, last vs. NC A&T (11/25/22) Career..... 1, 2x, last vs. NC A&T (11/25/22)

3-Point Field Goals Attempted 22-23 1, 4x, last vs. NC A&T (11/25/22) Career..... 1, 8x, last vs. NC A&T (11/25/22)

Free Throws Made 22-23 5, vs. UMES (11/7/22) Career.. 2, 4x, last vs. Oklahoma St. (3/5/22)*

Free Throws Attempted 22-23 7, vs. UMES (11/7/22) Career.....6, vs. Idaho (12/11/21)

Double-Doubles

22-23 Career...... 2, last vs. Boston U (11/13/22)

Double-Digit Game 22-23 2

2022-23 game-by-game

				Tot	al	3-Point	ers	Free ti	irows	ı	Rebo	unds	5							
Opponent	Date	GS	MIN	FG-FGA	PCT	3FG-3FGA	PCT	FT-FTA	PCT	OFF	DEF	тот	AVG	PF	Α	то	BLK	STL	PTS	AVG
UMES	11/07/2022		10:11	3-5	.600	0-0	.000	5-7	.714	4	1	5	5.0	1	1	1	1	0	11	11.0
Stetson	11/10/2022		15:16	0-1	.000	0-1	.000	2-2	1.000	0	2	2	3.5	2	1	4	0	0	2	6.5
Boston U.	11/13/2022		21:55	10-14	.714	1-1	1.000	4-5	.800	4	6	10	5.7	1	0	1	1	0	25	12.7
Fla. Atlantic	11/16/2022		22:15	3-6	.500	0-1	.000	1-2	.500	0	1	1	4.5	1	1	1	1	1	7	11.3
at DePaul	11/20/2022		07:34	1-1	1.000	0-0	.000	0-0	.000	0	0	0	3.6	0	0	0	0	0	2	9.4
at Loyola Chicago	11/22/2022		14:20	3-6	.500	0-0	.000	0-0	.000	0	2	2	3.3	1	0	1	2	1	6	8.8
N.C. A&T	11/25/2022		18:07	3-6	.500	1-1	1.000	0-1	.000	2	4	6	3.7	0	1	0	0	3	7	8.6
Columbia	11/27/2022		10:12	2-4	.500	0-0	.000	0-0	.000	0	1	1	3.4	0	0	0	0	0	4	8.0
Michigan	12/01/2022		08:24	2-4	.500	0-0	.000	1-1	1.000	1	1	2	3.2	0	0	1	2	0	5	7.7
Totals		0	128:14	27-47	.574	2-4	.500	13-18	.722	11	18	29	3.2	6	4	9	7	5	69	7.7

Player Averages

Games Played	Minutes/ game	Points/ game	FG Pct	3FG Pct	FT Pct	Rebounds/ game	Assists/ game	Turnovers/ game	Assist/Turnover ratio	Steals/ game	Blocks/ game
9	14.2	7.7	57.4	50.0	72.2	3.2	0.4	1.0	0.4	0.6	0.8

				Field G	ioals	3-Poir	nt	F-Thr	ows		Rebo	ounds	5						Scor	ring
SEASON	TEAM	GP-GS	MIN/AVG	FG-FGA	FG%	3FG-3FGA	3FG%	FT-FTA	FT%	OFF	DEF	TOT	AVG	PF-FO	Α	то	BLK	STL	PTS	AVG
2021-22	UT	32-1	330/10.3	44-87	.506	0-5	.000	15-39	.385	38	51	89	2.8	32-0	8	30	20	10	103	3.2
2022-23	UM	9-0	128/14.2	27 NCAA B	Y GENTUS SPO	TAT <u>5</u> 4	.500	13-18	.722	11	18	29	3.2	6-0	4	9	7	5	69	7.7
TOTAL FO	OR UM	9-0	128/14.2	27-47	.574	2-4	.500	13-18	.722	11	18	29	3.2	6-0	4	9	7	5	69	7.7
тоти	AL	41-1	458/11.2	71-134	.530	2-9	.222	28-57	.491	49	69	118	2.9	38-0	12	39	27	15	172	4.2





Fr. • 6-6 • Mason, Ohio

- Played her first game as a Hurricane at Florida State (12/21)
- 2022 McDonald's All-American
- No. 25 recruit in the country, according to espnW HoopGurlz
- Fifth-best post player in the 2022 class
- · All-Ohio first-team honoree as a senior
- Helped Mason to a state runner-up finish in 2022 Division I championship
- Invited to 2022 U.S. U18 National Team Trials
- Earned MVP honors at Nike Nationals in 2021 after registering two 20-point outings



- DI AVFD HIGHS -2022-23 game-by-game

				Tot	al	3-Pointe	ers	Free t	hrows	1	Rebo	unds	5							
Opponent	Date	GS	MIN	FG-FGA	PCT	3FG-3FGA	PCT	FT-FTA	PCT	OFF	DEF	тот	AVG	PF	Α	то	BLK S	STL	PTS	AVG
at Florida St.	12/21/2022		04:09	1-1	1.000	0-0	.000	0-0	.000	0	0	0	0.0	2	0	1	0	0	2	2.0
Notre Dame	12/29/2022		09:05	1-3	.333	0-0	.000	2-2	1.000	1	1	2	1.0	2	0	0	0	0	4	3.0
at Pittsburgh	01/01/2023		07:41	3-5	.600	0-0	.000	1-2	.500	2	3	5	2.3	4	0	4	1	1	7	4.3
North Carolina	01/05/2023		12:31	1-3	.333	0-0	.000	0-0	.000	1	2	3	2.5	2	1	2	0	3	2	3.8
Totals		0	33:26	6-12	.500	0-0	.000	3-4	.750	4	6	10	2.5	10	1	7	1	4	15	3.8
		-																	-	

Player F	averages										
Games Played	Minutes/ game	Points/ game	FG Pct	3FG Pct	FT Pct	Rebounds/ game	Assists/ game	Turnovers/ game	Assist/Turnover ratio	Steals/ game	Blocks/ game
4	8.4	3.8	50.0	0.0	75.0	2.5	0.3	1.8	0.1	1.0	0.3

— PLAYER HIGHS —
Minutes 22-2313, vs. UNC (1/5/23) Career13, vs. UNC (1/5/23)
Points 22-23
Rebounds 22-23 5, at Pitt (1/1/23) Career 5, at Pitt (1/1/23)
Assists 22-23
Steals 22-23 3, vs. UNC (1/5/23) Career 3, vs. UNC (1/5/23)
1, at Pitt (1/1/23)1, at Pitt (1/1/23)1, at Pitt (1/1/23)
Fig. 3 at Pitt (1/1/23) Career 3, at Pitt (1/1/23)
Field Goals Attempted 22-23 5, at Pitt (1/1/23) Career 5, at Pitt (1/1/23)
3-Point Field Goals Made 22-23 Career
3-Point Field Goals Attempted 22-23 Career
Free Throws Made 22-232, vs. Notre Dame (12/29/22) Career2, vs. Notre Dame (12/29/22)
Free Throws Attempted 22-23 2, 2x, last at Pitt (1/1/23) Career 2, 2x, last at Pitt (1/1/23)
Double-Doubles 22-23
Double-Digit Game 22-23 Career

			Field (Goals	3-Poi	nt	F-Thr	ows	Reb	ounds					Scoring
SEASON TE	AM GP-G	S MIN/AVG	FG-FGA	FG%	3FG-3FGA	3FG%	FT-FTA	FT%	OFF DE	F TOT AV	FF-FO	A T	O BLK	STL	PTS AVG
2022-23 L	JM 4-0	33/8.4	6-12	.500	0-0	.000	3-4	.750	4 (5 10 2.	10-0	1	7 1	4	15 3.8
TOTAL	4-0	33/8.4	6-12	.500	0-0	.000	3-4	.750	4 (5 10 2.	10-0	1 7	7 1	4	15 3.8

NC44 2022-23 OVERALL STATS

Game Records

Record	Overall	Home	Away	Neutral
ALL GAMES	9-6	7-4	2-2	0-0
CONFERENCE	2-2	1-1	1-1	0-0
NON-CONFERENCE	7-4	6-3	1-1	0-0

Score by Periods

Team	1st	2nd	3rd	4th	ОТ	тот
Miami (FL)	290	271	303	267	8	1139
Opponents	232	204	234	269	11	950

Team Box Score

Teali Dix Score																						
Nο	Player				Tota	1	3-Poir	nt	F-Thro	ow		Rebo	ounds	<u> </u>								
NO.	riayei	GP-GS	MIN	AVG	FG-FGA	FG%	3FG-3FGA	3FG%	FT-FTA	FT%	OFF	DEF	TOT	AVG	PF	DQ	Α	TO	BLK	STL	PTS	AVG
14	CAVINDER, Haley	15-15	448:22	29.9	68-159	.428	35-81	.432	21-23	.913	25	52	77	5.1	20	0	45	21	1	13	192	12.8
3	HARDEN, Destiny	14-14	353:35	25.3	59-127	.465	21-58	.362	28-38	.737	21	54	75	5.4	33	0	30	26	3	27	167	11.9
12	WILLIAMS, Ja'Leah	15-15	381:21	25.4	53-127	.417	6-18	.333	21-34	.618	23	29	52	3.5	31	0	40	41	3	24	133	8.9
13	DWYER, Lashae	15-0	275:36	18.4	48-86	.558	4-14	.286	24-33	.727	19	27	46	3.1	32	1	23	30	3	30	124	8.3
35	LATTIMORE, Latasha	9-0	128:14	14.2	27-47	.574	2-4	.500	13-18	.722	11	18	29	3.2	6	0	4	9	7	5	69	7.7
21	PENDANDE, Lola	15-15	314:07	20.9	45-94	.479	0-0	.000	23-35	.657	35	28	63	4.2	41	2	12	33	9	16	113	7.5
32	SPEARMAN, Lazaria	15-0	226:56	15.1	38-72	.528	0-3	.000	28-46	.609	34	42	76	5.1	38	0	5	20	4	10	104	6.9
4	ROBERTS, Jasmyne	15-1	244:06	16.3	29-76	.382	10-29	.345	26-35	.743	20	46	66	4.4	27	1	19	13	3	13	94	6.3
5	ERJAVEC, Karla	15-15	340:04	22.7	24-92	.261	10-54	.185	3-4	.750	1	26	27	1.8	15	0	33	30	1	14	61	4.1
44	OLDACRE, Kyla	4-0	33:26	8.4	6-12	.500	0-0	.000	3-4	.750	4	6	10	2.5	10	0	1	7	1	4	15	3.8
15	CAVINDER, Hanna	14-0	208:07	14.9	17-48	.354	8-30	.267	10-13	.769	3	23	26	1.9	12	0	22	10	0	7	52	3.7
0	SALGUES, Kenza	7-0	38:07	5.4	4-21	.190	3-18	.167	0-0	.000	2	3	5	0.7	3	0	2	2	0	0	11	1.6
1	JOHNSON SIDI BABA, Moulayna	6-0	32:58	5.5	1-4	.250	0-0	.000	2-3	.667	1	3	4	0.7	1	0	0	3	0	0	4	0.7
Tea	ım										26	30	56					11				
Tot	al	15	3025		419-965	.434	99-309	.320	202-286	.706	225	387	612	40.8	269	4	236	256	35	163	1139	75.9
Op	ponents	15	3025		344-834	.412	86-274	.314	176-251	.701	135	350	485	32.3	270	5	209	307	52	97	950	63.3

Team Statistics

	UM	OPF
Scoring	1139	950
Points per game	75.9	63.3
Scoring margin	+12.6	-
Field goals-att	419-965	344-834
Field goal pct	.434	.412
3 point fg-att	99-309	86-274
3-point FG pct	.320	.314
3-pt FG made per game	6.6	5.7
Free throws-att	202-286	176-251
Free throw pct	.706	.701
F-Throws made per game	13.5	11.7
Rebounds	612	485
Rebounds per game	40.8	32.3
Rebounding margin	+8.5	-
Assists	236	209
Assists per game	15.7	13.9
Turnovers	256	307
Turnovers per game	17.1	20.5
Turnover margin	+3.4	-
Assist/turnover ratio	0.9	0.7
Steals	163	97
Steals per game	10.9	6.5
Blocks	35	52
Blocks per game	2.3	3.5
Winning streak	2	
Home win streak	1	-
Attendance	22041	5286
Home games-Avg/Game	11-2004	4-1322
Neutral site-Avg/Game	-	0-0

Team Results

Date	Opponent		Score	Att.
11/07/2022	UMES	w	83-51	1548
11/10/2022	Stetson	w	80-56	3068
11/13/2022	Boston U.	w	81-46	1708
11/16/2022	Fla. Atlantic	w	75-42	1585
11/20/2022	at DePaul	L	83-98	1237
11/22/2022	at Loyola Chicago	w	63-45	391
11/25/2022	N.C. A&T	w	97-54	1605
11/27/2022	Columbia	L	71-78	1658
12/01/2022	Michigan	L	64-76	1830
12/04/2022	North Florida	W	85-45	1591
12/11/2022	Florida	Lot	73-76	3251
12/21/2022	at Florida St.	L	85-92	3022
12/29/2022	Notre Dame	L	63-66	2153
01/01/2023	at Pittsburgh	w	74-67	636
01/05/2023	North Carolina	W	62-58	2044





Game Records

Overall	Home	Away	Neutral
2-2	1-1	1-1	0-0
2-2	1-1	1-1	0-0
0-0	0-0	0-0	0-0
	2-2 2-2	2-2 1-1 2-2 1-1	2-2 1-1 1-1 2-2 1-1 1-1

Score by Periods

Team	1st	2nd	3rd	4th	ОТ	TOT
Miami (FL)	64	68	77	75	0	284
Opponents	72	69	62	80	0	283

Team Box Score

Na	o. Player				Tota	ı	3-Poir	nt	F-Th	row		Rebo	ounds	5								
NO.	riayei	GP-GS	MIN	AVG	FG-FGA	FG%	3FG-3FGA	3FG%	FT-FTA	FT%	OFF	DEF	TOT	AVG	PF	DQ	Α	то	BLK	STL	PTS	AVG
14	CAVINDER, Haley	4-4	146:53	36.7	23-55	.418	12-24	.500	8-8	1.000	10	16	26	6.5	4	0	14	8	0	4	66	16.5
3	HARDEN, Destiny	3-3	88:11	29.4	14-33	.424	4-16	.250	4-5	.800	4	14	18	6.0	8	0	5	8	0	9	36	12.0
21	PENDANDE, Lola	4-4	94:49	23.7	15-30	.500	0-0	.000	6-7	.857	8	7	15	3.8	11	0	1	14	3	4	36	9.0
13	DWYER, Lashae	4-0	61:52	15.5	12-21	.571	1-2	.500	10-12	.833	5	6	11	2.8	9	1	8	5	0	7	35	8.8
4	ROBERTS, Jasmyne	4-1	78:59	19.7	10-25	.400	4-10	.400	10-12	.833	8	19	27	6.8	10	1	6	6	0	6	34	8.5
5	ERJAVEC, Karla	4-4	96:43	24.2	9-31	.290	2-16	.125	1-2	.500	1	4	5	1.3	6	0	10	8	0	3	21	5.3
12	WILLIAMS, Ja'Leah	4-4	104:22	26.1	7-29	.241	1-2	.500	2-2	1.000	4	10	14	3.5	7	0	10	10	0	4	17	4.3
44	OLDACRE, Kyla	4-0	33:26	8.4	6-12	.500	0-0	.000	3-4	.750	4	6	10	2.5	10	0	1	7	1	4	15	3.8
32	SPEARMAN, Lazaria	4-0	46:14	11.6	5-10	.500	0-1	.000	4-11	.364	6	9	15	3.8	9	0	0	4	1	1	14	3.5
15	CAVINDER, Hanna	3-0	32:37	10.9	3-7	.429	3-5	.600	0-0	.000	0	5	5	1.7	3	0	4	1	0	0	9	3.0
1	JOHNSON SIDI BABA, Moulayna	3-0	15:31	5.2	0-2	.000	0-0	.000	1-2	.500	0	2	2	0.7	1	0	0	2	0	0	1	0.3
0	SALGUES, Kenza	1-0	00:22	0.4	0-1	.000	0-1	.000	0-0	.000	0	0	0	0.0	0	0	0	0	0	0	0	0.0
Tea	m										3	5	8					1				
Tot	al	4	800		104-256	.406	27-77	.351	49-65	.754	53	103	156	39.0	78	2	59	74	5	42	284	71.0
Op	ponents	4	800		101-237	.426	27-74	.365	54-74	.730	37	100	137	34.3	61	0	63	73	18	30	283	70.8

Team Statistics

	UM	OPI
Scoring	284	283
Points per game	71.0	70.8
Scoring margin	+0.3	-
Field goals-att	104-256	101-237
Field goal pct	.406	.426
3 point fg-att	27-77	27-74
3-point FG pct	.351	.365
3-pt FG made per game	6.8	6.8
Free throws-att	49-65	54-74
Free throw pct	.754	.730
F-Throws made per game	12.3	13.5
Rebounds	156	137
Rebounds per game	39.0	34.3
Rebounding margin	+4.8	
Assists	59	63
Assists per game	14.8	15.8
Turnovers	74	73
Turnovers per game	18.5	18.3
Turnover margin	-0.3	
Assist/turnover ratio	0.8	0.9
Steals	42	30
Steals per game	10.5	7.5
Blocks	5	18
Blocks per game	1.3	4.5
Winning streak	2	
Home win streak	1	
Attendance	4197	3658
Home games-Avg/Game	2-2099	2-1829
Neutral site-Avg/Game	-	0-0

Team Results

Date	Opponent		Score	Att.
12/21/2022	at Florida St.	L	85-92	3022
12/29/2022	Notre Dame	L	63-66	2153
01/01/2023	at Pittsburgh	w	74-67	636
01/05/2023	North Carolina	W	62-58	2044



				Tota		3-Pointe	ers	Free thr	ows		Rebo	unds								
Opponent	Date	Score		FG-FGA	PCT	3FG-3FGA	PCT	FT-FTA	PCT	OFF	DEF	TOT	AVG	PF	Α	то	BLK	STL	PTS	AVG
UMES	11/07/2022	83-51	W	29-75	.387	6-30	.200	19-27	.704	26	26	52	52.0	16	16	20	5	15	83	83.0
Stetson	11/10/2022	80-56	W	26-56	.464	6-19	.316	22-31	.710	12	32	44	48.0	14	14	16	3	8	80	81.5
Boston U.	11/13/2022	81-46	W	31-70	.443	8-21	.381	11-12	.917	15	29	44	46.7	16	23	15	1	12	81	81.3
Fla. Atlantic	11/16/2022	75-42	W	31-73	.425	4-20	.200	9-15	.600	18	32	50	47.5	15	19	12	5	11	75	79.8
at DePaul	11/20/2022	83-98	L	28-59	.475	7-19	.368	20-26	.769	13	16	29	43.8	20	12	21	0	11	83	80.4
at Loyola Chicago	11/22/2022	63-45	W	29-62	.468	3-16	.188	2-3	.667	8	33	41	43.3	15	17	12	5	6	63	77.5
N.C. A&T	11/25/2022	97-54	W	33-62	.532	10-20	.500	21-30	.700	14	24	38	42.6	16	17	15	1	17	97	80.3
Columbia	11/27/2022	71-78	L	28-68	.412	5-16	.313	10-18	.556	14	29	43	42.6	21	12	14	4	8	71	79.1
Michigan	12/01/2022	64-76	L	24-57	.421	3-14	.214	13-21	.619	19	20	39	42.2	26	11	28	3	9	64	77.4
North Florida	12/04/2022	85-45	W	31-63	.492	12-32	.375	11-15	.733	15	20	35	41.5	13	21	14	1	18	85	78.2
Florida	12/11/2022	73-76	Lot	25-64	.391	8-25	.320	15-23	.652	18	23	41	41.5	19	15	15	2	6	73	77.7
at Florida St.	12/21/2022	85-92	L	31-73	.425	9-21	.429	14-17	.824	18	22	40	41.3	22	16	17	2	9	85	78.3
Notre Dame	12/29/2022	63-66	L	25-72	.347	2-14	.143	11-14	.786	14	23	37	41.0	18	13	13	2	15	63	77.2
at Pittsburgh	01/01/2023	74-67	W	27-60	.450	8-24	.333	12-18	.667	14	30	44	41.2	20	17	24	1	9	74	76.9
North Carolina	01/05/2023	62-58	W	21-51	.412	8-18	.444	12-16	.750	7	28	35	40.8	18	13	20	0	9	62	75.9
Total		1139		419-965	.434	99-309	.320	202-286	.706	225	387	612	40.8	269	236	256	35	163	1139	75.9
Opponents		950		344-834	.412	86-274	.314	176-251	.701	135	350	485	32.3	270	209	307	52	97	950	63.3

Miami (FL) Averages

Games Played	Points/ game	FG Pct	3FG Pct	FT Pct	Rebounds/ game	Assists/ game	Turnovers/ game	Assist/Turnover ratio	Steals/ game	Blocks/ game
15	75.9	43.4	32.0	70.6	40.8	15.7	17.1	0.9	10.9	2.3





				Tota	l	3-Point	3-Pointers Free throws				Rebo	unds								
Opponent	Date	Score		FG-FGA	PCT	3FG-3FGA	PCT	FT-FTA	PCT	OFF	DEF	TOT	AVG	PF	Α	то	BLK	STL	PTS	AVG
UMES	11/07/2022	83-51	W	18-51	.353	4-17	.235	11-16	.688	8	26	34	34.0	24	10	29	0	9	51	51.0
Stetson	11/10/2022	80-56	W	19-55	.345	8-25	.320	10-12	.833	5	21	26	30.0	23	17	17	0	4	56	53.5
Boston U.	11/13/2022	81-46	W	17-56	.304	4-14	.286	8-10	.800	10	21	31	30.3	15	12	23	5	3	46	51.0
Fla. Atlantic	11/16/2022	75-42	W	18-55	.327	2-16	.125	4-11	.364	8	28	36	31.8	18	8	21	3	4	42	48.8
at DePaul	11/20/2022	83-98	L	35-60	.583	11-23	.478	17-25	.680	12	21	33	32.0	20	18	20	2	9	98	58.6
at Loyola Chicago	11/22/2022	63-45	W	18-57	.316	3-14	.214	6-11	.545	11	24	35	32.5	13	9	16	4	5	45	56.3
N.C. A&T	11/25/2022	97-54	W	22-48	.458	5-19	.263	5-11	.455	6	18	24	31.3	21	14	30	3	4	54	56.0
Columbia	11/27/2022	71-78	L	26-63	.413	9-26	.346	17-26	.654	13	30	43	32.8	19	20	13	5	7	78	58.8
Michigan	12/01/2022	64-76	L	24-47	.511	4-11	.364	24-26	.923	3	18	21	31.4	17	17	19	4	10	76	60.7
North Florida	12/04/2022	85-45	W	20-44	.455	4-14	.286	1-4	.250	6	18	24	30.7	16	9	30	1	7	45	59.1
Florida	12/11/2022	73-76	Lot	26-61	.426	5-21	.238	19-25	.760	16	25	41	31.6	23	12	16	7	5	76	60.6
at Florida St.	12/21/2022	85-92	L	30-58	.517	9-15	.600	23-25	.920	7	24	31	31.6	17	18	16	6	6	92	63.3
Notre Dame	12/29/2022	63-66	L	27-58	.466	4-13	.308	8-15	.533	9	33	42	32.4	11	23	22	7	4	66	63.5
at Pittsburgh	01/01/2023	74-67	W	23-61	.377	6-19	.316	15-21	.714	11	22	33	32.4	17	10	20	4	12	67	63.7
North Carolina	01/05/2023	62-58	W	21-60	.350	8-27	.296	8-13	.615	10	21	31	32.3	16	12	15	1	8	58	63.3
Total		950		344-834	.412	86-274	.314	176-251	.701	135	350	485	32.3	270	209	307	52	97	950	63.3
Miami (FL)		1139		419-965	.434	99-309	.320	202-286	.706	225	387	612	40.8	269	236	256	35	163	1139	75.9

Opponents Averages

Games Played	Points/ game	FG Pct	3FG Pct	FT Pct Rebounds/ game		Assists/ game	Turnovers/ game	Assist/Turnover ratio	Steals/ game	Blocks/ game
1	5 63.3	41.2	31.4	70.1	32.3	13.9	20.5	0.7	6.5	3.5





INDIVIDUAL GAME HIGHS -



POINTS	28		Ja'Leah Williams vs Columbia (11/27/2022)
	25		Haley Cavinder vs Florida (12/11/2022)
	25		Latasha Lattimore vs Boston U. (11/13/2022)
	23		Lashae Dwyer at Florida St. (12/21/2022)
	21		Haley Cavinder at Pittsburgh (01/01/2023)
FIELD GOALS MADE	10		Haley Cavinder vs Florida (12/11/2022)
	10		Ja'Leah Williams vs Columbia (11/27/2022)
	10		Latasha Lattimore vs Boston U. (11/13/2022)
FIELD GOAL ATTEMPTS	15		Haley Cavinder at Pittsburgh (01/01/2023)
	15		Haley Cavinder at Florida St. (12/21/2022)
FIELD GOAL PERCENTAGE (min 5 made)	1.000	(7-7)	Lazaria Spearman at DePaul (11/20/2022)
	.875	(7-8)	Lashae Dwyer vs Fla. Atlantic (11/16/2022)
PT FG MADE	5	, .,	Haley Cavinder at Pittsburgh (01/01/2023)
	5		Haley Cavinder vs Florida (12/11/2022)
PT FG ATTEMPTS	11		Haley Cavinder at Pittsburgh (01/01/2023)
	8		Destiny Harden at Florida St. (12/21/2022)
	8		Haley Cavinder vs Florida (12/11/2022)
	8		Destiny Harden vs Florida (12/11/2022)
PT FG PERCENTAGE (min 2 made)	.750	(3-4)	Haley Cavinder vs N.C. A&T (11/25/2022)
	.750	(3-4)	Karla Erjavec vs Fla. Atlantic (11/16/2022)
	.750	(3-4)	Haley Cavinder vs Stetson (11/10/2022)
REE THROWS MADE	8	(5 4)	Lashae Dwyer at Florida St. (12/21/2022)
REE THROWS PIADE	8		Destiny Harden vs Stetson (11/10/2022)
REE THROW ATTEMPTS	11		Ja'Leah Williams vs Columbia (11/27/2022)
REE THROW ATTEMPTS	11		Destiny Harden vs Stetson (11/10/2022)
REE THROW PERCENTAGE (min 3 made)	1.000	(5-5)	Lazaria Spearman at DePaul (11/20/2022)
REE THROW PERCENTAGE (IIIIII 3 IIIaue)	1.000	(4-4)	Haley Cavinder vs North Carolina (01/05/2023)
	1.000	(4-4)	Jasmyne Roberts vs North Carolina (01/05/2023)
	1.000	(4-4)	Ja'Leah Williams vs N.C. A&T (11/25/2022)
	1.000	(4-4)	Lashae Dwyer vs N.C. A&T (11/25/2022)
	1.000	(3-3)	Haley Cavinder vs Boston U. (11/13/2022)
	1.000	(3-3)	Haley Cavinder vs Stetson (11/13/2022)
REBOUNDS	11000	(3-3)	Lazaria Spearman vs Florida (12/11/2022)
REBOUNDS	10		Destiny Harden vs Columbia (11/27/2022)
	10		Lazaria Spearman vs Fla. Atlantic (11/16/2022)
	10		Lazaria Spearman vs Fia. Atlantic (11/16/2022) Latasha Lattimore vs Boston U. (11/13/2022)
	10		Destiny Harden vs UMES (11/07/2022)
SSISTS	6		Haley Cavinder at Pittsburgh (01/01/2023)
4331313	6		
TEALS	8		Haley Cavinder vs Florida (12/11/2022) Lashae Dwyer vs North Florida (12/04/2022)
TEALS	5		
	5		Destiny Harden vs Notre Dame (12/29/2022)
	5		Lashae Dwyer vs N.C. A&T (11/25/2022)
SLOCKED SHOTS	2		Ja'Leah Williams vs UMES (11/07/2022)
PLOCKED SHOTS	2 2		Lola Pendande at Florida St. (12/21/2022)
	2 2		Latasha Lattimore vs Michigan (12/01/2022)
			Lola Pendande vs Columbia (11/27/2022)
	2		Latasha Lattimore at Loyola Chicago (11/22/2022)
	2		Destiny Harden vs UMES (11/07/2022)
TURNOVERS	7		Ja'Leah Williams vs Michigan (12/01/2022)
	6		Lola Pendande vs North Carolina (01/05/2023)
OULS	5		Jasmyne Roberts vs North Carolina (01/05/2023)
	5		Lashae Dwyer at Florida St. (12/21/2022)
	5		Lola Pendande vs Michigan (12/01/2022) Lola Pendande vs Columbia (11/27/2022)



POINTS	36		Darrione Rogers at DePaul (11/20/2022)
	35		Aneesah Morrow at DePaul (11/20/2022)
	26		Leigha Brown vs Michigan (12/01/2022)
	25		Makayla Timpson at Florida St. (12/21/2022)
	25		Jaida Patrick vs Columbia (11/27/2022)
FIELD GOALS MADE	13		Aneesah Morrow at DePaul (11/20/2022)
	12		Darrione Rogers at DePaul (11/20/2022)
FIELD GOAL ATTEMPTS	28		Aneesah Morrow at DePaul (11/20/2022)
	18		Deja Kelly vs North Carolina (01/05/2023)
FIELD GOAL PERCENTAGE (min 5 made)	.857	(12-14)	Darrione Rogers at DePaul (11/20/2022)
	.818	(9-11)	Jazmin Harris vs N.C. A&T (11/25/2022)
PT FG MADE	7		Darrione Rogers at DePaul (11/20/2022)
	3		Maliyah Johnson at Pittsburgh (01/01/2023)
	3		Mariana Valenzuela at Florida St. (12/21/2022)
	3		Kirsten Deans vs Florida (12/11/2022)
	3		Hannah Pratt vs Columbia (11/27/2022)
	3		Jaida Patrick vs Columbia (11/27/2022)
	3		Kelsi Mingo vs Boston U. (11/13/2022)
	3		Khamya McNeal vs Stetson (11/10/2022)
PT FG ATTEMPTS	10		Abbey Hsu vs Columbia (11/27/2022)
	9		Kirsten Deans vs Florida (12/11/2022)
3 PT FG PERCENTAGE (min 2 made)	1.000	(2-2)	O'Mariah Gordon at Florida St. (12/21/2022)
	1.000	(2-2)	Jaelyn Swann vs North Florida (12/04/2022)
REE THROWS MADE	12		Leigha Brown vs Michigan (12/01/2022)
	10		Ta'Niya Latson at Florida St. (12/21/2022)
FREE THROW ATTEMPTS	12		Leigha Brown vs Michigan (12/01/2022)
	10		Ta'Niya Latson at Florida St. (12/21/2022)
	10		Kirsten Deans vs Florida (12/11/2022)
FREE THROW PERCENTAGE (min 3 made)	1.000	(12-12)	Leigha Brown vs Michigan (12/01/2022)
	1.000	(10-10)	Ta'Niya Latson at Florida St. (12/21/2022)
	1.000	(6-6)	Sara Bejedi at Florida St. (12/21/2022)
	1.000	(5-5)	Makayla Timpson at Florida St. (12/21/2022)
	1.000	(5-5)	Leilani Correa vs Florida (12/11/2022)
	1.000	(5-5)	Jaelyn Talley vs Stetson (11/10/2022)
	1.000	(4-4)	Olivia Miles vs Notre Dame (12/29/2022)
	1.000	(4-4)	Laila Phelia vs Michigan (12/01/2022)
	1.000	(3-3)	Eva Hodgson vs North Carolina (01/05/2023)
REBOUNDS	11		Maddy Westbeld vs Notre Dame (12/29/2022)
	10		Lauren Ebo vs Notre Dame (12/29/2022)
	10		Kaitlyn Davis vs Columbia (11/27/2022)
ASSISTS	9		Olivia Miles vs Notre Dame (12/29/2022)
	7		Darrione Rogers at DePaul (11/20/2022)
STEALS	4		Aneesah Morrow at DePaul (11/20/2022)
	4		Anaya Peoples at DePaul (11/20/2022)
BLOCKED SHOTS	4		Makayla Timpson at Florida St. (12/21/2022)
	3		Liatu King at Pittsburgh (01/01/2023)
	3		Maddy Westbeld vs Notre Dame (12/29/2022)
	3		Tatyana Wyche vs Florida (12/11/2022)
TURNOVERS	11		Zamara Haynes vs UMES (11/07/2022)
	8		Sydney Johnson vs Boston U. (11/13/2022)
FOULS	5		Maleia Bracone vs N.C. A&T (11/25/2022)
	5		Dyllan Hanna vs Fla. Atlantic (11/16/2022)
	5		Maren Durant vs Boston U. (11/13/2022)
	5		Jordan Peete vs Stetson (11/10/2022)
	5		Khamya McNeal vs Stetson (11/10/2022)

LIVESTATS
BY GENTUS SPORTS



Miami (FL) - Game Highs			
POINTS	97		N.C. A&T (11/25/2022)
	85		at Florida St. (12/21/2022)
	85		North Florida (12/04/2022)
	83		at DePaul (11/20/2022)
	83		UMES (11/07/2022)
FIELD GOALS MADE	33		N.C. A&T (11/25/2022)
	31		at Florida St. (12/21/2022)
	31		North Florida (12/04/2022)
	31		Fla. Atlantic (11/16/2022)
	31		Boston U. (11/13/2022)
FIELD GOAL ATTEMPTS	75		UMES (11/07/2022)
	73		at Florida St. (12/21/2022)
	73		Fla. Atlantic (11/16/2022)
FIELD GOAL PERCENTAGE	.532	(33-62)	N.C. A&T (11/25/2022)
	.492	(31-63)	North Florida (12/04/2022)
PT FG MADE	12		North Florida (12/04/2022)
	10		N.C. A&T (11/25/2022)
PT FG ATTEMPTS	32		North Florida (12/04/2022)
	30		UMES (11/07/2022)
PT FG PERCENTAGE	.500	(10-20)	N.C. A&T (11/25/2022)
	.444	(8-18)	North Carolina (01/05/2023)
REE THROWS MADE	22		Stetson (11/10/2022)
	21		N.C. A&T (11/25/2022)
REE THROW ATTEMPTS	31		Stetson (11/10/2022)
	30		N.C. A&T (11/25/2022)
REE THROW PERCENTAGE	.917	(11-12)	Boston U. (11/13/2022)
	.824	(14-17)	at Florida St. (12/21/2022)
REBOUNDS	52		UMES (11/07/2022)
	50		Fla. Atlantic (11/16/2022)
ASSISTS	23		Boston U. (11/13/2022)
	21		North Florida (12/04/2022)
STEALS	18		North Florida (12/04/2022)
	17		N.C. A&T (11/25/2022)
BLOCKED SHOTS	5		at Loyola Chicago (11/22/2022)
	5		Fla. Atlantic (11/16/2022)
	5		UMES (11/07/2022)
TURNOVERS	28		Michigan (12/01/2022)
	24		at Pittsburgh (01/01/2023)
FOULS	26	1	Michigan (12/01/2022)

at Florida St. (12/21/2022)

NC44	

Miami (FL) - Game Lows			
POINTS	62		North Carolina (01/05/2023)
	63		Notre Dame (12/29/2022)
	63		at Loyola Chicago (11/22/2022)
	64		Michigan (12/01/2022)
	71		Columbia (11/27/2022)
FIELD GOALS MADE	21		North Carolina (01/05/2023)
	24		Michigan (12/01/2022)
FIELD GOAL ATTEMPTS	51		North Carolina (01/05/2023)
	56		Stetson (11/10/2022)
FIELD GOAL PERCENTAGE	.347	(25-72)	Notre Dame (12/29/2022)
	.387	(29-75)	UMES (11/07/2022)
3 PT FG MADE	2		Notre Dame (12/29/2022)
	3		Michigan (12/01/2022)
	3		at Loyola Chicago (11/22/2022)
3 PT FG ATTEMPTS	14		Notre Dame (12/29/2022)
	14		Michigan (12/01/2022)
3 PT FG PERCENTAGE	.143	(2-14)	Notre Dame (12/29/2022)
	.188	(3-16)	at Loyola Chicago (11/22/2022)
FREE THROWS MADE	2		at Loyola Chicago (11/22/2022)
	9		Fla. Atlantic (11/16/2022)
FREE THROW ATTEMPTS	3		at Loyola Chicago (11/22/2022)
	12		Boston U. (11/13/2022)
FREE THROW PERCENTAGE	.556		Columbia (11/27/2022)
	.600	(9-15)	Fla. Atlantic (11/16/2022)
REBOUNDS	29		at DePaul (11/20/2022)
	35		North Carolina (01/05/2023)
	35		North Florida (12/04/2022)
ASSISTS	11		Michigan (12/01/2022)
	12		Columbia (11/27/2022)
	12		at DePaul (11/20/2022)
STEALS	6		Florida (12/11/2022)
	6		at Loyola Chicago (11/22/2022)
BLOCKED SHOTS	0		North Carolina (01/05/2023)
	0		at DePaul (11/20/2022)
TURNOVERS	12		at Loyola Chicago (11/22/2022)
	12		Fla. Atlantic (11/16/2022)
FOULS	13		North Florida (12/04/2022)
	14		Stetson (11/10/2022)



Opponent - Game Highs			
POINTS	98		at DePaul (11/20/2022)
	92		at Florida St. (12/21/2022)
	78		Columbia (11/27/2022)
	76		Florida (12/11/2022)
	76		Michigan (12/01/2022)
FIELD GOALS MADE	35		at DePaul (11/20/2022)
	30		at Florida St. (12/21/2022)
FIELD GOAL ATTEMPTS	63		Columbia (11/27/2022)
	61		at Pittsburgh (01/01/2023)
	61		Florida (12/11/2022)
FIELD GOAL PERCENTAGE	.583	(35-60)	at DePaul (11/20/2022)
	.517	(30-58)	at Florida St. (12/21/2022)
3 PT FG MADE	11		at DePaul (11/20/2022)
	9		at Florida St. (12/21/2022)
	9		Columbia (11/27/2022)
3 PT FG ATTEMPTS	27		North Carolina (01/05/2023)
	26		Columbia (11/27/2022)
3 PT FG PERCENTAGE	.600	(9-15)	at Florida St. (12/21/2022)
	.478	(11-23)	at DePaul (11/20/2022)
FREE THROWS MADE	24		Michigan (12/01/2022)
	23		at Florida St. (12/21/2022)
FREE THROW ATTEMPTS	26		Michigan (12/01/2022)
	26		Columbia (11/27/2022)
FREE THROW PERCENTAGE	.923	(24-26)	Michigan (12/01/2022)
	.920	(23-25)	at Florida St. (12/21/2022)
REBOUNDS	43		Columbia (11/27/2022)
	42		Notre Dame (12/29/2022)
ASSISTS	23		Notre Dame (12/29/2022)
	20		Columbia (11/27/2022)
STEALS	12		at Pittsburgh (01/01/2023)
	10		Michigan (12/01/2022)
BLOCKED SHOTS	7		Notre Dame (12/29/2022)
	7		Florida (12/11/2022)
TURNOVERS	30		North Florida (12/04/2022)
	30		N.C. A&T (11/25/2022)
FOULS	24		UMES (11/07/2022)
	23		Florida (12/11/2022)
	23		Stetson (11/10/2022)



Opponent - Game Lows			
POINTS	42		Fla. Atlantic (11/16/2022)
	45		North Florida (12/04/2022)
	45		at Loyola Chicago (11/22/2022)
	46		Boston U. (11/13/2022)
	51		UMES (11/07/2022)
FIELD GOALS MADE	17		Boston U. (11/13/2022)
	18		at Loyola Chicago (11/22/2022)
	18		Fla. Atlantic (11/16/2022)
	18		UMES (11/07/2022)
FIELD GOAL ATTEMPTS	44		North Florida (12/04/2022)
	47		Michigan (12/01/2022)
FIELD GOAL PERCENTAGE	.304	(17-56)	Boston U. (11/13/2022)
	.316	(18-57)	at Loyola Chicago (11/22/2022)
3 PT FG MADE	2		Fla. Atlantic (11/16/2022)
	3		at Loyola Chicago (11/22/2022)
3 PT FG ATTEMPTS	11		Michigan (12/01/2022)
	13		Notre Dame (12/29/2022)
3 PT FG PERCENTAGE	.125	(2-16)	Fla. Atlantic (11/16/2022)
	.214	(3-14)	at Loyola Chicago (11/22/2022)
FREE THROWS MADE	1		North Florida (12/04/2022)
	4		Fla. Atlantic (11/16/2022)
FREE THROW ATTEMPTS	4		North Florida (12/04/2022)
	10		Boston U. (11/13/2022)
FREE THROW PERCENTAGE	.250	(1-4)	North Florida (12/04/2022)
	.364	(4-11)	Fla. Atlantic (11/16/2022)
REBOUNDS	21		Michigan (12/01/2022)
	24		North Florida (12/04/2022)
	24		N.C. A&T (11/25/2022)
ASSISTS	8		Fla. Atlantic (11/16/2022)
	9		North Florida (12/04/2022)
	9		at Loyola Chicago (11/22/2022)
STEALS	3		Boston U. (11/13/2022)
	4		Notre Dame (12/29/2022)
	4		N.C. A&T (11/25/2022)
	4		Fla. Atlantic (11/16/2022)
	4		Stetson (11/10/2022)
BLOCKED SHOTS	0		Stetson (11/10/2022)
	0		UMES (11/07/2022)
TURNOVERS	13		Columbia (11/27/2022)
	15		North Carolina (01/05/2023)
FOULS	11		Notre Dame (12/29/2022)
	13		at Loyola Chicago (11/22/2022)







Opponent	Date	Score		0	1	3	4	5	12	13	14	15	21	32
Орроненс	Date	JCUIE		SALGUES,KE	JOHNSON SI	HARDEN,DES	ROBERTS,JA	ERJAVEC,KA	WILLIAMS,J	DWYER,LASH	CAVINDER,H	CAVINDER,H	PENDANDE,L	SPEARMAN,L
UMES	11/07/2022	83-51	W	0-1-0	DNP	13-10-3	12-5-1	0-3-2	14-5-3	5-2-1	9-4-1	8-2-2	5-6-1	6-4-1
Stetson	11/10/2022	80-56	W	DNP	DNP	12-6-2	5-3-0	6-4-2	14-3-1	2-1-0	18-4-2	0-3-4	14-7-2	7-8-0
Boston U.	11/13/2022	81-46	W	0-0-2	DNP	14-4-4	2-4-1	0-2-4	6-4-2	4-2-0	9-5-5	5-1-5	6-2-0	10-8-0
Fla. Atlantic	11/16/2022	75-42	W	0-2-0	DNP	3-2-1	2-6-2	11-1-2	6-4-4	14-4-5	7-6-4	4-2-0	6-6-0	15-10-0
at DePaul	11/20/2022	83-98	L	DNP	DNP	18-6-0	6-3-0	0-0-4	14-3-3	6-5-1	11-4-2	0-0-1	7-2-1	19-1-0
at Loyola Chicago	11/22/2022	63-45	W	0-1-0	DNP	12-4-3	4-3-1	5-2-4	6-4-3	6-5-1	2-6-3	9-5-1	10-2-1	3-2-0
N.C. A&T	11/25/2022	97-54	W	3-0-0	3-1-0	8-0-2	9-5-2	8-4-3	10-3-3	11-1-2	11-2-1	6-3-3	9-4-0	12-5-0
Columbia	11/27/2022	71-78	L	DNP	0-1-0	11-10-3	5-3-1	3-4-1	28-2-4	9-6-2	7-5-0	0-0-0	4-6-1	0-1-0
Michigan	12/01/2022	64-76	L	DNP	DNP	13-4-3	3-1-0	4-1-0	0-3-2	12-8-0	17-6-3	0-0-0	6-4-1	4-7-2
North Florida	12/04/2022	85-45	W	8-1-0	DNP	9-4-2	8-2-4	0-0-1	8-4-1	20-1-3	10-5-4	11-4-2	7-3-2	4-4-2
Florida	12/11/2022	73-76	Lot	DNP	0-0-0	18-7-2	4-4-1	3-1-0	10-3-4	0-0-0	25-4-6	0-1-0	3-6-2	10-11-0
at Florida St.	12/21/2022	85-92	L	0-0-0	0-0-0	20-5-1	2-3-1	4-0-2	11-7-4	23-4-4	17-8-3	0-2-1	6-8-0	0-2-0
Notre Dame	12/29/2022	63-66	L	DNP	DNP	12-9-2	7-6-1	6-3-3	0-2-3	10-5-2	12-5-2	DNP	8-2-0	4-1-0
at Pittsburgh	01/01/2023	74-67	W	DNP	0-0-0	4-4-2	15-9-2	4-2-2	0-3-1	2-2-2	21-9-6	0-0-1	18-3-1	3-5-0
North Carolina	01/05/2023	62-58	W	DNP	1-2-0	DNP	10-9-2	7-0-3	6-2-2	0-0-0	16-4-3	9-3-2	4-2-0	7-7-0

	:,,		:		:
Opponent	Date	Score		35 LATTIMORE,	44 OLDACRE,KY
UMES	11/07/2022	83-51	W	11-5-1	DNP
Stetson	11/10/2022	80-56	W	2-2-1	DNP
Boston U.	11/13/2022	81-46	W	25-10-0	DNP
Fla. Atlantic	11/16/2022	75-42	W	7-1-1	DNP
at DePaul	11/20/2022	83-98	L	2-0-0	DNP
at Loyola Chicago	11/22/2022	63-45	W	6-2-0	DNP
N.C. A&T	11/25/2022	97-54	W	7-6-1	DNP
Columbia	11/27/2022	71-78	L	4-1-0	DNP
Michigan	12/01/2022	64-76	L	5-2-0	DNP
North Florida	12/04/2022	85-45	W	DNP	DNP
Florida	12/11/2022	73-76	Lot	DNP	DNP
at Florida St.	12/21/2022	85-92	L	DNP	2-0-0
Notre Dame	12/29/2022	63-66	L	DNP	4-2-0
at Pittsburgh	01/01/2023	74-67	W	DNP	7-5-0
North Carolina	01/05/2023	62-58	W	DNP	2-3-1





Official Basketball Box Score - Final UMES at Miami (FL)

Game Time: 4:00 PM Game Duration: 2:00 Attendance: 1,548

NC44 Stetson - 56 Official Basketball Box Score - Final Stetson at Miami (FL)

23.1% 37.5% 100%

43.8% 25.0% 66.7% 30.8% 42.9% 100% 7-16 2-8 2-3 4-13

58.3% 66.7% 7-12 2-3 3-4 75% nd FG% 5-10 50.0%

0.0% 62.5% 35.0%

3-8 1-1

st FG%

od FG% 3PT% FT% 5-13 0-2 1-2 38.5% 0.0% 50%

rd FG%

3PT% FT%

Shooti st FG% 3PT% FT%

3PT% FT% grd FG% 3PT% FT%

	-																		
																	Offi	cials: E	iric B
UMES	S - 51		Re	cord: 0-	1														_
				FG	3P	FT	Re	bou	nds	Fo	uls	ТР	۸6	то	ST	Blo	cks	+/-	
NO.	. Name		Min	M-A	M-A	M-A	OR	DR	TOT	PF	FD		~5		٥.	BS	BA	T/-	15
2	Mahogany Lester	О	19:41	2-3	0-0	0-0	0	0	0	3	2	4	0	1	2	0	0	-11	ıl
21	Ariana Seawell	С	19:00	4-5	0-0	0-0	1	6	7	4	0	8	0	2	1	0	0	-12	ıl
5	Mya Thomas	G	28:31	4-12	1-3	0-0	0	4	4	0	1	9	4	2	0	0	2	-13	21
11	Zamara Haynes	G	28:26	2-13	1-5	6-8	0	1	1	4	7	11	3	11	2	0	0	-28	ı
25	Ashanti Lynch	G	25:58	2-5	0-3	0-0	0	4	4	4	1	4	1	2	1	0	0	-17	ı
4	Ja'la Bannerman		23:54	1-5	1-2	4-6	0	2	2	2	3	7	0	4	1	0	2	-27	31
33	Lainey Allen		17:36	0-1	0-0	0-0	1	1	2	1	0	0	0	1	0	0	1	-21	ıľ
44	Japria Grady		03:23	0-0	0-0	0-0	0	0	0	0	0	0	0	0	0	0	0	0	ıl
14	Makayla Adams		08:46	1-4	1-4	0-0	0	0	0	2	0	3	0	2	0	0	0	-20	41
24	Lesley Thomas		12:31	1-2	0-0	0-0	1	1	2	3	1	2	0	0	1	0	0	-13	ď
30	Kiarra Kennedy		03:24	0-0	0-0	1-2	0	0	0	1	1	1	0	0	1	0	0	1	ı
35	Dakieren Turner		03:24	1-1	0-0	0-0	0	1	1	0	0	2	1	1	0	0	0	1	G
12	Asia Pearly		02:43	0-0	0-0	0-0	0	0	0	0	0	0	0	0	0	0	0	0	١١٣
22	Amiaya Morgan		02:43	0-0	0-0	0-0	0	0	0	0	0	0	1	0	0	0	0	0	ıl
Tear	m						5	6	11			0		3					- ا
Tota	nls			18-51	4-17	11-16	8	26	34	24	16	51	10	29	9	0	5	-32	i

1st FO% 6-14
3PT% 1-2
PT% 4-2
par FC% 3-12
3PT% 0-4
1-2
3rd FG% 4-14
3PT% 2-4
4th FG% 5-11
3PT% 1-6
GM FG% 18-51
5PT% 11-6
FF% 11-6
Deart Relia Reh st FG% 6-14 42.99 25.09 28.69 25.09 509

FT Rebounds Fouls TP AS TO ST Blocks BS BA NO. Name

11 Skylar Treadwell
33 Jaelyn Talley
1 Jordan Peete
4 Alyssa Hargrove
5 Kiya Turner
23 Khamya McNeal
2 Sydpay Goyard 08 BR TOT
0 8 8
0 3 3
1 1 2
0 2 2
0 2 2
0 3 3
1 1 2
0 1 1
0 0 0
3 0 3 2-6 5-14 2-4 2-9 2-8 4-7 1-2 1-5 0-0 5-5 0-0 1-1 0-0 4-6 0-0 0-0 F 34:27 F 35:32 G 19:13 G 21:37 G 22:06 24:04 12:33 21:21 0-2 2-3 0-3 2-4 3-4 0-0 1-5 2 Sydney Gouard 22 Anabel Ellison 25 Dejaan Schuler Team 0-0 19-55 8-25 10-12 5 21 26 23 14 56 17 17 4 0 3 -24

3PT% 3-7 FT% 6-6 GM FG% 19-55 3PT% 8-25 FT% 10-12 34.5% 32.0% 83.3%

> 1-6 8-11 16.7% 72.7%

				FG	3P	FT	R	ebou	ınds	Fo	uls					Blo	ocks						
Miam	ni (FL) - 83		Re	cord: 1-	_								Te	echn	ical		ouls::NO						
Tota	als			18-51	4-17	11-16	8	26	34	24	16	51	10	29	9	0	5	-32					
Tear	m						5	6	11			0		3									
22	Amiaya Morgan		02:43	0-0	0-0	0-0	0	0	0	0	0	0	1	0	0	0	0	0					
12	Asia Pearly		02:43	0-0	0-0	0-0	0	0	0	0	0	0	0	0	0	0	0	0					
35	Dakieren Turner		03:24	1-1	0-0	0-0	0	1	1	0	0	2	1	1	0	0	0	1					
30	Kiarra Kennedy		03:24	0-0	0-0	1-2	0	0	0	1	1	1	0	0	1	0	0	1					
24	Lesley Thomas		12:31	1-2	0-0	0-0	1	1	2	3	1	2	0	0	1	0	0	-13					
14	Makayla Adams		08:46	1-4	1-4	0-0	0	0	0	2	0	3	0	2	0	0	0	-20					
44	Japria Grady		03:23	0-0	0-0	0-0	0	0	0	0	0	0	0	0	0	0	0	0					
33	Lainey Allen		17:36	0-1	0-0	0-0	1	1	2	1	0	0	0	1	0	0	1	-21					
4	Ja'la Bannerman		23:54	1-5	1-2	4-6	0	2	2	2	3	7	0	4	1	0	2	-27					
25	Ashanti Lynch	G	25:58	2-5	0-3	0-0	0	4	4	4	1	4	1	2	1	0	0	-17					
	Zamara maynos	u	20.20	2-10	1-3	0.0	0			-	,		0		~	0	0	-20					

Miam	i (FL) - 83	Re	cord: 1-	0													
			FG	3P	FT	Re	bou	nds	Fo	uls	ΤP	AS	то	ет	Blo	cks	+/-
NO.	Name	Min	M-A	M-A	M-A	OR	DR	TOT	PF	FD	11-	АЗ	10	31	BS	BA	+/-
3	Destiny Harden F	20:39	5-11	0-2	3-4	5	5	10	0	4	13	3	0	1	2	0	20
21	Lola Pendande F	22:14	2-7	0-0	1-2	4	2	6	4	1	5	1	1	2	0	0	16
5	Karla Erjavec G	22:05	0-6	0-5	0-0	0	3	3	0	0	0	2	4	2	0	0	21
12	Ja'Leah Williams G	22:19	6-7	1-2	1-1	0	5	5	2	1	14	3	2	5	1	0	27
14	Haley Cavinder G	17:57	3-6	3-6	0-0	4	0	4	1	2	9	1	2	1	0	0	21
32	Lazaria Spearman	18:21	2-7	0-1	2-3	3	1	4	3	4	6	1	3	2	0	0	20
4	Jasmyne Roberts	20:16	4-10	1-4	3-4	3	2	5	1	4	12	1	4	0	1	0	6
15	Hanna Cavinder	23:21	2-6	1-5	3-4	0	2	2	0	3	8	2	1	1	0	0	10
35	Latasha Lattimore	10:11	3-5	0-0	5-7	4	1	5	1	4	11	1	1	0	1	0	15
13	Lashae Dwyer	14:24	2-5	0-1	1-2	0	2	2	3	1	5	1	1	1	0	0	8
0	Kenza Salgues	08:13	0-5	0-4	0-0	1	0	1	1	0	0	0	1	0	0	0	-4
Tear	n					2	3	5			0		0				
Tota	ıls		29-75	6-30	19-27	26	26	52	16	24	83	16	20	15	5	0	32
												Te	chn	ical	Foul	s::N	ONE

Sho	oting By Pe	eriod
1st FG%	6 7-20	35.0%
3PT	% 3-9	33.3%
FT%	3-7	42.9%
	6 7-19	36.8%
3PT	% 1-8	12.5%
FT%	8-8	100%
3rd FG9	6 10-19	52.6%
3PT	% 1-5	20.0%
FT%	6 7-10	70%
4th FG9	6 5-17	29.4%
3PT	% 1-8	12.5%
FT%	6 1-2	50%
GM FG9	6 29-75	38.7%
3PT	% 6-30	20.0%
E FT%	19-27	70.4%

G%	10-19	52.6%	32	Lazaria Spear	man	19
			35	Latasha Lattin	nore	15
PT% T%	1-5 7-10	20.0% 70%		Lashae Dwye	r	13
G%	5-17	29.4%	Tea			
PT% T%	1-8 1-2	12.5% 50%				
G% PT%	29-75 6-30	38.7% 20.0%				
T%	19-27	70.4%			STE	-
Dead	Ball Rebo	unds: 2, 1	Bigg	gest lead	1 (1 st 10:00)	26 (4
			Bes	t Scoring Run	9(3 rd 2:29)	10(1
			Lea	Changes		1

NC44

miam	I (FL) - 80		He	cora: 2-l	U													
				FG	3P	FT	Re	bou	nds	Fo	uls	TP	AS	то	ςт	Blo	cks	+/-
NO.	Name	N	Min	M-A	M-A	M-A	OR	DR	TOT	PF	FD	11-	АЗ	10	31	BS	BA	+/-
3	Destiny Harden	F 20	0:30	2-4	0-1	8-11	2	4	6	2	6	12	2	0	2	0	0	17
21	Lola Pendande	F 20	0:52	7-9	0-0	0-1	4	3	7	0	2	14	2	2	1	1	0	15
5	Karla Erjavec	G 22	2:41	2-7	0-3	2-2	0	4	4	1	2	6	2	2	2	1	0	24
12	Ja'Leah Williams	G 2	1:20	5-12	2-3	2-5	3	0	3	2	3	14	1	1	1	0	0	18
14	Haley Cavinder	G 25	5:54	6-9	3-4	3-3	1	3	4	1	3	18	2	0	1	0	0	18
4	Jasmyne Roberts	15	5:00	1-3	1-2	2-2	1	2	3	1	1	5	0	0	0	1	0	-3
15	Hanna Cavinder	25	5:34	0-4	0-4	0-0	0	3	3	2	2	0	4	2	0	0	0	10
32	Lazaria Spearman	19	9:08	2-4	0-0	3-5	1	7	8	2	3	7	0	2	1	0	0	9
35	Latasha Lattimore	15	5:16	0-1	0-1	2-2	0	2	2	2	1	2	1	4	0	0	0	4
13	Lashae Dwyer	13	3:45	1-3	0-1	0-0	0	1	1	1	0	2	0	1	0	0	0	8
Tear	n						0	3	3			0		2				
Tota	ls			26-56	6-19	22-31	12	32	44	14	23	80	14	16	8	3	0	24
												Tech	nica	l Fo	uls:	Геап	ı 1 st 1	0:00

FT% 8-11 4th FG% 7-14 3PT% 3-7 FT% 6-8 GM FG% 26-56 3PT% 6-19 FT% 22-31 72.7% 50.0% 42.9% 75% 46.4% 31.6% 71.0%

	STE	MIA	Points from	STE	MIA	n		_		^	
Biggest lead	1 (1st 10:00)	26 (4th 1:14)		10	26	Peri					TOT
Best Scoring Run	0(3rd 2-20)	10(1st 3:32)	Paint	18	34	-	ısı	2na	3ra	4tn	101
Lead Changes	3(0 2.23)	10(1 0.02)	Second Chance	_	16	STE	10	11	18	17	56
Times Tied		0	Fast Breaks	6	12						
Time with Lead	01:02	38:58	Bench	20	16	MIA	19	15	23	23	80

4 (1st 8:13) 37 (4th 9:37) Best Scoring Run 5(1st 1:50) 10(2nd 2:10)

Biggest lead

Lead Changes

Official Basketball Box Score - Fina **Boston U. at Miami (FL)** 11/13/22 Watsco Center, Coral Gables, F 2022-23 Women's Basketball

Game Time: 1:00 PM Game Duration: 1:43 Attendance: 1.708

Official Basketball Box Score - Final Fla. Atlantic at Miami (FL) 1/16/22 Watsco Center, Coral Gables, Fi: 2022-23 Women's Basketball

														2	cord: 0-	Re		on U 46	Bosto
Г	+/-	cks	Blo	ет	то	۸.	TP	uls	Fo	ınds	bou	Re	FT	3P	FG				
1	+/-	BA	BS	31	10	AS	11-	FD	PF	TOT	DR	OR	M-A	M-A	M-A	Min		. Name	NO.
	-38	0	2	0	3	4	7	5	2	7	4	3	1-2	0-0	3-10	31:59	F	Caitlin Weimar	11
	-24	1	0	0	3	0	2	1	5	7	4	3	0-0	0-0	1-7	18:49	F	Maren Durant	33
2	-35	0	0	0	8	3	11	2	1	2	1	1	2-2	1-3	4-14	30:01	G	Sydney Johnson	14
1	-40	0	0	1	3	1	5	4	3	2	2	0	3-4	0-5	1-7	27:01	G	Maggie Pina	22
1	-10	0	2	0	1	2	0	0	0	2	2	0	0-0	0-1	0-2	16:03	G	Lauren Davenport	30
3	-9	0	0	0	1	0	2	1	1	2	2	0	0-0	0-0	1-1	13:07		Liz Shean	4
Г	-5	0	0	0	1	1	2	1	0	0	0	0	2-2	0-0	0-1	19:34		Sophie Beneventine	40
	-18	0	0	1	1	1	6	0	1	6	5	1	0-0	0-1	3-7	21:10		Sam Crispe	44
a	10	0	0	0	0	0	0	0	2	0	0	0	0-0	0-0	0-0	08:02		Anastasiia Semenova	2
1	-6	0	1	1	2	0	11	2	0	2	1	1	0-0	3-4	4-7	14:14		Kelsi Mingo	3
					0		0			1	0	1						ım	Tear
G	-35	1	5	3	23	12	46	16	15	31	21	10	8-10	4-14	17-56			als	Tota

lo	cks	+/-		Shooti	ng By Pe	eriod
3	BA	+/-	1 st	FG%	4-12	33.3%
	0	-38		3PT%	0-3	0.0%
	1	-24		FT%	0-0	0%
	0	-35	2 nd	FG%	4-15	26.7%
	0	-40		зрт%	2-3	66.7%
	0	-10		FT%	3-4	75%
	0	-9	3 rd	FG%	2-13	15.4%
	0	-5	Ш	3PT%	0-2	0.0%
	0	-18		FT%	3-4	75%
	0	10	4 th	FG%	7-16	43.8%
	0	-6		зрт%	2-6	33.3%
				FT%	2-2	100%
	1	-35	GM	FG%	17-56	30.4%
u	ls::N	ONE		зрт%	4-14	28.6%
				FT%	8-10	80.0%
				Dead	Roll Rohr	unde: 2 1

															Offic	ials: J	effrev S	mith, Kevin Spa	rrock, Kels	ev Revnolds
la. A	Itlantic - 42	Re	cord: 1-	1													. ,, -			., .,
			FG	3P	FT	Re	ebou	ınds	Fo	uls	TP	40	то	СТ	Blo	cks	+/-	Shooti	ng By P	eriod
NO.	Name	Min	M-A	M-A	M-A	OR	DR	TOT	PF	FD	IP	AS	10	31	BS	BA	+/-	1st FG%	4-11	36.4%
30	Janeta Rozentale F	18:27	5-8	1-2	0-0	0	1	1	2	2	11	0	3	1	1	0	-13	3PT%	0-2	0.0%
22	Dyllan Hanna C	18:06	1-1	0-0	0-0	1	1	2	5	1	2	0	2	1	0	0	-21	FT%	2-2	100%
1	Devyn Scott G	22:59	2-6	0-1	0-4	0	4	4	0	4	4	2	5	1	0	1	-25	2 nd FG%	4-15	26.7%
20	Joiya Maddox G	19:14	1-8	0-4	1-1	0	4	4	2	1	3	1	1	0	0	0	-14	3PT%	0-6	0.0%
34	Alexa Zaph G	28:42	3-11	0-3	2-2	0	6	6	1	2	8	2	1	1	0	1	-11	FT%	0-6	0%
15	Sofia Galeron	20:00	1-1	1-1	0-0	1	1	2	1	1	3	0	4	0	0	0	-9	3rd FG%	4-12	33.3%
2	Aniya Hubbard	20:57	3-11	0-2	1-2	1	7	8	4	2	7	2	2	0	2	1	-12	3PT%	1-4	25.0%
5	Nikola Ozola	03:40	0-1	0-0	0-0	0	0	0	0	0	0	0	0	0	0	1	-2	FT%	0-0	0%
3	Simona Henshaw	09:37	0-0	0-0	0-0	0	0	0	0	0	0	0	1	0	0	0	-13	4th FG%	6-17	35.3%
23	Jada Moore	18:50	2-7	0-2	0-2	2	2	4	2	2	4	0	1	0	0	1	-23	3PT%	1-4	25.0%
33	Carlie Vick	07:03	0-0	0-0	0-0	0	0	0	1	0	0	0	0	0	0	0	-8	FT%	2-3	66.7%
10	Ajalon Gillard	12:25	0-1	0-1	0-0	0	0	0	0	0	0	1	0	0	0	0	-14	GM FG%	18-55	32.7%
Tear	n					3	2	5	1 -		0		1	1			П	3PT%	2-16	12.5%
Tota	ls		18-55	2-16	4-11	8	28	36	18	15	42	8	21	4	3	5	-33	FT%	4-11	36.4%
						_						т.	oobr	sionl	Ear	lou:N	ONE	Dood	Pall Pah	nundo: 2 0

Miam	i (FL) - 81		Re	cord: 3-	0													
				FG	3P	FT	Re	bou	nds	Fo	uls	ТР	AS	то	ст	Blo	cks	+/-
NO.	Name		Min	M-A	M-A	M-A	OR	DR	TOT	PF	FD	11-	AS	10	31	BS	BA	+/-
3	Destiny Harden	T	22:53	5-10	4-6	0-0	0	4	4	2	1	14	4	1	4	0	1	30
21	Lola Pendande	F	10:16	2-4	0-0	2-2	0	2	2	2	2	6	0	3	0	0	1	12
5	Karla Erjavec	G	21:51	0-2	0-2	0-0	0	2	2	1	0	0	4	2	1	0	0	21
12	Ja'Leah Williams	G	22:01	3-8	0-0	0-0	2	2	4	1	3	6	2	1	2	0	0	32
14	Haley Cavinder	G	23:20	2-5	2-5	3-3	1	4	5	2	3	9	5	0	2	0	0	28
15	Hanna Cavinder		21:37	2-5	1-2	0-0	0	1	1	1	1	5	5	2	2	0	0	14
32	Lazaria Spearman		14:09	4-8	0-1	2-2	3	5	8	4	1	10	0	3	0	0	1	4
4	Jasmyne Roberts		20:31	1-6	0-2	0-0	2	2	4	2	1	2	1	0	0	0	0	11
35	Latasha Lattimore		21:55	10-14	1-1	4-5	4	6	10	1	3	25	0	1	0	1	1	23
13	Lashae Dwyer		16:17	2-6	0-0	0-0	1	1	2	0	0	4	0	1	1	0	1	3
0	Kenza Salgues		05:10	0-2	0-2	0-0	0	0	0	0	0	0	2	0	0	0	0	-3
Tear	n						2	0	2			0		1				
Tota	ls			31-70	8-21	11-12	15	29	44	16	15	81	23	15	12	1	5	35

/-	Shooti	ng By Pe	eriod
	1 st FG%	9-17	52.9%
0	3PT%	1-2	50.0%
2	FT%	3-3	100%
1	2 nd FG%	6-17	35.3%
2	3PT%	2-6	33.3%
3	FT%	4-5	80%
1	3 rd FG%	10-17	58.8%
1	3PT%	4-7	57.1%
ı	FT%	0-0	0%
3	4th FG%	6-19	31.6%
	3PT%	1-6	16.7%
1	FT%	4-4	100%
	GM FG%	31-70	44.3%
5	3PT%	8-21	38.1%
Ε	FT%	11-12	91.7%

											16	3CHH	icai	roui	Sin	JINE	
Miami	i (FL) - 75	Rec	cord: 4-0	j													
Γ			FG	3P	FT	Re	bou	ınds	Fo	uls	ΤP	۸.	то	ет	Blo	cks	+/-
NO.	Name	Min	M-A	M-A	M-A	OR	DR	TOT	PF	FD	1-	AS	10	31	BS	BA	+/-
3	Destiny Harden F	16:17	1-5	0-2	1-2	1	1	2	2	4	3	1	0	1	0	0	24
21	Lola Pendande F	14:33	1-2	0-0	4-5	2	4	6	0	4	6	0	1	0	1	0	15
5	Karla Erjavec G	18:29	4-9	3-4	0-0	0	1	1	0	1	11	2	1	0	0	0	18
12	Ja'Leah Williams G	21:24	3-10	0-1	0-0	1	3	4	1	1	6	4	1	3	1	0	1
14	Haley Cavinder G	24:23	3-9	1-6	0-0	1	5	6	2	0	7	4	2	1	0	0	24
32	Lazaria Spearman	19:16	6-11	0-0	3-5	6	4	10	0	5	15	0	1	2	1	0	12
35	Latasha Lattimore	22:15	3-6	0-1	1-2	0	1	1	1	1	7	1	1.	1	1	1	3
15	Hanna Cavinder	22:32	2-5	0-2	0-0	0	2	2	1	0	4	0	1	0	0	0	15
13	Lashae Dwyer	20:27	7-8	0-0	0-1	1	3	4	4	1	14	5	1	3	1	0	30
4	Jasmyne Roberts	14:15	1-5	0-2	0-0	0	6	6	4	1	2	2	1	0	0	2	21
0	Kenza Salgues	06:09	0-3	0-2	0-0	1	1	2	0	0	0	0	0	0	0	0	2
Tean	n					5	1	6			0		2				
Tota	ls		31-73	4-20	9-15	18	32	50	15	18	75	19	12	11	5	3	33
												Te	echn	ical	Foul	s::N	ONE

ks			Shooti	ng By Pe	eriod
ВА	+/-	1 st	FG%	7-16	43.8%
0	24		3PT%	2-4	50.0%
0	15		FT%	2-2	100%
0	18	2 nd	FG%	7-19	36.8%
0	1		зрт%	1-6	16.7%
0	24		FT%	3-5	60%
0	12	3rd	FG%	11-19	57.9%
1	3		зрт%	1-4	25.0%
0	15		FT%	2-3	66.7%
0	30	4 th	FG%	6-19	31.6%
2	21		3PT%	0-6	0.0%
0	2	П	FT%	2-5	40%
		GM	FG%	31-73	42.5%
3	33		3PT%	4-20	20.0%
::N	ONE		FT%	9-15	60.0%

	BOS	MIA				
Biggest lead	0 (1st 10:00)	45 (4 th 3:43)				
Best Scoring Run	7(4 th 0:02)	20(3 rd 4:26)				
Lead Changes	(Ö				
Times Tied	0					
Time with Lead	00:00	38:47				

Points from	BOS	MIA	Period by Period Scoring							
Turnovers	12	27			1st	2nd	3rd	4th	TOT	
Paint	20	40			-		_	-		
Second Chance	6	19		BOS	8	13	7	18	46	
ast Breaks	8	11		MIA	22	10	24	17	01	
Bench	21	46		IVIIA	22	10	24	1/	01	

	FAU	MIA
Biggest lead	2 (1 st 8:54)	37 (4 th 9:05)
Best Scoring Run	7(4 th 4:03)	17(2 nd 5:36)
Lead Changes		3
Times Tied		1
Time with Lead	02:22	36:08

oints from	FAU	MIA	Period by Period Scoring							
irnovers	6	25	1st 2nd 3rd 4th TOT							
aint	22	50	FAU		-	-				
cond Chance	8	12	FAU	10	8	9	15	42		
st Breaks	2	22	MIA		40	٥-				
ench	14	42	MIA	18	18	25	14	/5		



Official Basketball Box Score - Final Miami (FL) at DePaul

Game Time: 4:00 PM Game Duration: 2:10 Attendance: 1,237

83.3%

100.0%

NC44

Miami (FL) - 63

NO. Name
3 Destiny Harden
21 Lola Pendande
5 Karla Erjavec
12 Ja'Leah Williams
14 Haley Cavinder
13 Lashae Dwyer
24 Lashae Dwyer

32 Lazaria Spearman 15 Hanna Cavinder

Loyola Chicago - 45

14 Sophia Nolan 15 Sitori Tanin

NO. Name

Official Basketball Box Score - Final Miami (FL) at Loyola Chicago

M-A M-A OR DR TOT

60.0% 50.0% 100%

st FG% 3PT% FT%

/liam	i (FL) - 83		Re	cord: 4-	1													
				FG	3P	FT	Re	bou	nds	Fo	uls	ΤP	AS	τ0	СТ	Blo	cks	+/-
NO.	Name		Min	M-A	M-A	M-A	OR	DR	TOT	PF	FD	11	АЗ	10	31	BS	BA	+/-
3	Destiny Harden	F	31:14	6-13	3-6	3-4	2	4	6	4	3	18	0	2	2	0	0	-10
21	Lola Pendande	F	18:48	2-4	0-0	3-4	2	0	2	3	3	7	1	3	0	0	0	-9
5	Karla Erjavec	G	30:09	0-4	0-2	0-0	0	0	0	1	1	0	4	5	3	0	0	-19
12	Ja'Leah Williams	G	27:17	5-12	0-2	4-7	0	3	3	3	5	14	3	3	4	0	1	-17
14	Haley Cavinder	G	32:00	4-12	3-7	0-0	1	3	4	2	0	11	2	3	0	0	1	-8
32	Lazaria Spearman		17:33	7-7	0-0	5-5	0	1	1	3	4	19	0	0	0	0	0	-5
13	Lashae Dwyer		22:33	2-4	0-1	2-2	5	0	5	3	2	6	1	4	1	0	0	-4
35	Latasha Lattimore		07:35	1-1	0-0	0-0	0	0	0	0	0	2	0	0	0	0	0	-4
4	Jasmyne Roberts		08:27	1-1	1-1	3-4	0	3	3	1	2	6	0	0	1	0	0	3
15	Hanna Cavinder		04:24	0-1	0-0	0-0	0	0	0	0	0	0	1	1	0	0	0	-2
Tea	n			•		•	3	2	5			0		0				•
Tota	ıls			28-59	7-19	20-26	13	16	29	20	20	83	12	21	11	0	2	-15
	Technical Fouls::NONE																	

1st FG% 3PT% FT% 10-12 4-4 2-4 FT% 2.4
2nd F6% 7-17
3PT% 0-3
FF% 3-3
3rd F6% 7-14
3PT% 1-3
FF% 6-13
FF% 9-11
GM F6% 28-59
3PT% 7-19
FF% 20-26 41.2% 0.0% 100% 50.0% 33.3% 75% 25.0% 22.2% 81.8% 47.5% 36.8% 76.9%

Shooti FG% 3PT% FT%

nd FG%

12-20 3-6 1-2

50.0%

50%

5-7 5-8 2-6 3-6 1-7 3-5 1-3 4-9 2-4 3-6 0-1 1-2 1-1 1 3 0-0 0-0 0 2 1-4 0-0 0 2 0-0 0-0 2 2 0-2 0-0 0 6 0-1 0-0 1 4 0-0 1-2 0 2 0-1 0-0 0 3 0-0 0-0 0 2 0-1 0-0 0 2 12:59 18:29 11:56 14:20 4 Jasmyne Roberts 35 Latasha Lattimore 0 Kenza Salgues Totals 29-62 3-16 2-3 8 33 41 15 13 6

				ВЗ	DA		11-	- FU/6	9-13	00.0%
12	3	3	1	0	0	20		3PT%	1-2	50.0%
10	1	2	1	1	2	19		FT%	1-1	100%
5	4	0	1	0	0	17	2r	d FG%	7-15	46.7%
6	3	2	0	0	1	9		3PT%	0-3	0.0%
2	3	0	1	1	1	17		FT%	0-0	0%
6	1	2	0	0	0	7	3 ^r	d FG%	7-14	50.0%
3	0	1	1	0	0	-4		3PT%	1-4	25.0%
9	1	1	0	0	0	9		FT%	0-0	0%
4	1	0	0	1	0	-1	4 ^t	h FG%	6-18	33.3%
6	0	1	1	2	0	-1		3PT%	1-7	14.3%
0	0	0	0	0	0	-2		FT%	1-2	50%
0		0					G	M FG%	29-62	46.8%
63	17	12	6	5	4	18		3PT%	3-16	18.8%
ech	nical	Fou	le·\/	/illian	ns 4 ^{ti}	2.24		FT%	2-3	66.7%

TP AS TO ST Blocks

3PT% FT%

d FG%

3PT% FT% FG%

DePa	ul - 98		Re	cord: 2-	2													
				FG	3P	FT	Re	Rebounds I		Fouls		ΤP	AS	то	ет	Blo	cks	+/-
NO.	Name		Min	M-A	M-A	M-A	OR	DR	TOT	PF	FD		~5		٥.	BS	BA	T/-
24	Aneesah Morrow	F	37:37	13-28	2-7	7-9	2	5	7	4	9	35	3	6	4	2	0	18
1	Keke Rimmer	G	19:39	1-3	0-1	1-2	2	4	6	4	1	3	3	3	0	0	0	6
21	Darrione Rogers	G	40:00	12-14	7-8	5-6	1	4	5	2	5	36	7	5	1	0	0	15
22	Anaya Peoples	G	30:36	5-7	0-2	2-6	2	5	7	4	3	12	1	3	4	0	0	7
35	Kendall Holmes	G	39:13	1-2	1-2	0-0	0	0	0	3	1	3	1	1	0	0	0	13
33	Jorie Allen		32:08	3-6	1-3	2-2	1	2	3	3	1	9	3	2	0	0	0	14
0	Tara Daye		00:47	0-0	0-0	0-0	0	0	0	0	0	0	0	0	0	0	0	2
Team								1	5			0		0				
Tota	Totals 35-60 11-23 17						12	21	33	20	20	98	18	20	9	2	0	15
													_					

9-16 4-7 3-6 9-14 1-5 4-7 56.3% 57.1% 50% 64.3% 3PT% FT% rd FG% 3PT% FT% 20.0% 57.1% th FG% 3PT% FT% 6M FG% 3PT% FT% 4-7 5-10 3-5 9-10 35-60 11-23 17-25 57.1% 50.0% 60.0% 90% 58.3% 47.8% 68.0% Technical Fouls::NONE

2 2 1 8 0 3 0 2 1 1 0 3 0 1 1 0 0 3 5-9 4-14 3-4 3-12 0-4 1-4 1-1 1-6 0-3 1-2 0-0 2-3 0-2 0-2 0-1 0-0 0-3 0-1 15 Sitori Tanin
10 Maya Chandler
12 Sam Galanopoulos
22 Anna Brown
13 Kira Chivers
41 Emma Nolan
25 Mallory Ramage
24 Whitney Dunn
35 Maddie Scarborough 0-0 1-2 2-2 0-0 0-0 0-0 0-0 0 1 3 2 2 0 3 G 15:25 35:17 08:44 13:53 09:10 03:53 0-0 0-0 0-0 0

1-1 2-6

14:46

25:22 26:14 29:57 17:13

21:33 28:17

G 29:21 G 34:27

18.2% 0.0% 0% 20.0% 0.0% 33.3% 42.9% 40.0% 50% -2 -18 -19 -7 -16 -8 -1 -3 3-15 0-4 1-3 9-21 2-5 1-2 3PT% FT% th FG% 3PT% FT% 6M FG% 3PT% FT% 1-2 4-10 1-1 4-6 18-57 3-14 6-11 50% 40.0% 100.0% 66.7% 31.6% 21.4% 54.5% Technical Fouls::NONE

	MIA	DePaul
Biggest lead	3 (1 st 5:42)	20 (3 rd 3:51)
Best Scoring Run	8(3 rd 0:03)	8(2 nd 8:40)
Lead Changes		6
Times Tied		6
Time with Lead	01:22	35:35

oints from	MIA	DePaul	1	Period by Period Scoring						
urnovers	19	17		1st 2nd 3rd 4th TOT						
aint	36	32			00		- 1	19	83	
econd Chance	17	15		MIA	26	17	21		83	
ast Breaks	18	7		DePaul	00	0.5	00	00	98	
lench	33	9		DePaul	28	25	23	22	96	

	MIA	LUC	Œ		
Biggest lead	24 (4 th 6:45)	0 (1 st 10:00)	F		
Best Scoring Run	17(1st 1:38)	7(3rd 3:33)	F		
Lead Changes	0				
Times Tied	()	F		
Time with Lead	37:03	00:00	E		

Points from	MIA	LUC	Period by Period Scoring						
Turnovers	17	6						TOT	
Paint	44	24	MIA			,		-00	
Second Chance	10	11	MIA	20	14	15	14	63	
Fast Breaks	15	5	LUC		-	01	40	45	
Bench	28	6	LUC	4	/	21	13	45	



Official Basketball Box Score - Fina N.C. A&T at Miami (FL) /25/22 Watsco Center, Coral Gables, F 20/22-23 Women's Basketball

NC44

Columbia

Official Basketball Box Score - Fina Columbia at Miami (FL) 11/27/22 Watsco Center, Coral Gables 2022-23 Women's Basketball

38.1% 44.4% 50% 61.5% 40.0% 0% 23.5% 28.6% 100% 50.0% 41.3% 34.6% 65.4%

Officials: Maj Forsberg, Thomas Danaher, Krystle Apellani

N.C. A&T - 54

| FG | 3P | FT | Rebounds | Fouls | TP | AS | TO | ST | Blocks | +/- | 1st | FG% | 3-8 |

20	Talia Davis	F	21:07	2-3	2-3	0-0	0	0	0	3	1	6	3	1	0	0	0	-17	3PT%	2-4	50.0%
40	Jazmin Harris	C	26:11	9-11	0-0	0-1	0	5	5	2	2	18	0	2	0	1	0	-25	FT%	1-4	25%
10	D'Mya Tucker	G	19:07	0-4	0-2	0-0	0	1	1	0	2	0	0	3	0	0	0	-24	2 nd FG%	5-15	33.3%
21	Jordyn Dorsey	G	33:51	1-6	0-2	0-0	2	2	4	2	3	2	4	7	0	1	0	-32	3PT%	0-3	0.0%
24	Maleia Bracone	G	31:21	7-12	2-6	0-0	1	4	5	5	0	16	5	6	0	0	0	-24	FT%	2-3	66.7%
0	Laila Acox		10:20	1-3	0-2	0-0	0	0	0	3	0	2	1	3	1	0	0	-10	3rd FG%	11-14	78.6%
22	Nyah Willis		27:18	0-2	0-0	2-6	0	0	0	2	5	2	1	3	2	0	0	-35	3PT%	3-6	50.0%
1	Ashuntee Weems		02:53	0-0	0-0	0-0	0	0	0	0	1	0	0	0	0	0	0	-9	FT%	0-0	0%
33	Chaniya Clark		13:49	1-3	0-1	3-4	2	2	4	3	2	5	0	3	0	1	0	-18	4th FG%	3-11	27.3%
32	Keona Curtis		08:33	1-3	1-3	0-0	0	0	0	1	0	3	0	0	0	0	0	-16	3PT%	0-6	0.0%
2	Taliya Council		05:30	0-1	0-0	0-0	0	1	1	0	0	0	0	1	1	0	1	-5	FT%	2-4	50%
Tear	n						1	3	4			0		1					GM FG%	22-48	45.8%
Tota	ıls			22-48	5-19	5-11	6	18	24	21	16	54	14	30	4	3	1	-43	3PT%	5-19	26.3%
							•						Т	echr	ical	Fou	ls::N	IONE	FT%	5-11	45.5%
																			Dead	Ball Rebo	unds: 2, 1
Miam	ni (FL) - 97		Re	cord: 6-	1																

Miam	i (FL) - 97		Re	cord: 6-	1															Dead	Dall Heb	ounds: 2, 1
	. , .			FG	3P	FT	Re	bοι	ınds	Fo	uls				^	Blo	cks	,		Shooti	ng By P	eriod
NO.	Name		Min	M-A	M-A	M-A	OR	DR	тот	PF	FD	IP	AS	то	SI	BS	ВА	+/-	151	FG%	11-18	61.1%
3	Destiny Harden	F	16:24	3-4	1-2	1-2	0	0	0	2	1	8	2	1	1	0	0	2		зрт%	2-2	100.0%
21	Lola Pendande	F	17:48	4-7	0-0	1-2	3	1	4	3	2	9	0	1	1	1	0	4		FT%	3-5	60%
5	Karla Erjavec	G	21:33	3-8	2-5	0-0	0	4	4	1	0	8	3	2	1	0	1	24	2 ⁿ	FG%	9-19	47.4%
12	Ja'Leah Williams	G	18:12	3-5	0-1	4-4	2	1	3	1	2	10	3	3	0	0	0	24		3PT%	3-7	42.9%
14	Haley Cavinder	G	17:01	4-7	3-4	0-0	0	2	2	2	0	11	1	0	0	0	1	13		FT%	8-10	80%
32	Lazaria Spearman		19:56	4-6	0-0	4-7	4	1	5	2	4	12	0	1	2	0	0	31	3rd	FG%	8-14	57.1%
13	Lashae Dwyer		18:33	3-5	1-1	4-4	0	1	1	1	2	11	2	3	5	0	1	28	Γ	3PT%	4-9	44.4%
4	Jasmyne Roberts		16:15	4-8	1-1	0-1	1	4	5	3	2	9	2	1	2	0	0	15		FT%	3-4	75%
15	Hanna Cavinder		23:09	0-2	0-2	6-8	0	3	3	1	5	6	3	1	2	0	0	22	4th	FG%	5-11	45.5%
35	Latasha Lattimore		18:07	3-6	1-1	0-1	2	4	6	0	2	7	1	0	3	0	0	29	1	3PT%	1-2	50.0%
0	Kenza Salgues		05:21	1-3	1-3	0-0	0	0	0	0	0	3	0	0	0	0	0	13		FT%	7-11	63.6%
1	Moulayna Johnson Sidi Baba		07:41	1-1	0-0	1-1	0	1	1	0	1	3	0	0	0	0	0	10	GM	FG% 3PT%	33-62 10-20	53.2% 50.0%
Tear	n						2	2	4			0		2					1	SP1%	21-30	70.0%
Tota	ls			33-62	10-20	21-30	14	24	38	16	21	97	17	15	17	1	3	43	_			70.0% nunde: 5_0

	50	-		1	1 0 /0	11-10	01.170
	0	0	2		3PT%	2-2	100.0%
	1	0	4		FT%	3-5	60%
	0	1	24	2 nd	FG%	9-19	47.4%
	0	0	24		3PT%	3-7	42.9%
	0	1	13		FT%	8-10	80%
	0	0	31	3 rd	FG%	8-14	57.1%
	0	1	28		зрт%	4-9	44.4%
	0	0	15		FT%	3-4	75%
	0	0	22	4th	FG%	5-11	45.5%
	0	0	29		3PT%	1-2	50.0%
	0	0	13		FT%	7-11	63.6%
	0	0	10	GM	FG%	33-62	53.2%
					3PT%	10-20	50.0%
					FT%	21-30	70.0%
	1	3	43		Dead	Ball Rebo	ounds: 5, 0
l	Foul	s::N(ONE				

			FG	3P	FT	Re	bou	nds	Fo	uls	Tn.	AS		СТ	Blo	cks	+/-	Shooti	ng By Pe
NO	. Name	Min	M-A	M-A	M-A	OR	DR	тот	PF	FD	IP	AS	10	31	BS	ВА	+/-	1 st FG%	8-21
4	Kaitlyn Davis F	35:00	4-12	0-4	4-6	3	7	10	2	6	12	6	0	3	2	2	6	3PT%	4-9
12	Hannah Pratt F	26:21	4-9	3-4	1-2	2	3	5	4	2	12	2	3	1	2	1	15	FT%	4-8
5	Jaida Patrick G	32:19	7-13	3-4	8-9	1	4	5	3	5	25	1	3	0	1	0	5	2 nd FG%	8-13
10	Kitty Henderson G	40:00	2-6	1-2	3-6	1	2	3	4	4	8	4	5	2	0	1	7	3PT%	2-5
35	Abbey Hsu G	35:19	5-17	1-10	1-3	2	5	7	0	3	12	4	1	0	0	0	7	FT%	0-2
23	Lilian Kennedy	09:10	2-2	0-0	0-0	0	1	1	3	1	4	1	0	0	0	0	-5	3rd FG%	4-17
34	Paige Lauder	09:29	2-3	1-1	0-0	1	2	3	2	0	5	1	1	0	0	0	0	3PT%	2-7
15	Carly Rivera	03:00	0-1	0-1	0-0	0	0	0	1	0	0	0	0	0	0	0	-4	FT%	2-2
1	Perri Page	07:58	0-0	0-0	0-0	0	2	2	0	0	0	1	0	1	0	0	8	4th FG%	6-12
21	Nicole Stephens	01:24	0-0	0-0	0-0	0	0	0	0	0	0	0	0	0	0	0	-4	3PT%	1-5
Tea	m					3	4	7			0		0					FT%	11-14
Tota	als		26-63	9-26	17-26	13	30	43	19	21	78	20	13	7	5	4	7	GM FG%	26-63
												Τe	echn	ical I	Foul	s::N	ONE	3PT%	9-26
																		FT%	17-26
																		Dead	Ball Rebo

Miam	i (FL) - 71		Re	cord: 6-	2																	ounds: 4, 0
				FG	3P	FT	Re	bou	nds	Fo	uls	ΤP	40	то	ет	Blo	cks	+/-		Shootii	ng By P	eriod
NO.	Name		Min	M-A	M-A	M-A	OR	DR	TOT	PF	FD	11	AS	10	31	BS	BA	+/-	151	FG%	7-14	50.0%
3	Destiny Harden	F	28:53	5-11	1-4	0-0	2	8	10	4	1	11	3	4	1	1	1	-6		3PT%	2-3	66.7%
21	Lola Pendande	F	27:40	2-9	0-0	0-2	4	2	6	5	2	4	1	1	3	2	1	-4		FT%	6-9	66.7%
5	Karla Erjavec	G	17:57	1-4	1-3	0-0	0	4	4	3	0	3	1	0	0	0	1	-3	2 ⁿ	FG%	6-19	31.6%
12	Ja'Leah Williams	G	37:54	10-14	1-2	7-11	2	0	2	3	9	28	4	3	3	0	0	-6		3PT%	2-5	40.0%
14	Haley Cavinder	G	25:46	3-13	1-6	0-0	2	3	5	2	2	7	0	1	0	0	1	-10		FT%	1-4	25%
13	Lashae Dwyer		27:00	3-6	0-0	3-4	1	5	6	2	4	9	2	4	1	0	1	-2	3rd	FG%	9-17	52.9%
32	Lazaria Spearman		05:27	0-1	0-0	0-0	0	1	1	1	0	0	0	1	0	1	0	1	Г	3PT%	0-1	0.0%
4	Jasmyne Roberts		12:14	2-5	1-1	0-1	2	1	3	1	1	5	1	0	0	0	0	2		FT%	2-3	66.7%
15	Hanna Cavinder		01:03	0-0	0-0	0-0	0	0	0	0	0	0	0	0	0	0	0	-1	4 th	FG%	6-18	33.3%
35	Latasha Lattimore		10:13	2-4	0-0	0-0	0	1	1	0	0	4	0	0	0	0	0	-1	-	3PT%	1-7	14.3%
1	Moulayna Johnson Sidi Baba		05:53	0-1	0-0	0-0	1	0	1	0	0	0	0	0	0	0	0	-5		FT%	1-2	50%
Tear							0	4	4			0	-	0				4	GM	IFG%	28-68	41.2%
Tota				20 60	E 16	10-18		_	43	21	10	71	12	14	8	4	5	-7		3PT%	5-16	31.3%
ıola	15			20-00	J- 10	10-18	14	29	43	21	19	/ 1					-	_		FT%	10-18	55.6%
													Te	echn	ical	Fou	ls::N	ONE	_	Dead	Ball Reb	ounds: 4 0

	COL	MIA	D	001		_					
Biggest lead	o (4th o.o.e)	6 (2 nd 4:22)	Points from	COL	MIA	Perio	od b	y Pe	riod	Sco	oring
	- (,	_ /	Turnovers	6	7		1st	2nd	3rd	4th	TOT
Best Scoring Run	8(4 th 6:55)	7(3 rd 7:30)	Paint	30	42			40	,	٠.	70
Lead Changes	-	14	Second Chance	8	6	COL	24	18	12	24	78
Times Tied		5	Fast Breaks	9	17	MIA	00	45	00		74
Time with Lead	29:14	09:02	Bench	9	18	WIIA	22	15	20	14	/1

	NCT	MIA	le.
Biggest lead	3 (1 st 9:34)	46 (4 th 0:25)	T
Best Scoring Run	5(3 rd 2:04)	14(1st 1:27)	F
Lead Changes		1	S
Times Tied		0	F
Time with Lead	01:22	38:12	Е

oints from	NCT	MIA		Perio	od b	y Pe	riod	Sco	oring
urnovers	4	36			1st	2nd	3rd	4th	TOT
aint	26	36					25	8	
econd Chance	7	17		NCT		12	25	8	54
ast Breaks	2	12			07	6	00	40	07
Bench	12	51	MIA 2	21	29	23	10	97	

Technical

VIRGINIA TECH · GAME 16



Official Basketball Box Score - Final Michigan at Miami (FL)

NC44

Official Basketball Box Score - Final North Florida at Miami (FL)

60.0% 0.0% 0%

41.7% 16.7% 0% 30.0% 50.0% 50.0% 50.0%

Michi	gan - 76		Re	cord: 8-	0													
				FG	3P	FT	Re	bou	ınds	Fo	uls	TP	AS	то	ет	Blo	cks	+/-
NO.	Name		Min	M-A	M-A	M-A	OR	DR	TOT	PF	FD	11-	AS	10	31	BS	ВА	+/-
33	Emily Kiser	H	37:06	6-11	1-3	7-8	0	4	4	2	10	20	3	3	1	1	0	13
44	Cameron Williams	F	14:14	2-5	0-0	0-0	0	1	1	2	1	4	0	3	0	0	0	1
3	Maddie Nolan	G	36:44	2-5	2-4	0-0	0	3	3	3	0	6	2	1	2	0	0	5
5	Laila Phelia	G	38:59	4-11	0-1	4-4	0	0	0	1	2	12	5	2	3	2	3	14
32	Leigha Brown	G	34:44	7-11	0-1	12-12	0	4	4	1	9	26	4	5	2	0	0	9
30	Elise Stuck		04:04	0-0	0-0	0-0	0	0	0	0	0	0	0	0	0	0	0	6
11	Greta Kampschroeder		17:34	1-2	1-2	0-0	0	0	0	4	3	3	3	3	1	0	0	11
20	Alyssa Crockett		15:46	2-2	0-0	1-2	0	1	1	3	1	5	0	0	1	1	0	2
10	Jordan Hobbs		00:49	0-0	0-0	0-0	0	0	0	1	0	0	0	0	0	0	0	-1
Tean	n						3	5	8			0		2				
Tota	ls			24-47	4-11	24-26	3	18	21	17	26	76	17	19	10	4	3	12

Technical Fouls:Coach 2nd4:5

_			
/-	Shooti	ng By P	eriod
	1 st FG%	6-13	46.2%
3	3PT%	1-3	33.3%
	FT%	8-8	100%
5	2 nd FG%	6-11	54.5%
4	3PT%	0-2	0.0%
)	FT%	1-2	50%
5	3rd FG%	6-14	42.9%
1	3PT%	2-5	40.0%
:	FT%	5-6	83.3%
L	4th FG%	6-9	66.7%
	3PT%	1-1	100.0%
2	FT%	10-10	100%
37	GM FG%	24-47	51.1%
	3PT%	4-11	36.4%

FT% 24-26 92.3% Dead Ball Rebounds: 2, 0

				FG	3P	FT	Re	bou	ınds	Fo	uls	ΤD	۸.	то	ст	Blo	cks	+/-	Shootii	ng By Pe
NO.	Name		Min	M-A	M-A	M-A	OR	DR	TOT	PF	FD	11-	AS	10	31	BS	BA	+/-	1 st FG%	6-10
40	Emma Broermann	F	20:24	2-3	0-0	0-1	2	2	4	4	2	4	0	3	3	0	0	-17	3PT%	0-2
3	Brianna Livingston	G	20:18	5-8	0-1	0-0	0	3	3	0	0	10	1	2	1	1	0	-17	FT%	0-1
5	Helena Rafnsdottir	G	16:35	0-1	0-1	0-0	2	2	4	4	1	0	0	2	0	0	0	-7	2 nd FG%	5-12
12	Kaila Rougier	G	28:15	1-8	0-2	1-3	0	3	3	1	4	3	1	7	0	0	1	-15	3PT%	1-6
22	Lyric Swann	G	36:16	6-13	0-5	0-0	0	0	0	0	3	12	6	7	2	0	0	-35	FT%	0-0
4	Sarah Taub		20:10	0-2	0-0	0-0	0	1	-1	2	1	0	1	1	0	0	0	-29	3rd FG%	3-10
21	Elysa Wesolek		16:52	2-3	1-2	0-0	1	2	3	4	1	5	0	2	1	0	0	-11	3PT%	2-4
10	Maddie Millar		11:05	1-1	1-1	0-0	0	0	0	0	0	3	0	1	0	0	0	-20	FT%	1-3
23	Jaelyn Swann		17:21	3-4	2-2	0-0	0	3	3	1	0	8	0	2	0	0	0	-25	4th FG%	6-12
13	Selma Eklund		06:30	0-1	0-0	0-0	0	0	0	0	1	0	0	0	0	0	0	-12	3PT%	1-2
1	Kristy Hamze		06:14	0-0	0-0	0-0	0	0	0	0	0	0	0	0	0	0	0	-12	FT%	0-0
Tear	n						1	2	3			0		3		•			GM FG%	20-44
Tota	ls			20-44	4-14	1-4	6	18	24	16	13	45	9	30	7	1	1	-40	3PT%	4-14
						-				_			1	echi	nical	Fou	ls::N	IONE	FT%	1-4
															Ju				Doord	Dall Dak

Dead	Ball Rebo	unds: 1, 0
FT%	1-4	25.0%
3PT%	4-14	28.6%
IFG%	20-44	45.5%
F1%	0-0	0%

Miam	i (FL) - 64		Re	cord: 6-	3													
				FG	3P	FT	Re	bou	nds	Fo	uls	тп	۸c	то	ет	Blo	cks	+/-
NO.	Name		Min	M-A	M-A	M-A	OR	DR	тот	PF	FD	1-	AS	10	31	BS	BA	+/-
3	Destiny Harden	T	25:44	5-10	3-6	0-0	2	2	4	4	2	13	3	4	2	0	0	-11
21	Lola Pendande	F	17:52	2-4	0-0	2-4	4	0	4	5	2	6	1	2	2	0	0	-3
5	Karla Erjavec	G	27:54	2-4	0-2	0-0	0	1	1	1	1	4	0	5	0	0	0	-15
12	Ja'Leah Williams	G	21:37	0-6	0-1	0-0	3	0	3	4	0	0	2	7	1	0	2	0
14	Haley Cavinder	G	36:26	6-13	0-3	5-6	0	6	6	2	5	17	3	2	1	0	0	-6
13	Lashae Dwyer		29:21	5-10	0-1	2-6	4	4	8	4	4	12	0	3	3	1	1	-5
32	Lazaria Spearman		22:08	2-5	0-0	0-0	3	4	7	4	0	4	2	3	0	0	1	-11
35	Latasha Lattimore		08:24	2-4	0-0	1-1	1	1	2	0	1	5	0	1	0	2	0	0
15	Hanna Cavinder		03:25	0-0	0-0	0-0	0	0	0	1	0	0	0	0	0	0	0	-6
4	Jasmyne Roberts		07:09	0-1	0-1	3-4	0	1	1	1	2	3	0	1	0	0	0	-3
Tean	eam							1	3			0		0				
Tota	otals 24-57 3-14					13-21	19	20	39	26	17	64	11	28	9	3	4	-12
	Technical Fouls::NONE																	

MIC MIA

16 (4th 5:29) 2 (2nd 4:37)

Best Scoring Run 8(2nd 2:00) 11(2nd 4:37)

Time with Lead 36:12 00:17

Shooti	ng By Pe	riod
1st FG%	6-14	42.9%
3PT%	0-0	0.0%
FT%	1-2	50%
2 nd FG%	5-11	45.5%
3PT%	0-2	0.0%
FT%	8-11	72.7%
3rd FG%	5-16	31.3%
3PT%	1-3	33.3%
FT%	2-2	100%
4 th FG%	8-16	50.0%
3PT%	2-9	22.2%
FT%	2-6	33.3%
GM FG%	24-57	42.1%
	3-14	
FT%	13-21	61.9%

/liam	i (FL) - 85		Re	cord: 7-	3															Deau	Dall Nebu	ulius. I,
				FG	3P	FT	Re	bou	nds	Fo	uls	тп	40	то	ет	Blo	cks	+/-		Shooti	ng By Pe	riod
NO.	Name		Min	M-A	M-A	M-A	OR	DR	TOT	PF	FD	11	AS	10	31	BS	BA	+/-	15	t FG%	7-14	50.09
3	Destiny Harden	F	21:46	3-6	2-3	1-2	0	4	4	1	1	9	2	3	1	0	0	12		3PT%	1-4	25.09
21	Lola Pendande	F	23:47	3-4	0-0	1-2	1	2	3	0	4	7	2	1	1	0	0	21		FT%	4-6	66.79
5	Karla Erjavec	G	20:55	0-6	0-4	0-0	0	0	0	0	0	0	1	0	0	0	0	9	2 ⁿ	d FG%	10-19	52.69
12	Ja'Leah Williams	G	18:35	3-6	1-2	1-2	2	2	4	3	1	8	1	5	0	1	0	8		3PT%	4-8	50.09
14	Haley Cavinder	G	26:32	3-9	2-6	2-3	4	1	5	1	3	10	4	1	2	0	0	26		FT%	2-2	1009
32	Lazaria Spearman		16:13	1-1	0-0	2-2	2	2	4	3	3	4	2	0	0	0	0	19	3 ⁿ	FG%	4-14	28.69
13	Lashae Dwyer		22:19	8-11	2-5	2-2	1	0	1	3	2	20	3	2	8	0	0	31	Γ	3PT%	3-11	27.39
15	Hanna Cavinder		20:40	4-7	2-4	1-1	1	3	4	1	1	11	2	0	2	0	0	31		FT%	4-6	66.79
4	Jasmyne Roberts		18:46	3-7	1-3	1-1	1	1	2	0	1	8	4	0	4	0	0	29	⊿ti	FG%	10-16	62.59
0	Kenza Salgues		10:27	3-6	2-5	0-0	0	1	1	1	0	8	0	1	0	0	1	14	1	3PT%	4-9	44.49
Tear	n						3	4	7			0		1						FT%	1-1	1009
Tota	ls			31-63	12-32	11-15	15	20	35	13	16	85	21	14	18	1	1	40	GI	M FG%	31-63	49.29
													Te	chni	cal	Foul	s::N(ONE	ľ	3PT%	12-32	37.59
																				FT%	11-15	73.39
												_	Dood	Pall Paka	undo: 2							

	UNF	MIA	Daim	ts from	UNF	
Biggest lead	2 (48t e-E2)	43 (4 th 0:33)				_
	- (/	- (,	Iuiii	overs	10	3
Best Scoring Run	4(1st 7:25)	15(2 nd 7:37)	Pain	l	22	31
ead Changes		2	Seco	nd Chance	2	15
Times Tied		3	Fast	Breaks	5	18
ime with Lead	04:28	32:22	Beno	h	16	5

| Period by Period | 34 | 1st 2nd 3 | 30 | UNF | 12 | 11 | 18 | 19 | 26 | 1 1st 2nd 3rd 4th TOT UNF 12 11 9 13 45 MIA 19 26 15 25 85



Biggest lead

Lead Changes

Official Basketball Box Score - Final Florida at Miami (FL) 12/11/22 Watsco Center, Coral Gables, Fla. 2022-23 Women's Basketball

NC44

Official Basketball Box Score - Final Miami (FL) at Florida State 12/21/22 Donald L. Tucker Center, Taliahass 2022-23 ACC Women's Basketball

Officials: Maj Forsberg, Pualani Spurlock-Welsh, Jeffrey Smith

Florid	la - 76		Re	cord: 10)-1														
				FG	3P	FT	Re	bou	nds	Fo	uls	TD	AS	τ0	СТ	Blo	cks	+/-	
NO.	Name		Min	M-A	M-A	M-A	OR	DR	TOT	PF	FD	115	АЗ	10	31	BS	BA	+/-	15
25	Faith Dut	F	16:31	2-3	0-1	1-2	0	1	1	3	2	5	1	0	0	0	0	-2	
24	Ra Shaya Kyle	С	12:42	0-4	0-0	0-0	0	4	4	2	0	0	3	3	0	1	0	-7	
3	Kirsten Deans	G	39:02	5-13	3-9	8-10	0	3	3	3	6	21	1	6	0	1	0	2	21
5	Alberte Rimdal	G	43:03	2-9	1-5	0-0	4	2	6	1	0	5	3	0	1	2	-1	9	
15	Nina Rickards	G	35:26	10-14	0-0	3-4	3	4	7	3	4	23	1	3	2	0	0	2	
2	Tatyana Wyche		19:45	2-2	0-0	2-4	3	2	5	4	3	6	2	1	0	3	0	2	31
23	Leilani Correa		29:52	4-12	1-6	5-5	2	3	5	3	4	14	1	2	1	0	1	3	ľ
00	Taliyah Wyche		27:10	1-4	0-0	0-0	1	3	4	3	0	2	0	1	1	0	0	7	
20	Jeriah Warren		01:29	0-0	0-0	0-0	0	1	1	1	0	0	0	0	0	0	0	-1	Δt
Tear	n			•	•		3	2	5			0		0		•			1
Tota	ls			26-61	5-21	19-25	16	25	41	23	19	76	12	16	5	7	2	3	
													Te	chn	ical	Foul	s::N	ONE	:C

19 FG% 7-13
3PT% 2-5
FT% 1-2
2nd FG% 4-13
3PT% 0-0
3nd FG% 6-15
3PT% 8-16
3PT% 8-16
3PT% 1-5
FT% 5-6
3PT% 0-1
3PT% 0-1
5PTF% 1-5
FT% 5-6
3PT% 0-1
3PT% 0-1
3PT% 0-1
5PTF% 1-6
3PT% 0-1
5PTF% 1-6
3PT% 0-1
5PTF% 1-7
3PT% 1-7
3PT 30.8% 33.3% 0% 40.0% 0.0% 57.1% 50.0% 50.0% 20.0% 83.3% 25.0% 0.0% 90% 42.6% 23.8% 76.0%

i (FL) - 85		. ne	cora: /-	5 (U-1)														
			FG	3P	FT	Re	bou	nds	Fo	uls	TD	40	то	ет	Blo	cks	.,	ır
Name		Min	M-A	M-A	M-A	OR	DR	TOT	PF	FD	11-	АЗ	10	31	BS	BA	+/-	1
Destiny Harden	F	31:05	7-14	4-8	2-2	1	4	5	2	3	20	1	5	3	0	1	-5	Н
Lola Pendande	F	26:38	2-7	0-0	2-2	5	3	8	4	2	6	0	2	1	2	1	-13	Н
Karla Erjavec	G	11:29	2-7	0-4	0-0	0	0	0	1	0	4	2	1	0	0	1	-12	2
Ja'Leah Williams	G	35:06	4-12	1-1	2-2	3	4	7	2	2	11	4	2	1	0	1	-9	Н
Haley Cavinder	G	36:56	7-15	3-6	0-0	3	5	8	1	0	17	3	3	1	0	1	-6	Н
Hanna Cavinder		04:59	0-1	0-0	0-0	0	2	2	0	1	0	1	0	0	0	0	-6	31
Lazaria Spearman		07:00	0-1	0-0	0-2	2	0	2	4	1	0	0	0	0	0	0	-5	П
Jasmyne Roberts		09:45	1-2	0-0	0-0	1	2	3	0	0	2	1	0	0	0	0	-3	Н
Kyla Oldacre		04:09	1-1	0-0	0-0	0	0	0	2	1	2	0	1	0	0	0	10	4
Lashae Dwyer		25:29	7-11	1-1	8-9	3	1	4	5	6	23	4	2	3	0	1	14	П
Moulayna Johnson Sidi Baba		07:02	0-1	0-0	0-0	0	0	0	1	0	0	0	1	0	0	0	0	
Kenza Salgues		00:22	0-1	0-1	0-0	0	0	0	0	0	0	0	0	0	0	0	0	G
n						0	1	1			0		0					П
ls			31-73	9-21	14-17	18	22	40	22	16	85	16	17	9	2	6	-7	ᆫ
	Name Destiny Harden Lola Pendiande Karla Erjavec Ja'Leah Williams Haley Cavinder Hanna Cavinder	Name Desirry Harden F Lola Pendande Karla Erjavec G Jal'Leah Williams G Haley Cavinder G Hanna Cavinder Lazaria Spaarman Jasmyna Roberts Kyla Oklacre Lashae Dwyer Moulayna Johnson Sidi Baba Kenza Salgues n	Name Min Destiny Harden F 31:05 Lola Pendande F 26:38 Lola Pendande F 26:38 Karla Erjavec G 11:29 Ja'Leah Williams G 35:05 Halaby Cavinder G 35:05 Hanna Cavinder 04:59 Lazaria Speaman 07:02 Jasmyne Roberts 09:45 Vyla Oldacre 04:09 Lashae Dwyer Moulayna Johnson Sidi Baba 25:29 Moulayna Johnson Sidi Baba 07:02 8 Kenza Salgues 00:22 0	Name	Name	Name Min FG AP FT Destiry Harden F 31:05 7-14 4-8 2-2 Lola Pendande F 23:38 2-7 0-0 2-2 Karla Erjave G 11:29 2-7 0-4 2-8 Lagra Erjave G 35:06 4-12 1-1 2-2 Haley Cavinder G 36:56 7-15 3-6 7-15 3-0 0-0 <td> Name</td> <td>Name Min Ms Ns Destroy Dest</td> <td>Name Min Ms MA MA MA MS MS Rebounds Destiny Harden F 31.05 7.14 4.8 2.2 1.4 5 2.2 1.4 5 Lola Pendande 6 7.7 7.0 2.2 2.7 0.0 2.2 5 3 8 7 0.0 2.2 2.5 3 8 7 0.0 0.0 0.0 0.0 0.0 0.0 0.0 0.0 0.0 0.0 0.0 0.0 0.0 0.0 0.0 0.0 2.2 2.5 3 8 R Hamna Cavinder 0.656 7.15 3.6 0.0 3.5 8 R Hamna Cavinder 0.0 0.0 0.0 0.2 2.2 0.0 0.0 0.0 0.2 2.2 0.0 0.0 0.0 0.0 0.0 0.0 0.0 0.0 0.0 0.0 0.0 0.0 0.0 0.0 0.0 0.0 0.0</td> <td>Name Min FG 3P FT Rebounds FO Desirry Harden F 31:05 7-14 4-8 2.2 1 4 5 2 Lola Pendande F 23:88 2-7 0-0 2-2 5 3 8 4 Karia Erjave G 11:29 2-7 0-0 2 2 0 0 0 2 2 0 0 0 2 2 0 0 0 0 2 2 0<!--</td--><td>Name Min 64 3P FT Rebounds Frounds Founds Founds</td><td>Name Min Rm or Max MA MA</td><td>Name Min FG 3P FT Rebounds Foul brown FP AS Desirry Harden F 31.05 7-14 4-8 2-2 1 4-5 2-3 20 1 Lola Pendande F 2638 2-7 0-0 2-2 5-3 8 4-2 6 0 Karla Erjavec G 1129 2-7 0-0 0 0 0 1 0 0 0 1 0 0 0 0 0 1 0 0 4 1 2-2 3 4 7 2 2 1 4 7 2 2 1 4 7 2 2 1 4 7 2 2 1 4 1 0 0 0 0 0 0 0 2 2 0 1 0 1 0 0 0 0 2 2 0 1 0 1</td><td>Name Min FG 3P FT Rebounds Four Total TP As TO Desirry Harden F 31.05 7.14 4.8 2.2 1 4.5 2.3 2.0 1 5 2.3 2.0 1 5 2.3 8.0 1.0 4 2.2 1 4.5 2.2 3 0.0 1.0 4 2.1 1.0 4 2.1 1.0 4 2.1 1.0 4 2.1 1.0 4 2.1 1.2 2.3 4 7 2.2 11 4 2.2 1.4 4 2.2 1.4 4 2.2 1.4 4 2.2 1.2 4 7 2.2 11 4 2.2 1.2 4 7 2.2 11 4 2.2 1.2 4 7 2.2 11 4 2.2 1.2 4 7 2.2 11 4 2.2 1.2 1.2</td><td>Name Min FG Max BA Max Max Ma</td><td>Name Min General Bush FT bush Rebounds For Fr bush TP AS TO ST Blost Destiry Harden F 31.05 7-14 4-8 2-2 1 ± 4 5 ± 2 3 20 1 ± 5 3 0 1 ± 5 3 20 1 ± 5 3 0 1 ± 5 3 0 1 ± 5 3 0 1 ± 5 3 0 1 ± 5 3 0 1 ± 6 0 2 1 ± 2 3 0 1 ± 0 0</td><td>Name Min Ka Ms Ms Rebounds Frost FP Fol TP As TO ST Blocks Destiry Harden F 31.05 7.14 4.8 2.2 1 4 5 2 3 20 1 5 3 0 1 Lola Pendande F 26.38 2.7 0-0 2.2 5 3.8 4 2 6 0 2 1 2 1 2 1 2 1 0 1 0 4 6 0 2 1 0 1 0 4 0 0 0 0 0 1 0 4 1 0</td><td> Name</td></td>	Name	Name Min Ms Ns Destroy Dest	Name Min Ms MA MA MA MS MS Rebounds Destiny Harden F 31.05 7.14 4.8 2.2 1.4 5 2.2 1.4 5 Lola Pendande 6 7.7 7.0 2.2 2.7 0.0 2.2 5 3 8 7 0.0 2.2 2.5 3 8 7 0.0 0.0 0.0 0.0 0.0 0.0 0.0 0.0 0.0 0.0 0.0 0.0 0.0 0.0 0.0 0.0 2.2 2.5 3 8 R Hamna Cavinder 0.656 7.15 3.6 0.0 3.5 8 R Hamna Cavinder 0.0 0.0 0.0 0.2 2.2 0.0 0.0 0.0 0.2 2.2 0.0 0.0 0.0 0.0 0.0 0.0 0.0 0.0 0.0 0.0 0.0 0.0 0.0 0.0 0.0 0.0 0.0	Name Min FG 3P FT Rebounds FO Desirry Harden F 31:05 7-14 4-8 2.2 1 4 5 2 Lola Pendande F 23:88 2-7 0-0 2-2 5 3 8 4 Karia Erjave G 11:29 2-7 0-0 2 2 0 0 0 2 2 0 0 0 2 2 0 0 0 0 2 2 0 </td <td>Name Min 64 3P FT Rebounds Frounds Founds Founds</td> <td>Name Min Rm or Max MA MA</td> <td>Name Min FG 3P FT Rebounds Foul brown FP AS Desirry Harden F 31.05 7-14 4-8 2-2 1 4-5 2-3 20 1 Lola Pendande F 2638 2-7 0-0 2-2 5-3 8 4-2 6 0 Karla Erjavec G 1129 2-7 0-0 0 0 0 1 0 0 0 1 0 0 0 0 0 1 0 0 4 1 2-2 3 4 7 2 2 1 4 7 2 2 1 4 7 2 2 1 4 7 2 2 1 4 1 0 0 0 0 0 0 0 2 2 0 1 0 1 0 0 0 0 2 2 0 1 0 1</td> <td>Name Min FG 3P FT Rebounds Four Total TP As TO Desirry Harden F 31.05 7.14 4.8 2.2 1 4.5 2.3 2.0 1 5 2.3 2.0 1 5 2.3 8.0 1.0 4 2.2 1 4.5 2.2 3 0.0 1.0 4 2.1 1.0 4 2.1 1.0 4 2.1 1.0 4 2.1 1.0 4 2.1 1.2 2.3 4 7 2.2 11 4 2.2 1.4 4 2.2 1.4 4 2.2 1.4 4 2.2 1.2 4 7 2.2 11 4 2.2 1.2 4 7 2.2 11 4 2.2 1.2 4 7 2.2 11 4 2.2 1.2 4 7 2.2 11 4 2.2 1.2 1.2</td> <td>Name Min FG Max BA Max Max Ma</td> <td>Name Min General Bush FT bush Rebounds For Fr bush TP AS TO ST Blost Destiry Harden F 31.05 7-14 4-8 2-2 1 ± 4 5 ± 2 3 20 1 ± 5 3 0 1 ± 5 3 20 1 ± 5 3 0 1 ± 5 3 0 1 ± 5 3 0 1 ± 5 3 0 1 ± 5 3 0 1 ± 6 0 2 1 ± 2 3 0 1 ± 0 0</td> <td>Name Min Ka Ms Ms Rebounds Frost FP Fol TP As TO ST Blocks Destiry Harden F 31.05 7.14 4.8 2.2 1 4 5 2 3 20 1 5 3 0 1 Lola Pendande F 26.38 2.7 0-0 2.2 5 3.8 4 2 6 0 2 1 2 1 2 1 2 1 0 1 0 4 6 0 2 1 0 1 0 4 0 0 0 0 0 1 0 4 1 0</td> <td> Name</td>	Name Min 64 3P FT Rebounds Frounds Founds Founds	Name Min Rm or Max MA MA	Name Min FG 3P FT Rebounds Foul brown FP AS Desirry Harden F 31.05 7-14 4-8 2-2 1 4-5 2-3 20 1 Lola Pendande F 2638 2-7 0-0 2-2 5-3 8 4-2 6 0 Karla Erjavec G 1129 2-7 0-0 0 0 0 1 0 0 0 1 0 0 0 0 0 1 0 0 4 1 2-2 3 4 7 2 2 1 4 7 2 2 1 4 7 2 2 1 4 7 2 2 1 4 1 0 0 0 0 0 0 0 2 2 0 1 0 1 0 0 0 0 2 2 0 1 0 1	Name Min FG 3P FT Rebounds Four Total TP As TO Desirry Harden F 31.05 7.14 4.8 2.2 1 4.5 2.3 2.0 1 5 2.3 2.0 1 5 2.3 8.0 1.0 4 2.2 1 4.5 2.2 3 0.0 1.0 4 2.1 1.0 4 2.1 1.0 4 2.1 1.0 4 2.1 1.0 4 2.1 1.2 2.3 4 7 2.2 11 4 2.2 1.4 4 2.2 1.4 4 2.2 1.4 4 2.2 1.2 4 7 2.2 11 4 2.2 1.2 4 7 2.2 11 4 2.2 1.2 4 7 2.2 11 4 2.2 1.2 4 7 2.2 11 4 2.2 1.2 1.2	Name Min FG Max BA Max Max Ma	Name Min General Bush FT bush Rebounds For Fr bush TP AS TO ST Blost Destiry Harden F 31.05 7-14 4-8 2-2 1 ± 4 5 ± 2 3 20 1 ± 5 3 0 1 ± 5 3 20 1 ± 5 3 0 1 ± 5 3 0 1 ± 5 3 0 1 ± 5 3 0 1 ± 5 3 0 1 ± 6 0 2 1 ± 2 3 0 1 ± 0 0	Name Min Ka Ms Ms Rebounds Frost FP Fol TP As TO ST Blocks Destiry Harden F 31.05 7.14 4.8 2.2 1 4 5 2 3 20 1 5 3 0 1 Lola Pendande F 26.38 2.7 0-0 2.2 5 3.8 4 2 6 0 2 1 2 1 2 1 2 1 0 1 0 4 6 0 2 1 0 1 0 4 0 0 0 0 0 1 0 4 1 0	Name

+/-		Shooti	ng By Pe	eriod
+/-	1 st	FG%	6-17	35.3%
-5		3PT%	1-4	25.0%
-13		FT%	0-0	0%
-12	2 nd	FG%	8-19	42.1%
-9		3PT%	1-4	25.0%
-6		FT%	3-4	75%
-6	3 rd	FG%	7-17	41.2%
-5	Ш	3PT%	4-6	66.7%
-3		FT%	6-8	75%
10	4 th	FG%	10-20	50.0%
14		3PT%	3-7	42.9%
0		FT%	5-5	100%
0	GM	FG%	31-73	42.5%
-		3PT%	9-21	42.9%
-7	H	FT%	14-17	82.4%

Miam	i (FL) - 73		Re	cord: 7-	4													
				FG	3P	FT	Re	bou	nds	Fo	uls	TP	۸.	то	ет	Blo	cks	+/
NO.	Name		Min	M-A	M-A	M-A	OR	DR	TOT	PF	FD	11-	AS	10	31	BS	BA	+/
3	Destiny Harden	F	34:43	5-13	2-8	6-7	2	5	7	4	6	18	2	0	2	0	0	0
21	Lola Pendande	F	30:41	0-6	0-0	3-4	3	3	6	4	4	3	2	2	1	0	0	-2
5	Karla Erjavec	G	14:24	1-5	1-4	0-0	0	1	1	0	1	3	0	1	1	0	0	-2
12	Ja'Leah Williams	G	40:06	5-12	0-2	0-2	2	1	3	3	1	10	4	3	1	0	3	-1
14	Haley Cavinder	G	42:13	10-14	5-8	0-0	1	3	4	1	2	25	6	2	0	0	1	-2
13	Lashae Dwyer		11:53	0-2	0-1	0-0	0	0	0	1	1	0	0	3	0	1	0	5
32	Lazaria Spearman		15:33	4-9	0-0	2-4	6	5	11	3	4	10	0	1	1	1	3	0
15	Hanna Cavinder		11:16	0-2	0-1	0-0	0	1	-1	1	0	0	0	0	0	0	0	0
4	Jasmyne Roberts		20:18	0-1	0-1	4-6	2	2	4	2	4	4	1	0	0	0	0	-6
1	Moulayna Johnson Sidi Baba		03:53	0-0	0-0	0-0	0	0	0	0	0	0	0	1	0	0	0	-7
Tear	n			•	•		2	2	4			0		2				
Tota	ls			25-64	8-25	15-23	18	23	41	19	23	73	15	15	6	2	7	-3

	FLA	MIA	6
Biggest lead	6 (1st 5:44)	12 (2 nd 7:12)	T
Best Scoring Run	10(2 nd 2:46)	9(2 nd 7:12)	P
Lead Changes	1	2	S
Times Tied		7	F
Time with Lead	08:27	33:57	В

oints from	FLA	MIA	Pe	erio	d by	Peri	od S	Scori	ng
ırnovers	17	21		1st	2nd	3rd	4th	OT1	TOT
aint	26	22	FLA	47	10	4.0	00		76
econd Chance	17	17	FLA	17	10	10	22	11	76
st Breaks	17	5	MIA	20	10	10	16	8	73
ench	22	14	IVIIA	20	10	19	10	0	13

Shoo	oting By P	eriod
1st FG%	8-15	53.3%
3PT%	6 4-8	50.0%
FT%	0-0	0%
2 nd FG%	3-13	23.1%
3PT%	6 1-4	25.0%
FT%	3-6	50%
3rd FG%	6-16	37.5%
3PT9	6 3-7	42.9%
FT%	4-4	100%
th FG%	6-13	46.2%
3PT%	6 0-3	0.0%
FT%	4-7	57.1%
OTFG%	2-7	28.6%
3PT%	6 0-3	0.0%
FT%	4-6	66.7%
GM FG%	25-64	39.1%
3PT%	6 8-25	32.0%
FT%	15-23	65.2%

/0	0-10	37.376		11	rayior O brief	1	15:13	1-4
Γ%	3-7	42.9%		2	Brianna Turna	ge	06:53	0-0
%	4-4	100%		32	Valencia Myer	rs	04:26	1-2
%	6-13	46.2%	Т	Fean	1			
Γ%	0-3	0.0%	T	Γota	ls			30-5
%	4-7	57.1%	-					
%	2-7	28.6%						
Γ%	0-3	0.0%						
%	4-6	66.7%				MIA	FSU	\neg 1
% Г%	25-64 8-25	39.1%	E	Bigg	est lead	0 (1 st 10:00)		-
%	15-23	65.2%	E	Best	Scoring Run	9(3 rd 6:30)	10(1st 4:	25)
ead E	Ball Rebou	ınds: 4, 0	L	_ead	Changes	()	
			T	Γime	s Tied		0	
			Т	Γime	with Lead	00:00	39:51	

											ieci	IIIICa	II FUI	ui5.L	Dwye	31 3	0.44
Florid	da State - 92	Re	ecord: 12	!-2 (1-0)												
			FG	3P	FT	Re	bou	ınds	Fo	uls	TP	۸e	то	ст	Blo	cks	+/-
NO.	Name	Min	M-A	M-A	M-A	OR	DR	TOT	PF	FD	11-	AS	10	31	BS	BA	+/-
21	Makayla Timpson	F 33:41	10-13	0-0	5-5	2	7	9	2	5	25	0	1	2	4	0	8
23	Erin Howard	F 19:53	1-2	1-2	0-0	1	1	2	0	1	3	1	0	0	1	0	-2
00	Ta'Niya Latson	G 26:25	5-12	1-3	10-10	1	1	2	4	5	21	6	3	1	0	1	11
1	Jazmine Massengill (G 31:37	3-8	0-2	0-2	0	5	5	4	1	6	4	2	1	0	0	7
4	Sara Bejedi (G 27:55	4-6	1-1	6-6	0	1	1	3	6	15	5	7	0	0	0	0
5	Mariana Valenzuela	18:28	3-6	3-4	0-0	0	1	1	0	0	9	0	1	0	0	0	9
3	O'Mariah Gordon	15:29	2-5	2-2	0-0	0	2	2	1	1	6	1	2	1	1	0	11
11	Taylor O'Brien	15:13	1-4	1-1	2-2	0	1	1	1	2	5	1	0	1	0	1	-1
2	Brianna Turnage	06:53	0-0	0-0	0-0	0	0	0	0	0	0	0	0	0	0	0	-9
32	Valencia Myers	04:26	1-2	0-0	0-0	1	0	-1	2	0	2	0	0	0	0	0	1
Tean	n					2	5	7			0		0				
Tota	ıls		30-58	9-15	23-25	7	24	31	17	21	92	18	16	6	6	2	7
											= -					11	1

Technical Fouls:Bejedi 3rd0:44

Points from	MIA	FSU	Perio	od b	y Pe	riod	Sco	oring
Turnovers	18	23		1st	2nd	3rd	4th	TOT
Paint	36	34	MIA	- 1				٥.
Second Chance	21	8	MIA	13	20	24	28	85
Fast Breaks	18	19	FSU	04		OF.	00	00
Bench	27	22	FSU	24	14	25	29	92

8-16 4-8 4-4 5-16 2-3 2-2 9-13 2-2 5-7 8-13 1-2 12-12 30-58 9-15 31.3% 66.7% 100% 69.2% 100.0% 71.4% 61.5% 50.0% 51.7% 60.0%

50.0% 50.0% 1009



Official Basketball Box Score - Final **Notre Dame at Miami (FL)** 12/29/22 Watsco Center, Coral Gables, Fla 2022-23 Women's Basketball

Official Basketball Box Score - Final **Miami (FL) at Pitt**01/01/23 Petersen Events Center, Pittsburg
Pitt vs. Miami NC44

Notre	Dame - 66	Re	cord: 11	-1 (2-0														
		1	FG	3P	FT	Re	bou	nds	Fo	uls	TP	40	то	СТ	Blo	cks	+/-	Shootin
NO.	Name	Min	M-A	M-A	M-A	OR	DR	TOT	PF	FD	IP	AS	10	31	BS	BA	+/-	1 st FG%
21	Maddy Westbeld	30:06	7-11	1-2	0-0	2	9	11	3	1	15	4	4	2	3	0	0	3PT%
22	Kylee Watson	F 16:07	1-2	0-0	0-0	0	3	3	3	0	2	0	2	0	0	0	8	FT%
1	Dara Mabrey (35:08	2-10	2-7	1-2	0	1	1	1	2	7	5	3	0	0	0	2	2 nd FG%
5	Olivia Miles (36:58	4-10	0-1	4-4	0	8	8	2	5	12	9	5	0	0	2	2	3PT%
11	Sonia Citron (35:11	5-8	1-3	2-3	0	1	1	0	2	13	3	3	2	2	0	7	FT%
33	Lauren Ebo	28:58	5-10	0-0	1-4	3	7	10	2	6	11	1	2	0	1	0	0	3rd FG%
14	KK Bransford	14:15	3-7	0-0	0-2	0	1	1	0	2	6	1	2	0	0	0	-2	3PT%
4	Cassandre Prosper	03:17	0-0	0-0	0-0	0	1	1	0	0	0	0	1	0	1	0	-2	FT%
Tear	n					4	2	6			0		0					4th FG%
Tota	ls		27-58	4-13	8-15	9	33	42	11	18	66	23	22	4	7	2	3	3PT%
												T	echn	ical	Foul	s::N	ONE	FT%

:	FT%	4-4	100%
	2 nd FG%	7-14	50.0%
	3PT%	2-4	50.0%
•	FT%	4-9	44.4%
1	3rd FG%	6-16	37.5%
2	3PT%	0-3	0.0%
2	FT%	0-2	0%
	4th FG%	6-14	42.9%
1	3PT%	1-3	33.3%
ΙE	FT%	0-0	0%
	GM FG%	27-58	46.6%

		N	∕liam	i (FL) - 74		Re	cord: 8-	6 (1-2)							
	iod						FG	3P	FT	Re	bou	nds	Fo	uls	
	57.1%		NO.	Name		Min	M-A	M-A	M-A	OR	DR	тот	PF	FD	
	33.3%		3	Destiny Harden	F	30:35	2-6	0-2	0-0	1	3	4	2	0	
	100%		21	Lola Pendande	F	29:02	7-10	0-0	4-5	1	2	3	2	4	
	50.0%		5	Karla Erjavec	G	22:27	1-6	1-5	1-2	1	1	2	2	3	
	50.0%		12	Ja'Leah Williams	G	18:12	0-5	0-1	0-0	1	2	3	1	1	
4	14.4%		14	Haley Cavinder	G	34:44	7-15	5-11	2-2	4	5	9	1	1	
3	7.5%		4	Jasmyne Roberts		28:34	5-9	2-5	3-4	2	7	9	3	3	
	0.0%		13	Lashae Dwyer		10:35	1-1	0-0	0-0	0	2	2	1	1	
	0%		44	Kyla Oldacre		07:41	3-5	0-0	1-2	2	3	5	4	1	
43	2.9%		32	Lazaria Spearman		09:51	1-2	0-0	1-3	1	4	5	1	3	
	.3%		15	Hanna Cavinder		04:39	0-0	0-0	0-0	0	0	0	3	0	
	0%		1	Moulayna Johnson Sidi Baba		03:40	0-1	0-0	0-0	0	0	0	0	0	
	6.6%	- 1	Tear	n						1	1	2		_	
	0.8%		Tota				27-60	8-24	12-18	14	30	44	20	17	
5	53.3%	L	. 010		_		-, 00	0 24	12.10	.7	vu		-0	.,	

									.,
,	AS	то	ST	Blo	cks	+/-	Shoo	oting By P	eriod
	AS	10	31	BS	BA	+/-	1 st FG%	9-16	56.3%
	2	2	1	0	1	6	3PT%	6 3-6	50.0%
	1	4	0	0	0	1	FT%	0-2	0%
	2	1	1	0	0	3	2 nd FG%	4-14	28.6%
	1	4	0	0	1	-2	3PT9	% 1-5	20.0%
	6	2	2	0	1	4	FT%	6-8	75%
i	2	1	3	0	0	3	3rd FG%	6-18	33.3%
	2	1	1	0	0	9	3PT9	6 2-9	22.2%
	0	4	1	1	0	8	FT%	3-4	75%
	0	2	0	0	1	6	4th FG%	8-12	66.7%
	1	1	0	0	0	-2	3PT9	6 2-4	50.0%
	0	1	0	0	0	-1	FT%	3-4	75%
_	H	1	Ė	Ŀ	_	Щ.	GM FG%	27-60	45.0%
	-	_	_		-	-	3PT ⁹	6 8-24	33.3%
	17	24	9	1	4	7	FT%	12-18	66.7%
	Τe	chn	ical	Foul	s::N	ONE	Dea	ad Ball Reb	ounds: 3. 0

ical Fouls::NONE	Dead Ball Rebound

Miam	i (FL) - 63		Re	cord: 7-	6 (0-2)													
				FG	3P	FT	Re	bou	nds	Fo	uls	TP	40	то	ст	Blo	cks	+/-
NO.	Name		Min	M-A	M-A	M-A	OR	DR	TOT	PF	FD	11	AS	10	31	BS	BA	+/-
3	Destiny Harden	Т	26:31	5-13	0-6	2-3	2	7	9	4	2	12	2	1	5	0	0	-9
21	Lola Pendande	F	22:24	4-9	0-0	0-0	0	2	2	3	1	8	0	2	2	1	0	-13
5	Karla Erjavec	G	37:56	3-10	0-3	0-0	0	3	3	1	0	6	3	3	2	0	1	-7
12	Ja'Leah Williams	G	23:28	0-4	0-0	0-0	0	2	2	3	0	0	3	2	1	0	2	-10
14	Haley Cavinder	G	35:39	4-13	2-3	2-2	2	3	5	0	1	12	2	1	0	0	1	5
13	Lashae Dwyer		22:57	4-9	0-1	2-3	2	3	5	1	2	10	2	1	3	0	0	3
32	Lazaria Spearman		08:31	2-3	0-0	0-0	1	0	1	2	1	4	0	1	0	1	0	0
4	Jasmyne Roberts		13:29	2-8	0-1	3-4	4	2	6	2	2	7	1	2	2	0	2	6
44	Kyla Oldacre		09:05	1-3	0-0	2-2	1	1	2	2	2	4	0	0	0	0	1	10
Tear	n			•	•		2	0	2			0		0				
Tota	ıls			25-72	2-14	11-14	14	23	37	18	11	63	13	13	15	2	7	-3
													Te	echn	ical	Fou	ls::N	ONE

	3110011	ng By Pe	rioa
1 st	FG%	6-17	35.3%
	3PT%	0-3	0.0%
	FT%	1-2	50%
2 nd	FG%	6-16	37.5%
	3PT%	1-3	33.3%
	FT%	5-6	83.3%
3 rd	FG%	10-19	52.6%
	3PT%	0-2	0.0%
	FT%	2-2	100%
4 th	FG%	3-20	15.0%
	3PT%	1-6	16.7%
	FT%	3-4	75%
GM	IFG%	25-72	34.7%
	3PT%	2-14	14.3%
	FT%	11-14	78.6%
	2 ^{nc} 3 rd	1st FG% 3PT% FT% 2nd FG% 3PT% FT% 3rd FG% 3PT% FT% 4th FG% 3PT% FT% GM FG% 3PT%	3PT% 0.3 FF% 1-2 2nd FG% 6-16 3PT% 1-3 FF% 5-6 3rd FG% 10-19 3PT% 0-2 FF% 2-2 4th FG% 3-2 3PT% 1-6 FF% 3-4 GM FG% 25-72 3PT% 2-14

ritt -	67		Re	cord: 7-	7 (0-3)																	
				FG	3P	FT	Re	bou	nds	Fo	uls	ΤP	AS	то	ет	Blo	cks	+/-		Shootii	ng By Pe	eriod
NO.	Name		Min	M-A	M-A	M-A	OR	DR	TOT	PF	FD	11	АЗ	10	31	BS	BA	+/-	1 st	FG%	3-14	21.4%
5	Amber Brown	F	35:51	7-14	0-0	5-7	0	2	2	2	5	19	1	4	3	0	0	-4		3PT%	2-3	66.7%
21	Maliyah Johnson	F	34:04	5-8	3-5	2-2	3	2	5	2	2	15	1	4	2	0	0	-12		FT%	6-10	60%
23	Avery Strickland	F	27:01	2-11	1-6	1-2	1	2	3	1	1	6	2	0	0	0	0	-4	2 nd	FG%	7-14	50.0%
1	Dayshanette Harris	G	24:11	3-6	1-1	3-4	3	4	7	4	2	10	2	2	3	1	1	-12		3PT%	2-7	28.6%
2	Liatu King	G	19:25	2-7	0-0	0-2	1	6	7	4	2	4	1	0	1	3	0	-3		FT%	2-3	66.7%
11	Marley Washenitz		08:32	2-3	1-2	0-0	0	0	0	2	1	5	1	3	2	0	0	5	3 rd	FG%	6-13	46.2%
22	Gabby Hutcherson		13:15	0-4	0-1	2-2	0	2	2	0	2	2	0	1	0	0	0	-10		3PT%	0-4	0.0%
10	Channise Lewis		24:14	1-5	0-2	2-2	1	1	2	0	4	4	2	2	1	0	0	7		FT%	4-4	100%
3	Taisha Exanor		11:14	1-2	0-1	0-0	1	2	3	2	1	2	0	2	0	0	0	0	4th	FG%	7-20	35.0%
4	Emy Hayford		02:13	0-1	0-1	0-0	0	0	0	0	0	0	0	1	0	0	0	-2	1	3PT%	2-5	40.0%
Tear	n						1	1	2			0		1						FT%	3-4	75%
Tota	ls			23-61	6-19	15-21	11	22	33	17	20	67	10	20	12	4	1	-7	GM	FG%	23-61	37.7%
													Te	echn	ical	Foul	s::N	ONE		3PT%	6-19	31.6%
																				FT%	15-21	71.4%

	1 st	FG%	3-14	21.4%
‡		3PT%	2-3	66.7%
2		FT%	6-10	60%
1	2 nd	FG%	7-14	50.0%
2		зрт%	2-7	28.6%
3		FT%	2-3	66.7%
,	3 rd	FG%	6-13	46.2%
0		зрт%	0-4	0.0%
•		FT%	4-4	100%
	4 th	FG%	7-20	35.0%
2		зрт%	2-5	40.0%
		FT%	3-4	75%
7	GM	FG%	23-61	37.7%
١E		3PT%	6-19	31.6%
		FT%	15-21	71.4%
		Dead	Ball Rebo	ounds: 3, 0

	UND	MIA
Biggest lead	13 (1 st 2:44)	3 (4 th 9:26)
Best Scoring Run	11(1 st 5:08)	9(2 nd 9:08)
Lead Changes	3	
Times Tied	7	
Time with Lead	30:20	02:37

Points from	UND	MIA	Perio	d b	y Pe	riod	Sco	ring
Turnovers	10	19		1st	2nd	3rd	4th	TOT
Paint	32	36	UND	- 2		•	4	
Second Chance	7	12	UND	21	20	12	13	ьь
ast Breaks	6	22	MIA	10	10	00	10	co
Bench	17	25	IMIA	13	10	22	10	63

	Canes	Pitt
Biggest lead	12 (1 st 1:31)	2 (2 nd 5:38)
Best Scoring Run	10(1st 6:09)	12(2 nd 8:46)
Lead Changes		4
Times Tied		3
Time with Lead	36:19	01:34

Points from	Canes	Pitt		Perio	d by	Per	iod \$	Scor	ring
Turnovers	18	17	ľ		1st	2nd	3rd	4th	TOT
Paint	38	28	١.	Canes	- 1	15		- 2	74
Second Chance	17	8	Ī	Canes	21	15	17	21	/4
Fast Breaks	17	20	ľ	Pitt	14	18	16	10	67
Bench	27	13	Ī	Pitt	14	10	10	19	6/

Official Basketball Box Score - Final **North Carolina at Miami (FL)** 01/05/23 Watsco Center, Coral Gables, Fla. 2022-23 Women's Basketball

Officials: Carla Fountain, Bruce Morris, Rod Creech

~	Carolina - 58			cora: 9-														
				FG	3P	FT	Re	bou	nds	Fo	uls	TP	AS	то	ст	Blo	cks	+/-
NO.	Name		Min	M-A	M-A	M-A	OR	DR	TOT	PF	FD	11-	AS	10	31	BS	BA	+/-
31	Anya Poole	F	12:23	0-1	0-0	0-0	3	4	7	4	1	0	0	2	2	1	0	-7
1	Alyssa Ustby	G	34:43	4-13	2-4	1-2	3	5	8	1	1	11	3	2	2	0	0	-7
3	Kennedy Todd-Williams	G	35:38	6-12	1-3	0-0	2	1	3	2	3	13	3	1	0	0	0	-13
10	Eva Hodgson	G	33:34	2-9	2-8	3-3	0	2	2	2	3	9	1	2	3	0	0	-2
25	Deja Kelly	G	40:00	7-18	1-6	4-8	0	2	2	2	9	19	3	2	0	0	0	-4
13	Teonni Key		03:27	0-0	0-0	0-0	0	0	0	1	0	0	0	2	0	0	0	-1
20	Destiny Adams		13:29	0-1	0-1	0-0	1	3	4	2	0	0	0	0	1	0	0	11
2	Paulina Paris		19:29	2-6	2-5	0-0	0	2	2	2	0	6	1	4	0	0	0	1
0	Alexandra Zelaya		07:17	0-0	0-0	0-0	1	0	1	0	1	0	1	0	0	0	0	2
Гean	n						0	2	2			0		0				
Tota	ls			21-60	8-27	8-13	10	21	31	16	18	58	12	15	8	1	0	-4
							_			_			т	achr	nical	Four	ls::N	\cap

Shooti	ng By Pe	eriod
1 st FG%	5-13	38.5%
3PT%	3-8	37.5%
FT%	0-0	0%
2 nd FG%	7-15	46.7%
3PT%	3-7	42.9%
FT%	0-2	0%
3 rd FG%	3-15	20.0%
3PT%	0-3	0.0%
FT%	3-5	60%
4th FG%	6-17	35.3%
3PT%	2-9	22.2%
FT%	5-6	83.3%
GM FG%	21-60	35.0%
3PT%	8-27	29.6%
FT%	8-13	61.5%

			FG	3P	FT	Re	bou	ınds	Fo	uls	TD	۸.	то	ет	Blo	cks	+/-		Shootii	ng By P	eriod
		Min	M-A	M-A	M-A	OR	DR	TOT	PF	FD	1,1	ΜĐ	.0	31	BS	BA	+/-	18	FG%	5-13	38.5%
ole	F	12:23	0-1	0-0	0-0	3	4	7	4	1	0	0	2	2	1	0	-7		3PT%	3-8	37.5%
Jstby	G	34:43	4-13	2-4	1-2	3	5	8	1	1	11	3	2	2	0	0	-7		FT%	0-0	0%
Todd-Williams	G	35:38	6-12	1-3	0-0	2	1	3	2	3	13	3	1	0	0	0	-13	2 ⁿ	d FG%	7-15	46.7%
lgson	G	33:34	2-9	2-8	3-3	0	2	2	2	3	9	1	2	3	0	0	-2		3PT%	3-7	42.9%
ly	G	40:00	7-18	1-6	4-8	0	2	2	2	9	19	3	2	0	0	0	-4		FT%	0-2	0%
Cey		03:27	0-0	0-0	0-0	0	0	0	1	0	0	0	2	0	0	0	-1	311	FG%	3-15	20.0%
Adams		13:29	0-1	0-1	0-0	1	3	4	2	0	0	0	0	1	0	0	11		3PT%	0-3	0.0%
Paris		19:29	2-6	2-5	0-0	0	2	2	2	0	6	1	4	0	0	0	1		FT%	3-5	60%
ra Zelaya		07:17	0-0	0-0	0-0	1	0	1	0	1	0	1	0	0	0	0	2	4 ^{tl}	FG%	6-17	35.3%
						0	2	2			0		0						3PT%	2-9	22.2%
			21-60	8-27	8-13	10	21	31	16	18	58	12	15	8	1	0	-4		FT%	5-6	83.3%
												Т	echr	ical	Fou	ls::N	ONE	GI	/I FG%	21-60	35.0%
																			3PT%	8-27	29.6%
																			FT%	8-13	61.5%
		Re	cord: 94	5 (2-2)															Dead	Ball Reb	ounds: 5, 1

				FG	3P	FT	Re	bou	nds	Fο	uls					Blo	cks	
NO.	Name		Min	M-A	M-A	M-A		DR	тот		FD	TP	AS	то	ST	BS	ВА	+/-
21	Lola Pendande	F	16:45	2-4	0-0	0-0	2	0	2	2	2	4	0	6	1	0	0	4
4	Jasmyne Roberts	G	27:11	2-6	2-4	4-4	1	8	9	5	4	10	2	3	1	0	0	10
5	Karla Erjavec	G	24:51	3-8	1-4	0-0	0	0	0	2	1	7	3	3	0	0	0	-4
12	Ja'Leah Williams	G	27:36	3-8	0-0	0-0	0	2	2	1	0	6	2	2	2	0	0	9
14	Haley Cavinder	G	39:34	5-12	2-4	4-4	1	3	4	2	3	16	3	2	1	0	1	4
44	Kyla Oldacre		12:31	1-3	0-0	0-0	1	2	3	2	0	2	1	2	3	0	0	5
32	Lazaria Spearman		20:52	2-4	0-1	3-6	2	5	7	2	4	7	0	1	1	0	0	-8
13	Lashae Dwyer		02:52	0-0	0-0	0-0	0	0	0	2	1	0	0	1	0	0	0	-3
1	Moulayna Johnson Sidi Baba		04:49	0-0	0-0	1-2	0	2	2	0	1	1	0	0	0	0	0	4
15	Hanna Cavinder		22:59	3-6	3-5	0-0	0	3	3	0	0	9	2	0	0	0	0	-1
Tear	n						0	3	3			0		0				•
Tota	ls			21-51	8-18	12-16	7	28	35	18	16	62	13	20	9	0	1	4

_			
	Shooti	ng By Pe	eriod
1 st	FG%	6-12	50.0%
	3PT%	1-4	25.0%
	FT%	4-4	100%
2 nd	FG%	5-13	38.5%
	3PT%	3-5	60.0%
	FT%	2-2	100%
3 rd	FG%	6-14	42.9%
	3PT%	2-6	33.3%
	FT%	0-0	0%
4 th	FG%	4-12	33.3%
	3PT%	2-3	66.7%
	FT%	6-10	60%
GM	FG%	21-51	41.2%
	3PT%	8-18	44.4%
	FT%	12-16	75.0%

	UNC	MIA	Points from
Biggest lead	1 /181 8-201	10 (2 nd 5:53)	
			Turnovers
Best Scoring Run	11(2 nd 2:59)	8(2 nd 5:53)	Paint
Lead Changes	1	10	Second Cha
Times Tied		1	Fast Breaks
Time with Lead	02:16	36:47	Bench

nts from	UNC	MIA	Peri	od b	y Pe	riod	Sco	ring
novers	13	11		1st	2nd	3rd	4th	TOT
nt	16	22	UNC			٠	- 1	
ond Chance	9	7	UNC	13	17	9	19	58
t Breaks	5	8	MIA	47	4.5		40	2
nch	6	19	IVIIA	17	15	14	10	62

TV/RADIO PHOTO ROSTER



KENZA SALGUES Sr. | G | 5-9 MONTPELLIER, FRANCE (INSEP)



MOULAYNA JOHNSON SIDI BABA Sr. | G/F | 6-1 STOCKHOLM, SWEDEN (Solna Gymnasium)



Gr. | F | 6-0 CHICAGO, ILL. (West Virginia/Morgan Park)



JASMYNE ROBERTS So. | G | 5-10 JACKSONVILLE, FLA. (Bishop Kenny)



KARLA ERJAVEC
Gr. | G | 5-10
ZAGREB, CROATIA
(Wyoming/Sport Gymnasium)



JA'LEAH WILLIAMS So. | G | 5-9 POMPANO BEACH, FLA. (Blanche Ely)



So. | G | 5-6
TORONTO, CANADA
(The Webb School)



HALEY CAVINDER
Sr. | G | 5-6
GILBERT, ARIZ.
(Fresno State/Gilbert)



HANNA CAVINDER
Sr. | G | 5-6
GILBERT, ARIZ.
(Fresno State/Gilbert)



LOLA PENDANDE Sr. | F | 6-4 ALMERIA, SPAIN (Utah/Ribet Academy)



CHISO OKAFOR Fr. | F | 6-1 MATARÓ, SPAIN (IES Llavaneres)



LAZARIA SPEARMAN Fr. | F | 6-4 DACULA, GA. (Dacula)



LATASHA LATTIMORE So. | F | 6-4 TORONTO, CANADA (Texas/Royal Crown Academic)



KYLA OLDACRE Fr. | C | 6-6 MASON, OHIO (Randolph Mason)



KATIE MEIER HEAD COACH 18TH SEASON



FITZROY ANTHONY ASSOCIATE HEAD COACH EIGHTH SEASON



SHENISE JOHNSON ASSISTANT COACH SECOND SEASON



JOSH PETERSEN ASSISTANT COACH FIRST SEASON