

MIAMI HURRICANES

GAME INFO

Date: Thurs., Jan. 19, 2023 Time: 6 p.m. ET Location: Raleigh, N.C. Arena: Reynolds Coliseum

Live Stats: gopack.com/sidearmstats/wbball

Television: ACC Network Radio: WVUM 90.5 Series: 15-11, NC State at Miami: 7-5

at NCST: 3-9 Neutral: 1-1

Last Meeting: 60-47, NC State (3/6/22)

CCHFNIII F (U. D. 4 A. 2-2 N. N. N.

2 L	NEDULE (H: 9-4	4, A: 3-2,	, N: O-O,
<i>DATE</i> Nove	OPPONENT wher	TV TIMI	E/RESULT
7	MD-EASTERN SHORE	ACCNX	W, 83-51
10	STETSON	ACCNX	W. 80-56
13	BOSTON UNIVERSITY	ACCNX	W. 81-46
16	FLORIDA ATLANTIC	ACCNX	W, 75-42
20	at DePaul	FloHoops	L, 98-83
22	at Loyola-Chicago	ESPN+	W, 63-45
25	NC A&T\$	ACCNX	W, 97-54
27	COLUMBIA	ACCNX	L, 78-71
Decer	mber		
1	#17/20 MICHIGAN^	ACCN	L, 76-64
4	NORTH FLORIDA	ACCNX	W, 85-45
11	FLORIDA		_, 76-73 (OT)
21	at Florida State*	ACCNX	L, 92-85
29	#5/5 NOTRE DAME*	ACCN	L, 66-63
Janua	ary		
1	at Pittsburgh*	ACCNX	W, 74-67
5	#22/18 NORTH CAROLINA*	ACCNX	W, 62-58
8	#9/10 VIRGINIA TECH*	RSN	W, 77-66
12	at Georgia Tech*	ACCN	W, 69-60
15	WAKE FOREST*	ACCNX	W, 55-43
19	at #20/18 NC State*	ACCN	6 p.m.
26	BOSTON COLLEGE*	RSN	6 p.m.
29	at Wake Forest*	ACCNX	2 p.m.
Febru			
2	at Clemson*	RSN	8 p.m.
5	GEORGIA TECH*	ACCN	12 p.m.
9	FLORIDA STATE*	RSN	6 p.m.
12	at Duke*	RSN	2 p.m.
16	CLEMSON*	ACCNX	6 p.m.
19	at Syracuse*	RSN	1 p.m.
23	at Louisville*	ACCN	6 p.m.
26	VIRGINIA*	ACCN	12 p.m.

BOLD CAPS - home game

- ACC game
- ^ ACC/Big Ten Challenge
- \$ Miami Thanksgiving Tournament

All times are Eastern

ATHLETIC COMMUNICATIONS

WBB Contact: Megan Barnes Email: meganbarnes@miami.edu Office Phone: 305-284-6797 Cell Phone: 630-651-8801

THE MATCHUP

Miami (12-6, 5-2 ACC)

Head Coach: Katie Meier (Duke '89, '90)

Record at UM: 333-217 Career Record: 409-262 Record vs. NCST: 11-10



NC State (13-5, 3-4 ACC)

Head Coach: Wes Moore (Tennessee '86)

Record at NCST: 235-74 Career Record: 793-243 Record vs. UM: 6-4



OUICK HITS

GOIN' STREAKING

The Hurricanes are undefeated in 2023, having won five straight contests to open the year. Miami currently holds the second-longest active win streak in the ACC, trailing only Duke who has won 11 straight games. Across the five games, Miami is outscoring its opponent by an average of 8.6 points per game and is shooting at a 45.7 percent clip. Conversely, the Hurricanes are holding their opponents to a 37.3 shooting percentage.

TAKING ON THE TOP-25

Miami faces its fifth top-25 opponent of the season on Thursday at No. 20/18 NC State. Six of Miami's 25 opponents on the 2022-23 schedule are ranked in the AP Top 25 and two others are receiving votes. The Hurricanes' last victory over a top-25 team came just 10 days ago, a 77-66 defeat of No. 9/10 Virginia Tech. Miami is 53-174 all-time against AP Top-25 teams and 12-86 when playing those teams on the road.

DES IS BACK

Upon returning from injury, graduate student Destiny Harden picked up where she left off, averaging 13.0 points, 4.5 assists, 3.0 rebounds and shooting .500 percent from the field over the last two games. Harden currently leads the Hurricanes in rebounding (5.1) and ranks second on the team in scoring (12.1).

COUNTDOWN TO 2,000

Senior Haley Cavinder is just 127 points away from 2,000 career points. She is on pace to eclipse the milestone in late February and will join an elite club of eight active student-athletes who have reached that mark.

- The Hurricanes are 2-0 in road games in the month of January, winning at Pitt and at Georgai Tech.
- Miami is looking for its third win over an AP top-25 opponent this season on Thursday. 3
- The Hurricanes have only gone 9 undefeated in January once before in program history (9-0, 1992).
- Fourteen ACC teams currently sit in the NET Top 100, the most of any conference this year.
- The Hurricanes are 9-0 when 60 allowing 60 points or fewer in a game this season.

HEAD-TO-HEAD

Miami		NCST
74.4	Points/Game	75.3
44.0	Field-Goal %	44.9
31.6	3-Point %	35.0
71.7	Free-Throw %	70.0
39.1	Rebounds/Game	42.4
15.7	Assists/Game	14.0
2.1	Blocks/Game	5.0
10.1	Steals/Game	6.9
62.2	Scoring Defense	61.2
40.7	FG% Defense	36.5
30.2	3FG% Defense	28.3
+6.7	Rebound Margin	+7.7
1.0	AST-TO Ratio	1.0

PROBABLE STARTERS (FROM LAST GAME)

Miami Hurricanes

No.	Player	Pos.	Yr.	Ht.	Hometown	PPG	RPG	APG	FG%	3FG%	FT%
3	Destiny Harden	G	Gr.	6-0	Chicago, III.	12.1	5.1	2.4	.469	.354	.744
4	Jasmyne Roberts	G	So.	5-10	Jacksonville, Fla.	7.2	4.7	1.2	.424	.385	.714
12	Ja'Leah Williams	G	So.	5-9	Pompano Beach, Fla.	8.5	3.2	2.7	.424	.300	.625
14	Haley Cavinder	G	Sr.	5-6	Gilbert, Ariz.	13.0	4.8	2.9	.418	.413	.905
21	Lola Pendande	F	Sr.	6-4	Almeria, Spain	6.9	3.9	8.0	.481	.000	.676

NC State Wolfpack

3 5

1

2

٧o.	Player	Pos.	Yr.	Ht.	Hometown	PPG	RPG	APG	FG%	3FG%	FT%
3	Diamond Johnson	G	Jr.	5-5	Philadelphia, Pa.	13.3	4.4	3.6	.461	.429	.786
5	Jada Boyd	F	Sr.	6-2	Petersburg, Va.	9.4	4.8	0.9	.461	.417	.943
11	Jakia Brown-Turner	W	Sr.	6-0	Oxon Hill, Md.	9.3	3.9	2.1	.377	.311	.784
21	Madison Hayes	G	Jr.	6-0	Chattanooga, Tenn.	7.8	3.8	1.0	.456	.362	.735
11	Camille Hobby	С	Sr.	6-3	Jacksonville, Fla.	9.2	4.7	0.7	.511	.200	.857

OUICK FACTS

UNIVERSITY INFORMATION

Location	Coral Gables, Fla.
Enrollment	19,096
Founded	1925
Nickname	Hurricanes
Colors	Orange, Green and White
President	Dr. Julio Frenk
Vice President / Director of Athletics	Dan Radakovich
Faculty Athletics Representative	Dr. Marvin Dawkins
Conference	Atlantic Coast Conference
Arena / Capacity	Watsco Center / 7,972
Ticket Office Phone	1-800-GO-CANES
Press Row Phone	305-284-2111
Website	MiamiHurricanes.com
Mailing Address 5821 San Amaro D	rive, Coral Gables, FL 33146

COACHING STAFF

Head Coach Katie Meier (Duke, '89 [B.A.], '90 [M.A.]) Record at Miami 333-217 (18th season) Career Record 409-262 (22nd season) Assistant Head Coach Fitzroy Anthony (Palm Beach Atlantic '08) Assistant Coach Shenise Johnson (Miami '12) Assistant Coach Josh Petersen (Florida State '12) Dir. of Ops / Coord. of Recruiting Lonnette Hall (CSU-Northridge '94) Director of Ops / Special Projects Margie Gill (Florida '03) Assistant Director of Ops Maria Brown (Miami '14) Director of Scouting/Analytics Logan Hogrefe (Ohio State '20) Creative Content Specialist Teren Hart (Miami '16)

PROGRAM INFORMATIO

PROGRAM HISTORY

First Year of Basketball	1972-73 (51st season)
All-Time Record	842-591 (.586)
All-Time ACC Record	145-144 (.491)
NCAA Tournament Apps.	15 (last, 2022)
Last NCAAT Opponent S. Carolina	a, 2022 (L, 49-33, 2nd Round)
WNIT Appearances	Six (last, 2014)
Last WNIT Opponent Stetsor	n, 2014 (L, 70-63, First Round)

TEAM INFORMATION

Maeva Djaldi-Tabdi (graduation) F

2021-22 Overall Record	21-13 (12-4 H, 5-6 A, 4-3 N)
ACC Record / Finish	10-8/ T-7th
Players Returning / Lost	9/5
Starters Returning / Lost	4 / 1
Newcomers	5

RETURNING STARTERS	POS	PPG	RPG	APG
Destiny Harden	F	7.7	4.2	8.0
Ja'Leah Williams	G	7.3	4.1	2.2
Lola Pendande	F	7.0	4.9	0.6
Karla Erjavec	G	6.8	2.7	2.8
KEY LOSSES (5.0+ PPG)	POS	PPG	RPG	APG
Kelsey Marshall (graduation)	G	13.	7 3.4	2.7

6.4

3.4

0.6

RETURNING NUMBERS	AVG	PCT
Points	32.6	.535
Rebounds (includes team rebounds)	19.0	.526
Assists	7.5	.576
Blocks	1.6	.482
Steals	5.6	.623
Starts	117 of 170	.688

THE MATCHUP

- Thursday's contest is a rematch of the ACC title game as Miami travels to Raleigh, N.C., to take on the No. 20/18 NC State Wolfpack. Tipoff at Reynolds Coliseum is set for 6 p.m. and the game will air on ACC Network with Jenn Hildreth and Debbie Antonelli on the call. Fans can also listen to the game on WVUM 90.5.
- This will be the 27th all-time meeting between the Hurricanes and the Wolfpack, with NC State holding the 15-11 edge in the series. Miami is 3-9 when playing the Wolfpack in Reynolds Coliseum and the Hurricanes' last victory on the road came on January 5, 2017, a 67-64 win.
- The Wolfpack have won the last five games between the programs, including defeating Miami in the 2022 ACC Championship game, 60-47. However, five of the last 10 games have been decided by five points or less.

LAST TIME OUT

- · Miami extended its win streak to five games on Sunday, defeating the Wake Forest Demon Deacons, 55-43, at the Watsco Center. For the ninth time this season, Miami held its opponent to fewer than 60 points. The Hurricanes are 9-0 in 2022-23 when allowing 60 points or less.
- Graduate student Destiny Harden recorded her 12th double-digit outing of the season on Sunday, totaling 13 points along with six assists and three rebounds.

SCOUTING THE WOLFPACK

• No. 20/18 NC State enters Thursday's contest seeking to snap a two-game losing streak, having most recently dropped games at Florida State and at North Carolina. The Wolfpack currently sit at 13-5 on the season and are 3-4 in conference play. Point guard Diamond Johnson paces the team in scoring, averaging 13.3 points per contest.

HURRICANE LEADERS

Led Team in Points Season Career Haley Cavinder Hanna Cavinder 31 3 11 Destiny Harden Karla Érjavec Lola Pendande Ja'Leah Williams 2 3 2 3 Lazaria Spearman Lashae Dwyer Latasha Lattimore Jasmyne Roberts Moulayna Johnson Sidi Baba

Led Team in Rebounds

	Season	Caree
Haley Cavinder	4	47
Destiny Harden	4	19
Moulayna Johnson Sidi E	Baba	3
Lola Pendande	1	3
Jasmyne Roberts	5	6
Ja'Leah Williams		4
Lazaria Spearman	4	4
Latasha Lattimore	2	2
Lashae Dwyer	1	1
Kyla Oldacre	1	1
Hanna Cavinder		1
Karla Erjavec		1

Double-Figure Scoring Games

	Season	Career
Haley Cavinder	12	89
Hanna Cavinder	2	80
Destiny Harden	12	36
Karla Érjavec	1	29
Lola Pendande	3	30
Ja'Leah Williams	7	16
Lashae Dwyer	5	9
Lazaria Spearman	5	5
Latasha Lattimore	2	5
Moulayna Johnson Sidi Ba	aba	3
Jasmyne Roberts	4	5

Consecutive Games in Double Figures Season Career Haley Cavinder 9 32 Destiny Harden 4 3 2 2 2 2 Lazaria Spearman

3332 Jasmyne Roberts Ja'Leah Williams Lashae Dwyer Karla Erjavec

20-Point Games

	Season	Career
Haley Cavinder	2	44
Hanna Cavinder		25
Destiny Harden	1	7
Lola Pendande		2
Lashae Dwyer	2	2
Jasmyne Roberts	1	1
Ja'Leah Williams	1	1
Latasha Lattimore	1	1

Double-Figure Rebounding Games

	Seasuii	Carcer
Haley Cavinder		23
Destiny Harden	2	8
Lola Pendande		4
Hanna Cavinder		3
Lazaria Spearman	2	2
Latasha Lattimore	1	2
Moulayna Johnson Sidi Ba	aba	2
.la'l ean Williams		1

Double-Doubles

	Season	Career
Haley Cavinder		22
Destiny Harden	2	/
Lola Pendande		4
Hanna Cavinder		3
Lazaria Spearman	2	2
Latasha Lattimore Karla Erjavec	1	2 1
,		

ACC HEATS UP

- The ACC title is up for grabs this year as 2022-23 has the makings to be one of the most competitive seasons in conference history. In conference play thus far, there have already been nine upsets by teams who were unranked/lower-ranked than their opponent.
- Miami, Florida State and North Carolina are all tied for the lead with a pair of victories over ranked opponents, while Boston College, Clemson and Duke each have one.

TRENDING UP

- The Hurricanes are starting to garner national attention, receiving 23 votes in the AP Poll and five in the Coaches Poll. At 5-2 in the ACC, Miami sits tied for third in the conference standings and holds the second-longest active win streak among ACC teams.
- Additionally, the Hurricanes' NET ranking has gradually increased over the last four weeks and Miami checks in at No. 44 in this week's rankings.

BEST BENCH IN THE ACC

- The 2022-23 Miami roster is extremely deep and the coaching staff has not shied away from using a variety of lineups throughout the season. The Hurricanes' bench ranks first among all ACC teams in offensive production, averaging 31.6 points per game.
- The Hurricanes are 6-1 when the bench scores 30 or more points. Seven different Hurricanes have led the team in scoring and seven have led the team in rebounding on a game-by-game basis.

MORE ON TOP-25 FOES

- The Hurricanes consistently show up to compete against the best, especially in recent years. Of the last 15 games against AP Top-25 opponents, eight of them have been decided by single-digits and five of those eight were one-possession games.
- Miami recorded back-to-back top-25 victories earlier this month, defeating No. 22/18 North Carolina, 62-58, and taking down No. 9/10 Virginia Tech, 77-66.

SUPER SOPHOMORES

- The future is bright for the Hurricanes as the sophomore class of Lashae Dwyer, Latasha Lattimore, Jasmyne Roberts and Lashae Dwyer has made a huge impact for Miami this season. The sophomores combine to account for over 36 percent of Miami's scoring and 41 percent of its steals.
- Each of the four sophomores have not only eclipsed the 20-point mark this season, but has also set a new career highs in scoring.

TITLE GAME REMATCH

- Last time these two teams met, it was in Miami's first ACC title game appearance in program history. The Hurricanes tore through the ACC Tournament, winning three games en route to a matchup with the Wolfpack.
- The Hurricanes fell to No. 3 NC State, 60-47, after shooting just 31.5 percent in the game. Miami's leading scorer was then-grad student Kelsey Marshall, who totaled 24 points in the contest.

BIRTHDAY CANES

• January is a month of birthdays for the Hurricanes as six Miami players will/have celebrate(d) this month.

Player	Birthday	Age
Jasmyne Roberts	Jan. 1	20
Haley Cavinder	Jan. 13	22
Hanna Cavinder	Jan. 13	22
Latasha Lattimore	Jan. 23	20
Kyla Oldacre	Jan. 25	19
Lazaria Spearman	Jan. 25	19

HIT THE ROAD. CANES

- The Hurricanes are back on the road and seeking their first road victory over a top-25 team this season. Miami is 2-2 in road contests this year and 1-1 in conference road games, most recently defeating Georgia Tech in Atlanta.
- Miami is 226-282 (.444) all-time when playing on the road and 86-104 (.452) since Coach Meier took over as head coach.

THE POLLS

	ociated Press	Dee	Dia
Rk. 1	Team (No. 1 votes) South Carolina (28)	<u>Rec.</u> 18-0	<u>Pts.</u> 700
	Ohio State	18-0	670
2	LSU	18-0	604
4	Stanford	17-2	601
5	UConn	15-2	600
6	Indiana	16-1	586
7	Notre Dame	14-2	546
8	Utah	15-1	477
9	UCLA	15-3	428
10	lowa	14-4	414
11	Maryland	14-4	413
12	Virginia Tech	14-3	391
13	Duke	16-1	361
14	Michigan	15-3	341
15	Oklahoma	14-2	304
16	Gonzaga	17-2	249
17	North Čarolina	12-5	237
18	Iowa State	11-4	205
19	Arizona	14-4	185
20	NC State	13-5	139
21	Illinois	15-3	120
22	Villanova	16-3	94
23	Oregon	13-5	75

Others receiving votes: Baylor 51, Middle Tennessee 39, Arkansas 34, South Florida 24, Miami (FL) 23, Florida State 23, Tennessee 19, USC 7, Louisville 4, Creighton 4, Kansas 3, West Virginia 2

14-3

13-5

65

62

USA Today Coaches Poll

Colorado

Texas

25

Rk.	Team (No. 1 votes)	Rec.	Pts.
1	South Carolina (32)	18-0	800
2	Ohio St.	18-0	758
3	Stanford	17-2	702
4	Louisiana State	18-0	699
5	Connecticut	15-2	686
6	Indiana	16-1	655
7	Notre Dame	14-2	613
8	Utah	16-1	571
9	lowa	14-4	529
10	Virginia Tech	14-3	473
11	Maryland	14-4	428
12	Oklahoma	14-2	409
13	UCLA	15-3	399
14	Duke	16-1	379
15	Arizona	14-4	298
16	Michigan	15-3	285
17	Iowa State	11-4	282
18	NC State	13-5	256
19	Gonzaga	17-2	234
20	North Carolina	12-5	219
21	Oregon	13-5	132
22	Arkansas	17-3	121
23	Illinois	15-3	120
24	Baylor	12-5	84
25	Texas	13-5	59

Others receiving votes: Florida Gulf Coast 35; Villanova 34; Colorado 33; South Florida 31; Florida State 18; Middle Tennessee St. 13; St. John's 9; Creighton 9; Kansas 7; Tennessee 5; Miami (FL) 5; Louisville 5; Southern California 2; UNLV 1; Columbia 1; Cleveland St. 1

*updated 1/17/23

ACC STANDINGS

ACC CIAIDIIICC								
	<u>Team</u>	ACC Rec.	ACC Pct.	Overall Rec.	Overall Pct.	Win Streak		
1.	Duke	6-0	1.000	16-1	.941	W11		
2.	Notre Dame	5-1	.833	14-2	.875	W2		
3.	Florida State	5-2	.714	16-4	.800	L1		
	Louisville	5-2	.714	14-6	.700	W1		
	Miami	5-2	.714	12-6	.667	W5		
6.	Virginia Tech	4-3	.571	14-3	.824	W1		
	Syracuse	4-3	.571	13-5	.722	L1		
8.	North Carolina	3-3	.500	12-5	.706	W3		
9.	Virginia	3-4	.429	14-4	.778	W1		
	NC State	3-4	.429	13-5	.722	L2		
	Boston College	3-4	.429	13-7	.650	L2		
	Clemson	3-4	.429	12-7	.632	W1		
13.	Wake Forest	2-6	.250	11-8	.579	L2		
14.	Pittsburgh	0-6	.000	7-10	.412	L5		
15.	Georgia Tech	0-7	.000	9-9	.500	L6		
	-							

NCAA STATS

<u>Team</u>		
Category (Value)	NCAA	ACC
Assist/Turnover Ratio (0.96)		
Assists Per Game (15.7)	58	3
Blocks Per Game (2.1)	294	15
Field Goal Percentage (44)	61	7
FG Percentage Defense (40.7)	219	15
Fouls Per Game (17.2)	191	10
FT Attempts Per Game (18.83)	93	6
Free Throw Percentage (71.7)	136	8
FT Made Per Game (13.5)	84	5
Rebound Margin (6.7)	47	6
Rebounds (25.4)	175	11
Rebounds (13.6)	64	6
Rebounds Per Game (39.06)	97	8
Scoring Defense (62.2)		
Scoring Margin (12.3)		
Scoring Offense (74.4)		
Steals Per Game (10.1)	45	3
3-Point Attempts Per Game (19.9).		
3-Point Percentage (31.6)		
3-Point Percentage Defense (30.2)		
3-Pointers Per Game (6.3)		
Turnover Margin (3.22)	68	4
Turnovers Forced Per Game (19.56	6)45	2
Turnovers Per Game (16.3)		
Winning Percentage (66.7)	96	10

<u>Individual</u>	(Top-7	<u>5 Nationally)</u>	
Category (Value)	NCAA	ACC

3-Point Field Goal Percentage

NET TRACKER PT. II

• The ACC continues to prove that it is the best women's basketball conference. Below is a breakdown of the top conferences' NET rankings:

Top 25	Top 50	Top 100
6	9	14
4	7	12
4	9	10
4	8	11
3	6	9
3	5	7
	6 4 4 4 3	6 9 4 7 4 9 4 8 3 6

AN INTERNATIONAL ROSTER

- With the international flavor to the Miami roster, it comes as no surprise that seven Hurricanes have played on the world stage with their respective national teams.
- Lashae Dwyer and Latasha Lattimore suited up with the U23 Canadian Team at GLOBL JAM this summer. Lola Pendande was named the Star of the Generation (2000s) by the Spanish National Team organization, while Karla Erjavec has played on the Croatian National Team.
- In 2019, Chiso Okafor took home a bronze medal as Spain finished third at the FIBA U16 Women's European Championship. Moulayna Johnson Sidi Baba and Kenza Salgues also spent time with the Swedish and French national programs, respectively.

VS. 2022-23 OPPONENTS

OPPONENT	REC.	STRK	LAST MEETING
Ark-Pine Bluff	1-0	W1	W, 78-65 (12/6/21)
Boston College	29-19	L1	L, 79-66 (1/23/22)
Boston University	1-0	W1	W, 87-69 (1/11/90)
Clemson	17-8	W4	W, 76-40 (2/27/22)
Columbia	N/A	N/A	N/A
DePaul	0-1	L1	L, 89-83 (11/23/19)
Duke	5-16	W1	W, 61-55 (3/3/22)
Florida	14-28	W2	W, 77-64 (3/21/10)
Florida Atlantic	19-0	W19	W, 56-46 (11/18/21)
Florida State	18-48	W2	W, 76-59 (2/13/22)
Georgia Tech	19-17	W2	W, 51-39 (2/20/22)
Louisville	3-7	W1	W, 61-59 (3/4/22)
Loyola Chicago	2-0	W2	W, 81-43 (12/6/16)
MdEastern Shore	5-11	L3	L, 79-71 (11/26/17)
Michigan	2-2	W1	W, 76-59 (3/31/10)
North Carolina	12-15	L1	L, 85-38 (2/6/22)
North Carolina A&T	3-0	W3	W, 68-67 (11/22/19)
NC State	11-14	L4	L, 60-47 (3/6/22)
North Florida	6-0	W6	W, 81-39 (11/28/20)
Notre Dame	6-22	W1	W, 57-54 (3/5/22)
Pittsburgh	25-9	W8	W, 60-50 (2/17/22)
Stetson	20-4	W1	W, 54-39 (11/14/21)
Syracuse	22-12	W1	W, 71-65 (2/3/22)
Virginia	11-10	W1	W, 71-55 (2/15/22)
Virginia Tech	21-11	L5	L, 70-63 (2/24/22)
Wake Forest	16-11	W1	W, 66-59 (1/27/22)

^{*}All information is as of the start of the 2022-23 season

GAME-BY-GAME BREAKDOWN

Date	Opponent	Site	Time	TV	Jersey	Tip-off	Attend.	Result
11/7	MD-Eastern Shore	Coral Gables, Fla.	4 p.m.	ACCNX	White	Miami	1,548	W, 83-51
11/10	Stetson	Coral Gables, Fla.	11 a.m.	ACCNX	White	Miami	3,068	W, 80-56
11/13	Boston U.	Coral Gables, Fla.	1 p.m.	ACCNX	White	BU	1,708	W, 81-46
11/16	Florida Atlantic	Coral Gables, Fla.	6 p.m.	ACCNX	White	Miami	1,585	W, 75-42
11/20	DePaul	Chicago, III.	5 p.m.	FloHoops	Green	DePaul	1,237	L, 98-83
	Loyola-Chicago	Chicago, III.	7 p.m.	ESPN+	Orange	Loyola	391	W, 63-45
11/25	NC A&T	Coral Gables, Fla.	3 p.m.	ACCNX	White	NC A&T	1,605	W, 97-54
11/27	Columbia	Coral Gables, Fla.	2 p.m.	ACCNX	White	CU	1,658	L, 78-71
12/1	Michigan	Coral Gables, Fla.	9 p.m.	ACCN	White	Mich.	1, 830	L, 76-64
12/4	North Florida	Coral Gables, Fla.	2 p.m.	ACCNX	White	UM	1,591	W, 85-45
12/11	Florida	Coral Gables, Fla.	4 p.m.	ACCN	White	Florida	3,251	L, 76-73
12/21	Florida State	Tallahassee, Fla.	12 p.m.	ACCNX	Green	FSU	3,022	L, 92-85
	Notre Dame	Coral Gables, Fla.	6 p.m.	ACCN	White	ND	2,153	L, 66-63
1/1	Pittsburgh	Pittsburgh, Pa.	2 p.m.	ACCNX	Orange	Miami	636	W, 74-67
1/5	North Carolina	Coral Gables, Fla.	6 p.m.	ACCNX	White	Miami	2,044	W, 62-58
1/8	Virginia Tech	Coral Gables, Fla.	1 p.m.	RSN	White	VT	1,639	W, 77-66
1/12	Georgia Tech	Atlanta, Ga.	8 p.m.	ACCN	Orange	GT	1,434	W, 69-60
1/15	Wake Forest	Coral Gables, Fla.	2 p.m.	ACCNX	White	WF	1,892	W, 55-43
1/19	NC State	Raleigh, N.C.	6 p.m.	ACCN				
1/26	Boston College	Coral Gables, Fla.	6 p.m.	RSN				
1/29	Wake Forest	Winston-Salem, N.C.	. 2 p.m.	ACCNX				
2/2	Clemson	Clemson, S.C.	8 p.m.	RSN				
2/5	Georgia Tech	Coral Gables, Fla.	12 p.m.					
2/9	Florida State	Coral Gables, Fla.	6 p.m.	RSN				
2/12	Duke	Durham, N.C.	2 p.m.	RSN				
2/16	Clemson	Coral Gables, Fla.	6 p.m.	ACCNX				
2/19	Syracuse	Syracuse, N.Y.	1 p.m.	RSN				
2/23	Louisville	Louisville, Ky.	6 p.m.	ACCN				
2/26	Virginia	Coral Gables, Fla.	12 p.m.	ACCN				

^{*}updated 1/16/23

IT'S A FAMILY TRADITION

Basketball is a family affair for several Canes:

- Parents: Both Karla Erjavec's mother and father played professional basketball in Croatia and her dad served as an assistant coach for the Croatian national team from 2009-11. Haley and Hanna Cavinder's dad played basketball at Nova Southeastern from 1992-94.
- Cousins: Jasmyne Roberts has two cousins who played college basketball Shaneese Bailey suited up for the Canes from 2016-18 and Courtney Williams played at South Florida (2012-16). Williams was drafted eighth overall in the 2016 WNBA Draft and has played for Connecticut, Phoenix and Atlanta.

CANES OVERSEAS

- Miami currently has 13 alumni playing professional basketball overseas:
- > Czech Republic: Emese Hof
- > England: Hannah Shaw
- > France: Maeva Djaldi-Tabdi, Naomi Mbandu, Laura Quevedo
- > Hungary: Beatrice Mompremier
- > Puerto Rico: Mykea Gray
- > Romania: Adrienne Motley
- > Spain: Laura Cornelius, Serena Geldof
- > Turkey: Keyona Hayes, Jessica Thomas, Riquna Williams

MEIER'S LEGACY

- Head Coach Katie Meier reached 400 career wins with the victory over South Florida in the first round of the NCAA Tournament last season.
- Meier is one of 57 active Division I coaches to eclipse the 400-win mark and one of just 17 Power 5 coaches to do so.
- With 324 career victories at the University of Miami, Meier is the Hurricanes' all-time winningest coach -- men's or women's basketball.

OFFSEASON PROMOTION

- Fitzroy Anthony was elevated to the role of associate head coach during the offseason, after spending the 2021-22 season in the role of assistant head coach.
- Anthony enters his eighth season at Miami in 2022-23 and, during that time, has coached six All-ACC performers and helped Miami to the NCAA Tournament in five of the seven years he has been on staff.

STANDIN' IN THE HALL OF FAME

• The Miami women's basketball program recently had another addition announced to the UM Sports Hall of Fame as 2012 graduate Riquna Williams was named a Class of 2023 inductee.

STARTING LINEUPS

Date	Opponent	1	2	3	4	5
11/7	MD-Eastern Shore	Erjavec	Cavinder, Hal.	Williams	Harden	Pendande
11/10	Stetson	Erjavec	Cavinder, Hal.	Williams	Harden	Pendande
11/13	Boston U.	Erjavec	Cavinder, Hal.	Williams	Harden	Pendande
11/16	Florida Atlantic	Erjavec	Cavinder, Hal.	Williams	Harden	Pendande
11/20	DePaul	Erjavec	Cavinder, Hal.	Williams	Harden	Pendande
11/22	Loyola-Chicago	Erjavec	Cavinder, Hal.	Williams	Harden	Pendande
11/25	NC A&T	Erjavec	Cavinder, Hal.	Williams	Harden	Pendande
11/27	Columbia	Erjavec	Cavinder, Hal.	Williams	Harden	Pendande
12/1	Michigan	Erjavec	Cavinder, Hal.	Williams	Harden	Pendande
12/4	North Florida	Erjavec	Cavinder, Hal.	Williams	Harden	Pendande
12/11	Florida	Erjavec	Cavinder, Hal.	Williams	Harden	Pendande
12/21	Florida State	Erjavec	Cavinder, Hal.	Williams	Harden	Pendande
12/29	Notre Dame	Erjavec	Cavinder, Hal.	Williams	Harden	Pendande
1/1	Pittsburgh	Erjavec	Cavinder, Hal.	Williams	Harden	Pendande
1/5	North Carolina	Erjavec	Cavinder, Hal.	Williams	Roberts	Pendande
1/8	Virginia Tech	Erjavec	Cavinder, Hal.	Williams	Roberts	Pendande
1/12	Georgia Tech	Erjavec	Cavinder, Hal.	Williams	Roberts	Pendande
1/15	Wake Forest	Roberts	Cavinder, Hal.	Williams	Harden	Pendande
1/19	NC State					

NET TRACKER

MIAMI BY WEEK		
<u>Date</u>	NET	
12/5	49	
12/12	62	
12/19	62	
12/26	63	
1/2	53	
1/9	45	
1/16	44	
1/23		
1/30		
2/6		
2/13		
2/20		
2/27		
3/6		

OPPONENT NET RANKING

Previously Played	NET then	NET now
Maryland Eastern Shore	-	318
Stetson	-	254
Boston U.	-	145
Florida Atlantic	-	234
DePaul	-	64
Loyola Chicago	-	249
NC A&T	-	202
Columbia	-	33
Michigan	-	15
North Florida	-	329
Florida	93	85
Florida State	31	18
Notre Dame	10	6
Pittsburgh	111	110
North Carolina	26	20
Virginia Tech	14	22
Georgia Tech	73	80
Wake Forest	79	79

To Be Played	Date	NET now
NC State	1/19	13
Boston College	1/26	78
Wake Forest	1/29	79
Clemson	2/2 & 2/16	69
Georgia Tech	2/5	80
Florida State	2/9	18
Duke	2/12	9
Syracuse	2/19	61
Louisville	2/23	30
Virginia	2/26	39

^{*}updated 1/13/23

1/26 Boston College1/29 Wake Forest

Clemson

Georgia Tech

Florida State

2/2

2/5

2/9

2/12 Duke2/16 Clemson2/19 Syracuse2/23 Louisville2/26 Virginia

THE NUMBERS GAME

SPECIALTY STATS

			UM Big	Opp Big			UM in	Opp in		Pts 0	ff TOs	P	aint	2no	d Ch	Fast	Brk	Ве	nch
Date	Opponent	W/L	Lead	Lead	Ties	Chg	Lead	Lead	Tied	UM	Opp	UM	Opp	UM	Opp	UM	Opp	UM	Opp
11/7	UMES	W	37 (4th)	4 (1st)	1	1	35:48	2:40	1:32	37	15	42	16	25	7	13	4	42	15
11/10	Stetson	W	26 (4th)	1 (1st)	0	1	38:58	1:02	-	26	10	34	18	16	2	12	6	16	20
11/13	Boston U.	W	45 (4th)	-	-	-	38:47	-	1:13	27	12	40	20	19	6	11	8	46	21
11/16	Florida Atlantic	W	37 (4th)	2 (1st)	1	3	36:08	2:22	1:32	25	6	50	22	12	8	22	2	42	14
11/20	DePaul	L	3 (1st)	20 (3rd)	6	6	1:22	35:35	3:03	19	17	36	32	17	15	18	7	33	9
11/22	Loyola-Chicago	W	24 (4th)	-	-	-	37:03	-	2:57	17	6	44	24	10	11	15	5	28	6
11/25	NC A&T	W	46 (4th)	3 (1st)	-	1	38:12	1:22	00:26	36	4	36	26	17	7	12	2	51	12
11/27	Columbia	L	6 (2nd)	9 (4th)	5	14	9:02	29:14	1:34	7	6	42	30	6	8	17	9	18	9
12/1	Michigan	L	2 (2nd)	16 (4th)	5	2	00:17	36:12	3:31	11	28	32	28	16	4	2	3	24	8
12/4	North Florida	W	43 (4th)	3 (1st)	3	2	32:22	4:28	3:10	34	10	30	22	15	2	18	5	51	16
12/11	Florida	L	12 (2nd)	6 (1st)	7	12	33:57	8:27	2:36	21	17	22	26	17	17	5	17	14	22
12/21	Florida State	L	-	16 (4:43)	-	-	-	39:51	00:09	18	23	36	34	21	8	18	19	27	22
12/29	Notre Dame	L	3 (4th)	13 (1st)	7	3	2:37	30:20	7:03	19	10	36	32	12	7	22	6	25	17
1/1	Pittsburgh	W	12 (1st)	2 (2nd)	3	4	36:19	1:34	2:07	18	17	38	28	17	8	17	20	27	13
1/5	North Carolina	W	1 (8:20)	10 (2nd)	10	1	36:47	2:16	00:57	11	13	22	16	7	9	8	5	19	6
1/8	Virginia Tech	W	11 (4th)	2 (1st)	3	5	34:22	1:49	3:49	10	9	38	28	7	14	7	4	19	8
1/12	Georgia Tech	W	20 (3rd)	4 (1st)	1	1	35:11	4:22	00:27	19	12	38	28	5	14	11	2	38	22
1/15	Wake Forest	W	21 (3rd)	-	-	-	39:35	-	00:25	16	10	32	22	6	15	9	5	18	18
4140	NO 01 1		. ,																

- 1/19 NC State
- 1/26 Boston College
- 1/29 Wake Forest
- 2/2 Clemson
- 2/5 Georgia Tech
- 2/9 Florida State
- 2/12 Duke
- 2/16 Clemson
- 2/19 Syracuse
- 2/23 Louisville
- 2/27 Clemson

March

QUARTER-BY-QUARTER BREAKDOWN

Quarter	PTS	Opp PTS	Margin	FG%	Opp FG%	3FG%	Opp 3FG%	FT%	Opp FT%	REB	AST	TO	STL	BLK
First	342	277	+65	.502	.421	.420	.381	.661	.717	148	51	79	54	13
Second	323	235	+88	.408	.382	.279	.275	.736	.451	208	61	76	48	7
Third	357	279	+78	.462	.411	.340	.256	.768	.687	171	73	65	42	8
Fourth	310	317	-7	.390	.415	.264	.296	.706	.806	181	68	73	37	10
Overtime	8	11	-3	.286	.250	.000	.000	.667	.900	6	0	1	0	0

MONTH-BY-MONTH BREAKDOWN

Month November	Record 6-2	PPG 79.1	Opp PPG 58.8	Margin +20.4	FG% .448	Opp FG% .389	3FG% .304	Opp 3FG% .299	RPG 42.6	APG 16.3	SPG 11.0	BPG 3.0
December	1-4	74.0	71.0	+3.0	.413	.474	.321	.351	38.4	15.2	11.4	2.0
January	5-0	67.4	58.8	+8.6	.457	.373	.330	.270	34.0	15.4	7.2	0.8
February												

MIAMI HURRICANES ROSTER

NUMERICAL

#	NAME	POS.	HT.	CL.	HOMETOWN / HS / LAST SCHOOL
0	Kenza Salgues	G	5-9	Sr.	Montpellier, France / INSEP
1	Moulayna Johnson Sidi Baba	G/F	6-1	Sr.	Stockholm, Sweden / Solna Gymnasium
3	Destiny Harden	F	6-0	Gr.	Chicago, III. / Morgan Park / West Virginia
4	Jasmyne Roberts	G	5-10	So.	Jacksonville, Fla. / Bishop Kenny
5	Karla Erjavec	G	5-10	Gr.	Zagreb, Croatia / Sport Gymnasium / Wyoming
12	Ja'Leah Williams	G	5-9	So.	Pompano Beach, Fla. / Blanche Ely
13	Lashae Dwyer	G	5-8	So.	Toronto, Ontario, Canada / Webb School
14	Haley Cavinder	G	5-6	Sr.	Gilbert, Ariz. / Gilbert / Fresno State
15	Hanna Cavinder	G	5-6	Sr.	Gilbert, Ariz. / Gilbert, Fresno State
21	Lola Pendande	F	6-4	Sr.	Almeria, Spain / Ribet Academy / Utah
22	Chiso Okafor	F	6-1	So.	Mataró, Spain / IES Llavaneres
32	Lazaria Spearman	F	6-4	Fr.	Dacula, Ga. / Dacula
35	Latasha Lattimore	F	6-4	So.	Toronto, Ontario, Canada / Royal Crown / Texas
44	Kyla Oldacre	С	6-6	Fr.	Mason, Ohio / Mason

ALPHABETICAL

#	NAME	POS.	HT.	CL.	HOMETOWN / HS / LAST SCHOOL
14	Haley Cavinder	G	5-6	Sr.	Gilbert, Ariz. / Gilbert / Fresno State
15	Hanna Cavinder	G	5-6	Sr.	Gilbert, Ariz. / Gilbert, Fresno State
13	Lashae Dwyer	G	5-8	So.	Toronto, Ontario, Canada / Webb School
5	Karla Erjavec	G	5-10	Gr.	Zagreb, Croatia / Sport Gymnasium / Wyoming
3	Destiny Harden	F	6-0	Gr.	Chicago, III. / Morgan Park / West Virginia
1	Moulayna Johnson Sidi Baba	G/F	6-1	Sr.	Stockholm, Sweden / Solna Gymnasium
35	Latasha Lattimore	F	6-4	So.	Toronto, Ontario, Canada / Royal Crown / Texas
22	Chiso Okafor	F	6-1	So.	Mataró, Spain / IES Llavaneres
44	Kyla Oldacre	С	6-6	Fr.	Mason, Ohio / Mason
21	Lola Pendande	F	6-4	Sr.	Almeria, Spain / Ribet Academy / Utah
4	Jasmyne Roberts	G	5-10	So.	Jacksonville, Fla. / Bishop Kenny
0	Kenza Salgues	G	5-9	Sr.	Montpellier, France / INSEP
32	Lazaria Spearman	F	6-4	Fr.	Dacula, Ga. / Dacula
12	Ja'Leah Williams	G	5-9	So.	Pompano Beach, Fla. / Blanche Ely

BASKETBALL STAFF

Head Coach: Katie Meier (Duke '89 [B.A] & '90 [M.A.], 18th season)

Assistant Head Coach: Fitzroy Anthony (Palm Beach Atlantic '08, eighth season)

Assistant Coach: Shenise Johnson (Miami '12, second season) **Assistant Coach:** Josh Petersen (Florida Sate '12, first season)

Director of Ops. / Recruiting: Lonnette Hall (CSU-Northridge '94, 16th season) Director of Ops. / Special Projects: Margie Gill (Florida '03, ninth season) Assistant Director of Ops.: Maria Brown (Miami '14, first season)

Director of Scouting / Analytics: Logan Hogrefe (Ohio State '20, second season)

Creative Content Specialist: Teren Hart (Miami '16, second season) Strength Coach: Brianne Brown (Southern Utah '15, first season) Athletic Trainer: Silver Harris (Miami '18, second season)

PRONUNCIATION GUIDE

NAME	FIRST	LAST	HOMETOWN
Lashae Dwyer	lah-SHAY	Dw-eye-ur	
Karla Erjavec	CAR-lah	AIR-yeh-vets	ZAH-greb
Latasha Lattimore	luh-TASH-uh	LAT-ih-more	
Katie Meier		MY-urr	
Chiso Okafor	CHEE-so	oh-kah-FOR	mah-tah-ROE
Kyla Oldacre	KYE-luh	OLD-ay-curr	
Lola Pendande		pen-DAHN-day	
Kenza Salgues		SAHL-guh	MOHN-pill-ee-AY
Moulayna Johnson Sidi Baba Ja'Leah Williams	Moo-LAY-nah juh-LEE-ah	See-dee Bah-bah	

CLASS BREAKDOWN

Freshmen	2
Kyla Oldacre	
Lazaria Spearman	
	_
Sophomores	5_
Lashae Dwyer	
Latasha Lattimore	
Chiso Okafor	
Jasmyne Roberts	
Ja'Leah Williams	
Seniors	5_
Haley Cavinder	
Hanna Cavinder	
Moulayna Johnson Sidi Baba	
Lola Pendande	
Kenza Salgues	
Graduate	2
Karla Erjavec	
Destiny Harden	

GEOGRAPHIC BREAKDOWN

Arizona
Haley Cavinder
Hanna Cavinder

Canada	2
Lashae Dwyer	
Latasha Lattimore	
Croatia	1
Karla Erjavec	
Florida	2
Jasmyne Roberts	
Ja'Leah Williams	
France	1
Kenza Salgues	
Georgia	1
Lazaria Spearman	
Illinois	1
Destiny Harden	
Ohio	1
Kyla Oldacre	
<u>Spain</u>	2
Chiso Okafor	
Lola Pendande	
Sweden	1_
Moulayna Johnson Sidi Baba	

U

RECORD WHEN

	REGURD WHEN	
At homo		0.4
	ad.	
	te	
	0-plus points	
	0-plus points	
	0-plus points	
Scoring 6	0-plus points	.11-6
	nder 60 points	
Allowing u	under 60 points	9-0
Allowing u	under 50 points	5-0
Allowing u	under 40 points	0-0
Leading a	at halftime	.12-1
	t halftime	
Tied at ha	alftime	0-0
	nding opponent	
Outrebou	nded by opponent	2-2
Rebounds	s tied	0-2
Higher fie	eld goal percentage	.12-0
Lower fiel	d goal percentage	0-6
	l percentage tied	
	novers	
	s tied	
40-plue fix	eld goal percentage	1-∪
	field goal percentagefield goal percentage	
	-point field goal percentage	
Under 30	3-point field goal percentage	5-2
90-plus fre	ee throw percentage	1-0
80-plus from	ee throw percentage	3-1
70-plus fre	ee throw percentage	8-3
Under 70	free throw percentage	4-3
	-point attempts	
Under 20	3-point attempts	6-3
More free	throw attempts	9-1
	e throw attempts	
Free throv	w attempts tied	0-0
More mad	de free throws	.10-2
Fewer ma	ade free throws	2-4
	e throws tied	
	ee throw attempts	
30-plus fro	ee throw attempts	2-0
20-plus fro	ee throw attempts	4-3
20 plue tu	free throw attempts	0-ა
	rnovers forced	
10-plus tu	irnovers forced	11-6
	turnovers forced	
	irnovers	
	turnovers	
20-plus as	ssists	
15-plus as	ssists	
	assists	
	ointers made	
	pointers made	
3-pointers	s made tied	2-1
	ession games	
	gin 10 or more points	
	gin fewer than 10 points	
	gin fewer than 5 points	
	game	
	-point scorer	
with a 20	-point scorer	4-3
vvitn a 10	-plus rebounder	პ-2
	nked opponents	
	white jerseys orange jerseys	
	green jerseysgreen jerseys	
	plack jerseys	
	pink jerseys	
	ays	
	ays	
	lays	
	esdays	
	days	
	/S	
	days	
	es	
Night gam	nes	4-2

---- last time it happened

MIAMI INDIVIDUAL	Lancon - Dalanta (00) var [0/40] Vissisis - Task (4/0/00)
	Beatrice Mompremier (31) at [19/20] DePaul (11/23/19)
Scored 40+ points	Renee Taylor (42) at Houston (12/19/05)
Consecutive 20-point gamesKelsey	Marshall (20 vs. [4/6] Indiana, 24 vs. [8/8] Maryland) (11/27-12/2/21)
Made 10-14 field goals	Haley Cavinder (10) vs. Florida (12/11/22)
Made 15+ field goals	
Made six 3-point field goals	
	Emese Hof (11) at [13/14] Syracuse (1/23/19)
Made 15+ free throws	
Had 15-19 rehounds	Moulayna Johnson Sidi Baba (16) vs. Syracuse (2/3/22)
	Beatrice Mompremier (22) vs. [22/20] Arizona State (3/24/19)
	Laura Cornelius (10) at [13/14] Syracuse (1/23/19)
Had 5-9 steals	
Had 5+ blocks	Brianna Jackson (5) at [14/14] Florida State (1/26/20)
20 points and 20 rebounds Be	eatrice Mompremier (24 pts, 21 reb) vs. [11/11] Marquette (11/15/18)
MIAMI TEAM_	
Scored 80-89 points	85 at Florida State (12/21/22)
	97 vs. NC A&T (11/25/22)
	ne
Made 35-39 field goals	
	41 vs. UL-Monroe (12/16/11)
Made 15+ 3-point field goals	16 vs. Alabama (12/21/18)
Made 20-29 free throws	21 vs. NC A&T (11/25/22)
	30 vs. Prairie View A&M (11/17/11)
Recorded 15-19 steats	
Posted 10+ blocks	
Four players with 10+ pointsDwyer (23), Harden (20), Cavinder (17), Williams (11) at Florida St. (12/21/22)
Five players with 10+ points Djaldi-Tabdi	(10), Erjavec (14), Marshall (12), Pendande (11), Williams (10) vs. USF (2/18/22)
Two players with 20+ points	Lashae Dwyer (23), Destiny Harden (20) at Florida State (12/21/22)
Two players with double-figure rebounds	Emese Hof (12), Beatrice Mompremier (10) vs. FGCU (3/22/19)
	ompremier (21 pts, 10 reb), Hof (10 pts, 12 reb) vs. FGCU (3/22/19)
Won by 40-49 points	
	51 at FIU (11/6/18)
Wor in a continue	54.40.(OT) Coordin Took (4/20/20)
	54-49 (OT) vs. Georgia Tech (1/30/20)
Lost in overtime	
	77-66 vs. [9/10] Virginia Tech (1/8/23)
Lost to a top 6-10 opponent	82-74 at [8/8] Maryland (12/2/21)
Defeated a top-5 opponent	61-59 vs. [4/4] Louisville (3/4/22)
MIAMI OPPONENT	
	85 at [24/23] North Carolina (2/6/22)
Scored 90-99 points	
Scored 100+ points	
Won by 40-49 points	
Won by 50+ points	58 vs. [1/1] Maryland (1/10/07)
Individual scored 30-39 points	Darrione Rogers (36) & Aneesah Morrow (35) at DePaul (11/20/22)
	Angel REese (15) at [8/8] Maryland (12/2/21)
Individual had 40 - assists	
Individual had F : eta-la	Arsula Clark (10) vs. Tulane (12/5/21)
Individual had 5+ Steals	Taylor Koenen (5) at North Carolina (1/16/20)
individual had 5+ blocks	Khadijah Brown (5) vs. Arkansas-Pine Bluff (12/6/21)



MEIER'S CAREER

Assistant Coach 1993-94 1994-99

UNC Asheville Tulane

Associate Head Coach

1999-2001 Tulane

Head Coach

Charlotte

2001-05 2005-pres.

Miami

EDUCATION

Wheaton Central High School, 1985 Duke University

> B.A. English (Literature), 1989 M.A. English (Teaching English), 1990

NCAA APPEARANCES

2003 - Charlotte - First Round

2011 - Miami - Second Round

2012 - Miami - Second Round

2013 - Miami - First Round

2015 - Miami - Second Round

2016 - Miami - First Round

2017 - Miami - Second Round

2018 - Miami - First Round

2019 - Miami - Second Round

2022 - Miami Second Round

WNIT APPEARANCES

2004 - Charlotte - Second Round

2005 - Charlotte - First Round

2006 - Miami - Second Round

2010 - Miami - Finals

2014 - Miami - First Round

PLAYING CAREER

Wheaton Central High School, 1981-85 Duke University, 1985-90 BBC Mini-Flat Waregem (Belgium), 1990-93

MISCELLANEOUS

ACC Rookie of the Year, 1986
GTE Academic All-American, 1988
First Team All-ACC, 1990
Kodak/WBCA District All-American, 1990
Duke Hall of Honor Inductee, 2002
ACC 50th Anniversary Team, 2002
C-USA Coach of the Year, 2003
WBCA Regional Coach of the Year, 2003
ACC Legend, 2006
Wheaton Central HS HOF Inductee, 2009
ACC Coach of the Year, 2011
WBCA Region 2 Coach of the Year, 2011
AP National Coach of the Year, 2011
USA Basketball Coach of the Year, 2013
UM Sports HOF Inductee, 2017

HEAD COACH KATIE MEIER

18th Season | Duke, 1989 (B.A.) | Duke, 1990 (M.A.)

Career Record: 409-262 | UM Record: 333-217 | ACC Record: 141-134

Katie Meier completed her 17th season at the helm of the Hurricanes' women's basketball program in 2021-22. A well-known and respected figure in women's basketball with 21 years of head coaching experience, Meier has worked tirelessly to put her mark on Miami's program and to build a winning tradition.

In her 17 seasons leading the Canes, Meier has amassed 10 20-win seasons and coached the team to 12 postseason appearances, including 10 straight from 2009-2019. Meier is the all-time winningest basketball coach – men's or women's – at Miami with 324 career victories.

Through the 2021-22 campaign, Meier boasts a career record of 400-256 and holds a 324-211 mark during her time heading up the Miami program

Honors and Accolades

Meier has been recognized for her coaching success numerous times throughout her career. From being named a co-recipient of the 2013 USA Basketball National Coach of the Year award following a 9-0 record and gold medal at the 2013 FIBA U19 World Championship, to being inducted into the University of Miami Sports Hall of Fame in 2017, Meier's name has become synonymous with elite basketball.

One of the most prestigious honors bestowed on Meier came at the conclusion of the 2010-11 season when she was named the Associated Press National Coach of the Year - sharing the award with Connecticut's Geno Auriemma and Stanford's Tara VanDerveer. That season, Meier led the Hurricanes into the NCAA tournament for the first time since 2004 and coached the Canes to their first NCAA Tournament win since 1993.

The Canes entered the 2010-11 season with high internal expectations, but were picked eighth in the Preseason ACC Poll. Miami exceeded all outside expectations posting a perfect 20-0 record inside BankUnited Center and finished conference play with a 12-2 record, earning their first regular season conference title since joining the league in 2004. As a result, Meier was named the ACC Coach of the Year and later would be selected as the WBCA/RUSSELL ATHLETIC Region 2 Coach of the Year, as voted on by her peers.

During the 2011-12 season, Meier coached the Canes to their highest ranking in program history at No. 5. Miami went undefeated at home for the second consecutive season, pushing the home win streak to 40 games.

Six coaches who have been assistants for Meier during her head coaching career have gone on to earn Division I head coaching positions: Octavia Blue (Kennesaw State), Lynn Bria (Stetson), Amanda Butler (Florida and Clemson), Darrick Gibbs (North Florida), Carolyn Kieger (Penn State) and Stephanie McCormick (Western Carolina).

All About the Players

Meier has developed Miami into a program committed to its players and said players have flourished over the last 15 years.

Five All-Americans have emerged under Meier's tutelage: Tamara James (2006), Shenise Johnson (2011, 2012), Riquna Williams (2011, 2012), Adrienne Motley (2016) and Beatrice Mompremier (2019, 2020).

All five of those players were drafted into the WNBA following their time at Miami, most recently being Mompremier who was selected 20th overall by the Los Angeles Sparks in the 2020 WNBA Draft. In total, Meier has coached 24 players that have gone on to play professionally, whether that is in the WNBA or overseas.

Under Meier's direction, 12 players have earned All-ACC Team postseason accolades, including Shenise Johnson who earned ACC Player of the Year (2011). Five Canes have been tabbed to the ACC All-Defensive Team, while four rookies have made an appearance on the ACC All-Freshman Team. Emese Hof ('18), earned the first ACC Most Improved Player for Miami in program history.

Meier's players have also excelled in the classroom as 12 players have earned a spot on the ACC All-Academic team, with four players earning multi-year bids. Additionally, Miami has placed someone on the ACC Honor Roll in 15 of Meier's 15 seasons.

A New Era

Hired April 19, 2005, Meier was appointed by then-Miami AD Paul Dee in front of national and local media, fans, alumni and support staff, signifying the beginning of a new era.

Following an unprecedented career as one of the greatest athletes to ever play in the Atlantic Coast Conference, Meier quickly established herself in the coaching ranks. Following an impressive four-year tenure as the head coach at Charlotte where she helped bring the 49er program into national prominence, Meier made it clear that her goal was to make Miami one of the premier women's basketball programs in the country.

Creating a Winning Program

In her first season, Meier wasted little time in making the first steps towards those goals. The Hurricanes posted an impressive overall record of 17-13 and earned a berth into the second round of the 2006 WNIT. Standout Tamara James produced one of the greatest seasons ever seen by a UM player, becoming Miami's all-time leading scorer. James was selected with the eighth overall pick in the 2006 WNBA Draft by the Washington Mystics.

Over the next two years, the Hurricanes continued to develop under Meier's direction. Miami's Renee Taylor emerged as the ACC's leading scorer in 2006-07, while Maurita Reid finished the 2007-08 campaign with 110 steals (second in the ACC and fifth in the NCAA).

With the No. 21-ranked incoming recruiting class, Meier and the Hurricanes saw significant improvement during

the 2008-09 season. The freshman class was highlighted by McDonald's All-American Shenise Johnson of Henrietta, N.Y., and Riquna Williams from nearby Pahokee, Fla. Under Meier's guidance, Johnson was named the ACC Rookie of the Week on three occasions and was named to the ACC All-Freshmen team as well as ACC Honorable Mention. The versatile guard/forward also led the U19 USA team to a gold medal finish in the 2009 World Championships in Bangkok, Thailand.

The 2009-10 season was one of the most successful in program history. Under Meier's vision, the Hurricanes advanced to the WNIT Championship game. Miami posted a 22-14 overall record - the first 20-win campaign since the 2002-03 season and just the eighth all-time in history. In her sophomore season, Johnson was named first team All-ACC, while a healthy Riquna Williams garnered second-team honors. The tandem led Miami to a 5-1 WNIT record - the deepest postseason run in team history, with both earning all-tournament honors along the way.

Following the success of the 2009-10 campaign, Meier signed a contract extension through 2015 and the Hurricanes continued their rise in the ACC. Miami earned a conference regular season title in 2010-11 and returned to the NCAA Tournament for the first time in seven seasons. Johnson was named to four different All-America squads and became the second player in program history to be named the conference player of the year (Frances Savage - BIG EAST - 1992). Williams, along with Johnson, was named First Team All-ACC and was the conference scoring leader, posting 21.7 points per game.

Miami's dominance continued into the 2011-12 season. The Canes finished second in the conference standings with a record of 14-2 and were 26-6 overall, earning a No. 3 seed in the NCAA Tournament.

Seniors Shenise Johnson and Riquna Williams continued to shine in the ACC as the duo were second and third in the league in scoring and each were again named First Team All-ACC. Johnson was also named to the All-ACC Defensive Team for the third consecutive season and earned a place on five different All-America teams, including the WBCA squad for the second straight year. Williams earned AP All-America third team recognition in her final collegiate campaign as well.

After reaching the WNIT in 2014, Meier guided the Hurricanes back to the NCAA Tournament in 2015 and the 11th-seeded Hurricanes defeated No. 6 seed Washington in

the first round, before dropping their second round matchup against third-seeded lowa, the host school.

Earlier in the 2014-15 season, Meier also led the Hurricanes to the program's first win over a team in the top four of the AP Poll. They defeated No. 4/4 Notre Dame, 78-63, the Fighting Irish's only loss in their first two years in the ACC. Sophomore guard Adrienne Motley went on to be named a consensus First Team All-ACC pick after averaging 16.9 points on 49.2 percent shooting. Meier also earned her 250th career win during the season.

In 2015-16, Meier led Miami to a 24-9 record to tie for the fifth-most wins in a season in program history. Miami received a No. 5 seed the NCAA Tournament and made its fifth appearance in the field in the past six years. The 2015-16 campaign also saw the Hurricanes beat both Duke and North Carolina in the same year for the first time. The victory at North Carolina was good for the 200th of Meier's tenure at Miami. Adrienne Motley was also tabbed as a consensus First Team All-ACC honoree for the second straight year, in addition to garnering WBCA All-America Team Honorable Mention recognition.

In 2016-17, Meier guided the Hurricanes to a second straight 24-9 record. In the quarterfinals of the ACC Tournament, Miami again defeated a Florida State team ranked in the top 10, downing the No. 8/12 Seminoles, 56-54, to earn back-to-back semifinal appearances for the first time. The Hurricanes beat four top-25 teams, defeating three ranked teams – two of which were in the top 10 – away from home for the first time in the ACC era. Miami earned a No. 4 seed in the NCAA Tournament, hosting the first two rounds of play, and reached the second round for the fourth time in seven years.

Adrienne Motley and Jessica Thomas were both Second Team All-ACC picks in 2016-17, with Motley becoming Miami's fifth WNBA Draft pick. In addition, Motley, Thomas and Keyona Hayes formed the second Miami teammate trio to all reach 1,000 points and each signed a WNBA contract, the first time three Hurricanes in the same class did so.

Despite losing many talented players to graduation and injuries, Meier led the Hurricanes to a 21-11 finish in 2017-18 and surpassed 250 wins in her tenure with the program. Erykah Davenport, a Second Team All-ACC honoree, and Keyanna Harris became the first Miami seniors to make four straight NCAA Tournaments. Miami had two freshman all-league honorees for the first time since 1992-93 in the BIG EAST, as Mykea Gray and Kelsey Marshall both made the cut.

In 2018-19, Meier guided her team to a 10th consecutive postseason appearance, including an eighth trip to the NCAA Tournament in the last nine years and fifth straight NCAA Tournament bid. Miami also reached 20-plus wins for the ninth time in 10 years and double-digit ACC victories for the seventh time in nine years.

Establishing Her Legacy as a Player

Meier's success as a coach is a direct reflection of her playing career as a standout at Duke University. A four-year letter winner for the Blue Devils under head coach Debbie Leonard from 1986-90, Meier's name is scattered throughout the Duke record books.

She currently ranks among the school's all-time career leaders in scoring average (16.2 points per game), steals (232), free throws made (447) and free throws attempted (624). She is also listed among Duke's leaders in career points (1,761), field goals made (653), field goals attempted (1,283), assists (409) and rebounding average (6.1 rebounds per game).

Meier wasted no time making her mark at Duke, earning ACC Rookie of the Year and Basketball Yearbook Freshman All-America honors in 1986. Meier injured her knee in 1988 during her junior season and ultimately missed the entire 1988-89 campaign while recovering.

Meier returned to Duke for her senior season in 1990 without missing a beat, earning Kodak/WBCA District 2 All-America and All-ACC first team accolades while being named the Blue Devils' most valuable player.

In 2002, Meier was honored by Duke for her efforts as a player when she was named to the inaugural induction class in the Blue Devils' Hall of Honor. That same year, Meier was named to the ACC's 50th Anniversary Team. In 2006, she was once again honored by the conference when she was named an ACC Legend at the 2006 ACC Women's Basketball Tournament.

Meier's success on the court was only outdone by her accomplishments in the classroom. She was named to the Dean's List from 1986-88. In 1988 she also earned GTE Academic All-America Second Team honors.

After receiving a bachelor's degree in English with cum laude honors in 1989, Meier went on to earn a master's degree in teaching English from Duke in 1990.

Following her career at Duke, Meier moved overseas to play three seasons with BBC Mini-Flat Waregem in Belgium from 1990-93. There, she helped lead her team to three First Division regular season titles and one Belgian Cup Championship. While in Belgium, Meier also spent time teaching classes of conversational English while coaching teams of 15- to 17-year-olds.

A native of Wheaton, Ill., Meier graduated from Wheaton Central High School in 1985 and in October 2009 was inducted into her high school's athletic hall of fame.

MEIER Y	EAR-BY-YE	AR		
		Overall	Conf.	Post-
Year	School	W-L	W-L Fi	inish Season
2001-02	Charlotte	16-13	7-7 t-	7
2002-03	Charlotte	21-9	12-2 1	NCAA 0-1
2003-04	Charlotte	17-14	8-6 7	WNIT 1-1
2004-05	Charlotte	22-9	9-5 t-	5 WNIT 0-1
2005-06	Miami	17-13	6-8 6	WNIT 1-1
2006-07	Miami	11-19	2-12 1	1
2007-08	Miami	9-21	2-12 12	2
2008-09	Miami	13-17	2-12 t-	10
2009-10	Miami	22-14	4-10 t-	10 WNIT 5-1
2010-11	Miami	28-5	12-2 t-	1 NCAA 1-1
2011-12	Miami	26-6	14-2 2	NCAA 1-1
2012-13	Miami	21-11	11-7 t-	4 NCAA 0-1
2013-14	Miami	16-15	8-8 8	WNIT 0-1
2014-15	Miami	20-13	8-8 8	NCAA 1-1
2015-16	Miami	24-9	10-6 t-	5 NCAA 0-1
2016-17	Miami	24-9	10-6 7	NCAA 1-1
2017-18	Miami	21-11	10-6 t-	6 NCAA 0-1
2018-19	Miami	25-9	12-4 4	NCAA 1-1
2019-20	Miami	15-15	7-11 t-	11 -
2020-21	Miami	11-11	8-10 -	-
2021-22	Miami	21-13	10-8 t-	7 NCAA 1-1
2022-23	Miami	9-6	4-2 -	_
	Overall	409-262	179-153	14-15





Sr. • 5-9 • Montpellier, France

- · Missed the 2021-22 season with a lower body injury
- · Has appeared in 32 games for the Hurricanes
- Led all freshmen in 3-pointers made with 11 in 2019-20
- Ranked the No. 20 international player in the 2018 class by ProspectsNations.com
- Has represented France at multiple FIBA events, including the U18 Women's European Championship (Division A) in Udine, Italy
- Graduated from INSEP, a French training institute for the nation's elite athletes between 15-18 (alums include Tony Parker and Clint Capela)





2022-23 game-by-game

	1 : :					3-Pointers		Free throws		Rebounds										
Opponent	Date	GS	MIN	FG-FGA	PCT	3FG-3FGA	PCT	FT-FTA	PCT	OFF	DEF	тот	AVG	PF	Α	то	BLK	STL	PTS	AVG
UMES	11/07/2022		08:13	0-5	.000	0-4	.000	0-0	.000	1	0	1	1.0	1	0	1	0	0	0	0.0
Boston U.	11/13/2022		05:10	0-2	.000	0-2	.000	0-0	.000	0	0	0	0.5	0	2	0	0	0	0	0.0
Fla. Atlantic	11/16/2022		06:09	0-3	.000	0-2	.000	0-0	.000	1	1	2	1.0	0	0	0	0	0	0	0.0
at Loyola Chicago	11/22/2022		02:24	0-1	.000	0-1	.000	0-0	.000	0	1	1	1.0	1	0	0	0	0	0	0.0
N.C. A&T	11/25/2022		05:21	1-3	.333	1-3	.333	0-0	.000	0	0	0	0.8	0	0	0	0	0	3	0.6
North Florida	12/04/2022		10:27	3-6	.500	2-5	.400	0-0	.000	0	1	1	0.8	1	0	1	0	0	8	1.8
at Florida St.	12/21/2022		00:22	0-1	.000	0-1	.000	0-0	.000	0	0	0	0.7	0	0	0	0	0	0	1.6
Wake Forest	01/15/2023		02:39	0-2	.000	0-2	.000	0-0	.000	0	0	0	0.6	0	0	0	0	0	0	1.4
Totals		0	40:46	4-23	.174	3-20	.150	0-0	.000	2	3	5	0.6	3	2	2	0	0	11	1.4

	Player <i>F</i>	Averages										
	Games Played	Minutes/ game	Points/ game	FG Pct	3FG Pct	FT Pct	Rebounds/ game	Assists/ game	Turnovers/ game	Assist/Turnover ratio	Steals/ game	Blocks/ game
Ì	8	5.1	1.4	17.4	15.0	0.0	0.6	0.3	0.3	1.0	0.0	0.0

PLAYER HIGHS

Minutes 22-23
Points 22-23 3, vs. NC A&T (11/25/22) Career 7, vs. UNCA (12/20/19)
Field Goals Made 22-231, vs. NC A&T (11/25/22) Career2, 3x, last at Virginia (2/13/20)
Field Goals Attempted 22-23
3-Point Field Goals Made 22-23
3-Point Field Goals Attempted 22-23

Free Throws Made

22-23	 			
Career	 . 2.	VS.	Е	Singhamton (12/17/19)

Free Throws Attempted

22-23	-
Career2, 2x, last	vs. UNCA (12/20/19)

Reboullus		
22-23	2, vs	s. FAU (11/17/22)
Caroor	2 Av lactive	FΔΙΙ (11/17/22)

Assists

22-23	2,	VS.	Boston	U	(11/13/22)
Career 2	2x last	VS	Boston	U	(11/13/22)

Blocks

22-23 Career.....

Double-Doubles



				Field G	ioals	3-Poir	nt	F-Thr	ows		Rebo	unds	5	9					Sco	Scoring		
SEASON	TEAM	GP-GS	MIN/AVG	FG-FGA	FG%	3FG-3FGA	3FG%	FT-FTA	FT%	OFF	DEF	тот	AVG	PF-FO	Α	то	BLK	STL	PTS	AVG		
2019-20	UM	25-0	205/8.2	11-49	.224	STATS	.239	4-6	.667	1	12	13	0.5	10-0	9	18	0	0	37	1.5		
2020-21	UM	4-0	12/3.0	0-1 🥗		SPORTS 0-1	.000	0-0	.000	0	0	0	0.0	1-0	0	1	0	0	0	0.0		
2022-23	UM	8-0	41/5.1	4-23	.174	3-20	.150	0-0	.000	2	3	5	0.6	3-0	2	2	0	0	11	1.4		
ТОТ	AL	37-0	258/7.0	15-73	.205	14-67	.209	4-6	.667	3	15	18	0.5	14-0	11	21	0	0	48	1.3		





F • Moulayna Johnson Sidi Baba Sr. • 6-1 • Stockholm, Sweden

- Made her first appearance in 2022-23 against NC A&T, recording three points and a rebound
- Consistent rebounder for the Hurricanes, tallying 22 games with five-plus rebounds -- including two with 10 or more boards
- Four-star international prospect according to Keil Moore Basketball
- Represented Sweden in August 2018 at the FIBA U18 Women's European Championship in Udine, Italy
- The second Swedish player to sign with Miami during Katie Meier's tenure





PLAYER HIGHS

Minutes 22-23	8, vs. NC A&T (11/25/22)
	33, vs. DePaul (11/23/19)
Points	

22-233, vs. NC A&T (11/25/22) Career........17, vs. North Florida (11/28/20)

Rebounds22-233, vs. Virginia Tech (1/8/23)
Career......3, vs. Syracuse (2/3/22)

Career.... 2, 2x, last vs. NC A&T (11/22/19)

Career......... 1, 6x, last vs. RMU (12/12/21)

Blocks

Field Goals Made 22-231, vs. NC A&T (11/25/22) Career......6, vs. North Florida (11/28/20)

Career......13, vs. North Florida (11/28/20)

3-Point Field Goals Made

Free Throws Made 22-231, vs. UNC (1/5/23)

Career.. 4, 4x, last vs. S. Ćarolina (03/20/22)

Free Throws Attempted



2022-23 game-by-game


				Tot	al	3-Point	ers	Free ti	irows		Rebo	unds	5							
Opponent	Date	GS	MIN	FG-FGA	PCT	3FG-3FGA	PCT	FT-FTA	PCT	OFF	DEF	тот	AVG	PF	A	то	BLK	STL	PTS	AVG
N.C. A&T	11/25/2022		07:41	1-1	1.000	0-0	.000	1-1	1.000	0	1	1	1.0	0	0	0	0	0	3	3.0
Columbia	11/27/2022		05:53	0-1	.000	0-0	.000	0-0	.000	1	0	1	1.0	0	0	0	0	0	0	1.5
Florida	12/11/2022		03:53	0-0	.000	0-0	.000	0-0	.000	0	0	0	0.7	0	0	1	0	0	0	1.0
at Florida St.	12/21/2022		07:02	0-1	.000	0-0	.000	0-0	.000	0	0	0	0.5	1	0	1	0	0	0	0.8
at Pittsburgh	01/01/2023		03:40	0-1	.000	0-0	.000	0-0	.000	0	0	0	0.4	0	0	1	0	0	0	0.6
North Carolina	01/05/2023		04:49	0-0	.000	0-0	.000	1-2	.500	0	2	2	0.7	0	0	0	0	0	1	0.7
Virginia Tech	01/08/2023		06:21	0-0	.000	0-0	.000	0-0	.000	0	3	3	1.0	0	0	0	0	0	0	0.6
Totals		0	39:19	1-4	.250	0-0	.000	2-3	.667	1	6	7	1.0	1	0	3	0	0	4	0.6

Player Averages

Games Played	Minutes/ game	Points/ game	FG Pct	3FG Pct	FT Pct	Rebounds/ game	Assists/ game	Turnovers/ game	Assist/Turnover ratio	Steals/ game	Blocks/ game
7	5.6	0.6	25.0	0.0	66.7	1.0	0.0	0.4	0.0	0.0	0.0

			Field G	ioals	3-Poii	nt	F-Thr	ows		Rebo	unds							Sco	ring
SEASON TEAM	GP-GS	MIN/AVG	FG-FGA	FG%	3FG-3FGA	3FG%	FT-FTA	FT%	OFF	DEF	TOT	AVG	PF-FO	Α	TO	BLK	STL	PTS	AVG
2019-20 UM	25-3	396/15.8	20-77	.260	10-44	.227	8-16	.500	22	36	58	2.3	19-0	20	24	1	9	58	2.3
2020-21 UM	19-6	359/18.9		278	CINIC.	.243	16-22	.727	18	50	68	3.6	20-0	7	14	2	4	69	3.6
2021-22 UM	31-0	445/14.3	14-	BY GENTUROSI	PORTS 4-31	.129	16-24	.667	22	87	109	3.5	21-0	14	21	3	9	48	1.5
2022-23 UM	7-0	39/5.6	1-4	.250	0-0	.000	2-3	.667	1	6	7	1.0	1-0	0	3	0	0	4	0.6
TOTAL	82-9	1238/15.1	57-230	.248	23-112	.205	42-65	.646	63	179	242	3.0	61-0	41	62	6	22	179	2.2





Gr. • 6-0 • Chicago, III.

- · Has scored in double-figures in 11 of 15 games played this season
- · Miami's leading returning scorer, having averaged 7.7 points per game in 2021-22
- Scored 15 straight points, including the game-winning buzzer-beater, to take down No. 4 Louisville in the ACC Tournament quarterfinals
- 2022 ACC All-Tournament team member
- Sat out the 2018-19 season due to NCAA transfer rules
- · Listed as a four-star recruit by ProspectsNation.com and a three-star prospect by espnW HoopGurlz
- · Earned Chicago Tribune Second Team All-State and USA TODAY All-USA Illinois Second Team honors



Minutes			
22-23	35, \	vs. Florida	(12/11/22)
Career			

Points 22-2320, at Florida St. (12/21/22) Career.....27, 2x, last vs. Louisville (3/4/22)

Rebounds
22-23 10, 2x, last vs. Columbia (11/27/22)
Career 13, vs. Jacksonville (11/25/20)

Assists	
22-23	6 ve Wake Forget (1/15/23)

	,
Career	1
.,	′

Steals

BIOCKS	
22-23	2, vs. UMES (11/7/22)
Career3, vs	. Florida State (2/7/21)

Field G	als Made	
22-23	7, at Florida St. (12/21/2	2)
	44 0 1+ ::11:11- (0/4/0	

Career11, 2x, last vs. Louisville (3/4/22)
Field Goals Attempted

22-23			St. (12/21/22)
22-23 Career	19, vs.	Virginia	Tec	h (3/4/21)

3-Point Field Goals Made 22-23 4, 2x, last at Florida St. (12/21/22) Career... 4, 4x, last at Florida St. (12/21/22)

3-Point Field Goals Attempted 22-23 8, 2x, last at Florida St. (12/21/22) Career... 8, 2x, last at Florida St. (12/21/22)

Free Throws Made

Career	.o, vs. Stetson (11	/10/22)
Free Throws A	ttemnted	

22-2311,	VS.	Stetson	(11/10/22)
Career11,	VS.	Stetson	(11/10/22)

T	ubles
	, last vs. Columbia (11/27/22)
NC	7, last vs. Columbia (11/27/22)
Do.	digit Game

- 1		(B)					
г	00-	 igit	Gar	nο			
2	2 23	 _					
_	2-23	 			 	 	

2022-23 game-by-game

				Tota	al	3-Point	ers	Free t	nrows		Rebo	und	S							
Opponent	Date	GS	MIN	FG-FGA	PCT	3FG-3FGA	PCT	FT-FTA	PCT	OFF	DEF	тот	AVG	PF	Α	то	BLK	STL	PTS	AVG
UMES	11/07/2022	*	20:39	5-11	.455	0-2	.000	3-4	.750	5	5	10	10.0	0	3	0	2	1	13	13.0
Stetson	11/10/2022	*	20:30	2-4	.500	0-1	.000	8-11	.727	2	4	6	8.0	2	2	0	0	2	12	12.5
Boston U.	11/13/2022	*	22:53	5-10	.500	4-6	.667	0-0	.000	0	4	4	6.7	2	4	1	0	4	14	13.0
Fla. Atlantic	11/16/2022	*	16:17	1-5	.200	0-2	.000	1-2	.500	1	1	2	5.5	2	1	0	0	1	3	10.5
at DePaul	11/20/2022	*	31:14	6-13	.462	3-6	.500	3-4	.750	2	4	6	5.6	4	0	2	0	2	18	12.0
at Loyola Chicago	11/22/2022	*	26:20	5-7	.714	1-2	.500	1-1	1.000	1	3	4	5.3	0	3	3	0	1	12	12.0
N.C. A&T	11/25/2022	*	16:24	3-4	.750	1-2	.500	1-2	.500	0	0	0	4.6	2	2	1	0	1	8	11.4
Columbia	11/27/2022	*	28:54	5-11	.455	1-4	.250	0-0	.000	2	8	10	5.3	4	3	4	1	1	11	11.4
Michigan	12/01/2022	*	25:44	5-10	.500	3-6	.500	0-0	.000	2	2	4	5.1	4	3	4	0	2	13	11.6
North Florida	12/04/2022	*	21:46	3-6	.500	2-3	.667	1-2	.500	0	4	4	5.0	1	2	3	0	1	9	11.3
Florida	12/11/2022	*	34:43	5-13	.385	2-8	.250	6-7	.857	2	5	7	5.2	4	2	0	0	2	18	11.9
at Florida St.	12/21/2022	*	31:05	7-14	.500	4-8	.500	2-2	1.000	1	4	5	5.2	2	1	5	0	3	20	12.6
Notre Dame	12/29/2022	*	26:31	5-13	.385	0-6	.000	2-3	.667	2	7	9	5.5	4	2	1	0	5	12	12.5
at Pittsburgh	01/01/2023	*	30:35	2-6	.333	0-2	.000	0-0	.000	1	3	4	5.4	2	2	2	0	1	4	11.9
at Georgia Tech	01/12/2023		18:17	5-8	.625	2-4	.500	1-1	1.000	0	3	3	5.2	1	3	1	0	3	13	12.0
Wake Forest	01/15/2023	*	32:42	5-12	.417	0-3	.000	3-4	.750	0	3	3	5.1	2	6	3	0	1	13	12.1
Totals		15	404:34	69-147	.469	23-65	.354	32-43	.744	21	60	81	5.1	36	39	30	3	31	193	12.1


Player Averages

Games Played	Minutes/ game	Points/ game	FG Pct	3FG Pct	FT Pct	Rebounds/ game	Assists/ game	Turnovers/ game	Assist/Turnover ratio	Steals/ game	Blocks/ game
16	25.3	12.1	46.9	35.4	74.4	5.1	2.4	1.9	1.3	1.9	0.2

Career Stats

				Field G	oals	3-Poi	nt	F-Thro	ws		Rebo	unds							Sco	ring
SEASON	TEAM	GP-GS	MIN/AVG	FG-FGA	FG%	3FG-3FGA	3FG%	FT-FTA	FT%	OFF	DEF	TOT	AVG	PF-FO	Α	то	BLK	STL	PTS	AVG
2017-18	WVU	35-0	286/8.2	35-79	.443	0-0	.000	18-41	.439	25	26	51	1.5	34-1	12	23	10	19	88	2.5
2019-20	UM	25-15	415/16.6	46-127	.362	12-41	.293	18-31	.581	35	63	98	3.9	58-1	15	39	9	22	122	4.9
2020-21	UM	22-21	519/23.6	89-178	.500	19-61	.311	39-61	.639	32	86	118	5.4	42-0	29	38	9	27	236	10.7
2021-22	UM	24-21	497/20.7	71-	LIVE!	STATS	.341	27-39	.692	27	73	100	4.2	43-0	19	43	6	32	184	7.7
2022-23	UM	16-15	405/25.3			^{октя} 23-65	.354	32-43	.744	21	60	81	5.1	36-0	39	30	3	31	193	12.1
TOTAL FO	OR UM	87-72	1836/21.1	275-614	.448	69-211	.327	116-174	.667	115	282	397	4.6	179-1	102	150	27	112	735	8.4
тот	AL	122-72	2122/17.4	310-693	.447	69-211	.327	134-215	.623	140	308	448	3.7	213-2	114	173	37	131	823	6.7





So. • 5-10 • Jacksonville, Fla.

- Posted career highs in scoring (23), field goals made (eight), 3-point field goals made (five) and minutes (334) against Virginia Tech (1/8)
- In high school, averaged 18.6 points and 8.5 rebounds, 3.0 assists and 3.3 steals per game as a senior
- Led her team to the Florida High School Athletic Association's Final Four, team was named District Champions
- Tabbed the Florida Times-Union All-First Coast Player of the Year and News4Jax Player of the Year two years in a row
- Named 2021 USA TODAY Greater Jacksonville Female Athlete of the Year





PLAYER HIGHS -

Minutes				
22-23	.34, vs	s. Virginia	Tech	(1/8/23)
Career	.34, vs	s. Virginia	Tech	(1/8/23)

Points 22-2323, vs. Virginia Tech (1/8/23) Career...........23, vs. Virginia Tech (1/8/23)

Rebounds	
22-22	9, 2x, last vs. UNC (1/5/23
	9, 2x, last vs. UNC (1/5/23)
^	, ,

Ca Ca	8	4, vs 4, vs	UNF UNF	(12/4/22 (12/4/22)
Steals					

Career		
Blocks		

22-23 1, 3x,	last at Loyola (11/22/22)
Career	2, at Virginia (2/15/22)

Field Goa	ıls Made	
22-23	8, vs. Virgini	a Tech (1/8/23)
Career	8, vs. Virgini	a Tech (1/8/23)

	Is Attempted	
22-23	12, vs. Virginia Tech (1/8/23))
Career	12. vs. Virginia Tech (1/8/23))

()
3-Point Field Goals Made
22 22 E vo \/irainia Tooh /1/9/22\

3-FUIIIL FIEIU G	Jais Alleilip	ileu
22-237,	vs. Virginia Te	ch (1/8/23)
Career7,	vs. Virginia Te	ch (1/8/23)

Free Thro	vs Made	
22-23	4, 2x, last vs. UNC ((1/5/23)
_		

,	,		00	(0. = 0)
Career 4,	2x	last vs	UNC	(1/5/23)
00.00	,		0	(0. = 0)

Free Throws	Attempted
22-23	6, vs. Florida (12/11/22)
Career	6, vs. Florida (12/11/22)

Double-Doubles
22-23
Career

Care	eer									
_		Ε.	 _							

Double-Digit Game	
22-23 4	
Career 5	

2022-23 game-by-game

	Total		3-Point	ers	Free th	hrows	Rebounds													
Opponent	Date	GS	MIN	FG-FGA	PCT	3FG-3FGA	PCT	FT-FTA	PCT	OFF	DEF	тот	AVG	PF	Α	то	BLK	STL	PTS	AVG
UMES	11/07/2022		20:16	4-10	.400	1-4	.250	3-4	.750	3	2	5	5.0	1	1	4	1	0	12	12.0
Stetson	11/10/2022		15:00	1-3	.333	1-2	.500	2-2	1.000	1	2	3	4.0	1	0	0	1	0	5	8.5
Boston U.	11/13/2022		20:31	1-6	.167	0-2	.000	0-0	.000	2	2	4	4.0	2	1	0	0	0	2	6.3
Fla. Atlantic	11/16/2022		14:15	1-5	.200	0-2	.000	0-0	.000	0	6	6	4.5	4	2	1	0	0	2	5.3
at DePaul	11/20/2022		08:27	1-1	1.000	1-1	1.000	3-4	.750	0	3	3	4.2	1	0	0	0	1	6	5.4
at Loyola Chicago	11/22/2022		11:56	2-4	.500	0-1	.000	0-0	.000	0	3	3	4.0	1	1	0	1	0	4	5.2
N.C. A&T	11/25/2022		16:15	4-8	.500	1-1	1.000	0-1	.000	1	4	5	4.1	3	2	1	0	2	9	5.7
Columbia	11/27/2022		12:14	2-5	.400	1-1	1.000	0-1	.000	2	1	3	4.0	1	1	0	0	0	5	5.6
Michigan	12/01/2022		07:09	0-1	.000	0-1	.000	3-4	.750	0	1	1	3.7	1	0	1	0	0	3	5.3
North Florida	12/04/2022		18:46	3-7	.429	1-3	.333	1-1	1.000	1	1	2	3.5	0	4	0	0	4	8	5.6
Florida	12/11/2022		20:18	0-1	.000	0-1	.000	4-6	.667	2	2	4	3.5	2	1	0	0	0	4	5.5
at Florida St.	12/21/2022		09:45	1-2	.500	0-0	.000	0-0	.000	1	2	3	3.5	0	1	0	0	0	2	5.2
Notre Dame	12/29/2022		13:29	2-8	.250	0-1	.000	3-4	.750	4	2	6	3.7	2	1	2	0	2	7	5.3
at Pittsburgh	01/01/2023		28:34	5-9	.556	2-5	.400	3-4	.750	2	7	9	4.1	3	2	1	0	3	15	6.0
North Carolina	01/05/2023	*	27:11	2-6	.333	2-4	.500	4-4	1.000	1	8	9	4.4	5	2	3	0	1	10	6.3
Virginia Tech	01/08/2023	*	34:16	8-12	.667	5-7	.714	2-2	1.000	0	8	8	4.6	1	1	0	0	0	23	7.3
at Georgia Tech	01/12/2023	*	27:30	3-6	.500	0-2	.000	1-2	.500	3	3	6	4.7	1	1	1	0	1	7	7.3
Wake Forest	01/15/2023	*	19:58	2-5	.400	0-1	.000	1-3	.333	1	4	5	4.7	3	1	0	0	0	5	7.2
Totals		4	325:50	42-99	.424	15-39	.385	30-42	.714	24	61	85	4.7	32	22	14	3	14	129	7.2

Player Averages

Games Played	Minutes/ game	Points/ game	FG Pct	3FG Pct	FT Pct	Rebounds/ game	Assists/ game	Turnovers/ game	Assist/Turnover ratio	Steals/ game	Blocks/ game
18	18.1	7.2	42.4	38.5	71.4	4.7	1.2	0.8	1.6	0.8	0.2

			Field Goals		3-Point		F-Throws		Rebounds									Scoring		
SEASON	TEAM	GP-GS	MIN/AVG			3FG-3FGA	3FG%	FT-FTA	FT%	OFF	DEF	тот	AVG	PF-FO	Α	то	BLK	STL	PTS	AVG
2021-22	UM	28-0	225/8.0	22-4мсал	LAKE.	STATS	.385	5-9	.556	11	30	41	1.5	29-0	11	22	2	21	54	1.9
2022-23	UM	18-4	326/18.1	42-99	.424	15-39	.385	30-42	.714	24	61	85	4.7	32-1	22	14	3	14	129	7.2
тот	AL	46-4	551/12.0	64-146	.438	20-52	.385	35-51	.686	35	91	126	2.7	61-1	33	36	5	35	183	4.0





Sr. • 5-10 • Zagreb, Croatia

- In ACC play last season, averaged 3.2 assists per game and a 1.6 assist/turnover ratio
- Tallied 22 multi-assist games last season and recorded five or more assists in seven games
- · Transferred to Miami in 2020 after playing two seasons at Wyoming
- Named to the Mountain West All-Freshman Team in 2018-19
- Member of the U18 and U20 National Women's Team in Croatia
- Represented Croatia at the FIBA Women's Eurobasket Qualifiers in Nov. 2020
- · Both parents, Mlhaden and Ivana, played basketball professionally and father served as an assistant coach for the Croatian national team from 2009-11; 2013



winutes	6
22-23	38, vs. Notre Dame (12/29/22)
Carper	12 at San Diego State (1/8/20)

22-2311, vs. FAU (11/17/22) Career....19, vs. South Alabama (3/24/19)*

Rebounds

22-23 4, 3x, last vs. Columbia (11/27/22) Career.......... 8, at New Mexico (12/7/19)*

Assists

22-23 4, 3x, last at Loyola (11/22/22) Career......10, vs. San Jose State (3/4/19)*

22-233, at DePaul (11/20/22) Career......6, vs. Chadron State (11/8/18)*

Blocks

22-231, vs. Stetson (11/10/22) Career......2, vs. Duke (3/3/22)

Field Goals Made 22-234, vs. FAU (11/17/22) Career..7, 2x, last at New Mexico (12/7/19)*

3-Point Field Goals Made

22-233, vs. FAU (11/17/22) Career.......3, 5x, last vs. FAU (11/17/22)

Free Throws Made

22-232, vs. Stetson (11/10/22) Career.....6, vs. Colorado (11/17/19)*

Free Throws Attempted

ubles

Double-Digit Game

2022-23 game-by-game

				Tota	ıl	3-Pointe	ers	Free th	rows		Rebo	unds	6							
Opponent	Date	GS	MIN	FG-FGA	PCT	3FG-3FGA	PCT	FT-FTA	PCT	OFF	DEF	тот	AVG	PF	Α	то	BLK	STL	PTS	AVG
UMES	11/07/2022	*	22:05	0-6	.000	0-5	.000	0-0	.000	0	3	3	3.0	0	2	4	0	2	0	0.0
Stetson	11/10/2022	*	22:41	2-7	.286	0-3	.000	2-2	1.000	0	4	4	3.5	1	2	2	1	2	6	3.0
Boston U.	11/13/2022	*	21:51	0-2	.000	0-2	.000	0-0	.000	0	2	2	3.0	1	4	2	0	1	0	2.0
Fla. Atlantic	11/16/2022	*	18:29	4-9	.444	3-4	.750	0-0	.000	0	1	1	2.5	0	2	1	0	0	11	4.3
at DePaul	11/20/2022	*	30:09	0-4	.000	0-2	.000	0-0	.000	0	0	0	2.0	1	4	5	0	3	0	3.4
at Loyola Chicago	11/22/2022	*	25:22	2-6	.333	1-4	.250	0-0	.000	0	2	2	2.0	1	4	0	0	1	5	3.7
N.C. A&T	11/25/2022	*	21:33	3-8	.375	2-5	.400	0-0	.000	0	4	4	2.3	1	3	2	0	1	8	4.3
Columbia	11/27/2022	*	17:57	1-4	.250	1-3	.333	0-0	.000	0	4	4	2.5	3	1	0	0	0	3	4.1
Michigan	12/01/2022	*	27:54	2-4	.500	0-2	.000	0-0	.000	0	1	1	2.3	1	0	5	0	0	4	4.1
North Florida	12/04/2022	*	20:55	0-6	.000	0-4	.000	0-0	.000	0	0	0	2.1	0	1	0	0	0	0	3.7
Florida	12/11/2022	*	14:24	1-5	.200	1-4	.250	0-0	.000	0	1	1	2.0	0	0	1	0	1	3	3.6
at Florida St.	12/21/2022	*	11:29	2-7	.286	0-4	.000	0-0	.000	0	0	0	1.8	1	2	1	0	0	4	3.7
Notre Dame	12/29/2022	*	37:56	3-10	.300	0-3	.000	0-0	.000	0	3	3	1.9	1	3	3	0	2	6	3.8
at Pittsburgh	01/01/2023	*	22:27	1-6	.167	1-5	.200	1-2	.500	1	1	2	1.9	2	2	1	0	1	4	3.9
North Carolina	01/05/2023	*	24:51	3-8	.375	1-4	.250	0-0	.000	0	0	0	1.8	2	3	3	0	0	7	4.1
Virginia Tech	01/08/2023	*	24:13	1-3	.333	0-2	.000	0-0	.000	0	2	2	1.8	0	2	1	0	0	2	3.9
at Georgia Tech	01/12/2023	*	18:26	1-4	.250	0-3	.000	0-0	.000	0	0	0	1.7	1	1	1	0	0	2	3.8
Wake Forest	01/15/2023		19:20	0-2	.000	0-1	.000	0-0	.000	0	0	0	1.6	0	3	2	0	1	0	3.6
Totals		17	402:03	26-101	.257	10-60	.167	3-4	.750	1	28	29	1.6	16	39	34	1	15	65	3.6

Player Averages

Games Played	Minutes/ game	Points/ game	FG Pct	3FG Pct	FT Pct	Rebounds/ game	Assists/ game	Turnovers/ game	Assist/Turnover ratio	Steals/ game	Blocks/ game
18	22.3	3.6	25.7	16.7	75.0	1.6	2.2	1.9	1.1	0.8	0.1

				Field G	oals	3-Poir	nt	F-Thro	ows		Rebo	unds							Sco	ring
SEASON	TEAM	GP-GS	MIN/AVG	FG-FGA	FG%	3FG-3FGA	3FG%	FT-FTA	FT%	OFF	DEF	TOT	AVG	PF-FO	Α	то	BLK	STL	PTS	AVG
2018-19	UW	34-34	1073/31.5	117-297	.394	33-99	.333	35-46	.761	7	82	89	2.6	58-0	124	90	6	28	302	8.9
2019-20	UW	22-18	592/26.9	49-148	.331	17-55	.309	23-28	.821	4	63	67	3.0	31-0	70	44	3	9	138	6.3
2020-21	UM	17-6	365/21.5	27-81	.333	15-47	.319	3-4	.750	3	18	21	1.2	22-0	34	20	0	9	72	4.2
2021-22	UM	34-34	974/28.7	79-205	<i>\}</i> ₹	A75 103	.359	35-44	.795	10	82	92	2.7	43-0	94	74	5	26	230	6.8
2022-23	UM	18-17	402/22.3	26-10 iya	NIÚ ŠEĐOKI	10-60	.167	3-4	.750	1	28	29	1.6	16-0	39	34	1	15	65	3.6
TOTAL F	OR UM	69-57	1742/25.2	132-387	.341	62-210	.295	41-52	.788	14	128	142	2.1	81-0	167	128	6	50	367	5.3
TOT	AL	125-109	3406/27.2	298-832	.358	112-364	.308	99-126	.786	25	273	298	2.4	170-0	361	262	15	87	807	6.5





So. • 5-9 • Pompano Beach, Fla

- Played the best game of her career against Columbia, totaling a career-high 28 points, 10 made field goals and seven made free throws
- Became the fifth Hurricane in program history to earn ACC All-Freshman Team
- 2022 Bob Bradley Spirit and Courage Award recipient
- · Has tallied 14 double-digit outings in her career
- · Named the Sun Sentinel Broward County Class 7A-6A Player of the Year in 2019-20
- · Earned a spot on the Miami Herald's First Team and Sun Sentinel's First Team for two years straight
- As a senior, served as team captain and led her team to its first state championship since 1992



PLAYER HIGHS

Minutes			
22-23			
Career	40, vs.	Florida	(12/11/22)

Points 22-2328, vs. Columbia (11/27/22) Career......28, vs. Columbia (11/27/22)

Rebounds 22-237, at Florida St. (12/21/22) Career......10, at Wake Forest (1/27/22) ..7, at Florida St. (12/21/22)

22-23 .. 4, 5x, last vs. Wake Forest (1/15/23) Career......7, vs. UAPB (12/6/21)

Steals 22-23 5, vs. UMES (11/7/22) Career......6, vs. UAPB (12/6/21)

Blocks

Field Goals Made 22-2310, vs. Columbia (11/27/22)

Career......10, vs. Columbia (11/27/22)

Field Goals Attempted 22-2314, vs. Columbia (11/27/22) Career.....14, vs. Columbia (11/27/22)

3-Point Field Goals Made

22-232, vs. Stetson (11/10/22) Career.....2, vs. Stetson (11/10/22)

3-Point Field Goals Attempted 22-233, vs. Stetson (11/10/22)

Career..... 3, 2x, last vs. Stetson (11/10/22) Free Throws Made

22-237, vs. Columbia (11/27/22) Career.....7, vs. Columbia (11/27/22)

Free Throws Attempted 22-2311, vs. Columbia (11/27/22) Career......11, vs. Columbia (11/27/22)

Double-Doubles 22-23 Career.....

git Game

2022-23 game-by-game


				Tota	ıl	3-Point	ers	Free th	nrows		Rebo	und	5							
Opponent	Date	GS	MIN	FG-FGA	PCT	3FG-3FGA	PCT	FT-FTA	PCT	OFF	DEF	тот	AVG	PF	Α	то	BLK	STL	PTS	AVG
UMES	11/07/2022	*	22:19	6-7	.857	1-2	.500	1-1	1.000	0	5	5	5.0	2	3	2	1	5	14	14.0
Stetson	11/10/2022	*	21:20	5-12	.417	2-3	.667	2-5	.400	3	0	3	4.0	2	1	1	0	1	14	14.0
Boston U.	11/13/2022	*	22:01	3-8	.375	0-0	.000	0-0	.000	2	2	4	4.0	1	2	1	0	2	6	11.3
Fla. Atlantic	11/16/2022	*	21:24	3-10	.300	0-1	.000	0-0	.000	1	3	4	4.0	1	4	1	1	3	6	10.0
at DePaul	11/20/2022	*	27:18	5-12	.417	0-2	.000	4-7	.571	0	3	3	3.8	3	3	3	0	4	14	10.8
at Loyola Chicago	11/22/2022	*	26:14	3-6	.500	0-0	.000	0-0	.000	2	2	4	3.8	1	3	2	0	0	6	10.0
N.C. A&T	11/25/2022	*	18:12	3-5	.600	0-1	.000	4-4	1.000	2	1	3	3.7	1	3	3	0	0	10	10.0
Columbia	11/27/2022	*	37:54	10-14	.714	1-2	.500	7-11	.636	2	0	2	3.5	3	4	3	0	3	28	12.3
Michigan	12/01/2022	*	21:37	0-6	.000	0-1	.000	0-0	.000	3	0	3	3.4	4	2	7	0	1	0	10.9
North Florida	12/04/2022	*	18:35	3-6	.500	1-2	.500	1-2	.500	2	2	4	3.5	3	1	5	1	0	8	10.6
Florida	12/11/2022	*	40:07	5-12	.417	0-2	.000	0-2	.000	2	1	3	3.5	3	4	3	0	1	10	10.5
at Florida St.	12/21/2022	*	35:06	4-12	.333	1-1	1.000	2-2	1.000	3	4	7	3.8	2	4	2	0	1	11	10.6
Notre Dame	12/29/2022	*	23:28	0-4	.000	0-0	.000	0-0	.000	0	2	2	3.6	3	3	2	0	1	0	9.8
at Pittsburgh	01/01/2023	*	18:12	0-5	.000	0-1	.000	0-0	.000	1	2	3	3.6	1	1	4	0	0	0	9.1
North Carolina	01/05/2023	*	27:36	3-8	.375	0-0	.000	0-0	.000	0	2	2	3.5	1	2	2	0	2	6	8.9
Virginia Tech	01/08/2023	*	26:21	3-5	.600	0-0	.000	2-4	.500	0	1	1	3.3	1	2	0	0	0	8	8.8
at Georgia Tech	01/12/2023	*	22:38	2-8	.250	0-2	.000	0-0	.000	0	1	1	3.2	1	3	1	0	1	4	8.5
Wake Forest	01/15/2023	*	30:36	3-4	.750	0-0	.000	2-2	1.000	2	2	4	3.2	3	4	4	0	0	8	8.5
Totals		18	460:56	61-144	.424	6-20	.300	25-40	.625	25	33	58	3.2	36	49	46	3	25	153	8.5

Player Averages

ames ayed	Minutes/ game	Points/ game	FG Pct	3FG Pct	FT Pct	Rebounds/ game	Assists/ game	Turnovers/ game	Assist/Turnover ratio	Steals/ game	Blocks/ game
18	25.6	8.5	42.4	30.0	62.5	3.2	2.7	2.6	1.1	1.4	0.2

			Field G		3-Poi		F-Thre		1		unds							Scor	_
SEASON TEAM	GP-GS	MIN/AVG	FG-FGA	FG%	SEG-SEGA ORTS 5-30	3FG%	FT-FTA	FT%	OFF	DEF	TOT	AVG	PF-FO	Α	TO	BLK	STL	PTS	AVG
2021-22 UM	34-28	915/26.9	97-2	BY GENTUS SE	ORTS 5-30	.167	49-70	.700	60	80	140	4.1	59-0	75	69	7	65	248	7.3
2022-23 UM	18-18	461/25.6	61-144	.424	6-20	.300	25-40	.625	25	33	58	3.2	36-0	49	46	3	25	153	8.5
TOTAL	52-46	1376/26.5	158-377	.419	11-50	.220	74-110	.673	85	113	198	3.8	95-0	124	115	10	90	401	7.7





• Set new career highs in points (23) against Florida State

- · Has tallied 20-plus points in two of her last four games
- Ranks eighth among ACC players in steals per game (2.2)
- Helped the Webb School to a 32-2 record and the Division II-Class A State Title
- Ranked the No. 79 overall player in the class of 2021 by espnW HoopGurlz
- Named a BioSteel All Canadian Basketball Games nominee in 2020
- Tabbed the 2020-21 Tennessee Gatorade Player of the Year





PLAYER HIGHS

IVII	n	u	τe	S
$\gamma \gamma$	2	2		

29, vs. Michigan (12/1/22) Career....29, 2x, last vs. Michigan (12/1/22)



22-23 1, 3x, last vs. Florida (12/11/22) Career........ 1, 3x, last vs. Florida (12/11/22)

Field Goals Made

Field Goals Attempted 22-23 ...11, 2x, last at Florida St. (12/21/22) Career......12, vs. FAU (11/18/21)

3-Point Field Goals Made

3-Point Field Goals Attempted

Free Throws Made

Free Throws Attempted 22-239, at Florida St. (12/21/22) Career.....9, at Florida St. (12/21/22)

Double-Doubles

22-23 Career.....

Double-Digit Game

2022-23 game-by-game


				Tot	al	3-Point	ers	Free ti	hrows	ı	Rebo	unds	;							
Opponent	Date	GS	MIN	FG-FGA	PCT	3FG-3FGA	PCT	FT-FTA	PCT	OFF	DEF	тот	AVG	PF	Α	то	BLK	STL	PTS	AVG
UMES	11/07/2022		14:24	2-5	.400	0-1	.000	1-2	.500	0	2	2	2.0	3	1	1	0	1	5	5.0
Stetson	11/10/2022		13:45	1-3	.333	0-1	.000	0-0	.000	0	1	1	1.5	1	0	1	0	0	2	3.5
Boston U.	11/13/2022		16:17	2-6	.333	0-0	.000	0-0	.000	1	1	2	1.7	0	0	1	0	1	4	3.7
Fla. Atlantic	11/16/2022		20:27	7-8	.875	0-0	.000	0-1	.000	1	3	4	2.3	4	5	1	1	3	14	6.3
at DePaul	11/20/2022		22:33	2-4	.500	0-1	.000	2-2	1.000	5	0	5	2.8	3	1	4	0	1	6	6.2
at Loyola Chicago	11/22/2022		17:13	3-5	.600	0-1	.000	0-0	.000	1	4	5	3.2	1	1	2	0	0	6	6.2
N.C. A&T	11/25/2022		18:33	3-5	.600	1-1	1.000	4-4	1.000	0	1	1	2.9	1	2	3	0	5	11	6.9
Columbia	11/27/2022		27:00	3-6	.500	0-0	.000	3-4	.750	1	5	6	3.3	2	2	4	0	1	9	7.1
Michigan	12/01/2022		29:21	5-10	.500	0-1	.000	2-6	.333	4	4	8	3.8	4	0	3	1	3	12	7.7
North Florida	12/04/2022		22:19	8-11	.727	2-5	.400	2-2	1.000	1	0	1	3.5	3	3	2	0	8	20	8.9
Florida	12/11/2022		11:52	0-2	.000	0-1	.000	0-0	.000	0	0	0	3.2	1	0	3	1	0	0	8.1
at Florida St.	12/21/2022		25:29	7-11	.636	1-1	1.000	8-9	.889	3	1	4	3.3	5	4	2	0	3	23	9.3
Notre Dame	12/29/2022		22:57	4-9	.444	0-1	.000	2-3	.667	2	3	5	3.4	1	2	1	0	3	10	9.4
at Pittsburgh	01/01/2023		10:35	1-1	1.000	0-0	.000	0-0	.000	0	2	2	3.3	1	2	1	0	1	2	8.9
North Carolina	01/05/2023		02:52	0-0	.000	0-0	.000	0-0	.000	0	0	0	3.1	2	0	1	0	0	0	8.3
Virginia Tech	01/08/2023		15:13	2-3	.667	0-1	.000	2-2	1.000	0	0	0	2.9	1	1	2	0	0	6	8.1
at Georgia Tech	01/12/2023		18:49	2-3	.667	0-0	.000	0-0	.000	1	3	4	2.9	4	3	4	1	0	4	7.9
Wake Forest	01/15/2023		07:07	0-0	.000	0-0	.000	0-0	.000	0	1	1	2.8	0	0	0	0	1	0	7.4
Totals		0	316:45	52-92	.565	4-15	.267	26-35	.743	20	31	51	2.8	37	27	36	4	31	134	7.4

Player Averages

Games Played	Minutes/ game	Points/ game	FG Pct	3FG Pct	FT Pct	Rebounds/ game	Assists/ game	Turnovers/ game	Assist/Turnover ratio	Steals/ game	Blocks/ game
18	17.6	7.4	56.5	26.7	74.3	2.8	1.5	2.0	0.8	1.7	0.2

				Field G	ioals	3-Poi	nt	F-Thr	ows		Rebo	ounds	3						Sco	ring
SEASON	TEAM	GP-GS	MIN/AVG	FG-FGA	FG%	3FG-3FGA	3FG%	FT-FTA	FT%	OFF	DEF	TOT	AVG	PF-FO	Α	то	BLK	STL	PTS	AVG
2021-22	UM	30-0	341/11.4	35-1 мсал	BY GENTUS SI	STALS	.208	30-47	.638	26	26	52	1.7	56-1	21	27	2	38	105	3.5
2022-23	UM	18-0	317/17.6	52-92	.565	4-15	.267	26-35	.743	20	31	51	2.8	37-1	27	36	4	31	134	7.4
тот	AL	48-0	658/13.7	87-192	.453	9-39	.231	56-82	.683	46	57	103	2.1	93-2	48	63	6	69	239	5.0





- · Has scored in double-digits in nine straight games
- Three-time All-Mountain West Team member, 2021 Mountain West Player of the Year and 2020 Freshman of the Year
- Two-time All-Mountain West Tournament Team honoree
- Set NCAA record for free-throw percentage in a season at 97.3 percent, making 109-of-112 free throws
- Recorded three triple-doubles in 2021-22, becoming the 20th player in NCAA history to tally three-plus in a season
- · Has scored 20-plus points in 44 games and has tallied 22 double-doubles in her career
- Named Arizona 5A Player of the Year as a senior in high school

NC44

Tom, played basketball at Nova Southeastern

DI AYFR HIGHS

PEAIEN IIIOIIO
Minutes 22-2342, vs. Florida (12/11/22) Career45, vs. Boise State (3/4/20)*
Points 22-2325, vs. Florida (12/11/22) Career31, at New Mexico (2/10/20)*
Rebounds 22-23
Assists 22-23
Steals 22-23 2, 3x, last at Pitt (1/1/23) Career 6, at UNLV (12/3/19)*
Blocks 22-23
Field Goals Made 22-23

Career... 12, 2x, last at Utah State (3/2/22)*

Field Goals Attempted

3-Point Field Goals Made

3-Point Field Goals Attempted

Free Throws Made

22-238, at Georgia Tech (1/12/23) Career....11, 2x, last vs. CSUN (11/23/21)*

Free Throws Attempted 22-2310, at Georgia Tech (1/12/23)

Career	. 12, vs. Nevada (1/14/21)	
	, ,	

r uk	oles
NC44	22
Do jgit	Game

2022-23 game-by-game

				Tota	ıl	3-Point	ers	Free th	irows	1	Rebo	unds	5							
Opponent	Date	GS	MIN	FG-FGA	PCT	3FG-3FGA	PCT	FT-FTA	PCT	OFF	DEF	тот	AVG	PF	Α	то	BLK	STL	PTS	AVG
UMES	11/07/2022	*	17:57	3-6	.500	3-6	.500	0-0	.000	4	0	4	4.0	1	1	2	0	1	9	9.0
Stetson	11/10/2022	*	25:54	6-9	.667	3-4	.750	3-3	1.000	1	3	4	4.0	1	2	0	0	1	18	13.5
Boston U.	11/13/2022	*	23:20	2-5	.400	2-5	.400	3-3	1.000	1	4	5	4.3	2	5	0	0	2	9	12.0
Fla. Atlantic	11/16/2022	*	24:23	3-9	.333	1-6	.167	0-0	.000	1	5	6	4.8	2	4	2	0	1	7	10.8
at DePaul	11/20/2022	*	32:00	4-12	.333	3-7	.429	0-0	.000	1	3	4	4.6	2	2	3	0	0	11	10.8
at Loyola Chicago	11/22/2022	*	29:57	1-7	.143	0-2	.000	0-0	.000	0	6	6	4.8	0	3	0	1	1	2	9.3
N.C. A&T	11/25/2022	*	17:01	4-7	.571	3-4	.750	0-0	.000	0	2	2	4.4	2	1	0	0	0	11	9.6
Columbia	11/27/2022	*	25:46	3-13	.231	1-6	.167	0-0	.000	2	3	5	4.5	2	0	1	0	0	7	9.3
Michigan	12/01/2022	*	36:26	6-13	.462	0-3	.000	5-6	.833	0	6	6	4.7	2	3	2	0	1	17	10.1
North Florida	12/04/2022	*	26:32	3-9	.333	2-6	.333	2-3	.667	4	1	5	4.7	1	4	1	0	2	10	10.1
Florida	12/11/2022	*	42:13	10-14	.714	5-8	.625	0-0	.000	1	3	4	4.6	1	6	2	0	0	25	11.5
at Florida St.	12/21/2022	*	36:56	7-15	.467	3-6	.500	0-0	.000	3	5	8	4.9	1	3	3	0	1	17	11.9
Notre Dame	12/29/2022	*	35:39	4-13	.308	2-3	.667	2-2	1.000	2	3	5	4.9	0	2	1	0	0	12	11.9
at Pittsburgh	01/01/2023	*	34:44	7-15	.467	5-11	.455	2-2	1.000	4	5	9	5.2	1	6	2	0	2	21	12.6
North Carolina	01/05/2023	*	39:34	5-12	.417	2-4	.500	4-4	1.000	1	3	4	5.1	2	3	2	0	1	16	12.8
Virginia Tech	01/08/2023	*	35:36	6-12	.500	2-4	.500	5-5	1.000	0	4	4	5.1	1	4	2	0	1	19	13.2
at Georgia Tech	01/12/2023	*	26:45	3-8	.375	0-1	.000	8-10	.800	0	3	3	4.9	2	3	1	0	1	14	13.2
Wake Forest	01/15/2023	*	29:46	2-10	.200	1-6	.167	4-4	1.000	0	3	3	4.8	0	1	1	0	1	9	13.0
Totals		18	540:29	79-189	.418	38-92	.413	38-42	.905	25	62	87	4.8	23	53	25	1	16	234	13.0

Player Averages

Games Played	Minutes/ game	Points/ game	FG Pct	3FG Pct	FT Pct	Rebounds/ game	Assists/ game	Turnovers/ game	Assist/Turnover ratio	Steals/ game	Blocks/ game
18	30.0	13.0	41.8	41.3	90.5	4.8	2.9	1.4	2.1	0.9	0.1

				Field Go	als	3-Poir	nt	F-Thro	ws		Rebo	unds							Scoring	
SEASON	TEAM	GP-GS	MIN/AVG	FG-FGA	FG%	3FG-3FGA	3FG%	FT-FTA	FT%	OFF	DEF	TOT	AVG	PF-FO	Α	то	BLK	STL	PTS	AVG
2019-20	Fresno	32-31	1100/34.4	189-491	.385	85-248	.343	49-72	.681	38	195	233	7.3	58-0	117	77	7	47	512	16.0
2020-21	Fresno	28-27	1027/36.7	204-479	.426	58-177	.328	88-104	.846	34	177	211	7.5	36-0	105	71	13	47	554	19.8
2021-22	Fresno	29-29	1105/38.1	204-457	IHFS	TATS 0	.373	109-112	.973	40	234	274	9.4	47-2	166	84	4	43	573	19.8
2022-23	UM	18-18	540/30.0		een ina 18 0	rrs 38-92	.413	38-42	.905	25	62	87	4.8	23-0	53	25	1	16	234	13.0
TOTAL F	OR UM	18-18	540/30.0	79-189	.418	38-92	.413	38-42	.905	25	62	87	4.8	23-0	53	25	1	16	234	13.0
тот	AL	107-105	3773/35.3	676-1616	.418	237-667	.355	284-330	.861	137	668	805	7.5	164-2	441	257	25	153	1873	17.5





G • Hanna Cavinder Sr. • 5-6 • Gilbert, Ariz.

- Tallied her first double-digit game as a Hurricane against North Florida (12/4)
- Recorded seven 20-point games in 2021-22
- Two-time All-Mountain West Team member (2020, 2021)
- Three-time Mountain West Player of the Week
- · Has recorded 20-plus points in a game 25 times in her career
- Named Arizona 5A Offensive Player of the year as a high school senior
- Father, Tom, played basketball at Nova Southeastern





PLAYER HIGHS

Minutes	
22-23	26, vs. Stetson (11/10/22)
Career 45 2	x last at Utah State (3/2/22)*

Points 22-23 ..11, 2x, last at Georgia Tech (1/12/23) Career.....32, vs. UNLV (2/27/21)*

Rebounds

22-235, vs. Boston U (11/13/22) Career...9, 2x, last vs. UC Merced (12/28/19)*

22-232, 3x, last vs. UNF (12/4/22) Career......6, vs .UC Merced (12/28/19)*

Blocks 22-23 Career......1, 9x, last vs. Nevada (2/14/22)*

Field Goals Made 22-234, 2x, last vs. UNF (12/4/22) Career..........13, vs. UNLV (2/27/21)

Field Goals Attempted

22-23		.9, at Lt	yola	(11/22/22)
Career	20, 4x,	last vs.	Ŕice	(3/20/21)*

3-Point Field Goals Made 22-233, vs. UNC (1/5/23) Career..4, 3x, last vs. Utah State (1/29/22)*

3-Point Field Goals Attempted

22-23 5, 3x, last vs. UNC (1/5/23) Career...... 8, at New Mexico (1/22/22)*

Free Throws Made 22-236, vs. NC A&T (11/25/22) Career...10, 2x, last vs. San Jose State (1/15/22)*

Free Throws Attempted

F	ubles	, in 10, 22)
NC	44	3
D.	igit Game)	0
22-23 Career		 .08

2022-23 game-by-game

		Tota	al	3-Pointers		Free throws		Rebounds			6									
Opponent	Date	GS	MIN	FG-FGA	PCT	3FG-3FGA	PCT	FT-FTA	PCT	OFF	DEF	тот	AVG	PF	A	то	BLK	STL	PTS	AVG
UMES	11/07/2022		23:21	2-6	.333	1-5	.200	3-4	.750	0	2	2	2.0	0	2	1	0	1	8	8.0
Stetson	11/10/2022		25:34	0-4	.000	0-4	.000	0-0	.000	0	3	3	2.5	2	4	2	0	0	0	4.0
Boston U.	11/13/2022		21:37	2-5	.400	1-2	.500	0-0	.000	0	1	1	2.0	1	5	2	0	2	5	4.3
Fla. Atlantic	11/16/2022		22:32	2-5	.400	0-2	.000	0-0	.000	0	2	2	2.0	1	0	1	0	0	4	4.3
at DePaul	11/20/2022		04:24	0-1	.000	0-0	.000	0-0	.000	0	0	0	1.6	0	1	1	0	0	0	3.4
at Loyola Chicago	11/22/2022		18:29	4-9	.444	1-5	.200	0-0	.000	2	3	5	2.2	1	1	1	0	0	9	4.3
N.C. A&T	11/25/2022		23:09	0-2	.000	0-2	.000	6-8	.750	0	3	3	2.3	1	3	1	0	2	6	4.6
Columbia	11/27/2022		01:03	0-0	.000	0-0	.000	0-0	.000	0	0	0	2.0	0	0	0	0	0	0	4.0
Michigan	12/01/2022		03:25	0-0	.000	0-0	.000	0-0	.000	0	0	0	1.8	1	0	0	0	0	0	3.6
North Florida	12/04/2022		20:40	4-7	.571	2-4	.500	1-1	1.000	1	3	4	2.0	1	2	0	0	2	11	4.3
Florida	12/11/2022		11:16	0-2	.000	0-1	.000	0-0	.000	0	1	1	1.9	1	0	0	0	0	0	3.9
at Florida St.	12/21/2022		04:59	0-1	.000	0-0	.000	0-0	.000	0	2	2	1.9	0	1	0	0	0	0	3.6
at Pittsburgh	01/01/2023		04:39	0-0	.000	0-0	.000	0-0	.000	0	0	0	1.8	3	1	1	0	0	0	3.3
North Carolina	01/05/2023		22:59	3-6	.500	3-5	.600	0-0	.000	0	3	3	1.9	0	2	0	0	0	9	3.7
Virginia Tech	01/08/2023		18:00	1-4	.250	0-2	.000	2-2	1.000	0	1	1	1.8	2	2	0	0	0	4	3.7
at Georgia Tech	01/12/2023		23:16	4-7	.571	3-5	.600	0-0	.000	1	2	3	1.9	0	3	0	0	1	11	4.2
Wake Forest	01/15/2023		16:04	1-4	.250	1-3	.333	1-2	.500	1	1	2	1.9	0	0	0	0	0	4	4.2
Totals		0	265:28	23-63	.365	12-40	.300	13-17	.765	5	27	32	1.9	14	27	10	0	8	71	4.2

Player Averages

Games Played	Minutes/ game	Points/ game	FG Pct	3FG Pct	FT Pct	Rebounds/ game	Assists/ game	Turnovers/ game	Assist/Turnover ratio	Steals/ game	Blocks/ game
17	15.6	4.2	36.5	30.0	76.5	1.9	1.6	0.6	2.7	0.5	0.0

			Field Go	als	3-Poi	F-Throws Rebounds											Scor	ring	
SEASON TEAM	GP-GS	MIN/AVG	FG-FGA	FG%	3FG-3FGA	3FG%	FT-FTA	FT%	OFF	DEF	TOT	AVG	PF-FO	Α	то	BLK	STL	PTS	AVG
2019-20 Fresno	32-31	1123/35.1	182-418	.435	22-103	.214	116-141	.823	21	58	79	2.5	41-1	118	79	3	56	502	15.7
2020-21 Fresno	28-27	985/35.2	191-412	.464	26-87	.299	69-99	.697	22	79	101	3.6	52-0	109	75	4	50	477	17.0
2021-22 Fresno	29-29	1075/37.1	157-401	ri A2 e	TAT\$6	.362	66-82	.805	14	97	111	3.8	48-1	107	74	2	51	422	14.6
2022-23 UM	17-0	265/15.6	23-WC44 BY	GEIDIG SP	erts 12-40	.300	13-17	.765	5	27	32	1.9	14-0	27	10	0	8	71	4.2
TOTAL FOR UM	17-0	265/15.6	23-63	.365	12-40	.300	13-17	.765	5	27	32	1.9	14-0	27	10	0	8	71	4.2
TOTAL	106-87	3448/32.5	553-1294	.427	102-346	.295	264-339	.779	62	261	323	3.0	155-2	361	238	9	165	1472	13.9





F • Lola Pendande Sr. • 6-4 • Almeria, Spain

- Set a new scoring as a Hurricane with 18 points at Pitt (1/1)
- Tallied her first double-double as a Cane with 11 points and a career-high 15 rebounds against Robert Morris last season
- · Led the Canes in rebounding with 4.9 boards per game last year
- Transferred to Miami from Utah after her sophomore year
- Earned PAC-12 All-Freshman honorable mention status in 2019-20 season
- Named the John R. Wooden Southern California High School Player of the Year in 2018
- In High school, was named MaxPreps California All-State honorable mention as a senior after being MaxPreps Player of the Game 14 times at Ribet Academy.

internationally for the Spain National Team; was named the Star of the Generation for the 2000s Spanish National Team organization.

PLAYER HIGHS

Minutes 22-2331, vs. Florida (12/11/22) Career33, at Oregon (1/5/20)	1
Points 22-2318, at Pitt (1/1/23) Career21, vs Providence (12/16/19)	1
Rebounds 22-238, at Florida State (12/21/22) Career15, vs. Robert Morris (12/12/21)	1

Assists 22-23 2, 3x, last vs. Florida (12/11/22) Career...... 3*, vs. Stanford (2/14/20)

Steals 22-233, vs. Columbia (11/27/22) Career... 3, 6x, last vs. Columbia (11/27/22)

Blocks 22-23 .. 2, 2x, last at Florida State (12/21/22)

Career.....9, vs. Colorado (12/29/19)
Field Goals Attempted



2022-23 game-by-game

				Tota	ıl	3-Point	ers	Free th	hrows		Rebo	unds	5							
Opponent	Date	GS	MIN	FG-FGA	PCT	3FG-3FGA	PCT	FT-FTA	PCT	OFF	DEF	тот	AVG	PF	Α	то	BLK	STL	PTS	AVG
UMES	11/07/2022	*	22:14	2-7	.286	0-0	.000	1-2	.500	4	2	6	6.0	4	1	1	0	2	5	5.0
Stetson	11/10/2022	*	20:52	7-9	.778	0-0	.000	0-1	.000	4	3	7	6.5	0	2	2	1	1	14	9.5
Boston U.	11/13/2022	*	10:16	2-4	.500	0-0	.000	2-2	1.000	0	2	2	5.0	2	0	3	0	0	6	8.3
Fla. Atlantic	11/16/2022	*	14:33	1-2	.500	0-0	.000	4-5	.800	2	4	6	5.3	0	0	1	1	0	6	7.8
at DePaul	11/20/2022	*	18:48	2-4	.500	0-0	.000	3-4	.750	2	0	2	4.6	3	1	3	0	0	7	7.6
at Loyola Chicago	11/22/2022	*	14:46	5-8	.625	0-0	.000	0-0	.000	0	2	2	4.2	4	1	2	1	1	10	8.0
N.C. A&T	11/25/2022	*	17:48	4-7	.571	0-0	.000	1-2	.500	3	1	4	4.1	3	0	1	1	1	9	8.1
Columbia	11/27/2022	*	27:41	2-9	.222	0-0	.000	0-2	.000	4	2	6	4.4	5	1	1	2	3	4	7.6
Michigan	12/01/2022	*	17:52	2-4	.500	0-0	.000	2-4	.500	4	0	4	4.3	5	1	2	0	2	6	7.4
North Florida	12/04/2022	*	23:47	3-4	.750	0-0	.000	1-2	.500	1	2	3	4.2	0	2	1	0	1	7	7.4
Florida	12/11/2022	*	30:41	0-6	.000	0-0	.000	3-4	.750	3	3	6	4.4	4	2	2	0	1	3	7.0
at Florida St.	12/21/2022	*	26:38	2-7	.286	0-0	.000	2-2	1.000	5	3	8	4.7	4	0	2	2	1	6	6.9
Notre Dame	12/29/2022	*	22:24	4-9	.444	0-0	.000	0-0	.000	0	2	2	4.5	3	0	2	1	2	8	7.0
at Pittsburgh	01/01/2023	*	29:02	7-10	.700	0-0	.000	4-5	.800	1	2	3	4.4	2	1	4	0	0	18	7.8
North Carolina	01/05/2023	*	16:45	2-4	.500	0-0	.000	0-0	.000	2	0	2	4.2	2	0	6	0	1	4	7.5
Virginia Tech	01/08/2023	*	18:14	3-4	.750	0-0	.000	0-0	.000	0	3	3	4.1	4	1	0	0	0	6	7.4
at Georgia Tech	01/12/2023	*	21:58	1-2	.500	0-0	.000	2-2	1.000	0	2	2	4.0	2	1	1	0	1	4	7.2
Wake Forest	01/15/2023	*	09:23	1-4	.250	0-0	.000	0-0	.000	1	1	2	3.9	0	1	0	1	0	2	6.9
Totals		18	363:42	50-104	.481	0-0	.000	25-37	.676	36	34	70	3.9	47	15	34	10	17	125	6.9

Player Averages

18 20.2 6.9 48.1 0.0 67.6 3.9 0.8 1.9 0.4 0.9		Games Played	Minutes/ game	Points/ game	FG Pct	3FG Pct	FT Pct	Rebounds/ game	Assists/ game	Turnovers/ game	Assist/Turnover ratio	Steals/ game	Blocks/ game
	Ш	18	20.2	6.9	48.1	0.0		3.9	0.8	1.9	0.4	0.9	0.6

				Field G	oals	3-Poi	nt	F-Thro	ws		Rebo	unds							Sco	ring
SEASON	TEAM	GP-GS	MIN/AVG	FG-FGA	FG%	3FG-3FGA	3FG%	FT-FTA	FT%	OFF	DEF	TOT	AVG	PF-FO	Α	TO	BLK	STL	PTS	AVG
2019-20	Utah	31-29	722/23.3	136-236	.576	0-0	.000	62-85	.729	63	119	182	5.9	108-3	38	68	34	25	334	10.8
2020-21	Utah	21-9	315/15.0	35-91	.385	0-2	.000	28-47	.596	33	54	87	4.1	56-3	9	36	12	10	98	4.7
2021-22	UM	34-34	661/19.5	99-187 50-187	529	TATE ³	.000	40-58	.690	59	106	165	4.9	95-3	20	61	28	24	238	7.0
2022-23	UM	18-18	364/20.2	50 NC44 BY	GENTUS SPO	TAI (3)	.000	25-37	.676	36	34	70	3.9	47-2	15	34	10	17	125	6.9
TOTAL F	OR UM	52-52	1025/19.7	149-291	.512	0-3	.000	65-95	.684	95	140	235	4.5	142-5	35	95	38	41	363	7.0
TOT	AL	104-90	2062/19.8	320-618	.518	0-5	.000	155-227	.683	191	313	504	4.8	306-11	82	199	84	76	795	7.6





- · Will miss the 2022-23 season due to offseason surgery
- Recorded her first points as a Cane in the 2021-22 season opener against Jackson State
- Competed at the 2019 FIBA U16 Women's European Championship in Skopje, Macedonia; averaged 11.6 points and 7.3 rebounds over seven games
- In a victory over France, tallied 23 points and 10 rebounds for second double-double of the tournament

22

PLAYER HIGHS

So. • 6-1 • Mataró, Spain

Minutes

Points

Career..........2, vs. Jackson State (11/9/21)

Rebounds

Assists

Steals

Blocks

Field Goals Made

Field Goals Attempted

Career..... 2, 2x, last vs. Indiana (11/27/21)

3-Point Field Goals Made

3-Point Field Goals Attempted 22-23

Career.....

Free Throws Made

Free Throws Attempted

Double-Doubles

Double-Digit Game

NCAA

2022-23 game-by-game

F			Field G	ioals	3-Poi	nt	F-Thr	ows	R	ebou	unds						Sco	ring	
SEASON	TEAM	GP-GS	MIN/AVG	FG-FGA	FG%	3FG-3FGA	3FG%	FT-FTA	FT%	OFF [DEF 1	ΓΟΤ Α\	/G P	F-FO	4 T	O BL	K STL	PTS	AVG
2021-22	UM	7-0	26/3.7	1-4	.250	0-0	.000	1-4	.250	2	4	6 0	.9	4-0	1	6	1 1	3	0.4
TOTA	٩L	7-0	26/3.7	1-4	.250	0-0	.000	1-4	.250	2	4	6 0	9	4-0	1	6	l 1	3	0.4





Recorded her second career double-double with 10 points and 11 rebounds against Florida (12/11)

- No. 26 recruit (ASGR Basketball) and No. 30 recruit (espnW HoopGurlz)
- Gwinnett Daily Post All Region 8-AAAAAA Player of the Year
- · Dacula's all-time leading scorer and rebounder
- Named to Naismith High School Trophy Underclassmen Girls Watch List
- Invited to 2022 U.S. U18 National Team Trials
- Two-time Gwinnett Daily Post Super Six honoree
- · Second-best player from Georgia in 2022 class



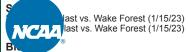
PLAYER HIGHS

Minutes							
22-23	19,	2x,	last	VS.	FAU	(11/1)	7/22)
Career	19,	2x,	last	VS.	FAU	(11/1	7/22)

Points	
22-23	19, at DePaul (11/20/22)
Career	19, at DePaul (11/20/22)

Rebounds					
22-23					
Career	.11,	VS.	Florida	(12/11/2	2)

Assists		
22-23	2, vs. UNF (12/4/22	2
Career	2, vs. UNF (12/4/22	2



22-23 .. 1, 5x, last vs. Wake Forest (1/15/23) Career.. 1, 5x, last vs. Wake Forest (1/15/23)

Field Goals Made 22-237, at DePaul (11/20/22) Career.....7, at DePaul (11/20/22)

Field Goals Attempt	ed	
22-2311,	vs. FAU (11	1/17/22)

Career.....

3-Point Field Goals Attempted 22-231, 2x, last vs. Boston U (11/13/22) Career....1, 2x, last vs. Boston U (11/13/22)

Free Throws	Made
00.00	E - 1 D - D - 1 (44/00/00)

22-23	5, at DePaul (11/20/22)
Career	5, at DePaul (11/20/22)

Free Throws	Attempted
22-23	7, vs. NC A&T (11/25/22)
Career	7, vs. NC A&T (11/25/22)

		,	,
Double-Do	oubles		
22-23			2
	2 last vs		

DOUBLE DO	abico	
22-23		2
Career	2, last vs. Florida (12/1	1/22)
Daubla Dia	it Come	

Double Bigit Guille	
22-23	5
Career	5

2022-23 game-by-game

		Tot	al	3-Pointers		Free throws		Rebounds												
Opponent	Date	GS	MIN	FG-FGA	PCT	3FG-3FGA	PCT	FT-FTA	PCT	OFF	DEF	тот	AVG	PF	Α	то	BLK	STL	PTS	AVG
UMES	11/07/2022		18:21	2-7	.286	0-1	.000	2-3	.667	3	1	4	4.0	3	1	3	0	2	6	6.0
Stetson	11/10/2022		19:08	2-4	.500	0-0	.000	3-5	.600	1	7	8	6.0	2	0	2	0	1	7	6.5
Boston U.	11/13/2022		14:09	4-8	.500	0-1	.000	2-2	1.000	3	5	8	6.7	4	0	3	0	0	10	7.7
Fla. Atlantic	11/16/2022		19:16	6-11	.545	0-0	.000	3-5	.600	6	4	10	7.5	0	0	1	1	2	15	9.5
at DePaul	11/20/2022		17:33	7-7	1.000	0-0	.000	5-5	1.000	0	1	1	6.2	3	0	0	0	0	19	11.4
at Loyola Chicago	11/22/2022		12:59	1-3	.333	0-0	.000	1-2	.500	0	2	2	5.5	4	0	1	0	1	3	10.0
N.C. A&T	11/25/2022		19:56	4-6	.667	0-0	.000	4-7	.571	4	1	5	5.4	2	0	1	0	2	12	10.3
Columbia	11/27/2022		05:27	0-1	.000	0-0	.000	0-0	.000	0	1	1	4.9	1	0	1	1	0	0	9.0
Michigan	12/01/2022		22:08	2-5	.400	0-0	.000	0-0	.000	3	4	7	5.1	4	2	3	0	0	4	8.4
North Florida	12/04/2022		16:13	1-1	1.000	0-0	.000	2-2	1.000	2	2	4	5.0	3	2	0	0	0	4	8.0
Florida	12/11/2022		15:33	4-9	.444	0-0	.000	2-4	.500	6	5	11	5.5	3	0	1	1	1	10	8.2
at Florida St.	12/21/2022		07:00	0-1	.000	0-0	.000	0-2	.000	2	0	2	5.3	4	0	0	0	0	0	7.5
Notre Dame	12/29/2022		08:31	2-3	.667	0-0	.000	0-0	.000	1	0	1	4.9	2	0	1	1	0	4	7.2
at Pittsburgh	01/01/2023		09:51	1-2	.500	0-0	.000	1-3	.333	1	4	5	4.9	1	0	2	0	0	3	6.9
North Carolina	01/05/2023		20:52	2-4	.500	0-1	.000	3-6	.500	2	5	7	5.1	2	0	1	0	1	7	6.9
Virginia Tech	01/08/2023		08:10	0-0	.000	0-0	.000	0-0	.000	0	0	0	4.8	4	0	2	0	0	0	6.5
at Georgia Tech	01/12/2023		14:46	4-5	.800	0-0	.000	0-0	.000	0	1	1	4.5	0	0	0	0	1	8	6.6
Wake Forest	01/15/2023		15:58	3-4	.750	0-0	.000	0-2	.000	1	4	5	4.6	2	0	1	1	2	6	6.6
Totals		0	265:51	45-81	.556	0-3	.000	28-48	.583	35	47	82	4.6	44	5	23	5	13	118	6.6

Player Averages

Games Played	Minutes/ game	Points/ game	FG Pct	3FG Pct	FT Pct	Rebounds/ game	Assists/ game	Turnovers/ game	Assist/Turnover ratio	Steals/ game	Blocks/ game
18	14.8	6.6	55.6	0.0	58.3	4.6	0.3	1.3	0.2	0.7	0.3

			Field G	ioals	3-Poir	nt	F-Thr	ows	ı	Rebo	unds	5						Sco	ring
SEASON TEAM	GP-GS	MIN/AVG	FG-FGA	FG%	3FG-3FGA	3FG%	FT-FTA	FT%	OFF	DEF	тот	AVG	PF-FO	Α	то	BLK	STL	PTS	AVG
2022-23 UM	18-0	266/14.8	45-81	.556	0-3	.000	28-48	.583	35	47	82	4.6	44-0	5	23	5	13	118	6.6
TOTAL	18-0	266/14.8	45-81	.556	0-3	.000	28-48	.583	35	47	82	4.6	44-0	5	23	5	13	118	6.6





So. • 6-4 • Toronto, Ontario, Canada

- Will miss the remainder of the 2022-23 season with an ACL injury sustained in early December
- Posted a breakout game against BU, totaling 25 points and 10 rebounds for her second career double-double
- Played in all 32 games as a freshman at Texas
- Totaled three double-digit games in 2021-22
- Helped Texas to the 2022 Big 12 Championship title and NCAAT Elite Eight
- No. 38 prospect coming out of high school in the class of 2021
- Top-ranked Canadian player per ESPN
- Played on the Canadian U23 Women's National Team at GLOBL JAM in 2022



PLAYER HIGHS

	22, vs. Boston U (11/13/22) 30, at Texas Tech (2/9/22)*
Points	

... 10, vs. Boston U (11/13/22) k, last vs. Boston U (11/13/22)

22-23 1, 4x, last vs. NC A&T (11/25/22) Career..........3, vs. New Orleans (11/9/21)*

Field Goals Made

22-2310, vs. Boston U (11/13/22) Career......10, vs. Boston U (11/13/22)

Field Goals Attempted 22-2314, vs. Boston U (11/13/22) Career.....14, vs. Boston U (11/13/22)

3-Point Field Goals Made 22-23 1, 2x, last vs. NC A&T (11/25/22) Career..... 1, 2x, last vs. NC A&T (11/25/22)

3-Point Field Goals Attempted

3-Point Field Goals Attempted 22-23 1, 4x, last vs. NC A&T (11/25/22) Career..... 1, 8x, last vs. NC A&T (11/25/22)

Free Throws Made 22-23 5, vs. UMES (11/7/22)

Career.. 2, 4x, last vs. Óklahoma St. (3/5/22)*
Free Throws Attempted

Double-Doubles22-23 ______ 1
Career....... 2, last vs. Boston U (11/13/22)

2022-23 game-by-game

						3-Pointers		Free throws												
Opponent	Date	GS	MIN	FG-FGA	PCT	3FG-3FGA	PCT	FT-FTA	PCT	OFF	DEF	тот	AVG	PF	Α	то	BLK	STL	PTS	AVG
UMES	11/07/2022		10:11	3-5	.600	0-0	.000	5-7	.714	4	1	5	5.0	1	1	1	1	0	11	11.0
Stetson	11/10/2022		15:16	0-1	.000	0-1	.000	2-2	1.000	0	2	2	3.5	2	1	4	0	0	2	6.5
Boston U.	11/13/2022		21:55	10-14	.714	1-1	1.000	4-5	.800	4	6	10	5.7	1	0	1	1	0	25	12.7
Fla. Atlantic	11/16/2022		22:15	3-6	.500	0-1	.000	1-2	.500	0	1	1	4.5	1	1	1	1	1	7	11.3
at DePaul	11/20/2022		07:34	1-1	1.000	0-0	.000	0-0	.000	0	0	0	3.6	0	0	0	0	0	2	9.4
at Loyola Chicago	11/22/2022		14:20	3-6	.500	0-0	.000	0-0	.000	0	2	2	3.3	1	0	1	2	1	6	8.8
N.C. A&T	11/25/2022		18:07	3-6	.500	1-1	1.000	0-1	.000	2	4	6	3.7	0	1	0	0	3	7	8.6
Columbia	11/27/2022		10:12	2-4	.500	0-0	.000	0-0	.000	0	1	1	3.4	0	0	0	0	0	4	8.0
Michigan	12/01/2022		08:24	2-4	.500	0-0	.000	1-1	1.000	1	1	2	3.2	0	0	1	2	0	5	7.7
Totals		0	128:14	27-47	.574	2-4	.500	13-18	.722	11	18	29	3.2	6	4	9	7	5	69	7.7

Player Averages

Games Played	Minutes/ game	Points/ game	FG Pct	3FG Pct	FT Pct	Rebounds/ game	Assists/ game	Turnovers/ game	Assist/Turnover ratio	Steals/ game	Blocks/ game
9	14.2	7.7	57.4	50.0	72.2	3.2	0.4	1.0	0.4	0.6	0.8

			_																	
				Field G	ioals	3-Point		F-Throws		Rebounds						Scoring				
SEASON	TEAM	GP-GS	MIN/AVG	FG-FGA	FG%	3FG-3FGA	3FG%	FT-FTA	FT%	OFF	DEF	тот	AVG	PF-FO	Α	то	BLK	STL	PTS	AVG
2021-22	UT	32-1	330/10.3	44-87	506	0-5	.000	15-39	.385	38	51	89	2.8	32-0	8	30	20	10	103	3.2
2022-23	UM	9-0	128/14.2	27 NCAA B	Y GENRUS SPO	TAT <u>S</u> 4	.500	13-18	.722	11	18	29	3.2	6-0	4	9	7	5	69	7.7
TOTAL FO	OR UM	9-0	128/14.2	27-47	.574	2-4	.500	13-18	.722	11	18	29	3.2	6-0	4	9	7	5	69	7.7
ТОТ	AL	41-1	458/11.2	71-134	.530	2-9	.222	28-57	.491	49	69	118	2.9	38-0	12	39	27	15	172	4.2





- Played her first game as a Hurricane at Florida State (12/21)
- 2022 McDonald's All-American
- No. 25 recruit in the country, according to espnW HoopGurlz
- Fifth-best post player in the 2022 class
- · All-Ohio first-team honoree as a senior
- Helped Mason to a state runner-up finish in 2022 Division I championship
- Invited to 2022 U.S. U18 National Team Trials
- Earned MVP honors at Nike Nationals in 2021 after registering two 20-point outings



44

PLAYER HIGHS

Fr. • 6-6 • Mason, Ohio

Minutes					
22-23	16,	VS.	Wake	Forest	(1/15/23)
Career	16,	VS.	Wake	Forest	(1/15/23)

Points22-239, vs. Virginia Tech (1/8/23) Career.....9, vs. Virginia Tech (1/8/23)

Rebounds	
22-23 5, 2x, last vs. Wake Forest ((1/15/23)
O	4 4 - 100

Career5, 2x, last vs.	wake Forest (1/15/23)
Assists 22-23	

Career	
Steals	
22-23	3, vs. UNC (1/5/23
Career	3, vs. UNC (1/5/23

7		
240		1, at Pitt (1/1/23)
MC	44	1, at Pitt (1/1/23)
File	عادر	Mada

riei Joais Maue		
22-23 4, vs. Wake Forest (1/15/23)	j
Career4, vs. Wake Forest (1/15/23)	į

Field Goal	s Attempted
22-23	6, vs. Wake Forest (1/15/23)
0	C Mala Farat (4/45/00)

Career 6, vs. Wake Forest (1/15/23)
3-Point Field Goals Made

22-23 Career
Free Throws Made

22-23	6, vs.	Virginia	Tech	(1/8/23)
Career	6, vs.	Virginia	Tech	(1/8/23)

22-23	
Career	

Double-Doubles

Career	
Double-Digit Game	

CAPFED STATS

CHILL																			
			Field G	ioals	3-Poii	nt	F-Thr	ows	R	ebour	ıds						Sco	ring	
SEASON	TEAM	GP-GS	MIN/AVG	FG-FGA	FG%	3FG-3FGA	3FG%	FT-FTA	FT%	OFF D	DEF TO	T AVG	PF-FO	Α	то	BLK	STL	PTS	AVG
2022-23	UM	7-0	71/10.1	13-25	.520	0-0	.000	8-10	.800	9	10 1	.9 2.7	15-0	1	10	1	6	34	4.9
TOT	AL	7-0	71/10.1	13-25	.520	0-0	.000	8-10	.800	9	10 1	9 2.7	15-0	1	10	1	6	34	4.9

2022-23 game-by-game

				Tot	al	3-Point	ers	Free t	hrows		Rebo	unds	5							
Opponent	Date	GS	MIN	FG-FGA	PCT	3FG-3FGA	PCT	FT-FTA	PCT	OFF	DEF	тот	AVG	PF	A	то	BLK	STL	PTS	AVG
at Florida St.	12/21/2022		04:09	1-1	1.000	0-0	.000	0-0	.000	0	0	0	0.0	2	0	1	0	0	2	2.0
Notre Dame	12/29/2022		09:05	1-3	.333	0-0	.000	2-2	1.000	1	1	2	1.0	2	0	0	0	0	4	3.0
at Pittsburgh	01/01/2023		07:41	3-5	.600	0-0	.000	1-2	.500	2	3	5	2.3	4	0	4	1	1	7	4.3
North Carolina	01/05/2023		12:31	1-3	.333	0-0	.000	0-0	.000	1	2	3	2.5	2	1	2	0	3	2	3.8
Virginia Tech	01/08/2023		13:36	2-6	.333	0-0	.000	5-6	.833	3	1	4	2.8	2	0	2	0	1	9	4.8
at Georgia Tech	01/12/2023		07:35	1-1	1.000	0-0	.000	0-0	.000	0	0	0	2.3	1	0	0	0	0	2	4.3
Wake Forest	01/15/2023		16:26	4-6	.667	0-0	.000	0-0	.000	2	3	5	2.7	2	0	1	0	1	8	4.9
Totals		0	71:03	13-25	.520	0-0	.000	8-10	.800	9	10	19	2.7	15	1	10	1	6	34	4.9

Player Averages

Games Played	Minutes/ game	Points/ game	FG Pct	3FG Pct	FT Pct	Rebounds/ game	Assists/ game	Turnovers/ game	Assist/Turnover ratio	Steals/ game	Blocks/ game
7	10.1	4.9	52.0	0.0	80.0	2.7	0.1	1.4	0.1	0.9	0.1

2-23 OVERALL STATS

Game Records

Overall	Home	Away	Neutral
12-6	9-4	3-2	0-0
5-2	3-1	2-1	0-0
7-4	6-3	1-1	0-0
	12-6 5-2	12-6 9-4 5-2 3-1	12-6 9-4 3-2 5-2 3-1 2-1

Score by Periods

Team	1st	2nd	3rd	4th	ОТ	тот
Miami (FL)	342	323	357	310	8	1340
Opponents	277	235	279	317	11	1119

Team Box Score

N.a	Diaver				Tota	l	3-Poir	nt	F-Thro	ow		Rebo	unds	,								
NO.	Player	GP-GS	MIN	AVG	FG-FGA	FG%	3FG-3FGA	3FG%	FT-FTA	FT%	OFF	DEF	TOT	AVG	PF	DQ	Α	то	BLK	STL	PTS	AVG
14	CAVINDER, Haley	18-18	540:29	30.0	79-189	.418	38-92	.413	38-42	.905	25	62	87	4.8	23	0	53	25	1	16	234	13.0
3	HARDEN, Destiny	16-15	404:34	25.3	69-147	.469	23-65	.354	32-43	.744	21	60	81	5.1	36	0	39	30	3	31	193	12.1
12	WILLIAMS, Ja'Leah	18-18	460:56	25.6	61-144	.424	6-20	.300	25-40	.625	25	33	58	3.2	36	0	49	46	3	25	153	8.5
35	LATTIMORE, Latasha	9-0	128:14	14.2	27-47	.574	2-4	.500	13-18	.722	11	18	29	3.2	6	0	4	9	7	5	69	7.7
13	DWYER, Lashae	18-0	316:45	17.6	52-92	.565	4-15	.267	26-35	.743	20	31	51	2.8	37	1	27	36	4	31	134	7.4
4	ROBERTS, Jasmyne	18-4	325:50	18.1	42-99	.424	15-39	.385	30-42	.714	24	61	85	4.7	32	1	22	14	3	14	129	7.2
21	PENDANDE, Lola	18-18	363:42	20.2	50-104	.481	0-0	.000	25-37	.676	36	34	70	3.9	47	2	15	34	10	17	125	6.9
32	SPEARMAN, Lazaria	18-0	265:51	14.8	45-81	.556	0-3	.000	28-48	.583	35	47	82	4.6	44	0	5	23	5	13	118	6.6
44	OLDACRE, Kyla	7-0	71:03	10.1	13-25	.520	0-0	.000	8-10	.800	9	10	19	2.7	15	0	1	10	1	6	34	4.9
15	CAVINDER, Hanna	17-0	265:28	15.6	23-63	.365	12-40	.300	13-17	.765	5	27	32	1.9	14	0	27	10	0	8	71	4.2
5	ERJAVEC, Karla	18-17	402:03	22.3	26-101	.257	10-60	.167	3-4	.750	1	28	29	1.6	16	0	39	34	1	15	65	3.6
0	SALGUES, Kenza	8-0	40:46	5.1	4-23	.174	3-20	.150	0-0	.000	2	3	5	0.6	3	0	2	2	0	0	11	1.4
1	JOHNSON SIDI BABA, Moulayna	7-0	39:19	5.6	1-4	.250	0-0	.000	2-3	.667	1	6	7	1.0	1	0	0	3	0	0	4	0.6
Tea	ım										30	38	68					18				
Tot	al	18	3625		492-1119	.440	113-358	.316	243-339	.717	245	458	703	39.1	310	4	283	294	38	181	1340	74.4
Op	ponents	18	3625		406-997	.407	99-328	.302	208-296	.703	169	413	582	32.3	326	7	257	352	58	115	1119	62.2

Team Statistics

	UM	OPF
Scoring	1340	1119
Points per game	74.4	62.2
Scoring margin	+12.3	-
Field goals-att	492-1119	406-997
Field goal pct	.440	.407
3 point fg-att	113-358	99-328
3-point FG pct	.316	.302
3-pt FG made per game	6.3	5.5
Free throws-att	243-339	208-296
Free throw pct	.717	.703
F-Throws made per game	13.5	11.6
Rebounds	703	582
Rebounds per game	39.1	32.3
Rebounding margin	+6.7	-
Assists	283	257
Assists per game	15.7	14.3
Turnovers	294	352
Turnovers per game	16.3	19.6
Turnover margin	+3.2	-
Assist/turnover ratio	1.0	0.7
Steals	181	115
Steals per game	10.1	6.4
Blocks	38	58
Blocks per game	2.1	3.2
Winning streak	5	-
Home win streak	3	-
Attendance	25572	6720
Home games-Avg/Game	13-1967	5-1344
Neutral site-Avg/Game	-	0-0

Team Results

cam nesants				
Date	Opponent		Score	Att.
11/07/2022	UMES	W	83-51	1548
11/10/2022	Stetson	W	80-56	3068
11/13/2022	Boston U.	w	81-46	1708
11/16/2022	Fla. Atlantic	w	75-42	1585
11/20/2022	at DePaul	L	83-98	1237
11/22/2022	at Loyola Chicago	W	63-45	391
11/25/2022	N.C. A&T	w	97-54	1605
11/27/2022	Columbia	L	71-78	1658
12/01/2022	Michigan	L	64-76	1830
12/04/2022	North Florida	w	85-45	1591
12/11/2022	Florida	Lot	73-76	3251
12/21/2022	at Florida St.	L	85-92	3022
12/29/2022	Notre Dame	L	63-66	2153
01/01/2023	at Pittsburgh	w	74-67	636
01/05/2023	North Carolina	l w	62-58	2044
01/08/2023	Virginia Tech	W	77-66	1639
01/12/2023	at Georgia Tech	w	69-60	1434
01/15/2023	Wake Forest	l w	55-43	1892



Game Records

Record	Overall	Home	Away	Neutral
ALL GAMES	5-2	3-1	2-1	0-0
CONFERENCE	5-2	3-1	2-1	0-0
NON-CONFERENCE	0-0	0-0	0-0	0-0

Score by Periods

ocorc by i crious						
Team	1st	2nd	3rd	4th	ОТ	TOT
Miami (FL)	116	120	131	118	0	485
Opponents	117	100	107	128	0	452

Team Box Score

Na	Player				Tota	ı	3-Poir	nt	F-Thr	ow		Reb	ounds	;								
NO.	Player	GP-GS	MIN	AVG	FG-FGA	FG%	3FG-3FGA	3FG%	FT-FTA	FT%	OFF	DEF	TOT	AVG	PF	DQ	Α	то	BLK	STL	PTS	AVG
14	CAVINDER, Haley	7-7	238:60	34.1	34-85	.400	15-35	.429	25-27	.926	10	26	36	5.1	7	0	22	12	0	7	108	15.4
3	HARDEN, Destiny	5-4	139:10	27.8	24-53	.453	6-23	.261	8-10	.800	4	20	24	4.8	11	0	14	12	0	13	62	12.4
4	ROBERTS, Jasmyne	7-4	160:43	23.0	23-48	.479	9-20	.450	14-19	.737	12	34	46	6.6	15	1	9	7	0	7	69	9.9
21	PENDANDE, Lola	7-7	144:24	20.6	20-40	.500	0-0	.000	8-9	.889	9	13	22	3.1	17	0	4	15	4	5	48	6.9
13	DWYER, Lashae	7-0	103:01	14.7	16-27	.593	1-3	.333	12-14	.857	6	10	16	2.3	14	1	12	11	1	8	45	6.4
12	WILLIAMS, Ja'Leah	7-7	183:57	26.3	15-46	.326	1-4	.250	6-8	.750	6	14	20	2.9	12	0	19	15	0	5	37	5.3
44	OLDACRE, Kyla	7-0	71:03	10.1	13-25	.520	0-0	.000	8-10	.800	9	10	19	2.7	15	0	1	10	1	6	34	4.9
15	CAVINDER, Hanna	6-0	89:57	15.0	9-22	.409	7-15	.467	3-4	.750	2	9	11	1.8	5	0	9	1	0	1	28	4.7
32	SPEARMAN, Lazaria	7-0	85:09	12.2	12-19	.632	0-1	.000	4-13	.308	7	14	21	3.0	15	0	0	7	2	4	28	4.0
5	ERJAVEC, Karla	7-6	158:42	22.7	11-40	.275	2-22	.091	1-2	.500	1	6	7	1.0	7	0	16	12	0	4	25	3.6
1	JOHNSON SIDI BABA, Moulayna	4-0	21:52	5.5	0-2	.000	0-0	.000	1-2	.500	0	5	5	1.3	1	0	0	2	0	0	1	0.3
0	SALGUES, Kenza	2-0	03:01	1.5	0-3	.000	0-3	.000	0-0	.000	0	0	0	0.0	0	0	0	0	0	0	0	0.0
Tea	am										7	13	20					8				
To	tal	7	1400		177-410	.432	41-126	.325	90-118	.763	73	174	247	35.3	119	2	106	112	8	60	485	69.3
Op	ponents	7	1400		163-400	.408	40-128	.313	86-119	.723	71	163	234	33.4	117	2	111	118	24	48	452	64.6

Team Statistics

	UM	OPF
Scoring	485	452
Points per game	69.3	64.6
Scoring margin	+4.7	-
Field goals-att	177-410	163-400
Field goal pct	.432	.408
3 point fg-att	41-126	40-128
3-point FG pct	.325	.313
3-pt FG made per game	5.9	5.7
Free throws-att	90-118	86-119
Free throw pct	.763	.723
F-Throws made per game	12.9	12.3
Rebounds	247	234
Rebounds per game	35.3	33.4
Rebounding margin	+1.9	-
Assists	106	111
Assists per game	15.1	15.9
Turnovers	112	118
Turnovers per game	16.0	16.9
Turnover margin	+0.9	-
Assist/turnover ratio	0.9	0.9
Steals	60	48
Steals per game	8.6	6.9
Blocks	8	24
Blocks per game	1.1	3.4
Winning streak	5	-
Home win streak	3	-
Attendance	7728	5092
Home games-Avg/Game	4-1932	3-1697
Neutral site-Avg/Game	-	0-0

Team Results

. cam mosants				
Date	Opponent		Score	Att.
12/21/2022	at Florida St.	L	85-92	3022
12/29/2022	Notre Dame	L	63-66	2153
01/01/2023	at Pittsburgh	W	74-67	636
01/05/2023	North Carolina	W	62-58	2044
01/08/2023	Virginia Tech	W	77-66	1639
01/12/2023	at Georgia Tech	W	69-60	1434
01/15/2023	Wake Forest	W	55-43	1892



				Total		3-Point	ers	Free thr	rows		Rebounds									
Opponent	Date	Score		FG-FGA	PCT	3FG-3FGA	PCT	FT-FTA	PCT	OFF	DEF	TOT	AVG	PF	Α	то	BLK	STL	PTS	AVG
UMES	11/07/2022	83-51	W	29-75	.387	6-30	.200	19-27	.704	26	26	52	52.0	16	16	20	5	15	83	83.0
Stetson	11/10/2022	80-56	W	26-56	.464	6-19	.316	22-31	.710	12	32	44	48.0	14	14	16	3	8	80	81.5
Boston U.	11/13/2022	81-46	W	31-70	.443	8-21	.381	11-12	.917	15	29	44	46.7	16	23	15	1	12	81	81.3
Fla. Atlantic	11/16/2022	75-42	W	31-73	.425	4-20	.200	9-15	.600	18	32	50	47.5	15	19	12	5	11	75	79.8
at DePaul	11/20/2022	83-98	L	28-59	.475	7-19	.368	20-26	.769	13	16	29	43.8	20	12	21	0	11	83	80.4
at Loyola Chicago	11/22/2022	63-45	W	29-62	.468	3-16	.188	2-3	.667	8	33	41	43.3	15	17	12	5	6	63	77.5
N.C. A&T	11/25/2022	97-54	W	33-62	.532	10-20	.500	21-30	.700	14	24	38	42.6	16	17	15	1	17	97	80.3
Columbia	11/27/2022	71-78	L	28-68	.412	5-16	.313	10-18	.556	14	29	43	42.6	21	12	14	4	8	71	79.1
Michigan	12/01/2022	64-76	L	24-57	.421	3-14	.214	13-21	.619	19	20	39	42.2	26	11	28	3	9	64	77.4
North Florida	12/04/2022	85-45	W	31-63	.492	12-32	.375	11-15	.733	15	20	35	41.5	13	21	14	1	18	85	78.2
Florida	12/11/2022	73-76	Lot	25-64	.391	8-25	.320	15-23	.652	18	23	41	41.5	19	15	15	2	6	73	77.7
at Florida St.	12/21/2022	85-92	L	31-73	.425	9-21	.429	14-17	.824	18	22	40	41.3	22	16	17	2	9	85	78.3
Notre Dame	12/29/2022	63-66	L	25-72	.347	2-14	.143	11-14	.786	14	23	37	41.0	18	13	13	2	15	63	77.2
at Pittsburgh	01/01/2023	74-67	W	27-60	.450	8-24	.333	12-18	.667	14	30	44	41.2	20	17	24	1	9	74	76.9
North Carolina	01/05/2023	62-58	W	21-51	.412	8-18	.444	12-16	.750	7	28	35	40.8	18	13	20	0	9	62	75.9
Virginia Tech	01/08/2023	77-66	W	26-49	.531	7-16	.438	18-21	.857	5	24	29	40.1	16	13	9	0	2	77	76.0
at Georgia Tech	01/12/2023	69-60	W	26-52	.500	5-17	.294	12-15	.800	6	20	26	39.2	13	18	15	1	9	69	75.6
Wake Forest	01/15/2023	55-43	W	21-53	.396	2-16	.125	11-17	.647	9	27	36	39.1	12	16	14	2	7	55	74.4
Total		1340		492-1119	.440	113-358	.316	243-339	.717	245	458	703	39.1	310	283	294	38	181	1340	74.4
Opponents		1119		406-997	.407	99-328	.302	208-296	.703	169	413	582	32.3	326	257	352	58	115	1119	62.2

Miami (FL) Averages

Games Played	Points/ game	FG Pct	3FG Pct	FT Pct	Rebounds/ game	Assists/ game	Turnovers/ game	Assist/Turnover ratio	Steals/ game	Blocks/ game
18	74.4	44.0	31.6	71.7	39.1	15.7	16.3	1.0	10.1	2.1



NC44 - UPPONENT GAME-BY-GAME -

				Tota	I	3-Point	ers	Free thi	ows		Rebo	ounds								
Opponent	Date	Score		FG-FGA	PCT	3FG-3FGA	PCT	FT-FTA	PCT	OFF	DEF	TOT	AVG	PF	Α	TO	BLK	STL	PTS	AVG
UMES	11/07/2022	83-51	W	18-51	.353	4-17	.235	11-16	.688	8	26	34	34.0	24	10	29	0	9	51	51.0
Stetson	11/10/2022	80-56	W	19-55	.345	8-25	.320	10-12	.833	5	21	26	30.0	23	17	17	0	4	56	53.5
Boston U.	11/13/2022	81-46	W	17-56	.304	4-14	.286	8-10	.800	10	21	31	30.3	15	12	23	5	3	46	51.0
Fla. Atlantic	11/16/2022	75-42	W	18-55	.327	2-16	.125	4-11	.364	8	28	36	31.8	18	8	21	3	4	42	48.8
at DePaul	11/20/2022	83-98	L	35-60	.583	11-23	.478	17-25	.680	12	21	33	32.0	20	18	20	2	9	98	58.6
at Loyola Chicago	11/22/2022	63-45	W	18-57	.316	3-14	.214	6-11	.545	11	24	35	32.5	13	9	16	4	5	45	56.3
N.C. A&T	11/25/2022	97-54	W	22-48	.458	5-19	.263	5-11	.455	6	18	24	31.3	21	14	30	3	4	54	56.0
Columbia	11/27/2022	71-78	L	26-63	.413	9-26	.346	17-26	.654	13	30	43	32.8	19	20	13	5	7	78	58.8
Michigan	12/01/2022	64-76	L	24-47	.511	4-11	.364	24-26	.923	3	18	21	31.4	17	17	19	4	10	76	60.7
North Florida	12/04/2022	85-45	W	20-44	.455	4-14	.286	1-4	.250	6	18	24	30.7	16	9	30	1	7	45	59.1
Florida	12/11/2022	73-76	Lot	26-61	.426	5-21	.238	19-25	.760	16	25	41	31.6	23	12	16	7	5	76	60.6
at Florida St.	12/21/2022	85-92	L	30-58	.517	9-15	.600	23-25	.920	7	24	31	31.6	17	18	16	6	6	92	63.3
Notre Dame	12/29/2022	63-66	L	27-58	.466	4-13	.308	8-15	.533	9	33	42	32.4	11	23	22	7	4	66	63.5
at Pittsburgh	01/01/2023	74-67	W	23-61	.377	6-19	.316	15-21	.714	11	22	33	32.4	17	10	20	4	12	67	63.7
North Carolina	01/05/2023	62-58	W	21-60	.350	8-27	.296	8-13	.615	10	21	31	32.3	16	12	15	1	8	58	63.3
Virginia Tech	01/08/2023	77-66	W	22-55	.400	6-21	.286	16-22	.727	10	18	28	32.1	19	15	9	3	5	66	63.5
at Georgia Tech	01/12/2023	69-60	W	23-53	.434	3-14	.214	11-13	.846	10	20	30	31.9	15	20	17	1	6	60	63.3
Wake Forest	01/15/2023	55-43	W	17-55	.309	4-19	.211	5-10	.500	14	25	39	32.3	22	13	19	2	7	43	62.2
Total		1119		406-997	.407	99-328	.302	208-296	.703	169	413	582	32.3	326	257	352	58	115	1119	62.2
Miami (FL)		1340		492-1119	.440	113-358	.316	243-339	.717	245	458	703	39.1	310	283	294	38	181	1340	74.4

Opponents Averages

	Games Played	Points/ game	FG Pct	3FG Pct	FT Pct	Rebounds/ game	Assists/ game	Turnovers/ game	Assist/Turnover ratio	Steals/ game	Blocks/ game
ĺ	18	62.2	40.7	30.2	70.3	32.3	14.3	19.6	0.7	6.4	3.2





INDIVIDUAL GAME HIGHS -



POINTS	28		Ja'Leah Williams vs Columbia (11/27/2022)
	25		Haley Cavinder vs Florida (12/11/2022)
	25		Latasha Lattimore vs Boston U. (11/13/2022)
	23		Jasmyne Roberts vs Virginia Tech (01/08/2023)
	23		Lashae Dwyer at Florida St. (12/21/2022)
FIELD GOALS MADE	10		Haley Cavinder vs Florida (12/11/2022)
	10		Ja'Leah Williams vs Columbia (11/27/2022)
	10		Latasha Lattimore vs Boston U. (11/13/2022)
FIELD GOAL ATTEMPTS	15		Haley Cavinder at Pittsburgh (01/01/2023)
TIELD GOAL ATTEMPTS	15		Haley Cavinder at Florida St. (12/21/2022)
FIELD GOAL PERCENTAGE (min 5 made)	1.000	(7-7)	Lazaria Spearman at DePaul (11/20/2022)
TILLD GOAL FERCENTAGE (IIIII 3 IIIaue)	.875	(7-8)	Lashae Dwyer vs Fla. Atlantic (11/16/2022)
3 PT FG MADE	.075	(7-0)	Jasmyne Roberts vs Virginia Tech (01/08/2023)
3 FT FG MADE	5		Haley Cavinder at Pittsburgh (01/01/2023)
	5		Haley Cavinder at Pittsburgh (01/01/2023) Haley Cavinder vs Florida (12/11/2022)
3 PT FG ATTEMPTS	11		
3 PI FG ATTEMPTS	8		Haley Cavinder at Pittsburgh (01/01/2023)
			Destiny Harden at Florida St. (12/21/2022)
	8		Haley Cavinder vs Florida (12/11/2022)
	8	(2.4)	Destiny Harden vs Florida (12/11/2022)
3 PT FG PERCENTAGE (min 2 made)	.750	(3-4)	Haley Cavinder vs N.C. A&T (11/25/2022)
	.750	(3-4)	Karla Erjavec vs Fla. Atlantic (11/16/2022)
	.750	(3-4)	Haley Cavinder vs Stetson (11/10/2022)
FREE THROWS MADE	8		Haley Cavinder at Georgia Tech (01/12/2023)
	8		Lashae Dwyer at Florida St. (12/21/2022)
	8		Destiny Harden vs Stetson (11/10/2022)
FREE THROW ATTEMPTS	11		Ja'Leah Williams vs Columbia (11/27/2022)
	11		Destiny Harden vs Stetson (11/10/2022)
FREE THROW PERCENTAGE (min 3 made)	1.000	(5-5)	Haley Cavinder vs Virginia Tech (01/08/2023)
	1.000	(5-5)	Lazaria Spearman at DePaul (11/20/2022)
	1.000	(4-4)	Haley Cavinder vs Wake Forest (01/15/2023)
	1.000	(4-4)	Haley Cavinder vs North Carolina (01/05/2023)
	1.000	(4-4)	Jasmyne Roberts vs North Carolina (01/05/2023)
	1.000	(4-4)	Ja'Leah Williams vs N.C. A&T (11/25/2022)
	1.000	(4-4)	Lashae Dwyer vs N.C. A&T (11/25/2022)
	1.000	(3-3)	Haley Cavinder vs Boston U. (11/13/2022)
	1.000	(3-3)	Haley Cavinder vs Stetson (11/10/2022)
REBOUNDS	11		Lazaria Spearman vs Florida (12/11/2022)
	10		Destiny Harden vs Columbia (11/27/2022)
	10		Lazaria Spearman vs Fla. Atlantic (11/16/2022)
	10		Latasha Lattimore vs Boston U. (11/13/2022)
	10		Destiny Harden vs UMES (11/07/2022)
ASSISTS	6		Destiny Harden vs Wake Forest (01/15/2023)
	6		Haley Cavinder at Pittsburgh (01/01/2023)
	6		Haley Cavinder vs Florida (12/11/2022)
STEALS	8		Lashae Dwyer vs North Florida (12/04/2022)
-	5		Destiny Harden vs Notre Dame (12/29/2022)
	5		Lashae Dwyer vs N.C. A&T (11/25/2022)
	5		a'Leah Williams vs UMES (11/07/2022)
энотѕ	2		Lola Pendande at Florida St. (12/21/2022)
NCAA	2		Latasha Lattimore vs Michigan (12/01/2022)
•	2 2		Lola Pendande vs Columbia (11/27/2022)
	2		Latasha Lattimore at Loyola Chicago (11/22/2022)
	2		Destiny Harden vs UMES (11/07/2022)
FOULS	5		Jasmyne Roberts vs North Carolina (01/05/2023)
			Lashae Dwyer at Florida St. (12/21/2022)
	5		
	5		Lola Pendande vs Michigan (12/01/2022) Lola Pendande vs Columbia (11/27/2022)

POINTS	36		Darrione Rogers at DePaul (11/20/2022)
POINTS	35		
			Aneesah Morrow at DePaul (11/20/2022)
	26 25		Leigha Brown vs Michigan (12/01/2022)
			Makayla Timpson at Florida St. (12/21/2022)
	25		Jaida Patrick vs Columbia (11/27/2022)
FIELD GOALS MADE	13		Aneesah Morrow at DePaul (11/20/2022)
	12		Darrione Rogers at DePaul (11/20/2022)
FIELD GOAL ATTEMPTS	28		Aneesah Morrow at DePaul (11/20/2022)
	18		Deja Kelly vs North Carolina (01/05/2023)
FIELD GOAL PERCENTAGE (min 5 made)	.857	(12-14)	Darrione Rogers at DePaul (11/20/2022)
3 PT FG MADE	.818	(9-11)	Jazmin Harris vs N.C. A&T (11/25/2022)
S PI FG MADE			Darrione Rogers at DePaul (11/20/2022)
	3		Georgia Amoore vs Virginia Tech (01/08/2023)
	3		Maliyah Johnson at Pittsburgh (01/01/2023)
	3		Mariana Valenzuela at Florida St. (12/21/2022)
			Kirsten Deans vs Florida (12/11/2022)
	3		Jaida Patrick vs Columbia (11/27/2022)
	3		Hannah Pratt vs Columbia (11/27/2022)
			Kelsi Mingo vs Boston U. (11/13/2022)
	3		Khamya McNeal vs Stetson (11/10/2022)
B PT FG ATTEMPTS	11		Georgia Amoore vs Virginia Tech (01/08/2023)
	10		Abbey Hsu vs Columbia (11/27/2022)
PT FG PERCENTAGE (min 2 made)	1.000	(2-2)	O'Mariah Gordon at Florida St. (12/21/2022)
	1.000	(2-2)	Jaelyn Swann vs North Florida (12/04/2022)
REE THROWS MADE	12		Leigha Brown vs Michigan (12/01/2022)
	10		Ta'Niya Latson at Florida St. (12/21/2022)
FREE THROW ATTEMPTS	12		Leigha Brown vs Michigan (12/01/2022)
	11		Cayla King vs Virginia Tech (01/08/2023)
FREE THROW PERCENTAGE (min 3 made)	1.000	(12-12)	Leigha Brown vs Michigan (12/01/2022)
	1.000	(10-10)	Ta'Niya Latson at Florida St. (12/21/2022)
	1.000	(6-6)	Sara Bejedi at Florida St. (12/21/2022)
	1.000	(5-5)	Makayla Timpson at Florida St. (12/21/2022)
	1.000	(5-5)	Leilani Correa vs Florida (12/11/2022)
	1.000	(5-5)	Jaelyn Talley vs Stetson (11/10/2022)
	1.000	(4-4)	Olivia Miles vs Notre Dame (12/29/2022)
	1.000	(4-4)	Laila Phelia vs Michigan (12/01/2022)
	1.000	(3-3)	Eva Hodgson vs North Carolina (01/05/2023)
REBOUNDS	11		Kayla Blackshear at Georgia Tech (01/12/2023)
	11		Maddy Westbeld vs Notre Dame (12/29/2022)
ASSISTS	9		Olivia Miles vs Notre Dame (12/29/2022)
	7		Darrione Rogers at DePaul (11/20/2022)
STEALS	4		Aneesah Morrow at DePaul (11/20/2022)
	4		Anaya Peoples at DePaul (11/20/2022)
SHOTS	4		Makayla Timpson at Florida St. (12/21/2022)
NC44	3		Liatu King at Pittsburgh (01/01/2023)
*	3		Maddy Westbeld vs Notre Dame (12/29/2022)
	3		Tatyana Wyche vs Florida (12/11/2022)
TURNOVERS	11		Zamara Haynes vs UMES (11/07/2022)
OULS	8		Sydney Johnson vs Boston U. (11/13/2022)
-OULS	5		Taylor Soule vs Virginia Tech (01/08/2023)
	5		Elizabeth Kitley vs Virginia Tech (01/08/2023)
	5		Maleia Bracone vs N.C. A&T (11/25/2022)
	5		Dyllan Hanna vs Fla. Atlantic (11/16/2022)
	5		Maren Durant vs Boston U. (11/13/2022)
	5		Jordan Peete vs Stetson (11/10/2022)
	5		Khamya McNeal vs Stetson (11/10/2022)







POINTS	97		N.C. A&T (11/25/2022)
	85		at Florida St. (12/21/2022)
	85		North Florida (12/04/2022)
	83		at DePaul (11/20/2022)
	83		UMES (11/07/2022)
FIELD GOALS MADE	33		N.C. A&T (11/25/2022)
	31		at Florida St. (12/21/2022)
	31		North Florida (12/04/2022)
	31		Fla. Atlantic (11/16/2022)
	31		Boston U. (11/13/2022)
FIELD GOAL ATTEMPTS	75		UMES (11/07/2022)
	73		at Florida St. (12/21/2022)
	73		Fla. Atlantic (11/16/2022)
FIELD GOAL PERCENTAGE	.532	(33-62)	N.C. A&T (11/25/2022)
	.531	(26-49)	Virginia Tech (01/08/2023)
3 PT FG MADE	12		North Florida (12/04/2022)
	10		N.C. A&T (11/25/2022)
3 PT FG ATTEMPTS	32		North Florida (12/04/2022)
	30		UMES (11/07/2022)
3 PT FG PERCENTAGE	.500	(10-20)	N.C. A&T (11/25/2022)
	.444	(8-18)	North Carolina (01/05/2023)
FREE THROWS MADE	22		Stetson (11/10/2022)
	21		N.C. A&T (11/25/2022)
FREE THROW ATTEMPTS	31		Stetson (11/10/2022)
	30		N.C. A&T (11/25/2022)
FREE THROW PERCENTAGE	.917		Boston U. (11/13/2022)
	.857	(18-21)	Virginia Tech (01/08/2023)
REBOUNDS	52		UMES (11/07/2022)
	50		Fla. Atlantic (11/16/2022)
ASSISTS	23		Boston U. (11/13/2022)
	21		North Florida (12/04/2022)
STEALS	18		North Florida (12/04/2022)
	17		N.C. A&T (11/25/2022)
BLOCKED SHOTS	5		at Loyola Chicago (11/22/2022)
	5		Fla. Atlantic (11/16/2022)
	5		UMES (11/07/2022)
TURNOVERS	28		Michigan (12/01/2022)
	24		at Pittsburgh (01/01/2023)
FOULS	26		Michigan (12/01/2022)
	1 22		at Flavida Ct. (12/21/2022)

NC	лд
W	•

Miami (FL) - Game Lows			
POINTS	55		Wake Forest (01/15/2023)
	62		North Carolina (01/05/2023)
	63		Notre Dame (12/29/2022)
	63		at Loyola Chicago (11/22/2022)
	64		Michigan (12/01/2022)
FIELD GOALS MADE	21		Wake Forest (01/15/2023)
	21		North Carolina (01/05/2023)
FIELD GOAL ATTEMPTS	49		Virginia Tech (01/08/2023)
	51		North Carolina (01/05/2023)
FIELD GOAL PERCENTAGE	.347	(25-72)	Notre Dame (12/29/2022)
	.387	(29-75)	UMES (11/07/2022)
3 PT FG MADE	2		Wake Forest (01/15/2023)
	2		Notre Dame (12/29/2022)
3 PT FG ATTEMPTS	14		Notre Dame (12/29/2022)
	14		Michigan (12/01/2022)
3 PT FG PERCENTAGE	.125	(2-16)	Wake Forest (01/15/2023)
	.143	(2-14)	Notre Dame (12/29/2022)
FREE THROWS MADE	2		at Loyola Chicago (11/22/2022)
	9		Fla. Atlantic (11/16/2022)
FREE THROW ATTEMPTS	3		at Loyola Chicago (11/22/2022)
	12		Boston U. (11/13/2022)
FREE THROW PERCENTAGE	.556		Columbia (11/27/2022)
	.600	(9-15)	Fla. Atlantic (11/16/2022)
REBOUNDS	26		at Georgia Tech (01/12/2023)
	29		Virginia Tech (01/08/2023)
	29		at DePaul (11/20/2022)
ASSISTS	11		Michigan (12/01/2022)
	12		Columbia (11/27/2022)
	12		at DePaul (11/20/2022)
STEALS	2		Virginia Tech (01/08/2023)
	6		Florida (12/11/2022)
	6		at Loyola Chicago (11/22/2022)
BLOCKED SHOTS	0		Virginia Tech (01/08/2023)
	0		North Carolina (01/05/2023)
	0		at DePaul (11/20/2022)
TURNOVERS	9		Virginia Tech (01/08/2023)
	12		at Loyola Chicago (11/22/2022)
	12		Fla. Atlantic (11/16/2022)
FOULS	12		Wake Forest (01/15/2023)
	13		at Georgia Tech (01/12/2023)
	13		North Florida (12/04/2022)



Opponent - Game Highs			
POINTS	98		at DePaul (11/20/2022)
	92		at Florida St. (12/21/2022)
	78		Columbia (11/27/2022)
	76		Florida (12/11/2022)
	76		Michigan (12/01/2022)
FIELD GOALS MADE	35		at DePaul (11/20/2022)
	30		at Florida St. (12/21/2022)
FIELD GOAL ATTEMPTS	63		Columbia (11/27/2022)
	61		at Pittsburgh (01/01/2023)
	61		Florida (12/11/2022)
FIELD GOAL PERCENTAGE	.583	(35-60)	at DePaul (11/20/2022)
	.517	(30-58)	at Florida St. (12/21/2022)
3 PT FG MADE	11		at DePaul (11/20/2022)
	9		at Florida St. (12/21/2022)
	9		Columbia (11/27/2022)
3 PT FG ATTEMPTS	27		North Carolina (01/05/2023)
	26		Columbia (11/27/2022)
3 PT FG PERCENTAGE	.600	(9-15)	at Florida St. (12/21/2022)
	.478	(11-23)	at DePaul (11/20/2022)
FREE THROWS MADE	24		Michigan (12/01/2022)
	23		at Florida St. (12/21/2022)
FREE THROW ATTEMPTS	26		Michigan (12/01/2022)
	26		Columbia (11/27/2022)
FREE THROW PERCENTAGE	.923	(24-26)	Michigan (12/01/2022)
	.920	(23-25)	at Florida St. (12/21/2022)
REBOUNDS	43		Columbia (11/27/2022)
	42		Notre Dame (12/29/2022)
ASSISTS	23		Notre Dame (12/29/2022)
	20		at Georgia Tech (01/12/2023)
	20		Columbia (11/27/2022)
STEALS	12		at Pittsburgh (01/01/2023)
	10		Michigan (12/01/2022)
BLOCKED SHOTS	7		Notre Dame (12/29/2022)
	7		Florida (12/11/2022)
TURNOVERS	30		North Florida (12/04/2022)
	30		N.C. A&T (11/25/2022)
FOULS	24		UMES (11/07/2022)
	23		Florida (12/11/2022)
	23		Stetson (11/10/2022)



Opponent - Game Lows			
POINTS	42		Fla. Atlantic (11/16/2022)
	43		Wake Forest (01/15/2023)
	45		North Florida (12/04/2022)
	45		at Loyola Chicago (11/22/2022)
	46		Boston U. (11/13/2022)
FIELD GOALS MADE	17		Wake Forest (01/15/2023)
	17		Boston U. (11/13/2022)
FIELD GOAL ATTEMPTS	44		North Florida (12/04/2022)
	47		Michigan (12/01/2022)
FIELD GOAL PERCENTAGE	.304	(17-56)	Boston U. (11/13/2022)
	.309		
3 PT FG MADE	2	,,	Fla. Atlantic (11/16/2022)
	3		at Georgia Tech (01/12/2023)
	3		at Loyola Chicago (11/22/2022)
3 PT FG ATTEMPTS	11		Michigan (12/01/2022)
	13		Notre Dame (12/29/2022)
3 PT FG PERCENTAGE	.125	(2-16)	Fla. Atlantic (11/16/2022)
	.211	(4-19)	Wake Forest (01/15/2023)
FREE THROWS MADE	1	(1 15)	North Florida (12/04/2022)
THE THOUSE HADE	4		Fla. Atlantic (11/16/2022)
FREE THROW ATTEMPTS	4		North Florida (12/04/2022)
TREE THROW ATTEMPTS	10		Wake Forest (01/15/2023)
	10		Boston U. (11/13/2022)
FREE THROW PERCENTAGE	.250	(1-4)	North Florida (12/04/2022)
THE THOU PENCENTAGE	.364	(4-11)	Fla. Atlantic (11/16/2022)
REBOUNDS	21	(111)	Michigan (12/01/2022)
	24		North Florida (12/04/2022)
	24		N.C. A&T (11/25/2022)
ASSISTS	8		Fla. Atlantic (11/16/2022)
A001010	9		North Florida (12/04/2022)
	9		at Loyola Chicago (11/22/2022)
STEALS	3		Boston U. (11/13/2022)
J. LALD	4		Notre Dame (12/29/2022)
	4		N.C. A&T (11/25/2022)
	4		Fla. Atlantic (11/16/2022)
	4		Stetson (11/10/2022)
BLOCKED SHOTS	0		Stetson (11/10/2022)
DECORED SHOTS	0		UMES (11/07/2022)
TURNOVERS	9		Virginia Tech (01/08/2023)
IUNNUVENS	13		Columbia (11/27/2022)
FOULS	11		Notre Dame (12/29/2022)
FOULS	11		at Loyola Chicago (11/22/2022)
	13		at Loyola Cilicago (11/22/2022)





POINTS-REBOUNDS-ASSISTS

Opponent	Date	Score		0	1	3	4	5	12	13	14	15	21	32
Орропенс	Date	Score		SALGUES,KE	JOHNSON SI	HARDEN,DES	ROBERTS,JA	ERJAVEC,KA	WILLIAMS,J	DWYER,LASH	CAVINDER,H	CAVINDER,H	PENDANDE,L	SPEARMAN,L
UMES	11/07/2022	83-51	W	0-1-0	DNP	13-10-3	12-5-1	0-3-2	14-5-3	5-2-1	9-4-1	8-2-2	5-6-1	6-4-1
Stetson	11/10/2022	80-56	W	DNP	DNP	12-6-2	5-3-0	6-4-2	14-3-1	2-1-0	18-4-2	0-3-4	14-7-2	7-8-0
Boston U.	11/13/2022	81-46	W	0-0-2	DNP	14-4-4	2-4-1	0-2-4	6-4-2	4-2-0	9-5-5	5-1-5	6-2-0	10-8-0
Fla. Atlantic	11/16/2022	75-42	W	0-2-0	DNP	3-2-1	2-6-2	11-1-2	6-4-4	14-4-5	7-6-4	4-2-0	6-6-0	15-10-0
at DePaul	11/20/2022	83-98	L	DNP	DNP	18-6-0	6-3-0	0-0-4	14-3-3	6-5-1	11-4-2	0-0-1	7-2-1	19-1-0
at Loyola Chicago	11/22/2022	63-45	W	0-1-0	DNP	12-4-3	4-3-1	5-2-4	6-4-3	6-5-1	2-6-3	9-5-1	10-2-1	3-2-0
N.C. A&T	11/25/2022	97-54	W	3-0-0	3-1-0	8-0-2	9-5-2	8-4-3	10-3-3	11-1-2	11-2-1	6-3-3	9-4-0	12-5-0
Columbia	11/27/2022	71-78	L	DNP	0-1-0	11-10-3	5-3-1	3-4-1	28-2-4	9-6-2	7-5-0	0-0-0	4-6-1	0-1-0
Michigan	12/01/2022	64-76	L	DNP	DNP	13-4-3	3-1-0	4-1-0	0-3-2	12-8-0	17-6-3	0-0-0	6-4-1	4-7-2
North Florida	12/04/2022	85-45	W	8-1-0	DNP	9-4-2	8-2-4	0-0-1	8-4-1	20-1-3	10-5-4	11-4-2	7-3-2	4-4-2
Florida	12/11/2022	73-76	Lot	DNP	0-0-0	18-7-2	4-4-1	3-1-0	10-3-4	0-0-0	25-4-6	0-1-0	3-6-2	10-11-0
at Florida St.	12/21/2022	85-92	L	0-0-0	0-0-0	20-5-1	2-3-1	4-0-2	11-7-4	23-4-4	17-8-3	0-2-1	6-8-0	0-2-0
Notre Dame	12/29/2022	63-66	L	DNP	DNP	12-9-2	7-6-1	6-3-3	0-2-3	10-5-2	12-5-2	DNP	8-2-0	4-1-0
at Pittsburgh	01/01/2023	74-67	W	DNP	0-0-0	4-4-2	15-9-2	4-2-2	0-3-1	2-2-2	21-9-6	0-0-1	18-3-1	3-5-0
North Carolina	01/05/2023	62-58	W	DNP	1-2-0	DNP	10-9-2	7-0-3	6-2-2	0-0-0	16-4-3	9-3-2	4-2-0	7-7-0
Virginia Tech	01/08/2023	77-66	W	DNP	0-3-0	DNP	23-8-1	2-2-2	8-1-2	6-0-1	19-4-4	4-1-2	6-3-1	0-0-0
at Georgia Tech	01/12/2023	69-60	W	DNP	DNP	13-3-3	7-6-1	2-0-1	4-1-3	4-4-3	14-3-3	11-3-3	4-2-1	8-1-0
Wake Forest	01/15/2023	55-43	W	0-0-0	DNP	13-3-6	5-5-1	0-0-3	8-4-4	0-1-0	9-3-1	4-2-0	2-2-1	6-5-0
	:	:		1										

					<u>: : : : : : : : : : : : : : : : : : : </u>
Opponent	Date	Score		35 LATTIMORE,	44 OLDACRE,KY
UMES	11/07/2022	83-51	W	11-5-1	DNP
Stetson	11/10/2022	80-56	W	2-2-1	DNP
Boston U.	11/13/2022	81-46	W	25-10-0	DNP
Fla. Atlantic	11/16/2022	75-42	W	7-1-1	DNP
at DePaul	11/20/2022	83-98	L	2-0-0	DNP
at Loyola Chicago	11/22/2022	63-45	W	6-2-0	DNP
N.C. A&T	11/25/2022	97-54	W	7-6-1	DNP
Columbia	11/27/2022	71-78	L	4-1-0	DNP
Michigan	12/01/2022	64-76	L	5-2-0	DNP
North Florida	12/04/2022	85-45	W	DNP	DNP
Florida	12/11/2022	73-76	Lot	DNP	DNP
at Florida St.	12/21/2022	85-92	L	DNP	2-0-0
Notre Dame	12/29/2022	63-66	L	DNP	4-2-0
at Pittsburgh	01/01/2023	74-67	W	DNP	7-5-0
North Carolina	01/05/2023	62-58	W	DNP	2-3-1
Virginia Tech	01/08/2023	77-66	W	DNP	9-4-0
at Georgia Tech	01/12/2023	69-60	W	DNP	2-0-0
Wake Forest	01/15/2023	55-43	W	DNP	8-5-0





Official Basketball Box Score - Final UMES at Miami (FL)

25.09

28.69

25.09 509 NC44

NO. Name

NC44

3 Destiny Harden 21 Lola Pendande

Official Basketball Box Score - Final Stetson at Miami (FL)

23.1% 37.5% 100%

t FG%

3PT% FT%

`																Offic	cials: I	Eric B	rewto
UME	S - 51	Re	cord: 0-	1															
			FG	3P	FT	Re	bou	nds	Fo	uls	ΤP	۸.	то	ет	Blo	cks	+/-	Г	SI
NO.	. Name	Min	M-A	M-A	M-A	OR	DR	TOT	PF	FD	11	AS	10	31	BS	BA	+/-	15	t F
2	Mahogany Lester C	19:41	2-3	0-0	0-0	0	0	0	3	2	4	0	1	2	0	0	-11		3F
21	Ariana Seawell C	19:00	4-5	0-0	0-0	1	6	7	4	0	8	0	2	1	0	0	-12		F
5	Mya Thomas C	28:31	4-12	1-3	0-0	0	4	4	0	1	9	4	2	0	0	2	-13	21	nd F
11	Zamara Haynes C	28:26	2-13	1-5	6-8	0	1	1	4	7	11	3	11	2	0	0	-28		31
25	Ashanti Lynch C	25:58	2-5	0-3	0-0	0	4	4	4	1	4	1	2	1	0	0	-17		F
4	Ja'la Bannerman	23:54	1-5	1-2	4-6	0	2	2	2	3	7	0	4	1	0	2	-27	31	d F
33	Lainey Allen	17:36	0-1	0-0	0-0	1	1	2	1	0	0	0	1	0	0	1	-21	Ш	31
44	Japria Grady	03:23	0-0	0-0	0-0	0	0	0	0	0	0	0	0	0	0	0	0		F
14	Makayla Adams	08:46	1-4	1-4	0-0	0	0	0	2	0	3	0	2	0	0	0	-20	41	h F
24	Lesley Thomas	12:31	1-2	0-0	0-0	1	1	2	3	1	2	0	0	1	0	0	-13	П	31
30	Kiarra Kennedy	03:24	0-0	0-0	1-2	0	0	0	1	1	1	0	0	1	0	0	1		F
35	Dakieren Turner	03:24	1-1	0-0	0-0	0	1	1	0	0	2	1	1	0	0	0	1	G	M F
12	Asia Pearly	02:43	0-0	0-0	0-0	0	0	0	0	0	0	0	0	0	0	0	0	Iľ	3F
22	Amiaya Morgan	02:43	0-0	0-0	0-0	0	0	0	0	0	0	1	0	0	0	0	0		F
Tea	m					5	6	11			0		3					-	
Tota	nls		18-51	4-17	11-16	8	26	34	24	16	51	10	29	9	0	5	-32		

3PT% FT% FG% 3PT% FG% 3PT% FG% 3PT% FT% FG% 3PT% FF% 3-12 0-4 1-2 4-14 2-7 3-4 5-11 1-4 3-6 18-51 4-17

Shooting By Period

6-14 42.99

			FG	3P	FT	Re	bοι	ınds	Fo	uls	тр	TD AC	TPIAS	TD AC		ет	Blo	cks	+/-
NO.	Name	Min	M-A	M-A	M-A	OR	DR	TOT	PF	FD	11	AS	10	31	BS	BA	+/-		
11	Skylar Treadwell F	34:27	2-6	0-4	0-0	0	8	8	2	0	4	2	0	0	0	0	-26		
33	Jaelyn Talley F	35:32	5-14	0-2	5-5	0	3	3	2	6	15	3	2	0	0	1	-26		
1	Jordan Peete G	19:13	2-4	2-3	0-0	1	1	2	5	0	6	0	0	0	0	0	-8		
4	Alyssa Hargrove G	21:37	2-9	0-3	1-1	0	2	2	1	2	5	2	1	1	0	1	-14		
5	Kiya Turner G	22:06	2-8	2-4	0-0	0	2	2	4	1	6	3	3	0	0	1	-8		
23	Khamya McNeal	24:04	4-7	3-4	4-6	0	3	3	5	3	15	2	3	3	0	0	-21		
2	Sydney Gouard	12:33	1-2	0-0	0-0	1	1	2	1	2	2	2	1	0	0	0	0		
22	Anabel Ellison	21:21	1-5	1-5	0-0	0	1	1	2	0	3	2	3	0	0	0	-16		
25	Dejaan Schuler	09:07	0-0	0-0	0-0	0	0	0	1	0	0	1	0	0	0	0	-1		
Tean	n					3	0	3			0		4						
Tota	ls		19-55	8-25	10-12	5	21	26	23	14	56	17	17	4	0	3	-24		
												T	echn	ical	Fou	ls::N	ONE		

FT% 1-2
yrd FG% 7-16
3PT% 2-8
FT% 2-3
yth FG% 4-13
3PT% 3-7
FT% 6-6
GM FG% 19-55
3PT% 8-25
FT% 10-12 43.8% 25.0% 66.7% 30.8% 42.9% 100% 34.5%

3-8 1-1 5-13 0-2 1-2 38.5% 0.0% 50%

83.3%

7-12 2-3 3-4

5-10 0-3 5-8 7-20 1-6 8-11 3PT% FT% FG%

3PT% FT%

nd FG% 5-10 50.0%

3PT% FT%

F1% Ith FG% 3PT% FT% GM FG% 3PT% FT% 8-11 7-14 3-7 6-8 26-56 6-19 22-31 72.7% 50.0% 42.9% 75% 46.4% 31.6% 71.0%

58.3% 66.7%

75%

0.0% 62.5% 35.0%

16.7% 72.7%

liam	i (FL) - 83		Re	cord: 1-	0																			
				FG	3P	FT	Re	Rebounds Fouls		Fouls		Fouls		s Fouls		s Fouls		ΤP	AS	то	ет	Blo	cks	+/-
NO.	Name		Min	M-A	M-A	M-A	OR	DR	TOT	PF	FD	11-	AS	10	31	BS	BA	+/-						
3	Destiny Harden	П	20:39	5-11	0-2	3-4	5	5	10	0	4	13	3	0	1	2	0	20						
21	Lola Pendande	F	22:14	2-7	0-0	1-2	4	2	6	4	1	5	1	1	2	0	0	16						
5	Karla Erjavec	G	22:05	0-6	0-5	0-0	0	3	3	0	0	0	2	4	2	0	0	21						
12	Ja'Leah Williams	G	22:19	6-7	1-2	1-1	0	5	5	2	1	14	3	2	5	1	0	27						
14	Haley Cavinder	G	17:57	3-6	3-6	0-0	4	0	4	1	2	9	1	2	1	0	0	21						
32	Lazaria Spearman		18:21	2-7	0-1	2-3	3	1	4	3	4	6	1	3	2	0	0	20						
4	Jasmyne Roberts		20:16	4-10	1-4	3-4	3	2	5	1	4	12	1	4	0	1	0	6						
15	Hanna Cavinder		23:21	2-6	1-5	3-4	0	2	2	0	3	8	2	1	1	0	0	10						
35	Latasha Lattimore		10:11	3-5	0-0	5-7	4	1	5	1	4	11	1	1	0	1	0	15						
13	Lashae Dwyer		14:24	2-5	0-1	1-2	0	2	2	3	1	5	1	1	1	0	0	8						
0	Kenza Salgues		08:13	0-5	0-4	0-0	1	0	1	1	0	0	0	1	0	0	0	-4						
Tear	Team						2	3	5			0		0										
Tota	ls			29-75	6-30	19-27	26	26	52	16	24	83	16	20	15	5	0	32						

 Points from
 MES
 MIA

 Turnovers
 15
 37

 Paint
 16
 42

 Second Chance
 7
 25

Turnovers

T /-	ŀ	st	FG%	7-20	35.0%	
20	П		3PT%	3-9	33.3%	
16	П		FT%	3-7	42.9%	
21	1	2 nd	FG%	7-19	36.8%	
27	Ш		3PT%	1-8	12.5%	
21	Ш		FT%	8-8	100%	
20	١,	3rd	FG%	10-19	52.6%	
6	П		3PT%	1-5	20.0%	
10	П		FT%	7-10	70%	
15	Į,	‡th	FG%	5-17	29.4%	
8	Ш		3PT%	1-8	12.5%	
-4	Ш		FT%	1-2	50%	
	ı	GM	FG%	29-75	38.7%	
32	Ш		3PT%	6-30	20.0%	
NE	L		FT%	19-27	70.4%	
			Dead	Ball Rebo	ounds: 2, 1	

st FG%	7-20	35.0%
3PT%	3-9	33.3%
FT%	3-7	42.9%
nd FG%	7-19	36.8%
3PT%	1-8	12.5%
FT%	8-8	100%
rd FG%	10-19	52.6%
3PT%	1-5	20.0%
FT%	7-10	70%
th FG%	5-17	29.4%
3PT%	1-8	12.5%
FT%	1-2	50%
M FG%	29-75	38.7%
3PT%	6-30	20.0%
FT%	19-27	70.4%
Dead	Ball Rebo	unds: 2, 1

	STE	MIA	Points fro
Biggest lead	1 (1 st 10:00)	26 (4 th 1:14)	Turnovers
Best Scoring Run	9(3 rd 2:29)	10(1st 3:32)	Paint
Lead Changes		Second C	
Times Tied	(Fast Brea	
Time with Lead	01:02	38:58	Bench

F 20:30 F 20:52 G 22:41 G 21:20 G 25:54 15:00 25:34 19:08 15:16

2-4 7-9 2-7 5-12 6-9 1-3 0-4 2-4 0-1

1-3

oints from	STE	MIA	Period by Period Scoring									
urnovers	10	26		1st	2nd	3rd	4th	TOT				
Paint	18	34		-								
Second Chance	2	16	STE	10	11	18	17	56				
ast Breaks	6	12	MIA	10	15	23	22	90				

0-1 2-2 2-5 3-3 2-2 0-0 3-5 2-2

0-0

2-3 3-4 1-2 0-4 0-0 0-1

Best Scoring Run 5(1st 1:50) 10(2nd 2:10)

4 (1st 8:13) 37 (4th 9:37)

Official Basketball Box Score - Fina **Boston U. at Miami (FL)** 11/13/22 Watsco Center, Coral Gables, F 2022-23 Women's Basketball

Period by Period Scoring

1st 2nd 3rd 4th TOT MES 17 7 13 14 51

MIA 20 23 28 12 83

Official Basketball Box Score - Final Fla. Atlantic at Miami (FL) 1/16/22 Watsco Center, Coral Gables, Fi: 2022-23 Women's Basketball

Game Time: 6:00 PM	
Game Duration: 1:49	
Attendance: 1,585	

١	MC	AA,
	Bosto	on U 46
	NO.	Name
	11	Caitlin W
	33	Maren D
	4.4	Condense

Biggest lead

Lead Changes

FG M-A TP AS TO ST 0-0 1-2 0-0 0-0 1-3 2-2 0-5 3-4 0-1 0-0 0-0 0-0 0-0 2-2 0-1 0-0 0-0 0-0 3-4 0-0 4 0 3 1 2 0 1 1 0 0) 2) 0 0 0 1 0 0 2 0 0 0 0 1 0 0 0 1 1 31:59 18:49 3-10 1-7 4-14 1-7 0-2 1-1 0-1 3-7 0-0 4-7 3 8 3 1 1 1 0 0 1 0 0 0 0 0 3PT%
FT%
and FG%
3PT%
FT%
rd FG%
3PT%
FT%
th FG%
3PT%
FT%
iM FG%
3PT%
FT% 0-3 0-0 0.09 urant 14 Sydney Johnson22 Maggie Pina 30:01 4-15 66.79 759 15.49 0.09 G 27:01 2-3 3-4 2-13 0-2 3-4 7-16 2-6 2-2 17-56 4-14 8-10 22 Maggie Pina
30 Lauren Davenport
4 Liz Shean
40 Sophie Beneventine
44 Sam Crispe
2 Anastasiia Semenova
3 Kelsi Mingo 16:03 13:07 19:34 21:10 08:02 14:14 75% 43.8% 33.3% 100% 30.4% 28.6% 80.0%

																		Dead	Ball Rebo	ounds: 2, 1
Miam	ii (FL) - 81	Re	cord: 3-	٥																
			FG	3P	FT	Re	bou	ınds	Fo	uls	то	AS	то!	ет	Blo	cks	+/-	Shooti	ing By Pe	riod
NO.	. Name	Min	M-A	M-A	M-A	OR	DR	TOT	PF	FD	1-	AS	10	31	BS	BA	+/-	1 st FG%	9-17	52.9%
3	Destiny Harden F	22:53	5-10	4-6	0-0	0	4	4	2	1	14	4	1	4	0	1	30	3PT%	1-2	50.0%
21	Lola Pendande F	10:16	2-4	0-0	2-2	0	2	2	2	2	6	0	3	0	0	1	12	FT%	3-3	100%
5	Karla Erjavec G	21:51	0-2	0-2	0-0	0	2	2	1	0	0	4	2	1	0	0	21	2 nd FG%	6-17	35.3%
12	Ja'Leah Williams G	22:01	3-8	0-0	0-0	2	2	4	1	3	6	2	1	2	0	0	32	3PT%	2-6	33.3%
14	Haley Cavinder G	23:20	2-5	2-5	3-3	1	4	5	2	3	9	5	0	2	0	0	28	FT%	4-5	80%
15	Hanna Cavinder	21:37	2-5	1-2	0-0	0	1	1	1	1	5	5	2	2	0	0	14	3rd FG%	10-17	58.8%
32	Lazaria Spearman	14:09	4-8	0-1	2-2	3	5	8	4	1	10	0	3	0	0	1	4	3PT%	4-7	57.1%
4	Jasmyne Roberts	20:31	1-6	0-2	0-0	2	2	4	2	1	2	1	0	0	0	0	11	FT%	0-0	0%
35	Latasha Lattimore	21:55	10-14	1-1	4-5	4	6	10	1	3	25	0	1	0	1	1	23	4th FG%	6-19	31.6%
13	Lashae Dwyer	16:17	2-6	0-0	0-0	1	1	2	0	0	4	0	1	1	0	1	3	3PT%	1-6	16.7%
0	Kenza Salgues	05:10	0-2	0-2	0-0	0	0	0	0	0	0	2	0	0	0	0	-3	FT%	4-4	100%
Tear	n					2	0	2			0		1					GM FG%	31-70	44.3%
Tota	ıls		31-70	8-21	11-12	15	29	44	16	15	81	23	15	12	1	5	35	3PT%	8-21	38.1%
						_	_	_	_	_		_		_		_	_			

			TO:					-		27	12		iore
		3	oring	d Sc	erio	bv P	iod	Per	A	MI	BOS		from
F	ONE	s::N0	Foul	ical I	chn	Te							
3F	35	5	1	12	15	23	81	15	16	44	29	15	11-12
GM F					1		0			2	0	2	
F	-3	0	0	0	0	2	0	0	0	0	0	0	0-0
31	3	1	0	1	1	0	4	0	0	2	1	1	0-0
4th F	23	1	1	0	1	0	25	3	1	10	6	4	4-5
F	1.1	U	U	U	U		~		-	4	~	-	0.0

la. A	tlantic - 42	Re	cord: 1-	1																	
			FG	3P	FT	Re	ebou	nds	Fo	uls	ΤP	40	то	ет	Blo	cks	+/-	Г	Shootin	g By Pe	riod
NO.	Name	Min	M-A	M-A	M-A	OR	DR	TOT	PF	FD	11-	AS	10	31	BS	BA	+/-	15	t FG%	4-11	36.4%
30	Janeta Rozentale F	18:27	5-8	1-2	0-0	0	1	1	2	2	11	0	3	1	1	0	-13	ı	3PT%	0-2	0.0%
22	Dyllan Hanna C	18:06	1-1	0-0	0-0	1	1	2	5	1	2	0	2	1	0	0	-21	ı	FT%	2-2	100%
1	Devyn Scott G	22:59	2-6	0-1	0-4	0	4	4	0	4	4	2	5	1	0	1	-25	2 ^r	d FG%	4-15	26.7%
20	Joiya Maddox G	19:14	1-8	0-4	1-1	0	4	4	2	1	3	1	1	0	0	0	-14		3PT%	0-6	0.0%
34	Alexa Zaph G	28:42	3-11	0-3	2-2	0	6	6	1	2	8	2	1	1	0	1	-11		FT%	0-6	0%
15	Sofia Galeron	20:00	1-1	1-1	0-0	1	1	2	1	1	3	0	4	0	0	0	-9	31	d FG%	4-12	33.3%
2	Aniya Hubbard	20:57	3-11	0-2	1-2	1	7	8	4	2	7	2	2	0	2	1	-12	Г	3PT%	1-4	25.0%
5	Nikola Ozola	03:40	0-1	0-0	0-0	0	0	0	0	0	0	0	0	0	0	1	-2	ı	FT%	0-0	0%
3	Simona Henshaw	09:37	0-0	0-0	0-0	0	0	0	0	0	0	0	1	0	0	0	-13	at.	h FG%	6-17	35.3%
23	Jada Moore	18:50	2-7	0-2	0-2	2	2	4	2	2	4	0	1	0	0	1	-23	1	3PT%	1-4	25.0%
33	Carlie Vick	07:03	0-0	0-0	0-0	0	0	0	1	0	0	0	0	0	0	0	-8		FT%	2-3	66.7%
10	Ajalon Gillard	12:25	0-1	0-1	0-0	0	0	0	0	0	0	1	0	0	0	0	-14	G	M FG%	18-55	32.7%
Tear	n					3	2	5			0		1					I~	3PT%	2-16	12.5%
Tota	lo.		10 EE	2 16	4 11	0	20	26	10	15	42	٥	21	4	2	E	22		ETW/	4 11	20.40/

3	Simona Henshaw	09	9:37	0-0	0-0	0-0	0	0	0	0	0	0	0	1	0	0	0	-13	4th FG	6 6	6-17	35.3%
23	Jada Moore	18	8:50	2-7	0-2	0-2	2	2	4	2	2	4	0	1	0	0	1	-23	3PT		1-4	25.0%
33	Carlie Vick	07	7:03	0-0	0-0	0-0	0	0	0	1	0	0	0	0	0	0	0	-8	FT9		2-3	66.7%
10	Ajalon Gillard	12	2:25	0-1	0-1	0-0	0	0	0	0	0	0	1	0	0	0	0	-14	GM FG		8-55	32.7%
Tear	n						3	2	5			0		1	•				3PT		2-16	12.5%
Tota	ls			18-55	2-16	4-11	8	28	36	18	15	42	8	21	4	3	5	-33	FT9	6 4	4-11	36.4%
													T	echn	ical	Foul	s::N	ONE	De	ad Ba	II Rebo	unds: 3, 0
Miam	i (FL) - 75		Rec	ord: 4-0)																	
Miam	i (FL) - 75		Rec	ord: 4-0	3P	FT	Re	bou	nds	Fo	uls					Blo	cks		Sho	oting	By Pe	eriod
	i (FL) - 75		Rec Min			FT M-A	-		nds тот		uls FD	TP	AS	то	ST	Blo	cks	+/-	Sho 1 st FG ⁹		By Pe	eriod 43.8%
				FG	3P		-					TP	AS 1	TO	ST 1			+/-		6 7		
NO.	Name	F 1	Min	FG M-A	3P M-A	M-A	-		тот	PF		TP	AS 1 0	TO 0 1	ST	BS	ВА		1 st FG?	6 7 % :	7-16	43.8%
NO .	Name Destiny Harden	F 1	Min 16:17	FG M-A 1-5	3P M-A 0-2	M-A 1-2	OR 1	DR 1	тот	PF		TP	1	TO 0 1	ST 1 0 0	BS	BA	24	1 st FG ⁹ 3PT	6 7 %	7-16 2-4	43.8% 50.0%
NO. 3 21	Name Destiny Harden Lola Pendande	F 1: F 1: G 1:	Min 16:17 14:33	FG M-A 1-5 1-2	3P M-A 0-2 0-0	M-A 1-2 4-5	OR 1	DR 1	тот	PF 2		TP	1 0	TO 0 1 1 1 1	1	0 1	0 0	24 15	1 st FG? 3PT FT?	6 7 %	7-16 2-4 2-2	43.8% 50.0% 100%
NO. 3 21 5 12	Name Destiny Harden Lola Pendande Karla Erjavec	F 1: F 1: G 1: G 2	Min 16:17 14:33 18:29	FG M-A 1-5 1-2 4-9	3P M-A 0-2 0-0 3-4	M-A 1-2 4-5 0-0	OR 1	1 4 1	2 6 1	PF 2		TP	1 0 2	TO 0 1 1 1 2	1 0 0	0 1	0 0 0	24 15	1 st FG ⁹ 3PT FT ⁹ 2 nd FG ⁹	6 7 % : 6 7 %	7-16 2-4 2-2 7-19	43.8% 50.0% 100% 36.8%

Hanna Cavinde Lashae Dwyer Jasmyne Robe Kenza Salgues m	rts		20:27 14:15 06:09	7-8 1-5 0-3 31-73	0-0 0-2 0-2 4-20	0-1 0-0 0-0 9-15	1 0 1 5	3 6 1 1 32	4 6 2 6 50	4 4 0	1 0	14 2 0 0 75		1 0 2 12	3 0 0	1 0 0		30 21 2 33 ONE	4 th FG% 3PT% FT% GM FG% 3PT% FT%	6-19 0-6 2-5 31-73 4-20 9-15	31.6% 0.0% 40% 42.5% 20.0% 60.0%
Lashae Dwyer Jasmyne Robe Kenza Salgues	rts		14:15 06:09	1-5 0-3	0-2 0-2	0-0	1 5	6	6	4	1 1 0	2	5 2 0		0	0 0	2	21	4 th FG% 3PT% FT%	6-19 0-6 2-5	0.0% 40%
Lashae Dwyer Jasmyne Robe	rts		14:15	1-5	0-2	0-0	1 0 1	-	6	4	1 0		5 2 0	1 0	0	0	2	21	4 th FG% 3PT%	6-19 0-6	0.0%
Lashae Dwyer							1	-			1		5	1	-	0	-		4 th FG%	6-19	
	4		20:27	7-8	0-0	0-1	1	3	4	4	1	14	5	1	3	1	0	30			31.6%
Hanna Cavinde																					
	r	- 1:	22:32	2-5	0-2	0-0	0	2	2	1	0	4	0	1	0	0	0	15	FT%	2-3	66.7%
Latasha Lattime	ore	- 2	22:15	3-6	0-1	1-2	0	1	1	1	1	7	1	1	1	1	1	3	3PT%	1-4	25.0%
Lazaria Speam	nan		19:16	6-11	0-0	3-5	6	4	10	0	5	15	0	1	2	1	0	12	3rd FG%	11-19	57.9%
Haley Cavinder		G :	24:23	3-9	1-6	0-0	1	5	6	2	0	7	4	2	1	0	0	24	FT%	3-5	60%
Ja'Leah William	IS	G	21:24	3-10	0-1	0-0	1	3	4	1	1	6	4	1	3	1	0	1	3PT%	1-6	16.7%
Karla Erjavec		G	18:29	4-9	3-4	0-0	0	1	1	0	1	11	2	1	0	0	0	18	2 nd FG%	7-19	36.8%
	Ja'Leah William Haley Cavinder Lazaria Spearm	Ja'Leah Williams Haley Cavinder Lazaria Spearman	Ja'Leah Williams G Haley Cavinder G Lazaria Spearman	Ja'Leah Williams G 21:24 Haley Cavinder G 24:23 Lazaria Spearman 19:16	! Ja'Leah Williams G 21:24 3-10 ! Haley Cavinder G 24:23 3-9 ! Lazaria Spearman 19:16 6-11	! Ja'Leah Williams G 21:24 3-10 0-1 Haley Cavinder G 24:23 3-9 1-6 Lazaria Spearman 19:16 6-11 0-0	! Ja'Leah Williams G 21:24 3-10 0-1 0-0 Haley Cavinder G 24:23 3-9 1-6 0-0 Lazaria Spearman 19:16 6-11 0-0 3-5	! Ja'Leah Williams G 21:24 3-10 0-1 0-0 1 Haley Cavinder G 24:23 3-9 1-6 0-0 1 Lazaria Spearman 19:16 6-11 0-0 3-5 6	! Ja'Leah Williams G 21:24 3-10 0-1 0-0 1 3 Haley Cavinder G 24:23 3-9 1-6 0-0 1 5 Lazaria Spearman 19:16 6-11 0-0 3-5 6 4	! Ja'Leah Williams G 21:24 3-10 0-1 0-0 1 3 4 Haley Cavinder G 24:23 3-9 1-6 0-0 1 5 6 Lazaria Spearman 19:16 6-11 0-0 3-5 6 4 10	! Ja'Leah Williams G 21:24 3-10 0-1 0-0 1 3 4 1 Haley Cavinder G 24:23 3-9 1-6 0-0 1 5 6 2 Lazaria Spearman 19:16 6-11 0-0 3-5 6 4 10 0	Ja'Leah Williams G 21:24 3-10 0-1 0-0 1 3 4 1 1 Haley Cavinder G 24:23 3-9 1-6 0-0 1 5 6 2 0 Lazaria Spearman 19:16 6-11 0-0 3-5 6 4 10 0 5	Ja'Leah Williams G 21:24 3-10 0-1 0-0 1 3 4 1 1 6 Haley Cavinder G 24:23 3-9 1-6 0-0 1 5 6 2 0 7 Lazaria Spearman 19:16 6-11 0-0 3-5 6 4 10 0 5 15	Ja'Leah Williams G 21:24 3-10 0-1 0-0 1 3 4 1 1 6 4 4 4 4 4 4 4 4 4	2 JalLeah Williams G 21:24 3-10 0-1 0-0 1 3 4 1 1 1 6 4 1 1 Haley Cavinder G 24:23 3-9 1-6 0-0 1 5 6 2 0 7 4 2 Lazaria Spearman 19:16 6-11 0-0 3-5 6 4 10 0 5 15 0 1	JalLeah Williams G 21:24 3-10 0-1 0-0 1 3 4 1 1 6 4 1 3 Haley Cavinder G 24:23 3-9 1-6 0-0 1 5 6 2 0 7 4 2 1 Lazaria Spearman 19:16 6-11 0-0 3-5 6 4 10 0 5 15 0 1 2	JalLeah Williams G 21:24 3-10 0-1 0-0 1 3 4 1 1 6 4 1 3 1 1 0 1 5 4 1 1 1 3 1 1 0 0 1 5 4 1 1 1 3 1 1 0 1 2 0 7 4 2 1 0 1 2 1 0 1 2 1 1 1 1 1 4 1 1 1 1 4 1 3 1 1 1 1 4 1 1 3 1 1 1 4 1 3 1 1 1 1 4 1 3 1 1 1 3 1 1 1 1 1 1 1 1 1 1 1 1 1 1 1	Jalleah Williams G 21:24 3-10 0-1 0-0 1 3 4 1 1 6 4 1 3 1 0 Haley Cavinder G 24:23 3-9 1-6 0-0 1 5 6 2 0 7 4 2 1 0 Lazaria Spearman 19:16 6-11 0-0 3-5 6 4 10 0 5 1 0 1 2 1 0	Jat Leah Williams G 21:24 3:10 0:1 0:0 1 3:4 1 1 6:4 1 3:1 1 0:0 2 Haley Cavinder G 24:23 3:9 1:6 0:0 1 5:0 7 7 1 2:1 0 0 2 Lazaria Spearman 19:16 6:11 0:0 3:5 6:4 1 0:5 15:0 1 2:1 0 12	Jatesh Williams G 2124 3-10 0-1 0-0 1 3 4 1 1 6 4 1 3 1 0 1 3-71% FF% Haley Cavinder G 2423 3-9 1-6 0-0 1 5 6 2 0 7 4 2 1 0 24 2 1 0 12 9' F0% F1% 0 3-5 6 4 10 0 5 15 0 1 2 1 0 12 9' F0%	Jatesh Williams G 2124 3-10 0-1 0-0 1 3 4 1 6 4 1 3 1 0 1 3 pm 1 2 1 0 1 2 2 0 7 4 2 1 0 0 24 3 3 0 1 0 0 2 4 1 0 0 2 4 1 0 0 2 4 1 0 0 2 0 1 0 0 1 0 0 1 0 0 1 0 0 1 0 0 1 0 0 1 0 <t< td=""></t<>

	FAU	MIA	Points from	FAU	BALA	-				_	
Biggest lead	0 (48) 0 5 ()	37 (4 th 9:05)				Perio	od b	у Ре	riod	Sco	oring
				6	25		1st	2nd	3rd	4th	TOT
Best Scoring Run	7(4th 4:03)	17(2 nd 5:36)	Paint	22	50			_	_		40
Lead Changes		3	Second Chance	8	12	FAU	10	8	9	15	42
Times Tied		1	Fast Breaks	2	22	MIA	40	40	οr		75
Time with Lead	02:22	36:08	Bench	14	42	IVIIA	10	10	25	14	/5

BOS MIA Biggest lead 0 (1st 10:00) 45 (4th 3:43) Best Scoring Run 7(4th 0:02) 20(3rd 4:26) Lead Changes Times Tied Time with Lead 00:00 38:47

Turnov | Paint | 20 | 40 | Second Chance | 6 | 19 | Fast Breaks | 8 | 11 | BOS 8 13 7 18 46



Official Basketball Box Score - Final Miami (FL) at DePaul

Game Time: 4:00 PM Game Duration: 2:10 Attendance: 1,237

83.3%

100.0%

NC44

Miami (FL) - 6

NO. Name

3 Destiny Harden
21 Lola Pendande
5 Karla Erjavec
12 Ja'Leah Williams
14 Haley Cavinder
13 Lashae Dwyer
24 Lastais Spearms

Official Basketball Box Score - Final Miami (FL) at Loyola Chicago

M-A OR DR TOT

TP AS TO ST

/liam	i (FL) - 83		Re	cord: 4-	1													
				FG	3P	FT	Re	bou	nds	Fo	uls	TP	40	то	ет	Blo	cks	+/-
NO.	Name		Min	M-A	M-A	M-A	OR	DR	TOT	PF	FD	11-	АЗ	10	31	BS	BA	+/-
3	Destiny Harden	F	31:14	6-13	3-6	3-4	2	4	6	4	3	18	0	2	2	0	0	-10
21	Lola Pendande	F	18:48	2-4	0-0	3-4	2	0	2	3	3	7	1	3	0	0	0	-9
5	Karla Erjavec	G	30:09	0-4	0-2	0-0	0	0	0	1	1	0	4	5	3	0	0	-19
12	Ja'Leah Williams	G	27:17	5-12	0-2	4-7	0	3	3	3	5	14	3	3	4	0	1	-17
14	Haley Cavinder	G	32:00	4-12	3-7	0-0	1	3	4	2	0	11	2	3	0	0	1	-8
32	Lazaria Spearman		17:33	7-7	0-0	5-5	0	1	1	3	4	19	0	0	0	0	0	-5
13	Lashae Dwyer		22:33	2-4	0-1	2-2	5	0	5	3	2	6	1	4	1	0	0	-4
35	Latasha Lattimore		07:35	1-1	0-0	0-0	0	0	0	0	0	2	0	0	0	0	0	-4
4	Jasmyne Roberts		08:27	1-1	1-1	3-4	0	3	3	1	2	6	0	0	1	0	0	3
15	Hanna Cavinder		04:24	0-1	0-0	0-0	0	0	0	0	0	0	1	1	0	0	0	-2
Tear	n					•	3	2	5			0		0				
Tota	ls			28-59	7-19	20-26	13	16	29	20	20	83	12	21	11	0	2	-15
				•		•	•						Te	echn	ical	Fou	ls::N	ONE

1st FG% 3PT% FT% 10-12 4-4 2-4 FT%
2nd FG%
3PT%
FT%
3rd FG%
3PT%
FT%
4th FG%
3PT%
FT% 41.2% 0.0% 100% 7-17 0-3 3-3 7-14 1-3 6-8 4-16 2-9 9-11 28-59 7-19 20-26 50.0% 33.3% 75% 25.0% 22.2% 81.8% GM FG% 3PT% FT% 47.5% 36.8% 76.9%

5-8 2-6 3-6 1-7 3-5 1-3 4-9 2-4 3-6 0-1 25:22 26:14 29:57 17:13 12:59 18:29 11:56 14:20 32 Lazaria Spearman 15 Hanna Cavinder 4 Jasmyne Roberts 35 Latasha Lattimore 0 Kenza Salgues Totals

14:46

60.0% 50.0% 100% 7-15 0-3 0-0 d FG% 3PT% FT% d FG% 3PT% FT% h FG% 3PT% FT% 46.7% 0.0% 0% 50.0% 25.0% 0% 33.3% 14.3% 50% 46.8% 18.8% 66.7% 7-14 1-4 0-0 6-18 1-7 1-2 M FG% 29-62 3-16

Technical

I Fouls: Williams 4 th 2:24	F1%	2-3
	Dead I	Rall Re

				FG	3P	FT	Re	bou	nds	Fo	uls	ΤP	40	то	СТ	Blo	cks	+/-
NO.	Name		Min	M-A	M-A	M-A	OR	DR	TOT	PF	FD	IP	AS	10	31	BS	BA	+/-
24	Aneesah Morrow	F	37:37	13-28	2-7	7-9	2	5	7	4	9	35	3	6	4	2	0	18
1	Keke Rimmer	G	19:39	1-3	0-1	1-2	2	4	6	4	1	3	3	3	0	0	0	6
21	Darrione Rogers	G	40:00	12-14	7-8	5-6	1	4	5	2	5	36	7	5	1	0	0	15
22	Anaya Peoples	G	30:36	5-7	0-2	2-6	2	5	7	4	3	12	1	3	4	0	0	7
35	Kendall Holmes	G	39:13	1-2	1-2	0-0	0	0	0	3	1	3	1	1	0	0	0	13
33	Jorie Allen		32:08	3-6	1-3	2-2	1	2	3	3	1	9	3	2	0	0	0	14
0	Tara Daye		00:47	0-0	0-0	0-0	0	0	0	0	0	0	0	0	0	0	0	2
Tean	n				•		4	1	5			0		0				
Tota	ls			35-60	11-23	17-25	12	21	33	20	20	98	18	20	9	2	0	15
							_	÷			_					Foul	s::N	_

nd FG% 3PT% FT% rd FG% 56.3% 57.1% 50% 64.3% 9-16 4-7 3-6 9-14 1-5 4-7 3PT% FT% 20.0% 57.1% 4-7 5-10 3-5 9-10 35-60 11-23 17-25

FT% 12-20 3-6 1-2 50.0% 50%

				FG	3P	FT	Re	bou	nds	Fo	uls	TP	40	то	ст	Blo	ocks	+/-	
NO.	Name		Min	M-A	M-A	M-A	OR	DR	TOT	PF	FD	IP	AS	10	31	BS	BA	+/-	15
14	Sophia Nolan	F	21:33	5-9	1-2	1-1	2	2	4	1	2	12	1	1	1	1	1	-10	ıl
15	Sitori Tanin	F	28:17	4-14	0-0	2-6	1	8	9	1	8	10	1	1	2	2	1	-2	ıl
10	Maya Chandler	G	29:21	3-4	2-3	0-0	0	3	3	0	0	8	0	3	0	0	0	-18	2 ⁿ
12	Sam Galanopoulos	G	34:27	3-12	0-2	1-2	0	2	2	1	1	7	3	3	1	0	1	-19	Н.
22	Anna Brown	G	15:25	0-4	0-2	2-2	1	1	2	3	0	2	1	4	0	0	1	-7	Н.
13	Kira Chivers		35:17	1-4	0-1	0-0	0	3	3	2	2	2	3	1	1	0	-1	-16	3rd
41	Emma Nolan		08:44	1-1	0-0	0-0	0	1	1	2	0	2	0	0	0	1	0	-8	ıľ
25	Mallory Ramage		13:53	1-6	0-3	0-0	1	0	1	0	0	2	0	0	0	0	0	-1	ıl
24	Whitney Dunn		09:10	0-3	0-1	0-0	0	3	3	3	1	0	0	2	0	0	0	-3	4 th
35	Maddie Scarborough		03:53	0-0	0-0	0-0	0	0	0	0	0	0	0	0	0	0	0	-6	ı l'
Tean	n						6	1	7			0		1					Н.
Tota	ls			18-57	3-14	6-11	11	24	35	13	14	45	9	16	5	4	5	-18	GI
													Т	echr	nical	Fou	ls::N	IONE	

18.2% 0.0% 0% 2-11 0-4 0-0 93% PT% F% G3% PT% F% G3% PT% F% G3% PT% F% 3-15 0-4 1-3 9-21 2-5 1-2 20.0% 0.0% 33.3% 42.9% 40.0% 50% 50% 40.0% 100.0% 66.7% 31.6% 21.4% 54.5% 4-10 1-1 4-6 18-57 3-14 6-11

	MIA	DePaul
Biggest lead	3 (1 st 5:42)	20 (3 rd 3:51)
Best Scoring Run	8(3 rd 0:03)	8(2 nd 8:40)
Lead Changes		6
Times Tied		6
Time with Lead	01:22	35:35

oints from	MIA	DePaul	Period	d by	Peri	od S	Scor	ing
urnovers	19	17		1st	2nd	3rd	4th	TOT
aint	36	32			17	- 1	- 1	83
econd Chance	17	15	MIA	26	17	21	19	83
ast Breaks	18	7	DePaul	00	0.5	00	00	98
ench	33	9	DePaul	26	25	23	22	96

	MIA	LUC	Te.
Biggest lead	24 (4 th 6:45)	0 (1 st 10:00)	F
Best Scoring Run	17(1st 1:38)	7(3rd 3:33)	F
Lead Changes)	5
Times Tied)	F
Time with Lead	37:03	00:00	E

Points from	MIA	LUC	Perio	od b	y Pe	riod	Sco	oring
Turnovers	17	6		1st	2nd	3rd	4th	TOT
Paint	44	24	MIA			,		-00
Second Chance	10	11	MIA	20	14	15	14	63
Fast Breaks	15	5	LUC		7	01	40	45
Bench	28	6	LUC	4	/	21	13	45

NC44

Official Basketball Box Score - Fin: N.C. A&T at Miami (FL) /25/22 Watsco Center, Coral Gables,

NC44

Official Basketball Box Score - Fina Columbia at Miami (FL) 11/27/22 Watsco Center, Coral Gables 2022-23 Women's Basketball

38.1% 44.4% 50% 61.5% 40.0% 0% 23.5%

28.6% 100% 50.0% 20.0% 78.6% 41.3% 34.6% 65.4%

Officials: Maj Forsberg, Thomas Dan

N.C. A&T - 54 FG M-A 2-3 9-11 0-4 1-6 7-12 1-3 0-2 0-0 1-3 1-3 0-1 FG% 3PT% FT% NO. Name
20 Talia Davis
40 Jazmin Harris
10 D'Mya Tucker F 21:07 C 26:11 G 19:07 G 33:51 G 31:21 -17 -25 -24 -24 -10 -35 -9 -18 -16 -5 2-3 0-0 0-2 0-2 2-6 0-2 0-0 0-0 1-3 0-0 0-0 0-1 0-0 0-0 0-0 2-6 0-0 3-4 0-0 0-0 1 2 3 7 6 3 0 3 0 1 5 1 4 5 0 0 0 4 0 2 0 2 5 3 2 0 3 1 0 0 5 0 1 2 2 1 4 0 0 0 0 0 0 2 2 0 0 0 1 5-15 33.3% 3PT% FT% FG% 3PT% FT% 0-3 2-3 11-14 3-6 0-0 21 Jordyn Dorsey 24 Maleia Bracone 0.0% 66.7% 78.6% 50.0% 0% 27.3% 0.0% 50% 45.8% 45.5% 10:20 27:18 02:53 13:49 08:33 05:30 Laila Acox 0 0 0 1 Laila Acox
Nyah Willis
Ashuntee Wee
Chaniya Clark
Keona Curtis
Taliya Council FG%

3PT% FT% M FG% 3PT% FT%

	i (FL) - 97		-	cord: 6-															Dead	Ball Heb	ounds: 2, 1
Mian	II (FL) - 97		не	FG	3P	FT	Do	hou	ınds	Ea	ulo					Dia	cks		Shoot	ing By P	oriod
					-					-		TP	AS	TO	ST			+/-			
NO.	Name		Min	M-A	M-A	M-A	OR	DR	TOT	_	FD					BS	BA		1st FG%	11-18	61.1%
3	Destiny Harden	F	16:24	3-4	1-2	1-2	0	0	0	2	1	8	2	1	1	0	0	2	3PT%	2-2	100.0%
21	Lola Pendande	F	17:48	4-7	0-0	1-2	3	1	4	3	2	9	0	1	1	1	0	4	FT%	3-5	60%
5	Karla Erjavec	G	21:33	3-8	2-5	0-0	0	4	4	1	0	8	3	2	1	0	1	24	2 nd FG%	9-19	47.4%
12	Ja'Leah Williams	G	18:12	3-5	0-1	4-4	2	1	3	1	2	10	3	3	0	0	0	24	3PT%	3-7	42.9%
14	Haley Cavinder	G	17:01	4-7	3-4	0-0	0	2	2	2	0	11	1	0	0	0	1	13	FT%	8-10	80%
32	Lazaria Spearman		19:56	4-6	0-0	4-7	4	1	5	2	4	12	0	1	2	0	0	31	3rd FG%	8-14	57.1%
13	Lashae Dwyer		18:33	3-5	1-1	4-4	0	1	1	1	2	11	2	3	5	0	1	28	3PT%	4-9	44.4%
4	Jasmyne Roberts		16:15	4-8	1-1	0-1	1	4	5	3	2	9	2	1	2	0	0	15	FT%	3-4	75%
15	Hanna Cavinder		23:09	0-2	0-2	6-8	0	3	3	1	5	6	3	1	2	0	0	22	4th FG%	5-11	45.5%
35	Latasha Lattimore		18:07	3-6	1-1	0-1	2	4	6	0	2	7	1	0	3	0	0	29	3PT%	1-2	50.0%
0	Kenza Salgues		05:21	1-3	1-3	0-0	0	0	0	0	0	3	0	0	0	0	0	13	FT%	7-11	63.6%
1	Moulayna Johnson Sidi Baba		07:41	1-1	0-0	1-1	0	1	1	0	1	3	0	0	0	0	0	10	GM FG% 3PT%	33-62 10-20	53.2% 50.0%
Tea	n						2	2	4			0		2							
Tota				33-62	10-20	21-30	_	24	38	16	21	97	17	15	17	1	3	43	FT%	21-30	70.0% nunds: 5_0

IIaIII	II (I L) - 91		ne	coru. o																	
				FG	3P	FT	Re	bou	nds	Fo	uls	тв	AS	то	ст	Blo	cks	+/-	Shoo	ting By F	eriod
NO.	Name		Min	M-A	M-A	M-A	OR	DR	TOT	PF	FD	11-	АЗ	10	31	BS	BA	+/-	1st FG%	11-18	61.1%
3	Destiny Harden	F	16:24	3-4	1-2	1-2	0	0	0	2	1	8	2	1	1	0	0	2	3PT%	6 2-2	100.0%
21	Lola Pendande	F	17:48	4-7	0-0	1-2	3	1	4	3	2	9	0	1	1	1	0	4	FT%	3-5	60%
5	Karla Erjavec	G :	21:33	3-8	2-5	0-0	0	4	4	1	0	8	3	2	1	0	1	24	2 nd FG%	9-19	47.4%
12	Ja'Leah Williams	G	18:12	3-5	0-1	4-4	2	1	3	1	2	10	3	3	0	0	0	24	3PT9	6 3-7	42.9%
14	Haley Cavinder	G	17:01	4-7	3-4	0-0	0	2	2	2	0	11	1	0	0	0	1	13	FT%	8-10	80%
32	Lazaria Spearman		19:56	4-6	0-0	4-7	4	1	5	2	4	12	0	1	2	0	0	31	3rd FG%	8-14	57.1%
13	Lashae Dwyer		18:33	3-5	1-1	4-4	0	1	1	1	2	11	2	3	5	0	1	28	3PT9	6 4-9	44.4%
4	Jasmyne Roberts		16:15	4-8	1-1	0-1	1	4	5	3	2	9	2	1	2	0	0	15	FT%	3-4	75%
15	Hanna Cavinder		23:09	0-2	0-2	6-8	0	3	3	1	5	6	3	1	2	0	0	22	4th FG%	5-11	45.5%
35	Latasha Lattimore		18:07	3-6	1-1	0-1	2	4	6	0	2	7	1	0	3	0	0	29	3PT9		50.0%
0	Kenza Salgues		05:21	1-3	1-3	0-0	0	0	0	0	0	3	0	0	0	0	0	13	FT%	7-11	63.6%
1	Moulayna Johnson Sidi Baba	1	07:41	1-1	0-0	1-1	0	1	1	0	1	3	0	0	0	0	0	10	GM FG%		53.2% 50.0%
Геаг	n						2	2	4			0		2					3P19	21-30	70.0%
Tota	ıls			33-62	10-20	21-30	14	24	38	16	21	97	17	15	17	1	3	43			
										_			Te	chni	ical	Foul	s::N	ONE	Dea	d Ball Reb	oounds: 5, 0

35 Latasha	Lattimore	18:07	3-6	1-1	0-1	2	4	6	0	2	7	1	0	3	0	0	29	3PT%	1-1
0 Kenza S	Salgues	05:21	1-3	1-3	0-0	0	0	0	0	0	3	0	0	0	0	0	13	FT%	7-1
1 Moulayi Baba	na Johnson Sidi	07:41	1-1	0-0	1-1	0	1	1	0	1	3	0	0	0	0	0	10	GM FG% 3PT%	33-
Team						2	2	4			0		2					FT%	21-
Totals			33-62	10-20	21-30	14	24	38	16	21	97	17	15	17	1	3	43		Ball F
												Te	echn	ical	Foul	s::N	ONE	Dead	i Daii i
	NCT	MIA	_ F	oints f	rom	N	СТ	MIA	1 15	orio	d b	v Do	riod	Cor	ring	1			
Biggest lead	3 (1 st 9:34)	46 (4 th 0:		urnove		4	_	36	1						TOT				
Best Scoring	Run 5(3 rd 2:04)	14(1 st 1:2	27) F	aint		2	16	36	1					Ė	_	1			
Lead Chang	es	1	S	econd	Chance	7	7	17	N	ICT	9	12	25	8	54				
Times Tied		0		ast Bre	ake	1	2	12	1 🗀							1			
rimes ried		U	1 1	ast Die															
Times fled	ad 01:22	38:12	i	Bench	uno		2	51	N	MΑ	27	29	23	18	97				

Colun	nbia - 78		Re	cord: 5-	2					
				FG	3P	FT	Re	bου	ınds	Fo
NO.	Name		Min	M-A	M-A	M-A	OR	DR	TOT	PF
4	Kaitlyn Davis	F	35:00	4-12	0-4	4-6	3	7	10	2
12	Hannah Pratt	F	26:21	4-9	3-4	1-2	2	3	5	4
5	Jaida Patrick	G	32:19	7-13	3-4	8-9	1	4	5	3
10	Kitty Henderson	G	40:00	2-6	1-2	3-6	1	2	3	4

			FG	3P	FT	Re	bou	nds	Fo	uls	Tn.		τ0	СТ	Blo	cks		Shooti	ng By Pe
Name		Min	M-A	M-A	M-A	OR	DR	тот	PF	FD	119	ΜĐ	.0	31	BS	ВА	+/-	1 st FG%	8-21
Kaitlyn Davis	F	35:00	4-12	0-4	4-6	3	7	10	2	6	12	6	0	3	2	2	6	3PT%	4-9
Hannah Pratt	F	26:21	4-9	3-4	1-2	2	3	5	4	2	12	2	3	1	2	1	15	FT%	4-8
Jaida Patrick	G	32:19	7-13	3-4	8-9	1	4	5	3	5	25	1	3	0	1	0	5	2 nd FG%	8-13
Kitty Henderson	G	40:00	2-6	1-2	3-6	1	2	3	4	4	8	4	5	2	0	1	7	3PT%	2-5
Abbey Hsu	G	35:19	5-17	1-10	1-3	2	5	7	0	3	12	4	1	0	0	0	7	FT%	0-2
Lilian Kennedy		09:10	2-2	0-0	0-0	0	1	1	3	1	4	1	0	0	0	0	-5	3rd FG%	4-17
Paige Lauder		09:29	2-3	1-1	0-0	1	2	3	2	0	5	1	1	0	0	0	0	3PT%	2-7
Carly Rivera		03:00	0-1	0-1	0-0	0	0	0	1	0	0	0	0	0	0	0	-4	FT%	2-2
Perri Page		07:58	0-0	0-0	0-0	0	2	2	0	0	0	1	0	1	0	0	8	4th FG%	6-12
Nicole Stephens		01:24	0-0	0-0	0-0	0	0	0	0	0	0	0	0	0	0	0	-4		1-5
n						3	4	7			0		0					FT%	11-14
ıls			26-63	9-26	17-26	13	30	43	19	21	78	20	13	7	5	4	7	GM FG%	26-63
												Te	chn	ical	Foul	s::N	ONE	3PT%	9-26
																		FT%	17-26
	Hannah Pratt Jaida Patrick Kitty Henderson Abbey Hsu Lilian Kennedy Paige Lauder Carly Rivera Perri Page	Kaitlyn Davis F Hannah Pratt F Jaida Patrick G Kitty Henderson G Abbey Hsu G Lilian Kennedy Paige Lauder Carly Rivera Perri Page Nicole Stephens	Kaitlyn Davis F 35:00 Hannah Pratt F 26:21 Jaida Patrick G 32:19 Kitty Henderson G 40:00 Abbey Hsu G 35:19 Lilian Kennedy 09:10 99:10 Paige Lauder 09:29 20:29 Carly Rivera 03:00 75:58 Nicole Stephens 01:24 11:24	Name Min Max Kaitlyn Davis F 35:00 4-12 Hannah Pratt F 26:21 1-9 Jaicia Patrick G 32:19 7-13 Kitty Henderson G 30:00 2-6 Abbey Hsu G 35:19 5-17 Lilian Kennedy 9:20 2-2 Paige Lauder 09:29 2-2 Carly Rivera 00:00 0-1 Perri Page 07:58 0-0 Nicole Slephens 01:24 0-0	Name Min MsA MsA Kaitlyn Davis F 5500 4-12 0-4 Hannah Pratt F 2621 4-9 -4-12 Jacia Patrick G 32:19 7-13 3-4 Kitty Henderson G 35:19 5-17 1-10 Lilian Kennedy 91 22 0-0 Paige Lauder 0929 23 1-1 Carly Rivera 0300 0-1 0-1 Nicole Siephens 0128 0-0 0-0 Nicole Siephens 0129 0-0 0-0	Name Min tex. Ms. Ms. Katilyn Davis F 35:00 4:12 0.4 4:6 Hannah Pratt F 26:21 4:9 34 1:2 Jacia Patrick G 30:19 7:13 34 89 Kitty Henderson G 35:19 5:71 1:0 1:3 Lilian Kennedy 09:10 22 0.0 1:3 Lilian Kennedy 09:29 2:3 1:1 0:0 Carly Rivera 03:00 0:1 0:1 0:0 Perri Page 07:58 0:0 0:0 0:0 Nicole Sighens 01:24 1:0 0:0 0:0	Name	Main Main											

Miam	i (FL) - 71		Re	cord: 6-	2															Dead	Ball Rebo	ounds: 4, (
				FG	3P	FT	Re	bou	nds	Fo	uls	ΤP	AC	то	ет	Blo	cks	+/-		Shootin	ng By Pe	eriod
NO.	Name		Min	M-A	M-A	M-A	OR	DR	TOT	PF	FD	11	АЗ	10	31	BS	BA	+/-	11	st FG%	7-14	50.0%
3	Destiny Harden	F	28:53	5-11	1-4	0-0	2	8	10	4	1	11	3	4	1	1	1	-6		3PT%	2-3	66.7%
21	Lola Pendande	F	27:40	2-9	0-0	0-2	4	2	6	5	2	4	1	1	3	2	1	-4		FT%	6-9	66.7%
5	Karla Erjavec	G	17:57	1-4	1-3	0-0	0	4	4	3	0	3	1	0	0	0	1	-3	2	nd FG%	6-19	31.6%
12	Ja'Leah Williams	G	37:54	10-14	1-2	7-11	2	0	2	3	9	28	4	3	3	0	0	-6		3PT%	2-5	40.0%
14	Haley Cavinder	G	25:46	3-13	1-6	0-0	2	3	5	2	2	7	0	1	0	0	1	-10		FT%	1-4	25%
13	Lashae Dwyer		27:00	3-6	0-0	3-4	1	5	6	2	4	9	2	4	1	0	1	-2	31	d FG%	9-17	52.9%
32	Lazaria Spearman		05:27	0-1	0-0	0-0	0	1	1	1	0	0	0	1	0	1	0	1	Г	3PT%	0-1	0.0%
4	Jasmyne Roberts		12:14	2-5	1-1	0-1	2	1	3	1	1	5	1	0	0	0	0	2		FT%	2-3	66.7%
15	Hanna Cavinder		01:03	0-0	0-0	0-0	0	0	0	0	0	0	0	0	0	0	0	-1	41	th FG%	6-18	33.3%
35	Latasha Lattimore		10:13	2-4	0-0	0-0	0	1	1	0	0	4	0	0	0	0	0	-1	1	3PT%	1-7	14.3%
1	Moulayna Johnson Sidi Baba		05:53	0-1	0-0	0-0	1	0	1	0	0	0	0	0	0	0	0	-5		FT%	1-2	50%
Tear							0	4	4			0		0					G	M FG%	28-68	41.2%
Tota		_		28-68	5-16	10-18		20	43	21	19		12	14	8	4	5	-7		3PT%	5-16	31.3%
i Ota	10			20-00	J- 10	10,10	14	23	70	۱ ـ	13	/ !				_	-		L	FT%	10-18	55.6%
													Te	ecnn	ıcal	rou	IS::N	ONE		Dead I	Ball Rebo	nunds:4 0

									buil	lica	i i oui.
	COL	MIA	Points from	COL	BALA			_		_	
Biggest lead	9 (4 th 0:35)	6 (2 nd 4:22)	Turnovers	6	7	Peri					TOT
Best Scoring Run	8(4 th 6:55)	7(3 rd 7:30)	Paint	30	42						
Lead Changes	1	14	Second Chance	8	6	COL	24	18	12	24	78
Times Tied		5	Fast Breaks	9	17	MIA	00	45	00		71
Time with Lead	29:14	09:02	Bench	9	18	WIA	22	15	20	14	71



Official Basketball Box Score - Fina Michigan at Miami (FL)

NC44

Official Basketball Box Score - Final North Florida at Miami (FL)

60.09 0.0% 41.7% 16.7% 0%

30.0% 50.0% 33.3% 50.0% 50.0%

Michi	gan - 76		Re	cord: 8-	0													
				FG	3P	FT	Re	bou	nds	Fo	uls	TP	AS	то	ςт	Blo	cks	+/-
NO.	Name		Min	M-A	M-A	M-A	OR	DR	TOT	PF	FD		70		٥.	BS	BA	T/-
33	Emily Kiser	F	37:06	6-11	1-3	7-8	0	4	4	2	10	20	3	3	1	1	0	13
44	Cameron Williams	F	14:14	2-5	0-0	0-0	0	1	1	2	1	4	0	3	0	0	0	1
3	Maddie Nolan	G	36:44	2-5	2-4	0-0	0	3	3	3	0	6	2	1	2	0	0	5
5	Laila Phelia	G	38:59	4-11	0-1	4-4	0	0	0	1	2	12	5	2	3	2	3	14
32	Leigha Brown	G	34:44	7-11	0-1	12-12	0	4	4	1	9	26	4	5	2	0	0	9
30	Elise Stuck		04:04	0-0	0-0	0-0	0	0	0	0	0	0	0	0	0	0	0	6
11	Greta Kampschroeder		17:34	1-2	1-2	0-0	0	0	0	4	3	3	3	3	1	0	0	11
20	Alyssa Crockett		15:46	2-2	0-0	1-2	0	1	-1	3	1	5	0	0	1	1	0	2
10	Jordan Hobbs		00:49	0-0	0-0	0-0	0	0	0	1	0	0	0	0	0	0	0	-1
Tear	n						3	5	8			0		2				
Tota	ls			24-47	4-11	24-26	3	18	21	17	26	76	17	19	10	4	3	12

Technical Fouls:Coach 2nd4

+/-		Shooti	ng By P	eriod
+/-	1 st	FG%	6-13	46.2%
13		3PT%	1-3	33.3%
1	- 1	FT%	8-8	100%
5	2 nd	FG%	6-11	54.5%
14		3PT%	0-2	0.0%
9		FT%	1-2	50%
6	3 rd	FG%	6-14	42.9%
11		зрт%	2-5	40.0%
2		FT%	5-6	83.3%
-1	4 th	FG%	6-9	66.7%
		3PT%	1-1	100.0%
12	- 1	FT%	10-10	100%
4:37	GM	FG%	24-47	51.1%
		3PT%	4-11	36.4%
	1	ET9/	24.26	02.29/

1401111	i ioiiua - 45		110	JUIU. 2-0																
				FG	3P	FT	Re	bou	ınds	Fo	uls	TD	40	то	-	Blo	cks	+/-	Shooti	ng By Pe
NO.	Name		Min	M-A	M-A	M-A	OR	DR	TOT	PF	FD	IP	AS	10	31	BS	BA	+/-	1 st FG%	6-10
40	Emma Broermann	F	20:24	2-3	0-0	0-1	2	2	4	4	2	4	0	3	3	0	0	-17	3PT%	0-2
3	Brianna Livingston	G	20:18	5-8	0-1	0-0	0	3	3	0	0	10	1	2	1	1	0	-17	FT%	0-1
5	Helena Rafnsdottir	G	16:35	0-1	0-1	0-0	2	2	4	4	1	0	0	2	0	0	0	-7	2 nd FG%	5-12
12	Kaila Rougier	G	28:15	1-8	0-2	1-3	0	3	3	1	4	3	1	7	0	0	1	-15	3PT%	1-6
22	Lyric Swann	G	36:16	6-13	0-5	0-0	0	0	0	0	3	12	6	7	2	0	0	-35	FT%	0-0
4	Sarah Taub		20:10	0-2	0-0	0-0	0	1	1	2	1	0	1	1	0	0	0	-29	3rd FG%	3-10
21	Elysa Wesolek		16:52	2-3	1-2	0-0	1	2	3	4	1	5	0	2	1	0	0	-11	3PT%	2-4
10	Maddie Millar		11:05	1-1	1-1	0-0	0	0	0	0	0	3	0	1	0	0	0	-20	FT%	1-3
23	Jaelyn Swann		17:21	3-4	2-2	0-0	0	3	3	1	0	8	0	2	0	0	0	-25	₄th FG%	6-12
13	Selma Eklund		06:30	0-1	0-0	0-0	0	0	0	0	1	0	0	0	0	0	0	-12	3PT%	1-2
1	Kristy Hamze		06:14	0-0	0-0	0-0	0	0	0	0	0	0	0	0	0	0	0	-12	FT%	0-0
Tear	n						1	2	3			0		3					GM FG%	20-44
Tota	ls			20-44	4-14	1-4	6	18	24	16	13	45	9	30	7	1	1	-40	3PT%	4-14
													1	Techr	nical	Fou	ls::N	IONE	FT%	1-4
																			Dead	Ball Rebou

45.5% 28.6% 25.0%

Miam	i (FL) - 64	R	ecord: 6-	3														
			FG	3P	FT	Re	bou	ınds	Fo	uls	TP	40	то	ет	Blo	cks	+/-	ıſ
NO.	Name	Min	M-A	M-A	M-A	OR	DR	TOT	PF	FD	11-	AS	10	31	BS	BA	+/-	П
3	Destiny Harden	F 25:44	5-10	3-6	0-0	2	2	4	4	2	13	3	4	2	0	0	-11	П
21	Lola Pendande	F 17:52	2-4	0-0	2-4	4	0	4	5	2	6	1	2	2	0	0	-3	П
5	Karla Erjavec	3 27:54	2-4	0-2	0-0	0	1	1	1	1	4	0	5	0	0	0	-15	
12	Ja'Leah Williams	3 21:37	0-6	0-1	0-0	3	0	3	4	0	0	2	7	1	0	2	0	П
14	Haley Cavinder	36:26	6-13	0-3	5-6	0	6	6	2	5	17	3	2	1	0	0	-6	П
13	Lashae Dwyer	29:21	5-10	0-1	2-6	4	4	8	4	4	12	0	3	3	1	1	-5	
32	Lazaria Spearman	22:08	2-5	0-0	0-0	3	4	7	4	0	4	2	3	0	0	1	-11	П
35	Latasha Lattimore	08:24	2-4	0-0	1-1	1	1	2	0	1	5	0	1	0	2	0	0	П
15	Hanna Cavinder	03:25	0-0	0-0	0-0	0	0	0	1	0	0	0	0	0	0	0	-6	
4	Jasmyne Roberts	07:09	0-1	0-1	3-4	0	1	1	1	2	3	0	1	0	0	0	-3	П
Tear	n					2	1	3			0		0					П
Tota	ls		24-57	3-14	13-21	19	20	39	26	17	64	11	28	9	3	4	-12	

Technical Fouls::NON

Shooti	ng By Pe	riod
1 st FG%	6-14	42.9%
3PT%	0-0	0.0%
FT%	1-2	50%
2 nd FG%	5-11	45.5%
3PT%	0-2	0.0%
FT%	8-11	72.7%
3rd FG%	5-16	31.3%
3PT%	1-3	33.3%
FT%	2-2	100%
4 th FG%	8-16	50.0%
3PT%	2-9	22.2%
FT%	2-6	33.3%
GM FG%	24-57	42.1%
3PT%	3-14	21.4%
FT%	13-21	61.9%

Miam	i (FL) - 85		Re	cord: 7-	3																
				FG	3P	FT	Re	bοι	ınds	Fo	uls	TD	AS	Τ0	СТ	Blo	cks	+/-	Sho	oting By F	eriod
NO.	Name		Min	M-A	M-A	M-A	OR	DR	TOT	PF	FD	IP	AS	10	31	BS	BA	+/-	1st FG%	7-14	50.0%
3	Destiny Harden	F	21:46	3-6	2-3	1-2	0	4	4	1	1	9	2	3	1	0	0	12	3PT	% 1-4	25.0%
21	Lola Pendande	F	23:47	3-4	0-0	1-2	1	2	3	0	4	7	2	1	1	0	0	21	FT%	4-6	66.7%
5	Karla Erjavec	G	20:55	0-6	0-4	0-0	0	0	0	0	0	0	1	0	0	0	0	9	2 nd FG%	10-19	52.6%
12	Ja'Leah Williams	G	18:35	3-6	1-2	1-2	2	2	4	3	1	8	1	5	0	1	0	8	3PT	% 4-8	50.0%
14	Haley Cavinder	G	26:32	3-9	2-6	2-3	4	1	5	1	3	10	4	1	2	0	0	26	FT%	2-2	100%
32	Lazaria Spearman		16:13	1-1	0-0	2-2	2	2	4	3	3	4	2	0	0	0	0	19	3rd FG%	4-14	28.6%
13	Lashae Dwyer		22:19	8-11	2-5	2-2	1	0	1	3	2	20	3	2	8	0	0	31	3PT	% 3-11	27.3%
15	Hanna Cavinder		20:40	4-7	2-4	1-1	1	3	4	1	1	11	2	0	2	0	0	31	FT%	4-6	66.7%
4	Jasmyne Roberts		18:46	3-7	1-3	1-1	1	1	2	0	1	8	4	0	4	0	0	29	4th FG%	6 10-16	62.5%
0	Kenza Salgues		10:27	3-6	2-5	0-0	0	1	1	1	0	8	0	1	0	0	1	14	3PT		44.4%
Tear	n						3	4	7			0		1					FT%	1-1	100%
Tota	ils			31-63	12-32	11-15	15	20	35	13	16	85	21	14	18	1	1	40	GM FG%	31-63	49.2%
													Te	chni	cal	Foul	s::NO	ONE	3PT	% 12-32	37.5%
																			FT%	11-15	73.3%
																			De	ad Ball Reb	ounds: 3. C

	MIC	MIA	
			Points
Biggest lead	16 (4th 5:29)	2 (2 nd 4:37)	Turno
Best Scoring Run	8(2 nd 2:00)	11(2 nd 4:37)	Paint
Lead Changes	2	2	Secon
Times Tied	Ę	5	Fast E
Time with Lead	36:12	00:17	Bench

Points from	MIC	MIA	Peri	od b	у Ре	riod	Sc	oring
Turnovers	28	11		1st	2nd	3rd	4th	TOT
Paint	28	32	міс	- 2			-	76
Second Chance	4	16	MIC	21	13	19	23	76
Fast Breaks	3	2	MIA	10	40	10	00	64
Bench	8	24	WIA	13	10	13	20	64

UNF MIA Biggest lead 3 (1st 6:52) 43 (4th 0:33) Best Scoring Run 4(1st 7:25) 15(2nd 7:37) Lead Changes

nts from	UNF	MIA	Perio	od b	y Pe	riod	Sco	oring
novers	10	34		1st	2nd	3rd	4th	TOT
nt	22	30	UNF	- 1		٠	- 1	
ond Chance	2	15	UNF	12	11	9	13	45
t Breaks	5	18	MIA	10	00	4.5	or.	or
nch	16	51	MIA	19	20	15	25	85

Official Basketball Box Score - Fix Florida at Miami (FL) 12/11/22 Watsco Center, Coral Gables 2022-23 Women's Basketball

NC44

NO. Name 21 Makayla Timpson 23 Erin Howard

00 Ta'Niya Latson 1 Jazmine Massengill

Jazmine Massengil Sara Bejedi Mariana Valenzuela O'Mariah Gordon Taylor O'Brien Brianna Turnage

32 Valencia Myers

Official Basketball Box Score - Final **Miami (FL) at Florida State** 12/21/22 Donald L. Tucker Center, Taliahass 2022-23 ACC Women's Basketball

Florid	ia - 76		Re	cord: 10	1-1														
				FG	3P	FT	Re	bou	ınds	Fo	uls	TP	AS	τ0	СТ	Blo	cks	+/-	Sho
NO.	Name		Min	M-A	M-A	M-A	OR	DR	TOT	PF	FD	115	АЗ	10	31	BS	BA	+/-	1 st FG%
25	Faith Dut	F	16:31	2-3	0-1	1-2	0	1	1	3	2	5	1	0	0	0	0	-2	3PT ^c
24	Ra Shaya Kyle	С	12:42	0-4	0-0	0-0	0	4	4	2	0	0	3	3	0	1	0	-7	FT%
3	Kirsten Deans	G	39:02	5-13	3-9	8-10	0	3	3	3	6	21	1	6	0	1	0	2	2nd FG9
5	Alberte Rimdal	G	43:03	2-9	1-5	0-0	4	2	6	1	0	5	3	0	1	2	-1	9	3PT
15	Nina Rickards	G	35:26	10-14	0-0	3-4	3	4	7	3	4	23	1	3	2	0	0	2	FT%
2	Tatyana Wyche		19:45	2-2	0-0	2-4	3	2	5	4	3	6	2	1	0	3	0	2	3rd FG%
23	Leilani Correa		29:52	4-12	1-6	5-5	2	3	5	3	4	14	1	2	1	0	1	3	3РТ
00	Taliyah Wyche		27:10	1-4	0-0	0-0	1	3	4	3	0	2	0	1	1	0	0	7	FT%
20	Jeriah Warren		01:29	0-0	0-0	0-0	0	1	1	1	0	0	0	0	0	0	0	-1	4th FG%
Tear	n			-		-	3	2	5			0		0		•			3PT
Tota	ıls			26-61	5-21	19-25	16	25	41	23	19	76	12	16	5	7	2	3	FT%
										_			T	chn	ical	Foul	e··Ni	ONE	
															·oai	. Jui		U.4L	

ooting By Perior
% 7-13 5
7% 2-5 7
% 2-5 7
% 1-2 6
6% 4-13
PT% 2-6
FT% 0-0
F5% 6-15
SPT% 0-4
FT% 4-7
FG% 8-16
SPT% 1-5
FT% 5-6
SPT% 0-1
FT% 9-10
SPT% 0-1
FT% 9-10
Dead Ball I 30.89 33.39 09 40.09 0.09 57.19 50.09 20.0% 83.3% 25.0% 0.0% 90% 42.6% 23.8% 76.0%

	1 (1 L) 00		00.0.7														
			FG	3P	FT	Re	bou	ınds	Fo	uls	TP	AS	то	٩т	Blo	cks	+/-
10.	Name	Min	M-A	M-A	M-A	OR	DR	TOT	PF	FD	11-	AS	10	31	BS	BA	+/-
3	Destiny Harden	F 31:05	7-14	4-8	2-2	1	4	5	2	3	20	1	5	3	0	1	-5
21	Lola Pendande	F 26:38	2-7	0-0	2-2	5	3	8	4	2	6	0	2	1	2	1	-13
5	Karla Erjavec 0	11:29	2-7	0-4	0-0	0	0	0	1	0	4	2	1	0	0	1	-12
12	Ja'Leah Williams (35:06	4-12	1-1	2-2	3	4	7	2	2	11	4	2	1	0	1	-9
14	Haley Cavinder 0	36:56	7-15	3-6	0-0	3	5	8	1	0	17	3	3	1	0	1	-6
15	Hanna Cavinder	04:59	0-1	0-0	0-0	0	2	2	0	1	0	1	0	0	0	0	-6
32	Lazaria Spearman	07:00	0-1	0-0	0-2	2	0	2	4	1	0	0	0	0	0	0	-5
4	Jasmyne Roberts	09:45	1-2	0-0	0-0	1	2	3	0	0	2	1	0	0	0	0	-3
44	Kyla Oldacre	04:09	1-1	0-0	0-0	0	0	0	2	1	2	0	1	0	0	0	10
13	Lashae Dwyer	25:29	7-11	1-1	8-9	3	1	4	5	6	23	4	2	3	0	1	14
1	Moulayna Johnson Sidi Baba	07:02	0-1	0-0	0-0	0	0	0	1	0	0	0	1	0	0	0	0
0	Kenza Salgues	00:22	0-1	0-1	0-0	0	0	0	0	0	0	0	0	0	0	0	0
ear	n					0	1	1			0		0				
ota	ls		31-73	9-21	14-17	18	22	40	22	16	85	16	17	9	2	6	-7

FT M-A 5-5 0-0

10-10

0-2 6-6 0-0 0-0 2-2 0-0

Rebounds OR DR TOT

2 7 9 1 1 2 1 1 2

AS TO ST

FG% 3PT% FT% nd FG% 6-17 1-4 0-0 8-19 1-4 3-4 7-17 4-6 6-8 35.39 25.09 09 42.19 25.09 759 41.29 66.79 759 3PT% FT% FG% 3PT% FT%

th FG% 3PT% FT% M FG% 3PT% FT% 10-20 3-7 5-5 31-73 9-21 14-17 42.9% 100% 42.5% 42.9% 82.4%

3PT% FT%

d FG%

3PT% FT% FG%

3PT% FT% th FG% 3PT% FT% 50.0%

50.0% 50.0%

1009

Miam	i (FL) - 73		Re	cord: 7-	4													
				FG	3P	FT	Re	bou	nds	Fo	uls	TD	AS	то	ет	Blo	cks	+/-
NO.	Name		Min	M-A	M-A	M-A	OR	DR	TOT	PF	FD	11-	AS	10	31	BS	BA	+/-
3	Destiny Harden	F	34:43	5-13	2-8	6-7	2	5	7	4	6	18	2	0	2	0	0	0
21	Lola Pendande	F	30:41	0-6	0-0	3-4	3	3	6	4	4	3	2	2	1	0	0	-2
5	Karla Erjavec	G	14:24	1-5	1-4	0-0	0	1	1	0	1	3	0	1	1	0	0	-2
12	Ja'Leah Williams	G	40:06	5-12	0-2	0-2	2	1	3	3	1	10	4	3	1	0	3	-1
14	Haley Cavinder	G	42:13	10-14	5-8	0-0	1	3	4	1	2	25	6	2	0	0	1	-2
13	Lashae Dwyer		11:53	0-2	0-1	0-0	0	0	0	1	1	0	0	3	0	1	0	5
32	Lazaria Spearman		15:33	4-9	0-0	2-4	6	5	11	3	4	10	0	1	1	1	3	0
15	Hanna Cavinder		11:16	0-2	0-1	0-0	0	1	1	1	0	0	0	0	0	0	0	0
4	Jasmyne Roberts		20:18	0-1	0-1	4-6	2	2	4	2	4	4	1	0	0	0	0	-6
1	Moulayna Johnson Sidi Baba		03:53	0-0	0-0	0-0	0	0	0	0	0	0	0	1	0	0	0	-7

15 15 6 2 7 -3

Shoot	ing By Pe	eriod
1st FG%	8-15	53.3%
3PT%	4-8	50.0%
FT%	0-0	0%
2 nd FG%	3-13	23.1%
3PT%	1-4	25.0%
FT%	3-6	50%
3rd FG%	6-16	37.5%
3PT%	3-7	42.9%
FT%	4-4	100%
4 th FG%	6-13	46.2%
3PT%	0-3	0.0%
FT%	4-7	57.1%
:OTFG%	2-7	28.6%
3PT%	0-3	0.0%
FT%	4-6	66.7%
GM FG%	25-64	39.1%
3PT%	8-25	32.0%
FT%	15-23	65.2%

10-13 1-2 5-12 3-8 4-6 3-6 2-5 1-4 0-0 0-0 1-2 1-3 0-2 1-1 3-4 2-2 1-1 0-0

Min F 33:41 F 19:53

G 26:25

G 31:37

G 27:55 18:28 15:29 15:13 06:53

8-16 4-8 4-4 5-16 2-3 2-2 9-13 2-2 5-7 8-13 1-2 12-12 30-58 9-15 31.3% 66.7% 100% 69.2% 100.0% 71.4% 61.5% 50.0% 100% 61.7% 60.0%

	FLA	MIA	F
Biggest lead	6 (1st 5:44)	12 (2 nd 7:12)	
Best Scoring Run	10(2 nd 2:46)	9(2 nd 7:12)	F
Lead Changes	1	2	5
Times Tied		7	F
Time with Lead	08:27	33:57	E

FLA	MIA	Pe	erio	d by	Peri	od S	Scori	ng
17	21		1st	2nd	3rd	4th	OT1	TOT
26	22	E1.4	47	40	10	00		76
17	17	FLA	17	10	16	22	11	/6
17	5		00	10	10	10	۰	73
22	14	WIA	20	10	19	10	0	/3
	17 26 17 17	26 22 17 17 17 5	17 21 26 22 17 17 17 5	17 21 1st 26 22 17 17 17 5 MIA 20	17 21 1st 2nd 26 22 17 17 17 17 5 MIA 20 10	17 21 1st 2nd 3rd 26 22 17 17 17 17 17 17 17 1	17 21	17 21

	MIA										
	MIA	FSU	Points from	MIA	FSU	Peri		_		_	
Biggest lead	0 (48) 40 00)	16 (4th 4:43)		IVIIA		Peri	oa r	y re	rioa	Scc	oring
	- (/	- (-)	Turriovers	18	23		1st	2nd	3rd	4th	TOT
Best Scoring Run	9(3 rd 6:30)	10(1st 4:25)	Paint	36	34		-				
Lead Changes		D .	Second Chance	21	8	MIA	13	20	24	28	85
Times Tied	,	0	Fast Breaks	18	19	FSU	04	14	25	-00	92
Time with Lead	00:00	39:51	Bench	27	22	FSU	24	14	25	29	92



Official Basketball Box Score - Final Notre Dame at Miami (FL)

NC44

Official Basketball Box Score - Final Miami (FL) at Pitt

21.4% 66.7% 60%

50.0% 28.6% 66.7% 46.2% 0.0% 100% 35.0% 40.0% 75% 31.6% 71.4%

Notre	Dame - 66		Red	ord: 11	-1 (2-0)																
				FG	3P	FT	Re	bou	nds	Fo	uls	ΤP	46	то	СТ	Blo	cks	+/-	Shooti	ng By P	eriod
NO.	Name		Min	M-A	M-A	M-A	OR	DR	TOT	PF	FD	IP	AS	10	31	BS	BA	+/-	1 st FG%	8-14	57.1%
21	Maddy Westbeld	F	30:06	7-11	1-2	0-0	2	9	11	3	1	15	4	4	2	3	0	0	3PT%	1-3	33.3%
22	Kylee Watson	F	16:07	1-2	0-0	0-0	0	3	3	3	0	2	0	2	0	0	0	8	FT%	4-4	100%
1	Dara Mabrey	G	35:08	2-10	2-7	1-2	0	1	1	1	2	7	5	3	0	0	0	2	2 nd FG%	7-14	50.0%
5	Olivia Miles	G	36:58	4-10	0-1	4-4	0	8	8	2	5	12	9	5	0	0	2	2	3PT%	2-4	50.0%
11	Sonia Citron	G	35:11	5-8	1-3	2-3	0	1	1	0	2	13	3	3	2	2	0	7	FT%	4-9	44.4%
33	Lauren Ebo		28:58	5-10	0-0	1-4	3	7	10	2	6	11	1	2	0	1	0	0	3rd FG%	6-16	37.5%
14	KK Bransford		14:15	3-7	0-0	0-2	0	1	1	0	2	6	1	2	0	0	0	-2	3PT%	0-3	0.0%
4	Cassandre Prosper		03:17	0-0	0-0	0-0	0	1	1	0	0	0	0	1	0	1	0	-2	FT%	0-2	0%
Tear	n						4	2	6			0		0					₄th FG%	6-14	42.9%
Tota	ls			27-58	4-13	8-15	9	33	42	11	18	66	23	22	4	7	2	3	3PT%	1-3	33.3%
							•						Te	echn	ical	Foul	s::N	ONE	FT%	0-0	0%

•	1 st FG	% :	B-14	57.1%
_	3P	T%	1-3	33.3%
:	FT	%	4-4	100%
	2 nd FG	i%	7-14	50.0%
	3P	T%	2-4	50.0%
	FT	%	4-9	44.4%
١	3 rd FG	i%	6-16	37.5%
2	3P	T%	0-3	0.0%
2	FT	%	0-2	0%
	4 th FG	i%	6-14	42.9%
	3P	T%	1-3	33.3%
ΙE	FT	%	0-0	0%
	GM FG	i% 2	27-58	46.6%
	3P	T%	4-13	30.8%

∕liam	i (FL) - 74		Re	cord: 8-	6 (1-2)													
NO.	Name		Min	FG M-A	3P M-A	FT M-A			nds тот		uls FD	ΤP	AS	то	ST	Blo	CKS	+/-
3	Destiny Harden	F	30:35	2-6	0-2	0-0	1	3	4	2	0	4	2	2	1	0	1	6
21	Lola Pendande	F	29:02	7-10	0-0	4-5	1	2	3	2	4	18	1	4	0	0	0	1
5	Karla Erjavec	G	22:27	1-6	1-5	1-2	1	1	2	2	3	4	2	1	1	0	0	3
12	Ja'Leah Williams	G	18:12	0-5	0-1	0-0	1	2	3	1	1	0	1	4	0	0	1	-2
14	Haley Cavinder	G	34:44	7-15	5-11	2-2	4	5	9	1	1	21	6	2	2	0	1	4
4	Jasmyne Roberts		28:34	5-9	2-5	3-4	2	7	9	3	3	15	2	1	3	0	0	3
13	Lashae Dwyer		10:35	1-1	0-0	0-0	0	2	2	1	1	2	2	1	1	0	0	9
44	Kyla Oldacre		07:41	3-5	0-0	1-2	2	3	5	4	1	7	0	4	1	1	0	8
32	Lazaria Spearman		09:51	1-2	0-0	1-3	1	4	5	1	3	3	0	2	0	0	1	6
15	Hanna Cavinder		04:39	0-0	0-0	0-0	0	0	0	3	0	0	1	1	0	0	0	-2
1	Moulayna Johnson Sidi Baba		03:40	0-1	0-0	0-0	0	0	0	0	0	0	0	1	0	0	0	-1
Tear	n						1	1	2			0		1				•
Tota	ls			27-60	8-24	12-18	14	30	44	20	17	74	17	24	9	1	4	7

M-A 5-7

2-2 1-2

3-4 0-2 0-0 2-2 2-2 0-0

3-5 1-6 1-1 0-0 1-2 0-1 0-2 0-1

02:13 0-1 0-1 0-0

Record: 13-3 (3-3)

Min	M-A	M-A
F 20:45	3-7	0-1
C 33:17	8-17	0-0
G 40:00	5-15	3-11
G 35:14	0-4	0-3
G 34:03	3-6	1-2
22:42	3-6	2-4
13:59	0-0	0-0

Min M-A F 35:51 7-14 F 34:04 5-8 F 27:01 2-11

G 24:11 G 19:25 08:32 13:15 24:14 3-6 2-7 2-3 0-4 1-5 1-2

Blo	cks			Shooti	ng By Pe	riod
BS	ВА	+/-	1 st	FG%	9-16	56.3%
0	1	6		3PT%	3-6	50.0%
0	0	1		FT%	0-2	0%
0	0	3	2 nd	FG%	4-14	28.6%
0	1	-2		зрт%	1-5	20.0%
0	1	4		FT%	6-8	75%
0	0	3	3 rd	FG%	6-18	33.3%
0	0	9		3PT%	2-9	22.2%
1	0	8		FT%	3-4	75%
0	1	6	4 th	FG%	8-12	66.7%
0	0	-2		зрт%	2-4	50.0%
0	0	-1		FT%	3-4	75%
		_	GM	FG%	27-60	45.0%
1	4	7		зрт%	8-24	33.3%
-	_	/	Ш	FT%	12-18	66.7%
oul	s::N	ONE		_	Ball Rebo	

3PT% FT%

nd FG%
3PT%
FT%
rd FG%
3PT%
FT%
th FG%
3PT%
FT%
SM FG%
3PT%
FT%

7-14 2-7 2-3 6-13 0-4 4-4

4-4 7-20 2-5 3-4 23-61 6-19 15-21

Pitt -	67
NO	Name
	Amber Brown
21	Maliyah Johnson
23	Avery Strickland
1	Dayshanette Harris
2	Liatu King
11	Marley Washenitz
22	Gabby Hutcherson
10	Channise Lewis
3	Taisha Exanor
4	Emy Hayford
Tean	n

Miam	i (FL) - 63		Re	cord: 7-	6 (0-2)														
				FG	3P	FT	Re	bou	nds	Fo	uls	TP	40	то	СТ	Blo	cks	+/-	П
NO.	Name		Min	M-A	M-A	M-A	OR	DR	TOT	PF	FD	11-	AS	10	31	BS	BA	+/-	15
3	Destiny Harden	F	26:31	5-13	0-6	2-3	2	7	9	4	2	12	2	1	5	0	0	-9	ıllı
21	Lola Pendande	F	22:24	4-9	0-0	0-0	0	2	2	3	1	8	0	2	2	1	0	-13	ıllı
5	Karla Erjavec	G	37:56	3-10	0-3	0-0	0	3	3	1	0	6	3	3	2	0	1	-7	2 ⁿ
12	Ja'Leah Williams	G	23:28	0-4	0-0	0-0	0	2	2	3	0	0	3	2	1	0	2	-10	
14	Haley Cavinder	G	35:39	4-13	2-3	2-2	2	3	5	0	1	12	2	1	0	0	1	5	ı
13	Lashae Dwyer		22:57	4-9	0-1	2-3	2	3	5	1	2	10	2	1	3	0	0	3	3"
32	Lazaria Spearman		08:31	2-3	0-0	0-0	1	0	1	2	1	4	0	1	0	1	0	0	ıľ
4	Jasmyne Roberts		13:29	2-8	0-1	3-4	4	2	6	2	2	7	1	2	2	0	2	6	ıllı
44	Kyla Oldacre		09:05	1-3	0-0	2-2	1	1	2	2	2	4	0	0	0	0	1	10	4 th
Tear	n			•	•		2	0	2			0		0					
Tota	ls			25-72	2-14	11-14	14	23	37	18	11	63	13	13	15	2	7	-3	
													T	echn	ical	Fou	s::N	IONE	GI
																			- 1

	3PT%	0-3	0.0%
1	FT%	1-2	50%
2 nd	FG%	6-16	37.5%
	3PT%	1-3	33.3%
	FT%	5-6	83.3%
3 rd	FG%	10-19	52.6%
	3PT%	0-2	0.0%
	FT%	2-2	100%
4 th	FG%	3-20	15.0%
	3PT%	1-6	16.7%
	FT%	3-4	75%
GM	FG%	25-72	34.7%
1	зрт%	2-14	14.3%
	FT%	11-14	78.6%

							"	ecnn	icai	rou	IS::N
	Canes	Pitt	Points from	Canes	Pitt			_			
Biggest lead	12 (1 st 1:31)	2 (2 nd 5:38)	Turnovers	18	17	Perio					ring TOT
Best Scoring Run	10(1 st 6:09)	12(2 nd 8:46)		38	28						
Lead Changes	,	4	Second Chance	17	8	Canes	21	15	17	21	74
Times Tied		3	Fast Breaks	17	20	Pitt	14	18	16	10	67
Time with Lead	36:19	01:34	Bench	27	13	Pitt	14	10	10	19	67

	UND	MIA	TE
Biggest lead	13 (1st 2:44)	3 (4 th 9:26)	F
Best Scoring Run	11(1st 5:08)	9(2 nd 9:08)	F
Lead Changes	3	3	5
Times Tied	7	,	F
Time with Lead	30:20	02:37	E

oints from	UND	MIA	Perio	d b	y Pe	riod	Sco	ring
urnovers	10	19		1st	2nd	3rd	4th	TOT
aint	32	36	UND	- 1		•		
econd Chance	7	12	UND	21	20	12	13	ьь
ast Breaks	6	22	MIA	10	10	00	40	2
ench	17	25	IVIIA	13	10	22	10	63



Biggest lead

Lead Changes

Time with Lead 02:16

Official Basketball Box Score - Final North Carolina at Miami (FL) 01/05/23 Watsco Center, Coral Gables, Fla. 2022-23 Women's Basketball

Officials: Carla Fountain, Bruce Morris, Rod Creech

NC44 Virginia Tech - 66

NO. Name
13 Taylor Soule
33 Elizabeth Kitley

Georgia Amoore 22 Cayla King 23 Kayana Traylor 11 D'asia Gregg 35 Taylor Geiman

Official Basketball Box Score - Final Virginia Tech at Miami (FL) 01/08/23 Watsco Center, Coral Gables, Fla. 2022-23 Women's Basketball

AS TO ST

15 9 5 3

st FG% 6-12 3PT% 2-4 FT% 5-6 nd FG% 8-15

3PT% FT% FG% 3PT% FT% 2-5 1-1 5-13 2-6 4-5

th FG% 3-15

th FG% 3-15 3PT% 0-6 FT% 6-10 SM FG% 22-55 3PT% 6-21 FT% 16-22

50.0% 50.0% 83.3% 53.3%

40.0% 100% 38.5% 33.3% 80% 20.0% 60% 40.0% 28.6% 72.7%

Officials: Billy Smith, Saif Esho, Teresa Stuck

lorth	Carolina - 58		Re	cord: 9-	5 (0-3)														
				FG	3P	FT	Re	bou	ınds	Fo	uls	TD	۸.	то	ст	Blo	cks	+/-	I
NO.	Name		Min	M-A	M-A	M-A	OR	DR	TOT	PF	FD	11-	AS	10	31	BS	BA	+/-	ŀ
31	Anya Poole	F	12:23	0-1	0-0	0-0	3	4	7	4	1	0	0	2	2	1	0	-7	
1	Alyssa Ustby	G	34:43	4-13	2-4	1-2	3	5	8	1	1	11	3	2	2	0	0	-7	
3	Kennedy Todd-Williams	G	35:38	6-12	1-3	0-0	2	1	3	2	3	13	3	1	0	0	0	-13	
10	Eva Hodgson	G	33:34	2-9	2-8	3-3	0	2	2	2	3	9	1	2	3	0	0	-2	ı
25	Deja Kelly	G	40:00	7-18	1-6	4-8	0	2	2	2	9	19	3	2	0	0	0	-4	ı
13	Teonni Key		03:27	0-0	0-0	0-0	0	0	0	1	0	0	0	2	0	0	0	-1	- 1
20	Destiny Adams		13:29	0-1	0-1	0-0	1	3	4	2	0	0	0	0	1	0	0	11	ľ
2	Paulina Paris		19:29	2-6	2-5	0-0	0	2	2	2	0	6	1	4	0	0	0	1	
0	Alexandra Zelaya		07:17	0-0	0-0	0-0	1	0	1	0	1	0	1	0	0	0	0	2	ı,
Tean	n						0	2	2			0		0					ľ
Tota	ls			21-60	8-27	8-13	10	21	31	16	18	58	12	15	8	1	0	-4	ı
										_			т	achr	nical	Fou	le··N	ONE	-

				ru	3P	г	ne	DOL	ınas	FO	uis	TD	AS	TO	СТ	DIO	CKS	+/-		mooni	ig by Pe	riou
NO.	Name	N	Min	M-A	M-A	M-A	OR	DR	TOT	PF	FD	_	АЗ	2	5	BS	BA		1 st F	G%	5-13	38.5%
31	Anya Poole	F 12	2:23	0-1	0-0	0-0	3	4	7	4	1	0	0	2	2	1	0	-7	3	PT%	3-8	37.5%
1	Alyssa Ustby (34	4:43	4-13	2-4	1-2	3	5	8	1	1	11	3	2	2	0	0	-7	F	T%	0-0	0%
3	Kennedy Todd-Williams (35	5:38	6-12	1-3	0-0	2	1	3	2	3	13	3	1	0	0	0	-13	2 nd F	G%	7-15	46.7%
10	Eva Hodgson (33	3:34	2-9	2-8	3-3	0	2	2	2	3	9	1	2	3	0	0	-2	3	BPT%	3-7	42.9%
25	Deja Kelly (G 40	0:00	7-18	1-6	4-8	0	2	2	2	9	19	3	2	0	0	0	-4	F	Т%	0-2	0%
13	Teonni Key	03	3:27	0-0	0-0	0-0	0	0	0	1	0	0	0	2	0	0	0	-1	3rd F	G%	3-15	20.0%
20	Destiny Adams	13	3:29	0-1	0-1	0-0	1	3	4	2	0	0	0	0	1	0	0	11	1 3	BPT%	0-3	0.0%
2	Paulina Paris	19	9:29	2-6	2-5	0-0	0	2	2	2	0	6	1	4	0	0	0	1		-T%	3-5	60%
0	Alexandra Zelaya	07	7:17	0-0	0-0	0-0	1	0	1	0	1	0	1	0	0	0	0	2	4th F	G%	6-17	35.3%
Tear	n						0	2	2			0		0					. 3	BPT%	2-9	22.2%
Tota	ls			21-60	8-27	8-13	10	21	31	16	18	58	12	15	8	1	0	-4	F	-T%	5-6	83.3%
													T	echr	ical	Fou	ls::N	ONE	GM F	G%	21-60	35.0%
																			3	BPT%	8-27	29.6%
																			F	T%	8-13	61.5%
																				Dead B	3all Rebo	unds: 5, 1

Tear	n						0	2	2			0		0					3PT%	2-9	22.2%
Tota	ls			21-60	8-27	8-13	10	21	31	16	18	58	12	15	8	1	0	-4	FT%	5-6	83.3%
													Te	echn	ical	Foul	s::N	ONE	GM FG% 3PT% FT%	21-60 8-27 8-13	35.0% 29.6% 61.5%
Miam	i (FL) - 62		Re	cord: 9-	6 (2-2)														Dead	Ball Rebo	ounds: 5, 1
				FG	3P	FT			ınds		uls	TP	AS	то	ST		cks	+/-		ng By Pe	
	Name		Min	M-A	M-A	M-A	-	DR	TOT		FD		1			BS	BA		1st FG%	6-12	50.0%
21	Lola Pendande	F	16:45	2-4	0-0	0-0	2	0	2	2	2	4	0	6	1	0	0	4	3PT%	1-4	25.0%
4	Jasmyne Roberts	G	27:11	2-6	2-4	4-4	1	8	9	5	4	10	2	3	1	0	0	10	FT%	4-4	100%
5	Karla Erjavec	G	24:51	3-8	1-4	0-0	0	0	0	2	1	7	3	3	0	0	0	-4	2 nd FG%	5-13	38.5%
12	Ja'Leah Williams	G	27:36	3-8	0-0	0-0	0	2	2	1	0	6	2	2	2	0	0	9	3PT%	3-5	60.0%
14	Haley Cavinder	G	39:34	5-12	2-4	4-4	1	3	4	2	3	16	3	2	1	0	1	4	FT%	2-2	100%
44	Kyla Oldacre		12:31	1-3	0-0	0-0	1	2	3	2	0	2	1	2	3	0	0	5	3rd FG%	6-14	42.9%
32	Lazaria Spearman		20:52	2-4	0-1	3-6	2	5	7	2	4	7	0	1	1	0	0	-8	3PT%	2-6	33.3%
13	Lashae Dwyer		02:52	0-0	0-0	0-0	0	0	0	2	1	0	0	1	0	0	0	-3	FT%	0-0	0%
1	Moulayna Johnson Sidi Baba		04:49	0-0	0-0	1-2	0	2	2	0	1	1	0	0	0	0	0	4	4 th FG%	4-12	33.3%
15	Hanna Cavinder		22:59	3-6	3-5	0-0	0	3	3	0	0	9	2	0	0	0	0	-1	3PT%	2-3	66.7%
Tear	n						0	3	3			0		0					FT%	6-10	60%
Tota	ls			21-51	8-18	12-16	7	28	35	18	16	62	13	20	9	0	1	4	GM FG% 3PT%	21-51 8-18	41.2% 44.4%

Shooti	ng By Pe	riod
1st FG%	6-12	50.0%
3PT%	1-4	25.0%
FT%	4-4	100%
2 nd FG%	5-13	38.5%
3PT%	3-5	60.0%
FT%	2-2	100%
3rd FG%	6-14	42.9%
3PT%	2-6	33.3%
FT%	0-0	0%
4th FG%	4-12	33.3%
3PT%	2-3	66.7%
FT%	6-10	60%
GM FG%	21-51	41.2%
	8-18	44.4%
FT%	12-16	75.0%

Miam	i (FL) - 77		Re	cord: 10	-6 (3-2)												
				FG	3P	FT	Re	bou	nds	Fo	uls	TP	AS	то	QΤ	Blo	cks	+/-
NO.	Name		Min	M-A	M-A	M-A	OR	DR	TOT	PF	FD		~5		٥.	BS	BA	T/-
21	Lola Pendande	F	18:14	3-4	0-0	0-0	0	3	3	4	1	6	1	0	0	0	0	11
4	Jasmyne Roberts	G	34:16	8-12	5-7	2-2	0	8	8	1	4	23	1	0	0	0	0	7
5	Karla Erjavec	G	24:13	1-3	0-2	0-0	0	2	2	0	1	2	2	1	0	0	0	0
12	Ja'Leah Williams	G	26:21	3-5	0-0	2-4	0	1	1	1	2	8	2	0	0	0	0	11
14	Haley Cavinder	G	35:36	6-12	2-4	5-5	0	4	4	1	5	19	4	2	1	0	0	9
32	Lazaria Spearman		08:11	0-0	0-0	0-0	0	0	0	4	0	0	0	2	0	0	0	-1
44	Kyla Oldacre		13:35	2-6	0-0	5-6	3	1	4	2	4	9	0	2	1	0	3	1
13	Lashae Dwyer		15:13	2-3	0-1	2-2	0	0	0	1	1	6	1	2	0	0	0	3
15	Hanna Cavinder		18:00	1-4	0-2	2-2	0	1	1	2	1	4	2	0	0	0	0	8
1	Moulayna Johnson Sidi Baba		06:21	0-0	0-0	0-0	0	3	3	0	0	0	0	0	0	0	0	6
Tear	n						2	1	3			0		0				
Tota	ıls			26-49	7-16	18-21	5	24	29	16	19	77	13	9	2	0	3	11

+/-		Shooti	ng By Pe	riod
T/*	1 st	FG%	8-14	57.1%
11	11	3PT%	2-6	33.3%
7		FT%	2-2	100%
0	2 nd	FG%	8-15	53.3%
11		3PT%	1-4	25.0%
9		FT%	2-4	50%
-1	3 rd	FG%	6-12	50.0%
1		3PT%	2-3	66.7%
3	Ш	FT%	7-7	100%
8	4 th	FG%	4-8	50.0%
6		зрт%	2-3	66.7%
	11	FT%	7-8	87.5%
	GM	FG%	26-49	53.1%
11] [3PT%	7-16	43.8%
DNE	i	FT%	18-21	85.7%

Points from	UNC	MIA	Perio	d b	y Pe	riod	Sco	ring
Turnovers	13	11		1st	2nd	3rd	4th	TOT
Paint	16	22	UNC	- 1		q		
Second Chance	9	7	UNC	13	17	9	19	58
Fast Breaks	5	8	MIA	47	4.5		10	
Bench	6	19	IVIIA	17	15	14	10	62

	VaT	MIA	Points from	VaT	MIA	n		_			
Biggest lead	2 (1St 0-19)	11 (4 th 0:33)									oring
			Turnovers	9	10		1st	2nd	3rd	4th	TOT
Best Scoring Run	6(4 th 7:47)	8(3 rd 5:19)	Paint	28	38		40	40	16	40	
Lead Changes		5	Second Chance	14	7	VaT	19	19	16	12	66
Times Tied		3	Fast Breaks	4	7	MIA	20	10	01	47	77
Time with Lead	01:49	34:22	Bench	8	19	MIA	20	2	21	17	11

1 (1st 8:20) 10 (2nd 5:53) Best Scoring Run | 11(2nd 2:59) | 8(2nd 5:53) | Lead Changes | 10



Official Basketball Box Score - Final Miami (FL) at Georgia Tech

NC44

NO. Name

3 Destiny Harden 21 Lola Pendande

21 Lola Pendande
4 Jasmyne Roberts
12 Jat'Leah Williams
14 Haley Cavinder
44 Kyla Oddacre
5 Karla Erjavec
15 Hanna Cavinder
22 Lazaria Spearman
0 Kenza Salgues
13 Lashae Dwyer
Team

Official Basketball Box Score - Final Wake Forest at Miami (FL)

Miam	ni (FL) - 69		Re	cord: 11	-6 (4-2	:)																
				FG	3P	FT	Re	bou	ınds	Fo	uls	ΤP	AS	то	ст	Blo	ocks	+/-		Shootin	ng By Pe	riod
NO.	. Name	- 1	Min	M-A	M-A	M-A	OR	DR	тот	PF	FD	1-	AS	10	31	BS	BA	+/-	1	st FG%	7-14	50.0%
21	Lola Pendande	F	21:58	1-2	0-0	2-2	0	2	2	2	1	4	1	1	1	0	0	1	1	3PT%	0-4	0.0%
4	Jasmyne Roberts	G	27:30	3-6	0-2	1-2	3	3	6	1	3	7	1	1	1	0	0	8	1	FT%	2-2	100%
5	Karla Erjavec	G	18:27	1-4	0-3	0-0	0	0	0	1	0	2	1	1	0	0	0	10	2	nd FG%	9-14	64.3%
12	Ja'Leah Williams	G	22:38	2-8	0-2	0-0	0	1	1	1	0	4	3	1	1	0	0	-1		3PT%	3-5	60.0%
14	Haley Cavinder	G	26:44	3-8	0-1	8-10	0	3	3	2	7	14	3	1	1	0	1	7		FT%	3-4	75%
32	Lazaria Spearman		14:46	4-5	0-0	0-0	0	1	1	0	1	8	0	0	1	0	0	16	3	rd FG%	7-15	46.7%
3	Destiny Harden	١	18:16	5-8	2-4	1-1	0	3	3	1	2	13	3	1	3	0	0	9		3PT%	1-4	25.0%
13	Lashae Dwyer		18:50	2-3	0-0	0-0	1	3	4	4	0	4	3	4	0	1	0	-4	1	FT%	0-0	0%
15	Hanna Cavinder		23:16	4-7	3-5	0-0	1	2	3	0	1	11	3	0	1	0	0	1	4	th FG%	3-9	33.3%
44	Kyla Oldacre		07:35	1-1	0-0	0-0	0	0	0	1	0	2	0	0	0	0	0	-2	1	3PT%	1-4	25.0%
Tear	n	_			_		1	2	3	Г	_ ,	0	Г'	5	Γ	_		_		FT%	7-9	77.8%
Tota	ils		-	26-52	5-17	12-15	6	20	26	13	15	69	18	15	9	1	1	9	G	M FG%	26-52	50.0%
_													Tr	echn	ical	Foul	ls::N	ONE	1	3PT%	5-17	29.4%
																			- 1	-T0/	40.45	00.00

		80.

3V	OIAL		0	0 17	20.470
			FT%	12-15	80.0%
			Dead	Ball Rebo	unds: 2, 0
cks		П	Shooti	ng By Pe	eriod
ВА	+/-	1 st	FG%	5-10	50.0%
0	6		3PT%	1-2	50.0%
0	-3		FT%	2-2	100%
0	-11	2 nd	FG%	4-15	26.7%
0	-4		3PT%	0-3	0.0%
1	-6		FT%	2-2	100%
0	-5	3 rd	FG%	7-13	53.8%
0	-15		3PT%	0-3	0.0%
0	5		FT%	3-4	75%
0	-6	4 th	FG%	7-15	46.7%
0	-6		3PT%	2-6	33.3%
			FT%	4-5	80%
1	9	GM	FG%	23-53	43.4%
ls::N	ONE		3PT%	3-14	21.4%
			ET0/	11 10	0.4.00/

	gia Tech - 60		1	FG	-8 (0-6) 3P	FT	D.	hou	nds	Fο	uls					Blo	cke		- 5	hootir	ng By I
NO	Name		Min	M-A	M-A	M-A			TOT		FD	TP	AS	то	ST	BS	BA	+/-	1st F		5-10
11	Aixa Wone Ar	0007	27:32	1-6	0-0	0-0	1	1	2	2	0	2	2	0	0	0	0	6		u‰ PT%	1-2
13	Kayla Blacksh		36:50	8-10	0-0	2-2	4	7	11	2	2	18	2	1	0	1	0	-3		P1% T%	2-2
1	Cameron Swa		27:26	3-11	0-5	2-2	0	3	3	3	4	8	4	4	3	0	0	-11			
	Bianca Jacks		17:51	1-5	1-1	2-3	-	0	-	0	2	5	3		0	-	-	-4	2 nd F		4-15
10							0		0					0		0	0			PT%	0-3
25	Kara Dunn		30:12	2-5	1-3	0-0	2	1	3	2	2	5	1	3	2	0	1	-6		T%	2-2
5	Tonie Morgan		22:09	2-4	1-2	3-4	1	5	6	4	2	8	5	7	0	0	0	-5	3 rd F	G%	7-13
20	Nerea Hermo	sa	13:44	4-6	0-0	0-0	1	2	3	0	0	8	0	0	0	0	0	-15	3	PT%	0-3
22	Ines Noguero		20:28	2-6	0-3	2-2	0	0	0	1	1	6	3	2	1	0	0	5	F	T%	3-4
15	Avyonce Cart		01:54	0-0	0-0	0-0	0	0	0	0	0	0	0	0	0	0	0	-6	4 th F	G%	7-15
33	Carmyn Harri	son	01:54	0-0	0-0	0-0	0	0	0	1	0	0	0	0	0	0	0	-6	3	PT%	2-6
Tear	n						1	1	2			0		0					F	T%	4-5
Tota	ıls			23-53	3-14	11-13	10	20	30	15	13	60	20	17	6	1	1	-9	GM F	G%	23-53
													Te	echn	ical	Foul	ls::N	ONE	3	PT%	3-14
																			F	T%	11-13
																				Dead I	Ball Re
		MIA	GT	6	Points	from	\neg	MIA	GT	-	D		by P	1	10-		3				
Bigg	jest lead	20 (3 rd 2:30)	4 (1st 8:	00)	Turno		_	19	12		Per		2nd								
Best	Scoring Run	12(1st 3:24)	10(4 th 7		Paint			38	28						Ė		4				
Leac	Changes	1		-11	Secon	d Chan	се	5	14	7	MIA	16	24	15	14	69					
	es Tied	1		76	Fast B	reaks		11	2	7		t	١	١			1				
				2 1				38	22		GT	13	10	17	20	60					

		Dead	Ball Rebo	unas: 2, u
+/-		Shooti	ng By Pe	eriod
/	1 st	FG%	5-10	50.0%
6		3PT%	1-2	50.0%
-3		FT%	2-2	100%
11	2 nd	FG%	4-15	26.7%
-4		3PT%	0-3	0.0%
-6		FT%	2-2	100%
-5	3 rd	FG%	7-13	53.8%
15	П	3PT%	0-3	0.0%
5		FT%	3-4	75%
-6	4 th	FG%	7-15	46.7%
-6		3PT%	2-6	33.3%
		FT%	4-5	80%
-9	GM	FG%	23-53	43.4%
NE		3PT%	3-14	21.4%
	1	FT%	11-13	84.6%

	WFU	MIA	Points from	WFU	МΙΔ	Perio		. n-		٥	
Biggest lead	0 (1st 10:00)	21 (3 rd 3:05)	Turnovers	10	16						TOT
Best Scoring Run	9(4 th 5:37)	13(3 rd 7:38)	Paint	22	32				-		
Lead Changes		0	Second Chance	15	6	WFU	13	2	12	16	43
Times Tied		0	Fast Breaks	5	9		16	9	18		55
Time with Lead	00:00	39:35	Bench	18	18	MIA	16	9	18	12	55

Min M-A
F 32:43 5-12
F 09:23 1-4
G 19:58 2-5
G 30:36 3-4
G 29:46 2-10
16:26 4-6
19:20 0-2
16:04 1-4
15:58 3-4
02:39 0-2

07:07 0-0 0-0 0-0

Wake	Forest - 43		Re	cord: 11	-8 (2-6))															
			FG	3P	FT	T Rel		Rebounds		Fouls		•	то	СТ	Blocks		+/-	Shooting By Period			
NO.	Name		Min	M-A	M-A	M-A	OR	DR	TOT	PF	FD	IP	AS	10	31	BS	ВА	+/-	1 st FG%	5-15	33.39
20	Olivia Summiel	F	25:15	2-7	0-2	0-0	2	5	7	3	1	4	0	1	2	1	0	-5	3PT%	3-8	37.59
25	Demeara Hinds	F	08:59	1-3	0-0	0-0	1	1	2	4	0	2	1	4	0	0	1	-7	FT%	0-2	09
2	Kaia Harrison	G	31:14	1-8	1-1	3-4	3	5	8	4	4	6	6	2	3	0	1	-10	2 nd FG%	1-10	10.09
21	Elise Williams	G	34:30	4-10	2-6	0-0	0	1	1	3	1	10	3	2	1	0	0	-6	3PT%	0-3	0.09
24	Jewel Spear	G	29:14	1-7	1-6	0-0	0	2	2	1	1	3	1	3	0	0	0	-20	FT%	0-2	09
32	Alexandria Scruggs		18:45	1-4	0-2	0-4	0	4	4	1	4	2	1	0	0	0	0	-12	3rd FG%	5-15	33.39
14	Niyah Becker		05:55	1-2	0-0	0-0	0	0	0	3	0	2	0	1	0	0	0	-3	3PT%	0-4	0.09
0	Alyssa Andrews		23:07	4-8	0-0	2-2	3	2	5	0	1	10	1	4	1	0	0	2	FT%	2-2	1009
13	Marta Morales		21:06	2-6	0-2	0-0	0	0	0	3	0	4	0	2	0	1	0	3	4th FG%	6-15	40.09
11	Raegyn Conley		01:55	0-0	0-0	0-0	0	0	0	0	0	0	0	0	0	0	0	-2	3PT%	1-4	25.09
Tear	n						5	5	10			0		0					FT%	3-4	759
Tota	ls			17-55	4-19	5-10	14	25	39	22	12	43	13	19	7	2	2	-12	GM FG%	17-55	30.99
													Т	echi	nical	Fou	ls::N	ONE	3PT%	4-19	21.19
																			FT%	5-10	50.09
Miam	i (EL) - 65		Po	ord: 12	6 (5.2)	,													Dead	Ball Rebo	ounds: 2,

	Dead	Ball	Rebounds: 2,	
--	------	------	--------------	--

	FG	3P	FT	Re	bou	nds	Fo	uls	TP	40	то	ST	Blo	cks		Shoo	ting By Po	eriod
ı	M-A	M-A	M-A	OR	DR	TOT	PF	FD	IP	AS	10	31	BS	BA	+/-	1st FG%	6-14	42.9%
13	5-12	0-3	3-4	0	3	3	2	6	13	6	3	1	0	0	11	3PT9	6 0-1	0.0%
23	1-4	0-0	0-0	1	1	2	0	2	2	1	0	0	1	0	2	FT%	4-7	57.1%
8	2-5	0-1	1-3	1	4	5	3	3	5	1	0	0	0	0	4	2 nd FG%	4-15	26.7%
6	3-4	0-0	2-2	2	2	4	3	2	8	4	4	0	0	0	12	3PT ^c	6 0-5	0.0%
6	2-10	1-6	4-4	0	3	3	0	2	9	1	1	1	0	1	13	FT%	1-1	100%
6	4-6	0-0	0-0	2	3	5	2	1	8	0	1	1	0	1	13	3rd FG%	7-13	53.8%
0	0-2	0-1	0-0	0	0	0	0	1	0	3	2	1	0	0	15	3PT	6 1-4	25.0%
14	1-4	1-3	1-2	1	1	2	0	1	4	0	0	0	0	0	-3	FT%	3-6	50%
8	3-4	0-0	0-2	1	4	5	2	3	6	0	1	2	1	0	-5	4th FG%	4-11	36.4%
9	0-2	0-2	0-0	0	0	0	0	1	0	0	0	0	0	0	0	3PT		16.7%
17	0-0	0-0	0-0	0	1	1	0	0	0	0	0	1	0	0	-2	FT%	3-3	100%
				1	5	6			0		2					GM FG%	21-53	39.6%
	21-53	2-16	11-17	9	27	36	12	22	55	16	14	7	2	2	12	3PT ^q	6 2-16	12.5%
		•								Te	chni	ical	Foul	s::N(ONE	FT%	11-17	64.7%

TV/RADIO PHOTO ROSTER



KENZA SALGUES Sr. | G | 5-9 MONTPELLIER, FRANCE (INSEP)



MOULAYNA JOHNSON SIDI BABA Sr. | G/F | 6-1 STOCKHOLM, SWEDEN (Solna Gymnasium)



DESTINY HARDEN
Gr. | F | 6-0
CHICAGO, ILL.
(West Virginia/Morgan Park)



JASMYNE ROBERTS
So. | G | 5-10

JACKSONVILLE, FLA.
(Bishop Kenny)



KARLA ERJAVEC
Gr. | G | 5-10
ZAGREB, CROATIA
(Wyoming/Sport Gymnasium)



JA'LEAH WILLIAMS So. | G | 5-9 POMPANO BEACH, FLA. (Blanche Ely)



LASHAE DWYER
So. | G | 5-6
TORONTO, CANADA
(The Webb School)



HALEY CAVINDER
Sr. | G | 5-6
GILBERT, ARIZ.
(Fresno State/Gilbert)



HANNA CAVINDER
Sr. | G | 5-6
GILBERT, ARIZ.
(Fresno State/Gilbert)



LOLA PENDANDE Sr. | F | 6-4 ALMERIA, SPAIN (Utah/Ribet Academy)



CHISO OKAFOR Fr. | F | 6-1 MATARÓ, SPAIN (IES Llavaneres)



LAZARIA SPEARMAN Fr. | F | 6-4 DACULA, GA. (Dacula)



LATASHA LATTIMORE
So. | F | 6-4
TORONTO, CANADA
(Texas/Royal Crown Academic)



KYLA OLDACRE Fr. | C | 6-6 MASON, OHIO (Randolph Mason)



KATIE MEIER HEAD COACH 18TH SEASON



FITZROY ANTHONY
ASSOCIATE HEAD COACH
EIGHTH SEASON



SHENISE JOHNSON ASSISTANT COACH SECOND SEASON



JOSH PETERSEN ASSISTANT COACH FIRST SEASON