# **STATE MEN'S BASKETBALL**

2 NATIONAL CHAMPIONSHIPS 27 NCAA TOURNAMENT APPEARANCES 17 CONFERENCE CHAMPIONSHIPS 20 ALL AMERICANS

#### 🔘 🄰 😗 @PACKMENSBBALL

#### GAME #18 - SATURDAY, JAN. 14 | 12:00 PM | PNC ARENA



#### #RV/- NC STATE WOLFPACK (13-4, 3-3)

Head Coach: Kevin Keatts Record at NC State: 103-72 (6th Year) Overall Record: 175-100 (9th Year) #I6/15 MIAMI HURRICANES (14-2, 5-1) Head Coach: Jim Larrañaga

Record at Miami: 240-143 (12th Year) Overall Record: 710-477 (39th Year)

#### PACK TRACKS

The Pack won its second consecutive game and fifth in its last six outings as NC State won at Virginia Tech, 73-69, on Saturday night.

NC State never trailed in the contest, jumping out to a 13-2 lead and took a 36-22 advantage into halftime. The Pack turned away multiple comeback attempts by the Hokies, including a last minute 15-6 run that brought Virginia Tech within two, 71-69, with seven seconds remaining, but Terquavion Smith knocked down two free throws with six seconds to play to clinch the win.

Terquavion Smith led NC State in scoring for the third consecutive game, finishing with 22 points against the Hokies. The Greenville, N.C., native hit two early three-pointers to help NC State jump out to a 13-2 lead and then closed the game for the Pack, scoring seven points in the final 1:12 of the game to secure the win.
 Smith was joined in double figures against the Hokies by Jarkel Joiner (21), Casey Morsell (15) and DJ Burns (10). Greg Gantt only scored one point, but grabbed a career-high tying nine rebounds.

Graduate guard Jarkel Joiner was terrific last week in two wins for NC State. He scored 21 points, knocking down five three-pointers while also grabbing six rebounds and passing out a career-high nine assists (with no turnovers) in the win over 16th-ranked Duke. He followed up that performance with 21 points and grabbed a season-best eight rebounds in the win at Virginia Tech. For the week, Joiner averaged 21 points, 7.0 rebounds, 4.5 assists and 1.5 steals (and had zero turnovers in 64 minutes played).

#### **PROJECTED NC STATE STARTERS**

	ERQUA 165			
PTS	AST	ST	MPG	
18.6	4.8	<b>I.9</b>	34.0	T The
	<b>ARKEL</b> 180			
PTS	AST	FG%	MPG	125
16.3	3.5	45.2	34.1	
<b>14</b> <sup>C</sup>	ASEY N 3 = 200 =	<b>IORSE</b> Sr. ■ Ft. W	<b>LL</b> ashington, I	Md.
PTS	REB	FG%	MPG	
13.2	4.7	50.0	33.3	
			<b>WUON</b> cra, Ghana	
PTS	REB	BLK	MPG	
1.5	I.6	0.4	8.2	
	<b>REG G/</b> 3 <b>=</b> 210 <b>=</b>		yetteville	
PTS	REB	ST	MPG	
1.4	4.3	1.0	18.2	

**SMITH:** Leads ACC in scoring/2nd in steals/3rd in 3PT FGs made/4th in assists ... 33 points vs. Coppin State on 12/6 ... Preseason All-ACC First-Team Selection ... Averaged 16.3 points per game last season ... Upped average to 18.3 points per game in ACC-only games ... Made ACC-best 96 three-pointers ... Team's leading returner in points, rebounds, assists, steals and minutes

(based on last game)

JOINER: 12th in ACC in scoring/4th in assist-turnover ratio ... Named ACC POW on 11/28 ... 27 points in win over Dayton ... 26 points in win over FIU on 11/15 ... Grad transfer from Ole Miss ... Led Rebels in scoring at 13.2 points per game last season ... played FR/S0 seasons at CSU Bakersfield ... 1st-Team All-WAC as S0 ... Career-high 34 points vs. Cal Baptist.

**MORSELL:** 2nd ACC in 3PT% (46.3) and 5th 3PT made per game (2.6) ... Career-high 26 points on career-best 6 threes in win over FIU on 11/15 ... Appeared in 30 games, making 20 starts last season ... Avg. 7.2 points & 3.6 rebounds per game ... Ranked 3rd on the team with 35 three-pointers ... Played FR & S0 seasons at Virginia ... Originally a 4-star, top-75 recruit in Class of 2019.

**DOWUONA:** Made first start of the season on 1/4 vs. Duke ... Started 27 of 31 games last season ... Averaged 4.1 points, 4.1 rebounds & 1.7 blocks per game ... Shot 55.9% from the field ... Led team with 54 blocked shots & 2nd on the team with 63 offensive rebounds ... Ranked fourth in the ACC in blocks per game (1.74) & 14th in the league in offensive rebounding per game (2.0)

**GANTT:** Made first start of the season on 1/4 vs. Duke ... Grabbed career-high tying 9 rebounds at Virginia Tech on 1/7 ... Tied career-high in steals (3) and blocks (2) in win over Duke on 1/4 ... Was on roster last season, but redshirted due to injuries ... In 2020-21 season, started 7 of 26 games at Providence ... Averaged 4.0 points, 3.1 rebounds and 1.7 assists per game.

#### 2022-23 NC STATE SCHEDULE

RECO	RD	<u> </u>	3-4
ACC			<u>3-3</u>
Non-Co	onference		<u>10-1</u>
<u>Home</u>			<u>9-1</u>
<u>Neutra</u>			<u>3-1</u>
<u>Road</u>			<u>1-2</u>
Novembe	er (7-1)		
Nov. 7	Austin Peay	W	, 99-50
Nov. 11	Campbell	W	, 73-67
Nov. 15	FIU	W,	107-74
Nov. 19	Elon	W	, 74-63
Nov. 23	vs. #3/3 Kansas-1	L	, 74-80
Nov. 24	vs. rv/rv Dayton-1	W	, 76-64
Nov. 25	vs. Butler-1	W	, 76-61
Nov. 29	William & Mary	W	, 85-64
Decembe	er (4-3)		
Dec. 2	Pitt	L	, 60-68
Dec.6	Coppin State	W	, 94-72
Dec. 10	at rv/rv Miami	L	, 73-80
Dec. 13	Furman		, 92-73
Dec. 17	vs. Vanderbilt-2	W	, 70-66
Dec. 22	Louisville	W	, 76-64
Dec.30	at Clemson	L	, 64-78
January	(2-0)		
Jan. 4	#16/14 Duke	W	, 84-60
Jan. 7	at #rv/rv Virginia Tech	W	, 73-69
Jan. 14	#16 /15 Miami	RSN	12:00
Jan. 17	at Georgia Tech	ACCN	7:00
Jan. 21	at North Carolina	ACCN	5:00
Jan. 24	Notre Dame	ACCN	7:00
Jan. 28	at Wake Forest	ACCN	1:00
February	(0-0)		
Feb. 1	Florida State	ACCN	9:00
Feb. 4	Georgia Tech	ACCN	1:00
Feb. 7	at Virginia	ACCN	9:00
Feb. 11	at Boston College	RSN	12:00
Feb. 14	at Syracuse	ACCN	7:00
Feb. 19	North Carolina	ESPN	1:00
Feb. 22	Wake Forest	RSN	9:00
Feb. 25	Clemson	RSN	12:00
Feb. 28	at Duke	ESPN/2	7:00
March (0	-0)		
Mar 7-11	ACC Tournament	TBD	TBD
1 - Battle	4 Atlantis (Paradise Island, Ba	hamas)	

2 - Legends of Basketball Showcase (Chicago, III.)

#### RSN

Play-by-Play	Tom Werme
Analyst	Mike Gminski

#### RADIO (WOLFPACK SPORTS NETWORK)

Play-by-Play	Gary Hahn
Analyst	Tony Havnes

#### **NC STATE COMMUNICATIONS**

Director/MBB	Contact	Craig Hammel
Email/Cell	cwhamme2@r	ncsu.edu/317-292-0858
Twitter		@Hammel_Craig

#### **QUICK FACTS**

4	
Location	Raleigh, N.C.
Founded	March 7, 1887
Enrollment:	
Nickname:	Wolfpack
Mascot:	Mr. and Ms. WUF
School Colors:	.Red (PMS 186) and White
Conference:	Atlantic Coast
Chancellor:	Dr. Randy Woodson
Athletics Director:	Boo Corrigan
Athletics Dept. Phone:	
Basketball Office Phone:	
Ticket Office Phone:	

#### PNC ARENA

Capacity:	
Record at PNC Arena:	
<b>Record at PNC Arena (under Keat</b>	ts):60-26 (.698)

#### **MEDIA INFORMATION**

Credentials are issued to working members of the media only. Requests should be made online via NC State's application link (https://forms.gle/uefPdwFHcNpQmF228).

Any questions can be sent to Craig Hammel, Director of Athletics Communications.

Head coach Kevin Keatts and select players will regularly conduct media availabilities throughout the season. Email Craig if you'd like to be added to the NC State men's basketball distribution list.

#### ACC COACHES WEEKLY ZOOM

ACC head basketball coaches will be featured on nine Monday zooms during the 2022-23 season. The season's first teleconference will take place with all 15 coaches on Monday, January 9, 2023. Each coach will have 10 minutes to make an opening statement and answer questions. Email Andy Fledderjohann (afledder@theacc. org) to receive the weekly zoom link.

Kevin Keatts' ACC Zoom Schedule Monday, Jan. 9 - 10:50 a.m.

Monday, Jan. 16 - 10:50 a.m. Monday, Jan. 23 - 10:40 a.m. Monday, Jan. 30 - 10:50 a.m. Monday, Feb. 6 - 10:40 a.m. Monday, Feb. 13 - 10:50 a.m. Monday, Feb. 20 - 10:40 a.m. Monday, Feb. 27 - 10:40 a.m.

#### ATHLETICS COMMUNICATION STAFF



Craig Hammel (Primary) Email: cwhamme2@ncsu.edu Cell: 317-292-0858 Twitter: @Hammel\_Craig



#### NC STATE NUMERICAL ROSTER

No.	Name	Pos.	Class	Ht.	Wt.	<u>Hometown/High School (Previous College)</u>
0	Terquavion Smith	G	So.	6-4	165	Greenville, N.C./Farmville Central
1	Jarkel Joiner	G	Gr.	6-1	180	Abbeville, Miss./Oxford (Ole Miss)
3	Isaiah Miranda	F	Fr.	7-1	205	Pawtucket, R.I./Southern California Academy
4	LJ Thomas	G	Fr.	6-2	205	Plant City, Fla./Bull Durham Prep (N.C.)
5	Jack Clark	G	Gr.	6-8	200	Cheltenham, Pa./Cheltenham (La Salle)
10	Breon Pass	G	So.	6-0	175	Reidsville, N.C./Reidsville
11	Dusan Mahorcic	F	Gr.	6-10	235	Belgrade, Serbia/Notre Dame College Prep (III.) (Utah)
12	Chase Graham	G	Sr.	6-1	180	Raleigh, N.C./Athens Drive
13	KJ Keatts	G	Fr.	5-10	155	Cary, N.C./Grace Christian School
14	Casey Morsell	G	Sr.	6-3	200	Ft. Washington, Md./St. John's College (Virginia)
20	Alex Nunnally	G	So.	6-2	180	Cary, N.C./Cary Academy
21	Ebenezer Dowuona	F	Jr.	6-11	225	Accra, Ghana/The Heritage School (Ga.)
22	Jordan Snell	G	Fr.	6-2	165	Cary, N.C./Panther Creek
23	Greg Gantt	F	R-Jr.	6-8	210	Fayetteville, N.C./Trinity Christian School (Providence)
24	Ernest Ross	F	So.	6-9	195	Alachua, Fla./Santa Fe
30	DJ Burns	F	Gr.	6-9	275	Rock Hill, S.C./York Preparatory Academy (Winthrop)

#### **COACHING STAFF**

Head Coach: Kevin Keatts, 6th Season (Marshall '11) Assistant Coach: Joel Justus, 1st Season (UNC-Wilmington '04) Assistant Coach: Kareem Richardson, 1st Season (Evansville '97) Assistant Coach: Levi Watkins, 1st Season (NC State '05) Strength and Conditioning Coach: Pat Murphy, 6th Season (UNC-Wilmington '04) Director of Operations: Steve Snell, 3rd Season (Radford '88) Director of Player Personnel: Anthony Wright, 6th Season (Maine '99) Director of Scouting/Quality Control: John Janovsky, 1st Season (Pittsburgh '04) Video Coordinator: Jackson Hayzlett, 2nd Season (Bowling Green '14) Assistant Director of Operations: Chris Zupko, 3rd Season (Roanoke College '95) Assistant Athletic Trainer: Ron Cooper, 4th Season (Daemen College '13)

#### **PRONUNCIATION GUIDE:**

Ebenezer Dowuona (DUH-WANNA) Dusan Mahorcic (DUE-SHAWN MUH-HOR-CHICH) Alex Nunnally (NONE-UH-LEE) Terquavion (TUR-KWAY-VEE-AHN) Smith

#### **RETURNEES (8)**

Ebenezer Dowuona Greg Gantt Chase Graham Casey Morsell Alex Nunnally Breon Pass Ernest Ross Terquavion Smith

#### NEWCOMERS (8)

DJ Burns Jack Clark Jarkel Joiner KJ Keatts Dusan Mahorcic Isaiah Miranda Jordan Snell LJ Thomas

#### **GAME NOTES**



#### 2021-22 ACC AWARDS

#### 2021-22 ALL-ACC TEAM

#### FIRST TEAM Name,School **Points** Armando Bacot, North Carolina 380 Alondes Williams, Wake Forest 373 Paolo Banchero, Duke 372 Kameron McGusty, Miami 315 Buddy Boeheim, Syracuse 241 SECOND TEAM Name,School Points

Keve Aluma, Virginia Tech	192
Dereon Seabron, NC State	166
Wendell Moore Jr., Duke	161
Blake Wesley, Notre Dame	148
Jake LaRavia, Wake Forest	147

#### THIRD TEAM

31
19
19
06
05
1 1 0

#### HONORABLE MENTION

Name,School	Points
Caleb Love, North Carolina	84
PJ Hall, Clemson	72
John Hugley, Pitt	54
Charlie Moore, Miami	42
Brady Manek, North Carolina	38
Kihei Clark, Virginia	22
AJ Griffin, Duke	22
Paul Atkinson Jr., Notre Dame	20
Terquavion Smith, NC State	15
Reece Beekman, Virginia	15

#### ALL-DEFENSIVE TEAM

Name,School	Votes
Mark Williams, Duke	77
Reece Beekman, Virginia	69
Leaky Black, North Carolina	55
Charlie Moore, Miami	45
Wendell Moore Jr., Duke	33

#### ALL-ROOKIE TEAM

Name,School	Votes
Paolo Banchero, Duke	77
Terquavion Smith, NC State	73
Blake Wesley, Notre Dame	72
AJ Griffin, Duke	66
Trevor Keels, Duke	50

ACC PLAYER OF YEAR Alondes Williams, Wake Forest

ACC ROOKIE OF THE YEAR Paolo Banchero, Duke

**COACH OF THE YEAR** Steve Forbes, Wake Forest

DEFENSIVE PLAYER OF THE YEAR Mark Williams, Duke

MOST IMPROVED PLAYER Dereon Seabron, NC State

SIXTH MAN OF THE YEAR Matthew Cleveland, Florida State

#### SATURDAY STORYLINES

Saturday's game will be the Pack's third this season against a ranked opponent (beat #16 Duke on Jan. 4, 84-60, at PNC Arena and lost on Nov. 23 to #3 Kansas, 80-74, in the first round of the Battle 4 Atlantis in Paradise Island, Bahamas). Now in his sixth season with NC State, head coach Kevin Keatts has led the Pack to 10 wins over ranked opponents. NC State has a 7-8 record in home games against ranked teams under Keatts.

NC State has not trailed in 2023: The Pack is 2-0 in 2023 and hasn't trailed in either game. NC State jumped out to a 15-0 lead on 16th-ranked Duke on Jan. 4, eventually leading by as many as 29 points in an 84-60 win. At Virginia Tech on Jan. 7. NC State ran out to a 13-2 lead and took a 36-22 lead into the break before holding on for a 73-69 win over the Hokies. In the earlier meeting against Miami, NC State led by 16 points in the first half and had a nine-point advantage at the break, but the Canes battled back to win the game. It's the only game this season that NC State has lost when it has had a halftime lead. The Pack is 12-1 when it leads after 20 minutes.

Defense Setting the Tone: NC State's defense has helped the Pack jump out double-digit halftime leads in the last two outings. NC State held Duke to 29 percent shooting and Virginia Tech to 37 percent shooting in the opening 20 minutes as it held both teams to 22 first half points.. Overall in the last two games, NC State has limited opponents to 33 percent shooting (16-of-48), including 21 percent from three-point range (3-of-14) in the opening 20 minutes.

Saturday will mark the 50th career game at NC State for sophomore guard Terquavion Smith. The Greenville, N.C., native is averaging 17.1 points for his career which ranks as the eighth-highest career scoring average in program history. In 49 career games, Smith has scored in double figures 40 times, including 19 games of 20 or more points. He has led NC State in scoring 20 times in his career, including the last three games heading into Saturday's game against the Hurricanes. But Smith is more than a scorer, he has also led the Pack in assists and steals 20 times in his career. Smith is leading this year's NC State team in scoring, assists and steals.

Smith and Joiner Having Career Years in Sharing the Ball: The Pack's two lead guards - Jarkel Joiner and Terquavion Smith - have both already passed out more assists this season than either had last season. Smith leads the ACC and ranks fourth in the ACC with an average of 4.9 assists per game. Smith already has 82 assists this season in 17 games. Last season, he had 67 assists in 32 games. Joiner has 60 assists in 17 games to rank 15th in the ACC in assists at 3.5 per game. Joiner is playing in his fifth collegiate season, but this 60 assists this season are already the most he's ever had in a single season. The Oxford, Miss., native ranks fourth in the ACC with a 2.31 assist-to-turnover ratio. Joiner has played 100 total minutes in the last three games and has zero turnovers (14 assists in that span).

DJ Burns stepping in Mahorcic's absence: In the six games since Dusan Mahorcic was injured, graduate forward DJ Burns is averaging 13.3 points per game and 5.3 rebounds (including 2.4 offensive rebounds) per game. Burns is shooting 60.9 percent from the field (39-of-64).

NČ State leads the ACC in turnover margin (+4.0), steals (8.9 per game) and forcing turnovers (14.8 per game). The Pack is 8-0 this season when it forces its opponent into 15 or more turnovers and 9-0 when it has at least 18 points off of opponent turnovers. In the Pack's four losses, its opponents are only averaging 10 turnovers per game and NC State is only averaging 10.5 points off of opponent turnovers.

NC State and Miami rank second and third in the ACC in scoring. The Pack averages 79.4 points per game while the Canes average 78.0 points per game.

NC State is 13-2 this season if it scores 70 or more points, but 0-2 if it scores under 70. Miami is one of two games this season that NC State has lost when it scored over 70 points.

Pack has held its own on the boards: NC State has outrebounded its opponent in 12 of 17 games this season (NC State only outrebounded its opponent in 10 of 32 games last season). In the four games it has been outrebounded, Kansas, Coppin State and Clemson only edged NC State by one rebound and Miami finished +4 in rebounding in its win. NC State tied Louisville in rebounding. NC State is 12-1 when it ties or wins the rebounding battle, but is just 1-3 when it is outrebounded. The Pack ranks third in the ACC in rebounding margin at +3.94. It finished 14th in the ACC last season in rebounding margin at -2.8.

#### NC STATE - MIAMI SERIES

Saturday will be the 29th all-time meeting between the two programs.

The all-time series is tied at 14. Miami has a 14-13 advantage in games played since the Hurricanes joined the ACC prior to the 2004-05 season.

Miami has a three-game winning streak in the series, including an 80-73 win earlier this season (12/10/22) at the Watsco Center. NC State led 31-15 in the first half and had a nine-point advantage at the break, 43-34, over the Hurricanes. Miami outscored NC State, 18-6, to end the game to win going away. The Pack led for 32:06 of game time in the loss. Jarkel Joiner led NC State with 26 points on 10-of-16 shooting while Terquavion Smith added 19 points and a team-high seven assists.

#### PACK ADDS MIDSEASON ENROLLEE, ISAIAH MIRANDA

NC State added a consensus four-star prospect to the roster when Isaiah Miranda joined NC State. Miranda's first official practice with the Pack was Thursday, Dec. 15.

Miranda was originally a Class of 2023 prospect, but decided to reclassify and join NC State. He is a consensus four-star recruit and top-60 player in Class of 2022. He's ranked the No. 30 overall prospect in the country by Rivals, No. 40 by On3, No. 47 by 247Sports and No. 55 by ESPN.

#### JACK CLARK OUT INDEFINITELY

NC State lost a second starter when Jack Clark was ruled out indefinitely with a core muscle injury. Clark suffered the injury at the end of the Pack's game against Clemson on Dec. 30. Clark started the first 15 games for NC State. At the time of his injury, he was leading the team in rebounding (7.3) and steals (1.9). He ranked 10th in the ACC in rebounding and was second in steals. Clark also contributed 9.1 points per game and had hit 18 three-pointers.

#### DUSAN MAHORCIC OUT INDEFINITELY

Graduate forward Dusan Mahorcic suffered a dislocated right patella in Tuesday's win over Coppin State. He will have surgery and is out indefinitely. Mahorcic started nine of 10 games for the Pack this season and is averaging 8.7 points and 6.6 rebounds per game. His 64.3 percent field goal shooting leads the team and his 26 offensive rebounds were the most on the team and eighth-most in the ACC at the time of his injury





#### ACC 2022-23 PRESEASON POLL

	ULL
School (First-place votes in parentheses)	Points
1. Duke (47)	1132
1. North Carolina (90)	1504
2. Duke (2)	1339
3. Virginia (6)	1310
4. Miami (2)	1138
5. Florida State	1064
6. Notre Dame	971
7. Virginia Tech (1)	921
8. Syracuse	700
9. Wake Forest	672
10. NC State	548
11. Clemson	528
12. Louisville	477
13. Boston College	368
14. Pitt	320
15. Georgia Tech	260

#### 2022-23 PRESEASON ALL-ACC FIRST TEAM

Name,School	Votes
Armando Bacot, North Carolina	100
Isaiah Wong, Miami	81
Caleb Love, North Carolina	58
Terquavion Smith, NC State	46
Jeremy Roach, Duke	35

#### PRESEASON ALL-ACC SECOND TEAM

Name,School	Votes
Jayden Gardner, Virginia	32
Dereck Lively II, Duke	19
Justyn Mutts, Virginia Tech	18
PJ Hall, Clemson	17
RJ Davis, North Carolina	14

#### ACC PRESEASON PLAYER OF YEAR

Armando Bacot, North Carolina, 82 Isaiah Wong, Miami, 5 Caleb Love, North Carolina, 4 Jeremy Roach, Duke, 3 PJ Hall, Clemson, 2 RJ Davis, North Carolina, 2 Terquavion Smith, NC State, 1 Hunter Cattoor, Virginia Tech, 1 Darig Whitehead, Duke, 1

#### ACC PRESEASON FRESHMAN OF YEAR

Dereck Lively II, Duke, 57 Dariq Whitehead, Duke, 25 Tyrese Proctor, Duke, 5 Mark Mitchell, Duke, 3 Tyler Nickel, North Carolina, 2 Jalen Washington, North Carolina, 2 JJ Starling, Notre Dame, 2 Kyle Filipowski, Duke, 2 Prince Aligbe, Boston College, 1 Isaac McKneely, Virginia, 1 Seth Trimble, North Carolina, 1

#### **REPLACE THE LEADING SCORER? NOTHING NEW FOR KEATTS**

NC State lost its leading scorer from the previous season as Dereon Seabron and his team-best 17.3 points per game is now in the NBA. The loss of the previous season's leading scorer is nothing new for Keatts though, since he became head coach of the Pack in the spring of 2017 he has to replace the team's leading scorer each season.

	Replacing Leading Score	r under Keatts
Season	Previous Season Leading Scorer	Leading Scorer That Season
2017-18	Dennis Smith, Jr. (18.1)	Allerik Freeman (16.1)
2018-19	Allerik Freeman (16.1)	Torin Dorn (14.0)
2019-20	Torin Dorn (14.0)	C.J. Bryce (13.3)
2020-21	C.J. Bryce (13.3)	Devon Daniels (16.5)
2021-22	Devon Daniels (16.5)	Dereon Seabron (17.3)
2022-23	Dereon Seabron (17.3)	?

As a program, NC State has not had a player repeat as scoring leader since C.J. Leslie led the team in scoring in the 2011-12 and 2012-13 seasons.

• One small caveat, while Dereon Seabron did lead the team in scoring last season at 17.3 points per game, Terquavion Smith led the team in scoring in ACC games. The freshman averaged 18.3 points per game in 20 conference games last season while Seabron averaged 16.0 points per game in league competition.

#### **TERQUAVION SMITH NAMED TO FIRST-TEAM PRESEASON ALL-ACC**

NC State sophomore guard Terquavion Smith received 46 votes, the fourth-most of any ACC player, to make the preseason All-ACC First Team.

Smith averaged 16.3 points per game last season and led the ACC with 96 three-pointers made. He upped his scoring average to 18.3 points in ACC-only contests last season to rank second in the conference in scoring in league contests.

The Greenville, N.C., native is the first NC State player to make the preseason All-ACC First Team since C.J. Leslie was named Preseason ACC Player of the Year prior to the 2012-13 season.

#### PACK PICKED 10TH IN THE PRESEASON ACC POLL

■ NC State was picked to finish 10th in the preseason ACC poll that was released a week after the league's annual ACC Tipoff Event. It's the second-worst preseason slot for the Pack in the Kevin Keatts era, but hope is not lost. The only other time NC State was picked in double digits in the preseason poll under Keatts was in 2017-18. That season, the Pack was selected 12th in the preseason poll, but went 11-7 in the ACC and finished in a tie for third place.

#### PACK GOT OLD

After last season ended. Kevin Keatts knew one thing immediately that he wanted to change about next. year's team ... he wanted to get older. The Pack went out and did that. NC State signed four transfers, all who are college graduates. DJ Burns (Winthrop), Jack Clark (La Salle), Jarkel Joiner (Ole Miss) and Dusan Mahorcic (Utah) all transferred to NC State in the offseason. Last season, the Pack's eight player rotation for a majority of the season was six underclassmen and just two veterans in junior Casey Morsell and senior Jericole Hellems. The Pack's starting lineup in its final game of last season consisted on a senior, junior, two sophomores and a freshman. In NC State's exhibition contest on Wednesday, the Pack's starting lineup was three graduate transfers (Clark, Joiner, Mahorcic), a senior (Morsell) and a sophomore (Smith).

#### NO SHORTAGE OF SCORERS

NC State only returned one double-digit scorer from last season's team (Terguavion Smith - 16.3 ppg.), but added three players in DJ Burns (15.0 ppg., at Winthrop), Jack Clark (12.0 ppg., at La Salle) and Jarkel Joiner (13.2 ppg., at Ole Miss) who averaged double digits in scoring last season.

The Pack is one of four ACC teams that has four players on its team that averaged double figures last season. Miami, Boston College and Virginia also have four players that averaged in double-digits last season.

#### FOUR 30-POINT SCORERS

■ 30-point games are notable enough that NC State lists every 30-point performance in the program's history in the media guide. This year the Pack has four players that have scored 30 or points in a game in their career.

- Terquavion Smith had two 30-point performances last season; 34 at UNC (1/29/22) and 30 at Florida State (3/5/22)
- DJ Burns scored 30 points last season against Mary Baldwin (11/9/21)
- Jack Clark scored 30 points last season vs. Duquesne (3/5/22)
- Jarkel Joiner scored 34 points while a member of the CSU Bakersfield team against

NC State and Miami are the only teams in the ACC that have four players that have had 30-point performances in their career.

#### TOP BENCH SCORING PERFORMANCES UNDER KEVIN KEATTS

	IJJ		
Opponents	Bench Pts	Result	b
1. USC Upstate (12/22/18)	62	W, 98-71	s
2. Pitt (1/12/19)	54	W, 86-80	v
3. Maryland Eastern Shore (11/10/18	3) 50	W, 94-49	
4. The Citadel (12/22/19)	45	W, 83-63	s
Loyola Maryland (12/28/18)	45	W, 97-64	L
6. Western Carolina (12/5/18)	44	W, 100-67	L
7. North Carolina (1/8/19)	43	L, 82-90	Ιг
8. Saint Peter's (11/20/18)	42	W, 85-57	IL
9. UNC Asheville (11/13/18)	41	W, 100-49	Ш
Louisville (3/3/18)	41	W, 76-69	lŀ
			╟
			Ш
			١٢
			╟
			IL
			,
			ŀ
			0
			ir
			n
			it
			Ľ

#### **IMPORTANCE OF A DEEP BENCH**

Injuries last season robbed the Pack of one of its biggest advantages NC State has enjoyed during the Kevin Keatts era ... scoring off the bench. Keatts first four teams at NC State all averaged over 20 points off the bench, but that number dropped to just 12.7 points per game last season. Coming into last season, NC State had outscored the opponent's bench by 850 points in the first four seasons under Keatts. Last season, NC State's bench was outscored by 231 points.

Kevin Keatts teams have accounted for 11 of top-21 NC State bench scoring performances since 1999-2000 season, including the top-3. (see chart to left for best bench performances under Keatts).

	NC State Bench Scoring									
Season	NC State Bench	Opponent Bench	Margin							
2017-18	720 (21.8)	523 (15.8)	+197 (+6.0)							
2018-19	1,043 (29.0)	574 (15.9)	+469 (+13.1)							
2019-20	661 (20.7)	521 (16.3)	+140 (+4.4)							
2020-21	526 (21.0)	482 (19.3)	+44 (+1.8)							
2021-22	407 (12.7)	638 (19.9)	-231 (-7.2)							

#### PACK HAS BEEN ONE OF ACC'S BEST UNDER KEATTS IN TURNOVER MARGIN

■ In five seasons with Kevin Keatts, NC State has finished second three times, third place once and fourth place once in the ACC in turnover margin. The Pack had a +2.64 turnover margin in 2017-18 and a +3.08 turnover margin in 2018-19. Last season, despite its record, NC State still finished in second place in the conference in turnover margin at +2.66. In the Kevin Keatts era, NC State is 87-43 (66.9%) when it has the same or fewer turnovers than its opponent and just 16-28 when it has more turnovers than its opponent.

#### **DEFENSIVE PRESSURE UNDER KEATTS**

■ In the first two seasons under Kevin Keatts, the Pack led the ACC in forcing opponent turnovers and ranked second in the ACC in Keatts fourth season. In his third and fifth seasons, the Pack ranked fifth in forcing opponent turnovers. In his first season with NC State in 2017-18, the Pack forced 487 opponent turnovers, an average of 14.8 per game. In 2018-19, NC State forced 560 turnovers, an average of 15.6 per game. The 560 opponent turnovers are the third-most forced turnovers in program history. In the Kevin Keatts era, NC State is 57-19 (75.0%) when it forces an opponent into 15 or more turnovers.

	Associated Press Top-	25 (Weel	k 10)	USA	Today Coaches Poll T	op-25 (V	Veek 10)	NC S	State in the	Polls
RK	Team	Record	Pts.	RK	-	Record	Pts.		AP	USA Today
1.	Houston (34)	16-1	1457	1.	Houston (14)	16-1	774	Preseason	-	-
2.	Kansas (22)	14-1	1440	2.	Kansas (12)	14-1	767	Week 2	-	-
3.	Purdue (4)	15-1	1386	3.	Purdue (6)	15-1	734	Week 3	-	-
4.	Alabama	13-2	1288	4.	Alabama	13-2	676	Week 4	-	-
5.	Tennessee	13-2	1231	5.	Tennessee	13-2	655	Week 5	-	-
6.	UConn	15-2	1206	6.	UCLA	14-2	603	Week 6	-	-
7.	UCLA	14-2	1108	7.	UConn	15-2	601	Week 7	-	-
8.	Gonzaga	14-3	1070	8.	Gonzaga	14-3	569	Week 8	-	-
9.	Arizona	14-2	1049	9.	Arizona	14-2	535	Week 9	-	-
10.	Texas	13-2	940	10.	Texas	13-2	462	Week 10	RV	-
11.	Kansas State	14-1	818	11.	Xavier	13-3	428			
12.	Xavier	13-3	793	12.	Virginia	11-3	395			
13.	Virginia	11-3	712	13.	Kansas State	14-1	370			
14.	Iowa State	12-2	697	14.	Iowa State	12-2	332			
15.	Arkansas	12-3	613	15.	Miami	13-2	329			
16.	Miami	13-2	604	16.	Arkansas	12-3	290			
17.	TCU	13-2	553	17.	TCU	13-2	269			
18.	Wisconsin	11-3	448	18.	Wisconsin	11-3	240			
19.	Providence	14-3	358	19.	Providence	14-3	206			
20.	Missouri	13-2	317	20.	Missouri	13-2	193			
21.	Auburn	12-3	256	21.	Duke	12-4	165			
22.	College of Charleston	16-1	246	22.	Auburn	12-3	159			
23.	San Diego State	12-3	222	23.	Marquette	13-4	123			
24.	Duke	12-4	221	24.	College of Charleston	16-1	77			
25.	Marquette	13-4	131	25.	San Diego State	12-3	72			

Assist/Turnover Ratio

5th

1.33

NC State in ACC Rankings		TERQUAVION SMITH SHOOTING PROWESS
(Through 1/11/23)		Terquavion Smith enters his sophomore season as one of the top three-point shooters in college basketball.
		■ He led the ACC in three-pointers per game last season at 3.0 per game, knocking down 96 in 32 games. He
Individual		was one of just three power conference players in the NCAA to average three or more three-pointers per game
Scoring	40.0	last season. His 96 three-pointers were the second-most by a freshman in NCAA DI last season.
2. Terquavion Smith	18.6	Smith became the first ACC player to lead the league in three-pointers made as a freshman since Duke's J.J. Redick led the conference in the 2002-03 season.
12. Jarkel Joiner	16.3	■ Smith upped his shooting in league play, hitting 73 three-pointers in 20 ACC regular season games, an
Rebounding		average of 3.65 made threes per game. Smith hit 13 more three-pointers in ACC play than second place Buddy
10. Jack Clark	7.3	Boeheim of Syracuse.
13. Dusan Mahorcic	6.6	Smith's 96 three-pointers are the third-most in a single-season in program history.
Offensive Rehaunding		
Offensive Rebounding 8. Dusan Mahorcic	2.6	SMITH THE PASSER?
15. DJ Burns	1.8	■ After putting his name in the NBA Draft after last season, one of the things scouts told him they wanted to see was Smith's ability to create for others. The Greenville, N.C., native has shown that ability in the preseason.
		Smith had seven assists in the Pack's secret scrimmage against Davidson on Oct. 22 and passed out six assists
Field Goal Percentage		against Lees-McRae in the exhibition contest on Nov. 2. Smith's best assist game last season with six at Pitt.
13. Jarkel Joiner	45.2	
Free Throw Percentage		BREON PASS PRIMED TO BREAK THROUGH
15. Jarkel Joiner	77.8	Many coaches have said that a player makes their biggest improvement from their freshman to sophomore
		seasons. The thinking behind that is they've now spent a year in a collegiate program and have been around
Three-Point Field Goals Per Game	0.00	older players that have shown and taught them what it takes to be successful in a college program. In Breon Pass' case, this past year marked the first time in his life that he was solely focused on basketball.
<ol> <li>Terquavion Smith</li> <li>Casey Morsell</li> </ol>	3.00 2.59	Pass was a two-sport start at Reidsville (N.C.) high school. He was a four-star recruit in both basketball and
J. Gasey WIDISEII	2.09	football and had numerous Power-5 offers to play wide receiver in college. He was named the 2021 N.C. High
Three-Point Field Goals Percentage		School Athletic Association Male Athlete of the Year for his prowess in both sports.
2. Casey Morsell	46.3	Pass played his last official football game on May 8, 2021 when he caught five passes for 88 yards and two
17. Jarkel Joiner	36.6	touchdowns to be named Most Outstanding Offensive Player as he helped lead Reidsville to the 2A State Championship.
22. Terquavion Smith	34.5	Since May 8, 2021, it has been all basketball for Pass. He appeared in just 25 games and averaged 2.2 points
Assists		last season, but Pass has shown significant improvement in the offseason and has set himself up to likely be the
4. Terquavion Smith	4.8	first guard off the bench for NC State.
15. Jarkel Joiner	3.5	
Assist/Turneyer Datie		GANTT AND ROSS HEALTHY FOR THE PACK
Assist/Turnover Ratio 4. Jarkel Joiner	2.31	It was a tough season last year for two frontcourt players that figure to have big roles for the Pack frontcourt this season.
10. Terquavion Smith	1.86	After two years at Providence, Greg Gantt transferred to NC State in the summer of 2021, but the Fayetteville,
		N.C., native could never get healthy and missed the entire 2021-22 season with injury.
Steals	1.04	Ernest Ross was a freshman last season, who was coming on in early January, he played pivotal minutes late
<ol> <li>Terquavion Smith</li> <li>Jack Clark</li> </ol>	1.94	in the Pack's road wins at Virginia Tech and at Louisville, but was lost for the season with a broken ankle he suffered between the Pack's win at Louisville and its game at Duke.
	1.55	The duo is back though and both showed flashes of what they can be in the Pack's exhibition win over
Blocked shots		Lees-McRae on Nov. 2. Gantt had two dunks while Ross scored 12 points on 6-of-7 shooting and added seven
15. DJ Burns	0.9	rebounds, including five offensive boards.
Minutes Played		
11. Jarkel Joiner	34.1	NEW FACES ON THE BENCH
12. Terquavion Smith	34.0	NC State head coach Kevin Keatts has an entirely new coaching staff on the bench with him this season. The Pack replaced all three assistant coaches from last season.
_		Levi Watkins: The former Pack player and staff member returned to NC State this offseason as an assistant
Team Category Rank	Stat	coach. Watkins played at NC State from 2001-05 and immediately joined the coaching staff at the conclusion
Category Rank Scoring Offense 2nd	<b>Stat</b> 79.4	of his career. He was a video coordinator for three years and director of operations for four years at NC State
Scoring Defense 5th	67.8	before leaving the Pack to become an assistant coach at Buffalo, Arizona State and Ole Miss.
Scoring Margin 1st	+11.6	■ Kareem Richardson: The former Kansas City head coach is the only assistant coach that has worked with Keatts before. Richardson and Keatts were both assistant coaches at Louisville for the 2012-13 season. Rich-
Free Throw % 13th	71.1	ardson was the head coach at Kansas City from 2013-19 and was an assistant coach at Clemson last season.
Field Goal % 9th Field Goal % Defense 8th	45.2	■ Joel Justus: The North Carolina native joined the Pack in June as an assistant coach. Justus grew up in
3-Point FG Made/Game 2nd	43.1 8.9	Winston-Salem and played collegiately for UNCW. A long-time assistant coach at Kentucky, Justus comes to
3-Point FG % 7th	34.7	NC State after one season as an assistant coach at Arizona State.
Offensive Rebounds/Game 2nd	11.8	
Rebounding Margin 3rd	+3.9	PACK TO HONOR 40TH ANNIVERSARY OF 83 CHAMPIONSHIP
Defensive Rebound % 2nd Offensive Rebound % 4th	74.9 31.7	■ NC State will honor the 40th anniversary of the 1983 National Championship team throughout the 2022-
Offensive Rebound % 4th Blocked Shots 3rd	4.5	23 men's basketball season.
Assists 7th	14.3	The Pack will wear special Adidas 1983 throwback uniforms for NC State's annual Heritage Game at
Steals 1st	8.9	Reynolds Coliseum on Tuesday, Dec. 6 against Coppin State and on Wednesday, Feb. 22 when the Pack
Forcing Turnovers 1st		hosts Wake Forest at PNC Arena. The game in February against Wake Forest will serve as a reunion for
Turnover Margin 1st	+4.0	the members of the 1983 championship team. The Feb. 22 date was chosen by members of the 1983 team



as it allowed the most former players to be able to attend.

+4.0 the members of the 1983 championship team. The Feb. 22 date was chosen by members of the 1983 team

#### **GAME NOTES**

NC State's Record When
At Home
Neutral
OT Game
Day Game
Night Game (after 6 p.m.)11-1
Lead at Halftime12-1
Trail at Halftime1-3
Tied at Halftime
Scores 100+ Points
Scores 90+ Points
Scores 80+ Points
Scores 70+ Points
Scores less than 60 Points
Opponent scores 100+ Points Opponent scores 90+ Points
Opponent scores 80+ Points0-2
Opponent scores 70+ Points
Opponent scores 60+ Points
Opponent scores less than 60 Points1-0
Games decided by 1 point
Games decided by 5 points or less2-0
Games decided by 6-9 points1-3 Games decided by 10-19 points4-1
Games decided by nore than 20 points
, , ,
Leads with 5 minutes to play
Trails with 5 minutes to play0-3 Tied with 5 minutes to play0-1
Shoots 50% or better
Shoots between 40-49%
Opponent shoots 50% or better
Opponent shoots between 40-49%6-4
Opponent shoots under 40%5-0
Shoots 30% or better from 3-point 10-2
Shoots under 30% from 3-point
Opponent shoots 30% or better from 3-point
Opponent shoots under 30% from 3-point8-1
Shoots 70% or better from the FT line8-2
Shoots between 60-69% from the FT line2-1
Shoots under 60% from the FT line
Opponent shoots between 60-69% from the FT line 4-0
Opponent shoots under 60% from the FT line
Commits 15 or more turnovers2-0
Commits fewer than 15 turnovers
Forces 15+ turnovers8-0
Forces fewer than 15 turnovers
Has fewer or same number of turnovers13-2
Outrebounds opponent11-1
Outrebounded by opponent1-3
Ties opponents in rebounding1-0
November7-1
December4-3
January2-0 February
March
Monday1-0
Tuesday4-0 Wednesday1-1
Thursday
Friday
Saturday3-1 Sunday
ounday

<u>Opponent</u>		Sta	arting Lineups			Result
Austin Peay	Joiner	Smith	Morsell	Clark	Mahorcic	W, 99-50
Campbell	Joiner	Smith	Morsell	Clark	Mahorcic	W, 73-67
FIU	Joiner	Smith	Morsell	Clark	Mahorcic	W, 107-74
Elon	Joiner	Smith	Morsell	Clark	Mahorcic	W, 74-63
vs. Kansas	Joiner	Smith	Morsell	Clark	Mahorcic	L, 74-80
vs. Dayton	Joiner	Smith	Morsell	Clark	Mahorcic	W, 76-64
vs. Butler	Joiner	Smith	Morsell	Clark	Mahorcic	W, 76-61
William & Mary	Joiner	Smith	Morsell	Clark	Burns	W, 85-64
Pitt	Joiner	Smith	Morsell	Clark	Mahorcic	L, 60-68
Coppin State	Joiner	Smith	Morsell	Clark	Mahorcic	W, 94-72
at Miami	Joiner	Smith	Morsell	Clark	Burns	L, 73-80
Furman	Joiner	Smith	Morsell	Clark	Burns	W, 93-72
vs. Vanderbilt	Joiner	Smith	Morsell	Clark	Burns	W, 70-66
Louisville	Joiner	Smith	Morsell	Clark	Burns	W, 76-64
at Clemson	Joiner	Smith	Morsell	Clark	Burns	L, 64-78
Duke	Joiner	Smith	Morsell	Gantt	Dowuona	W, 84-60
at Virginia Tech	Joiner	Smith	Morsell	Gantt	Dowuona	W, 73-69

Starting Lineups W-L 7-2 Clark, Ju 4-2 Burns, C 2-0 Dowuor Clark, Joiner, Mahorcic, Morsell, Smith Burns, Clark, Joiner, Morsell, Smith Dowuona, Gantt, Joiner, Morsell, Smith

1	2	3	4	5	6	7	8	9	10	11-15	16-19	20-24	25+
Wins -	-	-	2	-	1	_	-	-	-	4	1	3	2
Losses -	-	-	-	-	1	1	1	-	-	1	-	-	-
200000					•	•	•						
Most First Ha	lf Poin	ts						Most	Secon	d Half Po	ints		
NC State	57		IU (11/	(15/22)				NC St		50		vs. FIU (11	/15/22)
Opponents	34		pbell (					Орро	nents	50		(12/30/22	
oppononio	0.	oum	p	,,	/			oppo			0.0111001	(,00,	-,
Fewest First	Half Po	ints						Fewe	st Sec	ond Half	Points		
NC State	21	at Cl	at Clemson (12/30/22)					NC St	ate	32	vs. Pitt (12/2/22)		
Opponents	21	Aust	Austin Peay (11/7/22)				Орро	nents	28	Vanderbilt (12/17/22)			
Largest Halft	ime Lea	ad						Large	st Mai	rgin of Vi	ctory		
NC State	28	vs. A	ustin	Peay (	11/7/22	2)		NC St	ate	49	vs. Austi	n Peay (1	1/7/22)
Opponents	8	Kans	sas (11	/23/22	)			Орро	nents	14	Clemson	(12/30/22	2)
How Scored										t Point			
Three-Pointe	r	9						lerqu Jack	avion	Smith	6		
Layup	P -					4					4		
Jumper		2	2					DJ Burns 2 Jarkel Joiner 2					
Dunk		1						Greg		1	2		
Free Throw		I							u Mahi	orcic	1		
								Casey		0.0.0	1		

#### INDIVIDUAL POINTS-REBOUNDS-ASSISTS

				11001											
	DJ	Jack	Ebenezer	Greg	Chase	Jarkel	KJ	Dusan	Casey	Alex	Breon	Ernest	Terquavion	Jordan	LJ
	<b>Burns</b>	Clark	Dowuona	Gantt	Graham	Joiner	Keatts	Mahorcic	Morsell	Nunnally	Pass	Ross	Smith	Snell	<b>Thomas</b>
Austin Peay	10-10-0	15-7-2	0-1-0	DNP	3-1-0	18-3-8	0-0-0	8-5-0	10-3-3	0-1-0	0-0-1	6-1-0	26-3-5	3-0-0	0-1-1
Campbell	4-2-2	10-10-3	2-1-0	DNP	DNP	17-6-3	DNP	9-4-0	8-5-0	DNP	2-0-1	2-2-0	19-2-6	DNP	DNP
FIU	3-4-1	2-0-1	0-2-0	0-3-1	0-1-0	26-3-5	DNP	12-8-1	26-4-0	0-0-0	7-1-4	4-5-0	15-4-6	0-0-0	12-2-2
Elon	4-0-1	21-10-2	DNP	DNP	DNP	7-3-4	DNP	9-13-0	15-7-1	DNP	0-0-0	2-0-0	16-1-5	DNP	0-5-2
vs. Kansas	8-5-0	5-3-0	DNP	DNP	DNP	17-7-0	DNP	4-9-2	21-8-2	DNP	0-1-1	0-0-0	19-3-3	DNP	DNP
vs. Dayton	10-2-1	10-9-1	0-0-0	DNP	0-0-0	27-3-0	0-0-0	9-4-0	8-6-3	0-0-0	DNP	1-1-1	11-3-6	0-0-0	0-1-0
vs. Butler	14-3-1	10-8-0	DNP	DNP	DNP	15-2-3	DNP	13-6-1	8-3-1	DNP	4-0-0	2-3-0	10-5-5	DNP	0-1-2
William & Mary	2-3-1	12-6-1	0-1-0	2-3-0	0-0-0	11-4-6	0-0-0	12-9-3	23-3-0	0-0-0	0-3-0	2-1-0	13-5-7	1-0-0	7-3-0
Pitt	13-6-0	2-9-1	0-0-0	3-4-0	DNP	1-6-2	DNP	9-3-1	9-2-1	DNP	DNP	3-0-0	15-6-4	DNP	5-1-0
Coppin State	6-3-2	3-10-5	1-0-0	DNP	0-1-0	29-5-1	0-1-0	2-5-4	7-5-2	0-0-0	3-2-0	8-1-0	33-5-7	0-0-0	2-2-0
at Miami	16-8-2	3-5-1	0-0-1	0-4-0	DNP	26-4-4	DNP	INJ	7-2-0	DNP	0-0-0	2-5-1	19-4-7	DNP	DNP
Furman	7-5-2	15-4-2	1-5-0	0-2-1	0-0-0	10-4-6	0-0-0	INJ	17-3-0	0-0-0	4-1-0	0-3-0	24-5-5	0-1-0	14-5-0
vs. Vanderbilt	18-9-3	7-8-0	0-1-0	DNP	DNP	12-5-2	DNP	INJ	15-3-1	DNP	0-0-0	2-3-0	16-4-5	DNP	0-3-0
Louisville	17-5-1	14-9-6	2-2-0	DNP	DNP	13-2-2	DNP	INJ	15-6-0	DNP	DNP	0-1-0	14-2-5	DNP	1-2-3
at Clemson	5-6-0	7-11-3	9-2-0	DNP	DNP	6-4-5	DNP	INJ	13-7-0	DNP	0-1-0	3-1-0	21-3-3	DNP	0-1-0
Duke	18-1-1	INJ	4-4-0	4-5-1	0-0-0	21-6-9	0-0-0	INJ	8-10-0	0-0-0	2-0-0	0-2-0	24-2-0	0-0-0	3-4-3
at Virginia Tech	10-3-1	INJ	2-4-0	1-9-1	DNP	21-8-0	DNP	INJ	15-3-2	DNP	0-2-0	0-0-0	22-5-3	DNP	2-3-0

Points Leader*	Season	Career	Blocks Leader*	Season	Career	10+ Rebounds	Season	Career
Terguavion Smith	8	20	Ebenezer Dowuona	ı 3	21	Jack Clark	3	7
Jarkel Joiner	4	4	Terguavion Smith	1	10	Dusan Mahorcic	1	5
Casey Morsell	3	4	DJ Burns	6	6	Jarkel Joiner		2
DJ Burns	2	2	Ernest Ross	5	5	DJ Burns	1	2
Jack Clark	1	1	Casey Morsell	3	4	Casey Morsell	1	1
			Jack Clark	2	2	····, · · ·		
<b>Rebounds Leader*</b>	Season	Career	Dusan Mahorcic	2	2	20+ Rebounds	Season	Career
Jack Clark	7	7	Greg Gantt	1	1			
DJ Burns	4	4	Breon Pass	1	1	10+ Assists	Season	Career
Ebenezer Dowuona	1	4						
Dusan Mahorcic	4	4	10+ Points	Season	Career	Double-Doubles	Season	Career
Casey Morsell	1	4	Jarkel Joiner	14	82	Jack Clark	2	5
Terguavion Smith	1	4	DJ Burns	9	62	DJ Burns	1	2
Greg Gantt	1	1	Jack Clark	8	40	Dusan Mahorcic		2
LJ Thomas	1	1	Terquavion Smith	17	40	Jarkel Joiner		1
			Casey Morsell	10	23			
Assists Leader*	Season	Career	Dusan Mahorcic	3	17			
Terquavion Smith	12	20	Ebenezer Dowuona	1	2	Triple-Doubles	Season	Career
Jarkel Joiner	4	4	LJ Thomas	2	2	-		
Jack Clark	1	1				Free Throws in Fina	I 4 Minutes	of 2nd Half (&
Ebenezer Dowuona		1	20+ Points	Season	Career	OT)		
Breon Pass		1	Jarkel Joiner	6	29	Ernest Ross	2-2	1.000
			Terquavion Smith	6	19	LJ Thomas	2-2	1.000
Steals Leader*	Season	Career	DJ Burns		12	Jarkel Joiner	25-29	.862
Terquavion Smith	8	20	Jack Clark	1	5	Jack Clark	5-6	.833
Casey Morsell	5	12	Casey Morsell	3	4	Terquavion Smith	9-16	.563
Jack Clark	10	10	Dusan Mahorcic		1	Ebenezer Dowuona		
Ebenezer Dowuona		6						.500
Jarkel Joiner	3	3	30+ Points	Season	Career	Dusan Mahorcic	1-2	.500
DJ Burns	3	3	Terquavion Smith	1	3	Greg Gantt	1-2	.500
LJ Thomas	2	2	Jarkel Joiner		2	Jordan Snell	1-2	.500
Greg Gantt	1	1	DJ Burns		1	DJ Burns	5-10	.500
Dusan Mahorcic	1	1	Jack Clark		1			
Ernest Ross	1	1						
						-includes ties/NC Stat	e onlv	

NC STATE GAM	RESULT	e leaderj Points	REBOUNDS	ASSISTS	STEALS	BLOCKS
Austin Peay	W, 99-50	Terquavion Smith - 26	DJ Burns - 10	Jarkel Joiner - 8	Jack Clark - 3 Casey Morsell - 3	Jack Clark -2
Campbell	W, 73-67	Terquavion Smith - 19	Jack Clark - 10	Terquavion Smith - 6	Jack Clark - 5	DJ Burns - 2
FIU	W, 107-74	Jarkel Joiner - 26 Casey Morsell - 26	Dusan Mahorcic - 8	Terquavion Smith - 6	Terquavion Smith - 6	Ernest Ross - 3
Elon	W, 74-63	Jack Clark - 21	Dusan Mahorcic - 13	Terquavion Smith - 5	Jack Clark - 2 Terquavion Smith - 2	Dusan Mahorcic - 2
vs. Kansas	L, 74-80	Casey Morsell - 21	Dusan Mahorcic - 9	Terquavion Smith - 3	Jarkel Joiner - 2 Dusan Mahorcic - 2 Casey Morsell - 2	Terquavion Smith - 2
vs. Dayton	W, 76-64	Jarkel Joiner - 27	Jack Clark - 9	Terquavion Smith - 6	Jack Clark - 2 Jarkel Joiner - 2 Casey Morsell - 2	Dusan Mahorcic - 2
vs. Butler	W, 76-61	Jarkel Joiner - 15	Jack Clark - 8	Terquavion Smith - 5	Jack Clark - 3	Ernest Ross - 2
William & Mary	W, 85-64	Casey Morsell - 23	Dusan Mahorcic - 9	Terquavion Smith - 7	Jack Clark - 3 Jarkel Joiner - 3	Ernest Ross - 2
Pitt	L, 60-68	Terquavion Smith - 15	Jack Clark - 9	Terquavion Smith - 4	Terquavion Smith - 2	Jack Clark - 2
Coppin State	W, 94-72	Terquavion Smith - 33	Jack Clark - 10	Terquavion Smith - 7	Jack Clark - 3	DJ Burns - 2 Ernest Ross - 2
at Miami	L, 73-80	Jarkel Joiner - 26	DJ Burns - 8	Terquavion Smith - 7	DJ Burns - 1 Jack Clark - 1 Ebenezer Dowuona - 1 Terguavion Smith - 1	DJ Burns - 2
Furman	W, 93-72	Terquavion Smith - 24	DJ Burns - 5 Ebenezer Dowuona - ! Terquavion Smith - 5 LJ Thomas - 5	Jarkel Joiner - 6 5	LJ Thomas - 4	Ernest Ross - 2
vs. Vanderbilt	W, 70-66	DJ Burns - 18	DJ Burns - 9	Terquavion Smith - 5	Terquavion Smith - 3	Ebenezer Dowuona - 2
Louisville	W, 76-64	DJ Burns - 17	Jack Clark - 9	Jack Clark - 6	DJ Burns - 1 Jack Clark - 1 Ebenezer Dowuona - 1 Casey Morsell - 1 Terquavion Smith - 1 LJ Thomas - 1	DJ Burns - 1 Ebenezer Dowuona - Casey Morsell - 1
at Clemson	L, 64-78	Terquavion Smith - 21	Jack Clark - 11	Jarkel Joiner - 5	DJ Burns - 1 Jack Clark - 1 Casey Morsell - 1 Ernest Ross - 1	DJ Burns - 1 Casey Morsell - 1 Breon Pass - 1
Duke	W, 84-60	Terquavion Smith - 24	Casey Morsell - 10	Jarkel Joiner - 9	Greg Gantt - 3 Terguavion Smith - 3	DJ Burns - 4
at Virginia Tech	W, 73-69	Terquavion Smith - 22	Greg Gantt - 9	Terquavion Smith - 3	Terquavion Smith - 3	Ebenezer Dowuona - 1 Greg Gantt - 1 Casey Morsell - 1

#### TEAM GAME-BY-GAME STATS

									REBOUNDS								PTS. AT
	DATE	RESULT	FG-A	PCT.	ЗFG-А	PCT.	FT-A	PCT.	O-D-TOTAL	PF	PTS.	А	TO	BLK	ST	MIN.	HALF
Austin Peay			16-52	.308	1-8	.125	17-20	.850	8-17-25	14	50	8	20	1	6	200	21
at NC State	Nov. 7	W, 99-50	40-65	.615	11-28	.393	8-10	.800	9-29-38	20	99	20	14	6	10	200	49
Campbell			25-53	.472	10-19	.526	7-18	.389	8-23-31	22	67	16	16	1	8	200	34
at NC State	Nov. 11	W, 73-67	24-49	.490	4-17	.235	21-32	.656	8-26-34	19	73	14	14	5	12	200	<u>39</u>
FIU			31-58	.534	5-18	.278	7-15	.467	5-23-28	16	74	14	22	4	9	200	32
at NC State	Nov. 15	W, 107-74	39-76	.513	15-33	.455	14-17	.824	14-26-40	16	107	21	13	4	17	200	57
Elon			23-59	.390	7-25	.280	10-13	.769	5-32-37	12	63	14	10	2	4	200	27
at NC State	Nov. 19	W, 74-63	29-69	.420	11-33	.333	5-6	.833	9-32-41	13	74	15	7	4	6	200	37
Kansas			24-58	.414	10-21	.476	22-29	.759	10-29-39	17	80	14	13	0	7	200	39
vs. NC State	Nov. 23	L, 74-80	24-62	.387	8-22	.364	18-22	.818	12-26-38	18	74	8	13	3	9	200	31
Dayton			26-53	.491	2-11	.182	10-16	.625	10-18-28	19	64	13	18	0	7	200	32
vs. NC State	Nov. 24	W, 76-64	28-57	.491	6-22	.273	14-19	.737	13-21-34	17	76	12	16	4	7	200	36
Butler			26-62	.419	6-20	.300	3-4	.750	10-26-36	14	61	10	14	5	1	200	22
vs. NC State	Nov. 25	W, 76-61	29-65	.446	5-15	.333	13-16	.813	10-27-37	12	76	13	5	3	8	200	<u>35</u>
William & Mary			22-57	.386	7-19	.368	13-20	.650	11-22-33	17	64	8	17	2	11	200	28
at NC State	Nov. 29	W, 85-64	31-63	.492	12-28	.429	11-19	.579	14-28-42	15	85	18	14	7	11	200	43
Pitt			25-54	.463	6-22	.273	12-15	.800	4-29-33	17	68	10	14	4	5	200	33
at NC State	Dec. 2	L, 60-68	21-60	.350	6-27	.222	12-19	.632	12-27-39	19	60	9	12	2	8	200	28
Coppin State			25-66	.379	6-27	.222	16-24	.667	17-25-42	17	72	10	14	1	5	200	32
at NC State	Dec. 6	W, 94-72	36-69	.522	13-29	.448	9-16	.563	13-28-41	16	94	21	12	7	11	200	<u>49</u>
at Miami			30-66	.455	6-19	.316	14-17	.824	10-28-38	11	80	22	6	0	4	200	34
NC State	Dec. 10	L, 73-80	29-64	.453	8-24	.333	7-12	.583	9-25-34	18	73	16	8	5	4	200	<u>43</u>
Furman			27-62	.435	9-32	.281	10-17	.588	11-27-38	18	73	18	20	3	11	200	29
at NC State	Dec. 13	W, 92-73	31-66	.470	12-31	.387	18-24	.750	13-28-41	16	92	16	15	4	17	200	<u>48</u>
Vanderbilt			25-60	.417	6-21	.286	10-14	.714	12-18-30	16	66	7	9	2	4	200	38
vs. NC State	Dec. 17	W, 70-66	24-58	.414	7-22	.318	15-20	.750	13-25-38	17	70	11	7	5	4	200	34
Louisville			23-45	.511	4-8	.500	14-24	.583	6-27-33	18	64	5	19	5	8	200	28
at NC State	Dec. 22	W, 76-64	26-62	.419	10-26	.385	14-21	.667	12-21-33	18	76	17	8	3	6	200	31
at Clemson			25-60	.417	6-20	.300	22-24	.917	8-34-42	17	78	13	7	5	3	200	28
NC State	Dec. 30	L, 64-78	21-68	.309	8-31	.258	14-18	.778	14-27-41	22	64	11	8	3	4	200	21
Duke			19-48	.396	5-15	.333	17-25	.680	9-29-38	18	60	11	22	2	5	200	22
at NC State	Jan. 4	W, 84-60	33-70	.471	10-26	.385	8-15	.533	13-26-39	20	84	14	6	9	10	200	44
at Virginia Tech			24-53	.453	5-18	.278	16-21	.762	6-23-29	21	69	12	11	4	5	200	22
NC State	Jan. 7	W, 73-69	24-58	.414	5-21	.238	20-25	.800	12-26-38	18	73	7	11	3	7	200	<u>36</u>

\* - Overtime

#### SPECIALTY SCORING STATS

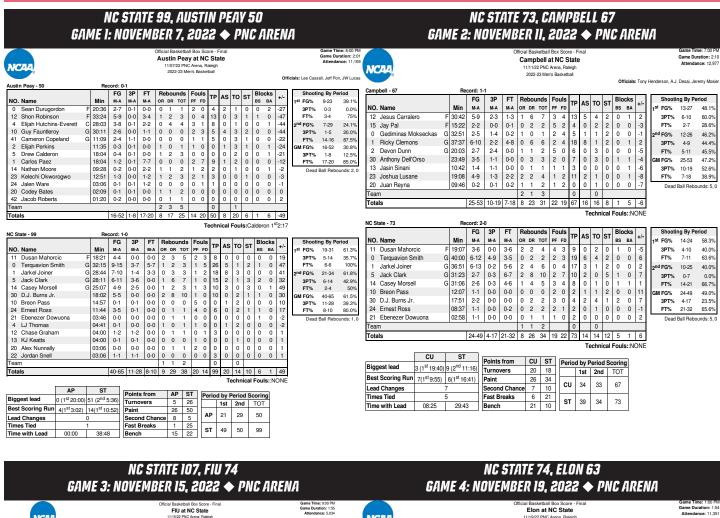
	POIN	TS IN 1	THE PAINT	Р	OINTS (	IFF TOS	2ND (	CHANC	E POINTS	FAST BREAK POINTS	<b>BENCH POINTS</b>
	ST	OPP	MARGIN	ST	OPP	MARGIN	ST	OPP	MARGIN	ST OPP MARGIN	ST OPP MARGIN
Austin Peay	50	26	+24	26	5	+21	5	8	-3	25 1 +24	22 15 +7
<u>Campbell</u>	34	26	+8	18	20	-2	10	7	+3	21 6 +15	10 21 -11
FIU	44	46	-2	26	13	+13	19	4	+15	37 20 +17	26 38 -12
Elon	34	32	+2	10	6	+4	6	6	-	15 9 +6	69-3
<u>vs. Kansas</u>	18	28	-10	16	19	-3	15	19	-4	22 16 +6	8 4 +4
vs. Dayton	38	46	-8	22	17	+5	17	13	+4	10 4 +6	11 12 -1
<u>vs. Butler</u>	40	34	+6	21	6	+15	10	8	+2	12 15 -3	20 0 +20
William & Mary	32	26	+6	25	25	-	11	8	+3	20 13 +7	24 33 -9
Pitt	24	30	-6	13	15	-2	9	4	+5	12 9 +3	24 16 +8
Coppin State	38	32	+6	18	13	+5	19	12	+7	22 15 +7	20 23 -3
at Miami	36	40	-4	4	10	-6	4	4	-	9 21 -12	29-7
Furman	34	32	+2	19	9	+10	13	14	-1	26 15 +11	19 27 -8
<u>vs. Vanderbilt</u>	28	32	-4	5	5	-	9	15	-6	9 2 +7	2 18 -16
Louisville	30	38	-8	13	6	+7	7	6	+1	11 12 -1	3 10 -7
at Clemson	18	36	-18	9	11	-2	14	13	+1	3 7 -4	12 25 -13
Duke	34	26	+8	31	2	+29	7	5	+2	29 7 +22	23 33 -10
<u>at Virginia Tech</u>	28	36	-8	20	15	+5	13	11	+2	16 8 +8	12 15 -3

#### LEAD/DEFICIT BREAKDOWN GAME-BY-GAME

			F SCORE			ILF SCORE	-		<b>SCORE</b>		GEST	TIMES	LEAD	TIME LED
	<u>ST</u>	OPP	MARGIN	ST	OPP	MARGIN	<u>ST</u>	OPP	MARGIN	LEAD	DEFICIT	TIED	CHANGES	MIN.
Austin Peay	49	21	+28	50	29	+21	99	50	+49	51	-	1	0	38:48
<u>Campbell</u>	39	34	+5	34	33	+1	73	67	+6	9	3	5	7	29:43
FIU	57	32	+25	50	42	+8	107	74	+33	39	2	1	1	38:08
Elon	37	27	+10	37	36	+1	74	63	+11	13	3	2	3	36:08
vs. Kansas	31	39	-8	43	41	+2	74	80	-6	3	9	10	5	7:35
vs. Dayton	36	32	+4	40	32	+8	76	64	+12	17	10	1	9	23:07
vs. Butler	35	22	+13	41	39	+2	76	61	+15	20	5	3	5	32:53
William & Mary	43	28	+15	42	36	+6	85	64	+21	37	3	2	6	36:03
Pitt	28	33	-5	32	35	-3	60	68	-8	3	12	6	10	12:06
Coppin State	49	32	+17	45	40	+5	94	72	+22	25	-	0	0	39:37
at Miami	43	34	+9	30	46	-16	73	80	-7	16	8	4	3	32:06
Furman	48	29	+19	44	44	-	92	73	+19	30	2	0	1	39:01
vs. Vanderbilt	34	38	-4	36	28	+8	70	66	+4	5	8	7	11	16:47
Louisville	31	28	+3	45	36	+9	76	64	+12	18	5	5	2	26:40
at Clemson	21	28	-7	43	50	-7	64	78	-14	5	17	4	2	4:39
Duke	44	22	+22	40	38	+2	84	60	+24	29	-	0	0	36:44
at Virginia Tech	36	22	+14	37	47	-10	73	69	+4	14	-	0	0	39:45

## Single-Game Highs & Lows - NC State vs. Opponents

TEAM HIGHS	NC STATE	5 5		NENTS
POINTS		FIU (11/15/22)	80	Kansas (11/23/22)
FG MADE		Austin Peay (11/7/22)	31	FIU (11/15/22)
FG ATTEMPTS		FIU (11/15/22)	66	2x; last by Miami (12/10/22)
FG%		Austin Peay (40-of-65) (11/7/22)	.534	FIU (31-of-58) (11/15/22)
3FG MADE		FIU (11/15/22)	10	2x; last by Kansas (11/23/22)
3FG ATTEMPTS		last vs. Elon (11/19/22)	32	Furman (12/13/22)
3FG%			.526	,
		FIU (15-of-33) (11/15/22)		Campbell (10-of-19) (11/11/22)
FREE THROWS MADE		Campbell (11/11/22)	22	2x; last by Clemson (20/30/22)
FREE THROW ATTEMPTS		Campbell (11/11/22)	29	Kansas (11/23/22)
FREE THROW %		Elon (5-of-6) (11/19/22)	.917	Clemson (22-of-24) (12/30/22)
REBOUNDS		William & Mary (11/29/22)	42	2x; last by Clemson (12/30/22)
OFFENSIVE REBOUNDS	14 3x;	last at Clemson (12/30/22)	17	Coppin State (12/6/22)
ASSISTS		last vs. Coppin State (12/6/22)	22	Miami (12/10/22)
STEALS		last vs. Furman (12/13/22)	11	2x; last by Furman (12/13/22)
BLOCKED SHOTS		Duke (1/4/23)	5	3x; last by Clemson (12/30/22)
TURNOVERS	16 vs.	Dayton (11/24/22)	22	2x; last by Duke (1/4/23)
FOULS	22 at C	lemson (12/30/22)	22	Campbell (11/11/22)
TEAM LOWS	NC STATE		0PP0	NENTS
POINTS		Pitt (12/2/22)	50	Austin Peay (11/7/22)
FG MADE	21 2x;	last at Clemson (12/30/22)	16	Austin Peay (11/7/22)
FG ATTEMPTS		Campbell (11/11/22)	45	Louisville (12/22/22)
FG%		lemson (21-of-68) (12/30/22)	.308	Austin Peay (16-of-52) (11/7/22)
3FG MADE		Campbell (11/11/22)	1	Austin Peay (11/7/22)
3FG ATTEMPTS		Butler (11/25/22)	8	2x; last by Louisville (12/22/22)
3FG%		Pitt (6-of-27) (12/2/22)	.125	Austin Peay (1-of-8) (11/7/22)
FREE THROWS MADE		Elon (11/19/22)	3	Butler (11/25/22)
FREE THROW ATTEMPTS		Elon (11/19/22)	4	Butler (11/25/22)
FREE THROW %		Duke (8-of-15) (1/4/23)	.389	Campbell (7-of-18) (11/11/22)
REBOUNDS		Louisville (12/22/22)	25	Austin Peay (11/7/22)
OFFENSIVE REBOUNDS		Campbell (11/11/22)	4	Pitt (12/2/22)
ASSISTS		(irginia Tech (1/7/23)	4	Louisville (12/22/22)
STEALS		last at Clemson (12/30/22)	1	Butler (11/25/22)
BLOCKED SHOTS		Pitt (12/2/22)	0	3x; last by Miami (12/10/22)
TURNOVERS		Butler (11/25/22)	4	Miami (12/10/22)
FOULS	12 vs.	Butler (11/25/22)	11	Miami (12/10/22)
			0000	NENTO
INDIVIDUAL HIGHS	NC STATE	T : 0 :(1 0 : 0 ( /10/0/00)		NENTS
POINTS	33	Terquavion Smith, vs. Coppin State (12/6/22)	31	Hunter Tyson, Clemson (12/30/22)
FG MADE	12	Terquavion Smith, vs. Coppin State (12/6/22)	9	4x; last by Hunter Tyson, Clemson (12/30/22)
FG ATTEMPTS	21	Terquavion Smith, at Clemson (12/30/22)	18	Chuck Harris, Butler (11/25/22)
	1 000 (=	Terquavion Smith, vs. Coppin State (12/6/22)	ar- :	
FG% (min. 5 made)	1.000 (5-5)	D.J. Burns, Jr., vs. Austin Peay (11/7/22)	.875 (7	, , , , , ,
3FG MADE	6	Terquavion Smith, vs. Coppin State (12/6/22)	6	Gradey Dick, Kansas (11/23/22)
		Casey Morsell, vs. William & Mary (11/29/22)		
		Casey Morsell, vs. FIU (11/15/22)		
		Jarkel Joiner, vs. FIU (11/15/22)		
3FG ATTEMPTS	13	Terquavion Smith, at Clemson (12/30/22)	12	Gradey Dick, Kansas (11/23/22)
		Terquavion Smith, vs. Elon (11/19/22)		
3FG% (MIN. 3 MADE)	.857 (6-7)	Casey Morsell, vs. FIU (11/15/22)	.800 (4	I-5) Hunter Tyson, Clemson (12/30/22)
FREE THROWS MADE	11	Jarkel Joiner, vs. Dayton (11/24/22)	10	El Ellis, Louisville (12/22/22)
FREE THROW ATTEMPTS	13	Jarkel Joiner, vs. Dayton (11/24/22)	12	Jalen Wilson, Kansas (11/23/22)
FT% (MIN. 3 MADE)	1.000 (6-6)	DJ Burns, vs. Vanderbilt (12/17/22)	1.000	
REBOUNDS	13	Dusan Mahorcic, vs. Elon (11/19/22)	15	Hunter Tyson, Clemson (12/30/22)
OFFENSIVE REBOUNDS	6	DJ Burns, vs. Vanderbilt (12/17/22)	4	Mark Mitchell, Duke (1/4/23)
ASSISTS	9	Jarkel Joiner, vs. Duke (1/4/23)	9	Sam Sessoms, Coppin State (12/6/22)
	6	Terguavion Smith, vs. FIU (11/15/22)	9	
STEALS BLOCKED SHOTS				Justyn Mutts, Virginia Tech (1/7/23)
TURNOVERS	4 8	DJ Burns, vs. Duke (1/4/23) Terquavion Smith, vs. Dayton (11/24/22)	3	3x; last by PJ Hall, Clemson
		1 = 1 = 1 = 1 = 1 = 1 = 1 = 1 = 1 = 1 =	7	Malachi Smith, Dayton (11/24/22)



Name Nick Guadarrama																	_			
Nick Guadarrama			FG	3P	FT		bou			uls	TP	AS	то	ST		cks	+/-		ng By Pe	
		Min	M-A	M-A			DR	TOT	PF						BS	BA		1 <sup>st</sup> FG%	12-26	46.2%
		22:39	2-4	1-2	0-0	0	1	1	3	2	5	2	2	2	0	1	-21	3PT%	4-10	40.0%
Seth Pinkney	C		2-2	0-0	1-2	0	4	4	1	1	5	1	0	1	2	0	-12	FT%	4-7	57.1%
Dashon Gittens		21:51	3-6	1-2	0-0	0	3	3	2	1	7	1	1	0	1	0	-20	2 <sup>nd</sup> FG%	19-32	59.4%
Denver Jones		28:07	7-12	2-7	3-5	0	1	1	0	3	19	1	5	2	0	0	-26	3PT%	1-8	12.5%
Javaunte Hawkins	G	21:29	0-2	0-2	0-0	0	1	1	0	0	0	4	2	0	0	0	-24	FT%	3-8	37.5%
Arturo Dean		17:45	3-10	0-0	0-0	2	2	4	3	0	6	2	4	2	0	0	-20	GM FG%	31-58	53.4%
John Williams Jr.		20:27	6-8	0-1	2-2	1	3	4	2	2	14	2	2	1	1	1	-20	3PT%	5-18	27.8%
Mohamed Sanogo		18:12	4-5	0-0	1-5	0	4	4	3	5	9	0	1	1	0	0	-2	FT%	7-15	46.7%
Dante Wilcox		07:51	0-0	0-0	0-0	0	0	0	1	0	0	0	1	0	0	0	-24	Dead	Ball Rebo	unds: 4, 0
Petar Krivokapic		15:10	1-3	1-3	0-1	1	0	1	1	1	3	1	3	0	0	0	-8			
				÷ .					-	0	-	-	0	-	0	2	0			
Jaden Grant		03:25	0-0	0-0	0-0	0	2	2	0	0	0	0	1	0	0	0	6			
Cameron Wilson		03:02	0-0	0-0	0-0	0	1	1	0	0	0	0	0	0	0	0	6			
1						1	1	2			0		0							
s			31-58	5-18	7-15	5	23	28	16	15	74	14	22	9	4	4	-33			
												Te	echn	ical	Fou	ls::N	ONE			
ate - 107		Re	cord: 3-0	)																
			FG	3P	FT	R	ebo	unds	Fo	ouls	-			0.7	Bl	ocks	,	Shooti	ng By Pe	riod
Nome		Min	M-A								1 I P		110	151	1					54.1%
	Cameron Wilson s	Jaden Grant Cameron Wilson s te - 107	Jaden Grant 03:25 Cameron Wilson 03:02 s te - 107 Re	Jaden Grant 03:25 0-0 Cameron Wilson 03:02 0-0 s 31-58 te - 107 Record: 34	Jaden Grant 03:25 0-0 0-0 Cameron Wilson 03:02 0-0 0-0 s 31:58 5-18 te - 107 Record: 3-0 FG 3P	Jaden Grant 03:25 0-0 0-0 0-0 Cameron Wilson 03:02 0-0 0-0 0-0 s 31:58 [5-18] 7-15 te - 107 Record: 3-0 FG 3P FT	Jaden Grant         0325         0-0         0-0         0-0         0           Cameron Wilson         0302         0-0         0-0         0         0         0           s         31-58         5-18         7-15         5           te - 107         Record: 3-0         FG         3P         FT         R	Jaden Grant         0225         00         00         0.0         0.1           Cameron Wilson         03:02         0-0         0.0         0.1         1         1           s         31:58         5:18         5:18         5:18         5:15         5         23           te - 107         Record: 3-0         FT         Rebox         1 <td>Jaden Grant         00.25         0.0         0.0         0.0         0.2         2           Cameron Wilson         03.02         0.0         0.0         0.0         0.1         1         1         2         s         31.58         51.6         7.15         5         23         28           Record: 34           Record: 34</td> <td>Jaden Grant         G225         0         0         0         0         2         2         0           Cameron Wilson         03:02         0:0         0:0         0         1         1         1         2         1         1         2         1         1         2         3         3         1:58         5:18         7:16         5         2:3         28         16           Record: 3:0         Record: 3:0           Record: 3:0</td> <td>Jadem Grant         0325         0.0         0.0         0.0         0.2         2.0         0.           Cameron Wilson         0332         0.0         0.0         0.1         1.0         0.1         1.0         1.1         0.0           state         3158         [518]         7.15         5.23         28         16         15           te - 107         Record: 30           F G         F T         Rebond: 30</td> <td>Jaden Grant         0025         0.0         0.0         0.0         0.2         2         0.0         0.0           Cameron Wilson         0302         0.0         0.0         0.0         1         1         0         0           S         31.58         5.18         5.18         7.15         5         23         28         16         15         74           Record: 30           F 6         3P         FT         Rebounds         Founds         Founds</td> <td>Jaden Grant         0325         0.0         0.0         0.2         2.0         0         0         0         2.2         0.0         0         0.0<td>Jadem Grant         0325         00         00         0.2         2         0</td><td>Jadem Grant         0225         0.0         0.0         0.0         0.2         2.0         0.0         0.1         1.0           Cameron Wilson         03302         0.0         0.0         0.0         1         1         0</td><td>Jaden Grant         0325         0         0         0         2         2         0         0         0         1           Cameron Wilson         0302         0         0         0         0         1         1         0         <t< td=""><td>Jaden Grant         0325         0         0         0         0         2         2         0         0         0         1         0         0         0         1         0         0         0         1         0         0         0         1         0</td><td>Jadem Grant         0325         00         00         0.2         2         0</td><td>Jadem Grant         0325         00         00         0.2         2         0</td><td>Jaden Grant         0325         0         0         0         0         2         2         0</td></t<></td></td>	Jaden Grant         00.25         0.0         0.0         0.0         0.2         2           Cameron Wilson         03.02         0.0         0.0         0.0         0.1         1         1         2         s         31.58         51.6         7.15         5         23         28           Record: 34           Record: 34	Jaden Grant         G225         0         0         0         0         2         2         0           Cameron Wilson         03:02         0:0         0:0         0         1         1         1         2         1         1         2         1         1         2         3         3         1:58         5:18         7:16         5         2:3         28         16           Record: 3:0         Record: 3:0           Record: 3:0	Jadem Grant         0325         0.0         0.0         0.0         0.2         2.0         0.           Cameron Wilson         0332         0.0         0.0         0.1         1.0         0.1         1.0         1.1         0.0           state         3158         [518]         7.15         5.23         28         16         15           te - 107         Record: 30           F G         F T         Rebond: 30	Jaden Grant         0025         0.0         0.0         0.0         0.2         2         0.0         0.0           Cameron Wilson         0302         0.0         0.0         0.0         1         1         0         0           S         31.58         5.18         5.18         7.15         5         23         28         16         15         74           Record: 30           F 6         3P         FT         Rebounds         Founds         Founds	Jaden Grant         0325         0.0         0.0         0.2         2.0         0         0         0         2.2         0.0         0         0.0 <td>Jadem Grant         0325         00         00         0.2         2         0</td> <td>Jadem Grant         0225         0.0         0.0         0.0         0.2         2.0         0.0         0.1         1.0           Cameron Wilson         03302         0.0         0.0         0.0         1         1         0</td> <td>Jaden Grant         0325         0         0         0         2         2         0         0         0         1           Cameron Wilson         0302         0         0         0         0         1         1         0         <t< td=""><td>Jaden Grant         0325         0         0         0         0         2         2         0         0         0         1         0         0         0         1         0         0         0         1         0         0         0         1         0</td><td>Jadem Grant         0325         00         00         0.2         2         0</td><td>Jadem Grant         0325         00         00         0.2         2         0</td><td>Jaden Grant         0325         0         0         0         0         2         2         0</td></t<></td>	Jadem Grant         0325         00         00         0.2         2         0	Jadem Grant         0225         0.0         0.0         0.0         0.2         2.0         0.0         0.1         1.0           Cameron Wilson         03302         0.0         0.0         0.0         1         1         0	Jaden Grant         0325         0         0         0         2         2         0         0         0         1           Cameron Wilson         0302         0         0         0         0         1         1         0 <t< td=""><td>Jaden Grant         0325         0         0         0         0         2         2         0         0         0         1         0         0         0         1         0         0         0         1         0         0         0         1         0</td><td>Jadem Grant         0325         00         00         0.2         2         0</td><td>Jadem Grant         0325         00         00         0.2         2         0</td><td>Jaden Grant         0325         0         0         0         0         2         2         0</td></t<>	Jaden Grant         0325         0         0         0         0         2         2         0         0         0         1         0         0         0         1         0         0         0         1         0         0         0         1         0	Jadem Grant         0325         00         00         0.2         2         0	Jadem Grant         0325         00         00         0.2         2         0	Jaden Grant         0325         0         0         0         0         2         2         0

	. Name																~		1-1-0./0	20-37
11	Dusan Mahorcic	F	20:57	4-5	0-0	4-5	3	5	8	1	4	12	1	1	2	0	0	23	3PT%	10-19
0	Terquavion Smith	G	22:11	6-15	1-8	2-2	1	3	4	3	4	15	6	5	6	1	2	20	FT%	7-8
1	Jarkel Joiner	G	28:35	9-15	6-8	2-2	1	2	3	1	2	26	5	0	3	0	0	30	2nd FG%	19-39
5	Jack Clark	G	11:26	1-4	0-2	0-0	0	0	0	2	0	2	1	0	0	0	0	7	3PT%	5-14
14	Casey Morsell	G	27:02	10-13	6-7	0-0	2	2	4	2	0	26	0	1	3	0	1	22	FT%	7-9
24	Ernest Ross		18:21	2-3	0-1	0-1	0	5	5	2	1	4	0	0	0	3	0	10	GM FG%	39-76
30	D.J. Burns Jr.		15:38	0-3	0-0	3-4	1	3	4	4	2	3	1	2	0	0	1	16	3PT%	15-33
10	Breon Pass		19:18	2-6	0-3	3-3	0	1	1	0	2	7	4	3	2	0	0	26	FT%	14-17
23	Greg Gantt		11:29	0-0	0-0	0-0	0	3	3	0	0	0	1	1	0	0	0	25	Dead	Ball Rebo
4	LJ Thomas		12:32	5-7	2-2	0-0	1	1	2	1	1	12	2	0	1	0	0	10		
21	Ebenezer Dowuona		03:25	0-3	0-0	0-0	2	0	2	0	0	0	0	0	0	0	0	-6		
12	Chase Graham		03:02	0-1	0-1	0-0	0	1	1	0	0	0	0	0	0	0	0	-6		
20	Alex Nunnally		03:02	0-1	0-1	0-0	0	0	0	0	0	0	0	0	0	0	0	-6		
22	Jordan Snell		03:02	0-0	0-0	0-0	0	0	0	0	0	0	0	0	0	0	0	-6		
Tea	m						3	0	3			0		0						
Tota	als			39-76	15-33	14-17	14	26	40	16	16	107	21	13	17	4	4	33		
												Teeh	niaa	Ee	Jak	Sanith	. + Sl+	6.10		

	FIU	NCSU							
			Points from	FIU	NCSU	Period b	v Pe	riod S	corina
Biggest lead	2 (1 <sup>st</sup> 19:31)	39 (2 <sup>nd</sup> 3:55)	Turnovers	13	26			2nd	TOT
Best Scoring Run	8(2 <sup>nd</sup> 12:52)	13(1 <sup>st</sup> 10:25)	Paint	46	44				
Lead Changes		1	Second Chance	4	19	FIU	32	42	74
Times Tied		1	Fast Breaks	20	37	NCSU	57	50	107
Time with Lead	00:35	38:08	Bench	38	26	NCSU	5/	- 50	107

vc						C	1	Elc	sketba In at 22 PNC -23 Me	NC Aren	Sta a, Ra	ite sleigh	Final			Off	icials	: Ron G	roover, Lee Ca	Game Du Attenda	me: 1:00 P uration: 1:5 ance: 11,35 ny Morrisse
lon	- 63		Re	cord: 1-	<u>.</u>		-			-		_	_	_	_						
				FG	3P	FT			Inds		uls	ΤР	AS	то	sт	Blo		+/-		ing By Pe	
	Name		Min	M-A	M-A	M-A			TOT	PF						BS	BA		1 <sup>st</sup> FG%	9-30	30.0%
14	Zac Ervin	F	30:48	3-12	0-5	0-0	0	5	5	1	0	6	1	0	0	0	0	-16	3PT%	5-15	33.3%
4	Sam Sherry	С	23:24	2-5	1-3	3-3	1	4	5	1	2	8	0	1	0	0	0	-16	FT%	4-5	80%
0	Sean Halloran	G	34:33	4-13	1-6	0-0	0	4	4	1	2	9	6	3	1	0	3	-14	2 <sup>nd</sup> FG%	14-29	48.3%
3	Max Mackinnon	G	38:51	5-7	1-2	0-0	0	5	5	2	0	11	3	3	1	2	0	-4	3PT%	2-10	20.09
5	Torrence Watson	G	33:10	6-14	4-8	4-6	2	6	8	0	4	20	1	2	0	0	0	-4	FT%	6-8	759
2	JaDun Michael		10:32	2-2	0-0	1-2	0	2	2	2	2	5	0	0	0	0	0	-2	GM FG%	23-59	39.0%
30	Andrew Junkin		06:32	0-0	0-0	0-0	0	1	1	3	1	0	1	0	0	0	0	-3	3PT%	7-25	28.0%
33	John Bowen		09:53	0-4	0-1	0-0	1	2	3	1	0	0	0	0	2	0	1	8	FT%	10-13	76.99
22	LA Pratt		12:17	1-2	0-0	2-2	0	0	0	1	1	4	2	0	0	0	0	-4	Dead	Ball Rebo	ounds: 2,
Tear	n						1	3	4			0		1							
Гota	ls			23-59	7-25	10-13	5	32	37	12	12	63	14	10	4	2	4	-11			
										٦	[ecł	nnic	al Fo	uls:	Mac	kinno	n 2 <sup>n</sup>	<sup>d</sup> 4:04			
IC SI	ate - 74		Re	cord: 4-	0																
				FG	3P	FT	Rel	bou	nds	Fou	ıls	ΤР	AS	то	ст	Blo	cks	+/-	Shoot	ing By Pe	eriod
NO.	Name		Min	M-A	M-A	M-A	OR	DR	тот	PF	FD	1	мЭ	10	91	BS	BA	+/-	1 <sup>st</sup> FG%	13-36	36.1%
11	Dusan Mahorcic	F	22:07	4-6	0-0	1-2	3	10	13	2	3	9	0	1	0	2	0	6	3PT%	7-19	36.8%
0	Terquavion Smith	G	34:49	6-16	4-13	0-0	0	1	1	3	3	16	5	1	2	0	0	9	FT%	4-4	100%
1	Jarkel Joiner	G	30:08	3-6	1-1	0-0	1	2	3	2	1	7	4	3	1	1	0	12	2nd FG%	16-33	48.5%

							Tec	hnic	al Fo	ule	Mał	horci	c 2nd	13.4	l0Ma	hore	ic 2 <sup>n</sup>	d4:04			
Tota	lls			29-69	11-33	5-6	9	32	41	13	11	74	15	7	6	4	2	11			
Tea	n						0	2	2			0		0							
24	Ernest Ross		04:35	0-2	0-1	2-2	0	0	0	0	1	2	0	0	0	0	0	-10	Dead	Ball Rebo	unds: 0, 0
	Breon Pass		07:59	0-1	0-1	0-0	0	0	0	0	0	0	0	0	0	0	0	-1	FT%	5-6	83.3%
4	LJ Thomas		10:08	0-4	0-1	0-0	2	3	5	0	1	0	2	1	0	0	0	-1	3PT%	11-33	33.3%
30	D.J. Burns Jr.		17:53	1-5	0-0	2-2	0	0	0	2	2	4	1	1	0	0	1	5	GM FG%	29-69	42.0%
14	Casey Morsell	G	36:56	6-11	3-6	0-0	1	6	7	2	0	15	1	0	1	0	1	14	FT%	1-2	50%
5	Jack Clark	G	35:25	9-18	3-10	0-0	2	8	10	2	0	21	2	0	2	1	0	21	3PT%	4-14	28.6%
1	Jarkel Joiner	G	30:08	3-6	1-1	0-0	1	2	3	2	1	7	4	3	1	1	0	12	2nd FG%	16-33	48.5%
0	Terquavion Smith	G	34:49	6-16	4-13	0-0	0	1	1	3	3	16	5	1	2	0	0	9	FT%	4-4	100%
	Dusan Manuru	- F	22.07	4-0	0-0	1-2	3	10	13	~	3	9	U		0	-	0	0	3P 1 %	7-19	30.0%

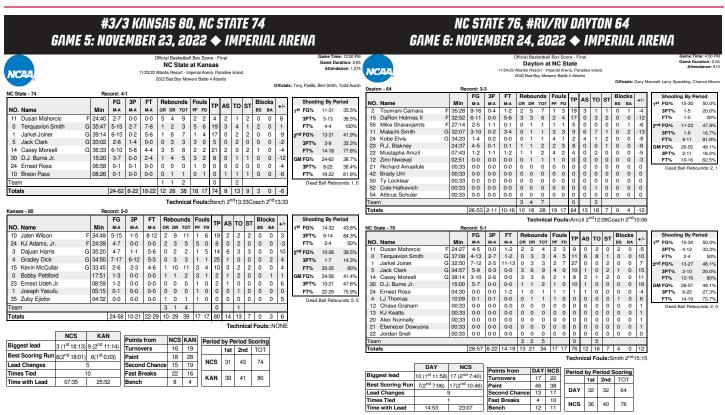
	ELON	ST	Points from	ELON	ST	Period b			
Biggest lead	3 (1 <sup>st</sup> 17:54)	13 (2 <sup>nd</sup> 17:47)	Turnovers	6	10	Period b	1st	2nd	TOT
Best Scoring Run	7(1 <sup>st</sup> 11:28)	12(1 <sup>st</sup> 12:25)	Paint	32	34				
Lead Changes		3	Second Chance	6	6	ELON	27	36	63
Times Tied		2	Fast Breaks	9	15	ST	37	37	74
Time with Lead	00:38	36:08	Bench	9	6	31	37	37	/4

52.6% 87.5% 48.7% 35.7% 77.8% 51.3% 45.5% 82.4%

NCS

40 36

76



Time with Lead 14:53

23:07

G	GAME 7: N		ATE 76 Ber 24				REN	A				NC GAME 8:				, WIL ER 29						VA		
			Official Basket Butler	all Box Score at NC Stat					Game Du	e: 10:00 PM ration: 1:45 dance: 385						Ificial Basket /illiam & M 11/29/22 P	Aary a	NC St						ne: 7:00 PM ration: 1:58 nce: 10,029
NCAA		11/25/2	22 Atlantis Resort			d			Atten	dance: 365	NCAA					2022-23								
e			2022 Bad Boy N	fowers Battle 4	Atlantis	Offic	ials: Owe	n Shortt, Bill Co	wington, Ch	ance Moore	William & Mary - 64	Pa	cord: 3-	-							Officia	Is: Doug Sirmo	ins, Bart Lend	x, JD Ralls
Butler - 61	Record:	4-3							<u>.</u> .,.,.		William & Mary - 04	He	FG	3P	FT	Rebound	Is Fou	IIS TP	AS TO	Block	S,	Shoo	ting By Pe	riod
	FC				P AS TO	ST Blocks		Shooti	ng By Pe		NO. Name	Min	M-A	M-A	M-A	OR DR TO		FD		BS B.		1 <sup>st</sup> FG%		37.9%
NO. Name	Min M-		OR DR TOT	PF FD		BS BA		1 <sup>st</sup> FG%	10-31	32.3%	5 Noah Collier 35 Ben Wight	F 29:58 F 06:49	6-11 0-2	0-0 0-0	0-1 2-2	2 9 1		3 12 1 2	1 4 0 0	2 2 1	-27 -6	3PT% FT%	3-8	37.5% 60%
41 Simas Lukosius	F 35:56 1-			0 2 3		0 0 1	-10	3PT%	1-10	10.0%	0 Anders Nelso		0-2	0-2	0-0	0 2 2		1 0		0 0 0		2nd FG%	11-28	39.3%
15 Manny Bates	C 33:25 4-1			4 4 8		0 3 0	-15	FT%	1-1	100%	21 Gabe Dorsey	G 22:05	3-8	3-7	0-0	0 2 2		0 9	3 1 0 5	1 0 0		3PT%		36.4%
<ol><li>Eric Hunter Jr.</li></ol>	G 33:12 5-				2 0 5	0 1 1	-11	2 <sup>nd</sup> FG%	16-31	51.6%	24 Chris Mullins	G 27:01	3-6	0-1	2-2	0 0 0		1 8	0 0	0 0 2		FT%	10-15	66.7%
3 Chuck Harris	G 40:00 9-1			3 3 2		0 0 0	-15	3PT%	5-10	50.0%	4 Matteus Case		0-2	0-1	0-0	1 1 2		0 0	0 0	0 0 0		GM FG%	22-57	38.6%
13 Jayden Taylor	G 38:15 7-1				B 3 1	1 0 1	-12	FT%	2-3	66.7%	11 Jack Karasins 1 Jake Milkereit		2-5 1-1	1-3 1-1	1-2 3-4	2 2 4		2 6 2 6	0 0 1	1 0 0		3PT% FT%		36.8% 65.0%
12 Myles Tate	06:48 0-1			0 0 0		0 0 0	-4	GM FG%	26-62	41.9%	12 Tyler Rice	18:22	2-7	0-1	3-4 0-1	0 1 1	3 0	2 4	1 2	1 0 0			13-20 d Ball Rebor	
14 Pierce Thomas	05:49 0-			1 0 0		0 0 0	-8	3PT%	6-20	30.0%	2 Chase Lowe	12:21	1-2	0-0	5-8	2 3 5		3 7	2 2	2 0 1		Dea	Ball Reboi	Jnds: 3, 0
22 Connor Turnbull	06:35 0-	0-0 0-0		1 0 0		0 1 0	0	FT%	3-4	75.0%	33 Charlie William		2-7	0-0	0-0	2 0 2		0 4	1 1	1 0 2	-1			
Team			3 1 4	(	-			Dead	Ball Rebo	unds: 0, 0	15 Miguel Ayesa		2-3	2-3	0-0	0 0 0		0 6	0 0	1 0 0				
Totals	26-	62 6-20 3-4	10 26 36	14 12 6	1 10 14	1 5 3	-15				25 Miles Hicks	00:58	0-0	0-0	0-0	0 0 0		0 0		0 0 0	3			
					Tech	nical Fouls:	NONE				Team Totals		00 E7	7 10	12.00	1 0 1		0	1 8 17	11 0 7	-21			
NC State - 76	Record:	6-1									Totais		22-57	7-19	13-20	11 22 3	3 17	15 64		cal Fouls:	_			
	FG	i 3P F1	Rebound	s Fouls	TP AS TO	Block	s	Shooti	ng By Pe	riod	NC State - 85	Re	cord: 7-	1					recnni	cal Fouls:	NONE			
NO. Name	Min M-A	M-A M-A	A OR DR TO	T PF FD	IF A3 IC	BS B	A +/-	1 <sup>st</sup> FG%	15-31	48.4%			FG	3P	FT	Rebound	ds Fo	uls		Block	s,	Shoo	ting By Pe	riod
11 Dusan Mahorcic	F 23:50 6-1		1 2 4 6		13 1 0	1 0 1	9	3PT%	1-6	16.7%	NO. Name	Min	M-A	M-A	M-A	OR DR T			AS TO	BS B		1 <sup>st</sup> FG%	17-32	53.1%
0 Terquavion Smith	G 36:51 4-1-				10 5 1			FT%	4-6	66.7%	30 D.J. Burns Jr.		1-4	0-0	0-0		3 2	0 2	1 1	2 1 0		3PT%		46.7%
<ol> <li>Jarkel Joiner</li> </ol>	G 34:28 4-1				15 3 0		4	2 <sup>nd</sup> FG%	14-34	41.2%	0 Terquavion Sr		3-11	3-9	4-7		5 1	4 13	7 1	1 1 0		FT%	2-5	40%
5 Jack Clark	G 27:18 4-9				10 0 2			3PT%	4-9	44.4%	1 Jarkel Joiner 5 Jack Clark	G 29:20 G 25:57	5-11 5-8	0-2 2-4	1-2 0-0		4 1 6 3	1 11 2 12		3 0 0		2 <sup>nd</sup> FG% 3PT%	14-31 5-13	45.2% 38.5%
14 Casey Morsell	G 34:21 2-5				8 1 0			FT%	9-10	90%	14 Casey Morsel		8-12	6-9	1-1		3 1	1 23	0 1	1 0 0		3P1% FT%	9-14	38.5%
24 Ernest Ross	14:34 1-2				2 0 1	1 2 0		GM FG%	29-65	44.6%	11 Dusan Mahor		5-6	0-0	2-4	4 5	9 0	3 12		0 1 0		GM FG%	31-63	49.2%
30 D.J. Burns Jr.	16:10 6-1				14 1 1			3PT%		33.3%	10 Breon Pass	07:06	0-1	0-0	0-0		3 0	0 0		0 0 0		3PT%	12-28	42.9%
4 LJ Thomas	04:04 0-0			-	0 2 0		-	FT%	13-16	81.3%	23 Greg Gantt	09:27	1-4	0-1	0-0		3 1	2 2	0 0	0 0 1		FT%	11-19	57.9%
10 Breon Pass	08:24 2-3	8 0-0 0-0			4 0 0	1 0 0	) 11	Dead	Ball Rebo	unds:3,0	4 LJ Thomas 24 Ernest Ross	10:16	3-3 0-2	1-1 0-1	0-0 2-3	1 2	3 3	0 7 3 2	0 0 2	0 0 0		Dea	d Ball Reboi	unds: 4, 0
Team			156		0 0						24 Emest Ross 21 Ebenezer Dov		0-2	0-1	0-0	0 1	1 1	0 0		0 0 0				
Totals	29-6	5 5-15 13-	16 10 27 3	7 12 14	76 13 5	8 3 5	5 15				12 Chase Grahar		0-0	0-1	0-0		0 0	0 0		0 1 0				
					Tech	nical Fouls::	NONE				13 KJ Keatts	02:40	0-0	0-0	0-0	0 0	0 1	0 0	0 2	0 0 0				
BU	JT NCS	1									20 Alex Nunnally	02:40	0-0	0-0	0-0			0 0		0 0 0				
Biggest lead 5 (1st 1		Points fro			riod by Per	iod Scoring	1				22 Jordan Snell	02:40	0-0	0-0	1-2		0 0	1 1	0 0	0 0 0	-12			
		) Turnover		21	1st	2nd TOT	1				Team Totals					1 0	1	0	0					
Best Scoring Run 8(2 <sup>nd</sup>	5:55) 13(1st 1:27)	Paint	34	40	UT 22	39 61	1				lotals		31-63	12-28	11-19	14 28 4	12 15	17 85	18 14	cal Fouls:	21			
Lead Changes	5	Second C		10	22	39 01							-						recnni	cal Fouls:	NONE			
Times Tied	3	Fast Brea		12 N	CS 35	41 76					Biggest lead	WM NCS		Points		WM		Perio	d by Peric	d Scoring	1			
Time with Lead 06:	:18 32:53	Bench	0	20	33	/0					55	3 (1 <sup>st</sup> 15:08) 37 (2 <sup>nd</sup>	~	Turno	vers	25	25		1st 2	nd TOT	1			
											Best Scoring Run	13(2 <sup>nd</sup> 0:58) 14(2 <sup>nd</sup> 9		Paint		26	32	WM	28	36 64	I			
											Lead Changes	6		Secon			11 20	L			1			
											Times Tied Time with Lead	2 02:38 36:0		Fast B Bench		13	20 24	NCS	T 43	12 85				
											e with Ledu	35.00 30.0	<u> </u>	Sence		55	24	L	1 1	1	T			

#### **GAME NOTES**

#### PITT 68, NC STATE 60 GAME 9: DECEMBER 2, 2022 ◆ PNC ARENA

#### NC STATE 94, COPPIN STATE 72 GAME 10: DECEMBER 6, 2022 ◆ REYNOLDS COLISEUM

		Official Basketball Box Score - Final		Game Time: 7:00 PM			c	Official Basketball Box \$		Game Time: 7:00 PM Game Duration: 2:01
		Pittsburgh at NC State		Game Duration: 1:59 Attendance: 12,798				Coppin St. at N		Attendance: 5,500
NC44		12/02/22 PNC Arena, Raleigh		Attendance: 12,700	NCAA			12/06/22 PNC Arena, 2022-23 Men's Bas		
(c		2022-23 Men's Basketball							Officials: Ted Va	lentine, Bill Covington, Jr., Clare Aubry
Pittsburgh - 68	Record: 6-3 (1-0)		Officials: Bert	Smith, Ron Groover, Tommy Morrissey	Coppin St 72	Record: 4-				
Pittsburgh - 68		ET Debounds Fouds	Disate	Observations Des Developed		FG	3P FT	Rebounds Fou		Shooting By Period
NO North	FG 3P Min M-A M-A	FT Rebounds Fouls M-A OR DR TOT PF FD TP AS	TO ST Blocks +/-	Shooting By Period	NO. Name 24 Daniel Titus F	Min M-A 10:02 0-3	M-A M-A 0-2 0-0	OR DR TOT PF F	FD 1 0 0 2 0 0 1 -27	1 <sup>st</sup> FG% 11-32 34.4% 3PT% 2-14 14.3%
NO. Name			BS BA	1 <sup>st</sup> FG% 13-24 54.2%		37:14 8-17	3-4 5-7	• • • •	5 24 9 3 0 0 2 -17	FT% 8-14 57.1%
2 Blake Hinson	F 26:20 4-9 2-7		1 0 2 1 9	3PT% 3-9 33.3% FT% 4-5 80%		34:56 4-6	0-0 5-9	2 9 11 2	5 13 1 4 2 0 0 -27	2nd FG% 14-34 41.2%
4 John Hugley IV	F 14:09 1-3 0-0	0-0 0 0 0 3 3 2 0	3 0 0 0 -2		10 Kam'Ron Blue G	26:34 3-11	1-8 0-0	3 3 6 3	0 7 0 1 0 0 0 -12	3PT% 4-13 30.8%
0 Nelly Cummings	G 35:28 1-7 1-6	3-3 0 2 2 3 5 6 4	1 1 0 0 12	2 <sup>nd</sup> FG% 12-30 40.0%			0-2 1-1	2 0 2 1	1 5 0 0 2 0 0 -19	FT% 8-10 80%
3 Greg Elliott	G 30:15 3-6 1-3	0-1 0 9 9 2 1 7 1	3 2 0 0 3	3PT% 3-13 23.1%		21:57 5-8	0-0 5-7	1 5 6 5	4 15 0 1 0 1 3 9	GM FG% 25-66 37.9%
11 Jamarius Burton	G 37:39 9-14 0-1	6-6 0 4 4 1 6 24 4	2 2 0 0 7	FT% 8-10 80%		03:58 0-2	0-2 0-0	0 0 0 0	0 0 0 0 0 0 -9	3PT% 6-27 22.2%
22 Nike Sibande	23:21 4-9 2-4	0-0 0 3 3 2 0 10 1	0 0 0 1 -1	GM FG% 25-54 46.3%		09:44 1-7	1-4 0-0		0 3 0 2 1 0 0 -5	FT% 16-24 66.7%
31 Jorge Diaz Graham	06:02 0-1 0-1	0-0 0 3 3 0 0 0 0	2 0 1 0 -1	3PT% 6-22 27.3%		06:58 1-1	0-0 0-0	1 1 2 0	0 2 0 0 0 0 0 3	Dead Ball Rebounds: 4, 0
33 Federiko Federiko	24:49 3-5 0-0	0-0 1 1 2 3 0 6 0	1 0 1 0 9	FT% 12-15 80.0%	20 Christian Sutton	19:23 0-2 12:41 1-3	0-2 0-0 1-3 0-0		0 0 0 0 0 0 0 1 0 3 0 1 0 0 0 -4	
5 Nate Santos	01:57 0-0 0-0	0-0 0 1 1 0 0 0 0	0 0 0 0 4	Dead Ball Rebounds: 1, 0		02:05 0-2	0-0 0-0		0 0 0 0 0 0 1 -3	
Team		0 1 1 0	1		Team	02.00 02	00 00	3 1 4		
Totals	25-54 6-22	12-15 4 29 33 17 19 68 10	14 5 4 2 8		Totals	25-66	6-27 16-24	17 25 42 17 1	16 72 10 14 5 1 7 -22	
		Te	chnical Fouls::NONE						Technical Fouls:Gross 1st16:26	
NC State - 60	Record: 7-2 (0-1)				NC State - 94	Record: 8-	2			
No State - 00	FG 3P	FT Rebounds Fouls	Blocks	Shooting By Period		FG	3P FT	Rebounds Fou	IS TO TO TO Blocks	Shooting By Period
NO. Name	Min M-A M-A	M-A OR DR TOT PF FD TP AS	TO ST BS BA +/-	1 <sup>st</sup> FG% 10-34 29.4%	NO. Name	Min M-A	M-A M-A	OR DR TOT PF	FD TP AS TO ST BIOCKS H/-	1st FG% 18-35 51.4%
11 Dusan Mahorcic		3-6 1 2 3 3 3 9 1	1 1 0 0 6			20:12 1-3	0-0 0-0		1 2 4 4 0 1 1 14	3PT% 10-19 52.6%
0 Terguavion Smith	G 32:07 5-13 3-8	2-2 2 4 6 4 3 15 4	2 2 0 0 -7	3PT% 3-15 20.0% FT% 5-7 71.4%		28:50 12-21	6-12 3-5		5 33 7 2 2 0 0 26	FT% 3-7 42.9%
1 Jarkel Joiner	G 38:03 0-12 0-7	1-2 1 5 6 1 4 1 2	5 1 0 1 -9		1 Jarkel Joiner G	35:30 11-17	5-7 2-5		5 29 1 2 2 0 0 23	2 <sup>nd</sup> FG% 18-34 52.9%
5 Jack Clark					E lost Olash					
				2 <sup>nd</sup> FG% 11-26 42.3%		31:34 1-7	0-4 1-2		2 3 5 1 3 0 0 15	3PT% 3-10 30.0%
	G 26:21 0-8 0-7	2-2 2 7 9 3 1 2 1	0 1 2 2 0	3PT% 3-12 25.0%	14 Casey Morsell G	33:48 3-9	1-4 0-0	2 3 5 3	0 7 2 0 2 1 0 11	FT% 6-9 66.7%
14 Casey Morsell	G 39:36 4-8 1-3	2-2         2         7         9         3         1         2         1           0-0         1         1         2         2         0         9         1	0 1 2 2 0 1 1 0 1 -9	3PT% 3-12 25.0% FT% 7-12 58.3%	14 Casey Morsell G 30 D.J. Burns Jr.	33:48 3-9 15:12 3-5	1-4 0-0 0-0 0-0	2 3 5 3	0 7 2 0 2 1 0 11 2 6 2 1 0 2 0 -4	FT% 6-9 66.7% GM FG% 36-69 52.2%
14 Casey Morsell 30 D.J. Burns Jr.	G 39:36 4-8 1-3 21:54 5-10 0-0	2-2         2         7         9         3         1         2         1           0-0         1         1         2         2         0         9         1           3-6         3         3         6         2         4         13         0	0 1 2 2 0 1 1 0 1 -9 2 0 0 0 -8	3PT% 3-12 25.0% FT% 7-12 58.3% GM FG% 21-60 35.0%	14 Casey Morsell G 30 D.J. Burns Jr. 4 LJ Thomas	33:48 3-9	1-4 0-0	2 3 5 3 1 2 3 4 0 2 2 1	0 7 2 0 2 1 0 11 2 6 2 1 0 2 0 -4	FT% 6-9 66.7% GM FG% 36-69 52.2%
<ol> <li>Casey Morsell</li> <li>D.J. Burns Jr.</li> <li>Greg Gantt</li> </ol>	G 39:36 4-8 1-3 21:54 5-10 0-0 13:39 1-1 1-1	$\begin{array}{cccccccccccccccccccccccccccccccccccc$	0 1 2 2 0 1 1 0 1 -9 2 0 0 0 -8 1 1 0 0 -8	3PT%         3-12         25.0%           FT%         7-12         58.3%           GM FG%         21-60         35.0%           3PT%         6-27         22.2%	14     Casey Morsell     G       30     D.J. Burns Jr.       4     LJ Thomas       24     Ernest Ross	33:48 3-9 15:12 3-5 08:16 1-1	1-4 0-0 0-0 0-0 0-0 0-0	2 3 5 3 1 2 3 4 0 2 2 1 0 1 1 2	$            0  7  2  0  2  1  0  11 \\ 2  6  2  1  0  2  0  -4 \\ 0  2  0  0  0  0  0  -5 \\ 1  8  0  0  1  2  0  17 \\ 0  3  0  1  0  0  0  4 \\                      $	FT% 6-9 66.7% GM FG% 36-69 52.2% 3PT% 13-29 44.8%
<ol> <li>Casey Morsell</li> <li>D.J. Burns Jr.</li> <li>Greg Gantt</li> <li>LJ Thomas</li> </ol>	G 39:36 4-8 1-3 21:54 5-10 0-0 13:39 1-1 1-1 10:14 2-2 1-1	2-2         2         7         9         3         1         2         1           0-0         1         1         2         2         0         9         1           3-6         3         3         6         2         4         13         0           0-0         2         2         4         2         0         3         0           0-0         0         1         1         0         0         5         0	0         1         2         2         0           1         1         0         1         -9           2         0         0         0         -8           1         1         0         0         -8           0         1         0         0         1	3PT%         3-12         25.0%           FT%         7-12         58.3%           GM FG%         21-60         35.0%           3PT%         6-27         22.2%           FT%         12-19         63.2%	14     Casey Morsell     G       30     D.J. Burns Jr.     4       4     LJ Thomas       24     Ernest Ross       10     Breon Pass       21     Ebenezer Dowuona	33:48         3-9           15:12         3-5           08:16         1-1           10:36         3-3           09:30         1-2           01:40         0-0	1-4         0-0           0-0         0-0           0-0         0-0           0-0         2-2           1-1         0-0           0-0         1-2	$\begin{array}{cccccccccccccccccccccccccccccccccccc$	0         7         2         0         2         1         0         11           2         6         2         1         0         2         0         4           0         2         0         0         0         0         -5           1         8         0         0         1         2         0         17           0         3         0         1         0         0         0         1         1           1         1         0         0         0         0         0         5	FT%         6-9         66.7%           GM FG%         36-69         52.2%           3PT%         13-29         44.8%           FT%         9-16         56.3%
<ol> <li>Casey Morsell</li> <li>D.J. Burns Jr.</li> <li>Greg Gantt</li> <li>LJ Thomas</li> <li>Ebenezer Dowuona</li> </ol>	G 39:36 4-8 1-3 21:54 5-10 0-0 13:39 1-1 1-1 10:14 2-2 1-1 00:44 0-0 0-0	$\begin{array}{cccccccccccccccccccccccccccccccccccc$	0     1     2     2     0       1     1     0     1     -9       2     0     0     0     -8       1     1     0     0     -8       0     1     0     0     1       0     0     0     0     -1	3PT%         3-12         25.0%           FT%         7-12         58.3%           GM FG%         21-60         35.0%           3PT%         6-27         22.2%	14     Casey Morsell     G       30     D.J. Burns Jr.       4     LJ Thomas       24     Ernest Ross       10     Breon Pass       21     Ebenezer Dowuona       12     Chase Graham	33:48         3-9           15:12         3-5           08:16         1-1           10:36         3-3           09:30         1-2           01:40         0-0           01:13         0-1	1-4         0-0           0-0         0-0           0-0         2-2           1-1         0-0           0-0         1-2           0-1         0-0	$\begin{array}{cccccccccccccccccccccccccccccccccccc$	$            0  7  2  0  2  1  0  11 \\ 2  6  2  1  0  2  0  -4 \\ 0  2  0  0  0  0  0  -5 \\ 1  8  0  0  1  2  0  17 \\ 0  3  0  1  0  0  0  0  4 \\ 1  1  0  0  0  0  0  0  5 \\ 0  0  0  0  0  1  0  0  1 \\ \end{array} $	FT%         6-9         66.7%           GM FG%         36-69         52.2%           3PT%         13-29         44.8%           FT%         9-16         56.3%
<ol> <li>Casey Morsell</li> <li>D.J. Burns Jr.</li> <li>Greg Gantt</li> <li>LJ Thomas</li> </ol>	G 39:36 4-8 1-3 21:54 5-10 0-0 13:39 1-1 1-1 10:14 2-2 1-1 00:44 0-0 0-0	$\begin{array}{cccccccccccccccccccccccccccccccccccc$	0         1         2         2         0           1         1         0         1         -9           2         0         0         0         -8           1         1         0         0         -8           0         1         0         0         1	3PT%         3-12         25.0%           FT%         7-12         58.3%           GM FG%         21-60         35.0%           3PT%         6-27         22.2%           FT%         12-19         63.2%	14         Casey Morsell         G           30         D.J. Burns Jr.         J           4         Li Thomas         Z           24         Ernest Ross         1           10         Breon Pass         2           21         Ebenezer Dowuona         1           12         Chase Graham         1           13         KJ Keatts         1	33:48         3-9           15:12         3-5           08:16         1-1           10:36         3-3           09:30         1-2           01:40         0-0           01:13         0-1           01:13         0-0	1-4         0-0           0-0         0-0           0-0         2-2           1-1         0-0           0-0         1-2           0-1         0-0           0-0         0-0	$\begin{array}{cccccccccccccccccccccccccccccccccccc$	$                0  7  2  0  2  0  2  1  0  1 \\ 2  6  2  1  0  1  0  2  0  4 \\ 3  0  2  0  0  0  0  0  0  -5 \\ 1  8  0  0  1  0  0  0  4 \\ 3  0  3  0  0  1  0  0  0  4 \\ 1  1  0  0  0  0  0  0  1 \\ 1  0  0  0  0  0  0  0  1 \\ \end{array} $	FT%         6-9         66.7%           GM FG%         36-69         52.2%           3PT%         13-29         44.8%           FT%         9-16         56.3%
<ol> <li>Casey Morsell</li> <li>D.J. Burns Jr.</li> <li>Greg Gantt</li> <li>LJ Thomas</li> <li>Ebenezer Dowuona</li> </ol>	G 39:36 4-8 1-3 21:54 5-10 0-0 13:39 1-1 1-1 10:14 2-2 1-1 00:44 0-0 0-0 03:59 1-2 0-0	$\begin{array}{cccccccccccccccccccccccccccccccccccc$	0     1     2     2     0       1     1     0     1     -9       2     0     0     0     -8       1     1     0     0     -8       0     1     0     0     1       0     0     0     0     -1	3PT%         3-12         25.0%           FT%         7-12         58.3%           GM FG%         21-60         35.0%           3PT%         6-27         22.2%           FT%         12-19         63.2%	14     Casey Morsell     G       30     D.J. Burns Jr.       4     LJ Thomas       24     Ernest Ross       10     Breon Pass       21     Ebenezer Dowuona       12     Chase Graham       13     KJ Keatts       20     Alex Nunnally	33:48         3-9           15:12         3-5           08:16         1-1           10:36         3-3           09:30         1-2           01:40         0-0           01:13         0-1           01:13         0-0           01:13         0-0	1-4         0-0           0-0         0-0           0-0         2-2           1-1         0-0           0-0         1-2           0-1         0-0           0-0         0-0           0-0         0-0	$\begin{array}{cccccccccccccccccccccccccccccccccccc$	$            0 \  \   7 \  \   2 \  \   0 \  \   2 \  \   1 \  \   0 \  \   1 \  \   0 \  \   1 \  \   0 \  \   1 \  \   0 \  \   1 \  \   0 \  \   1 \  \   0 \  \  \   0 \  \  \   0 \  \  \   0 \  \  \   0 \  \  \   0 \  \  \  \  0 \  \  \  \  0 \  \ \  \ $	FT%         6-9         66.7%           GM FG%         36-69         52.2%           3PT%         13-29         44.8%           FT%         9-16         56.3%
14 Casey Morsell 30 D.J. Burns Jr. 23 Greg Gantt 4 LJ Thomas 21 Ebenezer Dowuona 24 Ernest Ross	G 39:36 4-8 1-3 21:54 5-10 0-0 13:39 1-1 1-1 10:14 2-2 1-1 00:44 0-0 0-0 03:59 1-2 0-0	$\begin{array}{cccccccccccccccccccccccccccccccccccc$	0     1     2     2     0       1     1     0     1     -9       2     0     0     0     -8       1     1     0     0     -8       0     1     0     0     1       0     0     0     0     -1	3PT%         3-12         25.0%           FT%         7-12         58.3%           GM FG%         21-60         35.0%           3PT%         6-27         22.2%           FT%         12-19         63.2%	14         Casey Morsell         G           30         D.J. Burns Jr.         4         LJ Thomas           24         Ernest Ross         1         1           10         Broon Pass         2         2         Echanos         2           12         Chase Graham         1         KJ Keatts         2         Alex Nurnally         22         Jordan Snell         2	33:48         3-9           15:12         3-5           08:16         1-1           10:36         3-3           09:30         1-2           01:40         0-0           01:13         0-1           01:13         0-0	1-4         0-0           0-0         0-0           0-0         2-2           1-1         0-0           0-0         1-2           0-1         0-0           0-0         0-0	$\begin{array}{cccccccccccccccccccccccccccccccccccc$	$ \begin{array}{cccccccccccccccccccccccccccccccccccc$	FT%         6-9         66.7%           GM FG%         36-69         52.2%           3PT%         13-29         44.8%           FT%         9-16         56.3%
14     Casey Morsell       30     D.J. Burns Jr.       23     Greg Gantt       4     LJ Thomas       21     Ebenezer Dowuona       24     Ernest Ross       Team	G 39:36 4-8 1-3 21:54 5-10 0-0 13:39 1-1 1-1 10:14 2-2 1-1 00:44 0-0 0-0 03:59 1-2 0-0	$\begin{array}{cccccccccccccccccccccccccccccccccccc$	$ \begin{array}{cccccccccccccccccccccccccccccccccccc$	3PT%         3-12         25.0%           FT%         7-12         58.3%           GM FG%         21-60         35.0%           3PT%         6-27         22.2%           FT%         12-19         63.2%	14     Casey Morsell     G       30     D.J. Burns Jr.       4     LJ Thomas       24     Ernest Ross       10     Breon Pass       21     Ebenezer Dowuona       12     Chase Graham       13     KJ Keatts       20     Alex Nunnally	33:48         3-9           15:12         3-5           08:16         1-1           10:36         3-3           09:30         1-2           01:40         0-0           01:13         0-1           01:13         0-0           01:13         0-0           01:13         0-0	1-4         0-0           0-0         0-0           0-0         2-2           1-1         0-0           0-0         1-2           0-1         0-0           0-0         0-0           0-0         0-0           0-0         0-0           0-0         0-0           0-0         0-0           0-0         0-0           0-0         0-0	$\begin{array}{cccccccccccccccccccccccccccccccccccc$	$ \begin{array}{cccccccccccccccccccccccccccccccccccc$	FT%         6-9         66.7%           GM FG%         36-69         52.2%           3PT%         13-29         44.8%           FT%         9-16         56.3%
14 Casey Morsell 30 D.J. Burns Jr. 23 Greg Gantt 4 LJ Thomas 21 Ebenezer Dowuona 24 Ernest Ross Team Totals	G 39:36 4.8 1.3 21:54 5-10 0.0 13:39 1.1 1.1 10:14 2.2 1.1 00:44 0.0 0.0 03:59 1.2 0.0 21:60 6-27	22         2         7         9         3         1         2         1           00         1         1         2         2         0         9         1           00         1         1         2         2         0         9         1           00         2         2         4         2         0         3         0           00         0         2         4         2         0         3         0           00         0         0         1         0         0         0         0           00         0         0         1         0         0         0         0         0           01         0         0         1         0         0         0         0         0         0           02         2         2         0	0         1         2         2         0           1         1         0         1         -9           2         0         0         0         -8           1         1         0         0         -8           0         1         0         0         1           0         0         0         -1         0           0         0         0         -5         0           12         8         2         4         -8	3PT%         3-12         25.0%           FT%         7-12         58.3%           GM FG%         21-60         35.0%           3PT%         6-27         22.2%           FT%         12-19         63.2%	14 Casey Morsell         G           30 D.J. Burns Jr.         4           J. Thomas         4           24 Emest Ross         10           10 Breon Pass         21           12 Chase Graham         13           13 KJ Keatts         20           20 Alex Nunnally         22           20 Alex Nunnally         7           20 Alex Nunnally         7	33:48         3-9           15:12         3-5           08:16         1-1           10:36         3-3           09:30         1-2           01:40         0-0           01:13         0-1           01:13         0-0           01:13         0-0           01:13         0-0	1-4         0-0           0-0         0-0           0-0         2-2           1-1         0-0           0-0         1-2           0-1         0-0           0-0         0-0           0-0         0-0           0-0         0-0           0-0         0-0           0-0         0-0           0-0         0-0           0-0         0-0	$\begin{array}{cccccccccccccccccccccccccccccccccccc$	$ \begin{array}{cccccccccccccccccccccccccccccccccccc$	FT%         6-9         66.7%           GM FG%         36-69         52.2%           3PT%         13-29         44.8%           FT%         9-16         56.3%
14 Casey Morsell 30 D.J. Burns Jr. 33 Greg Gantt 4 LJ Thomas 21 Ebenezer Dowuona 24 Ernest Ross Team Totals UP	G 39:36 4.8 1.3 21:54 5-10 0.0 13:39 1.1 1.1 10:14 2.2 1.1 00:44 0.0 0.0 03:59 1.2 0.0 21:60 6-27 21:60 Point	2:2         2         7         9         3         1         2         1           0:0         1         1         2         2         0         9         1           0:0         1         1         2         2         0         9         1           0:0         2         2         4         2         0         3         0           0:0         0         1         1         0         0         0         0         0           0:0         0         1         1         0         0         1         0         0         1           0:0         0         0         1         1         0         0         1         1         0         0           1:1         0         0         0         1         2         3         0         1         1         1         0         0         1         1         0         0         1         1         0         0         1         1         0         0         1         1         0         0         1         1         1         0         1         1         0         0	0         1         2         2         0           1         1         0         1         -9           2         0         0         0         -8           1         1         0         0         -8           0         1         0         0         1           0         0         0         -1         0           0         0         0         -5         0           12         8         2         4         -8	3PT%         3-12         25.0%           FT%         7-12         58.3%           GM FG%         21-60         35.0%           3PT%         6-27         22.2%           FT%         12-19         63.2%	14 Casey Morsell         G           30 D.J. Burns Jr.         4           J.J. Dromas         2           24 Ernest Ross         10           10 Proon Pass         21           21 Ebenezer Dowuona         12           22 Jordan Snell         22 Jordan Snell           Team         Totals	33:48 3-9 15:12 3-5 08:16 1-1 10:36 3-3 09:30 1-2 01:40 0-0 01:13 0-1 01:13 0-0 01:13 0-0 11:13 0-0 36-69	1-4         0-0           0-0         0-0           0-0         22           1-1         0-0           0-0         1-2           0-1         0-0           0-0         0-0           0-0         0-0           0-0         0-0           13-29         9-16	$\begin{array}{cccccccccccccccccccccccccccccccccccc$	0         7         2         0         2         1         0         1         0         1         0         1         0         1         0         1         0         1         0         1         1         0         1         1         0         1         1         0         1	FT%         6-9         66.7%           GM FG%         36-69         52.2%           3PT%         13-29         44.8%           FT%         9-16         56.3%
14         Casey Morsell           30         D.J. Burns Jr.           23         Greg Gantt           4         Lui Thomas           21         Ebenezer Dowuona           24         Emest Ross           Team         Totals           UP           Biggest lead         12 (2 <sup>rd</sup> 10)	G 39:38 4.8 1.3 21:54 5-10 0.1 13:39 1-1 1-1 10:14 0-2 1-1 00:44 0-0 0.0 03:59 1-2 0-0 21:60 6-27 21:60 6-27 30) 3 (1*18:43) Turne	2:2         2         7         9         3         1         2         1           0:0         1         1         2         2         9         1           0:0         1         1         2         2         4         1         0           0:0         2         2         4         2         0         3         0           0:0         2         2         4         2         0         3         0           0:0         0         1         0         0         0         0         0         0           0:0         0         0         1         0         0         0         0         0         0           1:1         0         0         0         1         2         3         0           0         2         2         0         1         0         0         0         1         1         0         0         0         1         0         0         1         1         0         0         1         1         0         0         1         1         0         0         1         1         1         0	0 1 2 2 0 1 1 1 0 1 9 2 0 0 0 8 1 1 0 0 8 1 1 0 0 8 0 1 0 0 1 0 0 0 0 1 0 0 0 0 1 1 0 0 1 0 0 0 0 1 1 1 0 0 1 0 0 0 0 1 1 1 0 0 1 1 0 0 0 1 1 0 0 1 1 0 0 0 1 1 0 0 0 1 1 0 0 0 1 1 0 0 0 1 0 0 0 0 0 0 0 1 0 0 0 1 0 0 0 0 0 0 0 0 1 0 0 0 0 0 0 0 0 1 0 0 0 0 0 0 0 0 0 1 0 0 0 0 0 0 0 0 0 0 0 0 0 0 0 0 0 0 0	3PT%         3-12         25.0%           FT%         7-12         58.3%           GM FG%         21-60         35.0%           3PT%         6-27         22.2%           FT%         12-19         63.2%	14 Casey Morsell         G           30 D.J. Burns Jr.         4           14 Li Thomas         24           24 Emest Ross         10           10 Broon Pass         21           12 Chase Graham         13           13 KJ Keatts         20           20 Alex Nunnally         22           20 Alex Nunnally         7           20 Alex Nunnally         7           Totals         CSU	33:48 3-9 15:12 3-5 08:16 1-1 10:36 3-3 09:30 1-2 01:40 0-0 01:13 0-1 01:13 0-0 01:13 0-0 01:13 0-0 36-69 NCSU	1-4         0-0           0-0         0-0           0-0         2-2           1-1         0-0           0-0         1-2           0-1         0-0           0-0         0-0           0-0         0-0           0-0         0-0           13-29         9-16           Points from         Points	2 3 5 3 1 2 3 4 0 2 2 1 1 1 2 1 1 2 0 1 1 2 1 2 0 0 0 0 0 0 1 1 0 0 0 0 0 0 1 1 0 0 0 0 0 0 1 1 0 0 0 0 0 1 0 0 1 0 0 1 0 1 1 3 28 41 16 CSU  NCSU	0         7         2         0         2         1         0         1         0         1         0         1         0         1         0         1         0         1         0         1         0         1         0         1         1         0         1         1         0         1	FT%         6-9         66.7%           GM FG%         36-69         52.2%           3PT%         13-29         44.8%           FT%         9-16         56.3%
14         Casey Morsell           30         D.J. Burns Jr.           23         Greg Gantt           4         Linomas           21         Ebenezer Dowuona           24         Ernest Ross           Team         Totals	G 3936 4.8 1-3 21:54 5-10 0-0 13:39 1-1 1-1 10:14 2-2 1-1 10:14 2-2 1-1 00:44 0-0 0-0 03:59 1-2 0-0 21:60 6-27 21:60 6-27 21:60 6-27 30) 3 (1 <sup>st</sup> 18:43) 9 (72 <sup>df</sup> 18:44) 9 (72 <sup>df</sup> 18:44) 9 (72 <sup>df</sup> 18:45) 9 (72 <sup></sup>	22         2         7         9         3         1         2         1           0-0         1         1         2         2         0         9         1           0-0         1         1         2         2         0         9         1           0-0         2         2         4         2         0         3         0           0-0         2         2         4         2         0         3         0           0-0         0         1         0         0         5         0         0           0-0         0         1         0         0         1         0         0         0           0         0         0         1         0         0         0         1         0         0           12:9         12:2         7         39         19         17         60         9           wers         15         13         1         10         10         2         10         10         10         10         10         10         10         10         10         10         10         10         10         10 </td <td>0         1         2         2         0           1         1         0         1         -9           2         0         0         0         8           1         1         0         0         8           1         1         0         0         8           0         1         0         0         1           0         0         0         0         1           1         1         0         0         1           0         0         0         0         -1           0         0         0         0         -5           0         12         8         2         4           schnical Fouls::NONE         y         y         Period Scoring           1st         2nd         TOT         TOT</td> <td>3PT%         3-12         25.0%           FT%         7-12         58.3%           GM FG%         21-60         35.0%           3PT%         6-27         22.2%           FT%         12-19         63.2%</td> <td>14 Casey Morsell         G           30 D.J. Burns Jr.         4           Jurns Jr.         4           24 Ernest Ross         10           10 Broon Pass         21           21 Ebenezer Dowuona         12           22 Jordan Snell         22           22 Jordan Snell         Team           Totals         5</td> <td>33:48 3-9 15:12 3-5 08:16 1-1 10:36 3-3 09:30 1-2 01:40 0-0 01:40 0-0 01:43 0-0 01:43 0-0 01:13 0-0 01:14 0-0 01:15 0-0</td> <td>1-4         0-0           0-0         0-0           0-0         2-2           1-1         0-0           0-0         1-2           0-1         0-0           0-0         0-0           0-0         0-0           0-0         0-0           13-29         9-16           Points from         Furnovers</td> <td>2 3 5 3 1 2 3 4 0 2 2 1 0 1 1 2 2 1 1 2 2 0 0 0 0 0 0 1 1 0 0 0 0 0 0 1 1 0 1 0 1 1 3 28 41 16</td> <td>0         7         2         0         2         1         0         1         0         1         0         1         0         1         0         1         0         1         0         1         1         0         1         1         0         1         1         0         1</td> <td>FT%         6-9         66.7%           GM FG%         36-69         52.2%           3PT%         13-29         44.8%           FT%         9-16         56.3%</td>	0         1         2         2         0           1         1         0         1         -9           2         0         0         0         8           1         1         0         0         8           1         1         0         0         8           0         1         0         0         1           0         0         0         0         1           1         1         0         0         1           0         0         0         0         -1           0         0         0         0         -5           0         12         8         2         4           schnical Fouls::NONE         y         y         Period Scoring           1st         2nd         TOT         TOT	3PT%         3-12         25.0%           FT%         7-12         58.3%           GM FG%         21-60         35.0%           3PT%         6-27         22.2%           FT%         12-19         63.2%	14 Casey Morsell         G           30 D.J. Burns Jr.         4           Jurns Jr.         4           24 Ernest Ross         10           10 Broon Pass         21           21 Ebenezer Dowuona         12           22 Jordan Snell         22           22 Jordan Snell         Team           Totals         5	33:48 3-9 15:12 3-5 08:16 1-1 10:36 3-3 09:30 1-2 01:40 0-0 01:40 0-0 01:43 0-0 01:43 0-0 01:13 0-0 01:14 0-0 01:15 0-0	1-4         0-0           0-0         0-0           0-0         2-2           1-1         0-0           0-0         1-2           0-1         0-0           0-0         0-0           0-0         0-0           0-0         0-0           13-29         9-16           Points from         Furnovers	2 3 5 3 1 2 3 4 0 2 2 1 0 1 1 2 2 1 1 2 2 0 0 0 0 0 0 1 1 0 0 0 0 0 0 1 1 0 1 0 1 1 3 28 41 16	0         7         2         0         2         1         0         1         0         1         0         1         0         1         0         1         0         1         0         1         1         0         1         1         0         1         1         0         1	FT%         6-9         66.7%           GM FG%         36-69         52.2%           3PT%         13-29         44.8%           FT%         9-16         56.3%
14         Casey Morsell           30         D.J. Burns Jr.           23         Greg Gantt           4         Lui Thomas           21         Ebenezer Dowuona           24         Emest Ross           Team         Totals           UP           Biggest lead         12 (2 <sup>rd</sup> 10)	G 3936 4.8 1-3 21:54 5-10 0-0 13:39 1-1 1-1 10:14 2-2 1-1 10:14 2-2 1-1 00:44 0-0 0-0 03:59 1-2 0-0 21:60 6-27 21:60 6-27 21:60 6-27 30) 3 (1 <sup>st</sup> 18:43) 9 (72 <sup>df</sup> 18:44) 9 (72 <sup>df</sup> 18:44) 9 (72 <sup>df</sup> 18:45) 9 (72 <sup></sup>	2-2         2         7         9         3         1         2         1         9         1         2         1         9         1         2         1         9         1         1         3         0         2         2         9         9         1         3         0         0         1         2         3         0         0         1         1         0         1         2         3         0         1         1         0         0         0         1         1         0         0         0         1         1         1         0         0         1         1         0         0         1	0 1 2 2 0 1 1 1 0 1 -9 2 0 0 0 -8 1 1 0 0 -8 1 1 0 0 -8 1 1 0 0 -8 1 1 0 0 -1 0 0 0 0 -1 0 0 0 0 -1 12 8 2 4 -8 eschnical Fouls::NONE	3PT%         3-12         25.0%           FT%         7-12         58.3%           GM FG%         21-60         35.0%           3PT%         6-27         22.2%           FT%         12-19         63.2%	14 Casey Morsell         G           30 D.J. Burns Jr.         4           J.J. Dromas         4           24 Ernest Ross         10           10 Broon Pass         21           21 Ebenazer Downona         12           22 Jordan Sneil         7           Team         7           Totals         6           Siggest lead         0 (1 <sup>s1</sup> 02.00) 22           Best Scoring Run g(4 <sup>rd</sup> 6:12) 1;         12	33:48 3-9 15:12 3-5 08:16 1-1 10:36 3-3 09:30 1-2 01:40 0-0 01:13 0-1 01:13 0-0 01:13 0-0 01:13 0-0 01:13 0-0 01:13 0-0 5 (1 <sup>st</sup> 8:58) 2 (1 <sup>st</sup> 8:58) F	1-4         0-0           0-0         0-0           0-0         2-2           1-1         0-0           0-0         1-2           0-1         0-0           0-0         0-2           1-1         0-0           0-0         0-0           0-0         0-0           0-0         0-0           0-0         0-0           0-0         0-0           0-0         0-0           0-0         0-0           0-0         0-0           0-0         0-0           0-0         0-0           0-0         0-0           0-0         0-0           0-0         0-0           0-0         0-0           0-0         0-0           0-0         0-0           0-0         0-0           0-0         0-0           0-13-29         9-16           Ocints from         Currovers           Paint         Description	2 3 5 3 1 2 3 4 0 2 2 1 0 1 1 2 0 1 1 2 0 0 0 0 0 0 0 0 0 1 1 0 0 0 0 0 0 0 0 0 1 0 0 1 3 28 41 16 CSU NCSU 13 18 32 38	0         7         2         0         2         1         0         1         0         1         0         1         0         1         0         1         0         1         0         1         0         1         0         1         1         0         1         1         0         1	FT%         6-9         66.7%           GM FG%         36-69         52.2%           3PT%         13-29         44.8%           FT%         9-16         56.3%
14         Casey Morsell           30         D.J. Burns Jr.           23         Greg Gantt           4         LJ Thomas           21         Ebenezer Dowuna           24         Emest Ross           Team         Totals           UP           Biggest lead         12 (2n <sup>d</sup> 10)           Best Scoring Run         6(1 <sup>st</sup> ) 0.0	G 3938 4.8 1-3 21:54 5-10 0.3 13:39 1-1 1-1 10:14 2-2 1-1 00:44 0-0 0-0 03:59 1-2 0-0 21:60 6-27 21:60 6-27 21:60 6-27 0.30 3(16 <sup>4</sup> 18:43) 7000 4) 7(2 <sup>nd</sup> 13:08) 7100 8cor Paint Secor	2.2         2         7         9         3         1         2         1         0           0.0         1         1         2         2         0         9         1           0.6         3         6         2         4         13         0           0.0         2         2         4         2         0         3         0           0.0         2         2         4         2         0         3         0           0.0         0         1         0         0         0         0         1         0         0           0.0         0         1         0         0         1         0         0         1         1         0         1           12.19         12         27         39         19         17         60         9         9         9           verset         15         13         15         15         13         9         9         16         10         9         9           verset         15         13         12         12         12         12         12         12         12         12	0         1         2         2         0           1         1         0         1         -9           2         0         0         0         8           1         1         0         0         8           1         1         0         0         1           0         0         0         1         1           0         0         0         -1         1           0         0         0         0         -1           0         0         0         0         -1           0         0         0         0         -1           0         0         0         0         -1           0         0         0         0         -1           0         0         0         0         -1           0         0         0         -1         NONE           y         Period Scoring         1         -1           33         35         68	3PT%         3-12         25.0%           FT%         7-12         58.3%           GM FG%         21-60         35.0%           3PT%         6-27         22.2%           FT%         12-19         63.2%	14 Casey Morsell         G           30 D.J. Burns Jr.         4         LJ Thomas           24 Emest Ross         10         Broon Pass           12 Chase Graham         13         KJ Keatts           13 KJ Keatts         20         Alex Nunally           22 Jordan Snell         Team           Totals         E           Biggest lead         0 (1 <sup>st</sup> 20:00) 22           Best Scoring Run @ (1 <sup>st</sup> 62:00) 22         Lead Changes	33:48 3-9 15:12 3-5 08:16 1-1 10:36 3-3 09:30 1-2 01:40 0-0 01:13 0-1 01:13 0-0 01:13 0-0 01:13 0-0 36-69 NCSU 5 (1 <sup>st</sup> 8:58) 2(1 <sup>st</sup> 8:58)	1-4         0-0           0-0         0-0           0-0         0-0           0-0         2-2           1-1         0-0           0-0         1-2           0-1         0-0           0-0         0-0           0-0         0-0           0-0         0-0           0-0         0-0           13-29         9-16           Points from         Furnovers           Paint         Second Char	2 3 5 3 1 2 3 4 0 2 2 1 1 1 2 3 1 2 3 4 0 1 1 2 2 0 0 0 0 0 0 0 0 0 1 1 0 0 0 1 1 0 0 0 0 0 0 0 0 1 0 1 1 0 1 1 0 1 1 0 0 0 0 0 0 0 0 0 1 0 1 1 0 1 0	0         7         2         0         2         1         0         1         0         1         0         1         0         1         1         0         1         1         0         1         1         0         1         1         0         1	FT%         6-9         66.7%           GM FG%         36-69         52.2%           3PT%         13-29         44.8%           FT%         9-16         56.3%
14 Casey Morsell 30 D.J. Burns Jr. 33 Greg Gantt 4 LJ Thomas 21 Ebenezer Dowuna 24 Ernest Ross Team Totals UP Biggest lead 12 (2 <sup>nd</sup> 10 Best Scoring Run (c1 <sup>nd</sup> 0.0) Lead Changes	G 3938 4.8 1-3 21:54 5-10 0.3 13:39 1-1 1-1 10:14 2-2 1-1 00:44 0-0 0-0 03:59 1-2 0-0 21:60 6-27 21:60 6-27 21:60 6-27 0.30 3(16 <sup>4</sup> 18:43) 7000 4) 7(2 <sup>nd</sup> 13:08) 7100 8cor Paint Secor	2-2         2         7         9         3         1         2         1           0-0         1         1         2         2         0         9         1           0-0         1         1         2         2         0         9         1         1         0           0-0         2         2         4         2         0         3         0           0-0         2         2         4         2         0         0         0           0-0         0         1         0         0         0         0         1         0         0           0         0         0         1         1         0         0         0         1         1         1         1         0         0         0         1         <	0         1         2         2         0           1         1         0         1         -9           2         0         0         0         8           1         1         0         0         8           1         1         0         0         8           0         1         0         0         1           0         0         0         0         1           1         1         0         0         1           0         0         0         0         -1           0         0         0         0         -5           0         12         8         2         4           schnical Fouls::NONE         y         y         Period Scoring           1st         2nd         TOT         TOT	3PT%         3-12         25.0%           FT%         7-12         58.3%           GM FG%         21-60         35.0%           3PT%         6-27         22.2%           FT%         12-19         63.2%	14 Casey Morsell         G           30 D.J. Burns Jr.         4           J.J. Dromas         4           24 Ernest Ross         10           10 Broon Pass         21           21 Ebenazer Downona         12           22 Jordan Sneil         7           Team         7           Totals         6           Siggest lead         0 (1 <sup>s1</sup> 02.00) 22           Best Scoring Run g(4 <sup>rd</sup> 6:12) 1;         12	33:48         3-9           15:12         3-5           08:16         1-1           10:36         3-3           09:30         1-2           01:40         0-0           01:13         0-1           01:13         0-0           01:13         0-0           01:13         0-0           11:13         0-0           11:13         0-0           11:13         0-0           11:13         0-0           11:13         0-0           11:13         0-0           11:13         0-0           11:13         0-0           11:13         0-0           11:13         0-0           5:(1st8:58)         F           2:(1st8:58)         F           5:(1st8:58)         F	1-4         0-0           0-0         0-0           0-0         2-2           1-1         0-0           0-0         1-2           0-1         0-0           0-0         0-2           1-1         0-0           0-0         0-0           0-0         0-0           0-0         0-0           0-0         0-0           0-0         0-0           0-0         0-0           0-0         0-0           0-0         0-0           0-0         0-0           0-0         0-0           0-0         0-0           0-0         0-0           0-0         0-0           0-0         0-0           0-0         0-0           0-0         0-0           0-0         0-0           0-0         0-0           0-13-29         9-16           Ocints from         Currovers           Paint         Description	2 3 5 3 1 2 3 4 0 2 2 1 0 1 1 2 0 1 1 2 0 0 0 0 0 0 0 0 0 1 1 0 0 0 0 0 0 0 0 0 1 0 0 1 3 28 41 16 CSU NCSU 13 18 32 38	0         7         2         0         2         1         0         1         0         1         0         1         0         1         0         1         1         0         1         1         0         1         1         0         1	FT%         6-9         66.7%           GM FG%         36-69         52.2%           3PT%         13-29         44.8%           FT%         9-16         56.3%

#### MIAMI 80, NC STATE 73 GAME II: DECEMBER 10, 2022 ♦ WATSCO CENTER

#### NC STATE 92, FURMAN 73 GAME 12: DECEMBER 13, 2022 ◆ PNC ARENA

				(	Official Ba	asketball	Box Sco	e - Final					Game T	ime: 2:00 PN						0	fficial Bas	ketball Bo	ox Score	- Final						me: 6:30 PM
					NC S	tate at	Miami	(FL)						uration: 1:4								nan at N								ration: 2:06
NCAA						Natsco Ce							Atten	iuance. 4,00	NCAA							22 PNC Are		jh					Attend	unce: 0,000
(e					202	2-23 Men	s Baskett	al		~					e e						2022	-23 Men's I	Basketbal				Mieleles Door	er Ayers, Doug S	irmana Bri	
NC State - 73	Br	cord: 8	-3 (0-2)							0	fficials: Hon	Groover, John Ga	diney, Iom	my Morrisse	Furman - 73		Re	cord: 7-	4							, c	omicials: Hogi	s Ayers, Doug S	emons, Bri	an O Conneil
No olate 10		FG	3P	FT	Rebou	unds	Fouls		1 1	F	Blocks	Shoot	ting By P	Period			1	FG	3P	FT	Rebou	inds F	ouls			B	ocks ,	Shoot	ng By Pe	eriod
NO. Name	Min	M-A	M-A	M-A	OR DR		PF FD	TP AS	то		IS BA +	1 <sup>st</sup> FG%	18-35		NO. Name		Min	M-A	M-A	M-A	OR DR		FD T	P AS	то		BA +/-	1 <sup>st</sup> FG%	11-29	37.9%
30 D.J. Burns Jr.	F 30:51		0-0	0-0	4 4	8	32	16 2	0	1 3	2 0 -			33.3%	13 Garrett Hien		F 19:31	3-7	1-2	2-2	2 4	6 2	2 9	3 3	0	2 0	0 -14	3PT%	4-13	30.8%
0 Terguavion Smith	G 39:05			2-4	1 3		2 3	19 7		1	1 0 -		3-5	60%	20 Jalen Slaws	on	F 32:06	2-8	1-6	1-2	0 7	7 1	2 6	5 1	4	3 3	0 -12	FT%	3-6	50%
1 Jarkel Joiner	G 39:49				1 3		0 3	26 4		0 0	0 0 -			37.9%	1 JP Peques		G 31:03	3-10	3-9	0-2	3 1	4 0	2 9	9 8	5	0 0	3 -15	2 <sup>nd</sup> FG%	16-33	48.5%
5 Jack Clark	G 10:55		1-1	0-0	0 5		5 0	3 1	1		0 0 2			33.3%	3 Mike Bothwe	ell	G 35:39	4-11	0-5	6-8	1 1	2 1	7 1	4 2	3	2 0	0 -25	3PT%	5-19	26.3%
14 Casey Morsell	G 33:58		1-4		0 2		0 2	7 0	1	0	1 0 -		4-7	57.1%	5 Marcus Fos	ter	G 18:04	3-9	2-4	0-0	0 2	2 2	1 8	3 1	3	1 0	1 -15	FT%	7-11	63.6%
21 Ebenezer Dowuona	07:26		0-0		0 0		2 0	0 1	0	1 (			29-64	45.3%	15 Tyrese Hugh	ney	18:27	4-7	1-3	0-0	0 3	3 3	0 9	9 1	1	0 0	0 -10	GM FG%	27-62	43.5%
24 Ernest Ross	17:10	1-5	0-1	0-2	1 4	5	3 1	2 1	2	0 0	0 0 -			33.3%	24 Alex William	s	11:53	2-3	1-2	0-2	1 1	2 3	1 5	5 1	0	0 0	0 -11	3PT%	9-32	28.1%
10 Breon Pass	07:08		0-1	0-0	0 0	0	0 0	0 0	0	0 0	0 0 -	FT%	7-12	58.3%	4 Ben Vander	Nal	19:48	3-4	0-1	1-1	2 5	7 3	1 7	7 0	1	2 0	0 15	FT%	10-17	58.8%
23 Greg Gantt	13:38		0-0	0-0	0 4	4	3 0	0 0		0	10-			ounds: 3.0	11 Carter Whitt		11:31	3-3	0-0	0-0	1 2	3 3	0 6	5 1	3	1 0	0 -8	Dead	Ball Rebo	ounds: 3. 0
Team				1	2 0	2		0	0	<u>.</u>					12 Jonny Lawre	ence	01:58	0-0	0-0	0-0	0 1	1 0	0 0	0 (	0	0 0	0 0			
Totals		29-64	1 8-24	7-12		34	18 11	73 16	8	4	50-	,			0 Blake Harris		00:00	0-0	0-0	0-0	0 0	0 0	0 0	0 (	0	0 0	0 0	Í		
Totalo		20 0	. 021	1	0 20		10 11		1 1	_	ouls::NON				14 Rett Lister		00:00	0-0	0-0	0-0	0 0	0 0	0 0	0 (	0	0 0	0 0			
	_								echini		JuisNOI	E			Team						1 0	1	(	)	0			Í		
Miami (FL) - 80	Re	ecord: 1			<b>D</b> 1		E	_	-						Totals			27-62	9-32	10-17	11 27	38 18	3 16 7	3 18	3 20	11 3	4 -19			
		FG	3P	FT		unds		TP AS	то		Blocks +		ting By P											1	Techni	ical For	uls::NONE			
NO. Name	Min	M-A	M-A	M-A	OR DR		PF FD			_	S BA	1 <sup>st</sup> FG%	14-38	36.8%	NC State - 92			cord: 9-3	•											
15 Norchad Omier	F 33:11	5-13		1-2	1 10		2 3	11 1	0		0 1 1			11.1%	NC State - 92		ne	FG	3P	FT	Reho	unds I	oule	1		B	locks	Shoot	ng By Pe	vried
2 Isaiah Wong	G 36:13		2-4	4-5	1 4	-	1 4	22 8 25 3		1 0			5-6	83.3%	NO. Name		Min	M-A	M-A	M-A	OR DF		PF FD	TP A	S TO		S BA +/-	1 <sup>st</sup> FG%	17-33	51.5%
11 Jordan Miller 24 Nijel Pack	G 38:01 G 29:16	8-15	2-5	7-8 2-2	1 4	-	0 6	25 3 9 5					16-28	57.1%	30 D.J. Burns J	r	F 16:43	3-3	0-0	1-1	1 4			7 2	2 0	2 0		3PT%	7-16	43.8%
55 Wooga Poplar	G 14:24		1-4 0-1	0-0	1 2		3 1 2 3	9 5		0 0		0		50.0%	0 Terguavion S		G 32:50	9-17	4-8	2-2	2 3			24 5		3 1	0 19		7-10	63.6%
	20:23		0-1		0 3	-	2 3	4 3		~ ~			9-11	81.8%	1 Jarkel Joine		G 30:39		0-4	4-7	0 4			10 6		0 0			14-33	42.4%
4 Bensley Joseph	03:41	0-3	0-2	0-0	2 0			2 0				GM FG% 3PT%	30-66 6-19	45.5% 31.6%	5 Jack Clark		G 25:27	5-8	2-5	3-3	1 3			15 2		3 0			5-15	33.3%
1 Anthony Walker 3 Christian Watson	03:41			0-0	2 0		0 1		-	0 0				31.6%	14 Casey Mors		G 30:35	5-11	4-9	3-3	0 3			17 0		1 1	0 24	5P1%	11-13	33.3% 84.6%
0 AJ Casey	03:31	0-3	0-0	0-0		2	0 0	0 0					14-17		23 Greg Gantt	0	12:04	0-2	0-0	0-0	1 1	2		0 1		1 0		GM FG%	31-66	47.0%
5 Harlond Beverly	16:13		1-1	0-0	0 1			7 0		1 0			d Ball Reb	ounds:4,0	24 Ernest Ross		12:14	0-1	0-0	0-0	1 2	3		0 0		1 2		3PT%	12-31	38.7%
	10:13	3-3	1-1	0-0	2 0		1 0	0	1	1 (	ין ט נ	0			4 LJ Thomas		19:04	4-6	2-2	4-4	3 2	-		14 0		4 0		FT%	18-24	75.0%
Team		00.00	0.40				11 10					-			21 Ebenezer Do	wuona	08:48	0-1	0-0	1-4	2 3		3 3	1 0		0 0				ounds: 1.0
Totals		30-66	6-19	14-17	10 28	3 38	11 18				) 5 7				10 Breon Pass		07:40	2-5	0-2	0-0	1 0	1	0 0	4 0		1 0		Deau	Dall Nebu	unus. 1, 0
									echnio	cal Fo	ouls::NON	E			12 Chase Grah	am	00:59	0-1	0-1	0-0	0 0			0 0		1 0	0 -2	Í		
NCS	5 ML	A	Deint	s from		CS MI	•								13 KJ Keatts		00:59	0-1	0-0	0-0	0 0			0 0		0 0				
Biggest lead 16 (1st 8:	:07) 8 (2 <sup>nd</sup>	0.17)						riod by							20 Alex Nunnal	v	00:59	0-0	0-0	0-0	0 0			0 0		0 0				
Best Scoring Run 7(1 <sup>st</sup> 13:			Turn			4 10		1	st 2n	d T	TOT				22 Jordan Snell	,	00:59	0-0	0-0	0-0	1 0	1	0 0	0 0	0 0	0 0		1		
	, .	11:27)	Paint			36 4		cs 4	3 30		73				Team						0 3			0	1			Í		
Lead Changes	3			nd Ch		4 4				·					Totals			31-66	12-31	18-24	13.28	3 41 1	6 18	92 10	6 15	17 4	3 19	1		
Times Tied	4			Breaks		9 2			4 46	5	80							0.00									uls::NONE			
Time with Lead 32:06	6 04:2	22	Benc	h		2 9										FUR	ST	-							i eciiiii					
															Biggest lead	2 (1 <sup>st</sup> 19:34				ts from		JR ST		iod by	y Perio	od Sco	ring			
																			Turno			9 19		1	Ist 2	nd To	OT			
															Best Scoring Ru	n 11(1 <sup>st</sup> 8:06)	11(1 <sup>st</sup> 1	1:52)	Paint			2 34			29 4	44 7	73			
															Lead Changes		1			nd Cha		4 13								
															Times Tied		0			Breaks		5 26		r 🛛	48 4	44 9	92			
															Time with Lead	00:33	39:0	01	Benc	h	2	7 19	Ľ	•			~			

#### **GAME NOTES**

																											//		
GA	ME 13:				70, U R 17, I						NTER				GAM	IE 14					LOI 22, 1					ARE	NA		
NCAA				С	Official Baske NC State 12/17/22 Ur 2022-23	e at Var	nderbi	t		Officials: St	eve Anderson, Mil		ation: 1:59 nce: 5,578	NCAA					C	Louis 12/22/2	sketball Bo ville at 22 PNC Are -23 Men's I	NC Sta ma, Raleig	te		Offici	ials: Roger	r Ayers, Bert Sr	Game D Attend	ime: 7:00 PM uration: 2:03 ance: 12,446 ce Armstrong
NC State - 70		Record:	10-3											Louisville - 64		Rec	cord: 2-	11 (0-3	)										
		FG	3P	FT	Rebound	ds Fou	IS TP	AS TO	ет Е	Blocks	, Shoot	ting By Peri	riod				FG	3P	FT	Rebou	nds Fo	UIS	1	TO ST	Block	s	Shoo	ting By P	eriod
NO. Name	Mi		M-A	M-A	OR DR T	OT PF I	FD	A3 10	31 8	BS BA	1 <sup>st</sup> FG%	13-31	41.9%	NO. Name		Min	M-A	M-A	M-A	OR DR	TOT PF	FD	AS	10 31	BS B	ia +/*	1 <sup>st</sup> FG%	10-24	41.7%
30 D.J. Burns Jr.	F 27:	51 6-9	0-0	6-6	6 3	9 3	3 18	3 2	0	1 0 1	3 3PT%	4-13	30.8%	1 Mike James		F 34:32	5-6	0-1	0-1	0 5	5 5	1 10		3 2	2 (	0 0	3PT%	4-6	66.7%
0 Terquavion Smith	G 36:1			2-4	1 3		4 16	5 2		0 0 3	3 FT%	4-6	66.7%	5 Brandon Hun	tley-Hatfield	F 37:37	5-7	1-1	1-3	39	12 1	2 12		3 2	0 0	0 -11	FT%	4-6	66.7%
1 Jarkel Joiner	G 38:			5-6			6 12	2 1	~	1 0 7	2nd FG%	11-27	40.7%	21 Sydney Curr		F 23:19	7-10	0-0	2-5	14	5 5	3 16		1 0	0 0	0 9	2 <sup>nd</sup> FG%	13-21	61.9%
5 Jack Clark	G 33:4		2-6	1-2		8 1	1 7	0 0		1 1 0	) 3PT%	3-9	33.3%	24 Jae'Lyn With		F 16:42	0-3	0-0	1-2	1 2	3 2			3 0	1 '	1 3	3PT%	0-2	0.0%
14 Casey Morsell	G 36:1			1-2	• •	3 0	1 15	1 1		0 0 2		11-14	78.6%	3 El Ellis		G 35:30	2-9		10-11	1 3	4 0	6 15		5 1		2 -10	FT%	10-18	55.6%
4 LJ Thomas	04:3		0-0	0-0			0 0	0 0		0 0 -	1 GM FG%	24-58	41.4%	12 JJ Traynor		09:18	0-1	0-0	0-0	0 1	1 1	0 0		0 0		0 -14	GM FG%	23-45	51.1%
21 Ebenezer Dowuona			0-0	0-0	1 0		0 0	0 0		20-(			31.8%	22 Kamari Land		19:43	2-7	1-3	0-0	0 1	1 1	1 5		3 1	0 (		3PT%		50.0%
24 Ernest Ross	11:1			0-0		3 4	1 2	0 1		0 1 -	1 FT%	15-20	75.0%	4 Roosevelt W	heeler	09:46	0-0	0-0	0-0	0 1	1 0	0 0		0 1		0 -8	FT%	14-24	58.3%
10 Breon Pass	03:5	58 0-0	0-0	0-0			0 0	0 0	0 (	0 0 0	) Dear	d Ball Rebou	unds: 4, 0	15 Hercy Miller		06:18	2-2	1-1	0-2	0 0	0 0			0 1		0 -2	Dea	d Ball Reb	ounds: 5, 0
Team						2	0	0						23 Alexander Pa	ayne	02:27	0-0	0-0	0-0	0 0	0 0			0 0		0 -8			
Totals		24-5	8 7-22	15-20	13 25 3	38 17	16 70	11 7	4 4	524	ŧ.			0 Devin Ree		02:38	0-0	0-0	0-0	0 0	0 0			0 0		0 1			
								Techr	ical Fo	ouls::NON	IE			11 Fabio Basili		02:10	0-0	0-0	0-0	0 1		0 0	0	0 0	0 (	0 1			
Vanderbilt - 66		Record:	5-6											Team						0 0	0	0		1					
		FG	3P	FT	Rebound	ds Fou	ls TR	10 70	or E	Blocks	, Shoot	ting By Peri	riod	Totals			23-45	4-8	14-24	6 27	33 18	17 64	5	19 8	5 3	3 -12			
NO. Name	Mi	n M-A	M-A	M-A	OR DR T	OT PF I	FD TP	AS TO	51 8	BS BA	1 <sup>st</sup> FG%	14-32	43.8%							Tec	hnical F	ouls:V	lithers	1 <sup>st</sup> 12:45	Coach	2 <sup>nd</sup> 6:34			
10 Myles Stute	F 32:0	06 6-10	) 4-8	0-1	0 2	2 2	1 16	0 0	1	1 0 -	3 3PT%	5-12	41.7%	NC State - 76		Rec	cord: 11	-3 (1-2	)										
21 Liam Robbins	C 26:1	5 3-12	2 0-1	4-5	2 2	4 1	4 10	2 1	0	1 1 🗟	5 FT%	5-7	71.4%				FG	3P	FT	Rebo	unds F	ouls			Bloc	ks .	Shoo	ting By P	eriod
4 Jordan Wright	G 19:2	29 2-5	0-2	0-0	1 2	3 1	1 4	0 0	0 0	0 1 2	2 <sup>nd</sup> FG%	11-28	39.3%	NO. Name		Min	M-A	M-A	M-A	OR DF	TOT F	F FD	P AS	TOS	BS	ва +/-	1 <sup>st</sup> FG%	12-33	36.4%
5 Ezra Manjon	G 26:3	37 5-12	2 0-0	2-2	1 1	2 2	3 12	1 1	1 0	0 2 -4	6 3PT%	1-9	11.1%	30 D.J. Burns Jr		F 33:49	8-10	0-0	1-2	3 2	5	3 2	17 1	3 1	1	1 11	3PT%	4-12	33.3%
12 Trey Thomas	G 30:3			0-0	0 3	3 3	1 6	0 1	0 0	0 0 5	5 FT%	5-7	71.4%	0 Terguavion S	mith (	G 32:39	4-14	3-6	3-7	1 1	2	3 5	14 5	2 1	0	1 14	FT%	3-6	50%
1 Colin Smith	17:2	27 1-3	0-2	2-2	1 2	3 2	2 4	1 0	0 0	0 0 -	5 GM FG%	25-60	41.7%	1 Jarkel Joiner		G 37:17	4-10	1-3	4-5	1 1	2	3 3	13 2		0	1 8	2 <sup>nd</sup> FG%	14-29	48.3%
42 Quentin Millora-Bro	wn 13:4	1-2	0-0	0-1	1 0	1 4	3 2	0 1	0 0	0 0 1	3PT%	6-21	28.6%	5 Jack Clark		G 36:52	4-11	1-7	5-5	1 8	9	0 3	14 6	0 1	0	0 11	3PT%	6-14	42.9%
0 Tyrin Lawrence	29:1	6 5-8	0-1	2-3	1 3	4 0	2 12	3 4	2 (	0 1 -	2 FT%	10-14	71.4%	14 Casey Morse	ell (	G 29:35	5-9	5-7	0-0	2 4	6	5 1	15 0	0 1	1	1 17	FT%	11-15	73.3%
3 Paul Lewis	04:3	33 0-2	0-1	0-0	1 1	2 1	0 0	0 0	0 0	0 0 -	7 Dead	d Ball Rebou	unds: 2, 4	21 Ebenezer Do		06:11	1-3	0-0	0-0				2 0		1	0 1	GM FG%	26-62	41.9%
Team					4 2	6	0	1						24 Ernest Ross		03:51	0-2	0-2	0-0	0 1	1 1	0 0	0 0	0 0	0	0 1	3PT%		38.5%
Totals		25-6	0 6-21	10-14	12 18 3	30 16	17 66	7 9	4 3	2 5 -4	4			4 LJ Thomas		19:46	0-3	0-1	1-2	1 1	2	3 1	1 3	1 1	0	1 -3	FT%	14-21	66.7%
								Techr	ical Fo	ouls::NON	IF			Team						2 2	4		0	0			Dea	d Ball Reb	ounds: 4, 0
	ICS V	VAN	1											Totals			26-62	10-26	6 14-2	1 12 21	33 1	8 16	76 17	8 6	3	5 12			
			Poir	nts from	n NCS	5 VAN	Perio	d by Per	iod Sco	oring																1 <sup>st</sup> 12:45			
	<sup>d</sup> 12:40) 8 (2 <sup>r</sup>			novers	5	5		1st 1	2nd <sup>-</sup>	TOT												16	ciiiica	ai Fouis	.30000	1 12.40			
Best Scoring Run 13(2 <sup>r</sup>	<sup>nd</sup> 12:40) 7(2 <sup>n</sup>	<sup>id</sup> 19:04)	Pain	nt	28	32								-	UL	ST		Point	s from	U	L ST	Pori	od by	Period	Scoring	1			
Lead Changes	11		Seco	ond Ch	ance 9	15	NCS	34	36	70				Biggest lead	5 (1 <sup>st</sup> 9:09)		0.00		overs	e		1 011	1st		TOT	2			
Times Tied	7		Fast	Breaks	<b>s</b> 9	2								Best Scoring Run	9(1 <sup>st</sup> 15:20)	17(2 <sup>nd</sup> 13		Paint		3		1⊢				4			
Time with Lead 1	6:47 1	8:55	Ben	ch	2	18	VAN	38	28	66				Lead Changes		2			nd Cha			UL	28	36	64	1			
			-				·							Times Tied		5			Breaks			1⊢-	1	1		4			
														Time with Lead	08:56	26:40		Benc		1		ST	31	45	76	1			
															00.00	20.40	-	20.70			- 1 - 3	J [	1			-			

#### CLEMSON 78, NC STATE 64 GAME 15: DECEMBER 30, 2022 ◆ LITTLEJOHN COLISEUM

#### NC STATE 84, DUKE 60 GAME 16: JANUARY 4, 2023 ♦ PNC ARENA

	Official Basketball Box Score - Final	Game Time: 4:00 PM Game Duration: 2:06		Official Basketball Box Score - Final	Game Time: 7:00 PM Game Duration: 2:06
	NC State at Clemson	Attendance: 5 969		Duke at NC State	Attendance: 15.188
NCAA	12/30/22 Littlejohn Colseum, Clemson 2022-23 Men's Basketball		САА	01/04/23 PNC Arena, Raleigh 2022-23 Men's Basketball	
e		ials: Roger Ayers, Lee Cassell, Doug Shows	e e		. Mike Roberts, Keith Kimble
NC State - 64	Record: 11-4 (1-3)		uke - 60	Record: 11-4 (2-2)	, while Hoberta, Hear Henrice
	EG 3D ET Bebounde Foule Blocke	Shooting By Period		FO 2D FT Debounds Fouls Director	ooting By Period
NO. Name	Min M-A M-A M-A OR DR TOT PF FD TP AS TO ST BS BA		NO. Name	Min M-A M-A M-A OR DR TOT PF FD TP AS TO ST BS BA +/-	
30 D.J. Burns Jr.			25 Mark Mitchell	F 25:19 3-6 0-0 0-2 4 2 6 0 1 6 3 2 1 1 3 -13 3P1	
0 Terguavion Smith		16 FT% 4-6 66.7%	1 Dereck Lively II	C 12:28 0-1 0-0 1-2 0 3 3 1 1 1 0 2 1 1 0 0 FT	
1 Jarkel Joiner		13 2nd FG% 14-36 38.9%	30 Kyle Filipowski	C 27:29 4-10 0-2 6-8 1 7 8 3 7 14 1 4 0 0 0 -21 2nd FG	% 12-24 50.0%
5 Jack Clark	G 33:07 2-7 1-3 2-3 5 6 11 2 2 7 3 0 1 0 0		2 Javlen Blakes	G 17:45 1-3 0-1 0-0 1 1 2 3 0 2 0 3 1 0 1 -12 3P	
14 Casey Morsell	G 36:33 5-13 3-8 0-0 2 5 7 4 1 13 0 1 1 1 1		3 Jeremy Roach	G 22:58 0-8 0-2 4-4 2 1 3 1 3 4 1 1 1 0 3 -22 FT	
10 Breon Pass			0 Darig Whitehead	22:52 4-8 4-7 0-0 0 3 3 1 0 12 1 4 1 0 1 -25 GM FG	
21 Ebenezer Dowuona			15 Ryan Young		T% 5-15 33.3%
4 LJ Thomas	04:47 0-2 0-1 0-0 0 1 1 1 0 0 0 0 0 0 0 0	0 FT% 14-18 77.8%	5 Tyrese Proctor	20:41 2-5 0-1 1-2 0 3 3 2 4 5 1 4 0 0 1 -5 FT	% 17-25 68.0%
24 Ernest Ross			13 Jacob Grandison		ead Ball Rebounds: 2.0
Team	4 1 5 0 0	1	14 Jaden Schutt	07:58 1-1 1-1 0-0 0 1 1 0 0 3 0 0 0 0 0 -1	
Totals	21-68 8-31 14-18 14 27 41 22 17 64 11 8 4 3 5	14 2	21 Christian Reeves	04:13 0-1 0-0 0-0 0 1 1 2 0 0 0 0 0 0 0 1	
	Technical Fouls:Coach 2 <sup>nd</sup> 17:48Morsell 2 <sup>nd</sup>	1	12 Kale Catchings	03:36 0-0 0-0 0-0 0 1 1 0 0 0 1 0 0 0 3	
		1:24 Te	eam	0 3 3 0 0	
Clemson - 78	Record: 11-3 (3-0)	T	otals	19-48 5-15 17-25 9 29 38 18 20 60 11 22 5 2 9 -24	
	FG 3P FT Rebounds Fouls TP AS TO ST Blocks	+/- Shooting By Period		Technical Fouls::NONE	
NO. Name	Min M-A M-A M-A OR DR TOT PF FD BS BA	1 <sup>st</sup> FG% 10-33 30.3%	C State - 84	Record: 12-4 (2-3)	
5 Hunter Tyson		14 JP1 % 2-/ 20.0%	C State - 64		ooting By Period
22 RJ Godfrey		8 FT% 6-6 100%	NO. Name	Min M-A M-A OR DR TOT PF FD TP AS TO ST BOCKS +/-	
24 PJ Hall	F 22:51 2-9 1-4 0-0 1 4 5 1 4 5 4 3 0 3 0	2 <sup></sup> FG/6 13-27 33.6%	21 Ebenezer Dowuona	F 23:49 2-5 0-0 0-2 0 4 4 2 3 4 0 0 0 1 1 10 3P1	
1 Chase Hunter		JF1/6 4-13 30.076	23 Greg Gantt	F 30:10 2-4 0-2 0-0 2 3 5 2 1 4 1 0 3 2 0 17 FT	
11 Brevin Galloway			0 Terguavion Smith	G 33:28 8-19 4-8 4-5 2 0 2 1 8 24 0 3 3 1 0 20 2 <sup>nd</sup> FG	
4 Ian Schieffelin			1 Jarkel Joiner		
0 Josh Beadle	29:09 2-5 0-1 1-1 0 1 1 4 2 5 1 0 0 1 0 18:38 1-2 0-1 2-2 0 3 3 2 2 4 2 0 0 0 0	. 0.170 0120 00.070	14 Casev Morsell	G 35:12 8-18 5-10 0-0 2 4 6 0 2 21 9 0 2 0 1 27 3PT G 35:05 4-10 0-4 0-0 4 6 10 2 0 8 0 0 1 1 0 22 FT	
2 Dillon Hunter		10 11/0 22 24 01.170	4 LJ Thomas	13:21 1-2 1-2 0-0 0 4 4 3 0 3 3 1 1 0 0 9 GM FG	
10 Ben Middlebrooks			30 D.J. Burns Jr.	16:11 7-10 0-0 4-8 1 0 1 4 4 18 1 2 0 4 0 14 3PT	
Team	0 4 4 0 0		24 Ernest Ross	05:41 0-0 0-0 0-0 0 2 2 5 0 0 0 0 0 0 0 7 FT	
Totals		14	10 Breon Pass		
	Technical Fouls::NO		12 Chase Graham		ead Ball Rebounds: 2, 0
NCS	CU		13 KJ Keatts		
Biggest lead 5 (1st 13:	52) 17 (2 <sup>nd</sup> 0:30)		20 Alex Nunnally		
	/ Introvers 9 11 1st 2nd (0)		22 Jordan Snell		
Best Scoring Run 9(1st 13:5			eam		
Lead Changes	2 Second Chance 14 13		otals	33-70 10-26 8-15 13 26 39 20 18 84 14 6 10 9 2 24	
Times Tied	4 Fast Breaks 0 7 CU 28 50 78	<u></u>	otais		
Time with Lead 04:39	31:27 Bench 12 25 00 20 30 70			Technical Fouls::NONE	
			DU	ST Points from DU ST Period by Period Scoring	
		Bi	iggest lead 0 (1 <sup>st</sup> 20:0	no (ond or to)	
		B		Image: Note of the second se	
			ead Changes	0 Second Chance 5 7 DU 22 38 60	
			imes Tied	0 East Brooks 7 20	
				5 I I I I I I I I I I I I I I I I I I I	
		<u></u>	ime with Lead 00:00	36:44 Bench 33 23 C1 44 46 C1	

#### NC STATE 73, VIRGINIA TECH 69 GAME 17: JANUARY 7, 2023 ◆ CASSELL COLISEUM

							<i>w</i>				0										Come Li	ne: 7:30 P
								l Bask State														ration: 1:
								Casse													Attend	ance: 8,9
NC	744					01/0		2022-2					g, va.									
																Officia	als: B	ert Smit	h, To	mmy Morri	issey, Jem	el Spearma
IC S	tate - 73		Re	cord: 13	3-4 (3-3	)																
				FG	3P	FT	Re	bou	nds	Fo	uls	то	AS	то	ST	Blo	cks			Shooti	ng By Pe	eriod
NO.	. Name		Min	M-A	M-A	M-A	OR	DR	тот	PF	FD	TP	AS	то	SI	BS	ва	+/-	15	FG%	15-33	45.5%
21	Ebenezer Dow	vuona F	23:29	1-1	0-0	0-0	1	3	4	1	0	2	0	0	0	1	0	10		3PT%	4-13	30.8%
23	Greg Gantt	F	37:09	0-2	0-2	1-2	4	5	9	4	2	1	1	1	2	1	0	8		FT%	2-3	66.7%
0	Terquavion Sm	nith G	38:49	6-19	2-9	8-10	1	4	5	1	8	22	3	2	3	0	2	4	2 <sup>n</sup>	d FG%	9-25	36.0%
1	Jarkel Joiner	G	28:22	6-13	1-4	8-10	2	6	8	3	6	21	0	0	1	0	1	2	Ē.	3PT%	1-8	12.5%
14	Casey Morsell	I G	35:20	5-8	2-3	3-3	1	2	3	4	2	15	2	3	1	1	1	6		FT%	18-22	81.8%
30	D.J. Burns Jr.		16:21	5-11	0-0	0-0	1	2	3	4	1	10	1	4	0	0	0	-6	GI	AFG%	24-58	41.4%
4	LJ Thomas		10:15	1-2	0-1	0-0	1	2	3	0	1	2	0	1	0	0	0	-1		3PT%	5-21	23.8%
24	Ernest Ross		02:51	0-1	0-1	0-0	0	0	0	0	0	0	0	0	0	0	0	-4		FT%	20-25	80.0%
10	Breon Pass		07:24	0-1	0-1	0-0	0	2	2	1	1	0	0	0	0	0	0	1	-	Dead	Ball Rebo	unds:3.1
							1	0	1	Ľ		0	÷	0	-					Deud	Dun noor	
Tear								•						-		_						
Tear				24-58	5.21	20.25	12	26	38	18	21	73	7				- 1	1				
Tota			Re	24-58	5-21	20-25	12	26	38	18	21	73	7 Te	11 echn	7 ical	3 Foul	4 s::N	4 ONE				
Tota	als		Re		-			26 bou		18 Fo			Te	echn	ical	Foul	· ·	ONE		Shooti	ng By Pe	eriod
Tota /irgi	als nia Tech - 69 . Name		Min	cord: 11	-5 (1-4	)	Re	bou			uls	73 TP				Foul	s::N		1 <sup>si</sup>	Shooti FG%	ng By Pe 9-24	eriod 37.5%
Tota /irgi	als nia Tech - 69	F	Min	cord: 11	-5 (1-4 3P	) FT	Re	bou	nds	Fo	uls		Te	echn	ical	Foul	s::N	ONE	1 <sup>si</sup>			
Tota /irgii NO. 21	als nia Tech - 69 . Name	F	Min 21:47	cord: 11 FG M-A	-5 (1-4 3P M-A	) FT M-A	Re OR	bou	nds тот	Fo	uls FD	ТР	Te AS 1 3	TO 1 5	ical ST	Foul Blo BS	s::N cks BA	ЭМЕ +/-	1 <sup>st</sup>	FG%	9-24	37.5%
Tota /irgii NO. 21	als nia Tech - 69 . <b>Name</b> Grant Basile		Min 21:47 38:03	cord: 11 FG M-A 1-8	-5 (1-4 3P M-A 0-5	) FT M-A 2-4	Re or	bou DR 3	nds ToT 3 8 2	Fo PF 4	uls FD 2	<b>TP</b>	Те АS 1	TO 1	ical ST 0	Blo BS	s::N cks BA 3	+/- 3	Ĺ	FG% 3PT%	9-24 1-8	37.5% 12.5%
Tota /irgin NO. 21 25	nia Tech - 69 . Name Grant Basile Justyn Mutts	F	Min 21:47 38:03 28:15	Cord: 11 FG M-A 1-8 3-5	-5 (1-4 3P M-A 0-5 0-1	FT M-A 2-4 3-5	Re OR 0 3	bour DR 3 5	nds ToT 3 8	Fo PF 4 4	uls FD 2 4	<b>TP</b> 4 9	Te AS 1 3	TO 1 5	ST 0 4	Blo BS 1 2	s::N cks BA 3 0	+/- 3 -4 0 -4	Ĺ	FG% 3PT% FT%	9-24 1-8 3-4	37.5% 12.5% 75%
Virgin NO. 21 25 2	nia Tech - 69 Name Grant Basile Justyn Mutts MJ Collins	F G G	Min 21:47 38:03 28:15 40:00	Cord: 11 FG M-A 1-8 3-5 3-5	-5 (1-4 3P M-A 0-5 0-1 0-1	FT M-A 2-4 3-5 0-0	<b>Re</b> ОR 0 3 1 1 0	bour DR 3 5 1	nds ToT 3 8 2 5 2	Fo PF 4 4 0 4 4	uls FD 2 4 0	<b>TP</b> 4 9 6	Te AS 1 3 3	TO 1 5 0	ical ST 0 4 0	Blo BS 1 2 0	s::N cks BA 3 0 0	+/- 3 -4 0 -4 -5	Ĺ	FG% 3PT% FT% FG%	9-24 1-8 3-4 15-29	37.5% 12.5% 75% 51.7%
Virgii NO. 21 25 2 3	nia Tech - 69 Name Grant Basile Justyn Mutts MJ Collins Sean Pedulla	F G G	Min 21:47 38:03 28:15 40:00	Cord: 11 FG M-A 1-8 3-5 3-5 5-13	-5 (1-4 3P M-A 0-5 0-1 0-1 1-3	FT M-A 2-4 3-5 0-0 8-8	Re 0R 0 3 1 1	<b>bou</b> DR 3 5 1 4	nds TOT 3 8 2 5	Fo PF 4 4 0 4	uls FD 2 4 0 7	<b>TP</b> 4 9 6 19	Te AS 1 3 4	TO 1 5 0 4	ical ST 0 4 0 1	Blo BS 1 2 0 0	s::N BA 3 0 0 0	+/- 3 -4 0 -4	2 <sup>n</sup>	FG% 3PT% FT% FG% 3PT%	9-24 1-8 3-4 15-29 4-10	37.5% 12.5% 75% 51.7% 40.0%
Virgin NO. 21 25 2 3 13	nia Tech - 69 Name Grant Basile Justyn Mutts MJ Collins Sean Pedulla Darius Maddoo	F G G	Min 21:47 38:03 28:15 40:00 38:03	Cord: 11 FG M-A 1-8 3-5 3-5 5-13 5-12	-5 (1-4 3P M-A 0-5 0-1 0-1 1-3 4-6	FT M-A 2-4 3-5 0-0 8-8 2-2	<b>Re</b> ОR 0 3 1 1 0	bour DR 3 5 1 4 2	nds ToT 3 8 2 5 2	Fo PF 4 4 0 4 4	uls FD 2 4 0 7 1	<b>TP</b> 4 9 6 19 16	Te AS 1 3 4 1	TO 1 5 0 4 0	ical ST 0 4 0 1 0	<b>Blo</b> BS 1 2 0 1	s::N BA 3 0 0 0 0 0	+/- 3 -4 0 -4 -5 -3 -4	2 <sup>n</sup>	FG% 3PT% FT% FG% 3PT% FT%	9-24 1-8 3-4 15-29 4-10 13-17	37.5% 12.5% 75% 51.7% 40.0% 76.5%
Virgin 21 25 2 3 13 15	nia Tech - 69 Name Grant Basile Justyn Mutts MJ Collins Sean Pedulla Darius Maddoo Lynn Kidd	F G G X G	Min 21:47 38:03 28:15 40:00 38:03 14:05	Cord: 11 FG M-A 1-8 3-5 3-5 5-13 5-12 7-8	-5 (1-4 3P M-A 0-5 0-1 0-1 1-3 4-6 0-0	FT M-A 2-4 3-5 0-0 8-8 2-2 0-0	Re 0R 0 3 1 1 0 1	bour DR 3 5 1 4 2 4 1 0	nds ToT 3 8 2 5 2 5 1 0	Fo PF 4 4 0 4 4 2	UIS FD 2 4 0 7 1 1	<b>TP</b> 4 9 6 19 16 14 0 1	Te AS 1 3 4 1 0	TO 1 5 0 4 0 1 0 0	ical ST 0 4 0 1 0 0	<b>Blo</b> BS 1 2 0 1 0 1 0	s::N BA 3 0 0 0 0 0 0	+/- 3 -4 0 -4 -5 -3	2 <sup>n</sup>	FG% 3PT% FT% FG% 3PT% FT% FT%	9-24 1-8 3-4 15-29 4-10 13-17 24-53	37.5% 12.5% 75% 51.7% 40.0% 76.5% 45.3%
Virgii NO. 21 25 2 3 13 15 11	nia Tech - 69 Name Grant Basile Justyn Mutts MJ Collins Sean Pedulla Darius Maddox Lynn Kidd John Camden Mylyjael Potea	F G G X G	Min 21:47 38:03 28:15 40:00 38:03 14:05 13:44	Cord: 11 FG M-A 1-8 3-5 3-5 5-13 5-12 7-8 0-2	-5 (1-4 3P M-A 0-5 0-1 0-1 1-3 4-6 0-0 0-2	FT M-A 2-4 3-5 0-0 8-8 2-2 0-0 0-0 0-0	Re 0R 0 3 1 1 0 1 0	DR 3 5 1 4 2 4 1	nds TOT 3 8 2 5 2 5 2 5 1	Fo PF 4 4 0 4 4 2 1	<b>FD</b> 2 4 0 7 1 1 1	<b>TP</b> 4 9 6 19 16 14 0	Te AS 1 3 4 1 0 0	TO 1 5 0 4 0 1 0	<b>ST</b> 0 4 0 1 0 0 0	<b>Blo</b> BS 1 2 0 0 1 0 0 1 0 0	s::N bcks BA 3 0 0 0 0 0 0 0 0 0 0 0 0 0	+/- 3 -4 0 -4 -5 -3 -4	2 <sup>n</sup>	FG% 3PT% FT% FG% 3PT% FT% AFG% 3PT% FT%	9-24 1-8 3-4 15-29 4-10 13-17 24-53 5-18 16-21	37.5% 12.5% 75% 51.7% 40.0% 76.5% 45.3% 27.8% 76.2%
Virgin NO. 21 25 2 3 13 15 11 34	nia Tech - 69 Name Grant Basile Justyn Mutts MJ Collins Sean Pedulla Darius Maddoo Lynn Kidd John Camden Mylyjael Potea m	F G G X G	Min 21:47 38:03 28:15 40:00 38:03 14:05 13:44	Cord: 11 FG M-A 1-8 3-5 3-5 5-13 5-12 7-8 0-2 0-0	-5 (1-4 3P M-A 0-5 0-1 0-1 1-3 4-6 0-0 0-2 0-0	FT M-A 2-4 3-5 0-0 8-8 2-2 0-0 0-0 0-0	Re 0R 0 3 1 1 0 1 0 0 0	bour DR 3 5 1 4 2 4 1 0	nds ToT 3 8 2 5 2 5 1 0	Fo PF 4 4 0 4 4 2 1	uls FD 2 4 0 7 1 1 1 2	<b>TP</b> 4 9 6 19 16 14 0 1	Te AS 1 3 4 1 0 0	TO 1 5 0 4 0 1 0 0	<b>ST</b> 0 4 0 1 0 0 0	<b>Blo</b> BS 1 2 0 0 1 0 0 1 0 0	s::N bcks BA 3 0 0 0 0 0 0 0 0 0 0 0 0 0	+/- 3 -4 0 -4 -5 -3 -4	2 <sup>n</sup>	FG% 3PT% FT% FG% 3PT% FT% AFG% 3PT% FT%	9-24 1-8 3-4 15-29 4-10 13-17 24-53 5-18 16-21	37.5% 12.5% 75% 51.7% 40.0% 76.5% 45.3% 27.8% 76.2%
Virgin 21 25 2 3 13 15 11 34 Teal	nia Tech - 69 Name Grant Basile Justyn Mutts MJ Collins Sean Pedulla Darius Maddoo Lynn Kidd John Camden Mylyjael Potea m	F G G X G	Min 21:47 38:03 28:15 40:00 38:03 14:05 13:44	Cord: 11 FG M-A 1-8 3-5 3-5 5-13 5-12 7-8 0-2 0-0	-5 (1-4 3P M-A 0-5 0-1 0-1 1-3 4-6 0-0 0-2 0-0	FT M-A 2-4 3-5 0-0 8-8 2-2 0-0 0-0 1-2	Re OR 0 3 1 1 0 1 0 0 0 0	DR 3 5 1 4 2 4 1 0 3	nds ToT 3 8 2 5 2 5 1 0 3	Fo PF 4 4 4 0 4 4 2 1 2	uls FD 2 4 0 7 1 1 1 2	<b>TP</b> 4 9 6 19 16 14 0 1 0	Te AS 1 3 4 1 0 0 0 0 12	TO 1 5 0 4 0 1 0 0 0 0 11	<b>ST</b> 0 4 0 1 0 0 0 0 5	<b>Blo</b> BS 1 2 0 0 1 0 0 0 0 4	s::N BA 3 0 0 0 0 0 0 0 0 0 0 0 0 0	+/- 3 -4 -5 -3 -4 -3 -4 -3	2 <sup>n</sup>	FG% 3PT% FT% FG% 3PT% FT% AFG% 3PT% FT%	9-24 1-8 3-4 15-29 4-10 13-17 24-53 5-18 16-21	37.5% 12.5% 75% 51.7% 40.0% 76.5% 45.3% 27.8% 76.2%
Virgin 21 25 2 3 13 15 11 34 Teal	nia Tech - 69 Name Grant Basile Justyn Mutts MJ Collins Sean Pedulla Darius Maddoo Lynn Kidd John Camden Mylyjael Potea m	F G G X G	Min 21:47 38:03 28:15 40:00 38:03 14:05 13:44 06:03	cord: 11 FG M-A 1-8 3-5 3-5 5-13 5-12 7-8 0-2 0-0 24-53	-5 (1-4 3P M-A 0-5 0-1 0-1 1-3 4-6 0-0 0-2 0-0 5-18	FT M-A 2-4 3-5 0-0 8-8 2-2 0-0 0-0 1-2 16-21	Re 0R 0 3 1 1 0 1 0 0 0 6	bout DR 3 5 1 4 2 4 1 0 3 23	nds TOT 3 8 2 5 1 0 3 29	Fo PF 4 4 4 2 1 2 21	uls FD 2 4 0 7 1 1 1 2 18	<b>TP</b> 4 9 6 19 16 14 0 1 0 69	Te AS 1 3 4 1 0 0 0 0 12 Te	TO 1 5 0 4 0 1 0 0 0 11 echn	ST 0 4 0 1 0 0 0 0 5 5 ical	<b>Blo</b> BS 1 2 0 0 1 0 0 1 0 0 1 0 0 1 5 Foul Foul Foul BS 1 2 0 0 1 5 5 5 5 5 5 5 5 5 5 5 5 5	s::N bcks BA 3 0 0 0 0 0 0 0 0 0 0 0 0 0 0 0 0 0 0	+/- 3 -4 -5 -3 -4 -3 -4 -3	2 <sup>n</sup>	FG% 3PT% FT% FG% 3PT% FT% AFG% 3PT% FT%	9-24 1-8 3-4 15-29 4-10 13-17 24-53 5-18 16-21	37.5% 12.5% 75% 51.7% 40.0% 76.5% 45.3% 27.8% 76.2%
Virgin NO. 21 25 2 3 13 15 11 34 Tean Tota	als nia Tech - 69 Name Grant Basile Justyn Mutts MJ Collins Sean Pedulla Darius Maddoo Lynn Kidd John Camden Mylyjael Potea m als	F G S x G ut Pack	Min 21:47 38:03 28:15 40:00 38:03 14:05 13:44 06:03 Hokie	Cord: 11 FG M-A 1-8 3-5 3-5 5-13 5-12 7-8 0-2 0-0 24-53 24-53	-5 (1-4 3P M-A 0-5 0-1 0-1 1-3 4-6 0-0 0-2 0-0 5-18 Points	FT M-A 2-4 3-5 0-0 8-8 2-2 0-0 0-0 1-2 16-21 from	Re 0R 0 3 1 1 0 1 0 0 0 6	boun DR 3 5 1 4 2 4 1 0 3 23 Pack	nds TOT 3 8 2 5 2 5 1 0 3 29 Hok	Fo PF 4 4 0 4 4 2 1 2 21	uls FD 2 4 0 7 1 1 1 2 18	<b>TP</b> 4 9 6 19 16 14 0 1 0 69	Te AS 1 3 4 1 0 0 0 0 12	TO 1 5 0 4 0 1 0 0 0 11 echn	ST 0 4 0 1 0 0 0 0 5 5 ical	Blo           BS           1           2           0           1           0           1           0           1           0           0           1           0           0           0           0           4           Foull	s::N backs BA 3 0 0 0 0 0 0 0 0 0 0 0 0 0 0 0 0 0 0	+/- 3 -4 -5 -3 -4 -3 -4 -3	2 <sup>n</sup>	FG% 3PT% FT% FG% 3PT% FT% AFG% 3PT% FT%	9-24 1-8 3-4 15-29 4-10 13-17 24-53 5-18 16-21	37.5% 12.5% 75% 51.7% 40.0% 76.5% 45.3% 27.8% 76.2%
Virgin NO. 21 25 2 3 13 15 11 34 Teal Bigg	nia Tech - 69 . Name Grant Basile Justyn Mutts MJ Collins Sean Pedulla Darius Maddoo Lynn Kidd John Camden Mylyjael Potea m als gest lead	F G S x G tt 14 (1 <sup>st</sup> 0:37) (0	Min 21:47 38:03 28:15 40:00 38:03 14:05 13:44 06:03 Hokie 0 (1 <sup>st</sup> 20	Cord: 11 FG M-A 1-8 3-5 3-5 5-13 5-12 7-8 0-2 0-0 24-53 24-53 8 F :00) T	-5 (1-4 3P M-A 0-5 0-1 0-1 1-3 4-6 0-0 0-2 0-0 5-18 Points Furnov	FT M-A 2-4 3-5 0-0 8-8 2-2 0-0 0-0 1-2 16-21 from	Re 0R 0 3 1 1 0 1 0 0 0 6	bour DR 3 5 1 4 2 4 1 0 3 23 Pack 20	nds TOT 3 8 2 5 1 0 3 29 Hok	Fo PF 4 4 4 2 1 2 2 21 21	uls FD 2 4 0 7 1 1 1 2 18	<b>TP</b> 4 9 6 19 16 14 0 1 0 69	Te AS 1 3 4 1 0 0 0 0 12 Te d by	TO 1 5 0 4 0 1 0 0 11 10 0 0 11 Peri	ST 0 4 0 1 0 0 0 0 5 5 ical	<b>Blo</b> BS 1 2 0 0 1 0 0 1 0 0 1 0 0 1 5 Foul Foul Foul BS 1 2 0 0 1 5 5 5 5 5 5 5 5 5 5 5 5 5	s::N backs BA 3 0 0 0 0 0 0 0 0 0 0 0 0 0 0 0 0 0 0	+/- 3 -4 -5 -3 -4 -3 -4 -3	2 <sup>n</sup>	FG% 3PT% FT% FG% 3PT% FT% AFG% 3PT% FT%	9-24 1-8 3-4 15-29 4-10 13-17 24-53 5-18 16-21	37.5% 12.5% 75% 51.7% 40.0% 76.5% 45.3% 27.8% 76.2%
Virgin NO. 21 25 2 3 13 15 11 34 Tean Tota Bigg	IIS IIIIIIIIIIIIIIIIIIIIIIIIIIIIIIIIII	F G G x G tt 14 (1 <sup>st</sup> 0:37) (0 8(1 <sup>st</sup> 16:55) ;	Min 21:47 38:03 28:15 40:00 38:03 14:05 13:44 06:03 Hokie	Cord: 11 FG M-A 1-8 3-5 3-5 5-13 5-12 7-8 0-2 0-0 24-53 24-53 8 F :00) 7 47) F	-5 (1-4 3P M-A 0-5 0-1 0-1 1-3 4-6 0-0 0-2 0-0 5-18 Points Points	FT M-A 2-4 3-5 0-0 8-8 2-2 0-0 0-0 1-2 16-21 16-21 from	Re OR 0 3 1 1 0 0 0 6 F	DR         3           5         1           4         2           4         1           0         3           23         23           Pack         20           28         28	nds TOT 3 8 2 5 1 0 3 29 Hok	Fo PF 4 4 4 2 1 2 21 21 5 6	uls FD 2 4 0 7 1 1 1 2 18	<b>TP</b> 4 9 6 19 16 14 0 1 0 69	Te AS 1 3 4 1 0 0 0 0 12 Te d by	TO 1 5 0 4 0 1 0 0 11 10 0 0 11 Peri	ST 0 4 0 1 0 0 0 0 5 ical	Foul           BIO           BS           1           2           0           1           0           1           0           0           4           Foul	BA 3 0 0 0 0 0 0 0 0 0 0 0 0 0	+/- 3 -4 -5 -3 -4 -3 -4 -3	2 <sup>n</sup>	FG% 3PT% FT% FG% 3PT% FT% AFG% 3PT% FT%	9-24 1-8 3-4 15-29 4-10 13-17 24-53 5-18 16-21	37.5% 12.5% 75% 51.7% 40.0% 76.5% 45.3% 27.8% 76.2%
Virgin NO. 21 25 2 3 13 15 11 34 Teal Tota Bigg Bess Lead	IIS IIIIIIIIIIIIIIIIIIIIIIIIIIIIIIIIII	F G G x G tt 14 (1 <sup>st</sup> 0:37) 0 8(1 <sup>st</sup> 16:55) 1 0	Min 21:47 38:03 28:15 40:00 38:03 14:05 13:44 06:03 Hokie 0 (1 <sup>st</sup> 20	cord: 11 FG M-A 1-8 3-5 5-13 5-12 7-8 0-2 0-0 24-53 8 5-12 7-8 0-2 0-0 24-53 8 5-12 7-8 0-2 0-0 24-53 8 5-12 5-13 5-12 5-12 5-13 5-12 5-12 5-12 5-12 5-13 5-12 5-12 5-13 5-12 5-13 5-12 5-12 5-13 5-12 5-13 5-12 5-12 5-12 5-12 5-13 5-12 5-12 5-12 5-12 5-13 5-12 5-12 5-12 5-12 5-12 5-12 5-12 5-12	-5 (1-4 3P M-A 0-5 0-1 0-1 1-3 4-6 0-0 0-2 0-0 5-18 Points Furnov Paint Second	) FT M-A 2-4 3-5 0-0 8-8 2-2 0-0 0-0 1-2 16-21 from vers d Chan	Re OR 0 3 1 1 0 0 0 6 F	bour DR 3 5 1 4 2 4 1 0 3 23 Pack 20 28 13	nds TOT 3 8 2 5 1 0 3 29 Hok 11 3 1	Fo PF 4 4 0 4 4 2 1 2 21 21 5 6 1	uls FD 2 4 0 7 1 1 1 2 18	<b>TP</b> 4 9 6 19 16 14 0 1 0 69	Te AS 1 3 4 1 0 0 0 0 12 Te d by	TO 1 5 0 4 0 1 0 0 1 1 0 0 0 1 1 Peri 1 St	ST 0 4 0 1 0 0 0 0 0 5 ical 0 0 5 2nd	Blo           BS           1           2           0           1           0           1           0           1           0           0           1           0	BA 3 0 0 0 0 0 0 0 0 0 0 0 0 0	+/- 3 -4 -5 -3 -4 -3 -4 -3	2 <sup>n</sup>	FG% 3PT% FT% FG% 3PT% FT% AFG% 3PT% FT%	9-24 1-8 3-4 15-29 4-10 13-17 24-53 5-18 16-21	37.5% 12.5% 75% 51.7% 40.0% 76.5% 45.3% 27.8% 76.2%
Virgii 21 25 2 3 13 15 11 34 Tea Bigg Bess Lead	IIS IIIIIIIIIIIIIIIIIIIIIIIIIIIIIIIIII	F G G x G tt 14 (1 <sup>st</sup> 0:37) (0 8(1 <sup>st</sup> 16:55) ;	Min 21:47 38:03 28:15 40:00 38:03 14:05 13:44 06:03 Hokie 0 (1 <sup>st</sup> 20	cord: 11 FG M-A 1-8 3-5 5-13 5-12 5-13 5-12 0-0 24-53 <b>S</b> <b>F</b> <b>S</b> <b>S</b> <b>S</b> <b>S</b> <b>S</b> <b>S</b> <b>S</b> <b>S</b>	-5 (1-4 3P M-A 0-5 0-1 0-1 1-3 4-6 0-0 0-2 0-0 5-18 Points Points	) FT M-A 2-4 3-5 0-0 8-8 2-2 0-0 0-0 1-2 16-21 from vers d Chan	Re OR 0 3 1 1 0 0 0 6 F	DR         3           5         1           4         2           4         1           0         3           23         23           Pack         20           28         28	nds TOT 3 8 2 5 1 0 3 29 Hok	Fo PF 4 4 0 4 4 2 1 2 2 1 2 1 2 1 2 1 3	uls FD 2 4 0 7 1 1 2 1 1 2 18	<b>TP</b> 4 9 6 19 16 14 0 1 0 69	Te AS 1 3 4 1 0 0 0 0 12 Te d by k	TO 1 5 0 4 0 1 0 0 1 1 0 0 0 1 1 Peri 1 St	ST 0 4 0 1 0 0 0 0 0 5 ical 0 0 5 2nd	Blo           BS           1           2           0           1           0           1           0           1           0           0           1           0	s::N BA 3 0 0 0 0 0 0 0 0 0 0 0 0 0	+/- 3 -4 -5 -3 -4 -3 -4 -3	2 <sup>n</sup>	FG% 3PT% FT% FG% 3PT% FT% AFG% 3PT% FT%	9-24 1-8 3-4 15-29 4-10 13-17 24-53 5-18 16-21	37.5% 12.5% 75% 51.7% 40.0% 76.5% 45.3% 27.8%

#### NC STATE AT GEORGIA TECH GAME 19: JANUARY 17, 2023 ♦ MCCAMISH PAVILION

#### NC STATE AT NORTH CAROLINA GAME 20: JANUARY 21, 2023 ◆ DEAN E. SMITH CENTER

NC STATE VS. MIAMI

GAME 18: JANUARY 14, 2023 ◆ PNC ARENA

#### **GAME NOTES**



#### THE KEATTS FILE

NC STATE (2017 - pres.) RECORD: 103-72 (44-53 ACC)

**2018** Regular season ACC finish: tie for third place NCAA Tournament bid

#### UNC WILMINGTON

(2014 - 2017) RECORD: 72-28 (41-13 CAA) **2016, 2017** CAA Regular Season & Tournament Champions **2015** CAA Regular Season Champions

#### LOUISVILLE

Assistant Coach (2011 - 2014) RECORD: 96-21 **2014** AAC Regular Season & Tournament Champions NCAA Sweet 16 **2012** Big East Tournament Champions NCAA Final Four

#### HARGRAVE MILITARY ACADEMY

(1999 - 2001 & 2003 - 2011) RECORD: 263-17 2010 National Prep Final Four 2009 National Prep Funal Four 2008 National Prep Champions 2007 National Prep Funner-Up 2006 National Prep Runner-Up 2004 National Prep Runner-Up 2004



• Hired by NC State on March 17, 2017 as the 20th head coach in program history.

• Led the team to averages of over 80 points per game in his first two seasons. 2018-19 team averaged 80.1 points per game and scored second-most points in a single season in program history with 2,882.

• Winning percentage of 56% in conference play is the best for an NC State coach in the first two years of his career since Press Maravich went 19-9 from 1964-66.

• Led the team to five wins over ranked opponents and an 11-7 record in the ACC to finish in a tie for third place in his debut season in 2017-18.

• Finished the 2017-18 season with 21 wins, tying Everett Case for the most regular season wins by a first year head coach in program history.

• First coach in Colonial Athletic Association history to win Coach of the Year in back-to-back seasons (2015, 2016).

· Won two national prep championships (2004, 2008) as head coach at Hargrave Military Academy.

• Coached 14 players that have gone on to the NBA.

	KE	ATTS YEAR-BY-\	/EAR AS A HE	AD COACH	
YEAR	SCHOOL	RECORD	CONF.	CONF. FINISH	POSTSEASON
2014-15	UNC Wilmington	18-14	12-6	T - 1st	CIT - First Round
2015-16	UNC Wilmington	25-8	14-4	T-lst	NCAA - First Round
2016-17	UNC Wilmington	29-6	15-3	lst	NCAA - First Round
2017-18	NC State	21-12	11-7	T - 3rd	NCAA - First Round
2018-19	NC State	24-12	9-9	8th	NIT - Quarterfinals
2019-20	NC State	20-12	10-10	5th	
2020-21	NC State	14-11	9-8	9th	NIT - Quarterfinals
2021-22	NC State	11-21	4-16		
2022-23	NC State	13-4	3-3		
TOTALS	9 seasons	175-100	87-66		

	KEATT	6' RECORD vs	. DIVISION I TR	EAMS	
TEAM	RECORD	PCT.	Mercer	1-0	1.000
Alcorn State	1-0	1.000	Miami	3-3	.500
Appalachian State	1-0	1.000	Middle Tennessee	0-1	.000
Arizona	1-0	1.000	Minnesota	0-1	.000
Auburn	1-1	.500	Mount St. Mary's	1-0	1.000
Austin Peay	1-0	1.000	Nebraska	1-0	1.000
Bethune-Cookman	1-0	1.000	North Carolina	2-8	.200
Boston College	5-3	.625	North Florida	1-0	1.000
Bryant	1-0	1.000	Northeastern	6-2	.750
Bucknell	1-0	1.000	Northern Iowa	0-1	.000
Butler	1-0	1.000	Notre Dame	4-3	.571
Campbell	4-1	.800	Ohio	0-1	.000
Central Connecticut	1-0	1.000	Old Dominion	0-1	.000
Charleston Southern	2-0	1.000	Oklahoma State	0-1	.000
The Citadel	1-0	1,000	Penn State	2-0	1.000
Clemson	4-7	.363	Pitt	7-2	.778
Colgate	1-0	1.000	Presbyterian	1-0	1.000
College of Charleston	8-1	.889	Purdue	0-1	.000
Colorado State	0-1	.000	Radford	1-1	.500
Coppin State	1-0	1.000	Richmond	0-1	.000
Davidson	1-1	.500	Robert Morris	1-0	1.000
Dayton	1-0	1.000	Saint Louis	0-1	.000
Delaware	6-1	.857	Saint Peter's	1-0	1.000
Detroit Mercy	1-0	1.000	Sam Houston State	0-1	.000
Drexel	5-1	.833	Seton Hall	0-1	.000
Duke	3-5	.375	South Carolina State	1-0	1.000
East Carolina	2-1	.667	St. Bonaventure	1-0	1.000
East Tennessee State	2-0	1.000	St. Francis Brooklyn	1-0	1.000
Eastern Kentucky	2-0	1.000	Syracuse	3-4	.429
Elon	5-2	.714	Tennessee	0-1	.000
Evansville	1-0	1.000	Texas Southern	1-0	1.000
FIU	2-0	1.000	Toledo	1-0	1.000
Florida State	1-5	.167	Towson	5-1	.833
Furman	0-1	.000	UMass Lowell	1-0	1.000
Georgetown	0-1	.000	UMKC	2-0	1.000
Georgia Tech	1-4	.200	UNCA	1-0	1.000
Harvard	1-0	1.000	UNCG	2-1	.667
Hofstra	6-2	.750	USC Upstate	1-0	1.000
Jacksonville	1-0	1.000	Utah Valley	1-0	1.000
James Madison	6-0	1.000	Vanderbilt	2-0	1.000
Kansas	0-1	.000	Virginia	3-5	.375
Liberty	1-0	1.000	Virginia Tech	2-4	.333
Lipscomb	0-1	.000	VMI	2-0	1.000
Little Rock	1-0	1.000	Wake Forest	7-3	.700
Louisiana Tech	1-0	1.000	Western Carolina	1-0	1.000
Louisville	3-4	.429	Western Michigan	2-0	1.000
Loyola Maryland	1-0	1.000	William & Mary	4-4	.500
Maine	1-0	1.000	Wisconsin	1-1	.500
Maryland Eastern Shore Memphis	1-0 0-1	1.000 .000	Wright State	0-1	.000
		.000			

@PACKMENSBBALL



# TERQUAVION SMITH

GUARD • SOPHOMORE • 6-4 • 165 LBS. GREENVILLE, N.C. FARMVILLE CENTRAL

#### SEASON STATS



#### NOTING SMITH

- Through games of Wednesday, Jan. 11 - leads ACC in scoring (18.6), ranks second in steals (1.9), third in three-pointers made (3.0), fourth in assists (4.8) and 10th in assist-to-turnover ratio (1.86)

Scored season-high 33 points in win over Coppin State on 12/6, 12-of-21 FGs, 6-12 on 3FG, tied career-high with seven assists against the Eagles
 Had career-best six steals in win over FIU on 11/15 ... six steals are the most by an NC State player in the Kevin Keatts era
 Hit 100th career three-pointer in game vs. Campbell on 11/11 in 34th career game ... is fastest player in program history to 100 career three-pointers

- Wooden Award Preseason Top 50 Watch List

- Preseason All-ACC First-Team selection - Opened sophomore campaign with team-best 26 points on 9-of-15 shooting in win over Austin Peay on 11/7 ... Added five assists (one short of

career-high in win) - Named to ACC All-Rookie Team and ACC Honorable Mention last season

Name us Acc Anthouke team and Acc fourturative mention tast season
Led the ACC in three-pointers made in all games (96) and ACC-only games (73) last season. Was the first freshman to lead the ACC in three-pointers made since Duke's JJ. Redick did in the 2002-03 season.
96 three-pointers are the most in program history by a freshman
Has hit multiple three-pointers in 25 of 32 games this season.
Named ACC Freshman of the Week three times last season.

Scored 34 points on 10-of-21 shooting and 11-of-13 shooting at the foul line at North Carolina on 1/29. The 34 points are the second-most by a freshman in program history (35 by Ernie Myers on 1/26/83 vs. Duke), tied for the 11th-most by a freshman in ACC history and the most ever by a freshman at the Dean Smith Center

- Ranked as No. 77 overall recruit in the nation by 247Sports, No. 3 prospect in the state of North Carolina by 247Sports - Led Farmville Central to three-straight North Carolina Class 2A State Championships. FC went 76-2 in his last three years of HS

#### 2022-23 GAME-BY-GAME STATS

Date Opponent	ST	MIN	FG-FGA	Pct.	3FG-FGA	Pct.	FT-FTA	Pct.	O-D-T	PF	Α	TO	BLK	STL	PTS
11/7 Austin Peay	*	33	9-15	.600	3-7	.429	5-7	.714	1-2-3	1	5	1	1	2	26
11/11 Campbell	*	40	6-12	.500	4-9	.444	3-5	.600	0-2-2	2	6	4	0	2	19
11/15 FIU	*	23	6-15	.400	1-8	.125	2-2	1.000	1-3-4	3	6	5	1	6	15
<u>11/19 Elon</u>	*	35	6-16	.375	4-13	.308	0-0	.000	0-1-1	3	5	1	0	2	16
<u>11/23 vs. Kansas</u>	*	35	5-15	.333	2-7	.286	7-8	.875	1-2-3	5	3	4	2	1	19
11/24 vs. Dayton	*	37	4-13	.308	2-7	.286	1-2	.500	0-3-3	4	6	8	0	1	11
11/25 vs. Butler	*	37	4-14	.286	2-5	.400	0-0	.000	0-5-5	3	5	1	0	0	10
11/29 William & Mary	*	31	3-11	.273	3-9	.333	4-7	.571	0-5-5	1	7	1	1	1	13
12/2 Pitt	*	32	5-13	.385	3-8	.375	2-2	1.000	2-4-6	4	4	2	0	2	15
<u>12/6 Coppin State</u>	*	29	12-21	.571	6-12	.500	3-5	.600	2-3-5	2	7	2	0	2	33
12/10 at Miami	*	39	7-17	.412	3-11	.273	2-4	.500	1-3-4	2	7	2	1	1	19
12/13 Furman	*	33	9-17	.529	4-8	.500	2-2	1.000	2-3-5	3	5	3	1	3	24
12/17 vs. Vanderbilt	*	36	6-20	.300	2-8	.250	2-4	.500	1-3-4	3	5	2	0	3	16
12/22 Louisville	*	33	4-14	.286	3-6	.500	3-7	.429	1-1-2	3	5	2	0	1	14
12/30 at Clemson	*	34	5-21	.238	3-13	.231	8-10	.800	0-3-3	3	3	1	0	0	21
1/4 Duke	*	34	8-19	.421	4-8	.500	4-5	.800	2-0-2	1	0	3	1	3	24
1/7 at Virginia Tech	*	39	6-19	.316	2-9	.222	8-10	.800	1-4-5	1	3	2	0	3	55

#### Season Career ACC. .11, at Florida State (3/5/22) **FG ATTEMPTED** . 21 (2x), last vs. Clemson (12/30/22) Season... ...24, vs. Wright State (12/21/21) ......23, at Florida State (3/5/22) Career. ACC. 3FG MADE .6, vs. Coppin State (12/6/22) Season... Career .. .7 (2x), last vs. Syracuse (2/2/22) 1.7A .7 (2x), last vs. Syracuse (2/2/22)

SMITH'S SINGLE-GAME BESTS

#### **3FG ATTEMPTED**

Season	(2x), last vs. Clemson (12/30/22)
Career	
	, , ,

#### FT MADE

POINTS

Season

Carer: ... ACC. REBOUNDS

Season. Career:

FG MADE

ΔCC

..8 (2x), last at Virginia Tech (1/7/23) ......11, at North Carolina (1/29/22) Season Career. ACC .11, at North Carolina (1/29/22)

#### FT ATTEMPTED

Season	10 (2x), last at Virginia Tech (1/7/23)
Career	

#### ASSISTS

7 (3x), last at Miami (12/10/22 Season. Career ACC.

#### **STEALS**

6, vs. FIU (11/15/22) Season . 6, vs. FIU (11/15/22) Career .. ACC . 4, at North Carolina (1/29/22)

BLOCKS	
Season	
Career	
ACC	

MINUTES	
Season	
Career	

#### MISCELLANEOUS CAREER STATS

0 11 10 1 1	
Games with 10+ points	40
Games with 20+ points	19
Games with 10+ rebounds	1
Games with 3+ assists	26
Games with 2+ steals	22
Games with 2+ blocks	2
Double-Doubles	0
Games led NCSU in points	20
Games led NCSU in rebounds	
Games led NCSU in assists	20
Games led NCSU in steals	20
Games led NCSU in blocks	9

SMITH'S CAREER STATS																		
Year	GP-GS	Min	Avg	FG-FGA	Pct	3FG-FGA	Pct	FT-FTA	Pct	Off-Def	Tot-Avg	PF-FO	Α	TO	Blk	Stl	Pts	Avg
2021-22	32-25	1011	31.6	182-457	.398	96-260	.369	60-86	.698	30-102	132-4.1	69-1	67	54	15	42	520	16.3
<u>2022-23</u>	17-17	759	34.1	105-272	.386	51-148	.345	56-80	.700	15-47	62-3.6	44-1	82	44	8	33	317	18.6
TOTALS	49-42	1590	32.4	287-729	.394	147-408	.360	116-166	.699	45-149	194-4.0	113-2	149	98	23	75	837	17.1

**@PACKMENSBBALL** 

#### **GAME NOTES**

.33, vs. Coppin State (12/6/22)

.34, at North Carolina (1/29/22) .34. at North Carolina (1/29/22)

..6, vs. Pitt (12/2/22)

.11, vs. Nebraska (12/1/21)

9, at Georgia Tech (2/15/22)

#### **GAME NOTES**

#### GAME 18: MIAMI



#### NOTING JOINER

- Through games of Wednesday, Jan. 11 - ranks fourth in the ACC assist-to-turnover ratio (2.31), 12th in scoring (16.3), 13th in field goal percentage (45.2%) and 15th in assists (3.5),

- Passed out a career-high nine assists with no turnovers and added 21 points in win over 16th-ranked Duke on 1/4

- Scored 26 points on on 10-16 FGs, 3-6 3FG, vs. Miami on 12/10

- Scored 29 points on 11-17 FGs, 5-7 3FG, in win over Coppin State on 12/6

- Was named ACC Player of the Week on Monday, Nov. 28 for his efforts in the Pack's three games at the Battle 4 Atlantis. He averaged 19.7 points, 3.0 rebounds and 1.7 steals per game in the three contests. He scored 41 of his 59 points in the second half of the three games.

- Scored 20 of his 27 points in the second half of the Pack's win over Dayton on 11/24

- Led team (along with Casey Morsell) with 26 points on 9-of-15 shooting, including 6-of-8 from long range, in win over FIU on 11/15

- Made NC State debut on 11/7 against Austin Peay and had 18 points on 7-of-10 shooting and a career-high 8 assists in the win.
- Averaged 13.2 points per game at Ole Miss last season ... was the Rebels leading scorer

- Had a 2.55 assist-to-turnover ratio

- Scored season-high 33 points last season against Alabama, hit career-best 6 three-pointers against Crimson Tide

- Played first two seasons of college basketball at Cal State Bakersfield ... earned First-Team All-WAC honors and set numerous school records, including most points in a single season (532) during his sophomore campaign

#### 2022-23 GAME-BY-GAME STATS

Data Ormanant	0.1	BATH	FO FOA	D-4	050 504	D-4	ET ETA	D-4		DE		то	DI 1/	OTI	DTO
Date Opponent	ST	MIN	FG-FGA	Pct.	3FG-FGA	Pct.	FT-FTA	Pct.	0-D-T	PF	Α	TO	BLK	STL	PTS
<u>11/7 Austin Peay</u>	*	28	7-10	.700	1-4	.250	3-3	1.000	0-3-3	1	8	3	0	0	18
<u>11/11 Campbell</u>	*	37	6-13	.462	0-2	.000	5-6	.833	2-4-6	0	3	1	0	2	17
11/15 FIU	*	29	9-15	.600	6-8	.750	2-2	1.000	1-2-3	1	5	0	0	3	26
<u>11/19 Elon</u>	*	30	3-6	.500	1-1	1.000	0-0	.000	1-2-3	2	4	3	1	1	7
<u>11/23 vs. Kansas</u>	*	39	6-15	.400	0-2	.000	5-6	.833	1-6-7	1	0	2	0	2	17
<u>11/24 vs. Dayton</u>	*	32	7-12	.583	2-5	.400	11-13	.846	0-3-3	2	0	0	0	2	27
<u>11/25 vs. Butler</u>	*	35	4-11	.364	0-2	.000	7-8	.875	0-2-2	2	3	0	0	1	15
11/29 William & Mary	*	29	5-11	.455	0-2	.000	1-2	.500	1-3-4	1	6	3	0	3	11
<u>12/2 Pitt</u>	*	38	0-12	.000	0-7	.000	1-2	.500	1-5-6	1	2	5	0	1	1
12/6 Coppin State	*	36	11-17	.647	5-7	.714	2-5	.400	0-5-5	2	1	2	0	2	29
12/10 at Miami	*	40	10-16	.625	3-6	.500	3-4	.750	1-3-4	0	4	0	0	0	26
12/13 Furman	*	31	3-10	.300	0-4	.000	4-7	.571	0-4-4	3	6	4	0	0	10
12/17 vs. Vanderbilt	*	39	3-8	.375	1-1	1.000	5-6	.833	1-4-5	2	2	1	1	0	12
12/22 Louisville	*	37	4-10	.400	1-3	.333	4-5	.800	1-1-2	3	2	2	0	0	13
12/30 at Clemson	*	36	2-11	.182	0-3	.000	2-2	1.000	1-3-4	0	5	0	0	0	6
<u>1/4 Duke</u>	*	36	8-18	.444	5-10	.500	0-0	.000	2-4-6	0	9	0	0	2	21
1/7 at Virginia Tech	*	28	6-13	.462	1-4	.250	8-10	.800	2-6-8	3	0	0	0	1	21

#### .29, vs. Coppin State (12/6/22) Season. ...34, at Cal Baptist (1/24/19) Career.... Conference .34, at Cal Baptist (1/24/19) REBOUNDS . 8, at Virginia Tech (1/7/23) ......11, vs. Cal Poly (12/18/18) Season.... Career Conference. .. 10, at Kansas City (1/18/18)

JOINER'S SINGLE-GAME BESTS

FG MADE	
Season	11, vs. Coppin State (12/6/22)
Career	

#### FG ATTEMPTED

Season	
Career	

#### **3FG MADE**

POINTS

Season	
Career	6 (2x), last vs. FIU (11/15/22)
	6, vs. Alabama (2/9/22)

#### **3FG ATTEMPTED**

Season	10, vs. Duke (1/4/23)
Career	
Conference	

#### FT MADE

...11, vs. Dayton (11/24/22) Season... ....12. at Lamar (11/19/17) Career... ....8 (2x), last at Virginia Tech (1/7/23) Conference.....

#### FT ATTEMPTED

FIAIICIVIPICU	
Season	13, vs. Dayton (11/24/22)
Career	13, vs. Dayton (11/24/22)
Conference	

#### ASSISTS

Season	9, vs	s. Duke	[1/4/23]
Career	9. vs	s. Duke	(1/4/23)
Conference			

#### STEALS

Season	vs. William & Mary (11/29/22)
Career	
Conference	

BLOCKS	
Season	
Career	
Conference	

MINUTES	
Season	
Career	

#### MISCELLANEOUS CAREER STATS

Games with 10+ points	82
Games with 20+ points	29
Games with 10+ rebounds	2
Games with 3+ assists	29
Games with 2+ steals	34
Games with 2+ blocks	1
Double-Doubles	1
Games led NCSU in points	4
Games led NCSU in rebounds	0
Games led NCSU in assists	4
Games led NCSU in steals	
Games led NCSU in blocks	0

						JOINER	S CAR	EER STA	TS									
Year	GP-GS	Min	Avg	FG-FGA	Pct	3FG-FGA	Pct	FT-FTA	Pct	Off-Def	Tot-Avg	PF-FO	Α	TO	Blk	Stl	Pts	Avg
2017-18 (at CSU Bakersfie	eld) 30-27	841	28.0	106-280	.379	32-112	.286	69-77	.896	28-75	103-3.4	54-0	55	28	1	15	313	10.4
2018-19 (at CSU Bakersfi	eld) 34-34	1094	32.2	208-461	.451	50-135	.370	66-93	.710	40-81	121-3.6	71-0	49	43	3	37	532	15.7
2020-21 (at Ole Miss)	28-24	859	30.7	115-295	.390	23-88	.261	82-97	.845	9-64	73-2.6	44-0	47	44	4	30	335	12.0
2021-22 (at Ole Miss)	22-17	684	31.1	102-249	.410	35-103	.340	52-63	.825	7-58	65-3.0	44-1	51	20	1	26	291	13.2
2022-23 (at NC State)	17-17	580	34.1	94-208	.452	26-71	.366	63-81	.778	15-60	75-4.4	24-0	60	26	2	20	277	16.3
Totals	131-119	4059	31.0	624-1493	.418	166-509	.326	332-411	.808.	99-338	437-3.4	237-1	229	161	11	128	1748	13.3

**@PACKMENSBBALL** 

**GAME NOTES** 

MIRANDA'S SINGLE-GAME BESTS



# **3** ISAIAH MIRANDA

FORWARD • FRESHMAN • 7-1 • 205 LBS. PAWTUCKET, R.I. SOUTHERN CALIFORNIA ACADEMY

SEASON STATS



#### NOTING MIRANDA

- Joined NC State on Dec. 15
- Consensus four-star recruit and top-60 player in Class of 2022
- Ranked No. 30 overall prospect in country by Rivals, No. 40 by On3, No. 47 by 247Sports and No. 55 by ESPN

Attended Southern California Academy in Los Angeles for a post-grad year before deciding to reclassify to Class of 2022
 Played senior season at Springfield Commonwealth Academy (Springfield, Mass.) ... Averaged 20 points and 12 rebounds per game

and helped lead SCA to AAA Power 5 Conference Championship Game

- Attended The Phelps School in Malvern, Pa., for two years and William E. Tolman High School in Pawtucket, R.I., as a freshman - Played AAU basketball for Rhode Island Elite.

#### 2022-23 GAME-BY-GAME STATS

Date Opponent	ST	MIN	FG-FGA	Pct.	3FG-FGA	Pct.	FT-FTA	Pct.	O-D-T	PF	Α	TO	BLK	STL	PTS
<u>12/17 vs. Vanderbilt</u>							DID NOT PL	AY							
12/22 Louisville							DID NOT PL	AY							
<u>12/30 at Clemson</u>							DID NOT PL	AY							
<u>1/4 Duke</u>							DID NOT PL	AY							
1/7 at Virginia Tech							DID NOT PL	AY							

# REBOUNDS Season ACC FG MADE Season ACC FG ATTEMPTED Season ACC State Season ACC Season ACC Season ACC State Season ACC State State State

Season..... ACC.....

FT MADE

POINTS Season.. ACC...

Season..... ACC.....

FT ATTEMPTED

Season..... ACC.....

ASSISTS Season.... ACC.....

STEALS

Season... ACC.....

#### <u>BLOCKS</u> Season.... ACC.....

MINUTES Season.....

## MISCELLANEOUS CAREER STATS

Games with 10+ points	O
Games with 20+ points	O
Games with 10+ rebounds	O
Games with 3+ assists	O
Games with 2+ steals	O
Games with 2+ blocks	O
Double-Doubles	O
Games led NCSU in points	O
Games led NCSU in rebounds	O
Games led NCSU in assists	O
Games led NCSU in steals	O
Games led NCSU in blocks	O

#### MIRANDA'S CAREER STATS

Year GP-GS Min Avg FG-FGA Pct 3FG-FGA Pct FT-FTA Pct Off-Def Tot-Avg PF-FO A TO Blk Stl Pts Avg 2022-23



#### **NOTING THOMAS**

- Scored 14 points on 4-of-6 FG, including 2-2 from 3, and added five rebounds and four steals in win over Furman on 12/13 - Scored first career points and finished with 12 total in win over FIU on 11/15 ... Shot 5-of-7, including 2-2 from three, in win over Panthers

- Made collegiate debut on 11/7 against Austin Peay, playing 5 minutes in the win
- Ranked as a four-star prospect by ESPN
- Ranked as No. 138 overall prospect in the country by 247Sports

- Attended Bull City Prep in Durham, N.C. for senior season ... Averaged 18.5 points, 4.2 assists and 3.5 rebounds per game while shooting 44 percent from the field in the 2020-21 season

- Played junior season at Camp Jewell House Academy in Conyers, Ga. and freshman and sophomore seasons for Columbia High School in Decatur, Ga.

#### 2022-23 GAME-BY-GAME STATS

Date Opponent	ST	MIN	FG-FGA	Pct.	3FG-FGA	Pct.	FT-FTA	Pct.	O-D-T	PF	Α	TO	BLK	STL	PTS
<u>11/7 Austin Peay</u>		5	0-1	.000	0-0	.000	0-0	.000.	1-0-1	1	1	2	0	0	0
11/11 Campbell						[	ID NOT PL	AY							
<u>11/15 FIU</u>		12	5-7	.714	2-2	1.000	0-0	.000.	1-1-2	1	2	0	0	1	12
<u>11/19 Elon</u>		10	0-4	.000	0-1	.000	0-0	.000	2-3-5	0	2	1	0	0	0
<u>11/23 vs. Kansas</u>						0	ID NOT PL	AY							
<u>11/24 vs. Dayton</u>		10	0-1	.000	0-1	.000	0-0	.000.	0-1-1	1	0	0	1	0	0
11/25 vs. Butler		4	0-0	.000.	0-0	.000	0-0	.000	0-1-1	0	2	0	0	0	0
11/29 William & Mary		10	3-3	1.000	1-1	1.000	0-0	.000.	1-2-3	3	0	0	0	0	7
<u>12/2</u> Pitt		10	2-2	1.000	1-1	1.000	0-0	.000	0-1-1	0	0	0	0	1	5
<u>12/6 Coppin State</u>		8	1-1	1.000	0-0	.000	0-0	.000.	0-2-2	1	0	0	0	0	2
12/10 at Miami							ID NOT PL	AY							
<u>12/13 Furman</u>		19	4-6	.667	2-2	1.000	4-4	1.000	3-2-5	2	0	1	0	4	14
<u>12/17 vs. Vanderbilt</u>		5	0-0	.000	0-0	.000	0-0	.000	1-2-3	1	0	0	0	0	0
<u>12/22 Louisville</u>		19	0-3	.000	0-1	.000	1-2	.500	1-1-2	3	3	1	0	1	1
12/30 at Clemson		4	0-2	.000	0-1	.000	0-0	.000	0-1-1	1	0	0	0	0	0
1/4 Duke		14	1-2	.500	1-2	.500	0-0	.000	0-4-4	3	3	1	0	1	3
1/7 at Virginia Tech		10	1-2	.500	0-1	.000	0-0	.000.	1-2-3	0	0	1	0	0	2

# GAME NOTES

THOMAS' SINGLE-GAME BESTS
POINTS Season14, vs. Furman (12/13/22) ACC
REBOUNDS Season
FG MADE           Season
FG ATTEMPTED           Season         7, vs. FIU (11/15/22)           ACC         3, vs. Louisville (12/22/22)
<b><u>3F6 MADE</u></b> Season2 (2x), last vs. Furman (12/13/22) ACC1 (2x), last vs. Duke (1/4/23)
<b>3FG ATTEMPTED</b> Season
FT MADE Season4, vs. Furman (12/13/22) ACC1, vs. Louisville (12/22/22)
FT ATTEMPTED Season4, vs. Furman (12/13/22) ACC2, vs. Louisville (12/22/22)
ASSISTS Season
STEALS Season4, vs. Furman (12/13/22) ACC1 (3x), last vs. Duke (1/4/23)
BLOCKS Season1, vs. Dayton (11/24/22) ACC
MINUTES Season

MISCELLANEOUS CAREER STATS	
Games with 10+ points	נ
Games with 20+ points 0	)
Games with 10+ rebounds	)
Games with 3+ assists	נ
Games with 2+ steals	l
Games with 2+ blocks	)
Double-Doubles	)
Games led NCSU in points	)
Games led NCSU in rebounds	)
Games led NCSU in assists	)
Games led NCSII in steals	כ

. 0

Games led NCSU in blocks

						THOMAS	' CARI	EER STA	TS									
Year	GP-GS	Min	Avg	FG-FGA	Pct	3FG-FGA	Pct	FT-FTA	Pct	Off-Def	Tot-Avg	PF-FO	Α	TO	Blk	Stl	Pts	Avg
2022-23	14-0	141	10.1	17-34	.500	7-13	.538	5-6	.833	11-23	34-2.4	17-0	13	7	1	8	46	3.3





10

#### NOTING CLARK

- Through games of Saturday, Dec. 31 - second in the ACC in steals per game (1.9) and 10th in rebounding (7.3)

- Stuffed stat sheet with 14 points, 9 rebounds and a career-high 6 assists in win over Louisville on 12/22
- Posted a double-double with 10 points/10 rebounds and added a career-high 5 steals in win over Campbell on 11/11
- Made NC State debut on 11/7 vs. Austin Peay and had 15 points, 7 rebounds, 3 steals and a career-high tying 2 blocks
- Averaged 12.0 points per game last season at La Salle
- Scored career-high 30 points on 13-of-19 shooting at Duquesne on 3/5/22

#### 2022-23 GAME-BY-GAME STATS

Date Opponent	ST	MIN	FG-FGA	Pct.	3FG-FGA	Pct.	FT-FTA	Pct.	O-D-T	PF	Α	TO	BLK	STL	PTS
11/7 Austin Peay	*	28	6-11	.545	3-6	.500	0-0	.000	1-6-7	1	2	1	2	3	15
<u>11/11 Campbell</u>	*	32	2-7	.286	0-3	.000	6-7	.857	2-8-10	2	2	0	1	5	10
<u>11/15 FIU</u>	*	11	1-4	.250	0-2	.000	0-0	.000	0-0-0	2	1	0	0	0	2
<u>11/19 Elon</u>	*	35	9-18	.500	3-10	.300	0-0	.000	2-8-10	2	2	0	1	2	21
<u>11/23 vs. Kansas</u>	*	33	2-6	.333	1-4	.250	0-0	.000	0-3-3	3	0	2	0	0	5
<u>11/24 vs. Dayton</u>	*	34	5-9	.556	0-3	.000	0-0	.000	3-6-9	4	1	0	1	2	10
<u>11/25 vs. Butler</u>	*	27	4-9	.444	2-4	.500	0-0	.000	2-6-8	1	0	2	0	3	10
11/29 William & Mary	*	26	5-8	.625	2-4	.500	0-0	.000	1-5-6	3	1	1	1	3	12
<u>12/2</u> Pitt	*	26	0-8	.000	0-7	.000	2-2	1.000	2-7-9	3	1	0	2	1	2
<u>12/6 Coppin State</u>	*	32	1-7	.143	0-4	.000	1-2	.500	4-6-10	2	5	1	0	3	3
12/10 at Miami	*	11	1-1	1.000	1-1	1.000	0-0	.000	0-5-5	5	1	1	0	1	3
12/13 Furman	*	25	5-8	.625	2-5	.400	3-3	1.000	1-3-4	0	2	1	0	3	15
<u>12/17 vs. Vanderbilt</u>	*	34	2-7	.286	2-6	.333	1-2	.500	2-6-8	1	0	0	1	1	7
12/22 Louisville	*	37	4-11	.364	1-7	.143	5-5	1.000	1-8-9	0	6	0	0	1	14
12/30 at Clemson	*	33	2-7	.286	1-3	.333	2-3	.667	5-6-11	2	3	0	0	1	7
<u>1/4 Duke</u>						DID	NOT PLAY ·	- INJURE	D						
1/7 at Virginia Tech						DID	NOT PLAY ·	INJURE	D						

**CLARK'S SINGLE-GAME BESTS** 

POINTS	
Season	
Conference	

#### REBOUNDS

. 11, vs. Clemson (12/30/22) Season... Career.... Conference ...13, vs. St. Joseph's (3/9/22)

FG MADE	
Season	vs. Elon (11/19/22)
Career	Duquesne (3/5/22)
Conference13, at	t Duquesne (3/5/22)

#### FG ATTEMPTED

FT%

83.3

Season	
Career	20. vs. St. Joseph's (3/9/22)
Conference	20, vs. St. Joseph's (3/9/22)

(11) (10) (00)

#### 3FG MADE

Season	3 (2x), last vs. Elon (11/19/22)
Career	5. at St. Joseph's (1/17/22)
Conference	

#### **3FG ATTEMPTED**

Season	
Career	

#### FT MADE

Season	
Career	
	. 5 (4x), last vs. Louisville (12/22/22)

#### FT ATTEMPTED

Season	7, VS. Lampbell (11//11/22)
Career	12. vs. Bucknell (12/4/18)
Conference	

#### ASSISTS

N001010	
Season	
Career	

#### STEALS

MINUTER

.5, vs. Campbell (11//11/22) Season. Career... Conference

BLOCKS	
Season	
Career	
Conference	

IVITING I CO	
Season	
Career	

#### MISCELLANEOUS CAREER STATS

Games with 10+ points	40
Games with 20+ points	5
Games with 10+ rebounds	8
Games with 3+ assists	14
Games with 2+ steals	26
Games with 2+ blocks	3
Double-Doubles	5
Games led NCSU in points	1
Games led NCSU in rebounds	7
Games led NCSU in assists	1
Games led NCSU in steals	
Games led NCSU in blocks	2

	CLARK'S CAREER STATS																	
Year	GP-GS	Min	Avg	FG-FGA	Pct	3FG-FGA	Pct	FT-FTA	Pct	Off-Def	Tot-Avg	PF-FO	Α	TO	Blk	Stl	Pts	Avg
2018-19 (at La Salle)	9-1	242	26.9	28-68	.412	16-39	.410	23-30	.767	13-26	39-4.3	20-0	10	10	2	9	95	10.6
2020-21 (at La Salle)	24-19	619	25.8	91-231	.39.4	32-116	.276	23-29	.793	28-96	124-5.2	53-1	28	47	7	22	237	9.9
2021-22 (at La Salle)	30-23	912	30.4	133-346	.384	48-161	.298	47-59	.797	51-124	175-5.8	58-1	49	57	7	35	361	12.0
2022-23 at NC State)	15-15	424	28.3	49-121	.405	18-69	.261	20-24	.833	26-83	109-7.3	31-1	27	9	9	29	136	9.1
TOTALS	78-58	2197	28.2	301-766	.393	114-385	.296	113-142	.796	118-329	447-5.7	162-3	114	123	24	95	829	10.6

**@PACKMENSBBALL** 

**GAME NOTES** 



#### NOTI IG PASS

- Had career-high 4 assists and tied career-best with 7 points in win over FIU on 11/15
- All-ACC Academic Men's Basketball Team member
- Appeared in 25 games last season ... Averaged 2.2 points and 1.4 rebounds per game
- Played season-high 23 minutes in 4 OT win over Nebraska on 12/1 ... Scored 3 points and grabbed a season-high seven rebounds while also recording his only block of the season in win over Cornhuskers
- Scored season-high seven points in win over Central Connecticut on 11/16
- Scored five points in four ACC games ...Had two assists in four games.
- One of the top dual-sport athletes in the class of 2021
- Had Power-5 offers to play college football and basketball
- Ranked as a four-star prospect by 247Sports ... No. 125 overall prospect and No. 6 prospect in the state of North Carolina by 247Sports
- Named 2021 North Carolina High School Athletic Association Male Athlete of the Year

#### 2022-23 GAME-BY-GAME STATS

Date Opponent	ST	MIN	FG-FGA	Pct.	3FG-FGA	Pct.	FT-FTA	Pct.	O-D-T	PF	Α	TO	BLK	STL	PTS
<u>11/7 Austin Peay</u>		15	0-1	.000.	0-1	.000	0-0	.000	0-0-0	5	1	2	0	0	0
<u>11/11 Campbell</u>		12	1-1	1.000	0-0	.000	0-0	.000	0-0-0	2	1	1	0	2	2
<u>11/15 FIU</u>		19	2-6	.333	0-3	.000	3-3	1.000	0-1-1	0	4	3	0	2	7
<u>11/19 Elon</u>		8	0-1	.000	0-1	.000	0-0	.000	0-0-0	0	0	0	0	0	0
<u>11/23 vs. Kansas</u>		9	0-1	.000.	0-0	.000	0-0	.000	0-1-1	0	1	1	0	1	0
<u>11/24 vs. Dayton</u>						[	ID NOT PL	AY							
11/25 vs. Butler		8	2-3	.667	0-0	.000	0-0	.000	0-0-0	0	0	0	0	1	4
11/29 William & Mary		7	0-1	.000	0-0	.000	0-0	.000	0-3-3	0	0	1	0	0	0
<u>12/2</u> Pitt						[	ID NOT PL	AY							
<u>12/6 Coppin State</u>		10	1-2	.500	1-1	1.000	0-0	.000	1-1-2	0	0	1	0	0	3
<u>12/10 at Miami</u>		7	0-3	.000	0-1	.000	0-0	.000	0-0-0	0	0	0	0	0	0
<u>12/13 Furman</u>		8	2-5	.400	0-2	.000	0-0	.000	1-0-1	0	0	2	0	1	4
<u>12/17 vs. Vanderbilt</u>		4	0-0	.000	0-0	.000	0-0	.000	0-0-0	0	0	0	0	0	0
12/22 Louisville						[	ID NOT PL	AY							
<u>12/30 at Clemson</u>		9	0-2	.000	0-2	.000	0-0	.000	0-1-1	1	0	2	1	0	0
<u>1/4 Duke</u>		2	1-1	1.000	0-0	.000	0-0	.000	0-0-0	1	0	0	0	0	2
1/7 at Virginia Tech		7	0-1	.000	0-1	.000	0-0	.000	0-2-2	1	0	0	0	0	0

#### PASS' SINGLE-GAME BESTS POINTS Season. Career ... ACC. REBOUNDS ..3, vs. William & Mary (11/29/22) Season.

FG MADE	
	4, vs. Florida State (1/1/22)
Career	

Season	2 (3x), last vs. Furman (12/13/22)
Career	3. vs. Central Connecticut (11/16/21)
ACC	
	5

#### **FG ATTEMPTED**

TO ATTEINIPTED	
Geason	
	4 (2x), last at Duke (1/15/22)

#### **3FG MADE**

FT%

100

Season	1, vs. Coppin State (12/6/22)
	1 (9x), last vs. Coppin State (12/6/22)
ACC	1 (6x), last at Wake Forest (3/2/22)

#### **3FG ATTEMPTED**

5eason	
Career	
ACC	. 2 (5x), last vs. Clemson (12/30/22)

#### FT MADE Season

3, vs. FIU (11/15/22) .3, vs. FIU (11/15/22) Career ... ACC... ..2 (3x), last vs. North Carolina (2/26/22)

#### FT ATTEMPTED

Season	
Career	

#### ASSISTS

4, vs. FIU (11/15/22) Season. Career .. 4, vs. FIU (11/15/22) .2 (4x), last vs. Syracuse (2/2/22) ACC.

#### STEALS

..2 (2x), last vs. FIU (11/15/22) ..2 (2x), last vs. FIU (11/15/22) Season. Career .... ..1 (2x), last at Notre Dame (1/26/22) ACC...

#### BLOCKS Season

Career	
ACC	

...1. at Clemson (12/30/22)

#### MINUTES

Season	
Career	
	6, vs. North Carolina (2/26/22)

#### MISCELLANEOUS CAREER STATS


Games with 10+ points	
Games with 20+ points	
Games with 10+ rebounds	. 0
Games with 3+ assists	1
Games with 2+ steals	2
Games with 2+ blocks	. 0
Double-Doubles	. 0
Games led NCSU in points	. 0
Games led NCSU in rebounds	. 0
Games led NCSU in assists	1
Games led NCSU in steals	. 0
Games led NCSU in blocks	1

PASS' CAREER STATS																		
Year	GP-GS	Min	Avg	FG-FGA	Pct	3FG-FGA	Pct	FT-FTA	Pct	Off-Def	Tot-Avg	PF-FO	Α	TO	Blk	Stl	Pts	Avg
2021-22	25-0	222	8.9	18-50	.360	8-28	.286	12-14	.857	5-29	34-1.4	28-0	16	12	1	5	56	2.2
2022-23	14-0	125	8.9	9-28	.321	1-12	.083	3-3	1.000	2-9	11-0.8	10-1	7	13	1	7	22	1.6
TOTALS	39-0	347	8.9	27-778	.346	9-40	.225	15-17	.882	7-38	45-1.2	38-1	23	25	2	12	78	2.0

**@PACKMENSBBALL** 

**GAME NOTES** 

.7, vs. FIU (11/15/22)



# DUSAN Mahorcic

FORWARD • GRADUATE • 6-10 • 235 LBS. **BELGRADE, SERBIA** NOTRE DAME COLLEGE PREP (ILL.) (UTAH)

#### SEASON STATS



#### **NOTING MAHORCIC**

- Suffered dislocated right patella in second half of win over Coppin State on Dec. 6. Out indefinitely
- Through games of Wednesday, Dec. 7 ranks 8th in the ACC in offensive rebounding (2.6) and 13th in rebounding (6.6)
- Grabbed 13 rebounds and added nine points and a career-high tying 2 blocks in win over Elon on 11/19
- Made NC State on 11/7 against Austin Peay and had 8 points (4-4 FGs) and 5 rebounds in 18 minutes in the start
- Appeared in 13 games, making two starts at Utah last season ... Averaged 5.5 points and 4.1 rebounds per game
- Played 2020-21 season at Illinois State ... Averaged 9.9 points and 7.2 rebounds per game for Redbirds

- NC State is his fifth school in five years ... Signed with Lewis College out of high school, transferred to Moberly Area Community College for sophomore season, played at Illinois State as a junior, Utah as a senior and now playing graduate season at NC State.

#### 2022-23 GAME-BY-GAME STATS

Date Opponent	ST	MIN	FG-FGA	Pct.	3FG-FGA	Pct.	FT-FTA	Pct.	O-D-T	PF	Α	TO	BLK	STL	PTS
<u>11/7 Austin Peay</u>	*	18	4-4	1.000	0-0	.000	0-0	.000.	2-3-5	2	0	0	0	0	8
<u>11/11 Campbell</u>	*	19	3-6	.500	0-0	.000	3-6	.500	2-2-4	4	0	2	1	0	9
11/15 FIU	*	21	4-5	.800	0-0	.000	4-5	.800	3-5-8	1	1	1	0	2	12
<u>11/19 Elon</u>	*	23	4-6	.667	0-0	.000	1-2	.500	3-10-13	2	0	1	2	0	9
11/23 vs. Kansas	*	24	2-7	.286	0-0	.000	0-0	.000.	5-4-9	2	2	1	0	2	4
<u>11/24 vs. Dayton</u>	*	25	4-5	.800	0-0	.000	1-2	.500	2-2-4	2	0	2	2	0	9
<u>11/25 vs. Butler</u>	*	23	6-10	.600	0-0	.000	1-1	1.000	2-4-6	3	1	0	0	1	13
11/29 William & Mary		22	5-6	.833	0-0	.000	2-4	.500	4-5-9	0	3	0	1	0	12
<u>12/2 Pitt</u>	*	14	3-4	.750	0-0	.000	3-6	.500	1-2-3	3	1	1	0	1	9
12/6 Coppin State	*	20	1-3	.333	0-0	.000	0-0	.000.	2-3-5	0	4	4	1	0	2
<u>12/10 at Miami</u>						DID	NOT PLAY ·	- INJURE	D						
<u>12/13 Furman</u>						DID	NOT PLAY ·	- INJURE	D						
<u>12/17 vs. Vanderbilt</u>	/17 vs. Vanderbilt DID NOT PLAY - INJURED														
12/22 Louisville	12/22 Louisville DID NOT PLAY - INJURED														
12/30 at Clemson	2/30 at Clemson DID NOT PLAY - INJURED														
<u>1/4 Duke</u>	Duke DID NOT PLAY - INJURED														
<u>1/7 at Virginia Tech</u>						DID	NOT PLAY ·	INJURE	D						

MAHORCIC'S SINGLE-GAME BESTS

**GAME NOTES** 

POINTS Season	
	20, vs. Northern Iowa (2/27/21)
Conference	20, vs. Northern Iowa (2/27/21)
DEDOUNDO	

REBUUNDS	
Season	
Career	15, vs. Missouri State (2/7/21)
Conference	15, vs. Missouri State (2/7/21)

#### FG MADE

Season	6, vs. Butler (11/25/22)
Career	), last vs. Northern Iowa (3/4/21)
Conference7 (2x	), last vs. Northern Iowa (3/4/21)

#### FG ATTEMPTED

Season	
Career	
Conference	

#### **3FG MADE**

Career	1. at Evansville (1/10/21)
Conference	

#### **3FG ATTEMPTED**

Career1, at Evansville (1/10/	21)
Conference	

#### FT MADE

FI IVIAUE	
Season	
	, vs. Washington State (1/8/22)
	, vs. Washington State (1/8/22)

#### FT ATTEMPTED

..6 (2x), last vs. Pitt (12/2/22) Season... . 8 (3x), last vs. Abilene Christian (11/9/21) Career.... . 8. vs. Indiana State (1/16/21) Conference.

#### ASSISTS

AJJIJIJ	
Season	.4, vs. Coppin State (12/6/22)
Career	.4, vs. Coppin State (12/6/22)
Conference	2 (7x), last vs. USC (1/22/22)

#### STEALS

SIEALS	
Season	2 (2x), last vs. Kansas (11/23/22)
Career	

#### BLOCKS

Season	
Career	2 (2x), last vs. Elon (11/19/22)
	2, vs. Indiana State (1/16/21)

#### MINUTES

Season	
Career	
	32, vs. Northern Iowa (2/27/21)

#### MISCELLANEOUS CAREER STATS

Games with 10+ points	17
Games with 20+ points	1
Games with 10+ rebounds	5
Games with 3+ assists	2
Games with 2+ steals	6
Games with 2+ blocks	
Double-Doubles	2
Games led NCSU in points	0
Games led NCSU in rebounds	4
Games led NCSU in assists	0
Games led NCSU in steals	1
Games led NCSU in blocks	2

MAHORCIC'S CAREER STATS																		
Year	GP-GS	Min	Avg	FG-FGA	Pct	3FG-FGA	Pct	FT-FTA	Pct	Off-Def	Tot-Avg	PF-FO	Α	TO	Blk	Stl	Pts	Avg
2020-21 (at Illinois State)	22-16	536	24.4	88-149	.591	1-1	1.000	40-80	.500	59-99	158-7.2	42-0	23	45	7	18	217	9.9
2021-22 (at Utah)	13-2	187	14.4	24-57	.421	0-0	.000	23-31	.742	13-40	53-4.1	24-0	14	14	4	3	71	5.5
2022-23 at NC State)	10-9	209	20.9	36-56	64.3	0-0	.000	15-26	.577	26-40	66-6.6	19-0	12	12	7	6	87	8.7
Totals	45-27	932	20.7	148-262	.565	1-1	1.000	78-137	.569	98-179	277-6.2	85-0	49	71	18	27	375	8.3

**@PACKMENSBBALL** 



#### NOTING GRAHAM

- NC State is 31-2 in games that Graham has made an appearance in

- Registered first career block with transition block in final minute of game vs. William & Mary on 11/29
- Put up five points in one minute in the Pack's win vs. Wake Forest on 3/6/20, including a steal that led to an easy lay-in. - Played on varsity for two seasons at Athens Drive.

- Averaged 9.5 points per game as a senior to help lead the team to an 18-8 record and a berth in the North Carolina 4A Boys Basketball Championship.

- Named Student-Athlete of the Year in 2017-18.

- 2019 Raleigh Sports club Scholarship Recipient.

#### 2022-23 GAME-BY-GAME STATS

Date Opponent S	T MIN	FG-FGA	Pct.	3FG-FGA	Pct.	FT-FTA	Pct.	O-D-T	PF	A	TO	BLK	STL	PTS
<u>11/7 Austin Peay</u>	4	1-2	.500	1-2	.500	0-0	.000	0-1-1	0	0	0	0	0	3
11/11 Campbell					[	DID NOT PL	AY							
<u>11/15 FIU</u>	3	0-1	.000	0-1	.000	0-0	.000	0-1-1	0	0	0	0	0	0
<u>11/19 Elon</u>	DID NOT PLAY													
<u>11/23 vs. Kansas</u>					[	DID NOT PL	AY							
<u>11/24 vs. Dayton</u>	1	0-0	.000	0-0	.000	0-0	.000	0-0-0	0	0	0	0	0	0
11/25 vs. Butler	DID NOT PLAY													
11/29 William & Mary	3	0-1	.000	0-1	.000	0-0	.000	0-0-0	0	0	1	1	0	0
<u>12/2</u> Pitt					[	DID NOT PL	AY							
<u>12/6 Coppin State</u>	1	0-1	.000	0-1	.000	0-0	.000	0-1-1	0	0	0	0	1	0
<u>12/10 at Miami</u>	DID NOT PLAY													
12/13 Furman	1	0-1	.000	0-1	.000	0-0	.000	0-0-0	0	0	1	0	1	0
<u>12/17 vs. Vanderbilt</u>	DID NOT PLAY													
<u>12/22 Louisville</u>					[	DID NOT PL	AY							
12/30 at Clemson					[	DID NOT PL	AY							
<u>1/4 Duke</u>	1	0-0	.000	0-0	.000	0-0	.000	0-0-0	0	0	0	0	0	0
1/7 at Virginia Tech					[	DID NOT PL	AY							

#### **GAME NOTES** GRAHAM'S SINGLE-GAME BESTS

POINTS	
Season	3, vs. Austin Peay (11/7/22)
Career	5, vs. Wake Forest (3/6/20)
ACC	5. vs. wake Forest (3/6/20)
	,

#### REBOUNDS

...1 (3x), last vs. Coppin State (12/6/22) ...1 (4x), last vs. Coppin State (12/6/22) Season... Career .. ACC

#### FG MADE

Season.. Career ... ACC..

#### FG ATTEMPTED

5eason	
	2 (6x), last vs. Austin Peav (11/7/22)
ACC	

(11/2/00)

#### 3FG MADE

Season	
	), last vs. Austin Peay (11/7/22)
	), last at Wake Forest (2/20/21)

#### **3FG ATTEMPTED**

Season	
	2 (5x), last vs. Austin Peav (11/7/22)
ACC	
	-

#### FT MADE

Season.. Career ... ...2, vs. Charleston Southern (11/25/20) ACC

#### FT ATTEMPTED Season.....

..2, vs. Charleston Southern (11/25/20) Career ..... ACC.

#### ASSISTS

CTEAL C	
ACC	
Career	
JEdSUII	

SIEALS	
Season	. 1 (2x), last vs. Furman (12/13/22)
Career	. 1 (5x), last vs. Furman (12/13/22)
ACC	1 (2x), vs. Wake Forest (3/6/20)

BLOCKS	
Season	1, vs. William & Mary (11/29/22)
Career	1, vs. William & Mary (11/29/22)
ACC	-

#### MINUTES

Season		(11/7/22)
Career	4 (2x), last vs. Austin Peay	(11/7/22)
ACC	2 (2x), last vs. Virginia	(1/22/22)

MISCELLA	NEOUS CA	REER STATS

Games with 10+ points	0
Games with 20+ points	0
Games with 10+ rebounds	0
Games with 3+ assists	0
Games with 2+ steals	0
Games with 2+ blocks	0
Double-Doubles	0
Games led NCSU in points	0
Games led NCSU in rebounds	0
Games led NCSU in assists	0
Games led NCSU in steals	0
Games led NCSU in blocks	0

						GRAHAM	l'S CA	REER Si	TATS									
Year	GP-GS	Min	Avg	FG-FGA	Pct	3FG-FGA	Pct	FT-FTA	Pct	Off-Def	Tot-Avg	PF-FO	Α	TO	Blk	Stl	Pts	Avg
2019-20	13-0	19	1.5	3-7	.429	2-5	.400	0-1	.000	0-1	1-0.1	1-0	0	2	0	2	8	0.6
2020-21	6-0	11	1.8	2-6	.333	2-5	.400	2-2	1.000	0-0	0-0.0	1-0	0	0	0	0	8	1.3
2021-22	7-0	7	1.0	0-5	.000	0-4	.000	0-0	.000	0-0	0-0.0	2-0	0	2	0	1	0	0.0
2022-23	7-0	14	2.0	1-6	.167	1-6	.167	0-0	.000	0-3	3-0.4	0-0	0	2	1	2	3	0.4
TOTALS	33-0	51	1.5	6-24	.250	5-20	.250	2-3	.667	0-4	4-0.1	4-0	0	6	1	5	19	0.6

**@PACKMENSBBALL** 





#### **NOTING KEATTS**

- Made collegiate debut on 11/7 against Austin Peay and played four minutes

- Attended Grace Christian School for junior and senior season, playing varisty both seasons

- Helped lead Grace Christian to 19 wins as a senior and 14 wins as a junior in a COVID-shortened season ... Was named Most Improved Player on the team following junior year

- Attended Broughton High School as a freshman and sophomore.

#### 2022-23 GAME-BY-GAME STATS

Data Organization (1)	. NATAL	50 504	Det	050 504	<b>D</b> -4		D-4		DE		то	DI 17	OTI	DTO
Date Opponent Si	' MIN	FG-FGA	Pct.	3FG-FGA	Pct.	FT-FTA	Pct.	0-D-T	PF	A	TO	BLK	STL	PTS
<u>11/7 Austin Peay</u>	4	0-1	.000	0-1	.000	0-0	.000.	0-0-0	1	0	1	0	0	0
<u>11/11 Campbell</u>					[	DID NOT PL	AY							
<u>11/15 FIU</u>					[	DID NOT PL	AY							
<u>11/19 Elon</u>					[	DID NOT PL	AY							
<u>11/23 vs. Kansas</u>					[	)ID NOT PL	AY							
<u>11/24 vs. Dayton</u>	1	0-0	.000	0-0	.000	0-0	.000	0-0-0	0	0	0	0	0	0
11/25 vs. Butler DID NOT PLAY														
11/29 William & Mary	3	0-0	.000	0-0	.000	0-0	.000	0-0-0	1	0	2	0	0	0
12/2 Pitt					[	DID NOT PL	AY							
<u>12/6 Coppin State</u>	1	0-0	.000	0-0	.000	0-0	.000	0-1-1	0	0	0	0	0	0
<u>12/10 at Miami</u>					[	DID NOT PL	AY							
<u>12/13 Furman</u>	1	0-1	.000	0-0	.000	0-0	.000	0-0-0	0	0	0	0	0	0
<u>12/17 vs. Vanderbilt</u>					[	DID NOT PL	AY							
12/22 Louisville					[	DID NOT PL	AY							
12/30 at Clemson	DID NOT PLAY													
1/4 Duke	1	0-0	.000	0-0	.000	0-0	.000	0-0-0	0	0	0	0	0	0
1/7 at Virginia Tech					[	)ID NOT PL	AY							

### POINTS Season... ACC..... REBOUNDS

Season... ACC..... ...1, vs. Coppin State (12/6/22)

**KEATTS' SINGLE-GAME BESTS** 

FG MADE Season.. ACC.....

FG ATTEMPTED .. 1 (2x), last vs. Furman (12/13/22) Season... ACC..

#### <u> 3FG MADE</u>

Season.. ACC.

#### **3FG ATTEMPTED**

..1, vs. Austin Peay (11/7/22) Season... ACC.....

## FT MADE Season.... ACC.....

#### FT ATTEMPTED

Season.. ACC.....

ASSISTS Season.. ACC.....

STEALS

Season ACC.....

#### **BLOCKS** Season. ACC.

MINUTES

Season.... ACC.....

....4, vs. Austin Peay (11/7/22) .....1, vs. Duke (1/4/23)

MISCELL	ANEOUS CA	REER STATS

Games with 10+ points
Games with 20+ points
Games with 10+ rebounds
Games with 3+ assists
Games with 2+ steals
Games with 2+ blocks
Double-Doubles
Games led NCSU in points
Games led NCSU in rebounds
Games led NCSU in assists
Games led NCSU in steals
Games led NCSU in blocks

	KEATTS' CAREER STATS																	
Year	GP-GS	Min	Avg	FG-FGA	Pct	3FG-FGA	Pct	FT-FTA	Pct	Off-Def	Tot-Avg	PF-FO	Α	TO	Blk	Stl	Pts	Avg
2025-53	6-0	11	1.8	0-2	.000	0-1	.000.	0-0	.000.	0-1	1-0.2	2-0	0	3	0	0	0	0.0



#### NOTING MORSELL

- Through games of Wednesday, Jan. 11 - second in the ACC in three-point field goal percentage (46.3) and fifth three-point field goals per game (2.6)

50.0

- In 53 career games at UVA, only had three games with multiple three-pointers made. Has now played in 47 games in an NC State uniform and has made multiple three-pointers in 24 of 47 games with the Pack

- Grabbed a career-high 10 rebounds in win over 16th-ranked Duke on 1/4

- Scored career-high 26 points on 10-of-13 shooting and also hit a career-high 6 three-pointers in the win over FIU on 11/15

- Tied career-best with 6 three-pointers made, scoring 23 points in win over William & Mary on 11/29
- Opened season with 10 points and a career-high tying 3 assists and 3 steals in win over Austin Peay on 11/7

- Last season was first at NC State, after playing first two collegiate seasons at Virginia ... started 20 of 30 games and averaged 7.2 points per contest

- Scored a then career-high 22 points on 6-of-9 shooting in win over Colgate.
- Appeared in 23 games, making three starts at UVA last season. Averaged 4.4 points and 1.3 rebounds per game.
- As a true freshman, appeared in 30 games, making 13 starts. Averaged 4.0 points and 1.7 rebounds per game.
- Named the 2019 Gatorade Player of the Year and USA Today Player of the Year for Washington, D.C.

#### 2022-23 GAME-BY-GAME STATS

Date Opponent	ST	MIN	FG-FGA	Pct.	3FG-FGA	Pct.	FT-FTA	Pct.	O-D-T	PF	Α	TO	BLK	STL	PTS
<u>11/7 Austin Peay</u>	*	25	4-9	.444	2-5	.400	0-0	.000	1-2-3	1	3	0	0	3	10
<u>11/11 Campbell</u>	*	31	2-6	.333	0-3	.000	4-6	.667	1-4-5	3	0	1	1	0	8
<u>11/15 FIU</u>	*	27	10-13	.769	6-7	.857	0-0	.000	2-2-4	2	0	1	0	3	26
<u>11/19 Elon</u>	*	37	6-11	.545	3-6	.500	0-0	.000.	1-6-7	2	1	0	0	1	15
<u>11/23 vs. Kansas</u>	*	37	6-10	.600	5-8	.625	4-4	1.000	3-5-8	2	2	0	1	2	21
<u>11/24 vs. Dayton</u>	*	38	3-10	.300	2-6	.333	0-0	.000	3-3-6	2	3	1	0	2	10
<u>11/25 vs. Butler</u>	*	35	2-5	.400	1-3	.333	3-3	1.000	2-1-3	3	1	0	1	1	8
11/29 William & Mary	*	26	8-12	.667	6-9	.667	1-1	1.000	1-2-3	1	0	1	0	1	23
<u>12/2 Pitt</u>	*	39	4-8	.500	1-3	.333	0-0	.000.	1-1-2	2	1	1	0	1	9
12/6 Coppin State	*	33	3-9	.333	1-4	.250	0-0	.000	2-3-5	3	2	0	1	2	7
<u>12/10 at Miami</u>	*	34	2-6	.333	1-4	.250	2-2	1.000	0-2-2	0	0	1	1	0	7
<u>12/13 Furman</u>	*	31	5-11	.455	4-9	.444	3-3	1.000	0-3-3	2	0	1	1	1	17
<u>12/17 vs. Vanderbilt</u>	*	36	6-10	.600	2-6	.333	1-2	.500	0-3-3	0	1	1	0	0	15
12/22 Louisville	*	30	5-9	.556	5-7	.714	0-0	.000	2-4-6	5	0	0	1	1	15
12/30 at Clemson	*	37	5-13	.385	3-8	.375	0-0	.000	2-5-7	4	0	1	1	1	13
<u>1/4 Duke</u>	*	35	4-10	.400	0-4	.000	0-0	.000	4-6-10	2	0	0	1	1	8
<u>1/7 at Virginia Tech</u>	*	36	5-8	.625	2-3	.667	3-3	1.000	1-2-3	4	2	3	1	1	15

### **GAME NOTES**

MUKSL	ELL'S SINGLE-GAME BESTS
POINTS	
Season	
Career	
ACC	
REBOUNDS	
	10, vs. Duke (1/4/
	10, vs. Duke (1/4/i
ACC	10, vs. Duke (1/4/
FG MADE	
Season	
Career	
ACC	
FG ATTEMPTE	
Lareer	
AUU	14, vs. Notre Dame (2/5/
<u>3FG MADE</u>	C (Qu) last up William C Mary (11/00/
ວະສຽດກ	
Lareer	6 (2x), last vs. William & Mary (11/29/
AUU	5, vs. Louisville (12/22/
Second	<u>'ED</u> 9 (2x), last vs. Furman (12/13/
JedSUII	9 (2x), last vs. Furman (12/13/ 9 (2x), last vs. Furman (12/13/
FT MADE	
Caroor	
ACC	
FT ATTEMPTE	D
Season	
Career	/PI/II) atening av NI
ACC	
ASSISTS	
Season	
Career	
ACC	2 (7x), last at Virginia Tech (1/7)
STEALS	
Season	
Career	
ACC	
BLOCKS	
Season	1 (10x), last at Virginia Tech (1/7/2
Career	1 (23x), last at Virginia Tech (1/7/
ACC	1 (12x), last at Virginia Tech (1/7/
MINUTES	00
Season	
Lareer	
ALU	

#### MISCELLANEOUS CAREER STATS

Games with 10+ points	23
Games with 20+ points	4
Games with 10+ rebounds	1
Games with 3+ assists	4
Games with 2+ steals	
Games with 2+ blocks	0
Double-Doubles	0
Games led NCSU in points	4
Games led NCSU in rebounds	
Games led NCSU in assists	0
Games led NCSU in steals	11
Games led NCSU in blocks	4

#### MORSELL'S CAREER STATS Year GP-GS Min Avg FG-FGA Pct **3FG-FGA** Pct FT-FTA Pct Off-Def Tot-Avg PF-FO А TO Blk Stl Pts Avg 2019-20 (at Virginia) 30-13 654 21.8 46-166 .277 15-85 .176 12-14 .857 8-43 51-1.7 49-0 55 26 5 18 119 4.Ō 2020-21 (at Virginia) 2021-22 (at NC State) 23-3 42-106 .396 10-38 6-25 31-1.3 24-0 14 13 6 8 101 4.4 345 15.0 .263 7-11 .636 35-100 2 30-20 729 72-204 .353 .350 37-56 32-75 107-3.6 23 19 32 216 7.2 23.8 .661 54-1 2022-23 (at NC State) 17-17 567 33.4 80-160 500 44-95 463 21-24 875 26-54 80-4.7 38-1 12 10 21 225 13.2 100-53 TOTALS 2295 23.0 240-636 .377 104-318 .327 77-105 .733 72-197 269-2.7 165-2 75 70 23 79 661 6.6

**@PACKMENSBBALL** 





# **BUARD • SOPHOMORE • 6-2 • 180 LBS.** CARY, N.C.

#### CARY ACADEMY



#### NOTING NUNNALLY

- Made program-debut on 11/9/21 against Bucknell
- Originally signed with Division III Juniata College out of high school
- Enrolled in NC State for Fall 2021 semester
- Four-year varsity player for head coach Lason Perkins at Cary Academy
- As a senior was team captain and averaged 15.1 points, 5.0 rebounds and 2.3 assists per game

- Hit 81 three-pointers to overtake Trey Murphy III (2021 NBA First Round Draft Selection) for most single-season three-pointers in program history

#### 2022-23 GAME-BY-GAME STATS

Date Opponent	ST	MIN	FG-FGA	Pct.	3FG-FGA	Pct.	FT-FTA	Pct.	O-D-T	PF	Α	TO	BLK	STL	PTS
<u>11/7 Austin Peay</u>		3	0-0	.000	0-0	.000	0-0	.000	0-1-1	2	0	0	0	0	0
<u>11/11 Campbell</u>						[	DID NOT PL	AY							
<u>11/15 FIU</u>		3	0-1	.000	0-1	.000	0-0	.000	0-0-0	0	0	0	0	0	0
<u>11/19 Elon</u>						[	DID NOT PL	AY							
<u>11/23 vs. Kansas</u>						[	DID NOT PL	AY							
<u>11/24 vs. Dayton</u>		1	0-0	.000	0-0	.000	0-0	.000	0-0-0	0	0	0	0	0	0
<u>11/25 vs. Butler</u>															
11/29 William & Mary		3	0-0	.000	0-0	.000	0-0	.000	0-0-0	0	0	0	0	0	0
<u>12/2 Pitt</u>						[	DID NOT PL	AY							
12/6 Coppin State		1	0-0	.000	0-0	.000	0-0	.000	0-0-0	0	0	0	0	0	0
<u>12/10 at Miami</u>						[	DID NOT PL	AY							
<u>12/13 Furman</u>		1	0-0	.000	0-0	.000	0-0	.000	0-0-0	0	0	0	0	0	0
<u>12/17 vs. Vanderbilt</u>						[	DID NOT PL	AY							
12/22 Louisville						[	DID NOT PL	AY							
<u>12/30 at Clemson</u>	DID NOT PLAY														
<u>1/4 Duke</u>		1	0-0	.000	0-0	.000	0-0	.000	0-0-0	0	0	0	0	0	0
1/7 at Virginia Tech						[	DID NOT PL	AY							

#### Career .. ACC..... REBOUNDS ..1, vs. Austin Peay (11/7/22) ..1, vs. Austin Peay (11/7/22) Season... Career .... ACC FG MADE Season. Career .. ACC.. FG ATTEMPTED .1, vs. FIU (11/15/22) Season.... Career. ACC. Season..... Career ... ACC **3FG ATTEMPTED** ....1, vs. FIU (11/15/22) Season Career . ACC.. FT MADE Season. Career.. ACC. FT ATTEMPTED Season.... Career ..

NUNNALLY'S SINGLE-GAME BESTS

POINTS Season..

# FT MADE Season Career ACC FT ATTEMPTED Season Career ACC ACC ACC ACC ACC Season Career ACC Season Career ACC Steason Career ACC Steason Career ACC Blocks Season Career ACC

MINUTES	
Season	3 (3x), last vs. William & Mary (11/29/22)
Career	3 (3x), last vs. William & Mary (11/29/22)
ACC	

MISCELLANEOUS CAREER STATS
Games with 10+ points0
Games with 20+ points 0
Games with 10+ rebounds0
Games with 3+ assists0
Games with 2+ steals O
Games with 2+ blocks0
Double-Doubles
Games led NCSU in points0
Games led NCSU in rebounds
Games led NCSU in assists0
Games led NCSU in steals0
Games led NCSU in blocks 0

	NUNNALLY'S CAREER STATS																	
Year	GP-GS	Min	Avg	FG-FGA	Pct	3FG-FGA	Pct	FT-FTA	Pct	Off-Def	Tot-Avg	PF-FO	Α	TO	Blk	Stl	Pts	Avg
2021-22	6-0	5	0.9	0-0	.000	0-0	.000	0-0	.000	0-0	0-0.Ō	0-0	0	0	0	0	0	0.Ū
2022-23	7-0	13	1.9	0-1	.000	0-1	.000	0-0	.000	0-1	1-0.1	2-0	0	0	0	0	0	0.0
TOTALS	13-0	18	1.4	0-1	.000	0-1	.000	0-0	.000	0-1	1-0.1	2-0	0	0	0	0	0	0.0





FORWARD • JUNIOR • 6-11 • 225 LBS. ACCRA, GHANA THE HERITAGE SCHOOL

SEASON STATS



#### NOTING DOWUONA

- After only playing 46 minutes and scoring six points in NC State's first 14 games of the season, has played 46 minutes and scored 13 points in the last two games.

- Made first start of season on 1/4, playing 24 minutes and scoring 4 points and grabbing 4 rebounds in win over 16th-ranked Duke on 1/4

- Played 22 minutes and scored season-high 9 points at Clemson on 12/30

- Appeared in 31 games and made 27 starts last season ... Averaged 4.1 points, 4.1 rebounds and 1.7 blocks per game ... Shot 55.9 percent from the field

- Led team with 54 blocked shots and second on the team with 63 offensive rebounds ... Ranked fourth in the ACC in blocks per game (1.74) and 14th in the league in offensive rebounding per game (2.0)

- Posted eight blocks in four overtime win over Nebraska on 12/1 which tied for the most by an ACC player in the 21-22 season and are the fourth-most in a single game in program history

- Appeared in nine games as a true freshman last season. Averaged 0.6 points and 0.9 rebounds per game

- Ranked as a four-star recruit and the No. 20 center in the 2020 class by ESPN

- Played on varsity team at The Heritage School in Newnan, Ga., since eighth grade

#### 2022-23 GAME-BY-GAME STATS

Date Opponent	ST	MIN	FG-FGA	Pct.	3FG-FGA	Pct.	FT-FTA	Pct.	O-D-T	PF	A	TO	BLK	STL	PTS
<u>11/7 Austin Peay</u>		4	0-0	.000	0-0	.000	0-0	.000	0-1-1	0	0	0	1	0	0
<u>11/11 Campbell</u>		3	1-1	1.000	0-0	.000	0-0	.000	0-1-1	1	0	0	0	0	2
<u>11/15 FIU</u>		3	0-3	.000	0-0	.000	0-0	.000	2-0-2	0	0	0	0	0	0
11/19 Elon						[	DID NOT PL	AY							
<u>11/23 vs. Kansas</u>		DID NOT PLAY													
<u>11/24 vs. Dayton</u>		1	0-0	.000	0-0	.000	0-0	.000	0-0-0	0	0	0	0	0	0
11/25 vs. Butler						[	DID NOT PL	AY							
11/29 William & Mary		4	0-0	.000	0-0	.000	0-0	.000	0-1-1	1	0	1	0	0	0
<u>12/2</u> Pitt		1	0-0	.000	0-0	.000	0-0	.000	0-0-0	1	0	0	0	0	0
<u>12/6 Coppin State</u>		2	0-0	.000	0-0	000	1-2	.500	0-0-0	0	0	0	0	0	1
<u>12/10 at Miami</u>		7	0-0	.000	0-0	.000	0-0	.000	0-0-0	2	1	0	0	1	0
<u>12/13 Furman</u>		8	0-1	.000	0-0	.000	1-4	.250	2-3-5	3	0	0	0	0	1
<u>12/17 vs. Vanderbilt</u>		7	0-1	.000	0-0	.000	0-0	.000	1-0-1	3	0	0	2	0	0
12/22 Louisville		6	1-3	.333	0-0	.000	0-0	.000	1-1-2	1	0	0	1	1	2
<u>12/30 at Clemson</u>		22	4-6	.667	0-0	.000	1-1	1.000	1-1-2	4	0	1	0	0	9
<u>1/4 Duke</u>	*	24	2-5	.400	0-0	.000	0-2	.000	0-4-4	2	0	0	1	0	4
<u>1/7 at Virginia Tech</u>	*	24	1-1	1.000	0-0	.000	0-0	.000	1-3-4	1	0	0	1	0	2

POINTS 9, at Clemson (12/30/22) Season ..10 (2x), last at Duke (1/15/22) ......10. at Duke (1/15/22) Career. ACC REBOUNDS .5, vs. Furman (12/13/22) Season. Career. .9 (2x), last at Duke (1/15/22) ACC ..9 at Duke (1/15/22) FG MADE Season. Career . ACC. .5, at Duke (1/15/22) **FG ATTEMPTED** .6, at Clemson (12/30/22) Season... . 11, at Duke (1/15/22) . 11, at Duke (1/15/22) Career. ACC. 3FG MADE Season. Career ACC **3FG ATTEMPTED** 

Career	
Career	1 (3x), last at Clemson (12/30/22) 4 (2x), last at Miami (12/29/21) 4, at Miami (12/29/21)
FT ATTEMPTED	

DOWUONA'S SINGLE-GAME BESTS

Season	
	6, vs. Colgate (11/13/21)
	.4 (2x), last vs. Notre Dame (2/5/22)

#### <u>ASSISTS</u>

..1, at Miami (12/10/22) Season. Career 2, vs. Boston College (2/23/22) ACC. .2, vs. Boston College (2/23/22)

#### STEALS

.1 (2x), last vs. Louisville (12/22/22) Season .3, vs. Oklahoma State (11/17/21) Career ... ACC .1 (5x), last vs. Louisville (12/22/22)

#### **BLOCKS**

DLUGNO	
Season	2, vs. Vanderbilt (12/17/22)
Career	
	5, vs. Boston College (2/23/22)

#### MINUTES

Season	
Career	
ACC	

#### MISCELLANEOUS CAREER STATS

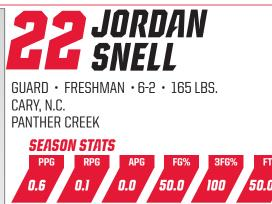
Games with 10+ points	2
Games with 20+ points	
Games with 10+ rebounds	0
Games with 3+ assists	0
Games with 2+ steals	2
Games with 2+ blocks	14
Double-Doubles	0
Games led NCSU in points	0
Games led NCSU in rebounds	1
Games led NCSU in assists	1
Games led NCSU in steals	5
Games led NCSU in blocks	20

DOWUONA'S CAREER STATS																		
Year	GP-GS	Min	Avg	FG-FGA	Pct	3FG-FGA	Pct	FT-FTA	Pct	Off-Def	Tot-Avg	PF-FO	А	TO	Blk	Stl	Pts	Avg
2020-21	9-0	48	5.3	2-8	.250	0-0	.000	1-2	.500	2-6	8-0.9	8-0	0	1	2	0	5	0.6
2021-22	31-27	759	24.5	52-93	.559	0-0	.000	24-36	.667	63-63	126-4.1	98-7	6	15	54	12	128	4.1
<u>2025-53</u>	14-2	116	8.3	9-21	.429	0-0	.000	3-9	.333	8-15	23-1.6	19-0	1	2	6	2	21	1.5
TOTALS	54-29	923	17.1	63-122	.516	0-0	.000	28-47	.596	73-84	157-2.9	125-7	7	18	62	14	154	2.9

**@PACKMENSBBALL** 

#### **GAME NOTES**





#### **NOTING SNELL**

- Made collegiate debut on 11/7 against Austin Peay and made three-pointer
- Attended Panther Creek High School in Cary for final two years of high school
- Averaged 12 points, four assists and two rebounds per game as a senior at Panther Creek ... Helped lead the Catamounts to a 23-8 record and to the school's first ever NCHSAA 4A State Championship game appearance ... Named First-Team All-Conference

Son of Steve Snell, the director of operations for men's basketball at NC State, and Ann Snell ... Mother was a 2019 inductee into the

- Rio Grande Hall of Fame for her basketball career ... Cousins with NBA players Stephen and Seth Curry
- Born in New Orleans, La., but grew up all over the country, including Denver, Colo., San Jose, Calif., and Pickerington, Ohio.

#### 2022-23 GAME-BY-GAME STATS

Date Opponent ST	MIN	FG-FGA	Pct.	3FG-FGA	Pct.	FT-FTA	Pct.	0-D-T	PF	Α	то	BLK	STL	PTS
11/7 Austin Peav	3	1-1	1.000	1-1	1.000	0-0	.000	0-0-0	0	Ô	0	0	0	3
	<u>J</u>	1-1	1.000	1-1				0-0-0	U	U	<u> </u>	<u> </u>	U	<u> </u>
<u>11/11 Campbell</u>					L	ID NOT PL								
<u>11/15 FIU</u>	3	0-0	.000.	0-0	.000	0-0	.000	0-0-0	0	0	0	0	0	0
<u>11/19 Elon</u>					۵	ID NOT PL	AY							
<u>11/23 vs. Kansas</u>					۵	ID NOT PL	AY							
11/24 vs. Dayton	1	0-0	.000	0-0	.000	0-0	.000	0-0-0	0	0	0	0	0	0
11/25 vs. Butler					D	ID NOT PL	AY							
11/29 William & Mary	3	0-0	.000	0-0	.000	1-2	.500	0-0-0	0	0	0	0	0	1
12/2 Pitt					۵	ID NOT PL	AY							
12/6 Coppin State	1	0-0	.000	0-0	.000	0-0	.000	0-0-0	0	0	1	1	0	0
12/10 at Miami					۵	ID NOT PL	AY							
12/13 Furman	1	0-0	.000	0-0	.000.	0-0	.000.	1-0-1	0	0	0	0	0	0
12/17 vs. Vanderbilt					۵	ID NOT PL	AY							
12/22 Louisville					۵	ID NOT PL	AY							
12/30 at Clemson					۵	ID NOT PL	AY							
1/4 Duke	1	0-1	.000	0-0	.000	0-0	.000	0-0-0	0	0	0	0	0	0
1/7 at Virginia Tech					۵	ID NOT PL	AY							

#### SNELL'S SINGLE-GAME RESTS

GAME NOTES

SNELL'S	SINGLE-GAME BESIS
POINTS	
ALU	
REBOUNDS	
	1, vs. Furman (12/13/28
ACC	
FG MADE	
	, , , , , , , , , , , , , , , , , , , ,
FG ATTEMPTED	
	1, vs. Duke (1/4/23
3FG MADE	
	1, vs. Austin Peay (11/7/28
ACC	
3FG ATTEMPTED	
ACC	-
FT MADE	
	, , , , , , , , , , , , , , , , , , ,
FT ATTEMPTED	0 W!!!!' 0 M (11/00/00
	2, vs. William & Mary (11/29/28
AUU	
ASSISTS	
ACC	
STEALS	
BLOCKS	
	1 Canada Chata (10/0/0/
Season	1, vs. Coppin State (12/6/23

#### MINUTES

#### MISCELLANEOUS CAREER STATS

Games with 10+ points
Games with 20+ points
Games with 10+ rebounds
Games with 3+ assists
Games with 2+ steals
Games with 2+ blocks
Double-Doubles
Games led NCSU in points
Games led NCSU in rebounds
Games led NCSU in assists
Games led NCSU in steals
Games led NCSU in blocks

						SNELL	5 CARE	ER STAT	5									
Year	GP-GS	Min	Avg	FG-FGA	Pct	3FG-FGA	Pct	FT-FTA	Pct	Off-Def	Tot-Avg	PF-FO	Α	TO	Blk	Stl	Pts	Avg
2025-53	7-0	13	1.9	1-2	.500	1-1	1.000	1-2	.500	1-0	1-0.1	0-0	0	1	1	0	4	0.6

#### **GAME NOTES**

. 4, vs. Duke (1/4/23)


..9 (3x), last vs. Creighton (1/2/21) ......9, vs. Creighton (1/2/21)

..9 (2x), last at Virginia Tech (1/7/23)

.9 (2x), last at Virginia Tech (1/7/23)

.. 9, at Virginia Tech (1/7/23)

#### GAME 18: MIAMI



# **23** GREG GANTT

FORWARD • REDSHIRT JUNIOR • 6-8 • 215 LBS. FAYETTEVILLE, N.C.

TRINITY CHRISTIAN SCHOOL (PROVIDENCE)

#### SEASON STATS



#### **NOTING GANTT**

- Made first start of NC State career in win over 16th-ranked Duke on 1/4 ... was first start since 3/10/21 when he was at Providence
- Played 30 minutes, scoring four points, grabbing 5 rebounds and tied career-highs with 3 steals and 2 blocks
- Tied career-high with 9 rebounds in win at Virginia Tech on  $1\!/\!4$
- Scored first points in an NC State uniform on jumper vs. William & Mary on 11/29  $\,$
- Made NC State debut on 11/15 vs. FIU, grabbed 3 rebounds and had an assist in 12 minutes of action
- Was on roster last season, but was injured and did not play in any games for NC State
- Transfer from Providence after playing freshman and sophomore seasons there
- Appeared in 26 games, making seven starts at Providence last season. Averaged 4.0 points, 3.1 rebounds and 1.7 assists per game.
- Made 5 starts and played in 27 games as a true freshman at Providence. Averaged 2.6 points and 2.3 assists per game.
- Rated as a four-star recruit in Class of 2019
- Ranked as No. 62 overall recruit by 247sports and No. 66 overall recruit by ESPN.com

#### 2022-23 GAME-BY-GAME STATS

Date Opponent	ST	MIN	FG-FGA	Pct.	3FG-FGA	Pct.	FT-FTA	Pct.	O-D-T	PF	Α	TO	BLK	STL	PTS
11/7 Austin Peay							DID NOT PL	.AY							
<u>11/11 Campbell</u>							DID NOT PL	AY							
<u>11/15 FIU</u>		12	0-0	.000	0-0	.000.	0-0	.000	0-3-3	0	1	1	0	0	0
11/19 Elon							DID NOT PL	AY							
<u>11/23 vs. Kansas</u>							DID NOT PL	AY							
11/24 vs. Dayton							DID NOT PL	.AY							
<u>11/25 vs. Butler</u>							DID NOT PL	AY							
11/29 William & Mary		9	1-4	.250	0-1	.000.	0-0	.000	1-2-3	1	0	0	0	0	2
<u>12/2</u> Pitt		14	1-1	1.000	1-1	1.000	0-0	.000	2-2-4	3	1	2	0	1	5
<u>12/6 Coppin State</u>							DID NOT PL	AY							
12/10 at Miami		14	0-0	.000.	0-0	.000.	0-0	.000	0-4-4	3	0	2	1	0	0
<u>12/13 Furman</u>		12	0-2	.000.	0-0	.000.	0-0	.000	1-1-2	1	1	0	0	1	0
<u>12/17 vs. Vanderbilt</u>							DID NOT PL	AY							
12/22 Louisville							DID NOT PL	.AY							
<u>12/30 at Clemson</u>							DID NOT PL	AY							
1/4 Duke	*	30	2-4	.500	0-2	.000.	0-0	.000	2-3-5	2	1	0	2	3	4
1/7 at Virginia Tech	*	37	0-2	.000	0-2	.000.	1-2	.500	4-5-9	4	1	1	1	2	1

#### FG MADE Season... Career .... Conference ..... **FG ATTEMPTED** ..4 (2x), last vs. Duke (1/4/23) Season..... Career ...8. vs. DePaul (12/27/20) .8, vs. DePaul (12/27/20) Conference **3FG MADE** ... 1, vs. Pitt (12/2/22) Season..... Career. .2, vs. Creighton (1/2/21) ..2, vs. Creighton (1/2/21) Conference **3FG ATTEMPTED** \_\_\_\_\_\_2 (2x), last at Virginia Tech (1/7/23) .....4, at Creighton (1/18/20) Season..... Career ... Conference .4, at Creighton (1/18/20) FT MADE .1, at Virginia Tech (1/7/23) .. 5, at Seton Hall (1/22/20) Season. Career Conference 5, at Seton Hall (1/22/20)

GANTT'S SINGLE-GAME BESTS

POINTS

Season.

Career ...... Conference **REBOUNDS** 

Season.... Career .....

Conference

 FT ATTEMPTED

 Season
 2 at Virginia Tech (1/7/23)

 Career
 6, at Seton Hall (1/22/20)

 Conference
 6, at Seton Hall (1/22/20)

# ASSISTS Season 1 (4x), last at Virginia Tech (1/7/23) Career 5 (2x), last at Xavier (1/10/21) Conference 5, at Xavier (1/10/21)

 Steals
 3, vs. Duke (1/4/23)

 Career
 3 (4x), last vs. Duke (1/4/23)

 Conference
 3 (2x), last vs. Duke (1/4/24)

BLOCKS	
Season	
Conference	

MINUTES				
Season	.37, at Vi	irginia	Tech	(1/7/23)
Career	. 37 at Vi	irginia	Tech	(1/7/23)
Conference	. 37 at Vi	irginia	Tech	(1/7/23)

WII57511/1	
MISCELLA	

Games with 10+ points	D
Games with 20+ points	D
Games with 10+ rebounds	D
Games with 3+ assists	6
Games with 2+ steals10	D
Games with 2+ blocks	3
Double-Doubles	D
Games led NCSU in points	D
Games led NCSU in rebounds	1
Games led NCSU in assists	D
Games led NCSU in steals	1
Games led NCSU in blocks	1
1	

GANTT'S CAREER STATS																		
Year	GP-GS	Min	Avg	FG-FGA	Pct	3FG-FGA	Pct	FT-FTA	Pct	Off-Def	Tot-Avg	PF-FO	Α	TO	Blk	Stl	Pts	Avg
2019-20 (at Providence)	27-5	335	12.4	25-58	.431	6-20	.300	13-19	.684	26-36	62-2.3	46-0	9	20	7	19	69	2.6
2020-21 (at Providence)	26-7	557	21.4	39-94	.315	8-35	.229	18-26	.692	21-60	81-3.1	57-2	43	26	8	16	104	4.0
2021-22 (at NC State)							D	ID NOT PLA	Υ									
2022-23 (at NC State)	7-2	128	18.3	4-13	.308	1-6	.167	1-2	.500	10-20	30-4.3	13-0	4	5	4	7	10	1.4
Totals	60-14	1026	17.1	68-165	.412	15-61	.246	32-47	.681	57-116	173-2.9	116-2	56	51	19	42	183	3.1

@PACKMENSBBALL



**4** ERNEST ROSS FORWARD • SOPHOMORE • 6-9 • 195 LBS. ALACHUA, FLA. SANTA FE SEASON STATS RPG 53.3 2.2

- Scored career-high 8 points on 3-3 FG, 2-2 FT in win over Coppin State on 12/6
- Blocked a career-best 3 shots in win over FIU on 11/15
- Scored a then career-high 6 points and added 1 block and 1 steal in season-opener vs. Austin Peay on 11/7

- Appeared in 14 games last season ... Had season cut short with a fractured right ankle in the middle of January ... Averaged 1.6 points and 1.6 rebounds per game

- Had played double-digit minutes in four of the last 6 games prior to season-ending injury

- Played season-high 18 minutes and scored four points, grabbed five rebounds and had season-high two blocks in win at Louisville on 1/12.

- Consensus four-star recruit in Class of 2021
- Ranked as the No. 58 overall recruit in the nation by 247Sports No. 68 by ESPN and No. 87 by Rivals
- Averaged 17.9 points, 10.3 rebounds and 2.7 blocks per game as a senior
- Led Santa Fe high school to a 20-6 record and state runner-up finish in Florida High School Athletic Association Class 4A
- Scored 18 points and grabbed 15 rebounds in double overtime state championship game loss
- Named Player of The Year By the Florida Athletic Coaches Association

#### 2022-23 GAME-BY-GAME STATS

Data Organizat	ST	RATH		Det		Det		Det	0-D-T	пг		то		сті	PTS
Date Opponent	51	MIN	FG-FGA	Pct.	3FG-FGA	Pct.	FT-FTA	Pct.		PF	Α		BLK	STL	
<u>11/7 Austin Peay</u>		12	3-5	.600	0-1	.000.	0-0	.000	0-1-1	4	0	2	1	1	6
<u>11/11 Campbell</u>		8	1-1	1.000	0-0	.000	0-2	.000	0-2-2	2	0	1	0	0	2
<u>11/15 FIU</u>		18	2-3	.667	0-1	.000	0-1	.000	0-4-4	2	0	0	3	0	4
<u>11/19 Elon</u>		2	0-2	.000	0-1	.000	2-2	1.000	0-0-0	0	0	0	0	0	2
<u>11/23 vs. Kansas</u>		7	0-1	.000.	0-1	.000	0-0	.000	0-0-0	1	0	0	0	0	0
<u>11/24 vs. Dayton</u>		5	0-0	.000	0-0	.000	1-2	.500	1-0-1	1	1	0	0	0	1
11/25 vs. Butler		14	1-2	.500	0-1	.000	0-0	.000	1-2-3	0	0	1	2	1	2
11/29 William & Mary		11	0-2	.000	0-1	.000	2-3	.667	1-0-1	1	0	2	2	1	2
<u>12/2 Pitt</u>		4	1-2	.500	0-0	.000	1-1	1.000	0-0-0	1	0	0	0	0	3
12/6 Coppin State		11	3-3	1.000	0-0	.000	2-2	1.000	0-1-1	2	0	0	2	1	8
<u>12/10 at Miami</u>		17	1-5	.200	0-1	.000	0-2	.000	1-4-5	3	1	2	0	0	2
12/13 Furman		12	0-1	.000	0-0	.000	0-0	.000	1-2-3	1	0	1	2	1	0
12/17 vs. Vanderbilt		12	1-3	.333	0-1	.000	0-0	.000	1-2-3	4	0	1	0	0	2
12/22 Louisville		4	0-2	.000	0-2	.000	0-0	.000	0-1-1	0	0	0	0	0	0
12/30 at Clemson		7	1-1	1.000	1-1	1.000	0-0	.000	0-1-1	2	0	0	0	1	3
1/4 Duke		5	0-0	.000	0-0	.000	0-0	.000	0-2-2	5	0	0	0	0	0
1/7 at Virginia Tech		3	0-1	.000	0-1	.000	0-0	.000	0-0-0	0	0	0	0	0	0

#### GAME NOTES ROSS' SINGLE-GAME BESTS

POINTS	
Geason	.8, vs. Coppin State (12/6/22)
Career	.8, vs. Coppin State (12/6/22)
ACC	

#### REBOUNDS Season.

.5, at Miami (12/10/22) Career . 6, vs. Central Connecticut (11/16/21) ΔCC . 5 (2x), last at Miami (12/10/22)

#### FG MADE . 3 (2x), last vs. Coppin State (12/6/22) . 3 (2x), last vs. Coppin State (12/6/22) .........2 (3x), last at Louisville (1/12/22) Season. Career .. ACC.

#### **FG ATTEMPTED**

FUATIENIPIED	
Season	
ACC	3 (2x), last at Louisville (1/12/22)

#### **3FG MADE**

Season	
Career	
ACC	

#### **3FG ATTEMPTED**

Season	1 (9x),	last at	Clemson	(12/30/22)
Career	1 (13x).	last at	Clemson	(12/30/22)
ACC				

#### FT MADE

Season	
Career	
ACC	

#### FT ATTEMPTED

Season	3, vs. William & Mary (11/29/22)
Career	4, vs. Bethune-Cookman (12/9/21)

#### ASSISTS

Season1	(2x), last	at Miami	(12/10/22)
Career1	(2x), last	at Miami	(12/10/22)
ACC		at Miami	(12/10/22)

#### STEALS

Season	1 (6x),	last at	Clemson	[12/30/22]
Career	1 (9x),	last at	Clemson	(12/30/22)
ACC	1 (3x),	last at	Clemson	(12/30/22)

<u>BLOCKS</u> Season	
ACC	2, at Louisville (1/12/22)

#### MINUTES

Season	
Career	18 (2x), last vs. FIU (11/15/22)
ACC	

#### MISCELLANEOUS CAREER STATS

Games with 10+ points	0
Games with 20+ points	0
Games with 10+ rebounds	0
Games with 3+ assists	0
Games with 2+ steals	0
Games with 2+ blocks	4
Double-Doubles	0
Games led NCSU in points	0
Games led NCSU in rebounds	0
Games led NCSU in assists	0
Games led NCSU in steals	1
Games led NCSU in blocks	6

ROSS' CAREER STATS																		
Year	GP-GS	Min	Avg	FG-FGA	Pct	3FG-FGA	Pct	FT-FTA	Pct	Off-Def	Tot-Avg	PF-FO	Α	TO	Blk	Stl	Pts	Avg
2021-22	14-0	99	7.1	9-19	.474	0-4	.000	5-10	.500	11-12	23-1.6	15-0	0	5	6	3	23	1.6
2022-23	17-0	155	9.1	14-34	.412	1-12	.083	8-15	.533	6-23	29-1.7	29-1	2	10	12	6	37	2.2
TOTALS	31-0	254	8.2	23-53	.434	1-16	.063	13-25	.520	17-35	52-1.7	44-1	2	15	18	9	60	1.9







#### NOTING BURNS

- In seven games since Dusan Mahorcic was hurt, is averaging 13.3 points per game on 60.9% shooting and 5.3 rebounds per game, including an average 2.4 offensive rebounds an outing

- Tied season-high with 18 points and had a career-high 4 blocks in win over 16th-ranked Duke on 1/4.
- Scored 14 of his season-high 18 points in second half of win over Vanderbilt on 12/17 ... Added team-high 9 rebounds
- Scored a then season-high 16 points and grabbed team-best eight rebounds vs. Miami on 12/10 ... Miami game was 101st career-game and in the game against the Hurricanes played a career-high 31 minutes.
- Made NC State debut on 11/7 against Austin Peay and had 10 points (5-5 FGs) and 10 rebounds for his second career double-double
- Transferred to NC State in summer ... has two years of eligibility remaining
- Named Big South Conference Player of the Year last season at Winthrop
- Big South All-Conference First Team ... Voted to the NABC All-District First Team ... Named to the 2021-22 Lou Henson Player of the Year Mid-Season Watchlist
- Set career-highs in points per game (15.0), rebounds per game (4.5), and field goal percentage (.626)
- Led Big South in field goal percentage and was sixth in points per game
- .626 field goal percentage ranked 9th in the NCAA

- Reached 1,000 career points in just third season as an Eagle, becoming the fifth player in program history to do so before their senior season

- Set career-high in points with 30 in season-opener vs. Mary Baldwin last season

#### 2022-23 GAME-BY-GAME STATS

Date Opponent	ST	MIN	FG-FGA	Pct.	3FG-FGA	Pct.	FT-FTA	Pct.	0-D-T	PF	Α	TO	BLK	STL	PTS
<u>11/7 Austin Peay</u>		18	5-5	1.000	0-0	.000	0-0	.000	2-8-10	1	0	2	1	1	10
<u>11/11 Campbell</u>		18	5-5	1.000	0-0	.000	0-0	.000	0-2-2	3	2	4	2	1	4
<u>11/15 FIU</u>		16	0-3	.000	0-0	.000	3-4	.750	1-3-4	4	1	2	0	0	3
<u>11/19 Elon</u>		17	1-5	.200	0-0	.000	2-2	1.000	0-0-0	2	1	1	0	0	4
<u>11/23 vs. Kansas</u>		16	3-7	.429	0-0	.000	2-4	.500	1-4-5	3	0	1	0	1	8
<u>11/24 vs. Dayton</u>		14	5-7	.714	0-0	.000	0-0	.000	1-1-2	1	1	0	0	0	10
11/25 vs. Butler		17	6-11	.545	0-0	.000	2-4	.500	2-1-3	0	1	1	0	0	14
11/29 William & Mary	*	13	1-4	.250	0-0	.000	0-0	.000	3-0-3	2	1	1	1	2	2
<u>12/2</u> Pitt		22	5-10	.500	0-0	.000	3-6	.500	3-3-6	2	0	2	0	0	13
12/6 Coppin State		15	3-5	.600	0-0	.000	0-0	.000	1-2-3	4	2	1	2	0	6
12/10 at Miami	*	31	8-16	.500	0-0	.000	0-0	.000	4-4-8	3	2	0	2	1	16
<u>12/13 Furman</u>	*	17	3-3	1.000	0-0	.000	1-1	1.000	1-4-5	1	2	0	0	2	7
<u>12/17 vs. Vanderbilt</u>	*	27	6-9	.667	0-0	.000	6-6	1.000	6-3-9	3	3	2	1	0	18
12/22 Louisville	*	34	8-10	.800	0-0	.000	1-2	.500	3-2-5	3	1	3	1	1	17
12/30 at Clemson	*	18	2-5	.400	0-0	.000	1-2	.500	1-5-6	5	0	3	1	1	5
<u>1/4 Duke</u>		16	7-10	.700	0-0	.000	4-8	.500	1-0-1	4	1	2	4	0	18
1/7 at Virginia Tech		16	5-11	.455	0-0	.000	0-0	.000	1-2-3	4	1	4	0	0	10

#### BURNS' SINGLE-GAME BESTS

**GAME NOTES** 

POINTS	
Season	18 (2x), last vs. Duke (1/4/23)
Career	30, vs. Mary Baldwin (11/9/21)
Conference	

#### REBOUNDS

 FG MADE

 Season
 8 (2x), last vs. Louisville (12/22/22)

 Career
 13, vs. Mary Baldwin (11/9/21)

 Conference
 12, at USC Upstate (1/26/22)

#### FG ATTEMPTED

FU ATTEIVIPTED	
Season	
Conference	18 (2x), last at Hampton (2/5/22)

#### <u> 3FG MADE</u>

Season	 
Career	
Conference	

#### **3FG ATTEMPTED**

#### FT MADE Season.....

 Season
 6, vs. Vanderbilt (12/17/22)

 Career
 7, at Elon (12/15/21)

 Conference
 6 (2x), last vs. High Point (3/1/21)

#### FT ATTEMPTED

FIALIENIPIED	
Season	
Career	
	9, vs. Gardner-Webb (1/11/20)

#### ASSISTS

#### STEALS

Season	2 (2x), last vs. Furman (12/13/22)
Career	2 (11x), last vs. Furman (12/13/22)
Conference	

BLOCKS					
Season	4,	VS.	Duke	(1/4/23)	3)
Career	.4,	VS.	Duke	(1/4/23)	3)
Conference	.4,	VS.	Duke	(1/4/23	3)

MINUTES	
Career	
Conference	

Games with 10+ points	61
Games with 20+ points	12
Games with 10+ rebounds	2
Games with 3+ assists	8
Games with 2+ steals	9
Games with 2+ blocks	12
Double-Doubles	2
Games led NCSU in points	2
Games led NCSU in rebounds	3
Games led NCSU in assists	O
Games led NCSU in steals	2
Games led NCSU in blocks	6

#### BURNS' CAREER STATS Year GP-GS Min Avg FG-FGA Pct **3FG-FGA** Pct **FT-FTA** Pct Off-Def Tot-Avg PF-FO A TO Blk Stl Pts Avg 2019-20 (at Winthrop) 33-16 .000 44-77 41 576 17.5 175-300 .583 0-3 .571 55-80 135-4.1 81-3 76 23 17 394 11.9 2020-21 (at Winthrop) 392 .582 25-24 15.7 114-196 0-1 .000 25-41 .610 29-55 84-3.4 51-1 14 25 12 15 253 10.1 2021-22 (at Winthrop) 32-27 214-342 143-4.5 481 668 .626 N-5 .000 53-82 .646 48-95 94-5 34 15 20.9 65 12 15.0 2022-23 (at NC State) 17-6 325 191 70-123 569 **N-N** .000 25-39 .677 31-44 75-4.4 <u>45-1</u> 19 29 10 165 9.7 TOTALS 107-73 1964 18.4 573-961 .596 0-6 .000 147-239 .615 163-274 437-4.1 271-10 108 195 62 57 1293 12.1

@PACKMENSBBALL



#### 2022-23 NC State Men's Basketball **Combined Team Statistics** All games

Game Records					Score by Periods				
Record	Overall	Home	Away	Neutral	Team	1st	2nd	ОТ	тот
ALL GAMES	13-4	9-1	1-2	3-1	NC State	661	689	0	1350
CONFERENCE	3-3	2-1	1-2	0-0	NC State			0	
NON-CONFERENCE	10-1	7-0	0-0	3-1	Opponents	501	652	0	1153

					Tota		3-Poi	nt	F-Thr	ow		Rebo	ounds									
NO.	Player	GP-GS	MIN	AVG	FG-FGA	FG%	3FG-3FGA	3FG%	FT-FTA	FT%	OFF	DEF	тот	AVG	PF	DQ	Α	то	BLK	STL	PTS	AVG
0	SMITH, Terquavion	17-17	578:19	34.0	105-272	.386	51-148	.345	56-80	.700	15	47	62	3.6	44	1	82	44	8	33	317	18.6
1	JOINER, Jarkel	17-17	579:40	34.1	94-208	.452	26-71	.366	63-81	.778	15	60	75	4.4	24	0	60	26	2	20	277	16.3
14	MORSELL, Casey	17-17	566:07	33.3	80-160	.500	44-95	.463	21-24	.875	26	54	80	4.7	38	1	16	12	10	21	225	13.2
30	BURNS JR., D.J.	17-6	325:53	19.2	70-123	.569	0-0	.000	25-39	.641	31	44	75	4.4	45	1	19	29	15	10	165	9.7
5	CLARK, Jack	15-15	425:35	28.4	49-121	.405	18-69	.261	20-24	.833	26	83	109	7.3	31	1	27	9	9	29	136	9.1
11	MAHORCIC, Dusan	10-9	209:03	20.9	36-56	.643	0-0	.000	15-26	.577	26	40	66	6.6	19	0	12	12	7	6	87	8.7
4	THOMAS, LJ	14-0	142:02	10.1	17-34	.500	7-13	.538	5-6	.833	11	23	34	2.4	17	0	13	7	1	8	46	3.3
24	ROSS, Ernest	17-0	155:20	9.1	14-34	.412	1-12	.083	8-15	.533	6	23	29	1.7	29	1	2	10	12	6	37	2.2
10	PASS, Breon	14-0	125:27	9.0	9-28	.321	1-12	.083	3-3	1.000	2	9	11	0.8	10	1	7	13	1	7	22	1.6
21	DOWUONA, Ebenezer	14-2	115:28	8.2	9-21	.429	0-0	.000	3-9	.333	8	15	23	1.6	19	0	1	2	6	2	21	1.5
23	GANTT, Greg	7-2	127:33	18.2	4-13	.308	1-6	.167	1-2	.500	10	20	30	4.3	13	0	4	5	4	7	10	1.4
22	SNELL, Jordan	7-0	12:42	1.8	1-2	.500	1-1	1.000	1-2	.500	1	0	1	0.1	0	0	0	1	1	0	4	0.6
12	GRAHAM, Chase	7-0	13:36	1.9	1-6	.167	1-6	.167	0-0	.000	0	3	3	0.4	0	0	0	2	1	2	3	0.4
20	NUNNALLY, Alex	7-0	12:42	1.8	0-1	.000	0-1	.000	0-0	.000	0	1	1	0.1	2	0	0	0	0	0	0	0.0
13	KEATTS, KJ	6-0	10:34	1.8	0-2	.000	0-1	.000	0-0	.000	0	1	1	0.2	2	0	0	3	0	0	0	0.0
Теа	am										23	24	47					8				
To	tal	17	3400		489-1081	.452	151-435	.347	221-311	.711	200	447	647	38.1	293	6	243	183	77	151	1350	79.4
Op	ponents	17	3400		416-966	.431	101-323	.313	220-317	.694	150	430	580	34.1	282	7	204	251	42	103	1153	67.8

#### **Team Statistics**

	NCSU	OPP
Scoring	1350	1153
Points per game	79.4	67.8
Scoring margin	+11.6	-
Field goals-att	489-1081	416-966
Field goal pct	.452	.431
3 point fg-att	151-435	101-323
3-point FG pct	.347	.313
3-pt FG made per game	8.9	5.9
Free throws-att	221-311	220-317
Free throw pct	.711	.694
F-Throws made per game	13.0	12.9
Rebounds	647	580
Rebounds per game	38.1	34.1
Rebounding margin	+3.9	-
Assists	243	204
Assists per game	14.3	12.0
Turnovers	183	251
Turnovers per game	10.8	14.8
Turnover margin	+4.0	-
Assist/turnover ratio	1.3	0.8
Steals	151	103
Steals per game	8.9	6.1
Blocks	77	42
Blocks per game	4.5	2.5
Winning streak	2	-
Home win streak	4	-
Attendance	110937	19774
Home games-Avg/Game	10-11094	3-6591
Neutral site-Avg/Game		4-1963

<b>Team Results</b>
Date

Date	Opponent		Score	Att.							
11/07/2022	Austin Peay	W	99-50	11109							
11/11/2022	Campbell	W	73-67	12977							
11/15/2022	FIU	W	107-74	9543							
11/19/2022	Elon	W	74-63	11351							
11/23/2022	vs Kansas	L	74-80	1275							
11/24/2022	vs Dayton	W	76-64	613							
11/25/2022	vs Butler	W	76-61	385							
11/29/2022	William & Mary	W	85-64	10029							
12/02/2022	Pittsburgh	L	60-68	12798							
12/06/2022	Coppin St.	W	94-72	5500							
12/10/2022	at Miami (FL)	L	73-80	4880							
12/13/2022	Furman	W	92-73	9996							
12/17/2022	vs Vanderbilt	W	70-66	5578							
12/22/2022	Louisville	W	76-64	12446							
12/30/2022	at Clemson	L	64-78	5969							
01/04/2023	Duke	W	84-60	15188							
01/07/2023	at Virginia Tech	W	73-69	8925							





#### 2022-23 NC State Men's Basketball Combined Team Statistics In Conference games

Game Records					Score by Periods				
Record	Overall	Home	Away	Neutral	Team	1st	2nd	ОТ	тот
ALL GAMES	3-3	2-1	1-2	0-0	NC State	203	227	0	430
CONFERENCE	3-3	2-1	1-2	0-0	NC State			0	
NON-CONFERENCE	0-0	0-0	0-0	0-0	Opponents	167	252	0	419

#### **Team Box Score**

No	Diawar				Tota	I	3-Poi	nt	F-Th	row		Reb	ounds	5								
NO.	Player	GP-GS	MIN	AVG	FG-FGA	FG%	3FG-3FGA	3FG%	FT-FTA	FT%	OFF	DEF	тот	AVG	PF	DQ	Α	то	BLK	STL	PTS	AVG
0	SMITH, Terquavion	6-6	209:49	35.0	35-103	.340	18-55	.327	27-38	.711	7	15	22	3.7	14	0	22	12	2	10	115	19.2
1	JOINER, Jarkel	6-6	214:43	35.8	30-80	.375	10-33	.303	18-23	.783	8	22	30	5.0	7	0	22	7	0	4	88	14.7
30	BURNS JR., D.J.	6-3	137:54	23.0	35-62	.565	0-0	.000	9-18	.500	13	16	29	4.8	21	1	5	14	8	3	79	13.2
14	MORSELL, Casey	6-6	210:07	35.0	25-54	.463	12-29	.414	5-5	1.000	10	20	30	5.0	17	1	3	6	5	5	67	11.2
11	MAHORCIC, Dusan	1-1	13:23	13.4	3-4	.750	0-0	.000	3-6	.500	1	2	3	3.0	3	0	1	1	0	1	9	9.0
5	CLARK, Jack	4-4	107:15	26.8	7-27	.259	3-18	.167	9-10	.900	8	26	34	8.5	10	1	11	1	2	4	26	6.5
21	DOWUONA, Ebenezer	6-2	82:52	13.8	8-15	.533	0-0	.000	1-3	.333	3	9	12	2.0	11	0	1	1	3	2	17	2.8
4	THOMAS, LJ	5-0	58:18	11.7	4-11	.364	2-6	.333	1-2	.500	2	9	11	2.2	7	0	6	3	0	3	11	2.2
23	GANTT, Greg	4-2	94:33	23.6	3-7	.429	1-5	.200	1-2	.500	8	14	22	5.5	11	0	2	4	4	6	8	2.0
24	ROSS, Ernest	6-0	40:28	6.7	3-11	.273	1-5	.200	1-3	.333	1	8	9	1.5	11	1	1	2	0	1	8	1.3
10	PASS, Breon	4-0	26:03	6.5	1-7	.143	0-4	.000	0-0	.000	0	3	3	0.8	3	0	0	2	1	0	2	0.5
22	SNELL, Jordan	1-0	01:09	1.2	0-1	.000	0-0	.000	0-0	.000	0	0	0	0.0	0	0	0	0	0	0	0	0.0
20	NUNNALLY, Alex	1-0	01:09	1.2	0-0	.000	0-0	.000	0-0	.000	0	0	0	0.0	0	0	0	0	0	0	0	0.0
12	GRAHAM, Chase	1-0	01:09	1.2	0-0	.000	0-0	.000	0-0	.000	0	0	0	0.0	0	0	0	0	0	0	0	0.0
13	KEATTS, KJ	1-0	01:09	1.2	0-0	.000	0-0	.000	0-0	.000	0	0	0	0.0	0	0	0	0	0	0	0	0.0
Теа	im										11	7	18									
Tot	al	6	1200		154-382	.403	47-155	.303	75-110	.682	72	151	223	37.2	115	4	74	53	25	39	430	71.7
Op	ponents	6	1200		146-326	.448	32-102	.314	95-127	.748	43	170	213	35.5	101	3	72	78	20	30	419	69.8

#### **Team Statistics**

#### **Team Results**

	NCSU	OPP
Scoring	430	419
Points per game	71.7	69.8
Scoring margin	+1.8	-
Field goals-att	154-382	146-326
Field goal pct	.403	.448
3 point fg-att	47-155	32-102
3-point FG pct	.303	.314
3-pt FG made per game	7.8	5.3
Free throws-att	75-110	95-127
Free throw pct	.682	.748
F-Throws made per game	12.5	15.8
Rebounds	223	213
Rebounds per game	37.2	35.5
Rebounding margin	+1.7	-
Assists	74	72
Assists per game	12.3	12.0
Turnovers	53	78
Turnovers per game	8.8	13.0
Turnover margin	+4.2	-
Assist/turnover ratio	1.4	0.9
Steals	39	30
Steals per game	6.5	5.0
Blocks	25	20
Blocks per game	4.2	3.3
Winning streak	2	-
Home win streak	2	-
Attendance	40432	19774
Home games-Avg/Game	3-13477	3-6591
Neutral site-Avg/Game		0-0

leam Results				
Date	Opponent		Score	Att.
12/02/2022	Pittsburgh	L	60-68	12798
12/10/2022	at Miami (FL)	L	73-80	4880
12/22/2022	Louisville	W	76-64	12446
12/30/2022	at Clemson	L	64-78	5969
01/04/2023	Duke	W	84-60	15188
01/07/2023	at Virginia Tech	W	73-69	8925



# **2022-23 NC STATE MEN'S BASKETBALL TV ROSTER**



**Terquavion Smith** G · 6-4 · 165 · SO Greenville, NC



Jarkel Joiner G · 6-1 · 180 · GR Oxford, MS



J Isaiah Miranda F · 7-1 · 205 · FR Pawtucket, RI



**4** LJ Thomas G · 6-2 · 205 · FR Plant City, FL



**Jack Clark** G · 6-8 · 200 · GR Cheltenham, PA



**Breon Pass** G · 6-1 · 175 · SO Reidsville, NC



**Dusan Mahorcic** F · 6-10 · 235 · GR Belgrade, Serbia



Chase Graham G · 6-1 · 180 · SR Raleigh, NC



**KJ Keatts** G · 5-10 · 155 · FR Cary, NC



Casey Morsell G · 6-3 · 200 · SR Ft. Washington, MD



**Alex Nunnally** G · 6-2 · 180 · SO Cary, NC



**30** DJ Burns F · 6-9 · 275 · GR Rock Hill, SC



Ebenezer Dowuona F · 6-11 · 225 · JR Accra, Ghana



Kevin Keatts Head Coach Sixth Season



Jordan Snell G · 6-2 · 165 · FR Cary, NC



Joel Justus Assistant Coach First Season



**Greg Gantt** F · 6-8 · 210 · R-JR Fayetteville, NC



Kareem Richardson Assistant Coach First Season



**Ernest Ross** F · 6-9 · 195 · SO Alachua, FL



Levi Watkins Assistant Coach First Season