

## 2022-23 @CANESHOOPS GAME NOTES

Miami Athletics Communications • 5821 San Amaro Drive • Coral Gables, FL 33146 • MiamiHurricanes.com Director of Communications: Alex Schwartz • Email: alexschwartz@miami.edu • Phone: 609-802-3674/305-284-3249 Twitter: @CanesHoops | Instagram: @CanesHoops | Facebook: /CanesHoops

#### RARE AIR

Four (4) coaches own at least 150 wins at three-plus DI schools: 4 Jim Larrañaga, John Calipari, Lefty Driesell and Cliff Ellis.

#### MILD MARGINS

Miami is 22-9 in its last 31 ACC games: eight losses are within 9 six, seven are within four, five are within two and three are by one.

#### **BEAST ON THE BOARDS**

Norchad Omier, who is averaging 13.4 RPG in the last five games, is tied for sixth nationally with **12** double-digit rebounding outings. 12

TALENTED IN TRANSITION Per Synergy Sports, Miami is the only team top-20 nationally in both offensive (1.227) and defensive (0.831) PPP in transition. 20

DISHING OUT DIMES The Hurricanes' 23 assists at Florida State were their third-23 most ever in ACC play and fourth-most in Coach L's 12 years.

#### **ALL ALONE**

Jim Larrañaga is the only coach in NCAA history with **100**-plus conference wins in three DI leagues and/or at three DI schools. 100

#### SIGNIFICANT STRIDES

After going 43-69 (.384) in ACC play from 2004-11, Miami is 112-99 (.531) in Jim Larrañaga's 12 seasons, good for the 112 fifth-most ACC wins of any team in the league over that span.

#### WINNING WAYS

Sporting a 712-479 career record, Jim Larrañaga is ninth in victories among active DI coaches and No. 33 all-time (min. **712** victories among active Di ocacino and 1.2.13 five years at DI school). *More on pages* 12-13

#### SERIES SUCCESS

Jim Larrañaga's .750 winning percentage against Pittsburgh is his second-best against any ACC team during his Miami tenure, trailing just an .842 mark (16-3) versus Boston College.

## 2022-23 SCHEDULE

DATE	OPPONENT	
DATE OCT. 30		TIME/SCORE (TV)
NOV. 7	[RV/RV] IUP (EXHIB.) [RV/RV] LAFAYETTE	W, 89-55 (ACCNX)
NOV. 1	[RV/RV] LAPATETTE	W, 67-54 (ACCNX) W, 79-65 (ACCNX)
NOV. 11	[RV/RV] ONC GREENSBORD [RV/RV] FLORIDA A&M	W, 79-65 (ACCNX) W, 87-61 (ACCNX)
Nov. 19	[RV/RV] vs. Providence <sup>^</sup>	W, 74-64 (ESPNews)
Nov. 20	[RV/RV] vs. Maryland <sup>^</sup>	L, 88-70 (ESPN)
NOV. 20	[RV/RV] ST. FRANCIS BROOKI	
Nov. 27	[RV/RV] at UCF	W, 66-64 (ESPNU)
NOV. 30	[RV/RV] RUTGERS+	W, 68-61 (ESPNU)
Dec. 4	[RV/RV] at Louisville*	W, 80-53 (ACCN)
DEC. 7	[RV/RV] CORNELL	W, 107-105 (RSN)
DEC. 10	[RV/RV] NC STATE*	W, 80-73 (RSN)
DEC. 17	[25/25] ST. FRANCIS (PA)	W, 91-76 (RSN)
DEC. 20	[22/22] #6/6 VIRGINIA*	W, 66-64 (ACCN)
DEC. 28	[14/16] VERMONT	canceled (ACCN)
Dec. 30	[14/16] at Notre Dame*	W, 76-65 (ACCN)
Jan. 4	[12/12] at Georgia Tech*	L, 76-70 (RSN)
JAN. 11	[16/15] BOSTON COLLEGE*	W, 88-72 (ESPNU)
Jan. 14	[16/15] at RV/ NC State*	L, 83-81 (OT) (RSN)
JAN. 16	[17/16] SYRACUSE*	W, 82-78 (ACCN)
Jan. 21	[17/16] at RV/RV Duke*	L, 68-66 (ESPN)
Jan. 24	[20/19] at Florida State*	W, 86-63 (ESPNU)
Jan. 28	[20/19] at Pittsburgh*	4 p.m. (ESPNU)
JAN. 31	VIRGINIA TECH*	7 p.m. (ESPNU)
Feb. 4	at Clemson*	3 p.m. (ACCN)
FEB. 6	DUKE*	7 p.m. (ESPN)
FEB. 11	LOUISVILLE*	7 p.m. (ACCN)
Feb. 13	at North Carolina*	7 p.m. (ESPN)
FEB. 18	WAKE FOREST*	2 p.m. (RSN)
Feb. 21		7 p.m. (ESPN/2/U/ACCN)
FEB. 25	FLORIDA STATE*	2/4 p.m. (ESPN/2)
MARCH 4	PITTSBURGH*	6 p.m. (ACCN)
March 7-11	ACC Tournament (Greensboro, N	N.C.) TBD (TBD)
	ome game, played at the Watsco Center in Ce	oral Gables, Fla.
<ul> <li>ACC game</li> <li>Naismith Bas</li> </ul>	ketball Hall of Fame Tip-Off Tournament (Unc	asville Conn.)
	Challenge (Coral Gables, Fla.)	
[XX/XX] - Miami	ranking	
All times Eastern	and subject to change	

### GAME 21 | JAN. 28, 2023 • 4 P.M. ET • PITTSBURGH, PA.



## #20/19 MIAMI HURRICANES [16-4, 7-3 ACC]

Head Coach: Jim Larrañaga (Providence, 1971) Record at UM: 242-145 (12th season), Career Record: 712-479 (39th season)



## PITTSBURGH PANTHERS (14-7, 7-3 ACC)

Head Coach: Jeff Capel (Duke, 1997) Record at UP: 65-76 (fifth season), Career Record: 240-186 (14th season)

#### SERIES HISTORY

All-Time: 25-20 (18-16 since rebirth) | Home: 14-8 | Away: 9-10 | Neutral: 2-2 | Coach L: 9-4 (9-3 at UM) Streak: Won 2 | Last Meeting: 85-64 road win (Feb. 22, 2022) | First Meeting: 43-40 road win (Dec. 26, 1947)

#### **BROADCAST INFORMATION**

ESPNU · Play-by-Play: Jay Alter · Color: Malcolm Huckaby | es.pn/3kxzuAY AM 560 WQAM · Joe Zagacki · audacy.com/stations/wqam | Sirius XM 84

## **NEWS & NOTES**

#### **RIVALRY ROUT**

Miam's 23-point win, 86-63, at Florida State marked the largest road triumph by either side in series history. It was the Seminoles' largest home loss since 12/5/12, when they lost by 25, 72-47, to Florida and their biggest home defeat in ACC play in over 18 years, going back to an 88-56 setback to Duke on 1/22/05. According to KenPom, it was the 11th-most dominant victory by any team in any game all season. Two of Florida State's last three ACC losses by 23-plus points are to Miami, as the Hurricanes earned a 71-47 home triumph on 1/27/13.

#### **ELITE OFFENSE**

Miami currently ranks No.10—it is the only ACC team in the top 15—in KenPom adjusted offensive efficiency with a 117.2 mark. Those numbers are on pace to finish first and second, respectively, in Jim Larrañaga's career. In 2015-16, a season that ended with a Sweet 16 berth, Miami capped the year at No. 11 with a 119.4 figure.

#### **MILESTONE MOMENT**

With a 74-64 victory over Providence, his alma mater, on 11/19/22 in Uncasville, Conn., Jim Larrañaga earned the 700th win in his 39-year head coaching career. He is the 53rd NCAA coach, at any level, to reach 700, including just the 35th with Division I experience and the 34th with at least five years at the DI level. Larrafaga is only the eighth person with ACC head coaching experience to reach that mark. The other seven are Mike Krzyzewski, Jim Boeheim, Roy Williams, Dean Smith, Cliff Ellis, Lefty Driesell and Rick Barnes. Of those, Krzyzewski, Williams and Smith—three of the seven winningest DI coaches of all-time—are the only other three to do so while in the ACC.

#### **HURRICANE HERO**

Jim Larrañaga, a 2023 Naimisth HOF first-time nominee and a UM Sports HOF 2023 inductee, is Miami's all-time leader with 242 victories. His seven 20-win seasons are the most by a Miami coach and over a third of the program's total (19). Coach L has led The U to all four of its 25-win years, five of its 11 NCAA Tournament bids, seven of its 11 wins in the NCAA field, three of its four Sweet 16 trips, its lone Elite Eight berth and a sweep of the 2013 ACC titles.

#### SENSATIONAL 2021-22 SEASON

After making the Elite Eight for the first time last year, the Hurricanes placed co-No. 16 in the Coaches Poll. It marked the fourth-highest such finish in program history, trailing just 2015-16 (No. 8), 2012-12 (No. 10) and 1998-99 (co-No. 12). Miami ended the year at 26-11, good for its third-most wins ever, behind only 2012-13 (29-7) and 2015-16 (27-8).

PITTSBURGH

The Panthers, at 14-7 (7-3) after winning 13 of their last 17, are paced by junior forward Blake Hinson's 16.2 points and 6.4 rebounds per game. Coming off an 11-21 (6-14) year, Pittsburgh placed No. 14 in the ACC preseason poll.

PRO	Jected S'	TARTERS	
<b>ISAIAH WONG</b> 4Yr Jr.   G   6-4   184 Piscataway, N.J. 2022-23: 16.3 ppg, 4.6 rpg, 3.7 apg		CAREER HIGHS           Pts:         36         Stl:         4           Reb:         12         Blk:         3           Ast:         8         Min:         42	NOTES Scored 10+ in 60 of last 73 games (15+ 44x, 20+ 23x); Wooden Award Midseason Top 25 List
<b>JORDAN MILLER</b> <b>5Yr Sr.   G   6-7   195</b> Middleburg, Va. 2022-23: 14.9 ppg, 5.7 rpg, 2.3 apg		CARE EN ISUNCA           Pts:         30         Stl:         7           Reb:         15         Blk:         3           Ast:         7         Min:         48	NOTES Scored 10+ in last 14 games; One of eight in Power Six (lone in ACC) w/ 14.5p, 5.5r, 2.0a, 1.0s
<b>NORCHAD OMIER</b> <b>3Yr So.   F   6-7   248</b> Bluefields, Nicaragua 2022-23: 13.7 ppg, 10.5 rpg, 1.3 apg		CAREER HIGHS           Pts:         35         Stl:         5           Reb:         26         Blk:         6           Ast:         4         Min:         40	NOTES NCAA top 30 & ACC top three in d-d, rpg, orpg, or% & fg%; 2021-22 Sun Belt POY & DPOY
NIJEL PACK 3Yr So.   G   6-0   184 Indianapolis, Ind. 2022-23: 12.3 ppg, 2.5 rpg, 2.5 apg		CARE EN ISUNS           Pts:         35         Stl:         4           Reb:         8         Blk:         2           Ast:         9         Min:         42	NOTES Shooting 47.2% (25/53) on 3Ps in last seven GP; 2021-22 First Team All-Big 12 & Big 12 MIP
<b>WOOGA POPLAR</b> <b>2Yr So.   G   6-5   192</b> Philadelphia, Pa. 2022-23: 7.5 ppg, 2.9 rpg, 1.3 apg		CARE E HIGHS         Stime         6           Pts:         20         Stime         6           Reb:         7         Blk:         2           Ast:         4         Min:         34	NOTES Started all games this year (zero in 2021-22); Career-high 20 points versus St. Francis (PA)

## NUMERICAL ROSTER

NO.	NAME	POS.	HT.	WT.	YR.	CL.	HOMETOWN / LAST SCHOOL
0	AJ Casey	F	6-9	213	1Yr	Fr.	Chicago, III. / Whitney Young
1	Anthony Walker	F	6-9	215	4Yr	Jr.	Baltimore, Md. / Brewster Academy (N.H.)
2	Isaiah Wong	G	6-4	184	4Yr	Jr.	Piscataway, N.J. / Monsignor Bonner (Pa.)
3	Christian Watson	G	6-7	209	1Yr.	Fr.	Lanham, Md. / St. John's College HS (D.C.)
4	Bensley Joseph	G	6-2	207	2Yr.	So.	Arlington, Mass. / Putnam Science Academy (Conn.)
5	Harlond Beverly	G	6-6	200	4Yr	Jr.	Detroit, Mich. / Montverde Academy (Fla.)
10	Filippos Gkogkos	G	6-4	200	4Yr	Jr.	Athens, Greece / International School of Bucharest (Romania)
11	Jordan Miller	G	6-7	195	5Yr	Sr.	Middleburg, Va. / George Mason / Loudoun Valley
12	Favour Aire	С	6-11	215	1Yr.	Fr.	Ekpoma, Nigeria / Bishop McNamara (Md.)
13	Jakai Robinson	G	6-5	208	2Yr	RFr.	Ossining, N.Y. / Rock Creek Christian Academy (Md.)
15	Norchad Omier	F	6-7	248	3Yr.	So.	Bluefields, Nicaragua / Arkansas State / Miami Prep (Fla.)
23	Danilo Jovanovich	F	6-8	219	1Yr.	Fr.	Milwaukee, Wis. / Whitnall
24	Nijel Pack	G	6-0	184	3Yr.	So.	Indianapolis, Ind. / Kansas State / Lawrence Central
32	Thomas Oosterbroek	F	6-8	215	2Yr	So.	Amsterdam, Netherlands / Brentwood School (Calif.)
55	Wooga Poplar	G	6-5	192	2Yr	So.	Philadelphia, Pa. / Math, Civics and Sciences Charter School

## **ALPHABETICAL ROSTER**

NO.	NAME	POS.	HT.	WT.	YR.	CL.	HOMETOWN / LAST SCHOOL
12	Favour Aire	С	6-11	215	1Yr.	Fr.	Ekpoma, Nigeria / Bishop McNamara (Md.)
5	Harlond Beverly	G	6-6	200	4Yr	Jr.	Detroit, Mich. / Montverde Academy (Fla.)
0	AJ Casey	F	6-9	213	1Yr	Fr.	Chicago, III. / Whitney Young
10	Filippos Gkogkos	G	6-4	200	4Yr	Jr.	Athens, Greece / International School of Bucharest (Romania)
4	Bensley Joseph	G	6-2	207	2Yr.	So.	Arlington, Mass. / Putnam Science Academy (Conn.)
23	Danilo Jovanovich	F	6-8	219	1Yr.	Fr.	Milwaukee, Wis. / Whitnall
11	Jordan Miller	G	6-7	195	5Yr	Sr.	Middleburg, Va. / George Mason / Loudoun Valley
15	Norchad Omier	F	6-7	248	3Yr.	So.	Bluefields, Nicaragua / Arkansas State / Miami Prep (Fla.)
32	Thomas Oosterbroek	F	6-8	215	2Yr	So.	Amsterdam, Netherlands / Brentwood School (Calif.)
24	Nijel Pack	G	6-0	184	3Yr.	So.	Indianapolis, Ind. / Kansas State / Lawrence Central
55	Wooga Poplar	G	6-5	192	2Yr	So.	Philadelphia, Pa. / Math, Civics and Sciences Charter School
13	Jakai Robinson	G	6-5	208	2Yr	RFr.	Ossining, N.Y. / Rock Creek Christian Academy (Md.)
1	Anthony Walker	F	6-9	215	4Yr	Jr.	Baltimore, Md. / Brewster Academy (N.H.)
3	Christian Watson	G	6-7	209	1Yr.	Fr.	Lanham, Md. / St. John's College HS (D.C.)
2	Isaiah Wong	G	6-4	184	4Yr	Jr.	Piscataway, N.J. / Monsignor Bonner (Pa.)

NOTE: "YR." indicates number of years as a college student and "CL." indicates athletic class without the 2020-21 season counting towards eligibility

## **COACHING STAFF**

Head Coach: Jim Larrañaga (Providence '71, 12th season) Associate Head Coach: Bill Courtney (Bucknell '92, fourth season) Assistant Coach: DJ Irving (Boston University '14, second season) Assistant Coach: Kotie Kimble (Coastal Carolina '07, first season Director of Basketball Operations: Jeff Dyer (Delaware '14, sixth season, second as DOBO) Associate Director of Basketball Operations: Joe Gimbel (Temple '18, second season Operations Specialist: Jimmy Polisi (Temple '20, first season) Strength & Conditioning Coach: Preston Greene (Clemson '99, first season) Athletic Trainer: Sam Johnson (Grand Valley State [Mich.] '14, second season) Physical Therapist: Tommy Otley (Asbury [Ky.] '17, first season)

## **RETURNERS (9)**

- No. 1 Anthony Walker
- No. 2 Isaiah Wong\* No. 5 Harlond Beverly
- No. 4 Bensley Joseph
- No. 10 Filippos Gkogkos Jordan Miller\*
- No. 11 No. 13 Jakai Robinson
- No. 32 Thomas Oosterbroek
- No. 55 Wooga Poplar
- \* returning starter

## **NEWCOMERS (6)**

- No. 0 AJ Casey
- Christian Watson No. 3
- No. 12 Favour Aire
- No 15 Norchad Omier
- No. 23 Danilo Jovanovich
- No. 24 Nijel Pack

CANESHOOPS GAME 21 .

## FRESHMEN (5)

- No. 0 AJ Casey
- No. 3 Christian Watson
- No. 12 Favour Aire
- No. 13 Jakai Robinson (RFr.)
- No 23 Danilo Jovanovich

## SOPHOMORES (5)

- No. 4 Bensley Joseph
- Norchad Omier (3rd year) No 15
- No. 24 Nijel Pack (3rd year)
- No. 32 Thomas Oosterbroek
- No. 55 Wooga Poplar

## **JUNIORS** [4]

- No. 1 Anthony Walker (4th year)
- Isaiah Wong (4th year) No. 2
- No. 5 Harlond Beverly (4th year)
- No. 10 Filippos Gkogkos (4th year)

## SENIORS (1)

#### No. 11 Jordan Miller (5th year)

### **PRONUNCIATION GUIDE**

Jim Larrañaga: Lare-Uh-NAY-Guh Joe Gimbel: GIMM-Bull Favour Aire: FAY-Vurr (like "Favor") EYE-Ray Filippos Gkogkos: Fill-EEP-Ose GO-Gose Danilo Jovanovich: DAHN-Ih-Low Yo-VAHN-Uh-Vich Norchad Omier: Oh-MEER Thomas Oosterbroek: OAST-Uhr-Brook Nijel Pack: NYE-Juhl (like "Nigel") Wooga Poplar: WUH-Guh POP-Lurr Jakai Robinson: Juh-KYE

## **BY LOCATION**

MARYLAND (2) No. 1 Anthony Walker No. 3 Christian Watson

NEW YORK (1) No. 13 Jakai Robinson

ILLINOIS (1) No. 0 AJ Casey

INDIANA (1) No. 24 Nijel Pack

**MASSACHUSETTS (1)** Bensley Joseph No. 4

MICHIGAN (1) No. 5 Harlond Beverly

NEW JERSEY (1) No. 2 Isaiah Wong

PENNYLVANIA (1) No. 55 Wooga Poplar

VIRGINIA (1) No. 11 Jordan Miller

WISCONSIN (1) No. 23 Danilo Jovanovich

- INTERNATIONAL (4) No. 10 Filippos Gkogkos (Greece) No. 32 Thomas Oosterbroek (Netherlands) No. 15 Norchad Omier (Nicaragua) No. 12 Favour Aire (Nigeria)



## PLAYER SPOTLIGHTS



**#D AJ CASEY** 1Yr Fr. • F • 6-9 • 213 Chicago, III.

	GP-GS	PPG	RPG	APG	MPG			
2022-23	17-0	1.4	1.4	0.2	7.2			
CAREER	17-0	1.4	1.4	0.2	7.2			



#3 CHRISTIAN WATSON 1Yr Fr. • G • 6-7 • 209 Lanham, Md.

	GP-GS	PPG	RPG	APG	MPG
2022-23	9-0	1.9	0.6	0.1	3.6
CAREER	9-0	1.9	0.6	0.1	3.6



#11 JORDAN MILLER 5Yr Sr. • G • 6-7 • 195 Middleburg, Va.

	GP-GS	PPG	RPG	APG	MPG
2022-23	20-20	14.9	5.7	2.3	34.1
CAREER	125-117	12.4	5.9	1.5	31.9



#23 DANILO JOVANOVICH 1Yr Fr. • F • 6-8 • 219 Milwaukee, Wis.

	GP-GS	PPG	RPG	APG	MPG				
2022-23	1-0	0.0	0.0	0.0	2.1				
CAREER	1-0	0.0	0.0	0.0	2.1				




#1 ANTHONY WALKER 4Yr Jr. • F • 6-9 • 215 Baltimore, Md.

	GP-GS	PPG	RPG	APG	MPG
2022-23	20-0	2.9	1.4	0.2	9.4
CAREER	108-18	5.3	2.7	0.5	15.8



#4 BENSLEY JOSEPH 2Yr So. • G • 6-2 • 207 Arlington, Mass.

	GP-GS	PPG	RPG	APG	MPG
2022-23	20-1	5.4	2.3	2.4	22.6
CAREER	56-1	3.4	1.9	1.4	16.6



#12 FAVDUR AIRE 1Yr Fr. • C • 6-11 • 215 Ekpoma, Nigeria

	GP-GS	PPG	RPG	APG	MPG
2022-23	11-0	0.8	0.7	0.0	3.1
CAREER	11-0	0.8	0.7	0.0	3.1




#24 NIJEL PACK 3Yr So. • G • 6-0 • 184

Indianapolis, Ind.									
	GP-GS	PPG	RPG	APG	MPG				
2022-23	19-19	12.3	2.5	2.5	30.8				
CAREER	72-71	14.5	3.4	2.8	32.6				



≠5 HARLUNU BEVERL 4Yr Jr. • G • 6-6 • 200 Detroit, Mich.

	GP-GS	PPG	RPG	APG	MPG
2022-23	20-0	3.5	1.0	1.3	11.8
CAREER	74-20	5.7	2.5	2.2	19.4



#13 JAKAI ROBINSON 2Yr RFr. • G • 6-5 • 208 Ossining, N.Y.

	GP-GS	PPG	RPG	APG	MPG
2022-23	6-0	0.3	0.0	0.2	2.6
CAREER	6-0	0.3	0.0	0.2	2.6



#32 THOMAS OOSTERBROEK 2Yr So. • F • 6-8 • 215 Amsterdam, Netherlands

		,			
	GP-GS	PPG	RPG	APG	MPG
2022-23	-	-	-	-	-
CAREER	4-0	0.3	0.0	0.0	1.0



**#2 ISAIAH WONG 4Yr Jr. • G • 6-4 • 184** Piscataway, N.J.

	GP-GS	PPG	RPG	APG	MPG
2022-23	20-20	16.3	4.6	3.7	33.1
CAREER	115-95	13.9	4.1	2.1	30.7



#10 FILIPPOS GKOGKOS 4Yr Jr. • G • 6-4 • 200 Athens, Greece

	GP-GS	PPG	RPG	APG	MPG
2022-23	1-0	0.0	0.0	0.0	2.0
CAREER	18-0	0.0	0.3	0.0	1.6



#15 NORCHAD OMIER 3Yr So. • F • 6-7 • 248 Bluefields, Nicaragua

	GP-GS	PPG	RPG	APG	MPG
2022-23	20-20	13.7	10.5	1.3	29.3
CAREER	72-70	15.0	11.7	1.1	28.3



**#55 WOOGA POPLAR** 2Yr So. • G • 6-5 • 192 Philadelphia, Pa.

· ····································							
	GP-GS	PPG	RPG	APG	MPG		
2022-23	20-20	7.5	2.9	1.3	21.3		
CAREER	54-20	4.2	1.9	0.7	13.3		

## THE LAST TIME IT HAPPENE

Player Scored 40+ Points Miami Darius Rice (43), vs. Connecticut, 1/20/03 Opponent Sean Singletary (41), vs. Virginia, 3/1/08 Player Scored 35+ Points Miami Isaiah Wong (36), vs. Cornell, 12/7/22 Opponent Xavier Rathan-Mayes (35), vs. Florida State, 2/25/15 Player Scored 30+ Points Miami Isaiah Wong (36), vs. Cornell, 12/7/22 Opponent Josh Cohen (30), vs. St. Francis (PA), 12/17/22 Two Players Scored 20 Points Miami Isaiah Wong (22), Wooga Poplar (20), vs. St. Francis (PA), 12/17/22 Opponent Jesse Edwards (25), Joseph Girard III (21), vs. Syracuse, 1/16/23 Three Players Scored 20+ Points Isaiah Wong (25), Sam Waardenburg (21), Kameron McGusty (20), vs. North Carolina, 1/18/22 Miami Joseph Girard III (26), Jesse Edwards (22), Cole Swider (20), vs. Syracuse, 1/5/22 Opponent 
 Player Scored 20+ Points in a Half

 Miami
 Isaiah Wong (22), first half, vs. Cornell, 12/7/22

 Opponent
 Josh Cohen (20), second half, vs. St. Francis (PA), 12/17/22
 Five (not 5+) Players Scored in Double Figures Mijel Pack (18), Isaiah Wong (18), Wooga Poplar (14), Jordan Miller (12), Norchad Omier (12), at Florida State, 1/24/23 Greg Dolan (19), Chris Manon (18), Nazir Williams (18), Sean Hansen (14), Max Watson (13), vs. Cornell, 12/7/22 Miamìi Opponent Six (not 6+) Players Scored in Double Figures Isaiah Wong (22), Wooga Poplar (20), Bensley Joseph (14), Norchad Omier (14), Anthony Walker (10), vs. St. Francis (PA), 12/17/22 James Karnik (15), Makai Ashton-Langford (13), Frederick Scott (11), Kamari Williams (11), CJ Felder (10), Jay Heath (10), vs. Boston College, 3/5/21 Miami Opponent Seven+ Players Scored in Double Figures (11), Angel Rodriguez (11), Ivan Cruz Uceda (10), Anthony Lawrence II (10), Miami vs. Mississippi State, 11/19/15 Player Grabbed 15+ Rebounds Norchad Omier (16), vs. Syracuse, 1/16/23 Jabari Smith (15), vs. Auburn in NCAA Tournament, 3/20/22 Miami Opponent Player Grabbed 20+ Rebounds Miami Reggie Johnson (20), vs. Florida Atlantic, 3/16/11 Opponent Kelly Wise (21), vs. Memphis, 12/21/00 Two Players Grabbed 10+ Rebounds Nysier Brooks (11) & Elijah Olaniyi (10), vs. Louisville, 1/16/21 Miami **Opponent** Kyle Filipowski (14) & Derek Lively II (10), at Duke, 1/21/23 Three Players Grabbed 10+ Rebounds Mark Richardson (11), Eric Brown (10), Joe Wylie (10) vs. FIU, 3/6/89 Matt Harpring (12), Dion Glover (10), Michael Maddox (10), Georgia Tech, 12/27/97 Miami Opponent Player Had 10+ Assists *Miami* Isaiah Wong (10), vs. St. Francis (PA), 12/17/22 *Opponent* Reece Beekman (10), at Virginia, 2/5/22 Player Had 10+ Blocks Miami Anthony King (10), vs. Florida Atlantic, 11/29/04 Opponent Jarvis Varnado (10), Mississippi State, 12/13/07 Player Had 5+ Blocks Miami Tonye Jekiri (5), vs. Northeastern, 11/27/15 Opponent Dereck Lively II (5), at Duke, 1/21/23 Player Had 5+ Steals Miami Wooga Popolar (6), at Georgia Tech, 1/4/23 Opponent Kadary Richmond (5), at Syracuse, 1/19/21 Player Had a Double-Double Norchad Omier (12 pts, 11 reb), at Florida State, 1/24/23 Kyle Filipowski (17 pts, 14 reb), at Duke, 1/21/23 Miami Opponent Player Had a Triple-Double Miami Bruce Brown, Jr. (10 pts, 11 reb, 10 ast), vs. Gardner-Webb, 11/10/17 Opponent Brendan Haywood (18 pts, 14 reb, 10 blk), North Carolina, 12/4/00 Two Players Had Double-Doubles Keith Stone (12 pts, 18 reb) & Isaiah Wong (27 pts, 12 reb), at Virginia Tech, 2/19/20 RaiQuan Gray (10 pts, 11 reb) & Malik Osborne (11 pts, 10 reb), at Florida State, Miami Opponent

1/27/21 Hit Last-Second Shot to Win

Jordan Miller, vs. Boston College in ACC Tournament, fast-break layup at the buzzer Miami off a 50-foot pass to win, 71-69 (OT), 3/10/22

RayQuan Evans, at Florida State, two free throws with 0.8 seconds remaining to win, 65-64, 1/11/22 Opponent

Team Scored 100+ Points Miami 107, vs. Cornell, 12/7/22 Opponent 105, vs. Cornell, 12/7/22

Team Scored 90-99 Points Miami 91, vs. St. Francis (PA), 12/17/22 Opponent 96, vs. Alabama in ESPN Events Invitational, 11/28/21

Team Scored 50 Points in a Half 54, first half, at Florida State, 1/24/23 Miami Opponent 53, second half, vs. Cornell, 12/7/22

Team Shot 50 Percent in Both Halves .606 (20-33) / .500 (11-22), at Florida State, 1/24/23 .538 (21-39) / .500 (20-40), vs. Cornell, 12/7/22 Miami Opponent

Team Shot 60 Percent in a Half .606 (20-33), first half, at Florida State, 1/24/23 .625 (15-24), first half, vs. Maryland in Naimsith HOF Tip-Off Tournament, 11/20/22. Miami Opponent

 Team Shot 60 Percent in Both Halves

 Miami
 .600 (15/25) / .607 (17-28), vs. Boston College, 1/11/23

 Opponent
 .640 (16-25) / .615 (16-26), vs. Villanova in NCAA Tournament, 3/24/16

Team Shot 70 Percent in a Half .720 (18-25), second half, vs. Middle Tennessee in Diamond Head Classic, 12/25/17 Miami

 Team Shot 60 Percent in a Game

 Miami
 .604 (32-53), vs. Boston College, 1/11/23

 Opponent
 .600 (30-50), vs. Maryland in Naimsith HOF Tip-Off Tournament, 11/20/22

Team Shot Under 30 Percent in a Game *Miami* .279 (17-61), at Louisville, 1/7/20 *Opponent* .298 (17-57), at Louisville, 12/4/12

Team Shot 60 Percent on 3-Pointers in a Game .667 (12-18), vs. Boston College, 1/11/23 .600 (12-20), vs. Florida State, 1/27/19 Miami Opponent

 Team Won by 50+ Points

 Miami
 50, vs. Nova Southeastern (108-58), 11/16/09

 Opponent
 53, vs. Notre Dame (126-73), 2/22/86

Team won by 40-49 Points 
 Miami
 49, vs. Western Carolina (92-43), 11/11/16

 Opponent
 41, at North Carolina (105-64), 1/31/07

 Team Won by 30-39 Points

 Miami
 31, vs. Coppin State (91-60), 12/21/19

 Opponent
 32, vs. Alabama in ESPN Events Invitational (96-64), 11/28/21

#### Overtime

71-69 (OT), vs. Boston College in ACC Tournament, 3/10/22 83-81 (OT), at NC State, 1/14/23 Miami won in overtime Miami lost in overtime

#### Rankings

Miami defeated a ranked opponent Miami lost to a ranked opponent Miami defeated a top-10 opponent Miami lost to a top-10 opponent Miami defeated a top-five opponent Miami lost to a top-five opponent

66-64, vs. No. 6 Virginia, 12/20/22 76-50, vs. No. 3 Kansas in NCAA Tournament, 3/27/22 66-64, vs. No. 6 Virginia, 12/20/22 76-50, vs. No. 3 Kansas in NCAA Tournament, 3/27/22 76-74, at No. 2 Duke, 1/8/22 76-50, vs. No. 3 Kansas in NCAA Tournament, 3/27/22

#### Comebacks

Miami won when down 10+ points Miami lost when up 10+ points Miami won when down 15+ points Miami lost when up 15+ points Miami won when down 20+ points Miami won when down at halftime Miami lost when up at halftime Miami won when down 10+ at halftime Miami lost when up 10+ at halftime

82-78 (down 11), vs. Syracuse, 11/16/23 80-76 (up 11), vs. No. 7 Duke in ACC Tourn., 3/11/22 80-73 (down 16), vs. NC State, 12/10/22 90-73 (up 15), at Louisville, 1/6/19 58-54 (down 20), vs. Purdue, 12/8/20 92-78 (down 20), vs. Purdue, 12/8/20 82-78 (down 4), vs. Syracuse, 11/16/23 76-50 (up 6), vs. No. 3 Kansas in NCAA Tourn., 3/27/22 75-72 (down 11), at Syracuse, 3/5/22 77-73 (up 10), vs. Yale at AmericanAirlines Arena, 12/1/18

## THE LAST TIME A MIAMI FRESHMAN...

Scored 30 Points: Bruce Brown Jr. (30), vs. North Carolina, 1/28/17 Scored 20+ Points: Isaiah Wong (27), at Virginia Tech, 2/19/20 Perfect from Field (5+ att): Reggie Johnson (RS), 8-of-8, vs. Wake Forest, 3/11/10 Perfect from F1 (3+ att): Anthony Lawrence II, 4-of-4, vs. Notre Dame, 2/3/16 Perfect from FT Line (5+ att): Isaiah Wong, 14-of-14, at Virginia Tech, 2/19/20 10+ Rebounds: Isaiah Wong, 12, at Virginia Tech, 2/19/20 10+ Assists: Bruce Brown, Jr., 10, vs. South Carolina, 1/5/21 5+ Steals: Farl Timberlake, 5, vs. North Carolina, 1/5/21 **5+ Steals:** Earl Timberlake, 5, vs. North Carolina, 1/5/21 **4+ Blocks:** Raphael Akpejiori, 4, vs. McNeese State, 11/24/10 **Double-Double:** Isaiah Wong (27 pts, 12 reb), at Virginia Tech, 2/19/20 **Triple-Double:** Bruce Brown Jr. (11 pts, 11 reb, 10 ast), vs. South Carolina State, 12/6/16

CANESHOOPS GAME 21 4

#### TEAM STREAKS (\* = INCLUDES PRIOR SEASON[S]) (^ = ONLY PRIOR SEASONS)

Overall	Won 1	Non-Con	Won 5	Making More 3Ps	Won 1
Home	Won 11	Non-Con Home	Won 10*	Making Fewer 3Ps	Lost 1
Away	Won 1	Non-Con Away	Won 5*	Outrebounding Opp.	Won 23*
Neutral	Lost 1	vs. Ranked	Won 1	Opp. Outrebounds	Lost 3
ACC	Won 1	Overtime	Won 1 <sup>^</sup>	Scoring 70-Plus	Won 2
ACC Home	Won 4	Up at Half	Won 9	Allowing 70-Plus	Won 1
ACC Away	Won 1	Down at Half	Won 1	4-Plus Score 10-Plus	Won 2

## 2022-23 STARTING LINEUPS (2)

~ Miller/Omier/Pack/Poplar/Wong: 19x, 15-4 record, most recent: 1/24/23 at Duke

~ Joseph/Miller/Omier/Poplar/Wong: 1x, 1-0 record, most recent: 12/17/22 vs. St. Francis (PA)

### BEATING THE BLUE BLOODS (MORE ON PAGE 9)

During Jim Larrañaga's 12 seasons, the Hurricanes are 14-19 against Duke (7-9) and North Carolina (7-10), tied for the second-most wins–Virginia is 17-17 and Duke is 14-12–by any school against those two teams since 2011-12. Miami has a win over at least one of them in nine of Coach L's 11 years, including each of the first seven, topping both in 2012-13 (four total), 2016-17 and 2021-22. Before his arrival, Miami was 4-31 all-time (2-20 in its ACC era) against the two. The Hurricanes are the only team with at least seven victories over those schools by double digits since 2011-12 (only Duke [six] and Virginia have five) and one of two teams, alongside Duke, with six road wins against the two since then. Miami is also the only team with at least five triumphs by 15-plus (just Louisville and North Carolina have even three), the only team with three decisions by 20-plus (only NC State and Ohio State have even two) and the only team with three wins by 25-plus (no one else has two). Duke's most lopsided loss of the last 11 years is to Miami (90-63 on 1/23/13) and it is the third-largest loss ever for an AP No. 1 team. North Carolina's third- and fifth-most lopsided defeats of that stretch are to the Hurricanes (85-57 on 1/18/22 and 87-61 on 2/9/13). In 2012-13, Miami became the first team to beat both schools by 20-plus since Maryland did so in 1974-75.

## **QUITE THE COACH**

Jim Larrañaga is one of 14 active coaches with 700 victories, including one of nine at the DI level. He is the 53rd of 54 NCAA coaches all-time to reach 700, including the 35th with DI experience and the 34th with at least five years at that level. Coach L is No. 12 all-time in total victories while serving as an ACC head coach with 242, No. 12 in ACC victories (regular season and ACC Tournament) with 124 and No. 10 in ACC league wins with 112, all third-most among active coaches. In addition, Larrañaga, John Calipari, Lefty Driesell and Cliff Ellis are the only four coaches in history with 150-plus wins at three DI schools, while just 24 coaches (eight active) have logged even 100-plus victories at three DI schools (enterig 2022-23). Coach L is also among the 17 coaches (eight active) with 200-plus wins at two DI institutions. One of just 22 active DI head coaches who has led a program to the Final Four, Larrañaga (12-10) is among just 32 active head coaches with multiple NCAA Tournament berths and a winning percentage over .500, just 18 of whom have double-digit such appearances. He is also, per ESPN Stats & Info, the only DI coach to take two different schools to the Elite Eight as a double-digit seed.

### EXCEEDING EXPECTATIONS

In eight of Jim Larrañaga's 11 years, Miami has placed higher in the final ACC standings than it was picked in the preseason poll. Six times, it finished multiple spots above its preseason spot, including four-plus places higher thrice, with an eigh-spot jump in 2021-22. Only once, during a 2020-21 season in which the Hurricanes led all Power Five teams with 113 games missed due to injury, has Miami ended the year more than one spot below its preseason expectation.

Year	Pre	Final	Mar.	Year	Pre	Final	Mar.	Year 2013-14 2012-13 2011-12	Pre	Final	Mar.
2021-22	12th	4th	+8	2017-18	4th	t-3rd	+1	2013-14	12th	10th	+2
2020-21	7th	13th	-6	2016-17	9th	t-7th	+2	2012-13	5th	1st	+4
2019-20	9th	t-10th	-1	2015-16	5th	t-2nd	+3	2011-12	5th	t-4th	+1
2018-19	10th	t-11th	-1	2014-15	10th	t-6th	+4				

### MIAMI'S RECORD WHEN...

Record All games Home Away Neutral November December January February March April	<b>2022-2</b> All 16-4 11-0 4-3 1-1 7-1 6-0 3-3 - - -	<b>ACC</b> 7-3 4-0 3-3 - 4-0 3-3 - - 4-0 3-3 -	65-67 41-30 56-18 56-15 44-47 49-39 37-25	ĂCC
vs. Top-10 opponents vs. Top-25 (includes top-10) vs. RV opponents vs. Teams over .500 on gameday vs. Teams under .500 on gameday vs. Teams at .500 on gameday While UM in Top 10 While UM in Top 25 (includes top 10) While UM is RV (only) In Top-25 matchups In Top-10 matchups	1-0 1-0 9-2 9-4 4-0 3-0 - 6-3 9-1 1-0	1-0 1-0 4-3 2-0 1-0 - 5-3 2-0 1-0 -	25-60 19-16 149-126 60-14 33-5 21-10 64-28 68-25 9-10	9-20 17-46 11-10 78-85 26-12 8-2 9-7 34-20 31-15 7-6 0-2

~Note: above rankings records include teams that were top-25/top-10/ RV in either poll, with precedence given to the team's higher ranking ~Note: 0-0 teams playing their first game are considered .500 on this list

Leading at halftime Trailing at halftime In overtime games Single overtime Double overtime Triple overtime Leading w/2:00 left in regulation Trailing w/2:00 left in regulation Trailing w/2:00 left in regulation	9-0 6-3 1-1 - - 15-1 0-2 1-1	<b>4-0</b> 3-2 <b>0-1</b> - - 7-1 <b>0-1</b> 0-1	177-28 53-105 12-12 12-12 7-11 3-1 1-0 222-17 15-123 5-5	76-21 31-71 5-7 8-7 5-6 2-1 1-0 100-12 10-82 2-5
UM shoots 50% or better from field UM shoots 40-49.9% from field Opp. shoots 50% or better from field Opp. shoots 40-49.9% from field Opp. shoots 40-49.9% from field UM shoots 70% or better from line UM shoots under 70% from line UM makes more 3-point FGs UM makes fewer 3-point FGs 3-point FGs are even 4 - Canes in double figures 2 or fewer Canes in double figures	9-1 5-1 2-2 9-3 5-0 11-3 5-1 10-2 5-2 1-0 9-1 7-2 0-1	<b>4-1</b> <b>1-2</b> <b>1-0</b> <b>4-3</b> 2-0 <b>5-2</b> 2-1 <b>5-2</b> <b>2-1</b> <b>5-1</b> <b>2-1</b> 0-1	100-12 116-56 26-77 23-55 108-68 111-22 156-80 86-65 134-51 82-74 26-20 129-39 90-57 23-49	38-7 62-42 12-50 14-33 56-51 42-15 76-58 36-41 63-41 38-51 11-7 57-30 44-35 10-34
Outrebounding opponent Opponent outrebounds UM Tied in rebounds UM records 10 or more steals UM records 15 or more assists UM records 15 or more assists UM commits fewer than 15 turnovers UM commits 15 or more turnovers UM commits fewer turnovers than opp. UM commits more turnovers than opp. Tied in turnovers		6-0 0-3 1-0 2-1 5-2 5-0 2-3 5-2 2-1 3-2 4-1	148-39 83-104 11-2 42-19 200-126 96-14 146-131 206-121 36-24 147-64 76-59 19-22	46-12 66-87 97-79 15-20
Games decided by 3 points or fewer Games decided by 4-9 points Games decided by 10-19 points Games decided by 20-29 points Games decided by 30-39 points Games decided by 40+ points Playing in morning Playing in afternoon (12-4:59 p.m.) Playing in evening (5 p.m. or later) Note above game times are based of	3-2 3-1 6-1 4-0 - - 5-3 11-1 ff local tin	1-2 2-1 2-0 2-0 - - 3-2 4-1	39-30 71-47 83-47 35-17 12-4 2-0 6-1 81-57 155-87	21-22 43-34 33-30 15-10 0-3 - 44-38 68-61
~Note: above game times are based of UM scores 49 points or fewer UM scores 50-59 points UM scores 60-69 points UM scores 80-89 points UM scores 80-89 points UM scores 100 or more points Opponent scores 39 points or fewer Opponent scores 40-49 points Opponent scores 60-69 points Opponent scores 60-69 points Opponent scores 80-89 points Opponent scores 80-89 points Opponent scores 90-99 points Opponent scores 90-99 points Opponent scores 90-99 points	- - 4-1 4-2 6-1 1-0 1-0 - - 3-0 8-1 4-1 0-2 - 1-0	- at gan - 1-1 1-1 5-1  1-0 3-1 3-1 0-1 	2-8 12-53 56-44 97-32 55-7 17-1 3-0 2-0 29-2 74-40 51-50 14-30 2-9 1-1	1-6 6-35 29-25 44-27 25-5 6-1 1-0 - 14-2 25-9 37-26 27-31 8-24 1-6 0-1
	•			_ /

CANESHOOPS GAME 21

## 2022-23 ACC PRESEASON POLL

Miami finished fourth in the ACC preseason poll, tied with 2017-18 and 2008-09 for the highest mark in program history. It also earned multiple firstplace votes for the first time ever. The full predicted order of finish is below, with first-place votes in parenthesis.

 1. North Carolina (90), 1504
 6. Notre Dame, 971
 11. Clemson, 528

 2. Duke (2), 1339
 7. Virginia Tech (1), 921
 12. Louisville, 477

 3. Virginia (6), 1310
 8. Syracuse, 700
 13. Boston College, 368

 4. Miami (2), 1138
 9. Wake Forest, 672
 14. Pittsburgh, 320

 5. Florida State, 1064
 10. NC State, 548
 15. Georgia Tech, 260

## NOT MANY LIKE LARRAÑAGA

Jim Larrañaga is among the 14 active DI head coaches with coach of the year honors at three-plus DI schools. Of those, he is one of nine with at least five total honors. The full list, noted with total honors, is below.

- ~ Dana Altman, Oregon, 7x total
- ~ Rick Barnes, Tennessee, 6x total
- ~ Bob Huggins, West Virginia, 5x total

~ Chris Holtmann, Ohio State, 3x total

- ~ John Calipari, Kentucky, 10x total ~ Jim Larrañaga, Miami, 5x total
- ~ Mick Cronin, UCLA, 3x total
- ~ Thad Matta, Butler, 5x total
- ~ Kermit Davis, Ole Miss , 4x total
- ~ Ed DeChellis, Navy, 4x total
- ~ Bruce Pearl, Auburn, 6x total ~ Rick Pitino, Iona, 5x total

~ Cliff Ellis, Coastal Carolina, 5x total ~ Herb Sendek, Santa Clara, 3x total Thirteen of these 14 individuals—all except Bruce Pearl—have claimed recognitions in three different leagues, as has Georgia's Mike White, making Larrañaga one of 14 active DI head coachees to do so.

## **CARDIAC CANES**

The Hurricanes notched 13 wins when trailing in the second half last season, all of which are listed below. In nine of those games, Miami, at some point, faced a deficit of seven-plus points, including a deficit of 13-plus in five.

Date	Opponent	Halftime	Top Deficit	Final
11/26/21	vs. North Texas	28-40 (-12)	14 (1H, 0:58)	W, 69-63
12/1/21	at Penn State	29-23 (+6)	5 (2H, 12:14)	W, 63-58
12/4/21	Clemson*	34-40 (-6)	9 (2H, 5:02)	W, 80-75
12/12/21	vs. Fordham	35-37 (-2)	4 (2H, 18:57)	W, 72-66
12/29/21	NC State*	40-41 (-1)	8 (2H, 12:27)	W, 91-83
1/5/22	Syracuse*	30-44 (-14)	18 (1H, 0:59)	W, 88-87
1/8/22	at #2 Duke*	32-32 (0)	8 (1H, 14:49)	W, 76-74
1/26/22	at Virginia Tech*	36-31 (+5)	6 (2H, 6:35)	W, 78-75
2/9/22	Georgia Tech*	34-36 (-2)	14 (1H, 5:56)	W, 79-70
2/12/22	at RV/#25 Wake*	33-40 (-7)	13 (1H, 3:11)	W, 76-72
3/5/22	at Syracuse*	26-37 (-11)	18 (2H, 17:32)	W, 75-72
3/10/22	vs. Boston Coll.	34-32 (+2)	7 (1H, 15:41)	W, 71-69 (OT)
3/18/22	vs. #21/22 USC	31-20 (+11)	4 (2H, 14:42)	W, 68-66

This season, the Hurricanes own six victories when facing a second-half deficit, all of which are listed below. In three of those games, Miami faced a deficit of 11-plus points in the second half.

Date	Opponent	Halftime	Top Deficit	Final
11/7/22	Lafayette	28-30 (-2)	4 (1H, 11:13)	W, 67-54
11/11/22	UNC Greens.	33-34 (-1)	7 (1H, 3:46)	W, 79-65
11/30/22	Rutgers	33-34 (-1)	11 (2H, 16:39)	W, 68-61
12/10/22	NC State*	34-43 (-9)	16 (1H, 8:07)	W, 80-73
12/30/22	at Notre Dame*	33-34 (-1)	3 (1H, 0:49)	W, 76-65
1/16/22	Syracuse*	34-38 (-4)	11 (2H, 14:44)	W, 82-78

Since the first game listed above (11/26/21 vs. North Texas), the Hurricanes are 8-8 when trailing by double digits. Additionally, since 2/9/22 against Georgia Tech, Miami is 9-3 when trailing at halftime.

## THE U TO THE LEAGUE

Miami is one of 27 schools–six are in the ACC–with both four-plus NBA Draft choices over the past six years and a player picked in at least three of those five drafts. In 2017, Davon Reed went No. 32 to the Phoenix Suns. In 2018—the third time Miami has had two players selected, along with 1968 and 1970—Lonnie Walker IV went No. 18 to the San Antonio Spurs and Bruce Brown Jr., went No. 42 to the Detroit Pistons. In 2019, Dewan Hernandez went No. 59 to Toronto Raptors, then the reigning NBA champions.

## HERE TO STAY

Miami, per Stadium's Jeff Goodman, was one of nine DI programs that did not have a scholarship player enter the transfer portal during/after the 2021-22 season, alongside Army West Point, Gonzaga, Grambling State, Kansas, LIU Brooklyn, Rutgers, St. John's and Texas A&M-Corpus Christi. Only three of them (Miami, Army West Point and Gonzaga) also had no scholarship transfers in women's basketball.

It also marked the fifth time in six years (2016-22) no Miami scholarship letter winner—a player who appeared in a game—transferred to another school. Among ACC schools, Florida State has even had three such occurrences, while only Louisville, North Carolina and Virginia have even two. Just five Hurricane scholarship letter winners have transferred over the past six years, tied with Florida State for the fewest among ACC schools. Nine of the other 13 teams had 10-plus transfers, including four with 16plus. The average ACC school has lost 11.9 scholarship letter winners to transfer over the past six years, greater than double Miami's mark.

## LARRAÑAGA'S LONGEVITY

Jim Larrañaga is tied for No. 19 all-time (min. 10 years at a DI school) with 39 years as a head coach and is one of just 21 total individuals to reach that figure. Just five such coaches are active, as Larrañaga trails just Jim Boeheim (47), Cliff Ellis (45) and Bob Huggins (41), while Greg Kampe is also in his 39th year. In addition, Larrañaga's 1,171 games coached entering the 2022-23 season place him No. 14 all-time (min. 10 years at a DI school). That mark is good for fourth among active DI coaches, behind only Boeheim (1,424), Ellis (1,357) and Huggins (1,315).

## **10 COMMITMENTS OF MIAMI BASKETBALL**

Prior to each practice, 10 poster boards are placed on the baseline, each featuring one commitment of Miami basketball. The 10 are as follows:

- $\sim$  We will set our defense every time.
- $\sim$  We will pressure the man with the ball.
- ~ We will pack the lane to prevent penetration.
- ~ We will contest all shots, hands high. Without fouling.
- ~ We will block out, rebound and run.
- ~ We will run for layups and open threes.
- ~ We will share the ball.
- ~ We will penetrate the defense.
- ~ We will create good shots both inside and outside.

~ We will attack the offensive boards.

## PERFECTION

The Miami men's basketball team posted its first perfect Graduate Success Rate (GSR) in 2018 and then repeated the feat in 2019, 2020, 2021 and 2022. The Hurricanes' 100 score was at least 11 points above the national average, regardless of sport, each year. In addition, University of Miami student-athletes as a whole tallied a 93 in 2022, the 10th time in 11 years and seventh in a row the Hurricanes posted a figure of 90-plus.

## PRIME PROGRAM

During Jim Larrañaga's first 11 seasons (2011-22), Miami had the fifth-most victories (226) of any school in the ACC for that full stretch. The Hurricanes also had the fourth-most road wins (62) and the fourth-most victories away from home (102) of any such team. In league play, Miami owned the fifth-most total triumphs (105) and co-fourth-most road wins (42) during that span.

## HALL CALLS

Jim Larrañaga will be on the Naismith Memorial Basketball Hall of Fame ballot for the first time in 2023. He is one of nine first-time North American nominees, alongside three other coaches (John Beilein, Gregg Popovich and Stan Spirou) and five players (Pau Gasol, Dirk Nowitzki, Tony Parker, Dwyane Wade and John Williamson). In addition, Larrañaga will be inducted into the University of Miami Sports Hall of Fame in the spring of 2023.

## QUALITY QUARTET

Miami entered 2022-23 with four players who have a 30-point showing in their careers: Jordan Miller (one), Norchad Omier (three), Nijel Pack (three) and Isaiah Wong (one). The only other ACC school with four such individuals to begin the season was NC State.

Miller (10.0), Omier (17.9), Pack (17.4) and Wong (15.3) all averaged 10-plus points per game last season (60.6 total). North Carolina, NC State and Virginia are the only other ACC teams with four players who averaged double figures at the DI level last year.

In addition, Miami is the lone team in the ACC that has three players on its roster who averaged 15-plus points per game in 2021-22 and the only ACC team with two players who averaged 17-plus points per contest.

## **MAJOR MINUTES**

Jordan Miller is one of nine ACC players who entered 2022-23 with at least 100 appearances and 95 starts as a collegian. The full list, sorted by total games played, features Virginia's Kihei Clark (128 GP/108 GS), North Carolina's Leaky Black (128/97), Wake Forest's Tyree Appleby (122/98), Virginia Tech's Justyn Mutts (119/107), Virginia's Jayden Gardner (116/114), NC State's Jarkel Joiner (114/101), Pittsburgh's Nike Sibande (111/103), Miller (105/95), and North Carolina's Armando Bacot (100/99).

## ATHLETIC ACCOMPLISHMENTS

Norchad Omier, who is a team-best plus-4.5 in wingspan (6-11.5), has a max bench press of 275 pounds, 15 more than any teammate. In second, at 260, is Jordan Miller who paces Miami in standing vertical jump (36), one-step vertical jump (41) and high touch (11-11.5). Anthony Walker leads the way in max power clean (240) and ties Bensley Joseph for the max front squat (250). Favour Aire tops Miami in height (6-11), wingspan (7-3) and reach (110), while Wooga Poplar owns a team-best max-rep chin-up count of 23.

## PRESEASON PLAUDITS

Jon Rothstein tabbed Isaiah Wong as a Preseason Third Team All-American and he was one of 20 players on the NABC Player of the Year Watch List. Wong claimed Preseason First Team All-ACC and Jerry West Award Watch List reognitions for the second year in a row, while Field of 68 labeled him the nation's No. 19th player. Field of 68 put Nijel Pack at No. 34 on the list, making Miami one of eight schools with multiple top-35 players, joining Baylor, Duke, Gonzaga, Houston, Kansas, North Carolina and UCLA. Both players were also on the Naismith Trophy and Wooden Award Watch Lists. In addition, Norchad Omier made the Karl Malone Award Watch List.

## HAPPY AT HOME

The Hurricanes are 136-48 (.739) at the Watsco Center in Jim Larrañaga's 12 seasons at the helm, including 86-28 (.754) over their last 114 outings. A year-by-year breakdown is below. As a whole, Miami is 231-92 (.715) at the Watsco Center, which opened as the Miami Convocation Center Jan. 4, 2003. Prior to Coach L's arrival, the Hurricanes were 95-44 (.683) there.

|--|--|

## 2022-23 PRO CANES (25)

Team

**Denver Nuggets** 

**Denver Nuggets** 

Los Angeles Lakers

NBA (3)	
Name	Letter Years
Bruce Brown Jr.*	2016-18
Davon Reed*	2013-17
Lonnie Walker IV*	2017-18

#### International (22)

international (ZZ)			
Name	Letter Years	Team	Country
Rion Brown*	2010-14	Nanterre 92	Italy
Ivan Cruz Uceda*	2014-16	Lenovo Tenerife	Spain
Guillermo Diaz	2003-06	Cangrejeros de Santurce	Puerto Rico
Deng Gak*	2018-22	Valmiera Glass Vidzemes Aug	jstskola Latvia
Julian Gamble*	2008-11; 12-13	Bnei Ofek Dist Herzliya	Israel
Gary Hamilton	2002-06	Sendai 89ers	Japan
Dewan Hernandez*	2016-18	Wonju DB Promy	South Korea
Ebuka Izundu*	2015-19	KK FMP Belgrade	Serbia
Tonye Jekiri*	2012-16	Fenerbahçe Basketbol	Turkey
DeQuan Jones*	2008-12	Nishinomiya Storks	Japan
Kenny Kadji*	2011-13	Hapoel Unet Holon	Israel
Shane Larkin*	2011-13	Anadolu Efes S.K.	Turkey
Anthony Lawrence II*	2015-19	Seahorses Mikawa	Japan
Sheldon Mac*	2014-16	Gladiadores de Anzoáteg	ui Venezuela
Kameron McGusty*	2019-22	UCC Assigeco Piacenza	Italy
Trey McKinney Jones*	2011-13	Gunma Crane Thunders	Japan
Charlie Moore*	2021-22	Belfius Mons-Hainaut	Belgium
Kamari Murphy*	2015-17	GTK Gliwice	Poland
Angel Rodriguez*	2014-16	Liège Basket	Belgium
Keith Stone*	2019-20	Elitzur Shomron	Israel
DJ Vasiljevic*	2016-20	Sydney Kings	Australia
Sam Waardenburg*	2017-20; 21-22	Cairns Taipans	Australia

\* asterisk indicates the individual played for Jim Larrañaga at Miami

Four former Miami players won league titles in 2020-21, led by Shane Larkin doing so in both Turkey and the prestigous EuroLeague. Trey McKinney Jones claimed playoff MVP in his team's run to a Japanese crown, while Rion Brown (Slovenia) and Julian Gamble (Italy) also earned trophies. The following year, in 2021-22, three Miami alumni claimed championships, with Larkin again winning the EuroLeague title and both Angel Rodriguez (Puerto Rico) and DJ Vasiljevic (Australia) doing so in their native domestic leagues.

## @CANESHOOPS GAME 21

## 2022-23 DUNK COUNTER (61)

Name	Total	Single-Game High		
Norchad Omier	22	4 (vs. Florida A&M, 11/15/22)		
Wooga Poplar	12	3 (vs. Florida A&M, 11/15/22)		
Isaiah Wong	8	1* (most recent vs. at NC State, 1/14/23)		
Jordan Miller	7	2* (most recent at Georgia Tech, 1/4/23)		
Harlond Beverly	5	2 (vs. Syracuse, 1/16/23)		
Anthony Walker	3	1* (most recent vs. Cornell, 12/7/22)		
AJ Casey	2	1* (most recent at Louisville, 12/4/22)		
Favour Aire	1	1 (vs. St. Francis Brooklyn, 11/23/22)		
Bensley Joseph	1	1 (vs. Florida A&M, 11/15/22)		
After Miemi had just one three duply showing in 2021.22 (Antheny Malker				

After Miami had just one three-dunk showing in 2021-22 (Anthony Walker vs. Georgia Tech on 2/9/22), it got four from Norchad Omier and three from Wooga Poplar on 11/15/22 against Florida A&M and totaled nine in the win.

## DOMINANT DEFENSIVE DISPLAY

Miami limited Louisville to 29.8 percent (17-of-57) shooting in its 80-53 road win on 12/4/22. It marked the first time the Hurricanes held a foe under 30 percent since 11/22/17, when La Salle shot 28.8 percent (15-of-52) in a neutral-site game in Reading, Pa. Miami last kept an ACC foe under that mark on 2/17/16 when Virginia Tech logged a 29.6 percent (16-of-54) ledger, last did so in a true road game on 12/22/15 at La Salle (29.8 percent; 17-of 57) and last did so in an ACC road game on 1/18/14 at Georgia Tech (29.5 percent; 13-of-44).

## **OUTSTANDING OFFENSIVE OUTING**

Miami dropped 107 points in the win over Cornell on 12/7/22, its most since 11/16/09 versus Nova Southeastern (108) and most agaisnt a DI foe since 3/2/89 against Savannah State (107). It marked the fourth time Miami scored in triple digits at the Watsco Center, including the second versus a DI team. Cornell's 105 points broke the prior vistor record of 98 (twice) and marked the top total in regulation versus the Hurricane in any game since 1/3/07 at third-ranked North Carolina (105). The matchup also snapped a 457-game streak of DI teams winning when posting 105-plus points in regulation. In addition, Miami's 66 first-half points set a program record in a half in its ACC era (since 2004-05), eclipsing the mark set on 11/16/09 against Nova Southeastern (61).

## WONG'S WONDERFUL WEEK

Isaiah Wong scored a career-high 36 points versus Cornell (12/7/22), becoming the first Hurricane to eclipse 30 since Sheldon McClellan on 11/25/14 at Charlotte (31) and logging the top total by a Miami player since Jack McClinton on 3/21/08 versus St. Mary's (38) in the NCAA Tournament Round of 64 in Little Rock, Ark. Wong, who became the first Power Six player this season with a 36-point showing, tallied 22 first-half points, tied for the ninth-most in a frame in Miami's ACC era (since 2004-05) and the highest total since Kameron McGusty in the second half on 1/21/19 against Coppin State (22).

Wong followed that with 22 points and a then-career-best eight assists against NC State (12/10/22), helping Miami rally back from a 16-point deficit. Wong averaged 29.0 points, 6.0 rebounds and 7.0 assists per game on the week, shooting 63.3 percent (19-of-30) overall, 58.3 percent (7-of-12) from deep and 92.9 percent (13-of-14) at the line, while committing just one turnover. Amongst other nationwide honors, he became the first Hurricane since Shane Larkin on 2/5/13 to win USBWA Oscar Robertson National Player of the Week, as well as the 11th Miami player to claim ACC Player of the Week plaudits.

## **MIAMI CAREER LEADERBOARDS**

Scoring				
Rank	Name	Years	Games	Total
1.	Rick Barry	1962-65	77 GP	2,298 PTS
T-9.	Dennis Burns	1985-89	119 GP	1,594 PTS
T-9.	Isaiah Wong	2019-pres.	115 GP	1,594 PTS
Field-Go Rank 1. 2. 3.	bal Percentage (min. 4 Name Norchad Omier Jordan Miller Eric Brown	4 FGM per game) Years 2022-pres. 2021-pres. 1985-89	FGM-FGA 108-181 260-474 805-1504	Pct. .597 .549 .535

## HAPPY HELPERS

Miami is 41-1 in Jim Larrañaga's 12-year tenure when posting 18-plus assists (33-1 with 19-plus, 22-1 with 20-plus), including 8-0 during the 2022-23 campaign with a high of 23 at Florida State on 1/24/23.

The Hurricanes had 18-plus assists in four straight games in December (18 on 12/4/22 at Louisville, 21 versus Cornell on 12/7/22, 22 versus NC State on 12/10/22 and 19 versus St. Francis [PA] on 12/17/22). It marked the first such four-game streak in Coach L's tenure, as it had never done so even thrice in a row. The three-game 19-assist streak and back-to-back 20-assist performances were also firsts under Larrañaga.

Since the start of the 2021-22 season, the Hurricanes have 16 outings with 18-plus assists, after notching 26 in his first 10 years.

## SCINTILLATING SHOOTING

The Hurricanes shot 60.4 percent (32-of-53) overall and 66.7 percent (12-of-18) from 3-point range in the win over Boston College. The field-goal percentage was their highest since 1/1/22 versus Wake Forest (61.5 percent; 32-of-52) and their fourth-best ever in ACC play. It also marked the first time in Jim Larrañaga's 12-year tenure his team shot over 60 percent in both halves. Meanwhile, the 3-point clip was Miami's second-best ever in ACC play (min. 7 3PM) behind only a 72.7 percent (8-of-11) mark on 2/27/16 against Louisville. It was the first time since 12/17/11 in a double-overtime game in Sunrise, Fla., against Florida Atlantic that the Hurricanes shot over 60 percent overall and over 60 percent from 3-point range.

## **COACHING COORDINATORS**

Jim Larrañaga's assistant coaching staff is set up in a coordinator system. Associate head coach Bill Courtney, in his fourth season at Miami and 13th with Coach L across three stops, is the offensive coordinator. Kotie Kimble, in his first year with the Hurricanes, is the defensive coordinator. DJ Irving, in his second season at The U, handles the scout for every opponent.

## SELECT SELECTIONS

A 1971 sixth-round pick of the Detroit Pistons, Jim Larrañaga is one of just 32 active DI head coaches selected in the NBA Draft. The group includes under 10 percent of all DI head coaches and features three others from the ACC: Tony Bennett (1992), Hubert Davis (1992) and Kenny Payne (1989).

## SPECTACULAR STUDENT SHOWINGS

Three of the top four student attendance marks in Miami basketball history have come in the last two seasons. The complete top five is listed below.

- 1. 2,003 vs. Illinois, 12/2/14
- 2. 1,986 vs. Notre Dame, 2/2/22
- 4. 1,682 vs. Florida State, 1/22/22 5. 1,667 vs. Minnesota, 12/2/09
- 3. 1,727 vs. Syracuse, 1/16/23

## **BEATING THE BEST**

Through 1/25/23, the Hurricanes, at 4-3 (.571), are one of just 18 teams in the nation with at least four Quad 1 victories, just 14 of which have a winning record in such games.

Miami finished with a 7-5 (.583) record against Quad 1 teams during the 2021-22 season, one of just 24 schools in the country with at least seven such victories. Of those two-dozen teams, the Hurricanes were among just 15 to fare better than .500 against Quad 1 foes.

Over the last two seasons, the Hurricanes own an 11-8 (.579) ledger versus Quad 1 opponents and an 18-12 (.600) mark against Quad 1/2 foes.

## VICTORIOUS OVER VIRGINIA

Then-No. 22 Miami posted a 66-64 triumph over sixth-ranked Virginia on 12/20/22. It marked the 11th top-10 victory for the Hurricanes in Jim Larrañaga's 12 seasons and also improved the team to 7-6 in ACC top-25 matchups during his tenure. Miami owns four wins over Virginia under Coach L, one of just six schools with at least that many since 2011-12, alongside Duke, Florida State, North Carolina, NC State and Virginia Tech.

## DOWNING DUKE

During his 12-year tenure at The U, since the start of the 2011-12 campaign, the Hurricanes are 7-9 against Duke, including 7-8 in ACC play, 4-3 at home, 3-5 on the road and 0-1 in the ACC Tournament. During that stretch, Miami is...

 $\sim$  one of only two teams with seven-plus wins over the Blue Devils, joining North Carolina (12-14)

 $\sim$  one of only two teams with at least three road wins at Cameron Indoor Stadium, alongside North Carolina (five)

 $\sim$  one of only four teams with three-plus double-digit wins over Duke, joining North Carolina (four), NC State and Wake Forest

 $\sim$  one of only three teams with multiple 15-point victories over the Blue Devils, alongside North Carolina (four) and NC State

 $\sim$  one of only two teams within even one game of a .500 record in ACC play versus Duke, joining Louisville (.500 at 5-5)

With last season's 76-74 triumph at Cameron Indoor Stadium over the Blue Devils on 1/8/22, Larrañaga became just the fifth coach with multiple road wins over an AP top-five Duke team, per ESPN Stats & Info. He joined Dean Smith (five), Gary Williams (three), Roy Williams (three) and Dave Odom (two) on that list. In his other road win at Duke, the Blue Devils were ranked No. 7 in the AP Poll and No. 5 in the Coaches Poll.

Duke's largest loss of the last 14 seasons, since the start of the 2009-10 campaign, was a 27-point setback, 90-63, at Miami on 1/23/13. It is the third-largest loss ever by an AP No. 1 team and marked the Hurricanes' first win over a top-ranked team in program history.

Before Larrañaga got to Miami, the Hurricanes were just 2-15 (.118) versus Duke, including 0-7 at Cameron Indoor Stadium.

## TOOK THE SHOW ON THE ROAD

Miami (16-6) was one of just eight teams with 16-plus non-home wins in 2021-22, alongside Kansas (18), Villanova (18), Duke (17), Arizona (16), Houston (16), Murray State (16) and South Dakota State (16). It went 10-2 on the road to tie for fifth in such victories, with Villanova (10-5) the only other Power Six team to reach double figures. Of the 10 teams with 10-plus road wins, only Miami and Murray State (11-1) had fewer than three losses.

## **TOPPLING THE TAR HEELS**

The Hurricanes tallied an 85-57 win over North Carolina on 1/18/22. They led by as many as 33 points and held an edge of 22-plus the entire second half. The triumph furthered Miami's strong run versus the Tar Heels under Jim Larrañaga. During his 12-year tenure at The U, since the start of the 2011-12 campaign, Miami is 7-10 versus North Carolina. During that stretch, Miami is...

 $\sim$  one of only three teams with seven-plus wins over North Carolina, joining Duke (14-11) and Virginia (12-8)

 $\sim$  one of three teams with at least four double-digit victories against the Tar Heels, alongside Duke (six) and Virginia (five)

~ the only team with three 15-point wins over North Carolina (only Duke, Louisville and Wake Forest have even two)

 $\sim$  the only team with two victories against the Tar Heels by 25-plus or even by 20-plus

 $\sim$  responsible for two of North Carolina's three ACC regular season defeats by 23-plus points (26 and 28)

~ responsible for two of the Tar Heels' five overall losses by over 25 points

Miami's 27-point halftime margin, 49-22, tied North Carolina's largest halftime deficit of the last 25 years, per ESPN's Bryan Ives, matching Duke's 53-26 edge on 3/6/10 at Cameron Indoor Stadium.

The loss was North Carolina's first by 25-plus in ACC play since 2/9/13, also at Miami (87-61). It was the Tar Heels' largest loss in ACC play since 1/14/12 at Florida State (90-57).

The Hurricanes had three 20-point scorers in the win, their first time doing so in a regulation game in over 16 years, since 1/7/06 against No. 14/12 Maryland. Miami had a 30-5 edge in points off turnovers and committed just four giveaways, the latter tied for its third-lowest mark ever in ACC play.

Before Larrañaga arrived in Coral Gables, Miami was just 2-16 (.111) against North Carolina, including 1-8 at the Dean E. Smith Center.

## TOP-10 (AND TOP-THREE) TAKEDOWNS

The Hurricanes logged two top-10 wins last season, notching a 76-74 victory at No. 2 Duke and knocking off No. 8/7 Auburn, 79-61, in the NCAA Tourament Round of 32. Jim Larrañaga's team was one of 22 with multiple wins over AP top-10 teams, including one of 17 with two top-eight victories.

The Hurricanes were one of only six teams with two AP top-10 wins away from home, alongside Duke, North Carolina (three), Oregon, St. Peter's and Virginia Tech. Only the Hurricanes, Tar Heels and Ducks had two non-home wins versus AP top-eight foes.

The triumph over Duke matched the highest-ranked road victory in program history (73-71 at Connecticut on 2/20/99). It marked Miami's fifth AP top-three win—four are against top-two teams—including its third under Jim Larrañaga and third against Duke. It was the second time an unranked Miami team beat a top-three foe (71-69 vs. Duke on 12/21/62).

Miami also won two games last year against teams that ended the year top-three in the Ferris Mowers Coaches Poll. Miami posted a four-point victory at Duke (1/8/22) and logged a 28-point triumph over North Carolina (1/18/22) in an 11-day span. The Blue Devils and Tar Heels finished third and second, respectively, nationally. Miami was one of just three schools to register two wins over year-end top-three teams, joining Kentucky and Virginia Tech.

## **CONSISTENT CANES**

Miami has finished top-50 nationally in KenPom in seven of Jim Larrañaga's 11 years at the helm. In the prior 11 years before his arrival, the Hurricanes placed top-50 in the year-end rankings just three times.

## 2021-22 FINAL ACC STANDINGS

Picked No. 12 in the ACC preseason poll, Miami finished fourth in 2021-22. The plus-eight increase tied Wake Forest for the largest jump of any team.

						team.
	1.	Duke	16-4	9.	Syracuse	9-11
	T-2.	Notre Dame	15-5	10.	Clemson	8-12
	T-2.	North Carolina	15-5	T-11.	Louisville	6-14
	4.	Miami	14-6	T-11.	Pittsburgh	6-14
	5.	Wake Forest	13-7	T-11.	Boston College	6-14
	6.	Virginia	12-8	14.	Georgia Tech	5-15
	7.	Virginia Tech	11-9	15.	NC State	4-16
	8.	Florida State	10-10			

## TAKING (AND NOT GIVING) IT AWAY

Miami forced 515 turnovers and committed just 352 last season, good for a +4.41 margin to lead the ACC and rank eighth in the country. Only four times did the Hurricanes log more turnovers than their foe, just once did they post 15-plus turnovers and they recorded a 614-337 edge in points off giveaways, a +7.49 margin. Miami placed seventh nationally in offensive turnover percentage (14.0), per KenPom. After logging 14-plus steals twice in its first 296 all-time ACC games, it did so back-to-back versus Syracuse (14) and Duke (15). Then, 13 outings later, Miami tallied 16 steals, setting a program record in ACC play, against Virginia Tech.

Furthermore, the Hurricanes recorded double-digit steals 16 times (12-4) in 2021-22, including in 13 (10-3) of the final 23 games. During Jim Larrañaga's first 10 years at the helm, Miami had 10-plus takeaways 40 times (26-14), an average of 4.0 per season.

Three of the four individuals in the ACC who averaged at least 1.75 steals per game last season played for Miami. Virginia's Reece Beekman (2.09) led the conference, but Hurricanes finished 2-3-4 behind him in Charlie Moore (2.03), Kameron McGusty (1.81) and Jordan Miller (1.75).

## **HIGH-SCORING HURRICANES**

Miami averaged 75.8 points per game in ACC play last year, a program record for conference action since joining the league in 2004-05. The prior top mark was 74.8 in 2007-08, while the previous high number in ACC play during Jim Larrañaga's tenure was 73.8 in 2017-18.

## **BELOW AVERAGE TO ELITE**

Miami, coming off a 10-17 season, became just the second team since the 1985 field expansion to reach the Elite Eight one year after winning 10 games or fewer. The only prior team to do so was Ohio State in 1998-99, as the Buckeyes made the Final Four following an 8-22 campaign.

## **INJURY IMPROVEMENT**

After nine players combined to miss 113 games due to injury in 2020-21, the highest total of any Power Six team in the country, Miami had just three players combine to miss 33 games in 2021-22. Of those 33 games, 30 came from Harlond Beverly, whose season ended in early December due to a lingering back injury. Rodney Miller Jr., missed two games and Jordan Miller missed one. The Hurricanes had 80 fewer games missed due to injury despite playing 10 more contests in 2021-22 (37) than in 2020-21 (27).

# TERRIFIC TURNAROUND

After going 10-17 (.370) in 2020-21, Miami finished 26-11 (.703) in 2021-22. Miami was one of 20 schools to increase its win total by 15-plus year over year, including one of only 12 to do so by 16-plus games. Just six Power Six schools had an improvement of 16-plus victories.

Rank	School	Increase	2020-21	2021-22
T-1.	Middle Tennessee	+21	5-18	26-11
T-1.	Towson	+21	4-14	25-9
T-3.	Iowa State	+20	2-22	22-13
T-3.	UNC Wilmington	+20	7-10	27-9
T-5.	Duke	+19	13-11	32-7
T-5.	Texas A&M	+19	8-10	27-13
T-5.	Wake Forest	+19	6-16	25-10
T-8.	Murray State	+18	13-13	31-3
T-8.	Texas A&M-Corpus Christi	+18	5-19	23-12
T-8.	Vermont	+18	10-5	28-6
T-11.	Miami	+16	10-17	26-11
T-11.	Arizona	+16	17-9	33-4
T-13.	Auburn	+15	13-14	28-6
T-13.	Boston University	+15	7-11	22-13
T-13.	Cal State Fullerton	+15	6-10	21-11
T-13.	Delaware	+15	7-8	22-13
T-13.	Howard	+15	1-4	16-13
T-13.	Kentucky	+15	9-16	26-8
T-13.	New Mexico State	+15	12-8	27-7
T 12	Samford	+15	6-13	21-11

## WINNING PERCENTAGE IMPROVEMENT

The Hurricanes were one of 17 teams to increase their winning percentage by over 30 points from 2020-21 to 2021-22, including one of 16 to do so by at least 33 points. Only six Power Six programs tallied an increase of at least 33 percentage points.

Rank	School	Increase	2020-21	2021-22
1.	Iowa State	+54.6%	2-22 (.083)	22-13 (.629)
2.	Towson	+51.3%	4-14 (.222)	25-9 (.735)
3.	Middle Tennessee	+48.6%	5-18 (.217)	26-11 (.703)
4.	Texas A&M-Corpus Christi	+44.9%	5-19 (.208)	23-12 (.657)
5.	Wake Forest	+44.1%	6-16 (.273)	25-10 (.714)
6.	South Carolina State	+42.8%	1-17 (.056)	15-16 (.484)
7.	Murray State	+41.2%	13-13 (.500)	31-3 (.912)
8.	Kentucky	+40.5%	9-16 (.360)	26-8 (.765)
9.	Longwood	+37.4%	12-17 (.414)	26-7 (.788)
10.	Fordham	+35.7%	2-12 (.143)	16-16 (.500)
11.	Howard	+35.2%	1-4 (.200)	16-13 (.552)
12.	Auburn	+34.3%	13-14 (.481)	28-6 (.824)
13.	Samford	+34.0%	6-13 (.316)	21-11 (.656)
14.	Washington	+33.9%	5-21 (.192)	17-15 (.531)
15.	UNC Wilmington	+33.8%	7-10 (.412)	27-9 (.750)
16.	Miami	+33.3%	10-17 (.370)	26-11 (.703)
17.	Providence	+31.8%	13-13 (.500)	27-6 (.818)

## **CHECKING BOTH BOXES**

Miami is one of just 10 schools in each of the above lists, alongside Auburn, lowa State, Kentucky, Middle Tennessee, Murray State, Texas A&M-Corpus Christi, Towson, UNC Wilmington and Wake Forest. Of those 10, just eight–all except Auburn and Kentucky–of them met both the 16-win and 33-percent tresholds.

# 2021-22 CBB REFERENCE NOTES

## JORDAN MILLER SEASON STATS

Jordan Miller was the sixth ACC player in the last 30 years to average at least 10.0 points and 1.5 steals per game while shooting over 56.0 percent from the field in a season. The other five went on to be top-five NBA Draft picks.

### ~ Jordan Miller, Miami, 2021-22

- ~ Zion Williamson, Duke, 2018-19, No. 1 overall in 2019
- ~ Shelden Williams, Duke, 2005-06, No. 5 overall in 2006
- ~ Elton Brand, Duke, 1998-99, No. 1 overall in 1999
- $\sim$  Joe Smith, Maryland, 1994-95, No. 1 overall in 1995
- ~ Grant Hill, Duke, 1992-93, No. 3 overall in 1994

In addition, Miller was one of just three Division I players who hit all those figures in 2021-22, alongside a pair of conference player of the year honorees, one of whom was the national designeee.

- ~ Jordan Miller, Miami
- ~ Norchad Omier, Arkansas State, Sun Belt POY (transferred to Miami)
- ~ Oscar Tshiebwe, Kentucky, SEC POY & consensus NPOY

Miller also tied for eighth nationally with three five-steal outings in 2021-22. The only other ACC player to match that mark last season was Virginia's Reece Beekman.

## **NIJEL PACK SEASON STATS**

Nijel Pack was the fourth Big 12 player in the last 15 years to average at least 17.0 points per game on 43.0 percent 3-point shooting.

### ~ Nijel Pack, Kansas State, 2021-22

- ~ Jeffrey Carroll, Oklahoma State, 2016-17
- ~ Frank Mason, Kansas, 2016-17
- ~ Buddy Hield, Oklahoma, 2015-16

In addition, Pack was one of just six Division I players (min. 15 GP and 1 3PM per game) who hit both of those figures in 2021-22.

- ~ Nijel Pack, Kansas State
- ~ Justin Bean, Utah State
- ~ Ryan Davis, Vermont
- ~ David Roddy, Colorado State
- ~ Jake Stephens, VMI
- ~ Jeenathan Williams, Buffalo

In addition, Nijel Pack was the 17th Power Six player (min. 15 GP and 1 3PM per game) to average 17.0 points per game while shooting 45.0 percent from the floor, 43.0 percent from deep and 84.0 percent at the line.

#### ~ Nijel Pack, Kansas State, 2021-22

- ~ Mikal Bridges, Villanova, 2017-18
- ~ Luke Kennard, Duke, 2016-17
- ~ Buddy Hield, Oklahoma, 2015-16
- ~ Denzel Valentine, Michigan State, 2015-16
- ~ Doug McDermott, Creighton, 2013-14
- ~ Jerome Randle, Cal, 2008-09
- ~ Chris Lofton, Tennessee, 2005-06
- ~ Steve Novak, Marquette, 2005-06
- ~ John Lucas III, Oklahoma State, 2004-05
- ~ Salim Stoudemire, Arizona, 2004-05
- ~ Luke Jackson, Oregon, 2003-04
- ~ Hollis Price, Oklahoma, 2002-03
- ~ Trajan Langdon, Duke, 1998-99
- ~ Shawn Respert, Michigan State, 1994-95 & 1993-94
- ~ Fred Hoiberg, Iowa State, 1993-94
- ~ Bill McCaffrey, Vanderbilt, 1992-93

## **ISAIAH WONG SEASON STATS**

Isaiah Wong was the second ACC player in the last 15 years to post multiple seasons averaging at least 15.0 points, 4.0 rebounds and 2.0 assists with fewer than 2.0 turnovers per game.

- ~ Isaiah Wong, Miami, 2021-22 & 2020-21
- ~ Wayne Ellington, North Carolina, 2008-09 & 2007-08

In addition, Wong was one of just two Division I players who hit all of those figures in each of the last two seasons, alongside South Dakota State's Baylor Scheierman, who since transferred to Creighton.

## NORCHAD OMIER SEASON STATS

Norchad Omier became the first Division I player in the last 30 years to average at least 17.5 points, 12.0 rebounds, 1.5 steals and 1.5 blocks per game while shooting over 60 percent from the floor in a season. Only Louisiana Tech's Paul Millsap (2005-06) did so while at even 55 percent clip.

Omier also became just the eighth Division I player in the last 30 years to average 17.0 points and 12.0 rebounds per game while shooting at least 60.0 percent from the floor. All six who exhausted their eligibility were NBA Draft picks, with five going first-round, four in the top 10 and three first overall.

- ~ Norchad Omier, Arkansas State, 2021-22
- ~ Oscar Tshiebwe, Kentucky, 2021-22
- ~ Kenneth Faried, Morehead State, 2010-11, No. 22 overall in 2011
- ~ Blake Griffin, Oklahoma, 2008-09, No. 1 overall in 2009
- ~ Andrew Bogut, Utah, 2004-05, No. 1 overall in 2005
- ~ Chris Kaman, Central Michigan, 2002-03, No. 6 overall in 2003
- ~ Tim Duncan, Wake Forest, 1996-97, No. 1 overall in 1997
- ~ Marcus Mann, Mississippi Valley State, 1995-96, No. 40 overall in 1996

Omier, Tshiebwe and Utah Valley's Fardaws Aimaq were the only Division I players to average 17.0 points and 12.0 rebounds per game regardless of shooting percentage. They were the first individuals to do so since UNC Wilmington's Devontae Cacok in 2017-18, as no one did so in any of the prior three years.

In addition, Omier became the 21st DI player—23rd occurrence—with 500 points, 350 rebounds, 50 blocks and 40 steals in a season over the past 30 years. Just seven of those individuals hit all of those numbers while shooting at least 60.0 percent from the floor. All five who exhausted their eligibility were first round picks, with three going first overall.

- ~ Norchad Omier, Arkansas State, 2021-22
- ~ Oscar Tshiebwe, Kentucky, 2021-22
- ~ Brice Johnson, North Carolina, 2015-16, No. 25 overall in 2016
- ~ Anthony Davis, Kentucky, 2011-12, No. 1 overall in 2012
- ~ Kenneth Faried, Morehead State, 2010-11, No. 22 overall in 2011
- ~ Elton Brand, Duke, 1998-99, No. 1 overall in 1999
- ~ Chris Webber, Michigan, 1992-93, No. 1 overall in 1993

## NORCHAD OMIER SINGLE-GAME STATS

Norchad Omier posted the second-highest single-game rebounding total of any Division I player in 2021-22 and the co-fourth-highest mark by any player against a Division I foe in the last 12 seasons (2010-22).

- 1. Kendall Gray, Delaware State, 30, 3/5/15 at Coppin State
- 2. Oscar Tshiebwe, Kentucky, 28, 12/22/21 vs. Western Kentucky
- 3. Tyrn Flowers, LIU Brooklyn, 27, 2/8/20 vs. Merrimack
- T-4. Norchad Omier, Arkansas State, 26, 2/3/22 vs. UL Monroe
- T-4. Derrick Griffin, Texas Southern, 26, 12/10/16 at Louisville

## @CANESHOOPS GAME 21

## QUICK FACTS

UNIVERSITY INFORMATION	
Location	Coral Gables, Fla.
Enrollment	19,397
Founded	1925
Nickname	Hurricanes
Colors	Orange (PMS 1665), Green (PMS 3435) and White
President	Dr. Julio Frenk
Vice President / Director of Athletics	Dan Radakovich
Faculty Athletics Representative	Dr. Marvin Dawkins
Conference	Atlantic Coast Conference (joined in 2004)
Arena / Capacity	Watsco Center / 7,972
Ticket Office Phone	1-800-GO-CANES
Press Row Phone	305 <b>-</b> 284-2111
Website	MiamiHurricanes.com
Mailing Address	5821 San Amaro Drive, Coral Gables, FL 33146
COACHING STAFF	
Head Coach	Jim Larrañaga (Providence, 1971)
Record at Miami	242-145, 112-99 ACC (12th season)
Career Record	712-479 (39th season)
Associate Head Coach	Bill Courtney (Bucknell '92, fourth season)
Assistant Coach	DJ Irving (Boston University '14, second season)
Assisant Coach	Kotie Kimble (Coastal Carolina '07, first season)
Director of Basketball Operations	Jeff Dyer (Delaware '14, sixth season, second as DOBO)
Associate Director of Basketball Ope	
Operations Specialist	Jimmy Polisi (Temple '20, first season)
Strength & Conditioning Coach	Preston Greene (Clemson '99, first season)
Athletic Trainer	Sam Johnson (Grand Valley State [Mich.] '14, second season)
Physical Therapist	Tommy Otley (Asbury [Ky.] '17, first season)

## PROGRAM INFORMATION

First Year of Basketball All-Time Record All-Time ACC Record NCAA Tournament Appearances 11 (1960 Last NCAA Tournament Opponent NIT Appearances 12 (1961, '63, Last NIT Opponent			155-168 (.	USC, 2022 (	1,114 - 602)   58- 18, '21 1 W, 68-66, F 12, '15 1	4-815 (.578) 104 A (.358) 1-10 record) First Round) 1-12 record)
2021-22 Overall Re Home / Away / Neu ACC Record / Finis Letter Winners Ret Starters Returning Newcomers	tral h urning / Lost				10-5 H / 10	26-11 )-2 A / 6-4 N 14-6 / 4th 8 / 5 2 / 3 6
RET. STARTERS	CL	POS	GP-GS	PPG	RPG	APG
Jordan Miller	5Yr Sr.	G	36-31	10.0	5.9	1.1
Isaiah Wong	4Yr Jr.	G	37-36	15.3	4.3	2.0
LOSSES		POS	GP-GS	PPG	RPG	APG
Kameron McGusty (		G	37-37	17.8	4.9	2.4
Deng Gak (graduation		F	26-4	0.9	0.7	0.2
Rodney Miller Jr. (gr	,	С	18-4	1.5	0.6	0.1
Sam Waardenburg (		F	35-34	8.5	4.3	2.1
Charlie Moore (grad	uation)	G	37-37	12.4	2.6	4.6
RETURNING NUME	BERS		AVG/NUM		PCT	
Points			34.4		.465	
Rebounds (excludes	s team rebound	ls)	15.6		.558	
Assists			4.9		.345	
Blocks			1.4		.432	
Steals			4.2		.470	
Starts			67 of 185		.362	
NEWCOMERS		POS	HT	WT		CL
Favour Aire		С	6-11	215		Fr.
AJ Casey		F	6-9	213		Fr.
Norchad Omier		F	6-7	248		3Yr. So.
Nijel Pack		G F	6-0	184		3Yr. So.
Danilo Jovanovich			6-8	219		Fr.
Christian Watson		G	6-7	209		Fr.

## ATHLETICS COMMUNICATIONS

Director of Communications (MBB Primary) Phone Email / Twitter Twitter Instagram Facebook Athletics YouTube Jim Larrañaga Twitter

Dan Radakovich Twitter

Alex Schwartz C: 609-802-3674 / O: 305-284-3249 alexschwartz@miami.edu / @AlexJSchwartz @CanesHoops | @MiamiHurricanes @CanesHoops | /MiamiHurricanes /CanesHoops | /MiamiHurricanes /CanesAllAccess @CanesCoachL @DanRadakovich

WINNINGEST COACHES OF ALL-TIME At least five head coaching seasons in Division I (NCAA minimum) All coaches with 600+ career victories are listed; Coaches in bold are still active List includes games played through Jan. 25, 2023 Rank Name Schools Wins Mike Krzyzewski Army West Point, Duke Jim Boeheim Syracuse 1,202 1.011 Syracuse 1,017 Walsh (OH), Akron, Cincinnati, Kansas St., West Virginia 928 Northeastern, UConn, St. Joseph (CT) 920 903 2 3. **Bob Huggins** 4. Jim Calhoun 903 5. Roy Williams Kansas, North Carolina 6. Bob Knight Army West Point, Indiana, Texas Tech 902 Dean Smith North Carolina 879 Kentucky (2x) Mount St. Mary's 8. Adolph Rupp 876 9. Jim Phelan 830 10. Cliff Ellis South Alabama, Clemson, Auburn, Coastal Carolina 827 Rollie Massimino Stony Brook, Villanova, UNLV, Cleveland St., Keiser (FL) 816 11 12 Eddie Sutton 13. Rick Byrd Lefty Driesell 14. 15. John Calipari 16 Lute Olson Long Beach State, Iowa, Arizona 781 17 Lou Henson Hardin-Simmons (TX), New Mexico St. (2x), Illinois 779 Oral Roberts, Tulsa, Illinois, Kansas 18 Bill Self 775 19. **Rick Barnes** George Mason, Providence, Clemson, Texas, Tennessee 771 20 Ed Diddle Western Kentucky 759 21. 22. 23. 24. 25. Northwest Missouri State, Colorado, Oklahoma State Henry Iba 755 John Beilein 754 six schools Bo Ryan Wisconsin-Platteville, Milwaukee, Wisconsin 747 Phog Allen John Chaney Baker (KS) (2x), Kansas (3x), Haskell (KS), Central Missouri Cheyney (PA), Temple 746 741 26. 729 Norm Stewart Northern Iowa, Missouri Long Beach State, UNLV, Fresno State 729 Jerry Tarkanian 28 29 Ray Meyer DePaul 724 Nyack (NY), Geneva (PA), Gannon (PA), Youngstown St. Marshall, Kansas State, Creighton, Oregon Jerry Slocum 723 30. Dana Altman 721 31 UTEP 719 Don Haskins 32. 33. Kelvin Sampson Montana Tech, Washington St. Oklahoma, Indiana, Houston 718 Jim Larrañaga American Int'l (MA), Bowling Green, George Mason, Miami 712 Wittenberg, Ohio, Western Carolina six schools (currently at Iona) 34. Larry Hunter 702 35. **Rick Pitino** 697 **36.** 37. Michigan State Tom Izzo 679 Mike Montgomery Montana, Stanford, California 677 38 Louisville Denny Crum 675 39. Mark Few 674 Gonzaga Lon Kruger UTRGV, Kansas State, Florida, Illinois, UNLV, Oklahoma 674 41 Greg Kampe Oakland 671 Gary Williams 42 American, Boston College, Ohio State, Maryland 668 Indiana State, UCLA Wichita State, Iowa, Oregon State 43 John Wooden 664 44 Ralph Miller 657 45. 651 Steve Alford six schools (currently at Nevada) Tom Penders 649 46. seven schools Gene Bartow six schools 647 47 48 seven schools 642 Tubby Smith 642 Jay Wright Hofstra, Villanova 641 Southwestern (TX), Lamar (2x), Oklahoma, TCU 50. Billy Tubbs 51 52 Homer Drew Bethel (IN), Indiana-South Bend, Valparaiso 640 Marv Harshman Pacific Lutheran (WA), Washington St., Washington 637 Davidson 53 Bob McKillop 634 Florida State, Georgia, Jacksonville 633 Southern Indiana, Milwaukee, Tennessee, Auburn 630 54 Hugh Durham 55. Bruce Pearl 56. Norm Sloan Presbyterian, The Citadel, Florida (2x), NC State 624 57. Stew Morrill Montana, Colorado State, Utah State 620 Ben Braun Siena Heights (MI), Eastern Michigan, California, Rice 615 Leonard Hamilton Oklahoma State, Miami, Florida State 602 58. 59.

## TERRIFIC TENURE

In his first 11 seasons, Jim Larrañaga has led Miami to 25 more wins (226) than it had in any prior 11year stretch (201 twice). His seven 20-win campaigns are well over half the program's previous total (12) and his four 25-win seasons are Miami's only ones ever. The five NCAA Tournament trips under Coach L, who broke the program wins record on 3/2/22, are one shy of Miami's previous total (six) and the seven NCAA Tournament wins nearly double the prior mark (four). The two-time ACC Coach of the Year has led Miami to three of its four Sweet 16 berths, its first Elite Eight bid and a sweep of the 2013 ACC titles.

2011-12: 20-13 (9-7 ACC; T4th); NIT Second Round 2012-13: 29-7 (15-3 ACC; 1st), NCAA Tournament Sweet 16 2013-14: 17-16 (7-11 ACC; 10th), no postseason 2014-15: 25-13 (10-8 ACC; T6th), NIT Final 2015-16: 27-8 (13-5 ACC; T2nd), NCAA Tournament Sweet 16 2016-17: 21-12 (10-8; T7th), NCAA Tournament First Round 2017-18: 22-10 (11-7; T3rd), NCAA Tournament First Round 2017-18: 22-10 (11-7; T3rd), NCAA Tournament First Round 2018-19: 14-18 (5-13 ACC; T11th), no postseason 2019-20: 15-16 (7-13 ACC; T10th), postseason 2021-22: 26-11 (14-6 ACC, 4th), NCAA Tournament Elite Eight

🔁 @CANESHOOPS GAME 21 •



## Head Coach Jim Larrañaga

12th Season At Miami 39th Season Overall

## Alma Mater: Providence, 1971 | Hometown: Bronx, N.Y.

#### LARRAÑAGA'S CAREER

1971-76	Davidson Assistant Coach
1976-77	Geronemo BC Player/Coach
1977-79	American Int'l Head Coach
1979-86	Virginia Assistant Coach
1986-97	Bowling Green Head Coach
1997-2011	George Mason Head Coach
2011-pres.	Miami Head Coach

#### EDUCATION

Archbishop Molloy High School, 1967 Providence College, 1971 (B.A. Economics)

#### NCAA APPEARANCES

1999 - George Mason - First Round 2001 - George Mason - First Round 2006 - George Mason - Final Four 2008 - George Mason - First Round 2011 - George Mason - Second Round 2013 - Miami - Sweet 16 2016 - Miami - Sweet 16 2017 - Miami - First Round 2018 - Miami - First Round 2022 - Miami - Elite Eight

#### NIT APPEARANCES

1990 - Bowling Green - First Round
1991 - Bowling Green - First Round
1997 - Bowling Green - First Round
2002 - George Mason - Opening Round
2004 - George Mason - Round of 16
2009 - George Mason - First Round
2012 - Miami - Round of 16
2015 - Miami - Final

#### **CIT APPEARANCES**

2010 - George Mason - First Round

#### PLAYING CAREER

Archbishop Molloy High School, 1963-67 Providence College, 1968-71 1971 NBA Draft sixth-round pick (Detroit) Geronemo BC (Belgium), 1976-77

#### NATIONAL COACHING HONORS

Naismith Hall of Fame Nominee - 2023 Associated Press - 2013 Naismith - 2013 Rupp - 2013 USBWA Henry Iba - 2013 Clair Bee - 2006

#### REGION COACHING HONORS

USBWA District IV - 2016, 2013 (2x) NABC All-District II - 2013

#### **CONFERENCE COACHING HONORS**

ACC - 2016, 2013 (2x) CAA - 2011, 1999 (2x) MAC - 1997

#### TEAM SUCCESS

19 postseason appearances (seven at Miami) 10 NCAA Tournament berths (five at Miami) Eight NIT appearances (two at Miami) Six 25-win seasons (four at Miami) 13 20-win campaigns (seven at Miami) 22 10-win conference seasons (seven at Miami) In his 11 seasons at the University of Miami, head coach Jim Larrañaga has led the Hurricanes to five NCAA Tournament appearances, including three trips to the Sweet 16. He guided the Hurricanes to the 2022 Elite Eight, the first such berth in program history, as well as to the 2013 ACC regular-season and tournament titles, also its first such crowns. He has been named the Associated Press, Naismith, USBWA and Henry Iba National Coach of the Year, twice was both the ACC and USBWA District Coach of the Year.

LARRAÑAGA'S	CAREER REC	CORDS	
School	Years	Overall	Conf.
American International	1977-79 (2)	27-26	n/a
Bowling Green	1986-97 (11)	170-144	101-85
George Mason	1997-2011 (14)	273-164	165-79
Miami	2011-pres. (12)	242-145	112-99
Overall	39	712-479	378-263

The winningest coach in program history, Larrañaga has posted four 25-win seasons at UM – the only Miami coach to do so even once – and six in his career. He also has recorded seven 20-win campaigns at Miami and 13 in his career. In conference action, the Canes have won nine or more league games in seven of 11 seasons, while prior to Larrañaga's arrival, Miami had never won more than eight ACC games in a season. Larrañaga has helped the Canes to 24 postseason victories, including seven in the NCAA Tournament (five appearances), 12 in the ACC Tournament (11) and five in the NIT (two). He ranks top-35 all-time among Division I coaches with 696 victories, including top-10 among active coaches.

Miami's 62 total road wins in the past 11 seasons are fourth-most among ACC teams during Larrañaga's tenure and its 102 total victories away from home also place fourth. During that same stretch, the Hurricanes are fifth in overall ACC wins (105), as well as tied for fourth in both ACC road victories (42) and ACC Tournament triumphs (11), plus sixth in ACC home wins (63). In the six years prior to Larrañaga's arrival, when the ACC had only 12 teams, Miami was tied for ninth in ACC victories (36) and won just 10 total ACC road games. In eight of Larrañaga's 11 years, the team has finished higher in the ACC final standings than it was picked in the preseason poll.

The Hurricanes have a combined 14 wins over Duke (seven) and North Carolina (seven) under Larrañaga, tied for the second-most of any team during his 11-year tenure, after going 4-31 versus those two programs before his arrival. Seven of those victories are by double digits and six are on the road, the former the most of any team during that stretch and the latter tied for the most. Miami's 27-point win over the Blue Devils on Jan. 23, 2013, is the third-largest ever against the AP No. 1 team in the nation. It is one 24 victories over a top-25 foe under Larrañaga, including 10—two of which came in 2021-22—versus a top-10 opponent.

Miami has seen unprecedented fan interest in the program under Larrañaga. In 2017-18, for the third straight season, the Hurricanes sold out their season-ticket allotment at the Watsco Center. The 2015-16 campaign marked the first time in UM history that any team sold out of season tickets. In 2021-22, Miami recorded two of the three highest single-game student attendance marks in program history.

From 2017-19, Miami was one of two ACC programs, alongside Duke, to have a player selected in each NBA Draft. Four total Hurricanes were picked in that span, including Lonnie Walker IV going No. 18 in 2018.

In the most recent season, 2021-22, Larrañaga led the Hurricanes to one of the finest campaigns in program history. Picked No. 12 in the ACC preseason poll, Miami made the Elite Eight for the first time ever, finishing 26-11 (14-6 ACC) overall, placing fourth in the ACC and taking the No. 16 spot in the year-end Coaches Poll. Miami earned two wins over top-10 teams, notching a road victory against second-ranked Duke and an NCAA Tournament triumph over No. 8/7 Auburn. It also beat two eventual Final Four teams in Duke and North Carolina, the latter of which it topped by 28 points at the Watsco Center.

During the most recent 2021-22 campaign, Larrañaga steered Miami to one of its finest seasons in program history despite being picked No. 12 in the ACC preseason poll. The Hurricanes went 26-11 overall, good for their third-most wins ever, and 14-6 in ACC play to place fourth in the league. Miami earned a No. 10 seed in the NCAA Tournament and, once there, rattled off three victories to advance to the Elite Eight for the first time ever.

Miami earned two top-10 wins away from home (at second-ranked Duke and against No. 8/7 Auburn) and beat two NCAA

semifinalists in Duke and North Carolina, the latter by 28 points, on the way to finishing the season ranked No. 16 nationally. Larrañaga set the program wins record with his 221st victory at The U on March 2, 2022, at Boston College, just weeks after a Feb. 9, 2022, triumph over Georgia Tech made him the first coach in NCAA history with 100 league wins at three DI schools and/or in three DI conferences.

On an individual level, Kameron McGusty turned in one of the best years in program history, claiming First Team All-ACC, NABC First Team All-District 2, ACC All-Tournament First Team, NCAA Tournament All-Midwest Region and Senior CLASS Award finalist accolades.

Miami played in its fourth NCAA Tournament in the past six years in 2017-18, claiming a No. 6 seed in the South Region. The Hurricanes tied for third in the ACC and finished the season with a 22-10 mark, including an 11-7 record in conference play. The Canes were nationally ranked for 15 weeks, reaching as high as No. 6 in the polls.

Freshman Lonnie Walker IV was named Honorable Mention All-ACC, becoming the first freshman all-conference honoree in program history. He also was named to the ACC All-Freshman Team. Miami earned

#### WINNINGEST ACTIVE COACHES AT DIVISION I SCHOOLS (600+ VICTORIES)

At lea	ast five head coaching se	asons in DI (NCAA mii	nimum)
Rank	Name	School	Wins
1.	Jim Boeheim	Syracuse	1,011
2.	Bob Huggins	West Virginia	928
3.	Cliff Ellis	Coastal Carolina	827
4.	John Calipari	Kentucky	782
5.	Bill Self	Kansas	775
6.	Rick Barnes	Tennessee	771
7.	Dana Altman	Oregon	721
8.	Kelvin Sampson	Houston	718
9.	Jim Larrañaga	Miami	712
10.	Rick Pitino	lona	697
11.	Tom Izzo	Michigan State	679
12.	Mark Few	Gonzaga	674
13.	Greg Kampe	Oakland	671
14.	Steve Alford	Nevada	651
15.	Bruce Pearl	Auburn	630
16.	Leonard Hamilton	Florida State	602
List inclu	ides games plaved thro	ough Jan. 25. 2023	

(Caneshoops | Miamihurricanes.com

road wins over then-No. 12 Minnesota and then-No. 9 North Carolina, the fourth straight year and the sixth time in Larrañaga's seven seasons that the Canes defeated two or more top-15 teams.

The 2015-16 Hurricanes played their way into the NCAA Tournament's Sweet 16 for the second time in four seasons, and just the third time in school history.

In 2012-13, Larrañaga helped Miami to a No. 2 national ranking by both the AP and USA TODAY and a No. 2 seed in the NCAA tournament. At the time, he was the 10th coach in the last 10 years to lead two top-10 programs, as Miami was No. 2 on Feb. 18, 2013, and George Mason was No. 8 in the final Top 25 poll in 2006.

Individually, Shane Larkin earned the ACC Player of the Year and Lute Olson National Player of the Year awards, as well as All-American status and finalist nods for the Bob Cousy, John Wooden and James Naismith player of the year honors before declaring early for the 2013 NBA Draft. Larkin was also the ACC Tournament MVP, on the ACC All-Defensive Team and a Defensive All-American. Durand Scott was the ACC Defensive Player of the Year.

Larrañaga came to Miami after serving as the head coach at George Mason for 14 seasons. He guided the program to five NCAA Tournament appearances (1999, 2001, 2006, 2008, 2011), including an unprecedented run to the 2006 Final Four that captured the nation's attention, as the Patriots defeated Michigan State, North Carolina, Wichita State and UConn along the way. Following that run, Larrañaga was selected the 2006 Clair Bee National Coach of the Year.

Larrañaga built the George Mason program into a perennial contender in the highly-regarded Colonial Athletic Association, winning more games than any other coach in program and conference history (273) en route to three conference titles (1999, 2001, 2008).

In 2006, Larrañaga became the first coach at a mid-major school to take his team to the Final Four in 27 years and earned the CAA's first NCAA tournament at-large berth in 20 years. Along the way, he led Mason to a school record in wins, its first-ever national ranking, its first-ever appearance in the Top 10 and its first wins over Top 10 teams.

Larrañaga served as the head coach at Bowling Green for 11 seasons (1986-1997) and at Division II American International for two seasons (1977-79).

At Bowling Green, he made an immediate impact in his first season. In 1986-87, the Falcons were the nation's most improved team under a first-year head coach that took over a program with a losing record, posting a 15-14 record for an eight-game improvement over the previous season. Larrañaga went on to record a 170-144 mark in 11 years at Bowling Green, earning 1997 Mid-American Conference Coach of the Year honors after leading Bowling Green to a 22-10 record, a conference regular season co-championship and a berth in the NIT. The 22 victories were the most by a Bowling Green team in 47 years and the 13 conference wins were the second- highest total in BGSU history.

Larrañaga's 170 victories at Bowling Green ranked second all-time on the Falcons' coaching list and he was only the second coach to record consecutive postseason appearances. Larrañaga led his squad to NIT berths in 1990 (18-11) and again in 1991 (17-13), the first time the Falcons enjoyed back-to-back postseason appearances since the early '60s. Bowling Green won better than 60 percent of its games in Larrañaga's last four years, recording a 70-44 mark during that stretch. The Falcons finished fourth or better in the MAC in five of Larrañaga's 11 seasons and he is among the winningest coaches in MAC history.

Larrañaga received his first head coaching position in 1977 when he was named to the post at American International, a Division II program in Springfield, Mass. Taking over a team that had suffered through five consecutive losing seasons prior to his arrival, Larrañaga turned AIC into a winning

STUDENT-ATHLETE HONORS

One USBWA All-District IV selection

· One ACC Defensive Player of the Year

Two ACC All-Rookie Team members

· Five Senior CLASS Award candidates

Nine ACC Player of the Week choices

15 All-ACC Academic Team selections

Two MAC Freshman of the Year designees

• Three Dean Ehlers Award winners (academic

achievement, leadership and community service)

Four MAC All-Freshman Team selections

· Eight CAA All-Rookie Team honorees

Nine CAA All-Defensive Team picks

· Eight NBA players (five drafted)

21 All-ACC honorees

**PRIOR TO MIAMI** 

Two All-Americans

12 All-MAC honorees

• 28 All-CAA selections

14

10 NABC Honors Court designees

Seven ACC-All-Defensive Team members

• Eight ACC Rookie of the Week selections

Seven ACC All-Tournament team honorees

One ACC Skip Prosser Award winner (ACC

· One NCAA Tourn. All-Region Team selection

· One ACC Player of the Year

scholar-athlete of the year)

One ACC Tournament MVP

Two USBWA All-District picks

Four NABC All-District choices
 Five Preseason All-ACC honorees

AT MIAMI

One All-American

program in his first year and compiled a 28-25 mark in two seasons.

Larrañaga's first coaching opportunity came at Davidson College from 1971-76, serving as an assistant coach to Terry Holland. Davidson captured three Southern

Conference regular-season championships and an NIT berth in his five years there, and he compiled a 47-12 record doubling as the freshman team coach. In 1976, he left Davidson and spent one season as player-coach for the Geronemo Basketball Club in Belgium.

After his two-year stint at American International, Larrañaga was reunited with Holland at the University of Virginia in April 1979. An assistant coach under Holland at UVA for seven seasons from 1979-86, he helped the Cavaliers reach the NCAA Final Four on two occasions (1981 and 1984), finish in the top five of the AP and UPI polls and average more than 24 victories per season. The Cavaliers were 169-62, won three regular-season Atlantic Coast Conference championships and made four NCAA Tournament appearances in that span. Virginia also made a pair of NIT appearances, winning the NIT Championship 1980. Larrañaga was on the staff during the careers of three-time National Player of the Year Ralph Sampson and NBA first-round draft choice Olden Polynice.

A 1971 graduate of Providence College with a degree in economics, Larrañaga was a four-year letterman for the Friars. As the team captain in his senior season, he led Providence to a 20-8 record and an NIT appearance. He graduated as the school's fifth all-time leading scorer with 1,258 points and was selected in the sixth round of the draft by the Detroit Pistons of the National Basketball Association. He was the team's top scorer as a sophomore and junior and was named New England's Division I Sophomore of the Year in 1969. He was inducted into the Providence College Hall of Fame in 1991.

Larrañaga and his wife, Liz, have two sons and four grandchildren. Their son, Jay, played for his father at Bowling Green, was the head coach of the NBDL's Erie Bayhawks and is now an assistant coach with the Los Angeles Clippers. Jon was a member of his father's George Mason teams from 1999-2003, earning first team Academic All-America honors for NCAA Division I-AAA schools.

		Overall	Conf.		Post-
Year	School	W-L	W-L	Finish	Season
1977-78	American Int'l	14-13			
1978-79	American Int'l	13-13			
1986-87	Bowling Green	15-14	10-6	3	
1987-88	Bowling Green	12-16	7-9	t-5	
1988-89	Bowling Green	13-15	6-10	t-6	
1989-90	Bowling Green	18-11	9-7	t-3	NIT 0-1
1990-91	Bowling Green	17-13	9-7	t-4	NIT 0-1
1991-92	Bowling Green	14-15	8-8	5	
1992-93	Bowling Green	11-16	8-10	t-6	
1993-94	Bowling Green	18-10	12-6	t-2	
1994-95	Bowling Green	16-11	10-8	t-5	
1995-96	Bowling Green	14-13	9-9	t-6	
1996-97	Bowling Green	22-10	13-5	t-1	NIT 0-1
1997-98	George Mason	9-18	6-10	6	
1998-99	George Mason	19-11	13-3	1	NCAA 0-1
1999-2000	George Mason	19-11	12-4	t-1	
2000-01	George Mason	18-12	11-5	3	NCAA 0-1
2001-02	George Mason	19-10	13-5	2	NIT 0-1
2002-03	George Mason	16-12	11-7	4	
2003-04	George Mason	23-10	12-6	3	NIT 2-1
2004-05	George Mason	16-13	10-8	6	
2005-06	George Mason	27-8	15-3	t-1	NCAA 4-1
2006-07	George Mason	18-15	9-9	5	
2007-08	George Mason	23-11	12-6	2	NCAA 0-1
2008-09	George Mason	22-11	13-5	2	NIT 0-1
2009-10	George Mason	17-15	12-6	4	CIT 0-1
2010-11	George Mason	27-7	16-2	1	NCAA 1-1
2011-12	Miami	20-13	9-7	t-4	NIT 1-1
2012-13	Miami	29-7	15-3	1	NCAA 2-1
2013-14	Miami	17-16	7-11	10	
2014-15	Miami	25-13	10-8	t-6	NIT 4-1
2015-16	Miami	27-8	13-5	t-2	NCAA 2-1
2016-17	Miami	21-12	10-8	t-7	NCAA 0-1
2017-18	Miami	22-10	11-7	t-3	NCAA 0-1
2018-19	Miami	14-18	5-13	t-11	
2019-20	Miami	15-16	7-13	t-10	n/a (COVID
2020-21	Miami	10-17	4-15	13	
2021-22	Miami	26-11	14-6	4	NCAA 3-1
2022-23	Miami	16-4	7-3		
	Overall	712-479	378-2	63	19-19 tota 12-10 NCA/

#### NBA PLAYERS/DRAFTEES COACHED Name School

Lance Blanks Frank Booker Bruce Brown Jr. **Rick Carlisle** Antonio Daniels Dewan Hernandez **DeQuan Jones** Jeff Jones Andrew Kennedy Jeff Lamp Shane Larkin Lewis Latimore Sheldon Mac Trey McKinney Jones Jason Miskiri Olden Polynice Lee Raker Davon Reed Ralph Sampson Tom Sheehey **Clinton Venable** Lonnie Walker IV Othell Wilson

School Virginia Bowling Green Miami Virginia **Bowling Green** Miami Miami Virginia Virginia Virginia Miami Virginia Miami Miami George Mason Virginia Virginia Miami Virginia Virginia **Bowling Green** Miami Virginia

## @CANESHOOPS GAME 21 •



## **FAVOUR AIRE**



## FIRST-YEAR FRESHMAN | CENTER | 6-11 | 215

## Ekpoma, Nigeria | Bishop McNamara (Md.)

- Has a lot of potential; will get bigger, stronger and faster
- As he develops, will become a major contributor

- Owns a very nice jump hook and a beautiful shooting touch, but needs to stay out of foul trouble

- Posseses a 7-3 wingspan, the longest on the team

- Increased his max bench press by 55 pounds (155 to 210) and his power clean by 40 pounds (165 to 205) between his June 2022 arrival at Miami and September 2022, while also gaining over 11 pounds

- Scored a point in his collegiate debut versus Florida A&M (11/15/22)

- Recorded six points and three rebounds, shooting 2-of-3 both from the field and at the line, in 10 minutes of court time at Louisville (12/4/22) in his first ACC action

High School: Graduated from Bishop McNamara High School ... Consensus four-star prospect ... Ranked as the third-best recruit in Maryland by Rivals and fourth-best by both 247Sports and ESPN ...

Slotted at No. 61 nationally, including No. 11 among centers, by Rivals ... Finished in the 247Sports Composite rankings, good for No. 19 at his position ... McDon American Game nominee ... Named to The Washington Post First Team All-Met as ... Averaged 16.0 points per game and amassed 24 double-doubles ... Grabbed 2 rebounds to lead the elite WCAC, notching 51 more than the second-place finisher ... as a team captain and led McNamara to the WCAC title game ... WaPo Honorable All-Met as a sophomore ... Played for New World Basketball on the AAU circuit ... of the honor roll ... Marcus Thornton, the 2015 CAA Player of the Year at William & M former NFL wide receiver Brandon Coleman also graduated from McNamara.

Personal: Full name is Onosedeba Favour Aire ... Name is pronounced On-Err-Seh-DAY-Bah FAY-Vurr EYE-Ray ... Goes by Favour and nickname is Fav ... Born July 21, 2003, in Abuja, Nigeria ... Parents are Chris and Gladys Aire ... Father is a medical lab scientist and mother is a teacher ... Has two older sisters, Miracle and Precious, and one younger brother,

David ... Intends to major in computer engineering ... Counts Giannis Antetokounmpo, Joel Embiid and Pascal Siakam as his favorite athletes, followed by Kevin Durant, Anthony Davis, Hakeem Olajuwon, David Robinson and Kobe Bryant ... Best sports memory is beating DeMatha in the 2021 WCAC semifinals ... Committed to Miami over offers from Georgetown, Rutgers and USC ... Chose Miami because of the family feeling and his belief the coaching staff had his best interests at heart.

Florida A&M 1 0 0	Season: 6, at Louisville, 12/4/22
vs. Providence 0 0 0	ACC: 6, at Louisville, 12/4/22
vs. Maryland 0 0 0 St. Francis Brooklyn 2 2 0	Rebounds
at UCF 0 0 0	
Rutgers	Career: 3, at Louisville, 12/4/22
at Louisville 6 3 0	Season: 3, at Louisville, 12/4/22
Cornell	ACC: 3, at Louisville, 12/4/22
NC State	Assists
St. Francis (PA) 0 1 0	Career: N/A
Virginia 0 0 0 Vermont CANCELED	Season: N/A
at Notre Dame	ACC: N/A
at Georgia Tech 0 0 0	
Boston College 0 0 0	Steals
at NC State	Career: 1, vs. St. Francis Brooklyn, 11/23/22
Syracuse	Season: 1, vs. St. Francis Brooklyn, 11/23/22
at Duke	ACC: N/A
at Florida State 0 2 0 at Pittsburgh	Blocked Shots
Virginia Tech	Career: 1*, at Georgia Tech, 1/4/23
at Clemson	
Duke	Season: 1*, at Georgia Tech, 1/4/23
Louisville	ACC: 1, at Georgia Tech, 1/4/23
at North Carolina	Field Goals Made
Wake Forest at Virginia Tech	Career: 2, at Louisville, 12/4/22
Florida State	Season: 2, at Louisville, 12/4/22
Pittsburgh	ACC: 2, at Louisville, 12/4/22
vs. TBD	Field Goal Attempts
	Career: 3, at Louisville, 12/4/22
	Season: 3, at Louisville, 12/4/22
Finished No. 112	ACC: 3, at Louisville, 12/4/22
	3-Point Field Goals Made
. McDonald's All-	Career: N/A
	Season: N/A
II-Met as a senior	ACC: N/A
Grabbed 231 total	Career: N/A
	Galeel. IN/A
finisher Served	Season: N/A
	ACC: N/A
onorable Mention	Free Throws Made
	Career: 2. at Louisville, 12/4/22
circuit Member	Season: 2, at Louisville, 12/4/22
	ACC: 2 at Louisville 12///22
illiam & Mary, and	Free Throw Attempts
, and	Career: 3, at Louisville, 12/4/22
ira.	
	Season: 3, at Louisville, 12/4/22
	ACC: 3, at Louisville, 12/4/22

AIRE CAREER / SEASON HIGHS

Career: 6, at Louisville, 12/4/22

Season: 6, at Louisville, 12/4/22

2022-23

Opposition

Florida A&M

Lafayette UNC Gree

A

Points

R

10, at Louisville, 12/4/22 \* Recorded more than once with most recent listed

Career: 10, at Louisville, 12/4/22 Season: 10, at Louisville, 12/4/22

Minutes

ACC





# HARLOND BEVERLY



FOURTH-YEAR JUNIOR | GUARD | 6-6 | 200

## Detroit, Mich. | Montverde Academy (Fla.)

- 20-Point Games: One (zero in 2022-23)
- -10-Rebound Games: One (zero in 2022-23)
- 10-Point Games: 15 (two in 2022-23)
- Five-Assist Games: Nine (one in 2022-23)
- Double-Doubles: One (zero in 2022-23)

- Size, skill and versatility give Miami the flexibility to play him at multiple positions on both offense and defense

- Brings experience and a genuine, youthful enthusiasm to the team; fun for everyone to be around and play basketball with - Has the capability to develop into an elite defender and defensive rebounder at the guard spot

- Upped his max-rep chin-up count from eight to 15, one of the highest marks on the team, between May 2022 and September 2022

- As a rookie in 2019-20, logged 20 points on 7-of-12 shooting in 40 minutes of action against NC State (2/5/20), becoming the first Miami freshman to tally 20 points in a game since 1/27/18 when Lonnie Walker IV had 23 versus Florida State

- Grabbed eight-plus rebounds in four of the first seven games of 2020-21, including each of the first three, after posting a high of seven in 2019-20

- Totaled a career-high nine assists at Wake Forest (1/30/21), good for the then-top mark by a Hurricane since Chris Lykes logged the same amount on 3/8/19 at Virginia Tech

- In 2020-21, became the 13th ACC player-14th occurrenceover the last 15 years to average 4.5 points, 3.3 assists and 1.5 steals per game, including the fourth freshman or sophomore, alongside Florida State's Trent Forrest (2017-18), NC State's Dennis Smith Jr. (2016-17) and NC State's Lorenzo Brown (2011-12)

- After appearing in the first 50 games of his career, missed 41 of the next 45-the final eight of 2020-21 and all but four in 2021-22-due to a lingering back injury that required surgery in January 2022

- Returned to action in the 2022-23 season opener Lafayette (11/7/22) for the first time in 347 days and connected on his first 3-pointer in 674 days, dating back to 1/2/21

2022-23 Opposition	Р	R	A	2021-22 Opposition	2 P	R	A
Lafayette	3	0	0	Canisius	0	4	2
UNC Greensboro	9	3	1	UCF	Ō	2	1
Florida A&M	0	0	3	at Florida Atlantic	-	-	-
vs. Providence	0	1	0	Florida A&M	0	0	2
vs. Maryland	4	0	1	vs. Dayton	2	1	0
St. Francis Brooklyn	0	0	0	vs. North Texas	-	-	-
at UCF	0	0	1 0	vs. Alabama	-	-	-
Rutgers	0 3	2	2	at Penn State	-	1	1
at Louisville Cornell	0	2	2	Clemson Lipscomb	-	2	1
NC State	7	1	0	vs. Fordham	-	-	-
St. Francis (PA)	1	2	2	Stetson			
Virginia	ò	0	1	NC State	_		_
Vermont		NCEL		Wake Forest	-		
at Notre Dame	2	1	4	Syracuse	-	-	-
at Georgia Tech	0	0	2	at Duke	-	-	-
Boston College	15	0	5	at Florida State	-	-	-
at NC State	3	3	0	North Carolina	-	-	-
Syracuse	16	3	0	Florida State	-	-	-
at Duke	2	2	1	at Virginia Tech	-	-	-
at Florida State	4	2	2	at Georgia Tech	-	-	-
at Pittsburgh	-	-	-	Notre Dame	-	-	-
Virginia Tech	-	-	-	at Virginia	-	-	-
at Clemson	-	-	-	Georgia Tech	-	-	-
Duke	-	-	-	at Wake Forest	-	-	-
Louisville at North Carolina	-	-	-	at Louisville Virginia	-	-	-
Wake Forest	-	-	-	at Pittsburgh	-	-	-
at Virginia Tech	-		-	Virginia Tech			-
Florida State	-	-	-	at Boston College	-	2	
Pittsburgh	-	-	-	at Syracuse	-		
vs. TBD	-	-	-	vs. Boston College	-	-	-
				vs. Duke	-	-	-
				vs. USC	-	-	-
				vs. Auburn	-	-	-
				vs. Iowa State	-	-	-
				vs. Kansas	-	-	-
2020-21 Opposition	P	R	A	2019-2 Opposition		R	A
Opposition	<u>Р</u> 11	<u>R</u> 11	<u>A</u> 2	2019-2 Opposition Louisville	0 P 9	<i>R</i> 1	<u>A</u> 2
Opposition North Florida				Opposition	P		
Opposition North Florida Stetson Purdue	11 5 9	11 8 9	2 6 6	Opposition Louisville Florida Atlantic at UCF	9 14 15	1 3 1	2 4 4
Opposition North Florida Stetson Purdue FGCU	11 5 9 9	11 8 9 5	2 6 6 4	Opposition Louisville Florida Atlantic at UCF Quinnipiac	9 14 15 10	1 3 1 3	2 4 4 3
Opposition North Florida Stetson Purdue FGCU Pittsburgh	11 5 9 9	11 8 9 5 4	2 6 4 3	Opposition Louisville Florida Atlantic at UCF Quinnipiac vs. Missouri State	9 14 15 10 6	1 3 1 3 1	2 4 3 1
Opposition North Florida Stetson Purdue FGCU Pittsburgh Jacksonville	11 5 9 9 9 5	11 8 9 5 4 4	2 6 4 3 3	Opposition Louisville Florida Atlantic at UCF Quinnipiac vs. Missouri State vs. Florida	P 9 14 15 10 6 2	1 3 1 3 1 2	2 4 3 1
Opposition North Florida Stetson Purdue FGCU Pittsburgh Jacksonville at Virginia Tech	11 5 9 9 9 5 14	11 8 9 5 4 4 9	2 6 4 3 6	Opposition Louisville Florida Atlantic at UCF Quinnipiac vs. Missouri State vs. Florida vs. UConn	P 9 14 15 10 6 2 7	1 3 1 3 1 2 3	2 4 3 1 3
Opposition North Florida Stetson Purdue FGCU Pittsburgh Jacksonville at Vrignia Tech Clemson	11 5 9 9 9 5 14 10	11 8 9 5 4 9 3	2 6 4 3 6 3	Opposition Louisville Florida Atlantic at UCF Quinnipiac vs. Missouri State vs. Florida vs. UConn at Illinois	P 9 14 15 10 6 2 7 2	1 3 1 3 1 2 3 0	2 4 3 1 3 0
Opposition North Florida Stetson Purdue FGCU Pittsburgh Jacksonville at Virginia Tech Clemson North Carolina	11 5 9 9 5 14 10 9	11 8 9 5 4 9 3 2	2 6 4 3 6 3 2	Opposition Louisville Florida Attantic at UCF Quinnipiac vs. Missouri State vs. Florida vs. UConn at Illinois Alabama A&M	P 9 14 15 10 6 2 7 2 12	1 3 1 3 1 2 3 0 4	2 4 3 1 3 0 3
Opposition North Florida Stetson Purdue FGCU Pittsburgh Jacksonville at Virginia Tech Clemson North Carolina at NC State	11 5 9 9 5 14 10 9 6	11 8 9 5 4 4 9 3 2 4	2 6 4 3 6 3 2 3 3	Opposition Louisville Florida Atlantic at UCF Quinnipiac vs. Missouri State vs. Florida vs. UConn at Illinois Alabama A&M vs. Temple	P 9 14 15 10 6 2 7 2 12 6	1 3 1 3 1 2 3 0 4 0	2 4 3 1 3 0 3 1
Opposition North Florida Stetson Purdue FGCU Pittsburgh Jacksonville at Virginia Tech Clemson North Carolina at NC State at No State at Boston College	11 5 9 9 5 14 10 9 6 10	11 8 9 5 4 9 3 2 4 5 4 5 4 5 5 4 5 5 4 5 5 4 5 5 4 5 5 5 5 5 5 5 5 5 5 5 5 5	2 6 4 3 6 3 2 3 2 3 2	Opposition Louisville Florida Atlantic at UCF Quinnipiac vs. Missouri State vs. Florida vs. UConn at Illinois Alabama A&M vs. Temple Coppin State	P 9 14 15 10 6 2 7 2 12 6 3	1 3 1 3 1 2 3 0 4 0 4	2 4 3 1 3 0 3 1 6
Opposition North Florida Stetson Purdue FGCU Pittsburgh Jacksonville at Virginia Tech Clemson North Carolina at NC State at Boston College Louisville	11 5 9 9 5 14 10 9 6 10 5	11 9 5 4 9 3 2 4 5 4 5 4 5 4	2 6 6 4 3 3 6 3 2 3 2 2	Qpposition Louisville Florida Atlantic at UCF Quinnipiac vs. Florida vs. UConn at Illinois Alabama A&M vs. Temple Copin State at Clemson	P 9 14 15 10 6 2 7 2 12 6 3 3	1 3 1 2 3 0 4 0 4 3	2 4 3 1 3 0 3 1 6 1
Opposition North Florida Stetson Purdue FGCU Pittsburgh Jacksonville dat Virginia Tech Clemson North Carolina at NC State at NC State at NC State at Syston College Louisville at Syracuse	11 5 9 9 5 14 10 9 6 10 5 3	11 8 9 5 4 9 3 2 4 5 4 5 4 3 2 4 5 4 3 2 4 5 4 5 4 5 4 5 4 5 5 4 5 5 4 5 5 4 5 5 5 4 5 5 5 5 5 5 5 5 5 5 5 5 5	2 6 6 4 3 3 6 3 2 3 2 2 3	Opposition Louisville Florida Atlantic at UCF Quinnipiac vs. Missouri State vs. Florida vs. UConn at Illinois Alabama A&M vs. Temple Coppin State at Clemson Duke	P 9 14 15 10 6 2 7 2 12 6 3 3 6	1 3 1 3 1 2 3 0 4 0 4 3 1	2 4 3 1 3 0 3 1 6 1
Opposition North Florida Stelson Purdue FGCU Hitsburgh Jacksonville at Virginia Tech Diemson North Carolina at NC State at Boston College Louisville at Syracuse Notre Dame	11 5 9 9 5 14 10 9 6 10 5 3 0	11 8 9 5 4 4 9 3 2 4 5 4 3 1	2 6 4 3 6 3 2 3 2 2 3 2 2 3 2	Qpposition Louisville Florida Atlantic at UCF Quinnipiac vs. Florida vs. UConn at Illinois Alabama A&M vs. Temple Coppin State at Clemson Duke at Louisville	9 14 15 10 6 2 7 2 12 6 3 3 6 2	1 3 1 2 3 0 4 0 4 3 1 0	2 4 3 1 3 0 3 1 6 1 1 0
2pposition korth Florida Stetson Vardue GCU Vittsburgh acksonville N Virginia Tech Jemson korth Carolina it NC State It Boston College usisville tt Syracuse kotre Dame It Florida State	11 5 9 9 9 5 14 10 9 6 10 5 3 0 5	11 8 9 5 4 9 3 2 4 5 4 3 1 3	2 6 4 3 6 3 2 3 2 3 2 3 2 0	Opposition           Louisville           Florida Atlantic           at UCF           Quinnipiac           vs. Missouri State           vs. Florida           vs. UConn           at Illinois           Alabama A&M           vs. Temple           Coppin State           at Clemson           Duke           at Louisville           Pittsburgh	9 14 15 10 6 2 7 2 12 6 3 3 6 2 6	1 3 1 2 3 0 4 0 4 3 1 0 1	2 4 4 3 1 1 3 0 3 1 6 1 1 0 5
Opposition North Florida Stetson Pardue FGCU Pittsburgh Jacksonville at Virginia Tech Clemson North Carolina at NC State at Boston College Louisville at Spracuse Notre Dame at Florida State at Hoke State	$\begin{array}{c} 11 \\ 5 \\ 9 \\ 9 \\ 5 \\ 14 \\ 10 \\ 9 \\ 6 \\ 10 \\ 5 \\ 3 \\ 0 \\ 5 \\ 4 \end{array}$	11 8 9 5 4 4 9 3 2 4 5 4 3 1 3 3	2 6 4 3 6 3 2 3 2 3 2 2 3 2 0 9	Opposition Louisville Florida Atlantic at UCF Quinnipiac vs. Florida vs. Florida vs. UConn at Illinois Atlabama A&M vs. Temple Coppin State at Clemson Duke at Louisville Pittsburgh at NC State	P           9           14           15           10           6           2           7           2           12           6           3           6           2           6           3           6           2           6           3           6           2           6	1 3 1 2 3 0 4 0 4 3 1 0 4 0 4 3 1 0	2 4 4 3 1 1 3 0 3 1 6 1 1 0 5 0
Opposition North Florida Stetson Pardue FGCU Pittsburgh Jacksonville At Virginia Tech Clemson North Carolina at NC State at Boston College Louisville at Syracuse Norte Dame at Florida State at Wake Forest Duke	$\begin{array}{c} 11 \\ 5 \\ 9 \\ 9 \\ 9 \\ 5 \\ 14 \\ 10 \\ 9 \\ 6 \\ 10 \\ 5 \\ 3 \\ 0 \\ 5 \\ 4 \\ 8 \end{array}$	11 8 9 5 4 4 9 3 2 4 5 4 3 1 3 3 4	2 6 4 3 6 3 2 3 2 3 2 2 3 2 0 9 2	Opposition           Louisville           Florida Atlantic           at UCF           Quinnipiac           vs. Missouri State           vs. Florida           vs. UConn           at Illinois           Alabama A&M           vs. Temple           Coppin State           at Clemson           Duke           at Louisville           Pittsburgh	P         9           14         15           10         6           2         7           12         6           3         6           2         6           3         6           2         6           8         8	$ \begin{array}{c} 1 \\ 3 \\ 1 \\ 2 \\ 3 \\ 0 \\ 4 \\ 0 \\ 4 \\ 3 \\ 1 \\ 0 \\ 3 \\ \end{array} $	2 4 4 3 1 1 3 0 3 1 6 1 1 0 5 0 3
Opposition North Florida Stetson Pardue FGCU Pittsburgh Jacksonville at Wignia Tech Demson North Carolina at NC State at Boston College Louisville at Syacuse Notre Dame at Florida State at Wake Forest Duke Winginia Tech	$\begin{array}{c} 11 \\ 5 \\ 9 \\ 9 \\ 9 \\ 5 \\ 14 \\ 10 \\ 9 \\ 6 \\ 10 \\ 5 \\ 3 \\ 0 \\ 5 \\ 4 \\ 8 \\ 4 \end{array}$	$\begin{array}{c} 11 \\ 8 \\ 9 \\ 5 \\ 4 \\ 9 \\ 3 \\ 2 \\ 4 \\ 5 \\ 4 \\ 3 \\ 1 \\ 3 \\ 3 \\ 4 \\ 1 \end{array}$	$\begin{array}{c} 2 \\ 6 \\ 4 \\ 3 \\ 3 \\ 6 \\ 3 \\ 2 \\ 3 \\ 2 \\ 2 \\ 3 \\ 2 \\ 0 \\ 9 \\ 2 \\ 1 \end{array}$	Opposition Louisville Florida Atlantic at UCF Quinnipiac vs. Florida vs. Florida vs. UConn at Illinois Alabama A&M vs. Temple Copin State at Clemson Duke at Louisville Pittsburgh at NC State Florida State Florida State Florida State	P           9           14           15           10           6           2           7           2           12           6           3           6           2           6           8           0	1 3 1 2 3 0 4 0 4 3 1 0 4 3 1 0 1 0 3 2	$     \begin{array}{c}       2 \\       4 \\       4 \\       3 \\       1 \\       1 \\       3 \\       0 \\       3 \\       1 \\       6 \\       1 \\       1 \\       0 \\       5 \\       0 \\       3 \\       3 \\       3     \end{array} $
Qpposition North Florida Stelson Purdue FGCU Pittsburgh Lacksonville at Virginia Tech at North Carolina at NC State at Boston College Louisville at Boston College Louisville at Syracuse Norte Dame at Wake Forest Duke Virginia Tech at Notre Dame	$\begin{array}{c} 11 \\ 5 \\ 9 \\ 9 \\ 9 \\ 5 \\ 14 \\ 10 \\ 9 \\ 6 \\ 10 \\ 5 \\ 3 \\ 0 \\ 5 \\ 4 \\ 8 \end{array}$	$\begin{array}{c} 11 \\ 8 \\ 9 \\ 5 \\ 4 \\ 4 \\ 9 \\ 3 \\ 2 \\ 4 \\ 5 \\ 4 \\ 3 \\ 1 \\ 3 \\ 3 \\ 4 \\ 1 \\ 3 \end{array}$	2 6 4 3 6 3 2 3 2 3 2 2 3 2 0 9 2	Qpposition Louisville Florida Atlantic at UCF Quinnipiac vs. UConn at Illinois Alabama A&M vs. Temple Coppin State at Clemson Duke at Louisville Pittsburgh at Not State Florida State at Duke at Noth Carolina	P           9           14           15           10           6           2           7           2           12           6           3           6           2           6           8           0           9	$\begin{array}{c}1\\3\\1\\2\\3\\0\\4\\0\\4\\3\\1\\0\\3\\2\\3\end{array}$	$     \begin{array}{c}       2 \\       4 \\       4 \\       3 \\       1 \\       1 \\       3 \\       0 \\       3 \\       1 \\       6 \\       1 \\       1 \\       0 \\       5 \\       0 \\       3 \\       2 \\       \end{array} $
Opposition North Florida Stetson Purdue FGCU Pittsburgh Jacksonville Jacksonville Jacksonville Jacksonville Jacksonville Jacksonville At Vignia Tech At Ostate At Syracuse Notre Dame at Florida State at Notre Dame at Notre Dame Georgia Tech	$\begin{array}{c} 11 \\ 5 \\ 9 \\ 9 \\ 9 \\ 5 \\ 14 \\ 10 \\ 9 \\ 6 \\ 10 \\ 5 \\ 3 \\ 0 \\ 5 \\ 4 \\ 8 \\ 4 \\ 2 \end{array}$	$\begin{array}{c} 11 \\ 8 \\ 9 \\ 5 \\ 4 \\ 9 \\ 3 \\ 2 \\ 4 \\ 5 \\ 4 \\ 3 \\ 1 \\ 3 \\ 3 \\ 4 \\ 1 \end{array}$	$\begin{array}{c} 2 \\ 6 \\ 4 \\ 3 \\ 3 \\ 6 \\ 3 \\ 2 \\ 3 \\ 2 \\ 2 \\ 3 \\ 2 \\ 0 \\ 9 \\ 2 \\ 1 \\ 3 \end{array}$	Opposition           Louisville           Florida Atlantic           at UCF           Quinnipiac           vs. Missouri State           vs. Florida           vs. UConn           at Illinois           Alabama A&M           vs. Temple           Coppin State           at Clemson           Duke           at Louisville           Pittsburgh           at North Catate           at Duke           at North Carolina           Virginia Tech	P           9           14           15           10           6           2           7           2           12           6           3           6           2           6           8           0	1 3 1 2 3 0 4 0 4 3 1 0 4 3 1 0 1 0 3 2	$     \begin{array}{c}       2 \\       4 \\       4 \\       3 \\       1 \\       1 \\       3 \\       0 \\       3 \\       1 \\       6 \\       1 \\       1 \\       0 \\       5 \\       0 \\       3 \\       3 \\       3     \end{array} $
Qpposition North Florida Stetson Purdue FGCU Pittsburgh Lacksonville at Virginia Tech Clemson North Carolina at NC State at Boston College Louisville at Boston College Louisville at Syracuse Norte Dame at Florida State at Wake Forest Duke Virginia Tech at Wake Forest Duke Florida State	$\begin{array}{c} 11 \\ 5 \\ 9 \\ 9 \\ 9 \\ 5 \\ 14 \\ 10 \\ 9 \\ 6 \\ 10 \\ 5 \\ 3 \\ 0 \\ 5 \\ 4 \\ 8 \\ 4 \\ 2 \end{array}$	11 8 9 5 4 4 9 3 2 4 5 4 3 1 3 3 4 1 3 - -	$\begin{array}{c} 2 \\ 6 \\ 4 \\ 3 \\ 3 \\ 6 \\ 3 \\ 2 \\ 3 \\ 2 \\ 2 \\ 3 \\ 2 \\ 0 \\ 9 \\ 2 \\ 1 \\ 3 \\ - \end{array}$	Qpposition Louisville Florida Atlantic at UCF Quinnipiac vs. UConn at Illinois Alabama A&M vs. Temple Coppin State at Clemson Duke at Louisville Pittsburgh at Not State Florida State at Duke at Noth Carolina	P         9           14         15           10         6           2         7           2         12           6         3           3         6           2         6           3         3           6         2           7         12           10         10           11         10           12         10           13         10	$\begin{array}{c}1\\3\\1\\2\\3\\0\\4\\0\\4\\3\\1\\0\\1\\0\\3\\2\\3\\4\end{array}$	$ \begin{array}{c} 2 \\ 4 \\ 4 \\ 3 \\ 1 \\ 1 \\ 3 \\ 0 \\ 3 \\ 1 \\ 6 \\ 1 \\ 1 \\ 0 \\ 5 \\ 0 \\ 3 \\ 2 \\ 6 \\ 1 \\ 1 \\ 0 \\ 5 \\ 0 \\ 3 \\ 2 \\ 6 \\ 1 \\ 1 \\ 0 \\ 5 \\ 0 \\ 3 \\ 2 \\ 6 \\ 1 \\ 1 \\ 0 \\ 5 \\ 0 \\ 3 \\ 2 \\ 6 \\ 1 \\ 1 \\ 0 \\ 5 \\ 0 \\ 3 \\ 2 \\ 6 \\ 1 \\ 1 \\ 0 \\ 5 \\ 0 \\ 3 \\ 2 \\ 6 \\ 1 \\ 1 \\ 0 \\ 5 \\ 0 \\ 3 \\ 2 \\ 6 \\ 1 \\ 1 \\ 0 \\ 5 \\ 0 \\ 3 \\ 2 \\ 6 \\ 1 \\ 1 \\ 0 \\ 5 \\ 0 \\ 3 \\ 2 \\ 6 \\ 1 \\ 1 \\ 0 \\ 5 \\ 0 \\ 3 \\ 2 \\ 6 \\ 1 \\ 1 \\ 0 \\ 5 \\ 0 \\ 3 \\ 2 \\ 6 \\ 1 \\ 1 \\ 0 \\ 5 \\ 0 \\ 3 \\ 2 \\ 6 \\ 1 \\ 1 \\ 0 \\ 1 \\ 0 \\ 1 \\ 0 \\ 1 \\ 0 \\ 1 \\ 0 \\ 1 \\ 0 \\ 1 \\ 0 \\ 1 \\ 0 \\ 1 \\ 0 \\ 1 \\ 0 \\ 1 \\ 0 \\ 1 \\ 0 \\ 1 \\ 0 \\ 1 \\ 0 \\ 1 \\ 0 \\ 1 \\ 0 \\ 1 \\ 0 \\ 1 \\ 0 \\ 1 \\ 0 \\ 1 \\ 0 \\ 1 \\ 0 \\ 1 \\ 0 \\ 1 \\ 0 \\ 1 \\ 0 \\ 1 \\ 0 \\ 1 \\ 0 \\ 1 \\ 0 \\ 1 \\ 0 \\ 1 \\ 0 \\ 1 \\ 0 \\ 1 \\ 0 \\ 1 \\ 0 \\ 1 \\ 0 \\ 1 \\ 0 \\ 1 \\ 0 \\ 1 \\ 0 \\ 1 \\ 0 \\ 1 \\ 0 \\ 1 \\ 0 \\ 1 \\ 0 \\ 1 \\ 0 \\ 0 \\ 0 \\ 0 \\ 0 \\ 0 \\ 0 \\ 0 \\ 0 \\ 0$
2020-21 Opposition Narth Florida Stetson Purdue FGCU Pittsburgh Jacksonville at Vrignia Tech Clemson Narth Carolina at NCS tate at Boston College Louisville at Boston College Louisville at Syracuse Narte Dame at Florida State at Wake Forest Duke Virgnia Tech at Wake Forest Duke Urignia Tech at Vorignia Tech at Vorignia	$\begin{array}{c} 11 \\ 5 \\ 9 \\ 9 \\ 9 \\ 5 \\ 14 \\ 10 \\ 9 \\ 6 \\ 10 \\ 5 \\ 3 \\ 0 \\ 5 \\ 4 \\ 8 \\ 4 \\ 2 \end{array}$	11 8 9 5 4 4 9 3 2 4 5 4 3 1 3 3 4 1 3 - -	2 6 6 4 3 3 6 3 2 3 2 2 3 2 0 9 2 1 3 -	Opposition Louisville Florida Atlantic at UCF Quinnipiac vs. Florida vs. Elorida vs. UConn at Ilinois Alabama A&M vs. Temple Coppin State at Colemson Duke at Louisville Pittsburgh at NC State Florida State at Duke at North Carolina Virginia Tech at Pittsburgh	P         9           14         15           10         6           2         7           12         6           3         3           6         2           6         8           0         9           13         11	$\begin{array}{c}1\\3\\1\\2\\3\\0\\4\\0\\4\\3\\1\\0\\1\\0\\3\\2\\3\\4\\5\end{array}$	$ \begin{array}{c} 2 \\ 4 \\ 4 \\ 3 \\ 1 \\ 1 \\ 3 \\ 0 \\ 3 \\ 1 \\ 6 \\ 1 \\ 1 \\ 0 \\ 5 \\ 0 \\ 3 \\ 2 \\ 6 \\ 2 \\ 2 \\ 6 \\ 2 \\ 2 \\ 6 \\ 2 \\ 2 \\ 6 \\ 2 \\ 2 \\ 6 \\ 2 \\ 2 \\ 6 \\ 2 \\ 2 \\ 2 \\ 2 \\ 2 \\ 2 \\ 2 \\ 2 \\ 2 \\ 2$
Opposition North Florida Stelson Purdue FGCU Pittsburgh Jacksonville at Vrignina Tech Clemson North Carolina at NOS Istale at Boston College Louisville at Syracuse North Carolina at Syracuse North Carolina at Syracuse North Carolina at North Carolina at Corolina at Clemson	$\begin{array}{c} 11 \\ 5 \\ 9 \\ 9 \\ 9 \\ 5 \\ 14 \\ 10 \\ 9 \\ 6 \\ 10 \\ 5 \\ 3 \\ 0 \\ 5 \\ 4 \\ 8 \\ 4 \\ 2 \end{array}$	11 8 9 5 4 4 9 3 2 4 5 4 3 1 3 3 4 1 3 - - -	$\begin{array}{c} 2 \\ 6 \\ 4 \\ 3 \\ 3 \\ 6 \\ 3 \\ 2 \\ 3 \\ 2 \\ 2 \\ 3 \\ 2 \\ 0 \\ 9 \\ 2 \\ 1 \\ 3 \\ - \\ - \\ - \end{array}$	Opposition           Louisville           Florida Atlantic           at UCF           Quinnipiac           vs. Horida           vs. Florida           vs. UConn           at Illinois           Alabama A&M           vs. Temple           Coppin State           at Clemson           Duke           at Louisville           Pittsburgh           at North Carolina           Virginia Tech           at North Carolina           Virginia Tech           at Pittsburgh	P         9           14         15           10         6           2         7           12         6           3         3           6         2           6         8           0         9           13         11           20	$\begin{array}{c}1\\3\\1\\2\\3\\0\\4\\0\\4\\3\\1\\0\\1\\0\\3\\2\\3\\4\\5\\3\\2\\7\end{array}$	2             4
Opposition North Florida Stetson Purdue FGCU Pittsburgh Jacksonville at Virginia Tech Clemson North Carolina at NC State at Boston College Louisville at Syracuse Notre Dame at Florida State at Roita State at Nake Forest Duke Yurginia Tech at Norte Dame Georgia Tech Florida State at Clemson at Virginia Boston College to S. Pittsburgh	$\begin{array}{c} 11 \\ 5 \\ 9 \\ 9 \\ 9 \\ 5 \\ 14 \\ 10 \\ 9 \\ 6 \\ 10 \\ 5 \\ 3 \\ 0 \\ 5 \\ 4 \\ 8 \\ 4 \\ 2 \end{array}$	11 8 9 5 4 4 9 3 2 4 5 4 3 1 3 3 4 1 3 - - -	$\begin{array}{c} 2 \\ 6 \\ 4 \\ 3 \\ 3 \\ 6 \\ 3 \\ 2 \\ 3 \\ 2 \\ 2 \\ 3 \\ 2 \\ 0 \\ 9 \\ 2 \\ 1 \\ 3 \\ - \\ - \\ - \end{array}$	Opposition Louisville Florida Atlantic at UCF Quinnipiac vs. Florida vs. UConn at Illinois Alabama A&M vs. Temple Coppin State at Clemson Duke at Louisville Copin State at Clemson Duke at NC State Florida State at Duke at North Carolina Virginia Tech at Florida State at Florida State at Florida State at Florida State at Florida State at Florida State boston College Wake Forrest	P         9           94         15           100         6           2         7           2         12           6         3           6         2           6         6           9         13           111         20           9         2	$\begin{array}{c}1\\3\\1\\2\\3\\0\\4\\0\\4\\3\\1\\0\\1\\0\\3\\2\\3\\4\\5\\3\\2\\7\\2\end{array}$	$ \begin{array}{c} 2 \\ 4 \\ 4 \\ 3 \\ 1 \\ 1 \\ 3 \\ 0 \\ 3 \\ 1 \\ 6 \\ 1 \\ 1 \\ 0 \\ 5 \\ 0 \\ 3 \\ 3 \\ 2 \\ 6 \\ 2 \\ 3 \\ 1 \\ 6 \\ 3 \\ 1 \\ 6 \\ 3 \\ 3 \\ 2 \\ 6 \\ 2 \\ 3 \\ 1 \\ 6 \\ 3 \\ 3 \\ 2 \\ 6 \\ 2 \\ 3 \\ 1 \\ 6 \\ 3 \\ 3 \\ 2 \\ 6 \\ 2 \\ 3 \\ 1 \\ 6 \\ 3 \\ 3 \\ 2 \\ 6 \\ 2 \\ 3 \\ 1 \\ 6 \\ 3 \\ 3 \\ 2 \\ 6 \\ 2 \\ 3 \\ 1 \\ 6 \\ 3 \\ 3 \\ 2 \\ 6 \\ 2 \\ 3 \\ 1 \\ 6 \\ 3 \\ 2 \\ 6 \\ 2 \\ 3 \\ 1 \\ 6 \\ 3 \\ 2 \\ 6 \\ 2 \\ 3 \\ 1 \\ 6 \\ 3 \\ 2 \\ 6 \\ 2 \\ 3 \\ 1 \\ 6 \\ 3 \\ 2 \\ 6 \\ 2 \\ 3 \\ 1 \\ 6 \\ 3 \\ 2 \\ 6 \\ 2 \\ 3 \\ 1 \\ 6 \\ 3 \\ 2 \\ 6 \\ 2 \\ 3 \\ 1 \\ 6 \\ 3 \\ 2 \\ 6 \\ 2 \\ 3 \\ 1 \\ 6 \\ 3 \\ 2 \\ 6 \\ 2 \\ 3 \\ 1 \\ 6 \\ 3 \\ 2 \\ 6 \\ 2 \\ 3 \\ 1 \\ 6 \\ 3 \\ 2 \\ 6 \\ 2 \\ 3 \\ 1 \\ 6 \\ 3 \\ 2 \\ 6 \\ 2 \\ 3 \\ 1 \\ 6 \\ 3 \\ 2 \\ 6 \\ 2 \\ 3 \\ 1 \\ 6 \\ 3 \\ 2 \\ 6 \\ 2 \\ 3 \\ 1 \\ 6 \\ 3 \\ 2 \\ 6 \\ 2 \\ 3 \\ 1 \\ 6 \\ 3 \\ 2 \\ 6 \\ 2 \\ 3 \\ 1 \\ 6 \\ 3 \\ 2 \\ 6 \\ 2 \\ 3 \\ 1 \\ 6 \\ 3 \\ 2 \\ 6 \\ 2 \\ 3 \\ 1 \\ 6 \\ 3 \\ 2 \\ 6 \\ 2 \\ 3 \\ 1 \\ 6 \\ 3 \\ 2 \\ 6 \\ 2 \\ 3 \\ 1 \\ 6 \\ 3 \\ 2 \\ 1 \\ 1 \\ 1 \\ 1 \\ 1 \\ 1 \\ 1 \\ 1 \\ 1 \\ 1$
Qpposition North Florida Stetson Purdue FGCU Pittsburgh Lacksonville at Virginia Tech Clemson North Carolina at North Carolina at North Carolina at North Carolina at Roston College Louisville at Syracuse Norte Dame at Florida State at Vake Forest Duke Virginia Tech at Nore Dame Georgia Tech Florida State at Vorte Dame da Voter Da Voter Da Voter Da	$\begin{array}{c} 11 \\ 5 \\ 9 \\ 9 \\ 9 \\ 5 \\ 14 \\ 10 \\ 9 \\ 6 \\ 10 \\ 5 \\ 3 \\ 0 \\ 5 \\ 4 \\ 8 \\ 4 \\ 2 \end{array}$	11 8 9 5 4 4 9 3 2 4 5 4 3 1 3 3 4 1 3 - - -	$\begin{array}{c} 2 \\ 6 \\ 4 \\ 3 \\ 3 \\ 6 \\ 3 \\ 2 \\ 3 \\ 2 \\ 2 \\ 3 \\ 2 \\ 0 \\ 9 \\ 2 \\ 1 \\ 3 \\ - \\ - \\ - \end{array}$	Opposition           Louisville           Florida Atlantic           at UCF           Quinnipiac           vs. Florida           vs. UConn           at lincis           Alabama A&M           vs. Termple           Coppin State           at Consolitate           vs. Victure           at Louisville           Pittsburgh           at NC State           Florida State           at North Carolina           Virginia Tech           at Florida State           at Virginia Tech	P           9           14           15           10           6           7           2           12           6           3           6           2           6           8           9           13           11           20           14           9           2           0	$\begin{array}{c}1\\3\\1\\2\\3\\0\\4\\0\\4\\3\\1\\0\\1\\0\\3\\2\\3\\4\\5\\3\\2\\7\\2\\1\end{array}$	2             4
Qpposition North Florida Stetson Purdue FGCU Pittsburgh Jacksonville at Virginia Tech Clemson North Carolina at NC State at Boston College Louisville at Syacuse Notre Dame at Florida State at Wake Forest Duke Virginia Tech at Norte Dame Georgia Tech Florida State at Olemson at Virginia Boston College to Shittigan	$\begin{array}{c} 11 \\ 5 \\ 9 \\ 9 \\ 9 \\ 5 \\ 14 \\ 10 \\ 9 \\ 6 \\ 10 \\ 5 \\ 3 \\ 0 \\ 5 \\ 4 \\ 8 \\ 4 \\ 2 \end{array}$	11 8 9 5 4 4 9 3 2 4 5 4 3 1 3 3 4 1 3 - - -	$\begin{array}{c} 2 \\ 6 \\ 4 \\ 3 \\ 3 \\ 6 \\ 3 \\ 2 \\ 3 \\ 2 \\ 2 \\ 3 \\ 2 \\ 0 \\ 9 \\ 2 \\ 1 \\ 3 \\ - \\ - \\ - \end{array}$	Opposition Louisville Florida Atlantic at UCF Quinnipiac vs. Florida vs. UConn at Illinois Alabama A&M vs. Temple Coppin State at Clemson Duke at Louisville Copin State at Clemson Duke at NC State Florida State at Duke at North Carolina Virginia Tech at Florida State at Florida State at Florida State at Florida State at Florida State at Florida State boston College Wake Forrest	P         9           94         15           100         6           2         7           2         12           6         3           6         2           6         6           9         13           111         20           9         2	$\begin{array}{c}1\\3\\1\\2\\3\\0\\4\\0\\4\\3\\1\\0\\1\\0\\3\\2\\3\\4\\5\\3\\2\\7\\2\end{array}$	$ \begin{array}{c} 2 \\ 4 \\ 4 \\ 3 \\ 1 \\ 1 \\ 3 \\ 0 \\ 3 \\ 1 \\ 6 \\ 1 \\ 1 \\ 0 \\ 5 \\ 0 \\ 3 \\ 3 \\ 2 \\ 6 \\ 2 \\ 3 \\ 1 \\ 6 \\ 3 \\ 1 \\ 6 \\ 3 \\ 3 \\ 2 \\ 6 \\ 2 \\ 3 \\ 1 \\ 6 \\ 3 \\ 3 \\ 2 \\ 6 \\ 2 \\ 3 \\ 1 \\ 6 \\ 3 \\ 3 \\ 2 \\ 6 \\ 2 \\ 3 \\ 1 \\ 6 \\ 3 \\ 3 \\ 2 \\ 6 \\ 2 \\ 3 \\ 1 \\ 6 \\ 3 \\ 3 \\ 2 \\ 6 \\ 2 \\ 3 \\ 1 \\ 6 \\ 3 \\ 3 \\ 2 \\ 6 \\ 2 \\ 3 \\ 1 \\ 6 \\ 3 \\ 2 \\ 6 \\ 2 \\ 3 \\ 1 \\ 6 \\ 3 \\ 2 \\ 6 \\ 2 \\ 3 \\ 1 \\ 6 \\ 3 \\ 2 \\ 6 \\ 2 \\ 3 \\ 1 \\ 6 \\ 3 \\ 2 \\ 6 \\ 2 \\ 3 \\ 1 \\ 6 \\ 3 \\ 2 \\ 6 \\ 2 \\ 3 \\ 1 \\ 6 \\ 3 \\ 2 \\ 6 \\ 2 \\ 3 \\ 1 \\ 6 \\ 3 \\ 2 \\ 6 \\ 2 \\ 3 \\ 1 \\ 6 \\ 3 \\ 2 \\ 6 \\ 2 \\ 3 \\ 1 \\ 6 \\ 3 \\ 2 \\ 6 \\ 2 \\ 3 \\ 1 \\ 6 \\ 3 \\ 2 \\ 6 \\ 2 \\ 3 \\ 1 \\ 6 \\ 3 \\ 2 \\ 6 \\ 2 \\ 3 \\ 1 \\ 6 \\ 3 \\ 2 \\ 6 \\ 2 \\ 3 \\ 1 \\ 6 \\ 3 \\ 2 \\ 6 \\ 2 \\ 3 \\ 1 \\ 6 \\ 3 \\ 2 \\ 6 \\ 2 \\ 3 \\ 1 \\ 6 \\ 3 \\ 2 \\ 6 \\ 2 \\ 3 \\ 1 \\ 6 \\ 3 \\ 2 \\ 6 \\ 2 \\ 3 \\ 1 \\ 6 \\ 3 \\ 2 \\ 6 \\ 2 \\ 3 \\ 1 \\ 6 \\ 3 \\ 2 \\ 6 \\ 2 \\ 3 \\ 1 \\ 6 \\ 3 \\ 2 \\ 6 \\ 2 \\ 3 \\ 1 \\ 6 \\ 3 \\ 2 \\ 1 \\ 1 \\ 1 \\ 1 \\ 1 \\ 1 \\ 1 \\ 1 \\ 1 \\ 1$

at Georgia Tech Virginia

/s. Clemso

6 2

**BEVERLY CAREER / SEASON HIGHS** Points Career: 20, vs. NC State, 2/5/20 Season: 16, vs. Syracuse, 1/16/23 ACC: 20, vs. NC State, 2/5/20 Rebounds Career: 11, vs. North Florida, 11/29/20 Season: 3\*, vs. Syracuse, 1/16/23 ACC: 9, at Virginia Tech, 12/29/20 Assists Career: 9, at Wake Forest, 1/30/21 Season: 5, vs. Boston College, 1/11/23 9, at Wake Forest, 1/30/21 ACC Steals Career: 4, vs. Purdue, 12/8/20 Season: 2\*, vs. Syracuse, 1/16/23 3\*, vs. Virginia Tech, 1/28/20 ACC. Blocked Shots Career: 2\*, at Notre Dame, 2/14/21 Season: N/A ACC: <u>2\*, at Notre Dame, 2/14/21</u> Career: 7, vs. NC State, 2/5/20 Season: 6, vs. Boston College, 1/11/23 ACC: 7, vs. NC State, 2/5/20 Field Goal Attempts Career: 14, vs. North Carolina, 1/5/21 Season: 7\*, vs. Syracuse, 1/16/23 ACC. 14, vs. North Carolina, 1/5/21 3-Point Field Goals Made Career: 3, vs. UNC Greensboro, 11/11/22 Season: 3, vs. UNC Greensboro, 11/11/22 ACC: 2\*, vs. Boston College, 1/11/23 3-Point Field Goal Attempts Career: 7, at Pittsburgh, 2/2/20 Season: 4, vs. UNC Greensboro, 11/11/22 ACC: 7, at Pittsburgh, 2/2/20 Free Throws Made Career: 8\*, vs. Syracuse, 1/16/23 Season: 8, vs. Syracuse, 1/16/23 ACC: 8\*, vs. Syracuse, 1/16/23 Free Throw Attempts Career: 10, at Florida State, 2/8/20 Season: 8, vs. Syracuse, 1/16/23 ACC: 10, at Florida State, 2/8/20 Minutes Career: 40, vs. NC State, 2/5/20 Season: 22, vs. Syracuse, 1/16/23 40, vs. NC State, 2/5/20 ACC: \* Recorded more than once with most recent listed

- Shot 3-of-4 from 3-point range against UNC Greensboro (11/11/22), his fifth time as a collegian making multiple shots from long range and his first time connecting on three

- Tallied seven points on 3-of-3 shooting and notched a plus-16 total in 16 minutes of action against NC State (12/10/22), serving as a key cog in Miami's comeback win after trailing by 16 points, including tying the score with a fast-break dunk with 5:22 left

- Registered a season-high 15 points, tied for the then-second-highest mark of his career and good for his top total since 2/5/20, on 6-of-7 shooting, including a 2-of-2 clip from deep, in a season-best 20 minutes in the win over Boston College (1/11/23), adding a season-high five assists

- Amassed a season-best 16 points, his second-most as a collegian, on 4-of-7 shooting from the floor and an 8-of-8 clip at the line, tying his career high in makes, in a season-high 22 minutes during the comeback win over Syracuse (1/16/23), including giving Miami its first second-half lead on a fast-break dunk with 3:43 to go and icing the game at the stripe with three seconds left

# HARLOND BEVERLY



As a Third-Year Sophomore (2021-22): Played in four games ... Missed the final 30 contests due to a lingering back injury that required surgery ... Notched seven rebounds, five assists, two points and two steals on the year ... Posted four rebounds and two assists in a season-high 12 minutes in the opener against Canisius (11/9) ... Tallied a pair of steals versus UCF (11/13) ... Scored his first points of the season on a dunk against Dayton (11/25) in Kissimmee, Fla. ... Shut down for the season at the end of November.

As a Sophomore (2020-21): Season did not count towards eligibility due to COVID-19 pandemic ... Played in 19 games, starting 15, before missing the final eight contests due to a lingering back injury ... Averaged 6.7 points, 4.5 rebounds, 3.3 assists and 1.5 steals per game ... Paced the Hurricanes in both assists and steals average, as well as ranked fifth in rebounding ... One of four Power Five players in the nation to average 4.5 rebounds, 3.3 assists and 1.5 steals per game, alongside Oklahoma State's Cade Cunningham, Alabama's Herb Jones and Kansas' Marcus Garrett ... Posted the most single-game assists (nine) by a Hurricane since Chris Lykes on 3/8/19 ... If eligible, would have placed sixth in the ACC in steals per game and No. 12 in assists per game ... Finished No. 15 in ACC-only play with 2.93 assists per game ... Tallied double-digit points four times, five-plus rebounds on six occasions, five-plus assists in four outings and multiple steals 10 times, as well as notched one double-double ... Led Miami in assists in a team-best 10 outings, in steals on a co-team-high seven occasions and in both rebounding and blocks thrice ... Recorded Miami's top single-game assist mark (nine). Additional season information available on MiamiHurricanes.com website bio page.

As a Freshman (2019-20): One of three Hurricanes to play in all 31 games, earning five starts ... Averaged 7.2 points, 2.3 rebounds and 2.3 assists, second on the team, across 19.9 minutes per game ... Seventh of eight Miami freshmen (six true) with a 20-point game in the ACC era, including the first since Lonnie Walker IV on 1/27/18 ... Tied for the fifth-most minutes (40) in a contest by a Miami freshman in the ACC era ... First Miami freshman with a five-assist game since Chris Lykes on 1/31/18 ... Amassed three of the team's six, six-assist games and tied for the second-most made free throws (eight) in a contest by a Hurricane ... Logged double-digit points nine times, five-plus rebounds in three appearances and multiple steals on five occasions, while playing 30-plus minutes in four affairs ... Led Miami with four five-assist performances and with 71 total assists ... Paced the Hurricanes twice each in scoring and rebounding. Additional season information available on MiamiHurricanes.com website bio page.

**High School:** Graduated from Montverde Academy (Fla.) ... Consensus four-star recruit ... Tabbed as the No. 42 prospect nationally by Rivals, including ninth among shooting guards ... Ranked No. 69 in the country by 247Sports and No. 55 by ESPN ... Averaged 14.0 points per game in his lone year at Montverde, aiding the team to a 22-3 record and a No. 4 spot in the USA TODAY Super 25 Expert Rankings ... Scored a team-high 23 points in the GEICO Nationals semifinals against national champion IMG Academy ... Led Southfield Christian (Mich.) to the Class D state championship during his junior season, tallying 23 points, seven rebounds, four assists, eight blocks and six steals in the title game ... Earned Associated Press Class D Player of the Year honors after averaging 16 points, six rebounds, six assists and three steals per game ... Helped his team to the Class D semifinals as a sophomore ... Attended University of Detroit Jesuit as a freshman and scored 51 points in a junior varsity game ... Former Montverde basketball players include Precious Achiuwa, RJ Barrett, Joel Embiid, Luc Richard Mbah a Moute, D'Angelo Russell and Ben Simmons ... Roommate of Achiuwa, now with the Toronto Raptors, during their year together at Montverde.

**Personal:** Full name is Harlond Terrill Beverly ... Goes by "H" ... Born May 31, 2001 ... Parents are Clayton and Rebecca Holmes ... Father works for an energy company and mother works in a senior citizen community ... Has a younger sister, Madison ... First cousin once removed is Jon Berti of the Miami Marlins ... Majoring in sport administration with a minor in sociology ... Favorite athlete is CJ McCollum ... Best sports memory is playing in the 2019 GEICO Nationals ... Committed to Miami over Georgia, Indiana, Kansas and Michigan State.

CAREER	STAT	ISTIC	cs		Total			3-Po	int		Free	Throws	s		Rebo	ounds							Scor	ing	
Year	GP	GS	Min	Avg	FG	FGA	Pct	FG	FGA	Pct	FT	FTA	Pct	Off	Def	Tot	Avg	PF	FO	Ast	TO	Blk	Stl	Pts	Avg
2019-20	31	5	617	19.9	85	210	.405	14	64	.219	40	54	.741	11	60	71	2.3	48	0	71	69	6	21	224	7.2
2020-21	19	15	545	28.7	51	154	.331	7	47	.149	19	47	.404	6	80	86	4.5	32	0	62	52	6	29	128	6.7
2021-22	4	0	37	9.3	1	7	.143	0	2	.000	0	0	.000	1	6	7	1.8	5	0	5	2	0	2	2	0.5
2022-23	20	0	234	11.7	24	52	.462	7	23	.304	14	16	.875	1	19	20	1.0	9	0	25	18	1	11	69	3.5
TOTAL	74	20	1433	19.4	161	423	.381	28	136	.206	73	117	.624	19	165	184	2.5	94	0	163	141	13	63	423	5.7

**@CANESHOOPS GAME 21** 



## AJ CASEY



**CASEY CAREER / SEASON HIGHS** 

6, at Louisville, 12/4/22

4, at Louisville, 12/4/22

1, vs. Virginia, 12/20/22

Career: 6, at Louisville, 12/4/22

Season: 6, at Louisville, 12/4/22

Career: 4\*, at Louisville, 12/4/22

Season: 4\*, at Louisville, 12/4/22

Career: 1\*, vs. Virginia, 12/20/22 Season: 1\*, vs. Virginia, 12/20/22

Points

ACC:

ACC:

ACC:

Assists

Rebounds

First-Year Freshman | Forward | 6-9 | 213

## Chicago, III. | Whitney Young

- Perhaps Miami's most accomplished and versatile frontcourt player in the freshman class

- Has the size, strength and athletic ability to play the three, four and five

- Can shoot 3-pointers, fill the lane on a fast break and guard multiple positions at the other end

- Will only see a glimpse of his potential as a freshman, but his ceiling is very high - Between his June 2022 arrival at Miami and September 2022, gained 13 pounds (200 to 213), as well as increased his max bench press by 30 pounds (160 to 190)

and his one-step vertical jump by 5.5 inches (30.5 to 36), the latter mark giving him a high touch of 11-9

- Entered the season with the second-highest max front squat on the team (245) after improving his mark by 20 pounds following his arrival at Miami

- Made his collegiate debut in the victory over UNC Greensboro (11/11/22)

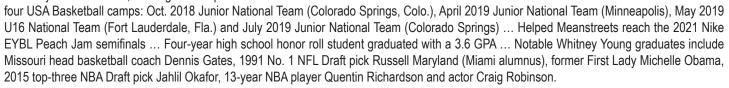
- Connected on both his field goals, including one from 3-point range, versus Florida A&M (11/15/22) to record his first five points

- Totaled six points on 3-of-4 shooting, to go along with four rebounds and his first blocked shot, in his ACC debut at Louisville (12/4/22)

- Played 13 key minutes off the bench, then the second-most in his carer, in the triumph over sixth-ranked Virginia (12/20/22)

Missed Miami's game against Boston College (1/11/23) due to a right shoulder injury sustained in practice
 Registered four points in just four minutes of action at Duke (1/21/23) in his first outing at Cameron Indoor Stadium

**High School:** Graduated from Whitney M. Young Magnet High School ... Consensus four-star recruit ... Tabbed the premier recruit in Illinois by Rivals, as well as third-best by ESPN and fourth-best by 247Sports ... Ranked No. 50 in the country by Rivals and No. 55 by ESPN, both placing him sixth among power forwards ... Finished No. 73 in the 247Sports Composite rankings, good for No. 12 among power forwards ... McDonald's All-American Game nominee ... Four-time all-state pick, three-time *Chicago Sun Times All-Area* designee and two-year team captain ... Put up 19.0 points, 10.0 rebounds, 5.0 assists, 3.0 steals and 3.0 blocks per game as a senior ... Unanimous first team all-state selection ... Named to the City of Palms First Team and the Bass Pro Shops Tournament of Champions First Team ... Guided his team to a 25-10 record, a city title, a conference crown and a state finals berth ... Averaged 16.0 points, 10.0 rebounds, 4.0 assists, 3.0 steals and 2.0 blocks per game as a junior ... Led his team to a 15-1 record and a league title ... Attended Tinley Park High School as a sophomore and eclipsed the career 1,000-point mark ... Played at Simeon Career Academy as a freshman, earning MaxPreps Freshman All-America Honorable Mention status ... Attended



**Personal:** Full name is Andre Thomas Casey Jr. ... Goes by AJ ... Born Jan. 26, 2004 ... Parents are Andre Casey Sr., and Chermere Lanier-Casey ... Has a younger brother, A'mere ... Majoring in communication with an undeclared track ... Favorite athlete is LeBron James because of how he carries himself, his work ethic and the things he does both on and off the court ... Best sports memory is winning the city championship as a senior ... Played football in middle school ... Committed to Miami over DePaul, Gonzaga, Memphis, Michigan and Ohio State, among many others ... Chose Miami because he felt it was the best fit.

CAREER	STAT	ISTIC	cs		Tota			3-Po	oint		Free	Throws	6		Rebo	ounds							Sco	ring	
Year	GP	GS	Min	Avg	FG	FGA	Pct	FG	FGA	Pct	FT	FTA	Pct	Off	Def	Tot	Avg	PF	FO	Ast	ΤO	Blk	Stl	Pts	Avg
2022-23	17	0	122	7.2	7	16	.438	1	6	.167	8	12	.667	8	16	24	1.4	12	0	3	3	5	0	23	1.4
TOTAL	17	0	122	7.2	7	16	.438	1	6	.167	8	12	.667	8	16	24	1.4	12	0	3	3	5	0	23	1.4

2022-23				
Opposition	Р	R	A	
Lafayette	-	-	-	
UNC Greensboro	0	0	0	
Florida A&M	5	1	1	
vs. Providence	2	1	0	
vs. Maryland	0	2	0	
St. Francis Brooklyn	2	4	1	
at UCF	2	1	0	
Rutgers	0	0	0	
at Louisville	6	4	0	
Cornell	0	0	0	
NC State	0	1	0	
St. Francis (PA)	0	2	0	
Virginia	0	2		
Vermont		ICEL		
at Notre Dame	0	3	0	
at Georgia Tech	2	1	0	
Boston College	-	-	-	
at NC State	-	-	-	
Syracuse	0	0	0	
at Duke	4	0	0	
at Florida State	0	2	0	
at Pittsburgh	-	-	-	
Virginia Tech	-	-	-	
at Clemson	-	-	-	
Duke	-	-	-	
Louisville	-	-	-	
at North Carolina	-	-	-	
Wake Forest	-	-	-	
at Virginia Tech	-	-	-	
Florida State	-	-	-	
Pittsburgh	-	-	-	
vs. TBD	-	-	-	

Steals	
Career: N/A	
Season: N/A	
ACC: N/A	
Blocked Sho	ts
Career: 1, at	Louisville, 12/4/22
	Louisville, 12/4/22
	Louisville, 12/4/22
Field Goals N	
	Louisville, 12/4/22
	Louisville, 12/4/22
	Louisville, 12/4/22
Field Goal At	
	Louisville, 12/4/22
	Louisville, 12/4/22
	Louisville, 12/4/22
3-Point Field	
	s. Florida A&M, 11/15/22
	a. Florida A&M, 11/15/22
ACC: N/A	
	Goal Attempts
	s. St. Francis (PA), 12/17/22
	s. St. Francis (PA), 12/17/22
	Louisville, 12/4/22
Free Throws	
	t Duke, 1/21/23
	t Duke, 1/21/23
	Duke, 1/21/23
Free Throw A	
	. St. Francis Brooklyn, 11/23/22
	. St. Francis Brooklyn, 11/23/22
	Duke, 1/21/23
Minutes	
	at UCF, 11/27/22
Season: 15. a	at UCF, 11/27/22
ACC: 13, v	/s. Virginia, 12/20/22

<sup>\*</sup> Recorded more than once with most recent listed



# Filippos Grogros



FOURTH-YEAR JUNIOR | GUARD | 6-4 | 200

## Athens, Greece | International School of Bucharest (Romania)

A brilliant student who brings an energetic personality to the team
 Solid shooter and ball-handler

- Grew one inch and added five pounds in advance of the 2022-23 season - Six of the 11 minutes he played over his first two seasons as a Hurricane came against North Carolina (1/25/20) at the Dean E. Smith Center

- Made his first NCAA Tournament appearance in Miami's Round of 32 win over second-seeded Auburn (3/20/22)

#### As a Third-Year Sophomore (2021-22): NABC Honors Court

Appeared in six games, including two in the NCAA Tournament ... Grabbed one board in six total minutes of play ... Season debut came in Kissimmee, Fla., against No. 10/9 Alabama (11/28) ... Pulled down a rebound in the win over eventual NCAA runner-up North Carolina (1/18) ... Appeared in the Hurricanes' NCAA Tournament Round of 32 triumph over No. 8/7 Auburn (3/20) ... Played the final 100 seconds of the season versus the eventual national champion, third-ranked Kansas (3/27), in the Elite Eight.

As a Sophomore (2020-21): Season did not count towards eligibility due to COVID-19 pandemic ... Played in four games, all against conference foes ... Finished the year with one rebound in seven minutes of action ... Took classes remotely from Romania during the fall and returned to Miami in January, rejoining the team in advance of its win over No. 16/18 Louisville (1/6/21) ... Made his season debut at No. 16 Florida State (1/27) ... Also earned playing time versus Georgia Tech (2/20) and No. 11/9 Florida State (2/24), as well as on the road against the reigning national champion, No. 21/20 Virginia (3/1).

As a Freshman (2019-20): Joined the team as a walk-on ... Appeared in seven games, including five in ACC play ... Totaled three rebounds and one steal in 14 minutes of action ... Made his Miami debut against Quinnipiac (11/16) ... Grabbed two rebounds versus Coppin State (12/21) ... Played a season-high six minutes at North Carolina (1/25) and recorded his first steal ... Pulled down a rebound at eighth-ranked Florida State (2/8).

**High School:** Graduated from the International School of Bucharest in Romania ... Played for Ka Sam Basketball Club ... Aided his team to a third-place finish in the Romanian Basketball Federation tournament in 2019 ... Ranked as a top-five player in the league after averaging 23 points, 12 rebounds and four assists per game ... Helped his team finish second in 2018 after tallying 20 points, 11 boards and five assists per contest ... Finished in fourth place in Romania in 2017 and took second in 2016 ... Competed in national and international fencing tournaments, including winning the Romanian U16 title in 2017 and U17 crown in 2018, as well as the Greek U20 championship in 2018 ... High school prefect and high honors receipt for his academic success.

ł					 
	2022.22				
	2022-23 Opposition	Р	R	Α	Oppos
	Lafayette	<u>.</u>			Canisiu
	UNC Greensboro				UCF
	Florida A&M				at Floric
	vs. Providence				Florida
	vs. Maryland				vs. Day
	St. Francis Brooklyn				vs. Nort
	at UCF	-	-	-	vs. Alab
	Rutgers	-	-	-	at Penn
	at Louisville	0	0	0	Clemso
	Cornell	-	-	-	Lipscon
	NC State	-	-	-	vs. Ford
	St. Francis (PA)	-	-	-	Stetson
	Virginia	-	-	-	NC Stat
	Vermont	CAN	NCEL	ED	Wake F
	at Notre Dame	-	-	-	Syracus
	at Georgia Tech	-	-	-	at Duke
	Boston College	-	-	-	at Floric
	at NC State	-	-	-	North C
	Syracuse	-	-	-	Florida
	at Duke	-	-	-	at Virgir
	at Florida State	-	-	-	at Geor
	at Pittsburgh	-	-	-	Notre D
	Virginia Tech	1	-	-	at Virgir
	at Clemson	-	-		Georgia
	Duke	-	-	-	at Wake
	Louisville	-	-	-	at Louis
	at North Carolina	-	-	-	Virginia
	Wake Forest	-	-	-	at Pittsb
	at Virginia Tech	-	-	-	Virginia
	Florida State	-	-	-	at Bosto
	Pittsburgh	-	-	-	at Syrad
	vs. TBD	-	-	-	vs. Bost
					vs. Duk
					vs. USC
					vs. Aub
					vs. lowa
					vs. Kan
ļ					
	2020-21				
	Opposition	Р	R	Α	<u>Oppos</u>
	North Florida	-	-	-	Louisvil
	Stetson	-	-	-	Florida
	Purdue	-	-	-	at UCF
	FGCU	-	-	-	Quinnip
	Pittsburgh	-	-	-	vs. Miss
	Jacksonville	-	-	-	vs. Flor
	at Virginia Tech	-	-	-	vs. UCo
	Clemson	-	-	-	at Illinoi
	North Carolina at NC State		-	-	Alabam
		-	-	-	vs. Tem
	at Boston College Louisville	2	-		Coppin at Clem
	at Syracuse	-			Duke

<u>A</u>					
1	2021-22 Opposition	Р	R	A	GKOGKOS CAREER / SEASON HIGHS
-	Canisius	-	-	-	Points
-	UCF	-	-	-	Career: N/A
-	at Florida Atlantic Florida A&M	-	-		Season: N/A
-	vs. Dayton	-	-	-	ACC: N/A
-	vs. North Texas	-	-	-	Rebounds
-	vs. Alabama	0	0	0	Career: 2, vs. Coppin State, 12/21/19
-	at Penn State	-	-	-	Season: N/A
0	Clemson	-	-	-	
-	Lipscomb vs. Fordham	0	0	0	ACC: 1*, vs. North Carolina, 1/18/22
-	Stetson	-			Assists
-	NC State	-	-	-	Career: N/A
LED	Wake Forest	-	-	-	Season: N/A
-	Syracuse	-	-	-	ACC: N/A
-	at Duke	-	-	-	Steals
-	at Florida State North Carolina	0	-	- 0	Career: 1, at North Carolina, 1/25/20
-	Florida State	-	1	-	Season: N/A
-	at Virginia Tech	-	-	-	
-	at Georgia Tech	-	-	-	ACC: 1, at North Carolina, 1/25/20
-	Notre Dame	-	-	-	Blocked Shots
-	at Virginia	-	-	-	Career: N/A
	Georgia Tech at Wake Forest	-	-		Season: N/A
	at Louisville				ACC: N/A
-	Virginia	-	-	-	Field Goals Made
-	at Pittsburgh	0	0	0	Career: N/A
-	Virginia Tech	-	-	-	
-	at Boston College	-	-	-	Season: N/A
-	at Syracuse vs. Boston College	-	-	-	ACC: N/A
-	vs. Duke	-	-	-	Field Goal Attempts
	vs. USC	-	-	-	Career: 2, at North Carolina, 1/25/20
	vs. Auburn	0	0	0	Season: N/A
	vs. Iowa State	-	-	-	ACC: 2, at North Carolina, 1/25/20
	vs. Kansas	0	0	0	3-Point Field Goals Made
					Career: N/A
_					
					Season: N/A
	2019-20		_		100 N//A
<u>A</u>	<b>Opposition</b>	Р	R	<u>_</u> A	ACC: N/A
<u>A</u>	Opposition Louisville		<u>R</u>	<u>A</u>	3-Point Field Goal Attempts
<u>-</u> - -	<b>Opposition</b>		<u>R</u> - -	<u>A</u> - -	3-Point Field Goal Attempts
<u>-</u> - - -	Opposition Louisville Florida Atlantic at UCF Quinnipiac		-	A - - 0	
<u>A</u> - - - -	Opposition Louisville Florida Atlantic at UCF Quinnipiac vs. Missouri State	<u>Р</u> - - -	-		3-Point Field Goal Attempts Career: 1~, vs. Alabama, 11/28/21 Season: N/A
<u>A</u> - - - - -	Opposition Louisville Florida Atlantic at UCF Quinnipiac vs. Missouri State vs. Florida	<u>Р</u> - - -	-		3-Point Field Goal Attempts Career: 1~, vs. Alabama, 11/28/21 Season: N/A ACC: N/A
2 <u>A</u> - - - -	Opposition Louisville Florida Atlantic at UCF Quinnipiac vs. Missouri State vs. Florida vs. UConn	<u>Р</u> - - -	-		3-Point Field Goal Attempts Career: 1~, vs. Alabama, 11/28/21 Season: N/A ACC: N/A Free Throws Made
<u>A</u> - - - - -	Opposition Louisville Florida Atlantic at UCF Quinnipiac vs. Missouri State vs. Florida vs. UConn at Illinois	<u>Р</u> - - -	-		3-Point Field Goal Attempts Career: 1~, vs. Alabama, 11/28/21 Season: N/A ACC: N/A Free Throws Made Career: N/A
<u>2</u> <u>A</u> - - - - -	Opposition Louisville Florida Atlantic at UCF Quinnipiac vs. Missouri State vs. Florida vs. UConn at Illinois Alabama A&M vs. Temple	<u>Р</u> - - -	-		3-Point Field Goal Attempts Career: 1~, vs. Alabama, 11/28/21 Season: N/A ACC: N/A Free Throws Made Career: N/A Season: N/A
2 <u>A</u> - - - - -	Opposition Louisville Florida Atlantic at UCF Quinnipiac vs. Missouri State vs. Florida vs. UConn at Illinois Alabama A&M vs. Temple Coppin State	P - - - - - - - - - - - - - - - - - - -	-		3-Point Field Goal Attempts Career: 1~, vs. Alabama, 11/28/21 Season: N/A ACC: N/A Free Throws Made Career: N/A Season: N/A ACC: N/A
2 <u>A</u> - - - - - - -	Opposition Louisville Florida Atlantic at UCF Quinnipiac vs. Horida vs. Florida vs. UConn at Illinois Alabama A&M vs. Temple Coppin State at Clemson	P - - - - - - - - - - - - - - - - - - -		0	3-Point Field Goal Attempts Career: 1~, vs. Alabama, 11/28/21 Season: N/A ACC: N/A Free Throws Made Career: N/A Season: N/A
-	Opposition Louisville Florida Atlantic at UCF Quinnipiac vs. Hisouri State vs. Florida vs. UConn at Illinois Alabama A&M vs. Temple Coppin State at Clemson Duke	P 		0	3-Point Field Goal Attempts Career: 1~, vs. Alabama, 11/28/21 Season: N/A ACC: N/A Free Throws Made Career: N/A Season: N/A ACC: N/A
	Opposition Louisville Florida Atlantic at UCF Quinnipiac vs. Horida vs. Ilorida vs. Ilorida Vs. Florida Vs. Florida Mabama A&M vs. Temple Coppin State at Clemson Duke at Louisville	P - - - - - - - - - - - - - - - - - - -		0	3-Point Field Goal Attempts Career: 1~, vs. Alabama, 11/28/21 Season: N/A ACC: N/A Free Throws Made Career: N/A Season: N/A ACC: N/A Free Throw Attempts Career: N/A
<u>2</u> <u>A</u> - - - - - - - - - - - - - - - - - - -	Opposition Louisville Florida Atlantic at UCF Quinnipiac vs. Hisouri State vs. Florida vs. UConn at Illinois Alabama A&M vs. Temple Coppin State at Clemson Duke	P 	0	0	3-Point Field Goal Attempts Career: 1~, vs. Alabama, 11/28/21 Season: N/A ACC: N/A Free Throws Made Career: N/A Season: N/A ACC: N/A Free Throw Attempts Career: N/A Season: N/A
	Opposition Louisville Florida Atlantic at UCF Quinnipiac vs. Florida vs. Florida vs. Florida vs. Teonn at Illinois Alabama A&M vs. Temple Coppin State at Clemson Duke at Louisville Pittsburgh	P - - - - - - - - - - - - - - - - - - -	0	0	3-Point Field Goal Attempts Career: 1~, vs. Alabama, 11/28/21 Season: N/A ACC: N/A Free Throws Made Career: N/A Season: N/A Free Throw Attempts Career: N/A Season: N/A Season: N/A
	Opposition Louisville Florida Atlantic at UCF Quinnipiac vs. Florida vs. Florida vs. UConn at Illinois Alabama A&M vs. Temple Coopin State at Clemson Duke at Louisville Pittsburgh at NC State Florida State Florida State Florida State	P 	0 - - - - - - - - - - - - - - - - - - -	- - - - - - - - - - - - - - - - - - -	3-Point Field Goal Attempts Career: 1~, vs. Alabama, 11/28/21 Season: N/A ACC: N/A Free Throws Made Career: N/A Season: N/A ACC: N/A Free Throw Attempts Career: N/A Season: N/A Season: N/A Minutes
	Opposition Louisville Florida Atlantic at UCF Quinnipiac vs. Horida vs. UConn at Illinois Alabama A&M vs. Temple Corpin State at Clemson Duke at Colsville Pittsburgh at Not State Florida State at Duke at Duke at Noth Carolina	P 0 - - - - - - - - - - - - - - - - - -	0 - - - - - - - - - - - - - - - - - - -	- - - - - - - - - - - - - - - - - - -	3-Point Field Goal Attempts Career: 1~, vs. Alabama, 11/28/21 Season: N/A ACC: N/A Free Throws Made Career: N/A Season: N/A ACC: N/A Free Throw Attempts Career: N/A Season: N/A ACC: N/A Minutes Career: 6, at North Carolina, 1/25/20
	Opposition Louisville Florida Atlantic at UCF Quinnipiac vs. Hiorida vs. Florida vs. Florida vs. Florida vs. Temple Coppin State at Clemson Duke at Couisville Pittsburgh at NC State at Duke at North Carolina Virginia Tech	P 	0 - - - - - - - - - - - - - - - - - - -	- - - - - - - - - - - - - - - - - - -	3-Point Field Goal Attempts Career: 1~, vs. Alabama, 11/28/21 Season: N/A ACC: N/A Free Throws Made Career: N/A Season: N/A ACC: N/A Free Throw Attempts Career: N/A Season: N/A ACC: N/A Minutes Career: 6, at North Carolina, 1/25/20 Season: 2, at Louisville, 12/4/22
	Opposition Louisville Florida Atlantic at UCF Quinnipiac vs. Florida vs. Elorida vs. Elori	P 0 - - - - - - - - - - - - - - - - - -	0 - - - - - - - - - - - - - - - - - - -	- - - - - - - - - - - - - - - - - - -	3-Point Field Goal Attempts Career: 1~, vs. Alabama, 11/28/21 Season: N/A ACC: N/A Free Throws Made Career: N/A Season: N/A ACC: N/A Free Throw Attempts Career: N/A Season: N/A ACC: N/A Minutes Career: 6, at North Carolina, 1/25/20
	Opposition Louisville Florida Atlantic at UCF Quinnipiac vs. Missouri State vs. Florida vs. JConn at Illinois Alabama A&M vs. Temple Coppin State at Clemson Duke at Louisville Pittsburgh at NC State at Duke at North Carolina Virginia Tech at Ritsburgh NC State	P 0 - - - - - - - - - - - - - - - - - -	0 - - - - - - - - - - - - - - - - - - -	- - - - - - - - - - - - - - - - - - -	3-Point Field Goal Attempts Career: 1~, vs. Alabama, 11/28/21 Season: N/A ACC: N/A Free Throws Made Career: N/A Season: N/A ACC: N/A Free Throw Attempts Career: N/A Season: N/A ACC: N/A Minutes Career: 6, at North Carolina, 1/25/20 Season: 2, at Louisville, 12/4/22
	Opposition Louisville Florida Atlantic at UCF Quinnipiac vs. Florida vs. Elorida vs. Elori	P 0 - - - - - - - - - - - - - - - - - -	0	- - - - - - - - - - - - - - - - - - -	3-Point Field Goal Attempts Career: 1~, vs. Alabama, 11/28/21 Season: N/A ACC: N/A Free Throws Made Career: N/A Season: N/A ACC: N/A Free Throw Attempts Career: N/A Season: N/A ACC: N/A Minutes Career: 6, at North Carolina, 1/25/20 Season: 2, at Louisville, 12/4/22
	Opposition Louisville Florida Atlantic at UCF Quinnipiac vs. Florida vs. Florida vs. UConn at Illinois Alabama A&M vs. Temple Coopin State at Clemson Duke at Louisville Pittsburgh at NC State at Duke at North Carolina Virginia Tech at Florida State at Florida State at Florida State at Florida State at Florida State at Florida State Boston College Wake Forest		0		3-Point Field Goal Attempts Career: 1~, vs. Alabama, 11/28/21 Season: N/A Free Throws Made Career: N/A Season: N/A ACC: N/A Free Throw Attempts Career: N/A Season: N/A ACC: N/A Minutes Career: 6, at North Carolina, 1/25/20 Season: 2, at Louisville, 12/4/22 ACC: 6, at North Carolina, 1/25/20 * Recorded more than once with most recent listed
	Opposition Louisville Florida Atlantic at UCF Quinnipiac vs. Florida vs. UConn at Illinois Alabama A&M vs. Temple Coopin State at Clemson Duke at Clemson Duke State at State at State at State at State at Florida State Boston College Wake Forest at Virgina Tech		0		3-Point Field Goal Attempts Career: 1~, vs. Alabama, 11/28/21 Season: N/A ACC: N/A Free Throws Made Career: N/A Season: N/A ACC: N/A Free Throw Attempts Career: N/A Season: N/A ACC: N/A Minutes Career: 6, at North Carolina, 1/25/20 Season: 2, at Louisville, 12/4/22 ACC: 6, at North Carolina, 1/25/20
00000	Opposition Louisville Florida Atlantic at UCF Quinnipiac vs. Missouri State vs. Florida vs. UConn at Illinois Alabama A&M vs. Temple Coppin State at Clemson Duke at Louisville Pittsburgh at NC State Florida State at Duke at North Carolina Virginia Tech at Florida State Boston College Wake Forest at Virginia Tech at NC State		0		3-Point Field Goal Attempts Career: 1~, vs. Alabama, 11/28/21 Season: N/A Free Throws Made Career: N/A Season: N/A ACC: N/A Free Throw Attempts Career: N/A Season: N/A ACC: N/A Minutes Career: 6, at North Carolina, 1/25/20 Season: 2, at Louisville, 12/4/22 ACC: 6, at North Carolina, 1/25/20 * Recorded more than once with most recent listed
00000	Opposition Louisville Florida Atlantic at UCF Quinnipiac vs. Florida X UCann at Illinois Alabama A&M vs. Temple Corpin State at Clemson Duke at Louisville Pittsburgh at NC State Florida State at Duke at North Carolina Virginia Tech at Pittsburgh NC State at North Carolina Virginia Tech at Norts State at State State at State at North Carolina Virginia Tech at Norte Dame at Norte Dame		0		3-Point Field Goal Attempts Career: 1~, vs. Alabama, 11/28/21 Season: N/A Free Throws Made Career: N/A Season: N/A ACC: N/A Free Throw Attempts Career: N/A Season: N/A ACC: N/A Minutes Career: 6, at North Carolina, 1/25/20 Season: 2, at Louisville, 12/4/22 ACC: 6, at North Carolina, 1/25/20 * Recorded more than once with most recent listed
- - - - - - - - - - - - - - - - - - -	Opposition. Louisville Florida Atlantic at UCF Quinnipiac vs. Missouri State vs. Florida Alabama A&M vs. Temple Corpin State at Clemson Duke at Louisville Pittsburgh at NC State florida State at Duke at Noti State at Duke at Noti State at Duke at Noti State at Duke at Noti State at Torida State at Florida State Boston College Wake Forest at Virginia Tech at Virginia		0		3-Point Field Goal Attempts Career: 1~, vs. Alabama, 11/28/21 Season: N/A Free Throws Made Career: N/A Season: N/A ACC: N/A Free Throw Attempts Career: N/A Season: N/A ACC: N/A Minutes Career: 6, at North Carolina, 1/25/20 Season: 2, at Louisville, 12/4/22 ACC: 6, at North Carolina, 1/25/20 * Recorded more than once with most recent listed
	Opposition Louisville Florida Atlantic at UCF Quinnipiac vs. Florida X UCann at Illinois Alabama A&M vs. Temple Corpin State at Clemson Duke at Louisville Pittsburgh at NC State Florida State at Duke at North Carolina Virginia Tech at Pittsburgh NC State at North Carolina Virginia Tech at Norts State at State State at State at North Carolina Virginia Tech at Norte Dame at Norte Dame		0	- - - - - - - - - - - - - - - - - - -	3-Point Field Goal Attempts Career: 1~, vs. Alabama, 11/28/21 Season: N/A Free Throws Made Career: N/A Season: N/A ACC: N/A Free Throw Attempts Career: N/A Season: N/A ACC: N/A Minutes Career: 6, at North Carolina, 1/25/20 Season: 2, at Louisville, 12/4/22 ACC: 6, at North Carolina, 1/25/20 * Recorded more than once with most recent listed

**Personal:** Full name is Filippos Gkogkos ... Name is pronounced Fill-EEP-Ose GO-Gose ... Goes by Filip ... Born June 16, 2001 ... Parents are Anargyros Gkogkos and Theano Milla ... Father is a business executive and mother owns a company ... Has an older brother, Alexandros ... Double-majoring in business analytics and finance, with a minor in political economy business ... Favorite athlete is LeBron James because of his athletic ability, accomplishments, community involvement and personality ... Best sports memory is winning the Romanian national title in 2015, the year before starting high school ... Chose Miami because of its great business school, receiving an academic scholarship and the opportunities the University provides ... Also considered attending Drexel, Hofstra, North Carolina and San Diego.

Notre Dame at Florida State

at Wake Fores Duke

Virginia Tech at Notre Dame Georgia Tech

Florida State

at Virginia Boston College

vs. Pittsburgh

vs. Clemson vs. Georgia Te

at Clemson

CAREER	STAT	ISTIC	cs		Tota			3-Po	int		Free	Throws	5		Rebo	ounds							Sco	ring	
Year	GP	GS	Min	Avg	FG	FGA	Pct	FG	FGA	Pct	FT	FTA	Pct	Off	Def	Tot	Avg	PF	FO	Ast	ΤO	Blk	Stl	Pts	Avg
2019-20	7	0	14	2.0	0	3	.000	0	0	.000	0	0	.000	1	2	3	0.4	1	0	0	0	0	1	0	0.0
2020-21	4	0	6	1.5	0	1	.000	0	0	.000	0	0	.000	1	0	1	0.3	0	0	0	0	0	0	0	0.0
2021-22	6	0	6	1.0	0	1	.000	0	1	.000	0	0	.000	0	1	1	0.2	0	0	0	0	0	0	0	0.0
2022-23	1	0	2	2.0	0	0	.000	0	0	.000	0	0	.000	0	0	0	0.0	0	0	0	0	0	0	0	0.0
TOTAL	18	0	28	1.6	0	5	.000	0	1	.000	0	0	.000	2	3	5	0.3	1	0	0	0	0	1	0	0.0

## @CANESHOOPS GAME 21 19



## BENSLEY JOSEPH



SECOND-YEAR SOPHOMORE | GUARD | 6-2 | 207

2022-23

Opposition

UNC Greensboro Florida A&M

vs. Maryland St. Francis Brooklyn

vs. Providence

at UCF

Rutgers at Louisville

Cornell NC State

Virginia

Vermont

St. Francis (PA)

at Notre Dame

at Georgia Tech Boston College

at Duke at Florida State

at Pittsburgh Virginia Tech at Clemson Duke

Louisville

at North Carolina

Wake Forest

Pittsburgh vs. TBD

at Virginia Tech Florida State

at NC State

Svracuse

RA

2 0 3 11 1 0 2

5 2 2

1

3 5 12

373 0 2

CANCELED

4

12 2

6

14 6

2 1 0

0

0 0

## Arlington, Mass. | Putnam Science Academy (Conn.)

- 10-Point Games: Four (four in 2022-23)

- Five-Assist Games: Three (three in 2022-23)

- True point guard with strong knowledge of how to quarterback his team on the

offensive end

- Miami's best perimeter defender can put great pressure on the ball and guard multiple positions

- Possesses excellent strength and athletic ability

- Grew one inch and added 12 pounds (195 to 207) in advance of the 2022-23 season - Between May 2022 and September 2022, increased his front squat by 25 pounds, from 225 to a co-team-high 250

- During the same timeframe, upped both his max bench press (200 to 230) and max power clean (195 to 225) by 30 pounds, as well as nearly doubled his max-rep chin-up count (eight to 15) and increased his standing vertical jump by three inches (30.5 to 33.5)

- Connected on seven of his first nine 3-pointers as collegian, including making at least one in each of his first four ACC outings

- Hit two 3-pointers against Syracuse (1/5/22), including the go-ahead shot, during Miami's 24-4 run that turned an 18-point deficit into a two-point lead

- Grabbed a career-high-tying six rebounds and notched his second collegiate blocked shot in the win at Boston College (3/2/22), just eight miles away from his hometown of Arlington, Mass

- Notched his first collegiate NCAA Tournament rebound and points in the final minute of the Hurricanes' two-point victory over seventh-seeded USC (3/18/22) in the Round of 64 - One of just 13 DI players (min. 20 GP & 20 3PA) in 2021-22 to shoot at least 39

percent from deep and under 30 percent on 2-pointers

- Set career highs in points (12), made field goals (four) and made 3-pointers (three) in the win over Florida A&M (11/15/22), as well as recorded his first collegiate dunk, a fast-break and-one slam

- Played a career-high-tying 28 minutes and dished out a career-best six assists, two more than his prior career best, in the victory over St. Francis Brooklyn (11/23/22)

- Tied a career high with 12 points on 4-of-4 3-point shooting versus Cornell (12/7/22), becoming the 13th player in progr 3-pointers without a miss and the first since Anthony Lawrence II on 2/3/16 against Notre Dame

- Made his first collegiate start against St. Francis (PA) (12/17/22) and set career highs in points (14), rebounds (seven) a while tying his top marks in assists (six) and made 3-pointers (four)

- Set or tied his ACC bests in points (eight), minutes (28), made field goals (three), made 3-pointers (two) and blocks (one) in the win over sixthranked Virginia (12/20/22), finishing 3-of-3 from the floor with zero turnovers

- Scored 11 points, his first time in double figures in ACC play, on 4-of-5 shooting in an overtime contest at NC State (1/14/23)

- Set a new ACC best with five assists in the comeback victory over Syracuse (1/16/23)

As a Freshman (2021-22): Appeared in the final 36 games of the season ... Averaged 2.3 points and 1.6 rebounds per game while shooting 39.5 percent (18-of-39) from 3-point range and 83.3 percent (15-of-18) at the line ... Made nine of his first 13 3-point attempts, including seven of his first nine ... After not playing in the season opener, debuted with three points in 17 minutes against UCF (11/13) ... Shot 4-of-4 on free throws, a season high in each area, at Florida Atlantic (11/16) in his first road action ... Posted a season-best eight points on 3-of-4 shooting, including a 2-of-3 clip from deep, against Dayton (11/25) in Kissimmee, Fla. ... Recorded seven points in 19 minutes versus NC State (12/29) ... Scored six points on a pair of 3-pointers, the latter giving Miami the lead after trailing by 18, in the win over Syracuse (1/5) ... Notched five points and two assists in 19 minutes in the victory against eventual NCAA runner-up North Carolina (1/18) ... Finished with five points, five rebounds and two assists in 22 minutes at Georgia Tech (1/29), hitting his lone 3-pointer ... Logged five points and two assists in 19 minutes versus Notre Dame (2/2) ... Set season highs in rebounds (six), assists (four) and minutes (28) against Georgia Tech (2/9), his third multi-assist outing in a four-game made both his 3 pointers at Ditteburgh (2/22) Tiod bio

20 minutes in a homecoming game at Boston College (3/2) Appeared in all four NCAA Tournament games, including notching 15 minutes in the first-round win over No. 21/22 USC (3/18) and 17 in	
the Elite Eight game against the eventual national champion, third-ranked Kansas (3/27).	

High School: Graduated from Putnam Science Academy (Conn.) ... Consensus top-150 recruit, unanimously considered the best prospect in Connecticut ... Considered a four-star recruit by ESPN, 247Sports and the 247Sports Composite ... Ranked No. 80 overall and No. 14 among point guards by ESPN ... Placed No. 126 in the 247 rankings, including No. 19 at his position ... Tabbed as the No. 103 recruit, including No. 16 among point guards, by the 247Sports Composite ... Also finished No. 148 in the Rivals rankings, good for No. 27 at his position ... Missed his entire senior season with a left ankle injury sustained in a scrimmage ... Attended Cushing Academy (Mass.) as a junior and served as the team captain ... Averaged 15.4 points, 7.2 rebounds and 6.8 assists per game, en route to Class AA All-NEPSAC honors ... Went to his hometown Arlington High School (Mass.) for two years ... Played on the soccer team as a sophomore ... The Detroit Pistons' Hamidou Diallo also graduated from Putnam, while the Milwaukee Bucks' Pat Connaughton also hails from Arlington, Mass.

Personal: Full name is Bensley Ralph Joseph ... Goes by Benz ... Born Feb. 18, 2002, in Miami ... Lived in Miami for the first eight months of his life, before moving to Massachusetts ... Mother is Rachel Lamonge, who is originally from Haiti ... Does not have any siblings ... Majoring in exploratory arts & sciences ... Favorite athlete is Damian Lillard because he is a realist on and off the court, as well as a reliable late-game player ... Best sports memory is hitting a buzzer-beating jump-shot against Canterbury School as a junior and getting mobbed by his teammates ... Committed to Miami over Boston College. Georgetown, Marguette and Providence ... Chose Miami because he felt the staff valued his game and showed the most interest

CAREER	STAT	ISTIC	CS		Tota			3-Po	oint		Free	Throws	3		Rebo	ounds							Sco	ring	
Year	GP	GS	Min	Avg	FG	FGA	Pct	FG	FGA	Pct	FT	FTA	Pct	Off	Def	Tot	Avg	PF	FO	Ast	TO	Blk	Stl	Pts	Avg
2021-22	36	0	480	13.3	26	75	.347	15	38	.395	15	18	.833	10	48	58	1.6	42	0	28	25	3	16	82	2.3
2022-23	20	1	452	22.6	36	90	.400	20	53	.377	15	23	.652	8	38	46	2.3	36	0	48	27	8	12	107	5.4
TOTAL	56	1	932	16.6	62	165	.376	35	91	.385	30	41	.732	18	86	104	1.9	78	0	76	52	11	28	189	3.4

2021-22				JOSEPH CAREER / SEASON HIGHS
Opposition	Р	R	Α	Points
Canisius	-	-	-	
UCF	3		1	Career: 14, vs. St. Francis (PA), 12/17/22
at Florida Atlantic		1	0	Season: 14, vs. St. Francis (PA), 12/17/22
Florida A&M	0	3	1	ACC: 11, at NC State, 11/14/23
vs. Dayton	8	1	1	Rebounds
vs. North Texas vs. Alabama	0 0	0 3	0	
at Penn State	0	2	1	Career: 7, vs. St. Francis (PA), 12/17/22
Clemson	3	2	ò	Season: 7, vs. St. Francis (PA), 12/17/22
Lipscomb	0	4	2	ACC: 6 <sup>*</sup> , at Boston College, 3/2/22
vs. Fordham	Ő	0	1	Assists
Stetson	5	2	1	
NC State	7	1	1	Career: 6*, vs. St. Francis (PA), 12/17/22
Wake Forest	4	Ó	1	Season: 6*, vs. St. Francis (PA), 12/17/22
Syracuse	6	1	1	ACC: 5, vs. Syracuse, 1/16/23
at Duke	0	0	0	
at Florida State	0	0	0	Steals
North Carolina	5		2	Career: 3, vs. Rutgers, 12/1/22
Florida State	3	0	0	Season: 3, vs. Rutgers, 12/1/22
at Virginia Tech	0	0	0	ACC: 2*, vs. Virginia Tech, 2/26/22
at Georgia Tech	5	5	2	Blocked Shots
Notre Dame	5 2	2	2	
at Virginia Georgia Tech	4	6	4	Career: 1*, at Duke, 1/21/23
at Wake Forest	2	4	2	Season: 1*, at Duke, 1/21/23
at Louisville	0	2	0	ACC: 1*, at Duke, 1/21/23
Virginia	2	2	Ō	Field Goals Made
at Pittsburgh	6	0	0	
Virginia Tech	0	0	0	Career: 5, vs. St. Francis (PA), 12/17/22
at Boston College		6	0	Season: 5, vs. St. Francis (PA), 12/17/22
at Syracuse	2	1	0	ACC: 4, at NC State, 11/14/23
vs. Boston College	0	0	0	Field Goal Attempts
vs. Duke		1	0	Career: 10, vs. Virginia, 2/19/22
vs. USC vs. Auburn		1 2	1	
vs. Auburn vs. Iowa State	0		1	Season: 8, at Duke, 1/21/23
vs. Kansas	2	1	1	ACC: 10, vs. Virginia, 2/19/22
vo. runouo	2			3-Point Field Goals Made
				Career: 4*, vs. St. Francis (PA), 12/17/22
ram history to hi	it for	ur n	Jue	Season: 4*, vs. St. Francis (PA), 12/17/22
iani nistory to n		ui-p	nuo	A00. 2, vs. virginia, 12/20/22
				3-Point Field Goal Attempts
and made field	doa	ls (f	five	
	5,10	- (-	-	Season: 6, vs. St. Francis (PA), 12/17/22
				$\Delta CC^{-}$ 6 vs Svracuse 1/5/22
a) in the win ou	or o	ivth		ALL 6 VS SVIACUSE 1/5/22

#### Duke, 1/21/23 Duke, 1/21/23 Duke, 1/21/23 ade St. Francis (PA), 12/17/22 St. Francis (PA), 12/17/22 IC State, 11/14/23 empts Virginia, 2/19/22 Duke, 1/21/23 Virginia, 2/19/22 Boals Made St. Francis (PA), 12/17/22 St. Francis (PA), 12/17/22 Virginia, 12/20/22 Soal Attempts . St. Francis (PA), 12/17/22 St. Francis (PA), 12/17/22 6, vs. Syracuse, 1/5/22 ACC Free Throws Made Career: 4, at Florida Atlantic, 11/16/21 Season: 2\*, at NC State, 11/14/23 2\*, at NC State, 11/14/23 ACC: Free Throw Attempts Career: 5, vs. Lafayette, 11/7/22 Season: 5, vs. Lafayette, 11/7/22 3\*, at NC State, 11/14/23 ACC: Minutes Career: 31, vs. Cornell, 12/8/22 Season: 31, vs. Cornell, 12/8/22

28\*, vs. Virginia, 12/20/22 \* Recorded more than once with most recent listed

ACC:

CANESHOOPS GAME 21 -20



## Danilo Jovanovich



JOVANOVICH CAREER / SEASON HIGHS

FIRST-YEAR FRESHMAN | FORWARD | 6-8 | 219

2022-23

CANCELED

**Opposition** 

Florida A&M vs. Providence vs. Maryland St. Francis Brooklyn

at UCF Rutgers at Louisville

Cornell NC State St. Francis (PA) Virginia

Vermont

at Notre Dame at Georgia Tech

Boston College at NC State Syracuse at Duke at Florida State

at Pittsburgh Virginia Tech at Clemson

Pittsburgh vs. TBD

Duke Louisville at North Carolir Wake Forest at Virginia Tech Florida State

Lafayette UNC Gree

## Milwaukee, Wis. | Whitnall

- Has the size and skill to play multiple frontcourt positions
- Freshman year will be an important time for his continued growth

- Owns a high basketball IQ that makes him fun to play with and makes a lot of good decisions at both ends of the floor

- Upped his max bench press by 25 pounds (175 to 200) and his front squat by 20 pounds (205 to 225) between his June 2022 arrival at Miami and Steptember 2022

Missed the season opener versus Lafayette (11/7/22) because of a left ankle injury and missed the following games against both UNC Greensboro (11/11/22) and Florida A&M (11/15/22) due to illness
 Made his collegiate debut in the victory over St. Francis Brooklyn (11/23/22)

**High School:** Graduated from Whitnall High School ... Labeled a fourstar recruit by ESPN and a three-star player by 247Sports and Rivals ... Considered the third-best prospect in Wisconsin by 247Sports and

fifth-best by ESPN ... Placed No. 186 in the 247Sports Composite rankings, good for No. 43 among small forwards ... Ranked No. 27 at the power forward position by ESPN ... McDonald's All-American Game nominee ... Two-time unanimous conference player of the year ... Led his team to two conference titles and a regional crown ... Named *Associated Press* First Team All-State as a senior after averaging 29.0 points and 11.0 rebounds per game ... Helped his team to a 21-4 record, including a perfect 12-0 mark in league play ... Tallied 23.0 points and 8.0 rebounds per game as a junior ... First Team All-Conference pick as a sophomore, first of three such honors, after posting 21.0 points per game ... Varsity letter winner as a freshman ... Competing for Phenom University – Team Herro, averaged 15.5 points and 6.8 rebounds per game during the 2021 Nike EYBL slate ... Miami Heat guard Tyler Herro and former Wisconsin quarterback Joel Stave also attended Whitnall.

**Personal:** Full name is Danilo Jovanovich ... Name is pronounced DAHN-Ih-Low Yo-VAHN-Uh-Vich ... Nickname is "DLo" ... Born Oct. 9, 2003 ... Parents are Milan and Bozana

Points
Career: N/A
Season: N/A
ACC: N/A
Rebounds
Career: N/A
Season: N/A
ACC: N/A
Assists
Career: N/A
Season: N/A
ACC: N/A
Steals
Career: N/A
Season: N/A
ACC: N/A
Blocked Shots
Career: N/A
Season: N/A
ACC: N/A
Field Goals Made
Career: N/A
Season: N/A
ACC: N/A
Field Goal Attempts
Career: N/A
Season: N/A
ACC: N/A
3-Point Field Goals Made
Career: N/A
Season: N/A
ACC: N/A
3-Point Field Goal Attempts
Career: N/A
Season: N/A
ACC: N/A
Free Throws Made
Career: N/A
Season: N/A
ACC: N/A
Free Throw Attempts
Career: N/A
Season: N/A
ACC: N/A
Minutes
Career: 2, vs. St. Francis Brooklyn, 11/23/22
Season: 2, vs. St. Francis Brooklyn, 11/23/22

\* Recorded more than once with most recent listed

21

N/A

ACC:

CANESHOOPS GAME 21

Jovanovich ... Has an older sister, Marina Pavlik, and an older brother, Dimitrije Jovanovich ... Majoring in business with an undeclared track... Favorite athlete is Dwyane Wade because of the inspiration provided by watching him play as a child ... Best sports memory is winning the regional championship as a senior ... Pregame superstition is a 30-minute nap followed by a cold shower ... Committed to Miami over offers from DePaul, Illinois, UIC, Milwaukee, Penn State, USC and Wake Forest ... Chose Miami because of the family environment, the quality of the program and the great coaching staff.

CAREER STATISTICS Total 3-Point Rebounds Scoring Free Throws Pts GP GS Avg FG FGA Pct FG FGA Pct Pct Avg Year Min FT FTA Off Def Tot FO TO Blk Stl Avg Ast 2022-2 2.0 .000 0 .000 0 0 .000 0.0 0.0 .000 0.0 2.0 .000 .000 0 0.0 TOTAL 0 0 0 0 0 0



# JORDAN MILLER



FIFTH-YEAR SENIOR | GUARD | 6-7 | 195

### Middleburg, Va. | George Mason | Loudoun Valley

- 30-Point Games: One (zero at Miami; zero in 2022-23)

- 20-Point Games: 10 (four at Miami; two in 2022-23)
- 10-Point Games: 85 (35 at Miami; 17 in 2022-23)
- 10-Rebound Games: 13 (four at Miami; one in 2022-23)
- Five-Assist Games: Four (two at Miami; two in 2022-23) - Double-Doubles: 10 (three at Miami; one in 2022-23)

- Graduated from being a very solid contributor to being a true leader at both ends of the court

- Perhaps Miami's best all-around player and expected to be under consideration for All-ACC honors

- Extremely confident player who can hit open shots and is an outstanding offensive rebounder

- Fun person to play with because of his high basketball IQ, as he makes good decisions on both ends of the court and is an ideal fit for what Miami needs

- Posseses a 6-11 wingspan, a team-best 36-inch standing vertical jump, a team-best 41-inch one-step vertical jump, a team-best high touch of 11-11.5 and a 260-pound max bench press

 Against Lipscomb (12/8/21), became the second of four DI players to tally 12pts/7reb/5stl/3blk/2ast in a game in 2021-22, joining Utah Valley's Fardaws Aimag (12/1/21 vs. BYU), Arkansas' Jaylin Williams (1/22/22 vs. Texas A&M) and Arkansas State's Norchad Omier (2/23/22 vs. Coastal Carolina), the latter of whom transferred to Miami, as well as the first player to reach each of those figures without recording a turnover versus a DI foe since Charleston Southern's Kelvin

Martin on 12/17/11 against the College of Charleston - Scored a season- and game-high 25 points, tied for the third-most of his career, in the

win over NC State (12/29/21), finishing 9-of-16 from the floor, one shy of his career best in makes, and 4-of-6 on 3-pointers, a season high in makes

- Posted 17 points on 7-of-9 shooting, including a 3-of-5 clip from deep, in the victory against Wake Forest (1/1/22) and, with his first basket of the game, eclipsed 1,000 points as a collegian in his 83rd appearance

- Tabbed by ESPN's Seth Greenberg on 1/3/22 as a Co-National Player of the Week after averaging 21.0 points per game in the triumphs over NC State and Wake Forest

- Totaled 11 points, eight rebounds and six steals in the win over Syracuse (1/5/22), one of just 14 DI players with 11p/8r/6s in a game in 2021-22, including one of three in a Power Six league, alongside South Carolina's Erik Stevenson (11/12/21 vs. Princeton) and Arkansas' Javlin Williams (1/22/22 vs. Texas A&M)

- Scored 17 points in the victory at second-ranked Duke (1/8/22) and grabbed an offensive rebound with 34 seconds left that led to the game-winning basket with 20 ticks remaining

- Notched a season-high four assists and a career-best seven steals at Virginia (2/5/22), the latter figure tying for the most ever by a Hurricane in ACC play, matching the second-highest total in any game in program history, tying the John Paul Jones Arena record and setting the top mark for visiting player

- Tallied a season-high-tying 25 points on 10-of-13 shooting, equaling a career best in makes, and grabbed a season-high 13 rebounds at Syracuse (3/5/22) to notch his first double-double as a Hurricane, as well as scored the final six points in the last 25 seconds of the game to lead Miami to victory

- In the win over Syracuse, became one of eight players in 2021-22 with 25-plus points, 13plus boards, double-digit made field goals and a perfect free-throw clip against a DI foe, with Kentucky's Oscar Tshiebwe the only other Power Six player on the list

- Scored 13 points on 6-of-8 shooting, the second-best field-goal clip in an ACC Tournament contest in program history, against Boston College (3/10/22) and scored the game-winning basket on a run-out layup to beat the buzzer in overtime

2022-23 2021-22 Opposition Canisius UCF Opposition <u>Opp</u> vs. C R 9 19 Lafayette UNC Greensboro vs. E at Florida Atlantic vs. H VMI Florida A&M 19 9 0 2 1 2 3 4 vs. Providence vs. Maryland St. Francis Brooklyn 9 9 Florida A&M vs. Daytor Tows Norfo 3 4 vs. North Texas 0 8 at UCF Rutgers at Louisville vs. Alabama at Penn State Clemson at UN at Da VCU 11 17 14 3 10 4 5 01 5 13 12 5 2 Rich Cornell 22 Lipscomb 7 2 vs. Fordham Stetson NC State La S at Rh St. J NC State 25 10 11 3 0 8 9 6 7 5 St. Francis (PA) 11 1 Virginia 5 25 17 11 17 at St at St at Da Ford Vermont CANCELED Wake Forest 2 1 0 1 at Notre Dame at Georgia Tech Boston College 12 17 Syracuse 8 5 8 3 at Duke at Florida State 19 6 5 2 7 1 4 9 2 2 18 13 6 at VO Geor La S at NC State 13 1 North Carolina 6 Florida State at Virginia Tech Syracuse at Duke 13 19 6 7 8 1 2 2 2 4 8 at Florida State 12 vs. G vs. D 3 at Georgia Tech at Pittsburgh Virginia Tech at Clemson 6 2 Notre Dame 8 2 at Virginia Georgia Tech - 8 1 6 Duke at Wake Forest Louisville at North Carolina at Louisville 10 15 12 7 6 2 0 2 1 1 Virginia at Pittsburgh Wake Forest 5 Virginia Tech at Boston College at Syracuse at Virginia Tech Florida State 6 18 6 6 13 Pittsburgh 25 13 17 6 12 vs. TBD vs. Boston College 3 0 vs. Duke vs. USC 13 4 3 vs. Auburn 2 vs. Iowa State 16 7 4 2

vs. Kansas

	-	_	_	
2019-20 (at George	Ma	(nos		2018-19 (at George Ma
	P		Α	Opposition P
Navy	9	2	3	Penn -
Longwood	8	3	0	American -
LIU	25	5	0	at Georgia Southern -
James Madison	12	6	3	Southern -
Loyola (MD)	23	8	0	NC Central -
at Maryland	6	2	1	vs. Cincinnati -
vs. Old Dominion	7	9	0	vs. Baylor -
vs. Nebraska	20	8	1	Morgan State -
vs. New Mexico State	8	3	0	at William & Mary -
Jacksonville State	19	5	0	Vermont -
American	8	3	0	James Madison -
UMBC	17	5	0	Navy -
at TCU	15	3	0	at Kansas State -
VCU	11	3	3	at St. Joseph's -
St. Bonaventure	8	2	2	St. Bonaventure -
at La Salle	13	3	2	Davidson -
at George Washington	12	6	1	at Rhode Island 14
Richmond	12	1	2	at UMass 7
UMass	9	7	0	Fordham 9
at Davidson	1	4	1	at Dayton 5
Rhode Island	11	7	1	George Washington 4
at St. Bonaventure	15	8	4	at VCU 14
at UMass	12	4	2	at Richmond 14
at VCU	11	4	2	La Salle 8
George Washington	11	4	2	UMass 10
at Richmond	11	9	2	at St. Bonaventure 10
St. Joseph's	10	6	4	Duquesne 9
Dayton	13	10	2	Richmond 13
at Duquesne	19		1	at Saint Louis 15
Saint Louis	13		1	VCU 11
at Fordham	17	5	4	at George Washington 17
vs. St. Joseph's	19	7	2	vs. George Washington 4
				vs. St. Bonaventure 13

2

leimont loward son Mik State Mass syton mond alle Joseph's Joseph's Joseph's Joseph's Joseph's Joseph's Joseph's Ju ge Washington alle jeorge Washington	11 19 30 - 6 26 15 6 8 10 22 17 18 19 16 16 15 14 13	on) R 4 9 8 - 2 8 5 3 4 8 5 6 5 5 3 9 15 5 10 4 4 8 - - 2 8 5 3 4 8 5 6 5 5 3 9 15 5 10 10 10 10 10 10 10 10 10 10	A 1 0 2 4 5 2 0 3 1 2 2 1 1 1 4 2 2 5 2 0	MILLER C/           (includes threfered includes the includes t
Mass ham ayton cge Washington CU chmond alle iss	P 	ion) R 13353186651109109108	A 01000110110112	Season: 15 ACC: 16 <b>3-Point Fie</b> Career: 8- Season: 3* ACC: 4, <b>3-Point Fie</b> Career: 6- Season: 6* ACC: 6, <b>Free Throv</b> Career: 15 Season: 7, ACC: 7, <b>Free Throv</b> Career: 15 Season: 8* ACC: 8* <b>Minutes</b> Career: 48 Season: 38 ACC: 38 * Recorded m ~ Regular sea

13 8

#### AREER / SEASON HIGHS ee years at George Mason University) 0~, vs. Howard, 11/28/20 5, vs. NC State, 12/10/22 5\*, vs. NC State, 12/10/22 5, vs. George Washington, 2/24/21 0, vs. Rutgers, 11/30/22 3, at Syracuse, 3/5/22 vs. Syracuse, 1/16/23 vs. Syracuse, 1/16/23 vs. Syracuse, 1/16/23 at Virginia, 2/5/22 . vs. Boston College, 1/11/23 at Virginia, 2/5/22 hots vs. Lipscomb. 12/8/21 , at Duke, 1/21/23 at Virginia Tech, 1/26/22 s Made 0\*, at Syracuse, 3/5/22 \*, vs. NC State, 12/10/22 0, at Syracuse, 3/5/22 Attempts 8\*, vs. St. Joseph's, 1/20/21 5, vs. NC State, 12/10/22 vs. NC State, 12/29/21 eld Goals Made ~, vs. Howard, 11/28/20 , vs. Rutgers, 11/30/22 vs. NC Štate, 12/29/21 eld Goal Attempts 0~, vs. Howard, 11/28/20 , vs. Rutgers, 11/30/22 vs. NC Štate, 12/29/21 ws Made I, vs. Loyola (MD), 11/19/19 vs. NC State, 12/10/22 vs. NC State, 12/10/22 w Attempts 5, at UMass, 12/30/20 , at Notre Dame, 12/30/22 , at Notre Dame, 12/30/22 8 vs St Joseph's 1/20/21 8, vs. NC State, 12/10/22 8, vs. NC State, 12/10/22 nore than once with most recent listed ason game at neutral site

- Posted a 17-point, 13-rebound double-double against seventh-ranked Duke (3/11/22) in the ACC Tournament semifinals, matching his season high in boards and placing second on the program's singlegame ACC Tournament leaderboard

- Posted 12 points, three rebounds, two assists, two steals and two blocks in the NCAA Tournament win over second-seeded Auburn (3/20/22), while holding Jabari Smith, a Second Team All-American, to 3-of-16 shooting

- Scored 16 points and shot a perfect 6-of-6 in the Sweet 16 victory over No. 11-seeded Iowa State (3/25/22), becoming the first Hurricane to make at least six field goals in an NCAA Tournament contest without a miss

- Helped Miami to a 15-2 record in his 17 double-digit scoring games in 2021-22

- Averaged 11.8 points per game on 59.8 percent shooting over his final 24 outings in 2021-22, including 13.6 points per contest on a 66.0 percent clip in an 11-game span from 2/16/22 to 3/25/22 - After notching 67 steals in 69 games over three years at George Mason (1.0 spg), registered 63 in 37 games his first year at Miami (1.8 spg)

- Posted his first double-double of the season in the comeback win over Rutgers (11/30/22), logging a co-game-high 17 points on 6-of-11 shooting and pulling down a game-best 10 rebounds

- Totaled 22 points on 8-of-11 shooting versus Cornell (12/7/22), adding five rebounds, four assists and one steal with zero turnovers in 37 minutes

- Set or tied Miami and ACC highs in points (25), minutes (38), made free throws (seven) and free-throw attempts (eight) in the win over NC State (12/10/22), while shooting 8-of-15 overall to help the Hurricanes rally back from a 16-point deficit

- Recorded 19 points and a career-high-tying five assists, his most as a Hurricane, in 37 minutes in the win over Boston College (1/11/23), shooting 5-of-5 at the line and notching three steals - Hit the career 1,500-point mark in just his 122nd collegiate outing with his first basket at NC State (1/14/23) and finished with 13 points, including a game-tying 3-pointer with 27 seconds left to force overtime

@CANESHOOPS GAME 21 • 22

# Jordan Miller



Registered 13 points, seven rebounds and a career-best seven assists, two above his prior top mark, in the comeback triumph over Syracuse (1/16/23)
 Scored a game-high 19 points and pulled down eight rebounds at Duke (1/21/23), shooting 3-of-4 from beyond the arc in a 13-point second half

As a Fourth-Year Junior (2021-22): Played in 36 of 37 games, missing one with a right knee injury, and earned 31 starts ... Averaged 10.0 points, 5.9 rebounds, 1.1 assists and 1.8 steals in 30.8 minutes per contest ... Shot 56.1 percent from the field ... Paced Miami in field-goal percentage, rebounding and offensive rebounding (2.1), while ranking second in total blocks (20) and defensive rebounding (3.9), plus third in steals ... Finished seventh on Miami's single-season steals list (63), as well as eighth in field-goal percentage (56.1) and No. 11 in minutes (1,110) ... In ACC-only action, placed second on the program's single-season field-goal percentage leaderboard (60.5), as well as No. 10 in rebounding (111) ... Posted seven steals in a game to tie the program record in ACC play and match the second-highest total in any game ... Tied the Miami record for steals in a half (five) in the ACC era ... First player in program history to make at least six field goals in an NCAA Tournament game without a miss ... Tied the program record for steals (four) in an NCAA Tournament contest ... Posted the second-best ACC Tournament single-game field-goal percentage (min. 6 FGM) and co-second-highest rebound total in program history, with 75.0 (6-of-8) and 13 marks, respectively ... Finished fourth in the ACC in steals per game (No. 86 in NCAA) and No. 10 in offensive rebounding ... In ACC-only action, placed second in field-goal percentage (60.5), fourth in steals (1.95), No. 10 in offensive rebounding (2.2) and No. 18 in rebounding (5.8) ... Tied for the most steals in a game (seven) by an ACC player all season ... Tied for eighth in the nation with three five-steals outings, one of only two ACC players to post that many ... First Hurricane since the 1985-86 program rebirth to average at least 10.0 points and 1.5 steals per game while shooting over 55 percent from the field ... Sixth ACC player in the last 30 years—the other five were all top-five NBA Draft picks—to average at least 10.0 points and 1.5 steals per game while shooting over 56 percent from the field, as well as one of three DI players—joining Oscar Tshiebwe and Norchad Omier—to do so in 2021-22 ... Scored in double figures 17 times, all in the last 29 outings—including nine of the final 12 games—with Miami going 15-2 in those contests ... Posted 15-plus points on nine occasions and reached 25 twice ... Grabbed five-plus rebounds 27 times, with seven-plus in 12 games and 11-plus in three ... Posted multiple steals in 19 contests, with three-plus six times and five-plus a team-high thrice ... Blocked multiple shots in five appearances ... Played 30-plus minutes 25 times, including in 24 of his last 28 outings, surpassing 35 on eight occasions ... Registered two double-doubles ... Led or co-led Miami in steals 13 times, in rebounding a team-best 12 times, in blocks nine times, in scoring twice and in assists twice ... Amassed the two highest single-game rebounding totals (13 twice) by a Miami player on the year and tied for the highest single-game steal total (seven) ... Notched the most single-game makes without a miss (six) by a Hurricane all season, as well as tied for the second-most made free throws without a miss (five). Additional season information available on MiamiHurricanes.com website bio page.

#### As a Junior at George Mason (2020-21): Third Team All-Atlantic 10 ... DC Paradise Jam All-Tournament Team

Played in 20 of 22 games, logging 18 starts ... Led the team in points (15.8), rebounds (6.1) and minutes (32.9) per outing, while placing third in both assists (2.0) and steals (1.0) ... Finished sixth in the A-10 in offensive rebounds per game (2.4), as well as No. 10 in scoring and No. 11 in field goal percentage (46.3) ... Scored in double figures 17 times, with 15-plus on 13 occasions and 20-plus thrice ... Grabbed five boards in 13 games, with eight-plus in seven of them, reaching double digits twice ... Posted 19 points, nine rebounds and a career-high-tying nine steals against Belmont (11/27), shooting 8-of-15 ... Set career highs in points (30) and made 3-pointers, while tying a career best in made field goals, against Howard (11/27), finishing 8-of-10 from deep after making his first six attempts and going 10-of-15 overall, as well as logging eight rebounds ... Notched 26 points, eight rebounds and a career-best five assists in a then-career-high 14 minutes at UMass (12/30), finishing 10-of-15 at the line to set a career high in attempts ... Scored 15 points at Dayton (1/2) ... Logged 10 points and eight boards against La Salle (1/13) ... Recorded 22 points at Rhode Island (1/16), shooting 9-of-17 overall and 4-of-8 on 3-pointers ... Tallied 17 points and six boards in a career-best 48 minutes against St. Joseph's (1/20) ... Notched 18 points in 38 minutes at St. Joseph's (1/23) ... Scored 19 points in 35 minutes at St. Joseph's (1/20) ... Notched 18 points in 36 minutes dutines during an overtime wito VCU (2/20) ... Logged a double-double in a career-best 15 rebounds and a career-best 10 minutes at St. Joseph's (1/20) ... Notched 18 points in 38 minutes at St. Joseph's (1/20) ... Notched 18 points in 38 minutes at St. Joseph's (1/20) ... Notched 18 points in 30 minutes at St. Joseph's (1/20) ... Logged a double-double with 14 points and a career-best 15 rebounds versus George Washington (2/24) ... Notched 13 points, in a career-best 10 minutes at St. Joseph's (1/20) .... Cappied thre seasis in 36 min

#### As a Sophomore at George Mason (2019-20): Cayman Islands Classic All-Tournament Team

Lone player to start all 32 games for the Patriots ... Led the team in minutes (32.4), while placing second in scoring (12.7) and third in both rebounding (5.3) and steals (1.1), as well as fourth in assists (1.4) ... Scored double-digit points in 23 games, with 15-plus in 10 and 20-plus in three ... Pulled down five-plus boards 18 times, with eight-plus in seven appearances and double figures twice ... Played at least 30 minutes in 24 games, reaching 35 in 16 of them and 38 in four ... Amassed two double-doubles ... Logged a then-career-best 25 points, shooting 10-of-18 to set a career high in makes, five rebounds and two blocks against LIU (11/13) ... Recorded 23 points and eight rebounds in 35 minutes versus Loyola (MD) (11/19), shooting 11-of-13 from the stripe to set a career best in makes and then-career-best in attempts ... Scored 20 points on 7-of-11 shooting against Nebraska (11/26), adding eight boards ... Tallied 19 points on 8-of-13 shooting, including a 3-of-4 clip from deep, versus Jacksonville State (12/3) ... Put up 17 points on 7-of-11 shooting against Nebraska (11/26), adding three steals in 35 minutes ... Scored 15 points at TCU (12/30) ... Posted 13 points at La Salle (11/11) ... Recorded 12 points and six boards in 36 minutes at George Washington (1/15) ... Notched 11 points and seven rebounds against Rhode Island (1/28), the first of 12 straight double-digit showings to end the year ... Registered 15 points, eight rebounds and a season-high four assists in 38 minutes at St. Bonaventure (2/1) ... Compiled 11 points and nine boards in 36 minutes at Richmond (2/18) ... Amassed 10 points, six boards and a co-season-best four assists versus St. Joseph's (2/22) ... Tallied a 13-point, 10-rebound double-double against fourth-ranked Dayton (2/25) ... Followed that with another double-double dupues (2/29), totaling 19 points and a then-career-high 11 rebounds in a then-career-best 39 minutes ... Notched 13 points and five boards against St. Joseph's (3/4) ... Scored 17 points on 6-of-10 shooting in

As a Freshman at George Mason (2018-19): Appeared the final 17 games of the season, starting the last 16 ... Did not play in the first 16 contests due to an initial redshirt plan ... Led the team in rebounding (7.1), offensive rebounding (3.8) and field goal percentage (61.2), while placing third in scoring (10.4) ... Tallied double-digit points 10 times, with 15-plus twice ... Grabbed five-plus rebounds on 13 occasions, with eight-plus nine times and double digits five times ... Played 30-plus minutes in nine games, reaching 35 twice ... Amassed three double-doubles ... Debuted with a 14-point showing at Rhode Island (1/13), shooting 6-of-8 ... Earned his first start at UMass (1/16) and scored seven points ... Posted his first double-double with 14 points and a season-high 13 rebounds at VCU (2/2), shooting 6-of-8 ... Tallied 14 points on 7-of-8 shooting at Richmond (2/6), adding eight boards ... Recorded 10 points and six boards in a season-high 36 minutes against UMass (2/13) ... Had 10 points and fire rebounds in 35 minutes at St. Bonaventure (2/17) ... Compiled nine points and 11 rebounds against Duquesne (2/23) ... Notched a 13-point, 10-rebound double-double against Richmond (2/27), shooting 6-of-9 ... Posted 15 points and 10 rebounds at Saint Louis (3/2), shooting 7-of-10 at the line to set season highs in both areas ... Registered an 11-point, 10-rebound double-double against VCU (3/5) .... Scored 17 points on 6-of-6 shooting at George Washington (3/9) in the regular season finale, adding nine boards ... Pulled down 10 rebounds in an A-10 Tournament first-reound matchup with George Washington (3/14) .... Ended the year with a 13-point, eight-rebound showing against St. Bonaventure (3/15) in the A-10 Tournament quarterfinals.

High School: Graduated from Loudoun Valley High School ... Competed in the prestigious Capital Classic in 2018 ... Set his school's scoring record with over 1,700 career points ... Two-time VHSL all-state honoree ... Selected to *The Washington Post* First Team All-Met as a senior after helping his team to the state semifinals ... Named the VHSL 4A Player of the Year and a WaPo Second Team All-Met designee as a junior ... Led his team to a 30-1 record and the first state title in school history, notching a game-high 26 points in the championship ... Competed on the track & field team in the high jump and 200m ... Played on the AAU circuit with the DISA Spartans.

Personal: Full name is Jordan Tyler Miller ... Born Jan. 23, 2000 in Anaheim, Calif., and moved to Virginia at age six ... Parents are Jeffery and Donna ... Has three older brothers: Jeffery Jr., Justyn and Jovon, the latter of whom played basketball at Ferrum College ... Majoring in communication studies with a minor in sport administration ... Favorite athlete is Kobe Bryant ... Best sports memory is winning a high school state title ... Chose Miami because he felt it was his best option and the staff showed him they really cared.

CAREER	STAT	ISTIC	cs		Total			3-Po	int		Free	Throws	5		Rebo	unds							Scor	ing	
Year	GP	GS	Min	Avg	FG	FGA	Pct	FG	FGA	Pct	FT	FTA	Pct	Off	Def	Tot	Avg	PF	FO	Ast	TO	Blk	Stl	Pts	Avg
2018-19*	17	16	502	29.5	71	116	.612	6	18	.333	29	47	.617	64	56	110	7.1	41	1	11	19	13	14	177	10.4
2019-20*	32	32	1037	32.4	145	324	.448	33	100	.330	82	117	.701	70	98	168	5.3	71	2	46	59	5	34	405	12.7
2020-21*	20	18	660	33.0	118	255	.463	24	72	.333	55	71	.775	48	73	121	6.1	32	0	40	38	7	19	315	15.8
2021-22	36	31	1105	30.7	147	262	.561	19	65	.292	48	68	.706	75	139	214	5.9	73	2	40	31	20	63	361	10.0
2022-23	20	20	682	34.1	113	212	.533	22	60	.367	49	61	.803	44	70	114	5.7	34	1	46	23	7	24	297	14.9
GMU	69	66	2199	31.9	334	695	.481	63	190	.332	166	235	.706	182	227	409	5.9	144	3	97	116	25	67	897	13.0
MIAMI	56	51	1787	31.9	260	474	.549	41	125	.328	97	129	.752	119	209	328	5.9	107	3	86	54	27	87	658	11.8
TOTAL	125	117	3986	31.9	594	1171	.507	104	315	.330	263	364	.723	301	436	737	5.9	251	6	183	170	52	154	1555	12.4
* - at Geo	orae N	laso	n Unive	ersitv																					



# Norchad Omier



**OMIER CAREER / SEASON HIGHS** 

Career: 35%, vs. UL Monroe, 3/3/22

Season: 21, vs. Florida A&M, 11/15/22

Career: 26, vs. UL Monroe, 2/3/22

Season: 16, vs. Syracuse, 1/16/23 16, vs. Syracuse, 1/16/23

Points

ACC:

ACC:

Rebounds

(includes two years at Arkansas State University)

18, at Notre Dame, 12/30/22

THIRD-YEAR SOPHOMORE | FORWARD | 6-7 | 248

### Bluefields, Nicaragua | Arkansas State | Miami Prep (Fla.)

- 30-Point Games: Three (zero in 2022-23)

- 20-Point Games: 16 (one in 2022-23)
- 10-Point Games: 57 (18 in 2022-23)
- 20-Rebound Games: Two (zero in 2022-23)
- 10-Rebound Games: 52 (12 in 2022-23)
- Double-Doubles: 45 (10 in 2022-23)

- Incredibly gifted athlete whose contagious energy and enthusiasm exceed even his own physical capability - Instant leader in the Miami program is an outstanding defender, rebounder, scorer and teammate

- Will develop into a fan favorite because of his unique personality and limitless exuberance

- Owns a 6-11.5 wingspan, a 37.5-inch one-step vertical jump and an 11-10 high touch

- Between his May 2022 arrival at Miami and September 2022, increased his max power clean by 35 pounds (200 to 235) and his max bench press by 20 pounds (255 to team-high 275)

- One of three DI players, alongside Fardaws Aimag and Armando Bacot, to post 800-plus points and 630-plus rebounds across the 2020-21 and 2021-22 seasons - One of eight DI players in a three-decade span (1992-

2022) to average 17.0 points and 12.0 rebounds per game while shooting at least 60.0 percent from the floor, alongside the 2021-22 National Player of the Year (Oscar

2022-23					2021-22				2020-21			
Opposition	Р	R	Α		Opposition	Р	R	A	Opposition	Р	R	A
afayette	11	15	1		Harding	15	12	1	at Marshall	-	-	-
NC Greensboro	6	11	4		at Illinois	4	5	0	at Morehead State	5	6	0
lorida A&M	21	7	2		Central Baptist	16	6	0	at Memphis	6	5	1
s. Providence	19	12	0		at SEMO	18	12	3	Crowley's Ridge	21	13	1
s. Maryland	14	6	0		Morehead State	9	8	1	Arkansas-Pine Bluff	21	19	3
t. Francis Brooklyn	13	10	2		Kansas City	10	8	1	Central Baptist	16	10	3
t UCF	10	13	2		Central Arkansas	19	13	1	Champion Christian	14	16	1
utgers	17	9	1		at Arkansas-Pine Bluff	14	12	3	at UL Monroe	6	10	1
t Louisville	12	4	1		at Miss. Valley State	15	15	2	at UL Monroe	9	10	0
ornell	17	12	3		at Texas Tech	5	7	1	UL Monroe	8	12	0
C State	11	11	1		Air Force	22	16	0	UL Monroe	22	17	0
t. Francis (PA)	14	9	0		Lyon	31	10	1	at Louisiana	13	10	0
irginia	10	8	0		Georgia Southern	18	11	2	at Louisiana	15	13	0
ermont	CAN	NCEL	ED		at Louisiana	29	17	0	UT Arlington	15	20	0
t Notre Dame	18	7	0		at UL Monroe	24	11	1	UT Arlington	14	10	1
t Georgia Tech	17	8	1		UT Arlington	18	16	2	Louisiana	9	9	1
oston College	13	13	1		Texas State	23	13	1	Louisiana	14	10	1
t NC State	13	13	1		at Appalachian State	11	10	0	Little Rock	11	11	1
yracuse	16	16	0		at Coastal Carolina	22	10	1	at Little Rock	4	6	1
t Duke	9	14	1		UL Monroe	23	26	0	Texas State	16	14	0
t Florida State	12	11	4		Louisiana	8	17	2	at UT Arlington	15	14	0
t Pittsburgh	-	-	-		at Troy	31	11	1	at UT Arlington	9	11	0
irginia Tech	-	-	-		at South Alabama	9	9	1	vs. Georgia Southern	10	18	1
t Clemson	-	-	-		at Texas State	14	9	1	vs. Georgia State	16	18	2
uke	-	-	-		at UT Arlington	22	16	2	-			
ouisville	-	-	-		Coastal Carolina	23	15	3				
t North Carolina	-	-	-		Appalachian State	11	8	1				
/ake Forest	-	-	-		vs. UL Monroe	35	13	1				
t Virginia Tech	-	-	-		vs. Georgia State	21	17	1				
lorida State	-	-	-									
ittsburgh	-	-	-									
s. TBD	-	-	-									

Tshiebwe), three No. 1 overall NBA Draft choices (Blake Griffin in 2008-09, Andrew Bogut in 2004-05 and Tim Duncan in 1996-97), two other firstround picks (Kenneth Faried in 2010-11 and Chris Kaman in 2002-03) and another NBA draftee (Marcus Mann in 1995-96)

- Seventh DI player in three decades (1992-2022) to tally 500 points, 350 rebounds, 50 blocks and 40 steals in a season while shooting at least 60.0 percent, joining Oscar Tshiebwe, three No. 1 overall NBA Draft picks (Anthony Davis in 2011-12, Elton Brand in 1998-99 and Chris Webber in 1992-93) and two more first-round picks (Brice Johnson in 2015-16 and Kenneth Faried in 2010-11)

- With his 23-point, 25-rebound performance against UL Monroe (2/3/22), posted the fourth 20p/25r showing against a DI foe in a 12-year span (2010-22), including the first since LIU Brooklyn's Trey Flowers on 2/8/20 versus Merrimack

- Totaled 23 points, 15 rebounds, a co-career-high three assists, a career-best five steals and five blocks in 38 minutes against Coastal Carolina (2/23/22), becoming the first DI player in the last 25 years (1997-2022) with 20p/15r/3a/5s/5b in a game

- Tabbed the No. 11 player in the transfer portal by ESPN, No. 14 by Field of 68 and No. 15 by Stadium

- Named on 12/15/22 the best basketball player in Nicaragua by the nation's Olympic committee, with his parents attending an award ceremony on his behalf, and then four days later tabbed the Nicaragua Sports Journalists Association Amateur Athlete of the Year

- Second among active DI players in career rebounding average (11.7) and third in career double-doubles (45), through 1/25/23

O La UII File vss Statu at CC NO Sti Ve at at Bo at Sy at at at Du Lo at Wa at File Pri

- Among just 40 Division I players, two of whom are Hurricanes, on the Lute Olson National Player of the Year Watch List in the preseason

- Posted an 11-point, 15-rebound double-double against Lafayette (11/7/22), becoming the first Hurricane with a 15-rebound game in nearly two years (Nysier Brooks on 12/12/20 against FGCU)

- Recorded four asissts against UNC Greensboro (11/11/22) in his second game at Miami after never hitting that mark in two seasons at Arkansas State

- Recorded Miami's first 20-point showing of the year with 21 on 10-of-12 shooting versus Florida A&M (11/15/22), including a 7-of-7 clip before the break that matched the best single-half performance of the ACC era (2004-present) by a Hurricane

- Led all players in points (19) and rebounds (12) in Miami's neutral-site win over reigning BIG EAST champion Providence (11/19/22)

- Tallied a co-game-high 17 points, including the game-winning jump-shot with 1:22 left, and nine rebounds versus Rutgers (11/30/22)

- Logged a 17-point, 12-rebound double-double (12/7/22), shooting 6-of-7 from the floor and 5-of-6 at the line, plus blocked the would-be gamewinning 3-point attempt at the buzzer

- Scored 18 points on 8-of-13 shooting in the win at Notre Dame (12/30/22) to eclipse 1,000 points in his collegiate career, reaching quadruple digits in just 66 appearances

- Amassed a 13-point, 13-rebound double-double versus Boston College (1/11/23), becoming the first Hurricane to hit both those marks in an ACC home game since Ebuka Izundu on 3/5/19 versus Pittsburgh

- Notched a second consecutive 13-point, 13-rebound performance in the overtime affair at NC State (1/14/23) and blocked a season-high-tying four shots in a career-best 40 minutes of action

- Logged 16 points and 16 rebounds in the comeback win over Syracuse (1/16/23), good for the highest rebounding total by a Hurricane since 2/19/20 (18 by Keith Stone in 3OT at Virginia Tech) and the top such mark in regulation since 11/13/18 (19 by Ebuka Izundu versus Stephen F. Austin), with Izundu's game the lone other 16-16 outing in Jim Larrañaga's 12-year Miami tenure - Totaled nine points and 14 rebounds at Duke (1/21/23), the latter mark good for the most by any visiting player at Cameron Indoor Stadium since Georgia Tech's Moses Wright, the eventual ACC Player of the Year, on 1/26/21

- Recorded a 12-point, 11-rebound double-double, his fourth in a five-game span, at Florida State (1/24/23), adding a career-high-tying four assists in the 23-point victory

#### As a Third-Year Sophomore (2022-23): Lute Olson POY Watch List ... Karl Malone Award Watch List

CANESHOOPS GAME 21 -

24

As a Second-Year Freshman at Arkansas State (2021-22): Sun Belt Player of the Year ... Sun Belt Defensive Player of the Year ... KenPom Sun Belt Player of the Year ... First Team All-Sun Belt ... NABC First Team All-District 23 ... Preseason Sun Belt Player of the Year ... Preseason First Team All-Sun Belt ... Four-time Sun Belt Player of the Week (12/21, 12/28, 1/11, 1/25) Played in all 29 contests, starting 28 ... Averaged 17.9 points, 12.2 rebounds, 1.2 assists, 1.6 steals and 2.0 blocks in 28.9 minutes per game ... Shot 63.2 percent from the floor and 72.9 percent at the line ... Registered 20 double-doubles, including 10 in a row ... Led the team in scoring, made field goals (203), field-goal percentage, made free throws (113), free-throw attempts (155), rebounding, offensive rebounding (4.0), defensive rebounding (8.2) and blocked shots ... Placed second in steals and third in free-throw percentage ... Finished second all-time at Arkansas State in career

#### Assists Career: 4\*, at Florida State, 1/24/23 Season: 4\*, at Florida State, 1/24/23 ACC: 4, at Florida State, 1/24/23 Steals Career: 5, vs. Coastal Carolina, 2/3/22 Season: 4, vs. St. Francis Brooklyn, 11/23/22 ACC: 2\*, at Notre Dame, 12/30/22 **Blocked Shots** Career: 6, vs. Air Force, 12/19/21 Season: 4\*, at NC State, 1/14/23 ACC: 4\*, at NC Field Goals Made 4\*, at NC State, 1/14/23 Career: 15, vs. Lyon, 12/15/21 Season: 10, vs. Florida A&M, 11/15/22 ACC: 8, at Notre Dame, 12/30/22 Field Goal Attempts Career: 21%, vs. UL Monroe, 3/3/22 Season: 12, vs. Florida A&M, 11/15/22 13, vs. NC State, 12/10/22 ACC. 3-Point Field Goals Made Career: 1~\*, vs. Maryland, 11/20/22 Season: 1~, vs. Maryland, 11/20/22 ACC: N/A 3-Point Field Goal Attempts Career: 2\*, vs. NC State, 12/10/22 Season: 2\*, vs. NC State, 12/10/22 2, vs. NC State, 12/10/22

ACC: Free Throws Made Career: 9%, vs. UL Monroe, 3/3/22 Season: 5\*, at Georgia Tech, 1/4/23 5, at Georgia Tech, 1/4/23 ACC: Free Throw Attempts Career: 12%, vs. UL Monroe, 3/3/22 Season: 9, vs. Lafayette, 11/7/22

ACC. 7, at Georgia Tech, 1/4/23 Minutes

Career: 40, at NC State, 1/14/23 Season: 40, at NC State, 1/14/23 40, at NC State, 1/14/23 ACC:

\* Recorded more than once with most recent listed ~ Regular season game at neutral site % Sun Belt Tournament

# Norchad Omier



rebounding average (12.2), fifth in career blocks (90) and sixth in career field-goal percentage (59.4) ... Set the Red Wolves' single-season offensive rebounding record (116), while placing second in total rebounds (353), eighth in rebounding average and eighth in total blocks (57) ... Fourth Sun Belt Player of the Year recipient—third individual—in Arkansas State history and first since 1998-99 ... Fourth Sun Belt Defensive Player of the Year designee-third individual-in program history and first since 2001-02 ... Fifth two-time First Team All-Sun Belt honoree at Arkansas State and first since 2001-02 ... Third player in league history to win Sun Belt Player of the Year and Defensive Player of the Year in the same season and first since 2003-04 ... Eighth underclassman ever to win Sun Belt Player of the Year ... Tied for the second-highest single-game rebounding total (26) in program history, grabbing the most by any Arkansas State player since 3/2/70 ... Tied for the sixth-most singlegame made field goals without a miss (six) ever by a Red Wolf ... Recorded the 34th 35-point showing in school history ... Led the Sun Belt in double-doubles (sixth in NCAA), field-goal percentage (eighth in NCAA), rebounding (fourth in NCAA), offensive rebounding (third in NCAA) and defensive rebounding (seventh in NCAA) ... Finished second in scoring (No. 70 in NCAA), made field goals (No. 79 in NCAA) and block per game (No. 45 in NCAA), as well as third in made free throws (No. 124 in NCAA) and free-throw attempts (No. 97 in NCAA) ... Also placed seventh in steals per game (No. 147 in NCAA), No. 10 in free-throw percentage and No. 24 in minutes per game ... In league-only play, led the Sun Belt in field-goal percentage (63.4), rebounding (13.3), offensive rebounding (3.7) and defensive rebounding (9.5) ... Placed second in scoring (17.9), made free throws (64) and free-throw attempts (90), plus third in blocks (2.0), fifth in steals (1.7), No. 10 in minutes (33.0) and No. 13 in free-throw percentage (71.1) ... Posted four of the five highest single-game rebounding totals by a Sun Belt player, including the top mark (26) ... Logged the most single-game made field goals (15) by any player in the league and tied for the highest single-game block total (six) ... First player in league history to average 19.0 points and 13.0 rebounds in conference action ... Lone DI player in the last 30 years to average at least 17.5 points, 12.0 rebounds, 1.5 steals and 1.5 blocks per game while shooting over 60 percent from the floor in a season, with Louisiana Tech's Paul Millsap (2005-06) the only other one to do so at 55-plus percent ... Joined Utah Valley's Fardaws Aimag and Kentucky's Oscar Tshiebwe as the only DI players to average 17.0 points and 12.0 rebounds per game in 2021-22, becoming the first individuals to do so since 2017-18 ... The 21st DI player-23rd occurrence-with 500p/350r/50b/40s in a season over the past 30 years, including one of seven to shoot over 60 percent, alongside Tshiebwe, North Carolina's Brice Johnson in 2015-16, Kentucky's Anthony Davis in 2011-12, Morehead State's Kenneth Faried in 2010-11, Duke's Elton Brand in 1998-99 and Michigan's Chris Webber in 1992-93 ... Posted the second-highest single-game rebounding total of any DI player in 2021-22 and the co-fourth-highest mark by any player against a DI foe in the last 12 seasons (2010-22) ... Scored double-digit points 24 times, with 15-plus nine times, 20-plus 12 times, 29-plus four times and 31-plus thrice ... Pulled down at least five rebounds in every game, with 10-plus in 21, 12-plus in 15, 15-plus in nine and 17-plus in four ... Distributed multiple assists eight times, with three thrice ... Recorded multiple steals 12 times, with three-plus six times and four-plus thrice ... Blocked a shot in 24 outings, with multiple in 15, three-plus in eight and five-plus in three ... Played 30-plus minutes 13 times, with 35-plus 10 times and 38-plus four times ... Solely paced the Red Wolves in rebounding 27 times and tied for the top mark in the other two games ... Led or co-led Arkansas State in blocks a team-best 22 times, including eight games in a row, as well as in scoring a team-best 17 times and in steals in 12 times ... Registered the 11 highest single-game rebounding totals by an Arkansas State player, the 10 highest single-game made field-goal figures, the eight top single-game block marks and the top four single-game point totals ... Also posted the most made field goals without a miss (six) and the co-highest single-game steals figure (five) ... Made the second-most free throws without a miss (seven) ... Averaged 20.8 points and 13.4 rebounds per game overall the final 19 contests, posting at least eight and eight in every one. Additional season information available on MiamiHurricanes.com website bio page.

Nicaraguan National Team (Summer 2021): Played in six of seven games, including four wins, during FIBA World Cup 2023 Americas Pre-Qualifiers ... Averaged 15.0 points, 11.8 rebounds, 2.0 assists, 1.7 blocks and 1.5 steals per contest, logging five double-doubles ... Helped Nicaragua advance to Phase B of the qualifiers with wins over Guyana, Jamaica and El Salvador in April in San Salvador, El Salvador ... Registered 14 points and 10 rebounds in opener against Guyana, 14 points and 13 rebounds versus Jamaica and then 13 points and five rebounds against El Salvador ... Posted a double-double in all three games of second-round qualifiers in July in Santiago, Chile ... Tallied 20 points and 13 rebounds in win over Paraguay, 11 points and 12 rebounds versus Bolivia and then 18 points and 18 rebounds against undefeated Chile.

## As a Freshman at Arkansas State (2020-21): Sun Belt Freshman of the Year ... First Team All-Sun Belt ... CollegeInsider.com Kyle Macy Freshman All-American ... NABC Second Team All-District 23

Appeared in 23 of 24 games, starting his final 22 outings ... Averaged 12.6 points, 12.3 rebounds, 1.2 steals and 1.4 blocks in 26.7 minutes per game ... Shot 53.9 percent from the field ... Tallied 15 double-doubles ... Paced the team in made field goals (118), field-goal percentage, rebounding, offensive rebounding (4.0), defensive rebounding (8.3), blocks and steals ... Ranked second in scoring, as well as third in made free throws (53), free-throw attempts (77) and minutes ... Tied for the seventh-best single-season rebounding average in program history with the best mark since 1971-72 and tied for No. 10 in single-season total rebounds (282) ... Broke the school's single-season rebounding record that stood for 52 years and finished seventh in points (289) ... Second Sun Belt Freshman of the Year ever at Arkansas State ... Program's first player to earn First Team All-Sun Belt accolades since 2006-07 ... Third freshman in conference history to claim First Team All-Sun Belt honors (starting in 2002-03) and first since 2015-16 ... Posted the 31st 20-rebound performance in program history ... Led the Sun Belt in double-doubles (fifth in NCAA; first among freshmen), rebounding (third in NCAA) and defensive rebounding (seventh in NCAA) ... Ranked second in offensive rebounding (fifth in NCAA), third in field-goal percentage (No. 44 in NCAA), fourth in blocks per game (No. 86 in NCAA), No. 14 in made field goals and No. 21 in scoring ... In conference-only action, paced the league in rebounding (11.9) and offensive rebounding (4.0) ... Placed second in defensive rebounding (7.9), fourth in blocks (1.6), ninth in field-goal percentage (50.3), co-No. 11 in made field goals (76) and No. 22 in scoring (12.0) ... Tied for the highest single-game rebounding total (20) by a Sun Belt player ... Fourth DI freshman since 1992-93 to average at least 12.0 points and 12.0 rebounds per game, alongside Kansas State's Michael Beasley in 2007-08, Louisiana Tech's Paul Millsap in 2003-04 and Colgate's Adonal Foyle in 1994-95, as well as the 49th total DI player (min. 20 GP)-61st occurrence-and fourth from the Sun Belt to do so during that time ... Just the 16th player (min. 20 GP)—20th occurrence—of that group to also average a steal and a block, including the second freshman, alongside Beasley, and only Sun Belt player ... The 33rd DI freshman (min. 20 GP) since 1992-93 to average a double-double and first in the Sun Belt since Louisiana's Shawn Long in 2012-13 ... Scored in double figures 15 times, reaching 15 points nine times and eclipsing 20 thrice ... Grabbed five-plus rebounds in every game, with 10-plus 19 times, good for second-most in the country, while reaching 12-plus 11 times, 16-plus six times, 18-plus four times and 20 once ... Dished out multiple assists on three occasions ... Tallied multiple steals in eight games, with three-plus twice ... Blocked multiple shots 12 times, reaching three in four contests ... Played 30-plus minutes eight times, including 35-plus twice ... Solely led the team in rebounding 20 times and tied for the lead in two of his other three appearances ... Led or co-led the Red Wolves in blocks 16 times, including eight games in a row, as well as in steals 10 times, scoring eight times and assists once ... Amassed the top nine single-game rebounding totals by an Arkansas State player, as well as all five three-block outings and the lone four-steal performance ... Tied for the second-most made field goals in a single game (eight, three times) and for the third-highest single-game point total (22). Additional season information available on MiamiHurricanes.com website bio page.

High School: Attended nearby Miami Prep for a postgraduate year and recorded a double-double in all 46 appearances ... Averaged 26.7 points and 20.3 rebounds per game ... Led his team to a 41-5 record ... Tallied 40 points and 17 rebounds against renowned IMG Academy ... Graduated high school from Colegio Adventista de Bluefields ... During his junior year there, aided the team to an undefeated record and a national title ... Also won the CODICADER (Central America) tournament championship, claiming MVP honors ... Competed in baseball, soccer, swimming, track and volleyball during his high school tenure ... Three-year honor roll student.

Personal: Full name is Norchad Bascom Omier Rojas ... Last name is pronounced Oh-MEER ... Nickname is Chad ... Born Aug. 28, 2001 ... Majoring in sport administration with a minor in marketing ... Parents are Halstead Omier and Norma Rojas ... Father builds houses and mother is a nurse ... Has an older brother, Bezaleel and an older sister, Anesha ... Favorite athlete is Giannis Antetokounmpo because of his background and his inspiring success story ... Best sports memory is winning the Nicaraguan national championship and the CODICADER tournament with his high school team in 2018... First person from Nicaragua to attend a Division I school on a basketball scholarship ... Committed to Miami over Florida State, Georgetown, Texas Tech and others ... Chose Miami because of the caliber of the basketball program, to be close to his family and the Latin community in the area.

CAREER	STAT	ISTIC	CS		Tota			3-Po	oint		Free	Throw	s		Rebo	ounds							Scor	ring	
Year	GP	GS	Min	Avg	FG	FGA	Pct	FG	FGA	Pct	FT	FTA	Pct	Off	Def	Tot	Avg	PF	FO	Ast	ΤO	Blk	Stl	Pts	Avg
2020-21*	23	22	614	26.7	118	219	.539	0	3	.000	53	77	.688	92	190	282	12.3	72	2	18	41	33	28	289	12.6
2021-22*	29	28	839	28.9	203	321	.632	1	3	.333	113	155	.729	116	237	353	12.2	97	7	34	78	57	46	520	17.9
2022-23	20	20	587	29.4	108	181	.597	1	9	.111	56	80	.700	80	129	209	10.5	65	3	25	44	29	21	273	13.7
ASU	52	50	1453	27.9	321	540	.594	1	6	.167	166	232	.716	208	427	635	12.2	169	9	52	119	90	74	809	15.6
TOTAL	72	70	2040	28.3	429	721	.595	2	15	.133	222	312	.712	288	556	844	11.7	234	12	77	163	119	95	1082	15.0
* - at Arka	ansas	: Stat	e Univ	ersity																					



## Thomas Oosterbroek



SECOND-YEAR SOPHOMORE | FORWARD | 6-8 | 215

## Amsterdam, Netherlands | Brentwood School (Calif.)

- Walk-on with size, strength and shooting ability is a great addition to the program

- Really helpful in practice and very popular amongst his teammates

- Grew one inch and lost 20 pounds (235 to 215) in advance of the 2022-23 season

- One of 11 DI players who dropped 20-plus pounds between 2021-22 and 2022-23, including one of three who did not do so as a transfer, per Ken Pomeroy

- Between June 2022 and September 2022, upped his max front squat by 40 pounds (185 to 225) and his max bench press by 30 pounds (165 to 195), as well as tripled his max-rep chin-up count (three to nine)

- Earned four Division I scholarship offers, but elected to attend Miami and walk on to the basketball team

- Scored the first point of his career on a free throw in the final minute of the win over North Carolina (1/18/22) in his first action in ACC play

CANESHOOPS GAME 21

26

- Made his NCAA Tournament debut in the Elite Eight matchup with Kansas (3/27/22)

As a Freshman (2021-22): Joined the team as a walk-on ... Played in four games ... Totaled one point in four minutes of action ... Made his collegiate debut against No. 10/9 Alabama (11/28) in Kissimmee, Fla. ... Scored his first point on a free throw in the victory over eventual NCAA runner-up North Carolina (1/18) ... Played the final minute of the season in the Elite Eight matchup with the eventual national champion, third-ranked Kansas (3/27).

**High School:** Graduated from Brentwood School (Calif.) ... Averaged 21.0 points, 13.0 rebounds, 4.0 assists and 1.5 blocks per game as a senior ... Earned First Team All-Gold Coast League and team MVP recognition ... Led his team to the state playoffs ... Posted 9.3 points, 5.5 rebounds and 1.0 assist per game as a junior, helping his team reach the second round of the state playoffs ... Tra Holder, a former First Team All-Pac-12 guard at Arizona State, also attended Brentwood, as did Jonah Hill and Adam Levine ... Honor Roll student as both a junior and senior.

**Personal:** Full name is Thomas Jan Enoma William Oosterbroek ... Born Jan. 2, 2003, in Amsterdam and lived there until 2009 ... Lived in New York from 2009-13 and in Miami from 2013-15 before moving to Los Angeles ... Parents are April McDaniel and the late Norman Oosterbroek ... Mother is the founder of an events and corporate parties company ... Has an older brother, Brian, and a younger brother, Knox ... Majoring in exploratory arts & sciences with a minor in sport administration ... Favorite athlete is LeBron James because he is a great role model and a dominant player who makes others better ... Best sports memory is, as a senior, hitting a step-back corner 3-pointer to force overtime in an eventual win against Beverly Hills High School ... Received scholarship offers from UC Santa Barbara, Cal State Fullerton, Eastern Washington and Loyola Chicago, as well as interest from Montana State, Rutgers and Utah ... Chose to attend Miami because he previously lived in the area, he loved the campus and location and he wanted to part of a quality basketball program with excellent coaches.

CAREER S	STAT	ISTIC	cs		Tota	]		3-Po	int		Free	Throws	5		Rebo	ounds							Sco	ring	
Year	GP	GS	Min	Avg	FG	FGA	Pct	FG	FGA	Pct	FT	FTA	Pct	Off	Def	Tot	Avg	PF	FO	Ast	ΤO	Blk	Stl	Pts	Avg
2021-22	4	0	5	1.3	0	0	.000	0	0	.000	1	2	.500	0	0	0	0.0	1	0	0	0	0	0	1	0.3
2022-23																									
TOTAL	4	0	5	1.3	0	0	.000	0	0	.000	1	2	.500	0	0	0	0.0	1	0	0	0	0	0	1	0.3

Opposition RA Lafayette UNC Greensbo Florida A&M vs. Providence vs. Maryland St. Francis Brooklyn at UCF Rutgers at Louisville Cornell NC State St. Francis (PA) Virginia Vermont at Notre Dame at Georgia Tech Boston College CANCELED at NC State Syracuse at Duke at Florida State at Pittsburgh Virginia Tech at Clemson Duke Louisville at North Carolina Wake Forest at Virginia Tech Florida State Pittsburgh vs. TBD

2022-23

2021-22

PRA

0

0

0

0 0

Opposition Canisius UCF

Florida A&M

vs. Dayton vs. North Texas

vs. Alabama at Penn State Clemson

Lipscomb

Stetson NC State

vs. Fordham

Wake Forest

at Duke at Florida State

North Carolina Florida State at Virginia Tech at Georgia Tech

Notre Dame at Virginia Georgia Tech

at Wake Forest

at Louisville

Virginia at Pittsburgh

vs. Duke vs. USC vs. Auburn

vs. Kansas

vs. Iowa State

Virginia Tech at Boston Colleg at Syracuse

vs. Boston College

at Florida Atlantic

OOSTER Points	BROEK CAREER / SEASON HIGHS
Career:	1, vs. North Carolina, 1/18/22
Season:	
ACC:	1, vs. North Carolina, 1/18/22
Reboun	
Career:	N/A
Season:	N/A
ACC:	N/A
Assists	
Career:	N/A
Season:	
ACC:	N/A
Steals	
Career:	N/A
Season:	
ACC:	N/A
Blocked	
Career:	
Season:	
ACC:	N/A Dals Made
	N/A
Career:	
Season:	N/A N/A
ACC:	bal Attempts
Career:	N/A
Season:	
ACC:	N/A
	Field Goals Made
Career:	
Season:	N/A
ACC:	N/A
	Field Goal Attempts
Career:	N/A
Season:	N/A
ACC:	N/A
Free Th	rows Made
Career:	1, vs. North Carolina, 1/18/22
Season:	
ACC:	1, vs. North Carolina, 1/18/22
	row Attempts
Career:	
Season:	
ACC:	2, vs. North Carolina, 1/18/22
Minutes	
Career:	2~, vs. Alabama, 11/28/21
Season:	
ACC:	1, vs. North Carolina, 1/18/22
	d more than once with most recent listed
	season game at neutral site



## NIJEL PACK



PACK CAREER / SEASON HIGHS

(includes two years at Kansas State University)

R

26

0

5

Points

THIRD-YEAR SOPHOMORE | GUARD | 6-0 | 184

### Indianapolis, Ind. | Kansas State | Lawrence Central

- 30-Point Games: Three (zero in 2022-23)

- 20-Point Games: 12 (two in 2022-23)
- 10-Point Games: 55 (11 in 2022-23)

- Five-Assist Games: 18 (three in 2022-23)

 A proven scorer who is making the transition from the two to the one and did an outstanding job of doing so in the offseason

- An established 3-point shooter with unlimited range who can quarterback a team as a floor general

- Upped his max power clean by 30 pounds (145 to 175) between his his June 2022 arrival at Miami and Septemeber 2022

- One of six DI players with 150-plus made 3-pointers on at least a 40 percent clip over the 2020-21 and 2021-22 seasons, alongside Max Abmas, Collin Gillespie, Alex Hunter, Taijon Jones and Dru Kuxhausen

- Scored 35 points on 12-of-18 shooting, including an 8-of-12 clip from deep, against Kansas

(1/22/22), becoming one of four DI players in 2021-22 to log 35 points, 12 made field goals and eight

made 3-pointers in a game while hitting two-thirds of his overall and long-range shots

- Labeled the second-best player in the transfer portal by ESPN, as well as third-best by Stadium and fourth-best by both 247Sports and Field of 68

- After totaling 22 points on 9-of-28 shooting in the prior three games, scored a combined 39 points on a 16-of-23 clip in just 56 minutes against St. Francis Brooklyn (11/23/22) and at UCF (11/27/22), with team-high point totals in both victories

- Missed Miami's game versus St. Francis (PA) (12/17/22) due to illness, after starting each of the first 11 contests

- Scored a game-high 21 points on 8-of-13 shooting, including a 5-of-8 clip from 3-point range, and tied a season high with a game-best three steals in a return to his home state of Indiana in Miami's victory at Notre Dame (12/30/22)

- Scored 15 points on 5-of-9 3-point shooting, matching his season high in makes, in the comeback victory against Syraucse (1/16/23) and, with his third field goal, crossed 1,000 career points in just his 70th appearance

- Posted 18 points on 4-of-9 3-point shooting, including hitting each of his first three attempts, at Duke (1/21/23)

- Logged 18 points, including 16 in the first half. in the win at Florida State (1/24/23), shooting 4-of-7 from 3-point range and notching a season-high-tying five assists

As a Third-Year Sophomore (2022-23): Naismith Trophy Preseason Watch List ... Wooden Award Preseason Watch List

#### As a Second-Year Freshman at Kansas State (2021-22): Big 12 Most Improved Player ... First Team All-Big 12 ... Associated Press First Team All-Big 12 ... NABC First Team All-District 8 ... USBWA All-District VI ... Two-time Big 12 Player of the Week (1/24 & 2/7)

Appeared in 29 of 31 games, missing two due to injury, and made 28 starts ... Averaged 17.4 points, 3.8 rebounds, 2.2 assists

and 1.3 steals in 33.0 minutes per contest ... Shot 44.5 percent from the floor, 43.6 percent beyond the arc and 84.5 percent at the line ... Led the team in scoring, made field goals (175), field-goal percentage (min. 2 FGM per game), made 3-pointers (95), 3-point percentage, free-throw percentage (min. 1.5 FTM per game) and minutes ... Placed second in assists and steals, as well as third in made free throws (60), free-throw attempts (71) and rebounding ... Ended his Kansas State career third in 3-point percentage (42.3) and No. 10 in made 3-pointers (155) ... Set a school record by making a 3-pointer in 34 straight games, breaking the prior mark of 25 that stood for over 30 years, after connecting in all 29 outings of 2021-22 and the last five his rookie year ... Third-most single-season made 3-pointers in program history, including the most since Jacob Pullen in 2009-10 and the top mark ever by a sophomore ... Eighth-best single-season 3-point clip by a Wildcat ... Tied for the second-highest single-game made 3-pointers total (eight) in program history, matching the top mark in Big 12 play ... Sixth Wildcat named a First Team All-Big 12 designee and first to win Big 12 Most Improved Player ... Eighth player in school history to win multiple Big 12 Player of the Week accolades in the same season and first since Nino Williams in 2014-15 ... Scored in double figures the final 22 games of the year, including all 18 in Big 12 play, good for the longest stretch by a Kansas State player since 2010 ... Tallied the most 30-point games in a season (three) by a Wildcat since Rodney McGruder in 2011-12 ... Posted the seventh-highest single-game point total in Big 12 play (35) in program history ... Led the Big 12 in 3-point percentage (fifth in NCAA) and made 3-pointers per game (3.3; No. 14 in NCAA) ... Finished second in the Big 12 in made 3-pointers (No. 29 in NCAA), third in points per game (No. 88 in NCAA), fourth in field-goal percentage (No. 173 in NCAA), sixth in made field goals, seventh in minutes per game, No. 11 in steals per game and No. 18 in assists per game ... Ranked No. 29 in the NCAA in total made 3-pointers ... In Big 12-only action, paced the league in made field goals (116), made 3-pointers (61) and made 3-pointers per game (3.4) ... Ranked second in scoring (18.6) and 3-point percentage (43.3), plus fourth in both minutes per game (35.6) and field-goal percentage (45.3), as well as eighth in steals per game (1.5) and No. 19 in assists per game (1.9) ... Logged three of the eight instances of a Big 12 player surpassing 30 points, while no other player had more than one, and tallied the co-second-highest single-game point total (35) by any player in the conference ... Tied for the

2022-23	Р	R		2021-22	2 P	_			2020-2	
Opposition Lafayette	16	5	<u>A</u>	Opposition Florida A&M	18	<u>R</u> 3	<u>A</u>		Opposition Drake	<u>P</u>
UNC Greensboro	14	э 1	4	Omaha	10	0	5		Colorado	9 12
Florida A&M	4	1	4	vs. Arkansas	14	2	2		Kansas City	14
vs. Providence	11	3	2	vs. Illinois	14	4	0		UNLV	9
vs. Maryland	7	0	1	North Dakota	16	3	2		Fory Hays State	9 6
St. Francis Brooklyn	23	4	1	Albany	10	5	2		Milwaukee	12
at LICE	23	2	3	at Wichita State	17	э	3		at Iowa State	8
4.001	8	2	2	Marguette	-	-	-		Baylor	4
Rutgers at Louisville	0	3	2	Green Bay	-	-	1		Jacksonville	4
Cornell	9	2	5 4	at Nebraska	0 15	8	5		Omaha	9
NC State	9	2	4	McNeese State	15	0 5	5 1		TCU	9 12
	9	3	э	at Oklahoma	10	2	2		at Texas Tech	12
St. Francis (PA)	10	3	1	Texas	21	2	2		Oklahoma State	17
Virginia Vermont		3 JCEI			20	5 5	0		at Texas	-
at Notre Dame	21	3	.ED	at West Virginia TCU	20	5	2		at lexas at Oklahoma	-
	21	3	2	Texas Tech	10	4	2			-
at Georgia Tech		4	2	10/100 10011		1	2		West Virginia	-
Boston College at NC State	6	3	3	at Texas Kansas	16 35	4	2		at Baylor Texas A&M	11 26
	~	2	1	ranouo			2		10/10/ / 10/11	
Syracuse	15	0	2	at Baylor	13	2	1		at Kansas	10
at Duke	18			at Ole Miss	18	2			Texas Tech	16
at Florida State	18	2	5	Oklahoma State	22	3	2		Texas	22
at Pittsburgh	-	-	-	at TCU	20	4	3		at Oklahoma State	14
Virginia Tech	-	-	-	Baylor	31	3	2		Kansas	6
at Clemson	-	-	-	at Iowa State	19	6	3		at TCU	12
Duke	-	-	-	West Virginia	13	6	5		Oklahoma	9
Louisville	-	-	-	at Oklahoma State	16	8	1		at West Virginia	-
at North Carolina	-	-	-	at Kansas	13	3	2		Iowa State	10
Wake Forest	-	-	-	Iowa State	32	2	1		vs. TCU	23
at Virginia Tech	-	-	-	at Texas Tech	13	3	3		vs. Baylor	18
Florida State	-	-	-	Oklahoma	10	3	0			
Pittsburgh	-	-	-	vs. West Virginia	18	6	1			
vs. TBD	-	-	-							
								ΙL		

Career: 35, vs. Kansas, 1/22/22	
Season: 23, vs. St. Francis Brooklyn, 11	1/23/22
ACC: 21, at Notre Dame, 12/30/2	2
Rebounds	
Career: 8*, at Oklahoma State, 2/19	/22
Season: 5, vs. Lafayette, 11/7/22	
Season: 5, vs. Lafayette, 11/7/22 ACC: 3*, at Duke, 1/21/23	
Assists	
Career: 9, vs. Oklahoma, 2/23/21	
Season: 5*, at Florida State, 1/24/23	
Season: 5*, at Florida State, 1/24/23 ACC: 5*, at Florida State, 1/24/23	
Steals	
Career: 4, at TCU, 2/5/22	
Season: 3*, at Notre Dame, 12/30/22 ACC: 3*, at Notre Dame, 12/30/22	2
ACC: 3*, at Notre Dame, 12/30/22	2
Blocked Shots	
Career: 2, at Iowa State, 2/12/22	
Season: 1*, at NC State, 1/14/23	
Season: 1*, at NC State, 1/14/23 ACC: 1*, at NC State, 1/14/23	
Field Goals Made	
Career: 12, vs. Kansas, 1/22/22	
Season: 9, vs. St. Francis Brooklyn, 1	1/23/22
Season: 9, vs. St. Francis Brooklyn, 1 ACC: 8, at Notre Dame, 12/30/22	
Field Goal Attempts	
Career: 19, vs. Baylor, 2/9/22	
Season: 15*, at Duke, 1/21/23	
Season: 15*, at Duke, 1/21/23 ACC: 15*, at Duke, 1/21/23	
3-Point Field Goals Made	
Career: 8*, vs. Kansas, 1/22/22	
Season: 5*, vs. Syracuse, 1/16/23	
Career: 8*, vs. Kansas, 1/22/22 Season: 5*, vs. Syracuse, 1/16/23 ACC: 5*, vs. Syracuse, 1/16/23	
3-Point Field Goal Attempts	
Career: 15, at West Virginia, 1/8/22	
Season: 12, at Georgia Tech, 1/4/23	
ACC: 12, at Georgia Tech, 1/4/23	
Free Throws Made	-
Career: 7, vs. Baylor, 2/9/22	
Season: 2*, at Georgia Tech, 1/4/23	
Season: 2*, at Georgia Tech, 1/4/23 ACC: 2*, at Georgia Tech, 1/4/23	
Free Throw Attempts	
Career: 10, vs. Baylor, 2/9/22	
Season: 2*, at Georgia Tech, 1/4/23	
ACC: 2", at Georgia Tech, 1/4/23	
Minutes	
Career: 42, at Oklahoma State, 2/19	9/22
Season: 36, vs. Virginia, 12/20/22 ACC: 36, vs. Virginia, 12/20/22	
ACC: 36, vs. Virginia, 12/20/22	
* Recorded more than once with most recen	t listed

@CANESHOOPS GAME 21

# NIJEL PACK



fourth-most single-game made field goals (12) by any player in the Big 12 ... Posted a Big 12-best four outings with six-plus made 3-pointers and tied for the most makes (eight) in a game by any player in the conference ... Tied for the third-highest single-game 3-point percentage (.800; 4-of-5) by a Big 12 player ... Tied for No. 13 nationally with three games scoring over 30 points and tied for eighth nationally with a trio of games logging 30-plus points, 10 made field goals and four made 3-pointers ... Among 64 DI players with at least 28 13-point performances ... Fourth Big 12 player in the last 15 years—alongside Kansas' Frank Mason in 2016-17, Oklahoma State's Jeffrey Carroll in 2016-17 and Oklahoma's Buddy Hield in 2015-16—to average 17.0 points per game on 43 percent 3-point shooting, as well as one of six DI players (min. 15 GP and 1 3PM per game) player in 2021-22 and the 17th Power Six player—18th occurrence—in the last 30 years to average 17.0 points per game while shooting 44 percent from the field, 43 percent beyond the arc and 84 percent at the line, including first since Villanova's Mikal Bridges in 2017-18 and the first Big 12 player since Oklahoma's Buddy Hield in 2015-16 ...Scored 30-plus points thrice, 20-plus seven times, 15-plus 20 times and 10-plus 28 times, all team bests ... Grabbed at least five rebounds 10 times, with seven-plus thrice ... Posted three-plus assists in 10 outings, with five-plus in four ... Notched multiple 3-pointers 25 times, with four-plus 11 times and six-plus four times ... Played at least 35 minutes on 14 occasions, reaching 39-plus three times, all in a five-game span ... Led or co-led Kansas State in scoring a team-best 18 times, in steals nine times, in assists five times, in rebounding thrice and in blocks twice ... Recorded the team's three highest single-game scoring totals, as well as the top marks in made field goals (12) and made 3-pointers (eight) ... Posted two of the five instances of a Wildcat making five-plus free throws without a miss ... Averaged

#### As a Freshman at Kansas State (2020-21): Academic All-Big 12 Rookie Team

Started 24 of 29 games and was unavailable for the other five ... Averaged 12.7 points, 3.7 rebounds, 3.8 assists and 1.2 steals in 33.6 minutes per game ... Shot 41.8 percent from the field, 40.5 percent on 3-pointers and 79.4 percent at the stripe ... Led the team in scoring, assists per game, 3-point percentage and free-throw percentage, while tying for first in made 3-pointers (60) ... Placed second in made field goals (109), steals per game and minutes ... Third true freshman to lead Kansas State in scoring, alongside Marcus Foster (2013-14) and Michael Beasley (2007-08) ... Placed top-10 all-time among Kansas State freshmen in nine categories: second in made 3-pointers, third in 3-point percentage, fifth in total assists (91), ninth in total points (305) and No. 10 each in made field goals (109), field-goal attempts (261), total steals (28), minutes (806) and starts (24) ... Tied for the second-highest single-game made 3-pointers total (eight) in program history, setting the record by a freshman and equaling the top mark in Big 12 play ... Posted the third-most single-game assists (nine) by a freshman in program history and marked the highest total since Clent Stewart on 3/5/05 ... Finished second in the Big 12 in 3-point percentage (No. 26 in NCAA), fourth in made 3-pointers per game (2.5; No. 81 in NCAA), fourth in assist-to-turnover ratio (1.83; No. 129 in NCAA) and eighth in made 3-pointers (No. 83 in NCAA) ... Also placed No. 10 in assists per game, No. 10 in minutes per game, No. 11 in steals per game and No. 19 in scoring ... In Big 12-only play, if gualified by playing enough games, would have ranked fourth in assist-to-turnover ratio (1.74), seventh in minutes per game (34.7), ninth in assists per game (3.6), No. 15 in made 3-pointers per game (1.8), No. 16 in steals per game (1.2) and No. 22 in scoring (11.6) ... Tied for the second-most made 3-pointers in a game by a Big 12 player, as well as tied for the third-best single-game 3-point percentage (83.3; 5-of-6) ... One of three true freshmen to finish top-20 in the league in scoring, alongside Oklahoma State's Cade Cunningham and TCU's Mike Miles ... Scored in double figures 16 times, including in 12 of his final 14 outings, with 16-plus points seven times and 22-plus thrice ... Pulled down five-plus boards on 11 occasions ... Distributed at least three assists in 14 appearances, with five-plus in 11 and seven-plus twice ... Tallied multiple steals in nine games ... Made multiple 3-pointers in 16 outings, with four-plus in six and six-plus twice ... Played at least 30 minutes 19 times, including in 13 of his last 14 appearances, and 35-plus 11 times ... Led or co-led Kansas State in assists 12 times, in scoring 11 times and in steals four times ... Registered all three instances of a Wildcat making five-plus 3-pointers, both outings with at least an 80 percent 3-point clip and the top single-game assist total ... Averaged 12.7 points per game in 10 matchups with a ranked team, scoring 10-plus points in seven of them ... Tallied 15.1 points per game in the last 11 outings of the year, reaching double figures nine times. Additional season information available on MiamiHurricanes.com website bio page.

High School: Graduated from Lawrence Central High School ... Tabbed a four-star recruit by ESPN and Rivals ... Considered the No. 90 overall player, including the thirdbest prospect in Indiana, by ESPN, as well as the No. 128 player and fifth-best recruit in Indiana by Rivals ... Finished No. 123 in the 247Sports Composite, good for fourth in Indiana and No. 22 among point guards ... Four-year letter winner totaled 1,085 points and 266 assists in his prep career, logging a 2.55:1 assist-to-turnover ratio ... Shot 50.7 percent (388-of-765) overall, 42.9 percent (149-of-347) from deep and 86.0 percent (160-of-186) on free throws ... Earned all-county and all-conference distinction as both a junior and senior ... Led his team to a cumulative 70-26 record ... Averaged 17.7 points, 4.0 rebounds, 4.2 assists and 2.0 steals per game as a senior ... Shot 49.7 percent from the field, 40.3 percent beyond the arc and 92.8 percent (64-of-69) at the line ... Scored 20-plus points eight times in a 22-3 campaign ... Named to the IBCA All-State Supreme 15 and to The Indianapolis Star Indiana All-Star Team ... As a junior, averaged 16.5 points, 4.0 rebounds, 4.1 assists and 2.0 steals per game ... Shot 52.4 percent overall, 43.2 percent on 3-pointers and 83.3 percent (50-of-60) from the stripe ... Scored in double figures in every game, reaching 20-plus five times, during a 22-4 season that included the school's first sectional title in seven years ... Tabbed to the IBCA Underclass All-State Supreme 15 and The Indianapolis Star's Indiana Junior All-Star Team ... Selected to the 2019 Nike All-EYBL Breakout Team after averaging 20.8 points, 8.2 assists and 6.2 rebounds per game for the Indy Heat in six Peach Jam outings, including logging a triple-double ... Kyle Guy, three-year teammate Jake LaRavia and Norm Sloan also attended Lawrence Central.

**Personal:** Full name is Nijel Christian Pack ... First name is pronounced NYE-Juhl, like "Nigel" ... Born May 22, 2001, in Oconomowoc, Wis. ... Parents, David and Robin Pack, own a consulting company ... Has an older brother, Ben Spaulding, and an older sister, Anjelica Pack ... Majoring in sport administration with a minor in marketing ... Favorite athlete is LeBron James because he feels he is the best player ever and respects what he does off the court ... Best sports memories are his Peach Jam triple-double, his game-winning shot against Oklahoma State and scoring 35 points versus Kansas ... Committed to Miami over Duke, Ohio State, Purdue and Tennessee ... Chose Miami because of its great basketball program, its winning culture, Jim Larrañaga, the excellent education and the location.

CAREER	STAT	ISTIC	CS		Tota	l		3-Po	int		Free	Throws	5		Rebo	ounds							Scor	ring	
Year	GP	GS	Min	Avg	FG	FGA	Pct	FG	FGA	Pct	FT	FTA	Pct	Off	Def	Tot	Avg	PF	FO	Ast	TO	Blk	Stl	Pts	Avg
2020-21*	24	24	806	33.6	109	261	.418	60	148	.405	27	34	.794	14	74	88	3.7	49	0	91	49	0	28	305	12.7
2021-22*	29	28	958	33.0	175	385	.455	95	218	.436	60	71	.845	22	88	110	3.8	49	0	65	43	3	39	505	17.4
2022-23	19	19	586	30.8	86	208	.413	45	115	.391	16	19	.842	13	34	47	2.5	29	0	48	33	3	16	233	12.3
KSU	53	52	1764	33.3	284	646	.440	155	366	.423	87	105	.829	36	162	198	3.7	98	0	156	92	3	67	810	15.3
TOTAL	72	71	2350	32.6	370	854	.433	200	481	.416	103	124	.831	49	196	245	3.4	127	0	204	125	6	83	1043	14.5
* - at Kan	isas S	State	Univer	sity																					



## WOOGA POPLAR



POPLAR CAREER / SEASON HIGHS

SECOND-YEAR SOPHOMORE | GUARD | 6-5 | 192

## Philadelphia, Pa. | Math, Civics and Sciences Charter School

- 20-Point Games: One (one in 2022-23)

- 10-Point Games: Six (five in 2022-23)

- Possesses a tremendous offensive arsenal with a variety of ways to score

- Has deep shooting range, as well as a knack for getting to the basket and finishing

with acrobatic layups - Unlimited potential as a player if his defense catches up to his offense

- Between May 2022 and September 2022, increased his bench press by 45 pounds (180 to 225), his standing vertical jump by 5.5 inches (29 to 34.5) and his one-step vertical jump by 6.5 inches (32 to 38.5)

- Leads the team with a max-rep chin-up count of 23, three more than any other player - Legal first name is Nisine, but wishes to be referred to by his nickname, Wooga, which he got from his aunt when he was a baby

- After playing four total minutes in the first two games of his career in 2021-22, tallied 12 points in 18 minutes at Florida Atlantic (11/16/21), finishing 4-of-5 from the field, 3-of-3 at the line and making his lone 3-pointer

- Led Miami with a career-best six rebounds in the victory at second-ranked Duke (1/8/22)

- Earned the first start of his career in the season opener versus Lafayette (11/7/22), setting a new then-high mark in minutes (24) and matching his top total in rebounds (six) - Set career bests in points (15), made field goals (seven) and minutes (26) in the win over Florida A&M (11/15/22) and had three dunks to eclipse his prior career total of two - Scored 12 points at UCF (11/27/22), hit multiple 3-pointers for the first time as a collegian and set new career highs in both minutes (28) and steals (three)

- Dropped a career-best 20 points in a career-high 34 minutes against St. Francis (PA) (12/17/22), shooting 7-of-11 from the field, 2-of-4 beyond the arc and 4-of-4 at the line to tie his top collegiate marks in all three makes categories

- Posted a then ACC-high nine points and doubled his prior career high with six steals at Georgia Tech (1/4/23), tying for the fifth-most in a game in program history and for the third-most by a Miami player in an ACC contest, including the top total since Jordan Miller (seven) on 2/5/22 at Virginia

- Set a new ACC high in points for the second game in a row by registering 10 on 4-of-5 shooting, including a 2-of-2 clip from deep, in the win over Boston College (1/11/23)

- Grabbed a career-best seven rebounds in the comeback triumph over Syracuse (1/16/23)

- Scored an ACC-best 14 points, including 10 in the first 6:15 alone, and added a co-season-best three assists in an ACC-high 25 minutes in the win at Florida State (1/24/23).

As a Freshman (2021-22): Played in 34 of 37 contests ... Averaged 2.3 points and 1.4 rebounds in 8.6 minutes per game ... Made his collegiate debut in the season opener against Canisius (11/9) ... Recorded a season-high 12 points in 18 minutes at Florida Atlantic (11/16), shooting 4-of-5 overall, 3-of-3 at the line and making his lone 3-pointer in his first road outing ... Tallied six points, five rebounds and a 4-of-4 mark at the stripe, setting season highs in makes and attempts, in 15 minutes of play against Florida A&M (11/21) ... Registered eight points in 18 minutes versus Dayton (11/25) in Kissimmee, Fla., and shot 4-of-4 on free throws for the second game in a row ... Played a season-high 21 minutes at Penn State (12/1) and scored four points ... Logged six points on 3-of-5 shooting, as well as two assists, against Clemson (12/4) in his first ACC outing ... Finished with five points, five rebounds and a season-best four assists in 15 minutes versus Lipscomb (12/8) ... Registered eight points on 3-of-5 shooting, adding a season-best two steals, against Stetson (12/20) ... Posted four points and a season-best six rebounds, the most of any Hurricane, in the victory at second-ranked Duke (1/8) ... Notched four points and five rebounds, connecting on his lone 3-pointer, in 16 minutes at Pittsburgh (2/22) ... Tallied his third multi-assist outing with two in the NCAA Tournament Round of 32 win against No. 8/7 Auburn (3/20) ... Grabbed four rebounds in 13 minutes in the Elite Eight against the eventual NCAA champion, third-ranked Kansas (3/27).

High School: Graduated from Math, Civics and Sciences Charter School (MCSCS) Labeled a four-star recruit by 247Sports and Rivals Considered the fifth-best recruit in Pennsylvania by
Rivals and sixth-best by 247Sports Ranked No. 78 overall, including No. 18 among shooting guards, by Rivals Listed as the nation's No. 121 player by 247Sports, while finishing No. 123 the
247Sports Composite rankings Three-star prospect according to ESPN Three-time all-state pick Garnered 3A First Team All-State recognition and led MCSCS to the state semifinals as a
senior Averaged 22.0 points and 5.0 rebounds per game as a junior, nabbing PIAA 2A Player of the Year and First Team All-Philadelphia Public League accolades Helped his team reach the 2A
state quarterfinals before the remainder of the season was canceled Also led MCSCS to both its first Philadelphia Public League title game appearance and championship, tallying 23 points, six
rebounds, three assists and two steals in the league final to earn MVP honors Averaged 14.5 points per game as a sophomore, receiving 2A Second Team All-State honors Guided his school
to the state title, its first crown in eight years Started playing high school basketball as a sophomore and scored over 1,000 points before the end of his junior season Samir Doughty, a 2020
First Team All-SEC performer at Auburn, also attended MCSCS.

Personal: Full name is Nisine Hamir Poplar, but goes by Wooga ... Nickname is pronounced WUH-Guh, legal name is pronounced Niye-SEEN and last name is pronounced POP-Lurr ... Born Jan. 5, 2003 ... Parents are Hisine Poplar and Monica Solomon ... Has a younger brother, Niare ... Majoring in exploratory arts & sciences with a minor in sport administration ... Enjoys riding dirt bikes ... Favorite athlete is LeBron James because he is a leader on and off the court ... Best sports memory is winning a state championship ... Committed to Miami over offers from schools such as Auburn, Georgetown, Georgia, LSU, Marquette, Maryland, Penn State, Seton Hall, VCU, Virginia Tech and Wichita State, among others.

CAREER	STAT	ISTIC	CS		Tota			3-Po	oint		Free	Throws	5		Rebo	ounds							Sco	ring	
Year	GP	GS	Min	Avg	FG	FGA	Pct	FG	FGA	Pct	FT	FTA	Pct	Off	Def	Tot	Avg	PF	FO	Ast	TO	Blk	Stl	Pts	Avg
2021-22	34	0	293	8.6	28	68	.412	6	28	.214	17	26	.654	9	38	47	1.4	22	0	11	16	0	9	79	2.3
2022-23	20	20	426	21.3	56	119	.471	16	49	.327	21	25	.840	7	50	57	2.9	39	0	25	25	5	30	149	7.5
TOTAL	54	20	719	13.3	84	187	.449	22	77	.286	38	51	.745	16	88	104	1.9	61	0	36	41	5	39	228	4.2

2022-23				
<b>Opposition</b>	Р	R	A	<b>Opposition</b>
Lafayette	4	6	2	Canisius
UNC Greensboro	9	3	3	UCF
Florida A&M	15	3	2	at Florida Atlar
vs. Providence	8	3	1	Florida A&M
vs. Maryland	4	0	0	vs. Dayton
St. Francis Brooklyn	9	0	1	vs. North Texa
at UCF	12	1	1	vs. Alabama
Rutgers	4	0	0	at Penn State
at Louisville	7	5	2	Clemson
Cornell	4	3	1	Lipscomb
NC State	4	3	3	vs. Fordham
St. Francis (PA)	20	2	1	Stetson
Virginia	3	6	0	NC State
Vermont	CAN	ICEL	.ED	Wake Forest
at Notre Dame	4	2	1	Syracuse
at Georgia Tech	9	2	0	at Duke
Boston College	10	1	1	at Florida State
at NC State	2	2	0	North Carolina
Syracuse	5	7	1	Florida State
at Duke	2	3	2	at Virginia Tec
at Florida State	14	5	3	at Georgia Teo
at Pittsburgh	-	-	-	Notre Dame
Virginia Tech	-	-	-	at Virginia
at Clemson	-	-	-	Georgia Tech
Duke	-	-	-	at Wake Fores
Louisville	-	-	-	at Louisville
at North Carolina	-	-	-	Virginia
Wake Forest	-	-	-	at Pittsburgh
at Virginia Tech	-	-	-	Virginia Tech
Florida State	-	-	-	at Boston Colle
Pittsburgh	-	-	-	at Syracuse
vs. TBD	-	-	-	vs. Boston Col
				vs. Duke
	-	-	-	vs. USC
				vs. Auburn

vs. Iowa State vs. Kansas

2021-22

R A

Points
Career: 20, vs. St. Francis (PA), 12/17/22
Season: 20, vs. St. Francis (PA), 12/17/22
ACC: 14, at Florida State, 1/24/23
Rebounds
Career: 7, vs. Syracuse, 1/16/23
Season: 7, vs. Syracuse, 1/16/23
Season: 7, vs. Syracuse, 1/16/23 ACC: 7, vs. Syracuse, 1/16/23
Assists
Career: 4, vs. Lipscomb, 12/8/21
Season: 3*, at Florida State, 1/24/23
Season: 3*, at Florida State, 1/24/23 ACC: 3*, at Florida State, 1/24/23
Steals
Career: 6, at Georgia Tech, 1/4/23
Season: 6, at Georgia Tech, 1/4/23
ACC: 6, at Georgia Tech, 1/4/23
Blocked Shots
Career: 2, vs. Rutgers, 11/30/22
Season: 2, vs. Rutgers, 11/30/22
ACC: N/A
Field Goals Made
Career: 7*, vs. St. Francis (PA), 12/17/22
Season: 7*, vs. St. Francis (PA), 12/17/22
ACC: 5, at Florida State, 1/24/23
Field Goal Attempts
Career: 11*, at Florida State, 1/24/23
Season: 11*, at Florida State, 1/24/23
ACC: 11, at Florida State, 1/24/23
3-Point Field Goals Made
Career: 2*, at Florida State, 1/24/23 Season: 2*, at Florida State, 1/24/23
Season: 2* at Florida State 1/24/23
Season: 2*, at Florida State, 1/24/23 ACC: 2*, at Florida State, 1/24/23
3-Point Field Goal Attempts
Career: 5* at Elorida State 1/2//23
Career: 5*, at Florida State, 1/24/23 Season: 5*, at Florida State, 1/24/23
ACC: 5, at Florida State, 1/24/23
Free Throws Made
Career: 4*, vs. St. Francis (PA), 12/17/22
Season: 4, vs. St. Francis (PA), 12/17/22
ACC: 2*, at Florida State, 1/24/23
Free Throw Attempts Career: 4*, vs. St. Francis (PA), 12/17/22
Season: 4, vs. St. Francis (PA), 12/17/22
ACC: 4, vs. Syracuse, 1/5/22 Minutes
Career: 34, vs. St. Francis (PA), 12/17/22
Season: 34, vs. St. Francis (PA), 12/17/22
ACC: 25, at Florida State, 1/24/23
* Recorded more than once with most recent listed

@CANESHOOPS GAME 21



30

## **JAKAI ROBINSON**



Second-Year Redshirt Freshman | Guard | 6-5 | 208

## Ossining, N.Y. | Rock Creek Christian Academy (Md.)

- Warrior on the court is a tough, hard-nosed defender

- True competitor at both ends of the floor who gives extreme effort every day in practice

- Owns an outstanding midrange pull-up jump-shot and is working to expand his shooting abilities to 3-point range

- Practiced guite hard and very well during the 2021-22 campaign while redshirting

- Grew one inch and added eight pounds (200 to 208) in advance of the 2022-23 season

- Between May 2022 and September 2022, added 40 pounds (185 to 225) to his max front squat

- Owns a max-rep chin-up count of 17, fourth-most on the team

- Logged an assist against Florida A&M (11/15/22) in his collegiate debut

- Recorded his first points, field goal and blocked shot as a Hurricane in the 23-point road victory at Florida State (1/24/23)

As a Freshman (2021-22): Did not compete ... Redshirted to retain eligibility.

High School: Graduated from Rock Creek Christian Academy (Md.) ... Consensus fou 100 prospect ... Labeled the third-best recruit in Maryland by 247Sports and Rivals, fourth-best by ESPN ... Ranked No. 81 nationally, including No. 15 at the small forward spot, by 247Sports ... Tabbed No. 85 overall and No. 20 at his position by ESPN ... Listed as the No. 96 recruit, including No. 19 among small forwards, by Rivals ... Finished No. 84 overall in the 247Sports Composite rankings, good for No. 16 at his position ... Averaged 19.0 points and 8.0 rebounds per game as a senior ... Attended National Christian Academy (Md.), where Kevin Durant opened his high school career, for his first three seasons ... Capital Beltway League Player of the Year and scoring leader as both a sophomore and junior ... Named to The Washington Post Third Team All-Met as a junior after averaging 20.0 points, 7.0 rebounds and 3.0 assists per game and helping his team to a 24-7 record ... Eclipsed 1,600 career points by his junior year ... Garnered all-tournament accolades at the elite Saint James Invitational Tournament in 2020, alongside players such as Cade Cunningham, Scottie Barnes, Day'Ron Sharpe and Mark Williams

2022-23	_	_		<b>ROBINSON CAREER / SEASON HIGHS</b>
	Р	R	<u>_A</u>	Points
oro	-			Career: 2, at Florida State, 1/24/23
010	0	0	1	Season: 2, at Florida State, 1/24/23
е	-	-	-	
	-	-	-	
ooklyn	0	0	0	Rebounds
	-	-	-	Career: N/A
	0	0	0	Season: N/A
		Ő		ACC: N/A
	-	-	-	Assists
A)	0	0	0	Career: 1, vs. Florida A&M, 11/15/22
	-	-	-	Season: 1, vs. Florida A&M, 11/15/22
	CAP	NCEL	ED	
s ch				ACC: N/A
e	-	-	-	Steals
	-	-	-	Career: N/A
	-	-	-	Season: N/A
	-2	-0	-	ACC: N/A
e	2	U	0	Blocked Shots
	2	2		Career: 1, at Florida State, 1/24/23
	-	-	-	
	-	-	-	Season: 1, at Florida State, 1/24/23
	-	-	-	ACC: 1, at Florida State, 1/24/23
ina	-	-	-	Field Goals Made
h				Career: 1, at Florida State, 1/24/23
	-	-	-	Season: 1, at Florida State, 1/24/23
	-	-	-	ACC: 1, at Florida State, 1/24/23
	-	-	-	Field Goal Attempts
				Career: 1, at Florida State, 1/24/23
				Season: 1, at Florida State, 1/24/23
				ACC: 1, at Florida State, 1/24/23
				3-Point Field Goals Made
ur-st	ar	, t(	op	
~~		_11		Season: N/A
as	W	ell	a	S ACC: N/A
~	Ъ	or	<sup>v</sup>	3-Point Field Goal Attempts
rwar	u	51	υυ	

Career: N/A

Season: N/A ACC:

Season: N/A

Career: N/A Season: N/A

ACC:

ACC:

ACC:

Minutes

N/A

Free Throws Made Career: N/A

N/A Free Throw Attempts

N/A

Career: 4, at Louisville, 12/4/22

Season: 4, at Louisville, 12/4/22 4, at Louisville, 12/4/22

\* Recorded more than once with most recent listed

Opposition Lafayette UNC Greensb

Florida A&M

vs. Providence vs. Maryland St. Francis Bro

at UCF Rutgers at Louisville Cornell NC State

St. Francis (PA Virginia

Vermont at Notre Dame at Georgia Teo Boston College

at NC State

Syracuse at Duke at Florida State

at Florida State at Pittsburgh Virginia Tech at Clemson Duke Louisville at North Caroli Wake Forest at Virginia Tech

at Virginia Tecl Florida State Pittsburgh vs. TBD

... Played for Team Takeover on the AAU circuit and helped his team reach the 2019 Nike EYBL Peach Jam U16 title game, scoring 28 points in a double-overtime loss ... Graduated as his class salutatorian with a 4.0 GPA.

Personal: Full name is Jakai Nigel Robinson ... First name is pronounced Juh-KYE ... Born April 29, 2002 ... Parents are Sheldon Sealy and Junice Robinson ... Father is originally from St. Lucia ... Has an older sister, Jasmine Mason, a younger sister, Jordyn Robinson, and a younger brother, Michael Sealy ... Majoring in community and applied psychological studies with a minor in marketing ... Favorite athlete is Kevin Durant because of his demeanor and skill set ... Best sports memory is playing in the Peach Jam championship game ... Committed to Miami over Clemson, UConn, Georgetown, NC State and Seton Hall ... Chose Miami because he felt like a priority.

CAREER	CAREER STATISTICS Total						3-Po	int		Free	Throws	5		Rebo	ounds							Sco	ring		
Year	GP	GS	Min	Avg	FG	FGA	Pct	FG	FGA	Pct	FT	FTA	Pct	Off	Def	Tot	Avg	PF	FO	Ast	ΤO	Blk	Stl	Pts	Avg
2021-22	DN	P																							
2022-23	6	0	17	2.8	1	1	1.000	0	0	.000	0	0	.000	0	0	0	0.0	0	0	1	1	1	0	2	0.3
TOTAL	6	0	17	2.8	1	1	1.000	0	0	.000	0	0	.000	0	0	0	0.0	0	0	1	1	1	0	2	0.3

**@CANESHOOPS GAME 21** 



# ANTHONY WALKER



FOURTH-YEAR JUNIOR | FORWARD | 6-9 | 215

202

Opposition Lafayette UNC Greensboro

vs. Providence vs. Maryland St. Francis Brook

Florida A&M

at UCF Rutgers at Louisville

St. Francis (PA)

Cornell NC State

Virginia

Vermont at Notre Dame at Georgia Tech Boston College

at NC State Syracuse at Duke

at Duke at Florida State at Pittsburgh Virginia Tech at Clemson

at Virginia Tech Florida State

202

Pittsburgh vs. TBD

Opposition North Florida Stetson

Purdue EGCU

Pittsburgh

Jacksonville

at NC State

Louisville at Syracuse

Notre Dame

at Florida State at Wake Forest Duke

Virginia Tech at Notre Dame

Georgia Tech Florida State

at Clemson

at Virginia Boston College

vs. Pittsburgh

vs. Clemson vs. Georgia Tech

at Virginia Tech Clemson North Carolina

at Boston College

Duke

Louisville at North Carolina Wake Forest

## Baltimore, Md. | Brewster Academy (N.H.)

- 10-Point Games: 22 (one in 2022-23)
- 10-Rebound Games: Five (zero in 2022-23)
- Double-Doubles: Four (zero in 2022-23)
- Has unique ability to score around the basket, but has extended his range and has become a very reliable 3-point shooter
- Played the best basketball of his career during the offseason in advance of 2022-23
- One of Miami's leaders, especially in practice, and has taken on the role of mentoring the young frontcourt freshmen
- Extremely gifted athlete working to use that ability every day in practice and games
- Between May 2022 and September 2022, upped his power clean by 40 pounds (200 to 240) and his front squat by 25 pounds (225 to 250) to notch team-high marks in both categories
- Also bewteen May 2022 and September 2022, improved his bench press by 30 poinds (185 to 215) and his max-rep chin-up count by seven (11 to 18), the latter third-most on the team
- Wore No. 11 as a freshman in 2019-20
- As a freshman, set season highs in points (14), field goals made (four) and attempted (eight), free throws made (five) and attempted (five), 3-point attempts (four) and minutes (25) at North Carolina (1/25/20) in the Dean E. Smith Center
- Amassed four double-doubles in 2020-21, including in each of his first two collegiate starts, after never eclipsing seven rebounds as a freshman and only logging 10-plus points once
- Served as the primary defender on 2020-21 First Team All-ACC honoree Justin Champagnie in Miami's first-round ACC Tournament win over Pittsburgh (3/9/21) and, while playing 39 minutes, held him to a season-low 25.0 percent mark (5-of-20) from the floor
- Logged double-figure points in the first two games of 2021-22 and 11 of the final 14 games of 2021-22, giving him 10-plus points in 13 of 16 games after previously hitting that mark just four times
- Registered 11 points, all in the second half, on 4-of-4 shooting in Miami's win over NC State (12/29/21) after averaging 3.1 points per game in the prior eight contests
- Scored 12 points on 5-of-7 shooting, including a 2-of-2 clip from deep, against Notre Dame (2/2/22) to match his point total from the prior five games combined, adding a season-best eight rebounds to equal his total from the previous seven games combined
- Earned his first start of the 2021-22 season versus Georgia Tech (2/9/22) and, on his 21st birthday, posted 12 points and a season-

2-23				2021-22			
	Р	R	Α	<b>Opposition</b>	Р	R	Α
	2	0	0	Canisius	14	4	2
	4	2	0	UCF	12	1	1
	2	0	0	at Florida Atlantic	8	3	0
	0	0	0	Florida A&M	7	4	0
	0	0	0	vs. Dayton	5	4	2
lyn	4	1	0	vs. North Texas	0	0	0
	0	1	0	vs. Alabama	2	0	0
	0	0	0	at Penn State	4	1	0
	5	5	1	Clemson	2	0	0
	4	4	0	Lipscomb	0	1	2
	2	2	0	vs. Fordham	8	2	0
	10	1	0	Stetson	4	4	1
	0	0	0	NC State	11	4	0
		ICEL		Wake Forest	8	5	2
	2	2	0	Syracuse	4	2	0
	3	4	1	at Duke	6	3	0
	0	0	0	at Florida State	0	0	0
	6	3	0	North Carolina	1	1	0
	6	1	0	Florida State	0	0	0
	2	2	1	at Virginia Tech	4	0	1
	6	0	0	at Georgia Tech	7	2	0
	-	-	-	Notre Dame	12	8	0
	-	-	-	at Virginia	0	3	4
	-	-	-	Georgia Tech	12	8	2
	-	-	-	at Wake Forest	4	2	0
	-	-	-	at Louisville	6	2	1
	-	-	-	Virginia	4	4	1
	-	-	-	at Pittsburgh	7	6	1
	-	-	-	Virginia Tech	11	4	0
	-	-	-	at Boston College	0	0	0
	-	-	-	at Syracuse	0	1	1
	-	-	-	vs. Boston College	4	1	0
				vs. Duke	5	0	0
				vs. USC	3	2	1
				vs. Auburn	4	1	0
				vs. Iowa State	0	3	0
				vs. Kansas	3	5	0
0-21		-		2019-20		_	4
	<u>P</u> 8	<u>R</u> 3	<u>A</u>	Opposition	<u>P</u> 9	<u>R</u> 5	A
	8	3	2	Louisville Florida Atlantic	9 4	5	0
	b	4	-11	E FIORIDA ATIANTIC	- 4	2	-1

			2019-20				00000
Р	R	Α	Opposition	Р	R	Α	ACC:
8	3	2	Louisville	9	5	0	3-Poi
6	4	1	Florida Atlantic	4	2	1	
4	2	0	at UCF	6	2	1	Caree
12	4	0	Quinnipiac	4	3	1	Seas
12	10	0	vs. Missouri State	0	1	0	ACC:
18	10	1	vs. Florida	4	1	0	
2	0	2	vs. UConn	2	2	0	Free
1	0	1	at Illinois	0	0	0	Caree
9	3	0	Alabama A&M	0	0	0	Seas
0	0	0	vs. Temple	-	-	-	
6	2	0	Coppin State	3	2	0	ACC:
2	0	1	at Clemson	-	-	-	Free
13	5	0	Duke	0	0	0	Caree
-	-	-	at Louisville	0	0	0	
13	2	1	Pittsburgh	-	-	-	Seas
12	7	1	at NC State	-	-	-	ACC:
16	3	2	Florida State	2	3	0	Minu
4	3	1	at Duke	4	4	0	
14	10	0	at North Carolina	14	3	0	Caree
16	1	0	Virginia Tech	7	4	0	Seas
12	7	1	at Pittsburgh	0	2	0	ACC:
13	10	1	NC State	6	7	0	/100.
8	10	1	at Florida State	0	5	2	
17	7	4	Boston College	9	3	0	* Reco
14	9	4	Wake Forest	2	1	0	^ ACC
15	6	2	at Virginia Tech	0	1	0	
2	4	2	at Notre Dame	4	1	0	
			at Georgia Tech	-	-	-	
			Virginia	-	-	-	
			Syracuse	2	1	0	

vs. Clemsor

0

0

#### WALKER CAREER / SEASON HIGHS Points 18, vs. Jacksonville, 12/19/20 Career: Season 10, vs. St. Francis (PA), 12/17/22 ACC: 17, vs. Boston College, 3/5/21 Rebounds Career: 10\*, at Virginia, 3/1/21 Season: 5, at Louisville, 12/4/22 ACC: 10\*, at Virginia, 3/1/21 Assists Career: 4\*, at Virginia, 2/5/22 Season: 1\*, at Georgia Tech, 1/4/23 4\*, at Virginia, 2/5/22 ACC. Steals Career: 3\*, vs. Virginia Tech, 2/26/22 Season: 2, at Louisville, 12/4/22 3\*, vs. Virginia Tech, 2/26/22 ACC. Blocked Shots Career: 3\*, vs. Canisius, 11/9/21 Season: 2, at Louisville, 12/4/22 ACC: 2\*, at Louisville, 12/4/22 Field Goals Made Career: 6\*, vs. Georgia Tech, 2/9/22 Season: 4, vs. St. Francis (PA), 12/17/22 ACC: 6\*, vs. Georgia Tech, 2/9/22 **Field Goal Attempts** Career: 15, at Notre Dame, 2/14/21 Season: 5\*, vs. St. Francis (PA), 12/17/22 ACC. 15, at Notre Dame, 2/14/21 3-Point Field Goals Made Career: 2\*, vs. Notre Dame, 2/2/22 Season: 1, at Louisville, 12/4/22 : 2\*, vs. Notre Dame, 2/2/22 int Field Goal Attempts er: 6, vs. Pittsburgh, 12/16/20 son: 3, vs. Lafayette, 11/7/22 6, vs. Pittsburgh, 12/16/20 Throws Made er: 8, vs. Jacksonville, 12/19/20 son: 2\*, vs. St. Francis (PA), 12/17/22 6, vs. Boston College, 3/5/21 Throw Attempts er: 8\*, vs. Jacksonville, 12/19/20 son: 3, at Florida State, 1/24/23 8, vs. Pittsburgh, 12/16/20 ites er: 39^, vs. Pittsburgh, 3/9/21 son: 17, at Louisville, 12/4/22 38, vs. Virginia Tech, 2/6/21 orded more than once with most recent listed Tournament

high-tying eight rebounds, while shooting 6-of-10 from the floor to tie a career high in makes in a co-season-best 26 minutes

- Tied for second in 2021-22 ACC Sixth Man of the Year balloting, earning six votes
- After posting 15 points in the prior eight games combined, registered 10 on 4-of-5 shooting in his 100th collegiate outing, the victory over St. Francis (PA) (12/17/22)
- As a Third-Year Sophomore (2021-22): One of four Hurricanes to play in all 37 games, notching two starts ... Averaged 4.9 points, 2.5 rebounds and 0.8 steals per game ... Finished third on the team in offensive rebounds (27) and blocked shots (17) ... Scored in double figures six times ... Led or co-led Miami in blocks on nine occasions, tied for second-most on the team, as well as in rebounding four times, in steals thrice and in assists twice ... Opened the year with a season-best 14 points in 22 minutes against Canisius (11/9), also setting season highs in free throws made (five), free throws attempted (seven) and blocks (three), adding two assists ... Logged 12 points and two steals in a season-high 26 minutes versus UCF (11/13) ... Scored eight points in 20 minutes at Florida Atlantic (11/16) ... Tallied eight points against Fordham (12/12) in Brooklyn, N.Y. ... Registered 11 points, shot 4-of-4 from the

# **ANTHONY WALKER**



field and blocked two shots in 23 minutes versus NC State (12/29) ... Finished with eight points, five rebounds, two assists and two steals in 23 minutes against Wake Forest (1/1) ... Tied a career best with three steals at Virginia Tech (1/26) ... Amassed 12 points on 5-of-7 shooting, including making both his 3-pointers, against Notre Dame (2/2), adding a season- and team-high eight rebounds ... Dished out a career-high-tying four assists at Virginia (2/5) ... In his first start of the year, against Georgia Tech (2/9), notched 12 points, a season-high-tying eight rebounds to co-lead all players and two assists in a season-high-tying 26 minutes, finishing 6-of-10 from the floor to set season bests in both categories ... Started in the win at RV/No. 25 Wake Forest (2/12) ... Compiled seven points, a team-best six boards and two steals in 20 minutes at Pittsburgh (2/22) ... Posted 11 points and a career-high-tying three steals against Virginia Tech (2/26) ... Led Miami with five boards in the Elite Eight against the eventual NCAA champion, third-ranked Kansas (3/27).

As a Sophomore (2020-21): Season did not count towards eligibility due to COVID-19 pandemic ... Appeared in 26 contests, missing one due to injury, and made 16 starts ... Averaged 9.6 points, 4.7 rebounds and 1.0 assist per game ... Ranked second on the team in blocked shots (22), as well as fourth in both scoring and rebounding ... Tied for ninth in the ACC in 10-rebound games (five) and double doubles (four) ... In ACC-only action, tied for sixth in the league in 10-rebound games (four) for eighth in double-doubles (three) ... Scored double-digit points 14 times, including in 12 of his final 15 appearances, with 15-plus on five occasions ... Pulled down five-plus rebounds 10 times, including in six of the last seven games ... Blocked multiple shots in five outings ... Eclipsed 30 minutes 12 times, including in six of the last seven contests, with 35-plus seven times ... Led Miami in rebounding in a team-best nine outings, as well as in blocks nine times to rank second, plus in steals five times and assists once ... Posted the most single-game made free throws without a miss (eight) by a Hurricane ... Logged 12 points and a career-best three blocks versus FGCU (12/12) ... In his first collegiate start, posted a 12-point, career-best 10-rebound double-double against Pittsburgh (12/16), adding two blocks in 35 minutes ... Scored a career-high 18 points, made a career-best eight free throws and tied career bests in rebounds (10), blocks (three) and free-throw attempts (eight) versus Jacksonville (12/19) ... Tallied 13 points and five boards at Syracuse (1/19) ... Did not play against Notre Dame (1/24) due to a right foot injury sustained in practice ... Scored 13 points and went 2-of-3 from deep in 36 minutes at No. 16 Florida State (1/27) ... Amassed 12 points, seven rebounds and two blocks at Wake Forest (1/30) ... Scored 16 points on 6-of-9 shooting in the victory over Duke, setting a career best in made field goals ... Recorded a 14-point, 10-rebound double-double at Notre Dame (2/14) ... Notched 16 points, shooting 6-of-11, against Georgia Tech (2/20) ... Totaled 12 points and seven rebounds versus No. 11/9 Florida State (2/24) ... Registered a 13-point, 10-rebound double-double in 38 minutes of action at Clemson (2/27) ... Posted eight points and 10 boards in 36 minutes at No. 21/20 Virginia (3/1) ... Stuffed the stat sheet with 17 points, seven rebounds, a career-high four assists, two steals and two blocks in 36 minutes in the regular season finale versus Boston College (3/5) ... Logged 14 points, nine rebounds and a career-high-tying four assists, while limiting Justin Champagnie to 5-of-20 shooting, in a career-best 39 minutes during the ACC Tournament opening round win over Pittsburgh (3/9) ... Posted 15 points, six rebounds and a career-high three steals in the victory against Clemson (3/10) in the ACC Tournament second round.

As a Freshman (2019-20): Played in 25 contests, averaging 3.3 points and 2.1 rebounds over 12.3 minutes per game ... Scored in double figures once, grabbed five-plus boards in three appearances, blocked multiple shots on three occasions and played 20-plus minutes five times ... Twice paced Miami in rebounding ... Opened his collegiate career by notching nine points and five rebounds against fifth-ranked Louisville (11/5), finishing 3-of-6 from the floor and hitting a 3-pointer ... Registered six points, two blocks and a season-high two steals in the road win at UCF (11/12) ... Set a season best with three blocked shots in 20 minutes of action against UConn (11/24) in the Charleston Classic ... Played 24 minutes at eighth-ranked Duke (1/21), notching four points and four boards ... Set season highs in points (14), field goals made (four) and attempted (eight), free throws made (five) and attempted (five), and minutes played (25) at North Carolina (1/25) ... Posted seven points and two blocks in the win over Virginia Tech (1/28) ... Recorded six points and a season-best seven rebounds in 21 minutes versus NC State (2/5) ... Grabbed five boards and dished out a season-high two assists in 21 minutes at eighth-ranked Florida State (2/8) ... Scored nine points on 4-of-7 shooting in the victory against Boston College (2/12).

High School: Graduated from Brewster Academy (N.H.) ... Listed as a four-star prospect by ESPN, as well as a three-star recruit by 247Sports and Rivals ... Tabbed as the No. 33 power forward in the country by both 247Sports and Rivals ... McDonald's All-American Game nominee ... Helped Brewster win the National Prep Championships and a region championship, as well as reach the NEPSAC AAA title game, during his lone year with the team ... Led Perry Hall (Md.) to 4A state crowns, the first two in school history, as a junior and sophomore ... Attended Hope Academy (Ga.) as a freshman and did not play basketball ... Member of multiple high schools honor rolls ... Numerous NBA players have attended Brewster, including Will Barton, Donovan Mitchell, Thomas Robinson and TJ Warren.

**Personal:** Full name is Anthony Edward Walker III ... Born Feb. 9, 2001 ... Parents are Anthony Walker Jr., and Towanda Hayes ... Has a younger brother, Darius ... Majoring in sociology with a minor in Africana studies ... Started playing competitive basketball as a 15-year-old sophomore ... Favorite athlete is Giannis Antetokounmpo ... Best sports memory is making a game-winning shot in the state playoffs as a junior ... Chose Miami because he felt was a great fit both basketball-wise and academically ... Committed to Miami over Kansas, Maryland, Pittsburgh, Seton Hall and VCU.

CAREER	CAREER STATISTICS Total							3-Po	int		Free	Throws	5		Rebo	ounds							Sco	ring	
Year	GP	GS	Min	Avg	FG	FGA	Pct	FG	FGA	Pct	FT	FTA	Pct	Off	Def	Tot	Avg	PF	FO	Ast	TO	Blk	Stl	Pts	Avg
2019-20	25	0	308	12.3	32	79	.405	3	19	.158	15	23	.652	23	30	53	2.1	31	0	5	15	17	13	82	3.3
2020-21	26	16	686	26.4	91	214	.425	15	64	.234	52	73	.712	29	93	122	4.7	52	0	27	47	22	19	249	9.6
2021-22	37	2	520	14.1	72	156	.462	8	34	.235	30	50	.600	27	64	91	2.5	60	2	22	28	17	29	182	4.9
2022-23	20	0	187	9.4	24	57	.421	2	15	.133	8	13	.615	9	18	27	1.4	16	0	3	8	3	6	58	2.9
TOTAL	108	18	1701	15.8	219	506	.433	28	132	.212	105	159	.660	88	205	293	2.7	159	2	57	98	59	67	571	5.3

## 32 @CANESHOOPS GAME 21 .



# CHRISTIAN WATSON



FIRST-YEAR FRESHMAN | GUARD | 6-7 | 209

## Lanham, Md. | St. John's College HS (D.C.)

- Outstanding run-and-jump athlete whose size and skill give him the flexibility to play multiple positions

- In time, could become Miami's best perimeter defender because of his size, length and athletic ability

- Added 50 pounds (135 to 185) to his max power clean and 35 pounds to his max bench press (175 to 210) between his June 2022 arrival at Miami and September 2022

- Hit a 3-pointer on his lone shot attempt in his collegiate debut against Florida A&M (11/15/22)

- Logged five points, one rebound, one assist and one made 3-pointer in 11 minutes of floor time at Louisville (12/4/22) in his first ACC action

High School: Graduated from St. John's College High School (D.C.) ... Labeled a four-star, top-125 recruit by both ESPN and Rivals ... Listed as the top recruit in Washington, D.C., by 247Sports, ESPN and Rivals ... Ranked No. 92 nationally, including No. 26 among small forwards,

by ESPN ... Slotted at No. 120 on the 247Sports list, including No. 29 at his position . McDonald's All-American Game nominee ... Averaged 17.0 points, 6.0 rebounds and 4. assists per game as a senior and served as a team captain ... Named first team all-state second team all-conference in the elite WCAC and The Washington Post All-Met Honorabl Mention ... Led his team to the semifinals of both the state and conference tournament ... Played just one game as a junior due to the COVID-19 pandemic and scored 25 point against eventual Miami teammate Favour Aire and Bishop McNamara (Md.) ... Started a a sophomore and helped his team to a 24-9 record ... Competing for DC Premier on the AAU circuit, scored 21 points against top-ranked Team Final the first time the Miami sta watched him play in person ... Villanova assistant coach Dwayne Anderson and UCon women's basketball standout Azzi Fudd, the No. 1 recruit in the class of 2021, both attende St. John's, the latter with Watson.

Personal: Full name is Christian Allen Watson ... Goes by Chris and nickname is "CWat" ...

	FUIIIS
	Career: 5, at Louisville, 12/4/22
	Season: 5, at Louisville, 12/4/22
	ACC: 5, at Louisville, 12/4/22
	Rebounds
	Career: 2, vs. NC State, 12/10/22
	Season: 2, vs. NC State, 12/10/22
	ACC: 2, vs. NC State, 12/10/22
	Assists
	Career: 1, at Louisville, 12/4/22
	Season: 1, at Louisville, 12/4/22
	ACC: 1, at Louisville, 12/4/22
	Steals
	Career: N/A
	Season: N/A
	ACC: N/A
	Blocked Shots
	Career: N/A
	Season: N/A
	ACC: N/A
	Field Goals Made
	Career: 2, at Louisville, 12/4/22
	Season: 2, at Louisville, 12/4/22
	ACC: 2, at Louisville, 12/4/22
	Field Goal Attempts
	Career: 6, at Louisville, 12/4/22
	Season: 6, at Louisville, 12/4/22
	ACC: 6, at Louisville, 12/4/22
Δ	3-Point Field Goals Made
.0	Career: 1*, vs. Cornell, 12/7/22
~	Season: 1*, vs. Cornell, 12/7/22
e,	ACC: 1, at Louisville, 12/4/22
le	3-Point Field Goal Attempts
	Career: 3, at Louisville, 12/4/22
ts	Season: 3, at Louisville, 12/4/22 ACC: 3, at Louisville, 12/4/22
	ACC: 3, at Louisville, 12/4/22
ts	Free Throws Made
	Career: 2, vs. St. Francis Brooklyn, 11/23/22
IS	Season: 2, vs. St. Francis Brooklyn, 11/23/22
_	ACC: N/A
le	Free Throw Attempts
ff	Career: 2*, vs. St. Francis Brooklyn, 11/23/22 Season: 2*, vs. St. Francis Brooklyn, 11/23/22
ш	Season: 2*. vs. St. Francis Brooklyn. 11/23/22
n	ACC: N/A
n	Minutes
d	Career: 11, at Louisville, 12/4/22
,u	Season: 11, at Louisville, 12/4/22
	ACC: 11, at Louisville, 12/4/22

WATSON CAREER / SEASON HIGHS

Points

2022-23

CANCELED

0

**Opposition** 

Florida A&M vs. Providence vs. Maryland St. Francis Brooklyn

at UCF Rutgers at Louisville

Cornell NC State St. Francis (PA)

Virginia Vermont

at Notre Dame at Georgia Tec Boston College

at NC State Syracuse at Duke at Florida State

at Pittsburgh Virginia Tech at Clemson

at Virginia Tech Florida State

Pittsburgh vs. TBD

Duke Louisville at North Carolin Wake Forest

Lafayette UNC Gree

\* Recorded more than once with most recent listed

Born June 23, 2003 ... Parents are Kirk and Shirlevia Watson ... Father does computer IT for the government and mother works in customer service for a utilities company ... Has an older brother, Jaylon, and an older sister, Imani ... Majoring in business management ... Hopes to start his own business after his playing career ... Enjoys drawing and playing video games ... Favorite athlete is Kevin Durant because he tries to model his game after him due to their similarities and both being from Prince George's County, Md. ... Best sports memory is hitting a game-winning shot to lead his school to the WCAC semifinals as a sophomore ... Committed to Miami over Florida, Georgetown, Illinois, LSU, Marguette, NC State, Pittsburgh, Rutgers and South Carolina ... Chose Miami because he felt it was the best situation for him and his family, due to its combination of great education, athletics and environment.

CAREER STATISTICS Total 3-Point Rebounds Free Throws Scoring Pts GP GS Min Avg FG FGA Pct FG FGA Pct Pct Year FT FTA Off Def Tot FO T0 Blk Stl Avg Avg Ast 2022-2 32 3.6 353 .429 .400 0.6 1.9 .353 .429 32 3.6 .400 2 0.6 1.9 TOTAL 0 6 17

#### CANESHOOPS GAME 21 33



## Isaiah Wong



FOURTH-YEAR JUNIOR | GUARD | 6-4 | 184

2022-23

R <u>A</u>

NC State

at Florida State Boston College

Wake Forest

at Virginia Tech at Notre Dame at Georgia Tech

Virginia

Syracuse vs. Clemson

27 12 6

0

18 8 9 6 3 3 1

0

0

5463263357556

333

16

15

5 18

10 8

16

15

6 22 25

9 3

9 3 18

Opposition

Lafayette UNC Greensboro Florida A&M

vs. Providence vs. Maryland St. Francis Brooklyn at UCF

Rutgers at Louisville Cornell

St. Francis (PA)

at Notre Dame

at Georgia Tech Boston College at NC State

at Florida State

at Pittsburgh

Virginia Tech at Clemson Duke

at North Carolina

Wake Forest

Florida State

Opposition

North Florida

Stetsor

Purdue

FGCU

Pittsburgh

Jacksonville

at Virginia Tech Clemson North Carolina at NC State

at Boston College

Louisville at Syracuse

Notre Dame

Anter Dame at Florida State at Wake Forest Duke Virginia Tech at Notre Dame Georgia Tech Florida State

Iorida State

at Virginia Boston College

vs. Pittsburgh

vs. Georgia Tech

vs. Clemson

at Clemson

Pittsburgh vs. TBD

at Virginia Tech

2020-21

R

12

3

3

5

5

4

8

3 4 3

20 17 11

6 3

30 16 16

28 10

20

20 12

Louisville

NC State

Virginia Vermont

Syracuse

at Duke

## Piscataway, N.J. | Monsignor Bonner (Pa.)

- 30-Point Games: Two (one in 2022-23) - 20-Point Games: 31 (seven in 2022-23)

- 10-Rebound Games: Two (zero in 2022-23) - 10-Assist Games: One (one in 2022-23)

- Five-Assist Games: 10 (five in 2022-23)

- 10-Point Games: 79 (15 in 2022-23) - Double-Doubles: Three (one in 2022-23)

- An aggressive player and high-octane scorer consistently in attack mode, he is a relentless worker and a joy to coach

- Quite capable of impacting the game at both ends of the floor and striving to become a lockdown defender and a top-level defensive rebounder among ACC guards

- Added 23 pounds between August 2019 and October 2021, while maintaining the same body fat percentage

- Increased his one-step vertical jump by five inches (34.5 to 39.5) and his high touch by 6.5 inches (10-10.5 to 11-5) between May 2022 and September 2022, as well as upped his max power clean by 30 pounds (155 to 185), his max bench press by 25 pounds (200 to 225) and his max-rep chin-up count by five (15 to 20), the latter mark second-most on the team

- Scored in double figures in each of his first nine starts, beginning with a 19-point performance at North Carolina (1/25/20), after not tallying even nine points in any of his first 18 appearances

- Averaged 3.1 points, 1.7 rebounds and 0.6 assists in 12.9 minutes per game through his first 18 outings, shooting 29.7% overall, 30.8% from deep and 60.9% at the line; in his next 40 outings (rest of 2019-20 and all of 2020-21), averaged 16.2 points, 4.8 rebounds and 2.1 assists in 34.6 minutes per game, shooting 44.2% from the floor, 35.7% on 3-pointers and 83.9% at the stripe

- With 23 points at eighth-ranked Florida State (2/8/20), became the eighth Miami freshman (sixth true) with a 20-point performance in the ACC era (2004-05) and the third of that group to do so on the road

- His 27 points at Virginia Tech (2/19/20) are the 10th-most by a Miami freshmanninth-most by a true freshman-since the program rebirth (1985-86) and he is the ninth freshman (eighth true) since then to log a 25-point outing, including the fifth freshman (fourth true) to do so on the road

- The lone six DI players in a 12-year stretch from 2010-11 to 2021-22 to post 27-plus points, 12-plus rebounds and 14-plus made free throws in a game without a miss were Wong (2/19/20 at Virginia Tech), Jackson State's Tristan Jarrett (3/1/21 vs. Arkansas-Pine Bluff), Coastal Carolina's DeVante' Jones (3/7/20 at UT Arlington), South Dakota State's Mike Daum (1/3/18 at North Dakota State), High Point's John Brown (2/15/14 at Radford) and USC's Nikola Vucevic (12/29/10 vs. Washington)

- Claimed two straight ACC Freshman of the Week accolades-only six prior Miami players won the award even once-in 2019-20, becoming the third Hurricane to win back-to-back weekly conference rookie accolades, joining Lonnie Walker (2017-18) and Tim James (1995-96 in the BIG EAST), as well as just the 14th individual from any school to do so in the decade stretch from 2010-11 to 2019-20, with eight of the prior 13 going top-10 in the NBA Draft and all making the NBA

- Connected on 32 consecutive free throws over the course of two seasons, from his second attempt on 2/12/20 against Boston College through his second attempt on 12/4/20 versus Stetson

- Tallied career highs in points (30), assists (six) and made field goals (12) in the

win over No. 16/18 Louisville (1/16/21), while tying a career best in made 3-pointers (three), grabbing seven rebounds and committing zero turnovers in 39 minutes, becoming the first Miami player in 25 seasons to log at least 30p/5r/5a, per ESPN Stats & Info

- One of five Hurricanes to score 30-plus points in a game under Jim Larrañaga, joining Bruce Brown Jr. (30 on 1/28/17 vs. No. 9/6 North Carolina), Sheldon McClellan (31 on 11/25/14 at Charlotte), Durand Scott (32 on 3/16/13 vs. NC State in ACCT) and Kenny Kadji (30 on 1/2/12 vs. UNCG)

- Over the course of 11 seasons (2011-12 to 2021-22), was one of two ACC players, alongside North Carolina's Marcus Paige (1/4/16 at Florida State), to record 30p/5r/5a in a game with zero turnovers

- One of five players to record 30p/5r/5a/0t against a DI foe in 2020-21, alongside Jason Preston of Ohio, Tommy Kuhse of St. Mary's, Tavin Lovan of UAB and Miles McBride of West Virginia

- One of seven ACCs player in an 11-year span from 2011-12 to 2021-22 to register 30p/7r/6a in a contest, joining NC State's Anthony Barber, Duke's RJ Barrett, Boston College's Ky Bowman, NC State's Dereon Seabron, NC State's Dennis Smith and Wake Forest's Alondes Williams, with Wong the only one to tally zero turnovers

- Among the 13 players to post 30p/7r/6a versus a DI foe in 2020-21, including one of just three for or against a Power Five team, alongside Washington State's Noah Williams (2/18/21 vs. Cal) and Nebraska's Teddy Allen (2/23/21 vs. Penn State)

- Owns two of the three 19p/7r/6a games by a Hurricane during Jim Larrañaga's tenure-Durand Scott (24p/8r/7a) posted the other on 2/1/12 vs. Maryland-and is one of 15 ACC plavers in that same span (2011-12 to 2021-22) with multiple such games in a season, alongside Paolo Banchero, Anthony Barber, RJ Barrett, Ky Bowman, Elijah Hughes, Tre Jones, Jake

2021-22				WONG CAREER / SEASON HIGHS
Opposition	Р	R	Α	Points
Canisius	7	2	2	
UCF	20	5	3	Career: 36, vs. Cornell, 12/7/22
at Florida Atlantic	18	4	0	Season: 36, vs. Cornell, 12/7/22
Florida A&M	19 10	5	2	ACC: 30, vs. Louisville, 1/16/21
vs. Dayton vs. vs. North Texas		2	1	Rebounds
vs. Alabama		3	3	
at Penn State	12	5	1	Career: 12*, vs. Stetson, 12/4/20
Clemson	13	3	4	Season: 9, at Florida State, 1/24/23
Lipscomb	20	3	0	ACC: 12, at Virginia Tech, 2/19/20
vs. Fordham	17	7	2	Assists
Stetson	16	6	4	Career: 10, vs. St. Francis (PA), 12/17/22
NC State	19	5	4	
Wake Forest		2	4	Season: 10, vs. St. Francis (PA), 12/17/22
Syracuse	14	2	3	ACC: 8, vs. NC State, 12/10/22
at Duke	15	4	1	Steals
at Florida State North Carolina	10 25	1	5 2	Career: 4*, at Georgia Tech, 1/4/23
Florida State	20		2	Second 4* at Coordia Tech, 1/4/20
at Virginia Tech		1	0	Season: 4*, at Georgia Tech, 1/4/23
at Georgia Tech	8		3	ACC: 4, at Georgia Tech, 1/4/23
Notre Dame	18		2	Blocked Shots
at Virginia	6	5	1	Career: 3, vs. St. Francis (PA), 12/17/22
Georgia Tech	14	7	1	Season: 3, vs. St. Francis (PA), 12/17/22
at Wake Forest	20	7	1	
at Louisville	15		1	ACC: 2*, at Syracuse, 3/5/22
Virginia at Dittaburah	10 4	7 0	3 1	Field Goals Made
at Pittsburgh Virginia Tech	4 14	3	0	Career: 12, vs. Louisville, 1/16/21
at Boston College		7	1	Season: 11, vs. Cornell, 12/7/22
at Syracuse	15	3	2	ACC: 12, vs. Louisville, 1/16/21
vs. Boston College		6	6	Field Goal Attempts
vs. Duke	7	2	0	
vs. USC		4 6	1	Career: 20, vs. Louisville, 1/16/21
vs. Auburn vs. Iowa State	7	4	2 3	Season: 18, vs. St. Francis (PA), 12/17/22
vs. Kansas	15	3	3	ACC: 20, vs. Louisville, 1/16/21
		-	-	3-Point Field Goals Made
				Career: 5*, vs. Cornell, 12/7/22
0040.00				Season: 5, vs. Cornell, 12/7/22
2019-20 Opposition	Р	R	Α	ACC: 5*, at Boston College, 3/2/22
Louisville	2	2	0	
Florida Atlantic	4	1	0	3-Point Field Goal Attempts
at UCF	0	1	0	Career: 12, at Syracuse, 1/19/21
Quinnipiac	7	1	2	Season: 9*, vs. St. Francis (PA), 12/17/22
vs. Missouri State	5	0	2	ACC: 12, at Syracuse, 1/19/21
vs. Florida vs. UConn	5 7	3 1	1 3	Free Throws Made
at Illinois	2	2	0	Career: 14, at Virginia Tech, 2/19/20
Alabama A&M	4	2	1	
vs. Temple		0	0	Season: 9*, at NC State, 1/14/23
Coppin State	3	2	2	ACC: 14, at Virginia Tech, 2/19/20
at Clemson	0	1	0	Free Throw Attempts
Duke	2	1	0	Career: 14, at Virginia Tech, 2/19/20
at Louisville		2	0	Season: 10, at NC State, 1/14/23
Pittsburgh at NC State	2	3 6	0	
Florida State	0		0	ACC: 14, at Virginia Tech, 2/19/20
at Duke		1	0	Minutes
at North Carolina	19		3	Career: 42 <sup>*</sup> , vs. Boston College, 3/10/22
Virginia Tech	10	1	1	Season: 38*, vs. St. Francis (PA), 12/17/22
at Pittsburgh	15	2	0	ACC: 42, at Virginia Tech, 2/19/20

on College, 3/10/22 St. Francis (PĂ), 12/17/22 ACC: 42, at Virginia Tech, 2/19/20

\* Recorded more than once with most recent listed ^ ACC Tournament

@CANESHOOPS GAME 21 •

# Isaiah Wong



LaRavia, Wendell Moore Jr., Lamar Patterson, Dereon Seabron, Dennis Smith Jr., Coby White, Alondes Williams, Michael Young

- Co-led the ACC with 11 20-point performances in 2020-21 and finished as one of four ACC players-joining Syracuse's Buddy Boeheim (six), Georgia Tech's Jose Alvarado (four) and Georgia Tech's Moses Wright (four)-to log four 25-point showings in 2020-21, as well as the first of three-alongside Boeheim and Wright-to reach 28 points three times

- Placed No. 12 in the 2020-21 All-ACC balloting with 102 points to earn Third Team All-ACC status and become the first Hurricane to make an all-conference team since Davon Reed in 2016-17

- Finished as the runner-up for 2020-21 ACC Most Improved Player, logging 13 votes to the 17 earned by Duke's Matthew Hurt, becoming the second Hurricane to place second for the honor, alongside Tonye Jekiri in 2014-15

- Scored the game-winning basket at Florida Atlantic (11/16/21) on a contested driving layup with 0.7 seconds remaining

- Tallied 14 of his 19 points in the final 10:09 of Miami's win over NC State (12/29/21), helping the Hurricanes rally back from an eight-point deficit to earn a sixth straight win

- Logged a then-season-high-tying 25 points and season-best eight rebounds in the win over North Carolina (1/18/22), finishing 5-of-8 from 3-point range to set a career high in makes

- Posted 20 points and a co-game-high seven rebounds at RV/No. 25 Wake Forest (2/12/22), icing the win with a contested, banked-in jump-shot with 11.2 ticks left that doubled the lead from two to four

- Made three free throws in the win at Louisville (2/16/22) to reach 171 in his career in ACC play, breaking the program record of 170 previously held by Durand Scott (2009-13) and Jack McClinton (2006-09)

- Scored a season-high 27 points at Boston College (3/2/22), finishing 9-of-16 (56.3 percent) from the floor, 5-of-9 (55.6 percent) on 3-pointers to tie a career high in makes and 4-of-4 (100 percent) at the line, becoming one of just 11 DI players in 2021-22 to reach each of those makes and percentage marks while scoring 27-plus points and grabbing seven-plus rebounds, including one of three in a Power Six league to do s0

- Registered 22 points, including the team's first 13, in the NCAA Tournament Round of 64 victory over seventh-seeded USC (3/18/22)

- Scored 21 points in the second-round triumph over second-seeded Auburn (3/20/22), becoming the first Hurricane with 20-point showings in his first two NCAA Tournament games, per ESPN Stats & Info

- One of two DI players, alongside Baylor Scheierman, to average at least 15.0 points, 4.0 rebounds and 2.0 assists with fewer than 2.0 turnovers per game in both 2020-21 and 2021-22 - Second two-time Preseason All-ACC designee in program history, alongside Chris Lykes, and the only Hurricane with two such first-team recognitions

- Averaged 20.0 points, 3.0 assists and 3.0 steals per game on 48.4 percent shooting against Providence (11/19/22) and Maryland (11/20/22) to earn Naismith Basketball HOF Tip-Off All-Tournament Team honors

- Scored 16 points on 7-of-12 shooting, including a personal 7-0 run during Miami's second-half comeback run, and logged a career-high-tying two blocks in the victory over his hometown team, Rutgers (11/30/22)

- Dropped a career-high 36 points, shooting 11-of-17 overall, 5-of-8 from deep and 9-of-9 at the line, versus Cornell (12/7/22), becoming the first Hurricane to score over 30 points since Sheldon McClellan had 31 on 11/25/14 at Charlotte, notching the highest total by a Miami player since Jack McClinton posted 38 on 3/21/08 versus St. Mary's in the NCAA Tournament and becoming the first Power Six player with a 36-point showing in 2022-23

- Registered 22 points in the first half against the Big Red, tied for the ninth-most in a frame in Miami's ACC era (since 2004-05) and good for the top total since Kameron McGusty had the same mark after the break on 1/21/19 against Coppin State

- Totaled 22 points, five rebounds, a career-best eight assists and zero turnovers in the win over NC State (12/10/22), shooting 8-of-13 from the floor to help Miami come back from a 16-point deficit

- Earned numerous national player of the week awards (first Hurricane since Shane Larkin on 2/5/13 to win USBWA NPOW) and ACC Player of the Week distinction after averaging 29.0 points, 6.0 rebounds and 7.0 assists per game on 63.3 percent (19-of-30) shooting overall, 58.3 percent (7-of-12) beyond the arc and 92.9 percent (13-of-14) at the line in the victories over Cornell and NC State

- Recorded 22 points, a career-best 10 assists, five rebounds, a career-high three blocks and three steals versus St. Francis (PA) (12/17/22) for his third collegiate double-double and the first 10-assist outing by a Hurricane since Bruce Brown Jr., on 11/10/17 in a triple-double versus Gardner-Webb in the first game of the 2017-18 season

- Tallied 24 points, six rebounds and five assists in the win against sixth-ranked Virginia (12/20/22) to become the first Hurricane since Jack McClinton in January 2009 with four straight 20-point games and, per Jared Berson, the second high-major player in the last decade with four consecutive 20-point, five-assist, five-rebound performances, alongside Michigan State's Denzel Valentine during his 2015-16 AP National Player of the Year campaign

- Earned his second ACC Player of the Week distinction on 12/27/22 following his performance in the win over the Cavaliers, becoming the fourth multiple-time honoree in program history, alongside Jack McClinton, Durand Scott and Kameron McGusty, with Scott (2012-13) the only other Hurricane to claim two honors in a single season

- With a 15-point performance at Notre Dame (12/30/22), became the 11th Hurricane to notched 1,500 career points and also reached 889 points in ACC play, passing Jack McClinton (888) to break the program record that stood since 2009

- Posted 22 points, his fifth time reaching that figure in a seven-game stretch, on 7-of-9 shooting, including a 3-of-4 mark from 3-point range, in the win over Boston College (1/11/23)

- Amassed 25 points in the overtime game at NC State (1/14/23), his sixth 20-point showing in eight outings, finishing 7-of-9 from the floor, 2-of-3 beyond the arc and 9-of-10 at the line - Put up 18 points, a season-best nine rebounds, three assists and zero turnovers, despite playing with a sinus infection, in the 23-point win at Florida State (1/24/23)

#### As a Fourth-Year Junior (2022-23): Preseason First Team All-ACC ... USBWA Oscar Robertson Trophy Midseason Watch List ... Wooden Award Preseason Watch List & Midseason Top 25 Watch List ... NABC Player of the Year Watch List ... Naismith Trophy Preseason Watch List ... Lute Olson POY Watch List ... Jerry West Award Watch List ... USBWA Oscar Robertson National Player of the Week (12/13) ... Lute Olson National Player of the Week (12/12) ... Field of 68 National Player of the Week (12/12) ... Two-time ACC Player of the Week (12/12 & 12/27) ... Naismith Basketball HOF Tip-Off All-Tournament Team

#### As a Third-Year Sophomore (2021-22): Third Team All-ACC ... Preseason First Team All-ACC ... Jerry West Award Watch List

One of four Hurricanes to appear in all 37 contests, starting 36 ... Averaged 15.3 points, 4.3 rebounds, 2.0 assists and 0.9 steals in 33.8 minutes per game ... Shot 45.2 percent from the floor and 74.8 percent at the line ... Placed second among Hurricanes in scoring, made field goals (207), free-throw percentage, made free throws (104), free-throw attempts (139) and minutes ... Ranked third in rebounding, assists, made 3-pointers (48) and defensive rebounding (3.6) ... The 42nd 1,000-point scorer in program history and 27th to hit that mark in three or fewer seasons ... Logged the fourth-most single-season minutes (1,252) and co-fifth-most single-season starts in program history ... In ACC-only play, finished third on Miami's single-season leaderboard in minutes (679), fourth in made field goals (109), fifth in points (306), co-eighth in free-throw attempts (77) and ninth in made free throws (58) ... Set the program's career record for made free throws in ACC play (182) ... Made the fifth-most free throws (eight) in an NCAA Tournament game by a Hurricane ... Fifth Miami player to make five free throws in an NCAA Tournament contest without a miss (5-of-5) ... Fourth Hurricane to earn multiple All-ACC honors in a career, alongside Jack McClinton (2006-07, 2007-08 and 2008-09), Guillermo Diaz (2004-05 and 2005-06) and Kenny Kadji (2011-12 and 2012-13) ... Ranked fourth in the ACC in made field goals (No. 68 in NCAA), No. 10 in 20-point games (10), No. 11 in free-throw percentage and No. 13 in points per game ... In ACC-only action, finished No. 12 in free-throw percentage (75.3), co-No. 12 in made field goals (109) and No. 14 in scoring (15.3) ... Nationally, placed No. 17 among DI players in total minutes, No. 53 in field-goal attempts (458) and No. 83 in total points (566) .... First ACC player since Wayne Ellington (2007-09) to post a second straight season averaging 15-plus points, four-plus rebounds and two-plus assists with fewer than two turnovers per game ... One of 64 DI players with at least 28 13-poin

CANESHOOPS GAME 21

# Isaiah Wong



on 13 occasions, with five-plus twice ... Posted multiple steals in 11 games, including four in a row ... Played over 30 minutes in all but four games, with 35-plus 10 times and 39-plus thrice ... Led or co-led the Hurricanes in scoring 11 times, in rebounding six times, in assists six times, in steals six times and in blocks four times ... Tied for the second-most made field goals (11) and the third-most points (27) by a Miami player in a single game, as well as recorded two of the four instances with six-plus made free throws without a miss. Additional season information available on MiamiHurricanes.com website bio page.

#### As a Sophomore (2020-21): Third Team All-ACC ... ACC All-Tournament Second Team

Season did not count towards eligibility due to COVID-19 pandemic ... One of two Hurricanes to appear in all 27 games, leading the team with 26 starts ... Averaged 17.1 points, 4.8 rebounds, 2.4 assists and 1.1 steals per game ... Paced Miami in scoring and minutes (35.5) averages, while finishing third in rebounds, assists and steals per contest ... Second Hurricane—third occurrence—since the program rebirth (1985-86) to average at least 16.0 points 4.5 rebounds and 2.0 assists per game, alongside Eric Brown (twice) ... Seventh Miami player since the rebirth to average 35-plus minutes per game, tying for fifth place at 35.5 ... Finished top-10 on Miami's single-season ACC-only leaderboards in six categories: tied for second in made free throws (69), third in made field goals (104), third in free-throw attempts (84), tied for fourth in minutes per game (35.1), fifth in scoring (16.1) and tied for ninth in made 3-pointers (40) ... Tallied the most single-season 20-point games by a Hurricane in the Jim Larrañaga era and tied for the most 25-point showings ... Tied for the second-most made field goals by a Hurricane in an ACC game (12), becoming the third-fourth occurrence-to reach that number, including the first since Jack McClinton on 2/7/09 ... Fifth Hurricane to score 30 points in a game under Jim Larrañaga and first since Broven Jr., on 1/28/17 ... Just the third Hurricane with back-to-back 20-point games in the ACC Tournament, including the second, alongside Shane Larkin, to do so in the same year ... Runner-up in ACC Most Improved Player voting ... One of three ACC players with a trio of 28-point outings and one of four with at least four 25-point games ... Co-led the ACC with 11 20-point performances ... Led the ACC in total points (462; No. 47 in NCAA), made free throws (102; No. 61 in NCAA) and free throws attempted (127; No. 75 in NCAA) ... Placed fourth in the ACC in free-throw percentage (80.3), made field goals (155; No. 86 in NCAA) and total minutes (958; No. 54 in NCAA) ... Ranked fifth in the ACC in points per game (17.1) and minutes per game (35.5), plus ninth in made 3-pointers (50), No. 12 in field goal percentage (43.1) and No. 16 in total steals (30) ... In league-only action, led the ACC in free throws made (69) and attempted (84), as well as placed second in total points (317) and total minutes (666), plus tied for second in 20-point games (six) ... Also finished fourth in made field goals (104), sixth in points per game (16.7), sixth in free-throw percentage (82.1), seventh in made 3-pointers (40), eighth in minutes per game (35.1) and No. 14 in field-goal percentage (41.8) ... Tied for the fourth-most made field goals in a game by an ACC player, notching one of the only six instances of someone reaching 12-plus ... Posted a plus-9.4 scoring increase from 2019-20, the seventh-best improvement of any Power Five player—just eight reached 9.0—and tops in the ACC ... One of four Power Five players to average at least 17.1 points, 4.7 rebounds, 2.3 assists and 1.0 steal per game ... Scored double-figure points 23 times, with 15-plus 18 times, 20-plus 11 times, 25-plus four times and 30 once ... Notched five-plus rebounds 12 times, including in eight of the first 12 games, with eight-plus four times ... Dished out four assists six times, including in three of the last four outings ... Logged multiple steals nine times, including in four of the first five contests ... Tallied one double-double ... Played 30-plus minutes 24 times, 35-plus 20 times and all 40 twice ... Committed three-plus turnovers just seven times, with four only twice ... Led Miami in scoring a team-best 16 times, as well in assists nine times to rank second, plus placed first in steals six times, in blocks six times and in rebounding four times. Additional season information available on MiamiHurricanes.com website bio page.

#### As a Freshman (2019-20): Two-time ACC Freshman of the Week (2/17, 2/24) ... College Sports Madness ACC Player of the Week (2/17)

One of three Hurricanes to appear in all 31 games, earning starts in the final 13 ... Averaged 7.7 points, 3.0 rebounds and 1.0 assist in 21.2 minutes per contest ... Shot 82.9 percent from the free-throw line and 37.3 percent from 3-point range, both second-best on the team ... Fourth Hurricane to win multiple ACC Freshman of the Week honors and the second to do so back-to-back, joining Lonnie Walker IV (February 2018) ... Lone player to claim the accolade consecutively in 2019-20 and just the 14th in the nine seasons since Jim Larrañaga got to Miami ... Tied for seventh in ACC-only free-throw percentage with an 80.9 clip ... Tied for the most made free throws in a game (14) without a miss by an ACC player-the second-best mark at Miami since the program rebirth in 1985-96—and tied for the third-most made free throws ... Fourth of five DI players in the last 10 years to record a 27-point, 12-rebound game while hitting 14 free throws without a miss and the first Power Six player to do so since USC junior Nikola Vucevic on 12/29/10 ... First DI freshman in the last decade to notch a 25-point, 10-rebound game while making 10 free throws without a miss and one of just three players nationally to do so in 2019-20, joining Washington State sophomore CJ Elleby and Coastal Carolina sophomore DeVante' Jones ... First Miami freshman with a double-double since Bruce Brown Jr., on 12/22/16, first to do so in league play since Dwayne Collins on 2/21/07 and first to do so on the road since Collins on 1/16/07 ... Sixth Miami freshman (fifth true) since the program rebirth to notch back-to-back 20-point games, including the second in the ACC era and fourth in league play ... Fifth Miami freshman (fourth true) since the program rebirth with multiple 20-point road games and the second to do so in conference action, joining Darius Rice (2000-01 in the BIG EAST) ... One of 13 Miami freshmen (11 true) since the program rebirth with at least three 20-point showings, including the fourth of the ACC era, alongside Lonnie Walker IV (2017-18), Bruce Brown Jr. (2016-17) and Durand Scott (2009-10) ... Ninth freshman (eighth true) since the program rebirth to tally a 25-point performance, including the fifth (fourth true) to do so on the road ... Logged the second-best single-season free-throw percentage and third-most made free throws (63) by a Miami freshman in the ACC era, as well as played the second-most minutes (42) in a game by a Miami freshman in that time ... Shot 49-of-53 (92.5 percent) from the line in the last 13 games, making his final 28 attempts ... Posted the most (14) and tied for the second-most (eight) made free throws in a game by a Hurricane, as well as tied for the best single-game field goal clip (5-of-6), tallied three of the four perfect 3-point marks on multiple attempts and tied for the third-most points (27) in an outing ... Scored 10-plus points 10 times, all in the final 13 games, notching 15-plus in six outings and 20-plus thrice ... Logged five-plus assists on seven occasions, reaching double figures once, and played 30-plus minutes eight times, all in the last 13 games ... Led the Hurricanes in scoring in seven outings and in rebounding three times. Additional season information available on MiamiHurricanes.com website bio page.

High School: Graduated from Monsignor Bonner (Pa.) ... Consensus top-90, four-star recruit ... Ranked No. 78 nationally, including No. 12 among point guards, by Rivals ... Tabbed No. 83 in the country and No. 16 among shooting guards by ESPN ... Listed No. 87 overall, including No. 13 among combo guards, by 247Sports, as well as No. 79 nationally in its composite rankings ... McDonald's All-American Game nominee ... Helped Bonner go 22-6 and reach the 4A state finals his senior season, logging 29 points and eight rebounds in the title game ... Averaged 22.0 points and 7.4 rebounds per game, claiming a second straight Philadelphia Catholic League MVP distinction ... Posted 22.3 points and 6.9 boards per game as a junior, winning his first PCL MVP award ... Attended Notre Dame (N.J.) the first two years of his high school tenure ... Won the Mercer County Tournament title as a freshman ... Notable Bonner alums include former NBA general managers John Nash and Ed Stafanski, former La Salle head men's basketball coach Ashley Howard, former 42-year Villanova head women's basketball coach Harry Perretta, 1973 Heisman Trophy winner John Cappelletti and 12-year NFL veteran Anthony Becht.

Personal: Full name is Isaiah Robert-Johan Wong ... Nickname is Zay ... Born Jan. 28, 2001 ... Parents are Terrence and Lachelle Wong ... Has two older brothers, Brian and Tyler, and a younger brother, Elijah ... Majoring in criminology with a minor in sport administration ... Favorite athlete is Kobe Bryant ... Best sports memory is making a game-winning shot against Roman Catholic in a league game as a senior ... Chose Miami because he felt it was a great opportunity and he could have a big role ... Committed to Miami over Clemson, Connecticut, Pittsburgh and Villanova.

CAREER	R STAT	ISTIC	cs		Total			3-Po	int		Free	Throw	s		Rebo	ounds							Scor	ing	
Year	GP	GS	Min	Avg	FG	FGA	Pct	FG	FGA	Pct	FT	FTA	Pct	Off	Def	Tot	Avg	PF	FO	Ast	ΤO	Blk	Stl	Pts	Avg
2019-20	31	13	657	21.2	79	190	.416	19	51	.373	63	76	.829	33	59	92	3.0	43	0	32	52	11	15	240	7.7
2020-21	27	26	960	35.6	155	360	.431	50	144	.347	102	127	.803	22	107	129	4.8	44	0	64	48	13	30	462	17.1
2021-22	37	36	1252	33.8	207	458	.452	48	159	.302	104	139	.748	23	135	158	4.3	66	2	75	52	11	35	566	15.3
2022-23	20	20	661	33.0	104	230	.452	35	95	.368	83	100	.830	18	74	92	4.6	41	0	73	36	11	30	326	16.3
TOTAL	115	95	3530	30.7	545	1238	.440	152	449	.339	352	442	.796	96	375	471	4.1	194	2	244	188	46	110	1594	13.9

## **BOX SCORES**

NCAR, Constant Consta	Garres Time: 7:0 PM Garres Durator: 2:0 Attendance: -0?0 Ottobale: Rayme, Laska Joane, Anthong Edus	Official Basebaut Res Sons - Final UNC Greensborg at Miami (FL) 11/127 Wakes Centre, Corol States 202 27 Mark Basketal Record: 14 Officiale: Janua L	Gane Time: 7:00 PU Gane Dustisa: 1:00 Attinutance: 4:01 Attinutance: 4:01 Public Attinutance: 4:	Florida A&M at Mismi (FL) 11:02 Wates Green, Cone Catelle 2022 With Mandred Record: 0.4 Office 1 FG 0 29 FFT Recounds   Fouris     10:045	Gana Dualton: 153 Attendance: 4209 In Bill Covington Jr., Jerry Heater, Kolen Millow Shooting By Period
Disperiment         P 250         22         00         7         5         6         2         4         2         3         1           14         Kylekarking         P300         24         0         7         5         6         7         1         1         3         1         1           14         Kylekarking         P300         2         0         0         1         1         0         1         1         1         1         1         1         1         1         1         1         1         1         1         1         1         1         1         1         1         1         1         1         1         1         1         1         1         1         1         1         1         1         1         1         1         1         1         1         1         1         1         1         1         1         1         1         1         1         1         1         1         1         1         1         1         1         1         1         1         1         1         1         1         1         1         1         1         1<	0         1:2         SPPs         10:34         23.4%         3         Kobe Langley           0         1:0         1:1         Frs. 6:16         375%         12         Dorowan Akeel           0         0         1         Dead Ball Rebounds: 6:0         14         Jalen White         20           0         0         -1         Team         Team         Totals	Fo         3P         Fr         Results         Fost         To         To         To         To         To         To         Results         A           01         30         1         30         1         3         4         1         1         1         1         0         0         0         0         0         0         0         0         0         0         0         0         0         0         0         0         0         0         0         0         0         0         0         0         0         0         0         0         0         0         0         0         0         0         0         0         0         0         0         0         0         0         0         0         0         0         0         0         0         0         0         0         0         0         0         0         0         0         0         0         0         0         0         0         0         0         0         0         0         0         0         0         0         0         0         0         0         0         0         0         0	Blocking By Parked (PC)         NO. Name           PTP         53         6         5         Jayne Balas           PTP         54         75         10         Chare Bars         Darke Bars           PTP         54         75         10         Chare Bars         Darke Bar	Min MA MA MA OR DR TOT PF TO IP AS TO ST DS DA F 27:03 4-6 1-2 0-0 3 4 7 4 3 9 1 1 3 1 1 E 2231 1-2 0-0 0 4 5 1 4 5 1 0 2 1 2 1 0 0	41         11         FOS.         12:29         41.45.           31         11         55         40.05.           122         12         55         40.05.           121         124         505.         57.5.           121         247         50.5.         57.5.           17         297.5.         26.4.00.5.         57.5.           17         297.5.         20.3.0.5.         57.5.           16         397.5.         20.4.0.0.5.         57.5.           16         397.5.         50.50.5.         5.0.5.           14         Doed Ball Rebounds 2.0         20.6.5.         20.6.5.
Technical / 6           Name (F1-12)	Mater:         File         File         Mater:         File	$ \begin{array}{c c c c c c c c c c c c c c c c c c c $	MON Merical           1**         Point 1-4.3         30.8           1**         Point 1-4.3         30.8           1**         Point 2-3.8         10.8           1**         Point 2-3.8         10.8           1**         Point 2-3.8         10.8           1**         1.3.2         5.3.4           1**         1.9.4         10.8           1**         1.9.4         10.8           1**         1.9.4         10.8           1**         1.9.4         10.7           1**         1.9.4         10.7           1**         1.9.4         10.7           1**         1.9.4         10.7           1**         1.9.4         10.7           1**         1.9.4         1.9.7	FO         BP         FT         Results         Pairs         Pairs<	25         3PT%         1-9         11.1%           19         6-7         65.7%         27.8%           21         2PT%         6-7         65.7%           29         3PT%         6-14         42.9%           17         FT%         4-7         55.7%           19         397%         3-64         51.0%           10         30476%         7.23         30.4%           0         Deed Ball Rebounds 3.0         3
LAF         MIA         Points from         LAF         MIA           Biggest load         4 (1 <sup>st</sup> 11:3)         13 (2 <sup>st</sup> 0:21)         Tumovers         0         13           Best Scoring Ran         q(+11:3)         (12) (2 <sup>st</sup> 0:22)         Paint         Tumovers         0         13           Last Changes         6         Second Chancel         12         14         LAF         32         4	NONE         NC           rring         Biggest lead         7 (14'           OT         Best Scoring Run 7(14')         54           Lead Changes         Times Ted         1	G         MiA         Patents from         NCO MAA         Patents from         Second patents           04/05 (2 <sup>-07</sup> 2-033)         Turnovers         19         14         Patents from         NCO MAA         <	Biggest lead 4 ( Best Scoring Run 8) Lead Changes Times Times	Based         Based <th< td=""><td>ione Text</td></th<>	ione Text
Citasi Bukastal Bis Score - Frad Marri (FL) at Povidence 11923 Marri Bis). Countin 2022 Mart Basterial Marri (FL) - 74 Record: 40	Gane Tanardon 154 Gane Canation 154 Altendance: 1756 Officiale: Doug Smore, Jame Lucko, Earl Waters	Oficial Baskebal Exer Score - Find Mismi (FE) at Maryland 110222 Maryland - Kusavite 2020 21 Mary Basket Record: 6-1	Gener Tim:: 100 PM Gener Duritis: 150 Attendance: 1502 n: Dorsey, DJ Cantensen, Janie Lucke	Official Enablished Box Score - Final SL Francis Brooklyn at Milami (FL) 112/22 Weaks Gene Coal Galass 122/20 Jann Team Coal Galass 00 Report 23	Game Time: 630 PM Game Duration: 205 Attendance: 3,612 Bislak: Roger Ayers, A.J. Desai, Doug Simons
BN. Name         Um         A.         A.         O         D         O         D         D         D         D         D         D         D         D         D         D         D         D         D         D         D         D         D         D         D         D         D         D         D         D         D         D         D         D         D         D         D         D         D         D         D         D         D         D         D         D         D         D         D         D         D         D         D         D         D         D         D         D         D         D         D         D         D         D         D         D         D         D         D         D         D         D         D         D         D         D         D         D <thd< th="">         D         D         D         D         D         D         D         D         D         D         D         D         D         D         D         D         D         D         D         D         D         D         D         <thd< th=""> <thd< th="">         D         <thd< <="" td=""><td>Biosting Py Predict         Biosting Py Predict</td><td><math display="block"> \begin{array}{ c c c c c c c c c c c c c c c c c c c</math></td><td></td><td>G 3150 2-9 0-4 4-4 0 2 2 1 2 8 3 3 3 0 2 G 2921 2-5 0-0 3-4 0 5 5 2 2 7 1 4 0 1 0 2633 2-4 0-0 0-0 3 2 5 2 0 4 3 3 2 0 1 0543 0-0 0-0 0-0 0 3 0 0 0 0 0 0 0 0 0 0 0</td><td>41         # PCS         3.20         3.40           41         # PCS         3.20         3.40           34         # PTS         6.4         3.25           34         # PTS         6.4         3.05           34         # PTS         6.4         3.05           36         # PTS         1.0         5.75           310         # PTS         5.11         4.55           311         # PTS         5.12         3.57           310         # PTS         7.10         3.57           311         # PTS         7.10         3.57           311         # PTS         7.10         3.57           312         # PTS         7.10         3.57           312         # PTS         7.10         3.57           313         # PTS         7.10         3.57           314         # PTS         7.10         3.57</td></thd<></thd<></thd<></thd<>	Biosting Py Predict	$ \begin{array}{ c c c c c c c c c c c c c c c c c c c$		G 3150 2-9 0-4 4-4 0 2 2 1 2 8 3 3 3 0 2 G 2921 2-5 0-0 3-4 0 5 5 2 2 7 1 4 0 1 0 2633 2-4 0-0 0-0 3 2 5 2 0 4 3 3 2 0 1 0543 0-0 0-0 0-0 0 3 0 0 0 0 0 0 0 0 0 0 0	41         # PCS         3.20         3.40           41         # PCS         3.20         3.40           34         # PTS         6.4         3.25           34         # PTS         6.4         3.05           34         # PTS         6.4         3.05           36         # PTS         1.0         5.75           310         # PTS         5.11         4.55           311         # PTS         5.12         3.57           310         # PTS         7.10         3.57           311         # PTS         7.10         3.57           311         # PTS         7.10         3.57           312         # PTS         7.10         3.57           312         # PTS         7.10         3.57           313         # PTS         7.10         3.57           314         # PTS         7.10         3.57
5 Ed Croswell F 20:42 1-3 0-0 0-0 3 3 6 2 1 2 0 1 1 1		$ \begin{array}{ c c c c c c c c c c c c c c c c c c c$	Biteming by Partical (# P Point 10-44         Biteming Pint Partical (# Proc. 10-34         Biteming Pint Pint Pint Pint Pint Pint Pint Pint	$ \begin{array}{ c c c c c c c c c c c c c c c c c c c$	9 PT% 18-26 60.2% 11 Deed Ball Rebounds 5,0 1 1 1 1
Biggest (ed)         Big.         PRO         Product from         Biggest (ed)         Biggest (ed) <thb< td=""><td>M         M           ing         Biggest lead         2 (141           07         Beat Scoring Run 7(141         2 (141           4         Lead Changes         Lead Changes</td><td>M/D         Points from         MLA         MVD         Period Spring         Fours -NONE           19:x3] 2012<sup>-21</sup> 12:01         Turnovers         18         10         Tet 2005         Tot 707           7299) 11(116<sup>-11</sup> 0.077)         Paint         32         40         7         MLA         34         36         70</td><td>Biggest lead 8 (</td><td>Back (=5)         Back (=5)         <thback (="5)&lt;/th"> <thback (="5)&lt;/th"> <thb< td=""><td></td></thb<></thback></thback></td></thb<>	M         M           ing         Biggest lead         2 (141           07         Beat Scoring Run 7(141         2 (141           4         Lead Changes         Lead Changes	M/D         Points from         MLA         MVD         Period Spring         Fours -NONE           19:x3] 2012 <sup>-21</sup> 12:01         Turnovers         18         10         Tet 2005         Tot 707           7299) 11(116 <sup>-11</sup> 0.077)         Paint         32         40         7         MLA         34         36         70	Biggest lead 8 (	Back (=5)         Back (=5) <thback (="5)&lt;/th"> <thback (="5)&lt;/th"> <thb< td=""><td></td></thb<></thback></thback>	
Crick Standard File Score: Fruid Marriell 2, at UCF 11272 Additor Francesk Area, Oracle 11272 Additor Francesk Area, Oracle 11272 Additor Francesk Area (Score Score Area) 2020 Dater Standard 2020 Dater Stan	Gener There: 500 PM Game Danker 216 Altendence: 5324 Officiale: P4 Abare, Joe Livetay, Michael Roberts Blocks Shooting By Period	Official Basketal Bor Score - Final           Rudgers at MBarrif, FL           11:0027 Weak Confer, Cord Edite           2002 20 Merit Basketal           Record: 52           FG         SP           FG         SP           FG         SP	Gana Tine: 7:571 Gana Dania: 1:53 Milandance: 1:55 Altandance: 1:55 Miland (PL) - 50 No. Name	Minimi (FL) at Double/lib           Minimi (FL) at Double/lib           00000 20 Mem Benetedl           2000 20 Mem Benetedl           Minimi (FL) at Double/lib           Nexemb 200 20 Mem Benetedl           00100 20 Mem Benetedl           Minimi (FL) at Double/lib	Game Time: 1:00 PM Game Duration: 1:02 Attending: 1:03 effrey Anderson, Kipp Kasinger, Brent Hampton +/
NO. Name         Min         M-A         M-A         M-A         No.	0 1 0 Dead Ball Rebounds: 0, 0 2 Jalen Miller 13 Antwone Woolfolk	up         P         A         P         P         Recourses         Costs         P         Recourses         Recourses         Costs         P         Recourses         Recots         Recots         Recourses<	Soloming by Parked         MOX. Matrix         Motor           PFP         1.5         6.6         2         Matrix         Matrix <td><math display="block"> \begin{array}{ c c c c c c c c c c c c c c c c c c c</math></td> <td>22         2775         4.0         44.65.           20         2975         2.2         1005.           20         2975         2.13         13.45.6           21         2775         3.0         3.05.6           25         2775         3.0         3.05.6           26         277.5         2.0         2.75.6           27         3.0         2.27.5         3.0           26         277.5         2.0         2.75.6           27         3.0         2.0         3.0           3         3.3         3.0         3.0</td>	$ \begin{array}{ c c c c c c c c c c c c c c c c c c c$	22         2775         4.0         44.65.           20         2975         2.2         1005.           20         2975         2.13         13.45.6           21         2775         3.0         3.05.6           25         2775         3.0         3.05.6           26         277.5         2.0         2.75.6           27         3.0         2.27.5         3.0           26         277.5         2.0         2.75.6           27         3.0         2.0         3.0           3         3.3         3.0         3.0
LOT-14         Teach         S / L         R / L         R / L         R / L         R / L         R / L         R / L         R / L         R / L         R / L         R / L         R / L         R / L         R / L         R / L         R / L         R / L         R / L         R / L         R / L         R / L         R / L         R / L         R / L         R / L         R / L         R / L         R / L         R / L         R / L         R / L         R / L         R / L         R / L         R / L         R / L         R / L         R / L         R / L         R / L         R / L         R / L         R / L         R / L         R / L         R / L         R / L         R / L         R / L         R / L         R / L         R / L         R / L         R / L         R / L         R / L         R / L         R / L         R / L         R / L         R / L         R / L         R / L         R / L         R / L         R / L         R / L         R / L         R / L         R / L         R / L         R / L         R / L         R / L         R / L         R / L         R / L         R / L         R / L         R / L         R / L         R / L         R / L         R / L         R / L         R / L <t< td=""><td>0 0 -7 3PT% 2-7 28.6% 15 Norchad Omier</td><td>Neurot: 7-1         Reduced a few of the reg of the re</td><td>Shooling By Period (11 P GN: 14:28 50.0k, PSP: 19 - 11:28 50.0k, PSP: 19 - 11:28 50.0k, PSP: 19 - 12:38 50.0k, PSP</td><td>Technical Fouls: N Record: 0-5 (0-1) F0 39 FT Rebounds Fouls TO AS TO ST Blocks Min I M-A M-A M-A 0R DE TOT PF F0 F0 200 2.5 (0.2) 5.6 1 5.6 1 5.9 (0.0) 3.0 (0.1)</td><td>Hosting By Period           +6-         Shooting By Period           -21         BPTs: 2-10         20.0%           -21         FTs: 3-4         75%           -26         FTs: 5-4         20%           -27         SPTs: 1-10         10.0%           -28         SPTs: 1-10         10.0%</td></t<>	0 0 -7 3PT% 2-7 28.6% 15 Norchad Omier	Neurot: 7-1         Reduced a few of the reg of the re	Shooling By Period (11 P GN: 14:28 50.0k, PSP: 19 - 11:28 50.0k, PSP: 19 - 11:28 50.0k, PSP: 19 - 12:38 50.0k, PSP	Technical Fouls: N Record: 0-5 (0-1) F0 39 FT Rebounds Fouls TO AS TO ST Blocks Min I M-A M-A M-A 0R DE TOT PF F0 F0 200 2.5 (0.2) 5.6 1 5.6 1 5.9 (0.0) 3.0 (0.1)	Hosting By Period           +6-         Shooting By Period           -21         BPTs: 2-10         20.0%           -21         FTs: 3-4         75%           -26         FTs: 5-4         20%           -27         SPTs: 1-10         10.0%           -28         SPTs: 1-10         10.0%
MIA         UCF         Peints from         MIA         UCF           Biggest lead         122 <sup>rd</sup> 15.35 [6] (1 <sup>ef</sup> 1135)         Turnovers         16         12           Bess Scoring Rus         8(2 <sup>ed</sup> 19.26)         7(1 <sup>ef</sup> 1135)         Paint         34         141           Lead Changes         4         Second Chance         17         10         MIA         32         34	1         1         2           vids:NONE         Biggest lead         11(2'           TOT         Best Scoring Run         12(2'           66         Lad Changes         Times Tied	MIA         Points from         RUT         MIA           d*16:39         7 (2 <sup>rd</sup> 0:06)         Turnovers         11         16	Totals	3         0         3         0         1           17:57         3-20         16-18         11         23         34         12         17         53         6         1         7           MIA         LOU         Points from         MIA	327 JOONE
Construction         Construction<	Garen Time: 700 PM Garen Duration: 2017 Attendance: A Constantial Constantial Officiale: Ted Valentine, Tery Henderson, Greg Daws Nocks State - 73	Official Basketail Box Score - Final           NC State at Maim (FL)           110 107 Wince Confer, Cord Cation           2002 20 Mark Basketail           Record: 6-30 (cc)           FG         3P (FT Rebounds   Footing   ym   and   ym   ym   Blocks	Game Time: 200 PM Game Duration: 140 cover, John Gathey, Torrey Markasy Shooting By Period	Otical Baskebal Bas Score - Pinal Saint Francis (PA) at Marri (FL) (a) 120 Warso Centre, Cord Cables 2020 20 Junn Teachart Record: 3-9 Teachart Score - Pinal Record: 3-9 Teachart Score - Pi	Game Time: 12:00 PM Game Duration: 145 Attendance: 4,029 mis Styone, Justin Portsrfekt, Jernel Spearman
15         Rolar Boothy         F 2007         17         17         0         0         0         1         1         0         0         0         1         1         0         0         0         1         1         0         0         0         1         1         0         0         0         1         1         0         0         0         1         1         0         0         0         1         1         0         0         0         1         1         0         0         0         1         1         0         0         0         1         1         0         0         1         1         0         0         1         0         0         1         1         1         0         0         1         1         0         1         1         1         0         0         1         1         0         1         1         1         1         1         1         1         1         1         1         1         1         1         1         1         1         1         1         1         1         1         1 <th1< th="">         1         <th1< th="">         1</th1<></th1<>	at         at<         at         at         at         at         at         at         at<         at< <th< td=""><td><math display="block"> \begin{array}{c c c c c c c c c c c c c c c c c c c </math></td><td>P (5)         13.3         1.6.         No. Name           977&lt;</td>         1.3         3.1         6.1         6.1           977         1.5         0.5         0.1         1.1         Maxrel Lard           978         1.3         3.3         3.1         1.1         Maxrel Lard           978         1.3         3.5         1.1         Maxrel Lard         1.0         1.1         Maxrel Lard         Maxrel Lard         1.1         Maxrel Lard         1.1</th<>	$ \begin{array}{c c c c c c c c c c c c c c c c c c c $	P (5)         13.3         1.6.         No. Name           977<	Image: Normal and the state of the	2
HO, Name         Hin         As         Max	Bits         Bitseting By Petridity         Bitseting By Petridity         How Petridity         How Petridity           8         ab         +         Proc. 20.9         11.9         How Petridity         How Petridity           9         PO         2.0         11.9         PO         10.9         How Petridity         How Petr	Incred:         53 + 100°         Technical Point:         Techni         Techni <td>Shocking &amp; Privid         Maint (PL) - 11           If DR: 14-33         36, 16           PFN: 14-33         36, 16           PFN: 16-33         37, 16           PFN: 16-33         20, 16           PFN: 16-33         20, 16           PFN: 16-33         20, 16           PFN: 16-33         11           PFN: 16-33         11           PFN: 16-35         16, 16           PFN: 16-35         24, 16           PFN: 16-37         24, 16           PFN: 16-37         16, 16           PFN: 16-37         17, 16           Dask Bell Indexonds: 4.0         12           Passez: All         16           12         12           Passez: All         16           12         16           13         16           14         16           15         16           16         17           17         18           18         16     <!--</td--><td>Return 1:13         Technical Focus: F         Technical Focus: F         Technical Focus: F           Unit         FC         3P         FI         Record 1:10         or of a         10         B         0 a         0         0         0         0         0         0         0         0         0         0         0         0         0         0         0         0         0         0         0         0         0         0         0         0         0         0         0         0         0         0         0         0         0         0         0         0         0         0         0         0         0         0         0         0         0         0         0         0         0         0         0         0         0         0         0         0         0         0         0         0         0         0         0         0         0         0         0         0         0         0         0         0         0         0         0         0         0         0         0         0         0         0         0         0         0         0</td><td>AFE 4.6 4.7 4.7 4.7 4.7 4.7 4.7 4.7 4.7</td></td>	Shocking & Privid         Maint (PL) - 11           If DR: 14-33         36, 16           PFN: 14-33         36, 16           PFN: 16-33         37, 16           PFN: 16-33         20, 16           PFN: 16-33         20, 16           PFN: 16-33         20, 16           PFN: 16-33         11           PFN: 16-33         11           PFN: 16-35         16, 16           PFN: 16-35         24, 16           PFN: 16-37         24, 16           PFN: 16-37         16, 16           PFN: 16-37         17, 16           Dask Bell Indexonds: 4.0         12           Passez: All         16           12         12           Passez: All         16           12         16           13         16           14         16           15         16           16         17           17         18           18         16 </td <td>Return 1:13         Technical Focus: F         Technical Focus: F         Technical Focus: F           Unit         FC         3P         FI         Record 1:10         or of a         10         B         0 a         0         0         0         0         0         0         0         0         0         0         0         0         0         0         0         0         0         0         0         0         0         0         0         0         0         0         0         0         0         0         0         0         0         0         0         0         0         0         0         0         0         0         0         0         0         0         0         0         0         0         0         0         0         0         0         0         0         0         0         0         0         0         0         0         0         0         0         0         0         0         0         0         0         0         0         0         0         0         0         0         0         0         0         0         0         0</td> <td>AFE 4.6 4.7 4.7 4.7 4.7 4.7 4.7 4.7 4.7</td>	Return 1:13         Technical Focus: F         Technical Focus: F         Technical Focus: F           Unit         FC         3P         FI         Record 1:10         or of a         10         B         0 a         0         0         0         0         0         0         0         0         0         0         0         0         0         0         0         0         0         0         0         0         0         0         0         0         0         0         0         0         0         0         0         0         0         0         0         0         0         0         0         0         0         0         0         0         0         0         0         0         0         0         0         0         0         0         0         0         0         0         0         0         0         0         0         0         0         0         0         0         0         0         0         0         0         0         0         0         0         0         0         0         0         0         0         0         0         0	AFE 4.6 4.7 4.7 4.7 4.7 4.7 4.7 4.7 4.7
Second changes	oring Biggest lead 16 (18	MIA         Points from         NCS         MIA         Period by Period Scoring           18:07         8 (2 <sup>nd</sup> 0:17)         Turnovers         4         10         1et         2ed         TOT	Biggest lead 6 (1	SFU         MA         Points from         SFU	KUNE .
@Caneshoops   Miamihurricanes	S.COM			SHOOPS GAME 2	1 37

## **BOX SCORES**

NCAA	Citicial Backeteral Ros Source - Fraid Vigitalia at Minami (FL) Usorbance Creme Covid Calabia 2002 29 Maris Backetail Officialis: Ted Valer	Game Time: 8:00 PM Game Duration: 2:11 Attendance: 7,257 time, Bill Covington Jr., Tony Henderson	NCAA	Official Basishibat Ba	Game Time: 2:00 PM Game Daration: 1:51 Attendance: 6,105 Clarence Armstrong, Tony Henderson	NCAA,	Official Relational Res Genes Final Miamit (FL) al Compto Tach 1000 Compto Compto 2002 co News Research Officials. Jane	Game Time: 7:00 Mi Game Duation: 2:00 Attendence: 4,203 s Lucke, Event Hampton, Matt Poter
Virginia - 64           NO. Name           1         Jayden Cardner           21         Kadin Shedrick           0         Khatin Shedrick           1         Bernarn Frenklen           5         Bernarn Frenklen           1         Isaze McKnoely           10         Tabe Murray           2         Francisco Caffaro           13         Fragn Durn           Totals         Milami (FL) - 66	$\begin{array}{c c c c c c c c c c c c c c c c c c c $	Blooting By Panied           11*         PDN: 10-20         34.5%.           97         10-24         24.5%.           97         10-31         30.7%.           2*         970%.         12.31         30.7%.           97%.         14.14         36.6%.         PTN.         10.15         60.7%.           97%.         14.14         36.6%.         PTN.         6.03         37.7%.           97%.         6.14         27.7%.         PTN.         6.14         27.7%.           Dead Ball Rebounds 3.5         Dead Ball Rebounds 3.5         Dead Ball Rebounds 3.5         Dead Ball Rebounds 3.5	No. Name           15         Norchad Omier           15         Norchad Omier           11         Jordan Miller           24         Nijel Pask           55         Woog Poplar           0         AJ Casey           4         Bensky Joseph           1         Anthony Walker           5         Harlond Bevenly           Team         Totals	$\begin{array}{c c c c c c c c c c c c c c c c c c c $	Shoosing By Peniod           14" FOK, 12.26         46.25           3PT%, 3.9         33.95           FT%, 6.10         60%           9FPG%, 17.21         54.85           9FT%, 24         25.0%           9FT%, 20.07         70%           0H FOK, 17.21         24.%           FT%, 13.20         66.0%           Dead Bull Rebornds.3, 0         50%	Minni (FL) - 70 NO. Nane 15 Norchad Omier 2 Isaiah Wong 11 Jordan Miler 24 Nijel Pack 55 Wooga Poplar 0 AJ Casey 4 Bensley Joseph 1 Arthony Walker 5 Harlond Boverly 12 Favour Aire Team Team	$\begin{array}{c c c c c c c c c c c c c c c c c c c $	Shooting By Period           1ª FGN, 14-36         38.9%           97 FN, 41-5         38.9%           97 FN, 41-5         38.7%           FFN, 34-7         59%           97 FN, 14-5         31.9%           97 FN, 41-2         5.9%           97 FN, 41-2         15.9%           FFN, 172         55.9%           FFN, 172         15.9%           FFN, 172         15.9%           FFN, 1725         15.9%           FFN, 1725         15.9%           Dead Ball Rebounds-4.0         0
NO. Name 15 Norchad Omier 2 Isaah Wong 11 Jordan Miller 28 Nojel De Polar 4 Bensley Joseph 1 Anthory Waker 5 Harlond Bevery 10 AJ Casery 12 Favour Aire Teals Totals	$\begin{array}{ c c c c c c c c c c c c c c c c c c c$	Shoeling Bp Period         Period           #1 PGNs         3.02         4.85           \$PTNs         5.12         4.75           \$PTNs         5.65         1005           2*d GON         8.24         3.35           \$PTNs         1.02         0.2055           \$PTNs         1.03         0.2055           \$PTNs         1.03         0.2055           \$PTNs         1.02         7.755           Dead Ball Rebrunds 2.1         Dead Ball Rebrunds 2.1	Note Dune - 65 NO. Name 14 Nate Laczewski 13 JU Starling 3 Trey Wetz 5 Gormác Ryan 23 Dane Goodwin 23 Dane Goodwin 10 Marcus Hammord 13 Dane Campbell Team Totals	Needed: 45 (-3)         Routh: 47 (-3)         Routh	Shooting By Peniod 14 F OK 13.27 48.1% 397% 410 40.0% FT% 45 80% 24 FOK 12.2 44.4% 397% 514 35.7% 397% 52 100% 397% 5.0 44.5% 397% 5.0 45.7% Dead Ball Rebounds 1, 0	Georgia Tech - 75 NO. Name 14 Jalon Moore 24 Rodny Howard 0 Lance Teny 3 Dalan "Debo" Cole 13 Mites Kelly 4 Javos Franklin 1 Kyle Stardvant 5 Devor Smith Team Totals	0630         0.2         0.0         0.1         1         2         0         0         1         1         0         0         0         0         0         0         0         0         0         0         0         0         0         0         0         0         0         0         0         0         0         0         0         0         0         0         0         0         0         0         0         0         0         0         0         0         0         0         0         0         0         0         0         0         0         0         0         0         0         0         0         0         0         0         0         0         0         0         0         0         0         0         0         0         0         0         0         0         0         0         0         0         0         0         0         0         0         0         0         0         0         0         0         0         0         0         0         0         0         0         0         0         0         0         0         0 <th0< td=""><td>Shooting By Period           *** Folk         5:32         46.9%           \$PTm         6:12         50.0%           \$PTm         6:12         50.0%           \$PTm         6:12         50.0%           \$PTm         10:2         34.5%           \$PTm         10:2         50.0%           \$PTm         9.0%         50.0%           Dead Ball Nebounds 4.0         0</td></th0<>	Shooting By Period           *** Folk         5:32         46.9%           \$PTm         6:12         50.0%           \$PTm         6:12         50.0%           \$PTm         6:12         50.0%           \$PTm         10:2         34.5%           \$PTm         10:2         50.0%           \$PTm         9.0%         50.0%           Dead Ball Nebounds 4.0         0
UVA Biggest lead 2 (1 <sup>st</sup> 19:3 Best Scoring Run 10(2 <sup>rd</sup> 8:5 Lead Changes Times Tied Time with Lead 00:34	p         15 (2 <sup>nd</sup> 17:52)         Ternovers         11         3         1st 2nd         Torn           q)         12 (1 <sup>nd</sup> 15:31)         Paint         28         18         1         1st 2nd         Torn           1         Second Chance         11         12         UVA         26         38         64           1         Fast Brasks         0         9         28         0         9         20         20		Best Scoring Run 9(2 <sup>rd</sup> 8 Lead Changes Times Tied	5:59) 3 (1 <sup>st</sup> 0:49) Turnovers 25 7 Let 2nd TOT		Biggest lead 6 (2 <sup>nd</sup> Best Scoring Run 6(2 <sup>nd</sup> ) Lead Changes Times Tied	iii Gaffedh 544 [21/14/46]         Points from Tumovers         Maaml 15         Gaffedh 6         Period by Period Scoring 11 [27/07]         Scoring 12 [27/07]           9         Becond Chance 9         20         Maaml 26         Maaml 26         35         70           7         Feel Teedsk         8         4         Gaffedh         93         37         76	
Boston College - 72	Official Baskerball Box Score - Final Boston College Milamit (FL) 01/1139 Wolce Cetter, Card Cable 2022 23 Mins Basketal Decent: 84 (24)	Game Time: 700 PM Game Dustion: 1:45 Atlandance: 4.353 mith; Tim Clougharty, Tommy Monissay	Miami (FL) - 81	Official Basksball Box Goore - Final Miami (FL) at NC State 01422 PRC Areas, Rinkip 2022 23 Minh Basksball Officials: BIC Company. 2 Officials: BIC Company. 2	Game Time: 12:00 PM Game Daration: 2:21 Attendance: 16,819 , Raymie Styone, Clanence Armstrong	NCAR	Official Baskebal Box Score - Final Syncouse all Marrin (FL) 901020 Wates Celery, Can Galaxie 2000 23 Marris Baskebal Record: 124 76-30 Officials	Game Tene: 7:00 PM Game Danation: 2:04 Attendance: 6,705 Shows, Doug Simons, Keth Kinble
NO. Name 1 T.J. Bickerstaff 10 Prince Alighe 3 Janden Zankery 5 Dekkar Langlord Z. 11 Makai Action Langlord 24 C.J Perha 12 Quinten Post 45 Macon Madden 21 Devin McGlockton Team Totale	$ \begin{array}{ c c c c c c c c c c c c c c c c c c c$	Bioding By Period           1 <sup>41</sup> FON.         12-36.         46.2%.           3PTN.         2-4.         50.0%.           FTN.         2-5.         40%.           2 <sup>44</sup> FON.         2-5.         40%.           2 <sup>44</sup> FON.         2-5.         40.0%.           FTN.         2-5.         40.0%.           PTN.         4-0.4.4%.         FTN.           Dead Ball Rebounds: 1, 0         Dead Ball Rebounds: 1, 0	NO. Name 15 Norchad Omier 2 Isalah Wong 11 Jordan Miller 24 Nijel Pack 55 Wooga Poplar 1 Anthony Walker 4 Bensky Joseph 5 Harlond Beventy Team Totals	$\begin{tabular}{ c c c c c c c c c c c c c c c c c c c$	Shooting By Period           1ª FOx         142 5           9Trix         24 250x           FTix         24 50x           FTix         24 50x           9Trix         24 50x           9Trix         24 60x           9Trix         34 75.0x           9Trix         34 87.5x           9Trix         34 87.5x           9Trix         34 87.5x           9Trix         34 87.5x           9Trix         34 75.0x           9Trix         34 75.5x           9Trix         34 75.5x           9Trix         34 75.5x           9Trix         15 40.0x           9Trix         172 77.3x           Data Bull Resounds 2.0         Data Bull Resounds 2.0x	NO. Name 0 Chris Bell 13 Benny Williams 14 Jesse Edwards 3 Judah Mintz 11 Joseph Grand III 1 Makig Brown 10 Symir Torence 55 Mourit Hma 5 Justin Taylor Team Totals	FG         30°         FT         Research is a non an originary of the start is a non-start is non-start non-start is a no-start non-start non-start non-start n	Bioding By Period           #POis         13.4           3PTis         3.12           2STis         3.24           2STis         3.24           2STis         3.24           2STis         3.24           2STis         3.24           2STis         3.24           2STis         3.25           2STis         3.25           2STis         3.25           2STis         3.24           2STis         3.25           2STis         3.25           2STis         3.25           2STis         3.25 <t< td=""></t<>
Hani (FL) - 88 NO. Name 15 Norchał Omier 2 Isalał Wong 11 Jordan Miler 24 Nijel Pack 55 Wooga Połar 1 Anthony Waker 4 Bendy Joseph 5 Halotod Bewły 12 Farocz Are Team Totals	Uncertain 12 0 ° 1         Telescole         Personal         Personal<	Bhooting By Period           1# F04, 15.25         60.0%           3PT%         6.8         75.0%           FT%         7.8         67.5%           2*# F06, 17.28         60.7%         57.9%           PT%         6.7         7.1.4%           OMF04, 32.53         60.4%         57.7           FT%         12.18         66.7%           FT%         12.15         80.0%           Dead Bal Reformed: 4, 1         0.04	NC State - 63 NO. Name 21 Exenser Downona 23 Greg Gant 1 Jarks Johner 14 Casey Morsel 4 LuThomás 24 Ernest Ross 30 D.J. Burrs Jr. 10 Broon Pass Team Totals	Intercit: 14 4:37         Intercit: 14 4:37 <thintercit: 14="" 4:37<="" th="">         Intercit: 14 4:37</thintercit:>	Shooting By Period 14" FOK 18:05 51.4% 97% 46 66.7% FT% 25 40% 97% 41:130 36.7% 397% 51:2 66.7% 97% 51:2 66.7% 397% 50:3 0.0% FT% 23 66.7% 000 FOK 40.0% 397% 50:2 60.7% FT% 12:20 60.7% 000 FOK 20.0% FT% 12:20 0.0% FT% 12:20 0.0% 0.0% FT% 12:20 0.0% FT% 1	Minimi (PL) - 82 NO. Name 15 Norchad Omier 2 Isaiahi Wong 11 Jordan Miller 24 Nijel Pack 55 Wong Poplar 4 Bensley Joseph 1 Arthony Waker 5 Hahrond Beverly 3 Christian Watson 0 AJ Casey Teata Tetata	$\begin{array}{c c c c c c c c c c c c c c c c c c c $	Shooting By Period           4 <sup>H</sup> FON         1:5.2         40.7%           97%         2:1.6         7%           97%         2:1.6         7%           97%         2:1.6         7%           97%         2:1.6         7%           97%         5:1.1         45.9%           97%         5:1.8         45.9%           97%         2:2.6         41.7%           97%         2:5.40         30.4%           PT%         2:5.40         30.4%           PT%         2:5.30         40.3%           Datad Ball Natioundia 2:0         0.4%
Bos         3 (1# 13:4)           Best Scoring Run 9(1# 13:4)         Lead Changes           Times Tied         03:02	Bots         Device Section         Device Section         Period System Section           10         115(1 <sup>eff</sup> 227)         Paint         48         38           3         Second Chance         11         3           2         Fast Breaks         2         11         14			I         ST         Period Scoring           7/33) 10 (1 <sup>rd</sup> 0.22)         Turnovers         7         2.2         Tst 2nd OT1 TOT           7/33) 20 (1 <sup>rd</sup> 0.22)         Tentovers         7         2.2         Tst 2nd OT1 TOT           10         Paint         36         52         Uut 322         4         8         6           8         Feast Bracks         1.3         Trt		Biggest lead 11 (2 <sup>n</sup> Best Scoring Run 9(1 <sup>st</sup> Lead Changes Times Tied	R         MA         Points from         SYII Mild.         Period Scoring           15:450 (0114)         Points from         SYII Mild.         Period Sp. Period Scoring           0:403 (0114)         Scoring         Statistical         Period Sp. Period Scoring           0:403 (0114)         Scoring         Statistical         Period Sp. Period Scoring           0:403 (0114)         Scoring         Scoring         No.         No.           0:1050         Bench         14         24         Mat.         34         48         62	
NCAA	Official Baskeshall Ras Score - Final #17 Miami at Duke 01/202 career hoko Radun, Duhan N.C. 2022 22 Duke Baskethal Officials: Roo	Game Time: 12:00 PM Game Duration: 2:02 Atlandance: 9,314 scroover, John Galhey, Tony Chiazza	NCAA, Miami (FL) - 86	Official Baske Bask Bask Bask Bask Bask Bask Bask Bask	Gama Tima: 7:09 PM Game Duration: 1:53 Attendance: 9,182 he, Jamie Luckie, Clanence Armstrong			
NO. Name 15. Norchad Omier 26 isaib Wong 11. Jordan Miller 28. Nijel Pack 50. Wooga Poplar 14. Archany Walker 4. Bensky Joseph 5. Haind Benefty 0. AJ Castey Team Totals	$ \begin{array}{c c c c c c c c c c c c c c c c c c c $	Shooling By Period           1 <sup>41</sup> F CM         12.30         40.0%           3PT%         5-0         55.6%           FT%         9-0         90%           2 <sup>47</sup> GN         0.30.3%         397%           3PT%         5-2         41.7%           FT%         3.4%         90%           SPT%         102         47.5%           FT%         12.15         80.0%           Dead Biel Rebounds: 3.0         3.4%	NO. Name 15 Notchad Omier 2 Istain Wong 11 Jordan Miller 24 Higi Packar 55 Wooga Poplar 56 Hologa Poplar 14 Antony Vallar 14 Antony Vallar 14 Antony Vallar 14 Antony Vallar 15 Julai Robinson 13 Julai Robinson Team Totals	$\begin{tabular}{ c c c c c c c c c c c c c c c c c c c$	Shooling by Period           JP FOX.         50.005.           JP FX         51.4         64.35.           JP FX         54.4         64.35.           JP FX         54.4         64.35.           JP FX         54.4         64.35.           JP FX         54.6         62.55.           JP FX         54.6         50.55.           JP FX         54.6         56.45.           JP FX         13.39         66.45.           Cead Bull Relevents 5.7         Cead Bull Relevents 5.7			
Dute - 60 NO. Name O Dang Withshall Shaya Yuang Di Kyler Hoowski S Tyrese Protor J Jerrey Roach 1 Dereck Lively II 13 Jacob Grandson Z Jaylen Blakes Team	$ \begin{array}{c c c c c c c c c c c c c c c c c c c $	Shooling By Period           1 <sup>eff</sup> R04, 15:31         42.4%           3PTN, 5:11         45.5%           FTN, 3:7         42.9%           geR04, 10:31         30:35%           3PTN, 5:11         30:35%           3PTN, 5:11         40.0%           FTN, 6:40         40.0%           SPTN, 5:12         40.3%           SPTN, 5:12         40.3%           PTN, 6:41         42.9%           FTN, 6:41         42.9%           PTN, 9:15         60.0%           Dead Ball Rebounds: 2.8         2.8	Profession - 63 NO. Name 3 Cameron Corhan 1 Jalan Warley 4 Cable Mits 22 Danin Green Jr. 28 Mathew Covedand 11 Baba Mite 13 Baba Mite Covedand 14 Naheem Machaol 14 Naheem Machaol 15 DeAnta Green 40 Isaac Spainhour Team Totals		Shooling By Pariod 1 <sup>4</sup> FOS 15.20 44.8% 207% 5-11 0.1% PTS 1-2 50% 207% 5-13 43.2% 207% 5-24 43.2% 207% 5-24 43.5% 207% 5-24 13.6% 207% 5-24 13.6% 207% 5-13 61.5% Dead Buil Indecends 2.0			
Miami Biggest lead 4 (1 <sup>st</sup> 3:13 Best Scoring Run 7(1 <sup>st</sup> 4:29) Lead Changes Times Tied Time with Lead 08:23	14         Second Chance         9         16         Miami         38         28         66           5         Fast Breaks         11         0         Pate         00         00         00		Biggest lead 28 (1 <sup>st</sup>	I         PSU         Points from         UM [FSU]         Period by Period Scoring           2:30 3 (1 <sup>ef</sup> 18:35)         Turnovers         16         19         1st         And         TOT           3:81 7(2 <sup>ef</sup> 0.41)         Paint         34         42         Second Chance         19         13         UM         54         22         6           0         Past Breaks         19         11         m.co.         co.         co.				

						I	_ S	<b>SPECI</b>	ALTY	STA	TS	1						1	
Date	Oppon.	W/L	Big	.Lead	Ties	Lead	Lead	.Time	Tied	Off	Turn.	In	.Paint	2nd	.Chan.	Fast.	Brk.	Benc	hPts
			UM	OPP		Chng	UM	OPP		UM	OPP	UM	OPP	UM	OPP	UM	OPP	UM	OPP
11/7	Lafayette	W	13	4	4	8	25:57	10:13	3:50	13	9	16	12	11	12	7	0	11	15
11/11	UNCG	W	15	7	3	8	26:30	11:29	2:01	14	19	22	28	10	12	12	6	16	19
11/15	FAMU	W	28	4	3	5	32:27	3:44	3:49	25	3	50	26	18	12	23	3	23	31
11/19	v. Prov	W	15	4	3	1	30:45	5:56	3:19	19	7	38	28	16	4	8	11	9	12
11/20	v. UMD	L	2	20	4	7	1:25	35:18	3:17	18	11	32	40	10	18	11	12	5	8
11/23	SFBK	W	23	8	1	4	30:06	9:08	0:46	26	12	42	22	11	11	27	7	16	10
11/27	@ UCF	W	13	6	6	4	23:46	13:06	3:08	16	12	34	36	17	10	14	7	9	43
11/30	Rutgers	W	7	11	6	6	14:09	18:35	7:16	16	11	36	28	8	15	15	2	6	6
12/4	@ UofL*	W	32	3	0	2	37:18	1:29	1:13	17	20	44	26	13	5	10	6	30	15
12/7	Cornell	W	21	5	4	7	36:05	2:39	1:16	9	29	40	56	17	15	11	8	19	45
12/10	NCSU*	W	8	16	4	3	4:22	32:06	3:32	10	4	40	36	4	4	21	9	9	2
12/17	SFPA	W	19	6	6	14	23:50	12:34	3:36	16	12	46	34	8	12	23	0	11	7
12/20	Virginia*	W	15	2	1	1	38:48	0:34	0:38	3	11	18	28	12	11	9	0	8	31
12/30	@ ND*	W	14	3	3	4	34:53	2:43	2:24	25	7	42	30	9	10	10	0	6	17
1/4	@ GT*	L	6	12	7	9	10:04	26:50	3:06	13	6	32	30	26	15	8	13	8	4
1/11	BC*	W	21	3	2	3	35:27	3:02	1:31	11	17	38	48	3	11	11	2	18	21
1/14	@ NCSU*	L	5	10	8	18	20:33	20:10	4:17	7	23	36	52	3	16	18	13	20	35
1/16	'Cuse*	W	9	11	2	4	16:56	22:08	0:56	10	11	34	30	15	14	18	8	24	14
1/21	@ Duke*	L	4	8	5	14	8:23	26:19	5:18	8	2	22	26	9	16	11	0	11	26
1/24	@ FSU*	W	28	3	0	1	37:51	1:51	0:18	18	19	34	42	19	13	19	11	12	24
n/a	TOTALS	16-4	Hi 32	Hi 20	72	123	489:35	259:54	55:31	294	245	696	658	239	236	286	118	271	371
<u>n/a</u>	ACC	7-3	Hi 32	<u>Hi 16</u>	32	59	244:35	5 137:12	23:13	122	120	340	348	213	115	130	62	146	189



### 2022-23 Miami (FL) Men's Basketball Team Game-by-Game All games

## Page 1/1 as of Jan 25, 2023

				Total		3-Pointe	ers	Free th	rows		Rebo	ounds								
Opponent	Date	Score		FG-FGA	РСТ	3FG-3FGA	РСТ	FT-FTA	РСТ	OFF	DEF	тот	AVG	PF	Α	то	BLK	STL	PTS	AVG
Lafayette	11/07/2022	67-54	W	21-58	.362	10-34	.294	15-25	.600	18	28	46	46.0	17	13	9	1	9	67	67.0
UNC Greensboro	11/11/2022	79-65	W	31-58	.534	13-27	.481	4-4	1.000	8	25	33	39.5	17	19	15	3	3	79	73.0
Florida A&M	11/15/2022	87-61	W	35-66	.530	7-23	.304	10-14	.714	11	20	31	36.7	13	22	10	5	15	87	77.7
vs Providence	11/19/2022	74-64	W	27-63	.429	4-13	.308	16-18	.889	14	24	38	37.0	18	7	10	3	6	74	76.8
vs Maryland	11/20/2022	70-88	L	28-62	.452	5-20	.250	9-12	.750	8	12	20	33.6	21	8	10	1	6	70	75.4
St. Francis Brooklyn	11/23/2022	79-56	W	28-54	.519	5-15	.333	18-26	.692	10	27	37	34.2	8	15	12	6	13	79	76.0
at UCF	11/27/2022	66-64	W	26-54	.481	6-19	.316	8-12	.667	13	15	28	33.3	18	14	15	1	8	66	74.6
Rutgers	11/30/2022	68-61	W	26-53	.491	6-18	.333	10-12	.833	8	21	29	32.8	6	13	13	7	9	68	73.8
at Louisville	12/04/2022	80-53	W	32-64	.500	6-22	.273	10-11	.909	10	29	39	33.4	17	18	16	7	10	80	74.4
Cornell	12/07/2022	107-105	W	36-65	.554	13-26	.500	22-26	.846	13	26	39	34.0	17	21	16	3	6	107	77.7
NC State	12/10/2022	80-73	W	30-66	.455	6-19	.316	14-17	.824	10	28	38	34.4	11	22	6	0	4	80	77.9
Saint Francis (PA)	12/17/2022	91-76	W	35-66	.530	8-26	.308	13-18	.722	13	26	39	34.8	14	19	7	10	7	91	79.0
Virginia	12/20/2022	66-64	W	21-53	.396	7-22	.318	17-22	.773	9	28	37	34.9	17	11	11	7	5	66	78.0
at Notre Dame	12/30/2022	76-65	W	29-57	.509	5-17	.294	13-20	.650	9	23	32	34.7	11	10	9	3	11	76	77.9
at Georgia Tech	01/04/2023	70-76	L	24-68	.353	5-32	.156	17-25	.680	16	20	36	34.8	17	12	7	3	13	70	77.3
Boston College	01/11/2023	88-72	W	32-53	.604	12-18	.667	12-15	.800	8	22	30	34.5	8	20	14	1	6	88	78.0
at NC State	01/14/2023	81-83	Lot	29-51	.569	6-15	.400	17-22	.773	4	31	35	34.5	17	5	17	6	4	81	78.2
Syracuse	01/16/2023	82-78	W	25-60	.417	7-23	.304	25-28	.893	16	24	40	34.8	18	16	11	2	5	82	78.4
at Duke	01/21/2023	66-68	L	22-63	.349	10-21	.476	12-15	.800	13	25	38	35.0	17	10	6	5	7	66	77.7
at Florida St.	01/24/2023	86-63	W	31-55	.564	11-22	.500	13-19	.684	10	30	40	35.3	13	23	17	1	5	86	78.2
Total		1563		568-1189	.478	152-432	.352	275-361	.762	221	484	705	35.3	295	298	231	75	152	1563	78.2
Opponents		1389		519-1207	.430	135-429	.315	216-299	.722	231	436	667	33.4	300	280	255	57	121	1389	69.5

### Miami (FL) Averages

Games Played	Points/ game	FG Pct	3FG Pct	FT Pct	Rebounds/ game	Assists/ game	Turnovers/ game	Assist/Turnover ratio	Steals/ game	Blocks/ game
20	78.2	47.8	35.2	76.2	35.3	14.9	11.6	1.3	7.6	3.8



### 2022-23 Miami (FL) Men's Basketball Team High/Low Analysis All games

## Miami (FL) - Game Highs

POINTS	107		Cornell (12/07/2022)
	91		Saint Francis (PA) (12/17/2022)
	88		Boston College (01/11/2023)
	87		Florida A&M (11/15/2022)
	86		at Florida St. (01/24/2023)
FIELD GOALS MADE	36		Cornell (12/07/2022)
	35		Saint Francis (PA) (12/17/2022)
	35		Florida A&M (11/15/2022)
FIELD GOAL ATTEMPTS	68		at Georgia Tech (01/04/2023)
	66		Saint Francis (PA) (12/17/2022)
	66		NC State (12/10/2022)
	66		Florida A&M (11/15/2022)
FIELD GOAL PERCENTAGE	.604	(32-53)	
	.569	. ,	at NC State (01/14/2023)
	-	(29-31)	
3 PT FG MADE	13		Cornell (12/07/2022)
	13		UNC Greensboro (11/11/2022)
3 PT FG ATTEMPTS	34		Lafayette (11/07/2022)
	32		at Georgia Tech (01/04/2023)
3 PT FG PERCENTAGE	.667	(12-18)	Boston College (01/11/2023)
	.500	(13-26)	Cornell (12/07/2022)
	.500	(11-22)	at Florida St. (01/24/2023)
FREE THROWS MADE	25	(== ==)	Syracuse (01/16/2023)
	22		
	-		Cornell (12/07/2022)
FREE THROW ATTEMPTS	28		Syracuse (01/16/2023)
	26		Cornell (12/07/2022)
	26		St. Francis Brooklyn (11/23/2022)
FREE THROW PERCENTAGE	1.000	(4-4)	UNC Greensboro (11/11/2022)
	.909	(10-11)	at Louisville (12/04/2022)
REBOUNDS	46		Lafayette (11/07/2022)
	40		at Florida St. (01/24/2023)
	40		Syracuse (01/16/2023)
ASSISTS	23		at Florida St. (01/24/2023)
	22		NC State (12/10/2022)
	22		Florida A&M (11/15/2022)
STEALS			
STEALS	15		Florida A&M (11/15/2022)
	13		at Georgia Tech (01/04/2023)
	13		St. Francis Brooklyn (11/23/2022)
BLOCKED SHOTS	10		Saint Francis (PA) (12/17/2022)
	7		Virginia (12/20/2022)
	7		at Louisville (12/04/2022)
	7		Rutgers (11/30/2022)
TURNOVERS	17		at Florida St. (01/24/2023)
	17		at NC State (01/14/2023)
FOULS	21		vs Maryland (N) (11/20/2022)
	18		Syracuse (01/16/2023)
	18		at UCF (11/27/2022)
	18		vs Providence (N) (11/19/2022)



### 2022-23 Miami (FL) Men's Basketball Player Highs Analysis All games

### Miami (FL) - Individual Game Highs

Miami (FL) - Individual Game Highs			
POINTS	36		Isaiah Wong vs Cornell (12/07/2022)
	25		Isaiah Wong at NC State (01/14/2023)
	25		Jordan Miller vs NC State (12/10/2022)
	24		Isaiah Wong vs Virginia (12/20/2022)
	23		Nijel Pack vs St. Francis Brooklyn (11/23/2022)
FIELD GOALS MADE	11		Isaiah Wong vs Cornell (12/07/2022)
	10		Norchad Omier vs Florida A&M (11/15/2022)
FIELD GOAL ATTEMPTS	18		Isaiah Wong vs Saint Francis (PA) (12/17/2022)
	17		Isaiah Wong vs Cornell (12/07/2022)
	17		Isaiah Wong vs Maryland (N) (11/20/2022)
FIELD GOAL PERCENTAGE (min 5 made)	1.000	(5-5)	Jordan Miller at Florida St. (01/24/2023)
	.857	(6-7)	Harlond Beverly vs Boston College (01/11/2023)
	.857	(6-7)	Norchad Omier vs Cornell (12/07/2022)
	.857	(6-7)	Norchad Omier at Louisville (12/04/2022)
3 PT FG MADE	5	(- )	Nijel Pack vs Syracuse (01/16/2023)
	5		Nijel Pack at Notre Dame (12/30/2022)
	5		Isaiah Wong vs Cornell (12/07/2022)
3 PT FG ATTEMPTS	12		Nijel Pack at Georgia Tech (01/04/2023)
	10		Nijel Pack vs Lafayette (11/07/2022)
3 PT FG PERCENTAGE (min 2 made)	1.000	(4-4)	Bensley Joseph vs Cornell (12/07/2022)
	1.000	(2-2)	Harlond Beverly vs Boston College (01/11/2023)
	1.000	(2-2)	Nijel Pack vs Boston College (01/11/2023)
	1.000	(2-2)	Wooga Poplar vs Boston College (01/11/2023)
	1.000	(2-2)	Bensley Joseph vs Virginia (12/20/2022)
FREE THROWS MADE	9	(2-2)	Isaiah Wong at NC State (01/14/2023)
	9		Isaiah Wong vs Cornell (12/07/2022)
FREE THROW ATTEMPTS	10		
			Isaiah Wong at NC State (01/14/2023)
	9		Isaiah Wong vs Virginia (12/20/2022)
	9		Isaiah Wong vs Cornell (12/07/2022)
	9	(0, 0)	Norchad Omier vs Lafayette (11/07/2022)
FREE THROW PERCENTAGE (min 3 made)	1.000	(9-9)	Isaiah Wong vs Cornell (12/07/2022)
	1.000	(8-8)	Harlond Beverly vs Syracuse (01/16/2023)
	1.000	(7-7)	Isaiah Wong at Notre Dame (12/30/2022) Jordan Miller vs Boston College (01/11/2023)
		(5-5)	-
	1.000	(5-5)	Norchad Omier vs Providence (N) (11/19/2022)
	1.000	(4-4)	Isaiah Wong at Florida St. (01/24/2023)
	1.000	(4-4)	Anthony Walker vs Syracuse (01/16/2023)
	1.000	(4-4)	Jordan Miller vs Virginia (12/20/2022)
	1.000	(4-4)	Norchad Omier vs Virginia (12/20/2022)
	1.000	(4-4) (2-2)	Wooga Poplar vs Saint Francis (PA) (12/17/2022)
	1.000	(3-3)	Bensley Joseph at Louisville (12/04/2022)
	1.000	(3-3)	Jordan Miller vs Maryland (N) (11/20/2022)
PEROUNDS	1.000	(3-3)	Isaiah Wong vs Florida A&M (11/15/2022)
REBOUNDS	16		Norchad Omier vs Syracuse (01/16/2023)
ACCIETE	15		Norchad Omier vs Lafayette (11/07/2022)
ASSISTS	10		Isaiah Wong vs Saint Francis (PA) (12/17/2022)
	8		Isaiah Wong vs NC State (12/10/2022)
STEALS	6		Wooga Poplar at Georgia Tech (01/04/2023)
	4		Isaiah Wong at Georgia Tech (01/04/2023)
	4		Norchad Omier vs St. Francis Brooklyn (11/23/2022)
			Isaiah Wong vs St. Francis Brooklyn (11/23/2022)
	4		
BLOCKED SHOTS			Norchad Omier at NC State (01/14/2023)
	4 4 4		Norchad Omier at NC State (01/14/2023) Norchad Omier vs Virginia (12/20/2022)
BLOCKED SHOTS TURNOVERS	4		Norchad Omier at NC State (01/14/2023)



## 2022-23 Miami (FL) Men's Basketball Player Highs Analysis All games

Page 2/4 as of Jan 25, 2023

Miami	(FL) -	Individual	Game Highs	
-------	--------	------------	------------	--

FOULS	5	Jordan Miller at Duke (01/21/2023)
	5	Norchad Omier at Georgia Tech (01/04/2023)
	5	Norchad Omier vs Virginia (12/20/2022)
	5	Norchad Omier at UCF (11/27/2022)

#### Individual Double-Doubles (as of Jan 24, 2023) All games

Jordan Miller	17 pts, 10 reb; RUTGERS, 11/30/22
Norchad Omier	11 pts, 15 reb; LAFAYETTE, 11/07/22
Norchad Omier	19 pts, 12 reb; vs Providence, 11/19/22
Norchad Omier	13 pts, 10 reb; ST. FRANCIS BROOKLYN, 11/23/22
Norchad Omier	10 pts, 13 reb; at UCF, 11/27/22
Norchad Omier	17 pts, 12 reb; CORNELL, 12/07/22
Norchad Omier	11 pts, 11 reb; NC STATE, 12/10/22
Norchad Omier	13 pts, 13 reb; BOSTON COLLEGE, 01/11/23
Norchad Omier	13 pts, 13 reb; at NC State, 01/14/23
Norchad Omier	16 pts, 16 reb; SYRACUSE, 01/16/23
Norchad Omier	12 pts, 11 reb; at Florida St., 01/24/23
Isaiah Wong	22 pts, 10 ast; SAINT FRANCIS (PA), 12/17/22



## 2022-23 Miami (FL) Men's Basketball Season Schedule/Results & Leaders All games

### **Game Records**

Record	Overall	Home	Away	Neutral
ALL GAMES	16-4	11-0	4-3	1-1
CONFERENCE	7-3	4-0	3-3	0-0
NON-CONFERENCE	9-1	7-0	1-0	1-1

Date	Opponent		Score	Att.	High Points	High Rebounds
11/07/2022	Lafayette	W	67-54	4789	(16) WONG, Isaiah	(15) OMIER, Norchad
					(16) PACK, Nijel	
11/11/2022	UNC Greensboro	W	79-65	4831	(19) MILLER, Jordan	(11) OMIER, Norchad
11/15/2022	Florida A&M	W	87-61	4339	(21) OMIER, Norchad	(9) MILLER, Jordan
11/19/2022	vs Providence	W	74-64	8756	(19) OMIER, Norchad	(12) OMIER, Norchad
11/20/2022	vs Maryland	L	70-88	5022	(22) WONG, Isaiah	(6) OMIER, Norchad
11/23/2022	St. Francis Brooklyn	W	79-56	3612	(23) PACK, Nijel	(10) OMIER, Norchad
11/27/2022	at UCF	W	66-64	5354	(16) PACK, Nijel	(13) OMIER, Norchad
11/30/2022	Rutgers	W	68-61	5668	(17) MILLER, Jordan	(10) MILLER, Jordan
					(17) OMIER, Norchad	
12/04/2022	at Louisville	W	80-53	11811	(14) MILLER, Jordan	(5) WONG, Isaiah
						(5) WALKER, Anthony
						(5) POPLAR, Wooga
12/07/2022	Cornell	W	107-105	4235	(36) WONG, Isaiah	(12) OMIER, Norchad
12/10/2022	NC State	W	80-73	4880	(25) MILLER, Jordan	(11) OMIER, Norchad
12/17/2022	Saint Francis (PA)	W	91-76	4029	(22) WONG, Isaiah	(9) OMIER, Norchad
12/20/2022	Virginia	W	66-64	7257	(24) WONG, Isaiah	(8) OMIER, Norchad
12/30/2022	at Notre Dame	W	76-65	6105	(21) PACK, Nijel	(8) MILLER, Jordan
01/04/2023	at Georgia Tech	L	70-76	4203	(17) MILLER, Jordan	(8) OMIER, Norchad
					(17) OMIER, Norchad	
01/11/2023	Boston College	W	88-72	4353	(22) WONG, Isaiah	(13) OMIER, Norchad
01/14/2023	at NC State	Lot	81-83	16819	(25) WONG, Isaiah	(13) OMIER, Norchad
01/16/2023	Syracuse	W	82-78	6765	(16) BEVERLY, Harlond	(16) OMIER, Norchad
					(16) OMIER, Norchad	
01/21/2023	at Duke	L	66-68	9314	(19) MILLER, Jordan	(14) OMIER, Norchad
01/24/2023	at Florida St.	W	86-63	9182	(18) WONG, Isaiah	(11) OMIER, Norchad
					(18) PACK, Nijel	

## **Attendance Summary**

	Games	Attend	Avg/Game
Home	11	54758	4978
Away	7	62788	8970
Neutral	2	13778	6889
Total	20	131324	6566



### 2022-23 Miami (FL) Men's Basketball Combined Team Statistics In Conference games

Page 1/1 as of Jan 25, 2023

Game Records					Score by Periods				
Record	Overall	Home	Away	Neutral	Team	1st	2nd	ОТ	тот
ALL GAMES	7-3	4-0	3-3	0-0	Miami (FL)	381	386	0	775
CONFERENCE	7-3	4-0	3-3	0-0	- ( )			0	115
NON-CONFERENCE	0-0	0-0	0-0	0-0	Opponents	339	346	10	695

#### **Team Box Score**

	Disver				Tota	al	3-Poir	nt	F-Thre	w	Rebounds											
NO.	Player	GP-GS	MIN	AVG	FG-FGA	FG%	3FG-3FGA	3FG%	FT-FTA	FT%	OFF	DEF	тот	AVG	PF	DQ	Α	то	BLK	STL	PTS	AVG
2	WONG, Isaiah	10-10	316:07	31.6	46-100	.460	17-45	.378	49-57	.860	9	39	48	4.8	21	0	29	16	1	10	158	15.8
11	MILLER, Jordan	10-10	343:09	34.3	56-106	.528	11-26	.423	32-40	.800	22	28	50	5.0	17	1	29	9	3	9	155	15.5
15	OMIER, Norchad	10-10	292:15	29.2	53-96	.552	0-4	.000	25-36	.694	33	72	105	10.5	34	2	10	21	17	10	131	13.1
24	PACK, Nijel	10-10	309:52	31.0	44-106	.415	28-65	.431	9-10	.900	7	19	26	2.6	12	0	25	19	2	9	125	12.5
55	POPLAR, Wooga	10-10	200:23	20.0	23-54	.426	7-23	.304	7-9	.778	2	34	36	3.6	18	0	13	10	2	17	60	6.0
5	BEVERLY, Harlond	10-0	142:44	14.3	18-32	.563	3-11	.273	13-14	.929	1	13	14	1.4	6	0	17	13	0	8	52	5.2
4	JOSEPH, Bensley	10-0	221:37	22.2	12-47	.255	6-25	.240	5-9	.556	5	16	21	2.1	15	0	19	12	4	3	35	3.5
1	WALKER, Anthony	10-0	98:34	9.9	13-25	.520	2-6	.333	4-9	.444	6	13	19	1.9	10	0	3	2	2	4	32	3.2
3	WATSON, Christian	4-0	18:59	4.7	3-11	.273	1-4	.250	0-1	.000	2	1	3	0.8	0	0	1	1	0	0	7	1.8
0	CASEY, AJ	8-0	54:50	6.9	4-7	.571	0-2	.000	4-6	.667	3	10	13	1.6	6	0	1	3	2	0	12	1.5
12	AIRE, Favour	5-0	17:60	3.6	2-5	.400	0-0	.000	2-3	.667	3	2	5	1.0	7	0	0	1	1	0	6	1.2
13	ROBINSON, Jakai	2-0	06:32	3.3	1-1	1.000	0-0	.000	0-0	.000	0	0	0	0.0	0	0	0	1	1	0	2	1.0
10	GKOGKOS, Filippos	1-0	01:58	2.0	0-0	.000	0-0	.000	0-0	.000	0	0	0	0.0	0	0	0	0	0	0	0	0.0
Теа	m										12	13	25					6				
Tot	al	10	2025		275-590	.466	75-211	.355	150-194	.773	105	260	365	36.5	146	3	147	114	35	70	775	77.5
Op	ponents	10	2025		263-628	.419	62-207	.300	107-147	.728	118	225	343	34.3	156	2	143	111	36	59	695	69.5

#### **Team Statistics**

	UM	OPP
Scoring	775	695
Points per game	77.5	69.5
Scoring margin	+8.0	-
Field goals-att	275-590	263-628
Field goal pct	.466	.419
3 point fg-att	75-211	62-207
3-point FG pct	.355	.300
3-pt FG made per game	7.5	6.2
Free throws-att	150-194	107-147
Free throw pct	.773	.728
F-Throws made per game	15.0	10.7
Rebounds	365	343
Rebounds per game	36.5	34.3
Rebounding margin	+2.2	-
Assists	147	143
Assists per game	14.7	14.3
Turnovers	114	111
Turnovers per game	11.4	11.1
Turnover margin	-0.3	-
Assist/turnover ratio	1.3	1.3
Steals	70	59
Steals per game	7.0	5.9
Blocks	35	36
Blocks per game	3.5	3.6
Winning streak	1	-
Home win streak	4	-
Attendance	23255	57434
Home games-Avg/Game	4-5814	6-9572
Neutral site-Avg/Game	-	0-0

<b>Team Results</b>				
Date	Opponent		Score	Att.
12/04/2022	at Louisville	W	80-53	11811
12/10/2022	NC State	W	80-73	4880
12/20/2022	Virginia	W	66-64	7257
12/30/2022	at Notre Dame	W	76-65	6105
01/04/2023	at Georgia Tech	L	70-76	4203
01/11/2023	Boston College	W	88-72	4353
01/14/2023	at NC State	Lot	81-83	16819
01/16/2023	Syracuse	W	82-78	6765
01/21/2023	at Duke	L	66-68	9314
01/24/2023	at Florida St.	W	86-63	9182



### 2022-23 Miami (FL) Men's Basketball Combined Team Statistics All games

Page 1/1 as of Jan 25, 2023

Game Records					Score by Periods				
Record	Overall	Home	Away	Neutral	Team	1st	2nd	ОТ	тот
ALL GAMES	16-4	11-0	4-3	1-1	Miami (FL)	761	794	0	-
CONFERENCE	7-3	4-0	3-3	0-0			-	0	1563
NON-CONFERENCE	9-1	7-0	1-0	1-1	Opponents	678	701	10	1389

#### Team Box Score

	Disusa				Tota	1	3-Poi	nt	F-Thre	ow		Rebo	ounds									
NO.	Player	GP-GS	MIN	AVG	FG-FGA	FG%	3FG-3FGA	3FG%	FT-FTA	FT%	OFF	DEF	тот	AVG	PF	DQ	Α	то	BLK	STL	PTS	AVG
2	WONG, Isaiah	20-20	661:26	33.1	104-230	.452	35-95	.368	83-100	.830	18	74	92	4.6	41	0	73	36	11	30	326	16.3
11	MILLER, Jordan	20-20	681:50	34.1	113-212	.533	22-60	.367	49-61	.803	44	70	114	5.7	34	1	46	23	7	24	297	14.9
15	OMIER, Norchad	20-20	585:01	29.3	108-181	.597	1-9	.111	56-80	.700	80	129	209	10.5	65	3	25	44	29	21	273	13.7
24	PACK, Nijel	19-19	585:09	30.8	86-208	.413	45-115	.391	16-19	.842	13	34	47	2.5	29	0	48	33	3	16	233	12.3
55	POPLAR, Wooga	20-20	426:29	21.3	56-119	.471	16-49	.327	21-25	.840	7	50	57	2.9	39	0	25	25	5	30	149	7.5
4	JOSEPH, Bensley	20-1	452:37	22.6	36-90	.400	20-53	.377	15-23	.652	8	38	46	2.3	36	0	48	27	8	12	107	5.4
5	BEVERLY, Harlond	20-0	236:30	11.8	24-52	.462	7-23	.304	14-16	.875	1	19	20	1.0	9	0	25	18	1	11	69	3.5
1	WALKER, Anthony	20-0	188:15	9.4	24-57	.421	2-15	.133	8-13	.615	10	18	28	1.4	16	0	3	8	3	6	58	2.9
3	WATSON, Christian	9-0	32:09	3.6	6-17	.353	3-7	.429	2-5	.400	2	3	5	0.6	2	0	1	1	0	0	17	1.9
0	CASEY, AJ	17-0	122:13	7.2	7-16	.438	1-6	.167	8-12	.667	8	16	24	1.4	12	0	3	3	5	0	23	1.4
12	AIRE, Favour	11-0	33:53	3.1	3-6	.500	0-0	.000	3-7	.429	4	4	8	0.7	12	0	0	3	2	2	9	0.8
13	ROBINSON, Jakai	6-0	15:21	2.6	1-1	1.000	0-0	.000	0-0	.000	0	0	0	0.0	0	0	1	1	1	0	2	0.3
10	GKOGKOS, Filippos	1-0	01:58	2.0	0-0	.000	0-0	.000	0-0	.000	0	0	0	0.0	0	0	0	0	0	0	0	0.0
23	JOVANOVICH, Danilo	1-0	02:08	2.1	0-0	.000	0-0	.000	0-0	.000	0	0	0	0.0	0	0	0	0	0	0	0	0.0
Tea	im										26	29	55					9				
Tot	tal	20	4025		568-1189	.478	152-432	.352	275-361	.762	221	484	705	35.3	295	4	298	231	75	152	1563	78.2
Op	ponents	20	4025		519-1207	.430	135-429	.315	216-299	.722	231	436	667	33.4	300	3	280	255	57	121	1389	69.5

#### **Team Statistics**

	UM	OPP
Scoring	1563	1389
Points per game	78.2	69.5
Scoring margin	+8.7	-
Field goals-att	568-1189	519-1207
Field goal pct	.478	.430
3 point fg-att	152-432	135-429
3-point FG pct	.352	.315
3-pt FG made per game	7.6	6.8
Free throws-att	275-361	216-299
Free throw pct	.762	.722
F-Throws made per game	13.8	10.8
Rebounds	705	667
Rebounds per game	35.3	33.4
Rebounding margin	+1.9	-
Assists	298	280
Assists per game	14.9	14.0
Turnovers	231	255
Turnovers per game	11.6	12.8
Turnover margin	+1.2	-
Assist/turnover ratio	1.3	1.1
Steals	152	121
Steals per game	7.6	6.1
Blocks	75	57
Blocks per game	3.8	2.9
Winning streak	1	-
Home win streak	11	-
Attendance	54758	62788
Home games-Avg/Game	11-4978	7-8970
Neutral site-Avg/Game	-	2-6889

Date	Opponent		Score	Att.
11/07/2022	Lafayette	W	67-54	4789
11/11/2022	UNC Greensboro	W	79-65	4831
11/15/2022	Florida A&M	W	87-61	4339
11/19/2022	vs Providence	w	74-64	8756
11/20/2022	vs Maryland	L	70-88	5022
11/23/2022	St. Francis Brooklyn	W	79-56	3612
11/27/2022	at UCF	w	66-64	5354
11/30/2022	Rutgers	W	68-61	5668
12/04/2022	at Louisville	W	80-53	11811
12/07/2022	Cornell	W	107-105	4235
12/10/2022	NC State	W	80-73	4880
12/17/2022	Saint Francis (PA)	w	91-76	4029
12/20/2022	Virginia	w	66-64	7257
12/30/2022	at Notre Dame	w	76-65	6105
01/04/2023	at Georgia Tech	L	70-76	4203
01/11/2023	Boston College	W	88-72	4353
01/14/2023	at NC State	Lot	81-83	16819
01/16/2023	Syracuse	w	82-78	6765
01/21/2023	at Duke	L	66-68	9314
01/24/2023	at Florida St.	W	86-63	9182