

# NC STATE OMEN'S HOOP

**#GoPack** (WolfpackWomen **™@PackWomensBball O**packwomensbball

1,011 ALL-TIME WINS • 27 NCAA TOURNAMENTS • 6 ACC REGULAR-SEASON TITLES • 7 ACC TOURNAMENT TITLES

### **#20/18 NC STATE**

Overall: 13-5

ACC: 3-4 | Non-Conference: 10-1 Home: 8-2 | Away: 3-3 | Neutral: 2-0

Date	Opponent	Time/Result
11/7	QUINNIPIAC	W, 82-45
11/10	ELON	W, 89-55
11/13	MOUNT ST. MARY'S	W, 86-38
11/16	CHARLOTTE	W, 96-48
11/20	at #5/3 UConn	L, 69-91
11/24	vs. Vanderbilt %	W, 82-73
11/25	vs. West Virginia %	W, 78-40
12/1	at #10/10 Iowa	W, 94-81
12/5	at Georgia	W, 65-54
12/11	USF	W, 65-57
12/15	DAVIDSON	W, 81-47
12/18	CLEMSON *	W, 77-59
12/29	DUKE *	L, 58-72
1/1	at Syracuse *	W, 56-54
1/5	BOSTON COLLEGE *	L, 71-79
1/8	VIRGINIA *	W, 87-62
1/12	at Florida State *	L, 72-91
1/15	at #22/22 North Carolina *	L, 47-56
1/19	MIAMI *	6 PM
1/22	at Louisville *	1 PM
1/29	NOTRE DAME *	3 PM
5/5	at Georgia Tech *	8 PM
2/6	VIRGINIA TECH * (Play4Kay)	6 PM
2/9	at Wake Forest *	8 PM
2/12	at Virginia *	12 PM
2/16	NORTH CAROLINA *	8 PM
2/19	at Virginia Tech *	4 PM
2/23	at Duke *	8 PM
2/26	PITT *	2 PM
3/1 - 3/5	ACC Women's Basketball Tourname	ent ^ TBD

All times (ET) are subject to change

ALL CAPS : home games

- \* · ACC contest
- % : Cancun Challenge (Cancun, Mexico)
- ^ : ACC Tournament (Greensboro Coliseum)

Rankings: AP/USA Today at time of competition

### **MEDIA INFORMATION**

### **ACC NETWORK**

Play-by-Play	Jenn Hildreth
Analyst	Debbie Antonelli

### RADIO (WKNC 88.1 FM)

Play-by-Play	Andrew Sanders
Analyst	Ernie Myers

### NC STATE ATHLETICS COMMUNICATIONS

Matti Smith - Director of Communications Cell Phone: 919-880-3413 Email: mmsmith9@ncsu.edu

### **#20/18 NC STATE** WOLFPACK



### Head Coach: Wes Moore

Record at NC State: 235-74 Career Record: 793-243 Career ACC Record: 109-44 2022-23 Record: 13-5 (3-4 ACC)

# **GAME 19**

Date	Thursday, Jan. 19, 2023
Time (EST)	6 PM
City	Raleigh, N.C.
Arena	Reynolds Coliseum (5,500)
Radio	WKNC 88.1 FM
TV	ACC Network

### MIAMI HURRICANES

Head Coach: Katie Meier



Record at Miami: 333-217 Career Record: 409-262 Career ACC Record: 141-134 2022-23 Record: 12-6 (5-2 ACC)

### **PACK FACTS**

### A WIN ON THURSDAY WOULD

- Be the 1,012th win in program history (1,011-483)
- · Be head coach Wes Moore's 794th career win (793-243)
- · Be Moore's 236th win at NC State (235-74)
- Extend NC State's winning streak over Miami to six games

### **NOTING THE WOLFPACK (13-5, 3-4 ACC)**

- NC State checked in at No. 20 in Monday's release of the AP Top 25. It marks the Pack's first time being outside of the top 15 since it was No. 13 on Dec. 2, 2019.
- · The Wolfpack ranks in the top 30 nationally in fewest fouls per game (10th - 13.1), blocks per game (20th - 5.0) and rebounds per game (28th - 42.4).
- · Diamond Johnson is the only Wolfpack player averaging double figures in scoring with her mark of 13.3 points per game.
- NC State has four players averaging 9+ points per game and seven players averaging 7+ points per game. All of those women are shooting 37+ percent from the field this season. The Pack is one of five programs nationally (Baylor, Michigan State, SFA, Texas) that has seven players with those marks.
- · River Baldwin, who is averaging 6.4 points this season, leads the team in rebounding average with 5.2 in 15.2 minutes per game coming off the bench.
- · Johnson has compiled a team-best three-point shooting percentage of .429 to rank 34th nationally in the category. She's shot 50+ percent from distance in eight games this season and attempted

at least three triples in each.

- In its 13 wins in 2022-23, NC State has scored 70+ points in 10 of those contests and limited its opponents to 60 or fewer points in the same number games. The Pack has held its opponents to single digits in 17 quarters played this year.
- · The Pack has lost four of its last six games and is looking to avoid its first three-game losing streak since the early stages of conference play in 2017-18.
- · NC State has defeated one ranked opponent in No. 10 Iowa. The Pack's tally in the 94-81 victory at Carver-Hawkeye Arena marked the most points it's scored in a road win since January 1996.
- The Wolfpack's largest margins of victory this season have been two 48-point wins against Mount St. Mary's and Charlotte. Its largest ACC margin of victory was Sunday's 25-point win over Virginia.
- · The Wolfpack played six of seven games at home from Dec. 11 through Jan. 8, including playing four of its nine home ACC games before the start of the spring semester. NC State does not have back-to-back home ACC games for the remainder of the season.

### **ACC ACTION**

- NC State is below .500 in ACC play for the first time since the early phases of league action in 2017-18. That season, the Pack started out 1-3 in the ACC before going on a six-game winning streak from Jan. 10, 2018 through Feb. 4, 2018.
- · Diamond Johnson (11.8) is also the only player averaging double figures in ACC action. Both Camille Hobby and Saniya Rivers average

### POSSIBLE STARTERS (based on previous game)

### **Diamond Johnson** Jr. • G • 5-5

- PPG APG FG% 13.3 3.6 461

**Jada Boyd** 

- MPG 27.3
- **Ū** Sr. F 6-2 PPG MPG RPG FG%
- 4.8
- · Season-high 20 points against BC, the second 20+ point game of her career; ranked second on team in scoring average · Also team scoring leader in season opener (14), vs. Charlotte (15) and vs. UVA (13); eight games in double figures this year · Balanced outing vs. Commodores at Cancun Challenge with season-high seven rebounds and career high-tying four assists

- **Jakia Brown-Turner** Sr. • W • 6-0
- PPG APG FG% 93 21 .377 26.5
- **Madison Haves** Jr. • G • 6-0
- FG% PPG RPG MPG 7.8 3.8 .456
- **Camille Hobby** Sr. • C • 6-3 RPG
- PPG FG% 9.2 4.7 .511 22.1

- · ACC Sixth Player of Year in 2020-21 and was named to 2022 All-ACC Tournament Team; 40 career games in double figures · 110 games played; Pack's only returning starter with 109 career starts; hit 1,000 career points on Nov. 13 vs. The Mount
- · Led team with season-high 18 points vs. Vanderbilt; shot 3-of-4 from distance and also dished out season-high six assists

· Leads team in scoring and assists in 2022-23; has scored in double figures in team-best 11 of 14 games played this year

• Team-best 42.9 percent (33-of-77) from distance while averaging 2.4 threes per game; hit multiple triples in 12 outings

 $\cdot$  10th career 20+ point game with season-high 22 at Iowa; 13 points in fourth quarter alone; knocked down pair of threes

· Back-to-back 16-point games at Cancun Challenge; also set career highs in rebounds (9) and assists (7) versus Vanderbilt

· 2022 ACC Sixth Player of Year after ranking second on team in scoring (10.8); NC State-high scoring is 24 points on 11/7/21

· Made return to court Dec. 29 vs. Duke after missing four games due to injury; returned to starting lineup Jan. 1 at Syracuse

- 10+ points in total of nine games, most recently scoring team-leading 14 at rival UNC, to rank third on the team in scoring
- Shot 40+ percent FG and 33+3FG every season of career; ranks tied for 11th in program history in threes made with 142 · Hit double figures scoring in 16 outings last year, highlighted by season-high 20 points in team's Elite Eight game vs. UConn
- Career-high 20 points in ACC opener vs. Clemson; hit team-leading four threes to also set career mark in that category
- Blocked career-high seven shots in win over Virginia to rank second in program history; most for Wolfpack player since 2011 • First career double-double vs. Mount St. Mary's (11 pts, 10 rebs); also 10+ points against Elon (11), UConn (10), Charlotte (15)
- · Made first NC State start in season opener; balanced night with nine points, five rebounds and a pair of assists
- · Marked first of five total nine-point outings she's posted this season; finished with 9+ points in 11 of 18 games this year
- · Led team in scoring for first time this season with 12 points at Syracuse; only double-figure scorer for the Wolfpack in win • First home start on Nov. 7; scored 10+ points in 10 games on the year (single-season best); scored in double figures in four
- games in a row against Iowa (10), Georgia (10), USF (10) and Davidson (14) for the best such streak of career Came close to first career double-double against West Virginia; finished with eight points and career high-tying nine boards
- First career start at VT (Jan. 28, 2021); scored team-leading/career-high 19 points and finished nine rebounds; shot 9-of-14

### **NC STATE QUICK NOTES**

### **TEAM HISTORY**

First Season	1974-75
Arena	Reynolds Coliseum
Capacity	5,500
All-Time Record	1,011-483 (.677)
All-Time ACC Record	416-251 (.624)
NCAA Appearances	27 (last in 2022)
NCAA Tournament Record	29-27 (.518)
ACC Regular-Season Titles6	(1978, 80, 83, 85, 90, 2022)
ACC Tournament Titles7 (19	980, 85, 87, 91, 2020, 21, 22)
ACC Tournament Record	57-38 (.600)

### **MEDIA RELATIONS**

Basketball Contact	Matti Smith
Cell Phone	919-880-3413
E-mail	mmsmith9@ncsu.edu

### **TEAM INFORMATION**

2021-22 Overall Record	32-4
2021-22 ACC Record	17-1
2021-22 Conference Finish	lst
2022 ACC Tournament	3-0 (Champions)
2022 Postseason	3-1 (NCAA Elite Eight)
Starters Returning/Lost	1/4
Players Returning/Lost	7/7
Newcomers	3 (3 transfers)

### **UNIVERSITY INFORMATION**

Location	Raleigh, N.C.
Founded	1887
Enrollment	36,700+
Nickname	Wolfpack
Colors	Red (PMS 186) and White
Conference	Atlantic Coast
Home Court	Reynolds Coliseum
Chancellor	Dr. Randy Woodson
Athletic Director	Boo Corrigan
Basketball Administrator	Stephanie Menio
Athletic Department Phone	(919) 515-2101
Athletics Web Site	GoPack.com

### 2022-23 COACHING STAFF

Head Coach Wes Moore (10th season at NC State)				
Johnso	n University, 1984			
Career Coaching Record	793-243 (.765)			
Record at NC State	235-74 (.761)			
Overall ACC Record	109-44 (.712)			
Overall ACC Tournament Record	14-6			
NCAA Tournament Record at NC State	10-6			
Associate Head Coach	Nikki West			
	Clemson, 2000			
Assistant Coach	Brittany Morris			
	Seton Hall, 2013			
Assistant Coach	Ashley Williams			
	NC State, 2017			
Executive Director of Operations	Rachel Stockdale			
	NC State, 2006			
Director of Operations	Houston Fancher			
Director of Scouting and Video Ops	Brandon Miller			
Basketball Office Phone	919-515-2880			

# NC STATE WOMEN'S BASKETBALL 2022-23 NUMERICAL ROSTER

NO.	NAME	HT.	POS.	YR.	HOMETOWN/LAST SCHOOL
1	River Baldwin	6-5	C	Gr.	Andalusia, Ala. / Florida State
5	Mimi Collins	6-3	F	Gr.	Slidell, La. / Maryland
3	Diamond Johnson	5-5	G	So.	Philadelphia, Pa. / Rutgers
5	Jada Boyd	6-2	F	Sr.	Petersburg, Va. / Appomattox Regional Gov. School
10	Aziaha James	5-9	G	So.	Virginia Beach, Va. / Princess Anne
11	Jakia Brown-Turner	6-0	W	Sr.	Oxon Hill, Md. / Bishop McNamara
21	Madison Hayes	6-0	G	Jr.	Chattanooga, Tenn. / Mississippi St.
55	Saniya Rivers	6-1	G	So.	Wilmington, N.C. / South Carolina
23	Jessica Timmons	5-8	G	So.	Charlotte, N.C. / North Mecklenburg
41	Camille Hobby	6-3	C	Sr.	Jacksonville, Fla. / Nease

### **COACHING STAFF**

**Head Coach**: Wes Moore (Johnson University, 1984. 10th season at NC State)

Associate Coach: Nikki West (Clemson, 'OO. 8th overall season at NC State, 3rd in a row)

Assistant Coach: Brittany Morris (Seton Hall, '13. 2nd season at NC State)
Assistant Coach: Ashley Williams (NC State '17. 1st season at NC State)

Executive Director of Ops: Rachel Stockdale (NC State '06. 10th season at NC State)

Director of Ops/Player Development: Houston Fancher (MTSU, '88. 5th season at NC State)

Director of Scouting/Video Operations: Brandon Miller (High Point, '04. 6th season at NC State)

**Graduate Manager**: Jalen Latta (NC State, '21. 2nd season at NC State)

**Athletic Trainer**: Brittany Blunt

Strength & Conditioning: Felipe Lopes

### PRONUNCIATION GUIDE

Jada Boyd JAY-duh
Jakia Brown-Turner Juh-KEY-uh
Mimi Collins ME-ME

Aziaha James uh-ZEYE (rhymes with eye)-uh
Saniya Rivers suh-NEYE (rhymes with eye)-uh

### LAST MEETING - NC State vs. Miami

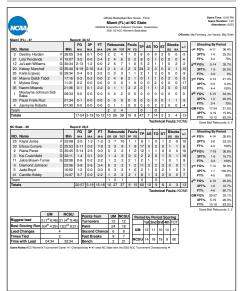
GREENSBORO, N.C. - NC State women's hoops won its thirdstraight ACC Tournament championship, defeating seventhseeded Miami 60-47 at the Greensboro Coliseum on Sunday.

Elissa Cunane led the team with 17 points, and Raina Perez (12 points) and Diamond Johnson (11 points) joined her in double figures. Kayla Jones pitched in a team-leading 10 rebounds in the game. Cunane was named ACC Tournament MVP for the second year in a row after averaging 17.3 points, 9.7 rebounds and 52.8 percent shooting (19-of-36). Jada Boyd (First Team) and Jakia Brown-Turner (Second Team) also earned All-Tournament Team nods for the first time in their careers.

The Wolfpack scored the last 10 points of the first half to shift momentum and the lead in its favor. NC State went into the break up 32-23, with that 10-0 Pack run capped off by a pull-up three by Perez that beat the halftime buzzer.

NC State went on to hold Miami to just 3-of-14 (.214) shooting in the third quarter to build up a double-digit lead. The Hurricanes went without a field goal (0-of-9) from 8:26 to :16 in the period. The Wolfpack, meanwhile, shot 50 percent in the third quarter and took advantage of another nine unanswered points to lead by 18 (51-33) through 30 minutes.

Johnson hit a three to close the third quarter and another to open the fourth quarter to push NC State's lead to over 20, and Miami never got closer than 11 in the fourth quarter.



SERIES HISTORY							
NC State leads 15-11							
1/6/81	Н	W, 97-50	2/20/20	А	W, 50-48		
11/26/83	Н	W, 60-54	12/20/20	Н	W, 78-47		
12/19/99	Α	W, 80-60	1/9/22	Α	W, 76-64		
1/20/05	Н	W, 73-59	3/6/22	ACCT	W, 60-47		
2/14/05	Α	W, 71-68					
1/26/06	Н	W, 83-77					
2/24/07	Α	W, 77-53					
2/14/08	Н	W, 51-45					
1/22/09	Α	L, 60-72					
2/14/10	Н	W, 66-64					
1/27/11	Α	L, 85-93					
3/4/11	ACCT	L, 85-93					
1/5/12	Α	L, 68-78					
2/16/12	Н	L, 61-73					
12/20/12	Α	L, 53-79					
2/21/13	Н	L, 55-59					
1/19/14	Α	L, 55-59					
2/19/15	Н	W, 68-55					
12/30/15	Α	L, 44-73					
1/5/17	Н	L, 64-67					
2/8/18	Α	L, 48-52					
3/3/19	Н	W, 70-68					

#### NC STATE VS. MIAMI I TALE OF THE TAPE NC STATE (NAT'L RANK) **CATEGORY** MIAMI (NAT'L RANK) 75.3 (44) POINTS PER GAME 74.4 (51) 61.2 (111) OPPONENT POINTS PER GAME 62.2 (137) .449 (42) FIELD GOAL PERCENTAGE .440 (61) .365 (43) OPPONENT FIELD GOAL PERCENTAGE .407 (219) .350 (47) THREE-POINT FIELD GOAL PERCENTAGE .316 (157) .283 (67) OPPONENT THREE-POINT FIELD GOAL PERCENTAGE .302 (147) .700 (182) FREE THROW PERCENTAGE .717 (136) 42.4 (28) **REBOUND AVERAGE** 39.1 (97) +7.7 (34) REBOUNDING MARGIN +6.7 (47) 14.0 (127) **ASSISTS PER GAME** 15.7 (58) +1.3 (137) TURNOVER MARGIN +3.2 (68)

9.3 points per game.

- Nine of 10 players are averaging 6+ points per game in league action.
- Rivers has racked up a team-best 42 rebounds in ACC play to average 6.0 per game. She has had six or more boards in five of seven ACC games.
- After averaging 17.8 turnovers in its first five ACC games of the year, NC State turned the ball over a program history-low four times in its Feb. 12 loss at Florida State, its second time in the last two seasons with just four turnovers. That ties with six other teams as the fewest turnovers in a game by any squad this season.
- The Wolfpack has collected 32 regular-season conference wins since the start of 2020-21 and has won those outings by a conference-best average of 17.2 points.
- NC State has not lost to an ACC opponent by 20+ points since falling by 30 at Louisville on Feb. 28, 2019.
- NC State has won the ACC Tournament three years in a row (2020, 2021, 2022) and swept the titles with the addition of the regularseason crown last season.
- Each of the previous two seasons (2019-20, 2020-21), NC State finished as runner-up following the regular season before going on to win the conference tournament.
- The Wolfpack was picked to finish third in the ACC behind Louisville and Virginia Tech. NC State has been selected to finish in the top three in the league four seasons in a row and has successfully finished in the top four in the league (tiebreakers included) every year since 2016-17.

### **SERIES HISTORY (NC State leads 15-11)**

- Thursday's game marks the 27th meeting between NC State and North Carolina. The teams met for the first time during the 1980-81 campaign and have faced off at least once a year since the 2004-05 season.
- The Wolfpack is on a five-game winning streak over the Hurricanes. Two of the games in that streak were played on NC State's home court.
- The Pack is 9-3 against Miami when playing in Raleigh.
- The last time NC State hosted Miami (Dec. 20, 2020), the Wolfpack won by 31 points (78-47).
- The Pack is 6-4 against Miami in the Moore era.
- NC State and Miami faced off twice last season, once during the regular season in Coral Gables and once in the ACC Tournament championship game. The Wolfpack beat the Hurricanes by a 60-47 score in the Greensboro Coliseum to claim its thirdstraight tournament crown.

### **ALPHA WOLVES**

- Madison Hayes blocked seven shots in the first half alone of the Jan. 8 win over Virginia. That number is good for second in a single game in program history (program record is eight) and the most in an outing for a Wolfpack player since 2011.
- Hayes is among 10 players this season who have blocked 7+ shots in a game and is the only ACC player.
- Saniya Rivers flirted with a triple-double against Boston College, finishing with 12 points, eight rebounds and eight steals.

- The sophomore guard's eight steals marked the most for a member of the Pack since Nov. 24, 1998. Rivers became just the 10th player in team history with 8+ steals in a single game.
- Rivers and Jakia Brown-Turner each snagged four steals in the Pack's comeback win at Syracuse. It marked the first time since the team's Sweet 16 win last year and the fourth time in the Wes Moore era that two Wolfpack players have had 4+ steals in the same game.
- Aziaha James has posted two 19-point games this season (Mount St. Mary's, Davidson) for new career highs in scoring. In those games, James shot a combined 13-15 (.867) from the field and most recently shot a career-best 5-of-6 from distance against Davidson. That three-point percentage ranks tied for fourth in the single-game program records.
- Rivers posted career highs in points (22), assists (5) and steals (4) against Iowa to lead the team in all three of those categories.
   She was just the third Wolfpack player in the last 10 years to have a 20+ point/5+ assist/4+ steal outing, and her 81.8 percent shooting mark was over 30 percent better than the next highest clip among those players.
- Johnson has knocked down multiple three pointers in all but two games played this year. From Nov. 13 through Nov. 25, she had five-straight games with 3+ triples for an average of 3.4 per game during that span.
- Both James and Johnson have notched a seven-assist game this season, the most by a Wolfpack player in 2022-23.
- Jada Boyd has missed just two free throws in 35 attempts this season for a team-best .943 percentage. She is one of just five players nationally with a 94+ percent free-throw mark and at least 35 attempts.

### **BALANCING ACT**

- All 10 players have posted a double-figure scoring outing this season.
- Nine players have led or tied for the team lead in scoring in at least one of the Pack's 18 outings this season. Jada Boyd and Diamond Johnson each have a team-best four games as the leading scorer.
- The Pack has gone to all available members of its roster in every game this season. Through 18 games, no player averages more than 27.3 minutes per game, and every player averages at least 9.6 minutes a game.
- Nine NC State players are averaging at least 5 shots per game this season. The Wolfpack is one of just three programs in the nation, and the only Power Five program, with that kind of balance in its shot takers.
- Camille Hobby (.511) and River Baldwin (.505) are operating at clips of better than 50 percent.
- Nine different players have knocked down threes for the Wolfpack, led by a total of 33 on the year by Johnson (2.4 per game).
- In the Pack's Dec. 1 win at Iowa, Saniya Rivers and Diamond Johnson both surpassed the 20-point mark. It was the first time the Pack has had two 20+ point scorers in one game since Feb. 21, 2021.

# WOLFPACK WES TOP NC STATE PERFORMANCES IN THE WES MOORE ERA (2013-14 TO PRESENT)

MOST POINTS SCORED: 108 vs. NC Central, 11/29/20	W, 108-70
MOST FIELD GOALS MADE: 42 vs. Syracuse, 2/22/22	W, 95-53
MOST THREE-POINT FIELD GOALS MADE: 16 vs. Pitt, 2/25/21 vs. Mount St. Mary's, 12/13/14	W, 83-53 W, 85-60
MOST FREE THROWS MADE: 34 vs. Louisville, 1/17/16	L, 90-92
MOST FREE THROWS ATTEMPTED: 43 vs. Louisville, 1/17/16	L, 90-92
MOST TOTAL REBOUNDS: 64 vs. Mount St. Mary's, 11/13/22	W, 86-38
MOST OFFENSIVE REBOUNDS: 29 vs. South Alabama, 11/17/17	W, 71-50
MOST ASSISTS: 28 vs. Coastal Carolina, 12/6/20	W, 98-46
MOST STEALS: 17 vs. Tennessee State, 11/14/14	W, 84-55
MOST BLOCKED SHOTS: 12 vs. Virginia, 1/8/23	W, 87-62
FEWEST TURNOVERS: 4 2x; last at Florida State, 1/12/23	L, 71-92
MOST TURNOVERS FORCED: 27 vs. North Florida, 12/4/16	W, 78-52
FEWEST POINTS ALLOWED: 34 3x; last vs. Washington State	W, 62-34
LARGEST MARGIN OF VICTORY: 52 vs. Coastal Carolina, 12/6/20	W, 98-46
HIGHEST FIELD-GOAL PERCENTAGE: .683 vs. NC Central, 11/29/20	W, 108-70
HIGHEST THREE-POINT FIELD-GOAL PERCENTAGE (min .667 vs. Louisville, 1/17/16	n. 10 attempts): L, 90-92
LOWEST FIELD GOAL PERCENTAGE ALLOWED: .190 at South Alabama, 12/19/16	L, 90-92

### **NC STATE'S LAST 10 POSTSEASONS**

YEAR	OVERALL	ACC TOURNEY	POSTSEASON
2021-22	29-3 (17-1)	3-0 (Champ)	NCAA Elite 8
2020-21	20-2 (12-2)	3-0 (Champ)	NCAA Sweet 16
2019-20	28-4 (14-4)	3-0 (Champ)	Canceled
2018-19	28-6 (12-4)	1-1 (SF)	NCAA Sweet 16
2017-18	26-9 (11-5)	2-1 (SF)	NCAA Sweet 16
2016-17	23-9 (12-4)	0-1 (QF)	NCAA 2nd Round
2015-16	20-11 (10-6)	1-1 (QF)	declined WNIT
2014-15	18-15 (7-9)	0-1 (R1)	WNIT 3rd Round
2013-14	25-8 (11-5)	1-1 (SF)	NCAA 1st Round
2012-13	17-17 (7-11)	1-1 (R2)	WNIT 2nd Round

### **MILESTONE MOMENTS**

- This season marks the 25 Year Anniversary of the team's first and only NCAA Final Four appearance. On March 23, 1998, NC State defeated UConn in the regional final to advance to the national semifinal. NC State Athletics honored the 1998 Final Four Team with a weekend-long reunion, an in-game recognition and a new banner revealed on Jan. 8.
- Wes Moore would reach the 800 career victories mark with another 20-win season at NC State this year. He is currently seven victories away from that mark, and the earliest he could reach the milestone would be Feb. 12 at Virginia.
- On Dec. 5, Moore coached his 300th game at NC State.

### A LOOK AT THE LOSSES

- Since the start of the 2019-20 campaign, NC State has lost 16 games. Only four of those losses have been by double-digit margins, and the remaining 12 losses were by an average of just 58 points.
- The team's Nov. 20 setback at fifth-ranked UConn marked the Pack's first time losing by double figures in regulation since the 2018-19 season.
- The Wolfpack suffered back-to-back losses for the first time since 2019-20 when it fell to ninth-ranked Louisville (2/13/20) and Georgia Tech (2/16/20) in consecutive home games.
- NC State's five losses this season mark the most for the team since the 2018-19 squad that finished the year 28-6 overall.
- The Pack has not had more than four ACC losses in a single season since 2017-18 when it went 11-5 in league action.
- The Pack's Dec. 29 loss to Duke marked the team's first time losing to an unranked team since Feb. 7, 2021, snapping a 42-game streak.
- Before that game against the Blue Devils, NC State had won 18 straight home games in ACC action. The Pack had not lost a conference game played on Kay Yow Court since Feb. 24, 2020 (also to Duke) after going 7-0 in such contests in 2020-21 and 9-0 in 2021-22.
- NC State last lost three games in a row in 2017-18 against Louisville (12/31/17), Virginia (1/4/2018) and at Duke (1/7/2018). That marks one of just three 3+ game losing streaks in 10 years of the Moore era.
- NC State fell 56-47 to North Carolina in its most recent loss. It
  marked just the seventh time in the Wes Moore era (2013-14 and
  on) that the Pack has scored fewer than 50 points and the first
  time since Feb. 8, 2018.

### **D3**

- Diamond Johnson changed her jersey number from zero to three (previously worn by Kai Crutchfield) ahead of the season. It is the number that she wore during her rookie campaign at Rutgers and throughout her high school/AAU career.
- Johnson has scored in double figures in all but three outings this year (Quinnipiac, Georgia, North Carolina).
- In addition to being the Pack's leading scorer in 2022-23 (13.3 points per game), Johnson also leads the way with 3.6 assists per game.
- Johnson has dished out 3+ assists in 11 of 14 games and has three games with 5+ assists. She turned the ball over just twice in the first four outings of the season and averages less than two turnovers per game stepping into her role as starting point quard.
- Johnson was the team's leading returning scorer after averaging 10.8 points per game last season. She led NC State in scoring in eight games in 2021-22 while coming off the bench in each of those contests.
- The Philadelphia native also was last year's team leader in steals (47, 1.3 per game) and was second in assists (78, 2.2 per game).
   She already has 43 assists through just 11 games played this season.
- Johnson scored a season-high 24 points in the Pack's Nov. 27, 2021 win over Washington State last year. The performance stood as the highest scoring performance by a member of the Wolfpack for the rest of the season.

• In 2021-22, Johnson posted: 18 games with 10+ points, 13 games with 5+ rebounds, 17 games with 3+ assists and 13 games with 2+ steals.

### STRENGTH IN THE PACK

Since the renovation of Reynolds Coliseum was completed in August 2016, NC State has gone 96-13 (.881) in home games. That record includes 50 out of 52 possible non-conference wins (both losses were to Top 25 opponents) and 42 out of 53 possible league wins.

The Wolfpack sold out a program-record eight games in 2021-22 and ranked second nationally in percent capacity (85.53%). For the 2022-23 campaign, NC State sold out of season tickets with a record number of 3,295 and has already tied last season's mark with eight ACC sellouts. The team's remaining six home games are all sold out.

### **BOYD BUCKETS**

- Jada Boyd has 40 double-figure scoring outings in her 96-game career at NC State. All but one of those performances have come when she played less than 30 minutes, and 16 have been when she played 20 minutes or less.
- On her career, Boyd has shot 50+ percent in 60 career games. She averages 6.8 shots per game (409 total) in those outings.
- Narrowing that number down and looking only at games in which Boyd attempted a minimum of five shots, the Wolfpack junior has 43 games shooting 50+ percent, 29 shooting 60+ percent and 12 shooting 70+ percent.
- Boyd's career high still remains a 26-point night at Georgia Tech on Dec. 31, 2020. She scored 14 of those points in just eight minutes of action in the first half of that game.
- The Petersburg, Va., native has started 19 career games (12 in 2022-23, two in 2021-22 and five in 2020-21). Her first career start was in the Pack's 2021-22 season opener against North Florida during which she posted a double-double with 15 points and a team-leading 10 rebounds.

### **CAREER COUNTDOWNS**

Jakia Brown-Turner became the only player on this year's Wolfpack roster with 1,000 career points. Three Wolfpack players are within 200 points of hitting that milestone respective careers:

- Diamond Johnson (907, 93 points away)
- Mimi Collins (862, 138 points away)
- · Jada Boyd (844, 156 points away)

### **BLOCK PARTY**

- The Pack currently averages 5.0 blocks per game, aided by a Moore era-best 12-block game against Virginia.
- Prior to that game, NC State had not blocked more than eight shots in a game in Moore's 10-year tenure, most recently doing so twice earlier in 2022-23.
- The team's best blocked shots average since 2013-14 was 4.3 during the 2017-18 campaign.
- 172 blocks is the single-season program record. Over halfway into the 2022-23 regular season, NC State has blocked 90 shots.
- Four players have had games this season with at least three blocked shots — Saniya Rivers (three times), River Baldwin, Jada Boyd and Madison Hayes.
- Eighteen players in the Moore era have tallied a 3+ block game in their career. Eight players have done so at least three times in their careers, including Rivers and Boyd.

### **THREE BALL**

- Against Charlotte on Nov. 16, NC State shot a season-best 11-of-19 (.579) from three-point range. That percentage is the secondhighest by any ACC team in a game this season (min. 10 made).
- The Wolfpack has knocked down 10+ threes in 62 games under Wes Moore's leadership. NC State is 58-4 (.935) in those games and has not lost a game in which it hit at least 10 triples since Jan. 9, 2020 (UNC).

### 2022-23 HONORS

### JAKIA BROWN-TURNER:

2022-23 Preseason All-ACC 2023 Ann Meyers Drysdale Award Preseason Watch List 2023 Jersey Mike's Naismith Trophy Watch List 2022-23 John R. Wooden Award Preseason Top 50 Watch List

2022 Cancun Challenge All-Tournament Team

### **DIAMOND JOHNSON:**

2022-23 Preseason All-ACC 2023 Jersey Mike's Naismith Trophy Watch List 2022-23 John R. Wooden Award Preseason Top 50 Watch List 2022 Cancun Challenge MVP/All-Tournament Team

### **MIMI COLLINS:**

2023 Cheryl Miller Award Preseason Watch List No. 22 Impactful Transfer (ESPN)

### **SANIYA RIVERS:**

2022-23 ACC Newcomer Watch List No. 6 Impactful Transfer (ESPN)

### **HOBBY HEATING UP**

- Senior center Camille Hobby has played in all 79 of the Pack's games since the start of the 2020-21 campaign.
- Hobby has started each of the Pack's first 18 games of the year and scored in double figures in 10 of those outings. That set her new career mark for the most double-figure games in a single season.
- While coming off the bench in all but one contest during her sophomore and junior years, Hobby averaged 11.9 minutes in those 61 games between 2020-21 and 2021-22 and scored in double figures eight times, then playing behind All-American center Elissa Cunane.
- Hobby hit 10+ points in five games in 2021-22 after reaching that mark just three times in her sophomore year and zero times as a rookie.

### **SHARP SHOOTING**

- NC State has shot 50+ percent in seven games this season. That included a span of three-straight Power Five contests against Vanderbilt (.525), West Virginia (.522) and Iowa (.554).
- The Wolfpack's 57.4 percent mark against Virginia was a season best and its third-highest percentage in the Wes Moore era.
- The Pack has shot 50+ percent in 28 of 72 quarters played this season. NC State accomplished that mark in all four quarters against Virginia.
- NC State has shot 40+ percent both overall and from three-point range in six games. The Pack surpassed a 50 percent shooting mark in both categories against Charlotte and at Iowa.

### **FAMILIAR HEIGHTS**

- NC State has been ranked in the AP Top 25 for 93 weeks in a row, the sixth-longest active streak in the nation.
- The team has been ranked in the national top 10 in seven of 11 AP polls this season. The Wolfpack reached a season-best ranking of No. 6 on Dec. 26.
- Prior to the start of the season, the Wolfpack had spent 34 polls in a row in the national top five, which was then a nation-best active streak
- The team posted a program record-tying No. 3 finish in the AP Poll each of the last two years and has finished the year ranked in the Top 10 four seasons in a row.
- NC State has ascended as high as a program-best No. 2 in the nation for three weeks each in the middle of both 2020-21 and 2021-22. The Wolfpack has been ranked No. 2 for 14 weeks in its 49-season history and has never reached a No. 1 ranking.

### **RANKED WINS UNDER MOORE**

NC State has defeated a total of 34 nationally-ranked opponents (34-40) in the Wes Moore era. The Pack has defeated six top-five foes (6-14) under Moore's leadership: No. 2 Notre Dame in 2016-17, No. 1 South Carolina in 2020-21, No. 1 Louisville in 2020-21, No. 5 Louisville in 2020-21, No. 2 Maryland in 2021-22, No. 3 Louisville in 2021-22.

Since Moore took over ahead of the 2013-14 campaign, the Wolfpack has played 25 road games against AP Top 25 opponents. NC State is 9-16 in those games (6-8 against AP Top 10 opponents and 2-5 against AP Top 5 teams).

NC State has hosted a total of 17 opponents ranked in the AP Top 25 since the renovation of Reynolds Coliseum (start of 2016-17 season). NC State has won 11 of those 17 home games.

### **NEXT WOMEN UP**

- NC State has run with four different starting lineups in 2022-23 due to previous injuries to Diamond Johnson and Jada Boyd. Meanwhile, Jakia Brown-Turner, Camille Hobby and Madison Hayes have started all 18 games.
- Mimi Collins led the Pack in rebounding in games against Georgia and USF, which also marked the first two starts of her Wolfpack career. Collins combined for 26 points (13.0 per game), 17 rebounds (8.5 per game) and 9-of-18 shooting (.500) in those wins.
- NC State's Dec. 15 game against Davidson marked Saniya Rivers' first career start after 37 previous appearances at NC State and South Carolina. She led the team in assists (5) and steals (2) in her first

time getting that nod.

### **SUSTAINING SUCCESS**

The Wes Moore era, and the last five completed seasons especially, have been some of the best in NC State women's basketball history. In addition to reaching four NCAA Sweet 16s and winning three ACC titles in a row, the Wolfpack ranked seventh among all Division I teams in win percentage (.840) and overall wins (136-26) from 2017-18 through 2021-22. The only other ACC school with a better mark in that time period is Louisville (151-20, .883).

### STRONG STARTING SLATE

In advance of its league slate, NC State challenged itself with a non-conference schedule that was one of the toughest in the nation. The average final 2021-22 NET ranking of the Wolfpack's non-conference opponents (91) was the highest in the ACC and tied with Maryland for the national lead among Power Five squads.

### **MISCELLANEOUS SEASON BESTS**

- The Wolfpack scored 55 points in the second half of its Dec. 1 game at Iowa. It marked the most the team has scored in a half against a ranked opponent since Wes Moore took over ahead of 2013-14. The team's 31 fourth-quarter points was just the second time in the Moore era that NC State has hung 30+ on a ranked team in one period.
- NC State pulled down 64 rebounds in the Pack's Nov. 10 game against Elon, which marked the most for the team in the Wes Moore era. Twenty-four rebounds were offensive boards, marking the most for the team since Nov. 17, 2017 and the sixth 20+ offensive rebound game in Moore's tenure.
- The Wolfpack limited The Mount to single digits in three of four quarters on Nov. 13. The opponent's 38 points marked the fewest allowed by NC State in nearly a year, dating back to just 34 scored by Washington State in the 2021 Baha Mar tournament.
- NC State's second-best scoring defense performance of the early season was in its 78-40 victory over West Virginia. The game marked the fourth time in the Moore era that NC State has held a fellow Power Five opponent to 40 or fewer points.

### **ALWAYS THERE**

Jakia Brown-Turner has played in 110 of the Wolfpack's 111 games since she started her collegiate career in 2019-20. The Pack's Dec. 1 game at Iowa marked her 100th career game at NC State. In her 110 appearances, she has earned the start in 109 outings. The lone time she was left out of the starting five was during her rookie campaign when that year's seniors were given the opportunity to start in the last home game of their career.

### **1K CLUB**

With a jumper in the middle of the third quarter against Mount St. Mary's (Nov. 13), senior Jakia Brown-Turner became the 37th player in program history to reach 1,000 career points. She needed 19 points coming into her senior season and accomplished that in the Pack's third game of the year. It took Brown-Turner 95 career games to surpass 1,000 points as she had a career average of 10.5 points per game at the time of hitting it.

### **WE WIN 1,000**

With its Nov. 10 win over Elon, NC State became the 19th NCAA Division I program and the third ACC program (Notre Dame, UNC) to reach 1,000 victories in program history. The team accomplished that feat in 1,478 games and early in the 49th season in its history, putting itself 522 games over the .500 mark on the day of its 1,000th win. NC State is one of just 12 women's basketball programs with 1,000 wins in less than 50 years of action.

#### **SENIOR CLASS**

NC State's fourth-year seniors (Jada Boyd, Jakia Brown-Turner, Camille Hobby) entered their careers as the then highest-ranked freshman class in program history and will end up leaving among the best. Those three players have been part of helping the Pack compile records of 95-16 overall, 49-7 at home and 46-11 in ACC play.

The group needs 12 overall wins and just three ACC wins to tie for the most by any four-year class in team history.

### **WOLFPACK WES**

Head coach Wes Moore's 793 career wins rank fifth among active NCAA Division I women's basketball head coaches and 14th all time. He has the most wins of any active coach in the ACC. Moore is also ranked ninth nationally among active coaches with his .765 career winning percentage.

### **DEFENSIVE HIGHLIGHTS**

- In the Wes Moore era, the Wolfpack has held 148 of its 309 opponents (47.9 percent) to fewer than 60 points.
- NC State is 139-9 (.939) in such outings and is 73-1 in such games since the start of the 2018-19 campaign, with the sole loss marking its most recent game against UNC. Prior to that outing, the Wolfpack had won 76 games in a row when holding teams to fewer than 60 points.
- NC State has kept its average opponent shooting percentage to below .400 every year since 2015-16. Four of those campaigns have also included an average opponent scoring mark of less than 60 points per game, including a Moore era-best mark of 57.0 in 2019-20.

### **TAKING CARE OF ROAD BUSINESS**

- In the midst of its 10th season under the leadership of Coach Moore, the Wolfpack has earned 68 true road wins. Fifty-one of those road victories have been in league play as NC State has gone 51-25 (.671) in ACC games away from home in the Moore era.
- NC State's 65 road wins in the nine completed seasons of Moore's tenure average out to 7.2 per year from 2013-14 through 2021-22. In the prior nine seasons from 2005-06 to 2012-13, the Wolfpack earned only 40 true road wins (4.4 per season).
- The Pack's losses at Florida State and North Carolina marked its first back-to-back road losses since dropping decisions at Miami and at fifth-ranked Notre Dame in Feb. 2018.

### **BACK WITH THE PACK**

At the start of 2022-23, NC State welcomed back:

- Eight of 14 players from the 2021-22 roster (one starter Jakia Brown-Turner)
- Second and third leading scorers from last season in Diamond Johnson and Brown-Turner
- Four players who averaged at least five points per game in 2021-22 Johnson (10.8), Brown-Turner (9.8), Jada Boyd (7.6) and Camille Hobby (5.1)
- The team's leader in field-goal percentage Boyd (.595), who was ACC Sixth Player of the Year in 2021
- 50.1 percent of its points scored (1,395 of 2,782)
- 50.8 percent of its made shots (538 of 1,060)
- 50.2 percent of its total steals (134 of 267)

### **DOUBLE-DOUBLE TRACKER**

- Madison Hayes notched her first career double-double against Mount St. Mary's, scoring 11 points
  and leading the team on the boards with 10. She then followed up with a career-high scoring performance (15 points) against Charlotte, shooting 6-of-7 overall and 3-of-4 from distance in the win.
- From Nov. 16 (her first double-figure scoring performance with the Pack) through Nov. 25, transfer center River Baldwin totaled 38 points (9.5 per game), 16-of-23 shooting (.696) and 34 rebounds (8.5 per game). She secured the second double-double of her career and first with the Wolfpack with a team-leading 18 points (one short of her career-high) and 11 rebounds against West Virginia.
- Baldwin also notched a double-double against Davidson with 11 points and 11 rebounds. She is
  one of 29 players this season to record a double-double in less than 18 minutes of playing time.

### **TURNING UP THE PRESSURE**

- The Pack has forced 20+ turnovers and snagged 10+ steals in a total of 27 games under the leadership of Wes Moore, most recently doing so with 20 turnovers forced and 11 steals at Syracuse.
- In the Moore era, NC State is 32-8 (.800) when its opponents have at least 20 turnovers.
- NC State's 23 turnovers forced against Elon earlier this season marked the most for the team since it also forced Clemson into 23 mishandles on Dec. 30, 2021.

### **THREE FOR JB1**

Jakia Brown-Turner has hit 144 three pointers in her career, which ranks tied for 11th in program history. Her mark is tied with Jennifer Mathruin, and the next-highest number of career threes is 162 tallied by Shayla Fields.

### **WOLF-PUPS**

On National Signing Day (Nov. 9, 2022), NC State inked its highest-ranked class of future Wolfpackers as four high school student-athletes signed to join the squad beginning with the 2023-24 season.

The class was ranked a high as fourth nationally by ESPN, and the four top-100 signees mark the best-ranked class in the ACC.

Included in the Pack's 2023 signing class are:

- · Zoe Brooks (ESPN No. 9)
- · Mallory Collier (ESPN No. 55)
- · Laci Steele (ESPN No. 56)
- · Maddie Cox (ESPN No. 71)

### **WELCOME HOME, COACH ASHLEY**

Wolfpack women's basketball alumna Ashley Williams (Class of 2017) makes her return to Raleigh as an assistant coach on NC State's staff. Williams joins the staff after spending the 2020-21 and 2021-22 seasons as an assistant coach at Indiana, which is where she also completed a two-year graduate manager stint (2017-19) immediately following her graduation from NC State.

Williams was recognized as one of the WBCA's Thirty Under 30 honorees in 2020-21 for exemplifying her involvement in community service, mentorship and impact on others in the game.

As a player, Williams played in 117 games for the Wolfpack and earned the starting nod in 61 of those outings. Williams ended her NC State career ranked fourth in program history in career three-point percentage (.376) and sixth in career three pointers made (168). As a senior in 2016-17, Williams averaged 7.8 points, 3.3 rebounds and 2.0 assists as a starting guard on an NC State squad that advanced past the first round of the NCAA Tournament for the first time in 10 years.

#### 21-22 REWIND

- NC State went 32-4 overall in 2021-22 and reached the NCAA Tournament Elite Eight for the second time in team history (joining the 1997-98 squad).
- The team's 32 wins last season marked the most in a single year in 48 completed seasons of NC State women's basketball. The campaign marked the first 30+ win season in program history as the Wolfpack became the 63rd NCAA Division I women's basketball team to hit that mark at least once in its history.
- The Wolfpack earned a No. 1 seed in the national tournament for the second season in a row. The 2020-21 campaign marked the first-ever No. 1 tournament seed for the team in program history.
- NC State swept the ACC Tournament and regular-season crowns for the third time in team history and the first time since 1984-85.
- The team went 17-1 in league action to claim the regular-season title for the first time since 1990.
- The Pack compiled a 20+ win season for the seventh year in a row and the eighth time in nine completed seasons under the leadership of head coach Wes Moore. It marks the longest such streak since the team had nine consecutive 20+ win seasons from 1976-77 through 1984-85.
- It also marked the Pack's 13th time winning 25+ games in a year and the fifth time in the Coach Moore era.
- Nine of the Pack's wins were against nationally-ranked opponents, the most such victories in a single season for the Wolfpack. The squad played one of the toughest non-conference schedules in the nation in 2021-22, tying for the national lead in number of fellow Power Five teams played with seven.
- · All four of the Pack's losses were to opponents ranked in the Top 25.

### LOCKER ROOM RENO

Following the 2022-23 season, NC State Athletics will begin construction on a renovated and enhanced locker room inside of Reynolds Coliseum. The space will be named the Gayle and Dwain Lanier Women's Basketball Locker Room in honor of the team's loyal supporters who made the single-largest gift ever to the program.

Gayle (Class of 1982) and Dwain (Class of 1979) Lanier have a rich history of helping NC State students pursue their dreams. They previously established the Dwain K. and Gayle S. Lanier Scholarship endowments to help underrepresented students from North Carolina study engineering, and they have generously donated to other scholarships and programs across campus. NC State Athletics is excited for this opportunity to have its student-athletes see a woman's name on their locker room every day.

### **FINALLY A HALL OF FAMER**

Program alumna and current national broadcaster Debbie Antonelli was inducted into the Women's Basketball Hall of Fame as a member of the Class of 2022. Antonelli is a 1986 NC State graduate who was a three-year starter on the women's basketball team for legendary head coach Kay Yow. During her career, the Wolfpack made four NCAA Tournament appearances and advanced to the NCAA Sweet 16 twice. Antonelli was a member of the historic 1984-85 squad which was the last team until last season's 2021-22 team to sweep the ACC regular season and ACC Tournament titles.

## **THE LAST TIME:**

			ER/	

50+ points	Andrea Stinson (50) vs. Providence, 12/3/89
40+ points	Linda Page (42) vs. Clemson, 2/4/84
<u>35-39 points</u>	Chasity Melvin (37) vs. Louisiana Tech, 3/27/98
<u>30-34 points</u>	Kiara Leslie (30) at #16 Syracuse, 2/13/19
<u>25-29 points</u>	Elissa Cunane (27) vs. Virginia Tech, 3/5/21
20+ points	Jada Boyd (20) vs. Boston College, 1/5/23
2 with 20+ points	Saniya Rivers (22), Diamond Johnson (22) at #10 Iowa, 12/1/22
20+ rebounds	DD Rogers (20) at Georgetown, 12/8/18
15+ rebounds	Elissa Cunane (15) at Boston College, 12/13/20
2 with 10+ rebounds	Elissa Cunane (12), Kayla Jones (11) at North Carolina, 1/30/22
10+ made free throws	Elissa Cunane (11) at Boston College, 12/13/20
10+ assists	Raina Perez (10) vs. #5 UConn, 3/28/22
7+ three pointers	Aislinn Kong (7) at Clemson, 1/30/20
7+ steals	Saniya Rivers (8) vs. Boston College, 1/5/23
5+ blocks	Madison Hayes (7) vs. Virginia, 1/8/23
A double-double	River Baldwin (11 points, 11 rebounds) vs. Davidson, 12/15/22
Multiple double-doubles	Elissa Cunane (20 pts, 10 rebs) & Jakia Brown-Turner (12 pts, 11 rebs) vs. #2 Maryland, 11/25/21
A triple-double	Tynesha Lewis (25 points, 10 rebounds, 10 assists) vs. North Carolina, 2/21/01
Hit a last-second shot (< 3 seconds) to win a game	Raina Perez (2.1 seconds) vs. #5 Louisville, 3/7/21

### NC STATE TEAM:

Defeated an AP Top 5 Team	68-59 vs. #3 Louisville, 1/20/22
Defeated an AP No. 1 Team	74-60 vs. #1 Louisville, 2/1/21
<u>Defeated an AP Top 25 Team</u>	94-81 at #10 Iowa, 12/1/22
Unranked Wolfpack team beat ranked team	65-56 vs. #10 Florida State, 2/1/18
Advanced to the NCAA Elite Eight	2021-22 season
Reached an NCAA Final Four	1997-98 season
Scored 100+ points	101 vs. Saint Mary's, 12/12/21
Scored fewer than 50 points	47 at #22 North Carolina, 1/15/23
Five players in double figures	vs. Virginia, 1/8/23
All five starters in double figures	vs. Wake Forest, 2/17/22
Won an overtime game	85-78 (1 OT) at Boston College, 2/10/22
Lost an overtime game	87-91 (2 OT) vs. #5 UConn, 3/28/22
Collected 50+ rebounds	57 vs. West Virginia, 11/25/22
Collected 20+ offensive rebounds	24 vs. Mount St. Mary's, 11/13/2022
Swatted 10+ blocks	12 vs. Virginia, 1/8/23
Collected 10+ steals	12 vs. Boston College, 1/5/23
Forced 20+ turnovers	20 at Syracuse, 1/1/23

### **OPPOSING TEAM:**

Scored 100+ points	100, Wake Forest, 2/27/11
Scored 40-49 points	47, Davidson, 12/15/22
Scored fewer than 40 points	38, Mount St. Mary's, 11/13/22
Collected 50+ rebounds	50, USF, 12/11/22
Swatted 10+ blocks	11, Syracuse, 2/28/21
Tallied 10+ steals	13, Syracuse, 1/1/23
Forced 20+ Wolfpack turnovers	20, Clemson, 12/18/22
Unranked team beat ranked Wolfpack team	72-91, Florida State, 1/12/23

### **NC STATE'S RECORD WHEN:**

	VS. RANKED	ACC PLAY	OVERALL	I	VS. RANKED	ACC PLAY	OVERALL
Playing a ranked team	1-2	0-1	1-2	NC State has 10+ steals	1-0	1-1	3-1
Playing at home	-	2-2	8-2				
Playing on the road	1-2	1-2	3-3	Assisting on at least half of made FGs	0-1	2-2	7-2
Playing on a neutral floor	-	-	2-0	Assisting on less than half of made FGs	1-1	1-2	6-3
<b>,</b> g							
Leading at the half	1-0	3-0	12-0	NC State owns advantage in pts. in paint	1-1	3-3	13-3
Trailing at the half	0-2	0-3	1-4	Opponent owns advantage in pts. in paint	0-1	0-1	0-5
Tied at the half	-	0-1	0-1	NC State wins fast break points	1-0	0-1	9-1
nou de cho han		01	01	Opponent wins fast break points	0-2	2-3	3-4
Playing an overtime game	_	_	_	NC State wins 2nd chance points	1-2	1-3	10-4
ridying dir over time game				Opponent wins 2nd chance points	-	1-1	1-1
O players score in double figures	_	_	-	opponent wind the chance points		11	11
1 players score in double figures	_	1-0	1-0	Wearing white uniforms	0-1	1-2	8-3
2 players score in double figures	0-1	0-1	2-1	Wearing red uniforms	1-1	0-1	3-1
3 players score in double figures	-	1-2	4-2	Wearing black uniforms	-	1-1	1-1
4 players score in double figures	0-1	0-1	3-2	Wearing alternate uniforms	_	1-0	1-0
5 players score in double figures	1-0	1-0	3-0	Wearing arternate uniforms		1-0	1-0
6+ players score in double figures	-	-	J-U	Playing in November	0-1	-	6-1
All five starters score in double figures	-	-	_	Playing in December	1-0	1-1	5-1
Having at least one 20+ point scorer	1-0	1-1	- 2-1	Playing in January	0-1	2-3	2-3
Having at least one 30+ point scorer	-	I-I -	בו		0-1	ב־ט	ביט
Having at least one 30+ point scorer	-	-	-	Playing in February	-	-	-
Charles and a second a second and a second a	0.1	0.1	10.1	Playing in March	-	-	-
Starters out-score opponent's starters	0-1	2-1	10-1	B			
Bench out-scores opponent's bench	1-1	3-3	12-4	Playing in the morning	-	-	-
Opponent's starters score equal/more	1-1	1-3	3-4	Playing in the afternoon	0-2	1-1	5-2
Opponent's bench scores equal/more	0-1	0-1	1-1	Playing at night	1-0	2-3	8-3
Shooting 50+ percent from field	1-0	2-0	7-0	Playing on Sunday	0-2	3-1	5-2
Shooting between 40-50 percent	-	0-1	4-1	Playing on Monday	-	-	2-0
Shooting between 30-40 percent	0-1	1-2	2-3	Playing on Tuesday	_	_	-
Shooting below 30 percent	0-1	0-1	0-1	Playing on Wednesday	_	_	1-0
Shooting below 30 percent	01	01	01	Playing on Thursday	1-0	0-3	4-3
Opponent shoots 50+ percent from field	0-1	0-1	0-2	Playing on Friday	-	-	1-0
Opponent shoots 40-50 percent	1-0	0-2	2-2	Playing on Saturday	_	_	-
Opponent shoots 30-40 percent	-	3-0	8-0	l laying on Saturday			
Opponent shoots below 30 percent	0-1	0-1	3-1	Game is decided by 1-5 points	_	1-0	1-0
obbought among pelow 30 berceur	01	01	JI	Game is decided by 6-9 points	0-1	0-2	2-2
Shooting better than opponent	1-0	3-0	13-0	Game is decided by 10-14 points	1-0	0-1	2-1
Shooting worse than opponent	0-2	0-4	0-5	Game is decided by 15-20 points	-	1-1	1-1
Shooting worse than opponent	U L	-	-	Game is decided by 20+ points	0-1	1-0	7-1
эноосну заше аз орроненс				danie is decided by 20° points	0-1	1.0	1-1
Making 5+ three pointers	1-2	2-3	12-4	Scoring less than 50 points	0-1	0-1	0-1
Making fewer than 5 three pointers	-	1-1	1-1	Scoring 50-59 points	-	1-1	1-1
Opponent makes 5+ three pointers	1-2	2-4	8-5	Scoring 60-69 points	0-1	-	2-1
Opponent makes fewer than 5 three pointers	-	1-0	5-0	Scoring 70-79 points	-	1-2	2-2
				Scoring 80-89 points	-	1-0	6-0
Making more FTs than opponent	0-1	3-0	10-1	Scoring 90-99 points	1-0	-	2-0
Making equal/fewer FTs than opponent	1-1	0-4	3-4	Scoring 100+ points	-	_	-
Shooting 70+ percent from FT line	1-2	1-4	6-5	cooming too points			
checking to person them this				Giving up less than 50 points	-	-	5-0
Out-rebounding opponent	1-0	2-1	10-1	Giving up 50-59 points	0-1	2-1	5-1
Opponent out-rebounds NC State	0-2	1-3	3-4	Giving up 60-69 points	_	1-0	1-0
Teams are tied in rebounds	-	-	-	Giving up 70-79 points	-	0-2	1-2
isams are asam massanas				Giving up 80-89 points	1-0	-	1-0
Having fewer TOs than opponent	1-0	1-1	7-1	Giving up 90-99 points	0-1	0-1	0-2
Having equal/more TOs than opponent	0-2	2-3	6-4	Giving up 100+ points	-	-	- -
NC State has 15 or fewer TOs	1-1	0-2	8-2	Siving up 100. points			
NC State has more than 15 TOs	0-1	3-2	5-3				
NC State forces 15+ opponent TOs	1-0	3-2 1-2	7-2				
Scoring more pts. off TOs than opponent	1-0	1-1	8-1				
SSS and more pear on 103 than opponent	10	11	0.1				
				1			

### PACK STACKING UP NATIONAL AND ACC RANKINGS (THROUGH JAN. 16)

### **INDIVIDUAL**

FIELD GOAL PERCENTAGE	ACC	NATL.
Diamond Johnson (.461)	8	110
THREE POINT PERCENTAGE	ACC	NATL.
Diamond Johnson (.429)	5	34
THREE POINTERS PER GAME	ACC	NATL.
Diamond Johnson (2.4)	6	87
ASSISTS PER GAME	ACC	NATL.
Diamond Johnson (3.6)	11	182
ASSIST/TURNOVER RATIO	ACC	NATL.
Diamond Johnson (1.79)	8	108
STEALS PER GAME	ACC	NATL.
Saniya Rivers (1.9)	9	153
BLOCKS PER GAME	ACC	NATL.
Saniya Rivers (1.1)	11	169
Madison Haves (0.9)	20	227

### **TEAM**

CATEGORY	ACC	NATL.
Fewest Personal Fouls per game (13.1)	1	10
Three-Point Field-Goal Percentage (.350)	2	47
Blocks per game (5.0)	3	50
Fewest Turnovers per game (13.4)	3	31
Field-Goal Percentage (.449)	3	42
Rebounds per game (42.4)	5	28
Rebound Margin (+7.7)	5	34
Field-Goal Percentage Defense (.365)	5	43
Three Pointers per game (6.4)	5	136
Scoring Margin (+14.1)	6	40
Scoring Offense (75.3)	6	44
Assist-Turnover Ratio (1.04)	6	70
Three-Point Defense (.283)	7	67
Scoring Defense (61.2)	8	111
Turnover Margin (+1.3)	10	137
Free Throw Percentage (.700)	11	182
Assists per game (14.0)	12	127
Steals per game (6.9)	13	254
Turnovers Forced per game (14.7)	14	274

	PACK IN THE POLLS							
	ASSOCIATED PRESS (JA	AN. 16)		COACHES POLL (JAN.	17)	PACK IN	THE POLI	
1.	South Carolina (28)	18-0	1.	South Carolina (32)	18-0		AP	COACHES
2.	Ohio State	18-0	2.	Ohio State	18-0	Preseason	10	8 7
3.	LSU	18-0	3.	Stanford	17-2	Week 2 (Nov. 14/15) Week 3 (Nov. 21/22)	10 13	11
4.	Stanford	17-2	4.	LSU	18-0	Week 4 (Nov. 28/29)	12	11
5.	UConn	15-2	5.	UConn	15-2	Week 5 (Dec. 5/6)	8	10
6.	Indiana	16-1	6.	Indiana	16-1	Week 6 (Dec. 12/13)	8	8
7.	Notre Dame	14-2	7.	Notre Dame	14-2	Week 7 (Dec. 19/20)	7	6
8.	Utah	15-1	8.	Utah	16-1	Week 8 (Dec. 26/27) Week 9 (Jan. 2/3)	6	6 9
9.	UCLA	15-3	9.	Iowa	14-4	Week 9 (Jan. 2/3)	10 11	12
10.	Iowa	14-4	10.	Virginia Tech	14-3	Week 11 (Jan. 16/17)	50	18
11.	Maryland	14-4	11.	Maryland	14-4			
12.	Virginia Tech	14-3	12.	Oklahoma	14-2	• 70 weeks in the AP	Top 5 in pr	ogram history
13.	Duke	16-1	13.	UCLA	15-3	• 200 weeks in the Al		
14.	Michigan	15-3	14.	Duke	16-1	history		
15.	Oklahoma	14-2	15.	Arizona	14-4	• Ranked in AP Top 25	everv we	ek since Feb.
16.	Gonzaga	17-2	16.	Michigan	15-3	5. 2018	,	
17.	North Carolina	12-5	17.	Iowa State	11-4	Program-best natio	nal rankin	a: No. 2 (14
18.	Iowa State	11-4	18.	NC State	13-5	weeks, most recent		-
19.	Arizona	14-4	19.	Gonzaga	17-2	,	,	
20.	NC State	13-5	20.	North Carolina	12-5			
21.	Illinois	15-3	21.	Oregon	13-5			
22.	Villanova	16-3	22.	Arkansas	17-3			
23.	Oregon	13-5	23.	Illinois	15-3			
24.	Colorado	14-3	24.	Baylor	12-5			
25.	Texas	13-5	25.	Texas	13-5			

### **MISCELLANEOUS STATS**

Most	First	Half	Points

NC State 49 vs. Charlotte (11/16/22) Opponents 43 Florida State (1/12/23)

### **Fewest First Half Points**

NC State 19 at North Carolina (1/15/23) Opponents 11 Quinnipiac (11/7/22)

### Largest Halftime Lead

NC State 29 vs. Mount St. Mary's (11/13/22)

Opponents 12 Duke (12/29/22)

### **Largest Halftime Lead Blown**

NC State

Opponents 3 Georgia (12/5/22)

### Largest Halftime Deficit

NC State 12 vs. Duke (12/29/22)

Opponents 29 vs. Mount St. Mary's (11/13/22)

### **Largest Halftime Deficit Overcome**

NC State 3 at Georgia (12/5/22)

Opponents

### Most Second Half Points

NC State 55 at Iowa (12/1/22)
Opponents 51 UConn (11/20/22)

### **Fewest Second Half Points**

NC State 22 at Syracuse (1/1/23) Opponents 22 Georgia (12/5/22)

### **Biggest Deficit Overcome**

NC State 14 at Georgia (12/5/22)
Opponents 10 Boston College (1/5/23)

### **Largest Margin of Victory**

NC State 48 2x, last vs. Charlotte (11/16/22)

Opponents 22 UConn (11/20/22)

STARTING LINEUP	RECORD
Johnson, Boyd, Brown-Turner, Hayes, Hobby	8-3
Collins, Johnson, Brown-Turner, Hayes, Hobby	2-0
Collins, Brown-Turner, Hayes, Rivers, Hobby	2-1
Boyd, Brown-Turner, Hayes, Rivers, Hobby	1-1

# BEST QUARTERS Points scored 31 - at Iowa (12/1/22) Points allowed 4 (2x) - last vs. The Mount (11/13/22) FG made 11 (4x) - last 10 vs. Davidson (12/15/22) FG% .714 - 20 at Iowa (12/1/22) 3FG made 5 - 40 vs. Charlotte (11/16/22) 3F6% (at least 3 made) .750 (3-4) - 10 vs. Vanderbilt (11/24/22) FT made 12 - 40 at Georgia (12/5/22)

	WORST QUARTERS
Points scored	6 - 3Q at Syracuse (1/1/23)
Points allowed	31 - 3Q at Florida State (1/12/23)
FG made	2 (2x) - last 3Q at Syracuse (1/1/23)
FG%	.143 - 3Q at Syracuse (1/1/23)

#### **WOLFPACK STREAKS** TEAM OVERALL 0 IN THE NCAAT 0 IN THE ACCT 9 **UNRANKED TEAMS** 0 **RANKED TEAMS** 0 <u>HOME</u> HOME ACC HOME NON-CONFERENCE 8 HOME RANKED 4 HOME UNRANKED **HOME UNRANKED NON-CONFERENCE** 52 ROAD 0 ROAD ACC 0 ROAD NON-CONFERENCE ROAD RANKED 0 ROAD UNRANKED 0 ROAD UNRANKED NON-CONFERENCE 6 **NEUTRAL** NEUTRAL RANKED 0 NEUTRAL UNRANKED 13 CONSECUTIVE GAMES WITH A THREE-POINTER MADE Diamond Johnson Madison Hayes 3 Jakia Brown-Turner **CONSECUTIVE DOUBLE FIGURE SCORING GAMES** Jakia Brown-Turner Camille Hobby **CONSECUTIVE DOUBLE-DOUBLES CONSECUTIVE FREE THROWS MADE** Camille Hobby 12 Jada Boyd 10 Jakia Brown-Turner 6 Mimi Collins 5 <u>Diamond Johnson</u> 3 Madison Hayes **CONSECUTIVE STARTS** 45 Jakia Brown-Turner Madison Hayes 18 Camille Hobby 18 Jada Boyd 5 Diamond Johnson 3 **CONSECUTIVE GAMES PLAYED** Camille Hobby 88 44 <u>Jakia Brown-Turner</u> River Baldwin <u>15</u> Mimi Collins 18 Madison Hayes 18 Aziaha James 18 Saniya Rivers 18 18 Jessica Timmons Jada Boyd 6 4 Diamond Johnson

### **NC STATE GAME-BY-GAME STAT LEADERS**

OPPONENT	RESULT	POINTS	REBOUNDS	ASSISTS	STEALS
Quinnipiac (11/7)	W, 82-45	Boyd-14	Hobby, Johnson - 6	Six tied - 2	Johnson -3
Elon (11/10)	W, 89-55	Johnson - 18	Rivers - 7	Rivers - 4	Johnson - 2
Mount St. Mary's (11/13)	W, 86-38	James - 19	Hayes - 10	Johnson - 5	4 tied - 1
Charlotte (11/16)	W, 96-48	Boyd, Hayes - 15	Baldwin - 9	Johnson - 4	5 tied - 1
at #5 UConn (11/20)	L, 69-91	Johnson - 13	Baldwin - 9	Johnson - 4	3 tied - 1
vs. Vanderbilt (11/24)	W, 82-73	Brown-Turner - 18	Johnson - 9	Johnson - 7	Hobby - 2
vs. West Virginia (11/25)	W, 78-40	Baldwin - 18	Baldwin - 11	Johnson - 4	Collins, James - 2
at #10 Iowa (12/1)	W, 94-81	Rivers, Johnson - 22	Johnson - 9	Rivers - 5	Rivers - 4
at Georgia (12/5)	W, 65-54	Collins - 19	Collins, Rivers - 8	Johnson - 5	3 tied - 2
USF (12/11)	W, 65-57	Johnson - 14	Collins - 9	Hayes, Rivers - 3	Hayes - 3
Davidson (12/15)	W, 81-47	James - 19	Baldwin - 11	Rivers - 5	Rivers - 2
Clemson (12/18)	W, 77-59	Hayes - 20	Collins, Rivers - 9	Rivers - 5	Hayes - 2
Duke (12/29)	L, 58-72	Rivers - 17	Rivers - 7	Rivers, James - 2	Brown-Turner, Rivers - 2
at Syracuse (1/1)	W, 56-54	Hobby - 12	Boyd - 7	3 tied - 3	Brown-Turner, Rivers - 4
Boston College (1/5)	L, 71-79	Boyd - 20	Rivers - 8	Johnson - 4	Rivers - 8
Virginia (1/8)	W, 87-62	Boyd - 13	Brown-Turner - 8	James - 4	James, Rivers - 1
at Florida State (1/12)	L, 72-91	Rivers - 12	Baldwin - 5	James - 7	Rivers - 4
at #22 North Carolina (1/15)	L, 47-56	Brown-Turner - 14	Collins - 7	Johnson - 4	Johnson - 3

### **NC STATE POINTS-REBOUNDS-ASSISTS**

	RIVER	JADA	JAKIA	MIMI	SOPHIE	MADISON	CAMILLE	AZIAHA	DIAMOND	SANIYA	JESSICA
	Baldwin	Boyd	Brown-Turner	Collins	Hart	Hayes	Hobby	James	JOHNSON	RIVERS	Timmons
Quinnipiac (11/7)	2-4-1	14-5-1	4-3-2	6-4-2	3-1-1	9-5-2	10-6-0	7-4-2	8-6-2	9-3-2	10-1-1
Elon (11/10)	4-5-0	5-1-0	10-3-2	6-3-0	2-1-0	11-3-0	16-3-1	4-6-3	7-1-2	6-7-4	7-1-2
Mount St. Mary's (11/13)	8-6-0	11-5-0	6-8-4	9-6-0	5-6-1	11-10-0	0-1-0	19-4-2	13-5-5	1-3-1	3-1-3
Charlotte (11/16)	10-9-1	15-6-0	13-2-2	8-5-2	0-1-0	15-5-0	6-4-0	7-3-3	11-2-4	3-6-3	8-5-3
at UConn (11/20)	6-9-0	10-6-1	12-1-0	2-0-0	0-0-0	10-3-0	6-4-0	0-0-1	13-6-4	5-5-2	5-0-1
vs. Vanderbilt (11/24)	4-5-0	12-7-4	18-4-6	5-4-1		9-2-1	10-3-2	0-2-1	16-9-7	8-4-0	0-0-0
vs. West Virginia (11/25)	18-11-1	8-5-1	9-5-3	6-7-1		2-4-2	8-9-1	0-4-3	16-2-4	8-4-1	3-3-1
at Iowa (12/1)	0-1-0	12-6-1	17-3-0	5-0-0		2-1-3	10-6-2	0-1-0	22-9-4	22-2-5	0-0-0
at Georgia (12/5)	2-3-0	DNP	6-4-3	19-8-1		9-3-0	10-6-2	2-0-0	8-2-5	7-8-1	2-0-0
USF (12/11)	4-1-0	DNP	13-1-0	7-9-1		2-2-3	10-7-0	3-1-1	14-3-1	9-3-3	3-2-0
Davidson (12/15)	11-11-0	DNP	8-4-2	7-2-1		9-8-3	14-2-1	19-1-3	DNP	8-3-5	5-6-1
Clemson (12/18)	6-3-1	DNP	10-8-4	16-9-3		0-0-0	8-5-0	9-1-2	DNP	8-9-5	0-0-2
Duke (12/29)	2-3-0	6-4-0	12-5-0	2-6-1		20-6-2	8-4-0	11-3-2	DNP	17-7-2	0-1-0
Syracuse (1/1)	9-6-0	4-7-3	7-5-3	6-4-0		7-5-0	12-6-0	2-3-1	DNP	9-6-3	0-0-0
Boston College (1/5)	5-3-0	20-6-0	0-2-1	0-0-0		0-1-0	8-3-2	8-1-1	18-4-4	12-8-2	0-0-0
Virginia (1/8)	10-5-0	13-2-1	9-8-2	12-3-1		9-4-0	12-5-0	5-3-4	10-4-3	7-7-3	0-1-0
Florida State (1/12)	8-5-1	0-1-1	0-1-1	11-3-1		10-3-0	4-4-0	7-3-7	11-2-0	12-3-4	9-1-2
North Carolina (1/15)	3-1-0	2-6-0	14-4-3	2-7-0		5-3-2	13-6-1	0-1-0	8-4-4	0-2-1	0-0-0

POINTS LEADER*	Season	NCSU Career
Jakia Brown-Turner	2	18
Jada Boyd	4	12
Diamond Johnson	4	12
Saniya Rivers	3	3
Camille Hobby	1	3
Aziaha James	2	5
Madison Hayes	2	5
River Baldwin	1	1
Mimi Collins	1	1
REBOUNDS LEADER*	Season	NCSU Career
Jada Boyd	1	19
Jakia Brown-Turner	1	10
Diamond Johnson	3	6
River Baldwin	5	5
Saniya Rivers	4	4
Madison Hayes	2	4
Mimi Collins	3	3
Camille Hobby	2	5
ASSISTS LEADER*	Season	NCSU Career
Diamond Johnson	9	23
Jakia Brown-Turner	2	15
Saniya Rivers	8	8
Aziaha James	4	4
Jada Boyd	1	4
Madison Hayes	2	3
Mimi Collins	1	1
STEALS LEADER*	Season	NCSU Career
Jakia Brown-Turner	5	26
Jada Boyd	1	22
Diamond Johnson	7	20
Saniya Rivers	9	9
Aziaha James	4	9
Madison Hayes	3	4
Camille Hobby	1	3

Joseph Timmono		-
BLOCKS LEADER*	Season	NCSU Career
Jada Boyd	5	32
Camille Hobby	2	17
Saniya Rivers	9	9
Jakia Brown-Turner	2	9
Madison Hayes	6	8
River Baldwin	5	5
Aziaha James	2	4
Mimi Collins	3	3
*includes ties / NC State games only		
10+ POINT GAMES	Season	Career
Jakia Brown-Turner	9	50
Diamond Johnson	11	46
Jada Boyd	8	40
Mimi Collins	4	36
Camille Hobby	10	18
River Baldwin	4	18
Madison Hayes	6	8
Aziaha James	3	5
Saniya Rivers	4	4
Jessica Timmons	1	1
20+ POINT GAMES	Season	Career
Diamond Johnson	1	10
Jakia Brown-Turner		5
Jada Boyd	1	2
Mimi Collins	_	2
Madison Hayes	1	ī
Saniya Rivers	1	1
@DVC//WUWENG	DDALL	

1

River Baldwin Jessica Timmons 1

Jada Boyd Jakia Brown-Turner Mimi Collins River Baldwin 2 Madison Hayes 1	9 4 4 3 2 <b>reer</b>
Mimi Collins River Baldwin 2 Madison Hayes 1	4 3 2
Madison Hayes 1	5
10+ ASSIST GAMES Season Ca	reer
DOUBLE-DOUBLES Season Car	
Jada Boyd Jakia Brown-Turner	6 4
Mimi Collins	3
River Baldwin 2 Madison Hayes 1	3
FREE THROWS IN FINAL 5 MINUTES OF 4Q/OT (NC STATE) Jakia Brown-Turner 25-40	 625
	020 704
,	.737
	.737
	667
,	.467 .571
	000
•	000
River Baldwin 2-6 .:	333

### **NC STATE GAME-BY-GAME**

GAME	DATE	RESULT	FG-A	PCT.	3FG-A	PCT.	FT-A	PCT.	0-D-T	PF	Α	то	STL	BLK	HT PTS.
Quinnipiac			18-55	.327	6-23	.261	3-5	.600	6-23-29	22	8	21	2	4	11
NC State	Nov. 7	W, 82-45	29-63	.460	6-15	.400	18-24	.750	13-32-45	13	16	8	8	5	39
Elon			22-51	.431	4-13	.308	7-8	.875	7-17-24	17	11	23	6	1	23
NC State	Nov. 10	W, 89-55	35-71	.493	6-16	.375	13-17	.765	19-22-41	7	15	10	12	5	43
Mount St. Mary's			15-58	.259	5-25	.143	3-4	.750	3-18-21	14	7	9	3	2	13
NC State	Nov. 13	W, 86-38	31-70	.443	8-20	.400	16-23	.696	24-40-64	4	16	9	4	6	42
Charlotte			19-65	.292	4-22	.182	6-7	.857	3-26-29	21	7	11	5	2	23
NC State	Nov. 16	W, 96-48	39-70	.557	11-19	.579	7-15	.467	11-41-52	12	18	12	5	7	49
at #5 UConn			34-68	.500	10-29	.345	13-14	.929	10-26-36	18	22	14	13	3	40
NC State	Nov. 20	L, 69-91	22-59	.373	6-25	.240	19-23	.826	10-25-35	15	9	19	3	1	33
vs. Vanderbilt			23-65	.354	10-25	.400	17-19	.895	11-16-27	16	9	10	7	1	27
NC State	Nov. 24	W, 82-73	31-59	.525	9-20	.450	11-16	.688	13-30-43	20	22	17	4	8	45
vs. West Virginia			15-66	.227	3-29	.103	7-11	.636	10-21-31	12	1	13	10	2	18
NC State	Nov. 25	W, 78-40	35-67	.522	5-17	.294	3-12	.250	15-42-57	9	18	16	6	3	43
at #10 Iowa			27-59	.458	8-26	.308	19-24	.792	7-23-30	17	10	16	9	1	35
NC State	Dec. 1	W, 94-81	36-65	.554	7-13	.538	15-20	.750	7-27-34	21	15	11	11	2	39
at Georgia			20-63	.317	6-16	.375	8-12	.667	18-25-43	18	10	19	6	3	32
NC State	Dec. 5	W, 65-54	19-56	.339	6-17	.353	21-26	.808	13-25-38	14	12	14	7	6	29
USF			24-70	.343	6-18	.333	3-4	.750	18-32-50	17	10	16	5	5	25
NC State	Dec. 11	W, 65-57	24-57	.421	5-11	.455	12-16	.750	4-28-32	13	9	10	9	8	34
Davidson			20-55	.364	4-24	.167	3-5	.600	8-16-24	12	4	15	4	3	22
NC State	Dec. 15	W, 81-47	33-62	.532	8-20	.400	7-14	.500	15-28-43	9	16	9	6	6	44
Clemson			23-68	.338	7-28	.250	6-9	.667	10-20-30	14	10	11	14	1	34
NC State	Dec. 18	W, 77-59	30-59	.508	9-23	.391	8-14	.571	11-36-47	11	19	20	6	7	42
Duke			24-52	.462	9-14	.643	15-15	1.000	8-25-33	17	15	17	9	6	35
NC State	Dec. 29	L, 58-72	21-61	.344	3-7	.429	13-16	.813	16-20-36	15	5	18	5	2	23
at Syracuse			21-67	.313	6-25	.240	6-11	.545	15-32-47	14	9	20	13	5	26
NC State	Jan. 1	W, 56-54	20-60	.333	2-17	.118	14-19	.737	12-34-46	11	10	19	11	3	34
Boston College			27-60	.450	6-12	.500	19-26	.731	11-31-42	15	16	18	7	1	35
NC State	Jan. 5	L, 71-79	28-67	.418	5-21	.238	10-14	.714	9-25-34	18	10	16	12	4	35
Virginia			25-76	.329	4-18	.222.	8-15	.533	16-22-38	20	7	7	6	0	30
NC State	Jan. 8	W, 87-62	31-54	.574	7-18	.389	18-26	.692	6-39-45	16	14	16	2	12	41
at Florida State			35-63	.556	7-18	.389	14-17	.824	7-38-45	13	16	13	1	4	43
NC State	Jan. 12	L, 72-91	29-77	.377	8-29	.276	6-8	.750	10-21-31	14	17	4	7	4	33
at #22 North Carolina			19-64	.297	9-28	.321	9-11	.818	11-34-45	11	11	12	5	4	21
NC State	Jan. 15	L, 47-56	18-62	.290	5-23	.217	6-7	.857	8-33-41	14	11	14	6	1	19

### **NC STATE SPECIALTY SCORING STATS**

	POINTS IN 1 ST-OPP	HE PAINT MARGIN	POINTS OFF ST-OPP	TOS MARGIN	2ND CHANCE ST-OPP	POINTS MARGIN	FAST BREAK I	POINTS MARGIN	BENCH POINT ST-OPP	rs Margin
	JIUFF	MAROIN	JIOFF	MANOIN	JIOFF	MAROIN	JITOFF	WARDIN	JITOFF	INIAUOTIA
Quinnipiac (11/7)	38-12	+26	17-11	+6	11-2	+9	17-2	+15	37-15	+22
Elon (11/10)	48-24	+24	30-6	+24	12-1	+11	22-0	+22	29-13	+16
Mount St. Marys (11/13)	34-16	+18	10-8	+2	29-3	+26	12-2	+10	45-5	+40
Charlotte (11/16)	50-12	+38	9-16	-7	14-0	+14	9-4	+5	36-5	+31
UConn (11/20)	26-38	-12	9-27	-18	13-18	-5	9-22	-13	18-0	+18
Vanderbilt (11/24)	38-22	+16	8-20	-12	13-7	+6	9-6	+3	17-14	+3
West Virginia (11/25)	46-16	+30	15-10	+5	15-6	+9	17-10	+7	35-4	+31
Iowa (12/1)	46-28	+18	17-12	+5	10-6	+4	18-15	+3	31-9	+22
Georgia (12/5)	22-14	+8	20-10	+10	15-9	+6	10-9	+]	13-16	-3
USF (12/11)	32-30	+2	18-7	+]]	6-6	0	6-15	-9	19-3	+16
Davidson (12/15)	44-30	+14	19-3	+16	18-4	+]4	12-2	+10	35-8	+27
Clemson (12/18)	36-28	+8	14-19	-5	9-5	+4	13-15	-2	15-13	+2
Duke (12/29)	28-24	+4	20-20	0	15-9	+6	12-24	-12	19-4	+15
Syracuse (1/1)	28-24	+4	17-17	0	7-7	0	13-15	-2	17-11	+6
Boston College (1/5)	42-40	+2	19-21	-2	9-16	-7	13-19	-6	31-5	+26
Virginia (1/8)	40-28	+12	10-8	+2	3-11	-8	11-11	0	34-21	+13
Florida State (1/12)	30-42	-12	16-2	+]4	12-6	+6	12-9	+3	47-16	+31
North Carolina (1/15)	18-14	+4	7-13	-6	6-5	+]	2-7	-5	5-18	-13

# NC STATE LEAD/DEFICIT BREAKDOWNS (Largest deficit made up and lead given up in bold)

		(C	ai gest deneit illade ap t	ana icaa given ap in bola	•				
	1Q SCORE ST-OPP (MARGIN)	HT SCORE ST-OPP (MARGIN)	30 SCORE ST-OPP (MARGIN)	40/FINAL ST-OPP (MARGIN)	LARGEST Lead	LARGEST Deficit	TIMES TIED	LEAD Changes	TIME LED (MIN.)
Quinnipiac (11/7)	21-7 (+14)	39-11 (+28)	56-32 (+24)	82-45 (+37)	37 (40, 1:26)	-	-	0	39:27
Elon (11/10)	24-15 (+9)	43-23 (+20)	65-43 (+22)	89-55 (+34)	35 (40, :35)	-	-	0	39:19
Mount St. Mary's (11/13)	20-9 (+11)	42-13 (+29)	60-29 (+31)	86-38 (+48)	48 (40, :25)	-	1	0	39:12
Charlotte (11/16)	26-13 (+13)	49-23 (+26)	66-40 (+24)	96-48 (+48)	48 (40, :10)	3 (10, 7:52)	4	3	35:57
UConn (11/20)	13-23 (-10)	33-40 (-7)	47-66 (-19)	69-91 (-22)	-	24 (40, 5:37)	0	0	0:00
Vanderbilt (11/24)	25-18 (+7)	45-27 (+18)	66-52 (+14)	82-73 (+9)	26 (30, 5:42)	-	0	0	39:36
West Virginia (11/25)	19-12 (+7)	43-18 (+25)	61-34 (+27)	78-40 (+38)	38 (40, :49)	-	0	0	39:00
Iowa (12/1)	13-17 (-4)	39-35 (+4)	63-53 (+10)	94-81 (+13)	15 (40, :32)	8 (10, 5:42)	3	5	25:35
Georgia (12/5)	14-22 (-8)	29-32 (-3)	48-41 (+7)	65-54 (+11)	12 (40, :41)	14 (20, ,8:27)	1	2	22:49
USF (12/11)	13-17 (-4)	34-25 (+9)	50-42 (+8)	65-57 (+8)	12 (20, :09)	6 (10, 1:07)	4	3	29:43
Davidson (12/15)	25-15 (+10)	44-22 (+22)	63-37 (+26)	81-47 (+34)	36 (40, 1:53)	4 (10, 7:42)	2	1	34:33
Clemson (12/18)	22-28 (-6)	42-34 (+8)	59-53 (+6)	77-59 (+18)	20 (40, 1:42)	6 (10, :34)	3	5	28:23
Duke (12/29)	13-10 (+3)	23-35 (-12)	44-50 (-6)	58-72 (-14)	9 (20, 7:10)	14 (30, 9:11)	3	4	9:06
Syracuse (1/1)	22-15 (+7)	34-26 (+8)	40-49 (-9)	56-54 (+2)	12 (10, 4:05)	9 (30, :32)	2	3	27:02
Boston College (1/5)	21-19 (+2)	35-35 (0)	52-57 (-5)	71-79 (-8)	10 (20, 7:55)	11 (30, 3:15)	7	10	12:23
Virginia (1/8)	20-15 (+5)	41-30 (+11)	68-51 (+17)	87-62 (+25)	26 (40, 4:55)	1 (10, 9:27)	0	2	39:27
Florida State (1/12)	19-28 (-9)	33-43 (-10)	54-74 (-20)	72-91 (-19)	3 (10, 9:31)	27 (30, 5:12)	0	1	1:12
North Carolina (1/15)	9-11 (-2)	19-21 (-2)	32-31 (+1)	47-56 (-9)	4 (30, 7:18)	11 (4Q, :18)	6	11	11:07

### **SINGLE-GAME HIGHS & LOWS**

TEAM HIGHS	NC STAT	TE .	OPPONI	ENTS
POINTS	96	vs. Charlotte (11/16/22)	91	2x, last Florida State (1/12/23)
FG MADE	39	vs. Charlotte (11/16/22)	35	Florida State (1/12/23)
FG ATTEMPTS	71	vs. Elon (11/10/22)	76	Virginia (1/8/23)
FG%	.574	vs. Virginia (1/8/23)	.556	Florida State (1/12/23)
3FG MADE	11	vs. Charlotte (11/16/22)	10	2x, last Vanderbilt (11/24/22)
3FG ATTEMPTS	29	at Florida State (1/12/23)	35	Mount St. Mary's (11/13/22)
3FG%	.579	vs. Charlotte (11/16/22)	.643	Duke (12/29/22)
FREE THROWS MADE	21	at Georgia (12/5/22)	19	2x, last Boston College (1/5/23)
FREE THROW ATTEMPTS	26	2x, last vs. Virginia (1/8/23)	26	Boston College (1/5/23)
FREE THROW %	.857	at North Carolina (1/15/23)	1.000	Duke (12/29/22)
REBOUNDS	64	vs. Mount St. Mary's (11/13/22)	50	USF (12/11/22)
OFFENSIVE REBOUNDS	24	vs. Mount St. Mary's (11/13/22)	18	2x, last USF (12/11/22)
ASSISTS	22	vs. Vanderbilt (11/24/22)	22	UConn (11/20/22)
STEALS	12	2x, last vs. Boston College (1/5/23)	14	Clemson (12/18/22)
BLOCKED SHOTS	12	vs. Virginia (1/8/23)	6	Duke (12/29/22)
TURNOVERS	22	vs. Vanderbilt (11/24/22)	23	Elon (11/10/22)
FOULS	21	at Iowa (12/1/22)	22	Quinnipiac (11/7/22)

TEAM LOWS	NC STAT	TE .	OPPONI	ENTS
POINTS	47	at North Carolina (1/15/23)	40	West Virginia (11/25/22)
FG MADE	18	at North Carolina (1/15/23)	15	2x, last West Virginia (11/25/22)
FG ATTEMPTS	56	at Georgia (12/5/22)	51	Elon (11/10/22)
FG%	.290	at North Carolina (1/15/23)	.227	West Virginia (11/25/22)
3FG MADE	2	at Syracuse (1/1/23)	3	West Virginia (11/25/22)
3FG ATTEMPTS	7	vs. Duke (12/29/22)	12	Boston College (1/5/23)
3FG%	.118	at Syracuse (1/1/23)	.103	West Virginia (11/25/22)
FREE THROWS MADE	3	vs. West Virginia (11/25/22)	3	4x, last Davidson (12/15/22)
FREE THROW ATTEMPTS	7	at North Carolina (1/15/23)	4	2x, last USF (12/11/22)
FREE THROW %	.250	vs. West Virginia (11/25/22)	.533	Virginia (1/8/23)
REBOUNDS	31	at Florida State (1/12/23)	21	Mount St. Mary's (11/13/22)
OFFENSIVE REBOUNDS	4	vs. USF (12/11/22)	3	2x, last Charlotte (11/16/22)
ASSISTS	5	vs. Duke (12/29/22)	4	Davidson (12/15/22)
STEALS	2	vs. Virginia (1/8/23)	1	Florida State (1/12/23)
BLOCKED SHOTS	1	2x, last at North Carolina (1/15/23)	0	Virginia (1/8/23)
TURNOVERS	4	at Florida State (1/12/23)	7	Virginia (1/8/23)
FOULS	4	vs. Mount St. Mary's (11/13/22)	11	2x, last at North Carolina (1/15/23)

INDIVIDUAL HIGHS	NC STA	TE	OPPON	ENTS
POINTS	22	Saniya Rivers, Diamond Johnson at Iowa (12/1/22)	45	Caitlin Clark, Iowa (12/1/22)
FG MADE	9	Saniya Rivers at Iowa (12/1/22)	16	Caitlin Clark, Iowa (12/1/22)
FG ATTEMPTS	18	Diamond Johnson at UConn (11/20/22)	28	Caitlin Clark, Iowa (12/1/22)
FG% (min. 5 made)	.857	3x (6-7), last Madison Hayes vs. Charlotte (11/16/22)	1.000	Kamryn Doty (5-5), Elon (11/10/22)
3FG MADE	5	Aziaha James vs. Davidson (12/15/22)	6	Azzi Fudd, UConn (11/20/22)
3FG ATTEMPTS	14	Diamond Johnson at UConn (11/20/22)	14	Azzi Fudd, UConn (11/20/22)
FREE THROWS MADE	8	2x, last Jada Boyd at UConn (11/20/22)	10	Ciaja Harbison, Vanderbilt (11/24/22)
FREE THROW ATTEMPTS	9	Saniya Rivers vs. Duke (12/29/22)	10	Ciaja Harbison, Vanderbilt (11/24/22)
REBOUNDS	11	2x, last River Baldwin vs. Davidson (12/15/22)	18	2x, last Alyssa Ustby, North Carolina (1/15/23)
OFFENSIVE REBOUNDS	7	River Baldwin vs. West Virginia (11/25/22)	6	2x, last Dulcy Fankam Mendjiadeu, USF (12/11/22)
ASSISTS	7	2x, last Aziaha James at Florida State (1/12/23)	15	Nika Muhl, UConn (11/20/22)
STEALS	8	Saniya Rivers vs. Boston College (1/5/23)	6	Aubrey Griffin, UConn (11/20/22)
BLOCKED SHOTS	7	Madison Hayes vs. Virginia (1/8/23)	3	4x, last Elizabeth Balogun, Duke (12/29/22)
TURNOVERS	6	2x, last Jakia Brown-Turner vs. Duke (12/29/22)	7	2x, last Teisha Hyman, Syracuse (1/1/23)

### **TEAM SINGLE GAME RECORDS**

MOST POINTS SCORED		5. 93 vs. UNCG	2/15/77	4. 68 vs. UNCG	2/22/79
<ol> <li>137 at Western Carolina</li> </ol>	12/8/1990	93 vs. Western Carolina	12/8/90	5. 66 at George Mason	11/27/82
2. 131 vs. UNC Greensboro	2/22/1979	7. 92 at Clemson	2/4/84	6. 65 vs. UNCG	2/15/77
3. 125 vs. Duke	1/19/1978	8. 91 at UNCG	11/28/78	65 vs. East Carolina	2/25/77
4. 120 vs. Virginia	1/12/1991	91 vs. Appalachian State	11/29/80	8. 64 vs. Virginia	1/18/77
5. 119 vs. Wake Forest	1/11/1979	10. 90 vs. UNCG	12/5/77	64 vs. High Point	12/22/77
6. 118 vs. Appalachian State	3/3/1981			64 vs. Jacksonville	11/23/11
7. 116 at UNC Greensboro	11/28/1978	FIELD GOAL PERCENTAGE		64 vs. Mount St. Mary's	11/13/22
116 vs. Western Carolina	2/8/1984	1694 vs. Drake (43-62)	11/23/90		
116 vs. East Carolina	2/25/1991	2683 vs. NC Central (41-60)	11/29/20	ASSISTS	
116 vs. Delaware State	12/21/1996	3679 vs. Howard (55-81)	1/31/93	<ol> <li>43 vs. Western Carolina</li> </ol>	12/8/84
		4671 vs. Western Carolina (51-76)	12/8/84	2. 35 vs. Wake Forest	1/11/79
FEWEST POINTS SCORED		5662 vs. Maryland (43-65)	1/2/96	35 vs. UNCG	2/22/79
1. 38 at Purdue	11/15/2006	6661 vs. Maine (39-59)	3/13/98	35 vs. Duke	2/21/89
2. 39 at Duke	2/11/2010	7655 vs. Wake Forest (36-55)	1/11/89	5. 34 vs. Rutgers	1/12/85
3. 42 at Florida International	11/28/2008	8642 vs. Wake Forest (52-81)	1/11/79	34 vs. Indiana	12/29/86
4. 44 vs. Virginia	1/15/1994	.642 vs. Indiana (43-67)	12/29/86	34 vs. East Carolina	2/25/91
44 vs. Duke	1/29/2003	10640 vs. UNCG (48-75)	2/5/79	8. 33 vs. Georgia Tech	2/7/86
44 at #22/20 Miami	12/30/15			33 vs. Clemson	1/3/87
7. 45 vs. Duke	3/5/2001	3-POINT FIELD GOALS MADE		33 vs. Virginia	1/12/91
45 vs. Clemson	3/6/2004	1. 16 vs. Mount St. Mary's	12/13/14		
9. 46 vs. Virginia	1/11/1999	16 vs. Pitt	2/25/21	STEALS	10/01/00
46 vs. Ole Miss	12/14/2008	3. 15 vs. Iowa State	11/25/05	1. 29 vs. Delaware State	12/21/96
46 at #3 Notre Dame	2/4/16	15 at Pitt	12/10/21	2. 26 vs. North Carolina A&T	12/19/95
12. 47 Five times	last 1/15/23	5. 14 4 times; last vs. Virginia Tech	1/24/21	3. 25 vs. Duke	1/19/78
MOOT DOTHTO ALLOWED		9. 13 5 times; last vs. Kent State	11/11/18	25 at Howard	1/27/85
MOST POINTS ALLOWED	1 103 103	13. 12 3 times; last vs. No. 10 Duke	2/22/15	5. 24 at Howard	11/26/82
1. 123 by Virginia	1/21/91	16. 11 9 times; last vs. Charlotte	11/16/22	24 vs. East Carolina	11/23/84
2. 112 by Providence	12/3/89	MOOT O DOTHT FTFI B COAL C		24 vs. Western Carolina	12/8/84
3. 104 by Clemson	2/4/84	MOST 3-POINT FIELD GOALS ATTEMPTED	11/0///20	24 vs. UNCW	11/19/04
4. 101 by Virginia	1/11/92	36 vs. Kansas State	11/24/16	9. 23 at Wake Forest	1/20/82
5. 100 by Minnesota	1/30/91	HIGHEST 3-POINT FIELD GOAL PERCENTAGE		10. 22 vs. South Carolina State	12/20/96
100 by Wake Forest	2/27/11		10/0/00	DICOVO	
7. 99 by North Carolina	3/4/84	.833 vs. Western Carolina (10-12)	12/8/90	BLOCKS	1/0/00
99 by Maryland	2/1/92	FDFF TUDOWO MADE		1. 14 vs. Virginia Tech	1/2/06
99 by Wright State	11/29/13	FREE THROWS MADE	1/10/00	2. 12 vs. Virginia	2/10/11
10. 98 by Georgia	2/23/95	1. 35 vs. Duke	1/19/88	12 vs. Appalachian State	12/9/77
FEMERAL BOTHER ALLOWER		2. 34 vs. High Point	1/6/78	12 vs. Virginia	1/8/23
FEWEST POINTS ALLOWED	1/05/75	3. 32 vs. Virginia	1/21/91	5. 11 at UNCG	11/28/78
1. 21 by Methodist	1/25/75	4. 31 vs. Texas	1/10/81	11 vs. North Carolina	2/23/80
2. 24 by UP-Mayaguez	12/21/03	31 vs. Clemson	3/5/83	11 vs. Duke	1/19/09
			10/00/00	11	
3. 25 by UNC Asheville	11/21/98	31 vs. UCLA	12/28/93	11 vs. Jacksonville	11/23/11
4. 27 by Presbyterian	12/16/10	7. 30 at North Carolina	2/19/77	11 vs. Jacksonville 9. 10 13 times, last vs. Columbia	11/23/11 1/4/10
4. 27 by Presbyterian 5. 29 by North Carolina A&T	12/16/10 12/18/04	7. 30 at North Carolina 30 vs. Charlotte	2/19/77 11/24/84	9. 10 13 times, last vs. Columbia	
4. 27 by Presbyterian 5. 29 by North Carolina A&T 29 by Southeast Missouri State	12/16/10 12/18/04 11/11/11	7. 30 at North Carolina 30 vs. Charlotte 30 at Duke	2/19/77 11/24/84 1/21/87	9. 10 13 times, last vs. Columbia  MOST TURNOVERS	1/4/10
<ul> <li>4. 27 by Presbyterian</li> <li>5. 29 by North Carolina A&amp;T</li> <li>29 by Southeast Missouri State</li> <li>7. 30 by Presbyterian</li> </ul>	12/16/10 12/18/04 11/11/11 12/15/12	7. 30 at North Carolina 30 vs. Charlotte	2/19/77 11/24/84	9. 10 13 times, last vs. Columbia	
<ul> <li>4. 27 by Presbyterian</li> <li>5. 29 by North Carolina A&amp;T</li> <li>29 by Southeast Missouri State</li> <li>7. 30 by Presbyterian</li> <li>8. 31 at South Alabama</li> </ul>	12/16/10 12/18/04 11/11/11 12/15/12 12/19/16	7. 30 at North Carolina 30 vs. Charlotte 30 at Duke 30 vs. Coppin State	2/19/77 11/24/84 1/21/87	<ul> <li>9. 10 13 times, last vs. Columbia</li> <li>MOST TURNOVERS</li> <li>37 at Clemson</li> </ul>	1/4/10
4. 27 by Presbyterian 5. 29 by North Carolina A&T 29 by Southeast Missouri State 7. 30 by Presbyterian 8. 31 at South Alabama 9. 32 by East Carolina	12/16/10 12/18/04 11/11/11 12/15/12 12/19/16 11/25/97	7. 30 at North Carolina 30 vs. Charlotte 30 at Duke 30 vs. Coppin State  FREE THROWS ATTEMPTED	2/19/77 11/24/84 1/21/87 11/16/14	9. 10 13 times, last vs. Columbia  MOST TURNOVERS 37 at Clemson  FEWEST TURNOVERS	1/4/10
4. 27 by Presbyterian 5. 29 by North Carolina A&T 29 by Southeast Missouri State 7. 30 by Presbyterian 8. 31 at South Alabama 9. 32 by East Carolina 10. 33 by South Carolina State	12/16/10 12/18/04 11/11/11 12/15/12 12/19/16 11/25/97 12/20/96	7. 30 at North Carolina 30 vs. Charlotte 30 at Duke 30 vs. Coppin State  FREE THROWS ATTEMPTED  1. 48 vs. Duke	2/19/77 11/24/84 1/21/87 11/16/14 1/19/88	9. 10 13 times, last vs. Columbia  MOST TURNOVERS 37 at Clemson  FEWEST TURNOVERS 4 vs. North Carolina	1/4/10 12/11/76 2/21/11
<ul> <li>4. 27 by Presbyterian</li> <li>5. 29 by North Carolina A&amp;T</li> <li>29 by Southeast Missouri State</li> <li>7. 30 by Presbyterian</li> <li>8. 31 at South Alabama</li> <li>9. 32 by East Carolina</li> <li>10. 33 by South Carolina State</li> <li>33 by Alabama State</li> </ul>	12/16/10 12/18/04 11/11/11 12/15/12 12/19/16 11/25/97 12/20/96 12/29/06	7. 30 at North Carolina 30 vs. Charlotte 30 at Duke 30 vs. Coppin State  FREE THROWS ATTEMPTED 1. 48 vs. Duke 2. 47 vs. High Point	2/19/77 11/24/84 1/21/87 11/16/14 1/19/88 1/6/78	9. 10 13 times, last vs. Columbia  MOST TURNOVERS 37 at Clemson  FEWEST TURNOVERS 4 vs. North Carolina vs. Duke	1/4/10 12/11/76 2/21/11 1/16/22
4. 27 by Presbyterian 5. 29 by North Carolina A&T 29 by Southeast Missouri State 7. 30 by Presbyterian 8. 31 at South Alabama 9. 32 by East Carolina 10. 33 by South Carolina State	12/16/10 12/18/04 11/11/11 12/15/12 12/19/16 11/25/97 12/20/96	7. 30 at North Carolina 30 vs. Charlotte 30 at Duke 30 vs. Coppin State  FREE THROWS ATTEMPTED 1. 48 vs. Duke 2. 47 vs. High Point 3. 46 vs. Clemson	2/19/77 11/24/84 1/21/87 11/16/14 1/19/88 1/6/78 1/28/80	9. 10 13 times, last vs. Columbia  MOST TURNOVERS 37 at Clemson  FEWEST TURNOVERS 4 vs. North Carolina	1/4/10 12/11/76 2/21/11
<ul> <li>4. 27 by Presbyterian</li> <li>5. 29 by North Carolina A&amp;T</li> <li>29 by Southeast Missouri State</li> <li>7. 30 by Presbyterian</li> <li>8. 31 at South Alabama</li> <li>9. 32 by East Carolina</li> <li>10. 33 by South Carolina State</li> <li>33 by Alabama State</li> <li>33 vs. NC Central</li> </ul>	12/16/10 12/18/04 11/11/11 12/15/12 12/19/16 11/25/97 12/20/96 12/29/06	7. 30 at North Carolina 30 vs. Charlotte 30 at Duke 30 vs. Coppin State  FREE THROWS ATTEMPTED 1. 48 vs. Duke 2. 47 vs. High Point 3. 46 vs. Clemson 4. 45 vs. Texas	2/19/77 11/24/84 1/21/87 11/16/14 1/19/88 1/6/78 1/28/80 1/10/81	9. 10 13 times, last vs. Columbia  MOST TURNOVERS 37 at Clemson  FEWEST TURNOVERS 4 vs. North Carolina vs. Duke at Florida State	1/4/10 12/11/76 2/21/11 1/16/22
4. 27 by Presbyterian 5. 29 by North Carolina A&T 29 by Southeast Missouri State 7. 30 by Presbyterian 8. 31 at South Alabama 9. 32 by East Carolina 10. 33 by South Carolina State 33 by Alabama State 33 vs. NC Central	12/16/10 12/18/04 11/11/11 12/15/12 12/19/16 11/25/97 12/20/96 12/29/06 12/14/16	7. 30 at North Carolina 30 vs. Charlotte 30 at Duke 30 vs. Coppin State  FREE THROWS ATTEMPTED 1. 48 vs. Duke 2. 47 vs. High Point 3. 46 vs. Clemson 4. 45 vs. Texas 45 at Duke	2/19/77 11/24/84 1/21/87 11/16/14 1/19/88 1/6/78 1/28/80 1/10/81 1/21/87	9. 10 13 times, last vs. Columbia  MOST TURNOVERS 37 at Clemson  FEWEST TURNOVERS 4 vs. North Carolina vs. Duke at Florida State  LARGEST MARGIN OF VICTORY (HOME)	1/4/10 12/11/76 2/21/11 1/16/22 1/12/23
4. 27 by Presbyterian 5. 29 by North Carolina A&T 29 by Southeast Missouri State 7. 30 by Presbyterian 8. 31 at South Alabama 9. 32 by East Carolina 10. 33 by South Carolina State 33 by Alabama State 33 vs. NC Central  LARGEST MARGIN OF VICTORY 1. 84 vs. UNCG (131-47)	12/16/10 12/18/04 11/11/11 12/15/12 12/19/16 11/25/97 12/20/96 12/29/06 12/14/16	7. 30 at North Carolina 30 vs. Charlotte 30 at Duke 30 vs. Coppin State  FREE THROWS ATTEMPTED  1. 48 vs. Duke 2. 47 vs. High Point 3. 46 vs. Clemson 4. 45 vs. Texas 45 at Duke 6. 44 vs. Charlotte	2/19/77 11/24/84 1/21/87 11/16/14 1/19/88 1/6/78 1/28/80 1/10/81 1/21/87 11/24/84	9. 10 13 times, last vs. Columbia  MOST TURNOVERS 37 at Clemson  FEWEST TURNOVERS 4 vs. North Carolina vs. Duke at Florida State	1/4/10 12/11/76 2/21/11 1/16/22
4. 27 by Presbyterian 5. 29 by North Carolina A&T 29 by Southeast Missouri State 7. 30 by Presbyterian 8. 31 at South Alabama 9. 32 by East Carolina 10. 33 by South Carolina State 33 by Alabama State 33 vs. NC Central  LARGEST MARGIN OF VICTORY 1. 84 vs. UNCG (131-47) 2. 82 vs. Duke (125-43)	12/16/10 12/18/04 11/11/11 12/15/12 12/19/16 11/25/97 12/20/96 12/29/06 12/14/16	7. 30 at North Carolina 30 vs. Charlotte 30 at Duke 30 vs. Coppin State  FREE THROWS ATTEMPTED  1. 48 vs. Duke 2. 47 vs. High Point 3. 46 vs. Clemson 4. 45 vs. Texas 45 at Duke 6. 44 vs. Charlotte 7. 43 vs. UCLA	2/19/77 11/24/84 1/21/87 11/16/14 1/19/88 1/6/78 1/28/80 1/10/81 1/21/87 11/24/84 12/28/93	9. 10 13 times, last vs. Columbia  MOST TURNOVERS 37 at Clemson  FEWEST TURNOVERS 4 vs. North Carolina vs. Duke at Florida State  LARGEST MARGIN OF VICTORY (HOME) 82 vs. Duke	1/4/10 12/11/76 2/21/11 1/16/22 1/12/23
4. 27 by Presbyterian 5. 29 by North Carolina A&T 29 by Southeast Missouri State 7. 30 by Presbyterian 8. 31 at South Alabama 9. 32 by East Carolina 10. 33 by South Carolina State 33 by Alabama State 33 vs. NC Central  LARGEST MARGIN OF VICTORY 1. 84 vs. UNCG (131-47) 2. 82 vs. Duke (125-43) 3. 77 vs. Western Carolina (116-39)	12/16/10 12/18/04 11/11/11 12/15/12 12/19/16 11/25/97 12/20/96 12/24/16 2/22/79 1/19/78 11/28/78	7. 30 at North Carolina 30 vs. Charlotte 30 at Duke 30 vs. Coppin State  FREE THROWS ATTEMPTED  1. 48 vs. Duke 2. 47 vs. High Point 3. 46 vs. Clemson 4. 45 vs. Texas 45 at Duke 6. 44 vs. Charlotte 7. 43 vs. UCLA 43 vs. East Carolina	2/19/77 11/24/84 1/21/87 11/16/14 1/19/88 1/6/78 1/28/80 1/10/81 1/21/87 11/24/84 12/28/93 12/20/94	9. 10 13 times, last vs. Columbia  MOST TURNOVERS 37 at Clemson  FEWEST TURNOVERS 4 vs. North Carolina vs. Duke at Florida State  LARGEST MARGIN OF VICTORY (HOME) 82 vs. Duke  LARGEST MARGIN OF VICTORY (ROAD)	1/4/10 12/11/76 2/21/11 1/16/22 1/12/23
4. 27 by Presbyterian 5. 29 by North Carolina A&T 29 by Southeast Missouri State 7. 30 by Presbyterian 8. 31 at South Alabama 9. 32 by East Carolina 10. 33 by South Carolina State 33 by Alabama State 33 vs. NC Central  LARGEST MARGIN OF VICTORY 1. 84 vs. UNCG (131-47) 2. 82 vs. Duke (125-43) 3. 77 vs. Western Carolina (116-39) 77 vs. Western Carolina (111-34)	12/16/10 12/18/04 11/11/11 12/15/12 12/19/16 11/25/97 12/20/96 12/29/06 12/14/16 2/22/79 1/19/78 11/28/78 2/5/79	7. 30 at North Carolina 30 vs. Charlotte 30 at Duke 30 vs. Coppin State  FREE THROWS ATTEMPTED 1. 48 vs. Duke 2. 47 vs. High Point 3. 46 vs. Clemson 4. 45 vs. Texas 45 at Duke 6. 44 vs. Charlotte 7. 43 vs. UCLA 43 vs. East Carolina 43 vs. College of Charleston	2/19/77 11/24/84 1/21/87 11/16/14 1/19/88 1/6/78 1/28/80 1/10/81 1/21/87 11/24/84 12/28/93 12/20/94 11/12/10	9. 10 13 times, last vs. Columbia  MOST TURNOVERS 37 at Clemson  FEWEST TURNOVERS 4 vs. North Carolina vs. Duke at Florida State  LARGEST MARGIN OF VICTORY (HOME) 82 vs. Duke  LARGEST MARGIN OF VICTORY (ROAD) 77 vs. UNCG	1/4/10 12/11/76 2/21/11 1/16/22 1/12/23 1/19/78
4. 27 by Presbyterian 5. 29 by North Carolina A6T 29 by Southeast Missouri State 7. 30 by Presbyterian 8. 31 at South Alabama 9. 32 by East Carolina 10. 33 by South Carolina State 33 by Alabama State 33 vs. NC Central  LARGEST MARGIN OF VICTORY 1. 84 vs. UNC6 (131-47) 2. 82 vs. Duke (125-43) 3. 77 vs. Western Carolina (116-39) 77 vs. Western Carolina (111-34) 77 vs. Delaware State (116-39)	12/16/10 12/18/04 11/11/11 12/15/12 12/19/16 11/25/97 12/20/96 12/29/06 12/14/16 2/22/79 1/19/78 11/28/78 2/5/79 12/21/96	7. 30 at North Carolina 30 vs. Charlotte 30 at Duke 30 vs. Coppin State  FREE THROWS ATTEMPTED 1. 48 vs. Duke 2. 47 vs. High Point 3. 46 vs. Clemson 4. 45 vs. Texas 45 at Duke 6. 444 vs. Charlotte 7. 43 vs. UCLA 43 vs. East Carolina 43 vs. College of Charleston 10. 42 vs. Virginia Tech	2/19/77 11/24/84 1/21/87 11/16/14 1/19/88 1/6/78 1/6/78 1/28/80 1/10/81 1/21/87 11/24/84 12/28/93 12/20/94 11/12/10 12/6/82	9. 10 13 times, last vs. Columbia  MOST TURNOVERS 37 at Clemson  FEWEST TURNOVERS 4 vs. North Carolina vs. Duke at Florida State  LARGEST MARGIN OF VICTORY (HOME) 82 vs. Duke  LARGEST MARGIN OF VICTORY (ROAD)	1/4/10 12/11/76 2/21/11 1/16/22 1/12/23
4. 27 by Presbyterian 5. 29 by North Carolina A&T 29 by Southeast Missouri State 7. 30 by Presbyterian 8. 31 at South Alabama 9. 32 by East Carolina 10. 33 by South Carolina State 33 by Alabama State 33 by Alabama State 33 vs. NC Central  LARGEST MARGIN OF VICTORY 1. 84 vs. UNCG (131-47) 2. 82 vs. Duke (125-43) 3. 77 vs. Western Carolina (116-39) 77 vs. Western Carolina (111-34) 77 vs. Delaware State (116-39) 6. 72 vs. Western Carolina (137-65)	12/16/10 12/18/04 11/11/11 12/15/12 12/19/16 11/25/97 12/20/96 12/29/06 12/14/16 2/22/79 1/19/78 11/28/78 2/5/79 12/21/96 12/8/90	7. 30 at North Carolina 30 vs. Charlotte 30 at Duke 30 vs. Coppin State  FREE THROWS ATTEMPTED 1. 48 vs. Duke 2. 47 vs. High Point 3. 46 vs. Clemson 4. 45 vs. Texas 45 at Duke 6. 44 vs. Charlotte 7. 43 vs. UCLA 43 vs. East Carolina 43 vs. College of Charleston	2/19/77 11/24/84 1/21/87 11/16/14 1/19/88 1/6/78 1/28/80 1/10/81 1/21/87 11/24/84 12/28/93 12/20/94 11/12/10	9. 10 13 times, last vs. Columbia  MOST TURNOVERS 37 at Clemson  FEWEST TURNOVERS 4 vs. North Carolina vs. Duke at Florida State  LARGEST MARGIN OF VICTORY (HOME) 82 vs. Duke  LARGEST MARGIN OF VICTORY (ROAD) 77 vs. UNCG vs. Howard	1/4/10  12/11/76  2/21/11 1/16/22 1/12/23  1/19/78  11/28/78 1/13/93
4. 27 by Presbyterian 5. 29 by North Carolina A&T 29 by Southeast Missouri State 7. 30 by Presbyterian 8. 31 at South Alabama 9. 32 by East Carolina 10. 33 by South Carolina State 33 by Alabama State 33 by Alabama State 33 vs. NC Central  LARGEST MARGIN OF VICTORY 1. 84 vs. UNCG (131-47) 2. 82 vs. Duke (125-43) 3. 77 vs. Western Carolina (116-39) 77 vs. Western Carolina (111-34) 77 vs. Delaware State (116-39) 6. 72 vs. UP Mayaguez (94-24)	12/16/10 12/18/04 11/11/11 12/15/12 12/19/16 11/25/97 12/20/96 12/29/06 12/14/16  2/22/79 1/19/78 11/28/78 2/5/79 12/21/96 12/8/90 12/21/03	7. 30 at North Carolina 30 vs. Charlotte 30 at Duke 30 vs. Coppin State  FREE THROWS ATTEMPTED  1. 48 vs. Duke 2. 47 vs. High Point 3. 46 vs. Clemson 4. 45 vs. Texas 45 at Duke 6. 44 vs. Charlotte 7. 43 vs. UCLA 43 vs. East Carolina 43 vs. College of Charleston  10. 42 vs. Virginia Tech 42 vs. Clemson	2/19/77 11/24/84 1/21/87 11/16/14 1/19/88 1/6/78 1/6/78 1/28/80 1/10/81 1/21/87 11/24/84 12/28/93 12/20/94 11/12/10 12/6/82	9. 10 13 times, last vs. Columbia  MOST TURNOVERS 37 at Clemson  FEWEST TURNOVERS 4 vs. North Carolina vs. Duke at Florida State  LARGEST MARGIN OF VICTORY (HOME) 82 vs. Duke  LARGEST MARGIN OF VICTORY (ROAD) 77 vs. UNCG vs. Howard  LARGEST MARGIN OF VICTORY (NEUTRAL)	1/4/10  12/11/76  2/21/11 1/16/22 1/12/23  1/19/78  11/28/78 1/13/93
4. 27 by Presbyterian 5. 29 by North Carolina A&T 29 by Southeast Missouri State 7. 30 by Presbyterian 8. 31 at South Alabama 9. 32 by East Carolina 10. 33 by South Carolina State 33 by Alabama State 33 vs. NC Central  LARGEST MARGIN OF VICTORY 1. 84 vs. UNCG (131-47) 2. 82 vs. Duke (125-43) 3. 77 vs. Western Carolina (116-39) 77 vs. Western Carolina (111-34) 77 vs. Delaware State (116-39) 6. 72 vs. Western Carolina (137-65) 7. 70 vs. UP Mayaguez (94-24) 8. 69 vs. Charlotte (112-43)	12/16/10 12/18/04 11/11/11 12/15/12 12/19/16 11/25/97 12/20/96 12/24/16  2/22/79 1/19/78 11/28/78 2/5/79 12/21/96 12/21/03 11/25/78	7. 30 at North Carolina 30 vs. Charlotte 30 at Duke 30 vs. Coppin State  FREE THROWS ATTEMPTED  1. 48 vs. Duke 2. 47 vs. High Point 3. 46 vs. Clemson 4. 45 vs. Texas 45 at Duke 6. 44 vs. Charlotte 7. 43 vs. UCLA 43 vs. East Carolina 43 vs. College of Charleston  10. 42 vs. Clemson  FREE THROW PERCENTAGE	2/19/77 11/24/84 1/21/87 11/16/14 1/19/88 1/6/78 1/28/80 1/10/81 1/21/87 11/24/84 12/28/93 12/20/94 11/12/10 12/6/82 3/5/83	9. 10 13 times, last vs. Columbia  MOST TURNOVERS 37 at Clemson  FEWEST TURNOVERS 4 vs. North Carolina vs. Duke at Florida State  LARGEST MARGIN OF VICTORY (HOME) 82 vs. Duke  LARGEST MARGIN OF VICTORY (ROAD) 77 vs. UNCG vs. Howard	1/4/10  12/11/76  2/21/11 1/16/22 1/12/23  1/19/78  11/28/78 1/13/93
4. 27 by Presbyterian 5. 29 by North Carolina A6T 29 by Southeast Missouri State 7. 30 by Presbyterian 8. 31 at South Alabama 9. 32 by East Carolina 10. 33 by South Carolina State 33 by Alabama State 33 vs. NC Central  LARGEST MARGIN OF VICTORY 1. 84 vs. UNCG (131-47) 2. 82 vs. Duke (125-43) 3. 77 vs. Western Carolina (116-39) 77 vs. Western Carolina (111-34) 77 vs. Delaware State (116-39) 6. 72 vs. Western Carolina (137-65) 7. 70 vs. UP Mayaguez (94-24) 8. 69 vs. Charlotte (112-43) 9. 68 vs. Western Carolina (116-48)	12/16/10 12/18/04 11/11/11 12/15/12 12/19/16 11/25/97 12/20/96 12/29/06 12/14/16  2/22/79 1/19/78 11/28/78 2/5/79 12/21/96 12/8/90 12/21/03 11/25/78 12/8/84	7. 30 at North Carolina 30 vs. Charlotte 30 at Duke 30 vs. Coppin State  FREE THROWS ATTEMPTED 1. 48 vs. Duke 2. 47 vs. High Point 3. 46 vs. Clemson 4. 45 vs. Texas 45 at Duke 6. 44 vs. Charlotte 7. 43 vs. UCLA 43 vs. East Carolina 43 vs. College of Charleston 10. 42 vs. Virginia Tech 42 vs. Clemson  FREE THROW PERCENTAGE 1. 1.00 at Texas (16-16)	2/19/77 11/24/84 1/21/87 11/16/14 1/19/88 1/6/78 1/28/80 1/10/81 1/21/87 11/24/84 12/28/93 12/20/94 11/12/10 12/6/82 3/5/83	9. 10 13 times, last vs. Columbia  MOST TURNOVERS 37 at Clemson  FEWEST TURNOVERS 4 vs. North Carolina vs. Duke at Florida State  LARGEST MARGIN OF VICTORY (HOME) 82 vs. Duke  LARGEST MARGIN OF VICTORY (ROAD) 77 vs. UNCG vs. Howard  LARGEST MARGIN OF VICTORY (NEUTRAL 84 VS. UNCG	1/4/10  12/11/76  2/21/11 1/16/22 1/12/23  1/19/78  11/28/78 1/13/93
4. 27 by Presbyterian 5. 29 by North Carolina A&T 29 by Southeast Missouri State 7. 30 by Presbyterian 8. 31 at South Alabama 9. 32 by East Carolina 10. 33 by South Carolina State 33 by Alabama State 33 vs. NC Central  LARGEST MARGIN OF VICTORY 1. 84 vs. UNCG (131-47) 2. 82 vs. Duke (125-43) 3. 77 vs. Western Carolina (116-39) 77 vs. Western Carolina (111-34) 77 vs. Delaware State (116-39) 6. 72 vs. Western Carolina (137-65) 7. 70 vs. UP Mayaguez (94-24) 8. 69 vs. Charlotte (112-43)	12/16/10 12/18/04 11/11/11 12/15/12 12/19/16 11/25/97 12/20/96 12/24/16  2/22/79 1/19/78 11/28/78 2/5/79 12/21/96 12/21/03 11/25/78	7. 30 at North Carolina 30 vs. Charlotte 30 at Duke 30 vs. Coppin State  FREE THROWS ATTEMPTED 1. 48 vs. Duke 2. 47 vs. High Point 3. 46 vs. Clemson 4. 45 vs. Texas 45 at Duke 6. 444 vs. Charlotte 7. 43 vs. UCLA 43 vs. UCLA 43 vs. Seast Carolina 43 vs. College of Charleston 10. 42 vs. Virginia Tech 42 vs. Clemson  FREE THROW PERCENTAGE 1. 1.00 at Texas (16-16) 1.00 at Georgia Tech (19-19)	2/19/77 11/24/84 1/21/87 11/16/14 1/19/88 1/6/78 1/28/80 1/10/81 1/21/87 11/24/84 12/28/93 12/20/94 11/12/10 12/6/82 3/5/83	9. 10 13 times, last vs. Columbia  MOST TURNOVERS 37 at Clemson  FEWEST TURNOVERS 4 vs. North Carolina vs. Duke at Florida State  LARGEST MARGIN OF VICTORY (HOME) 82 vs. Duke  LARGEST MARGIN OF VICTORY (ROAD) 77 vs. UNCG vs. Howard  LARGEST MARGIN OF VICTORY (NEUTRAL 84 VS. UNCG)  LARGEST MARGIN OF DEFEAT (HOME)	1/4/10  12/11/76  2/21/11 1/16/22 1/12/23  1/19/78  11/28/78 1/13/93  2/22/79
4. 27 by Presbyterian 5. 29 by North Carolina A&T 29 by Southeast Missouri State 7. 30 by Presbyterian 8. 31 at South Alabama 9. 32 by East Carolina 10. 33 by South Carolina State 33 by Alabama State 33 by Alabama State 33 vs. NC Central  LARGEST MARGIN OF VICTORY 1. 84 vs. UNCG (131-47) 2. 82 vs. Duke (125-43) 3. 77 vs. Western Carolina (116-39) 77 vs. Western Carolina (111-34) 77 vs. Delaware State (116-39) 6. 72 vs. Western Carolina (137-65) 7. 70 vs. UP Mayaguez (94-24) 8. 69 vs. Charlotte (112-43) 9. 68 vs. Western Carolina (116-48) 10. 65 vs. Wake Forest (119-54)	12/16/10 12/18/04 11/11/11 12/15/12 12/19/16 11/25/97 12/20/96 12/29/06 12/14/16  2/22/79 1/19/78 11/28/78 2/5/79 12/21/96 12/8/90 12/21/03 11/25/78 12/8/84	7. 30 at North Carolina 30 vs. Charlotte 30 at Duke 30 vs. Coppin State  FREE THROWS ATTEMPTED 1. 48 vs. Duke 2. 47 vs. High Point 3. 46 vs. Clemson 4. 45 vs. Texas 45 at Duke 6. 44 vs. Charlotte 7. 43 vs. UCLA 43 vs. East Carolina 43 vs. College of Charleston 10. 42 vs. Virginia Tech 42 vs. Clemson  FREE THROW PERCENTAGE 1. 1.00 at Georgia Tech (19-19) 1.00 vs. Boston College (15-15)	2/19/77 11/24/84 1/21/87 11/16/14 1/19/88 1/6/78 1/28/80 1/10/81 1/21/87 11/24/84 12/28/93 12/20/94 11/12/10 12/6/82 3/5/83	9. 10 13 times, last vs. Columbia  MOST TURNOVERS 37 at Clemson  FEWEST TURNOVERS 4 vs. North Carolina vs. Duke at Florida State  LARGEST MARGIN OF VICTORY (HOME) 82 vs. Duke  LARGEST MARGIN OF VICTORY (ROAD) 77 vs. UNCG vs. Howard  LARGEST MARGIN OF VICTORY (NEUTRAL 84 VS. UNCG	1/4/10  12/11/76  2/21/11 1/16/22 1/12/23  1/19/78  11/28/78 1/13/93
4. 27 by Presbyterian 5. 29 by North Carolina A&T 29 by Southeast Missouri State 7. 30 by Presbyterian 8. 31 at South Alabama 9. 32 by East Carolina 10. 33 by South Carolina State 33 by Alabama State 33 by Alabama State 33 vs. NC Central  LARGEST MARGIN OF VICTORY 1. 84 vs. UNCG (131-47) 2. 82 vs. Duke (125-43) 3. 77 vs. Western Carolina (116-39) 77 vs. Western Carolina (111-34) 77 vs. Delaware State (116-39) 6. 72 vs. Western Carolina (137-65) 7. 70 vs. UP Mayaguez (94-24) 8. 69 vs. Charlotte (112-43) 9. 68 vs. Western Carolina (116-48) 10. 65 vs. Wake Forest (119-54)	12/16/10 12/18/04 11/11/11 12/15/12 12/19/16 11/25/97 12/20/96 12/24/06 12/14/16  2/22/79 1/19/78 11/28/78 2/5/79 12/21/96 12/21/96 12/21/93 11/25/78 12/8/84 1/11/79	7. 30 at North Carolina 30 vs. Charlotte 30 at Duke 30 vs. Coppin State  FREE THROWS ATTEMPTED  1. 48 vs. Duke 2. 47 vs. High Point 3. 46 vs. Clemson 4. 45 vs. Texas 45 at Duke 6. 44 vs. Charlotte 7. 43 vs. UCLA 43 vs. East Carolina 43 vs. College of Charleston 10. 42 vs. Virginia Tech 42 vs. Clemson  FREE THROW PERCENTAGE  1. 1.00 at Texas (16-16) 1.00 vs. Boston College (15-15) 1.00 vs. Auburn (15-15)	2/19/77 11/24/84 1/21/87 11/16/14 1/19/88 1/6/78 1/28/80 1/10/81 1/21/87 11/24/84 12/28/93 12/20/94 11/12/10 12/6/82 3/5/83	9. 10 13 times, last vs. Columbia  MOST TURNOVERS 37 at Clemson  FEWEST TURNOVERS 4 vs. North Carolina vs. Duke at Florida State  LARGEST MARGIN OF VICTORY (HOME) 82 vs. Duke  LARGEST MARGIN OF VICTORY (ROAD) 77 vs. UNCG vs. Howard  LARGEST MARGIN OF VICTORY (NEUTRAL 84 VS. UNCG)  LARGEST MARGIN OF DEFEAT (HOME) 27 vs. North Carolina	1/4/10  12/11/76  2/21/11 1/16/22 1/12/23  1/19/78  11/28/78 1/13/93  2/22/79
4. 27 by Presbyterian 5. 29 by North Carolina A&T 29 by Southeast Missouri State 7. 30 by Presbyterian 8. 31 at South Alabama 9. 32 by East Carolina 10. 33 by South Carolina State 33 by Alabama State 33 by Alabama State 33 vs. NC Central  LARGEST MARGIN OF VICTORY 1. 84 vs. UNCG (131-47) 2. 82 vs. Duke (125-43) 3. 77 vs. Western Carolina (116-39) 77 vs. Western Carolina (111-34) 77 vs. Delaware State (116-39) 6. 72 vs. Western Carolina (137-65) 7. 70 vs. UP Mayaguez (94-24) 8. 69 vs. Charlotte (112-43) 9. 68 vs. Western Carolina (116-48) 10. 65 vs. Wake Forest (119-54)  FIELD GOALS MADE 1. 58 vs. UNCG	12/16/10 12/18/04 11/11/11 12/15/12 12/19/16 11/25/97 12/20/96 12/14/16  2/22/79 1/19/78 11/28/78 2/5/79 12/21/96 12/21/96 12/21/93 11/25/78 12/8/84 1/11/79	7. 30 at North Carolina 30 vs. Charlotte 30 at Duke 30 vs. Coppin State  FREE THROWS ATTEMPTED  1. 48 vs. Duke 2. 47 vs. High Point 3. 46 vs. Clemson 4. 45 vs. Texas 45 at Duke 6. 44 vs. Charlotte 7. 43 vs. UCLA 43 vs. East Carolina 43 vs. College of Charleston  10. 42 vs. Virginia Tech 42 vs. Clemson  FREE THROW PERCENTAGE  1. 1.00 at Texas (16-16) 1.00 vs. Boston College (15-15) 1.00 vs. Auburn (15-15) 1.00 at Louisville (12-12)	2/19/77 11/24/84 1/21/87 11/16/14  1/19/88 1/6/78 1/28/80 1/10/81 1/21/87 11/24/84 12/28/93 12/20/94 11/12/10 12/6/82 3/5/83  12/1/84 1/3/85 2/19/10 3/17/17 2/1/21	9. 10 13 times, last vs. Columbia  MOST TURNOVERS 37 at Clemson  FEWEST TURNOVERS 4 vs. North Carolina vs. Duke at Florida State  LARGEST MARGIN OF VICTORY (HOME) 82 vs. Duke  LARGEST MARGIN OF VICTORY (ROAD) 77 vs. UNCG vs. Howard  LARGEST MARGIN OF VICTORY (NEUTRAL 84 VS. UNCG  LARGEST MARGIN OF DEFEAT (HOME) 27 vs. North Carolina  LARGEST MARGIN OF DEFEAT (ROAD)	1/4/10  12/11/76  2/21/11 1/16/22 1/12/23  1/19/78  11/28/78 1/13/93  2/22/79  1/13/75
4. 27 by Presbyterian 5. 29 by North Carolina A6T 29 by Southeast Missouri State 7. 30 by Presbyterian 8. 31 at South Alabama 9. 32 by East Carolina 10. 33 by South Carolina State 33 by Alabama State 33 vs. NC Central  LARGEST MARGIN OF VICTORY 1. 84 vs. UNC6 (131-47) 2. 82 vs. Duke (125-43) 3. 77 vs. Western Carolina (116-39) 77 vs. Western Carolina (111-34) 77 vs. Delaware State (116-39) 6. 72 vs. Western Carolina (137-65) 7. 70 vs. UP Mayaguez (94-24) 8. 69 vs. UP Mayaguez (94-24) 8. 69 vs. Western Carolina (116-48) 10. 65 vs. Wake Forest (119-54)  FIELD GOALS MADE 1. 58 vs. UNC6 2. 56 vs. Western Carolina	12/16/10 12/18/04 11/11/11 12/15/12 12/19/16 11/25/97 12/20/96 12/29/06 12/14/16  2/22/79 1/19/78 11/28/78 2/5/79 12/21/96 12/8/90 12/21/03 11/25/78 12/8/84 1/11/79	7. 30 at North Carolina 30 vs. Charlotte 30 at Duke 30 vs. Coppin State  FREE THROWS ATTEMPTED 1. 48 vs. Duke 2. 47 vs. High Point 3. 46 vs. Clemson 4. 45 vs. Texas 45 at Duke 6. 44 vs. Charlotte 7. 43 vs. UCLA 43 vs. East Carolina 43 vs. College of Charleston 10. 42 vs. Virginia Tech 42 vs. Clemson  FREE THROW PERCENTAGE 1. 1.00 at Texas (16-16) 1.00 vs. Boston College (15-15) 1.00 vs. Auburn (15-15) 1.00 at Louisville (12-12) 1.00 vs. Saint Mary's (13-13)	2/19/77 11/24/84 1/21/87 11/16/14  1/19/88 1/6/78 1/28/80 1/10/81 1/21/87 11/24/84 12/28/93 12/20/94 11/12/10 12/6/82 3/5/83  12/1/84 1/3/85 2/19/10 3/17/17 2/1/21 12/12/21	9. 10 13 times, last vs. Columbia  MOST TURNOVERS 37 at Clemson  FEWEST TURNOVERS 4 vs. North Carolina vs. Duke at Florida State  LARGEST MARGIN OF VICTORY (HOME) 82 vs. Duke  LARGEST MARGIN OF VICTORY (ROAD) 77 vs. UNCG vs. Howard  LARGEST MARGIN OF VICTORY (NEUTRAL 84 VS. UNCG)  LARGEST MARGIN OF DEFEAT (HOME) 27 vs. North Carolina	1/4/10  12/11/76  2/21/11 1/16/22 1/12/23  1/19/78  11/28/78 1/13/93  2/22/79
4. 27 by Presbyterian 5. 29 by North Carolina A6T 29 by Southeast Missouri State 7. 30 by Presbyterian 8. 31 at South Alabama 9. 32 by East Carolina 10. 33 by South Carolina State 33 by Alabama State 33 vs. NC Central  LARGEST MARGIN OF VICTORY 1. 84 vs. UNCG (131-47) 2. 82 vs. Duke (125-43) 3. 77 vs. Western Carolina (116-39) 77 vs. Western Carolina (111-34) 77 vs. Delaware State (116-39) 6. 72 vs. Western Carolina (137-65) 7. 70 vs. UP Mayaguez (94-24) 8. 69 vs. Charlotte (112-43) 9. 68 vs. Western Carolina (116-48) 10. 65 vs. Wake Forest (119-54)  FIELD GOALS MADE 1. 58 vs. UNCG 2. 56 vs. Western Carolina 3. 55 at Howard	12/16/10 12/18/04 11/11/11 12/15/12 12/15/12 12/19/16 11/25/97 12/20/96 12/29/06 12/14/16  2/22/79 1/19/78 11/28/78 2/5/79 12/21/96 12/8/90 12/21/03 11/25/78 12/8/84 1/11/79  2/22/79 12/8/90 1/31/93	7. 30 at North Carolina 30 vs. Charlotte 30 at Duke 30 vs. Coppin State  FREE THROWS ATTEMPTED 1. 48 vs. Duke 2. 47 vs. High Point 3. 46 vs. Clemson 4. 45 vs. Clemson 4. 45 vs. UclA 43 vs. UclA 43 vs. UclA 43 vs. Seast Carolina 43 vs. Sollege of Charleston 10. 42 vs. Virginia Tech 42 vs. Clemson  FREE THROW PERCENTAGE 1. 1.00 at Texas (16-16) 1.00 vs. Boston College (15-15) 1.00 vs. Auburn (15-15) 1.00 vs. Saint Mary's (13-13) 5956 at College of Charleston (22-23)	2/19/77 11/24/84 1/21/87 11/16/14  1/19/88 1/6/78 1/28/80 1/10/81 1/21/87 11/24/84 12/28/93 12/26/82 3/5/83  12/1/84 1/3/85 2/19/10 3/17/17 2/1/21 12/12/21 1/6/79	9. 10 13 times, last vs. Columbia  MOST TURNOVERS 37 at Clemson  FEWEST TURNOVERS 4 vs. North Carolina vs. Duke at Florida State  LARGEST MARGIN OF VICTORY (HOME) 82 vs. Duke  LARGEST MARGIN OF VICTORY (ROAD) 77 vs. UNCG vs. Howard  LARGEST MARGIN OF VICTORY (NEUTRAL 84 VS. UNCG  LARGEST MARGIN OF DEFEAT (HOME) 27 vs. North Carolina  LARGEST MARGIN OF DEFEAT (ROAD) 40 vs. Maryland	1/4/10  12/11/76  2/21/11 1/16/22 1/12/23  1/19/78  11/28/78 1/13/93  2/22/79  1/13/75
4. 27 by Presbyterian 5. 29 by North Carolina A&T 29 by Southeast Missouri State 7. 30 by Presbyterian 8. 31 at South Alabama 9. 32 by East Carolina 10. 33 by South Carolina State 33 by Alabama State 33 vs. NC Central  LARGEST MARGIN OF VICTORY 1. 84 vs. UNCG (131-47) 2. 82 vs. Duke (125-43) 3. 77 vs. Western Carolina (116-39) 77 vs. Western Carolina (111-34) 77 vs. Delaware State (116-39) 6. 72 vs. Western Carolina (137-65) 7. 70 vs. UP Mayaguez (94-24) 8. 69 vs. Charlotte (112-43) 9. 68 vs. Western Carolina (116-48) 10. 65 vs. Wake Forest (119-54)  FIELD GOALS MADE 1. 58 vs. UNCG 2. 56 vs. Western Carolina 3. 55 at Howard 4. 53 at Howard 4. 53	12/16/10 12/18/04 11/11/11 12/15/12 12/19/16 11/25/97 12/20/96 12/29/06 12/14/16  2/22/79 1/19/78 11/28/78 12/8/90 12/21/03 11/25/78 12/8/84 1/11/79  2/22/79 12/8/90 1/31/93 11/28/78	7. 30 at North Carolina 30 vs. Charlotte 30 at Duke 30 vs. Coppin State  FREE THROWS ATTEMPTED 1. 48 vs. Duke 2. 47 vs. High Point 3. 46 vs. Clemson 4. 45 vs. Texas 45 at Duke 6. 44 vs. Charlotte 7. 43 vs. UCLA 43 vs. East Carolina 43 vs. College of Charleston 10. 42 vs. Virginia Tech 42 vs. Clemson  FREE THROW PERCENTAGE 1. 1.00 at Texas (16-16) 1.00 vs. Boston College (15-15) 1.00 vs. Auburn (15-15) 1.00 at Louisville (12-12) 1.00 vs. Saint Mary's (13-13) 5956 at College of Charleston (22-23) 6947 at Clemson (18-19)	2/19/77 11/24/84 1/21/87 11/16/14  1/19/88 1/6/78 1/28/80 1/10/81 1/21/87 11/24/84 12/28/93 12/20/94 11/12/10 12/6/82 3/5/83  12/1/84 1/3/85 2/19/10 3/17/17 2/1/21 12/12/21 1/6/79 2/4/01	9. 10 13 times, last vs. Columbia  MOST TURNOVERS 37 at Clemson  FEWEST TURNOVERS 4 vs. North Carolina vs. Duke at Florida State  LARGEST MARGIN OF VICTORY (HOME) 82 vs. Duke  LARGEST MARGIN OF VICTORY (ROAD) 77 vs. UNCG vs. Howard  LARGEST MARGIN OF VICTORY (NEUTRAL VS. UNCG vs. WORG  LARGEST MARGIN OF DEFEAT (HOME) 27 vs. North Carolina  LARGEST MARGIN OF DEFEAT (ROAD) 40 vs. Maryland  LARGEST COMBINED SCORE	1/4/10  12/11/76  2/21/11 1/16/22 1/12/23  1/19/78  11/28/78 1/13/93  2/22/79  1/13/75  1/30/93
4. 27 by Presbyterian 5. 29 by North Carolina A&T 29 by Southeast Missouri State 7. 30 by Presbyterian 8. 31 at South Alabama 9. 32 by East Carolina 10. 33 by South Carolina State 33 by Alabama State 33 by Alabama State 33 by South Carolina (116-39) 6. 72 vs. Western Carolina (111-34) 77 vs. Western Carolina (111-34) 77 vs. Western Carolina (137-65) 7. 70 vs. UP Mayaguez (94-24) 8. 69 vs. Charlotte (112-43) 9. 68 vs. Western Carolina (116-48) 10. 65 vs. Wake Forest (119-54)  FIELD GOALS MADE 1. 58 vs. UNCG 2. 56 vs. Western Carolina 3. 55 at Howard 4. 53 at UNCG 53 vs. Appalachian State	12/16/10 12/18/04 11/11/11 12/15/12 12/19/16 11/25/97 12/20/96 12/29/06 12/14/16  2/22/79 1/19/78 11/28/78 2/5/79 12/21/96 12/21/03 11/25/78 12/8/90 12/21/03 11/25/78 12/8/84 1/11/79	7. 30 at North Carolina 30 vs. Charlotte 30 at Duke 30 vs. Coppin State  FREE THROWS ATTEMPTED 1. 48 vs. Duke 2. 47 vs. High Point 3. 46 vs. Clemson 4. 45 vs. Clemson 4. 45 vs. Texas 45 at Duke 6. 44 vs. Charlotte 7. 43 vs. UCLA 43 vs. East Carolina 43 vs. College of Charleston 10. 42 vs. Virginia Tech 42 vs. Virginia Tech 42 vs. Clemson  FREE THROW PERCENTAGE 1. 1.00 at Texas (16-16) 1.00 at Georgia Tech (19-19) 1.00 vs. Boston College (15-15) 1.00 vs. Auburn (15-15) 1.00 vs. Auburn (15-15) 1.00 vs. Saint Mary's (13-13) 5. 956 at College of Charleston (22-23) 6. 947 at Clemson (18-19) 7. 938 vs. Drake (15-16)	2/19/77 11/24/84 1/21/87 11/16/14  1/19/88 1/6/78 1/28/80 1/10/81 1/21/87 11/24/84 12/28/93 12/26/82 3/5/83  12/1/84 1/3/85 2/19/10 3/17/17 2/1/21 12/12/21 1/6/79	9. 10 13 times, last vs. Columbia  MOST TURNOVERS 37 at Clemson  FEWEST TURNOVERS 4 vs. North Carolina vs. Duke at Florida State  LARGEST MARGIN OF VICTORY (HOME) 82 vs. Duke  LARGEST MARGIN OF VICTORY (ROAD) 77 vs. UNCG vs. Howard  LARGEST MARGIN OF VICTORY (NEUTRAL 84 VS. UNCG  LARGEST MARGIN OF DEFEAT (HOME) 27 vs. North Carolina  LARGEST MARGIN OF DEFEAT (ROAD) 40 vs. Maryland	1/4/10  12/11/76  2/21/11 1/16/22 1/12/23  1/19/78  11/28/78 1/13/93  2/22/79  1/13/75
4. 27 by Presbyterian 5. 29 by North Carolina A&T 29 by Southeast Missouri State 7. 30 by Presbyterian 8. 31 at South Alabama 9. 32 by East Carolina 10. 33 by South Carolina State 33 by Alabama State 33 by Alabama State 33 by South Carolina (116-39) 6. 72 vs. Western Carolina (116-39) 6. 72 vs. Western Carolina (137-65) 7. 70 vs. UP Mayaguez (94-24) 8. 69 vs. Charlotte (112-43) 9. 68 vs. Western Carolina (116-48) 10. 65 vs. Wake Forest (119-54)  FIELD GOALS MADE 1. 58 vs. UNCG 2. 56 vs. Western Carolina 3. 55 at Howard 4. 53 at UNCG 53 vs. Appalachian State	12/16/10 12/18/04 11/11/11 12/15/12 12/19/16 11/25/97 12/20/96 12/29/06 12/14/16  2/22/79 1/19/78 11/28/78 2/5/79 12/21/96 12/21/93 11/25/78 12/8/90 12/21/03 11/25/78 12/8/90 12/31/93 11/28/78 3/3/81 1/11/79	7. 30 at North Carolina 30 vs. Charlotte 30 at Duke 30 vs. Coppin State  FREE THROWS ATTEMPTED  1. 48 vs. Duke 2. 47 vs. High Point 3. 46 vs. Clemson 4. 45 vs. Texas 45 at Duke 6. 44 vs. Charlotte 7. 43 vs. UCLA 43 vs. East Carolina 43 vs. College of Charleston  10. 42 vs. Virginia Tech 42 vs. Clemson  FREE THROW PERCENTAGE  1. 1.00 at Texas (16-16) 1.00 vs. Boston College (15-15) 1.00 vs. Boston College (15-15) 1.00 vs. Saint Mary's (13-13) 5956 at College of Charleston (22-23) 6947 at Clemson (18-19) 7938 vs. Drake (15-16)	2/19/77 11/24/84 1/21/87 11/16/14  1/19/88 1/6/78 1/28/80 1/10/81 1/21/87 11/24/84 12/28/93 12/20/94 11/12/10 12/6/82 3/5/83  12/1/84 1/3/85 2/19/10 3/17/17 2/1/21 12/12/21 1/6/79 2/4/01 11/17/01	9. 10 13 times, last vs. Columbia  MOST TURNOVERS 37 at Clemson  FEWEST TURNOVERS 4 vs. North Carolina vs. Duke at Florida State  LARGEST MARGIN OF VICTORY (HOME) 82 vs. Duke  LARGEST MARGIN OF VICTORY (ROAD) 77 vs. UNCG vs. Howard  LARGEST MARGIN OF VICTORY (NEUTRAL VS. UNCG vs. WORG  LARGEST MARGIN OF DEFEAT (HOME) 27 vs. North Carolina  LARGEST MARGIN OF DEFEAT (ROAD) 40 vs. Maryland  LARGEST COMBINED SCORE	1/4/10  12/11/76  2/21/11 1/16/22 1/12/23  1/19/78  11/28/78 1/13/93  2/22/79  1/13/75  1/30/93
4. 27 by Presbyterian 5. 29 by North Carolina A6T 29 by Southeast Missouri State 7. 30 by Presbyterian 8. 31 at South Alabama 9. 32 by East Carolina 10. 33 by South Carolina State 33 by Alabama State 33 vs. NC Central  LARGEST MARGIN OF VICTORY 1. 84 vs. UNC6 (131-47) 2. 82 vs. Duke (125-43) 3. 77 vs. Western Carolina (116-39) 77 vs. Western Carolina (111-34) 77 vs. Delaware State (116-39) 6. 72 vs. Western Carolina (137-65) 7. 70 vs. UP Mayaguez (94-24) 8. 69 vs. Charlotte (112-43) 9. 68 vs. Western Carolina (116-48) 10. 65 vs. Wastern Carolina 116-48) 10. 65 vs. Western Carolina 3. 55 at Howard 4. 53 at UNCG 53 vs. Appalachian State 6. 52 vs. Wake Forest 7. 51 vs. Charlotte	12/16/10 12/18/04 11/11/11 12/15/12 12/19/16 11/25/97 12/20/96 12/24/16  2/22/79 1/19/78 11/28/78 2/5/79 12/21/96 12/8/90 12/21/98 11/25/78 11/25/78 11/28/78 3/3/81 1/11/79 11/25/78	7. 30 at North Carolina 30 vs. Charlotte 30 at Duke 30 vs. Coppin State  FREE THROWS ATTEMPTED 1. 48 vs. Duke 2. 47 vs. High Point 3. 46 vs. Clemson 4. 45 vs. Clemson 4. 45 vs. Texas 45 at Duke 6. 444 vs. Charlotte 7. 43 vs. UCLA 43 vs. East Carolina 43 vs. College of Charleston 10. 42 vs. Virginia Tech 42 vs. Clemson  FREE THROW PERCENTAGE 1. 1.00 at Texas (16-16) 1.00 vs. Boston College (15-15) 1.00 vs. Auburn (15-15) 1.00 vs. Auburn (15-15) 1.00 vs. Saint Mary's (13-13) 5956 at College of Charleston (22-23) 6947 at Clemson (18-19) 7938 vs. Drake (15-16) 9933 vs. #2 Notre Dame (14-15)	2/19/77 11/24/84 1/21/87 11/16/14  1/19/88 1/6/78 1/28/80 1/10/81 1/21/87 11/24/84 12/28/93 12/20/94 11/12/10 12/6/82 3/5/83  12/1/84 1/3/85 2/19/10 3/17/17 2/1/21 12/12/21 1/6/79 2/4/01 11/17/01 1/8/17 12/19/16	9. 10 13 times, last vs. Columbia  MOST TURNOVERS 37 at Clemson  FEWEST TURNOVERS 4 vs. North Carolina vs. Duke at Florida State  LARGEST MARGIN OF VICTORY (HOME) 82 vs. Duke  LARGEST MARGIN OF VICTORY (ROAD) 77 vs. UNCG vs. Howard  LARGEST MARGIN OF VICTORY (NEUTRAL VS. UNCG vs. WORG  LARGEST MARGIN OF DEFEAT (HOME) 27 vs. North Carolina  LARGEST MARGIN OF DEFEAT (ROAD) 40 vs. Maryland  LARGEST COMBINED SCORE	1/4/10  12/11/76  2/21/11 1/16/22 1/12/23  1/19/78  11/28/78 1/13/93  2/22/79  1/13/75  1/30/93
4. 27 by Presbyterian 5. 29 by North Carolina A&T 29 by Southeast Missouri State 7. 30 by Presbyterian 8. 31 at South Alabama 9. 32 by East Carolina 10. 33 by South Carolina State 33 by Alabama State 33 by Alabama State 33 vs. NC Central  LARGEST MARGIN OF VICTORY 1. 84 vs. UNCG (131-47) 2. 82 vs. Duke (125-43) 3. 77 vs. Western Carolina (116-39) 77 vs. Western Carolina (111-34) 77 vs. Delaware State (116-39) 6. 72 vs. Western Carolina (137-65) 7. 70 vs. UP Mayaguez (94-24) 8. 69 vs. Charlotte (112-43) 9. 68 vs. Western Carolina (116-48) 10. 65 vs. Wake Forest (119-54)  FIELD GOALS MADE 1. 58 vs. UNCG 2. 56 vs. Western Carolina 3. 55 at Howard 4. 53 at UNCG 53 vs. Appalachian State 6. 52 vs. Wake Forest	12/16/10 12/18/04 11/11/11 12/15/12 12/19/16 11/25/97 12/20/96 12/29/06 12/14/16  2/22/79 1/19/78 11/28/78 2/5/79 12/21/96 12/21/93 11/25/78 12/8/90 12/21/03 11/25/78 12/8/90 12/31/93 11/28/78 3/3/81 1/11/79	7. 30 at North Carolina 30 vs. Charlotte 30 at Duke 30 vs. Coppin State  FREE THROWS ATTEMPTED  1. 48 vs. Duke 2. 47 vs. High Point 3. 46 vs. Clemson 4. 45 vs. Texas 45 at Duke 6. 44 vs. Charlotte 7. 43 vs. UCLA 43 vs. East Carolina 43 vs. College of Charleston  10. 42 vs. Virginia Tech 42 vs. Clemson  FREE THROW PERCENTAGE  1. 1.00 at Texas (16-16) 1.00 vs. Boston College (15-15) 1.00 vs. Boston College (15-15) 1.00 vs. Saint Mary's (13-13) 5956 at College of Charleston (22-23) 6947 at Clemson (18-19) 7938 vs. Drake (15-16)	2/19/77 11/24/84 1/21/87 11/16/14  1/19/88 1/6/78 1/28/80 1/10/81 1/21/87 11/24/84 12/28/93 12/20/94 11/12/10 12/6/82 3/5/83  12/1/84 1/3/85 2/19/10 3/17/17 2/1/21 12/12/21 1/6/79 2/4/01 11/17/01 1/8/17	9. 10 13 times, last vs. Columbia  MOST TURNOVERS 37 at Clemson  FEWEST TURNOVERS 4 vs. North Carolina vs. Duke at Florida State  LARGEST MARGIN OF VICTORY (HOME) 82 vs. Duke  LARGEST MARGIN OF VICTORY (ROAD) 77 vs. UNCG vs. Howard  LARGEST MARGIN OF VICTORY (NEUTRAL VS. UNCG vs. WORG  LARGEST MARGIN OF DEFEAT (HOME) 27 vs. North Carolina  LARGEST MARGIN OF DEFEAT (ROAD) 40 vs. Maryland  LARGEST COMBINED SCORE	1/4/10  12/11/76  2/21/11 1/16/22 1/12/23  1/19/78  11/28/78 1/13/93  2/22/79  1/13/75  1/30/93
4. 27 by Presbyterian 5. 29 by North Carolina A6T 29 by Southeast Missouri State 7. 30 by Presbyterian 8. 31 at South Alabama 9. 32 by East Carolina 10. 33 by South Carolina State 33 by Alabama State 33 vs. NC Central  LARGEST MARGIN OF VICTORY 1. 84 vs. UNCG (131-47) 2. 82 vs. Duke (125-43) 3. 77 vs. Western Carolina (116-39) 77 vs. Western Carolina (111-34) 77 vs. Delaware State (116-39) 6. 72 vs. Western Carolina (137-65) 7. 70 vs. UP Mayaguez (94-24) 8. 69 vs. Charlotte (112-43) 9. 68 vs. Western Carolina (116-48) 10. 65 vs. Western Carolina 116-48) 10. 65 vs. Western Carolina 3. 55 at Howard 4. 53 at UNCG 53 vs. Appalachian State 6. 52 vs. Wake Forest 7. 51 vs. Charlotte 51 vs. Western Carolina	12/16/10 12/18/04 11/11/11 12/15/12 12/15/12 12/19/16 11/25/97 12/20/96 12/24/16  2/22/79 1/19/78 11/28/78 2/5/79 12/21/96 12/8/90 12/21/03 11/25/78 12/8/94 1/11/79	7. 30 at North Carolina 30 vs. Charlotte 30 at Duke 30 vs. Coppin State  FREE THROWS ATTEMPTED 1. 48 vs. Duke 2. 47 vs. High Point 3. 46 vs. Clemson 4. 45 vs. Clemson 4. 45 vs. UclA 43 vs. UclA 43 vs. UclA 43 vs. Seast Carolina 43 vs. College of Charleston 10. 42 vs. Virginia Tech 42 vs. Clemson  FREE THROW PERCENTAGE 1. 1.00 at Texas (16-16) 1.00 at Georgia Tech (19-19) 1.00 vs. Boston College (15-15) 1.00 vs. Auburn (15-15) 1.00 vs. Saint Mary's (13-13) 5	2/19/77 11/24/84 1/21/87 11/16/14  1/19/88 1/6/78 1/28/80 1/10/81 1/21/87 11/24/84 12/28/93 12/26/82 3/5/83  12/1/84 1/3/85 2/19/10 3/17/17 2/1/21 12/12/21 1/6/79 2/4/01 11/17/01 11/17/01 11/19/16 12/28/92	9. 10 13 times, last vs. Columbia  MOST TURNOVERS 37 at Clemson  FEWEST TURNOVERS 4 vs. North Carolina vs. Duke at Florida State  LARGEST MARGIN OF VICTORY (HOME) 82 vs. Duke  LARGEST MARGIN OF VICTORY (ROAD) 77 vs. UNCG vs. Howard  LARGEST MARGIN OF VICTORY (NEUTRAL VS. UNCG vs. WORG  LARGEST MARGIN OF DEFEAT (HOME) 27 vs. North Carolina  LARGEST MARGIN OF DEFEAT (ROAD) 40 vs. Maryland  LARGEST COMBINED SCORE	1/4/10  12/11/76  2/21/11 1/16/22 1/12/23  1/19/78  11/28/78 1/13/93  2/22/79  1/13/75  1/30/93
4. 27 by Presbyterian 5. 29 by North Carolina A&T 29 by Southeast Missouri State 7. 30 by Presbyterian 8. 31 at South Alabama 9. 32 by East Carolina 10. 33 by South Carolina State 33 by Alabama State 33 vs. NC Central  LARGEST MARGIN OF VICTORY 1. 84 vs. UNCG (131-47) 2. 82 vs. Duke (125-43) 3. 77 vs. Western Carolina (116-39) 77 vs. Western Carolina (111-34) 77 vs. Western Carolina (137-65) 7. 70 vs. UP Mayaguez (94-24) 8. 69 vs. Charlotte (112-43) 9. 68 vs. Western Carolina (116-48) 10. 65 vs. Wake Forest (119-54)  FIELD GOALS MADE 1. 58 vs. UNCG 2. 56 vs. Western Carolina 3. 55 at Howard 4. 53 at UNCG 53 vs. Appalachian State 6. 52 vs. Wake Forest 7. 51 vs. Charlotte 51 vs. Charlotte 51 vs. Western Carolina 9. 48 vs. Duke	12/16/10 12/18/04 11/11/11 12/15/12 12/15/12 12/19/16 11/25/97 12/20/96 12/29/06 12/14/16  2/22/79 1/19/78 11/28/78 2/5/79 12/21/96 12/8/90 12/21/03 11/25/78 12/8/84 1/11/79  2/22/79 12/8/80 1/31/93 11/28/78 3/3/81 1/11/79 11/25/78 12/8/84 1/19/78	7. 30 at North Carolina 30 vs. Charlotte 30 at Duke 30 vs. Coppin State  FREE THROWS ATTEMPTED 1. 48 vs. Duke 2. 47 vs. High Point 3. 46 vs. Clemson 4. 45 vs. Texas 45 at Duke 6. 44 vs. Charlotte 7. 43 vs. UCLA 43 vs. East Carolina 43 vs. College of Charleston 10. 42 vs. Virginia Tech 42 vs. Clemson  FREE THROW PERCENTAGE 1. 1.00 at Texas (16-16) 1.00 vs. Boston College (15-15) 1.00 vs. Boston College (15-15) 1.00 vs. Saint Mary's (13-13) 5956 at College of Charleston (22-23) 6947 at Clemson (18-19) 7938 vs. #2 Notre Dame (14-15) 10928 at VCU (15-16) 11926 at Clemson (25-27)	2/19/77 11/24/84 1/21/87 11/16/14  1/19/88 1/6/78 1/28/80 1/10/81 1/21/87 11/24/84 12/28/93 12/20/94 11/12/10 12/6/82 3/5/83  12/1/84 1/3/85 2/19/10 3/17/17 2/1/21 12/12/21 11/6/79 2/4/01 11/17/01 1/8/17 12/19/16 12/28/92 1/7/83	9. 10 13 times, last vs. Columbia  MOST TURNOVERS 37 at Clemson  FEWEST TURNOVERS 4 vs. North Carolina vs. Duke at Florida State  LARGEST MARGIN OF VICTORY (HOME) 82 vs. Duke  LARGEST MARGIN OF VICTORY (ROAD) 77 vs. UNCG vs. Howard  LARGEST MARGIN OF VICTORY (NEUTRAL VS. UNCG vs. WORG  LARGEST MARGIN OF DEFEAT (HOME) 27 vs. North Carolina  LARGEST MARGIN OF DEFEAT (ROAD) 40 vs. Maryland  LARGEST COMBINED SCORE	1/4/10  12/11/76  2/21/11 1/16/22 1/12/23  1/19/78  11/28/78 1/13/93  2/22/79  1/13/75  1/30/93
4. 27 by Presbyterian 5. 29 by North Carolina A6T 29 by Southeast Missouri State 7. 30 by Presbyterian 8. 31 at South Alabama 9. 32 by East Carolina 10. 33 by South Carolina State 33 by Alabama State 33 vs. NC Central  LARGEST MARGIN OF VICTORY 1. 84 vs. UNC6 (131-47) 2. 82 vs. Duke (125-43) 3. 77 vs. Western Carolina (116-39) 77 vs. Western Carolina (111-34) 77 vs. Delaware State (116-39) 6. 72 vs. Western Carolina (137-65) 7. 70 vs. UP Mayaguez (94-24) 8. 69 vs. Charlotte (112-43) 9. 68 vs. Western Carolina (116-48) 10. 65 vs. Wake Forest (119-54)  FIELD GOALS MADE 1. 58 vs. UNC6 2. 56 vs. Western Carolina 3. 55 at Howard 4. 53 at UNCG 53 vs. Appalachian State 6. 52 vs. Wake Forest 7. 51 vs. Charlotte 51 vs. Charlotte 51 vs. Western Carolina 9. 48 vs. Duke 48 vs. Central Connecticut	12/16/10 12/18/04 11/11/11 12/15/12 12/19/16 11/25/97 12/20/96 12/29/06 12/14/16  2/22/79 1/19/78 11/28/78 2/5/79 12/21/96 12/8/90 12/21/03 11/25/78 12/8/90 1/31/93 11/28/78 3/3/81 1/11/79 11/25/78 12/8/84 1/19/78 12/8/84 1/19/78 12/8/84	7. 30 at North Carolina 30 vs. Charlotte 30 at Duke 30 vs. Coppin State  FREE THROWS ATTEMPTED 1. 48 vs. Duke 2. 47 vs. High Point 3. 46 vs. Clemson 4. 45 vs. Texas 45 at Duke 6. 444 vs. Charlotte 7. 43 vs. UCLA 43 vs. East Carolina 43 vs. College of Charleston 10. 42 vs. Virginia Tech 42 vs. Clemson  FREE THROW PERCENTAGE 1. 1.00 at Texas (16-16) 1.00 vs. Boston College (15-15) 1.00 vs. Auburn (15-15) 1.00 vs. Auburn (15-15) 1.00 vs. Saint Mary's (13-13) 5. 956 at College of Charleston (22-23) 6. 947 at Clemson (18-19) 7. 938 vs. Drake (15-16) 9. 933 vs. #2 Notre Dame (14-15) 10. 928 at VCU (15-16) 11. 926 at Clemson (25-27) 12. 923 at Miami (12-13) 13. 917 Three times, last at #22 Florida State	2/19/77 11/24/84 1/21/87 11/16/14  1/19/88 1/6/78 1/28/80 1/10/81 1/21/87 11/24/84 12/28/93 12/20/94 11/12/10 12/6/82 3/5/83  12/1/84 1/3/85 2/19/10 3/17/17 2/1/21 12/12/21 1/6/79 2/4/01 11/17/01 1/8/17 12/19/16 12/28/92 1/5/12	9. 10 13 times, last vs. Columbia  MOST TURNOVERS 37 at Clemson  FEWEST TURNOVERS 4 vs. North Carolina vs. Duke at Florida State  LARGEST MARGIN OF VICTORY (HOME) 82 vs. Duke  LARGEST MARGIN OF VICTORY (ROAD) 77 vs. UNCG vs. Howard  LARGEST MARGIN OF VICTORY (NEUTRAL VS. UNCG vs. WORG  LARGEST MARGIN OF DEFEAT (HOME) 27 vs. North Carolina  LARGEST MARGIN OF DEFEAT (ROAD) 40 vs. Maryland  LARGEST COMBINED SCORE	1/4/10  12/11/76  2/21/11 1/16/22 1/12/23  1/19/78  11/28/78 1/13/93  2/22/79  1/13/75  1/30/93
4. 27 by Presbyterian 5. 29 by North Carolina A6T 29 by Southeast Missouri State 7. 30 by Presbyterian 8. 31 at South Alabama 9. 32 by East Carolina 10. 33 by South Carolina State 33 by Alabama State 33 vs. NC Central  LARGEST MARGIN OF VICTORY 1. 84 vs. UNCG (131-47) 2. 82 vs. Duke (125-43) 3. 77 vs. Western Carolina (116-39) 77 vs. Western Carolina (111-34) 77 vs. Delaware State (116-39) 6. 72 vs. Western Carolina (137-65) 7. 70 vs. UP Mayaguez (94-24) 8. 69 vs. Charlotte (112-43) 9. 68 vs. Western Carolina (116-48) 10. 65 vs. Wake Forest (119-54)  FIELD GOALS MADE 1. 58 vs. UNCG 2. 56 vs. Western Carolina 3. 55 at Howard 4. 53 at UNCG 53 vs. Appalachian State 6. 52 vs. Wake Forest 7. 51 vs. Charlotte 51 vs. Western Carolina 9. 48 vs. Duke 48 vs. Duke 48 vs. Central Connecticut	12/16/10 12/18/04 11/11/11 12/15/12 12/15/12 12/15/16 11/25/97 12/20/96 12/29/06 12/14/16  2/22/79 1/19/78 11/28/78 2/5/79 12/21/96 12/8/90 12/21/03 11/25/78 12/8/90 1/31/93 11/28/78 3/3/81 1/11/79 11/28/78 12/8/90 12/21/91	7. 30 at North Carolina 30 vs. Charlotte 30 at Duke 30 vs. Coppin State  FREE THROWS ATTEMPTED 1. 48 vs. Duke 2. 47 vs. High Point 3. 46 vs. Clemson 4. 45 vs. Clemson 4. 45 vs. UcLA 43 vs. UcLA 43 vs. UcLA 43 vs. UcLA 43 vs. Scast Carolina 43 vs. College of Charleston 10. 42 vs. Virginia Tech 42 vs. Clemson  FREE THROW PERCENTAGE 1. 1.00 at Texas (16-16) 1.00 at Georgia Tech (19-19) 1.00 vs. Auburn (15-15) 1.00 vs. Auburn (15-15) 1.00 vs. Saint Mary's (13-13) 5. 956 at College of Charleston (22-23) 6. 947 at Clemson (18-19) 7. 938 vs. Drake (15-16) 9. 933 vs. #2 Notre Dame (14-15) 10. 928 at VCU (15-16) 11. 926 at Clemson (25-27) 12. 923 at Miami (12-13) 13. 917 Three times, last at #22 Florida State	2/19/77 11/24/84 1/21/87 11/16/14  1/19/88 1/6/78 1/28/80 1/10/81 1/21/87 11/24/84 12/28/93 12/26/82 3/5/83  12/1/84 1/3/85 2/19/10 3/17/17 2/1/21 12/12/21 1/6/79 2/4/01 11/17/01 11/17/01 11/17/01 11/17/10 12/19/16 12/28/92 1/7/83 1/5/12 2/7/19	9. 10 13 times, last vs. Columbia  MOST TURNOVERS 37 at Clemson  FEWEST TURNOVERS 4 vs. North Carolina vs. Duke at Florida State  LARGEST MARGIN OF VICTORY (HOME) 82 vs. Duke  LARGEST MARGIN OF VICTORY (ROAD) 77 vs. UNCG vs. Howard  LARGEST MARGIN OF VICTORY (NEUTRAL VS. UNCG vs. WORG  LARGEST MARGIN OF DEFEAT (HOME) 27 vs. North Carolina  LARGEST MARGIN OF DEFEAT (ROAD) 40 vs. Maryland  LARGEST COMBINED SCORE	1/4/10  12/11/76  2/21/11 1/16/22 1/12/23  1/19/78  11/28/78 1/13/93  2/22/79  1/13/75  1/30/93
4. 27 by Presbyterian 5. 29 by North Carolina A&T 29 by Southeast Missouri State 7. 30 by Presbyterian 8. 31 at South Alabama 9. 32 by East Carolina 10. 33 by South Carolina State 33 by Alabama State 33 vs. NC Central  LARGEST MARGIN OF VICTORY 1. 84 vs. UNCG (131-47) 2. 82 vs. Duke (125-43) 3. 77 vs. Western Carolina (116-39) 77 vs. Western Carolina (111-34) 77 vs. Delaware State (116-39) 6. 72 vs. Western Carolina (137-65) 7. 70 vs. UP Mayaguez (94-24) 8. 69 vs. Charlotte (112-43) 9. 68 vs. Western Carolina (116-48) 10. 65 vs. Wake Forest (119-54)  FIELD GOALS MADE 1. 58 vs. UNCG 2. 56 vs. Western Carolina 3. 55 at Howard 4. 53 at Howard 4. 53 at UNCG 53 vs. Appalachian State 6. 52 vs. Wake Forest 7. 51 vs. Charlotte 52 vs. Duke 53 vs. Duke 54 vs. Duke 55 vs. Duke 57 vs. Dral Roberts 58 vs. UNCG	12/16/10 12/18/04 11/11/11 12/15/12 12/15/12 12/19/16 11/25/97 12/20/96 12/29/06 12/14/16  2/22/79 1/19/78 11/28/78 2/5/79 12/21/96 12/8/90 12/21/03 11/25/78 12/8/90 1/31/93 11/28/78 3/3/81 1/11/79 11/25/78 12/8/84 1/19/78 12/8/890 12/21/91 2/22/79	7. 30 at North Carolina 30 vs. Charlotte 30 at Duke 30 vs. Coppin State  FREE THROWS ATTEMPTED 1. 48 vs. Duke 2. 47 vs. High Point 3. 46 vs. Clemson 4. 45 vs. Texas 45 at Duke 6. 44 vs. Charlotte 7. 43 vs. UCLA 43 vs. East Carolina 43 vs. College of Charleston 10. 42 vs. Virginia Tech 42 vs. Clemson  FREE THROW PERCENTAGE 1. 1.00 at Texas (16-16) 1.00 vs. Boston College (15-15) 1.00 vs. Boston College (15-15) 1.00 vs. Saint Mary's (13-13) 5. 956 at College of Charleston (22-23) 6. 947 at Clemson (18-19) 7. 938 vs. #2 Notre Dame (14-15) 10. 926 at Vel (15-16) 11. 926 at Clemson (25-27) 12. 923 at Miami (12-13) 13. 917 Three times, last at #22 Florida State  REBOUNDS 1. 76 vs. Oral Roberts	2/19/77 11/24/84 1/21/87 11/16/14  1/19/88 1/6/78 1/28/80 1/10/81 1/21/87 11/24/84 12/28/93 12/20/94 11/12/10 12/6/82 3/5/83  12/1/84 1/3/85 2/19/10 3/17/17 2/1/21 12/12/21 11/17/01 1/8/17 12/19/16 12/28/92 1/7/83 1/5/12 2/7/19	9. 10 13 times, last vs. Columbia  MOST TURNOVERS 37 at Clemson  FEWEST TURNOVERS 4 vs. North Carolina vs. Duke at Florida State  LARGEST MARGIN OF VICTORY (HOME) 82 vs. Duke  LARGEST MARGIN OF VICTORY (ROAD) 77 vs. UNCG vs. Howard  LARGEST MARGIN OF VICTORY (NEUTRAL VS. UNCG vs. WORG  LARGEST MARGIN OF DEFEAT (HOME) 27 vs. North Carolina  LARGEST MARGIN OF DEFEAT (ROAD) 40 vs. Maryland  LARGEST COMBINED SCORE	1/4/10  12/11/76  2/21/11 1/16/22 1/12/23  1/19/78  11/28/78 1/13/93  2/22/79  1/13/75  1/30/93
4. 27 by Presbyterian 5. 29 by North Carolina A&T 29 by Southeast Missouri State 7. 30 by Presbyterian 8. 31 at South Alabama 9. 32 by East Carolina 10. 33 by South Carolina State 33 by Alabama State 33 by Alabama State 33 vs. NC Central  LARGEST MARGIN OF VICTORY 1. 84 vs. UNCG (131-47) 2. 82 vs. Duke (125-43) 3. 77 vs. Western Carolina (116-39) 77 vs. Western Carolina (111-34) 77 vs. Western Carolina (137-65) 7. 70 vs. Western Carolina (137-65) 7. 70 vs. UP Mayaguez (94-24) 8. 69 vs. Charlotte (112-43) 9. 68 vs. Western Carolina (116-48) 10. 65 vs. Western Carolina 10. 65 vs. Western Carolina 116-48) 10. 65 vs. Western Carolina 116-48) 10. 65 vs. Western Carolina 117-54)  FIELD GOALS MADE 1. 58 vs. UNCG 2. 56 vs. Western Carolina 3. 55 at Howard 4. 53 at Howard 4. 53 at Howard 4. 53 vs. Appalachian State 6. 52 vs. Wake Forest 7. 51 vs. Charlotte 51 vs. Western Carolina 9. 48 vs. Duke 48 vs. Central Connecticut  FIELD GOALS ATTEMPTED 1. 96 vs. Oral Roberts 2. 95 vs. UNCG 3. 94 vs. East Carolina	12/16/10 12/18/04 11/11/11 12/15/12 12/19/16 11/25/97 12/20/96 12/29/06 12/14/16  2/22/79 1/19/78 11/28/78 12/8/90 12/21/03 11/25/78 12/8/84 1/11/79  2/22/79 12/21/98 12/8/90 1/31/93 11/28/78 3/3/81 1/11/79 11/25/78 12/8/84 1/19/78 12/8/90 12/21/03	7. 30 at North Carolina 30 vs. Charlotte 30 at Duke 30 vs. Coppin State  FREE THROWS ATTEMPTED 1. 48 vs. Duke 2. 47 vs. High Point 3. 46 vs. Clemson 4. 45 vs. Texas 45 at Duke 6. 44 vs. Charlotte 7. 43 vs. UCLA 43 vs. East Carolina 43 vs. College of Charleston 10. 42 vs. Virginia Tech 42 vs. Clemson  FREE THROW PERCENTAGE 1. 1.00 at Georgia Tech (19-19) 1.00 vs. Boston College (15-15) 1.00 at Louisville (12-12) 1.00 vs. Saint Mary's (13-13) 5. 956 at College of Charleston (22-23) 6. 947 at Clemson (18-19) 7. 938 vs. Brake (15-16) 9. 933 vs. #2 Notre Dame (14-15) 10. 928 at Wake Forest (15-16) 10. 928 at Clemson (25-27) 12. 923 at Miami (12-13) 13. 917 Three times, last at #22 Florida State  REBOUNDS 1. 76 vs. Oral Roberts 2. 74 vs. Appalachian State	2/19/77 11/24/84 1/21/87 11/16/14  1/19/88 1/6/78 1/28/80 1/10/81 1/21/87 11/24/84 12/28/93 12/20/94 11/12/10 12/6/82 3/5/83  12/1/84 1/3/85 2/19/10 3/17/17 2/1/21 12/12/21 1/6/79 2/4/01 11/17/01 1/8/17 12/19/16 12/28/92 1/7/83 1/5/12 2/7/19  12/21/91 12/8/76	9. 10 13 times, last vs. Columbia  MOST TURNOVERS 37 at Clemson  FEWEST TURNOVERS 4 vs. North Carolina vs. Duke at Florida State  LARGEST MARGIN OF VICTORY (HOME) 82 vs. Duke  LARGEST MARGIN OF VICTORY (ROAD) 77 vs. UNCG vs. Howard  LARGEST MARGIN OF VICTORY (NEUTRAL VS. UNCG vs. WORG  LARGEST MARGIN OF DEFEAT (HOME) 27 vs. North Carolina  LARGEST MARGIN OF DEFEAT (ROAD) 40 vs. Maryland  LARGEST COMBINED SCORE	1/4/10  12/11/76  2/21/11 1/16/22 1/12/23  1/19/78  11/28/78 1/13/93  2/22/79  1/13/75  1/30/93
4. 27 by Presbyterian 5. 29 by North Carolina A&T 29 by Southeast Missouri State 7. 30 by Presbyterian 8. 31 at South Alabama 9. 32 by East Carolina 10. 33 by South Carolina State 33 by Alabama State 33 vs. NC Central  LARGEST MARGIN OF VICTORY 1. 84 vs. UNCG (131-47) 2. 82 vs. Duke (125-43) 3. 77 vs. Western Carolina (116-39) 77 vs. Western Carolina (111-34) 77 vs. Delaware State (116-39) 6. 72 vs. Western Carolina (137-65) 7. 70 vs. UP Mayaguez (94-24) 8. 69 vs. Charlotte (112-43) 9. 68 vs. Western Carolina (116-48) 10. 65 vs. Wake Forest (119-54)  FIELD GOALS MADE 1. 58 vs. UNCG 2. 56 vs. Western Carolina 3. 55 at Howard 4. 53 at Howard 4. 53 at UNCG 53 vs. Appalachian State 6. 52 vs. Wake Forest 7. 51 vs. Charlotte 52 vs. Duke 53 vs. Duke 54 vs. Duke 55 vs. Duke 57 vs. Dral Roberts 58 vs. UNCG	12/16/10 12/18/04 11/11/11 12/15/12 12/15/12 12/19/16 11/25/97 12/20/96 12/29/06 12/14/16  2/22/79 1/19/78 11/28/78 2/5/79 12/21/96 12/8/90 12/21/03 11/25/78 12/8/90 1/31/93 11/28/78 3/3/81 1/11/79 11/25/78 12/8/84 1/19/78 12/8/890 12/21/91 2/22/79	7. 30 at North Carolina 30 vs. Charlotte 30 at Duke 30 vs. Coppin State  FREE THROWS ATTEMPTED 1. 48 vs. Duke 2. 47 vs. High Point 3. 46 vs. Clemson 4. 45 vs. Texas 45 at Duke 6. 44 vs. Charlotte 7. 43 vs. UCLA 43 vs. East Carolina 43 vs. College of Charleston 10. 42 vs. Virginia Tech 42 vs. Clemson  FREE THROW PERCENTAGE 1. 1.00 at Texas (16-16) 1.00 vs. Boston College (15-15) 1.00 vs. Boston College (15-15) 1.00 vs. Saint Mary's (13-13) 5. 956 at College of Charleston (22-23) 6. 947 at Clemson (18-19) 7. 938 vs. #2 Notre Dame (14-15) 10. 926 at Vel (15-16) 11. 926 at Clemson (25-27) 12. 923 at Miami (12-13) 13. 917 Three times, last at #22 Florida State  REBOUNDS 1. 76 vs. Oral Roberts	2/19/77 11/24/84 1/21/87 11/16/14  1/19/88 1/6/78 1/28/80 1/10/81 1/21/87 11/24/84 12/28/93 12/20/94 11/12/10 12/6/82 3/5/83  12/1/84 1/3/85 2/19/10 3/17/17 2/1/21 12/12/21 11/17/01 1/8/17 12/19/16 12/28/92 1/7/83 1/5/12 2/7/19	9. 10 13 times, last vs. Columbia  MOST TURNOVERS 37 at Clemson  FEWEST TURNOVERS 4 vs. North Carolina vs. Duke at Florida State  LARGEST MARGIN OF VICTORY (HOME) 82 vs. Duke  LARGEST MARGIN OF VICTORY (ROAD) 77 vs. UNCG vs. Howard  LARGEST MARGIN OF VICTORY (NEUTRAL VS. UNCG vs. WORG  LARGEST MARGIN OF DEFEAT (HOME) 27 vs. North Carolina  LARGEST MARGIN OF DEFEAT (ROAD) 40 vs. Maryland  LARGEST COMBINED SCORE	1/4/10  12/11/76  2/21/11 1/16/22 1/12/23  1/19/78  11/28/78 1/13/93  2/22/79  1/13/75  1/30/93

### **INDIVIDUAL SINGLE GAME RECORDS**

POINTS			3-POINT FG PERCENTAGE (MIN. 5 ATT.) 20 Genia Beasley vs. App. State	12/6/76
1. 50 2. 42 42 4. 41 5. 39 6. 38 38 9. 37 37 11. 36 12. 35	Andrea Stinson vs. Providence Linda Page vs. Clemson Linda Page vs. Clemson Trudi Lacey vs. Mercer Linda Page vs. Wake Forest Linda Page vs. Clemson Andrea Stinson vs. North Carolina Tammy Gibson vs. FAU Andrea Stinson vs. Georgia Tech Chasity Melvin vs. Louisiana Tech Linda Page vs. Maryland Genia Beasley vs. Old Dominion	12/3/89 3/5/83 2/4/84 2/7/81 2/12/85 2/6/85 2/12/91 12/30/92 1/7/89 3/27/98 2/18/84 2/11/77	1. 1.000 Jennifer Howard vs. Wake Forest 1.000 LenNique Brown-Hoskin vs. Mount St. Mary's 1.000 Diamond Johnson vs. Kansas State 3/21/22 3857 Tammy Gibson vs. Washington 12/5/92 4833 Jennifer Howard vs. Georgia Tech .833 Jennifer Howard vs. Georgia Tech .833 Jennifer Howard vs. Georgia Tech .833 Megan Zullo vs. NC AGT .833 Marissa Kastanek vs. BC .833 Marissa Kastanek vs. BC .833 Kiara Leslie vs. Kent State .833 Kiara Leslie vs. Hampton .833 Aziaha James vs. Davidson 12/5/18 .833 Aziaha James vs. Davidson 12/15/22 11800 Jennifer Howard vs. FSU 2/24/94 20 Kaayla Chones vs. North Carolina 20 DB Rogers at Georgetown 21/21/94 20 Genia Beasley vs. Appl. state 20 Kaayla Chones vs. North Carolina 21/21/92 21 Kaayla Chones vs. North Carolina 21/21/95 21 Senia Beasley vs. Appl. state 22 Kaayla Chones vs. North Carolina 21/21/95 21 Senia Beasley vs. Appl. state 22 Kaayla Chones vs. North Carolina 21/21/95 21 Senia Beasley vs. Appl. state 22 Kaayla Chones vs. North Carolina 22 Senia Beasley vs. Appl. state 24/24/94 25 Kaayla Chones vs. North Carolina 26 Senia Beasley vs. Appl. state 27/24/94 20 Savia Chones vs. North Carolina 27/21/95 28 Genia Beasley vs. Appl. state 27/24/94 29 JB Genia Beasley vs. Appl. state 20 Savia Carolina 20 Senia Beasley vs. Appl. state 21/21/95 20 DR opers at Georgetown 20 Senia Beasley vs. Appl. state 21/21/95 21 Savia Carolina 20 DR opers at Georgetown 21/21/95 21 Savia Carolina 21/21/95 21 Savia Carolina 21/21/95 22 Savia Carolina 21/21/95 23 Savia Carolina 24 Savia Chones vs. North Carolina 25 Savia Carolina 26 Savia Carolina 27/21/95 29 JB Genia Beasley vs. Appl. state 27/24/94 20 DR opers at Georgetown 27/21/95 29 JB Genia Beasley vs. Appl. state 20 Savia Carolina 20 DR opers at Georgetown 20 Savia Carolina 21/21/95 20 DR opers at Georgetown 21/21/95 21 Savia Carolina 21/21/95 21 Savia Carolina 22/21/95 21 Savia Carolina 22/21/97 21 Savia Carolina 22/21/97 21 Savia Carolina 22/2	1/3/00 1/3/00 12/8/18 12/21/77 2/27/79 2/14/87 1/2/91 1/8/03 12/18/05 3/2/07
35 14. 34 34 34 34 34 34 34 34	Umeki Webb vs. UCLA Linda Page vs. Wake Forest Andrea Stinson vs. Stanford Andrea Stinson vs. Virginia Andrea Stinson vs. Virginia Tammy Gibson vs. Howard Summer Erb vs. East Carolina Summer Erb vs. Wake Forest Summer Erb vs. Mississippi State	12/28/93 1/10/84 12/22/88 1/14/89 2/25/89 1/31/93 12/21/98 2/20/99 3/13/99	800 BIllie McDowell vs. UNC 800 Billie McDowell vs. Vanderbilt 800 Shayla Fields vs. Arizona 800 Keisha Brown vs. Temple 800 Ashley Key vs. Virginia 800 Nikitta Gartell vs. BC 800 Myisha Goodwin-Coleman vs. FSU 800 Jennifer Mathurin vs. #23 Louisville 800 Kiara Leslie at Georgia Tech 800 Kiara Leslie at Georgia Tech 800 Kiara Leslie at Georgia Tech 800 Jennifer Mathurin vs. #23 Louisville 800 Kiara Leslie at Georgia Tech 800 Kiara Leslie at Georgia Tech 800 Jennifer Mathurin vs. #23 Louisville 800 Kiara Leslie at Georgia Tech 800 Jennifer Mathurin vs. #23 Louisville 800 Kiara Leslie at Georgia Tech 800 Jennifer McDowell vs. Vanderbilt 800 Kiara Leslie at Georgia Tech 800 Jennifer McDowell vs. Vanderbilt 800 Kiara Leslie at Georgia Tech 801 Jennifer McDowell vs. Vanderbilt 801 Jennifer McDowell vs. Vanderbilt 802 Jennifer McDowell vs. Vanderbilt 803 Jennifer McDowell vs. Vanderbilt 804 Krissy Kuziemski vs. Clemson 805 Jennifer McDowell vs. Vanderbilt 806 Jennifer McDowell vs. Vanderbilt 807 Jennifer McDowell vs. Vanderbilt 807 Jennifer McDowell vs. Vanderbilt 808 Jennifer McDowell vs. Vanderbilt 809 Jennifer McDowell vs. Vanderbilt 800 Jenni	2/7/21 1/15/92 2/3/85 1/3/87 2/14/87 12/28/89 2/12/91 12/22/92 1/31/93
1. 21 2. 18 3. 17 4. 16 16 16	ALS MADE Andrea Stinson vs. Providence Linda Page vs. Clemson Andrea Stinson vs. Georgia Tech Linda Page vs. Wake Forest Andrea Stinson vs. Virginia Genia Beasley vs. ODU Summer Erb vs. Idaho State	12/3/89 2/4/84 1/7/89 2/12/85 1/14/89 2/11/97 11/28/98	800 Kai Crutchfield vs. North Florida 800 Jakia Brown-Turner vs. UNC 800 Raina Perez vs. Pitt 800 Kai Crutchfield vs. NC AST 800 Kai Crutchfield vs. NC AST 800 Diamond Johnson vs. Washington State 800 Diamond Johnson vs. West Virginia	1/3/96 11/25/05 2/27/82 2/27/82 1/10/85 2/16/85 12/29/86 1/10/89 1/4/92
16 16 10. 15 15 15 15 15 15	Summer Erb vs. Georgia Tech Summer Erb vs. Mississippi State Linda Page vs. Maryland Andrea Stinson vs. Virginia Andrea Stinson vs. East Carolina Andrea Stinson vs. Howard Andrea Stinson vs. WKU Andrea Stinson vs. North Carolina Rhonda Mapp vs. Clemson	1/28/99 3/13/99 2/18/84 1/14/89 12/6/89 12/9/89 11/25/90 1/23/91 3/7/92	1. 17 Linda Page vs. Charlotte 11/24/84 11 Debbie Bertrand vs. Clemson 1/27/11 11 Kim Smith vs. Old Dominion 1. 16 Linda Page vs. Clemson 3/5/83 11 Daphne Hutcherson vs. Ga. Tech 1. 15 Rhonda Mapp vs. Virginia 1/12/91 11 Nanna Rivers vs. Wake Forest 1. 17/16 1. 17/16 1. 17/16 1. 17/16 1. 17/16 1. 17/16 1. 17/16 1. 17/16 1. 17/16 1. 17/16 1. 17/16 1. 17/16 1. 17/16 1. 17/16 1. 17/16 1. 17/16 1. 17/16 1. 17/16 1. 18 Genia Beasley vs. North Carolina 1/26/20 1. 18 Tia Bell vs. Virginia	1/4/92 11/24/98 12/6/00 1/31/02 1/29/79 2/15/09
15	Tammy Gibson vs. FAU	12/30/92	10. 13 Umeki Webb vs. Oregon State 11/24/95 3. 7 Trena Trice vs. Fairfield 13 Kaayla Chones vs. Georgia Tech 1/6/02 7 Kody Burke vs. Virginia	11/29/86 2/10/11
1. 31 2. 27 3. 26 26 5. 25 6. 24 24	ALS ATTEMPTED Linda Page vs. Maryland Shayla Fields vs. Boston College Kiara Leslie at North Carolina Chasity Melvin vs. Louisiana Tech Tynesha Lewis vs. North Carolina Summer Erb vs. Wake Forest Khadijah Whittington vs. Virginia Tech	3/6/83 1/29/09 2/24/19 3/27/98 1/14/01 2/20/99 1/25/08	12. 12 Ronnie Laughlin vs. Saint Joseph 1/27/79 2/6/85 6. 6 Genia Beasley vs. UNCG 12 Jennifer Howard vs. Old Dominion 12 Umeki Webb vs. North Carolina 12 Carisse Moody vs. Maryland 12 Shayla Fields vs. Charlotte 12 Miah Spencer vs. #17 Syracuse 13 Dominique Wilson at #14 Texas 1/2 Tight Stansbury vs. Wake Forest 1/27/79 7 Madison Hayes vs. Virginia 6 Genia Beasley vs. South Carolina 6 Genia Beasley vs. Tennessee 1/21/197 8 June Doby vs. North Carolina 1/2 Miah Spencer vs. #17 Syracuse 1/21/197 8 Tia Bell vs. Florida 1/27/79 8 Tia Bell vs. Wake Forest	1/8/23 11/28/78 1/4/79 1/13/79 2/23/80 1/12/83 1/17/05 3/27/08 2/17/09
24 9. 23	Shayla Fields vs. Florida Summer Erb vs. Idaho State	12/7/08 11/28/98	FREE THROWS ATTEMPTED  6 Tia Bell vs. South Carolina	12/13/09
23 23 23 23 13. 22 22 22 22 22	Khadijah Whittington vs. Clemson Shayla Fields vs. Duke Bonae Holston vs. Florida State Diamond Johnson at Notre Dame Tynesha Lewis vs. Georgia Tech Summer Erb vs. Mississippi State Tynesha Lewis vs. South Carolina Khadijah Whittington vs. Xavier Kiara Leslie at #16 Syracuse	3/6/08 1/19/09 1/30/11 2/1/22 12/5/98 3/13/99 12/4/00 12/4/07 2/13/19	1. 18 Linda Page vs. Clemson 3/5/83 18 Amber White vs. Wake Forest 2/27/11 18 Elissa Cunane vs. Elon 12/15/19 1. 10 Angie Armstrong vs. Howard 1. 17 Linda Page vs. Charlotte 11/24/84 1. 17 Debbie Bertrand vs. North Carolina 1/13/87 1. 10 Danyel Parker vs. Holy Cross 1. 17 Rhonda Mapp vs. Virginia 1/12/91 1. 10 Umeki Webb vs. Delaware State 1. 10 Umeki Webb vs. Delaware State 1. 17 Dominique Wilson vs. #23 Louisville 1/17/16 1. 10 Danyel Parker vs. Holy Cross 1. 10 Danyel Parker vs. Fall 1. 11/17/16 1. 10 Danyel Parker vs. Fall 1. 10 Danyel Parker vs. Fall 1. 24/95 1. 10 Danyel Parker vs. Howard 1. 24/95 1. 25/96 1. 26/97/11 2. 27/91 2. 28/96 2. 28/97/11 2. 28/97/11 2. 28/96 2. 28/97/11 2. 28/97/11 2. 28/96 2. 28/97/11 2. 28/97/11 2. 28/96 2. 28/97/11 2. 28/97/11 2. 28/96 2. 28/97/11 2. 28/97/11 2. 28/96 2. 28/97/11	11/26/82 2/5/86 12/31/90 12/21/96 1/10/87 12/30/92 11/25/83 11/23/84
	FIELD GOALS MADE		16 Khadijah Whittington vs. UNCG 11/18/05 8 Robyn Mayo vs. Old Dominion 16 Bonae Holston vs. Virginia Tech 2/17/11 8 Robyn Mayo vs. Georgia Tech	2/1/85 3/1/85
1. 9 9 9 4. 8 6. 7	Jennifer Howard vs. Syracuse Jennifer Howard vs. Syracuse Myisha Goodwin-Coleman vs. Georgia Tech Tammy Gibson vs. Howard Keisha Brown vs. Iowa State Nicole Lehmann vs. Western Carolina Jennifer Howard vs. Clemson	12/29/95 11/28/96 2/17/13 1/31/93 11/25/05 12/8/90 2/21/96	16 Elissa Cunane vs. North Carolina 1/26/20 8 Angie Armstrong vs. UNC 14. 15 Chasity Melvin vs. La Tech 3/27/98 8 Andrea Stinson vs. UNC Asheville 15 Khadijah Whittington vs. Clemson 2/28/05 8 Andrea Stinson vs. Central Conn. 15 Len'Nique Brown at Georgia Tech 1/26/14 8 Kim Smith vs. Old Dominion 15 Miah Spencer vs. #17 Syracuse 3/4/16 8 Saniya Rivers vs. Boston College 15 Elissa Cunane at Boston College 12/13/20 15. 7 Andrea Stinson vs. Western Carolina 7 Andrea Stinson vs. NC A6T	2/12/87 12/10/88 12/28/90 11/24/98 1/5/23 12/7/88 12/5/90
7 9. 6	Aislinn Konig at Clemson 20 times	1/30/20	REBOUNDS 7 Andrea Stinson vs. Robert Morris 7 Andrea Stinson vs. Duke 7 Andrea Stinson vs. Robert Morris 7 Andrea	12/20/90 2/6/91
			1.     27     Susan Yow vs. East Carolina     1/17/16     7     Umeki Webb vs. Georgia Tech       2.     22     Chelsea Nelson vs. #18 Duke     3/2/18     7     Katie Smrcka-Duffy vs. FSU       3.     21     Genia Beasley vs. Missouri     3/17/78     7     Carisse Moody vs. Texas Tech       21     Rhonda Mapp vs. Georgia Tech     2/23/92       5.     20     Trudi Lacey vs. North Carolina     12/6/76	2/23/97 12/7/97 12/9/00

### **REYNOLDS COLISEUM RECORDS**

INDIVIDUALS POINTS		Angela Daye vs. Duke	2/5/86	BEST 3-POINT FIELD GOAL PERCENTAGE .818 UConn (8-11)	12/10/94
39 Aleah Nelson (Towson) vs. Florida	11/12/21	BLOCKS		1010 000 (0 11)	12/10/01
33 Alean Neison (Towson) vs. Florida	11/15/51	8 Genia Beasley vs. North Carolina	1/24/79	MOST REBOUNDS	
MOST FIELD GOALS MADE		Tia Bell vs. Virginia	2/15/09	74 NC State (vs. App State)	12/8/76
17 Andrea Stinson vs. Georgia Tech	1/7/89				
	-, .,	TEAMS		MOST OFFENSIVE REBOUNDS	
MOST FIELD GOALS ATTEMPTED		LARGEST CROWD		29 NC State (vs. Maryland)	12/5/19
31 Linda Page vs. Penn State	3/19/83	11,520 NC State vs. Virginia	1/21/91	NC State (vs. Virginia)	1/17/00
-		11,020 0 0 0 0 0 1 9 0	1,21,01		
FIELD GOAL PERCENTAGE (MIN. 5 MADE)		MOST POINTS		MOST OFFENSIVE REBOUNDS COMBINED	0 107 10 0
1.00 Teresa Carmichael (11-11) vs. Saint Joe's	3/12/85	125 NC State (vs. Duke)	1/19/78	48 NC State (29) vs. Clemson (19)	2/21/90
1.00 Kiara Leslie (8-8) vs. UNC Asheville	11/15/17	ILJ NO State (vs. Dake)	1/13/10	MOOT DEFENOTIVE DEPOLINGS	
1.00 Dawn Bradley (7-7) vs. North Carolina 1.00 Raina Perez (6-6) vs. Virginia	2/7/89 12/19/21	MOST POINTS COMBINED		MOST DEFENSIVE REBOUNDS	0/01/11
1.00 Monica Bates (6-6) vs. UNC Asheville	11/21/98	243 NC State (120) vs. Virginia (123)	1/12/91	42 NC State (vs. North Carolina)	2/21/11
1.00 Carolyn Swords (6-6) vs. Boston College	1/19/10	2 10 110 State (125) vs. virginia (125)	1/12/01	MOST DEFENSIVE REBOUNDS COMBINED	
1.00 Ashley Key (5-5) vs. NC A&T	12/18/04	FEWEST POINTS ALLOWED		78 NC State (42) vs. UNC (36)	2/21/11
1.00 Summer Erb (5-5) vs. Wake Forest 1.00 Angela Daye (5-5) vs. Western Carolina	1/30/98 12/8/84	25 UNC Asheville	11/21/98	76 NG State (42) VS. UNG (30)	C/C1/11
1.00 Melanie McLeod (5-5) vs. Western Carolina  1.00 Melanie McLeod (5-5) vs. Francis Marion	1/28/81		,,	MOST ASSISTS	
1.00 Mary Jane Wild (5-5) vs. App State	11/29/80	FEWEST POINTS COMBINED		43 NC State vs. Western Carolina	12/8/84
1.00 Christy Earnhardt (5-5) vs. Wake Forest	1/11/79	75 Creighton (40) vs. Liberty (35)	11/12/10	43 No state vs. Western Caronia	10/04
1.00 Kaye Young (5-5) vs. Clemson	1/26/78	3 , ,		MOST ASSISTS COMBINED	
		MOST FIELD GOALS MADE		60 NC State (33) vs. Virginia (27)	1/12/91
MOST FREE THROWS MADE	0/11/00	52 NC State (vs. Wake Forest)	1/11/79	No state (55) vs. virginia (E1)	1/11/01
15 C. Williams vs. Florida State	2/11/96			MOST STEALS	
15 Rhonda Mapp vs. Virginia	1/12/91	MOST FIELD GOALS MADE COMBINED		29 NC State (vs. Delaware State)	12/21/96
MAGET EDGE TUDGING ATTEMPTED		89 NC State (43) vs. Virginia (46)	1/12/91	Eo No state (vs. Belaware state)	11/11/00
MOST FREE THROWS ATTEMPTED	2/11/96			MOST STEALS COMBINED	
22 C. Williams vs. Florida State	2/11/90	MOST FIELD GOALS ATTEMPTED		40 Florida (14) vs. Houston (26)	12/6/02
FREE TUROW REPORTACE (MIN 10 MARK	1	103 Virginia	1/12/91	10 1101100 (21) 101110001011 (20)	12,0,02
FREE THROW PERCENTAGE (MIN. 10 MADE 1.00 Jennifer Howard (12-12) vs. Old Dominion	<b>)</b> 2/6/94			MOST BLOCKS	
1.00 Carisse Moody (11-11) vs. Drake	11/17/01	MOST FIELD GOALS ATTEMPTED COMBINE	ED	14 NC State (vs. Virginia Tech)	1/2/06
1.00 Grace Hunter (11-11) vs. Michigan	11/29/18	187 NC State (84) vs. Virginia (103)	1/12/91	. 3	
1.00 Elissa Cunane (10-10) vs. Virginia	1/5/20			MOST BLOCKS COMBINED	
1.00 Cetera DeGraffenreid (10-10) vs. UNC	1/25/10	FEWEST FIELD GOALS MADE		18 NC State (12) vs. Virginia (6)	2/10/11
1.00 Ivory Latta (10-10) vs. UNC 1.00 Courtney Mix (10-10) vs. Villanova	1/14/05 3/18/01	9 North Carolina A&T	12/18/04	•	
1.00 Erin Batth (10-10) vs. Clemson	1/5/01			MOST TURNOVERS	
1.00 Linda Page (10-10) vs. Virginia	2/25/84	FEWEST FIELD GOALS MADE COMBINED		44 Delaware State	12/21/96
1.00 Barbara Foxx (10-10) vs. Campbell	2/17/78	23 Creighton (13) vs. Liberty (10)	11/12/10		
MOCT 2 DOTAT FIFT D COALC MADE				MOST TURNOVERS COMBINED	
MOST 3-POINT FIELD GOALS MADE  9 Myisha Goodwin-Coleman	2/17/13	MOST FREE THROWS MADE	3 /5 /03	65 NC State (32) vs. UNC (33)	2/22/78
9 Myisha Goodwin-Coleman 7 Jennifer Howard vs. Clemson	2/21/96	38 Clemson	1/5/01		
7 Jordan Jones vs. South Carolina	3/24/08	MOOT FORE TUROUS MADE COMPINED		FEWEST TURNOVERS	
7 Ashlev Traugott vs. FIU	11/13/09	MOST FREE THROWS MADE COMBINED	1/0/70	4 NC State vs. North Carolina	2/21/11
7.5mby Hudgott vs. 110	11/10/00	55 NC State (34) vs. High Point (21)	1/6/78	4 NC State vs. Duke	1/16/21
MOST 3-POINT FIELD GOALS ATTEMPTED		MOST FORE TUDOWS ATTEMPTED			
15 Myisha Goodwin-Coleman	2/16/14	MOST FREE THROWS ATTEMPTED  48 NC State (vs. Duke)	1/10/00	FEWEST TURNOVERS COMBINED	
14 Holly Andrews vs. Elon	12/18/02	48 NC State (vs. Duke)	1/19/88	18 NC State (9) vs. Mount St. Mary's (9)	11/13/22
14 Erica Lumpkin vs. Alabama State	12/28/07	BEST FREE THROW PERCENTAGE			
14 Myisha Goodwin-Coleman	2/17/13	1.00 Pitt (14-14)	2/5/15	MOST PERSONAL FOULS	1/0/70
		1.00 NC State (13-13) vs. Saint Mary's	12/12/21	33 High Point	1/6/78
MOST REBOUNDS		1.00 Duke (15-15)	12/29/22		
22 Tracy Connor vs. Wake Forest	1/21/93	1.00 Bunc (10 10)	IL/LU/LL	MOST PERSONAL FOULS COMBINED	3 (0 (70
		MOST 3-POINT FIELD GOALS MADE		62 NC State (29) vs. High Point (33)	1/6/78
MOST OFFENSIVE REBOUNDS		16 NC State (vs. Mount St. Mary's)	12/13/14	LEAST DEDONAL FOLLS	
10 Tiffany Stansbury vs. UNCW	11/19/04	10 No ocaco (vs. Moune oc. Mary s)	11/10/11	LEAST PERSONAL FOULS	11/10/10
		MOST 3-POINT FIELD GOALS MADE COMB	TNFN	5 NC State (vs. Maine)	11/19/19
MOST DEFENSIVE REBOUNDS		24 NC State (16) vs. Mount St. Mary's (8)	12/13/14	LEACT DEDCOMAL FOULC COMPINED	
16 Tracy Connor vs. Wake Forest	1/21/93	2	12/10/1	LEAST PERSONAL FOULS COMBINED	10/10/00
		MOST 3-POINT FIELD GOALS ATTEMPTED		17 NC State (8) vs. Raleigh Misfits (9)	12/16/89
MOST ASSISTS		44 Belmont	11/7/18	LADCECT MADEIN OF VICTORY	
14 Laurie Sikes vs. East Carolina	2/18/81		,,,15	LARGEST MARGIN OF VICTORY 82 NC State (125) vs. Duke (43)	] <i>/</i> 10 <i>/</i> 70
		MOST 3-POINT ATTEMPTS COMBINED		82 NC State (125) vs. Duke (43)	1/19/78
MOST STEALS		65 NC State (21) vs. Belmont (44)	11/7/18	SMALLEST MARGIN OF VICTORY	
10 Umeki Webb vs. Delaware State	12/21/96	NC State (32) vs. Old Dominion (33)	12/2/18		1/27/11
Danyel Parker vs. Holy Cross	12/31/90	NC State (24) vs. Maine (41)	12/15/18	TO CHINES; IASE NO STATE (04) VS. DUKE (05)	1/51/11
10 Umeki Webb vs. Delaware State Danyel Parker vs. Holy Cross				1 18 times; last NC State (64) vs. Duke (65)	1/27/



### THE MOORE FILE

NC STATE Head Coach (2013 - pres.) RECORD: 235-74 (109-44 ACC)

### **UNIVERSITY OF TENNESSEE-CHATTANOOGA**

Head Coach (1998-2013) RECORD: 358-113

### **FRANCIS MARION**

Head Coach (1995-1998) RECORD: 69-20

### **NC STATE**

Assistant Coach (1993-1995) RECORD: 34-24

### **MARYVILLE COLLEGE**

Head Coach (1987-1993) RECORD: 131-36

### CONFERENCE COACH OF THE YEAR HONORS (14)

Maryville College: 1990, 1992, 1993

Francis Marion: 1997

Tennessee-Chattanooga: 2000, 2004, 2005, 2006, 2008,

2013

NC State: 2014 (ESPNW), 2017 (ACC), 2021 (ACC Coaches),

2027

### **PERSONAL**

Hometown: Dallas, Texas

Education: Johnson University ('84, B.S. in Religion), Tennessee ('86, B.S. and M.S. in Physical Education)



# WES MOORE

OVERALL: 793-243 (.765) NC STATE: 235-74 (.761) ACC: 109-44 (.712)

### 10TH SEASON AT NC STATE I 34TH YEAR AS HEAD COACH

### **CAREER OUICK FACTS:**


Completed seasons: 33 20-win seasons: 28 Completed winning seasons: 32 25-win seasons: 14 Postseason appearances: 27 Coach of the Year honors: 14

### **NC STATE CAREER HIGHLIGHTS:**

- Hired by NC State in April 2013 as the fourth head coach in program history
- · Guided the Wolfpack to its first Elite Eight berth since 1998 and just the second regional final in program history
- 2021 WBCA National Coach of the Year, 2019 Associated Press National Coach of the Year runner-up, multi-time finalist for the Naismith Women's Coach of the Year (2019, 2021, 2022)
- 2021-22 team secured first ACC regular season title in 32 years with 17-1 league mark, setting single-season program record for ACC wins; first NC State team since 1984-85 to sweep regular season and tournament crowns
- Guided Wolfpack to 2020 ACC Tournament title, the program's first conference tournament championship win since 1991, and to the repeats in 2021 and 2022 for the team's first back-to-back tournament crowns
- · Led NC State to six NCAA Tournament appearances and postseason invitations each year
- Coached his 2020-2021 NC State squad to two victories over top-ranked opponents (No. 1 South Carolina on Dec. 3 and No. 1 Louisville on Feb. 11), making his team just the third in the last 20 years to defeat two AP No. 1s in one season
- · Program-best four-straight NCAA Sweet 16 berths (2018, 19, 21, 22). The team's trip in 2018 was its first since 2007
- Earned four final AP Top 10 rankings in a row and finished in the final AP Top 25 six seasons in a row
- Authored wins over six top-five teams in his time at NC State: No. 2 Notre Dame (2016-17), No. 1 South Carolina (2020-21), No. 1 Louisville (2020-21), No. 5 Louisville (2020-21), No. 2 Maryland (2021-22), No. 3 Louisville (2021-22)
- Moore's 2018-19 squad achieved the longest winning streak and best start to a season in program history (21-0). The streak made the Pack the last remaining men's or women's NCAA DI team without a loss that year
- Earned 700th victory of his head coaching career on Nov. 10, 2019; 11th active and 22nd NCAA DI WBB coach to do so
- $\cdot \ \text{Reached 200 wins at NC State on Dec. 12, 2021. Fifth-fastest head coach ever to reach that milestone at ACC program and the state of the sta$
- $\cdot \,\, \text{Hit 100 ACC wins on Feb. 3, 2022. Fourth-fastest head coach to reach that milestone and 11th ACC coach of all time}$
- $\cdot$  In 2020-21, his Wolfpack team went 10-0 on Kay Yow Court for the second perfect home record in program history
- Served as women's basketball assistant coach at NC State under legendary head coach Kay Yow. During that time, the Wolfpack went 34-24 and reached the NCAA Tournament Sweet 16
- All nine completed seasons in Raleigh have been winning seasons and seven have included 20+ victories

	MO	IORE AS H	IEAD CO	DACH	
YEAR	SCHOOL	RECORD	CONF.	CONF. FINISH	POSTSEASON
1987-88	Maryville College	15-12			
1988-89	Maryville College	23-6			NCAA
1989-90	Maryville College	23-5			NCAA
1990-91	Maryville College	23-6			NCAA
1991-92	Maryville College	24-4			NCAA
1992-93	Maryville College	23-3			NCAA
1995-96	Francis Marion	18-9			
1996-97	Francis Marion	21-8			NCAA
1997-98	Francis Marion	30-3			NCAA
1998-99	Chattanooga	10-17	8-10	T-7th	
1999-2000	Chattanooga	26-5	17-1	lst	WNIT Second Round
2000-01	Chattanooga	26-5	15-3	T-1st *	NCAA
2001-02	Chattanooga	23-8	14-4	T-1st *	NCAA
2002-03	Chattanooga	26-5	16-2	lst *	NCAA
2003-04	Chattanooga	29-3	20-0	lst *	NCAA Second Round
2004-05	Chattanooga	25-5	19-1	lst	WNIT Second Round
2005-06	Chattanooga	27-4	18-0	lst *	NCAA
2006-07	Chattanooga	25-8	15-3	T-1st *	NCAA
2007-08	Chattanooga	29-4	18-0	lst *	NCAA
2008-09	Chattanooga	22-10	17-3	lst	WNIT
2009-10	Chattanooga	24-9	16-4	lst *	NCAA
2010-11	Chattanooga	17-14	13-7	3rd	
2011-12	Chattanooga	22-10	16-4	3rd	WNIT
2012-13	Chattanooga	29-4	19-1	lst *	NCAA
2013-14	NC State	25-8	11-5	4th	NCAA
2014-15	NC State	18-15	7-9	T9th	WNIT Third Round
2015-16	NC State	20-11	10-6	T5th	
2016-17	NC State	23-9	12-4	T4th	NCAA Second Round
2017-18	NC State	26-9	11-5	T4th	NCAA Sweet 16
2018-19	NC State	28-6	12-4	T3rd	NCAA Sweet 16
2019-20	NC State	28-4	14-4	2nd *	Canceled
2020-21	NC State	22-3	12-2	2nd *	NCAA Sweet 16
2021-22	NC State	32-4	17-1	lst *	NCAA Elite Eight
2022-23	NC State	13-5	3-4	-	= =
TOTALS		793-243			22 NCAA, 5 WNIT

\* denotes conference tournament champion teams



# I RIVER BALDWIN

GRADUATE • CENTER • 6-5 ANDALUSIA, ALA. PLEASANT HOME / FLORIDA STATE

### **SEASON STATS**

PPG	RPG	FG%	FT%	BPG	APG
6.4	5.2	.505	.490	0.7	0.3

### **SEASON HIGHLIGHTS**

- ·Led team in scoring (18) and rebounding (11) off bench against West Virginia for second career double-double and first with Pack
- · Also posted double-double in 17.5 minutes played vs. Davidson with 11 points and 11 rebounds
- Additional double-figure scoring games with 10 against both Virginia (this season's ACC high for her) and Charlotte; finished just shy of double-double with team-leading nine rebounds against 49ers, all off the defensive glass; also nine rebounds in game at UConn
- · Blocked season-high four shots in ACC win over Clemson, one of just two players on the team to block 4+ shots in a game this year
- · Scored eight points and drew eight fouls, three of which were charges that she took, in her first game played vs. her former team
- Made NC State debut in season opener against Quinnipiac; scored first Wolfpack bucket in the fourth quarter of that game; hauled in four rebounds in just nine minutes of action against Bobcats

### **CAREER NOTES**

- $\cdot \text{Wealth of ACC front-court experience after playing all 82 of FSU's games the previous three seasons before coming to NC State \\$
- · Career-best averages of 6.0 points and 4.6 rebounds in 2021-22; finished last season with six double-figure scoring games
- · Posted first career double-double in Dec. 12, 2021 win against Florida with 15 points and 10 boards; shot 7-of-8 from field in outing
- Notched career-high 19 points in win over North Florida in December of 2019
- · As rookie, blocked team-leading 31 shots during the 2019-20 season

### 2022-23 GAME-BY-GAME

			Total		3-Pointers		Free throws													
Opponent	Date	GS	MIN	FG-FGA	PCT	3FG-3FGA	PCT	FT-FTA	PCT	OFF	DEF	тот	AVG	PF	Α	то	BLK	STL	PTS	AVG
Quinnipiac	11/07/2022		09:07	1-4	.250	0-0	.000	0-0	.000	1	3	4	4.0	2	1	2	0	0	2	2.0
Elon	11/10/2022		08:11	1-6	.167	0-0	.000	2-4	.500	4	1	5	4.5	0	0	0	0	0	4	3.0
Mount St. Mary's	11/13/2022		11:55	4-5	.800	0-0	.000	0-1	.000	3	3	6	5.0	0	0	1	0	0	8	4.7
Charlotte	11/16/2022		14:05	4-5	.800	0-0	.000	2-5	.400	0	9	9	6.0	1	1	0	1	1	10	6.0
at UConn	11/20/2022		20:46	2-3	.667	0-0	.000	2-4	.500	2	7	9	6.6	1	0	1	1	0	6	6.0
vs Vanderbilt	11/24/2022		16:38	2-3	.667	0-0	.000	0-2	.000	1	4	5	6.3	1	0	3	1	1	4	5.7
vs West Virginia	11/25/2022		22:19	8-12	.667	0-0	.000	2-6	.333	7	4	11	7.0	2	1	1	0	0	18	7.4
at Iowa	12/01/2022		15:21	2-4	.500	0-0	.000	0-0	.000	1	2	3	6.5	4	0	3	0	1	4	7.0
at Georgia	12/05/2022		14:18	1-6	.167	0-0	.000	0-0	.000	1	2	3	6.1	1	0	2	0	0	2	6.4
South Fla.	12/11/2022		12:29	2-6	.333	0-0	.000	0-0	.000	1	0	1	5.6	1	0	4	0	0	4	6.2
Davidson	12/15/2022		17:27	4-7	.571	0-0	.000	3-8	.375	4	7	11	6.1	0	0	0	2	0	11	6.6
Clemson	12/18/2022		19:29	3-4	.750	0-0	.000	0-0	.000	1	2	3	5.8	0	1	1	4	1	6	6.6
Duke	12/29/2022		12:12	1-3	.333	0-0	.000	0-0	.000	3	0	3	5.6	3	0	2	0	0	2	6.2
at Syracuse	01/01/2023		16:29	3-8	.375	0-0	.000	3-4	.750	1	5	6	5.6	1	0	1	0	0	9	6.4
Boston College	01/05/2023		16:12	2-3	.667	0-1	.000	1-2	.500	1	2	3	5.5	2	0	0	2	0	5	6.3
Virginia	01/08/2023		18:08	3-5	.600	0-0	.000	4-6	.667	1	4	5	5.4	2	0	3	1	0	10	6.6
at Florida St.	01/12/2023		18:55	2-4	.500	0-0	.000	4-5	.800	0	5	5	5.4	4	1	0	1	0	8	6.6
at North Carolina	01/15/2023		12:19	1-3	.333	0-0	.000	1-2	.500	0	1	1	5.2	1	0	2	0	0	3	6.4
Totals		0	276:20	46-91	.505	0-1	.000	24-49	.490	32	61	93	5.2	26	5	26	13	4	116	6.4

**Player Averages** 

Games Played	Minutes/ game	Points/ game	FG Pct	3FG Pct	FT Pct	Rebounds/ game	Assists/ game	Turnovers/ game	Assist/Turnover ratio	Steals/ game	Blocks/ game
18	15.4	6.4	50.5	0.0	49.0	5.2	0.3	1.4	0.2	0.2	0.7

### **BALDWIN FAST FACTS**

- Transferred to NC State after spending first three seasons of career at Florida State
- ACC Freshman of the Week twice during her rookie campaign (2019-20)
- · 2019 McDonald's All-American

· Twitter: @BaldwinRiver

• IG: riverbaldwin1

### **CAREER HIGHS**

POINTS	
	18 - vs. West Virginia (11/25/22)
	(3x) - last at Clemson (12/17/21)
Career	19 - vs. North Florida (12/18/19)
REBOUNDS	
Season11 (2	2x) - last vs. Davidson (12/15/22)
ACC	10 - at Clemson (12/8/19)
Career11 (a	2x) - last vs. Davidson (12/15/22)
FG MADE	
	8 - vs. West Virginia (11/25/22)
	5 (2x) - last at Duke (2/16/19)
	last vs. West Virginia (11/25/22)
FG ATTEMPTED	
	.12 - vs. West Virginia (11/25/22)
	.10 - vs. Virginia Tech (12/29/19)
	.12 - vs. West Virginia (11/25/22)
3FG MADE	
3FG ATTEMPTED	
	1 - vs. Boston College (1/5/23)
	1 - vs. Boston College (1/5/23)
Career	1 - vs. Boston College (1/5/23)
FT MADE	
	4 - at Florida State (1/12/23)
	6 - at Wake Forest (1/23/20)
Career	6 - at Wake Forest (1/23/20)
FT ATTEMPTED	
Season	8 - vs. Davidson (12/15/22)
	8 - at Wake Forest (1/23/20)
Career 8 (a	2x) - last vs. Davidson (12/15/22)
ASSISTS	
	- last at Florida State (1/12/23)
ACC3 (	2x) - last at Pittsburgh (2/27/22)
	last vs. West Virginia (11/25/22)
STEALS	
	4x) - last vs. Clemson (12/18/22)
	3 - vs. Clemson (1/23/22)
	(2x) - last vs. Clemson (1/23/22)

### BLOCKS Season..

ACC	
Career	6 - vs. Clemson (1/21/21)

...4 - vs. Clemson (12/18/22)

### MINUTES

INITIAOILO	
Season	22 - vs. West Virginia (11/25/22)
ACC	37 - vs. Clemson (1/21/21)
Career	37 - vs. Clemson (1/21/21)

			Field G	oals	3-Point		F-Throws		Rebounds									Scoring		
SEASON	TEAM	GP-GS	MIN/AVG	FG-FGA	FG%	3FG-3FGA	3FG%	FT-FTA	FT%	OFF	DEF	TOT	AVG	PF-FO	Α	TO	BLK	STL	PTS	AVG
2019-20	FSU	32-1	483/15.1	68-120	.567	0-0	.000	45-68	.662	37	79	116	3.6	59-1	12	35	31	14	181	5.7
2020-21	FSU	19-0	340/17.9	27-64	.422	0-0	.000	14-19	.737	30	38	68	3.6	37-2	12	23	17	11	68	3.6
2021-22	FSU	31-18	564/18.2	73-134	.545	0-0	.000	39-61	.639	42	100	142	4.6	62-0	17	40	20	13	185	6.0
2022-23	NCSU	18-0	276/15.4	46-91	.505	0-1	.000	24-49	.490	32	61	93	5.2	26-0	5	26	13	4	116	6.4
TOTAL FO	R NCSU	18-0	276/15.4	46-91	.505	0-1	.000	24-49	.490	32	61	93	5.2	26-0	5	26	13	4	116	6.4
TOTA	\L	100-19	1663/16.6	214-409	.523	0-1	.000	122-197	.619	141	278	419	4.2	184-3	46	124	81	42	550	5.5



# 2 MIMI COLLINS

GRADUATE • FORWARD • 6-3 SLIDELL, LA. PAUL VI / TENNESSEE / MARYLAND

### **SEASON STATS**

PPG	RPG	FG%	3FG%	FT%	APG
7.2	4.4	.380	.227	.762	0.8

### **SEASON HIGHLIGHTS**

- Best scoring outing of NC State career with team-leading 19 points at Georgia; game also marked her first start for the Pack; also lead team in rebounds in that game with season-high eight and reset that mark with nine in ensuing start against USF
- Double figures in ACC debut with 16 vs. Clemson; added back-to-back double-figure nights against Virginia and at Florida State; ranked second on the team and clocked over 22 minutes off the bench in both performances
- · Earned the starting nod in five-straight games from Dec. 5 through Dec. 29 to put her number of career starts at 48
- Seven rebounds in games against West Virginia and North Carolina, coming off the bench and playing 20 minutes in each outing
- Nine-point, six-rebound night vs. Mount St. Mary's; followed up with eight points, five rebounds and a pair of assists vs. Charlotte
- · Made NC State debut in season opener against Quinnipiac; scored first Wolfpack bucket in the second quarter of that game

#### CAREER NOTES

- $\bullet \text{Member of 2021 All-Big Ten Honorable Mention Team after averaging career-high 10.6 points and 6.2 rebounds at Maryland}\\$
- · Hit career-high in scoring with 22 points in Dec. 14, 2020 win at Rutgers; added seven rebounds in that outing
- Scored in double figures in 36 career games; tallied a pair of 20+ point games during her time with the Terrapins
- Posted three double-doubles as a sophomore in 2020-21
- Played in every game for the Terps in 2021-22; averaged 7.9 points and 4.8 rebounds with double figures scored in nine outings

### **2022-23 GAME-BY-GAME**

				Total 3-Pointers			Free throws Rebounds			5										
Opponent	Date	GS	MIN	FG-FGA	PCT	3FG-3FGA	PCT	FT-FTA	PCT	OFF	DEF	тот	AVG	PF	Α	то	BLK	STL	PTS	AVG
Quinnipiac	11/07/2022		19:36	2-5	.400	0-2	.000	2-2	1.000	2	2	4	4.0	2	2	1	1	1	6	6.0
Elon	11/10/2022		15:55	2-5	.400	0-1	.000	2-2	1.000	1	2	3	3.5	1	0	1	1	1	6	6.0
Mount St. Mary's	11/13/2022		19:17	3-8	.375	0-1	.000	3-4	.750	1	5	6	4.3	0	0	0	0	1	9	7.0
Charlotte	11/16/2022		18:34	4-12	.333	0-1	.000	0-1	.000	2	3	5	4.5	0	2	0	0	0	8	7.3
at UConn	11/20/2022		18:29	1-3	.333	0-0	.000	0-0	.000	0	0	0	3.6	1	0	2	0	0	2	6.2
vs Vanderbilt	11/24/2022		14:29	1-5	.200	0-0	.000	3-4	.750	4	0	4	3.7	2	1	1	0	0	5	6.0
vs West Virginia	11/25/2022		20:28	3-8	.375	0-2	.000	0-0	.000	0	7	7	4.1	0	1	2	0	2	6	6.0
at Iowa	12/01/2022		12:46	1-2	.500	1-1	1.000	2-2	1.000	0	0	0	3.6	3	0	0	0	0	5	5.9
at Georgia	12/05/2022	*	35:06	6-10	.600	1-1	1.000	6-7	.857	5	3	8	4.1	2	1	1	0	0	19	7.3
South Fla.	12/11/2022	*	36:11	3-8	.375	0-3	.000	1-2	.500	1	8	9	4.6	0	1	0	0	0	7	7.3
Davidson	12/15/2022	*	25:37	3-5	.600	0-0	.000	1-2	.500	2	0	2	4.4	0	1	1	0	1	7	7.3
Clemson	12/18/2022	*	36:57	7-16	.438	1-1	1.000	1-2	.500	4	5	9	4.8	1	3	0	0	1	16	8.0
Duke	12/29/2022	*	19:41	0-5	.000	0-2	.000	2-2	1.000	1	5	6	4.8	0	1	1	0	0	2	7.5
at Syracuse	01/01/2023		12:46	1-3	.333	0-1	.000	4-6	.667	2	2	4	4.8	0	0	1	1	2	6	7.4
Boston College	01/05/2023		12:54	0-5	.000	0-1	.000	0-0	.000	0	0	0	4.5	1	0	0	0	0	0	6.9
Virginia	01/08/2023		22:45	3-6	.500	1-2	.500	5-6	.833	1	2	3	4.4	3	1	2	0	0	12	7.3
at Florida St.	01/12/2023		23:08	5-11	.455	1-2	.500	0-0	.000	3	0	3	4.3	0	1	0	0	0	11	7.5
at North Carolina	01/15/2023		19:32	1-4	.250	0-1	.000	0-0	.000	1	6	7	4.4	1	0	0	0	0	2	7.2
Totals		5	384:11	46-121	.380	5-22	.227	32-42	.762	30	50	80	4.4	17	15	13	3	9	129	7.2

Player Averages

Games Played	Minutes/ game	Points/ game	FG Pct	3FG Pct	FT Pct	Rebounds/ game	Assists/ game	Turnovers/ game	Assist/Turnover ratio	Steals/ game	Blocks/ game
18	21.3	7.2	38.0	22.7	76.2	4.4	0.8	0.7	1.2	0.5	0.2

### **COLLINS FAST FACTS**

- Transferred to NC State after spending season at Tennessee and two at Maryland
- On the preseason watch list for the 2023 Cheryl Miller Award
- · 2021 All-Big Ten Honorable Mention Team
- · 2018 McDonald's All-American
- 2017 Naismith All-America Honorable Mention selection as a high schooler

Twitter: @MC\_23IG: mimi.collins23

**POINTS** 

Season...

Conference ....

### **CAREER HIGHS**

PUINIS	10 -+ 0 (10/5/00)
	19 - at Georgia (12/5/22) 22 - at Rutgers (12/14/21)
Lareer	22 - at Rutgers (12/14/21)
REBOUNDS	
	- last vs. Clemson (12/18/22)
Conference	17 - at Wisconsin (1/17/21)
Career	17 - at Wisconsin (1/17/21)
FG MADE	
Season	7 - vs. Clemson (12/18/22)
Conference	9 - at Nebraska (2/14/21)
Career9 (	(2x) - last vs. UNCW (11/18/21)
FG ATTEMPTED	
Season	16 - vs. Clemson (12/18/22)
	16 - vs. Clemson (12/18/22)
	17 - vs. UNCW (11/18/21)
DUI 661	
3FG MADE	ant at Florida Ctata (1/19/99)
5easun1 (5x) - I	ast at Florida State (1/12/23)
Conference	3 - vs. Northwestern (3/12/21)
Career	3 - vs. Northwestern (3/12/21)
3FG ATTEMPTED	
	3 - vs. USF (12/11/22)
	6 - vs. Northwestern (3/12/21)
Career 6	6 - vs. Northwestern (3/12/21)
FT MADE	
	6 - at Georgia (12/5/22)
	(2x) - last vs. Virginia (1/8/23)
Career6 (	2x) - last at Georgia (12/5/22)
FT ATTEMPTED	
Saacan	7 - at Georgia (12/5/22)
Conference	[4x] - last vs. Virginia (1/8/23)
	2x) - last at Georgia (12/5/22)
raisei ( i	ex) - iast at oenigia (1c/3/cc)
ASSISTS	0 01 (10/10/00)
5eason	3 - vs. Clemson (12/18/22)
Conference	4 - at Penn State (12/31/20)
Career4 (2x	l - last vs. Villanova (11/12/21)
STEALS	
Season2 (1	2x) - last at Syracuse (1/1/23)
	4 - vs. Illinois (2/17/21)
Career	4 - vs. Illinois (2/17/21)
BLOCKS	
Season1 (	3x) - last at Syracuse (1/1/23)
Conference2 (3x	) - last vs. Michigan (1/16/22)
Career 2 (3x	) - last vs. Michigan (1/16/22)
MINUTES	
MILITO I LU	07 (12/10/22)

.37 - vs. Clemson (12/18/22) .37 - vs. Clemson (12/18/22) ......40 - vs. Baylor (11/21/21)

				Field G	oals	3-Poir	nt	F-Thro	ws		Rebo	unds							Sco	ring
SEASON	TEAM	GP-GS	MIN/AVG	FG-FGA	FG%	3FG-3FGA	3FG%	FT-FTA	FT%	OFF	DEF	TOT	AVG	PF-FO	Α	то	BLK	STL	PTS	AVG
2018-19	UT	32-4	464/14.5	64-126	.508	8-15	.533	39-57	.684	50	60	110	3.4	71-0	8	31	6	8	175	5.5
2020-21	MD	29-24	719/24.8	122-234	.521	14-36	.389	48-59	.814	58	121	179	6.2	61-0	39	42	10	27	306	10.6
2021-22	MD	32-15	807/25.2	103-250	.412	14-43	.326	32-36	.889	46	106	152	4.8	55-0	24	24	11	25	252	7.9
2022-23	NCSU	18-5	384/21.3	46-121	.380	5-22	.227	32-42	.762	30	50	80	4.4	17-0	15	13	3	9	129	7.2
TOTAL FO	R NCSU	18-5	384/21.3	46-121	.380	5-22	.227	32-42	.762	30	50	80	4.4	17-0	15	13	3	9	129	7.2
TOTA	AL.	111-48	2374/21.4	335-731	.458	41-116	.353	151-194	.778	184	337	521	4.7	204-0	86	110	30	69	862	7.8



# DIAMOND **JOHNSON**

JUNIOR • GUARD • 5-5 PHILADELPHIA, PA. **NEUMANN GORETTI / RUTGERS** 

### **SEASON STATS**

PPG	FG%	3FG%	FT%	APG	SPG
13.3	.461	.429	.786	3.6	1.2

### **SEASON HIGHLIGHTS**

- · Season-high 22 points in Pack's win against Iowa; scored 13 of those in fourth quarter to quell comeback attempt by Hawkeyes
- · Nine games with 10+ points and 3+ assists this year, most recently doing so against BC and Virginia after coming off injury break
- · Named Cancun Challenge MVP after averaging 16.0 points, 5.5 assists and 5.5 rebounds in wins over West Virginia and Vanderbilt; came within striking distance of triple-double against Vanderbilt with 16 points, nine rebounds and career-high seven assists
- Team's leading scorer in first double-figure outing of season vs. Elon; scored 10 of 18 points in third guarter; led team in steals (3)
- · Five assists, just one short of previous career high, to go with 13-point game against The Mount; shot 3-of-4 from distance in game
- · Also hit double figures with team-leading 13 points at UConn; shot 4-of-7 overall and 3-of-5 from distance in the third quarter alone
- · Led team in steals (3) and three pointers made (2) and tied for lead in rebounds (6) and assists (2) in season opener vs. Quinnipiac

- 90.2 FT%, 45.5 3FG% (seventh nationally), 51.2 FG% in 2020-21 to hit 40-50-90 mark as rookie while averaging 17.6 points per game
- · Career-high 26 points scored in two games at Rutgers; 10 20+ point games in career and pair of such games in 2021-22; includes 24 against Washington State in November of 2021 which stood as highest scoring performance by Wolfpack player that season
- ACC Sixth Player of the Year in 2022 after ranking second on team in scoring with 10.8 points per game off the bench
- · In 2021-22, balanced player that had 18 games with 10+ points, 13 with 5+ rebounds, 17 with 3+ assists and 13 with 2+ steals

### **2022-23 GAME-BY-GAME**

				Tota	al	3-Pointe	ers	Free ti	hrows	-	Rebo	unds	5							
Opponent	Date	GS	MIN	FG-FGA	PCT	3FG-3FGA	PCT	FT-FTA	PCT	OFF	DEF	тот	AVG	PF	Α	то	BLK	STL	PTS	AVG
Quinnipiac	11/07/2022	*	25:00	3-11	.273	2-3	.667	0-0	.000	2	4	6	6.0	1	2	0	0	3	8	8.0
Elon	11/10/2022	*	17:19	7-11	.636	2-4	.500	2-2	1.000	1	2	3	4.5	2	3	1	0	3	18	13.0
Mount St. Mary's	11/13/2022	*	26:08	5-9	.556	3-4	.750	0-0	.000	2	3	5	4.7	0	5	0	1	1	13	13.0
Charlotte	11/16/2022	*	24:30	4-6	.667	3-4	.750	0-0	.000	0	2	2	4.0	2	4	1	0	1	11	12.5
at UConn	11/20/2022	*	32:15	5-18	.278	3-14	.214	0-0	.000	1	5	6	4.4	0	4	2	0	1	13	12.6
vs Vanderbilt	11/24/2022	*	32:05	6-9	.667	4-6	.667	0-0	.000	1	8	9	5.2	3	7	3	1	1	16	13.2
vs West Virginia	11/25/2022	*	24:02	6-11	.545	4-5	.800	0-0	.000	0	2	2	4.7	1	4	2	0	0	16	13.6
at Iowa	12/01/2022	*	37:46	8-12	.667	2-3	.667	4-6	.667	1	8	9	5.3	1	4	4	0	1	22	14.6
at Georgia	12/05/2022	*	34:36	2-11	.182	2-6	.333	2-2	1.000	0	2	2	4.9	2	5	3	1	2	8	13.9
South Fla.	12/11/2022	*	16:05	6-10	.600	2-3	.667	0-0	.000	0	3	3	4.7	0	1	1	0	0	14	13.9
Boston College	01/05/2023		30:51	8-17	.471	1-6	.167	1-2	.500	0	4	4	4.6	2	4	4	0	1	18	14.3
Virginia	01/08/2023	*	30:20	4-7	.571	1-4	.250	1-1	1.000	0	4	4	4.6	1	3	2	0	0	10	13.9
at Florida St.	01/12/2023	*	18:20	4-9	.444	2-6	.333	1-1	1.000	0	2	2	4.4	1	0	0	0	0	11	13.7
at North Carolina	01/15/2023	*	32:42	3-13	.231	2-9	.222	0-0	.000	1	3	4	4.4	3	4	5	0	3	8	13.3
Totals		13	381:59	71-154	.461	33-77	.429	11-14	.786	9	52	61	4.4	19	50	28	3	17	186	13.3

**Player Averages** 

Games Played	Minutes/ game	Points/ game	FG Pct	3FG Pct	FT Pct	Rebounds/ game	Assists/ game	Turnovers/ game	Assist/Turnover ratio	Steals/ game	Blocks/ game
14	27.3	13.3	46.1	42.9	78.6	4.4	3.6	2.0	1.8	1.2	0.2

### **JOHNSON FAST FACTS**

- 2022-23 Preseason All-ACC
- Featured on watch lists for 2023 Naismith Trophy and Wooden Award
- 2022 ACC Sixth Player of the Year
- · 2022 Lieberman Award Top 10 Finalist
- 2021 Second Team All-Big Ten and 2021 Big Ten All-Freshman after spending first year of career at Rutgers

· Nickname: Dime, D3 • Twitter: @\_diamond3\_ • IG:\_diamond3

### **CAREER HIGHS**

POINTS           Season         22 - at Iowa (12/1/22)           Conference         26 - vs. Minnesota (2/17/21)           Career         26 (2x) - last vs. Iowa (3/11/21)
REBOUNDS           Season         9 (2x) - last at Iowa (12/1/22)           Conference         9 (2x) - last vs. Vanderbilt (11/24/22)           Career         9 (3x) - last at Iowa (12/1/22)
FG MADE           Season         8 (2x) - last vs. Boston College (1/5/23)           Conference         10 - vs. Minnesota (2/17/21)           Career         11 - vs. Iowa (3/11/21)
FG ATTEMPTED           Season         18 - at UConn (11/20/22)           Conference         23 - at Notre Dame (2/1/22)           Career         23 - at Notre Dame (2/1/22)
3FG MADE           Season         4 (2x) - last vs. West Virginia (11/25/22)           Conference         6 - vs. Minnesota (2/17/21)           Career         6 - vs. Minnesota (2/17/21)
SFG ATTEMPTED           Season         14 - at UConn (11/20/22)           Conference         10 - at Notre Dame (2/1/22)           Career         14 - at UConn (11/20/22)
FT MADE Season
FT ATTEMPTED           Season         6 - at Iowa (12/1/22)           Conference         5 (2x) - last at Michigan State (2/24/21)           Career         6 - at Iowa (12/1/22)
ASSISTS         7 - vs. Vanderbilt (11/24/22)           Conference         7 - vs. Vanderbilt (11/24/22)           Career         7 - vs. Vanderbilt (11/24/22)
STEALS           Season         3 (3x) - last at North Carolina (1/15/23)           Conference         4 (2x) - last at Miami (1/9/22)           Career         5 - vs. Iowa (3/11/21)
<b>BLOCKS</b> Season
MINUTES Season

....40 (5x) - last vs. BYU (3/22/21)

				Field G	oals	3-Poi	nt	F-Thr	ows		Rebo	unds	,						Sco	ring
SEASON	TEAM	GP-GS	MIN/AVG	FG-FGA	FG%	3FG-3FGA	3FG%	FT-FTA	FT%	OFF	DEF	TOT	AVG	PF-FO	Α	то	BLK	STL	PTS	AVG
2020-21	RU	19-15	637/33.5	124-242	.512	50-110	.455	37-41	.902	33	46	79	4.2	43-1	47	33	3	44	335	17.6
2021-22	NCSU	36-1	803/22.3	152-378	.402	58-161	.360	27-33	.818	38	102	140	3.9	58-0	78	71	0	47	389	10.8
2022-23	NCSU	14-13	382/27.3	71-154	.461	33-77	.429	11-14	.786	9	52	61	4.4	19-0	50	28	3	17	186	13.3
TOTAL FO	R NCSU	50-14	1185/23.7	223-532	.419	91-238	.382	38-47	.809	47	154	201	4.0	77-0	128	99	3	64	575	11.5
тоти	AL	69-29	1821/26.4	347-774	.448	141-348	.405	75-88	.852	80	200	280	4.1	120-1	175	132	6	108	910	13.2





SENIOR • FORWARD • 6-2
PETERSBURG, VA.
APPOMATTOX REGIONAL GOVERNOR'S SCHOOL

### **SEASON STATS**

PPG	RPG	FG%	3FG%	FT%	APG
9.4	4.8	.461	.417	.943	0.9

### **SEASON HIGHLIGHTS**

- Second 20+ point night of career with team-leading 20 vs. BC; scored six in first five minutes; tied career high with two threes
- · Also led team in scoring with double-figure nights against Charlotte (15) and Virginia (13); accomplished in 15 min. against Cavaliers
- Scored 14 points in season opener against Quinnipiac after earning the starting nod; did not miss a shot on the night as she went perfect 4-of-4 from field and 6-of-6 from charity stripe
- Double-figure scoring night with 11 points against Mount St. Mary's; scored five of Pack's first nine points and nine in first half
- Third-straight double-figure scoring game against UConn with 10 points; perfect 8-of-8 mark from charity stripe
- · Also hit double figures against Iowa and Vanderbilt with 12 points in each; tied career high in blocks against Commodores with team-leading three on the night and set new season-high in rebounds with seven

#### **CAREER NOTES**

- · Career-high 26 points at Georgia Tech on Dec. 31, 2020 for the most points scored by a player in 2020-21; also had 10 rebounds
- Three 18-point performances in 2021 NCAA Tournament while shooting 64.7 percent and averaging 5.7 rebounds per game
- ACC Sixth Player of the Year in 2021 after averaging 11.5 points and 5.9 rebounds; scored in double figures in 12 games in 2020-21
- Posted 10+ points in five of last eight games of 2021-22 season, including span of three games in a row from the end of the regular season through the ACC Tournament semifinal during which she was named to the All-ACC Tournament Team

### **2022-23 GAME-BY-GAME**

				Tot	al	3-Point	ers	Free ti	hrows		Rebo	unds	5							
Opponent	Date	GS	MIN	FG-FGA	PCT	3FG-3FGA	PCT	FT-FTA	PCT	OFF	DEF	тот	AVG	PF	Α	то	BLK	STL	PTS	AVG
Quinnipiac	11/07/2022	*	20:24	4-4	1.000	0-0	.000	6-6	1.000	1	4	5	5.0	2	1	1	1	1	14	14.0
Elon	11/10/2022	*	21:50	2-6	.333	0-0	.000	1-2	.500	0	1	1	3.0	3	0	2	1	0	5	9.5
Mount St. Mary's	11/13/2022	*	17:58	4-12	.333	1-1	1.000	2-2	1.000	4	1	5	3.7	1	0	0	0	0	11	10.0
Charlotte	11/16/2022	*	21:26	6-9	.667	1-1	1.000	2-2	1.000	2	4	6	4.3	0	0	2	1	0	15	11.3
at UConn	11/20/2022	*	24:03	1-4	.250	0-0	.000	8-8	1.000	4	2	6	4.6	3	1	2	0	1	10	11.0
vs Vanderbilt	11/24/2022	*	26:16	6-10	.600	0-1	.000	0-0	.000	2	5	7	5.0	4	4	1	3	0	12	11.2
vs West Virginia	11/25/2022	*	19:32	4-4	1.000	0-0	.000	0-0	.000	3	2	5	5.0	0	1	1	0	0	8	10.7
at Iowa	12/01/2022	*	27:14	6-12	.500	0-1	.000	0-0	.000	3	3	6	5.1	3	1	0	0	2	12	10.9
Duke	12/29/2022		20:19	3-9	.333	0-1	.000	0-0	.000	1	3	4	5.0	1	0	0	1	0	6	10.3
at Syracuse	01/01/2023	*	27:18	0-7	.000	0-0	.000	4-4	1.000	1	6	7	5.2	2	3	3	1	0	4	9.7
Boston College	01/05/2023	*	27:06	6-12	.500	2-4	.500	6-7	.857	2	4	6	5.3	2	0	2	1	2	20	10.6
Virginia	01/08/2023	*	15:12	4-4	1.000	1-1	1.000	4-4	1.000	0	2	2	5.0	1	1	2	1	0	13	10.8
at Florida St.	01/12/2023	*	14:05	0-3	.000	0-1	.000	0-0	.000	0	1	1	4.7	1	1	2	0	0	0	10.0
at North Carolina	01/15/2023	*	18:23	1-6	.167	0-1	.000	0-0	.000	0	6	6	4.8	2	0	0	0	0	2	9.4
Totals		13	301:06	47-102	.461	5-12	.417	33-35	.943	23	44	67	4.8	25	13	18	10	6	132	9.4

**Player Averages** 

Games Played	Minutes/ game	Points/ game	FG Pct	3FG Pct	FT Pct	Rebounds/ game	Assists/ game	Turnovers/ game	Assist/Turnover ratio	Steals/ game	Blocks/ game
14	21.5	9.4	46.1	41.7	94.3	4.8	0.9	1.3	0.7	0.4	0.7

### **BOYD FAST FACTS**

- 2022 All-ACC Tournament First Team
- 2021 ACC Sixth Player of the Year
- 2021 Mercado Region All-NCAA Tournament Team
- · Nickname: JB
- Twitter: @Jada\_Boyd55
- IG: jadaboyd5

POINTS


**MINUTES** 

### **CAREER HIGHS**

Season	
	20 - vs. Boston College (1/5/23)
ACC	26 - at Georgia Tech (12/31/20)
Career	26 - at Georgia Tech (12/31/20)
	3
REBOUNDS	
Season	7 (2x) - last at Syracuse (1/1/23)
ACC	
	16 - vs. Maine (11/19/19)
001001	10 V3. WIGHTO (11/10/10)
FG MADE	
	.6 (4x) - last vs. Boston College (1/5/23)
	9 - at Georgia Tech (12/31/20)
Lareer	9 - at Georgia Tech (12/31/20)
FG ATTEMPTED	10(0)
Season	12 (3x) - last vs. Boston College (1/5/23)
	14 (2x) - last at Clemson (12/30/21)
Career	14 (2x) - last at Clemson (12/30/21)
3FG MADE	
Season	2 - vs. Boston College (1/5/23)
ACC	. 2 (2x) - last vs. Boston College (1/5/23)
	. 2 (3x) - last vs. Boston College (1/5/23)
	(,
3FG ATTEMPTED	
Season	4 - vs. Boston College (1/5/23)
	4 - vs. Boston College (1/5/23)
	4 - vs. Boston College (1/5/23)
001001	
FT MADE	
Season	8 - at UConn (11/20/22)
ΔΓΓ	8 (2v) - last at Louisville (2/1/21)
ACC	
ACC	
ACC Career	
Career	
Career  FT ATTEMPTED Season	
ACC	
ACC	
ACC	
ACC	8 (2x) - last at Louisville (2/1/21) 8 (4x) - last at UConn (11/20/22) 8 - at UConn (11/20/22) 9 - at Georgia Tech (12/31/20) 9 (4x) - last vs. Elon (12/5/21)
ACC	8 (2x) - last at Louisville (2/1/21) 8 (4x) - last at UConn (11/20/22)  8 - at UConn (11/20/22)  9 - at Georgia Tech (12/31/20)  9 (4x) - last vs. Elon (12/5/21)  4 - vs. Vanderbilt (11/24/22)
ACC	8 (2x) - last at Louisville (2/1/21) 8 (4x) - last at UConn (11/20/22)  8 - at UConn (11/20/22)  9 - at Georgia Tech (12/31/20)  9 (4x) - last vs. Elon (12/5/21)  4 - vs. Vanderbilt (11/24/22)  4 - vs. Florida State (1/16/20)
ACC	8 (2x) - last at Louisville (2/1/21) 8 (4x) - last at UConn (11/20/22)  8 - at UConn (11/20/22)  9 - at Georgia Tech (12/31/20)  9 (4x) - last vs. Elon (12/5/21)  4 - vs. Vanderbilt (11/24/22)
ACC Career	8 (2x) - last at Louisville (2/1/21) 8 (4x) - last at UConn (11/20/22)  8 - at UConn (11/20/22)  9 - at Georgia Tech (12/31/20)  9 (4x) - last vs. Elon (12/5/21)  4 - vs. Vanderbilt (11/24/22)  4 - vs. Florida State (1/16/20)
ACC	8 (2x) - last at Louisville (2/1/21) 8 (4x) - last at UConn (11/20/22)  8 - at UConn (11/20/22)  9 - at Georgia Tech (12/31/20) 9 (4x) - last vs. Elon (12/5/21)  4 - vs. Vanderbilt (11/24/22)  4 - vs. Florida State (1/16/20) 4 (2x) - last vs. Vanderbilt (11/24/22)
ACC	8 (2x) - last at Louisville (2/1/21) 8 (4x) - last at UConn (11/20/22)  8 - at UConn (11/20/22)  9 - at Georgia Tech (12/31/20) 9 (4x) - last vs. Elon (12/5/21)  4 - vs. Vanderbilt (11/24/22) 4 - vs. Florida State (1/16/20) 4 (2x) - last vs. Vanderbilt (11/24/22)
ACC Career	8 (2x) - last at Louisville (2/1/21) 8 (4x) - last at UConn (11/20/22)  8 - at UConn (11/20/22)  9 - at Georgia Tech (12/31/20) 9 (4x) - last vs. Elon (12/5/21)  4 - vs. Vanderbilt (11/24/22) 4 - vs. Florida State (1/16/20) 4 (2x) - last vs. Vanderbilt (11/24/22)  2 (2x) - last vs. Boston College (1/5/23) 3 - at Syracuse (2/28/21)
ACC Career	8 (2x) - last at Louisville (2/1/21) 8 (4x) - last at UConn (11/20/22)  8 - at UConn (11/20/22)  9 - at Georgia Tech (12/31/20) 9 (4x) - last vs. Elon (12/5/21)  4 - vs. Vanderbilt (11/24/22) 4 - vs. Florida State (1/16/20) 4 (2x) - last vs. Vanderbilt (11/24/22)
ACC Career	8 (2x) - last at Louisville (2/1/21) 8 (4x) - last at UConn (11/20/22)  8 - at UConn (11/20/22)  9 - at Georgia Tech (12/31/20) 9 (4x) - last vs. Elon (12/5/21)  4 - vs. Vanderbilt (11/24/22) 4 - vs. Florida State (1/16/20) 4 (2x) - last vs. Vanderbilt (11/24/22)  2 (2x) - last vs. Boston College (1/5/23) 3 - at Syracuse (2/28/21)
ACC  Career	8 (2x) - last at Louisville (2/1/21) 8 (4x) - last at UConn (11/20/22)  8 - at UConn (11/20/22)  9 - at Georgia Tech (12/31/20) 9 (4x) - last vs. Elon (12/5/21)  4 - vs. Vanderbilt (11/24/22) 4 - vs. Florida State (1/16/20) 4 (2x) - last vs. Vanderbilt (11/24/22)  2 (2x) - last vs. Boston College (1/5/23) 3 - at Syracuse (2/28/21) 5 - vs. N.C. A&T (11/6/19)
ACC. Career.  FT ATTEMPTED Season. ACC. Career.  ASSISTS Season. ACC. Career.  STEALS Season. ACC. Career.  BLOCKS Season.	8 (2x) - last at Louisville (2/1/21) 8 (4x) - last at UConn (11/20/22)  8 - at UConn (11/20/22)  9 - at Georgia Tech (12/31/20) 9 (4x) - last vs. Elon (12/5/21)  4 - vs. Vanderbilt (11/24/22) 4 - vs. Florida State (1/16/20) 4 (2x) - last vs. Vanderbilt (11/24/22)  2 (2x) - last vs. Boston College (1/5/23) 3 - at Syracuse (2/28/21) 5 - vs. N.C. A&T (11/6/19)
ACC. Career.  FT ATTEMPTED Season. ACC. Career.  ASSISTS Season. ACC. Career.  STEALS Season. ACC. Career.  BLOCKS Season.	8 (2x) - last at Louisville (2/1/21) 8 (4x) - last at UConn (11/20/22)  8 - at UConn (11/20/22)  9 - at Georgia Tech (12/31/20) 9 (4x) - last vs. Elon (12/5/21)  4 - vs. Vanderbilt (11/24/22) 4 - vs. Florida State (1/16/20) 4 (2x) - last vs. Vanderbilt (11/24/22)  2 (2x) - last vs. Boston College (1/5/23) 3 - at Syracuse (2/28/21) 5 - vs. N.C. A&T (11/6/19)

... 3 (3x) - last vs. Vanderbilt (11/24/22)

				Field G	oals	3-Poii	nt	F-Thro	ws		Rebo	unds							Sco	ring
SEASON	TEAM	GP-GS	MIN/AVG	FG-FGA	FG%	3FG-3FGA	3FG%	FT-FTA	FT%	OFF	DEF	TOT	AVG	PF-FO	Α	то	BLK	STL	PTS	AVG
2019-20	NCSU	31-0	488/15.7	95-176	.540	4-21	.190	39-61	.639	50	108	158	5.1	47-0	18	54	17	32	233	7.5
2020-21	NCSU	21-5	456/21.7	92-182	.505	9-29	.310	49-66	.742	24	99	123	5.9	38-1	15	38	11	18	242	11.5
2021-22	NCSU	31-2	497/16.0	97-163	.595	5-17	.294	38-49	.776	33	103	136	4.4	36-0	6	37	21	19	237	7.6
2022-23	NCSU	14-13	301/21.5	47-102	.461	5-12	.417	33-35	.943	23	44	67	4.8	25-0	13	18	10	6	132	9.4
тот	AL	97-20	1742/18.0	331-623	.531	23-79	.291	159-211	.754	130	354	484	5.0	146-1	52	147	59	75	844	8.7



# 10 AZIAHA JAMES

SOPHOMORE • GUARD • 5-9 VIRGINIA BEACH, VA. PRINCESS ANNE

### **SEASON STATS**

	PPG	RPG	FG%	3FG%	FT%	APG
ı	5.7	2.3	.402	.385	.526	2.0

### **SEASON HIGHLIGHTS**

- Tied career and season-high in scoring with team-leading 19 vs. Davidson; knocked down 5-of-6 threes (most by member of the Pack this season) to set new personal best mark in that category; accomplished those numbers in 26.5 minutes off the bench
- Had previously set that mark of 19 points also posted against The Mount, which was the highest scoring mark by a member of the Wolfpack through the first seven games; missed just one shot (6-of-7) and scored 17 of her points in the second half
- · Scored 11 points in the Pack's ACC game against Duke to mark her first double-figure scoring performance in conference play
- · Posted seven points and tied for team lead with two assists in 18 minutes of action in the season opener against Quinnipiac
- Tied for team lead in offensive rebounds with four on the night vs. Elon; totaled six boards to tie her career high
- Played 21 min. at Florida State with career-high and team-leading seven assists, tied for most in game by member of Pack this year

### **CAREER NOTES**

- · Named to 2022 All-ACC Freshman Team after playing in 25 games and scoring 4.2 points to rank eighth among all league rookies
- Double figures against Elon in December of 2021 with season-high 11 points; hit three triples and shot 60 percent from distance
- Scored nine points at Virginia for highest scoring mark in ACC play last season
- · Posted nine points off the bench in ACC Tournament quarterfinal; tallied six of those in her first minute and a half on the court

### **2022-23 GAME-BY-GAME**

				Tota	al	3-Point	ers	Free ti	hrows	I	Rebo	unds	5							
Opponent	Date	GS	MIN	FG-FGA	PCT	3FG-3FGA	PCT	FT-FTA	PCT	OFF	DEF	тот	AVG	PF	Α	то	BLK	STL	PTS	AVG
Quinnipiac	11/07/2022		17:58	3-6	.500	1-2	.500	0-0	.000	1	3	4	4.0	0	2	0	0	0	7	7.0
Elon	11/10/2022		15:52	2-7	.286	0-1	.000	0-0	.000	4	2	6	5.0	1	3	1	1	2	4	5.5
Mount St. Mary's	11/13/2022		22:55	6-7	.857	2-3	.667	5-8	.625	2	2	4	4.7	0	2	2	2	1	19	10.0
Charlotte	11/16/2022		14:56	3-9	.333	1-4	.250	0-0	.000	1	2	3	4.3	0	3	1	0	1	7	9.3
at UConn	11/20/2022		05:11	0-1	.000	0-1	.000	0-0	.000	0	0	0	3.4	0	1	0	0	0	0	7.4
vs Vanderbilt	11/24/2022		10:36	0-2	.000	0-1	.000	0-0	.000	0	2	2	3.2	0	1	0	0	0	0	6.2
vs West Virginia	11/25/2022		17:43	0-7	.000	0-2	.000	0-2	.000	2	2	4	3.3	2	3	1	1	2	0	5.3
at Iowa	12/01/2022		04:09	0-2	.000	0-1	.000	0-0	.000	0	1	1	3.0	1	0	0	0	0	0	4.6
at Georgia	12/05/2022		04:30	1-2	.500	0-0	.000	0-0	.000	0	0	0	2.7	0	0	0	0	0	2	4.3
South Fla.	12/11/2022		14:26	1-3	.333	0-0	.000	1-1	1.000	0	1	1	2.5	3	1	2	2	2	3	4.2
Davidson	12/15/2022		26:23	7-9	.778	5-6	.833	0-0	.000	1	0	1	2.4	2	3	1	1	1	19	5.5
Clemson	12/18/2022		15:30	3-5	.600	2-4	.500	1-3	.333	1	0	1	2.3	2	2	3	0	1	9	5.8
Duke	12/29/2022		25:45	4-9	.444	1-2	.500	2-3	.667	1	2	3	2.3	1	2	0	0	1	11	6.2
at Syracuse	01/01/2023		15:26	1-5	.200	0-2	.000	0-0	.000	1	2	3	2.4	0	1	3	0	0	2	5.9
Boston College	01/05/2023		17:26	3-6	.500	1-2	.500	1-2	.500	1	0	1	2.3	1	1	1	0	1	8	6.1
Virginia	01/08/2023		18:20	2-5	.400	1-3	.333	0-0	.000	0	3	3	2.3	0	4	1	0	1	5	6.0
at Florida St.	01/12/2023		21:18	3-10	.300	1-5	.200	0-0	.000	0	3	3	2.4	3	7	1	0	3	7	6.1
at North Carolina	01/15/2023		05:45	0-2	.000	0-0	.000	0-0	.000	0	1	1	2.3	0	0	1	0	1	0	5.7
Totals		0	274:11	39-97	.402	15-39	.385	10-19	.526	15	26	41	2.3	16	36	18	7	17	103	5.7

### **Player Averages**

Games Played	Minutes/ game	Points/ game	FG Pct	3FG Pct	FT Pct	Rebounds/ game	Assists/ game	Turnovers/ game	Assist/Turnover ratio	Steals/ game	Blocks/ game
18	15.2	5.7	40.2	38.5	52.6	2.3	2.0	1.0	2.0	0.9	0.4

### **JAMES FAST FACTS**

- 2022 ACC All-Freshman Team
- · 2021 McDonald's All-America Game nominee
- 2020 VHSL 5A Player of the Year
- · Nickname: Za-Za
- Twitter: @YoungBuc\_2021
- IG: lefty\_2021

**POINTS** 

### **CAREER HIGHS**

Season
REBOUNDS           Season         6 - vs. Elon (11/10/22)           ACC         6 - vs. Syracuse (2/20/22)           Career         6 (2x) - last vs. Elon (11/10/22)
FG MADE           Season         7 - vs. Davidson (12/15/22)           ACC         4 - at Virginia (1/13/22)           Career         7 - vs. Davidson (12/15/22)
FG ATTEMPTED           Season         10 - at Florida State (1/12/23)           ACC         10 - at Florida State (1/12/23)           Career         10 - at Florida State (1/12/23)
3FG MADE           Season         5 - vs. Davidson (12/15/22)           ACC         2 - vs. Clemson (12/18/22)           Career         5 - vs. Davidson (12/15/22)
SFG ATTEMPTED           Season         6 - vs. Davidson (12/15/22)           ACC         5 - at Florida State (1/12/23)           Career         6 - vs. Davidson (12/15/22)
FT MADE           Season         5 - vs. Mount St. Mary's (11/13/22)           ACC         2 (2x) - last vs. Duke (12/29/22)           Career         5 - vs. Mount St. Mary's (11/13/22)
FT ATTEMPTED         Season
ASSISTS           Season
STEALS           Season         .3 - at Florida State (1/12/23)           ACC         .3 - at Florida State (1/12/23)           Career         .3 - at Florida State (1/12/23)
BLOCKS           Season         2 (2x) - last vs. USF (12/11/22)           ACC         1 (2x) - last vs. Syracuse (2/20/22)           Career         2 (2x) - last vs. USF (12/11/22)
MINUTES           Season         27 - vs. Davidson (12/15/22)           ACC         26 - vs. Duke (12/29/22)           Career         27 - vs. Davidson (12/15/22)

					ioals	3-Poi	nt	F-Thr	ows		Rebo	unds	5						Sco	ring
SEASON	TEAM	GP-GS	MIN/AVG	FG-FGA	FG%	3FG-3FGA	3FG%	FT-FTA	FT%	OFF	DEF	TOT	AVG	PF-FO	Α	то	BLK	STL	PTS	AVG
2021-22	NCSU	25-0	237/9.5	43-101	.426	12-41	.293	8-21	.381	23	18	41	1.6	14-0	14	12	3	16	106	4.2
2022-23	NCSU	18-0	274/15.2	39-97	.402	15-39	.385	10-19	.526	15	26	41	2.3	16-0	36	18	7	17	103	5.7
TOTA	AL	43-0	511/11.9	82-198	.414	27-80	.338	18-40	.450	38	44	82	1.9	30-0	50	30	10	33	209	4.9



# **11** JAKIA BROWN-TURNER

SENIOR • WING • 6-0 OXON HILL, MD. BISHOP MCNAMARA

### **SEASON STATS**

	PPG	RPG	FG%	3FG%	FT%	APG
i	9.3	3.9	.377	.311	.784	2.1

### **SEASON HIGHLIGHTS**

- · Led team in scoring with 14 points at UNC; hit both of her threes on the night in the first half to score 10 points before the break
- Named to the Cancun Challenge All-Tournament Team after averaging 13.5 points, 4.5 assists and 4.5 rebounds in wins over West Virginia and Vanderbilt; led team in scoring against Vandy with season-high 18 points and six assists
- · Followed up with 17-point performance in Pack's win at Iowa; shot 4-of-4 from charity stripe down the stretch to seal the victory
- Reached 1,000 career point mark with pull-up jumper in the middle of third quarter against Mount St. Mary's on Nov. 13
- Scored in double figures against USF with 13 points (10 of which she scored in second half) and a pair of three pointers
- First double-figure scoring outing of senior season with 10 points against Elon; also scored in double figures against Charlotte (13) and in back-to-back ACC games against Clemson (10) and Duke (12)

### **CAREER NOTES**

- Hit buzzer beater against UConn in 2022 NCAA Tournament to send the game into a second overtime period; scored 20 points in that outing for a season-high in 2021-22 and the fifth 20+ point game of her career
- · Career day of 25 points against UNC on Feb. 21, 2021; shot 4-of-5 from distance to tie career high in threes made in a single game
- · Played in all 32 games as freshman in 2019-20 and earned start in 31, most starts by a rookie in Wes Moore era
- · Scored 14 points, 10 in final quarter, during NC State's comeback win over No. 3 Louisville last season; shot 4-of-4 in fourth period

### **2022-23 GAME-BY-GAME**

				Tota	al	3-Point	ers	Free ti	nrows		Rebo	unds	5							
Opponent	Date	GS	MIN	FG-FGA	PCT	3FG-3FGA	PCT	FT-FTA	PCT	OFF	DEF	тот	AVG	PF	Α	то	BLK	STL	PTS	AVG
Quinnipiac	11/07/2022	*	20:30	1-7	.143	1-4	.250	1-2	.500	0	3	3	3.0	0	2	0	0	0	4	4.0
Elon	11/10/2022	*	31:56	4-11	.364	1-3	.333	1-2	.500	1	2	3	3.0	0	2	2	0	1	10	7.0
Mount St. Mary's	11/13/2022	*	24:29	2-8	.250	0-4	.000	2-2	1.000	2	6	8	4.7	0	4	0	0	0	6	6.7
Charlotte	11/16/2022	*	24:06	6-8	.750	1-2	.500	0-0	.000	0	2	2	4.0	2	2	3	2	1	13	8.3
at UConn	11/20/2022	*	20:52	5-11	.455	0-2	.000	2-3	.667	1	0	1	3.4	4	0	2	0	1	12	9.0
vs Vanderbilt	11/24/2022	*	30:58	6-10	.600	3-4	.750	3-4	.750	2	2	4	3.5	3	6	4	0	0	18	10.5
vs West Virginia	11/25/2022	*	22:17	4-7	.571	1-3	.333	0-0	.000	0	5	5	3.7	1	3	1	0	0	9	10.3
at Iowa	12/01/2022	*	31:24	6-13	.462	1-2	.500	4-4	1.000	0	3	3	3.6	2	0	0	1	1	17	11.1
at Georgia	12/05/2022	*	21:56	0-4	.000	0-3	.000	6-8	.750	1	3	4	3.7	1	3	4	0	2	6	10.6
South Fla.	12/11/2022	*	28:32	5-12	.417	2-3	.667	1-2	.500	0	1	1	3.4	3	0	2	1	1	13	10.8
Davidson	12/15/2022	*	23:54	2-8	.250	2-5	.400	2-2	1.000	2	2	4	3.5	2	2	2	0	0	8	10.5
Clemson	12/18/2022	*	32:05	4-11	.364	1-5	.200	1-2	.500	3	5	8	3.8	1	4	4	1	1	10	10.5
Duke	12/29/2022	*	37:56	4-13	.308	2-2	1.000	2-2	1.000	0	5	5	3.9	2	0	6	0	2	12	10.6
at Syracuse	01/01/2023	*	33:27	3-11	.273	1-7	.143	0-0	.000	2	3	5	4.0	1	3	4	0	4	7	10.4
Boston College	01/05/2023	*	21:14	0-3	.000	0-2	.000	0-0	.000	1	1	2	3.9	4	1	2	0	0	0	9.7
Virginia	01/08/2023	*	24:21	4-7	.571	1-3	.333	0-0	.000	2	6	8	4.1	3	2	3	1	0	9	9.6
at Florida St.	01/12/2023	*	12:25	0-6	.000	0-2	.000	0-0	.000	0	1	1	3.9	1	1	0	0	0	0	9.1
at North Carolina	01/15/2023	*	34:57	4-9	.444	2-5	.400	4-4	1.000	2	2	4	3.9	3	3	1	0	0	14	9.3
Totals		18	477:19	60-159	.377	19-61	.311	29-37	.784	19	52	71	3.9	33	38	40	6	14	168	9.3

**Player Averages** 

Games Played	Minutes/ game	Points/ game	FG Pct	3FG Pct	FT Pct	Rebounds/ game	Assists/ game	Turnovers/ game	Assist/Turnover ratio	Steals/ game	Blocks/ game
18	26.5	9.3	37.7	31.1	78.4	3.9	2.1	2.2	1.0	0.8	0.3

### **BROWN-TURNER FAST FACTS**

- 2022-23 Preseason All-ACC
- Featured on watch lists for 2023 Naismith Trophy and Wooden Award
- On the preseason watch list for the 2023 Ann Meyers Drysdale Award
- 2022 All-ACC Tournament Second Team
- 2021 Honorable Mention AP All-American
- · 2021 Consensus First Team All-ACC

Nickname : Kia, JBTTwitter : @JustJakiaa

• IG: just.jakia

### **CAREER HIGHS**

POINTS
Season
ACC25 - vs. North Carolina (2/21/21
Career25 - vs. North Carolina (2/21/21
REBOUNDS
Season
ACC8 (4x) - last vs. Virginia (1/8/23
Career12 - at South Carolina (12/3/20
FG MADE
Season
ACC10 - vs. North Carolina (2/21/21
Career 10 - vs. North Carolina (2/21/21
FG ATTEMPTED
Season13 (2x) - last vs. Duke (12/29/22
ACC17 - at Louisville (2/1/21
Career
3FG MADE
Season3 - vs. Vanderbilt (11/24/22
ACC4 (4x) - last vs. North Carolina (2/21/21
Career4 (4x) - last vs. North Carolina (2/21/21
3FG ATTEMPTED
Season
ACC 8 - vs. Virginia Tech (1/24/21
Career 8 - vs. Virginia Tech (1/24/21
FT MADE
Season
ACC 5 - at Virginia (1/13/22
Career
Career       6 (2x) - last at Georgia (12/5/22         FT ATTEMPTED       Season       8 - at Georgia (12/5/22         ACC       7 - at Virginia Tech (1/28/21         Career       8 - at Georgia (12/5/22
Career       6 (2x) - last at Georgia (12/5/22         FT ATTEMPTED       Season       8 - at Georgia (12/5/22         ACC       7 - at Virginia Tech (1/28/21         Career       8 - at Georgia (12/5/22         ASSISTS       Season       6 - vs. Vanderbilt (11/24/22
Career         6 (2x) - last at Georgia (12/5/22           FTATTEMPTED         Season         .8 - at Georgia (12/5/22           ACC         7 - at Virginia Tech (1/28/21           Career         .8 - at Georgia (12/5/22           ASSISTS         Season         6 - vs. Vanderbilt (11/24/22           ACC         6 - vs. Syracuse (2/20/22
Career       6 (2x) - last at Georgia (12/5/22         FT ATTEMPTED       Season       8 - at Georgia (12/5/22         ACC       7 - at Virginia Tech (1/28/21         Career       8 - at Georgia (12/5/22         ASSISTS       Season       6 - vs. Vanderbilt (11/24/22
Career         6 (2x) - last at Georgia (12/5/22           FT ATTEMPTED         Season         .8 - at Georgia (12/5/22           ACC         .7 - at Virginia Tech (1/28/21           Career         .8 - at Georgia (12/5/22           ASSISTS         Season         .6 - vs. Vanderbilt (11/24/22           ACC         .6 - vs. Syracuse (2/20/22           Career         .8 vs. Coastal Carolina (12/6/20           STEALS
Career         6 (2x) - last at Georgia (12/5/22           FT ATTEMPTED         Season         8 - at Georgia (12/5/22           ACC         7 - at Virginia Tech (1/28/21           Career         8 - at Georgia (12/5/22           ASSISTS         Season         6 - vs. Vanderbilt (11/24/22           ACC         6 - vs. Syracuse (2/20/22           Career         8 vs. Coastal Carolina (12/6/20           STEALS         Season         4 - at Syracuse (1/12/3
Career         6 (2x) - last at Georgia (12/5/22           FT ATTEMPTED         Season         .8 - at Georgia (12/5/22           ACC         .7 - at Virginia Tech (1/28/21           Career         .8 - at Georgia (12/5/22           ASSISTS         Season         .6 - vs. Vanderbilt (11/24/22           ACC         .6 - vs. Syracuse (2/20/22           Career         .8 vs. Coastal Carolina (12/6/20           STEALS

# Season..... ACC........... Career......

**BLOCKS** 

MITMOILS	
Season	38 - vs. Duke (12/29/22)
	41 - at Virginia Tech (1/28/21
	48 - vs. UConn (3/28/22)

....2 - vs. Charlotte (11/16/22)

.....3 - at Duke (2/13/22) .3 (2x) - last at Duke (2/13/22)

				Field Go	als	3-Poi	nt	F-Thro	ws		Rebo	unds							Scor	ring
SEASON	TEAM	GP-GS	MIN/AVG	FG-FGA	FG%	3FG-3FGA	3FG%	FT-FTA	FT%	OFF	DEF	TOT	AVG	PF-FO	Α	TO	BLK	STL	PTS	AVG
2019-20	NCSU	32-31	917/28.6	114-270	.422	43-117	.368	30-48	.625	36	78	114	3.6	68-2	54	53	11	30	301	9.4
2020-21	NCSU	25-25	759/30.4	130-294	.442	40-108	.370	38-52	.731	35	90	125	5.0	55-2	61	40	5	16	338	13.5
2021-22	NCSU	35-35	983/28.1	131-295	.444	42-124	.339	38-54	.704	43	119	162	4.6	49-0	73	57	10	27	342	9.8
2022-23	NCSU	18-18	477/26.5	60-159	.377	19-61	.311	29-37	.784	19	52	71	3.9	33-0	38	40	6	14	168	9.3
тот	AL	110-109	3136/28.5	435-1018	.427	144-410	.351	135-191	.707	133	339	472	4.3	205-4	226	190	32	87	1149	10.4



# 21 MADISON HAYES

JUNIOR • GUARD • 6-0 CHATTANOOGA, TENN. EAST HAMILTON / MISSISSIPPI STATE

### **SEASON STATS**

PPG	RPG	FG%	3FG%	FT%	APG
7.8	3.8	.456	.362	.735	1.0

### **SEASON HIGHLIGHTS**

- Posted first 20-point night of her career to lead the team in scoring against Clemson; four three pointers in the game marked her new career high; helped secure the team's win down the stretch as she scored seven of the team's final 11 points of the outing
- · 15 points against Charlotte which was career high for seven games before Clemson; third-straight game in double figures at time
- Four nine-point nights, most recently hitting that mark against Virginia; also blocked career-high and team-best seven shots (all in first half) in that game to tie for second in program history and mark the most by a Wolfpack player since the 2010-11 campaign
- Secured first career double-double against Mount St. Mary's with 11 points and 10 rebounds; four boards were offensive rebounds
- Dished out three assists in 15 minutes at Iowa, setting a new season high in the category that she also hit vs. USF and Davidson
- First start of NC State career in Pack's season opener vs. Quinnipiac; started all 18 of the Wolfpack's games in 2022-23

#### CAREER NOTES

- · Highest scoring production in first season with the Pack was 11 points in Pack's Dec. 30, 2021 road win at Clemson
- Dished out six assists and brought down season-high 12 rebounds in Pack's November 2021 win over Towson
- Scored nine points in December 2021 victory over Elon; also dished out four assists with zero turnovers in the outing
- Scored what was then a career-high 13 points in Mississippi State's Dec. 31, 2020 win at Georgia; shot 4-of-5 from field in outing
- Nearly notched double-double in first collegiate game with eight points and nine rebounds in her debut

### **2022-23 GAME-BY-GAME**

				Tota	al	3-Point	ers	Free ti	nrows	I	Rebo	unds	5							
Opponent	Date	GS	MIN	FG-FGA	PCT	3FG-3FGA	PCT	FT-FTA	PCT	OFF	DEF	тот	AVG	PF	Α	то	BLK	STL	PTS	AVG
Quinnipiac	11/07/2022	*	22:29	2-4	.500	1-2	.500	4-6	.667	0	5	5	5.0	0	2	3	1	0	9	9.0
Elon	11/10/2022	*	25:35	4-6	.667	1-3	.333	2-2	1.000	1	2	3	4.0	0	0	0	0	0	11	10.0
Mount St. Mary's	11/13/2022	*	23:43	4-9	.444	1-4	.250	2-2	1.000	4	6	10	6.0	0	0	0	2	0	11	10.3
Charlotte	11/16/2022	*	25:54	6-7	.857	3-4	.750	0-1	.000	2	3	5	5.8	2	0	0	2	1	15	11.5
at UConn	11/20/2022	*	27:36	2-4	.500	2-4	.500	4-4	1.000	1	2	3	5.2	0	0	1	0	0	10	11.2
vs Vanderbilt	11/24/2022	*	19:09	3-5	.600	2-4	.500	1-2	.500	1	1	2	4.7	2	1	2	0	0	9	10.8
vs West Virginia	11/25/2022	*	20:22	1-5	.200	0-4	.000	0-0	.000	0	4	4	4.6	1	2	1	0	0	2	9.6
at Iowa	12/01/2022	*	15:21	0-2	.000	0-1	.000	2-2	1.000	1	0	1	4.1	2	3	0	0	0	2	8.6
at Georgia	12/05/2022	*	31:08	2-5	.400	2-3	.667	3-4	.750	3	0	3	4.0	2	0	0	1	1	9	8.7
South Fla.	12/11/2022	*	25:38	0-2	.000	0-0	.000	2-2	1.000	0	2	2	3.8	2	3	0	1	3	2	8.0
Davidson	12/15/2022	*	29:53	4-7	.571	0-2	.000	1-2	.500	2	6	8	4.2	0	3	1	1	1	9	8.1
Clemson	12/18/2022	*	33:57	7-13	.538	4-10	.400	2-2	1.000	0	6	6	4.3	0	2	1	0	2	20	9.1
Duke	12/29/2022	*	16:19	0-2	.000	0-0	.000	0-0	.000	0	0	0	4.0	1	0	1	0	0	0	8.4
at Syracuse	01/01/2023	*	26:33	3-8	.375	1-4	.250	0-0	.000	1	4	5	4.1	2	0	2	0	0	7	8.3
Boston College	01/05/2023	*	11:02	0-3	.000	0-2	.000	0-0	.000	0	1	1	3.9	0	0	0	0	0	0	7.7
Virginia	01/08/2023	*	23:29	3-5	.600	1-2	.500	2-5	.400	1	3	4	3.9	1	0	0	7	0	9	7.8
at Florida St.	01/12/2023	*	29:24	4-9	.444	2-4	.500	0-0	.000	1	2	3	3.8	1	0	0	1	0	10	7.9
at North Carolina	01/15/2023	*	32:51	2-7	.286	1-5	.200	0-0	.000	0	3	3	3.8	0	2	2	1	1	5	7.8
Totals		18	440:22	47-103	.456	21-58	.362	25-34	.735	18	50	68	3.8	16	18	14	17	9	140	7.8

**Player Averages** 

Games Played	Minutes/ game	Points/ game	FG Pct	3FG Pct	FT Pct	Rebounds/ game	Assists/ game	Turnovers/ game	Assist/Turnover ratio	Steals/ game	Blocks/ game
18	24.5	7.8	45.6	36.2	73.5	3.8	1.0	0.8	1.3	0.5	0.9

### **HAYES FAST FACTS**

- 2021 SEC All-Freshman Team after spending first year of career at Mississippi State
- 2020 McDonald's All-American

Nickname : MadiTwitter : @girl4allsportsIG : mad baller21

### **CAREER HIGHS**

	POINTS           Season         20 - vs. Clemson (12/18/22)           Conference         20 - vs. Clemson (12/18/22)
n	Career20 - vs. Clemson (12/18/22)
6	REBOUNDS           Season
	FG MADE           Season         7 - vs. Clemson (12/18/22)           Conference         7 - vs. Clemson (12/18/22)           Career         7 - vs. Clemson (12/18/22)
	FG ATTEMPTED           Season
<b>G</b>	3FG MADE           Season
0 3 5 2 8	3FG ATTEMPTED           Season         10 - vs. Clemson (12/18/22)           Conference         10 - vs. Clemson (12/18/22)           Career         10 - vs. Clemson (12/18/22)
6 6 7 0	FT MADE           Season        4 (2x) - last at UConn (11/20/22)           Conference        4 - at Clemson (12/30/21)           Career        5 - vs. Towson (11/15/21)
1 4 3 7	FT ATTEMPTED           Season         .6 - vs. Quinnipiac (11/7/22)           Conference         .6 - at Clemson (12/30/21)           Career         .8 - vs. Towson (11/15/21)
8 9 8 <b>8</b>	ASSISTS           Season         3 (3x) - last vs. Davidson (12/15/22)           Conference         3 - at Texas A6M (1/17/21)           Career         6 - vs. Towson (11/15/21)
9	STEALS           Season         .3 - vs. USF (12/11/22)           Conference         .4 - vs. Ole Miss (1/10/21)           Career         .4 - vs. Ole Miss (1/10/21)
	BLOCKS           Season
	LITHUITEO

.34 - vs. Clemson (12/18/22) .34 - vs. Clemson (12/18/22) .34 - vs. Clemson (12/18/22)

MINUTES

	SEASON	TEAM	GP-GS	MIN/AVG	FG-FGA	FG%	3FG-3FGA	3FG%	FT-FTA	FT%	OFF	DEF	TOT	AVG	PF-FO	Α	то	BLK	STL	PTS	AVG
	2020-21	MSU	19-9	384/20.2	33-75	.440	10-26	.385	14-29	.483	34	55	89	4.7	30-0	20	20	7	8	90	4.7
.	2021-22	NCSU	26-0	246/9.5	16-49	.327	5-16	.313	24-42	.571	33	42	75	2.9	16-0	17	7	2	11	61	2.3
•	2022-23	NCSU	18-18	440/24.5	47-103	.456	21-58	.362	25-34	.735	18	50	68	3.8	16-0	18	14	17	9	140	7.8
	TOTAL FO	R NCSU	44-18	686/15.6	63-152	.414	26-74	.351	49-76	.645	51	92	143	3.3	32-0	35	21	19	20	201	4.6
	TOTA	\L	63-27	1070/17.0	96-227	.423	36-100	.360	63-105	.600	85	147	232	3.7	62-0	55	41	26	28	291	4.6





**SOPHOMORE • GUARD • 6-1** WILMINGTON, N.C. **ASHLEY / SOUTH CAROLINA** 

### **SEASON STATS**

PPG	RPG	FG%	3FG%	FT%	APG
8.4	5.0	.488	.229	.528	2.6

### **SEASON HIGHLIGHTS**

- · Career-high 22 points to tie for team lead in Pack's win at Iowa; marked first career game in double figures; added to balanced stat line with team-leading five assists and four steals, both of which also set/tied career marks; hit first three pointer in Wolfpack uni
- · Flirted with triple-double with 12 points, team-leading eight rebounds and career-high eight steals in game against Boston College
- Five-straight starts Dec. 15 through Jan. 5; averaged 10.8 points and 3.4 assists in contests, including team-leading 17 pts vs. Duke
- · Back-to-back eight-point games at Cancun Challenge; missed just one of nine shots taken in team's wins over WVU and Vandy
- Tied for team lead in rebounding with eight at Georgia; also one of three three-block games she's had this season to set career high
- · Made NC State debut in season opener against Quinnipiac; finished with nine points and team lead-tying two assists
- Tied season and career high in steals with four at Florida State to go with fourth double-figure scoring performance (12) of the year

### **CAREER NOTES**

- · Appeared in 27 games for South Carolina in 2021-22 during the Gamecocks' national championship run; played combined 25 minutes in national semifinal and championship games; clocked third-most minutes out of any South Carolina reserve as a rookie
- · Scored season-high eight points in Gamecocks' Feb. 3, 2021 win at Alabama; shot 4-of-7 from field in that outing
- · Coming out of high school, was ranked the No. 2 guard and the No. 3 overall player in the Class of 2021 after being named a threetime Gatorade North Carolina Player of the Year and winning 2021 National Player of the Year as a senior

### **2022-23 GAME-BY-GAME**

				Tot	al	3-Pointe	ers	Free ti	nrows		Rebo	und	s							
Opponent	Date	GS	MIN	FG-FGA	PCT	3FG-3FGA	PCT	FT-FTA	PCT	OFF	DEF	тот	AVG	PF	Α	то	BLK	STL	PTS	AVG
Quinnipiac	11/07/2022		20:24	4-7	.571	0-1	.000	1-1	1.000	0	3	3	3.0	2	2	0	1	2	9	9.0
Elon	11/10/2022		21:12	3-8	.375	0-2	.000	0-0	.000	3	4	7	5.0	0	4	2	1	2	6	7.5
Mount St. Mary's	11/13/2022		10:14	0-0	.000	0-0	.000	1-2	.500	0	3	3	4.3	0	1	2	0	1	1	5.3
Charlotte	11/16/2022		19:27	1-4	.250	0-0	.000	1-4	.250	1	5	6	4.8	2	3	2	0	0	3	4.8
at UConn	11/20/2022		24:04	2-6	.333	0-2	.000	1-2	.500	0	5	5	4.8	1	2	6	0	0	5	4.8
vs Vanderbilt	11/24/2022		19:22	4-5	.800	0-1	.000	0-0	.000	1	3	4	4.7	3	0	3	3	0	8	5.3
vs West Virginia	11/25/2022		21:29	4-4	1.000	0-0	.000	0-0	.000	0	4	4	4.6	0	1	3	2	1	8	5.7
at Iowa	12/01/2022		29:13	9-11	.818	3-4	.750	1-2	.500	0	2	2	4.3	2	5	2	0	4	22	7.8
at Georgia	12/05/2022		29:25	2-8	.250	1-4	.250	2-3	.667	1	7	8	4.7	2	1	3	3	2	7	7.7
South Fla.	12/11/2022		34:11	3-8	.375	1-2	.500	2-4	.500	1	2	3	4.5	1	3	0	3	1	9	7.8
Davidson	12/15/2022	*	29:43	4-8	.500	0-2	.000	0-0	.000	0	3	3	4.4	1	5	1	1	2	8	7.8
Clemson	12/18/2022	*	34:00	3-5	.600	1-2	.500	1-3	.333	1	8	9	4.8	3	5	5	2	0	8	7.8
Duke	12/29/2022	*	33:22	5-11	.455	0-0	.000	7-9	.778	4	3	7	4.9	4	2	3	1	2	17	8.5
at Syracuse	01/01/2023	*	36:53	4-6	.667	0-2	.000	1-3	.333	1	5	6	5.0	3	3	2	1	4	9	8.6
Boston College	01/05/2023	*	37:35	5-11	.455	1-3	.333	1-1	1.000	0	8	8	5.2	3	2	3	1	8	12	8.8
Virginia	01/08/2023		21:29	3-7	.429	1-2	.500	0-2	.000	1	6	7	5.3	1	3	0	0	1	7	8.7
at Florida St.	01/12/2023		31:40	6-15	.400	0-6	.000	0-0	.000	0	3	3	5.2	2	4	1	1	4	12	8.9
at North Carolina	01/15/2023		14:26	0-3	.000	0-2	.000	0-0	.000	1	1	2	5.0	2	1	2	0	1	0	8.4
Totals		5	468:09	62-127	.488	8-35	.229	19-36	.528	15	75	90	5.0	32	47	40	20	35	151	8.4

**Player Averages** 

Games Played	Minutes/ game	Points/ game	FG Pct	3FG Pct	FT Pct	Rebounds/ game	Assists/ game	Turnovers/ game	Assist/Turnover ratio	Steals/ game	Blocks/ game
18	26.0	8.4	48.8	22.9	52.8	5.0	2.6	2.2	1.2	1.9	1.1

### **RIVERS FAST FACTS**

- ACC Newcomer Watch List
- Won 2022 NCAA title as a freshman at South Carolina before transferring to NC State
- 2021 McDonald's All-American
- · WBCA and Naismith All-American in high school
- 2021 Gatorade National Player of the Year

· Nickname: Niya • Twitter: @lhoop\_22 • IG: niyaa.rivers44

### **CAREER HIGHS**

POINTS           Season         22 - at Iowa (12/1/22)           Conference         17 - vs. Duke (12/29/22)           Career         22 - at Iowa (12/1/22)
REBOUNDS           Season         9 - vs. Clemson (12/18/22)           Conference         9 - vs. Clemson (12/18/22)           Career         9 - vs. Clemson (12/18/22)
FG MADE           Season
FG ATTEMPTED Season
3FG MADE           Season         3 - at Iowa (12/1/22)           Conference         1 (3x) - last vs. Virginia (1/8/23)           Career         3 - at Iowa (12/1/22)
3FG ATTEMPTEDSeason6 - at Florida State (1/12/23)Conference6 - at Florida State (1/12/23)Career6 - at Florida State (1/12/23)
FT MADE           Season         7 - vs. Duke (12/29/22)           Conference         7 - vs. Duke (12/29/22)           Career         7 - vs. Duke (12/29/22)
FT ATTEMPTED           Season         9 - vs. Duke (12/29/22)           Conference         9 - vs. Duke (12/29/22)           Career         9 - vs. Duke (12/29/22)
ASSISTS Season
STEALS           Season

Career				
BLOCKS Season	 8 - vs. I	Boston (	College	e (1/5/23)

### Season..

Career8 - vs. Boston College (1/	5/23)
Conference8 - vs. Boston College [1/	

### MINUTES

Season	38	<ul> <li>VS.</li> </ul>	Boston	College	[1/5/53]
Conference	38	- vs.	Boston	College	(1/5/23)
Career	38	- vs.	Boston	College	(1/5/23)

				Field G	ioals	3-Poi	nt	F-Thr	ows		Rebo	unds							Sco	ring
SEASON	TEAM	GP-GS	MIN/AVG	FG-FGA	FG%	3FG-3FGA	3FG%	FT-FTA	FT%	OFF	DEF	TOT	AVG	PF-FO	Α	то	BLK	STL	PTS	AVG
2021-22	USC	27-0	352/13.0	24-98	.245	1-31	.032	12-24	.500	5	38	43	1.6	37-0	38	27	13	13	61	2.3
2022-23	NCSU	18-5	468/26.0	62-127	.488	8-35	.229	19-36	.528	15	75	90	5.0	32-0	47	40	20	35	151	8.4
TOTAL FO	R NCSU	18-5	468/26.0	62-127	.488	8-35	.229	19-36	.528	15	75	90	5.0	32-0	47	40	20	35	151	8.4
TOTA	\L	45-5	820/18.2	86-225	.382	9-66	.136	31-60	.517	20	113	133	3.0	69-0	85	67	33	48	212	4.7



# 23 JESSICA TIMMONS

SOPHOMORE • GUARD • 5-8 CHARLOTTE, N.C. NORTH MECKLENBURG

### **SEASON STATS**

PPG	RPG	FG%	3FG%	FT%	APG
3.1	1.2	.463	.429	.667	0.9

### **SEASON HIGHLIGHTS**

- Scored career-high 10 points in Pack's season opener against Quinnipiac; missed just one shot on the night
- · Played 15 minutes at Florida State, the most in an ACC game in her career, and also set conference scoring high with nine points
- Dished out pair of assists at point guard in just seven minutes of action in ACC opener against Clemson
- Set new career high in rebounds with six against Davidson; performance came in career-high 24.5 minutes off the bench
- · Shot perfect 3-of-3 against Elon to total seven points in the outing, also tallied a pair of assists and two steals in just 14 minutes
- Set new career high in assists with three against Mount St. Mary's while only turning over the ball once in 19 minutes played
- · Hauled in then-career high five rebounds to go with eight-point night vs. Charlotte; accomplished numbers in only 11 minutes played

### **CAREER NOTES**

- Played in 20 games as a freshman in 2021-22 and averaged 2.7 points in 7.5 minutes per outing
- Scored season-high nine points against Saint Mary's in December of 2021; hit season-high three shots in 15 minutes off the bench
- · Posted seven points with 7-of-10 mark from charity stripe in first game as member of Pack against Wofford
- · Hit pair of threes against Florida and Pitt; also dished out season-high two assists against Panthers in December of 2021

### 2022-23 GAME-BY-GAME

				Tot	al	3-Point	ers	Free th	irows		Rebo	unds	5							
Opponent	Date	GS	MIN	FG-FGA	PCT	3FG-3FGA	PCT	FT-FTA	PCT	OFF	DEF	тот	AVG	PF	Α	то	BLK	STL	PTS	AVG
Quinnipiac	11/07/2022		13:39	4-5	.800	1-1	1.000	1-1	1.000	0	1	1	1.0	2	1	0	0	0	10	10.0
Elon	11/10/2022		13:58	3-3	1.000	1-1	1.000	0-0	.000	0	1	1	1.0	0	2	0	0	2	7	8.5
Mount St. Mary's	11/13/2022		19:03	1-3	.333	1-2	.500	0-0	.000	0	1	1	1.0	0	3	1	1	0	3	6.7
Charlotte	11/16/2022		11:07	2-3	.667	2-3	.667	2-2	1.000	0	5	5	2.0	2	3	1	0	0	8	7.0
at UConn	11/20/2022		10:02	2-3	.667	1-2	.500	0-0	.000	0	0	0	1.6	4	1	2	0	0	5	6.6
vs Vanderbilt	11/24/2022		07:50	0-3	.000	0-2	.000	0-0	.000	0	0	0	1.3	0	0	0	0	0	0	5.5
vs West Virginia	11/25/2022		14:07	1-1	1.000	0-0	.000	1-4	.250	0	3	3	1.6	0	1	0	0	0	3	5.1
at Iowa	12/01/2022		02:14	0-0	.000	0-0	.000	0-0	.000	0	0	0	1.4	0	0	0	0	0	0	4.5
at Georgia	12/05/2022		03:19	0-0	.000	0-0	.000	2-2	1.000	0	0	0	1.2	2	0	0	0	0	2	4.2
South Fla.	12/11/2022		04:57	1-1	1.000	0-0	.000	1-1	1.000	0	2	2	1.3	0	0	0	0	1	3	4.1
Davidson	12/15/2022		24:30	2-9	.222	1-5	.200	0-0	.000	0	6	6	1.7	2	1	3	0	0	5	4.2
Clemson	12/18/2022		07:31	0-1	.000	0-1	.000	0-0	.000	0	0	0	1.6	1	2	1	0	0	0	3.8
Duke	12/29/2022		06:38	0-0	.000	0-0	.000	0-0	.000	0	1	1	1.5	1	0	1	0	0	0	3.5
at Syracuse	01/01/2023		07:41	0-3	.000	0-1	.000	0-0	.000	0	0	0	1.4	0	0	0	0	0	0	3.3
Boston College	01/05/2023		01:52	0-0	.000	0-0	.000	0-0	.000	0	0	0	1.3	0	0	0	0	0	0	3.1
Virginia	01/08/2023		07:30	0-0	.000	0-0	.000	0-0	.000	0	1	1	1.3	1	0	2	0	0	0	2.9
at Florida St.	01/12/2023		15:01	3-6	.500	2-3	.667	1-2	.500	1	0	1	1.3	1	2	0	0	0	9	3.2
at North Carolina	01/15/2023		02:05	0-0	.000	0-0	.000	0-0	.000	0	0	0	1.2	1	0	0	0	0	0	3.1
Totals		0	173:04	19-41	.463	9-21	.429	8-12	.667	1	21	22	1.2	17	16	11	1	3	55	3.1

Player Averages

Games Played	Minutes/ game	Points/ game	FG Pct	3FG Pct	FT Pct	Rebounds/ game	Assists/ game	Turnovers/ game	Assist/Turnover ratio	Steals/ game	Blocks/ game
18	9.6	3.1	46.3	42.9	66.7	1.2	0.9	0.6	1.5	0.2	0.1

### **TIMMONS FAST FACTS**

· 2021 McDonald's All-America Game nominee

Nickname : JessTwitter : @jeslballerrIG : jeslballer

### **CAREER HIGHS**

POINTS           Season         10 - vs. Quinnipiac (11/7/22)           ACC         9 - at Florida State (1/12/23)           Career         10 - vs. Quinnipiac (11/7/22)
REBOUNDS           Season         6 - vs. Davidson (12/15/22)           ACC         3 - vs. Wake Forest (2/17/22)           Career         6 - vs. Davidson (12/15/22)
FG MADE           Season         .4 - vs. Quinnipiac (11/7/22)           ACC         .3 - at Florida State (1/12/23)           Career         .4 - vs. Quinnipiac (11/7/22)
FG ATTEMPTED           Season         9 - vs. Davidson (12/15/22)           ACC         6 - at Florida State (1/12/23)           Career         9 - vs. Davidson (12/15/22)
3FG MADE           Season         2 (2x) - last at Florida State (1/12/23)           ACC         2 (2x) - last at Florida State (1/12/23)           Career         2 (4x) - last at Florida State (1/12/23)
3FG ATTEMPTED           Season         .5 - vs. Davidson (12/15/22)           ACC         3 (2x) - last at Florida State (1/12/23)           Career         .5 - vs. Davidson (12/15/22)
FT MADE           Season        2 (2x) - last at Georgia (12/5/22)           ACC        1 (3x) - last at Florida State (1/12/23)           Career
### FT ATTEMPTED  Season
ASSISTS           Season         3 (2x) - last vs. Charlotte (11/16/22)           ACC         2 (4x) - last at Florida State (1/12/23)           Career         3 (2x) - last vs. Charlotte (11/16/22)
STEALS           Season         2 - vs. Elon (11/10/22)           ACC         1 - vs. Wake Forest (2/17/22)           Career         2 - vs. Elon (11/10/22)
BLOCKS           Season         1 - vs. Mount St. Mary's (11/13/22)           ACC            Career         .1 - vs. Mount St. Mary's (11/13/22)
MINUTES Season

ACC......15 - at Florida State (1/12/23)

....25 - vs. Davidson (12/15/22)

			Field G	ioals	3-Poi	nt	F-Thr	ows	ı	Rebo	unds	5						Sco	ring
SEASON TEAM	GP-GS	MIN/AVG	FG-FGA	FG%	3FG-3FGA	3FG%	FT-FTA	FT%	OFF	DEF	тот	AVG	PF-FO	Α	то	BLK	STL	PTS	AVG
2021-22 NCSU	20-0	151/7.5	17-53	.321	6-20	.300	14-21	.667	3	12	15	0.8	14-0	6	5	0	5	54	2.7
2022-23 NCSU	18-0	173/9.6	19-41	.463	9-21	.429	8-12	.667	1	21	22	1.2	17-0	16	11	1	3	55	3.1
TOTAL	38-0	324/8.5	36-94	.383	15-41	.366	22-33	.667	4	33	37	1.0	31-0	22	16	1	8	109	2.9



# 41 CAMILLE HOBBY

SENIOR • CENTER • 6-1 JACKSONVILLE, FLA. NEASE

### **SEASON STATS**

PPG	RPG	FG%	3FG%	FT%	APG
9.2	4.7	.511	.200	.857	0.7

### **SEASON HIGHLIGHTS**

- · Led team in scoring for first time this season with 12 points at Syracuse; only member of Pack to finish in double figures in game · Scored eight points between second/third quarters of Pack's win at Iowa to finish night with 10 total; was first of four-straight 10+
- Scored eight points between second/third quarters of Pack's win at Iowa to finish night with 10 total; was first of four-straight 10+ point games as she posted 10 points and six rebounds at Georgia, 10 points and seven rebounds vs. USF and 14 points vs. Davidson
- · Nearly notched a double-double against West Virginia with eight points and career high-tying nine boards in win
- Double-figure scoring against Vandy with 10 points, eight scored in first half; added pair of assists and career-high two steals
- · Made first start in a home game of Wolfpack career in season opener against Quinnipiac; 10 points and tied for lead in rebounds (6)
- Posted 16 points against Elon, scoring 12 of those in the first half to lead NC State at the break; did not miss first-half shot (4-of-4)

### **CAREER NOTES**

- Scored 10+ points in five games in 2021-22, the most in single season in her career before bumping up to 10 this season; season-high 15 points at Pitt in December 2021; also double figures vs. Towson (12), Elon (11), Virginia (10), Wake Forest (14) last season
- Eight points in the 2022 ACC Tournament title game marked the most she's tallied at the event in her career
- Played in all 25 games as sophomore in 2020-21; earned first career start Jan. 28, 2021 and tallied team-leading and career-high 19 points; finished that game with nine rebounds; hit three pointer at regulation buzzer to send the game into overtime

### 2022-23 GAME-BY-GAME

				Tota	ıl	3-Point	ers	Free t	nrows	1	Rebo	und	5							
Opponent	Date	GS	MIN	FG-FGA	PCT	3FG-3FGA	PCT	FT-FTA	PCT	OFF	DEF	тот	AVG	PF	Α	то	BLK	STL	PTS	AVG
Quinnipiac	11/07/2022	*	22:39	4-9	.444	0-0	.000	2-4	.500	3	3	6	6.0	0	0	0	0	1	10	10.0
Elon	11/10/2022	*	21:48	6-7	.857	1-1	1.000	3-3	1.000	2	1	3	4.5	0	1	0	0	1	16	13.0
Mount St. Mary's	11/13/2022	*	16:12	0-5	.000	0-1	.000	0-0	.000	0	1	1	3.3	2	0	2	0	0	0	8.7
Charlotte	11/16/2022	*	20:46	3-6	.500	0-0	.000	0-0	.000	0	4	4	3.5	1	0	1	1	0	6	8.0
at UConn	11/20/2022	*	15:38	2-6	.333	0-0	.000	2-2	1.000	1	3	4	3.6	1	0	0	0	0	6	7.6
vs Vanderbilt	11/24/2022	*	22:38	3-7	.429	0-1	.000	4-4	1.000	0	3	3	3.5	2	2	0	0	2	10	8.0
vs West Virginia	11/25/2022	*	17:41	4-8	.500	0-1	.000	0-0	.000	3	6	9	4.3	2	1	4	0	1	8	8.0
at Iowa	12/01/2022	*	24:32	4-7	.571	0-0	.000	2-4	.500	1	5	6	4.5	3	2	2	1	2	10	8.3
at Georgia	12/05/2022	*	25:42	5-10	.500	0-0	.000	0-0	.000	2	4	6	4.7	2	2	1	1	0	10	8.4
South Fla.	12/11/2022	*	27:31	3-7	.429	0-0	.000	4-4	1.000	1	6	7	4.9	3	0	1	1	1	10	8.6
Davidson	12/15/2022	*	22:33	7-9	.778	0-0	.000	0-0	.000	0	2	2	4.6	2	1	0	1	1	14	9.1
Clemson	12/18/2022	*	20:31	3-4	.750	0-0	.000	2-2	1.000	0	5	5	4.7	3	0	4	0	0	8	9.0
Duke	12/29/2022	*	27:48	4-9	.444	0-0	.000	0-0	.000	3	1	4	4.6	2	0	3	0	0	8	8.9
at Syracuse	01/01/2023	*	23:27	5-9	.556	0-0	.000	2-2	1.000	1	5	6	4.7	2	0	3	0	1	12	9.1
Boston College	01/05/2023	*	23:48	4-7	.571	0-0	.000	0-0	.000	2	1	3	4.6	3	2	3	0	0	8	9.1
Virginia	01/08/2023	*	18:26	5-8	.625	0-1	.000	2-2	1.000	0	5	5	4.6	3	0	1	2	0	12	9.3
at Florida St.	01/12/2023	*	15:44	2-4	.500	0-0	.000	0-0	.000	3	1	4	4.6	0	0	0	1	0	4	8.9
at North Carolina	01/15/2023	*	29:44	6-15	.400	0-0	.000	1-1	1.000	1	5	6	4.7	1	1	1	0	0	13	9.2
Totals		18	397:07	70-137	.511	1-5	.200	24-28	.857	23	61	84	4.7	32	12	26	8	10	165	9.2

**Player Averages** 

ď												
	Games Played	Minutes/ game	Points/ game	FG Pct	3FG Pct	FT Pct	Rebounds/ game	Assists/ game	Turnovers/ game	Assist/Turnover ratio	Steals/ game	Blocks/ game
ĺ	18	22.1	9.2	51.1	20.0	85.7	4.7	0.7	1.4	0.5	0.6	0.4

### **HOBBY FAST FACTS**

- Earned undergraduate degree in Sport Management in December 2022
- Father, Marion, is defensive line coach for the Cincinnati Bengals

Nickname : Cam, MillieTwitter : @Camy\_h41IG : hoopergirl41

### **CAREER HIGHS**

POINTS
Season
ACC
Career19 - at Virginia Tech (1/28/21)
REBOUNDS
Season
ACC 9 - at Virginia Tech (1/28/21)
Career
FG MADE
Season
ACC 9 - at Virginia Tech (1/28/21)
Career9 - at Virginia Tech (1/28/21)
FG ATTEMPTED
Season
ACC15 - at North Carolina (1/15/23)
Career 15 - at North Carolina (1/15/23)
3FG MADE
Season
ACC2 - vs. Virginia Tech (1/24/21
Career2 (2x) - last vs. Virginia Tech (1/24/21)
3FG ATTEMPTED
Season
ACC4 - vs. Virginia Tech (1/24/21)
Career4 - vs. Virginia Tech (1/24/21)
FT MADE
Season4 (2x) - last vs. USF (12/11/22)
ACC4 (2x) - last vs. Wake Forest (2/17/22)
Career4 (5x) - last vs. USF (12/11/22)
FT ATTEMPTED
Season4 (4x) - last vs. USF (12/11/22)
ACC4 (2x) - last vs. Wake Forest (2/17/22)
Career4 (12x) - last vs. USF (12/11/22)
<u>ASSISTS</u>
Season2 (4x) - last vs. Boston College (1/5/23)
ACC
Career2 (7x) - last vs. Boston College (1/5/23)
STEALS
Season2 (2x) - last at Iowa (12/1/22)
ACC
Career2 (2x) - last at Iowa (12/1/22)
BLOCKS
Season2 - vs. Virginia (1/8/23)
ACC

.2 (5x) - last vs. Virginia (1/8/23)

..30 - at North Carolina (1/15/23)

.... 35 - at Virginia Tech (1/28/21) ..... 35 - at Virginia Tech (1/28/21)

Career ....

**MINUTES** 

Season.

				Field G	oals	3-Poir	nt	F-Thre	ows		Rebo	unds							Sco	ring
SEASON	TEAM	GP-GS	MIN/AVG	FG-FGA	FG%	3FG-3FGA	3FG%	FT-FTA	FT%	OFF	DEF	TOT	AVG	PF-FO	Α	то	BLK	STL	PTS	AVG
2019-20	NCSU	20-0	123/6.2	17-45	.378	1-7	.143	9-12	.750	8	15	23	1.2	17-0	7	5	4	3	44	2.2
2020-21	NCSU	25-1	285/11.4	46-95	.484	6-16	.375	14-21	.667	15	45	60	2.4	42-0	6	17	11	7	112	4.5
2021-22	NCSU	36-0	438/12.2	73-153	.477	1-11	.091	35-43	.814	32	63	95	2.6	62-0	12	31	13	8	182	5.1
2022-23	NCSU	18-18	397/22.1	70-137	.511	1-5	.200	24-28	.857	23	61	84	4.7	32-0	12	26	8	10	165	9.2
тот	AL	99-19	1243/12.6	206-430	.479	9-39	.231	82-104	.788	78	184	262	2.6	153-0	37	79	36	28	503	5.1

### **GAME 1: NC STATE 82, QUINNIPIAC 45**



Official Basketball Box Score - Final Quinnipiac at NC State

Quin	nipiac - 45		Rec	ord: 0-1																		
				FG	3P	FT	Re	bou	nds	Fo	uls	TP	AS	то	от	Blo	cks	+/-		Shootii	ng By Pe	riod
NO.	Name		Min	M-A	M-A	M-A	OR	DR	TOT	PF	FD	11-	АЗ	10	31	BS	BA	+/-	15	t FG%	3-16	18.8%
15	Cur'Tiera Haywood	F	31:43	2-7	2-5	2-4	1	4	5	3	2	8	1	6	1	0	0	-32		3PT%	0-9	0.0%
30	Mikala Morris	F	22:36	3-10	0-0	0-0	1	6	7	3	0	6	2	1	0	1	1	-23		FT%	1-1	100%
21	Jackie Grisdale	G	33:06	3-9	1-7	1-1	1	2	3	2	2	8	0	0	1	0	0	-29	2 <sup>n</sup>	d FG%	2-11	18.2%
24	Rose Caverly	G	31:33	2-8	1-4	0-0	0	2	2	3	4	5	2	1	0	0	0	-30		3PT%	0-2	0.0%
32	Reiven Douglas	G	12:41	1-3	1-3	0-0	0	1	1	2	0	3	0	1	0	0	0	-4		FT%	0-0	0%
10	Mary Baskerville		15:26	2-2	0-0	0-0	1	1	2	3	0	4	3	7	0	3	0	-8	3 <sup>rı</sup>	FG%	8-14	57.1%
12	Ella O'Donnell		20:06	1-6	1-2	0-0	0	2	2	2	2	3	0	2	0	0	2	-19	Г	3PT%	5-7	71.4%
4	Grace LaBarge		06:31	0-1	0-1	0-0	0	0	0	3	0	0	0	0	0	0	0	-8		FT%	0-0	0%
44	Makenzie Helms		14:40	2-4	0-0	0-0	0	1	1	0	0	4	0	2	0	0	2	-20	atl	FG%	5-14	35.7%
22	Mackenzie DeWees		00:00	0-0	0-0	0-0	0	0	0	0	0	0	0	0	0	0	0	0	1	3PT%	1-5	20.0%
40	Rose Caso		05:34	0-1	0-0	0-0	0	1	1	1	0	0	0	0	0	0	0	-5		FT%	2-4	50%
0	Tiera White		03:38	2-3	0-0	0-0	1	0	1	0	3	4	0	0	0	0	0	-6	GI	M FG%	18-55	32.7%
14	Jillian Casey		02:26	0-1	0-1	0-0	0	1	1	0	0	0	0	0	0	0	0	-1	ľ	3PT%	6-23	26.1%
Tear	n						1	2	3			0		1					1	FT%	3-5	60.0%
Tota	ls			18-55	6-23	3-5	6	23	29	22	13	45	8	21	2	4	5	-37	۲	Dead	Ball Rebo	unds: 1, 0
																		ONE				

NC S	tate - 82		Re	cord: 1-	0																
				FG	3P	FT	Re	bou	nds	Fo	uls	TD	AS	Τ0	СТ	Blo	cks		Shoot	ing By P	eriod
NO.	Name		Min	M-A	M-A	M-A	OR	DR	TOT	PF	FD	IP	AS	10	51	BS	BA	+/-	1st FG%	9-19	47.4%
5	Jada Boyd	F	20:24	4-4	0-0	6-6	1	4	5	2	5	14	1	1	1	1	0	15	3PT%	1-4	25.0%
41	Camille Hobby	C	22:39	4-9	0-0	2-4	3	3	6	0	2	10	0	0	1	0	1	15	FT%	2-3	66.7%
3	Diamond Johnson	G	25:00	3-11	2-3	0-0	2	4	6	1	2	8	2	0	3	0	1	19	2 <sup>nd</sup> FG%	5-15	33.3%
11	Jakia Brown-Turner	G	20:30	1-7	1-4	1-2	0	3	3	0	1	4	2	0	0	0	0	6	3PT%	1-2	50.0%
21	Madison Hayes	G	22:29	2-4	1-2	4-6	0	5	5	0	3	9	2	3	0	1	0	23	FT%	7-8	87.5%
22	Saniya Rivers		20:24	4-7	0-1	1-1	0	3	3	2	2	9	2	0	2	1	0	17	3rd FG%	5-13	38.5%
2	Mimi Collins		19:36	2-5	0-2	2-2	2	2	4	2	2	6	2	1	1	1	0	22	3PT%	2-4	50.0%
1	River Baldwin		09:07	1-4	0-0	0-0	1	3	4	2	1	2	1	2	0	0	1	6	FT%	5-8	62.5%
10	Aziaha James		17:58	3-6	1-2	0-0	1	3	4	0	1	7	2	0	0	0	1	22	4th FG%	10-16	62.5%
23	Jessica Timmons		13:39	4-5	1-1	1-1	0	1	1	2	1	10	1	0	0	0	0	24	3PT%	2-5	40.0%
32	Sophie Hart		08:14	1-1	0-0	1-2	0	1	1	2	2	3	1	1	0	1	0	16	FT%	4-5	80%
Tear	n						3	0	3			0		0					GM FG%	29-63	46.0%
Tota	ls			29-63	6-15	18-24	13	32	45	13	22	82	16	8	8	5	4	37	3PT%	6-15	40.0%
										_			Te	chn	ical	Foul	s::N	ONE	FT%	18-24	75.0%

QUI	NCSU	Points from	QUI
0 (1 <sup>st</sup> 10:00)	37 (4 <sup>th</sup> 1:26)		11
12(3 <sup>rd</sup> 6:49)	15(3 <sup>rd</sup> 9:38)	Paint	12
(	0	Second Chance	2
(	0	Fast Breaks	2
00:00	39:27	Bench	15
	0 (1st 10:00) 12(3rd 6:49)	0 (1 <sup>st</sup> 10:00) 37 (4 <sup>th</sup> 1:26) 12(3 <sup>rd</sup> 6:49) 15(3 <sup>rd</sup> 9:38) 0	0 (1st 10:00) 37 (4 <sup>th</sup> 1:26) Turnovers 12(3 <sup>rd</sup> 6:49) 15(3 <sup>rd</sup> 9:38) Paint 0 Second Chance 0 Fast Breaks

oints from	QUI	NCSU	Perio	d by	Per	iod :	Sco	ring
ırnovers	11	17		1st	2nd	3rd	4th	TOT
aint	12	38	QUI	-				45
econd Chance	2	-11	QUI	/	4	21	13	45
st Breaks	2	17	NCSU	21	10	17	20	20
ench	15	37	NCSU	2	0	17	20	02

### GAME 2: NC STATE 89, ELON 55



Official Basketball Box Score - Final Elon at NC State 11/10/22 Reynolds Colseum, Raleigh 2022-23 Women's Basketball

lon	- 55		Hec	ord: 0-2		_	_			_			_			_					
				FG	3P	FT	Re	bou	nds	Fo	uls	тр	AS	то	ST	Blo	cks	+/-		ng By Pe	
NO.	Name		Min	M-A	M-A	M-A	OR	DR	TOT	PF	FD				٠.	BS	BA	**	1st FG%	6-15	40.0%
14	Evonna McGill	О	19:59	6-8	0-0	0-0	1	5	6	4	0	12	0	5	1	0	1	-7	3PT%	2-6	33.3%
5	Raven Preston	G	27:18	4-10	1-2	0-0	0	4	4	1	0	9	3	1	1	0	0	-20	FT%	1-2	50%
10	Kamryn Doty	G	16:50	5-5	1-1	0-0	0	0	0	1	0	11	3	2	0	0	0	-15	2 <sup>nd</sup> FG%	3-13	23.1%
15	Chloe Williams	G	19:30	3-3	0-0	2-2	0	0	0	2	1	8	0	3	1	0	0	-9	3PT%	0-3	0.0%
23	Lenaejha Evans	G	25:02	1-7	0-1	0-0	0	3	3	1	2	2	0	2	0	0	0	-20	FT%	2-2	100%
1	Regina Walton		13:06	0-2	0-1	2-2	0	0	0	0	1	2	0	1	0	0	0	-16	3rd FG%	9-13	69.2%
12	Ajia James		19:04	1-4	0-1	1-2	1	1	2	2	1	3	2	1	1	1	0	-18	3PT%	2-3	66.7%
3	Bria Harmon		11:39	1-5	1-4	0-0	0	0	0	0	0	3	1	1	1	0	1	-8	FT%	0-0	0%
22	Vanessa Taylor		12:35	1-1	1-1	0-0	1	1	2	0	0	3	1	1	1	0	0	-11	₄th FG%	4-10	40.0%
24	Maya Johnson		10:11	0-3	0-0	0-0	0	2	2	1	1	0	1	1	0	0	3	-15	3PT%	0-1	0.0%
20	Diamond Monroe		10:53	0-0	0-0	0-0	1	0	1	1	0	0	0	0	0	0	0	-11	FT%	4-4	100%
33	Aly Wadkovsky		06:15	0-2	0-1	0-0	0	0	0	2	0	0	0	1	0	0	0	-9	GM FG%	22-51	43.1%
43	Hannah Dereje		04:01	0-0	0-0	2-2	0	1	1	2	1	2	0	1	0	0	0	-3	3PT%	4-13	30.8%
11	Ruby Willard		03:37	0-1	0-1	0-0	0	0	0	0	0	0	0	2	0	0	0	-8	FT%	7-8	87.5%
Tear	n						3	1	4	1 -	_	0		1					Dead	Ball Rebo	ounds: 1. C
Tota	ls			22-51	4-13	7-8	7	18	25	17	7	55	11	23	6	1	5	-34			
_						•							Т	echr	nical	Fou	ls::N	IONE			

NC S	tate - 89	HE	cora: 2-	U																
			FG	3P	FT	Re	bou	nds	Fo	uls	TP	AS	то	от	Blo	cks	+/-	Shooti	ng By Pe	eriod
NO.	Name	Min	M-A	M-A	M-A	OR	DR	тот	PF	FD	IP	AS	10	51	BS	BA	+/-	1 <sup>st</sup> FG%	7-14	50.0%
5	Jada Boyd	F 21:50	2-6	0-0	1-2	0	1	1	3	2	5	0	2	0	1	0	17	3PT%	2-4	50.0%
41	Camille Hobby (	21:48	6-7	1-1	3-3	2	1	3	0	2	16	1	0	1	0	0	15	FT%	8-10	80%
3	Diamond Johnson (	17:19	7-11	2-4	2-2	1	2	3	2	2	18	3	1	3	0	0	18	2 <sup>nd</sup> FG%	9-19	47.4%
11	Jakia Brown-Turner (	31:56	4-11	1-3	1-2	1	2	3	0	2	10	2	2	1	0	0	27	3PT%	0-4	0.0%
21	Madison Hayes 0	25:35	4-6	1-3	2-2	1	2	3	0	1	11	0	0	0	0	0	18	FT%	1-1	100%
22	Saniya Rivers	21:12	3-8	0-2	0-0	3	4	7	0	0	6	4	2	2	1	0	17	3rd FG%	9-16	56.3%
1	River Baldwin	08:11	1-6	0-0	2-4	4	1	5	0	5	4	0	0	0	0	1	1	3PT%	3-5	60.0%
2	Mimi Collins	15:55	2-5	0-1	2-2	1	2	3	1	1	6	0	1	1	1	0	13	FT%	1-2	50%
10	Aziaha James	15:52	2-7	0-1	0-0	4	2	6	1	2	4	3	1	2	1	0	16	4th FG%	10-22	45.5%
23	Jessica Timmons	13:58	3-3	1-1	0-0	0	1	1	0	0	7	2	0	2	0	0	16	3PT%	1-3	33.3%
32	Sophie Hart	06:24	1-1	0-0	0-0	1	0	1	0	0	2	0	0	0	1	0	12	FT%	3-4	75%
Tear	n					1	4	5			0		1					GM FG%	35-71	49.3%
Tota	ils		35-71	6-16	13-17	19	22	41	7	17	89	15	10	12	5	1	34	3PT%	6-16	37.5%
												Te	chn	ical	Foul	s::N	ONE	FT%	13-17	76.5%
																		_		

Dead Ball Rebounds: 3. 0

	ELON	NCSU		E1 011	NCSU						
Biggest lead	0 (48] 40-00)	36 (4 <sup>th</sup> 0:35)		ELON		Perio	d by	/ Per	iod	Sco	ring
33	,	(/	Turriovers	6	30		1st	2nd	3rd	4th	TOT
Best Scoring Run	7(3 <sup>rd</sup> 5:33)	10(2 <sup>nd</sup> 1:52)	Paint	24	48			_			
Lead Changes	-	0	Second Chance	1	12	ELON	15	8	20	12	55
Times Tied	-	0	Fast Breaks	0	22	NCSU	24	19	22	24	89
Time with Lead	00:00	39:19	Bench	13	29	NCSU	24	19	22	24	09

### GAME 3: NC STATE 86, MOUNT ST. MARY'S 38



Official Basketball Box Score - Final Mount St. Mary's at NC State 11/13/22 Reynolds Coliseum, Raleigh 2022-23 Women's Basketball

				FG	3P	FT	Re	bou	ınds	Fo	uls	TP	AS	то	СТ	Blo	cks	+/-	Shooti	ng By Pe	riod
NO	Name		Min	M-A	M-A	M-A	OR	DR	TOT	PF	FD	11-	АЗ	10	31	BS	BA	+/-	1 <sup>st</sup> FG%	4-17	23.5%
00	Isabella Hunt	F	27:13	1-5	0-3	1-2	0	5	5	3	2	3	2	4	2	0	0	-27	3PT%	1-11	9.1%
43	Natalie Villaflor	F	36:51	5-9	1-3	2-2	0	1	1	2	1	13	3	0	1	1	1	-39	FT%	0-0	0%
4	Jo Raflo	G	22:22	3-9	3-7	0-0	0	0	0	1	0	9	0	0	0	1	0	-27	2 <sup>nd</sup> FG%	1-13	7.7%
10	Michaela Harrison	G	32:31	3-12	0-8	0-0	0	2	2	2	0	6	0	0	0	0	3	-32	3PT%	1-10	10.0%
22	Jessica Tomasetti	G	35:47	1-12	0-5	0-0	1	4	5	2	1	2	1	2	0	0	1	-39	FT%	1-2	50%
15	Jasmine Lindsay-Huskey		24:40	2-8	1-6	0-0	0	2	2	2	0	5	1	1	0	0	1	-27	3rd FG%	6-12	50.0%
3	McKenzie Matheny		07:48	0-0	0-0	0-0	0	1	1	1	0	0	0	0	0	0	0	-18	3PT%	2-6	33.3%
25	Carissa Dunham		05:56	0-1	0-1	0-0	0	0	0	0	0	0	0	0	0	0	0	-12	FT%	2-2	100%
12	Giana Hoddinott		02:56	0-0	0-0	0-0	0	0	0	1	0	0	0	0	0	0	0	-9	4th FG%	4-16	25.0%
20	Jaedyn Jamison		01:58	0-1	0-1	0-0	0	1	1	0	0	0	0	1	0	0	0	-5	3PT%	1-8	12.5%
33	Isabella Pelaia		01:58	0-1	0-1	0-0	0	0	0	0	0	0	0	0	0	0	0	-5	FT%	0-0	0%
Tea	n						2	2	4			0		1					GM FG%	15-58	25.9%
Tota	ils			15-58	5-35	3-4	3	18	21	14	4	38	7	9	3	2	6	-48	3PT%	5-35	14.3%
													т	echi	nical	Fou	leN	ONE	FT%	3-4	75.0%

				FG	3P	FT	Re	bou	nds	Fo	uls	т.	AS	то.		Blo	cks	. ,	Shooti	ng By Pe	eriod
NO.	Name		Min	M-A	M-A	M-A	OR	DR	TOT	PF	FD	IP	AS	10	51	BS	BA	+/-	1st FG%	8-21	38.19
5	Jada Boyd	F	17:58	4-12	1-1	2-2	4	1	5	1	2	11	0	0	0	0	1	18	3PT%	2-7	28.69
41	Camille Hobby	С	16:12	0-5	0-1	0-0	0	1	1	2	0	0	0	2	0	0	0	8	FT%	2-3	66.79
3	Diamond Johnson	G	26:08	5-9	3-4	0-0	2	3	5	0	1	13	5	0	1	1	0	26	2 <sup>nd</sup> FG%	7-16	43.89
11	Jakia Brown-Turner	G	24:29	2-8	0-4	2-2	2	6	8	0	1	6	4	0	0	0	1	24	3PT%	2-6	33.39
21	Madison Hayes	G	23:43	4-9	1-4	2-2	4	6	10	0	1	11	0	0	0	2	0	21	FT%	6-11	54.59
1	River Baldwin		11:55	4-5	0-0	0-1	3	3	6	0	1	8	0	1	0	0	0	19	3rd FG%	7-17	41.29
2	Mimi Collins		19:17	3-8	0-1	3-4	1	5	6	0	2	9	0	0	1	0	0	26	3PT%	1-3	33.3%
22	Saniya Rivers		10:14	0-0	0-0	1-2	0	3	3	0	1	1	1	2	1	0	0	19	FT%	3-3	1009
10	Aziaha James		22:55	6-7	2-3	5-8	2	2	4	0	4	19	2	2	1	2	0	33	₄th FG%	9-16	56.3%
23	Jessica Timmons		19:03	1-3	1-2	0-0	0	1	1	0	0	3	3	1	0	1	0	28	3PT%	3-4	75.0%
32	Sophie Hart		08:06	2-4	0-0	1-2	2	4	6	1	1	5	1	1	0	0	0	18	FT%	5-6	83.3%
Tear	n						4	5	9			0		0					GM FG%	31-70	44.3%
Tota	ls			31-70	8-20	16-23	24	40	64	4	14	86	16	9	4	6	2	48	3PT%	8-20	40.09
		Technical Fouls::NONE													FT%	16-23	69.6%				

	MSM	NCSU	Points from	мем	NCSU	- ·		_		_	
Biggest lead	0 (1 <sup>st</sup> 10:00)	48 (4 <sup>th</sup> 0:25)	Turnovers	8	10	Perio					TOT
Best Scoring Run	6(3 <sup>rd</sup> 3:12)	16(2 <sup>nd</sup> 7:11)		16	34	-	151	ZIIU	-	Ė	
ead Changes	- (	)	Second Chance	3	29	MSM	9	4	16	9	38
imes Tied		1	Fast Breaks	2	12	NCSU	20	22	10	9	86
ime with Lead	00:00	39:12	Bench	5	45	NUSU	20	22	10	20	00

### **GAME 4: NC STATE 96, CHARLOTTE 48**



Official Basketball Box Score - Fina Charlotte at NC State 11/16/22 Reynolds Coliseum, Raleigh 2022-23 Women's Basketball

Charl	otte - 48	R	cord: 2-																	
			FG	3P	FT	Re	bou	nds	Fo	uls	тп	AS	то	от	Blo	cks	.,	Shootii	ng By P	eriod
NO.	Name	Min	M-A	M-A	M-A	OR	DR	TOT	PF	FD	IP	AS	10	51	BS	BA	+/-	1st FG%	6-15	40.0%
1	Mya McGraw	F 23:48	0-1	0-0	0-0	0	4	4	2	0	0	0	1	0	0	0	-30	3PT%	1-4	25.0%
10	Dazia Lawrence	30:07	8-17	1-4	1-1	1	3	4	2	1	18	1	0	1	0	1	-26	FT%	0-0	0%
12	Mikayla Boykin	3 28:01	2-12	1-5	2-2	0	4	4	3	2	7	1	1	0	0	2	-31	2 <sup>nd</sup> FG%	3-19	15.8%
15	Jada McMillian	36:29	7-13	0-0	1-2	1	3	4	0	5	15	4	2	2	0	2	-37	3PT%	2-6	33.3%
20	Jacee Busick	3 28:30	1-3	1-3	0-0	0	5	5	3	1	3	0	1	1	2	0	-25	FT%	2-2	100%
31	Keanna Rembert	19:27	0-10	0-3	2-2	1	1	2	5	3	2	1	1	0	0	2	-17	3rd FG%	7-16	43.8%
3	Tamia Davis	12:17	1-6	1-5	0-0	0	0	0	0	0	3	0	3	0	0	0	-21	3PT%	0-2	0.0%
5	Nia Young	04:35	0-1	0-1	0-0	0	0	0	1	0	0	0	0	0	0	0	-13	FT%	3-3	100%
13	Tracey Hueston	05:37	0-1	0-0	0-0	0	0	0	3	0	0	0	1	1	0	0	-13	₄th FG%	3-15	20.0%
0	Aylesha Wade	07:38	0-1	0-1	0-0	0	0	0	1	0	0	0	0	0	0	0	-16	3PT%	1-10	10.0%
23	Kameron Roach	03:31	0-0	0-0	0-0	0	2	2	1	0	0	0	1	0	0	0	-11	FT%	1-2	50%
Tear	n					0	4	4			0		0					GM FG%	19-65	29.2%
Tota	ls		19-65	4-22	6-7	3	26	29	21	12	48	7	11	5	2	7	-48	3PT%	4-22	18.2%
			•									Т	echr	nical	Fou	ls::N	IONE	FT%	6-7	85.7%

IC S	ate - 96		Re	cord: 4-															_			
				FG	3P	FT	Re	eboι	ınds	Fo	uls	TP		то	от	Blo	cks	+/-		Shooti	ng By Pe	riod
NO.	Name		Min	M-A	M-A	M-A	OR	DR	TOT	PF	FD	11	АЗ	10	31	BS	BA	+/-	1 <sup>st</sup>	FG%	11-16	68.8%
5	Jada Boyd	F	21:26	6-9	1-1	2-2	2	4	6	0	2	15	0	2	0	1	0	20		3PT%	4-6	66.7%
41	Camille Hobby	C	20:46	3-6	0-0	0-0	0	4	4	1	1	6	0	1	0	1	0	19		FT%	0-1	0%
3	Diamond Johnson	G	24:30	4-6	3-4	0-0	0	2	2	2	0	11	4	1	1	0	0	27	2 <sup>no</sup>	FG%	9-20	45.0%
11	Jakia Brown-Turner	G	24:06	6-8	1-2	0-0	0	2	2	2	4	13	2	3	1	2	0	18		3PT%	1-3	33.3%
21	Madison Hayes	G	25:54	6-7	3-4	0-1	2	3	5	2	2	15	0	0	1	2	0	21		FT%	4-8	50%
1	River Baldwin		14:05	4-5	0-0	2-5	0	9	9	1	4	10	1	0	1	1	0	19	3 <sup>rd</sup>	FG%	8-15	53.3%
22	Saniya Rivers		19:27	1-4	0-0	1-4	1	5	6	2	2	3	3	2	0	0	0	27	ľ	3PT%	1-3	33.3%
2	Mimi Collins		18:34	4-12	0-1	0-1	2	3	5	0	3	8	2	0	0	0	2	28		FT%	0-0	0%
10	Aziaha James		14:56	3-9	1-4	0-0	1	2	3	0	1	7	3	1	1	0	0	27	4th	FG%	11-19	57.9%
23	Jessica Timmons		11:07	2-3	2-3	2-2	0	5	5	2	2	8	3	1	0	0	0	24	-	3PT%	5-7	71.4%
32	Sophie Hart		05:09	0-1	0-0	0-0	1	0	1	0	0	0	0	1	0	0	0	10		FT%	3-6	50%
Tea:	n						2	2	4			0		0					GN	FG%	39-70	55.7%
Tota	ls			39-70	11-19	7-15	11	41	52	12	21	96	18	12	5	7	2	48		3PT%	11-19	57.9%
_										_			Te	ohn	lool	Eaul	ou NI	ONE		FT%	7-15	46.7%

	CHAR	NCSU	Points from	CHAR	NCSU	Perio	J 6.	. n		n	.l
Biggest lead	3 (1st 7:52)	48 (4th 0:10)	Turnovers	16	9	Perio					
	- , - ,	,	Turriovers				1st	2nd	3rd	4th	TOT
Best Scoring Run	7(3'4:49)	20(2" 7:11)		12	50	CHAR	12	10	17		48
Lead Changes		3	Second Chance	0	14	CHAR	13	10	17	0	40
Times Tied		4	Fast Breaks	4	9	NCSU	26	22	17	20	96
Time with Lead	01:30	35:57	Bench	5	36	NCSU	20	23	17	30	90

### GAME 5: NC STATE 69, UCONN 91



IC St	ate - 69		Re	cord: 4-	1																	
				FG	3P	FT	Re	bou	nds	Fo	uls	TD	40	то	ст	Blo	cks	+/-	Sh	ootii	ng By Pe	riod
NO.	Name		Min	M-A	M-A	M-A	OR	DR	TOT	PF	FD	11-	АЗ	10	31	BS	BA	+/-	1 <sup>st</sup> FG	%	5-14	35.7
5	Jada Boyd	F	24:03	1-4	0-0	8-8	4	2	6	3	5	10	1	2	1	0	0	-13	3P	T%	1-4	25.0
41	Camille Hobby	С	15:38	2-6	0-0	2-2	1	3	4	1	3	6	0	0	0	0	1	-13	FT	%	2-2	100
3	Diamond Johnson	G	32:15	5-18	3-14	0-0	1	5	6	0	2	13	4	2	1	0	1	-17	2 <sup>nd</sup> FG	1%	6-18	33.3
11	Jakia Brown-Turner	G	20:52	5-11	0-2	2-3	1	0	1	4	1	12	0	2	1	0	0	-12	3P	T%	3-9	33.3
21	Madison Hayes	G	27:36	2-4	2-4	4-4	1	2	3	0	2	10	0	1	0	0	1	-17	FT	%	5-6	83.3
2	Mimi Collins		18:29	1-3	0-0	0-0	0	0	0	1	0	2	0	2	0	0	0	-4	3rd FG	1%	5-14	35.7
22	Saniya Rivers		24:04	2-6	0-2	1-2	0	5	5	1	1	5	2	6	0	0	0	-7	3P	T%	1-6	16.7
1	River Baldwin		20:46	2-3	0-0	2-4	2	7	9	1	4	6	0	1	0	1	0	-14	FT	%	3-4	75
10	Aziaha James		05:11	0-1	0-1	0-0	0	0	0	0	0	0	1	0	0	0	0	0	⊿th FG	96	6-13	46.2
23	Jessica Timmons		10:02	2-3	1-2	0-0	0	0	0	4	0	5	1	2	0	0	0	-13	3P	T%	1-6	16.7
32	Sophie Hart		01:04	0-0	0-0	0-0	0	0	0	0	0	0	0	0	0	0	0	0	FT		9-11	81.8
Гear	n						0	1	1			0		1					GM FG	96	22-59	37.3
Γota	ls			22-59	6-25	19-23	10	25	35	15	18	69	9	19	3	1	3	-22	3P		6-25	24.0
													Te	echn	ical	Fou	ls::N	ONE	FT	%	19-23	82.6
																			D	ead	Ball Rebo	unds:

													Te	chni	cal	Foul:	s::N	ONE	F	T%	19-23	82.69
Cor	n - 91		Re	cord: 3-	0															Dead E	Ball Rebo	unds: 4
				FG	3P	FT	Re	bou	nds	Fo	uls	TD	AS	т0	<b>CT</b>	Blo	cks	+/-	SI	hootin	ng By Pe	riod
NO.	Name		Min	M-A	M-A	M-A	OR	DR	TOT	PF	FD	IP	AS	10	51	BS	BA	+/-	1 <sup>st</sup> F0	G%	9-17	52.9
3	Aaliyah Edwards	F	36:16	8-13	0-0	4-4	4	8	12	3	4	20	4	4	1	0	0	14	3F	PT%	1-5	20.0
10	Nika Muhl	G	38:56	1-3	1-3	0-0	1	5	6	2	1	3	15	3	2	0	0	22	FI	Г%	4-4	100
11	Lou Lopez Senechal	G	28:50	7-17	3-10	3-4	0	1	1	4	3	20	0	1	0	0	0	17	2 <sup>nd</sup> F	G%	7-15	46.7
35	Azzi Fudd	G	40:00	12-24	6-14	2-2	0	2	2	2	1	32	0	1	2	1	0	22	31	PT%	3-7	42.9
44	Aubrey Griffin	G	31:47	6-9	0-1	4-4	3	3	6	3	5	16	2	3	6	0	1	17	F	T%	0-0	0
33	Caroline Ducharme		11:10	0-2	0-1	0-0	0	1	1	1	0	0	0	1	1	1	0	5	ard Fo	G%	8-20	40.0
34	Ayanna Patterson		10:53	0-0	0-0	0-0	2	3	5	3	1	0	1	0	1	1	0	13	31	PT%	3-10	30.0
21	Ines Bettencourt		01:04	0-0	0-0	0-0	0	0	0	0	0	0	0	1	0	0	0	0		T%	7-8	87.5
42	Amari DeBerry		01:04	0-0	0-0	0-0	0	0	0	0	0	0	0	0	0	0	0	0	4 <sup>th</sup> F	G%	10-16	62.5
ea	n						0	3	3			0		0						PT%	3-7	42.9
ota	ils			34-68	10-29	13-14	10	26	36	18	15	91	22	14	13	3	1	22		T%	2-2	100
													Te	chni	cal	Foul	s::N	ONE	GM F	G%	34-68	50.0
																			31	PT%	10-29	34.5
																			F	T%	13-14	92.9
																			_	Dead E	Ball Rebo	unds: 0
	NCS		UCN	1 1			-	100	1101								_					
_		_			oints 1	rom	- IP	165	10U	er I	Dari	l hoi	ny D	aria	100	orina	na l					

	NCS	UCN									
Biggest lead	et	th	Points from	NCS	UCN	Perio	d b	y Pe	riod	Sco	oring
	,	24 (4 <sup>th</sup> 5:37)	Turnovers	9	27		1st	2nd	3rd	4th	TOT
Best Scoring Run	6(2 <sup>nd</sup> 7:26)	9(1st 7:40)	Paint	26	38				14	-	69
Lead Changes	(	)	Second Chance	13	18	NCS	13	20	14	22	69
Times Tied	(	)	Fast Breaks	9	22	UCN	00	47	00	٥٢.	91
Time with Lead	00:00	39:46	Bench	18	0	UCN	23	17	20	25	91

### **GAME 6: NC STATE 82, VANDERBILT 73**



erbilt - 73		Re	cord: 5-	-2													
			FG	3P	FT	Re	bou	ınds	Fo	uls	TD		т0	ОТ	Blo	cks	+/-
Name		Min	M-A	M-A	M-A	OR	DR	TOT	PF	FD	IP	AS	10	51	BS	BA	+/-
Yaubryon Chambers	F	27:53	1-4	0-0	0-1	3	2	5	1	1	2	1	0	3	0	1	-22
Sacha Washington	F	19:19	0-3	0-0	3-4	2	5	7	2	3	3	1	2	0	0	1	-3
Jada Brown	G	30:33	4-6	4-4	0-0	1	0	1	0	1	12	1	0	0	0	0	-2
Ciaja Harbison	G	38:05	11-26	2-6	10-10	1	1	2	1	9	34	6	1	2	0	4	-3
Marnelle Garraud	G	36:11	3-10	2-7	0-0	1	1	2	2	2	8	0	2	2	1	1	-10
Amauri Williams		11:25	1-4	0-0	0-0	0	4	4	5	0	2	0	4	0	0	1	3
Demi Washington		11:29	1-2	0-0	0-0	0	0	0	0	0	2	0	0	0	0	0	-12
Ryanne Allen		20:38	2-10	2-8	4-4	1	0	1	4	2	10	0	0	0	0	0	4
Bella LaChance		04:27	0-0	0-0	0-0	0	0	0	1	1	0	0	0	0	0	0	0
n						2	3	5			0		1				
ls			23-65	10-25	17-19	11	16	27	16	19	73	9	10	7	1	8	-9
										T	echr	nical	Fou	ls:W	fillian	ns 4 <sup>t</sup>	h3:12
	Name Yaubryon Chambers Sacha Washington Jada Brown Ciaja Harbison Mamelle Garraud Amauri Williams Demi Washington Ryanne Allen Bella LaChance n	Name Yaubryon Chambers F Sacha Washington F Jada Brown G Ciaja Harbison G Mamelle Garraud G Amauri Williams Demi Washington Ryanne Allen Bella LaChance	Name         Min           Yaubryon Chambers         F 27:53           Sacha Washington         F 19:19           Jada Brown         G 30:33           Cligia Harbison         G 38:05           Marnelle Garraud         G 38:11           Amauri Williams         11:25           Demit Washington         11:29           Pyanne Allen         20:38           Belta LaChance         04:27	Name         Min         Max           Yaubryon Chambers         F 27:53         1-4           Sacha Washington         F 19:19         0-3           Jada Brown         G 30:33         4-6           Ciaja Harbison         G 38:05         11:26           Mamrelle Carraud         G 36:11         3-10           Armauri Williams         11:25         1-4           Denil Vashington         11:29         1-2           Ryarne Allen         20:38         2-10           Bella LaChance         04:27         0-0	Name	Name         Min         FG         3P         FT           Walin         Max         Max         Max           Yaubryon Chambers         F 27:53         1.4         0.0         0.0         3.4           Sacha Washington         F 19:19         0.3         0.0         3.4         3.46         4.4         0.0         0.0         3.4         Jada Brown         6.3         51:26         2.6         10:10         Marrian Wallam         1.1         3.0         2.7         0.0         0.0         Amauri Williams         11:25         1.4         0.0         0.0         0.0         Den Pyanne Allen         20:38         2:10         2.8         4.4         Bela LaCharce         0.427         0.0         0.0         0.0         0.0	Name	Name	Name   Min   FG   A   Make   Make	Name	Name	Name         Min         FG black         BP black         ABA black         ABA black         BR blow to F pr ps         FOUND         The ps         P black         P black         BR black         The ps         P black         P black	Name         Min         FG bases         BA bases         FT bases         Rebounds on 107 PF p5 or PF bases         FW bases           Yaubryon Chambers         F 2753 1-4         0-0         1         3 2 5 7 1 1 2 1 2 1         1         2 1 3 2 5 7 2 2 3 3 1 1 2 1 1 2 1         1         2 1 2 1 2 1 2 1 2 1         3 3 1 3 1 3 1 1 2 2 1         3 2 5 7 2 2 3 3 1 3 1 1 2 1 2 1 2 1         3 3 1 3 1 3 1 2 1 2 1 2 1 2 1 2 1 2 1 2	Name	Name   Min   FG   MA   MA   MA   MA   MA   MA   MA   M	Name         Min         FG black         3P black         FR black         Rebounds         Found per	Name         Min         Isdams         All Min         Isdams         FT Jet Max         Rebounds (no nor tor Per io)         FT P AS         TO ST         Blocks (no nor tor Per io)         TO ST         Blocks (no nor tor Per io)         TO ST         Blocks (no nor tor Per io)         TO ST         ST         Blocks (no nor tor Per io)         TO ST         ST         Blocks (no nor tor Per io)         TO ST         ST         Blocks (no nor tor Per io)         TO ST         ST         Blocks (no nor tor Per io)         TO ST         ST         Blocks (no nor tor Per io)         TO ST         Blocks (n

Shooti	ng By Pe	eriod
1st FG%	8-18	44.4%
3PT%	2-6	33.3%
FT%	0-1	0%
2 <sup>nd</sup> FG%	3-16	18.8%
3PT%	1-7	14.3%
FT%	2-2	100%
3rd FG%	6-13	46.2%
3PT%	4-6	66.7%
FT%	9-9	100%
4th FG%	6-18	33.3%
3PT%	3-6	50.0%
FT%	6-7	85.7%
GM FG%	23-65	35.4%
3PT%	10-25	40.0%
FT%	17-19	89.5%

NC S	tate - 82	Re	cord: 5	4															
			FG	3P	FT	Re	bou	ınds	Fo	uls	TD	AS	то	от	Blo	cks	. /		S
NO.	Name	Min	M-A	M-A	M-A	OR	DR	TOT	PF	FD	IP	AS	10	51	BS	BA	+/-	15	ŧ F
5	Jada Boyd F	26:16	6-10	0-1	0-0	2	5	7	4	0	12	4	1	0	3	0	20		3
41	Camille Hobby C	22:38	3-7	0-1	4-4	0	3	3	2	5	10	2	0	2	0	0	26		F
3	Diamond Johnson G	32:05	6-9	4-6	0-0	1	8	9	3	1	16	7	3	1	1	0	17	2 <sup>n</sup>	d F
11	Jakia Brown-Turner G	30:58	6-10	3-4	3-4	2	2	4	3	4	18	6	4	0	0	0	3		3
21	Madison Hayes G	19:09	3-5	2-4	1-2	1	1	2	2	1	9	1	2	0	0	0	6		F
1	River Baldwin	16:37	2-3	0-0	0-2	1	4	5	1	2	4	0	3	1	1	0	-16	311	d F
2	Mimi Collins	14:29	1-5	0-0	3-4	4	0	4	2	2	5	1	1	0	0	1	-12	Ш	3
10	Aziaha James	10:36	0-2	0-1	0-0	0	2	2	0	0	0	1	0	0	0	0	5		Ē
22	Saniya Rivers	19:22	4-5	0-1	0-0	1	3	4	3	0	8	0	3	0	3	0	10	atl	h F
23	Jessica Timmons	07:50	0-3	0-2	0-0	0	0	0	0	0	0	0	0	0	0	0	-14		3
Tear	n					1	2	3			0		0					Ш	F
			04.50	0.00	44.40	40	00	- 10	00	4.0	00	00	477			-			

31-59 9-20 11-16 13 30 43 20 15 82 22 17 4 8 1 9

Technical Fouls: Rivers 4th 3:1

1	Shooti	ing By Pe	eriod
l	1 <sup>st</sup> FG%	7-15	46.7%
1	3PT%	3-4	75.0%
l	FT%	8-10	80%
ı	2 <sup>nd</sup> FG%	9-16	56.3%
ı	3PT%	2-4	50.0%
ı	FT%	0-0	0%
ı	3rd FG%	9-17	52.9%
ı	3PT%	3-7	42.9%
ı	FT%	0-0	0%
ı	4th FG%	6-11	54.5%
ı	3PT%	1-5	20.0%
ı	FT%	3-6	50%
ı	GM FG%	31-59	52.5%
2	3PT%	9-20	45.0%
	FT%	11-16	68.8%

Dead Bai

	VAN	NCS									
Dimensal least				VAN	NCS	Peri	od b	у Ре	riod	Sco	ring
	,	26 (3 <sup>rd</sup> 5:42)	Turriovers	20	8		1st	2nd	3rd	4th	TOT
Best Scoring Run	13(4 <sup>th</sup> 9:50)	15(2 <sup>nd</sup> 2:50)	Paint	22	38			1.			
Lead Changes	-	Ď.	Second Chance	7	13	VAN	18	9	25	21	73
Times Tied	-	0	Fast Breaks	6	9	NCS	οr	00	04	40	82
Time with Lead	00:00	39:36	Bench	14	17	NCS	25	20	21	16	82

### GAME 7: NC STATE 78, WEST VIRGINIA 40



Official Basketball Box Score - Final NC State at West Virginia 2 Hard Rock Hotel Riviera Maya, Puerto A 2022-23 Women's Basketball

31.3% 12.5% 50% 13.3% 0.0% 66.7% 33.3% 25.0% 50% 11.8% 0.0% 100% 22.7% 10.3% 63.6%

NC St	ate - 78		Red	cord: 6-1	1																	
				FG	3P	FT	Re	bou	nds	Fo	ouls	Ŧ	AS	τ0	ОТ.	Blo	cks	+/-		Shootir	ng By Pe	eriod
NO.	Name		Min	M-A	M-A	M-A	OR	DR	TOT	PF	FD	IP	AS	10	51	BS	BA	+/-	1 <sup>st</sup> F	FG%	8-15	53.
5	Jada Boyd	F	19:32	4-4	0-0	0-0	3	2	5	0	0	8	1	1	0	0	0	10	3	BPT%	3-7	42.
41	Camille Hobby	С	17:41	4-8	0-1	0-0	3	6	9	2	1	8	1	4	1	0	-1	12	F	FT%	0-0	
3	Diamond Johnson	G	24:02	6-11	4-5	0-0	0	2	2	1	0	16	4	2	0	0	0	27	2 <sup>nd</sup> I	FG%	10-17	58.
11	Jakia Brown-Turner	G	22:17	4-7	1-3	0-0	0	5	5	1	0	9	3	1	0	0	0	13	1	3PT%	1-2	50.
21	Madison Hayes	G	20:22	1-5	0-4	0-0	0	4	4	1	0	2	2	1	0	0	0	12		FT%	3-9	33.
1	River Baldwin		22:19	8-12	0-0	2-6	7	4	11	2	6	18	1	1	0	0	1	26	3rd I	FG%	9-17	52.
2	Mimi Collins		20:28	3-8	0-2	0-0	0	7	7	0	0	6	1	2	2	0	0	28	II s	3PT%	0-4	0.
22	Saniya Rivers		21:29	4-4	0-0	0-0	0	4	4	0	0	8	1	3	1	2	0	24		FT%	0-1	
10	Aziaha James		17:43	0-7	0-2	0-2	2	2	4	2	3	0	3	1	2	1	0	25	4 <sup>th</sup> I	FG%	8-18	44.
23	Jessica Timmons		14:07	1-1	0-0	1-4	0	3	3	0	2	3	1	0	0	0	0	13		3PT%	1-4	25.
Tear	n						0	3	3			0		0						FT%	0-2	20.
Tota	ls			35-67	5-17	3-12	15	42	57	9	12	78	18	16	6	3	2	38	GM I	FG%	35-67	52.
													Te	echn	ical	Foul	s::N	ONE		3PT%	5-17	29.
																			F	F <b>T</b> %	3-12	25.

West	Virginia - 40		Re	cord: 4-	1														Dead	Ball Rebo
				FG	3P	FT	Re	ebou	ınds	Fo	uls	TD	AS	т0	ОТ	Blo	cks	+/-	Shooti	ng By P
NO.	Name		Min	M-A	M-A	M-A	OR	DR	TOT	PF	FD	IP	AS	10	51	BS	BA	+/-	1st FG%	5-16
14	Kylee Blacksten	F	16:59	0-6	0-5	3-4	0	3	3	2	2	3	0	0	0	1	1	-10	3PT%	1-8
00	Jayla Hemingway	G	15:18	1-8	0-4	4-6	1	0	1	3	4	6	0	3	3	0	0	-12	FT%	1-2
11	Ja'Naiya Quinerly	G	32:09	8-16	0-2	0-1	3	2	5	2	2	16	1	3	2	0	0	-27	2 <sup>nd</sup> FG%	2-15
30	Madisen Smith	G	31:47	4-16	3-9	0-0	0	3	3	1	0	11	0	2	1	0	2	-21	3PT%	0-8
32	Kyah Watson	G	28:37	0-4	0-4	0-0	0	7	7	1	1	0	0	1	2	0	0	-16	FT%	2-3
3	Sarah Bates		19:05	0-4	0-3	0-0	0	2	2	0	0	0	0	1	1	0	0	-25	3rd FG%	6-18
4	Danni Nichols		24:39	1-3	0-0	0-0	1	2	3	0	0	2	0	0	0	0	0	-28	3PT%	2-8
21	Tavy Diggs		04:33	1-1	0-0	0-0	0	0	0	1	0	2	0	0	0	0	0	5	FT%	2-4
23	Isis Beh		09:16	0-2	0-0	0-0	1	1	2	1	0	0	0	0	0	1	0	-17	4th FG%	2-17
24	Savannah Samuel		10:21	0-3	0-2	0-0	1	0	1	1	0	0	0	3	1	0	0	-21	3PT%	0-5
13	Messiah Hunter		04:57	0-3	0-0	0-0	1	0	1	0	0	0	0	0	0	0	0	-12	FT%	2-2
2	Wynter Rogers		02:19	0-0	0-0	0-0	0	0	0	0	0	0	0	0	0	0	0	-6	GM FG%	15-66
Tear	n						2	1	3			0		0					3PT%	3-29
Tota	ls			15-66	3-29	7-11	10	21	31	12	9	40	1	13	10	2	3	-38	FT%	7-11

	NCS	WVU
Biggest lead	38 (4 <sup>th</sup> 0:49)	0 (1 <sup>st</sup> 10:00)
Best Scoring Run	13(2 <sup>nd</sup> 5:01)	4(3 <sup>rd</sup> 7:10)
Lead Changes		)
Times Tied	-	)
Time with Lead	39:00	00:00

oints from	NCS	WVU		Perio	d b	y Pe	riod	Sco	ring
urnovers	15	10	l		1st	2nd	3rd	4th	TOT
aint	46	16	l	NCS	46	~4	40	47	70
econd Chance	15	6	ĺ	NCS	19	24	18	1/	78
ast Breaks	17	10	ĺ	wvu	12	9	16	6	40
ench	35	4	ĺ	WVU	12	0	10	0	40

### GAME 8: NC STATE 94, IOWA 81



NC State at Iowa
12/01/22 Carver-Hawkeye Arena , Iowa City
2022-23 Women's Basketball

IC St	ate - 94		Re	cord: 7-1																	
				FG	3P	FT	Re	bou	nds	Fo	uls	ТР		то		Blo	cks	+/-	Shooti	ng By Pe	eriod
NO.	Name		Min	M-A	M-A	M-A	OR	DR	TOT	PF	FD	IP	AS	10	51	BS	BA	+/-	1st FG%	6-16	37.59
5	Jada Boyd	F	27:14	6-12	0-1	0-0	3	3	6	3	2	12	1	0	2	0	0	9	3PT%	0-2	0.09
41	Camille Hobby	С	24:32	4-7	0-0	2-4	1	5	6	3	4	10	2	2	2	1	0	14	FT%	1-2	509
3	Diamond Johnson	G	37:46	8-12	2-3	4-6	1	8	9	1	5	22	4	4	1	0	0	13	2 <sup>nd</sup> FG%	10-14	71.49
11	Jakia Brown-Turner	G	31:24	6-13	1-2	4-4	0	3	3	2	3	17	0	0	1	1	0	11	3PT%	4-6	66.79
21	Madison Hayes	G	15:21	0-2	0-1	2-2	1	0	1	2	1	2	3	0	0	0	0	2	FT%	2-2	1009
1	River Baldwin		15:21	2-4	0-0	0-0	1	2	3	4	0	4	0	3	1	0	1	1	3rd FG%	9-17	52.99
10	Aziaha James		04:09	0-2	0-1	0-0	0	1	1	1	0	0	0	0	0	0	0	-2	3PT%	1-2	50.09
22	Saniya Rivers		29:13	9-11	3-4	1-2	0	2	2	2	1	22	5	2	4	0	0	13	FT%	5-8	62.59
2	Mimi Collins		12:46	1-2	1-1	2-2	0	0	0	3	1	5	0	0	0	0	0	4	4th FG%	11-18	61.19
23	Jessica Timmons		02:14	0-0	0-0	0-0	0	0	0	0	0	0	0	0	0	0	0	0	3PT%	2-3	66.79
Fear	n						0	3	3			0		0					FT%	7-8	87.59
Tota	ls			36-65	7-13	15-20	7	27	34	21	17	94	15	11	11	2	1	13	GM FG%	36-65	55.49
													Te	echni	ical	Foul	s::N	ONE	3PT%	7-13	53.89
																			FT%	15-20	75.09

owa	- 81		Re	cord: 5-	3															
				FG	3P	FT	Re	bou	ınds	Fo	uls	T	AS	τ0	ОТ	Blo	cks	+/-	Shooti	ng By
NO.	Name		Min	M-A	M-A	M-A	OR	DR	TOT	PF	FD	IP	AS	10	51	BS	BA	+/-	1st FG%	7-17
14	McKenna Warnock	F	31:26	3-9	2-5	7-8	2	5	7	4	5	15	2	1	2	0	1	-7	3PT%	1-6
25	Monika Czinano	С	35:15	2-4	0-0	1-2	2	7	9	3	4	5	0	4	1	0	1	-5	FT%	2-4
20	Kate Martin	G	28:35	2-5	1-2	2-2	0	0	0	1	1	7	1	1	0	0	0	-5	2 <sup>nd</sup> FG%	7-13
22	Caitlin Clark	G	38:51	16-28	5-13	8-8	0	6	6	3	6	45	4	4	1	0	0	-9	3PT%	1-5
24	Gabbie Marshall	G	29:29	0-5	0-3	0-0	0	1	1	3	1	0	1	1	4	0	0	-9	FT%	3-4
3	Sydney Affolter		06:44	0-0	0-0	0-0	0	1	1	0	0	0	0	1	0	1	0	-2	3rd FG%	4-12
1	Molly Davis		14:52	0-2	0-1	0-0	0	0	0	1	0	0	2	0	1	0	0	-11	3PT%	1-5
44	Addison O'Grady		04:57	1-1	0-0	0-2	0	0	0	0	1	2	0	1	0	0	0	-6	FT%	9-10
45	Hannah Stuelke		08:22	3-4	0-1	1-2	0	0	0	1	3	7	0	3	0	0	0	-8	4th FG%	9-17
2	Taylor McCabe		01:29	0-1	0-1	0-0	0	0	0	1	0	0	0	0	0	0	0	-3	3PT%	5-10
Tear	n						3	3	6			0		0					FT%	5-6
Tota	ls			27-59	8-26	19-24	7	23	30	17	21	81	10	16	9	1	2	-13	GM FG%	27-5
										_			Te	echn	ical	Fou	ls::N	IONE	3PT%	8-26
																			FT%	19-2

	NCSU	IOWA									
Biggest lead		-	Points from	NCSU	IOWA	Perio	d by	/ Per	iod	Sco	ring
33	15 (4 <sup>th</sup> 0:32)		Turnovers	17	12		1st	2nd	3rd	4th	TOT
Best Scoring Run	7(2 <sup>nd</sup> 7:10)	7(1 <sup>st</sup> 5:42)	Paint	46	28						
Lead Changes	5	5	Second Chance	10	6	NCSU	13	26	24	31	94
Times Tied	3	3	Fast Breaks	18	15	IOWA	17	10	18	20	01
Time with Lead	25:35	12:36	Bench	31	9	IOWA	17	10	0	20	01

970 41.2% 16.7% 50% 53.8% 20.0% 75% 33.3% 20.0% 90% 52.9% 50.0% 83.3% 45.8% 30.8% 79.2%

### **GAME 9: NC STATE 65, GEORGIA 54**



Official Basketball Box Score - Final NC State at Georgia 12/05/22 Stegeman Coliseum, Alhens, Ga. NC State at Georgia

IC St	tate - 65		Rec	cord: 8-1	1																	
				FG	3P	FT	Re	bou	ınds	Fo	uls		AS	τ0	ОТ	Blo	cks	+/-	,	Shootir	ng By Pe	eriod
NO.	Name		Min	M-A	M-A	M-A	OR	DR	TOT	PF	FD	1-	AS	10	31	BS	BA	+/-	1 <sup>st</sup> l	FG%	6-14	42.99
2	Mimi Collins	F	35:06	6-10	1-1	6-7	5	3	8	2	4	19	1	1	0	0	1	15		3PT%	2-3	66.79
41	Camille Hobby	С	25:42	5-10	0-0	0-0	2	4	6	2	1	10	2	1	0	1	1	14		FT%	0-0	09
3	Diamond Johnson	G	34:36	2-11	2-6	2-2	0	2	2	2	3	8	5	3	2	1	0	11	2 <sup>nd</sup>	FG%	4-14	28.69
11	Jakia Brown-Turner	G	21:56	0-4	0-3	6-8	1	3	4	1	4	6	3	4	2	0	1	6		3PT%	1-5	20.0
21	Madison Hayes	G	31:08	2-5	2-3	3-4	3	0	3	2	4	9	0	0	1	1	0	6		FT%	6-8	75
1	River Baldwin		14:18	1-6	0-0	0-0	1	2	3	1	0	2	0	2	0	0	0	-3	3rd	FG%	7-17	41.2
22	Saniya Rivers		29:25	2-8	1-4	2-3	1	7	8	2	1	7	1	3	2	3	0	6	Γ,	3PT%	2-5	40.0
23	Jessica Timmons		03:19	0-0	0-0	2-2	0	0	0	2	1	2	0	0	0	0	0	-6		FT%	3-4	75
10	Aziaha James		04:30	1-2	0-0	0-0	0	0	0	0	0	2	0	0	0	0	0	6	4th	FG%	2-11	18.2
Tear	n						0	4	4			0		0						3PT%	1-4	25.0
Γota	ıls			19-56	6-17	21-26	13	25	38	14	18	65	12	14	7	6	3	11		FT%	12-14	85.7
													Te	echn	ical	Foul	s::N0	ONE	GM	FG%	19-56	33.9
																				зрт%	6-17	35.3
																				ETO/	01.00	00.0

Georg	gia - 54		Rec	ord: 8-2	2																	,.
				FG	3P	FT	Re	bοι	ınds	Fo	uls	TD	•	то	ОТ.	Blo	cks	+/-	Г	Shooti	ng By P	eriod
NO.	Name		Min	M-A	M-A	M-A	OR	DR	TOT	PF	FD	IP	AS	10	51	BS	BA	+/-	15	t FG%	9-17	52.9%
20	Jordan Isaacs	F 2	22:05	0-1	0-0	0-0	2	2	4	1	0	0	0	1	0	1	0	-9		3PT%	2-2	100.0%
24	Brittney Smith	F 2	29:22	4-10	0-0	2-4	6	3	9	4	3	10	0	6	0	1	0	-14		FT%	2-2	100%
1	Chloe Chapman (	3 (	07:57	0-3	0-0	0-0	0	2	2	0	0	0	0	2	0	0	0	-12	21	d FG%	2-9	22.2%
3	Diamond Battles 0	3 3	37:45	2-14	0-3	6-8	2	3	5	3	4	10	3	3	0	0	2	-11		3PT%	1-4	25.0%
31	Audrey Warren	3	35:01	7-14	4-8	0-0	1	4	5	4	5	18	0	1	3	0	0	-13		FT%	5-8	62.5%
0	Zoesha Smith	1	16:33	2-6	0-0	0-0	2	2	4	0	0	4	0	2	1	0	0	3	31	d FG%	3-18	16.7%
35	Javyn Nicholson	1	18:09	1-3	0-0	0-0	1	3	4	1	0	2	3	2	0	0	0	-8	Г	3PT%	2-4	50.0%
23	Alisha Lewis	2	22:44	4-12	2-5	0-0	0	1	1	4	1	10	4	1	2	0	4	0		FT%	1-2	50%
22	Malury Bates	1	10:24	0-0	0-0	0-0	0	4	4	1	1	0	0	0	0	1	0	9	at	h FG%	6-19	31.6%
Tear	n						4	1	5			0		1					1	3PT%	1-6	16.7%
Tota	ls			20-63	6-16	8-12	18	25	43	18	14	54	10	19	6	3	6	-11		FT%	0-0	0%
													Т	echr	nical	Fou	ls::N	ONE	G	M FG%	20-63	31.7%
																				3PT%	6-16	37.5%
																			1	FT%	8-12	66.7%
																				Dead	Ball Reb	ounds: 4. 0

23 Alisha Lewis		22:44	4-12	2-5	0-0 0	- 1	- 1	4	1	10	4	1	2	0	4	0	
22 Malury Bates		10:24	0-0	0-0	0-0 0	4	4	1	1	0	0	0	0	1	0	9	
Team					4	1	5			0		1					ı
Totals			20-63	6-16	8-12 18	25	43	18	14	54	10	19	6	3	6	-11	ı
											Т	echr	ical	Fou	ls::N	ONE	
	NCST	UGA	١.	<b>.</b>		Inc	0.00		1 -								
Riggest lead			_	Points		_	_	UGA	] r	Perio	od b	y Pei	riod	Sco	ring	1	ļ
Biggest lead	12 (4 <sup>th</sup> 0:41)	14 (2 <sup>nd</sup> 8	3:27)	Points Turno		_	ST 0	UGA 10	ļ	Perio					ring TOT	]	
Biggest lead Best Scoring Run	12 (4 <sup>th</sup> 0:41)	14 (2 <sup>nd</sup> 8	3:27)			2	_		1		1st	2nd	3rd	4th	TOT		ļ
33	12 (4 <sup>th</sup> 0:41) 18(3 <sup>rd</sup> 7:04)	14 (2 <sup>nd</sup> 8	3:27)	Turno Paint		2	0	10	1	Perio	1st	2nd	3rd				
Best Scoring Run	12 (4 <sup>th</sup> 0:41) 18(3 <sup>rd</sup> 7:04)	14 (2 <sup>nd</sup> 8 11(1 <sup>st</sup> 4	3:27)	Turno Paint	vers	2 e 1	0	10 14			1st	2nd 15	3rd	4th	TOT		

### GAME 10: NC STATE 65, USF 57



Official Basketball Box Score - Fina South Fla. at NC State 12/11/22 Reynolds Coliseum, Raleigh 2022-23 Women's Basketball

				FG	3P	FT	Re	bou	nds	Fo	uls	TP	**	то	ОТ	Blo	cks		Shooti	ng By Pe	eriod
NO.	Name		Min	M-A	M-A	M-A	OR	DR	тот	PF	FD	I IP	AS	10	51	BS	ВА	+/-	1st FG%	7-19	36.89
32	Dulcy Fankam Mendjiade	u F	35:55	5-16	0-0	0-0	6	12	18	3	3	10	0	1	1	2	3	-7	3PT%	3-5	60.09
55	Carla Brito	F	33:27	5-13	1-5	0-0	1	6	7	3	0	11	1	1	0	0	3	-2	FT%	0-0	09
3	Sammie Puisis	G	38:48	5-14	2-6	2-2	2	3	5	1	4	14	1	5	1	0	0	-7	2 <sup>nd</sup> FG%	3-15	20.09
5	Elena Tsineke	G	38:05	7-19	2-4	1-2	4	4	8	4	3	17	3	3	0	3	2	-4	3PT% FT%	1-2	50.09
22	Aerial Wilson	G	35:58	1-3	0-1	0-0	1	4	5	2	3	2	5	3	2	0	0	5	3rd FG%	8-17	47.19
14	Emma Johansson		04:05	1-1	1-1	0-0	0	1	1	0	0	3	0	0	0	0	0	-1	-		
12	Marina Asensio		03:01	0-0	0-0	0-0	0	0	0	1	0	0	0	1	0	0	0	-8	3PT% FT%	1-4 0-0	25.09
20	Daniela Gonzalez		06:33	0-1	0-1	0-0	0	0	0	0	0	0	0	0	1	0	0	-6			
2	Priscilla Williams		03:07	0-3	0-0	0-0	1	0	1	1	0	0	0	1	0	0	0	-5	4th FG%	6-19	31.69
10	Janette Aarnio		01:01	0-0	0-0	0-0	0	0	0	1	0	0	0	1	0	0	0	-5	3PT%	1-7	14.39
Tean	1					•	3	2	5			0		0					FT%	2-2	1009
Tota	s			24-70	6-18	3-4	18	32	50	17	13	57	10	16	5	5	8	-8	GM FG% 3PT%	24-70 6-18	34.39
												Tec	hnic	al Fo	uls:	Coac	h 2 <sup>ne</sup>	d0:35	FT%	3-4	75.0%

NC S	tate - 65		Re	cord: 9-	1														
				FG	3P	FT	Re	bou	nds	Fo	uls	TD	AS	τ0	ОТ.	Blo	cks	+/-	Г
NO.	Name		Min	M-A	M-A	M-A	OR	DR	TOT	PF	FD	IP	AS	10	51	BS	BA	+/-	15
2	Mimi Collins	F	36:11	3-8	0-3	1-2	1	8	9	0	1	7	1	0	0	0	0	1	
41	Camille Hobby	С	27:31	3-7	0-0	4-4	1	6	7	3	2	10	0	1	1	1	-1	11	
3	Diamond Johnson	G	16:05	6-10	2-3	0-0	0	3	3	0	0	14	1	1	0	0	1	9	2 <sup>n</sup>
11	Jakia Brown-Turner	G	28:32	5-12	2-3	1-2	0	1	1	3	3	13	0	2	1	1	0	-6	
21	Madison Hayes	G	25:38	0-2	0-0	2-2	0	2	2	2	2	2	3	0	3	1	0	6	
1	River Baldwin		12:29	2-6	0-0	0-0	1	0	1	1	1	4	0	4	0	0	1	-3	3rd
22	Saniya Rivers		34:11	3-8	1-2	2-4	1	2	3	1	3	9	3	0	1	3	2	6	ľ
10	Aziaha James		14:26	1-3	0-0	1-1	0	1	-1	3	2	3	1	2	2	2	0	14	
23	Jessica Timmons		04:57	1-1	0-0	1-1	0	2	2	0	2	3	0	0	1	0	0	2	∆ti
Tear	m						0	3	3			0		0					ľ
Tota	nls			24-57	5-11	12-16	4	28	32	13	16	65	9	10	9	8	5	8	
				•			_			_		•	Te	chn	ical	Foul	eNi	ONE	GI

Shooting By Pi
1st FG% 6-14
3PT% 1-3
FT% 0-13
FT% 0-17
3PT% 1-2
5FT% 2-3
3PT% 2-3
3PT% 2-3
4th FG% 5-11
FT% 4-6
GM FG% 2-15
GM FG% 2-15
FT% 5-11
FT% 12-16
Dead Ball Rebt 42.9% 33.3% 0% 52.9% 50.0% 66.7% 40.0% 85.7% 45.5% 66.7% 42.1% 45.5% 75.0%

Dead	Ball	Reb

	USF	NCSU	Points from	IISE	NCSU	Perio	4 6	. n	.11 1	n	
Biggest lead	6 (1 <sup>st</sup> 1:07)	12 (2 <sup>nd</sup> 0:09)	Turnovers	7	18	Perio		2nd			
Best Scoring Run	10(1 <sup>st</sup> 1:07)	10(2 <sup>nd</sup> 3:28)	Paint	30	32		150			Ė	
Lead Changes		3	Second Chance	6	6	USF	17	8	17	15	57
Times Tied		4	Fast Breaks	15	6	NCSU	40	04	40	45	05
Time with Lead	07:31	29:43	Bench	3	19	NUSU	13	21	16	15	65

### **GAME 11: NC STATE 81, DAVIDSON 47**



Davidson at NC State
12/15/22 Reynolds Coliseum, Raleigh

)avic	Ison - 47	R																			
			FG	3P	FT	Re	bou	nds	Fo	uls	TP	AS	то	ST	Blo	cks	+/-		Shootii	ng By Pe	eriod
NO.	Name	Min	M-A	M-A	M-A	OR	DR	TOT	PF	FD		73		31	BS	BA	<b>T</b> /-	1 <sup>st</sup>	FG%	6-13	46.2%
11		28:5	4-15	0-2	1-2	2	1	3	2	2	9	0	1	0	0	3	-19		3PT%	2-7	28.6%
33		32:3		0-4	0-0	1	6	7	3	1	6	2	1	2	3	1	-30		FT%	1-1	100%
00	Suzi-Rose Deegan (	32:5	3-7	1-3	1-1	0	3	3	2	1	8	0	1	0	0	1	-27	2 <sup>nd</sup>	FG%	3-14	21.4%
14	Maddie Plank (	25:0	3-8	0-4	0-0	0	0	0	0	0	6	0	3	0	0	0	-19		3PT%	1-9	11.1%
44	Issy Morgan	28:4	4-7	1-3	1-2	0	2	2	1	4	10	0	4	1	0	0	-31		FT%	0-0	0%
30	Sallie Schutz	18:1	1-2	1-2	0-0	0	0	0	1	0	3	1	1	0	0	0	-12	3 <sup>rd</sup>	FG%	7-15	46.7%
24	Adelaide Fuller	06:1	0-1	0-1	0-0	1	0	1	2	1	0	0	2	1	0	0	-10	Г	3PT%	0-2	0.0%
1	Mallorie Haines	18:1	1-4	1-4	0-0	0	1	1	1	0	3	1	0	0	0	0	-18		FT%	1-2	50%
41	Kelby Bannerman	08:4	1-3	0-1	0-0	2	0	2	0	0	2	0	2	0	0	1	-4	4th	FG%	4-13	30.8%
Tear	n					2	3	5			0		0					-	3PT%	1-6	16.7%
Γota	ls		20-55	4-24	3-5	8	16	24	12	9	47	4	15	4	3	6	-34		FT%	1-2	50%
												т	echr	nical	Foul	eN	ONE	GM	IFG%	20-55	36.4%
																	0.42				16.7%
																			3PT%		
																			FT%	4-24 3-5 Ball Rebo	60.0%
IC SI	tate - 81	R	ecord: 10															L	FT% Dead	3-5 Ball Rebo	60.0% ounds: 0, 0
			FG	3P	FT	1		unds		ouls	TP	AS	то	ST		icks	+/-		FT% Dead	3-5 Ball Rebo	60.0% ounds: 0, 0
NO.	Name	Min	FG M-A	3P M-A	M-A	ОЯ	DR	тот	PF	FD		_		1	BS	ВА	+/-	1 <sup>st</sup>	PT% Dead Shootin	3-5 Ball Rebo ng By Pe 11-16	60.0% bunds: 0, 0 eriod 68.8%
NO.	Name Mimi Collins	Min 25:3	FG M-A 3-5	3P M-A 0-0	M-A 1-2	OR 2	DR 0	тот	PF 0	FD 2	7	1	1	1	BS 0	BA 1	20	1 <sup>st</sup>	Dead Shootin FG% 3PT%	3-5 Ball Rebo ng By Pe 11-16 3-6	60.0% bunds: 0, 0 eriod 68.8% 50.0%
NO. 2 41	Name Mimi Collins Camille Hobby	Min 25:3	FG M-A 3-5 7-9	3P M-A 0-0 0-0	M-A 1-2 0-0	OR 2	0 2	тот 2 2	PF 0 2	FD 2	7	1	1	1	0 1	1 1	20 14	ľ	Dead Shootii FG% 3PT% FT%	3-5 Ball Rebo ng By Pe 11-16 3-6 0-0	60.0% bunds: 0, 0 eriod 68.8% 50.0%
NO. 2 41 11	Name Mimi Collins Camille Hobby Jakia Brown-Turner	Min 25:3 22:3 23:5	FG M-A 3-5 7-9 2-8	3P M-A 0-0 0-0 2-5	M-A 1-2 0-0 2-2	0 2 0 2	0 2 2	2 2 4	PF 0 2 2	2 1 2	7 14 8	1 1 2	1 0 2	1 1 0	0 1 0	1 1 0	20 14 14	ľ	PT% Dead Shootii FG% 3PT% FT% FG%	3-5 Ball Rebo ng By Pe 11-16 3-6	60.0% bunds: 0, 0 eriod 68.8% 50.0% 0% 53.8%
NO. 2 41 11 21	Mame Mimi Collins Camille Hobby Jakia Brown-Turner Madison Hayes	Min 25:3 22:3 22:5 29:5	FG M-A 3-5 7-9 2-8 4-7	3P M-A 0-0 0-0 2-5 0-2	M-A 1-2 0-0 2-2 1-2	0 P	0 2 2 6	2 2 4 8	PF 0 2 2 0	2 1 2	7 14 8 9	1 1 2 3	1 0 2 1	1 1 0 1	0 1 0 1	1 1 0 0	20 14 14 22	ľ	PT% Dead Shootii FG% 3PT% FT% FG% 3PT%	3-5 Ball Rebo	60.0% bunds: 0, 0 eriod 68.8% 50.0% 0% 53.8% 60.0%
NO. 2 41 11	Name Mimi Collins Camille Hobby Jakia Brown-Turner Madison Hayes Saniya Rivers	Min 25:3 22:3 23:5 29:5 29:4	FG M-A 3-5 7-9 2-8 4-7 4-8	3P M-A 0-0 0-0 2-5 0-2 0-2	M-A 1-2 0-0 2-2 1-2 0-0	0F 2 0 2 2 0	0 2 2 6 3	2 2 4 8 3	PF 0 2 2 0 1	2 1 2 1 0	7 14 8 9 8	1 1 2 3 5	1 0 2 1	1 1 0 1 2	0 1 0 1 1	1 1 0 0	20 14 14 22 22	ľ	PT% Dead Shootii FG% 3PT% FT% FG%	3-5 Ball Rebo ng By Pe 11-16 3-6 0-0 7-13	60.0% bunds: 0, 0 eriod 68.8% 50.0% 0% 53.8%
NO. 2 41 11 21	Name Mimi Collins Camille Hobby Jakia Brown-Turner Madison Hayes Saniya Rivers Aziaha James	Min 25:3 22:3 23:5 29:5 29:4 26:2	FG M-A 3-5 7-9 2-8 4-7 4-8 7-9	3P M-A 0-0 0-0 2-5 0-2 0-2 5-6	M-A 1-2 0-0 2-2 1-2 0-0 0-0	OR 2 0 2 2 0	0 2 2 6 3	2 2 4 8 3 1	PF 0 2 2 0 1 2	2 1 2 1 0 0	7 14 8 9 8	1 1 2 3 5 3	1 0 2 1 1 1	1 1 0 1 2	0 1 0 1 1 1	1 1 0 0 0	20 14 14 22 22 34	ľ	Dead Shootin FG% 3PT% FT% FG% 3PT% FFT%	3-5 Ball Rebo	60.0% bunds: 0, the priod 68.8% 50.0% 0% 53.8% 60.0% 50%
NO. 2 41 11 21 22 10 1	Mimi Collins Camille Hobby ( Jakia Brown-Turner ( Madison Hayes ( Saniya Rivers ( Aziaha James River Baldwin	Min 25:3 22:3 23:5 29:5 29:4 26:2 17:2	FG M-A 3-5 7-9 2-8 4-7 4-8 7-9 4-7	3P M-A 0-0 0-0 2-5 0-2 0-2 5-6 0-0	M-A 1-2 0-0 2-2 1-2 0-0 0-0 3-8	OR 2 0 2 2 0 1 4	0 2 2 6 3 0 7	2 2 4 8 3 1	PF 0 2 2 0 1 2 0	2 1 2 1 0 0 5	7 14 8 9 8 19	1 1 2 3 5 3 0	1 0 2 1 1 1 0	1 1 0 1 2 1 0	0 1 0 1 1 1 1	1 1 0 0 0 0	20 14 14 22 22 34 20	2 <sup>nd</sup>	Dead Shootin FG% 3PT% FT% FG% 3PT% FFT%	3-5 Ball Rebo ng By Pe 11-16 3-6 0-0 7-13 3-5 2-4	60.0% bunds: 0, 1 eriod 68.8% 50.0% 53.8% 60.0% 50% 43.8%
2 41 11 21 22	Name Mimi Collins Camille Hobby Jakia Brown-Turner Madison Hayes Saniya Rivers Aziaha James	Min 25:3 22:3 23:5 29:5 29:4 26:2	FG M-A 3-5 7-9 2-8 4-7 4-8 7-9 4-7	3P M-A 0-0 0-0 2-5 0-2 0-2 5-6	M-A 1-2 0-0 2-2 1-2 0-0 0-0	OR 2 0 2 2 0 1 4 0	0 2 2 6 3 0 7 6	2 2 4 8 3 1 11 6	PF 0 2 2 0 1 2	2 1 2 1 0 0	7 14 8 9 8 19 11 5	1 1 2 3 5 3	1 0 2 1 1 1 0 3	1 1 0 1 2	0 1 0 1 1 1	1 1 0 0 0	20 14 14 22 22 34	2 <sup>nd</sup>	PT% Dead Shootii FG% 3PT% FT% FG% 3PT% FT% FG%	3-5 Ball Rebo ng By Pe 11-16 3-6 0-0 7-13 3-5 2-4 7-16	60.0% bunds: 0, 0 eriod 68.8% 50.0% 53.8% 60.0% 50% 43.8% 20.0%
NO. 2 41 11 21 22 10 1	Mame Mimi Collins Camille Hobby Jakia Brown-Turner Madison Hayes Saniya Rivers Aziaha James River Baldwin Jessica Timmons	Min 25:3 22:3 23:5 29:5 29:4 26:2 17:2	FG M-A 3-5 7-9 2-8 4-7 4-8 7-9 4-7	3P M-A 0-0 0-0 2-5 0-2 0-2 5-6 0-0 1-5	M-A 1-2 0-0 2-2 1-2 0-0 0-0 3-8 0-0	OR 2 0 2 2 0 1 4 0	0 2 2 6 3 0 7 6	2 2 4 8 3 1	PF 0 2 2 0 1 2 0	2 1 2 1 0 0 5	7 14 8 9 8 19	1 1 2 3 5 3 0	1 0 2 1 1 1 0	1 1 0 1 2 1 0	0 1 0 1 1 1 1	1 1 0 0 0 0	20 14 14 22 22 34 20	2 <sup>nd</sup>	FT% Dead Shootin FG% 3PT% FT% FG% 3PT% FT% FG% 3PT%	3-5 Ball Rebo ng By Pe 11-16 3-6 0-0 7-13 3-5 2-4 7-16 1-5	60.0% bunds: 0, 0 eriod 68.8% 50.0% 53.8% 60.0% 50% 43.8% 20.0%
NO. 2 41 11 21 22 10 1 23	Name Mimi Collins Camille Hobby Jakia Brown-Turner Madison Hayes Saniya Rivers Aziaha James River Baldwin Jessica Timmons	Min 25:3 22:3 23:5 29:5 29:4 26:2 17:2	FG M-A 3-5 7-9 2-8 4-7 4-8 7-9 4-7	3P M-A 0-0 0-0 2-5 0-2 0-2 5-6 0-0	M-A 1-2 0-0 2-2 1-2 0-0 0-0 3-8	OR 2 0 2 2 0 1 4 0	0 2 2 6 3 0 7 6	2 2 4 8 3 1 11 6	PF 0 2 2 0 1 2 0	2 1 2 1 0 0 5	7 14 8 9 8 19 11 5	1 1 2 3 5 3 0	1 0 2 1 1 1 0 3	1 1 0 1 2 1 0	0 1 0 1 1 1 1	1 1 0 0 0 0	20 14 14 22 22 34 20	2 <sup>nd</sup>	FT% Dead Shootin FG% 3PT% FT% FG% 3PT% FT% FG% 3PT% FT% FG% 3PT% FT%	3-5 Ball Rebo ng By Pe 11-16 3-6 0-0 7-13 3-5 2-4 7-16 1-5 4-8	60.0% bunds: 0, eriod 68.8% 50.0% 60.0% 60.0% 43.8% 20.0% 50% 47.1%
NO. 2 41 11 21 22 10 1 23	Name Mimi Collins Camille Hobby Jakia Brown-Turner Madison Hayes Saniya Rivers Aziaha James River Baldwin Jessica Timmons	Min 25:3 22:3 23:5 29:5 29:4 26:2 17:2	FG M-A 3-5 7-9 2-8 4-7 4-8 7-9 4-7 2-9	3P M-A 0-0 0-0 2-5 0-2 0-2 5-6 0-0 1-5	M-A 1-2 0-0 2-2 1-2 0-0 0-0 3-8 0-0	OR 2 0 2 2 0 1 4 0	0 2 2 6 3 0 7 6	2 2 4 8 3 1 11 6	PF 0 2 2 0 1 2 0 2	2 1 2 1 0 0 5	7 14 8 9 8 19 11 5	1 1 2 3 5 3 0 1	1 0 2 1 1 1 0 3 0	1 1 0 1 2 1 0 0	8S 0 1 0 1 1 1 1 2 0	BA 1 1 0 0 0 0 1 0	20 14 14 22 22 34 20 24	2 <sup>nd</sup>	FT% Dead Shootii FG% 3PT% FT% 3PT% FT% FG% 3PT% FF% FG% FF% FG% FF%	3-5 Ball Rebo ng By Pe 11-16 3-6 0-0 7-13 3-5 2-4 7-16 1-5 4-8 8-17	60.0% bunds: 0, 4 eriod 68.8% 50.0% 0% 53.8% 60.0% 50% 43.8% 20.0% 50% 47.1% 25.0%
NO. 2 41 11 21 22 10 1 23	Name Mimi Collins Camille Hobby Jakia Brown-Turner Madison Hayes Saniya Rivers Aziaha James River Baldwin Jessica Timmons	Min 25:3 22:3 23:5 29:5 29:4 26:2 17:2	FG M-A 3-5 7-9 2-8 4-7 4-8 7-9 4-7 2-9	3P M-A 0-0 0-0 2-5 0-2 0-2 5-6 0-0 1-5	M-A 1-2 0-0 2-2 1-2 0-0 0-0 3-8 0-0	OR 2 0 2 2 0 1 4 0	0 2 2 6 3 0 7 6	2 2 4 8 3 1 11 6	PF 0 2 2 0 1 2 0 2	2 1 2 1 0 0 5	7 14 8 9 8 19 11 5	1 1 2 3 5 3 0 1	1 0 2 1 1 1 0 3 0	1 1 0 1 2 1 0 0	8S 0 1 0 1 1 1 1 2 0	BA 1 1 0 0 0 0 1 0	20 14 14 22 22 34 20 24	2 <sup>nd</sup> 3 <sup>rd</sup>	FT% Dead Shootii FG% 3PT% FT% 3PT% FT% FG% 3PT% FF% FG% 3PT% FG% 3PT%	3-5 Ball Rebo ng By Pe 11-16 3-6 0-0 7-13 3-5 2-4 7-16 1-5 4-8 8-17 1-4	60.0% bunds: 0,4 eriod 68.8% 50.0% 60.0% 53.8% 60.0% 43.8% 20.0% 50% 47.1%
NO. 2 41 11 21 22 10 1 23	Name Mimi Collins Camille Hobby Jakia Brown-Turner Madison Hayes Saniya Rivers Aziaha James River Baldwin Jessica Timmons	Min 25:3 22:3 23:5 29:5 29:4 26:2 17:2	FG M-A 3-5 7-9 2-8 4-7 4-8 7-9 4-7 2-9	3P M-A 0-0 0-0 2-5 0-2 0-2 5-6 0-0 1-5	M-A 1-2 0-0 2-2 1-2 0-0 0-0 3-8 0-0	OR 2 0 2 2 0 1 4 0	0 2 2 6 3 0 7 6	2 2 4 8 3 1 11 6	PF 0 2 2 0 1 2 0 2	2 1 2 1 0 0 5	7 14 8 9 8 19 11 5	1 1 2 3 5 3 0 1	1 0 2 1 1 1 0 3 0	1 1 0 1 2 1 0 0	8S 0 1 0 1 1 1 1 2 0	BA 1 1 0 0 0 0 1 0	20 14 14 22 22 34 20 24	2 <sup>nd</sup> 3 <sup>rd</sup>	FT% Dead  Shootii FG% 3PT% FT% FG% 3PT% FT% FG% 3PT% FG% 3PT% FT% FG% 3PT% FT%	3-5 Ball Rebo 11-16 3-6 0-0 7-13 3-5 2-4 7-16 1-5 4-8 8-17 1-4 1-2	60.0% punds: 0, 4 punds: 0, 4 punds: 0, 4 punds: 0, 4 punds: 0, 6

NC S	ate - 81		Re	cord: 10	-1													
				FG	3P	FT	Re	bοι	ınds	Fo	uls	TP	40	то	от	Blo	cks	+/-
NO.	Name		Min	M-A	M-A	M-A	OR	DR	TOT	PF	FD	115	AS	10	31	BS	BA	+/-
2	Mimi Collins	F	25:37	3-5	0-0	1-2	2	0	2	0	2	7	1	1	1	0	1	20
41	Camille Hobby	С	22:33	7-9	0-0	0-0	0	2	2	2	1	14	1	0	1	1	1	14
11	Jakia Brown-Turner	G	23:54	2-8	2-5	2-2	2	2	4	2	2	8	2	2	0	0	0	14
21	Madison Hayes	G	29:53	4-7	0-2	1-2	2	6	8	0	1	9	3	1	1	1	0	22
22	Saniya Rivers	G	29:43	4-8	0-2	0-0	0	3	3	1	0	8	5	1	2	1	0	22
10	Aziaha James		26:23	7-9	5-6	0-0	1	0	1	2	0	19	3	1	1	1	0	34
1	River Baldwin		17:27	4-7	0-0	3-8	4	7	11	0	5	11	0	0	0	2	1	20
23	Jessica Timmons		24:30	2-9	1-5	0-0	0	6	6	2	1	5	1	3	0	0	0	24
Tear	n						4	2	6			0		0				_
Tota	ls			33-62	8-20	7-14	15	28	43	9	12	81	16	9	6	6	3	34
							•			•			T	echn	ical	Foul	s::N	ONE

	DAV	NCSU	Points from	DAV	NCSU			_		_	
Biggest lead	4 (1 <sup>st</sup> 7:42)	36 (4 <sup>th</sup> 1:53)	Turnovers	2	19	Peri		y Per			TOT
Best Scoring Run	6(3 <sup>rd</sup> 5:16)	16(2 <sup>nd</sup> 7·17)		30	44		15	zna	3ra	4tn	101
Lead Changes	0(0 0.10)	1	Second Chance		18	DAV	15	7	15	10	47
Times Tied		2	Fast Breaks	2	12	NCS	11 25	10	10	18	81
Time with Lead	03:58	34:33	Bench	8	35	1403	U 25	19	19	18	01

### **GAME 12: NC STATE 77, CLEMSON 59**



Clemson at NC State

Clem	son - 59		Rec	ord: 8-4	(0-1)																	
				FG	3P	FT	Re	bou	nds	Fo	uls	TP	AS	то.	ОТ.	Blo	cks	. ,		Shootin	ng By Pe	riod
NO.	Name		Min	M-A	M-A	M-A	OR	DR	TOT	PF	FD	IP	AS	10	51	BS	BA	+/-	1 <sup>st</sup>	FG%	11-19	57.9%
5	Amari Robinson	F	32:41	5-17	2-6	0-0	4	3	7	3	1	12	0	1	2	0	3	-24		3PT%	5-10	50.0%
12	Hannah Hank	С	26:38	2-6	1-5	0-0	0	4	4	3	1	5	1	0	1	1	0	-4		FT%	1-1	100%
0	Brie Perpignan	G	26:12	3-7	0-1	1-1	1	1	2	1	2	7	4	1	2	0	1	-13	2 <sup>nd</sup>	FG%	2-13	15.4%
2	Daisha Bradford	G	28:17	4-14	2-9	1-2	0	4	4	1	1	11	3	1	3	0	1	-20	Г	3PT%	1-6	16.7%
22	Ruby Whitehorn	G	29:25	5-10	0-1	1-2	3	6	9	2	1	11	2	4	2	0	1	-2		FT%	1-2	50%
3	MaKayla Elmore		15:25	0-2	0-2	0-0	0	0	0	1	0	0	0	0	1	0	0	-5	3 <sup>rd</sup>	FG%	8-21	38.1%
24	Ale'Jah Douglas		15:03	1-5	1-2	2-3	0	0	0	0	3	5	0	1	3	0	1	0	Γ	3PT%	1-3	33.3%
30	Madi Ott		12:59	1-3	1-2	0-0	0	0	0	3	1	3	0	1	0	0	0	-15		FT%	2-3	66.7%
15	Kionna Gaines		08:04	0-0	0-0	0-0	0	2	2	0	0	0	0	1	0	0	0	-4	4th	FG%	2-15	13.3%
21	Eno Inyang		05:16	2-4	0-0	1-1	1	0	1	0	1	5	0	1	0	0	0	-3		3PT%	0-9	0.0%
Tear	ı						1	0	1			0		0						FT%	2-3	66.7%
Tota	ls			23-68	7-28	6-9	10	20	30	14	11	59	10	11	14	1	7	-18	GM	FG%	23-68	33.8%
													Т	echr	nical	Fou	ls::N	ONE		3PT%	7-28	25.0%
																				FT%	6-9	66.7%

				FG	3P	FT	Re	bou	ınds	Fo	uls					Blo	cks			Shooti	ng By Pe	riod
NO.	Name		Min	M-A	M-A	M-A	OR	DR	тот	PF	FD	IP	AS	то	SI	BS	BA	+/-	1 <sup>st</sup>	FG%	9-15	60.09
2	Mimi Collins	F	36:57	7-16	1-1	1-2	4	5	9	1	1	16	3	0	1	0	0	10		3PT%	4-8	50.09
41	Camille Hobby	С	20:31	3-4	0-0	2-2	0	5	5	3	1	8	0	4	0	0	0	9		FT%	0-0	09
11	Jakia Brown-Turner	G	32:05	4-11	1-5	1-2	3	5	8	1	2	10	4	4	1	1	0	27	2 <sup>no</sup>	FG%	8-18	44.49
21	Madison Hayes	G	33:57	7-13	4-10	2-2	0	6	6	0	4	20	2	1	2	0	1	18		3PT%	2-7	28.69
22	Saniya Rivers	G	34:00	3-5	1-2	1-3	1	8	9	3	3	8	5	5	0	2	0	20		FT%	2-2	1009
23	Jessica Timmons		07:31	0-1	0-1	0-0	0	0	0	1	1	0	2	1	0	0	0	-4	3rd	FG%	7-13	53.89
1	River Baldwin		19:29	3-4	0-0	0-0	1	2	3	0	0	6	1	1	1	4	0	9	ľ	3PT%	1-2	50.09
10	Aziaha James		15:30	3-5	2-4	1-3	1	0	1	2	2	9	2	3	1	0	0	1		FT%	2-5	409
Tear	n						1	5	6			0		1					4th	FG%	6-13	46.29
Tota	ls			30-59	9-23	8-14	11	36	47	11	14	77	19	20	6	7	1	18	1	3PT%	2-6	33.39
					•	•							Te	echn	ical	Fou	s::N	ONE		FT%	4-7	57.19
																			GN	IFG%	30-59	50.89
																				3PT%	9-23	39.1
																			1	FT%	8-14	57 19

	CLEM	NCSU									
	CLEM	NCSU	Points from	CLEM	NCSU	Perio	d by	, Dos	ind	000	ring
Biggest lead	C (481 0:24)	20 (4th 1:42)				Perio					
	,	,	Turnovers	19	14		1st	2nd	3rd	4th	TOT
Best Scoring Run	8/1 <sup>st</sup> 0:34)	13(4 <sup>th</sup> 1:42)	Paint	28	36		-	-	-	-	-
	0(1 0.04)	10(+ 1.42)				CLEM	28	6	19	6	59
Lead Changes		5	Second Chance	5	9	OLLIN	20	0	13	١ ٠	33
Times Tied		3	Fast Breaks	15	13	NCSU	22	20	17	10	77
Time with Lead	08:54	28:23	Bench	13	15	NCSU		20	17	10	"
							_				

### GAME 13: NC STATE 58, DUKE 72



1-2 4-4 4-12 1-2 1-2 9-17 1-3 2-3 4-18 0-0 6-7 21-61 3-7 13-16 33.3% 50.0% 50% 52.9% 33.3% 66.7% 22.2%

0.0% 85.7% 34.4% 42.9% 81.3%

Duke -	- 72		Re	cord: 12	-1 (2-0	))															
				FG	3P	FT	Re	bou	nds	Fo	uls	ΤP	AS	то.	ОТ.	Blo	cks	+/-	Shooti	ng By P	eriod
NO.	Name		Min	M-A	M-A	M-A	OR	DR	TOT	PF	FD	IP	AS	10	51	BS	BA	+/-	1st FG%	4-16	25.09
21	Kennedy Brown	F	31:46	4-9	0-0	2-2	2	3	5	2	1	10	2	0	2	2	0	17	3PT%	2-4	50.09
0	Celeste Taylor	G	36:05	7-14	5-6	4-4	1	7	8	1	7	23	2	4	0	0	1	19	FT%	0-0	09
4	Elizabeth Balogun	G	28:19	6-6	2-2	2-2	1	6	7	4	1	16	0	1	1	3	0	18	2nd FG%	8-14	57.19
24	Reigan Richardson	G	17:30	4-9	1-1	0-0	2	2	4	3	0	9	0	1	0	0	0	9	3PT%	4-5	80.09
30	Shayeann Day-Wilson	G	29:27	2-8	1-4	5-5	0	2	2	2	5	10	7	0	1	0	0	11	FT%	5-5	1009
2	Vanessa de Jesus		11:08	0-2	0-1	0-0	0	1	1	0	0	0	2	3	1	0	0	3	3rd FG%	7-13	53.89
5	Taya Corosdale		11:41	0-1	0-0	0-0	0	0	0	3	0	0	1	3	2	0	0	-4	3PT%	1-2	50.09
11	Jordyn Oliver		19:26	1-3	0-0	0-0	2	2	4	0	0	2	1	2	0	0	1	10	FT%	0-0	09
42	Mia Heide		08:14	0-0	0-0	2-2	0	2	2	2	1	2	0	2	0	1	0	-3	4th FG%	5-9	55.69
3	Ashlon Jackson		06:24	0-0	0-0	0-0	0	0	0	0	0	0	0	1	2	0	0	-10	3PT%	2-3	66.79
Team	1						0	0	0			0		0					FT%	10-10	1009
Total	s			24-52	9-14	15-15	8	25	33	17	15	72	15	17	9	6	2	14	GM FG%	24-52	46.29
				•		•	_						Te	echn	ical	Fou	ls::N	ONE	3PT%	9-14	64.39
																			FT%	15-15	100.09

NC S	tate - 58		Re	cord: 11	-2 (1-	1)														
				FG	3P	FT	Re	ebou	nds	Fo	uls	Ŧ		то	ОТ	Blo	cks	+/-	- 3	Shooti
NO.	Name		Min	M-A	M-A	M-A	OR	DR	тот	PF	FD	IP	AS	10	51	BS	BA	+/-	1 <sup>st</sup>	FG%
2	Mimi Collins	F	19:41	0-5	0-2	2-2	1	5	6	0	1	2	1	1	0	0	1	-21		3PT%
41	Camille Hobby	C	27:48	4-9	0-0	0-0	3	1	4	2	1	8	0	3	0	0	1	-11		FT%
11	Jakia Brown-Turner	G	37:56	4-13	2-2	2-2	0	5	5	2	2	12	0	6	2	0	0	-9	2 <sup>nd</sup>	FG%
21	Madison Hayes	G	16:19	0-2	0-0	0-0	0	0	0	1	0	0	0	1	0	0	0	-25		3PT%
22	Saniya Rivers	G	33:22	5-11	0-0	7-9	4	3	7	4	7	17	2	3	2	1	0	4		FT%
1	River Baldwin		12:12	1-3	0-0	0-0	3	0	3	3	1	2	0	2	0	0	1	-3	3 <sup>rd</sup>	FG%
5	Jada Boyd		20:19	3-9	0-1	0-0	1	3	4	1	0	6	0	0	0	1	3	7	Ĭ.	3PT%
10	Aziaha James		25:45	4-9	1-2	2-3	1	2	3	1	5	11	2	0	1	0	0	6		FT%
23	Jessica Timmons		06:38	0-0	0-0	0-0	0	1	1	1	0	0	0	1	0	0	0	-18	⊿th	FG%
Tear	n						3	0	3			0		1						3PT%
Tota	ls			21-61	3-7	13-16	16	20	36	15	17	58	5	18	5	2	6	-14		FT%
													Т	echr	nical	Fou	ıls::N	ONE		FG% 3PT%
																				FT%

DIIKE	NCSII									
_			DUKE	NCSU	Perio	d by	/ Per	iod :	Sco	ring
,	- ( /	I UI IIOVOI 3	20	20		1st	2nd	3rd	4th	TOT
18(3 <sup>rd</sup> 9:11)	13(2 <sup>nd</sup> 7:10)	Paint	24	28					-	70
4	4	Second Chance	9	15	DUKE	10	25	15	22	72
3	3	Fast Breaks	24	12	NOCH	40	40	-		58
28:46	09:06	Bench	4	19	NCSU	13	10	21	14	38
	18(3 <sup>rd</sup> 9:11)	14 (3 <sup>rd</sup> 9:11) 9 (2 <sup>nd</sup> 7:10) 18(3 <sup>rd</sup> 9:11) 13(2 <sup>nd</sup> 7:10) 4 3	14 (3 <sup>rd</sup> 9:11) 9 (2 <sup>nd</sup> 7:10) Turnovers 18(3 <sup>rd</sup> 9:11) 13(2 <sup>nd</sup> 7:10) Points from Turnovers Paint Second Chance 3 Fast Breaks	14 (3 <sup>rd</sup> 9:11)   9 (2 <sup>nd</sup> 7:10)   18(3 <sup>rd</sup> 9:11)   13(2 <sup>nd</sup> 7:10)   Paint   24   Second Chance   9   Fast Breaks   24	14 (3 <sup>rd</sup> 9:11)   9(2 <sup>rd</sup> 7:10)     19(3 <sup>rd</sup> 9:11)   13(2 <sup>rd</sup> 7:10)	14 (3 <sup>rd</sup> 9:11)   9 (2 <sup>rd</sup> 7:10)   Points from   DUKE NCSU   Perio   18 (3 <sup>rd</sup> 9:11)   13 (2 <sup>rd</sup> 7:10)   Paint   24   28   Second Chance   9   15   3   Fast Breaks   24   12   NCSU	14 (3 <sup>rd</sup> 9:11)   9 (2 <sup>rd</sup> 7:10)   Points from   DUKE   NCSU   18(3 <sup>rd</sup> 9:11)   13(2 <sup>rd</sup> 7:10)     2   2   2   2   2   2   2   2   2	14 (3 <sup>rd</sup> 9:11)   9 (2 <sup>rd</sup> 7:10)   18(3 <sup>rd</sup> 9:11)   12(2 <sup>rd</sup> 7:10)   14 (3 <sup>rd</sup> 9:11)   12(2 <sup>rd</sup> 7:10)   14 (3 <sup>rd</sup> 9:11)   12(2 <sup>rd</sup> 7:10)   14 (3 <sup>rd</sup> 9:11)   14 (3 <sup>rd</sup> 9:11)   15 (3 <sup>rd</sup> 9:11)   15 (3 <sup>rd</sup> 9:11)   15 (3 <sup>rd</sup> 9:11)   16 (3 <sup>rd</sup> 9:11)	14 (3 <sup>rd</sup> 9:11)   9 (2 <sup>rd</sup> 7:10)	4 (3 <sup>rd</sup> 9:11)   9 (2 <sup>rd</sup> 7:10)   Points from   DUKE NCSU   Period by Period Score   18(3 <sup>rd</sup> 9:11)   13(2 <sup>rd</sup> 7:10)   Paint   24   28   26   20   20   20   20   20   20   20

### **GAME 14: NC STATE 56, SYRACUSE 54**



Official Basketball Box Score - Final NC State at Syracuse 01/01/23 JMA Wireless Dome, Syracuse 2022-23 Women's Basketball

27.8% 16.7% 66.7% 29.4% 16.7% 0% 52.9% 80.0% 100% 13.3% 0.0% 50% 31.3% 24.0% 54.5%

C St	ate - 56		Rec	ord: 12	_	_				_									_			
				FG	3P	FT	Re	bou	ınds	Fo	uls	тр	۸s	то	ет	Blo	cks	+/-			ng By Pe	eriod
NO.	Name	Mi	in	M-A	M-A	M-A	OR	DR	TOT	PF	FD		73		٥.	BS	BA	T/-	15	FG%	7-18	38.99
5	Jada Boyd	F 27:	:18	0-7	0-0	4-4	1	6	7	2	2	4	3	3	0	1	2	8		3PT%	1-5	20.09
41	Camille Hobby	C 23:	:27	5-9	0-0	2-2	1	5	6	2	1	12	0	3	1	0	0	3		FT%	7-8	87.59
11	Jakia Brown-Turner	G 33:	:27	3-11	1-7	0-0	2	3	5	1	1	7	3	4	4	0	1	8	2 <sup>n</sup>	d FG%	5-16	31.39
21	Madison Hayes	G 26:	:33	3-8	1-4	0-0	1	4	5	2	0	7	0	2	0	0	1	6		3PT%	0-5	0.09
22	Saniya Rivers	G 36:	:53	4-6	0-2	1-3	1	5	6	3	4	9	3	2	4	1	0	2		FT%	2-2	1009
1	River Baldwin	16:	:29	3-8	0-0	3-4	1	5	6	1	3	9	0	1	0	0	0	-2	310	FG%	2-14	14.39
10	Aziaha James	15:	:26	1-5	0-2	0-0	1	2	3	0	0	2	1	3	0	0	0	-8	ľ	3PT%	0-5	0.09
2	Mimi Collins	12:	:46	1-3	0-1	4-6	2	2	4	0	3	6	0	1	2	1	0	-5		FT%	2-4	509
23	Jessica Timmons	07:	:41	0-3	0-1	0-0	0	0	0	0	0	0	0	0	0	0	1	-2	∆t!	FG%	6-12	50.09
Tean	n						2	2	4			0		0					1	3PT%	1-2	50.09
Γota	ls		- 1	20-60	2-17	14-19	12	34	46	11	14	56	10	19	11	3	5	2		FT%	3-5	609
													Te	chn	ical	Foul	s::N	ONE	GI	ΛFG%	20-60	33.39
																				3PT%	2-17	11.89
																				FT%	14-19	73.79
																			_	Dead	Ball Rebo	ounds: 1.
yracı	use - 54		Rec	ord: 10	-4 (1-2	)																

Syrac	use - 54		Re	cord: 10	-4 (1-2)															
				FG	3P	FT	Re	bou	nds	Fo	uls	TD	AS	τ0	ОТ.	Blo	cks	+/-	Shooti	ng By P
NO.	Name		Min	M-A	M-A	M-A	OR	DR	TOT	PF	FD	IP	AS	10	51	BS	BA	+/-	1st FG%	5-18
22	Kyra Wood	F	30:49	1-2	0-0	0-2	3	6	9	1	1	2	0	2	3	2	0	9	3PT%	1-6
2	Dyaisha Fair	G	37:12	6-23	1-9	1-1	0	6	6	1	4	14	4	5	2	2	0	-3	FT%	4-6
4	Teisha Hyman	G	24:06	0-6	0-2	0-0	0	4	4	3	0	0	4	7	2	0	1	-4	2 <sup>nd</sup> FG%	5-17
5	Georgia Woolley	G	31:02	9-15	4-8	1-2	2	5	7	3	2	23	1	1	3	0	0	-1	3PT%	1-6
25	Alaina Rice	G	22:24	2-5	0-1	0-0	5	2	7	0	0	4	0	2	1	0	1	-1	FT%	0-2
15	Asia Strong		08:34	1-8	1-4	0-0	1	1	2	2	0	3	0	0	0	0	0	-9	ard FG%	9-17
12	Cheyenne McEvans		11:48	0-1	0-0	4-6	0	1	1	1	3	4	0	2	2	0	0	-3	3PT%	4-5
1	Kennedi Perkins		01:49	0-0	0-0	0-0	0	0	0	0	0	0	0	0	0	0	0	-4	FT%	1-1
24	Dariauna Lewis		32:16	2-7	0-1	0-0	2	5	7	3	1	4	0	1	0	1	1	6	4th FG%	2-15
Tean	n			-	•		2	2	4			0		0					3PT%	0-8
Tota	ls			21-67	6-25	6-11	15	32	47	14	11	54	9	20	13	5	3	-2	FT%	1-2
					•								Te	echn	ical	Fou	ls::N	ONE	GM FG%	21-67
																			3PT%	6-25
																			FT%	6-11

NCST SYR | 1st 2nd 3rd 4th TOT | NCST 22 12 6 16 56 SYR 15 11 23 5 54

### **GAME 15: NC STATE 71, BOSTON COLLEGE 79**



Official Basketball Box Score - Final Boston College at NC State 01/05/23 Reynolds Colseum, Raleigh 2022-23 Women's Basketball

				FG	3P	FT	Re	bou	nds	Fo	uls					Blo	cks			Shooti	ng By Pe	riod
NO.	Name		Min	M-A	M-A	M-A	OR	DR	тот	PF	FD	TP	AS	то	ST	BS	ВА	+/-	1 <sup>st</sup>	FG%	7-16	43.8%
5	Maria Gakdeng	С	30:54	6-11	0-0	5-6	2	2	4	3	3	17	0	3	0	1	1	-4		3PT%	3-4	75.0%
4	JoJo Lacey	G	35:13	4-12	3-6	1-4	0	3	3	3	4	12	1	4	1	0	2	11		FT%	2-4	50%
20	Taina Mair	G	40:00	4-11	2-3	5-5	1	5	6	0	5	15	10	5	2	0	0	8	2 <sup>nc</sup>	FG%	6-18	33.3%
21	Andrea Daley	G	36:54	1-6	0-1	5-8	3	8	11	1	4	7	2	2	2	0	1	13		3PT%	2-5	40.0%
24	Dontavia Waggoner	G	36:03	10-17	0-0	3-3	4	6	10	4	2	23	3	3	1	0	0	12		FT%	2-2	100%
12	Ally VanTimmeren		17:39	2-3	1-2	0-0	0	1	1	4	0	5	0	1	1	0	0	-5	3rd	FG%	7-13	53.8%
3	Ava McGee		03:17	0-0	0-0	0-0	0	2	2	0	0	0	0	0	0	0	0	5	T.	3PT%	0-0	0.0%
Tear	n						1	4	5			0		0						FT%	8-11	72.7%
Tota	ls			27-60	6-12	19-26	11	31	42	15	18	79	16	18	7	1	4	8	4th	FG%	7-13	53.8%
													Te	chn	ical	Foul	s::N	ONE		3PT%	1-3	33.3%
																				FT%	7-9	77.8%
																			GN	FG%	27-60	45.0%
																				3PT%	6-12	50.0%
																			1	FT%	19-26	73.1%

	ate - 71	_	- 110	cord: 12	_				-							-		_	_			
				FG	3P	FT	Re	bou	nds	Fo	uls	тр	AS	то	ет	Blo	cks	+/-		Shootir	ng By Pe	eriod
NO.	Name		Min	M-A	M-A	M-A	OR	DR	TOT	PF	FD		73		٥.	BS	BA	<b>-</b> /-	15	t FG%	9-18	50.0%
5	Jada Boyd	П	27:06	6-12	2-4	6-7	2	4	6	2	5	20	0	2	2	1	0	-17	ı	3PT%	1-3	33.3%
41	Camille Hobby	С	23:48	4-7	0-0	0-0	2	1	3	3	2	8	2	3	0	0	0	-12	ı	FT%	2-3	66.7%
11	Jakia Brown-Turner	G	21:14	0-3	0-2	0-0	1	1	2	4	0	0	1	2	0	0	0	-11	2r	d FG%	7-16	43.8%
21	Madison Hayes	G	11:02	0-3	0-2	0-0	0	1	1	0	0	0	0	0	0	0	0	-14		3PT%	0-3	0.0%
22	Saniya Rivers	G	37:35	5-11	1-3	1-1	0	8	8	3	3	12	2	3	8	1	0	0		FT%	0-0	0%
1	River Baldwin		16:12	2-3	0-1	1-2	1	2	3	2	2	5	0	0	0	2	0	4	3r	d FG%	4-13	30.8%
2	Mimi Collins		12:54	0-5	0-1	0-0	0	0	0	1	0	0	0	0	0	0	1	9	Γ	3PT%	3-7	42.9%
3	Diamond Johnson		30:51	8-17	1-6	1-2	0	4	4	2	2	18	4	4	1	0	0	1	ı	FT%	6-8	75%
10	Aziaha James		17:26	3-6	1-2	1-2	1	0	1	1	1	8	1	1	1	0	0	5	Δt	h FG%	8-20	40.0%
23	Jessica Timmons		01:52	0-0	0-0	0-0	0	0	0	0	0	0	0	0	0	0	0	-5	Γ	3PT%	1-8	12.5%
Tear	n						2	4	6			0		1						FT%	2-3	66.7%
Tota	ls			28-67	5-21	10-14	9	25	34	18	15	71	10	16	12	4	1	-8	G	M FG%	28-67	41.8%
_										_			T	chn	ical	Foul	leN	ONE	Г	3PT%	5-21	23.8%
													• • • • • • • • • • • • • • • • • • • •		····			0.12	1			74 400

BC NCSU | Points from | BC | NCSU | | Period by Period Scoring | Turnovers | 21 | 19 | Paint | 40 | 42 | Second Chance | 16 | 9 | Fast Breaks | 19 | 13 | RCSU | 21 | 14 | 17 | 19 | 71 | | Biggest lead 11 (3<sup>rd</sup> 3:15) 10 (2<sup>nd</sup> 7:55) Best Scoring Run 12(2<sup>nd</sup> 2:28) 10(2<sup>nd</sup> 7:55) Lead Changes

### GAME 16: NC STATE 87, VIRGINIA 62



Official Basketball Box Score - Fina Virginia at NC State 01/08/23 Reynolds Coliseum, Raleigh 2022-23 Women's Basketball

			FG	3P	FT	Re	bou	ınds	Fo	uls	тп	AS	то	от	Blo	cks	+/-		Shootir	g By Pe	riod
NO.	Name	Min	M-A	M-A	M-A	OR	DR	TOT	PF	FD	115	AS	10	31	BS	BA	+/-	1 <sup>st</sup> F	G%	6-20	30.0%
20	Camryn Taylor F	25:30	6-12	1-1	3-4	3	-1	4	4	2	16	0	1	1	0	1	-19	3	BPT%	0-2	0.0%
33	Sam Brunelle F	19:07	4-10	2-6	2-4	3	1	4	3	3	12	1	0	0	0	0	-8		-T%	3-4	75%
1	Carole Miller G	18:23	3-6	0-2	0-0	0	2	2	2	0	6	0	1	1	0	1	-11	2 <sup>nd</sup> I	FG%	6-20	30.0%
10	Mir McLean G	19:27	1-9	0-0	1-2	4	7	11	1	4	3	0	2	1	0	7	-8	:	BPT%	2-6	33.3%
23	Alexia Smith G	26:50	2-8	0-1	0-0	0	5	5	1	1	4	2	0	1	0	0	-17		FT%	1-2	50%
2	Taylor Valladay	26:05	6-15	1-2	0-0	1	1	2	2	2	13	2	1	0	0	0	-17	3rd I	FG%	8-19	42.1%
14	Kaydan Lawson	24:17	0-6	0-3	2-4	3	1	4	2	2	2	0	1	0	0	2	-16	Ι:	BPT%	2-6	33.3%
34	London Clarkson	17:36	1-2	0-0	0-1	1	1	2	4	2	2	0	0	0	0	1	-9		FT%	3-4	75%
5	Yonta Vaughn	15:00	2-5	0-1	0-0	0	1	1	1	0	4	1	0	2	0	0	-9	4th	FG%	5-17	29.4%
32	Cady Pauley	03:52	0-3	0-2	0-0	0	0	0	0	0	0	0	1	0	0	0	-4	1.	BPT%	0-4	0.0%
44	Mckenna Dale	03:53	0-0	0-0	0-0	0	1	1	0	0	0	1	0	0	0	0	-7		FT%	1-5	20%
Tear	n					1	1	2			0		0					GM I		25-76	32.9%
Tota	ls		25-76	4-18	8-15	16	22	38	20	16	62	7	7	6	0	12	-25		BPT%	4-18	22.2%
						•						Т	echr	nical	Fou	ls::N	ONE		FT%	8-15	53.3%
																			Dead 8	Ball Rebo	unds: 3, 0
NC St	ate - 87	Re	cord: 13	-3 (3-2	)																

				FG	3P	FT	Re	bou	nds	Fo	uls	-	AS			Blo	cks		Г	Shootii	ng By Pe	eriod
NO.	Name		Min	M-A	M-A	M-A	OR	DR	тот	PF	FD	IP	AS	10	51	BS	BA	+/-	1	st FG%	9-17	52.9
5	Jada Boyd	F	15:12	4-4	1-1	4-4	0	2	2	1	2	13	1	2	0	1	0	5		3PT%	0-6	0.0
41	Camille Hobby	C	18:26	5-8	0-1	2-2	0	5	5	3	1	12	0	1	0	2	0	10		FT%	2-4	50
3	Diamond Johnson	G	30:20	4-7	1-4	1-1	0	4	4	1	1	10	3	2	0	0	0	16	2	nd FG%	8-12	66.7
11	Jakia Brown-Turner	G	24:21	4-7	1-3	0-0	2	6	8	3	2	9	2	3	0	1	0	17		3PT%	2-3	66.7
21	Madison Hayes	G	23:28	3-5	1-2	2-5	1	3	4	1	3	9	0	0	0	7	0	13		FT%	3-6	50
2	Mimi Collins		22:46	3-6	1-2	5-6	1	2	3	3	3	12	1	2	0	0	0	11	3	rd FG%	7-11	63.6
1	River Baldwin		18:08	3-5	0-0	4-6	1	4	5	2	4	10	0	3	0	1	0	18	Г	3PT%	2-3	66.7
22	Saniya Rivers		21:29	3-7	1-2	0-2	1	6	7	1	2	7	3	0	1	0	0	15		FT%	11-14	78.6
10	Aziaha James		18:20	2-5	1-3	0-0	0	3	3	0	1	5	4	1	1	0	0	15	a!	th FG%	7-14	50.0
23	Jessica Timmons		07:30	0-0	0-0	0-0	0	1	1	1	1	0	0	2	0	0	0	5	1	3PT%	3-6	50.0
Гear	n						0	3	3			0		0					1	FT%	2-2	100
Γota	ls			31-54	7-18	18-26	6	39	45	16	20	87	14	16	2	12	0	25	G	M FG%	31-54	57.4
					•								Te	chn	ical	Foul	s::N	ONE		3PT%	7-18	38.9
																			1	FT%	18-26	69.2

	UVA	NCSU									
			Points from	UVA	NCSU	Perio	d by	/ Per	iod:	top	ring
		26 (4 <sup>th</sup> 4:55)	Turnovers	8	10		1st	2nd	3rd	4th	TOT
est Scoring Run	7(2 <sup>nd</sup> 6:53)	9(2 <sup>nd</sup> 1:04)	Paint	28	40		15				
ead Changes		2	Second Chance	11	3	UVA	15	15	21	11	62
mes Tied		0	Fast Breaks	11	11	NCSU	00	04	07	40	07
me with Lead	00:00	39:27	Bench	21	34	NCSU	20	21	21	19	87

### GAME 17: NC STATE 72, FLORIDA STATE 91



Official Basketball Box Score - Final NC State at Florida State 01/12/23 Donald L. Tucker Center, Tallahassi Game Time: 6:00 PM Game Duration: 1:51 Attendance: 2,014

rk Remer Sail Esho Ashlee Goode

| Shooting By Period | Period

VC St	ate - 72		Red	cord: 13-	4 (3-3)														_			
				FG	3P	FT	Re	bou	ınds	Fo	uls	TD	40	то	ет	Blo	cks	+/-		Shootii	ng By Pe	riod
NO.	Name		Min	M-A	M-A	M-A	OR	DR	TOT	PF	FD	11-	AS	10	31	BS	BA	+/-	15	FG%	7-18	38.99
5	Jada Boyd	F	14:05	0-3	0-1	0-0	0	1	1	1	0	0	1	2	0	0	1	-10		3PT%	2-7	28.69
41	Camille Hobby	C	15:44	2-4	0-0	0-0	3	1	4	0	0	4	0	0	0	1	0	-24		FT%	3-4	759
3	Diamond Johnson	G	18:20	4-9	2-6	1-1	0	2	2	1	2	11	0	0	0	0	0	-23	2 <sup>n</sup>	d FG%	6-18	33.39
11	Jakia Brown-Turner	G	12:25	0-6	0-2	0-0	0	1	1	1	0	0	1	0	0	0	0	-25		3PT%	1-7	14.39
21	Madison Hayes	G	29:24	4-9	2-4	0-0	1	2	3	1	0	10	0	0	0	1	0	-23		FT%	1-1	1009
1	River Baldwin		18:55	2-4	0-0	4-5	0	5	5	4	8	8	1	0	0	1	0	3	310	FG%	9-22	40.99
22	Saniya Rivers		31:40	6-15	0-6	0-0	0	3	3	2	1	12	4	1	4	1	1	3	Г	3PT%	3-9	33.39
2	Mimi Collins		23:08	5-11	1-2	0-0	3	0	3	0	0	11	1	0	0	0	0	-12		FT%	0-0	09
10	Aziaha James		21:18	3-10	1-5	0-0	0	3	3	3	1	7	7	1	3	0	0	8	att.	FG%	7-19	36.89
23	Jessica Timmons		15:01	3-6	2-3	1-2	1	0	1	1	1	9	2	0	0	0	2	8	-	3PT%	2-6	33.39
Tean	1						2	3	5			0		0						FT%	2-3	66.79
Total	s			29-77	8-29	6-8	10	21	31	14	13	72	17	4	7	4	4	-19	GI	/ FG%	29-77	37.79
					•	•							1	echr	nical	Fou	ls::N	IONE	l'	3PT%	8-29	27.69
																			1	FT%	6-8	75.09
																			_	Dead	Ball Rebo	unds: 1

Floric	da State - 91	Re	cord: 16	i-3 (5-1	)												
			FG	3P	FT	Re	bou	ınds	Fo	uls	TD	AS	то	от	Blo	cks	+/-
NO.	Name	Min	M-A	M-A	M-A	OR	DR	TOT	PF	FD	15	ž	10	31	BS	BA	+/-
21	Makayla Timpson F	32:19	5-11	0-0	4-4	4	6	10	2	2	14	0	0	0	2	1	17
23	Erin Howard F	18:34	1-3	1-2	0-0	0	5	5	2	1	3	2	1	0	0	0	19
00	Ta'Niya Latson G	30:20	13-16	2-4	3-4	0	4	4	0	3	31	2	1	1	1	1	31
1	Jazmine Massengill G	32:43	3-5	0-1	0-0	0	8	8	0	0	6	6	2	0	0	0	22
4	Sara Bejedi G	27:35	6-11	3-5	6-7	0	4	4	3	5	21	2	3	0	0	1	24
32	Valencia Myers	07:41	1-1	0-0	1-2	0	1	1	2	1	3	0	1	0	0	0	2
5	Mariana Valenzuela	14:50	3-4	1-1	0-0	0	4	4	0	0	7	0	2	0	0	0	-3
11	Taylor O'Brien	13:36	1-4	0-1	0-0	0	2	2	1	0	2	1	1	0	0	1	-3
3	O'Mariah Gordon	16:34	2-7	0-3	0-0	2	1	3	2	2	4	3	2	0	0	0	-13
2	Brianna Turnage	05:48	0-1	0-1	0-0	0	1	1	1	0	0	0	0	0	1	0	-1
Tear	n					1	2	3		$\neg$	0		0				
Tota	ıls		35-63	7-18	14-17	7	38	45	13	14	91	16	13	1	4	4	19

Technical Fouls::NONE

	NCSU	FSU	Points from	NCSU	ECII					_	
Biggest lead	2 (4810,24)	27 (3 <sup>rd</sup> 5:12)				Perio					
	, ,	,	Turriovers	16	2		1st	2nd	3rd	4th	TOT
Best Scoring Run	8(4 <sup>th</sup> 6:50)	17(3 <sup>rd</sup> 7:21)	Paint	30	42		19			18	72
Lead Changes		1	Second Chance	12	6	NCSU	19	14	21	18	/2
Times Tied		0	Fast Breaks	12	9	FSU	28	15	31	47	91
Time with Lead	01:12	38:19	Bench	47	16	F50	28	15	31	17	91

### **GAME 18: NC STATE 47, NORTH CAROLINA 56**



Official Basketball Box Score - Final NC State at North Carolina 01/15/23 Carmichael Arena, Chapel Hill 2022-23 Women's Basketball

Game Time: 3:30 F Game Duration: 1: Attendance: 6,3

NC S	ate - 47		Red	ord: 13-	5 (3-4)																
				FG	3P	FT	Re	ebou	nds	Fo	uls	TP	40	то	от	Blo	cks	+/-	Shoo	ting By P	eriod
NO.	Name		Min	M-A	M-A	M-A	OR	DR	TOT	PF	FD	115	AS	10	31	BS	BA	+/-	1st FG%	3-15	20.0%
5	Jada Boyd	F	18:23	1-6	0-1	0-0	0	6	6	2	0	2	0	0	0	0	0	-5	3PT%	1-7	14.3%
41	Camille Hobby	С	26:59	6-15	0-0	1-1	1	5	6	1	2	13	1	1	0	0	3	2	FT%	2-2	100%
3	Diamond Johnson	G	32:42	3-13	2-9	0-0	1	3	4	3	2	8	4	5	3	0	0	-5	2 <sup>nd</sup> FG%	4-14	28.6%
11	Jakia Brown-Turner	G	34:57	4-9	2-5	4-4	2	2	4	3	2	14	3	1	0	0	0	-9	3PT%	1-4	25.0%
21	Madison Hayes	G	32:51	2-7	1-5	0-0	0	3	3	0	1	5	2	2	1	1	0	-2	FT%	1-1	100%
1	River Baldwin		12:19	1-3	0-0	1-2	0	1	1	1	2	3	0	2	0	0	1	-9	3rd FG%	6-17	35.3%
22	Saniya Rivers		14:26	0-3	0-2	0-0	1	1	2	2	1	0	1	2	1	0	0	-9	3PT%	0-3	0.0%
10	Aziaha James		05:46	0-2	0-0	0-0	0	1	1	0	0	0	0	1	1	0	0	-4	FT%	1-2	50%
2	Mimi Collins		19:32	1-4	0-1	0-0	1	6	7	1	0	2	0	0	0	0	0	-4	4th FG%	5-16	31.3%
23	Jessica Timmons		02:05	0-0	0-0	0-0	0	0	0	1	1	0	0	0	0	0	0	0	3PT%	3-9	33.3%
Tear	n						2	5	7			0		0					FT%	2-2	100%
Tota	ls			18-62	5-23	6-7	8	33	41	14	11	47	11	14	6	1	4	-9	GM FG%	18-62	29.0%
					•	•							Т	echr	nical	Fou	ls::N	ONE	3PT%	5-23	21.7%
																			FT%	6-7	85.7%
																			Dea	d Ball Reb	ounds: 2, 0

	Carolina - 56				-00		1		-		-									
				FG	3P	FT			nds		uls	TP	AS	TΩ	ST		cks	+/-	Shooti	
NO.	Name		Min	M-A	M-A	M-A	OR	DR	TOT	PF	FD		73		٥.	BS	BA	T)-	1st FG%	4-1
31	Anya Poole	F	19:24	0-2	0-0	0-0	0	5	5	0	1	0	0	1	0	2	0	-7	3PT%	3-8
1	Alyssa Ustby	G	34:18	3-12	0-1	3-4	5	13	18	3	4	9	4	3	2	0	0	5	FT%	0-1
3	Kennedy Todd-Williams	G	27:32	4-14	2-8	5-5	0	4	4	1	4	15	1	3	2	2	0	7	2 <sup>nd</sup> FG%	4-1
10	Eva Hodgson	G	35:27	3-8	3-8	0-0	1	2	3	1	3	9	2	2	1	0	0	11	3PT%	1-3
25	Deja Kelly	G	31:18	2-13	0-3	1-2	0	2	2	1	1	5	2	1	0	0	1	9	FT%	1-2
20	Destiny Adams		19:45	3-5	2-3	0-0	4	5	9	4	0	8	0	1	0	0	0	8	3rd FG%	4-2
13	Teonni Key		03:03	0-1	0-0	0-0	0	0	0	0	0	0	0	0	0	0	0	1	3PT%	2-9
2	Paulina Paris		21:50	3-7	2-4	0-0	0	1	1	1	1	8	1	0	0	0	0	7	FT%	0-0
0	Alexandra Zelaya		07:23	1-2	0-1	0-0	0	1	1	0	0	2	1	0	0	0	0	4	4 <sup>th</sup> FG%	7-1
Tean	1						1	1	2			0		1					3PT%	3-6
Γotal	s			19-64	9-28	9-11	11	34	45	11	14	56	11	12	5	4	1	9	FT%	8-9
					•								Te	chn	ical	Foul	ls::N	ONE	GM FG%	19-6
																			3PT%	9-2

	NCS	UNC	Points from	NOC	UNC						
Biggest lead	4 (ord 7.40)	a a cath oca oc	Turnovers	NCS		Perio	d b	y Pe	riod	Sco	ring
			Turnovers	7	13		1st	2nd	3rd	4th	TOT
Best Scoring Run	4(3 <sup>rd</sup> 8:21)	8(4 <sup>th</sup> 7:19)	Paint	18	14	NCS	۰	10	13		47
Lead Changes	1	1	Second Chance	6	5	NCS	9	10	13	15	4/
Times Tied		6	Fast Breaks	2	7	UNC		10	10	٥.	56
Time with Lead	11:07	21:11	Bench	5	18	UNC	11	10	10	25	20

# **OVERALL STATS**

2-0

Game Records
Record
ALL GAMES
CONFERENCE

Neutral Away 3-3 1-2 2-1 2-0 0-0

Score by Periods

1							
	Team	1st	2nd	3rd	4th	ОТ	тот
	NC State	339	328	327	361	0	1355
	Opponents	294	199	341	268	0	1102

NON-CONFERENCE **Team Box Score** 

N.a	Player				Tota	l	3-Poi	nt	F-Thre	ow		Rebo	unds	;								
NO.	Player	GP-GS	MIN	AVG	FG-FGA	FG%	3FG-3FGA	3FG%	FT-FTA	FT%	OFF	DEF	тот	AVG	PF	DQ	Α	то	BLK	STL	PTS	AVG
3	JOHNSON, Diamond	14-13	381:59	27.3	71-154	.461	33-77	.429	11-14	.786	9	52	61	4.4	19	0	50	28	3	17	186	13.3
5	BOYD, Jada	14-13	301:06	21.5	47-102	.461	5-12	.417	33-35	.943	23	44	67	4.8	25	0	13	18	10	6	132	9.4
11	BROWN-TURNER, Jakia	18-18	477:19	26.5	60-159	.377	19-61	.311	29-37	.784	19	52	71	3.9	33	0	38	40	6	14	168	9.3
41	HOBBY, Camille	18-18	397:07	22.1	70-137	.511	1-5	.200	24-28	.857	23	61	84	4.7	32	0	12	26	8	10	165	9.2
22	RIVERS, Saniya	18-5	468:09	26.0	62-127	.488	8-35	.229	19-36	.528	15	75	90	5.0	32	0	47	40	20	35	151	8.4
21	HAYES, Madison	18-18	440:22	24.5	47-103	.456	21-58	.362	25-34	.735	18	50	68	3.8	16	0	18	14	17	9	140	7.8
2	COLLINS, Mimi	18-5	384:11	21.3	46-121	.380	5-22	.227	32-42	.762	30	50	80	4.4	17	0	15	13	3	9	129	7.2
1	BALDWIN, River	18-0	276:20	15.4	46-91	.505	0-1	.000	24-49	.490	32	61	93	5.2	26	0	5	26	13	4	116	6.4
10	JAMES, Aziaha	18-0	274:11	15.2	39-97	.402	15-39	.385	10-19	.526	15	26	41	2.3	16	0	36	18	7	17	103	5.7
23	TIMMONS, Jessica	18-0	173:04	9.6	19-41	.463	9-21	.429	8-12	.667	1	21	22	1.2	17	0	16	11	1	3	55	3.1
32	HART, Sophie	5-0	28:57	5.8	4-7	.571	0-0	.000	2-4	.500	4	5	9	1.8	3	0	2	3	2	0	10	2.0
Tea	am										27	51	78					5				
Tot	tal	18	3603		511-1139	.449	116-331	.350	217-310	.700	216	548	764	42.4	236	0	252	242	90	124	1355	75.3
Op	ponents	18	3600		411-1125	.365	114-403	.283	166-217	.765	179	446	625	34.7	287	2	183	265	48	125	1102	61.2

Team Statistics

	NCSU	OPI
Scoring	1355	1102
Points per game	75.3	61.2
Scoring margin	+14.1	-
Field goals-att	511-1139	411-1125
Field goal pct	.449	.365
3 point fg-att	116-331	114-403
3-point FG pct	.350	.283
3-pt FG made per game	6.4	6.3
Free throws-att	217-310	166-217
Free throw pct	.700	.765
F-Throws made per game	12.1	9.2
Rebounds	764	625
Rebounds per game	42.4	34.7
Rebounding margin	+7.7	-
Assists	252	183
Assists per game	14.0	10.2
Turnovers	242	265
Turnovers per game	13.4	14.7
Turnover margin	+1.3	-
Assist/turnover ratio	1.0	0.7
Steals	124	125
Steals per game	6.9	6.9
Blocks	90	48
Blocks per game	5.0	2.7
Winning streak	0	-
Home win streak	1	-
Attendance	48085	30984
Home games-Avg/Game	10-4809	6-5164
Neutral site-Avg/Game	-	2-134

Overall

13-5

3-4

10-1

Home

8-2

2-2

6-0

**Team Results** 

ream Results							
Date	Opponent		Score	Att.			
11/07/2022	Quinnipiac	W	82-45	4264			
11/10/2022	Elon	W	89-55	4083			
11/13/2022	Mount St. Mary's	w	86-38	4373			
11/16/2022	Charlotte	W	96-48	4428			
11/20/2022	at UConn	L	69-91	10359			
11/24/2022	vs Vanderbilt	W	82-73	161			
11/25/2022	vs West Virginia	w	78-40	107			
12/01/2022	at Iowa	w	94-81	8250			
12/05/2022	at Georgia	w	65-54	2048			
12/11/2022	South Fla.	W	65-57	5269			
12/15/2022	Davidson	w	81-47	4023			
12/18/2022	Clemson	W	77-59	5500			
12/29/2022	Duke	L	58-72	5500			
01/01/2023	at Syracuse	w	56-54	1994			
01/05/2023	Boston College	L	71-79	5145			
01/08/2023	Virginia	W	87-62	5500			
01/12/2023	at Florida St.	L	72-91	2014			
01/15/2023	at North Carolina	L	47-56	6319			

# **ACC STATS**

**Game Records** 

Record	Overall	Home	Away	Neutral
ALL GAMES	3-4	2-2	1-2	0-0
CONFERENCE	3-4	2-2	1-2	0-0
NON-CONFERENCE	0-0	0-0	0-0	0-0

Score by Periods

Team	1st	2nd	3rd	4th	ОТ	тот
NC State	126	101	122	119	0	468
Opponents	126	98	141	108	0	473

### **Team Box Score**

	III DOX SCOLE																					
N <sub>0</sub>	Player				Tota	1	3-Poi	nt	F-Th	row		Reb	ound	5								
NO.	riayei	GP-GS	MIN	AVG	FG-FGA	FG%	3FG-3FGA	3FG%	FT-FTA	FT%	OFF	DEF	тот	AVG	PF	DQ	Α	то	BLK	STL	PTS	AVG
3	JOHNSON, Diamond	4-3	112:13	28.1	19-46	.413	6-25	.240	3-4	.750	1	13	14	3.5	7	0	11	11	0	4	47	11.8
22	RIVERS, Saniya	7-4	209:25	29.9	26-58	.448	3-17	.176	10-18	.556	8	34	42	6.0	18	0	20	16	6	20	65	9.3
41	HOBBY, Camille	7-7	159:28	22.8	29-56	.518	0-1	.000	7-7	1.000	10	23	33	4.7	14	0	3	15	3	1	65	9.3
5	BOYD, Jada	6-5	122:22	20.4	14-41	.341	3-8	.375	14-15	.933	4	22	26	4.3	9	0	5	9	4	2	45	7.5
11	BROWN-TURNER, Jakia	7-7	196:25	28.1	19-60	.317	7-26	.269	7-8	.875	10	23	33	4.7	15	0	14	20	2	7	52	7.4
21	HAYES, Madison	7-7	173:35	24.8	19-47	.404	9-27	.333	4-7	.571	3	19	22	3.1	5	0	4	6	9	3	51	7.3
2	COLLINS, Mimi	7-2	147:43	21.1	17-50	.340	3-10	.300	12-16	.750	12	20	32	4.6	6	0	6	4	1	3	49	7.0
1	BALDWIN, River	7-0	113:44	16.2	15-30	.500	0-1	.000	13-19	.684	7	19	26	3.7	13	0	2	9	8	1	43	6.1
10	JAMES, Aziaha	7-0	119:31	17.1	16-42	.381	6-18	.333	4-8	.500	4	11	15	2.1	7	0	17	10	0	8	42	6.0
23	TIMMONS, Jessica	7-0	48:18	6.9	3-10	.300	2-5	.400	1-2	.500	1	2	3	0.4	5	0	4	4	0	0	9	1.3
Tea	am										12	22	34					3				
To	tal	7	1403		177-440	.402	39-138	.283	75-104	.721	72	208	280	40.0	99	0	86	107	33	49	468	66.9
Op	ponents	7	1400		174-450	.387	48-143	.336	77-104	.740	78	202	280	40.0	104	0	84	98	21	55	473	67.6

### **Team Statistics**

	NCSU	OPP		
Scoring	468	473		
Points per game	66.9	67.6		
Scoring margin	-0.7	-		
Field goals-att	177-440	174-450		
Field goal pct	.402	.387		
3 point fg-att	39-138	48-143		
3-point FG pct	.283	.336		
3-pt FG made per game	5.6	6.9		
Free throws-att	75-104	77-104		
Free throw pct	.721	.740		
F-Throws made per game	10.7	11.0		
Rebounds	280	280		
Rebounds per game	40.0	40.0		
Rebounding margin	0.0	-		
Assists	86	84		
Assists per game	12.3	12.0		
Turnovers	107	98		
Turnovers per game	15.3	14.0		
Turnover margin	-1.3	-		
Assist/turnover ratio	0.8	0.9		
Steals	49	55		
Steals per game	7.0	7.9		
Blocks	33	21		
Blocks per game	4.7	3.0		
Winning streak	0	-		
Home win streak	1	-		
Attendance	21645	10327		
Home games-Avg/Game	4-5411	3-3442		
Neutral site-Avg/Game	-	0-0		

### **Team Results**

Date	Opponent	Score	Att.	
12/18/2022	Clemson	W	77-59	5500
12/29/2022	Duke	L	58-72	5500
01/01/2023	at Syracuse	W	56-54	1994
01/05/2023	Boston College	L	71-79	5145
01/08/2023	Virginia	W	87-62	5500
01/12/2023	at Florida St.	L	72-91	2014
01/15/2023	at North Carolina	L	47-56	6319

# **2022-23 WOLFPACK PHOTO ROSTER**



River Baldwin Gr. • C • 6-5



Mimi Collins
Gr. • F • 6-3



Diamond Johnson
Jr. • G • 5-5



Jada Boyd Sr. • F • 6-2



Aziaha James So. • G • 5-9



Jakia Brown-Turner Sr. • W • 6-0



Madison Hayes
Jr. • G • 6-0



Saniya Rivers So. • G • 6-1



Jessica Timmons So. • G • 5-8



Camille Hobby Sr. • C • 6-3



Wes Moore Head Coach



Nikki West Associate Head Coach



Brittany Morris Assistant Coach



Ashley Williams Assistant Coach

# 2022-23 WOLFPACK QUICK HITS

	QU)	CK HITS
RIVER BALDWIN Graduate • Center • 6-5 Andalusia, Ala. Florida State / Pleasant Home	PPG         RPG         APG         BPG           6.4         5.2         0.3         0.7           FG%         3FG%         FT%         MPG           .505         .000         .490         15.4	Transferred to NC State ahead of 2022-23 campaign after spending first three years of career at FSU Team leader in rebound average (5.2) with 5+ in 10 games Notched second career double-double and first as member of Pack with team-leading 18 points and 11 rebounds vs. Vandy Also posted double-double against Davidson with 11 points and 11 rebounds in 17 min Season-high four blocks against Clemson 10 pts vs. UVA highest ACC scoring performance of season Averaged career-best 6.0 pts and 4.6 rebs in 2021-22 while shooting 54.5 percent Led Seminoles with 31 blocks as rookie in 2019-20 First career double-double in Dec. 8, 2019 game at Clemson with 12 pts and 10 rebs Scored career-high 19 points vs. North Florida on Dec. 8, 2019 2019 McDonald's All-American
MIMI COLLINS Graduate • Guard • 6-3 Slidell, La. Maryland / Tennessee / Paul VI	PPG         RPG         APG         SPG           7.2         4.4         0.8         0.5           F6%         3F6%         FT%         MPG           .380         .227         .762         21.3	Transferred to NC State ahead of 2022-23 campaign after spending season at Tennessee and three years at Maryland First Wolfpack start at Georgia and led team in pts (19) and rebs (8) First of five starts in a row and averaged 10.2 points and 6.8 rebounds in those games Double figures in back-to-back games vs. Virginia (12), at FSU (11) to rank second in scoring in each of those outlings Season highs in rebs with nine vs. USF and Clemson Named No. 22 impact transfer by ESPN Entered season on Cheryl Miller Award watch list Averaged 7.9 points and 4.8 rebounds in 2021-22 2020-21 All-Big Ten Honorable Mention after averaging career-high 10.6 points and 6.2 rebounds Career-high 22 points on Dec. 14, 2020 at Rutgers 2018 McDonald's All-American and 2018 Naismith All-America
DIAMOND JOHNSON Junior • Guard • 5-5 Philadelphia, Pa. Rutgers / Neumann Goretti	PPG         RPG         APG         SPG           13.3         4.4         3.6         1.2           FG%         3FG%         FT%         MPG           .461         .429         .786         27.3	Season-high 22 points at Iowa, scoring 13 in fourth quarter Scored 18 in Jan. 5 game vs. BC after missing month of action due to injury Team leader in scoring average, assists, 3F6% Double figures in all but three games this year Cancun Challenge MVP after back-to-back 16-point games Also career highs in rebs (9) and assists (7) vs. Vanderbilt 2022 ACC Sixth Player of Year Entered year on Preseason All-ACC list Finalist for 2022 Nancy Lieberman Award Second on team in scoring in 2021-22 with 10.8 pts per game 24 points vs. Wash. State is highest mark at NC State Transferred to NC State ahead of 2021-22 after spending first year of career at Rutgers 2021 Second Team All-Big Ten and Big Ten All-Freshman Three-point percentage (45.5) ranked seventh nationally in 2020-21
JADA BOYD  JAY-duh  Senior • Forward • 6-2  Petersburg, Va.  Appomattox Regional School	PPG         RPG         APG         BPG           9.4         4.8         0.9         0.7           FG%         3FG%         FT%         MPG           .461         .417         .943         21.5	Second 20+ point night of career with team-leading 20 vs. BC Also led team in games vs. Quinnipiac (14), Charlotte (15) and UVA (13) to rank second on team in scoring Balanced night vs. Vandy with 12 points to go with season highs in rebounds (7) and assists (4) Scored six points in Dec. 29 game against Duke after missing four straight games due to injury Returned to starting lineup at Syracuse and tied season high in rebs 12 points and three offensive boards at Iowa 2021-22 All-ACC Tournament First Team Averaged 7.6 points, 4.4 rebs, 59.5 percent shooting last year 2020-21 ACC Sixth Player of Year and Mercado Region All-NCAA Tournament Team as sophomore that year Posted career-high 26 points against Georgia Tech on Dec. 31, 2020 2019-20 All-ACC
AZIAHA JAMES  uh-ZEYE (hhymas with eye)-uh Sophomore • Guard • 5-9 Virginia Beach, Va. Princess Anne	PPG         RPG         APG         SPG           5.7         2.3         2.0         0.9           EG%         3FG%         FT%         MPG           .402         .385         .526         15.2	Career-high 19 pts vs. Mount St. Mary's, shooting 6-of-7 Matched scoring number vs. Davidson, hitting career-high five threes for most by member of team this year Six games dishing out 3+ assists this season, most recently career-high seven at FSU which ties for most by member of team this year Scored 11 points vs. Duke for first career ACC games in double figures 2021-22 AII-ACC Freshman Team Averaged 4.2 pts in 9.5 minutes per game as rookie to rank eighth among ACC freshmen following 2021-22 Double figures in scoring on Dec. 5, 2021 with season-high 11 pts Matched number a week later with 11 points against Mount St. Mary's NCAA Tournament debut in 2022 first-round win vs. Longwood and scored six , including a fake-out layup featured on SportsCenter
JAKTA BROWN-TURNER  Juh-KEY-uh Senior • Wing • 6-0 Oxon Hill, Md. Bishop McNamara	PPG         RPG         APG         SPG           9.3         3.9         2.1         0.8           FG%         3FG%         FT%         MPG           .377         .311         .784         26.5	Reached 1,000 career points on Nov. 13, 2022 Hit double figures nine times this year with season-high 18 against Vanderbilt Notched 10+ points in first two ACC games and led team with 14 at UNC Season-high six assists vs. Commodores Preseason All-ACC list and watch list for Drysdale Award 2021-22 All-ACC Tournament Second Team Averaged 9.8 points, 4.6 rebounds and 2.1 assists last year Season-high 20 points in Pack's 2022 Elite Eight game vs. UConn, draining three to send game to second 0T 10+ points in 16 games and 3+ assists in 11 games in 2021-22 2020-21 AP All-American (Honorable Mention) 2020-21 Consensus First Team All-ACC Ended sophomore year ranked 16th in ACC in scoring (13.5), seventh in field-goal percentage (.442) 2019-20 All-ACC Freshman Team
MADISON HAYES Junior • Guard • 6-0 Chattanooga, Tenn. Mississippi State / East Hamilton	PPG         RPG         APG         BPG           7.8         3.8         1.0         0.9           FG%         3FG%         FT%         MPG           .456         .362         .735         24.5	Made first Wolfpack start in season opener and started all 18 games this year Career-high 20 points and four threes in ACC opener Tied for team lead in scoring vs. Charlotte with 15 as she shot 6-of-7, 3-of-4 from three 11 pts and 10 rebs vs. Mount St. Mary's in first career double-double Four-game streak with 10+ points that was book ended by 11 points vs. Elon and 10 at UConn Additional five games with 9+ points, most recently hitting that vs. Virginia Blocked career-high seven shots vs. Cavaliers Transferred to NC State ahead of 2021-22 campaign after spending first year of career at Mississippi State Played 26 games last year and averaged 2.3 points and 2.9 rebounds 2021 SEC All-Freshman Team after averaging 4.7 points and 4.7 rebounds 2020 McDonald's All-American
SANIYA RIVERS suh-NEVE (rhymes with eye)-uh Sophomore • Guard • G-1 Wilmington, N.C. South Carolina / Ashley	PPG         RPG         APG         SPG           8.4         5.0         2.6         1.9           FG%         3FG%         FT%         MPG           .488         .229         .528         26.0	Transferred to NC State ahead of 2022-23 campaign after spending first year of career at South Carolina Team leader in steals and blocks and second on squad in assists per game Eight steals against BC marked career high and most for member of Pack since 1998 Career-high 22 points, shooting 9-of-11 and 3-of-4 from distance in win at Iowa First start vs. Davidson and dished out five assists 17 points vs. Duke and 12 points at FSU for double-figure conference nights Averaged 8.0 pts, 4.0 rebs, 90% shooting in Cancun Challenge wins Career-high nine rebounds in ACC opener No. 6 impact transfer in nation by ESPN Entered year on ACC Newcomer Watch List Won 2022 national title with Gamecocks 2021 Gatorade National Player of Year and 2021 McDonald's All-American
JESSICA TIMMONS Sophomore · Guard · 5-8 Charlotte, N.C. North Mecklenburg	PPG         RPG         APG         SPG           3.1         1.2         0.9         0.2           FG%         3FG%         FT%         MPG           .463         .429         .667         9.6	Played in all 18 games in 2022-23 Career-high 10 points in season opener, with all coming in fourth quarter during which she shot 4-of-5 Set new career high in rebounds with six against Davidson Scored first ACC points of season at Florida State, with her nine marking most she's scored in league game in her career Career-high three assists with just one turnover vs. Mount St. Mary's Played in 20 games in 2021-22 and averaged 2.7 points in 7.5 minutes per outing Scored last season-high nine points against Saint Mary's on Dec. 12, 2021, hitting three shots in 15 minutes off the bench in that game Tallied seven points with 7-of-10 mark from the charity stripe in NC State debut against Wofford on Nov. 12, 2021 Made NCAA Tournament debut in Pack's 2022 first-round win over Longwood



41

CAMILLE HOBBY
Senior • Center • 6-3
Jacksonville, Fla.
Nease

 PPG
 RPG
 APG
 SPG

 9.2
 4.7
 0.7
 0.6

 FGW
 3FGW
 FTW
 MPG

 .511
 .200
 .857
 22.1

Started all 18 games of year ... Season-high 16 points vs. Elon was second-highest scoring production of career ... Scored 10+ points in four-straight outings at Iowa, at Georgia, vs. USF and vs. Davidson ... 12 points at Syracuse, first time this season as scoring leader ... Scored eight of 13 points at UNC in the second half ... Solid Cancun Challenge with 10 points vs. Vandy and near double-double (8 pts, 9 rebs) vs. WVU ... Also had 10 points in season opener (first home game of career earning starting nod) ... Averaged 5.1 pts and 2.6 rebs in 12.2 minutes per game that year ... Tied for team lead in scoring at Pitt on Dec. 10, 2021 with 15 pts ... First career start in Jan. 28, 2021 game at VT with team-leading and career-high 19 pts and nine rebs ... Played all 79 games since start of 2020-21 season