

2022-23 @CANESHOOPS GAME NOTES

Miami Athletics Communications • 5821 San Amaro Drive • Coral Gables, FL 33146 • MiamiHurricanes.com Director of Communications: Alex Schwartz • Email: alexschwartz@miami.edu • Phone: 609-802-3674/305-284-3249 Twitter: @CanesHoops | Instagram: @CanesHoops | Facebook: /CanesHoops

"BABY FOOD"

Norchad Omier, Purdue's Zach Edey and Syracuse's Jesse Edwards are the only three (3) DI players averaging at least 13.5 ppg and 10.0 rpg on 60% field-goal shooting in 2022-23.

Four (4) coaches own at least 150 wins at three-plus DI schools: 4 Jim Larrañaga, John Calipari, Lefty Driesell and Cliff Ellis.

ONE OF A KIND

Isaiah Wong is the only Power Six (6) player averaging at least 16.0 ppg, 4.5 rpg, 3.0 apg and 1.5 spg this season. 6

CLOSE CONTESTS

The last four Miami/Duke games have been decided by just 10 10 points, with the Blue Devils posting a 297-295 total margin.

TERRIFIC IN TRANSITION

Miami posted an 11-0 margin in fast-break points on 1/21/23 11 at Duke, one of five games this season it has allowed zero.

WINNING AT WATSCO

Miami, Duke, Iowa State, Providence and UCLA are the only five DI teams with 12-plus home victories and no such losses.

Jim Larrañaga is the only coach in NCAA history with 100-plus 100 conference wins in three DI leagues and/or at three DI schools.

SIGNIFICANT STRIDES

After going 43-69 (.384) in ACC play from 2004-11, Miami is 114-100 (.533) in Jim Larrañaga's 12 seasons, good for the fifth-most ACC wins of any team in the league over that span.

WINNING WAYS

Sporting a 714-480 career record, Jim Larrañaga is ninth in victories among active DI coaches and No. 33 all-time (min. 714 victories among active bi coaciles and 1.5. coaciles and 1.5.

2022-23 SCHEDULE

OCT. 30 [RV/RV] IUP (EXHIB.) W, 89-55 (ACCNX) NOV. 7 [RV/RV] LAFAYETTE W, 67-54 (ACCNX) NOV. 10 [RV/RV] LAFAYETTE W, 67-54 (ACCNX) NOV. 15 [RV/RV] FLORIDA A&M W, 78-65 (ACCNX) Nov. 19 [RV/RV] vs. Providence^ W, 74-64 (ESPNews) Nov. 20 [RV/RV] vs. Maryland^ L, 88-70 (ESPN) Nov. 23 [RV/RV] ST. FRANCIS BROOKLYN W, 79-56 (ACCN) Nov. 27 [RV/RV] RUTGERS+ W, 66-64 (ESPNU) Nov. 27 [RV/RV] RUTGERS+ W, 68-61 (ESPNU) Dec. 4 [RV/RV] RUTGERS+ W, 68-61 (ESPNU) Dec. 4 [RV/RV] NC STATE* W, 80-53 (ACCN) DEC. 10 [RV/RV] NC STATE* W, 80-73 (RSN) DEC. 10 [RV/RV] NC STATE* W, 80-73 (RSN) DEC. 20 [22/22] #6/6 VIRGINIA* W, 66-64 (ACCN) DEC. 20 [22/22] #6/6 VIRGINIA* W, 66-64 (ACCN) Jan. 4 [12/12] at Georgia Tech* L, 76-70 (RSN) Jan. 11 [16/15] BOSTON COLLEGE* W, 88-72 (ESPNU) Jan. 24 [20/19] at Florida State* W
NOV. 11 [RV/RV] UNC GREENSBORO W, 79-65 (ACCNX) NOV. 15 [RV/RV] FLORIDA A&M W, 87-61 (ACCNX) Nov. 19 [RV/RV] vs. Providence^ W, 74-64 (ESPNews) Nov. 20 [RV/RV] vs. Maryland^ L, 88-70 (ESPN) NOV. 23 [RV/RV] ST. FRANCIS BROOKLYN W, 79-65 (ACCN) Nov. 27 [RV/RV] at UCF W, 66-64 (ESPNU) NOV. 30 [RV/RV] RUTGERS+ W, 68-61 (ESPNU) Dec. 4 [RV/RV] at Louisville* W, 80-53 (ACCN) DEC. 7 [RV/RV] CORNELL W, 107-105 (RSN) DEC. 10 [RV/RV] NC STATE* W, 80-73 (RSN) DEC. 17 [25/25] ST. FRANCIS (PA) W, 91-76 (RSN) DEC. 20 [22/22] #6/6 VIRGINIA* W, 66-64 (ACCN) Dec. 30 [14/16] At Notre Dame* W, 76-65 (ACCN) Jan. 4 [12/12] at Georgia Tech* L, 76-70 (RSN) Jan. 11 [16/15] BOSTON COLLEGE* W, 88-72 (ESPNU) Jan. 21 [17/16] SYRACUSE* W, 82-78 (ACCN) Jan. 24 [20/19] at Florida State* L, 68-66 (ESPNU) Jan. 28 [20/19] at Florida State*
NOV. 15 [RV/RV] FLORIDA A&M W, 87-61 (ACCNX) Nov. 19 [RV/RV] vs. Providence^ W, 74-64 (ESPNews) Nov. 20 [RV/RV] vs. Maryland^ L, 88-70 (ESPN) NOV. 23 [RV/RV] ST. FRANCIS BROOKLYN W, 79-56 (ACCN) Nov. 27 [RV/RV] at UCF W, 66-64 (ESPNU) NOV. 30 [RV/RV] RUTGERS+ W, 60-64 (ESPNU) Dec. 4 [RV/RV] at Louisville* W, 80-53 (ACCN) DEC. 7 [RV/RV] CORNELL W, 107-105 (RSN) DEC. 10 [RV/RV] NC STATE* W, 80-73 (RSN) DEC. 17 [25/25] ST. FRANCIS (PA) W, 91-76 (RSN) DEC. 20 [22/22] #6/6 VIRGINIA* W, 66-64 (ACCN) DEC. 28 [14/16] VERMONT canceled (ACCN) Dec. 30 [14/16] At Notre Dame* W, 76-65 (ACCN) Jan. 4 [12/12] at Georgia Tech* L, 76-70 (RSN) JAN. 11 [16/15] BOSTON COLLEGE* W, 88-72 (ESPNU) Jan. 21 [17/16] SYRACUSE* L, 83-81 (OT) (RSN) Jan. 24 [20/19] at Florida State* L, 68-66 (ESPN) Jan. 28 [20/19] at Pittsburgh*
Nov. 19
Nov. 20
NOV. 23
Nov. 27
NOV. 30 [RV/RV] RUTGERS+ W, 68-61 (ESPNU) Dec. 4 [RV/RV] at Louisville* W, 80-53 (ACCN) DEC. 7 [RV/RV] CORNELL W, 107-105 (RSN) DEC. 10 [RV/RV] NC STATE* W, 80-73 (RSN) DEC. 17 [25/25] ST. FRANCIS (PA) W, 91-76 (RSN) DEC. 20 [22/22] #6/6 VIRGINIA* W, 66-64 (ACCN) Dec. 30 [14/16] at Notre Dame* W, 76-65 (ACCN) Jan. 4 [12/12] at Georgia Tech* L, 76-70 (RSN) Jan. 14 [16/15] BOSTON COLLEGE* W, 88-72 (ESPNU) Jan. 14 [16/15] at RV/ NC State* L, 83-81 (OT) (RSN) JAN. 16 [17/16] SYRACUSE* W, 82-78 (ACCN) Jan. 21 [17/16] at RV/RV Duke* L, 68-66 (ESPNU) Jan. 28 [20/19] at Florida State* W, 86-63 (ESPNU) JAN. 31 [23/21] VIRGINIA TECH* W, 92-83 (ESPNU) Feb. 4 [23/21] at #20/19 Clemson* T p.m. (ESPN) FEB. 6 [19/20] LOUISVILLE* T p.m. (ACCN) Feb. 13 at North Carolina* T p.m. (ESPN)
Dec. 4 [RV/RV] at Louisville* W, 80-53 (ACCN) DEC. 7 [RV/RV] CORNELL W, 107-105 (RSN) DEC. 10 [RV/RV] NC STATE* W, 80-73 (RSN) DEC. 17 [25/25] ST. FRANCIS (PA) W, 91-76 (RSN) DEC. 20 [22/22] #6/6 VIRGINIA* W, 66-64 (ACCN) DEC. 28 [14/16] VERMONT canceled (ACCN) Dec. 30 [14/16] at Notre Dame* W, 76-65 (ACCN) Jan. 4 [12/12] at Georgia Tech* L, 76-70 (RSN) JAN. 11 [16/15] BOSTON COLLEGE* W, 88-72 (ESPNU) Jan. 14 [16/15] at RV/ NC State* L, 83-81 (OT) (RSN) JAN. 16 [17/16] SYRACUSE* W, 82-78 (ACCN) Jan. 21 [17/16] at RV/RV Duke* L, 68-66 (ESPNU) Jan. 28 [20/19] at Florida State* W, 86-63 (ESPNU) Jan. 28 [20/19] at Pittsburgh* L, 71-68 (ESPNU) JAN. 31 [23/21] VIRGINIA TECH* W, 92-83 (ESPNU) Feb. 4 [23/21] at #20/19 Clemson* FEB. 6 [19/20] RV/#24 DUKE* 7 p.m. (ESPN) FEB. 11 [19/20] LOUISVILLE* 7 p.m. (ACCN) Feb. 13 at North Carolina* 7 p.m. (ESPN)
DEC. 7 [RV/RV] CORNELL W, 107-105 (RSN) DEC. 10 [RV/RV] NC STATE* W, 80-73 (RSN) DEC. 17 [25/25] ST. FRANCIS (PA) W, 91-76 (RSN) DEC. 20 [22/22] #6/6 VIRGINIA* W, 66-64 (ACCN) DEC. 28 [14/16] VERMONT canceled (ACCN) Dec. 30 [14/16] at Notre Dame* W, 76-65 (ACCN) Jan. 4 [12/12] at Georgia Tech* L, 76-70 (RSN) JAN. 11 [16/15] BOSTON COLLEGE* W, 88-72 (ESPNU) Jan. 14 [16/15] at RV/ NC State* L, 83-81 (OT) (RSN) JAN. 16 [17/16] SYRACUSE* W, 82-78 (ACCN) Jan. 21 [17/16] at RV/RV Duke* L, 68-66 (ESPNU) Jan. 24 [20/19] at Florida State* W, 86-63 (ESPNU) JAN. 31 [23/21] VIRGINIA TECH* W, 92-83 (ESPNU) Feb. 4 [23/21] at #20/19 Clemson* V, 78-74 (ACCN) FEB. 6 [19/20] LOUISVILLE* 7 p.m. (ESPN) Feb. 13 at North Carolina* 7 p.m. (ESPN)
DEC. 10 RV/RV] NC STATE* W, 80-73 (RSN) DEC. 17 [25/25] ST. FRANCIS (PA) W, 91-76 (RSN) DEC. 20 [22/22] #6/6 VIRGINIA* W, 66-64 (ACCN) Dec. 28 [14/16] VERMONT canceled (ACCN) Dec. 30 [14/16] at Notre Dame* W, 76-65 (ACCN) Jan. 4 [12/12] at Georgia Tech* L, 76-70 (RSN) JAN. 11 [16/15] BOSTON COLLEGE* W, 88-72 (ESPNU) Jan. 14 [16/15] at RV/ NC State* L, 83-81 (OT) (RSN) JAN. 16 [17/16] SYRACUSE* W, 82-78 (ACCN) Jan. 21 [17/16] at RV/RV Duke* L, 68-66 (ESPNU) Jan. 22 [20/19] at Florida State* W, 86-63 (ESPNU) JAN. 31 [23/21] VIRGINIA TECH* W, 92-83 (ESPNU) Feb. 4 [23/21] at #20/19 Clemson* Y p.m. (ESPN) FEB. 6 [19/20] LOUISVILLE* 7 p.m. (ESPN) Feb. 13 at North Carolina* 7 p.m. (ESPN)
DEC. 17 [25/25] ST. FRANCIS (PA) W, 91-76 (RSN) DEC. 20 [22/22] #6/6 VIRGINIA* W, 66-64 (ACCN) DEC. 28 [14/16] VERMONT canceled (ACCN) Dec. 30 [14/16] at Notre Dame* W, 76-65 (ACCN) Jan. 4 [12/12] at Georgia Tech* L, 76-70 (RSN) JAN. 11 [16/15] BOSTON COLLEGE* W, 88-72 (ESPNU) Jan. 14 [16/15] at RV/ NC State* L, 83-81 (OT) (RSN) JAN. 16 [17/16] SYRACUSE* W, 82-78 (ACCN) Jan. 21 [17/16] at RV/RV Duke* L, 68-66 (ESPNU) Jan. 28 [20/19] at Florida State* W, 86-63 (ESPNU) JAN. 31 [23/21] VIRGINIA TECH* W, 92-83 (ESPNU) Feb. 4 [23/21] at #20/19 Clemson* W, 78-74 (ACCN) FEB. 6 [19/20] LOUISVILLE* 7 p.m. (ESPN) Feb. 11 [19/20] LOUISVILLE* 7 p.m. (ACCN) Feb. 13 at North Carolina* 7 p.m. (ESPN)
DEC. 20 [22/22] #6/6 VIRGINIA* W, 66-64 (ACCN) DEC. 28 [14/16] VERMONT canceled (ACCN) Dec. 30 [14/16] at Notre Dame* W, 76-65 (ACCN) Jan. 4 [12/12] at Georgia Tech* L, 76-70 (RSN) JAN. 11 [16/15] BOSTON COLLEGE* W, 88-72 (ESPNU) Jan. 14 [16/15] at RV/ NC State* L, 83-81 (OT) (RSN) JAN. 16 [17/16] SYRACUSE* W, 82-78 (ACCN) Jan. 21 [17/16] at RV/RV Duke* L, 68-66 (ESPNU) Jan. 24 [20/19] at Florida State* W, 86-63 (ESPNU) Jan. 28 [20/19] at Pittsburgh* L, 71-68 (ESPNU) JAN. 31 [23/21] VIRGINIA TECH* W, 92-83 (ESPNU) Feb. 4 [23/21] at #20/19 Clemson* W, 78-74 (ACCN) FEB. 6 [19/20] RV/#24 DUKE* 7 p.m. (ESPN) Feb. 11 [19/20] LOUISVILLE* 7 p.m. (ACCN) Feb. 13 at North Carolina* 7 p.m. (ESPN)
DEC. 28 [14/16] VERMONT canceled (ACCN) Dec. 30 [14/16] at Notre Dame* W, 76-65 (ACCN) Jan. 4 [12/12] at Georgia Tech* L, 76-70 (RSN) JAN. 11 [16/15] BOSTON COLLEGE* W, 88-72 (ESPNU) Jan. 14 [16/15] at RV/ NC State* L, 83-81 (OT) (RSN) JAN. 16 [17/16] SYRACUSE* W, 82-78 (ACCN) Jan. 21 [17/16] at RV/RV Duke* L, 68-66 (ESPNU) Jan. 24 [20/19] at Florida State* W, 86-63 (ESPNU) Jan. 28 [20/19] at Pittsburgh* L, 71-68 (ESPNU) JAN. 31 [23/21] VIRGINIA TECH* W, 92-83 (ESPNU) Feb. 4 [23/21] at #20/19 Clemson* V, 78-74 (ACCN) FEB. 6 [19/20] LOUISVILLE* 7 p.m. (ESPN) Feb. 11 [19/20] LOUISVILLE* 7 p.m. (ACCN) Feb. 13 at North Carolina* 7 p.m. (ESPN)
Dec. 30 [14/16] at Notre Dame* W, 76-65 (ACCN) Jan. 4 [12/12] at Georgia Tech* L, 76-70 (RSN) JAN. 11 [16/15] BOSTON COLLEGE* W, 88-72 (ESPNU) Jan. 14 [16/15] at RV/ NC State* L, 83-81 (OT) (RSN) JAN. 16 [17/16] SYRACUSE* W, 82-78 (ACCN) Jan. 21 [17/16] at RV/RV Duke* L, 68-66 (ESPNU) Jan. 24 [20/19] at Florida State* W, 86-63 (ESPNU) Jan. 28 [20/19] at Pittsburgh* L, 71-68 (ESPNU) JAN. 31 [23/21] VIRGINIA TECH* W, 92-83 (ESPNU) Feb. 4 [23/21] at #20/19 Clemson* FEB. 6 [19/20] RV/#24 DUKE* 7 p.m. (ESPN) FEB. 11 [19/20] LOUISVILLE* 7 p.m. (ACCN) Feb. 13 at North Carolina* 7 p.m. (ESPN)
Jan. 4 [12/12] at Georgia Tech* L, 76-70 (RSN) JAN. 11 [16/15] BOSTON COLLEGE* W, 88-72 (ESPNU) Jan. 14 [16/15] at RV/ NC State* L, 83-81 (OT) (RSN) JAN. 16 [17/16] SYRACUSE* W, 82-78 (ACCN) Jan. 21 [17/16] at RV/RV Duke* L, 68-66 (ESPN) Jan. 22 [20/19] at Florida State* W, 86-63 (ESPNU) Jan. 28 [20/19] at Pittsburgh* L, 71-68 (ESPNU) JAN. 31 [23/21] VIRGINIA TECH* W, 92-83 (ESPNU) Feb. 4 [23/21] at #20/19 Clemson* FEB. 6 [19/20] RV/#24 DUKE* 7 p.m. (ESPN) FEB. 11 [19/20] LOUISVILLE* 7 p.m. (ACCN) Feb. 13 at North Carolina* 7 p.m. (ESPN)
JAN. 11 [16/15] BOSTON COLLEGE* W, 88-72 (ESPNU) Jan. 14 [16/15] at RV/ NC State* L, 83-81 (OT) (RSN) JAN. 16 [17/16] SYRACUSE* W, 82-78 (ACCN) Jan. 21 [17/16] at RV/RV Duke* L, 68-66 (ESPN) Jan. 24 [20/19] at Florida State* W, 86-63 (ESPNU) Jan. 28 [20/19] at Pittsburgh* L, 71-68 (ESPNU) JAN. 31 [23/21] VIRGINIA TECH* W, 92-83 (ESPNU) Feb. 4 [23/21] at #20/19 Clemson* W, 78-74 (ACCN) FEB. 6 [19/20] RV/#24 DUKE* 7 p.m. (ESPN) Feb. 11 [19/20] LOUISVILLE* 7 p.m. (ACCN) Feb. 13 at North Carolina* 7 p.m. (ESPN)
Jan. 14 [16/15] at RV/ NC State* L, 83-81 (OT) (RSN) JAN. 16 [17/16] SYRACUSE* W, 82-78 (ACCN) Jan. 21 [17/16] at RV/RV Duke* L, 68-66 (ESPN) Jan. 24 [20/19] at Florida State* W, 86-63 (ESPNU) Jan. 28 [20/19] at Pittsburgh* L, 71-68 (ESPNU) JAN. 31 [23/21] VIRGINIA TECH* W, 92-83 (ESPNU) Feb. 4 [23/21] at #20/19 Clemson* W, 78-74 (ACCN) FEB. 6 [19/20] RV/#24 DUKE* 7 p.m. (ESPN) Feb. 11 [19/20] LOUISVILLE* 7 p.m. (ACCN) Feb. 13 at North Carolina* 7 p.m. (ESPN)
JAN. 16 [17/16] SYRACUSE* W, 82-78 (ACCN) Jan. 21 [17/16] at RV/RV Duke* L, 68-66 (ESPN) Jan. 24 [20/19] at Florida State* W, 86-63 (ESPNU) Jan. 28 [20/19] at Pittsburgh* L, 71-68 (ESPNU) JAN. 31 [23/21] VIRGINIA TECH* W, 92-83 (ESPNU) Feb. 4 [23/21] at #20/19 Clemson* W, 78-74 (ACCN) FEB. 6 [19/20] RV/#24 DUKE* 7 p.m. (ESPN) Feb. 11 [19/20] LOUISVILLE* 7 p.m. (ACCN) Feb. 13 at North Carolina* 7 p.m. (ESPN)
Jan. 21 [17/16] at RV/RV Duke* L, 68-66 (ESPN) Jan. 24 [20/19] at Florida State* W, 86-63 (ESPNU) Jan. 28 [20/19] at Pittsburgh* L, 71-68 (ESPNU) JAN. 31 [23/21] VIRGINIA TECH* W, 92-83 (ESPNU) Feb. 4 [23/21] at #20/19 Clemson* W, 78-74 (ACCN) FEB. 6 [19/20] RV/#24 DUKE* 7 p.m. (ESPN) Feb. 11 [19/20] LOUISVILLE* 7 p.m. (ACCN) Feb. 13 at North Carolina* 7 p.m. (ESPN)
Jan. 24 [20/19] at Florida State* W, 86-63 (ESPNU) Jan. 28 [20/19] at Pittsburgh* L, 71-68 (ESPNU) JAN. 31 [23/21] VIRGINIA TECH* W, 92-83 (ESPNU) Feb. 4 [23/21] at #20/19 Clemson* W, 78-74 (ACCN) FEB. 6 [19/20] RV/#24 DUKE* 7 p.m. (ESPN) FEB. 11 [19/20] LOUISVILLE* 7 p.m. (ACCN) Feb. 13 at North Carolina* 7 p.m. (ESPN)
Jan. 28 [20/19] at Pittsburgh* L, 71-68 (ESPNU) JAN. 31 [23/21] VIRGINIA TECH* W, 92-83 (ESPNU) Feb. 4 [23/21] at #20/19 Clemson* W, 78-74 (ACCN) FEB. 6 [19/20] RV/#24 DUKE* 7 p.m. (ESPN) FEB. 11 [19/20] LOUISVILLE* 7 p.m. (ACCN) Feb. 13 at North Carolina* 7 p.m. (ESPN)
JAN. 31 [23/21] VIRGINIA TECH* W, 92-83 (ESPNU) Feb. 4 [23/21] at #20/19 Clemson* W, 78-74 (ACCN) FEB. 6 [19/20] RV/#24 DUKE* 7 p.m. (ESPN) FEB. 11 [19/20] LOUISVILLE* 7 p.m. (ACCN) Feb. 13 at North Carolina* 7 p.m. (ESPN)
Feb. 4 [23/21] at #20/19 Clemson* W, 78-74 (ACCN) FEB. 6 [19/20] RV/#24 DUKE* 7 p.m. (ESPN) FEB. 11 [19/20] LOUISVILLE* 7 p.m. (ACCN) Feb. 13 at North Carolina* 7 p.m. (ESPN)
FEB. 6 [19/20] RV/#24 DUKE* 7 p.m. (ESPN) FEB. 11 [19/20] LOUISVILLE* 7 p.m. (ACCN) Feb. 13 at North Carolina* 7 p.m. (ESPN)
FEB. 11 [19/20] LOUISVILLE* 7 p.m. (ACCN) Feb. 13 at North Carolina* 7 p.m. (ESPN)
Feb. 13 at North Carolina* 7 p.m. (ESPN)
,
FEB. 18 WAKE FOREST^ 2 p.m. (RSN)
E 04
Feb. 21 at Virginia Tech* 7 p.m. (ESPN/2/U/ACCN)
FEB. 25 FLORIDA STATE* 2/4 p.m. (ESPN/2)
MARCH 4 PITTSBURGH* 6 p.m. (ACCN)
March 7-11 ACC Tournament (Greensboro, N.C.) TBD (TBD)

BOLD CAPS - home game, played at the Watsco Center in Coral Gables, Fla.

ACC game
Naismith Basketball Hall of Fame Tip-Off Tournament (Uncasville, Conn.)

+ - ACC/Big Ten Challenge (Coral Gables, Fla.)
[XX/XX] - Miami ranking
All times Eastern and subject to change

GAME 24 | Feb. 6, 2023 • 7 P.M. et • Coral Gables, Fla.



#19/20 MIAMI HURRICANES (18-5, 9-4 ACC)

Head Coach: Jim Larrañaga (Providence, 1971)

Record at UM: 244-146 (12th season), Career Record: 714-480 (39th season)



RV/#24 DUKE BLUE DEVILS (17-6, 8-4 ACC)

Head Coach: Jon Scheyer (Duke, 2010)

Record at DU: 17-6 (first season), Career Record: 17-6 (first season)

All-Time: 9-24 (8-24 since rebirth) | Home: 6-9 | Away: 3-12 | Neutral: 0-3 | Coach L: 7-10 (7-9 at UM) Streak: Lost 2 | Last Meeting: 68-66 road loss (Jan. 21, 2023) | First Meeting: 71-69 home win (Dec. 21, 1962)

BROADCAST INFORMATION

ESPN • Play-by-Play: Dan Shulman • Color: Fran Fraschilla • Reporter: Andraya Carter | es.pn/3WZEs7j FM 104.3 WSFS • Joe Zagacki • Danny Rabinowitz • audacy.com/stations/wqamam3 | Sirius XM 84 AM 1210 WNMA • Broderick Zerpa • Jose Martinez | oasis1210am.com

NEWS & NOTES

DEFEATING DUKE (MORE ON PAGES 5 & 9)

Miami is 7-9 (7-8 ACC, 4-3 home) against Duke under Jim Larrañaga, while before that, it was 2-15 (1-9 ACC, 2-6 home). Since Coach L's arrival in 2011-12, Miami and North Carolina are the only teams with seven-plus wins over Duke. Miami is one of four teams with at least three double-digit wins over Duke during that span, one of three with multiple 15-point victories and one of two—Louisville is 5-5—within a game of .500 versus Duke in ACC play. Duke's largest loss of the last 14 years was at Miami, 90-63, on 1/23/13 in the third-largest defeat ever by an AP No. 1 team.

STELLAR SUCCESS. SLIM SETBACKS

Miami and Duke are tied for the best ACC records over their last 34 conference games at 24-10 (.706). Nine of the Hurricanes' losses are by six or fewer, including eight within four, seven within three, five within two and three by one.

With a 74-64 victory over Providence, his alma mater, on 11/19/22 in Uncasville, Conn., Jim Larrañaga earned the 700th win in his 39-year head coaching career. He is the 53rd NCAA coach, at any level, to reach 700, including just the 35th with Division I experience and the 34th with at least five years at the DI level. Larrañaga is only the eighth person with ACC head coaching experience to reach that mark. The other seven are Mike Krzyzewski, Jim Boeheim, Roy Williams, Dean Smith, Cliff Ellis, Lefty Driesell and Rick Barnes. Of those, Krzyzewski, Williams and Smith—three of the seven winningest DI coaches of all-time—are the only other three to do so while in the ACC.

Jim Larrañaga, a 2023 Naimisth HOF first-time nominee and a UM Sports HOF 2023 inductee, is Miami's all-time leader with 244 victories. His seven 20-win seasons are the most by a Miami coach and over a third of the program's total (19). Coach L has led The U to all four of its 25-win years, five of its 11 NCAA Tournament bids, seven of its 11 wins in the NCAA field, three of its four Sweet 16 trips, its lone Elite Eight berth and a sweep of the 2013 ACC titles.

SENSATIONAL 2021-22 SEASON

After making the Elite Eight for the first time last year, the Hurricanes placed co-No. 16 in the Coaches Poll. It marked the fourth-highest such finish in program history, trailing just 2015-16 (No. 8), 2012-12 (No. 10) and 1998-99 (co-No. 12). Miami ended the year at 26-11, good for its third-most wins ever, behind only 2012-13 (29-7) and 2015-16 (27-8).

The Blue Devils, currently 17-6 (8-4), are led by freshman center Kyle Filipowski's 15.7 points and 9.3 rebounds per game. Duke placed second in the ACC preseason poll after going 32-7 (16-4) and making the Final Four last year.

PROJECTED STARTERS

ISAIAH WONG 4Yr Jr. | G | 6-4 | 184 Piscataway, N.J. 2022-23: 16.2 ppg, 4.5 rpg, 3.5 apg

JORDAN MILLER

5Yr Sr. | G | 6-7 | 195 Middleburg, Va. 2022-23: 14.8 ppg, 5.7 rpg, 2.5 apg

NORCHAD OMIER 3Yr So. | F | 6-7 | 248 Bluefields, Nicaragua 2022-23: 13.7 ppg, 10.1 rpg, 1.2 apg

NIJEL PACK 3Yr So. | G | 6-0 | 184 Indianapolis, Ind. 2022-23: 12.5 ppg, 2.5 rpg, 2.5 apg

WOOGA POPLAR 2Yr So. | G | 6-5 | 192 Philadelphia, Pa. 2022-23: 7.5 ppg, 3.0 rpg, 1.3 apg



CAREER HIGHS NOTES Pts: 36 Stl: 5 Reb: 12 Blk: 3 Ast: 8 Min: 42

Scored 10+ in 63 of last 76 games (15+ 45x, 20+ 23x); Wooden Award Late Season Top 20 List CAREER HIGHS NOTES Pts: 30



Reb: 15 Ast: 7 **CAREER HIGHS** Pts: 35

Scored 10+ in last 17 Stl: 7 games; One of six in Blk: 3 Power Six (Ione in ACC) Min: 48 w/ 14.5p, 5.5r, 2.0a, 1.0s NOTES

CAREER HIGHS

Stl: 5 Blk: 6 Reb: 26 Min: 40 Ast: 4

NCAA top 20 & ACC top four in d-d, rpg, orpg, or% & fg%; 2021-22 Sun Belt POY & DPOY NOTES



Pts: 35 Stl: 4 Reb: 8 Blk: 2 9 Ast: Min: 42 Shooting 47.9% (34/71) on 3Ps in last 10 games; 2021-22 First Team All-Big 12 & Big 12 MIP



CARFFR HIGHS Pts: 20 Stl: 6 Reb: 7 Blk: 2 Ast: 4 Min: 34 NOTES

Started all games this year (zero in 2021-22); Career-high 20 points versus St. Francis (PA)

NUMERICAL ROSTER

NO.	NAME	POS.	HT.	WT.	YR.	CL.	HOMETOWN / LAST SCHOOL
0	AJ Casey	F	6-9	213	1Yr	Fr.	Chicago, III. / Whitney Young
1	Anthony Walker	F	6-9	215	4Yr	Jr.	Baltimore, Md. / Brewster Academy (N.H.)
2	Isaiah Wong	G	6-4	184	4Yr	Jr.	Piscataway, N.J. / Monsignor Bonner (Pa.)
3	Christian Watson	G	6-7	209	1Yr.	Fr.	Lanham, Md. / St. John's College HS (D.C.)
4	Bensley Joseph	G	6-2	207	2Yr.	So.	Arlington, Mass. / Putnam Science Academy (Conn.)
5	Harlond Beverly	G	6-6	200	4Yr	Jr.	Detroit, Mich. / Montverde Academy (Fla.)
10	Filippos Gkogkos	G	6-4	200	4Yr	Jr.	Athens, Greece / International School of Bucharest (Romania)
11	Jordan Miller	G	6-7	195	5Yr	Sr.	Middleburg, Va. / George Mason / Loudoun Valley
12	Favour Aire	С	6-11	215	1Yr.	Fr.	Ekpoma, Nigeria / Bishop McNamara (Md.)
13	Jakai Robinson	G	6-5	208	2Yr	RFr.	Ossining, N.Y. / Rock Creek Christian Academy (Md.)
15	Norchad Omier	F	6-7	248	3Yr.	So.	Bluefields, Nicaragua / Arkansas State / Miami Prep (Fla.)
23	Danilo Jovanovich	F	6-8	219	1Yr.	Fr.	Milwaukee, Wis. / Whitnall
24	Nijel Pack	G	6-0	184	3Yr.	So.	Indianapolis, Ind. / Kansas State / Lawrence Central
32	Thomas Oosterbroek	F	6-8	215	2Yr	So.	Amsterdam, Netherlands / Brentwood School (Calif.)
55	Wooga Poplar	G	6-5	192	2Yr	So.	Philadelphia, Pa. / Math, Civics and Sciences Charter School

ALPHABETICAL ROSTER

NO.	NAME	POS.	HT.	WT.	YR.	CL.	HOMETOWN / LAST SCHOOL
12	Favour Aire	С	6-11	215	1Yr.	Fr.	Ekpoma, Nigeria / Bishop McNamara (Md.)
5	Harlond Beverly	G	6-6	200	4Yr	Jr.	Detroit, Mich. / Montverde Academy (Fla.)
0	AJ Casey	F	6-9	213	1Yr	Fr.	Chicago, III. / Whitney Young
10	Filippos Gkogkos	G	6-4	200	4Yr	Jr.	Athens, Greece / International School of Bucharest (Romania)
4	Bensley Joseph	G	6-2	207	2Yr.	So.	Arlington, Mass. / Putnam Science Academy (Conn.)
23	Danilo Jovanovich	F	6-8	219	1Yr.	Fr.	Milwaukee, Wis. / Whitnall
11	Jordan Miller	G	6-7	195	5Yr	Sr.	Middleburg, Va. / George Mason / Loudoun Valley
15	Norchad Omier	F	6-7	248	3Yr.	So.	Bluefields, Nicaragua / Arkansas State / Miami Prep (Fla.)
32	Thomas Oosterbroek	F	6-8	215	2Yr	So.	Amsterdam, Netherlands / Brentwood School (Calif.)
24	Nijel Pack	G	6-0	184	3Yr.	So.	Indianapolis, Ind. / Kansas State / Lawrence Central
55	Wooga Poplar	G	6-5	192	2Yr	So.	Philadelphia, Pa. / Math, Civics and Sciences Charter School
13	Jakai Robinson	G	6-5	208	2Yr	RFr.	Ossining, N.Y. / Rock Creek Christian Academy (Md.)
1	Anthony Walker	F	6-9	215	4Yr	Jr.	Baltimore, Md. / Brewster Academy (N.H.)
3	Christian Watson	G	6-7	209	1Yr.	Fr.	Lanham, Md. / St. John's College HS (D.C.)
2	Isaiah Wong	G	6-4	184	4Yr	Jr.	Piscataway, N.J. / Monsignor Bonner (Pa.)
24	Thomas Oosterbroek Nijel Pack Wooga Poplar Jakai Robinson Anthony Walker Christian Watson	G G F G	6-8 6-0 6-5 6-5 6-9 6-7	215 184 192 208 215 209	2Yr 3Yr. 2Yr 2Yr 4Yr 1Yr.	So. So. So. RFr. Jr. Fr.	Amsterdam, Netherlands / Brentwood School (Calif.) Indianapolis, Ind. / Kansas State / Lawrence Central Philadelphia, Pa. / Math, Civics and Sciences Charter Sc Ossining, N.Y. / Rock Creek Christian Academy (Md.) Baltimore, Md. / Brewster Academy (N.H.) Lanham, Md. / St. John's College HS (D.C.)

NOTE: "YR." indicates number of years as a college student and "CL." indicates athletic class without the 2020-21 season counting towards eligibility

COACHING STAFF

Head Coach: Jim Larrañaga (Providence '71, 12th season) Associate Head Coach: Bill Courtney (Bucknell '92, fourth season) Assistant Coach: DJ Irving (Boston University '14, second season) Assistant Coach: Kotie Kimble (Coastal Carolina '07, first season

Director of Basketball Operations: Jeff Dyer (Delaware '14, sixth season, second as DOBO)

Associate Director of Basketball Operations: Joe Gimbel (Temple '18, second season

Operations Specialist: Jimmy Polisi (Temple '20, first season)

Strength & Conditioning Coach: Preston Greene (Clemson '99, first season)

Athletic Trainer: Sam Johnson (Grand Valley State [Mich.] '14, second season)

Physical Therapist: Tommy Otley (Asbury [Ky.] '17, first season)

RETURNERS (9)

No. 1	Anthony Walker
No. 2	Isaiah Wong*
No. 5	Harlond Beverly
No. 4	Bensley Joseph
No. 10	Filippos Gkogkos
No. 11	Jordan Miller*
No. 13	Jakai Robinson
No. 32	Thomas Oosterbroek
No. 55	Wooga Poplar

^{*} returning starter

NEWCOMERS (6)

No. 0 AJ Casey Christian Watson No. 3 No. 12 Favour Aire No 15 Norchad Omier No. 23 Danilo Jovanovich

No. 24 Nijel Pack

FRESHMEN (5)

No. 0 AJ Casey No. 3 Christian Watson No. 12 Favour Aire No. 13 Jakai Robinson (RFr.) Danilo Jovanovich

SOPHOMORES (5)

Bensley Joseph Norchad Omier (3rd year) No 15 No. 24 Nijel Pack (3rd year) No. 32 Thomas Oosterbroek No. 55 Wooga Poplar

JUNIORS (4)

No. 1 Anthony Walker (4th year) Isaiah Wong (4th year) No. 2 No. 5 Harlond Beverly (4th year) Filippos Gkogkos (4th year)

SENIORS (1)

No. 11 Jordan Miller (5th year)

PRONUNCIATION GUIDE

Jim Larrañaga: Lare-Uh-NAY-Guh Joe Gimbel: GIMM-Bull Favour Aire: FAY-Vurr (like "Favor") EYE-Ray Filippos Gkogkos: Fill-EEP-Ose GO-Gose Danilo Jovanovich: DAHN-Ih-Low Yo-VAHN-Uh-Vich Norchad Omier: Oh-MEER Thomas Oosterbroek: OAST-Uhr-Brook Nijel Pack: NYE-Juhl (like "Nigel") Wooga Poplar: WUH-Guh POP-Lurr Jakai Robinson: Juh-KYE

BY LOCATION

MARYLAND (2) No. 1 Anthony Walker No. 3 Christian Watson NEW YORK (1) No. 13 Jakai Robinson

ILLINOIS (1) No. 0 AJ Casey

INDIANA (1) No. 24 Nijel Pack

MASSACHUSETTS (1)

MICHIGAN (1) No. 5 Harlond Beverly

NEW JERSEY (1) No. 2 Isaiah Wong

PENNYLVANIA (1) No. 55 Wooga Poplar

VIRGINIA (1) No. 11 Jordan Miller

WISCONSIN (1) No. 23 Danilo Jovanovich

INTERNATIONAL (4)
No. 10 Filippos Gkogkos (Greece)
No. 32 Thomas Oosterbroek (Netherlands)
No. 15 Norchad Omier (Nicaragua)
No. 12 Favour Aire (Nigeria)

PLAYER SPOTLIGHTS



#O AJ CASEY

1Yr Fr. • F • 6-9 • 213

Chicago, III.

	GP-GS	PPG	RPG	APG	MPG
2022-23	20-0	1.2	1.4	0.2	6.8
CAREER	20-0	1.2	1.4	0.2	6.8



#1 ANTHONY WALKER
4Yr Jr. • F • 6-9 • 215
Baltimore, Md.

	GP-GS	PPG	RPG	APG	MPG
2022-23	23-0	2.9	1.4	0.1	9.7
CAREER	111-18	5.2	2.7	0.5	15.6



#2 ISAIAH WONG 4Yr Jr. • G • 6-4 • 184 Piscataway, N.J.

	GP-GS	PPG	RPG	APG	MPG
2022-23	23-23	16.2	4.5	3.5	33.2
CAREER	118-98	13.9	4.1	2.1	30.8



#3 CHRISTIAN WATSON 1Yr Fr. • G • 6-7 • 209 Lanham, Md.

	GP-GS	PPG	RPG	APG	MPG
2022-23	9-0	1.9	0.6	0.1	3.6
CAREER	9-0	1.9	0.6	0.1	3.6



#4 BENSLEY JOSEPH 2Yr So. • G • 6-2 • 207 Arlington, Mass.

	GP-GS	PPG	RPG	APG	MPG
2022-23	23-1	5.3	2.2	2.3	21.7
CAREER	59-1	3.5	1.8	1.4	16.6



#5 HARLOND BEVERLY
4Yr Jr. • G • 6-6 • 200
Detroit, Mich.

	GP-GS	PPG	RPG	APG	MPG
2022-23	23-0	3.6	1.0	1.3	11.9
CAREER	77-20	5.7	2.4	2.2	19.1



#10 FILIPPOS GKOGKOS 4Yr Jr. • G • 6-4 • 200 Athens, Greece

	GP-GS	PPG	RPG	APG	MPG
2022-23	1-0	0.0	0.0	0.0	2.0
CAREER	18-0	0.0	0.3	0.0	1.6



#11 JORDAN MILLER 5Yr Sr. • G • 6-7 • 195 Middleburg, Va.

	GP-GS	PPG	RPG	APG	MPG
2022-23	23-23	14.8	5.7	2.5	34.1
CAREER	128-120	12.5	5.9	1.5	31.9



#12 FAVOUR AIRE 1Yr Fr. • C • 6-11 • 215 Ekpoma, Nigeria

	GP-GS	PPG	RPG	APG	MPG
2022-23	11-0	0.8	0.7	0.0	3.1
CAREER	11-0	0.8	0.7	0.0	3.1



#13 JAKAI ROBINSON
2Yr RFr. • G • 6-5 • 208
Ossining, N.Y.

	GP-GS	PPG	RPG	APG	MPG
2022-23	6-0	0.3	0.0	0.2	2.6
CAREER	6-0	0.3	0.0	0.2	2.6



#15 NORCHAD OMIER 3Yr So. • F • 6-7 • 248 Bluefields, Nicaragua

	GP-GS	PPG	RPG	APG	MPG
2022-23	23-23	13.7	10.1	1.2	29.3
CAREER	75-73	15.0	11.6	1.1	28.4



#23 DANILO JOVANOVICH

1Yr Fr. • F • 6-8 • 219


Milwaukee, Wis.

	GP-GS	PPG	RPG	APG	MPG
2022-23	1-0	0.0	0.0	0.0	2.1
CAREER	1-0	0.0	0.0	0.0	2.1



#24 NIJEL PACK 3Yr So. • G • 6-0 • 184 Indianapolis, Ind.

	GP-GS	PPG	RPG	APG	MPG
2022-23	22-22	12.5	2.5	2.5	30.7
CAREER	75-74	14.5	3.4	2.8	32.5



#32 THOMAS OOSTERBROEK
2Yr So. • F • 6-8 • 215
Amsterdam, Netherlands

	GP-GS	PPG	RPG	APG	MPG
2022-23	-	-	-	-	-
CAREER	4-0	0.3	0.0	0.0	1.0



#55 WOOGA POPLAR 2Yr So. • G • 6-5 • 192 Philadelphia, Pa.

	GP-GS	PPG	RPG	APG	MPG
2022-23	23-23	7.5	3.0	1.3	22.2
CAREER	57-23	4.4	2.0	0.7	14.1

THE LAST TIME IT HAPPENE

Miami Darius Rice (43), vs. Connecticut, 1/20/03 Opponent Sean Singletary (41), vs. Virginia, 3/1/08

Player Scored 35+ Points

Miami Isaiah Wong (36), vs. Cornell, 12/7/22 Opponent Xavier Rathan-Mayes (35), vs. Florida State, 2/25/15

Player Scored 30+ Points

Miami Isaiah Wong (36), vs. Cornell, 12/7/22
Opponent Josh Cohen (30), vs. St. Francis (PA), 12/17/22

Two Players Scored 20 Points

Miami Isaiah Wong (22), Wooga Poplar (20), vs. St. Francis (PA), 12/17/22

Opponent Hunter Cattoor (20), Sean Pedulla (20), vs. Virginia Tech, 1/31/23

Three Players Scored 20+ Points

Isaiah Wong (25), Sam Waardenburg (21), Kameron McGusty (20), vs. North Carolina, 1/18/22 Miami

Joseph Girard III (26), Jesse Edwards (22), Cole Swider (20), vs. Syracuse, 1/5/22 Opponent

Player Scored 20+ Points in a Half

Miami Isaiah Wong (22), first half, vs. Cornell, 12/7/22

Opponent Josh Cohen (20), second half, vs. St. Francis (PA), 12/17/22

Five (not 5+) Players Scored in Double Figures

Miami

Nijel Pack (20), Isaiah Wong (15), Wooga Poplar (14), Jordan Miller (12), Norchad Omier (10), at Clemson, 2/4/23
Greg Dolan (19), Chris Manon (18), Nazir Williams (18), Sean Hansen (14), Max Watson (13), vs. Cornell, 12/7/22 Opponent

Six (not 6+) Players Scored in Double Figures

Isaiah Wong (22), Wooga Poplar (20), Bensley Joseph (14), Norchad Omier (14), Anthony Walker (10), vs. St. Francis (PA), 12/17/22

James Karnik (15), Makai Ashton-Langford (13), Frederick Scott (11), Kamari Williams (11), CJ Felder (10), Jay Heath (10), vs. Boston College, 3/5/21 Opponent

Seven+ Players Scored in Double Figures

Sheldon McClellan (18), Ja Quan Newton (15), James Palmer (14), Ebuka Izundu (11), Angel Rodriguez (11), Ivan Cruz Uceda (10), Anthony Lawrence II (10),

vs. Mississippi State, 11/19/15

Player Grabbed 15+ Rebounds

Miami

Norchad Omier (16), vs. Syracuse, 1/16/23 Jabari Smith (15), vs. Auburn in NCAA Tournament, 3/20/22

Player Grabbed 20+ Rebounds

Miami Reggie Johnson (20), vs. Florida Atlantic, 3/16/11
Opponent Kelly Wise (21), vs. Memphis, 12/21/00

Two Players Grabbed 10+ Rebounds

Nysier Brooks (11) & Elijah Olaniyi (10), vs. Louisville, 1/16/21 Opponent Kyle Filipowski (14) & Derek Lively II (10), at Duke, 1/21/23

Three Players Grabbed 10+ Rebounds

Mark Richardson (11), Eric Brown (10), Joe Wylie (10) vs. FIU, 3/6/89 Matt Harpring (12), Dion Glover (10), Michael Maddox (10), Georgia Tech, 12/27/97 Opponent

Player Had 10+ Assists

Miami Isaiah Wong (10), vs. St. Francis (PA), 12/17/22
Opponent Reece Beekman (10), at Virginia, 2/5/22

Player Had 10+ Blocks

Miami Anthony King (10), vs. Florida Atlantic, 11/29/04 Opponent Jarvis Varnado (10), Mississippi State, 12/13/07

Player Had 5+ Blocks

Miami Tonye Jekiri (5), vs. Northeastern, 11/27/15
Opponent Dereck Lively II (5), at Duke, 1/21/23

Isaiah Wong (5), vs. Virginia Tech, 1/31/23 Miami Opponent Kadary Richmond (5), at Syracuse, 1/19/21

Player Had a Double-Double

Norchad Omier (12 pts, 11 reb), at Florida State, 1/24/23 Hunter Tyson (13 pts, 10 reb), at Clemson, 2/4/23 Opponent

Player Had a Triple-Double

Miami Bruce Brown, Jr. (10 pts, 11 reb, 10 ast), vs. Gardner-Webb, 11/10/17

Opponent Brendan Haywood (18 pts, 14 reb, 10 blk), North Carolina, 12/4/00

Two Players Had Double-Doubles

Keith Stone (12 pts, 18 reb) & Isaiah Wong (27 pts, 12 reb), at Virginia Tech, 2/19/20 RaiQuan Gray (10 pts, 11 reb) & Malik Osborne (11 pts, 10 reb), at Florida State, Miami Opponent

Hit Last-Second Shot to Win

4

Jordan Miller, vs. Boston College in ACC Tournament, fast-break layup at the buzzer

off a 50-foot pass to win, 71-69 (OT), 3/10/22

RayQuan Evans, at Florida State, two free throws with 0.8 seconds remaining to win, 65-64, 1/11/22 Opponent

Team Scored 100+ Points

107, vs. Cornell, 12/7/22 **Opponent** 105, vs. Cornell, 12/7/22

Team Scored 90-99 Points

92, vs. Virginia Tech, 1/31/23 Miami

Opponent 96, vs. Alabama in ESPN Events Invitational, 11/28/21

Team Scored 50 Points in a Half

54, first half, at Florida State, 1/24/23 Miami Opponent 53, second half, vs. Cornell, 12/7/22

Team Shot 50 Percent in Both Halves Miami .600 (18-30) / .567 (17-30), vs. Virginia Tech, 1/31/23 **Opponent** .630 (17-27) / .500 (12-24), vs. Virginia Tech, 1/31/23

Team Shot 60 Percent in a Half

.600 (18-30), first half, vs. Virginia Tech, 1/31/23 .630 (17-27), first half, vs. Virginia Tech, 1/31/23 Miami Opponent

Team Shot 70 Percent in a Half

.720 (18-25), second half, vs. Middle Tennessee in Diamond Head Classic, 12/25/17 Miami

Team Shot 60 Percent in a Game
Miami .604 (32-53), vs. Boston College, 1/11/23
Opponent .600 (30-50), vs. Maryland in Naimsith HOF Tip-Off Tournament, 11/20/22

Team Shot Under 30 Percent in a Game **Miami** .279 (17-61), at Louisville, 1/7/20 **Opponent** .298 (17-57), at Louisville, 12/4/12

Team Shot 60 Percent on 3-Pointers in a Game

.667 (12-18), vs. Boston College, 1/11/23 .600 (12-20), vs. Florida State, 1/27/19 Opponent

Team Won by 50+ Points

Miami 50, vs. Nova Southeastern (108-58), 11/16/09

Opponent 53, vs. Notre Dame (126-73), 2/22/86

Team won by 40-49 Points

Miami 49, vs. Western Carolina (92-43), 11/11/16
Opponent 41, at North Carolina (105-64), 1/31/07

Team Won by 30-39 Points

Miami 31, vs. Coppin State (91-60), 12/21/19

Opponent 32, vs. Alabama in ESPN Events Invitational (96-64), 11/28/21

Overtime

71-69 (OT), vs. Boston College in ACC Tournament, 3/10/22 83-81 (OT), at NC State, 1/14/23 Miami won in overtime

Miami lost in overtime

Miami defeated a ranked opponent 78-74, at No. 20/19 Clemson, 2/4/23 Miami lost to a ranked opponent 76-50, vs. No. 3 Kansas in NCAA Tournament, 3/27/22 Miami defeated a top-10 opponent Miami lost to a top-10 opponent 66-64, vs. No. 6 Virginia, 12/20/22 76-50, vs. No. 3 Kansas in NCAA Tournament, 3/27/22 Miami defeated a top-five opponent 76-74, at No. 2 Duke, 1/8/22

Miami lost to a top-five opponent 76-50, vs. No. 3 Kansas in NCAA Tournament, 3/27/22

Comebacks

82-78 (down 11), vs. Syracuse, 11/16/23 71-68 (up 11), at Pittsburgh, 1/28/23 80-73 (down 16), vs. NC State, 12/10/22 90-73 (up 15), at Louisville, 1/6/19 58-54 (down 20), vs. Purdue, 12/8/20 Miami won when down 10+ points Miami lost when up 10+ points Miami won when down 15+ points Miami lost when up 15+ points Miami won when down 20+ points 58-34 (down 4), vs. Fullder, 12/0/20 82-78 (down 4), vs. Syracuse, 11/16/23 71-68 (up 5), at Pittsburgh, 1/28/23 75-72 (down 11), at Syracuse, 3/5/22 77-73 (up 10), vs. Yale at AmericanAirlines Arena, 12/1/18 Miami won when down at halftime Miami lost when up at halftime Miami won when down 10+ at halftime Miami lost when up 10+ at halftime

THE LAST TIME A MIAMI FRESHMAN...

Scored 30 Points: Bruce Brown Jr. (30), vs. North Carolina, 1/28/17
Scored 20+ Points: Isaiah Wong (27), at Virginia Tech, 2/19/20
Perfect from Field (5+ att): Reggie Johnson (RS), 8-of-8, vs. Wake Forest, 3/11/10
Perfect from 3-Pt (3+ att): Anthony Lawrence II, 4-of-4, vs. Notre Dame, 2/3/16
Perfect from FT Line (5+ att): Isaiah Wong, 14-of-14, at Virginia Tech, 2/19/20
10+ Rebounds: Isaiah Wong, 12, at Virginia Tech, 2/19/20
10+ Assists: Bruce Brown, Jr., 10, vs. South Carolina State, 12/6/16
5-9 Assists: Earl Timberlake, 5, vs. North Carolina, 1/5/21
5+ States: Farl Timberlake, 5, vs. North Carolina, 1/5/21

5+ Steals: Earl Timberlake, 5, vs. North Carolina, 1/5/21

4+ Blocks: Raphael Akpejiori, 4, vs. McNeese State, 11/24/10

Double-Double: Isaiah Wong (27 pts, 12 reb), at Virginia Tech, 2/19/20

Triple-Double: Bruce Brown Jr. (11 pts, 11 reb, 10 ast), vs. South Carolina State, 12/6/16



Overall	Won 2	Non-Con	Won 5	Making More 3Ps	Won 2
Home	Won 12	Non-Con Home	Won 10*	Making Fewer 3Ps	Won 1
Away	Won 1	Non-Con Away	Won 5*	Outrebounding Opp.	Won 25*
Neutral	Lost 1	vs. Ranked	Won 2	Opp. Outrebounds	Lost 4
ACC	Won 2	Overtime	Won 1 [^]	Scoring 70-Plus	Won 4
ACC Home	Won 5	Up at Half	Won 1	Allowing 70-Plus	Won 2
ACC Away	Won 1	Down at Half	Won 1	4-Plus Score 10-Plus	Won 4

2022-23 STARTING LINEUPS (2)

- ~ Miller/Omier/Pack/Poplar/Wong: 22x, 17-5 record, most recent: 2/4/23 at Clemson
- ~ Joseph/Miller/Omier/Poplar/Wong: 1x, 1-0 record, most recent: 12/17/22 vs. St. Francis (PA)

BEATING THE BLUE BLOODS (MORE ON PAGE 9)

During Jim Larrañaga's 12 seasons, the Hurricanes are 14-19 against Duke (7-9) and North Carolina (7-10), good for the third-most wins–Virginia is 17-17 and Duke is 15-12–by any school against those two teams since 2011-12. Miami has a win over at least one of them in nine of Coach L's 12 years, including each of the first seven, topping both in 2012-13 (four total), 2016-17 and 2021-22. Before his arrival, Miami was 4-31 all-time (2-20 in its ACC era) against the two. The Hurricanes are the only team with at least seven victories over those schools by double digits since 2011-12 (only Duke [six] and Virginia have five) and one of two teams, alongside Duke, with six road wins against the two since then. Miami is also the only team with at least five triumphs by 15-plus (just Louisville and North Carolina have even three), the only team with three decisions by 20-plus (only NC State and Ohio State have even two) and the only team with three wins by 25-plus (no one else has two). Duke's most lopsided loss of the last 11 years is to Miami (90-63 on 1/23/13) and it is the third-largest loss ever for an AP No. 1 team. North Carolina's third- and fifth-most lopsided defeats of that stretch are to the Hurricanes (85-57 on 1/18/22 and 87-61 on 2/9/13). In 2012-13, Miami became the first team to beat both schools by 20-plus since Maryland did so in 1974-75.

QUITE THE COACH

Jim Larrañaga is one of 14 active coaches with 700 victories, including one of nine at the DI level. He is the 53rd of 54 NCAA coaches all-time to reach 700, including the 35th with DI experience and the 34th with at least five years at that level. Coach L is No. 12 all-time in total victories while serving as an ACC head coach with 244, co-No. 11 in ACC victories (regular season and ACC Tournament) with 126 and No. 10 in ACC league wins with 113, all of which are third-most among active coaches. In addition, Larrañaga, John Calipari, Lefty Driesell and Cliff Ellis are the only four coaches in history with 150-plus wins at three DI schools, while just 24 coaches (eight active) have logged even 100-plus victories at three DI schools (enterig 2022-23). Coach L is also among the 17 coaches (eight active) with 200-plus wins at two DI institutions. One of just 22 active DI head coaches who has led a program to the Final Four, Larrañaga (12-10) is among just 32 active head coaches with multiple NCAA Tournament berths and a winning percentage over .500, just 18 of whom have double-digit such appearances. He is also, per ESPN Stats & Info, the only DI coach to take two different schools to the Elite Eight as a double-digit seed.

EXCEEDING EXPECTATIONS

In eight of Jim Larrañaga's 11 years, Miami has placed higher in the final ACC standings than it was picked in the preseason poll. Six times, it finished multiple spots above its preseason spot, including four-plus places higher thrice, with an eigh-spot jump in 2021-22. Only once, during a 2020-21 season in which the Hurricanes led all Power Five teams with 113 games missed due to injury, has Miami ended the year more than one spot below its preseason expectation.

Year	Pre	Final	Mar.	Year	Pre	Final	Mar.	Year	Pre	Final	Mar.
2021-22	12th	4th	+8	2017-18	4th	t-3rd	+1	Year 2013-14	12th	10th	+2
2020-21	7th	13th	-6	2016-17	9th	t-7th	+2	2012-13 2011-12	5th	1st	+4
2019-20	9th	t-10th	-1	2015-16	5th	t-2nd	+3	2011-12	5th	t-4th	+1
2018-19	10th	t-11th	-1	2014-15	10th	t-6th	+4				

MIAMI'S RECORD WHEN..

2022-23	}	Larraña	aga
Record All	ACC	At UM	
All games 18-5	9-4	244-146	114-100
Home 12-0	5-0	137-48	68-38
Away 5-4	4-4	66-68	46-62
Neutral 1-1	_	41-30	_
November 7-1	_	56-18	0-1
December 6-0	4-0	56-15	9-3
January 4-4	4-4	45-48	43-48
February 1-0	1-0	50-39	49-39
March –	_	37-25	13-9
April –	_	0-1	0-0
vs. Top-10 opponents 1-0	1-0	11-27	9-20
	2-0	26-60	18-46
	0-2	19-16	11-10
	6-4	151-127	
	2-0	60-14	26-12
	1-0	33-5	8-2
MARKET LINA SE TES 40	_	21-10	9-7
While UM in Top 25 (includes top 10) 8-4	7-4	66-29	36-21
While UM is RV (only) 9-1	2-0	68-25	31-15
In Top-25 matchups 2-0	2-0	10-10	8-6
In Top-10 matchups –	_	0-3	0-2
~Note: above rankings records include teams that			
RV in either poll, with precedence given to the te		her rank	

RV in either poll, with precedence given to the team's higher ranking ~Note: 0-0 teams playing their first game are considered .500 on this list

~Note: 0-0 teams playing their first gar	ne are co	onsidered	1.500 on th	is list
Leading at halftime Trailing at halftime Tied at halftime In overtime games Single overtime Double overtime Triple overtime Leading w/2:00 left in regulation Trailing w/2:00 left in regulation Tied w/2:00 left in regulation	10-1 6-3 2-1 - - - 17-2 0-2 1-1	5-1 3-2 1-1 - - - 9-2 0-1 0-1	53-105 3 13-12 6 12-12 8 7-11 5 3-1 2 1-0 224-18 1 15-123 1	77-22 31-71 6-7 8-7 5-6 2-1 1-0 102-13 10-82 2-5
UM shoots 50% or better from field UM shoots 40-49.9% from field UM shoots under 40% from field Opp. shoots 50% or better from field Opp. shoots 40-49.9% from field Opp. shoots under 40% from field UM shoots 70% or better from line UM shoots under 70% from line UM makes more 3-point FGs UM makes fewer 3-point FGs 3-point FGs are even 4+ Canes in double figures 3 Canes in double figures	10-1 6-2 2-2 3-1 10-4 5-0 13-4 5-1 11-2 6-3 1-0 11-1 7-3 0-1	5-1 3-1 1-2 2-0 5-4 2-0 7-3 2-1 6-2 3-2 - 7-1 2-2 0-1	117-57 6 26-77 24-55 109-69 5 111-22 2 158-81 7 86-65 135-51 6 83-75 26-20 2 131-39 5 90-58 4	39-7 63-43 12-50 15-33 57-52 42-15 78-59 36-41 64-41 39-52 11-7 59-30 44-36 10-34
Outrebounding opponent Opponent outrebounds UM Tied in rebounds UM records 10 or more steals UM records 10 or more assists UM records 15 or more assists UM records fewer than 15 assists UM records fewer than 15 turnovers UM commits 15 or more turnovers UM commits fower turnovers than opp UM commits more turnovers than opp. Tied in turnovers		8-0 0-4 1-0 3-1 6-3 6-0 3-4 7-3 2-1 4-2 5-2	83-105 4 11-2 6 43-19 2 201-127 9 97-14 4 147-132 6 208-122 9 36-24 1 148-64 6 77-60 3	47-12 67-88
Games decided by 3 points or fewer Games decided by 4-9 points Games decided by 10-19 points Games decided by 20-29 points Games decided by 30-39 points Games decided by 40+ points Playing in morning Playing in afternoon (12-4:59 p.m.) Playing in evening (5 p.m. or later) ~Note: above game times are based of	3-3 5-1 6-1 4-0 - - 6-4 12-1 ff local til	1-3 4-1 2-0 2-0 - - - 4-3 5-1 me at gal	73-47 4 83-47 3 35-17 12-4 0 2-0 - 6-1 - 82-58 4 156-87 6	21-23 45-34 33-30 15-10 0-3 - - 45-39 69-61

UM scores 49 points or fewer 2-8 1-6 1-2 UM scores 60-69 points 56-45 29-26 2-1 **5-1** UM scores 80-89 points 55-7 25-5 1-0 UM scores 100 or more points 3-0 Opponent scores 40-49 points 29-2 14-2 Opponent scores 60-69 points 74-40 37-26 Opponent scores 80-89 points 15-30 9-24 0-1 Opponent scores 100 or more points

2022-23 ACC PRESEASON POLL

Miami finished fourth in the ACC preseason poll, tied with 2017-18 and 2008-09 for the highest mark in program history. It also earned multiple firstplace votes for the first time ever. The full predicted order of finish is below, with first-place votes in parenthesis

with mot place votes in parentilesis.							
	11. Clemson, 528						
7. Virginia Tech (1), 921	12. Louisville, 477						
	13. Boston College, 368						
9. Wake Forest, 672	14. Pittsburgh, 320						
10. NC State, 548	15. Georgia Tech, 260						
	6. Notre Dame, 971 7. Virginia Tech (1), 921 8. Syracuse, 700 9. Wake Forest, 672						

NOT MANY LIKE LARRAÑAGA

Jim Larrañaga is among the 14 active DI head coaches with coach of the year honors at three-plus DI schools. Of those, he is one of nine with at least five total honors. The full list, noted with total honors, is below.

- ~ Dana Altman, Oregon, 7x total
- ~ Rick Barnes, Tennessee, 6x total
- ~ John Calipari, Kentucky, 10x total ~ Jim Larrañaga, Miami, 5x total
- ~ Mick Cronin, UCLA, 3x total
- ~ Kermit Davis, Ole Miss, 4x total
- ~ Ed DeChellis, Navy, 4x total
- ~ Chris Holtmann, Ohio State, 3x total
- ~ Bob Huggins, West Virginia, 5x total
- ~ Thad Matta, Butler, 5x total
- ~ Bruce Pearl, Auburn, 6x total
- ~ Rick Pitino, Iona, 5x total
- ~ Cliff Ellis, Coastal Carolina, 5x total ~ Herb Sendek, Santa Clara, 3x total Thirteen of these 14 individuals—all except Bruce Pearl—have claimed recognitions in three different leagues, as has Georgia's Mike White, making Larrañaga one of 14 active DI head coachees to do so.

CARDIAC CANES

The Hurricanes notched 13 wins when trailing in the second half last season, all of which are listed below. In nine of those games, Miami, at some point, faced a deficit of seven-plus points, including a deficit of 13-plus in five.

Date	Opponent	Halftime	Top Deficit	Final
11/26/21	vs. North Texas	28-40 (-12)	14 (1H, 0:58)	W, 69-63
12/1/21	at Penn State	29-23 (+6)	5 (2H, 12:14)	W, 63-58
12/4/21	Clemson*	34-40 (-6)	9 (2H, 5:02)	W, 80-75
12/12/21	vs. Fordham	35-37 (-2)	4 (2H, 18:57)	W, 72-66
12/29/21	NC State*	40-41 (-1)	8 (2H, 12:27)	W, 91-83
1/5/22	Syracuse*	30-44 (-14)	18 (1H, 0:59)	W, 88-87
1/8/22	at #2 Duke*	32-32 (0)	8 (1H, 14:49)	W, 76-74
1/26/22	at Virginia Tech*	36-31 (+5)	6 (2H, 6:35)	W, 78-75
2/9/22	Georgia Tech*	34-36 (-2)	14 (1H, 5:56)	W, 79-70
2/12/22	at RV/#25 Wake*	33-40 (-7)	13 (1H, 3:11)	W, 76-72
3/5/22	at Syracuse*	26-37 (-11)	18 (2H, 17:32)	W, 75-72
3/10/22	vs. Boston Coll.	34-32 (+2)	7 (1H, 15:41)	W, 71-69 (OT)
3/18/22	vs. #21/22 USC	31-20 (+11)	4 (2H, 14:42)	W, 68-66
T				

This season, the Hurricanes own seven victories when facing a second-half deficit, all of which are listed below. In three of those games, Miami faced a deficit of 11-plus points in the second half.

Date	Opponent	Halftime	Top Deficit	Final
11/7/22	Lafayette	28-30 (-2)	4 (1H, 11:13)	W, 67-54
11/11/22	UNC Greens.	33-34 (-1)	7 (1H, 3:46)	W, 79-65
11/30/22	Rutgers	33-34 (-1)	11 (2H, 16:39)	W, 68-61
12/10/22	NC State*	34-43 (-9)	16 (1H, 8:07)	W, 80-73
12/30/22	at Notre Dame*	33-34 (-1)	3 (1H, 0:49)	W, 76-65
1/16/22	Syracuse*	34-38 (-4)	11 (2H, 14:44)	W, 82-78
1/31/22	Virginia Tech*	45-44 (+1)	8 (1H, 15:15)	W, 92-83

Since the first game listed above (11/26/21 vs. North Texas), the Hurricanes are 8-8 when trailing by double digits. Additionally, since 2/9/22 against Georgia Tech, Miami is 9-3 when trailing at halftime.

THE U TO THE LEAGUE

Miami is one of 27 schools—six are in the ACC—with both four-plus NBA Draft choices over the past six years and a player picked in at least three of those five drafts. In 2017, Davon Reed went No. 32 to the Phoenix Suns. In 2018 the third time Miami has had two players selected, along with 1968 and 1970—Lonnie Walker IV went No. 18 to the San Antonio Spurs and Bruce Brown Jr., went No. 42 to the Detroit Pistons. In 2019, Dewan Hernandez went No. 59 to Toronto Raptors, then the reigning NBA champions.

HERE TO STAY

Miami, per Stadium's Jeff Goodman, was one of nine DI programs that did not have a scholarship player enter the transfer portal during/after the 2021-22 season, alongside Army West Point, Gonzaga, Grambling State, Kansas, LIU Brooklyn, Rutgers, St. John's and Texas A&M-Corpus Christi. Only three of them (Miami, Army West Point and Gonzaga) also had no scholarship transfers in women's basketball.

It also marked the fifth time in six years (2016-22) no Miami scholarship letter winner—a player who appeared in a game—transferred to another school. Among ACC schools, Florida State has even had three such occurrences, while only Louisville. North Carolina and Virginia have even two. Just five Hurricane scholarship letter winners have transferred over the past six years, tied with Florida State for the fewest among ACC schools. Nine of the other 13 teams had 10-plus transfers, including four with 16plus. The average ACC school has lost 11.9 scholarship letter winners to transfer over the past six years, greater than double Miami's mark.

LARRAÑAGA'S LONGEVITY

Jim Larrañaga is tied for No. 19 all-time (min. 10 years at a DI school) with 39 years as a head coach and is one of just 21 total individuals to reach that figure. Just five such coaches are active, as Larrañaga trails just Jim Boeheim (47), Cliff Ellis (45) and Bob Huggins (41), while Greg Kampe is also in his 39th year. In addition, Larrañaga's 1,171 games coached entering the 2022-23 season place him No. 14 all-time (min. 10 years at a DI school). That mark is good for fourth among active DI coaches, behind only Boeheim (1,424), Ellis (1,357) and Huggins (1,315).

10 COMMITMENTS OF MIAMI BASKETBALL

Prior to each practice, 10 poster boards are placed on the baseline, each featuring one commitment of Miami basketball. The 10 are as follows:

- ~ We will set our defense every time.
- ~ We will pressure the man with the ball.
- ~ We will pack the lane to prevent penetration.
- ~ We will contest all shots, hands high. Without fouling.
- ~ We will block out, rebound and run.
- ~ We will run for layups and open threes.
- ~ We will share the ball.
- ~ We will penetrate the defense.
- ~ We will create good shots both inside and outside.
- ~ We will attack the offensive boards.

PERFECTION

The Miami men's basketball team posted its first perfect Graduate Success Rate (GSR) in 2018 and then repeated the feat in 2019, 2020, 2021 and 2022. The Hurricanes' 100 score was at least 11 points above the national average, regardless of sport, each year. In addition, University of Miami student-athletes as a whole tallied a 93 in 2022, the 10th time in 11 years and seventh in a row the Hurricanes posted a figure of 90-plus.

PRIME PROGRAM

During Jim Larrañaga's first 11 seasons (2011-22), Miami had the fifth-most victories (226) of any school in the ACC for that full stretch. The Hurricanes also had the fourth-most road wins (62) and the fourth-most victories away from home (102) of any such team. In league play, Miami owned the fifth-most total triumphs (105) and co-fourth-most road wins (42) during that span.

HALL CALLS

Jim Larrañaga will be on the Naismith Memorial Basketball Hall of Fame ballot for the first time in 2023. He is one of nine first-time North American nominees, alongside three other coaches (John Beilein, Gregg Popovich and Stan Spirou) and five players (Pau Gasol, Dirk Nowitzki, Tony Parker, Dwyane Wade and John Williamson). In addition, Larrañaga will be inducted into the University of Miami Sports Hall of Fame in the spring of 2023.

QUALITY QUARTET

Miami entered 2022-23 with four players who have a 30-point showing in their careers: Jordan Miller (one), Norchad Omier (three), Nijel Pack (three) and Isaiah Wong (one). The only other ACC school with four such individuals to begin the season was NC State.

Miller (10.0), Omier (17.9), Pack (17.4) and Wong (15.3) all averaged 10-plus points per game last season (60.6 total). North Carolina, NC State and Virginia are the only other ACC teams with four players who averaged double figures at the DI level last year.

In addition, Miami is the lone team in the ACC that has three players on its roster who averaged 15-plus points per game in 2021-22 and the only ACC team with two players who averaged 17-plus points per contest.

MAJOR MINUTES

Jordan Miller is one of nine ACC players who entered 2022-23 with at least 100 appearances and 95 starts as a collegian. The full list, sorted by total games played, features Virginia's Kihei Clark (128 GP/108 GS), North Carolina's Leaky Black (128/97), Wake Forest's Tyree Appleby (122/98), Virginia Tech's Justyn Mutts (119/107), Virginia's Jayden Gardner (116/114), NC State's Jarkel Joiner (114/101), Pittsburgh's Nike Sibande (111/103), Miller (105/95), and North Carolina's Armando Bacot (100/99).

ATHLETIC ACCOMPLISHMENTS

Norchad Omier, who is a team-best plus-4.5 in wingspan (6-11.5), has a max bench press of 275 pounds, 15 more than any teammate. In second, at 260, is Jordan Miller who paces Miami in standing vertical jump (36), one-step vertical jump (41) and high touch (11-11.5). Anthony Walker leads the way in max power clean (240) and ties Bensley Joseph for the max front squat (250). Favour Aire tops Miami in height (6-11), wingspan (7-3) and reach (110), while Wooga Poplar owns a team-best max-rep chin-up count of 23.

PRESEASON PLAUDITS

Jon Rothstein tabbed Isaiah Wong as a Preseason Third Team All-American and he was one of 20 players on the NABC Player of the Year Watch List. Wong claimed Preseason First Team All-ACC and Jerry West Award Watch List reognitions for the second year in a row, while Field of 68 labeled him the nation's No. 19th player. Field of 68 put Nijel Pack at No. 34 on the list, making Miami one of eight schools with multiple top-35 players, joining Baylor, Duke, Gonzaga, Houston, Kansas, North Carolina and UCLA. Both players were also on the Naismith Trophy and Wooden Award Watch Lists. In addition, Norchad Omier made the Karl Malone Award Watch List.

HAPPY AT HOME

The Hurricanes are 137-48 (.741) at the Watsco Center in Jim Larrañaga's 12 seasons at the helm, including 87-28 (.757) over their last 115 outings. A year-by-year breakdown is below. As a whole, Miami is 232-92 (.716) at the Watsco Center, which opened as the Miami Convocation Center Jan. 4, 2003. Prior to Coach L's arrival, the Hurricanes were 95-44 (.683) there.

Year	Overall	Non-Conf	ACC
2011-12	14-4 (.778)	8-2 (.800)	6-2 (.750)
2012-13	14-1 (.933)	6-0 (1.000)	8-1 (.889)
2013-14	8-8 (.500)	5-2 (.714)	3-6 (.333)
2014-15	12-6 (.667)	7-2 (.778)	5-4 (.556)
2015-16	15-1 (.938)	6-1 (.857)	9-0 (1.000)
2016-17	14-2 (.875)	7-0 (1.000)	7-2 (.778)
2017-18	11-3 (.786)	5-0 (1.000)	6-3 (.667)
2018-19	11-5 (.688)	6-1 (.857)	5-4 (.556)
2019-20	9-5 (.643)	4-0 (1.000)	5-5 (.500)
2020-21	7-8 (.467)	4-1 (.800)	3-7 (.300)
2021-22	10-5 (.667)	4-1 (.800)	6-4 (.600)
2022-23	12-0 (1.000)	7-0 (1.000)	5-0 (1.000)
Totals	137-48 (.741)	69-10 (.873)	68-38 (.642)

2022-23 PRO CANES (25)

NBA (3)		
Name	Letter Years	Team
Bruce Brown Jr.*	2016-18	Denver Nuggets
Davon Reed*	2013-17	Denver Nuggets
Lonnie Walker IV*	2017-18	Los Angeles Lakers

International (22)

Name	Letter Years	Team	Country
Rion Brown*	2010-14	Nanterre 92	Italy
Ivan Cruz Uceda*	2014-16	Lenovo Tenerife	Spain
Guillermo Diaz	2003-06	Cangrejeros de Santurce	Puerto Rico
Deng Gak*	2018-22	Valmiera Glass Vidzemes Aug	stskola Latvia
Julian Gamble*	2008-11; 12-13	Bnei Ofek Dist Herzliya	Israel
Gary Hamilton	2002-06	Sendai 89ers	Japan
Dewan Hernandez*	2016-18	Wonju DB Promy	South Korea
Ebuka Izundu*	2015-19	KK FMP Belgrade	Serbia
Tonye Jekiri*	2012-16	Fenerbahçe Basketbol	Turkey
DeQuan Jones*	2008-12	Nishinomiya Storks	Japan
Kenny Kadji*	2011-13	Hapoel Unet Holon	Israel
Shane Larkin*	2011-13	Anadolu Efes S.K.	Turkey
Anthony Lawrence II*	2015-19	Seahorses Mikawa	Japan
Sheldon Mac*	2014-16	Gladiadores de Anzoátego	ui Venezuela
Kameron McGusty*	2019-22	UCC Assigeco Piacenza	Italy
Trey McKinney Jones*	2011-13	Gunma Crane Thunders	Japan
Charlie Moore*	2021-22	Belfius Mons-Hainaut	Belgium
Kamari Murphy*	2015-17	GTK Gliwice	Poland
Angel Rodriguez*	2014-16	Liège Basket	Belgium
Keith Stone*	2019-20	Elitzur Shomron	Israel
DJ Vasiljevic*	2016-20	Sydney Kings	Australia
Sam Waardenburg*	2017-20; 21-22	Cairns Taipans	Australia

^{*} asterisk indicates the individual played for Jim Larrañaga at Miami

Four former Miami players won league titles in 2020-21, led by Shane Larkin doing so in both Turkey and the prestigous EuroLeague. Trey McKinney Jones claimed playoff MVP in his team's run to a Japanese crown, while Rion Brown (Slovenia) and Julian Gamble (Italy) also earned trophies. The following year, in 2021-22, three Miami alumni claimed championships, with Larkin again winning the EuroLeague title and both Angel Rodriguez (Puerto Rico) and DJ Vasiljevic (Australia) doing so in their native domestic leagues.

2022-23 DUNK COUNTER (71)

Name	Total	Single-Game High
Norchad Omier	27	4 (vs. Florida A&M, 11/15/22)
Wooga Poplar	13	3 (vs. Florida A&M, 11/15/22)
Jordan Miller	10	2* (most recent at Pittsburgh, 1/28/23)
Isaiah Wong	8	1* (most recent vs. at NC State, 1/14/23)
Harlond Beverly	6	2 (vs. Syracuse, 1/16/23)
Anthony Walker	3	1* (most recent vs. Cornell, 12/7/22)
AJ Casey	2	1* (most recent at Louisville, 12/4/22)
Favour Aire	1	1 (vs. St. Francis Brooklyn, 11/23/22)
Benslev Joseph	1	1 (vs. Florida A&M, 11/15/22)

After Miami had just one three-dunk showing in 2021-22 (Anthony Walker vs. Georgia Tech on 2/9/22), it got four from Norchad Omier and three from Wooga Poplar on 11/15/22 against Florida A&M and totaled nine in the win.

DOMINANT DEFENSIVE DISPLAY

Miami limited Louisville to 29.8 percent (17-of-57) shooting in its 80-53 road win on 12/4/22. It marked the first time the Hurricanes held a foe under 30 percent since 11/22/17, when La Salle shot 28.8 percent (15-of-52) in a neutral-site game in Reading, Pa. Miami last kept an ACC foe under that mark on 2/17/16 when Virginia Tech logged a 29.6 percent (16-of-54) ledger, last did so in a true road game on 12/22/15 at La Salle (29.8 percent; 17-of 57) and last did so in an ACC road game on 1/18/14 at Georgia Tech (29.5 percent; 13-of-44).

OUTSTANDING OFFENSIVE OUTING

Miami dropped 107 points in the win over Cornell on 12/7/22, its most since 11/16/09 versus Nova Southeastern (108) and most agaisnt a DI foe since 3/2/89 against Savannah State (107). It marked the fourth time Miami scored in triple digits at the Watsco Center, including the second versus a DI team. Cornell's 105 points broke the prior vistor record of 98 (twice) and marked the top total in regulation versus the Hurricane in any game since 1/3/07 at third-ranked North Carolina (105). The matchup also snapped a 457-game streak of DI teams winning when posting 105-plus points in regulation. In addition, Miami's 66 first-half points set a program record in a half in its ACC era (since 2004-05), eclipsing the mark set on 11/16/09 against Nova Southeastern (61).

WONG'S WONDERFUL WEEK

Isaiah Wong scored a career-high 36 points versus Cornell (12/7/22), becoming the first Hurricane to eclipse 30 since Sheldon McClellan on 11/25/14 at Charlotte (31) and logging the top total by a Miami player since Jack McClinton on 3/21/08 versus St. Mary's (38) in the NCAA Tournament Round of 64 in Little Rock, Ark. Wong, who became the first Power Six player this season with a 36-point showing, tallied 22 first-half points, tied for the ninth-most in a frame in Miami's ACC era (since 2004-05) and the highest total since Kameron McGusty in the second half on 1/21/19 against Coppin State (22).

Wong followed that with 22 points and a then-career-best eight assists against NC State (12/10/22), helping Miami rally back from a 16-point deficit. Wong averaged 29.0 points, 6.0 rebounds and 7.0 assists per game on the week, shooting 63.3 percent (19-of-30) overall, 58.3 percent (7-of-12) from deep and 92.9 percent (13-of-14) at the line, while committing just one turnover. Amongst other nationwide honors, he became the first Hurricane since Shane Larkin on 2/5/13 to win USBWA Oscar Robertson National Player of the Week, as well as the 11th Miami player to claim ACC Player of the Week plaudits.

MIAMI CAREER LEADERBOARDS

Scoring				
Rank	Name	Years	Games	Total
1.	Rick Barry	1962-65	77 GP	2,298 PTS
8.	Durand Scott	2009-13	132 GP	1,650 PTS
9.	Isaiah Wong	2019-pres.	118 GP	1,641 PTS
	oal Percentage (min.	,		Dot
Rank	Name	Years	FGM-FGA	Pct.
Rank 1.	Name Norchad Omier	Years 2022-pres.	FGM-FGA 125-206	.607
Rank	Name	Years	FGM-FGA	

HAPPY HELPERS

Miami is 42-1 in Jim Larrañaga's 12-year tenure when posting 18-plus assists (33-1 with 19-plus, 22-1 with 20-plus), including 9-0 during the 2022-23 campaign with a high of 23 at Florida State on 1/24/23.

The Hurricanes had 18-plus assists in four straight games in December (18 on 12/4/22 at Louisville, 21 versus Cornell on 12/7/22, 22 versus NC State on 12/10/22 and 19 versus St. Francis [PA] on 12/17/22). It marked the first such four-game streak in Coach L's tenure, as it had never done so even thrice in a row. The three-game 19-assist streak and back-to-back 20-assist performances were also firsts under Larrañaga.

Since the start of the 2021-22 season, the Hurricanes have 16 outings with 18-plus assists, after notching 26 in his first 10 years.

SCINTILLATING SHOOTING

The Hurricanes shot 60.4 percent (32-of-53) overall and 66.7 percent (12-of-18) from 3-point range in the win over Boston College. The field-goal percentage was their highest since 1/1/22 versus Wake Forest (61.5 percent; 32-of-52) and their fourth-best ever in ACC play. It also marked the first time in Jim Larrañaga's 12-year tenure his team shot over 60 percent in both halves. Meanwhile, the 3-point clip was Miami's second-best ever in ACC play (min. 7 3PM) behind only a 72.7 percent (8-of-11) mark on 2/27/16 against Louisville. It was the first time since 12/17/11 in a double-overtime game in Sunrise, Fla., against Florida Atlantic that the Hurricanes shot over 60 percent overall and over 60 percent from 3-point range.

RIVALRY ROUT

Miami's 23-point win, 86-63, at Florida State marked the largest road triumph by either side in series history. It was the Seminoles' largest home loss since 12/5/12, when they lost by 25, 72-47, to Florida and their biggest home defeat in ACC play in over 18 years, going back to an 88-56 setback to Duke on 1/22/05. According to KenPom, it was the 11th-most dominant victory by any team in any game all season. Two of Florida State's last three ACC losses by 23-plus points are to Miami, as the Hurricanes earned a 71-47 home triumph on 1/27/13. In addition, the Hurricanes' 23 assists at Florida State were their third-most ever in ACC play and fourth-most in Coach L's 12 years.

COACHING COORDINATORS

Jim Larrañaga's assistant coaching staff is set up in a coordinator system. Associate head coach Bill Courtney, in his fourth season at Miami and 13th with Coach L across three stops, is the offensive coordinator. Kotie Kimble, in his first year with the Hurricanes, is the defensive coordinator. DJ Irving, in his second season at The U, handles the scout for every opponent.

BEATING THE BEST

Through 2/4/23, the Hurricanes, at 5-4, are one of just 15 teams in the nation with at least five Quad 1 victories, just 13 of which are above .500 in such contests.

Miami finished with a 7-5 (.583) record against Quad 1 teams during the 2021-22 season, one of just 24 schools in the country with at least seven such victories. Of those two-dozen teams, the Hurricanes were among just 15 to fare better than .500 against Quad 1 foes. Over the last two seasons, the Hurricanes own a 12-9 (.571) ledger versus Quad 1 opponents and a 20-13 (.606) mark against Quad 1/2 teams.

VICTORIOUS OVER VIRGINIA

Then-No. 22 Miami posted a 66-64 triumph over sixth-ranked Virginia on 12/20/22. It marked the 11th top-10 victory for the Hurricanes in Jim Larrañaga's 12 seasons and also improved the team's record to 7-6 in ACC top-25 matchups during his tenure (now 8-6 with 78-74 win at No. 20/19 Clemson on 2/4/23). Miami owns four wins over Virginia during Coach L's tenure, one of just six schools with at least that many since 2011-12, alongside Duke, Florida State, North Carolina, NC State and Virginia Tech.

DOWNING DUKE

During his 12-year tenure at The U, since the start of the 2011-12 campaign, the Hurricanes are 7-9 against Duke, including 7-8 in ACC play, 4-3 at home, 3-5 on the road and 0-1 in the ACC Tournament. During that stretch, Miami is...

- \sim one of only two teams with seven-plus wins over the Blue Devils, joining North Carolina (12-15)
- ~ one of only two teams with at least three road wins at Cameron Indoor Stadium, alongside North Carolina (five)
- \sim one of only four teams with three-plus double-digit wins over Duke, joining North Carolina (four), NC State and Wake Forest
- ~ one of only three teams with multiple 15-point victories over the Blue Devils, alongside North Carolina (four) and NC State
- \sim one of only two teams within even one game of a .500 record in ACC play versus Duke, joining Louisville (.500 at 5-5)

With last season's 76-74 triumph at Cameron Indoor Stadium over the Blue Devils on 1/8/22, Larrañaga became just the fifth coach with multiple road wins over an AP top-five Duke team, per ESPN Stats & Info. He joined Dean Smith (five), Gary Williams (three), Roy Williams (three) and Dave Odom (two) on that list. In his other road win at Duke, the Blue Devils were ranked No. 7 in the AP Poll and No. 5 in the Coaches Poll.

Duke's largest loss of the last 14 seasons, since the start of the 2009-10 campaign, was a 27-point setback, 90-63, at Miami on 1/23/13. It is the third-largest loss ever by an AP No. 1 team and marked the Hurricanes' first win over a top-ranked team in program history.

Before Larrañaga got to Miami, the Hurricanes were just 2-15 (.118) versus Duke, including 0-7 at Cameron Indoor Stadium.

TOOK THE SHOW ON THE ROAD

Miami (16-6) was one of just eight teams with 16-plus non-home wins in 2021-22, alongside Kansas (18), Villanova (18), Duke (17), Arizona (16), Houston (16), Murray State (16) and South Dakota State (16). It went 10-2 on the road to tie for fifth in such victories, with Villanova (10-5) the only other Power Six team to reach double figures. Of the 10 teams with 10-plus road wins, only Miami and Murray State (11-1) had fewer than three losses.

TOPPLING THE TAR HEELS

The Hurricanes tallied an 85-57 win over North Carolina on 1/18/22. They led by as many as 33 points and held an edge of 22-plus the entire second half. The triumph furthered Miami's strong run versus the Tar Heels under Jim Larrañaga. During his 12-year tenure at The U, since the start of the 2011-12 campaign, Miami is 7-10 versus North Carolina. During that stretch, Miami is...

- ~ one of only four teams with seven-plus wins over North Carolina, joining Duke (15-12), Virginia (12-8) and Pittsburgh (7-8)
- ~ one of three teams with at least four double-digit victories against the Tar Heels, alongside Duke (six) and Virginia (five)
- ~ the only team with three 15-point wins over North Carolina (only Duke, Louisville and Wake Forest have even two)
- \sim the only team with two victories against the Tar Heels by 25-plus or even by 20-plus
- ~ one of four teams with at least three road wins against North Carolina, alongside Duke (six), Pittsburgh (three) and Virginia (three)
- ~ responsible for two of the Tar Heels' three ACC regular season defeats by 23-plus points (26 and 28)
- \sim responsible for two of North Carolina's five overall losses by greater than 25 points

Miami's 27-point halftime advantage, 49-22, on 1/18/22 tied North Carolina's largest halftime deficit of the last 25 years, per ESPN's Bryan Ives, matching Duke's 53-26 edge on 3/6/10 at Cameron Indoor Stadium.

The loss was North Carolina's first by 25-plus in ACC play since 2/9/13, also at Miami (87-61). It was the Tar Heels' largest loss in ACC play since 1/14/12 at Florida State (90-57).

The Hurricanes had three 20-point scorers in the win, their first time doing so in a regulation game in over 16 years, since 1/7/06 against No. 14/12 Maryland. Miami had a 30-5 edge in points off turnovers and committed just four giveaways, the latter tied for its third-lowest mark ever in ACC play.

Before Larrañaga arrived in Coral Gables, Miami was just 2-16 (.111) against North Carolina, including 1-8 at the Dean E. Smith Center.

TOP-10 (AND TOP-THREE) TAKEDOWNS

The Hurricanes logged two top-10 wins last season, notching a 76-74 victory at No. 2 Duke and knocking off No. 8/7 Auburn, 79-61, in the NCAA Tourament Round of 32. Jim Larrañaga's team was one of 22 with multiple wins over AP top-10 teams, including one of 17 with two top-eight victories.

The Hurricanes were one of only six teams with two AP top-10 wins away from home, alongside Duke, North Carolina (three), Oregon, St. Peter's and Virginia Tech. Only the Hurricanes, Tar Heels and Ducks had two non-home wins versus AP top-eight foes.

The triumph over Duke matched the highest-ranked road victory in program history (73-71 at Connecticut on 2/20/99). It marked Miami's fifth AP top-three win—four are against top-two teams—including its third under Jim Larrañaga and third against Duke. It was the second time an unranked Miami team beat a top-three foe (71-69 vs. Duke on 12/21/62).

Miami also won two games last year against teams that ended the year top-three in the Ferris Mowers Coaches Poll. Miami posted a four-point victory at Duke (1/8/22) and logged a 28-point triumph over North Carolina (1/18/22) in an 11-day span. The Blue Devils and Tar Heels finished third and second, respectively, nationally. Miami was one of just three schools to register two wins over year-end top-three teams, joining Kentucky and Virginia Tech.

CONSISTENT CANES

Miami has finished top-50 nationally in KenPom in seven of Jim Larrañaga's 11 years at the helm. In the prior 11 years before his arrival, the Hurricanes placed top-50 in the year-end rankings just three times.

SPECTACULAR STUDENT SHOWINGS

Three of the top four student attendance marks in Miami basketball history have come in the last two seasons. The complete top four is listed below.

- 1. 2,003 vs. Illinois, 12/2/14
- 3. 1,727 vs. Syracuse, 1/16/23
- 2. 1,986 vs. Notre Dame, 2/2/22
- 4. 1,682 vs. Florida State, 1/22/22

2021-22 FINAL ACC STANDINGS

Picked No. 12 in the ACC preseason poll, Miami finished fourth in 2021-22. The plus-eight increase tied Wake Forest for the largest jump of any team.

1.	Duke	16-4	9.	Syracuse	9-11
T-2.	Notre Dame	15-5	10.	Clemson	8-12
T-2.	North Carolina	15-5	T-11.	Louisville	6-14
4.	Miami	14-6	T-11.	Pittsburgh	6-14
5.	Wake Forest	13-7	T-11.	Boston College	6-14
6.	Virginia	12-8	14.	Georgia Tech	5-15
7.	Virginia Tech	11-9	15.	NC State	4-16
8.	Florida State	10-10			

TAKING (AND NOT GIVING) IT AWAY

Miami forced 515 turnovers and committed just 352 last season, good for a +4.41 margin to lead the ACC and rank eighth in the country. Only four times did the Hurricanes log more turnovers than their foe, just once did they post 15-plus turnovers and they recorded a 614-337 edge in points off giveaways, a +7.49 margin. Miami placed seventh nationally in offensive turnover percentage (14.0), per KenPom. After logging 14-plus steals twice in its first 296 all-time ACC games, it did so back-to-back versus Syracuse (14) and Duke (15). Then, 13 outings later, Miami tallied 16 steals, setting a program record in ACC play, against Virginia Tech. The Hurricanes recorded double-digit steals 16 times (12-4) in 2021-22, including in 13 (10-3) of the final 23 games. During Jim Larrañaga's first 10 years at the helm, Miami had 10-plus takeaways 40 times (26-14), an average of 4.0 per season.

BELOW AVERAGE TO ELITE

In 2021-22, Miami, coming off a 10-17 season, became just the second team since the 1985 field expansion to reach the Elite Eight one year after winning 10 games or fewer. The only prior team to do so was Ohio State in 1998-99, as the Buckeyes made the Final Four following an 8-22 campaign.

INJURY IMPROVEMENT

After nine players combined to miss 113 games due to injury in 2020-21, the highest total of any Power Six team in the country, Miami had just three players combine to miss 33 games in 2021-22. Of those 33, all but three came from Harlond Beverly, whose season ended in early December due to a lingering back injury. The Hurricanes had 80 fewer games missed due to injury despite playing 10 more contests in 2021-22 (37) than in 2020-21 (27).

SELECT SELECTIONS

A 1971 sixth-round pick of the Detroit Pistons, Jim Larrañaga is one of just 32 active DI head coaches selected in the NBA Draft. The group includes under 10 percent of all DI head coaches and features three others from the ACC: Tony Bennett (1992), Hubert Davis (1992) and Kenny Payne (1989).

TERRIFIC TURNAROUND

WIN IMPROVEMENT

After going 10-17 (.370) in 2020-21, Miami finished 26-11 (.703) in 2021-22. Miami was one of 20 schools to increase its win total by 15-plus year over year, including one of only 12 to do so by 16-plus games. Just six Power Six schools had an improvement of 16-plus victories.

Rank	School	Increase	2020-21	2021-22
T-1.	Middle Tennessee	+21	5-18	26-11
T-1.	Towson	+21	4-14	25-9
T-3.	Iowa State	+20	2-22	22-13
T-3.	UNC Wilmington	+20	7-10	27-9
T-5.	Duke	+19	13-11	32-7
T-5.	Texas A&M	+19	8-10	27-13
T-5.	Wake Forest	+19	6-16	25-10
T-8.	Murray State	+18	13-13	31-3
T-8.	Texas A&M-Corpus Christi	+18	5-19	23-12
T-8.	Vermont	+18	10-5	28-6
T-11.	Miami	+16	10-17	26-11
T-11.	Arizona	+16	17-9	33-4
T-13.	Auburn	+15	13-14	28-6
T-13.	Boston University	+15	7-11	22-13
T-13.	Cal State Fullerton	+15	6-10	21-11
T-13.	Delaware	+15	7-8	22-13
T-13.	Howard	+15	1-4	16-13
T-13.	Kentucky	+15	9-16	26-8
T-13.	New Mexico State	+15	12-8	27-7
T-13.	Samford	+15	6-13	21-11

WINNING PERCENTAGE IMPROVEMENT

The Hurricanes were one of 17 teams to increase their winning percentage by over 30 points from 2020-21 to 2021-22, including one of 16 to do so by at least 33 points. Only six Power Six programs tallied an increase of at least 33 percentage points.

Rank	School	Increase	2020-21	2021-22
1.	Iowa State	+54.6%	2-22 (.083)	22-13 (.629)
2.	Towson	+51.3%	4-14 (.222)	25-9 (.735)
3.	Middle Tennessee	+48.6%	5-18 (.217)	26-11 (.703)
4.	Texas A&M-Corpus Christi	+44.9%	5-19 (.208)	23-12 (.657)
5.	Wake Forest	+44.1%	6-16 (.273)	25-10 (.714)
6.	South Carolina State	+42.8%	1-17 (.056)	15-16 (.484)
7.	Murray State	+41.2%	13-13 (.500)	31-3 (.912)
8.	Kentucky	+40.5%	9-16 (.360)	26-8 (.765)
9.	Longwood	+37.4%	12-17 (.414)	26-7 (.788)
10.	Fordham	+35.7%	2-12 (.143)	16-16 (.500)
11.	Howard	+35.2%	1-4 (.200)	16-13 (.552)
12.	Auburn	+34.3%	13-14 (.481)	28-6 (.824)
13.	Samford	+34.0%	6-13 (.316)	21-11 (.656)
14.	Washington	+33.9%	5-21 (.192)	17-15 (.531)
15.	UNC Wilmington	+33.8%	7-10 (.412)	27-9 (.750)
16.	Miami	+33.3%	10-17 (.370)	26-11 (.703)
17.	Providence	+31.8%	13-13 (.500)	27-6 (.818)

CHECKING BOTH BOXES

Miami is one of just 10 schools in each of the above lists, alongside Auburn, Iowa State, Kentucky, Middle Tennessee, Murray State, Texas A&M-Corpus Christi, Towson, UNC Wilmington and Wake Forest. Of those 10, just eight-all except Auburn and Kentucky-of them met both the 16-win and 33-percent tresholds.

2021-22 CBB REFERENCE NOTES

JORDAN MILLER SEASON STATS

Jordan Miller was the sixth ACC player in the last 30 years to average at least 10.0 points and 1.5 steals per game while shooting over 56.0 percent from the field in a season. The other five went on to be top-five NBA Draft picks.

- ~ Jordan Miller, Miami, 2021-22
- ~ Zion Williamson, Duke, 2018-19, No. 1 overall in 2019
- ~ Shelden Williams, Duke, 2005-06, No. 5 overall in 2006
- ~ Elton Brand, Duke, 1998-99, No. 1 overall in 1999
- ~ Joe Smith, Maryland, 1994-95, No. 1 overall in 1995
- ~ Grant Hill, Duke, 1992-93, No. 3 overall in 1994

In addition, Miller was one of just three Division I players who hit all those figures in 2021-22, alongside a pair of conference player of the year honorees, one of whom was the national designeee.

- ~ Jordan Miller, Miami
- ~ Norchad Omier, Arkansas State, Sun Belt POY (transferred to Miami)
- ~ Oscar Tshiebwe, Kentucky, SEC POY & consensus NPOY

Miller also tied for eighth nationally with three five-steal outings in 2021-22. The only other ACC player to match that mark last season was Virginia's Reece Beekman.

NIJEL PACK SEASON STATS

Nijel Pack was the fourth Big 12 player in the last 15 years to average at least 17.0 points per game on 43.0 percent 3-point shooting.

- ~ Nijel Pack, Kansas State, 2021-22
- ~ Jeffrey Carroll, Oklahoma State, 2016-17
- ~ Frank Mason, Kansas, 2016-17
- ~ Buddy Hield, Oklahoma, 2015-16

In addition, Pack was one of just six Division I players (min. 15 GP and 1 3PM per game) who hit both of those figures in 2021-22.

- ~ Nijel Pack, Kansas State
- ~ Justin Bean, Utah State
- ~ Ryan Davis, Vermont
- ~ David Roddy, Colorado State
- ~ Jake Stephens, VMI
- ~ Jeenathan Williams, Buffalo

In addition, Nijel Pack was the 17th Power Six player (min. 15 GP and 1 3PM per game) to average 17.0 points per game while shooting 45.0 percent from the floor, 43.0 percent from deep and 84.0 percent at the line.

- ~ Nijel Pack, Kansas State, 2021-22
- ~ Mikal Bridges, Villanova, 2017-18
- ~ Luke Kennard, Duke, 2016-17
- ~ Buddy Hield, Oklahoma, 2015-16
- ~ Denzel Valentine, Michigan State, 2015-16
- ~ Doug McDermott, Creighton, 2013-14
- ~ Jerome Randle, Cal, 2008-09
- ~ Chris Lofton, Tennessee, 2005-06
- ~ Steve Novak, Marquette, 2005-06
- ~ John Lucas III, Oklahoma State, 2004-05
- ~ Salim Stoudemire, Arizona, 2004-05
- ~ Luke Jackson, Oregon, 2003-04
- ~ Hollis Price, Oklahoma, 2002-03
- ~ Trajan Langdon, Duke, 1998-99
- ~ Shawn Respert, Michigan State, 1994-95 & 1993-94
- ~ Fred Hoiberg, Iowa State, 1993-94
- ~ Bill McCaffrey, Vanderbilt, 1992-93

ISAIAH WONG SEASON STATS

Isaiah Wong was the second ACC player in the last 15 years to post multiple seasons averaging at least 15.0 points, 4.0 rebounds and 2.0 assists with fewer than 2.0 turnovers per game.

- ~ Isaiah Wong, Miami, 2021-22 & 2020-21
- ~ Wayne Ellington, North Carolina, 2008-09 & 2007-08

In addition, Wong was one of just two Division I players who hit all of those figures in each of the last two seasons, alongside South Dakota State's Baylor Scheierman, who since transferred to Creighton.

NORCHAD OMIER SEASON STATS

Norchad Omier became the first Division I player in the last 30 years to average at least 17.5 points, 12.0 rebounds, 1.5 steals and 1.5 blocks per game while shooting over 60 percent from the floor in a season. Only Louisiana Tech's Paul Millsap (2005-06) did so while at even 55 percent clip.

Omier also became just the eighth Division I player in the last 30 years to average 17.0 points and 12.0 rebounds per game while shooting at least 60.0 percent from the floor. All six who exhausted their eligibility were NBA Draft picks, with five going first-round, four in the top 10 and three first overall.

- ~ Norchad Omier, Arkansas State, 2021-22
- ~ Oscar Tshiebwe, Kentucky, 2021-22
- ~ Kenneth Faried, Morehead State, 2010-11, No. 22 overall in 2011
- ~ Blake Griffin, Oklahoma, 2008-09, No. 1 overall in 2009
- ~ Andrew Bogut, Utah, 2004-05, No. 1 overall in 2005
- ~ Chris Kaman, Central Michigan, 2002-03, No. 6 overall in 2003
- ~ Tim Duncan, Wake Forest, 1996-97, No. 1 overall in 1997
- ~ Marcus Mann, Mississippi Valley State, 1995-96, No. 40 overall in 1996

Omier, Tshiebwe and Utah Valley's Fardaws Aimaq were the only Division I players to average 17.0 points and 12.0 rebounds per game regardless of shooting percentage. They were the first individuals to do so since UNC Wilmington's Devontae Cacok in 2017-18, as no one did so in any of the prior three years.

In addition, Omier became the 21st DI player—23rd occurrence—with 500 points, 350 rebounds, 50 blocks and 40 steals in a season over the past 30 years. Just seven of those individuals hit all of those numbers while shooting at least 60.0 percent from the floor. All five who exhausted their eligibility were first round picks, with three going first overall.

- ~ Norchad Omier, Arkansas State, 2021-22
- ~ Oscar Tshiebwe, Kentucky, 2021-22
- ~ Brice Johnson, North Carolina, 2015-16, No. 25 overall in 2016
- ~ Anthony Davis, Kentucky, 2011-12, No. 1 overall in 2012
- ~ Kenneth Faried, Morehead State, 2010-11, No. 22 overall in 2011
- ~ Elton Brand, Duke, 1998-99, No. 1 overall in 1999
- ~ Chris Webber, Michigan, 1992-93, No. 1 overall in 1993

NORCHAD OMIER SINGLE-GAME STATS

Norchad Omier posted the second-highest single-game rebounding total of any Division I player in 2021-22 and the co-fourth-highest mark by any player against a Division I foe in the last 12 seasons (2010-22).

- 1. Kendall Gray, Delaware State, 30, 3/5/15 at Coppin State
- 2. Oscar Tshiebwe, Kentucky, 28, 12/22/21 vs. Western Kentucky
- 3. Tyrn Flowers, LIU Brooklyn, 27, 2/8/20 vs. Merrimack
- T-4. Norchad Omier, Arkansas State, 26, 2/3/22 vs. UL Monroe
- T-4. Derrick Griffin, Texas Southern, 26, 12/10/16 at Louisville

QUICK FACTS

UNIVERSITY INFORMATION	
Location	Coral Gables, Fla.
Enrollment	19,397
Founded	1925
Nickname	Hurricanes
Colors	Orange (PMS 1665), Green (PMS 3435) and White
President	Dr. Julio Frenk
Vice President / Director of Athletics	Dan Radakovich
Faculty Athletics Representative	Dr. Marvin Dawkins
Conference	Atlantic Coast Conference (joined in 2004)
Arena / Capacity	Watsco Center / 7,972
Ticket Office Phone	1-800-GO-CANES
Press Row Phone	305 - 284-2111
Website	MiamiHurricanes.com
Mailing Address	5821 San Amaro Drive, Coral Gables, FL 33146
COACHING STAFF	
Head Coach	Jim Larrañaga (Providence, 1971)
Record at Miami	244-146, 114-100 ACC (12th season)
Career Record	714-480 (39th season)
Associate Head Coach	Bill Courtney (Bucknell '92, fourth season)
Assistant Coach	DJ Irving (Boston University '14, second season)
Assisant Coach	Kotie Kimble (Coastal Carolina '07, first season)
Director of Basketball Operations	Jeff Dyer (Delaware '14, sixth season, second as DOBO)
Associate Director of Basketball Ope	
Operations Specialist	Jimmy Polisi (Temple '20, first season)
Strength & Conditioning Coach	Preston Greene (Clemson '99, first season)
Athletic Trainer	Sam Johnson (Grand Valley State [Mich.] '14, second season)
Physical Therapist	Tommy Otley (Asbury [Ky.] '17, first season)

ı	
3	
I۱	
Ν	
И	
М	
15	
•	
М	
Л	
/1\	
Г	
Ν	
ı	

First Year of Baske All-Time Record All-Time ACC Reco NCAA Tournament Last NCAA Tourna NIT Appearances Last NIT Opponent	ord Appearances ment Oppone 12 (1	nt	157-169 (USC, 2022 5, '06, '09, '11,	1,116 1 (.605) 59-1 7, '18, '21 11 (W, 68-66, F	-816 (.578) 05 A (.360) -10 record) irst Round) -12 record)
2021-22 Overall Re Home / Away / Neu ACC Record / Finis Letter Winners Ret Starters Returning Newcomers	tral sh urning / Lost				10-5 H / 10-	26-11 -2 A / 6-4 N 14-6 / 4th 8 / 5 2 / 3 6
RET. STARTERS	CL	POS	GP-GS	PPG	RPG	APG
Jordan Miller	5Yr Sr.	G	36-31	10.0	5.9	1.1
Isaiah Wong	4Yr Jr.	G	37-36	15.3	4.3	2.0
LOSSES		POS	GP-GS	PPG	RPG	APG
Kameron McGusty (graduation)	G	37-37	17.8	4.9	2.4
Deng Gak (graduati	on)	F	26-4	0.9	0.7	0.2
Rodney Miller Jr. (gi		С	18-4	1.5	0.6	0.1
Sam Waardenburg		F	35-34	8.5	4.3	2.1
Charlie Moore (grad	luation)	G	37-37	12.4	2.6	4.6
RETURNING NUME	BERS		AVG/NUM		PCT	
Points			34.4		.465	
Rebounds (excludes	s team rebound	ds)	15.6		.558	
Assists			4.9		.345	
Blocks			1.4		.432	
Steals			4.2		.470	
Starts			67 of 185		.362	
NEWCOMERS		POS	HT	WT		CL
Favour Aire		С	6-11	215		Fr.
AJ Casey		F	6-9	213		Fr.
Norchad Omier		F	6-7	248		3Yr. So.
Nijel Pack		G	6-0	184		3Yr. So.
Danilo Jovanovich		F	6-8	219		Fr.
Christian Watson		G	6-7	209		Fr.

ATHLETICS COMMUNICATIONS

Director of Communications (MBB Primary) Alex Schwartz Phone C: 609-802-3674 / O: 305-284-3249 Email / Twitter alexschwartz@miami.edu / @AlexJSchwartz @CanesHoops | @MiamiHurricanes Twitter @CanesHoops | @Miami Hurricanes Instagram Facebook /CanesHoops | /MiamiHurricanes Athletics YouTube /CanesAllAccess Jim Larrañaga Twitter @CanesCoachL Dan Radakovich Twitter @DanRadakovich

WINNINGEST COACHES OF ALL-TIME

			ning seasons in Division I (NCAA minimum) areer victories are listed; Coaches in bold are still ac	tivo
I			yed through Feb. 4, 2023	live
I	Rank		Schools	Wins
I	1.		Army West Point, Duke	1,202
I	2.	Jim Boeheim	Syracuse	1,012
I	3.	Bob Huggins	Walsh (OH), Akron, Cincinnati, Kansas St., West Virginia	
I	4.	Jim Calhoun	Northeastern, UConn, St. Joseph (CT)	920
I	5. 6.	Roy Williams Bob Knight	Kansas, North Carolina Army West Point, Indiana, Texas Tech	903 902
I	7.	Dean Smith	North Carolina	879
I	8.	Adolph Rupp	Kentucky (2x)	876
I	9.	Jim Phelan	Mount St. Mary's	830
I	10.	Cliff Ellis	South Alabama, Clemson, Auburn, Coastal Carolina	
I	11.		Stony Brook, Villanova, UNLV, Cleveland St., Keiser (FL)	
I	12.	Eddie Sutton	Creighton, Arkansas, Kentucky, Oklahoma St., San Francisco	
I	13. 14.	Rick Byrd Lefty Driesell	Maryville (TN), Lincoln Memorial, Belmont Davidson, Maryland, James Madison, Georgia State	805 786
I	15.	John Calipari	UMass, Memphis, Kentucky	784
I	16.	Lute Olson	Long Beach State, Iowa, Arizona	781
I	17.	Lou Henson	Hardin-Simmons (TX), New Mexico St. (2x), Illinois Oral Roberts, Tulsa, Illinois, Kansas	779
I	18.	Bill Self	Oral Roberts, Tulsa, Illinois, Kansas	777
I	19.	Rick Barnes	George Mason, Providence, Clemson, Texas, Tennessee	
I	20. 21.	Ed Diddle	Western Kentucky	759 755
I	22.	Henry Iba John Beilein	Northwest Missouri State, Colorado, Oklahoma State six schools	754
I	23.	Bo Ryan	Wisconsin-Platteville, Milwaukee, Wisconsin	747
I	24.	Phog Allen	Baker (KS) (2x), Kansas (3x), Haskell (KS), Central Missouri	
I	25.	John Chaney	Cheyney (PA), Temple	741
I	26.	Norm Stewart	Northern Iowa, Missouri	729
I	20		Long Beach State, UNLV, Fresno State	729
I	28.	Dana Altman Ray Meyer	Marshall, Kansas State, Creighton, Oregon DePaul	724 724
I	30.	Jerry Slocum	Nyack (NY), Geneva (PA), Gannon (PA), Youngstown St.	
I	31.		Montana Tech, Washington St. Oklahoma, Indiana, Houston	
I	32.	Don Haskins	UTEP	719
I	33.		American Int'l (MA), Bowling Green, George Mason, Miami	
I	34.	Larry Hunter	Wittenberg, Ohio, Western Carolina	702
I	35. 36.	Rick Pitino Tom Izzo	six schools (currently at Iona) Michigan State	699 680
I	37.		Montana, Stanford, California	677
I	38.	Mark Few	Gonzaga	676
I		Denny Crum	Louisville	675
I	40.	Lon Kruger	UTRGV, Kansas State, Florida, Illinois, UNLV, Oklahoma	
I	41 .	Greg Kampe	Oakland American Restan Callege Obje State Manuford	672
I	42. 43.	Gary Williams John Wooden	American, Boston College, Ohio State, Maryland Indiana State, UCLA	668 664
I	4 3. 44.	Ralph Miller	Wichita State, Iowa, Oregon State	657
I	45.	Steve Alford	six schools (currently at Nevada)	653
I	46.	Tom Penders	seven schools	649
I	47.	Gene Bartow	six schools	647
I	48.	Tubby Smith	seven schools	642
I	50.	Jay Wright	Hotstra, Villanova	642 641
I	51.	Billy Tubbs Homer Drew	Southwestern (TX), Lamar (2x), Oklahoma, TCU Bethel (IN), Indiana-South Bend, Valparaiso	640
I	52.		Pacific Lutheran (WA), Washington St., Washington	
I	53.	Bob McKillop	Davidson	634
I	54.	Hugh Durham	Florida State, Georgia, Jacksonville	633
I	55 .	Bruce Pearl	Southern Indiana, Milwaukee, Tennessee, Auburn	
I	56. 57.	Norm Sloan Stew Morrill	Presbyterian, The Citadel, Florida (2x), NC State Montana, Colorado State, Utah State	624 620
I	58.	Ben Braun	Siena Heights (MI), Eastern Michigan, California, Rice	
I	59.		Oklahoma State, Miami, Florida State	603
1			·	

TERRIFIC TENURE

In his first 11 seasons, Jim Larrañaga has led Miami to 25 more wins (226) than it had in any prior 11-year stretch (201 twice). His seven 20-win campaigns are well over half the program's previous total (12) and his four 25-win seasons are Miami's only ones ever. The five NCAA Tournament trips under Coach L, who broke the program wins record on 3/2/22, are one shy of Miami's previous total (six) and the seven NCAA Tournament wins nearly double the prior mark (four). The two-time ACC Coach of the Year has led Miami to three of its four Sweet 16 berths, its first Elite Eight bid and a sweep of the 2013 ACC titles.

2011-12: 20-13 (9-7 ACC; T4th); NIT Second Round 2012-13: 29-7 (15-3 ACC; 1st), NCAA Tournament Sweet 16 2013-14: 17-16 (7-11 ACC; 10th), no postseason 2014-15: 25-13 (10-8 ACC; T6th), NIT Final 2015-16: 27-8 (13-5 ACC; T2nd), NCAA Tournament Sweet 16

2015-16: 27-8 (13-5 ACC; T2nd), NCAA Tournament Sweet 16 2016-17: 21-12 (10-8; T7th), NCAA Tournament First Round 2017-18: 22-10 (11-7; T3rd), NCAA Tournament First Round

2018-19: 14-18 (5-13 ACC; T11th), no postseason

2019-20: 15-16 (7-13 ACC; T10th), postseason play canceled due to COVID-19

2020-21: 10-17 (4-15 ACC, 13th), no postseason

2021-22: 26-11 (14-6 ACC, 4th), NCAA Tournament Elite Eight



HEAD COACH JIM LARRAÑAGA

12th Season At Miami | 39th Season Overall

Alma Mater: Providence, 1971 | Hometown: Bronx, N.Y.

LARRAÑAGA'S CAREER

1971-76	Davidson Assistant Coach
1976-77	Geronemo BC Player/Coach
1977-79	American Int'l Head Coach
1979-86	Virginia Assistant Coach
1986-97	Bowling Green Head Coach
1997-2011	George Mason Head Coach
2011-pres.	Miami Head Coach

EDUCATION

Archbishop Molloy High School, 1967 Providence College, 1971 (B.A. Economics)

NCAA APPEARANCES

1999 - George Mason - First Round 2001 - George Mason - First Round 2006 - George Mason - Final Four 2008 - George Mason - First Round 2011 - George Mason - Second Round 2013 - Miami - Sweet 16 2016 - Miami - Sweet 16 2017 - Miami - First Round 2018 - Miami - First Round 2022 - Miami - Elite Eight

NIT APPEARANCES

1990 - Bowling Green - First Round 1991 - Bowling Green - First Round 1997 - Bowling Green - First Round 2002 - George Mason - Opening Round 2004 - George Mason - Round of 16 2009 - George Mason - First Round 2012 - Miami - Round of 16 2015 - Miami - Final

CIT APPEARANCES

2010 - George Mason - First Round

PLAYING CAREER

Archbishop Molloy High School, 1963-67 Providence College, 1968-71 1971 NBA Draft sixth-round pick (Detroit) Geronemo BC (Belgium), 1976-77

NATIONAL COACHING HONORS

Naismith Hall of Fame Nominee - 2023 Associated Press - 2013 Naismith - 2013 Rupp - 2013 USBWA Henry Iba - 2013 Clair Bee - 2006

REGION COACHING HONORS

USBWA District IV - 2016, 2013 (2x) NABC All-District II - 2013

CONFERENCE COACHING HONORS

ACC - 2016, 2013 (2x) CAA - 2011, 1999 (2x) MAC - 1997

TEAM SUCCESS

19 postseason appearances (seven at Miami) 10 NCAA Tournament berths (five at Miami) Eight NIT appearances (two at Miami) Six 25-win seasons (four at Miami) 13 20-win campaign's (seven at Miami) 22 10-win conference seasons (seven at Miami)

In his 11 seasons at the University of Miami, head coach Jim Larrañaga has led the Hurricanes to five NCAA Tournament appearances, including three trips to the Sweet 16. He guided the Hurricanes to the 2022 Elite Eight, the first such berth in program history, as well as to the 2013 ACC regular-season and tournament titles, also its first such crowns. He has been named the Associated Press, Naismith, USBWA and Henry Iba National Coach of the Year, twice was both the ACC and USBWA District Coach of the Year and was the 2013 NABC District Coach of the Year.

School	Years	Overall	Conf.
American International	1977-79 (2)	27-26	n/a
Bowling Green	1986-97 (11)	170-144	101-85
George Mason	1997-2011 (14)	273-164	165-79
Miami	2011-pres. (12)	244-146	114-100
Overall	39	714-480	380-264

The winningest coach in program history, Larrañaga has posted four 25-win seasons at UM – the only Miami coach to do so even once - and six in his career. He also has recorded seven 20-win campaigns at Miami and 13 in his career. In conference action, the Canes have won nine or more league games in seven of 11 seasons, while prior to Larrañaga's arrival, Miami had never won more than eight ACC games in a season. Larrañaga has helped the Canes to 24 postseason victories, including seven in the NCAA Tournament (five appearances), 12 in the ACC Tournament (11) and five in the NIT (two). He ranks top-35 all-time among Division I coaches with 696 victories, including top-10 among active coaches.

Miami's 62 total road wins in the past 11 seasons are fourth-most among ACC teams during Larrañaga's tenure and its 102 total victories away from home also place fourth. During that same stretch, the Hurricanes are fifth in overall ACC wins (105), as well as tied for fourth in both ACC road victories (42) and ACC Tournament triumphs (11), plus sixth in ACC home wins (63). In the six years prior to Larrañaga's arrival, when the ACC had only 12 teams, Miami was tied for ninth in ACC victories (36) and won just 10 total ACC road games. In eight of Larrañaga's 11 years, the team has finished higher in the ACC final standings than it was picked in the preseason poll.

The Hurricanes have a combined 14 wins over Duke (seven) and North Carolina (seven) under Larrañaga, tied for the second-most of any team during his 11-year tenure, after going 4-31 versus those two programs before his arrival. Seven of those victories are by double digits and six are on the road, the former the most of any team during that stretch and the latter tied for the most. Miami's 27-point win over the Blue Devils on Jan. 23, 2013, is the third-largest ever against the AP No. 1 team in the nation. It is one 24 victories over a top-25 foe under Larrañaga, including 10—two of which came in 2021-22—versus a top-10 opponent.

Miami has seen unprecedented fan interest in the program under Larrañaga. In 2017-18, for the third straight season, the Hurricanes sold out their season-ticket allotment at the Watsco Center. The 2015-16 campaign marked the first time in UM history that any team sold out of season tickets. In 2021-22, Miami recorded two of the three highest single-game student attendance marks in program history.

From 2017-19, Miami was one of two ACC programs, alongside Duke, to have a player selected in each NBA Draft. Four total Hurricanes were picked in that span, including Lonnie Walker IV going No. 18 in 2018.

In the most recent season, 2021-22, Larrañaga led the Hurricanes to one of the finest campaigns in program history. Picked No. 12 in the ACC preseason poll, Miami made the Elite Eight for the first time ever, finishing 26-11 (14-6 ACC) overall, placing fourth in the ACC and taking the No. 16 spot in the year-end Coaches Poll. Miami earned two wins over top-10 teams, notching a road victory against second-ranked Duke and an NCAA Tournament triumph over No. 8/7 Auburn. It also beat two eventual Final Four teams in Duke and North Carolina, the latter of which it topped by 28 points at the Watsco Center.

During the most recent 2021-22 campaign, Larrañaga steered Miami to one of its finest seasons in program history despite being picked No. 12 in the ACC preseason poll. The Hurricanes went 26-11 overall, good for their third-most wins ever, and 14-6 in ACC play to place fourth in the league. Miami earned a No. 10 seed in the NCAA Tournament and, once there, rattled off three victories to advance to the Elite Eight for the first time ever.

Miami earned two top-10 wins away from home (at second-ranked Duke and against No. 8/7 Auburn) and beat two NCAA

semifinalists in Duke and North Carolina, the latter by 28 points, on the way to finishing the season ranked No. 16 nationally. Larrañaga set the program wins record with his 221st victory at The U on March 2, 2022, at Boston College, just weeks after a Feb. 9, 2022, triumph over Georgia Tech made him the first coach in NCAA history with 100 league wins at three DI schools and/or in three DI conferences

On an individual level, Kameron McGusty turned in one of the best years in program history, claiming First Team All-ACC, NABC First Team All-District 2, ACC All-Tournament First Team, NCAA Tournament All-Midwest Region and Senior CLASS Award finalist accolades.

Miami played in its fourth NCAA Tournament in the past six years in 2017-18, claiming a No. 6 seed in the South Region. The Hurricanes tied for third in the ACC and finished the season with a 22-10 mark, including an 11-7 record in conference play. The Canes were nationally ranked for 15 weeks, reaching as high as No.

Freshman Lonnie Walker IV was named Honorable Mention All-ACC, becoming the first freshman all-conference honoree in program history. He also was named to the ACC All-Freshman Team. Miami earned

WINNINGEST ACTIVE COACHES AT DIVISION I SCHOOLS (600+ VICTORIES)

At least five head coaching seasons in DI (NCAA minimum)

Rank	Name	School	Wins
1.	Jim Boeheim	Syracuse	1,012
2.	Bob Huggins	West Virginia	930
3.	Cliff Ellis	Coastal Carolina	827
4.	John Calipari	Kentucky	784
5.	Bill Self	Kansas	777
6.	Rick Barnes	Tennessee	773
7.	Dana Altman	Oregon	724
8.	Kelvin Sampson	Houston	720
9.	Jim Larrañaga	Miami	714
10.	Rick Pitino	lona	699
11.	Tom Izzo	Michigan State	680
12.	Mark Few	Gonzaga	676
13.	Greg Kampe	Oakland	672
14.	Steve Alford	Nevada	653
15.	Bruce Pearl	Auburn	631
16.	Leonard Hamilton	Florida State	603
List inclu	ides games played thro	ough Feb. 4, 2023	

road wins over then-No. 12 Minnesota and then-No. 9 North Carolina, the fourth straight year and the sixth time in Larrañaga's seven seasons that the Canes defeated two or more top-15 teams.

The 2015-16 Hurricanes played their way into the NCAA Tournament's Sweet 16 for the second time in four seasons, and just the third time in school history.

In 2012-13, Larrañaga helped Miami to a No. 2 national ranking by both the AP and USA TODAY and a No. 2 seed in the NCAA tournament. At the time, he was the 10th coach in the last 10 years to lead two top-10 programs, as Miami was No. 2 on Feb. 18, 2013, and George Mason was No. 8 in the final Top 25 poll in 2006.

Individually, Shane Larkin earned the ACC Player of the Year and Lute Olson National Player of the Year awards, as well as All-American status and finalist nods for the Bob Cousy, John Wooden and James Naismith player of the year honors before declaring early for the 2013 NBA Draft. Larkin was also the ACC Tournament MVP, on the ACC All-Defensive Team and a Defensive All-American. Durand Scott was the ACC Defensive Player of the Year.

Larrañaga came to Miami after serving as the head coach at George Mason for 14 seasons. He guided the program to five NCAA Tournament appearances (1999, 2001, 2006, 2008, 2011), including an unprecedented run to the 2006 Final Four that captured the nation's attention, as the Patriots defeated Michigan State, North Carolina, Wichita State and UConn along the way. Following that run, Larrañaga was selected the 2006 Clair Bee National Coach of the Year.

Larrañaga built the George Mason program into a perennial contender in the highly-regarded Colonial Athletic Association, winning more games than any other coach in program and conference history (273) en route to three conference titles (1999, 2001, 2008).

In 2006, Larrañaga became the first coach at a mid-major school to take his team to the Final Four in 27 years and earned the CAA's first NCAA tournament at-large berth in 20 years. Along the way, he led Mason to a school record in wins, its first-ever national ranking, its first-ever appearance in the Top 10 and its first wins over Top 10 teams.

Larrañaga served as the head coach at Bowling Green for 11 seasons (1986-1997) and at Division II American International for two seasons (1977-79).

At Bowling Green, he made an immediate impact in his first season. In 1986-87, the Falcons were the nation's most improved team under a first-year head coach that took over a program with a losing record, posting a 15-14 record for an eight-game improvement over the previous season. Larrañaga went on to record a 170-144 mark in 11 years at Bowling Green, earning 1997 Mid-American Conference Coach of the Year honors after leading Bowling Green to a 22-10 record, a conference regular season co-championship and a berth in the NIT. The 22 victories were the most by a Bowling Green team in 47 years and the 13 conference wins were the second- highest total in BGSU history.

Larrañaga's 170 victories at Bowling Green ranked second all-time on the Falcons' coaching list and he was only the second coach to record consecutive postseason appearances. Larrañaga led his squad to NIT berths in 1990 (18-11) and again in 1991 (17-13), the first time the Falcons enjoyed back-to-back postseason appearances since the early '60s. Bowling Green won better than 60 percent of its games in Larrañaga's last four years, recording a 70-44 mark during that stretch. The Falcons finished fourth or better in the MAC in five of Larrañaga's 11 seasons and he is among the winningest coaches in MAC history.

Larrañaga received his first head coaching position in 1977 when he was named to the post at American International, a Division II program in Springfield, Mass. Taking over a team that had suffered through five consecutive losing seasons prior to his arrival, Larrañaga turned AIC into a winning

program in his first year and compiled a 28-25 mark in two seasons.

Larrañaga's first coaching opportunity came at Davidson College from 1971-76, serving as an assistant coach to Terry Holland. Davidson captured three Southern

Conference regular-season championships and an NIT berth in his five years there, and he compiled a 47-12 record doubling as the freshman team coach. In 1976, he left Davidson and spent one season as player-coach for the Geronemo Basketball Club in Belaium.

Äfter his two-year stint at American International, Larrañaga was reunited with Holland at the University of Virginia in April 1979. An assistant coach under Holland at UVA for seven seasons from 1979-86, he helped the Cavaliers reach the NCAA Final Four on two occasions (1981 and 1984), finish in the top five of the AP and UPI polls and average more than 24 victories per season. The Cavaliers were 169-62, won three regularseason Atlantic Coast Conference championships and made four NCAA Tournament appearances in that span. Virginia also made a pair of NIT appearances, winning the NIT Championship in 1980. Larrañaga was on the staff during the careers of three-time National Player of the Year Ralph Sampson and NBA first-round draft choice Olden Polynice.

A 1971 graduate of Providence College with a degree in economics, Larrañaga was a four-year letterman for the Friars. As the team captain in his senior season, he led Providence to a 20-8 record and an NIT appearance. He graduated as the school's fifth all-time leading scorer with 1,258 points and was selected in the sixth round of the draft by the Detroit Pistons of the National Basketball Association. He was the team's top scorer as a sophomore and junior and was named New England's Division I Sophomore of the Year in 1969. He was inducted into the Providence College Hall of Fame in 1991.

Larrañaga and his wife, Liz, have two sons and four grandchildren. Their son, Jay, played for his father at Bowling Green, was the head coach of the NBDL's Erie Bayhawks and is now an assistant coach with the Los Angeles Clippers. Jon was a member of his father's George Mason teams from 1999-2003. earning first team Academic All-America honors for NCAA Divi-

STUDENT-ATHLETE HONORS

AT MIAMI

- One All-American
- One USBWA All-District IV selection
- · One ACC Player of the Year
- One ACC Defensive Player of the Year
- One ACC Skip Prosser Award winner (ACC scholar-athlete of the year)
- One ACC Tournament MVP
- One NCAA Tourn. All-Region Team selection
- Two ACC All-Rookie Team members
- Two USBWA All-District picks
- Four NABC All-District choices
- Five Preseason All-ACC honorees
- Five Senior CLASS Award candidates Seven ACC-All-Defensive Team members
- Seven ACC All-Tournament team honorees
- Eight ACC Rookie of the Week selections
- · Nine ACC Player of the Week choices • Eight NBA players (five drafted)
- 10 NABC Honors Court designees
- 15 All-ACC Academic Team selections
- 21 All-ACC honorees

PRIOR TO MIAMI

- Two All-Americans
- Two MAC Freshman of the Year designees
- Three Dean Ehlers Award winners (academic achievement, leadership and community service)
- Four MAC All-Freshman Team selections
- Eight CAA All-Rookie Team honorees
- Nine CAA All-Defensive Team picks
- 12 All-MAC honorees
- 28 All-CAA selections

		Overall	Conf.		Post-
Year	School	W-L	W-L	Finish	Season
1977-78	American Int'l	14-13			
1978-79	American Int'l	13-13			
1986-87	Bowling Green	15-14	10-6	3	
1987-88	Bowling Green	12-16	7-9	t-5	
1988-89	Bowling Green	13-15	6-10	t-6	
1989-90	Bowling Green	18-11	9-7	t-3	NIT 0-1
1990-91	Bowling Green	17-13	9-7	t-4	NIT 0-1
1991-92	Bowling Green	14-15	8-8	5	
1992-93	Bowling Green	11-16	8-10	t-6	
1993-94	Bowling Green	18-10	12-6	t-2	
1994-95	Bowling Green	16-11	10-8	t-5	
1995-96	Bowling Green	14-13	9-9	t-6	
1996-97	Bowling Green	22-10	13-5	t-1	NIT 0-1
1997-98	George Mason	9-18	6-10	6	
1998-99	George Mason	19-11	13-3	1	NCAA 0-1
1999-2000	George Mason	19-11	12-4	t-1	
2000-01	George Mason	18-12	11-5	3	NCAA 0-1
2001-02	George Mason	19-10	13-5	2	NIT 0-1
2002-03	George Mason	16-12	11-7	4	
2003-04	George Mason	23-10	12-6	3	NIT 2-1
2004-05	George Mason	16-13	10-8	6	
2005-06	George Mason	27-8	15-3	t-1	NCAA 4-1
2006-07	George Mason	18-15	9-9	5	
2007-08	George Mason	23-11	12-6	2	NCAA 0-1
2008-09	George Mason	22-11	13-5	2	NIT 0-1
2009-10	George Mason	17-15	12-6	4	CIT 0-1
2010-11	George Mason	27-7	16-2	1	NCAA 1-1
2011-12	Miami	20-13	9-7	t-4	NIT 1-1
2012-13	Miami	29-7	15-3	1	NCAA 2-1
2013-14	Miami	17-16	7-11	10	
2014-15	Miami	25-13	10-8	t-6	NIT 4-1
2015-16	Miami	27-8	13-5	t-2	NCAA 2-1
2016-17	Miami	21-12	10-8	t-7	NCAA 0-1
2017-18	Miami	22-10	11-7	t-3	NCAA 0-1
2018-19	Miami	14-18	5-13	t-11	
2019-20	Miami	15-16	7-13	t-10	n/a (COVID
2020-21	Miami	10-17	4-15	13	.,α (00 11)
2021-22	Miami	26-11	14-6	4	NCAA 3-1
2022-23	Miami	18-5	9-4		140/1/10-1
	Overall	714-480	380-2	64	19-19 tota

NBA PLAYERS/DRAFTEES COACHED

INDA I LAI LINO/DINAI	ILLO COACIILD
Name	School
Lance Blanks	Virginia
Frank Booker	Bowling Green
Bruce Brown Jr.	Miami
Rick Carlisle	Virginia
Antonio Daniels	Bowling Green
Dewan Hernandez	Miami
DeQuan Jones	Miami
Jeff Jones	Virginia
Andrew Kennedy	Virginia
Jeff Lamp	Virginia
Shane Larkin	Miami
Lewis Latimore	Virginia
Sheldon Mac	Miami
Trey McKinney Jones	Miami
Jason Miskiri	George Mason
Olden Polynice	Virginia
Lee Raker	Virginia
Davon Reed	Miami
Ralph Sampson	Virginia
Tom Sheehey	Virginia
Clinton Venable	Bowling Green
Lonnie Walker IV	Miami
Othell Wilson	Virginia





FAVOUR AIRE

#12

FIRST-YEAR FRESHMAN | CENTER | 6-11 | 215

Ekpoma, Nigeria | Bishop McNamara (Md.)

- Has a lot of potential; will get bigger, stronger and faster
- As he develops, will become a major contributor
- Owns a very nice jump hook and a beautiful shooting touch, but needs to stay out of foul trouble
- Posseses a 7-3 wingspan, the longest on the team
- Increased his max bench press by 55 pounds (155 to 210) and his power clean by 40 pounds (165 to 205) between his June 2022 arrival at Miami and September 2022, while also gaining over 11 pounds
- Scored a point in his collegiate debut versus Florida A&M (11/15/22)
- Recorded six points and three rebounds, shooting 2-of-3 both from the field and at the line, in 10 minutes of court time at Louisville (12/4/22) in his first ACC action

High School: Graduated from Bishop McNamara High School ... Consensus four-star prospect ... Ranked as the third-best recruit in Maryland by Rivals and fourth-best by both 247Sports and ESPN ...

Slotted at No. 61 nationally, including No. 11 among centers, by Rivals ... Finished No. 112 in the 247Sports Composite rankings, good for No. 19 at his position ... McDonald's All-American Game nominee ... Named to *The Washington Post* First Team All-Met as a senior ... Averaged 16.0 points per game and amassed 24 double-doubles ... Grabbed 231 total rebounds to lead the elite WCAC, notching 51 more than the second-place finisher ... Served as a team captain and led McNamara to the WCAC title game ... *WaPo* Honorable Mention All-Met as a sophomore ... Played for New World Basketball on the AAU circuit ... Member of the honor roll ... Marcus Thornton, the 2015 CAA Player of the Year at William & Mary, and former NFL wide receiver Brandon Coleman also graduated from McNamara.

Personal: Full name is Onosedeba Favour Aire ... Name is pronounced On-Err-Seh-DAY-Bah FAY-Vurr EYE-Ray ... Goes by Favour and nickname is Fav ... Born July 21, 2003, in Abuja, Nigeria ... Parents are Chris and Gladys Aire ... Father is a medical lab scientist and mother is a teacher ... Has two older sisters, Miracle and Precious, and one younger brother,

_		, ا	\ C	S	,	"	F	(٦		<i>P</i>	l A	١	`	١٤	ΙA	0	5		8	Δ	<u>'</u> =	5	(ج	۸	[1			۱ ×	"	I 6
	<u>A</u>	-	-	0	0	0	0	0	-	0 0 0 0 -	- 1	-	0	0	0 0 ED	-	0	0	-	-	- 1	0	-	-	-	-	-	-	0 0	-			- 1
	R	-	-	0	0	0	2	0	-	3	0 0 0 2 0 - 3 - 1 0 CEL	-	1	0	CEL	-	0	0	-	-	-	2	-	-	-	-	-	-	0 0 - 2				

AIRE CAREER / SEASON HIGHS
Points
Career: 6. at Louisville. 12/4/22
Season: 6, at Louisville, 12/4/22
ACC: 6, at Louisville, 12/4/22
Rebounds
Career: 3, at Louisville, 12/4/22
Cases 2 at Lavieville 12/4/22
Season: 3, at Louisville, 12/4/22
ACC: 3, at Louisville, 12/4/22
Assists
Career: N/A
Season: N/A
ACC: N/A
Steals
Career: 1, vs. St. Francis Brooklyn, 11/23/22
Season: 1, vs. St. Francis Brooklyn, 11/23/22
ACC: N/A
Blocked Shots
Career: 1*, at Georgia Tech, 1/4/23 Season: 1*, at Georgia Tech, 1/4/23
Season: 1*, at Georgia Tech, 1/4/23
ACC: 1, at Georgia Tech, 1/4/23
Field Goals Made
Career: 2, at Louisville, 12/4/22
Career: 2, at Louisville, 12/4/22 Season: 2, at Louisville, 12/4/22
ACC: 2, at Louisville, 12/4/22
Field Goal Attempts
Career: 3, at Louisville, 12/4/22 Season: 3, at Louisville, 12/4/22
Season: 3. at Louisville. 12/4/22
ACC: 3, at Louisville, 12/4/22
3-Point Field Goals Made
Career: N/A
Season: N/A
ACC: N/A
3-Point Field Goal Attempts
Career: N/A
Season: N/A
ACC: N/A
Free Throws Made
Career: 2, at Louisville, 12/4/22
Season: 2, at Louisville, 12/4/22
ACC: 2, at Louisville, 12/4/22
Free Throw Attempts
Career: 3, at Louisville, 12/4/22
Season: 3, at Louisville, 12/4/22 ACC: 3, at Louisville, 12/4/22
Minutes
Career: 10, at Louisville, 12/4/22
Season: 10, at Louisville, 12/4/22
ACC: 10, at Louisville, 12/4/22

David ... Intends to major in computer engineering ... Counts Giannis Antetokounmpo, Joel Embiid and Pascal Siakam as his favorite athletes, followed by Kevin Durant, Anthony Davis, Hakeem Olajuwon, David Robinson and Kobe Bryant ... Best sports memory is beating DeMatha in the 2021 WCAC semifinals ... Committed to Miami over offers from Georgetown, Rutgers and USC ... Chose Miami because of the family feeling and his belief the coaching staff had his best interests at heart.

CAREER	STAT	ISTIC	cs		Total			3-Po	int		Free	Throws	5		Rebo	unds							Sco	ing	
Year	GP	GS	Min	Avg	FG	FGA	Pct	FG	FGA	Pct	FT	FTA	Pct	Off	Def	Tot	Avg	PF	FΟ	Ast	TO	Blk	StI	Pts	Avg
2022-23	11	0	35	3.2	3	6	.500	0	0	.000	3	7	.429	4	4	8	0.7	12	0	0	3	2	2	9	0.8
TOTAL	11	0	35	3.2	3	6	.500	0	0	.000	3	7	.429	4	4	8	0.7	12	0	0	3	2	2	9	0.8



HARLOND BEVERLY



FOURTH-YEAR JUNIOR | GUARD | 6-6 | 200

Detroit, Mich. | Montverde Academy (Fla.)

- 20-Point Games: One (zero in 2022-23)
-10-Rebound Games: One (zero in 2022-23)
- 10-Point Games: 15 (two in 2022-23)
- Five-Assist Games: Nine (one in 2022-23)
- Double-Doubles: One (zero in 2022-23)

- Size, skill and versatility give Miami the flexibility to play him at multiple positions on both offense and defense

- Brings experience and a genuine, youthful enthusiasm to the team; fun for everyone to be around and play basketball with
- Has the capability to develop into an elite defender and defensive rebounder at the guard spot
- Upped his max-rep chin-up count from eight to 15, one of the highest marks on the team, between May 2022 and September 2022
- As a rookie in 2019-20, logged 20 points on 7-of-12 shooting in 40 minutes of action against NC State (2/5/20), becoming the first Miami freshman to tally 20 points in a game since 1/27/18 when Lonnie Walker IV had 23 versus Florida State
- Grabbed eight-plus rebounds in four of the first seven games of 2020-21, including each of the first three, after posting a high of seven in 2019-20
- Totaled a career-high nine assists at Wake Forest (1/30/21), good for the then-top mark by a Hurricane since Chris Lykes logged the same amount on 3/8/19 at Virginia Tech
- In 2020-21, became the 13th ACC player–14th occurrence—over the last 15 years to average 4.5 points, 3.3 assists and 1.5 steals per game, including the fourth freshman or sophomore, alongside Florida State's Trent Forrest (2017-18), NC State's Dennis Smith Jr. (2016-17) and NC State's Lorenzo Brown (2011-12)
- After appearing in the first 50 games of his career, missed 41 of the next 45–the final eight of 2020-21 and all but four in 2021-22–due to a lingering back injury that required surgery in January 2022
- Returned to action in the 2022-23 season opener Lafayette (11/7/22) for the first time in 347 days and connected on his first 3-pointer in 674 days, dating back to 1/2/21

2022-23	_			2021-22		_
Opposition Lafavette	<u>P</u>	0 0	<u>A</u>	Opposition Canisius	P 0	R 4
UNC Greensboro	9	3	1	LICE	0	2
Florida A&M	0	0	3	at Florida Atlantic	•	2
vs. Providence	0	1	0	Florida A&M	0	0
	4	0	1	vs. Davton	2	1
vs. Maryland St. Francis Brooklyn	0	0	0	vs. Dayton vs. North Texas	-	-
at UCF	0	0	1	vs. North Texas	-	-
	0	0	0	at Penn State	-	-
Rutgers at Louisville	3	2	2	Clemson	-	-
Cornell	0	0	0		-	-
NC State	7	1	0	Lipscomb vs. Fordham	-	-
	1	2	2	Stetson	-	-
St. Francis (PA)	0	0	1	NC State	-	-
Virginia Vermont		VCFI.		Wake Forest	-	-
at Notre Dame	2	NCEL 1	.ED		-	-
	_	0	2	Syracuse at Duke	-	-
at Georgia Tech	0 15	0	5	at Duke at Florida State	-	-
Boston College at NC State	3	3	0	at Florida State North Carolina	-	-
	ა 16	3	0	North Carolina Florida State	-	-
Syracuse	2	2	1		-	-
at Duke	4		2	at Virginia Tech	-	-
at Florida State	2	1	3	at Georgia Tech	-	-
at Pittsburgh	4		3 1	Notre Dame	-	-
Virginia Tech	7	1	1	at Virginia	-	-
at Clemson	/	1	1	Georgia Tech	-	-
Duke	-	-	-	at Wake Forest	-	-
Louisville	-	-	-	at Louisville	-	-
at North Carolina	-	-	-	Virginia	-	-
Wake Forest	-	-	-	at Pittsburgh	-	-
at Virginia Tech	-	-	-	Virginia Tech	-	-
Florida State	-	-	-	at Boston College	-	-
Pittsburgh	-	-	-	at Syracuse	-	-
vs. TBD	-	-	-	vs. Boston College	-	-
				vs. Duke	-	-
				vs. USC	-	-
				vs. Auburn	-	-
				vs. Iowa State	-	-
				ve Kaneae	_	_

2020-21				2019-20			
Opposition	Р	R	<u>A</u>	Opposition	Р	R	F
North Florida	11	11	2	Louisville	9	1	2
Stetson	5	8	6	Florida Atlantic	14	3	4
Purdue	9	9	6	at UCF	15	1	4
FGCU	9	5	4	Quinnipiac	10	3	3
Pittsburgh	9	4	3	vs. Missouri State	6	1	-
Jacksonville	5	4	3	vs. Florida	2	2	-
at Virginia Tech	14	9	6	vs. UConn	7	3	3
Clemson	10	3	3	at Illinois	2	0	(
North Carolina	9	2	2	Alabama A&M	12	4	3
at NC State	6	4	3	vs. Temple	6	0	•
at Boston College	10	5	2	Coppin State	3	4	6
Louisville	5	4	2	at Clemson	3	3	-
at Syracuse	3	3	3	Duke	6	1	-
Notre Dame	0	1	2	at Louisville	2	0	(
at Florida State	5	3	0	Pittsburgh	6	1	
at Wake Forest	4	3	9	at NC State	6	0	(
Duke	8	4	2	Florida State	8	3	3
Virginia Tech	4	1	1	at Duke	0	2	3
at Notre Dame	2	3	3	at North Carolina	9	3	2
Georgia Tech	-	-	-	Virginia Tech	13	4	6
Florida State	-	-	-	at Pittsburgh	11	5	2
at Clemson	-	-	-	NC State	20	3	3
at Virginia	-	-	-	at Florida State	14	2	-
Boston College	-	-	-	Boston College	9	7	6
vs. Pittsburgh	-	-	-	Wake Forest	2	2	3
vs. Clemson	-	-	-	at Virginia Tech	0	1	2
vs. Georgia Tech	-	-	-	at Notre Dame	12	6	3
				at Georgia Tech	6	1	(
				Virginia	6	2	-
				Syracuse	6	2	
				vs. Clemson	0	1	(

Season:	
ACC:	20, vs. NC State, 2/5/20
Reboun	
	11, vs. North Florida, 11/29/20
Season:	
ACC:	9, at Virginia Tech, 12/29/20
Assists	
Career:	
Season:	
ACC:	9, at Wake Forest, 1/30/21
Steals	4 D
Career:	4, vs. Purdue, 12/8/20
Season:	2*, vs. Syracuse, 1/16/23 3*, vs. Virginia Tech, 1/28/20
AUU:	5", vs. virginia tech, 1/28/20
Blocked	
	2*, at Notre Dame, 2/14/21
Season:	
	2*, at Notre Dame, 2/14/21
Career:	7, vs. NC State, 2/5/20 6, vs. Boston College, 1/11/23
	7, vs. NC State, 2/5/20
	oal Attempts
Caroor:	14 vs. North Carolina 1/5/21
Caleel.	14, vs. North Carolina, 1/5/21 7*, vs. Syracuse, 1/16/23
ACC:	14, vs. North Carolina, 1/5/21
	Field Goals Made
Career	3 vs. LINC Greenshoro 11/11/22
Sasson.	3, vs. UNC Greensboro, 11/11/22 3, vs. UNC Greensboro, 11/11/22
ACC:	2*, vs. Boston College, 1/11/23
3-Point	Field Goal Attempts
	7, at Pittsburgh, 2/2/20
Season.	4, vs. UNC Greensboro, 11/11/22
ACC:	7, at Pittsburgh, 2/2/20
	rows Made
Career	8*, vs. Syracuse, 1/16/23
Season:	8, vs. Syracuse, 1/16/23
ACC:	8*, vs. Syracuse, 1/16/23
	row Attempts
	10, at Florida State, 2/8/20
	8, vs. Syracuse, 1/16/23
	10, at Florida State, 2/8/20
Minutes	
	40, vs. NC State, 2/5/20
	22, vs. Syracuse, 1/16/23
ACC:	40, vs. NC State, 2/5/20

BEVERLY CAREER / SEASON HIGHS

- Shot 3-of-4 from 3-point range against UNC Greensboro (11/11/22), his fifth time as a collegian making multiple shots from long range and his first time connecting on three
- Tallied seven points on 3-of-3 shooting and notched a plus-16 total in 16 minutes of action against NC State (12/10/22), serving as a key cog in Miami's comeback win after trailing by 16 points, including tying the score with a fast-break dunk with 5:22 left
- Registered a season-high 15 points, tied for the then-second-highest mark of his career and good for his top total since 2/5/20, on 6-of-7 shooting, including a 2-of-2 clip from deep, in a season-best 20 minutes in the win over Boston College (1/11/23), adding a season-high five assists
- Amassed a season-best 16 points, his second-most as a collegian, on 4-of-7 shooting from the floor and an 8-of-8 clip at the line, tying his career high in makes, in a season-high 22 minutes during the comeback win over Syracuse (1/16/23), including giving Miami its first second-half lead on a fast-break dunk with 3:43 to go and icing the game at the stripe with three seconds left

HARLOND BEVERLY



As a Third-Year Sophomore (2021-22): Played in four games ... Missed the final 30 contests due to a lingering back injury that required surgery ... Notched seven rebounds, five assists, two points and two steals on the year ... Posted four rebounds and two assists in a season-high 12 minutes in the opener against Canisius (11/9) ... Tallied a pair of steals versus UCF (11/13) ... Scored his first points of the season on a dunk against Dayton (11/25) in Kissimmee, Fla. ... Shut down for the season at the end of November.

As a Sophomore (2020-21): Season did not count towards eligibility due to COVID-19 pandemic ... Played in 19 games, starting 15, before missing the final eight contests due to a lingering back injury ... Averaged 6.7 points, 4.5 rebounds, 3.3 assists and 1.5 steals per game ... Paced the Hurricanes in both assists and steals average, as well as ranked fifth in rebounding ... One of four Power Five players in the nation to average 4.5 rebounds, 3.3 assists and 1.5 steals per game, alongside Oklahoma State's Cade Cunningham, Alabama's Herb Jones and Kansas' Marcus Garrett ... Posted the most single-game assists (nine) by a Hurricane since Chris Lykes on 3/8/19 ... If eligible, would have placed sixth in the ACC in steals per game and No. 12 in assists per game ... Finished No. 15 in ACC-only play with 2.93 assists per game ... Tallied double-digit points four times, five-plus rebounds on six occasions, five-plus assists in four outings and multiple steals 10 times, as well as notched one double-double ... Led Miami in assists in a team-best 10 outings, in steals on a co-team-high seven occasions and in both rebounding and blocks thrice ... Recorded Miami's top single-game assist mark (nine). Additional season information available on MiamiHurricanes.com website bio page.

As a Freshman (2019-20): One of three Hurricanes to play in all 31 games, earning five starts ... Averaged 7.2 points, 2.3 rebounds and 2.3 assists, second on the team, across 19.9 minutes per game ... Seventh of eight Miami freshmen (six true) with a 20-point game in the ACC era, including the first since Lonnie Walker IV on 1/27/18 ... Tied for the fifth-most minutes (40) in a contest by a Miami freshman in the ACC era ... First Miami freshman with a five-assist game since Chris Lykes on 1/31/18 ... Amassed three of the team's six, six-assist games and tied for the second-most made free throws (eight) in a contest by a Hurricane ... Logged double-digit points nine times, fiveplus rebounds in three appearances and multiple steals on five occasions, while playing 30-plus minutes in four affairs ... Led Miami with four five-assist performances and with 71 total assists ... Paced the Hurricanes twice each in scoring and rebounding. Additional season information available on MiamiHurricanes.com website bio page.

High School: Graduated from Montverde Academy (Fla.) ... Consensus four-star recruit ... Tabbed as the No. 42 prospect nationally by Rivals, including ninth among shooting guards ... Ranked No. 69 in the country by 247Sports and No. 55 by ESPN ... Averaged 14.0 points per game in his lone year at Montverde, aiding the team to a 22-3 record and a No. 4 spot in the USA TODAY Super 25 Expert Rankings ... Scored a team-high 23 points in the GEICO Nationals semifinals against national champion IMG Academy ... Led Southfield Christian (Mich.) to the Class D state championship during his junior season, tallying 23 points, seven rebounds, four assists, eight blocks and six steals in the title game ... Earned Associated Press Class D Player of the Year honors after averaging 16 points, six rebounds, six assists and three steals per game ... Helped his team to the Class D semifinals as a sophomore ... Attended University of Detroit Jesuit as a freshman and scored 51 points in a junior varsity game ... Former Montverde basketball players include Precious Achiuwa, RJ Barrett, Joel Embiid, Luc Richard Mbah a Moute, D'Angelo Russell and Ben Simmons ... Roommate of Achiuwa, now with the Toronto Raptors, during their year together at Montverde.

Personal: Full name is Harlond Terrill Beverly ... Goes by "H" ... Born May 31, 2001 ... Parents are Clayton and Rebecca Holmes ... Father works for an energy company and mother works in a senior citizen community ... Has a younger sister, Madison ... First cousin once removed is Jon Berti of the Miami Marlins ... Majoring in sport administration with a minor in sociology ... Favorite athlete is CJ McCollum ... Best sports memory is playing in the 2019 GEICO Nationals ... Committed to Miami over Georgia, Indiana, Kansas and Michigan State.

CAREER	STAT	ISTIC	cs		Total			3-Po	int		Free	Throws	5		Rebo	unds							Sco	ring	
Year	GP	GS	Min	Avg	FG	FGA	Pct	FG	FGA	Pct	FT	FTA	Pct	Off	Def	Tot	Avg	PF	F0	Ast	TO	Blk	Stl	Pts	Avg
2019-20	31	5	617	19.9	85	210	.405	14	64	.219	40	54	.741	11	60	71	2.3	48	0	71	69	6	21	224	7.2
2020-21	19	15	545	28.7	51	154	.331	7	47	.149	19	47	.404	6	80	86	4.5	32	0	62	52	6	29	128	6.7
2021-22	4	0	37	9.3	1	7	.143	0	2	.000	0	0	.000	1	6	7	1.8	5	0	5	2	0	2	2	0.5
2022-23	23	0	273	11.9	30	62	.484	8	24	.333	14	16	.875	1	22	23	1.0	11	0	30	20	1	12	82	3.6
TOTAL	77	20	1472	19.1	167	433	.386	29	137	.212	73	117	.624	19	168	187	2.4	96	0	168	143	13	64	436	5.7



AJ CASEY



FIRST-YEAR FRESHMAN | FORWARD | 6-9 | 213

Chicago, III. | Whitney Young

- Perhaps Miami's most accomplished and versatile frontcourt player in the freshman
- Has the size, strength and athletic ability to play the three, four and five
- Can shoot 3-pointers, fill the lane on a fast break and guard multiple positions at the
- Will only see a glimpse of his potential as a freshman, but his ceiling is very high
- Between his June 2022 arrival at Miami and September 2022, gained 13 pounds (200 to 213), as well as increased his max bench press by 30 pounds (160 to 190) and his one-step vertical jump by 5.5 inches (30.5 to 36), the latter mark giving him a high touch of 11-9
- Entered the season with the second-highest max front squat on the team (245) after improving his mark by 20 pounds following his arrival at Miami
- Made his collegiate debut in the victory over UNC Greensboro (11/11/22)
- Connected on both his field goals, including one from 3-point range, versus Florida A&M (11/15/22) to record his first five points
- Totaled six points on 3-of-4 shooting, to go along with four rebounds and his first blocked shot, in his ACC debut at Louisville (12/4/22)
- Played 13 key minutes off the bench, then the second-most in his carer, in the triumph over sixth-ranked Virginia (12/20/22)
- Missed Miami's game against Boston College (1/11/23) due to a right shoulder injury sustained in practice
- Registered four points in just four minutes of action at Duke (1/21/23) in his first outing at Cameron Indoor Stadium

High School: Graduated from Whitney M. Young Magnet High School ... Consensus four-star recruit ... Tabbed the premier recruit in Illinois by Rivals, as well as third-best by ESPN and fourth-best by 247Sports ... Ranked No. 50 in the country by Rivals and No. 55 by ESPN, both placing him sixth among power forwards ... Finished No. 73 in the 247Sports Composite rankings, good for No. 12 among power forwards ... McDonald's All-American Game nominee ... Four-time all-state pick, three-time Chicago Sun Times All-Area designee and two-year team captain ... Put up 19.0 points, 10.0 rebounds, 5.0 assists, 3.0 steals and 3.0 blocks per game as a senior ... Unanimous first team all-state selection ... Named to the City of Palms First Team and the Bass Pro Shops Tournament of Champions First Team ... Guided his team to a 25-10 record, a city title, a conference crown and a state finals berth ... Averaged 16.0 points, 10.0 rebounds, 4.0 assists, 3.0 steals and 2.0 blocks per game as a junior ... Led his team to a 15-1 record and a league title ... Attended Tinley Park High School as a sophomore and eclipsed the career 1,000-point mark ... Played at Simeon Career Academy as a freshman, earning MaxPreps Freshman All-America Honorable Mention status ... Attended

0 1 1 2 4 1 0 4 0 1 2 2 ANCE	1 0 0 1 0 0 0 0 0 0
1 1 2 4 1 0 4 0 1 2 2 ANCE	1 0 0 1 0 0 0 0 0 0
1 1 2 4 1 0 4 0 1 2 2 ANCE	1 0 0 1 0 0 0 0 0 0
1 2 4 1 0 4 0 1 2 2 ANCE	0 0 1 0 0 0 0 0
2 4 1 0 4 0 1 2 2 ANCE	0 1 0 0 0 0 0
4 1 0 4 0 1 2 2 ANCE	1 0 0 0 0 0 0
1 0 4 0 1 2 2 ANCE	0 0 0 0 0 0
0 4 0 1 2 2 ANCE	0 0 0 0 0
4 0 1 2 2 ANCE	0 0 0 0
0 1 2 2 ANCE	0 0 0 1
1 2 2 ANCE	0 0 1
2 2 ANCE	0
2 ANCE	1
ANCE	
	LED
3	0
- 1	0
-	-
-	-
0	0
0	0
2	0
0	0
- 1	1
3	0
-	-
-	-
-	-
-	-
-	-
-	-
-	-
-	-
	1 - 0 0 2 0 1

Points

Career: 6, at Louisville, 12/4/22 Season: 6, at Louisville, 12/4/22

6, at Louisville, 12/4/22 Rebounds

Career: 4*, at Louisville, 12/4/22 Season: 4*, at Louisville, 12/4/22 4, at Louisville, 12/4/22

Assists

Career: 1*, vs. Virginia Tech, 1/31/23 Season: 1*, vs. Virginia Tech, 1/31/23 1*, vs. Virginia Tech, 1/31/23

Steals Career: N/A Season: N/A ACC:

Blocked Shots

Career: 2, vs. St. Francis Brooklyn, 11/23/22 Season: 2, vs. St. Francis Brooklyn, 11/23/22 ACC: 1*, vs. Virginia Tech, 1/31/23

Field Goals Made

Career: 3, at Louisville, 12/4/22 Season: 3, at Louisville, 12/4/22 3, at Louisville, 12/4/22

Field Goal Attempts

Career: 4, at Louisville, 12/4/22 Season: 4, at Louisville, 12/4/22 ACC: 4, at Louisville, 12/4/22
3-Point Field Goals Made

Career: 1, vs. Florida A&M, 11/15/22 Season: 1, vs. Florida A&M, 11/15/22 N/A

3-Point Field Goal Attempts Career: 1*, vs. St. Francis (PA), 12/17/22 Season: 1*, vs. St. Francis (PA), 12/17/22

1, at Louisville, 12/4/22

Free Throws Made Career: 2*, at Duke, 1/21/23 Season: 2*, at Duke, 1/21/23 2, at Duke, 1/21/23

Free Throw Attempts

Career: 4, vs. St. Francis Brooklyn, 11/23/22 Season: 4, vs. St. Francis Brooklyn, 11/23/22 2, at Duke, 1/21/23

Minutes

Career: 15, at UCF, 11/27/22 Season: 15, at UCF, 11/27/22 13, vs. Virginia, 12/20/22

* Recorded more than once with most recent listed

four USA Basketball camps: Oct. 2018 Junior National Team (Colorado Springs, Colo.), April 2019 Junior National Team (Minneapolis), May 2019 U16 National Team (Fort Lauderdale, Fla.) and July 2019 Junior National Team (Colorado Springs) ... Helped Meanstreets reach the 2021 Nike EYBL Peach Jam semifinals ... Four-year high school honor roll student graduated with a 3.6 GPA ... Notable Whitney Young graduates include Missouri head basketball coach Dennis Gates, 1991 No. 1 NFL Draft pick Russell Maryland (Miami alumnus), former First Lady Michelle Obama, 2015 top-three NBA Draft pick Jahlil Okafor, 13-year NBA player Quentin Richardson and actor Craig Robinson.

Personal: Full name is Andre Thomas Casey Jr. ... Goes by AJ ... Born Jan. 26, 2004 ... Parents are Andre Casey Sr., and Chermere Lanier-Casey ... Has a younger brother, A'mere ... Majoring in communication with an undeclared track ... Favorite athlete is LeBron James because of how he carries himself, his work ethic and the things he does both on and off the court ... Best sports memory is winning the city championship as a senior Played football in middle school ... Committed to Miami over DePaul, Gonzaga, Memphis, Michigan and Ohio State, among many others ... Chose Miami because he felt it was the best fit.

CAREER	STAT	ISTIC	cs		Total			3-Po	int		Free	Throw	s		Rebo	ounds							Scor	ing	
Year	GP	GS	Min	Avg	FG	FGA	Pct	FG	FGA	Pct	FT	FTA	Pct	Off	Def	Tot	Avg	PF	FΟ	Ast	TO	Blk	StI	Pts	Avg
2022-23	20	0	138	6.9	7	18	.389	1	6	.167	8	12	.667	9	19	28	1.4	13	0	4	3	6	0	23	1.2
TOTAL	20	0	138	6.9	7	18	.389	1	6	.167	8	12	.667	9	19	28	1.4	13	0	4	3	6	0	23	1.2



FILIPPOS GKOGKOS

FOURTH-YEAR JUNIOR | GUARD | 6-4 | 200

Athens, Greece | International School of Bucharest (Romania)

- A brilliant student who brings an energetic personality to the team
- Solid shooter and ball-handler
- Grew one inch and added five pounds in advance of the 2022-23 season
- Six of the 11 minutes he played over his first two seasons as a Hurricane came against North Carolina (1/25/20) at the Dean E. Smith Center
- Made his first NCAA Tournament appearance in Miami's Round of 32 win over second-seeded Auburn (3/20/22)

As a Third-Year Sophomore (2021-22): NABC Honors Court

Appeared in six games, including two in the NCAA Tournament ... Grabbed one board in six total minutes of play ... Season debut came in Kissimmee, Fla., against No. 10/9 Alabama (11/28) ... Pulled down a rebound in the win over eventual NCAA runner-up North Carolina (1/18) ... Appeared in the Hurricanes' NCAA Tournament Round of 32 triumph over No. 8/7 Auburn (3/20) ... Played the final 100 seconds of the season versus the eventual national champion, third-ranked Kansas (3/27), in the Elite Eight.

As a Sophomore (2020-21): Season did not count towards eligibility due to COVID-19 pandemic ... Played in four games, all against conference foes ... Finished the year with one rebound in seven minutes of action ... Took classes remotely from Romania during the fall and returned to Miami in January, rejoining the team in advance of its win over No. 16/18 Louisville (1/6/21) ... Made his season debut at No. 16 Florida State (1/27) ... Also earned playing time versus Georgia Tech (2/20) and No. 11/9 Florida State (2/24), as well as on the road against the reigning national champion, No. 21/20 Virginia (3/1).

As a Freshman (2019-20): Joined the team as a walk-on ... Appeared in seven games, including five in ACC play ... Totaled three rebounds and one steal in 14 minutes of action ... Made his Miami debut against Quinnipiac (11/16) ... Grabbed two rebounds versus Coppin State (12/21) ... Played a season-high six minutes at North Carolina (1/25) and recorded his first steal ... Pulled down a rebound at eighth-ranked Florida State (2/8).

High School: Graduated from the International School of Bucharest in Romania ... Played for Ka Sam Basketball Club ... Aided his team to a third-place finish in the Romanian Basketball Federation tournament in 2019 ... Ranked as a top-five player in the league after averaging 23 points, 12 rebounds and four assists per game ... Helped his team finish second in 2018 after tallying 20 points, 11 boards and five assists per contest ... Finished in fourth place in Romania in 2017 and took second in 2016 ... Competed in national and international fencing tournaments, including winning the Romanian U16 title in 2017 and U17 crown in 2018, as well as the Greek U20 championship in 2018 ... High school prefect and high honors receipt for his academic success.

	2022-23				2021-22			
	Opposition	Р	R	Α	Opposition	Р	R	Α
	Lafayette	-	-	-	Canisius	-	-	-
	UNC Greensboro	-	-	-	UCF	-	-	-
	Florida A&M	-	-	-	at Florida Atlantic	-	-	-
	vs. Providence	-	-	-	Florida A&M	-	-	-
	vs. Maryland	-	-	-	vs. Dayton	-	-	-
	St. Francis Brooklyn	-	-	-	vs. North Texas	-	-	-
	at UCF	-	-	-	vs. Alabama	0	0	0
	Rutgers	-	-	-	at Penn State	-	-	-
	at Louisville	0	0	0	Clemson	-	-	-
	Comell	-	-	-	Lipscomb	0	0	0
	NC State	-	-	-	vs. Fordham	-	-	-
	St. Francis (PA)	-	-	-	Stetson	-	-	-
	Virginia	-	-	-	NC State	-	-	-
	Vermont	CAI	NCEL	ED	Wake Forest	-	-	-
	at Notre Dame	-	-	-	Syracuse	-	-	-
	at Georgia Tech	-	-	-	at Duke	-	-	-
	Boston College	-	-	-	at Florida State	- 0	-	-
	at NC State	-	-	-	North Carolina	0	1	0
	Syracuse	-	-	-	Florida State	-	-	-
	at Duke	-	-	-	at Virginia Tech	-	-	-
	at Florida State	-	-	-	at Georgia Tech	-	-	-
	at Pittsburgh	-	-	-	Notre Dame	-	-	-
	Virginia Tech	-	-	-	at Virginia	-	-	-
	at Clemson	-	-	-	Georgia Tech	-	-	-
	Duke	-	-	-	at Wake Forest	-	-	-
	Louisville	-	-	-	at Louisville	-	-	-
	at North Carolina	-	-	-	Virginia	-	-	-
	Wake Forest	-	-	-	at Pittsburgh	0	0	0
	at Virginia Tech	-	-	-	Virginia Tech	-	-	-
	Florida State	-	-	-	at Boston College	-	-	-
	Pittsburgh	-	-	-	at Syracuse	-	-	-
	vs. TBD	-	-	-	vs. Boston College	-	-	-
					vs. Duke	-	-	-
					vs. USC	-	-	-
J					vs. Auburn	0	۰	0
					vs. Iowa State	-	-	-
					va Kanasa	Λ	Λ	Λ.

2020-21				2019-20
Opposition	Р	R	Α	Opposition
North Florida	-	-	-	Louisville
Stetson	-	-	-	Florida Atlantic
Purdue	-	-	-	at UCF
FGCU	-	-	-	Quinnipiac
Pittsburgh	-	-	-	vs. Missouri State
Jacksonville	-	-	-	vs. Florida
at Virginia Tech	-	-	-	vs. UConn
Clemson	-	-	-	at Illinois
North Carolina	-	-	-	Alabama A&M
at NC State	-	-	-	vs. Temple
at Boston College	-	-	-	Coppin State
_ouisville	-	-	-	at Clemson
at Syracuse	-	-	-	Duke
Notre Dame	-	-	-	at Louisville
at Florida State	0	0	0	Pittsburgh
at Wake Forest	-	-	-	at NC State
Duke	-	-	-	Florida State
/irginia Tech	-	-	-	at Duke
at Notre Dame	-	-	-	at North Carolina
Georgia Tech	0	0	0	Virginia Tech
Florida State	0	1	0	at Pittsburgh
at Clemson	-	-	-	NC State
at Virginia	0	0	0	at Florida State
Boston College	-	-	-	Boston College
s. Pittsburgh	-	-	-	Wake Forest
s. Clemson	-	-	-	at Virginia Tech
vs. Georgia Tech	-	-	-	at Notre Dame
				at Georgia Tech
				Virginia
				Syracuse

vs. Clemson

GKOGKOS CAREER / SEASON HIGHS
Points
Career: N/A
Season: N/A
ACC: N/A
Rebounds
Career: 2, vs. Coppin State, 12/21/19
Season: N/A
ACC: 1*, vs. North Carolina, 1/18/22
Assists
Career: N/A
Season: N/A
ACC: N/A
Steals
Career: 1, at North Carolina, 1/25/20
Season: N/A
ACC: 1, at North Carolina, 1/25/20
Blocked Shots
Career: N/A
Season: N/A
ACC: N/A
Field Goals Made
Career: N/A
Season: N/A
ACC: N/A
Field Goal Attempts
Career: 2, at North Carolina, 1/25/20
Season: N/A
ACC: 2, at North Carolina, 1/25/20
3-Point Field Goals Made
Career: N/A

Season: N/A N/A 3-Point Field Goal Attempts Career: 1~, vs. Alabama, 11/28/21 Season: N/A ACC: N/A Free Throws Made

Career: N/A Season: N/A ACC: Free Throw Attempts Career: N/A

N/A

Season: N/A

ACC:

PRA

0 0

0 2

0 0

0 0 Minutes Career: 6, at North Carolina, 1/25/20 Season: 2, at Louisville, 12/4/22 6, at North Carolina, 1/25/20

* Recorded more than once with most recent listed

~ Regular season game at neutral site

Personal: Full name is Filippos Gkogkos ... Name is pronounced Fill-EEP-Ose GO-Gose ... Goes by Filip ... Born June 16, 2001 ... Parents are Anargyros Gkogkos and Theano Milla ... Father is a business executive and mother owns a company ... Has an older brother, Alexandros ... Double-majoring in business analytics and finance, with a minor in political economy business ... Favorite athlete is LeBron James because of his athletic ability, accomplishments, community involvement and personality ... Best sports memory is winning the Romanian national title in 2015, the year before starting high school ... Chose Miami because of its great business school, receiving an academic scholarship and the opportunities the University provides ... Also considered attending Drexel, Hofstra, North Carolina and San Diego.

CAREER	STAT	ISTIC	cs		Tota			3-Pc	int		Free	Throws	5		Rebo	unds							Sco	ring	
Year	GP	GS	Min	Avg	FG	FGA	Pct	FG	FGA	Pct	FT	FTA	Pct	Off	Def	Tot	Avg	PF	FO	Ast	TO	Blk	StI	Pts	Avg
2019-20	7	0	14	2.0	0	3	.000	0	0	.000	0	0	.000	1	2	3	0.4	1	0	0	0	0	1	0	0.0
2020-21	4	0	6	1.5	0	1	.000	0	0	.000	0	0	.000	1	0	1	0.3	0	0	0	0	0	0	0	0.0
2021-22	6	0	6	1.0	0	1	.000	0	1	.000	0	0	.000	0	1	1	0.2	0	0	0	0	0	0	0	0.0
2022-23	1	0	2	2.0	0	0	.000	0	0	.000	0	0	.000	0	0	0	0.0	0	0	0	0	0	0	0	0.0
TOTAL	18	0	28	1.6	0	5	.000	0	1	.000	0	0	.000	2	3	5	0.3	1	0	0	0	0	1	0	0.0



BENSLEY JOSEPH



SECOND-YEAR SOPHOMORE | GUARD | 6-2 | 207

Opposition

UNC Greensboro Florida A&M

vs. Providence vs. Maryland St. Francis Brooklyn

at UCF

Rutgers at Louisville

NC State

Virginia

Vermont

St. Francis (PA)

at Notre Dame

at NC State

at Duke at Florida State

at Pittsburgh

Virginia Tech at Clemson Duke

at North Carolina

Wake Forest

Florida State

at Virginia Tech

Louisville

Svracuse

Arlington, Mass. | Putnam Science Academy (Conn.)

- 10-Point Games: Four (four in 2022-23)
- Five-Assist Games: Three (three in 2022-23)
- True point guard with strong knowledge of how to guarterback his team on the offensive
- Miami's best perimeter defender can put great pressure on the ball and guard multiple positions
- Possesses excellent strength and athletic ability
- Grew one inch and added 12 pounds (195 to 207) in advance of the 2022-23 season
- Between May 2022 and September 2022, increased his front squat by 25 pounds, from 225 to a co-team-high 250
- During the same timeframe, upped both his max bench press (200 to 230) and max power clean (195 to 225) by 30 pounds, as well as nearly doubled his max-rep chin-up count (eight to 15) and increased his standing vertical jump by three inches (30.5 to 33.5)
- Connected on seven of his first nine 3-pointers as collegian, including making at least one in each of his first four ACC outings
- Hit two 3-pointers against Syracuse (1/5/22), including the go-ahead shot, during Miami's 24-4 run that turned an 18-point deficit into a two-point lead
- Grabbed a career-high-tying six rebounds and notched his second collegiate blocked shot in the win at Boston College (3/2/22), just eight miles away from his hometown of
- Notched his first collegiate NCAA Tournament rebound and points in the final minute of the Hurricanes' two-point victory over seventh-seeded USC (3/18/22) in the Round of 64 - One of just 13 DI players (min. 20 GP & 20 3PA) in 2021-22 to shoot at least 39 percent from deep and under 30 percent on 2-pointers
- Set career highs in points (12), made field goals (four) and made 3-pointers (three) in the win over Florida A&M (11/15/22), as well as recorded his first collegiate dunk, a fast-break
- Played a career-high-tying 28 minutes and dished out a career-best six assists, two more than his prior career best, in the victory over St. Francis Brooklyn (11/23/22)
- Tied a career high with 12 points on 4-of-4 3-point shooting versus Cornell (12/7/22), becoming the 13th player in program history to hit four-plus 3-pointers without a miss and the first since Anthony Lawrence II on 2/3/16 against Notre Dame
- Made his first collegiate start against St. Francis (PA) (12/17/22) and set career highs in points (14), rebounds (seven) and made field goals (five), while tying his top marks in assists (six) and made 3-pointers (four)
- Set or tied his ACC bests in points (eight), minutes (28), made field goals (three), made 3-pointers (two) and blocks (one) in the win over sixth-ranked Virginia (12/20/22), finishing 3-of-3 from the floor with zero turnovers
- Scored 11 points, his first time in double figures in ACC play, on 4-of-5 shooting in an overtime contest at NC State (1/14/23)
- Set a new ACC best with five assists in the comeback victory over Syracuse (1/16/23)
- Stuffed the stat sheet in the win over Virginia Tech (1/31/23), notching nine points, one rebound, three assists, two steals and one block, while shooting 3-of-5 from the floor and 2-of-2 at the line

As a Freshman (2021-22): Appeared in the final 36 games of the season ... Averaged 2.3 points and 1.6 rebounds per game while shooting 39.5 percent (18-of-39) from 3-point range and 83.3 percent (15-of-18) at the line ... Made nine of his first 13 3-point attempts, including seven of his first nine ... After not playing in the season opener, debuted with three points in 17 minutes against UCF (11/13) ... Shot 4-of-4 on free throws, a season high in each area, at Florida Atlantic (11/16) in his first road action ... Posted a season-best eight points on 3-of-4 shooting, including a 2-of-3 clip from deep, against Dayton (11/25) in Kissimmee, Fla. ... Recorded seven points in 19 minutes versus NC State (12/29) ... Scored six points on a pair of 3-pointers, the latter giving Miami the lead after trailing by 18, in the win over Syracuse (1/5) ... Notched five points and two assists in 19 minutes in the victory against eventual NCAA runner-up North Carolina (1/18) ... Finished with five points, five rebounds and two assists in 22 minutes at Georgia Tech (1/29), hitting his lone 3-pointer ... Logged five points and two assists in 19 minutes versus Notre Dame (2/2) ... Set season highs in rebounds (six), assists (four) and minutes (28) against Georgia Tech (2/9), his third multi-assist outing in a four-game stretch after posting just two prior ...

R A

Opposition

Florida A&M

vs. Dayton vs. North Texas vs. Alabama

at Penn State

vs. Fordham

Wake Forest

at Florida State North Carolina

Florida State

Notre Dame

at Virginia Georgia Tech at Wake Forest

at Syracuse vs. Boston College

vs. Duke

vs. USC vs. Auburn vs. Iowa State

vs. Kansas

at Louisville Virginia at Pittsburgh Virginia Tech at Boston College

at Virginia Tech at Georgia Tech

Svracuse

at Duke

CANCELED

at Florida Atlantic

JOSEPH CAREER / SEASON HIGHS **Points** Career: 14, vs. St. Francis (PA), 12/17/22 Season: 14, vs. St. Francis (PA), 12/17/22 ACC: 11, at NC State, 11/14/23

Rebounds

Career: 7, vs. St. Francis (PA), 12/17/22 Season: 7, vs. St. Francis (PA), 12/17/22 6*, at Boston Collège, 3/2/22

Career: 6*, vs. St. Francis (PA), 12/17/22

Season: 6*, vs. St. Francis (PA), 12/17/22 5, vs. Syracuse, 1/16/23 Steals

Career: 3, vs. Rutgers, 12/1/22 Season: 3, vs. Rutgers, 12/1/22 ACC: 2*, vs. Virginia Tech, 1/31/23

Blocked Shots

Career: 1*, vs. Virginia Tech, 1/31/23 Season: 1*, vs. Virginia Tech, 1/31/23 ACC: 1*, vs. Virginia Tech, 1/31/23

Field Goals Made

Career: 5, vs. St. Francis (PA), 12/17/22 Season: 5, vs. St. Francis (PA), 12/17/22 4, at NC State, 11/14/23

Field Goal Attempts

Career: 10, vs. Virginia, 2/19/22 Season: 8, at Duke, 1/21/23 ACC: 10, vs. Virginia, 2/19/22 3-Point Field Goals Made

Career: 4*, vs. St. Francis (PA), 12/17/22 Season: 4*, vs. St. Francis (PA), 12/17/22 ACC: 2*, vs. Virginia, 12/20/22

3-Point Field Goal Attempts

Career: 6*, vs. St. Francis (PA), 12/17/22 Season: 6, vs. St. Francis (PA), 12/17/22 ACC: 6, vs. Syracuse, 1/5/22

Free Throws Made

Career: 4, at Florida Atlantic, 11/16/21 Season: 2*, at NC State, 11/14/23 2*, at NC State, 11/14/23

Free Throw Attempts

Career: 5, vs. Lafayette, 11/7/22 Season: 5, vs. Lafayette, 11/7/22 3*, at NC State, 11/14/23

Minutes

Career: 31, vs. Cornell, 12/8/22 Season: 31, vs. Cornell, 12/8/22 28*, vs. Virginia, 12/20/22

* Recorded more than once with most recent listed

Scored six points and made both his 3-pointers at Pittsburgh (2/22) ... Tied his season high with six boards in 20 minutes in a homecoming game at Boston College (3/2) ... Appeared in all four NCAA Tournament games, including notching 15 minutes in the first-round win over No. 21/22 USC (3/18) and 17 in the Elite Eight game against the eventual national champion, third-ranked Kansas (3/27).

High School: Graduated from Putnam Science Academy (Conn.) ... Consensus top-150 recruit, unanimously considered the best prospect in Connecticut ... Considered a four-star recruit by ESPN, 247Sports and the 247Sports Composite ... Ranked No. 80 overall and No. 14 among point guards by ESPN ... Placed No. 126 in the 247 rankings, including No. 19 at his position ... Tabbed as the No. 103 recruit, including No. 16 among point guards, by the 247Sports Composite ... Also finished No. 148 in the Rivals rankings, good for No. 27 at his position ... Missed his entire senior season with a left ankle injury sustained in a scrimmage ... Attended Cushing Academy (Mass.) as a junior and served as the team captain ... Averaged 15.4 points, 7.2 rebounds and 6.8 assists per game, en route to Class AA All-NEPSAC honors ... Went to his hometown Arlington High School (Mass.) for two years ... Played on the soccer team as a sophomore ... The Detroit Pistons' Hamidou Diallo also graduated from Putnam, while the Milwaukee Bucks' Pat Connaughton also hails from Arlington, Mass.

Personal: Full name is Bensley Ralph Joseph ... Goes by Benz ... Born Feb. 18, 2002, in Miami ... Lived in Miami for the first eight months of his life, before moving to Massachusetts ... Mother is Rachel Lamonge, who is originally from Haiti ... Does not have any siblings ... Majoring in exploratory arts & sciences ... Favorite athlete is Damian Lillard because he is a realist on and off the court, as well as a reliable late-game player ... Best sports memory is hitting a buzzer-beating jump-shot against Canterbury School as a junior and getting mobbed by his teammates ... Committed to Miami over Boston College, Georgetown, Marquette and Providence ... Chose Miami because he felt the staff valued his game and showed the most interest.

CAREER	STAT	ISTIC	cs		Tota			3-Po	int		Free	Throw	s		Rebo	ounds							Sco	ring	
Year	GP	GS	Min	Avg	FG	FGA	Pct	FG	FGA	Pct	FT	FTA	Pct	Off	Def	Tot	Avg	PF	FO	Ast	TO	Blk	Stl	Pts	Avg
2021-22	36	0	480	13.3	26	75	.347	15	38	.395	15	18	.833	10	48	58	1.6	42	0	28	25	3	16	82	2.3
2022-23	23	1	497	21.6	41	100	.410	22	60	.367	19	27	.704	8	43	51	2.2	40	0	53	30	10	15	123	5.3
TOTAL	59	1	977	16.6	67	175	.383	37	98	.378	34	45	.756	18	91	109	1.8	82	0	81	55	13	31	205	3.5





DANILO JOVANOVICH

CAREER / SEASON HIGHS

FIRST-YEAR FRESHMAN | FORWARD | 6-8 | 219

Milwaukee, Wis. | Whitnall

- Has the size and skill to play multiple frontcourt positions
- Freshman year will be an important time for his continued growth
- Owns a high basketball IQ that makes him fun to play with and makes a lot of good decisions at both ends of the floor
- Upped his max bench press by 25 pounds (175 to 200) and his front squat by 20 pounds (205 to 225) between his June 2022 arrival at Miami and Steptember 2022
- Missed the season opener versus Lafayette (11/7/22) because of a left ankle injury and missed the following games against both UNC Greensboro (11/11/22) and Florida A&M (11/15/22) due to illness
- Made his collegiate debut in the victory over St. Francis Brooklyn (11/23/22)

High School: Graduated from Whitnall High School ... Labeled a fourstar recruit by ESPN and a three-star player by 247Sports and Rivals ... Considered the third-best prospect in Wisconsin by 247Sports and

fifth-best by ESPN ... Placed No. 186 in the 247Sports Composite rankings, good for No. 43 among small forwards ... Ranked No. 27 at the power forward position by ESPN ... McDonald's All-American Game nominee ... Two-time unanimous conference player of the year ... Led his team to two conference titles and a regional crown ... Named Associated Press First Team All-State as a senior after averaging 29.0 points and 11.0 rebounds per game ... Helped his team to a 21-4 record, including a perfect 12-0 mark in league play ... Tallied 23.0 points and 8.0 rebounds per game as a junior ... First Team All-Conference pick as a sophomore, first of three such honors, after posting 21.0 points per game ... Varsity letter winner as a freshman ... Competing for Phenom University - Team Herro, averaged 15.5 points and 6.8 rebounds per game during the 2021 Nike EYBL slate ... Miami Heat guard Tyler Herro and former Wisconsin guarterback Joel Stave also attended Whitnall.

Personal: Full name is Danilo Jovanovich ... Name is pronounced DAHN-Ih-Low Yo-VAHN-* Recorded more than once with most recent listed Uh-Vich ... Nickname is "DLo" ... Born Oct. 9, 2003 ... Parents are Milan and Bozana Jovanovich ... Has an older sister, Marina Pavlik, and an older brother, Dimitrije Jovanovich ... Majoring in business with an undeclared track... Favorite athlete is Dwyane Wade because of the inspiration provided by watching him play as a child ... Best sports memory is winning the regional championship as a senior ... Pregame superstition is a 30-minute nap followed by a cold shower ... Committed to Miami over offers from DePaul, Illinois, UIC, Milwaukee, Penn State, USC and Wake Forest

... Chose Miami because of the family environment, the quality of the program and the great coaching staff.

2022-23 Opposition	Р	R	Α
Lafayette		-	
UNC Greensboro	_	_	_
Florida A&M	_	_	_
vs. Providence	-	_	_
vs. Maryland	-	-	-
St. Francis Brooklyn	0	0	0
at UCF	-	-	-
Rutgers	-	-	-
at Louisville	-	-	-
Cornell	-	-	-
NC State	-	-	-
St. Francis (PA)	-	-	-
Virginia	-	-	-
Vermont	CAN	NCEL	.ED
at Notre Dame	-	-	-
at Georgia Tech	-	-	-
Boston College	-	-	-
at NC State	-	-	-
Syracuse	-	-	-
at Duke	-	-	-
at Florida State	-	-	-
at Pittsburgh	-	-	-
Virginia Tech	-	-	-
at Clemson	-	-	-
Duke	-	-	-
Louisville	-	-	-
at North Carolina	-	-	-
Wake Forest	-	-	-
at Virginia Tech	-	-	-
Florida State	-	-	-
Pittsburgh	-	-	-
vs. TBD	-	-	-

ı	JOVANO	VICH
ı	Points Career:	
l	Career:	N/A
l	Season:	N/A
l	ACC:	N/A
l	ACC: Rebound Career:	ds
l	Career:	N/A
l	Season:	N/A
l	ACC:	N/A
l	ACC: Assists	
l	Career:	N/A
l	Season:	N/A
l	ACC:	N/A
l	Stoole	
l	Career:	N/A
l	Season:	N/A
l	ACC: Blocked	N/A
l	Blocked	Shots
l	Career:	N/A
l	Season:	N/A
l	ACC:	N/A
l	rieia Go	ais ivi
l	Career:	N/A
l	Season:	N/A
ı	Season: ACC: Field Go	N/A
	Field Go	al Att
	Career:	N/A
		NI/A

D-1-4-
Points
Career: N/A
Season: N/A
ACC: N/A
Rebounds
Career: N/A
Season: N/A
ACC: N/A
Assists
Career: N/A
Season: N/A
ACC: N/A
Steals
Career: N/A
Season: N/A
ACC: N/A
Blocked Shots
Career: N/A
Season: N/A
ACC: N/A
Field Goals Made
Career: N/A
Season: N/A
ACC: N/A
Field Goal Attempts
Career: N/A
Season: N/A
ACC: N/A
3-Point Field Goals Made
Career: N/A
Season: N/A
ACC: N/A
3-Point Field Goal Attempts
Career: N/A
Season: N/A
ACC: N/A
Free Throws Made
Career: N/A
Season: N/A
ACC: N/A
Free Throw Attempts
Career: N/A
Season: N/A
ACC: N/A
Minutes
Career: 2, vs. St. Francis Brooklyn, 11/23/22
Season: 2, vs. St. Francis Brooklyn, 11/23/22
ACC: N/A

CAREER	STAT	ISTIC	cs		Total			3-Po	int		Free	Throws	5		Rebo	ounds							Scor	ring	
Year	GP	GS	Min	Avg	FG	FGA	Pct	FG	FGA	Pct	FT	FTA	Pct	Off	Def	Tot	Avg	PF	FO	Ast	TO	Blk	StI	Pts	Avg
2022-23	1	0	2	2.0	0	0	.000	0	0	.000	0	0	.000	0	0	0	0.0	0	0	0	0	0	0	0	0.0
TOTAL	1	0	2	2.0	0	0	.000	0	0	.000	0	0	.000	0	0	0	0.0	0	0	0	0	0	0	0	0.0



JORDAN MILLER

Florida A&M

at LICE

Cornell

NC State

Virginia

at NC State

Syracuse at Duke

Duke

Pittsburgh

vs. TBD

Rutgers at Louisville

FIFTH-YEAR SENIOR | GUARD | 6-7 | 195

Middleburg, Va. | George Mason | Loudoun Valley

- 30-Point Games: One (zero at Miami; zero in 2022-23)

- 20-Point Games: 10 (four at Miami; two in 2022-23)

- 10-Point Games: 88 (38 at Miami; 20 in 2022-23)

- 10-Rebound Games: 13 (four at Miami; one in 2022-23)

- Five-Assist Games: Five (three at Miami; three in 2022-23) - Double-Doubles: 10 (three at Miami; one in 2022-23)

- Graduated from being a very solid contributor to being a true leader at both ends of the court

- Perhaps Miami's best all-around player and expected to be under consideration for All-ACC honors

- Extremely confident player who can hit open shots and is an outstanding offensive rebounder

- Fun person to play with because of his high basketball IQ, as he makes good decisions on both ends of the court and is an ideal fit for what Miami needs

- Posseses a 6-11 wingspan, a team-best 36-inch standing vertical jump, a team-best 41-inch one-step vertical jump, a team-best high touch of 11-11.5 and a 260-pound max bench

- Against Lipscomb (12/8/21), became the second of four DI players to tally 12pts/7reb/5stl/3blk/2ast in a game in 2021-22, joining Utah Valley's Fardaws Aimag (12/1/21 vs. BYU), Arkansas' Javlin Williams (1/22/22 vs. Texas A&M) and Arkansas State's Norchad Omier (2/23/22 vs. Coastal Carolina), the latter of whom transferred to Miami, as well as the first player to reach each of those figures without recording a turnover versus a DI foe since Charleston Southern's Kelvin

Martin on 12/17/11 against the College of Charleston

- Scored a season- and game-high 25 points, tied for the third-most of his career, in the win over NC State (12/29/21), finishing 9-of-16 from the floor, one shy of his career best in makes, and 4-of-6 on 3-pointers, a season high in makes

- Posted 17 points on 7-of-9 shooting, including a 3-of-5 clip from deep, in the victory against Wake Forest (1/1/22) and, with his first basket of the game, eclipsed 1,000 points as a collegian in his 83rd appearance

- Tabbed by ESPN's Seth Greenberg on 1/3/22 as a Co-National Player of the Week after averaging 21.0 points per game in the triumphs over NC State and Wake Forest

- Totaled 11 points, eight rebounds and six steals in the win over Syracuse (1/5/22), one of just 14 DI players with 11p/8r/6s in a game in 2021-22, including one of three in a Power Six league, alongside South Carolina's Erik Stevenson (11/12/21 vs. Princeton) and Arkansas' Jaylin Williams (1/22/22 vs. Texas A&M)

- Scored 17 points in the victory at second-ranked Duke (1/8/22) and grabbed an offensive rebound with 34 seconds left that led to the game-winning basket with 20 ticks remaining

- Notched a season-high four assists and a career-best seven steals at Virginia (2/5/22), the latter figure tying for the most ever by a Hurricane in ACC play, matching the second-highest total in any game in program history, tying the John Paul Jones Arena record and setting the top mark for visiting player

- Tallied a season-high-tying 25 points on 10-of-13 shooting, equaling a career best in makes, and grabbed a season-high 13 rebounds at Syracuse (3/5/22) to notch his first double-double as a Hurricane, as well as scored the final six points in the last 25 seconds of the game to

- In the win over Syracuse, became one of eight players in 2021-22 with 25-plus points, 13plus boards, double-digit made field goals and a perfect free-throw clip against a DI foe, with Kentucky's Oscar Tshiebwe the only other Power Six player on the list

- Scored 13 points on 6-of-8 shooting, the second-best field-goal clip in an ACC Tournament contest in program history, against Boston College (3/10/22) and scored the game-winning basket on a run-out layup to beat the buzzer in overtime

- Posted a 17-point, 13-rebound double-double against seventh-ranked Duke (3/11/22) in the

ACC Tournament semifinals, matching his season high in boards and placing second on the program's single-game ACC Tournament leaderboard

- Posted 12 points, three rebounds, two assists, two steals and two blocks in the NCAA Tournament win over second-seeded Auburn (3/20/22), while holding Jabari Smith, a Second Team All-American, to 3-of-16 shooting

- Scored 16 points and shot a perfect 6-of-6 in the Sweet 16 victory over No. 11-seeded lowa State (3/25/22), becoming the first Hurricane to make at least six field goals in an NCAA Tournament contest without

- Helped Miami to a 15-2 record in his 17 double-digit scoring games in 2021-22

- Averaged 11.8 points per game on 59.8 percent shooting over his final 24 outings in 2021-22, including 13.6 points per contest on a 66.0 percent clip in an 11-game span from 2/16/22 to 3/25/22

- After notching 67 steals in 69 games over three years at George Mason (1.0 spg), registered 63 in 37 games his first year at Miami (1.8 spg)

- Posted his first double-double of the season in the comeback win over Rutgers (11/30/22), logging a co-game-high 17 points on 6-of-11 shooting and pulling down a game-best 10 rebounds

- Totaled 22 points on 8-of-11 shooting versus Cornell (12/7/22), adding five rebounds, four assists and one steal with zero turnovers in 37 minutes

- Set or tied Miami and ACC highs in points (25), minutes (38), made free throws (seven) and free-throw attempts (eight) in the win over NC State (12/10/22), while shooting 8-of-15 overall to help the Hurricanes rally back from a 16-point deficit

- Recorded 19 points and a career-high-tying five assists, his most as a Hurricane, in 37 minutes in the win over Boston College (1/11/23), shooting 5-of-5 at the line and notching three steals

- Hit the career 1,500-point mark in just his 122nd collegiate outing with his first basket at NC State (1/14/23) and finished with 13 points, including a game-tying 3-pointer with 27 seconds left to force overtime

- Registered 13 points, seven rebounds and a career-best seven assists, two above his prior top mark, in the comeback triumph over Syracuse (1/16/23)

2022-23 2021-22 Opposition Lafavet Opposition Canisius UCF Lafayette UNC Greensboro at Florida Atlantic 19 vs. Providence vs. Maryland St. Francis Brooklyn Florida A&M vs. North Texas vs. Alabama at Penn State Clemson 3 10 4 5 12 22 Lipscomb 25 10 11 vs. Fordham Stetson St. Francis (PA) NC State Vermont at Notre Dame at Georgia Tech Boston College CANCELED Wake Forest 17 12 17 at Duke at Florida State North Carolina Florida State at Virginia Tech at Florida State 13 at Georgia Tech at Pittsburgh Virginia Tech at Clemson 18 14 12 Notre Dame at Virginia Georgia Tech at Wake Forest Louisville at North Carolina at Louisville 10 15 12 at Pittsburgh Wake Forest at Virginia Tech Florida State Virginia Tech at Boston College 6 at Syracuse 25 13 17 6 12 vs. Boston College vs. Duke vs. USC 13 4 3

vs. Auburr

vs. Iowa State vs. Kansas

16 2

2020-21 (at George Mason) Opposition vs. Queens (NC) vs. Belmont vs. Howard 30 8 VMI Towson Norfolk State at I IMass at Dayton Richmond La Salle at Rhode Island St. Joseph's at St. Joseph's at St. Bonaventure 19 16 Fordham at VCII George Washington La Salle 15 5 10 vs. George Washington 19 vs Davids

2018-19 (at George Mason) 2019-20 (at George Mason) Oppositio Longwood LIU 25 at Georgia Southern .lames Madisor 12 Southern Loyola (MD) at Maryland NC Central vs. Cincinnati vs. Old Dominion vs. Baylor vs. Nebraska vs. New Mexico State Jacksonville State American Morgan State at William & Mary Vermont James Madison LIMBC at TCU VCU at St. Joseph's St. Bonaventure St Bonaventure at La Salle at George Washington Davidson at Rhode Island Richmond at UMass UMass at Davidson Rhode Island Fordham George Washington 3 13 8 6 at St. Bonaventure 15 at VCU at St. Bonaventure at UMass at VCU George Washington at Richmond St. Joseph's at Richmond La Salle UMass 5 11 10 11 10 13 9 6 10 11 5 5 at St. Bonaventure 10 Duquesne Richmond Dayton at Duquesne 19 at Saint Louis Saint Louis at Fordham vs. St. Joseph's 10 9 10 at George Washington 17 vs. George Washington 4 vs. St. Bonaventure 13

MILLER CAREER / SEASON HIGHS (includes three years at George Mason University)

30~, vs. Howard, 11/28/20 Career: Season: 25, vs. NC State, 12/10/22

25*, vs. NC State, 12/10/22 Rebounds

Career: 15, vs. George Washington, 2/24/21 Season: 10, vs. Rutgers, 11/30/22 13, at Syracuse, 3/5/22

Assists

Career: 7, vs. Syracuse, 1/16/23 Season: 7, vs. Syracuse, 1/16/23 ACC: 7, vs. Syracuse, 1/16/23

Steals

Career: 7, at Virginia, 2/5/22

Season: 3*, vs. Boston College, 1/11/23 ACC: 7, at Virginia, 2/5/22

Blocked Shots

Career: 3, vs. Lipscomb, 12/8/21 Season: 1*, at Duke, 1/21/23 ACC: 2*, at Virginia Tech, 1/26/22 Field Goals Made

Career: 10*, at Syracuse, 3/5/22 Season: 8*, vs. NC State, 12/10/22 10, at Syracuse, 3/5/22

Field Goal Attempts

Career: 18*, vs. St. Joseph's, 1/20/21 Season: 15, vs. NC State, 12/10/22 16, vs. NC State, 12/29/21

3-Point Field Goals Made Career: 8~, vs. Howard, 11/28/20

Season: 3*, vs. Rutgers, 11/30/22 4, vs. NC State, 12/29/21 3-Point Field Goal Attempts Career: 10~, vs. Howard, 11/28/20 Season: 6*, vs. Rutgers, 11/30/22

6, vs. NC State, 12/29/21 Free Throws Made

Career: 11, vs. Loyola (MD), 11/19/19 Season: 7, vs. NC State, 12/10/22 7, vs. NC State, 12/10/22

Free Throw Attempts

Career: 15, at UMass, 12/30/20 Season: 8*, at Notre Dame, 12/30/22 8*, at Notre Dame, 12/30/22

Minutes

Career: 48. vs. St. Joseph's. 1/20/21 Season: 38, vs. NC State, 12/10/22 38, vs. NC State, 12/10/22 ACC:

* Recorded more than once with most recent listed

~ Regular season game at neutral site

IORDAN MILLER

- Scored a game-high 19 points and pulled down eight rebounds at Duke (1/21/23), shooting 3-of-4 from beyond the arc in a 13-point second half
- Notched a team-leading 18 points on 7-of-9 shooting at Pittsburgh (1/28/23), including 14 on a 6-of-7 clip in the first half alone
- Tallied 14 points, six rebounds, five assists (the co-second-most of his career) and one steal in the win against Virginia Tech (1/31/23), finishing 7-of-12 from the floor and reaching five assists for the third time in seven outings after doing so just twice in his first 120 appearances as a collegian

As a Fourth-Year Junior (2021-22): Played in 36 of 37 games, missing one with a right knee injury, and earned 31 starts ... Averaged 10.0 points, 5.9 rebounds, 1.1 assists and 1.8 steals in 30.8 minutes per contest ... Shot 56.1 percent from the field ... Paced Miami in field-goal percentage, rebounding and offensive rebounding (2.1), while ranking second in total blocks (20) and defensive rebounding (3.9), plus third in steals ... Finished seventh on Miami's single-season steals list (63), as well as eighth in field-goal percentage (56.1) and No. 11 in minutes (1,110) ... In ACC-only action, placed second on the program's singleseason field-goal percentage leaderboard (60.5), as well as No. 10 in rebounding (111) ... Posted seven steals in a game to tie the program record in ACC play and match the second-highest total in any game ... Tied the Miami record for steals in a half (five) in the ACC era ... First player in program history to make at least six field goals in an NCAA Tournament game without a miss ... Tied the program record for steals (four) in an NCAA Tournament contest ... Posted the second-best ACC Tournament single-game field-goal percentage (min. 6 FGM) and co-second-highest rebound total in program history, with 75.0 (6-of-8) and 13 marks, respectively ... Finished fourth in the ACC in steals per game (No. 86 in NCAA) and No. 10 in offensive rebounding ... In ACC-only action, placed second in field-goal percentage (60.5), fourth in steals (1.95), No. 10 in offensive rebounding (2.2) and No. 18 in rebounding (5.8) ... Tied for the most steals in a game (seven) by an ACC player all season ... Tied for eighth in the nation with three five-steals outings, one of only two ACC players to post that many ... First Hurricane since the 1985-86 program rebirth to average at least 10.0 points and 1.5 steals per game while shooting over 55 percent from the field ... Sixth ACC player in the last 30 years—the other five were all top-five NBA Draft picks—to average at least 10.0 points and 1.5 steals per game while shooting over 56 percent from the field, as well as one of three DI players—joining Oscar Tshiebwe and Norchad Omier—to do so in 2021-22 ... Scored in double figures 17 times, all in the last 29 outings—including nine of the final 12 games—with Miami going 15-2 in those contests ... Posted 15-plus points on nine occasions and reached 25 twice ... Grabbed five-plus rebounds 27 times, with seven-plus in 12 games and 11-plus in three ... Posted multiple steals in 19 contests, with three-plus six times and five-plus a team-high thrice ... Blocked multiple shots in five appearances ... Played 30-plus minutes 25 times, including in 24 of his last 28 outings, surpassing 35 on eight occasions ... Registered two double-doubles ... Led or co-led Miami in steals 13 times, in rebounding a team-best 12 times, in blocks nine times, in scoring twice and in assists twice ... Amassed the two highest single-game rebounding totals (13 twice) by a Miami player on the year and tied for the highest single-game steal total (seven) ... Notched the most single-game makes without a miss (six) by a Hurricane all season, as well as tied for the second-most made free throws without a miss (five). Additional season information available on MiamiHurricanes.com website bio page.

As a Junior at George Mason (2020-21): Third Team All-Atlantic 10 ... DC Paradise Jam All-Tournament Team

Played in 20 of 22 games, logging 18 starts ... Led the team in points (15.8), rebounds (6.1) and minutes (32.9) per outing, while placing third in both assists (2.0) and steals (1.0) ... Finished sixth in the A-10 in offensive rebounds per game (2.4), as well as No. 10 in scoring and No. 11 in field goal percentage (46.3) ... Scored in double figures 17 times, with 15-plus on 13 occasions and 20-plus thrice ... Grabbed five boards in 13 games, with eight-plus in seven of them, reaching double digits twice ... Played 30-plus minutes 16 times, with 35-plus in nine games and over 40 twice ... Compiled two double-doubles ... Posted 19 points, nine rebounds and a career-high-tying nine steals against Belmont (11/27), shooting 8-of-15 ... Set career highs in points (30) and made 3-pointers, while tying a career best in made field goals, against Howard (11/27), finishing 8-of-10 from deep after making his first six attempts and going 10-of-15 overall, as well as logging eight rebounds ... Notched 26 points, eight rebounds and a career-best five assists in a then-career-high 41 minutes at UMass (12/30), finishing 10-of-15 at the line to set a career high in attempts ... Scored 15 points at Dayton (1/2) ... Logged 10 points and eight boards against La Salle (1/13) ... Recorded 22 points at Rhode Island (1/16), shooting 9-of-17 overall and 4-of-8 on 3-pointers ... Tallied 17 points and six boards in a career-best 48 minutes against St. Joseph's (1/20) ... Notched 18 points in 38 minutes at St. Joseph's (1/23) ... Scored 19 points in 13 minutes at St. Bonaventure (1/30) ... Put up 16 points at Dayton (2/5) ... Compiled 16 points on 7-of-11 shooting against Fordham (2/10) ... Registered 15 points, nine rebounds and three steals in 36 minutes during an overtime win at VCU (2/20) ... Logged a double-double with 14 points and a career-best 15 rebounds versus George Washington (2/24) ... Notched 13 points, a career-high-tying five assists and three steals against La Salle (2/27) to end the regular season ... Tallied a 19-point, 10-rebounds double-double in an A-10 Tournament first-round matchup with George Washington (3/4) ... Capped the season with a 15-point showing versus Davidson (3/5) in the A-10 Tournament quarterfinals, marking his 11th straight game with 13-plus points.

As a Sophomore at George Mason (2019-20): Cayman Islands Classic All-Tournament Team

Lone player to start all 32 games for the Patriots ... Led the team in minutes (32.4), while placing second in scoring (12.7) and third in both rebounding (5.3) and steals (1.1), as well as fourth in assists (1.4) ... Scored double-digit points in 23 games, with 15-plus in 10 and 20-plus in three ... Pulled down five-plus boards 18 times, with eight-plus in seven appearances and double figures twice ... Played at least 30 minutes in 24 games, reaching 35 in 16 of them and 38 in four ... Amassed two double-doubles ... Logged a then-career-best 25 points, shooting 10-of-18 to set a career high in makes, five rebounds and two blocks against LIU (11/13) ... Recorded 23 points and eight rebounds in 35 minutes versus Loyola (MD) (11/19), shooting 11-of-13 from the stripe to set a career best in makes and then-career-best in attempts ... Scored 20 points on 7-of-11 shooting against Nebraska (11/26), adding eight boards ... Tallied 19 points on 8-of-13 shooting, including a 3-of-4 clip from deep, versus Jacksonville State (12/3) ... Put up 17 points on 7-of-11 shooting against UMBC (12/21), adding three steals in 35 minutes ... Scored 15 points at TCU (12/30) ... Posted 13 points at La Salle (1/11) ... Recorded 12 points and six boards in 36 minutes at George Washington (1/15) ... Notched 11 points and seven rebounds against Rhode Island (1/28), the first of 12 straight double-digit showings to end the year ... Registered 15 points, eight rebounds and a season-high four assists in 38 minutes at St. Bonaventure (2/1) ... Compiled 11 points and nine boards in 36 minutes at Richmond (2/18) ... Amassed 10 points, six boards and a co-season-best four assists versus St. Joseph's (2/22) ... Tallied a 13-point, 10-rebound double-double against fourth-ranked Dayton (2/25) ... Followed that with another double-double at Duquesne (2/29), totaling 19 points and a then-career-high 11 rebounds in a then-career-best 39 minutes ... Notched 13 points and five boards against Saint Louis (3/4) ... Scored 17 points on 6-of-10 shooting in a then-career-high-tying 39 minutes at Fordham (3/7) to cap the regular season ... Totaled 19 points and seven rebounds against St. Joseph's (3/11) in the A-10 Tournament opener, shooting 8-of-13 in 38 minutes.

As a Freshman at George Mason (2018-19): Appeared the final 17 games of the season, starting the last 16 ... Did not play in the first 16 contests due to an initial redshirt plan ... Led the team in rebounding (7.1), offensive rebounding (3.8) and field goal percentage (61.2), while placing third in scoring (10.4) ... Tallied double-digit points 10 times, with 15-plus twice ... Grabbed five-plus rebounds on 13 occasions, with eight-plus nine times and double digits five times ... Played 30-plus minutes in nine games, reaching 35 twice ... Amassed three double-doubles ... Debuted with a 14-point showing at Rhode Island (1/13), shooting 6-of-8 ... Earned his first start at UMass (1/16) and scored seven points ... Posted his first double-double with 14 points and a season-high 13 rebounds at VCU (2/2), shooting 6-of-8 ... Tallied 14 points on 7-of-8 shooting at Richmond (2/6), adding eight boards ... Recorded 10 points and six boards in a season-high 36 minutes against UMass (2/13) ... Had 10 points and five rebounds in 35 minutes at St. Bonaventure (2/17) ... Compiled nine points and 11 rebounds against Duquesne (2/23) ... Notched a 13-point, 10-rebound double-double against Richmond (2/27), shooting 6-of-9 ... Posted 15 points and 10 rebounds at Saint Louis (3/2), shooting 7-of-10 at the line to set season highs in both areas ... Registered an 11-point, 10-rebound double-double against VCU (3/5) ... Scored 17 points on 6-of-6 shooting at George Washington (3/9) in the regular season finale, adding nine boards ... Pulled down 10 rebounds in an A-10 Tournament first-round matchup with George Washington (3/14) ... Ended the year with a 13-point, eight-rebound showing against St. Bonaventure (3/15) in the A-10 Tournament guarterfinals.

High School: Graduated from Loudoun Valley High School ... Competed in the prestigious Capital Classic in 2018 ... Set his school's scoring record with over 1,700 career points ... Two-time VHSL all-state honoree ... Selected to The Washington Post First Team All-Met as a senior after helping his team to the state semifinals ... Named the VHSL 4A Player of the Year and a WaPo Second Team All-Met designee as a junior ... Led his team to a 30-1 record and the first state title in school history, notching a game-high 26 points in the championship ... Competed on the track & field team in the high jump and 200m ... Played on the AAU circuit with the D1SA Spartans.

Personal: Full name is Jordan Tyler Miller ... Born Jan. 23, 2000 in Anaheim, Calif., and moved to Virginia at age six ... Parents are Jeffery and Donna ... Has three older brothers: Jeffery Jr., Justyn and Jovon, the latter of whom played basketball at Ferrum College ... Majoring in communication studies with a minor in sport administration ... Favorite athlete is Kobe Bryant ... Best sports memory is winning a high school state title ... Chose Miami because he felt it was his best option and the staff showed him they really cared.

CAREER	STAT	ISTIC	cs		Total			3-Po	int		Free	Throws	5		Rebo	unds							Scor	ing	
Year	GP	GS	Min	Avg	FG	FGA	Pct	FG	FGA	Pct	FT	FTA	Pct	Off	Def	Tot	Avg	PF	FO	Ast	TO	Blk	StI	Pts	Avg
2018-19*	17	16	502	29.5	71	116	.612	6	18	.333	29	47	.617	64	56	110	7.1	41	1	11	19	13	14	177	10.4
2019-20*	32	32	1037	32.4	145	324	.448	33	100	.330	82	117	.701	70	98	168	5.3	71	2	46	59	5	34	405	12.7
2020-21*	20	18	660	33.0	118	255	.463	24	72	.333	55	71	.775	48	73	121	6.1	32	0	40	38	7	19	315	15.8
2021-22	36	31	1105	30.7	147	262	.561	19	65	.292	48	68	.706	75	139	214	5.9	73	2	40	31	20	63	361	10.0
2022-23	23	23	785	34.1	132	245	.539	25	66	.379	52	65	.800	46	84	130	5.7	38	1	57	29	7	29	341	14.8
GMU	69	66	2199	31.9	334	695	.481	63	190	.332	166	235	.706	182	227	409	5.9	144	3	97	116	25	67	897	13.0
MIAMI	59	54	1890	32.0	279	507	.550	44	131	.336	100	133	.752	121	223	344	5.8	111	3	97	60	27	92	702	11.9
TOTAL	128	120	4089	31.9	613	1202	.510	107	321	.333	266	368	.723	303	450	753	5.9	255	6	194	176	52	159	1599	12.5



NORCHAD OMIER



THIRD-YEAR SOPHOMORE | FORWARD | 6-7 | 248

Bluefields, Nicaragua | Arkansas State | Miami Prep (Fla.)

- 30-Point Games: Three (zero in 2022-23) - 20-Point Games: 17 (two in 2022-23) - 10-Point Games: 60 (21 in 2022-23) - 20-Rebound Games: Two (zero in 2022-23) - 10-Rebound Games: 52 (12 in 2022-23) - Double-Doubles: 45 (10 in 2022-23)

- Incredibly gifted athlete whose contagious energy and enthusiasm exceed even his own physical capability

- Instant leader in the Miami program is an outstanding defender, rebounder, scorer and teammate

- Will develop into a fan favorite because of his unique personality and limitless exuberance

- Owns a 6-11.5 wingspan, a 37.5-inch one-step vertical jump and an 11-10 high touch

- Between his May 2022 arrival at Miami and September 2022, increased his max power clean by 35 pounds (200 to 235) and his max bench press by 20 pounds (255 to team-high 275)

- One of three DI players, alongside Fardaws Aimaq and Armando Bacot, to post 800-plus points and 630-plus rebounds across the 2020-21 and 2021-22 seasons

- One of eight DI players in a three-decade span (1992-2022) to average 17.0 points and 12.0 rebounds per game while shooting at least 60.0 percent from the floor, alongside the 2021-22 National Player of the Year (Oscar Tshiebwe), three No. 1 overall NBA Draft choices (Blake Griffin in 2008-

and another NBA draftee (Marcus Mann in 1995-96)

Opposition
Lafayette
UNC Greensboro
Florida A&M R A 15 11 7 12 6 10 13 vs. Providence vs. Maryland St. Francis Brooklyn 0 19 14 13 10 at UCF Rutgers at Louisville 12 17 17 12 11 9 8 Cornell NC State St. Francis (PA) Virginia Vermont CANCELED 18 17 13 13 at Notre Dame at Georgia Tech Boston College at NC State 17 8 13 13 13 13 16 16 9 14 12 11 at Duke at Florida State at Pittsburgh Virginia Tech at Clemson Duke Louisville at North Carolina Wake Forest at Virginia Tech Florida State

Opposition Harding at Illinois Central Baptist 15 4 at SEMO Morehead State Kansas City Central Arkansas at Arkansas-Pine Bluff 14 at Miss. Valley State 15 at Texas Tech 5 Air Force 22 31 18 29 Lyon Georgia Southern at UL Monroe 24 18 23 UT Arlington Texas State at Appalachian State at Coastal Carolina 22 UL Monroe 23 8 31 Louisiana at South Alahama 9 14 22 at Texas State at UT Arlington Coastal Carolina 23 11 35 Appalachian State vs. UL Monroe vs. Georgia State

PRA Opposition at Marshall at Morehead State at Memphis 5 13 19 10 16 10 12 17 10 13 20 10 Crowley's Ridge Arkansas-Pine Bluff Central Baptist Champion Christian at UL Monroe at UL Monroe UL Monroe UL Monroe at Louisiana at Louisiana UT Arlington 13 15 15 14 UT Arlington Louisiana Louisiana Little Rock 9 10 11 at Little Rock 6 14 14 11 18 18 at UT Arlington vs. Georgia Southern vs. Georgia State

21, vs. Virginia Tech, 1/31/23 Rebounds Career: 26, vs. UL Monroe, 2/3/22

Career: 35%, vs. UL Monroe, 3/3/22

Season: 21*, vs. Virginia Tech, 1/31/23

OMIER CAREER / SEASON HIGHS

Points

(includes two years at Arkansas State University)

Season: 16, vs. Syracuse, 1/16/23 16, vs. Syracuse, 1/16/23 ACC:

Career: 4*, at Florida State, 1/24/23 Season: 4*, at Florida State, 1/24/23 4, at Florida State, 1/24/23

Career: 5, vs. Coastal Carolina, 2/3/22 Season: 4, vs. St. Francis Brooklyn, 11/23/22

2*, at Notre Dame, 12/30/22 **Blocked Shots** Career: 6, vs. Air Force, 12/19/21 Season: 4*, at NC State, 1/14/23

4*, at NC State, 1/14/23 Field Goals Made Career: 15, vs. Lyon, 12/15/21

Season: 10, vs. Florida A&M, 11/15/22 9, vs. Virginia Tech, 1/31/23 Field Goal Attempts

Career: 21%, vs. UL Monroe, 3/3/22 Season: 13, vs. NC State, 12/10/22 13, vs. NC State, 12/10/22

3-Point Field Goals Made Career: 1~*, vs. Maryland, 11/20/22 Season: 1~, vs. Maryland, 11/20/22

N/A

3-Point Field Goal Attempts Career: 2*, vs. NC State, 12/10/22 Season: 2*, vs. NC State, 12/10/22 2, vs. NC State, 12/10/22

Free Throws Made

Career: 9%, vs. UL Monroe, 3/3/22 Season: 5*, at Georgia Tech, 1/4/23 5, at Georgia Tech, 1/4/23

Free Throw Attempts

Career: 12%, vs. UL Monroe, 3/3/22 Season: 9, vs. Lafayette, 11/7/22 7*, at Clemson, 2/4/23

Minutes

Career: 40, at NC State, 1/14/23 Season: 40, at NC State, 1/14/23 40, at NC State, 1/14/23

* Recorded more than once with most recent listed

~ Regular season game at neutral site

% Sun Belt Tournament

- Third among active DI players in career rebounding average (11.6) and third in career double-doubles (45), through 2/4/23

(2010-22), including the first since LIU Brooklyn's Trey Flowers on 2/8/20 versus Merrimack

1992-93) and two more first-round picks (Brice Johnson in 2015-16 and Kenneth Faried in 2010-11)

(2/23/22), becoming the first DI player in the last 25 years (1997-2022) with 20p/15r/3a/5s/5b in a game

- Tabbed the No. 11 player in the transfer portal by ESPN, No. 14 by Field of 68 and No. 15 by Stadium

his behalf, and then four days later tabbed the Nicaragua Sports Journalists Association Amateur Athlete of the Year

- Among just 40 Division I players, two of whom are Hurricanes, on the Lute Olson National Player of the Year Watch List in the preseason

- Posted an 11-point, 15-rebound double-double against Lafayette (11/7/22), becoming the first Hurricane with a 15-rebound game in nearly two

09, Andrew Bogut in 2004-05 and Tim Duncan in 1996-97), two other first-round picks (Kenneth Faried in 2010-11 and Chris Kaman in 2002-03)

- Seventh DI player in three decades (1992-2022) to tally 500 points, 350 rebounds, 50 blocks and 40 steals in a season while shooting at least

- With his 23-point, 25-rebound performance against UL Monroe (2/3/22), posted the fourth 20p/25r showing against a DI foe in a 12-year span

- Totaled 23 points, 15 rebounds, a co-career-high three assists, a career-best five steals and five blocks in 38 minutes against Coastal Carolina

- Named on 12/15/22 the best basketball player in Nicaragua by the nation's Olympic committee, with his parents attending an award ceremony on

60.0 percent, joining Oscar Tshiebwe, three No. 1 overall NBA Draft picks (Anthony Davis in 2011-12, Elton Brand in 1998-99 and Chris Webber in

years (Nysier Brooks on 12/12/20 against FGCU)

- Recorded four asissts against UNC Greensboro (11/11/22) in his second game at Miami after never hitting that mark in two seasons at Arkansas

- Recorded Miami's first 20-point showing of the year with 21 on 10-of-12 shooting versus Florida A&M (11/15/22), including a 7-of-7 clip before the break that matched the best single-half performance of the ACC era (2004-present) by a Hurricane

- Led all players in points (19) and rebounds (12) in Miami's neutral-site win over reigning BIG EAST champion Providence (11/19/22)

- Tallied a co-game-high 17 points, including the game-winning jump-shot with 1:22 left, and nine rebounds versus Rutgers (11/30/22)

- Logged a 17-point, 12-rebound double-double (12/7/22), shooting 6-of-7 from the floor and 5-of-6 at the line, plus blocked the would-be gamewinning 3-point attempt at the buzzer

- Scored 18 points on 8-of-13 shooting in the win at Notre Dame (12/30/22) to eclipse 1,000 points in his collegiate career, reaching quadruple digits in just 66 appearances

- Amassed a 13-point, 13-rebound double-double versus Boston College (1/11/23), becoming the first Hurricane to hit both those marks in an ACC home game since Ebuka Izundu on 3/5/19 versus

- Notched a second consecutive 13-point, 13-rebound performance in the overtime affair at NC State (1/14/23) and blocked a season-high-tying four shots in a career-best 40 minutes of action

- Logged 16 points and 16 rebounds in the comeback win over Syracuse (1/16/23), good for the highest rebounding total by a Hurricane since 2/19/20 (18 by Keith Stone in 3OT at Virginia Tech) and the top such mark in regulation since 11/13/18 (19 by Ebuka Izundu versus Stephen F. Austin), with Izundu's game the lone other 16-16 outing in Jim Larrañaga's 12-year Miami tenure

- Totaled nine points and 14 rebounds at Duke (1/21/23), the latter mark good for the most by any visiting player at Cameron Indoor Stadium since Georgia Tech's Moses Wright, the eventual ACC Player of the Year, on 1/26/21

- Recorded a 12-point, 11-rebound double-double, his fourth in a five-game span, at Florida State (1/24/23), adding a career-high-tying four assists in the 23-point victory

- Tied a season high with 21 points in the victory over Virginia Tech (1/31/23), making his first eight field goals through 24 minutes on the way to a 9-of-12 showing, while adding eight rebounds

As a Third-Year Sophomore (2022-23): Lute Olson POY Watch List ... Karl Malone Award Watch List

As a Second-Year Freshman at Arkansas State (2021-22): Sun Belt Player of the Year ... Sun Belt Defensive Player of the Year ... KenPom Sun Belt Player of the Year ... First Team All-Sun Belt ... NABC First Team All-District 23 ... Preseason Sun Belt Player of the Year ... Preseason First Team All-Sun Belt ... Four-time Sun Belt Player of the Week (12/21, 12/28, 1/11, 1/25) Played in all 29 contests, starting 28 ... Averaged 17.9 points, 12.2 rebounds, 1.2 assists, 1.6 steals and 2.0 blocks in 28.9 minutes per game ... Shot 63.2 percent from the floor and 72.9 percent at the line ... Registered 20 double-doubles, including 10 in a row ... Led the team in scoring, made field goals (203), field-goal percentage, made free throws (113), free-throw attempts (155), rebounding,

NORCHAD OMIER



offensive rebounding (4.0), defensive rebounding (8.2) and blocked shots ... Placed second in steals and third in free-throw percentage ... Finished second all-time at Arkansas State in career rebounding average (12.2), fifth in career blocks (90) and sixth in career field-goal percentage (59.4) ... Set the Red Wolves' single-season offensive rebounding record (116), while placing second in total rebounds (353), eighth in rebounding average and eighth in total blocks (57) ... Fourth Sun Belt Player of the Year recipient—third individual—in Arkansas State history and first since 1998-99 ... Fourth Sun Belt Defensive Player of the Year designee—third individual—in program history and first since 2001-02 ... Fifth two-time First Team All-Sun Belt honoree at Arkansas State and first since 2001-02 ... Third player in league history to win Sun Belt Player of the Year and Defensive Player of the Year in the same season and first since 2003-04 ... Eighth underclassman ever to win Sun Belt Player of the Year ... Tied for the second-highest single-game rebounding total (26) in program history, grabbing the most by any Arkansas State player since 3/2/70 ... Tied for the sixth-most single-game made field goals without a miss (six) ever by a Red Wolf ... Recorded the 34th 35-point showing in school history ... Led the Sun Belt in double-doubles (sixth in NCAA), field-goal percentage (eighth in NCAA), rebounding (fourth in NCAA), offensive rebounding (third in NCAA) and defensive rebounding (seventh in NCAA) ... Finished second in scoring (No. 70 in NCAA), made field goals (No. 79 in NCAA) and block per game (No. 45 in NCAA), as well as third in made free throws (No. 124 in NCAA) and free-throw attempts (No. 97 in NCAA) ... Also placed seventh in steals per game (No. 147 in NCAA), No. 10 in freethrow percentage and No. 24 in minutes per game ... In league-only play, led the Sun Belt in field-goal percentage (63.4), rebounding (13.3), offensive rebounding (3.7) and defensive rebounding (9.5) ... Placed second in scoring (17.9), made free throws (64) and free-throw attempts (90), plus third in blocks (2.0), fifth in steals (1.7), No. 10 in minutes (33.0) and No. 13 in free-throw percentage (71.1) ... Posted four of the five highest single-game rebounding totals by a Sun Belt player, including the top mark (26) ... Logged the most single-game made field goals (15) by any player in the league and tied for the highest single-game block total (six) ... First player in league history to average 19.0 points and 13.0 rebounds in conference action ... Lone DI player in the last 30 years to average at least 17.5 points, 12.0 rebounds, 1.5 steals and 1.5 blocks per game while shooting over 60 percent from the floor in a season, with Louisiana Tech's Paul Millsap (2005-06) the only other one to do so at 55-plus percent ... Joined Utah Valley's Fardaws Aimaq and Kentucky's Oscar Tshiebwe as the only DI players to average 17.0 points and 12.0 rebounds per game in 2021-22, becoming the first individuals to do so since 2017-18 ... The 21st DI player—23rd occurrence—with 500p/350r/50b/40s in a season over the past 30 years, including one of seven to shoot over 60 percent, alongside Tshiebwe, North Carolina's Brice Johnson in 2015-16, Kentucky's Anthony Davis in 2011-12, Morehead State's Kenneth Faried in 2010-11, Duke's Elton Brand in 1998-99 and Michigan's Chris Webber in 1992-93 ... Posted the second-highest single-game rebounding total of any DI player in 2021-22 and the co-fourth-highest mark by any player against a DI foe in the last 12 seasons (2010-22) ... Scored double-digit points 24 times, with 15-plus nine times, 20-plus 12 times, 29-plus four times and 31-plus thrice ... Pulled down at least five rebounds in every game, with 10-plus in 21, 12-plus in 15, 15-plus in nine and 17-plus in four ... Distributed multiple assists eight times, with three thrice ... Recorded multiple steals 12 times, with three-plus six times and four-plus thrice ... Blocked a shot in 24 outings, with multiple in 15, three-plus in eight and five-plus in three ... Played 30-plus minutes 13 times, with 35-plus 10 times and 38-plus four times ... Solely paced the Red Wolves in rebounding 27 times and tied for the top mark in the other two games ... Led or co-led Arkansas State in blocks a team-best 22 times, including eight games in a row, as well as in scoring a team-best 17 times and in steals in 12 times ... Registered the 11 highest single-game rebounding totals by an Arkansas State player, the 10 highest single-game made field-goal figures, the eight top single-game block marks and the top four singlegame point totals ... Also posted the most made field goals without a miss (six) and the co-highest single-game steals figure (five) ... Made the second-most free throws without a miss (seven) ... Averaged 20.8 points and 13.4 rebounds per game overall the final 19 contests, posting at least eight and eight in every one. Additional season information available on MiamilHurricanes.com website bio page.

Nicaraguan National Team (Summer 2021): Played in six of seven games, including four wins, during FIBA World Cup 2023 Americas Pre-Qualifiers ... Averaged 15.0 points, 11.8 rebounds, 2.0 assists, 1.7 blocks and 1.5 steals per contest, logging five double-doubles ... Helped Nicaragua advance to Phase B of the qualifiers with wins over Guyana, Jamaica and El Salvador in April in San Salvador, El Salvador ... Registered 14 points and 10 rebounds in opener against Guyana, 14 points and 13 rebounds versus Jamaica and then 13 points and five rebounds against El Salvador . Posted a double-double in all three games of second-round qualifiers in July in Santiago, Chile ... Tallied 20 points and 13 rebounds in win over Paraguay, 11 points and 12 rebounds versus Bolivia and then 18 points and 18 rebounds against undefeated Chile.

As a Freshman at Arkansas State (2020-21): Sun Belt Freshman of the Year ... First Team All-Sun Belt ... CollegeInsider.com Kyle Macy Freshman All-American ... NABC Second Team **All-District 23**

Appeared in 23 of 24 games, starting his final 22 outings ... Averaged 12.6 points, 12.3 rebounds, 1.2 steals and 1.4 blocks in 26.7 minutes per game ... Shot 53.9 percent from the field ... Tallied 15 double-doubles ... Paced the team in made field goals (118), field-goal percentage, rebounding, offensive rebounding (4.0), defensive rebounding (8.3), blocks and steals ... Ranked second in scoring, as well as third in made free throws (53), free-throw attempts (77) and minutes ... Tied for the seventh-best single-season rebounding average in program history with the best mark since 1971-72 and tied for No. 10 in single-season total rebounds (282) ... Broke the school's single-season rebounding record that stood for 52 years and finished seventh in points (289) ... Second Sun Belt Freshman of the Year ever at Arkansas State ... Program's first player to earn First Team All-Sun Belt accolades since 2006-07 ... Third freshman in conference history to claim First Team All-Sun Belt honors (starting in 2002-03) and first since 2015-16 ... Posted the 31st 20-rebound performance in program history ... Led the Sun Belt in double-doubles (fifth in NCAA; first among freshmen), rebounding (third in NCAA) and defensive rebounding (seventh in NCAA) ... Ranked second in offensive rebounding (fifth in NCAA), third in field-goal percentage (No. 44 in NCAA), fourth in blocks per game (No. 86 in NCAA), No. 14 in made field goals and No. 21 in scoring ... In conference-only action, paced the league in rebounding (11.9) and offensive rebounding (4.0) ... Placed second in defensive rebounding (7.9), fourth in blocks (1.6), ninth in field-goal percentage (50.3), co-No. 11 in made field goals (76) and No. 22 in scoring (12.0) ... Tied for the highest single-game rebounding total (20) by a Sun Belt player ... Fourth DI freshman since 1992-93 to average at least 12.0 points and 12.0 rebounds per game, alongside Kansas State's Michael Beasley in 2007-08, Louisiana Tech's Paul Millsap in 2003-04 and Colgate's Adonal Foyle in 1994-95, as well as the 49th total DI player (min. 20 GP)—61st occurrence—and fourth from the Sun Belt to do so during that time ... Just the 16th player (min. 20 GP)—20th occurrence—of that group to also average a steal and a block, including the second freshman, alongside Beasley, and only Sun Belt player ... The 33rd DI freshman (min. 20 GP) since 1992-93 to average a double-double and first in the Sun Belt since Louisiana's Shawn Long in 2012-13 ... Scored in double figures 15 times, reaching 15 points nine times and eclipsing 20 thrice ... Grabbed five-plus rebounds in every game, with 10-plus 19 times, good for second-most in the country, while reaching 12-plus 11 times, 16-plus six times, 18-plus four times and 20 once ... Dished out multiple assists on three occasions ... Tallied multiple steals in eight games, with three-plus twice ... Blocked multiple shots 12 times, reaching three in four contests ... Played 30-plus minutes eight times, including 35-plus twice ... Solely led the team in rebounding 20 times and tied for the lead in two of his other three appearances ... Led or co-led the Red Wolves in blocks 16 times, including eight games in a row, as well as in steals 10 times, scoring eight times and assists once ... Amassed the top nine single-game rebounding totals by an Arkansas State player, as well as all five three-block outings and the lone four-steal performance ... Tied for the second-most made field goals in a single game (eight, three times) and for the third-highest single-game point total (22). Additional season information available on MiamiHurricanes.com website bio page.

High School: Attended nearby Miami Prep for a postgraduate year and recorded a double-double in all 46 appearances ... Averaged 26.7 points and 20.3 rebounds per game ... Led his team to a 41-5 record ... Tallied 40 points and 17 rebounds against renowned IMG Academy ... Graduated high school from Colegio Adventista de Bluefields ... During his junior year there, aided the team to an undefeated record and a national title ... Also won the CODICADER (Central America) tournament championship, claiming MVP honors ... Competed in baseball, soccer, swimming, track and volleyball during his high school tenure ... Three-year honor roll student.

Personal: Full name is Norchad Bascom Omier Rojas ... Last name is pronounced Oh-MEER ... Nickname is Chad ... Born Aug. 28, 2001 ... Majoring in sport administration with a minor in marketing ... Parents are Halstead Omier and Norma Rojas ... Father builds houses and mother is a nurse ... Has an older brother, Bezaleel and an older sister, Anesha ... Favorite athlete is Giannis Antetokounmpo because of his background and his inspiring success story ... Best sports memory is winning the Nicaraguan national championship and the CODICADER tournament with his high school team in 2018... First person from Nicaragua to attend a Division I school on a basketball scholarship ... Committed to Miami over Florida State, Georgetown, Texas Tech and others ... Chose Miami because of the caliber of the basketball program, to be close to his family and the Latin community in the area.

CAREER	STAT	ISTIC	cs		Tota			3-Pc	int		Free	Throw	s		Rebo	ounds							Sco	ring	
Year	GP	GS	Min	Avg	FG	FGA	Pct	FG	FGA	Pct	FT	FTA	Pct	Off	Def	Tot	Avg	PF	FO	Ast	TO	Blk	StI	Pts	Avg
2020-21*	23	22	614	26.7	118	219	.539	0	3	.000	53	77	.688	92	190	282	12.3	72	2	18	41	33	28	289	12.6
2021-22*	29	28	839	28.9	203	321	.632	1	3	.333	113	155	.729	116	237	353	12.2	97	7	34	78	57	46	520	17.9
2022-23	23	23	675	29.3	125	206	.607	1	10	.100	64	95	.674	87	146	233	10.1	73	3	28	47	32	22	315	13.7
ASU	52	50	1453	27.9	321	540	.594	1	6	.167	166	232	.716	208	427	635	12.2	169	9	52	119	90	74	809	15.6
TOTAL	75	73	2128	28.4	446	746	.598	2	16	.125	230	327	.703	295	573	868	11.6	242	12	80	166	122	96	1124	15.0
* - at Arka	ansas	Stat	e Univ	ersity																					



THOMAS OOSTERBROEK

#32

SECOND-YEAR SOPHOMORE | FORWARD | 6-8 | 215

Amsterdam, Netherlands | Brentwood School (Calif.)

- Walk-on with size, strength and shooting ability is a great addition to the program
- Really helpful in practice and very popular amongst his teammates
- Grew one inch and lost 20 pounds (235 to 215) in advance of the 2022-23 season
- One of 11 DI players who dropped 20-plus pounds between 2021-22 and 2022-23, including one of three who did not do so as a transfer, per Ken Pomeroy
- Between June 2022 and September 2022, upped his max front squat by 40 pounds (185 to 225) and his max bench press by 30 pounds (165 to 195), as well as tripled his maxrep chin-up count (three to nine)
- Earned four Division I scholarship offers, but elected to attend Miami and walk on to the basketball team
- Scored the first point of his career on a free throw in the final minute of the win over North Carolina (1/18/22) in his first action in ACC play
- Made his NCAA Tournament debut in the Elite Eight matchup with Kansas (3/27/22)

As a Freshman (2021-22): Joined the team as a walk-on ... Played in four games ... Totaled one point in four minutes of action ... Made his collegiate debut against No. 10/9 Alabama (11/28) in Kissimmee, Fla. ... Scored his first point on a free throw in the victory over eventual NCAA runner-up North Carolina (1/18) ... Played the final minute of the season in the Elite Eight matchup with the eventual national champion, third-ranked Kansas (3/27).

High School: Graduated from Brentwood School (Calif.) ... Averaged 21.0 points, 13.0 rebounds, 4.0 assists and 1.5 blocks per game as a senior ... Earned First Team All-Gold Coast League and team MVP recognition ... Led his team to the state playoffs ... Posted 9.3 points, 5.5 rebounds and 1.0 assist per game as a junior, helping his team reach the second round of the state playoffs ... Tra Holder, a former First Team All-Pac-12 guard at Arizona State, also attended Brentwood, as did Jonah Hill and Adam Levine ... Honor Roll student as both a junior and senior.

	2022-23				2021-22			
	Opposition	P	R	Α	Opposition 2021-22	Р	R	Α
	Lafayette	-	-	-	Canisius	-	-	-
	UNC Greensboro	-	-	-	UCF	-	-	-
	Florida A&M	-	-	-	at Florida Atlantic	-	-	-
	vs. Providence	-	-	-	Florida A&M	-	-	-
	vs. Maryland	-	-	-	vs. Dayton	-	-	-
	St. Francis Brooklyn	-	-	-	vs. North Texas	-	-	-
	at UCF	-	-	-	vs. Alabama	0	0	0
	Rutgers	-	-	-	at Penn State	-	-	-
	at Louisville	-	-	-	Clemson	-	-	-
	Cornell	-	-	-	Lipscomb	0	0	0
	NC State	-	-	-	vs. Fordham	-	-	-
	St. Francis (PA)	-	-	-	Stetson	-	-	-
	Virginia	-	-	-	NC State	-	-	-
	Vermont	CAN	NCEL	.ED	Wake Forest	-	-	-
	at Notre Dame	-	-	-	Syracuse	-	-	-
	at Georgia Tech	-	-	-	at Duke	-	-	-
	Boston College	-	-	-	at Florida State	-	-	-
	at NC State	-	-	-	North Carolina	1	0	0
	Syracuse	-	-	-	Florida State	-	-	-
	at Duke	-	-	-	at Virginia Tech	-	-	-
	at Florida State	-	-	-	at Georgia Tech	-	-	-
	at Pittsburgh	-	-	-	Notre Dame	-	-	-
	Virginia Tech	-	-	-	at Virginia	-	-	-
	at Clemson	-	-	-	Georgia Tech	-	-	-
	Duke	-	-	-	at Wake Forest	-	-	-
	Louisville	-	-	-	at Louisville	-	-	-
	at North Carolina	-	-	-	Virginia	-	-	-
	Wake Forest	-	-	-	at Pittsburgh	-	-	-
	at Virginia Tech	-	-	-	Virginia Tech	-	-	-
	Florida State	-	-	-	at Boston College	-	-	-
	Pittsburgh	-	-	-	at Syracuse	-	-	-
	vs. TBD	-	-	-	vs. Boston College	-	-	-
					vs. Duke	-	-	-
					vs. USC	-	-	-
					vs. Auburn	-	-	-
	20.17				vs. Iowa State	-	-	-
1	with Kansa	S			vs. Kansas	0	0	0

OOSTERBROEK CAREER / SEASON HIGHS
Points
Career: 1, vs. North Carolina, 1/18/22
Season: N/A
ACC: 1, vs. North Carolina, 1/18/22
Rebounds
Career: N/A
Season: N/A
ACC: N/A
Assists
Career: N/A
Season: N/A
ACC: N/A
Steals
Career: N/A
Season: N/A
ACC: N/A
Blocked Shots
Career: N/A
Season: N/A
ACC: N/A
Field Goals Made
Career: N/A
Season: N/A
ACC: N/A
Field Goal Attempts
Career: N/A
Season: N/A
ACC: N/A
3-Point Field Goals Made
Career: N/A
Season: N/A
ACC: N/A
3-Point Field Goal Attempts
Career: N/A
Season: N/A

Free Throws Made Career: 1, vs. North Carolina, 1/18/22 Season: N/A

N/A

ACC: 1, vs. North Carolina, 1/18/22
Free Throw Attempts
Career: 2, vs. North Carolina, 1/18/22

Season: N/A ACC: 2, vs. North Carolina, 1/18/22

Minutes
Career: 2~, vs. Alabama, 11/28/21

Career: 2~, vs. Alabama, 11/28/21 Season: N/A ACC: 1, vs. North Carolina, 1/18/22

* Recorded more than once with most recent listed ~ Regular season game at neutral site

Personal: Full name is Thomas Jan Enoma William Oosterbroek ... Born Jan. 2, 2003, in Amsterdam and lived there until 2009 ... Lived in New York from 2009-13 and in Miami from 2013-15 before moving to Los Angeles ... Parents are April McDaniel and the late Norman Oosterbroek ... Mother is the founder of an events and corporate parties company ... Has an older brother, Brian, and a younger brother, Knox ... Majoring in exploratory arts & sciences with a minor in sport administration ... Favorite athlete is LeBron James because he is a great role model and a dominant player who makes others better ... Best sports memory is, as a senior, hitting a step-back corner 3-pointer to force overtime in an eventual win against Beverly Hills High School ... Received scholarship offers from UC Santa Barbara, Cal State Fullerton, Eastern Washington and Loyola Chicago, as well as interest from Montana State, Rutgers and Utah ... Chose to attend Miami because he previously lived in the area, he loved the campus and location and he wanted to part of a quality basketball program with excellent coaches.

CAREER	STAT	ISTIC	cs		Total			3-Po	int		Free	Throws	6		Rebo	ounds							Scor	ing	
Year	GP	GS	Min	Avg	FG	FGA	Pct	FG	FGA	Pct	FT	FTA	Pct	Off	Def	Tot	Avg	PF	FO	Ast	TO	Blk	StI	Pts	Avg
2021-22	4	0	5	1.3	0	0	.000	0	0	.000	1	2	.500	0	0	0	0.0	1	0	0	0	0	0	1	0.3
2022-23																									
TOTAL	4	0	5	1.3	0	0	.000	0	0	.000	1	2	.500	0	0	0	0.0	1	0	0	0	0	0	1	0.3



NIJEL PACK

Opposition
Lafayette
UNC Greensboro
Florida A&M

vs. Providence vs. Maryland St. Francis Brooklyn

at UCF

Rutgers at Louisville Cornell NC State

St. Francis (PA) Virginia Vermont

at Notre Dame

at Georgia Tech Boston College at NC State

Syracuse at Duke at Florida State

at Pittsburgh Virginia Tech at Clemson Duke

at North Carolina Wake Forest

at Virginia Tech

Florida State

Louisville

24

THIRD-YEAR SOPHOMORE | GUARD | 6-0 | 184

Opposition

Florida A&M Omaha vs. Arkansas

vs. Illinois North Dakota

North Dakota Albany at Wichita State Marquette Green Bay at Nebraska McNeese State

at Oklahoma

at West Virginia TCU

at Ole Miss Oklahoma State

Baylor at Iowa State

West Virginia

at Kansas

Iowa State

Oklahoma

at Texas Tech

vs. West Virginia

at Oklahoma State

Texas Tech at Texas Kansas

at Baylor

at TCU

R A

18 15 14

15 0 2 3 4 3 5

0

Opposition

Colorado Kansas City

Fory Hays State Milwaukee at Iowa State

Baylor Jacksonville Omaha

at Texas Tech

Oklahoma State at Texas

at Oklahoma

West Virginia

at Baylor Texas A&M

at Kansas

at TCU Oklahoma

Iowa State vs. TCU

vs. Baylor

at West Virginia

Texas Tech

at Oklahoma State

TCU

UNLV

R

17

16 22 14

Indianapolis, Ind. | Kansas State | Lawrence Central

16 14

23 16

3

CANCELED

- 30-Point Games: Three (zero in 2022-23) - 20-Point Games: 13 (three in 2022-23) - 10-Point Games: 57 (13 in 2022-23)

- Five-Assist Games: 18 (three in 2022-23)

- A proven scorer who is making the transition from the two to the one and did an outstanding job of doing so in the offseason

- An established 3-point shooter with unlimited range who can quarterback a team as a floor
- Upped his max power clean by 30 pounds (145 to 175) between his his June 2022 arrival at Miami and Septemeber 2022
- One of six DI players with 150-plus made 3-pointers on at least a 40 percent clip over the 2020-21 and 2021-22 seasons, alongside Max Abmas, Collin Gillespie, Alex Hunter, Taijon Jones and Dru Kuxhausen
- Scored 35 points on 12-of-18 shooting, including an 8-of-12 clip from deep, against Kansas (1/22/22), becoming one of four DI players in 2021-22 to log 35 points, 12 made field goals and eight made

3-pointers in a game while hitting two-thirds of his overall and long-range shots

- Labeled the second-best player in the transfer portal by ESPN, as well as third-best by Stadium and fourth-best by both 247Sports and Field of 68
- After totaling 22 points on 9-of-28 shooting in the prior three games, scored a combined 39 points on a 16-of-23 clip in just 56 minutes against St. Francis Brooklyn (11/23/22) and at UCF (11/27/22), with team-high point totals in both victories
- Missed Miami's game versus St. Francis (PA) (12/17/22) due to illness, after starting each of the first 11 contests
- Scored a game-high 21 points on 8-of-13 shooting, including a 5-of-8 clip from 3-point range, and tied a season high with a game-best three steals in a return to his home state of Indiana in Miami's victory at Notre Dame (12/30/22)
- Scored 15 points on 5-of-9 3-point shooting, matching his season high in makes, in the comeback victory against Syraucse (1/16/23) and, with his third field goal, crossed 1,000 career points in just his 70th appearance
- Posted 18 points on 4-of-9 3-point shooting, including hitting each of his first three attempts, at Duke (1/21/23)
- Logged 18 points, including 16 in the first half. in the win at Florida State (1/24/23), shooting 4-of-7 from 3-point range and notching a season-high-tying five assists
- Scored all 17 of his points in the win against Virginia Tech (1/31/23) in a span of just 5:08 late in the second half, as he shot 6-of-6 from the floor (5-of-5 from 3-point range) and helped the Hurricanes turn a three-point deficit into an eight-point lead with 2:28 to go, notching all but two of Miami's points during that stretch
- Notched a game-best 20 points in the win at No. 20/19 Clemson (2/4/23) and shot 6-of-6 at the line, including 4-of-4 in the final five seconds, to triple his prior season high in makes and finish one shy of his career best

As a Third-Year Sophomore (2022-23): Naismith Trophy Preseason Watch List ... Wooden Award Preseason Watch List

PACK CAREER / SEASON HIGHS (includes two years at Kansas State University) Points Career: 35, vs. Kansas, 1/22/22 Season: 23, vs. St. Francis Brooklyn, 11/23/22 21, at Notre Dame, 12/30/22 Rebounds Career: 8*, at Oklahoma State, 2/19/22 Season: 5, vs. Lafayette, 11/7/22 4*, at Clemson, 2/4/23 ACC:

Career: 9, vs. Oklahoma, 2/23/21 Season: 5*, at Florida State, 1/24/23 5*, at Florida State, 1/24/23

Career: 4, at TCU, 2/5/22

Season: 3*, at Notre Dame, 12/30/22 3*, at Notre Dame, 12/30/22

Blocked Shots

Career: 2, at lowa State, 2/12/22 Season: 1*, at NC State, 1/14/23 1*, at NC State, 1/14/23

Field Goals Made

Career: 12, vs. Kansas, 1/22/22 Season: 9, vs. St. Francis Brooklyn, 11/23/22 8, at Notre Dame, 12/30/22

Field Goal Attempts

Career: 19, vs. Baylor, 2/9/22 Season: 15*, at Duke, 1/21/23 ACC: 15*, at Duke, 1/21/23

3-Point Field Goals Made Career: 8*, vs. Kansas, 1/22/22 Season: 5*, vs. Virginia Tech, 1/31/23 ACC: 5*, vs. Virginia Tech, 1/31/23

3-Point Field Goal Attempts Career: 15, at West Virginia, 1/8/22 Season: 12, at Georgia Tech, 1/4/23 12, at Georgia Tech, 1/4/23

Free Throws Made

Career: 7, vs. Baylor, 2/9/22 Season: 6, at Clemson, 2/4/23 6, at Clemson, 2/4/23

Free Throw Attempts

Career: 10, vs. Baylor, 2/9/22 Season: 6, at Clemson, 2/4/23 6, at Clemson, 2/4/23

Minutes

Career: 42, at Oklahoma State, 2/19/22 Season: 36, vs. Virginia, 12/20/22 36, vs. Virginia, 12/20/22

As a Second-Year Freshman at Kansas State (2021-22): Big 12 Most Improved Player ... First Team All-Big 12 ... Associated Press First Team All-Big 12 ... NABC First Team All-District 8 ... USBWA All-District VI ... Two-time Big 12 Player of the Week (1/24 & 2/7)

Appeared in 29 of 31 games, missing two due to injury, and made 28 starts ... Averaged 17.4 points, 3.8 rebounds, 2.2 assists and 1.3 steals in 33.0 minutes per contest ... Shot 44.5 percent from the floor, 43.6 percent beyond the arc and 84.5 percent at the line ... Led the team in scoring, made field goals (175), field-goal percentage (min. 2 FGM per game), made 3-pointers (95), 3-point percentage, free-throw percentage (min. 1.5 FTM per game) and minutes ... Placed second in assists and steals, as well as third in made free throws (60), free-throw attempts (71) and rebounding ... Ended his Kansas State career third in 3-point percentage (42.3) and No. 10 in made 3-pointers (155) ... Set a school record by making a 3-pointer in 34 straight games, breaking the prior mark of 25 that stood for over 30 years, after connecting in all 29 outings of 2021-22 and the last five his rookie year ... Third-most single-season made 3-pointers in program history, including the most since Jacob Pullen in 2009-10 and the top mark ever by a sophomore ... Eighth-best single-season 3-point clip by a Wildcat ... Tied for the second-highest single-game made 3-pointers total (eight) in program history, matching the top mark in Big 12 play ... Sixth Wildcat named a First Team All-Big 12 designee and first to win Big 12 Most Improved Player ... Eighth player in school history to win multiple Big 12 Player of the Week accolades in the same season and first since Nino Williams in 2014-15 ... Scored in double figures the final 22 games of the year, including all 18 in Big 12 play, good for the longest stretch by a Kansas State player since 2010 ... Tallied the most 30-point games in a season (three) by a Wildcat since Rodney McGruder in 2011-12 ... Posted the seventh-highest single-game point total in Big 12 play (35) in program history ... Led the Big 12 in 3-point percentage (fifth in NCAA) and made 3-pointers per game (3.3; No. 14 in NCAA) ... Finished second in the Big 12 in made 3-pointers (No. 29 in NCAA), third in points per game (No. 88 in NCAA), fourth in field-goal percentage (No. 173 in NCAA), sixth in made field goals, seventh in minutes per game, No. 11 in steals per game and No. 18 in assists per game ... Ranked No. 29 in the NCAA in total made 3-pointers ... In Big 12-only action, paced the league in made field goals (116), made 3-pointers (61) and made 3-pointers per game (3.4) ... Ranked second in scoring (18.6)

^{*} Recorded more than once with most recent listed

NIJEL PACK

and 3-point percentage (43.3), plus fourth in both minutes per game (35.6) and field-goal percentage (45.3), as well as eighth in steals per game (1.5) and No. 19 in assists per game (1.9) ... Logged three of the eight instances of a Big 12 player surpassing 30 points, while no other player had more than one, and tallied the co-second-highest singlegame point total (35) by any player in the conference ... Tied for the fourth-most single-game made field goals (12) by any player in the Big 12 ... Posted a Big 12-best four outings with six-plus made 3-pointers and tied for the most makes (eight) in a game by any player in the conference ... Tied for the third-highest single-game 3-point percentage (.800; 4-of-5) by a Big 12 player ... Tied for No. 13 nationally with three games scoring over 30 points and tied for eighth nationally with a trio of games logging 30-plus points, 10 made field goals and four made 3-pointers ... Among 64 DI players with at least 28 13-point performances ... Fourth Big 12 player in the last 15 years—alongside Kansas' Frank Mason in 2016-17, Oklahoma State's Jeffrey Carroll in 2016-17 and Oklahoma's Buddy Hield in 2015-16—to average 17.0 points per game on 43 percent 3-point shooting, as well as one of six DI players (min. 15 GP and 1 3PM per game) to do so in 2021-22... Lone DI (min. 15 GP and 1 3PM per game) player in 2021-22 and the 17th Power Six player—18th occurrence—in the last 30 years to average 17.0 points per game while shooting 44 percent from the field, 43 percent beyond the arc and 84 percent at the line, including first since Villanova's Mikal Bridges in 2017-18 and the first Big 12 player since Oklahoma's Buddy Hield in 2015-16 ... Scored 30-plus points thrice, 20-plus seven times, 15-plus 20 times and 10-plus 28 times, all team bests ... Grabbed at least five rebounds 10 times, with seven-plus thrice ... Posted three-plus assists in 10 outings, with five-plus in four ... Notched multiple steals 10 times, with three-plus five times ... Made multiple 3-pointers 25 times, with four-plus 11 times and six-plus four times ... Played at least 35 minutes on 14 occasions, reaching 39-plus three times, all in a five-game span ... Led or co-led Kansas State in scoring a team-best 18 times, in steals nine times, in assists five times, in rebounding thrice and in blocks twice ... Recorded the team's three highest single-game scoring totals, as well as the top marks in made field goals (12) and made 3-pointers (eight) ... Posted two of the five instances of a Wildcat making five-plus free throws without a miss ... Averaged 18.5 points per game in 10 appearances against ranked foes and scored 13-plus in each outing, including posting 23.0 points per game in four contests versus top-10 foes ... Averaged 18.6 points per game in the final 19 contests, including 21.1 in an 11-game stretch from 1/22 to 2/26. Additional season information available on MiamiHurricanes.com website bio page.

As a Freshman at Kansas State (2020-21): Academic All-Big 12 Rookie Team

Started 24 of 29 games and was unavailable for the other five ... Averaged 12.7 points, 3.7 rebounds, 3.8 assists and 1.2 steals in 33.6 minutes per game ... Shot 41.8 percent from the field, 40.5 percent on 3-pointers and 79.4 percent at the stripe ... Led the team in scoring, assists per game, 3-point percentage and free-throw percentage, while tying for first in made 3-pointers (60) ... Placed second in made field goals (109), steals per game and minutes ... Third true freshman to lead Kansas State in scoring, alongside Marcus Foster (2013-14) and Michael Beasley (2007-08) ... Placed top-10 all-time among Kansas State freshmen in nine categories: second in made 3-pointers, third in 3-point percentage, fifth in total assists (91), ninth in total points (305) and No. 10 each in made field goals (109), field-goal attempts (261), total steals (28), minutes (806) and starts (24) ... Tied for the second-highest single-game made 3-pointers total (eight) in program history, setting the record by a freshman and equaling the top mark in Big 12 play ... Posted the third-most single-game assists (nine) by a freshman in program history and marked the highest total since Clent Stewart on 3/5/05 ... Finished second in the Big 12 in 3-point percentage (No. 26 in NCAA), fourth in made 3-pointers per game (2.5; No. 81 in NCAA), fourth in assist-to-turnover ratio (1.83; No. 129 in NCAA) and eighth in made 3-pointers (No. 83 in NCAA) ... Also placed No. 10 in assists per game, No. 10 in minutes per game, No. 11 in steals per game and No. 19 in scoring ... In Big 12-only play, if qualified by playing enough games, would have ranked fourth in assist-to-turnover ratio (1.74), seventh in minutes per game (34.7), ninth in assists per game (3.6), No. 15 in made 3-pointers per game (1.8), No. 16 in steals per game (1.2) and No. 22 in scoring (11.6) ... Tied for the second-most made 3-pointers in a game by a Big 12 player, as well as tied for the third-best single-game 3-point percentage (83.3; 5-of-6) ... One of three true freshmen to finish top-20 in the league in scoring, alongside Oklahoma State's Cade Cunningham and TCU's Mike Miles ... Scored in double figures 16 times, including in 12 of his final 14 outings, with 16-plus points seven times and 22-plus thrice ... Pulled down five-plus boards on 11 occasions ... Distributed at least three assists in 14 appearances, with five-plus in 11 and seven-plus twice ... Tallied multiple steals in nine games ... Made multiple 3-pointers in 16 outings, with four-plus in six and six-plus twice ... Played at least 30 minutes 19 times, including in 13 of his last 14 appearances, and 35-plus 11 times ... Led or co-led Kansas State in assists 12 times, in scoring 11 times and in steals four times ... Registered all three instances of a Wildcat making five-plus 3-pointers, both outings with at least an 80 percent 3-point clip and the top single-game assist total ... Averaged 12.7 points per game in 10 matchups with a ranked team, scoring 10-plus points in seven of them ... Tallied 15.1 points per game in the last 11 outings of the year, reaching double figures nine times. Additional season information available on MiamiHurricanes.com website bio page.

High School: Graduated from Lawrence Central High School ... Tabbed a four-star recruit by ESPN and Rivals ... Considered the No. 90 overall player, including the third-best prospect in Indiana, by ESPN, as well as the No. 128 player and fifth-best recruit in Indiana by Rivals ... Finished No. 123 in the 247Sports Composite, good for fourth in Indiana and No. 22 among point guards ... Four-year letter winner totaled 1,085 points and 266 assists in his prep career, logging a 2.55:1 assist-to-turnover ratio ... Shot 50.7 percent (388-of-765) overall, 42.9 percent (149-of-347) from deep and 86.0 percent (160-of-186) on free throws ... Earned all-county and all-conference distinction as both a junior and senior ... Led his team to a cumulative 70-26 record ... Averaged 17.7 points, 4.0 rebounds, 4.2 assists and 2.0 steals per game as a senior ... Shot 49.7 percent from the field, 40.3 percent beyond the arc and 92.8 percent (64-of-69) at the line ... Scored 20-plus points eight times in a 22-3 campaign ... Named to the IBCA All-State Supreme 15 and to The Indianapolis Star Indiana All-Star Team ... As a junior, averaged 16.5 points, 4.0 rebounds, 4.1 assists and 2.0 steals per game ... Shot 52.4 percent overall, 43.2 percent on 3-pointers and 83.3 percent (50-of-60) from the stripe ... Scored in double figures in every game, reaching 20-plus five times, during a 22-4 season that included the school's first sectional title in seven years ... Tabbed to the IBCA Underclass All-State Supreme 15 and The Indianapolis Star's Indiana Junior All-Star Team ... Selected to the 2019 Nike All-EYBL Breakout Team after averaging 20.8 points, 8.2 assists and 6.2 rebounds per game for the Indy Heat in six Peach Jam outings, including logging a triple-double ... Kyle Guy, three-year teammate Jake LaRavia and Norm Sloan also attended Lawrence Central.

Personal: Full name is Nijel Christian Pack ... First name is pronounced NYE-Juhl, like "Nigel" ... Born May 22, 2001, in Oconomowoc, Wis. ... Parents, David and Robin Pack, own a consulting company ... Has an older brother, Ben Spaulding, and an older sister, Anjelica Pack ... Majoring in sport administration with a minor in marketing ... Favorite athlete is LeBron James because he feels he is the best player ever and respects what he does off the court ... Best sports memories are his Peach Jam triple-double, his game-winning shot against Oklahoma State and scoring 35 points versus Kansas ... Committed to Miami over Duke, Ohio State, Purdue and Tennessee ... Chose Miami because of its great basketball program, its winning culture, Jim Larrañaga, the excellent education and the location.

CAREER	STAT	ISTIC	cs		Total			3-Po	int		Free	Throw	5		Rebo	unds							Scor	ing	
Year	GP	GS	Min	Avg	FG	FGA	Pct	FG	FGA	Pct	FT	FTA	Pct	Off	Def	Tot	Avg	PF	FO	Ast	TO	Blk	Stl	Pts	Avg
2020-21*	24	24	806	33.6	109	261	.418	60	148	.405	27	34	.794	14	74	88	3.7	49	0	91	49	0	28	305	12.7
2021-22*	29	28	958	33.0	175	385	.455	95	218	.436	60	71	.845	22	88	110	3.8	49	0	65	43	3	39	505	17.4
2022-23	22	22	675	30.7	100	236	.424	54	133	.406	22	25	.880	14	42	56	2.5	34	0	54	38	3	17	276	12.5
KSU	53	52	1764	33.3	284	646	.440	155	366	.423	87	105	.829	36	162	198	3.7	98	0	156	92	3	67	810	15.3
TOTAL	75	74	2439	32.5	384	882	.435	209	499	.419	109	130	.838	50	204	254	3.4	132	0	210	130	6	84	1086	14.5
* - at Kan	sas S	State	Univer	sity																					



Wooga Poplar



SECOND-YEAR SOPHOMORE | GUARD | 6-5 | 192

Philadelphia, Pa. | Math, Civics and Sciences Charter School

- 20-Point Games: One (one in 2022-23)
- 10-Point Games: Seven (six in 2022-23)
- Possesses a tremendous offensive arsenal with a variety of ways to score
- Has deep shooting range, as well as a knack for getting to the basket and finishing with acrobatic layups
- Unlimited potential as a player if his defense catches up to his offense
- Between May 2022 and September 2022, increased his bench press by 45 pounds (180 to 225), his standing vertical jump by 5.5 inches (29 to 34.5) and his one-step vertical jump by 6.5 inches (32 to 38.5)
- Leads the team with a max-rep chin-up count of 23, three more than any other player - Legal first name is Nisine, but wishes to be referred to by his nickname, Wooga, which
- he got from his aunt when he was a baby - After playing four total minutes in the first two games of his career in 2021-22, tallied 12 points in 18 minutes at Florida Atlantic (11/16/21), finishing 4-of-5 from the field, 3-of-3 at the line and making his lone 3-pointer
- Led Miami with a career-best six rebounds in the victory at second-ranked Duke (1/8/22)
- Earned the first start of his career in the season opener versus Lafayette (11/7/22), setting a new then-high mark in minutes (24) and matching his top total in rebounds (six)
- Set career bests in points (15), made field goals (seven) and minutes (26) in the win over Florida A&M (11/15/22) and had three dunks to eclipse his prior career total of two
- Scored 12 points at UCF (11/27/22), hit multiple 3-pointers for the first time as a collegian and set new career highs in both minutes (28) and steals (three)
- Dropped a career-best 20 points in a career-high 34 minutes against St. Francis (PA) (12/17/22), shooting 7-of-11 from the field, 2-of-4 beyond the arc and 4-of-4 at the line to tie his top collegiate marks in all three makes categories
- Posted a then ACC-high nine points and doubled his prior career high with six steals at Georgia Tech (1/4/23), tying for the fifth-most in a game in program history and for the third-most by a Miami player in an ACC contest, including the top total since Jordan Miller (seven) on 2/5/22 at Virginia
- Set a new ACC high in points for the second game in a row by registering 10 on 4-of-5 shooting, including a 2-of-2 clip from deep, in the win over Boston College (1/11/23)
- Grabbed a career-best seven rebounds in the comeback triumph over Syracuse (1/16/23)
- Scored an ACC-best 14 points, including 10 in the first 6:15 alone, and added a co-season-best three assists in a then-ACC-high 25 minutes in the win at Florida State (1/24/23).

As a Freshman (2021-22): Played in 34 of 37 contests ... Averaged 2.3 points and 1.4 rebounds in 8.6 minutes per game ... Made his collegiate debut in the season opener against Canisius (11/9) ... Recorded a season-high 12 points in 18 minutes at Florida Atlantic (11/16), shooting 4-of-5 overall, 3-of-3 at the line and making his lone 3-pointer in his first road outing ... Tallied six points, five rebounds and a 4-of-4 mark at the stripe, setting season highs in makes and attempts, in 15 minutes of play against Florida A&M (11/21) ... Registered eight points in 18 minutes versus Dayton (11/25) in Kissimmee, Fla., and shot 4-of-4 on free throws for the second game in a row ... Played a season-high 21 minutes at Penn State (12/1) and scored four points ... Logged six points on 3-of-5 shooting, as well as two assists, against Clemson (12/4) in his first ACC outing ... Finished with five points, five rebounds and a season-best four assists in 15 minutes versus Lipscomb (12/8) ... Registered eight points on 3-of-5 shooting, adding a season-best two steals, against Stetson (12/20) ... Posted four points and a season-best six rebounds, the most of any Hurricane, in the victory at second-ranked Duke (1/8) ... Notched four points and five rebounds, connecting on his lone 3-pointer, in 16 minutes at Pittsburgh (2/22) ... Tallied his third multi-assist outing with two in the NCAA Tournament Round of 32 win against No. 8/7 Auburn (3/20) ... Grabbed four rebounds in 13 minutes in the Elite Eight against the eventual NCAA champion, third-ranked Kansas (3/27).

2022-23				2021-22			
Opposition	Р	R	Α	Opposition 2021-22	Р	R	Α
afayette	4	6	2	Canisius	0	0	0
NC Greensboro	9	3	3	UCF	0	0	0
lorida A&M	15	3	2	at Florida Atlantic	12	1	1
s. Providence	8	3	1	Florida A&M	6	5	0
s. Maryland	4	0	0	vs. Dayton	8	1	0
t. Francis Brooklyn	9	0	1	vs. North Texas	0	0	0
t UCF	12	1	1	vs. Alabama	3	0	0
tutgers	4	0	0	at Penn State	4	3	0
t Louisville	7	5	2	Clemson	6	1	2
omell	4	3	1	Lipscomb	5	5	4
C State	4	3	3	vs. Fordham	4	1	0
t. Francis (PA)	20	2	1	Stetson	8	1	0
irginia	3	6	0	NC State	_	-	-
ermont	CAN	NCEL	ED	Wake Forest	0	0	0
t Notre Dame	4	2	1	Syracuse	2	0	0
t Georgia Tech	9	2	0	at Duke	4	6	0
oston College	10	1	1	at Florida State	0	0	0
t NC State	2	2	0	North Carolina	3	0	0
yracuse	5	7	1	Florida State	1	2	0
t Duke	2	3	2	at Virginia Tech	0	0	0
t Florida State	14	5	3	at Georgia Tech	0	0	0
t Pittsburgh	6	3	2	Notre Dame	0	2	1
irginia Tech	4	4	2	at Virginia	2	0	0
t Clemson	14	5	2	Georgia Tech	0	1	0
uke	-	-	-	at Wake Forest	3	2	1
ouisville	-	-	-	at Louisville	2	2	0
t North Carolina	-	-	-	Virginia	0	0	0
/ake Forest	-	-	-	at Pittsburgh	4	5	0
t Virginia Tech	-	-	-	Virginia Tech	-	-	-
lorida State	-	-	-	at Boston College	0	0	0
ittsburgh	-	-	-	at Syracuse	0	1	0
s. TBD	-	-	-	vs. Boston College	-	-	-
				vs. Duke	0	0	0
				vs. USC	2	2	0
				vs. Auburn	0	2	2
				vs. Iowa State	0	0	0

POPLAR CAREER / SEASON HIGHS

Points

Career: 20, vs. St. Francis (PA), 12/17/22 Season: 20, vs. St. Francis (PA), 12/17/22 ACC: 14*, at Clemson, 2/4/23

Rebounds

Career: 7, vs. Syracuse, 1/16/23 Season: 7, vs. Syracuse, 1/16/23 7, vs. Syracuse, 1/16/23

Career: 4, vs. Lipscomb, 12/8/21 Season: 3*, at Florida State, 1/24/23 3*, at Florida State, 1/24/23

Steals

0 4 0

Career: 6, at Georgia Tech, 1/4/23 Season: 6, at Georgia Tech, 1/4/23 6, at Georgia Tech, 1/4/23

Blocked Shots

Career: 2, vs. Rutgers, 11/30/22 Season: 2, vs. Rutgers, 11/30/22 ACC: 1*, at Pittsburgh, 1/28/23

Field Goals Made

Career: 7*, vs. St. Francis (PA), 12/17/22 Season: 7*, vs. St. Francis (PA), 12/17/22 5, at Florida State, 1/24/23

Field Goal Attempts
Career: 11*, at Florida State, 1/24/23
Season: 11*, at Florida State, 1/24/23 11, at Florida State, 1/24/23

3-Point Field Goals Made

Career: 2*, at Clemson, 2/4/23 Season: 2*, at Clemson, 2/4/23 ACC: 2*, at Clemson, 2/4/23 3-Point Field Goal Attempts

Career: 5*, at Florida State, 1/24/23 Season: 5*, at Florida State, 1/24/23 ACC: 5, at Florida State, 1/24/23

Free Throws Made

Career: 4*, at Clemson, 2/4/23 Season: 4*, at Clemson, 2/4/23 4, at Clemson, 2/4/23

Free Throw Attempts

Career: 4*, at Clemson, 2/4/23 Season: 4*, at Clemson, 2/4/23 4*, at Clemson, 2/4/23

Minutes

Career: 34, vs. St. Francis (PA), 12/17/22 Season: 34, vs. St. Francis (PA), 12/17/22 33, vs. Virginia Tech, 1/31/23

* Recorded more than once with most recent listed

High School: Graduated from Math, Civics and Sciences Charter School (MCSCS) ... Labeled a four-star recruit by 247Sports and Rivals ... Considered the fifth-best recruit in Pennsylvania by Rivals and sixth-best by 247Sports ... Ranked No. 78 overall, including No. 18 among shooting guards, by Rivals ... Listed as the nation's No. 121 player by 247Sports, while finishing No. 123 the 247Sports Composite rankings ... Three-star prospect according to ESPN ... Three-time all-state pick ... Garnered 3A First Team All-State recognition and led MCSCS to the state semifinals as a senior ... Averaged 22.0 points and 5.0 rebounds per game as a junior, nabbing PIAA 2A Player of the Year and First Team All-Philadelphia Public League accolades ... Helped his team reach the 2A state quarterfinals before the remainder of the season was canceled ... Also led MCSCS to both its first Philadelphia Public League title game appearance and championship, tallying 23 points, six rebounds, three assists and two steals in the league final to earn MVP honors ... Averaged 14.5 points per game as a sophomore, receiving 2A Second Team All-State honors ... Guided his school to the state title, its first crown in eight years ... Started playing high school basketball as a sophomore and scored over 1,000 points before the end of his junior season ... Samir Doughty, a 2020 First Team All-SEC performer at Auburn, also attended MCSCS.

Personal: Full name is Nisine Hamir Poplar, but goes by Wooga ... Nickname is pronounced WUH-Guh, legal name is pronounced Niye-SEEN and last name is pronounced POP-Lurr ... Born Jan. 5, 2003 ... Parents are Hisine Poplar and Monica Solomon ... Has a younger brother, Niare ... Majoring in exploratory arts & sciences with a minor in sport administration ... Enjoys riding dirt bikes Favorite athlete is LeBron James because he is a leader on and off the court ... Best sports memory is winning a state championship ... Committed to Miami over offers from schools such as Auburn, Georgetown, Georgia, LSU, Marquette, Maryland, Penn State, Seton Hall, VCU, Virginia Tech and Wichita State, among others.

CAREER	STAT	ISTIC	cs		Tota			3-Po	int		Free	Throws	s		Rebo	ounds							Sco	ring	
Year	GP	GS	Min	Avg	FG	FGA	Pct	FG	FGA	Pct	FT	FTA	Pct	Off	Def	Tot	Avg	PF	FO	Ast	TO	Blk	StI	Pts	Avg
2021-22	34	0	293	8.6	28	68	.412	6	28	.214	17	26	.654	9	38	47	1.4	22	0	11	16	0	9	79	2.3
2022-23	23	23	511	22.2	64	135	.474	20	56	.357	25	29	.862	8	61	69	3.0	49	0	31	30	6	31	173	7.5
TOTAL	57	23	804	14.1	92	203	.453	26	84	.310	42	55	.764	17	99	116	2.0	71	0	42	46	6	40	252	4.4





JAKAI ROBINSON



ROBINSON CAREER / SEASON HIGHS

SECOND-YEAR REDSHIRT FRESHMAN | GUARD | 6-5 | 208

Ossining, N.Y. | Rock Creek Christian Academy (Md.)

- Warrior on the court is a tough, hard-nosed defender
- True competitor at both ends of the floor who gives extreme effort every day in practice
- Owns an outstanding midrange pull-up jump-shot and is working to expand his shooting abilities to 3-point range
- Practiced quite hard and very well during the 2021-22 campaign while redshirting
- Grew one inch and added eight pounds (200 to 208) in advance of the 2022-23 season
- Between May 2022 and September 2022, added 40 pounds (185 to 225) to his max front squat
- Owns a max-rep chin-up count of 17, fourth-most on the team
- Logged an assist against Florida A&M (11/15/22) in his collegiate debut
- Recorded his first points, field goal and blocked shot as a Hurricane in the 23-point road victory at Florida State (1/24/23)

As a Freshman (2021-22): Did not compete ... Redshirted to retain eligibility.

High School: Graduated from Rock Creek Christian Academy (Md.) ... Consensus four-star, top-100 prospect ... Labeled the third-best recruit in Maryland by 247Sports and Rivals, as well as fourth-best by ESPN ... Ranked No. 81 nationally, including No. 15 at the small forward spot, by 247Sports ... Tabbed No. 85 overall and No. 20 at his position by ESPN ... Listed as the No. 96 recruit, including No. 19 among small forwards, by Rivals ... Finished No. 84 overall in the 247Sports Composite rankings, good for No. 16 at his position ... Averaged 19.0 points and 8.0 rebounds per game as a senior ... Attended National Christian Academy (Md.), where Kevin Durant opened his high school career, for his first three seasons ... Capital Beltway League Player of the Year and scoring leader as both a sophomore and junior ... Named to *The Washington Post* Third Team All-Met as a junior after averaging 20.0 points, 7.0 rebounds and 3.0 assists per game and helping his team to a 24-7 record ... Eclipsed 1,600 career points by his junior year ... Garnered all-tournament accolades at the elite Saint James Invitational Tournament in 2020, alongside players such as Cade Cunningham, Scottie Barnes, Day'Ron Sharpe and Mark Williams ... Played for Team Takeover on the AAU circuit and helped his team reach the 2019 Nike EYBL

2022-23			
Opposition 2022-23	Р	R	<u>A</u>
Lafavette	<u> </u>	-	
UNC Greenshoro	_	_	_
Florida A&M	0	0	1
vs. Providence	-	-	Ė
vs. Maryland	-	-	_
St. Francis Brooklyn	0	0	- 0
at UCF	_	-	_
Rutgers	-	-	-
at Louisville	0	0	0
Cornell	0	0	0
NC State	-	-	-
St. Francis (PA)	0	0	0
Virginia	-	-	-
Vermont	CAI	NCEL	ED
at Notre Dame	-	-	-
at Georgia Tech	-	-	-
Boston College	-	-	-
at NC State	-	-	-
Syracuse	-	-	-
at Duke	-	-	-
at Florida State	2	0	0
at Pittsburgh	-	-	-
Virginia Tech	-	-	-
at Clemson	-	-	-
Duke	-	-	-
Louisville	-	-	-
at North Carolina	-	-	-
Wake Forest	-	-	-
at Virginia Tech	-	-	-
Florida State	-	-	-
Pittsburgh	-	-	-
vs. TBD	-	-	-

Points	0 -4 51
Career:	2, at Florida State, 1/24/23
Season:	
ACC:	2, at Florida State, 1/24/23
Reboun	
Career:	
Season:	N/A
ACC:	N/A
Assists	
Career:	1, vs. Florida A&M, 11/15/22
Season:	1, vs. Florida A&M, 11/15/22
ACC:	N/A
Steals	
Career:	N/A
Season:	
	N/A
Blocked	
	1, at Florida State, 1/24/23
	1, at Florida State, 1/24/23
ACC:	1, at Florida State, 1/24/23
	pals Made
Career:	1, at Florida State, 1/24/23
Season:	1, at Florida State, 1/24/23
ACC:	1, at Florida State, 1/24/23
Field Go	oal Attempts
Career:	1, at Florida State, 1/24/23
Season:	1, at Florida State, 1/24/23
ACC:	1, at Florida State, 1/24/23
3-Point	Field Goals Made
Career:	
Season:	
ACC:	N/A
	Field Goal Attempts
Career:	
Career. Season:	
ACC:	N/A
	rows Made
Career:	
Season:	
ACC:	N/A
	row Attempts
Career:	N/A
Season:	N/A
ACC:	N/A
Minutes	i
Career	4. at Louisville, 12/4/22
Season.	4, at Louisville, 12/4/22 4, at Louisville, 12/4/22
ACC:	4, at Louisville, 12/4/22
	i, at Louisvillo, ILITILL

Peach Jam U16 title game, scoring 28 points in a double-overtime loss ... Graduated as his class salutatorian with a 4.0 GPA.

Personal: Full name is Jakai Nigel Robinson ... First name is pronounced Juh-KYE ... Born April 29, 2002 ... Parents are Sheldon Sealy and Junice Robinson ... Father is originally from St. Lucia ... Has an older sister, Jasmine Mason, a younger sister, Jordyn Robinson, and a younger brother, Michael Sealy ... Majoring in community and applied psychological studies with a minor in marketing ... Favorite athlete is Kevin Durant because of his demeanor and skill set ... Best sports memory is playing in the Peach Jam championship game ... Committed to Miami over Clemson, UConn, Georgetown, NC State and Seton Hall ... Chose Miami because he felt like a priority.

CAREER	STA	TISTI	cs		Total			3-Po	int		Free	Throws	6		Rebo	ounds							Sco	ring	
Year	GP	GS	Min	Avg	FG	FGA	Pct	FG	FGA	Pct	FT	FTA	Pct	Off	Def	Tot	Avg	PF	FΟ	Ast	TO	Blk	StI	Pts	Avg
2021-22	DN	P																							
2022-23	6	0	17	2.8	1	1	1.000	0	0	.000	0	0	.000	0	0	0	0.0	0	0	1	1	1	0	2	0.3
TOTAL	6	0	17	2.8	1	1	1.000	0	0	.000	0	0	.000	0	0	0	0.0	0	0	1	1	1	0	2	0.3



ANTHONY WALKER



FOURTH-YEAR JUNIOR | FORWARD | 6-9 | 215

2022-23

Baltimore, Md. | Brewster Academy (N.H.)

- 10-Point Games: 22 (one in 2022-23)
- 10-Rebound Games: Five (zero in 2022-23)
- Double-Doubles: Four (zero in 2022-23)
- Has unique ability to score around the basket, but has extended his range and has become a very reliable 3-point shooter
- Played the best basketball of his career during the offseason in advance of 2022-23
- One of Miami's leaders, especially in practice, and has taken on the role of mentoring the young frontcourt freshmen
- Extremely gifted athlete working to use that ability every day in practice and games
- Between May 2022 and September 2022, upped his power clean by 40 pounds (200 to 240) and his front squat by 25 pounds (225 to 250) to notch team-high marks in both categories
- Also bewteen May 2022 and September 2022, improved his bench press by 30 poinds (185 to 215) and his max-rep chin-up count by seven (11 to 18), the latter third-most on the team
- Wore No. 11 as a freshman in 2019-20
- As a freshman, set season highs in points (14), field goals made (four) and attempted (eight), free throws made (five) and attempted (five), 3-point attempts (four) and minutes (25) at North Carolina (1/25/20) in the Dean E. Smith Center
- Amassed four double-doubles in 2020-21, including in each of his first two collegiate starts, after never eclipsing seven rebounds as a freshman and only logging 10-plus points once
- Served as the primary defender on 2020-21 First Team All-ACC honoree Justin Champagnie in Miami's first-round ACC Tournament win over Pittsburgh (3/9/21) and, while playing 39 minutes, held him to a season-low 25.0 percent mark (5-of-20) from the floor
- Logged double-figure points in the first two games of 2021-22 and 11 of the final 14 games of 2021-22, giving him 10-plus points in 13 of 16 games after previously hitting that mark just four times
- Registered 11 points, all in the second half, on 4-of-4 shooting in Miami's win over NC State (12/29/21) after averaging 3.1 points per game in the prior eight contests
- Scored 12 points on 5-of-7 shooting, including a 2-of-2 clip from deep, against Notre Dame (2/2/22) to match his point total from the prior five games combined, adding a season-best eight rebounds to equal his total from the previous seven games combined
- Earned his first start of the 2021-22 season versus Georgia Tech (2/9/22) and, on his 21st birthday, posted 12 points and a season-

Opposition
Lafayette
UNC Greensboro Opposition A 0 0 0 0 0 0 0 0 0 0 0 0 0 0 0 0 0 1 Florida A&M at Florida Atlantic vs. Providence vs. Maryland St. Francis Brooklyn Florida A&M vs. Dayton vs. North Texas at UCF Rutgers at Louisville vs. Alabama 0 5 4 2 1 0 at Penn State Clemson Comell Lipscomb NC State vs. Fordham St. Francis (PA) otetson NC State Virginia Vermont CANCELED Wake Forest at Notre Dame at Georgia Tech Boston College at Duke at Florida State at NC State North Carolina Florida State at Virginia Tech at Duke at Florida State at Pittsburgh Virginia Tech at Clemson at Georgia Tech Notre Dame at Virginia Georgia Tech 12 Duke at Wake Forest at Louisville at North Carolina Wake Forest Virginia at Pittsburgh Virginia Tech at Boston College at Syracuse at Virginia Tech Florida State Pittsburgh vs. Boston College vs. TBD vs. Duke vs. USC vs. Auburn

vs. Iowa State

vs. Kansas

3 5

2020-21				
Opposition		R	_A	Opposi
North Florida	8	3	2	Louisville
Stetson	6	4	1	Florida A
Purdue	4	2	0	at UCF
FGCU	12	4		Quinnipia
Pittsburgh	12	10		vs. Misso
Jacksonville	18	10	1	vs. Florid
at Virginia Tech	2	0	2	vs. UCor
Clemson	1	0	1	at Illinois
North Carolina	9	3	0	Alabama
at NC State	0	0	0	vs. Temp
at Boston College	6	2	0	Coppin S
Louisville	2		1	at Clems
at Syracuse	13	5	0	Duke
Notre Dame	-	-	-	at Louisv
at Florida State	13		1	Pittsburg
at Wake Forest	12			at NC Sta
Duke	16		2	Florida S
Virginia Tech	4	3	1	at Duke
at Notre Dame	14	10		at North
Georgia Tech	16		0	Virginia 1
Florida State	12	7	1	at Pittsbu
at Clemson	13	10	1	NC State
at Virginia	8	10	1	at Florida
Boston College	17	7	4	Boston C
vs. Pittsburgh	14	9		Wake Fo
vs. Clemson	15	6	2	at Virgini
vs. Georgia Tech	2	4	2	at Notre
				at Georg
				Virginia
				Syracuse

2019-2		_	
Opposition	<u>P_</u>	<u>R</u> 5	_ <u>A</u>
Louisville Florida Atlantic	9		1
	6	2	1
at UCF	4	2	1
Quinnipiac		3	
vs. Missouri State	0		0
vs. Florida	4	1	0
vs. UConn	2	2	0
at Illinois	0	0	0
Alabama A&M	0	0	0
vs. Temple		-	0
Coppin State	3	2	0
at Clemson		-	-
Duke	0	0	0
at Louisville	0	0	0
Pittsburgh	-	-	-
at NC State	-	-	0
Florida State	2	3	
at Duke	4	4	0
at North Carolina	14	3	0
Virginia Tech	7	4	0
at Pittsburgh	0	2	0
NC State	6	7	0
at Florida State	0	5	2
Boston College	9	3	0
Wake Forest	2	1	0
at Virginia Tech	0	1	0
at Notre Dame	4	1	0
at Georgia Tech	-	-	-
Virginia	_	-	-

W	Αl	KER	CAREER /	SEASON	HIGHS
_	•	-			

2021-22

18, vs. Jacksonville, 12/19/20 Career: Season 10, vs. St. Francis (PA), 12/17/22 ACC: 17, vs. Boston College, 3/5/21

Rebounds

Career: 10*, at Virginia, 3/1/21 Season: 5, at Louisville, 12/4/22 10*, at Virginia, 3/1/21

Assists

Career: 4*, at Virginia, 2/5/22 Season: 1*, at Georgia Tech, 1/4/23 4*, at Virginia, 2/5/22

Steals

Career: 3*, vs. Virginia Tech, 2/26/22 Season: 2, at Louisville, 12/4/22 3*, vs. Virginia Tech, 2/26/22 ACC:

Blocked Shots

Career: 3*, vs. Canisius, 11/9/21 Season: 2, at Louisville, 12/4/22 ACC: 2*, at Louisville, 12/4/22

Field Goals Made

Career: 6*, vs. Georgia Tech, 2/9/22 Season: 4, vs. St. Francis (PA), 12/17/22 ACC: 6*, vs. Georgia Tech, 2/9/22

Field Goal Attempts

Career: 15, at Notre Dame, 2/14/21 Season: 5*, vs. St. Francis (PA), 12/17/22 15, at Notre Dame, 2/14/21

3-Point Field Goals Made

Career: 2*, vs. Notre Dame, 2/2/22 Season: 1, at Louisville, 12/4/22 ACC: 2*, vs. Notre Dame, 2/2/22 3-Point Field Goal Attempts

Career: 6, vs. Pittsburgh, 12/16/20 Season: 3, vs. Lafayette, 11/7/22 ACC: 6, vs. Pittsburgh, 12/16/20

Free Throws Made

Career: 8, vs. Jacksonville, 12/19/20 Season: 2*, vs. St. Francis (PA), 12/17/22 6, vs. Boston College, 3/5/21

Free Throw Attempts

Career: 8*, vs. Jacksonville, 12/19/20 Season: 3, at Florida State, 1/24/23 8, vs. Pittsburgh, 12/16/20

Minutes

Career: 39[^], vs. Pittsburgh, 3/9/21 Season: 17, at Louisville, 12/4/22 38, vs. Virginia Tech, 2/6/21

* Recorded more than once with most recent listed

^ ACC Tournament

high-tying eight rebounds, while shooting 6-of-10 from the floor to tie a career high in makes in a co-season-best 26 minutes

- Tied for second in 2021-22 ACC Sixth Man of the Year balloting, earning six votes
- After posting 15 points in the prior eight games combined, registered 10 on 4-of-5 shooting in his 100th collegiate outing, the victory over St. Francis (PA) (12/17/22)

As a Third-Year Sophomore (2021-22): One of four Hurricanes to play in all 37 games, notching two starts ... Averaged 4.9 points, 2.5 rebounds and 0.8 steals per game ... Finished third on the team in offensive rebounds (27) and blocked shots (17) ... Scored in double figures six times ... Led or co-led Miami in blocks on nine occasions, tied for second-most on the team, as well as in rebounding four times, in steals thrice and in assists twice ... Opened the year with a season-best 14 points in 22 minutes against Canisius (11/9), also setting season highs in free throws made (five), free throws attempted (seven) and blocks (three), adding two assists ... Logged 12 points and two steals in a season-high 26 minutes versus UCF (11/13) ... Scored eight points in 20 minutes at Florida Atlantic (11/16) ... Tallied eight points against Fordham (12/12) in Brooklyn, N.Y. ... Registered 11 points, shot 4-of-4 from the

ANTHONY WALKER



field and blocked two shots in 23 minutes versus NC State (12/29) ... Finished with eight points, five rebounds, two assists and two steals in 23 minutes against Wake Forest (1/1) ... Tied a career best with three steals at Virginia Tech (1/26) ... Amassed 12 points on 5-of-7 shooting, including making both his 3-pointers, against Notre Dame (2/2), adding a season- and team-high eight rebounds ... Dished out a career-high-tying four assists at Virginia (2/5) ... In his first start of the year, against Georgia Tech (2/9), notched 12 points, a season-high-tying eight rebounds to co-lead all players and two assists in a season-high-tying 26 minutes, finishing 6-of-10 from the floor to set season bests in both categories ... Started in the win at RV/No. 25 Wake Forest (2/12) ... Compiled seven points, a team-best six boards and two steals in 20 minutes at Pittsburgh (2/22) ... Posted 11 points and a career-high-tying three steals against Virginia Tech (2/26) ... Led Miami with five boards in the Elite Eight against the eventual NCAA champion, third-ranked Kansas (3/27).

As a Sophomore (2020-21): Season did not count towards eligibility due to COVID-19 pandemic ... Appeared in 26 contests, missing one due to injury, and made 16 starts ... Averaged 9.6 points, 4.7 rebounds and 1.0 assist per game ... Ranked second on the team in blocked shots (22), as well as fourth in both scoring and rebounding ... Tied for ninth in the ACC in 10-rebound games (five) and double doubles (four) ... In ACC-only action, tied for sixth in the league in 10-rebound games (four) for eighth in double-doubles (three) ... Scored double-digit points 14 times, including in 12 of his final 15 appearances, with 15-plus on five occasions ... Pulled down five-plus rebounds 10 times, including in six of the last seven games ... Blocked multiple shots in five outings ... Eclipsed 30 minutes 12 times, including in six of the last seven contests, with 35-plus seven times ... Led Miami in rebounding in a team-best nine outings, as well as in blocks nine times to rank second, plus in steals five times and assists once ... Posted the most single-game made free throws without a miss (eight) by a Hurricane ... Logged 12 points and a career-best three blocks versus FGCU (12/12) ... In his first collegiate start, posted a 12-point, career-best 10-rebound double-double against Pittsburgh (12/16), adding two blocks in 35 minutes ... Scored a career-high 18 points, made a career-best eight free throws and tied career bests in rebounds (10), blocks (three) and free-throw attempts (eight) versus Jacksonville (12/19) ... Tallied 13 points and five boards at Syracuse (1/19) ... Did not play against Notre Dame (1/24) due to a right foot injury sustained in practice ... Scored 13 points and went 2-of-3 from deep in 36 minutes at No. 16 Florida State (1/27) ... Amassed 12 points, seven rebounds and two blocks at Wake Forest (1/30) ... Scored 16 points on 6-of-9 shooting in the victory over Duke, setting a career best in made field goals ... Recorded a 14-point, 10-rebound double-double at Notre Dame (2/14) ... Notched 16 points, shooting 6-of-11, against Georgia Tech (2/20) ... Totaled 12 points and seven rebounds versus No. 11/9 Florida State (2/24) ... Registered a 13-point, 10-rebound double-double in 38 minutes of action at Clemson (2/27) ... Posted eight points and 10 boards in 36 minutes at No. 21/20 Virginia (3/1) ... Stuffed the stat sheet with 17 points, seven rebounds, a career-high four assists, two steals and two blocks in 36 minutes in the regular season finale versus Boston College (3/5) ... Logged 14 points, nine rebounds and a career-high-tying four assists, while limiting Justin Champagnie to 5-of-20 shooting, in a career-best 39 minutes during the ACC Tournament opening round win over Pittsburgh (3/9) ... Posted 15 points, six rebounds and a career-high three steals in the victory against Clemson (3/10) in the ACC Tournament second round.

As a Freshman (2019-20): Played in 25 contests, averaging 3.3 points and 2.1 rebounds over 12.3 minutes per game ... Scored in double figures once, grabbed five-plus boards in three appearances, blocked multiple shots on three occasions and played 20-plus minutes five times ... Twice paced Miami in rebounding ... Opened his collegiate career by notching nine points and five rebounds against fifth-ranked Louisville (11/5), finishing 3-of-6 from the floor and hitting a 3-pointer ... Registered six points, two blocks and a season-high two steals in the road win at UCF (11/12) ... Set a season best with three blocked shots in 20 minutes of action against UConn (11/24) in the Charleston Classic ... Played 24 minutes at eighth-ranked Duke (1/21), notching four points and four boards ... Set season highs in points (14), field goals made (four) and attempted (eight), free throws made (five) and attempted (five), and minutes played (25) at North Carolina (1/25) ... Posted seven points and two blocks in the win over Virginia Tech (1/28) ... Recorded six points and a season-best seven rebounds in 21 minutes versus NC State (2/5) ... Grabbed five boards and dished out a season-high two assists in 21 minutes at eighth-ranked Florida State (2/8) ... Scored nine points on 4-of-7 shooting in the victory against Boston College (2/12).

High School: Graduated from Brewster Academy (N.H.) ... Listed as a four-star prospect by ESPN, as well as a three-star recruit by 247Sports and Rivals ... Tabbed as the No. 33 power forward in the country by both 247Sports and Rivals ... McDonald's All-American Game nominee ... Helped Brewster win the National Prep Championships and a region championship, as well as reach the NEPSAC AAA title game, during his lone year with the team ... Led Perry Hall (Md.) to 4A state crowns, the first two in school history, as a junior and sophomore ... Attended Hope Academy (Ga.) as a freshman and did not play basketball ... Member of multiple high schools honor rolls ... Numerous NBA players have attended Brewster, including Will Barton, Donovan Mitchell, Thomas Robinson and TJ Warren.

Personal: Full name is Anthony Edward Walker III ... Born Feb. 9, 2001 ... Parents are Anthony Walker Jr., and Towanda Hayes ... Has a younger brother, Darius ... Majoring in sociology with a minor in Africana studies ... Started playing competitive basketball as a 15-year-old sophomore ... Favorite athlete is Giannis Antetokounmpo ... Best sports memory is making a game-winning shot in the state playoffs as a junior ... Chose Miami because he felt was a great fit both basketball-wise and academically ... Committed to Miami over Kansas, Maryland, Pittsburgh, Seton Hall and VCU.

CAREER	STAT	ISTIC	cs		Total			3-Po	int		Free	Throws	5		Rebo	ounds							Sco	ring	
Year	GP	GS	Min	Avg	FG	FGA	Pct	FG	FGA	Pct	FT	FTA	Pct	Off	Def	Tot	Avg	PF	FΟ	Ast	TO	Blk	Stl	Pts	Avg
2019-20	25	0	308	12.3	32	79	.405	3	19	.158	15	23	.652	23	30	53	2.1	31	0	5	15	17	13	82	3.3
2020-21	26	16	686	26.4	91	214	.425	15	64	.234	52	73	.712	29	93	122	4.7	52	0	27	47	22	19	249	9.6
2021-22	37	2	520	14.1	72	156	.462	8	34	.235	30	50	.600	27	64	91	2.5	60	2	22	28	17	29	182	4.9
2022-23	23	0	220	9.6	27	66	.409	2	18	.111	11	16	.688	10	21	31	1.3	19	0	3	8	3	7	67	2.9
TOTAL	111	18	1734	15.6	222	515	.431	28	135	.207	108	162	.667	89	208	297	2.7	162	2	57	98	59	68	580	5.2



CHRISTIAN WATSON



FIRST-YEAR FRESHMAN | GUARD | 6-7 | 209

Lanham, Md. | St. John's College HS (D.C.)

- Outstanding run-and-jump athlete whose size and skill give him the flexibility to play multiple positions
- In time, could become Miami's best perimeter defender because of his size, length and athletic ability
- Added 50 pounds (135 to 185) to his max power clean and 35 pounds to his max bench press (175 to 210) between his June 2022 arrival at Miami and September 2022
- Hit a 3-pointer on his lone shot attempt in his collegiate debut against Florida A&M (11/15/22)
- Logged five points, one rebound, one assist and one made 3-pointer in 11 minutes of floor time at Louisville (12/4/22) in his first ACC action

High School: Graduated from St. John's College High School (D.C.) ... Labeled a four-star, top-125 recruit by both ESPN and Rivals ... Listed as the top recruit in Washington, D.C., by 247Sports, ESPN and Rivals ... Ranked No. 92 nationally, including No. 26 among small forwards,

by ESPN ... Slotted at No. 120 on the 247Sports list, including No. 29 at his position ... McDonald's All-American Game nominee ... Averaged 17.0 points, 6.0 rebounds and 4.0 assists per game as a senior and served as a team captain ... Named first team all-state, second team all-conference in the elite WCAC and The Washington Post All-Met Honorable Mention ... Led his team to the semifinals of both the state and conference tournaments ... Played just one game as a junior due to the COVID-19 pandemic and scored 25 points against eventual Miami teammate Favour Aire and Bishop McNamara (Md.) ... Started as a sophomore and helped his team to a 24-9 record ... Competing for DC Premier on the AAU circuit, scored 21 points against top-ranked Team Final the first time the Miami staff watched him play in person ... Villanova assistant coach Dwayne Anderson and UConn women's basketball standout Azzi Fudd, the No. 1 recruit in the class of 2021, both attended St. John's, the latter with Watson.

2022-23 Opposition	Р	R	
	Р.	ĸ	<u>A</u>
Lafayette UNC Greensboro	-	-	-
Florida A&M	3	0	0
	3	U	U
vs. Providence	-	-	-
vs. Maryland	0	0	0
St. Francis Brooklyn	4	1	0
at UCF	-	-	-
Rutgers	-	-	-
at Louisville	5	1	1
Cornell	3	0	0
NC State	0	2	0
St. Francis (PA)	0	1	0
Virginia	-	-	-
Vermont	CAI	NCEL	.ED
at Notre Dame	-	-	-
at Georgia Tech	-	-	-
Boston College	-	-	-
at NC State	-	-	-
Syracuse	2	0	0
at Duke	-	_	-
at Florida State	0	1	0
at Pittsburgh	-	_	-
Virginia Tech	_	_	-
at Clemson	_	_	-
Duke	_	_	
Louisville	_		
at North Carolina			
Wake Forest			
at Virginia Tech	-	Ĺ	Ī
Florida State	-	-	_
Pittsburgh	-	-	Ť
vs. TBD	-	-	-
VS. 1DD	-	-	-

Points
Career: 5, at Louisville, 12/4/22
Season: 5, at Louisville, 12/4/22
ACC: 5, at Louisville, 12/4/22
Rebounds
Career: 2, vs. NC State, 12/10/22
Season: 2, vs. NC State, 12/10/22
ACC: 2, vs. NC State, 12/10/22
Assists
Career: 1, at Louisville, 12/4/22 Season: 1, at Louisville, 12/4/22
ACC: 1, at Louisville, 12/4/22
Steals
Career: N/A
Season: N/A
ACC: N/A
Blocked Shots
Career: N/A
Season: N/A
ACC: N/A
Field Goals Made
Career: 2, at Louisville, 12/4/22
Season: 2, at Louisville, 12/4/22
ACC: 2, at Louisville, 12/4/22
Field Goal Attempts
Career: 6, at Louisville, 12/4/22
Season: 6, at Louisville, 12/4/22
ACC: 6, at Louisville, 12/4/22 3-Point Field Goals Made
Career: 1*, vs. Cornell, 12/7/22 Season: 1*, vs. Cornell, 12/7/22
ACC: 1, at Louisville, 12/4/22
3-Point Field Goal Attempts
Career: 3, at Louisville, 12/4/22
Season: 3 at Louisville, 12/4/22
Season: 3, at Louisville, 12/4/22 ACC: 3, at Louisville, 12/4/22
Free Throws Made
Career: 2, vs. St. Francis Brooklyn, 11/23/22
Season: 2, vs. St. Francis Brooklyn, 11/23/22
ACC: N/A
Free Throw Attempts
Career: 2* vs. St. Francis Brooklyn 11/23/22

WATSON CAREER / SEASON HIGHS

Career: 2*, vs. St. Francis Brooklyn, 11/23/22 Season: 2*, vs. St. Francis Brooklyn, 11/23/22 N/A

Minutes

Career: 11, at Louisville, 12/4/22 Season: 11, at Louisville, 12/4/22 11, at Louisville, 12/4/22

* Recorded more than once with most recent listed

Personal: Full name is Christian Allen Watson ... Goes by Chris and nickname is "CWat" ...

Born June 23, 2003 ... Parents are Kirk and Shirlevia Watson ... Father does computer IT for the government and mother works in customer service for a utilities company ... Has an older brother, Jaylon, and an older sister, Imani ... Majoring in business management ... Hopes to start his own business after his playing career ... Enjoys drawing and playing video games ... Favorite athlete is Kevin Durant because he tries to model his game after him due to their similarities and both being from Prince George's County, Md. ... Best sports memory is hitting a game-winning shot to lead his school to the WCAC semifinals as a sophomore ... Committed to Miami over Florida, Georgetown, Illinois, LSU, Marquette, NC State, Pittsburgh, Rutgers and South Carolina ... Chose Miami because he felt it was the best situation for him and his family, due to its combination of great education, athletics and environment.

CAREER	STAT	ristic	cs		Tota			3-Po	int		Free	Throw	S		Rebo	ounds							Sco	ring	
Year	GP	GS	Min	Avg	FG	FGA	Pct	FG	FGA	Pct	FT	FTA	Pct	Off	Def	Tot	Avg	PF	FO	Ast	TO	Blk	StI	Pts	Avg
2022-23	9	0	32	3.6	6	17	.353	3	7	.429	2	5	.400	2	3	5	0.6	2	0	1	1	0	0	17	1.9
TOTAL	9	0	32	3.6	6	17	.353	3	7	.429	2	5	.400	2	3	5	0.6	2	0	1	1	0	0	17	1.9



ISAIAH WONG

FOURTH-YEAR JUNIOR | GUARD | 6-4 | 184

Piscataway, N.J. | Monsignor Bonner (Pa.)

- 30-Point Games: Two (one in 2022-23)
- 10-Rebound Games: Two (zero in 2022-23)
- 20-Point Games: 31 (seven in 2022-23)
- 10-Assist Games: One (one in 2022-23)
- 10-Point Games: 82 (18 in 2022-23)
- Five-Assist Games: 10 (five in 2022-23)
- Double-Doubles: Three (one in 2022-23)
- An aggressive player and high-octane scorer consistently in attack mode, he is a relentless worker and a joy to coach
- Quite capable of impacting the game at both ends of the floor and striving to become a lockdown defender and a top-level defensive rebounder among ACC
- Added 23 pounds between August 2019 and October 2021, while maintaining the same body fat percentage
- Increased his one-step vertical jump by five inches (34.5 to 39.5) and his high touch by 6.5 inches (10-10.5 to 11-5) between May 2022 and September 2022, as well as upped his max power clean by 30 pounds (155 to 185), his max bench press by 25 pounds (200 to 225) and his max-rep chin-up count by five (15 to 20), the latter mark second-most on the team
- Scored in double figures in each of his first nine starts, beginning with a 19-point performance at North Carolina (1/25/20), after not tallying even nine points in any of his first 18 appearances
- Averaged 3.1 points, 1.7 rebounds and 0.6 assists in 12.9 minutes per game through his first 18 outings, shooting 29.7% overall, 30.8% from deep and 60.9% at the line; in his next 40 outings (rest of 2019-20 and all of 2020-21), averaged 16.2 points, 4.8 rebounds and 2.1 assists in 34.6 minutes per game, shooting 44.2% from the floor, 35.7% on 3-pointers and 83.9% at the stripe
- With 23 points at eighth-ranked Florida State (2/8/20), became the eighth Miami freshman (sixth true) with a 20-point performance in the ACC era (2004-05) and the third of that group to do so on the road
- His 27 points at Virginia Tech (2/19/20) are the 10th-most by a Miami freshmanninth-most by a true freshman-since the program rebirth (1985-86) and he is the ninth freshman (eighth true) since then to log a 25-point outing, including the fifth freshman (fourth true) to do so on the road
- The lone six DI players in a 12-year stretch from 2010-11 to 2021-22 to post 27-plus points, 12-plus rebounds and 14-plus made free throws in a game without a miss were Wong (2/19/20 at Virginia Tech), Jackson State's Tristan Jarrett (3/1/21 vs. Arkansas-Pine Bluff), Coastal Carolina's DeVante' Jones (3/7/20 at UT Arlington), South Dakota State's Mike Daum (1/3/18 at North Dakota State), High Point's John Brown (2/15/14 at Radford) and USC's Nikola Vucevic (12/29/10 vs. Washington)
- Claimed two straight ACC Freshman of the Week accolades-only six prior Miami players won the award even once-in 2019-20, becoming the third Hurricane to win back-to-back weekly conference rookie accolades, joining Lonnie Walker (2017-18) and Tim James (1995-96 in the BIG EAST), as well as just the 14th individual from any school to do so in the decade stretch from 2010-11 to 2019-20, with eight of the prior 13 going top-10 in the NBA Draft and all making the NBA
- Connected on 32 consecutive free throws over the course of two seasons, from his second attempt on 2/12/20 against Boston College through his second attempt on 12/4/20 versus Stetson
- Tallied career highs in points (30), assists (six) and made field goals (12) in the win over No. 16/18 Louisville (1/16/21), while tying a career best in made 3-pointers (three), grabbing seven rebounds and committing zero turnovers in 39 minutes,

becoming the first Miami player in 25 seasons to log at least 30p/5r/5a, per ESPN Stats & Info

- One of five Hurricanes to score 30-plus points in a game under Jim Larrañaga, joining Bruce Brown Jr. (30 on 1/28/17 vs. No. 9/6 North Carolina), Sheldon McClellan (31 on 11/25/14 at Charlotte), Durand Scott (32 on 3/16/13 vs. NC State in ACCT) and Kenny Kadji (30 on 1/2/12 vs. UNCG)
- Over the course of 11 seasons (2011-12 to 2021-22), was one of two ACC players, alongside North Carolina's Marcus Paige (1/4/16 at Florida State), to record 30p/5r/5a in a game with zero turnovers
- One of five players to record 30p/5r/5a/0t against a DI foe in 2020-21, alongside Jason Preston of Ohio, Tommy Kuhse of St. Mary's, Tavin Lovan of UAB and Miles McBride of West Virginia
- One of seven ACCs player in an 11-year span from 2011-12 to 2021-22 to register 30p/7r/6a in a contest, joining NC State's Anthony Barber, Duke's RJ Barrett, Boston College's Ky Bowman, NC State's Dereon Seabron, NC State's Dennis Smith and Wake Forest's Alondes Williams, with Wong the only one to tally zero turnovers
- Among the 13 players to post 30p/7r/6a versus a DI foe in 2020-21, including one of just three for or against a Power Five team, alongside Washington State's Noah Williams (2/18/21 vs. Cal) and Nebraska's Teddy Allen (2/23/21 vs. Penn State)
- Owns two of the three 19p/7r/6a games by a Hurricane during Jim Larrañaga's tenure-Durand Scott (24p/8r/7a) posted the other on 2/1/12 vs. Maryland-and is one of 15 ACC players in that same span (2011-12 to 2021-22) with multiple such games in a season, alongside Paolo Banchero, Anthony Barber, RJ Barrett, Ky Bowman, Elijah Hughes, Tre Jones, Jake LaRavia, Wendell Moore Jr., Lamar Patterson, Dereon Seabron, Dennis Smith Jr., Coby White, Alondes Williams, Michael Young
- Co-led the ACC with 11 20-point performances in 2020-21 and finished as one of four ACC players-joining Syracuse's Buddy Boeheim (six), Georgia Tech's Jose Alvarado (four) and

2022-23	Р	R		2021-22	_	_	
Opposition Lafayette	16	5	<u>A</u>	Opposition Canisius	<u>P</u>	2 2	_ <u>A</u>
UNC Greensboro	15	4	3	UCF	20	5	3
Florida A&M	5	6	7	at Florida Atlantic	18	4	0
vs. Providence	18	3	3	at Florida Atlantic	18	5	2
vs. Maryland	22	2	3				1
St. Francis Brooklyn	10	6	3	vs. Dayton	10	4	1
at UCF	8	3	1	vs. vs. North Texas	21	3	3
Rutgers	16	3	4	vs. Alabama	12	5	ئ 1
at Louisville	10	5	1	at Penn State			
at Louisville Comell	36	7	6	Clemson	13	3	4
NC State	22	5	8	Lipscomb	20	3	0
	22	5	10	vs. Fordham	17	7	2
St. Francis (PA)	24	6	5	Stetson	16	6	4
Virginia Vermont		ь VCEI		NC State	19	5	4
			.ED	Wake Forest	25	2	4
at Notre Dame	15 6	4		Syracuse	14	2	3
at Georgia Tech			3	at Duke	15	4	1
Boston College	22	2	3	at Florida State	10	1	5
at NC State	25	6		North Carolina	25	8	2
Syracuse	9	3	1	Florida State	22	4	2
at Duke		2	1	at Virginia Tech	12	1	0
at Florida State	18	9	3	at Georgia Tech	8	6	3
at Pittsburgh	14	6	2	Notre Dame	18	4	2
Virginia Tech	18	2	2	at Virginia	6	5	1
at Clemson	15	4	3	Georgia Tech	14	7	1
Duke	-	-	-	at Wake Forest	20	7	1
Louisville	-	-	-	at Louisville	15	8	1
at North Carolina	-	-	-	Virginia	10	7	3
Wake Forest	-	-	-	at Pittsburgh	4	0	1
at Virginia Tech	-	-	-	Virginia Tech	14	3	0
Florida State	-	-	-	at Boston College	27	7	1
Pittsburgh	-	-	-	at Syracuse	15	3	2
vs. TBD	-	-	-	vs. Boston College	14	6	6
				vs. Duke	7	2	0
				vs. USC	22	4	1
				vs. Auburn	21	6	2
				vs. Iowa State	7	4	3
				vs. Kansas	15	3	3

2020-21				2019-20			
Opposition	Р	R	Α	Opposition	Р	R	
lorth Florida	20	7	2	Louisville	2	2	
Stetson	17	12	3	Florida Atlantic	4	1	
urdue	11	3	1	at UCF	0	1	
GCU	20	3	1	Quinnipiac	7	1	
Pittsburgh	21	3	1	vs. Missouri State	5	0	
acksonville	25	9	1	vs. Florida	5	3	
t Virginia Tech	16	5	3	vs. UConn	7	1	
Clemson	13	5	4	at Illinois	2	2	
lorth Carolina	8	4	0	Alabama A&M	4	2	
t NC State	24	9	2	vs. Temple	0	0	
t Boston College	6	5	3	Coppin State	3	2	
ouisville	30	7	6	at Clemson	0	1	
t Syracuse	16	4	0	Duke	2	1	
lotre Dame	16	4	3	at Louisville	3	2	
t Florida State	21	1	3	Pittsburgh	2	3	
t Wake Forest	14	7	1	at NC State	2	6	
Ouke	16	3	3	Florida State	0	0	
/irginia Tech	19	8	6	at Duke	8	1	
t Notre Dame	17	3	1	at North Carolina	19	2	
Seorgia Tech	4	3	1	Virginia Tech	10	1	
lorida State	29	4	1	at Pittsburgh	15	2	
t Clemson	28	3	1	NC State	12	7	
t Virginia	10	6	2	at Florida State	23	1	
loston College	9	1	5	Boston College	21	5	
s. Pittsburgh	20		4	Wake Forest	13	4	
s. Clemson	20	6	2	at Virginia Tech	27	12	
s. Georgia Tech	12	2	4	at Notre Dame	12	3	
				at Georgia Tech	6	6	
				Virginia	0	3	
				Syracuse	18	9	
				ve Clamean	0	6	

		R 25454535337655224184164577870373624
1	A 2 3 0 2 1 1 3 1 4 0 2 4 4 4 3 3 1 5 2 2 2 0 3 2 1 1 1 1 3 1 0 1 2 6 6 0 1	5 1
4 0	4 0	3 4 3
2	2	7 2
4	4	6 4
4	4	2 4
3	3	2 3
1	1	4 1
5	5	1 5
2	2	8 2
2	2	4 2
3	3	6 3
2	2	4 2
1	1	5 1
1	1	7 1
1	1	0 1
3	3	7 3
1	1	0 1
0	0	3 0
1	1	7 1
2	2	3 2
0	0	2 0
1	1	4 1

WONG	JAKEEK / SEASON HIGHS
Points	
Career:	36, vs. Cornell, 12/7/22
Season:	36, vs. Cornell, 12/7/22
ACC:	30 vs. Louisville 1/16/21

Rebounds

Career: 12*, vs. Stetson, 12/4/20 Season: 9, at Florida State, 1/24/23 12, at Virginia Tech, 2/19/20

Career: 10, vs. St. Francis (PA), 12/17/22 Season: 10, vs. St. Francis (PA), 12/17/22 8, vs. NC State, 12/10/22 Steals

Career: 5, vs. Virginia Tech, 1/31/23 Season: 5, vs. Virginia Tech, 1/31/23 ACC: 5, vs. Virginia Tech, 1/31/23
Blocked Shots

Career: 3, vs. St. Francis (PA), 12/17/22 Season: 3, vs. St. Francis (PA), 12/17/22 ACC: 2*, at Syracuse, 3/5/22

Field Goals Made

Career: 12, vs. Louisville, 1/16/21 Season: 11, vs. Cornell, 12/7/22 ACC: 12, vs. Louisville, 1/16/21

Field Goal Attempts
Career: 20, vs. Louisville, 1/16/21 Season: 18, vs. St. Francis (PA), 12/17/22 20, vs. Louisville, 1/16/21

3-Point Field Goals Made Career: 5*, vs. Cornell, 12/7/22 Season: 5, vs. Cornell, 12/7/22 ACC: 5*, at Boston College, 3/2/22
3-Point Field Goal Attempts

Career: 12, at Syracuse, 1/19/21 Season: 9*, vs. St. Francis (PA), 12/17/22 12, at Syracuse, 1/19/21

Free Throws Made

Career: 14, at Virginia Tech, 2/19/20 Season: 9*, at NC State, 1/14/23 14, at Virginia Tech, 2/19/20

Free Throw Attempts Career: 14, at Virginia Tech, 2/19/20

Season: 10, at NC State, 1/14/23 14, at Virginia Tech, 2/19/20

Career: 42^{^*}, vs. Boston College, 3/10/22 Season: 38*, vs. St. Francis (PA), 12/17/22 42, at Virginia Tech, 2/19/20

Recorded more than once with most recent listed

^ ACC Tournament

ISAIAH WONG



Georgia Tech's Moses Wright (four)-to log four 25-point showings in 2020-21, as well as the first of three-alongside Boeheim and Wright-to reach 28 points three times

- Placed No. 12 in the 2020-21 All-ACC balloting with 102 points to earn Third Team All-ACC status and become the first Hurricane to make an all-conference team since Davon Reed in 2016-17
- Finished as the runner-up for 2020-21 ACC Most Improved Player, logging 13 votes to the 17 earned by Duke's Matthew Hurt, becoming the second Hurricane to place second for the honor, alongside Tonye Jekiri in 2014-15
- Scored the game-winning basket at Florida Atlantic (11/16/21) on a contested driving layup with 0.7 seconds remaining
- Tallied 14 of his 19 points in the final 10:09 of Miami's win over NC State (12/29/21), helping the Hurricanes rally back from an eight-point deficit to earn a sixth straight win
- Logged a then-season-high-tying 25 points and season-best eight rebounds in the win over North Carolina (1/18/22), finishing 5-of-8 from 3-point range to set a career high in makes
- Posted 20 points and a co-game-high seven rebounds at RV/No. 25 Wake Forest (2/12/22), icing the win with a contested, banked-in jump-shot with 11.2 ticks left that doubled the lead from two to four
- Made three free throws in the win at Louisville (2/16/22) to reach 171 in his career in ACC play, breaking the program record of 170 previously held by Durand Scott (2009-13) and Jack McClinton (2006-09)
- Scored a season-high 27 points at Boston College (3/2/22), finishing 9-of-16 (56.3 percent) from the floor. 5-of-9 (55.6 percent) on 3-pointers to tie a career high in makes and 4-of-4 (100 percent) at the line, becoming one of just 11 DI players in 2021-22 to reach each of those makes and percentage marks while scoring 27-plus points and grabbing seven-plus rebounds, including one of three in a Power Six league to do s0
- Registered 22 points, including the team's first 13, in the NCAA Tournament Round of 64 victory over seventh-seeded USC (3/18/22)
- Scored 21 points in the second-round triumph over second-seeded Auburn (3/20/22), becoming the first Hurricane with 20-point showings in his first two NCAA Tournament games, per ESPN Stats & Info
- One of two DI players, alongside Baylor Scheierman, to average at least 15.0 points, 4.0 rebounds and 2.0 assists with fewer than 2.0 turnovers per game in both 2020-21 and 2021-22
- Second two-time Preseason All-ACC designee in program history, alongside Chris Lykes, and the only Hurricane with two such first-team recognitions
- Averaged 20.0 points, 3.0 assists and 3.0 steals per game on 48.4 percent shooting against Providence (11/19/22) and Maryland (11/20/22) to earn Naismith Basketball HOF Tip-Off All-**Tournament Team honors**
- Scored 16 points on 7-of-12 shooting, including a personal 7-0 run during Miami's second-half comeback run, and logged a career-high-tying two blocks in the victory over his hometown team, Rutgers (11/30/22)
- Dropped a career-high 36 points, shooting 11-of-17 overall, 5-of-8 from deep and 9-of-9 at the line, versus Cornell (12/7/22), becoming the first Hurricane to score over 30 points since Sheldon McClellan had 31 on 11/25/14 at Charlotte, notching the highest total by a Miami player since Jack McClinton posted 38 on 3/21/08 versus St. Mary's in the NCAA Tournament and becoming the first Power Six player with a 36-point showing in 2022-23
- Registered 22 points in the first half against the Big Red, tied for the ninth-most in a frame in Miami's ACC era (since 2004-05) and good for the top total since Kameron McGusty had the same mark after the break on 1/21/19 against Coppin State
- Totaled 22 points, five rebounds, a career-best eight assists and zero turnovers in the win over NC State (12/10/22), shooting 8-of-13 from the floor to help Miami come back from a 16-point deficit
- Earned numerous national player of the week awards (first Hurricane since Shane Larkin on 2/5/13 to win USBWA NPOW) and ACC Player of the Week distinction after averaging 29.0 points, 6.0 rebounds and 7.0 assists per game on 63.3 percent (19-of-30) shooting overall, 58.3 percent (7-of-12) beyond the arc and 92.9 percent (13-of-14) at the line in the victories over
- Recorded 22 points, a career-best 10 assists, five rebounds, a career-high three blocks and three steals versus St. Francis (PA) (12/17/22) for his third collegiate double-double and the first 10-assist outing by a Hurricane since Bruce Brown Jr., on 11/10/17 in a triple-double versus Gardner-Webb in the first game of the 2017-18 season
- Tallied 24 points, six rebounds and five assists in the win against sixth-ranked Virginia (12/20/22) to become the first Hurricane since Jack McClinton in January 2009 with four straight 20-point games and, per Jared Berson, the second high-major player in the last decade with four consecutive 20-point, five-assist, five-rebound performances, alongside Michigan State's Denzel Valentine during his 2015-16 AP National Player of the Year campaign
- Earned his second ACC Player of the Week distinction on 12/27/22 following his performance in the win over the Cavaliers, becoming the fourth multiple-time honoree in program history, alongside Jack McClinton, Durand Scott and Kameron McGusty, with Scott (2012-13) the only other Hurricane to claim two honors in a single season
- With a 15-point performance at Notre Dame (12/30/22), became the 11th Hurricane to notched 1,500 career points and also reached 889 points in ACC play, passing Jack McClinton (888) to break the program record that stood since 2009
- Posted 22 points, his fifth time reaching that figure in a seven-game stretch, on 7-of-9 shooting, including a 3-of-4 mark from 3-point range, in the win over Boston College (1/11/23)
- Amassed 25 points in the overtime game at NC State (1/14/23), his sixth 20-point showing in eight outings, finishing 7-of-9 from the floor, 2-of-3 beyond the arc and 9-of-10 at the line
- Put up 18 points, a season-best nine rebounds, three assists and zero turnovers, despite playing with a sinus infection, in the 23-point win at Florida State (1/24/23)
- Totaled 18 points, including 16 in the first half, to go along with a career-high five steals in the win over Virginia Tech (1/31/23), finishing 6-of-6 from the free-throw line
- One of four ACC players—alongside Armando Bacot, Kyle Filipowski and Terquavion Smith—on the Wooden Award Late Season Top 20 List, as announced 1/30/23

As a Fourth-Year Junior (2022-23): Preseason First Team All-ACC ... USBWA Oscar Robertson Trophy Midseason Watch List ... Wooden Award Preseason Watch List & Midseason Top 25 Watch List & Late Season Top 20 List ... NABC Player of the Year Watch List ... Naismith Trophy Preseason Watch List ... Lute Olson POY Watch List ... Jerry West Award Watch List ... USBWA Oscar Robertson National Player of the Week (12/13) ... Lute Olson National Player of the Week (12/12) ... Field of 68 National Player of the Week (12/12) ... Two-time ACC Player of the Week (12/12 & 12/27) ... Naismith Basketball HOF Tip-Off All-Tournament Team

As a Third-Year Sophomore (2021-22): Third Team All-ACC ... Preseason First Team All-ACC ... Jerry West Award Watch List

One of four Hurricanes to appear in all 37 contests, starting 36 ... Averaged 15.3 points, 4.3 rebounds, 2.0 assists and 0.9 steals in 33.8 minutes per game ... Shot 45.2 percent from the floor and 74.8 percent at the line ... Placed second among Hurricanes in scoring, made field goals (207), free-throw percentage, made free throws (104), free-throw attempts (139) and minutes ... Ranked third in rebounding, assists, made 3-pointers (48) and defensive rebounding (3.6) ... The 42nd 1,000-point scorer in program history and 27th to hit that mark in three or fewer seasons ... Logged the fourth-most single-season minutes (1,252) and co-fifth-most single-season starts in program history ... In ACC-only play, finished third on Miami's single-season leaderboard in minutes (679), fourth in made field goals (109), fifth in points (306), co-eighth in free-throw attempts (77) and ninth in made free throws (58) ... Set the program's career record for made free throws in ACC play (182) ... Made the fifth-most free throws (eight) in an NCAA Tournament game by a Hurricane ... Fifth Miami player to make five free throws in an NCAA Tournament contest without a miss (5-of-5) ... Fourth Hurricane to earn multiple All-ACC honors in a career, alongside Jack McClinton (2006-07, 2007-08 and 2008-09), Guillermo Diaz (2004-05 and 2005-06) and Kenny Kadji (2011-12 and 2012-13) ... Ranked fourth in the ACC in made field goals (No. 68 in NCAA), No. 10 in 20-point games (10), No. 11 in freethrow percentage and No. 13 in points per game ... In ACC-only action, finished No. 12 in free-throw percentage (75.3), co-No. 12 in made field goals (109) and No. 14 in scoring (15.3) ... Nationally, placed No. 17 among DI players in total minutes, No. 53 in field-goal attempts (458) and No. 83 in total points (566) ... First ACC player since Wayne Ellington (2007-09) to post a second straight season averaging 15-plus points, four-plus rebounds and two-plus assists with fewer than two turnovers per game ... One of 64 DI players with at least 28 13-point outings ... Scored in double digits 31 times, including in 19 straight games, with 15-plus on 20 occasions, including eight in a 10-game stretch ... Tallied 25-plus in four of his 10 20-point outings ... Snatched at least five rebounds 16 times, including five in a row, with seven-plus seven times, including four straight ... Distributed three-plus assists on 13 occasions, with five-plus twice ... Posted multiple steals in 11 games, including four in a row ... Played over 30 minutes in all but four games, with 35-plus 10 times and 39-plus thrice ... Led or co-led the Hurricanes in

ISAIAH WONG



scoring 11 times, in rebounding six times, in assists six times, in steals six times and in blocks four times ... Tied for the second-most made field goals (11) and the third-most points (27) by a Miami player in a single game, as well as recorded two of the four instances with six-plus made free throws without a miss. Additional season information available on MiamiHurricanes. com website bio page.

As a Sophomore (2020-21): Third Team All-ACC ... ACC All-Tournament Second Team

Season did not count towards eligibility due to COVID-19 pandemic ... One of two Hurricanes to appear in all 27 games, leading the team with 26 starts ... Averaged 17.1 points, 4.8 rebounds, 2.4 assists and 1.1 steals per game ... Paced Miami in scoring and minutes (35.5) averages, while finishing third in rebounds, assists and steals per contest ... Second Hurricane—third occurrence—since the program rebirth (1985-86) to average at least 16.0 points 4.5 rebounds and 2.0 assists per game, alongside Eric Brown (twice) ... Seventh Miami player since the rebirth to average 35-plus minutes per game, tying for fifth place at 35.5 ... Finished top-10 on Miami's single-season ACC-only leaderboards in six categories: tied for second in made free throws (69), third in made field goals (104), third in free-throw attempts (84), tied for fourth in minutes per game (35.1), fifth in scoring (16.1) and tied for ninth in made 3-pointers (40) ... Tallied the most single-season 20-point games by a Hurricane in the Jim Larrañaga era and tied for the most 25-point showings ... Tied for the second-most made field goals by a Hurricane in an ACC game (12), becoming the third—fourth occurrence—to reach that number, including the first since Jack McClinton on 2/7/09 ... Fifth Hurricane to score 30 points in a game under Jim Larrañaga and first since Bruce Brown Jr., on 1/28/17 ... Just the third Hurricane with back-to-back 20-point games in the ACC Tournament, including the second, alongside Shane Larkin, to do so in the same year ... Runner-up in ACC Most Improved Player voting ... One of three ACC players with a trio of 28-point outings and one of four with at least four 25-point games ... Co-led the ACC with 11 20-point performances ... Led the ACC in total points (462; No. 47 in NCAA), made free throws (102; No. 61 in NCAA) and free throws attempted (127; No. 75 in NCAA) ... Placed fourth in the ACC in free-throw percentage (80.3), made field goals (155; No. 86 in NCAA) and total minutes (958; No. 54 in NCAA) ... Ranked fifth in the ACC in points per game (17.1) and minutes per game (35.5), plus ninth in made 3-pointers (50), No. 12 in field goal percentage (43.1) and No. 16 in total steals (30) ... In league-only action, led the ACC in free throws made (69) and attempted (84), as well as placed second in total points (317) and total minutes (666), plus tied for second in 20-point games (six) ... Also finished fourth in made field goals (104), sixth in points per game (16.7), sixth in free-throw percentage (82.1), seventh in made 3-pointers (40), eighth in minutes per game (35.1) and No. 14 in field-goal percentage (41.8) ... Tied for the fourth-most made field goals in a game by an ACC player, notching one of the only six instances of someone reaching 12-plus ... Posted a plus-9.4 scoring increase from 2019-20, the seventh-best improvement of any Power Five player—just eight reached 9.0—and tops in the ACC ... One of four Power Five players to average at least 17.1 points, 4.7 rebounds, 2.3 assists and 1.0 steal per game ... Scored double-figure points 23 times, with 15-plus 18 times, 20-plus 11 times, 25-plus four times and 30 once ... Notched five-plus rebounds 12 times, including in eight of the first 12 games, with eight-plus four times ... Dished out four assists six times, including in three of the last four outings ... Logged multiple steals nine times, including in four of the first five contests ... Tallied one double-double ... Played 30-plus minutes 24 times, 35-plus 20 times and all 40 twice ... Committed three-plus turnovers just seven times, with four only twice ... Led Miami in scoring a team-best 16 times, as well in assists nine times to rank second, plus placed first in steals six times, in blocks six times and in rebounding four times. Additional season information available on MiamiHurricanes.com website bio page.

As a Freshman (2019-20): Two-time ACC Freshman of the Week (2/17, 2/24) ... College Sports Madness ACC Player of the Week (2/17)


One of three Hurricanes to appear in all 31 games, earning starts in the final 13 ... Averaged 7.7 points, 3.0 rebounds and 1.0 assist in 21.2 minutes per contest ... Shot 82.9 percent from the free-throw line and 37.3 percent from 3-point range, both second-best on the team ... Fourth Hurricane to win multiple ACC Freshman of the Week honors and the second to do so backto-back, joining Lonnie Walker IV (February 2018) ... Lone player to claim the accolade consecutively in 2019-20 and just the 14th in the nine seasons since Jim Larrañaga got to Miami ... Tied for seventh in ACC-only free-throw percentage with an 80.9 clip ... Tied for the most made free throws in a game (14) without a miss by an ACC player—the second-best mark at Miami since the program rebirth in 1985-96—and tied for the third-most made free throws ... Fourth of five DI players in the last 10 years to record a 27-point, 12-rebound game while hitting 14 free throws without a miss and the first Power Six player to do so since USC junior Nikola Vucevic on 12/29/10 ... First DI freshman in the last decade to notch a 25-point, 10-rebound game while making 10 free throws without a miss and one of just three players nationally to do so in 2019-20, joining Washington State sophomore CJ Elleby and Coastal Carolina sophomore DeVante' Jones ... First Miami freshman with a double-double since Bruce Brown Jr., on 12/22/16, first to do so in league play since Dwayne Collins on 2/21/07 and first to do so on the road since Collins on 1/16/07 ... Sixth Miami freshman (fifth true) since the program rebirth to notch back-to-back 20-point games, including the second in the ACC era and fourth in league play ... Fifth Miami freshman (fourth true) since the program rebirth with multiple 20-point road games and the second to do so in conference action, joining Darius Rice (2000-01 in the BIG EAST) ... One of 13 Miami freshmen (11 true) since the program rebirth with at least three 20-point showings, including the fourth of the ACC era, alongside Lonnie Walker IV (2017-18), Bruce Brown Jr. (2016-17) and Durand Scott (2009-10) ... Ninth freshman (eighth true) since the program rebirth to tally a 25-point performance, including the fifth (fourth true) to do so on the road ... Logged the second-best single-season free-throw percentage and third-most made free throws (63) by a Miami freshman in the ACC era, as well as played the second-most minutes (42) in a game by a Miami freshman in that time ... Shot 49-of-53 (92.5 percent) from the line in the last 13 games, making his final 28 attempts ... Posted the most (14) and tied for the second-most (eight) made free throws in a game by a Hurricane, as well as tied for the best single-game field goal clip (5-of-6), tallied three of the four perfect 3-point marks on multiple attempts and tied for the third-most points (27) in an outing ... Scored 10-plus points 10 times, all in the final 13 games, notching 15-plus in six outings and 20-plus thrice ... Logged five-plus assists on seven occasions, reaching double figures once, and played 30-plus minutes eight times, all in the last 13 games ... Led the Hurricanes in scoring in seven outings and in rebounding three times. Additional season information available on MiamiHurricanes.com website bio page.

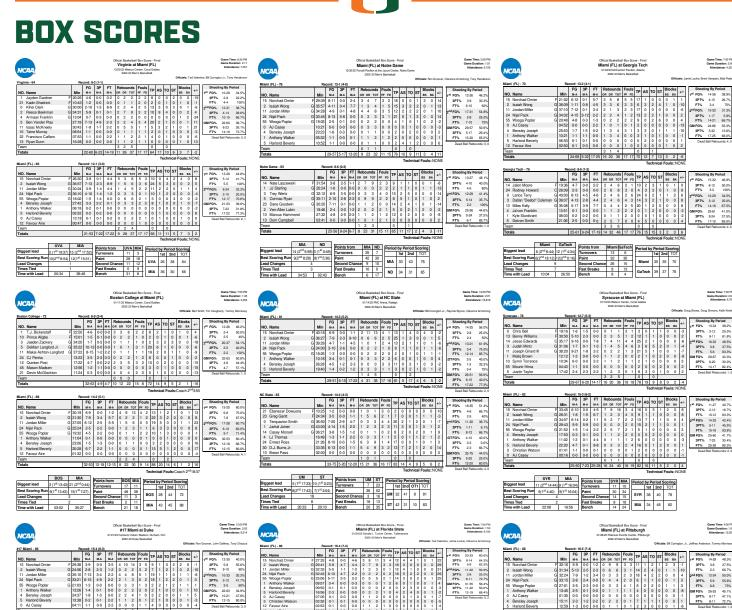
High School: Graduated from Monsignor Bonner (Pa.) ... Consensus top-90, four-star recruit ... Ranked No. 78 nationally, including No. 12 among point guards, by Rivals ... Tabbed No. 83 in the country and No. 16 among shooting guards by ESPN ... Listed No. 87 overall, including No. 13 among combo guards, by 247Sports, as well as No. 79 nationally in its composite rankings ... McDonald's All-American Game nominee ... Helped Bonner go 22-6 and reach the 4A state finals his senior season, logging 29 points and eight rebounds in the title game ... Averaged 22.0 points and 7.4 rebounds per game, claiming a second straight Philadelphia Catholic League MVP distinction ... Posted 22.3 points and 6.9 boards per game as a junior, winning his first PCL MVP award ... Attended Notre Dame (N.J.) the first two years of his high school tenure ... Won the Mercer County Tournament title as a freshman ... Notable Bonner alums include former NBA general managers John Nash and Ed Stafanski, former La Salle head men's basketball coach Ashley Howard, former 42-year Villanova head women's basketball coach Harry Perretta, 1973 Heisman Trophy winner John Cappelletti and 12-year NFL veteran Anthony Becht.

Personal: Full name is Isaiah Robert-Johan Wong ... Nickname is Zay ... Born Jan. 28, 2001 ... Parents are Terrence and Lachelle Wong ... Has two older brothers, Brian and Tyler, and a younger brother, Elijah ... Majoring in criminology with a minor in sport administration ... Favorite athlete is Kobe Bryant ... Best sports memory is making a game-winning shot against Roman Catholic in a league game as a senior ... Chose Miami because he felt it was a great opportunity and he could have a big role ... Committed to Miami over Clemson, Connecticut, Pittsburgh and Villanova.

CAREER	STAT	ISTIC	cs		Total			3-Po	int		Free	Throw	S		Rebo	unds							Scor	ing	
Year	GP	GS	Min	Avg	FG	FGA	Pct	FG	FGA	Pct	FT	FTA	Pct	Off	Def	Tot	Avg	PF	FΟ	Ast	TO	Blk	StI	Pts	Avg
2019-20	31	13	657	21.2	79	190	.416	19	51	.373	63	76	.829	33	59	92	3.0	43	0	32	52	11	15	240	7.7
2020-21	27	26	960	35.6	155	360	.431	50	144	.347	102	127	.803	22	107	129	4.8	44	0	64	48	13	30	462	17.1
2021-22	37	36	1252	33.8	207	458	.452	48	159	.302	104	139	.748	23	135	158	4.3	66	2	75	52	11	35	566	15.3
2022-23	23	23	763	33.2	119	268	.444	41	112	.366	94	114	.825	18	86	104	4.5	48	0	80	46	12	36	373	16.2
TOTAL	118	98	3632	30.8	560	1276	.439	158	466	.339	363	456	.796	96	387	483	4.1	201	2	251	198	47	116	1641	13.9

BOX SCORES





17 N																					
				FG	3P	FT	Я	tebo	unds	Fo	uls	**	AS	**	~	Blo	cks	+/-	Shooti	ng By Pi	ariod
NO.	. Name		Min	M-A	M-A	M-A	а	R DI	тот	PF	FD	IP	AS	10	51	85	BA	+/-	1 ⁸¹ FG%	12-30	40.0
15	Norchad Omier	F	29:38	3-9	0-0	3-5	4	1 10	14	3	5	9	1	0	2	2	0	-1	3PT%	5-9	55.6
2	Isaiah Wong	G	24:56	2-8	2-3	1-2	() 2	2	3	2	7	1	2	1	0	2	-10	FT%	9-10	909
11	Jordan Miller		35:10	7-13	3-4	2-2	4		8	5	1	19	1	1	0	1	1	-8	2 nd FG%	10-33	30.39
24	Nijel Pack	G	33:21	6-15	4-9	2-2	2	2 1	3	0	2	18	1	2	2	0	1	0	3PT%	5-12	41.7
55	Wooga Poplar	G	21:03	1-3	0.0	0-0	0	3	3	1	3	2	2	1	2	1	1	1	FT%	3-5	609
1	Anthony Walker		13:26	1-4	0-1	0.0	0	2	2	3	0	2	1	0	0	0	1	10	GM FG%	22-63	34.99
4	Bensley Joseph		24:37	1-8	1-3	0.0	2	2	4	1	0	3	2	0	0	1	1	5	3PT%	10-21	47.69
5	Harlond Beverly		13:38	0.2	0-1	2-2	1	1	2	0	1	2	1	0	0	0	1	-3	FT%	12-15	80.09
0	AJ Casey		04:11	1-1	0-0	2-2	(0 (0	1	1	4	0	0	0	0	0	-4	Dead	Ball Rebo	ounds: 3
				•			(0 0	0			0		0							
Tear	m																				
Tear Tota Tuke	nis			22-63 cord: 14	15 (5-3)		•			17			Te	schn			8 Is::N				
Tota	- 68		Re	cord: 14	-5 (5-3) 3P	FT	Re	bou	nds	For	ıls			schn	ical	Fou	ls::N			ng By Pi	
Tota Duke	- 68 . Name		Re	FG M-A	5 (5-3) 3P M-A	FT M-A	Re	bou	nds TOT		ils ro	TP	AS	TO	ical ST	Fou	ls::N cks ea	one +/+	1 st FG%	15-31	48.49
Tota Duke NO.	- 68 Name Dariq Whitehead	F	Re Min 23:40	FG M-A 3-9	5 (5-3) 3P M-A 2-3	FT M-A 2-2	Re	on 2	nds TOT	For	ils ro	TP	AS 2	TO 1	ical	Blo BS	cks BA 0	+/+ -8	1 st FG% 3PT%	15-31 5-11	48.49 45.59
Tota Duke	- 68 Name Dariq Whitehead Mark Mitchell	F	Min 23:40 20:10	FG M-A 3-9 1-4	3P M-A 2-3 0-0	FT M-A 2-2 0-1	Re on 1	on 2	nds TOT 3	Fou pr 1 2	ils FD 1	TP 10 2	AS 2 0	TO 1 2	ST 0	Fou	cks BA 0	+/+ -8 -11	1 st FG% 3PT% FT%	15-31 5-11 3-7	48.45 45.55 42.95
NO. 0 25 15	- 68 Name Dariq Whitehead Mark Mitchell Ryan Young	F	Min 23:40 20:10 16:43	FG M-A 3-9 1-4 1-2	3P M-A 2-3 0-0 0-0	FT M-A 2-2 0-1 0-0	Re on 1 1	pr 2 4 5	nds TOT 3 5	For pr 1 2 3	1 2 1	TP 10 2 2	AS 2 0 2	TO 1 2 2	ST 0 1	Blo BS	cks BA 0 1	+/- -8 -11 8	1 ⁸¹ FG% 3PT% FT% 2 nd FG%	15-31 5-11 3-7 10-31	48.45 45.55 42.95 32.35
NO. 0 25 15 30	- 68 Name Dariq Whitehead Mark Mitchell Ryan Young Kyle Filipowski	F C	Min 23:40 20:10 16:43 34:27	Gord: 14 FG M-A 3-9 1-4 1-2 5-12	3P 8-A 2-3 0-0 0-0 1-3	FT M-A 2-2 0-1 0-0 6-8	Re on 1 1 0 5	pr 2 4 5	nds 101 3 5 5	Fou pr 1 2	1 2 1 8	TP 10 2 2 17	AS 2 0 2 2 2	TO 1 2	ST 0 1 0 2	Blo BS	cks BA 0 1 0 2	+/- -8 -11 8 5	1 st FG% 3PT% FT% 2 nd FG% 3PT%	15-31 5-11 3-7 10-31 4-10	48.45 45.55 42.95 32.35 40.05
NO. 0 25 15	- 68 Name Dariq Whitehead Mark Mitchell Ryan Young Kyle Filipowski Tyrese Proctor	F	Min 23:40 20:10 16:43 34:27 29:49	3-9 1-4 1-2 5-12 4-9	5 (5-3) 3P M-A 2-3 0-0 0-0 1-3 3-7	FT M-A 2-2 0-1 0-0 6-8 0-1	Re on 1 1 0 5	pn 2 4 5 9 2	nds TOT 3 5	For 1 2 3 2 1	1 2 1 8 1	TP 10 2 2 17	AS 2 0 2	TO 1 2 2 0 1	ST 0 1 0 2 0	Blo BS 1 0 1 1 0	cks BA 0 1	-8 -11 8 5	1 ⁸¹ FG% 3PT% FT% 2 nd FG%	15-31 5-11 3-7 10-31	48.45 45.55 42.95 32.35 40.05 755
NO. 0 25 15 30	Name Dariq Whitehead Mark Mitchell Ryan Young Kyle Filipowski Tyrese Proctor Jeremy Roach	F C	Min 23:40 20:10 16:43 34:27 29:49 27:24	FG M-A 3-9 1-4 1-2 5-12 4-9 6-10	5 (5-3) 3P 8-A 2-3 0-0 0-0 1-3 3-7 1-3	FT M-A 2-2 0-1 0-0 6-8 0-1 1-3	Re on 1 1 0 5 0	2 4 5 9 2	nds 101 3 5 5 14 2	For 1 2 3 2 1 2	1 2 1 8 1 4	TP 10 2 2 17 11	AS 2 0 2 2 2 4	TO 1 2 2 0 1 2	ST 0 1 0 2 0 2	Blo BS	cks BA 0 1 0 2	-% -8 -11 8 5 6 -5	1 ⁸¹ FG% 3PT% FT% 2 nd FG% 3PT% FT% GM FG%	15-31 5-11 3-7 10-31 4-10 6-8 25-62	48.45 45.55 42.95 32.35 40.05 755 40.35
NO. 0 25 15 30 5 3	Is Name Dariq Whitehead Mark Mitchell Ryan Young Kyle Filipowski Tyrese Proctor Jeremy Roach Dereck Lirely II	F C	Min 23:40 20:10 16:43 34:27 29:49 27:24 18:16	FG MA 3-9 1-4 1-2 5-12 4-9 6-10 3-9	3P 8-A 2-3 0-0 0-0 1-3 3-7 1-3 0-0	FT 8-A 2-2 0-1 0-0 6-8 0-1 1-3 0-0	Re or 1 1 0 5 0 1 6	pn 2 4 5 9 2	nds 101 3 5 5 14 2 1	For 1 2 3 2 1	1 2 1 8 1 4 0	TP 10 2 2 17 11 14 6	AS 2 0 2 2 2 4 0	TO 1 2 2 0 1 2 0	ST 0 1 0 2 0 2 0	Blo 85 1 0 1 1 0 0 5	0 1 0 2 0 1 1 1	+/- -8 -11 8 5 6 -5 0	1 st FG% 3PT% FT% 2 nd FG% 3PT% FT% GM FG% 3PT%	15-31 5-11 3-7 10-31 4-10 6-8 25-62 9-21	48.49 45.59 42.99 32.39 40.09 759 40.39
NO. 0 25 15 30 5 3 1 13	Name Dariq Whitehead Mark Mitchell Ryan Young Kyle Filipowski Tyrese Proctor Jeremy Roach Dereck Lively II Jacob Grandson	F C	Min 23:40 20:10 16:43 34:27 29:49 27:24 18:16 24:14	FG MA 3-9 1-4 1-2 5-12 4-9 6-10 3-9 2-7	3P 8-A 2-3 0-0 1-3 3-7 1-3 0-0 2-5	FT 84.A 2-2 0-1 0-0 6-8 0-1 1-3 0-0 0-0	Re on 1 1 0 5 0 1 6 0	2 4 5 9 2 0 4	nds TOT 3 5 5 14 2 1 10 1	For 1 2 3 2 1 2 3 1	1 2 1 8 1 4 0 0	TP 10 2 17 11 14 6 6	AS 2 0 2 2 2 4	TO 1 2 2 0 1 2 0 2	ST 0 1 0 2 0 2 0 0 0	Blo 85 1 0 1 1 0 0 5 0	0 1 0 2 0 1 1 0 0	-% -8 -11 8 5 6 -5 0 8	1 st FG% 3PT% FT% 2 ^{std} FG% 3PT% FT% GM FG% 3PT% FT%	15-31 5-11 3-7 10-31 4-10 6-8 25-62 9-21 9-15	48.49 45.59 42.99 32.39 40.09 759 40.39 42.99 60.09
Tota Duke NO. 0 25 15 30 5 3 1 13 2	Name Darig Whitehead Mark Mitchell Ryan Young Kyle Filipowski Tyrese Proctor Jeremy Roach Dereck Lively II Jacob Grandson	F C	Min 23:40 20:10 16:43 34:27 29:49 27:24 18:16	FG MA 3-9 1-4 1-2 5-12 4-9 6-10 3-9	3P 8-A 2-3 0-0 0-0 1-3 3-7 1-3 0-0	FT 8-A 2-2 0-1 0-0 6-8 0-1 1-3 0-0	Re on 1 1 0 5 0 1 6 0 0	2 4 5 9 2	nds 101 3 5 5 14 2 1 10 1	For 1 2 3 2 1 2	1 2 1 8 1 4 0	TP 10 2 17 11 14 6 6 0	AS 2 0 2 2 2 4 0	TO 1 2 0 1 2 0 2 0 0	ST 0 1 0 2 0 2 0	Blo 85 1 0 1 1 0 0 5	0 1 0 2 0 1 1 1	+/- -8 -11 8 5 6 -5 0	1 st FG% 3PT% FT% 2 ^{std} FG% 3PT% FT% GM FG% 3PT% FT%	15-31 5-11 3-7 10-31 4-10 6-8 25-62 9-21	48.49 45.59 42.99 32.39 40.09 759 40.39 42.99 60.09
NO. 0 25 15 30 5 3 1 13	- 68 Name Dariq Whitehead Mark Mitchell Ryan Young Kyle Filipowski Tyrese Proctor Jeremy Roach Dereck Lively II Jacob Grandison Jaylen Blakes m	F C	Min 23:40 20:10 16:43 34:27 29:49 27:24 18:16 24:14	FG MA 3-9 1-4 1-2 5-12 4-9 6-10 3-9 2-7	3P 8-A 2-3 0-0 1-3 3-7 1-3 0-0 2-5 0-0	FT M-A 2-2 0-1 0-0 6-8 0-1 1-3 0-0 0-0	Re on 1 1 0 5 0 1 6 0 0 2	pn 2 4 5 9 2 0 4 1 0 1	nds TOT 3 5 5 14 2 1 10 1	For 1 2 3 2 1 2 3 1 0	1 2 1 8 1 4 0 0 0 0	TP 10 2 17 11 14 6 6 0	AS 2 0 2 2 2 4 0 6 1	TO 1 2 2 0 1 2 0 2 0 0 0	ST 0 1 0 2 0 0 0 0	Blo 85 1 0 1 1 0 0 5 0	0 1 0 2 0 1 1 0 0	-% -8 -11 8 5 6 -5 0 8	1 st FG% 3PT% FT% 2 ^{std} FG% 3PT% FT% GM FG% 3PT% FT%	15-31 5-11 3-7 10-31 4-10 6-8 25-62 9-21 9-15	48.49 45.59 42.99 32.39 40.09 759 40.39 42.99 60.09

NC	ZAA,					v	irgi	nia 23 W	Aethal Tech staco C -23 Me	at	Mia Cor	mi (FL)				-				Game Tir Game Du Attend	ration: 3 ance: 5,
/irgir	nia Tech - 83		Re	cord: 13	1-9 (3-8	1)											O!	icas:	noger	kyers, M	KE PODETS	(AJ. D
				FG	3P	FT				Fo		TP	40	то	от		icks	+/-			ng By Po	riod
NO.	Name		Min	M-A	M-A	16-A	on	DR	TOT	PF	FD	15	но	10	31	88	BA	+1*	1 st	FG%	17-27	63.0
21	Grant Basile	F	29:43	7-15	2.5	1-2	1	6	7	4	3	17	3	0	0	1	1	-8		3PT%	4-7	57.1
25	Justyn Mutts	F	27:08	4-7	0-0	2-2	0	3	3	3	2	10	2	2	3	2	2	-12	1	FT%	6-6	100
0	Hunter Cattoor	G	39:03	6-10	3-6	5-5	1	3	4	0	5	20	4	2	1	0	0	-13	2 nd	FG%	12-24	50.0
2	MJ Colins	G	30:30	1-4	0-1	0-0	0	2	2	1	0	2	1	2	0	0	0	-3	Г	3PT%	3-10	30.0
3	Sean Pedulla	G	40:00	6-10	2-5	6-6	0	1	1	3	3	20	3	6	2	0	0	-9		FT%	12-14	85.7
15	Lynn Kidd		13:29	3-3	0-0	0-0	0	2	2	3	0	6	1	2	1	0	0	-1	GM	FG%	29-51	56.9
11	John Camden		12:36	0-0	0-0	0-0	0	2	2	1	0	0	0	0	0	0	0	0	-	3PT%	7-17	41.2
34	Mylyjael Poteat		07:31	2-2	0-0	4-5	0	0	0	0	3	8	0	0	0	0	0	1		FT%	18-20	90.0
Tear	n					•	0	0	0			0		0					_	Dead	Ball Rebo	unds: 1
Tota	ls			29-51	7-17	18-20	2	19	21	15	16	83	14	14	7	3	3	-9				
													T	echn	ical	Fou	ls::N	ONE				
liam	i (FL) - 92		Re	cord: 17	-5 (8-4	1)																
				FG	3P	FT	Re	bou	ınds	Fo	uls	ΤP	40	то	от	Blo	ocks	+/-		Shootii	ng By Po	riod
NO.	Name		Min	M-A	M-A	M-A	on	DR	TOT	PF	FD	١,٢	HS	ľ	101	85	BA	+/-	122	FG%	18-30	60.0
15	Norchad Omier	F	29:20	9-12	0-1	3-6	3	5	8	3	6	21	2	0	0	1	0	-2		3PT%	3-9	33.3
2	Isaiah Wong	G	36:11	5-13	2-6	6-6	0	2	2	2	3	18	2	4	5	0	1	11	1	FT%	6-6	100
11	Jordan Miller	G	35:21	7-12	0-1	0-0	0	6	6	1	1	14	5	2	1	0	2	12	and	FG%	17,30	56.7

								· CCI	our r our.
	VaT	MIA	Points from	VaT	BAIA	_			
Biggest lead	0.4514545	o contra o one	Turnovers	vai		Perio	d by F	eriod	Scoring
				17	24		1st	2nd	TOT
Best Scoring Run	8(1st 15:56)	8(1 st 13:12)	Paint	38	46				
Lead Changes	1	7	Second Chance	2	11	VaT	44	39	83
Times Tied		9	Fast Breaks	4	22	MIA	45	47	92
Time with Lead	13:26	22:41	Bench	14	18	MIA	40	47	52

K	'44				1	2/30/22	Puros		ion at t -23 Me				r, Notn	e Dam							
Nam	i (FL) - 76		Re	ord: 13	-1 (4-0)									Ott	icialsc	Mon C	roover	, Clarence Arms	trong, Ton	y Henderso
				FG	3P	FT	R	ebou	ınds	Fc	ouls	TP		то	~~	Blo	ocks	4/-	Shoot	ing By P	eriod
NO.	. Name		Min	M-A	M-A	M-A	01	t DR	TOT	PF	FD	IP	AS	10	51	85	BA	+/-	1st FG%	12-26	46.29
15	Norchad Omier	F	29:39	8-11	0-0	2-4	3	4	7	3	2	18	0	0	1	3	0	14	3PT%	3.9	33.39
2	Isaiah Wong	G	35:57	4-11	0-4	7-7	1	3	4	1	5	15	3	2	2	0	1	13	FT%	6-10	609
11	Jordan Miller	G	34:28	4-9	0-1	4-8	4	- 4	8	3	5	12	2	2	2	0	- 1	10	2 nd FG%	17-31	54.89
24	Nijel Pack	G	30:45	8-13	5-8	0-0	0	3	3	3	1	21	0	1	3	0	0	14	3PT%	2-8	25.09
55	Wooga Poplar	G	19:03	2-5	0-1	0-0	0	2	2	0	0	4	1	0	1	0	2	-2	FT%	7-10	709
0	AJ Casey		10:21	0-0	0-0	0-0	0	3	3	0	0	0	0	1	0	0	0	-3	GM FG%	29-57	50.93
4	Bensley Joseph		23:23	1-6	0-3	0-0	0	- 1	1	0	0	2	0	2	0	0	0	2	3PT%	5-17	29.49
1	Anthony Walker		05:32	1-1	0-0	0-1	1	1	2	1	2	2	0	0	0	0	0	1	FT%	13-20	65.0%
5	Harlond Beverly		10:52	1-1	0-0	0-0	0	- 1	1	0	0	2	4	1	2	0	0	6	Dead	Ball Rebo	ounds: 3.
Tear	n						0	- 1	1	T		0		0		•					
Tota	els			29-57	5-17	13-20	9	23	32	11	15	76	10	9	11	3	4	11			
4otre	Dame - 65		Res	ord: 84									Т	echn	ical			ONE			
				FG	3P			oun		Fou		TD	AS	5	2	Blo		46-		ing By P	eriod
NO.	. Name		Min	M-A	16-A	M-A	on	DR 1	TOT	PF	FD		~		٠.	BS	BA	***	1st FG%	13-27	48.19
14	Nate Laszewski	F	31:54	3-8	2.5	1-1	2				3	9	1	1	0	0	1	-8	3PT%	4-10	40.09
1	JJ Starling	G	20:24	1-6	0-0	0-0	0	0	0	2	2	2	1	1	0	1	1	-13	FT%	4-5	809
3	Trey Wertz	G	32:12	6-9	3-5	0-0	0					15	2	5	0	0	0	-14	2nd FG%	12-29	41.49
5	Cormac Ryan	G	35:11	2-10	2-8	2-2	0	9	9	2	2	8	5	1	0	1	0	2	3PT%	5-14	35.79
23	Dane Goodwin	G	30:20	7-11	0-1	0-0	1	1	2	0	0	14	2	4	1	0	1	-14	FT%	2-2	1009

Game Time: 2:00 PM Game Duration: 1:51 Attendance: 6,105

Team						1	2	3			0		1					0	lead Bal	II Rebo	ounc
Totals			25-56	9-24	6-7	8	23	31	15	11	65	11	17	2	4	3	-11				
												1	echr	iical	Foul	s::NC	NE				
	MIA	ND		oints	from		MIA	N	n						orina	,					
Biggest lead	14 (2 nd 5:59)	3 (1 st 0:		urnov		_	25	1		Per	rioa	1st	2nc		TOT	1					
Best Scoring Run	9(2 ^{rtd} 8:28)	8(1515:3	96) P	aint			42	3	0	H	_	_		+	_	ł					
Lead Changes	4		s	econo	Cha	псе	9	1	0	м	IA	33	43		76						
Times Tied	3		F	ast Br	eaks		10	()	N	n	34	31	T	65	1					
Time with Lead	34:53	02:43	8	ench			6	1	7	14	٠,	34	31	Ш	00						

NC	'AA					c	Mi	ami 1/140	(FL) 23 PNC -23 Mer	at I	NC :	Stat			Offici	als: D	ili Covi	ington J		Game Du Attendo	ne: 12:00 P iration: 23 ince: 16,81
Wiem	i (FL) - 81		Re	cord: 14								_	_	_		_		_			
NO	Name		Min	FG MA	3P M-A	FT				Fo	uls	TP	AS	то	ST	Blo	ocks BA	4/-	Shootii	14.25	sriod 56 ms
	Norchad Omier	F	40:16	6-9	0-0	1-1		11	13	4	1	13	1	4	0	4	0	-2	3PT%	2.8	25.09
2	Isaiah Wong	G	36-27	7-9	2-3	9-10	0	6	6	2	5	25	1	3	0	0	1	5	FT%	2-4	509
11	Jordan Miller	G	39-26	4-7	1-1	4-5	1	0	1	2	4	13	2	1	1	0	1	-6	and FG%	13.21	61.99
24	Nijel Pack	G	34:00	3-10	2-6	0-0	0	2	2	1	0	8	1	1	0	1	1	-6	3PT%	34	75.09
55	Wooga Poplar	G	18:25	1-3	0-0	0-0	0	2	2	2	0	2	0	1	0	1	1	-1	FT%	12.14	85.79
1	Anthony Walker	-	10:18	3-4	0-1	0-1	0	3	3	2	2	6	0	0	1	0	0	4	OTFG%	2.5	40.09
4	Bensley Joseph		2628	4-5	1-2	2-3	0	0	0	3	3	11	0	3	1	0	0	-2	3PT%	1-3	33.39
5	Harlond Beverly		19:40	1-4	0.2	1-2	0	3	3	1	1	3	0	2	1	0	1	-2	FT%	3.4	759
Tear	n				_		1	4	5	Г		0		2		_		_	GM FG%	29-51	56.93
Tota	Ís			29-51	6-15	17-22	4	31	35	17	16	81	5	17	4	6	5	-2	3PT%	6-15	40.03
							_			_		_	Te	chn	ical	Fou	le::N	ONE	FT%	17-22	77.3%
	ate . 83			cord: 14															Dead	Ball Rebo	unds: 2,
W 01	ane - 03	_	ne	FG	3P	FT	n.	har	inds	Fo	ba	_				Dia	cks		Chart	na By P	
NO.	Name		Min	M-A	M-A	M-A				P#		TP	AS	то	ST	BS	BA	+/-	at FG%	18.35	51 49
21	Ebenezer Dowuona	F	10:25	1-2	0-0	0-0	1	0	1	3	0	2	0	0	0	0	0	-10	3PT%	46	66.79
23	Grea Gantt	F	24:34	3-5	0-0	1-1	1	5	6	2	1	7	0	0	1	1	1	-3	FT%	2-5	409
0	Terguavion Smith	G	36:50	7-20	2.9	4-7	0	3	3	4	4	20	2	1	2	0	1	-7	and FG%	11-30	36.79
1	Jarkel Joiner	G	43:00	4-14	1-5	2-2	1	2	3	2	3	11	3	0	1	0	1	2	3PT%	5-51	9 19

21	Ebenezer Dow		F 10:25	1-2	0-0	0-0				3								-10	3PT%	4-6	66.7%
								U		3	U	2	U	U	U	U	U				
23	Greg Gantt		F 24:34		0-0	1-1	1	5	6	2	1	7	0	0	1	1	1	-3	FT%	2-5	40%
0	Terquavion Sm		36:50		2-9	4-7	0	3	3	4	4	20	2	1	2	0	1	-7	2nd FG%	11-30	36.7%
1	Jarkel Joiner	(43:00	4-14	1-5	2-2	1	2	3	2	3	11	3	0	1	0	1	2	3PT%	1-11	9.1%
	Casey Morsell		36:21	3-8	1-5	1-2	0	1	1	0	2	8	2	0	2	0	1	9	FT%	8-12	66.7%
	LJ Thomas		16:49	1-3	1-1	2-2	0	3	3	1	1	5	0	1	1	2	1	2	:OTFG%	4-10	40.0%
	Ernest Ross		21:26	8-10	0-0	1-5	6	3	9	1	4	17	0	0	1	0	1	3	3PT%	0-3	0.0%
	D.J. Burns Jr.		33:35	6-13	0-0	1-1	5	4	9	3	2	13	7	2	1	2	0	14	FT%	2-3	66.7%
	Breon Pass		02:00	0-0	0-0	0-0	0	0	0	0	0	0	0	0	0	0	0	0	GM FG%	33-75	44.0%
Tear	n						1	0	1			0		0					3PT%	5-20	25.0%
Tota	is			33-75	5-20	12-20	15	21	36	16	17	83	14	4	9	5	6	2	FT%	12-20	60.0%
													Te	echn	ical	Foul	ls::N	ONE	Dead	Ball Rebo	ounds: 4, 0
		UM	ST		Dointe	from	_	шм	S	-			bv P				-				
Bigg	est lead	5 (1st 17:33)	10 (1 st (Turno		-	7	2		Pel		t 2n								

Biggest lead 5 (1 st 17:39) 10 (1 st 0-23) Turnovers 7 23 1st 2nd 0 Tt 17 0 Tt 1		UM	ST									
Best Scoring Run 9 2 rd 17-43 7(1 st 3-04) Paint 36 52 UM 32 41 8 81	D1			Points from	UM	ST	ΙŒ	Perio	d b	y Per	iod S	oring
Best Scoring Run 8(2 rd 17.43) 7(1 st 3:04) Paint 36 52 Lad Changes 18 Second Chance 3 16 Lad Changes 18 Second Chance 3 16 Lad Changes 18 13 Lad Changes 18 Lad Changes				Turnovers	7	23	۱t		1st	2nd	OT1	TOT
Ead Changes	Best Scoring Run	8(2 ^{rtd} 17:43)	7(1 st 3:04)	Paint	36	52	t ŀ		-		-	
	Lead Changes	1	8	Second Chance	3	16	ĪΙ	UM	32	41	8	81
Time with Lead 20:33 20:10 Bench 20 35 51 42 31 10 83	Times Tied	_	В	Fast Breaks	18	13	Tħ	~~	40			00
	Time with Lead	20:33	20:10	Bench	20	35	ĪΙ	51	42	31	10	83

	244						iam	(FI	etball .) at Tuck	Flo	rida	Sta	te							Game To Game Du Attend	
							2	022-2	3 Meri	s Ba	skett	al				HIIcial	ls: To	l Valer	tine, Jamie Luc	kie, Clareno	e Armstro
liam	i (FL) - 86		Re	FG	3P (7-3)		n.		inds	-		_	_	_	_	l ni-	cks	_	Ches	ing By Pe	ulad
NO.	Name		Min	H-A	M-A	FT N-A			TOT			TP	AS	то	ST		RA RA	+/-	1st FG%	20-33	60.61
15	Norchad Omier	F	27:33	4-8	0.0	4-6	3	8	11	3	4	12	4	4	1	0	1	22	3PT%	9-14	64.31
2	Isalah Wong	G	29:41	5-9	4.7	4.4	2	7	9	3	3	18	3	0	0	0	0	29	FT%	5-8	62.51
11	Jordan Miller	G		5-5	1-1	1-2	1	2	3	0	1	12	4	1	0	0	0	31	2 nd FG%	11-22	50.01
24	Nijel Pack	G	32:43	6-10	4.7	2.2	0	2	2	0	2	18	5	2	2	0	0	29	3PT%	2-8	25.01
55	Wooga Poplar	G	25:06	5-11	2-5	2.2	0	5	5	2	1	14	3	0	2	0	1	25	FT%	8-11	72.75
1	Anthony Walker		09:57	3-4	0.0	0-3	0	0	0	1	2	6	0	1	0	0	1	4	GM FG%	31-55	56.41
4	Bensley Joseph		09:50	0-1	0-1	0-0	0	0	0	2	0	0	2	3	0	0	0	-3	3PT%	11-22	50.01
5	Harlond Beverly		16:56	2-3	0-0	0-0	0	2	2	1	0	4	2	4	0	0	1	-2	FT%	13-19	68.41
0	AJ Casey		07:05	0-1	0.0	0.0	1	1	2	0	0	0	0	1	0	0	1	-7	Desi	d Ball Rebo	unds: 5,
3	Christian Watson		02:52	0-1	0-1	0.0	0	0	0	0	0	0	0	0	0	0	0	-5			
12	Favour Aire		02:52	0-1	0.0	0.0	1	1	2	1	0	0	0	0	0	0	1	-4			
	Jakai Robinson		02:52	1-1	0-0	0-0	0	0	0	0	0	2	0	1	0	1	0	-4			
Feat	n						2	2	4			0		0							
Tota	is			31-55	11-22	13-19	10	30	40	13	13	86	23	17	5	1	6	23			
				•	•	•	_			_		_	Te	chni	ical	Foul	s::N	ONE			

loric	ia State - 63		Re	cord: 7-	14 (5-5	è															
				FG	3P	FT	Re	bou	inds	Fo	uls	TD		то		Blo	cks	+/-	Shootii	ng By Po	riod
	Name		Min	M-A	M-A		OR	DR	TOT	ΡF	FD	110	45	10	91	88	BA		1st FG%	13-29	44.81
3	Cameron Corhen	F	21:00	3-5	0-1	2.2	2	0	2	1	1	8	0	1	1	0	0	-20	3PT%	1-11	9.11
1	Jalen Warley	G	27:46	2-5	0-1	0.0	0	1	1	4	1	4	5	2	3	0	0	-22	FT%	1-2	501
4	Caleb Mills	G	29:23	4-12	1-3	3-5	1	3	4	2	3	12	3	4	2	1	0	-17	2nd FG%	13-34	38.25
22	Darin Green Jr.	G	30:39	2-12	1-10	0.0	0	5	5	2	1	5	2	1	1	1	0	-32	3PT%	2-11	18.21
35	Matthew Cleveland	G	36:37	4-12	1-3	1.2	2	3	5	1	3	10	1	1	2	1	0	-26	FT%	7-11	63.61
11	Baba Miller		16:59	3-6	0.2	0.0	0	2	2	0	0	6	0	0	1	1	0	0	GM FG%	26-63	41.31
0	Chandler Jackson		12:14	2-4	0-1	1-1	1	0	1	2	2	5	1	1	1	1	0	-1	3PT%	3-22	13.61
24	Naheem McLeod		16:08	5-5	0.0	1-3	1	0	1	1	2	11	0	0	0	1	0	-7	FT%	8-13	61.51
12	Tom House		04:51	1-2	0-1	0-0	1	1	2	0	0	2	0	0	0	0	1	3	Dead	Ball Rebo	unds: 2.
5	De'Ante Green		02:52	0.0	0.0	0.0	0	0	0	0	0	0	0	0	0	0	0	4			
40	Isaac Spainhour		01:31	0-0	0.0	0.0	0	0	0	0	0	0	0	0	0	0	0	3			
Tear	n			•	•		0	0	0			0		0		•					
Tota	ls			26-63	3-22	8-13	8	15	23	13	13	63	12	10	11	6	1	-23			
					•					•			Т	echr	rical	Fou	is::N	ONE			

	UM	FSU	Points from	****	FSII	Period			
	28 (1 st 2:33)	3 (1 st 18:35)		18	19	Perioc	1st	2nd	TOT
Best Scoring Run	18(1 st 15:38)	7(2 nd 0:41)	Paint	34	42		1.00		
Lead Changes			Second Chance	19	13	UM	54	32	86
Times Tied	-)	Fast Breaks	19	11	FSU	28	35	63
Time with Lead	37:51	01:51	Bench	12	24	FSU	28	35	63

NC	ж						Mi	ami 123 LI	(FL)	at I	Cle	mso Clem that	n						Im Cloucherty.		uration: 3
Miam	i (FL) - 78		Re	cord: 1	3-5 (9-4												Offic	und: I	en caugheny,	New ATOR	, mart Will
				FG	3P	FT	B	ebou	ınds	Fo	ouls	TP	AS	TO	ST	Blo	cks		Shoot	ting By P	eriod
NO.	Name		Min	M-A	M-A	M-A	OF	DR	TOT	PE	FD	l ib	AS	10	51	DS	DA	+/-	1st FG%	14-32	43.85
15	Norchad Omi	er F	27:34	3-4	0.0	4-7	4	3	- 7	2	- 5	10	0	1	0	0	0	6	3PT%	3-12	25.09
2	Isaiah Wong	G			2-6	3-5	0	4	4	2	5	15	3	2	1	0	0	7	FT%	4-7	57.19
	Jordan Miller	G	34:29	5-12	2-3	0-0	2	5	7	1	0	12	2	2	2	0	1	1	2 nd FG%	12-26	46.25
	Nijel Pack	G	33:11	6-14	2.7	6-6	0	4	4	1	3	20	3	2	1	0	2	11	3PT%	6-12	50.0
55	Wooga Popla		24:23	4-5	2-3	4-4	1	4	5	3	2	14	2	2	1	0	0	9	FT%	13-15	86.7
1	Anthony Walk		10:33	0.3	0.2	0-0	0	- 1	1	1	- 1	0	0	0	0	0	1	-7	GM FG%	26-58	44.89
4	Bensley Jose		12:09	0.2	0.2	0-0	0	2	2	1	0	0	1	1	0	1	0	-7	3PT%		37.59
5	Harlond Beve	rly	15:45	3-5	1-1	0.0	0	1	1	1	0	7	1	1	0	0	0	-4	FT%	17-22	77.39
0	AJ Casey		07:20	0-1	0-0	0-0	0	3	3	1	0	0	0	0	0	0	0	4	Dear	d Ball Rebo	ounds: 2
Tear	n		•	•			2	2	4	Т		0		0		•		•	ı		
Tota	ls			26-58	9-24	17-22	9	29	38	13	3 16	78	12	11	5	1	4	4	ı		
agm:	son - 74		ne	FG	3P	FT		bou			uls	TP	AS	то	ST	Blo	cks	+/-	Shoot	ting By P	eriod
NO.	Name		Min	M-A	M-A	M-A	OR	DR	TOT	PF	FD	115	M3	10	01	85	DA.	+/*	1st FG%	12-26	46.25
4	Ian Schieffelin		14:29	1-1	0.0	1-2	0	2	2	0	1	3	0	1	0	0	0	-5	3PT%	6-12	50.09
5	Hunter Tyson	F	38:21	5-7	3-5	0.0	0	10	10	2	4	13	3	1	0	0	0	-2	FT%	5-6	83.39
24	PJ Hall	F	28:33	8-14	1-3	2-2	1	4	5	3	2	19	1	2	1	2	0	-2	2nd FG%	16-33	48.55
1	Chase Hunte		37:55	3-12	0-3	0-0	0	4	4	2	0	6	6	2	0	0	0	-4	3PT%		30.89
11	Brevin Gallow		33:06		2-6	5-5	0	0	0	1	4	15	4	1	1	0	1	1	FT%	3-3	1009
10	Ben Middlebr	oaks	08:41	2-3	0.0	0.0	1	1	2	3	0	4	1	0	0	0	0	-2	GM FG%	28-59	47.59
	RJ Godfrey		10:16	2-3	1-2	0-0	0	3	3	1	1	5	0	1	1	1	0	-7	3PT%		40.09
2	Dillon Hunter		02:06		0.0	0.0	0	0	0	0	0	0	0	1	0	0	0	-2	FT%	8-9	88.99
	Alex Hemeny		15:18		2-5	0-0	0	0	0	0	1	6	1	0	0	0	0	5	Dear	d Ball Rebo	ounds: 1
	Chauncey Wi	ggins	07:22	1-1	1-1	0-0	0	0	0	1	0	3	0	0	0	1	0	3	ı		
0	Josh Beadle		03:53	0-1	0.0	0.0	0	0	0	3	0	0	1	0	0	0	0	-5	ı		
Tear							0	2	2	_		0		0					i		
Tota	ís			28-59	10-2	8-9	2	26	28	16	13	74	17	9 echn	3	4	1	-4			
		МІД	CI		_			_			_		- 11	ecnn	roal	rou	s::N	OIVE			
Rinc	est lead	12 (2 nd 11:10				s from	n	М		CLE	4 E	erio									
- 00	Scoring Run	7/2 ^{rid} 19-44)	7(1 st		Turn	overs			0	13	4 F		15	at 2	nd	TC	σŢ				
	Changes	7(2" 19:44)		2.43)		nd Ch			76 Q	4	41	MIA	35	5 .	43	78	3				
				-		na Cr Break			0	12	4 1-		+	_		_	-				
	imes Tied ime with Lead 24:00			-52	Benc		-		7	18	41	CLE	35	5 :	39	74	:				
1 mme	with read	24:00	103	.04	penc			1	/	16	11		1								

NC	44					М	iam 01.04	i (F	L) at loCam 23 Me	Ge sh Pi	org	Atlan	ch				Offici	late: Jo	enie Luckie, Bres	Game Du Attend	ance: 4,2
Miami	(FL) - 70		Re	cord: 13	1-2 (4-1)															
				FG	3P	FT			nds		uls	TP	ΔS	то	ST		ķ	4		ng By Pe	
	Name		Min	M-A	M-A	M-A	on		TOT		FD		2		-	85	DA		1 st FG%	14-36	38.9%
	Norchad Omier	F	21:02	6-12	0-1	5-7	3	5	8	5	5	17	1	0	0	0	1	1	3PT%	4-15	26.7%
		G	36:09	1-11	0-8	4-5	3	3	6	3	3	6	3	2	4	1	0	-10	FT%	3-4	759
11 .		G	37:10	7-12	0-1	3-4	2	1	3	2	3	17	0	0	0	0	0	-6	2 nd FG%	10-32	31.39
24	Nijel Pack	G	34:02	4-15	3-12	2-2	2	2	4	1	2	13	2	2	1	0	0	2	3PT%	1-17	5.99
		G	20:48	4-8	0-3	1-3	0	2	2	2	2	9	0	2	6	0	0	4	FT%	14-21	66.79
0 /	AJ Casey		04:52	0-0	0.0	2-2	1	0	1	0	1	2	0	0	0	0	0	-13	GM FG%	24-68	35.39
4	Bensley Joseph		25:53	1-7	1-5	0-2	1	3	4	3	1	3	3	0	1	1	1	-10	3PT%	5-32	15.69
	Anthony Walker		10:21	1-1	1-1	0-0	1	3	4	0	0	3	1	0	1	0	0	-1	FT%	17-25	68.09
	Harlond Beverly		06:53	0-1	0-1	0-0	0	0	0	0	0	0	2	0	0	0	0	1	Dead	Ball Rebo	unds:4,
12	Favour Aire		02:50	0-1	0-0	0-0	0	0	0	1	0	0	0	0	0	1	0	2			
Team							3	1	4			0		1							
Total	s			24-68	5-32	17-25	16	20	36	17	17	70	12	7	13	3	2	-6			
Beorgi	ia Tech - 76		Re	cord: 8-									T	echn	ical	Fou	ls::N	ONE			
				FG	3P	FT	Re	bou	ınds	Fo	uls	TP		то		Blo	ocks	÷	Shooti	ng By Pe	riod
NO.	Name		Min	M-A	M-A	M-A	on	DR	TOT	PF	FD	IP	AS	10	51	85	BA	+/-	1 st FG%	15-32	46.9%
14 .	Jalon Moore	F	19:36	4-7	0-0	2-2	2	4	6	2	1	10	2	3	1	0	1	0	3PT%	6-12	50.09
24	Rodney Howard	C	26:09	2-3	0-0	0-0	2	6	8	3	0	4	3	3	0	1	0	9	FT%	3-3	1009
		G	40:00	8-13	4-5	4-6	2	4	6	2	6	24	0	2	1	1	2	6	2 nd FG%	10-29	34.59
3	Dallan "Deebo" Coleman	G	36:07	4-13	2-8	4-4	2	4	6	4	3	14	3	2	1	0	0	8	3PT%	3-12	25.09
13	Miles Kelly	G	35:08	5-17	3-9	7-7	0	4	4	2	5	20	1	2	0	0	0	8	FT%	14-16	87.59
4 .	Ja'von Franklin		13:51	0-1	0-0	0-0	1	1	2	2	2	0	1	2	0	0	0	-3	GM FG%	25-61	41.09

Totals		25	61 9-24	17-19	14 32	2 4	6 17	17	12	6 1	5	15	3	2	3	
											Tec	chni	cal F	or	ils:N	5
	Miami	GaTech	Point	e from	Mi	mi	GaTe	ch	-	_		_		_	_	1
Biggest lead	6 (2 nd 6:44)	10 (18 4.04)					Cure		Р	erioc	i by				oring	ı
00				wers	1	3	- 6		П			151	2n	ıd	TOT	ı
Best Scoring Run	6(2 nd 18:12)	12(2 nd 0:16)	Paint		3	2	30		H		-		٠.			ı
Lead Changes		9	Secon	nd Chan	nce 2	G,	15		П	Miar	ni	35	35	5	70	ı
Times Tied		7	Fast 6	Breaks	-		13		Ι,	GaTe	_	39	3	7	76	ı
Time with Lead	10:04	26:50	Benci		_		4		ľ	Gare	uii	35	3.	,	70	ı
								_	-					_		٠.

									ise a											Game Di Attend	dance: (
							20/160	23 Wa					Ses								
W	'ДД								23 Mer												
	•							2002	23 580	18 00	HEART.	131					-		our Shows, Do		
	use - 78		D ₀	nord: 12	7/5.9	0											Oilio		and anness, no	ag arriors,	, rueu i r
,,,,,,	Julie - 10		- 100	FG	3P	FT	Re	bou	inds	Fo	uls					Blo	cks		Shoo	tina By P	eriod
NO.	. Name		Min	M-A	M-A	M-A	OR	DR	тот	PF	FD	TP	AS	то	ST	BS.	DA	+/-	st FG%	13-34	38.2
0	Chris Bell	F	19:16	1-6	1-5	0.0	0	1	1	3	1	3	0	1	1	0	0	-3	3PT%	3-12	25.0
13	Benny Williams	F	30:50	5-10	2-3	0.0	2	3	5	1	2	12	1	1	0	0	0	2	FT%	9-11	81.
14	Jesse Edwards	С	35:17	9-16	0.0	7-8	7	4	11	4	4	25	2	1	0	0	0	-6	2 nd FG%	16-33	48.
3	Judah Mintz	G	31:06	1-7	0-1	1-3	1	4	5	4	6	3	6	5	2	0	1	-4	3PT%	3-8	37.
11	Joseph Girard III	G	38:20	9-21	1-8	2-2	0	2	2	1	3	21	5	1	0	0	1	-7	FT%	5-6	83.
1	Maliq Brown		12:12	1-2	0.0	0-0	1	1	2	0	0	2	1	0	2	0	0	-9	GM FG%	29-67	43.
10	Symir Torrence		10:34	0-0	0.0	2-2	1	1	2	1	1	2	1	0	0	0	0	3	3PT%	6.20	30.
55	Mounir Hima		04:43	1-1	0.0	0.0	0	0	0	0	0	2	0	0	2	0	0	2	FT%	14-17	82
	Mounir Hima Justin Taylor		04:43 17:42	1-1	0·0 2·3	0·0 2·2	0	2	0	5	0	8	0	0	2	0	0	2		14-17 d Ball Reb	
55	Justin Taylor						1 3				1				1						
55	Justin Taylor m			2-4	2-3		1	2	3	5	1	80	3	00	1			2			
55 5 Tear	Justin Taylor m			2-4	2-3	2-2	1	2	3	5	1	80	3	0	1	0	0	2			
55 5 Tear Tota	Justin Taylor m		17:42	2-4	2·3 6·20	2-2 14-17	1	2	3	5	1	80	3	0	1	0	0	2			
55 5 Tear Tota	Justin Taylor m als		17:42	2-4 29-67	2·3 6·20	2-2 14-17	1 3 16	2 20	3	19	1	8 0 78	3 19	0 9 schn	1 8 ical	0 Foul	0	-4 ONE	Dea		ounds
55 Tear Tota	Justin Taylor m als		17:42	2-4 29-67 cord: 15	2:3 6:20	2-2 14-17	1 3 16	2 20	3 5 36 inds	5 19	1	80	3 19	0 9 schn	1 8 ical	0 Foul	0 2 s::N	2	Dea	d Ball Reb	ounds:
55 5 Tear Tota Miam	Justin Taylor m als	F	17:42 Re	2-4 29-67 cord: 15	2-3 6-20 3 (6-2 3P	2-2 14-17	1 3 16	2 20 20	3 5 36 inds	5 19	1 18 uls	8 0 78	3 19	0 9 schn	1 8 ical	0 Foul	0 2 s::N	-4 ONE	Desi	ing By P	eriod 40.
55 5 Tear Tota Miam	Justin Taylor m als ii (FL) - 82		17:42 Re Min 33:45	2-4 29-67 cord: 15 FG M-A	2-3 6-20 3-3 (6-2 3P 8-A	2-2 14-17 FT M-A	1 3 16 Re on	2 20 20 bou	3 5 36 ands	5 19 Fo	1 18 uls	8 0 78 TP	3 19 To	0 9 schn	1 8 ical	0 Foul	0 2 s::N cks	2 -4 ONE	Shoot 1st FG%	ing By P	eriod 40. 16.
55 5 Tear Tota Miam NO.	Justin Taylor m als ii (FL) - 82 Name Norchad Omier Isaiah Wong Jordan Miller	G	Re Min 33:45 26:31 34:57	29-67 cord: 15 FG M-A 6-10 1-8 6-14	2-3 6-20 3 (6-2 3 P 8-A 0-0 1-5 0-2	2-2 14-17 FT M-A 4-5 6-7 1-1	1 3 16 Re on	2 20 20 pn 9 2 2	3 5 36 36 nds 101	5 19 8 7 3 4 2	1 18 uls FD 4 5	8 0 78 TP 16 9 13	3 19 To AS 0 1 7	0 9 schn	1 8 ical ST	0 Foul	2 s::N cks na 0	-4 ONE +/- 8	Shoot 1 st FG% 3PT%	ling By P 11-27 2-12	eriod 40. 16. 83:
55 5 Tear Tota Miam NO. 15 2	Justin Taylor m als ii (FL) - 82 Name Norchad Omier Isaiah Wong Jordan Miller Nijel Pack	G G	Re Min 33:45 26:31 34:57 29:43	2-4 29-67 FG M-A 6-10 1-8 6-14 5-9	2-3 6-20 3 (6-2 3 P 8-A 0-0 1-5 0-2 5-9	2-2 14-17 8-A 4-5 6-7 1-1 0-0	1 3 16 Re or 7 1 5 0	2 20 20 0 0 2 2 0	3 5 36 36 101 16 3 7 0	5 19 Fo pr 3 4	1 18 uls	78 TP 16 9 13 15	3 19 To AS 0 1	0 9 schn 70 5	8 ical	0 Foul Bic as	0 2 s::N cks na 0 0	-4 ONE +/- 8 8	Shoot 1 st FG% 3PT% FT%	ting By P 11-27 2-12 10-12 14-33	eriod 40: 16: 83: 42:
Total Total Miam NO. 15 2	Justin Taylor m alis ii (FL) - 82 Name Norchad Omier Isalah Wong Jordan Miller Nijel Pack Wooga Poplar	G	Re Min 33:45 26:31 34:57 29:43 21:52	2-4 29-67 FG 8-A 6-10 1-8 6-14 5-9 1-5	2-3 6-20 3P 8-A 0-0 1-5 0-2 5-9 1-4	2-2 14-17 FT M-A 4-5 6-7 1-1 0-0 2-2	1 3 16 0R 7 1 5	2 20 20 pn 9 2 2	3 5 36 36 107 16 3 7 0 7	5 19 3 4 2 2 2	1 18 uls FD 4 5	8 0 78 TP 16 9 13	3 19 To 0 1 7 2 1	0 9 schn 5 1 1	8 st 0 1 1 0 0	0 Foul Bic as 2 0 0	2 s::N cks na 0 0	-4 ONE 8 8 4 1 3	Shoot 1st FG% 3PT% FT% 2nd FG%	ting By P 11-27 2-12 10-12 14-33	eriod 40. 16. 83. 42. 45.
55 5 Tear Tota Miam NO. 15 2 11 24	Justin Taylor m als ii (FL) - 82 Name Norchad Omier Isaiah Wong Jordan Miller Nijel Pack	G G	Re Min 33:45 26:31 34:57 29:43	2-4 29-67 FG M-A 6-10 1-8 6-14 5-9 1-5 0-3	2-3 6-20 3P 8-A 0-0 1-5 0-2 5-9 1-4 0-1	2-2 14-17 8-A 4-5 6-7 1-1 0-0	1 3 16 Re or 7 1 5 0	2 20 20 0 0 2 2 0	3 5 36 36 101 16 3 7 0	5 19 8 7 8 7 8 7 8 7 8 7 8 7 8 7 8 7 8 7 8	1 18 uls FD 4 5 2 0 1 0	78 TP 16 9 13 15	3 19 To AS 0 1 7 2 1 5	0 9 9 schn 5 1 1 1 0 2	8 ST 1 0 1 1 0 0 0	O Foul Bio	2 s::N eks BA 0 0 0	-4 ONE 8 8 4 1 3 0	Shoot 1st FG% 3PT% FT% 2nd FG% 3PT%	sing By P 11-27 2-12 10-12 14-33	eriod 40: 16: 83: 42: 45: 93:
55 5 Tear Tota Miam NO. 15 2 11 24	Justin Taylor m alis ii (FL) - 82 Name Norchad Omier Isalah Wong Jordan Miller Nijel Pack Wooga Poplar	G G	Re Min 33:45 26:31 34:57 29:43 21:52	2-4 29-67 FG 8-A 6-10 1-8 6-14 5-9 1-5	2-3 6-20 3P 8-A 0-0 1-5 0-2 5-9 1-4	2-2 14-17 FT M-A 4-5 6-7 1-1 0-0 2-2	1 3 16 0 7 1 5 0 2	2 2 20 0 0 7 2 2 0 5	3 5 36 36 107 16 3 7 0 7	5 19 3 4 2 2 2	1 18 uls FD 4 5 2 0 1	78 TP 16 9 13 15 5	3 19 To 0 1 7 2 1	0 9 schn 5 1 1	8 st 0 1 1 0 0	O Foul Bio	0 2 s::N cks na 0 0 0 0	-4 ONE 8 8 4 1 3	Shoot 1 st FG% 3PT% FT% 2 nd FG% 3PT% FT%	ling By P 11-27 2-12 10-12 14-33 5-11 15-16 25-60	eriod 40. 16. 83. 42. 45. 93. 41.
55 5 Tear Tota Miam NO. 15 2 11 24	Justin Taylor m bis ii (FL) - 82 Name Norchad Omier Isaiah Wong Jordan Miller Nijel Pack Wooga Poplar Bensley Joseph	G G	Re Min 33:45 26:31 34:57 29:43 21:52 17:53	2-4 29-67 FG M-A 6-10 1-8 6-14 5-9 1-5 0-3	2-3 6-20 3P 8-A 0-0 1-5 0-2 5-9 1-4 0-1	2·2 14·17 FT M-A 4·5 6·7 1·1 0·0 2·2 0·0	1 3 16 Re on 7 1 5 0 2 1	2 2 20 0 0 1 1	3 5 36 36 107 16 3 7 0 7 2	5 19 3 4 2 2 2	1 18 uls FD 4 5 2 0 1 0	78 TP 16 9 13 15 5 0	3 19 To AS 0 1 7 2 1 5	0 9 9 schn 5 1 1 1 0 2	8 ST 1 0 1 1 0 0 0	0 Foul Bic BS 2 0 0 0 0 0 0	0 2 s::N 0 0 0 0 0	-4 ONE 8 8 4 1 3 0	Shoot 1 st FG% 3PT% 2 ^{sd} FG% 3PT% FT% GM FG%	ling By P 11-27 2-12 10-12 14-33 5-11 15-16 25-60	eriod 40: 16: 83: 42: 45: 93: 41: 30:
55 5 Tear Tota Miam NO. 15 2 11 24 55 4 1	Justin Taylor m lats ii (FL) - 82 Name Norchad Omier Isaiah Wong Jordan Miller Nijel Pack Wooga Poplar Bensley Joseph Arthony Walker	G G	Re Min 33:45 26:31 34:57 29:43 21:52 17:53 11:02	2-4 29-67 FG M-A 6-10 1-8 6-14 5-9 1-5 0-3 1-3	2-3 6-20 3 (6-2 3 P M-A 0-0 1-5 0-2 5-9 1-4 0-1 0-1	2-2 14-17 FT M-A 4-5 6-7 1-1 0-0 2-2 0-0 4-4	1 3 16 0 7 1 5 0 2 1 0	2 2 20 0 0 2 2 0 5 1	3 5 36 36 10 16 3 7 0 7 2	5 19 8 8 7 3 4 2 2 2 2 2 1	1 18 18 18 18 18 18 18 18 18 18 18 18 18	78 TP 16 9 13 15 5 0 6	3 19 To 0 1 7 2 1 5 0	0 9 9 schn 5 1 1 0 2	8 ST 1 0 1 1 0 0 0 0	0 Foul Bio 85 2 0 0 0 0 0 0 0	0 2 s::N ocks na 0 0 0 0 0	-4 ONE 8 8 4 1 3 0	Shoot 1st FG% 39T% FT% 2sd FG% 39T% FT% GM FG% 57T%	ting By P 11-27 10-12 14-33 5-11 15-16 25-60 7-23	eriod 40.1 16.1 83.1 42.4 45.1 93.8 41.1 30.4

Team						0	1	1	Т		0		0				
Totals		2	25-60	7-23	25-28	16	24	40	18	19	82	16	11	5	2	0	4
												Te	chn	ical	Foul	s:N	IONE
	SYR	MIA	١.	Dais	ts from	_	lev	n I e	MIA	1 =	_		_	_	_	_	
Biggest lead	11 (2 nd 14:44)	0./125.10	200			_				P	erioc						
				Turn	overs		11	1	10	ш		15	t 2	nd	TO	T	
Best Scoring Run	9(1st 4:40)	9(1 st 16	:04)	Pain			31)	34	11.	SYR			40	78		
Lead Changes	4			Seco	and Cha	ance	14	\$	15	11	STH	38	1	40	/8	5	
Times Tied	2			Fast	Breaks		8		18	16	MIA	34		48	82		
Time with Lead	22:08	16:58	6	Bene	h		14	4	24	11	MIA	3.		40	02	-	

Miam	i (FL) - 68		Re	cord: 16	-5 (7-4)									rncu	MR: DI	Covin	gion, un	, Jeffrey Ander	son, rome	ny Mon
				FG	3P	FT	R	bou	inds	Fo	uls	TO	AS	TΩ	ет	Blo	cks	4/-	Shooti	ng By P	riod
NO.	Name		Min	M-A	M-A	M-A	on	DR	TOT	PF	FD	11	жэ	10	31	85	BA	+1*	1st FG%	14-29	48.
15	Norchad Omier	т	32:16	5-9	0-0	1-2	0	9	9	3	3	11	1	2	1	2	3	-1	3PT%	3-8	37.
2	Isaiah Wong	G	31:34	5-13	2-5	2-3	0	6	6	3	1	14	2	4	0	1	1	-10	FT%	2-3	66.
11	Jordan Miller	G	32:24	7-9	1-2	3-4	0	3	3	2	3	18	4	2	2	0	0	4	2nd FG%	12-24	50.
24	Nijel Pack	G	33:15	2-6	2-4	0-0	0	4	4	2	0	6	1	1	0	0	1	3	3PT%	5-9	55.
55	Wooga Poplar	G	27:01	2-5	2-3	0-0	0	3	3	4	1	6	2	2	0	1	1	3	FT%	6-8	7
1	Anthony Walker		13:45	2-5	0-1	0-0	0	1	1	1	1	4	0	0	0	0	0	-8	GM FG%	26-53	49.
0	AJ Casey		01:35	0-0	0-0	0-0	0	0	0	0	0	0	0	0	0	0	0	-1	3PT%	8-17	47.
4	Bensley Joseph		15:11	2-3	1-2	2-2	0	2	2	0	1	7	1	1	1	0	0	1	FT%	8-11	72.
5	Harlond Beverly		12:59	1-3	0-0	0.0	0	1	1	0	1	2	3	0	0	0	1	-6	Dead	Ball Reb	unds
Tear	n				•	•	1	0	1			0		0		•					
Tota	ıls			26-53	8-17	8-11	1	29	30	16	11	68	14	12	4	4	7	-3			

33 Fede 0 Nelly 3 Greg 11 Jam: 22 Nike 5 Nate 25 Guille	ne ce Hinson eriko Fed ly Cummi g Elliott narius But e Sibande e Santos	eriko ngs ton	CGG	Min 36:07 34:42 34:56 35:23 38:25	FG 8-18 4-7 4-13 2-6 7-18	3P M-A 5-11 0-0 1-3 2-6 1-2	0-1 0-1 0-0 5-5		7 2 2	nds TOT 8 7 2	4 0 1		TP 21 8	0 1	3 0	ST 1 0	Blo BS 2 4		+/- 4 0	Shooti 1 st FG% 3PT% FT%	10-32 2-8 6-7	31.3% 25.0%
2 Blake 33 Fede 0 Nelly 3 Greg 11 Jams 22 Nike 5 Nate 5 Guille 31 Jorge eam	ce Hinson leriko Fed ly Cummi g Elliott narius Bur e Sibande	eriko ngs ton	CGG	36:07 34:42 34:56 35:23 38:25	8-18 4-7 4-13 2-6	5-11 0-0 1-3 2-6	0-1 0-1 0-0 5-5	1 5 0	7 2 2	8	4	2		0	3	1 0		BA	4	3PT%	2-8	25.0%
33 Fede 0 Nelly 3 Greg 11 Jams 22 Nike 5 Nate 5 Nate 25 Guilk 31 Jorgs	eriko Fed ly Cummi g Elliott narius Bur e Sibande	eriko ngs ton	CGG	34:42 34:56 35:23 38:25	4-7 4-13 2-6	0-0 1-3 2-6	0-1 0-0 5-5	0	2	7	0		8	1		1	4	0	4 0			
0 Nelly 3 Greg 11 Jams 22 Nike 5 Nate 25 Guille 31 Jorge eam	y Cummi g Elliott narius Bur e Sibande	ngs	G	34:56 35:23 38:25	4-13 2-6	1-3 2-6	0-0 5-5	0	2	7	0	2	8	1	0	0	4	1	0		6-7	85.7%
3 Greg 11 Jama 22 Nike 5 Nate 5 Guile 31 Jorge eam	g Elliott narius Bur e Sibande	ton	G	35:23 38:25	2-6	2-6	5-5	0		2	1	0										
11 Jama 22 Nike 5 Nate 25 Guille 31 Jorge eam	narius Bur e Sibande			38:25				0	4					2	1	0	0	0	3	2 nd FG%	16-33	48.5%
22 Nike 5 Nate 25 Guille 31 Jorge eam	Sibande		G		7-18						0	3	11	2	3	1	0	0	4	3PT%	7-14	50.0%
5 Nate 25 Guille 31 Jorge eam							4-4	3	7	10	3	6	19	7	3	3	0	2	2	FT%	4-5	80%
25 Guille 31 Jorge eam	e Santos			13:38	0-2	0-0	0-0	0	2	2	0	1	0	0	0	0	1	1	5	GM FG%	26-65	40.0%
31 Jorge eam				01:35	0-0	0.0	0-0	0	0	0	1	0	0	0	0	0	0	0	1	3PT%	9-22	40.9%
eam		z Graham		02:56	1-1	0-0	1-1	1	2	3	1	1	3	0	1	0	0	0	-2	FT%	10-12	83.3%
	ge Diaz G	raham		02:18	0.0	0-0	0-0	0	0	0	1	0	0	0	0	0	0	0	-2	Dead	Ball Rebo	unds: 0,
otals								2	1	3			0		0							
					26-65	9-22	10-12	12	27	39	11	15	71	12	11	5	7	4	3			
														Te	chn	ical	Foul	s::N	ONE			
		Miami	т	Pitt				_		nil P	_	_										
iggest le						Points									Perio							

							reci	iiiicai	rouis
	Miami	Pitt	Points from	Miami	Day				
Biggest lead	11 (1 st 2:35)	6 (1 st 16:50)	Turnovers	14	9	Period b			
Best Scoring Run		11(2 nd 0:02)			28	_	1st	2nd	TOT
	8(1-7:44)	11(2"002)		32	28	Miami	22	35	68
Lead Changes		4	Second Chance		17	- Militari	3	3	8
Times Tied		0	Fast Breaks	8	5	Pitt	28	40	71
Time with Lead	27:50	10:10	Bench	13	3	Fitt	20	43	71

SPECI	STATS

	1		I		I	I	_	, r L U I				I		I		1		I	
Date	Oppon.	W/L	Big	Lead	Ties	Lead	Lead	.Time	Tied	Off	Turn.	In	Paint	2nd	.Chan.	Fast.	Brk.	Benc	hPts
			UM	OPP		Chng	UM	OPP		UM	OPP	UM	OPP	UM	OPP	UM	OPP	UM	OPP
11/7	Lafayette	W	13	4	4	8	25:57	10:13	3:50	13	9	16	12	11	12	7	0	11	15
11/11	UNCG	W	15	7	3	8	26:30	11:29	2:01	14	19	22	28	10	12	12	6	16	19
11/15	FAMU	W	28	4	3	5	32:27	3:44	3:49	25	3	50	26	18	12	23	3	23	31
11/19	v. Prov	W	15	4	3	1	30:45	5:56	3:19	19	7	38	28	16	4	8	11	9	12
11/20	v. UMD	L	2	20	4	7	1:25	35:18	3:17	18	11	32	40	10	18	11	12	5	8
11/23	SFBK	W	23	8	1	4	30:06	9:08	0:46	26	12	42	22	11	11	27	7	16	10
11/27	@ UCF	W	13	6	6	4	23:46	13:06	3:08	16	12	34	36	17	10	14	7	9	43
11/30	Rutgers	W	7	11	6	6	14:09	18:35	7:16	16	11	36	28	8	15	15	2	6	6
12/4	@ UofL*	W	32	3	0	2	37:18	1:29	1:13	17	20	44	26	13	5	10	6	30	15
12/7	Cornell	W	21	5	4	7	36:05	2:39	1:16	9	29	40	56	17	15	11	8	19	45
12/10	NCSU*	W	8	16	4	3	4:22	32:06	3:32	10	4	40	36	4	4	21	9	9	2
12/17	SFPA	W	19	6	6	14	23:50	12:34	3:36	16	12	46	34	8	12	23	0	11	7
12/20	Virginia*	W	15	2	1	1	38:48	0:34	0:38	3	11	18	28	12	11	9	0	8	31
12/30	@ ND*	W	14	3	3	4	34:53	2:43	2:24	25	7	42	30	9	10	10	0	6	17
1/4	@ GT*	L	6	12	7	9	10:04	26:50	3:06	13	6	32	30	26	15	8	13	8	4
1/11	BC*	W	21	3	2	3	35:27	3:02	1:31	11	17	38	48	3	11	11	2	18	21

5:18

0:18

2:00

5:08

20:33 20:10 4:17

16:56 22:08 0:56

26:19

22:41 13:26 3:53

564:06 294:22 66:32 342

319:06 171:40 34:14 170

8:23

37:51 1:51

27:50 10:10

24:00 10:52

ımi Individual Double-Doubles (as of Feb 04, 2023) All games

Jordan Miller Norchad Omier	17 pts, 10 reb; RUTGERS, 11/30/22 11 pts, 15 reb; LAFAYETTE, 11/07/22
Norchad Omier	19 pts, 12 reb; vs Providence, 11/19/22
Norchad Omier	13 pts, 10 reb; ST. FRANCIS BROOKLYN, 11/23/22
Norchad Omier	10 pts, 13 reb; at UCF, 11/27/22
Norchad Omier	17 pts, 12 reb; CORNELL, 12/07/22
Norchad Omier	11 pts, 11 reb; NC STATE, 12/10/22
Norchad Omier	13 pts, 13 reb; BOSTON COLLEGE, 01/11/23
Norchad Omier	13 pts, 13 reb; at NC State, 01/14/23
Norchad Omier	16 pts, 16 reb; SYRACUSE, 01/16/23
Norchad Omier	12 pts, 11 reb; at Florida St., 01/24/23
Isaiah Wong	22 pts, 10 ast; SAINT FRANCIS (PA), 12/17/22

@ NCSU* L

'Cuse*

@ Duke*

@ FSU*

@ Pitt*

@ Clem*

TOTALS

ACC

VT*

1/14

1/16

1/21

1/24

1/28

1/31

2/4

<u>n/a</u>

<u>n/a</u>

W

W

L

W

W

18-5

9-4

Hi 32 Hi 20 87

Hi 32 Hi 16



2022-23 Miami (FL) Men's Basketball Player Highs Analysis All games

Page 1/4 as of Feb 04, 2023

Miami (FL) - Individual Game Highs

Miami (FL) - Individual Game Highs			
POINTS	36		Isaiah Wong vs Cornell (12/07/2022)
	25		Isaiah Wong at NC State (01/14/2023)
	25		Jordan Miller vs NC State (12/10/2022)
	24		Isaiah Wong vs Virginia (12/20/2022)
	23		Nijel Pack vs St. Francis Brooklyn (11/23/2022)
FIELD GOALS MADE	11		Isaiah Wong vs Cornell (12/07/2022)
	10		Norchad Omier vs Florida A&M (11/15/2022)
FIELD GOAL ATTEMPTS	18		Isaiah Wong vs Saint Francis (PA) (12/17/2022)
	17		Isaiah Wong vs Cornell (12/07/2022)
	17		Isaiah Wong vs Maryland (N) (11/20/2022)
FIELD GOAL PERCENTAGE (min 5 made)	1.000	(5-5)	Jordan Miller at Florida St. (01/24/2023)
	.857	(6-7)	Harlond Beverly vs Boston College (01/11/2023)
	.857	(6-7)	Norchad Omier vs Cornell (12/07/2022)
	.857	(6-7)	Norchad Omier at Louisville (12/04/2022)
3 PT FG MADE	5		Nijel Pack vs Virginia Tech (01/31/2023)
	5		Nijel Pack vs Syracuse (01/16/2023)
	5		Nijel Pack at Notre Dame (12/30/2022)
	5		Isaiah Wong vs Cornell (12/07/2022)
3 PT FG ATTEMPTS	12		Nijel Pack at Georgia Tech (01/04/2023)
	10		Nijel Pack vs Lafayette (11/07/2022)
3 PT FG PERCENTAGE (min 2 made)	1.000	(4-4)	Bensley Joseph vs Cornell (12/07/2022)
,	1.000	(2-2)	Harlond Beverly vs Boston College (01/11/2023)
	1.000	(2-2)	Nijel Pack vs Boston College (01/11/2023)
	1.000	(2-2)	Wooga Poplar vs Boston College (01/11/2023)
	1.000	(2-2)	Bensley Joseph vs Virginia (12/20/2022)
FREE THROWS MADE	9	. ,	Isaiah Wong at NC State (01/14/2023)
	9		Isaiah Wong vs Cornell (12/07/2022)
FREE THROW ATTEMPTS	10		Isaiah Wong at NC State (01/14/2023)
	9		Isaiah Wong vs Virginia (12/20/2022)
	9		Isaiah Wong vs Cornell (12/07/2022)
	9		Norchad Omier vs Lafayette (11/07/2022)
FREE THROW PERCENTAGE (min 3 made)	1.000	(9-9)	Isaiah Wong vs Cornell (12/07/2022)
· · ·	1.000	(8-8)	Harlond Beverly vs Syracuse (01/16/2023)
	1.000	(7-7)	Isaiah Wong at Notre Dame (12/30/2022)
	1.000	(6-6)	Nijel Pack at Clemson (02/04/2023)
	1.000	(6-6)	Isaiah Wong vs Virginia Tech (01/31/2023)
	1.000	(5-5)	Jordan Miller vs Boston College (01/11/2023)
	1.000	(5-5)	Norchad Omier vs Providence (N) (11/19/2022)
	1.000	(4-4)	Wooga Poplar at Clemson (02/04/2023)
	1.000	(4-4)	Isaiah Wong at Florida St. (01/24/2023)
	1.000	(4-4)	Anthony Walker vs Syracuse (01/16/2023)
	1.000	(4-4)	Jordan Miller vs Virginia (12/20/2022)
	1.000	(4-4)	Norchad Omier vs Virginia (12/20/2022)
	1.000	(4-4)	Wooga Poplar vs Saint Francis (PA) (12/17/2022)
	1.000	(3-3)	Anthony Walker vs Virginia Tech (01/31/2023)
	1.000	(3-3)	Bensley Joseph at Louisville (12/04/2022)
	1.000	(3-3)	Jordan Miller vs Maryland (N) (11/20/2022)
	1.000	(3-3)	Isaiah Wong vs Florida A&M (11/15/2022)
REBOUNDS	16		Norchad Omier vs Syracuse (01/16/2023)
	15		Norchad Omier vs Lafayette (11/07/2022)
ASSISTS	10		Isaiah Wong vs Saint Francis (PA) (12/17/2022)
	8		Isaiah Wong vs NC State (12/10/2022)
STEALS	6		Wooga Poplar at Georgia Tech (01/04/2023)
	5		Isaiah Wong vs Virginia Tech (01/31/2023)
			<u> </u>



2022-23 Miami (FL) Men's Basketball **Player Highs Analysis** All games

Page 2/4 as of Feb 04, 2023

Miami (FL) - Individual Game Highs

BLOCKED SHOTS	4	Norchad Omier at NC State (01/14/2023)
	4	Norchad Omier vs Virginia (12/20/2022)
TURNOVERS	5	Norchad Omier vs Syracuse (01/16/2023)
	5	Norchad Omier vs UNC Greensboro (11/11/2022)
FOULS	5	Jordan Miller at Duke (01/21/2023)
	5	Norchad Omier at Georgia Tech (01/04/2023)
	5	Norchad Omier vs Virginia (12/20/2022)
	5	Norchad Omier at UCF (11/27/2022)



2022-23 Miami (FL) Men's Basketball **Team Game-by-Game** All games

Page 1/1 as of Feb 04, 2023

				Total		3-Pointe	ers	Free th	rows		Rebo	unds	i							
Opponent	Date	Score		FG-FGA	PCT	3FG-3FGA	PCT	FT-FTA	PCT	OFF	DEF	TOT	AVG	PF	Α	то	BLK	STL	PTS	AVG
Lafayette	11/07/2022	67-54	W	21-58	.362	10-34	.294	15-25	.600	18	28	46	46.0	17	13	9	1	9	67	67.0
UNC Greensboro	11/11/2022	79-65	W	31-58	.534	13-27	.481	4-4	1.000	8	25	33	39.5	17	19	15	3	3	79	73.0
Florida A&M	11/15/2022	87-61	W	35-66	.530	7-23	.304	10-14	.714	11	20	31	36.7	13	22	10	5	15	87	77.7
vs Providence	11/19/2022	74-64	W	27-63	.429	4-13	.308	16-18	.889	14	24	38	37.0	18	7	10	3	6	74	76.8
vs Maryland	11/20/2022	70-88	L	28-62	.452	5-20	.250	9-12	.750	8	12	20	33.6	21	8	10	1	6	70	75.4
St. Francis Brooklyn	11/23/2022	79-56	W	28-54	.519	5-15	.333	18-26	.692	10	27	37	34.2	8	15	12	6	13	79	76.0
at UCF	11/27/2022	66-64	W	26-54	.481	6-19	.316	8-12	.667	13	15	28	33.3	18	14	15	1	8	66	74.6
Rutgers	11/30/2022	68-61	W	26-53	.491	6-18	.333	10-12	.833	8	21	29	32.8	6	13	13	7	9	68	73.8
at Louisville	12/04/2022	80-53	W	32-64	.500	6-22	.273	10-11	.909	10	29	39	33.4	17	18	16	7	10	80	74.4
Cornell	12/07/2022	107-105	W	36-65	.554	13-26	.500	22-26	.846	13	26	39	34.0	17	21	16	3	6	107	77.7
NC State	12/10/2022	80-73	W	30-66	.455	6-19	.316	14-17	.824	10	28	38	34.4	11	22	6	0	4	80	77.9
Saint Francis (PA)	12/17/2022	91-76	W	35-66	.530	8-26	.308	13-18	.722	13	26	39	34.8	14	19	7	10	7	91	79.0
Virginia	12/20/2022	66-64	W	21-53	.396	7-22	.318	17-22	.773	9	28	37	34.9	17	11	11	7	5	66	78.0
at Notre Dame	12/30/2022	76-65	W	29-57	.509	5-17	.294	13-20	.650	9	23	32	34.7	11	10	9	3	11	76	77.9
at Georgia Tech	01/04/2023	70-76	L	24-68	.353	5-32	.156	17-25	.680	16	20	36	34.8	17	12	7	3	13	70	77.3
Boston College	01/11/2023	88-72	W	32-53	.604	12-18	.667	12-15	.800	8	22	30	34.5	8	20	14	1	6	88	78.0
at NC State	01/14/2023	81-83	Lot	29-51	.569	6-15	.400	17-22	.773	4	31	35	34.5	17	5	17	6	4	81	78.2
Syracuse	01/16/2023	82-78	W	25-60	.417	7-23	.304	25-28	.893	16	24	40	34.8	18	16	11	2	5	82	78.4
at Duke	01/21/2023	66-68	L	22-63	.349	10-21	.476	12-15	.800	13	25	38	35.0	17	10	6	5	7	66	77.7
at Florida St.	01/24/2023	86-63	W	31-55	.564	11-22	.500	13-19	.684	10	30	40	35.3	13	23	17	1	5	86	78.2
at Pittsburgh	01/28/2023	68-71	L	26-53	.491	8-17	.471	8-11	.727	1	29	30	35.0	15	14	12	4	4	68	77.7
Virginia Tech	01/31/2023	92-83	W	35-60	.583	8-19	.421	14-17	.824	7	20	27	34.6	16	18	11	3	10	92	78.3
at Clemson	02/04/2023	78-74	W	26-58	.448	9-24	.375	17-22	.773	9	29	38	34.8	13	12	11	1	5	78	78.3
Total		1801		655-1360	.482	177-492	.360	314-411	.764	238	562	800	34.8	339	342	265	83	171	1801	78.3
Opponents		1617		602-1382	.436	161-493	.327	252-340	.741	247	508	755	32.8	342	323	289	71	136	1617	70.3

Miami (FL) Averages

Games Played	Points/ game	FG Pct	3FG Pct	FT Pct	Rebounds/ game	Assists/ game	Turnovers/ game	Assist/Turnover ratio	Steals/ game	Blocks/ game
23	78.3	48.2	36.0	76.4	34.8	14.9	11.5	1.3	7.4	3.6



2022-23 Miami (FL) Men's Basketball Team High/Low Analysis All games

Page 1/4 as of Feb 04, 2023

Miami (FL) - Game Highs

Miami (FL) - Game Highs			
POINTS	107		Cornell (12/07/2022)
	92		Virginia Tech (01/31/2023)
	91		Saint Francis (PA) (12/17/2022)
	88		Boston College (01/11/2023)
	87		Florida A&M (11/15/2022)
FIELD GOALS MADE	36		Cornell (12/07/2022)
	35		Virginia Tech (01/31/2023)
	35		Saint Francis (PA) (12/17/2022)
	35		Florida A&M (11/15/2022)
FIELD GOAL ATTEMPTS	68		at Georgia Tech (01/04/2023)
	66		Saint Francis (PA) (12/17/2022)
	66		NC State (12/10/2022)
	66		Florida A&M (11/15/2022)
FIELD GOAL PERCENTAGE	.604	(32-53)	Boston College (01/11/2023)
	.583	(35-60)	Virginia Tech (01/31/2023)
3 PT FG MADE	13		Cornell (12/07/2022)
	13		UNC Greensboro (11/11/2022)
3 PT FG ATTEMPTS	34		Lafayette (11/07/2022)
	32		at Georgia Tech (01/04/2023)
3 PT FG PERCENTAGE	.667	(12-18)	Boston College (01/11/2023)
	.500	(13-26)	Cornell (12/07/2022)
	.500	(11-22)	at Florida St. (01/24/2023)
FREE THROWS MADE	25		Syracuse (01/16/2023)
	22		Cornell (12/07/2022)
FREE THROW ATTEMPTS	28		Syracuse (01/16/2023)
	26		Cornell (12/07/2022)
	26		St. Francis Brooklyn (11/23/2022)
FREE THROW PERCENTAGE	1.000	(4-4)	UNC Greensboro (11/11/2022)
	.909	(10-11)	at Louisville (12/04/2022)
REBOUNDS	46		Lafayette (11/07/2022)
	40		at Florida St. (01/24/2023)
	40		Syracuse (01/16/2023)
ASSISTS	23		at Florida St. (01/24/2023)
	22		NC State (12/10/2022)
	22		Florida A&M (11/15/2022)
STEALS	15		Florida A&M (11/15/2022)
	13		at Georgia Tech (01/04/2023)
	13		St. Francis Brooklyn (11/23/2022)
BLOCKED SHOTS	10		Saint Francis (PA) (12/17/2022)
	7		Virginia (12/20/2022)
	7		at Louisville (12/04/2022)
	7		Rutgers (11/30/2022)
TURNOVERS	17		at Florida St. (01/24/2023)
	17		at NC State (01/14/2023)
FOULS	21		vs Maryland (N) (11/20/2022)
	18		Syracuse (01/16/2023)
	18		at UCF (11/27/2022)
	18		vs Providence (N) (11/19/2022)



2022-23 Miami (FL) Men's Basketball Season Schedule/Results & Leaders All games

Page 1/1 as of Feb 04, 2023

Game Records

Record	Overall	Home	Away	Neutral
ALL GAMES	18-5	12-0	5-4	1-1
CONFERENCE	9-4	5-0	4-4	0-0
NON-CONFERENCE	9-1	7-0	1-0	1-1

Team Results

Date	Opponent		Score	Att.	High Points	High Rebounds
11/07/2022	Lafayette	W	67-54	4789	(16) WONG, Isaiah	(15) OMIER, Norchad
					(16) PACK, Nijel	
11/11/2022	UNC Greensboro	W	79-65	4831	(19) MILLER, Jordan	(11) OMIER, Norchad
11/15/2022	Florida A&M	W	87-61	4339	(21) OMIER, Norchad	(9) MILLER, Jordan
11/19/2022	vs Providence	W	74-64	8756	(19) OMIER, Norchad	(12) OMIER, Norchad
11/20/2022	vs Maryland	L	70-88	5022	(22) WONG, Isaiah	(6) OMIER, Norchad
11/23/2022	St. Francis Brooklyn	W	79-56	3612	(23) PACK, Nijel	(10) OMIER, Norchad
11/27/2022	at UCF	W	66-64	5354	(16) PACK, Nijel	(13) OMIER, Norchad
11/30/2022	Rutgers	W	68-61	5668	(17) MILLER, Jordan	(10) MILLER, Jordan
					(17) OMIER, Norchad	
12/04/2022	at Louisville	W	80-53	11811	(14) MILLER, Jordan	(5) WONG, Isaiah
						(5) WALKER, Anthony
						(5) POPLAR, Wooga
12/07/2022	Cornell	W	107-105	4235	(36) WONG, Isaiah	(12) OMIER, Norchad
12/10/2022	NC State	W	80-73	4880	(25) MILLER, Jordan	(11) OMIER, Norchad
12/17/2022	Saint Francis (PA)	W	91-76	4029	(22) WONG, Isaiah	(9) OMIER, Norchad
12/20/2022	Virginia	W	66-64	7257	(24) WONG, Isaiah	(8) OMIER, Norchad
12/30/2022	at Notre Dame	W	76-65	6105	(21) PACK, Nijel	(8) MILLER, Jordan
01/04/2023	at Georgia Tech	L	70-76	4203	(17) MILLER, Jordan	(8) OMIER, Norchad
					(17) OMIER, Norchad	
01/11/2023	Boston College	W	88-72	4353	(22) WONG, Isaiah	(13) OMIER, Norchad
01/14/2023	at NC State	Lot	81-83	16819	(25) WONG, Isaiah	(13) OMIER, Norchad
01/16/2023	Syracuse	W	82-78	6765	(16) BEVERLY, Harlond	(16) OMIER, Norchad
					(16) OMIER, Norchad	
01/21/2023	at Duke	L	66-68	9314	(19) MILLER, Jordan	(14) OMIER, Norchad
01/24/2023	at Florida St.	W	86-63	9182	, ,	(11) OMIER, Norchad
					(18) PACK, Nijel	
01/28/2023	at Pittsburgh	L	68-71	12508	(18) MILLER, Jordan	(9) OMIER, Norchad
01/31/2023	Virginia Tech	W	92-83	5834	,	(8) OMIER, Norchad
02/04/2023	at Clemson	W	78-74	9000	(20) PACK, Nijel	(7) MILLER, Jordan
						(7) OMIER, Norchad

Attendance Summary

Accellation	. Janiniai y		
	Games	Attend	Avg/Game
Home	12	60592	5049
Away	9	84296	9366
Neutral	2	13778	6889
Total	23	158666	6899



2022-23 Miami (FL) Men's Basketball **Combined Team Statistics In Conference games**

Page 1/1 as of Feb 04, 2023

Game Records

Guille Mecolus				
Record	Overall	Home	Away	Neutral
ALL GAMES	9-4	5-0	4-4	0-0
CONFERENCE	9-4	5-0	4-4	0-0
NON-CONFERENCE	0-0	0-0	0-0	0-0

1	Score by Periods				
	Team	1st	2nd	ОТ	тот
	Miami (FL)	494	511	8	1013
	Opponents	446	467	10	923

Team Box Score

ıea	m box score																					
N.	Player				Tota	al	3-Poir	nt	F-Thre	ow		Rebo	ounds	3								
NO.	riayei	GP-GS	MIN	AVG	FG-FGA	FG%	3FG-3FGA	3FG%	FT-FTA	FT%	OFF	DEF	TOT	AVG	PF	DQ	Α	TO	BLK	STL	PTS	AVG
2	WONG, Isaiah	13-13	418:28	32.2	61-138	.442	23-62	.371	60-71	.845	9	51	60	4.6	28	0	36	26	2	16	205	15.8
11	MILLER, Jordan	13-13	445:23	34.3	75-139	.540	14-32	.438	35-44	.795	24	42	66	5.1	21	1	40	15	3	14	199	15.3
15	OMIER, Norchad	13-13	381:24	29.3	70-121	.579	0-5	.000	33-51	.647	40	89	129	9.9	42	2	13	24	20	11	173	13.3
24	PACK, Nijel	13-13	399:09	30.7	58-134	.433	37-83	.446	15-16	.938	8	27	35	2.7	17	0	31	24	2	10	168	12.9
55	POPLAR, Wooga	13-13	284:54	21.9	31-70	.443	11-30	.367	11-13	.846	3	45	48	3.7	28	0	19	15	3	18	84	6.5
5	BEVERLY, Harlond	13-0	181:00	13.9	24-42	.571	4-12	.333	13-14	.929	1	16	17	1.3	8	0	22	15	0	9	65	5.0
4	JOSEPH, Bensley	13-0	267:22	20.6	17-57	.298	8-32	.250	9-13	.692	5	21	26	2.0	19	0	24	15	6	6	51	3.9
1	WALKER, Anthony	13-0	132:21	10.2	16-34	.471	2-9	.222	7-12	.583	7	16	23	1.8	13	0	3	2	2	5	41	3.2
3	WATSON, Christian	4-0	18:59	4.7	3-11	.273	1-4	.250	0-1	.000	2	1	3	0.8	0	0	1	1	0	0	7	1.8
12	AIRE, Favour	5-0	17:60	3.6	2-5	.400	0-0	.000	2-3	.667	3	2	5	1.0	7	0	0	1	1	0	6	1.2
0	CASEY, AJ	11-0	69:30	6.3	4-9	.444	0-2	.000	4-6	.667	4	13	17	1.5	7	0	2	3	3	0	12	1.1
13	ROBINSON, Jakai	2-0	06:32	3.3	1-1	1.000	0-0	.000	0-0	.000	0	0	0	0.0	0	0	0	1	1	0	2	1.0
10	GKOGKOS, Filippos	1-0	01:58	2.0	0-0	.000	0-0	.000	0-0	.000	0	0	0	0.0	0	0	0	0	0	0	0	0.0
Tea	im										16	15	31					6				
Tot	tal	13	2625		362-761	.476	100-271	.369	189-244	.775	122	338	460	35.4	190	3	191	148	43	89	1013	77.9
Op	ponents	13	2625		346-803	.431	88-271	.325	143-188	.761	134	297	431	33.2	198	2	186	145	50	74	923	71.0

Team Statistics

	UM	OPP
Scoring	1013	923
Points per game	77.9	71.0
Scoring margin	+6.9	-
Field goals-att	362-761	346-803
Field goal pct	.476	.431
3 point fg-att	100-271	88-271
3-point FG pct	.369	.325
3-pt FG made per game	7.7	6.8
Free throws-att	189-244	143-188
Free throw pct	.775	.761
F-Throws made per game	14.5	11.0
Rebounds	460	431
Rebounds per game	35.4	33.2
Rebounding margin	+2.2	-
Assists	191	186
Assists per game	14.7	14.3
Turnovers	148	145
Turnovers per game	11.4	11.2
Turnover margin	-0.2	-
Assist/turnover ratio	1.3	1.3
Steals	89	74
Steals per game	6.8	5.7
Blocks	43	50
Blocks per game	3.3	3.8
Winning streak	2	
Home win streak	5	-
Attendance	29089	78942
Home games-Avg/Game	5-5818	8-9868
Neutral site-Avg/Game	-	0-0

Team Results

cam negates				
Date	Opponent		Score	Att.
12/04/2022	at Louisville	W	80-53	11811
12/10/2022	NC State	W	80-73	4880
12/20/2022	Virginia	W	66-64	7257
12/30/2022	at Notre Dame	W	76-65	6105
01/04/2023	at Georgia Tech	L	70-76	4203
01/11/2023	Boston College	W	88-72	4353
01/14/2023	at NC State	Lot	81-83	16819
01/16/2023	Syracuse	W	82-78	6765
01/21/2023	at Duke	L	66-68	9314
01/24/2023	at Florida St.	W	86-63	9182
01/28/2023	at Pittsburgh	L	68-71	12508
01/31/2023	Virginia Tech	W	92-83	5834
02/04/2023	at Clemson	W	78-74	9000



2022-23 Miami (FL) Men's Basketball **Combined Team Statistics** All games

Page 1/1 as of Feb 04, 2023

9

Game Records Record Overall Neutral Home Away ALL GAMES 18-5 12-0 5-4 4-4 1-1 5-0 CONFERENCE 9-4 0-0 NON-CONFERENCE 9-1 7-0 1-0 1-1

Score by Periods										
Team	1st	2nd	ОТ	тот						
Miami (FL)	874	919	8	1801						
Opponents	785	822	10	1617						

Team Box Score																						
Na	Player				Tota	ıl	3-Poi	nt	F-Thre	ow		Rebo	unds	;								
NO.	riayei	GP-GS	MIN	AVG	FG-FGA	FG%	3FG-3FGA	3FG%	FT-FTA	FT%	OFF	DEF	TOT	AVG	PF	DQ	Α	то	BLK	STL	PTS	AVG
2	WONG, Isaiah	23-23	763:47	33.2	119-268	.444	41-112	.366	94-114	.825	18	86	104	4.5	48	0	80	46	12	36	373	16.2
11	MILLER, Jordan	23-23	784:04	34.1	132-245	.539	25-66	.379	52-65	.800	46	84	130	5.7	38	1	57	29	7	29	341	14.8
15	OMIER, Norchad	23-23	674:10	29.3	125-206	.607	1-10	.100	64-95	.674	87	146	233	10.1	73	3	28	47	32	22	315	13.7
24	PACK, Nijel	22-22	674:25	30.7	100-236	.424	54-133	.406	22-25	.880	14	42	56	2.5	34	0	54	38	3	17	276	12.5
55	POPLAR, Wooga	23-23	511:00	22.2	64-135	.474	20-56	.357	25-29	.862	8	61	69	3.0	49	0	31	30	6	31	173	7.5
4	JOSEPH, Bensley	23-1	498:22	21.7	41-100	.410	22-60	.367	19-27	.704	8	43	51	2.2	40	0	53	30	10	15	123	5.3
5	BEVERLY, Harlond	23-0	274:46	11.9	30-62	.484	8-24	.333	14-16	.875	1	22	23	1.0	11	0	30	20	1	12	82	3.6
1	WALKER, Anthony	23-0	222:02	9.7	27-66	.409	2-18	.111	11-16	.688	11	21	32	1.4	19	0	3	8	3	7	67	2.9
3	WATSON, Christian	9-0	32:09	3.6	6-17	.353	3-7	.429	2-5	.400	2	3	5	0.6	2	0	1	1	0	0	17	1.9
0	CASEY, AJ	20-0	136:53	6.8	7-18	.389	1-6	.167	8-12	.667	9	19	28	1.4	13	0	4	3	6	0	23	1.2
12	AIRE, Favour	11-0	33:53	3.1	3-6	.500	0-0	.000	3-7	.429	4	4	8	0.7	12	0	0	3	2	2	9	0.8
13	ROBINSON, Jakai	6-0	15:21	2.6	1-1	1.000	0-0	.000	0-0	.000	0	0	0	0.0	0	0	1	1	1	0	2	0.3
10	GKOGKOS, Filippos	1-0	01:58	2.0	0-0	.000	0-0	.000	0-0	.000	0	0	0	0.0	0	0	0	0	0	0	0	0.0
23	JOVANOVICH, Danilo	1-0	02:08	2.1	0-0	.000	0-0	.000	0-0	.000	0	0	0	0.0	0	0	0	0	0	0	0	0.0

Team Statistics

Team

Total

Opponents

	UM	OPP
Scoring	1801	1617
Points per game	78.3	70.3
Scoring margin	+8.0	-
Field goals-att	655-1360	602-1382
Field goal pct	.482	.436
3 point fg-att	177-492	161-493
3-point FG pct	.360	.327
3-pt FG made per game	7.7	7.0
Free throws-att	314-411	252-340
Free throw pct	.764	.741
F-Throws made per game	13.7	11.0
Rebounds	800	755
Rebounds per game	34.8	32.8
Rebounding margin	+2.0	-
Assists	342	323
Assists per game	14.9	14.0
Turnovers	265	289
Turnovers per game	11.5	12.6
Turnover margin	+1.0	-
Assist/turnover ratio	1.3	1.1
Steals	171	136
Steals per game	7.4	5.9
Blocks	83	71
Blocks per game	3.6	3.1
Winning streak	2	
Home win streak	12	-
Attendance	60592	84296
Home games-Avg/Game	12-5049	9-9366
Neutral site-Avg/Game	-	2-6889

4625

4625

23

23

655-1360

602-1382

.436 161-493

Team Results

30 31 61

.482 | 177-492 | .360 | 314-411 | .764 | 238 | 562 | 800 | 34.8 | 339 | 4 | 342 | 265 | 83 | 171 | 1801 | 78.3

.327 252-340 .741 247 508 755 32.8 342 3 323 289 71 136 1617 70.3

•	Date	Opponent	Score	Att.	
1	11/07/2022	Lafayette	W	67-54	4789
	11/11/2022	UNC Greensboro	w	79-65	4831
	11/15/2022	Florida A&M	w	87-61	4339
1	11/19/2022	vs Providence	w	74-64	8756
1	11/20/2022	vs Maryland	L	70-88	5022
1	11/23/2022	St. Francis Brooklyn	W	79-56	3612
L	11/27/2022	at UCF	w	66-64	5354
ı	11/30/2022	Rutgers	w	68-61	5668
1	12/04/2022	at Louisville	w	80-53	11811
L	12/07/2022	Cornell	w	107-105	4235
	12/10/2022	NC State	w	80-73	4880
1	12/17/2022	Saint Francis (PA)	W	91-76	4029
L	12/20/2022	Virginia	W	66-64	7257
	12/30/2022	at Notre Dame	W	76-65	6105
1	01/04/2023	at Georgia Tech	L	70-76	4203
L	01/11/2023	Boston College	W	88-72	4353
1	01/14/2023	at NC State	Lot	81-83	16819
L	01/16/2023	Syracuse	W	82-78	6765
	01/21/2023	at Duke	L	66-68	9314
	01/24/2023	at Florida St.	W	86-63	9182
1	01/28/2023	at Pittsburgh	L	68-71	12508
	01/31/2023	Virginia Tech	W	92-83	5834
ł	02/04/2023	at Clemson	w	78-74	9000