# VIRGINIA CAVALIERS

## 2022-23 Schedule/Results

R

Nov. 3	PITT JOHNSTOWN (exhibition	n)W, 92-45
Nov. 7	GEORGE WASHINGTON ACCNX	,
Nov. 10		W, <b>101-46</b>
Nov. 13	WAKE FOREST* ACCN	W, 72-52
Nov. 16	at Loyola (Chicago)	W, 68-62
Nov. 20	at American ESPN+	W, 74-60
Nov. 23		W, 62-41
CAVALIER	CLASSIC TOURNAMENT	
Nov. 26	MINNESOTA ACCNX	W, 73-70
Nov. 27	EAST CAROLINA ACCN	W, 72-50
Nov. 30	at Penn State B1G+	W, 89-68
Dec. 4		W, 78-36
Dec. 7	at William & Mary FLOSPORTS	W, 83-54
Dec. 18	MORGAN STATE ACCNX	W, 84-28
Dec. 21	at Duke*ACCNX	L, 70-56
Dec. 29	GEORGIA TECH*ACCNX	W, 69-63
Jan. 5	at #9 Virginia Tech*RSN	L, 74-66
Jan. 8	at #10 NC State*RSN	L, 87-62
Jan. 12	#22 NORTH CAROLINA* ACC	,
Jan. 15	BOSTON COLLEGE* ACCN	W, 66-50
Jan. 19	FLORIDA STATE* ACCNX	L, 77-68
Jan. 22	at #7 Notre Dame*ACCN	L, 76-54
Jan. 26	at Syracuse* ACCNX	L, 90-72
Jan. 29	#12 VIRGINIA TECH*ACCN	L, 72-60
Feb. 2	at #11 North Carolina*RSN	L, 73-62
Feb. 5	at Pittsburgh*ACCN	L, 60-51
Feb. 9		L, 63-53
Feb. 12	#22 NC STATE*RSN	W, 71-59
Feb. 19	#9 DUKE* ACCNX	L, 56-52
Feb. 23	at Clemson* <sup>ACCNX</sup> at Miami* <sup>ACCN</sup>	L, 79-69
Feb. 26		12 pm

March 1-5 ACC Tournament, Greensboro Coliseum \* ACC game

## Virginia Cavaliers (15-13, 4-13 ACC) at Miami Hurricanes (17-11, 10-7 ACC) Sunday, Feb. 26, 12 p.m. - Watsco Center

• The Cavaliers have lost nine of their last 10 games, with their lone victory being a 71-59 victory against No. 22 NC State on Feb. 12. Virginia lost by four points against No. 9 Duke last Sunday (Feb. 19), coming up just shy of back-to-back wins against ranked opponents but then suffered a 79-69 loss at Clemson on Thursday (Feb. 23)

• Camryn Taylor led the team in scoring and rebounding at Clemson, scoring 15 points. It was her 10th time finishing with double-digit points in the last 11 games

 $\cdot$   $\,$  Taylor had nine rebounds against the Tigers, seven of which were Oboards

 $\cdot\,$  UVA had 18 offensive rebounds against Clemson and have moved back into the ACC lead in that statistical category, averaging 14.5 per game, which ranks 25th in the nation

• Taylor is seventh in the ACC in field goal shooting percentage, making 46.4 percent of her attempts

• Taylor Valladay had five steals against Clemson, matching Mir McLean for most by a Cavalier in a game this season

 Valladay had four assists on Thursday, putting her over 100 assists in a season for the first time in her career with 103 this year

• Valladay ranks sixth in the ACC in assists per game with 3.8 and is eight with a 1.43 assist-to-turnover ratio

• Valladay has scored in double figures in each of her last four games, averaging 15.8 points per game in that span

• Freshman Cady Pauley scored a career-high 12 points, making four threepointers against Clemson. It was her second double-digit scoring game of the year. It was her first time scoring since hitting three threes at Notre Dame on Jan. 22. Pauley played 18 minutes against Clemson after playing a combined 20 minutes in the previous six contests

 McKenna Dale has scored in double figures in each of the last two games with 10 against Duke and 12 at Clemson

• Dale is averaging 5.3 points per game overall this season, but is averaging 8.5 points per game in the last eight contests

Virginia had four players finish the Clemson game in doubles figures in points (Taylor, Dale, Pauley and Valladay) and had four players with four or more assists (Valladay, Kaydan Lawson, Alexia Smith and Yonta Vaughn)
 Notes continue on the next page

## Last Game Starting Lineup

G	2	Taylor Valladay this season; 11 points with !	Sr.	9.9 ppg 4 assists at Cle	3.2 rpg mson	103 ast/39 stl/ 4 blk
G ∙Scor	<b>14</b> red 14 p	Kaydan Lawson oints with 9 rebounds agains	Jr. t NC State	5.9 ppg	4.7 rpg	37 ast/ 29 stl/12 blk
G • Sco	<b>23</b> ored 10 p	Alexia Smith points against NC State on 5-	Jr. of-10 shootin	5.1 ppg	4.1 rpg	49 ast/ 33 stl/4 blk
F ∙Snaj	20 pped stre	Camryn Taylor eak of 9 straight double-digit	Sr. performances	13.5 ppg s with 8 points a	6.1 rpg against Duke; 1	20 ast/ 29 stl/23 blk L5 pts, 9 rebs at Clemson
G∕f ∙bacł	44 <-to-back	McKenna Dale double-digit scoring games a	<b>Gr.</b> against Duke a	5.3 ppg and Clemson	4.0 rpg	26 ast/28 stl/17 blk



## AMAKA AGUGUA- HAMILTON "COACH MOX" CAREER: 89-28

• Amaka Agugua-Hamilton (Uh-mah-kuh Uh-goo-gwa) comes to Virginia after serving as the head coach at Missouri State the past three seasons. She is a native of Herndon, Va.

• During Agugua-Hamilton's three years heading up the Lady Bears program, Missouri State went 74-15 including a 46-6 record in Missouri Valley Conference play. Her teams won two MVC regular-season titles (2020, 2021) and have played in the past two NCAA Tournaments (2021, 2022), including a Sweet 16 trip in 2020-21. In her inaugural season, Missouri State appeared headed to the NCAA Tournament with a 26-4 record when the postseason was canceled due to the pandemic.

• Agugua-Hamilton has twice won MVC Coach of the Year honors, was named the Women's Basketball Coaches Association Spalding Maggie Dixon Rookie Coach of the Year in 2020, and was one of 10 finalists for WBCA National Coach of the Year in 2021. This season, Agugua-Hamilton became just the fourth head coach in Division I history to reach 60 victories in less than 70 games to begin their career at the Division I level.

• She made her USA Basketball coaching debut in the summer of 2022, serving as a court coach for the Women's U18 National Team trials.

• The 2021-22 Missouri State team went 25-8 and was a No. 11 seed in the NCAA Championships. The Lady Bears defeated Florida State 61-50 in the tournament's inaugural First Four before bowing out against No. 6 Ohio State in the first round of the tournament.

• The victory against the Seminoles was one of nine she had against Power Five opponents during her three seasons at MSU. That list includes wins versus USC, Virginia Tech, Missouri (three), Maryland, Minnesota and Oklahoma.

• Agugua-Hamilton has two previous coaching stops in the Commonwealth. She was an assistant coach at VCU for the 2007-08 and 2008-09 seasons when the Rams went 52-15. She was on the staff at Old Dominion in 2011-12 and 2012-13.

• She was an assistant coach at Michigan State for six years prior to her head coaching stint at Missouri State, helping the Spartans to four seasons with at least 21 wins, four NCAA Tournaments, one WNIT bid, and the 2014 Big Ten regular-season title.

• In 2020-21, Missouri State finished with a 23-3 record, advancing to the Sweet 16 of the NCAA Tournament. MSU extended its ranking streak in the Coaches Poll to 35 consecutive appearances and finished 14th, its highest ranking since 2001. Missouri State matched the program's best-ever NCAA Tournament seed with a No. 5, defeating UC Davis and Wright State in the postseason before falling to No. 1 overall seed Stanford in the Sweet 16 to end a 19-game win streak.

• Agugua-Hamilton played at Hofstra and is the Pride's career field goal percentage leader at .551 and graduated with the top three single-season field goal percentage marks in school history. A four-year team captain, she was a second-team All-Colonial Athletic Association pick in 2004, and helped Hofstra to a WNIT berth in 2006, the school's first-ever postseason appearance. • The Cavaliers are third in the ACC in rebounding margin at +6.3 and are third in rebounds per game at 42.1 (ranking 25th in the nation)

• Virginia will be limited to seven players for the Miami game as London Clarkson serves a suspension for being ejected for fighting in the Clemson game

• The Cavaliers have lost their last 17 ACC road contests. The team's last ACC road victory was an 86-76 victory at Virginia Tech on Feb. 23, 2020

#### **SCOUTING MIAMI**

This is Miami's Senior Day game

• The Hurricanes have lost three of their last four games including back-to-back games at Syracuse and Louisville

• The Hurricanes have two players averaging double figures in Haley Cavinder (12.9) and Destiny Harden (12.0)

• Miami leads the all-time series 11-10

• The Hurricanes have won eight of the last nine meetings including each of the last five

• Virginia's last win in Coral Gables was on Jan. 6, 2013

## **BALANCED SCORING/TEAM DEFENSE**

• All eleven players on the team have scored in double figures in at least one game this season

• With her 18-point performance against Boston College, London Clarkson is the eighth different Cavalier to lead the team in scoring in a game

• Yonta Vaughn and Alexia Smith each had seven rebounds against Louisville, tying for the team lead. Vaughn is the tenth different player to pace the team in rebounding. Only Cady Pauley has not paced the squad in at least one game this season

## STARTING LINEUPS

• Virginia played its 12th different starting lineup of the season at Pittsburgh (2/5)

Camryn Taylor is the only player to start every game this year

• The most-common lineup this season has been Camryn Taylor, Sam Brunelle, Taylor Valladay, Mir McLean and Kaydan Lawson (eight times)

• Ten players have started at least one game this season. Freshman Cady Pauley is the only player to not start a game yet this season

## **MILESTONES REACHED THIS SEASON**

• Sam Brunelle reached the 1,000 career point milestone in the win against Boston College (1/15). She scored 797 of those points at Notre Dame

- Camryn Taylor scored the 1,000th point of her career at Notre Dame (1/22). She scored 598 of those points at Marquette

• Taylor grabbed her 500th rebound at North Carolina

(2/2). 297 of those came at Marquette

## MIR MCLEAN/SAM BRUNELLE OUT FOR THE SEASON

• Junior guard/forward Mir McLean suffered a season-ending knee injury in the NC State game. McLean had grabbed 11 rebounds in the contest before leaving the game in the third quarter. She finishes her season ranked third in the ACC and 34th in the nation with 9.6 rebounds per game and leads the ACC and is 22nd in the nation in offensive rebounds per game at 3.9. She ranks second on the team in scoring, averaging 12.2 points per game. She had a teambest five double-doubles this season

• Sam Brunelle has announced that her season is over due to a foot injury. Her last game was January 29 vs Virginia Tech

#### **COMEBACK VICTORIES**

• UVA trailed Minnesota by 10 points in the first quarter before mounting a 22-1 run across the end of the first and beginning of the second quarter. It was the fifth time this season that UVA has erased a deficit of six or more points to come back to win the game

• The Cavaliers opened the season with an 85-59 victory against George Washington. Virginia trailed by six with 9:18 left in the third quarter but outscored the Colonials 31-9 in the fourth

• Wake Forest had a six-point lead in the first quarter and lead 14-12 at the end of the frame. UVA outscored the Demon Deacons 45-22 in the second and third quarters to pull away

• UVA trailed Georgia Tech 31-28 at halftime and were down seven with 7:56 remaining in the third, but outscored the Yellow Jackets 27-16 in the third quarter (shooting 79.6 percent in the frame) to build up a 10-point lead with a minute left in the third quarter, holding on for a 69-63 victory

- Virginia trailed by as many as 11 points in the first half before outscoring Boston College 41-22 (+19) in the second half

## THIS SEASON'S FIRST TIME SINCES

• The Cavaliers were ranked No. 25 in the Week 7 USA Today Coaches Poll (Dec. 20). It was the first time that UVA has been ranked in that poll since March 8, 2010 when they were No. 22 and the first time being ranked in either poll since being ranked No. 22 in the AP Poll on Nov. 21, 2011

• The Cavaliers went 11-0 in non-conference play, just the third time being undefeated in non-conference, the other two times were the 1985-86 season and 1991-92

- Virginia was one of the last 10 undefeated teams remaining in NCAA I women's basketball and the final undefeated ACC team

The Cavaliers opened the season 12-0 for the first time since the 1991-92 season when the team started 13-0
Virginia's last 12-game win streak came in 1994-95

when the team won 13 in a row (Jan. 17-Mar. 3)

• Virginia picked up its first win against a ranked team since Feb. 16, 2017 downing No. 22 NC State 71-59 on Feb. 12

- The Cavaliers won a game in the ACC/Big Ten Challenge for the first time since 2012

#### **CURRENT PLAYER HIGH SCHOOL ACCOLADES**

• The Cavaliers have two McDonald's All-Americans on the team in Mir McLean (2020) and Sam Brunelle (2019). UVA has only had two other McDonald's All-Americans in the program's history, Monica Wright (2006) and China Crosby (2009)

• The Cavaliers have three Gatorade State Players of the Year in Brunelle (VA), McLean (MD) and McKenna Dale (Conn.)

#### ESPN-W COACH OF THE WEEK

• M.A. Voepel of ESPN.com named Amaka Agugua-Hamilton the Coach of the Week on Nov. 28 after leading the team to an 8-0 start to the season

#### **SIGNING DAY**

• Amaka Agugua-Hamilton announced the signing of two top-50 recruits on National Signing Day

• Kymora Johnson is a point guard and a five-star recruit who plays at St. Anne's-Belfield, a private high school located a mile from John Paul Jones Arena. The 2022 Gatorade Virginia Player of the Year is the No. 24 recruit in the class. She is on the watch list for the 2023 Jersey Mike's Naismith Girls High School Player of the Year

• Olivia McGhee is from Louisa County, approximately 40 miles from Grounds, but is playing her senior season at IMG Academy. The guard is the No. 45 recruit in the class

· Both players are McDonald's All-America nominees

• With these signings and the transfer of Sam Brunelle from Notre Dame, the Cavaliers will have three players on next year's roster who grew up within 50 miles of the University

• The recruiting class is ranked No. 13 by ESPN.com

## ACC STANDINGS

1.	Duke	14-3	24-4
	Notre Dame	14-3	23-4
3.	Virginia Tech	13-4	23-4
4.	Florida State	12-5	23-7
	Louisville	12-5	21-9
6.	Miami	10-7	17-11
	North Carolina	10-7	19-9
8.	Syracuse	9-9	18-11
9.	NC State	8-9	18-10
10.	Clemson	6-11	15-14
11.	Wake Forest	5-12	14-14
12.	VIRGINIA	4-13	15-13
	Georgia Tech	4-13	13-15
	Boston College	4-13	14-16
15.	Pitt	3-14	10-18

# **2022-23 ROSTER AND PRONUNCIATIONS**



NUM	IERICAL			
NO	NAME	YEAR	POSITION	HT
1	Carole Miller	SR	Guard	6-0
2	Taylor Valladay	SR	Guard	5-7
5	Yonta Vaughn	FR	Guard	5-8
10	Mir McLean	JR	Guard	5-11
14	Kaydan Lawson	JR	Guard	6-0
20	Camryn Taylor	SR	Forward	6-2
23	Alexia Smith	JR	Guard	5-8
32	Cady Pauley	FR	Guard	5-11
33	Sam Brunelle	GR	Forward	6-2
34	London Clarkson	SR	Forward	6-2
44	McKenna Dale	GR	Guard	6-0

#### ALPHABETICAL

NO	NAME	YEAR	POSITION	НТ
33	Sam Brunelle	GR	Forward	6-2
34	London Clarkson	JR	Forward	6-2
44	McKenna Dale	GR	Guard	6-0
14	Kaydan Lawson	SO	Guard	6-0
1	Carole Miller	JR	Guard	6-0
32	Cady Pauley	FR	Guard	5-11
23	Alexia Smith	JR	Guard	5-8
2	Taylor Valladay	JR	Guard	5-7
20	Camryn Taylor	JR	Forward	6-2
5	Yonta Vaughn	FR	Guard	5-8

**Head Coach:** Amaka Agugua-Hamilton (Hofstra '05), 1st year **Assistant Coach:** Alysiah Bond (Ohio State '95), 1st year **Assistant Coach:** Tori Jankoska (Michigan State '16), 1st year **Assistant Coach:** CJ Jones (Francis Marion '10), 1st year

## PRONUNCIATIONS

Amaka Agugua-Hamilton Alysiah Bond Uh-mah-kuh Uh-goo-gwa uh-LIE-shuh

## HOMETOWN / PREVIOUS SCHOOL

## **HOMETOWN / PREVIOUS SCHOOL**

Ruckersville, Va./William Monroe/Notre Dame Pflugerville, Texas//Florida State Storrs, Conn./Brown Cleveland, Ohio/Orange High School Alexandria, Va./Edison High Milan, Mo./Milan High Columbus, Ohio, Minnesota Chicago, III/Marquette Peoria, III./Marquette District Heights, Md./Bishop McNamara High



#### VIDEO: SAM BRUNELLE, JOURNEY HOME

#### **AT VIRGINIA - 2022-23**

• Last game played was Jan. 29 vs Virginia Tech. Will miss the remainder of the season with a foot injry

• Scored the 1,000th point of her collegiate career on Jan. 15 on a three-pointer with 1:42 remaining in the third quarter of the Boston College game. She scored 797 of her points at Notre Dame

• Opened her UVA career with back-to-back doubles-digit scoring performances including scoring a team-high 21 points against UMBC. It was the eighth 20-point game of her career

• Went 3-of-3 from three-point range in the fourth quarter against Minnesota, tallying 17 points total (11/26)

• Scored 15 points to lead the team in the win against ECU, giving her an average of 16.0 point per game in the two games of the Cav Classic (11/27)

• Scored 11 points in the first five minutes of the William & Mary game, going 4-of-4 from the field (3-of-3 from three) (12/7)

• Went 17-of-17 from the free throw line to start the season without missing an attempt until the 2nd quarter at Duke (12/21)

Scored 15 points with a season-high nine rebounds in the home contest against North Carolina (1/13)

 Named to the Katrina McClain Award Watch List for the top power forward in the country, her third time being named to the preseason watch list

Has another year of eligibility remaining after this season

				Field G	oals	3-Poir	nt	F-Thr	-Throws Rebounds							Scoring				
SEASON	TEAM	GP-GS	MIN/AVG	FG-FGA	FG%	3FG-3FGA	3FG%	FT-FTA	FT%	OFF	DEF	тот	AVG	PF-FO	Α	то	BLK	STL	PTS	AVG
2019-20	ND	31-31	1050/33.9	162-408	.397	58-184	.315	50-67	.746	38	142	180	5.8	65-1	51	92	30	26	432	13.9
2020-21	ND	17-0	388/22.8	61-126	.484	23-60	.383	3-4	.750	12	52	64	3.8	43-2	27	36	8	6	148	8.7
2021-22	ND	32-0	528/16.5	90-200	.450	28-91	.308	9-14	.643	14	65	79	2.5	41-0	37	34	20	15	217	6.8
2022-23	UVa	21-21	563/26.8	83-180	.461	34-85	.400	31-34	.912	31	53	84	4.0	47-1	39	30	15	9	231	11.0
TOTAL FO	OR UVa	21-21	563/26.8	83-180	.461	34-85	.400	31-34	.912	31	53	84	4.0	47-1	39	30	15	9	231	11.0
TOT	AL.	101-52	2529/25.0	396-914	.433	143-420	.340	93-119	.782	95	312	407	4.0	196-4	154	192	73	56	1028	10.2

Single Game Highs

Statistic	Value	
Points	31	vs DePaul 12/11/19
Rebounds	13	vs Toledo 11/20/19
Assists	5	at Louisville 02/07/21, at Syracuse 01/31/21, vs Virginia Tech 01/29/23
Steals	4	at Boston College 02/13/20, at Wake Forest 01/13/22
Blocks	5	vs Florida St. 01/19/23
FG Made	13	vs DePaul 12/11/19
FG Attempts	20	at Duke 01/16/20
3FG Made	7	at Florida St. 03/01/20
3FG Attempts	12	at Virginia 01/26/20
FT Made	7	at Duke 12/21/22
FT Attempts	10	vs Toledo 11/20/19

#### AT NOTRE DAME

- Played three seasons for the Irish (2019-22) with the team advancing to the Sweet 16 her junior season

• 2020 and 2021 Katrina McClain Award Watch List for the top power forward in the country; 2020 Naismith Trophy Watch List

• Averaged 13.9 points and 5.8 rebounds per game as a freshman, starting all 31 games

• Played in 80 games, starting 31, averaging 10.0 points per game and 4.0 rebounds per game

#### BACKGROUND

- Member of the U16, U17, U18 USA national basketball teams
- Three-time gold medalist with Team USA and winner of one bronze
   Won a pair of international gold medals in 2018 winning the

3×3 title at the Youth Olympic Games in Argentina and the 5×5 title at the FIBA U17 World Cup in Belarus. Prior, she won at the 2017 FIBA Americas U16 Championship in Argentina. Won bronze at the 2016 FIBA U17 World Cup in Spain

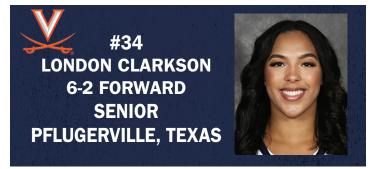
- Ranked No. 6 overall by espnW in Class of 2019, reaching as high as No. 1  $\,$ 

- Attended William Monroe High School
- Two-time Naismith High School All-American (Second Team in 2019; Third Team in 2018)
- · 2019 McDonald's High School All-American
- Finished her prep career with 2,229 points and 1,272 rebounds

#### #33 BRUNELLE, Sam

				Tota	I	3-Pointe	ers	Free th	nrows		Rebo	unds	5							
Opponent	Date	GS	MIN	FG-FGA	РСТ	3FG-3FGA	РСТ	FT-FTA	РСТ	OFF	DEF	тот	AVG	PF	Α	то	BLK S	STL	PTS	AVG
George Washington	11/07/2022	*	30:24	4-7	.571	1-2	.500	1-1	1.000	1	4	5	5.0	1	3	1	0	1	10	10.0
UMBC	11/10/2022	*	22:30	9-17	.529	3-7	.429	0-0	.000	3	4	7	6.0	3	1	1	1	0	21	15.5
Wake Forest	11/13/2022	*	31:24	4-10	.400	1-4	.250	3-3	1.000	0	7	7	6.3	2	1	1	0	0	12	14.3
at Loyola Chicago	11/16/2022	*	26:09	4-8	.500	0-2	.000	0-0	.000	1	5	6	6.3	0	2	2	2	0	8	12.8
at American	11/20/2022	*	27:17	5-11	.455	1-3	.333	2-2	1.000	2	1	3	5.6	2	0	0	0	0	13	12.8
Campbell	11/23/2022	*	26:29	2-4	.500	2-4	.500	0-0	.000	0	3	3	5.2	2	3	0	0	1	6	11.7
Minnesota	11/26/2022	*	24:42	6-13	.462	3-6	.500	2-2	1.000	2	3	5	5.1	0	2	2	1	2	17	12.4
East Carolina	11/27/2022	*	30:58	5-7	.714	1-3	.333	4-4	1.000	1	2	3	4.9	4	4	7	2	0	15	12.8
at Penn St.	11/30/2022	*	31:42	3-7	.429	1-4	.250	0-0	.000	1	4	5	4.9	3	4	1	0	1	7	12.1
UNCW	12/04/2022	*	25:20	3-13	.231	1-7	.143	0-0	.000	2	2	4	4.8	2	2	1	0	2	7	11.6
at William & Mary	12/07/2022	*	22:50	5-8	.625	3-5	.600	0-0	.000	1	3	4	4.7	3	1	2	0	1	13	11.7
Morgan St.	12/18/2022	*	22:36	4-9	.444	3-5	.600	2-2	1.000	1	3	4	4.7	3	2	1	1	1	13	11.8
at Duke	12/21/2022	*	34:05	1-6	.167	1-4	.250	7-8	.875	3	1	4	4.6	3	0	2	0	0	10	11.7
Georgia Tech	12/29/2022	*	33:33	2-3	.667	0-1	.000	4-4	1.000	1	0	1	4.4	0	1	1	1	0	8	11.4
at Virginia Tech	01/05/2023	*	30:56	5-8	.625	1-2	.500	0-0	.000	2	4	6	4.5	2	3	1	0	0	11	11.4
at NC State	01/08/2023	*	19:07	4-10	.400	2-6	.333	2-4	.500	3	1	4	4.4	3	1	0	0	0	12	11.4
North Carolina	01/12/2023	*	25:29	5-9	.556	5-7	.714	0-0	.000	4	5	9	4.7	3	0	1	1	0	15	11.6
Boston College	01/15/2023	*	25:47	3-8	.375	1-3	.333	1-1	1.000	1	0	1	4.5	2	1	0	1	0	8	11.4
Florida St.	01/19/2023	*	27:51	4-10	.400	3-6	.500	0-0	.000	1	0	1	4.3	5	2	4	5	0	11	11.4
at Syracuse	01/26/2023	*	25:14	4-10	.400	1-3	.333	1-1	1.000	1	1	2	4.2	1	1	2	0	0	10	11.4
Virginia Tech	01/29/2023	*	18:24	1-2	.500	0-1	.000	2-2	1.000	0	0	0	4.0	3	5	0	0	0	4	11.0
Totals		21	562:48	83-180	.461	34-85	.400	31-34	.912	31	53	84	4.0	47	39	30	15	9	231	11.0

Games Played	Minutes/ game	Points/ game	FG Pct	3FG Pct	FT Pct	Rebounds/ game	Assists/ game	Turnovers/ game	Assist/Turnover ratio	Steals/ game	Blocks/ game
21	26.8	11.0	46.1	40.0	91.2	4.0	1.9	1.4	1.3	0.4	0.7



#### 2022-23

- Scored 10 points, going 4-of-5 from the field, in the win against UMBC, including making the basket to put UVA over the 100-point mark (11/10)

Scored 10 points on 5-of-6 shooting against Campbell (11/23)

 Matched her career high with 12 points against UNCW, going 5-of-7 from the field (12/4)

- Matched a career high with three blocked shots against Georgia Tech (12/29)

• Scored a career-high 18 points against Boston College, going 14-of-14 from the free throw line (1/15). She set the program's single game record for free throw efficiency, eclipsing the previous record of 13-of-13 made by Ariana Moorer in 2012

• Back-to-back 15-point games at Syracuse (16) and at home against Virginia Tech (15)

- Came off the bench to score a career-high 23 points at North Carolina (2/2)

- Made her first start of the season at Pittsburgh, grabbing a carerhigh 10 rebounds (2/5)

				Field G	oals	3-Poir	nt	F-Thro	ws		Rebo	unds							Scoring		
SEASON	TEAM	GP-GS	MIN/AVG	FG-FGA	FG%	3FG-3FGA	3FG%	FT-FTA	FT%	OFF	DEF	тот	AVG	PF-FO	Α	TO	BLK	STL	PTS	AVG	
2019-20	FSU	25-0	187/7.5	7-16	.438	0-0	.000	16-23	.696	15	21	36	1.4	22-0	9	9	3	3	30	1.2	
2021-22	UVa	27-20	643/23.8	50-108	.463	0-2	.000	41-73	.562	39	65	104	3.9	93-8	24	68	15	24	141	5.2	
2022-23	UVa	28-2	540/19.3	74-129	.574	0-1	.000	44-67	.657	46	53	99	3.5	78-3	17	52	20	16	192	6.9	
TOTAL FO	R UVa	55-22	1184/21.5	124-237	.523	0-3	.000	85-140	.607	85	118	203	3.7	171-11	41	120	35	40	333	6.1	
TOTA	L.	80-22	1371/17.1	131-253	.518	0-3	.000	101-163	.620	100	139	239	3.0	193-11	50	129	38	43	363	4.5	

#### Single Game Highs

Statistic	Value	
Points	23	at North Carolina 02/02/23
Rebounds	10	at Pittsburgh 02/05/23
Assists	3	vs Richmond 11/28/21, vs NC State 02/12/23
Steals	4	vs Pittsburgh 02/20/22
Blocks	3	at North Carolina 01/20/22, vs Georgia Tech 12/29/22, vs Boston College 01/15/23
FG Made	8	at North Carolina 02/02/23
FG Attempts	15	vs Virginia Tech 01/29/23
3FG Attempts	1	vs Virginia Tech 01/27/22, vs American 12/07/21, at Pittsburgh 02/05/23
FT Made	14	vs Boston College 01/15/23
FT Attempts	14	vs Boston College 01/15/23

#### 2021-22

• Appeared in all 27 games with 20 starts

 Scored in double figures in each of her last six games of the season, including 11 points in the ACC Tournament game against Wake Forest

#### 2020-21

- Received waivers for immediate eligibility from the NCAA and ACC. She was eligible to play starting on Dec. 20 at Virginia Tech, a game that was postponed

#### BACKGROUND

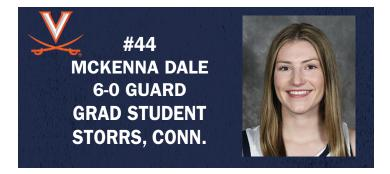
- · Played in 25 of FSU's 32 games in 2019-20
- Averaged 1.2 points, 1.4 rebounds and shot 43.8 percent (7-of-16) from the floor in 7.5 minutes per game with the Seminoles
- Ranked 68th nationally and eighth in the state of Texas by Prospects Nation, while earning a No. 93 overall rank by Max Preps

• Started three years for her varsity squad, registering 17.3 points, 10.0 rebounds, 2.9 steals and 2.1 assists per game in her senior year

Sociology major

				Tot	al	3-Point	ers	Free th	nrows		Rebo	und	5							
Opponent	Date	GS	MIN	FG-FGA	РСТ	3FG-3FGA	РСТ	FT-FTA	РСТ	OFF	DEF	тот	AVG	PF	Α	то	BLK S	STL	PTS	AVG
George Washington	11/07/2022		17:14	1-1	1.000	0-0	.000	1-2	.500	1	2	3	3.0	2	1	1	0	0	3	3.0
UMBC	11/10/2022		14:18	4-5	.800	0-0	.000	2-3	.667	1	1	2	2.5	3	1	1	2	1	10	6.5
Wake Forest	11/13/2022		15:09	2-4	.500	0-0	.000	1-2	.500	1	1	2	2.3	3	1	1	0	0	5	6.0
at Loyola Chicago	11/16/2022		11:43	1-2	.500	0-0	.000	0-0	.000	2	0	2	2.3	1	0	1	1	0	2	5.0
at American	11/20/2022		14:46	0-3	.000	0-0	.000	2-4	.500	3	0	3	2.4	2	2	3	0	1	2	4.4
Campbell	11/23/2022		20:01	5-6	.833	0-0	.000	0-1	.000	2	1	3	2.5	1	1	2	0	3	10	5.3
Minnesota	11/26/2022		07:57	0-1	.000	0-0	.000	0-0	.000	0	0	0	2.1	3	0	1	0	0	0	4.6
East Carolina	11/27/2022		18:57	1-2	.500	0-0	.000	1-2	.500	0	3	3	2.3	1	0	2	2	2	3	4.4
at Penn St.	11/30/2022		12:09	2-3	.667	0-0	.000	0-0	.000	0	1	1	2.1	2	0	0	0	0	4	4.3
UNCW	12/04/2022		23:01	5-7	.714	0-0	.000	2-2	1.000	1	3	4	2.3	2	1	2	2	0	12	5.1
at William & Mary	12/07/2022		16:28	0-1	.000	0-0	.000	1-4	.250	1	2	3	2.4	2	1	2	0	0	1	4.7
Morgan St.	12/18/2022		19:09	4-5	.800	0-0	.000	0-1	.000	0	3	3	2.4	3	0	2	0	0	8	5.0
at Duke	12/21/2022		15:03	1-2	.500	0-0	.000	0-0	.000	3	3	6	2.7	4	0	2	0	0	2	4.8
Georgia Tech	12/29/2022		16:32	2-3	.667	0-0	.000	0-2	.000	0	1	1	2.6	4	0	0	3	0	4	4.7
at Virginia Tech	01/05/2023		08:58	2-3	.667	0-0	.000	0-0	.000	0	2	2	2.5	4	0	2	0	0	4	4.7
at NC State	01/08/2023		17:36	1-2	.500	0-0	.000	0-1	.000	1	1	2	2.5	4	0	0	0	0	2	4.5
North Carolina	01/12/2023		22:34	1-3	.333	0-0	.000	3-4	.750	1	2	3	2.5	2	0	3	0	0	5	4.5
Boston College	01/15/2023		23:43	2-3	.667	0-0	.000	14-14	1.000	6	2	8	2.8	4	2	6	3	2	18	5.3
Florida St.	01/19/2023		18:11	5-6	.833	0-0	.000	1-2	.500	0	4	4	2.9	5	0	2	2	1	11	5.6
at Notre Dame	01/22/2023		30:50	3-5	.600	0-0	.000	2-4	.500	5	3	8	3.2	5	0	1	1	2	8	5.7
at Syracuse	01/26/2023		27:10	7-11	.636	0-0	.000	2-2	1.000	3	2	5	3.2	3	1	3	0	2	16	6.2
Virginia Tech	01/29/2023		27:31	7-15	.467	0-0	.000	1-1	1.000	3	1	4	3.3	1	0	3	0	1	15	6.6
at North Carolina	02/02/2023		30:39	8-14	.571	0-0	.000	7-8	.875	2	1	3	3.3	4	1	3	1	1	23	7.3
at Pittsburgh	02/05/2023	*	28:12	3-7	.429	0-1	.000	2-4	.500	5	5	10	3.5	1	1	1	0	0	8	7.3
Louisville	02/09/2023	*	18:36	3-5	.600	0-0	.000	2-2	1.000	0	0	0	3.4	5	0	2	0	0	8	7.4
NC State	02/12/2023		32:36	2-5	.400	0-0	.000	0-0	.000	1	6	7	3.5	4	3	3	2	0	4	7.2
Duke	02/19/2023		24:01	2-5	.400	0-0	.000	0-0	.000	2	2	4	3.6	1	1	3	1	0	4	7.1
at Clemson	02/23/2023		07:05	0-0	.000	0-0	.000	0-2	.000	2	1	3	3.5	2	0	0	0	0	0	6.9
Totals		2	540:10	74-129	.574	0-1	.000	44-67	.657	46	53	99	3.5	78	17	52	20	16	192	6.9

Games Played	Minutes/ game	Points/ game	FG Pct	3FG Pct	FT Pct	Rebounds/ game	Assists/ game	Turnovers/ game	Assist/Turnover ratio	Steals/ game	Blocks/ game
28	19.3	6.9	57.4	0.0	65.7	3.5	0.6	1.9	0.3	0.6	0.7



#### 2022-23

• Grabbed eight rebounds in the win against Campbell, her highest rebounding total in her time at UVA (11/23)

• Scored 10 points with eight rebounds in the win against ECU (11/27)

• In her first start of the season against UNCW, scored 22 points,

the first 20-point game of her UVA career and sixth overall (12/4)
Scored 15 points with a team-high nine rebounds at North Carolina (2/2)

#### 2021-22

- Awarded the 2021-22 Coach's Award for Excellence at the Hoos Choice Awards

Appeared in all 27 games

• Averaged 2.9 points and 2.3 rebounds per game, coming off the bench to play 13.6 minutes

ACC Academic Honor Roll



#### Single Game Highs

Statistic	Value	
Points	28	vs Dartmouth 03/07/20
Rebounds	12	at FIU 12/29/19
Assists	10	vs Penn 02/14/20
Steals	4	vs Cornell 02/22/20, vs Maine 11/11/19
Blocks	5	vs Cornell 02/22/20
FG Made	10	at Penn 02/29/20
FG Attempts	22	at Penn 02/29/20
3FG Made	7	vs Dartmouth 03/07/20
3FG Attempts	13	vs Dartmouth 03/07/20, at Penn 02/29/20
FT Made	8	vs Penn 02/14/20, at Dartmouth 02/07/20
FT Attempts	8	vs Penn 02/14/20, at Dartmouth 02/07/20

#### **AT BROWN**

• Played two seasons at Brown, (2017-18 and 2019-20) missing the 2018-19 season due to injury

• During 2019-20 lvy League play, ranked third in the conference in points per game (17.0), second in 3-point percentage (.385), third in 3-pointers per game (2.9), first in free throw percentage (.851), and fifth in blocks per game (1.5). Overall, stood 11th in the league in points per game (13.4), sixth in 3-point percentage (.339), sixth in 3-pointers per game (2.1), and sixth in blocks per game (1.0)

• Her freshman season, played in 18 games with two starts, averaging 12.1 minutes, 3.9 points, and 1.6 rebounds per game

#### BACKGROUND

- Connecticut Gatorade Player of the Year, Hartford Courant Player of the Year, and New Haven Register Player of the Year honors as a senior

- Played for the New Zealand U18 National Team
- $\cdot$   $\,$  Was also a swimmer, winning state titles in the 50 free and 100  $\,$

free in 2016 and 2017, setting a state record in the 50 free

Holds dual citizenship between the United States and New Zealand

				Tot	al	3-Point	ers	Free th	nrows		Rebo	ounds	5							
Opponent	Date	GS	MIN	FG-FGA	РСТ	3FG-3FGA	РСТ	FT-FTA	РСТ	OFF	DEF	тот	AVG	PF	Α	то	BLK S	STL	PTS	AVG
George Washington	11/07/2022		19:10	2-10	.200	0-5	.000	0-0	.000	2	1	3	3.0	2	1	0	0	0	4	4.0
UMBC	11/10/2022		11:27	3-7	.429	0-3	.000	0-0	.000	1	3	4	3.5	2	1	2	0	1	6	5.0
Wake Forest	11/13/2022		11:55	0-1	.000	0-1	.000	0-0	.000	0	3	3	3.3	1	2	1	3	0	0	3.3
at Loyola Chicago	11/16/2022		05:41	0-1	.000	0-1	.000	0-0	.000	0	0	0	2.5	0	0	0	0	0	0	2.5
at American	11/20/2022		11:00	3-4	.750	0-1	.000	0-0	.000	2	3	5	3.0	1	0	1	0	1	6	3.2
Campbell	11/23/2022	-	16:41	0-1	.000	0-0	.000	0-0	.000	3	5	8	3.8	1	1	1	1	2	0	2.7
Minnesota	11/26/2022		12:53	1-5	.200	0-4	.000	0-0	.000	0	2	2	3.6	1	0	0	0	0	2	2.6
East Carolina	11/27/2022	-	21:26	3-7	.429	3-6	.500	1-2	.500	3	5	8	4.1	0	1	1	1	1	10	3.5
at Penn St.	11/30/2022		11:46	2-3	.667	2-3	.667	0-0	.000	0	2	2	3.9	2	0	1	0	0	6	3.8
UNCW	12/04/2022	*	25:40	8-15	.533	4-9	.444	2-2	1.000	3	3	6	4.1	0	3	0	0	2	22	5.6
at William & Mary	12/07/2022	*	14:04	0-3	.000	0-1	.000	0-0	.000	1	1	2	3.9	1	1	2	0	1	0	5.1
Morgan St.	12/18/2022		14:35	0-1	.000	0-1	.000	2-2	1.000	3	0	3	3.8	0	3	3	1	2	2	4.8
at Duke	12/21/2022		10:19	1-4	.250	1-4	.250	1-2	.500	0	3	3	3.8	1	0	1	1	2	4	4.8
Georgia Tech	12/29/2022		03:03	1-1	1.000	0-0	.000	1-2	.500	1	0	1	3.6	0	0	0	0	0	3	4.6
at Virginia Tech	01/05/2023		05:43	0-1	.000	0-1	.000	0-0	.000	1	0	1	3.4	0	0	1	0	0	0	4.3
at NC State	01/08/2023		03:53	0-0	.000	0-0	.000	0-0	.000	0	1	1	3.3	0	1	0	0	0	0	4.1
North Carolina	01/12/2023		23:08	0-5	.000	0-4	.000	0-0	.000	1	4	5	3.4	2	0	1	0	0	0	3.8
Boston College	01/15/2023		15:53	1-4	.250	0-3	.000	0-0	.000	1	1	2	3.3	4	2	4	1	2	2	3.7
Florida St.	01/19/2023		23:12	1-1	1.000	1-1	1.000	4-4	1.000	2	4	6	3.4	3	2	2	1	0	7	3.9
at Notre Dame	01/22/2023	*	32:11	1-8	.125	0-5	.000	4-4	1.000	4	4	8	3.7	1	0	2	0	1	6	4.0
at Syracuse	01/26/2023		27:29	3-5	.600	3-5	.600	2-4	.500	2	1	3	3.6	0	2	0	0	1	11	4.3
Virginia Tech	01/29/2023	*	31:36	2-5	.400	2-5	.400	0-0	.000	0	4	4	3.6	0	1	0	0	1	6	4.4
at North Carolina	02/02/2023	*	35:22	5-13	.385	3-10	.300	2-2	1.000	3	6	9	3.9	1	2	3	0	3	15	4.9
at Pittsburgh	02/05/2023	*	32:31	2-11	.182	2-10	.200	3-3	1.000	5	4	9	4.1	3	0	2	2	2	9	5.0
Louisville	02/09/2023	*	33:27	2-4	.500	1-3	.333	0-0	.000	2	2	4	4.1	3	1	1	0	1	5	5.0
NC State	02/12/2023	*	18:45	0-2	.000	0-1	.000	0-0	.000	0	3	3	4.0	5	1	1	3	1	0	4.8
Duke	02/19/2023	*	32:28	3-8	.375	1-3	.333	3-3	1.000	3	2	5	4.1	4	1	0	3	2	10	5.0
at Clemson	02/23/2023	*	24:21	5-9	.556	2-4	.500	0-0	.000	1	2	3	4.0	4	0	1	0	2	12	5.3
Totals		10	529:40	49-139	.353	25-94	.266	25-30	.833	44	69	113	4.0	42	26	31	17	28	148	5.3

#### **Player Averages**

Games Played	Minutes/ game	Points/ game	FG Pct	3FG Pct	FT Pct	Rebounds/ game	Assists/ game	Turnovers/ game	Assist/Turnover ratio	Steals/ game	Blocks/ game
28	18.9	5.3	35.3	26.6	83.3	4.0	0.9	1.1	0.8	1.0	0.6

#### #44 DALE, Mckenna



#### FEATURE STORY: Kaydan Lawson

#### 2022-23

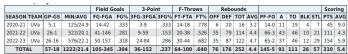
- Scored a career-high 18 points in the opener against GW, passing her previous high of 14 against BC last season (11/7)

• 5-of-8 shooting for 15 points in the win against Wake Forest (11/13)

• Grabbed a career-high 15 rebounds against Boston College, also logging her first career double-double with 11 points (1/15)

#### 2021-22

- · Appeared in 26 of 27 games, missing the season-opener at JMU
- Averaged 4.3 points per game with 4.4 rebounds
- Scored a career-high 14 points at Boston College (2/3)



Single Game High	5	
Statistic	Value	
Points	18	vs George Washington 11/07/22
Rebounds	15	vs Boston College 01/15/23
Assists	5	vs Syracuse 02/08/22, vs North Carolina 01/12/23
Steals	4	vs Duke 02/19/23
Blocks	2	5 times
FG Made	7	vs George Washington 11/07/22
FG Attempts	15	at Duke 01/23/22
3FG Made	4	vs George Washington 11/07/22
3FG Attempts	8	vs Duke 02/19/23
FT Made	5	vs East Carolina 11/29/20, vs Clemson 12/10/20, vs Campbell 11/23/22
FT Attempts	7	vs Campbell 11/23/22

#### 2020-21

- Averaging over 20 minutes of play through the first two games of the year

• Had her first double-digit scoring performance against JMU with 12 points, including going 2-of-3 from three-point range (12/3)

#### BACKGROUND

• Helped lead Hathaway Brown to a Division II state runner-up finish in 2017 before transferring to Orange High for her final three years

- Scored over 1,000 points with more than 500 rebounds in her three seasons at OHS

2020 First Team Northeast Lakes All-District

 2019 Third Team All-State and an honorable mention in 2020
 Named Greater Cleveland and Akron Area Second Team All-Star her senior season

- Averaged 18.0 points, 8.0 rebounds and 3.1 steals per game her senior season

• Younger sister of former Cavalier Dani Lawson (2018-21)

#### #14 LAWSON, Kaydan

				Tota	l –	3-Point	ers	Free th	nrows		Rebo	ounds	5							
Opponent	Date	GS	MIN	FG-FGA	РСТ	3FG-3FGA	РСТ	FT-FTA	РСТ	OFF	DEF	тот	AVG	PF	Α	то	BLK	STL	PTS	AVG
George Washington	11/07/2022	*	23:51	7-13	.538	4-7	.571	0-0	.000	2	7	9	9.0	3	3	1	0	0	18	18.0
UMBC	11/10/2022	*	25:23	2-6	.333	1-4	.250	2-2	1.000	3	4	7	8.0	1	2	2	1	0	7	12.5
Wake Forest	11/13/2022	*	26:33	5-8	.625	3-5	.600	2-2	1.000	2	4	6	7.3	1	2	1	0	3	15	13.3
at Loyola Chicago	11/16/2022	*	23:28	3-8	.375	0-3	.000	3-4	.750	1	1	2	6.0	3	0	1	1	0	9	12.3
at American	11/20/2022	*	09:03	1-2	.500	0-0	.000	0-0	.000	2	0	2	5.2	1	0	1	0	1	2	10.2
Campbell	11/23/2022		13:47	1-5	.200	0-1	.000	5-7	.714	1	1	2	4.7	3	0	1	0	1	7	9.7
Minnesota	11/26/2022	*	21:19	1-4	.250	0-2	.000	1-2	.500	2	2	4	4.6	3	1	1	0	2	3	8.7
East Carolina	11/27/2022	*	16:44	4-6	.667	2-3	.667	1-2	.500	2	4	6	4.8	1	0	1	2	1	11	9.0
at Penn St.	11/30/2022	*	18:01	1-4	.250	1-3	.333	0-0	.000	0	1	1	4.3	1	1	1	0	2	3	8.3
at William & Mary	12/07/2022		19:30	4-8	.500	1-4	.250	0-0	.000	2	1	3	4.2	0	4	2	2	1	9	8.4
Morgan St.	12/18/2022	*	22:59	1-3	.333	1-2	.500	0-2	.000	1	6	7	4.5	1	3	2	0	0	3	7.9
at Duke	12/21/2022	*	24:56	2-7	.286	0-2	.000	0-0	.000	0	3	3	4.3	3	0	2	0	0	4	7.6
Georgia Tech	12/29/2022		17:53	2-5	.400	1-2	.500	1-4	.250	0	2	2	4.2	0	1	2	0	1	6	7.5
at Virginia Tech	01/05/2023		12:45	0-1	.000	0-1	.000	0-0	.000	0	2	2	4.0	2	1	2	0	0	0	6.9
at NC State	01/08/2023		24:17	0-6	.000	0-3	.000	2-4	.500	3	1	4	4.0	2	0	1	0	0	2	6.6
North Carolina	01/12/2023	*	26:12	1-7	.143	0-3	.000	0-0	.000	2	5	7	4.2	3	5	4	0	2	2	6.3
Boston College	01/15/2023	*	34:51	4-8	.500	2-3	.667	1-2	.500	1	14	15	4.8	4	0	3	2	2	11	6.6
Florida St.	01/19/2023	*	22:05	1-6	.167	0-3	.000	2-2	1.000	0	3	3	4.7	4	1	2	1	2	4	6.4
at Notre Dame	01/22/2023		05:30	0-0	.000	0-0	.000	0-0	.000	0	1	1	4.5	1	0	2	0	0	0	6.1
Virginia Tech	01/29/2023		20:25	0-1	.000	0-1	.000	2-2	1.000	1	2	3	4.5	4	2	3	0	1	2	5.9
at North Carolina	02/02/2023		20:30	1-2	.500	0-1	.000	0-0	.000	0	1	1	4.3	5	2	0	0	3	2	5.7
at Pittsburgh	02/05/2023		21:33	0-7	.000	0-3	.000	2-2	1.000	4	3	7	4.4	2	1	1	0	0	2	5.5
Louisville	02/09/2023		30:12	2-10	.200	2-6	.333	3-4	.750	1	4	5	4.4	4	1	2	0	0	9	5.7
NC State	02/12/2023	*	31:33	4-9	.444	3-7	.429	3-3	1.000	0	9	9	4.6	4	0	2	1	0	14	6.0
Duke	02/19/2023	*	31:48	2-13	.154	2-8	.250	0-0	.000	3	4	7	4.7	4	3	5	1	4	6	6.0
at Clemson	02/23/2023	*	30:39	1-8	.125	1-7	.143	0-0	.000	2	2	4	4.7	5	4	1	1	3	3	5.9
Totals		16	575:48	50-157	.318	24-84	.286	30-44	.682	35	87	122	4.7	65	37	46	12	29	154	5.9

Games Played	Minutes/ game	Points/ game	FG Pct	3FG Pct	FT Pct	Rebounds/ game	Assists/ game	Turnovers/ game	Assist/Turnover ratio	Steals/ game	Blocks/ game
26	22.1	5.9	31.8	28.6	68.2	4.7	1.4	1.8	0.8	1.1	0.5



#### 2022-23 SEASON

• After missing the opener with an injury, made her season debut against UMBC, scoring 13 points, on 5-of-6 shooting, with eight rebounds (11/10)

• Logged her third career double-double at American with 11 points and 11 rebounds (11/20)

 Had a double-double of 11 points and a career-high 15 rebounds against Minnesota, giving her two double-doubles in three games (11/26)

• Followed the Minnesota game with her third double-double of the season with 11 points and 14 rebounds against ECU (11/27)

• Had her third-straight double-double (fourth in five games) at Penn State, scoring a career-high 24 points with 13 rebounds, while also dishing five assists (11/30)

• Had a double-double by halftime of the win at William & Mary (18 & 13), finishing the game with 22 points and a career-high 17 rebounds (12/7)

• Suffered a season-ending knee injury in the NC State game (1/8). She had grabbed 11 rebounds in the contest before leaving the game in the third quarter. She was ranked third in the ACC and 34th in the nation with 9.6 rebounds per game and led the ACC and is 22nd in the nation in offensive rebounds per game at 3.9 when her season ended. She ranked second on the team in scoring, averaging 12.2 points per game. She had a team-best five double-doubles this season

				Field G	oals	3-Poir	nt	F-Thre	ows		Rebo	unds							Sco	rin
SEASON	TEAM	GP-GS	MIN/AVG	FG-FGA	FG%	3FG-3FGA	3FG%	FT-FTA	FT%	OFF	DEF	тот	AVG	PF-FO	Α	то	BLK	STL	PTS	A١
2020-21	UConn	24-0	171/7.1	26-56	.464	1-3	.333	15-20	.750	25	26	51	2.1	25-0	11	13	6	6	68	1
2021-22	UConn	14-9	314/22.4	45-104	.433	1-7	.143	34-50	.680	43	50	93	6.6	42-2	7	29	13	17	125	8
2022-23	UVa	15-13	345/23.0	66-115	.574	2-4	.500	49-75	.653	58	86	144	9.6	43-4	23	31	9	26	183	1
TOTAL F	OR UVa	26-22	651/25.0	111-218	.509	3-11	.273	83-123	.675	100	135	235	9.0	85-6	30	60	22	43	308	11
тот	AL	53-22	830/15.7	137-275	.498	4-14	.286	98-145	.676	126	162	288	5.4	110-6	41	73	28	49	376	7

#### Single Game Highs

Statistic	Value	
Points	24	at Penn St. 11/30/22
Rebounds	17	at William & Mary 12/07/22
Assists	5	at Penn St. 11/30/22
Steals	5	vs Wake Forest 11/13/22
Blocks	3	vs Virginia Tech 01/27/22, vs Duke 02/17/22
FG Made	8	vs Syracuse 02/08/22
FG Attempts	12	vs Syracuse 02/08/22, at Wake Forest 02/13/22
3FG Made	1	4 times
3FG Attempts	2	vs Miami (FL) 02/15/22, vs Virginia Tech 01/27/22, at American 11/20/22
FT Made	9	at Penn St. 11/30/22
FT Attempts	11	at Penn St. 11/30/22, at William & Mary 12/07/22

#### 2021-22 SEASON AT VIRGINIA

Granted a waiver of immediate eligibility by the NCAA on Jan. 27
 Appeared in 11 games with nine starts, averaging 11.4 points per game and 8.3 rebounds per game

• Did not have enough games to qualify for the conference leader board, but if she had she would have ranked fifth in the ACC in rebounding

• Scored 11 points with nine rebounds in her UVA debut against Virginia Tech (1/27)

• Grabbed 10 rebounds at Boston College in her first career start (2/3)

• Scored in double figures in eight of her 11 games with three double-digit rebounding performances

#### AT UCONN

• Appeared in three games in 2021-22, playing eight minutes, before transferring to Virginia

• Appeared in 24 games, averaging 2.8 points and 2.1 rebounds per game in just under seven minutes per game in 2020-21

• Scored seven points and added eight rebounds vs. St. John's (2/3)

- Made collegiate debut vs. UMass Lowell (12/12), scoring 10 points and adding six rebounds

#### BACKGROUND

- · No. 25 ranked recruit in her class
- 2020 McDonald's All-American
- 2020 Jordan Brand Classic All-American
- · 2020 Maryland Gatorade Player of the Year

#### #10 MCLEAN, Mir

	•			Tota	<u></u>	3-Point	orc	Free t	rowc		Doh	ound	-							
	I	:	:							:			:							
Opponent	Date	GS	MIN	FG-FGA	РСТ	3FG-3FGA	РСТ	FT-FTA	РСТ	OFF	DEF	тот	AVG	PF	Α	то	BLK	STL	PTS	AVG
UMBC	11/10/2022		22:27	5-6	.833	0-0	.000	3-7	.429	3	5	8	8.0	2	2	2	2	0	13	13.0
Wake Forest	11/13/2022	*	19:41	2-6	.333	0-0	.000	2-6	.333	2	3	5	6.5	3	1	1	0	5	6	9.5
at Loyola Chicago	11/16/2022	*	27:12	7-9	.778	0-0	.000	0-2	.000	1	2	3	5.3	3	2	2	0	2	14	11.0
at American	11/20/2022	*	28:08	4-10	.400	0-2	.000	3-4	.750	5	6	11	6.8	2	0	1	1	1	11	11.0
Campbell	11/23/2022	*	26:34	2-7	.286	0-0	.000	3-6	.500	4	3	7	6.8	5	1	1	0	1	7	10.2
Minnesota	11/26/2022	*	30:09	4-5	.800	0-0	.000	3-5	.600	4	11	15	8.2	4	2	3	2	2	11	10.3
East Carolina	11/27/2022	*	23:56	4-6	.667	0-0	.000	3-5	.600	7	7	14	9.0	5	1	4	0	4	11	10.4
at Penn St.	11/30/2022	*	27:14	7-11	.636	1-1	1.000	9-11	.818	5	8	13	9.5	1	5	1	0	1	24	12.1
UNCW	12/04/2022		17:35	4-10	.400	0-0	.000	3-4	.750	4	5	9	9.4	0	3	3	2	4	11	12.0
at William & Mary	12/07/2022	*	25:06	7-8	.875	0-0	.000	8-11	.727	9	8	17	10.2	2	2	1	0	1	22	13.0
Morgan St.	12/18/2022	*	20:26	5-6	.833	0-0	.000	6-7	.857	3	6	9	10.1	1	2	1	0	1	16	13.3
at Duke	12/21/2022	*	16:04	3-6	.500	0-0	.000	4-4	1.000	2	6	8	9.9	5	0	2	0	2	10	13.0
Georgia Tech	12/29/2022	*	18:31	6-10	.600	0-0	.000	1-1	1.000	4	5	9	9.8	5	0	3	1	0	13	13.0
at Virginia Tech	01/05/2023	*	22:33	5-6	.833	1-1	1.000	0-0	.000	1	4	5	9.5	4	2	4	1	1	11	12.9
at NC State	01/08/2023	*	19:27	1-9	.111	0-0	.000	1-2	.500	4	7	11	9.6	1	0	2	0	1	3	12.2
Totals		13	345:03	66-115	.574	2-4	.500	49-75	.653	58	86	144	9.6	43	23	31	9	26	183	12.2

Games Played	Minutes/ game	Points/ game	FG Pct	3FG Pct	FT Pct	Rebounds/ game	Assists/ game	Turnovers/ game	Assist/Turnover ratio	Steals/ game	Blocks/ game
15	23.0	12.2	57.4	50.0	65.3	9.6	1.5	2.1	0.7	1.7	0.6



#### 2022-23 SEASON

- Has stepped away from the team (2/8)
- Scored 10 points in the opener against GW (11/7)
- Had a career-high six assists against Minnesota (11/26)
- Tied her career high with nine rebounds at Virginia Tech (1/5)

#### 2021-22 SEASON

- Started every game
- Averaged 5.1 points and 2.9 rebounds per game
- Opened the season with a 14-point performance at JMU (11/9)
- · Scored a team-high 14 points at UCLA (11/21)

#### 2020-21 SEASON

- Had a career-high four steals against ECU (11/29)
- Scored 16 points against JMU (12/3)

				Field G	oals	3-Poir	nt	F-Thre	ows		Rebo	unds							Scol	ring
SEASON	TEAM	GP-GS	MIN/AVG	FG-FGA	FG%	3FG-3FGA	3FG%	FT-FTA	FT%	OFF	DEF	тот	AVG	PF-FO	Α	то	BLK	STL	PTS	AVG
2019-20	UVa	30-26	710/23.7	74-176	.420	3-10	.300	29-55	.527	25	83	108	3.6	58-0	24	35	6	20	180	6.0
2020-21	UVa	5-5	183/36.7	19-60	.317	2-6	.333	5-10	.500	5	19	24	4.8	16-0	18	22	1	5	45	9.0
2021-22	UVa	27-27	690/25.5	46-146	.315	16-52	.308	29-40	.725	26	52	78	2.9	51-0	21	34	8	10	137	5.1
2022-23	UVa	22-9	339/15.4	30-90	.333	5-31	.161	13-17	.765	11	43	54	2.5	29-0	21	18	6	15	78	3.5
TOTA	AL.	84-67	1922/22.9	169-472	.358	26-99	.263	76-122	.623	67	197	264	3.1	154-0	84	109	21	50	440	5.2

#### Single Game Highs

Statistic	Value	
Points	19	vs Clemson 02/06/20
Rebounds	9	4 times
Assists	6	vs Minnesota 11/26/22
Steals	4	vs East Carolina 11/29/20
Blocks	2	vs Florida St. 01/19/23
FG Made	7	vs Clemson 02/06/20, vs Notre Dame 01/26/20, vs James Madison 12/03/20
FG Attempts	16	vs Clemson 12/10/20
3FG Made	2	5 times
3FG Attempts	5	at Cal St. Fullerton 11/23/21, at American 11/20/22, vs North Carolina 01/12/23
FT Made	6	at James Madison 11/09/21
FT Attempts	7	vs Clemson 02/06/20

#### 2019-20 SEASON

- Appeared in all 30 games with 26 starts
- Averaged 6.0 points per game with five double-digit scoring performances
- · Averaged 3.6 rebounds per game with 24 assists and 20 steals

#### PERSONAL

 Majoring in engineering science with minors in materials science and technology & environment

· Was part of the ACC Unity trip to Selma, Alabama

#### **#1 MILLER, Carole**

				Tot	al	3-Point	ers	Free th	nrows		Rebo	unds	5							
Opponent	Date	GS	MIN	FG-FGA	РСТ	3FG-3FGA	РСТ	FT-FTA	РСТ	OFF	DEF	тот	AVG	PF	Α	то	BLK	STL	PTS	AVG
George Washington	11/07/2022	*	28:56	3-5	.600	0-2	.000	4-4	1.000	2	2	4	4.0	1	1	0	0	1	10	10.0
UMBC	11/10/2022	*	14:21	1-2	.500	1-1	1.000	0-0	.000	0	5	5	4.5	0	2	0	0	0	3	6.5
Wake Forest	11/13/2022		08:59	1-3	.333	0-2	.000	0-0	.000	0	1	1	3.3	2	0	1	0	0	2	5.0
at Loyola Chicago	11/16/2022		17:31	0-2	.000	0-1	.000	2-2	1.000	0	2	2	3.0	0	0	1	0	0	2	4.3
at American	11/20/2022		17:24	2-8	.250	1-5	.200	2-2	1.000	1	2	3	3.0	4	0	1	0	2	7	4.8
Campbell	11/23/2022		10:31	0-2	.000	0-0	.000	0-0	.000	0	3	3	3.0	3	0	3	1	0	0	4.0
Minnesota	11/26/2022		19:35	1-4	.250	0-2	.000	0-0	.000	0	2	2	2.9	2	6	0	1	2	2	3.7
at Penn St.	11/30/2022		10:43	4-6	.667	0-2	.000	0-0	.000	1	1	2	2.8	0	1	0	0	0	8	4.3
UNCW	12/04/2022	*	17:06	2-4	.500	0-1	.000	0-0	.000	0	2	2	2.7	0	5	0	1	2	4	4.2
at William & Mary	12/07/2022		15:46	2-6	.333	1-4	.250	0-2	.000	1	1	2	2.6	1	1	1	0	0	5	4.3
Morgan St.	12/18/2022		15:52	3-3	1.000	0-0	.000	0-0	.000	1	1	2	2.5	1	0	1	0	1	6	4.5
at Duke	12/21/2022		20:10	1-4	.250	0-1	.000	0-0	.000	0	1	1	2.4	2	1	2	0	1	2	4.3
Georgia Tech	12/29/2022		23:13	2-4	.500	0-0	.000	4-6	.667	1	1	2	2.4	2	0	1	1	2	8	4.5
at Virginia Tech	01/05/2023		21:07	1-8	.125	0-2	.000	1-1	1.000	0	9	9	2.9	2	0	1	0	0	3	4.4
at NC State	01/08/2023	*	18:23	3-6	.500	0-2	.000	0-0	.000	0	2	2	2.8	2	0	1	0	1	6	4.5
North Carolina	01/12/2023	*	18:14	3-11	.273	2-5	.400	0-0	.000	1	3	4	2.9	0	1	0	0	0	8	4.8
Boston College	01/15/2023	*	11:40	0-3	.000	0-0	.000	0-0	.000	0	0	0	2.7	2	0	1	0	2	0	4.5
Florida St.	01/19/2023	*	12:52	0-2	.000	0-0	.000	0-0	.000	1	1	2	2.7	1	0	1	2	0	0	4.2
at Notre Dame	01/22/2023	*	17:52	1-6	.167	0-1	.000	0-0	.000	2	2	4	2.7	1	1	0	0	1	2	4.1
at Syracuse	01/26/2023	*	07:40	0-1	.000	0-0	.000	0-0	.000	0	0	0	2.6	1	1	1	0	0	0	3.9
Virginia Tech	01/29/2023		07:54	0-0	.000	0-0	.000	0-0	.000	0	2	2	2.6	2	1	1	0	0	0	3.7
at North Carolina	02/02/2023		02:58	0-0	.000	0-0	.000	0-0	.000	0	0	0	2.5	0	0	1	0	0	0	3.5
Totals		9	338:46	30-90	.333	5-31	.161	13-17	.765	11	43	54	2.5	29	21	18	6	15	78	3.5

Games Played	Minutes/ game	Points/ game	FG Pct	3FG Pct	FT Pct	Rebounds/ game	Assists/ game	Turnovers/ game	Assist/Turnover ratio	Steals/ game	Blocks/ game
22	15.4	3.5	33.3	16.1	76.5	2.5	1.0	0.8	1.2	0.7	0.3



#### 2022-23

Made her collegiate debut against George Washington, scoring three points in 10 minutes on the court

Had her first double-digit scoring game against UNCW, with 11 points in 18 minutes on the court (12/4)

Ranked No. 9 in the Sportscenter Top 10 for a pass in the Morgan State game (12/19)

Hit four three-pointers for a career-high 12 points at Clemson, her second double-digit scoring game of the year (2/23)

#### Field Goals 3-Point F-Throws Reburst Scorin Scorin SEASON TEAM GP-GS MIN/AVG FG-FGA FG% 3FG-3FGA 3FG% FT-FTA FT% OFF DEF TOT IAVG PF-FO A TO BLK STL PTS AV 2022-23 UVa 22-0 197/9.0 24-82 .293 16-65 .246 2-3 .667 6 12 18 0.8 13-1 14 17 2 6 6 3 22-0 197/9.0 24-82 .293 16-65 .246 2-3 .667 6 12 18 0.8 13-1 14 17 2 TOTAL 6 66 3

Single Game Highs		
Statistic	Value	
Points	12	at Clemson 02/23/23
Rebounds	2	7 times
Assists	2	4 times
Steals	3	at Notre Dame 01/22/23
Blocks	1	vs UMBC 11/10/22, vs Boston College 01/15/23
FG Made	4	vs UNCW 12/04/22, at Clemson 02/23/23
FG Attempts	12	at Clemson 02/23/23
3FG Made	4	at Clemson 02/23/23
3FG Attempts	12	at Clemson 02/23/23
FT Made	1	vs UNCW 12/04/22, at Notre Dame 01/22/23
FT Attempts	2	at Notre Dame 01/22/23

#### BACKGROUND

Her 3,074 career points at Milan High rank eighth all-time in Missouri girl's basketball history

Ranked 10th nationally by MaxPreps in scoring her senior season, averaging 33 points per game. Also averaged 9.7 rebounds per game

Two-time Kirksville Daily Express Basketball Player of the Year and KMZU Player of the Year

- Three-time Prep Hoops All-State and two-time Class 3 All-State
- . Four-time unanimous All-Conference selection
- . Four-time first-team All-District
- . McDonald's All-America nominee
- Also was a member of the track & field team
- . State champion in the shot put and two-time runner up in discuss
- Kirksville Daily Express Track & Field Athlete of the Year •

Also earned All-State (2x), All-District (4x), All-Conference (4x) and All-Region (4x) honors as a softball player

#### #32 PAULEY, Cady

				Tota	al	3-Point	ers	Free th	nrows	F	Rebo	unds	5							
Opponent	Date	GS	MIN	FG-FGA	РСТ	3FG-3FGA	РСТ	FT-FTA	РСТ	OFF	DEF	тот	AVG	PF	Α	то	BLK	STL	PTS	AVG
George Washington	11/07/2022		10:47	1-4	.250	1-3	.333	0-0	.000	0	0	0	0.0	0	1	0	0	0	3	3.0
UMBC	11/10/2022		10:16	1-2	.500	1-2	.500	0-0	.000	0	2	2	1.0	1	1	1	1	1	3	3.0
Wake Forest	11/13/2022		02:03	0-0	.000	0-0	.000	0-0	.000	0	0	0	0.7	0	0	0	0	0	0	2.0
at American	11/20/2022		08:19	1-4	.250	1-4	.250	0-0	.000	0	0	0	0.5	0	0	0	0	0	3	2.3
Campbell	11/23/2022		06:37	2-3	.667	1-1	1.000	0-0	.000	0	2	2	0.8	0	0	2	0	0	5	2.8
East Carolina	11/27/2022		21:34	2-9	.222	1-6	.167	0-0	.000	1	1	2	1.0	1	2	3	0	0	5	3.2
at Penn St.	11/30/2022		06:27	0-4	.000	0-3	.000	0-0	.000	0	0	0	0.9	0	1	1	0	1	0	2.7
UNCW	12/04/2022		14:52	4-9	.444	2-7	.286	1-1	1.000	1	0	1	0.9	1	1	1	0	1	11	3.8
at William & Mary	12/07/2022		08:58	2-4	.500	1-2	.500	0-0	.000	0	2	2	1.0	5	0	0	0	0	5	3.9
Morgan St.	12/18/2022		09:29	3-5	.600	1-3	.333	0-0	.000	0	2	2	1.1	1	2	1	0	0	7	4.2
at Virginia Tech	01/05/2023		17:36	1-5	.200	1-5	.200	0-0	.000	0	1	1	1.1	1	1	0	0	0	3	4.1
at NC State	01/08/2023		03:52	0-3	.000	0-2	.000	0-0	.000	0	0	0	1.0	0	0	1	0	0	0	3.8
North Carolina	01/12/2023		05:05	0-3	.000	0-3	.000	0-0	.000	0	0	0	0.9	0	0	0	0	0	0	3.5
Boston College	01/15/2023		03:36	0-2	.000	0-2	.000	0-0	.000	0	0	0	0.9	0	0	0	1	0	0	3.2
at Notre Dame	01/22/2023		26:21	3-7	.429	2-5	.400	1-2	.500	1	1	2	0.9	0	2	3	0	3	9	3.6
at Syracuse	01/26/2023		07:01	0-2	.000	0-1	.000	0-0	.000	0	0	0	0.9	0	1	0	0	0	0	3.4
Virginia Tech	01/29/2023		00:41	0-0	.000	0-0	.000	0-0	.000	0	0	0	0.8	0	0	1	0	0	0	3.2
at Pittsburgh	02/05/2023		09:53	0-3	.000	0-3	.000	0-0	.000	1	1	2	0.9	1	2	0	0	0	0	3.0
Louisville	02/09/2023		02:46	0-0	.000	0-0	.000	0-0	.000	1	0	1	0.9	0	0	1	0	0	0	2.8
NC State	02/12/2023		01:32	0-0	.000	0-0	.000	0-0	.000	0	0	0	0.9	0	0	0	0	0	0	2.7
Duke	02/19/2023		01:27	0-1	.000	0-1	.000	0-0	.000	0	0	0	0.8	0	0	0	0	0	0	2.6
at Clemson	02/23/2023		18:05	4-12	.333	4-12	.333	0-0	.000	1	0	1	0.8	2	0	2	0	0	12	3.0
Totals		0	197:16	24-82	.293	16-65	.246	2-3	.667	6	12	18	0.8	13	14	17	2	6	66	3.0

-	-											
	Games Played	Minutes/ game	Points/ game	FG Pct	3FG Pct	FT Pct	Rebounds/ game	Assists/ game	Turnovers/ game	Assist/Turnover ratio	Steals/ game	Blocks/ game
	22	9.0	3.0	29.3	24.6	66.7	0.8	0.6	0.8	0.8	0.3	0.1



#### 2022-23

- Made her Cavalier debut against UMBC, grabbing a career-high nine rebounds  $(11/10)\,$ 

- Made her first start of the season against Campbell (11/23)
- Led the team in scoring at Duke, with 11 points (12/21)

• Followed with her second-straight double-digit scoring effort with 10 point in a start against Georgia Tech. It was her third double-digit soring game of the year and second start (12/29)

#### AT MINNESOTA (2020-22)

 Played two seasons for the Golden Gophers (2020-22), appearing in 52 games with 13 starts

• Averaged 3.9 points, 2.3 rebounds and 1.6 assists per game

- Scored a career high 14 points against UTSA (11/28), hitting on a career-high five field goals while also posting two steals and four rebounds

- Handed out 10 total assists off the bench at the Battle 4 Atlantis (11/20-11/22) including a career-high five off the bench vs. No. 2/2 UConn

				Field G	oals	3-Poir	nt	F-Thr	ows		Rebo	unds							Sco	rin
SEASON	TEAM	GP-GS	MIN/AVG	FG-FGA	FG%	3FG-3FGA	3FG%	FT-FTA	FT%	OFF	DEF	тот	AVG	PF-FO	Α	то	BLK	STL	PTS	A
2020-21	MINN	19-12	521/27.4	36-94	.383	6-20	.300	14-19	.737	17	34	51	2.7	28-0	31	26	0	13	92	4
2021-22	MINN	33-1	537/16.3	41-115	.357	4-16	.250	25-39	.641	21	45	66	2.0	22-0	54	42	4	15	111	13
2022-23	UVa	27-11	589/21.8	57-159	.358	8-29	.276	17-21	.810	28	82	110	4.1	20-0	49	35	4	33	139	
TOTAL FO	R UVa	27-11	589/21.8	57-159	.358	8-29	.276	17-21	.810	28	82	110	4.1	20-0	49	35	4	33	139	5
тот/	AL.	79-24	1647/20.8	134-368	.364	18-65	.277	56-79	.709	66	161	227	2.9	70-0	134	103	8	61	342	4

#### Single Game Highs

Statistic	Value	
Points	14	vs UTSA 11/28/21
Rebounds	9	vs UMBC 11/10/22
Assists	5	vs UConn 11/20/21, vs Florida St. 01/19/23, at Clemson 02/23/23
Steals	3	4 times
Blocks	1	8 times
FG Made	5	4 times
FG Attempts	10	vs Nebraska 03/10/21, vs Iowa 01/20/22, vs NC State 02/12/23
3FG Made	2	vs Indiana 12/23/20, at Penn St. 11/30/22
3FG Attempts	3	6 times
FT Made	4	4 times
FT Attempts	6	vs Purdue 01/28/21

#### **HIGH SCHOOL**

• Five-star recruit ranked as the No. 46 overall player in her class by ESPN HoopGurlz as well as the 15th ranked guard

• Helped lead Columbus Africentric Early College to two state titles in her career and a spot in the state semifinals as a senior before the tournament was shut down due to COVID-19

Also lettered in volleyball and track

				Tota	al	3-Point	ers	Free th	nrows		Rebo	ounds	5							
Opponent	Date	GS	MIN	FG-FGA	РСТ	3FG-3FGA	РСТ	FT-FTA	РСТ	OFF	DEF	тот	AVG	PF	Α	то	BLK S	TL	PTS	AVC
UMBC	11/10/2022		19:38	2-7	.286	1-2	.500	0-0	.000	2	7	9	9.0	0	3	0	1	1	5	5.0
Wake Forest	11/13/2022		20:39	3-7	.429	1-1	1.000	0-0	.000	2	2	4	6.5	2	2	0	0	0	7	6.0
at Loyola Chicago	11/16/2022		24:31	5-9	.556	0-1	.000	0-0	.000	0	3	3	5.3	0	3	1	0	3	10	7.3
at American	11/20/2022		13:02	1-4	.250	0-2	.000	1-1	1.000	2	2	4	5.0	0	1	2	0	1	3	6.3
Campbell	11/23/2022	*	12:12	1-3	.333	0-0	.000	0-0	.000	0	2	2	4.4	0	0	1	1	0	2	5.4
Minnesota	11/26/2022		18:51	3-7	.429	1-2	.500	0-0	.000	1	2	3	4.2	1	0	1	0	2	7	5.7
East Carolina	11/27/2022		08:11	0-2	.000	0-1	.000	2-2	1.000	0	3	3	4.0	1	0	1	0	0	2	5.1
at Penn St.	11/30/2022		14:49	3-8	.375	2-3	.667	0-0	.000	2	1	3	3.9	0	1	0	0	3	8	5.5
UNCW	12/04/2022		16:45	1-4	.250	0-1	.000	0-0	.000	2	2	4	3.9	0	2	1	0	0	2	5.1
at William & Mary	12/07/2022		16:55	3-5	.600	0-0	.000	0-0	.000	2	3	5	4.0	2	0	2	0	0	6	5.2
Morgan St.	12/18/2022		11:15	1-3	.333	0-0	.000	0-0	.000	0	4	4	4.0	0	2	1	0	2	2	4.9
at Duke	12/21/2022		20:30	4-7	.571	1-1	1.000	2-2	1.000	1	2	3	3.9	0	1	1	0	0	11	5.4
Georgia Tech	12/29/2022	*	32:08	4-6	.667	1-1	1.000	1-2	.500	1	3	4	3.9	0	4	2	0	1	10	5.8
at Virginia Tech	01/05/2023	*	24:56	2-4	.500	0-2	.000	1-2	.500	1	2	3	3.9	1	3	1	0	1	5	5.7
at NC State	01/08/2023	*	26:50	2-8	.250	0-1	.000	0-0	.000	0	5	5	3.9	1	2	0	0	1	4	5.6
North Carolina	01/12/2023	*	31:54	1-8	.125	0-2	.000	2-2	1.000	2	5	7	4.1	4	3	7	0	2	4	5.5
Boston College	01/15/2023	*	27:55	1-4	.250	0-1	.000	4-4	1.000	1	2	3	4.1	0	2	3	0	2	6	5.5
Florida St.	01/19/2023	*	24:34	2-4	.500	0-0	.000	0-0	.000	0	4	4	4.1	0	5	0	0	0	4	5.4
at Notre Dame	01/22/2023	*	16:41	1-3	.333	0-0	.000	0-0	.000	2	0	2	3.9	1	1	0	0	0	2	5.3
at Syracuse	01/26/2023		31:54	2-7	.286	0-0	.000	0-0	.000	2	3	5	4.0	0	4	0	0	1	4	5.2
Virginia Tech	01/29/2023		20:33	1-8	.125	0-1	.000	0-0	.000	0	4	4	4.0	0	0	0	1	1	2	5.0
at North Carolina	02/02/2023	*	30:25	2-6	.333	0-2	.000	0-0	.000	1	2	3	4.0	1	1	1	0	2	4	5.0
at Pittsburgh	02/05/2023		18:24	3-7	.429	1-2	.500	0-0	.000	1	2	3	3.9	3	1	2	0	2	7	5.1
Louisville	02/09/2023		23:20	1-7	.143	0-2	.000	1-2	.500	0	7	7	4.0	2	1	3	0	2	3	5.0
NC State	02/12/2023		26:50	5-10	.500	0-0	.000	0-0	.000	2	4	6	4.1	0	0	2	1	3	10	5.2
Duke	02/19/2023	*	27:03	0-3	.000	0-0	.000	2-2	1.000	0	2	2	4.0	0	2	1	0	1	2	5.1
at Clemson	02/23/2023	*	28:13	3-8	.375	0-1	.000	1-2	.500	1	4	5	4.1	1	5	2	0	2	7	5.1
Totals		11	588:59	57-159	.358	8-29	.276	17-21	.810	28	82	110	4.1	20	49	35	4	33	139	5.1

#### **Player Averages**

Games Played	Minutes/ game	Points/ game	FG Pct	3FG Pct	FT Pct	Rebounds/ game	Assists/ game	Turnovers/ game	Assist/Turnover ratio	Steals/ game	Blocks/ game
27	21.8	5.1	35.8	27.6	81.0	4.1	1.8	1.3	1.4	1.2	0.1

#### #23 SMITH, Alexia



#### Feature Story: Camryn Taylor

#### 2022-23

- Scored in double figures in each of the first four games of the season and six of the first seven

- Scored 22 points in the season-opener with 13 rebounds for her seventh career double-double and her seventh career 20-point game (11/7)

- Scored 22 points, including 14 in the second half, of the win against Minnesota (11/26)

• Scored 17 points, going 7-of-9 from the field, in the win at Penn State (11/30)

+ Followed an 18-point performance at No. 9 Virginia Tech by scoring 16 points at No. 10 NC State (1/8)

• Scored 17 points in the comeback win against Boston College, going 7-of-9 from the field (1/15)

• Second double-double of the year with 18 points and 10 rebounds against Florida State (1/20)

• Scored the 1,000th point of her collegiate career at Notre Dame (1/22). She scored 598 of those points at Marquette

• Had her third 20-point game of the season at Syracuse (1/26),

and followed it with a 22-point game against Virginia Tech (1/29)
Grabbed her 500th career rebound at North Carolina, 297 of those

coming at Marquette

				Field G	oals	3-Poir	nt	F-Thro	ws		Rebo	unds							Scor	ring
SEASON	TEAM	GP-GS	MIN/AVG	FG-FGA	FG%	3FG-3FGA	3FG%	FT-FTA	FT%	OFF	DEF	тот	AVG	PF-FO	Α	то	BLK	STL	PTS	AVG
2019-20	Marq	31-0	506/16.3	114-214	.533	0-0	.000	59-94	.628	47	71	118	3.8	74-1	22	40	17	12	287	9.3
2020-21	Marq	26-26	640/24.6	128-248	.516	0-3	.000	55-82	.671	74	105	179	6.9	85-3	44	53	10	15	311	12.0
2021-22	UVa	12-12	326/27.2	60-149	.403	2-11	.182	32-43	.744	25	48	73	6.1	38-2	14	34	5	15	154	12.8
2022-23	UVa	28-28	679/24.2	153-330	.464	2-17	.118	70-94	.745	70	100	170	6.1	100-6	20	63	23	29	378	13.5
TOTAL FO	OR UVa	40-40	1005/25.1	213-479	.445	4-28	.143	102-137	.745	95	148	243	6.1	138-8	34	97	28	44	532	13.3
тотл	AL.	97-66	2151/22.2	455-941	.484	4-31	.129	216-313	.690	216	324	540	5.6	297-12	100	190	55	71	1130	11.6

#### Single Game Highs

Statistic	Value	
Points	27	vs Milwaukee 12/02/20, at Creighton 02/01/21, at James Madison 11/09/21
Rebounds	13	vs UConn 03/08/21, vs George Washington 11/07/22
Assists	5	at Butler 01/24/21
Steals	3	5 times
Blocks	4	vs Morgan St. 12/18/22
FG Made	12	vs Milwaukee 12/02/20, at Creighton 02/01/21
FG Attempts	22	vs Minnesota 11/26/22
3FG Made	1	4 times
3FG Attempts	3	vs George Washington 11/07/22
FT Made	7	at James Madison 11/09/21, vs Morgan St. 12/18/22
FT Attempts	10	vs Seton Hall 01/12/20, at James Madison 11/09/21

#### 2021-22

• Led the team in scoring at 12.8 points per game with 6.1 rebounds per game

Appeared in 12 games with 12 starts

• Took a personal leave of absence from the team following the Jan. 13 game against NC State and did not return to the team until after the end of the season

#### **BEFORE UVA**

Played two seasons at Marquette (2019-21)

 2020-21 All-BIG EAST honorable mention; 2019-20 BIG EAST All-Freshman team

 As a sophomore, averaged 12.0 points, 6.9 rebounds and 1.7 assists per game, finishing 21st in the BIG EAST in scoring and sixth in rebounding

• As a freshman, saw action in 31 games off the bench, finishing fourth on the team in scoring (9.3 ppg)

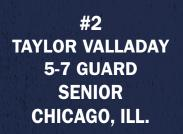
#### BACKGROUND

- Ranked No. 28 at her position by Blue Star
- Sociology major

# #20 TAYLOR, Camryn

				Tota		3-Point	ers	Free t	nrows		Rebo	ounds	;							
Opponent	Date	GS	MIN	FG-FGA	РСТ	3FG-3FGA	PCT	FT-FTA	PCT	OFF	DEF	тот	AVG	PF	Α	то	BLK	STL	PTS	AVG
George Washington	11/07/2022	*	27:31	8-15	.533	1-3	.333	5-5	1.000	4	9	13	13.0	3	1	3	2	1	22	22.0
UMBC	11/10/2022	*	22:59	7-17	.412	0-2	.000	1-2	.500	4	3	7	10.0	2	2	2	0	1	15	18.5
Wake Forest	11/13/2022	*	25:16	4-10	.400	0-2	.000	5-6	.833	1	2	3	7.7	4	2	1	0	0	13	16.7
at Loyola Chicago	11/16/2022	*	23:45	4-8	.500	0-1	.000	4-6	.667	4	1	5	7.0	4	1	2	1	1	12	15.5
at American	11/20/2022	*	23:50	2-7	.286	0-1	.000	2-3	.667	2	2	4	6.4	3	3	0	2	2	6	13.6
Campbell	11/23/2022	*	24:54	5-13	.385	0-0	.000	3-5	.600	2	1	3	5.8	1	0	0	0	0	13	13.5
Minnesota	11/26/2022	*	29:54	11-22	.500	0-2	.000	0-2	.000	2	3	5	5.7	1	1	1	1	3	22	14.7
East Carolina	11/27/2022	*	22:51	3-8	.375	0-1	.000	2-2	1.000	2	4	6	5.8	3	2	3	1	0	8	13.9
at Penn St.	11/30/2022	*	27:09	7-9	.778	0-0	.000	3-4	.750	2	4	6	5.8	4	1	3	0	0	17	14.2
UNCW	12/04/2022	*	19:41	2-5	.400	0-0	.000	1-2	.500	2	6	8	6.0	1	0	2	3	0	5	13.3
at William & Mary	12/07/2022	*	23:32	4-9	.444	0-1	.000	0-0	.000	4	3	7	6.1	4	0	4	1	2	8	12.8
Morgan St.	12/18/2022	*	23:39	4-9	.444	0-0	.000	7-8	.875	1	5	6	6.1	3	1	2	4	2	15	13.0
at Duke	12/21/2022	*	18:53	3-9	.333	0-0	.000	0-0	.000	2	4	6	6.1	5	0	2	1	2	6	12.5
Georgia Tech	12/29/2022	*	19:00	3-9	.333	0-0	.000	1-1	1.000	2	3	5	6.0	4	0	3	0	1	7	12.1
at Virginia Tech	01/05/2023	*	23:52	8-13	.615	0-0	.000	2-3	.667	2	2	4	5.9	5	0	3	0	0	18	12.5
at NC State	01/08/2023	*	25:30	6-12	.500	1-1	1.000	3-4	.750	3	1	4	5.8	4	0	1	0	1	16	12.7
North Carolina	01/12/2023	*	16:41	3-5	.600	0-0	.000	3-6	.500	1	3	4	5.6	4	0	1	1	0	9	12.5
Boston College	01/15/2023	*	26:01	7-9	.778	0-0	.000	3-3	1.000	2	6	8	5.8	4	0	3	1	2	17	12.7
Florida St.	01/19/2023	*	21:37	9-18	.500	0-2	.000	0-0	.000	5	5	10	6.0	2	0	3	0	1	18	13.0
at Notre Dame	01/22/2023	*	22:42	5-16	.313	0-0	.000	3-4	.750	2	3	5	6.0	5	0	2	0	2	13	13.0
at Syracuse	01/26/2023	*	24:49	9-16	.563	0-0	.000	2-4	.500	2	5	7	6.0	5	0	5	1	2	20	13.3
Virginia Tech	01/29/2023	*	27:46	9-16	.563	0-0	.000	4-5	.800	1	2	3	5.9	3	1	2	0	0	22	13.7
at North Carolina	02/02/2023	*	24:56	4-14	.286	0-0	.000	2-2	1.000	3	4	7	5.9	4	2	3	0	1	10	13.6
at Pittsburgh	02/05/2023	*	28:39	5-12	.417	0-1	.000	4-4	1.000	4	5	9	6.0	4	1	2	0	2	14	13.6
Louisville	02/09/2023	*	27:26	5-11	.455	0-0	.000	4-6	.667	2	1	3	5.9	5	0	4	2	1	14	13.6
NC State	02/12/2023	*	22:31	7-13	.538	0-0	.000	1-2	.500	0	5	5	5.9	5	2	2	1	0	15	13.7
Duke	02/19/2023	*	24:55	3-12	.250	0-0	.000	2-2	1.000	2	6	8	6.0	4	0	2	0	2	8	13.4
at Clemson	02/23/2023	*	28:37	6-13	.462	0-0	.000	3-3	1.000	7	2	9	6.1	4	0	2	1	0	15	13.5
Totals		28	678:56	153-330	.464	2-17	.118	70-94	.745	70	100	170	6.1	100	20	63	23	29	378	13.5

Games Played	Minutes/ game	Points/ game	FG Pct	3FG Pct	FT Pct	Rebounds/ game	Assists/ game	Turnovers/ game	Assist/Turnover ratio	Steals/ game	Blocks/ game
28	24.2	13.5	46.4	11.8	74.5	6.1	0.7	2.3	0.3	1.0	0.8





#### 2022-23

- Scored 12 points with four assists in the opener against GW (11/7)

- Scored 11 points in the fourth quarter of the win at American, finishing with a season-high 19 points (11/20)

- Came off the bench for back-to-back double-digit scoring games at NC State (13 points) and at home against UNC (16 points) (1/12)
- Season-high seven assists with eight points at UNC (2/2)
  Scored 11 points with six assists and just one turnover against Louisville (2/9)

 Scored 22 points with 8 rebounds and 7 assists in the win against NC State (2/15), followed by 19 points against Duke (2/19)

#### 2021-22

Appeared in 26 games with 26 starts, missing one game, averaging 31.0 minutes per game

 $\cdot$  Ranked seventh in the ACC in assist-to-turnover ratio (1.16) and eighth in assists per game (3.8)

· Logged a team-best 95 assists and 37 steals

• Averaged 9.5 points per game and 3.6 rebounds per game

Averaged 11.5 points per game in conference games after averag-

ing 6.6 points per game in non-conference contests

#### **#2 VALLADAY, Taylor**

				Field G	oals	3-Poir	nt	F-Thro	ws		Rebo	unds							Sco	ring
SEASON	TEAM	GP-GS	MIN/AVG	FG-FGA	FG%	3FG-3FGA	3FG%	FT-FTA	FT%	OFF	DEF	TOT	AVG	PF-FO	Α	то	BLK	STL	PTS	AVG
2019-20	Marq	20-0	86/4.3	6-10	.600	1-3	.333	1-4	.250	4	9	13	0.7	4-0	6	9	0	0	14	0.7
2020-21	Marq	26-0	514/19.8	59-120	.492	2-12	.167	14-26	.538	6	38	44	1.7	38-0	46	37	7	25	134	5.2
2021-22	UVa	26-26	805/31.0	87-235	.370	9-35	.257	63-93	.677	20	74	94	3.6	55-2	95	82	1	37	246	9.5
2022-23	UVa	27-23	722/26.7	101-260	.388	14-49	.286	51-80	.638	22	64	86	3.2	58-2	103	72	4	39	267	9.9
TOTAL FO	R UVa	53-49	1528/28.8	188-495	.380	23-84	.274	114-173	.659	42	138	180	3.4	113-4	198	154	5	76	513	9.7
TOTA	۱L	99-49	2128/21.5	253-625	.405	26-99	.263	129-203	.635	52	185	237	2.4	155-4	250	200	12	101	661	6.7

Single Game Highs

Statistic	Value	
Points	30	vs Pittsburgh 02/20/22
Rebounds	9	vs Miami (FL) 02/15/22
Assists	10	vs Syracuse 02/08/22
Steals	5	at UCLA 11/21/21, at Clemson 02/23/23
Blocks	1	12 times
FG Made	11	vs Pittsburgh 02/20/22
FG Attempts	19	vs Pittsburgh 02/20/22
3FG Made	2	4 times
3FG Attempts	6	vs Wake Forest 11/13/22
FT Made	10	at Virginia Tech 01/18/22
FT Attempts	13	at Virginia Tech 01/18/22

• Scored 30 points, going 11-of-19 from the field, in the win against Pitt, scoring 25 of those points in the second half. It was the first 30 point game by a Cavalier since Nov. 2019 and the highest single-game total by a UVA player this season (2/20)

#### **BEFORE UVA**

Played two seasons at Marquette (2019-21)

As a sophomore, averaged 5.2 points, 1.8 assists and 1.7 rebounds per game, appearing in every game off the bench

Had two double-digit scoring performances, scoring 12 points against Seton Hall (1/15/21) and Providence (2/13/21)

As a freshman, appeared in 20 games, scoring 14 points with 13 rebounds

2019-20 BIG EAST All-Academic Team

## BACKGROUND

#### Top-250 recruit

- Also ran track and was the Illinois State Champion in the 4×200
- Sociology major

				Tota	I	3-Point	ers	Free th	nrows		Rebo	unds	5							
Opponent	Date	GS	MIN	FG-FGA	РСТ	3FG-3FGA	РСТ	FT-FTA	РСТ	OFF	DEF '	тот	AVG	PF	Α	то	BLK	STL	PTS	AVG
George Washington	11/07/2022	*	23:44	3-8	.375	1-2	.500	5-9	.556	2	2	4	4.0	2	4	2	0	0	12	12.0
UMBC	11/10/2022	*	21:31	4-9	.444	0-1	.000	0-0	.000	1	5	6	5.0	1	3	0	0	2	8	10.0
Wake Forest	11/13/2022	*	29:17	2-13	.154	2-6	.333	4-4	1.000	0	0	0	3.3	3	2	1	0	1	10	10.0
at Loyola Chicago	11/16/2022	*	30:47	5-7	.714	0-1	.000	1-4	.250	0	3	3	3.3	1	5	7	1	2	11	10.3
at American	11/20/2022	*	28:12	9-18	.500	0-1	.000	1-2	.500	2	2	4	3.4	1	2	3	1	3	19	12.0
Campbell	11/23/2022	*	25:03	3-10	.300	0-1	.000	2-2	1.000	1	1	2	3.2	3	4	1	0	2	8	11.3
Minnesota	11/26/2022	*	23:25	3-13	.231	0-2	.000	1-2	.500	1	3	4	3.3	1	6	3	0	2	7	10.7
East Carolina	11/27/2022	*	25:50	1-6	.167	0-0	.000	3-5	.600	2	4	6	3.6	3	6	6	0	2	5	10.0
at Penn St.	11/30/2022	*	20:27	2-7	.286	0-2	.000	2-2	1.000	1	0	1	3.3	1	5	2	1	1	6	9.6
UNCW	12/04/2022	*	21:57	2-5	.400	0-0	.000	0-0	.000	0	3	3	3.3	0	4	1	0	3	4	9.0
at William & Mary	12/07/2022	*	26:27	6-11	.545	0-1	.000	0-0	.000	0	3	3	3.3	4	4	2	0	2	12	9.3
Morgan St.	12/18/2022	*	20:51	2-3	.667	1-1	1.000	2-4	.500	0	4	4	3.3	0	6	3	0	0	7	9.1
at Duke	12/21/2022	*	26:22	2-8	.250	0-1	.000	3-6	.500	0	2	2	3.2	2	1	4	0	0	7	8.9
Georgia Tech	12/29/2022	*	28:06	3-11	.273	0-2	.000	1-2	.500	1	5	6	3.4	2	5	4	0	1	7	8.8
at Virginia Tech	01/05/2023	*	23:48	3-12	.250	1-2	.500	2-2	1.000	1	0	1	3.3	1	4	1	0	0	9	8.8
at NC State	01/08/2023		26:05	6-15	.400	1-2	.500	0-0	.000	1	1	2	3.2	2	2	1	0	0	13	9.1
North Carolina	01/12/2023		25:29	6-12	.500	2-4	.500	2-4	.500	3	2	5	3.3	5	3	4	0	0	16	9.5
Florida St.	01/19/2023		20:20	2-7	.286	0-1	.000	0-0	.000	0	2	2	3.2	1	1	3	0	2	4	9.2
at Notre Dame	01/22/2023		22:19	3-10	.300	0-0	.000	3-4	.750	0	3	3	3.2	0	0	2	0	0	9	9.2
at Syracuse	01/26/2023	*	22:11	1-3	.333	1-1	1.000	2-2	1.000	0	1	1	3.1	4	3	3	0	0	5	9.0
Virginia Tech	01/29/2023	*	32:27	3-8	.375	0-0	.000	3-3	1.000	2	4	6	3.2	3	4	3	0	4	9	9.0
at North Carolina	02/02/2023	*	33:59	3-7	.429	1-3	.333	1-2	.500	1	3	4	3.3	4	7	3	0	1	8	8.9
at Pittsburgh	02/05/2023	*	29:45	3-9	.333	2-4	.500	0-0	.000	1	0	1	3.2	5	3	4	0	0	8	8.9
Louisville	02/09/2023	*	36:27	5-10	.500	1-3	.333	0-1	.000	0	2	2	3.1	1	6	1	0	2	11	9.0
NC State	02/12/2023	*	34:23	7-12	.583	0-3	.000	8-12	.667	2	6	8	3.3	3	7	3	0	1	22	9.5
Duke	02/19/2023	*	29:49	8-13	.615	0-1	.000	3-4	.750	0	1	1	3.2	3	2	2	1	3	19	9.8
at Clemson	02/23/2023	*	33:05	4-13	.308	1-4	.250	2-4	.500	0	2	2	3.2	2	4	3	0	5	11	9.9
Totals		23	722:05	101-260	.388	14-49	.286	51-80	.638	22	64	86	3.2	58	103	72	4	39	267	9.9

Games Played	Minutes/ game	Points/ game	FG Pct	3FG Pct	FT Pct	Rebounds/ game	Assists/ game	Turnovers/ game	Assist/Turnover ratio	Steals/ game	Blocks/ game
27	26.7	9.9	38.8	28.6	63.8	3.2	3.8	2.7	1.4	1.4	0.1



#### 2022-23

Made her collegiate debut in the season-opener, grabbing six rebounds with four assists in 18 minutes (11/7)

Had her first double-digit scoring game in her second outing, putting up 10 in the win against UMBC (11/10)

Made her first collegiate start at Notre Dame, scoring five points with four assists (1/22)

· Dished eight assists at Syracuse, the most by a Cavalier in a single game this season (1/26)



Single Game Hi	ghs	
Statistic	Value	
Points	10	vs UMBC 11/10/22
Rebounds	7	at Pittsburgh 02/05/23, vs Louisville 02/09/23
Assists	8	at Syracuse 01/26/23
Steals	2	vs Morgan St. 12/18/22, at Virginia Tech 01/05/23, at NC State 01/08/23
Blocks	2	vs George Washington 11/07/22, vs Florida St. 01/19/23, at Syracuse 01/26/23
FG Made	4	vs UMBC 11/10/22, at Clemson 02/23/23
FG Attempts	11	vs Florida St. 01/19/23
3FG Made	3	vs Florida St. 01/19/23
3FG Attempts	6	at Pittsburgh 02/05/23
FT Made	4	vs Boston College 01/15/23
FT Attempts	4	vs Boston College 01/15/23, vs NC State 02/12/23

#### BACKGROUND

Four-year starting point guard for nationally-ranked Bishop McNamara High School

No. 72 in the ESPN HoopGurlz rankings and No. 15 point guard .

Ranked as the No. 49 recruit by Collegiate Girls Basketball and No. 66 by All-Star Girls Report

•

- McDonald's All-American nominee Two-time Washington Post All-Met honorable mention •
- .
- 2021-22 All-WCAC Second Team

#### #5 VAUGHN, Yonta

				Tota	al	3-Point	ers	Free th	nrows	F	Rebo	unds	5							
Opponent	Date	GS	MIN	FG-FGA	РСТ	3FG-3FGA	РСТ	FT-FTA	РСТ	OFF	DEF	тот	AVG	PF	Α	то	BLK	STL	PTS	AVG
George Washington	11/07/2022		18:23	1-5	.200	1-2	.500	0-0	.000	1	5	6	6.0	1	4	3	2	1	3	3.0
UMBC	11/10/2022		15:10	4-7	.571	2-3	.667	0-1	.000	0	1	1	3.5	2	4	1	0	1	10	6.5
Wake Forest	11/13/2022		09:04	1-3	.333	0-1	.000	0-0	.000	0	2	2	3.0	0	3	0	0	0	2	5.0
at Loyola Chicago	11/16/2022		09:13	0-1	.000	0-0	.000	0-0	.000	0	1	1	2.5	0	1	2	0	0	0	3.8
at American	11/20/2022		18:59	1-4	.250	0-1	.000	0-0	.000	0	3	3	2.6	0	2	0	0	0	2	3.4
Campbell	11/23/2022		17:11	2-7	.286	0-3	.000	0-0	.000	1	3	4	2.8	0	1	2	0	0	4	3.5
Minnesota	11/26/2022		11:15	1-2	.500	0-0	.000	0-0	.000	0	0	0	2.4	0	2	0	0	1	2	3.3
East Carolina	11/27/2022		09:33	1-2	.500	0-1	.000	0-0	.000	0	1	1	2.3	1	2	2	0	0	2	3.1
at Penn St.	11/30/2022		19:33	2-5	.400	2-4	.500	0-0	.000	0	1	1	2.1	1	5	1	0	1	6	3.4
UNCW	12/04/2022		18:03	0-3	.000	0-3	.000	0-0	.000	0	4	4	2.3	0	2	2	0	1	0	3.1
at William & Mary	12/07/2022		10:24	1-6	.167	0-3	.000	0-0	.000	0	1	1	2.2	0	0	0	0	0	2	3.0
Morgan St.	12/18/2022		19:09	2-5	.400	0-3	.000	1-2	.500	0	1	1	2.1	1	3	3	1	2	5	3.2
at Duke	12/21/2022		13:38	0-3	.000	0-2	.000	0-0	.000	0	1	1	2.0	1	2	0	0	0	0	2.9
Georgia Tech	12/29/2022		08:02	1-3	.333	1-1	1.000	0-0	.000	0	0	0	1.9	1	1	0	0	0	3	2.9
at Virginia Tech	01/05/2023		07:47	1-3	.333	0-1	.000	0-0	.000	0	0	0	1.7	1	2	2	0	2	2	2.9
at NC State	01/08/2023		15:00	2-5	.400	0-1	.000	0-0	.000	0	1	1	1.7	1	1	0	0	2	4	2.9
North Carolina	01/12/2023		05:13	0-1	.000	0-1	.000	0-0	.000	0	1	1	1.6	1	0	0	0	0	0	2.8
Boston College	01/15/2023		30:34	0-9	.000	0-3	.000	4-4	1.000	0	0	0	1.6	1	5	2	0	1	4	2.8
Florida St.	01/19/2023		29:18	3-11	.273	3-5	.600	0-0	.000	0	4	4	1.7	1	4	3	2	1	9	3.2
at Notre Dame	01/22/2023	*	25:34	2-9	.222	1-4	.250	0-0	.000	2	1	3	1.8	3	4	1	0	1	5	3.3
at Syracuse	01/26/2023	*	26:32	2-4	.500	2-3	.667	0-0	.000	1	3	4	1.9	2	8	4	2	0	6	3.4
Virginia Tech	01/29/2023	*	12:42	0-2	.000	0-1	.000	0-0	.000	0	1	1	1.8	1	2	0	0	0	0	3.2
at North Carolina	02/02/2023	*	21:11	0-4	.000	0-4	.000	0-0	.000	0	1	1	1.8	0	3	3	0	0	0	3.1
at Pittsburgh	02/05/2023	*	31:03	1-7	.143	1-6	.167	0-0	.000	1	6	7	2.0	2	4	4	1	0	3	3.1
Louisville	02/09/2023	*	27:46	1-6	.167	1-4	.250	0-0	.000	1	6	7	2.2	3	5	2	0	1	3	3.1
NC State	02/12/2023	*	31:50	1-5	.200	1-3	.333	3-4	.750	0	3	3	2.2	0	3	2	0	1	6	3.2
Duke	02/19/2023		28:29	1-1	1.000	1-1	1.000	0-0	.000	0	2	2	2.2	0	2	0	0	1	3	3.2
at Clemson	02/23/2023		29:55	4-9	.444	1-5	.200	0-0	.000	1	2	3	2.3	1	4	3	0	0	9	3.4
Totals		7	520:30	35-132	.265	17-69	.246	8-11	.727	8	55	63	2.3	25	79	42	8	17	95	3.4

Games Played	Minutes/ game	Points/ game	FG Pct	3FG Pct	FT Pct	Rebounds/ game	Assists/ game	Turnovers/ game	Assist/Turnover ratio	Steals/ game	Blocks/ game
28	18.6	3.4	26.5	24.6	72.7	2.3	2.8	1.5	1.9	0.6	0.3



## 2022-23 Virginia Women's Basketball Combined Team Statistics All games

		Pag	ge 1/1
as of	Feb	24,	2023

Game Records			Score by Periods								
Record	Overall	Home	Away	Neutral	Team	1st	2nd	3rd	4th	ОТ	тот
ALL GAMES	15-13	11-5	4-8	0-0	Virginia	424	459	540	508	0	1021
CONFERENCE	4-13	4-5	0-8	0-0	virginia	424		540		0	1931
NON-CONFERENCE	11-0	7-0	4-0	0-0	Opponents	434	406	424	481	0	1745

#### Team Box Score

No	Player				Tota		3-Poir	nt	F-Thr	w		Reb	ounds									
NO.	Player	GP-GS	MIN	AVG	FG-FGA	FG%	3FG-3FGA	3FG%	FT-FTA	FT%	OFF	DEF	тот	AVG	PF	DQ	Α	то	BLK	STL	PTS	AVG
20	TAYLOR, Camryn	28-28	678:56	24.2	153-330	.464	2-17	.118	70-94	.745	70	100	170	6.1	100	6	20	63	23	29	378	13.5
10	MCLEAN, Mir	15-13	345:03	23.0	66-115	.574	2-4	.500	49-75	.653	58	86	144	9.6	43	4	23	31	9	26	183	12.2
33	BRUNELLE, Sam	21-21	562:48	26.8	83-180	.461	34-85	.400	31-34	.912	31	53	84	4.0	47	1	39	30	15	9	231	11.0
2	VALLADAY, Taylor	27-23	722:05	26.7	101-260	.388	14-49	.286	51-80	.638	22	64	86	3.2	58	2	103	72	4	39	267	9.9
34	CLARKSON, London	28-2	540:10	19.3	74-129	.574	0-1	.000	44-67	.657	46	53	99	3.5	78	3	17	52	20	16	192	6.9
14	LAWSON, Kaydan	26-16	575:48	22.1	50-157	.318	24-84	.286	30-44	.682	35	87	122	4.7	65	2	37	46	12	29	154	5.9
44	DALE, Mckenna	28-10	529:40	18.9	49-139	.353	25-94	.266	25-30	.833	44	69	113	4.0	42	1	26	31	17	28	148	5.3
23	SMITH, Alexia	27-11	588:59	21.8	57-159	.358	8-29	.276	17-21	.810	28	82	110	4.1	20	0	49	35	4	33	139	5.1
1	MILLER, Carole	22-9	338:46	15.4	30-90	.333	5-31	.161	13-17	.765	11	43	54	2.5	29	0	21	18	6	15	78	3.5
5	VAUGHN, Yonta	28-7	520:30	18.6	35-132	.265	17-69	.246	8-11	.727	8	55	63	2.3	25	0	79	42	8	17	95	3.4
32	PAULEY, Cady	22-0	197:16	9.0	24-82	.293	16-65	.246	2-3	.667	6	12	18	0.8	13	1	14	17	2	6	66	3.0
Теа	am										48	67	115					15				
Tot	tal	28	5600		722-1773	.407	147-528	.278	340-476	.714	407	771	1178	42.1	520	20	428	452	120	247	1931	69.0
Op	ponents	28	5600		618-1635	.378	155-558	.278	354-498	.711	304	698	1002	35.8	517	11	349	500	128	187	1745	62.3

Team Statistics			<b>Team Results</b>	5			
	UVA	OPP	Date	Opponent		Score	Att
Scoring	1931	1745	11/07/2022	George Washington	W	85-59	2503
Points per game	69.0	62.3	11/10/2022	UMBC	W	101-46	2346
Scoring margin	+6.6	-	11/13/2022	Wake Forest	W	72-52	2868
Field goals-att	722-1773	618-1635	11/16/2022	at Loyola Chicago	W	68-62	501
Field goal pct	.407	.378	11/20/2022	at American	W	74-60	530
3 point fg-att	147-528	155-558	11/23/2022	Campbell	W	62-41	3431
3-point FG pct	.278	.278	11/26/2022	Minnesota	W	73-70	2871
3-pt FG made per game	5.3	5.5	11/27/2022	East Carolina	W	72-50	2854
Free throws-att	340-476	354-498	11/30/2022	at Penn St.	W	89-68	1823
Free throw pct	.714	.711	12/04/2022	UNCW	W	78-36	3221
F-Throws made per game	12.1	12.6	12/07/2022	at William & Mary	W	83-54	553
Rebounds	1178	1002	12/18/2022	Morgan St.	W	84-28	3706
Rebounds per game	42.1	35.8	12/21/2022	at Duke	L	56-70	1568
Rebounding margin	+6.3	-	12/29/2022	Georgia Tech	W	69-63	3749
Assists	428	349	01/05/2023	at Virginia Tech	L	66-74	2630
Assists per game	15.3	12.5	01/08/2023	at NC State	L	62-87	5500
Turnovers	452	500	01/12/2023	North Carolina	L	59-70	3191
Turnovers per game	16.1	17.9	01/15/2023	Boston College	W	66-50	3766
Turnover margin	+1.7		01/19/2023	Florida St.	L	68-77	3125
Assist/turnover ratio	0.9	0.7	01/22/2023	at Notre Dame	L	54-76	6442
Steals	247	187	01/26/2023	at Syracuse	L	72-90	1606
Steals per game	8.8	6.7	01/29/2023	Virginia Tech	L	60-72	5103
Blocks	120	128	02/02/2023	at North Carolina	L	62-73	2490
Blocks per game	4.3	4.6	02/05/2023	at Pittsburgh	L	51-60	1136
1 5			02/09/2023	Louisville	L	53-63	3008
Winning streak Home win streak	0	-	02/12/2023	NC State	W	71-59	3700
	- ·	-	02/19/2023	Duke	L	52-56	6378
Attendance	55820	25671	02/23/2023	at Clemson	L	69-79	892
Home games-Avg/Game	16-3489	12-2139					
Neutral site-Avg/Game	-	0-0					





## 2022-23 Virginia Women's Basketball Combined Team Statistics In Conference games

## Page 1/1 as of Feb 24, 2023

Game Records					Score by Periods						
Record	Overall	Home	Away	Neutral	Team	1st	2nd	3rd	4th	ОТ	тот
ALL GAMES	4-13	4-5	0-8	0-0		229	261	306	266	0	1062
CONFERENCE	4-13	4-5	0-8	0-0	Virginia					0	
NON-CONFERENCE	0-0	0-0	0-0	0-0	Opponents	280	276	282	333	0	1171

#### Team Box Score

No	Player				Tota		3-Poi	nt	F-Thre	w		Rebo	ounds									
NO.	Flayer	GP-GS	MIN	AVG	FG-FGA	FG%	3FG-3FGA	3FG%	FT-FTA	FT%	OFF	DEF	тот	AVG	PF	DQ	Α	то	BLK	STL	PTS	AVG
20	TAYLOR, Camryn	17-17	409:11	24.1	96-208	.462	1-6	.167	42-55	.764	41	59	100	5.9	71	6	8	41	8	17	235	13.8
2	VALLADAY, Taylor	16-12	453:51	28.4	61-163	.374	12-37	.324	34-50	.680	12	34	46	2.9	41	2	54	42	1	20	168	10.5
33	BRUNELLE, Sam	10-10	271:51	27.2	33-76	.434	15-37	.405	20-23	.870	16	19	35	3.5	24	1	15	12	8	0	101	10.1
10	MCLEAN, Mir	5-5	96:16	19.3	17-37	.459	1-1	1.000	8-13	.615	13	25	38	7.6	18	2	3	12	2	9	43	8.6
34	CLARKSON, London	17-2	364:26	21.4	51-93	.548	0-1	.000	35-48	.729	35	37	72	4.2	56	3	10	35	13	9	137	8.1
23	SMITH, Alexia	17-10	432:50	25.5	37-107	.346	4-17	.235	14-18	.778	17	53	70	4.1	16	0	37	25	2	21	92	5.4
44	DALE, Mckenna	17-8	365:17	21.5	27-82	.329	16-60	.267	20-24	.833	26	44	70	4.1	32	1	15	20	14	18	90	5.3
14	LAWSON, Kaydan	16-8	381:43	23.9	25-98	.255	14-55	.255	18-25	.720	19	60	79	4.9	48	2	23	33	6	21	82	5.1
5	VAUGHN, Yonta	17-7	353:37	20.8	20-85	.235	12-46	.261	7-8	.875	6	34	40	2.4	19	0	53	26	5	10	59	3.5
1	MILLER, Carole	12-6	171:02	14.3	12-48	.250	2-13	.154	5-7	.714	5	22	27	2.3	17	0	5	11	3	7	31	2.6
32	PAULEY, Cady	13-0	99:57	7.7	8-38	.211	7-34	.206	1-2	.500	4	3	7	0.5	4	0	6	8	1	3	24	1.8
Теа	am										25	34	59					11				
Tot	tal	17	3400		387-1035	.374	84-307	.274	204-273	.747	219	424	643	37.8	346	17	229	276	63	135	1062	62.5
Ор	ponents	17	3400		401-979	.410	110-347	.317	259-360	.719	196	457	653	38.4	287	4	247	284	96	123	1171	68.9

#### **Team Statistics**

	UVA	OPP
Scoring	1062	1171
Points per game	62.5	68.9
Scoring margin	-6.4	-
Field goals-att	387-1035	401-979
Field goal pct	.374	.410
3 point fg-att	84-307	110-347
3-point FG pct	.274	.317
3-pt FG made per game	4.9	6.5
Free throws-att	204-273	259-360
Free throw pct	.747	.719
F-Throws made per game	12.0	15.2
Rebounds	643	653
Rebounds per game	37.8	38.4
Rebounding margin	-0.6	-
Assists	229	247
Assists per game	13.5	14.5
Turnovers	276	284
Turnovers per game	16.2	16.7
Turnover margin	+0.5	-
Assist/turnover ratio	0.8	0.9
Steals	135	123
Steals per game	7.9	7.2
Blocks	63	96
Blocks per game	3.7	5.6
Winning streak	0	-
Home win streak	0	-
Attendance	34888	22264
Home games-Avg/Game	9-3876	8-2783
Neutral site-Avg/Game	-	0-0

#### **Team Results** Date Opponent Score Att. 11/13/2022 Wake Forest W 72-52 2868 12/21/2022 at Duke L 56-70 1568 12/29/2022 Georgia Tech W 69-63 3749 01/05/2023 at Virginia Tech L 66-74 2630 01/08/2023 at NC State 62-87 5500 L 01/12/2023 North Carolina L 59-70 3191 01/15/2023 Boston College W 66-50 3766 Florida St. 68-77 3125 01/19/2023 L 01/22/2023 at Notre Dame L 54-76 6442 72-90 1606 L 01/26/2023 at Syracuse 01/29/2023 Virginia Tech L 60-72 5103 62-73 at North Carolina 02/02/2023 L 2490 02/05/2023 at Pittsburgh L 51-60 1136 Louisville 53-63 3008 02/09/2023 L 02/12/2023 NC State W 71-59 3700 02/19/2023 Duke L 52-56 6378 69-79 02/23/2023 at Clemson L 892



### **Game Records**

Record	Overall	Home	Away	Neutral
ALL GAMES	15-13	11-5	4-8	0-0
CONFERENCE	4-13	4-5	0-8	0-0
NON-CONFERENCE	11-0	7-0	4-0	0-0

### **Team Results**

Date	Opponent		Score	Att.	High Points	High Rebounds
11/07/2022	George Washington	W	85-59	2503	(22) TAYLOR, Camryn	(13) TAYLOR, Camryn
11/10/2022	UMBC	W	101-46	2346	(21) BRUNELLE, Sam	(9) SMITH, Alexia
11/13/2022	Wake Forest	W	72-52	2868	(15) LAWSON, Kaydan	(7) BRUNELLE, Sam
11/16/2022	at Loyola Chicago	W	68-62	501	(14) MCLEAN, Mir	(6) BRUNELLE, Sam
11/20/2022	at American	W	74-60	530	(19) VALLADAY, Taylor	(11) MCLEAN, Mir
11/23/2022	Campbell	W	62-41	3431	(13) TAYLOR, Camryn	(8) DALE, Mckenna
11/26/2022	Minnesota	W	73-70	2871	(22) TAYLOR, Camryn	(15) MCLEAN, Mir
11/27/2022	East Carolina	W	72-50	2854	(15) BRUNELLE, Sam	(14) MCLEAN, Mir
11/30/2022	at Penn St.	W	89-68	1823	(24) MCLEAN, Mir	(13) MCLEAN, Mir
12/04/2022	UNCW	W	78-36	3221	(22) DALE, Mckenna	(9) MCLEAN, Mir
12/07/2022	at William & Mary	W	83-54	553	(22) MCLEAN, Mir	(17) MCLEAN, Mir
12/18/2022	Morgan St.	W	84-28	3706	(16) MCLEAN, Mir	(9) MCLEAN, Mir
12/21/2022	at Duke	L	56-70	1568	(11) SMITH, Alexia	(8) MCLEAN, Mir
12/29/2022	Georgia Tech	W	69-63	3749	(13) MCLEAN, Mir	(9) MCLEAN, Mir
01/05/2023	at Virginia Tech	L	66-74	2630	(18) TAYLOR, Camryn	(9) MILLER, Carole
01/08/2023	at NC State	L	62-87	5500	(16) TAYLOR, Camryn	(11) MCLEAN, Mir
01/12/2023	North Carolina	L	59-70	3191	(16) VALLADAY, Taylor	(9) BRUNELLE, Sam
01/15/2023	Boston College	W	66-50	3766	(18) CLARKSON, London	(15) LAWSON, Kaydan
01/19/2023	Florida St.	L	68-77	3125	(18) TAYLOR, Camryn	(10) TAYLOR, Camryn
01/22/2023	at Notre Dame	L	54-76	6442	(13) TAYLOR, Camryn	(8) DALE, Mckenna
						(8) CLARKSON, London
01/26/2023	at Syracuse	L	72-90	1606	(20) TAYLOR, Camryn	(7) TAYLOR, Camryn
01/29/2023	Virginia Tech	L	60-72	5103	(22) TAYLOR, Camryn	(6) VALLADAY, Taylor
02/02/2023	at North Carolina	L	62-73	2490	(23) CLARKSON, London	(9) DALE, Mckenna
02/05/2023	at Pittsburgh	L	51-60	1136		(10) CLARKSON, London
02/09/2023	Louisville	L	53-63	3008	(14) TAYLOR, Camryn	(7) SMITH, Alexia
						(7) VAUGHN, Yonta
02/12/2023	NC State	W	71-59	3700	(22) VALLADAY, Taylor	(9) LAWSON, Kaydan
02/19/2023	Duke	L	52-56	6378	(19) VALLADAY, Taylor	(8) TAYLOR, Camryn
02/23/2023	at Clemson	L	69-79	892	(15) TAYLOR, Camryn	(9) TAYLOR, Camryn

## Attendance Summary

	Games	Attend	Avg/Game
Home	16	55820	3489
Away	12	25671	2139
Neutral	0	0	0
Total	28	81491	2910



## 2022-23 Virginia Women's Basketball Team Game-by-Game All games

				Total		3-Pointe	ers	Free th	rows		Reb	ounds								
Opponent	Date	Score		FG-FGA		3FG-3FGA	РСТ	FT-FTA	РСТ	OFF	DEF	тот	AVG	PF	Α	то	BLK	STL	PTS	AVG
George Washington	11/07/2022	85-59	W	30-68	.441	9-26	.346	16-21	.762	17	36	53	53.0	15	19	11	4	4	85	85.0
UMBC	11/10/2022	101-46	W	42-85	.494	9-25	.360	8-15	.533	23	42	65	59.0	17	22	13	8	8	101	93.0
Wake Forest	11/13/2022	72-52	W	24-65	.369	7-22	.318	17-23	.739	12	29	41	53.0	21	16	8	3	9	72	86.0
at Loyola Chicago	11/16/2022	68-62	W	29-55	.527	0-10	.000	10-18	.556	12	24	36	48.8	12	14	19	6	8	68	81.5
at American	11/20/2022	74-60	W	29-75	.387	3-20	.150	13-18	.722	23	22	45	48.0	16	10	12	4	12	74	80.0
Campbell	11/23/2022	62-41	W	23-61	.377	3-10	.300	13-21	.619	16	27	43	47.2	19	11	15	3	10	62	77.0
Minnesota	11/26/2022	73-70	W	31-76	.408	4-20	.200	7-13	.538	15	29	44	46.7	16	20	12	5	16	73	76.4
East Carolina	11/27/2022	72-50	W	24-55	.436	7-21	.333	17-24	.708	19	37	56	47.9	20	18	30	8	10	72	75.9
at Penn St.	11/30/2022	89-68	W	33-67	.493	9-25	.360	14-17	.824	14	27	41	47.1	15	24	12	1	10	89	77.3
UNCW	12/04/2022	78-36	W	31-75	.413	7-28	.250	9-11	.818	18	32	50	47.4	6	23	13	8	15	78	77.4
at William & Mary	12/07/2022	83-54	W	34-69	.493	6-21	.286	9-17	.529	21	30	51	47.7	24	14	19	3	8	83	77.9
Morgan St.	12/18/2022	84-28	W	29-52	.558	6-15	.400	20-28	.714	10	41	51	48.0	14	24	20	7	11	84	78.4
at Duke	12/21/2022	56-70	L	18-56	.321	3-15	.200	17-22	.773	13	27	40	47.4	26	5	19	2	7	56	76.7
Georgia Tech	12/29/2022	69-63	W	26-55	.473	3-7	.429	14-24	.583	11	21	32	46.3	18	12	16	6	6	69	76.1
at Virginia Tech	01/05/2023	66-74	L	28-64	.438	4-17	.235	6-8	.750	9	28	37	45.7	23	16	18	1	4	66	75.5
at NC State	01/08/2023	62-87	L	25-76	.329	4-18	.222	8-15	.533	16	22	38	45.2	20	7	7	0	6	62	74.6
North Carolina	01/12/2023	59-70	L	20-64	.313	9-29	.310	10-16	.625	16	32	48	45.4	24	12	21	2	4	59	73.7
Boston College	01/15/2023	66-50	W	18-50	.360	3-15	.200	27-28	.964	12	28	40	45.1	21	12	23	9	13	66	73.3
Florida St.	01/19/2023	68-77	L	27-65	.415	7-18	.389	7-8	.875	10	31	41	44.8	22	15	21	13	7	68	73.0
at Notre Dame	01/22/2023	54-76	L	19-64	.297	3-15	.200	13-18	.722	20	22	42	44.7	17	8	15	1	10	54	72.1
at Syracuse	01/26/2023	72-90	L	28-59	.475	7-13	.538	9-13	.692	13	18	31	44.0	16	21	18	3	6	72	72.0
Virginia Tech	01/29/2023	60-72	L	23-57	.404	2-9	.222	12-13	.923	8	21	29	43.4	17	16	13	1	8	60	71.5
at North Carolina	02/02/2023	62-73	L	23-60	.383	4-20	.200	12-14	.857	10	20	30	42.8	19	18	18	1	11	62	71.1
at Pittsburgh	02/05/2023	51-60	L	17-63	.270	6-30	.200	11-13	.846	23	27	50	43.1	21	13	16	3	6	51	70.3
Louisville	02/09/2023	53-63	L	19-53	.358	5-18	.278	10-15	.667	9	22	31	42.6	23	14	17	2	7	53	69.6
NC State	02/12/2023	71-59	W	26-56	.464	4-14	.286	15-21	.714	8	37	45	42.7	21	16	17	8	6	71	69.6
Duke	02/19/2023	52-56	L	19-56	.339	4-14	.286	10-11	.909	11	21	32	42.3	16	11	15	6	13	52	69.0
at Clemson	02/23/2023	69-79	L	27-72	.375	9-33	.273	6-11	.545	18	18	36	42.1	21	17	14	2	12	69	69.0
Total		1931		722-1773	.407	147-528	.278	340-476	.714	407	771	1178	42.1	520	428	452	120	247	1931	69.0
Opponents		1745		618-1635	.378	155-558	.278	354-498	.711	304	698	1002	35.8	517	349	500	128	187	1745	62.3

## Virginia Averages

Games Played	Points/ game	FG Pct	3FG Pct	FT Pct	Rebounds/ game	Assists/ game	Turnovers/ game	Assist/Turnover ratio	Steals/ game	Blocks/ game
28	69.0	40.7	27.8	71.4	42.1	15.3	16.1	0.9	8.8	4.3



#### 2022-23 Virginia Women's Basketball Points-rebounds-assists All games

		-		1	2	5	10	14	20	23	32	33	34	44
Opponent	Date	Score		MILLER,CAR	VALLADAY,T	VAUGHN, YON	MCLEAN, MIR	LAWSON,KAY	TAYLOR,CAM	SMITH,ALEX	PAULEY,CAD	BRUNELLE,S	CLARKSON,L	DALE, MCKEN
George Washington	11/07/2022	85-59	W	10-4-1	12-4-4	3-6-4	DNP	18-9-3	22-13-1	DNP	3-0-1	10-5-3	3-3-1	4-3-1
UMBC	11/10/2022	101-46	W	3-5-2	8-6-3	10-1-4	13-8-2	7-7-2	15-7-2	5-9-3	3-2-1	21-7-1	10-2-1	6-4-1
Wake Forest	11/13/2022	72-52	W	2-1-0	10-0-2	2-2-3	6-5-1	15-6-2	13-3-2	7-4-2	0-0-0	12-7-1	5-2-1	0-3-2
at Loyola Chicago	11/16/2022	68-62	W	2-2-0	11-3-5	0-1-1	14-3-2	9-2-0	12-5-1	10-3-3	DNP	8-6-2	2-2-0	0-0-0
at American	11/20/2022	74-60	W	7-3-0	19-4-2	2-3-2	11-11-0	2-2-0	6-4-3	3-4-1	3-0-0	13-3-0	2-3-2	6-5-0
Campbell	11/23/2022	62-41	W	0-3-0	8-2-4	4-4-1	7-7-1	7-2-0	13-3-0	2-2-0	5-2-0	6-3-3	10-3-1	0-8-1
Minnesota	11/26/2022	73-70	W	2-2-6	7-4-6	2-0-2	11-15-2	3-4-1	22-5-1	7-3-0	DNP	17-5-2	0-0-0	2-2-0
East Carolina	11/27/2022	72-50	W	DNP	5-6-6	2-1-2	11-14-1	11-6-0	8-6-2	2-3-0	5-2-2	15-3-4	3-3-0	10-8-1
at Penn St.	11/30/2022	89-68	W	8-2-1	6-1-5	6-1-5	24-13-5	3-1-1	17-6-1	8-3-1	0-0-1	7-5-4	4-1-0	6-2-0
UNCW	12/04/2022	78-36	W	4-2-5	4-3-4	0-4-2	11-9-3	DNP	5-8-0	2-4-2	11-1-1	7-4-2	12-4-1	22-6-3
at William & Mary	12/07/2022	83-54	W	5-2-1	12-3-4	2-1-0	22-17-2	9-3-4	8-7-0	6-5-0	5-2-0	13-4-1	1-3-1	0-2-1
Morgan St.	12/18/2022	84-28	W	6-2-0	7-4-6	5-1-3	16-9-2	3-7-3	15-6-1	2-4-2	7-2-2	13-4-2	8-3-0	2-3-3
at Duke	12/21/2022	56-70	L	2-1-1	7-2-1	0-1-2	10-8-0	4-3-0	6-6-0	11-3-1	DNP	10-4-0	2-6-0	4-3-0
Georgia Tech	12/29/2022	69-63	W	8-2-0	7-6-5	3-0-1	13-9-0	6-2-1	7-5-0	10-4-4	DNP	8-1-1	4-1-0	3-1-0
at Virginia Tech	01/05/2023	66-74	L	3-9-0	9-1-4	2-0-2	11-5-2	0-2-1	18-4-0	5-3-3	3-1-1	11-6-3	4-2-0	0-1-0
at NC State	01/08/2023	62-87	L	6-2-0	13-2-2	4-1-1	3-11-0	2-4-0	16-4-0	4-5-2	0-0-0	12-4-1	2-2-0	0-1-1
North Carolina	01/12/2023	59-70	L	8-4-1	16-5-3	0-1-0	DNP	2-7-5	9-4-0	4-7-3	0-0-0	15-9-0	5-3-0	0-5-0
Boston College	01/15/2023	66-50	W	0-0-0	DNP	4-0-5	DNP	11-15-0	17-8-0	6-3-2	0-0-0	8-1-1	18-8-2	2-2-2
Florida St.	01/19/2023	68-77	L	0-2-0	4-2-1	9-4-4	DNP	4-3-1	18-10-0	4-4-5	DNP	11-1-2	11-4-0	7-6-2
at Notre Dame	01/22/2023	54-76	L	2-4-1	9-3-0	5-3-4	DNP	0-1-0	13-5-0	2-2-1	9-2-2	DNP	8-8-0	6-8-0
at Syracuse	01/26/2023	72-90	L	0-0-1	5-1-3	6-4-8	DNP	DNP	20-7-0	4-5-4	0-0-1	10-2-1	16-5-1	11-3-2
Virginia Tech	01/29/2023	60-72	L	0-2-1	9-6-4	0-1-2	DNP	2-3-2	22-3-1	2-4-0	0-0-0	4-0-5	15-4-0	6-4-1
at North Carolina	02/02/2023	62-73	L	0-0-0	8-4-7	0-1-3	DNP	2-1-2	10-7-2	4-3-1	DNP	DNP	23-3-1	15-9-2
at Pittsburgh	02/05/2023	51-60	L	DNP	8-1-3	3-7-4	DNP	2-7-1	14-9-1	7-3-1	0-2-2	DNP	8-10-1	9-9-0
Louisville	02/09/2023	53-63	L	DNP	11-2-6	3-7-5	DNP	9-5-1	14-3-0	3-7-1	0-1-0	DNP	8-0-0	5-4-1
NC State	02/12/2023	71-59	W	DNP	22-8-7	6-3-3	DNP	14-9-0	15-5-2	10-6-0	0-0-0	DNP	4-7-3	0-3-1
Duke	02/19/2023	52-56	L	DNP	19-1-2	3-2-2	DNP	6-7-3	8-8-0	2-2-2	0-0-0	DNP	4-4-1	10-5-1
at Clemson	02/23/2023	69-79	L	DNP	11-2-4	9-3-4	DNP	3-4-4	15-9-0	7-5-5	12-1-0	DNP	0-3-0	12-3-0

5	44						2	022-2	3 Worr	en's B	laskel	tball			c	Officia	ls: Ru	alani Sp	urlock-Welsh	Bryan Brun	ette, Nic Caj
eor	ge Washington -	59	F	FG	-1 3P	FT		bou	a da l	Fou		_	_	_	_	DL	cks		01	ting By P	and and
NO	Name		Min	M-A	M-A	M-A	OR		TOT		FD I	TΡ	AS	то	ST	BS	BA	+/-	1st FG%	6-19	31.6%
31	Mayowa Taiwo		30:53	_	0-0	0-0	1	6	7	2	3	6	1	1	1	1	0	-19	3PT		33.3%
15	Taylor Webster		G 18:47		0-2	0-0	0	0	0	5	1	4	0	3	o	0	0	-21	FT%	3-4	75%
21	Mia Lakstigala		34:01	5-12	2-4	4-4	2	3	5	3	3	16	1	0	3	0	1	-21	2nd FG%	7-20	35.0%
					1-3	2-2		3	3		1	9			1		1	-21	3PT		12.5%
24	Asjah Innis						0			3			0	2		0			FT%	2-3	66.7%
32	Essence Brown	1 (	G 28:18		0-5	2-2	2	6	8	2	3	6	0	0	0	0	0	4	ard FG%		35.3%
11	Jayla Thornton		21:56		2-8	1-2	0	0	0		0	9	0	0	1	0	0	-16	300 FG7		25.0%
23	Faith Blethen		10:43		0-0	0-0	0	0	0	0	1	0	0	1	0	1	0	-11	FT%	2-2	100%
2	Nya Robertson		19:47		0-4	0-0	1	1	2	0	2	0	3	1	0	0	1	-15	Ath EG%		23.1%
	Nya Lok		09:58	4-7	1-2	0-1	1	3	4	1	1	9	1	2	0	0	1	-5	3PT		16.7%
ear	n						5	2	7		_ [	0		1					3 - 1		
																			ET9/		
	ls			22-69	6-28	9-11	12	24	36	18	15	59	6	11	6	2	4	-26	FT%	2-2	
	lls			22-69	6-28	9-11	12	24	36	18	15	59						-26 ONE	GM FG%	22-69	31.9%
ota	ils			22-69	6-28	9-11	12	24	36	18	15	59								22-69	31.9% 21.4%
ota						9-11	12	24	36	18	15	59							GM FG% 3PT FT%	22-69 6 6-28	100% 31.9% 21.4% 81.8% ounds: 1, 0
ota	<b>ils</b> nia - 85		F	22-69		9-11			36 unds	18 Fo			Т	echr	nical	Fou		IONE	GM FG% 3PT FT% Dec	22-69 6 6-28 9 11 d Ball Reb	31.9% 21.4% 81.8% ounds: 1, 0
ota			F	lecord: 1	-0		R	bou				59 TP				Fou	ils: N		GM FG% 3PT FT% Dec	22-69 6 6-28 9 11 d Ball Reb	31.9% 21.4% 81.8% ounds: 1, 0
ota	nia - 85 Name		Min	ecord: 1 FG M-A	-0 3P	FT	R	bou	unds TOT	Fo	uls	ТР	Т	echr	nical	Fou	IIS: N	IONE	GM FG% 3PT FT% Dec Sho	22-69 6 6-28 9 11 d Ball Reb ting By P 8-16	31.9% 21.4% 81.8% ounds: 1, eriod 50.0%
rgii IO. 20	nia - 85 Name Camryn Taylor		Min 27:31	FG M-A 8-15	-0 3P M-A 1-3	FT M-A 5-5	Re OR 4	boi DR 9	unds TOT 13	Fo PF 3	uls FD 7	<b>TP</b> 22	T AS 1	TO 3	nical ST	Fou Blo BS 2	IS: N CKS BA 0	10NE	GM FG% 3PT FT% Dec 1st FG%	22-69 6 6-28 9 11 d Ball Reb ting By P 8-16	31.9% 21.4% 81.8% ounds: 1, eriod 50.0% 40.0%
ota rgii 10. 20	nia - 85 Name Camryn Taylor Sam Brunelle	Ì	Min 27:31 30:24	ecord: 1 FG M-A 8-15 4-7	-0 3P M-A 1-3 1-2	FT M-A 5-5 1-1	Re OR 4	DR 9 4	unds TOT 13 5	Fo PF 3 1	uls FD 7 1	<b>TP</b> 22 10	<b>AS</b> 1 3	TO 3 1	ST 1 1	Fou Blo BS 2 0	IS: N DCKS BA 0 0	+/- 29 13	GM FG% 3PT FT% Dec Sho 1 <sup>st</sup> FG% 3PT	22-69 6 6-28 9 11 d Ball Reb ting By P 8-16 6 2-5 1-2	31.9% 21.4% 81.8% ounds: 1, eriod 50.0% 40.0% 50%
ota rgii 10. 20 33	nia - 85 Name Camryn Taylor Sam Brunelle Carole Miller	1	Min 27:31 30:24 328:56	ecord: 1 FG M-A 8-15 4-7 3-5	-0 3P M-A 1-3 1-2 0-2	FT M-A 5-5 1-1 4-4	Re OR 4 1 2	<b>DR</b> 9 4 2	<b>Inds</b> <b>TOT</b> 13 5 4	Fo PF 3 1	<b>IIS</b> 7 1 2	<b>TP</b> 22 10 10	T AS 1 3 1	TO 3 1 0	ST	Fou Blo BS 2 0 0	BA 0 0	+/- 29 13 12	GM FG% 3PT FT% Dec Sho 1 <sup>st</sup> FG% 3PT FT%	22-69 6 6-28 9 11 d Ball Reb 8-16 6 2-5 1-2 3-17	31.9% 21.4% 81.8% ounds: 1, eriod 50.0% 40.0% 50% 17.6%
ota rgii 10. 20 33 1 2	nia - 85 Name Camryn Taylor Sam Brunelle Carole Miller Taylor Valladay		Min 27:31 30:24 5 28:56 5 23:44	ecord: 1 FG M-A 8-15 4-7 3-5 3-8	-0 3P M-A 1-3 1-2 0-2 1-2	FT M-A 5-5 1-1 4-4 5-9	Re OR 4 1 2 2	<b>DR</b> 9 4 2	<b>Inds</b> <b>TOT</b> 13 5 4 4	Fo PF 3 1 1 2	<b>FD</b> 7 1 2 5	<b>TP</b> 22 10 10 12	<b>AS</b> 1 3 1 4	echr 3 1 2	<b>ST</b> 1 1 1 0	Fou Blc BS 2 0 0 0	0 0 0 0 0 1	+/- 29 13 12 30	GM FG% 3PT FT% De Sho 1 <sup>st</sup> FG% 3PT FT% 2 <sup>nd</sup> FG%	22-69 6 6-28 9 11 d Ball Reb 8-16 6 2-5 1-2 3-17	31.9% 21.4% 81.8% ounds: 1,1 eriod 50.0% 40.0% 50% 17.6% 16.7%
ota rgii 20 33 1 2 14	nia - 85 Name Camryn Taylor Sam Brunelle Carole Miller Taylor Valladay Kaydan Lawsor		Min 27:31 30:24 28:56 23:44 23:51	ecord: 1 FG M-A 8-15 4-7 3-5 3-8 7-13	-0 3P M-A 1-3 1-2 0-2 1-2 4-7	FT M-A 5-5 1-1 4-4 5-9 0-0	Re OR 4 1 2 2 2	<b>bo</b> DR 9 4 2 2 7	<b>Inds</b> <b>TOT</b> 13 5 4 4 9	Fo PF 3 1 1 2 3	<b>FD</b> 7 1 2 5 0	<b>TP</b> 22 10 10 12 18	<b>AS</b> 1 3 1 4 3	echr 3 1 0 2 1	ST 1 1 1 0 0	Fou Blo BS 2 0 0 0 0 0	0 0 0 0 1 0	+/- 29 13 12 30 22	GM FG% 3PT FT% De Sho 1 <sup>st</sup> FG% 3PT FT% 2 <sup>nd</sup> FG% 3PT	22-69 6 6-28 9 11 d Ball Reb ting By P 8-16 6 2-5 1-2 3-17 6 1-6 4-4	31.9% 21.4% 81.8% ounds: 1, eriod 50.0% 40.0% 50% 17.6% 16.7% 100%
rgii 10. 20 33 1 2 14 5	nia - 85 Name Camryn Taylor Sam Brunelle Carole Miller Taylor Valladay Kaydan Lawsor Yonta Vaughn		Min 27:31 30:24 28:56 23:44 23:51 18:23	ecord: 1 FG M-A 8-15 4-7 3-5 3-8 7-13 1-5	-0 3P M-A 1-3 1-2 0-2 1-2 4-7 1-2	FT M-A 5-5 1-1 4-4 5-9 0-0 0-0	<b>R</b> a OR 4 1 2 2 2 1	<b>DR</b> 9 4 2 7 5	<b>Inds</b> <b>TOT</b> 13 5 4 4 9 6	Fo PF 3 1 2 3 1	uls FD 7 1 2 5 0	<b>TP</b> 22 10 10 12 18 3	<b>AS</b> 1 3 1 4 3 4	<b>TO</b> 3 1 0 2 1 3	ST 1 1 1 0 0	Fou Blo BS 2 0 0 0 0 2	0 0 0 1 0 1	+/- 29 13 12 30 22 -1	GM FG% 3PT FT% Dec Sho 1 <sup>st</sup> FG% 3PT FT% 2 <sup>nd</sup> FG% 3PT FT%	22-69 6 6-28 9 11 d Ball Reb 8-16 6 2-5 1-2 3-17 6 1-6 4-4 7-18	31.9% 21.4% 81.8% ounds: 1, eriod 50.0% 40.0% 50% 17.6% 16.7% 100% 38.9%
rgii 10. 20 33 1 2 14 5 34	nia - 85 Name Camryn Taylor Sam Brunelle Carole Miller Taylor Valladay Kaydan Lawsor Yonta Vaughn London Clarksoc		Min = 27:31 = 30:24 = 28:56 = 23:44 = 23:51 = 18:23 = 17:14	ecord: 1 FG M-A 8-15 4-7 3-5 3-8 7-13 1-5 1-1	-0 3P M-A 1-3 1-2 0-2 1-2 4-7 1-2 0-0	FT M-A 5-5 1-1 4-4 5-9 0-0 0-0 1-2	Re OR 4 1 2 2 1 1	9 9 4 2 7 5 2	<b>Inds</b> <b>TOT</b> 13 5 4 4 9 6 3	Fo PF 3 1 1 2 3 1 2	uls FD 7 1 2 5 0 0 3	<b>TP</b> 22 10 10 12 18 3 3	<b>AS</b> 1 3 1 4 3 4 1	<b>TO</b> 3 1 0 2 1 3 1	ST 1 1 1 0 0 1 0	Fou Blo BS 2 0 0 0 0 0 2 0 0 0 0 0 0 0 0 0 0 0 0 0	0 0 0 0 0 1 0 0 1 0 0 0 0 0 0 0 0 0 0 0	+/- 29 13 12 30 22 -1 3	GM FG% 3PT FT% Dec 1st FG% 3PT FT% 2nd FG% 3PT FT% 3rd FG%	22-69 6 6-28 9 11 d Ball Reb 8-16 6 2-5 1-2 3-17 6 1-6 4-4 7-18	31.9% 21.4% 81.8% ounds: 1, eriod 50.0% 40.0% 50% 17.6% 16.7% 100% 38.9% 28.6%
rgii 20 33 1 2 14 5 34 44	hia - 85 Name Camryn Taylor Sam Brunelle Carole Miller Taylor Valladay Kaydan Lawsor Yonta Vaughn London Clarkso Mckenna Dale		Min 27:31 30:24 28:56 23:44 23:51 18:23 17:14 19:10	ecord: 1 FG M-A 8-15 4-7 3-5 3-8 7-13 1-5 1-1 2-10	-0 3P M-A 1-3 1-2 0-2 1-2 4-7 1-2 4-7 1-2 0-0 0-5	FT M-A 5-5 1-1 4-4 5-9 0-0 0-0 0-0 1-2 0-0	Re OR 4 1 2 2 1 1 2	<b>DR</b> 9 4 2 7 5 2 1	<b>Inds</b> <b>TOT</b> 13 5 4 4 9 6 3 3 3	Fo PF 3 1 2 3 1 2 2 2	uls FD 7 1 2 5 0 3 0 3 0	<b>TP</b> 22 10 10 12 18 3 3 4	<b>AS</b> 1 3 1 4 3 4 1 1	<b>TO</b> 3 1 0 2 1 3 1 0	ST 1 1 1 0 0 1 0 0	Fou es 2 0 0 0 0 2 0 0 0 0 0	00000000000000000000000000000000000000	+/- 29 13 12 30 22 -1 3 12	GM FG% 3PT FT% Dec Sho 1 <sup>st</sup> FG% 3PT FT% 2 <sup>nd</sup> FG% 3 <sup>rd</sup> FG% 3 <sup>rd</sup> FG%	22-69 6 6-28 9 11 d Ball Reb 8-16 6 2-5 1-2 3-17 6 1-6 4-4 7-18 6 2-7	31.9% 21.4% 81.8% ounds: 1, 50.0% 40.0% 50% 17.6% 10.6% 10.6% 10.0% 38.9% 28.6% 72.7%
rgii 10. 20 33 1 2 14 5 34 44 32	hia - 85 Name Camryn Taylor Sam Brunelle Carole Miller Taylor Valladay Kaydan Lawsor Yonta Vaughn London Clarkso Mckenna Dale Cady Pauley		Min = 27:31 = 30:24 = 28:56 = 23:44 = 23:51 = 18:23 = 17:14	ecord: 1 FG M-A 8-15 4-7 3-5 3-8 7-13 1-5 1-1 2-10	-0 3P M-A 1-3 1-2 0-2 1-2 4-7 1-2 0-0	FT M-A 5-5 1-1 4-4 5-9 0-0 0-0 1-2	Re OR 4 1 2 2 2 1 1 2 0	<b>DR</b> 9 4 2 7 5 2 1 0	<b>Inds</b> <b>TOT</b> 13 5 4 4 9 6 3 3 0	Fo PF 3 1 1 2 3 1 2	uls FD 7 1 2 5 0 0 3	TP 22 10 12 18 3 3 4 3	<b>AS</b> 1 3 1 4 3 4 1	<b>TO</b> 3 1 0 2 1 3 1 0 0 0	ST 1 1 1 0 0 1 0	Fou Blo BS 2 0 0 0 0 0 2 0 0 0 0 0 0 0 0 0 0 0 0 0	0 0 0 0 0 0 0 1 0 0 1 0 0	+/- 29 13 12 30 22 -1 3	GM FG% 3PT FT% Des Shoo 1st FG% 3PT FT% 2nd FG% 3PT FT% 3rd FG% 3PT FT% 4th FG%	22-69 6 -28 9 11 d Ball Reb 8-16 6 2-5 1-2 3-17 6 1-6 4-4 7-18 6 2-7 8-11 12-17	31.9% 21.4% 81.8% ounds: 1, 50.0% 40.0% 50% 17.6% 10.0% 38.9% 28.6% 72.7% 70.6%
ota rgii 20 33 1 2 14 5 34 44 32 ear	nia - 85 Name Camryn Taylor Sam Brunelle Carole Miller Taylor Valladay Kaydan Lawsor Yonta Vaughn London Clarksc Mckenna Dale Cady Pauley n		Min 27:31 30:24 28:56 23:44 23:51 18:23 17:14 19:10	Becord: 1 FG M-A 8-15 4-7 3-5 3-8 7-13 1-5 1-1 2-10 1-4	-0 3P M-A 1-3 1-2 0-2 1-2 4-7 1-2 0-0 0-5 1-3	FT M-A 5-5 1-1 4-4 5-9 0-0 0-0 1-2 0-0 1-2 0-0 0-0	Ref OR 4 1 2 2 2 1 1 2 0 2	<b>DR</b> 9 4 2 7 5 2 1 0 4	unds tor 13 5 4 4 9 6 3 3 0 6	Fo PF 3 1 1 2 3 1 2 2 0	<b>IIIS</b> <b>FD</b> 7 1 2 5 0 0 3 0 0 0	TP 22 10 10 12 18 3 3 4 3 0	<b>AS</b> 1 3 1 4 3 4 1 1 1	<b>TO</b> 3 1 0 2 1 3 1 0 0 0 0	ST 1 1 1 0 0 1 0 0 0	<b>Bid</b> <b>Bs</b> 2 0 0 0 0 0 0 0 0 0 0 0 0 0	0 0 0 0 0 0 0 1 0 0 0 0 0 0 0 0 0	+/- 29 13 12 30 22 -1 3 12 10	GM FG% 3PT FT% Dec Sho 1 <sup>st</sup> FG% 3PT FT% 2 <sup>nd</sup> FG% 3 <sup>rd</sup> FG% 3 <sup>rd</sup> FG%	22-69 6 -28 9 11 d Ball Reb 8-16 6 2-5 1-2 3-17 6 1-6 4-4 7-18 6 2-7 8-11 12-17	31.9% 21.4% 81.8% ounds: 1,1 eriod 50.0% 40.0% 50% 17.6% 16.7% 100% 38.9% 28.6% 72.7% 70.6% 50.0%
rgii 20 33 1 2 14 5 34 44 32 ear	nia - 85 Name Camryn Taylor Sam Brunelle Carole Miller Taylor Valladay Kaydan Lawsor Yonta Vaughn London Clarksc Mckenna Dale Cady Pauley n		Min 27:31 30:24 28:56 23:44 23:51 18:23 17:14 19:10	ecord: 1 FG M-A 8-15 4-7 3-5 3-8 7-13 1-5 1-1 2-10	-0 3P M-A 1-3 1-2 0-2 1-2 4-7 1-2 0-0 0-5 1-3	FT M-A 5-5 1-1 4-4 5-9 0-0 0-0 1-2 0-0 1-2 0-0 0-0	Re OR 4 1 2 2 2 1 1 2 0	<b>DR</b> 9 4 2 7 5 2 1 0	<b>Inds</b> <b>TOT</b> 13 5 4 4 9 6 3 3 0	Fo PF 3 1 1 2 3 1 2 2 0	uls FD 7 1 2 5 0 3 0 3 0	TP 22 10 12 18 3 3 4 3	AS 1 3 1 4 3 4 1 1 1 1 19	<b>TO</b> 3 1 0 2 1 3 1 0 0 0 1 1	ST 1 1 1 0 0 1 0 0 0 0	Fou Blc BS 2 0 0 0 0 0 0 0 0 0 0 0 0 0	Dils: N Docks BA 0 0 0 1 0 1 0 0 0 0 2	+/- 29 13 12 30 22 -1 3 12 10 26	GM FG% 3PT FT% Dex Sho 1 <sup>st</sup> FG% 3PT FT% 2 <sup>nd</sup> FG% 3PT FT% 3 <sup>rd</sup> FG% 3PT FT% 4 <sup>th</sup> FG% 3PT	22-69 6 -28 9 11 d Ball Reb eting By P 8-16 6 2-5 1-2 3-16 4-4 7-18 6 2-7 8-11 1-6 4-4 7-18 6 2-7 8-11 1-2 3-4	31.9% 21.4% 81.8% ounds: 1,
rgii 100. 20 33 1 2 14	nia - 85 Name Camryn Taylor Sam Brunelle Carole Miller Taylor Valladay Kaydan Lawsor Yonta Vaughn London Clarksc Mckenna Dale Cady Pauley n		Min 27:31 30:24 28:56 23:44 23:51 18:23 17:14 19:10	Becord: 1 FG M-A 8-15 4-7 3-5 3-8 7-13 1-5 1-1 2-10 1-4	-0 3P M-A 1-3 1-2 0-2 1-2 4-7 1-2 0-0 0-5 1-3	FT M-A 5-5 1-1 4-4 5-9 0-0 0-0 1-2 0-0 1-2 0-0 0-0	Ref OR 4 1 2 2 2 1 1 2 0 2	<b>DR</b> 9 4 2 7 5 2 1 0 4	unds tor 13 5 4 4 9 6 3 3 0 6	Fo PF 3 1 1 2 3 1 2 2 0	<b>IIIS</b> <b>FD</b> 7 1 2 5 0 0 3 0 0 0	TP 22 10 10 12 18 3 3 4 3 0	AS 1 3 1 4 3 4 1 1 1 1 19	<b>TO</b> 3 1 0 2 1 3 1 0 0 0 1 1	ST 1 1 1 0 0 1 0 0 0 0	Fou Blc BS 2 0 0 0 0 0 0 0 0 0 0 0 0 0	Dils: N Docks BA 0 0 0 1 0 1 0 0 0 0 2	+/- 29 13 12 30 22 -1 3 12 10	GM FG? 3PT FT% Dec Sho 1st FG% 3PT FT% 2nd FG% 3PT FT% 4th FG% 3PT FT%	22-69 6 -28 9 11 d Ball Reb eting By P 8-16 6 2-5 1-2 3-17 6 1-6 4-4 7-18 6 2-7 8-11 8-11 12-17 6 4-8 3-4 3-4 3-68	31.9% 21.4% 81.8% ounds: 1,1 eriod 50.0% 40.0% 50% 17.6% 16.7% 100% 38.9% 28.6% 72.7% 70.6% 50.0% 50.0%

Biggest lead	a us nd a sec	an in the new	1	Foints from	Gw	UVA	15	Perie	oa r	у Ре	rioc	I SC	oring
		26 (4 <sup>th</sup> 0:38)		Turnovers	10	11	Г		1st	2nd	3rd	4th	тот
Best Scoring Run	8 (2 nd 3:38)	13 (1 <sup>th</sup> 2:07)		Paint	22	10	ŀ						
Lead Changes	1	10	1	Second Chance	7	10	ľ	GW	17	17	16	9	59
Times Tied	1	12	1	Fast Breaks	2	13	I.	UVA	40		24	~	85
Time with Lead	12:50	20:33		Bench	18	13	Ľ	UVA	19	11	24	31	85

N	сла
UMB	C - 46

Team Totals

Virginia - 101

Official Basketball Box Score - Final
UMBC at Virginia
1/10/22 John Paul Jones Arena, Charlottes

sville 11 UVA vs UMBC Women's Basketbal 
 UW or UMBCe Women's Baseball
 Distance Statemark

 Betret: I
 Statemark
 Distance Statemark

 Image: Statemark
 Formark
 N
 N
 Statemark

 Image: Statemark
 Formark
 Provide Statemark
 Statemark
 Statemark
 Provide Statemark
 Statemark
 M
 Statemark
 Statemark
 Provide Statemark
 Statemark
 The statemark
 Statemark

 <th colspa 0# 
 No.
 Name

 1
 Kara Bell

 2
 Laycee Drake

 3
 Ashia McCalla

 11
 Shayonne Smith

 2
 K.K. White

 2
 K.K. White

 3
 Nealan Dixon

 13
 Paloma Iradier

 14
 Maryama Turkstra

 15
 Carmen Yanez

 21
 Antonia May

 33
 Laura Lacambra

 4
 Riey Donahue

 Team
 Team

 Shooting By Pc

 1<sup>41</sup> F0%
 5-17

 3PT%
 0-7

 F7%
 8-8

 244 F0%
 1-15

 3PT%
 0-4

 F7%
 1-4

 976 F0%
 1-3

 3PT%
 0-4

 976 F0%
 1-5

 3PT%
 0-4

 976 F0%
 6-15

 3PT%
 0-4

 976 F0%
 1-5

 3PT%
 0-2

 GM F0%
 1-562

 3PT%
 1-36

 Dead Ball Rebox
 0-4
 Shooting By Period 29.4% 0.0% 100% 6.7% 0.0% 25% 26.7% 33.3% 50% 40.0% 50% 25.8% 6.3% 65.0% nds:3.0 Technical Fouls::NONE Record: 2-0 п п

			FG	3P	FI	не	DOU	nas	FO	uis	TP	AS	TO	CT.	BIC	CKS	+/-	Shooti	ng By Pe	riod
NO.	Name	Min	M-A	M-A	M-A	OR	DR	тот	PF	FD	IP	AS	10	51	BS	BA	+/-	1 <sup>st</sup> FG%	11-24	45.8%
20	Camryn Taylor F	22:59	7-17	0-2	1-2	4	3	7	2	3	15	2	2	1	0	2	24	3PT%	3-9	33.3%
33	Sam Brunelle F	22:30	9-17	3-7	0-0	3	4	7	3	2	21	1	1	0	1	0	29	FT%	3-5	60%
1	Carole Miller G	14:21	1-2	1-1	0-0	0	5	5	0	2	3	2	0	0	0	0	13	2 <sup>nd</sup> FG%	9-18	50.0%
2	Taylor Valladay G	21:31	4-9	0-1	0-0	1	5	6	1	1	8	3	0	2	0	1	23	3PT%	2-4	50.0%
14	Kaydan Lawson G	25:23	2-6	1-4	2-2	3	4	7	1	1	7	2	2	0	1	0	37	FT%	2-4	50%
10	Mir McLean	22:27	5-6	0-0	3-7	3	5	8	2	7	13	2	2	0	2	0	41	3rd FG%	11-20	55.0%
34	London Clarkson	14:18	4-5	0-0	2-3	1	1	2	3	3	10	1	1	1	2	0	21	- 3PT%	2-5	40.0%
5	Yonta Vaughn	15:10	4-7	2-3	0-1	0	1	1	2	1	10	4	1	1	0	0	22	FT%	2-3	66.7%
23	Alexia Smith	19:38	2-7	1-2	0-0	2	7	9	0	0	5	3	0	1	1	0	33	₄th FG%	11-23	47.8%
44	Mckenna Dale	11:27	3-7	0-3	0-0	1	3	4	2	0	6	1	2	1	0	1	22	3PT%	2-7	28.6%
32	Cady Pauley	10:16	1-2	1-2	0-0	0	2	2	1	0	3	1	1	1	1	0	10	FT%	1-3	33.3%
Tean	n					5	2	7			0		1					GM FG%	42-85	49.4%
Tota	ls		42-85	9-25	8-15	23	42	65	17	20	101	22	13	8	8	4	55	3PT%	9-25	36.0%
												Te	chn	ical	Foul	s::N	ONE	FT%	8-15	53.3%
																		Dead	Ball Rebo	unds: 3, 0

	UMB	UVA									
		-	Points from	UMB	UVA	Peri	nd h	v Pe	riod	Sco	orina
Biggest lead	2 (1 <sup>st</sup> 9:26)	57 (4 <sup>th</sup> 0:52)	Turnovers	7	20						TOT
Best Scoring Run	4(1 <sup>st</sup> 6:54)	19(2 <sup>nd</sup> 0:20)	Paint	20	64		-	-	0.0		-
Lead Changes		1	Second Chance	6	20	UME	18	3	11	14	46
Times Tied		0	Fast Breaks	6	27	UVA	00	00	00	05	101
Time with Lead	00:39	38:47	Bench	19	47	UVA	28	22	20	25	101

			_			11/13 Virg	Wał 3/22 Jo	Basketi <b>(e For</b> hn Paul J Wake F	rest Jones	at V Arena	irgi , Cha	nia rlottes				Offi	cials: (	iee Kantner,	Game Atte	Time: 2:00   Duration: 1: ndance: 2,8 n, Jeffrey Sm
wake i	Forest - 52		R	cord: 2			-		-		_		_	_	-			-		
				FG	3P	FT		ound		ouls	ΤР	AS	то	ST	Blo		+/-		ting By F	
NO. N			Min	M-A	M-A	M-A		DR TO							BS	BA		1 <sup>st</sup> FG%		38.5%
20 C	Olivia Summiel	I F	29:58	3-7	2-5	0-0	2	4 6	4	1	8	1	1	1	0	0	-17	3PT9		66.7%
25 E	Demeara Hinds	s F	25:03	2-6	0-0	0-4	4	6 10	) 5	4	4	1	5	2	3	0	-15	FT%	0-0	0%
21 E	Elise Williams	G	35:04	1-10	1-3	7-8	1	8 9	3	5	10	6	6	0	0	1	-21	2 <sup>nd</sup> FG%	4-17	23.5%
24 J	Jewel Spear	G	30:38	3-12	1-5	2-2	0	4 4	2	4	9	1	2	1	1	1	-26	3PTS		20.0%
32 A	Nexandria Scru	uaas G	24:39	1-4	1-3	1-4	1	0 1	4	4	4	0	4	1	0	0	-21	FT%	2-2	100%
14 N	Nivah Becker	00	19:57	4-9	1-4	0-1	2	2 4	0	1	9	3	2	0	2	0	-4	3rd FG%	3-12	25.0%
0 A	Avssa Andrews	s	15:50	1-2	1-2	0-0	0	1 1	1	1	3	2	1	0	0	0	5	3PT		0.0%
	Kate Deeble		05:40	0-2	0-1	0-0	0	0 0	1	0	0	1	0	0	0	1	-8	FT%	5-8	62.5%
	Raegyn Conley	,	10:12	1-2	0-1	0-2	1	2 3	1	1	2	o	0	1	ŏ	0	6	4th FG%	5-13	38.5%
	Varta Morales	,	02:59	1-1	1-1	0-0	o	0 0	2		3	0	1	0	0	0	1	3PT	6 3-9	33.3%
			02.59	1-1	1-1	0-0	4		- 2	0	-	0	0	0	0	0		FT%	3-11	27.3%
Team							<u> </u>	- · ·	_		0		~	_		_		GMFG%	17-55	30.9%
Totals	s			17-55	8-25	10-21	15 3	30 45	5 23	3 21	52	15	22	6	6	3	-20	3PT9	6 8-25	32.0%
· Otdis												<b>T</b> -	- hand							
Otdi												Te	enni	cal	Foul	s: N	ONE	FT% Dead	10 21 Ball Reb	47.6% ounds: 5.0
	ia - 72		R	FG	3-0 (1-4 3P	0)	Ret	ound	s Fo	ouls	-				Foul			Dead		ounds: 5, 0
			Rin					DOUND:			тр		то	ST			ONE	Dead	Ball Reb ting By F	ounds: 5, 0
√irgini NO. N	Name	· F	Min	FG	3Р м-а	FT M-A	OR	DR TO	T PF	FFD		AS	то	ST	Blo BS	cks BA	+/-	Dead	Ball Reb ting By F 5-18	ounds: 5, 0 Period
Virgini NO. N 20 C	Name Camryn Taylor	· F	Min	FG M-A	3P M-A 0-2	FT	OR 1		T PF	F FD	13		<b>TO</b> 1	<b>ST</b> 0	Blo BS 0	Cks BA 2	<b>+/-</b> 19	Dead Shoo 1 <sup>st</sup> FG%	Ball Reb ting By F 5-18	ounds: 5, 0 Period 27.8%
Virgini NO. N 20 0 33 5	Name Camryn Taylor Sam Brunelle	F	Min 25:16 31:24	FG M-A 4-10 4-10	3P M-A 0-2 1-4	FT M-A 5-6	0R 1 0	DR TO 2 3 7 7	т <b>Р</b> 4 2	F FD 5	13 12	AS 2 1	<b>TO</b> 1	<b>ST</b> 0 0	Blo BS 0 0	Cks BA 2 0	<b>+/-</b> 19 19	Dead Shoo 1 <sup>st</sup> FG% 3PT	Ball Reb ting By F 5-18 6 2-8	ounds: 5, 0 Period 27.8% 25.0%
Virgini NO. N 20 C 33 S 2 T	Name Camryn Taylor Sam Brunelle Taylor Valladay	F G	Min 25:16 31:24 29:17	FG M-A 4-10 4-10 2-13	3P M-A 0-2 1-4 2-6	FT M-A 5-6 3-3 4-4	OR 1 0 0	DR TO 2 3 7 7 0 0	T PF 4 2 3	F FD 5 4 3	13 12 10	AS 2 1 2	<b>TO</b> 1 1	<b>ST</b> 0 1	Blo BS 0 0	<b>cks</b> <b>BA</b> 2 0 2	+/- 19 19 8	Dead Shoo 1 <sup>st</sup> FG% 3PT% FT%	Ball Reb 5-18 6 2-8 0-0 6-14	eriod 27.8% 25.0% 0%
Virgini NO. N 20 C 33 S 2 T 10 N	Name Camryn Taylor Sam Brunelle Taylor Valladay Vir McLean	F G G	Min 25:16 31:24 29:17 19:41	FG M-A 4-10 4-10 2-13 2-6	3P M-A 0-2 1-4 2-6 0-0	FT M-A 5-6 3-3 4-4 2-6	0R 1 0 0 2	<b>DR TO</b> 2 3 7 7 0 0 3 5	T PF 4 2 3 3	F FD 5 4 3 7	13 12 10 6	AS 2 1 2 1 1	<b>TO</b> 1 1 1 1	<b>ST</b> 0 1 5	Blo BS 0 0 0 0	<b>cks</b> <b>BA</b> 2 0 2 0	+/- 19 19 8 9	Dead Shoo 1 <sup>st</sup> FG% 3PT% FT% 2 <sup>nd</sup> FG%	Ball Reb 5-18 6 2-8 0-0 6-14	Period 27.8% 25.0% 0% 42.9%
Virgini NO. N 20 C 33 S 2 T 10 N 14 k	Name Camryn Taylor Sam Brunelle Taylor Valladay Vir McLean Kaydan Lawsoi	F G G	Min 25:16 31:24 29:17 19:41 26:33	FG M-A 4-10 2-13 2-6 5-8	3P M-A 0-2 1-4 2-6 0-0 3-5	FT M-A 5-6 3-3 4-4 2-6 2-2	OR 1 0 2 2	<b>DR TO</b> 2 3 7 7 0 0 3 5 4 6	T PF 4 2 3 3 1	F FD 5 4 3 7 1	13 12 10 6 15	AS 2 1 2 1 2 1 2 1 2	<b>TO</b> 1 1 1 1 1	<b>ST</b> 0 0 1 5 3	Blo BS 0 0 0 0 0	<b>cks</b> <b>BA</b> 2 0 2 0 0	+/- 19 19 8 9 7	Dead Shoo 1 <sup>st</sup> FG% 3PT% 2 <sup>nd</sup> FG% 3PT%	Ball Reb 5-18 6 2-8 0-0 6-14 6 1-3 5-8	Period 27.8% 25.0% 0% 42.9% 33.3%
Virgini NO. N 20 C 33 S 2 T 10 M 14 K 23 A	Name Camryn Taylor Sam Brunelle Taylor Valladay Vir McLean Kaydan Lawson Nexia Smith	r G G n G	Min 25:16 31:24 29:17 19:41 26:33 20:39	FG M-A 4-10 2-13 2-6 5-8 3-7	3P M-A 0-2 1-4 2-6 0-0 3-5 1-1	FT M-A 5-6 3-3 4-4 2-6 2-2 0-0	OR 1 0 2 2 2 2	DR         TO           2         3           7         7           0         0           3         5           4         6           2         4	т ря 4 2 3 3 1 2	F FD 5 4 3 7 1 0	13 12 10 6 15 7	AS 2 1 2 1 2 2 2 2 2 2 2 2 2 2 2 2 2 2 2	<b>TO</b> 1 1 1 1 1 0	<b>ST</b> 0 1 5 3 0	Blo BS 0 0 0 0 0 0 0	<b>EKS</b> <b>BA</b> 2 0 2 0 1	+/- 19 19 8 9 7 21	Dead Shoo 1 <sup>st</sup> FG% 3PT% FT% 2 <sup>nd</sup> FG% 3PT% FT%	Ball Reb 5-18 6 2-8 0-0 6-14 6 1-3 5-8 8-17	Period 27.8% 25.0% 0% 42.9% 33.3% 62.5%
Virgini 20 C 33 S 2 T 10 M 14 k 23 A 34 L	Name Camryn Taylor Sam Brunelle Taylor Valladay Vir McLean Kaydan Lawson Nexia Smith London Clarkso	r G G n G	Min 25:16 31:24 29:17 19:41 26:33 20:39 15:09	FG M-A 4-10 2-13 2-6 5-8 3-7 2-4	3P M-A 0-2 1-4 2-6 0-0 3-5 1-1 0-0	FT M-A 5-6 3-3 4-4 2-6 2-2 0-0 1-2	OR 1 0 2 2 2 1	DR         TO           2         3           7         7           0         0           3         5           4         6           2         4           1         2	т ря 4 2 3 3 1 2 3	F FD 5 4 3 7 1 0 1	13 12 10 6 15 7 5	AS 2 1 2 1 2 1 2 1 2 1 1 2 1 1 2 1 1 2 1 1 2 1 1 2 1 1 2 1 1 2 1 1 2 1 1 2 1 1 2 1 1 2 1 1 2 1 1 1 2 1 1 1 2 1	<b>TO</b> 1 1 1 1 1 1 1 1 1 1 1 1 1 1 1 1 1 1 1	ST 0 1 5 3 0 0	Blo BS 0 0 0 0 0 0 0 0	Cks EA 2 0 2 0 0 1 0	+/- 19 19 8 9 7 21 2	Dead Shoo 1 <sup>st</sup> FG% 3PT% FT% 3PT FT% 3 <sup>rd</sup> FG%	Ball Reb 5-18 6 2-8 0-0 6-14 6 1-3 5-8 8-17	eriod 27.8% 25.0% 0% 42.9% 33.3% 62.5% 47.1%
Virgini 20 C 33 S 2 T 10 M 14 k 23 A 34 L 1 C	Name Camryn Taylor Sam Brunelle Taylor Valladay Wir McLean Kaydan Lawson Alexia Smith London Clarkso Carole Miller	r G G n G	Min 25:16 31:24 29:17 19:41 26:33 20:39 15:09 08:59	FG M-A 4-10 2-13 2-6 5-8 3-7 2-4 1-3	3P M-A 0-2 1-4 2-6 0-0 3-5 1-1 0-0 0-2	FT M-A 5-6 3-3 4-4 2-6 2-2 0-0 1-2 0-0	OR 1 0 2 2 2 2 1 0	DR         TO           2         3           7         7           0         0           3         5           4         6           2         4           1         2           1         1	т ря 4 2 3 3 1 2 3 2	F FD 5 4 3 7 1 0 1 1 0	13 12 10 6 15 7 5 2	AS 2 1 2 1 2 1 2 1 0	TO 1 1 1 1 1 0 1 1	ST 0 1 5 3 0 0 0	Blo BS 0 0 0 0 0 0 0 0 0 0	<b>cks</b> <b>BA</b> 2 0 2 0 0 1 0 0 0	+/- 19 19 8 9 7 21 2 -7	Dead Shoo 1 <sup>st</sup> FG% 3PT% 2 <sup>nd</sup> FG% 3 <sup>rd</sup> FG% 3 <sup>rd</sup> FG% 3PT%	Ball Reb 5-18 6 2-8 0-0 6-14 6 1-3 5-8 8-17 6 4-8 7-8	Period 27.8% 25.0% 0% 42.9% 33.3% 62.5% 47.1% 50.0% 87.5%
Virgini 20 0 33 5 2 T 10 M 14 k 23 A 34 L 1 0 5 Y	Name Camryn Taylor Sam Brunelle Taylor Valladay Vir McLean Kaydan Lawsoi Alexia Smith London Clarksc Carole Miller Yonta Vaughn	r G G n G	Min 25:16 31:24 29:17 19:41 26:33 20:39 15:09 08:59 09:04	FG M-A 4-10 2-13 2-6 5-8 3-7 2-4 1-3 1-3	3P M-A 0-2 1-4 2-6 0-0 3-5 1-1 0-0 0-2 0-1	FT M-A 5-6 3-3 4-4 2-6 2-2 0-0 1-2 0-0 0-0 0-0	OR 1 0 2 2 2 1 0 0	DR         TO           2         3           7         7           0         0           3         5           4         6           2         4           1         2           1         1           2         2	T PF 4 2 3 3 1 2 3 2 0	F FD 5 4 3 7 1 0 1 0 1 0 1	13 12 10 6 15 7 5 2 2	AS 2 1 2 1 2 1 2 1 2 1 0 3	<b>TO</b> 1 1 1 1 1 1 1 1 1 1 1 0 1 1 0	ST 0 0 1 5 3 0 0 0 0 0 0	Blo BS 0 0 0 0 0 0 0 0 0 0 0 0	<b>cks</b> <b>BA</b> 2 0 2 0 0 1 0 0 1 0 1	+/- 19 19 8 9 7 21 2 -7 6	Deac Shoo 1 <sup>st</sup> FG% 3PT FT% 2 <sup>nd</sup> FG% 3 <sup>rd</sup> FG% 3 <sup>rd</sup> FG% 4 <sup>th</sup> FG%	Ball Reb 5-18 6 2-8 0-0 6-14 6 1-3 5-8 8-17 6 4-8 7-8 5-16	veriod 27.8% 25.0% 0% 42.9% 33.3% 62.5% 47.1% 50.0% 87.5% 31.3%
Virgini 20 0 33 5 2 T 10 M 14 k 23 A 34 L 1 0 5 Y 44 M	Name Camryn Taylor Sam Brunelle Taylor Valladay Vir McLean Kaydan Lawson Alexia Smith Jordha Lawson Carole Miller Yonta Vaughn Wckenna Dale	r G G n G	Min 25:16 31:24 29:17 19:41 26:33 20:39 15:09 08:59 09:04 11:55	FG M-A 4-10 2-13 2-6 5-8 3-7 2-4 1-3 1-3 1-3 0-1	3P M-A 0-2 1-4 2-6 0-0 3-5 1-1 0-0 0-2 0-1 0-1	FT M-A 5-6 3-3 4-4 2-6 2-2 0-0 1-2 0-0 0-0 0-0 0-0	OR 1 0 2 2 2 1 0 0 0 0	DR         TO           2         3           7         7           0         0           3         5           4         6           2         4           1         2           1         1           2         2           3         3	T PF 4 2 3 3 1 2 3 2 0 1	F FD 5 4 3 7 1 0 1 0 1 1 0 1	13 12 10 6 15 7 5 2 2 0	AS 2 1 2 1 2 1 2 1 2 1 0 3 2	<b>TO</b> 1 1 1 1 1 1 1 1 1 1 1 1 1 1 1 1 1 1 1	ST 0 1 5 3 0 0 0 0 0 0 0	Blo BS 0 0 0 0 0 0 0 0 0 0 3	<b>Eks</b> <b>BA</b> 2 0 2 0 0 1 0 1 0 1 0 1 0	+/- 19 19 8 9 7 21 2 -7 6 18	Dead Shoo 1 <sup>st</sup> FG% 3PT% 2 <sup>nd</sup> FG% 3 <sup>rd</sup> FG% 3 <sup>rd</sup> FG% 3PT%	Ball Reb 5-18 6 2-8 0-0 6-14 6 1-3 5-8 8-17 6 4-8 7-8 5-16	27.8% 27.8% 25.0% 0% 42.9% 33.3% 62.5% 47.1% 50.0% 87.5%
Virgini NO. N 20 C 33 S 2 T 10 M 14 k 23 A 34 L 1 C 5 Y 44 M 32 C	Name Camryn Taylor Sam Brunelle Taylor Valladay Vir McLean Kaydan Lawson Vlexia Smith London Clarkso Carole Miller Yonta Vaughn Vockenna Dale Cady Pauley	r G G n G	Min 25:16 31:24 29:17 19:41 26:33 20:39 15:09 08:59 09:04	FG M-A 4-10 2-13 2-6 5-8 3-7 2-4 1-3 1-3	3P M-A 0-2 1-4 2-6 0-0 3-5 1-1 0-0 0-2 0-1	FT M-A 5-6 3-3 4-4 2-6 2-2 0-0 1-2 0-0 0-0 0-0	OR 1 0 2 2 1 0 0 0 0 0	DR         TO           2         3           7         7           0         0           3         5           4         6           2         4           1         2           1         1           2         3           3         3           0         0	T PF 4 2 3 3 1 2 3 2 0 1 0	F FD 5 4 3 7 1 0 1 0 1 1 0 1	13 12 10 6 15 7 5 2 0 0	AS 2 1 2 1 2 1 2 1 2 1 0 3	<b>TO</b> 1 1 1 1 1 1 1 1 1 1 1 1 1 1 1 1 1 1 1	ST 0 0 1 5 3 0 0 0 0 0 0	Blo BS 0 0 0 0 0 0 0 0 0 0 0 0	<b>cks</b> <b>BA</b> 2 0 2 0 0 1 0 0 1 0 1	+/- 19 19 8 9 7 21 2 -7 6	Deac Shoo 1 <sup>st</sup> FG% 3PT FT% 2 <sup>nd</sup> FG% 3 <sup>rd</sup> FG% 3 <sup>rd</sup> FG% 3PT FT% 4 <sup>th</sup> FG% 3PT FT%	Ball Reb 5-18 5-18 6 2-8 0-0 6-14 6 1-3 5-8 8-17 6 4-8 7-8 5-16 6 0-3 5-7	veriod 27.8% 25.0% 0% 42.9% 33.3% 62.5% 47.1% 50.0% 31.3% 0.0% 71.4%
Virgini 20 0 33 5 2 T 10 M 14 k 23 A 34 L 1 0 5 Y 44 M	Name Camryn Taylor Sam Brunelle Taylor Valladay Vir McLean Kaydan Lawson Vlexia Smith London Clarkso Carole Miller Yonta Vaughn Vockenna Dale Cady Pauley	r G G n G	Min 25:16 31:24 29:17 19:41 26:33 20:39 15:09 08:59 09:04 11:55	FG M-A 4-10 2-13 2-6 5-8 3-7 2-4 1-3 1-3 1-3 0-1 0-0	3P M-A 0-2 1-4 2-6 0-0 3-5 1-1 0-0 0-2 0-1 0-1 0-1 0-0	FT M-A 5-6 3-3 4-4 2-6 2-2 0-0 1-2 0-0 1-2 0-0 0-0 0-0 0-0	OR 1 0 2 2 1 0 0 0 0 0 4	DR         TO           2         3           7         7           0         0           3         5           4         6           2         4           1         2           1         1           2         3           0         0           4         8	T PF 4 2 3 3 1 2 3 2 0 1 0 1 0	F FD 5 4 3 7 1 0 1 1 0 1 1 0 1 1 0	13 12 10 6 15 7 5 2 2 0 0 0 0	AS 2 1 2 1 2 2 1 0 3 2 0	<b>TO</b> 1 1 1 1 1 1 1 0 1 1 0 1 0 0 0	ST 0 0 1 5 3 0 0 0 0 0 0 0 0 0	Blo BS 0 0 0 0 0 0 0 0 0 0 0 0 3 0 0	<b>cks</b> <b>BA</b> 2 0 2 0 1 0 0 1 0 0 1 0 0 1 0 0 1 0 0 1 0 0 1 0 0 1 0 0 0 0 0 0 0 0 0 0 0 0 0	+/- 19 19 19 8 9 7 21 2 -7 6 18 -2	Deac Shoo 1st FG% 3PT FT% 2nd FG% 3rd FG% 3rd FG% 3pt FT% 4th FG% 3PT	Ball Reb ting By F 5-18 6 2-8 0-0 6-14 6 1-3 5-8 8-17 6 4-8 7-8 5-8 5-16 6 0-3 5-7 24-65	27.8% 25.0% 27.8% 25.0% 0% 42.9% 33.3% 62.5% 47.1% 50.0% 87.5% 31.3% 0.0% 71.4% 36.9%
Virgini NO. N 20 C 33 S 2 T 10 M 14 k 23 A 34 L 1 C 5 Y 44 M 32 C	Name Camryn Taylor Sam Brunelle Taylor Valladay Wr McLean (aydan Lawsou Alexia Smith Jondon Clarksc Carole Miller Yonta Vaughn Wckenna Dale Zady Pauley	r G G n G	Min 25:16 31:24 29:17 19:41 26:33 20:39 15:09 08:59 09:04 11:55	FG M-A 4-10 2-13 2-6 5-8 3-7 2-4 1-3 1-3 1-3 0-1	3P M-A 0-2 1-4 2-6 0-0 3-5 1-1 0-0 0-2 0-1 0-1	FT M-A 5-6 3-3 4-4 2-6 2-2 0-0 1-2 0-0 0-0 0-0 0-0	OR 1 0 2 2 1 0 0 0 0 0 4	DR         TO           2         3           7         7           0         0           3         5           4         6           2         4           1         2           1         1           2         3           3         3           0         0	T PF 4 2 3 3 1 2 3 2 0 1 0 1 0	F FD 5 4 3 7 1 0 1 1 0 1 1 0 1 1 0	13 12 10 6 15 7 5 2 0 0	AS 2 1 2 1 2 1 2 1 2 1 0 3 2 0 16	TO 1 1 1 1 1 1 1 0 1 1 0 1 0 0 8	ST 0 0 1 5 3 0 0 0 0 0 0 0 0 9	Blo BS 0 0 0 0 0 0 0 0 0 0 3	<b>cks</b> <b>BA</b> 2 0 2 0 1 0 0 1 0 0 1 0 0 1 0 0 1 0 0 1 0 0 1 0 0 1 0 0 1 0 0 0 1 0 0 0 0 0 0 0 0 0 0 0 0 0	+/- 19 19 8 9 7 21 2 -7 6 18 -2 20	Deac Shoo 1 <sup>st</sup> FG% 3PT FT% 2 <sup>nd</sup> FG% 3PT FT% 4 <sup>th</sup> FG% 3PT FT% GMFG% 3PT FT%	Ball Reb ting By F 5-18 6 2-8 0-0 6-14 6 1-3 5-8 8-17 6 4-8 7-8 5-16 6 0-3 5-16 6 0-3 5-16 7-22 17-22 17-23	unds: 5, 0           27.8%           25.0%           0%           42.9%           33.3%           62.5%           47.1%           50.0%           31.3%           0.0%           71.4%           36.9%           31.8%           73.9%
Virgini 20 0 33 5 2 T 10 M 14 k 23 A 34 L 1 0 5 Y 44 M 32 0 Team	Name Camryn Taylor Sam Brunelle Taylor Valladay Wr McLean (aydan Lawsou Alexia Smith Jondon Clarksc Carole Miller Yonta Vaughn Wckenna Dale Zady Pauley	r G G n G	Min 25:16 31:24 29:17 19:41 26:33 20:39 15:09 08:59 09:04 11:55 02:03	FG M-A 4-10 2-13 2-6 5-8 3-7 2-4 1-3 1-3 1-3 0-1 0-0	3P M-A 0-2 1-4 2-6 0-0 3-5 1-1 0-0 0-2 0-1 0-1 0-0 7-22	FT M-A 5-6 3-3 4-4 2-6 2-2 0-0 1-2 0-0 1-2 0-0 0-0 0-0 0-0 0-0 17-23	OR 1 0 2 2 2 1 0 0 0 0 0 4 12 :	DR         TO           2         3           7         7           0         0           3         5           4         6           2         4           1         2           1         1           2         2           3         3           0         0           4         8           29         41	T PF 4 2 3 3 1 2 3 2 0 1 0 1 0 1 0	F FD 5 4 3 7 1 2 0 4 1 2 0 1 1 1 0 1 1 2 3	13 12 10 6 15 7 5 2 2 0 0 0 72	AS 2 1 2 1 2 1 2 2 1 2 2 1 0 3 2 0 1 6 Te	TO 1 1 1 1 1 1 1 0 1 1 0 0 8 chni	ST 0 1 5 3 0 0 0 0 0 0 0 0 0 0 0 0 0 0 0 0 0 0	Blo BS 0 0 0 0 0 0 0 0 0 0 0 0 0	EA         2           0         2           0         1           0         1           0         0           1         0           0         5: N	+/- 19 19 8 9 7 21 2 -7 6 18 -2 20 ONE	Deac Shoo 1 <sup>st</sup> FG% 3PT FT% 2 <sup>nd</sup> FG% 3PT FT% 4 <sup>th</sup> FG% 3PT FT% GMFG% 3PT FT%	Ball Reb ting By F 5-18 6 2-8 0-0 6-14 6 1-3 5-8 8-17 6 4-8 7-8 5-16 6 0-3 5-16 6 0-3 5-16 7-22 17-22 17-23	Junds: 5, 0 eriod 27.8% 25.0% 0% 42.9% 33.3% 62.5% 47.1% 50.0% 87.5% 31.3% 0.0% 71.4% 36.9% 31.8%
Virgini: NO. N 20 C 33 S 2 T 10 N 14 k 23 A 23 A 24 L 1 C 5 Y 44 N 32 C Team Totals	Name Camryn Taylor Sam Brunelle Taylor Valladay Wr McLean Kaydan Lawson Aexia Smith Jondon Clarkso Carole Miller Yonta Vaughn Wekenna Dale Cady Pauley	F G G on O WFU	Min 25:16 31:24 29:17 19:41 26:33 20:39 15:09 08:59 09:04 11:55 02:03	FG M-A 4-10 2-13 2-6 5-8 3-7 2-4 1-3 1-3 0-1 0-0 24-65 VA	3P M-A 0-2 1-4 2-6 0-0 3-5 1-1 0-0 0-2 0-1 0-1 0-0 7-22 Pc	FT M-A 5-6 3-3 4-4 2-6 2-2 0-0 1-2 0-0 1-2 0-0 0-0 0-0 0-0 0-0 17-23	OR 1 0 2 2 2 2 1 0 0 0 0 0 4 12 5 ON ON ON ON ON ON ON ON ON ON	DR         TO           2         3           7         7           0         0           3         5           4         6           2         4           1         2           1         1           2         2           3         3           0         0           4         8           29         41	T PF 4 2 3 3 1 2 3 2 0 1 0 1 0 1 0 1 5 1	F FD 5 4 3 7 1 1 2 0 1 1 2 0 1 1 2 0 1 1 2 3 0 1 1 2 3 0 1 1 2 3 0 1 1 2 3 0 1 1 2 3 0 1 1 2 3 1 2 1 1 2 3 1 1 1 1 1 1 1 1 1 1	13 12 10 6 15 7 5 2 2 0 0 0 72	AS 2 1 2 1 2 1 2 2 1 2 2 1 0 3 2 0 1 6 Te	TO 1 1 1 1 1 1 1 0 1 1 0 0 8 chni	ST 0 1 5 3 0 0 0 0 0 0 0 0 0 0 0 0 0 0 0 0 0 0	Blo BS 0 0 0 0 0 0 0 0 0 0 0 0 0	EA         2           0         2           0         1           0         1           0         0           1         0           0         5: N	+/- 19 19 8 9 7 21 2 -7 6 18 -2 20 ONE	Deac Shoo 1 <sup>st</sup> FG% 3PT FT% 2 <sup>nd</sup> FG% 3PT FT% 4 <sup>th</sup> FG% 3PT FT% GMFG% 3PT FT%	Ball Reb ting By F 5-18 6 2-8 0-0 6-14 6 1-3 5-8 8-17 6 4-8 7-8 5-16 6 0-3 5-16 6 0-3 5-16 7-22 17-22 17-23	unds: 5, 0           27.8%           25.0%           0%           42.9%           33.3%           62.5%           47.1%           50.0%           31.3%           0.0%           71.4%           36.9%           31.8%           73.9%
Virgini: NO. N 20 C 33 S 2 T 10 N 14 k 23 A 34 L 1 C 5 Y 44 N 32 C Team Totals Bigge	Name Camryn Taylor Sam Brunelle Taylor Valladay Wir McLean Kaydan Lawsoo Hexia Smith London Clarkso Carole Miller Yonta Vaughn Wckenna Dale Cady Pauley S s s	F G G n G on 6 (1 <sup>st</sup> 8:13)	Min 25:16 31:24 29:17 19:41 26:33 20:39 15:09 08:59 09:04 11:55 02:03	FG M-A 4-10 2-13 2-6 5-8 3-7 2-4 1-3 1-3 1-3 0-1 0-0 24-65 24-65	3P M-A 0-2 1-4 2-6 0-0 3-5 1-1 0-0 0-2 0-1 0-1 0-0 7-22 Pc TL	FT M-A 5-6 3-3 4-4 2-6 2-2 0-0 1-2 0-0 1-2 0-0 0-0 0-0 0-0 0-0 17-23 Dints fr arnove	OR 1 0 2 2 2 2 1 0 0 0 0 0 4 12 5 ON ON ON ON ON ON ON ON ON ON	DR         TO           2         3           7         7           0         0           3         5           4         6           2         4           1         2           1         1           2         2           3         3           0         0           4         8           29         41	T PF 4 2 3 3 1 2 3 2 0 1 0 1 0 1 0	F FD 5 4 3 7 1 2 0 4 1 2 0 1 1 1 0 1 1 2 3	13 12 10 6 15 7 5 2 2 0 0 0 72	AS 2 1 2 1 2 1 2 2 1 2 2 1 0 3 2 0 1 6 Te	TO 1 1 1 1 1 1 1 0 1 1 0 1 0 0 8 chni od b	ST 0 1 5 3 0 0 0 0 0 0 0 0 0 0 0 0 0 0 0 0 0 0	Blo BS 0 0 0 0 0 0 0 0 0 0 0 0 0	Cks BA 2 0 2 0 0 1 0 0 1 0 0 1 0 0 0 5 5 Scc	+/- 19 19 8 9 7 21 2 -7 6 18 -2 20 ONE	Deac Shoo 1 <sup>st</sup> FG% 3PT FT% 2 <sup>nd</sup> FG% 3PT FT% 4 <sup>th</sup> FG% 3PT FT% GMFG% 3PT FT%	Ball Reb ting By F 5-18 6 2-8 0-0 6-14 6 1-3 5-8 8-17 6 4-8 7-8 5-16 6 0-3 5-16 6 0-3 5-16 7-22 17-22 17-23	unds: 5, 0           27.8%           25.0%           0%           42.9%           33.3%           62.5%           47.1%           50.0%           31.3%           0.0%           71.4%           36.9%           31.8%           73.9%
Virgini NO. N 20 C 33 S 2 T 10 N 14 k 23 A 23 A 1 C 34 L 1 C 5 Y 44 N 32 C Team Totals Bigge	Name Camryn Taylor Sam Brunelle Taylor Valladay Wir McLean Aydan Lawsoo Alexia Smith Condon Clarks Carole Miller Konta Vaughn Vickenna Dale Cady Pauley Is S Scoring Run	F G G n G on 6 (1 <sup>st</sup> 8:13)	Min 25:16 31:24 29:17 19:41 26:33 20:39 15:09 08:59 09:04 11:55 02:03	FG M-A 4-10 2-13 2-6 5-8 3-7 2-4 1-3 1-3 1-3 0-1 0-0 24-65 24-65	3P M-A 0-2 1-4 2-6 0-0 3-5 1-1 0-0 0-2 0-1 0-1 0-1 0-1 0-1 0-1 0-1 0-2 0-1 0-1 0-2 0-1 0-2 0-1 0-2 0-2 0-2 0-2 1-4 2-6 0-0 0-2 1-4 2-6 0-0 0-2 1-4 0-2 0-2 1-4 0-2 0-2 1-4 0-2 0-2 0-0 0-2 1-4 0-0 0-2 1-4 0-0 0-2 0-2 0-0 0-0 0-2 1-4 0-0 0-0 0-2 0-2 0-0 0-0 0-2 0-2 0-0 0-0	FT M-A 5-6 3-3 4-4 2-6 2-2 0-0 1-2 0-0 0-0 0-0 0-0 0-0 0-0 0-0 17-23 Dints fr arnove aint	OR 1 0 2 2 2 2 1 0 0 0 0 0 4 12 5 COM 1 COM 1 1 0 2 2 2 2 1 0 0 0 0 2 2 2 2 2 2 1 0 0 0 0 0 0 0 0 0 0 0 0 0	DR         TO           2         3           7         7           0         0           3         5           4         6           2         4           1         2           2         3           0         0           4         8           29         41           2         2           3         3           0         0           4         8           29         41	T PF 4 2 3 3 1 2 3 2 0 1 0 1 0 1 0 1 5 1	F FD 5 4 3 7 1 1 2 0 1 1 2 0 1 1 2 0 1 1 2 3 0 1 1 2 3 0 1 1 2 3 0 1 1 2 3 0 1 1 2 3 0 1 1 2 3 1 2 1 1 2 3 1 1 1 1 1 1 1 1 1 1	13 12 10 6 15 7 5 2 2 0 0 0 72	AS 2 1 2 1 2 1 2 1 2 1 2 1 2 1 0 3 2 0 16 Te	TO 1 1 1 1 1 1 1 1 1 1 1 1 0 1 1 0 0 8 chni db, 1 st	ST 0 1 5 3 0 0 0 0 0 0 0 0 0 0 0 0 0 0 0 0 0 0	Blo BS 0 0 0 0 0 0 0 0 0 0 0 0 3 0 Foul 3rd	cks           BA           2           0           2           0           1           0           1           0           6           s: N           Sccc           4th	+/- 19 19 8 9 7 21 2 -7 6 18 -2 20 ONE oring TOT	Deac Shoo 1 <sup>st</sup> FG% 3PT FT% 2 <sup>nd</sup> FG% 3PT FT% 4 <sup>th</sup> FG% 3PT FT% GMFG% 3PT FT%	Ball Reb ting By F 5-18 6 2-8 0-0 6-14 6 1-3 5-8 8-17 6 4-8 7-8 5-16 6 0-3 5-16 6 0-3 5-16 7-22 17-22 17-23	unds: 5, 0           27.8%           25.0%           0%           42.9%           33.3%           62.5%           47.1%           50.0%           31.3%           0.0%           71.4%           36.9%           31.8%           73.9%
Virgini NO. N 20 C 33 S 2 T 10 N 14 k 23 A 23 A 1 C 34 L 1 C 5 Y 44 N 32 C Team Totals Bigge Best S	Name Camryn Taylor Sam Brunelle Taylor Valladay Wir McLean Kaydan Lawsoo Hexia Smith London Clarkso Carole Miller Yonta Vaughn Wckenna Dale Cady Pauley S s s	F G G n G on 6 (1 <sup>st</sup> 8:13)	Min 25:16 31:24 29:17 19:41 26:33 20:39 15:09 08:59 09:04 11:55 02:03	FG M-A 4-10 2-13 2-6 5-8 3-7 2-4 1-3 1-3 1-3 0-1 0-0 24-65 24-65	3P M-A 0-2 1-4 2-6 0-0 3-5 1-1 0-0 0-2 0-1 0-1 0-1 0-1 0-1 0-1 0-1 0-2 0-1 0-1 0-2 0-1 0-2 0-1 0-2 0-2 0-2 0-2 1-4 2-6 0-0 0-2 1-4 2-6 0-0 0-2 1-4 0-2 0-2 1-4 0-2 0-2 1-4 0-2 0-2 0-0 0-2 1-4 0-0 0-2 1-4 0-0 0-2 0-2 0-0 0-0 0-2 1-4 0-0 0-0 0-2 0-2 0-0 0-0 0-2 0-2 0-0 0-0	FT M-A 5-6 3-3 4-4 2-6 2-2 0-0 1-2 0-0 1-2 0-0 0-0 0-0 0-0 0-0 17-23 Dints fr arnove	OR 1 0 2 2 2 2 1 0 0 0 0 0 4 12 5 COM 1 COM 1 1 0 2 2 2 2 1 0 0 0 0 2 2 2 2 2 2 1 0 0 0 0 0 0 0 0 0 0 0 0 0	DR         TO           2         3           7         7           0         0           3         5           4         6           2         4           1         2           2         3           0         0           4         8           2         4           4         8           4         8           1         1	T PF 4 3 3 1 2 3 2 0 1 0 1 0 1 0 1 0 5 0 1 0 1 0 8	F FD 5 4 3 7 1 2 0 1 1 2 0 1 1 2 0 1 1 2 3 0 1 1 2 3 0 1 1 2 3 0 1 1 2 3 0 1 1 2 3 0 1 1 2 3 0 1 1 1 2 1 1 2 1 1 2 1 1 2 1 1 2 1 1 2 1 1 2 1 1 2 1 1 2 1 1 2 1 1 2 1 1 2 1 1 2 1 1 2 1 1 2 1 1 2 1 1 2 1 1 2 1 1 2 1 1 1 1 1 2 1	13 12 10 6 15 7 5 2 2 0 0 0 72	AS 2 1 2 1 2 1 2 2 1 2 2 1 0 3 2 0 1 6 Te	TO 1 1 1 1 1 1 1 0 1 1 0 1 0 0 8 chni od b	ST 0 1 5 3 0 0 0 0 0 0 0 0 0 0 0 0 0 0 0 0 0 0	Blo Bs 0 0 0 0 0 0 0 0 0 0 0 0 3 0 5 Foul	Cks BA 2 0 2 0 0 1 0 0 1 0 0 1 0 0 0 5 5 C C	+/- 19 19 8 9 7 21 2 -7 6 18 -2 20 ONE	Deac Shoo 1 <sup>st</sup> FG% 3PT FT% 2 <sup>nd</sup> FG% 3PT FT% 4 <sup>th</sup> FG% 3PT FT% GMFG% 3PT FT%	Ball Reb ting By F 5-18 6 2-8 0-0 6-14 6 1-3 5-8 8-17 6 4-8 7-8 5-16 6 0-3 5-16 6 0-3 5-16 7-22 17-22 17-23	unds: 5, 0           27.8%           25.0%           0%           42.9%           33.3%           62.5%           47.1%           50.0%           31.3%           0.0%           71.4%           36.9%           31.8%           73.9%
Virginia NO. N 20 C 33 S 2 T 10 N 14 k 23 A 34 L 1 C 5 Y 44 N 32 C Team Totals Bigge Best S	Name Camryn Taylor Sam Brunelle Taylor Valladay Wir McLean Aydan Lawsoo Alexia Smith Condon Clarks Carole Miller Konta Vaughn Vickenna Dale Cady Pauley Is S Scoring Run	F G G n G on 6 (1 <sup>st</sup> 8:13)	Min 25:16 31:24 29:17 19:41 26:33 20:39 08:59 09:04 11:55 02:03 U 24 (4 <sup>1</sup> 14 (3 <sup>1</sup> )	FG M-A 4-10 2-13 2-6 5-8 3-7 2-4 1-3 1-3 1-3 0-1 0-0 24-65 24-65	3P M-A 0-2 1-4 2-6 0-0 3-5 1-1 0-0 0-2 0-1 0-1 0-1 0-1 0-1 0-1 0-1 0-2 0-1 0-1 0-2 0-1 0-2 0-1 0-2 0-2 0-2 0-2 1-4 2-6 5 5 5 5 5 5 5 5 5 5 5 5 5 5 5 5 5 5 5	FT M-A 5-6 3-3 4-4 2-6 2-2 0-0 1-2 0-0 0-0 0-0 0-0 0-0 0-0 0-0 17-23 Dints fr arnove aint	OR 1 0 2 2 2 2 1 0 0 0 0 0 4 12 m rs Char	DR         TO           2         3           7         7           0         0           3         5           4         6           2         4           1         2           1         1           2         2           3         3           0         0           4         8           229         41           8         2           1         1           1         1           1         1           1         1           1         1           1         1           1         1           1         1           1         1	T PF 4 3 3 3 1 2 3 2 0 1 2 3 3 2 0 0 1 0 0 1 0 0 1 8 1 6 5	F FD 5 4 3 7 1 2 0 1 1 2 0 1 1 2 0 1 1 2 3 0 1 1 2 3 0 1 1 2 3 0 1 1 2 3 0 1 1 2 3 0 1 1 2 3 1 2 0 1 1 2 1 2 1 2 1 1 2 1 2 1 2 1 2 1	13 12 10 6 15 7 5 2 2 0 0 0 72	AS 2 1 2 1 2 1 2 1 2 1 2 1 2 1 0 3 2 0 16 Te	TO 1 1 1 1 1 1 1 1 1 1 1 1 0 1 1 0 0 8 chni db, 1 st	ST 0 1 5 3 0 0 0 0 0 0 0 0 0 0 0 0 0 0 0 0 0 0	Blo BS 0 0 0 0 0 0 0 0 0 0 0 0 3 0 Foul 3rd	cks           BA           2           0           2           0           1           0           1           0           6           s: N           Sccc           4th	+/- 19 19 8 9 7 21 2 -7 6 18 -2 20 ONE oring TOT	Deac Shoo 1 <sup>st</sup> FG% 3PT FT% 2 <sup>nd</sup> FG% 3PT FT% 4 <sup>th</sup> FG% 3PT FT% GMFG% 3PT FT%	Ball Reb ting By F 5-18 6 2-8 0-0 6-14 6 1-3 5-8 8-17 6 4-8 7-8 5-16 6 0-3 5-16 6 0-3 5-16 7-22 17-22 17-23	unds: 5, 0           27.8%           25.0%           0%           42.9%           33.3%           62.5%           47.1%           50.0%           31.3%           0.0%           71.4%           36.9%           31.8%           73.9%

Off	
Vir	
11/10	

# icial Basketball Box Score - Final rginia at Loyola Chicago 8/22 Joseph J. Gentile Arena, Chicago 2022-23 Women's Basketball

Game Time: 6:00 PM Game Duration: 1:55 Attendance: 501

/irgiı	nia - 68		Re	cord: 4-	0																
				FG	3P	FT	Re	bou	nds	Fo	uls	ΤР		то	ст	Blo	cks	+/-	Shooti	ng By Pe	riod
NO.	Name		Min	M-A	M-A	M-A	OR	DR	тот	PF	FD	IP	AS	10	51	BS	ва	+/-	1 <sup>st</sup> FG%	7-12	58.3%
20	Camryn Taylor	F	23:45	4-8	0-1	4-6	4	1	5	4	4	12	1	2	1	1	0	7	3PT%	0-1	0.0%
33	Sam Brunelle	F	26:09	4-8	0-2	0-0	1	5	6	0	0	8	2	2	0	2	0	0	FT%	3-6	50%
2	Taylor Valladay	G	30:47	5-7	0-1	1-4	0	3	3	1	4	11	5	7	2	1	0	10	2 <sup>nd</sup> FG%	6-15	40.09
10	Mir McLean	G	27:12	7-9	0-0	0-2	1	2	3	3	7	14	2	2	2	0	0	9	3PT%	0-4	0.0%
14	Kaydan Lawson	G	23:28	3-8	0-3	3-4	1	1	2	3	2	9	0	1	0	1	0	-6	FT%	0-0	0%
5	Yonta Vaughn		09:13	0-1	0-0	0-0	0	1	1	0	0	0	1	2	0	0	0	-4	3rd FG%	9-15	60.0%
1	Carole Miller		17:31	0-2	0-1	2-2	0	2	2	0	1	2	0	1	0	0	0	4	3PT%	0-3	0.0%
23	Alexia Smith		24:31	5-9	0-1	0-0	0	3	3	0	1	10	3	1	3	0	0	10	FT%	1-2	50%
34	London Clarkson		11:43	1-2	0-0	0-0	2	0	2	1	2	2	0	1	0	1	0	0	4th FG%	7-13	53.8%
44	Mckenna Dale		05:41	0-1	0-1	0-0	0	0	0	0	0	0	0	0	0	0	0	0	3PT%	0-2	0.0%
Tear	n						3	6	9			0		0					FT%	6-10	60%
Tota	lls			29-55	0-10	10-18	12	24	36	12	21	68	14	19	8	6	0	6	GM FG%	29-55	52.7%
													Te	chn	ical	Foul	s::N	ONE	3PT%	0-10	0.0%
																			FT%	10-18	55.6%

Loyol	a Chicago - 62		Rec	ord: 1-2															_		
				FG	3P	FT	Re	bou	nds	Fo	uls	TD		то	ст	Blo	cks	+/-	Shoot	ing By P	eriod
NO.	Name		Min	M-A	M-A	M-A	OR	DR	тот	PF	FD	IP	AS	10	51	BS	BA	+/-	1 <sup>st</sup> FG%	7-13	53.8%
14	Sophia Nolan	F	29:15	4-11	1-3	3-4	0	0	0	5	2	12	2	3	1	0	2	5	3PT%	4-6	66.7%
15	Sitori Tanin	F	31:48	5-13	0-1	1-1	2	10	12	4	2	11	4	2	1	0	2	-11	FT%	4-4	100%
10	Maya Chandler	G	37:10	7-10	2-4	4-4	0	4	4	2	6	20	3	1	0	0	0	1	2 <sup>nd</sup> FG%	5-16	31.3%
12	Sam Galanopoulos	G	21:10	2-5	0-2	0-0	0	0	0	3	0	4	1	3	1	0	0	-8	3PT%	1-6	16.7%
22	Anna Brown	G	40:00	3-6	1-3	0-0	1	0	1	4	1	7	1	5	0	0	0	-6	FT%	2-2	100%
13	Kira Chivers		27:50	2-5	1-4	0-0	0	0	0	2	1	5	4	3	1	0	0	-11	3rd FG%	7-12	58.3%
25	Mallory Ramage		06:27	1-4	1-2	0-0	0	0	0	0	0	3	1	0	0	0	2	0	3PT%	0-2	0.0%
24	Whitney Dunn		06:20	0-1	0-0	0-0	0	1	1	1	0	0	0	0	0	0	0	0	FT%	0-0	0%
Tean	n						4	2	6			0		3					4 <sup>th</sup> FG%	5-14	35.7%
Tota	ls			24-55	6-19	8-9	7	17	24	21	12	62	16	20	4	0	6	-6	3PT%	1-5	20.0%
													1	ech	nical	Fou	IIS::N	ONE	FT%	2-3	66.7%
																			GM FG%	24-55	43.6%
																			3PT%	6-19	31.6%
																			FT%	8-9	88.9%

	UVA	LUC									
			Points from	UVA	LUC	Perio	od b	v Pe	riod	Sco	orina
Biggest lead	9 (4 <sup>th</sup> 2:12)	8 (3 <sup>rd</sup> 8:51)	Turnovers	16	15						TOT
Best Scoring Run	10(4 <sup>th</sup> 4:48)	7(1st 6:26)	Paint	50	28						
Lead Changes	4	Ļ	Second Chance	16	5	UVA	17	12	19	20	68
Times Tied	1		Fast Breaks	14	10	LUC	00	13	14	10	62
Time with Lead	10:58	27:41	Bench	14	8	LUC	22	13	14	13	62

Norma Lone

NCAA

Game Time: 7:00 PM
Game Duration: 1:52
Attendance: 3,431

en Preato, Roy Jacks

Officiale: K

#### Official Basketball Box Score - Final Campbell at Virginia 11/23/22 John Paul Jones Arena, Charlottesvile Virginia vs Campbell Women's Basketbal

				FG	3P	FT	Re	bou	nds	Fo	uls		•••		~-	Blog	cks		Shooti	ng By P	eriod
NO.	Name		Min	M-A	M-A	M-A	OR	DR	тот	PF	FD	TP	AS	то	ST	BS	BA	+/-	1 <sup>st</sup> FG%	5-10	50.0
14	Brittany Staves	F	12:09	0-2	0-2	0-0	0	1	1	5	0	0	0	2	0	0	0	-15	3PT%	2-5	40.0
32	Christabel Ezumah	F	21:37	0-2	0-0	0-0	2	5	7	4	2	0	0	3	0	4	0	-11	FT%	0-2	0
11	Shy Tuelle	G	33:07	1-1	1-1	0-0	0	3	3	3	1	з	2	1	0	0	0	-12	2nd FG%	3-13	23.1
15	Audrey Fuller	G	28:50	2-9	0-3	0-0	0	2	2	2	3	4	1	5	0	3	2	-16	3PT%	0-6	0.0
22	Gianni Boone	G	26:43	6-11	1-4	3-5	1	5	6	2	5	16	0	4	1	1	0	-6	FT%	0-0	0
44	Svenia Nurenberg		26:40	2-8	1-4	0-0	1	2	3	2	4	5	1	1	1	0	1	-9	3rd FG%	4-9	44.4
20	Gemma Nunez		16:06	2-3	0-0	0-0	0	2	2	2	1	4	1	6	0	0	0	-11	3PT%	2-3	66.7
10	Sarah Fitzgerald		08:35	1-3	0-1	0-0	0	1	1	2	0	2	0	1	0	0	0	-9	FT%	5-5	100
23	Erika Joseph		10:08	0-1	0-1	2-2	2	1	3	0	2	2	0	0	1	0	0	-5	⊿th FG%	3-15	20.0
13	Courtney Dahlquist		13:27	1-5	1-5	2-2	0	0	0	1	1	5	1	0	0	0	0	-8	3PT%	0-8	0.0
21	Logan Nuckols		02:38	0-2	0-1	0-0	0	0	0	0	0	0	0	0	0	0	0	-3	FT%	2-2	100
Team	1						0	3	3			0		2					GM FG%	15-47	31.9
otal	s			15-47	4-22	7-9	6	25	31	23	19	41	6	25	3	8	3	-21	3PT%	4-22	18.2
						_				-	-		-			Fred					77.8
irgini	ia - 62		Rec	cord: 6-	3P	FT	R	lebo	unds	s F	ouls	то	<b>–</b>	1			s::N	ONE		7-9 Ball Rebi	ounds:
-	ia - 62 Name		Rec			FT M-A	1.1		unds		ouls	ITP	<b>–</b>	1			-	ONE +/-	Dead	Ball Reb	ounds: eriod
NO. 1		F		FG	3P		1.1	RDF			FFC	ITP	AS	1		Blo	ocks		Dead Shooti	Ball Reb	ounds: eriod 35.
NO. 1	Name	F	Min	FG M-A	3P M-A	M-A	0	R DF	а то 3	T PI	F FC	TP	AS	то	ST	Blo BS	BA	+/-	Dead Shooti 1 <sup>st</sup> FG%	Ball Reb ng By P 5-14	ounds: eriod 35.7 0.0
NO. 1 20 0 33 3	<b>Name</b> Camryn Taylor		Min 24:54	FG M-A 5-13	3P M-A 0-0	M-A 3-5	0	R DF 2 1 ) 3	а то 3	т рі	F FC 4	, TP 13	AS 0	то 0	<b>ST</b> 0	Blo BS 0	BA 2	+/- 8	Dead Shooti 1 <sup>st</sup> FG% 3PT%	Ball Reb ng By P 5-14 0-2	ounds: eriod 35.7 0.0
NO. 1 20 0 33 1 2	Name Camryn Taylor Sam Brunelle	F	Min 24:54 26:29	FG M-A 5-13 2-4	3P M-A 0-0 2-4	M-A 3-5 0-0	2	R DF 2 1 ) 3 1	а то 3 3 2	т рі 1 2	4 4 1 3	13 6	AS	0 0	<b>ST</b> 0	Blo BS 0 0	BA 2 0	+/- 8 16	Dead Shooti 1 <sup>st</sup> FG% 3PT% FT%	Ball Reb ng By P 5-14 0-2 0-3	eriod 35.7 0.0 ( 33.2
NO. 1 20 0 33 3 2 10 1	<b>Name</b> Camryn Taylor Sam Brunelle Taylor Valladay	F	Min 24:54 26:29 25:03	FG M-A 5-13 2-4 3-10	3P M-A 0-0 2-4 0-1	M-A 3-5 0-0 2-2	01 2 0 1	R DF 2 1 3 3 1 3	3 3 2 7	T PI 1 2 3	F FC 4	13 6 8	AS 0 3 4	0 0 1	ST 0 1 2	Blc BS 0 0 0	BA 2 0 0	+/- 8 16 15	Dead Shooti 1 <sup>st</sup> FG% 3PT% FT% 2 <sup>nd</sup> FG%	ng By P 5-14 0-2 0-3 6-18	eriod 35.7 0.0 ( 33.3 0.0
NO. 1 20 0 33 2 10 1 23 7	Name Camryn Taylor Sam Brunelle Taylor Valladay Mir McLean	F G G	Min 24:54 26:29 25:03 26:34	FG M-A 5-13 2-4 3-10 2-7	3P M-A 0-0 2-4 0-1 0-0	M-A 3-5 0-0 2-2 3-6	01 2 0 1 4	R DF 2 1 3 3 1 3 2	3 3 2 7 2	T PI 1 2 3 5	F FE	13 6 8 7	AS 0 3 4 1	0 0 1	ST 0 1 2 1	Blo BS 0 0 0 0	BA 2 0 0 2	+/- 8 16 15 17	Dead Shooti 1 <sup>st</sup> FG% 3PT% FT% 2 <sup>nd</sup> FG% 3PT%	Ball Reb ng By P 5-14 0-2 0-3 6-18 0-1	eriod 35.7 0.0 ( 33.3 0.0 ( 0.0
NO. 1 20 0 33 2 10 1 23 1 1 0	Name Camryn Taylor Sam Brunelle Taylor Valladay Mir McLean Alexia Smith	F G G	Min 24:54 26:29 25:03 26:34 12:12	FG M-A 5-13 2-4 3-10 2-7 1-3	3P M-A 0-0 2-4 0-1 0-0 0-0	M-A 3-5 0-0 2-2 3-6 0-0	01 2 0 1 4 0	R DF 2 1 3 3 4 3 9 2 9 3	3 3 2 7 2	T PI 1 2 3 5 0	F FE 4	13 6 8 7 2	AS 0 3 4 1 0	0 0 1 1	<b>ST</b> 0 1 2 1 0	Blo BS 0 0 0 0 1	0 Cks BA 2 0 0 2 0	+/- 8 16 15 17 6	Dead Shooti 1 <sup>st</sup> FG% 3PT% FT% 2 <sup>nd</sup> FG% 3PT% FT%	Ball Rebo 5-14 0-2 0-3 6-18 0-1 0-0	eriod 35.7 0.0 33.3 0.0 0.0 0.0 0.0 0.0 0.0
NO. 1 20 0 33 2 2 1 10 1 23 7 1 0 14 1	Name Camryn Taylor Sam Brunelle Taylor Valladay Mir McLean Alexia Smith Carole Miller	F G G	Min 24:54 26:29 25:03 26:34 12:12 10:31	FG M-A 5-13 2-4 3-10 2-7 1-3 0-2	3P M-A 0-0 2-4 0-1 0-0 0-0 0-0	M-A 3-5 0-0 2-2 3-6 0-0 0-0	01 22 0 1 4 0 0 0	R DF 2 1 3 3 4 3 9 2 9 3 1	а то 3 3 2 7 2 3 2 3 2	T PI 1 2 3 5 0 3	F FE 4	13 6 8 7 2 0	AS 0 3 4 1 0 0	0 0 1 1 1 3	ST 0 1 2 1 0 0	Blo BS 0 0 0 0 1 1	BA 2 0 0 2 0 1	+/- 8 16 15 17 6 -4	Dead Shooti 1 <sup>st</sup> FG% 3PT% FT% 2 <sup>nd</sup> FG% 3PT% FT% 3 <sup>rd</sup> FG%	Ball Reb 5-14 0-2 0-3 6-18 0-1 0-0 4-17	eriod 35.7 0.0 33.3 0.0 0.0 0.0 0.0 0.0
NO. 1 20 0 33 2 2 1 10 1 23 7 1 0 14 1 5 1	Name Camryn Taylor Sam Brunelle Taylor Valladay Mir McLean Alexia Smith Carole Miller Kaydan Lawson	F G G	Min 24:54 26:29 25:03 26:34 12:12 10:31 13:47	FG M-A 5-13 2-4 3-10 2-7 1-3 0-2 1-5	3P M-A 0-0 2-4 0-1 0-0 0-0 0-0 0-0 0-1	M-A 3-5 0-0 2-2 3-6 0-0 0-0 0-0 5-7	01 2 0 1 4 0 0 1	R DF 2 1 3 1 4 3 9 2 9 3 1 3	а то 3 3 2 7 2 3 2 3 2	T PI 1 2 3 5 0 3 3	F FE 4 3 7 0 0 3 0	13 6 8 7 2 0 7	AS 0 3 4 1 0 0 0 1	<b>TO</b> 0 1 1 1 3 1	ST 0 1 2 1 0 0 1	Blo BS 0 0 0 0 1 1 1 0	2 0 0 2 0 1 2	+/- 8 16 15 17 6 -4 5	Dead Shooti 1 <sup>st</sup> FG% 3PT% FT% 2 <sup>nd</sup> FG% 3PT% 5T% 5T%	Ball Reb ng By P 5-14 0-2 0-3 6-18 0-1 0-0 4-17 0-3 11-13	eriod 35.7 0.0 ( 33.3 0.0 ( 23.5 0.0 84.6
NO. 1 20 0 33 2 10 1 23 2 10 1 23 2 1 0 14 1 5 7 34 1 44 1	Name Camryn Taylor Sam Brunelle Taylor Valladay Mir McLean Alexia Smith Carole Miller Kaydan Lawson Yonta Vaughn London Clarkson Mckenna Dale	F G G	Min 24:54 26:29 25:03 26:34 12:12 10:31 13:47 17:11 20:01 16:41	FG M-A 5-13 2-4 3-10 2-7 1-3 0-2 1-5 2-7 5-6 0-1	3P M-A 0-0 2-4 0-1 0-0 0-0 0-0 0-0 0-1 0-3	M-A 3-5 0-0 2-2 3-6 0-0 0-0 5-7 0-0 0-1 0-0	01 2 0 1 4 0 0 1 1 2 3	R DF 2 1 3 3 4 3 9 2 9 3 1 3 5	а то 3 2 7 2 3 2 4 3 8	T PI 1 2 3 5 0 3 3 0 1 1	F FE 4 3 7 0 0 3 0 3 2	TP 13 6 8 7 2 0 7 4 10 0 0	AS 0 3 4 1 0 0 0 1 1 1	TO 0 1 1 1 1 3 1 2 2 1	ST 0 1 2 1 0 0 1 0 1 0 3 2	Blo BS 0 0 0 0 0 1 1 1 0 0 0 1	BA 2 0 2 0 2 0 1 2 1 0 0 1 2 0 0 1 2 0 0 0 1 2 0 0 0 0 0 0 0 0 0 0 0 0 0	+/- 8 16 15 17 6 -4 5 3 16 16	Dead Shooti 1 <sup>st</sup> FG% 3PT% FT% 2 <sup>nd</sup> FG% 3 <sup>rd</sup> FG% 3PT%	Ball Reb ng By P 5-14 0-2 0-3 6-18 0-1 0-0 4-17 0-3	eriod 35.7 0.0 33.3 0.0 23.5 0.0 84.6 84.6 66.7
NO. 1 20 0 33 2 10 1 23 2 10 1 23 2 1 0 14 1 5 7 34 1 44 1	Name Camryn Taylor Sam Brunelle Taylor Valladay Mir McLean Alexia Smith Carole Miller Kaydan Lawson Yonta Vaughn London Clarkson	F G G	Min 24:54 26:29 25:03 26:34 12:12 10:31 13:47 17:11 20:01	FG M-A 5-13 2-4 3-10 2-7 1-3 0-2 1-5 2-7 5-6	3P M-A 0-0 2-4 0-1 0-0 0-0 0-0 0-0 0-1 0-3 0-0	M-A 3-5 0-0 2-2 3-6 0-0 0-0 5-7 0-0 0-1	01 2 0 1 4 0 0 1 1 2	R DF 2 1 3 3 4 3 9 2 9 3 1 3 5	а то 3 2 7 2 3 2 4 3 8	T PI 2 3 5 0 3 3 0 1	F FE 4 3 7 0 0 3 0 3 2	13 6 8 7 2 0 7 4 10	AS 0 3 4 1 0 0 0 1 1	<b>TO</b> 0 1 1 1 3 1 2 2	ST 0 1 2 1 0 0 1 0 3	Blo BS 0 0 0 0 1 1 1 0 0 0	0 BA 2 0 0 2 0 1 2 1 0 1 2 1 0	+/- 8 16 15 17 6 -4 5 3 16	Dead Shooti 1 <sup>st</sup> FG% 3PT% FT% 2 <sup>nd</sup> FG% 3PT% 5T% 3 <sup>rd</sup> FG% 3PT% FT% 4 <sup>th</sup> FG%	Ball Reb ng By P 5-14 0-2 0-3 6-18 0-1 0-0 4-17 0-3 11-13 8-12	eriod 35.7 0.0 33.3 0.0 23.5 0.0 84.6 66.7 75.0
NO. 1 20 0 33 2 10 1 23 2 10 1 23 2 1 0 14 1 5 7 34 1 44 1	Name Camryn Taylor Sam Brunelle Taylor Valladay Mir McLean Alexia Smith Carole Miller Kaydan Lawson Yonta Vaughn London Clarkson Mckenna Dale Cady Pauley	F G G	Min 24:54 26:29 25:03 26:34 12:12 10:31 13:47 17:11 20:01 16:41	FG M-A 5-13 2-4 3-10 2-7 1-3 0-2 1-5 2-7 5-6 0-1	3P M-A 0-0 2-4 0-1 0-0 0-0 0-0 0-0 0-1 0-3 0-0 0-0 0-0 0-0	M-A 3-5 0-0 2-2 3-6 0-0 0-0 5-7 0-0 0-1 0-0	01 2 0 1 4 0 0 1 1 2 3	R DF 2 1 3 3 1 3 3 2 1 3 3 1 3 3 2 1 3 5 0 2	а то 3 2 7 2 3 2 4 3 8 2 2 4 3 2 4 3 2 4 3 2 2 3 2 4 3 2 2 3 2 2 3 2 2 3 2 2 3 2 3 2 3 2 3 2 3 2 3 2 3 2 3 2 3 3 2 3 3 2 3 3 2 3 3 2 3 3 2 3 3 2 3 3 2 3 3 2 3 3 2 3 3 2 3 3 2 3 3 2 3 3 2 3 3 2 3 3 2 3 3 2 3 3 2 3 3 2 4 3 3 2 4 3 3 2 4 3 3 2 4 3 3 2 4 3 3 2 4 3 3 2 4 3 3 2 4 3 3 3 3 2 3 3 3 3 3 3 3 3 3 3 3 3 3	T PI 2 3 5 0 3 3 0 1 1	F FE 4 3 7 0 0 3 0 3 2	TP 13 6 8 7 2 0 7 4 10 0 0	AS 0 3 4 1 0 0 0 1 1 1	TO 0 1 1 1 1 3 1 2 2 1	ST 0 1 2 1 0 0 1 0 1 0 3 2	Blo BS 0 0 0 0 0 1 1 1 0 0 0 1	BA 2 0 2 0 2 0 1 2 1 0 0 1 2 0 0 1 2 0 0 0 1 2 0 0 0 0 0 0 0 0 0 0 0 0 0	+/- 8 16 15 17 6 -4 5 3 16 16	Dead Shooti 1 <sup>st</sup> FG% 3PT% FT% 2 <sup>nd</sup> FG% 3PT% 5T% 3 <sup>rd</sup> FG% 3PT%	ng By P 5-14 0-2 0-3 6-18 0-1 0-0 4-17 0-3 11-13 8-12 3-4	ounds:
NO. 1 20 0 33 2 10 1 23 1 14 1 5 7 34 1 44 1 32 0	Name Camryn Taylor Sam Brunelle Taylor Valladay Mir McLean Alexia Smith Carole Miller Kaydan Lawson Yonta Vaughn London Clarkson Mckenna Dale Cady Pauley	F G G	Min 24:54 26:29 25:03 26:34 12:12 10:31 13:47 17:11 20:01 16:41	FG M-A 5-13 2-4 3-10 2-7 1-3 0-2 1-5 2-7 5-6 0-1 2-3	3P M-A 0-0 2-4 0-1 0-0 0-0 0-0 0-0 0-1 0-3 0-0 0-0 0-0 0-0	M-A 3-5 0-0 2-2 3-6 0-0 0-0 5-7 0-0 0-1 0-0 0-0 0-0	01 2 0 1 1 4 4 0 0 0 1 1 1 2 2 3 0 0 2 2	R DF 2 1 3 3 1 4 3 2 1 3 3 2 1 3 5 0 2 2 2	а то 3 2 7 2 3 2 4 3 8 2 4 3 8 2 4 3 4 3 4 3 4 3 4 3 4 3 4 3 4 3 4 3 4 3 4 3 4 4 4 4 4 4 4 4 4 4 4 4 4	T PI 1 2 3 5 0 3 3 0 1 1 1 0	F FE 4 3 7 0 0 3 0 3 2	TP 13 6 8 7 2 0 7 4 10 0 5 0 0	AS 0 3 4 1 0 0 0 1 1 1 0 0 0 0 1 1 1 0 0 0 0 0 0 0 0 0 0 0 0 0	TO 0 1 1 1 1 3 1 2 2 1 2	ST 0 1 2 1 0 0 1 0 1 0 3 2	Blo BS 0 0 0 0 0 1 1 1 0 0 0 1	BA 2 0 2 0 2 0 1 2 1 0 0 1 2 0 0 1 2 0 0 0 1 2 0 0 0 0 0 0 0 0 0 0 0 0 0	+/- 8 16 15 17 6 -4 5 3 16 16	Dead Shooti 1 <sup>st</sup> FG% 3PT% FT% 2 <sup>nd</sup> FG% 3PT% FT% 3 <sup>rd</sup> FG% 3PT% FT% 4 <sup>th</sup> FG% 3PT% FT%	Ball Reb ng By P 5-14 0-2 0-3 6-18 0-1 0-0 4-17 0-3 11-13 8-12 3-4 2-5	eriod 35.7 0.0 33.3 0.0 23.5 0.0 84.6 66.7 75.0 40

	CAW	UVA	Points from	CAM	UVA	-		-		-	
Biggest lead	aet a	21 (4 <sup>th</sup> 0:29)	Folitis Itolii	CAM		Per	od b	y Pe	riod	Sco	ring
55			Turnovers	8	25		1st	2nd	3rd	4th	TOT
Best Scoring Run	5(3 <sup>rd</sup> 7:47)	11(4 <sup>th</sup> 6:28)	Paint	22	36				15		
Lead Changes		7	Second Chance	2	14	CAN	12	6	15	8	41
Times Tied		4	Fast Breaks	3	8	UVA	10	10	19	01	62
Time with Lead	03:05	31:24	Bench	18	26	004	10	12	19	21	62
						_					

Record: 5-2

rolina - 50

Game Time: 2:00 PM Game Duration: 2:05 Attendance: 530	NCAA
Officials:	e e

Official Basketball Box Score - Final Official Basketball Box Score - Fin Virginia at American 11/20/22 Bender Arena, Washington 2022-23 Women's Basketball

VC44

Offic Virginia - 74 
 BIOL
 SUBCOM

 MI
 M
 MA
 MA

 F
 2550
 2-7
 0-11
 13

 G
 28:12
 9-18
 0-11
 0-26

 G
 90:03
 1-2
 0-0
 17/24
 2-8
 15

 18:59
 1-4
 0-1
 1302
 1-4
 0-1
 1302
 1-4
 0-1

 11:00
 24:446
 0-3
 0-0
 11:00
 3-04
 0-1
 0-1
 0-24
 0-1
 0-24
 0-24
 0-24
 0-24
 0-24
 0-24
 0-24
 0-24
 0-24
 0-24
 0-24
 0-24
 0-24
 0-24
 0-24
 0-24
 0-24
 0-24
 0-24
 0-24
 0-24
 0-24
 0-24
 0-24
 0-24
 0-24
 0-24
 0-24
 0-24
 0-24
 0-24
 0-24
 0-24
 0-24
 0-24
 0-24
 0-24
 0-24
 0-24
 0-24
 0-24
 0-24
 0-24
 0-24
 0-24
 <t 
 Rebounds 00 00t TOT
 Fouls per point
 TP
 AS
 TO
 ST
 Blocks Blocks
 + 

 2
 2
 4
 3
 4
 6
 3
 0
 2
 2
 0

 2
 2
 4
 3
 4
 6
 3
 0
 2
 2
 0

 2
 2
 4
 3
 4
 6
 3
 0
 0
 0
 0
 0
 0
 8

 2
 2
 4
 1
 1
 9
 2
 3
 3
 1
 0
 0
 0
 0
 0
 0
 0
 0
 0
 0
 0
 0
 0
 0
 0
 0
 0
 0
 0
 0
 0
 0
 0
 0
 0
 0
 0
 0
 0
 0
 0
 0
 0
 0
 0
 0
 0
 0
 0
 0
 0
 0
 0
 0
 <t 
 Shooting By Period

 9 F0%
 -19
 36.8%

 9 F0%
 -56
 63.3%

 9 F0%
 56
 83.9%

 2°F P0%
 -56
 9.8%

 3°F 0%
 -5
 9.0%

 3°F 0%
 -5
 9.0%

 3°F 0%
 -5
 9.0%

 3°F 0%
 -10
 2.0%

 3°F 0%
 1-10
 2.0%

 3°F 1%
 1-4
 6.6.7%

 4°F 0%
 10-19
 2.0%

 5°F 0%
 1-4
 25.0%

 6°M 6%
 2.4.75
 38.7%

 3°F 1%
 1-4
 2.5.0%

 FT%
 3-4
 7.2.7%

 PT%
 13-18
 72.0%

 Dead Ball Rebounders 5.0
 50.4%

 No. Name

 20
 Camryn Taylor

 33
 Sam Brunelle

 2
 Taylor Valladay

 10
 Mir McLean

 14
 Kaydan Lawson

 1
 Carole Miller

 5
 Yonta Yaughn

 23
 Alexia Smith

 34
 London Clarkson

 44
 Mckenna Dale

 32
 Cady Pauley

 Team
 Totals
 FT M-A 2-3 2-2 1-2 3-4 0-0 2-2 0-0 1-1 2-4 0-0 0-0 26.3% 16.7% 66.7% 52.6% 25.0% 75% 38.7% 15.0% 72.2% 29-75 3-20 13-18 23 22 45 16 23 74 10 12 12 4 1 14

Technical Fouls::NONE nds: 5, 0

amer	ican - 60		ne	cord: 0-			-			-		_	_			-		_	-		
				FG	3P	FT	Re	bou	inds	Fo	uls	ΤР	46	то	сτ	Blo	cks	+/-	Shooti	ng By Pe	ariod
NO.	Name		Min	M-A	M-A	M-A	OR	DR	тот	PF	FD		~5		51	BS	BA	<del>-</del> /-	1 <sup>st</sup> FG%	6-14	42.99
23	Lauren Stack	F	31:39	0-5	0-0	1-2	2	2	4	5	4	1	3	5	2	0	1	-13	3PT%	2-5	40.09
44	Emily Johns	F	36:07	7-17	1-4	1-2	2	7	9	3	3	16	0	1	1	0	1	-16	FT%	2-2	1009
2	Ivy Bales	G	26:12	3-4	1-1	0-0	0	1	1	2	0	7	2	3	0	0	0	-10	2nd FG%	6-12	50.09
13	Kayla Henning	G	28:52	8-11	0-1	2-2	0	1	1	3	2	18	3	3	0	0	0	-7	3PT%	2-5	40.09
15	Riley DeRubbo	G	30:24	3-6	2-4	0-0	0	3	3	2	3	8	1	1	0	0	0	-9	FT%	1-1	1009
55	Molly Lavin		08:21	1-3	0-0	3-4	0	1	1	5	3	5	0	3	1	1	0	-1	3rd FG%	5-12	41.79
4	Laura Nogues		13:00	1-5	0-3	0-0	1	1	2	2	0	2	2	5	0	0	1	-11	3PT%	0-0	0.0%
5	Sadie Stetson		07:24	0-1	0-1	0-0	0	0	0	0	0	0	0	1	0	0	1	-5	FT%	3-5	60%
3	Bailey Garbee		16:13	1-1	1-1	0-0	0	1	1	1	1	3	0	1	0	0	0	1	4th FG%	7-15	46.79
1	Anna Rescifina		01:48	0-0	0-0	0-0	0	1	1	0	0	0	0	0	0	0	0	1	3PT%	1-5	20.0%
Tear	n						2	5	7			0		0					FT%	1-2	50%
Tota	ls			24-53	5-15	7-10	7	23	30	23	16	60	11	23	4	1	4	-14	GM FG%	24-53	45.3%
													т	echr	nical	Fou	ls::N	ONE	3PT%	5-15	33.3%
																			FT%	7-10	70.0%
																			Dead	Ball Rebo	ounds: 3.

	UVA	AMERIC		_							
			Points from	UVA	AMERIC	Period	hv	Perio	nd S	cori	na
Biggest lead	19 (4 <sup>th</sup> 3:21)	4 (1 <sup>st</sup> 8:15)	Turnovers	23	7						TOT
Best Scoring Run	11(4 <sup>th</sup> 8:07)	4(1 <sup>st</sup> 8:15)	Paint	44	24	-		-			
Lead Changes	5	i	Second Chance	19	6	UVA	20	15	15	24	74
Times Tied	4	ļ.	Fast Breaks	13	0	AMERIC	10	45	10	10	<u></u>
Time with Lead	31:32	05:33	Bench	23	10	AMERIC	10	15	13	10	60

Vinn	esota - 70		Re	ecord: 3	3-2 (0-	11/. Ner Clas	N 26/22 isic G	linn John ame '		a a nes . vs l	t Vi Arena Minne	n <mark>gin</mark> a, Cha	ia rlottes	svile	sketb	0		i: Jose	oh Vaszily, Dary	Game D Atten	
				FG	3P	FT	R	ebo	unds	Fo	uls	тр	AS	то	ет	Blo	ocks	+/-	Shootin	ıg By Pı	eriod
NO.	Name		Min	M-A	M-A	M-A	OF	DR	TOT	PF	FD		~	10	01	BS	BA	.,-	1 <sup>st</sup> FG%	8-15	53.3%
4	Alanna Micheaux	F	32:26	6-13	0-0	1-2	2	0	2	4	2	13	0	2	0	1	1	1	3PT%	2-5	40.0%
14	Isabelle Gradwell	F	22:07	2-5	1-3	0-0	0	2	2	3	0	5	1	0	1	0	1	1	FT%	3-4	75%
24	Mallory Heyer	F	28:33	2-7	2-4	0-0	1	3	4	1	0	6	2	1	1	2	0	8	2 <sup>nd</sup> FG%	4-14	28.6%
10	Mara Braun	G	34:46	7-16	2-8	8-9	1	9	10	0	8	24	2	4	1	0	1	-3	3PT%	1-2	50.0%
23	Katie Borowicz	G	15:46	2-6	1-3	1-2	0	1	1	4	1	6	1	7	2	1	0	-7	FT%	1-2	50%
3	Amaya Battle		30:18	3-7	1-1	0-0	2	8	10	4	2	7	6	5	0	0	0	8	3rd FG%	5-15	33.3%
5	Maggie Czinano		11:27	1-3	0-0	2-2	1	1	2	0	2	4	0	0	0	0	2	-11	3PT%	3-7	42.9%
13	Destinee Oberg		07:34	1-2	0-0	0-0	0	1	1	0	0	2	1	0	0	0	0	-4	FT%	1-2	50%
21	Mi'Cole Cayton		17:03	1-2	1-2	0-0	0	1	1	2	0	3	1	3	0	0	0	-8	4 <sup>th</sup> FG%	8-17	47.1%
Tear	2																				
							2	6	8			0		0					3PT%	2-7	28.6%
				25-61	8-21	12-1		6 32	8 41	18	15	0 70	14	0 22	5	4	5	-3	FT%	7-7	100%
Tota				25-61	8-21	12-1				18	15		_	22	_		_	-3 ONE	FT% GMFG% 3PT%	7-7 25-61 8-21	100% 41.0% 38.1%
Tota	als									18	15		_	22	_		_	_	FT% GMFG% 3PT% FT%	7-7 25-61 8-21 12-15	100% 41.0%
Tota			Re	ecord:	7-0 (2-	) )	5 9	32	41			70	Te	22 chn	ical	Fou	IS: N		FT% GM FG% 3PT% FT% Dead B	7-7 25-61 8-21 12-15 all Rebo	100% 41.0% 38.1% 80.0% unds: 1, 0
Tota /irgii	nia - 73			ecord: 7	7-0 (2- 3P	)) FT	5 9 Re	32 bou	41	Fo	uls	70	_	22 chn	_	Fou	ils: N	_	FT% GM FG% 3PT% FT% Dead B	7-7 25-61 8-21 12-15 all Rebo	100% 41.0% 38.1% 80.0% unds: 1, 0 eriod
/irgii	nia - 73 Name	F	Min	FG M-A	7-0 (2-1 3P M-A	)) FT M-A	9 Re OR	32 bou	41 Inds TOT	Fo	uls FD	70 TP	Te	22 chn	ical ST	Fou Blo BS	IS:N CKS BA	ONE	FT% GM FG% 3PT% FT% Dead B	7-7 25-61 8-21 12-15 all Rebo	100% 41.0% 38.1% 80.0% unds: 1, 0
rota irgii NO. 20	nia - 73 Name Camryn Taylor	FF	Min 29:54	FG M-A 11-22	7-0 (2- 3P M-A 0-2	) FT M-A 0-2	Re OR 2	32 bou DR 3	41 Inds TOT 5	Fo PF	uls FD 3	70 TP 22	Te AS	22 chn TO	ical ST	Fou Blo BS	IS: N ICKS BA 0	ONE +/- 3	FT% GM FG% 3PT% FT% Dead B Shootin 1 <sup>st</sup> FG%	7-7 25-61 8-21 12-15 all Rebo <b>ng By Pe</b> 6-21	100% 41.0% 38.1% 80.0% unds: 1, 0 eriod 28.6%
/irgin NO. 20 33	nia - 73 Name Camryn Taylor Sam Brunelle	F	Min 29:54 24:42	FG M-A 11-22 6-13	<mark>-0 (2- 3Р м-А</mark> 0-2 3-6	) FT M-A 0-2 2-2	9 9 0R 2 2	32 500 500 500 500 500 500 500 500 500 50	41 Inds TOT 5 5	<b>Fo</b> <b>PF</b> 1	uls FD 3 1	70 <b>TP</b> 22 17	<b>AS</b>	22 chn TO 1 2	ST 3 2	Fou Blo BS 1	IS:N CKS BA 0 1	+/- 3 9	FT% GM FG% 3PT% FT% Dead B Shootir 1 <sup>st</sup> FG% 3PT%	7-7 25-61 8-21 12-15 all Rebo 6-21 6-21 1-5	100% 41.0% 38.1% 80.0% unds: 1, 0 eriod 28.6% 20.0%
rota /irgii NO. 20	nia - 73 Name Camryn Taylor	F	Min 29:54 24:42 23:25	FG M-A 11-22	7-0 (2- 3P M-A 0-2 3-6 0-2	) FT M-A 0-2 2-2 1-2	Re OR 2	32 bou DR 3 3 3	41 Inds TOT 5	<b>Fo</b> <b>PF</b> 1 0	uls FD 3 1 2	70 70 22 17 7	<b>AS</b> 1 2 6	22 chn 1 2 3	ST 3 2 2	Blo BS 1 1 0	0 1 2	+/- 3 9 20	FT% GM FG% 3PT% FT% Dead B Shootin 1 <sup>st</sup> FG% 3PT% FT%	7-7 25-61 8-21 12-15 all Rebo 6-21 1-5 0-0	100% 41.0% 38.1% 80.0% unds: 1, 0 eriod 28.6% 20.0% 0%
<b>Tota</b> <b>/irgin</b> <b>NO.</b> 20 33 2 10	nia - 73 Name Camryn Taylor Sam Brunelle Taylor Valladay Mir McLean	FGG	Min 29:54 24:42 23:25 30:09	FG M-A 11-22 6-13 3-13 4-5	7-0 (2- 3P M-A 0-2 3-6 0-2 0-0	<b>FT</b> <b>M-A</b> 0-2 2-2 1-2 3-5	800 F	32 bou DR 3 3 3 11	41 <b>Inds</b> <b>TOT</b> 5 5 4 15	Fo PF 1 0 1 4	<b>FD</b> 3 1 2 6	70 70 22 17 7 11	<b>AS</b> 1 2 6 2	22 chn 1 2 3 3	<b>ST</b> 3 2 2 2	<b>Blo</b> <b>BS</b> 1 1 2	0 1 0 0	+/- 3 9 20 -10	FT% GM FG% 3PT% FT% Dead B Shootin 1 <sup>st</sup> FG% 3PT% FT% 2 <sup>nd</sup> FG%	7-7 25-61 8-21 12-15 all Rebo 6-21 6-21 1-5 0-0 9-17	100% 41.0% 38.1% 80.0% unds:1,0 28.6% 20.0% 0% 52.9%
<b>NO</b> . 20 33 2 10 14	hia - 73 Name Camryn Taylor Sam Brunelle Taylor Valladay Mr McLean Kaydan Lawson	FGG	Min 29:54 24:42 23:25 30:09 21:19	FG M-A 11-22 6-13 3-13	7-0 (2- 3P M-A 0-2 3-6 0-2	) FT M-A 0-2 2-2 1-2	8 0 0 0 0 0 0 0 0 0 0 0 0 0 0 0 0 0 0 0	32 bou DR 3 3 3	41 Inds TOT 5 5 4	Fo PF 1 0 1 4 3	<b>uls FD</b> 3 1 2 6 1	70 70 22 17 7 11 3	<b>AS</b> 1 2 6 2 1	22 chn 1 2 3 3 1	<b>ST</b> 3 2 2 2 2	<b>Blo</b> <b>BS</b> 1 1 2 0	0 1 2	+/- 3 9 20 -10 7	FT% GM FG% 3PT% FT% Dead B Shootin 1 <sup>st</sup> FG% 3PT% FT% 2 <sup>nd</sup> FG% 3PT%	7-7 25-61 8-21 12-15 all Rebo 6-21 1-5 0-0 9-17 0-6	100% 41.0% 38.1% 80.0% unds:1,0 eriod 28.6% 20.0% 0% 52.9% 0.0%
rirgin NO. 20 33 2 10 14 5	nia - 73 Name Camryn Taylor Sam Brunelle Taylor Valladay Mr McLean Kaydan Lawson Yonta Vaughn	FGG	Min 29:54 24:42 23:25 30:09 21:19 11:15	FG M-A 11-22 6-13 3-13 4-5 1-4 1-2	<b>3P</b> <b>M-A</b> 0-2 3-6 0-2 0-0 0-2 0-0	) FT M-A 0-2 2-2 1-2 3-5 1-2	9 8 0 7 2 2 1 4 2 0	32 bou DR 3 3 3 11 2 0	41 <b>Inds</b> <b>TOT</b> 5 5 4 15 4 0	Fo PF 1 0 1 4 3 0	<b>HD</b> 3 1 2 6 1 1	70 <b>TP</b> 22 17 7 11 3 2	<b>AS</b> 1 2 6 2 1 2	22 chn 1 2 3 3 1 0	<b>ST</b> 3 2 2 2 2 1	<b>Blo</b> <b>Blo</b> <b>B</b> 1 1 1 0 2 0 0	0 1 2 0 1 1 2 0	+/- 3 9 20 -10 7 -18	FT% GM FG% 3PT% FT% Dead B Shootin 1 <sup>st</sup> FG% 3PT% FT% 2 <sup>nd</sup> FG% 3PT% FT%	7-7 25-61 8-21 12-15 all Rebo 6-21 1-5 0-0 9-17 0-6 4-4	100% 41.0% 38.1% 80.0% unds: 1, 0 eriod 28.6% 20.0% 0% 52.9% 0.0% 100%
<b>NO</b> . 20 33 2 10 14	nia - 73 Name Camryn Taylor Sam Brunelle Taylor Valladay Mr McLean Kaydan Lawson Yonta Vaughn Akexia Smith	FGG	Min 29:54 24:42 23:25 30:09 21:19 11:15 18:51	FG M-A 11-22 6-13 3-13 4-5 1-4	7-0 (2- 3P M-A 0-2 3-6 0-2 0-0 0-2 0-0 1-2	) FT M-A 0-2 2-2 1-2 3-5 1-2 0-0 0-0	8 0 0 0 0 0 0 0 0 0 0 0 0 0 0 0 0 0 0 0	32 bou DR 3 3 3 11 2 0 2	41 <b>Inds</b> <b>TOT</b> 5 5 4 15 4 0 3	Fo PF 1 0 1 4 3 0 1	uls FD 3 1 2 6 1 1 3	70 <b>TP</b> 22 17 7 11 3 2 7	<b>AS</b> 1 2 6 2 1 2 0	22 chn 1 2 3 3 1 0 1	<b>ST</b> 3 2 2 2 2 1 2 2	<b>Blo</b> <b>B</b> 1 1 1 0 2 0 0 0 0	<b>bcks</b> <b>BA</b> 0 1 2 0 0 1 0 1 0	+/- 3 9 20 -10 7 -18 -10	FT% GM FG% 3PT% FT% Dead B Shootin 1 <sup>st</sup> FG% 3PT% FT% 2 <sup>nd</sup> FG% 3PT% FT% 3 <sup>rd</sup> FG%	7-7 25-61 8-21 12-15 all Rebo 6-21 1-5 0-0 9-17 0-6 4-4 8-20	100% 41.0% 38.1% 80.0% unds:1,0 eriod 28.6% 20.0% 0% 52.9% 0.0% 100% 40.0%
rirgin 20 33 2 10 14 5 23 1	nia - 73 Name Camryn Taylor Sam Brunelle Taylor Valladay Mir McLean Kaydan Lawson Yonta Vaughn Alexia Smith Carole Miller	FGG	Min 29:54 24:42 23:25 30:09 21:19 11:15 18:51 19:35	FG M-A 11-22 6-13 3-13 4-5 1-4 1-2 3-7 1-4	<b>3P</b> <b>M-A</b> 0-2 3-6 0-2 0-0 0-2 0-0 1-2 0-2	) FT M-A 0-2 2-2 1-2 3-5 1-2 0-0 0-0 0-0 0-0	5 9 Re OR 2 2 1 4 2 0 1 0 1 0	32 bou DR 3 3 3 3 11 2 0 2 2	41 <b>Inds</b> <b>TOT</b> 5 5 5 4 15 4 0 3 2	Fo PF 1 0 1 4 3 0 1 2	<b>HD</b> 3 1 2 6 1 3 0	70 70 22 17 7 11 3 2 7 2	<b>AS</b> 1 2 6 2 1 2 0 6	22 chn 1 2 3 3 1 0 1 0 1 0	<b>ST</b> 3 2 2 2 2 1 2 2 2 2 2 2 2 2 2 2 2 2 2 2	<b>Blo</b> <b>Blo</b> <b>BS</b> 1 1 1 0 2 0 0 0 1 1	<b>bcks</b> <b>BA</b> 0 1 2 0 0 1 0 0 1 0 0 0 0 0 0 0 0 0 0 0 0 0	+/- 3 9 20 -10 7 -18 -10 5	FT% GM FG% 3PT% FT% Dead B Shootir 1 <sup>51</sup> FG% 3PT% FT% 3rd FG% 3rd FG% 3PT%	7-7 25-61 8-21 12-15 all Rebo 6-21 1-5 0-0 9-17 0-6 4-4 8-20 0-6	100% 41.0% 38.1% 80.0% unds: 1, 0 eriod 28.6% 20.0% 0% 52.9% 0.0% 100% 40.0% 0.0%
<b>Tota</b> <b>NO.</b> 20 33 2 10 14 5 23 1 34	IIS Name Camryn Tayfor Sam Brunelle Tayfor Valladay Mr McLean Kaydan Lawson Yonta Vaughn Alexia Smith Carcle Miller London Clarkson	FGG	Min 29:54 24:42 23:25 30:09 21:19 11:15 18:51 19:35 07:57	FG M-A 11-22 6-13 3-13 4-5 1-4 1-2 3-7 1-4 0-1	7-0 (2- 3P M-A 0-2 3-6 0-2 0-0 0-2 0-0 1-2	<b>FT</b> <b>M-A</b> 0-2 2-2 1-2 3-5 1-2 0-0 0-0 0-0 0-0 0-0	8 Per	32 bou DR 3 3 3 11 2 0 2 2 0	41 mds TOT 5 5 4 15 4 0 3 2 0	Fo PF 1 0 1 4 3 0 1	uls FD 3 1 2 6 1 1 3	70 70 22 17 7 11 3 2 7 2 0	<b>AS</b> 1 2 6 2 1 2 0	<b>TO</b> 1 2 3 3 1 0 1 0 1 0	<b>ST</b> 3 2 2 2 2 2 1 2 2 2 0	<b>Blo</b> <b>B</b> 1 1 1 0 2 0 0 0 0	<b>bcks</b> <b>BA</b> 0 1 2 0 0 1 0 1 0	+/- 3 9 20 -10 7 -18 -10 5 -4	FT% GM FG% 3P7% FT% Dead B Shootir 1 <sup>st</sup> FG% 3PT% FT% 2 <sup>nd</sup> FG% 3PT% 5 <sup>rd</sup> FG% 3PT% FT%	7-7 25-61 8-21 12-15 all Rebo 6-21 1-5 0-0 9-17 0-6 4-4 8-20 0-6 0-0 0-6 0-0	100% 41.0% 38.1% 80.0% unds: 1, 0 eriod 28.6% 20.0% 0% 52.9% 0.0% 100% 40.0% 0.0%
7 ota 7 irgin 20 33 2 10 14 5 23 1	IIS Name Camryn Taylor Sam Brunelle Taylor Valladay Mr McLean Kaydan Lawson Yonta Vaughn Akexia Smith Carole Miller London Clarkson Mckenna Dale	FGG	Min 29:54 24:42 23:25 30:09 21:19 11:15 18:51 19:35	FG M-A 11-22 6-13 3-13 4-5 1-4 1-2 3-7 1-4	7-0 (2- 3P M-A 0-2 3-6 0-2 0-0 0-2 0-0 1-2 0-0 1-2 0-0	) FT M-A 0-2 2-2 1-2 3-5 1-2 0-0 0-0 0-0 0-0	5 9 Re OR 2 2 1 4 2 0 1 0 1 0	32 bou DR 3 3 3 3 11 2 0 2 2	41 <b>Inds</b> <b>TOT</b> 5 5 5 4 15 4 0 3 2	Fo PF 1 0 1 4 3 0 1 2 3	<b>HD</b> 3 1 2 6 1 3 0 0	70 70 22 17 7 11 3 2 7 2	<b>AS</b> 1 2 6 2 1 2 0 6 0	22 chn 1 2 3 3 1 0 1 0 1 0	<b>ST</b> 3 2 2 2 2 1 2 2 2 2 2 2 2 2 2 2 2 2 2 2	<b>Blo</b> <b>Blo</b> <b>B</b> 1 1 1 0 2 0 0 0 1 0 1 0 1 0 1 0 1 0 0 0 0 1 0 0 0 0 0 0 0 0 0 0 0 0 0	<b>bcks</b> <b>BA</b> 0 1 2 0 0 1 0 0 0 0 0 0 0 0 0 0 0 0 0	+/- 3 9 20 -10 7 -18 -10 5	FT% GM FG% 3PT% FT% Dead B Shootin 1 <sup>51</sup> FG% 3PT% FT% 3PT% FT% 3rd FG% 3PT% FT% 4 <sup>th</sup> FG%	7-7 25-61 8-21 12-15 all Rebo 6-21 1-5 0-0 9-17 0-6 4-4 8-20 0-6 0-0 8-18	100% 41.0% 38.1% 80.0% unds:1,0 eriod 28.6% 20.0% 0% 52.9% 0.0% 100% 40.0% 0.0% 0% 44.4%

 
 3
 1
 4
 0
 0
 0
 FT%
 3.9 %

 31-76
 4-20
 7-13
 15
 29
 44
 16
 18
 73
 20
 12
 16
 5
 4
 3

 Technical Fouls: Clarkson 4
 % 632
 FT%
 7.13
 53.8%
 Dead Ball Rebounds: 4, 0

	MIN	UVA										
				Points from	MIN	UVA	Peri	od I	by Pe	rioc	Sc	oring
Biggest lead		11 (2 <sup>nd</sup> 3:38)	4	Turnovers	9	22						TOT
Best Scoring Run	9 (2 nd 0:33)	20 (2 nd 5:13)		Paint	30	48		-				
Lead Changes		2	]	Second Chance	9	18	MIN	21	10	14	25	70
Times Tied		2	]	Fast Breaks	17	21	UVA	40		40		70
Time with Lead	08:48	29:06	]	Bench	16	13	UVA	13	22	10	22	13

## Game Time: 2:00 FM Game Duration: 2:01 Attendance: 2,854

# etball Officials: Katie Lukanich, Norma Jones, Bobby Ray

				FG	3P	FT	Re	bou	nds	Fou	ıls					Blo	cks		Shootir	ig By Pi	eriod
NO.	Name		Min	M-A	M-A	M-A	OR	DR	тот	PF	FD	ΤР	AS	то	ST	BS	BA	+/-	1st FG%	4-14	28.6%
12	Morgan Mosele	v F	18:18	4-8	0-2	0-0	1	1	2	4	1	8	1	0	0	0	1	-11	3PT%	0-1	0.0%
33	Tiara Chamber		15:33	0-2	0-0	1-2	0	2	2	5	4	1	0	1	0	2	Ó	-12	FT%	3-4	75%
0	Alexsia Rose	G	26:48	2-12	0-3	0-2	1	1	2	2	1	4	2	1	2	0	1	-15	2nd FG%	7-20	35.0%
4	Svnia Johnson	G	08:28	0-3	0-1	0-0	0	1	1	5	0	0	1	2	2	0	1	-7	3PT%	0-5	0.0%
22	Danae McNeal	G	22:07	5-16	0-3	4-4	0	2	2	1	4	14	0	2	0	1	2	-16	FT%	0-2	0%
23	Amiya Joyner		17:16	1-2	0-1	0-0	0	0	0	1	0	2	0	3	1	0	0	-16	3rd FG%	2-14	14.3%
24	Kimora Jenkins		24:30	2-6	0-1	2-3	3	1	4	3	4	6	1	2	2	0	2	-11	3PT%	0-5	0.0%
5	Jayla Hearp		14:55	3-6	1-2	1-1	0	1	1	2	2	8	0	4	3	0	0	-6	FT%	3-4	75%
31	Brittany Franklin	n	08:55	0-2	0-0	0-0	1	0	1	1	1	0	0	1	0	0	0	-11	4 <sup>th</sup> FG%	7-16	43.8%
1	Micah Dennis		18:47	3-4	1-1	0-1	2	1	3	2	1	7	2	0	2	0	0	-10	3PT%	2-5	40.0%
14	Bobbi Smith		11:52	0-2	0-2	0-0	0	1	1	0	0	0	0	0	0	0	0	3	FT%	2-5	40%
3	Xianna Josephs	6	05:56	0-1	0-0	0-0	1	0	1	1	1	0	0	1	0	0	1	5	GMFG% 3PT%	20-64 2-16	31.3%
20	lycez Adams		06:35	0-0	0-0	0-2	0	0	0	0	1	0	0	0	0	0	0	-3	3P1%	2-16	12.5% 53.3%
Tear	n						1	4	5			0		1							unds: 4. 0
Tota	als			20-64	2-16	8-15	10	15	25	27	20	50	7	18	12	3	8	-22	Deau p	all Rebo	unus. 4, 0
									_		_		Τe	chn	ical	Fou	ls: N	ONE			
Virai	nia - 72		R	ecord: 8	3-0																
Virgi	nia - 72		R	FG	3-0 3P	FT	Re	bo	unds	Fo	uls					Blo	ocks		Shootir	na By P	eriod
	nia - 72 Name		Min			FT M-A			unds TOT		uls FD	ТР	AS	то	ST	Blo	ocks BA	+/-	Shootir 1 <sup>st</sup> FG%	19 By P 5-15	eriod 33.3%
	Name	F	Min	FG	3P	M-A	OR		тот			TP 8	<u> </u>		<b>ST</b>						
NO.		F	Min 22:51	FG M-A	3Р м-а			DR		PF	FD		<b>AS</b>	<b>TO</b>		BS	BA	+/- 25 13	1 <sup>st</sup> FG%	5-15	33.3%
NO. 20	Name Camryn Taylor	F	Min 22:51 30:58	FG M-A 3-8	3P M-A 0-1	M-A 2-2	0R	DR 4	тот 6	PF 3	FD 4	8	2	3	0	<b>BS</b>	<b>ВА</b> 0	25	1 <sup>st</sup> FG% 3PT%	5-15 1-5	33.3% 20.0%
NO. 20 33	Name Camryn Taylor Sam Brunelle	F	Min 22:51 30:58	FG M-A 3-8 5-7	3P M-A 0-1 1-3	M-A 2-2 4-4	0R 2 1	DR 4 2	тот 6 3	PF 3 4	<b>FD</b> 4 4	8 15	24	3 7	0	85 1 2	<b>ВА</b> 0 1	25 13	1 <sup>st</sup> FG% 3PT% FT% 2 <sup>nd</sup> FG% 3PT%	5-15 1-5 3-4 6-14 3-7	33.3% 20.0% 75% 42.9% 42.9%
NO. 20 33 2	Name Camryn Taylor Sam Brunelle Taylor Valladay	G	Min 22:51 30:58 25:50 23:56	FG M-A 3-8 5-7 1-6	3P M-A 0-1 1-3 0-0	M-A 2-2 4-4 3-5	08 2 1 2	DR 4 2 4	тот 6 3 6	PF 3 4 3	<b>FD</b> 4 4 5	8 15 5	2 4 6	3 7 6	0 0 2	BS 1 2 0	<b>BA</b> 0 1	25 13 22	1 <sup>st</sup> FG% 3PT% FT% 2 <sup>nd</sup> FG% 3PT% FT%	5-15 1-5 3-4 6-14	33.3% 20.0% 75% 42.9% 42.9% 66.7%
NO. 20 33 2 10	Name Camryn Taylor Sam Brunelle Taylor Valladay Mir McLean	F G G n G	Min 22:51 30:58 25:50 23:56	FG M-A 3-8 5-7 1-6 4-6	3P M-A 0-1 1-3 0-0 0-0	M-A 2-2 4-4 3-5 3-5	0R 2 1 2 7	DR 4 2 4 7	тот 6 3 6 14	PF 3 4 3 5	<b>FD</b> 4 4 5 8	8 15 5 11	2 4 6 1	3 7 6 4	0 0 2 4	88 1 2 0 0	BA 0 1 0 1	25 13 22 15	1 <sup>st</sup> FG% 3PT% FT% 2 <sup>nd</sup> FG% 3PT%	5-15 1-5 3-4 6-14 3-7	33.3% 20.0% 75% 42.9% 42.9%
NO. 20 33 2 10 14	Name Camryn Taylor Sam Brunelle Taylor Valladay Mir McLean Kaydan Lawsor	F G G n G	Min 22:51 30:58 25:50 23:56 16:44	FG M-A 3-8 5-7 1-6 4-6 4-6	3P M-A 0-1 1-3 0-0 0-0 2-3	M-A 2-2 4-4 3-5 3-5 1-2	08 2 1 2 7 2	DR 4 2 4 7 4	тот 6 3 6 14 6	PF 3 4 3 5 1	FD 4 4 5 8 1	8 15 5 11 11	2 4 6 1	3 7 6 4 1	0 0 2 4 1	BS 1 2 0 0 2	BA 0 1 0 1 0	25 13 22 15 12	1 <sup>st</sup> FG% 3PT% FT% 2 <sup>nd</sup> FG% 3PT% FT% 3 <sup>rd</sup> FG% 3PT%	5-15 1-5 3-4 6-14 3-7 2-3 7-13 1-3	33.3% 20.0% 75% 42.9% 66.7% 53.8% 33.3%
NO. 20 33 2 10 14 34	Name Camryn Taylor Sam Brunelle Taylor Valladay Mir McLean Kaydan Lawsor London Clarkso	F G G n G	Min 22:51 30:58 25:50 23:56 16:44 18:57	FG M-A 3-8 5-7 1-6 4-6 4-6 1-2	3P M-A 0-1 1-3 0-0 0-0 2-3 0-0	M-A 2-2 4-4 3-5 3-5 1-2 1-2	08 2 1 2 7 2 0	DR 4 2 4 7 4 3	тот 6 3 6 14 6 3	PF 3 4 3 5 1 1	FD 4 4 5 8 1 2	8 15 5 11 11 3	2 4 6 1 0 0	3 7 6 4 1 2	0 0 2 4 1 2	BS 1 2 0 0 2 2 2	BA 0 1 0 1 0 0	25 13 22 15 12 9	1 <sup>st</sup> FG% 3PT% FT% 2 <sup>nd</sup> FG% 3PT% FT% 3 <sup>rd</sup> FG% 3PT% FT%	5-15 1-5 3-4 6-14 3-7 2-3 7-13 1-3 7-11	33.3% 20.0% 75% 42.9% 66.7% 53.8% 33.3% 63.6%
NO. 20 33 2 10 14 34 5	Name Camryn Taylor Sam Brunelle Taylor Valladay Mir McLean Kaydan Lawsor London Clarkso Yonta Vaughn	F G G n G	Min 22:51 30:58 25:50 23:56 16:44 18:57 09:33	FG M-A 3-8 5-7 1-6 4-6 4-6 1-2 1-2	3P M-A 0-1 1-3 0-0 0-0 2-3 0-0 0-1	M-A 2-2 4-4 3-5 3-5 1-2 1-2 0-0	08 2 1 2 7 2 0 0 0	DR 4 2 4 7 4 3 1	TOT 6 3 6 14 6 3 1	PF 3 4 3 5 1 1 1 1	FD 4 5 8 1 2 0	8 15 5 11 11 3 2	2 4 6 1 0 0 2	3 7 6 4 1 2 2	0 2 4 1 2 0	BS 1 2 0 0 2 2 2 0	BA 0 1 0 1 0 0 0 0	25 13 22 15 12 9 -1	1 <sup>st</sup> FG% 3PT% FT% 2 <sup>nd</sup> FG% 3PT% FT% 3 <sup>rd</sup> FG% 4 <sup>th</sup> FG%	5-15 1-5 3-4 6-14 3-7 2-3 7-13 1-3 7-11 6-13	33.3% 20.0% 75% 42.9% 66.7% 53.8% 33.3% 63.6% 46.2%
NO. 20 33 2 10 14 34 5 32	Name Camryn Taylor Sam Brunelle Taylor Valladay Mir McLean Kaydan Lawsor London Clarkso Yonta Vaughn Cady Pauley	F G G n G	Min 22:51 30:58 25:50 23:56 16:44 18:57 09:33 21:34	FG M-A 3-8 5-7 1-6 4-6 4-6 4-6 1-2 1-2 1-2 2-9	3P M-A 0-1 1-3 0-0 0-0 2-3 0-0 0-1 1-6	M-A 2-2 4-4 3-5 3-5 1-2 1-2 0-0 0-0	08 2 1 2 7 2 0 0 0 1	DR 4 2 4 7 4 3 1 1	TOT 6 3 6 14 6 3 1 2	PF 3 4 3 5 1 1 1 1 1	FD 4 4 5 8 1 2 0 1	8 15 5 11 11 3 2 5	2 4 6 1 0 2 2	3 7 6 4 1 2 2 3	0 0 2 4 1 2 0 0	BS 1 2 0 2 2 0 0 0	BA 0 1 0 1 0 0 0 0	25 13 22 15 12 9 -1 -3	1 <sup>st</sup> FG% 3PT% FT% 2 <sup>nd</sup> FG% 3PT% FT% 3 <sup>rd</sup> FG% 3PT% 4 <sup>th</sup> FG% 3PT%	5-15 1-5 3-4 6-14 3-7 2-3 7-13 1-3 7-11 6-13 2-6	33.3% 20.0% 75% 42.9% 66.7% 53.8% 33.3% 63.6% 46.2% 33.3%
NO. 20 33 2 10 14 34 5 32 23	Name Camryn Taylor Sam Brunelle Taylor Valladay Mir McLean Kaydan Lawsor London Clarksc Yonta Vaughn Cady Pauley Alexia Smith Mckenna Dale	F G G n G	Min 22:51 30:58 25:50 23:56 16:44 18:57 09:33 21:34 08:11	FG M-A 3-8 5-7 1-6 4-6 4-6 4-6 1-2 1-2 2-9 0-2	3P M-A 0-1 1-3 0-0 0-0 2-3 0-0 0-1 1-6 0-1	M-A 2-2 4-4 3-5 3-5 1-2 1-2 0-0 0-0 0-0 2-2	08 2 1 2 7 2 0 0 0 1 0	DR 4 2 4 7 4 3 1 1 3	TOT 6 3 6 14 6 3 1 2 3	PF 3 4 3 5 1 1 1 1 1 1	FD 4 4 5 8 1 2 0 1 1	8 15 5 11 11 3 2 5 2	2 4 6 1 0 2 2 0	3 7 6 4 1 2 2 3 1	0 0 2 4 1 2 0 0 0 0	BS 1 2 0 2 2 0 0 0 0 0 0	BA 0 1 0 1 0 0 0 0 0 1	25 13 22 15 12 9 -1 -3 4	1 <sup>st</sup> FG% 3PT% FT% 2 <sup>nd</sup> FG% 3PT% FT% 3 <sup>rd</sup> FG% 3PT% FT% FT%	5-15 1-5 3-4 6-14 3-7 2-3 7-13 1-3 7-11 6-13 2-6 5-6	33.3% 20.0% 75% 42.9% 66.7% 53.8% 33.3% 63.6% 46.2% 33.3% 83.3%
NO. 20 33 2 10 14 34 5 32 23 44	Name Camryn Tavlor Sam Brunelle Taylor Valladay Mir McLean Kaydan Lawsor London Clarksc Yonta Vaughn Cady Pauley Alexia Smith Mckenna Dale n	F G G n G	Min 22:51 30:58 25:50 23:56 16:44 18:57 09:33 21:34 08:11	FG M-A 3-8 5-7 1-6 4-6 4-6 1-2 1-2 2-9 0-2 3-7	3P M-A 0-1 1-3 0-0 0-0 2-3 0-0 0-1 1-6 0-1 3-6	M-A 2-2 4-4 3-5 3-5 1-2 1-2 0-0 0-0 2-2 1-2	0R 2 1 2 7 2 0 0 1 0 3 1	DR 4 2 4 7 4 3 1 1 3 5 3	TOT 6 3 6 14 6 3 1 2 3 8	PF 3 4 3 5 1 1 1 1 1 1 1 0	FD 4 4 5 8 1 2 0 1 1 1 1	8 15 5 11 11 3 2 5 2 10 0	2 4 6 1 0 2 2 0 1	3 7 6 4 1 2 2 3 1 1 0	0 0 2 4 1 2 0 0 0 0 1	BS 1 2 0 2 2 0 0 0 0 1	BA 0 1 0 1 0 0 0 0 0 1	25 13 22 15 12 9 -1 -3 4 14	1 <sup>st</sup> FG% 3PT% FT% 2 <sup>nd</sup> FG% 3PT% FT% 3 <sup>rd</sup> FG% 3PT% FT% GM FG%	5-15 1-5 3-4 6-14 3-7 2-3 7-13 1-3 7-11 6-13 2-6 5-6 24-55	33.3% 20.0% 75% 42.9% 66.7% 53.8% 33.3% 63.6% 46.2% 33.3% 83.3% 43.6%
NO. 20 33 2 10 14 34 5 32 23 44 Teat	Name Camryn Tavlor Sam Brunelle Taylor Valladay Mir McLean Kaydan Lawsor London Clarksc Yonta Vaughn Cady Pauley Alexia Smith Mckenna Dale n	F G G n G	Min 22:51 30:58 25:50 23:56 16:44 18:57 09:33 21:34 08:11	FG M-A 3-8 5-7 1-6 4-6 4-6 4-6 1-2 1-2 2-9 0-2	3P M-A 0-1 1-3 0-0 0-0 2-3 0-0 0-1 1-6 0-1 3-6	M-A 2-2 4-4 3-5 3-5 1-2 1-2 0-0 0-0 2-2 1-2	0R 2 1 2 7 2 0 0 1 0 3 1	DR 4 2 4 7 4 3 1 1 3 5 3	TOT 6 3 6 14 6 3 1 2 3 8 8 4	PF 3 4 3 5 1 1 1 1 1 1	FD 4 4 5 8 1 2 0 1 1 1 1	8 15 5 11 11 3 2 5 2 10	2 4 6 1 0 2 2 0 1 1 8	3 7 6 4 1 2 2 3 1 1 1 0 30	0 0 2 4 1 2 0 0 0 0 1 1 10	BS 1 2 0 2 2 0 0 0 0 1 8	BA 0 1 0 0 0 0 0 1 0 3	25 13 22 15 12 9 -1 -3 4 14 22	1 <sup>st</sup> FG% 3PT% FT% 2 <sup>nd</sup> FG% 3PT% FT% 3 <sup>rd</sup> FG% 3PT% 4 <sup>th</sup> FG% 3PT% 3PT%	5-15 1-5 3-4 6-14 3-7 2-3 7-13 1-3 7-11 6-13 2-6 5-6 24-55 7-21	33.3% 20.0% 75% 42.9% 66.7% 53.8% 63.6% 63.6% 46.2% 33.3% 83.3% 43.6% 33.3%
NO. 20 33 2 10 14 34 5 32 23 44 Teat	Name Camryn Tavlor Sam Brunelle Taylor Valladay Mir McLean Kaydan Lawsor London Clarksc Yonta Vaughn Cady Pauley Alexia Smith Mckenna Dale n	F G G n G	Min 22:51 30:58 25:50 23:56 16:44 18:57 09:33 21:34 08:11	FG M-A 3-8 5-7 1-6 4-6 4-6 1-2 1-2 2-9 0-2 3-7	3P M-A 0-1 1-3 0-0 0-0 2-3 0-0 0-1 1-6 0-1 3-6	M-A 2-2 4-4 3-5 3-5 1-2 1-2 0-0 0-0 2-2 1-2	0R 2 1 2 7 2 0 0 1 0 3 1	DR 4 2 4 7 4 3 1 1 3 5 3	TOT 6 3 6 14 6 3 1 2 3 8 8 4	PF 3 4 3 5 1 1 1 1 1 1 1 0	FD 4 4 5 8 1 2 0 1 1 1 1	8 15 5 11 11 3 2 5 2 10 0	2 4 6 1 0 2 2 0 1 1 8	3 7 6 4 1 2 2 3 1 1 1 0 30	0 0 2 4 1 2 0 0 0 0 1 1 10	BS 1 2 0 2 2 0 0 0 0 1 8	BA 0 1 0 0 0 0 0 1 0	25 13 22 15 12 9 -1 -3 4 14 22	1 <sup>st</sup> FG% 3PT% FT% 2 <sup>nd</sup> FG% 3PT% FT% 3 <sup>rd</sup> FG% 3PT% FT% GM FG% 3PT% FT%	5-15 1-5 3-4 6-14 3-7 2-3 7-13 1-3 7-11 6-13 2-6 5-6 24-55 7-21 17-24	33.3% 20.0% 75% 42.9% 42.9% 66.7% 53.8% 33.3% 63.6% 46.2% 33.3% 43.6% 33.3% 70.8%
NO. 20 33 2 10 14 34 5 32 23 44 Teat	Name Camryn Tavlor Sam Brunelle Taylor Valladay Mir McLean Kaydan Lawsor London Clarksc Yonta Vaughn Cady Pauley Alexia Smith Mckenna Dale n	F G G n G	Min 22:51 30:58 25:50 23:56 16:44 18:57 09:33 21:34 08:11	FG M-A 3-8 5-7 1-6 4-6 4-6 1-2 1-2 2-9 0-2 3-7 24-55	3P M-A 0-1 1-3 0-0 0-0 2-3 0-0 0-1 1-6 0-1 3-6 7-21	M-A 2-2 4-4 3-5 3-5 1-2 1-2 0-0 0-0 2-2 1-2	0R 2 1 2 7 2 0 0 0 1 0 3 1 1 9 19	DR 4 2 4 7 4 3 1 1 3 5 3	TOT 6 3 6 14 6 3 1 2 3 8 8 4	PF 3 4 3 5 1 1 1 1 1 1 1 0 20	FD 4 4 5 8 1 2 0 1 1 1 1 2 7	8 15 5 11 11 3 2 5 2 10 0	2 4 6 1 0 2 2 0 1 1 8	3 7 6 4 1 2 2 3 1 1 1 0 30	0 0 2 4 1 2 0 0 0 0 1 1 10	BS 1 2 0 2 2 0 0 0 0 1 8	BA 0 1 0 0 0 0 0 1 0 3	25 13 22 15 12 9 -1 -3 4 14 22	1 <sup>st</sup> FG% 3PT% FT% 2 <sup>nd</sup> FG% 3PT% FT% 3 <sup>rd</sup> FG% 3PT% FT% GM FG% 3PT% FT%	5-15 1-5 3-4 6-14 3-7 2-3 7-13 1-3 7-11 6-13 2-6 5-6 24-55 7-21 17-24	33.3% 20.0% 75% 42.9% 66.7% 53.8% 33.3% 63.6% 46.2% 33.3% 83.3% 43.6% 33.3%

	200	014		Points from	FCU	UVA	Perie	a di ba	v Do	riad	800	ring
Biggest lead	4 (4 Sto 00)	27 (4 th 5:12)	I .									
				Turnovers	22	16		1st	2nd	3rd	4th	TOT
Best Scoring Run	5 (4 th 4:31)	10 (3 <sup>rd</sup> 3:48)		Paint	34	26				-	40	50
Lead Changes		2		Second Chance	6	25	ECU	11	14	7	18	50
Times Tied		1		Fast Breaks	20	11	UVA		47	22	40	72
Time with Lead	00:34	38:02		Bench	23	22	UVA	14	17	22	19	12

Virginia - 89	Official Basketball Box Score - Final Virginia at Penn St. 11:30:22 Bryce Jordan Center, State College 2022-23 Women's Basketbal Officials: Gina ( Record: 9-0	Game Time: 7:00 PM Game Duration: 1:51 Attendance: 1,823 Cross, Tiara Cruse, Mark Berger	Official Basketball BoxScore - Final Came Time: 2: UNCW at Virginia Came Duration 1204/22 John Fail: Aven Arona, On-Affectivile Attendance: Vegrina vs UNOWWomm's Basketbal Officials: Bity Smith, Failcia Young, Ray Balo	
NO. Name           20         Camryn Taylor           33         Sam Brunelle           2         Taylor Valladay           10         Mir McLean           14         Kaydan Lawson           34         London Clarkson           32         Alexia Smith           44         Mckenna Dale           5         Yorita Vaughn           1         Carole Miller           32         Cady Pauley           Team         Totals	$ \begin{array}{ c c c c c c c c c c c c c c c c c c c$	Shooting         Perform         8-16         SONK           3PT6         6         33.9%           100%         6-6         33.9%           100%         6-6         37.5%           100%         7.5%         2.9%           100%         6-10         55.9%           101%         55.9%         307%           101%         55.9%         307%           101%         2.2%         2.9%           FD%         0.4         2.9%           FD%         0.2         0%           FD%	UNCW - 36         Record: 2-5         Character Colspan="6">Character Colspan="6"Colspan	
NO. Name 24 Alexa Willamson 33 Johnasia Cash 4 Shay Citazki 5 Lalani Kapirua 20 Nakema Marisa 21 Anna Camden 13 Tariyah Thompson 1 Ali Brigham 22 Ali Campbell 2 Aicha Dia 10 vane Tensaie 12 Kayla Thomas Team Totals UVA	FG         3P         FT         Rebounds         Fouls         FD         AS         TO         ST         Biss As         +/         +/           F         1515         0.3         0.0         1.2         1         1         1         1         0         0         0         1.8         as         Ma         1         1         1         1         1         0         1         0         0         0         1.1         1	Shooting By Period           F0%         2-15         13.3%           Sympts         1-5         20.0%           FT%         2-4         50%           FQ%         8-17         47.1%           SPT%         1-5         50%           F0%         2-4         50%           F0%         8-16         50.0%           SPT%         1-5         50.0%           SPT%         1-5         20.0%           F1%         0-0%         F15         53.3%           SPT%         1-5         20.0%         F1%           F1%         2-66-3         41.3%           SPT%         1-5         20.0%           F1%         2-86-33         9.1%           F1%         2-88-3%         20.5%           Dead Ball Rebounds 3.0         Dead Ball Rebounds 3.0	Virginia - 73         Record: 10-0           NO. Name         Min         M-A         M-A         M-A         Rebounds         Fouls         TP         AS         TO         ST         Blocks         #/r           20         Carmy Taylor         F         1         2.0         0.0         1.2         2.6         8         1         2.5         0         2         0 </th <th></th>	
Biggest lead 23 (4 <sup>th</sup> 02) Best Scoring Run 9(1 <sup>st</sup> 2-2) Lead Changes Times Tied Time with Lead 39:39	3)         7(2 <sup>nd</sup> 6.31)         Paint         42         18           0         Second Chance         19         11         UVA         22         24         21         89           5         Fast Breaks         18         5         PSUI         7         21         20         68		Biggest lead       2 (1 st 9:02) 42 (4 th 0:47)       Tumovers       100 33       Territor 4 start 2 mol 3 coloring         Best Scoring Run 8 (2 nd 4:s0) 20 (3rd 4:c6)       Paint       16 44       1       16 44         Lead Changes       1       Second Chance 8 18       18       NCW 8 14 7 7 36         Time s Tied       1       Fast Breaks       2 25       100 13         Time with Lead       00:16 37:15       Bench       12 36       UVA       19 19 20 20 78	
NCAA	Official Basketball Box Score - Final Virginia at William & Mary 120722 kapin Arena, Wilamburg 2002 23 Women's Baskatbal	Game Time: 7:00 PM Game Duration: 1:53 Attendance: 553	Official Basketball Box Score - Final Game Time: 200 Morgan St. at Virginia Game Duration: 1 12/18/2: Juhn Ral Jones Arens, Chardicesvile Virgina vs Morgan State Women's Basketbal Officials: Danise Brocks, Brandon Enterline, Krystle Apalt	: 1:52 3,706
Virginia - 83 NO. Name NO. Name Samyn Taylor 33 Sam Brunelle 14 Agvdan Lawson 14 McAnan Dale 14 McAnan Dale 14 McAnan Dale 14 McAnan Dale 14 Agvdan Lawson 14 Carole Miller 23 Agvda Nathon 15 Yonta Yaughn 32 Cady Pauley Team Totals William & Mary - 54	Niginia filiane i angli a	Bane Duration: 15.3           Altendence: 503           Jones, Aex Leap, Gerds Gather           Shooling By Period           F05%         6.17           4.17         47.1%           SPT%         3.6           5.00%         7.7           FT%         0.2           90%         1.6           90%         8.17           4.1         2.5%           90%         8.17           91%         2.5%           90%         5.0%           91%         2.5%           F0%         8.10           91%         0.4           91%         0.4           91%         0.4           91%         0.4           90%         6.21           90%         3.40           91%         0.4           91%         0.4           90%         3.62           90%         2.62           90%         2.62           90%         2.8           90%         2.7           90%         2.8           90%         2.8           90%         2.8           90%<	Morgan St. at Virginia Game Duration: Morgan St. at Virginia Attendance: 3, 12/18/2. John Paul Jone Arena, Charlottoxile Attendance: 3, Virginia w Morgin State Womeri Statesteal	: 1:52 3,706 silaniz % % % % % % % % % % % % % % % % % % %
NO.         Name           20         Camryn Taylor           38         Sam Brunelie           2         Taylor Valladay           10         Mir McLean           44         McKenna Dale           14         Kaydin Lawson           24         London Clariscon           25         John Smith           26         Alexa Smith           5         Yonta Valgin           22         Alexa Smith           5         Yonta Valgin           26         Alexa Smith           7         Totals	Priprios Utilizary Alianza de la construición de la constr	Bane Duration: 15.3           Altendence 503           Jones, Aex Leap, Gercia Gatter           Shouling By Period           F05%         8.17           4.17         47.1%           Shore, Aex Leap, Gercia Gatter         0.5%           FT%         0.2         0.5%           FT%         1.4         16.2%           Shore, Birl 7         47.1%         3PT%           FD%         8.11         72.5%           FO%         9.17         47.1%           Shore, Birl 7         47.1% <td>Morgan St. at Virginia Utrogram St. at Virgini Utrogram St. at Virginia Utrogram St. at Virginia Utrogram St. a</td> <td>1: 1:52 3.3.7006 </td>	Morgan St. at Virginia Utrogram St. at Virgini Utrogram St. at Virginia Utrogram St. at Virginia Utrogram St. a	1: 1:52 3.3.7006 

NCAA		Game Time: 7:00 Game Duration: 2 Attendance: 1,5 sto, Carla Fountain, Fatou Clasoko-Stephe	Official Baskethail BoxScore - Final Georgia Tech at Virginia 12/272. Un Plat Jores Arena, Canditesvile Virgina vs Georgia Tech Worrer's Baskethail Officials: Mij Forsh
Virginia - 56 NO. Name 20 Camyo Taylor 33 Sam Brunelle 2 Taylor Valaday 10 Mr Kiclean 14 Kaydan Lawson 5 Yonk Xaughn 1 Carole Miller 23 Aloxía Smith 34 London Clarkson 44 McKenna Dale Team Totals Duke - 70	Record: 12-11-17           Record: 12-11           Record: 12-11           Record: 12-11           Record: 12-11           Record: 12-11           Record: 12-11           Record: 11-10           Record: 11-11           <	1         PO/3         C+14         42.5%           3PT%         2.3         68.7%           9         PT%         3.4         21.3%           3PT%         0.4         0.0%           9         PG%         4.4         7.3%           9         PG%         4.4         7.3%           9         PG%         4.4         7.3%           9         PG%         6.4         0.0%           PT%         5.6         8.3%           4         PG%         6.5         3.3%           1         PT%         5.6         8.3%           4         PG%         6.8         7.5%           9         PT%         6.8         7.5%           9         PT%         6.8         7.5%           9         PT%         6.8         7.5%           9         PT%         5.6         3.2%           9         PT%         5.6         3.2%           9         PT%         6.8         7.5%           9         PT%         6.8         7.5%           9         PT%         5.6         3.2.1%           9         PT%	Georgia Tech - 63         Record: 94 (0-2)           NO. Name         Min         MA         MA         Resourds         Foils         Resourds         Foils         T         AS         TO         ST         Blocks         +/.         Int         Int         Min         MA         MA         Resourds         Foils         TP         AS         TO         ST         Blocks         +/.         Int         Int         Min         MA         MA         MA         MA         Resourds         Foils         TP         AS         TO         ST         Blocks         +/.         Int         Int         Min         MA         Int         Ma         Int
NO. Name           21         Kennedy Brown           0         Celesis Taylor           4         Eitzabeh Balogun           24         Reigan Richardson           30         Shayeann Day-Wilson           2         Vanessa de Jesus           11         Jordyn Oliver           5         Taya Consolale           42         Ma Heide           3         Ashton Jackson           13         Lee Voker           Team         Totals	FG         3P         FT         Rebounds         Fourism         TP         AS         TO         ST         BS         BA         VA           F 3145         5-11         0.0         2.4         1         1         2         1         5         1         8         8         A         0.0	1° F0%         6.72         300%           3PT%         2.3         66.7%           1° F0%         7.10         70%           2° F0%         7.19         36.8%           3PT%         2.6         33.3%           3PT%         2.6         33.3%           3PT%         1.2         50%           3PT%         1.2         2.2         2.4%	$ \begin{array}{c c c c c c c c c c c c c c c c c c c $
	Official Basketball Box Score - Final Virginia at Virginia Tech 0105672 case Colexum, Backsburg Va.	Game Time: 7:00 PM Game Duration: 1:51 Attendance: 2:630	Cofficial Basketball Box Score - Final Virginia at NC State 010822 Reyrods Colseam, Raingh 2022-23 Women's Basketball Virginia - 62 Record: 13-3 (2-3) Officials: Bruc
33     Sam Brunelle     F       2     Taylor Valladay     G       10     Mir McLean     G       23     Alexia Smith     G	Virginia at Virginia Tech 01/05/23 Cassell Colseum, Blacksburg, Va. 2022-23 Women's Basketball	Game Duration: 151           Attendance: 2.50           ren. Edward Sidasky, Kevin Sparrock           Shooting By Period           141 FG%         7-16         43.8%           3PT%         2-5         40.0%           FT%         0-0         0%           2rd FG%         7-15         45.7%           3PT%         0-4         0.0%           FT%         3-3         66.7%           3PT%         1-4         25.0%           FT%         0-18         50.0%           SPT%         0-18         50.0%           FT%         2-2         100%	Openant Provision         Subsection           And and a constraint of the state of the st
Virginia - 66 NO. Name 20 Camryn Taylor F 33 Sam Brunele F 21 Taylor Valladay G (10 Mir McLean G 23 Alexia Smith G 23 Alexia Smith G 24 Alexia Smith G 25 Yonta Vaughn 34 London Clarkson 14 Kaydan Lawson 44 McKenna Dale 32 Cady Pauley Team Totals Virginia Tech - 74 NO. Name 11 D'asia Gregg F 13 Taylor Soule F 13 Goroga Amoore G 22 Cayla King G 23 Kayaan Tarylor G 33 Kayaan Tarylor G	Nirgine ar Ugunia Cura.         Nirgine ar Ugunia Cura.         Nirgine Cura.         NirgineCura.	Game Duration: 1:51 Attendance: 2:830           Shooting By Period           IFG's         Cell 43.9%           Shooting By Period         46.7%           Shooting By Cell 4.25.0%	Norma         Fight of the test of the test of

Game Time: 7:00 Fl Game Duration: 2:0 Attendance: 3,74

Officials: Maj Forsberg, Jules Gallien, John Capolin

Shooting By Period

 Shooling By Period

 11 FG%, 5-14, 35.7%, 377%, 0.3
 0.0%, FT%, 0.3

 977%, 0.3
 0.0%, FT%, 1.4
 25.7%, 377%, 2.3

 9767%, 6-11
 54.5%, 377%, 2.3
 66.11
 54.5%, 377%, 2.3

 977%, 1.4
 25.0%, 4.11
 36.5%, 377%, 1.4
 25.0%, FT%, 56.8
 38.5%, 377%, 1.4
 25.0%, FT%, 56.8
 33.8%, 377%, 4.14
 28.0%, FT%, 1.4
 28.0%, FT%, 1.4
 28.0%, FT%, 1.4
 28.0%, 377%, 4.14
 28.0%, 377%, 4.14
 28.0%, 377%, 4.14
 28.0%, 377%, 4.14
 28.0%, 377%, 4.14
 28.0%, 377%, 4.14
 28.0%, 377%, 4.14
 28.0%, 377%, 4.14
 28.0%, 377%, 4.14
 28.0%, 377%, 4.14
 28.0%, 377%, 4.14
 28.0%, 377%, 4.14
 28.0%, 377%, 4.14
 28.0%, 377%, 4.14
 28.0%, 377%, 4.14
 28.0%, 377%, 4.14
 28.0%, 377%, 4.14
 28.0%, 377%, 4.14
 28.0%, 376\%, 376\%, 3

Lead Ball Rebounds: 3, 0 Shooting By Period 1<sup>41</sup> FG%, 7:15 46, 7%, 97%, 1-1 100,0%, FT% 14 25%, 97%, 24 50,0%, 97%, 24 50,0%, 97%, 0-0,0%, 97%, 0-0,0%, 97%, 0-0,0%, FT%, 1-4,78,8%, Dead Ball Rebounds: 4, 0,0%, Dead Ball Rebounds: 4, 0,0%, 141,0%,

Dead Ball Rebounds: 4.0

Game Time: 3:00 PM Game Duration: 1:53 Attendance: 5:500

 BB Period

 6-20
 30.0%

 0-2
 0.0%

 3-4
 75%

 6-20
 30.0%

 2-6
 33.3%

 3-4
 75%

 5-17
 29.4%

 0-4
 0.0%

 2-5-76
 32.9%

 4-18
 22.2%

 8-15
 53.3%

 Ball Rebounds: 3.0
 53.3%

iod 52.9%

0.0% 50% 66.7% 50% 63.6% 66.7% 78.6% 50.0% 50.0% 50.0% 50.0% 50.0% 50.0% 50.0% 50.0% 50.0% 50.0% 50.0% 50.0% 50.0%

 Shootir

 1st FG%
 3P7%

 FT%
 FT%

 2nd FG%
 3P7%

 57d FG%
 3P1%

 57d FG%
 3P1%

 64h FG%
 3P7%

 57m GM FG%
 3P1%

 Stable Bain Flexew

 947
 F0% 9-17

 9177
 96

 916
 9-17

 9177
 0-6

 917
 2-3

 917
 2-3

 917
 2-3

 917
 2-3

 917
 2-3

 917
 3-7

 917
 1-14

 41h
 F0% -7.14

 397% -2.2
 2

 GM F0% -7.14
 397% -2.2

 GM F0% -7.16
 2-2

 GM B0% -7.16
 2-2

 Dead B1
 Pobe

Official Basketball Box Score - Final North Carolina at Virginia 01/022 Jun Flau Arces Arca, Carottevelie Virginia vs Nz. 22 Nzth Carolina Womer's Basketbal Official	Game Time: 7:00 FM Game Duration: 2:03 Attendance: 3,191 als: Jeffrey Smith, Maadow Overstreet, Teresa Stuck	Citical dasketinal Box Score - Inal Stater Time 7, 2007 m Boston College at Virginia Game Duration: 159 01/15/23 John Pau-Jones Avera, Chrotosvile Attendance: 3,76 Virginia Bendro Dieve Wersch Basterhal
NO. Name         Min         M-M         M-A         M-A         M-A         NR         RC         RT         PF         PI         PI         NO         S         g           31         Anya Poole         F         22:30         2:5         0:0         1         6         6         3         1         4         2         0         1         3         1         6         7         3         5         1         3         4         3         3         Kennedy Todd-Williams         G2007         6:13         3:7         6:8         2         4         3         4         2         0         0         1         2         0         1         2         0         2         0         0         0         0         2         0         0         0         0         2         0         1         3         4         3         5         0	2         -8         3PT%         1-3         33.3%           FT%         3-4         75%         75%           0         11         2rd%6%         5-12         4/17%           0         4         3PT%         2-6         33.3%           0         3         9T%         6-7         85.7%           0         4         3PT%         14         2-16%           0         3         9T%         6-7         85.7%           0         4         9T%         16         12.5%           0         24         9T%         14         12.5%           0         14         9T%         14         12.5%           0         14         9T%         13         12.5%           0         14         9T%         14         12.5%           0         14         4Ph F6%         9.17         52.9%           0         16         4Ph F6%         9.17         50.0%           FT%         8-10         80%         97%         14	Boston College - 50         Record: 13-7 (3-4)         Strong and the stress of the str
No. Name         Min         MA         MA         MA         DR         DR         DF         DF         DC         SI           20         Cammyn Taylor         F         F1641         5         00         3.6         1         3         4         4.3         0         1         0         0         0         1         0         0         1         0         0         1         0         0         1         0         0         1         0         0         1         0         0         1         0         0         1         0         0         1         0         0         1         0         0         0	Shooting By Period           11         13           1-14         FG%           1-14         FG%           1-14         201 FG%           1-17         201 FG%           1-18         201 FG%           1-17         201 FG%           1-18         201 FG%           2-13         301 FG%           2-3         301 FG%           3         3PT%           3         3PT%           3         3PT%           3         3PT%           3         7           4/b         FG%           3         3PT%           4/b         FG%           6         -11           7         2.68           8         -11           7         2.60           8         -11           6         -11           7         1.0-16           62.5%         -10           6         -10           7         1.0-16           62.5%         -10           7         -10-16           2         20	Virgina - 66         Record: 14-1 (3-4)         Dead Ball Rebounds: 7, 0           No. Name         Min         K-A         M-A         M-A         Rebounds         Fouls         TP         AS         TO         Stooting By Period           20. Camyn Taylor         F1 260.17         9         0.0         32         6         8         17         0         3         8         Ho         1         1         0         1         1         1         0         1 <t< th=""></t<>
		Time with Lead         25:01         14:19         Bench         9         24         UVA         8         17         23         18         66
Oficial Basketball Box Score - Final Florida St. at Virginia	Game Time: 7/00 Pul Game Duration: 2/02 Game Stration: 3/05	3 2022-23 Women's Basketball
Florida St. at Virginia           0/1923 Juh RJ Jones Area, Ovardtesvile Vignia va Porda Stale Vomers Area, Ovardtesvile Vignia va Porda Stale Vomers Essektata           Florida St 77         Record: 17-4 (6-2)           NO. Name         Min         M-A         M-A         Rev Tor F Pr Ms         TO         ST         BS           21         Makayla Timpson         F [2742]         6-9         0-0         2-2         3         7         10         2         14         0         1         1         6	Gene Duration: 202           Attendance: 325           Shouling By Period           anothing By Period           14 FG% 7:17 41.2%           17% 14 25%           2"MFGBW: 7:17 41.2%           2"MFW : 32 50.0%           FTW : 7:4 66 60.7%           3 4           MFW : 34 6 00.0%           2"MFW : 34 6 00.0%           2"MFW : 34 6 00.0%           GMFGW: 24-67 38.8%           3.2%     <	$\begin{array}{c c c c c c c c c c c c c c c c c c c $
Florida St. at Virgina         Biological call by the production of the pro	Gene Duration: 2:02           Attendance: 3:25           Site Device. Dary Humphrey, Alexis Parz           Other Site Dary Humphrey, Alexis Parz           Other Site Dary Humphrey, Alexis Parz           Other Site Dary Humphrey, Alexis Parz           Dary Humphrey, Alexis Parz           Site Origin Parz           Other Site Dary Humphrey, Alexis Parz           Other Site Dary Humphrey, Alexis Parz           Dary Humphrey, Alexis Parz           Other Site Dary Humphrey, Alexis Parz           Other Site Dary Humphrey, Alexis Parz           Other Site Dary Humphrey, Alexis Parz           Dary Humphrey, Alexis Parz            Other Site Dary Humphrey, Alexis P	Number         Provide and Participant         Provide and Partipant         Provide and Participant

	FSU	UVA		FOU	UVA						
Biggest lead		a control o o o o		FSU	UVA	Peri	od k	y Pe	riod	Sco	oring
00		13 (3 <sup>rd</sup> 0:36)		21	17		1st	2nd	3rd	4th	TOT
Best Scoring Run	18 (1 th 3:10)	11 (3 rd 0:36)	Paint	32	32						
Lead Changes	1	0	Second Chance	13	12	FSU	17	21	12	27	77
Times Tied	1	2	Fast Breaks	10	7	UVA	40	~	00		68
Time with Lead	19:03	16:16	Bench	25	31	UVA	10	21	23	8	68

<text><text><text><text><text></text></text></text></text></text>	<section-header><section-header><section-header><section-header><section-header><section-header><section-header><text><text><text></text></text></text></section-header></section-header></section-header></section-header></section-header></section-header></section-header>
<image/> <image/> <image/> <image/> <image/> <image/> <image/> <text><text><text></text></text></text>	<image/> <image/> <text><text><text><text></text></text></text></text>

			_			_									Offici	ials: E	Bryan I	Brunett	e, Fatou Oissoi	o-Stepher	, Jules G
IC S	tate - 59		R	ECORD:	17-8 (7 3P	-7) FT	Re	bou	nds	Fu	uls					Blo	ocks		Shooti	ng By P	eriod
NO.	Name		Min	M-A	M-A	M-A		DR			FD	ΤР	AS	то	ST	BS	BA	+/-	1st FG%	5-18	27.85
5	Jada Bovd	F	25:11	9-19	2-4	2-2	2	1	3	4	5	22	2	1	0	1	2	0	3PT%	0-3	0.0
41	Camille Hobby	c	17:33	1-4	0-1	0-0	2	0	2	3	0	2	1	2	0	1	1	-4	FT%	2-3	66.7
3	Diamond Johnso		30:39	1-12	0-8	3-3	0	2	2	3	2	5	6	3	2	0	2	-10	2nd FG%	5-17	29.4
11	Jakia Brown-Tur				0-3	3-5	4	2	6	3	4	11	1	1	2	1	1	-13		2-8	25.0
22	Saniya Rivers	G		1-9	1-6	0-0	0	13	13	1	2	3	1	3	1	0	1	-15	FT%	0-1	0
1	River Baldwin	Ŭ	12:33	2-3	0-0	0-1	1	0	1	1	4	4	1	1	0	1	1	-4	3rd FG%	4-16	25.0
2	Mimi Collins		18:04	1-3	0-0	2-3	1	2	3	1	3	4	2	2	0	0	0	-10	3PT%	0-5	0.0
21	Madison Haves		13:11	0-5	0-2	0-0	3	2	5	0	0	0	0	2	0	0	0	-10	FT%	4-6	66.7
10	Aziaha James		25:36	3-10	1-4	1-2	1	3	4	5	1	8	4	1	1	0	0	6	4 <sup>th</sup> FG%	8-24	33.3
Tea			120.00	1010	1.4	12	5	1	6	-		0	-7	0			-		3PT%	2-12	16.7
Tot				00.75	4 00	11-16	19	26	45	21	04	59	18	16	6	4	8	-12	FT%	5-6	83.3
104	ais			22-15	4-20	11-10	19	20	40	21	21	39	_		-		-		GM FG%	22-75	29.3
													Те	chn	ical	Fou	ls: N	ONE	3PT%	4-28	14.3
																			FT%	11 16	68.8
			_																	11-16 Ball Rebo	
/irgi	nia - 71		R	ecord:			D	<b>h</b>		5						DI		_	Dead I	Ball Rebo	unds: 2
				FG	3P	FT		bou			uls	тр	AS	то	ST		ocks BA	+/-	Dead i Shooti	Ball Rebo	unds:2 eriod
NO.	Name		Min	FG M-A	3P M-A	FT M-A	OR	DR	тот	PF	FD					BS	BA	· ·	Dead I Shooti 1 <sup>st</sup> FG%	Ball Rebo ng By P 6-16	unds: 2 eriod 37.5
NO. 20	Name Camryn Taylor	F	Min 22:31	FG M-A 7-13	3P M-A 0-0	FT M-A 1-2	<b>OR</b> 0	DR 5	<b>тот</b> 5	<b>PF</b> 5	FD 2	15	2	2	0	<b>BS</b>	<b>ВА</b> 1	3	Dead i Shooti	Ball Rebo	unds: 2 eriod 37.5 <sup>6</sup> 0.0 <sup>6</sup>
NO. 20 2	Name Camryn Taylor Taylor Valladay	G	Min 22:31 34:23	FG M-A 7-13 7-12	3P M-A 0-0 0-3	FT M-A 1-2 8-12	0R 0 2	<b>DR</b> 5 6	тот 5 8	PF 5 3	FD 2 7	15 22	2 7	2 3	0	<b>BS</b> 1 0	BA 1 0	3 13	Dead I Shooti 1 <sup>st</sup> FG% 3PT% FT%	Ball Rebo ng By P 6-16 0-5	unds: 2 eriod 37.5 <sup>4</sup> 0.0 <sup>4</sup> 0 <sup>6</sup>
NO. 20 2 5	Name Camryn Taylor Taylor Valladay Yonta Vaughn	G	Min 22:31 34:23 31:50	FG M-A 7-13 7-12 1-5	3P M-A 0-0 0-3 1-3	FT M-A 1-2 8-12 3-4	0R 0 2 0	<b>DR</b> 5 6 3	тот 5 8 3	PF 5 3 0	FD 2 7 2	15 22 6	2 7 3	2 3 2	0 1 1	<b>BS</b> 1 0 0	BA 1 0	3 13 -1	Dead I Shooti 1 <sup>st</sup> FG% 3PT%	Ball Rebo ng By P 6-16 0-5 0-0 7-16	unds: 2 eriod 37.5 0.0 0 43.8
NO. 20 2 5 14	Name Camryn Taylor Taylor Valladay Yonta Vaughn Kaydan Lawson	G	Min 22:31 34:23 31:50 31:33	FG M-A 7-13 7-12 1-5 4-9	3P M-A 0-0 0-3 1-3 3-7	FT M-A 1-2 8-12 3-4 3-3	0R 0 2 0 0	<b>DR</b> 5 6 3 9	5 8 3 9	PF 5 3 0 4	FD 2 7 2 3	15 22 6 14	2 7 3 0	2 3 2 2	0 1 1 0	BS 1 0 0 1	BA 1 0 0	3 13 -1 11	Dead I Shooti 1 <sup>st</sup> FG% 3PT% FT% 2 <sup>nd</sup> FG%	Ball Rebo ng By P 6-16 0-5 0-0	unds: 2 eriod 37.5 0.0 0 43.8 50.0
NO. 20 2 5 14 44	Name Camryn Taylor Taylor Valladay Yonta Vaughn Kaydan Lawson Mckenna Dale	G G G	Min 22:31 34:23 31:50 31:33 18:45	FG M-A 7-13 7-12 1-5 4-9 0-2	3P M-A 0-0 0-3 1-3 3-7 0-1	FT M-A 1-2 8-12 3-4 3-3 0-0	0R 0 2 0 0 0	DR 5 6 3 9 3	<b>TOT</b> 5 8 3 9 3	PF 5 3 0 4 5	FD 2 7 2 3 2	15 22 6 14 0	2 7 3 0	2 3 2 2 1	0 1 1 0 1	BS 1 0 1 1 3	BA 1 0 0 0 1	3 13 -1 11 10	Dead I Shooti 1 <sup>st</sup> FG% 3PT% FT% 2 <sup>nd</sup> FG% 3PT%	all Rebo ng By P 6-16 0-5 0-0 7-16 2-4	unds: 2 eriod 37.5' 0.0' 0' 43.8' 50.0' 0'
NO. 20 2 5 14 44 34	Name Camryn Taylor Taylor Valladay Yonta Vaughn Kaydan Lawson Mckenna Dale London Clarksor	G G G	Min 22:31 34:23 31:50 31:33 18:45 32:36	FG M-A 7-13 7-12 1-5 4-9 0-2 2-5	3P M-A 0-0 0-3 1-3 3-7 0-1 0-0	FT M-A 1-2 8-12 3-4 3-3 0-0 0-0	0R 0 2 0 0 0 0 1	DR 5 6 3 9 3 6	<b>TOT</b> 5 8 3 9 3 7	PF 5 3 0 4 5 4	FD 2 7 2 3 2 5	15 22 6 14 0 4	2 7 3 0 1 3	2 3 2 2 1 3	0 1 1 0 1 0	BS 1 0 1 3 2	BA 1 0 0 0 1 1	3 13 -1 11 10 11	Dead I Shooti 1 <sup>st</sup> FG% 3PT% FT% 2 <sup>nd</sup> FG% 3PT% FT%	all Rebo ng By P 6-16 0-5 0-0 7-16 2-4 0-0	eriod 37.5' 0.0' 0' 43.8' 50.0' 0' 60.0'
NO. 20 2 5 14 44 34 23	Name Camryn Taylor Taylor Valladay Yonta Vaughn Kaydan Lawson Mckenna Dale London Clarkson Alexia Smith	G G G	Min 22:31 34:23 31:50 31:33 18:45 32:36 26:50	FG M-A 7-13 7-12 1-5 4-9 0-2 2-5 5-10	3P M-A 0-0 0-3 1-3 3-7 0-1 0-0 0-0	FT M-A 1-2 8-12 3-4 3-3 0-0 0-0 0-0 0-0	0R 0 2 0 0 0 1 2	DR 5 6 3 9 3 6 4	TOT 5 8 3 9 3 7 6	PF 5 3 0 4 5 4 0	FD 2 7 2 3 2 5 0	15 22 6 14 0 4 10	2 7 3 0 1 3 0	2 3 2 2 1 3 2	0 1 1 0 1 0 3	BS 1 0 1 3 2 1	BA 1 0 0 1 1 1 1	3 13 -1 11 10 11 11	Dead I Shooti 1 <sup>st</sup> FG% 3PT% FT% 3PT% FT% 3 <sup>rd</sup> FG%	Ball Rebo 6-16 0-5 0-0 7-16 2-4 0-0 9-15	eriod 37.5' 0.0' 43.8' 50.0' 0' 60.0' 50.0'
NO 20 2 5 14 44 34 23 32	Name Camryn Taylor Taylor Valladay Yonta Vaughn Kaydan Lawson Mckenna Dale London Clarkson Alexia Smith Cady Pauley	G G G	Min 22:31 34:23 31:50 31:33 18:45 32:36	FG M-A 7-13 7-12 1-5 4-9 0-2 2-5	3P M-A 0-0 0-3 1-3 3-7 0-1 0-0	FT M-A 1-2 8-12 3-4 3-3 0-0 0-0	0R 0 2 0 0 0 1 2 0	DR 5 6 3 9 3 6 4 0	TOT 5 8 3 9 3 7 6 0	PF 5 3 0 4 5 4	FD 2 7 2 3 2 5	15 22 6 14 0 4 10 0	2 7 3 0 1 3	2 3 2 1 3 2 0	0 1 1 0 1 0	BS 1 0 1 3 2	BA 1 0 0 0 1 1	3 13 -1 11 10 11	Dead I Shooti 1 <sup>st</sup> FG% 3PT% FT% 2 <sup>nd</sup> FG% 3PT% 3 <sup>rd</sup> FG% 3PT%	Ball Rebo 6-16 0-5 0-0 7-16 2-4 0-0 9-15 2-4	eriod 37.5° 0.0° 43.8° 50.0° 60.0° 60.0° 50.0°
NO. 20 2 5 14 44 34 23 32 Tea	Name Camryn Taylor Taylor Valladay Yonta Vaughn Kaydan Lawson Mckenna Dale London Clarkson Alexia Smith Cady Pauley m	G G G	Min 22:31 34:23 31:50 31:33 18:45 32:36 26:50	FG M-A 7-13 7-12 1-5 4-9 0-2 2-5 5-10 0-0	3P M-A 0-0 0-3 1-3 3-7 0-1 0-0 0-0 0-0 0-0	FT M-A 1-2 8-12 3-4 3-3 0-0 0-0 0-0 0-0 0-0	0R 0 2 0 0 0 1 2 0 3	DR 5 6 3 9 3 6 4 0 1	TOT 5 8 3 9 3 7 6 0 4	PF 5 3 0 4 5 4 0 0	FD 2 7 2 3 2 5 0 0	15 22 6 14 0 4 10 0 0	2 7 3 0 1 3 0 0	2 3 2 1 3 2 0 2	0 1 1 0 1 0 3 0	BS 1 0 1 3 2 1 0	BA 1 0 0 1 1 1 0	3 13 -1 11 10 11 11 2	Dead I Shooti 1 <sup>st</sup> FG% 3PT% FT% 2 <sup>nd</sup> FG% 3PT% 5 <sup>rd</sup> FG% 3PT% FT%	all Rebo ng By P 6-16 0-5 0-0 7-16 2-4 0-0 9-15 2-4 0-0	eriod 37.5' 0.0' 43.8' 50.0' 0' 60.0' 50.0' 0' 44.4'
NO 20 2 5 14 44 34 23 32	Name Camryn Taylor Taylor Valladay Yonta Vaughn Kaydan Lawson Mckenna Dale London Clarkson Alexia Smith Cady Pauley m	G G G	Min 22:31 34:23 31:50 31:33 18:45 32:36 26:50	FG M-A 7-13 7-12 1-5 4-9 0-2 2-5 5-10	3P M-A 0-0 0-3 1-3 3-7 0-1 0-0 0-0 0-0 0-0	FT M-A 1-2 8-12 3-4 3-3 0-0 0-0 0-0 0-0	0R 0 2 0 0 0 1 2 0	DR 5 6 3 9 3 6 4 0	TOT 5 8 3 9 3 7 6 0	PF 5 3 0 4 5 4 0	FD 2 7 2 3 2 5 0 0	15 22 6 14 0 4 10 0	2 7 3 0 1 3 0 0 0	2 3 2 1 3 2 0 2 17	0 1 1 0 1 0 3 0 6	BS 1 0 1 3 2 1 0 8	BA 1 0 0 1 1 1 1 0	3 13 -1 11 10 11 11 2 12	Dead i Shooti 1 <sup>st</sup> FG% 3PT% FT% 2 <sup>nd</sup> FG% 3PT% 5T% 3 <sup>rd</sup> FG% 3PT% FT% 4 <sup>th</sup> FG%	Ball Rebo ng By P 6-16 0-5 0-0 7-16 2-4 0-0 9-15 2-4 0-0 4-9	
NO. 20 2 5 14 44 34 23 32 Tea	Name Camryn Taylor Taylor Valladay Yonta Vaughn Kaydan Lawson Mckenna Dale London Clarkson Alexia Smith Cady Pauley m	G G G	Min 22:31 34:23 31:50 31:33 18:45 32:36 26:50	FG M-A 7-13 7-12 1-5 4-9 0-2 2-5 5-10 0-0	3P M-A 0-0 0-3 1-3 3-7 0-1 0-0 0-0 0-0 0-0	FT M-A 1-2 8-12 3-4 3-3 0-0 0-0 0-0 0-0 0-0	0R 0 2 0 0 0 1 2 0 3	DR 5 6 3 9 3 6 4 0 1	TOT 5 8 3 9 3 7 6 0 4	PF 5 3 0 4 5 4 0 0	FD 2 7 2 3 2 5 0 0	15 22 6 14 0 4 10 0 0	2 7 3 0 1 3 0 0 0	2 3 2 1 3 2 0 2 17	0 1 1 0 1 0 3 0 6	BS 1 0 1 3 2 1 0 8	BA 1 0 0 1 1 1 1 0	3 13 -1 11 10 11 11 2	Dead I Shooti 1 <sup>st</sup> FG% 3PT% FT% 2 <sup>nd</sup> FG% 3 <sup>rd</sup> FG% 3 <sup>rd</sup> FG% 3PT% 4 <sup>th</sup> FG% 3PT%	Ball Rebo ng By P 6-16 0-5 0-0 7-16 2-4 0-0 9-15 2-4 0-0 4-9 0-1	unds: 2 eriod 37.59 0.09 09 43.89 50.09 60.09 50.09 09 44.49 0.09
NO. 20 2 5 14 44 34 23 32 Tea	Name Camryn Taylor Taylor Valladay Yonta Vaughn Kaydan Lawson Mckenna Dale London Clarkson Alexia Smith Cady Pauley m	G G G	Min 22:31 34:23 31:50 31:33 18:45 32:36 26:50	FG M-A 7-13 7-12 1-5 4-9 0-2 2-5 5-10 0-0	3P M-A 0-0 0-3 1-3 3-7 0-1 0-0 0-0 0-0 0-0	FT M-A 1-2 8-12 3-4 3-3 0-0 0-0 0-0 0-0 0-0	0R 0 2 0 0 0 1 2 0 3	DR 5 6 3 9 3 6 4 0 1	TOT 5 8 3 9 3 7 6 0 4	PF 5 3 0 4 5 4 0 0	FD 2 7 2 3 2 5 0 0	15 22 6 14 0 4 10 0 0	2 7 3 0 1 3 0 0 0	2 3 2 1 3 2 0 2 17	0 1 1 0 1 0 3 0 6	BS 1 0 1 3 2 1 0 8	BA 1 0 0 1 1 1 1 0	3 13 -1 11 10 11 11 2 12	Dead i Shooti 1 <sup>st</sup> FG% 3PT% FT% 2 <sup>nd</sup> FG% 3 <sup>rd</sup> FG% 3PT% FT% 4 <sup>th</sup> FG% 3PT% FT%	all Rebo ng By P 6-16 0-5 0-0 7-16 2-4 0-0 9-15 2-4 0-0 4-9 0-1 15-21	unds: 2 eriod 37.5° 0.0° 0° 43.8° 50.0° 0° 60.0° 50.0° 0° 44.4° 0.0° 71.4° 46.4°
NO. 20 2 5 14 44 34 23 32 Tea	Name Camryn Taylor Taylor Valladay Yonta Vaughn Kaydan Lawson Mckenna Dale London Clarkson Alexia Smith Cady Pauley m	G G G	Min 22:31 34:23 31:50 31:33 18:45 32:36 26:50	FG M-A 7-13 7-12 1-5 4-9 0-2 2-5 5-10 0-0	3P M-A 0-0 0-3 1-3 3-7 0-1 0-0 0-0 0-0 0-0	FT M-A 1-2 8-12 3-4 3-3 0-0 0-0 0-0 0-0 0-0	0R 0 2 0 0 0 1 2 0 3	DR 5 6 3 9 3 6 4 0 1	TOT 5 8 3 9 3 7 6 0 4	PF 5 3 0 4 5 4 0 0	FD 2 7 2 3 2 5 0 0	15 22 6 14 0 4 10 0 0	2 7 3 0 1 3 0 0 0	2 3 2 1 3 2 0 2 17	0 1 1 0 1 0 3 0 6	BS 1 0 1 3 2 1 0 8	BA 1 0 0 1 1 1 1 0	3 13 -1 11 10 11 11 2 12	Dead I Shooti 1st FG% 3PT% FT% 2nd FG% 3rd FG% 3rd FG% 4th FG% 3PT% FT% GM FG%	all Rebo ng By P 6-16 0-5 0-0 7-16 2-4 0-0 9-15 2-4 0-0 4-9 0-1 15-21 26-56	unds: 2 eriod 37.5° 0.0° 0° 43.8° 50.0° 0° 60.0° 50.0° 0° 44.4° 0.0° 71.4° 46.4° 28.6°
NO. 20 2 5 14 44 34 23 32 Tea	Name Camryn Taylor Taylor Valladay Yonta Vaughn Kaydan Lawson Mckenna Dale London Clarkson Alexia Smith Cady Pauley m	G G G	Min 22:31 34:23 31:50 31:33 18:45 32:36 26:50	FG M-A 7-13 7-12 1-5 4-9 0-2 2-5 5-10 0-0	3P M-A 0-0 0-3 1-3 3-7 0-1 0-0 0-0 0-0 0-0	FT M-A 1-2 8-12 3-4 3-3 0-0 0-0 0-0 0-0 0-0	0R 0 2 0 0 0 1 2 0 3	DR 5 6 3 9 3 6 4 0 1	TOT 5 8 3 9 3 7 6 0 4	PF 5 3 0 4 5 4 0 0	FD 2 7 2 3 2 5 0 0	15 22 6 14 0 4 10 0 0	2 7 3 0 1 3 0 0 0	2 3 2 1 3 2 0 2 17	0 1 1 0 1 0 3 0 6	BS 1 0 1 3 2 1 0 8	BA 1 0 0 1 1 1 1 0	3 13 -1 11 10 11 11 2 12	Dead I Shooti 1st FG% 3PT% FT% 2nd FG% 3PT% FT% 3rd FG% 3PT% FT% GM FG% 3PT% FT%	all Rebo ng By P 6-16 0-5 0-0 7-16 2-4 0-0 9-15 2-4 0-0 4-9 0-1 15-21 26-56 4-14	unds: 2 eriod 37.59 0.09 43.89 50.09 60.09 50.09 09 44.49 0.09 71.49 46.49 28.69 71.49
NO. 20 2 5 14 44 34 23 32 Tea	Name Camryn Taylor Taylor Valladay Yonta Vaughn Kaydan Lawson Mckenna Dale London Clarkson Alexia Smith Cady Pauley m	G G G	Min 22:31 34:23 31:50 31:33 18:45 32:36 26:50	FG M-A 7-13 7-12 1-5 4-9 0-2 2-5 5-10 0-0 26-56	3P M-A 0-0 0-3 1-3 3-7 0-1 0-0 0-0 0-0 0-0 0-0	FT M-A 1-2 8-12 3-4 3-3 0-0 0-0 0-0 0-0 0-0 15-21	0R 0 2 0 0 0 1 2 0 3 8	DR 5 6 3 9 3 6 4 0 1 37	TOT 5 8 3 9 3 7 6 0 4 45	PF 5 3 0 4 5 4 0 0 21	FD 2 7 2 3 2 5 0 0 0 21	15 22 6 14 0 4 10 0 71	2 7 3 0 1 3 0 0 1 3 0 0 1 16 Te	2 3 2 2 1 3 2 0 2 17 chn	0 1 1 0 1 0 3 0 6 6	85 1 0 1 3 2 1 0 8 <b>Fou</b>	BA 1 0 0 1 1 1 1 0 4 <b>Is:</b> N	3 13 -1 11 10 11 11 2 12 ONE	Dead I Shooti 1st FG% 3PT% FT% 2nd FG% 3PT% FT% 3rd FG% 3PT% FT% GM FG% 3PT% FT%	all Rebo ng By P 6-16 0-5 0-0 7-16 2-4 0-0 9-15 2-4 0-0 4-9 0-1 15-21 26-56 4-14 15-21	eriod 37.5' 0.0' 0' 43.8' 50.0' 0' 60.0' 50.0' 0' 44.4' 46.4' 28.6' 71.4'
NO. 20 2 5 14 44 23 32 Teal Tot:	Name Camryn Taylor Taylor Valladay Yonta Vaughn Kaydan Lawson Mckenna Dale London Clarkson Alexia Smith Cady Pauley m als	G G G n NCS	Min 22:31 34:23 31:50 31:33 18:45 32:36 26:50 01:32	FG M-A 7-13 7-12 1-5 4-9 0-2 2-5 5-10 0-0 26-56	3P M-A 0-0 0-3 1-3 3-7 0-1 0-0 0-0 0-0 0-0 0-0 4-14	FT M-A 1-2 8-12 3-4 3-3 0-0 0-0 0-0 0-0 0-0 15-21	0R 0 2 0 0 0 1 2 0 3 8 8	DR 5 6 3 9 3 6 4 0 1 37	TOT 5 8 3 9 9 3 7 6 0 4 4 5 NCS	PF 5 3 0 4 5 4 0 0 21	FD 2 7 2 3 2 5 0 0 0 21	15 22 6 14 0 4 10 0 71	2 7 3 0 1 3 0 0 1 3 0 0 1 16 Te	2 3 2 2 1 3 2 0 2 17 chn	0 1 1 0 3 0 6 ical	88 1 0 1 3 2 1 0 8 <b>Fou</b>	BA 1 0 0 1 1 1 1 1 0 4 <b>Is</b> : N	3 13 -1 11 10 11 11 2 12 0NE	Dead I Shooti 1st FG% 3PT% FT% 2nd FG% 3PT% FT% 3rd FG% 3PT% FT% GM FG% 3PT% FT%	all Rebo ng By P 6-16 0-5 0-0 7-16 2-4 0-0 9-15 2-4 0-0 4-9 0-1 15-21 26-56 4-14 15-21	eriod 37.5' 0.0' 0' 43.8' 50.0' 0' 60.0' 50.0' 0' 44.4' 46.4' 28.6' 71.4'
NO. 20 2 5 14 44 34 32 Tea Tota Bigg	Name Camryn Taylor Taylor Valladay Yonta Vaughn Kaydan Lawson Mckenna Dale London Clarkson Alexia Smith Cady Pauley m als	G G G n NCS (1 <sup>st</sup> 9:54)	Min 22:31 34:23 31:50 31:33 18:45 32:36 26:50 01:32	FG M-A 7-13 7-12 1-5 4-9 0-2 2-5 5-10 0-0 26-56	3P M-A 0-0 0-3 1-3 3-7 0-1 0-0 0-0 0-0 0-0 0-0 4-14	FT M-A 1-2 8-12 3-4 3-3 0-0 0-0 0-0 0-0 0-0 15-21	0R 0 2 0 0 0 1 2 0 3 8 8	DR 5 6 3 9 3 6 4 0 1 37	TOT 5 8 3 9 3 7 6 0 4 45	PF 5 3 0 4 5 4 0 0 21	FD 2 7 2 3 2 5 0 0 0 21	15 22 6 14 0 4 10 0 71	2 7 3 0 1 3 0 0 1 3 0 0 1 16 Te	2 3 2 2 1 3 2 0 2 17 chn	0 1 1 0 3 0 6 ical	88 1 0 1 3 2 1 0 8 <b>Fou</b>	BA 1 0 0 1 1 1 1 0 4 <b>Is:</b> N	3 13 -1 11 10 11 11 2 12 0NE	Dead I Shooti 1st FG% 3PT% FT% 2nd FG% 3PT% FT% 3rd FG% 3PT% FT% GM FG% 3PT% FT%	all Rebo ng By P 6-16 0-5 0-0 7-16 2-4 0-0 9-15 2-4 0-0 4-9 0-1 15-21 26-56 4-14 15-21	unds: 2 37.5 0.0 43.8 50.0 0 60.0 50.0 0 60.0 50.0 0 44.4 46.4 28.6 71.4

Dimment lead		46		Points from	NCS	UVA	P	erio	od b	y Pe	riod	Sco	oring
		18 (4 <sup>th</sup> 3:15)	4 1	Turnovers	15	13			1st	2nd	3rd	4th	TOT
Best Scoring Run	5 (1 <sup>st</sup> 0:26)	11 (1 <sup>th</sup> 3:15)		Paint	32	34	L.	~~					
Lead Changes		1	1 [	Second Chance	14	9	N	cs	12	12	12	23	59
Times Tied		5	1 [	Fast Breaks	14	21	1		12	40	20	00	71
Time with Lead	03:26	30:27	1[	Bench	16	14	U	VA	12	16	20	23	/1

																				Ball Reb	
		LOU	-	JVA	P	oints	from	m	L	.OU	UV.	A	Per	hoir	hy P	erio	1.Sc	oring	1		
Bigg	jest lead	10 (4 <sup>th</sup> 0:33	) 10 (3	rd 8:24)	T	urno	vers	3		16	16		1 61					TOT			
Best	t Scoring Run	12 (3 rd 1:52	7(1)	st 8:20)	Pa	aint		-	+	12	20		$\vdash$	+	-	-	+	-	1		
	d Changes		9		Se	econ	d Cl	hand	ce	9	9		LOI	U 1	5 11	15	22	63			
Time	es Tied		4		Fa	ast B	real	٢S		7	7								1		
Time	e with Lead	10:40	20	6:25	Be	ench	1			36	12			A 11	6 18	3 9	10	53			
						02/	19/23	Du John	<b>uke</b> : Paul J	at V	<b>irgir</b> Arena	<b>nia</b> 1, Cha	- Final arlottes isketba	ville	Off	icials:	Maj Fo	rsberg	, Thomas Dan	Game D Atten	Time: 2:00 Fl uration: 1:54 dance: 6,378 ndon Enterline
Duke	- 56		Re	cord: 2		02/ \ 3-3)	19/23 /irginia	Du John avs N	uke Paul J 16.90	at V lones Duke V	irgir Arena Komer	<b>nia</b> 1, Cha	irlottes	ville	Of			rsberg		Game D Atten aher, Bra	uration: 1:54 dance: 6,378 ndon Enterline
				FG	3P	02/ \ 3-3) FT	19/23 /irginia	Du John a vs N	nds	at V bnes Duke V	irgir Arena Jomen	nia , Cha Ys Ba	irlottes	vile al		Bloc	ks .		Shootin	Game D Atten aher, Bra	uration: 1:5 dance: 6,37 ndon Enterline eriod
NO.	. Name		Min	FG M-A	3P M-A	02/ 3-3) FT M-A	19/23 /irginia Rel OR	Du John a vs N bour DR	nds	at V bnes. Duke V For PF	irgir Arena Jomen JIS FD	nia , Che 1's Ba	inlottes isketba	vile al TO	ST	Bloc BS	ks BA	+/-	Shootin 1 <sup>st</sup> FG%	Game D Atten aher, Bran ng By Pr 9-15	uration: 1:5 dance: 6,37 ndon Enterlin eriod 60.0%
NO. 21	. Name Kennedy Brow		Min 28:31	FG M-A 2-4	3P M-A 0-0	02/ 5-3) FT M-A 0-0	19/23 /irginia Rel OR 0	Du John a vs N boui DR 5	nds Tot 5	at V lones Duke V For PF	IIS Arena JIS FD 0	nia , Che Ys Ba TP 4	arlottes isketba	vile al TO 4	ST 1	Bloc BS 3	BA	+/-	Shootin	Game D Atten aher, Bra	uration: 1:5 dance: 6,37 ndon Enterlin eriod
NO. 21 0	. Name Kennedy Brow Celeste Taylo	r G	Min 28:31 33:49	FG M-A 2-4 2-7	3P M-A 0-0 2-5	02/ <b>5-3)</b> <b>FT</b> M-A 0-0 2-6	Rel OR 0 3	Du John a vs N bour DR 5 9	nds TOT 5 12	at V bnes Duke V For PF 4 4	Arena Jomen JIS FD 0 6	nia , Che r's Ba TP 4 8	AS 1 8	TO 4 1	<b>ST</b> 1 2	Bloc BS 3 0	iks BA 1 1	+/- 7 3	Shootir 1 <sup>st</sup> FG% 3PT%	Game D Atten aher, Bran 19 By Pr 9-15 1-3	uration: 1:5 dance: 6,37 ndon Enterlin eriod 60.0% 33.3%
NO. 21 0 4	. Name Kennedy Brow Celeste Taylo Elizabeth Balo	r G ogun G	Min 28:31 33:49 25:15	FG M-A 2-4 2-7 5-9	3P M-A 0-0 2-5 2-2	02/ <b>FT</b> M-A 0-0 2-6 0-0	19/23 /irginia /irginia OR 0 3 1	Du John a vs N DR 5 9 3	nds TOT 5 12 4	at V bnes Duke V PF 4 4 1	Arena JIS FD 0 3	nia , One 1's Ba TP 4 8 12	AS 1 8 2	TO 4 1 1	<b>ST</b> 1 2 2	Bloc BS 3 0 2	iks BA 1 1 1	+/- 7 3 8	Shootin 1 <sup>st</sup> FG% 3PT% FT%	Game D Atten aher, Bra 9-15 1-3 0-1	uration: 1:5 dance: 6,37 ndon Enterlin eriod 60.0% 33.3% 0%
NO. 21 0 4 24	. Name Kennedy Brow Celeste Taylo Elizabeth Balo Reigan Richar	r G ogun G rdson G	Min 28:31 33:49 25:15 26:31	FG M-A 2-4 2-7 5-9 4-6	3P M-A 0-0 2-5 2-2 1-2	02/ <b>3)</b> <b>FT</b> <b>M-A</b> 0-0 2-6 0-0 0-0	19/23 /irginia /irginia OR 0 3 1 1	John a vs M DR 5 9 3 0	nds rot 5 12 4 1	at V bones Duke V For PF 4 4 1 0	Arena Jomen IIS FD 6 3 0	nia , Cha 1's Ba <b>TP</b> 4 8 12 9	AS 1 8 2 0	TO 4 1 3	<b>ST</b> 1 2 2 0	Bloc BS 3 0 2 0	iks BA 1 1 1 1	+/- 7 3 8 2	Shootir 1 <sup>st</sup> FG% 3PT% FT% 2 <sup>nd</sup> FG%	Game D Atten aher, Brain 9-15 1-3 0-1 6-15	uration: 1:5 dance: 6,37 ndon Enterlin eriod 60.0% 33.3% 0% 40.0%
NO. 21 0 4 24	Name Kennedy Brow Celeste Taylo Elizabeth Balo Reigan Richar Shayeann Day	r G ogun G rdson G y-Wilson G	Min 28:31 33:49 25:15 26:31 21:02	FG M-A 2-4 2-7 5-9 4-6 2-9	3P M-A 0-0 2-5 2-2 1-2 0-2	02/ <b>FT</b> <b>M-A</b> 0-0 2-6 0-0 0-0 0-0 0-0	19/23 /irginia OR 0 3 1 1 0	Du John a vs N DR 5 9 3	nds TOT 5 12 4	For PF 4 1 0	Arena JIS FD 0 3	nia , Cha 1's Ba 1's Ba 12 9 4	AS 1 8 2	TO 4 1 1	<b>ST</b> 1 2 2 0 0	Bloc BS 3 0 2 0 0	<b>ks</b> <b>BA</b> 1 1 1 1 0	+/- 7 3 8 2 -1	Shootin 1 <sup>st</sup> FG% 3PT% FT% 2 <sup>nd</sup> FG% 3PT%	Game D Atten aher, Brai 9-15 1-3 0-1 6-15 2-7	uration: 1:5 dance: 6,37 ndon Enterlin erriod 60.0% 33.3% 0% 40.0% 28.6%
NO. 21 0 4 24 30	Name Kennedy Brow Celeste Taylor Elizabeth Balo Reigan Richar Shayeann Day Vanessa de Ja	r G ogun G rdson G y-Wilson G esus	Min 28:31 33:49 25:15 26:31 21:02 19:07	FG M-A 2-4 2-7 5-9 4-6	3P M-A 0-0 2-5 2-2 1-2 0-2 1-2	02/ <b>3)</b> <b>FT</b> <b>M-A</b> 0-0 2-6 0-0 0-0	19/23 /irginia /irginia OR 0 3 1 1	John a vs N Dout DR 5 9 3 0 2	uke : Paul J to 9 D to 9 D to 7 12 4 1 2	For PF 4 4 1 0 1 0	Arena komen komen FD 0 6 3 0 2 2	nia , Cha 1's Ba <b>TP</b> 4 8 12 9	AS 1 8 2 0 1	<b>TO</b> 4 1 3 2	<b>ST</b> 1 2 2 0	Bloc BS 3 0 2 0	<b>ks</b> <b>BA</b> 1 1 1 1 0 0	+/- 7 3 8 2 -1	Shootin 1st FG% 3PT% FT% 2nd FG% 3PT% 3rd FG% 3PT%	Game D Atten aher, Bra 9-15 1-3 0-1 6-15 2-7 0-2 4-12 3-5	uration: 1:5 dance: 6,37 eriod 60.0% 33.3% 0% 40.0% 28.6% 0% 33.3% 60.0%
NO. 21 0 4 24 30 2	Name Kennedy Brow Celeste Taylo Elizabeth Balo Reigan Richar Shayeann Day Vanessa de Ja Taya Corosda	r G ogun G rdson G y-Wilson G esus	Min 28:31 33:49 25:15 26:31 21:02 19:07 16:13	FG M-A 2-4 2-7 5-9 4-6 2-9 1-3 4-7	3P M-A 0-0 2-5 2-2 1-2 0-2	02/ 33) FT M-A 0-0 2-6 0-0 0-0 0-0 0-0 0-0 0-0 0-0 0	19/23 /irginia 0 0 3 1 1 0 0 1	Du John avs M DR 5 9 3 0 2 1	uke : Paul J to: 90 TOT 5 12 4 1 2 1 1 2	at V bries. Duke V PF 4 4 1 0 1 0 2	irgir Arena komen IIS FD 0 6 3 0 2 2 0 2 2 0	nia , Che i's Ba TP 4 8 12 9 4 3 10	AS 1 8 2 0 1 0	wile all <b>TO</b> 4 1 3 2 5 1	ST 1 2 0 0 2 0	Bloc BS 3 0 2 0 0 0 0 0 0	<b>ks</b> <b>BA</b> 1 1 1 1 0 0 0	+/- 7 3 8 2 -1 5 -4	Shootin 1st FG% 3PT% FT% 2 <sup>nd</sup> FG% 3PT% FT% 3 <sup>rd</sup> FG%	Game D Atten aher, Bra 9-15 1-3 0-1 6-15 2-7 0-2 4-12	uration: 1:5 dance: 6,37 adon Enterlin 60.0% 33.3% 0% 40.0% 28.6% 0% 33.3%
NO. 21 0 4 24 30 2 5	Name Kennedy Brow Celeste Taylor Elizabeth Balo Reigan Richar Shayeann Day Vanessa de Ja	r G ogun G rdson G y-Wilson G esus	Min 28:31 33:49 25:15 26:31 21:02 19:07 16:13 11:55	FG M-A 2-4 2-7 5-9 4-6 2-9 1-3	3P M-A 0-0 2-5 2-2 1-2 0-2 1-2 2-3	02/ <b>FT</b> <b>M-A</b> 0-0 2-6 0-0 0-0 0-0 0-0 0-0	19/23 /irginia OR 0 3 1 1 0 0 0	Du John avs M DR 5 9 3 0 2 1 0	<b>Ike</b> Raul J to 9 E <b>Inds</b> <b>TOT</b> 5 12 4 1 2 1 1	For PF 4 4 1 0 1 0	Arena komen komen FD 0 6 3 0 2 2	nia , Che , S , S , S , S , S , S , S , S	AS 1 8 2 0 1 0 1 0 1	vile al 4 1 1 3 2 5	ST 1 2 2 0 0 2	Bloc BS 3 0 2 0 0 0 0	<b>ks</b> <b>BA</b> 1 1 1 1 1 0 0 0 2	+/- 7 3 8 2 -1 5 -4 2	Shootin 1st FG% 3PT% FT% 2nd FG% 3PT% 3rd FG% 3PT%	Game D Atten aher, Bra 9-15 1-3 0-1 6-15 2-7 0-2 4-12 3-5	uration: 1:5 dance: 6,37 eriod 60.0% 33.3% 0% 40.0% 28.6% 0% 33.3% 60.0%
NO. 21 0 4 24 30 2 5 11 42	Name Kennedy Brow Celeste Taylor Elizabeth Balc Reigan Richan Shayeann Day Vanessa de Ja Taya Corosda Jordyn Oliver Ma Heide	r G ogun G rdson G y-Wilson G esus ale	Min 28:31 33:49 25:15 26:31 21:02 19:07 16:13 11:55 09:53	FG M-A 2-4 2-7 5-9 4-6 2-9 1-3 4-7 3-5 0-0	3P M-A 0-0 2-5 2-2 1-2 0-2 1-2 2-3 0-0 0-0 0-0	02/ 33) FT M-A 0-0 2-6 0-0 0-0 0-0 0-0 0-0 0-0 0-0 0	19/23 /irginia OR 0 3 1 1 0 0 1 2 0	Du John avs N DR 5 9 3 0 2 1 0 1 0 1 0	uke : Paul J to 9E 12 4 1 2 1 1 3 0	at V bones. Duke V PF 4 4 1 0 1 0 2 1 0	Irgin           Arena           Jbmar           Jbmar </td <td>nia , Cha i's Ba 12 9 4 3 10 6 0</td> <td>AS 1 8 2 0 1 0 1 1 1 1 1</td> <td>vile al 4 1 3 2 5 1 0 0</td> <td>ST 1 2 2 0 0 2 0 1</td> <td>Bloc BS 3 0 2 0 0 0 0 0 0 0 1</td> <td><b>ks</b> <b>BA</b> 1 1 1 1 1 0 0 0 2 0</td> <td>+/- 7 3 8 2 -1 5 -4 2</td> <td>Shootin 1st FG% 3PT% FT% 2nd FG% 3PT% FT% 3rd FG% 3PT% FT% 4th FG% 3PT%</td> <td>Game D Atten aher, Bra 9-15 1-3 0-1 6-15 2-7 0-2 4-12 3-5 0-0 4-10 2-3</td> <td>uration: 1:5 dance: 6,37 ndon Enterlin eriod 60.0% 33.3% 0% 33.3% 60.0% 0% 40.0% 60.0% 0% 40.0% 60.7%</td>	nia , Cha i's Ba 12 9 4 3 10 6 0	AS 1 8 2 0 1 0 1 1 1 1 1	vile al 4 1 3 2 5 1 0 0	ST 1 2 2 0 0 2 0 1	Bloc BS 3 0 2 0 0 0 0 0 0 0 1	<b>ks</b> <b>BA</b> 1 1 1 1 1 0 0 0 2 0	+/- 7 3 8 2 -1 5 -4 2	Shootin 1st FG% 3PT% FT% 2nd FG% 3PT% FT% 3rd FG% 3PT% FT% 4th FG% 3PT%	Game D Atten aher, Bra 9-15 1-3 0-1 6-15 2-7 0-2 4-12 3-5 0-0 4-10 2-3	uration: 1:5 dance: 6,37 ndon Enterlin eriod 60.0% 33.3% 0% 33.3% 60.0% 0% 40.0% 60.0% 0% 40.0% 60.7%
NO. 21 0 4 24 30 2 5 11	Name Kennedy Brow Celeste Taylou Elizabeth Balc Reigan Richan Shayeann Day Vanossa de Ja Taya Corosda Jordyn Oliver Ma Heide Ashlon Jackso	r G ogun G rdson G y-Wilson G esus ale	Min 28:31 33:49 25:15 26:31 21:02 19:07 16:13 11:55	FG M-A 2-4 2-7 5-9 4-6 2-9 1-3 4-7 3-5	3P M-A 0-0 2-5 2-2 1-2 0-2 1-2 2-3 0-0	02/ 33) FT M-A 0-0 2-6 0-0 0-0 0-0 0-0 0-0 0-0 0-0 0	19/23 /irginia OR 0 3 1 1 0 0 1 2	Du John avs M DR 5 9 3 0 2 1 0 2 1 0 1	uke : Real J Real J to 9E nds TOT 5 12 4 1 2 1 2 1 3	at V bnes. Duke V PF 4 4 1 0 1 0 2 1	irgir Arena komen IIS FD 0 6 3 0 2 2 2 0 3	nia , Cha i's Ba 12 9 4 3 10 6	AS 1 8 2 0 1 0 1 0 1 1	vile all 70 4 1 1 3 2 5 1 0	ST 1 2 2 0 0 2 0 1 0	Bloc BS 3 0 2 0 0 0 0 0 0 0 0	<b>ks</b> <b>BA</b> 1 1 1 1 1 0 0 0 2 0	+/- 7 3 8 2 -1 5 -4 2 -3 1	3hootin 1 <sup>st</sup> FG% 3PT% FT% 2 <sup>nd</sup> FG% 3PT% FT% 3PT% FT% 4 <sup>th</sup> FG% 3PT% FT%	Game D Atten aher, Bra 9-15 1-3 0-1 6-15 2-7 0-2 4-12 3-5 0-0 4-10 2-3 2-6	uration: 1:5 dance: 6,37 ndon Enterlin eriod 60.0% 33.3% 0% 33.3% 60.0% 0% 33.3% 60.0% 0% 40.0% 0% 33.3%
NO. 21 0 4 24 30 2 5 11 42 3 Teal	Name Kennedy Brow Celeste Taylo Elizabeth Balc Reigan Richas Shayeann Day Vanossa de Ja Taya Corosda Jordyn Oliver Ma Heide Ashlon Jacksom	r G ogun G rdson G y-Wilson G esus ale	Min 28:31 33:49 25:15 26:31 21:02 19:07 16:13 11:55 09:53	FG M-A 2-4 2-7 5-9 4-6 2-9 1-3 4-7 3-5 0-0 0-2	3P M-A 0-0 2-5 2-2 1-2 0-2 1-2 2-3 0-0 0-0 0-0 0-2	22 <b>FF</b> M-A 0-0 2-6 0-0 0-0 0-0 0-0 0-0 0-0 0-0 0	19/23 /irginia 0 0 3 1 1 0 0 1 2 0 0 3 3	Du John a vs N DR 5 9 3 0 2 1 0 2 1 0 1 0 0 3 3	nds ror 5 12 4 1 3 0 0 6	at V bones. Duke V PF 4 4 1 0 1 0 2 1 0 0 0	irgir Arena komen FD 0 6 3 0 2 2 0 3 0 2 0 3 0 0 0 0 0 0	nia , Cha i's Ba TP 4 8 12 9 4 3 10 6 0 0 0 0 0	AS 1 8 2 0 1 0 1 1 1 2 1 1 2 1 1 1 2 1 1 1 1 1 1 1 1 1 1 1 1 1	vile 4 1 3 2 5 1 0 0 0 1	ST 1 2 2 0 0 2 0 1 0 1 0 0	Bloc BS 0 2 0 0 0 0 0 0 1 0	iks         i           1         1           1         1           1         1           0         0           0         0           2         0           0         0	+/- 7 3 8 2 -1 5 -4 2 -3 1	Shootir 1 <sup>st</sup> FG% 3PT% FT% 2 <sup>nd</sup> FG% 3PT% FT% 3 <sup>rd</sup> FG% 3PT% FT% GM FG%	Game D Atten aher, Brai 9-15 1-3 0-1 6-15 2-7 0-2 4-12 3-5 0-0 4-10 2-3 2-6 23-52	uration: 1:5 dance: 6,37 ndon Enterlin eriod 60.0% 33.3% 0% 40.0% 28.6% 0% 33.3% 60.0% 0% 40.0% 66.7% 33.3% 44.2%
NO. 21 0 4 24 30 2 5 11 42 3	Name Kennedy Brow Celeste Taylo Elizabeth Balc Reigan Richas Shayeann Day Vanossa de Ja Taya Corosda Jordyn Oliver Ma Heide Ashlon Jacksom	r G ogun G rdson G y-Wilson G esus ale	Min 28:31 33:49 25:15 26:31 21:02 19:07 16:13 11:55 09:53	FG M-A 2-4 2-7 5-9 4-6 2-9 1-3 4-7 3-5 0-0	3P M-A 0-0 2-5 2-2 1-2 0-2 1-2 2-3 0-0 0-0 0-0 0-2	22 <b>FF</b> M-A 0-0 2-6 0-0 0-0 0-0 0-0 0-0 0-0 0-0 0	19/23 /irginia 0 0 3 1 1 0 0 1 2 0 0 3 3	Du John a vs N DR 5 9 3 0 2 1 0 2 1 0 1 0 0 3 3	uke : Real J to 9E TOT 5 12 4 1 2 1 1 3 0 0 0	at V bones. Duke V PF 4 4 1 0 1 0 2 1 0	irgir Arena komen FD 0 6 3 0 2 2 0 3 0 2 0 3 0 0 0 0 0 0	nia , Cha i's Ba TP 4 8 12 9 4 3 10 6 0 0 0 0 0	AS 1 1 8 2 0 1 0 1 1 1 1 2 17	TO 4 1 1 3 2 5 1 0 0 0 0 1 1 8	ST 1 2 2 0 0 2 0 1 0 0 1 0 0 8	Bloc BS 3 0 2 0 0 0 0 0 0 0 1	iks         .           BA         1           1         1           1         1           1         1           0         0           0         0           0         0           0         0           0         0           0         0           0         0           0         0	+/- 7 3 8 2 -1 5 -4 2 -3 1 4	3hootin 1 <sup>st</sup> FG% 3PT% FT% 2 <sup>nd</sup> FG% 3PT% FT% 3PT% FT% 4 <sup>th</sup> FG% 3PT% FT%	Game D Atten aher, Bra 9-15 1-3 0-1 6-15 2-7 0-2 4-12 3-5 0-0 4-10 2-3 2-6	uration: 1:3 dance: 6,3 adon Enterlia eriod 60.0% 0% 40.0% 0% 33.3% 60.0% 0% 40.0% 0% 40.0% 0% 40.0% 0% 33.3%

Official Basketball Box Score - Fin: Louisville at Virginia 02/09/23 John Paul Jones Arena, Charlotte Virginia vs Louisville Women's Basketb

 n
 Mod.
 Mod.
 Obset
 FF
 OF
 PA
 TO
 STO
 STO

PF FD

FT Rebounds M-A OR DR TOT

18-8 (9-4 3P M-A

FG M-A

 Min
 M-A
 M-A

 F
 0.91
 0.0
 0.0

 F
 19.20
 1.33
 0.0

 G
 36.56
 5.15
 0.42

 G
 12.56
 1.41
 0.2

 24.24
 3.48
 2.55

 18.21
 2.43
 0.45

 15.23
 4.77
 0.0

 15.23
 4.77
 2.6

 05.40
 0.47
 0.40

Min

Louisville - 63

NO. Name

 NO. Name

 2
 Nyla Harris

 44
 Olivia Cochran

 5
 Mykasa Robinson

 10
 Hailey Van Lith

 11
 Norika Konno

 3
 Christyn Carr

 21z Dixon
 24

24 Morgan Jones 13 Merissah Russell 40 Josie Williams Team

NO. Name 20 Camryn Taylor 34 London Clarkson 2 Taylor Valladay 5 Yonta Vaughn 44 Mckenna Dale 14 Kaydan Lawson 23 Alexia Smith 32 Cady Pauley Team

Totals

Virginia - 53

NO. Name

Team Totals

Time with Lead

olliva

TP AS TO ST

Technica

Blocks

Duke - 56		1	FG	3P	FT	Re	bou	nds	For	uls					Blo	cks		Shootir	ng By Pr	eriod
NO. Name		Min	M-A	M-A	M-A		DR			FD	TP	AS	то	ST	BS	BA	+/-	1st FG%	9-15	60.0%
21 Kennedy Brown	-	28:31	2-4	0-0	0-0	0	5	5	4	0	4	1	4	1	3	1	7	3PT%	1-3	33.3%
0 Celeste Taylor	C		2-7	2-5	2-6	3	9	12	4	6	8	8	1	2	0	1	3	FT%	0-1	0%
4 Elizabeth Balogun	0		5-9	2-2	0-0	1	3	4	1	3	12	2	1	2	2	1	8	2nd FG%	6-15	40.0%
24 Reigan Richardson			4-6	1-2	0-0	1	0	1	0	0	9	0	3	0	0	1	2	3PT%	2-7	28.6%
30 Shaveann Day-Wils			2-9	0-2	0-0	0	2	2	1	2	4	1	2	0	0	0	-1	FT%	0-2	0%
2 Vanessa de Jesus		19:07	1-3	1-2	0-0	0	1	1	0	2	3	0	5	2	0	0	5	3rd FG%	4-12	33.3%
5 Tava Corosdale		16:13	4-7	2-3	0-0	1	0	1	2	0	10	1	1	0	0	0	-4	3PT%	3-5	60.0%
11 Jordyn Oliver		11:55	3-5	0-0	0-3	2	1	3	1	3	6	1	0	1	0	2	2	FT%	0-0	0%
42 Mia Heide		09:53	0-0	0-0	0-0	0	0	0	0	0	0	1	0	0	1	0	-3	4 <sup>th</sup> FG%	4-10	40.0%
3 Ashlon Jackson		07:45	0-2	0-2	0-0	0	0	0	0	0	0	2	0	0	0	0	1	3PT%	2-3	66.7%
Team						3	3	6			0		1					FT%	2-6	33.3%
Totals			23-52	8-18	2-9	11	24	35	13	16	56	17	18	8	6	6	4	GMFG%	23-52	
Totals			23-52	8-18	2-9	11	24	35	13	16	56		18 chn	8 ical	6 Foul	-	4 DNE	GMFG% 3PT% FT%	23-52 8-18 2.9	44.4%
						11	24	35	13	16	56		_	_	-	-		3PT% FT%	8-18 2.9	44.2% 44.4% 22.2% unds: 4,
		R	ecord: 1	15-12 (	4-12)								_	_	Foul	s: N		3PT% FT% Dead B	8-18 2 9 Iall Rebo	44.4% 22.2% unds: 4,
firginia - 52			FG	15-12 ( 3P	4-12) FT	R	ebo	unds	Fo	ouls		Te	_	ical	Foul	s: N <sup>(</sup>		3PT% FT% Dead B	8-18 2 9 Iall Rebo	44.4% 22.2% unds: 4, eriod
firginia - 52 NO. Name		Min	FG M-A	15-12 ( ЗР м-А	4-12) FT M-A	R	lebo R DF	unds	Fo	ouls FD	ТР	Te	TO	ical ST	Foul Blc BS	s: No cks BA	-+/-	3PT% FT% Dead B Shootir 1 <sup>st</sup> FG%	8-18 2 9 all Rebo ng By Po 6-14	44.4% 22.2% unds: 4, eriod 42.9%
f <b>irginia - 52</b> NO. Name 20 Camryn Taylor		Min 24:55	FG M-A 3-12	5-12 ( 3P M-A 0-0	4-12) FT M-A 2-2	R o 2	tebo RDR	unds TOT 8	FC PF	ouls FD	TP 8	Te AS 0	TO 2	ical ST 2	Foul Blc BS 0	s: No cks BA 2	-1	3PT% FT% Dead B Shootir 1 <sup>st</sup> FG% 3PT%	8-18 2 9 lall Rebo ng By P 6-14 3-5	44.4% 22.2% unds: 4, eriod 42.9% 60.0%
<b>firginia - 52</b> NO. Name 20 Camryn Taylor 2 Taylor Valladay	(	Min 24:55 29:49	FG M-A 3-12 8-13	5-12 (- ЗР м-а 0-0 0-1	4-12) FT M-A 2-2 3-4	R 0 2 0	R DF 2 6	unds tor 8	Fc PF 4 3	ouls FD 3 5	<b>TP</b> 8 19	<b>AS</b> 0 2	TO 2 2	ST	Foul Blc BS 0 1	s: No BA 2 2	+/- -1 -3	3PT% FT% Dead B Shootir 1 <sup>st</sup> FG% 3PT% FT%	8-18 2 9 kall Rebo 6-14 3-5 0-0	44.4% 22.2% unds: 4, eriod 42.9% 60.0% 0%
<b>firginia - 52</b> NO. Name 20 Camryn Taylor 2 Taylor Valladay 14 Kaydan Lawson	(	Min 24:55 29:49 31:48	<b>FG</b> M-A 3-12 8-13 2-13	5-12 ( 3P M-A 0-0 0-1 2-8	4-12) FT M-A 2-2 3-4 0-0	R 0 2 0 3	R DR 2 6 1 1 3 4	unds TOT 8 1 7	Fc PF 4 3 4	ouls = FD 3 5 0	TP 8 19 6	<b>AS</b> 0 2 3	2 2 5	ST	Foul Blc BS 0 1	s: No BA 2 2 2	+/- -1 -3 3	3PT% FT% Dead B Shootir 1 <sup>st</sup> FG% 3PT% FT% 2 <sup>nd</sup> FG%	8-18 2 9 kall Rebo 6-14 3-5 0-0 5-13	44.4% 22.2% unds: 4, eriod 42.9% 60.0% 0% 38.5%
firginia - 52 NO. Name 20 Camryn Taylor 2 Taylor Valladay 14 Kaydan Lawson 23 Alexia Smith	0	Min 24:55 29:49 31:48 27:03	FG M-A 3-12 8-13 2-13 0-3	<b>3P</b> <b>M-A</b> 0-0 0-1 2-8 0-0	4-12) FT M-A 2-2 3-4 0-0 2-2	R 0 2 0 3 0	<b>R DF</b> 2 6 1 1 3 4	a TOT 8 1 7 2	Fc PF 4 3 4 0	ouls FD 3 5 0 2	TP 8 19 6 2	<b>AS</b> 0 2 3 2	2 2 5 1	<b>ST</b> 2 3 4 1	Foul BIC BS 0 1 1 0	s: No BA 2 2 2 0	+/- -1 -3 3 -7	3PT% FT% Dead B Shootir 1 <sup>st</sup> FG% 3PT% FT% 2 <sup>nd</sup> FG% 3PT%	8-18 29 lall Rebo 6-14 3-5 0-0 5-13 0-4	44.4% 22.2% unds: 4, eriod 42.9% 60.0% 0% 38.5% 0.0%
Airginia - 52 NO. Name 20 Camryn Taylor 2 Taylor Valladay 14 Kaydan Lawson 23 Alexia Smith 44 McKenna Dale	(	Min 24:55 29:49 31:48 27:03 32:28	FG M-A 3-12 8-13 2-13 0-3 3-8	<b>3P</b> M-A 0-0 0-1 2-8 0-0 1-3	4-12) FT M-A 2-2 3-4 0-0 2-2 3-3		<b>R DR</b> 2 6 3 4 3 2 3 2	unds 1 7 2 5	Fc PF 4 3 4 0 4	ouls = FD 3 5 0 2	TP 8 19 6 2 10	<b>AS</b> 0 2 3 2 1	TO 2 2 5 1 0	<b>ST</b> 2 3 4 1 2	Foul Blc BS 0 1 1 0 3	s: No BA 2 2 2 0 0	+/- -1 -3 3 -7 -4	3PT% FT% Dead B Shootir 1 <sup>st</sup> FG% 3PT% FT% 2 <sup>nd</sup> FG% 3PT% FT%	8-18 2 9 kall Rebo 6-14 3-5 0-0 5-13 0-4 2-2	44.4% 22.2% unds: 4, eriod 42.9% 60.0% 0% 38.5% 0.0% 100%
<ol> <li>Taylor Valladay</li> <li>Kaydan Lawson</li> <li>Alexia Smith</li> <li>Mckenna Dale</li> <li>London Clarkson</li> </ol>	0	Min 24:55 29:49 31:48 27:03 32:28 24:01	FG M-A 3-12 8-13 2-13 0-3 3-8 2-5	<b>3P</b> <b>M-A</b> 0-0 0-1 2-8 0-0 1-3 0-0	4-12) FT M-A 2-2 3-4 0-0 2-2 3-3 0-0	R 0 2 0 3 0 3 2	<b>R DF</b> 2 6 0 1 3 4 0 2 3 2 2 2	2 TOT 8 1 7 2 5 4	Fc PF 4 3 4 0 4 1	ouls FD 3 5 0 2 1 2	TP 8 19 6 2 10 4	<b>AS</b> 0 2 3 2 1 1	TO 2 2 5 1 0 3	<b>ST</b> 2 3 4 1 2 0	<b>Blc</b> <b>B</b> 0 1 1 0 3 1	s: No BA 2 2 2 0 0 0	+/- -1 -3 3 -7 -4 -8	3PT% FT% Dead B Shootin 1 <sup>st</sup> FG% 3PT% FT% 2 <sup>nd</sup> FG% 3PT% FT% 3 <sup>rd</sup> FG%	8-18 29 kall Rebo 6-14 3-5 0-0 5-13 0-4 2-2 4-15	44.4% 22.2% unds: 4, 42.9% 60.0% 0% 38.5% 0.0% 100% 26.7%
firginia - 52 NO. Name 2 Camryn Taylor 2 Taylor Valladay 14 Kaydan Lawson 23 Aexia Smith 44 Mckenna Dale 34 London Clarkson 5 Vonte Vaugin	0	Min 24:55 29:49 31:48 27:03 32:28 24:01 28:29	FG M-A 3-12 8-13 2-13 0-3 3-8 2-5 1-1	<b>3P</b> <b>M-A</b> 0-0 0-1 2-8 0-0 1-3 0-0 1-1	4-12) FT M-A 2-2 3-4 0-0 2-2 3-3 0-0 0-0	R 0 2 0 3 0 3 2 0 0 3 2 0	<b>R DR</b> 2 6 3 4 3 2 2 2 2 2	a TOT 8 1 7 2 5 4 2	Fc PF 4 3 4 0 4 1 0	ouls FD 3 5 0 2 1 2 0	TP 8 19 6 2 10 4 3	<b>AS</b> 0 2 3 2 1 1 2	TO 2 2 5 1 0 3 0	<b>ST</b> 2 3 4 1 2 0 1	<b>Bio</b> BS 0 1 1 0 3 1 0	s: No BA 2 2 2 0 0 0 0	+/- -1 -3 3 -7 -4 -8 0	3PT% FT% Dead B Shootin 1 <sup>st</sup> FG% 3PT% 2 <sup>nd</sup> FG% 3PT% 3 <sup>rd</sup> FG% 3PT%	8-18 29 all Rebo 6-14 3-5 0-0 5-13 0-4 2-2 4-15 1-2	44.4% 22.2% unds: 4, eriod 42.9% 60.0% 0% 38.5% 0.0% 100% 26.7% 50.0%
firginia - 52 NO. Name 20 Camryn Taylor 2 Taylor Valladay 14 Kaydan Lawson 23 Alexia Smith 44 Mckenna Dale 34 London Clarkson	0	Min 24:55 29:49 31:48 27:03 32:28 24:01	FG M-A 3-12 8-13 2-13 0-3 3-8 2-5	<b>3P</b> <b>M-A</b> 0-0 0-1 2-8 0-0 1-3 0-0	4-12) FT M-A 2-2 3-4 0-0 2-2 3-3 0-0	R 0 2 0 3 0 3 2 0 0 0 0 0 0 0	R         DF           2         6           3         4           3         2           2         2           3         2           2         2           0         2           0         2           0         0	a TOT 8 1 7 2 5 4 2 0	Fc PF 4 3 4 0 4 1	ouls FD 3 5 0 2 1 2 0	TP 8 19 6 2 10 4 3 0	<b>AS</b> 0 2 3 2 1 1	TO 2 2 5 1 0 3 0 0	<b>ST</b> 2 3 4 1 2 0	<b>Blc</b> <b>B</b> 0 1 1 0 3 1	s: No BA 2 2 2 0 0 0	+/- -1 -3 3 -7 -4 -8	3PT% FT% Dead B Shootin 1 <sup>st</sup> FG% 3PT% FT% 2 <sup>nd</sup> FG% 3PT% FT%	8-18 29 lall Rebo 6-14 3-5 0-0 5-13 0-4 2-2 4-15 1-2 3-3	44.4% 22.2% unds: 4, eriod 42.9% 60.0% 0% 38.5% 0.0% 100% 26.7% 50.0% 100%
Arginia - 52 NO. Name 20 Camryn Taylor 21 Taylor Valaday 14 Kaydan Lawson 23 Alexia Smith 44 McKenna Dale 34 London Clarkson 5 Yonta Vaughn 32 Cady Pauley	0	Min 24:55 29:49 31:48 27:03 32:28 24:01 28:29	FG M-A 3-12 8-13 2-13 0-3 3-8 2-5 1-1 0-1	<b>3P</b> <b>M-A</b> 0-0 0-1 2-8 0-0 1-3 0-0 1-1 0-1	4-12) FT M-A 2-2 3-4 0-0 2-2 3-3 0-0 0-0 0-0	R 0 2 0 3 0 3 2 0 0 0 0 0 0 0	R         DF           2         6           1         3           3         4           2         2           3         2           2         2           3         2           3         2           3         2           3         2           1         2           1         2	8 1 7 2 5 4 2 0 3	Fc PF 4 3 4 0 4 1 0 0	ouls FD 3 5 0 2 1 2 0 0	TP 8 19 6 2 10 4 3 0 0	<b>AS</b> 0 2 3 2 1 1 2 0	TO 2 2 5 1 0 3 0 0 2	ST 2 3 4 1 2 0 1 0	<b>Bic</b> <b>Bic</b> <b>Bic</b> <b>Bic</b> <b>Bic</b> <b>Bic</b> <b>Bic</b> <b>Bic</b> <b>Bic</b> <b>Bic</b> <b>Bic</b> <b>Bic</b> <b>Bic</b> <b>Bic</b> <b>Bic</b> <b>Bic</b> <b>Bic</b> <b>Bic</b> <b>Bic</b> <b>Bic</b> <b>Bic</b> <b>Bic</b> <b>Bic</b> <b>C</b> <b>C</b> <b>C</b> <b>C</b> <b>C</b> <b>C</b> <b>C</b> <b>C</b>	s: No BA 2 2 2 0 0 0 0	+/- -1 -3 3 -7 -4 -8 0	3PT% FT% Dead B Shootir 1 <sup>st</sup> FG% 3PT% FT% 2 <sup>nd</sup> FG% 3PT% FT% 3 <sup>rd</sup> FG% 4 <sup>th</sup> FG%	8-18 29 kall Rebo 6-14 3-5 0-0 5-13 0-4 2-2 4-15 1-2 3-3 4-14	44.4% 22.2% unds: 4, eriod 42.9% 60.0% 0% 38.5% 0.0% 100% 26.7% 50.0% 100% 28.6%
firginia - 52 NO. Name 20 Camryn Taylor 21 Taylor Valladay 14 Kaydan Lawson 23 Alexia Smith 44 McKenna Dale 34 London Clarkson 5 Yonta Vaughn 32 Cady Pauley Team	0	Min 24:55 29:49 31:48 27:03 32:28 24:01 28:29	FG M-A 3-12 8-13 2-13 0-3 3-8 2-5 1-1	<b>3P</b> <b>M-A</b> 0-0 0-1 2-8 0-0 1-3 0-0 1-1 0-1	4-12) FT M-A 2-2 3-4 0-0 2-2 3-3 0-0 0-0 0-0	R 0 2 0 3 0 3 2 0 0 0 0 0 0 0	R         DF           2         6           1         3           3         4           2         2           3         2           2         2           3         2           3         2           3         2           3         2           1         2           1         2	8 1 7 2 5 4 2 0 3	Fc PF 4 3 4 0 4 1 0 0	ouls FD 3 5 0 2 1 2 0	TP 8 19 6 2 10 4 3 0 0	Te 0 2 3 2 1 1 2 0 11	TO 2 2 5 1 0 3 0 0 2 15	ical 2 3 4 1 2 0 1 0 1 3	<b>Bic</b> <b>Bic</b> <b>Bic</b> <b>Bic</b> <b>Bic</b> <b>Bic</b> <b>Bic</b> <b>Bic</b> <b>Bic</b> <b>Bic</b> <b>Bic</b> <b>Bic</b> <b>Bic</b> <b>Bic</b> <b>Bic</b> <b>Bic</b> <b>Bic</b> <b>Bic</b> <b>Bic</b> <b>Bic</b> <b>Bic</b> <b>Bic</b> <b>Bic</b> <b>Bic</b> <b>Bic</b> <b>Bic</b> <b>Bic</b> <b>Bic</b> <b>Bic</b> <b>Bic</b> <b>Bic</b> <b>Bic</b> <b>Bic</b> <b>Bic</b> <b>Bic</b> <b>Bic</b> <b>Bic</b> <b>Bic</b> <b>Bic</b> <b>Bic</b> <b>Bic</b> <b>Bic</b> <b>Bic</b> <b>Bic</b> <b>Bic</b> <b>Bic</b> <b>Bic</b> <b>Bic</b> <b>Bic</b> <b>Bic</b> <b>Bic</b> <b>Bic</b> <b>Bic</b> <b>Bic</b> <b>Bic</b> <b>Bic</b> <b>Bic</b> <b>Bic</b> <b>Bic</b> <b>Bic</b> <b>Bic</b> <b>Bic</b> <b>Bic</b> <b>Bic</b> <b>Bic</b> <b>Bic</b> <b>Bic</b> <b>Bic</b> <b>Bic</b> <b>Bic</b> <b>Bic</b> <b>Bic</b> <b>Bic</b> <b>Bic</b> <b>Bic</b> <b>Bic</b> <b>Bic</b> <b>Bic</b> <b>Bic</b> <b>Bic</b> <b>Bic</b> <b>Bic</b> <b>Bic</b> <b>Bic</b> <b>Bic</b> <b>Bic</b> <b>Bic</b> <b>Bic</b> <b>Bic</b> <b>Bic</b> <b>Bic</b> <b>Bic</b> <b>Bic</b> <b>Bic</b> <b>Bic</b> <b>Bic</b> <b>Bic</b> <b>Bic</b> <b>Bic</b> <b>Bic</b> <b>Bic</b> <b>Bic</b> <b>Bic</b> <b>Bic</b> <b>Bic</b> <b>Bic</b> <b>Bic</b> <b>Bic</b> <b>Bic</b> <b>Bic</b> <b>Bic</b> <b>Bic</b> <b>Bic</b> <b>Bic</b> <b>Bic</b> <b>Bic</b> <b>Bic</b> <b>Bic</b> <b>Bic</b> <b>Bic</b> <b>Bic</b> <b>Bic</b> <b>Bic</b> <b>Bic</b> <b>Bic</b> <b>Bic</b> <b>Bic</b> <b>Bic</b> <b>Bic</b> <b>Bic</b> <b>Bic</b> <b>Bic</b> <b>Bic</b> <b>Bic</b> <b>Bic</b> <b>Bic</b> <b>Bic</b> <b>Bic</b> <b>Bic</b> <b>Bic</b> <b>Bic</b> <b>Bic</b> <b>Bic</b> <b>Bic</b> <b>Bic</b> <b>Bic</b> <b>Bic</b> <b>Bic</b> <b>Bic</b> <b>Bic</b> <b>Bic</b> <b>Bic</b> <b>Bic</b> <b>Bic</b> <b>Bic</b> <b>Bic</b> <b>Bic</b> <b>Bic</b> <b>Bic</b> <b>Bic</b> <b>Bic</b> <b>Bic</b> <b>Bic</b> <b>Bic</b> <b>Bic</b> <b>Bic</b> <b>Bic</b> <b>Bic</b> <b>Bic</b> <b>Bic</b> <b>Bic</b> <b>Bic</b> <b>Bic</b> <b>Bic</b> <b>Bic</b> <b>Bic</b> <b>Bic</b> <b>Bic</b> <b>Bic</b> <b>Bic</b> <b>Bic</b> <b>Bic</b> <b>Bic</b> <b>Bic</b> <b>Bic</b> <b>Bic</b> <b>Bic</b> <b>Bic</b> <b>Bic</b> <b>Bic</b> <b>Bic</b> <b>Bic</b> <b>Bic</b> <b>Bic</b> <b>Bic</b> <b>Bic</b> <b>Bic</b> <b>Bic</b> <b>Bic</b> <b>Bic</b> <b>Bic</b> <b>Bic</b> <b>Bic</b> <b>Bic</b> <b>Bic</b> <b>Bic</b> <b>Bic</b> <b>Bic</b> <b>Bic</b> <b>Bic</b> <b>Bic</b> <b>Bic</b> <b>Bic</b> <b>Bic</b> <b>Bic</b> <b>Bic</b> <b>Bic</b> <b>Bic</b> <b>Bic</b> <b>Bic</b> <b>Bic</b> <b>Bic</b> <b>Bic</b> <b>Bic</b> <b>Bic</b> <b>Bic</b> <b>Bic</b> <b>Bic</b> <b>Bic</b> <b>Bic</b> <b>Bic</b> <b>Bic</b> <b>Bic</b> <b>Bic</b> <b>Bic</b> <b>Bic</b> <b>Bic</b> <b>Bic</b> <b>Bic</b> <b>Bic</b> <b>Bic</b> <b>Bic</b> <b>Bic</b> <b>Bic</b> <b>Bic</b> <b>Bic</b> <b>Bic</b> <b>Bic</b> <b>Bic</b> <b>Bic</b> <b>Bic</b> <b>Bic</b> <b>Bic</b> <b>Bic</b> <b>Bic</b> <b>Bic</b> <b>Bic</b> <b>Bic</b> <b>Bic</b> <b>Bic</b> <b>Bic</b> <b>Bic</b> <b>Bic</b> <b>Bic</b> <b>Bic</b> <b>Bic</b> <b>Bic</b> <b>Bic</b> <b>Bic</b> <b>Bic</b> <b>Bic</b> <b>Bic</b> <b>Bic</b> <b>Bic</b> <b>Bic</b> <b>Bic</b> <b>Bic</b> <b>Bic</b> <b>Bic</b> <b>Bic</b> <b>Bic</b> <b>Bic</b> <b>Bic</b> <b>Bic</b> <b>Bic</b> <b>Bic</b> <b>Bic</b> <b>Bic</b> <b>Bic</b> <b>Bic</b> <b>Bic</b> <b>Bic</b> <b>B</b>	s: No backs BA 2 2 2 2 0 0 0 0 0 0 0 0 0 0 0 0 0 0 0	+/- -1 -3 3 -7 -4 -8 0 0	3PT% FT% Dead B Shootin 1 <sup>st</sup> FG% 3PT% FT% 2 <sup>nd</sup> FG% 3PT% FT%	8-18 29 lall Rebo 6-14 3-5 0-0 5-13 0-4 2-2 4-15 1-2 3-3	44.4% 22.2% unds: 4, eriod 42.9% 60.0% 0% 38.5% 0.0% 100% 26.7% 50.0% 100% 28.6% 0.0%
Arginia - 52 NO. Name 20 Camryn Taylor 2 Taylor Valladay 14 Kaydan Lawson 23 Alexia Smith 44 McKenna Dale 34 London Clarkson 5 Yonta Vaughn 32 Cady Pauley Team	0	Min 24:55 29:49 31:48 27:03 32:28 24:01 28:29	FG M-A 3-12 8-13 2-13 0-3 3-8 2-5 1-1 0-1	<b>3P</b> <b>M-A</b> 0-0 0-1 2-8 0-0 1-3 0-0 1-1 0-1	4-12) FT M-A 2-2 3-4 0-0 2-2 3-3 0-0 0-0 0-0	R 0 2 0 3 0 3 2 0 0 0 0 0 0 0	R         DR           2         6           1         3           3         4           2         2           3         2           2         2           3         2           3         2           3         2           3         2           1         2           1         2	8 1 7 2 5 4 2 0 3	Fc PF 4 3 4 0 4 1 0 0	ouls FD 3 5 0 2 1 2 0 0	TP 8 19 6 2 10 4 3 0 0	Te 0 2 3 2 1 1 2 0 11	TO 2 2 5 1 0 3 0 0 2 15	ical 2 3 4 1 2 0 1 0 1 3	<b>Bic</b> <b>Bic</b> <b>Bic</b> <b>Bic</b> <b>Bic</b> <b>Bic</b> <b>Bic</b> <b>Bic</b> <b>Bic</b> <b>Bic</b> <b>Bic</b> <b>Bic</b> <b>Bic</b> <b>Bic</b> <b>Bic</b> <b>Bic</b> <b>Bic</b> <b>Bic</b> <b>Bic</b> <b>Bic</b> <b>Bic</b> <b>Bic</b> <b>Bic</b> <b>C</b> <b>C</b> <b>C</b> <b>C</b> <b>C</b> <b>C</b> <b>C</b> <b>C</b>	s: No backs BA 2 2 2 2 0 0 0 0 0 0 0 0 0 0 0 0 0 0 0	+/- -1 -3 3 -7 -4 -8 0 0	3PT% FT% Dead B Shootin 1 <sup>st</sup> FG% 3PT% FT% 3rd FG% 3PT% FT% 4 <sup>th</sup> FG% 3PT%	8-18 29 kall Rebo 6-14 3-5 0-0 5-13 0-4 2-2 4-15 1-2 3-3 4-14 0-3	44.4% 22.2% unds: 4, eriod 42.9% 60.0% 0% 38.5% 0.0% 100%
Arginia - 52 NO. Name 20 Camryn Taylor 21 Taylor Valladay 14 Kaydan Lawson 23 Alexia Smith 44 McKenna Dale 34 London Clarkson 5 Yonta Vaughn 32 Cady Pauley	0	Min 24:55 29:49 31:48 27:03 32:28 24:01 28:29	FG M-A 3-12 8-13 2-13 0-3 3-8 2-5 1-1 0-1	<b>3P</b> <b>M-A</b> 0-0 0-1 2-8 0-0 1-3 0-0 1-1 0-1	4-12) FT M-A 2-2 3-4 0-0 2-2 3-3 0-0 0-0 0-0	R 0 2 0 3 0 3 2 0 0 0 0 0 0 0	R         DR           2         6           1         3           3         4           2         2           3         2           2         2           3         2           3         2           3         2           3         2           1         2           1         2	8 1 7 2 5 4 2 0 3	Fc PF 4 3 4 0 4 1 0 0	ouls FD 3 5 0 2 1 2 0 0	TP 8 19 6 2 10 4 3 0 0	Te 0 2 3 2 1 1 2 0 11	TO 2 2 5 1 0 3 0 0 2 15	ical 2 3 4 1 2 0 1 0 1 3	<b>Bic</b> <b>Bic</b> <b>Bic</b> <b>Bic</b> <b>Bic</b> <b>Bic</b> <b>Bic</b> <b>Bic</b> <b>Bic</b> <b>Bic</b> <b>Bic</b> <b>Bic</b> <b>Bic</b> <b>Bic</b> <b>Bic</b> <b>Bic</b> <b>Bic</b> <b>Bic</b> <b>Bic</b> <b>Bic</b> <b>Bic</b> <b>Bic</b> <b>Bic</b> <b>Bic</b> <b>Bic</b> <b>Bic</b> <b>Bic</b> <b>Bic</b> <b>Bic</b> <b>Bic</b> <b>Bic</b> <b>Bic</b> <b>Bic</b> <b>Bic</b> <b>Bic</b> <b>Bic</b> <b>Bic</b> <b>Bic</b> <b>Bic</b> <b>Bic</b> <b>Bic</b> <b>Bic</b> <b>Bic</b> <b>Bic</b> <b>Bic</b> <b>Bic</b> <b>Bic</b> <b>Bic</b> <b>Bic</b> <b>Bic</b> <b>Bic</b> <b>Bic</b> <b>Bic</b> <b>Bic</b> <b>Bic</b> <b>Bic</b> <b>Bic</b> <b>Bic</b> <b>Bic</b> <b>Bic</b> <b>Bic</b> <b>Bic</b> <b>Bic</b> <b>Bic</b> <b>Bic</b> <b>Bic</b> <b>Bic</b> <b>Bic</b> <b>Bic</b> <b>Bic</b> <b>Bic</b> <b>Bic</b> <b>Bic</b> <b>Bic</b> <b>Bic</b> <b>Bic</b> <b>Bic</b> <b>Bic</b> <b>Bic</b> <b>Bic</b> <b>Bic</b> <b>Bic</b> <b>Bic</b> <b>Bic</b> <b>Bic</b> <b>Bic</b> <b>Bic</b> <b>Bic</b> <b>Bic</b> <b>Bic</b> <b>Bic</b> <b>Bic</b> <b>Bic</b> <b>Bic</b> <b>Bic</b> <b>Bic</b> <b>Bic</b> <b>Bic</b> <b>Bic</b> <b>Bic</b> <b>Bic</b> <b>Bic</b> <b>Bic</b> <b>Bic</b> <b>Bic</b> <b>Bic</b> <b>Bic</b> <b>Bic</b> <b>Bic</b> <b>Bic</b> <b>Bic</b> <b>Bic</b> <b>Bic</b> <b>Bic</b> <b>Bic</b> <b>Bic</b> <b>Bic</b> <b>Bic</b> <b>Bic</b> <b>Bic</b> <b>Bic</b> <b>Bic</b> <b>Bic</b> <b>Bic</b> <b>Bic</b> <b>Bic</b> <b>Bic</b> <b>Bic</b> <b>Bic</b> <b>Bic</b> <b>Bic</b> <b>Bic</b> <b>Bic</b> <b>Bic</b> <b>Bic</b> <b>Bic</b> <b>Bic</b> <b>Bic</b> <b>Bic</b> <b>Bic</b> <b>Bic</b> <b>Bic</b> <b>Bic</b> <b>Bic</b> <b>Bic</b> <b>Bic</b> <b>Bic</b> <b>Bic</b> <b>Bic</b> <b>Bic</b> <b>Bic</b> <b>Bic</b> <b>Bic</b> <b>Bic</b> <b>Bic</b> <b>Bic</b> <b>Bic</b> <b>Bic</b> <b>Bic</b> <b>Bic</b> <b>Bic</b> <b>Bic</b> <b>Bic</b> <b>Bic</b> <b>Bic</b> <b>Bic</b> <b>Bic</b> <b>Bic</b> <b>Bic</b> <b>Bic</b> <b>Bic</b> <b>Bic</b> <b>Bic</b> <b>Bic</b> <b>Bic</b> <b>Bic</b> <b>Bic</b> <b>Bic</b> <b>Bic</b> <b>Bic</b> <b>Bic</b> <b>Bic</b> <b>Bic</b> <b>Bic</b> <b>Bic</b> <b>Bic</b> <b>Bic</b> <b>Bic</b> <b>Bic</b> <b>Bic</b> <b>Bic</b> <b>Bic</b> <b>Bic</b> <b>Bic</b> <b>Bic</b> <b>Bic</b> <b>Bic</b> <b>Bic</b> <b>Bic</b> <b>Bic</b> <b>Bic</b> <b>Bic</b> <b>Bic</b> <b>Bic</b> <b>Bic</b> <b>Bic</b> <b>Bic</b> <b>Bic</b> <b>Bic</b> <b>Bic</b> <b>Bic</b> <b>Bic</b> <b>Bic</b> <b>Bic</b> <b>Bic</b> <b>Bic</b> <b>Bic</b> <b>Bic</b> <b>Bic</b> <b>Bic</b> <b>Bic</b> <b>Bic</b> <b>Bic</b> <b>Bic</b> <b>Bic</b> <b>Bic</b> <b>Bic</b> <b>Bic</b> <b>Bic</b> <b>Bic</b> <b>Bic</b> <b>Bic</b> <b>Bic</b> <b>Bic</b> <b>Bic</b> <b>Bic</b> <b>Bic</b> <b>Bic</b> <b>Bic</b> <b>Bic</b> <b>Bic</b> <b>Bic</b> <b>Bic</b> <b>Bic</b> <b>Bic</b> <b>Bic</b> <b>Bic</b> <b>Bic</b> <b>Bic</b> <b>Bic</b> <b>Bic</b> <b>Bic</b> <b>Bic</b> <b>Bic</b> <b>Bic</b> <b>Bic</b> <b>Bic</b> <b>Bic</b> <b>Bic</b> <b>Bic</b> <b>Bic</b> <b>Bic</b> <b>Bic</b> <b>Bic</b> <b>Bic</b> <b>Bic</b> <b>Bic</b> <b>Bic</b> <b>Bic</b> <b>Bic</b> <b>Bic</b> <b>Bic</b> <b>Bic</b> <b>Bic</b> <b>Bic</b> <b>Bic</b> <b>Bic</b> <b>Bic</b> <b>Bic</b> <b>Bic</b> <b>Bic</b> <b>Bic</b> <b>Bic</b> <b>Bic</b> <b>Bic</b> <b>Bic</b> <b>Bic</b> <b>Bic</b> <b>Bic</b> <b>Bic</b> <b>Bic</b> <b>Bic</b> <b>B</b>	s: No backs BA 2 2 2 2 0 0 0 0 0 0 0 0 0 0 0 0 0 0 0	+/- -1 -3 3 -7 -4 -8 0 0	3PT% FT% Dead B Shootir 1 <sup>st</sup> FG% 3PT% FT% 3 <sup>rd</sup> FG% 3PT% FT% 4 <sup>th</sup> FG% 3PT% FT%	8-18 29 kall Rebo 6-14 3-5 0-0 5-13 0-4 2-2 4-15 1-2 3-3 4-14 0-3 5-6	44.4% 22.2% unds: 4, 42.9% 60.0% 0% 38.5% 0.0% 100% 26.7% 50.0% 100% 28.6% 0.0% 83.3%

				FG	3P	FT	Re	bou	nds	Fo	uls	TD	40	то	с <b>т</b>	Blo	cks		S	hooti	ng By Pe	riod
NO.	Name		Min	M-A	M-A	M-A	OR	DR	тот	PF	FD	IP	AS	10	SI	BS	ва	+/-	1 <sup>st</sup> F	G%	5-15	33.3%
20	Camryn Taylor	F	28:37	6-13	0-0	3-3	7	2	9	4	6	15	0	2	0	1	0	2	3	РТ%	2-9	22.2%
2	Taylor Valladay	G	33:05	4-13	1-4	2-4	0	2	2	2	3	11	4	3	5	0	2	-9	F	Т%	0-0	0%
14	Kaydan Lawson	G	30:39	1-8	1-7	0-0	2	2	4	5	0	з	4	1	3	1	0	-13	2 <sup>nd</sup> F	G%	6-20	30.0%
23	Alexia Smith	G	28:13	3-8	0-1	1-2	1	4	5	1	2	7	5	2	2	0	0	-6	3	PT%	3-9	33.3%
44	Mckenna Dale	G	24:21	5-9	2-4	0-0	1	2	3	4	0	12	0	1	2	0	0	-2	F	Т%	3-6	50%
5	Yonta Vaughn		29:55	4-9	1-5	0-0	1	2	3	1	0	9	4	3	0	0	0	-5	3 <sup>rd</sup> F	G%	5-19	26.3%
34	London Clarkson		07:05	0-0	0-0	0-2	2	1	3	2	2	0	0	0	0	0	0	-8	- 3	PT%	2-10	20.0%
32	Cady Pauley		18:05	4-12	4-12	0-0	1	0	1	2	1	12	0	2	0	0	0	-9		Т%	1-2	50%
Tear	n						3	3	6			0		0					4 <sup>th</sup> F	G%	11-18	61.1%
Tota	ls			27-72	9-33	6-11	18	18	36	21	14	69	17	14	12	2	2	-10	3	PT%	2-5	40.0%
											Te	chn	ical	Foul	e Cla	arkso	n 2 <sup>n</sup>	d6:53	F	Т%	2-3	66.7%
												•••••						0.00	GM F	G%	27-72	37.5%
																			3	PT%	9-33	27.3%
																			F	Т%	6-11	54.5%

Clem	son - 79		Re	cord: 15	i-14 (6-	11)															
				FG	3P	FT	Re	bou	nds	Fo	uls	тп	AS	то	ст	Blo	cks	+/-	Shoot	ing By Pe	eriod
NO.	Name		Min	M-A	M-A	M-A	OR	DR	тот	PF	FD		AS	10	31	BS	BA	+/-	1 <sup>st</sup> FG%	7-12	58.3%
5	Amari Robinson	F	29:55	7-10	1-1	3-4	1	2	3	3	4	18	2	8	1	1	1	12	3PT%	2-4	50.0%
12	Hannah Hank	С	22:21	1-4	0-3	1-2	1	8	9	3	2	3	2	2	0	0	0	9	FT%	0-0	0%
0	Brie Perpignan	G	28:55	4-9	1-3	5-6	0	0	0	0	4	14	2	3	1	0	0	20	2nd FG%	7-18	38.9%
2	Daisha Bradford	G	29:18	4-10	2-5	4-5	2	2	4	3	3	14	з	2	1	1	0	8	3PT%	3-4	75.0%
22	Ruby Whitehorn	G	24:18	2-6	1-2	0-0	1	5	6	1	1	5	2	2	0	0	0	12	FT%	2-4	50%
15	Kionna Gaines		08:06	2-6	0-2	0-0	2	2	4	0	0	4	0	2	0	0	0	-6	3rd FG%	6-12	50.0%
21	Eno Inyang		22:28	5-7	0-0	4-4	2	3	5	2	4	14	1	1	2	0	0	2	3PT%	2-8	25.0%
3	MaKayla Elmore		09:42	0-0	0-0	0-0	0	3	3	1	0	0	1	0	0	0	0	4	FT%	7-10	70%
24	Ale'Jah Douglas		18:29	1-2	1-1	0-0	0	1	1	0	1	3	3	1	1	0	1	-5	4 <sup>th</sup> FG%	7-14	50.0%
30	Madi Ott		06:28	1-2	1-2	1-2	0	0	0	1	1	4	0	0	0	0	0	-6	3PT%	0-3	0.0%
Tear	n						3	3	6			0		1					FT%	9-9	100%
Tota	ls			27-56	7-19	18-23	12	29	41	14	20	79	16	22	6	2	2	10	GM FG%	27-56	48.2%
													Te	chn	ical	Foul	s::N	ONE	3PT%	7-19	36.8%
																			FT%	18-23	78.3%
																					_

	UVA	CU									
Dimment land		th	Points from	UVA	CU	Perio	od b	y Pe	riod	Sco	oring
	( /	14 (4 <sup>th</sup> 9:11)	Turnovers	17	18		1st	2nd	3rd	4th	TOT
Best Scoring Run	8(4 <sup>th</sup> 5:53)	7(1 <sup>st</sup> 0:51)	Paint	30	36		40	40	40		
Lead Changes		2	Second Chance	7	19	UVA	12	18	13	26	69
Times Tied		4	Fast Breaks	12	6	cu	16	19	~	~	79
Time with Lead	00:42	34:26	Bench	21	25	CU	16	19	21	23	79

#### DUK UVA DUK UVA Points from Period by Period Scoring 1st 2nd 3rd 4th TOT Biggest lead 13 (3 <sup>rd</sup> 5:45) 1 (1 <sup>st</sup> 5:02) Points from DUR UVA Turnovers 17 22 Paint 22 22 Second Chance 11 8 Fast Breaks 6 18 Bench 19 7 Best Scoring Run 8 (1 st 1:51) 10 (3 rd 1:20) DUK 19 14 11 12 56 UVA 15 12 12 13 52 Lead Changes Times Tied 38:51 00:33

Game Time: 7:00 FM Game Duration: 1:54 Attendance: 3:008

35.7% 16.7% 66.7% 36.4% 33.3% 100% 28.6% 62.6% 62.6% 50.0% 33.3% 88.9% 37.3% 27.3% 76.0%

riod 35.3% 28.6% 100% 46.2% 33.3% 83.3% 33.3% 50.0% 0% 27.3% 16.7% 50% 35.8% 27.8% 66.7%

 Shooting By P

 1st FG%
 5-14

 3PT%
 1-6

 FT%
 4-6

 2nd FG%
 4-11

 3PT%
 1-3

 FT%
 2-2

 3rd FG%
 4-14

 3PT%
 2-2

 3PT%
 2-3

 4th FG%
 6-12

 3PT%
 2-6

 FT%
 2-8

 4th FG%
 6-12

 3PT%
 2-2

 FT%
 19-56

 3PT%
 6-22

 FT%
 19-26

 Dead Ball Rebc
 Dead Ball Rebc

 Land can Retr.

 shorting By F1

 13 F0%
 6.7

 13 F0%
 6.7

 17 F1%
 2.7

 F1%
 5.6

 3rd F0%
 6.13

 3rF7%
 5.3

 3rd F0%
 6.13

 3rF7%
 5.6

 3rd F0%
 4.12

 3F7%
 5.6

 3rd F0%
 0.1

 4th F0%
 3.11

 3F7%
 1.6

 F7%
 5.6

 GM F0%
 1.95.3

 3F7%
 1.6

 F7%
 1.6

 F7%
 1.6

 F7%
 1.015

 Daad Ball Rebo
 10.45

Shoot

# NC44

#### Official Basketball Box Score - . . . Virginia at Clemson - Final 23/23 Littlejohn Coliseum, Cle 2022-23 Women's Basketba

Game Time: 7:00 PM Game Duration: 1:57 Attendance: 892

Dead Ball Rebou

nise Brooks, Jules Gallier



#### VIRGINIA'S RECORD WHEN

Game decided by 10 pts or less
Leading at halftime
Trailing at halftime
Tied at halftime0-1
Went into overtime0-0
Leading by 10 or more points
Shot FG 50% or better
Shot FG less than 50%
Shot FG less than 40%
Shot FG 40% or better
Holding opponent under 60 pts9-1
Scoring 30-39 points
Scoring 40-49 points0-0
Scoring 50-59 points0-4
Scoring 60-69 points
Scoring 70-79 points
Scoring 80-89 points
Scoring 90-100 points
Scoring over 100 points
Outrebounding opponent
Being outrebounded2-7
Tied in rebounding
Have fewer TOs than opponent
Committing fewer than 15 TOs

### **SCORING BENCHMARKS**

GAMES WITH 20 OR MORE POINTS IN 22-23 Camryn Taylor
Camryn Taylor
Mir McLean
Sam Brunelle
McKenna Dale1
London Clarkson
Taylor Valladay1

#### GAMES WITH 10 OR MORE POINTS IN 22-23

Camryn Taylor
Sam Brunelle
Mir McLean
Faylor Valladay.         10
_ondon Clarkson
McKenna Dale
Kaydan Lawson
Alexia Smith
Yonta Vaughn
Cady Pauley
Carole Miller

#### GAMES WITH 10 OR MORE REBOUNDS IN 22-23

Mir McLean	6
Camryn Taylor	2
Kaydan Lawson	1
London Clarkson	1

#### **DOUBLE DOUBLES IN 22-23**

Mir McLean	 7 career)
Camryn Taylor	 3 career)

#### MARGINS OF VICTORY

20 of More Points	9
30 or More Points	3
40 or More Points	3
50 or More Points	2



## Virginia - Game Highs

			:
POINTS	101		UMBC (11/10/2022)
	89		at Penn St. (11/30/2022)
	85		George Washington (11/07/2022)
	84		Morgan St. (12/18/2022)
	83		at William & Mary (12/07/2022)
FIELD GOALS MADE	42		UMBC (11/10/2022)
	34		at William & Mary (12/07/2022)
FIELD GOAL ATTEMPTS	85		UMBC (11/10/2022)
	76		at NC State (01/08/2023)
	76		Minnesota (11/26/2022)
FIELD GOAL PERCENTAGE	.558	(29-52)	Morgan St. (12/18/2022)
	.527	(29-55)	at Loyola Chicago (11/16/2022)
3 PT FG MADE	9		at Clemson (02/23/2023)
	9		North Carolina (01/12/2023)
	9		at Penn St. (11/30/2022)
	9		UMBC (11/10/2022)
	9		George Washington (11/07/2022)
3 PT FG ATTEMPTS	33		at Clemson (02/23/2023)
	30		at Pittsburgh (02/05/2023)
3 PT FG PERCENTAGE	.538	(7-13)	at Syracuse (01/26/2023)
	.429	(3-7)	Georgia Tech (12/29/2022)
FREE THROWS MADE	27		Boston College (01/15/2023)
	20		Morgan St. (12/18/2022)
FREE THROW ATTEMPTS	28		Boston College (01/15/2023)
	28		Morgan St. (12/18/2022)
FREE THROW PERCENTAGE	.964	(27-28)	Boston College (01/15/2023)
	.923	(12-13)	Virginia Tech (01/29/2023)
REBOUNDS	65		UMBC (11/10/2022)
	56		East Carolina (11/27/2022)
ASSISTS	24		Morgan St. (12/18/2022)
	24		at Penn St. (11/30/2022)
STEALS	16		Minnesota (11/26/2022)
	15		UNCW (12/04/2022)
BLOCKED SHOTS	13		Florida St. (01/19/2023)
	9		Boston College (01/15/2023)
TURNOVERS	30		East Carolina (11/27/2022)
	23		Boston College (01/15/2023)
FOULS	26		at Duke (12/21/2022)
	24		North Carolina (01/12/2023)
	24		at William & Mary (12/07/2022)



## Virginia - Individual Game Highs

POINTS	24		Mir McLean at Penn St. (11/30/2022)
	24		London Clarkson at North Carolina (02/02/2023)
	22		Taylor Valladay vs NC State (02/12/2023)
	22		Camryn Taylor vs Virginia Tech (01/29/2023)
	22		
			Mir McLean at William & Mary (12/07/2022)
	22		Mckenna Dale vs UNCW (12/04/2022)
	22		Camryn Taylor vs Minnesota (11/26/2022)
	22		Camryn Taylor vs George Washington (11/07/2022)
FIELD GOALS MADE	11		Camryn Taylor vs Minnesota (11/26/2022)
	9		Camryn Taylor vs Virginia Tech (01/29/2023)
	9		Camryn Taylor at Syracuse (01/26/2023)
	9		Camryn Taylor vs Florida St. (01/19/2023)
	9		Taylor Valladay at American (11/20/2022)
	9		Sam Brunelle vs UMBC (11/10/2022)
FIELD GOAL ATTEMPTS	22		Camryn Taylor vs Minnesota (11/26/2022)
	18		Camryn Taylor vs Florida St. (01/19/2023)
	18		Taylor Valladay at American (11/20/2022)
FIELD GOAL PERCENTAGE (min 5 made)	.875	(7-8)	Mir McLean at William & Mary (12/07/2022)
	.833	(5-6)	London Clarkson vs Florida St. (01/19/2023)
	.833	(5-6)	Mir McLean at Virginia Tech (01/05/2023)
	.833	(5-6)	Mir McLean vs Morgan St. (12/18/2022)
	.833	(5-6)	London Clarkson vs Campbell (11/23/2022)
	.833	(5-6)	Mir McLean vs UMBC (11/10/2022)
3 PT FG MADE	5		Sam Brunelle vs North Carolina (01/12/2023)
	4		Cady Pauley at Clemson (02/23/2023)
	4		Mckenna Dale vs UNCW (12/04/2022)
	4		Kaydan Lawson vs George Washington (11/07/2022)
3 PT FG ATTEMPTS	12		Cady Pauley at Clemson (02/23/2023)
	10		Mckenna Dale at Pittsburgh (02/05/2023)
	10		Mckenna Dale at North Carolina (02/02/2023)
3 PT FG PERCENTAGE (min 2 made)	.714	(5-7)	Sam Brunelle vs North Carolina (01/12/2023)
	.667	(2-3)	Yonta Vaughn at Syracuse (01/26/2023)
	.667	(2-3)	Kaydan Lawson vs Boston College (01/15/2023)
	.667	(2-3)	Mckenna Dale at Penn St. (11/30/2022)
	.667	(2-3)	Alexia Smith at Penn St. (11/30/2022)
	.667	(2-3)	Kaydan Lawson vs East Carolina (11/27/2022)
	.667	(2-3)	Yonta Vaughn vs UMBC (11/10/2022)
FREE THROWS MADE	14	(2 3)	London Clarkson vs Boston College (01/15/2023)
	9		Mir McLean at Penn St. (11/30/2022)
FREE THROW ATTEMPTS	14		London Clarkson vs Boston College (01/15/2023)
	14		-
	12		Taylor Valladay vs NC State (02/12/2023)





#### Virginia - Individual Game Highs

Virginia - Individual Game Highs	1.000	(14 14)	Landan Clarkson vs Postan Callaga (01/15/2022)
FREE THROW PERCENTAGE (min 3 made)	1.000	(14-14) (5-5)	London Clarkson vs Boston College (01/15/2023) Camryn Taylor vs George Washington (11/07/2022)
	1.000		Camryn Taylor vs George Washington (11/07/2022) Camryn Taylor at Pittsburgh (02/05/2023)
	1.000	(4-4) (4-4)	Mckenna Dale at Notre Dame (01/22/2023)
			Mckenna Dale vs Florida St. (01/19/2023)
	1.000	(4-4)	
	1.000	(4-4)	Alexia Smith vs Boston College (01/15/2023)
	1.000	(4-4)	Yonta Vaughn vs Boston College (01/15/2023)
	1.000	(4-4)	Sam Brunelle vs Georgia Tech (12/29/2022)
	1.000	(4-4)	Mir McLean at Duke (12/21/2022)
	1.000	(4-4)	Sam Brunelle vs East Carolina (11/27/2022)
	1.000	(4-4)	Taylor Valladay vs Wake Forest (11/13/2022)
	1.000	(4-4)	Carole Miller vs George Washington (11/07/2022)
	1.000	(3-3)	Camryn Taylor at Clemson (02/23/2023)
	1.000	(3-3)	Mckenna Dale vs Duke (02/19/2023)
	1.000	(3-3)	Kaydan Lawson vs NC State (02/12/2023)
	1.000	(3-3)	Mckenna Dale at Pittsburgh (02/05/2023)
	1.000	(3-3)	Taylor Valladay vs Virginia Tech (01/29/2023)
	1.000	(3-3)	Camryn Taylor vs Boston College (01/15/2023)
	1.000	(3-3)	Sam Brunelle vs Wake Forest (11/13/2022)
REBOUNDS	17		Mir McLean at William & Mary (12/07/2022)
	15		Kaydan Lawson vs Boston College (01/15/2023)
	15		Mir McLean vs Minnesota (11/26/2022)
ASSISTS	8		Yonta Vaughn at Syracuse (01/26/2023)
	7		Taylor Valladay vs NC State (02/12/2023)
	7		Taylor Valladay at North Carolina (02/02/2023)
STEALS	5		Taylor Valladay at Clemson (02/23/2023)
	5		Mir McLean vs Wake Forest (11/13/2022)
BLOCKED SHOTS	5		Sam Brunelle vs Florida St. (01/19/2023)
	4		Camryn Taylor vs Morgan St. (12/18/2022)
TURNOVERS	7		Alexia Smith vs North Carolina (01/12/2023)
	7		Sam Brunelle vs East Carolina (11/27/2022)
	7		Taylor Valladay at Loyola Chicago (11/16/2022)
FOULS	5		Kaydan Lawson at Clemson (02/23/2023)
	5		Camryn Taylor vs NC State (02/12/2023)
	5		Mckenna Dale vs NC State (02/12/2023)
	5		Camryn Taylor vs Louisville (02/09/2023)
	5		London Clarkson vs Louisville (02/09/2023)
	5		Taylor Valladay at Pittsburgh (02/05/2023)
	5		Kaydan Lawson at North Carolina (02/02/2023)
	5		Camryn Taylor at Syracuse (01/26/2023)
	5		Camryn Taylor at Notre Dame (01/22/2023)
	5		London Clarkson at Notre Dame (01/22/2023)
	5		London Clarkson vs Florida St. (01/19/2023)
	5		Sam Brunelle vs Florida St. (01/19/2023)
	5		Taylor Valladay vs North Carolina (01/12/2023)
	5		Camryn Taylor at Virginia Tech (01/05/2023)
	5		Mir McLean vs Georgia Tech (12/29/2022)
			Mir McLean at Duke (12/21/2022)
	5		Mil McLean at Duke (12/21/2022)
	5 5		Camryn Taylor at Duke (12/21/2022)
	5		Camryn Taylor at Duke (12/21/2022)





## **Opponent - Game Highs**

opponent - Game rights			
POINTS	90		at Syracuse (01/26/2023)
	87		at NC State (01/08/2023)
	79		at Clemson (02/23/2023)
	77		Florida St. (01/19/2023)
	76		at Notre Dame (01/22/2023)
FIELD GOALS MADE	32		at Syracuse (01/26/2023)
	31		at NC State (01/08/2023)
FIELD GOAL ATTEMPTS	75		NC State (02/12/2023)
	69		George Washington (11/07/2022)
FIELD GOAL PERCENTAGE	.574	(31-54)	at NC State (01/08/2023)
	.531	(26-49)	at North Carolina (02/02/2023)
3 PT FG MADE	12		at Syracuse (01/26/2023)
	9		at Penn St. (11/30/2022)
3 PT FG ATTEMPTS	28		NC State (02/12/2023)
	28		at Syracuse (01/26/2023)
	28		George Washington (11/07/2022)
3 PT FG PERCENTAGE	.444	(8-18)	Duke (02/19/2023)
	.429	. ,	at Syracuse (01/26/2023)
FREE THROWS MADE	22		Florida St. (01/19/2023)
	21		at Duke (12/21/2022)
FREE THROW ATTEMPTS	29		Florida St. (01/19/2023)
	29		at Duke (12/21/2022)
FREE THROW PERCENTAGE	.889	(8-9)	at Loyola Chicago (11/16/2022)
	.875	(14-16)	at Virginia Tech (01/05/2023)
REBOUNDS	45		NC State (02/12/2023)
	45		at NC State (01/08/2023)
	45		Wake Forest (11/13/2022)
ASSISTS	19		Virginia Tech (01/29/2023)
	19		at Syracuse (01/26/2023)
STEALS	12		East Carolina (11/27/2022)
	11		at Syracuse (01/26/2023)
BLOCKED SHOTS	12		at NC State (01/08/2023)
	9		Florida St. (01/19/2023)
TURNOVERS	25		Campbell (11/23/2022)
	23		UNCW (12/04/2022)
	23		at American (11/20/2022)
FOULS	27		East Carolina (11/27/2022)
	25		at William & Mary (12/07/2022)





## Opponent - Individual Game Highs

17         Taylor Soule at Virginia Tech (01/05/2023) Emily Johns at American (11/20/2023)           FIELD GOAL PERCENTAGE (min 5 made)         750         (6-8)         Lauren Ebo at Notre Dame (01/22/2023)           3 PT FG MADE         8         Dyaisha Fair at Syracuse (01/26/2023)         Sonia Citron at Notre Dame (01/22/2023)           3 PT FG MADE         6         Sonia Citron at Notre Dame (01/22/2023)         Sonia Citron at Notre Dame (01/22/2023)           3 PT FG ATTEMPTS         11         Dyaisha Fair at Syracuse (01/26/2023)         Georgia Amoore at Virginia Tech (01/05/2023)           3 PT FG PERCENTAGE (min 2 made)         1.000         (2-2)         Elizabeth Balogun vs Duke (02/19/2023)           3 PT FG PERCENTAGE (min 3 made)         0         Georgia Amoore at Unginia Tech (01/05/2023)         Mara Braun vs Minnesota (11/26/202)           FREE THROW ATTEMPTS         11         Degia Kelly vs North Carolina (01/12/2023)         Mara Braun vs Minnesota (11/26/202)           FREE THROW ATTEMPTS         11         Degia Kelly vs North Carolina (01/12/2023)         Mara Braun vs Minnesota (11/26/2022)           FREE THROW PERCENTAGE (min 3 made)         1.000         (7-7)         Vanessa de Jesus at Duke (12/21/2023)           1.000         (6-6)         Liatu King at Pittsburgh (02/05/2023)         Jatomeria Maran vs Minnesota (11/26/2023)           1.000         (6-6)         Haily Van Lith vs	opponent - marviadar Game myns			
Para Braun vs Minesota (11/26/022)           Jada Boyd vs NC State (02/12/023)           Cerogia Amoore at Virginia Tech (01/05/023)           FIELD GOALS MADE           11         Dyalsha Fair at Syracuse (01/26/023)           9         Jada Boyd vs NC State (02/12/023)           9         Jada Boyd vs NC State (02/12/023)           9         Jada Boyd vs NC State (02/12/023)           11         Dyalsha Fair at Syracuse (01/05/023)           11         Taylor Soule at Virginia Tech (01/02/023)           11         Taylor Soule at Virginia Tech (01/29/023)           11         Dyalsha Fair at Syracuse (01/26/023)           11         Elizabeth Killey vs Virginia Tech (01/29/023)           127         (8-11)         Elizabeth Balogun vs Duke (01/26/023)           3 PT FG ATEMPTS         11         Dyalsha Fair at Syracuse (01/26/023)           3 PT FG ATEMPTS         10         Cerogia Amoore at Virginia Tech (01/05/023)           3 PT FG PERCENTAGE (min 2 made)         100         (2-2)         Vanessa de Jesus at Duke (12/21/022)           FREE THROW SMADE         9         Deja Kelly vs North Carolina (01/12/023)           FREE THROW PERCENTAGE (min 3 made)         1.000         (7-7)         Vanessa de Jesus at Duke (12/21/022)           FREE THROW PERCENTAGE (min 3 made)         1.000 <th>POINTS</th> <th></th> <th></th> <th></th>	POINTS			
22     jpda Boyd vs KC State (02/12/2023)       FIELD GOALS MADE     11     Dysisha Fair at Syracuse (01/26/2023)       9     jpda Boyd vs KC State (02/12/2023)       FIELD GOAL ATTEMPTS     19       7     Kayana Traylor vs Virginia Tech (01/29/2023)       FIELD GOAL PERCENTAGE (min 5 made)     77       7     Formation (01/29/2023)       7     Field GOAL PERCENTAGE (min 5 made)       7     77       7     Formation (01/29/2023)       7     Form		25		Kayana Traylor vs Virginia Tech (01/29/2023)
PIELD GOALS MADE         22         Georgia Amoore at Virginia Tech (01/05/2023)           FIELD GOAL STADE         11         Dyaisha Fair at Syracuse (01/26/2023)           FIELD GOAL ATTEMPTS         9         Kayana Traylor sv Virginia Tech (01/25/2023)           FIELD GOAL ATTEMPTS         19         Jada Boyd vs KC State (02/12/2023)           FIELD GOAL PERCENTAGE (min 5 made)         750         (6-8)         Lauren Ebo at Note Dame (01/22/2023)           FIELD GOAL PERCENTAGE (min 5 made)         727         (8-11)         Elizabeth Kitley sv Nignia Tech (01/05/2023)           727         (8-11)         Elizabeth Kitley sv Nignia Tech (01/26/2023)         Georgia Amoore at Virginia Tech (01/26/2023)           3 PT FG MADE         8         Dyaisha Fair at Syracuse (01/26/2023)         Georgia Amoore at Virginia Tech (01/05/2023)           3 PT FG ATTEMPTS         11         Dyaisha Fair at Syracuse (01/26/2023)         Georgia Amoore at Virginia Tech (01/05/2023)           3 PT FG PERCENTAGE (min 2 made)         1.000         (2-2)         Elizabeth Balogun vs Duke (02/13/2022)           FREE THROW SMADE         9         Deja Kelly vs North Carolina (01/12/2023)           FREE THROW PERCENTAGE (min 3 made)         100         (-6-6)         Chrisyn Carr vs Louisville (02/09/2023)           1.000         (-6-6)         Chrisyn Carr vs Louisville (02/09/2023)         1000 <th></th> <th>24</th> <th></th> <th>Mara Braun vs Minnesota (11/26/2022)</th>		24		Mara Braun vs Minnesota (11/26/2022)
FIELD GOALS MADE         11         Dyaisha Fair at Syracuse (01/26/2023) jada Boyd vs NC State (02/12/2023)           FIELD GOAL ATTEMPTS         19         jada Boyd vs NC State (02/12/2023)           FIELD GOAL PERCENTAGE (min 5 made)         17         Taylor Solue at Virginia Tech (01/26/2023)           FIELD GOAL PERCENTAGE (min 5 made)         .720         (6-8)         Lauren Ebo at Notro Dame (01/22/2023)           777         (8-11)         Elizabeth Killey vs Virginia Tech (01/26/2023)         .727           3 PT FG MADE         8         Oyaisha Fair at Syracuse (01/26/2023)         .727           3 PT FG ATTEMPTS         11         Dyaisha Fair at Syracuse (01/26/2023)         .727           3 PT FG ATTEMPTS         11         Dyaisha Fair at Syracuse (01/26/2023)         .727           3 PT FG ATTEMPTS         11         Dyaisha Fair at Syracuse (01/26/2023)         .727           3 PT FG ATTEMPTS         11         Dyaisha Fair at Syracuse (01/26/2023)         .727           5 PT FG PERCENTAGE (min 2 made)         1.000         (2-2)         Vanessa de Jesus at Duke (12/21/2023)           5 REE THROW ATTEMPTS         11         Deja Kelly vs North Carolina (01/12/2023)           6 FAEE THROW PERCENTAGE (min 3 made)         1.000         (6-6)         Latu King at Phitsbard St. (01/12/2023)           7 FO PERCENTAGE (min 3 made)		22		Jada Boyd vs NC State (02/12/2023)
9         Jada Boyd vs NC State (02/12/023)           FIELD GOAL ATTEMPTS         19           17         Taylor Soule at Virginia Tech (01/29/2023)           FIELD GOAL PERCENTAGE (min 5 made)         750           727         (8-11)           Bizabe BOyd vs NC State (02/12/022)           FIELD GOAL PERCENTAGE (min 5 made)         750           727         (8-11)           Bizabeth Kittey vs Virginia Tech (01/29/2023)           3 PT FG MADE         8           9         Dyaisha Fair at Syracuse (01/26/2023)           3 PT FG ATTEMPTS         11           0         Georgia Amoore at Virginia Tech (01/22/023)           3 PT FG PERCENTAGE (min 2 made)         1.000           1         Oyaisha Fair at Syracuse (01/26/2023)           3 PT FG PERCENTAGE (min 2 made)         1.000           1         Oyaisha Fair at Syracuse (01/26/2023)           1         Dyaisha Fair at Syracuse (01/26/2023)           1         Dyaisha Fair at Syracuse (01/26/2023)           3 PT FG PERCENTAGE (min 2 made)         1.000           1         Ogia Kelly vs North Carolina (01/12/2023)           FREE THROW MADE         9           9         Deja Kelly vs North Carolina (01/12/2023)           1         Ogia Kelly vs North Carolina (0		22		Georgia Amoore at Virginia Tech (01/05/2023)
9         kayana Traylor sy Virginia Tech (01/29/2023)           FIELD GOAL ATTEMPTS         19         Jada Boyd vs NC State (02/12/2023)           17         Taylor Soule at Virginia Tech (01/05/2023)           17         Emily Johns at American (11/20/2022)           18         Javana Taylor sy Virginia Tech (01/25/2023)           177         Emily Johns at American (11/20/2022)           18         Lauren Ebo at Notre Dame (01/22/2023)           3 PT FG MADE         6           3 PT FG ATTEMPTS         11           10         Georgia Amoore at Virginia Tech (01/05/2023)           3 PT FG ATTEMPTS         11           10         Georgia Amoore at Virginia Tech (01/05/2023)           3 PT FG PERCENTAGE (min 2 made)         1.000         (2-2)           100         (2-2)         Elizabeth Balogun vs Duke (02/19/2023)           FREE THROWS MADE         9         Deja Kelly vs North Carolina (01/12/2023)           FREE THROW ATTEMPTS         11         Deja Kelly vs North Carolina (01/12/2023)           FREE THROW PERCENTAGE (min 3 made)         1.000         (7-7)         Vanessa de Jesus at Duke (12/21/2023)           FREE THROW PERCENTAGE (min 3 made)         1.000         (6-6)         Chrishn Carr vs Louisville (02/09/2023)           1.000         (6-6)         Vanessa	FIELD GOALS MADE	11		Dyaisha Fair at Syracuse (01/26/2023)
FIELD GOAL ATTEMPTS         19 17         Taylor Soule at Virginia Tech (10/05/2023) Emily Johns at American (11/20/2022)           FIELD GOAL PERCENTAGE (min 5 made)         7.55         (6-8)         Lauren Ebo at Notre Dame (01/22/2023)           727         (8-11)         Elizabeth Kitley vs Virginia Tech (01/29/2023)           3 PT FG MADE         8         Dyalsha Fair at Syracuse (01/22/2023)           3 PT FG MADE         8         Dyalsha Fair at Syracuse (01/22/2023)           3 PT FG ATTEMPTS         11         Dyalsha Fair at Syracuse (01/26/2023)           3 PT FG PERCENTAGE (min 2 made)         1.000         (2-2)           1 D000         (2-2)         Vanessa de Jesus at Duke (12/21/2023)           FREE THROWS MADE         9         Deja Kelly vs North Carolina (01/12/2023)           FREE THROW ATTEMPTS         11         Deja Kelly vs North Carolina (01/12/2023)           FREE THROW PERCENTAGE (min 3 made)         1.000         (7-7)         Vanessa de Jesus at Duke (12/21/2022)           FREE THROW PERCENTAGE (min 3 made)         1.000         (7-6)         Vanessa de Jesus at Duke (12/21/2022)           FREE THROW PERCENTAGE (min 3 made)         1.000         (6-6)         Latx (Ing at Pittsburgh (02/05/2023)           1.000         (6-6)         Latx (Ing at Pittsburgh (02/05/2023)         Ling at Pittsburgh (02/05/2023)		9		Jada Boyd vs NC State (02/12/2023)
17         Taylor Soule at Virginia Tech (01/05/2023) Emily Johns at American (11/20/2023)           FIELD GOAL PERCENTAGE (min 5 made)         750         (6-8)         Lauren Ebo at Notre Dame (01/22/2023)           727         (8-11)         Elizabeth Kiley vs Virginia Tech (01/29/2023)           3 PT FG MADE         6         Sonia Citron at Notre Dame (01/22/2023)           3 PT FG ATTEMPTS         11         Dyaisha Fair at Syracuse (01/26/2023)           3 PT FG PERCENTAGE (min 2 made)         10         Georgia Amoore at Virginia Tech (01/05/2023)           3 PT FG PERCENTAGE (min 2 made)         1000         (2-2)         Vanessa de Jesus at Duke (02/19/2023)           FREE THROWS MADE         9         Ogia Kelly vs North Corolina (01/12/2023)           FREE THROW ATTEMPTS         11         Deja Kelly vs North Corolina (01/12/2023)           FREE THROW ATTEMPTS         11         Deja Kelly vs North Corolina (01/12/2023)           FREE THROW ATTEMPTS         11         Deja Kelly vs North Corolina (01/12/2023)           FREE THROW PERCENTAGE (min 3 made)         1000         (6-6)         Chrishyn Carr vs Louisville (02/09/2023)           1.000         (6-6)         Liatu King at Pittsburgh (02/05/2023)         1.000         (6-6)         Kalyn Attrastrastrastrastrastrastrastrastrastra		9		Kayana Traylor vs Virginia Tech (01/29/2023)
Image: space	FIELD GOAL ATTEMPTS	19		Jada Boyd vs NC State (02/12/2023)
FIELD GOAL PERCENTAGE (min 5 made)         7.55         (6-8)         Lauren Ebo at Notre Dame (01/22/2023)           727         (8-11)         Kajka Henning at American (11/20/2022)         )           3 PT FG MADE         8         Dyaisha Fair at Syracuse (01/26/2023)           3 PT FG ATTEMPTS         11         Dyaisha Fair at Syracuse (01/26/2023)           3 PT FG PERCENTAGE (min 2 made)         1.000         (2-2)         Elizabeth Bilogun vs Duke (02/19/2023)           3 PT FG PERCENTAGE (min 2 made)         1.000         (2-2)         Vanessa de Jesus at Duke (12/21/2022)           FREE THROWS MADE         9         Deja Kelly vs North Carolina (01/12/2023)         Mara Braun vs Minnesota (11/26/2022)           FREE THROW ATTEMPTS         11         Deja Kelly vs North Carolina (01/12/2023)         Mara Braun vs Minnesota (11/26/2022)           FREE THROW PERCENTAGE (min 3 made)         1.000         (7-7)         Vanessa de Jesus at Duke (12/21/2022)           FREE THROW PERCENTAGE (min 3 made)         1.000         (6-6)         Christyn Carr vs Louisville (02/09/2023)           1.000         (6-6)         Asima Callan vs UMSC (11/10/2022)         1.000         (6-6)           1.000         (6-6)         Dyaisha Fair at Syracuse (01/26/2023)         1.000         (6-6)           1.000         (6-6)         Mara Brain vs Ininesota (11/		17		Taylor Soule at Virginia Tech (01/05/2023)
727         (8-11)         Elizabeth Kitley vs Virginia Tech (01/29/2023)           3 PT FG MADE         8         Dyaisha Fair at Syracuse (01/26/2023)           3 PT FG ATTEMPTS         11         Dyaisha Fair at Syracuse (01/26/2023)           3 PT FG PERCENTAGE (min 2 made)         1.000         (2-2)           1.000         (2-2)         Elizabeth Balogun vs Duke (02/19/2023)           FREE THROWS MADE         9         Deja Kelly vs North Carolina (01/12/2023)           FREE THROW ATTEMPTS         11         Deja Kelly vs North Carolina (01/12/2023)           FREE THROW ATTEMPTS         11         Deja Kelly vs North Carolina (01/12/2023)           FREE THROW ATTEMPTS         11         Deja Kelly vs North Carolina (01/12/2023)           FREE THROW PERCENTAGE (min 3 made)         1.000         (7-7)         Vanessa de Jesus at Duke (12/21/2022)           FREE THROW PERCENTAGE (min 3 made)         1.000         (6-6)         Chrislyn Carv s Louisville (02/09/2023)           1.000         (6-6)         Chrislyn Carv s Louisville (02/09/2023)         1.000           1.000         (6-6)         Kayaan Tarujava turginia Tech (01/05/2023)           1.000         (6-6)         Kayaan Tarujava turginia Tech (01/05/2023)           1.000         (6-6)         Kayaan Tarujava turginia Tech (01/05/2023)           1.000 </th <th></th> <th>17</th> <th></th> <th>Emily Johns at American (11/20/2022)</th>		17		Emily Johns at American (11/20/2022)
.727         (8-11)         Kayla Henning at American (11/20/2022)           3 PT FG MADE         8         Dyaisha Fair at Syracuse (01/26/2023)           3 PT FG ATTEMPTS         11         Dyaisha Fair at Syracuse (01/26/2023)           3 PT FG PERCENTAGE (min 2 made)         1.000         (2-2)         Elizabeth Balogun vs Duke (02/19/2023)           3 PT FG PERCENTAGE (min 2 made)         1.000         (2-2)         Elizabeth Balogun vs Duke (02/19/2023)           FREE THROWS MADE         9         Deja Kelly vs North Carolina (01/12/2023)           FREE THROW ATTEMPTS         11         Deja Kelly vs North Carolina (01/12/2023)           FREE THROW ATTEMPTS         11         Deja Kelly vs North Carolina (01/12/2023)           FREE THROW PERCENTAGE (min 3 made)         1.000         (7-7)         Vanessa de Jesus at Duke (12/21/2022)           FREE THROW PERCENTAGE (min 3 made)         1.000         (6-6)         Liatu King at Pittsburgh (02/05/2023)           1.000         (6-6)         Liatu King at Pittsburgh (02/05/2023)         1.000           1.000         (6-6)         Kayaan Traylor at Virginia Tech (01/05/2023)           1.000         (6-6)         Kayaan Traylor vs Virginia Tech (01/05/2023)           1.000         (6-6)         Kayaan Traylor vs Virginia Tech (01/05/2023)           1.000         (6-6)	FIELD GOAL PERCENTAGE (min 5 made)	.750	(6-8)	Lauren Ebo at Notre Dame (01/22/2023)
3 PT FG MADE         8         Dyaisha Fair at Syracuse (01/26/2023)           3 PT FG ATTEMPTS         11         Dyaisha Fair at Syracuse (01/26/2023)           3 PT FG ATTEMPTS         10         Georgia Amoore at Virginia Tech (01/05/2023)           3 PT FG PERCENTAGE (min 2 made)         1.000         (2-2)         Elizabeth Balogun vs Duke (02/19/2023)           3 PT FG PERCENTAGE (min 2 made)         1.000         (2-2)         Vanessa de Jesus at Duke (12/21/2022)           FREE THROWS MADE         9         Deja Kelly vs North Carolina (01/12/2023)           FREE THROW ATTEMPTS         11         Deja Kelly vs North Carolina (01/12/2023)           FREE THROW PERCENTAGE (min 3 made)         (00         (7-7)         Vanessa de Jesus at Duke (12/21/2022)           FREE THROW PERCENTAGE (min 3 made)         1.000         (6-6)         Chrislyn Carr vs Louisville (02/09/2023)           1.000         (6-6)         Chrislyn Zarvacus (01/26/2023)         1.000         (6-6)           1.000         (6-6)         Kayana Traylor at Virginia Tech (01/05/2023)         1.000         (5-5)           1.000         (5-5)         Hailey Van Lith vs Louisville (02/09/2023)         1.000         (5-5)           1.000         (4-4)         Eon Inyang at Clemson (02/23/2023)         1.000         (4-4)         Eon Inyang at Clemson (02/23/2023)		.727	(8-11)	Elizabeth Kitley vs Virginia Tech (01/29/2023)
3 PT FG ATTEMPTS11Dyaisha Fairat Syracuse (01/26/2023) Georgia Amoore at Virginia Tech (01/05/2023)3 PT FG PERCENTAGE (min 2 made)1.000(2-2)Elizabeth Balogun vs Duke (02/19/2023)1 L000(2-2)Vanessa de Jesus at Duke (12/21/2021)FREE THROWS MADE9Deja Kelly vs North Carolina (01/12/2023)FREE THROW ATTEMPTS11Deja Kelly vs North Carolina (01/12/2023)FREE THROW PERCENTAGE (min 3 made)1.000(7.7)Vanessa de Jesus at Duke (12/21/2022)9FREE THROW PERCENTAGE (min 3 made)1.000(7.7)Vanessa de Jesus at Duke (12/21/2022)1.000(6-6)Chrislyn Carr vs Louisville (02/09/2023)1.000(6-6)Chrislyn Carr vs Louisville (02/09/2023)1.000(6-6)Dyaisha Fair at Syracuse (01/26/2023)1.000(6-6)Kayana Traylor at Virginia Tech (01/05/2023)1.000(6-6)Kayana Traylor at Virginia Tech (01/05/2023)1.000(6-6)Shaia McCalla vs UMBC (11/10/2022)1.000(4-4)Eno Inyang at Clemson (02/23/2023)1.000(4-4)Kayana Traylor vs Virginia Tech (01/05/2023)1.000(4-4)Kayana Traylor Virginia Tech (01/02/2023)1.000(4-4)Baloy da North Carolina (01/22/2023)1.000(4-4)Kayana Traylor Virginia Tech (01/05/2023)1.000(4-4)Kayana Traylor Virginia Tech (01/05/2023)1.000(4-4)Baloy da North Carolina (01/22/2023)1.000(4-4)Baloy da North Carolina (01/22/2023)1.000(4-4)		.727	(8-11)	Kayla Henning at American (11/20/2022)
3 PT FG ATTEMPTS         11         Dyaisha Fair at Syracuse (01/26/2023) Georgia Amoore at Virginia Tech (01/05/2023)           3 PT FG PERCENTAGE (min 2 made)         1.000         (2-2)         Elizabeth Balogun vs Duke (02/19/2023)           3 PT FG PERCENTAGE (min 2 made)         1.000         (2-2)         Elizabeth Balogun vs Duke (02/19/2023)           FREE THROWS MADE         9         Deja Kelly vs North Carolina (01/12/2023)           FREE THROW ATTEMPTS         11         Deja Kelly vs North Carolina (01/12/2023)           FREE THROW PERCENTAGE (min 3 made)         1.000         (7-7)         Vanessa de Jesus at Duke (12/21/2022)           FREE THROW PERCENTAGE (min 3 made)         1.000         (7-7)         Vanessa de Jesus at Duke (12/21/2022)           1.000         (6-6)         Liatu King at Pittsburgh (02/05/2023)         1.000           1.000         (6-6)         Liatu King at Pittsburgh (02/05/2023)         1.000           1.000         (6-6)         Kayana Traylor at Virginia Tech (01/05/2023)         1.000           1.000         (6-6)         Kayana Traylor at Virginia Tech (01/05/2023)         1.000           1.000         (6-6)         Hailey Van Lith vs Louisville (02/09/2023)         1.000           1.000         (6-4)         Haine Traylor vs Virginia Tech (01/05/2023)         1.000           1.000	3 PT FG MADE	8		Dyaisha Fair at Syracuse (01/26/2023)
10         Georgia Amoore at Virginia Tech (01/05/2023)           3 PT FG PERCENTAGE (min 2 made)         1.000         (2-2)         Elizabeth Balogun vs Duke (02/19/2023)           FREE THROWS MADE         9         Deja Kelly vs North Carolina (01/12/2023)           FREE THROW ATTEMPTS         11         Deja Kelly vs North Carolina (01/12/2023)           FREE THROW PERCENTAGE (min 3 made)         1.000         (7-7)         Vanessa de Jesus at Duke (12/21/2022)           FREE THROW PERCENTAGE (min 3 made)         1.000         (7-7)         Vanessa de Jesus at Duke (12/21/2022)           FREE THROW PERCENTAGE (min 3 made)         1.000         (6-6)         Chrishyn Carr vs Louisville (02/09/2023)           1.000         (6-6)         Liau King at Pittsburgh (02/05/2023)         1.000         (6-6)           1.000         (6-6)         Liau King at Pittsburgh (02/05/2023)         1.000         (6-6)           1.000         (6-6)         Kayana Traylor at Virginia Tech (01/05/2023)         1.000         (6-6)           1.000         (6-6)         Asina McCalla vs UMBC (11/10/2022)         1.000         (6-6)           1.000         (6-6)         Asina McCalla vs UMBC (11/10/2023)         1.000         (6-6)           1.000         (6-6)         Asina McCalla vs UMSC (11/10/2023)         1.000         (4-4)		6		Sonia Citron at Notre Dame (01/22/2023)
3 PT FG PERCENTAGE (min 2 made)         1.000         (2-2)         Elizabeth Balogun vs Duke (02/19/2023)           FREE THROWS MADE         9         Deja Kelly vs North Carolina (01/12/2023)           FREE THROW ATTEMPTS         11         Deja Kelly vs North Carolina (01/12/2023)           FREE THROW PERCENTAGE (min 3 made)         1000         (7-7)         Vanessa de Jesus at Duke (12/21/2022)           FREE THROW PERCENTAGE (min 3 made)         1.000         (6-6)         Chrislyn Carr vs Louisville (02/09/2023)           1.000         (6-6)         Liatu King at Pittsburgh (02/05/2023)         1.000         (6-6)           1.000         (6-6)         Ayana Traylor at Virginia Tech (01/05/2023)         1.000         (6-6)           1.000         (6-6)         Ashia McCalla vs UMBC (11/10/2022)         1.000         (6-6)           1.000         (5-5)         Hailey Van Lith vs Louisville (02/09/2023)         1.000           1.000         (4-4)         Eno Inyang at Clemson (02/23/2023)         1.000           1.000         (4-4)         Bulian Paris vs North Carolina (01/12/2023)         1.000           1.000         (4-4)         Hailey taxtory vs lignia Tech (01/29/2023)         1.000           1.000         (4-4)         Bulian Paris vs North Carolina (01/12/2023)         1.000           1.000<	3 PT FG ATTEMPTS	11		Dyaisha Fair at Syracuse (01/26/2023)
1.000(2-2)Vanessa de Jesus at Duke (12/21/2022)FREE THROWS MADE9Deja Kelly vs North Carolina (01/12/2023)FREE THROW ATTEMPTS11Deja Kelly vs North Carolina (01/12/2023)FREE THROW PERCENTAGE (min 3 made)1.000(7-7)Vanessa de Jesus at Duke (12/21/2022)FREE THROW PERCENTAGE (min 3 made)1.000(7-7)Vanessa de Jesus at Duke (12/21/2022)FREE THROW PERCENTAGE (min 3 made)1.000(6-6)Chrislyn Carr vs Louisville (02/09/2023)I COUD(6-6)Chrislyn Carr vs Louisville (02/09/2023)1.000(6-6)I NOUD(6-6)Kayana Traylor at Virginia Tech (01/05/2023)1.000I COUD(6-5)Ta'Niya Latson vs Florida St. (01/19/2023)1.000I NOUD(4-4)Eno Inyang at Clemson (02/23/2023)1.000I NOUD(4-4)Eno Inyang at Clemson (02/23/2023)1.000I NOUD(4-4)Baily Van thre Dame (01/22/2023)1.000I NOUD(4-4)Baily Van thre Dame (01/22/2023)1.000I NOUD(4-4)Baily Van thre Dame (01/22/2023)1.000I NOUD(4-4)Bailina Paris vs North Carolina (01/12/2023)I NOUD(4-4)Bailina Paris vs North Carolina (01/12/2023)I NOUD(4-4)Bainca Jackson vs Georgia Tech (01/05/2023)I NOUD(4-4)Bainca Jackson vs Georgia Tech (01/05/2023)I NOUD(4-4)Bainca Jackson vs Gorgia Tech (01/05/2023)I NOUD(4-4)Bainca Jackson vs Gorgia Tech (01/05/2023)I NOUD(4-4)Bainca Jackso		10		Georgia Amoore at Virginia Tech (01/05/2023)
FREE THROWS MADE         9         Deja Kelly vs North Carolina (01/12/2023) Mara Braun vs Minnesota (11/26/2022)           FREE THROW ATTEMPTS         11         Deja Kelly vs North Carolina (01/12/2023) Mara Braun vs Minnesota (11/26/2022)           FREE THROW PERCENTAGE (min 3 made)         1.000         (7-7)         Vanessa de Jesus at Duke (12/21/2022)           FREE THROW PERCENTAGE (min 3 made)         1.000         (7-7)         Vanessa de Jesus at Duke (12/21/2022)           1.000         (6-6)         Chrislyn Carr vs Louisville (02/09/2023)         1.000           1.000         (6-6)         Dyaisha Fair at Syracuse (01/26/2023)         1.000           1.000         (6-6)         Ashia McCalla vs UMBC (11/10/2022)         1.000           1.000         (6-6)         Ashia McCalla vs UMBC (11/10/2022)         1.000           1.000         (6-6)         Ashia McCalla vs UMBC (11/10/2023)         1.000           1.000         (6-6)         Ashia McCalla vs UMBC (11/10/2023)         1.000           1.000         (6-4)         Baiey Van Lith vs Louisville (02/09/2023)         1.000           1.000         (6-4)         Baiey Van Lith vs Louisville (01/19/2023)         1.000           1.000         (4-4)         Ero Inyang at Clemson (02/23/2023)         1.000           1.000         (4-4)         Baie Yas N	3 PT FG PERCENTAGE (min 2 made)	1.000	(2-2)	Elizabeth Balogun vs Duke (02/19/2023)
8         Mara Braun vs Minnesota (11/26/2022)           FREE THROW ATTEMPTS         11         Deja Kelly vs North Carolina (01/12/2023)           9         Mara Braun vs Minnesota (11/26/2022)           FREE THROW PERCENTAGE (min 3 made)         1.000         (7-7)           1.000         (7-7)         Vanessa de Jesus at Duke (12/21/2022)           1.000         (6-6)         Chrislyn Carr vs Louisville (02/09/2023)           1.000         (6-6)         Liatu King at Pittsburgh (02/05/2023)           1.000         (6-6)         Liatu King at Pittsburgh (02/05/2023)           1.000         (6-6)         Ashia McCalla vs UMBC (11/10/2022)           1.000         (6-6)         Ashia McCalla vs UMBC (11/10/2022)           1.000         (6-5)         Hailey Van Lith vs Louisville (02/09/2023)           1.000         (6-5)         Ta'Niya Latson vs Florida St. (01/19/2023)           1.000         (4-4)         Eno Inyang at Clemson (02/23/2023)           1.000         (4-4)         Deja Kelly at North Carolina (01/12/2023)           1.000         (4-4)         Kayana Traylor vs Virginia Tech (01/29/2023)           1.000         (4-4)         Paulina Paris vs North Carolina (01/12/2023)           1.000         (4-4)         Paulina Paris vs North Carolina (01/12/2023) <t< th=""><th></th><th>1.000</th><th>(2-2)</th><th>Vanessa de Jesus at Duke (12/21/2022)</th></t<>		1.000	(2-2)	Vanessa de Jesus at Duke (12/21/2022)
FREE THROW ATTEMPTS         11         Deja Kelly vs North Carolina (01/12/2023) Mara Braun vs Minnesota (11/26/2022)           FREE THROW PERCENTAGE (min 3 made)         1.000         (7.7)         Vanessa de Jesus at Duke (12/21/2022)           1.000         (6-6)         Liatu King at Pittsburgh (02/09/2023)         (2/05/2023)           1.000         (6-6)         Dajaisha Fair at Syracuse (01/26/2023)         (1/06/2023)           1.000         (6-6)         Kayana Traylor at Virginia Tech (01/05/2023)         (1/07/2022)           1.000         (6-6)         Ashia McCalla vs UMBC (11/10/2022)         (1/10/2022)           1.000         (6-6)         Ashia McCalla vs UMBC (11/10/2022)         (1/10/2022)           1.000         (6-6)         Ashia McCalla vs UMBC (11/10/2023)         (1/10/2023)           1.000         (6-6)         Ashia McCalla vs UMBC (11/10/2023)         (1/10/2023)           1.000         (6-4)         Bailey Van Lith vs Louisville (02/09/2023)         (1/10/2023)           1.000         (4-4)         Eon Inyang at Clemson (02/23/2023)         (1/10/2022)           1.000         (4-4)         Kayana Traylor vs Virginia Tech (01/29/2023)         (1/10/2022)           1.000         (4-4)         Jada Boyd at NC State (01/08/2023)         (1/10/10/2022)           1.000         (4-4)	FREE THROWS MADE	9		Deja Kelly vs North Carolina (01/12/2023)
9         Mara Braun vs Minnesota (11/26/2022)           FREE THROW PERCENTAGE (min 3 made)         1.000         (7-7)         Vanessa de Jesus at Duke (12/21/2022)           1.000         (6-6)         Chrislyn Carr vs Louisville (02/09/2023)         (1000           1.000         (6-6)         Liatu King at Pittsburgh (02/05/2023)         (1000           1.000         (6-6)         Dyaisha Fair at Syracuse (01/26/2023)         (1000           1.000         (6-6)         Kayana Traylor at Virginia Tech (01/05/2023)         (1000           1.000         (6-6)         Ashia McCalla vs UMBC (11/10/2022)         (1000           1.000         (6-5)         Hailey Van Lith vs Louisville (02/09/2023)         (1000           1.000         (5-5)         Hailey Van Lith vs Louisville (02/09/2023)         (1000           1.000         (5-5)         Ta'Niya Latson vs Florida St. (01/19/2023)         (1000           1.000         (4-4)         Eno Inyang at Clemson (02/23/2023)         (1000           1.000         (4-4)         Eno Inyang at North Carolina (01/22/2023)         (1000           1.000         (4-4)         Balina Boyd at NC State (01/08/2023)         (1000           1.000         (4-4)         Jada Boyd at NC State (01/08/2023)         (1000           1.000         (		8		Mara Braun vs Minnesota (11/26/2022)
FREE THROW PERCENTAGE (min 3 made)         1.000         (7.7)         Vanessa de Jesus at Duke (12/21/2022)           1.000         (6-6)         Chrislyn Carr vs Louisville (02/09/2023)         1.000         (6-6)           1.000         (6-6)         Dyaisha Fair at Syracuse (01/26/2023)         1.000         (6-6)           1.000         (6-6)         Dyaisha Fair at Syracuse (01/26/2023)         1.000         (6-6)           1.000         (6-6)         Kayana Traylor at Virginia Tech (01/05/2023)         1.000         (6-6)           1.000         (6-6)         Kayana Traylor at Virginia Tech (01/05/2023)         1.000         (6-6)           1.000         (6-5)         Hailey Van Lith vs Louisville (02/09/2023)         1.000         (5-5)           1.000         (5-5)         Ta'Niya Latson vs Florida St. (01/19/2023)         1.000         (4-4)           1.000         (4-4)         Deja Kelly at North Carolina (02/02/2023)         1.000         (4-4)           1.000         (4-4)         Kayana Traylor vs Virginia Tech (01/22/2023)         1.000         (4-4)           1.000         (4-4)         Paulina Paris vs North Carolina (01/12/2023)         1.000         (4-4)           1.000         (4-4)         Bianca Jackson vs Georgia Tech (12/29/2022)         1.000         (4-4)     <	FREE THROW ATTEMPTS	11		Deja Kelly vs North Carolina (01/12/2023)
1.000         (6-6)         Chrislyn Carr vs Louisville (02/09/2023)           1.000         (6-6)         Liatu King at Pittsburgh (02/05/2023)           1.000         (6-6)         Dyaisha Fair at Syracuse (01/26/2023)           1.000         (6-6)         Kayana Traylor at Virginia Tech (01/05/2023)           1.000         (6-6)         Ashia McCalla vs UMBC (11/10/2022)           1.000         (5-5)         Ta'Niya Latson vs Florida St. (01/19/2023)           1.000         (5-5)         Ta'Niya Latson vs Florida St. (01/19/2023)           1.000         (4-4)         Eno Inyang at Clemson (02/23/2023)           1.000         (4-4)         Kayana Traylor vs Virginia Tech (01/29/2023)           1.000         (4-4)         Paulina Paris vs North Carolina (01/12/2023)           1.000         (4-4)         Jada Boyd at NC State (01/08/2023)           1.000         (4-4)         Bianca Jackson vs Georgia Tech (12/29/2022)           1.000         (4-4)         Taya Corosdale at Duke (12/21/2022)           1.000         (4-4)         Ja'Niah Henson vs Morgan St. (12/18/2		9		Mara Braun vs Minnesota (11/26/2022)
1.000         (6-6)         Liatu King at Pittsburgh (02/05/2023)           1.000         (6-6)         Dyaisha Fair at Syracuse (01/26/2023)           1.000         (6-6)         Kayana Traylor at Virginia Tech (01/05/2023)           1.000         (6-6)         Ashia McCalla vs UMBC (11/10/2022)           1.000         (5-5)         Hailey Van Lith vs Louisville (02/09/2023)           1.000         (5-5)         Ta'Niya Latson vs Florida St. (01/19/2023)           1.000         (5-5)         Ta'Niya Latson vs Florida St. (01/19/2023)           1.000         (4-4)         Eno Inyang at Clemson (02/23/2023)           1.000         (4-4)         Deja Kelly at North Carolina (02/02/2023)           1.000         (4-4)         Kayana Traylor vs Virginia Tech (01/29/2023)           1.000         (4-4)         KK Bransford at Notre Dame (01/22/2023)           1.000         (4-4)         Paulina Paris vs North Carolina (01/12/2023)           1.000         (4-4)         Jada Boyd at NC State (01/08/2023)           1.000         (4-4)         Beargia Amoore at Virginia Tech (01/05/2023)           1.000         (4-4)         Bianca Jackson vs Georgia Tech (12/29/2022)           1.000         (4-4)         Ja'Niah Henson vs Morgan St. (12/18/2022)           1.000         (4-4)         Danae M	FREE THROW PERCENTAGE (min 3 made)	1.000	(7-7)	Vanessa de Jesus at Duke (12/21/2022)
1.000         (6-6)         Dyaisha Fair at Syracuse (01/26/2023)           1.000         (6-6)         Kayana Traylor at Virginia Tech (01/05/2023)           1.000         (6-6)         Ashia McCalla vs UMBC (11/10/2022)           1.000         (5-5)         Hailey Van Lith vs Louisville (02/09/2023)           1.000         (5-5)         Hailey Van Lith vs Louisville (02/09/2023)           1.000         (4-4)         Eno Inyang at Clemson (02/23/2023)           1.000         (4-4)         Deja Kelly at North Carolina (02/02/2023)           1.000         (4-4)         Kayana Traylor vs Virginia Tech (01/29/2023)           1.000         (4-4)         Paulina Paris vs North Carolina (01/12/2023)           1.000         (4-4)         Jada Boyd at NC State (01/08/2023)           1.000         (4-4)         Georgia Amoore at Virginia Tech (01/05/2023)           1.000         (4-4)         Bianca Jackson vs Georgia Tech (12/29/2022)           1.000         (4-4)         Jaya Chordel vs East Carolina (11/27/2022)           1.000         (4-4)		1.000	(6-6)	Chrislyn Carr vs Louisville (02/09/2023)
1.000         (6-6)         Kayana Traylor at Virginia Tech (01/05/2023)           1.000         (6-6)         Ashia McCalla vs UMBC (11/10/2022)           1.000         (5-5)         Hailey Van Lith vs Louisville (02/09/2023)           1.000         (5-5)         Ta'Niya Latson vs Florida St. (01/19/2023)           1.000         (4-4)         Eno Inyang at Clemson (02/23/2023)           1.000         (4-4)         Deja Kelly at North Carolina (02/02/2023)           1.000         (4-4)         Deja Kelly at North Carolina (02/02/2023)           1.000         (4-4)         Kayana Traylor vs Virginia Tech (01/29/2023)           1.000         (4-4)         Kayana Traylor vs Virginia Tech (01/29/2023)           1.000         (4-4)         Paulina Paris vs North Carolina (01/12/2023)           1.000         (4-4)         Paulina Paris vs North Carolina (01/12/2023)           1.000         (4-4)         Paulina Paris vs North Carolina (01/12/2023)           1.000         (4-4)         Bianca Jackson vs Georgia Tech (12/29/2023)           1.000         (4-4)         Bianca Jackson vs Georgia Tech (12/29/2022)           1.000         (4-4)         Bianca Jackson vs Georgia Tech (12/29/2022)           1.000         (4-4)         Java Corosdale at Duke (12/21/2022)           1.000         (4-4)		1.000	(6-6)	Liatu King at Pittsburgh (02/05/2023)
1.000         (6-6)         Ashia McCalla vs UMBC (11/10/2022)           1.000         (5-5)         Hailey Van Lith vs Louisville (02/09/2023)           1.000         (5-5)         Ta'Niya Latson vs Florida St. (01/19/2023)           1.000         (4-4)         Eno Inyang at Clemson (02/23/2023)           1.000         (4-4)         Deja Kelly at North Carolina (02/02/2023)           1.000         (4-4)         Deja Kelly at North Carolina (02/02/2023)           1.000         (4-4)         Kayana Traylor vs Virginia Tech (01/29/2023)           1.000         (4-4)         KK Bransford at Notre Dame (01/22/2023)           1.000         (4-4)         Paulina Paris vs North Carolina (01/12/2023)           1.000         (4-4)         Jada Boyd at NC State (01/08/2023)           1.000         (4-4)         Bianca Jackson vs Georgia Tech (12/29/2022)           1.000         (4-4)         Bianca Jackson vs Georgia Tech (12/29/2022)           1.000         (4-4)         Ja'Niah Henson vs Morgan St. (12/18/2022)           1.000         (4-4)         Ja'Niah Henson vs Morgan St. (12/18/2022)           1.000         (4-4)         Danae McNeal vs East Carolina (11/27/2022)           1.000         (4-4)         Maya Chandler at Loyola Chicago (11/16/2022)           1.000         (4-4)		1.000	(6-6)	Dyaisha Fair at Syracuse (01/26/2023)
1.000         (5-5)         Hailey Van Lith vs Louisville (02/09/2023)           1.000         (5-5)         Ta'Niya Latson vs Florida St. (01/19/2023)           1.000         (4-4)         Eno Inyang at Clemson (02/23/2023)           1.000         (4-4)         Deja Kelly at North Carolina (02/02/2023)           1.000         (4-4)         Kayana Traylor vs Virginia Tech (01/29/2023)           1.000         (4-4)         Kayana Traylor vs Virginia Tech (01/29/2023)           1.000         (4-4)         KK Bransford at Notre Dame (01/22/2023)           1.000         (4-4)         Paulina Paris vs North Carolina (01/12/2023)           1.000         (4-4)         Jada Boyd at NC State (01/08/2023)           1.000         (4-4)         Bianca Jackson vs Georgia Tech (12/29/2022)           1.000         (4-4)         Bianca Jackson vs Georgia Tech (12/29/2022)           1.000         (4-4)         Taya Corosdale at Duke (12/21/2022)           1.000         (4-4)         Danae McNeal vs East Carolina (11/27/2022)           1.000         (4-4)         Maya Chandler at Loyola Chicago (11/16/2022)           1.000         (4-4)         Maya Chandler at Loyola Chicago (11/16/2022)           1.000         (4-4)         Maya Chandler at Loyola Chicago (11/16/2022)           1.000         (4-4)		1.000	(6-6)	Kayana Traylor at Virginia Tech (01/05/2023)
1.000       (5-5)       Ta'Niya Latson vs Florida St. (01/19/2023)         1.000       (4-4)       Eno Inyang at Clemson (02/23/2023)         1.000       (4-4)       Deja Kelly at North Carolina (02/02/2023)         1.000       (4-4)       Kayana Traylor vs Virginia Tech (01/29/2023)         1.000       (4-4)       KK Bransford at Notre Dame (01/22/2023)         1.000       (4-4)       Paulina Paris vs North Carolina (01/12/2023)         1.000       (4-4)       Jada Boyd at NC State (01/08/2023)         1.000       (4-4)       Georgia Amoore at Virginia Tech (01/05/2023)         1.000       (4-4)       Bianca Jackson vs Georgia Tech (12/29/2022)         1.000       (4-4)       Bianca Jackson vs Georgia Tech (12/29/2022)         1.000       (4-4)       Ja'Niah Henson vs Morgan St. (12/18/2022)         1.000       (4-4)       Ja'Niah Henson vs Morgan St. (12/18/2022)         1.000       (4-4)       Danae McNeal vs East Carolina (11/27/2022)         1.000       (4-4)       Maya Chandler at Loyola Chicago (11/16/2022)         1.000       (4-4)       Saniya Rivers vs NC State (02/12/2023)         1.000       (4-4)       Saniya Rivers vs Duke (02/19/2023)		1.000	(6-6)	Ashia McCalla vs UMBC (11/10/2022)
1.000       (4-4)       Eno Inyang at Clemson (02/23/2023)         1.000       (4-4)       Deja Kelly at North Carolina (02/02/2023)         1.000       (4-4)       Kayana Traylor vs Virginia Tech (01/29/2023)         1.000       (4-4)       KK Bransford at Notre Dame (01/22/2023)         1.000       (4-4)       Paulina Paris vs North Carolina (01/12/2023)         1.000       (4-4)       Paulina Paris vs North Carolina (01/12/2023)         1.000       (4-4)       Jada Boyd at NC State (01/08/2023)         1.000       (4-4)       Georgia Amoore at Virginia Tech (01/05/2023)         1.000       (4-4)       Bianca Jackson vs Georgia Tech (12/29/2022)         1.000       (4-4)       Bianca Jackson vs Georgia Tech (12/29/2022)         1.000       (4-4)       Ja'Niah Henson vs Morgan St. (12/18/2022)         1.000       (4-4)       Janae McNeal vs East Carolina (11/27/2022)         1.000       (4-4)       Danae McNeal vs East Carolina (11/27/2022)         1.000       (4-4)       Maya Chandler at Loyola Chicago (11/16/2022)         1.000       (4-4)       Saniya Rivers vs NC State (02/12/2023)         REBOUNDS       13       Saniya Rivers vs Duke (02/19/2023)		1.000	(5-5)	Hailey Van Lith vs Louisville (02/09/2023)
1.000       (4-4)       Deja Kelly at North Carolina (02/02/2023)         1.000       (4-4)       Kayana Traylor vs Virginia Tech (01/29/2023)         1.000       (4-4)       KK Bransford at Notre Dame (01/22/2023)         1.000       (4-4)       Paulina Paris vs North Carolina (01/12/2023)         1.000       (4-4)       Paulina Paris vs North Carolina (01/12/2023)         1.000       (4-4)       Paulina Paris vs North Carolina (01/12/2023)         1.000       (4-4)       Jada Boyd at NC State (01/08/2023)         1.000       (4-4)       Georgia Amoore at Virginia Tech (01/05/2023)         1.000       (4-4)       Bianca Jackson vs Georgia Tech (12/29/2022)         1.000       (4-4)       Taya Corosdale at Duke (12/21/2022)         1.000       (4-4)       Ja'Niah Henson vs Morgan St. (12/18/2022)         1.000       (4-4)       Danae McNeal vs East Carolina (11/27/2022)         1.000       (4-4)       Maya Chandler at Loyola Chicago (11/16/2022)         REBOUNDS       13       Saniya Rivers vs NC State (02/12/2023)         12       Celeste Taylor vs Duke (02/19/2023)		1.000	(5-5)	Ta'Niya Latson vs Florida St. (01/19/2023)
1.000       (4-4)       Kayana Traylor vs Virginia Tech (01/29/2023)         1.000       (4-4)       KK Bransford at Notre Dame (01/22/2023)         1.000       (4-4)       Paulina Paris vs North Carolina (01/12/2023)         1.000       (4-4)       Jada Boyd at NC State (01/08/2023)         1.000       (4-4)       Georgia Amoore at Virginia Tech (01/05/2023)         1.000       (4-4)       Bianca Jackson vs Georgia Tech (12/29/2022)         1.000       (4-4)       Taya Corosdale at Duke (12/21/2022)         1.000       (4-4)       Ja'Niah Henson vs Morgan St. (12/18/2022)         1.000       (4-4)       Danae McNeal vs East Carolina (11/27/2022)         1.000       (4-4)       Maya Chandler at Loyola Chicago (11/16/2022)         REBOUNDS       13       Saniya Rivers vs NC State (02/12/2023)		1.000	(4-4)	Eno Inyang at Clemson (02/23/2023)
1.000       (4-4)       KK Bransford at Notre Dame (01/22/2023)         1.000       (4-4)       Paulina Paris vs North Carolina (01/12/2023)         1.000       (4-4)       Jada Boyd at NC State (01/08/2023)         1.000       (4-4)       Jada Boyd at NC State (01/08/2023)         1.000       (4-4)       Georgia Amoore at Virginia Tech (01/05/2023)         1.000       (4-4)       Bianca Jackson vs Georgia Tech (12/29/2022)         1.000       (4-4)       Taya Corosdale at Duke (12/21/2022)         1.000       (4-4)       Ja'Niah Henson vs Morgan St. (12/18/2022)         1.000       (4-4)       Danae McNeal vs East Carolina (11/27/2022)         1.000       (4-4)       Maya Chandler at Loyola Chicago (11/16/2022)         REBOUNDS       13       Saniya Rivers vs NC State (02/12/2023)         12       Celeste Taylor vs Duke (02/19/2023)		1.000	(4-4)	Deja Kelly at North Carolina (02/02/2023)
1.000       (4-4)       Paulina Paris vs North Carolina (01/12/2023)         1.000       (4-4)       Jada Boyd at NC State (01/08/2023)         1.000       (4-4)       Georgia Amoore at Virginia Tech (01/05/2023)         1.000       (4-4)       Bianca Jackson vs Georgia Tech (12/29/2022)         1.000       (4-4)       Taya Corosdale at Duke (12/21/2022)         1.000       (4-4)       Ja'Niah Henson vs Morgan St. (12/18/2022)         1.000       (4-4)       Ja'Niah Henson vs Morgan St. (12/18/2022)         1.000       (4-4)       Danae McNeal vs East Carolina (11/27/2022)         1.000       (4-4)       Maya Chandler at Loyola Chicago (11/16/2022)         REBOUNDS       13       Saniya Rivers vs NC State (02/12/2023)         12       12       Celeste Taylor vs Duke (02/19/2023)		1.000	(4-4)	Kayana Traylor vs Virginia Tech (01/29/2023)
1.000       (4-4)       Jada Boyd at NC State (01/08/2023)         1.000       (4-4)       Georgia Amoore at Virginia Tech (01/05/2023)         1.000       (4-4)       Bianca Jackson vs Georgia Tech (12/29/2022)         1.000       (4-4)       Taya Corosdale at Duke (12/21/2022)         1.000       (4-4)       Ja'Niah Henson vs Morgan St. (12/18/2022)         1.000       (4-4)       Ja'Niah Henson vs Morgan St. (12/18/2022)         1.000       (4-4)       Danae McNeal vs East Carolina (11/27/2022)         1.000       (4-4)       Maya Chandler at Loyola Chicago (11/16/2022)         REBOUNDS       13       Saniya Rivers vs NC State (02/12/2023)         12       Celeste Taylor vs Duke (02/19/2023)		1.000	(4-4)	KK Bransford at Notre Dame (01/22/2023)
1.000       (4-4)       Georgia Amoore at Virginia Tech (01/05/2023)         1.000       (4-4)       Bianca Jackson vs Georgia Tech (12/29/2022)         1.000       (4-4)       Taya Corosdale at Duke (12/21/2022)         1.000       (4-4)       Ja'Niah Henson vs Morgan St. (12/18/2022)         1.000       (4-4)       Ja'Niah Henson vs Morgan St. (12/18/2022)         1.000       (4-4)       Danae McNeal vs East Carolina (11/27/2022)         1.000       (4-4)       Maya Chandler at Loyola Chicago (11/16/2022)         REBOUNDS       13       Saniya Rivers vs NC State (02/12/2023)         12       Celeste Taylor vs Duke (02/19/2023)		1.000	(4-4)	Paulina Paris vs North Carolina (01/12/2023)
1.000         (4-4)         Bianca Jackson vs Georgia Tech (12/29/2022)           1.000         (4-4)         Taya Corosdale at Duke (12/21/2022)           1.000         (4-4)         Ja'Niah Henson vs Morgan St. (12/18/2022)           1.000         (4-4)         Danae McNeal vs East Carolina (11/27/2022)           1.000         (4-4)         Maya Chandler at Loyola Chicago (11/16/2022)           REBOUNDS         13         Saniya Rivers vs NC State (02/12/2023)           12         Celeste Taylor vs Duke (02/19/2023)		1.000	(4-4)	Jada Boyd at NC State (01/08/2023)
1.000         (4-4)         Taya Corosdale at Duke (12/21/2022)           1.000         (4-4)         Ja'Niah Henson vs Morgan St. (12/18/2022)           1.000         (4-4)         Ja'Niah Henson vs Morgan St. (12/18/2022)           1.000         (4-4)         Danae McNeal vs East Carolina (11/27/2022)           1.000         (4-4)         Maya Chandler at Loyola Chicago (11/16/2022)           REBOUNDS         13         Saniya Rivers vs NC State (02/12/2023)           12         Celeste Taylor vs Duke (02/19/2023)		1.000	(4-4)	Georgia Amoore at Virginia Tech (01/05/2023)
1.000         (4-4)         Ja Niah Henson vs Morgan St. (12/18/2022)           1.000         (4-4)         Danae McNeal vs East Carolina (11/27/2022)           1.000         (4-4)         Maya Chandler at Loyola Chicago (11/16/2022)           REBOUNDS         13         Saniya Rivers vs NC State (02/12/2023)           12         Celeste Taylor vs Duke (02/19/2023)		1.000	(4-4)	Bianca Jackson vs Georgia Tech (12/29/2022)
1.000         (4-4)         Danae McNeal vs East Carolina (11/27/2022)           1.000         (4-4)         Maya Chandler at Loyola Chicago (11/16/2022)           REBOUNDS         13         Saniya Rivers vs NC State (02/12/2023)           12         Celeste Taylor vs Duke (02/19/2023)		1.000	(4-4)	Taya Corosdale at Duke (12/21/2022)
1.000(4-4)Maya Chandler at Loyola Chicago (11/16/2022)REBOUNDS13Saniya Rivers vs NC State (02/12/2023)12Celeste Taylor vs Duke (02/19/2023)		1.000	(4-4)	Ja'Niah Henson vs Morgan St. (12/18/2022)
REBOUNDS         13         Saniya Rivers vs NC State (02/12/2023)           12         Celeste Taylor vs Duke (02/19/2023)		1.000	(4-4)	Danae McNeal vs East Carolina (11/27/2022)
12 Celeste Taylor vs Duke (02/19/2023)		1.000	(4-4)	Maya Chandler at Loyola Chicago (11/16/2022)
	REBOUNDS	13		
12 Sitori Tanin at Lovola Chicago (11/16/2022)		12		Celeste Taylor vs Duke (02/19/2023)
		12		Sitori Tanin at Loyola Chicago (11/16/2022)
ASSISTS 8 Celeste Taylor vs Duke (02/19/2023)	ASSISTS	8		Celeste Taylor vs Duke (02/19/2023)
7 Alaina Rice at Syracuse (01/26/2023)		7		Alaina Rice at Syracuse (01/26/2023)
7 Olivia Miles at Notre Dame (01/22/2023)		7		





#### **Opponent - Individual Game Highs**

STEALS	4	Lauren Ebo at Notre Dame (01/22/2023)
	4	Dontavia Waggoner vs Boston College (01/15/2023)
	4	Alyssa Ustby vs North Carolina (01/12/2023)
	4	Bianca Jackson vs Georgia Tech (12/29/2022)
	4	Celeste Taylor at Duke (12/21/2022)
	4	Ja'Niah Henson vs Morgan St. (12/18/2022)
BLOCKED SHOTS	7	Madison Hayes at NC State (01/08/2023)
	6	Makayla Timpson vs Florida St. (01/19/2023)
TURNOVERS	8	Amari Robinson at Clemson (02/23/2023)
	7	Katie Borowicz vs Minnesota (11/26/2022)
FOULS	5	Aziaha James vs NC State (02/12/2023)
	5	Taylor Soule vs Virginia Tech (01/29/2023)
	5	Saniaa Wilson at Syracuse (01/26/2023)
	5	Synia Johnson vs East Carolina (11/27/2022)
	5	Tiara Chambers vs East Carolina (11/27/2022)
	5	Brittany Staves vs Campbell (11/23/2022)
	5	Molly Lavin at American (11/20/2022)
	5	Lauren Stack at American (11/20/2022)
	5	Sophia Nolan at Loyola Chicago (11/16/2022)
	5	Demeara Hinds vs Wake Forest (11/13/2022)
	5	Taylor Webster vs George Washington (11/07/2022)





## Virginia - Game Lows

	1		:
POINTS	51		at Pittsburgh (02/05/2023)
	52		Duke (02/19/2023)
	53		Louisville (02/09/2023)
	54		at Notre Dame (01/22/2023)
	56		at Duke (12/21/2022)
FIELD GOALS MADE	17		at Pittsburgh (02/05/2023)
	18		Boston College (01/15/2023)
	18		at Duke (12/21/2022)
FIELD GOAL ATTEMPTS	50		Boston College (01/15/2023)
	52		Morgan St. (12/18/2022)
FIELD GOAL PERCENTAGE	.270	(17-63)	at Pittsburgh (02/05/2023)
	.297	(19-64)	at Notre Dame (01/22/2023)
3 PT FG MADE	0		at Loyola Chicago (11/16/2022)
	2		Virginia Tech (01/29/2023)
3 PT FG ATTEMPTS	7		Georgia Tech (12/29/2022)
	9		Virginia Tech (01/29/2023)
3 PT FG PERCENTAGE	.000	(0-10)	at Loyola Chicago (11/16/2022)
	.150	(3-20)	at American (11/20/2022)
FREE THROWS MADE	6		at Clemson (02/23/2023)
	6		at Virginia Tech (01/05/2023)
FREE THROW ATTEMPTS	8		Florida St. (01/19/2023)
	8		at Virginia Tech (01/05/2023)
FREE THROW PERCENTAGE	.529	(9-17)	at William & Mary (12/07/2022)
	.533	(8-15)	at NC State (01/08/2023)
	.533	(8-15)	UMBC (11/10/2022)
REBOUNDS	29		Virginia Tech (01/29/2023)
	30		at North Carolina (02/02/2023)
ASSISTS	5		at Duke (12/21/2022)
	7		at NC State (01/08/2023)
STEALS	4		North Carolina (01/12/2023)
	4		at Virginia Tech (01/05/2023)
	4		George Washington (11/07/2022)
BLOCKED SHOTS	0		at NC State (01/08/2023)
	1		at North Carolina (02/02/2023)
	1		Virginia Tech (01/29/2023)
	1		at Notre Dame (01/22/2023)
	1		at Virginia Tech (01/05/2023)
	1		at Penn St. (11/30/2022)
TURNOVERS	7		at NC State (01/08/2023)
	8		Wake Forest (11/13/2022)
FOULS	6		UNCW (12/04/2022)
	12		at Loyola Chicago (11/16/2022)





## **Opponent - Game Lows**

Opponent - Game Lows			
POINTS	28		Morgan St. (12/18/2022)
	36		UNCW (12/04/2022)
	41		Campbell (11/23/2022)
	46		UMBC (11/10/2022)
	50		Boston College (01/15/2023)
	50		East Carolina (11/27/2022)
FIELD GOALS MADE	11		Morgan St. (12/18/2022)
	15		Campbell (11/23/2022)
FIELD GOAL ATTEMPTS	47		Campbell (11/23/2022)
	49		at North Carolina (02/02/2023)
	49		Georgia Tech (12/29/2022)
FIELD GOAL PERCENTAGE	.167	(11-66)	Morgan St. (12/18/2022)
	.254	(16-63)	UNCW (12/04/2022)
3 PT FG MADE	0		Morgan St. (12/18/2022)
	1		UNCW (12/04/2022)
	1		UMBC (11/10/2022)
3 PT FG ATTEMPTS	11		at North Carolina (02/02/2023)
	13		UNCW (12/04/2022)
3 PT FG PERCENTAGE	.000		Morgan St. (12/18/2022)
	.063	(1-16)	UMBC (11/10/2022)
FREE THROWS MADE	2		Duke (02/19/2023)
	3		UNCW (12/04/2022)
FREE THROW ATTEMPTS	6		UNCW (12/04/2022)
	8		Morgan St. (12/18/2022)
FREE THROW PERCENTAGE	.222	(2-9)	Duke (02/19/2023)
	.476	(10-21)	
REBOUNDS	24		at Loyola Chicago (11/16/2022)
	25		at William & Mary (12/07/2022)
	25		East Carolina (11/27/2022)
ASSISTS	6		Campbell (11/23/2022)
	6		UMBC (11/10/2022)
	6		George Washington (11/07/2022)
STEALS	2		at NC State (01/08/2023)
	3		Campbell (11/23/2022)
BLOCKED SHOTS	0		at William & Mary (12/07/2022)
	0		at Loyola Chicago (11/16/2022)
TURNOVERS	11		George Washington (11/07/2022)
	12		at Syracuse (01/26/2023)
	12		Florida St. (01/19/2023)
FOULS	10		at Syracuse (01/26/2023)
	13		Duke (02/19/2023)



# THE LAST TIME...



#### VIRGINIA INDIVIDUALS

• Two UVA players with double-doubles in the same game: vs Syracuse (Willoughby 13p/12r; Jablonowski 12p/10r)

• Five Players in double figures: vs UMBC 11/10/22 (Brunelle 21, Taylor 15, McLean 13, Clarkson 10, Vaughn 10)

• **Six players in double figures: vs** Norfolk State 11/16/15 (Randolph 17, Moses 12, Brown 11, Venson 10, Mason 10, Huland El 10, Jones 10)

• Seven players in double figures: vs Norfolk State 11/16/15 (Randolph 17, Moses 12, Brown 11, Venson 10, Mason 10, Huland El 10, Jones 10)

• Zero players in double figures: vs Louisville, 1/17/19

• Every Cavalier player scored: at American, 11/20/22

• Scored 25 points: 30, Taylor Valladay vs Pitt, 2/20/22

• Scored 30 points: 30, Taylor Valladay vs Pitt, 2/20/22

• Scored 40 points: \*\*48, Mimi Kennedy at North Carolina, 01/15/98

• A non-starter scored 20 or more points: 23, London Clarkson, 2/2/23

• Two or more Hoos scored 20 or more points in the same game: at Virginia Tech (Willoughby 29, Toussaint 29) 2/23/20

Perfect from the field (5 attempts): 5-5, Khyasia Caldwell vs Coppin State, 12/2/18
Perfect at FT line (10 attempts): 14-14\*\*

London Clarkson vs BC, 1/15/23 • Perfect at FT line (9 attempts): 14-14\*\*

London Clarkson vs BC, 1/15/23

• Perfect at FT line (8 attempts): 14-14\*\* London Clarkson vs BC, 1/15/23

• Had 20 Free throw attempts: 20\*\*, Brandi Teamer at Wake Forest, 1/6/05

• Had 15 rebounds: 17, Mir McLean at William & Mary, 12/7/22

• Had 20 rebounds: 24, Sarah Imovbioh vs Ohio State 11/14/14

• Had 10 assists: 10, Taylor Valladay vs Syracuse, 02/08/22

• **Had 6 steals:** 9, Shemera Williams vs Duke, 1/9/20

• **Blocked 5 shots:** 5, Sam Brunelle vs Florida State, 1/19/23

## VIRGINIA TEAM

• UVA ranked in AP Top 25: #22, 11/21/12 • UVA ranked USA Today Top 25: #25, 12/20/22

• Played AP No. 1 team: #1 Duke, L 79-58, 3/2/07

• Defeated AP No. 1 team: #1 Maryland, 75-74, 2/11/92

• Defeated AP Top 10 team: #4 Florida State 60-51, 2/16/17

• Defeated AP Top 25 team: #22 NC State, 2/12/23

• Defeated USA Today 25 team: #20 NC State, 2/12/23

#### FIELD GOAL SHOOTING

• Shot 60 percent: .623 (33-53) vs Georgia Tech, 3/02/08

• Shot 70 percent: \*\*.700 (42-60) at Wake Forest, 1/07/87

• Made 40-49 field goals: 40 vs. Coppin State, 11/13/16

• Made 50 field goals: \*\*54 vs Cleveland State, 11/29/95

• Attempted 70 FG: 72 at Clemson, 2/23/23

• Attempted 80 FG: 85 at NC State, 2/10/11

#### THREE-POINT SHOOTING

• Shot 50 percent: .500 (4-8) vs Pitt 2/20/22

• Shot 60 percent: .600 (9-15) vs UNCG 12/2/17

• Shot 70 percent: .750 (6-8) vs Louisville 03/01/15

• Shot 80 percent: .857 (6-7) vs St. John's, 03/19/88

• Made 10 three-pt. field goals: 10 at Duke 1/14/18

• Attempted 20 three-pt. FG: 22 (made 7) vs Wake Forest, 11/13/22

UVA failed to make at least one three-

pointer: 0-10 at Loyola Chicago, 11/16/22

• Opponent failed to make at least one three-pointer: 0-19, Morgan State, 12/18/22

#### FREE THROW SHOOTING

• Shot 85 percent: 90.9 (10-11) vs Duke, 2/19/23

• Shot 90 percent: 96.4 (27-28) vs BC, 1/15/23

• Shot 100 percent: 1.000 (10-10) vs North Carolina, 2/24/22

• Made 20 free throws: 27 vs Boston College, 1/15/23

• Made 30 free throws: 30 vs. North Carolina, 02/20/14

• Attempted 0 FT: at Duke 1/14/18

• Attempted **30 FT:** 34 vs Pittsburgh, 2/20/22

• Attempted 40 FT: 44 vs. Indiana,

11/26/09

• Attempted 50 FT: \*\*54 at Wake Forest, 01/6/05

SCORING

Scored 85 points: 89 at Penn State,

#### 11/30/22

- Scored 90 points: 101 vs UMBC, 11/10/22
- Scored 100 points: 101 vs UMBC, 11/10/22
- An opponent scored 100 points: 103 at

Notre Dame 3/3/19

#### REBOUNDING

- Had 50 rebounds: 50 at Pitt, 2/5/23
- Had 60 rebounds: 65 vs UMBC, 11/10/22
- Had 70 rebounds: \*\*77 vs. Rider, 12/19/96

#### ASSISTS

• Had 20 assists: 24 vs Morgan State, 12/18/22

• Had 30 assists: \*\*37 vs. Cleveland State, 11/29/95

#### STEALS

- Had 15 steals: 15 vs UNCW, 12/4/22
- Had 20 steals: 22 vs UMES, 12/17/13
- Had 25 steals: 26 vs. Clemson, 02/12/12

#### **BLOCKED SHOTS**

• Blocked 10 shots: 13 vs Florida State, 1/19/23

• Blocked 15 shots: 15\*\* vs Georgia Tech, 1/20/96

#### TURNOVERS

• UVA forced 30 turnovers: 31 at Wake, 01/10/16

• UVA committed 30 turnovers: 30 vs ECU 11/27/22

#### **MISCELLANEOUS**

- UVA in OT: W, 56-53 vs ODU, 11/24/19
- UVA in 20T: L, 73-70 at Alabama, 12/21/12
- UVA in 30T: W, 105-100 at North Carolina, 01/15/98
- UVA shot 80% from the floor in a quarter: .800 (8-10) vs NC State, 1/13/22\*\*

• UVA shot 70% from the floor in a quar-

ter: .714 (10-14) vs Syracuse, 2/8/22 • UVA shot 60% from the floor in first half: .619 (26-42) vs CCSU 11/12/17

- UVA shot 60% from the floor in second
- half: .608 (14-23) vs UIC 12/16/16 • UVA shot less than 20% from floor first
- half: .192 (5-26) vs NC State 1/13/19
- UVA shot less than 20% from floor sec-
- ond half: .187 (6-32) vs Syracuse 3/5/20
- UVA scored less than 15 points in first
- half: 13 at Florida State, 01/8/06
- UVA scored less than 15 points in second
- half: 12 at Georgia Tech, 01/09/22UVA held opp to less than 15 points first
- half: 14 vs Morgan State, 12/18/22UVA held opp to less than 15 points sec-

UVA held opp to less than 10 points first

ond half: 14 vs Morgan State, 12/18/22

• UVA held opponent to less than 30

points: 28 vs Morgan State, 12/18/22

half: 6 vs. Norfolk State, 12/28/12

\*\*school record



# **BROADCAST ROSTER**



2 Taylor Valladay 5-7 Guard Chicago, III.



5 Yonta Vaughn 5-8 Guard District Heights, Md.



10 Mir McLean 5-11 Guard/Forward Baltimore, Md.



14 Kaydan Lawson 6-0 Guard Cleveland, Ohio



20 Camryn Taylor 6-2 Forward Peoria, III.



23 Alexia Smith 5-8 Guard Columbus, Ohio



32 Cady Pauley 5-11 Guard Milan, Mo.



33 Sam Brunelle 6-2 Forward Ruckersville, Va.



34 London Clarkson 6-2 Forward Pflugerville, Tex.



44 McKenna Dale 6-0 Guard Storrs, Conn.



Amaka Agugua-Hamilton Head Coach 1st Season



Alysiah Bond Assistant Coach 1st Season



Tori Jankoska Assistant Coach 1st Season



CJ Jones Assistant Coach 1st Season