

MIAMI HURRICANES

GAME INFO

Date: Thurs., Feb. 16, 2023

SCHEDULE (H: 12-4, A: 4-5, N: 0-0)

TV TIME/RESULT

W, 83-51

W. 80-56

W, 81-46

W, 75-42

L. 98-83

W, 63-45

W. 97-54

L, 78-71

L, 76-64

W. 85-45

L, 92-85

L. 66-63

W. 74-67

W. 62-58

W, 77-66

W, 69-60

W. 55-43

L, 71-61

W, 86-65

L, 55-52

L, 76-73 (OT)

ACCNX

ACCNX

ACCNX

ACCNX

ESPN+

ACCNX

ACCNX

ACCN

ACCN

ACCN

ACCNX

ACCNX

ACCNX

RSN

ACCN

ACCNX

ACCN

ACCNX

RSN

FloHoops

Time: 6 p.m. ET

Location: Coral Gables, Fla. Arena: Watsco Center

Live Stats: miami.statbroadcast.com Television: ACC Network Extra

Radio: WVUM 90.5 Series: 18-8, Miami at Miami: 8-3 at Clemson: 10-2 Neutral: 0-3

DATE OPPONENT

STETSON

at DePaul

NC A&T\$

FLORIDA

COLUMBIA

November

7

10

13

16

20

22

25

27

4

11

21

29

5 8

12

15

19

26

29

January

December

Last Meeting: 69-66, UM (2/2/23)

MD-EASTERN SHORE

BOSTON UNIVERSITY

FLORIDA ATLANTIC

at Loyola-Chicago

#17/20 MICHIGAN^

#5/5 NOTRE DAME*

#9/10 VIRGINIA TECH*

#22/18 NORTH CAROLINA* ACCNX

NORTH FLORIDA

at Florida State*

at Pittsburgh*

at Georgia Tech*

at Wake Forest*

WAKE FOREST*

at #20/18 NC State*

BOSTON COLLEGE*

THE MATCHUP

Miami (16-9, 9-5 ACC)

Head Coach: Katie Meier (Duke '89, '90)

Record at UM: 337-220 Career Record: 413-265 Record vs. CU: 17-6



Clemson (14-13, 5-10 ACC)

Head Coach: Amanda Butler (Florida '95)

Record at CU: 64-84 Career Record: 294-243 Record vs. UM: 2-7



OUICK HITS

DOUBLE TROUBLE

Senior Hanna Cavinder reached a scoring milestone at Duke on Sunday, pouring in a turnaround jumper to tally her 1500th career point. There are currently 17 sets of twins actively playing Division I basketball this season on 16 different teams (Utah Tech has two sets of twins), but Haley and Hanna are the only twins who are both 1,500-point scorers (and 1,000-point scorers).

JUST JAS THINGS

Jasmyne Roberts has been a reliable presence for Miami over the last five games, averaging 15.0 points and 7.0 rebounds per game. With 12 points against Duke on Sunday, Roberts set a new career-long for double-digit scoring at five games. Since joining the starting lineup on Jan. 5, Roberts has totaled seven double-figure outings and is averaging 12.0 points and 6.3 rebounds per contest.

THE MIAMI DEFENSE

Miami's defense held Duke to just 50 points on Sunday, 17 points below the Blue Devils' scoring average this season. Fifty points ties for Duke's fewest points scored this year, a defensive feat accomplished by only Miami and UConn. Miami has held six opponents to 50 points or fewer this season and is 5-1 in those games.

COUNTDOWN TO 2,000

Haley Cavinder is just 44 points away from 2,000 career points, sitting at 1,956 points in her four-year career. If she scores at her average (12.7), Cavinder will reach the 2,000-point mark on senior day against Virginia, joining 16 other active Division I women's basketball players who have eclipsed the 2,000-point mark.

- Miami played its second OT game of the season last time these teams met, beating Clemson, 69-66.
- All four of Miami's remaining 4 opponents sit in the top-65 in the NET rankings.
- The Hurricanes have faced seven 7 ranked teams this season and are 3-4 in those seven contests.
- Miami is seeking its 13th home 13 victory Thursday, which would be the most home wins since 2018-19.
- Haley Cavinder currently ranks 92 fourth in the NCAA in free throw percentage this year (.926).

HEAD-TO-HEAD

Miami		Clemson
71.9	Points/Game	66.7
43.2	Field-Goal %	41.7
30.7	3-Point %	29.8
73.0	Free-Throw %	69.1
39.1	Rebounds/Game	37.6
14.7	Assists/Game	13.7
2.4	Blocks/Game	3.6
9.4	Steals/Game	9.8
62.6	Scoring Defense	63.5
41.0	FG% Defense	38.9
31.2	3FG% Defense	28.8
+6.9	Rebound Margin	-0.1
0.9	AST-TO Ratio	0.8

February

2	at Clemson*	RSN	W, 69-66 (OT)
5	GEORGIA TECH*	ACCN	W, 64-58
9	#19/24 FLORIDA STATE*	RSN	W, 86-82
12	at #9/11 Duke*	RSN	L, 50-40
16	CLEMSON*	ACCNX	6 p.m.
19	at Syracuse*	RSN	1 p.m.
23	at Louisville*	ACCN	6 p.m.
26	VIRGINIA*	ACCN	12 p.m.

BOLD CAPS - home game - ACC game

- ^ ACC/Big Ten Challenge
- \$ Miami Thanksgiving Tournament

All times are Eastern

ATHLETIC COMMUNICATIONS

WBB Contact: Megan Barnes Email: meganbarnes@miami.edu Office Phone: 305-284-6797 Cell Phone: 630-651-8801

PROBABLE STARTERS (FROM LAST GAME)

Miami Hurricanes

No.	Player	Pos.	Yr.	Ht.	Hometown	PPG	RPG	APG	FG%	3FG%	FT%
3	Destiny Harden	G	Gr.	6-0	Chicago, III.	11.8	5.2	2.0	.436	.279	.708
4	Jasmyne Roberts	G	So.	5-10	Jacksonville, Fla.	8.6	5.0	1.4	.461	.377	.709
12	Ja'Leah Williams	G	So.	5-9	Pompano Beach, Fla.	7.6	3.2	2.7	.421	.261	.638
14	Haley Cavinder	G	Sr.	5-6	Gilbert, Ariz.	12.7	4.5	2.6	.406	.418	.926
21	Lola Pendande	F	Sr.	6-4	Almeria, Spain	7.6	4.2	8.0	.477	.000	.716

Clemson Tigers

No.	Player	Pos.	Yr.	Ht.	Hometown	PPG	RPG	APG	FG%	3FG%	FT%
0	Brie Perpignan	PG	Gr.	5-8	Upper Marlboro, Md.	9.2	1.9	2.9	.443	.333	.725
2	Daisha Bradford	G	Sr.	5-9	Mobile, Ala.	9.4	4.7	2.9	.359	.298	.680
5	Amari Robinson	F	Sr.	6-0	Douglasville, Ga.	13.5	6.7	1.6	.463	.333	.825
12	Hannah Hank	F	Sr.	6-2	Port Lincoln, South Australi	a 5.5	6.3	1.5	.417	.338	.609
15	Kionna Gaines	G	So.	5-9	Columbus, Ga.	2.6	1.8	0.6	.292	.214	.485

QUICK FACTS

UNIVERSITY INFORMATION

Lasettas	0I 0-bl Fl-
Location	Coral Gables, Fla.
Enrollment	19,096
Founded	1925
Nickname	Hurricanes
Colors	Orange, Green and White
President	Dr. Julio Frenk
Vice President / Director of Athlet	ics Dan Radakovich
Faculty Athletics Representative	Dr. Marvin Dawkins
Conference	Atlantic Coast Conference
Arena / Capacity	Watsco Center / 7,972
Ticket Office Phone	1-800-GO-CANES
Press Row Phone	305-284-2111
Website	MiamiHurricanes.com
Mailing Address 5821 San Ama	ro Drive, Coral Gables, FL 33146

COACHING STAFF

Head Coach Katie Meier (Duke, '89 [B.A.], '90 [M.A.]) Record at Miami 337-220 (18th season) Career Record 413-265 (22nd season) Assistant Head Coach Fitzroy Anthony (Palm Beach Atlantic '08) **Assistant Coach** Shenise Johnson (Miami '12) Assistant Coach Josh Petersen (Florida State '12) Dir. of Ops / Coord. of Recruiting Lonnette Hall (CSU-Northridge '94) Director of Ops / Special Projects Margie Gill (Florida '03) Assistant Director of Ops Maria Brown (Miami '14) Director of Scouting/Analytics Logan Hogrefe (Ohio State '20) Creative Content Specialist Teren Hart (Miami '16)

PROGRAM INFORMATION

PROGRAM HISTORY

First Year of Basketball	1972-73	3 (51st season)
All-Time Record		846-594 (.586)
All-Time ACC Record		149-147 (.500)
NCAA Tournament Apps		15 (last, 2022)
Last NCAAT Opponent	S. Carolina, 2022 (L, 49-3	33, 2nd Round)
WNIT Appearances		Six (last, 2014)
Last WNIT Opponent	Stetson, 2014 (L, 70-6	3, First Round)

TEAM INFORMATION

2021-22 Overall Record	21-13 (12-4 H, 5-6 A, 4-3 N)
ACC Record / Finish	10-8/ T-7th
Players Returning / Lost	9/5
Starters Returning / Lost	4 / 1
Newcomers	5

RETURNING STARTERS	POS	PPG	RPG	APG
Destiny Harden	F	7.7	4.2	8.0
Ja'Leah Williams	G	7.3	4.1	2.2
Lola Pendande	F	7.0	4.9	0.6
Karla Erjavec	G	6.8	2.7	2.8

KEY LOSSES (5.0+ PPG)	POS	PPG	RPG	APG
Kelsey Marshall (graduation)	G	13.	7 3.4	2.7
Maeva Djaldi-Tabdi (graduation)	F	6.4	3.4	0.6

RETURNING NUMBERS	AVG	PCT
Points	32.6	.535
Rebounds (includes team rebounds)	19.0	.526
Assists	7.5	.576
Blocks	1.6	.482
Steals	5.6	.623
Starts	117 of 170	.688

THE MATCHUP

- The Hurricanes return to the Watsco Center to host the Clemson Tigers on Thurseday. Tipoff in Clemson, S.C., is set for 6 p.m. and the game will air on ACC Network Extra with Joe Zagacki and Tamara James on the call. Fans can also listen to the game on WVUM 90.5.
- Miami and Clemson have met 26 times in program history, with the Hurricanes holding an 18-8 edge in the all-time series. The Hurricanes have won eight of the last 10 meetings, including five in a row. Miami is 8-3 overall when playing in Coral Gables, Fla.
- The Hurricanes came out on top when the teams met just two weeks ago, defeating the Tigers 69-66 in overtime. Sophomore Jasmyne Roberts led all scorers with 21 points on 9-of-16 shooting.

LAST TIME OUT

- The Hurricanes fell, 50-40, to the No. 9/11 Duke Blue Devils, Sunday afternoon at Cameron Indoor Stadium. Sophomore Jasmyne Roberts paced the Hurricanes on offense with 12 points, while freshman Lazaria Spearman led the team with 10 boards.
- Senior Haley Cavinder joined Roberts in double-figures, totaling 10 points, including a 2-of-3 shooting effort from 3-point range.

SCOUTING THE TIGERS

- Clemson enters Thursday's contest with a 14-13 overall record and a 5-10 mark in ACC play. The Tigers are 1-4 in their last five games with the only win coming against Georgia Tech, a 57-41 victory in Clemson, S.C.
- Senior Amari Robinson not only leads the Tigers in scoring at 13.5 points per game, but she also paces the team in rebounding, averaging 6.7 boards per contest.

HURRICANE LEADERS

Led Team in Points		
	Season	Caree
Haley Cavinder Hanna Cavinder	8	52 31
Destiny Harden Karla Erjavec	4	12
Lola Pendande Ja'Leah Williams	2 2	4 5 4
Jasmyne Roberts Lazaria Spearman	4 3 2	3
Lashae Dwyer Latasha Lattimore Moulayna Johnson Sidi Ba	1	1 1

Led Team in Rebounds

	Season	Careei
Haley Cavinder	5	48
Destiny Harden	5	20
Lola Péndande	3	10
Moulayna Johnson Sidi E	Baba	8
Jasmyne Roberts	7	8 8
Ja'Leah Williams		4
Lazaria Spearman	5	4 5 2
Latasha Lattimore	2	2
Lashae Dwyer	1	1
Kyla Oldacre	1	1
Hanna Cavinder		1
Karla Erjavec		1

Double-Figure Scoring Games

· ·	Season	Career
Haley Cavinder	16	93
Hanna Cavinder	3	81
Destiny Harden	15	39
Karla Érjavec	2	30
Lola Pendande	6	33
Ja'Leah Williams	8	17
Jasmyne Roberts	9	10
Lashae Dwyer	6	10
Lazaria Spearman	5	5
Latasha Lattimore	2	5 5 3
Moulayna Johnson Sidi Ba	aba	3

Consecutive Games in Double Figures Season Career Haley Cavinder 9 32 Jammyo Poberts 5 5

rialey Cavilluei	9	JZ
Jasmyne Roberts	5	5
Destiny Harden	3	4
Lazaria Spearman	3	3
Ja'Leah Williams	2	2
Lashae Dwyer	2	2
Karla Erjavéc		2
•		

20-Point Games

	Season	Career
Haley Cavinder	3	45
Hanna Cavinder		25
Destiny Harden	2	8
Lola Pendande	1	3
Lashae Dwyer	2	2
Jasmyne Roberts	2	2
Ja'Leah Williams	1	1
Latasha Lattimore	1	1

Double-Figure Rebounding Games Season Career

Haley Cavinder		23
Destiny Harden	2	8
Lola Pendande		4
Hanna Cavinder		3
Lazaria Spearman	3	3
Latasha Lattimore	1	2
Moulayna Johnson Sidi Ba	ıba	2
Ja'Leah Williams		1

Double-Doubles

	Season	Career
Haley Cavinder		22
Destiny Harden	2	7
Lola Pendande		4
Hanna Cavinder		3
Lazaria Spearman	2	2
Latasha Lattimore	1	2
Karla Erjavec		1

THE RESUME

- Up to this point, the Hurricanes have put together a solid resume for postseason contention. Miami has recorded eight wins over NET Top 100 teams and a a trio over NET and AP Top-25 Teams in Florida State (NET 17, AP 19), North Carolina (NET 22, AP 14) and Virginia Tech (NET 18, AP 11).
- The Hurricanes have tallied seven wins by 20 or more points and 10 by 10-plus points.
- · Five of Miami's nine losses this season were by single-digits and three of those five were one-possession games. All nine losses came against NET Top 100 and six of the nine were against NET Top 40 teams.

THIRD OUARTER CANES

- The Hurricanes have been dominant in third quarters this season, outscoring their opponents by an average of 4.6 points per game (+115). Miami has outscored the opposition in 17 of 25 third quarters played this
- Miami's highest shooting percentage (.487), most assists (102) and fewest turnovers (79) have all come in the third quarter.

MOST IMPROVED PLAYER

- Sophomore Jasmyne Roberts is making a case for the most improved player in the ACC, making leaps on both offense and defense this season.
- The guard earned the first ACC Player of the Week honor of her career on Feb. 6 and has led the Hurricanes in scoring in four games and in rebounding in seven games.
- · Below is a breakdown of Roberts' year-over-year improvement:

Category	2021-22	2022-23
Points Per Game	1.9	8.6
Rebounds Per Game	1.5	5.0
Assists	11	36
Steals	21	19
Double-Digit Games	1	9

POSTSEASON OUTLOOK

- If the season ended today, Miami would be in a three-way tie for fifth place with Florida State and North Carolina. Florida State currently holds the tiebreaker between the three teams, followed by Miami and then North Carolina, placing the Hurricanes as the six-seed in the ACC Tournament.
- ESPN bracketologist Charlie Creme currently has the Hurricanes as a nine-seed in the NCAA Tournament Seven other ACC Teams also make an appearance in the bracket.

ALL-ACC FRESHMAN

- For the third time this season, freshman Lazaria Spearman totaled 10-plus rebounds in a game, hauling down 10 boards at Duke on Sunday. The forward currently ranks first among ACC freshmen (min. 100 attempts) in field goal percentage (.513), fifth in rebounding (4.32) and eighth in scoring (6.0).
- These numbers are even more impressive considering she plays the least minutes among the top ACC freshmen, checking in at 13.9 minutes per game. In stats per 40 minutes played, Spearman ranks first in rebounding (12.04) and second in scoring (17.2) and would be the only ACC freshman averaging a double-double.

HOME SWEET HOME

- The Hurricanes have excelled in front of the home crowd this season, posting a 12-4 overall record. When playing inside the friendly confines of the Watsco Center, Miami averages 75.1 points per game, compared to 66.2 points per contest when playing away from Coral Gables.
- Miami holds a 533-213 (.716) all-time record at home and, since the inception of the program, has only finished the season with a losing home record four times.
- The Hurricanes have been particularly good at defending their home court under head coach Katie Meier, totaling a 228-90 (.721) record at home since she took over in 2005-06.

Associated Press

71000014104 1 1000				
Rk.	Team (No. 1 votes)	Rec.	Pts.	
1	South Carolina (28)	25-0	700	
2	Indiana	23-1	670	
2 3 4	Stanford	24-3	627	
4	Utah	22-2	574	
5	LSU	23-1	562	
6	UConn	22-4	561	
7	lowa	20-5	552	
8	Maryland	21-5	513	
9	Duke	22-3	478	
10	Notre Dame	20-4	447	
11	Virginia Tech	20-4	427	
12	Michigan	20-5	386	
13	Ohio State	21-4	354	
14	Villanova	22-4	313	
15	Oklahoma	20-4	288	
16	UCLA	20-6	256	
17	Texas	20-6	243	
18	Arizona	19-6	215	
19	North Carolina	18-7	212	
20	Gonzaga	23-3	187	
21	Colorado	20-5	175	
22	Iowa State	15-7	58	
23	UNLV	24-2	52	
24	Florida State	20-7	51	
25	Southern California	19-6	31	

THE POLLS -

Others receiving votes: Illinois 30, NC State 30, Middle Tennessee 23, South Florida 19, Oklahoma State 17, Creighton 17, Louisville 11, Rhode Island 6, Florida Gulf Coast 6, Marguette 5, Cleveland State 2, South Dakota State 1, Tennessee 1

USA Today Coaches Poll

Today oddonoo i	· • · · ·	
Team (No. 1 votes)	Rec.	Pts.
South Carolina (32)	(25-0)	800
Indiana	(24-1)	764
Stanford	(24-3)	712
LSU	(23-1)	708
Utah	(22-2)	660
Connecticut	(22-4)	622
lowa	(20-5)	601
Maryland	(21-5)	573
Virginia Tech	(20-4)	541
Notre Dame	(20-4)	513
Duke	(22-3)	510
Oklahoma	(20-4)	409
	(20-5)	393
Ohio State	(21-5)	355
Villanova	(22-4)	325
UCLA		312
North Carolina		284
Arizona		273
		234
		150
Colorado		143
Texas	(20-7)	134
South Florida	(22-5)	76
NC State	(17-8)	60
Florida Gulf Coast		57
UNLV	(24-2)	57
	Team (No. 1 votes) South Carolina (32) Indiana Stanford LSU Utah Connecticut Iowa Maryland Virginia Tech Notre Dame Duke Oklahoma Michigan Ohio State Villanova UCLA North Carolina Arizona Gonzaga Iowa State Colorado Texas South Florida NC State	Team (No. 1 votes) Rec. South Carolina (32) (25-0) Indiana (24-1) Stanford (24-3) LSU (23-1) Utah (22-2) Connecticut (22-4) Iowa (20-5) Maryland (21-5) Virginia Tech (20-4) Notre Dame (20-4) Duke (22-3) Oklahoma (20-4) Michigan (20-5) Ohio State (21-5) Villanova (22-4) UCLA (20-6) North Carolina (18-7) Arizona (19-6) Gonzaga (23-3) Iowa State (16-7) Colorado (21-5) Texas (20-7) South Florida (22-5) NC State (17-8) Florida Gulf Coast (24-3)

Others receiving votes: Southern California 34; Illinois 24; Florida State 19; Rhode Island 11: Mississippi 8: South Dakota State 6: Oregon 6; Massachusetts 6; Oklahoma State 4; Middle Tennessee St. 4; Alabama 4; Purdue 3; Baylor 3; Louisville 2

*updated 2/14/23

ACC STANDINGS

AUG GTANDINGG						
	Team	ACC Rec.	ACC Pct.	Overall Rec.	Overall Pct.	Win Streak
1.	Duke	12-2	.857	22-3	.880	W4
2.	Notre Dame	11-3	.786	20-4	.833	W2
3.	Virginia Tech	10-4	.714	20-4	.833	W4
3.	Louisville	10-4	.714	19-8	.704	W4
5.	Florida State	9-5	.643	20-7	.741	L2
5.	Miami	9-5	.643	16-9	.640	L1
5.	North Carolina	9-5	.643	18-7	.720	W1
8.	NC State	7-7	.500	17-8	.680	L1
9.	Syracuse	7-8	.467	16-10	.615	L1
10.	Wake Forest	5-9	.357	14-11	.560	L1
11.	Clemson	5-10	.333	14-13	.519	L1
12.	Virginia	4-11	.267	15-11	.577	W1
12.	Boston College	4-11	.267	14-14	.500	L4
14.	Georiga Tech	3-11	.214	12-13	.480	L3
15.	Pitt	2-12	.143	9-16	.360	W1

NCAA STATS

Team		
Category (Value)	NCAA	ACC
Assist/Turnover Ratio (0.93)		
Assists Per Game (14.7)		
Blocks Per Game (2.4)		
Field Goal Percentage (43.2)		
Field Goal Percentage Defense (41		
Fouls Per Game (17)	180	9
FT Attempts Per Game (18.36)		
Free Throw Percentage (73)		
Free Throws Made Per Game (13.4	82	4
Rebound Margin (6.9)	36	4
Rebounds (25.6)	143	10
Rebounds (13.5)		
Rebounds Per Game (39.08)	78	6
Scoring Defense (62.6)	135	9
Scoring Margin (9.3)	69	8
Scoring Offense (71.9)		
Steals Per Game (9.4)	58	4
3-Point Attempts Per Game (18.4).	185	9
3-Point Percentage (30.7)		
3-Point Percentage Defense (31.2)		
3-Pointers Per Game (5.6)		
Turnover Margin (1.88)		
Turnovers Forced Per Game (17.68	3)94	7
Turnovers Per Game (15.8)		
Winning Percentage (64)	103	8

<u>Individual</u>	(Top-7:	<u>5 Nationally)</u>	
Category (Value)	NCAA	ACC

Haley Cavinder (41.8)......2

3-Point Field Goal Percentage

NET TRACKER PT. II

• The ACC continues to prove that it is the best women's basketball conference. Below is a breakdown of the top conferences' NET rankings:

Top 25	Top 50	Top 100
6	8	14
4	8	11
4	8	12
5	9	10
3	6	9
3	4	8
	6 4 4 5 3	6 8 4 8 4 8 5 9 3 6

AN INTERNATIONAL ROSTER

- With the international flavor to the Miami roster, it comes as no surprise that seven Hurricanes have played on the world stage with their respective national teams.
- Lashae Dwyer and Latasha Lattimore suited up with the U23 Canadian Team at GLOBL JAM this summer. Lola Pendande was named the Star of the Generation (2000s) by the Spanish National Team organization, while Karla Erjavec has played on the Croatian National Team.
- In 2019, Chiso Okafor took home a bronze medal as Spain finished third at the FIBA U16 Women's European Championship. Moulayna Johnson Sidi Baba and Kenza Salgues also spent time with the Swedish and French national programs, respectively.

VS. 2022-23 OPPONENTS

OPPONENT	REC.	STRK	LAST MEETING
Ark-Pine Bluff	1-0	W1	W, 78-65 (12/6/21)
Boston College	29-19	L1	L, 79-66 (1/23/22)
Boston University	1-0	W1	W, 87-69 (1/11/90)
Clemson	17-8	W4	W, 76-40 (2/27/22)
Columbia	N/A	N/A	N/A
DePaul	0-1	L1	L, 89-83 (11/23/19)
Duke	5-16	W1	W, 61-55 (3/3/22)
Florida	14-28	W2	W, 77-64 (3/21/10)
Florida Atlantic	19-0	W19	W, 56-46 (11/18/21)
Florida State	18-48	W2	W, 76-59 (2/13/22)
Georgia Tech	19-17	W2	W, 51-39 (2/20/22)
Louisville	3-7	W1	W, 61-59 (3/4/22)
Loyola Chicago	2-0	W2	W, 81-43 (12/6/16)
MdEastern Shore	5-11	L3	L, 79-71 (11/26/17)
Michigan	2-2	W1	W, 76-59 (3/31/10)
North Carolina	12-15	L1	L, 85-38 (2/6/22)
North Carolina A&T	3-0	W3	W, 68-67 (11/22/19)
NC State	11-14	L4	L, 60-47 (3/6/22)
North Florida	6-0	W6	W, 81-39 (11/28/20)
Notre Dame	6-22	W1	W, 57-54 (3/5/22)
Pittsburgh	25-9	W8	W, 60-50 (2/17/22)
Stetson	20-4	W1	W, 54-39 (11/14/21)
Syracuse	22-12	W1	W, 71-65 (2/3/22)
Virginia	11-10	W1	W, 71-55 (2/15/22)
Virginia Tech	21-11	L5	L, 70-63 (2/24/22)
Wake Forest	16-11	W1	W, 66-59 (1/27/22)

^{*}All information is as of the start of the 2022-23 season

GAME-BY-GAME BREAKDOWN

Date	Opponent	Site	Time	TV	Jersey	Tip-off	Attend.	Result
11/7	MD-Eastern Shore	Coral Gables, Fla.	4 p.m.	ACCNX	White	Miami	1,548	W, 83-51
11/10	Stetson	Coral Gables, Fla.	11 a.m.	ACCNX	White	Miami	3,068	W, 80-56
11/13	Boston U.	Coral Gables, Fla.	1 p.m.	ACCNX	White	BU	1,708	W, 81-46
11/16	Florida Atlantic	Coral Gables, Fla.	6 p.m.	ACCNX	White	Miami	1,585	W, 75-42
11/20	DePaul	Chicago, III.	5 p.m.	FloHoops	Green	DePaul	1,237	L, 98-83
11/22	Loyola-Chicago	Chicago, III.	7 p.m.	ESPN+	Orange	Loyola	391	W, 63-45
11/25	NC A&T	Coral Gables, Fla.	3 p.m.	ACCNX	White	NC A&T	1,605	W, 97-54
11/27	Columbia	Coral Gables, Fla.	2 p.m.	ACCNX	White	CU	1,658	L, 78-71
12/1	Michigan	Coral Gables, Fla.	9 p.m.	ACCN	White	Mich.	1, 830	L, 76-64
12/4	North Florida	Coral Gables, Fla.	2 p.m.	ACCNX	White	UM	1,591	W, 85-45
12/11	Florida	Coral Gables, Fla.	4 p.m.	ACCN	White	Florida	3,251	L, 76-73
12/21	Florida State	Tallahassee, Fla.	12 p.m.	ACCNX	Green	FSU	3,022	L, 92-85
12/29	Notre Dame	Coral Gables, Fla.	6 p.m.	ACCN	White	ND	2,153	L, 66-63
1/1	Pittsburgh	Pittsburgh, Pa.	2 p.m.	ACCNX	Orange	Miami	636	W, 74-67
1/5	North Carolina	Coral Gables, Fla.	6 p.m.	ACCNX	White	Miami	2,044	W, 62-58
1/8	Virginia Tech	Coral Gables, Fla.	1 p.m.	RSN	White	VT	1,639	W, 77-66
1/12	Georgia Tech	Atlanta, Ga.	8 p.m.	ACCN	Orange	GT	1,434	W, 69-60
1/15	Wake Forest	Coral Gables, Fla.	2 p.m.	ACCNX	White	WF	1,892	W, 55-43
1/19	NC State	Raleigh, N.C.	6 p.m.	ACCN	Green	Miami	5,500	L, 71-61
1/26	Boston College	Coral Gables, Fla.	6 p.m.	RSN	White	BC	2,111	W, 86-65
1/29	Wake Forest	Winston-Salem, N.C.	. 2 p.m.	ACCNX	Orange	WF	1,225	L, 55-52
2/2	Clemson	Clemson, S.C.	8 p.m.	RSN	Green	CU	1,001	W, 69-66
2/5	Georgia Tech	Coral Gables, Fla.	12 p.m.	ACCN	White	GT	3,686	W, 64-58
2/9	Florida State	Coral Gables, Fla.	6 p.m.	RSN	White	FSU	2,398	W, 86-82
2/12	Duke	Durham, N.C.	2 p.m.	RSN	Gray	DU	2,449	L, 50-40
2/16	Clemson	Coral Gables, Fla.	6 p.m.	ACCNX				
2/19	Syracuse	Syracuse, N.Y.	1 p.m.	RSN				
2/23	Louisville	Louisville, Ky.	6 p.m.	ACCN				
2/26	Virginia	Coral Gables, Fla.	12 p.m.	ACCN				

^{*}updated 2/10/23

IT'S A FAMILY TRADITION

Basketball is a family affair for several Canes:

- Parents: Both Karla Erjavec's mother and father played professional basketball in Croatia and her dad served as an assistant coach for the Croatian national team from 2009-11. Haley and Hanna Cavinder's dad played basketball at Nova Southeastern from 1992-94.
- Cousins: Jasmyne Roberts has two cousins who played college basketball Shaneese Bailey suited up for the Canes from 2016-18 and Courtney Williams played at South Florida (2012-16). Williams was drafted eighth overall in the 2016 WNBA Draft and has played for Connecticut, Phoenix and Atlanta.

CANES OVERSEAS

- Miami currently has 13 alumni playing professional basketball overseas:
- > Czech Republic: Emese Hof
- > England: Hannah Shaw
- > France: Maeva Djaldi-Tabdi, Naomi Mbandu, Laura Quevedo
- > Hungary: Beatrice Mompremier
- > Puerto Rico: Mykea Gray
- > Romania: Adrienne Motley
- > Spain: Laura Cornelius, Serena Geldof
- > Turkey: Keyona Hayes, Jessica Thomas, Riquna Williams

MEIER'S LEGACY

- Head Coach Katie Meier reached 400 career wins with the victory over South Florida in the first round of the NCAA Tournament last season.
- Meier is one of 57 active Division I coaches to eclipse the 400-win mark and one of just 17 Power 5 coaches to do so.
- With 324 career victories at the University of Miami, Meier is the Hurricanes' all-time winningest coach -- men's or women's basketball.

OFFSEASON PROMOTION

- Fitzroy Anthony was elevated to the role of associate head coach during the offseason, after spending the 2021-22 season in the role of assistant head coach.
- Anthony enters his eighth season at Miami in 2022-23 and, during that time, has coached six All-ACC performers and helped Miami to the NCAA Tournament in five of the seven years he has been on staff.

STANDIN' IN THE HALL OF FAME

• The Miami women's basketball program recently had another addition announced to the UM Sports Hall of Fame as 2012 graduate Riquna Williams was named a Class of 2023 inductee.

STARTING LINEUPS

Date	Opponent	1	2	3	4	5
11/7	MD-Eastern Shore	Erjavec	Cavinder, Hal.	Williams	Harden	Pendande
11/10	Stetson	Erjavec	Cavinder, Hal.	Williams	Harden	Pendande
11/13	Boston U.	Erjavec	Cavinder, Hal.	Williams	Harden	Pendande
11/16	Florida Atlantic	Erjavec	Cavinder, Hal.	Williams	Harden	Pendande
11/20	DePaul	Erjavec	Cavinder, Hal.	Williams	Harden	Pendande
11/22	Loyola-Chicago	Erjavec	Cavinder, Hal.	Williams	Harden	Pendande
11/25	NC A&T	Erjavec	Cavinder, Hal.	Williams	Harden	Pendande
11/27	Columbia	Erjavec	Cavinder, Hal.	Williams	Harden	Pendande
12/1	Michigan	Erjavec	Cavinder, Hal.	Williams	Harden	Pendande
12/4	North Florida	Erjavec	Cavinder, Hal.	Williams	Harden	Pendande
12/11	Florida	Erjavec	Cavinder, Hal.	Williams	Harden	Pendande
12/21	Florida State	Erjavec	Cavinder, Hal.	Williams	Harden	Pendande
12/29	Notre Dame	Erjavec	Cavinder, Hal.	Williams	Harden	Pendande
1/1	Pittsburgh	Erjavec	Cavinder, Hal.	Williams	Harden	Pendande
1/5	North Carolina	Erjavec	Cavinder, Hal.	Williams	Roberts	Pendande
1/8	Virginia Tech	Erjavec	Cavinder, Hal.	Williams	Roberts	Pendande
1/12	Georgia Tech	Erjavec	Cavinder, Hal.	Williams	Roberts	Pendande
1/15	Wake Forest	Roberts	Cavinder, Hal.	Williams	Harden	Pendande
1/19	NC State	Roberts	Cavinder, Hal.	Williams	Harden	Pendande
1/26	Boston College	Roberts	Cavinder, Hal.	Williams	Harden	Pendande
1/29	Wake Forest	Roberts	Cavinder, Hal.	Williams	Harden	Pendande
2/2	Clemson	Roberts	Cavinder, Hal.	Williams	Harden	Pendande
2/5	Georgia Tech	Roberts	Cavinder, Hal.	Williams	Harden	Pendande
2/9	Florida State	Roberts	Cavinder, Hal.	Williams	Harden	Pendande
2/12	Duke	Roberts	Cavinder, Hal.	Williams	Harden	Pendande

NET TRACKER

MIAMI BY WEEK		
Date	NET	
12/5	49	
12/12	62	
12/19	62	
12/26	63	
1/2	53	
1/9	45	
1/16	44	
1/23	45	
1/30	44	
2/6	45	
2/13	47	
2/20		
2/27		
3/6		

OPPONENT NET RANKING

Previously Played	NET then	NET now
Maryland Eastern Shore	-	327
Stetson	-	259
Boston U.	-	112
Florida Atlantic	-	214
DePaul	-	69
Loyola Chicago	-	266
NC A&T	-	222
Columbia	-	37
Michigan	-	14
North Florida	-	344
Florida	93	92
Florida State	31/14	19
Notre Dame	10	9
Pittsburgh	111	101
North Carolina	26	23
Virginia Tech	14	12
Georgia Tech	73/68	75
Wake Forest	79/77	78
NC State	13	17
Boston College	78	86
Clemson	66	65
Duke	9	8

To Be Played	Date	NET now
Clemson	2/16	65
Syracuse	2/19	59
Louisville	2/23	31
Virginia	2/26	51

^{*}updated 2/15/23

2/16 Clemson2/19 Syracuse2/23 Louisville2/26 Virginia

THE NUMBERS GAME

SPECIALTY STATS

			UM Big	Opp Big			UM in	Opp in		Pts 0	ff TOs	P	aint	2no	d Ch	Fast	Brk	Ве	nch
Date	Opponent	W/L	Lead	Lead	Ties	Chg	Lead	Lead	Tied	UM	Opp	UM	Орр	UM	Орр	UM	Орр	UM	Opp
11/7	UMES	W	37 (4th)	4 (1st)	1	1	35:48	2:40	1:32	37	15	42	16	25	7	13	4	42	15
11/10	Stetson	W	26 (4th)	1 (1st)	0	1	38:58	1:02	-	26	10	34	18	16	2	12	6	16	20
11/13	Boston U.	W	45 (4th)	-	-	-	38:47	-	1:13	27	12	40	20	19	6	11	8	46	21
11/16	Florida Atlantic	W	37 (4th)	2 (1st)	1	3	36:08	2:22	1:32	25	6	50	22	12	8	22	2	42	14
11/20	DePaul	L	3 (1st)	20 (3rd)	6	6	1:22	35:35	3:03	19	17	36	32	17	15	18	7	33	9
11/22	Loyola-Chicago	W	24 (4th)	-	-	-	37:03	-	2:57	17	6	44	24	10	11	15	5	28	6
11/25	NC A&T	W	46 (4th)	3 (1st)	-	1	38:12	1:22	00:26	36	4	36	26	17	7	12	2	51	12
11/27	Columbia	L	6 (2nd)	9 (4th)	5	14	9:02	29:14	1:34	7	6	42	30	6	8	17	9	18	9
12/1	Michigan	L	2 (2nd)	16 (4th)	5	2	00:17	36:12	3:31	11	28	32	28	16	4	2	3	24	8
12/4	North Florida	W	43 (4th)	3 (1st)	3	2	32:22	4:28	3:10	34	10	30	22	15	2	18	5	51	16
12/11	Florida	L	12 (2nd)	6 (1st)	7	12	33:57	8:27	2:36	21	17	22	26	17	17	5	17	14	22
12/21	Florida State	L	-	16 (4:43)	-	-	-	39:51	00:09	18	23	36	34	21	8	18	19	27	22
12/29	Notre Dame	L	3 (4th)	13 (1st)	7	3	2:37	30:20	7:03	19	10	36	32	12	7	22	6	25	17
1/1	Pittsburgh	W	12 (1st)	2 (2nd)	3	4	36:19	1:34	2:07	18	17	38	28	17	8	17	20	27	13
1/5	North Carolina	W	1 (8:20)	10 (2nd)	10	1	36:47	2:16	00:57	11	13	22	16	7	9	8	5	19	6
1/8	Virginia Tech	W	11 (4th)	2 (1st)	3	5	34:22	1:49	3:49	10	9	38	28	7	14	7	4	19	8
1/12	Georgia Tech	W	20 (3rd)	4 (1st)	1	1	35:11	4:22	00:27	19	12	38	28	5	14	11	2	38	22
1/15	Wake Forest	W	21 (3rd)	-	-	-	39:35	-	00:25	16	10	32	22	6	15	9	5	18	18
1/19	NC State	L	8 (1st)	18 (3rd)	3	2	4:08	33:23	6:29	15	19	36	38	11	8	4	20	9	30
1/26	Boston College	W	21 (4th)	12 (1st)	1	3	15:29	23:59	00:32	24	12	48	30	18	14	20	8	39	8
1/29	Wake Forest	L	5 (1st)	10 (3rd)	6	9	13:46	22:23	3:51	6	18	28	24	10	11	4	0	13	12
2/2	Clemson	W	14 (3rd)	7 (2nd)	6	9	19:33	18:21	7:06	17	23	40	32	13	22	13	3	9	18
2/5	Georgia Tech	W	10 (2nd)	2 (1st)	6	7	31:54	2:25	5:21	12	17	34	16	17	0	12	9	24	9
2/9	Florida State	W	8 (1st)	13 (2nd)	3	2	11:07	27:03	1:49	5	10	24	32	18	7	19	6	10	20
2/12	Duke	L	19 (2nd)	1 (1st)	1	1	38:06	00:22	1:32	4	15	18	16	2	3	2	4	4	14
2/16	Clemson																		

^{2/16} Clemson

QUARTER-BY-QUARTER BREAKDOWN

Quarter	PTS	Opp PTS	Margin	FG%	Opp FG%	3FG%	Opp 3FG%	FT%	Opp FT%	REB	AST	TO	STL	BLK
First	441	393	+48	.463	.434	.396	.381	.675	.684	219	71	109	67	16
Second	409	356	+53	.385	.397	.254	.309	.750	.545	269	74	104	60	7
Third	510	395	+115	.487	.407	.370	.284	.771	.673	239	105	81	55	13
Fourth	423	407	+16	.394	.401	.269	.281	.736	.769	247	86	100	51	17
Overtime	15	15	-	.278	.375	.000	.000	.500	.900	14	1	1	2	0

MONTH-BY-MONTH BREAKDOWN

Month November	Record 6-2	PPG 79.1	Opp PPG 58.8	Margin +20.4	FG% .448	Opp FG% .389	3FG% .304	Opp 3FG% .299	RPG 42.6	APG 16.3	SPG 11.0	BPG 3.0
December	1-4	74.0	71.0	+3.0	.413	.474	.321	.351	38.4	15.2	11.4	2.0
January	6-2	67.0	60.6	+6.4	.454	.399	.290	.285	33.6	14.1	8.4	2.0
February	3-1	64.8	64.0	+0.8	.384	.398	.323	.355	43.8	12.0	5.8	2.3

^{2/19} Syracuse

^{2/23} Louisville

^{2/27} Virginia

MIAMI HURRICANES ROSTER

NUMERICAL

#	NAME	POS.	HT.	CL.	HOMETOWN / HS / LAST SCHOOL
0	Kenza Salgues	G	5-9	Sr.	Montpellier, France / INSEP
1	Moulayna Johnson Sidi Baba	G/F	6-1	Sr.	Stockholm, Sweden / Solna Gymnasium
3	Destiny Harden	F	6-0	Gr.	Chicago, III. / Morgan Park / West Virginia
4	Jasmyne Roberts	G	5-10	So.	Jacksonville, Fla. / Bishop Kenny
5	Karla Erjavec	G	5-10	Gr.	Zagreb, Croatia / Sport Gymnasium / Wyoming
12	Ja'Leah Williams	G	5-9	So.	Pompano Beach, Fla. / Blanche Ely
13	Lashae Dwyer	G	5-8	So.	Toronto, Ontario, Canada / Webb School
14	Haley Cavinder	G	5-6	Sr.	Gilbert, Ariz. / Gilbert / Fresno State
15	Hanna Cavinder	G	5-6	Sr.	Gilbert, Ariz. / Gilbert, Fresno State
21	Lola Pendande	F	6-4	Sr.	Almeria, Spain / Ribet Academy / Utah
22	Chiso Okafor	F	6-1	So.	Mataró, Spain / IES Llavaneres
32	Lazaria Spearman	F	6-4	Fr.	Dacula, Ga. / Dacula
35	Latasha Lattimore	F	6-4	So.	Toronto, Ontario, Canada / Royal Crown / Texas
44	Kyla Oldacre	С	6-6	Fr.	Mason, Ohio / Mason

ALPHABETICAL

#	NAME	POS.	HT.	CL.	HOMETOWN / HS / LAST SCHOOL
14	Haley Cavinder	G	5-6	Sr.	Gilbert, Ariz. / Gilbert / Fresno State
15	Hanna Cavinder	G	5-6	Sr.	Gilbert, Ariz. / Gilbert, Fresno State
13	Lashae Dwyer	G	5-8	So.	Toronto, Ontario, Canada / Webb School
5	Karla Erjavec	G	5-10	Gr.	Zagreb, Croatia / Sport Gymnasium / Wyoming
3	Destiny Harden	F	6-0	Gr.	Chicago, III. / Morgan Park / West Virginia
1	Moulayna Johnson Sidi Baba	G/F	6-1	Sr.	Stockholm, Sweden / Solna Gymnasium
35	Latasha Lattimore	F	6-4	So.	Toronto, Ontario, Canada / Royal Crown / Texas
22	Chiso Okafor	F	6-1	So.	Mataró, Spain / IES Llavaneres
44	Kyla Oldacre	С	6-6	Fr.	Mason, Ohio / Mason
21	Lola Pendande	F	6-4	Sr.	Almeria, Spain / Ribet Academy / Utah
4	Jasmyne Roberts	G	5-10	So.	Jacksonville, Fla. / Bishop Kenny
0	Kenza Salgues	G	5-9	Sr.	Montpellier, France / INSEP
32	Lazaria Spearman	F	6-4	Fr.	Dacula, Ga. / Dacula
12	Ja'Leah Williams	G	5-9	So.	Pompano Beach, Fla. / Blanche Ely

BASKETBALL STAFF

Head Coach: Katie Meier (Duke '89 [B.A] & '90 [M.A.], 18th season)

Assistant Head Coach: Fitzroy Anthony (Palm Beach Atlantic '08, eighth season)

Assistant Coach: Shenise Johnson (Miami '12, second season) **Assistant Coach:** Josh Petersen (Florida Sate '12, first season)

Director of Ops. / Recruiting: Lonnette Hall (CSU-Northridge '94, 16th season) Director of Ops. / Special Projects: Margie Gill (Florida '03, ninth season) Assistant Director of Ops.: Maria Brown (Miami '14, first season)

Director of Scouting / Analytics: Logan Hogrefe (Ohio State '20, second season)

Creative Content Specialist: Teren Hart (Miami '16, second season) Strength Coach: Brianne Brown (Southern Utah '15, first season) Athletic Trainer: Silver Harris (Miami '18, second season)

PRONUNCIATION GUIDE

NAME	FIRST	LAST	HOMETOWN
Lashae Dwyer	lah-SHAY	Dw-eye-ur	
Karla Erjavec	CAR-lah	AIR-yeh-vets	ZAH-greb
Latasha Lattimore	luh-TASH-uh	LAT-ih-more	
Katie Meier		MY-urr	
Chiso Okafor	CHEE-so	oh-kah-FOR	mah-tah-ROE
Kyla Oldacre	KYE-luh	OLD-ay-curr	
Lola Pendande		pen-DAHN-day	
Kenza Salgues		SAHL-guh	MOHN-pill-ee-AY
Moulayna Johnson Sidi Baba	Moo-LAY-nah	See-dee Bah-bah	
Ja'Leah Williams	juh-LEE-ah		

CLASS BREAKDOWN

Freshmen	2
Kyla Oldacre	
Lazaria Spearman	
Sophomores	5
Lashae Dwyer	
Latasha Lattimore	
Chiso Okafor	
Jasmyne Roberts	
Ja'Leah Williams	
Seniors	5_
Haley Cavinder	
Hanna Cavinder	
Moulayna Johnson Sidi Baba	
Lola Pendande	
Kenza Salgues	
Graduate	2
Karla Erjavec	
Destiny Harden	

GEOGRAPHIC BREAKDOWN

DECORAPTIO DREAKDOWN
Arizona 2
Haley Cavinder
Hanna Cavinder
Canada 2
Lashae Dwyer
Latasha Lattimore
Croatia 1
Karla Erjavec
Florida 2
Jasmyne Roberts
Ja'Leah Williams
France 1
Kenza Salgues
Georgia 1
Lazaria Spearman
Illinois 1
Destiny Harden
Ohio 1
Kyla Oldacre
Spain 2
Chiso Okafor
Lola Pendande
Sweden 1

Moulayna Johnson Sidi Baba

U

RECORD WHEN

REPORD MUEN —
At home12-4
On the road4-5
Neutral site0-0
Scoring 90-plus points1-0
Scoring 80-plus points7-2
Scoring 70-plus points10-4
Scoring 60-plus points15-7
Scoring under 60 points1-2
Allowing under 60 points10-2
Allowing under 50 points5-0
Allowing under 40 points0-0
Leading at halftime13-1
Trailing at halftime3-7
Tied at halftime0-1
Outrebounding opponent14-3
Outrebounded by opponent2-4
Rebounds tied0-2
Higher field goal percentage14-1
Lower field goal percentage2-8
Field goal percentage tied0-0
Fewer turnovers
More turnovers
Turnovers tied
40-plus field goal percentage
30-plus 3-point field goal percentage9-5
Under 30 3-point field goal percentage7-4
90-plus free throw percentage1-0
80-plus free throw percentage5-3
70-plus free throw percentage11-6
Under 70 free throw percentage5-3
20-plus 3-point attempts7-2
Under 20 3-point attempts9-6
More free throw attempts11-2
Fewer free throw attempts4-5
Free throw attempts tied1-2
More made free throws12-4
Fewer made free throws
Made free throws tied1-0
40-plus free throw attempts0-0
30-plus free throw attempts2-0
20-plus free throw attempts6-3
Under 20 free throw attempts10-6
20-plus turnovers forced
15-plus turnovers forced13-5
10-plus turnovers forced
Under 10 turnovers forced2-2
15-plus turnovers
I
20-plus assists2-0 15-plus assists
Under 15 assists
More 3-pointers made9-1
Fewer 3-pointers made5-6
3-pointers made tied2-2
One possession games2-3
Final margin 10 or more points
Final margin fewer than 10 points6-5
Final margin fewer than 5 points3-3
Overtime game1-1
With a 30-point scorer1-0
With a 20-point scorer6-4
With a 10-plus rebounder3-2
Versus ranked opponents
Wearing white jerseys12-4
Wearing orange jerseys3-1
Wearing green jerseys1-3
Wearing black jerseys0-0
Wearing pink jerseys1-1
On Sundays6-5
On Mondays1-0
On Tuesdays1-0
On Wednesdays1-1
On Thursdays
On Fridays1-0
On Saturdays0-0
Day games9-6 Night games7-3
7-5

last time it happened

MIAMI INDIVIDUAL	
	Jasmyne Roberts (21) at Clemson (2/2/23)
	Haley Cavinder (33) vs. [19/24] Florida State (2/9/23)
	Rènee Taylor (42) at Houston (12/19/05)
Consecutive 20-point gamesKelsey Marshall (20 vs. [4/6] Indiana, 24 vs. [8/8] Maryland) (11/27-12/2/21)
Made 10-14 field goals	Haley Cavinder (10) vs. Florida (12/11/22)
Made 15+ field goals	Tamara James (17) vs. Fairfield (12/28/04)
Made six 3-point field goals	Kelsey Marshall (6) at [18/19] Notre Dame (2/10/22)
	Haley Cavinder (7) vs. [19/24] Florida State (2/9/23)
	Destiny Harden (11) vs. Boston College (1/26/23)
Made 15+ free throws	
Had 15-19 rebounds	Moulayna Johnson Sidi Baba (16) vs. Syracuse (2/3/22)
	atrice Mompremier (22) vs. [22/20] Árizona State (3/24/19)
Had 10+ assists	Laura Cornelius (10) at [13/14] Syracuse (1/23/19)
Had 5-9 steals	Destiny Harden (7) vs. Boston College (1/26/23)
Had 5+ blocks	Brianna Jackson (5) at [14/14] Florida State (1/26/20)
Had a double-double	Destiny Harden (11 pts, 10 reb) vs. Columbia (11/27/22)
20 points and 20 rebounds Beatrice Mo	mpremier (24 pts, 21 reb) vs. [11/11] Marquette (11/15/18)
MIAMI TEAM	00 va [40]24] Elavida 64-4- (0]0]00)
Scored 100 - points	
Scored 100+ points in a conference some	
Had 50-50 rehounds	
Made 35-34 field goals	
Made 10+ field goals	
Made 40 14 3 point field goals	
	21 vs. North Florida (12/4/22)
Dished 25-29 assists	
Dished 30+ assists	
	22 vs. vs. Boston College (1/26/23)
Four players with 10+ points Cavinder (33). Roberts	(19), Williams (14), Harden (10) vs. [19/24] Florida State (2/9/23)
	c (14), Marshall (12), Pendande (11), Williams (10) vs. USF (2/18/22)
Two players with 20+ pointsLashae Dwy	yer (23), Destiny Harden (20) at Florida State (12/21/22)
	e Hof (12), Beatrice Mompremier (10) vs. FGCU (3/22/19)
	er (21 pts, 10 reb), Hof (10 pts, 12 reb) vs. FGCU (3/22/19)
Won by 40-49 points	40 vs. North Florida (12/4/22)
Won by 50+ points	51 at FIU (11/6/18)
Won in overtime	69-66 (OT) at Clemson (2/2/23)
Lost in overtime	76-73 (OT) vs. Florida (12/11/22)
Defeated a ranked opponent	96-82 vs. [19/24] Florida State (2/9/23)
Lost to a ranked opponent	50-40 at [9/11] Duke (2/12/23)
Defeated a top 6-10 opponent	
Lost to a top 6-10 opponent	50-40 at [9/11] Duke (2/12/23)
Defeated a top-5 opponent	61-59 vs. [4/4] Louisville (3/4/22)
Lost to a top-5 opponent	66-63 vs. [5/5] Notre Dame (12/29/22)
MIAMI OPPONENT	
	82 vs. [19/24] Florida State (2/9/23)
Scored 100+ points	
Won by 50+ points	
Individual scored 20.20 points Devices D	
Individual scored 40+ pointsDarrione Ri	
Individual had 10+ acciete	
Individual had 5+ blocks	Khadijah Brown (5) vs. Arkansas-Pine Bluff (12/6/21)



MEIER'S CAREER

Assistant Coach 1993-94 1994-99

UNC Asheville Tulane

Associate Head Coach

1999-2001 Tulane

Head Coach 2001-05

2005-pres.

Charlotte Miami

EDUCATION

Wheaton Central High School, 1985 Duke University

> B.A. English (Literature), 1989 M.A. English (Teaching English), 1990

NCAA APPEARANCES

2003 - Charlotte - First Round

2011 - Miami - Second Round

2012 - Miami - Second Round

2013 - Miami - First Round

2015 - Miami - Second Round

2016 - Miami - First Round

2017 - Miami - Second Round

2018 - Miami - First Round

2019 - Miami - Second Round

2022 - Miami Second Round

WNIT APPEARANCES

2004 - Charlotte - Second Round

2005 - Charlotte - First Round

2006 - Miami - Second Round

2010 - Miami - Finals

2014 - Miami - First Round

PLAYING CAREER

Wheaton Central High School, 1981-85 Duke University, 1985-90 BBC Mini-Flat Waregem (Belgium), 1990-93

MISCELLANEOUS

ACC Rookie of the Year, 1986
GTE Academic All-American, 1988
First Team All-ACC, 1990
Kodak/WBCA District All-American, 1990
Duke Hall of Honor Inductee, 2002
ACC 50th Anniversary Team, 2002
C-USA Coach of the Year, 2003
WBCA Regional Coach of the Year, 2003
ACC Legend, 2006
Wheaton Central HS HOF Inductee, 2009
ACC Coach of the Year, 2011
WBCA Region 2 Coach of the Year, 2011
AP National Coach of the Year, 2011
USA Basketball Coach of the Year, 2013
UM Sports HOF Inductee, 2017

HEAD COACH KATIE MEIER

18th Season | Duke, 1989 (B.A.) | Duke, 1990 (M.A.)

Career Record: 413-265 | UM Record: 337-220 | ACC Record: 145-137

Katie Meier completed her 17th season at the helm of the Hurricanes' women's basketball program in 2021-22. A well-known and respected figure in women's basketball with 21 years of head coaching experience, Meier has worked tirelessly to put her mark on Miami's program and to build a winning tradition.

In her 17 seasons leading the Canes, Meier has amassed 10 20-win seasons and coached the team to 12 postseason appearances, including 10 straight from 2009-2019. Meier is the all-time winningest basketball coach – men's or women's – at Miami with 324 career victories.

Through the 2021-22 campaign, Meier boasts a career record of 400-256 and holds a 324-211 mark during her time heading up the Miami program

Honors and Accolades

Meier has been recognized for her coaching success numerous times throughout her career. From being named a co-recipient of the 2013 USA Basketball National Coach of the Year award following a 9-0 record and gold medal at the 2013 FIBA U19 World Championship, to being inducted into the University of Miami Sports Hall of Fame in 2017, Meier's name has become synonymous with elite basketball.

One of the most prestigious honors bestowed on Meier came at the conclusion of the 2010-11 season when she was named the Associated Press National Coach of the Year - sharing the award with Connecticut's Geno Auriemma and Stanford's Tara VanDerveer. That season, Meier led the Hurricanes into the NCAA tournament for the first time since 2004 and coached the Canes to their first NCAA Tournament win since 1993.

The Canes entered the 2010-11 season with high internal expectations, but were picked eighth in the Preseason ACC Poll. Miami exceeded all outside expectations posting a perfect 20-0 record inside BankUnited Center and finished conference play with a 12-2 record, earning their first regular season conference title since joining the league in 2004. As a result, Meier was named the ACC Coach of the Year and later would be selected as the WBCA/RUSSELL ATHLETIC Region 2 Coach of the Year, as voted on by her peers.

During the 2011-12 season, Meier coached the Canes to their highest ranking in program history at No. 5. Miami went undefeated at home for the second consecutive season, pushing the home win streak to 40 games.

Six coaches who have been assistants for Meier during her head coaching career have gone on to earn Division I head coaching positions: Octavia Blue (Kennesaw State), Lynn Bria (Stetson), Amanda Butler (Florida and Clemson), Darrick Gibbs (North Florida), Carolyn Kieger (Penn State) and Stephanie McCormick (Western Carolina).

All About the Players

Meier has developed Miami into a program committed to its players and said players have flourished over the last 15 years.

Five All-Americans have emerged under Meier's tutelage: Tamara James (2006), Shenise Johnson (2011, 2012), Riquna Williams (2011, 2012), Adrienne Motley (2016) and Beatrice Mompremier (2019, 2020).

All five of those players were drafted into the WNBA following their time at Miami, most recently being Mompremier who was selected 20th overall by the Los Angeles Sparks in the 2020 WNBA Draft. In total, Meier has coached 24 players that have gone on to play professionally, whether that is in the WNBA or overseas.

Under Meier's direction, 12 players have earned All-ACC Team postseason accolades, including Shenise Johnson who earned ACC Player of the Year (2011). Five Canes have been tabbed to the ACC All-Defensive Team, while four rookies have made an appearance on the ACC All-Freshman Team. Emese Hof ('18), earned the first ACC Most Improved Player for Miami in program history.

Meier's players have also excelled in the classroom as 12 players have earned a spot on the ACC All-Academic team, with four players earning multi-year bids. Additionally, Miami has placed someone on the ACC Honor Roll in 15 of Meier's 15 seasons.

A New Era

Hired April 19, 2005, Meier was appointed by then-Miami AD Paul Dee in front of national and local media, fans, alumni and support staff, signifying the beginning of a new era.

Following an unprecedented career as one of the greatest athletes to ever play in the Atlantic Coast Conference, Meier quickly established herself in the coaching ranks. Following an impressive four-year tenure as the head coach at Charlotte where she helped bring the 49er program into national prominence, Meier made it clear that her goal was to make Miami one of the premier women's basketball programs in the country.

Creating a Winning Program

In her first season, Meier wasted little time in making the first steps towards those goals. The Hurricanes posted an impressive overall record of 17-13 and earned a berth into the second round of the 2006 WNIT. Standout Tamara James produced one of the greatest seasons ever seen by a UM player, becoming Miami's all-time leading scorer. James was selected with the eighth overall pick in the 2006 WNBA Draft by the Washington Mystics.

Over the next two years, the Hurricanes continued to develop under Meier's direction. Miami's Renee Taylor emerged as the ACC's leading scorer in 2006-07, while Maurita Reid finished the 2007-08 campaign with 110 steals (second in the ACC and fifth in the NCAA).

With the No. 21-ranked incoming recruiting class, Meier and the Hurricanes saw significant improvement during

the 2008-09 season. The freshman class was highlighted by McDonald's All-American Shenise Johnson of Henrietta, N.Y., and Riquna Williams from nearby Pahokee, Fla. Under Meier's guidance, Johnson was named the ACC Rookie of the Week on three occasions and was named to the ACC All-Freshmen team as well as ACC Honorable Mention. The versatile guard/forward also led the U19 USA team to a gold medal finish in the 2009 World Championships in Bangkok, Thailand.

The 2009-10 season was one of the most successful in program history. Under Meier's vision, the Hurricanes advanced to the WNIT Championship game. Miami posted a 22-14 overall record - the first 20-win campaign since the 2002-03 season and just the eighth all-time in history. In her sophomore season, Johnson was named first team All-ACC, while a healthy Riquna Williams garnered second-team honors. The tandem led Miami to a 5-1 WNIT record - the deepest postseason run in team history, with both earning all-tournament honors along the way.

Following the success of the 2009-10 campaign, Meier signed a contract extension through 2015 and the Hurricanes continued their rise in the ACC. Miami earned a conference regular season title in 2010-11 and returned to the NCAA Tournament for the first time in seven seasons. Johnson was named to four different All-America squads and became the second player in program history to be named the conference player of the year (Frances Savage - BIG EAST - 1992). Williams, along with Johnson, was named First Team All-ACC and was the conference scoring leader, posting 21.7 points per game.

Miami's dominance continued into the 2011-12 season. The Canes finished second in the conference standings with a record of 14-2 and were 26-6 overall, earning a No. 3 seed in the NCAA Tournament.

Seniors Shenise Johnson and Riquna Williams continued to shine in the ACC as the duo were second and third in the league in scoring and each were again named First Team All-ACC. Johnson was also named to the All-ACC Defensive Team for the third consecutive season and earned a place on five different All-America teams, including the WBCA squad for the second straight year. Williams earned AP All-America third team recognition in her final collegiate campaign as well.

After reaching the WNIT in 2014, Meier guided the Hurricanes back to the NCAA Tournament in 2015 and the 11th-seeded Hurricanes defeated No. 6 seed Washington in

the first round, before dropping their second round matchup against third-seeded lowa, the host school.

Earlier in the 2014-15 season, Meier also led the Hurricanes to the program's first win over a team in the top four of the AP Poll. They defeated No. 4/4 Notre Dame, 78-63, the Fighting Irish's only loss in their first two years in the ACC. Sophomore guard Adrienne Motley went on to be named a consensus First Team All-ACC pick after averaging 16.9 points on 49.2 percent shooting. Meier also earned her 250th career win during the season.

In 2015-16, Meier led Miami to a 24-9 record to tie for the fifth-most wins in a season in program history. Miami received a No. 5 seed the NCAA Tournament and made its fifth appearance in the field in the past six years. The 2015-16 campaign also saw the Hurricanes beat both Duke and North Carolina in the same year for the first time. The victory at North Carolina was good for the 200th of Meier's tenure at Miami. Adrienne Motley was also tabbed as a consensus First Team All-ACC honoree for the second straight year, in addition to garnering WBCA All-America Team Honorable Mention recognition.

In 2016-17, Meier guided the Hurricanes to a second straight 24-9 record. In the quarterfinals of the ACC Tournament, Miami again defeated a Florida State team ranked in the top 10, downing the No. 8/12 Seminoles, 56-54, to earn back-to-back semifinal appearances for the first time. The Hurricanes beat four top-25 teams, defeating three ranked teams – two of which were in the top 10 – away from home for the first time in the ACC era. Miami earned a No. 4 seed in the NCAA Tournament, hosting the first two rounds of play, and reached the second round for the fourth time in seven years.

Adrienne Motley and Jessica Thomas were both Second Team All-ACC picks in 2016-17, with Motley becoming Miami's fifth WNBA Draft pick. In addition, Motley, Thomas and Keyona Hayes formed the second Miami teammate trio to all reach 1,000 points and each signed a WNBA contract, the first time three Hurricanes in the same class did so.

Despite losing many talented players to graduation and injuries, Meier led the Hurricanes to a 21-11 finish in 2017-18 and surpassed 250 wins in her tenure with the program. Erykah Davenport, a Second Team All-ACC honoree, and Keyanna Harris became the first Miami seniors to make four straight NCAA Tournaments. Miami had two freshman all-league honorees for the first time since 1992-93 in the BIG EAST, as Mykea Gray and Kelsey Marshall both made the cut.

In 2018-19, Meier guided her team to a 10th consecutive postseason appearance, including an eighth trip to the NCAA Tournament in the last nine years and fifth straight NCAA Tournament bid. Miami also reached 20-plus wins for the ninth time in 10 years and double-digit ACC victories for the seventh time in nine years.

Establishing Her Legacy as a Player

Meier's success as a coach is a direct reflection of her playing career as a standout at Duke University. A four-year letter winner for the Blue Devils under head coach Debbie Leonard from 1986-90, Meier's name is scattered throughout the Duke record books.

She currently ranks among the school's all-time career leaders in scoring average (16.2 points per game), steals (232), free throws made (447) and free throws attempted (624). She is also listed among Duke's leaders in career points (1,761), field goals made (653), field goals attempted (1,283), assists (409) and rebounding average (6.1 rebounds per game).

Meier wasted no time making her mark at Duke, earning ACC Rookie of the Year and Basketball Yearbook Freshman All-America honors in 1986. Meier injured her knee in 1988 during her junior season and ultimately missed the entire 1988-89 campaign while recovering.

Meier returned to Duke for her senior season in 1990 without missing a beat, earning Kodak/WBCA District 2 All-America and All-ACC first team accolades while being named the Blue Devils' most valuable player.

In 2002, Meier was honored by Duke for her efforts as a player when she was named to the inaugural induction class in the Blue Devils' Hall of Honor. That same year, Meier was named to the ACC's 50th Anniversary Team. In 2006, she was once again honored by the conference when she was named an ACC Legend at the 2006 ACC Women's Basketball Tournament.

Meier's success on the court was only outdone by her accomplishments in the classroom. She was named to the Dean's List from 1986-88. In 1988 she also earned GTE Academic All-America Second Team honors.

After receiving a bachelor's degree in English with cum laude honors in 1989, Meier went on to earn a master's degree in teaching English from Duke in 1990.

Following her career at Duke, Meier moved overseas to play three seasons with BBC Mini-Flat Waregem in Belgium from 1990-93. There, she helped lead her team to three First Division regular season titles and one Belgian Cup Championship. While in Belgium, Meier also spent time teaching classes of conversational English while coaching teams of 15- to 17-year-olds.

A native of Wheaton, Ill., Meier graduated from Wheaton Central High School in 1985 and in October 2009 was inducted into her high school's athletic hall of fame.

MEIER YEAR-BY-YEAR				
		Overall	Conf.	Post-
Year	School	W-L	W-L Finis	h Season
2001-02	Charlotte	16-13	7-7 t-7	
2002-03	Charlotte	21-9	12-2 1	NCAA 0-1
2003-04	Charlotte	17-14	8-6 7	WNIT 1-1
2004-05	Charlotte	22-9	9-5 t-5	WNIT 0-1
2005-06	Miami	17-13	6-8 6	WNIT 1-1
2006-07	Miami	11-19	2-12 11	
2007-08	Miami	9-21	2-12 12	
2008-09	Miami	13-17	2-12 t-10	
2009-10	Miami	22-14	4-10 t-10	WNIT 5-1
2010-11	Miami	28-5	12-2 t-1	NCAA 1-1
2011-12	Miami	26-6	14-2 2	NCAA 1-1
2012-13	Miami	21-11	11-7 t-4	NCAA 0-1
2013-14	Miami	16-15	8-8 8	WNIT 0-1
2014-15	Miami	20-13	8-8 8	NCAA 1-1
2015-16	Miami	24-9	10-6 t-5	NCAA 0-1
2016-17	Miami	24-9	10-6 7	NCAA 1-1
2017-18	Miami	21-11	10-6 t-6	NCAA 0-1
2018-19	Miami	25-9	12-4 4	NCAA 1-1
2019-20	Miami	15-15	7-11 t-11	-
2020-21	Miami	11-11	8-10 -	-
2021-22	Miami	21-13	10-8 t-7	NCAA 1-1
2022-23	Miami	13-9	9-5 -	-
	Overall	413-265	184-156	14-15





Sr. • 5-9 • Montpellier, France

- · Missed the 2021-22 season with a lower body injury
- Has appeared in 32 games for the Hurricanes
- Led all freshmen in 3-pointers made with 11 in 2019-20
- Ranked the No. 20 international player in the 2018 class by ProspectsNations.com
- Has represented France at multiple FIBA events, including the U18 Women's European Championship (Division A) in Udine, Italy
- Graduated from INSEP, a French training institute for the nation's elite athletes between 15-18 (alums include Tony Parker and Clint Capela)





Minutes	
22-23	8, vs. UMES (11/7/22)
Career	.24, vs. Florida State (1/5/20)

Points

Field Go	als Made
22-23	
Caroor	2 3v Jact at Virginia (2/13/20)

Field Goals	Attempted
22-23	5, vs. UMES (11/7/22)
Career7. 2x.	last vs. Florida State (1/5/20)

3-Point Field	Goals	Made	
22-23	1, vs.	NC A&T ((11/25/22)
Career2.			

3-Point Field Goals Attempted 22-23 4, vs. UMES (11/7/22) Career..7, 2x, last vs. Florida State (1/5/20)

Free Throws Made

22-23			
Career	. 2, vs.	Binghamto	n (12/17/19)

Free Throws Attempted

22-23			
Career	2, 2x, las	t vs. UNCA	(12/20/19)

Rebounds

22-23			
Career 2	, 4x, last vs.	FAU (11/17/22)	

Assists2, vs. Boston U (11/13/22)

Career....2, 2x, last vs. Boston U (11/13/22)

22-23 Career.....

Double-Doubles



2022-23 game-by-game

				Tota	al	3-Point	ers	Free th	rows	ı	Rebo	unds	5							
Opponent	Date	GS	MIN	FG-FGA	PCT	3FG-3FGA	PCT	FT-FTA	PCT	OFF	DEF	тот	AVG	PF	A	то	BLK	STL	PTS	AVG
UMES	11/07/2022		08:13	0-5	.000	0-4	.000	0-0	.000	1	0	1	1.0	1	0	1	0	0	0	0.0
Boston U.	11/13/2022		05:10	0-2	.000	0-2	.000	0-0	.000	0	0	0	0.5	0	2	0	0	0	0	0.0
Fla. Atlantic	11/16/2022		06:09	0-3	.000	0-2	.000	0-0	.000	1	1	2	1.0	0	0	0	0	0	0	0.0
at Loyola Chicago	11/22/2022		02:24	0-1	.000	0-1	.000	0-0	.000	0	1	1	1.0	1	0	0	0	0	0	0.0
N.C. A&T	11/25/2022		05:21	1-3	.333	1-3	.333	0-0	.000	0	0	0	0.8	0	0	0	0	0	3	0.6
North Florida	12/04/2022		10:27	3-6	.500	2-5	.400	0-0	.000	0	1	1	0.8	1	0	1	0	0	8	1.8
at Florida St.	12/21/2022		00:22	0-1	.000	0-1	.000	0-0	.000	0	0	0	0.7	0	0	0	0	0	0	1.6
Wake Forest	01/15/2023		02:39	0-2	.000	0-2	.000	0-0	.000	0	0	0	0.6	0	0	0	0	0	0	1.4
Boston College	01/26/2023		01:03	0-0	.000	0-0	.000	0-0	.000	0	1	1	0.7	0	0	0	0	0	0	1.2
Totals		0	41:49	4-23	.174	3-20	.150	0-0	.000	2	4	6	0.7	3	2	2	0	0	11	1.2

Player Averages

	9										
Games Played	Minutes/ game	Points/ game	FG Pct	3FG Pct	FT Pct	Rebounds/ game	Assists/ game	Turnovers/ game	Assist/Turnover ratio	Steals/ game	Blocks/ game
9	4.6	1.2	17.4	15.0	0.0	0.7	0.2	0.2	1.0	0.0	0.0

				Field G	ioals	3-Poii	nt	F-Thr	ows		Rebo	unds	5						Scor	ring
SEASON	TEAM	GP-GS	MIN/AVG	FG-FGA	FG%	3FG-3FGA	3FG%	FT-FTA	FT%	OFF	DEF	тот	AVG	PF-FO	Α	то	BLK	STL	PTS	AVG
2019-20	UM	25-0	205/8.2	11-49	.224	11-46	.239	4-6	.667	1	12	13	0.5	10-0	9	18	0	0	37	1.5
2020-21	UM	4-0	12/3.0	0-1 🚾	BVJENDIS	ESTATS	.000	0-0	.000	0	0	0	0.0	1-0	0	1	0	0	0	0.0
2022-23	UM	9-0	42/4.6	4-23	.174	3-20	.150	0-0	.000	2	4	6	0.7	3-0	2	2	0	0	11	1.2
тот	AL	38-0	259/6.8	15-73	.205	14-67	.209	4-6	.667	3	16	19	0.5	14-0	11	21	0	0	48	1.3





F • Moulayna Johnson Sidi Baba Sr. • 6-1 • Stockholm, Sweden

- · Made her first appearance in 2022-23 against NC A&T, recording three points and a rebound
- · Consistent rebounder for the Hurricanes, tallying 22 games with five-plus rebounds -- including two with 10 or more boards
- Four-star international prospect according to Keil Moore Basketball
- Represented Sweden in August 2018 at the FIBA U18 Women's European Championship in Udine, Italy
- The second Swedish player to sign with Miami during Katie Meier's tenure





Minutes	
22-23	8, vs. NC A&T (11/25/22)
	33, vs. DePaul (11/23/19)

Points 22-233, vs. NC A&T (11/25/22) Career...... 17, vs. North Florida (11/28/20)

Rebounds 22-233, vs. Virginia Tech (1/8/23) Career......16, vs. Syracuse (2/3/22)

Assists 22-23 Career.....4, vs. DePaul (11/23/19)

Steals

Career 2, 2x, last vs. NC A&T (11/22/19) **Blocks**

Career.......... 1, 6x, last vs. RMU (12/12/21)

Field Goals Made 22-231, vs. NC A&T (11/25/22) Career......6, vs. North Florida (11/28/20)

Career...... 13, vs. North Florida (11/28/20)

3-Point Field Goals Made

3-Point Field Goals Attempted

Career..5, 2x, last vs. Virginia Tech (3/4/21)

Free Throws Made 22-231, vs. UNC (1/5/23) Career.. 4, 4x, last vs. S. Carolina (03/20/22)



2022-23 game-by-game

				Tot	al	3-Point	ers	Free t	hrows		Rebo	unds	5							
Opponent	Date	GS	MIN	FG-FGA	PCT	3FG-3FGA	PCT	FT-FTA	PCT	OFF	DEF	тот	AVG	PF	Α	то	BLK	STL F	TS /	4VG
N.C. A&T	11/25/2022		07:41	1-1	1.000	0-0	.000	1-1	1.000	0	1	1	1.0	0	0	0	0	0	3	3.0
Columbia	11/27/2022		05:53	0-1	.000	0-0	.000	0-0	.000	1	0	1	1.0	0	0	0	0	0	0	1.5
Florida	12/11/2022		03:53	0-0	.000	0-0	.000	0-0	.000	0	0	0	0.7	0	0	1	0	0	0	1.0
at Florida St.	12/21/2022		07:02	0-1	.000	0-0	.000	0-0	.000	0	0	0	0.5	1	0	1	0	0	0	0.8
at Pittsburgh	01/01/2023		03:40	0-1	.000	0-0	.000	0-0	.000	0	0	0	0.4	0	0	1	0	0	0	0.6
North Carolina	01/05/2023		04:49	0-0	.000	0-0	.000	1-2	.500	0	2	2	0.7	0	0	0	0	0	1	0.7
Virginia Tech	01/08/2023		06:21	0-0	.000	0-0	.000	0-0	.000	0	3	3	1.0	0	0	0	0	0	0	0.6
Totals		0	39:19	1-4	.250	0-0	.000	2-3	.667	1	6	7	1.0	1	0	3	0	0	4	0.6


Player Averages

Games Played	Minutes/ game	Points/ game	FG Pct	3FG Pct	FT Pct	Rebounds/ game	Assists/ game	Turnovers/ game	Assist/Turnover ratio	Steals/ game	Blocks/ game
7	5.6	0.6	25.0	0.0	66.7	1.0	0.0	0.4	0.0	0.0	0.0

CARFFR STATS

UNILL																				
				Field G	ioals	3-Poii	nt	F-Thr	ows		Rebo	unds							Sco	ring
SEASON TE	EAM GP	P-GS	MIN/AVG	FG-FGA	FG%	3FG-3FGA	3FG%	FT-FTA	FT%	OFF	DEF	TOT	AVG	PF-FO	Α	то	BLK	STL	PTS	AVG
2019-20 l	JM 25	5-3	396/15.8	20-77	.260	10-44	.227	8-16	.500	22	36	58	2.3	19-0	20	24	1	9	58	2.3
2020-21 l	JM 19	9-6	359/18.9	22-79	.278	9 <u>-37</u>	.243	16-22	.727	18	50	68	3.6	20-0	7	14	2	4	69	3.6
2021-22 l	JM 3:	1-0	445/14.3	14-	BY GENOVES	STATS	.129	16-24	.667	22	87	109	3.5	21-0	14	21	3	9	48	1.5
2022-23 l	JM 7	7-0	39/5.6	1-4	.250	0-0	.000	2-3	.667	1	6	7	1.0	1-0	0	3	0	0	4	0.6
TOTAL	82	2-9	1238/15.1	57-230	.248	23-112	.205	42-65	.646	63	179	242	3.0	61-0	41	62	6	22	179	2.2





Gr. • 6-0 • Chicago, III.

· Has scored in double-figures in 15 of 23 games played this season

- Set new career highs in steals (seven) and free throws made (11) against Boston College (1/26)
- Scored 15 straight points, including the game-winning buzzer-beater, to take down No. 4 Louisville in the ACC Tournament quarterfinals
- 2022 ACC All-Tournament team member
- Sat out the 2018-19 season due to NCAA transfer rules
- · Listed as a four-star recruit by ProspectsNation.com and a three-star prospect by espnW HoopGurlz
- Earned Chicago Tribune Second Team All-State and USA TODAY All-USA Illinois Second Team honors



PLAYER HIGHS

Minutes		
22-23	38, at Clemson	(2/2/23)
	39, vs. Virginia Tech	

Points

22-2323, vs. Boston College (1/26/23) Career.....27, 2x, last vs. Louisville (3/4/22)

Rebounds 22-23 .. 10, 2x, last vs. Columbia (11/27/22) Career....... 13, vs. Jacksonville (11/25/20)

Assists

22-23 6, vs. Wake Forest (1/15/23) Career.......... 6, vs. Wake Forest (1/15/23)

22-23 7, vs. Boston College (1/26/23) Career....... 7, vs. Boston College (1/26/23)

Blocks

Field Goals Made 22-239, at Clemson (2/2/23) Career.....11, 2x, last vs. Louisville (3/4/22)

Field Goals Attempted

22-2314, 4x, last vs. Florida St. (2/9/23) Career..........19, vs. Virginia Tech (3/4/21)

3-Point Field Goals Made 22-23 4, 2x, last at Florida St. (12/21/22) Career... 4, 4x, last at Florida St. (12/21/22)

3-Point Field Goals Attempted

22-23 8, 2x, last at Florida St. (12/21/22) Career... 8, 2x, last at Florida St. (12/21/22)

Free Throws Made

22-23 11, vs. Boston College (1/26/23) Career..... 11, vs. Boston College (1/26/23)

Free Throws Attempted 22-23 16, vs. Boston College (1/26/23) Career..... 16, vs. Boston College (1/26/23)

ubles

2, last vs. Columbia (11/27/22) 7, last vs. Columbia (11/27/22)

⊿igit Game

2022-23 game-by-game

				Tota	al	3-Pointe	ers	Free tl	hrows		Reb	ounds	5							
Opponent	Date	GS	MIN	FG-FGA	PCT	3FG-3FGA	PCT	FT-FTA	PCT	OFF	DEF	TOT	AVG	PF	Α	то	BLK S	STL	PTS	AVG
UMES	11/07/2022	*	20:39	5-11	.455	0-2	.000	3-4	.750	5	5	10	10.0	0	3	0	2	1	13	13.0
Stetson	11/10/2022	*	20:30	2-4	.500	0-1	.000	8-11	.727	2	4	6	8.0	2	2	0	0	2	12	12.5
Boston U.	11/13/2022	*	22:53	5-10	.500	4-6	.667	0-0	.000	0	4	4	6.7	2	4	1	0	4	14	13.0
Fla. Atlantic	11/16/2022	*	16:17	1-5	.200	0-2	.000	1-2	.500	1	1	2	5.5	2	1	0	0	1	3	10.5
at DePaul	11/20/2022	*	31:14	6-13	.462	3-6	.500	3-4	.750	2	4	6	5.6	4	0	2	0	2	18	12.0
at Loyola Chicago	11/22/2022	*	26:20	5-7	.714	1-2	.500	1-1	1.000	1	3	4	5.3	0	3	3	0	1	12	12.0
N.C. A&T	11/25/2022	*	16:24	3-4	.750	1-2	.500	1-2	.500	0	0	0	4.6	2	2	1	0	1	8	11.4
Columbia	11/27/2022	*	28:54	5-11	.455	1-4	.250	0-0	.000	2	8	10	5.3	4	3	4	1	1	11	11.4
Michigan	12/01/2022	*	25:44	5-10	.500	3-6	.500	0-0	.000	2	2	4	5.1	4	3	4	0	2	13	11.6
North Florida	12/04/2022	*	21:46	3-6	.500	2-3	.667	1-2	.500	0	4	4	5.0	1	2	3	0	1	9	11.3
Florida	12/11/2022	*	34:43	5-13	.385	2-8	.250	6-7	.857	2	5	7	5.2	4	2	0	0	2	18	11.9
at Florida St.	12/21/2022	*	31:05	7-14	.500	4-8	.500	2-2	1.000	1	4	5	5.2	2	1	5	0	3	20	12.6
Notre Dame	12/29/2022	*	26:31	5-13	.385	0-6	.000	2-3	.667	2	7	9	5.5	4	2	1	0	5	12	12.5
at Pittsburgh	01/01/2023	*	30:35	2-6	.333	0-2	.000	0-0	.000	1	3	4	5.4	2	2	2	0	1	4	11.9
at Georgia Tech	01/12/2023		18:17	5-8	.625	2-4	.500	1-1	1.000	0	3	3	5.2	1	3	1	0	3	13	12.0
Wake Forest	01/15/2023	*	32:42	5-12	.417	0-3	.000	3-4	.750	0	3	3	5.1	2	6	3	0	1	13	12.1
at NC State	01/19/2023	*	35:24	3-10	.300	0-5	.000	0-0	.000	1	6	7	5.2	3	0	3	0	2	6	11.7
Boston College	01/26/2023	*	31:18	6-14	.429	0-4	.000	11-16	.688	3	4	7	5.3	2	1	2	0	7	23	12.3
at Wake Forest	01/29/2023	*	24:25	4-10	.400	0-3	.000	0-0	.000	0	5	5	5.3	2	1	4	1	0	8	12.1
at Clemson	02/02/2023	*	38:23	9-14	.643	0-2	.000	1-1	1.000	2	4	6	5.3	3	2	2	0	1	19	12.5
Georgia Tech	02/05/2023	*	29:30	4-11	.364	0-1	.000	1-4	.250	2	3	5	5.3	1	0	2	0	1	9	12.3
Florida St.	02/09/2023	*	33:10	3-14	.214	1-3	.333	3-4	.750	2	3	5	5.3	2	3	2	0	0	10	12.2
at Duke	02/12/2023	*	22:15	0-5	.000	0-3	.000	3-4	.750	0	4	4	5.2	2	1	2	0	0	3	11.8
Totals		22	618:59	98-225	.436	24-86	.279	51-72	.708	31	89	120	5.2	51	47	47	4	42	271	11.8


Player Averages

Games Played	Minutes/ game	Points/ game	FG Pct	3FG Pct	FT Pct	Rebounds/ game	Assists/ game	Turnovers/ game	Assist/Turnover ratio	Steals/ game	Blocks/ game
23	26.9	11.8	43.6	27.9	70.8	5.2	2.0	2.0	1.0	1.8	0.2

Career Stats

				Field G	oals	3-Poii	nt	F-Thro	ws		Rebo	unds							Sco	ring
SEASON	TEAM	GP-GS	MIN/AVG	FG-FGA	FG%	3FG-3FGA	3FG%	FT-FTA	FT%	OFF	DEF	TOT	AVG	PF-FO	Α	то	BLK	STL	PTS	AVG
2017-18	WVU	35-0	286/8.2	35-79	.443	0-0	.000	18-41	.439	25	26	51	1.5	34-1	12	23	10	19	88	2.5
2019-20	UM	25-15	415/16.6	46-127	.362	12-41	.293	18-31	.581	35	63	98	3.9	58-1	15	39	9	22	122	4.9
2020-21	UM	22-21	519/23.6	89-178	.500	19-61	.311	39-61	.639	32	86	118	5.4	42-0	29	38	9	27	236	10.7
2021-22	UM	24-21	497/20.7	71-	LIVE!	STATS	.341	27-39	.692	27	73	100	4.2	43-0	19	43	6	32	184	7.7
2022-23	UM	23-22	619/26.9			^{октѕ} 24-86	.279	51-72	.708	31	89	120	5.2	51-0	47	47	4	42	271	11.8
TOTAL F	OR UM	94-79	2050/21.8	304-692	.439	70-232	.302	135-203	.665	125	311	436	4.6	194-1	110	167	28	123	813	8.6
тот	AL	129-79	2336/18.1	339-771	.440	70-232	.302	153-244	.627	150	337	487	3.8	228-2	122	190	38	142	901	7.0





So. • 5-10 • Jacksonville, Fla.

• Set a new career high in field goals made (nine) at Clemson (2/2)

- Posted career highs in scoring (23), 3-point field goals made (five) and minutes (334) against Virginia Tech (1/8)
- In high school, averaged 18.6 points and 8.5 rebounds, 3.0 assists and 3.3 steals per game as a senior
- Led her team to the Florida High School Athletic Association's Final Four, team was named District Champions
- Tabbed the Florida Times-Union All-First Coast Player of the Year and News4Jax Player of the Year two years in a row
- Named 2021 USA TODAY Greater Jacksonville Female Athlete of the Year



PLAYER HIGHS

williutes					
22-2334,	2x,	last vs.	Florida	St.	(2/9/23)
Career34.	2x.	last vs.	Florida	St.	(2/9/23)

Points

22-23	.23, vs. \	Virginia	Tech (1/8/23)
Career	.23, vs. \	Virginia	Tech (1/8/23)

Rebounds

22-22 3x	, last vs.	Georgia	Tech	(2/5/23)
		Georgia		

NCA	F. 1		
MC	4 ,	vs. UNF ((12/4/22)
Ca	4,	vs. UNF	12/4/22)

Steals

22-23		4, vs.	UNF	(12/4/22)
Career4	, 2x,	last vs.	UNF	(12/4/22)

Blocks

22-23 1, 4x, last at NC State (1/19/23) Career...... 2, at Virginia (2/15/22)

Field Goals Made

22-239,	at Clems	son (2/2/23)
Career9,	at Clems	son (2/2/23)

Field Goals Attempted

22-23 10, at	Ciemson (2/2/23)
Career16, at	Clemson (2/2/23)

3-Point Field Goals Made

22-235,	VS.	Virginia	Tech	(1/8/23))
Career5,	VS.	Virginia	Tech	(1/8/23))

3-Point Field Goals Attempted 22-237, 2x, last vs. Florida St. (2/9/23) Career......7, 2x, last vs. Florida St. (2/9/23)

Free Throws Made

22-23 .. 4, 3x, last at Wake Forest (1/29/23) Career 4, 3x, last at Wake Forest (1/29/23)

Free Throws Attempted

22-23	6	2v	lact	at	Clameon	(2/2/23)	
22-20	υ,	۷۸,	last	aı	Cicilison	(2/2/20)	
Career	6	2v	last	at	Clemson	(2/2/23)	

Double-Doubles

22-23		 	
Care	r-		

Double-Digit Game

22-23	9
Career	10

2022-23 game-by-game

				Tot	al	3-Point	ers	Free ti	rows		Rebo	unds	;							
Opponent	Date	GS	MIN	FG-FGA	PCT	3FG-3FGA	PCT	FT-FTA	PCT	OFF	DEF	тот	AVG	PF	Α	то	BLK	STL	PTS	AVG
UMES	11/07/2022		20:16	4-10	.400	1-4	.250	3-4	.750	3	2	5	5.0	1	1	4	1	0	12	12.0
Stetson	11/10/2022		15:00	1-3	.333	1-2	.500	2-2	1.000	1	2	3	4.0	1	0	0	1	0	5	8.5
Boston U.	11/13/2022		20:31	1-6	.167	0-2	.000	0-0	.000	2	2	4	4.0	2	1	0	0	0	2	6.3
Fla. Atlantic	11/16/2022		14:15	1-5	.200	0-2	.000	0-0	.000	0	6	6	4.5	4	2	1	0	0	2	5.3
at DePaul	11/20/2022		08:27	1-1	1.000	1-1	1.000	3-4	.750	0	3	3	4.2	1	0	0	0	1	6	5.4
at Loyola Chicago	11/22/2022		11:56	2-4	.500	0-1	.000	0-0	.000	0	3	3	4.0	1	1	0	1	0	4	5.2
N.C. A&T	11/25/2022		16:15	4-8	.500	1-1	1.000	0-1	.000	1	4	5	4.1	3	2	1	0	2	9	5.7
Columbia	11/27/2022		12:14	2-5	.400	1-1	1.000	0-1	.000	2	1	3	4.0	1	1	0	0	0	5	5.6
Michigan	12/01/2022		07:09	0-1	.000	0-1	.000	3-4	.750	0	1	1	3.7	1	0	1	0	0	3	5.3
North Florida	12/04/2022		18:46	3-7	.429	1-3	.333	1-1	1.000	1	1	2	3.5	0	4	0	0	4	8	5.6
Florida	12/11/2022		20:18	0-1	.000	0-1	.000	4-6	.667	2	2	4	3.5	2	1	0	0	0	4	5.5
at Florida St.	12/21/2022		09:45	1-2	.500	0-0	.000	0-0	.000	1	2	3	3.5	0	1	0	0	0	2	5.2
Notre Dame	12/29/2022		13:29	2-8	.250	0-1	.000	3-4	.750	4	2	6	3.7	2	1	2	0	2	7	5.3
at Pittsburgh	01/01/2023		28:34	5-9	.556	2-5	.400	3-4	.750	2	7	9	4.1	3	2	1	0	3	15	6.0
North Carolina	01/05/2023	*	27:11	2-6	.333	2-4	.500	4-4	1.000	1	8	9	4.4	5	2	3	0	1	10	6.3
Virginia Tech	01/08/2023	*	34:16	8-12	.667	5-7	.714	2-2	1.000	0	8	8	4.6	1	1	0	0	0	23	7.3
at Georgia Tech	01/12/2023	*	27:30	3-6	.500	0-2	.000	1-2	.500	3	3	6	4.7	1	1	1	0	1	7	7.3
Wake Forest	01/15/2023	*	19:58	2-5	.400	0-1	.000	1-3	.333	1	4	5	4.7	3	1	0	0	0	5	7.2
at NC State	01/19/2023	*	34:06	2-4	.500	1-1	1.000	1-1	1.000	0	3	3	4.6	1	3	3	1	0	6	7.1
Boston College	01/26/2023	*	22:33	3-7	.429	0-1	.000	0-0	.000	1	2	3	4.6	2	2	1	1	0	6	7.1
at Wake Forest	01/29/2023	*	31:27	3-6	.500	0-1	.000	4-4	1.000	3	4	7	4.7	3	1	1	0	0	10	7.2
at Clemson	02/02/2023	*	31:01	9-16	.563	1-3	.333	2-6	.333	3	4	7	4.8	2	3	1	0	1	21	7.8
Georgia Tech	02/05/2023	*	31:17	5-12	.417	1-4	.250	2-2	1.000	0	9	9	5.0	2	1	2	0	2	13	8.0
Florida St.	02/09/2023	*	34:04	8-14	.571	3-7	.429	0-0	.000	3	3	6	5.0	2	2	1	0	0	19	8.5
at Duke	02/12/2023	*	31:40	5-9	.556	2-5	.400	0-0	.000	0	6	6	5.0	3	2	2	0	2	12	8.6
Totals		11	541:58	77-167	.461	23-61	.377	39-55	.709	34	92	126	5.0	47	36	25	5	19	216	8.6

Player Averages

	Games Played	Minutes/ game	Points/ game	FG Pct	3FG Pct	FT Pct	Rebounds/ game	Assists/ game	Turnovers/ game	Assist/Turnover ratio	Steals/ game	Blocks/ game
Γ	25	21.7	8.6	46.1	37.7	70.9	5.0	1.4	1.0	1.4	0.8	0.2

				Field G	ioals	3-Poi	nt	F-Thr	ows		Rebo	unds	;						Scor	ring
SEASON	TEAM	GP-GS		1	:	3FG-3FGA	3FG%	FT-FTA	FT%	OFF	DEF	TOT	AVG	PF-FO	Α	то	BLK	STL	PTS	AVG
2021-22	UM	28-0	225/8.0	22-4 мсла	LIVE	STATS	.385	5-9	.556	11	30	41	1.5	29-0	11	22	2	21	54	1.9
2022-23	UM	25-11	542/21.7	77-167	.461	23-61	.377	39-55	.709	34	92	126	5.0	47-1	36	25	5	19	216	8.6
ТОТ	AL .	53-11	767/14.5	99-214	.463	28-74	.378	44-64	.688	45	122	167	3.2	76-1	47	47	7	40	270	5.1





Sr. • 5-10 • Zagreb, Croatia

- In ACC play last season, averaged 3.2 assists per game and a 1.6 assist/turnover ratio
- Tallied 22 multi-assist games last season and recorded five or more assists in seven games
- Transferred to Miami in 2020 after playing two seasons at Wyoming
- Named to the Mountain West All-Freshman Team in 2018-19
- Member of the U18 and U20 National Women's Team in Croatia
- Represented Croatia at the FIBA Women's Eurobasket Qualifiers in Nov. 2020
- Both parents, Mlhaden and Ivana, played basketball professionally and father served as an assistant coach for the Croatian national team from 2009-11; 2013



— 2022-23 game-by-game

				Tota	ıl	3-Point	ers	Free th	irows		Rebo	unds	5							
Opponent	Date	GS	MIN	FG-FGA	PCT	3FG-3FGA	PCT	FT-FTA	PCT	OFF	DEF	тот	AVG	PF	Α	то	BLK	STL	PTS	AVG
UMES	11/07/2022	*	22:05	0-6	.000	0-5	.000	0-0	.000	0	3	3	3.0	0	2	4	0	2	0	0.0
Stetson	11/10/2022	*	22:41	2-7	.286	0-3	.000	2-2	1.000	0	4	4	3.5	1	2	2	1	2	6	3.0
Boston U.	11/13/2022	*	21:51	0-2	.000	0-2	.000	0-0	.000	0	2	2	3.0	1	4	2	0	1	0	2.0
Fla. Atlantic	11/16/2022	*	18:29	4-9	.444	3-4	.750	0-0	.000	0	1	1	2.5	0	2	1	0	0	11	4.3
at DePaul	11/20/2022	*	30:09	0-4	.000	0-2	.000	0-0	.000	0	0	0	2.0	1	4	5	0	3	0	3.4
at Loyola Chicago	11/22/2022	*	25:22	2-6	.333	1-4	.250	0-0	.000	0	2	2	2.0	1	4	0	0	1	5	3.7
N.C. A&T	11/25/2022	*	21:33	3-8	.375	2-5	.400	0-0	.000	0	4	4	2.3	1	3	2	0	1	8	4.3
Columbia	11/27/2022	*	17:57	1-4	.250	1-3	.333	0-0	.000	0	4	4	2.5	3	1	0	0	0	3	4.1
Michigan	12/01/2022	*	27:54	2-4	.500	0-2	.000	0-0	.000	0	1	1	2.3	1	0	5	0	0	4	4.1
North Florida	12/04/2022	*	20:55	0-6	.000	0-4	.000	0-0	.000	0	0	0	2.1	0	1	0	0	0	0	3.7
Florida	12/11/2022	*	14:24	1-5	.200	1-4	.250	0-0	.000	0	1	1	2.0	0	0	1	0	1	3	3.6
at Florida St.	12/21/2022	*	11:29	2-7	.286	0-4	.000	0-0	.000	0	0	0	1.8	1	2	1	0	0	4	3.7
Notre Dame	12/29/2022	*	37:56	3-10	.300	0-3	.000	0-0	.000	0	3	3	1.9	1	3	3	0	2	6	3.8
at Pittsburgh	01/01/2023	*	22:27	1-6	.167	1-5	.200	1-2	.500	1	1	2	1.9	2	2	1	0	1	4	3.9
North Carolina	01/05/2023	*	24:51	3-8	.375	1-4	.250	0-0	.000	0	0	0	1.8	2	3	3	0	0	7	4.1
Virginia Tech	01/08/2023	*	24:13	1-3	.333	0-2	.000	0-0	.000	0	2	2	1.8	0	2	1	0	0	2	3.9
at Georgia Tech	01/12/2023	*	18:26	1-4	.250	0-3	.000	0-0	.000	0	0	0	1.7	1	1	1	0	0	2	3.8
Wake Forest	01/15/2023		19:20	0-2	.000	0-1	.000	0-0	.000	0	0	0	1.6	0	3	2	0	1	0	3.6
at NC State	01/19/2023		07:41	0-1	.000	0-0	.000	0-0	.000	0	1	1	1.6	1	1	2	0	0	0	3.4
Boston College	01/26/2023		25:24	6-10	.600	1-2	.500	0-0	.000	0	3	3	1.7	0	3	1	0	2	13	3.9
at Wake Forest	01/29/2023		08:30	0-1	.000	0-1	.000	0-0	.000	1	1	2	1.7	0	0	0	0	0	0	3.7
at Clemson	02/02/2023		17:40	0-2	.000	0-1	.000	0-0	.000	0	2	2	1.7	2	3	1	0	0	0	3.5
Georgia Tech	02/05/2023		14:24	2-4	.500	0-0	.000	2-2	1.000	0	0	0	1.6	0	1	1	0	0	6	3.7
Florida St.	02/09/2023		05:33	0-0	.000	0-0	.000	0-0	.000	0	1	1	1.6	0	1	1	0	0	0	3.5
at Duke	02/12/2023		06:10	0-1	.000	0-0	.000	0-0	.000	0	0	0	1.5	1	0	0	0	0	0	3.4
Totals		17	487:26	34-120	.283	11-64	.172	5-6	.833	2	36	38	1.5	20	48	40	1	17	84	3.4

Player Averages

Games Played	Minutes/ game	Points/ game	FG Pct	3FG Pct	FT Pct	Rebounds/ game	Assists/ game	Turnovers/ game	Assist/Turnover ratio	Steals/ game	Blocks/ game
25	19.5	3.4	28.3	17.2	83.3	1.5	1.9	1.6	1.2	0.7	0.0

PLAYER HIGHS

wiinutes		
22-23	38, vs. Notre Dame (12/29/22	2)
Career	42, at San Diego State (1/8/20))*

Points					
22-23	13,	vs. Bo	ston C	College	(1/26)
_	40		II. A I -		· 10 + 1 1

22-23 13, vs. boston conlege (1/20/23)
Career19, vs. South Alabama (3/24/19)*
54.55 (5.2 ii 15)

Reboullus		
22-23 4, 3x,	last vs. Columbia	(11/27/22)
Career	8 at New Mexico	(12/7/19)*

	,	 	(
Assists			

ı	Jicais	
ı	22-23	3. at DePaul (11/20/22)
	Career6, vs.	3, at DePaul (11/20/22) . Chadron State (11/8/18)*

Blocks	
22-23	1, vs. Stetson (11/10/22)
Caraar	2 va Dulca (2/2/22)

Field	Goals	Ma	ıde		
22.22	6	110	Poston Co	llogo	(4/26/22)

22-236, vs. Boston College (1/26/23) Career..7, 2x, last at New Mexico (12/7/19)*

Field Goals Attempted 22-23 10, vs. Boston College (1/26/23) Career.....16, vs. San Diego State (1/9/19)*

3-Point Field Goals Made 22-233, vs. FAU (11/17/22)

22-23		3, VS. FAL) (11/17/22)
Career	3, 5x, las	st vs. FAL	J (11/17/22)

3-Point Field	Goals Attempted
22-23	5, 3x, last at Pitt (1/1/23)
	x. last vs. Tulane (12/5/21)

Free Throws Made 22-23 .. 2, 2x, last vs. Georgia Tech (2/5/23) Career......6, vs. Colorado (11/17/19)*

Free Throws Attempted

22-23 2, 3x, last vs. Georgia Tech (2/5/23)
Career7, vs. Colorado (11/17/19)*

Cal P	1, vs. Colorado (11/1//19)
	ubles
NC4	1
Double-D	git Game
22-23	2
	29

																			Field Goals 3-Point F-Throws Rebounds Scoring														
				Field G	oals	3-Poi	nt	F-Thro	ws		Rebo	unds	;						Sco	ring													
SEASON	TEAM	GP-GS	MIN/AVG	FG-FGA	FG%	3FG-3FGA	3FG%	FT-FTA	FT%	OFF	DEF	TOT	AVG	PF-FO	Α	TO	BLK	STL	PTS	AVG													
2018-19	UW	34-34	1073/31.5	117-297	.394	33-99	.333	35-46	.761	7	82	89	2.6	58-0	124	90	6	28	302	8.9													
2019-20	UW	22-18	592/26.9	49-148	.331	17-55	.309	23-28	.821	4	63	67	3.0	31-0	70	44	3	9	138	6.3													
2020-21	UM	17-6	365/21.5	27-81	.333	15-47	.319	3-4	.750	3	18	21	1.2	22-0	34	20	0	9	72	4.2													
2021-22	UM	34-34	974/28.7		næē	TATS ¹⁰³	.359	35-44	.795	10	82	92	2.7	43-0	94	74	5	26	230	6.8													
2022-23	UM	25-17	487/19.5	34 ^{NC44} 076	ENTUS BPOR	rs 11-64	.172	5-6	.833	2	36	38	1.5	20-0	48	40	1	17	84	3.4													
TOTAL F	OR UM	76-57	1827/24.0	140-406	.345	63-214	.294	43-54	.796	15	136	151	2.0	85-0	176	134	6	52	386	5.1													
TOT	AL	132-109	3492/26.5	306-851	.360	113-368	.307	101-128	.789	26	281	307	2.3	174-0	370	268	15	89	826	6.3													





G • Ja'Leah Williams So. • 5-9 • Pompano Beach, Fla

- Played the best game of her career against Columbia, totaling a career-high 28 points, 10 made field goals and seven made free throws
- Became the fifth Hurricane in program history to earn ACC All-Freshman Team honors in 2022
- 2022 Bob Bradley Spirit and Courage Award recipient
- · Has tallied 17 double-digit outings in her career
- · Named the Sun Sentinel Broward County Class 7A-6A Player of the Year in 2019-20
- · Earned a spot on the Miami Herald's First Team and Sun Sentinel's First Team for two years straight
- As a senior, served as team captain and led her team to its first state championship since 1992



Minutes			
22-23	.40, vs.	Florida	(12/11/22)
Career	40, vs.	Florida	(12/11/22)

Points 22-2328, vs. Columbia (11/27/22) Career......28, vs. Columbia (11/27/22)

Rebounds 22-237, 2x, last vs. Florida St. (2/9/23)

22-234, 6x, last vs. Florida St. (2/9/23) Career......7, vs. UAPB (12/6/21)

Steals 22-23 5, vs. UMES (11/7/22) Career......6, vs. UAPB (12/6/21) **Blocks**

Field Goals Made 22-2310, vs. Columbia (11/27/22) Career......10, vs. Columbia (11/27/22)

Field Goals Attempted 22-2314, vs. Columbia (11/27/22) Career.....14, vs. Columbia (11/27/22)

3-Point Field Goals Made 22-232, vs. Stetson (11/10/22) Career....2, vs. Stetson (11/10/22)

3-Point Field Goals Attempted 22-233, vs. Stetson (11/10/22)

Career..... 3, 2x, last vs. Stetson (11/10/22)

Free Throws Made 22-237, vs. Columbia (11/27/22) Career.....7, vs. Columbia (11/27/22)

Free Throws Attempted 22-2311, vs. Columbia (11/27/22) Career......11, vs. Columbia (11/27/22)

Double-Doubles 22-23 Career.....

git Game

2022-23 game-by-game

				Tota	ıl	3-Point	ers	Free ti	irows		Rebo	unds	5							
Opponent	Date	GS	MIN	FG-FGA	PCT	3FG-3FGA	PCT	FT-FTA	PCT	OFF	DEF	тот	AVG	PF	Α	то	BLK	STL	PTS	AVG
UMES	11/07/2022	*	22:19	6-7	.857	1-2	.500	1-1	1.000	0	5	5	5.0	2	3	2	1	5	14	14.0
Stetson	11/10/2022	*	21:20	5-12	.417	2-3	.667	2-5	.400	3	0	3	4.0	2	1	1	0	1	14	14.0
Boston U.	11/13/2022	*	22:01	3-8	.375	0-0	.000	0-0	.000	2	2	4	4.0	1	2	1	0	2	6	11.3
Fla. Atlantic	11/16/2022	*	21:24	3-10	.300	0-1	.000	0-0	.000	1	3	4	4.0	1	4	1	1	3	6	10.0
at DePaul	11/20/2022	*	27:18	5-12	.417	0-2	.000	4-7	.571	0	3	3	3.8	3	3	3	0	4	14	10.8
at Loyola Chicago	11/22/2022	*	26:14	3-6	.500	0-0	.000	0-0	.000	2	2	4	3.8	1	3	2	0	0	6	10.0
N.C. A&T	11/25/2022	*	18:12	3-5	.600	0-1	.000	4-4	1.000	2	1	3	3.7	1	3	3	0	0	10	10.0
Columbia	11/27/2022	*	37:54	10-14	.714	1-2	.500	7-11	.636	2	0	2	3.5	3	4	3	0	3	28	12.3
Michigan	12/01/2022	*	21:37	0-6	.000	0-1	.000	0-0	.000	3	0	3	3.4	4	2	7	0	1	0	10.9
North Florida	12/04/2022	*	18:35	3-6	.500	1-2	.500	1-2	.500	2	2	4	3.5	3	1	5	1	0	8	10.6
Florida	12/11/2022	*	40:07	5-12	.417	0-2	.000	0-2	.000	2	1	3	3.5	3	4	3	0	1	10	10.5
at Florida St.	12/21/2022	*	35:06	4-12	.333	1-1	1.000	2-2	1.000	3	4	7	3.8	2	4	2	0	1	11	10.6
Notre Dame	12/29/2022	*	23:28	0-4	.000	0-0	.000	0-0	.000	0	2	2	3.6	3	3	2	0	1	0	9.8
at Pittsburgh	01/01/2023	*	18:12	0-5	.000	0-1	.000	0-0	.000	1	2	3	3.6	1	1	4	0	0	0	9.1
North Carolina	01/05/2023	*	27:36	3-8	.375	0-0	.000	0-0	.000	0	2	2	3.5	1	2	2	0	2	6	8.9
Virginia Tech	01/08/2023	*	26:21	3-5	.600	0-0	.000	2-4	.500	0	1	1	3.3	1	2	0	0	0	8	8.8
at Georgia Tech	01/12/2023	*	22:38	2-8	.250	0-2	.000	0-0	.000	0	1	1	3.2	1	3	1	0	1	4	8.5
Wake Forest	01/15/2023	*	30:36	3-4	.750	0-0	.000	2-2	1.000	2	2	4	3.2	3	4	4	0	0	8	8.5
at NC State	01/19/2023	*	21:47	2-5	.400	0-1	.000	0-0	.000	0	2	2	3.2	1	3	3	0	2	4	8.3
Boston College	01/26/2023	*	19:30	3-8	.375	0-0	.000	0-0	.000	2	3	5	3.3	2	3	1	0	2	6	8.2
at Wake Forest	01/29/2023	*	13:10	0-1	.000	0-0	.000	0-0	.000	0	0	0	3.1	2	1	2	0	0	0	7.8
at Clemson	02/02/2023	*	22:28	1-3	.333	0-1	.000	1-1	1.000	0	3	3	3.1	0	2	3	0	2	3	7.5
Georgia Tech	02/05/2023	*	32:05	4-10	.400	0-1	.000	0-0	.000	4	2	6	3.2	2	3	4	0	1	8	7.6
Florida St.	02/09/2023	*	30:13	5-8	.625	0-0	.000	4-6	.667	3	4	7	3.4	1	4	4	0	1	14	7.8
at Duke	02/12/2023	*	17:21	1-4	.250	0-0	.000	0-0	.000	0	0	0	3.2	2	2	1	0	1	2	7.6
Totals		25	617:30	77-183	.421	6-23	.261	30-47	.638	34	47	81	3.2	46	67	64	3	34	190	7.6

Player Averages

Games Played	Minutes/ game	Points/ game	FG Pct	3FG Pct	FT Pct	Rebounds/ game	Assists/ game	Turnovers/ game	Assist/Turnover ratio	Steals/ game	Blocks/ game
25	24.7	7.6	42.1	26.1	63.8	3.2	2.7	2.6	1.0	1.4	0.1

				Field G		3-Poi		F-Thro				unds							Sco	
SEASON	TEAM	GP-GS	MIN/AVG	FG-FGA	FG%	SEG-SEGA STATS PORTS 5-30	3FG%	FT-FTA	FT%	OFF	DEF	TOT	AVG	PF-FO	Α	TO	BLK	STL	PTS	AVG
2021-22	UM	34-28	915/26.9	97-2	BY GENTUSS:	ORTS 5-30	.167	49-70	.700	60	80	140	4.1	59-0	75	69	7	65	248	7.3
2022-23	UM	25-25	618/24.7	77-183	.421	6-23	.261	30-47	.638	34	47	81	3.2	46-0	67	64	3	34	190	7.6
TOT	AL	59-53	1533/26.0	174-416	.418	11-53	.208	79-117	.675	94	127	221	3.7	105-0	142	133	10	99	438	7.4





G • Lashae Dwyer So. • 5-6 • Toronto, Ontario, Canada

- Set new career highs in points (23) against Florida State
- · Has tallied 20-plus points in two games this season
- Helped the Webb School to a 32-2 record and the Division II-Class A State Title
- Ranked the No. 79 overall player in the class of 2021 by espnW HoopGurlz
- Named a BioSteel All Canadian Basketball Games nominee in 2020
- Tabbed the 2020-21 Tennessee Gatorade Player of the Year





M	İ	n	u	t	е	s	
00		_	\sim				

22-2329, vs. Michigan (12/1/22) Career....29, 2x, last vs. Michigan (12/1/22)



22-23 .. 1, 3x, last at Wake Forest (1/29/23) Career..1, 4x, last at Wake Forest (1/29/23)

Field Goals Made

Field Goals Attempted 22-23 ...11, 2x, last at Florida St. (12/21/22) Career......12, vs. FAU (11/18/21)

3-Point Field Goals Made

3-Point Field Goals Attempted

Free Throws Made 22-238, at Florida St. (12/21/22) Career....8, at Florida St. (12/21/22)

Free Throws Attempted 22-239, at Florida St. (12/21/22) Career.....9, at Florida St. (12/21/22)

Double-Doubles

Career..... **Double-Digit Game**

2022-23 game-by-game


				Tot	al	3-Point	ers	Free th	irows	ı	Rebo	unds	5							
Opponent	Date	GS	MIN	FG-FGA	PCT	3FG-3FGA	PCT	FT-FTA	PCT	OFF	DEF	тот	AVG	PF	Α	то	BLK	STL	PTS	AVG
UMES	11/07/2022		14:24	2-5	.400	0-1	.000	1-2	.500	0	2	2	2.0	3	1	1	0	1	5	5.0
Stetson	11/10/2022		13:45	1-3	.333	0-1	.000	0-0	.000	0	1	1	1.5	1	0	1	0	0	2	3.5
Boston U.	11/13/2022		16:17	2-6	.333	0-0	.000	0-0	.000	1	1	2	1.7	0	0	1	0	1	4	3.7
Fla. Atlantic	11/16/2022		20:27	7-8	.875	0-0	.000	0-1	.000	1	3	4	2.3	4	5	1	1	3	14	6.3
at DePaul	11/20/2022		22:33	2-4	.500	0-1	.000	2-2	1.000	5	0	5	2.8	3	1	4	0	1	6	6.2
at Loyola Chicago	11/22/2022		17:13	3-5	.600	0-1	.000	0-0	.000	1	4	5	3.2	1	1	2	0	0	6	6.2
N.C. A&T	11/25/2022		18:33	3-5	.600	1-1	1.000	4-4	1.000	0	1	1	2.9	1	2	3	0	5	11	6.9
Columbia	11/27/2022		27:00	3-6	.500	0-0	.000	3-4	.750	1	5	6	3.3	2	2	4	0	1	9	7.1
Michigan	12/01/2022		29:21	5-10	.500	0-1	.000	2-6	.333	4	4	8	3.8	4	0	3	1	3	12	7.7
North Florida	12/04/2022		22:19	8-11	.727	2-5	.400	2-2	1.000	1	0	1	3.5	3	3	2	0	8	20	8.9
Florida	12/11/2022		11:52	0-2	.000	0-1	.000	0-0	.000	0	0	0	3.2	1	0	3	1	0	0	8.1
at Florida St.	12/21/2022		25:29	7-11	.636	1-1	1.000	8-9	.889	3	1	4	3.3	5	4	2	0	3	23	9.3
Notre Dame	12/29/2022		22:57	4-9	.444	0-1	.000	2-3	.667	2	3	5	3.4	1	2	1	0	3	10	9.4
at Pittsburgh	01/01/2023		10:35	1-1	1.000	0-0	.000	0-0	.000	0	2	2	3.3	1	2	1	0	1	2	8.9
North Carolina	01/05/2023		02:52	0-0	.000	0-0	.000	0-0	.000	0	0	0	3.1	2	0	1	0	0	0	8.3
Virginia Tech	01/08/2023		15:13	2-3	.667	0-1	.000	2-2	1.000	0	0	0	2.9	1	1	2	0	0	6	8.1
at Georgia Tech	01/12/2023		18:49	2-3	.667	0-0	.000	0-0	.000	1	3	4	2.9	4	3	4	1	0	4	7.9
Wake Forest	01/15/2023		07:07	0-0	.000	0-0	.000	0-0	.000	0	1	1	2.8	0	0	0	0	1	0	7.4
at NC State	01/19/2023		03:13	0-0	.000	0-0	.000	0-0	.000	0	0	0	2.7	1	0	2	0	0	0	7.1
Boston College	01/26/2023		23:36	4-7	.571	1-2	.500	3-4	.750	1	3	4	2.8	2	2	3	0	5	12	7.3
at Wake Forest	01/29/2023		20:02	2-3	.667	0-0	.000	0-1	.000	1	2	3	2.8	1	0	3	1	0	4	7.1
at Clemson	02/02/2023		05:15	0-2	.000	0-0	.000	0-0	.000	0	0	0	2.6	1	0	0	0	0	0	6.8
Georgia Tech	02/05/2023		05:59	0-2	.000	0-0	.000	0-0	.000	2	5	7	2.8	1	1	2	0	1	0	6.5
Florida St.	02/09/2023		06:17	0-1	.000	0-0	.000	4-4	1.000	1	1	2	2.8	3	0	0	0	0	4	6.4
at Duke	02/12/2023		12:43	0-2	.000	0-0	.000	0-0	.000	0	0	0	2.7	3	0	3	1	0	0	6.2
Totals		0	393:51	58-109	.532	5-17	.294	33-44	.750	25	42	67	2.7	49	30	49	6	37	154	6.2

Player Averages

Games Played	Minutes/ game	Points/ game	FG Pct	3FG Pct	FT Pct	Rebounds/ game	Assists/ game	Turnovers/ game	Assist/Turnover ratio	Steals/ game	Blocks/ game
25	15.8	6.2	53.2	29.4	75.0	2.7	1.2	2.0	0.6	1.5	0.2

					oals	3-Pc	int	F-Thr	ows		Rebo	ounds							Sco	ring
SEASO	N TEAM	GP-GS	MIN/AVG	FG-FGA	FG%	3FG-3FG	A 3FG%	FT-FTA	FT%	OFF	DEF	TOT	AVG	PF-FO	Α	то	BLK	STL	PTS	AVG
2021-22	2 UM	30-0	341/11.4	35-1	L BY GENTUS S	SIAIS	.208	30-47	.638	26	26	52	1.7	56-1	21	27	2	38	105	3.5
2022-23		25-0						33-44	.750	25	42	67	2.7	49-1	30	49	6	37	154	6.2
T01	ΓAL	55-0	735/13.4	93-209	.445	10-41	.244	63-91	.692	51	68	119	2.2	105-2	51	76	8	75	259	4.7





- Set a new career high in scoring with 33 points against Florida State (2/9)
- Three-time All-Mountain West Team member, 2021 Mountain West Player of the Year and 2020 Freshman of the Year
- Two-time All-Mountain West Tournament Team honoree
- Set NCAA record for free-throw percentage in a season at 97.3 percent, making 109-of-112 free throws
- Recorded three triple-doubles in 2021-22, becoming the 20th player in NCAA history to tally three-plus in a season
- Has scored 20-plus points in 44 games and has tallied 22 double-doubles in her career
- Named Arizona 5A Player of the Year as a senior in high school

NC44

Tom, played basketball at Nova Southeastern

oxdot PLAYER HIGHS $oxdot$
Minutes 22-2342, vs. Florida (12/11/22) Career45, vs. Boise State (3/4/20)*
Points 22-23 33, vs. Florida St. (2/9/23) Career 33, vs. Florida St. (2/9/23)
Rebounds 22-23 9, 2x, last at Clemson (2/2/23) Career 15, at San Jose State (1/4/20)*
Assists 22-23 6, 2x, last at Pitt (1/1/23) Career 13, vs. San Jose State (1/15/22)*
Steals 22-23
Blocks 22-231, at Loyola (11/22/22) Career 2, 2x, last at San Diego State (2/21/21)*
Field Goals Made 22-2310, vs. Florida (12/11/22) Career 12, 2x, last at Utah State (3/2/22)*
Field Goals Attempted 22-23
3-Point Field Goals Made 22-23
3-Point Field Goals Attempted 22-23
Free Throws Made 22-23

2022-23 game-by-game

				Tota	I	3-Point	ers	Free th	irows		Rebo	unds	i							
Opponent	Date	GS	MIN	FG-FGA	PCT	3FG-3FGA	PCT	FT-FTA	PCT	OFF	DEF	TOT	AVG	PF	Α	то	BLK	STL	PTS	AVG
UMES	11/07/2022	*	17:57	3-6	.500	3-6	.500	0-0	.000	4	0	4	4.0	1	1	2	0	1	9	9.0
Stetson	11/10/2022	*	25:54	6-9	.667	3-4	.750	3-3	1.000	1	3	4	4.0	1	2	0	0	1	18	13.5
Boston U.	11/13/2022	*	23:20	2-5	.400	2-5	.400	3-3	1.000	1	4	5	4.3	2	5	0	0	2	9	12.0
Fla. Atlantic	11/16/2022	*	24:23	3-9	.333	1-6	.167	0-0	.000	1	5	6	4.8	2	4	2	0	1	7	10.8
at DePaul	11/20/2022	*	32:00	4-12	.333	3-7	.429	0-0	.000	1	3	4	4.6	2	2	3	0	0	11	10.8
at Loyola Chicago	11/22/2022	*	29:57	1-7	.143	0-2	.000	0-0	.000	0	6	6	4.8	0	3	0	1	1	2	9.3
N.C. A&T	11/25/2022	*	17:01	4-7	.571	3-4	.750	0-0	.000	0	2	2	4.4	2	1	0	0	0	11	9.6
Columbia	11/27/2022	*	25:46	3-13	.231	1-6	.167	0-0	.000	2	3	5	4.5	2	0	1	0	0	7	9.3
Michigan	12/01/2022	*	36:26	6-13	.462	0-3	.000	5-6	.833	0	6	6	4.7	2	3	2	0	1	17	10.1
North Florida	12/04/2022	*	26:32	3-9	.333	2-6	.333	2-3	.667	4	1	5	4.7	1	4	1	0	2	10	10.1
Florida	12/11/2022	*	42:13	10-14	.714	5-8	.625	0-0	.000	1	3	4	4.6	1	6	2	0	0	25	11.5
at Florida St.	12/21/2022	*	36:56	7-15	.467	3-6	.500	0-0	.000	3	5	8	4.9	1	3	3	0	1	17	11.9
Notre Dame	12/29/2022	*	35:39	4-13	.308	2-3	.667	2-2	1.000	2	3	5	4.9	0	2	1	0	0	12	11.9
at Pittsburgh	01/01/2023	*	34:44	7-15	.467	5-11	.455	2-2	1.000	4	5	9	5.2	1	6	2	0	2	21	12.6
North Carolina	01/05/2023	*	39:34	5-12	.417	2-4	.500	4-4	1.000	1	3	4	5.1	2	3	2	0	1	16	12.8
Virginia Tech	01/08/2023	*	35:36	6-12	.500	2-4	.500	5-5	1.000	0	4	4	5.1	1	4	2	0	1	19	13.2
at Georgia Tech	01/12/2023	*	26:45	3-8	.375	0-1	.000	8-10	.800	0	3	3	4.9	2	3	1	0	1	14	13.2
Wake Forest	01/15/2023	*	29:46	2-10	.200	1-6	.167	4-4	1.000	0	3	3	4.8	0	1	1	0	1	9	13.0
at NC State	01/19/2023	*	31:52	7-16	.438	1-4	.250	0-0	.000	1	1	2	4.7	4	0	2	0	0	15	13.1
Boston College	01/26/2023	*	25:29	4-8	.500	2-3	.667	0-0	.000	0	2	2	4.6	4	2	3	0	1	10	13.0
at Wake Forest	01/29/2023	*	34:29	3-7	.429	1-3	.333	2-2	1.000	1	1	2	4.4	3	2	0	0	0	9	12.8
at Clemson	02/02/2023	*	34:20	1-8	.125	0-3	.000	0-0	.000	3	6	9	4.6	2	1	4	0	1	2	12.3
Georgia Tech	02/05/2023	*	21:25	2-11	.182	0-4	.000	0-0	.000	1	3	4	4.6	1	4	2	0	0	4	11.9
Florida St.	02/09/2023	*	34:27	8-17	.471	7-10	.700	10-10	1.000	0	6	6	4.7	2	2	1	0	0	33	12.8
at Duke	02/12/2023	*	38:40	4-10	.400	2-3	.667	0-0	.000	0	1	1	4.5	0	0	1	0	1	10	12.7
Totals		25	761:11	108-266	.406	51-122	.418	50-54	.926	31	82	113	4.5	39	64	38	1	19	317	12.7

Player Averages

Games Played	Minutes/ game	Points/ game	FG Pct	3FG Pct	FT Pct	Rebounds/ game	Assists/ game	Turnovers/ game	Assist/Turnover ratio	Steals/ game	Blocks/ game
25	30.4	12.7	40.6	41.8	92.6	4.5	2.6	1.5	1.7	0.8	0.0

CAREER STATS

Free Throws Attempted

ubles

igit Game)

22-2310, 2x, last vs. Florida St. (2/9/23) Career......12, vs. Nevada (1/14/21)

Career......93

				Field Go	als	3-Poir	nt	F-Thro	ws		Rebo	unds							Sco	ring
SEASON	TEAM	GP-GS	MIN/AVG	FG-FGA	FG%	3FG-3FGA	3FG%	FT-FTA	FT%	OFF	DEF	TOT	AVG	PF-FO	Α	то	BLK	STL	PTS	AVG
2019-20	Fresno	32-31	1100/34.4	189-491	.385	85-248	.343	49-72	.681	38	195	233	7.3	58-0	117	77	7	47	512	16.0
2020-21	Fresno	28-27	1027/36.7	204-479	.426	58-177	.328	88-104	.846	34	177	211	7.5	36-0	105	71	13	47	554	19.8
2021-22	Fresno	29-29	1105/38.1	204 57 L	IHFG	TAT\$ 0	.373	109-112	.973	40	234	274	9.4	47-2	166	84	4	43	573	19.8
2022-23	UM	25-25	761/30.4	108-206 ^{BY}	еги и Ове	RTS 51-122	.418	50-54	.926	31	82	113	4.5	39-0	64	38	1	19	317	12.7
TOTAL F	OR UM	25-25	761/30.4	108-266	.406	51-122	.418	50-54	.926	31	82	113	4.5	39-0	64	38	1	19	317	12.7
тот	AL	114-112	3993/35.0	705-1693	.416	250-697	.359	296-342	.865	143	688	831	7.3	180-2	452	270	25	156	1956	17.2





G • Hanna Cavinder Sr. • 5-6 • Gilbert, Ariz.

- Tallied her first double-digit game as a Hurricane against North Florida (12/4)
- Recorded seven 20-point games in 2021-22
- Two-time All-Mountain West Team member (2020, 2021)
- Three-time Mountain West Player of the Week
- · Has recorded 20-plus points in a game 25 times in her career
- · Named Arizona 5A Offensive Player of the year as a high school senior
- Father, Tom, played basketball at Nova Southeastern





winutes	
22-23	26, vs. Stetson (11/10/22)
Career 45, 2	x, last at Utah State (3/2/22)*

22-23 ..11, 2x, last at Georgia Tech (1/12/23) Career......32, vs. UNLV (2/27/21)*

22-235, vs. Boston U (11/13/22) Career...9, 2x, last vs. UC Merced (12/28/19)*

22-233, vs. Boston College (1/26/23) Career........6, vs .UC Merced (12/28/19)*

Career......1, 9x, last vs. Nevada (2/14/22)*

Field Goals Made

22-234, 2x, last vs. UNF (12/4/22)

Field Goals Attempted

3-Point Field Goals Made

22-233, vs. UNC (1/5/23) Career..4, 3x, last vs. Utah State (1/29/22)*

3-Point Field Goals Attempted

Free Throws Made

Free Throws Attempted



2022-23 game-by-game

				Tota	al	3-Point	ers	Free th	irows	ws Rebounds		5								
Opponent	Date	GS	MIN	FG-FGA	PCT	3FG-3FGA	PCT	FT-FTA	PCT	OFF	DEF	тот	AVG	PF	A	то	BLK	STL	PTS	AVG
UMES	11/07/2022		23:21	2-6	.333	1-5	.200	3-4	.750	0	2	2	2.0	0	2	1	0	1	8	8.0
Stetson	11/10/2022		25:34	0-4	.000	0-4	.000	0-0	.000	0	3	3	2.5	2	4	2	0	0	0	4.0
Boston U.	11/13/2022		21:37	2-5	.400	1-2	.500	0-0	.000	0	1	1	2.0	1	5	2	0	2	5	4.3
Fla. Atlantic	11/16/2022		22:32	2-5	.400	0-2	.000	0-0	.000	0	2	2	2.0	1	0	1	0	0	4	4.3
at DePaul	11/20/2022		04:24	0-1	.000	0-0	.000	0-0	.000	0	0	0	1.6	0	1	1	0	0	0	3.4
at Loyola Chicago	11/22/2022		18:29	4-9	.444	1-5	.200	0-0	.000	2	3	5	2.2	1	1	1	0	0	9	4.3
N.C. A&T	11/25/2022		23:09	0-2	.000	0-2	.000	6-8	.750	0	3	3	2.3	1	3	1	0	2	6	4.6
Columbia	11/27/2022		01:03	0-0	.000	0-0	.000	0-0	.000	0	0	0	2.0	0	0	0	0	0	0	4.0
Michigan	12/01/2022		03:25	0-0	.000	0-0	.000	0-0	.000	0	0	0	1.8	1	0	0	0	0	0	3.6
North Florida	12/04/2022		20:40	4-7	.571	2-4	.500	1-1	1.000	1	3	4	2.0	1	2	0	0	2	11	4.3
Florida	12/11/2022		11:16	0-2	.000	0-1	.000	0-0	.000	0	1	1	1.9	1	0	0	0	0	0	3.9
at Florida St.	12/21/2022		04:59	0-1	.000	0-0	.000	0-0	.000	0	2	2	1.9	0	1	0	0	0	0	3.6
at Pittsburgh	01/01/2023		04:39	0-0	.000	0-0	.000	0-0	.000	0	0	0	1.8	3	1	1	0	0	0	3.3
North Carolina	01/05/2023		22:59	3-6	.500	3-5	.600	0-0	.000	0	3	3	1.9	0	2	0	0	0	9	3.7
Virginia Tech	01/08/2023		18:00	1-4	.250	0-2	.000	2-2	1.000	0	1	1	1.8	2	2	0	0	0	4	3.7
at Georgia Tech	01/12/2023		23:16	4-7	.571	3-5	.600	0-0	.000	1	2	3	1.9	0	3	0	0	1	11	4.2
Wake Forest	01/15/2023		16:04	1-4	.250	1-3	.333	1-2	.500	1	1	2	1.9	0	0	0	0	0	4	4.2
at NC State	01/19/2023		22:44	1-5	.200	1-5	.200	2-2	1.000	0	1	1	1.8	2	3	0	0	1	5	4.2
Boston College	01/26/2023		11:07	1-2	.500	0-1	.000	0-0	.000	0	0	0	1.7	0	2	0	0	3	2	4.1
at Wake Forest	01/29/2023		26:30	1-3	.333	0-2	.000	0-0	.000	0	1	1	1.7	1	2	0	0	0	2	4.0
at Clemson	02/02/2023		30:52	2-7	.286	1-4	.250	0-0	.000	1	1	2	1.7	0	1	2	0	0	5	4.0
Georgia Tech	02/05/2023		22:19	3-4	.750	2-3	.667	4-4	1.000	0	0	0	1.6	0	1	1	0	1	12	4.4
Florida St.	02/09/2023		16:16	0-3	.000	0-2	.000	0-0	.000	0	1	1	1.6	2	4	0	0	1	0	4.2
at Duke	02/12/2023		24:27	1-2	.500	0-1	.000	0-0	.000	0	1	1	1.6	0	0	1	0	0	2	4.1
Totals		0	419:43	32-89	.360	16-58	.276	19-23	.826	6	32	38	1.6	19	40	14	0	14	99	4.1

Player Averages

Games Played	Minutes/ game	Points/ game	FG Pct	3FG Pct	FT Pct	Rebounds/ game	Assists/ game	Turnovers/ game	Assist/Turnover ratio	Steals/ game	Blocks/ game
24	17.5	4.1	36.0	27.6	82.6	1.6	1.7	0.6	2.9	0.6	0.0

			Field Go	als	3-Poi	nt	F-Thro	ws		Rebo	unds							Scor	ring
SEASON TEAM	GP-GS	MIN/AVG	FG-FGA	FG%	3FG-3FGA	3FG%	FT-FTA	FT%	OFF	DEF	TOT	AVG	PF-FO	Α	то	BLK	STL	PTS	AVG
2019-20 Fresno	32-31	1123/35.1	182-418	.435	22-103	.214	116-141	.823	21	58	79	2.5	41-1	118	79	3	56	502	15.7
2020-21 Fresno	28-27	985/35.2	191-412	.464	26-87	.299	69-99	.697	22	79	101	3.6	52-0	109	75	4	50	477	17.0
2021-22 Fresno	29-29	1075/37.1	157-401	ri A2 c	TATS ⁶	.362	66-82	.805	14	97	111	3.8	48-1	107	74	2	51	422	14.6
2022-23 UM	24-0	420/17.5	32-NC44 BY	GENTAGE GP	rts 16-58	.276	19-23	.826	6	32	38	1.6	19-0	40	14	0	14	99	4.1
TOTAL FOR UM	24-0	420/17.5	32-89	.360	16-58	.276	19-23	.826	6	32	38	1.6	19-0	40	14	0	14	99	4.1
TOTAL	113-87	3602/31.9	562-1320	.426	106-364	.291	270-345	.783	63	266	329	2.9	160-2	374	242	9	171	1500	13.3





F • Lola Pendande Sr. • 6-4 • Almeria, Spain

- Hauled in a season-high nine boards against Florida State (2/9)
- Set a new scoring as a Hurricane with 21 points at NC State (1/19)
- Tallied her first double-double as a Cane with 11 points and a career-high 15 rebounds against Robert Morris last season
- · Transferred to Miami from Utah after her sophomore year
- Earned PAC-12 All-Freshman honorable mention status in 2019-20 season
- · Named the John R. Wooden Southern California High School Player of the Year in 2018
- In High school, was named MaxPreps California All-State honorable mention as a senior after being MaxPreps Player of the Game 14 times at Ribet Academy.

internationally for the Spain National Team; was named the Star of the Generation for the 2000s NCAA Spanish National Team organization.

PLAYER HIGHS

Minutes		
22-23	31, 2x, last at Clem	son (2/2/23)
Career	33, at Ore	gon (1/5/20)

Points		
22-23	21, at NC State (1/19/23)
	last at NC State (1/19/23	

D = ! = 4 =

Reboun	ds				
22-23		9, vs	. Florida	St. ((2/9/23)
Caroar					

Assists	
22-23 2, 3	x, last vs. Florida (12/11/22)
Caroor	3* vc Stanford (2/14/20)

Steals	
22-23	3, vs. Columbia (11/27/22)
Career3, 6x	last vs. Columbia (11/27/22)

Blocks	
22-23	3, vs. Florida St. (2/9/23)
	last at Boston Coll. (1/23/22)

Field Goals Ma	ade	
22-23	8, at NC State	(1/19/23)
Career	9, vs. Colorado	(12/29/19)

Field Goals Attempted

22-23 Career	
3-Point Field Goals Attempted	

22-23				
Career	2, vs.	. Washingto	n St (11	/25/21)

Free Throws Made 22-236, at Wake Forst (1/29/23)

Career	.9, vs. Oregon S	State (2/1/20)

11661	III OWS Attempted	
22-23.	8, 2x, last at Clemson (2/2/23)	į
Career	11. at Stanford (2/7/21)	į



2022-23 game-by-game

		Total 3-Pointers			Free th	Rebounds														
Opponent	Date	GS	MIN	FG-FGA	PCT	3FG-3FGA	PCT	FT-FTA	PCT	OFF	DEF	TOT	AVG	PF	A	то	BLK	STL	PTS	AVG
UMES	11/07/2022	*	22:14	2-7	.286	0-0	.000	1-2	.500	4	2	6	6.0	4	1	1	0	2	5	5.0
Stetson	11/10/2022	*	20:52	7-9	.778	0-0	.000	0-1	.000	4	3	7	6.5	0	2	2	1	1	14	9.5
Boston U.	11/13/2022	*	10:16	2-4	.500	0-0	.000	2-2	1.000	0	2	2	5.0	2	0	3	0	0	6	8.3
Fla. Atlantic	11/16/2022	*	14:33	1-2	.500	0-0	.000	4-5	.800	2	4	6	5.3	0	0	1	1	0	6	7.8
at DePaul	11/20/2022	*	18:48	2-4	.500	0-0	.000	3-4	.750	2	0	2	4.6	3	1	3	0	0	7	7.6
at Loyola Chicago	11/22/2022	*	14:46	5-8	.625	0-0	.000	0-0	.000	0	2	2	4.2	4	1	2	1	1	10	8.0
N.C. A&T	11/25/2022	*	17:48	4-7	.571	0-0	.000	1-2	.500	3	1	4	4.1	3	0	1	1	1	9	8.1
Columbia	11/27/2022	*	27:41	2-9	.222	0-0	.000	0-2	.000	4	2	6	4.4	5	1	1	2	3	4	7.6
Michigan	12/01/2022	*	17:52	2-4	.500	0-0	.000	2-4	.500	4	0	4	4.3	5	1	2	0	2	6	7.4
North Florida	12/04/2022	*	23:47	3-4	.750	0-0	.000	1-2	.500	1	2	3	4.2	0	2	1	0	1	7	7.4
Florida	12/11/2022	*	30:41	0-6	.000	0-0	.000	3-4	.750	3	3	6	4.4	4	2	2	0	1	3	7.0
at Florida St.	12/21/2022	*	26:38	2-7	.286	0-0	.000	2-2	1.000	5	3	8	4.7	4	0	2	2	1	6	6.9
Notre Dame	12/29/2022	*	22:24	4-9	.444	0-0	.000	0-0	.000	0	2	2	4.5	3	0	2	1	2	8	7.0
at Pittsburgh	01/01/2023	*	29:02	7-10	.700	0-0	.000	4-5	.800	1	2	3	4.4	2	1	4	0	0	18	7.8
North Carolina	01/05/2023	*	16:45	2-4	.500	0-0	.000	0-0	.000	2	0	2	4.2	2	0	6	0	1	4	7.5
Virginia Tech	01/08/2023	*	18:14	3-4	.750	0-0	.000	0-0	.000	0	3	3	4.1	4	1	0	0	0	6	7.4
at Georgia Tech	01/12/2023	*	21:58	1-2	.500	0-0	.000	2-2	1.000	0	2	2	4.0	2	1	1	0	1	4	7.2
Wake Forest	01/15/2023	*	09:23	1-4	.250	0-0	.000	0-0	.000	1	1	2	3.9	0	1	0	1	0	2	6.9
at NC State	01/19/2023	*	28:19	8-11	.727	0-0	.000	5-8	.625	3	5	8	4.1	1	2	1	1	1	21	7.7
Boston College	01/26/2023	*	12:35	1-5	.200	0-0	.000	0-0	.000	1	0	1	4.0	2	0	0	1	1	2	7.4
at Wake Forest	01/29/2023	*	20:16	3-4	.750	0-0	.000	6-6	1.000	1	4	5	4.0	2	0	2	2	1	12	7.6
at Clemson	02/02/2023	*	30:39	5-11	.455	0-0	.000	5-8	.625	3	1	4	4.0	4	0	1	2	1	15	8.0
Georgia Tech	02/05/2023	*	24:08	2-6	.333	0-0	.000	2-2	1.000	4	3	7	4.1	3	1	1	0	2	6	7.9
Florida St.	02/09/2023	*	23:18	0-3	.000	0-0	.000	0-0	.000	2	7	9	4.3	5	3	0	3	0	0	7.5
at Duke	02/12/2023	*	26:16	2-5	.400	0-0	.000	5-6	.833	1	1	2	4.2	1	0	0	0	0	9	7.6
Totals		25	529:13	71-149	.477	0-0	.000	48-67	.716	51	55	106	4.2	65	21	39	19	23	190	7.6

Player Averages

Games Played	Minutes/ game	Points/ game	FG Pct	3FG Pct	FT Pct	Rebounds/ game	Assists/ game	Turnovers/ game	Assist/Turnover ratio	Steals/ game	Blocks/ game
25	21.2	7.6	47.7	0.0	71.6	4.2	0.8	1.6	0.5	0.9	0.8

			Field G	oals	3-Poi	nt	F-Thro	ws		Rebo	unds							Sco	ring	
SEASON	TEAM	GP-GS	MIN/AVG	FG-FGA	FG%	3FG-3FGA	3FG%	FT-FTA	FT%	OFF	DEF	TOT	AVG	PF-FO	Α	то	BLK	STL	PTS	AVG
2019-20	Utah	31-29	722/23.3	136-236	.576	0-0	.000	62-85	.729	63	119	182	5.9	108-3	38	68	34	25	334	10.8
2020-21	Utah	21-9	315/15.0	35-91	.385	0-2	.000	28-47	.596	33	54	87	4.1	56-3	9	36	12	10	98	4.7
2021-22	UM	34-34	661/19.5	99-187	. 529.	TATE	.000	40-58	.690	59	106	165	4.9	95-3	20	61	28	24	238	7.0
2022-23	UM	25-25	529/21.2	71 NC49 BY	GENTUS SPO	IAI _O	.000	48-67	.716	51	55	106	4.2	65-3	21	39	19	23	190	7.6
TOTAL F	OR UM	59-59	1191/20.2	170-336	.506	0-3	.000	88-125	.704	110	161	271	4.6	160-6	41	100	47	47	428	7.3
TOT	AL	111-97	2227/20.1	341-663	.514	0-5	.000	178-257	.693	206	334	540	4.9	324-12	88	204	93	82	860	7.7





- · Will miss the 2022-23 season due to offseason surgery
- Recorded her first points as a Cane in the 2021-22 season opener against Jackson State
- Competed at the 2019 FIBA U16 Women's European Championship in Skopje, Macedonia; averaged 11.6 points and 7.3 rebounds over seven
- In a victory over France, tallied 23 points and 10 rebounds for second double-double of the tournament

So. • 6-1 • Mataró, Spain

Minutes

Career.......... 2, vs. Jackson State (11/9/21)

Rebounds

Blocks

Field Goals Made

Field Goals Attempted

Career..... 2, 2x, last vs. Indiana (11/27/21)

3-Point Field Goals Made

22-23 Career.....

3-Point Field Goals Attempted

22-23 Career.....

Free Throws Made

Free Throws Attempted

Career.....4, vs. Indiana (11/27/21)

Double-Doubles

22-23 Career.....

Double-Digit Game

2022-23 game-by-game

			Field G	ioals	3-Poi	nt	F-Thr	ows	R	ebo	unds	5						Sco	ring	
SEASON	TEAM	GP-GS	MIN/AVG	FG-FGA	FG%	3FG-3FGA	3FG%	FT-FTA	FT%	OFF [DEF	тот	AVG	PF-FO	Α	ТО	BLK	STL	PTS	AVG
2021-22	UM	7-0	26/3.7	1-4	.250	0-0	.000	1-4	.250	2	4	6	0.9	4-0	1	6	1	1	3	0.4
TOTA	AL	7-0	26/3.7	1-4	.250	0-0	.000	1-4	.250	2	4	6	0.9	4-0	1	6	1	1	3	0.4





Fr. • 6-4 • Dacula, Ga.

 Recorded her second career double-double with 10 points and 11 rebounds against Florida (12/11)

- No. 26 recruit (ASGR Basketball) and No. 30 recruit (espnW HoopGurlz)
- Gwinnett Daily Post All Region 8-AAAAA Player of the Year
- · Dacula's all-time leading scorer and rebounder
- Named to Naismith High School Trophy Underclassmen Girls Watch List
- Invited to 2022 U.S. U18 National Team Trials
- Two-time Gwinnett Daily Post Super Six honoree
- · Second-best player from Georgia in 2022 class



32

HIGHS — 2022-23 game-by-game

				Tot	al	3-Point	ers	Free th	irows		Rebo	unds	i							
Opponent	Date	GS	MIN	FG-FGA	PCT	3FG-3FGA	PCT	FT-FTA	PCT	OFF	DEF	TOT	AVG	PF	A	то	BLK	STL	PTS	AVG
UMES	11/07/2022		18:21	2-7	.286	0-1	.000	2-3	.667	3	1	4	4.0	3	1	3	0	2	6	6.0
Stetson	11/10/2022		19:08	2-4	.500	0-0	.000	3-5	.600	1	7	8	6.0	2	0	2	0	1	7	6.5
Boston U.	11/13/2022		14:09	4-8	.500	0-1	.000	2-2	1.000	3	5	8	6.7	4	0	3	0	0	10	7.7
Fla. Atlantic	11/16/2022		19:16	6-11	.545	0-0	.000	3-5	.600	6	4	10	7.5	0	0	1	1	2	15	9.5
at DePaul	11/20/2022		17:33	7-7	1.000	0-0	.000	5-5	1.000	0	1	1		3	0	0	0	0	19	11.4
at Loyola Chicago	11/22/2022		12:59	1-3	.333	0-0	.000	1-2	.500	0	2	2	5.5	4	0	1	0	1	3	10.0
N.C. A&T	11/25/2022		19:56	4-6	.667	0-0	.000	4-7	.571	4	1	5	5.4	2	0	1	0	2	12	10.3
Columbia	11/27/2022		05:27	0-1	.000	0-0	.000	0-0	.000	0	1	1	4.9	1	0	1	1	0	0	9.0
Michigan	12/01/2022		22:08	2-5	.400	0-0	.000	0-0	.000	3	4	7	5.1	4	2	3	0	0	4	8.4
North Florida	12/04/2022		16:13	1-1	1.000	0-0	.000	2-2	1.000	2	2	4	5.0	3	2	0	0	0	4	8.0
Florida	12/11/2022		15:33	4-9	.444	0-0	.000	2-4	.500	6	5	11	5.5	3	0	1	1	1	10	8.2
at Florida St.	12/21/2022		07:00	0-1	.000	0-0	.000	0-2	.000	2	0	2	5.3	4	0	0	0	0	0	7.5
Notre Dame	12/29/2022		08:31	2-3	.667	0-0	.000	0-0	.000	1	0	1	4.9	2	0	1	1	0	4	7.2
at Pittsburgh	01/01/2023		09:51	1-2	.500	0-0	.000	1-3	.333	1	4	5	4.9	1	0	2	0	0	3	6.9
North Carolina	01/05/2023		20:52	2-4	.500	0-1	.000	3-6	.500	2	5	7	5.1	2	0	1	0	1	7	6.9
Virginia Tech	01/08/2023		08:10	0-0	.000	0-0	.000	0-0	.000	0	0	0	4.8	4	0	2	0	0	0	6.5
at Georgia Tech	01/12/2023		14:46	4-5	.800	0-0	.000	0-0	.000	0	1	1	4.5	0	0	0	0	1	8	6.6
Wake Forest	01/15/2023		15:58	3-4	.750	0-0	.000	0-2	.000	1	4	5	4.6	2	0	1	1	2	6	6.6
at NC State	01/19/2023		08:17	2-3	.667	0-0	.000	0-0	.000	1	0	1	4.4	0	0	0	0	1	4	6.4
Boston College	01/26/2023		11:29	2-5	.400	0-0	.000	3-3	1.000	3	0	3	4.3	3	0	0	2	0	7	6.5
at Wake Forest	01/29/2023		18:04	2-7	.286	0-1	.000	3-4	.750	1	4	5	4.3	2	1	2	0	0	7	6.5
at Clemson	02/02/2023		14:22	2-6	.333	0-0	.000	0-0	.000	0	4	4	4.3	3	0	1	1	1	4	6.4
Georgia Tech	02/05/2023		07:09	1-3	.333	0-1	.000	0-0	.000	1	1	2	4.2	4	0	0	1	0	2	6.2
Florida St.	02/09/2023		07:24	3-3	1.000	0-0	.000	0-1	.000	1	0	1	4.1	1	0	0	0	0	6	6.2
at Duke	02/12/2023		15:40	1-5	.200	0-0	.000	0-0	.000	3	7	10	4.3	4	0	2	0	1	2	6.0
Totals		0	348:16	58-113	.513	0-5	.000	34-56	.607	45	63	108	4.3	61	6	28	9	16	150	6.0

Player Averages

Games Played	Minutes/ game	Points/ game	FG Pct	3FG Pct	FT Pct	Rebounds/ game	Assists/ game	Turnovers/ game	Assist/Turnover ratio	Steals/ game	Blocks/ game
25	13.9	6.0	51.3	0.0	60.7	4.3	0.2	1.1	0.2	0.6	0.4

PLAYER HIGHS

Minutes 22-23 19, 2x, last vs. FAU (11/17/22) Career 19, 2x, last vs. FAU (11/17/22)
Points 22-23
Rebounds 22-23 11, vs. Florida (12/11/22) Career 11, vs. Florida (12/11/22)
Assists 22-23 2, vs. UNF (12/4/22) Career 2, vs. UNF (12/4/22)
last vs. Wake Forest (1/15/23) last vs. Wake Forest (1/15/23)
8 22-23 2. vs. Boston College (1/26/23)

	vs. Boston College (1/26/23)
Field Goals	Made 7 at DePaul (11/20/22)

Career	7, at DePaul (11/20/22)
Field Goals	Attempted

3-Point Field Go	als Made
Career	. 11, vs. FAU (11/17/22
22-23	. 11, vs. FAU (11/17/22

22-23
3-Point Field Goals Attempted 22-231, 2x, last vs. Boston U (11/13/22)

Career....1, 2x, last vs. Boston U (11/13/22)

Free Throws Made

Free Throws Attempted 22-237, vs. NC A&T (11/25/22) Career......7, vs. NC A&T (11/25/22)

 Double-Digit Game
 5

 22-23
 5

 Career
 5

			Field G	ioals	3-Poi	nt	F-Thr	ows	ı	Rebo	unds	;						Sco	ring	
SEASON	TEAM	GP-GS	MIN/AVG	FG-FGA	FG%	3FG-3FGA	3FG%	FT-FTA	FT%	OFF	DEF	тот	AVG	PF-FO	Α	то	BLK	STL	PTS	AVG
2022-23	UM	25-0	348/13.9	58-113	.513	0-5	.000	34-56	.607	45	63	108	4.3	61-0	6	28	9	16	150	6.0
TOTA	۱L	25-0	348/13.9	58-113	.513	0-5	.000	34-56	.607	45	63	108	4.3	61-0	6	28	9	16	150	6.0





So. • 6-4 • Toronto, Ontario, Canada

- Will miss the remainder of the 2022-23 season with an ACL injury sustained in early December
- Posted a breakout game against BU, totaling 25 points and 10 rebounds for her second career double-double
- Played in all 32 games as a freshman at Texas
- Totaled three double-digit games in 2021-22
- Helped Texas to the 2022 Big 12 Championship title and NCAAT Elite Eight
- No. 38 prospect coming out of high school in the class of 2021
- Top-ranked Canadian player per ESPN
- Played on the Canadian U23 Women's National Team at GLOBL JAM in 2022



Minutes	
22-23	22, vs. Boston U (11/13/22)
Career	30, at Texas Tech (2/9/22)*
Points	

...10, vs. Boston U (11/13/22) k, last vs. Boston U (11/13/22)

22-23 1, 4x, last vs. NC A&T (11/25/22) Career..........3, vs. New Orleans (11/9/21)*

Field Goals Made

Field Goals Attempted 22-2314, vs. Boston U (11/13/22) Career......14, vs. Boston U (11/13/22)

3-Point Field Goals Made 22-23 1, 2x, last vs. NC A&T (11/25/22) Career..... 1, 2x, last vs. NC A&T (11/25/22)

3-Point Field Goals Attempted

3-Point Field Goals Attempted 22-23 1, 4x, last vs. NC A&T (11/25/22) Career..... 1, 8x, last vs. NC A&T (11/25/22)

Career......6, vs. Idaho (12/11/21) **Double-Doubles**

2022-23 game-by-game

				Tot	al	3-Point	ers	Free ti	hrows	ı	Rebo	unds	5							
Opponent	Date	GS	MIN	FG-FGA	PCT	3FG-3FGA	PCT	FT-FTA	PCT	OFF	DEF	тот	AVG	PF	Α	то	BLK	STL	PTS	AVG
UMES	11/07/2022		10:11	3-5	.600	0-0	.000	5-7	.714	4	1	5	5.0	1	1	1	1	0	11	11.0
Stetson	11/10/2022		15:16	0-1	.000	0-1	.000	2-2	1.000	0	2	2	3.5	2	1	4	0	0	2	6.5
Boston U.	11/13/2022		21:55	10-14	.714	1-1	1.000	4-5	.800	4	6	10	5.7	1	0	1	1	0	25	12.7
Fla. Atlantic	11/16/2022		22:15	3-6	.500	0-1	.000	1-2	.500	0	1	1	4.5	1	1	1	1	1	7	11.3
at DePaul	11/20/2022		07:34	1-1	1.000	0-0	.000	0-0	.000	0	0	0	3.6	0	0	0	0	0	2	9.4
at Loyola Chicago	11/22/2022		14:20	3-6	.500	0-0	.000	0-0	.000	0	2	2	3.3	1	0	1	2	1	6	8.8
N.C. A&T	11/25/2022		18:07	3-6	.500	1-1	1.000	0-1	.000	2	4	6	3.7	0	1	0	0	3	7	8.6
Columbia	11/27/2022		10:12	2-4	.500	0-0	.000	0-0	.000	0	1	1	3.4	0	0	0	0	0	4	8.0
Michigan	12/01/2022		08:24	2-4	.500	0-0	.000	1-1	1.000	1	1	2	3.2	0	0	1	2	0	5	7.7
Totals		0	128:14	27-47	.574	2-4	.500	13-18	.722	11	18	29	3.2	6	4	9	7	5	69	7.7

Player Averages

Games Played	Minutes/ game	Points/ game	FG Pct	3FG Pct	FT Pct	Rebounds/ game	Assists/ game	Turnovers/ game	Assist/Turnover ratio	Steals/ game	Blocks/ game
9	14.2	7.7	57.4	50.0	72.2	3.2	0.4	1.0	0.4	0.6	0.8

			_																	
				Field G	ioals	3-Poir	nt	F-Thr	ows		Rebo	unds	5						Sco	ring
SEASON	TEAM	GP-GS	MIN/AVG	FG-FGA	FG%	3FG-3FGA	3FG%	FT-FTA	FT%	OFF	DEF	тот	AVG	PF-FO	Α	то	BLK	STL	PTS	AVG
2021-22	UT	32-1	330/10.3	44-87	.506	0-5	.000	15-39	.385	38	51	89	2.8	32-0	8	30	20	10	103	3.2
2022-23	UM	9-0	128/14.2	27 NCAA B	Y GENRUS SPO	TAT <u>5</u> 4	.500	13-18	.722	11	18	29	3.2	6-0	4	9	7	5	69	7.7
TOTAL FO	OR UM	9-0	128/14.2	27-47	.574	2-4	.500	13-18	.722	11	18	29	3.2	6-0	4	9	7	5	69	7.7
TOTA	4L	41-1	458/11.2	71-134	.530	2-9	.222	28-57	.491	49	69	118	2.9	38-0	12	39	27	15	172	4.2





- Played her first game as a Hurricane at Florida State (12/21)
- 2022 McDonald's All-American
- No. 25 recruit in the country, according to espnW HoopGurlz
- Fifth-best post player in the 2022 class
- · All-Ohio first-team honoree as a senior
- Helped Mason to a state runner-up finish in 2022 Division I championship
- Invited to 2022 U.S. U18 National Team Trials
- Earned MVP honors at Nike Nationals in 2021 after registering two 20-point outings





Fr. • 6-6 • Mason, Ohio

Minutes

22-23 ..16, 2x, last vs. Boston College (1/26/23) Career.. 16, 2x, last vs. Boston College (1/26/23)

Points

22-239, vs. Virginia Tech (1/8/23) Career............9, vs. Virginia Tech (1/8/23)

Rebounds

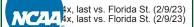
22-23 5, 3x, last vs. Florida St. (2/9/23) Career..... 5, 3x, last vs. Florida St. (2/9/23)

Assists

22-23 1, vs. Boston College (1/26/23) Career......1, vs. Boston College (1/26/23)

Steals

22-233, vs. UNC (1/5/23)3, vs. UNC (1/5/23)



Jals Made

22-23 4, vs. Wake Forest (1/15/23) Career......4, vs. Wake Forest (1/15/23)

Field Goals Attempted

3-Point Field Goals Made

22-23 Career.....

3-Point Field Goals Attempted

22-23 Career.....

Free Throws Made

22-235, vs. Virginia Tech (1/8/23)

Free Throws Attempted

Double-Doubles

22-23 Career.....

Double-Digit Game

22-23 Career.....

2022-23 game-by-game

				Tot	al	3-Point	ers	Free th	irows	F	Rebo	unds	5							
Opponent	Date	GS	MIN	FG-FGA	PCT	3FG-3FGA	PCT	FT-FTA	PCT	OFF	DEF	тот	AVG	PF	Α	то	BLK	STL	PTS	AVG
at Florida St.	12/21/2022		04:09	1-1	1.000	0-0	.000	0-0	.000	0	0	0	0.0	2	0	1	0	0	2	2.0
Notre Dame	12/29/2022		09:05	1-3	.333	0-0	.000	2-2	1.000	1	1	2	1.0	2	0	0	0	0	4	3.0
at Pittsburgh	01/01/2023		07:41	3-5	.600	0-0	.000	1-2	.500	2	3	5	2.3	4	0	4	1	1	7	4.3
North Carolina	01/05/2023		12:31	1-3	.333	0-0	.000	0-0	.000	1	2	3	2.5	2	1	2	0	3	2	3.8
Virginia Tech	01/08/2023		13:36	2-6	.333	0-0	.000	5-6	.833	3	1	4	2.8	2	0	2	0	1	9	4.8
at Georgia Tech	01/12/2023		07:35	1-1	1.000	0-0	.000	0-0	.000	0	0	0	2.3	1	0	0	0	0	2	4.3
Wake Forest	01/15/2023		16:26	4-6	.667	0-0	.000	0-0	.000	2	3	5	2.7	2	0	1	0	1	8	4.9
at NC State	01/19/2023		06:37	0-1	.000	0-0	.000	0-0	.000	0	0	0	2.4	0	0	0	0	1	0	4.3
Boston College	01/26/2023		15:56	2-2	1.000	0-0	.000	1-2	.500	0	4	4	2.6	2	1	2	1	1	5	4.3
at Wake Forest	01/29/2023		03:07	0-1	.000	0-0	.000	0-0	.000	0	0	0	2.3	0	0	0	1	0	0	3.9
Georgia Tech	02/05/2023		11:43	1-3	.333	0-0	.000	2-2	1.000	2	2	4	2.5	0	0	0	0	0	4	3.9
Florida St.	02/09/2023		09:18	0-3	.000	0-0	.000	0-0	.000	2	3	5	2.7	1	0	1	1	1	0	3.6
at Duke	02/12/2023		04:48	0-1	.000	0-0	.000	0-0	.000	0	1	1	2.5	0	0	1	0	0	0	3.3
Totals		0	122:32	16-36	.444	0-0	.000	11-14	.786	13	20	33	2.5	18	2	14	4	9	43	3.3

Player Averages

				game	game	game	ratio	game	game
13 9.4 3.3	44.4	0.0	78.6	2.5	0.2	1.1	0.1	0.7	0.3

					Field G	ioals	3-Poii	nt	F-Thr	ows		Rebo	unds	3						Sco	ring
S	EASON	TEAM	GP-GS	MIN/AVG	FG-FGA	FG%	3FG-3FGA	3FG%	FT-FTA	FT%	OFF	DEF	тот	AVG	PF-FO	Α	то	BLK	STL	PTS	AVG
2	022-23	UM	13-0	123/9.4	16-36	.444	0-0	.000	11-14	.786	13	20	33	2.5	18-0	2	14	4	9	43	3.3
	TOT	AL	13-0	123/9.4	16-36	.444	0-0	.000	11-14	.786	13	20	33	2.5	18-0	2	14	4	9	43	3.3



2-23 OVERALL STATS

Game Records

Record	Overall	Home	Away	Neutral
ALL GAMES	16-9	12-4	4-5	0-0
CONFERENCE	9-5	6-1	3-4	0-0
NON-CONFERENCE	7-4	6-3	1-1	0-0

Score by Periods

Score by remous						
Team	1st	2nd	3rd	4th	ОТ	тот
Miami (FL)	441	409	510	423	15	1798
Opponents	393	356	395	407	15	1566

Team Box Score

	BI				Total		3-Poir	nt	F-Thro	ow		Rebo	unds									
NO.	Player	GP-GS	MIN	AVG	FG-FGA	FG%	3FG-3FGA	3FG%	FT-FTA	FT%	OFF	DEF	TOT	AVG	PF	DQ	Α	то	BLK	STL	PTS	AVG
14	CAVINDER, Haley	25-25	761:11	30.4	108-266	.406	51-122	.418	50-54	.926	31	82	113	4.5	39	0	64	38	1	19	317	12.7
3	HARDEN, Destiny	23-22	618:59	26.9	98-225	.436	24-86	.279	51-72	.708	31	89	120	5.2	51	0	47	47	4	42	271	11.8
4	ROBERTS, Jasmyne	25-11	541:58	21.7	77-167	.461	23-61	.377	39-55	.709	34	92	126	5.0	47	1	36	25	5	19	216	8.6
35	LATTIMORE, Latasha	9-0	128:14	14.2	27-47	.574	2-4	.500	13-18	.722	11	18	29	3.2	6	0	4	9	7	5	69	7.7
21	PENDANDE, Lola	25-25	529:13	21.2	71-149	.477	0-0	.000	48-67	.716	51	55	106	4.2	65	3	21	39	19	23	190	7.6
12	WILLIAMS, Ja'Leah	25-25	617:30	24.7	77-183	.421	6-23	.261	30-47	.638	34	47	81	3.2	46	0	67	64	3	34	190	7.6
13	DWYER, Lashae	25-0	393:51	15.8	58-109	.532	5-17	.294	33-44	.750	25	42	67	2.7	49	1	30	49	6	37	154	6.2
32	SPEARMAN, Lazaria	25-0	348:16	13.9	58-113	.513	0-5	.000	34-56	.607	45	63	108	4.3	61	0	6	28	9	16	150	6.0
15	CAVINDER, Hanna	24-0	419:43	17.5	32-89	.360	16-58	.276	19-23	.826	6	32	38	1.6	19	0	40	14	0	14	99	4.1
5	ERJAVEC, Karla	25-17	487:26	19.5	34-120	.283	11-64	.172	5-6	.833	2	36	38	1.5	20	0	48	40	1	17	84	3.4
44	OLDACRE, Kyla	13-0	122:32	9.4	16-36	.444	0-0	.000	11-14	.786	13	20	33	2.5	18	0	2	14	4	9	43	3.3
0	SALGUES, Kenza	9-0	41:49	4.6	4-23	.174	3-20	.150	0-0	.000	2	4	6	0.7	3	0	2	2	0	0	11	1.2
1	JOHNSON SIDI BABA, Moulayna	7-0	39:19	5.6	1-4	.250	0-0	.000	2-3	.667	1	6	7	1.0	1	0	0	3	0	0	4	0.6
Tea	am										51	54	105					23				
Tot	tal	25	5050		661-1531	.432	141-460	.307	335-459	.730	337	640	977	39.1	425	5	367	395	59	235	1798	71.9
Op	ponents	25	5050		574-1400	.410	144-462	.312	274-398	.688	229	575	804	32.2	431	7	356	442	85	161	1566	62.6

Team Statistics

<u> </u>	UM	OP
Scoring	1798	1566
Points per game	71.9	62.6
Scoring margin	+9.3	
Field goals-att	661-1531	574-140
Field goal pct	.432	.41
3 point fg-att	141-460	144-462
3-point FG pct	.307	.31
3-pt FG made per game	5.6	5.8
Free throws-att	335-459	274-39
Free throw pct	.730	.68
F-Throws made per game	13.4	11.
Rebounds	977	804
Rebounds per game	39.1	32.
Rebounding margin	+6.9	
Assists	367	35
Assists per game	14.7	14.
Turnovers	395	44
Turnovers per game	15.8	17.
Turnover margin	+1.9	
Assist/turnover ratio	0.9	0.
Steals	235	16
Steals per game	9.4	6.
Blocks	59	8
Blocks per game	2.4	3.
Winning streak	0	
Home win streak	6	
Attendance	31369	1689
Home games-Avg/Game	16-1961	9-187
Neutral site-Avg/Game	-	0-

Team Results

Date	Opponent		Score	Att.
11/07/2022	UMES	W	83-51	1548
11/10/2022	Stetson	W	80-56	3068
11/13/2022	Boston U.	w	81-46	1708
11/16/2022	Fla. Atlantic	W	75-42	1585
11/20/2022	at DePaul	L	83-98	1237
11/22/2022	at Loyola Chicago	W	63-45	391
11/25/2022	N.C. A&T	W	97-54	1605
11/27/2022	Columbia	L	71-78	1658
12/01/2022	Michigan	L	64-76	1830
12/04/2022	North Florida	W	85-45	1591
12/11/2022	Florida	Lot	73-76	3251
12/21/2022	at Florida St.	L	85-92	3022
12/29/2022	Notre Dame	L	63-66	2153
01/01/2023	at Pittsburgh	W	74-67	636
01/05/2023	North Carolina	W	62-58	2044
01/08/2023	Virginia Tech	W	77-66	1639
01/12/2023	at Georgia Tech	W	69-60	1434
01/15/2023	Wake Forest	W	55-43	1892
01/19/2023	at NC State	L	61-71	5500
01/26/2023	Boston College	W	86-65	2111
01/29/2023	at Wake Forest	L	52-55	1225
02/02/2023	at Clemson	Wot	69-66	1001
02/05/2023	Georgia Tech	w	64-58	3686
02/09/2023	Florida St.	W	86-82	0
02/12/2023	at Duke	L	40-50	2449



Game Records

Record	Overall	Home	Away	Neutral
ALL GAMES	9-5	6-1	3-4	0-0
CONFERENCE	9-5	6-1	3-4	0-0
NON-CONFERENCE	0-0	0-0	0-0	0-0

Score by Periods

Team	1st	2nd	3rd	4th	ОТ	тот
Miami (FL)	215	206	284	231	7	943
Opponents	233	221	223	218	4	899

Team Box Score

Na	Player				Tota	ıl	3-Poi	nt	F-Thro	ow		Rebo	unds	;								
NO.	Player	GP-GS	MIN	AVG	FG-FGA	FG%	3FG-3FGA	3FG%	FT-FTA	FT%	OFF	DEF	TOT	AVG	PF	DQ	Α	то	BLK	STL	PTS	AVG
14	CAVINDER, Haley	14-14	459:42	32.8	63-162	.389	28-65	.431	37-39	.949	16	46	62	4.4	23	0	33	25	0	10	191	13.6
3	HARDEN, Destiny	12-11	353:35	29.5	53-131	.405	7-44	.159	27-39	.692	14	49	63	5.3	26	0	22	29	1	24	140	11.7
4	ROBERTS, Jasmyne	14-11	376:51	26.9	58-116	.500	17-42	.405	23-32	.719	22	65	87	6.2	30	1	23	18	2	12	156	11.1
21	PENDANDE, Lola	14-14	309:54	22.1	41-85	.482	0-0	.000	31-39	.795	24	34	58	4.1	35	1	10	20	13	11	113	8.1
12	WILLIAMS, Ja'Leah	14-14	340:31	24.3	31-85	.365	1-7	.143	11-15	.733	15	28	43	3.1	22	0	37	33	0	14	74	5.3
13	DWYER, Lashae	14-0	180:06	12.9	22-44	.500	2-5	.400	19-23	.826	11	21	32	2.3	26	1	15	24	3	14	65	4.6
15	CAVINDER, Hanna	13-0	244:12	18.8	18-48	.375	11-33	.333	9-10	.900	3	14	17	1.3	10	0	22	5	0	7	56	4.3
32	SPEARMAN, Lazaria	14-0	167:34	12.0	25-51	.490	0-3	.000	10-21	.476	17	30	47	3.4	32	0	1	12	6	7	60	4.3
44	OLDACRE, Kyla	13-0	122:32	9.4	16-36	.444	0-0	.000	11-14	.786	13	20	33	2.5	18	0	2	14	4	9	43	3.3
5	ERJAVEC, Karla	14-6	244:05	17.4	19-59	.322	3-26	.115	3-4	.750	2	14	16	1.1	11	0	25	18	0	6	44	3.1
1	JOHNSON SIDI BABA, Moulayna	4-0	21:52	5.5	0-2	.000	0-0	.000	1-2	.500	0	5	5	1.3	1	0	0	2	0	0	1	0.3
0	SALGUES, Kenza	3-0	04:04	1.4	0-3	.000	0-3	.000	0-0	.000	0	1	1	0.3	0	0	0	0	0	0	0	0.0
Tea	am										28	29	57					13				
To	tal	14	2825		346-822	.421	69-228	.303	182-238	.765	165	356	521	37.2	234	3	190	213	29	114	943	67.4
Op	ponents	14	2825		331-803	.412	85-262	.324	152-221	.688	131	325	456	32.6	222	2	210	208	51	94	899	64.2

Team Statistics

	UM	OPI
Scoring	943	899
Points per game	67.4	64.2
Scoring margin	+3.1	
Field goals-att	346-822	331-803
Field goal pct	.421	.412
3 point fg-att	69-228	85-262
3-point FG pct	.303	.324
3-pt FG made per game	4.9	6.1
Free throws-att	182-238	152-221
Free throw pct	.765	.688
F-Throws made per game	13.0	10.9
Rebounds	521	456
Rebounds per game	37.2	32.6
Rebounding margin	+4.6	
Assists	190	210
Assists per game	13.6	15.0
Turnovers	213	208
Turnovers per game	15.2	14.9
Turnover margin	-0.4	
Assist/turnover ratio	0.9	1.0
Steals	114	94
Steals per game	8.1	6.7
Blocks	29	51
Blocks per game	2.1	3.6
Winning streak	0	
Home win streak	6	
Attendance	13525	15267
Home games-Avg/Game	7-1932	7-2181
Neutral site-Avg/Game	-	0-0

Team Results

realli Nesults				
Date	Opponent		Score	Att.
12/21/2022	at Florida St.	L	85-92	3022
12/29/2022	Notre Dame	L	63-66	2153
01/01/2023	at Pittsburgh	l w	74-67	636
01/05/2023	North Carolina	w	62-58	2044
01/08/2023	Virginia Tech	w	77-66	1639
01/12/2023	at Georgia Tech	W	69-60	1434
01/15/2023	Wake Forest	w	55-43	1892
01/19/2023	at NC State	L	61-71	5500
01/26/2023	Boston College	w	86-65	2111
01/29/2023	at Wake Forest	L	52-55	1225
02/02/2023	at Clemson	Wot	69-66	1001
02/05/2023	Georgia Tech	w	64-58	3686
02/09/2023	Florida St.	w	86-82	0
02/12/2023	at Duke	L	40-50	2449



				Total		3-Pointe	ers	Free thr	ows		Rebo	ounds	5							
Opponent	Date	Score		FG-FGA	PCT	3FG-3FGA	PCT	FT-FTA	PCT	OFF	DEF	тот	AVG	PF	Α	то	BLK	STL	PTS	AVG
UMES	11/07/2022	83-51	W	29-75	.387	6-30	.200	19-27	.704	26	26	52	52.0	16	16	20	5	15	83	83.0
Stetson	11/10/2022	80-56	W	26-56	.464	6-19	.316	22-31	.710	12	32	44	48.0	14	14	16	3	8	80	81.5
Boston U.	11/13/2022	81-46	W	31-70	.443	8-21	.381	11-12	.917	15	29	44	46.7	16	23	15	1	12	81	81.3
Fla. Atlantic	11/16/2022	75-42	W	31-73	.425	4-20	.200	9-15	.600	18	32	50	47.5	15	19	12	5	11	75	79.8
at DePaul	11/20/2022	83-98	L	28-59	.475	7-19	.368	20-26	.769	13	16	29	43.8	20	12	21	0	11	83	80.4
at Loyola Chicago	11/22/2022	63-45	W	29-62	.468	3-16	.188	2-3	.667	8	33	41	43.3	15	17	12	5	6	63	77.5
N.C. A&T	11/25/2022	97-54	W	33-62	.532	10-20	.500	21-30	.700	14	24	38	42.6	16	17	15	1	17	97	80.3
Columbia	11/27/2022	71-78	L	28-68	.412	5-16	.313	10-18	.556	14	29	43	42.6	21	12	14	4	8	71	79.1
Michigan	12/01/2022	64-76	L	24-57	.421	3-14	.214	13-21	.619	19	20	39	42.2	26	11	28	3	9	64	77.4
North Florida	12/04/2022	85-45	W	31-63	.492	12-32	.375	11-15	.733	15	20	35	41.5	13	21	14	1	18	85	78.2
Florida	12/11/2022	73-76	Lot	25-64	.391	8-25	.320	15-23	.652	18	23	41	41.5	19	15	15	2	6	73	77.7
at Florida St.	12/21/2022	85-92	L	31-73	.425	9-21	.429	14-17	.824	18	22	40	41.3	22	16	17	2	9	85	78.3
Notre Dame	12/29/2022	63-66	L	25-72	.347	2-14	.143	11-14	.786	14	23	37	41.0	18	13	13	2	15	63	77.2
at Pittsburgh	01/01/2023	74-67	W	27-60	.450	8-24	.333	12-18	.667	14	30	44	41.2	20	17	24	1	9	74	76.9
North Carolina	01/05/2023	62-58	W	21-51	.412	8-18	.444	12-16	.750	7	28	35	40.8	18	13	20	0	9	62	75.9
Virginia Tech	01/08/2023	77-66	W	26-49	.531	7-16	.438	18-21	.857	5	24	29	40.1	16	13	9	0	2	77	76.0
at Georgia Tech	01/12/2023	69-60	W	26-52	.500	5-17	.294	12-15	.800	6	20	26	39.2	13	18	15	1	9	69	75.6
Wake Forest	01/15/2023	55-43	W	21-53	.396	2-16	.125	11-17	.647	9	27	36	39.1	12	16	14	2	7	55	74.4
at NC State	01/19/2023	61-71	L	25-56	.446	3-16	.188	8-11	.727	8	20	28	38.5	14	12	16	2	8	61	73.7
Boston College	01/26/2023	86-65	W	32-68	.471	4-13	.308	18-25	.720	15	22	37	38.4	19	16	13	5	22	86	74.4
at Wake Forest	01/29/2023	52-55	L	18-43	.419	1-11	.091	15-17	.882	10	24	34	38.2	16	8	14	5	1	52	73.3
at Clemson	02/02/2023	69-66	Wot	29-69	.420	2-14	.143	9-16	.563	16	31	47	38.6	17	12	16	3	7	69	73.1
Georgia Tech	02/05/2023	64-58	W	24-66	.364	3-14	.214	13-16	.813	21	30	51	39.1	14	12	17	1	8	64	72.7
Florida St.	02/09/2023	86-82	W	27-66	.409	11-22	.500	21-25	.840	18	29	47	39.5	19	19	10	4	3	86	73.3
at Duke	02/12/2023	40-50	L	14-44	.318	4-12	.333	8-10	.800	4	26	30	39.1	16	5	15	1	5	40	71.9
Total		1798		661-1531	.432	141-460	.307	335-459	.730	337	640	977	39.1	425	367	395	59	235	1798	71.9
Opponents		1566		574-1400	.410	144-462	.312	274-398	.688	229	575	804	32.2	431	356	442	85	161	1566	62.6

Miami (FL) Averages

Games Played	Points/ game	FG Pct	3FG Pct	FT Pct	Rebounds/ game	Assists/ game	Turnovers/ game	Assist/Turnover ratio	Steals/ game	Blocks/ game
25	71.9	43.2	30.7	73.0	39.1	14.7	15.8	0.9	9.4	2.4



OPPONENT GAME-BY-GAME -

				Total		3-Pointe	ers	Free thr	ows		Rebo	ounds	;							
Opponent	Date	Score		FG-FGA	PCT	3FG-3FGA	PCT	FT-FTA	PCT	OFF	DEF	TOT	AVG	PF	Α	то	BLK	STL	PTS	AVG
UMES	11/07/2022	83-51	W	18-51	.353	4-17	.235	11-16	.688	8	26	34	34.0	24	10	29	0	9	51	51.0
Stetson	11/10/2022	80-56	W	19-55	.345	8-25	.320	10-12	.833	5	21	26	30.0	23	17	17	0	4	56	53.5
Boston U.	11/13/2022	81-46	W	17-56	.304	4-14	.286	8-10	.800	10	21	31	30.3	15	12	23	5	3	46	51.0
Fla. Atlantic	11/16/2022	75-42	W	18-55	.327	2-16	.125	4-11	.364	8	28	36	31.8	18	8	21	3	4	42	48.8
at DePaul	11/20/2022	83-98	L	35-60	.583	11-23	.478	17-25	.680	12	21	33	32.0	20	18	20	2	9	98	58.6
at Loyola Chicago	11/22/2022	63-45	W	18-57	.316	3-14	.214	6-11	.545	11	24	35	32.5	13	9	16	4	5	45	56.3
N.C. A&T	11/25/2022	97-54	W	22-48	.458	5-19	.263	5-11	.455	6	18	24	31.3	21	14	30	3	4	54	56.0
Columbia	11/27/2022	71-78	L	26-63	.413	9-26	.346	17-26	.654	13	30	43	32.8	19	20	13	5	7	78	58.8
Michigan	12/01/2022	64-76	L	24-47	.511	4-11	.364	24-26	.923	3	18	21	31.4	17	17	19	4	10	76	60.7
North Florida	12/04/2022	85-45	W	20-44	.455	4-14	.286	1-4	.250	6	18	24	30.7	16	9	30	1	7	45	59.1
Florida	12/11/2022	73-76	Lot	26-61	.426	5-21	.238	19-25	.760	16	25	41	31.6	23	12	16	7	5	76	60.6
at Florida St.	12/21/2022	85-92	L	30-58	.517	9-15	.600	23-25	.920	7	24	31	31.6	17	18	16	6	6	92	63.3
Notre Dame	12/29/2022	63-66	L	27-58	.466	4-13	.308	8-15	.533	9	33	42	32.4	11	23	22	7	4	66	63.5
at Pittsburgh	01/01/2023	74-67	W	23-61	.377	6-19	.316	15-21	.714	11	22	33	32.4	17	10	20	4	12	67	63.7
North Carolina	01/05/2023	62-58	W	21-60	.350	8-27	.296	8-13	.615	10	21	31	32.3	16	12	15	1	8	58	63.3
Virginia Tech	01/08/2023	77-66	W	22-55	.400	6-21	.286	16-22	.727	10	18	28	32.1	19	15	9	3	5	66	63.5
at Georgia Tech	01/12/2023	69-60	W	23-53	.434	3-14	.214	11-13	.846	10	20	30	31.9	15	20	17	1	6	60	63.3
Wake Forest	01/15/2023	55-43	W	17-55	.309	4-19	.211	5-10	.500	14	25	39	32.3	22	13	19	2	7	43	62.2
at NC State	01/19/2023	61-71	L	29-55	.527	3-17	.176	10-11	.909	6	26	32	32.3	11	14	13	4	11	71	62.6
Boston College	01/26/2023	86-65	W	23-52	.442	7-17	.412	12-15	.800	6	24	30	32.2	19	17	27	1	4	65	62.8
at Wake Forest	01/29/2023	52-55	L	20-55	.364	8-24	.333	7-12	.583	11	15	26	31.9	12	12	8	3	7	55	62.4
at Clemson	02/02/2023	69-66	Wot	26-72	.361	6-19	.316	8-16	.500	19	27	46	32.5	16	12	15	6	7	66	62.5
Georgia Tech	02/05/2023	64-58	W	19-51	.373	6-16	.375	14-18	.778	3	22	25	32.2	15	16	12	5	7	58	62.3
Florida St.	02/09/2023	86-82	W	31-64	.484	10-25	.400	10-20	.500	6	22	28	32.0	18	17	7	4	6	82	63.2
at Duke	02/12/2023	40-50	L	20-54	.370	5-16	.313	5-10	.500	9	26	35	32.2	14	11	8	4	4	50	62.6
Total		1566		574-1400	.410	144-462	.312	274-398	.688	229	575	804	32.2	431	356	442	85	161	1566	62.6
Miami (FL)		1798		661-1531	.432	141-460	.307	335-459	.730	337	640	977	39.1	425	367	395	59	235	1798	71.9

Opponents Averages

- -										
Games Played	Points/ game	FG Pct	3FG Pct	FT Pct	Rebounds/ game	Assists/ game	Turnovers/ game	Assist/Turnover ratio	Steals/ game	Blocks/ game
25	62.6	41.0	31.2	68.8	32.2	14.2	17.7	0.8	6.4	3.4





INDIVIDUAL GAME HIGHS



Miami (FL) - Individual Game Highs			
POINTS	33		Haley Cavinder vs Florida St. (02/09/2023)
	28		Ja'Leah Williams vs Columbia (11/27/2022)
	25		Haley Cavinder vs Florida (12/11/2022)
	25		Latasha Lattimore vs Boston U. (11/13/2022)
	23		Destiny Harden vs Boston College (01/26/2023)
	23		Jasmyne Roberts vs Virginia Tech (01/08/2023)
	23		Lashae Dwyer at Florida St. (12/21/2022)
FIELD GOALS MADE	10		Haley Cavinder vs Florida (12/11/2022)
	10		Ja'Leah Williams vs Columbia (11/27/2022)
	10		Latasha Lattimore vs Boston U. (11/13/2022)
FIELD GOAL ATTEMPTS	17		Haley Cavinder vs Florida St. (02/09/2023)
	16		Jasmyne Roberts at Clemson (02/02/2023)
	16		Haley Cavinder at NC State (01/19/2023)
FIELD GOAL PERCENTAGE (min 5 made)	1.000	(7-7)	Lazaria Spearman at DePaul (11/20/2022)
	.875	(7-8)	Lashae Dwyer vs Fla. Atlantic (11/16/2022)
3 PT FG MADE	7		Haley Cavinder vs Florida St. (02/09/2023)
	5		Jasmyne Roberts vs Virginia Tech (01/08/2023)
	5		Haley Cavinder at Pittsburgh (01/01/2023)
	5		Haley Cavinder vs Florida (12/11/2022)
3 PT FG ATTEMPTS	11		Haley Cavinder at Pittsburgh (01/01/2023)
	10		Haley Cavinder vs Florida St. (02/09/2023)
3 PT FG PERCENTAGE (min 2 made)	.750	(3-4)	Haley Cavinder vs N.C. A&T (11/25/2022)
	.750	(3-4)	Karla Erjavec vs Fla. Atlantic (11/16/2022)
	.750	(3-4)	Haley Cavinder vs Stetson (11/10/2022)
FREE THROWS MADE	11		Destiny Harden vs Boston College (01/26/2023)
	10		Haley Cavinder vs Florida St. (02/09/2023)
FREE THROW ATTEMPTS	16		Destiny Harden vs Boston College (01/26/2023)
	11		Ja'Leah Williams vs Columbia (11/27/2022)
	11		Destiny Harden vs Stetson (11/10/2022)
FREE THROW PERCENTAGE (min 3 made)	1.000	(10-10)	Haley Cavinder vs Florida St. (02/09/2023)
	1.000	(6-6)	Lola Pendande at Wake Forest (01/29/2023)
	1.000	(5-5)	Haley Cavinder vs Virginia Tech (01/08/2023)
	1.000	(5-5)	Lazaria Spearman at DePaul (11/20/2022)
	1.000	(4-4)	Lashae Dwyer vs Florida St. (02/09/2023)
	1.000	(4-4)	Hanna Cavinder vs Georgia Tech (02/05/2023)
	1.000	(4-4)	Jasmyne Roberts at Wake Forest (01/29/2023)
	1.000	(4-4)	Haley Cavinder vs Wake Forest (01/15/2023)
	1.000	(4-4)	Haley Cavinder vs North Carolina (01/05/2023)
	1.000	(4-4)	Jasmyne Roberts vs North Carolina (01/05/2023)
	1.000	(4-4)	Ja'Leah Williams vs N.C. A&T (11/25/2022)
	1.000	(4-4)	Lashae Dwyer vs N.C. A&T (11/25/2022)
	1.000	(3-3)	Lazaria Spearman vs Boston College (01/26/2023)
	1.000	(3-3)	Haley Cavinder vs Boston U. (11/13/2022)
	1.000	(3-3)	Haley Cavinder vs Stetson (11/10/2022)
REBOUNDS	11		Lazaria Spearman vs Florida (12/11/2022)
	10		Lazaria Spearman at Duke (02/12/2023)
	10		Destiny Harden vs Columbia (11/27/2022)
	10		Lazaria Spearman vs Fla. Atlantic (11/16/2022)
	10		Latasha Lattimore vs Boston U. (11/13/2022)
	10		Destiny Harden vs UMES (11/07/2022)
NCDA	6		Destiny Harden vs Wake Forest (01/15/2023)
THE STATE OF THE S	6		Haley Cavinder at Pittsburgh (01/01/2023)
	6		Haley Cavinder vs Florida (12/11/2022)
STEALS	8		Lashae Dwyer vs North Florida (12/04/2022)
	7		Destiny Harden vs Boston College (01/26/2023)
BLOCKED SHOTS	3		Lola Pendande vs Florida St. (02/09/2023)
	2		Lola Pendande at Clemson (02/02/2023)
	2		Lola Pendande at Wake Forest (01/29/2023)
	2		Lazaria Spearman vs Boston College (01/26/2023)
	2		Lola Pendande at Florida St. (12/21/2022)
	2		Latasha Lattimore vs Michigan (12/01/2022)
	2		Lola Pendande vs Columbia (11/27/2022)
	2		Latasha Lattimore at Loyola Chicago (11/22/2022)
	2		Destiny Harden vs UMES (11/07/2022)
TURNOVERS	7		Ja'Leah Williams vs Michigan (12/01/2022)
TORNOVERS			Lola Pendande vs North Carolina (01/05/2023)
	6		
	5		Lola Pendande vs Florida St. (02/09/2023)
	5 5		Jasmyne Roberts vs North Carolina (01/05/2023)
	5 5 5		Jasmyne Roberts vs North Carolina (01/05/2023) Lashae Dwyer at Florida St. (12/21/2022)
FOULS	5 5		Jasmyne Roberts vs North Carolina (01/05/2023)

Opponent - Individual Game Highs			
POINTS	36		Darrione Rogers at DePaul (11/20/2022)
	35		Aneesah Morrow at DePaul (11/20/2022)
	26		Leigha Brown vs Michigan (12/01/2022)
	25		Makayla Timpson at Florida St. (12/21/2022)
	25		Jaida Patrick vs Columbia (11/27/2022)
FIELD GOALS MADE	13		Aneesah Morrow at DePaul (11/20/2022)
TIED COALS TIADE	12		Darrione Rogers at DePaul (11/20/2022)
FIELD GOAL ATTEMPTS	28		Aneesah Morrow at DePaul (11/20/2022)
FIELD GOAL ATTEMPTS	20		
			Amari Robinson at Clemson (02/02/2023)
FIELD GOAL PERCENTAGE (min 5 made)	.857	(12-14)	Darrione Rogers at DePaul (11/20/2022)
	.818	(9-11)	Jazmin Harris vs N.C. A&T (11/25/2022)
3 PT FG MADE	7		Darrione Rogers at DePaul (11/20/2022)
	4		Olivia Summiel at Wake Forest (01/29/2023)
	4		JoJo Lacey vs Boston College (01/26/2023)
3 PT FG ATTEMPTS	11		Georgia Amoore vs Virginia Tech (01/08/2023)
	10		Abbey Hsu vs Columbia (11/27/2022)
3 PT FG PERCENTAGE (min 2 made)	1.000	(2-2)	O'Mariah Gordon at Florida St. (12/21/2022)
	1.000	(2-2)	Jaelyn Swann vs North Florida (12/04/2022)
FREE THROWS MADE	12	, ,	Leigha Brown vs Michigan (12/01/2022)
	10		Ta'Niya Latson at Florida St. (12/21/2022)
FREE THROW ATTEMPTS	12		Leigha Brown vs Michigan (12/01/2022)
FREE THROW ATTEMPTS	11		Cayla King vs Virginia Tech (01/08/2023)
		(12-12)	
FREE THROW PERCENTAGE (min 3 made)	1.000		Leigha Brown vs Michigan (12/01/2022)
	1.000	(10-10)	Ta'Niya Latson at Florida St. (12/21/2022)
	1.000	(6-6)	Sara Bejedi at Florida St. (12/21/2022)
	1.000	(5-5)	Makayla Timpson at Florida St. (12/21/2022)
	1.000	(5-5)	Leilani Correa vs Florida (12/11/2022)
	1.000	(5-5)	Jaelyn Talley vs Stetson (11/10/2022)
	1.000	(4-4)	Maria Gakdeng vs Boston College (01/26/2023)
	1.000	(4-4)	Olivia Miles vs Notre Dame (12/29/2022)
	1.000	(4-4)	Laila Phelia vs Michigan (12/01/2022)
	1.000	(3-3)	Elise Williams at Wake Forest (01/29/2023)
	1.000	(3-3)	T'Yana Todd vs Boston College (01/26/2023)
	1.000	(3-3)	Camille Hobby at NC State (01/19/2023)
	1.000	(3-3)	Eva Hodgson vs North Carolina (01/05/2023)
REBOUNDS	12	(,	Amari Robinson at Clemson (02/02/2023)
	11		Kayla Blackshear at Georgia Tech (01/12/2023)
	11		Maddy Westbeld vs Notre Dame (12/29/2022)
ASSISTS	9		Olivia Miles vs Notre Dame (12/29/2022)
M331313	7		Taina Mair vs Boston College (01/26/2023)
	7		Darrione Rogers at DePaul (11/20/2022)
OTT. 1.0			
STEALS	6		Saniya Rivers at NC State (01/19/2023)
	4		Aneesah Morrow at DePaul (11/20/2022)
	4		Anaya Peoples at DePaul (11/20/2022)
BLOCKED SHOTS	4		Makayla Timpson at Florida St. (12/21/2022)
	3		Hannah Hank at Clemson (02/02/2023)
NC44	3		Liatu King at Pittsburgh (01/01/2023)
WC 441	3		Maddy Westbeld vs Notre Dame (12/29/2022)
	3		Tatyana Wyche vs Florida (12/11/2022)
TURNOVERS	11		Zamara Haynes vs UMES (11/07/2022)
	10		Taina Mair vs Boston College (01/26/2023)
FOULS	5		Taylor Soule vs Virginia Tech (01/08/2023)
	5		Elizabeth Kitley vs Virginia Tech (01/08/2023)
	5		Maleia Bracone vs N.C. A&T (11/25/2022)
	5		Dyllan Hanna vs Fla. Atlantic (11/16/2022)
	5		Maren Durant vs Boston U. (11/13/2022)
	5		Jordan Peete vs Stetson (11/10/2022)
	5		Khamya McNeal vs Stetson (11/10/2022)
))		Kilalilya Mciveal vs Stetson (11/10/2022)







NC44

POINTS	97		N.C. A&T (11/25/2022)
	86		Florida St. (02/09/2023)
	86		Boston College (01/26/2023)
	85		at Florida St. (12/21/2022)
	85		North Florida (12/04/2022)
FIELD GOALS MADE	33		N.C. A&T (11/25/2022)
	32		Boston College (01/26/2023)
FIELD GOAL ATTEMPTS	75		UMES (11/07/2022)
	73		at Florida St. (12/21/2022)
	73		Fla. Atlantic (11/16/2022)
FIELD GOAL PERCENTAGE	.532	(33-62)	N.C. A&T (11/25/2022)
	.531	(26-49)	Virginia Tech (01/08/2023)
3 PT FG MADE	12		North Florida (12/04/2022)
	11		Florida St. (02/09/2023)
3 PT FG ATTEMPTS	32		North Florida (12/04/2022)
	30		UMES (11/07/2022)
3 PT FG PERCENTAGE	.500	(11-22)	Florida St. (02/09/2023)
	.500	(10-20)	N.C. A&T (11/25/2022)
FREE THROWS MADE	22		Stetson (11/10/2022)
	21		Florida St. (02/09/2023)
	21		N.C. A&T (11/25/2022)
FREE THROW ATTEMPTS	31		Stetson (11/10/2022)
	30		N.C. A&T (11/25/2022)
FREE THROW PERCENTAGE	.917	(11-12)	Boston U. (11/13/2022)
	.882	(15-17)	at Wake Forest (01/29/2023)
REBOUNDS	52		UMES (11/07/2022)
	51		Georgia Tech (02/05/2023)
ASSISTS	23		Boston U. (11/13/2022)
	21		North Florida (12/04/2022)
STEALS	22		Boston College (01/26/2023)
	18		North Florida (12/04/2022)
BLOCKED SHOTS	5		at Wake Forest (01/29/2023)
	5		Boston College (01/26/2023)
	5		at Loyola Chicago (11/22/2022)
	5		Fla. Atlantic (11/16/2022)
	5		UMES (11/07/2022)
TURNOVERS	28		Michigan (12/01/2022)
	24		at Pittsburgh (01/01/2023)
FOULS	26		Michigan (12/01/2022)
	22		at Florida St. (12/21/2022)

NC	дд

Miami (FL) - Game Lows			
POINTS	40		at Duke (02/12/2023)
	52		at Wake Forest (01/29/2023)
	55		Wake Forest (01/15/2023)
	61		at NC State (01/19/2023)
	62		North Carolina (01/05/2023)
FIELD GOALS MADE	14		at Duke (02/12/2023)
	18		at Wake Forest (01/29/2023)
FIELD GOAL ATTEMPTS	43		at Wake Forest (01/29/2023)
	44		at Duke (02/12/2023)
FIELD GOAL PERCENTAGE	.318	(14-44)	at Duke (02/12/2023)
	.347	(25-72)	Notre Dame (12/29/2022)
3 PT FG MADE	1		at Wake Forest (01/29/2023)
	2		at Clemson (02/02/2023)
	2		Wake Forest (01/15/2023)
	2		Notre Dame (12/29/2022)
3 PT FG ATTEMPTS	11		at Wake Forest (01/29/2023)
	12		at Duke (02/12/2023)
3 PT FG PERCENTAGE	.091	(1-11)	at Wake Forest (01/29/2023)
	.125	(2-16)	Wake Forest (01/15/2023)
FREE THROWS MADE	2		at Loyola Chicago (11/22/2022)
	8		at Duke (02/12/2023)
	8		at NC State (01/19/2023)
FREE THROW ATTEMPTS	3		at Loyola Chicago (11/22/2022)
	10		at Duke (02/12/2023)
FREE THROW PERCENTAGE	.556	(10-18)	Columbia (11/27/2022)
	.563	(9-16)	at Clemson (02/02/2023)
REBOUNDS	26		at Georgia Tech (01/12/2023)
	28		at NC State (01/19/2023)
ASSISTS	5		at Duke (02/12/2023)
	8		at Wake Forest (01/29/2023)
STEALS	1		at Wake Forest (01/29/2023)
	2		Virginia Tech (01/08/2023)
BLOCKED SHOTS	0		Virginia Tech (01/08/2023)
	0		North Carolina (01/05/2023)
	0		at DePaul (11/20/2022)
TURNOVERS	9		Virginia Tech (01/08/2023)
	10		Florida St. (02/09/2023)
FOULS	12		Wake Forest (01/15/2023)
	13		at Georgia Tech (01/12/2023)
	13		North Florida (12/04/2022)

98		at DePaul (11/20/2022)
92		at Florida St. (12/21/2022)
82		Florida St. (02/09/2023)
78		Columbia (11/27/2022)
76		Florida (12/11/2022)
76		Michigan (12/01/2022)
35		at DePaul (11/20/2022)
31		Florida St. (02/09/2023)
72		at Clemson (02/02/2023)
64		Florida St. (02/09/2023)
.583	(35-60)	at DePaul (11/20/2022)
.527	(29-55)	at NC State (01/19/2023)
11		at DePaul (11/20/2022)
10		Florida St. (02/09/2023)
27		North Carolina (01/05/2023)
26		Columbia (11/27/2022)
.600	(9-15)	at Florida St. (12/21/2022)
.478	(11-23)	at DePaul (11/20/2022)
24		Michigan (12/01/2022)
23		at Florida St. (12/21/2022)
26		Michigan (12/01/2022)
26		Columbia (11/27/2022)
.923	(24-26)	Michigan (12/01/2022)
.920	(23-25)	at Florida St. (12/21/2022)
46		at Clemson (02/02/2023)
43		Columbia (11/27/2022)
	92 82 78 76 76 76 35 31 72 64 5.83 5.527 11 10 27 26 .600 478 23 26 26 26 26 29 39 39 39	92 82 82 78 76 76 35 31 72 64 5.583 (35-60) 5.27 (29-55) 11 10 27 26 600 (9-15) 478 (11-23) 24 23 26 923 (24-26) 920 (23-25) 46

12 11

Columbia (11/27/2022)
at NC State (01/19/2023)
at NC State (01/19/2023)
Notre Dame (12/29/2022)
Florida (12/11/2022)
North Florida (12/04/2022)
N.C. A&T (11/25/2022)
UMES (11/07/2022)
Florida (12/11/2022)
Stetson (11/10/2022)



STEALS

FOULS

BLOCKED SHOTS

POINTS	42		Fla. Atlantic (11/16/2022)
	43		Wake Forest (01/15/2023)
	45		North Florida (12/04/2022)
	45		at Loyola Chicago (11/22/2022)
	46		Boston U. (11/13/2022)
FIELD GOALS MADE	17		Wake Forest (01/15/2023)
	17		Boston U. (11/13/2022)
FIELD GOAL ATTEMPTS	44		North Florida (12/04/2022)
	47		Michigan (12/01/2022)
FIELD GOAL PERCENTAGE	.304	(17-56)	Boston U. (11/13/2022)
	.309	(17-55)	
3 PT FG MADE	2	, , ,	Fla. Atlantic (11/16/2022)
	3		at NC State (01/19/2023)
	3		at Georgia Tech (01/12/2023)
	3		at Loyola Chicago (11/22/2022)
3 PT FG ATTEMPTS	11		Michigan (12/01/2022)
	13		Notre Dame (12/29/2022)
3 PT FG PERCENTAGE	.125	(2-16)	Fla. Atlantic (11/16/2022)
	.176	(3-17)	at NC State (01/19/2023)
FREE THROWS MADE	1		North Florida (12/04/2022)
	4		Fla. Atlantic (11/16/2022)
FREE THROW ATTEMPTS	4		North Florida (12/04/2022)
	10		at Duke (02/12/2023)
	10		Wake Forest (01/15/2023)
	10		Boston U. (11/13/2022)
FREE THROW PERCENTAGE	.250	(1-4)	North Florida (12/04/2022)
	.364	(4-11)	Fla. Atlantic (11/16/2022)
REBOUNDS	21		Michigan (12/01/2022)
	24		North Florida (12/04/2022)
	24		N.C. A&T (11/25/2022)
ASSISTS	8		Fla. Atlantic (11/16/2022)
	9		North Florida (12/04/2022)
	9		at Loyola Chicago (11/22/2022)
STEALS	3		Boston U. (11/13/2022)
	4		at Duke (02/12/2023)
	4		Boston College (01/26/2023)
	4		Notre Dame (12/29/2022)
	4		N.C. A&T (11/25/2022)
	4		Fla. Atlantic (11/16/2022)
	4		Stetson (11/10/2022)
BLOCKED SHOTS	0		Stetson (11/10/2022)
	0		UMES (11/07/2022)
TURNOVERS	7		Florida St. (02/09/2023)
	8		at Duke (02/12/2023)
	8		at Wake Forest (01/29/2023)
FOULS	11		at NC State (01/19/2023)
	11		Notre Dame (12/29/2022)





POINTS-REBOUNDS-ASSISTS

Opponent	Date	Score		0	1	3	4	5	12	13	14	15	21	32
Орропенс	Date	Score		SALGUES,KE	JOHNSON SI	HARDEN, DES	ROBERTS,JA	ERJAVEC,KA	WILLIAMS,J	DWYER,LASH	CAVINDER,H	CAVINDER,H	PENDANDE,L	SPEARMAN,L
UMES	11/07/2022	83-51	W	0-1-0	DNP	13-10-3	12-5-1	0-3-2	14-5-3	5-2-1	9-4-1	8-2-2	5-6-1	6-4-1
Stetson	11/10/2022	80-56	W	DNP	DNP	12-6-2	5-3-0	6-4-2	14-3-1	2-1-0	18-4-2	0-3-4	14-7-2	7-8-0
Boston U.	11/13/2022	81-46	W	0-0-2	DNP	14-4-4	2-4-1	0-2-4	6-4-2	4-2-0	9-5-5	5-1-5	6-2-0	10-8-0
Fla. Atlantic	11/16/2022	75-42	W	0-2-0	DNP	3-2-1	2-6-2	11-1-2	6-4-4	14-4-5	7-6-4	4-2-0	6-6-0	15-10-0
at DePaul	11/20/2022	83-98	L	DNP	DNP	18-6-0	6-3-0	0-0-4	14-3-3	6-5-1	11-4-2	0-0-1	7-2-1	19-1-0
at Loyola Chicago	11/22/2022	63-45	W	0-1-0	DNP	12-4-3	4-3-1	5-2-4	6-4-3	6-5-1	2-6-3	9-5-1	10-2-1	3-2-0
N.C. A&T	11/25/2022	97-54	W	3-0-0	3-1-0	8-0-2	9-5-2	8-4-3	10-3-3	11-1-2	11-2-1	6-3-3	9-4-0	12-5-0
Columbia	11/27/2022	71-78	L	DNP	0-1-0	11-10-3	5-3-1	3-4-1	28-2-4	9-6-2	7-5-0	0-0-0	4-6-1	0-1-0
Michigan	12/01/2022	64-76	L	DNP	DNP	13-4-3	3-1-0	4-1-0	0-3-2	12-8-0	17-6-3	0-0-0	6-4-1	4-7-2
North Florida	12/04/2022	85-45	W	8-1-0	DNP	9-4-2	8-2-4	0-0-1	8-4-1	20-1-3	10-5-4	11-4-2	7-3-2	4-4-2
Florida	12/11/2022	73-76	Lot	DNP	0-0-0	18-7-2	4-4-1	3-1-0	10-3-4	0-0-0	25-4-6	0-1-0	3-6-2	10-11-0
at Florida St.	12/21/2022	85-92	L	0-0-0	0-0-0	20-5-1	2-3-1	4-0-2	11-7-4	23-4-4	17-8-3	0-2-1	6-8-0	0-2-0
Notre Dame	12/29/2022	63-66	L	DNP	DNP	12-9-2	7-6-1	6-3-3	0-2-3	10-5-2	12-5-2	DNP	8-2-0	4-1-0
at Pittsburgh	01/01/2023	74-67	W	DNP	0-0-0	4-4-2	15-9-2	4-2-2	0-3-1	2-2-2	21-9-6	0-0-1	18-3-1	3-5-0
North Carolina	01/05/2023	62-58	W	DNP	1-2-0	DNP	10-9-2	7-0-3	6-2-2	0-0-0	16-4-3	9-3-2	4-2-0	7-7-0
Virginia Tech	01/08/2023	77-66	W	DNP	0-3-0	DNP	23-8-1	2-2-2	8-1-2	6-0-1	19-4-4	4-1-2	6-3-1	0-0-0
at Georgia Tech	01/12/2023	69-60	W	DNP	DNP	13-3-3	7-6-1	2-0-1	4-1-3	4-4-3	14-3-3	11-3-3	4-2-1	8-1-0
Wake Forest	01/15/2023	55-43	W	0-0-0	DNP	13-3-6	5-5-1	0-0-3	8-4-4	0-1-0	9-3-1	4-2-0	2-2-1	6-5-0
at NC State	01/19/2023	61-71	L	DNP	DNP	6-7-0	6-3-3	0-1-1	4-2-3	0-0-0	15-2-0	5-1-3	21-8-2	4-1-0
Boston College	01/26/2023	86-65	W	0-1-0	DNP	23-7-1	6-3-2	13-3-3	6-5-3	12-4-2	10-2-2	2-0-2	2-1-0	7-3-0
at Wake Forest	01/29/2023	52-55	L	DNP	DNP	8-5-1	10-7-1	0-2-0	0-0-1	4-3-0	9-2-2	2-1-2	12-5-0	7-5-1
at	02/02/2023	69-66	Wot	DNP	DNP	19-6-2	21-7-3	0-2-3	3-3-2	0-0-0	2-9-1	5-2-1	15-4-0	4-4-0
h	02/05/2023	64-58	W	DNP	DNP	9-5-0	13-9-1	6-0-1	8-6-3	0-7-1	4-4-4	12-0-1	6-7-1	2-2-0
NCAA	02/09/2023	86-82	W	DNP	DNP	10-5-3	19-6-2	0-1-1	14-7-4	4-2-0	33-6-2	0-1-4	0-9-3	6-1-0
à	02/12/2023	40-50	L	DNP	DNP	3-4-1	12-6-2	0-0-0	2-0-2	0-0-0	10-1-0	2-1-0	9-2-0	2-10-0

_		_		35	44
Opponent	Date	Score		LATTIMORE,	OLDACRE,KY
UMES	11/07/2022	83-51	W	11-5-1	DNP
Stetson	11/10/2022	80-56	W	2-2-1	DNP
Boston U.	11/13/2022	81-46	W	25-10-0	DNP
Fla. Atlantic	11/16/2022	75-42	W	7-1-1	DNP
at DePaul	11/20/2022	83-98	L	2-0-0	DNP
at Loyola Chicago	11/22/2022	63-45	W	6-2-0	DNP
N.C. A&T	11/25/2022	97-54	W	7-6-1	DNP
Columbia	11/27/2022	71-78	L	4-1-0	DNP
Michigan	12/01/2022	64-76	L	5-2-0	DNP
North Florida	12/04/2022	85-45	W	DNP	DNP
Florida	12/11/2022	73-76	Lot	DNP	DNP
at Florida St.	12/21/2022	85-92	L	DNP	2-0-0
Notre Dame	12/29/2022	63-66	L	DNP	4-2-0
at Pittsburgh	01/01/2023	74-67	W	DNP	7-5-0
North Carolina	01/05/2023	62-58	W	DNP	2-3-1
Virginia Tech	01/08/2023	77-66	W	DNP	9-4-0
at Georgia Tech	01/12/2023	69-60	W	DNP	2-0-0
Wake Forest	01/15/2023	55-43	W	DNP	8-5-0
at NC State	01/19/2023	61-71	L	DNP	0-0-0
Boston College	01/26/2023	86-65	W	DNP	5-4-1
at Wake Forest	01/29/2023	52-55	L	DNP	0-0-0
at Clemson	02/02/2023	69-66	Wot	DNP	DNP
Georgia Tech	02/05/2023	64-58	W	DNP	4-4-0
Florida St.	02/09/2023	86-82	W	DNP	0-5-0
at Duke	02/12/2023	40-50	L	DNP	0-1-0





Official Basketball Box Score - Final UMES at Miami (FL)

42.99

25.09 0.09 509

28.69

28.69 759 45.59 25.09 509

35.39 23.59

33.39 42.99

NC44

Official Basketball Box Score - Final Stetson at Miami (FL)

t FG%

																	Offic	cials: E	ric Brewton, Time
UMES	S - 51		Re	cord: 0-	1														
				FG	3P	FT	Re	ebou	nds	Fo	uls	TP	40	то	ст	Blo	cks	+/-	Shootin
NO.	Name		Min	M-A	M-A	M-A	OR	DR	TOT	PF	FD	"	AS	10	31	BS	BA	+/-	1 st FG%
2	Mahogany Lester	С	19:41	2-3	0-0	0-0	0	0	0	3	2	4	0	1	2	0	0	-11	3PT%
21	Ariana Seawell	С	19:00	4-5	0-0	0-0	1	6	7	4	0	8	0	2	1	0	0	-12	FT%
5	Mya Thomas	G	28:31	4-12	1-3	0-0	0	4	4	0	1	9	4	2	0	0	2	-13	2 nd FG%
11	Zamara Haynes	G	28:26	2-13	1-5	6-8	0	-1	1	4	7	11	3	11	2	0	0	-28	3PT%
25	Ashanti Lynch	G	25:58	2-5	0-3	0-0	0	4	4	4	1	4	1	2	1	0	0	-17	FT%
4	Ja'la Bannerman		23:54	1-5	1-2	4-6	0	2	2	2	3	7	0	4	1	0	2	-27	3rd FG%
33	Lainey Allen		17:36	0-1	0-0	0-0	1	1	2	1	0	0	0	1	0	0	1	-21	3PT%
44	Japria Grady		03:23	0-0	0-0	0-0	0	0	0	0	0	0	0	0	0	0	0	0	FT%
14	Makayla Adams		08:46	1-4	1-4	0-0	0	0	0	2	0	3	0	2	0	0	0	-20	₄th FG%
24	Lesley Thomas		12:31	1-2	0-0	0-0	1	1	2	3	1	2	0	0	1	0	0	-13	3PT%
30	Kiarra Kennedy		03:24	0-0	0-0	1-2	0	0	0	1	1	1	0	0	1	0	0	1	FT%
35	Dakieren Turner		03:24	1-1	0-0	0-0	0	1	1	0	0	2	1	1	0	0	0	1	GM FG%
12	Asia Pearly		02:43	0-0	0-0	0-0	0	0	0	0	0	0	0	0	0	0	0	0	3PT%
22	Amiaya Morgan		02:43	0-0	0-0	0-0	0	0	0	0	0	0	1	0	0	0	0	0	FT%
Tear	n						5	6	11			0		3					Dead I
Tota	ıls			18-51	4-17	11-16	8	26	34	24	16	51	10	29	9	0	5	-32	

3-12 0-4 1-2 4-14 2-7 3-4 5-11 1-4 3-6 18-51 4-17 11-16

7-20 35. 3-9 33. 3-7 42. 35.0

7-19

Stets	on - 56	Re	cord: 1-	1									
			FG	3P	FT	Re	bοι	ınds	Fo	uls	TP	AS	Τ,
NO.	Name	Min	M-A	M-A	M-A	OR	DR	TOT	PF	FD	11	AS	١.,
11	Skylar Treadwell F	34:27	2-6	0-4	0-0	0	8	8	2	0	4	2	0
33	Jaelyn Talley F	35:32	5-14	0-2	5-5	0	3	3	2	6	15	3	2
1	Jordan Peete G	19:13	2-4	2-3	0-0	1	1	2	5	0	6	0	C
4	Alyssa Hargrove G	21:37	2-9	0-3	1-1	0	2	2	1	2	5	2	1
5	Kiya Turner G	22:06	2-8	2-4	0-0	0	2	2	4	1	6	3	3
23	Khamya McNeal	24:04	4-7	3-4	4-6	0	3	3	5	3	15	2	3
2	Sydney Gouard	12:33	1-2	0-0	0-0	1	1	2	1	2	2	2	1
22	Anabel Ellison	21:21	1-5	1-5	0-0	0	1	1	2	0	3	2	3
25	Dejaan Schuler	09:07	0-0	0-0	0-0	0	0	0	1	0	0	1	C
Tear	n					3	0	3			0		4
Tota	ils		19-55	8-25	10-12	5	21	26	23	14	56	17	1
												Te	ecl

23.1% 37.5% 100% 3-8 1-1 FT% 1-1
2nd FG% 5-13
3PT% 0-2
FT% 1-2
grd FG% 7-16
3PT% 2-3
4th FG% 4-13
3PT% 6-6
3PT% 6-6
3PT% 8-25
FT% 10-12 38.5% 0.0% 50% 43.8% 25.0% 66.7% 30.8% 42.9% 100% 34.5% 32.0% 17 4 0 3 -24 83.3%

58.3% 66.7% 75% 7-12 2-3 3-4

Shooti st FG% 3PT% FT%

Miam	i (FL) - 83		Res	cord: 1-0	D													
				FG	3P	FT	Re	bou	ınds	Fo	uls	TP	46	то	ст	Blo	cks	+/-
NO.	Name		Min	M-A	M-A	M-A	OR	DR	TOT	PF	FD	1-	AS	10	31	BS	BA	+/-
3	Destiny Harden	F	20:39	5-11	0-2	3-4	5	5	10	0	4	13	3	0	1	2	0	20
21	Lola Pendande	F	22:14	2-7	0-0	1-2	4	2	6	4	1	5	1	1	2	0	0	16
5	Karla Erjavec	G	22:05	0-6	0-5	0-0	0	3	3	0	0	0	2	4	2	0	0	21
12	Ja'Leah Williams	G	22:19	6-7	1-2	1-1	0	5	5	2	1	14	3	2	5	1	0	27
14	Haley Cavinder	G	17:57	3-6	3-6	0-0	4	0	4	1	2	9	1	2	1	0	0	21
32	Lazaria Spearman		18:21	2-7	0-1	2-3	3	1	4	3	4	6	1	3	2	0	0	20
4	Jasmyne Roberts		20:16	4-10	1-4	3-4	3	2	5	1	4	12	1	4	0	1	0	6
15	Hanna Cavinder		23:21	2-6	1-5	3-4	0	2	2	0	3	8	2	1	1	0	0	10
35	Latasha Lattimore		10:11	3-5	0-0	5-7	4	1	5	1	4	11	1	1	0	1	0	15
13	Lashae Dwyer		14:24	2-5	0-1	1-2	0	2	2	3	1	5	1	1	1	0	0	8
0	Kenza Salgues		08:13	0-5	0-4	0-0	1	0	1	1	0	0	0	1	0	0	0	-4
Tean	n						2	3	5			0		0				
Tota	ls			29-75	6-30	19-27	26	26	52	16	24	83	16	20	15	5	0	32

2	1	0	0	21		FT%	8-8	10
3	2	0	0	20	3 rd	FG%	10-19	52.
ļ	0	1	0	6		зрт%	1-5	20.
	1	0	0	10		FT%	7-10	7
	0	1	0	15	4th	FG%	5-17	29.
	1	0	0	8		зрт%	1-8	12.
	0	0	0	-4		FT%	1-2	5
)					GM	FG%	29-75	38.
0	15	5	0	32		зрт%	6-30	20.
ıni	ical	Foul	s::N	ONE		FT%	19-27	70.

3PT% FT%

29-75	30.7%
6-30	20.0%
19-27	70.4%
Ball Rebo	ounds: 2, 1
	6-30 19-27

Miam	i (FL) - 80		Re	cord: 2-	0													
				FG	3P	FT	Re	bου	ınds	Fo	uls	Ŧ	AS	то.	СТ	Blo	cks	+/-
NO.	Name		Min	M-A	M-A	M-A	OR	DR	TOT	PF	FD	IP	AS	10	31	BS	BA	+/-
3	Destiny Harden	F	20:30	2-4	0-1	8-11	2	4	6	2	6	12	2	0	2	0	0	17
21	Lola Pendande	F	20:52	7-9	0-0	0-1	4	3	7	0	2	14	2	2	1	1	0	15
5	Karla Erjavec	G	22:41	2-7	0-3	2-2	0	4	4	1	2	6	2	2	2	1	0	24
12	Ja'Leah Williams	G	21:20	5-12	2-3	2-5	3	0	3	2	3	14	1	1	1	0	0	18
14	Haley Cavinder	G	25:54	6-9	3-4	3-3	1	3	4	1	3	18	2	0	1	0	0	18
4	Jasmyne Roberts		15:00	1-3	1-2	2-2	1	2	3	1	1	5	0	0	0	1	0	-3
15	Hanna Cavinder		25:34	0-4	0-4	0-0	0	3	3	2	2	0	4	2	0	0	0	10
32	Lazaria Spearman		19:08	2-4	0-0	3-5	1	7	8	2	3	7	0	2	1	0	0	9
35	Latasha Lattimore		15:16	0-1	0-1	2-2	0	2	2	2	1	2	1	4	0	0	0	4
13	Lashae Dwyer		13:45	1-3	0-1	0-0	0	1	1	1	0	2	0	1	0	0	0	8
Tean	n						0	3	3			0		2				
Tota	ls			26-56	6-19	22-31	12	32	44	14	23	80	14	16	8	3	0	24
	-											Tech	nica	ıl Fo	uls:	Team	ı 1 st ı	10:0

PT% 3-4
pnd FG% 5-10
3PT% 0-3
FT% 5-8
prd FG% 7-20
3PT% 1-6
FT% 8-11 50.0% 0.0% 62.5% 35.0% 3PT% FT% 3rd FG% 3PT% FT% 16.7% 72.7% FT% 3PT% FT% 3M FG% 3PT% FT% 8-11 7-14 3-7 6-8 26-56 6-19 22-31 72.7% 50.0% 42.9% 75% 46.4% 31.6% 71.0%

	MES	MIA
Biggest lead	4 (1st 8:13)	37 (4 th 9:37)
Best Scoring Run	5(1 st 1:50)	10(2 nd 2:10)
Lead Changes		1
Times Tied		1
Time with Lead	02:40	35:48

Points from	MES	MIA	Perio	od b	y Pe	riod	Sco	ring
Turnovers	15	37		1st	2nd	3rd	4th	TOT
Paint	16	42	MES	į	-	•	14	51
Second Chance	7	25	MES	17	/	13	14	51
Fast Breaks	4	13	MIA	00	00	00	10	00
Bench	15	42	IMIA	20	23	26	12	63

	STE	MIA
Biggest lead	1 (1 st 10:00)	26 (4 th 1:14)
Best Scoring Run	9(3 rd 2:29)	10(1st 3:32)
Lead Changes		1
Times Tied		0
Time with Lead	01:02	38:58

Points from	STE	MIA	Period by Period Scoring							
Turnovers	10	26		1st	2nd	3rd	4th	TOT		
Paint	18	34	STE	•						
Second Chance	2	16	SIE	10	11	18	17	56		
Fast Breaks	6	12	MIA	10	45	00	00	00		
Bench	20	16	WIA	19	15	23	23	80		

NC44

Official Basketball Box Score - Fina **Boston U. at Miami (FL)** 11/13/22 Watsco Center, Coral Gables, F 2022-23 Women's Basketball

NC44

Official Basketball Box Score - Final Fla. Atlantic at Miami (FL) 1/16/22 Watsco Center, Coral Gables, Fi: 2022-23 Women's Basketball

Boston U. - 46

FG 3P M-A M-A NO. Name

11 Caitlin Weimar
33 Maren Durant
14 Sydney Johnson
22 Maggie Pina
30 Lauren Davenport
4 Liz Shaan 3-10 1-7 4-14 1-7 0-2 1-1 0-1 3-7 0-0 4-7 31:59 18:49 G 30:01 G 27:01 G 16:03 30 Lauren Davenport
4 Liz Shean
40 Sophie Beneventine
44 Sam Crispe
2 Anastasiia Semenova
3 Kelsi Mingo 13:07 19:34 21:10 08:02 14:14

	+/-			3110011	iig by Pe	riou
	+/-		1 st	FG%	4-12	33.3%
	-38			3PT%	0-3	0.0%
	-24			FT%	0-0	0%
	-35		2 nd	FG%	4-15	26.7%
	-40			3PT%	2-3	66.7%
	-10			FT%	3-4	75%
	-9	ĺ	3 rd	FG%	2-13	15.4%
	-5			3PT%	0-2	0.0%
	-18			FT%	3-4	75%
	10		4 th	FG%	7-16	43.8%
	-6			3PT%	2-6	33.3%
				FT%	2-2	100%
	-35		GM	FG%	17-56	30.4%
V	ONE		l	3PT%	4-14	28.6%
				FT%	8-10	80.0%
				Dead	Ball Rebo	unds: 2, 1

_																Offic	ials: J	effrey :	Sm
a. A	Atlantic - 42		Red	ord: 1-	1														
				FG	3P	FT	Re	bou	nds	Fo	uls	TP	AS	то	ст	Blo	cks	+/-	П
10.	Name		Min	M-A	M-A	M-A	OR	DR	TOT	PF	FD	IF	AS	10	31	BS	BA	+/-	l
30	Janeta Rozentale	F	18:27	5-8	1-2	0-0	0	1	1	2	2	11	0	3	1	1	0	-13	П
22	Dyllan Hanna	С	18:06	1-1	0-0	0-0	1	1	2	5	1	2	0	2	1	0	0	-21	П
1	Devyn Scott	G	22:59	2-6	0-1	0-4	0	4	4	0	4	4	2	5	1	0	1	-25	Ш
20	Joiya Maddox	G	19:14	1-8	0-4	1-1	0	4	4	2	1	3	1	1	0	0	0	-14	П
34	Alexa Zaph	G	28:42	3-11	0-3	2-2	0	6	6	1	2	8	2	1	1	0	1	-11	
15	Sofia Galeron		20:00	1-1	1-1	0-0	1	1	2	1	1	3	0	4	0	0	0	-9	
2	Aniya Hubbard		20:57	3-11	0-2	1-2	1	7	8	4	2	7	2	2	0	2	1	-12	П

MO. Name

30 Janeta Rozentale
22 Dyllan Hanna
1 Devyn Scott
20 Joiya Maddox
24 Alexa Zaph
15 Sofia Galeron
5 Nikola Ozola
3 Simona Henshav
33 Jada Moore
33 Carlie Vick
10 Ajalon Gillard 10 Ajalon Gillard 8 21 4 3 5 -33 FT% 4-11

/-	Shootii	ng By Pe	eriod
	1st FG%	4-11	36.4%
3	3PT%	0-2	0.0%
1	FT%	2-2	100%
5	2 nd FG%	4-15	26.7%
4	3PT%	0-6	0.0%
1	FT%	0-6	0%
9	3rd FG%	4-12	33.3%
2	3PT%	1-4	25.0%
2	FT%	0-0	0%
	4 th FG%	6-17	35.3%
3	3PT%	1-4	25.0%
В	FT%	2-3	66.7%
4	GM FG%	18-55	32.7%
	3PT%	2-16	12.5%

Harden F	Min	FG	3P	1												
Handan E	Min			FT	Re	bou	nds	Fo	uls	TP	AS	τ0	7	Blo	cks	
Handan E		M-A	M-A	M-A	OR	DR	TOT	PF	FD	IP	AS	10	31	BS	BA	+/-
naroen r	22:53	5-10	4-6	0-0	0	4	4	2	1	14	4	1	4	0	1	30
ndande F	10:16	2-4	0-0	2-2	0	2	2	2	2	6	0	3	0	0	1	12
javec G	21:51	0-2	0-2	0-0	0	2	2	1	0	0	4	2	1	0	0	21
Williams G	22:01	3-8	0-0	0-0	2	2	4	1	3	6	2	1	2	0	0	32
avinder G	23:20	2-5	2-5	3-3	1	4	5	2	3	9	5	0	2	0	0	28
Cavinder	21:37	2-5	1-2	0-0	0	1	1	1	1	5	5	2	2	0	0	14
Spearman	14:09	4-8	0-1	2-2	3	5	8	4	1	10	0	3	0	0	1	4
e Roberts	20:31	1-6	0-2	0-0	2	2	4	2	1	2	1	0	0	0	0	11
Lattimore	21:55	10-14	1-1	4-5	4	6	10	1	3	25	0	1	0	1	1	23
Dwyer	16:17	2-6	0-0	0-0	1	1	2	0	0	4	0	1	1	0	1	3
Salgues	05:10	0-2	0-2	0-0	0	0	0	0	0	0	2	0	0	0	0	-3
					2	0	2			0		1				
		31-70	8-21	11-12	15	29	44	16	15	81	23	15	12	1	5	35
	Williams G avinder G cavinder Spearman e Roberts Lattimore Dwyer	Williams G 22:01 avinder G 23:20 Lavinder 21:37 Spearman 14:09 e Roberts 20:31 Lattimore 21:55 Dwyer 16:17	Williams G 22:01 3-8 avinder G 23:20 2-5 5 5 5 5 5 5 5 5 5 5 5 5 5 5 5 5 5 5	Williams G 22:01 3.8 0.0 avinder G 23:20 2.5 2.5 25 25 25 Spearman 14:09 4.8 0.1 E Roberts 20:31 1.6 0.2 Lattimore 21:55 10-14 1-1 Dwyer 16:17 2.6 0.0 algues 05:10 0.2 0.2	Williams G 22:01 3.8 0.0 0.0 avinder G 23:20 2.5 2.5 3.3 avinder 21:37 2.5 1.2 0.0 Spearman 14:09 4.8 0.1 2:2 8 Roberts 20:31 1.6 0.2 0.0 Lattimore 21:55 10:14 1.1 4.5 Dwyer 16:17 2.6 0.0 0.0	Williams G 22.01 3.8 0.0 0.0 2 avinder G 22.0 2.5 2.5 3.3 1 syarider 21.37 2.5 1.2 0.0 0 Sparman 14.09 4.8 0.1 2.2 3 e Roberts 20.31 1.6 0.2 2.0 2 Lattimore 21.55 10.14 1.1 4.5 4 Dwyer 16.17 2.6 0.0 0.0 1 algues 05.10 0.2 0.2 0.0 0 1	Williams G 2201 3.8 0.0 0.0 2 2 avinder G 2320 2.5 2.5 3.3 1 4 squinder 9137 2.5 1.2 0.0 0 1 1 Sparman 1409 4.8 0.1 2.2 3 5 e Roberts 20.31 1.6 0.2 0.0 2 2 Lattimore 21:55 10:14 1.1 4.5 4 6 Dwyer 16:17 2.6 0.0 0.0 1 1 algues 05:10 0.2 0.2 0.0 0.0 2	Williams G 22:01 3.8 0.0 0.0 2 2 4 4 avinder G 23:20 2.5 2.5 3.3 1 4 5 5 5 4 5 6 7 5	Williams G 22:01 3.8 0.0 0.0 2 2 4 1 1 avinder G 23:20 2.5 2.5 3.3 1 4 5 2 2 4 2 2 4 1 2 2 2 4 1 2 2 2 4 1 2 2 2 3 5 8 2 4 2 2 2 4 2 2 2 3 5 8 2 4 2 2 2 3 5 8 2 4 2 2 2 3 5 8 2 4 2 2 2 3 5 8 2 4 2 2 2 3 5 8 2 4 2 2 2 3 5 8 2 4 2 2 2 3 5 8 2 4 2 2 2 3 5 8 2 4 2 2 2 3 5 8 2 4 2 2 2 3 5 8 2 4 2 2 2 3 5 8 2 4 2 2 2 3 5 8 2 4 2 2 2 3 5 8 2 4 2 2 3 5 8 2 2 2 3 5 8 2 4 2 2 3 5 8 2 2 2 3 5 8 2 4 2 2 3 5 8 2 2 2 2 3 5 8 2 2 2 3 5 8 2 2 2 2 3 5 8 2 2 2 2 3 5 8 2 2 2 2 3 5 8 2 2 2 2 3 5 8 2 2 2 2 3 5 8 2 2 2 2 2 2 3 5 8 2 2 2 2 2 2 2 2 2 2 2 2 2 2 2 2 2 2	Williams G 22.01 3.8 0.0 0.0 2 2 4 1 3 avinder G 22.0 2.5 2.5 3.3 1 4 2 2 3 2 2 3 2 2 4 1 1 2 3 1 4 1 2 1 4 1 3 3 1 4 5 4 4 1 2 2 3 5 8 4 4 8 4 1 2 2 3 4 4 2 1 1 4 4 6 10 1 3 3	Williams G 22:01 3.8 0.0 0.0 2 2 4 1 3 3 6 avinder G 23:20 2.5 2.5 3.3 1 4 5 2 3 9 Separaman 14:09 4.8 0.1 2.2 3 5 8 4 1 1 0.8 Separaman 14:09 4.8 0.1 2.2 3 5 8 4 1 1 0.8 Enberts 20:31 1.6 0.2 0.0 2 2 4 2 1 2 1 2 1 2 1 1 1 1 1 1 1 1 1 1	Williams G 2201 3-8 0-0 0-0 2 2 4 1 3 6 2 3 winder G 2320 2-5 2-5 3-3 1 4 5 2 3 9 5 5 2 4 4 1 5 6 2 3 9 5 5 2 4 4 1 5 6 2 3 9 5 5 2 4 4 1 5 6 2 5 2 3 9 5 5 2 5 2 3 4 4 5 5 5 5 2 3 8 4 1 1 10 0 0 1 1 1 1 1 1 1 1 1 1 1 1 1	Williams G 2201 3-8 0-0 0-0 2 2 4 1 3 8 2 2 1 avinder G 2320 2-5 2-5 3-3 1 4 5 2 3 8 2 5 2 5 avinder G 21:37 2-5 1-2 0-0 0 1 1 1 1 1 5 5 2 5 2 5 3 4 4 1 3 8 2 4 1 5 2 5 5 2 5 3 5 5 5 5 5 5 5 5 5 5 5 5 5	Williams G 2201 3-8 0-0 0-0 2 2 4 1 3 6 2 1 2 2 savinder G 23:20 2-5 2-5 3-3 1 4 5 2 3 9 5 0 2 2 savinder G 23:20 2-5 2-5 3-3 1 4 5 2 3 9 5 0 2 2 savinder G 21:37 2-5 1-2 0-0 0 1 1 1 1 5 5 2 2 2 spearman 14:09 4-8 0-11 2-2 3 5 8 4 1 1 10 0 3 3 0 8 160 erts G 20:31 1-6 0-2 0-0 2 2 4 2 1 2 1 0 0 0 3 1 0 1 0 0 0 0 0 0 0 0 0 0 0 0	Williams G 2201 3-8 0-0 0-0 2 2 4 1 3 8 2 1 1 2 0 avinder G 2320 2-5 2-5 3-3 1 1 2 0 avinder G 2320 2-5 2-5 3-3 1 2 4 5 2 3 9 5 5 0 2 2 0 avinder 21:37 2-5 1-2 0-0 0 1 1 1 1 1 5 5 2 2 0 2 0 avinder 14:09 4-8 0-1 2-2 3 5 8 4 1 1 10 0 3 0 0 0 1 avinder 21:55 10-14 1-1 4-5 4 6 10 1 3 2-5 0 1 0 0 0 1 0 0 1 0 1 0 1 0 1 0 1 0 1	Williams G 22:01 3-8 0.0 0.0 2 2 4 1 3 6 2 1 2 0 0 0 avinder G 23:20 2.5 2.5 3.3 1 4 5 2 3 9 5 0 2 2 0 0 5 5 5 2 3 9 3 4 1 2 2 3 9 5 0 2 2 0 0 0 1 1 1 1 1 5 5 2 2 0 0 0 1 1 1 1 1 1 5 5 2 2 0 0 0 1 1 1 1 1 1 5 5 2 2 1 0 0 0 1 1 1 1 1 1 1 1 1 1 1 1 1 1

Shooti	ng By Pe	riod
1 st FG%	9-17	52.9%
3PT%	1-2	50.0%
FT%	3-3	100%
2 nd FG%	6-17	35.3%
3PT%	2-6	33.3%
FT%	4-5	80%
3 rd FG%	10-17	58.8%
3PT%	4-7	57.1%
FT%	0-0	0%
4th FG%	6-19	31.6%
3PT%	1-6	16.7%
FT%	4-4	100%
GM FG%	31-70	44.3%
3PT%	8-21	38.1%
FT%	11-12	91.7%

Miam	i (FL) - 75	Re	cord: 4-0)													
			FG	3P	FT	Re	bou	nds	Fo	uls	TP	۸.	то	ст	Blo	cks	+/-
NO.	Name	Min	M-A	M-A	M-A	OR	DR	TOT	PF	FD	11-	AS	10	31	BS	BA	+/-
3	Destiny Harden F	16:17	1-5	0-2	1-2	1	1	2	2	4	3	1	0	1	0	0	24
21	Lola Pendande F	14:33	1-2	0-0	4-5	2	4	6	0	4	6	0	1	0	1	0	15
5	Karla Erjavec G	18:29	4-9	3-4	0-0	0	1	1	0	1	11	2	1	0	0	0	18
12	Ja'Leah Williams G	21:24	3-10	0-1	0-0	1	3	4	1	1	6	4	1	3	1	0	1
14	Haley Cavinder G	24:23	3-9	1-6	0-0	1	5	6	2	0	7	4	2	1	0	0	24
32	Lazaria Spearman	19:16	6-11	0-0	3-5	6	4	10	0	5	15	0	1	2	1	0	12
35	Latasha Lattimore	22:15	3-6	0-1	1-2	0	1	1	1	1	7	1	1	1	1	1	3
15	Hanna Cavinder	22:32	2-5	0-2	0-0	0	2	2	1	0	4	0	1	0	0	0	15
13	Lashae Dwyer	20:27	7-8	0-0	0-1	1	3	4	4	1	14	5	1	3	1	0	30
4	Jasmyne Roberts	14:15	1-5	0-2	0-0	0	6	6	4	1	2	2	1	0	0	2	21
0	Kenza Salgues	06:09	0-3	0-2	0-0	1	1	2	0	0	0	0	0	0	0	0	2
Tean	n					5	1	6			0		2				
Tota	ls		31-73	4-20	9-15	18	32	50	15	18	75	19	12	11	5	3	33
												Te	echn	ical	Foul	s::N	ONE

s			Shooti	ng By Pe	eriod
A	+/-	1 st	FG%	7-16	43.8%
)	24		3PT%	2-4	50.0%
)	15	П	FT%	2-2	100%
)	18	2 nd	FG%	7-19	36.8%
)	1		зрт%	1-6	16.7%
)	24		FT%	3-5	60%
)	12	3rd	FG%	11-19	57.9%
ı	3		зрт%	1-4	25.0%
)	15		FT%	2-3	66.7%
)	30	4 th	FG%	6-19	31.6%
2	21	П	3PT%	0-6	0.0%
)	2	П	FT%	2-5	40%
		GM	FG%	31-73	42.5%
3	33		зрт%	4-20	20.0%
:NO	ONE		FT%	9-15	60.0%
		_	D	D-II D-L-	

1			

	BOS	MIA
Biggest lead	0 (1st 10:00)	45 (4 th 3:43)
Best Scoring Run	7(4 th 0:02)	20(3 rd 4:26)
Lead Changes	()
Times Tied	()
Time with Lead	00:00	38:47

Points from	BOS	MIA	Period by Period Scoring							
Turnovers	12	27		1st	2nd	3rd	4th	TOT		
Paint	20	40		-			-			
Second Chance	6	19	BOS	8	13	7	18	46		
ast Breaks	8	11	MIA	00	40	04	47	01		
Bench	21	46	IVIIA	22	10	24	17	81		

	FAU	MIA	l
Biggest lead	2 (1 st 8:54)	37 (4 th 9:05)	
Best Scoring Run	7(4 th 4:03)	17(2 nd 5:36)	
Lead Changes		3	
Times Tied		1	
Time with Lead	02:22	36:08	

FAU	MIA	Perio	od b	y Pe	riod	Sco	ring
6	25		1st	2nd	3rd	4th	TOT
22	50			_			
8	12	FAU	10	8	9	15	42
2	22		4	40	٥.		7-
14	42	MIA	18	18	25	14	/5
	6 22 8 2	22 50 8 12 2 22	6 25 22 50 8 12 2 22	6 25 1st 22 50 FAU 10 2 22 MIA 18	6 25 1st 2nd 22 50 8 12 2 22 MIA 18 18	6 25 1st 2nd 3rd 22 50 FAU 10 8 9 2 22 MIA 18 18 25	6 25 1st 2nd 3rd 4th 22 50 8 12 2 22 MIA 18 18 25 14



Official Basketball Box Score - Final Miami (FL) at DePaul

Game Time: 4:00 PM Game Duration: 2:10 Attendance: 1,237

83.3%

100.0%

NC44

Miami (FL) - 63

NO. Name

3 Destiny Harden
21 Lola Pendande
5 Karla Erjavec
12 Ja''Leah Williams
14 Haley Cavinder
13 Lashae Dwyer

Official Basketball Box Score - Final Miami (FL) at Loyola Chicago

M-A OR DR TOT

Miam	i (FL) - 83		Re	cord: 4-	1													
				FG	3P	FT	Re	bou	nds	Fo	uls	TP	40	то	СТ	Blo	cks	+/-
NO.	Name		Min	M-A	M-A	M-A	OR	DR	TOT	PF	FD	IP	AS	10	31	BS	BA	+/-
3	Destiny Harden	F	31:14	6-13	3-6	3-4	2	4	6	4	3	18	0	2	2	0	0	-10
21	Lola Pendande	F	18:48	2-4	0-0	3-4	2	0	2	3	3	7	1	3	0	0	0	-9
5	Karla Erjavec	G	30:09	0-4	0-2	0-0	0	0	0	1	1	0	4	5	3	0	0	-19
12	Ja'Leah Williams	G	27:17	5-12	0-2	4-7	0	3	3	3	5	14	3	3	4	0	1	-17
14	Haley Cavinder	G	32:00	4-12	3-7	0-0	1	3	4	2	0	11	2	3	0	0	1	-8
32	Lazaria Spearman		17:33	7-7	0-0	5-5	0	1	1	3	4	19	0	0	0	0	0	-5
13	Lashae Dwyer		22:33	2-4	0-1	2-2	5	0	5	3	2	6	1	4	1	0	0	-4
35	Latasha Lattimore		07:35	1-1	0-0	0-0	0	0	0	0	0	2	0	0	0	0	0	-4
4	Jasmyne Roberts		08:27	1-1	1-1	3-4	0	3	3	1	2	6	0	0	1	0	0	3
15	Hanna Cavinder		04:24	0-1	0-0	0-0	0	0	0	0	0	0	1	1	0	0	0	-2
Tear	n						3	2	5			0		0				
Tota	ıls			28-59	7-19	20-26	13	16	29	20	20	83	12	21	11	0	2	-15
							•						T	echn	ical	Fou	ls::N	ONE

1st FG% 3PT% FT% 10-12 4-4 2-4 FT% 2-4
2nd FG% 7-17
3PT% 0-3
5FT% 3-3
3rd FG% 7-14
3PT% 1-3
FT% 6-8
4th FG% 4-16
3PT% 9-11
GM FG% 28-59
3PT% 7-19
FT% 20-26 41.2% 0.0% 100% 50.0% 33.3% 75% 25.0% 22.2% 81.8% 47.5% 36.8%

5-7 5-8 2-6 3-6 1-7 3-5 1-3 4-9 2-4 3-6 0-1 25:22 26:14 29:57 17:13 12:59 18:29 11:56 14:20 32 Lazaria Spearman 15 Hanna Cavinder 4 Jasmyne Roberts 35 Latasha Lattimore 0 Kenza Salgues 29-62 3-16 2-3 8 33 41 15 13 63 17 12 6 5 4

14:46

1 st FG%	9-15	60.0%
3PT%	1-2	50.0%
FT%	1-1	100%
2 nd FG%	7-15	46.7%
3PT%	0-3	0.0%
FT%	0-0	0%
3rd FG%	7-14	50.0%
3PT%	1-4	25.0%
FT%	0-0	0%
4th FG%	6-18	33.3%
3PT%	1-7	14.3%
FT%	1-2	50%
GM FG%	29-62	46.8%
3PT%	3-16	18.8%
FT%	2-3	66.7%
	3PT% FT% 2nd FG% 3PT% FT% 3rd FG% 3PT% FT% 4th FG% 3PT% FT% GM FG% 3PT%	2nd FG% 7-15 3PT% 0-3 FF% 0-0 3rd FG% 7-14 3PT% 1-4 FF% 0-0 4th FG% 6-18 3PT% 1-7 GM FG% 29-62 3PT% 3-16

Technical Fouls:Williams 4^t

TP AS TO ST Blocks

2-11 0-4 0-0 3PT% FT%

0.0% 0% 20.0% 0.0% 33.3% 42.9% 40.0% 50% 3-15 0-4 1-3 9-21 2-5 1-2

DePa	ul - 98		Re	cord: 2-	2													
				FG	3P	FT	Re	bou	nds	Fo	uls	TP	Λς.	то	ςт	Blo	cks	+/-
NO.	Name		Min	M-A	M-A	M-A	OR	DR	TOT	PF	FD	11-	AS	10	31	BS	BA	+/-
24	Aneesah Morrow	F	37:37	13-28	2-7	7-9	2	5	7	4	9	35	3	6	4	2	0	18
1	Keke Rimmer	G	19:39	1-3	0-1	1-2	2	4	6	4	1	3	3	3	0	0	0	6
21	Darrione Rogers	G	40:00	12-14	7-8	5-6	1	4	5	2	5	36	7	5	1	0	0	15
22	Anaya Peoples	G	30:36	5-7	0-2	2-6	2	5	7	4	3	12	1	3	4	0	0	7
35	Kendall Holmes	G	39:13	1-2	1-2	0-0	0	0	0	3	1	3	1	1	0	0	0	13
33	Jorie Allen		32:08	3-6	1-3	2-2	1	2	3	3	1	9	3	2	0	0	0	14
0	Tara Daye		00:47	0-0	0-0	0-0	0	0	0	0	0	0	0	0	0	0	0	2
Tear	n						4	1	5			0		0				
Tota	ls			35-60	11-23	17-25	12	21	33	20	20	98	18	20	9	2	0	15

 Points from Turnovers
 MIA 19
 DePaul 17

 Paint
 36
 32

 Second Chance
 17
 15

Fast Breaks Bench

MIA DePaul

3 (1st 5:42) 20 (3rd 3:51)

01:22 35:35

est Scoring Run 8(3rd 0:03) 8(2nd 8:40)

Technical Fouls::NON

1st 2nd 3rd 4th TOT 26 17 21 19 83

DePaul 28 25 23 22 98

MIA

Shoot	ing By Pe	eriod
1st FG%	12-20	60.0%
3PT%	3-6	50.0%
FT%	1-2	50%
2 nd FG%	9-16	56.3%
3PT%	4-7	57.1%
FT%	3-6	50%
3 rd FG%	9-14	64.3%
3PT%	1-5	20.0%
FT%	4-7	57.1%
4 th FG%	5-10	50.0%
3PT%	3-5	60.0%
FT%	9-10	90%
GM FG%	35-60	58.3%
3PT%	11-23	47.8%

T% 17-25 68.0% Dead Ball Rebounds: 5, 0 FT%

_oyol	a Chicago - 45		Re	cord: 1-	4													
				FG	3P	FT	Re	bou	nds	Fo	uls	ΤP	4.0	то	СТ	Blo	cks	+/
NO.	Name		Min	M-A	M-A	M-A	OR	DR	тот	PF	FD	IP	AS	10	31	BS	BA	+/-
14	Sophia Nolan	F	21:33	5-9	1-2	1-1	2	2	4	1	2	12	1	1	1	1	1	-10
15	Sitori Tanin	F	28:17	4-14	0-0	2-6	1	8	9	1	8	10	1	1	2	2	1	-2
10	Maya Chandler	G	29:21	3-4	2-3	0-0	0	3	3	0	0	8	0	3	0	0	0	-18
12	Sam Galanopoulos	G	34:27	3-12	0-2	1-2	0	2	2	1	1	7	3	3	1	0	1	-19
22	Anna Brown	G	15:25	0-4	0-2	2-2	1	1	2	3	0	2	1	4	0	0	1	-7
13	Kira Chivers		35:17	1-4	0-1	0-0	0	3	3	2	2	2	3	1	1	0	1	-16
41	Emma Nolan		08:44	1-1	0-0	0-0	0	1	1	2	0	2	0	0	0	1	0	-8
25	Mallory Ramage		13:53	1-6	0-3	0-0	1	0	1	0	0	2	0	0	0	0	0	-1
24	Whitney Dunn		09:10	0-3	0-1	0-0	0	3	3	3	1	0	0	2	0	0	0	-3
35	Maddie Scarborough		03:53	0-0	0-0	0-0	0	0	0	0	0	0	0	0	0	0	0	-6
Tean	1			•	•		6	1	7			0		1				
Tota	ls			18-57	3-14	6-11	11	24	35	13	14	45	9	16	5	4	5	-18
				•	•		•			•			Т	echr	nical	Fou	ls::N	ON

nd FG%
3PT%
FT%
rd FG%
3PT%
FT%
th FG%
3PT%
FT%
6M FG%
3PT%
FT% 1-2 4-10 1-1 4-6 18-57 3-14 6-11 50% 40.0% 100.0% 66.7% 31.6% 21.4% 54.5%

	MIA	LUC									
D			Points from	MIA	LUC	Perio	od b	y Pe	riod	Sco	oring
Biggest lead	24 (4 ^{tri} 6:45)	0 (1st 10:00)	Turnovers	17	6		1st	2nd	3rd	4th	TOT
Best Scoring Run	17(1st 1:38)	7(3 rd 3:33)	Paint	44	24				-		
Lead Changes	()	Second Chance	10	11	MIA	20	14	15	14	63
Times Tied	()	Fast Breaks	15	5	LUC		-	21	13	45
Time with Lead	37:03	00:00	Bench	28	6	LUC	4		21	13	45



Biggest lead

Lead Changes

Official Basketball Box Score - Fina N.C. A&T at Miami (FL) 125/22 Watsco Center, Coral Gables, F 2022-23 Women's Basketball

NC44

Official Basketball Box Score - Fina **Columbia at Miami (FL)** 11/27/22 Watsco Center, Coral Gables 2022-23 Women's Basketball

st FG% 3PT% FT% nd FG%

FT%

3PT% FT% 3PT% FT% 3PT% 5PT% 5PT% GM FG% 3PT% FT% 2-5 1-4 9-17 0-1 2-3 6-18 1-7 1-2 28-68 5-16 10-18

N.C.	A&T - 54	Re	cord: 3-	2														
			FG	3P	FT	Re	bοι	ınds	Fo	uls	ΤP	40	то	ст	Blo	cks	+/-	Sho
NO.	Name	Min	M-A	M-A	M-A	OR	DR	TOT	PF	FD	11-	AS	10	31	BS	BA	+/-	1 st FG%
20	Talia Davis F	21:07	2-3	2-3	0-0	0	0	0	3	1	6	3	1	0	0	0	-17	3PT
40	Jazmin Harris C	26:11	9-11	0-0	0-1	0	5	5	2	2	18	0	2	0	1	0	-25	FT%
10	D'Mya Tucker G	19:07	0-4	0-2	0-0	0	1	1	0	2	0	0	3	0	0	0	-24	2 nd FG%
21	Jordyn Dorsey G	33:51	1-6	0-2	0-0	2	2	4	2	3	2	4	7	0	1	0	-32	3PT
24	Maleia Bracone G	31:21	7-12	2-6	0-0	1	4	5	5	0	16	5	6	0	0	0	-24	FT%
0	Laila Acox	10:20	1-3	0-2	0-0	0	0	0	3	0	2	1	3	1	0	0	-10	3rd FG%
22	Nyah Willis	27:18	0-2	0-0	2-6	0	0	0	2	5	2	1	3	2	0	0	-35	3PT
1	Ashuntee Weems	02:53	0-0	0-0	0-0	0	0	0	0	1	0	0	0	0	0	0	-9	FT%
33	Chaniya Clark	13:49	1-3	0-1	3-4	2	2	4	3	2	5	0	3	0	1	0	-18	₄th FG%
32	Keona Curtis	08:33	1-3	1-3	0-0	0	0	0	1	0	3	0	0	0	0	0	-16	3PT
2	Taliya Council	05:30	0-1	0-0	0-0	0	1	1	0	0	0	0	1	1	0	1	-5	FT%
Tear	n					1	3	4			0		1					GM FG%
Tota	ils		22-48	5-19	5-11	6	18	24	21	16	54	14	30	4	3	1	-43	3PT

Technical Fouls::No

_	_			
+/-		Shooti	ng By Pe	eriod
	1 st	FG%	3-8	37.5%
-17		3PT%	2-4	50.0%
-25		FT%	1-4	25%
-24	2 nd	FG%	5-15	33.3%
-32		3PT%	0-3	0.0%
-24		FT%	2-3	66.7%
-10	3 rd	FG%	11-14	78.6%
-35		3PT%	3-6	50.0%
-9		FT%	0-0	0%
-18	4 th	FG%	3-11	27.3%
-16		3PT%	0-6	0.0%
-5		FT%	2-4	50%
	GM	FG%	22-48	45.8%
-43		зрт%	5-19	26.3%
ONE		FT%	5-11	45.5%
		Dead	Roll Rohn	uindo: 2 1

Columbia - 78

NO. Name

4 Kaitlyn Davis
12 Hannah Pratt
5 Jaida Patrick

12 Hannah Pratt
5 Jaida Patrick
10 Kitty Henderson
35 Abbey Hsu
23 Lilian Kennedy
34 Paige Lauder
15 Carly Rivera
1 Perri Page
21 Nicole Stephens
Team

F 35:00 F 26:21 G 32:19 G 40:00 G 35:19 09:10 09:29 03:00 07:58 01:24

FG M-A 4-12 4-9 7-13 2-6 5-17 2-2 2-3 0-1 0-0 0-0 10 5 5 3 7 1 3 0 2 4-6 1-2 8-9 3-6 1-3 0-0 0-0 0-0 0-0 0 3 3 5 1 0 1 0 0 2 1 0 0 0 0 0 0 0-4 3-4 1-2 1-10 0-0 1-1 0-1 0-0 0-0 4 3 4 0 3 2 1 0 1 0 1 0 0 0 0 1 0 2 0 0 0 0 1 3PT% FT% FG% 3PT% FT% 1 2 0 1 0 h FG% 26-63 9-26 17-26 13 30 43 19 21 78 20 13 7 5 4 7

38.1% 44.4% 50% 61.5% 40.0% 0% 23.5% 28.6% 100% 50.0% 78.6% 41.3% 34.6% 65.4% 2-2 6-12 1-5 11-14 26-63 9-26 17-26 3PT% FT% 6M FG% 3PT% FT%

8-13

2-5 0-2 4-17 2-7 2-2

7-14 2-3 6-9 6-19

50.0% 66.7% 66.7% 31.6% 40.0% 25% 52.9% 0.0% 66.7% 33.3% 14.3% 50% 41.2% 31.3% 55.6%

Miam	ni (FL) - 97		Re	cord: 6-	-1																
				FG	3P	FT	Re	bou	nds	Fo	uls	тп	AS	то	ет	Blo	cks	+/-	Shooti	ng By Pe	eriod
NO.	. Name		Min	M-A	M-A	M-A	OR	DR	TOT	PF	FD	11	AS	10	31	BS	BA	+/-	1st FG%	11-18	61.1%
3	Destiny Harden	F	16:24	3-4	1-2	1-2	0	0	0	2	1	8	2	1	1	0	0	2	3PT%	2-2	100.0%
21	Lola Pendande	F	17:48	4-7	0-0	1-2	3	1	4	3	2	9	0	1	1	1	0	4	FT%	3-5	60%
5	Karla Erjavec	G	21:33	3-8	2-5	0-0	0	4	4	1	0	8	3	2	1	0	1	24	2 nd FG%	9-19	47.4%
12	Ja'Leah Williams	G	18:12	3-5	0-1	4-4	2	1	3	1	2	10	3	3	0	0	0	24	3PT%	3-7	42.9%
14	Haley Cavinder	G	17:01	4-7	3-4	0-0	0	2	2	2	0	11	1	0	0	0	1	13	FT%	8-10	80%
32	Lazaria Spearman		19:56	4-6	0-0	4-7	4	1	5	2	4	12	0	1	2	0	0	31	3rd FG%	8-14	57.1%
13	Lashae Dwyer		18:33	3-5	1-1	4-4	0	1	1	1	2	11	2	3	5	0	1	28	3PT%	4-9	44.4%
4	Jasmyne Roberts		16:15	4-8	1-1	0-1	1	4	5	3	2	9	2	1	2	0	0	15	FT%	3-4	75%
15	Hanna Cavinder		23:09	0-2	0-2	6-8	0	3	3	1	5	6	3	1	2	0	0	22	4 th FG%	5-11	45.5%
35	Latasha Lattimore		18:07	3-6	1-1	0-1	2	4	6	0	2	7	1	0	3	0	0	29	3PT%	1-2	50.0%
0	Kenza Salgues		05:21	1-3	1-3	0-0	0	0	0	0	0	3	0	0	0	0	0	13	FT%	7-11	63.6%
1	Moulayna Johnson Sidi Baba		07:41	1-1	0-0	1-1	0	1	1	0	1	3	0	0	0	0	0	10	GM FG% 3PT%	33-62 10-20	53.2% 50.0%
Tea	m						2	2	4			0		2					3P1% FT%	21-30	70.0%
Tota	als			33-62	10-20	21-30	14	24	38	16	21	97	17	15	17	1	3	43			
_							_			_			Ŧ-	-1			N 1/	ONIE	Dead	Ball Rebo	ounds: 5, 0

	NCT	MIA
Biggest lead	3 (1 st 9:34)	46 (4 th 0:25)
Best Scoring Run	5(3 rd 2:04)	14(1 st 1:27)
Lead Changes		1
Times Tied		0
Time with Lead	01:22	38:12

oints from	NCT	MIA	П	Perio	d b	y Pe	riod	Sco	oring
urnovers	4	36	ľ		1st	2nd	3rd	4th	TOT
aint	26	36	l.		_			_	
econd Chance	7	17	ľ	NCT	9	12	25	8	54
ast Breaks	2	12	Ī	MIA	^-		0	•	97
Bench	12	51	ı	MIA	2/	29	23	18	97

Miam	i (FL) - 71		Re	cord: 6-	2													
				FG	3P	FT	Re	bοι	ınds	Fo	uls	TP	40	то	ет	Blo	cks	+/-
NO.	Name		Min	M-A	M-A	M-A	OR	DR	TOT	PF	FD	11	АЗ	10	31	BS	BA	+/-
3	Destiny Harden	F	28:53	5-11	1-4	0-0	2	8	10	4	1	11	3	4	1	1	1	-6
21	Lola Pendande	F	27:40	2-9	0-0	0-2	4	2	6	5	2	4	1	1	3	2	1	-4
5	Karla Erjavec	G	17:57	1-4	1-3	0-0	0	4	4	3	0	3	1	0	0	0	1	-3
12	Ja'Leah Williams	G	37:54	10-14	1-2	7-11	2	0	2	3	9	28	4	3	3	0	0	-6
14	Haley Cavinder	G	25:46	3-13	1-6	0-0	2	3	5	2	2	7	0	1	0	0	1	-10
13	Lashae Dwyer		27:00	3-6	0-0	3-4	1	5	6	2	4	9	2	4	1	0	1	-2
32	Lazaria Spearman		05:27	0-1	0-0	0-0	0	1	1	1	0	0	0	1	0	1	0	1
4	Jasmyne Roberts		12:14	2-5	1-1	0-1	2	1	3	1	1	5	1	0	0	0	0	2
15	Hanna Cavinder		01:03	0-0	0-0	0-0	0	0	0	0	0	0	0	0	0	0	0	-1
35	Latasha Lattimore		10:13	2-4	0-0	0-0	0	1	-1	0	0	4	0	0	0	0	0	-1
1	Moulayna Johnson Sidi Baba		05:53	0-1	0-0	0-0	1	0	1	0	0	0	0	0	0	0	0	-5
Tear	n						0	4	4			0		0				
Tota	ls			28-68	5-16	10-18	14	29	43	21	19	71	12	14	8	4	5	-7
													Ŧ.		:1	F	I NI	ONIE

												_
	COL	MIA	Points from	COL	BALA			_		_		
est lead	o (4th o.or)	6 (2 nd 4:22)			IVIIA	Perio	od b	y Pe	riod	Scc	ring	1
ost iodu	9 (4 0:35)	0 (2 4.22)	Turnovers	6	7		1st	2nd	3rd	4th	TOT	1
Scoring Run	8(4 th 6:55)	7(3 rd 7:30)	Paint	30	42					ì	78	ı
Changes	1	14	Second Chance	8	6	COL	24	18	12	24	/8	ì
s Tied		5	Fast Breaks	9	17	MIA	00	15	00	14	71	ì
with Lead	29:14	09:02	Bench	9	18	MIA	22	15	20	14	71	ı

								T)	echr	ııcal	Foul
	COL	MIA	Points from	COL	МΙΔ	Davi		D-	-1	٥	oring
Biggest lead	9 (4 th 0:35)	6 (2 nd 4:22)	Turnovers	6	7	Peri					TOT
Best Scoring Run	8(4 th 6:55)	7(3 rd 7:30)	Paint	30	42					Ė	
Lead Changes	1	4	Second Chance	8	6	COL	24	18	12	24	78
Times Tied		5	Fast Breaks	9	17	MIA	00	45	00		74
Time with Lead	29:14	09:02	Bench	9	18	MIA	22	15	20	14	/1
Time with Lead	23.14	03.02	Delicii	3	10	_					



Official Basketball Box Score - Final Michigan at Miami (FL)

NC44

Official Basketball Box Score - Final North Florida at Miami (FL)

60.0% 0.0% 0% 0-2 0-1

Michi	gan - 76		Re	cord: 8-	0													
				FG	3P	FT	Re	bou	nds	Fo	uls	ΤP	AS	то	ет	Blo	cks	+/-
NO.	Name		Min	M-A	M-A	M-A	OR	DR	TOT	PF	FD	11-	AS	10	31	BS	BA	+/-
33	Emily Kiser	П	37:06	6-11	1-3	7-8	0	4	4	2	10	20	3	3	1	1	0	13
44	Cameron Williams	F	14:14	2-5	0-0	0-0	0	1	1	2	1	4	0	3	0	0	0	1
3	Maddie Nolan	G	36:44	2-5	2-4	0-0	0	3	3	3	0	6	2	1	2	0	0	5
5	Laila Phelia	G	38:59	4-11	0-1	4-4	0	0	0	1	2	12	5	2	3	2	3	14
32	Leigha Brown	G	34:44	7-11	0-1	12-12	0	4	4	1	9	26	4	5	2	0	0	9
30	Elise Stuck		04:04	0-0	0-0	0-0	0	0	0	0	0	0	0	0	0	0	0	6
11	Greta Kampschroeder		17:34	1-2	1-2	0-0	0	0	0	4	3	3	3	3	1	0	0	11
20	Alyssa Crockett		15:46	2-2	0-0	1-2	0	1	-1	3	1	5	0	0	1	1	0	2
10	Jordan Hobbs		00:49	0-0	0-0	0-0	0	0	0	1	0	0	0	0	0	0	0	-1
Tean	n						3	5	8			0		2				
Tota	ls			24-47	4-11	24-26	3	18	21	17	26	76	17	19	10	4	3	12

Technical Fouls:Coach 2nd4:

Shooti	ng By P	eriod
1 st FG%	6-13	46.2%
3PT%	1-3	33.3%
FT%	8-8	100%
2 nd FG%	6-11	54.5%
3PT%	0-2	0.0%
FT%	1-2	50%
3rd FG%	6-14	42.9%
3PT%	2-5	40.0%
FT%	5-6	83.3%
4th FG%	6-9	66.7%
3PT%	1-1	100.0%
FT%	10-10	100%
GM FG%	24-47	51.1%
3PT%	4-11	36.4%

FT% 24-26 92.3% Dead Ball Rebounds: 2, 0

WOI U	i ioiiua - 45	. 110	colu. 2-	,														
			FG	3P	FT	Re	ebou	ınds	Fo	uls	TP	۸e	то	ст	Blo	cks	+/-	Shootii
NO.	Name	Min	M-A	M-A	M-A	OR	DR	TOT	PF	FD	11-	AS	10	31	BS	BA	+/-	1 st FG%
40	Emma Broermann F	20:24	2-3	0-0	0-1	2	2	4	4	2	4	0	3	3	0	0	-17	3PT%
3	Brianna Livingston C	20:18	5-8	0-1	0-0	0	3	3	0	0	10	1	2	1	1	0	-17	FT%
5	Helena Rafnsdottir C	16:35	0-1	0-1	0-0	2	2	4	4	1	0	0	2	0	0	0	-7	2 nd FG%
12	Kaila Rougier C	28:15	1-8	0-2	1-3	0	3	3	1	4	3	1	7	0	0	1	-15	3PT%
22	Lyric Swann C	36:16	6-13	0-5	0-0	0	0	0	0	3	12	6	7	2	0	0	-35	FT%
4	Sarah Taub	20:10	0-2	0-0	0-0	0	1	1	2	1	0	1	1	0	0	0	-29	3rd FG%
21	Elysa Wesolek	16:52	2-3	1-2	0-0	1	2	3	4	1	5	0	2	1	0	0	-11	3PT%
10	Maddie Millar	11:05	1-1	1-1	0-0	0	0	0	0	0	3	0	1	0	0	0	-20	FT%
23	Jaelyn Swann	17:21	3-4	2-2	0-0	0	3	3	1	0	8	0	2	0	0	0	-25	4th FG%
13	Selma Eklund	06:30	0-1	0-0	0-0	0	0	0	0	1	0	0	0	0	0	0	-12	3PT%
1	Kristy Hamze	06:14	0-0	0-0	0-0	0	0	0	0	0	0	0	0	0	0	0	-12	FT%
Tear	n					1	2	3			0		3					GM FG%
Tota	ls		20-44	4-14	1-4	6	18	24	16	13	45	9	30	7	1	1	-40	3PT%
												1	Techi	nical	Fou	ls::N	IONE	FT%
																		Dood

20-44 4-14 1-4

45.5% 28.6% 25.0%

5-12 1-6 0-0 3-10 2-4 1-3 6-12 1-2 0-0 41.7% 16.7% 0% 30.0% 50.0% 33.3% 50.0% 50.0%

Miam	i (FL) - 64	Re	ecord: 6-	3														
			FG	3P	FT	Re	bou	ınds	Fo	uls	TP	40	то	ет	Blo	cks	+/-	ſ
NO.	Name	Min	M-A	M-A	M-A	OR	DR	TOT	PF	FD	11-	AS	10	31	BS	BA	+/-	
3	Destiny Harden	25:44	5-10	3-6	0-0	2	2	4	4	2	13	3	4	2	0	0	-11	
21	Lola Pendande	17:52	2-4	0-0	2-4	4	0	4	5	2	6	1	2	2	0	0	-3	
5	Karla Erjavec	27:54	2-4	0-2	0-0	0	1	1	1	1	4	0	5	0	0	0	-15	
12	Ja'Leah Williams	21:37	0-6	0-1	0-0	3	0	3	4	0	0	2	7	1	0	2	0	
14	Haley Cavinder	36:26	6-13	0-3	5-6	0	6	6	2	5	17	3	2	1	0	0	-6	
13	Lashae Dwyer	29:21	5-10	0-1	2-6	4	4	8	4	4	12	0	3	3	1	1	-5	
32	Lazaria Spearman	22:08	2-5	0-0	0-0	3	4	7	4	0	4	2	3	0	0	1	-11	
35	Latasha Lattimore	08:24	2-4	0-0	1-1	1	1	2	0	1	5	0	1	0	2	0	0	
15	Hanna Cavinder	03:25	0-0	0-0	0-0	0	0	0	1	0	0	0	0	0	0	0	-6	
4	Jasmyne Roberts	07:09	0-1	0-1	3-4	0	1	1	1	2	3	0	1	0	0	0	-3	
Tear	n					2	1	3			0		0					
Tota	ls		24-57	3-14	13-21	19	20	39	26	17	64	11	28	9	3	4	-12	

 Points from
 MIC
 MIA

 Turnovers
 28
 11

 Paint
 28
 32

 Second Chance
 4
 16

 Fast Breaks
 3
 2

 Bench
 8
 24

MIC MIA

16 (4th 5:29) 2 (2nd 4:37)

Best Scoring Run 8(2nd 2:00) 11(2nd 4:37)

Technical Fouls::NONE

1st	2nd	3rd	4th	TOT	
MIC	21	13	19	23	76
MIA	13	18	13	20	64

Shooti	ng By Pe	oriod
1st FG%	6-14	42.9%
3PT%	0-0	0.0%
FT%	1-2	50%
2 nd FG%	5-11	45.5%
3PT%	0-2	0.0%
FT%	8-11	72.7%
3rd FG%	5-16	31.3%
3PT%	1-3	33.3%
FT%	2-2	100%
4 th FG%	8-16	50.0%
3PT%	2-9	22.2%
FT%	2-6	33.3%
GM FG%	24-57	42.1%
3PT%	3-14	21.4%
FT%	13-21	61.9%

Dead Ball Rebounds: 4, 0

Miam	i (FL) - 85		Re	cord: 7-	3																
				FG	3P	FT	Re	bou	ınds	Fo	uls	тп	۸.	то	ст	Blo	cks	+/-	Shoot	ing By Pe	eriod
NO.	Name		Min	M-A	M-A	M-A	OR	DR	TOT	PF	FD	"	AS	10	31	BS	BA	+/-	1st FG%	7-14	50.0%
3	Destiny Harden	F	21:46	3-6	2-3	1-2	0	4	4	1	1	9	2	3	1	0	0	12	3PT%	1-4	25.0%
21	Lola Pendande	F	23:47	3-4	0-0	1-2	1	2	3	0	4	7	2	1	1	0	0	21	FT%	4-6	66.7%
5	Karla Erjavec	G	20:55	0-6	0-4	0-0	0	0	0	0	0	0	1	0	0	0	0	9	2 nd FG%	10-19	52.6%
12	Ja'Leah Williams	G	18:35	3-6	1-2	1-2	2	2	4	3	1	8	1	5	0	1	0	8	3PT%	4-8	50.0%
14	Haley Cavinder	G	26:32	3-9	2-6	2-3	4	1	5	1	3	10	4	1	2	0	0	26	FT%	2-2	100%
32	Lazaria Spearman		16:13	1-1	0-0	2-2	2	2	4	3	3	4	2	0	0	0	0	19	3rd FG%	4-14	28.6%
13	Lashae Dwyer		22:19	8-11	2-5	2-2	1	0	1	3	2	20	3	2	8	0	0	31	3PT%	3-11	27.3%
15	Hanna Cavinder		20:40	4-7	2-4	1-1	1	3	4	1	1	11	2	0	2	0	0	31	FT%	4-6	66.7%
4	Jasmyne Roberts		18:46	3-7	1-3	1-1	1	1	2	0	1	8	4	0	4	0	0	29	4th FG%	10-16	62.5%
0	Kenza Salgues		10:27	3-6	2-5	0-0	0	1	1	1	0	8	0	1	0	0	1	14	3PT%	4-9	44.4%
Tear	n						3	4	7			0		1					FT%	1-1	100%
Tota	ıls			31-63	12-32	11-15	15	20	35	13	16	85	21	14	18	1	1	40	GM FG%	31-63	49.2%
													Te	chni	cal	Foul	s::N	ONE	3PT%	12-32	37.5%
																			FT%	11-15	73.3%
																			Dead	Ball Rebo	ounds: 3. (

	UNF	MIA	1	n			_					
Biggest lead	0 (4810-50)	43 (4 th 0:33)		Points from	UNF		Peri	od b	у Ре	riod	Sco	oring
	- (/	- (,	4	Turnovers	10	34		1st	2nd	3rd	4th	TOT
Best Scoring Run	4(1st 7:25)	15(2 nd 7:37)	l	Paint	22	30						
Lead Changes		2	1	Second Chance	2	15	UNF	12	11	9	13	45
Times Tied		3	1	Fast Breaks	5	18	MIA	10	26	15	or.	85
Time with Lead	04:28	32:22]	Bench	16	51	MIA	19	20	2	20	85

VC44

Biggest lead

Lead Changes

ficial Basketball Box Score - Fir Florida at Miami (FL) 1/22 Watsco Center, Coral Gables, 2022-23 Women's Basketball

NC44

Official Basketball Box Score - Final **Miami (FL) at Florida State** 12/21/22 Donald L. Tucker Center, Tallahass 2022-23 ACC Women's Basketball

NO. Name
25 Faith Dut
24 Ra Shaya Kyle
3 Kirsten Deans
5 Alberte Rimdal
15 Nina Rickards

2 Tatyana Wyche 23 Leilani Correa 00 Taliyah Wyche 20 Jeriah Warren

		FG	3P	FT	Re	bou	nds	Fo	uls	TP	40	то	ет	Blo	cks	+/-	
	Min	M-A	M-A	M-A	OR	DR	TOT	PF	FD	115	АЗ	10	31	BS	BA	+/-	15
F	16:31	2-3	0-1	1-2	0	1	1	3	2	5	1	0	0	0	0	-2	
C	12:42	0-4	0-0	0-0	0	4	4	2	0	0	3	3	0	1	0	-7	
G	39:02	5-13	3-9	8-10	0	3	3	3	6	21	1	6	0	1	0	2	2 ^r
G	43:03	2-9	1-5	0-0	4	2	6	1	0	5	3	0	1	2	1	9	
G	35:26	10-14	0-0	3-4	3	4	7	3	4	23	1	3	2	0	0	2	
	19:45	2-2	0-0	2-4	3	2	5	4	3	6	2	1	0	3	0	2	31
	29:52	4-12	1-6	5-5	2	3	5	3	4	14	1	2	1	0	1	3	П
	27:10	1-4	0-0	0-0	1	3	4	3	0	2	0	1	1	0	0	7	
	01:29	0-0	0-0	0-0	0	1	1	1	0	0	0	0	0	0	0	-1	4 ^t
					3	2	5			0		0					

26-61 5-21 19-25 16 25 41 23 19 76 12 16 5 7 2 3

	Shooti	ng By Pe	eriod
1 st	FG%	7-13	53.8%
	3PT%	2-5	40.0%
	FT%	1-2	50%
2 nd	FG%	4-13	30.8%
	3РТ%	2-6	33.3%
	FT%	0-0	0%
3 rd	FG%	6-15	40.0%
	зрт%	0-4	0.0%
	FT%	4-7	57.1%
4 th	FG%	8-16	50.0%
	зрт%	1-5	20.0%
	FT%	5-6	83.3%
:01	FG%	1-4	25.0%
	3PT%	0-1	0.0%
	FT%	9-10	90%
GM	FG%	26-61	42.6%

3PT% 5-21 23.8% **FT%** 19-25 76.0%

wiiaiii	T(TL)-00		ne	colu. 7-	3 (0-1)													
				FG	3P	FT	Re	bou	nds	Fo	uls	TP	40	то	ст	Blo	cks	+/-
NO.	Name		Min	M-A	M-A	M-A	OR	DR	TOT	PF	FD	11-	AS	10	31	BS	BA	+/-
3	Destiny Harden	F	31:05	7-14	4-8	2-2	1	4	5	2	З	20	1	5	3	0	1	-5
21	Lola Pendande	F	26:38	2-7	0-0	2-2	5	3	8	4	2	6	0	2	1	2	1	-13
5	Karla Erjavec	G	11:29	2-7	0-4	0-0	0	0	0	1	0	4	2	1	0	0	1	-12
12	Ja'Leah Williams	G	35:06	4-12	1-1	2-2	3	4	7	2	2	11	4	2	1	0	1	-9
14	Haley Cavinder	G	36:56	7-15	3-6	0-0	3	5	8	1	0	17	3	3	1	0	1	-6
15	Hanna Cavinder		04:59	0-1	0-0	0-0	0	2	2	0	1	0	1	0	0	0	0	-6
32	Lazaria Spearman		07:00	0-1	0-0	0-2	2	0	2	4	1	0	0	0	0	0	0	-5
4	Jasmyne Roberts		09:45	1-2	0-0	0-0	1	2	3	0	0	2	1	0	0	0	0	-3
44	Kyla Oldacre		04:09	1-1	0-0	0-0	0	0	0	2	1	2	0	1	0	0	0	10
13	Lashae Dwyer		25:29	7-11	1-1	8-9	3	1	4	5	6	23	4	2	3	0	1	14
1	Moulayna Johnson Sidi Baba		07:02	0-1	0-0	0-0	0	0	0	1	0	0	0	1	0	0	0	0
0	Kenza Salgues		00:22	0-1	0-1	0-0	0	0	0	0	0	0	0	0	0	0	0	0
Tear	eam						0	1	1			0		0				
Tota	otals 31-73				9-21	14-17	18	22	40	22	16	85	16	17	9	2	6	-7

| Shooting By Pe | 14 | Gris | 6-17 | 3PT% | 1-4 | FT% | 0-0 | 2nd FG% | 8-19 | 3PT% | 1-4 | FT% | 3-4 | FT% | 3-4 | FT% | 6-8 | FG% | 10-20 | 3PT% | 3-7 | FT% | 5-5 | Gris | Gr 35.3% 25.0% 0% 42.1% 25.0% 75% 41.2% 66.7% 75% 75% 50.0% 42.9% 100% 42.5% 42.9% 82.4%

Shooti t FG% 3PT% FT%

Miam	i (FL) - 73		Re	cord: 7-	4													
				FG	3P	FT	Re	bou	nds	Fo	uls	TP	AS	то	ет	Blo	cks	+/-
NO.	Name		Min	M-A	M-A	M-A	OR	DR	TOT	PF	FD	115	AS	10	31	BS	BA	+/-
3	Destiny Harden	F	34:43	5-13	2-8	6-7	2	5	7	4	6	18	2	0	2	0	0	0
21	Lola Pendande	F	30:41	0-6	0-0	3-4	3	3	6	4	4	3	2	2	1	0	0	-2
5	Karla Erjavec	G	14:24	1-5	1-4	0-0	0	1	1	0	1	3	0	1	1	0	0	-2
12	Ja'Leah Williams	G	40:06	5-12	0-2	0-2	2	1	3	3	1	10	4	3	1	0	3	-1
14	Haley Cavinder	G	42:13	10-14	5-8	0-0	1	3	4	1	2	25	6	2	0	0	1	-2
13	Lashae Dwyer		11:53	0-2	0-1	0-0	0	0	0	1	1	0	0	3	0	1	0	5
32	Lazaria Spearman		15:33	4-9	0-0	2-4	6	5	11	3	4	10	0	1	1	1	3	0
15	Hanna Cavinder		11:16	0-2	0-1	0-0	0	1	-1	1	0	0	0	0	0	0	0	0
4	Jasmyne Roberts		20:18	0-1	0-1	4-6	2	2	4	2	4	4	1	0	0	0	0	-6
1	Moulayna Johnson Sidi Baba		03:53	0-0	0-0	0-0	0	0	0	0	0	0	0	1	0	0	0	-7
Tear	eam						2	2	4			0		2				
Tota	otals 25-64 8-25 15-2						18	23	41	19	23	73	15	15	6	2	7	-3
	Technical Fouls::NONE																	

	FLA	MIA
Biggest lead	6 (1 st 5:44)	12 (2 nd 7:12)
Best Scoring Run	10(2 nd 2:46)	9(2 nd 7:12)
Lead Changes	1	2
Times Tied		7
Time with I ead	08.27	33:57

oints from	FLA	MIA	Pe	erio	d by	Peri	od S	Scori	ng
urnovers	17	21		1st	2nd	3rd	4th	OT1	TOT
aint	26	22	FLA	47	10	4.0	00		76
econd Chance	17	17	FLA	17	10	10	22	11	76
ast Breaks	17	5	MIA	00	10	10	10	۰	73
ench	22	14	WIA	20	10	19	10	0	13

Shoo	ting By Pe	eriod
1st FG%	8-15	53.3%
3PT%	4-8	50.0%
FT%	0-0	0%
2 nd FG%	3-13	23.1%
3PT%	1-4	25.0%
FT%	3-6	50%
3rd FG%	6-16	37.5%
3PT%	3-7	42.9%
FT%	4-4	100%
4 th FG%	6-13	46.2%
3PT%	0-3	0.0%
FT%	4-7	57.1%
OT FG%	2-7	28.6%
3PT%	0-3	0.0%
FT%	4-6	66.7%
GM FG%	25-64	39.1%
3PT%	8-25	32.0%
FT%	15-23	65.2%

Florida State - 92 Record: 12-2 (1-0)																		
				FG	3P	FT	Re	bou	nds	Fo	uls	тв	AS	то	ст	Blo	cks	+/
NO.	Name		Min	M-A	M-A	M-A	OR	DR	TOT	PF	FD	11	AS	10	31	BS	BA	+/
21	Makayla Timpson	F	33:41	10-13	0-0	5-5	2	7	9	2	5	25	0	1	2	4	0	8
23	Erin Howard	F	19:53	1-2	1-2	0-0	1	1	2	0	1	3	1	0	0	1	0	-2
00	Ta'Niya Latson	G	26:25	5-12	1-3	10-10	1	1	2	4	5	21	6	3	1	0	1	11
1	Jazmine Massengill	G	31:37	3-8	0-2	0-2	0	5	5	4	1	6	4	2	1	0	0	7
4	Sara Bejedi	G	27:55	4-6	1-1	6-6	0	1	1	3	6	15	5	7	0	0	0	0
5	Mariana Valenzuela		18:28	3-6	3-4	0-0	0	1	1	0	0	9	0	1	0	0	0	9
3	O'Mariah Gordon		15:29	2-5	2-2	0-0	0	2	2	1	1	6	1	2	1	1	0	11
11	Taylor O'Brien		15:13	1-4	1-1	2-2	0	1	1	1	2	5	1	0	1	0	1	-1
2	Brianna Turnage		06:53	0-0	0-0	0-0	0	0	0	0	0	0	0	0	0	0	0	-9
32	Valencia Myers		04:26	1-2	0-0	0-0	1	0	1	2	0	2	0	0	0	0	0	1
Tean	n						2	5	7			0		0				_
Tota	otals			30-58	9-15	23-25	7	24	31	17	21	92	18	16	6	6	2	7
												Tec	hnic:	al Fo	ule:	Beje	di 3 ^{rc}	n-4
															u.s.	Dojoi	J. J	٠.٦

 	 .,	_		
			L	_

	MIA	FSU	Points from	MIA	FSU	_				_	
Biggest lead	0 (48] 40-00)	16 (4th 4:43)				Peri	od t	у Ре	riod	Sco	pring
	,	- (-,	Turnovers	18	23		1st	2nd	3rd	4th	TOT
Best Scoring Run	9(3 rd 6:30)	10(1st 4:25)	Paint	36	34						
Lead Changes	(0	Second Chance	21	8	MIA	13	20	24	28	85
Times Tied		0		18	19	FSU	04	14	25	20	92
Time with Lead	00:00	39:51	Bench	27	22	rau	24	14	25	29	92
	•	•						•	•		•

| Shooting By Pr
| 14 | FG% | 8-16
| 3PT% | 4-8
| FT% | 4-4
| 2nd FG% | 5-16
| 3PT% | 2-3
| FT% | 2-3
| FT% | 2-3
| 3PT% | 2-3
| 5-7
| 4th FG% | 8-13
| 3PT% | 1-2
| FT% | 12-12
| GM FG% | 30-58
| 3PT% 31.3% 66.7% 100% 69.2% 100.0% 71.4% 61.5% 50.0% 100% 51.7% 60.0%

50.0% 50.0%

100%



Official Basketball Box Score - Final Notre Dame at Miami (FL)

NC44

Official Basketball Box Score - Final Miami (FL) at Pitt

56.3% 50.0% 0% 28.6% 20.0% 75% 33.3% 22.2% 75% 66.7% 45.0% 33.3% 66.7%

	Officials: Line between, contain																	
Notre	Dame - 66		Red	cord: 11	-1 (2-0)	,												
				FG	3P	FT	Re	bou	nds	Fo	uls	TP	40	то	СТ	Blo	cks	+/-
NO.	Name		Min	M-A	M-A	M-A	OR	DR	TOT	PF	FD	IP	AS	10	31	BS	BA	+/-
21	Maddy Westbeld	F	30:06	7-11	1-2	0-0	2	9	11	3	1	15	4	4	2	3	0	0
22	Kylee Watson	F	16:07	1-2	0-0	0-0	0	3	3	3	0	2	0	2	0	0	0	8
1	Dara Mabrey	G	35:08	2-10	2-7	1-2	0	1	1	1	2	7	5	3	0	0	0	2
5	Olivia Miles	G	36:58	4-10	0-1	4-4	0	8	8	2	5	12	9	5	0	0	2	2
11	Sonia Citron	G	35:11	5-8	1-3	2-3	0	1	1	0	2	13	3	3	2	2	0	7
33	Lauren Ebo		28:58	5-10	0-0	1-4	3	7	10	2	6	11	1	2	0	1	0	0
14	KK Bransford		14:15	3-7	0-0	0-2	0	1	1	0	2	6	1	2	0	0	0	-2
4	Cassandre Prosper		03:17	0-0	0-0	0-0	0	1	1	0	0	0	0	1	0	1	0	-2
Tear	eam						4	2	6			0		0				
Tota	otals			27-58	4-13	8-15	9	33	42	11	18	66	23	22	4	7	2	3
	Technical Fouls::NONE																	

-/-	1 st	FG%	8-14	57.1%
0		3PT%	1-3	33.3%
8		FT%	4-4	100%
2	2 nd	FG%	7-14	50.0%
2		3PT%	2-4	50.0%
7		FT%	4-9	44.4%
0	3 rd	FG%	6-16	37.5%
2		зрт%	0-3	0.0%
-2		FT%	0-2	0%
	4 th	FG%	6-14	42.9%
3		зрт%	1-3	33.3%
NE		FT%	0-0	0%
	GM	FG%	27-58	46.6%
		3PT%	4-13	30.8%
		FT%	8-15	53.3%

0.0%

50% 37.5% 33.3% 83.3% 52.6% 0.0%

15.0% 15.0% 16.7% 75% 34.7% 14.3% 78.6%

wiiaiii	namii (FL) - 74 Record: 6-6 (1-2)																			
				FG	3P	FT	Re	bou	ınds	Fo	uls	ΤP	AS	то.	СТ	Blo	cks	+/-	Shooti	ing By Pe
NO.	Name		Min	M-A	M-A	M-A	OR	DR	TOT	PF	FD	IP	AS	10	31	BS	BA	+/-	1 st FG%	9-16
3	Destiny Harden	F	30:35	2-6	0-2	0-0	1	3	4	2	0	4	2	2	1	0	1	6	3PT%	3-6
21	Lola Pendande	F	29:02	7-10	0-0	4-5	1	2	3	2	4	18	1	4	0	0	0	1	FT%	0-2
5	Karla Erjavec	G	22:27	1-6	1-5	1-2	1	1	2	2	3	4	2	1	1	0	0	3	2 nd FG%	4-14
12	Ja'Leah Williams	G	18:12	0-5	0-1	0-0	1	2	3	1	1	0	1	4	0	0	1	-2	3PT%	1-5
14	Haley Cavinder	G	34:44	7-15	5-11	2-2	4	5	9	1	1	21	6	2	2	0	1	4	FT%	6-8
4	Jasmyne Roberts		28:34	5-9	2-5	3-4	2	7	9	3	3	15	2	1	3	0	0	3	3rd FG%	6-18
13	Lashae Dwyer		10:35	1-1	0-0	0-0	0	2	2	1	1	2	2	1	1	0	0	9	3PT%	2-9
44	Kyla Oldacre		07:41	3-5	0-0	1-2	2	3	5	4	1	7	0	4	1	1	0	8	FT%	3-4
32	Lazaria Spearman		09:51	1-2	0-0	1-3	1	4	5	1	3	3	0	2	0	0	1	6	4th FG%	8-12
15	Hanna Cavinder		04:39	0-0	0-0	0-0	0	0	0	3	0	0	1	1	0	0	0	-2	3PT%	2-4
1	Moulayna Johnson Sidi Baba		03:40	0-1	0-0	0-0	0	0	0	0	0	0	0	1	0	0	0	-1	FT%	3-4
Tear	n						1	1	2			0		1					GM FG%	27-60
Tota	le			27-60	8-24	12-18	14	30	44	20	17	74	17	24	9	1	4	7	3PT%	8-24
1010	10			27-00	0-24	12-10	17	50	77	20	- ' '	74	_	_		<u>.</u>	_	,	FT%	12-18
													Te	echn	ıcal	Foul	s::N	UNE	Dead	Ball Rebo
Pitt - 67 Record: 7-7 (0-3)																				

Pitt -	67		Ro	cord: 7-	7 (0.3)								Т	echn	ical	Fou	ls::N		
	·			FG	3P	FT	Re	ebou	nds	Fo	uls	_				Blo	cks		
NO.	Name		Min	M-A	M-A	M-A	OR	DR	TOT	PF	FD	TP	AS	10	ST	BS	ВА		
5	Amber Brown	F	35:51	7-14	0-0	5-7	0	2	2	2	5	19	1	4	3	0	0		
21	Maliyah Johnson	F	34:04	5-8	3-5	2-2	3	2	5	2	2	15	1	4	2	0	0		
23	Avery Strickland	F	27:01	2-11	1-6	1-2	1	2	3	1	1	6	2	0	0	0	0		
1	Dayshanette Harris	G	24:11	3-6	1-1	3-4	3	4	7	4	2	10	2	2	3	1	1		
2	Liatu King	G	19:25	2-7	0-0	0-2	1	6	7	4	2	4	1	0	1	3	0		
11	Marley Washenitz		08:32	2-3	1-2	0-0	0	0	0	2	1	5	1	3	2	0	0		
22	Gabby Hutcherson		13:15	0-4	0-1	2-2	0	2	2	0	2	2	0	1	0	0	0		
10	Channise Lewis		24:14	1-5	0-2	2-2	1	1	2	0	4	4	2	2	1	0	0		
3	Taisha Exanor		11:14	1-2	0-1	0-0	1	2	3	2	1	2	0	2	0	0	0		
4	Emy Hayford		02:13	0-1	0-1	0-0	0	0	0	0	0	0	0	1	0	0	0		
Tear	n			•			1	1	2			0		1					
Tota	ls			23-61	6-19	15-21	11	22	33	17	20	67	10	20	12	4	1		
						Totals 23-61 6-19 15-21 11 22 33 17 20 67 10 20 12 4 1													

Best Scoring Run 10(1st 6:09) 12(2nd 8:46)

Ге	chn	ical	Fou	ls::N	ONE	De	ad Ball Rei	oounds: 3, 0
3	то	ST	Blo	cks	+/-		oting By F	Period
•	10	31	BS	BA	+/-	1 st FG9	6 3-14	21.4%
	4	3	0	0	-4	3PT	% 2-3	66.7%
	4	2	0	0	-12	FT%	6-10	60%
	0	0	0	0	-4	2 nd FG ⁹	6 7-14	50.0%
	2	3	1	1	-12	3РТ	% 2-7	28.6%
	0	1	3	0	-3	FT9	2-3	66.7%
	3	2	0	0	5	3rd FG9	6 6-13	46.2%
	1	0	0	0	-10	3PT	% 0-4	0.0%
	2	1	0	0	7	FT9	4-4	100%
	2	0	0	0	0	4th FG9	6 7-20	35.0%
	1	0	0	0	-2	3PT	% 2-5	40.0%
	1					FT9	3-4	75%
١	20	12	4	1	-7	GM FG	6 23-61	37.7%
Γε	echn	ical	Fou	ls::N	ONE	3РТ	% 6-19	31.6%
						FT9	15-21	71.4%
						De	ad Ball Rei	oounds: 3, 0

Conco	Ditt										
	- "	Points from	Canes	Pitt	Р	erio	d by	Per	iod :	Scor	rina
12 (1 st 1:31)	2 (2 ^{rtd} 5:38)	Turnovers	18	17	\vdash		1st	2nd	3rd	4th	TOT
10(1st 6:09)	12(2 nd 8:46)	Paint	38	28	t		_				1
	4	Second Chance	17	8	Ca	ines	21	15	17	21	74
	3	Fast Breaks	17	20	Τ.			40			
36:19	01:34	Bench	27	13	1	'nττ	14	18	16	19	6/
	10(1 st 6:09)	12 (1 st 1:31) 2 (2 nd 5:38) 10(1 st 6:09) 12(2 nd 8:46) 4 3	12 (1 st 1:31) 2 (2 nd 5:38) Turnovers 10(1 st 6:09) 12(2 nd 8:46) Paint 4 Second Chance 3 Fast Breaks	12 (1 st 1:31) 2 (2 nd 5:38) Turnovers 18 10(1 st 6:09) 12(2 nd 8:46) Paint 38 Second Chance 17 Fast Breaks 17	12 (1 st 1:31) 2 (2 nd 5:38) Points from Canes Pitt Turnovers 18 17 Paint 38 28	12 (1st 1:31) 2 (2st 5:38) Points from Canes Pitt 10 (1st 6:09) 12 (2st 8:46) Paint 3 8 28 Second Chance 17 8 Fast Breaks 17 20 Paint 3 8 Paint	Perior Canes Pitt Perior	12 (1st 1.31) 2 (2nd 5.38) 10(1st 6.09) 12(2nd 8.48) 4	12 (1st 1.31) 2 (2nd 5.38) Points from Canes Pitt Priced by Per	Peinds from Canes Pitt Pit	2 (1st 1.31) 2 (2nd 5.38)

Notre	Dame - 66	. He	cora: 11	-1 (2-0))																
			FG	3P	FT	Re	bou	nds	Fo	uls	тп	۸e	то	ст	Blo	cks	+/-		Shootii	ng By Pe	riod
NO.	Name	Min	M-A	M-A	M-A	OR	DR	TOT	PF	FD	11-	AS	10	31	BS	BA	+/-	1 st	FG%	8-14	57.1%
21	Maddy Westbeld F	30:06	7-11	1-2	0-0	2	9	11	3	1	15	4	4	2	3	0	0		3PT%	1-3	33.3%
22	Kylee Watson F	16:07	1-2	0-0	0-0	0	3	3	3	0	2	0	2	0	0	0	8		FT%	4-4	100%
1	Dara Mabrey G	35:08	2-10	2-7	1-2	0	1	1	1	2	7	5	3	0	0	0	2	2 nd	FG%	7-14	50.0%
5	Olivia Miles G	36:58	4-10	0-1	4-4	0	8	8	2	5	12	9	5	0	0	2	2		3PT%	2-4	50.0%
11	Sonia Citron G	35:11	5-8	1-3	2-3	0	1	1	0	2	13	3	3	2	2	0	7		FT%	4-9	44.4%
33	Lauren Ebo	28:58	5-10	0-0	1-4	3	7	10	2	6	11	1	2	0	1	0	0	3rd	FG%	6-16	37.5%
14	KK Bransford	14:15	3-7	0-0	0-2	0	1	1	0	2	6	1	2	0	0	0	-2	Г	3PT%	0-3	0.0%
4	Cassandre Prosper	03:17	0-0	0-0	0-0	0	1	1	0	0	0	0	1	0	1	0	-2		FT%	0-2	0%
Tear	n					4	2	6			0		0					4 th	FG%	6-14	42.9%
Tota	ls		27-58	4-13	8-15	9	33	42	11	18	66	23	22	4	7	2	3	1	3PT%	1-3	33.3%
												To	echn	ical	Foul	s::N	ONE		FT%	0-0	0%
																		GM	FG%	27-58	46.6%
																		1	3PT%	4-13	30.8%
																			FT%	8-15	53.3%

Miam	i (FL) - 63		Re	cord: 7-	6 (0-2)														Dead	Ball Rebou
				FG	3P	FT	Re	bou	nds	Fo	uls	TD	40	то	СТ	Blo	cks	+/-	Shooti	ng By Per
NO.	Name		Min	M-A	M-A	M-A	OR	DR	TOT	PF	FD	IP	AS	10	31	BS	BA	+/-	1st FG%	6-17
3	Destiny Harder	n F	26:31	5-13	0-6	2-3	2	7	9	4	2	12	2	1	5	0	0	-9	3PT%	0-3
21	Lola Pendande	F	22:24	4-9	0-0	0-0	0	2	2	3	1	8	0	2	2	1	0	-13	FT%	1-2
5	Karla Erjavec	G	37:56	3-10	0-3	0-0	0	3	3	1	0	6	3	3	2	0	1	-7	2 nd FG%	6-16
12	Ja'Leah William	ns G	23:28	0-4	0-0	0-0	0	2	2	3	0	0	3	2	1	0	2	-10	3PT%	1-3
14	Haley Cavinder	r G	35:39	4-13	2-3	2-2	2	3	5	0	1	12	2	1	0	0	1	5	FT%	5-6
13	Lashae Dwyer		22:57	4-9	0-1	2-3	2	3	5	1	2	10	2	1	3	0	0	3	3rd FG%	10-19
32	Lazaria Speam	man	08:31	2-3	0-0	0-0	1	0	1	2	1	4	0	1	0	1	0	0	3PT%	0-2
4	Jasmyne Robe	erts	13:29	2-8	0-1	3-4	4	2	6	2	2	7	1	2	2	0	2	6	FT%	2-2
44	Kyla Oldacre		09:05	1-3	0-0	2-2	1	1	2	2	2	4	0	0	0	0	1	10	4 th FG%	3-20
Tear	n						2	0	2			0		0					3PT%	1-6
Tota	ls			25-72	2-14	11-14	14	23	37	18	11	63	13	13	15	2	7	-3	FT%	3-4
													T	echn	ical	Fou	ls::N	ONE	GM FG%	25-72
																			3PT%	2-14
													FT%	11-14						
														Dead	Ball Rebou					

			25	2-14	11:14	14 20	51	10	,	0	2	Ö	2		-
											Te	chn	ical	Fouls	N::8
	UND	MIA	D,	oints 1	rom	UND	MIA	1			_		_		
				י פזווונ	TOIL	UND	IVIIA		Perio	od b	y Pe	riod	Sco	ring	
	13 (1st 2:44)	,		ırnov	ers	10	19	Ι.		1st	2nd	3rd	4th	TOT	
ın	11(1st 5:08)	9(2 nd 9:0	(8) Pa	aint		32	36	1							
	3	3	Se	econd	Chanc	e 7	12	1	UND	21	20	12	13	66	
	7	,	Fa	st Br	eaks	6	22	1	MIA	13	18	22	10	63	
	30:20	02:37	Be	ench		17	25	1	WIIA	13	10	22	10	63	

17 25 MIA 13 18 22 10 63

Biggest lead

Biggest lead

Best Scoring Ru Lead Changes

Official Basketball Box Score - Final **North Carolina at Miami (FL)** 01/05/23 Watsco Center, Coral Gables, Fla. 2022-23 Women's Basketball

NC44

Biggest lead

Lead Changes Times Tied Time with Lead

Official Basketball Box Score - Final Virginia Tech at Miami (FL) 01/08/23 Watsco Center, Coral Gables, Fla. 2022-23 Women's Basketball

Officials: Billy Smith, Sail Esho, Teresa Stuck

ioi iii	Carolina - 58	_	ne	FG	3P	FT	п-	L	nds	Fo		_	_	_	_	DI-	cks		Chast	ing By P	
												TP	AS	то	ST			+/-			
	Name		Min	M-A	M-A	M-A	-	DH	TOT	PF	FD					BS	BA		1 st FG%	5-13	38.59
31	Anya Poole	F	12:23	0-1	0-0	0-0	3	4	7	4	1	0	0	2	2	1	0	-7	3PT%	3-8	37.59
1	Alyssa Ustby	G	34:43	4-13	2-4	1-2	3	5	8	1	1	11	3	2	2	0	0	-7	FT%	0-0	0%
3	Kennedy Todd-Williams	G	35:38	6-12	1-3	0-0	2	1	3	2	3	13	3	1	0	0	0	-13	2 nd FG%	7-15	46.7%
10	Eva Hodgson	G	33:34	2-9	2-8	3-3	0	2	2	2	3	9	1	2	3	0	0	-2	3PT%	3-7	42.9%
25	Deja Kelly	G	40:00	7-18	1-6	4-8	0	2	2	2	9	19	3	2	0	0	0	-4	FT%	0-2	0%
13	Teonni Key		03:27	0-0	0-0	0-0	0	0	0	1	0	0	0	2	0	0	0	-1	3rd FG%	3-15	20.0%
20	Destiny Adams		13:29	0-1	0-1	0-0	1	3	4	2	0	0	0	0	1	0	0	11	3PT%	0-3	0.0%
2	Paulina Paris		19:29	2-6	2-5	0-0	0	2	2	2	0	6	1	4	0	0	0	1	FT%	3-5	60%
0	Alexandra Zelaya		07:17	0-0	0-0	0-0	1	0	1	0	1	0	1	0	0	0	0	2	4th FG%	6-17	35.3%
Tear	n						0	2	2			0		0					3PT%	2-9	22.2%
Tota	ls			21-60	8-27	8-13	10	21	31	16	18	58	12	15	8	1	0	-4	FT%	5-6	83.3%
_										_			т	echr	ical	Fou	le:·N	ONE	GM FG%	21-60	35.0%
																. 00			ODTO	0.07	00.00

				FG	3P	FT	Re	bou	ınds	Fo	uls	TP	AS	то	ет	Blo	cks	+/-	Г	Shootii	ng By Pe	eriod
NO.	Name		Min	M-A	M-A	M-A	OR	DR	TOT	PF	FD	11	MO	.0	31	BS	BA	+/-	15	t FG%	5-13	38.5%
31	Anya Poole	H	12:23	0-1	0-0	0-0	3	4	7	4	1	0	0	2	2	1	0	-7		3PT%	3-8	37.5%
1	Alyssa Ustby	G	34:43	4-13	2-4	1-2	3	5	8	1	1	11	3	2	2	0	0	-7		FT%	0-0	0%
3	Kennedy Todd-Williams	G	35:38	6-12	1-3	0-0	2	1	3	2	3	13	3	1	0	0	0	-13	2 ^r	nd FG%	7-15	46.7%
10	Eva Hodgson	G	33:34	2-9	2-8	3-3	0	2	2	2	3	9	1	2	3	0	0	-2	I	3PT%	3-7	42.9%
25	Deja Kelly	G	40:00	7-18	1-6	4-8	0	2	2	2	9	19	3	2	0	0	0	-4	I	FT%	0-2	0%
13	Teonni Key		03:27	0-0	0-0	0-0	0	0	0	1	0	0	0	2	0	0	0	-1	31	d FG%	3-15	20.0%
20	Destiny Adams		13:29	0-1	0-1	0-0	1	3	4	2	0	0	0	0	1	0	0	11	Г	3PT%	0-3	0.0%
2	Paulina Paris		19:29	2-6	2-5	0-0	0	2	2	2	0	6	1	4	0	0	0	1		FT%	3-5	60%
0	Alexandra Zelaya		07:17	0-0	0-0	0-0	1	0	1	0	1	0	1	0	0	0	0	2	4t	h FG%	6-17	35.3%
Tear	n						0	2	2			0		0					Γ	3PT%	2-9	22.2%
Tota	ls			21-60	8-27	8-13	10	21	31	16	18	58	12	15	8	1	0	-4		FT%	5-6	83.3%
													T	echr	ical	Fou	ls::N	ONE	G	M FG%	21-60	35.0%
																				3PT%	8-27	29.6%
																			L	FT%	8-13	61.5%
																			ь		0-13	01.5

	+/-			Shooti	ng By Pe	eriod
	+/-		1 st	FG%	5-13	38.5%
	-7			3PT%	3-8	37.5%
	-7			FT%	0-0	0%
	-13		2 nd	FG%	7-15	46.7%
	-2	ĺ		зрт%	3-7	42.9%
	-4	ĺ		FT%	0-2	0%
	-1	ĺ	3 rd	FG%	3-15	20.0%
	11	ĺ		зрт%	0-3	0.0%
	1			FT%	3-5	60%
	2		4 th	FG%	6-17	35.3%
				3PT%	2-9	22.2%
	-4			FT%	5-6	83.3%
V	ONE		GM	FG%	21-60	35.0%
				3PT%	8-27	29.6%
				FT%	8-13	61.5%
				Dead	Ball Rebo	ounds: 5, 1

																		Officia	is: bily s	amitin, 25	iii Esno, i	eresa Stuci
Virgi	nia Tech - 66		Re	cord: 13	3-3 (3-3	3)						_										
				FG	3P	FT	Re	bou	ınds	Fo	uls	TP	AS	τ0	СТ	Blo	cks		S	hootin	g By Pe	eriod
NO.	Name		Min	M-A	M-A	M-A	OR	DR	TOT	PF	FD	IP	AS	10	31	BS	BA	+/-	1 st F	G%	6-12	50.0%
13	Taylor Soule	F	20:45	3-7	0-1	1-1	3	1	4	5	1	7	1	3	2	0	0	-7	31	PT%	2-4	50.0%
33	Elizabeth Kitley	С	33:17	8-17	0-0	4-6	4	4	8	5	5	20	2	1	0	2	0	-10	F	T%	5-6	83.3%
5	Georgia Amoore	G	40:00	5-15	3-11	0-0	0	3	3	1	2	13	6	1	0	0	0	-11	2 nd F	G%	8-15	53.3%
22	Cayla King	G	35:14	0-4	0-3	9-11	1	2	3	4	6	9	1	1	0	0	0	-10	3	PT%	2-5	40.0%
23	Kayana Traylor	G	34:03	3-6	1-2	2-4	0	0	0	0	2	9	0	2	1	0	0	-14	F	T%	1-1	100%
11	D'asia Gregg		22:42	3-6	2-4	0-0	0	6	6	4	0	8	2	0	1	1	0	-8	3rd F	G%	5-13	38.5%
35	Taylor Geiman		13:59	0-0	0-0	0-0	1	1	2	0	0	0	3	1	1	0	0	5	1-	PT%	2-6	33.3%
Tear	n		•		•	•	1	1	2			0		0		•				Т%	4-5	80%
Tota	ıls			22-55	6-21	16-22	10	18	28	19	16	66	15	9	5	3	0	-11	4 th F	G%	3-15	20.0%
	Technical Fouls::NONE												3	PT%	0-6	0.0%						
														-		0.40	000/					

+/-	1 st F	3%	6-12	50.0%
-7		т%	2-4	50.0%
10		Γ%	5-6	83.3%
-11	2nd Fi	G%	8-15	53.3%
10	31	РΤ%	2-5	40.0%
-14	F	Г%	1-1	100%
-8	3rd F	G%	5-13	38.5%
5	31	PT%	2-6	33.3%
	F	Г%	4-5	80%
-11	4 th F	G%	3-15	20.0%
NE	38	PT%	0-6	0.0%
	F	Г%	6-10	60%
	GM F	G%	22-55	40.0%
	38	PT%	6-21	28.6%
	F	Г%	16-22	72.7%
		Dead	Ball Reb	ounds: 5, 0

Miam	i (FL) - 62		Re	cord: 9-	6 (2-2)																
				FG	3P	FT	Re	bou	nds	Fo	uls	тп	AS	то	ет	Blo	cks	+/-	Shooti	ng By Pe	eriod
NO.	Name		Min	M-A	M-A	M-A	OR	DR	TOT	PF	FD	11-	AS	10	31	BS	BA	+/-	1st FG%	6-12	50.0%
21	Lola Pendande	F	16:45	2-4	0-0	0-0	2	0	2	2	2	4	0	6	1	0	0	4	3PT%	1-4	25.0%
4	Jasmyne Roberts	G	27:11	2-6	2-4	4-4	1	8	9	5	4	10	2	3	1	0	0	10	FT%	4-4	100%
5	Karla Erjavec	G	24:51	3-8	1-4	0-0	0	0	0	2	1	7	3	3	0	0	0	-4	2 nd FG%	5-13	38.5%
12	Ja'Leah Williams	G	27:36	3-8	0-0	0-0	0	2	2	1	0	6	2	2	2	0	0	9	3PT%	3-5	60.0%
14	Haley Cavinder	G	39:34	5-12	2-4	4-4	1	3	4	2	3	16	3	2	1	0	1	4	FT%	2-2	100%
44	Kyla Oldacre		12:31	1-3	0-0	0-0	1	2	3	2	0	2	1	2	3	0	0	5	3rd FG%	6-14	42.9%
32	Lazaria Spearman		20:52	2-4	0-1	3-6	2	5	7	2	4	7	0	1	1	0	0	-8	3PT%	2-6	33.3%
13	Lashae Dwyer		02:52	0-0	0-0	0-0	0	0	0	2	1	0	0	1	0	0	0	-3	FT%	0-0	0%
1	Moulayna Johnson Sidi Baba		04:49	0-0	0-0	1-2	0	2	2	0	1	1	0	0	0	0	0	4	4 th FG%	4-12	33.3%
15	Hanna Cavinder		22:59	3-6	3-5	0-0	0	3	3	0	0	9	2	0	0	0	0	-1	3PT%	2-3	66.7%
Tear	n						0	3	3			0		0					FT%	6-10	60%
Tota	ıls			21-51	8-18	12-16	7	28	35	18	16	62	13	20	9	0	1	4	GM FG%	21-51	41.2%
															ical	Foul	s::N	ONE	3PT% FT%	8-18 12-16	44.4% 75.0%

cks	.,		Shooti	ng By Pe	eriod
ВА	+	1 st	FG%	6-12	50.0%
0	4		3PT%	1-4	25.0%
0	10		FT%	4-4	100%
0	-4	2 nd	FG%	5-13	38.5%
0	9		зрт%	3-5	60.0%
1	4		FT%	2-2	100%
0	5	3 rd	FG%	6-14	42.9%
0	-8		зрт%	2-6	33.3%
0	-3		FT%	0-0	0%
0	4	4 th	FG%	4-12	33.3%
0	-1		зрт%	2-3	66.7%
_	÷		FT%	6-10	60%
1	4	GM	FG%	21-51	41.2%
-		Ш	3PT%	8-18	44.4%
s::N(ONE		FT%	12-16	75.0%
			Dead	Ball Rebo	ounds: 5, 1

				FG	3P	FT	Re	bou	nds	Fo	uls	ΤP	40	то	СТ	Blo	cks	+/
NO.	Name		Min	M-A	M-A	M-A	OR	DR	TOT	PF	FD	IP	AS	10	31	BS	BA	+/
21	Lola Pendande	F	18:14	3-4	0-0	0-0	0	3	3	4	1	6	1	0	0	0	0	1
4	Jasmyne Roberts	G	34:16	8-12	5-7	2-2	0	8	8	1	4	23	1	0	0	0	0	7
5	Karla Erjavec	G	24:13	1-3	0-2	0-0	0	2	2	0	1	2	2	1	0	0	0	0
12	Ja'Leah Williams	G	26:21	3-5	0-0	2-4	0	1	1	1	2	8	2	0	0	0	0	11
14	Haley Cavinder	G	35:36	6-12	2-4	5-5	0	4	4	1	5	19	4	2	1	0	0	9
32	Lazaria Spearman		08:11	0-0	0-0	0-0	0	0	0	4	0	0	0	2	0	0	0	-1
44	Kyla Oldacre		13:35	2-6	0-0	5-6	3	1	4	2	4	9	0	2	1	0	3	1
13	Lashae Dwyer		15:13	2-3	0-1	2-2	0	0	0	1	1	6	1	2	0	0	0	3
15	Hanna Cavinder		18:00	1-4	0-2	2-2	0	1	1	2	1	4	2	0	0	0	0	8
1	Moulayna Johnson Sidi Baba		06:21	0-0	0-0	0-0	0	3	3	0	0	0	0	0	0	0	0	6
ean	n						2	1	3			0		0				
ota	ls		26-49	7-16	18-21	5	24	29	16	19	77	13	9	2	0	3	11	
													Te	chn	leni	Foul	eNI(71

+/-		Shooti	ng By Pe	eriod
+/-	15	t FG%	8-14	57.1%
11		3PT%	2-6	33.3%
7		FT%	2-2	100%
0	2 ⁿ	d FG%	8-15	53.3%
11		3PT%	1-4	25.0%
9		FT%	2-4	50%
-1	3 ⁿ	FG%	6-12	50.0%
1		3PT%	2-3	66.7%
3		FT%	7-7	100%
8	4 ^{ti}	FG%	4-8	50.0%
6		3PT%	2-3	66.7%
ш		FT%	7-8	87.5%
	GI	M FG%	26-49	53.1%
11	ш	3PT%	7-16	43.8%
ONE		FT%	18-21	85.7%

	VaT	MIA	Points from	VaT	MIA	Dori	ad k	w De	riod	100	oring
Biggest lead	2 (1 st 9:18)	11 (4 th 0:33)	Turnovers	9	10						TOT
Best Scoring Run	6(4 th 7:47)	8(3 rd 5:19)	Paint	28	38						
Lead Changes		5	Second Chance	14	7	VaT	19	19	16	12	66
Times Tied		3	Fast Breaks	4	7	MIA	00	10	01	47	77
Time with Lead	01:49	34:22	Bench	8	19	MIA	20	19	21	17	11

Best Scoring Run 11(2nd 2:59) 8(2nd 5:53)
Lead Changes 10 Lead Changes Times Tied Fast Breaks Bench

CLEMSON • GAME 26

1 (1st 8:20) 10 (2nd 5:53)



Official Basketball Box Score - Final Miami (FL) at Georgia Tech

NC44

Official Basketball Box Score - Final Wake Forest at Miami (FL)

33.3% 37.5% 0%

10.0%

33.39 0.09 1009 40.09 25.09

75% 30.9% 21.1% 50.0%

42.9% 0.0% 57.1%

Miam	i (FL) - 69		Re	cord: 11	1-6 (4-2	!)															
				FG	3P	FT	Re	bou	nds	Fo	uls	TD	46	то	СТ	Blo	cks	+/-	Shoot	ing By Pe	eriod
NO.	Name		Min	M-A	M-A	M-A	OR	DR	тот	PF	FD	IP	AS	10	31	BS	BA	+/-	1 st FG%	7-14	50.0%
21	Lola Pendande	F	21:58	1-2	0-0	2-2	0	2	2	2	1	4	1	1	1	0	0	1	3PT%	0-4	0.0%
4	Jasmyne Roberts	G	27:30	3-6	0-2	1-2	3	3	6	1	3	7	1	1	1	0	0	8	FT%	2-2	100%
5	Karla Erjavec	G	18:27	1-4	0-3	0-0	0	0	0	1	0	2	1	1	0	0	0	10	2 nd FG%	9-14	64.3%
12	Ja'Leah Williams	G	22:38	2-8	0-2	0-0	0	1	1	1	0	4	3	1	1	0	0	-1	3PT%	3-5	60.0%
14	Haley Cavinder	G	26:44	3-8	0-1	8-10	0	3	3	2	7	14	3	1	1	0	1	7	FT%	3-4	75%
32	Lazaria Spearman		14:46	4-5	0-0	0-0	0	1	1	0	1	8	0	0	1	0	0	16	ard FG%	7-15	46.7%
3	Destiny Harden		18:16	5-8	2-4	1-1	0	3	3	1	2	13	3	1	3	0	0	9	3PT%	1-4	25.0%
13	Lashae Dwyer		18:50	2-3	0-0	0-0	1	3	4	4	0	4	3	4	0	1	0	-4	FT%	0-0	0%
15	Hanna Cavinder		23:16	4-7	3-5	0-0	1	2	3	0	1	11	3	0	1	0	0	1	4th FG%	3-9	33.3%
44	Kyla Oldacre		07:35	1-1	0-0	0-0	0	0	0	1	0	2	0	0	0	0	0	-2	3PT%	1-4	25.0%
Tear	n						1	2	3			0		5		•			FT%	7-9	77.8%
Tota	ls			26-52	5-17	12-15	6	20	26	13	15	69	18	15	9	1	1	9	GM FG%	26-52	50.0%
										_				chn	ical	Foul	s::N	ONE	3PT%	5-17	29.4%

FT% 12-15

wake	FUIESL - 43		ne	cora: 11	-0 (2-0)	,														
				FG	3P	FT	Re	ebou	ınds	Fo	uls	TP	AS	τ0	СТ	Blo	cks	+/-	Shooti	ng By Pe
NO.	Name		Min	M-A	M-A	M-A	OR	DR	TOT	PF	FD	IP	AS	10	31	BS	ВА	+/-	1 st FG%	5-15
20	Olivia Summiel	F	25:15	2-7	0-2	0-0	2	5	7	3	1	4	0	1	2	1	0	-5	3PT%	3-8
25	Demeara Hinds	F	08:59	1-3	0-0	0-0	1	1	2	4	0	2	1	4	0	0	1	-7	FT%	0-2
2	Kaia Harrison	G	31:14	1-8	1-1	3-4	3	5	8	4	4	6	6	2	3	0	1	-10	2 nd FG%	1-10
21	Elise Williams	G	34:30	4-10	2-6	0-0	0	1	1	3	1	10	3	2	1	0	0	-6	3PT%	0-3
24	Jewel Spear	G	29:14	1-7	1-6	0-0	0	2	2	1	1	3	1	3	0	0	0	-20	FT%	0-2
32	Alexandria Scruggs		18:45	1-4	0-2	0-4	0	4	4	1	4	2	1	0	0	0	0	-12	ard FG%	5-15
14	Niyah Becker		05:55	1-2	0-0	0-0	0	0	0	3	0	2	0	1	0	0	0	-3	3PT%	0-4
0	Alyssa Andrews		23:07	4-8	0-0	2-2	3	2	5	0	1	10	1	4	1	0	0	2	FT%	2-2
13	Marta Morales		21:06	2-6	0-2	0-0	0	0	0	3	0	4	0	2	0	1	0	3	₄th FG%	6-15
11	Raegyn Conley		01:55	0-0	0-0	0-0	0	0	0	0	0	0	0	0	0	0	0	-2	3PT%	1-4
Tear	n				•		5	5	10			0		0					FT%	3-4
Tota	ls			17-55	4-19	5-10	14	25	39	22	12	43	13	19	7	2	2	-12	GM FG%	17-55
						•							Т	echi	nical	Fou	ls::N	ONE	3PT%	4-19
																			FT%	5-10
																			Dead	Rall Raho

Georgia T	.ecii - 60	nec	cord: 9-			_			_		_	_	_	_	_					
			FG	3P	FT	Re	bou	nds	Fo	uls	TP	48	то	ςт	Blo	cks	+/-	Shootin	ng By Pe	eriod
NO. Na	ime	Min	M-A	M-A	M-A	OR	DR	TOT	PF	FD	"	AU	10	٥.	BS	BA	+/-	1st FG%	5-10	50.0%
11 Aix	ka Wone Aranaz F	27:32	1-6	0-0	0-0	1	1	2	2	0	2	2	0	0	0	0	6	3PT%	1-2	50.0%
13 Kay	ıyla Blackshear F	36:50	8-10	0-0	2-2	4	7	11	2	2	18	2	1	0	1	0	-3	FT%	2-2	100%
1 Car	ameron Swartz G	27:26	3-11	0-5	2-3	0	3	3	3	4	8	4	4	3	0	0	-11	2 nd FG%	4-15	26.7%
10 Bia	anca Jackson G	17:51	1-5	1-1	2-2	0	0	0	0	2	5	3	0	0	0	0	-4	3PT%	0-3	0.0%
25 Kar	ıra Dunn G	30:12	2-5	1-3	0-0	2	1	3	2	2	5	1	3	2	0	1	-6	FT%	2-2	100%
5 Tor	nie Morgan	22:09	2-4	1-2	3-4	1	5	6	4	2	8	5	7	0	0	0	-5	3rd FG%	7-13	53.8%
20 Ner	erea Hermosa	13:44	4-6	0-0	0-0	1	2	3	0	0	8	0	0	0	0	0	-15	3PT%	0-3	0.0%
22 Ines	es Noguero	20:28	2-6	0-3	2-2	0	0	0	1	1	6	3	2	1	0	0	5	FT%	3-4	75%
15 Avy	yonce Carter	01:54	0-0	0-0	0-0	0	0	0	0	0	0	0	0	0	0	0	-6	4 th FG%	7-15	46.7%
33 Car	armyn Harrison	01:54	0-0	0-0	0-0	0	0	0	1	0	0	0	0	0	0	0	-6	3PT%	2-6	33.3%
Team						1	1	2			0		0					FT%	4-5	80%
Totals			23-53	3-14	11-13	10	20	30	15	13	60	20	17	6	1	1	-9	GM FG%	23-53	43.4%
												Te	echn	ical	Fou	ls::N	ONE	3PT%	3-14	21.4%
																		FT%	11-13	84.6%

				FG	3P	FT	Re	bou	nds	Fo	uls	TP	••	то	~=	Blo	cks	Π,
NO.	Name		Min	M-A	M-A	M-A	OR	DR	TOT	PF	FD	IP	AS	10	SI	BS	ВА	+/
3	Destiny Harden	F	32:43	5-12	0-3	3-4	0	3	3	2	6	13	6	3	1	0	0	11
21	Lola Pendande	F	09:23	1-4	0-0	0-0	1	1	2	0	2	2	1	0	0	1	0	2
4	Jasmyne Roberts	G	19:58	2-5	0-1	1-3	1	4	5	3	3	5	1	0	0	0	0	4
12	Ja'Leah Williams	G	30:36	3-4	0-0	2-2	2	2	4	3	2	8	4	4	0	0	0	12
14	Haley Cavinder	G	29:46	2-10	1-6	4-4	0	3	3	0	2	9	1	1	1	0	1	13
44	Kyla Oldacre		16:26	4-6	0-0	0-0	2	3	5	2	1	8	0	1	1	0	1	13
5	Karla Erjavec		19:20	0-2	0-1	0-0	0	0	0	0	1	0	3	2	1	0	0	15
15	Hanna Cavinder		16:04	1-4	1-3	1-2	1	1	2	0	1	4	0	0	0	0	0	-3
32	Lazaria Spearman		15:58	3-4	0-0	0-2	1	4	5	2	3	6	0	1	2	1	0	-5
0	Kenza Salgues		02:39	0-2	0-2	0-0	0	0	0	0	1	0	0	0	0	0	0	0
13	Lashae Dwyer		07:07	0-0	0-0	0-0	0	1	1	0	0	0	0	0	1	0	0	-2
Tear	n						1	5	6			0		2				
Tota	ls			21-53	2-16	11-17	9	27	36	12	22	55	16	14	7	2	2	12

26.79 0.09 100% 53.8% 25.0% 50% th FG% 3PT% FT% M FG% 3PT% FT% 3-6 4-11 1-6 3-3 21-53 2-16 11-17 36.4% 16.7% 100% 39.6% 12.5% 64.7%

MIA	GT	F
20 (3 rd 2:30)	4 (1st 8:29)	Ė
12(1st 3:24)	10(4th 7:23)	F
1		5
1		Ī
35:11	04:22	П
	20 (3 rd 2:30) 12(1 st 3:24) 1	20 (3 rd 2:30) 4 (1 st 8:29) 12(1 st 3:24) 10(4 th 7:23) 1

oints from	MIA	GT	Peri	od b	y Pe	riod	Sco	oring
urnovers	19	12		1st	2nd	3rd	4th	TOT
aint	38	28	MIA	-		,		
econd Chance	5	14	MIA	16	24	15	14	69
ast Breaks	11	2	ОТ.	40	40	47	00	60
ench	38	22	GI	13	10	17	20	60

	WFU	MIA	1			
	WFU	MIA	Ιſ	Points from	WFU	MIA
Biggest lead	0 (1 st 10:00)	21 (3 rd 3:05)	L	Turnovers	10	16
Best Scoring Run	9(4th 5:37)	13(3 rd 7:38)	lſ	Paint	22	32
Lead Changes		0	П	Second Chance	15	6
Times Tied		0	П	Fast Breaks	5	9
Time with Lead	00:00	39:35	П	Bench	18	18

Official Basketball Box Score - Fin Miami (FL) at NC State 01/19/23 Reynolds Colseum, Raleigi 2022-23 Women's Basketball

NC44

Official Basketball Box Score - Final Boston College at Miami (FL) 01/26/23 Watsco Center, Coral Gables, Fis. 2022-23 Women's Basketball

1st 2nd 3rd 4th TOT WFU 13 2 12 16 43 MIA 16 9 18 12 55

	· ·							2022-	23 WOI	nens	bass	etbail					Officia	ıls: Kar	en i
Miam	ii (FL) - 61		Re	cord: 12	-7 (5-3)													
				FG	3P	FT	Re	bou	ınds	Fo	uls	TP	۸c	то	ет	Blo	cks	+/-	١Ī
NO.	Name		Min	M-A	M-A	M-A	OR	DR	TOT	PF	FD	11	AS	10	31	BS	BA	+/-	iΙ
3	Destiny Harden	F	35:24	3-10	0-5	0-0	1	6	7	3	2	6	0	3	2	0	0	-3	iΙ
21	Lola Pendande	F	28:19	8-11	0-0	5-8	3	5	8	1	5	21	2	1	1	1	1	6	iΙ
4	Jasmyne Roberts	G	34:06	2-4	1-1	1-1	0	3	3	1	1	6	3	3	0	1	0	-7	iΙ
12	Ja'Leah Williams	G	21:47	2-5	0-1	0-0	0	2	2	1	0	4	3	3	2	0	1	2	iΙ
14	Haley Cavinder	G	31:52	7-16	1-4	0-0	1	1	2	4	2	15	0	2	0	0	2	5	iΙ
44	Kyla Oldacre		06:37	0-1	0-0	0-0	0	0	0	0	0	0	0	0	1	0	0	-13	П
5	Karla Erjavec		07:41	0-1	0-0	0-0	0	1	1	1	0	0	1	2	0	0	0	-15	il
15	Hanna Cavinder		22:44	1-5	1-5	2-2	0	1	1	2	1	5	3	0	1	0	0	-12	ı
13	Lashae Dwyer		03:13	0-0	0-0	0-0	0	0	0	1	0	0	0	2	0	0	0	-5	il
32	Lazaria Spearman		08:17	2-3	0-0	0-0	1	0	1	0	0	4	0	0	1	0	0	-8	ı
Tear	n						2	1	3			0		0					il
Tota	nls			25-56	3-16	8-11	8	20	28	14	11	61	12	16	8	2	4	-10	11
							_			_			_			F	I N	ONE	

No. Name

2 Mimi Collins
41 Camille Hobby
3 Diamond Johnson
11 Jakia Brown-Turner
21 Madison Hayes
1 River Baldwin
10 Aziaha James
22 Saniya Rivers
Traam

reato, Jeffre	y Smith, Ka	itie Lukanic
	ng By Pe	
I st FG%	6-17	35.3%
3PT%	0-5	0.0%
FT%	2-3	66.7%
nd FG%	2-10	20.0%
3PT%	0-2	0.0%
FT%	1-3	33.3%
rd FG%	10-17	58.8%
3PT%	1-4	25.0%
FT%	2-2	100%
th FG%	7-12	58.3%
3PT%	2-5	40.0%
FT%	3-3	100%
GM FG%	25-56	44.6%
3PT%	3-16	18.8%

	FT%	8-11	72.7%
	Dead	Ball Rebo	unds: 0, 1
	Shooti	ng By Pe	riod
1 st	FG%	10-17	58.8%
	3PT%	0-3	0.0%
	FT%	0-0	0%
2 nd	FG%	6-13	46.2%
	зрт%	2-3	66.7%
	FT%	1-1	100%
3 rd	FG%	7-12	58.3%
	3PT%	1-6	16.7%
	FT%	7-8	87.5%
4 th	FG%	6-13	46.2%
	3PT%	0-5	0.0%
	FT%	2-2	100%
GM	IFG%	29-55	52.7%

Dead Ball Rebounds: 0, 0

				FG	3P	FT	Re	bou	nds	Fο	uls					Blo	cks		Shoot	ing By P	eriod
NO.	Name		Min	M-A	M-A	M-A	OR	DR	тот	PF	FD	TP	AS	то	ST	BS	ВА	+/-	1 st FG%	8-14	57.1%
5	Maria Gakdeng	С	24:30	5-7	0-0	4-4	0	2	2	3	7	14	1	4	0	1	0	-5	3PT%	4-6	66.7%
4	JoJo Lacey	G	33:39	6-9	4-5	0-2	1	9	10	4	1	16	2	4	0	0	2	-9	FT%	6-6	100%
20	Taina Mair	G	39:15	4-8	1-3	2-2	1	5	6	2	2	11	7	10	1	0	0	-18	2nd FG%	6-13	46.2%
21	Andrea Daley	G	30:16	2-11	1-4	1-2	0	4	4	4	2	6	3	1	2	0	2	-12	3PT%	1-1	100.0%
30	T'Yana Todd	G	34:08	3-9	1-4	3-3	0	2	2	1	5	10	0	6	0	0	0	-17	FT%	2-2	100%
12	Ally VanTimmeren		24:50	3-6	0-1	2-2	2	1	3	3	2	8	3	0	0	0	1	-24	3rd FG%	5-12	41.7%
3	Ava McGee		07:44	0-2	0-0	0-0	1	0	1	1	0	0	1	1	0	0	0	-12	3PT%	1-4	25.0%
43	Ally Carman		04:01	0-0	0-0	0-0	0	0	0	1	0	0	0	0	1	0	0	-5	FT%	4-5	80%
14	Kayla Lezama		01:37	0-0	0-0	0-0	0	0	0	0	0	0	0	1	0	0	0	-3	4th FG%	4-13	30.8%
Tear	n						1	1	2			0		0					3PT%	1-6	16.7%
Tota	ls			23-52	7-17	12-15	6	24	30	19	19	65	17	27	4	1	5	-21	FT%	0-2	0%
													Te	echn	ical	Fou	ls::N	ONE	GM FG%	23-52	44.2%
																			3PT%	7-17	41.2%
																			FT%	12-15	80.0%

41.29

0.0% 66.7% 35.3%

0.0% 77.8% 55.0% 75.0% 75%

																	Dead	Dall Nebu	ounus: u, i
Re	cord: 14	-5 (4-4)																
	FG	3P	FT	Re	bou	ınds	Fo	uls	TD	40	то	ст	Blo	cks	+/-		Shooti	ng By Pe	riod
Min	M-A	M-A	M-A	OR	DR	TOT	PF	FD	IP	AS	10	31	BS	BA	+/-	1 st	FG%	10-17	58.8%
29:54	4-7	1-2	2-3	1	2	3	2	3	11	3	2	2	0	0	7		3PT%	0-3	0.0%
14:25	4-7	0-1	3-3	0	3	3	1	2	11	0	0	0	1	0	-5		FT%	0-0	0%
24:49	2-5	1-4	2-2	0	0	0	2	2	7	3	2	0	1	0	-6	2 ^{no}	FG%	6-13	46.2%
29:37	2-6	0-2	0-0	1	5	6	1	0	4	0	0	1	0	2	0		3PT%	2-3	66.7%
22:54	3-7	1-2	1-1	1	2	3	3	1	8	0	0	0	1	0	-1		FT%	1-1	100%
11:47	3-4	0-0	0-0	0	3	3	0	2	6	1	3	0	0	0	17	3rd	FG%	7-12	58.3%
32:48	4-8	0-3	2-2	2	5	7	0	2	10	3	1	2	0	0	20	Г	3PT%	1-6	16.7%
33:46	7-11	0-3	0-0	0	2	2	2	2	14	4	4	6	1	0	18		FT%	7-8	87.5%
				1	4	5			0		1				.	4 th	FG%	6-13	46.2%
	29-55	3-17	10-11	6	26	32	11	14	71	14	13	11	4	2	10	1	зрт%	0-5	0.0%
										Te	echn	ical	Foul	s::N	ONE		FT%	2-2	100%
																GN	IFG%	29-55	52.7%
																	зрт%	3-17	17.6%
																1	FT%	10-11	90.9%

/liam	i (FL) - 86		Re	cord: 13	1-7 (6-3	()														
				FG	3P	FT	Re	bou	nds	Fo	uls	TD	4.0	то	СТ	Blo	cks	+/-	Shooti	ng By Pe
NO.	Name		Min	M-A	M-A	M-A	OR	DR	тот	PF	FD	IP	AS	10	31	BS	BA	+/-	1st FG%	7-17
3	Destiny Harden	F	31:18	6-14	0-4	11-16	3	4	7	2	9	23	1	2	7	0	0	10	3PT%	0-2
21	Lola Pendande	F	12:35	1-5	0-0	0-0	1	0	1	2	0	2	0	0	1	1	1	12	FT%	4-6
4	Jasmyne Roberts	G	22:33	3-7	0-1	0-0	1	2	3	2	1	6	2	1	0	1	0	16	2 nd FG%	6-17
12	Ja'Leah Williams	G	19:30	3-8	0-0	0-0	2	3	5	2	0	6	3	1	2	0	0	7	3PT%	0-3
14	Haley Cavinder	G	25:29	4-8	2-3	0-0	0	2	2	4	0	10	2	3	1	0	0	4	FT%	7-9
32	Lazaria Spearman		11:29	2-5	0-0	3-3	3	0	3	3	3	7	0	0	0	2	0	-3	3rd FG%	11-20
15	Hanna Cavinder		11:07	1-2	0-1	0-0	0	0	0	0	0	2	2	0	3	0	0	6	3PT%	3-4
44	Kyla Oldacre		15:56	2-2	0-0	1-2	0	4	4	2	2	5	1	2	1	1	0	12	FT%	6-8
13	Lashae Dwyer		23:36	4-7	1-2	3-4	1	3	4	2	4	12	2	3	5	0	0	19	4 th FG%	8-14
5	Karla Erjavec		25:24	6-10	1-2	0-0	0	3	3	0	0	13	3	1	2	0	0	22	3PT%	1-4
0	Kenza Salgues		01:03	0-0	0-0	0-0	0	1	1	0	0	0	0	0	0	0	0	0	FT%	1-2
Tear	n						4	0	4			0		0					GM FG%	32-68
Tota	ls			32-68	4-13	18-25	15	22	37	19	19	86	16	13	22	5	1	21	3PT%	4-13
													Te	echn	ical	Foul	s::N	ONE	FT%	18-25

		0	12	1	-	-1%	6-8	/5%
5	0	0	19	۱ ا	4 th F	G%	8-14	57.1%
2	0	0	22	١	-	PT%	1-4	25.0%
)	0	0	0	H		Т%	1-2	50%
				۱	GM F	G%	32-68	47.1%
2	5	1	21	١	3	PT%	4-13	30.8%
al I	Foul	s::N	ONE	•	F	Т%	18-25	72.0%
						Dead	Ball Rebo	ounds: 3, 1

	BOS	MIA	Points from	BOS	BALA			_		_	
Biggest lead	10 (1St 5-31)	21 (4 th 1:03)				Perio					
	,	(,	Turnovers	12	24		1st	2nd	3rd	4th	TOT
Best Scoring Run	8(1st 5:31)	11(4 th 1:03)	Paint	30	48				,	۰	05
Lead Changes	;	3	Second Chance	14	18	BOS	26	15	15	9	65
Times Tied		1	Fast Breaks	8	20	MIA	18	10	31	40	86
Time with Lead	23:59	15:29	Bench	8	39	MIA	10	2	5	0	80

MIA NCSU Biggest lead 8 (1st 6:50) 18 (3rd 8:46) st Scoring Run 10(1st 6:50) 10(1st 3:13) Lead Changes

 Points from
 MIA
 NCSU

 Turnovers
 15
 17

 Paint
 36
 36

 Second Chance
 11
 8

 Fast Breaks
 4
 20

 Bench
 9
 30
 NCSU 20 15 22 14 71



Official Basketball Box Score - Final Miami (FL) at Wake Forest

44.49

36.4% 0.0% 100% 50.09

> 0.09 1009

NC44

Official Basketball Box Score - Final Miami (FL) at Clemson

FT% 6-17 0-3 2-3 35.3% 0.0% 66.7%

Miam	i (FL) - 52	Re	cord: 13	3-8 (6-4	I)													
NO.	Name	Min	FG M-A	3P M-A	FT M-A			inds TOT	-	uls FD	TP	AS	то	ST	BIC	CKS BA	+/-	Shooti 1 st FG%
3	Destiny Harden F	24:25	4-10	0-3	0-0	0	5	5	2	0	8	1	4	0	1	1	-7	3PT%
21	Lola Pendande F	20:16	3-4	0-0	6-6	1	4	5	2	4	12	0	2	1	2	0	8	FT%
4	Jasmyne Roberts C	31:27	3-6	0-1	4-4	3	4	7	3	2	10	1	1	0	0	1	1	2 nd FG%
12	Ja'Leah Williams	13:10	0-1	0-0	0-0	0	0	0	2	0	0	1	2	0	0	0	-12	3PT%
14	Haley Cavinder C	34:29	3-7	1-3	2-2	1	1	2	3	1	9	2	0	0	0	0	3	FT%
13	Lashae Dwyer	20:02	2-3	0-0	0-1	1	2	3	1	2	4	0	3	0	1	0	14	3rd FG%
32	Lazaria Spearman	18:04	2-7	0-1	3-4	1	4	5	2	2	7	1	2	0	0	0	-1	3PT%
5	Karla Erjavec	08:30	0-1	0-1	0-0	1	1	2	0	0	0	0	0	0	0	0	-10	FT%
15	Hanna Cavinder	26:30	1-3	0-2	0-0	0	1	1	1	1	2	2	0	0	0	0	1	4th FG%
44	Kyla Oldacre	03:07	0-1	0-0	0-0	0	0	0	0	0	0	0	0	0	1	1	-12	3PT%
Tear	n					2	2	4			0		0					FT%
Tota	ils		18-43	1-11	15-17	10	24	34	16	12	52	8	14	1	5	3	-3	GM FG%
												T	echn	ical	Fou	ls::N	ONE	3PT%

4-9 1-2 0-0 4-11 0-5 4-4 5-10 0-1 5-7 5-13 0-3 6-6 18-43 1-11 15-17

				FG	3P	FT	Re	bou	nds	Fo	uls	TP	۸c	то	ст	Blo	cks	+
NO.	Name		Min	M-A	M-A	M-A	OR	DR	TOT	PF	FD	IP	AS	10	31	BS	BA	+1
3	Destiny Harden	F	38:23	9-14	0-2	1-1	2	4	6	3	4	19	2	2	1	0	0	3
21	Lola Pendande	F	30:39	5-11	0-0	5-8	3	1	4	4	4	15	0	1	1	2	3	3
4	Jasmyne Roberts	G	31:01	9-16	1-3	2-6	3	4	7	2	4	21	3	1	1	0	1	1
12	Ja'Leah Williams	G	22:28	1-3	0-1	1-1	0	3	3	0	1	3	2	3	2	0	0	6
14	Haley Cavinder	G	34:20	1-8	0-3	0-0	3	6	9	2	1	2	1	4	1	0	1	1
32	Lazaria Spearman		14:22	2-6	0-0	0-0	0	4	4	3	2	4	0	1	1	1	1	(
5	Karla Erjavec		17:40	0-2	0-1	0-0	0	2	2	2	0	0	3	1	0	0	0	-1
13	Lashae Dwyer		05:15	0-2	0-0	0-0	0	0	0	1	0	0	0	0	0	0	0	
15	Hanna Cavinder		30:52	2-7	1-4	0-0	1	1	2	0	0	5	1	2	0	0	0	-3
Tear	n						4	6	10			0		1				
Tota	ls			29-69	2-14	9-16	16	31	47	17	16	69	12	16	7	3	6	3
					•	•							T	echn	ical	Foul	s::N	AC

-7 3 NE

3PT% 1- FT% 3-	4 25.0% 5 60%
ETW. 2	5 60%
11/6 3-	
3rd FG% 10-	18 55.6%
3PT% 1-	2 50.0%
FT% 2-	2 100%
4 th FG% 3-1	1 27.3%
3PT% 0-	3 0.0%
FT% 1-	2 50%
:OT FG% 3-1	1 27.3%
3PT% 0-	2 0.0%
FT% 1-	4 25%
GM FG% 29-	69 42.0%
3PT% 2-1	4 14.3%
FT% 9-1	6 56.3%

Dead Ball Rebounds: 4, 0

wake	Forest - 55		не	cord: 13		_		_			_	_	_	_		-	_	
				FG	3P	FT	Re	bou	nds	Fo	uls	ТР	AS	то	ST	Blo	cks	+/-
NO.	Name		Min	M-A	M-A	M-A	OR	DR	TOT	PF	FD	••	~~		٠.	BS	BA	• • •
20	Olivia Summiel	Т	36:21	5-11	4-7	0-0	0	3	3	3	2	14	4	1	2	2	2	5
25	Demeara Hinds	F	21:59	2-4	0-0	0-2	4	2	6	4	1	4	2	2	0	1	1	15
2	Kaia Harrison	G	30:41	1-7	0-2	2-2	0	1	1	0	3	4	1	0	1	0	1	-6
21	Elise Williams	G	33:45	4-10	2-4	3-3	1	3	4	0	3	13	2	3	3	0	0	11
32	Alexandria Scruggs	G	30:32	4-8	0-3	0-0	2	3	5	3	2	8	1	0	0	0	0	-11
24	Jewel Spear		33:28	3-13	2-8	2-5	1	1	2	1	5	10	1	0	1	0	1	8
14	Niyah Becker		02:49	0-1	0-0	0-0	0	0	0	0	0	0	0	0	0	0	0	-4
0	Alyssa Andrews		10:25	1-1	0-0	0-0	1	0	1	1	0	2	1	0	0	0	0	-3
Tear	n						2	2	4			0		2				
Tota	ls			20-55	8-24	7-12	11	15	26	12	16	55	12	8	7	3	5	3

Technical Fouls::NON

Si	nootii	ng By P	eriod
1 st FC	3%	2-11	18.2%
3F	т%	0-5	0.0%
FI	7%	0-2	0%
2 nd F	3%	6-16	37.5%
3F	PT%	3-9	33.3%
FT	Г%	2-2	100%
3rd F0	3%	8-14	57.1%
3F	PT%	4-7	57.1%
FI	Г%	1-3	33.3%
4 th F0	3%	4-14	28.6%
3F	PT%	1-3	33.3%
FI	Γ%	4-5	80%
GM F	3%	20-55	36.4%
3F	PT%	8-24	33.3%
I FI	F%	7-12	58.3%

Dead Ball Rebounds: 5, 2

				FG	3P	FT	Re	bou	nds	Fo	uls	TP	40	то	CT	Blo	cks	+/
NO.	Name		Min	M-A	M-A	M-A	OR	DR	TOT	PF	FD	IP	AS	10	31	BS	BA	+/
5	Amari Robinson	T	38:45	7-20	2-3	1-3	7	5	12	3	5	17	3	1	0	0	0	2
12	Hannah Hank	C	28:21	2-4	1-3	2-4	3	3	6	4	2	7	1	2	0	3	0	-9
0	Brie Perpignan	G	41:44	5-13	1-3	0-0	1	1	2	3	1	11	5	3	1	0	0	-5
2	Daisha Bradford	G	36:59	4-10	1-4	0-0	1	3	4	0	1	9	2	3	1	0	0	-5
22	Ruby Whitehorn	G	26:03	2-8	0-2	0-2	0	4	4	1	3	4	1	2	2	1	1	-6
24	Ale'Jah Douglas		03:50	0-1	0-1	2-2	0	1	1	0	1	2	0	1	0	0	0	-2
21	Eno Inyang		18:00	4-7	0-0	1-1	3	2	5	3	1	9	0	0	1	1	2	1
15	Kionna Gaines		14:33	1-7	0-1	2-4	2	3	5	0	3	4	0	2	1	0	0	1
30	Madi Ott		09:42	0-1	0-1	0-0	0	0	0	0	0	0	0	0	0	0	0	6
3	MaKayla Elmore		07:03	1-1	1-1	0-0	0	2	2	2	0	3	0	0	1	1	0	2
Геаг	n						2	3	5			0		1				
Γota	ls			26-72	6-19	8-16	19	27	46	16	17	66	12	15	7	6	3	-3

Shooti	ng By Pe	eriod
1st FG%	8-17	47.1%
3PT%	0-3	0.0%
FT%	1-4	25%
2 nd FG%	6-18	33.3%
3PT%	2-5	40.0%
FT%	4-7	57.1%
3 rd FG%	3-18	16.7%
3PT%	1-3	33.3%
FT%	2-4	50%
4 th FG%	7-15	46.7%
3PT%	3-6	50.0%
FT%	1-1	100%
:OT FG%	2-4	50.0%
3PT%	0-2	0.0%
FT%	0-0	0%
GM FG%	26-72	36.1%
	6-19	31.6%
FT%	8-16	50.0%

Miami	Wake	Te
5 (1st 7:23)	10 (3 rd 4:57)	1
10(2 nd 2:21)	12(2 nd 6:55)	F
	9	5
	6	F
13:46	22:23	E
	5 (1 st 7:23) 10(2 nd 2:21)	5 (1 st 7:23) 10 (3 rd 4:57) 10(2 nd 2:21) 12(2 nd 6:55) 9 6

oints from	Miami	Wake	Perio	d by	Per	iod:	Sco	ring
urnovers	6	18		1st	2nd	3rd	4th	TOT
aint	28	24	Miami	٠		,	•	
econd Chance	10	11	Miami	9	12	15	16	52
ast Breaks	4	0	Wake		47	01	40	
ench	13	12	wake	4	17	21	13	55

	MIA	CU										
D			Points from	MIA	CU	Pe	erio	yd b	Peri	od S	Scori	ng
	14 (3 rd 1:43)	/	Turnovers	17	23		1st	2nd	3rd	4th	OT1	TOT
Best Scoring Run	13(3 rd 7:13)	8(1 st 1:35)	Paint	40	32			_		_	_	
Lead Changes	9)	Second Chance	13	22	MIA	14	18	23	7	7	69
Times Tied	6	ì	Fast Breaks	13	3	CU	47	18	9	18		66
Time with Lead	19:33	18:21	Bench	9	18	CU	17	10	9	10	4	00

Official Basketball Box Score - Final **Georgia Tech at Miami (FL)** 02/05/23 Watsco Center, Coral Gables, Fla 2022-23 Women's Basketball

Dead Ball Rebounds: 3, 0

1-5 2-2 3-15 1-4 4-4

9-17 1-3 0-0 4-15 0-2 7-10 24-66 3-14 13-16

t FG%

3PT% FT% nd FG% 3PT% FT%

FT% 3PT% FT% FG% 3PT% FF%

3PT% FT%

42.19 20.09 1009 20.09

25.09

1009

52.99 33.3% 0% 26.7% 0.0% 70% Official Basketball Box Score - Final Florida St. at Miami (FL) 2/09/23 Watsco Center, Coral Gables, Fl 2022-23 Women's Basketball

Game Time: 6:00 PM Game Duration: 1:59

				FG	3P	FT	Re	bou	nds	Fo	uls					Blo	cks		Shooti	ng By Pe	eriod
NO.	Name		Min	M-A	M-A	M-A	OR	DR	тот	PF	FD	TP	AS	10	ST	BS	ВА	+/-	1 st FG%	6-14	42.9%
11	Aixa Wone Aranaz	F	18:01	2-4	0-0	0-0	0	2	2	1	0	4	0	1	2	1	0	-5	3PT%	1-3	33.3%
13	Kayla Blackshear	F	35:45	5-8	0-0	2-2	2	1	3	3	1	12	4	2	1	0	0	-4	FT%	0-0	0%
1	Cameron Swartz	G	36:32	4-12	3-6	8-10	0	3	3	1	7	19	1	1	1	0	0	-5	2 nd FG%	5-11	45.5%
5	Tonie Morgan	G	31:05	4-11	2-4	0-0	1	3	4	4	1	10	6	4	1	1	0	-8	3PT%	1-4	25.0%
25	Kara Dunn	G	26:16	1-6	1-3	1-2	0	2	2	2	2	4	2	0	1	0	0	-5	FT%	5-8	62.59
10	Bianca Jackson		13:03	0-1	0-0	0-0	0	2	2	2	0	0	0	2	1	2	0	-1	3rd FG%	4-13	30.8%
20	Nerea Hermosa		23:54	3-6	0-0	3-4	0	5	5	2	3	9	2	2	0	1	1	1	3PT%	3-6	50.0%
22	Ines Noguero		09:04	0-2	0-2	0-0	0	1	1	0	0	0	0	0	0	0	0	0	FT%	5-5	100%
33	Carmyn Harrison		02:20	0-0	0-0	0-0	0	1	1	0	0	0	0	0	0	0	0	-4	4th FG%	4-13	30.8%
15	Avyonce Carter		04:00	0-1	0-1	0-0	0	0	0	0	0	0	1	0	0	0	0	1	3PT%	1-3	33.3%
Tear	n						0	2	2			0		0					FT%	4-5	80%
Tota	ls			19-51	6-16	14-18	3	22	25	15	14	58	16	12	7	5	1	-6	GM FG%	19-51	37.3%
							•						Te	chn	ical	Foul	s::N	ONE	3PT%	6-16	37.5%
																			FT%	14-18	77.8%

	i (FL) - 64		ne	cord: 15	-0 (0-4)												
				FG	3P	FT	Re	bou	nds	Fo	uls	TP	AS	то	ет	Blo	cks	+/-
NO.	Name		Min	M-A	M-A	M-A	OR	DR	TOT	PF	FD		70		٥.	BS	BA	T/-
3	Destiny Harden	F	29:30	4-11	0-1	1-4	2	3	5	1	3	9	0	2	1	0	1	12
21	Lola Pendande	F	24:08	2-6	0-0	2-2	4	3	7	3	2	6	1	1	2	0	1	9
4	Jasmyne Roberts	G	31:17	5-12	1-4	2-2	0	9	9	2	1	13	1	2	2	0	0	3
12	Ja'Leah Williams	G	32:06	4-10	0-1	0-0	4	2	6	2	0	8	3	4	1	0	1	5
14	Haley Cavinder	G	21:25	2-11	0-4	0-0	1	3	4	1	2	4	4	2	0	0	1	4
15	Hanna Cavinder		22:19	3-4	2-3	4-4	0	0	0	0	3	12	1	1	1	0	0	-3
32	Lazaria Spearman		07:09	1-3	0-1	0-0	1	1	2	4	0	2	0	0	0	1	0	-4
5	Karla Erjavec		14:24	2-4	0-0	2-2	0	0	0	0	1	6	1	1	0	0	0	0
13	Lashae Dwyer		05:59	0-2	0-0	0-0	2	5	7	1	0	0	1	2	1	0	1	2
44	Kyla Oldacre		11:43	1-3	0-0	2-2	2	2	4	0	3	4	0	0	0	0	0	2
Tear	n						5	2	7			0		2				
Tota	ls			24-66	3-14	13-16	21	30	51	14	15	64	12	17	8	1	5	6

	GAT	MIA	Points from	GAT	MIA	_				_	
Biggest lead	0 (4810.05)	10 (2 nd 7:06)		GAI		Perio	od b	y Pe	riod	Scc	ring
	()	- (,	Turnovers	17	12		1st	2nd	3rd	4th	TOT
Best Scoring Run	6(3 rd 9:24)	8(1st 5:13)	Paint	16	34	L					
Lead Changes		7	Second Chance	0	17	GAT	13	16	16	13	58
Times Tied		6	Fast Breaks	9	12	MIA	10		40	4.5	C4
Time with Lead	02:25	31:54	Bench	9	24	MIA	19	11	19	15	64

NC44 Florida St. - 8:

Totals

FG M-A 9-12 2-5 5-15 4-6 4-10 2-4 1-3 3-8 1-1 NO. Name
21 Makayla Timpson
23 Erin Howard
00 Ta'Niya Latson F 27:27 F 21:20 G 28:28 G 35:17 G 32:31 12:33 13:35 16:22 12:27 0 0 2 2 2 0 0 0-0 2-4 2-6 3-4 1-5 0-0 1-2 1-4 0 0 3 0 0 1 0 1-1 0-0 1-2 4-10 2-5 0-0 2-2 0-0 Jazmine Massengill
 Sara Bejedi
 Valencia Myers
 Mariana Valenzuela
 O'Mariah Gordon
 Taylor O'Brien

31-64 10-25 10-20 6 22 28 19 19 82 17 7 6 4 4 -4

st FG% 3PT% FT% nd FG% 50.0% 60.0% 50% 52.9% 50.0% 75% 50.0% 40.0% 40.0% 44.4% 48.4% 40.0% 50.0% 7-14 6-10 1-2 9-17 2-4 3-4 9-18 1-5 2-5 6-15 3PT% FT% FG% 3PT% FT% h FG% th FG% 6-15 3PT% 1-6 FT% 4-9 6M FG% 31-64 3PT% 10-25 FT% 10-20

st FG% 3PT% FT% nd FG%

3PT% FT%

Miami (FL) - 86 FG 3P M-A OR DR TOT PF FD
2 3 5 2 2
2 7 9 5 1
3 4 7 1 3
0 6 6 2 5
1 0 1 1 2
0 1 1 2 0
1 1 2 0
2 3 5 1 1
4 0 4
18 29 47 19 18 NO. Name NO. Name
3 Destiny Harden
21 Lola Pendande
4 Jasmyne Roberts
12 Jazleah Williams
14 Haley Cavinder
13 Lazaria Spearman
15 Karla Erjavec
13 Lashae Dwyer
15 Hanna Cavinder
14 Kyla Oldacre F 33:10 F 23:18 G 34:04 G 30:13 G 34:27 07:24 05:33 06:17 16:16 3-14 0-3 8-14 5-8 8-17 3-3 0-0 0-1 0-3 1-3 0-0 3-7 0-0 7-10 0-0 0-0 0-0 0-2 0-0 3-4 0-0 0-0 4-6 10-10 0-1 0-0 4-4 0-0

34.8% 33.3% 0% 25.0% 42.9% 100% 64.3% 60.0% 83.3% 46.2% 75.0% 80% 40.9% 50.0% 84.0% 3-7 4-4 9-14 3-5 5-6 6-13 3-4 12-15 27-66 11-22 21-25 F1%
3PT%
FT%
3PT%
FT%
3PT%
FT%
3PT%
FT%
GM FG%
3PT%
FT%

	FSU	MIA	Points from	ECII	MIA	ı		_			
Biggest lead	13 (2 nd 1:23)	0 (48] 4-00)				Peri	od b	у Ре	riod	Sco	oring
Diggest lead	13 (2 1:23)	8 (1** 4:20)	Turnovers	10	5		1st	2nd	3rd	4th	TOT
Best Scoring Run	9(2 nd 6:15)	11(3 rd 7:33)	Paint	32	24			23	-		
Lead Changes	2		Second Chance	7	18	FSU	21	23	21	17	82
Times Tied	3	3	Fast Breaks	6	19	MIA	40	45	~	07	86
Time with Lead	27:03	11:07	Bench	20	10	MIA	10	15	20	21	80

- BOX SCORES -



Official Basketball Box Score - Final **Miami (FL) at Duke** 02/12/23 Cameron Indoor Stadium, Durham 2022-23 Women's Basketball

Game Time: 2:00 PN Game Duration: 1:53

ficiale: Bod Creach Thomas Danahar Tarasa Studi

Miam	i (FL) - 40		Re	cord: 16	-9 (9-5))												
				FG	3P	FT	Re	bou	ınds	Fo	uls	ΤP	AS	то	ет	Blo	cks	+/-
NO.	Name		Min	M-A	M-A	M-A	OR	DR	TOT	PF	FD	11-	AS	10	31	BS	BA	+/-
3	Destiny Harden	F	22:15	0-5	0-3	3-4	0	4	4	2	2	3	1	2	0	0	1	-5
21	Lola Pendande	F	26:16	2-5	0-0	5-6	1	1	2	1	4	9	0	0	0	0	2	-8
4	Jasmyne Roberts	G	31:40	5-9	2-5	0-0	0	6	6	3	3	12	2	2	2	0	0	-14
12	Ja'Leah Williams	G	17:21	1-4	0-0	0-0	0	0	0	2	0	2	2	1	1	0	0	-8
14	Haley Cavinder	G	38:40	4-10	2-3	0-0	0	1	1	0	4	10	0	1	1	0	0	-8
13	Lashae Dwyer		12:43	0-2	0-0	0-0	0	0	0	3	0	0	0	3	0	1	1	5
5	Karla Erjavec		06:10	0-1	0-0	0-0	0	0	0	1	0	0	0	0	0	0	0	-4
32	Lazaria Spearman		15:40	1-5	0-0	0-0	3	7	10	4	0	2	0	2	1	0	0	3
15	Hanna Cavinder		24:27	1-2	0-1	0-0	0	1	1	0	0	2	0	1	0	0	0	-7
44	Kyla Oldacre		04:48	0-1	0-0	0-0	0	1	1	0	1	0	0	1	0	0	0	-4
Tear	n						0	5	5			0		2				
Tota	ls			14-44	4-12	8-10	4	26	30	16	14	40	5	15	5	1	4	-10
													Т	echi	nical	Fou	ls::N	ONE

Shooti	ng By Pe	riod
1 st FG%	2-9	22.2%
3PT%	0-0	0.0%
FT%	3-4	75%
2 nd FG%	3-12	25.0%
3PT%	0-3	0.0%
FT%	0-0	0%
3rd FG%	6-12	50.0%
3PT%	3-6	50.0%
FT%	1-2	50%
4th FG%	3-11	27.3%
3PT%	1-3	33.3%
FT%	4-4	100%
GM FG%	14-44	31.8%
3PT%	4-12	33.3%
FT%	8-10	80.0%

L	FT%	8-10	80.0%	
	Dead	Ball Reb	ounds: 2, 0	

Duke - 50 Record: 22-3 (12-2)																		
				FG	FG 3P FT		Rebounds		Fouls		TP	AS	Τ0	ст	Blocks		+/-	
NO.	Name		Min	M-A	M-A	M-A	OR	DR	TOT	PF	FD	1-	AS	10	31	BS	BA	+/-
21	Kennedy Brown	F	17:24	3-4	0-0	0-0	0	3	3	4	2	6	0	1	0	1	1	4
0	Celeste Taylor	G	28:41	4-12	1-5	0-0	0	2	2	1	1	9	1	0	1	0	0	4
2	Vanessa de Jesus	G	15:33	0-1	0-0	0-0	0	3	3	0	0	0	5	1	0	0	0	4
4	Elizabeth Balogun	G	30:17	2-10	0-4	3-4	1	2	3	2	4	7	2	1	0	2	0	6
24	Reigan Richardson	G	26:22	6-12	2-3	0-0	1	2	3	2	2	14	0	1	1	0	0	3
42	Mia Heide		22:36	2-6	0-0	1-2	3	3	6	1	2	5	0	2	1	1	0	6
11	Jordyn Oliver		17:56	0-2	0-0	0-2	0	3	3	1	2	0	0	1	1	0	0	7
30	Shayeann Day-Wilson		24:00	2-4	1-2	1-2	0	6	6	3	2	6	2	0	0	0	0	6
3	Ashlon Jackson		10:01	0-1	0-1	0-0	0	0	0	0	1	0	1	0	0	0	0	6
5	Taya Corosdale		07:10	1-2	1-1	0-0	0	1	1	0	0	3	0	1	0	0	0	4
Team						4	1	5			0		0					
Tota	Totals 20-54 5-16 5-10					9	26	35	14	16	50	11	8	4	4	1	10	
Technical Fouls::NONE																		

Shoot	ing By Pe	eriod
1st FG%	6-14	42.9%
3PT%	2-5	40.0%
FT%	1-2	50%
2 nd FG%	7-16	43.8%
3PT%	1-4	25.0%
FT%	2-2	100%
3rd FG%	5-16	31.3%
3PT%	1-3	33.3%
FT%	1-4	25%
4 th FG%	2-8	25.0%
3PT%	1-4	25.0%
FT%	1-2	50%
GM FG%	20-54	37.0%
3PT%	5-16	31.3%
FT%	5-10	50.0%

F

	MIA	DU				
Biggest lead	1 (1 st 9:44)	19 (2 nd 0:03)				
Best Scoring Run	6(3 rd 1:25)	9(2 nd 0:03)				
Lead Changes	1					
Times Tied		1				
Time with Lead	00:22	38:06				

Points from	MIA	DU	Period by Period Scoring									
Turnovers	4	15		1st	2nd	3rd	4th	TOT				
Paint	18	16	MIA	7	6	16	11	40				
Second Chance	2	3										
Fast Breaks	2	4	D.:	45	17	12	6	50				
Bench	4	14	טט	15				50				

CLEMSON · GAME 26

TV/RADIO PHOTO ROSTER



KENZA SALGUES Sr. | G | 5-9 MONTPELLIER, FRANCE (INSEP)



MOULAYNA JOHNSON SIDI BABA Sr. | G/F | 6-1 STOCKHOLM, SWEDEN (Solna Gymnasium)



DESTINY HARDEN
Gr. | F | 6-0
CHICAGO, ILL.
(West Virginia/Morgan Park)



JASMYNE ROBERTS So. | G | 5-10 JACKSONVILLE, FLA. (Bishop Kenny)



KARLA ERJAVEC
Gr. | G | 5-10
ZAGREB, CROATIA
(Wyoming/Sport Gymnasium)



JA'LEAH WILLIAMS So. | G | 5-9 POMPANO BEACH, FLA. (Blanche Ely)



LASHAE DWYER
So. | G | 5-6
TORONTO, CANADA
(The Webb School)



HALEY CAVINDER
Sr. | G | 5-6
GILBERT, ARIZ.
(Fresno State/Gilbert)



HANNA CAVINDER
Sr. | G | 5-6
GILBERT, ARIZ.
(Fresno State/Gilbert)



LOLA PENDANDE Sr. | F | 6-4 ALMERIA, SPAIN (Utah/Ribet Academy)



CHISO OKAFOR Fr. | F | 6-1 MATARÓ, SPAIN (IES Llavaneres)



LAZARIA SPEARMAN Fr. | F | 6-4 DACULA, GA. (Dacula)



LATASHA LATTIMORE
So. | F | 6-4
TORONTO, CANADA
(Texas/Royal Crown Academic)



KYLA OLDACRE Fr. | C | 6-6 MASON, OHIO (Randolph Mason)



KATIE MEIER HEAD COACH 18TH SEASON



FITZROY ANTHONY ASSOCIATE HEAD COACH EIGHTH SEASON



SHENISE JOHNSON ASSISTANT COACH SECOND SEASON



JOSH PETERSEN ASSISTANT COACH FIRST SEASON