

MIAMI HURRICANES

GAME INFO

Date: Sat., March 18, 2023 **Time:** 2 p.m. ET

Location: Bloomington, Ind. Arena: Assembly Hall Live Stats: statbroadcast.com

Television: ESPN Radio: WVUM 90.5 Series: 1-1 at Miami: N/A at Oklahoma St.: 0-1 Neutral: 1-0

Last Meeting: 74-71, Miami (1/2/91)

#32



QUICK HITS

LET'S DANCE

The Hurricanes are set to take part in their 16th NCAA Tournament and 10th under head coach Katie Meier. Miami is 8-15 overall in NCAA Tournament games. The Hurricanes earned the nine-seed in this year's tournament, marking the first time in school history that the Hurricanes will enter the Big Dance as a nine-seed.

THE MATCHUP

Miami (19-12, 11-7 ACC)

Record at UM: 340-223

Career Record: 416-268

Record vs. OSU: N/A

Head Coach: Katie Meier (Duke '89, '90)

FIRST ROUND CONTESTS

In the nine first-round tournament games the Hurricanes have played with Coach Meier at the helm, Miami holds a 6-3 record, including a first-round win in the Hurricanes' last two NCAA Tournament appearances (2019 & 2022). Overall, Miami is 7-7 in first round match-ups.

TAKING DOWN THE BEST

The ninth-seeded Hurricanes enter the NCAA Tournament as one of just 12 teams this season to defeat a one-seed, having taken down first-seeded Virginia Tech, 77-66, on Jan. 8. Miami's 11-point victory over the Hokies makes it one of just three teams to defeat a one-seed by double-figures (Notre Dame and Duke). Additionally, the Hurricanes are one of five unranked teams to best a one-seed and the ONLY unranked team to win by double-figures.

2022 NCAA TOURNAMENT

The Hurricanes advanced to the Round of 32 in last year's tournament after defeating No. 9 South Florida in the first round. Miami went up against eventual national champion South Carolina in the Round of 32, but could not overcome the Gamecocks, falling, 49-33. However, the Hurricanes held South Carolina to its fewest points scored all season.

Oklahoma St. (21-11, 10-8 Big 12)

Head Coach: Jacie Hoyt (Wichita State '09)

Record at OSU: 21-11

Career Record: 102-76

Record vs. UM: N/A

- The Hurricanes and the Cowgirls are set to meet for just the third time in program history Saturday.
- Katie Meier is one of four active ACC HCs to lead her team to 10 NCAAT appearances (UL, UNC, NCST).
- The Hurricanes are 6-0 when shooting better than 50 percent from the field this season.
- 9 Miami will enter the NCAA Tournament as the nine-seed for the first time in program history.
- The Hurricanes are making their 16th appearance in the NCAA Tournament in 2023.

HEAD-TO-HEAD

IVI	ıamı		080
70	.7	Points/Game	75.8
43	.4	Field-Goal %	45.3
31	.0	3-Point %	36.6
72	.2	Free-Throw %	70.5
38	.2	Rebounds/Game	36.9
14	.9	Assists/Game	14.8
2.3	3	Blocks/Game	3.1
8.8	3	Steals/Game	6.6
63	.8	Scoring Defense	68.4
41	.6	FG% Defense	40.9
31	.7	3FG% Defense	31.4
+5	.8	Rebound Margir	n +1.0
0.9)	AST-TO Ratio	1.1

PROBABLE STARTERS (FROM LAST GAME)

Miami Hurricanes

L, 68-42

2 p.m.

IVIIC	iiiii i iuii iicaiies										
No.	Player	Pos.	Yr.	Ht.	Hometown	PPG	RPG	APG	FG%	3FG%	FT%
3	Destiny Harden	G	Gr.	6-0	Chicago, III.	12.0	5.8	2.0	.440	.273	.711
4	Jasmyne Roberts	G	So.	5-10	Jacksonville, Fla.	8.1	4.6	1.5	.440	.366	.678
12	Ja'Leah Williams	G	So.	5-9	Pompano Beach, Fla.	6.9	3.0	2.7	.409	.222	.653
14	Haley Cavinder	G	Sr.	5-6	Gilbert, Ariz.	12.6	4.7	2.5	.410	.401	.897
21	Lola Pendande	F	Sr.	6-4	Almeria, Spain	7.8	4.3	0.9	.489	.000	.678
12 14	Ja'Leah Williams Haley Cavinder	G G	So. Sr.	5-9 5-6	Pompano Beach, Fla. Gilbert, Ariz.	6.9 12.6	3.0 4.7	2.7 2.5	.409 .410	.222 .401	.6 .8

Oklahoma State Cowgirls

<u>UKI</u>	<u>anoma State Co</u>	wgiri	S								
No.	Player	Pos.	Yr.	Ht.	Hometown	PPG	RPG	APG	FG%	3FG%	FT%
3	Naomie Alnatas	G	5-Yr.	5-7	Cayenne, French Guiana	13.8	3.1	3.7	.407	.360	.791
11	Lior Garzon	F	Jr.	6-1	Raanana, Israel	10.9	3.5	1.0	.427	.417	.788
14	Taylen Collins	F	Jr.	6-1	Muldrow, Okla.	9.7	8.9	8.0	.630	.000	.592
15	Lexy Keys	G	Jr.	5-7	Tahlequah, Okla.	9.5	3.5	1.9	.364	.314	.746
21	Terryn Milton	G	5-Yr.	5-9	Owasso, Okla.	10.2	4.8	3.8	.463	.250	.792

SCHEDULE (H: 14-4, A: 4-7, N: 1-1)

SC	HEDULE (H: 14-	4, A: 4-7,	, N: 1-1)
	<u>OPPONENT</u>	TV TIME	RESULT
Nove 7 10 13 16 20 22 25 27	MD-EASTERN SHORE STETSON BOSTON UNIVERSITY FLORIDA ATLANTIC at DePaul at Loyola-Chicago NC A&T\$ COLUMBIA	ACCNX ACCNX ACCNX ACCNX FloHoops ESPN+ ACCNX ACCNX	W, 83-51 W, 80-56 W, 81-46 W, 75-42 L, 98-83 W, 63-45 W, 97-54 L, 78-71
Decer 1 4 11 21 29	mber #17/20 MICHIGAN^ NORTH FLORIDA FLORIDA at Florida State* #5/5 NOTRE DAME*	ACCN ACCNX ACCN L ACCNX ACCN	L, 76-64 W, 85-45 , 76-73 (OT) L, 92-85 L, 66-63
Janua 1 5 8 12 15 19 26 29	ary at Pittsburgh* #22/18 NORTH CAROLINA* #9/10 VIRGINIA TECH* at Georgia Tech* WAKE FOREST* at #20/18 NC State* BOSTON COLLEGE* at Wake Forest*	ACCNX ACCNX RSN ACCN ACCNX ACCN RSN ACCNX	W, 74-67 W, 62-58 W, 77-66 W, 69-60 W, 55-43 L, 71-61 W, 86-65 L, 55-52
Febru 2 5 9 12 16 19 23 26	aty at Clemson* GEORGIA TECH* #19/24 FLORIDA STATE* at #9/11 Duke* CLEMSON* at Syracuse* at Louisville* VIRGINIA*	ACCN	69-66 (OT) W, 64-58 W, 86-82 L, 50-40 W, 59-54 L, 77-68 L, 71-57 W, 85-74
March 2	vs. Boston College^	ACCN	W, 84-69

3 vs. #8 Virginia Tech^ 18 vs. Oklahoma State!

- BOLD CAPS home game * ACC game
- ^ ACC/Big Ten Challenge
- \$ Miami Thanksgiving Tournament
- ^ ACC Tournament

ATHLETIC COMMUNICATIONS

ACCN

ESPN

WBB Contact: Megan Barnes Email: meganbarnes@miami.edu Cell Phone: 630-651-8801

QUICK FACTS

UNIVERSITY INFORMATION

Location	Coral Gables, Fla.
Enrollment	19,096
Founded	1925
Nickname	Hurricanes
Colors	Orange, Green and White
President	Dr. Julio Frenk
Vice President / Director of A	thletics Dan Radakovich
Faculty Athletics Representa	tive Dr. Marvin Dawkins
Conference	Atlantic Coast Conference
Arena / Capacity	Watsco Center / 7,972
Ticket Office Phone	1-800-GO-CANES
Press Row Phone	305-284-2111
Website	MiamiHurricanes.com
Mailing Address 5821 San	Amaro Drive, Coral Gables, FL 33146

COACHING STAFF

Head Coach Katie Meier (Duke, '89 [B.A.], '90 [M.A.]) Record at Miami 340-223 (18th season) Career Record 416-268 (22nd season) Assistant Head Coach Fitzroy Anthony (Palm Beach Atlantic '08) **Assistant Coach** Shenise Johnson (Miami '12) **Assistant Coach** Josh Petersen (Florida State '12) Dir. of Ops / Coord. of Recruiting Lonnette Hall (CSU-Northridge '94) Director of Ops / Special Projects Margie Gill (Florida '03) Assistant Director of Ops Maria Brown (Miami '14) Director of Scouting/Analytics Logan Hogrefe (Ohio State '20) Creative Content Specialist Teren Hart (Miami '16)

PROGRAM INFORMATION

PROGRAM HISTORY

First Year of Basketball	1972-73 (51st season)
All-Time Record	849-597 (.586)
All-Time ACC Record	151-149 (.502)
NCAA Tournament Apps.	15 (last, 2022)
Last NCAAT Opponent S. Car	olina, 2022 (L, 49-33, 2nd Round)
WNIT Appearances	Six (last, 2014)
Last WNIT Opponent Ste	etson, 2014 (L, 70-63, First Round)
WNIT Appearances	Six (last, 2014)

TEAM INFORMATION

2021-22 Overall Record	21-13 (12-4 H, 5-6 A, 4-3 N)
ACC Record / Finish	10-8/ T-7th
Players Returning / Lost	9/5
Starters Returning / Lost	4 / 1
Newcomers	5

RETURNING STARTERS	POS	PPG	RPG	APG
Destiny Harden	F	7.7	4.2	8.0
Ja'Leah Williams	G	7.3	4.1	2.2
Lola Pendande	F	7.0	4.9	0.6
Karla Erjavec	G	6.8	2.7	2.8

KEY LOSSES (5.0+ PPG)	POS	PPG	RPG	APG
Kelsey Marshall (graduation)	G	13.	7 3.4	2.7
Maeva Djaldi-Tabdi (graduation)	F	6.4	3.4	0.6

RETURNING NUMBERS	AVG	PCT
Points	32.6	.535
Rebounds (includes team rebounds)	19.0	.526
Assists	7.5	.576
Blocks	1.6	.482
Steals	5.6	.623
Starts	117 of 170	.688

THE MATCHUP

- The Hurricanes are headed to Bloomington, Ind., to take part in the 2023 NCAA Women's Basketball Tournament. Miami will face eighth-seeded Oklahoma State at 2 p.m. on March 18. The game will air on ESPN with Brenda Van
- Miami and Oklahoma State have met just twice before in program history with each program walking away with a victory. The Hurricanes are 1-0 when playing the Cowgirls at a neutral site and won the most recent game between the programs, 74-71, on Jan. 2, 1991.
- The first ever meeting between Miami and Oklahoma State took place in the 1989 NCAA Tournament. That game was also the eight/nine contest, but Miami held the eighth seed and Oklahoma State was the nine-seed. The Cowgirls defeated the Hurricanes, 93-69, in Stillwater, Okla., to advance to the second round.

LAST TIME OUT

- The Hurricanes fell to eventual ACC Champion Virginia Tech, 68-42, in the ACC Tournament Quarterfinals on March 3.
- Sophomore Lashae Dwyer scored a team-high 19 points, while senior Lola Pendande added 15 points and eight rebounds. Senior Haley Cavinder had 14 points and nine rebounds and graduate student Destiny Harden added 13 points and nine rebounds.

SCOUTING THE COWGIRLS

• The Cowgirls enter Saturday's contest as the eight-seed in the Greenville 2 Region with a 21-11 overall record. Oklahoma State finished the regular season with a 10-8 record in the Big 12 and reached the Big 12 Championship semifinals. Three Cowgirls are averaging double-figures led by Naomi Alnatas who scores 13.8 points per game.

HURRICANE LEADERS

Led Team in Points Season Career Haley Cavinder 10 54 Hanna Cavinder 32 Destiny Harden Karla Erjavec 7 15 4 Lola Pendande 4 Ja'Leah Williams 2 4 Jasmyne Roberts 4 Lasháe Dwyer 3 3 Lazaria Spearman Latasha Lattimore Moulayna Johnson Sidi Baba

Led Team in Rebounds

	Season	Careei
Haley Cavinder	6	49
Destiny Harden	10	25
Lola Péndande	3	10
Moulayna Johnson Sidi B	Baba	8
Jasmyne Roberts	8	8
Ja'Leah Williams		
Lazaria Spearman	5	4 5 2 1
Latasha Lattimore	2	2
Lashae Dwyer	1	1
Kyla Oldacre	1	1
Hanna Cavinder		1
Karla Erjavec		1

Double-Figure Scoring Games

9	Season	Career
Haley Cavinder	21	98
Hanna Cavinder	4	82
Destiny Harden	19	43
Lola Pendande	8	35
Karla Erjavec	3	31
Ja'Leah Williams	8	17
Jasmyne Roberts	9	10
Lashae Dwyer	7	11
Lazaria Spéarman	5	5
Latasha Lattimore	2	5
Kyla Oldacre	1	1
•		

Consecutive Games in Double Figures Season Career

Haley Cavinger	9	32
Jasmyne Roberts	5	5
Destiny Harden	3	4
Lazaria Spearman	3	3
Ja'Leah Williams	2	2
Lashae Dwyer	2	2
Karla Erjavec		2

20-Point Games

	Jeasuii	Carcer
Haley Cavinder	3	45
Hanna Cavinder		25
Destiny Harden	3	9
Lola Pendande	1	3
Lashae Dwyer	2	2
Jasmyne Roberts	2	2
Ja'Leah Williams	1	1
Latasha Lattimore	1	1

Double-Figure Rebounding Games

	Season	Career
Haley Cavinder		23
Destiny Harden	4	10
Lola Pendande		4
Hanna Cavinder		3
Lazaria Spearman	3	3
Latasha Lattimore	1	2
Moulayna Johnson Sidi Ba	ıba	2
Ja'l ean Williams		1

Double-Doubles

	Season	Career
Haley Cavinder Destiny Harden Lola Pendande Hanna Cavinder Lazaria Spearman Latasha Lattimore	4 2 1	22 9 4 3 2
Karla Erjavec		- 1

NEW TOURNAMENT FACES

- Saturday's game will be a new experience for several Hurricanes as four Miami players will step onto the court in an NCAA Tournament game for the first time.
- Seniors Haley and Hanna Cavinder and freshmen Kyla Oldacre and Lazaria Spearman will suit up in their first ever tournament game on Friday. It is particularly special for the Cavinder twins as one of the main reasons for their transfer to Miami was to play in March Madness.

KALM. KOOL. KARLA

- Graduate student Karla Erjavec leads all Hurricanes in scoring and rebounding in NCAA Tournament games, averaging 7.0 points per game and 3.0 rebounds per game in March Madness.
- The guard played one of her best games in a Miami uniform during last year's NCAA Tournament first round game, totaling 14 points and five rebounds to lead the Hurricanes in both categories. Erjavec shot 50 percent from the field and 3-point range in the game and added three assists to her stat line.

KEYS TO THE GAME

- Good things happen for the Hurricanes when they:
- > Score 80 or more points (9-2)
- > Keep opponents under 60 points (11-2)
- > Lead at halftime (16-1)
- > Outrebound opponent (16-4)
- > Tally 15 or more assists (13-3)
- > Commit fewer turnovers than opponent (10-2)

KEEPING IT NEUTRAL

- Miami has played 183 games in neutral site venues during its 51 seasons and holds an 85-98 overall record in those games.
- · When playing neutral site contests in the NCAA Tournament, Miami is 2-6 overall with its only wins coming against Washington and South Florida.
- This will be the Hurricanes first ever trip to Bloomington, Indiana.

ALL-ACC HONORS

- The Miami duo of senior Haley Cavinder and graduate student Haley Cavinder were recognized for their efforts on the court this season, each earning a spot on the All-ACC Second Team.
- · Cavinder exploded onto the ACC basketball scene in her first year at Miami, averaging 12.8 points and 4.6 rebounds per game during the regular season, good for first and second on the team, respectively. The quard ranked second in 3-point field goal percentage (.406), seventh in 3-pointers game (2.0) and 16th in scoring (12.8) among ACC players this year.
- Harden finished the regular season averaging 12.3 points per game and leading Miami on the glass at 5.9 boards per contest. She sat in the top 20 in the conference in both scoring (12.3) and rebounding (5.9), one of just seven players to accomplish this feat.

TEAM BASKETBALL

- Miami is one of the more difficult teams to scout in the ACC as a different player can have a 20-point outing on any given night. Nine different players have led the team in scoring across 31 games this season and eight have led the team in rebounding.
- Ten of the 11 active Hurricanes have recorded a double-digit scoring game and six have reached 20 points in a game.

ACC ELITE

- A nation-leading eight ACC women's teams were selected to compete in the 2023 NCAA Tournament.
- This marks the fifth consecutive NCAA Tournament that the ACC has had eight teams selected, leading all conferences or tied for the conference lead each year. In the last six NCAA Tournaments, ACC teams have earned 47 selections to compete in the field, also the most of any conference.
- The ACC also owns the most NCAA Tournament wins (105) of any conference since 2014. The next closest conference has 86.

THE POLLS

Pts.

Associated Press			
Rk.	Team (No. 1 votes)	Rec.	
1	South Carolina (28)	32-0	
2	lowa	26-6	
3	Indiana	27-3	
4	\r · · · +	07.4	

			
1	South Carolina (28)	32-0	700
2 3	lowa	26-6	651
3	Indiana	27-3	640
4	Virginia Tech	27-4	595
5	Stanford	28-5	557
6	Maryland	25-6	547
6 7	UConn	28-5	543
8	Utah	25-4	519
9	LSU	28-2	506
10	Villanova	28-5	425
11	Notre Dame	25-5	401
12	Ohio State	25-7	395
13	Duke	25-6	327
14	Oklahoma	24-5	313
15	Texas	23-8	298
16	Gonzaga	27-3	282
17	UCLA	25-9	273
18	Michigan	22-9	175
19	North Carolina	21-10	151
20	Colorado	23-8	114
21	UNLV	28-2	113
22	Washington State	23-10	100
23	Tennessee	23-11	92
24	Arizona	21-9	89
25	Middle Tennessee	25-4	62

Others receiving votes: Iowa State 57, South Florida 56, Creighton 37, Louisville 30, Florida Gulf Coast 15, Ole Miss 14, South Dakota State 10, Toledo 8, Florida State 2, North Carolina State 2, USC 1

USA Today Coaches Poll

Team (No. 1 votes)	Rec.	Pts.
South Carolina (32)	32-0	800
Indiana	27-3	746
lowa	26-6	716
Stanford	28-5	680
	27-4	677
Louisiana State	28-2	623
Maryland	25-6	610
Connecticut		582
Utah		574
Villanova		479
		472
		423
		411
		393
		325
		310
Gonzaga		264
		215
		198
		177
		142
		110
		105
		102
UNLV	31-2	100
	Indiana Iowa Stanford Virginia Tech Louisiana State Maryland Connecticut	South Carolina (32) 32-0 Indiana 27-3 Iowa 26-6 Stanford 28-5 Virginia Tech 27-4 Louisiana State 28-2 Maryland 25-6 Connecticut 29-5 Utah 25-4 Villanova 28-6 Notre Dame 25-5 Ohio St. 25-7 Duke 25-6 Oklahoma 25-6 UCLA 25-9 Texas 25-9 Gonzaga 28-4 Michigan 22-9 North Carolina 21-10 lowa State 22-9 Colorado 23-8 Florida Gulf Coast 32-3 Arizona 21-9 South Florida 26-6

Others receiving votes: Tennessee 69; Washington St. 38; Middle Tennessee St. 24; South Dakota State 7; NC State 7; Louisville 7; Creighton 7; Cleveland St. 4; Baylor 3

*updated 3/14/23

ACC STANDINGS

ACC C IAIADIIACC						
	Team	ACC Rec.	ACC Pct.	Overall Rec.	Overall Pct.	Win Streak
1.	Notre Dame	15-3	.833	25-5	.833	L1
2.	Duke	14-4	.778	25-6	.806	L1
3.	Virginia Tech	14-4	.778	27-4	.871	W11
4.	Louisville	12-6	.667	23-11	.676	L1
5.	Florida State	12-6	.667	23-9	.719	L2
6.	Miami	11-7	.611	19-12	.613	L1
7.	North Carolina	11-7	.611	21-10	.677	L1
8.	NC State	9-9	.500	20-11	.645	L1
9.	Syracuse	9-9	.500	19-12	.613	W1
10.	Clemson	7-11	.389	17-15	.531	L1
11.	Boston College	5-13	.278	16-17	.485	L1
12.	Wake Forest	5-13	.278	16-16	.500	L1
13.	Virginia	4-14	.222	15-15	.500	L4
14.	Georgia Tech	4-14	.222	13-17	.433	L4
15.	Pitt	3-15	.167	10-20	.333	L4

NCAA STATS

Team		
Category (Value)	NCAA	ACC
Assist/Turnover Ratio (0.94)		
Assists Per Game (14.9)		
Blocks Per Game (2.3)		
Field Goal Percentage (43.4)	68	5
FG Percentage Defense (41.6)	248	13
Fouls Per Game (16.6)	153	7
FT Attempts Per Game (17.52)	138	5
Free Throw Percentage (72.2)		
FT Made Per Game (12.65)		
Rebound Margin (5.8)	46	4
Rebounds (25.2)		
Rebounds (13)		
Rebounds Per Game (38.23)		
Scoring Defense (63.8)		
Scoring Margin (6.9)		
Scoring Offense (70.7)	72	7
Steals Per Game (8.8)		
3-Point Attempts Per Game (17.6)		
3-Point Percentage (31)		
3-Point Percentage Defense (31.7).		
3-Pointers Per Game (5.5)		
Turnover Margin (1.03)		
Turnovers Forced Per Game (16.97		
Turnovers Per Game (15.9)		
Winning Percentage (61.3)	114	8

Individual (To	p-75 Nationally)	
Category (Va	ue)NCAA	ACC

*updated 3/15/23

NET TRACKER PT. II

• The ACC continues to prove that it is the best women's basketball conference. Below is a breakdown of the top conferences' NET rankings:

Conference	Top 25	Top 50	Top 100
ACC	7	8	14
Pac-12	5	8	11
SEC	4	8	13
Big Ten	4	9	10
Big 12	2	6	9

AN INTERNATIONAL ROSTER

- With the international flavor to the Miami roster, it comes as no surprise that seven Hurricanes have played on the world stage with their respective national teams.
- Lashae Dwyer and Latasha Lattimore suited up with the U23 Canadian Team at GLOBL JAM this summer. Lola Pendande was named the Star of the Generation (2000s) by the Spanish National Team organization, while Karla Erjavec has played on the Croatian National Team.
- In 2019, Chiso Okafor took home a bronze medal as Spain finished third at the FIBA U16 Women's European Championship. Moulayna Johnson Sidi Baba and Kenza Salgues also spent time with the Swedish and French national programs, respectively.

VS. 2022-23 OPPONENTS

OPPONENT	REC.	STRK	LAST MEETING
Ark-Pine Bluff	1-0	W1	W, 78-65 (12/6/21)
Boston College	29-19	L1	L, 79-66 (1/23/22)
Boston University	1-0	W1	W, 87-69 (1/11/90)
Clemson	17-8	W4	W, 76-40 (2/27/22)
Columbia	N/A	N/A	N/A
DePaul	0-1	L1	L, 89-83 (11/23/19)
Duke	5-16	W1	W, 61-55 (3/3/22)
Florida	14-28	W2	W, 77-64 (3/21/10)
Florida Atlantic	19-0	W19	W, 56-46 (11/18/21)
Florida State	18-48	W2	W, 76-59 (2/13/22)
Georgia Tech	19-17	W2	W, 51-39 (2/20/22)
Louisville	3-7	W1	W, 61-59 (3/4/22)
Loyola Chicago	2-0	W2	W, 81-43 (12/6/16)
MdEastern Shore	5-11	L3	L, 79-71 (11/26/17)
Michigan	2-2	W1	W, 76-59 (3/31/10)
North Carolina	12-15	L1	L, 85-38 (2/6/22)
North Carolina A&T	3-0	W3	W, 68-67 (11/22/19)
NC State	11-14	L4	L, 60-47 (3/6/22)
North Florida	6-0	W6	W, 81-39 (11/28/20)
Notre Dame	6-22	W1	W, 57-54 (3/5/22)
Pittsburgh	25-9	W8	W, 60-50 (2/17/22)
Stetson	20-4	W1	W, 54-39 (11/14/21)
Syracuse	22-12	W1	W, 71-65 (2/3/22)
Virginia	11-10	W1	W, 71-55 (2/15/22)
Virginia Tech	21-11	L5	L, 70-63 (2/24/22)
Wake Forest	16-11	W1	W, 66-59 (1/27/22)

^{*}All information is as of the start of the 2022-23 season

GAME-BY-GAME BREAKDOWN

Date Opponent	Site	Time	TV	Jersey	Tip-off	Attend.	Result
11/7 MD-Eastern Shore	Coral Gables, Fla.	4 p.m.	ACCNX	White	Miami	1,548	W, 83-51
11/10 Stetson	Coral Gables, Fla.	11 a.m.	ACCNX	White	Miami	3,068	W, 80-56
11/13 Boston U.	Coral Gables, Fla.	1 p.m.	ACCNX	White	BU	1,708	W, 81-46
11/16 Florida Atlantic	Coral Gables, Fla.	6 p.m.	ACCNX	White	Miami	1,585	W, 75-42
11/20 DePaul	Chicago, III.	5 p.m.	FloHoops	Green	DePaul	1,237	L, 98-83
11/22 Loyola-Chicago	Chicago, III.	7 p.m.	ESPN+	Orange	Loyola	391	W, 63-45
11/25 NC A&T	Coral Gables, Fla.	3 p.m.	ACCNX	White	NC A&T	1,605	W, 97-54
11/27 Columbia	Coral Gables, Fla.	2 p.m.	ACCNX	White	CU	1,658	L, 78-71
12/1 Michigan	Coral Gables, Fla.	9 p.m.	ACCN	White	Mich.	1, 830	L, 76-64
12/4 North Florida	Coral Gables, Fla.	2 p.m.	ACCNX	White	UM	1,591	W, 85-45
12/11 Florida	Coral Gables, Fla.	4 p.m.	ACCN	White	Florida	3,251	L, 76-73
12/21 Florida State	Tallahassee, Fla.	12 p.m.	ACCNX	Green	FSU	3,022	L, 92-85
12/29 Notre Dame	Coral Gables, Fla.	6 p.m.	ACCN	White	ND	2,153	L, 66-63
1/1 Pittsburgh	Pittsburgh, Pa.	2 p.m.	ACCNX	Orange	Miami	636	W, 74-67
1/5 North Carolina	Coral Gables, Fla.	6 p.m.	ACCNX	White	Miami	2,044	W, 62-58
1/8 Virginia Tech	Coral Gables, Fla.	1 p.m.	RSN	White	VT	1,639	W, 77-66
1/12 Georgia Tech	Atlanta, Ga.	8 p.m.	ACCN	Orange	GT	1,434	W, 69-60
1/15 Wake Forest	Coral Gables, Fla.	2 p.m.	ACCNX	White	WF	1,892	W, 55-43
1/19 NC State	Raleigh, N.C.	6 p.m.	ACCN	Green	Miami	5,500	L, 71-61
1/26 Boston College	Coral Gables, Fla.	6 p.m.	RSN	White	ВС	2,111	W, 86-65
1/29 Wake Forest	Winston-Salem, N.C		ACCNX	Orange	WF	1,225	L, 55-52
2/2 Clemson	Clemson, S.C.	8 p.m.	RSN	Green	CU	1,001	W, 69-66
2/5 Georgia Tech	Coral Gables, Fla.	12 p.m.		White	GT	3,686	W, 64-58
2/9 Florida State	Coral Gables, Fla.	6 p.m.	RSN	White	FSU	2,398	W, 86-82
2/12 Duke	Durham, N.C.	2 p.m.	RSN	Gray	DU	2,449	L, 50-40
2/16 Clemson	Coral Gables, Fla.	6 p.m.	ACCNX	White	CU	1,923	W, 59-54
2/19 Syracuse	Syracuse, N.Y.	1 p.m.	RSN	Green	SU	4,566	L, 77-68
2/23 Louisville	Louisville, Ky.	6 p.m.	ACCN	Green	UM	8,211	L, 71-57
2/26 Virginia	Coral Gables, Fla.	12 p.m.		White	UM	2,453	W, 85-74
3/2 Boston College	Greensboro, N.C.	8 p.m.	ACCN	White	UM	4,578	W, 84-69
3/3 Virginia Tech	Greensboro, N.C.	8 p.m.	ACCN	Green	UM	7,823	L, 68-42

IT'S A FAMILY TRADITION

Basketball is a family affair for several Canes:

- Parents: Both Karla Erjavec's mother and father played professional basketball in Croatia and her dad served as an assistant coach for the Croatian national team from 2009-11. Haley and Hanna Cavinder's dad played basketball at Nova Southeastern from 1992-94.
- Cousins: Jasmyne Roberts has two cousins who played college basketball - Shaneese Bailey suited up for the Canes from 2016-18 and Courtney Williams played at South Florida (2012-16). Williams was drafted eighth overall in the 2016 WNBA Draft and has played for Connecticut, Phoenix and Atlanta.

CANES OVERSEAS

- · Miami currently has 13 alumni playing professional basketball overseas:
- > Czech Republic: Emese Hof
- > England: Hannah Shaw
- > France: Maeva Djaldi-Tabdi, Naomi Mbandu, Laura Quevedo
- > Hungary: Beatrice Mompremier
- > Puerto Rico: Mykea Gray
- > Romania: Adrienne Motley
- > Spain: Laura Cornelius, Serena Geldof
- > Turkey: Keyona Hayes, Jessica Thomas, Riguna Williams

MEIER'S LEGACY

- · Head Coach Katie Meier reached 400 career wins with the victory over South Florida in the first round of the NCAA Tournament last season.
- · Meier is one of 57 active Division I coaches to eclipse the 400-win mark and one of just 17 Power 5 coaches to do so.
- With 337 career victories at the University of Miami, Meier is the Hurricanes' all-time winningest coach -- men's or women's basketball.

OFFSEASON PROMOTION

- · Fitzroy Anthony was elevated to the role of associate head coach during the offseason, after spending the 2021-22 season in the role of assistant head coach.
- Anthony enters his eighth season at Miami in 2022-23 and, during that time, has coached six All-ACC performers and helped Miami to the NCAA Tournament in five of the seven years he has been on staff.

STANDIN' IN THE HALL OF FAME

• The Miami women's basketball team recently had another addition announced to the UM Sports Hall of Fame as 2012 graduate Riquna Williams was named a Class of 2023 inductee.

Date	Opponent	1	2	3	4	5
11/7	MD-Eastern Shore	Erjavec	Cavinder, Hal.	Williams	Harden	Pendande
11/10	Stetson	Erjavec	Cavinder, Hal.	Williams	Harden	Pendande
11/13	Boston U.	Erjavec	Cavinder, Hal.	Williams	Harden	Pendande
11/16	Florida Atlantic	Erjavec	Cavinder, Hal.	Williams	Harden	Pendande
11/20	DePaul	Erjavec	Cavinder, Hal.	Williams	Harden	Pendande
11/22	Loyola-Chicago	Erjavec	Cavinder, Hal.	Williams	Harden	Pendande
11/25	NC A&T	Erjavec	Cavinder, Hal.	Williams	Harden	Pendande
11/27	Columbia	Erjavec	Cavinder, Hal.	Williams	Harden	Pendande
12/1	Michigan	Erjavec	Cavinder, Hal.	Williams	Harden	Pendande
12/4	North Florida	Erjavec	Cavinder, Hal.	Williams	Harden	Pendande
12/11	Florida	Erjavec	Cavinder, Hal.	Williams	Harden	Pendande
12/21	Florida State	Erjavec	Cavinder, Hal.	Williams	Harden	Pendande
12/29	Notre Dame	Erjavec	Cavinder, Hal.	Williams	Harden	Pendande
1/1	Pittsburgh	Erjavec	Cavinder, Hal.	Williams	Harden	Pendande
1/5	North Carolina	Erjavec	Cavinder, Hal.	Williams	Roberts	Pendande
1/8	Virginia Tech	Erjavec	Cavinder, Hal.	Williams	Roberts	Pendande
1/12	Georgia Tech	Erjavec	Cavinder, Hal.	Williams	Roberts	Pendande
1/15	Wake Forest	Roberts	Cavinder, Hal.	Williams	Harden	Pendande
1/19	NC State	Roberts	Cavinder, Hal.	Williams	Harden	Pendande
1/26	Boston College	Roberts	Cavinder, Hal.	Williams	Harden	Pendande
1/29	Wake Forest	Roberts	Cavinder, Hal.	Williams	Harden	Pendande
2/2	Clemson	Roberts	Cavinder, Hal.	Williams	Harden	Pendande
2/5	Georgia Tech	Roberts	Cavinder, Hal.	Williams	Harden	Pendande
2/9	Florida State	Roberts	Cavinder, Hal.	Williams	Harden	Pendande
2/12	Duke	Roberts	Cavinder, Hal.	Williams	Harden	Pendande
2/16	Clemson	Roberts	Cavinder, Hal.	Williams	Harden	Pendande
2/19	Syracuse	Roberts	Cavinder, Hal.	Williams	Harden	Pendande
2/23	Louisville	Roberts	Cavinder, Hal.	Williams	Harden	Pendande
2/26	Virginia	Roberts	Cavinder, Hal.	Williams	Harden	Pendande
3/2	Boston College	Roberts	Cavinder, Hal.	Williams	Harden	Pendande
3/3	Virginia Tech	Roberts	Cavinder, Hal.	Williams	Harden	Pendande

NFT TRACKER

MIAMI BY WEEK		
<u>Date</u>	NET	
12/5	49	
12/12	62	
12/19	62	
12/26	63	
1/2	53	
1/9	45	
1/16	44	
1/23	45	
1/30	44	
2/6	45	
2/13	47	
2/20	47	
2/27	49	
3/6	50	

OPPONENT NET RANKING

Previously Played	NET then	NET now
Maryland Eastern Shore	-	314
Stetson	-	260
Boston U.	-	119
Florida Atlantic	-	217
DePaul	-	61
Loyola Chicago	-	272
NC A&T	-	218
Columbia	-	47
Michigan	-	26
North Florida	-	341
Florida	93	83
Florida State	31/14	24
Notre Dame	10	8
Pittsburgh	111	107
North Carolina	26	21
Virginia Tech	14/12	9
Georgia Tech	73/68	77
Wake Forest	79/77	74
NC State	13	17
Boston College	78/85	87
Clemson	66/65	58
Duke	9	10
Syracuse	58	57
Louisville	29	20
Virginia	51	53

NET now To Be Played Date Oklahoma State 3/18

*updated 3/15/23

THE NUMBERS GAME

SPECIALTY STATS

			UM Big	Opp Big			UM in	Opp in			ff TOs		aint		d Ch		t Brk		ench
	Opponent	W/L	Lead	Lead	Ties	Chg	Lead	Lead	Tied	UM	Орр	UM	Орр	UM	Орр	UM	Орр	UM	
11/7	UMES	W	37 (4th)	4 (1st)	1	1	35:48	2:40	1:32	37	15	42	16	25	7	13	4	42	15
	Stetson	W	26 (4th)	1 (1st)	0	1	38:58	1:02	-	26	10	34	18	16	2	12	6	16	20
11/13	Boston U.	W	45 (4th)	-	-	-	38:47	-	1:13	27	12	40	20	19	6	11	8	46	21
	Florida Atlantic	W	37 (4th)	2 (1st)	1	3	36:08	2:22	1:32	25	6	50	22	12	8	22	2	42	14
	DePaul	L	3 (1st)	20 (3rd)	6	6	1:22	35:35	3:03	19	17	36	32	17	15	18	7	33	9
11/22	Loyola-Chicago	W	24 (4th)	-	-	-	37:03	-	2:57	17	6	44	24	10	11	15	5	28	6
11/25	NC A&T	W	46 (4th)	3 (1st)	-	1	38:12	1:22	00:26	36	4	36	26	17	7	12	2	51	12
11/27	Columbia	L	6 (2nd)	9 (4th)	5	14	9:02	29:14	1:34	7	6	42	30	6	8	17	9	18	9
12/1	Michigan	L	2 (2nd)	16 (4th)	5	2	00:17	36:12	3:31	11	28	32	28	16	4	2	3	24	8
12/4	North Florida	W	43 (4th)	3 (1st)	3	2	32:22	4:28	3:10	34	10	30	22	15	2	18	5	51	16
12/11	Florida	L	12 (2nd)	6 (1st)	7	12	33:57	8:27	2:36	21	17	22	26	17	17	5	17	14	22
12/21	Florida State	L	-	16 (4:43)	-	-	-	39:51	00:09	18	23	36	34	21	8	18	19	27	22
12/29	Notre Dame	L	3 (4th)	13 (1st)	7	3	2:37	30:20	7:03	19	10	36	32	12	7	22	6	25	17
1/1	Pittsburgh	W	12 (1st)	2 (2nd)	3	4	36:19	1:34	2:07	18	17	38	28	17	8	17	20	27	13
1/5	North Carolina	W	1 (8:20)	10 (2nd)	10	1	36:47	2:16	00:57	11	13	22	16	7	9	8	5	19	6
1/8	Virginia Tech	W	11 (4th)	2 (1st)	3	5	34:22	1:49	3:49	10	9	38	28	7	14	7	4	19	8
1/12	Georgia Tech	W	20 (3rd)	4 (1st)	1	1	35:11	4:22	00:27	19	12	38	28	5	14	11	2	38	22
1/15	Wake Forest	W	21 (3rd)	-	-	-	39:35	-	00:25	16	10	32	22	6	15	9	5	18	18
1/19	NC State	L	8 (1st)	18 (3rd)	3	2	4:08	33:23	6:29	15	19	36	38	11	8	4	20	9	30
1/26	Boston College	W	21 (4th)	12 (1st)	1	3	15:29	23:59	00:32	24	12	48	30	18	14	20	8	39	8
1/29	Wake Forest	L	5 (1st)	10 (3rd)	6	9	13:46	22:23	3:51	6	18	28	24	10	11	4	0	13	12
2/2	Clemson	W	14 (3rd)	7 (2nd)	6	9	19:33	18:21	7:06	17	23	40	32	13	22	13	3	9	18
2/5	Georgia Tech	W	10 (2nd)	2 (1st)	6	7	31:54	2:25	5:21	12	17	34	16	17	0	12	9	24	9
2/9	Florida State	W	8 (1st)	13 (2nd)	3	2	11:07	27:03	1:49	5	10	24	32	18	7	19	6	10	20
2/12	Duke	L	19 (2nd)	1 (1st)	1	1	38:06	00:22	1:32	4	15	18	16	2	3	2	4	4	14
2/16	Clemson	W	14 (4th)	3 (1st)	2	4	34:00	4:36	1:24	26	19	28	20	2	9	11	4	8	7
2/19	Syracuse	L	2 (1st)	16 (3rd)	1	2	37:56	00:42	1:38	19	18	52	34	8	9	19	12	15	23
2/23	Louisville	L	5 (2nd)	15 (3rd)	5	5	4:58	31:00	4:02	7	22	24	36	6	14	0	0	16	25
2/27	Virginia	W	15 (4th)	4 (1st)	1	1	33:41	5:40	00:39	15	10	38	28	7	7	12	6	36	12
3/2	Boston College	W	15 (4th)	7 (1st)	0	6	28:36	10:10	1:14	24	14	40	36	18	14	6	9	35	26
3/3	Virginia Tech	Ĺ	33(4th)	-	-	-	-	37:57	2:03	9	11	22	34	5	25	8	6	23	9
	•		` /																

QUARTER-BY-QUARTER BREAKDOWN

Quarter First	PTS 523	Opp PTS 498	Margin +25	F G % .438	Opp FG% .431	3FG% .366	Opp 3FG% .398	FT% .657	Opp FT% .659	REB 288	AST 89	TO 138	STL 78	BLK 19
Second	514	450	+65	.411	.397	.272	.307	.752	.576	319	105	132	68	12
Third Fourth	625 516	523 493	+102 +23	.492 .396	.437 .396	.366 .282	.308 .252	.771 .719	.667 .764	263 301	134 103	100 123	69 57	17
	15	493 15	+23								103	123	2	0
Overtime	15	15	-	.278	.375	.000	.000	.500	.900	14	1	1	2	U

MONTH-BY-MONTH BREAKDOWN

Month	Record	PPG	Opp PPG	Margin	FG%	Opp FG%	3FG%	Opp 3FG%	RPG	APG	SPG	BPG
November	6-2	79.1	58.8	+20.4	.448	.389	.304	.299	42.6	16.3	11.0	3.0
December	1-4	74.0	71.0	+3.0	.413	.474	.321	.351	38.4	15.2	11.4	2.0
January	6-2	67.0	60.6	+6.4	.454	.399	.290	.285	33.6	14.1	8.4	2.0
February	5-3	66.0	66.5	-0.5	.428	.417	.322	.354	38.4	15.0	6.3	2.3
March	1-1	63.0	68.5	-5.5	.387	.441	.333	.306	38.0	11.5	6.0	1.5

NCAA TOURNAMENT HISTORY

- NCAA TOURNEY -

Record By Round		
First Round	7-7	.500
Second Round	1-7	.125
	0-1	
Sweet Sixteen		.000
Overall	8-15	.347
Record By Seed		
Second	1-1	
Third	2-2	
Fourth	2-2	
Fifth	1-3	
Eighth	1-4	
Eleventh	1-3	
Overall	8-15	.347
Overan	0-10	.041
Record By Location	n	
Albuquerque, N.M.	0-1	
Baton Rogue, La.	0-1	
Bowling Green, Ky.	0-1	
Charlottesville, Va.	1-2	
Columbia, S.C.	1-1	
Coral Gables, Fla.	4-2	
Iowa City, Iowa	1-2	
Ruston, La.	0-1	
Spokane, Wash.	1-1	
Stanford, Calif.	0-1	
Stillwater, Ok.	0-1	
Storrs, Conn. Overall	0-1 8-15	.347
Storrs, Conn.	0-1	.347
Storrs, Conn. Overall	0-1 8-15	.347
Storrs, Conn. Overall Record By Oppone	0-1 8-15 <u>nt</u>	
Storrs, Conn. Overall Record By Oppone Arizona State	0-1 8-15 nt 0-1	.000
Storrs, Conn. Overall Record By Oppone Arizona State Clemson	0-1 8-15 nt 0-1 0-1	.000
Storrs, Conn. Overall Record By Oppone Arizona State Clemson FGCU	0-1 8-15 nt 0-1 0-1 2-0	.000 .000 1.000
Storrs, Conn. Overall Record By Oppone Arizona State Clemson FGCU Gardner-Webb	0-1 8-15 nt 0-1 0-1 2-0 1-0	.000 .000 1.000 1.000
Storrs, Conn. Overall Record By Oppone Arizona State Clemson FGCU Gardner-Webb Gonzaga	0-1 8-15 nt 0-1 0-1 2-0 1-0 0-1	.000 .000 1.000 1.000
Storrs, Conn. Overall Record By Oppone Arizona State Clemson FGCU Gardner-Webb Gonzaga Idaho State	0-1 8-15 nt 0-1 0-1 2-0 1-0 0-1 1-0	.000 .000 1.000 1.000 .000
Storrs, Conn. Overall Record By Oppone Arizona State Clemson FGCU Gardner-Webb Gonzaga Idaho State Iowa	0-1 8-15 nt 0-1 0-1 2-0 1-0 0-1 1-0 0-2	.000 .000 1.000 1.000 .000 1.000
Storrs, Conn. Overall Record By Oppone Arizona State Clemson FGCU Gardner-Webb Gonzaga Idaho State Iowa Maryland	0-1 8-15 nt 0-1 0-1 2-0 1-0 0-1 1-0 0-2 0-1	.000 .000 1.000 1.000 .000 1.000 .000
Storrs, Conn. Overall Record By Oppone Arizona State Clemson FGCU Gardner-Webb Gonzaga Idaho State Iowa Maryland New Mexico	0-1 8-15 nt 0-1 2-0 1-0 0-1 1-0 0-2 0-1 0-1	.000 .000 1.000 1.000 .000 1.000 .000
Storrs, Conn. Overall Record By Oppone Arizona State Clemson FGCU Gardner-Webb Gonzaga Idaho State Iowa Maryland	0-1 8-15 nt 0-1 2-0 1-0 0-1 1-0 0-2 0-1 0-1 1-0	.000 .000 1.000 1.000 .000 1.000 .000
Storrs, Conn. Overall Record By Oppone Arizona State Clemson FGCU Gardner-Webb Gonzaga Idaho State Iowa Maryland New Mexico	0-1 8-15 nt 0-1 2-0 1-0 0-1 1-0 0-2 0-1 0-1	.000 .000 1.000 1.000 .000 1.000 .000
Storrs, Conn. Overall Record By Oppone Arizona State Clemson FGCU Gardner-Webb Gonzaga Idaho State Iowa Maryland New Mexico North Carolina	0-1 8-15 nt 0-1 2-0 1-0 0-1 1-0 0-2 0-1 0-1 1-0	.000 .000 1.000 1.000 .000 1.000 .000
Storrs, Conn. Overall Record By Oppone Arizona State Clemson FGCU Gardner-Webb Gonzaga Idaho State Iowa Maryland New Mexico North Carolina Oklahoma	0-1 8-15 nt 0-1 2-0 1-0 0-1 1-0 0-2 0-1 0-1 1-0 0-1 1-0 0-1	.000 .000 1.000 1.000 .000 1.000 .000
Storrs, Conn. Overall Record By Oppone Arizona State Clemson FGCU Gardner-Webb Gonzaga Idaho State Iowa Maryland New Mexico North Carolina Oklahoma Oklahoma State	0-1 8-15 nt 0-1 2-0 1-0 0-1 1-0 0-2 0-1 0-1 1-0 0-1 1-0 0-1	.000 .000 1.000 1.000 .000 1.000 .000
Storrs, Conn. Overall Record By Oppone Arizona State Clemson FGCU Gardner-Webb Gonzaga Idaho State Iowa Maryland New Mexico North Carolina Oklahoma Oklahoma Oklahoma State Quinnipiac	0-1 8-15 nt 0-1 2-0 1-0 0-1 1-0 0-2 0-1 1-0 0-1 1-0 0-1 0-1 0-1 0-1 0-1 0-1	.000 .000 1.000 1.000 .000 1.000 .000
Storrs, Conn. Overall Record By Oppone Arizona State Clemson FGCU Gardner-Webb Gonzaga Idaho State Iowa Maryland New Mexico North Carolina Oklahoma Oklahoma State Quinnipiac South Carolina South Dakota State	0-1 8-15 nt 0-1 2-0 1-0 0-1 1-0 0-2 0-1 1-0 0-1 0-1 0-1 0-1 0-2 0-1 0-1	.000 .000 1.000 1.000 .000 1.000 .000
Storrs, Conn. Overall Record By Oppone Arizona State Clemson FGCU Gardner-Webb Gonzaga Idaho State Iowa Maryland New Mexico North Carolina Oklahoma Oklahoma Oklahoma State Quinnipiac South Carolina South Dakota State St. Peter's	0-1 8-15 nt 0-1 2-0 1-0 0-1 1-0 0-2 0-1 1-0 0-1 0-1 0-1 1-0 1-0 0-1 1-0 1-0	.000 .000 1.000 1.000 .000 1.000 .000
Storrs, Conn. Overall Record By Oppone Arizona State Clemson FGCU Gardner-Webb Gonzaga Idaho State Iowa Maryland New Mexico North Carolina Oklahoma Oklahoma State Quinnipiac South Carolina South Dakota State St. Peter's South Florida	0-1 8-15 nt 0-1 2-0 1-0 0-1 1-0 0-2 0-1 1-0 0-1 0-1 1-0 1-0 1-0 1-0 1-0 1-0	.000 .000 1.000 1.000 .000 .000 .000 .0
Storrs, Conn. Overall Record By Oppone Arizona State Clemson FGCU Gardner-Webb Gonzaga Idaho State Iowa Maryland New Mexico North Carolina Oklahoma Oklahoma Oklahoma State Quinnipiac South Carolina South Dakota State St. Peter's South Florida Vanderbilt	0-1 8-15 nt 0-1 0-1 2-0 1-0 0-1 1-0 0-2 0-1 1-0 0-1 0-1 0-1 0-1 0-1 0-1 0-1 0-1	.000 .000 1.000 1.000 .000 .000 .000 .0
Storrs, Conn. Overall Record By Oppone Arizona State Clemson FGCU Gardner-Webb Gonzaga Idaho State Iowa Maryland New Mexico North Carolina Oklahoma Oklahoma State Quinnipiac South Carolina South Dakota State St. Peter's South Florida	0-1 8-15 nt 0-1 2-0 1-0 0-1 1-0 0-2 0-1 1-0 0-1 0-1 1-0 1-0 1-0 1-0 1-0 1-0	.000 .000 1.000 1.000 .000 .000 .000 .0

1988-89	(No. 8 seed — Midwest Region)				
3/15/89	at No. 9 Oklahoma State	First Round	L	93-69	Stillwater, Okla.
1991-92	(No. 2 seed — East Region)				
3/21/92	No. 7 North Carolina	Second Round	W	86-72	Coral Gables, Fla.
3/26/92	vs. No. 3 Vanderbilt	Sweet Sixteen	L	77-67	Charlottesville, Va.
1992-93	(No. 5 seed — East Region)				
3/17/93	No. 12 St. Peter's	First Round	W	61-44	Coral Gables, Fla.
3/20/93	at No. 4 Western Kentucky	Second Round	L	73-63	Bowling Green, Ky.
1997-98	(No. 11 seed — Midwest Region)				
3/14/98	vs. No. 6 Clemson	First Round	L	60-49	Ruston, La.
07 1 1700			_	00 .0	. 10010, _0
2002-03	(No. 11 seed — Midwest Region)				
3/22/03	at No. 6 New Mexico	First Round	L	91-85 (OT)	Albuquerque, N.M.
2003-04	(No. 5 seed — West Region)				
3/21/04	vs. No. 12 Maryland	First Round	L	86-85	Baton Rouge, La.
0/21/01	vo. rvo. rz maryiana	r mot r tourid	_	00 00	Baton Hougo, La.
2010-11	(No. 3 seed — Dayton Region)				
3/20/11	vs. No. 14 Gardner-Webb	First Round	W	80-62	Charlottesville, Va.
3/22/11	vs. No. 6 Oklahoma	Second Round	L	88-83	Charlottesville, Va.
2011-12	(No. 3 seed — Kingston Region)				
3/17/12	vs. No. 14 Idaho State	First Round	W	70-41	Spokane, Wash.
3/19/12	at No. 11 Gonzaga	Second Round	L	65-54	Spokane, Wash.
2042.42	(No Good Norfell Degion)				
2012-13 3/24/13	(No. 8 seed — Norfolk Region) at No. 9 lowa	First Round	L	69-53	lowa City, Iowa
3/24/13	at No. 9 lowa	i iist itouliu	L	03-00	iowa City, iowa
2014-15	(No. 11 seed — Oklahoma City Regio	on)			
3/22/15	vs. No. 6 Washington	First Round	W	86-80	Iowa City, Iowa
3/24/15	at No. 3 Iowa	Second Round	L	88-70	Iowa City, Iowa
2015-16	(No. 5 seed — Lexington Region)				
3/19/16	vs. No. 12 South Dakota State	First Round	L	74-71	Stanford, Calif.
2016-17	(No. 4 seed — Stockton Region)				
3/18/17	No. 13 FGCU	First Round	W	62-60	Coral Gables, Fla.
3/20/17	No. 12 Quinnipiac	Second Round	L	85-78	Coral Gables, Fla.
2017-18	(No. 8 seed — Albany Region)				
3/17/18	vs. No. 9 Quinnipiac	First Round	L	82-76	Storrs, Conn.
0040.40	(N. 4				
<u>2018-19</u>	(No. 4 seed — Portland Region)	First Dayed	14/	60.62	Caral Cables Fla
3/22/19	No. 13 FGCU No. 5 Arizona State	First Round	W	69-62 55-57	Coral Gables, Fla.
3/24/19	INU. 3 ANZUNA SIAIE	Second Round	L	55-57	Coral Gables, Fla.
2021-22	(No. 8 seed — Greensboro Region)				
3/18/22	vs. No. 9 South Florida	First Round	W	78-66	Columbia, S.C.
3/20/22	at No. 1 South Carolina	Second Round	L	49-33	Columbia, S.C.

8-15 .347

Overall



NCAA TOURNAMENT LINE SCORES

		HOAL							120				
Date	Team	FG/FGA	FG%	3FG/3FGA	3FG%	FT/FTA	FT%	REB	AST	TO	BLK	STL	1ST-2ND-TOT
3/15/89	Miami Oklahoma State	29-69 40-75	.420 .533	2-8 7-15	.250 .467	9-16 6-9	.563 .667	44 37	10 29	-	- -	-	32-37-69 42-51-93
3/21/92	Miami North Carolina	- -	- -	- -	- -	-	_ _	- -	- -	_	- -	- -	-
3/26/92	Miami Vanderbilt	- -	- -	- -	- -	-	- -	_	- -	_ _	- -	- -	- -
3/17/93	Miami	21-61	.344	0-2	.000	19-23	.826	38	13	15	1	11	29-32-61
	St. Peter's	14-43	.326	1-8	.125	14-20	.700	36	6	26	3	5	25-19-44
3/20/93	Miami	25-57	.439	3-12	.250	10-13	.769	28	10	15	0	8	29-34-63
	W. Kentucky	32-60	.533	8-20	.400	6-12	.500	40	21	20	1	4	33-45-78
3/14/98	Miami	13-50	.260	6-14	.429	17-23	.739	41	8	22	3	12	21-28-49
	Clemson	23-71	.324	2-12	.167	12-15	.800	51	10	19	3	10	23-37-60
3/22/03*	Miami	34-81	.420	8-19	.421	9-10	.900	40	24	17	1	10	40-37-8-85
	New Mexico	34-62	.548	8-19	.421	15-29	.517	44	19	20	8	8	29-48-14-91
3/21/04	Miami	33-66	.500	6-15	.400	13-22	.591	35	15	13	3	10	37-48-85
	Maryland	32-55	.582	4-10	.400	18-29	.621	30	19	14	7	4	38-48-86
3/20/11	Miami	25-66	.378	6-20	.300	24-33	.727	50	15	14	8	12	45-35-80
	Gardner-Webb	24-70	.342	8-22	.363	6-7	.857	40	10	21	1	8	28-34-62
3/22/11	Miami	32-73	.438	8-23	.347	11-15	.733	39	16	15	3	9	35-48-83
	Oklahoma	29-68	.426	11-29	.379	19-22	.863	45	22	18	2	8	44-44-88
3/17/12	Miami	24-52	.461	3-13	.230	19-28	.678	45	10	20	4	12	33-37-70
	Idaho State	13-52	.250	3-20	.150	12-17	.706	28	6	20	6	9	16-25-41
3/19/12	Miami	22-67	.328	1-12	.083	9-10	.900	43	7	12	4	5	27-27-54
	Gonzaga	25-58	.431	4-17	.235	11-17	.647	40	17	11	6	2	30-35-65
3/24/13	Miami	18-60	.300	3-19	.158	14-26	.538	52	8	24	2	9	28-25-53
	Iowa	23-58	.397	5-11	.454	18-25	.720	37	13	16	2	10	27-42-69
3/22/15	Miami	27-61	.443	7-12	.583	25-40	.625	46	9	4	3	4	41-45-86
	Washington	28-69	.406	10-29	.345	14-19	.737	40	17	6	1	2	33-47-80
3/24/15	Miami Iowa	29-73 30-57	.397 .526	5-21 5-9	.238 .556	7-11 23-33	.636 .697	35 44	10 17	14 14	3	8 6	31-39-70 38-50-88
3/19/16**	Miami	28-76	.368	6-21	.286	9-16	.563	39	13	10	6	14	22-17-9-23-71
	South Dakota St.	25-58	.431	8-18	.444	16-27	.593	50	12	22	3	7	18-19-18-19-74
3/18/17	Miami	22-52	.423	1-14	.071	17-20	.850	41	8	20	3	6	14-14-15-19-62
	FGCU	24-64	.375	9-34	.265	3-6	.500	26	14	12	1	6	13-9-17-21-60
3/20/17	Miami	27-64	.422	5-11	.455	19-27	.704	39	14	11	5	8	22-14-19-23-78
	Quinnipiac	28-60	.467	15-26	.578	14-20	.700	34	24	13	5	6	25-18-17-25-85
3/17/18	Miami	27-60	.450	2-7	.286	16-28	.571	40	11	17	3	7	17-18-19-18-72
	Quinnipiac	28-61	.459	10-31	.323	20-25	.800	32	16	14	4	8	14-18-21-33-86
3/22/19	Miami	22-50	.440	6-15	.400	19-24	.792	44	17	18	5	6	21-17-10-21-69
	FGCU	21-66	.318	12-40	.300	8-10	.800	33	13	9	5	6	15-11-22-14-62
3/24/19	Miami	23-56	.411	3-17	.177	6-8	.750	43	7	15	3	3	11-17-15-12-55
	Arizona State	22-62	.355	8-22	.364	5-10	.500	32	16	7	2	10	18-8-12-19-57
3/18/22	Miami	30-56	.536	8-22	.364	10-11	.909	30	11	12	3	7	24-20-22-12-78
	South Florida	24-59	.407	9-22	.409	9-11	.818	30	11	13	0	10	11-22-20-13-66
3/20/22	Miami	11-46	.239	5-19	.263	6-8	.750	31	6	19	4	6	7-3-5-18-33
	South Carolina	18-61	.295	4-18	.222	9-16	.563	49	9	16	8	5	10-13-8-18-49

^{*} overtime game

^{**} NCAA switched to quarters

NCAA TOURNAMENT RECORDS

INDIVIDUAL RECORDS **FREE THROWS** NCAA SINGLE-GAME FREE THROWS MADE **SCORING** FTM Name Opponent (date) NCAA SINGLE-GAME SCORING 1. Riquna Williams vs. Gardner-Webb (3/20/11) 10 Name Opponent (date) 2. Adrienne Motley vs. Washington (3/20/15) 8 1. Adrienne Motlev vs. Washington (3/20/15) 30 Chanivia Broussard vs. Maryland (3/21/04) 8 8 7 vs. Gardner-Webb (3/20/11) North Carolina (3/21/92) 28 Jeannie Hebert 2. Riguna Williams Vicki Plowden 28 vs. Vanderbilt (3/26/92) 5. Mykea Gray vs. FGCU (3/22/19) 26 Michelle Woods vs. Washington (3/20/15) 4. Jeannie Hebert North Carolina (3/21/92) 7 7 Jessica Thomas Quinnipiac (3/20/17) 25 Shawnice Wilson at Iowa (3/24/13) Shenise Johnson vs. Oklahoma (3/22/11) 25 Morgan Stroman vs. Gardner-Webb (3/20/11) 7 25 Della Wilson St. Peter's (3/17/93) North Carolina (3/21/92) 7. Frances Savage **FIELD GOALS** NCAA SINGLE-GAME FREE THROW ATTEMPTS NCAA SINGLE-GAME FIELD GOALS MADE FTA Opponent (date) FGM 1. Chanivia Broussard vs. Maryland (3/21/04) 14 Name Opponent (date) 1. Vicki Plowden vs. Vanderbilt (3/26/92) 2. Michelle Woods vs. Washington (3/20/15) 11 12 vs. Gardner-Webb (3/20/11) 10 Morgan Stroman 11 2. Adrienne Motlev vs. Washington (3/20/15) at Gonzaga (3/19/12) Riguna Williams vs. Gardner-Webb (3/20/11) Shenise Johnson 10 11 Shenise Johnson vs. Oklahoma (3/22/11) 10 5. Adrienne Motley vs. Washington (3/20/15) 10 at New Mexico (3/22/03) Jessica Thomas vs. Washington (3/20/15) Tamara James 10 10 at Iowa (3/24/13) North Carolina (3/21/92) 10 Shawnice Wilson 10 Frances Savage Frances Savage at Oklahoma State (3/15/89) 10 NCAA SINGLE-GAME FREE-THROW PCT. (5 FTA MIN.) NCAA SINGLE-GAME FIELD GOAL ATTEMPTS FTM FTA Pct Opponent (date) Name FGA 1.000 Name Opponent (date) 1. Jeannie Hebert 8 8 vs. Maryland (3/21/04) at Oklahoma State (3/15/89) 2. Della Wilson 7 1.000 St. Peter's (3/17/93) 1. Frances Savage 24 7 6 1.000 N. Carolina (3/21/92) 2. Vicki Plowden vs. Vanderbilt (3/26/92) 23 3. Carla Harris 6 Shenise Johnson at Gonzaga (3/19/12) 23 4. Riguna Williams 9 11 .909 vs. Gard-Webb (3/20/11) vs. FGCU (3/22/19) 4. Jessica Thomas at Iowa (3/22/15) 22 5. Mykea Gray 8 .875 22 vs. Vanderbilt (3/26/92) Frances Savage **REBOUNDS NCAA SINGLE-GAME REBOUNDS** NCAA SINGLE-GAME FIELD GOAL PCT. (10 FGA MIN.) Opponent (date) Reb Name FG **FGA** Pct Opponent (date) Name vs. Arizona State (3/24/19) 1. Erykah Davenport 8 10 .800 vs. Quinnipiac (3/17/18) 1. Beatrice Mompremier 22 vs. Maryland (3/21/04) 18 8 10 .800 2. Shawnice Wilson at Iowa (3/24/13) Shaquana Wilkins 3. Frances Savage 10 N. Carolina (3/21/92) Shenise Johnson vs. Gardner-Webb (3/20/11) 18 14 .714 3. Frances Savage 4. Endia Banks 7 10 .700 vs. Quinnipiac (3/17/18) vs. Vanderbilt (3/26/92) 16 5. Keyona Hayes 12 .667 Quinnipiac (3/20/17) 4. Kym Hope vs. Clemson (3/14/98) 15 5. Shawnice Wilson vs. Idaho State (3/17/12) 14 **3-POINT FIELD GOALS** Morgan Stroman vs. Oklahoma (3/22/11) 14 NCAA SINGLE-GAME 3-POINT FG MADE Opponent (date) 3PM NCAA SINGLE-GAME OFFENSIVE REBOUNDS Name 1. Maeva Djaldi-Tabdi at South Carolina (3/20/22) 5 Name Opponent (date) Reb 1. Vicki Plowden vs. Vanderbilt (3/26/92) vs. South Dakota St. (3/19/16) 9 Laura Cornelius 4 vs. Gardner-Webb (3/20/11) 9 4 Shenise Johnson Stefanie Yderstrom vs. Oklahoma (3/22/11) 7 Yalonda McCormick vs. Maryland (3/21/04) 4 3. Erykah Davenport vs. Quinnipiac (3/17/18) Frances Savage vs. Vanderbilt (3/26/92) 7 5. Eight players 7 Shawnice Wilson at Iowa (3/24/13) NCAA SINGLE-GAME 3-POINT FG ATTEMPTS 3PA NCAA SINGLE-GAME DEFENSIVE REBOUNDS Opponent (date) Name 1. Maeva Djaldi-Tabdi at South Carolina (3/20/22) Name Opponent (date) Reb vs. Arizona State (3/24/19) Jessica Thomas at Iowa (3/22/15) 11 1. Beatrice Mompremier 16 9 2. Shawnice Wilson 11 3. Stefanie Yderstrom vs. Oklahoma (3/22/11) at Iowa (3/24/13) 8 Kym Hope vs. Clemson (3/14/98) 11 4. Kelsey Marshall vs. South Florida (3/18/22) at Iowa (3/24/13) Mykea Gray vs. Arizona State (3/24/19) 8 Shawnice Wilson 11 vs. FGCU (3/22/19) Riguna Williams vs. Gardner-Webb (3/20/11) 8 5. Emese Hof 10 Yalonda McCormick vs. Maryland (3/21/04) **ASSISTS** NCAA SINGLE-GAME 3-POINT FG PCT. (2 3PM MIN.) **NCAA SINGLE-GAME ASSISTS** Opponent (date) 3PM 3PA Name Name Pct Opponent (date) Ast 1. Tamara James 3 3 1.000 at New Mexico (3/22/03) 1. Jeannie Hebert vs. Vanderbilt (3/26/92) 8 7 2 2 at New Mexico (3/22/03) 2. Keyanna Harris 1.000 Quinnipiac (3/20/17) 2. Meghan Saake 2 2 vs. Quinnipiac (3/17/18) 6 Adrienne Motley 1.000 vs. Washington (3/20/15) 3. Keyanna Harris

vs. Oklahoma (3/22/11) vs. Gardner-Webb (3/20/11)

at New Mexico (3/22/03)

6

6

6

Necole Sterling

Yalonda McCormick

5. Jessica Thomas

Shannon Drury

2

4

4

3

3

1.000

.750

.750

.750

vs. Washington (3/20/15)

at New Mexico (3/22/03)

vs. Clemson (3/14/98)

Quinnipiac (3/20/17)

Shenise Johnson

Shenise Johnson

Yolanda McCormick



		NGAA TU	UKNA	MENI KEGUKUS			
STEALS				3-POINT FIELD GOALS			
NCAA SINGLE-GAME STE	ALS			Category	3FG	Opponent	Date
Name		Opponent (date)	Stl	Most 3-Point Attempts	23	vs. Oklahoma	3/22/11
Yalonda McCormick		vs. Maryland (3/21/04)	5	Fewest 3-Point Attempts	1	North Carolina	3/21/92
Carla Harris		St. Peter's (3/17/93)	5	Most 3-Pointers Made	8	vs. South Florida	3/20/22
Jeannie Hebert		at Oklahoma State (3/15/89)	5			at New Mexico (OT)	3/22/03
4. Shenise Johnson		vs. Idaho State (3/17/12)	4			vs. Oklahoma	3/22/11
Riguna Williams		vs. Gardner-Webb (3/20/11)	4	Fewest 3-Pointers Made	0	St. Peter's	3/17/93
Morgan Stroman		vs. Gardner-Webb (3/20/11)	4			North Carolina	3/21/92
Vicki Plowden		vs. Vanderbilt (3/26/92)	4	Highest 3-Point Percentage	.583 (7-12)	vs. Washington	3/20/15
Jeannie Hebert		North Carolina (3/21/92)	4	Lowest 3-Point Percentage	.000 (0-2)	St. Peter's	3/17/93
BLOCKED SHOTS							
NCAA SINGLE-GAME BLO	CKED	SHOTS		FREE THROWS			
Name		Opponent (date)	Blk	- Category	FT	Opponent	Date
1. Emese Hof		vs. South Dakota State (3/19/16)	4	Most Free Throw Attempts	40	vs. Washington	3/20/15
Sylvia Bullock		vs. Gardner-Webb (3/20/11)	4			at South Carolina	3/20/22
3. Maeva Djaldi-Tabdi		at South Carolina (3/20/22)	3	Most Free Throws Made	30	North Carolina	3/21/92
Beatrice Mompremier		vs. FGCU (3/22/19)	3	Fewest Free Throws Made	6	at South Carolina	3/20/22
Ronnie McGarry		North Carolina (3/21/92)	3	Highest FT Percentage	.909 (10-11)	vs. South Florida	3/18/22
Kym Hope		vs. Clemson (3/14/98)	3	Lowest FT Percentage	.538 (14-26)	at lowa	3/24/13
				· ·	,		
TEAM DECORD	0			REBOUNDS			
TEAM RECORD	2			Category	Reb	Opponent	Date
				Most Rebounds	53	at Iowa	3/24/13
MARGIN OF VICTORY				Fewest Rebounds	26	North Carolina	3/21/92
Category	Pts	Opponent	Date	Most Offensive Rebounds	25	at lowa	3/24/13
Largest Margin of Victory	29	vs. Idaho State (UM, 70-41)	3/17/12	Fewest Offensive Rebounds	5	vs. South Florida	3/18/22
Largest Margin of Defeat	24	at Oklahoma State (OSU, 93-69)	3/15/89	Most Defensive Rebounds	37	vs. FGCU	3/22/19
0		,		Fewest Defensive Rebounds	18	at Western Kentucky	3/20/93
POINTS						St. Peter's	3/17/93
Category	Pts	Opponent	Date	ASSISTS		Ot. 1 Glef 3	3/11/33
Most Points	86	vs. Washington	3/20/15	Category	Ast	Opponent	Date
		North Carolina	3/21/92	Most Assists	24	at New Mexico (OT)	3/22/03
Fewest Points	33	at South Carolina	3/20/22	Fewest Assists	6	at South Carolina	3/20/22
Most Points Allowed	93	at Oklahoma State	3/15/89	i ewest Assists	0	at oouth caronna	SIZUIZZ
Fewest Points Allowed	41	vs. Idaho State	3/17/12				
Most Points in a Loss	85	vs. Maryland	3/21/04	BLOCKED SHOTS			
MOSE FOILES III a LOSS	85				DII		Б.
Most Dainta Combined		at New Mexico (OT)	3/22/03	Category	Blk	Opponent	<u>Date</u>
Most Points Combined	176	at New Mexico (UNM, 91-85, OT)	3/22/03	Most Blocked Shots	8	vs. Gardner-Webb	3/20/11
				Fewest Blocked Shots	0	at Western Kentucky	3/20/93
POINTS IN A QUARTER^							
Category	Pts	Opponent	Date	STEALS			
Most Points	23	Quinnipiac (4th)	3/20/17	Category	Stl	Opponent	Date
		vs. South Dakota St. (4th)	3/19/16	Most Steals	14	vs. South Dakota State	3/19/16
Fewest Point	3	at South Carolina (2nd)	3/20/22	Fewest Steals	4	vs. Washington	3/20/15
Most Points Allowed	33	vs. Quinnipiac (4th)	3/17/18	1 GWOOT GLOUIG	•	vo. vvaoriingtori	0/20/10
Fewest Points Allowed	8	at South Carolina (3rd)	3/20/22				
Most Points Combined	51	vs. Quinnipiac (QU, 33-18, 4th)	3/17/18	TURNOVERS			
Fewest Points Combined	13	at South Carolina (USC, 8-5, 3rd)			TO	Onnanant	Data
Largest Positive Margin	+13	vs. South Florida (UM, 24-11, 1st		Category Most Turneyers	TO	Opponent at Oklahoma State	Date
Largest Negative Margin	-15	vs. Quinnipiac (QU, 33-18, 4th)	3/17/18	Most Turnovers Fewest Turnovers			3/15/89
0 0 0		system in advance of the 2015-16 sea		rewest Turnovers	4	vs. Washington	3/20/15
,		,		PERSONAL FOULS			_
				Category	PF	Opponent	Date
FIELD GOALS				Most Personal Fouls	25	vs. Quinnipiac	3/17/18
Category	FG	Opponent	Date	Fewest Personal Fouls	11	vs. South Florida	3/18/22
Most Field Goal Attempts	81	at New Mexico (OT)	3/22/03				
Fewest Field Goal Attempts		North Carolina	3/21/92				
Most Field Goals Made	34	at New Mexico (OT)	3/22/03	Bold Orange = Happened in	1 2022 NCAA	Tournament	
Fewest Field Goals Made	11	at South Carolina	3/20/22	2014 Orange Trappened II	. LULL HOAA	- Carriamont	
Highest FG Percentage		(28-43) North Carolina	3/21/92				
Lowest FG Percentage		(13-50) at South Carolina	3/20/22				
Lowest I O I Citelliage	.EJJ	(10-00) at ooutil calcilla	JIZUIZZ				

3/20/22

Lowest FG Percentage

.239 (13-50) at South Carolina

MIAMI HURRICANES ROSTER

NUMERICAL

#	NAME	POS.	HT.	CL.	HOMETOWN / HS / LAST SCHOOL
0	Kenza Salgues	G	5-9	Sr.	Montpellier, France / INSEP
1	Moulayna Johnson Sidi Baba	G/F	6-1	Sr.	Stockholm, Sweden / Solna Gymnasium
3	Destiny Harden	F	6-0	Gr.	Chicago, III. / Morgan Park / West Virginia
4	Jasmyne Roberts	G	5-10	So.	Jacksonville, Fla. / Bishop Kenny
5	Karla Erjavec	G	5-10	Gr.	Zagreb, Croatia / Sport Gymnasium / Wyoming
12	Ja'Leah Williams	G	5-9	So.	Pompano Beach, Fla. / Blanche Ely
13	Lashae Dwyer	G	5-8	So.	Toronto, Ontario, Canada / Webb School
14	Haley Cavinder	G	5-6	Sr.	Gilbert, Ariz. / Gilbert / Fresno State
15	Hanna Cavinder	G	5-6	Sr.	Gilbert, Ariz. / Gilbert, Fresno State
21	Lola Pendande	F	6-4	Sr.	Almeria, Spain / Ribet Academy / Utah
22	Chiso Okafor	F	6-1	So.	Mataró, Spain / IES Llavaneres
32	Lazaria Spearman	F	6-4	Fr.	Dacula, Ga. / Dacula
35	Latasha Lattimore	F	6-4	So.	Toronto, Ontario, Canada / Royal Crown / Texas
44	Kyla Oldacre	С	6-6	Fr.	Mason, Ohio / Mason

ALPHABETICAL

#	NAME	POS.	HT.	CL.	HOMETOWN / HS / LAST SCHOOL
14	Haley Cavinder	G	5-6	Sr.	Gilbert, Ariz. / Gilbert / Fresno State
15	Hanna Cavinder	G	5-6	Sr.	Gilbert, Ariz. / Gilbert, Fresno State
13	Lashae Dwyer	G	5-8	So.	Toronto, Ontario, Canada / Webb School
5	Karla Erjavec	G	5-10	Gr.	Zagreb, Croatia / Sport Gymnasium / Wyoming
3	Destiny Harden	F	6-0	Gr.	Chicago, III. / Morgan Park / West Virginia
1	Moulayna Johnson Sidi Baba	G/F	6-1	Sr.	Stockholm, Sweden / Solna Gymnasium
35	Latasha Lattimore	F	6-4	So.	Toronto, Ontario, Canada / Royal Crown / Texas
22	Chiso Okafor	F	6-1	So.	Mataró, Spain / IES Llavaneres
44	Kyla Oldacre	С	6-6	Fr.	Mason, Ohio / Mason
21	Lola Pendande	F	6-4	Sr.	Almeria, Spain / Ribet Academy / Utah
4	Jasmyne Roberts	G	5-10	So.	Jacksonville, Fla. / Bishop Kenny
0	Kenza Salgues	G	5-9	Sr.	Montpellier, France / INSEP
32	Lazaria Spearman	F	6-4	Fr.	Dacula, Ga. / Dacula
12	Ja'Leah Williams	G	5-9	So.	Pompano Beach, Fla. / Blanche Ely

BASKETBALL STAFF

Head Coach: Katie Meier (Duke '89 [B.A] & '90 [M.A.], 18th season)

Assistant Head Coach: Fitzroy Anthony (Palm Beach Atlantic '08, eighth season)

Assistant Coach: Shenise Johnson (Miami '12, second season) **Assistant Coach:** Josh Petersen (Florida Sate '12, first season)

Director of Ops. / Recruiting: Lonnette Hall (CSU-Northridge '94, 16th season) Director of Ops. / Special Projects: Margie Gill (Florida '03, ninth season)
Assistant Director of Ops.: Maria Brown (Miami '14, first season)

Director of Scouting / Analytics: Logan Hogrefe (Ohio State '20, second season)

Creative Content Specialist: Teren Hart (Miami '16, second season) Strength Coach: Brianne Brown (Southern Utah '15, first season) Athletic Trainer: Silver Harris (Miami '18, second season)

PRONUNCIATION GUIDE

NAME	FIRST	LAST	HOMETOWN
Lashae Dwyer	lah-SHAY	Dw-eye-ur	
Karla Erjavec	CAR-lah	AIR-yeh-vets	ZAH-greb
Latasha Lattimore	luh-TASH-uh	LAT-ih-more	
Katie Meier		MY-urr	
Chiso Okafor	CHEE-so	oh-kah-FOR	mah-tah-ROE
Kyla Oldacre	KYE-luh	OLD-ay-curr	
Lola Pendande		pen-DAHN-day	
Kenza Salgues		SAHL-guh	MOHN-pill-ee-AY
Moulayna Johnson Sidi Baba	Moo-LAY-nah	See-dee Bah-bah	
Ja'Leah Williams	juh-LEE-ah		

CLASS BREAKDOWN

CLASS BKFAKDOMN	
Freshmen	2
Kyla Oldacre	
Lazaria Spearman	
Sophomores	5
Lashae Dwyer	
Latasha Lattimore	
Chiso Okafor	
Jasmyne Roberts	
Ja'Leah Williams	
Seniors	<u>5</u>
Haley Cavinder	
Hanna Cavinder	
Moulayna Johnson Sidi Baba	
Lola Pendande	
Kenza Salgues	
Graduate	2
Karla Erjavec	
Destiny Harden	
,	
GEOGRAPHIC BREAKDOW	N

Arizona
Haley Cavinder
Hanna Cavinder

Canada	2
Lashae Dwyer	
Latasha Lattimore	
Croatia	1
Karla Erjavec	
<u>Florida</u>	2
Jasmyne Roberts	
Ja'Leah Williams	
France	1
Kenza Salgues	
Georgia	1
Lazaria Spearman	
Illinois	1
Destiny Harden	
Ohio	1
Kyla Oldacre	
•	•
Spain	2
Chiso Okafor	
Lola Pendande	
One day	4
Sweden	1
Moulayna Johnson Sidi Baba	

U

RECORD WHEN

- KECOKO WHEN -
At home14-4
On the road4-7
Neutral site1-1
Scoring 90-plus points1-0
Scoring 80-plus points9-2
Scoring 70-plus points
Scoring 60-plus points16-8
Scoring under 60 points2-4 Allowing under 60 points11-2
Allowing under 50 points
Allowing under 40 points0-0
Leading at halftime
Trailing at halftime3-10
Tied at halftime0-1
Outrebounding opponent16-4
Outrebounded by opponent3-6
Rebounds tied0-2
Higher field goal percentage
Lower field goal percentage2-11 Field goal percentage tied0-0
Fewer turnovers11-2
More turnovers
Turnovers tied1-1
40-plus field goal percentage16-8
Under 40 field goal percentage3-4
30-plus 3-point field goal percentage12-6
Under 30 3-point field goal percentage7-6
90-plus free throw percentage1-0
80-plus free throw percentage
70-plus free throw percentage
20-plus 3-point attempts8-3
Under 20 3-point attempts
More free throw attempts13-3
Fewer free throw attempts5-7
Free throw attempts tied1-2
More made free throws14-5
Fewer made free throws4-7
Made free throws tied1-0
40-plus free throw attempts
30-plus free throw attempts
Under 20 free throw attempts
20-plus turnovers forced8-2
15-plus turnovers forced15-6
10-plus turnovers forced17-9
Under 10 turnovers forced2-3
15-plus turnovers12-8
Under 15 turnovers
20-plus assists
15-plus assists
More 3-pointers made
Fewer 3-pointers made
3-pointers made tied
One possession games2-3
Final margin 10 or more points12-6
Final margin fewer than 10 points7-6
Final margin fewer than 5 points3-3
Overtime game1-1
With a 30-point scorer1-0
With a 20-point scorer
With a 10-plus rebounder
Wearing white jerseys
Wearing orange jerseys
Wearing green jerseys1-6
Wearing black jerseys0-0
Wearing pink jerseys1-1
On Sundays7-6
On Mondays1-0
On Tuesdays1-0
On Wednesdays1-1
On Thursdays8-4 On Fridays1-1
On Saturdays0-0
Day games
Night games9-5

last time it happened

last time it nappened	
MIAMI INDIVIDUAL	
Soored 20 20 points	Haley Cavinder (33) vs. [19/24] Florida State (2/9/23)
Corred 40 - points	
Consecutive 20-point games Keisey Marshall (2	0 vs. [4/6] Indiana, 24 vs. [8/8] Maryland) (11/27-12/2/21)
	Haley Cavinder (10) vs. Florida (12/11/22)
Made 15+ field goals	Tamara James (17) vs. Fairfield (12/28/04)
Made six 3-point field goals	Kelsey Marshall (6) at [18/19] Notre Dame (2/10/22)
Made seven-plus 3-point field goals	Haley Cavinder (7) vs. [19/24] Florida State (2/9/23)
Made 10-14 free throws	Destiny Harden (11) vs. Boston College (1/26/23)
Made 15+ free throws	
	.Moulayna Johnson Sidi Baba (16) vs. Syracuse (2/3/22)
	trice Mompremier (22) vs. [22/20] Arizona State (3/24/19)
Had 10+ assists	Laura Cornelius (10) at [13/14] Syracuse (1/23/19)
Had 5-0 stools	Destiny Harden (7) vs. Boston College (1/26/23)
	Brianna Jackson (5) at [14/14] Florida State (1/26/20)
	Destiny Harden (20 pts, 11 reb) vs. Virginia (2/26/23)
	premier (24 pts, 21 reb) vs. [11/11] Marquette (11/15/18)
20 points and 20 repodings Beatince Mon	ipremier (24 pts, 21 reb) vs. [11/11] Marquette (11/15/16)
MIAMI TEAM	
Scored 80-89 points	84 vs. Boston College (3/2/23)
	97 vs. NC A&T (11/25/22)
Scored 100+ points	
Scored 100+ points in a conference game	
Had 50-59 rebounds	50 vs. FAU (11/16/22)
	34 vs. Boston College (3/2/23)
Made 35-39 field goals	35 vs. Robert Morris (12/12/21)
Made 40+ field goals	41 vs. UL-Monroe (12/16/11)
Made 15+ 3 point field goals	
	21 vs. North Florida (12/4/22)
Dished 25-29 assists	26 vs. Virginia (2/26/23)
	15 vs. [5/5] Notre Dame (12/29/22)
Recorded 20+ steals	22 vs. vs. Boston College (1/26/23)
	10 vs. NC A&T (11/22/19)
Four players with 10+ points Dwyer (19), Pendande	(15), Cavinder (14), Harden (13) vs. Boston College (3/2/23)
Five players with 10+ points Dialdi-Tabdi (10). Eriavec	(14), Marshall (12), Pendande (11), Williams (10) vs. USF (3/18/22)
	er (23), Destiny Harden (20) at Florida State (12/21/22)
	Hof (12), Beatrice Mompremier (10) vs. FGCU (3/22/19)
Two players with double-doubles Mompremier	(21 pts, 10 reb), Hof (10 pts, 12 reb) vs. FGCU (3/22/19)
	51 at FIU (11/6/18)
	76-73 (OT) vs. Florida (12/11/22)
Defeated a ranked opponent	96-82 vs. [19/24] Florida State (2/9/23)
Lost to a ranked opponent	50-40 at [9/11] Duke (2/12/23)
Defeated a top 6-10 opponent	
Lost to a top 6-10 opponent	
Defeated a top-5 opponent	61-59 vs. [4/4] Louisville (3/4/22)
Lost to a top-5 opponent	
MIAMI OPPONENT	
	82 vs. [19/24] Florida State (2/9/23)
Scored 90-99 points	
Won by 40-49 points	
Won by 50+ points	58 vs. [1/1] Maryland (1/10/07)
	gers (36) & Aneesah Morrow (35) at DePaul (11/20/22)
	Angel REese (15) at [8/8] Maryland (12/2/21)
Individual had 20+ rebounds	
Individual had 20+ rebounds	
Individual had 10+ assists	Arsula Clark (10) vs. Tulane (12/5/21)
Individual had 10+ assists	



MEIER'S CAREER

Assistant Coach 1993-94 1994-99

UNC Asheville Tulane

Associate Head Coach

1999-2001 Tulane

Head Coach

Charlotte Miami

2001-05 2005-pres.

EDUCATION

Wheaton Central High School, 1985 Duke University

> B.A. English (Literature), 1989 M.A. English (Teaching English), 1990

NCAA APPEARANCES

2003 - Charlotte - First Round

2011 - Miami - Second Round

2012 - Miami - Second Round

2013 - Miami - First Round

2015 - Miami - Second Round

2016 - Miami - First Round

2017 - Miami - Second Round

2018 - Miami - First Round

2019 - Miami - Second Round

2022 - Miami Second Round

WNIT APPEARANCES

2004 - Charlotte - Second Round

2005 - Charlotte - First Round

2006 - Miami - Second Round

2010 - Miami - Finals

2014 - Miami - First Round

PLAYING CAREER

Wheaton Central High School, 1981-85 Duke University, 1985-90 BBC Mini-Flat Waregem (Belgium), 1990-93

MISCELLANEOUS

ACC Rookie of the Year, 1986
GTE Academic All-American, 1988
First Team All-ACC, 1990
Kodak/WBCA District All-American, 1990
Duke Hall of Honor Inductee, 2002
ACC 50th Anniversary Team, 2002
C-USA Coach of the Year, 2003
WBCA Regional Coach of the Year, 2003
ACC Legend, 2006
Wheaton Central HS HOF Inductee, 2009
ACC Coach of the Year, 2011
WBCA Region 2 Coach of the Year, 2011
AP National Coach of the Year, 2011
USA Basketball Coach of the Year, 2013

HEAD COACH KATIE MEIER

18th Season | Duke, 1989 (B.A.) | Duke, 1990 (M.A.)

Career Record: 416-268 | UM Record: 340-223 | ACC Record: 147-139

Katie Meier completed her 17th season at the helm of the Hurricanes' women's basketball program in 2021-22. A well-known and respected figure in women's basketball with 21 years of head coaching experience, Meier has worked tirelessly to put her mark on Miami's program and to build a winning tradition.

In her 17 seasons leading the Canes, Meier has amassed 10 20-win seasons and coached the team to 12 postseason appearances, including 10 straight from 2009-2019. Meier is the all-time winningest basketball coach – men's or women's – at Miami with 324 career victories.

Through the 2021-22 campaign, Meier boasts a career record of 400-256 and holds a 324-211 mark during her time heading up the Miami program

Honors and Accolades

Meier has been recognized for her coaching success numerous times throughout her career. From being named a co-recipient of the 2013 USA Basketball National Coach of the Year award following a 9-0 record and gold medal at the 2013 FIBA U19 World Championship, to being inducted into the University of Miami Sports Hall of Fame in 2017, Meier's name has become synonymous with elite basketball.

One of the most prestigious honors bestowed on Meier came at the conclusion of the 2010-11 season when she was named the Associated Press National Coach of the Year - sharing the award with Connecticut's Geno Auriemma and Stanford's Tara VanDerveer. That season, Meier led the Hurricanes into the NCAA tournament for the first time since 2004 and coached the Canes to their first NCAA Tournament win since 1993.

The Canes entered the 2010-11 season with high internal expectations, but were picked eighth in the Preseason ACC Poll. Miami exceeded all outside expectations posting a perfect 20-0 record inside BankUnited Center and finished conference play with a 12-2 record, earning their first regular season conference title since joining the league in 2004. As a result, Meier was named the ACC Coach of the Year and later would be selected as the WBCA/RUSSELL ATHLETIC Region 2 Coach of the Year, as voted on by her peers.

During the 2011-12 season, Meier coached the Canes to their highest ranking in program history at No. 5. Miami went undefeated at home for the second consecutive season, pushing the home win streak to 40 games.

Six coaches who have been assistants for Meier during her head coaching career have gone on to earn Division I head coaching positions: Octavia Blue (Kennesaw State), Lynn Bria (Stetson), Amanda Butler (Florida and Clemson), Darrick Gibbs (North Florida), Carolyn Kieger (Penn State) and Stephanie McCormick (Western Carolina).

All About the Players

Meier has developed Miami into a program committed to its players and said players have flourished over the last 15 years.

Five All-Americans have emerged under Meier's tutelage: Tamara James (2006), Shenise Johnson (2011, 2012), Riguna Williams (2011, 2012), Adrienne Motley (2016) and Beatrice Mompremier (2019, 2020).

All five of those players were drafted into the WNBA following their time at Miami, most recently being Mompremier who was selected 20th overall by the Los Angeles Sparks in the 2020 WNBA Draft. In total, Meier has coached 24 players that have gone on to play professionally, whether that is in the WNBA or overseas.

Under Meier's direction, 12 players have earned All-ACC Team postseason accolades, including Shenise Johnson who earned ACC Player of the Year (2011). Five Canes have been tabbed to the ACC All-Defensive Team, while four rookies have made an appearance on the ACC All-Freshman Team. Emese Hof ('18), earned the first ACC Most Improved Player for Miami in program history.

Meier's players have also excelled in the classroom as 12 players have earned a spot on the ACC All-Academic team, with four players earning multi-year bids. Additionally, Miami has placed someone on the ACC Honor Roll in 15 of Meier's 15 seasons.

A New Era

Hired April 19, 2005, Meier was appointed by then-Miami AD Paul Dee in front of national and local media, fans, alumni and support staff, signifying the beginning of a new era.

Following an unprecedented career as one of the greatest athletes to ever play in the Atlantic Coast Conference, Meier quickly established herself in the coaching ranks. Following an impressive four-year tenure as the head coach at Charlotte where she helped bring the 49er program into national prominence, Meier made it clear that her goal was to make Miami one of the premier women's basketball programs in the country.

Creating a Winning Program

In her first season, Meier wasted little time in making the first steps towards those goals. The Hurricanes posted an impressive overall record of 17-13 and earned a berth into the second round of the 2006 WNIT. Standout Tamara James produced one of the greatest seasons ever seen by a UM player, becoming Miami's all-time leading scorer. James was selected with the eighth overall pick in the 2006 WNBA Draft by the Washington Mystics.

Over the next two years, the Hurricanes continued to develop under Meier's direction. Miami's Renee Taylor emerged as the ACC's leading scorer in 2006-07, while Maurita Reid finished the 2007-08 campaign with 110 steals (second in the ACC and fifth in the NCAA).

With the No. 21-ranked incoming recruiting class, Meier and the Hurricanes saw significant improvement during

UM Sports HOF Inductee, 2017

the 2008-09 season. The freshman class was highlighted by McDonald's All-American Shenise Johnson of Henrietta, N.Y., and Riquna Williams from nearby Pahokee, Fla. Under Meier's guidance, Johnson was named the ACC Rookie of the Week on three occasions and was named to the ACC All-Freshmen team as well as ACC Honorable Mention. The versatile guard/forward also led the U19 USA team to a gold medal finish in the 2009 World Championships in Bangkok, Thailand.

The 2009-10 season was one of the most successful in program history. Under Meier's vision, the Hurricanes advanced to the WNIT Championship game. Miami posted a 22-14 overall record - the first 20-win campaign since the 2002-03 season and just the eighth all-time in history. In her sophomore season, Johnson was named first team All-ACC, while a healthy Riquna Williams garnered second-team honors. The tandem led Miami to a 5-1 WNIT record - the deepest postseason run in team history, with both earning all-tournament honors along the way.

Following the success of the 2009-10 campaign, Meier signed a contract extension through 2015 and the Hurricanes continued their rise in the ACC. Miami earned a conference regular season title in 2010-11 and returned to the NCAA Tournament for the first time in seven seasons. Johnson was named to four different All-America squads and became the second player in program history to be named the conference player of the year (Frances Savage - BIG EAST - 1992). Williams, along with Johnson, was named First Team All-ACC and was the conference scoring leader, posting 21.7 points per game.

Miami's dominance continued into the 2011-12 season. The Canes finished second in the conference standings with a record of 14-2 and were 26-6 overall, earning a No. 3 seed in the NCAA Tournament.

Seniors Shenise Johnson and Riquna Williams continued to shine in the ACC as the duo were second and third in the league in scoring and each were again named First Team All-ACC. Johnson was also named to the All-ACC Defensive Team for the third consecutive season and earned a place on five different All-America teams, including the WBCA squad for the second straight year. Williams earned AP All-America third team recognition in her final collegiate campaign as well.

After reaching the WNIT in 2014, Meier guided the Hurricanes back to the NCAA

Tournament in 2015 and the 11th-seeded Hurricanes defeated No. 6 seed Washington in the first round, before dropping their second round matchup against third-seeded lowa, the host school.

Earlier in the 2014-15 season, Meier also led the Hurricanes to the program's first win over a team in the top four of the AP Poll. They defeated No. 4/4 Notre Dame, 78-63, the Fighting Irish's only loss in their first two years in the ACC. Sophomore guard Adrienne Motley went on to be named a consensus First Team All-ACC pick after averaging 16.9 points on 49.2 percent shooting. Meier also earned her 250th career win during the season.

In 2015-16, Meier led Miami to a 24-9 record to tie for the fifth-most wins in a season in program history. Miami received a No. 5 seed the NCAA Tournament and made its fifth appearance in the field in the past six years. The 2015-16 campaign also saw the Hurricanes beat both Duke and North Carolina in the same year for the first time. The victory at North Carolina was good for the 200th of Meier's tenure at Miami. Adrienne Motley was also tabbed as a consensus First Team All-ACC honoree for the second straight year, in addition to garnering WBCA All-America Team Honorable Mention recognition.

In 2016-17, Meier guided the Hurricanes to a second straight 24-9 record. In the quarterfinals of the ACC Tournament, Miami again defeated a Florida State team ranked in the top 10, downing the No. 8/12 Seminoles, 56-54, to earn back-to-back semifinal appearances for the first time. The Hurricanes beat four top-25 teams, defeating three ranked teams – two of which were in the top 10 – away from home for the first time in the ACC era. Miami earned a No. 4 seed in the NCAA Tournament, hosting the first two rounds of play, and reached the second round for the fourth time in seven years.

Adrienne Motley and Jessica Thomas were both Second Team All-ACC picks in 2016-17, with Motley becoming Miami's fifth WNBA Draft pick. In addition, Motley, Thomas and Keyona Hayes formed the second Miami teammate trio to all reach 1,000 points and each signed a WNBA contract, the first time three Hurricanes in the same class did so.

Despite losing many talented players to graduation and injuries, Meier led the Hurricanes to a 21-11 finish in 2017-18 and surpassed 250 wins in her tenure with the program. Erykah Davenport, a Second Team All-ACC honoree, and Keyanna Harris became the first Miami seniors to make four straight NCAA Tournaments. Miami had two freshman all-league honorees for the first time since 1992-93 in the BIG EAST, as Mykea Gray and Kelsey Marshall both made the cut.

In 2018-19, Meier guided her team to a 10th consecutive postseason appearance, including an eighth trip to the NCAA Tournament in the last nine years and fifth straight NCAA Tournament bid. Miami also reached 20-plus wins for the ninth time in 10 years and double-digit ACC victories for the seventh time in nine years.

Establishing Her Legacy as a Player

Meier's success as a coach is a direct reflection of her playing career as a standout at Duke University. A four-year letter winner for the Blue Devils under head coach Debbie Leonard from 1986-90, Meier's name is scattered throughout the Duke record books.

She currently ranks among the school's all-time career leaders in scoring average (16.2 points per game), steals (232), free throws made (447) and free throws attempted (624). She is also listed among Duke's leaders in career points (1,761), field goals made (653), field goals attempted (1,283), assists (409) and rebounding average (6.1 rebounds per game).

Meier wasted no time making her mark at Duke, earning ACC Rookie of the Year and Basketball Yearbook Freshman All-America honors in 1986. Meier injured her knee in 1988 during her junior season and ultimately missed the entire 1988-89 campaign while recovering.

Meier returned to Duke for her senior season in 1990 without missing a beat, earning Kodak/WBCA District 2 All-America and All-ACC first team accolades while being named the Blue Devils' most valuable player.

In 2002, Meier was honored by Duke for her efforts as a player when she was named to the inaugural induction class in the Blue Devils' Hall of Honor. That same year, Meier was named to the ACC's 50th Anniversary Team. In 2006, she was once again honored by the conference when she was named an ACC Legend at the 2006 ACC Women's Basketball Tournament.

Meier's success on the court was only outdone by her accomplishments in the classroom. She was named to the Dean's List from 1986-88. In 1988 she also earned GTE Academic All-America Second Team honors.

After receiving a bachelor's degree in English with cum laude honors in 1989, Meier went on to earn a master's degree in teaching English from Duke in 1990.

Following her career at Duke, Meier moved overseas to play three seasons with BBC Mini-Flat Waregem in Belgium from 1990-93. There, she helped lead her team to three First Division regular season titles and one Belgian Cup Championship. While in Belgium, Meier also spent time teaching classes of conversational English while coaching teams of 15- to 17-year-olds.

A native of Wheaton, Ill., Meier graduated from Wheaton Central High School in 1985 and in October 2009 was inducted into her high school's athletic hall of fame.

MEIER YEAR-BY-YEAR				
		Overall	Conf.	Post-
Year	School	W-L	W-L Fini	sh Season
2001-02	Charlotte	16-13	7-7 t-7	
2002-03	Charlotte	21-9	12-2 1	NCAA 0-1
2003-04	Charlotte	17-14	8-6 7	WNIT 1-1
2004-05	Charlotte	22-9	9-5 t-5	WNIT 0-1
2005-06	Miami	17-13	6-8 6	WNIT 1-1
2006-07	Miami	11-19	2-12 11	
2007-08	Miami	9-21	2-12 12	
2008-09	Miami	13-17	2-12 t-10	
2009-10	Miami	22-14	4-10 t-10	WNIT 5-1
2010-11	Miami	28-5	12-2 t-1	NCAA 1-1
2011-12	Miami	26-6	14-2 2	NCAA 1-1
2012-13	Miami	21-11	11-7 t-4	NCAA 0-1
2013-14	Miami	16-15	8-8 8	WNIT 0-1
2014-15	Miami	20-13	8-8 8	NCAA 1-1
2015-16	Miami	24-9	10-6 t-5	NCAA 0-1
2016-17	Miami	24-9	10-6 7	NCAA 1-1
2017-18	Miami	21-11	10-6 t-6	NCAA 0-1
2018-19	Miami	25-9	12-4 4	NCAA 1-1
2019-20	Miami	15-15	7-11 t-11	-
2020-21	Miami	11-11	8-10 -	-
2021-22	Miami	21-13	10-8 t-7	NCAA 1-1
2022-23	Miami	16-12	11-7 -	-
	Overall	416-268	186-158	14-15





Sr. • 5-9 • Montpellier, France

- · Missed the 2021-22 season with a lower body injury
- Has appeared in 32 games for the Hurricanes
- Led all freshmen in 3-pointers made with 11 in 2019-20
- Ranked the No. 20 international player in the 2018 class by ProspectsNations.com
- Has represented France at multiple FIBA events, including the U18 Women's European Championship (Division A) in Udine, Italy
- Graduated from INSEP, a French training institute for the nation's elite athletes between 15-18 (alums include Tony Parker and Clint Capela)





PLAYER HIGHS

Minutes	
22-23	8, vs. UMES (11/7/22)
Career	24, vs. Florida State (1/5/20)

rieid Goals	s iviacie
22-23	1, vs. NC A&T (11/25/22)
Career	3x. last at Virginia (2/13/20)

Field Goals	Attempted
22-23	5, vs. UMES (11/7/22)
Career7. 2x.	last vs. Florida State (1/5/20)

3-Point Field Goals Made 22-231, vs. NC A&T (11/25/22) Career......2, 3x, last at Virginia (2/13/20)

Free Throws Made

Career 2, vs. Binghamton (12/17/19)
Free Throws Attempted

ZZ-Z3	 	
Career		

Rebounds	
22-23	2, vs. FAU (11/17/22)
Career 2, 4	x, last vs. FAU (11/17/22)

Assists	S	
22-23	2, vs.	Boston U (11/13/22)
		Poston II (11/13/22)

Career	z, zx, iast vs	s. Doston C	(11/13/22)
Blocks			
00 00			

Career	
Steals 22-23	

Double-Doubles 22-20



2022-23 game-by-game

				Tota	al	3-Pointe	ers	Free th	rows		Rebo	unds	5							
Opponent	Date	GS	MIN	FG-FGA	PCT	3FG-3FGA	PCT	FT-FTA	PCT	OFF	DEF	тот	AVG	PF	A	то	BLK	STL	PTS	AVG
UMES	11/07/2022		08:13	0-5	.000	0-4	.000	0-0	.000	1	0	1	1.0	1	0	1	0	0	0	0.0
Boston U.	11/13/2022		05:10	0-2	.000	0-2	.000	0-0	.000	0	0	0	0.5	0	2	0	0	0	0	0.0
Fla. Atlantic	11/16/2022		06:09	0-3	.000	0-2	.000	0-0	.000	1	1	2	1.0	0	0	0	0	0	0	0.0
at Loyola Chicago	11/22/2022		02:24	0-1	.000	0-1	.000	0-0	.000	0	1	1	1.0	1	0	0	0	0	0	0.0
N.C. A&T	11/25/2022		05:21	1-3	.333	1-3	.333	0-0	.000	0	0	0	0.8	0	0	0	0	0	3	0.6
North Florida	12/04/2022		10:27	3-6	.500	2-5	.400	0-0	.000	0	1	1	0.8	1	0	1	0	0	8	1.8
at Florida St.	12/21/2022		00:22	0-1	.000	0-1	.000	0-0	.000	0	0	0	0.7	0	0	0	0	0	0	1.6
Wake Forest	01/15/2023		02:39	0-2	.000	0-2	.000	0-0	.000	0	0	0	0.6	0	0	0	0	0	0	1.4
Boston College	01/26/2023		01:03	0-0	.000	0-0	.000	0-0	.000	0	1	1	0.7	0	0	0	0	0	0	1.2
vs Boston College	03/02/2023		00:39	0-0	.000	0-0	.000	0-0	.000	0	0	0	0.6	0	0	0	0	0	0	1.1
vs Virginia Tech	03/03/2023		02:48	0-1	.000	0-1	.000	0-0	.000	0	0	0	0.5	0	0	0	0	0	0	1.0
Totals		0	45:16	4-24	.167	3-21	.143	0-0	.000	2	4	6	0.5	3	2	2	0	0	11	1.0

Player Averages

	Games Played	Minutes/ game	Points/ game	FG Pct	3FG Pct	FT Pct	Rebounds/ game	Assists/ game	Turnovers/ game	Assist/Turnover ratio	Steals/ game	Blocks/ game
ſ	11	4.1	1.0	16.7	14.3	0.0	0.5	0.2	0.2	1.0	0.0	0.0

				Field G	ioals	3-Poir	nt	F-Thr	ows		Rebo	unds	5						Sco	ring
SEASON	TEAM	GP-GS	MIN/AVG	FG-FGA	FG%	3FG-3FGA	3FG%	FT-FTA	FT%	OFF	DEF	тот	AVG	PF-FO	Α	ΤO	BLK	STL	PTS	AVG
2019-20	UM	25-0	205/8.2	11-49	.224	STATS	.239	4-6	.667	1	12	13	0.5	10-0	9	18	0	0	37	1.5
2020-21	UM	4-0	12/3.0	0-1 🥗		SPORTS U-1	.000	0-0	.000	0	0	0	0.0	1-0	0	1	0	0	0	0.0
2022-23	UM	11-0	45/4.1	4-24	.167	3-21	.143	0-0	.000	2	4	6	0.5	3-0	2	2	0	0	11	1.0
ТОТ	AL	40-0	262/6.6	15-74	.203	14-68	.206	4-6	.667	3	16	19	0.5	14-0	11	21	0	0	48	1.2





F • Moulayna Johnson Sidi Baba Sr. • 6-1 • Stockholm, Sweden

- Made her first appearance in 2022-23 against NC A&T, recording three points and a rebound
- Consistent rebounder for the Hurricanes, tallying 22 games with five-plus rebounds -- including two with 10 or more boards
- Four-star international prospect according to Keil Moore Basketball
- Represented Sweden in August 2018 at the FIBA U18 Women's European Championship in Udine, Italy
- The second Swedish player to sign with Miami during Katie Meier's tenure





PLAYER HIGHS

	8, vs. NC A&T (11/25/22) 33, vs. DePaul (11/23/19)
Points	3, vs. NC A&T (11/25/22)
	vs. North Florida (11/28/20)

Rebounds						
22-233,	VS.	Vir	ginia	Tech	(1/8/2)	3)
Carper	16	We	Syra	CUICA	121212	oί

	,	,	,
Assists 22-23 Career			
Steals 22-23 Career 2, 2x,			

22-23			
Career	1 6x last vs	RMU	(12/12/21)
Our CCI	1, 0%, 1031 73.	I CIVIO	(12/12/21)

Field Goals	wade	
22-23	1, vs. NC A&T	(11/25/22)
Career6	, vs. North Florida	(11/28/20)

Field Goals	
22-23	1, 4x, last at Pitt (1/1/23)
Career13	, vs. North Florida (11/28/20)

3-Point Fig	eld G	oals Mad	е
22-23			

Career......3, vs. North Florida (11/28/20) 3-Point Field Goals Attempted

Career..5, 2x, last vs. Virginia Tech (3/4/21)

Free Throws A	ttempted	
22-23	2 ve	LINC (1/5/23)

22-23	2, vs. UNC (1/5/23)
	t Wake Forest (1/7/21)



CVDEED STVIS

_	<u> </u>	LR	<u>JIA</u>	IJ																	
					Field G	ioals	3-Poi	nt	F-Thr	ows		Rebo	unds	1						Sco	ring
S	EASON	TEAM	GP-GS	MIN/AVG	FG-FGA	FG%	3FG-3FGA	3FG%	FT-FTA	FT%	OFF	DEF	TOT	AVG	PF-FO	Α	то	BLK	STL	PTS	AVG
[2019-20	UM	25-3	396/15.8	20-77	.260	10-44	.227	8-16	.500	22	36	58	2.3	19-0	20	24	1	9	58	2.3
2	2020-21	UM	19-6	359/18.9	22-79	.278	- 9 <u>-37</u>	.243	16-22	.727	18	50	68	3.6	20-0	7	14	2	4	69	3.6
2	2021-22	UM	31-0	445/14.3	14-	BY GENUISS	STATS PORTS 4-31	.129	16-24	.667	22	87	109	3.5	21-0	14	21	3	9	48	1.5
2	2022-23	UM	7-0	39/5.6	1-4	.250	0-0	.000	2-3	.667	1	6	7	1.0	1-0	0	3	0	0	4	0.6
Γ	TOTA	AL.	82-9	1238/15.1	57-230	.248	23-112	.205	42-65	.646	63	179	242	3.0	61-0	41	62	6	22	179	2.2


2022-23 game-by-game

				Tot	al	3-Point	ers	Free t	hrows		Rebo	und	5							
Opponent	Date	GS	MIN	FG-FGA	PCT	3FG-3FGA	PCT	FT-FTA	PCT	OFF	DEF	тот	AVG	PF	Α	тο	BLK	STL F	'TS	AVG
N.C. A&T	11/25/2022		07:41	1-1	1.000	0-0	.000	1-1	1.000	0	1	1	1.0	0	0	0	0	0	3	3.0
Columbia	11/27/2022		05:53	0-1	.000	0-0	.000	0-0	.000	1	0	1	1.0	0	0	0	0	0	0	1.5
Florida	12/11/2022		03:53	0-0	.000	0-0	.000	0-0	.000	0	0	0	0.7	0	0	1	0	0	0	1.0
at Florida St.	12/21/2022		07:02	0-1	.000	0-0	.000	0-0	.000	0	0	0	0.5	1	0	1	0	0	0	0.8
at Pittsburgh	01/01/2023		03:40	0-1	.000	0-0	.000	0-0	.000	0	0	0	0.4	0	0	1	0	0	0	0.6
North Carolina	01/05/2023		04:49	0-0	.000	0-0	.000	1-2	.500	0	2	2	0.7	0	0	0	0	0	1	0.7
Virginia Tech	01/08/2023		06:21	0-0	.000	0-0	.000	0-0	.000	0	3	3	1.0	0	0	0	0	0	0	0.6
Totals		0	39:19	1-4	.250	0-0	.000	2-3	.667	1	6	7	1.0	1	0	3	0	0	4	0.6

Player Averages

,											
Games Played	Minutes/ game	Points/ game	FG Pct	3FG Pct	FT Pct	Rebounds/ game	Assists/ game	Turnovers/ game	Assist/Turnover ratio	Steals/ game	Blocks/ game
7	5.6	0.6	25.0	0.0	66.7	1.0	0.0	0.4	0.0	0.0	0.0





Gr. • 6-0 • Chicago, III.

- · Has tallied 19 double-digit scoring games this season has eclipsed the 20-point mark three times
- Paces the Hurricanes in rebounding (5.8) and steals (1.7) and sits second in scoring (12.0)
- · Has recorded three double-doubles this season, one of 18 ACC players to tally three or more
- Set new career highs in assists (six), steals (seven), 3-point field goals made (four) and free throws made (11) this season
- · Scored 15 straight points, including the game-winning buzzer-beater, to take down No. 4 Louisville in the ACC Tournament quarterfinals
- 2022 ACC All-Tournament team member

the 2018-19 season due to NCAA transfer rules

as a four-star recruit by ProspectsNation.com and a three-star prospect

PLAYER HIGHS

Minutes	
22-23	38, at Clemson (2/2/23)
Career	.39, vs. Virginia Tech (3/4/21)

Points 22-2323, vs. Boston College (1/26/23) Career.....27, 2x, last vs. Louisville (3/4/22)

Rebound	ls
22-23	11, 2x, last vs. Virginia (2/26/23)
Career	13 vs. lacksonville (11/25/20)

Assists		
22-23	6, vs. Wake For	est (1/15/23)
Career	6 vs Wake For	est (1/15/23)

Steals	
22-237	vs. Boston College (1/26/23)
Career 7	vs. Boston College (1/26/23)

Blocks	
22-23	2, vs. UMES (11/7/22)
Career3	vs. Florida State (2/7/21)

Field Goals Made		
22-23	1(2/2)	(23)

Career.....11, 2x, last vs. Louisville (3/4/22) **Field Goals Attempted**

22-23	16, vs.	. Virginia (2/26/23)
		ginia Tech (3/4/21)

3-Point Field Goals Made 22-23 4, 2x, last at Florida St. (12/21/22) Career... 4, 4x, last at Florida St. (12/21/22)

3-Point Field Goals Attempted 22-23 8, 2x, last at Florida St. (12/21/22) Career... 8, 2x, last at Florida St. (12/21/22)

Free Throws Made 22-23 11, vs. Boston College (1/26/23) Career..... 11, vs. Boston College (1/26/23)

ree in	rows <i>P</i>	lttempt	ea	
22-23	16, vs	. Boston	College	(1/26/23)
Career	16, vs	. Boston	College	1/26/23)

r	ubles
NCAA	4, last vs. Virginia (2/26/23) 9, last vs. Virginia (2/26/23)
	git Game

⊅igit Game

2022-23 game-by-game


				Tota	I	3-Point	ers	Free ti	nrows		Rebo	unds	;							
Opponent	Date	GS	MIN	FG-FGA	PCT	3FG-3FGA	PCT	FT-FTA	PCT	OFF	DEF	тот	AVG	PF	Α	то	BLK	STL	PTS	AVG
UMES	11/07/2022	*	20:39	5-11	.455	0-2	.000	3-4	.750	5	5	10	10.0	0	3	0	2	1	13	13.0
Stetson	11/10/2022	*	20:30	2-4	.500	0-1	.000	8-11	.727	2	4	6	8.0	2	2	0	0	2	12	12.5
Boston U.	11/13/2022	*	22:53	5-10	.500	4-6	.667	0-0	.000	0	4	4	6.7	2	4	1	0	4	14	13.0
Fla. Atlantic	11/16/2022	*	16:17	1-5	.200	0-2	.000	1-2	.500	1	1	2	5.5	2	1	0	0	1	3	10.5
at DePaul	11/20/2022	*	31:14	6-13	.462	3-6	.500	3-4	.750	2	4	6	5.6	4	0	2	0	2	18	12.0
at Loyola Chicago	11/22/2022	*	26:20	5-7	.714	1-2	.500	1-1	1.000	1	3	4	5.3	0	3	3	0	1	12	12.0
N.C. A&T	11/25/2022	*	16:24	3-4	.750	1-2	.500	1-2	.500	0	0	0	4.6	2	2	1	0	1	8	11.4
Columbia	11/27/2022	*	28:54	5-11	.455	1-4	.250	0-0	.000	2	8	10	5.3	4	3	4	1	1	11	11.4
Michigan	12/01/2022	*	25:44	5-10	.500	3-6	.500	0-0	.000	2	2	4	5.1	4	3	4	0	2	13	11.6
North Florida	12/04/2022	*	21:46	3-6	.500	2-3	.667	1-2	.500	0	4	4	5.0	1	2	3	0	1	9	11.3
Florida	12/11/2022	*	34:43	5-13	.385	2-8	.250	6-7	.857	2	5	7	5.2	4	2	0	0	2	18	11.9
at Florida St.	12/21/2022	*	31:05	7-14	.500	4-8	.500	2-2	1.000	1	4	5	5.2	2	1	5	0	3	20	12.6
Notre Dame	12/29/2022	*	26:31	5-13	.385	0-6	.000	2-3	.667	2	7	9	5.5	4	2	1	0	5	12	12.5
at Pittsburgh	01/01/2023	*	30:35	2-6	.333	0-2	.000	0-0	.000	1	3	4	5.4	2	2	2	0	1	4	11.9
at Georgia Tech	01/12/2023		18:17	5-8	.625	2-4	.500	1-1	1.000	0	3	3	5.2	1	3	1	0	3	13	12.0
Wake Forest	01/15/2023	*	32:42	5-12	.417	0-3	.000	3-4	.750	0	3	3	5.1	2	6	3	0	1	13	12.1
at NC State	01/19/2023	*	35:24	3-10	.300	0-5	.000	0-0	.000	1	6	7	5.2	3	0	3	0	2	6	11.7
Boston College	01/26/2023	*	31:18	6-14	.429	0-4	.000	11-16	.688	3	4	7	5.3	2	1	2	0	7	23	12.3
at Wake Forest	01/29/2023	*	24:25	4-10	.400	0-3	.000	0-0	.000	0	5	5	5.3	2	1	4	1	0	8	12.1
at Clemson	02/02/2023	*	38:23	9-14	.643	0-2	.000	1-1	1.000	2	4	6	5.3	3	2	2	0	1	19	12.5
Georgia Tech	02/05/2023	*	29:30	4-11	.364	0-1	.000	1-4	.250	2	3	5	5.3	1	0	2	0	1	9	12.3
Florida St.	02/09/2023	*	33:10	3-14	.214	1-3	.333	3-4	.750	2	3	5	5.3	2	3	2	0	0	10	12.2
at Duke	02/12/2023	*	22:15	0-5	.000	0-3	.000	3-4	.750	0	4	4	5.2	2	1	2	0	0	3	11.8
Clemson	02/16/2023	*	36:24	7-13	.538	0-1	.000	3-4	.750	1	10	11	5.5	2	2	1	1	2	17	12.0
at Syracuse	02/19/2023	*	32:23	8-15	.533	0-1	.000	3-5	.600	1	7	8	5.6	1	3	1	0	0	19	12.3
at Louisville	02/23/2023	*	26:52	1-4	.250	1-2	.500	2-3	.667	1	8	9	5.7	3	1	4	0	2	5	12.0
Virginia	02/26/2023	*	32:03	8-16	.500	1-3	.333	3-4	.750	1	10	11	5.9	2	3	1	0	2	20	12.3
vs Boston College	03/02/2023	*	32:52	6-13	.462	1-3	.333	0-0	.000	1	8	9	6.0	1	2	1	1	2	13	12.3
vs Virginia Tech	03/03/2023	*	19:40	0-5	.000	0-3	.000	2-2	1.000	0	1	1	5.8	3	0	2	0	0	2	12.0
Totals		28	799:13	128-291	.440	27-99	.273	64-90	.711	36	133	169	5.8	63	58	57	6	50	347	12.0

Player Averages

Games Played	Minutes/ game	Points/ game	FG Pct	3FG Pct	FT Pct	Rebounds/ game	Assists/ game	Turnovers/ game	Assist/Turnover ratio	Steals/ game	Blocks/ game
29	27.6	12.0	44.0	27.3	71.1	5.8	2.0	2.0	1.0	1.7	0.2

				Field G	oals	3-Point		F-Throws			Rebo	unds				Sco	ring			
SEASON	TEAM	GP-GS	MIN/AVG	FG-FGA	FG%	3FG-3FGA	3FG%	FT-FTA	FT%	OFF	DEF	TOT	AVG	PF-FO	Α	то	BLK	STL	PTS	AVG
2017-18	WVU	35-0	286/8.2	35-79	.443	0-0	.000	18-41	.439	25	26	51	1.5	34-1	12	23	10	19	88	2.5
2019-20	UM	25-15	415/16.6	46-127	.362	12-41	.293	18-31	.581	35	63	98	3.9	58-1	15	39	9	22	122	4.9
2020-21	UM	22-21	519/23.6	89-178	.500	19-61	.311	39-61	.639	32	86	118	5.4	42-0	29	38	9	27	236	10.7
2021-22	UM	24-21	497/20.7	71-1	LIVE!	STATS	.341	27-39	.692	27	73	100	4.2	43-0	19	43	6	32	184	7.7
2022-23	UM	29-28	799/27.6				.273	64-90	.711	36	133	169	5.8	63-0	58	57	6	50	347	12.0
TOTAL FO	OR UM	100-85	2230/22.3	334-758	.441	73-245	.298	148-221	.670	130	355	485	4.9	206-1	121	177	30	131	889	8.9
TOT	AL	135-85	2516/18.6	369-837	.441	73-245	.298	166-262	.634	155	381	536	4.0	240-2	133	200	40	150	977	7.2





So. • 5-10 • Jacksonville, Fla.

- · Has more than tripled her scoring and rebounding output from a season ago
- Earned the first ACC Player of the Week honor of her career on Feb. 6
- Set a new career highs in points (23), rebounds (nine), assists (four), field goals made (nine) and 3-point field goals made (five) this season
- Has scored in double-figures on nine occasions this season and set a new double-digit streak at five
- Went from starting zero games in 2021-22 to starting 17 in 2022-23
- Led her team to the Florida High School Athletic Association's Final Four, team was named District Champions
- Tabbed the Florida Times-Union All-First Coast Player of the Year and News4Jax Player of the Year two
 years in a row

NC44

2021 USA TODAY Greater Jacksonville Female Athlete of the Year

PLAYER HIGHS

Minutes

22-2334, 2x, last vs. Florida St. (2/9/23) Career....34, 2x, last vs. Florida St. (2/9/23)

Points

Rebounds

22-22 0 3x, last vs. Georgia Tech (2/5/23) x, last vs. Georgia Tech (2/5/23)

Steals

22-234, vs. UNF (12/4/22) Career.....4, 2x, last vs. UNF (12/4/22)

Blocks

22-231, 5x, last vs. Clemson (2/16/23) Career......2, at Virginia (2/15/22)

Field Goals Made

Field Goals Attempted

3-Point Field Goals Made

3-Point Field Goals Attempted

22-237, 2x, last vs. Florida St. (2/9/23) Career.....7, 2x, last vs. Florida St. (2/9/23)

Free Throws Made

22-23 .. 4, 3x, last at Wake Forest (1/29/23) Career 4, 3x, last at Wake Forest (1/29/23)

Free Throws Attempted

22-23 6, 2x, last at Clemson (2/2/23) Career....... 6, 2x, last at Clemson (2/2/23)

Double-Doubles

22-23 Career.....

Double-Digit Game

2022-23 game-by-game

				Total		3-Pointers		Free throws		ows Rebounds PCT OFF DEF TOT AV										
Opponent	Date	GS	MIN	FG-FGA	PCT	3FG-3FGA	PCT	FT-FTA	PCT	OFF	DEF	TOT	AVG	PF	Α	то	BLK	STL	PTS	AVG
UMES	11/07/2022		20:16	4-10	.400	1-4	.250	3-4	.750	3	2	5	5.0	1	1	4	1	0	12	12.0
Stetson	11/10/2022		15:00	1-3	.333	1-2	.500	2-2	1.000	1	2	3	4.0	1	0	0	1	0	5	8.5
Boston U.	11/13/2022		20:31	1-6	.167	0-2	.000	0-0	.000	2	2	4	4.0	2	1	0	0	0	2	6.3
Fla. Atlantic	11/16/2022		14:15	1-5	.200	0-2	.000	0-0	.000	0	6	6	4.5	4	2	1	0	0	2	5.3
at DePaul	11/20/2022		08:27	1-1	1.000	1-1	1.000	3-4	.750	0	3	3	4.2	1	0	0	0	1	6	5.4
at Loyola Chicago	11/22/2022		11:56	2-4	.500	0-1	.000	0-0	.000	0	3	3	4.0	1	1	0	1	0	4	5.2
N.C. A&T	11/25/2022		16:15	4-8	.500	1-1	1.000	0-1	.000	1	4	5	4.1	3	2	1	0	2	9	5.7
Columbia	11/27/2022		12:14	2-5	.400	1-1	1.000	0-1	.000	2	1	3	4.0	1	1	0	0	0	5	5.6
Michigan	12/01/2022		07:09	0-1	.000	0-1	.000	3-4	.750	0	1	1	3.7	1	0	1	0	0	3	5.3
North Florida	12/04/2022		18:46	3-7	.429	1-3	.333	1-1	1.000	1	1	2	3.5	0	4	0	0	4	8	5.6
Florida	12/11/2022		20:18	0-1	.000	0-1	.000	4-6	.667	2	2	4	3.5	2	1	0	0	0	4	5.5
at Florida St.	12/21/2022		09:45	1-2	.500	0-0	.000	0-0	.000	1	2	3	3.5	0	1	0	0	0	2	5.2
Notre Dame	12/29/2022		13:29	2-8	.250	0-1	.000	3-4	.750	4	2	6	3.7	2	1	2	0	2	7	5.3
at Pittsburgh	01/01/2023		28:34	5-9	.556	2-5	.400	3-4	.750	2	7	9	4.1	3	2	1	0	3	15	6.0
North Carolina	01/05/2023	*	27:11	2-6	.333	2-4	.500	4-4	1.000	1	8	9	4.4	5	2	3	0	1	10	6.3
Virginia Tech	01/08/2023	*	34:16	8-12	.667	5-7	.714	2-2	1.000	0	8	8	4.6	1	1	0	0	0	23	7.3
at Georgia Tech	01/12/2023	*	27:30	3-6	.500	0-2	.000	1-2	.500	3	3	6	4.7	1	1	1	0	1	7	7.3
Wake Forest	01/15/2023	*	19:58	2-5	.400	0-1	.000	1-3	.333	1	4	5	4.7	3	1	0	0	0	5	7.2
at NC State	01/19/2023	*	34:06	2-4	.500	1-1	1.000	1-1	1.000	0	3	3	4.6	1	3	3	1	0	6	7.1
Boston College	01/26/2023	*	22:33	3-7	.429	0-1	.000	0-0	.000	1	2	3	4.6	2	2	1	1	0	6	7.1
at Wake Forest	01/29/2023	*	31:27	3-6	.500	0-1	.000	4-4	1.000	3	4	7	4.7	3	1	1	0	0	10	7.2
at Clemson	02/02/2023	*	31:01	9-16	.563	1-3	.333	2-6	.333	3	4	7	4.8	2	3	1	0	1	21	7.8
Georgia Tech	02/05/2023	*	31:17	5-12	.417	1-4	.250	2-2	1.000	0	9	9	5.0	2	1	2	0	2	13	8.0
Florida St.	02/09/2023	*	34:04	8-14	.571	3-7	.429	0-0	.000	3	3	6	5.0	2	2	1	0	0	19	8.5
at Duke	02/12/2023	*	31:40	5-9	.556	2-5	.400	0-0	.000	0	6	6	5.0	3	2	2	0	2	12	8.6
Clemson	02/16/2023	*	21:57	2-5	.400	2-2	1.000	0-0	.000	0	0	0	4.8	4	2	3	1	2	6	8.5
at Syracuse	02/19/2023	*	19:50	3-5	.600	0-0	.000	0-0	.000	0	3	3	4.8	3	3	2	0	1	6	8.4
at Louisville	02/23/2023	*	24:14	2-9	.222	0-2	.000	1-3	.333	5	0	5	4.8	2	1	2	0	1	5	8.3
Virginia	02/26/2023	*	17:19	3-7	.429	0-3	.000	0-0	.000	0	0	0	4.6	1	1	1	0	0	6	8.2
vs Boston College	03/02/2023	*	19:18	3-6	.500	1-2	.500	0-0	.000	1	0	1	4.5	1	3	1	0	1	7	8.2
vs Virginia Tech	03/03/2023	*	32:06	2-10	.200	0-1	.000	0-1	.000	3	5	8	4.6	4	1	2	1	1	4	8.1
Totals		17	676:42	92-209	.440	26-71	.366	40-59	.678	43	100	143	4.6	62	47	36	7	25	250	8.1

Player Averages

Games Played	Minutes/ game	Points/ game	FG Pct	3FG Pct	FT Pct	Rebounds/ game	Assists/ game	Turnovers/ game	Assist/Turnover ratio	Steals/ game	Blocks/ game
31	21.8	8.1	44.0	36.6	67.8	4.6	1.5	1.2	1.3	0.8	0.2

			Field G	Field Goals		nt	F-Thr	ows		Rebo	unds							Sco	ring
SEASON TEAM	GP-GS	MIN/AVG				3FG%	FT-FTA	FT%	OFF	DEF	TOT	AVG	PF-FO	Α	то	BLK	STL	PTS	AVG
2021-22 UM	28-0	225/8.0	22- NCAL	LIVES EV GENTUS SPI	TATS3	.385	5-9	.556	11	30	41	1.5	29-0	11	22	2	21	54	1.9
2022-23 UM	31-17	677/21.8	92-209	.440	26-71	.366	40-59	.678	43	100	143	4.6	62-1	47	36	7	25	250	8.1
TOTAL	59-17	902/15.3	114-256	.445	31-84	.369	45-68	.662	54	130	184	3.1	91-1	58	58	9	46	304	5.2





Sr. • 5-10 • Zagreb, Croatia

- In ACC play last season, averaged 3.2 assists per game and a 1.6 assist/turnover ratio
- Tallied 22 multi-assist games last season and recorded five or more assists in seven games
- Transferred to Miami in 2020 after playing two seasons at Wyoming
- Named to the Mountain West All-Freshman Team in 2018-19
- Member of the U18 and U20 National Women's Team in Croatia
- Represented Croatia at the FIBA Women's Eurobasket Qualifiers in Nov. 2020
- · Both parents, Mlhaden and Ivana, played basketball professionally and father served as an assistant coach for the Croatian national team from 2009-11; 2013



PLAYER HIGHS

Minutes	;
22-23	38, vs. Notre Dame (12/29/22)
Career	42 at San Diego State (1/8/20)*

22-23 13, vs. Boston College (1/26/23) Career.....19, vs. South Alabama (3/24/19)*

Rebounds

22-23 4, 3x, last vs. Columbia (11/27/22) Career........... 8, at New Mexico (12/7/19)*

Assists

22-237, vs. Virginia (2/26/23) Career.....10, vs. San Jose State (3/4/19)*

22-233, at DePaul (11/20/22) Career.......6, vs. Chadron State (11/8/18)*

Blocks

Field Goals Made

22-236, vs. Boston College (1/26/23) Career..7, 2x, last at New Mexico (12/7/19)*

Field Goals Attempted

22-23 10, vs. Boston College (1/26/23) Career..... 16, vs. San Diego State (1/9/19)*

3-Point Field Goals Made 22-233, vs. FAU (11/17/22) Career.....3, 5x, last vs. FAU (11/17/22)

3-Point Field Goals Attempted

Free Throws Made

22-23 ..2, 2x, last vs. Georgia Tech (2/5/23) Career.....6, vs. Colorado (11/17/19)*

Free Throws Attempted 22-23 ..2, 3x, last vs. Georgia Tech (2/5/23)7, vs. Colorado (11/17/19)*

ubles

-Digit Game

2022-23 game-by-game

				Tota	ıl	3-Point	ers	Free th	rows	ı	Rebo	unds	;							
Opponent	Date	GS	MIN	FG-FGA	PCT	3FG-3FGA	PCT	FT-FTA	PCT	OFF	DEF	тот	AVG	PF	Α	то	BLK	STL	PTS	AVG
UMES	11/07/2022	*	22:05	0-6	.000	0-5	.000	0-0	.000	0	3	3	3.0	0	2	4	0	2	0	0.0
Stetson	11/10/2022	*	22:41	2-7	.286	0-3	.000	2-2	1.000	0	4	4	3.5	1	2	2	1	2	6	3.0
Boston U.	11/13/2022	*	21:51	0-2	.000	0-2	.000	0-0	.000	0	2	2	3.0	1	4	2	0	1	0	2.0
Fla. Atlantic	11/16/2022	*	18:29	4-9	.444	3-4	.750	0-0	.000	0	1	1	2.5	0	2	1	0	0	11	4.3
at DePaul	11/20/2022	*	30:09	0-4	.000	0-2	.000	0-0	.000	0	0	0	2.0	1	4	5	0	3	0	3.4
at Loyola Chicago	11/22/2022	*	25:22	2-6	.333	1-4	.250	0-0	.000	0	2	2	2.0	1	4	0	0	1	5	3.7
N.C. A&T	11/25/2022	*	21:33	3-8	.375	2-5	.400	0-0	.000	0	4	4	2.3	1	3	2	0	1	8	4.3
Columbia	11/27/2022	*	17:57	1-4	.250	1-3	.333	0-0	.000	0	4	4	2.5	3	1	0	0	0	3	4.1
Michigan	12/01/2022	*	27:54	2-4	.500	0-2	.000	0-0	.000	0	1	1	2.3	1	0	5	0	0	4	4.1
North Florida	12/04/2022	*	20:55	0-6	.000	0-4	.000	0-0	.000	0	0	0	2.1	0	1	0	0	0	0	3.7
Florida	12/11/2022	*	14:24	1-5	.200	1-4	.250	0-0	.000	0	1	1	2.0	0	0	1	0	1	3	3.6
at Florida St.	12/21/2022	*	11:29	2-7	.286	0-4	.000	0-0	.000	0	0	0	1.8	1	2	1	0	0	4	3.7
Notre Dame	12/29/2022	*	37:56	3-10	.300	0-3	.000	0-0	.000	0	3	3	1.9	1	3	3	0	2	6	3.8
at Pittsburgh	01/01/2023	*	22:27	1-6	.167	1-5	.200	1-2	.500	1	1	2	1.9	2	2	1	0	1	4	3.9
North Carolina	01/05/2023	*	24:51	3-8	.375	1-4	.250	0-0	.000	0	0	0	1.8	2	3	3	0	0	7	4.1
Virginia Tech	01/08/2023	*	24:13	1-3	.333	0-2	.000	0-0	.000	0	2	2	1.8	0	2	1	0	0	2	3.9
at Georgia Tech	01/12/2023	*	18:26	1-4	.250	0-3	.000	0-0	.000	0	0	0	1.7	1	1	1	0	0	2	3.8
Wake Forest	01/15/2023		19:20	0-2	.000	0-1	.000	0-0	.000	0	0	0	1.6	0	3	2	0	1	0	3.6
at NC State	01/19/2023		07:41	0-1	.000	0-0	.000	0-0	.000	0	1	1	1.6	1	1	2	0	0	0	3.4
Boston College	01/26/2023		25:24	6-10	.600	1-2	.500	0-0	.000	0	3	3	1.7	0	3	1	0	2	13	3.9
at Wake Forest	01/29/2023		08:30	0-1	.000	0-1	.000	0-0	.000	1	1	2	1.7	0	0	0	0	0	0	3.7
at Clemson	02/02/2023		17:40	0-2	.000	0-1	.000	0-0	.000	0	2	2	1.7	2	3	1	0	0	0	3.5
Georgia Tech	02/05/2023		14:24	2-4	.500	0-0	.000	2-2	1.000	0	0	0	1.6	0	1	1	0	0	6	3.7
Florida St.	02/09/2023		05:33	0-0	.000	0-0	.000	0-0	.000	0	1	1	1.6	0	1	1	0	0	0	3.5
at Duke	02/12/2023		06:10	0-1	.000	0-0	.000	0-0	.000	0	0	0	1.5	1	0	0	0	0	0	3.4
Clemson	02/16/2023		08:45	0-2	.000	0-1	.000	0-0	.000	0	0	0	1.5	0	3	3	0	1	0	3.2
at Syracuse	02/19/2023		23:58	1-3	.333	0-0	.000	0-0	.000	0	1	1	1.4	1	3	1	0	1	2	3.2
at Louisville	02/23/2023		25:08	4-9	.444	2-6	.333	0-0	.000	0	0	0	1.4	0	6	2	0	0	10	3.4
Virginia	02/26/2023		22:24	1-2	.500	0-1	.000	0-0	.000	0	2	2	1.4	0	7	0	0	0	2	3.4
vs Boston College	03/02/2023		19:31	3-6	.500	2-3	.667	1-2	.500	1	0	1	1.4	2	3	2	0	0	9	3.6
vs Virginia Tech	03/03/2023		24:36	1-6	.167	0-0	.000	2-2	1.000	0	2	2	1.4	0	2	0	0	0	4	3.6
Totals		17	611:48	44-148	.297	15-75	.200	8-10	.800	3	41	44	1.4	23	72	48	1	19	111	3.6

Player Averages

Games Played	Minutes/ game	Points/ game	FG Pct	3FG Pct	FT Pct	Rebounds/ game	Assists/ game	Turnovers/ game	Assist/Turnover ratio	Steals/ game	Blocks/ game
31	19.7	3.6	29.7	20.0	80.0	1.4	2.3	1.5	1.5	0.6	0.0

				Field G	oals	3-Poii	nt	F-Thro	WS		Rebo	unds							Sco	ring
SEASON	TEAM	GP-GS	MIN/AVG	FG-FGA	FG%	3FG-3FGA	3FG%	FT-FTA	FT%	OFF	DEF	TOT	AVG	PF-FO	Α	то	BLK	STL	PTS	AVG
2018-19	UW	34-34	1073/31.5	117-297	.394	33-99	.333	35-46	.761	7	82	89	2.6	58-0	124	90	6	28	302	8.9
2019-20	UW	22-18	592/26.9	49-148	.331	17-55	.309	23-28	.821	4	63	67	3.0	31-0	70	44	3	9	138	6.3
2020-21	UM	17-6	365/21.5	27-81	.333	15-47	.319	3-4	.750	3	18	21	1.2	22-0	34	20	0	9	72	4.2
2021-22	UM	34-34	974/28.7	79-205	næē	TATS ¹⁰³	.359	35-44	.795	10	82	92	2.7	43-0	94	74	5	26	230	6.8
2022-23	UM	31-17	612/19.7	44 - 8y 6	ENTUS SPOR	rs 15-75	.200	8-10	.800	3	41	44	1.4	23-0	72	48	1	19	111	3.6
TOTAL FO	OR UM	82-57	1952/23.8	150-434	.346	67-225	.298	46-58	.793	16	141	157	1.9	88-0	200	142	6	54	413	5.0
тот	AL	138-109	3616/26.2	316-879	.359	117-379	.309	104-132	.788	27	286	313	2.3	177-0	394	276	15	91	853	6.2





So. • 5-9 • Pompano Beach, Fla

- Played the best game of her career against Columbia, totaling a career-high 28 points, 10 made field goals and seven made free throws
- Became the fifth Hurricane in program history to earn ACC All-Freshman Team honors in 2022
- 2022 Bob Bradley Spirit and Courage Award recipient
- · Has tallied 17 double-digit outings in her career
- · Named the Sun Sentinel Broward County Class 7A-6A Player of the Year in 2019-20
- · Earned a spot on the Miami Herald's First Team and Sun Sentinel's First Team for two years straight
- As a senior, served as team captain and led her team to its first state championship since 1992



PLAYER HIGHS

Minutes			
22-23			
Career	.40, vs.	. Florida	(12/11/22)

Points 22-2328, vs. Columbia (11/27/22) Career......28, vs. Columbia (11/27/22)

Rebounds 22-237, 2x, last vs. Florida St. (2/9/23)

Assists

22-236, vs. Virginia (2/26/23) Career.....7, vs. UAPB (12/6/21)

Steals 22-23 5, vs. UMES (11/7/22)

Career......6, vs. UAPB (12/6/21)

Blocks

Field Goals Made

22-2310, vs. Columbia (11/27/22) Career......10, vs. Columbia (11/27/22)

Field Goals Attempted 22-2314, vs. Columbia (11/27/22) Career.....14, vs. Columbia (11/27/22)

3-Point Field Goals Made

22-232, vs. Stetson (11/10/22) Career.....2, vs. Stetson (11/10/22)

3-Point Field Goals Attempted

22-233, vs. Stetson (11/10/22) Career..... 3, 2x, last vs. Stetson (11/10/22)

Free Throws Made

22-237, vs. Columbia (11/27/22) Career.....7, vs. Columbia (11/27/22)

Free Throws Attempted

22-2311, vs. Columbia (11/27/22) Career......11, vs. Columbia (11/27/22)

Double-Doubles

22-23 Career..... git Game



2022-23 game-by-game


				Tota	al	3-Point	ers	Free th	nrows		Rebo	unds	5							
Opponent	Date	GS	MIN	FG-FGA	PCT	3FG-3FGA	PCT	FT-FTA	PCT	OFF	DEF	тот	AVG	PF	Α	то	BLK	STL	PTS	AVG
UMES	11/07/2022	*	22:19	6-7	.857	1-2	.500	1-1	1.000	0	5	5	5.0	2	3	2	1	5	14	14.0
Stetson	11/10/2022	*	21:20	5-12	.417	2-3	.667	2-5	.400	3	0	3	4.0	2	1	1	0	1	14	14.0
Boston U.	11/13/2022	*	22:01	3-8	.375	0-0	.000	0-0	.000	2	2	4	4.0	1	2	1	0	2	6	11.3
Fla. Atlantic	11/16/2022	*	21:24	3-10	.300	0-1	.000	0-0	.000	1	3	4	4.0	1	4	1	1	3	6	10.0
at DePaul	11/20/2022	*	27:18	5-12	.417	0-2	.000	4-7	.571	0	3	3	3.8	3	3	3	0	4	14	10.8
at Loyola Chicago	11/22/2022	*	26:14	3-6	.500	0-0	.000	0-0	.000	2	2	4	3.8	1	3	2	0	0	6	10.0
N.C. A&T	11/25/2022	*	18:12	3-5	.600	0-1	.000	4-4	1.000	2	1	3	3.7	1	3	3	0	0	10	10.0
Columbia	11/27/2022	*	37:54	10-14	.714	1-2	.500	7-11	.636	2	0	2	3.5	3	4	3	0	3	28	12.3
Michigan	12/01/2022	*	21:37	0-6	.000	0-1	.000	0-0	.000	3	0	3	3.4	4	2	7	0	1	0	10.9
North Florida	12/04/2022	*	18:35	3-6	.500	1-2	.500	1-2	.500	2	2	4	3.5	3	1	5	1	0	8	10.6
Florida	12/11/2022	*	40:07	5-12	.417	0-2	.000	0-2	.000	2	1	3	3.5	3	4	3	0	1	10	10.5
at Florida St.	12/21/2022	*	35:06	4-12	.333	1-1	1.000	2-2	1.000	3	4	7	3.8	2	4	2	0	1	11	10.6
Notre Dame	12/29/2022	*	23:28	0-4	.000	0-0	.000	0-0	.000	0	2	2	3.6	3	3	2	0	1	0	9.8
at Pittsburgh	01/01/2023	*	18:12	0-5	.000	0-1	.000	0-0	.000	1	2	3	3.6	1	1	4	0	0	0	9.1
North Carolina	01/05/2023	*	27:36	3-8	.375	0-0	.000	0-0	.000	0	2	2	3.5	1	2	2	0	2	6	8.9
Virginia Tech	01/08/2023	*	26:21	3-5	.600	0-0	.000	2-4	.500	0	1	1	3.3	1	2	0	0	0	8	8.8
at Georgia Tech	01/12/2023	*	22:38	2-8	.250	0-2	.000	0-0	.000	0	1	1	3.2	1	3	1	0	1	4	8.5
Wake Forest	01/15/2023	*	30:36	3-4	.750	0-0	.000	2-2	1.000	2	2	4	3.2	3	4	4	0	0	8	8.5
at NC State	01/19/2023	*	21:47	2-5	.400	0-1	.000	0-0	.000	0	2	2	3.2	1	3	3	0	2	4	8.3
Boston College	01/26/2023	*	19:30	3-8	.375	0-0	.000	0-0	.000	2	3	5	3.3	2	3	1	0	2	6	8.2
at Wake Forest	01/29/2023	*	13:10	0-1	.000	0-0	.000	0-0	.000	0	0	0	3.1	2	1	2	0	0	0	7.8
at Clemson	02/02/2023	*	22:28	1-3	.333	0-1	.000	1-1	1.000	0	3	3	3.1	0	2	3	0	2	3	7.5
Georgia Tech	02/05/2023	*	32:05	4-10	.400	0-1	.000	0-0	.000	4	2	6	3.2	2	3	4	0	1	8	7.6
Florida St.	02/09/2023	*	30:13	5-8	.625	0-0	.000	4-6	.667	3	4	7	3.4	1	4	4	0	1	14	7.8
at Duke	02/12/2023	*	17:21	1-4	.250	0-0	.000	0-0	.000	0	0	0	3.2	2	2	1	0	1	2	7.6
Clemson	02/16/2023	*	34:12	3-6	.500	0-1	.000	0-0	.000	0	2	2	3.2	3	5	4	2	2	6	7.5
at Syracuse	02/19/2023	*	27:00	1-6	.167	0-0	.000	0-0	.000	0	6	6	3.3	2	4	4	0	1	2	7.3
at Louisville	02/23/2023	*	25:30	3-6	.500	0-1	.000	0-0	.000	0	0	0	3.2	2	0	2	0	0	6	7.3
Virginia	02/26/2023	*	29:07	3-6	.500	0-2	.000	0-0	.000	0	2	2	3.1	3	6	3	0	1	6	7.2
vs Boston College	03/02/2023	*	17:56	0-2	.000	0-0	.000	0-0	.000	0	1	1	3.1	0	1	4	0	0	0	7.0
vs Virginia Tech	03/03/2023	*	17:58	1-6	.167	0-0	.000	2-2	1.000	1	1	2	3.0	2	0	1	0	0	4	6.9
Totals		31	769:14	88-215	.409	6-27	.222	32-49	.653	35	59	94	3.0	58	83	82	5	38	214	6.9

Player Averages

Games Played	Minutes/ game	Points/ game	FG Pct	3FG Pct	FT Pct	Rebounds/ game	Assists/ game	Turnovers/ game	Assist/Turnover ratio	Steals/ game	Blocks/ game
31	24.8	6.9	40.9	22.2	65.3	3.0	2.7	2.6	1.0	1.2	0.2

				Field G	oals	3-Poi	nt	F-Thre	ows		Rebo	unds							Scor	ring
SEASON	TEAM	GP-GS	MIN/AVG 915/26.9	FG-FGA	FG%	3EG-3EGA	3FG%	FT-FTA	FT%	OFF	DEF	TOT	AVG	PF-FO	Α	TO	BLK	STL	PTS	AVG
2021-22	UM	34-28	915/26.9	97-2 NC44	BY CHANGES	PORTS 5-30	.167	49-70	.700	60	80	140	4.1	59-0	75	69	7	65	248	7.3
2022-23	UM	31-31	769/24.8	88-215	.409	6-27	.222	32-49	.653	35	59	94	3.0	58-0	83	82	5	38	214	6.9
TOTA	۱L	65-59	1684/25.9	185-448	.413	11-57	.193	81-119	.681	95	139	234	3.6	117-0	158	151	12	103	462	7.1





So. • 5-6 • Toronto, Ontario, Canada

- Set new career highs in points (23) against Florida State
- · Has tallied 20-plus points in two games this season
- Helped the Webb School to a 32-2 record and the Division II-Class A State Title
- Ranked the No. 79 overall player in the class of 2021 by espnW HoopGurlz
- Named a BioSteel All Canadian Basketball Games nominee in 2020
- Tabbed the 2020-21 Tennessee Gatorade Player of the Year





Minut	es			
22-23		29, \	s. Michig	an (12/

Career....29, 2x, last vs. Michigan (12/1/22)

22-2323, at Florida St. (12/21/22) Career.....23, at Florida St. (12/21/22)



22-23 .. 1, 3x, last at Wake Forest (1/29/23) Career..1, 4x, last at Wake Forest (1/29/23)

Field Goals Made

Field Goals Attempted 22-23 ...11, 2x, last at Florida St. (12/21/22) Career......12, vs. FAU (11/18/21)

3-Point Field Goals Made

3-Point Field Goals Attempted

Free Throws Made

Free Throws Attempted 22-239, at Florida St. (12/21/22) Career.....9, at Florida St. (12/21/22)

Double-Doubles

22-23 Career.....

Double-Digit Game

2022-23 game-by-game


				Tot	al	3-Point	ers	Free th	irows	F	Rebo	unds	6							
Opponent	Date	GS	MIN	FG-FGA	PCT	3FG-3FGA	PCT	FT-FTA	PCT	OFF	DEF	тот	AVG	PF	Α	то	BLK	STL	PTS	AVG
UMES	11/07/2022		14:24	2-5	.400	0-1	.000	1-2	.500	0	2	2	2.0	3	1	1	0	1	5	5.0
Stetson	11/10/2022		13:45	1-3	.333	0-1	.000	0-0	.000	0	1	1	1.5	1	0	1	0	0	2	3.5
Boston U.	11/13/2022		16:17	2-6	.333	0-0	.000	0-0	.000	1	1	2	1.7	0	0	1	0	1	4	3.7
Fla. Atlantic	11/16/2022		20:27	7-8	.875	0-0	.000	0-1	.000	1	3	4	2.3	4	5	1	1	3	14	6.3
at DePaul	11/20/2022		22:33	2-4	.500	0-1	.000	2-2	1.000	5	0	5	2.8	3	1	4	0	1	6	6.2
at Loyola Chicago	11/22/2022		17:13	3-5	.600	0-1	.000	0-0	.000	1	4	5	3.2	1	1	2	0	0	6	6.2
N.C. A&T	11/25/2022		18:33	3-5	.600	1-1	1.000	4-4	1.000	0	1	1	2.9	1	2	3	0	5	11	6.9
Columbia	11/27/2022		27:00	3-6	.500	0-0	.000	3-4	.750	1	5	6	3.3	2	2	4	0	1	9	7.1
Michigan	12/01/2022		29:21	5-10	.500	0-1	.000	2-6	.333	4	4	8	3.8	4	0	3	1	3	12	7.7
North Florida	12/04/2022		22:19	8-11	.727	2-5	.400	2-2	1.000	1	0	1	3.5	3	3	2	0	8	20	8.9
Florida	12/11/2022		11:52	0-2	.000	0-1	.000	0-0	.000	0	0	0	3.2	1	0	3	1	0	0	8.1
at Florida St.	12/21/2022		25:29	7-11	.636	1-1	1.000	8-9	.889	3	1	4	3.3	5	4	2	0	3	23	9.3
Notre Dame	12/29/2022		22:57	4-9	.444	0-1	.000	2-3	.667	2	3	5	3.4	1	2	1	0	3	10	9.4
at Pittsburgh	01/01/2023		10:35	1-1	1.000	0-0	.000	0-0	.000	0	2	2	3.3	1	2	1	0	1	2	8.9
North Carolina	01/05/2023		02:52	0-0	.000	0-0	.000	0-0	.000	0	0	0	3.1	2	0	1	0	0	0	8.3
Virginia Tech	01/08/2023		15:13	2-3	.667	0-1	.000	2-2	1.000	0	0	0	2.9	1	1	2	0	0	6	8.1
at Georgia Tech	01/12/2023		18:49	2-3	.667	0-0	.000	0-0	.000	1	3	4	2.9	4	3	4	1	0	4	7.9
Wake Forest	01/15/2023		07:07	0-0	.000	0-0	.000	0-0	.000	0	1	1	2.8	0	0	0	0	1	0	7.4
at NC State	01/19/2023		03:13	0-0	.000	0-0	.000	0-0	.000	0	0	0	2.7	1	0	2	0	0	0	7.1
Boston College	01/26/2023		23:36	4-7	.571	1-2	.500	3-4	.750	1	3	4	2.8	2	2	3	0	5	12	7.3
at Wake Forest	01/29/2023		20:02	2-3	.667	0-0	.000	0-1	.000	1	2	3	2.8	1	0	3	1	0	4	7.1
at Clemson	02/02/2023		05:15	0-2	.000	0-0	.000	0-0	.000	0	0	0	2.6	1	0	0	0	0	0	6.8
Georgia Tech	02/05/2023		05:59	0-2	.000	0-0	.000	0-0	.000	2	5	7	2.8	1	1	2	0	1	0	6.5
Florida St.	02/09/2023		06:17	0-1	.000	0-0	.000	4-4	1.000	1	1	2	2.8	3	0	0	0	0	4	6.4
at Duke	02/12/2023		12:43	0-2	.000	0-0	.000	0-0	.000	0	0	0	2.7	3	0	3	1	0	0	6.2
Clemson	02/16/2023		02:13	0-0	.000	0-0	.000	0-0	.000	0	0	0	2.6	0	0	2	0	0	0	5.9
at Syracuse	02/19/2023		13:08	3-5	.600	1-1	1.000	1-2	.500	0	1	1	2.5	3	1	2	0	1	8	6.0
at Louisville	02/23/2023		05:19	0-1	.000	0-0	.000	2-2	1.000	0	2	2	2.5	1	1	1	0	0	2	5.9
Virginia	02/26/2023		02:32	0-1	.000	0-0	.000	0-0	.000	1	2	3	2.5	2	0	0	0	0	0	5.7
vs Boston College	03/02/2023		20:36	7-10	.700	1-2	.500	4-4	1.000	1	2	3	2.5	2	0	3	0	3	19	6.1
vs Virginia Tech	03/03/2023		18:54	3-7	.429	0-1	.000	0-0	.000	0	1	1	2.5	0	0	1	1	1	6	6.1
Totals		0	456:32	71-133	.534	7-21	.333	40-52	.769	27	50	77	2.5	57	32	58	7	42	189	6.1

Player Averages

Games Played	Minutes/ game	Points/ game	FG Pct	3FG Pct	FT Pct	Rebounds/ game	Assists/ game	Turnovers/ game	Assist/Turnover ratio	Steals/ game	Blocks/ game
31	14.7	6.1	53.4	33.3	76.9	2.5	1.0	1.9	0.6	1.4	0.2

			Field G	oals	3-Poi	nt	F-Thr	ows		Rebo	ounds	i						Sco	ring
SEASON TEAM						3FG%	FT-FTA	FT%	OFF	DEF	TOT	AVG	PF-FO	Α	то	BLK	STL	PTS	AVG
2021-22 UM	30-0	341/11.4	35-1 _{NCAA}	Y GENTOS SP	1141 5 4	.208	30-47	.638	26	26	52	1.7	56-1	21	27	2	38	105	3.5
2022-23 UM	31-0	457/14.7	71-133	.534	7-21	.333	40-52	.769	27	50	77	2.5	57-1	32	58	7	42	189	6.1
TOTAL	61-0	797/13.1	106-233	.455	12-45	.267	70-99	.707	53	76	129	2.1	113-2	53	85	9	80	294	4.8





Sr. • 5-6 • Gilbert, Ariz.

- Has tallied 21 double-digit scoring games this season and has eclipsed the 20-point mark three times
- Paces the Hurricanes in scoring (12.6) and is second in assists per game (2.5)
- One of just six ACC players to record a 30-point game (33) this season
- Three-time All-Mountain West Team member, 2021 Mountain West Player of the Year and 2020 Freshman of the Year
- Set NCAA record for free-throw percentage in a season at 97.3 percent, making 109-of-112 free throws
- Recorded three triple-doubles in 2021-22, becoming the 20th player in NCAA history to tally three-plus in a season
- scored 20-plus points in 44 games and has tallied 22 double-doubles in her career

Tom, played basketball at Nova Southeastern

2022-23 game-by-game

				Tota	I	3-Point	ers	Free ti	hrows		Rebo	unds								
Opponent	Date	GS	MIN	FG-FGA	PCT	3FG-3FGA	PCT	FT-FTA	PCT	OFF	DEF	тот	AVG	PF	Α	то	BLK	STL	PTS	AVG
UMES	11/07/2022	*	17:57	3-6	.500	3-6	.500	0-0	.000	4	0	4	4.0	1	1	2	0	1	9	9.0
Stetson	11/10/2022	*	25:54	6-9	.667	3-4	.750	3-3	1.000	1	3	4	4.0	1	2	0	0	1	18	13.5
Boston U.	11/13/2022	*	23:20	2-5	.400	2-5	.400	3-3	1.000	1	4	5	4.3	2	5	0	0	2	9	12.0
Fla. Atlantic	11/16/2022	*	24:23	3-9	.333	1-6	.167	0-0	.000	1	5	6	4.8	2	4	2	0	1	7	10.8
at DePaul	11/20/2022	*	32:00	4-12	.333	3-7	.429	0-0	.000	1	3	4	4.6	2	2	3	0	0	11	10.8
at Loyola Chicago	11/22/2022	*	29:57	1-7	.143	0-2	.000	0-0	.000	0	6	6	4.8	0	3	0	1	1	2	9.3
N.C. A&T	11/25/2022	*	17:01	4-7	.571	3-4	.750	0-0	.000	0	2	2	4.4	2	1	0	0	0	11	9.6
Columbia	11/27/2022	*	25:46	3-13	.231	1-6	.167	0-0	.000	2	3	5	4.5	2	0	1	0	0	7	9.3
Michigan	12/01/2022	*	36:26	6-13	.462	0-3	.000	5-6	.833	0	6	6	4.7	2	3	2	0	1	17	10.1
North Florida	12/04/2022	*	26:32	3-9	.333	2-6	.333	2-3	.667	4	1	5	4.7	1	4	1	0	2	10	10.1
Florida	12/11/2022	*	42:13	10-14	.714	5-8	.625	0-0	.000	1	3	4	4.6	1	6	2	0	0	25	11.5
at Florida St.	12/21/2022	*	36:56	7-15	.467	3-6	.500	0-0	.000	3	5	8	4.9	1	3	3	0	1	17	11.9
Notre Dame	12/29/2022	*	35:39	4-13	.308	2-3	.667	2-2	1.000	2	3	5	4.9	0	2	1	0	0	12	11.9
at Pittsburgh	01/01/2023	*	34:44	7-15	.467	5-11	.455	2-2	1.000	4	5	9	5.2	1	6	2	0	2	21	12.6
North Carolina	01/05/2023	*	39:34	5-12	.417	2-4	.500	4-4	1.000	1	3	4	5.1	2	3	2	0	1	16	12.8
Virginia Tech	01/08/2023	*	35:36	6-12	.500	2-4	.500	5-5	1.000	0	4	4	5.1	1	4	2	0	1	19	13.2
at Georgia Tech	01/12/2023	*	26:45	3-8	.375	0-1	.000	8-10	.800	0	3	3	4.9	2	3	1	0	1	14	13.2
Wake Forest	01/15/2023	*	29:46	2-10	.200	1-6	.167	4-4	1.000	0	3	3	4.8	0	1	1	0	1	9	13.0
at NC State	01/19/2023	*	31:52	7-16	.438	1-4	.250	0-0	.000	1	1	2	4.7	4	0	2	0	0	15	13.1
Boston College	01/26/2023	*	25:29	4-8	.500	2-3	.667	0-0	.000	0	2	2	4.6	4	2	3	0	1	10	13.0
at Wake Forest	01/29/2023	*	34:29	3-7	.429	1-3	.333	2-2	1.000	1	1	2	4.4	3	2	0	0	0	9	12.8
at Clemson	02/02/2023	*	34:20	1-8	.125	0-3	.000	0-0	.000	3	6	9	4.6	2	1	4	0	1	2	12.3
Georgia Tech	02/05/2023	*	21:25	2-11	.182	0-4	.000	0-0	.000	1	3	4	4.6	1	4	2	0	0	4	11.9
Florida St.	02/09/2023	*	34:27	8-17	.471	7-10	.700	10-10	1.000	0	6	6	4.7	2	2	1	0	0	33	12.8
at Duke	02/12/2023	*	38:40	4-10	.400	2-3	.667	0-0	.000	0	1	1	4.5	0	0	1	0	1	10	12.7
Clemson	02/16/2023	*	33:12	6-11	.545	2-6	.333	3-3	1.000	0	2	2	4.4	3	3	4	0	0	17	12.8
at Syracuse	02/19/2023	*	29:32	4-12	.333	0-3	.000	3-4	.750	1	2	3	4.4	2	1	1	0	2	11	12.8
at Louisville	02/23/2023	*	34:19	6-13	.462	4-7	.571	0-0	.000	2	6	8	4.5	0	0	2	1	0	16	12.9
Virginia	02/26/2023	*	31:09	3-9	.333	1-5	.200	4-6	.667	0	6	6	4.6	0	5	2	0	1	11	12.8
vs Boston College	03/02/2023	*	36:24	6-12	.500	1-5	.200	1-1	1.000	5	4	9	4.7	2	3	3	0	2	14	12.9
vs Virginia Tech	03/03/2023	*	21:26	2-6	.333	2-4	.500	0-0	.000	2	4	6	4.7	1	0	1	0	0	6	12.6
Totals		31	947:13	135-329	.410	61-152	.401	61-68	.897	41	106	147	4.7	47	76	51	2	24	392	12.6

Player F	werages										
Games Played	Minutes/ game	Points/ game	FG Pct	3FG Pct	FT Pct	Rebounds/ game	Assists/ game	Turnovers/ game	Assist/Turnover ratio	Steals/ game	Blocks/ game
31	30.6	12.6	41.0	40.1	89.7	4.7	2.5	1.6	1.5	0.8	0.1

PLAYER HIGHS

22-2342, vs. Florida (12/11/22) Career45, vs. Boise State (3/4/20)*
Points 22-23 33, vs. Florida St. (2/9/23) Career 33, vs. Florida St. (2/9/23)
Rebounds 22-239, 3x, last vs. Boston College (3/2/23) Career 15, at San Jose State (1/4/20)*
Assists 22-23
Steals 22-232, 4x, last vs. Boston College (3/2/23) Career

Blocks

Field Goals Made

Field Goals Attempted 22-2317, vs. Florida St. (2/9/23) Career... 23, 2x, last at Utah State (3/2/22)*

3-Point Field Goals Made 22-237, vs. Florida St. (2/9/23) Career.....7, 2x, last vs. Florida St. (2/9/23)

3-Point Field Goals Attempted

Free Throws Made

22-2310, vs. Florida St. (2/9/23) Career.....11, 2x, last vs. CSUN (11/23/21)*

Free Throws Attempted 22-2310, 2x, last vs. Florida St. (2/9/23) Career......12, vs. Nevada (1/14/21)

ubles ☑igit Game

			Field Go	als	3-Poi	nt	F-Thro	ws		Rebo	unds							Sco	ing
SEASON TEAM	GP-GS	MIN/AVG	FG-FGA	FG%	3FG-3FGA	3FG%	FT-FTA	FT%	OFF	DEF	TOT	AVG	PF-FO	Α	то	BLK	STL	PTS	AVG
2019-20 Fresno	32-31	1100/34.4	189-491	.385	85-248	.343	49-72	.681	38	195	233	7.3	58-0	117	77	7	47	512	16.0
2020-21 Fresno	28-27	1027/36.7	204-479	.426	58-177	.328	88-104	.846	34	177	211	7.5	36-0	105	71	13	47	554	19.8
2021-22 Fresno	29-29	1105/38.1	204	IVFS	TATS 0	.373	109-112	.973	40	234	274	9.4	47-2	166	84	4	43	573	19.8
2022-23 UM	31-31	947/30.6		eeninta abo	^{R75} 61-152	.401	61-68	.897	41	106	147	4.7	47-0	76	51	2	24	392	12.6
TOTAL FOR UM	31-31	947/30.6	135-329	.410	61-152	.401	61-68	.897	41	106	147	4.7	47-0	76	51	2	24	392	12.6
TOTAL	120-118	4179/34.8	732-1756	.417	260-727	.358	307-356	.862	153	712	865	7.2	188-2	464	283	26	161	2031	16.9





G • Hanna Cavinder Sr. • 5-6 • Gilbert, Ariz.

- Tallied her first double-digit game as a Hurricane against North Florida (12/4)
- Recorded seven 20-point games in 2021-22
- Two-time All-Mountain West Team member (2020, 2021)
- Three-time Mountain West Player of the Week
- · Has recorded 20-plus points in a game 25 times in her career
- Named Arizona 5A Offensive Player of the year as a high school senior
- Father, Tom, played basketball at Nova Southeastern





PLAYER HIGHS

Minutes	
22-23	26, vs. Stetson (11/10/22)
Career 45, 2x,	last at Utah State (3/2/22)*

Points				
22-23	15,	VS.	Virginia	(2/26/23)
Career	.32	, vs	. UŇLV	(2/27/21)*

Rebounds 22-235, at Loyola (11/22/22)

Career9, 2x,	last at CSU	Bakersfield	(12/11/21)*
A ! - 4 -			

22-23	5, vs. Boston U (11/13/22)
Career9, 2x	, last vs. UC Merced (12/28/19)*

Steals	
22-23	3, vs. Boston College (1/26/23)
Carpor	6 vs LIC Marcad (12/28/10)*

Blocks
22-23
Career 1 9x last vs Nevada (2/14/22)

Field Goals	Made
22-23	5, vs. Virginia (2/26/23)
Career	

Field Go	Is Attempted
22-23	9, at Loyola (11/22/22)
Carper	20 Av last vs Pice (3/20/21)

3-Point Field Goals Made					
22-23	5, ۱	VS.	Virginia	(2/26/23)	
Career				(2/26/23)	

3-Point Field Goals Attempted 22-237, vs. Virginia (2/26/23) Career....8, at New Mexico (1/22/22)*

Free Throws Made

22-236, vs. NC A&T (11/25/22) Career...10, 2x, last vs. San Jose State (1/15/22)*

Free Throws Attempted 22-238, vs. NC A&T (11/25/22) Career.. 11, 2x, last vs. San Jose State (1/15/22)*

Carcer 11	2x, last vs. Sail 103e State (1/15/22)
7	ubles
NCA	3
	igit Game
22-23	4

2022-23 game-by-game

				Tota	al	3-Point	ers	Free ti	hrows	l	Rebo	unds	5							
Opponent	Date	GS	MIN	FG-FGA	PCT	3FG-3FGA	PCT	FT-FTA	PCT	OFF	DEF	тот	AVG	PF	Α	то	BLK	STL	PTS	AVG
UMES	11/07/2022		23:21	2-6	.333	1-5	.200	3-4	.750	0	2	2	2.0	0	2	1	0	1	8	8.0
Stetson	11/10/2022		25:34	0-4	.000	0-4	.000	0-0	.000	0	3	3	2.5	2	4	2	0	0	0	4.0
Boston U.	11/13/2022		21:37	2-5	.400	1-2	.500	0-0	.000	0	1	1	2.0	1	5	2	0	2	5	4.3
Fla. Atlantic	11/16/2022		22:32	2-5	.400	0-2	.000	0-0	.000	0	2	2	2.0	1	0	1	0	0	4	4.3
at DePaul	11/20/2022		04:24	0-1	.000	0-0	.000	0-0	.000	0	0	0	1.6	0	1	1	0	0	0	3.4
at Loyola Chicago	11/22/2022		18:29	4-9	.444	1-5	.200	0-0	.000	2	3	5	2.2	1	1	1	0	0	9	4.3
N.C. A&T	11/25/2022		23:09	0-2	.000	0-2	.000	6-8	.750	0	3	3	2.3	1	3	1	0	2	6	4.6
Columbia	11/27/2022		01:03	0-0	.000	0-0	.000	0-0	.000	0	0	0	2.0	0	0	0	0	0	0	4.0
Michigan	12/01/2022		03:25	0-0	.000	0-0	.000	0-0	.000	0	0	0	1.8	1	0	0	0	0	0	3.6
North Florida	12/04/2022		20:40	4-7	.571	2-4	.500	1-1	1.000	1	3	4	2.0	1	2	0	0	2	11	4.3
Florida	12/11/2022		11:16	0-2	.000	0-1	.000	0-0	.000	0	1	1	1.9	1	0	0	0	0	0	3.9
at Florida St.	12/21/2022		04:59	0-1	.000	0-0	.000	0-0	.000	0	2	2	1.9	0	1	0	0	0	0	3.6
at Pittsburgh	01/01/2023		04:39	0-0	.000	0-0	.000	0-0	.000	0	0	0	1.8	3	1	1	0	0	0	3.3
North Carolina	01/05/2023		22:59	3-6	.500	3-5	.600	0-0	.000	0	3	3	1.9	0	2	0	0	0	9	3.7
Virginia Tech	01/08/2023		18:00	1-4	.250	0-2	.000	2-2	1.000	0	1	1	1.8	2	2	0	0	0	4	3.7
at Georgia Tech	01/12/2023		23:16	4-7	.571	3-5	.600	0-0	.000	1	2	3	1.9	0	3	0	0	1	11	4.2
Wake Forest	01/15/2023		16:04	1-4	.250	1-3	.333	1-2	.500	1	1	2	1.9	0	0	0	0	0	4	4.2
at NC State	01/19/2023		22:44	1-5	.200	1-5	.200	2-2	1.000	0	1	1	1.8	2	3	0	0	1	5	4.2
Boston College	01/26/2023		11:07	1-2	.500	0-1	.000	0-0	.000	0	0	0	1.7	0	2	0	0	3	2	4.1
at Wake Forest	01/29/2023		26:30	1-3	.333	0-2	.000	0-0	.000	0	1	1	1.7	1	2	0	0	0	2	4.0
at Clemson	02/02/2023		30:52	2-7	.286	1-4	.250	0-0	.000	1	1	2	1.7	0	1	2	0	0	5	4.0
Georgia Tech	02/05/2023		22:19	3-4	.750	2-3	.667	4-4	1.000	0	0	0	1.6	0	1	1	0	1	12	4.4
Florida St.	02/09/2023		16:16	0-3	.000	0-2	.000	0-0	.000	0	1	1	1.6	2	4	0	0	1	0	4.2
at Duke	02/12/2023		24:27	1-2	.500	0-1	.000	0-0	.000	0	1	1	1.6	0	0	1	0	0	2	4.1
Clemson	02/16/2023		15:53	0-2	.000	0-1	.000	0-0	.000	0	1	1	1.6	0	1	2	0	0	0	4.0
at Syracuse	02/19/2023		05:39	0-0	.000	0-0	.000	0-0	.000	0	0	0	1.5	0	0	1	0	0	0	3.8
at Louisville	02/23/2023		19:45	0-4	.000	0-3	.000	0-0	.000	0	1	1	1.5	0	3	2	0	0	0	3.7
Virginia	02/26/2023		25:26	5-7	.714	5-7	.714	0-0	.000	0	0	0	1.4	0	2	3	0	0	15	4.1
vs Boston College	03/02/2023		12:44	0-1	.000	0-0	.000	0-0	.000	0	0	0	1.4	2	2	0	0	1	0	3.9
vs Virginia Tech	03/03/2023		22:32	3-6	.500	1-2	.500	0-0	.000	0	0	0	1.3	2	2	0	0	1	7	4.0
Totals		0	521:42	40-109	.367	22-71	.310	19-23	.826	6	34	40	1.3	23	50	22	0	16	121	4.0

Player Averages

Games Played	Minutes/ game	Points/ game	FG Pct	3FG Pct	FT Pct	Rebounds/ game	Assists/ game	Turnovers/ game	Assist/Turnover ratio	Steals/ game	Blocks/ game
30	17.4	4.0	36.7	31.0	82.6	1.3	1.7	0.7	2.3	0.5	0.0

				Field Go	als	3-Poi	nt	F-Thro	ws		Rebo	unds							Scor	ing
SEASON	TEAM	GP-GS	MIN/AVG	FG-FGA	FG%	3FG-3FGA	3FG%	FT-FTA	FT%	OFF	DEF	TOT	AVG	PF-FO	Α	то	BLK	STL	PTS	AVG
2019-20	Fresno	32-31	1123/35.1	182-418	.435	22-103	.214	116-141	.823	21	58	79	2.5	41-1	118	79	3	56	502	15.7
2020-21	Fresno	28-27	985/35.2	191-412	.464	26-87	.299	69-99	.697	22	79	101	3.6	52-0	109	75	4	50	477	17.0
2021-22	Fresno	29-29	1075/37.1	157-401	ri A2 c	TAT\$ ⁶ PRIS 22-71	.362	66-82	.805	14	97	111	3.8	48-1	107	74	2	51	422	14.6
2022-23	UM	30-0	522/17.4	40-1 B	GENOUS SPE	rts 22-71	.310	19-23	.826	6	34	40	1.3	23-0	50	22	0	16	121	4.0
TOTAL F	OR UM	30-0	522/17.4	40-109	.367	22-71	.310	19-23	.826	6	34	40	1.3	23-0	50	22	0	16	121	4.0
тот	AL	119-87	3704/31.1	570-1340	.425	112-377	.297	270-345	.783	63	268	331	2.8	164-2	384	250	9	173	1522	12.8





F • Lola Pendande Sr. • 6-4 • Almeria, Spain

- Hauled in a season-high nine boards against Florida State (2/9)
- Set a new scoring as a Hurricane with 21 points at NC State (1/19)
- Tallied her first double-double as a Cane with 11 points and a career-high 15 rebounds against Robert Morris last season
- Transferred to Miami from Utah after her sophomore year
- Earned PAC-12 All-Freshman honorable mention status in 2019-20 season
- Named the John R. Wooden Southern California High School Player of the Year in 2018
- In High school, was named MaxPreps California All-State honorable mention as a senior after being MaxPreps Player of the Game 14 times at Ribet Academy.

internationally for the Spain National Team; was named the Star of the Generation for the 2000s Spanish National Team organization.

PLAYER HIGHS

Minutes		
	31, 2x, last at Clemson (2	
Career	33, at Oregon (1	/5/20)

Points	
22-23	21, at NC State (1/19/23)
Career21.	2x, last at NC State (1/19/23)

Rebounds					
22-23	9.	VS.	Florida	St.	(2/9/23)
Career 15 vs					

Assists
22-23 3, vs. Boston College (3/2/23)
Career 3*, vs. Stanford (2/14/20)

Steals	
22-233,	vs. Columbia (11/27/22)

Career 3, 6x,	last vs. Columbia	(11/27/22)
Blocks		

22-23	/s. Florida St. (2/9/23)
Career 4, 4x, last at I	Boston Coll. (1/23/22)

Field Goals	Made
22-23	8, at NC State (1/19/23)
Career	9 vs. Colorado (12/29/19)

Field Goals Attempted

22-23 12, vs. Boston Colleg	e (3/2/23)
Career 15, vs. Providence (12/16/19)

3-Point Field Goals Made	
22-23 Career	

Free Throws Made 22-23 6, 2x, last vs. Virginia (2/26/23) Career.......... 9, vs. Oregon State (2/1/20)

Career	11, at Stanford (2/7/21)
Do	publes
	st vs. Robert Morris (12/12/21)
NCAL	it Game

2022-23 game-by-game

				Tot	al	3-Point	ers	Free ti	nrows		Rebo	ounds	;							
Opponent	Date	GS	MIN	FG-FGA	PCT	3FG-3FGA	PCT	FT-FTA	PCT	OFF	DEF	TOT	AVG	PF	A	то	BLK	STL	PTS	AVG
UMES	11/07/2022	*	22:14	2-7	.286	0-0	.000	1-2	.500	4	2	6	6.0	4	1	1	0	2	5	5.0
Stetson	11/10/2022	*	20:52	7-9	.778	0-0	.000	0-1	.000	4	3	7	6.5	0	2	2	1	1	14	9.5
Boston U.	11/13/2022	*	10:16	2-4	.500	0-0	.000	2-2	1.000	0	2	2	5.0	2	0	3	0	0	6	8.3
Fla. Atlantic	11/16/2022	*	14:33	1-2	.500	0-0	.000	4-5	.800	2	4	6	5.3	0	0	1	1	0	6	7.8
at DePaul	11/20/2022	*	18:48	2-4	.500	0-0	.000	3-4	.750	2	0	2	4.6	3	1	3	0	0	7	7.6
at Loyola Chicago	11/22/2022	*	14:46	5-8	.625	0-0	.000	0-0	.000	0	2	2	4.2	4	1	2	1	1	10	8.0
N.C. A&T	11/25/2022	*	17:48	4-7	.571	0-0	.000	1-2	.500	3	1	4	4.1	3	0	1	1	1	9	8.1
Columbia	11/27/2022	*	27:41	2-9	.222	0-0	.000	0-2	.000	4	2	6	4.4	5	1	1	2	3	4	7.6
Michigan	12/01/2022	*	17:52	2-4	.500	0-0	.000	2-4	.500	4	0	4	4.3	5	1	2	0	2	6	7.4
North Florida	12/04/2022	*	23:47	3-4	.750	0-0	.000	1-2	.500	1	2	3	4.2	0	2	1	0	1	7	7.4
Florida	12/11/2022	*	30:41	0-6	.000	0-0	.000	3-4	.750	3	3	6	4.4	4	2	2	0	1	3	7.0
at Florida St.	12/21/2022	*	26:38	2-7	.286	0-0	.000	2-2	1.000	5	3	8	4.7	4	0	2	2	1	6	6.9
Notre Dame	12/29/2022	*	22:24	4-9	.444	0-0	.000	0-0	.000	0	2	2	4.5	3	0	2	1	2	8	7.0
at Pittsburgh	01/01/2023	*	29:02	7-10	.700	0-0	.000	4-5	.800	1	2	3	4.4	2	1	4	0	0	18	7.8
North Carolina	01/05/2023	*	16:45	2-4	.500	0-0	.000	0-0	.000	2	0	2	4.2	2	0	6	0	1	4	7.5
Virginia Tech	01/08/2023	*	18:14	3-4	.750	0-0	.000	0-0	.000	0	3	3	4.1	4	1	0	0	0	6	7.4
at Georgia Tech	01/12/2023	*	21:58	1-2	.500	0-0	.000	2-2	1.000	0	2	2	4.0	2	1	1	0	1	4	7.2
Wake Forest	01/15/2023	*	09:23	1-4	.250	0-0	.000	0-0	.000	1	1	2	3.9	0	1	0	1	0	2	6.9
at NC State	01/19/2023	*	28:19	8-11	.727	0-0	.000	5-8	.625	3	5	8	4.1	1	2	1	1	1	21	7.7
Boston College	01/26/2023	*	12:35	1-5	.200	0-0	.000	0-0	.000	1	0	1	4.0	2	0	0	1	1	2	7.4
at Wake Forest	01/29/2023	*	20:16	3-4	.750	0-0	.000	6-6	1.000	1	4	5	4.0	2	0	2	2	1	12	7.6
at Clemson	02/02/2023	*	30:39	5-11	.455	0-0	.000	5-8	.625	3	1	4	4.0	4	0	1	2	1	15	8.0
Georgia Tech	02/05/2023	*	24:08	2-6	.333	0-0	.000	2-2	1.000	4	3	7	4.1	3	1	1	0	2	6	7.9
Florida St.	02/09/2023	*	23:18	0-3	.000	0-0	.000	0-0	.000	2	7	9	4.3	5	3	0	3	0	0	7.5
at Duke	02/12/2023	*	26:16	2-5	.400	0-0	.000	5-6	.833	1	1	2	4.2	1	0	0	0	0	9	7.6
Clemson	02/16/2023	*	20:16	2-2	1.000	0-0	.000	1-2	.500	2	0	2	4.2	2	0	1	0	1	5	7.5
at Syracuse	02/19/2023	*	23:42	7-10	.700	0-0	.000	1-1	1.000	1	4	5	4.2	3	1	1	0	0	15	7.8
at Louisville	02/23/2023	*	19:25	4-5	.800	0-0	.000	1-1	1.000	1	1	2	4.1	4	0	3	0	0	9	7.8
Virginia	02/26/2023	*	17:22	0-2	.000	0-0	.000	6-8	.750	2	1	3	4.1	3	2	1	0	1	6	7.8
vs Boston College	03/02/2023	*	25:37	6-12	.500	0-0	.000	3-9	.333	6	2	8	4.2	1	3	0	0	0	15	8.0
vs Virginia Tech	03/03/2023	*	20:47	1-6	.167	0-0	.000	1-2	.500	1	5	6	4.3	1	0	2	0	0	3	7.8
Totals		31	656:21	91-186	.489	0-0	.000	61-90	.678	64	68	132	4.3	79	27	47	19	25	243	7.8

Player Averages

Games Played	Minutes/ game	Points/ game	FG Pct	3FG Pct	FT Pct	Rebounds/ game	Assists/ game	Turnovers/ game	Assist/Turnover ratio	Steals/ game	Blocks/ game
31	21.2	7.8	48.9	0.0	67.8	4.3	0.9	1.5	0.6	0.8	0.6

				Field G	oals	3-Poii	nt	F-Thro	ws		Rebo	unds							Sco	ring
SEASON	TEAM	GP-GS	MIN/AVG	FG-FGA	FG%	3FG-3FGA	3FG%	FT-FTA	FT%	OFF	DEF	TOT	AVG	PF-FO	Α	то	BLK	STL	PTS	AVG
2019-20	Utah	31-29	722/23.3	136-236	.576	0-0	.000	62-85	.729	63	119	182	5.9	108-3	38	68	34	25	334	10.8
2020-21	Utah	21-9	315/15.0	35-91	.385	0-2	.000	28-47	.596	33	54	87	4.1	56-3	9	36	12	10	98	4.7
2021-22	UM	34-34	661/19.5	99-187	529	0-3	.000	40-58	.690	59	106	165	4.9	95-3	20	61	28	24	238	7.0
2022-23	UM	31-31	656/21.2	99-187 9 NCW (176)	NIÚS ŠPOKI	AIĐO	.000	61-90	.678	64	68	132	4.3	79-3	27	47	19	25	243	7.8
TOTAL FO	OR UM	65-65	1318/20.3	190-373	.509	0-3	.000	101-148	.682	123	174	297	4.6	174-6	47	108	47	49	481	7.4
TOTA	۸L	117-103	2354/20.1	361-700	.516	0-5	.000	191-280	.682	219	347	566	4.8	338-12	94	212	93	84	913	7.8





- · Will miss the 2022-23 season due to offseason surgery
- Recorded her first points as a Cane in the 2021-22 season opener against Jackson State
- Competed at the 2019 FIBA U16 Women's European Championship in Skopje, Macedonia; averaged 11.6 points and 7.3 rebounds over seven
- In a victory over France, tallied 23 points and 10 rebounds for second double-double of the tournament



PLAYER HIGHS

So. • 6-1 • Mataró, Spain

Minutes

Career.......... 2, vs. Jackson State (11/9/21)

Rebounds

Blocks

Field Goals Made

Field Goals Attempted

Career..... 2, 2x, last vs. Indiana (11/27/21)

3-Point Field Goals Made

22-23 Career.....

3-Point Field Goals Attempted 22-23

Career.....

Free Throws Made

Free Throws Attempted

Career.....4, vs. Indiana (11/27/21)

Double-Doubles

22-23 Career.....

Double-Digit Game

2022-23 game-by-game

Field Goals				3-Point F-Throws			R						Scoring						
SEASON	TEAM	GP-GS	MIN/AVG	FG-FGA	FG%	3FG-3FGA	3FG%	FT-FTA	FT%	OFF [)EF	ΓΟΤ Αν	G PF-	FO A	TO	BLK	STL	PTS /	AVG
2021-22	UM	7-0	26/3.7	1-4	.250	0-0	.000	1-4	.250	2	4	6 0	9 4	-0 1	6	1	1	3	0.4
TOTA	٩L	7-0	26/3.7	1-4	.250	0-0	.000	1-4	.250	2	4	6 0.	9 4	-0 1	6	1	1	3	0.4





F • Lazaria Spearman Fr. • 6-4 • Dacula, Ga.

- The only ACC freshman to average five-plus points per game and play less than 15 minutes per game
- One of three ACC freshmen to record a double-double this season
- · Has scored in double-digits five times this season, including a career-high 19 points at DePaul
- Leads all Miami reserves in rebounding and is second on the bench in scoring (min. 10 games played)
- No. 26 recruit (ASGR Basketball) and No. 30 recruit (espnW HoopGurlz)
- Gwinnett Daily Post All Region 8-AAAAAA Player of the Year
- Dacula's all-time leading scorer and rebounder

to 2022 U.S. U18 National Team Trials

ne Gwinnett Daily Post Super Six honoree

2022-23 game-by-game

				Tot	al	3-Pointe	ers	Free th	irows		Rebo	unds	i							
Opponent	Date	GS	MIN	FG-FGA	PCT	3FG-3FGA	PCT	FT-FTA	PCT	OFF	DEF	тот	AVG	PF	Α	то	BLK	STL	PTS	AVG
UMES	11/07/2022		18:21	2-7	.286	0-1	.000	2-3	.667	3	1	4	4.0	3	1	3	0	2	6	6.0
Stetson	11/10/2022		19:08	2-4	.500	0-0	.000	3-5	.600	1	7	8	6.0	2	0	2	0	1	7	6.5
Boston U.	11/13/2022		14:09	4-8	.500	0-1	.000	2-2	1.000	3	5	8	6.7	4	0	3	0	0	10	7.7
Fla. Atlantic	11/16/2022		19:16	6-11	.545	0-0	.000	3-5	.600	6	4	10	7.5	0	0	1	1	2	15	9.5
at DePaul	11/20/2022		17:33	7-7	1.000	0-0	.000	5-5	1.000	0	1	1	6.2	3	0	0	0	0	19	11.4
at Loyola Chicago	11/22/2022		12:59	1-3	.333	0-0	.000	1-2	.500	0	2	2	5.5	4	0	1	0	1	3	10.0
N.C. A&T	11/25/2022		19:56	4-6	.667	0-0	.000	4-7	.571	4	1	5	5.4	2	0	1	0	2	12	10.3
Columbia	11/27/2022		05:27	0-1	.000	0-0	.000	0-0	.000	0	1	1	4.9	1	0	1	1	0	0	9.0
Michigan	12/01/2022		22:08	2-5	.400	0-0	.000	0-0	.000	3	4	7	5.1	4	2	3	0	0	4	8.4
North Florida	12/04/2022		16:13	1-1	1.000	0-0	.000	2-2	1.000	2	2	4	5.0	3	2	0	0	0	4	8.0
Florida	12/11/2022		15:33	4-9	.444	0-0	.000	2-4	.500	6	5	11	5.5	3	0	1	1	1	10	8.2
at Florida St.	12/21/2022		07:00	0-1	.000	0-0	.000	0-2	.000	2	0	2	5.3	4	0	0	0	0	0	7.5
Notre Dame	12/29/2022		08:31	2-3	.667	0-0	.000	0-0	.000	1	0	1	4.9	2	0	1	1	0	4	7.2
at Pittsburgh	01/01/2023		09:51	1-2	.500	0-0	.000	1-3	.333	1	4	5	4.9	1	0	2	0	0	3	6.9
North Carolina	01/05/2023		20:52	2-4	.500	0-1	.000	3-6	.500	2	5	7	5.1	2	0	1	0	1	7	6.9
Virginia Tech	01/08/2023		08:10	0-0	.000	0-0	.000	0-0	.000	0	0	0	4.8	4	0	2	0	0	0	6.5
at Georgia Tech	01/12/2023		14:46	4-5	.800	0-0	.000	0-0	.000	0	1	1	4.5	0	0	0	0	1	8	6.6
Wake Forest	01/15/2023		15:58	3-4	.750	0-0	.000	0-2	.000	1	4	5	4.6	2	0	1	1	2	6	6.6
at NC State	01/19/2023		08:17	2-3	.667	0-0	.000	0-0	.000	1	0	1	4.4	0	0	0	0	1	4	6.4
Boston College	01/26/2023		11:29	2-5	.400	0-0	.000	3-3	1.000	3	0	3	4.3	3	0	0	2	0	7	6.5
at Wake Forest	01/29/2023		18:04	2-7	.286	0-1	.000	3-4	.750	1	4	5	4.3	2	1	2	0	0	7	6.5
at Clemson	02/02/2023		14:22	2-6	.333	0-0	.000	0-0	.000	0	4	4	4.3	3	0	1	1	1	4	6.4
Georgia Tech	02/05/2023		07:09	1-3	.333	0-1	.000	0-0	.000	1	1	2	4.2	4	0	0	1	0	2	6.2
Florida St.	02/09/2023		07:24	3-3	1.000	0-0	.000	0-1	.000	1	0	1	4.1	1	0	0	0	0	6	6.2
at Duke	02/12/2023		15:40	1-5	.200	0-0	.000	0-0	.000	3	7	10	4.3	4	0	2	0	1	2	6.0
Clemson	02/16/2023		10:29	1-2	.500	0-0	.000	0-0	.000	1	1	2	4.2	1	1	0	1	1	2	5.8
at Syracuse	02/19/2023		08:56	1-2	.500	0-0	.000	0-0	.000	2	0	2	4.1	1	0	1	0	1	2	5.7
Totals		0	367:41	60-117	.513	0-5	.000	34-56	.607	48	64	112	4.1	63	7	29	10	18	154	5.7

Player Averages

Games Played	Minutes/ game	Points/ game	FG Pct	3FG Pct	FT Pct	Rebounds/ game	Assists/ game	Turnovers/ game	Assist/Turnover ratio	Steals/ game	Blocks/ game
27	13.6	5.7	51.3	0.0	60.7	4.1	0.3	1.1	0.2	0.7	0.4

PLAYER HIGHS

	9, 2x, last vs. FAU (11/17/22) 9, 2x, last vs. FAU (11/17/22)
Points	
	19, at DePaul (11/20/22)
Career	19, at DePaul (11/20/22)

Rebounds 22-23 Career	. 11,	VS.	Florida Florida	(12/1 ⁻	1/22
Career	. 11,	VS.	Florida	(12/1	1/22)

Assists	
22-23	2, vs. UNF (12/4/22)
Career	2, vs. UNF (12/4/22)
	, ,



Odicc	Doston Conege (1/20/20)
Field Goals Ma	ade
22-23	7, at DePaul (11/20/22)
Career	7, at DePaul (11/20/22)

	,			`		,
Field Goals Atte	empte	d				
22-23	11. v	s. F	FAU	(11	/17/2	2)

o i oilit i icia ooalo maac
22-23
Career

3-Point Field Goals Attempted 22-231, 2x, last vs. Boston U (11/13/22) Career....1, 2x, last vs. Boston U (11/13/22)

Free Inrows	s Made
22-23	5, at DePaul (11/20/22)
Career	5. at DePaul (11/20/22)

		-,			`		′
_							
⊦ree	Throws At	temp	tea				
~~ ~~				^-	1 4 4 10	- 100	

				5/22) 5/22)	

Double-Dou	ıbles	
22-23		2
Career	2, last vs. Florida (12/11	/22)

Double-Digit Game	
22-23 5	,
Career 5	;

CARFFR STATS

		Field Goals	3-Point	F-Throws	Rebounds		Scoring	
SEASON TEAM	GP-GS MIN/AVG	FG-FGA FG%	3FG-3FGA 3FG%	FT-FTA FT%	OFF DEF TOT AVG	PF-FO A TO BLK STL	PTS AVG	
2022-23 UM	27-0 368/13.6	60-117 .513	0-5 .000	34-56 .607	48 64 112 4.1	63-0 7 29 10 18	154 5.7	
TOTAL	27-0 368/13.6	60-117 .513	0-5 .000	34-56 .607	48 64 112 4.1	63-0 7 29 10 18	154 5.7	







So. • 6-4 • Toronto, Ontario, Canada

- Will miss the remainder of the 2022-23 season with an ACL injury sustained in early December
- · Posted a breakout game against BU, totaling 25 points and 10 rebounds for her second career double-double
- Played in all 32 games as a freshman at Texas
- Totaled three double-digit games in 2021-22
- Helped Texas to the 2022 Big 12 Championship title and NCAAT Elite Eight
- No. 38 prospect coming out of high school in the class of 2021
- Top-ranked Canadian player per ESPN
- Played on the Canadian U23 Women's National Team at GLOBL JAM in 2022



PLAYER HIGHS

Minutes	
22-23	22, vs. Boston U (11/13/22)
Career	30, at Texas Tech (2/9/22)*

Points 22-2325, vs. Boston U (11/13/22) Career25, vs. Boston U (11/13/22)

22-23 1	4x, last	vs. NC A&	Γ (11/25/22)
Career	3, vs. N	lew Orlean	s (11/9/21)*

Steals	
22-23	3, vs. NC A&T (11/25/22)
Career	4. vs. UTRGV (1/9/22)*

Blocks	
22-23	2, at Loyola (11/22/22)

Career......3, at Texas Tech (2/9/22)* **Field Goals Made**

Field Goals Attempted 22-2314, vs. Boston U (11/13/22) Career......14, vs. Boston U (11/13/22)

3-Point Field Goals Made

22-23 1, 2x, last vs. NC A&T (11/25/22) Career..... 1, 2x, last vs. NC A&T (11/25/22)

3-Point Field Goals Attempted 22-23 1, 4x, last vs. NC A&T (11/25/22) Career..... 1, 8x, last vs. NC A&T (11/25/22)

Free Throws Made 22-23 5, vs. UMES (11/7/22)

Career.. 2, 4x, last vs. Oklahoma St. (3/5/22)* Free Throws Attempted

22-237, vs. UMES (11/7/22) Career.....6, vs. Idaho (12/11/21)

Double-Doubles

Career 2, last vs. Boston U (11/13/22
Double-Digit Game

Double-Digit Game	
22-23	2
Caroor	5

2022-23 game-by-game

				Tot	al	3-Point	ers	Free ti	hrows	F	Rebo	unds	;							
Opponent	Date	GS	MIN	FG-FGA	PCT	3FG-3FGA	PCT	FT-FTA	PCT	OFF	DEF	тот	AVG	PF	Α	то	BLK	STL	PTS	AVG
UMES	11/07/2022		10:11	3-5	.600	0-0	.000	5-7	.714	4	1	5	5.0	1	1	1	1	0	11	11.0
Stetson	11/10/2022		15:16	0-1	.000	0-1	.000	2-2	1.000	0	2	2	3.5	2	1	4	0	0	2	6.5
Boston U.	11/13/2022		21:55	10-14	.714	1-1	1.000	4-5	.800	4	6	10	5.7	1	0	1	1	0	25	12.7
Fla. Atlantic	11/16/2022		22:15	3-6	.500	0-1	.000	1-2	.500	0	1	1	4.5	1	1	1	1	1	7	11.3
at DePaul	11/20/2022		07:34	1-1	1.000	0-0	.000	0-0	.000	0	0	0	3.6	0	0	0	0	0	2	9.4
at Loyola Chicago	11/22/2022		14:20	3-6	.500	0-0	.000	0-0	.000	0	2	2	3.3	1	0	1	2	1	6	8.8
N.C. A&T	11/25/2022		18:07	3-6	.500	1-1	1.000	0-1	.000	2	4	6	3.7	0	1	0	0	3	7	8.6
Columbia	11/27/2022		10:12	2-4	.500	0-0	.000	0-0	.000	0	1	1	3.4	0	0	0	0	0	4	8.0
Michigan	12/01/2022		08:24	2-4	.500	0-0	.000	1-1	1.000	1	1	2	3.2	0	0	1	2	0	5	7.7
Totals		0	128:14	27-47	.574	2-4	.500	13-18	.722	11	18	29	3.2	6	4	9	7	5	69	7.7

Player Averages

Games Played	Minutes/ game	Points/ game	FG Pct	3FG Pct	FT Pct	Rebounds/ game	Assists/ game	Turnovers/ game	Assist/Turnover ratio	Steals/ game	Blocks/ game
9	14.2	7.7	57.4	50.0	72.2	3.2	0.4	1.0	0.4	0.6	0.8

			_																	
				Field G	ioals	3-Poir	nt	F-Thr	ows		Rebo	ounds	5						Sco	ring
SEASON	TEAM	GP-GS	MIN/AVG	FG-FGA	FG%	3FG-3FGA	3FG%	FT-FTA	FT%	OFF	DEF	TOT	AVG	PF-FO	Α	то	BLK	STL	PTS	AVG
2021-22	UT	32-1	330/10.3	44-87	.506	0-5	.000	15-39	.385	38	51	89	2.8	32-0	8	30	20	10	103	3.2
2022-23	UM	9-0	128/14.2	27 NCAA B	Y GENRUS SPO	TAT <u>S</u> 4	.500	13-18	.722	11	18	29	3.2	6-0	4	9	7	5	69	7.7
TOTAL FO	OR UM	9-0	128/14.2	27-47	.574	2-4	.500	13-18	.722	11	18	29	3.2	6-0	4	9	7	5	69	7.7
TOTA	AL	41-1	458/11.2	71-134	.530	2-9	.222	28-57	.491	49	69	118	2.9	38-0	12	39	27	15	172	4.2





Fr. • 6-6 • Mason, Ohio

- Had a career outing against Virginia, setting new highs in scoring (19), rebounding (eight), made field goals (nine) and minutes played (23)
- · Missed the first 12 games of the season due to injury
- Recorded five-plus rebounds in a game three times this season
- 2022 McDonald's All-American
- No. 25 recruit in the country, according to espnW HoopGurlz
- Fifth-best post player in the 2022 class
- · All-Ohio first-team honoree as a senior
- Invited to 2022 U.S. U18 National Team Trials
- weed MVP honors at Nike Nationals in 2021 after registering two 20-point outings



PLAYER HIGHS

Minutes					
22-23	.23,	VS.	Virginia	(2/26/2)	23)
Career	.23,	VS.	Virginia	(2/26/	23)
Points					

22-2319, vs. Virginia (2/26/23) Career......19, vs. Virginia (2/26/23)

Rebounds Career......8, vs. Virginia (2/26/23)

Assists 22-23 1, vs. Boston College (1/26/23) Career......1, vs. Boston College (1/26/23)

Steals 22-233, vs. UNC (1/5/23)3, vs. UNC (1/5/23)

7x, last vs. Virginia (2/26/23) 7x, last vs. Virginia (2/26/23) Jals Made

22-239, vs. Virginia (2/26/23) Career......9, vs. Virginia (2/26/23)

Field Goals Attempted 22-2311, vs. Virginia (2/26/23) Career.....11, vs. Virginia (2/26/23)

3-Point Field Goals Made 22-23 Career.....

3-Point Field Goals Attempted 22-23

Free Throws Made 22-235, vs. Virginia Tech (1/8/23)

Free Throws Attempted 22-23 ...6, 2x, last vs. Virginia Tech (3/3/23) Career..6, 2x, last vs. Virginia Tech (3/3/23)

Double-Doubles

22-23 Career.....

Double-Digit Game 22-231

2022-23 game-by-game

				Tot	al	3-Pointe	ers	Free th	rows	F	Rebo	unds	;							
Opponent	Date	GS	MIN	FG-FGA	PCT	3FG-3FGA	PCT	FT-FTA	PCT	OFF	DEF	тот	AVG	PF	Α	то	BLK	STL	PTS	ΑV
at Florida St.	12/21/2022		04:09	1-1	1.000	0-0	.000	0-0	.000	0	0	0	0.0	2	0	1	0	0	2	2.0
Notre Dame	12/29/2022		09:05	1-3	.333	0-0	.000	2-2	1.000	1	1	2	1.0	2	0	0	0	0	4	3.0
at Pittsburgh	01/01/2023		07:41	3-5	.600	0-0	.000	1-2	.500	2	3	5	2.3	4	0	4	1	1	7	4.3
North Carolina	01/05/2023		12:31	1-3	.333	0-0	.000	0-0	.000	1	2	3	2.5	2	1	2	0	3	2	3.8
Virginia Tech	01/08/2023		13:36	2-6	.333	0-0	.000	5-6	.833	3	1	4	2.8	2	0	2	0	1	9	4.8
at Georgia Tech	01/12/2023		07:35	1-1	1.000	0-0	.000	0-0	.000	0	0	0	2.3	1	0	0	0	0	2	4.3
Wake Forest	01/15/2023		16:26	4-6	.667	0-0	.000	0-0	.000	2	3	5	2.7	2	0	1	0	1	8	4.9
at NC State	01/19/2023		06:37	0-1	.000	0-0	.000	0-0	.000	0	0	0	2.4	0	0	0	0	1	0	4.3
Boston College	01/26/2023		15:56	2-2	1.000	0-0	.000	1-2	.500	0	4	4	2.6	2	1	2	1	1	5	4.3
at Wake Forest	01/29/2023		03:07	0-1	.000	0-0	.000	0-0	.000	0	0	0	2.3	0	0	0	1	0	0	3.9
Georgia Tech	02/05/2023		11:43	1-3	.333	0-0	.000	2-2	1.000	2	2	4	2.5	0	0	0	0	0	4	3.9
Florida St.	02/09/2023		09:18	0-3	.000	0-0	.000	0-0	.000	2	3	5	2.7	1	0	1	1	1	0	3.6
at Duke	02/12/2023		04:48	0-1	.000	0-0	.000	0-0	.000	0	1	1	2.5	0	0	1	0	0	0	3.3
Clemson	02/16/2023		16:39	3-4	.750	0-0	.000	0-0	.000	0	1	1	2.4	3	0	1	1	0	6	3.5
at Syracuse	02/19/2023		15:52	1-5	.200	0-0	.000	1-2	.500	3	0	3	2.5	2	1	1	0	0	3	3.5
at Louisville	02/23/2023		19:28	2-3	.667	0-0	.000	0-0	.000	1	3	4	2.6	3	0	2	1	1	4	3.5
Virginia	02/26/2023		22:38	9-11	.818	0-0	.000	1-2	.500	2	6	8	2.9	1	0	2	1	2	19	4.4
vs Boston College	03/02/2023		14:23	3-4	.750	0-0	.000	1-1	1.000	0	4	4	2.9	1	0	0	0	0	7	4.6
vs Virginia Tech	03/03/2023		19:13	1-5	.200	0-0	.000	4-6	.667	4	3	7	3.2	2	1	2	0	0	6	4.6
Totals		0	230:46	35-68	.515	0-0	.000	18-25	.720	23	37	60	3.2	30	4	22	7	12	88	4.6

Player Averages

Games Played	Minutes/ game	Points/ game	FG Pct	3FG Pct	FT Pct	Rebounds/ game	Assists/ game	Turnovers/ game	Assist/Turnover ratio	Steals/ game	Blocks/ game
19	12.1	4.6	51.5	0.0	72.0	3.2	0.2	1.2	0.2	0.6	0.4

CARFFR STATS

				Field G	oals	3-Poii	nt	F-Thr	ows	ı	Rebo	unds	5					Scor	ing
SEASON T	EAM	GP-GS	MIN/AVG	FG-FGA	FG%	3FG-3FGA	3FG%	FT-FTA	FT%	OFF	DEF	тот	AVG	PF-FO	A T) BL	.K STL	PTS	AVG
2022-23	UM	19-0	231/12.1	35-68	.515	0-0	.000	18-25	.720	23	37	60	3.2	30-0	4 2	2	7 12	88	4.6
TOTAL		19-0	231/12.1	35-68	.515	0-0	.000	18-25	.720	23	37	60	3.2	30-0	4 2	2	7 12	88	4.6

NC44 2022-23 OVERALL STATS

Game Records

Record	Overall	Home	Away	Neutral
ALL GAMES	19-12	14-4	4-7	1-1
CONFERENCE	11-7	8-1	3-6	0-0
NON-CONFERENCE	8-5	6-3	1-1	1-1

Score by Periods

Score by rerious						
Team	1st	2nd	3rd	4th	ОТ	тот
Miami (FL)	523	514	625	516	15	2193
Opponents	498	450	523	493	15	1979

Team Box Score

NI.	Diamar				Tota		3-Poi	nt	F-Thre	ow		Reb	ounds									
NO.	Player	GP-GS	MIN	AVG	FG-FGA	FG%	3FG-3FGA	3FG%	FT-FTA	FT%	OFF	DEF	TOT	AVG	PF	DQ	Α	то	BLK	STL	PTS	AVG
14	CAVINDER, Haley	31-31	947:13	30.6	135-329	.410	61-152	.401	61-68	.897	41	106	147	4.7	47	0	76	51	2	24	392	12.6
3	HARDEN, Destiny	29-28	799:13	27.6	128-291	.440	27-99	.273	64-90	.711	36	133	169	5.8	63	0	58	57	6	50	347	12.0
4	ROBERTS, Jasmyne	31-17	676:42	21.8	92-209	.440	26-71	.366	40-59	.678	43	100	143	4.6	62	1	47	36	7	25	250	8.1
21	PENDANDE, Lola	31-31	656:21	21.2	91-186	.489	0-0	.000	61-90	.678	64	68	132	4.3	79	3	27	47	19	25	243	7.8
35	LATTIMORE, Latasha	9-0	128:14	14.2	27-47	.574	2-4	.500	13-18	.722	11	18	29	3.2	6	0	4	9	7	5	69	7.7
12	WILLIAMS, Ja'Leah	31-31	769:14	24.8	88-215	.409	6-27	.222	32-49	.653	35	59	94	3.0	58	0	83	82	5	38	214	6.9
13	DWYER, Lashae	31-0	456:32	14.7	71-133	.534	7-21	.333	40-52	.769	27	50	77	2.5	57	1	32	58	7	42	189	6.1
32	SPEARMAN, Lazaria	27-0	367:41	13.6	60-117	.513	0-5	.000	34-56	.607	48	64	112	4.1	63	0	7	29	10	18	154	5.7
44	OLDACRE, Kyla	19-0	230:46	12.1	35-68	.515	0-0	.000	18-25	.720	23	37	60	3.2	30	0	4	22	7	12	88	4.6
15	CAVINDER, Hanna	30-0	521:42	17.4	40-109	.367	22-71	.310	19-23	.826	6	34	40	1.3	23	0	50	22	0	16	121	4.0
5	ERJAVEC, Karla	31-17	611:48	19.7	44-148	.297	15-75	.200	8-10	.800	3	41	44	1.4	23	0	72	48	1	19	111	3.6
0	SALGUES, Kenza	11-0	45:16	4.1	4-24	.167	3-21	.143	0-0	.000	2	4	6	0.5	3	0	2	2	0	0	11	1.0
1	JOHNSON SIDI BABA, Moulayna	7-0	39:19	5.6	1-4	.250	0-0	.000	2-3	.667	1	6	7	1.0	1	0	0	3	0	0	4	0.6
Tea	m										63	62	125					28				
Tot	al	31	6250		816-1880	.434	169-546	.310	392-543	.722	403	782	1185	38.2	515	5	462	494	71	274	2193	70.7
Op	ponents	31	6250		734-1766	.416	184-580	.317	327-477	.686	298	707	1005	32.4	507	7	447	526	100	196	1979	63.8

Team Statistics

	UM	OPF
Scoring	2193	1979
Points per game	70.7	63.8
Scoring margin	+6.9	
Field goals-att	816-1880	734-1766
Field goal pct	.434	.416
3 point fg-att	169-546	184-580
3-point FG pct	.310	.317
3-pt FG made per game	5.5	5.9
Free throws-att	392-543	327-477
Free throw pct	.722	.686
F-Throws made per game	12.6	10.5
Rebounds	1185	1005
Rebounds per game	38.2	32.4
Rebounding margin	+5.8	-
Assists	462	447
Assists per game	14.9	14.4
Turnovers	494	526
Turnovers per game	15.9	17.0
Turnover margin	+1.0	-
Assist/turnover ratio	0.9	0.8
Steals	274	196
Steals per game	8.8	6.3
Blocks	71	100
Blocks per game	2.3	3.2
Winning streak	0	
Home win streak	8	-
Attendance	38143	29672
Home games-Avg/Game	18-2119	11-2697
Neutral site-Avg/Game	-	2-6201

Team Results

Date	Opponent		Score	Att.
11/07/2022	UMES	W	83-51	1548
11/10/2022	Stetson	W	80-56	3068
11/13/2022	Boston U.	W	81-46	1708
11/16/2022	Fla. Atlantic	l w	75-42	1585
11/20/2022	at DePaul	L	83-98	1237
11/22/2022	at Loyola Chicago	l w	63-45	391
11/25/2022	N.C. A&T	l w	97-54	1605
11/27/2022	Columbia	L	71-78	1658
12/01/2022	Michigan	L	64-76	1830
12/04/2022	North Florida	l w	85-45	1591
12/11/2022	Florida	Lot	73-76	3251
12/21/2022	at Florida St.	L	85-92	3022
12/29/2022	Notre Dame	L	63-66	2153
01/01/2023	at Pittsburgh	w	74-67	636
01/05/2023	North Carolina	w	62-58	2044
01/08/2023	Virginia Tech	l w	77-66	1639
01/12/2023	at Georgia Tech	W	69-60	1434
01/15/2023	Wake Forest	w	55-43	1892
01/19/2023	at NC State	L	61-71	5500
01/26/2023	Boston College	l w	86-65	2111
01/29/2023	at Wake Forest	L	52-55	1225
02/02/2023	at Clemson	Wot	69-66	1001
02/05/2023	Georgia Tech	l w	64-58	3686
02/09/2023	Florida St.	l w	86-82	2398
02/12/2023	at Duke	L	40-50	2449
02/16/2023	Clemson	l w	59-54	1923
02/19/2023	at Syracuse	L	68-77	4566
02/23/2023	at Louisville	L	57-71	8211
02/26/2023	Virginia	W	85-74	2453
03/02/2023	vs Boston College	W	84-69	4578
03/03/2023	vs Virginia Tech	L	42-68	7823



Game Records

Record	Overall	Home	Away	Neutral
ALL GAMES	11-7	8-1	3-6	0-0
CONFERENCE	11-7	8-1	3-6	0-0
NON-CONFERENCE	0-0	0-0	0-0	0-0

Score by Periods

Team	1st	2nd	3rd	4th	ОТ	тот
Miami (FL)	278	276	366	285	7	1212
Opponents	302	284	311	274	4	1175

Team Box Score

NI.	Dia				Tota	l	3-Poir	nt	F-Thro	ow		Rebo	unds									
NO.	Player	GP-GS	MIN	AVG	FG-FGA	FG%	3FG-3FGA	3FG%	FT-FTA	FT%	OFF	DEF	TOT	AVG	PF	DQ	Α	то	BLK	STL	PTS	AVG
14	CAVINDER, Haley	18-18	587:54	32.7	82-207	.396	35-86	.407	47-52	.904	19	62	81	4.5	28	0	42	34	1	13	246	13.7
3	HARDEN, Destiny	16-15	481:17	30.1	77-179	.430	9-51	.176	38-55	.691	18	84	102	6.4	34	0	31	36	2	30	201	12.6
4	ROBERTS, Jasmyne	18-15	460:11	25.6	68-142	.479	19-49	.388	24-35	.686	27	68	95	5.3	40	1	30	26	3	16	179	9.9
21	PENDANDE, Lola	18-18	390:39	21.7	54-104	.519	0-0	.000	40-51	.784	30	40	70	3.9	47	1	13	26	13	13	148	8.2
12	WILLIAMS, Ja'Leah	18-18	456:21	25.4	41-109	.376	1-11	.091	11-15	.733	15	38	53	2.9	32	0	52	46	2	18	94	5.2
44	OLDACRE, Kyla	17-0	197:09	11.6	31-59	.525	0-0	.000	13-18	.722	19	30	49	2.9	27	0	3	20	7	12	75	4.4
15	CAVINDER, Hanna	17-0	310:55	18.3	23-61	.377	16-44	.364	9-10	.900	3	16	19	1.1	10	0	28	13	0	7	71	4.2
13	DWYER, Lashae	18-0	203:18	11.3	25-51	.490	3-6	.500	22-27	.815	12	26	38	2.1	32	1	17	29	3	15	75	4.2
32	SPEARMAN, Lazaria	16-0	186:59	11.7	27-55	.491	0-3	.000	10-21	.476	20	31	51	3.2	34	0	2	13	7	9	64	4.0
5	ERJAVEC, Karla	18-6	324:20	18.0	25-75	.333	5-34	.147	3-4	.750	2	17	19	1.1	12	0	44	24	0	8	58	3.2
1	JOHNSON SIDI BABA, Moulayna	4-0	21:52	5.5	0-2	.000	0-0	.000	1-2	.500	0	5	5	1.3	1	0	0	2	0	0	1	0.3
0	SALGUES, Kenza	3-0	04:04	1.4	0-3	.000	0-3	.000	0-0	.000	0	1	1	0.3	0	0	0	0	0	0	0	0.0
Tea	im										36	34	70					17				
Tot	tal	18	3625		453-1047	.433	88-287	.307	218-290	.752	201	452	653	36.3	297	3	262	286	38	141	1212	67.3
Op	ponents	18	3625		435-1042	.417	114-344	.331	191-278	.687	174	410	584	32.4	270	2	271	269	60	121	1175	65.3

Team Statistics

	UM	OP
Scoring	1212	1175
Points per game	67.3	65.3
Scoring margin	+2.1	
Field goals-att	453-1047	435-1042
Field goal pct	.433	.417
3 point fg-att	88-287	114-344
3-point FG pct	.307	.331
3-pt FG made per game	4.9	6.3
Free throws-att	218-290	191-278
Free throw pct	.752	.687
F-Throws made per game	12.1	10.6
Rebounds	653	584
Rebounds per game	36.3	32.4
Rebounding margin	+3.8	
Assists	262	271
Assists per game	14.6	15.1
Turnovers	286	269
Turnovers per game	15.9	14.9
Turnover margin	-0.9	
Assist/turnover ratio	0.9	1.0
Steals	141	121
Steals per game	7.8	6.7
Blocks	38	60
Blocks per game	2.1	3.3
Winning streak	1	
Home win streak	8	
Attendance	20299	28044
Home games-Avg/Game	9-2255	9-3116
Neutral site-Avg/Game	-	0-0

Team Results

Date	Opponent		Score	Att.
12/21/2022	at Florida St.	L	85-92	3022
12/29/2022	Notre Dame	L	63-66	2153
01/01/2023	at Pittsburgh	w	74-67	636
01/05/2023	North Carolina	w	62-58	2044
01/08/2023	Virginia Tech	w	77-66	1639
01/12/2023	at Georgia Tech	W	69-60	1434
01/15/2023	Wake Forest	l w	55-43	1892
01/19/2023	at NC State	L	61-71	5500
01/26/2023	Boston College	w	86-65	2111
01/29/2023	at Wake Forest	L	52-55	1225
02/02/2023	at Clemson	Wot	69-66	1001
02/05/2023	Georgia Tech	W	64-58	3686
02/09/2023	Florida St.	w	86-82	2398
02/12/2023	at Duke	L	40-50	2449
02/16/2023	Clemson	w	59-54	1923
02/19/2023	at Syracuse	L	68-77	4566
02/23/2023	at Louisville	L	57-71	8211
02/26/2023	Virginia	w	85-74	2453



				Total		3-Pointe	ers	Free thi	ows		Reb	ounds								
Opponent	Date	Score		FG-FGA	PCT	3FG-3FGA	PCT	FT-FTA	PCT	OFF	DEF	TOT	AVG	PF	Α	то	BLK	STL	PTS	AVG
UMES	11/07/2022	83-51	W	29-75	.387	6-30	.200	19-27	.704	26	26	52	52.0	16	16	20	5	15	83	83.0
Stetson	11/10/2022	80-56	W	26-56	.464	6-19	.316	22-31	.710	12	32	44	48.0	14	14	16	3	8	80	81.5
Boston U.	11/13/2022	81-46	W	31-70	.443	8-21	.381	11-12	.917	15	29	44	46.7	16	23	15	1	12	81	81.3
Fla. Atlantic	11/16/2022	75-42	W	31-73	.425	4-20	.200	9-15	.600	18	32	50	47.5	15	19	12	5	11	75	79.8
at DePaul	11/20/2022	83-98	L	28-59	.475	7-19	.368	20-26	.769	13	16	29	43.8	20	12	21	0	11	83	80.4
at Loyola Chicago	11/22/2022	63-45	W	29-62	.468	3-16	.188	2-3	.667	8	33	41	43.3	15	17	12	5	6	63	77.5
N.C. A&T	11/25/2022	97-54	W	33-62	.532	10-20	.500	21-30	.700	14	24	38	42.6	16	17	15	1	17	97	80.3
Columbia	11/27/2022	71-78	L	28-68	.412	5-16	.313	10-18	.556	14	29	43	42.6	21	12	14	4	8	71	79.1
Michigan	12/01/2022	64-76	L	24-57	.421	3-14	.214	13-21	.619	19	20	39	42.2	26	11	28	3	9	64	77.4
North Florida	12/04/2022	85-45	W	31-63	.492	12-32	.375	11-15	.733	15	20	35	41.5	13	21	14	1	18	85	78.2
Florida	12/11/2022	73-76	Lot	25-64	.391	8-25	.320	15-23	.652	18	23	41	41.5	19	15	15	2	6	73	77.7
at Florida St.	12/21/2022	85-92	L	31-73	.425	9-21	.429	14-17	.824	18	22	40	41.3	22	16	17	2	9	85	78.3
Notre Dame	12/29/2022	63-66	L	25-72	.347	2-14	.143	11-14	.786	14	23	37	41.0	18	13	13	2	15	63	77.2
at Pittsburgh	01/01/2023	74-67	W	27-60	.450	8-24	.333	12-18	.667	14	30	44	41.2	20	17	24	1	9	74	76.9
North Carolina	01/05/2023	62-58	W	21-51	.412	8-18	.444	12-16	.750	7	28	35	40.8	18	13	20	0	9	62	75.9
Virginia Tech	01/08/2023	77-66	W	26-49	.531	7-16	.438	18-21	.857	5	24	29	40.1	16	13	9	0	2	77	76.0
at Georgia Tech	01/12/2023	69-60	W	26-52	.500	5-17	.294	12-15	.800	6	20	26	39.2	13	18	15	1	9	69	75.6
Wake Forest	01/15/2023	55-43	W	21-53	.396	2-16	.125	11-17	.647	9	27	36	39.1	12	16	14	2	7	55	74.4
at NC State	01/19/2023	61-71	L	25-56	.446	3-16	.188	8-11	.727	8	20	28	38.5	14	12	16	2	8	61	73.7
Boston College	01/26/2023	86-65	W	32-68	.471	4-13	.308	18-25	.720	15	22	37	38.4	19	16	13	5	22	86	74.4
at Wake Forest	01/29/2023	52-55	L	18-43	.419	1-11	.091	15-17	.882	10	24	34	38.2	16	8	14	5	1	52	73.3
at Clemson	02/02/2023	69-66	Wot	29-69	.420	2-14	.143	9-16	.563	16	31	47	38.6	17	12	16	3	7	69	73.1
Georgia Tech	02/05/2023	64-58	W	24-66	.364	3-14	.214	13-16	.813	21	30	51	39.1	14	12	17	1	8	64	72.7
Florida St.	02/09/2023	86-82	W	27-66	.409	11-22	.500	21-25	.840	18	29	47	39.5	19	19	10	4	3	86	73.3
at Duke	02/12/2023	40-50	L	14-44	.318	4-12	.333	8-10	.800	4	26	30	39.1	16	5	15	1	5	40	71.9
Clemson	02/16/2023	59-54	W	24-47	.511	4-12	.333	7-9	.778	6	20	26	38.6	18	17	22	6	9	59	71.4
at Syracuse	02/19/2023	68-77	L	29-63	.460	1-5	.200	9-14	.643	9	26	35	38.4	18	17	15	0	7	68	71.3
at Louisville	02/23/2023	57-71	L	22-54	.407	7-21	.333	6-9	.667	12	21	33	38.3	15	12	21	2	4	57	70.8
Virginia	02/26/2023	85-74	W	32-61	.525	7-21	.333	14-20	.700	9	29	38	38.2	12	26	15	1	7	85	71.3
vs Boston College	03/02/2023	84-69	W	34-66	.515	6-15	.400	10-17	.588	17	22	39	38.3	12	17	15	1	9	84	71.7
vs Virginia Tech	03/03/2023	42-68	L	14-58	.241	3-12	.250	11-15	.733	13	24	37	38.2	15	6	11	2	3	42	70.7
Total		2193		816-1880	.434	169-546	.310	392-543	.722	403	782	1185	38.2	515	462	494	71	274	2193	70.7
Opponents		1979		734-1766	.416	184-580	.317	327-477	.686	298	707	1005	32.4	507	447	526	100	196	1979	63.8

Miami (FL) Averages

	_,	<i>9</i>								
Games Played	Points/ game	FG Pct	3FG Pct	FT Pct	Rebounds/ game	Assists/ game	Turnovers/ game	Assist/Turnover ratio	Steals/ game	Blocks/ game
31	70.7	43.4	31.0	72.2	38.2	14.9	15.9	0.9	8.8	2.3



NC44) - OPPONENT GAME-BY-GAME -

				Total		3-Point	ers	Free thi	ows		Reb	ounds								
Opponent	Date	Score		FG-FGA	PCT	3FG-3FGA	PCT	FT-FTA	PCT	OFF	DEF	TOT	AVG	PF	Α	то	BLK	STL	PTS	AVG
UMES	11/07/2022	83-51	W	18-51	.353	4-17	.235	11-16	.688	8	26	34	34.0	24	10	29	0	9	51	51.0
Stetson	11/10/2022	80-56	W	19-55	.345	8-25	.320	10-12	.833	5	21	26	30.0	23	17	17	0	4	56	53.5
Boston U.	11/13/2022	81-46	W	17-56	.304	4-14	.286	8-10	.800	10	21	31	30.3	15	12	23	5	3	46	51.0
Fla. Atlantic	11/16/2022	75-42	W	18-55	.327	2-16	.125	4-11	.364	8	28	36	31.8	18	8	21	3	4	42	48.8
at DePaul	11/20/2022	83-98	L	35-60	.583	11-23	.478	17-25	.680	12	21	33	32.0	20	18	20	2	9	98	58.6
at Loyola Chicago	11/22/2022	63-45	W	18-57	.316	3-14	.214	6-11	.545	11	24	35	32.5	13	9	16	4	5	45	56.3
N.C. A&T	11/25/2022	97-54	W	22-48	.458	5-19	.263	5-11	.455	6	18	24	31.3	21	14	30	3	4	54	56.0
Columbia	11/27/2022	71-78	L	26-63	.413	9-26	.346	17-26	.654	13	30	43	32.8	19	20	13	5	7	78	58.8
Michigan	12/01/2022	64-76	L	24-47	.511	4-11	.364	24-26	.923	3	18	21	31.4	17	17	19	4	10	76	60.7
North Florida	12/04/2022	85-45	W	20-44	.455	4-14	.286	1-4	.250	6	18	24	30.7	16	9	30	1	7	45	59.1
Florida	12/11/2022	73-76	Lot	26-61	.426	5-21	.238	19-25	.760	16	25	41	31.6	23	12	16	7	5	76	60.6
at Florida St.	12/21/2022	85-92	L	30-58	.517	9-15	.600	23-25	.920	7	24	31	31.6	17	18	16	6	6	92	63.3
Notre Dame	12/29/2022	63-66	L	27-58	.466	4-13	.308	8-15	.533	9	33	42	32.4	11	23	22	7	4	66	63.5
at Pittsburgh	01/01/2023	74-67	W	23-61	.377	6-19	.316	15-21	.714	11	22	33	32.4	17	10	20	4	12	67	63.7
North Carolina	01/05/2023	62-58	W	21-60	.350	8-27	.296	8-13	.615	10	21	31	32.3	16	12	15	1	8	58	63.3
Virginia Tech	01/08/2023	77-66	W	22-55	.400	6-21	.286	16-22	.727	10	18	28	32.1	19	15	9	3	5	66	63.5
at Georgia Tech	01/12/2023	69-60	W	23-53	.434	3-14	.214	11-13	.846	10	20	30	31.9	15	20	17	1	6	60	63.3
Wake Forest	01/15/2023	55-43	W	17-55	.309	4-19	.211	5-10	.500	14	25	39	32.3	22	13	19	2	7	43	62.2
at NC State	01/19/2023	61-71	L	29-55	.527	3-17	.176	10-11	.909	6	26	32	32.3	11	14	13	4	11	71	62.6
Boston College	01/26/2023	86-65	W	23-52	.442	7-17	.412	12-15	.800	6	24	30	32.2	19	17	27	1	4	65	62.8
at Wake Forest	01/29/2023	52-55	L	20-55	.364	8-24	.333	7-12	.583	11	15	26	31.9	12	12	8	3	7	55	62.4
at Clemson	02/02/2023	69-66	Wot	26-72	.361	6-19	.316	8-16	.500	19	27	46	32.5	16	12	15	6	7	66	62.5
Georgia Tech	02/05/2023	64-58	W	19-51	.373	6-16	.375	14-18	.778	3	22	25	32.2	15	16	12	5	7	58	62.3
Florida St.	02/09/2023	86-82	W	31-64	.484	10-25	.400	10-20	.500	6	22	28	32.0	18	17	7	4	6	82	63.2
at Duke	02/12/2023	40-50	L	20-54	.370	5-16	.313	5-10	.500	9	26	35	32.2	14	11	8	4	4	50	62.6
Clemson	02/16/2023	59-54	W	19-48	.396	7-19	.368	9-15	.600	11	17	28	32.0	14	15	21	3	6	54	62.3
at Syracuse	02/19/2023	68-77	L	28-60	.467	9-23	.391	12-17	.706	8	26	34	32.1	10	17	15	3	9	77	62.9
at Louisville	02/23/2023	57-71	L	28-62	.452	6-18	.333	9-14	.643	15	22	37	32.3	8	13	13	2	5	71	63.1
Virginia	02/26/2023		W	29-69	.420	7-22	.318	9-11	.818	9	20	29	32.1	16	16	12	1	7	74	63.5
vs Boston College	03/02/2023	84-69	W	28-56	.500	4-8	.500	9-12	.750	7	16	23	31.8	13	17	17	2	3	69	63.7
vs Virginia Tech	03/03/2023	42-68	L	28-71	.394	7-28	.250	5-10	.500	19	31	50	32.4	15	13	6	4	5	68	63.8
Total		1979		734-1766	.416	184-580	.317	327-477	.686	298	707	1005	32.4	507	447	526	100	196	1979	63.8
Miami (FL)		2193		816-1880	.434	169-546	.310	392-543	.722	403	782	1185	38.2	515	462	494	71	274	2193	70.7

Opponents Averages

Games Played	Points/ game	FG Pct	3FG Pct	FT Pct	Rebounds/ game	Assists/ game	Turnovers/ game	Assist/Turnover ratio	Steals/ game	Blocks/ game
31	63.8	41.6	31.7	68.6	32.4	14.4	17.0	0.8	6.3	3.2





INDIVIDUAL GAME HIGHS



Miami (FL) - Individual Game Highs			
POINTS	33		Haley Cavinder vs Florida St. (02/09/2023)
	28 25		Ja'Leah Williams vs Columbia (11/27/2022)
			Haley Cavinder vs Florida (12/11/2022)
	25 23		Latasha Lattimore vs Boston U. (11/13/2022)
	23		Destiny Harden vs Boston College (01/26/2023) Jasmyne Roberts vs Virginia Tech (01/08/2023)
	23		Lashae Dwyer at Florida St. (12/21/2022)
IELD GOALS MADE	10		Haley Cavinder vs Florida (12/11/2022)
ILLD COALS HADE	10		Ja'Leah Williams vs Columbia (11/27/2022)
	10		Latasha Lattimore vs Boston U. (11/13/2022)
IELD GOAL ATTEMPTS	17		Haley Cavinder vs Florida St. (02/09/2023)
	16		Destiny Harden vs Virginia (02/26/2023)
	16		Jasmyne Roberts at Clemson (02/02/2023)
	16		Haley Cavinder at NC State (01/19/2023)
IELD GOAL PERCENTAGE (min 5 made)	1.000	(7-7)	Lazaria Spearman at DePaul (11/20/2022)
	.875	(7-8)	Lashae Dwyer vs Fla. Atlantic (11/16/2022)
PT FG MADE	7		Haley Cavinder vs Florida St. (02/09/2023)
	5		Hanna Cavinder vs Virginia (02/26/2023)
	5		Jasmyne Roberts vs Virginia Tech (01/08/2023)
	5		Haley Cavinder at Pittsburgh (01/01/2023)
PT FG ATTEMPTS	11		Haley Cavinder vs Florida (12/11/2022)
PI FG ATTEMPTS	11		Haley Cavinder at Pittsburgh (01/01/2023)
PT FG PERCENTAGE (min 2 made)	1.000	(2-2)	Haley Cavinder vs Florida St. (02/09/2023) Jasmyne Roberts vs Clemson (02/16/2023)
FITO PERCENTAGE (IIIIII 2 made)	.750	(3-4)	Haley Cavinder vs N.C. A&T (11/25/2022)
	.750	(3-4)	Karla Erjavec vs Fla. Atlantic (11/16/2022)
	.750	(3-4)	Haley Cavinder vs Stetson (11/10/2022)
REE THROWS MADE	.750	(3-4)	Destiny Harden vs Boston College (01/26/2023)
NEE TIMOTO PIADE	10		Haley Cavinder vs Florida St. (02/09/2023)
REE THROW ATTEMPTS	16		Destiny Harden vs Boston College (01/26/2023)
NEE THIOTH ATTEMNTS	11		Ja'Leah Williams vs Columbia (11/27/2022)
	11		Destiny Harden vs Stetson (11/10/2022)
REE THROW PERCENTAGE (min 3 made)	1.000	(10-10)	Haley Cavinder vs Florida St. (02/09/2023)
	1.000	(6-6)	Lola Pendande at Wake Forest (01/29/2023)
	1.000	(5-5)	Haley Cavinder vs Virginia Tech (01/08/2023)
	1.000	(5-5)	Lazaria Spearman at DePaul (11/20/2022)
	1.000	(4-4)	Lashae Dwyer vs Boston College (N) (03/02/2023)
	1.000	(4-4)	Lashae Dwyer vs Florida St. (02/09/2023)
	1.000	(4-4)	Hanna Cavinder vs Georgia Tech (02/05/2023)
	1.000	(4-4)	Jasmyne Roberts at Wake Forest (01/29/2023)
	1.000	(4-4)	Haley Cavinder vs Wake Forest (01/15/2023)
	1.000	(4-4)	Haley Cavinder vs North Carolina (01/05/2023)
	1.000	(4-4)	Jasmyne Roberts vs North Carolina (01/05/2023)
	1.000	(4-4)	Ja'Leah Williams vs N.C. A&T (11/25/2022)
	1.000	(4-4)	Lashae Dwyer vs N.C. A&T (11/25/2022)
	1.000	(3-3)	Haley Cavinder vs Clemson (02/16/2023)
	1.000	(3-3)	Lazaria Spearman vs Boston College (01/26/2023)
NCAA	1.000	(3-3)	Haley Cavinder vs Boston U. (11/13/2022) Haley Cavinder vs Stetson (11/10/2022)
EponDS	1.000	(3-3)	Destiny Harden vs Virginia (02/26/2023)
EBBONDS	11		Destiny Harden vs Virginia (02/20/2023) Destiny Harden vs Clemson (02/16/2023)
	11		Lazaria Spearman vs Florida (12/11/2022)
SSISTS	7		Karla Erjavec vs Virginia (02/26/2023)
331313	6		Ja'Leah Williams vs Virginia (02/26/2023)
	6		Karla Erjavec at Louisville (02/23/2023)
	6		Destiny Harden vs Wake Forest (01/15/2023)
	6		Haley Cavinder at Pittsburgh (01/01/2023)
	6		Haley Cavinder vs Florida (12/11/2022)
TEALS	8		Lashae Dwyer vs North Florida (12/04/2022)
	7		Destiny Harden vs Boston College (01/26/2023)
LOCKED SHOTS	3		Lola Pendande vs Florida St. (02/09/2023)
	2		Ja'Leah Williams vs Clemson (02/16/2023)
	2		Lola Pendande at Clemson (02/02/2023)
	2		Lola Pendande at Wake Forest (01/29/2023)
	2		Lazaria Spearman vs Boston College (01/26/2023)
	2		Lola Pendande at Florida St. (12/21/2022)
	2		Latasha Lattimore vs Michigan (12/01/2022)
	2		Lola Pendande vs Columbia (11/27/2022)
	2		Latasha Lattimore at Loyola Chicago (11/22/2022)
	2		Destiny Harden vs UMES (11/07/2022)
URNOVERS	7		Ja'Leah Williams vs Michigan (12/01/2022)
	6		Lola Pendande vs North Carolina (01/05/2023)
OULS	5		Lola Pendande vs Florida St. (02/09/2023)
	5		Jasmyne Roberts vs North Carolina (01/05/2023)
	5		Lashae Dwyer at Florida St. (12/21/2022)
	5		Lola Pendande vs Michigan (12/01/2022) Lola Pendande vs Columbia (11/27/2022)
] 3		Lora i cridande VS Columbia (11/21/2022)

Opponent - Individual Game Highs			
POINTS	36		Darrione Rogers at DePaul (11/20/2022)
	35		Aneesah Morrow at DePaul (11/20/2022)
	26		Leigha Brown vs Michigan (12/01/2022)
	25		Hailey Van Lith at Louisville (02/23/2023)
	25		Makayla Timpson at Florida St. (12/21/2022)
	25		Jaida Patrick vs Columbia (11/27/2022)
FIELD GOALS MADE	13		Aneesah Morrow at DePaul (11/20/2022)
	12		Darrione Rogers at DePaul (11/20/2022)
FIELD GOAL ATTEMPTS	28		Aneesah Morrow at DePaul (11/20/2022)
	20		Elizabeth Kitley vs Virginia Tech (N) (03/03/2023)
	20		Amari Robinson at Clemson (02/02/2023)
FIELD GOAL PERCENTAGE (min 5 made)	.857	(12-14)	Darrione Rogers at DePaul (11/20/2022)
	.857	(6-7)	Kennedi Perkins at Syracuse (02/19/2023)
3 PT FG MADE	7		Darrione Rogers at DePaul (11/20/2022)
	5		Georgia Amoore vs Virginia Tech (N) (03/03/2023)
3 PT FG ATTEMPTS	11		Georgia Amoore vs Virginia Tech (01/08/2023)
	10		Cady Pauley vs Virginia (02/26/2023)
	10		Abbey Hsu vs Columbia (11/27/2022)
3 PT FG PERCENTAGE (min 2 made)	1.000	(2-2)	T'Yana Todd vs Boston College (N) (03/02/2023)
	1.000	(2-2)	O'Mariah Gordon at Florida St. (12/21/2022)
	1.000	(2-2)	Jaelyn Swann vs North Florida (12/04/2022)
FREE THROWS MADE	12		Leigha Brown vs Michigan (12/01/2022)
	10		Ta'Niya Latson at Florida St. (12/21/2022)
FREE THROW ATTEMPTS	12		Leigha Brown vs Michigan (12/01/2022)
	11		Cayla King vs Virginia Tech (01/08/2023)
FREE THROW PERCENTAGE (min 3 made)	1.000	(12-12)	Leigha Brown vs Michigan (12/01/2022)
	1.000	(10-10)	Ta'Niya Latson at Florida St. (12/21/2022)
	1.000	(6-6)	Sara Bejedi at Florida St. (12/21/2022)
	1.000	(5-5)	Makayla Timpson at Florida St. (12/21/2022)
	1.000	(5-5)	Leilani Correa vs Florida (12/11/2022)
	1.000	(5-5)	Jaelyn Talley vs Stetson (11/10/2022)
	1.000	(4-4)	Maria Gakdeng vs Boston College (N) (03/02/2023)
	1.000	(4-4)	Maria Gakdeng vs Boston College (01/26/2023)
	1.000	(4-4)	Olivia Miles vs Notre Dame (12/29/2022)
	1.000	(4-4)	Laila Phelia vs Michigan (12/01/2022)
	1.000	(3-3)	Andrea Daley vs Boston College (N) (03/02/2023)
	1.000	(3-3)	Taylor Valladay vs Virginia (02/26/2023)
	1.000	(3-3)	Hailey Van Lith at Louisville (02/23/2023)
	1.000	(3-3)	Elise Williams at Wake Forest (01/29/2023)
	1.000	(3-3)	T'Yana Todd vs Boston College (01/26/2023)
	1.000	(3-3)	Camille Hobby at NC State (01/19/2023)
	1.000	(3-3)	Eva Hodgson vs North Carolina (01/05/2023)
REBOUNDS	13		D'asia Gregg vs Virginia Tech (N) (03/03/2023)
	12		Amari Robinson at Clemson (02/02/2023)
ASSISTS	9		Olivia Miles vs Notre Dame (12/29/2022)
	7		Taina Mair vs Boston College (N) (03/02/2023)
_	7		Mykasa Robinson at Louisville (02/23/2023)
	7		Taina Mair vs Boston College (01/26/2023)
	7		Darrione Rogers at DePaul (11/20/2022)
NCAA	6		Saniya Rivers at NC State (01/19/2023)
	4		Daisha Bradford vs Clemson (02/16/2023)
	4		Aneesah Morrow at DePaul (11/20/2022)
	4		Anaya Peoples at DePaul (11/20/2022)
TURNOVERS	11		Zamara Haynes vs UMES (11/07/2022)
	10		Taina Mair vs Boston College (01/26/2023)
FOULS	5		Taylor Soule vs Virginia Tech (01/08/2023)
	5		Elizabeth Kitley vs Virginia Tech (01/08/2023)
	5		Maleia Bracone vs N.C. A&T (11/25/2022)
	5		Dyllan Hanna vs Fla. Atlantic (11/16/2022)
	5		Maren Durant vs Boston U. (11/13/2022)
	5		Jordan Peete vs Stetson (11/10/2022)
	5		Khamya McNeal vs Stetson (11/10/2022)
	, ,		manifa menedi va atetaon (11/10/2022)







NC44

97		N.C. A&T (11/25/2022)
		Florida St. (02/09/2023)
		Boston College (01/26/2023)
		Virginia (02/26/2023)
		at Florida St. (12/21/2022)
1		North Florida (12/04/2022)
		vs Boston College (N) (03/02/2023)
		N.C. A&T (11/25/2022)
		UMES (11/07/2022)
		at Florida St. (12/21/2022)
		Fla. Atlantic (11/16/2022)
	(22.62)	
		Virginia Tech (01/08/2023)
	(20-49)	North Florida (12/04/2022)
		Florida St. (02/09/2023)
		North Florida (12/04/2022)
-		UMES (11/07/2022)
	. ,	Florida St. (02/09/2023)
	(10-20)	
		Stetson (11/10/2022)
		Florida St. (02/09/2023)
		N.C. A&T (11/25/2022)
		Stetson (11/10/2022)
		N.C. A&T (11/25/2022)
.917	(11-12)	Boston U. (11/13/2022)
.882	(15-17)	at Wake Forest (01/29/2023)
52		UMES (11/07/2022)
51		Georgia Tech (02/05/2023)
26		Virginia (02/26/2023)
23		Boston U. (11/13/2022)
22		Boston College (01/26/2023)
18		North Florida (12/04/2022)
6		Clemson (02/16/2023)
5		at Wake Forest (01/29/2023)
5		Boston College (01/26/2023)
5		at Loyola Chicago (11/22/2022)
5		Fla. Atlantic (11/16/2022)
5		UMES (11/07/2022)
28		Michigan (12/01/2022)
24		at Pittsburgh (01/01/2023)
26		Michigan (12/01/2022)
	.500 22 21 21 31 30 .917 .882 52 51 26 23 22 18 6 5 5 5 5 5 28	86 86 85 85 85 85 34 33 75 73 73 33 .532 (33-62) (26-49) 11 32 30 .500 (11-22) 22 21 21 31 30 .917 (11-12) .882 (15-17) 52 51 26 6 7 8 8 8 8 8 8 8 8 8 8 8 8 8 8 8 8 8

MC	12
	°

Miami (FL) - Game Lows			
POINTS	40		at Duke (02/12/2023)
	42		vs Virginia Tech (N) (03/03/2023)
	52		at Wake Forest (01/29/2023)
	55		Wake Forest (01/15/2023)
	57		at Louisville (02/23/2023)
FIELD GOALS MADE	14		vs Virginia Tech (N) (03/03/2023)
	14		at Duke (02/12/2023)
FIELD GOAL ATTEMPTS	43		at Wake Forest (01/29/2023)
	44		at Duke (02/12/2023)
FIELD GOAL PERCENTAGE	.241	(14-58)	vs Virginia Tech (N) (03/03/2023)
	.318	(14-44)	at Duke (02/12/2023)
3 PT FG MADE	1		at Syracuse (02/19/2023)
	1		at Wake Forest (01/29/2023)
3 PT FG ATTEMPTS	5		at Syracuse (02/19/2023)
	11		at Wake Forest (01/29/2023)
3 PT FG PERCENTAGE	.091	(1-11)	at Wake Forest (01/29/2023)
	.125	(2-16)	Wake Forest (01/15/2023)
FREE THROWS MADE	2		at Loyola Chicago (11/22/2022)
	6		at Louisville (02/23/2023)
FREE THROW ATTEMPTS	3		at Loyola Chicago (11/22/2022)
	9		at Louisville (02/23/2023)
	9		Clemson (02/16/2023)
FREE THROW PERCENTAGE	.556	(10-18)	Columbia (11/27/2022)
	.563	(9-16)	at Clemson (02/02/2023)
REBOUNDS	26		Clemson (02/16/2023)
	26		at Georgia Tech (01/12/2023)
ASSISTS	5		at Duke (02/12/2023)
	6		vs Virginia Tech (N) (03/03/2023)
STEALS	1		at Wake Forest (01/29/2023)
	2		Virginia Tech (01/08/2023)
BLOCKED SHOTS	0		at Syracuse (02/19/2023)
	0		Virginia Tech (01/08/2023)
	0		North Carolina (01/05/2023)
	0		at DePaul (11/20/2022)
TURNOVERS	9		Virginia Tech (01/08/2023)
	10		Florida St. (02/09/2023)
FOULS	12		vs Boston College (N) (03/02/2023)
	12		Virginia (02/26/2023)
	12		Wake Forest (01/15/2023)
			·

Opponent - Game Highs			
POINTS	98		at DePaul (11/20/2022)
	92		at Florida St. (12/21/2022)
	82		Florida St. (02/09/2023)
	78		Columbia (11/27/2022)
	77		at Syracuse (02/19/2023)
FIELD GOALS MADE	35		at DePaul (11/20/2022)
	31		Florida St. (02/09/2023)
FIELD GOAL ATTEMPTS	72		at Clemson (02/02/2023)
	71		vs Virginia Tech (N) (03/03/2023)
IELD GOAL PERCENTAGE	.583	(35-60)	at DePaul (11/20/2022)
	.527	(29-55)	at NC State (01/19/2023)
PT FG MADE	11		at DePaul (11/20/2022)
	10		Florida St. (02/09/2023)
PT FG ATTEMPTS	28		vs Virginia Tech (N) (03/03/2023)
	27		North Carolina (01/05/2023)
PT FG PERCENTAGE	.600	(9-15)	at Florida St. (12/21/2022)
	.500	(4-8)	vs Boston College (N) (03/02/2023)
REE THROWS MADE	24		Michigan (12/01/2022)
	23		at Florida St. (12/21/2022)
REE THROW ATTEMPTS	26		Michigan (12/01/2022)
	26		Columbia (11/27/2022)
REE THROW PERCENTAGE	.923	(24-26)	Michigan (12/01/2022)
	.920	(23-25)	at Florida St. (12/21/2022)
REBOUNDS	50		vs Virginia Tech (N) (03/03/2023)
	46		at Clemson (02/02/2023)
ASSISTS	23		Notre Dame (12/29/2022)
	20		at Georgia Tech (01/12/2023)
	20		Columbia (11/27/2022)
STEALS	12		at Pittsburgh (01/01/2023)
	11		at NC State (01/19/2023)
BLOCKED SHOTS	7		Notre Dame (12/29/2022)
	7		Florida (12/11/2022)
TURNOVERS	30		North Florida (12/04/2022)
	30		N.C. A&T (11/25/2022)
FOULS	24		UMES (11/07/2022)
	23		Florida (12/11/2022)



Opponent - Game Lows			
POINTS	42		Fla. Atlantic (11/16/2022)
	43		Wake Forest (01/15/2023)
	45		North Florida (12/04/2022)
	45		at Loyola Chicago (11/22/2022)
	46		Boston U. (11/13/2022)
FIELD GOALS MADE	17		Wake Forest (01/15/2023)
	17		Boston U. (11/13/2022)
FIELD GOAL ATTEMPTS	44		North Florida (12/04/2022)
	47		Michigan (12/01/2022)
FIELD GOAL PERCENTAGE	.304	(17-56)	Boston U. (11/13/2022)
	.309	(17-55)	Wake Forest (01/15/2023)
3 PT FG MADE	2		Fla. Atlantic (11/16/2022)
	3		at NC State (01/19/2023)
	3		at Georgia Tech (01/12/2023)
	3		at Loyola Chicago (11/22/2022)
3 PT FG ATTEMPTS	8		vs Boston College (N) (03/02/2023)
	11		Michigan (12/01/2022)
3 PT FG PERCENTAGE	.125	(2-16)	Fla. Atlantic (11/16/2022)
	.176	(3-17)	at NC State (01/19/2023)
FREE THROWS MADE	1	, ,	North Florida (12/04/2022)
	4		Fla. Atlantic (11/16/2022)
FREE THROW ATTEMPTS	4		North Florida (12/04/2022)
	10		vs Virginia Tech (N) (03/03/2023)
	10		at Duke (02/12/2023)
	10		Wake Forest (01/15/2023)
	10		Boston U. (11/13/2022)
FREE THROW PERCENTAGE	.250	(1-4)	North Florida (12/04/2022)
	.364	(4-11)	Fla. Atlantic (11/16/2022)
REBOUNDS	21	, ,	Michigan (12/01/2022)
	23		vs Boston College (N) (03/02/2023)
ASSISTS	8		Fla. Atlantic (11/16/2022)
A551515	9		North Florida (12/04/2022)
	9		at Loyola Chicago (11/22/2022)
STEALS	3		vs Boston College (N) (03/02/2023)
= :=:==	3		Boston U. (11/13/2022)
BLOCKED SHOTS	0		Stetson (11/10/2022)
DECURED SHOTS	0		UMES (11/07/2022)
TURNOVERS	6		vs Virginia Tech (N) (03/03/2023)
IOMIOTEMS	7		Florida St. (02/09/2023)
FOULS	8		at Louisville (02/23/2023)
FUULS	10		at Louisville (02/23/2023) at Syracuse (02/19/2023)
	10		ar phiacase (ns/13/5059)





POINTS-REBOUNDS-ASSISTS

Opponent	Date	Score		0	1	3	4	5	12	13	14	15	21	32
орронене	Dute	Jeore		SALGUES,KE	JOHNSON S	I HARDEN, DES	ROBERTS, JA	ERJAVEC,KA	WILLIAMS,	DWYER,LASH	CAVINDER,H	CAVINDER,H	PENDANDE,L	SPEARMAN,L
UMES	11/07/2022	83-51	W	0-1-0	DNP	13-10-3	12-5-1	0-3-2	14-5-3	5-2-1	9-4-1	8-2-2	5-6-1	6-4-1
Stetson	11/10/2022	80-56	W	DNP	DNP	12-6-2	5-3-0	6-4-2	14-3-1	2-1-0	18-4-2	0-3-4	14-7-2	7-8-0
Boston U.	11/13/2022	81-46	W	0-0-2	DNP	14-4-4	2-4-1	0-2-4	6-4-2	4-2-0	9-5-5	5-1-5	6-2-0	10-8-0
Fla. Atlantic	11/16/2022	75-42	W	0-2-0	DNP	3-2-1	2-6-2	11-1-2	6-4-4	14-4-5	7-6-4	4-2-0	6-6-0	15-10-0
at DePaul	11/20/2022	83-98	L	DNP	DNP	18-6-0	6-3-0	0-0-4	14-3-3	6-5-1	11-4-2	0-0-1	7-2-1	19-1-0
at Loyola Chicago	11/22/2022	63-45	W	0-1-0	DNP	12-4-3	4-3-1	5-2-4	6-4-3	6-5-1	2-6-3	9-5-1	10-2-1	3-2-0
N.C. A&T	11/25/2022	97-54	W	3-0-0	3-1-0	8-0-2	9-5-2	8-4-3	10-3-3	11-1-2	11-2-1	6-3-3	9-4-0	12-5-0
Columbia	11/27/2022	71-78	L	DNP	0-1-0	11-10-3	5-3-1	3-4-1	28-2-4	9-6-2	7-5-0	0-0-0	4-6-1	0-1-0
Michigan	12/01/2022	64-76	L	DNP	DNP	13-4-3	3-1-0	4-1-0	0-3-2	12-8-0	17-6-3	0-0-0	6-4-1	4-7-2
North Florida	12/04/2022	85-45	W	8-1-0	DNP	9-4-2	8-2-4	0-0-1	8-4-1	20-1-3	10-5-4	11-4-2	7-3-2	4-4-2
Florida	12/11/2022	73-76	Lot	DNP	0-0-0	18-7-2	4-4-1	3-1-0	10-3-4	0-0-0	25-4-6	0-1-0	3-6-2	10-11-0
at Florida St.	12/21/2022	85-92	L	0-0-0	0-0-0	20-5-1	2-3-1	4-0-2	11-7-4	23-4-4	17-8-3	0-2-1	6-8-0	0-2-0
Notre Dame	12/29/2022	63-66	L	DNP	DNP	12-9-2	7-6-1	6-3-3	0-2-3	10-5-2	12-5-2	DNP	8-2-0	4-1-0
at Pittsburgh	01/01/2023	74-67	W	DNP	0-0-0	4-4-2	15-9-2	4-2-2	0-3-1	2-2-2	21-9-6	0-0-1	18-3-1	3-5-0
North Carolina	01/05/2023	62-58	W	DNP	1-2-0	DNP	10-9-2	7-0-3	6-2-2	0-0-0	16-4-3	9-3-2	4-2-0	7-7-0
Virginia Tech	01/08/2023	77-66	W	DNP	0-3-0	DNP	23-8-1	2-2-2	8-1-2	6-0-1	19-4-4	4-1-2	6-3-1	0-0-0
at Georgia Tech	01/12/2023	69-60	W	DNP	DNP	13-3-3	7-6-1	2-0-1	4-1-3	4-4-3	14-3-3	11-3-3	4-2-1	8-1-0
Wake Forest	01/15/2023	55-43	W	0-0-0	DNP	13-3-6	5-5-1	0-0-3	8-4-4	0-1-0	9-3-1	4-2-0	2-2-1	6-5-0
at NC State	01/19/2023	61-71	L	DNP	DNP	6-7-0	6-3-3	0-1-1	4-2-3	0-0-0	15-2-0	5-1-3	21-8-2	4-1-0
Boston College	01/26/2023	86-65	W	0-1-0	DNP	23-7-1	6-3-2	13-3-3	6-5-3	12-4-2	10-2-2	2-0-2	2-1-0	7-3-0
at Wake Forest	01/29/2023	52-55	L	DNP	DNP	8-5-1	10-7-1	0-2-0	0-0-1	4-3-0	9-2-2	2-1-2	12-5-0	7-5-1
at Clemson	02/02/2023	69-66	Wot	DNP	DNP	19-6-2	21-7-3	0-2-3	3-3-2	0-0-0	2-9-1	5-2-1	15-4-0	4-4-0
Georgia Tech	02/05/2023	64-58	W	DNP	DNP	9-5-0	13-9-1	6-0-1	8-6-3	0-7-1	4-4-4	12-0-1	6-7-1	2-2-0
Florida St.	02/09/2023	86-82	W	DNP	DNP	10-5-3	19-6-2	0-1-1	14-7-4	4-2-0	33-6-2	0-1-4	0-9-3	6-1-0
at Duke	02/12/2023	40-50	L	DNP	DNP	3-4-1	12-6-2	0-0-0	2-0-2	0-0-0	10-1-0	2-1-0	9-2-0	2-10-0
Clemson	02/16/2023	59-54	W	DNP	DNP	17-11-2	6-0-2	0-0-3	6-2-5	0-0-0	17-2-3	0-1-1	5-2-0	2-2-1
at Syracuse	02/19/2023	68-77	L	DNP	DNP	19-8-3	6-3-3	2-1-3	2-6-4	8-1-1	11-3-1	0-0-0	15-5-1	2-2-0
at Louisville	02/23/2023	57-71	L	DNP	DNP	5-9-1	5-5-1	10-0-6	6-0-0	2-2-1	16-8-0	0-1-3	9-2-0	DNP
Virginia	02/26/2023	85-74	W	DNP	DNP	20-11-3	6-0-1	2-2-7	6-2-6	0-3-0	11-6-5	15-0-2	6-3-2	DNP
y College	03/02/2023	84-69	W	0-0-0	DNP	13-9-2	7-1-3	9-1-3	0-1-1	19-3-0	14-9-3	0-0-2	15-8-3	DNP
Tech	03/03/2023	42-68	L	0-0-0	DNP	2-1-0	4-8-1	4-2-2	4-2-0	6-1-0	6-6-0	7-0-2	3-6-0	DNP

				35	44
Opponent	Date	Score			OLDACRE,KY
UMES	11/07/2022	83-51	W	11-5-1	DNP
Stetson	11/10/2022	80-56	W	2-2-1	DNP
Boston U.	11/13/2022	81-46	W	25-10-0	DNP
Fla. Atlantic	11/16/2022	75-42	W	7-1-1	DNP
at DePaul	11/20/2022	83-98	L	2-0-0	DNP
at Loyola Chicago	11/22/2022	63-45	W	6-2-0	DNP
N.C. A&T	11/25/2022	97-54	W	7-6-1	DNP
Columbia	11/27/2022	71-78	L	4-1-0	DNP
Michigan	12/01/2022	64-76	L	5-2-0	DNP
North Florida	12/04/2022	85-45	W	DNP	DNP
Florida	12/11/2022	73-76	Lot	DNP	DNP
at Florida St.	12/21/2022	85-92	L	DNP	2-0-0
Notre Dame	12/29/2022	63-66	L	DNP	4-2-0
at Pittsburgh	01/01/2023	74-67	W	DNP	7-5-0
North Carolina	01/05/2023	62-58	W	DNP	2-3-1
Virginia Tech	01/08/2023	77-66	W	DNP	9-4-0
at Georgia Tech	01/12/2023	69-60	W	DNP	2-0-0
Wake Forest	01/15/2023	55-43	W	DNP	8-5-0
at NC State	01/19/2023	61-71	L	DNP	0-0-0
Boston College	01/26/2023	86-65	W	DNP	5-4-1
at Wake Forest	01/29/2023	52-55	L	DNP	0-0-0
at Clemson	02/02/2023	69-66	Wot	DNP	DNP
Georgia Tech	02/05/2023	64-58	W	DNP	4-4-0
Florida St.	02/09/2023	86-82	W	DNP	0-5-0
at Duke	02/12/2023	40-50	L	DNP	0-1-0
Clemson	02/16/2023	59-54	W	DNP	6-1-0
at Syracuse	02/19/2023	68-77	L	DNP	3-3-1
at Louisville	02/23/2023	57-71	L	DNP	4-4-0
Virginia	02/26/2023	85-74	W	DNP	19-8-0
vs Boston College	03/02/2023	84-69	W	DNP	7-4-0
vs Virginia Tech	03/03/2023	42-68	L	DNP	6-7-1





Official Basketball Box Score - Final UMES at Miami (FL)

28.69

28.69 759 45.59 25.09 509

35.39 23.59

6-14 42.99

1-2 4-4

3-12 0-4 1-2 25.09 0.09 509

NC44

Official Basketball Box Score - Final Stetson at Miami (FL)

													Offi	cials: E	ric Brewton,			
UME	S - 51	4							_									
			FG	3P	FT	Re	ebou	ınds	Fo	uls	TP	40	то	СТ	Blo	cks	+/-	Sho
NO.	Name	Min	M-A	I-A M-A M-A	M-A	OR	DR	TOT	PF	FD	IP	AS	10	31	BS	BA	+/-	1 st FG ⁹
2	Mahogany Lester (19:41	2-3	0-0	0-0	0	0	0	3	2	4	0	1	2	0	0	-11	3РТ
21	Ariana Seawell	19:00	4-5	0-0	0-0	1	6	7	4	0	8	0	2	1	0	0	-12	FT9
5	Mya Thomas (28:31	4-12	1-3	0-0	0	4	4	0	1	9	4	2	0	0	2	-13	2 nd FG
11	Zamara Haynes (28:26	2-13	1-5	6-8	0	1	1	4	7	11	3	11	2	0	0	-28	3PT
25	Ashanti Lynch (25:58	2-5	0-3	0-0	0	4	4	4	1	4	1	2	1	0	0	-17	FT9
4	Ja'la Bannerman	23:54	1-5	1-2	4-6	0	2	2	2	3	7	0	4	1	0	2	-27	3rd FG
33	Lainey Allen	17:36	0-1	0-0	0-0	1	1	2	1	0	0	0	1	0	0	1	-21	3PT
44	Japria Grady	03:23	0-0	0-0	0-0	0	0	0	0	0	0	0	0	0	0	0	0	FT9
14	Makayla Adams	08:46	1-4	1-4	0-0	0	0	0	2	0	3	0	2	0	0	0	-20	₄th FG
24	Lesley Thomas	12:31	1-2	0-0	0-0	1	1	2	3	1	2	0	0	1	0	0	-13	3PT
30	Kiarra Kennedy	03:24	0-0	0-0	1-2	0	0	0	1	1	1	0	0	1	0	0	1	FT9
35	Dakieren Turner	03:24	1-1	0-0	0-0	0	1	1	0	0	2	1	1	0	0	0	1	GM FG
12	Asia Pearly	02:43	0-0	0-0	0-0	0	0	0	0	0	0	0	0	0	0	0	0	3PT
22	Amiaya Morgan	02:43	0-0	0-0	0-0	0	0	0	0	0	0	1	0	0	0	0	0	FT%
Tea	n				5	6	11			0		3		•			De	
Tota	ıls		18-51	4-17	11-16	8	26	34	24	16	51	10	29	9	0	5	-32	

4-14 2-7 3-4 5-11 1-4 3-6 18-51 4-17

Stets	on - 56		. Re	cord: 1-	1												
				FG	3P	FT	Re	bοι	ınds	Fo	uls	TP	40	то	ет	Blo	cks
NO.	Name		Min	lin M-A M-A M-A OR DR	DR	TOT	PF	FD	11-	AS	10	31	BS	BA			
11	Skylar Treadwell	F	34:27	2-6	0-4	0-0	0	8	8	2	0	4	2	0	0	0	0
33	Jaelyn Talley	F	35:32	5-14	0-2	5-5	0	3	3	2	6	15	3	2	0	0	1
1	Jordan Peete	G	19:13	2-4	2-3	0-0	1	1	2	5	0	6	0	0	0	0	0
4	Alyssa Hargrove	G	21:37	2-9	0-3	1-1	0	2	2	1	2	5	2	1	1	0	1
5	Kiya Turner	G	22:06	2-8	2-4	0-0	0	2	2	4	1	6	3	3	0	0	1
23	Khamya McNeal		24:04	4-7	3-4	4-6	0	3	3	5	3	15	2	3	3	0	0
2	Sydney Gouard		12:33	1-2	0-0	0-0	1	1	2	1	2	2	2	1	0	0	0
22	Anabel Ellison		21:21	1-5	1-5	0-0	0	1	1	2	0	3	2	3	0	0	0
25	Dejaan Schuler		09:07	0-0	0-0	0-0	0	0	0	1	0	0	1	0	0	0	0
Tear	n						3	0	3			0		4			
Tota	ls			19-55	8-25	10-12	5	21	26	23	14	56	17	17	4	0	3
													T	echn	ical	Fou	ls::N

23.1% 37.5% 100% FG% 3-8 38.5% 0.0% 50% and FG%
3PT%
FT%
and FG%
3PT%
FT%
sth FG%
3PT%
FT%
GM FG%
3PT%
FT% 5-13 0-2 1-2 7-16 2-8 2-3 4-13 3-7 6-6 19-55 8-25 10-12 43.8% 25.0% 66.7% 30.8% 42.9% 100% 34.5% 32.0% -24

													Te	chn	ical	Foul	s::N	ONE
Miam	i (FL) - 83		Re	cord: 1-	0													
				FG	3P	FT	Re	bou	ınds	Fo	uls	ΤP	40	то	ет	Blo	cks	+/-
NO.	Name		Min	M-A	M-A	M-A	OR	DR	TOT	PF	FD	11-	AS	10	31	BS	BA	+/-
3	Destiny Harden	T	20:39	5-11	0-2	3-4	5	5	10	0	4	13	3	0	1	2	0	20
21	Lola Pendande	F	22:14	2-7	0-0	1-2	4	2	6	4	1	5	1	1	2	0	0	16
5	Karla Erjavec	G	22:05	0-6	0-5	0-0	0	3	3	0	0	0	2	4	2	0	0	21
12	Ja'Leah Williams	G	22:19	6-7	1-2	1-1	0	5	5	2	1	14	3	2	5	1	0	27
14	Haley Cavinder	G	17:57	3-6	3-6	0-0	4	0	4	1	2	9	1	2	1	0	0	21
32	Lazaria Spearman		18:21	2-7	0-1	2-3	3	1	4	3	4	6	1	3	2	0	0	20
4	Jasmyne Roberts		20:16	4-10	1-4	3-4	3	2	5	1	4	12	1	4	0	1	0	6
15	Hanna Cavinder		23:21	2-6	1-5	3-4	0	2	2	0	3	8	2	1	1	0	0	10
35	Latasha Lattimore		10:11	3-5	0-0	5-7	4	1	5	1	4	11	1	1	0	1	0	15
13	Lashae Dwyer		14:24	2-5	0-1	1-2	0	2	2	3	1	5	1	1	1	0	0	8
0	Kenza Salgues		08:13	0-5	0-4	0-0	1	0	1	1	0	0	0	1	0	0	0	-4
Tear	n				•	•	2	3	5			0		0				
Tota	ls			29-75	6-30	19-27	26	26	52	16	24	83	16	20	15	5	0	32
													_	-		_		

Technical Fouls::NON

Shooti	ng By Pe	riod
1 st FG%	7-20	35.0%
3PT%	3-9	33.3%
FT%	3-7	42.9%
2 nd FG%	7-19	36.8%
3PT%	1-8	12.5%
FT%	8-8	100%
3rd FG%	10-19	52.6%
3PT%	1-5	20.0%
FT%	7-10	70%
4 th FG%	5-17	29.4%
3PT%	1-8	12.5%
FT%	1-2	50%
GM FG%	29-75	38.7%
3PT%	6-30	20.0%
FT%	19-27	70.4%

liami (FL) - 80			Re	cord: 2-	0														
				FG	3P	FT	Re	bou	ınds	Fo	uls	TP	AS	то	ет	Blo	cks	+/-	
NO. Name			Min	M-A	M-A	M-A	OR	DR	TOT	PF	FD	11-	AS	10	31	BS	BA	+/-	15
3 Destiny I	Harden	F	20:30	2-4	0-1	8-11	2	4	6	2	6	12	2	0	2	0	0	17	
21 Lola Pen	dande	F	20:52	7-9	0-0	0-1	4	3	7	0	2	14	2	2	1	1	0	15	
5 Karla Erj	avec	G	22:41	2-7	0-3	2-2	0	4	4	1	2	6	2	2	2	1	0	24	2 ⁿ
12 Ja'Leah	Williams	G	21:20	5-12	2-3	2-5	3	0	3	2	3	14	1	1	1	0	0	18	Γ.
14 Haley Ca	avinder	G	25:54	6-9	3-4	3-3	1	3	4	1	3	18	2	0	1	0	0	18	
4 Jasmyne	Roberts		15:00	1-3	1-2	2-2	1	2	3	1	1	5	0	0	0	1	0	-3	31
15 Hanna C	avinder		25:34	0-4	0-4	0-0	0	3	3	2	2	0	4	2	0	0	0	10	ľ
32 Lazaria S	Spearman		19:08	2-4	0-0	3-5	1	7	8	2	3	7	0	2	1	0	0	9	
35 Latasha	Lattimore		15:16	0-1	0-1	2-2	0	2	2	2	1	2	1	4	0	0	0	4	4 ^t
13 Lashae [Owyer		13:45	1-3	0-1	0-0	0	1	1	1	0	2	0	1	0	0	0	8	1
eam			•				0	3	3			0		2					
otals				26-56	6-19	22-31	12	32	44	14	23	80	14	16	8	3	0	24	G
											-	Took	nion	I Eas	ulou	Foor	1 st.	0:00	Г
												ecr	ııııca	1 10	uis:	ean		0.00	
																			_

-/-		Shooti	ng By Pe	eriod
	1 st	FG%	7-12	58.3%
17	ĺ	3PT%	2-3	66.7%
15		FT%	3-4	75%
24	2 ^{nc}	FG%	5-10	50.0%
18		3PT%	0-3	0.0%
18		FT%	5-8	62.5%
3	3 rd	FG%	7-20	35.0%
10		3PT%	1-6	16.7%
9		FT%	8-11	72.7%
4	4 th	FG%	7-14	50.0%
8		3PT%	3-7	42.9%
		FT%	6-8	75%
24	GM	IFG%	26-56	46.4%
:00		3PT%	6-19	31.6%
	1	FT%	22-31	71.0%
		Dead	Ball Rebo	unds: 6, 0

	MES	MIA
Biggest lead	4 (1 st 8:13)	37 (4th 9:37)
Best Scoring Run	5(1 st 1:50)	10(2 nd 2:10)
Lead Changes		1
Times Tied		1
Time with Lead	02:40	35:48

Points from	MES	MIA	Perio	od b	у Ре	riod	Sco	ring
Turnovers	15	37		1st	2nd	3rd	4th	TOT
Paint	16	42	MES		_			
Second Chance	7	25	MES	17	7	13	14	51
Fast Breaks	4	13	MIA	20	00	00	10	00
Bench	15	42	IVIIA	20	23	26	12	63

	STE	MIA
Biggest lead	1 (1 st 10:00)	26 (4 th 1:14)
Best Scoring Run	9(3 rd 2:29)	10(1st 3:32)
Lead Changes		1
Times Tied		0
Time with Lead	01:02	38:58

Points from	STE	MIA	Peri	od b	y Pe	riod	Sco	oring
Turnovers	10	26		1st	2nd	3rd	4th	TOT
Paint	18	34	STE				į	
Second Chance	2	16	SIE	10	11	18	17	56
Fast Breaks	6	12	MIA	10	45	00	00	00
Bench	20	16	MIA	19	15	23	23	80

Bigges Best S Lead C Boston U. at Miami (FL)

Game Time: 1:00 PM Game Duration: 1:43 Attendance: 1.708

4-15

2-3 3-4 2-13 0-2 3-4 7-16 2-6 2-2 17-56 4-14 8-10

9-17 1-2 3-3 6-17 2-6 4-5

10-17 4-7 0-0 6-19 58.89 57.19 09 31.69

1-6 4-4 31-70 8-21 11-12 16.79

st FG%
3PT%
FT%
nd FG%
3PT%
FT%
rd FG%
3PT%
FT%
th FG%
3PT%
FT%

0.09

43.89 33.39 1009 30.49 28.69 80.09

52.9

50.09 1009 35.39 33.39

809

Fla. Atlantic at Miami (FL) /16/22 Watsco Center, Coral Gables, Fl

Game Time: 6:00 PM Game Duration: 1:49 Attendance: 1.585

0.0%

26.7% 0.0% 0% 33.3% 25.0%

0% 35.3% 25.0% 66.7% 32.7% 12.5% 36.4%

43.8%

50.0%

36.8% 16.7% 60%

57.9% 25.0% 66.7% 31.6% 0.0% 40%

Bosto	ın U 46	2																	
				FG	3P	FT	Re	ebou	ınds	Fo	uls	TP	۸.	то	ет	Blo	cks	+/-	Shooti
NO.	Name		Min	M-A	M-A	M-A	OR	DR	TOT	PF	FD	11-	AS	10	31	BS	BA	+/-	1st FG%
11	Caitlin Weimar	F	31:59	3-10	0-0	1-2	3	4	7	2	5	7	4	3	0	2	0	-38	3PT%
33	Maren Durant	F	18:49	1-7	0-0	0-0	3	4	7	5	1	2	0	3	0	0	1	-24	FT%
14	Sydney Johnson	G	30:01	4-14	1-3	2-2	1	1	2	1	2	11	3	8	0	0	0	-35	2 nd FG%
22	Maggie Pina	G	27:01	1-7	0-5	3-4	0	2	2	3	4	5	1	3	1	0	0	-40	3PT%
30	Lauren Davenport	G	16:03	0-2	0-1	0-0	0	2	2	0	0	0	2	1	0	2	0	-10	FT%
4	Liz Shean		13:07	1-1	0-0	0-0	0	2	2	1	1	2	0	1	0	0	0	-9	3rd FG%
40	Sophie Beneventine		19:34	0-1	0-0	2-2	0	0	0	0	1	2	1	1	0	0	0	-5	3PT%
44	Sam Crispe		21:10	3-7	0-1	0-0	1	5	6	1	0	6	1	1	1	0	0	-18	FT%
2	Anastasiia Semenova		08:02	0-0	0-0	0-0	0	0	0	2	0	0	0	0	0	0	0	10	4th FG%
3	Kelsi Mingo		14:14	4-7	3-4	0-0	1	1	2	0	2	11	0	2	1	1	0	-6	3PT%
Tear	n						1	0	1			0		0		•			FT%
Tota	ls			17-56	4-14	8-10	10	21	31	15	16	46	12	23	3	5	1	-35	GM FG%
_										_			т	echi	nical	Fou	le::N	ONE	
													•			. 00		U.4L	FT%

Miami (FL) - 81 TP AS TO ST BS BA NO. Name
3 Destiny Harden
21 Lola Pendande
5 Karla Erjavec
12 Ja'Leah Williams
14 Haley Cavinder
15 Hanna Cavinder M-A OR DR TOT PF FD 2 1 2 2 1 0 1 3 2 3 1 1 4 1 2 1 1 3 0 0 5-10 2-4 0-2 3-8 2-5 2-5 4-8 1-6 10-14 2-6 0-2 4-6 0-0 0-2 0-0 2-5 1-2 0-1 0-2 1-1 0-0 0-2 0-0 2-2 0-0 0-0 3-3 0-0 2-2 0-0 4-5 0-0 0-0 4 2 2 4 5 1 8 4 10 2 0 22:53 10:16 21:51 22:01 23:20 21:37 14:09 0 0 2 1 0 3 2 4 1 32 Lazaria Spearman 4 Jasmyne Roberts 35 Latasha Lattimore 13 Lashae Dwyer 0 Kenza Salgues 20:31 21:55 16:17 05:10 31-70 8-21 11-12 15 29 44 16 15 81 23 15 12 1 5 35 Totals

	BOS	MIA		Points from	BOS	МΙΔ		Perio		D.	.:	٥	
st lead	0 (1st 10:00)	45 (4 th 3:43)	ı	Turnovers	12	27	٠.						TOT
coring Run	7(4 th 0:02)	20(3 rd 4:26)		Paint	20	40	٠.				51 U	Ė	
Changes		0	1	Second Chance	6	19		BOS	8	13	7	18	46
Tied		0		Fast Breaks	8	11		MIA	22	18	2/	17	81
vith Lead	00:00	38:47	1	Bench	21	46		IVIIA	~~	10	24	17	01

NC44 Fla. Atlantic - 42 0-3 0-0 0.09

FG 3P M-A M-A 5-8 1-2 1-1 0-0 2-6 0-1 1-8 0-4 3-11 0-3 1-1 1-1 3-11 0-2 0-0 0-0 0-0 0-0 2-7 0-2 0-0 0-0 FG% 3PT% FT% 30 Janeta Rozentale 22 Dyllan Hanna 1 Devyn Scott 0-2 2-2 F 18:27 C 18:06 0-0 0-0 0-4 1-1 2-2 0-0 1-2 0-0 0-0 0-2 0-0 0-0 0 1 1 1 0 4 0 4 0 6 1 1 1 1 7 0 0 0 0 0 2 2 0 0 0 0 2 2 5 1 0 4 2 1 1 2 1 1 4 2 0 0 0 0 2 2 1 0 G 22:59 G 19:14 G 28:42 nd FG%
3PT%
FT%
rd FG%
3PT%
FT%
(th FG%
3PT%
FT%
GM FG%
3PT%
FT% 4-15 20 Joiya Maddox 34 Alexa Zaph 0 0 2 0 0 0 0-6 0-6 4-12 1-4 0-0 6-17 1-4 2-3 18-55 2-16 4-11 34 Alexa Zaph
15 Sofia Galeron
2 Aniya Hubbard
5 Nikola Ozola
3 Simona Henshaw
23 Jada Moore
33 Carlie Vick 20:00 20:57 03:40 09:37 18:50 2 8 0 0 4 0 07:03 10 Ajalon Gillard 0-1 0-1

Miami	i (FL) - 75	Ren	cord: 4-0)													
			FG	3P	FT	Re	bou	ınds	Fo	uls	TP	40	то	СТ	Blo	cks	+/-
NO.	Name	Min	M-A	M-A	M-A	OR	DR	TOT	PF	FD	IP	AS	10	31	BS	BA	+/-
3	Destiny Harden F	16:17	1-5	0-2	1-2	1	1	2	2	4	3	1	0	1	0	0	24
21	Lola Pendande F	14:33	1-2	0-0	4-5	2	4	6	0	4	6	0	1	0	1	0	15
5	Karla Erjavec G	18:29	4-9	3-4	0-0	0	1	1	0	1	11	2	1	0	0	0	18
12	Ja'Leah Williams G	21:24	3-10	0-1	0-0	1	3	4	1	1	6	4	1	3	1	0	1
14	Haley Cavinder G	24:23	3-9	1-6	0-0	1	5	6	2	0	7	4	2	1	0	0	24
32	Lazaria Spearman	19:16	6-11	0-0	3-5	6	4	10	0	5	15	0	1	2	1	0	12
35	Latasha Lattimore	22:15	3-6	0-1	1-2	0	1	1	1	1	7	1	1	1	1	1	3
15	Hanna Cavinder	22:32	2-5	0-2	0-0	0	2	2	1	0	4	0	1	0	0	0	15
13	Lashae Dwyer	20:27	7-8	0-0	0-1	1	3	4	4	1	14	5	1	3	1	0	30
4	Jasmyne Roberts	14:15	1-5	0-2	0-0	0	6	6	4	1	2	2	1	0	0	2	21
0	Kenza Salgues	06:09	0-3	0-2	0-0	1	1	2	0	0	0	0	0	0	0	0	2
Tean	n					5	1	6			0		2				
Tota	ls		31-73	4-20	9-15	18	32	50	15	18	75	19	12	11	5	3	33
												To	echn	ical	Foul	ls::N	ONI

	FAU	MIA	Points from	FAU	BALA	-				_	
Biggest lead	0 (48) 0 5 ()	37 (4 th 9:05)				Perio	od b	у Ре	riod	Sco	oring
				6	25		1st	2nd	3rd	4th	TOT
Best Scoring Run	7(4th 4:03)	17(2 nd 5:36)	Paint	22	50			_	_		40
Lead Changes		3	Second Chance	8	12	FAU	10	8	9	15	42
Times Tied		1	Fast Breaks	2	22	міа	40	40	οr		75
Time with Lead	02:22	36:08	Bench	14	42	IVIIA	10	10	25	14	/5

11-19 1-4 2-3 6-19 0-6 2-5 31-73 4-20 9-15 GM FG% 3PT% FT% 42.5% 20.0% 60.0%

2-4 2-2

3PT% FT%

FT% 3PT% FT%

rd FG% 3PT% FT% th FG% 3PT% FT%

36



Official Basketball Box Score - Final Miami (FL) at DePaul

Game Time: 4:00 PM Game Duration: 2:10 Attendance: 1,237

83.3% 100.0% NC44

Official Basketball Box Score - Final Miami (FL) at Loyola Chicago

60.0% 50.0% 100%

liam	i (FL) - 83		Re	cord: 4-	1													
				FG	3P	FT	Re	bou	ınds	Fo	uls	TP	AS	то	ст	Blo	cks	+/-
NO.	Name		Min	M-A	M-A	M-A	OR	DR	TOT	PF	FD	11-	AS	10	31	BS	BA	+/-
3	Destiny Harden	F	31:14	6-13	3-6	3-4	2	4	6	4	З	18	0	2	2	0	0	-10
21	Lola Pendande	F	18:48	2-4	0-0	3-4	2	0	2	3	3	7	1	3	0	0	0	-9
5	Karla Erjavec	G	30:09	0-4	0-2	0-0	0	0	0	1	1	0	4	5	3	0	0	-19
12	Ja'Leah Williams	G	27:17	5-12	0-2	4-7	0	3	3	3	5	14	3	3	4	0	1	-17
14	Haley Cavinder	G	32:00	4-12	3-7	0-0	1	3	4	2	0	11	2	3	0	0	1	-8
32	Lazaria Spearman		17:33	7-7	0-0	5-5	0	1	1	3	4	19	0	0	0	0	0	-5
13	Lashae Dwyer		22:33	2-4	0-1	2-2	5	0	5	3	2	6	1	4	1	0	0	-4
35	Latasha Lattimore		07:35	1-1	0-0	0-0	0	0	0	0	0	2	0	0	0	0	0	-4
4	Jasmyne Roberts		08:27	1-1	1-1	3-4	0	3	3	1	2	6	0	0	1	0	0	3
15	Hanna Cavinder		04:24	0-1	0-0	0-0	0	0	0	0	0	0	1	1	0	0	0	-2
Tear	n					•	3	2	5			0		0				
Tota	tals 28-59 7-19 20							16	29	20	20	83	12	21	11	0	2	-15
							•						T	achn	ical	Four	ls::N	ONI

10-12 4-4 2-4 st FG%
3PT%
FT%
nd FG%
3PT%
FT%
grd FG%
3PT%
FT%
FT% 41.2% 0.0% 100% 7-17 0-3 3-3 7-14 1-3 6-8 4-16 2-9 9-11 28-59 7-19 20-26 50.0% 33.3% 75% 25.0% 22.2% 81.8% 47.5% 36.8% 76.9% 3PT% FT% SM FG% 3PT% FT%

wiidiii	I (I L) - 03	. 110	coru. J-1															
			FG	3P	FT	Re	bou	nds	Fo	uls	TP	۸.	то	ет	Blo	cks	+/-	Shootin
NO.	Name	Min	M-A	M-A	M-A	OR	DR	TOT	PF	FD	11-	AS	10	31	BS	BA	+/-	1 st FG%
3	Destiny Harden	26:20	5-7	1-2	1-1	1	3	4	0	3	12	3	3	1	0	0	20	3PT%
21	Lola Pendande I	F 14:46	5-8	0-0	0-0	0	2	2	4	2	10	1	2	1	1	2	19	FT%
5	Karla Erjavec 0	25:22	2-6	1-4	0-0	0	2	2	1	1	5	4	0	1	0	0	17	2 nd FG%
12	Ja'Leah Williams (26:14	3-6	0-0	0-0	2	2	4	1	2	6	3	2	0	0	1	9	3PT%
14	Haley Cavinder 0	29:57	1-7	0-2	0-0	0	6	6	0	0	2	3	0	1	1	1	17	FT%
13	Lashae Dwyer	17:13	3-5	0-1	0-0	1	4	5	1	1	6	1	2	0	0	0	7	3rd FG%
32	Lazaria Spearman	12:59	1-3	0-0	1-2	0	2	2	4	1	3	0	1	1	0	0	-4	3PT%
15	Hanna Cavinder	18:29	4-9	1-5	0-0	2	3	5	1	2	9	1	1	0	0	0	9	FT%
4	Jasmyne Roberts	11:56	2-4	0-1	0-0	0	3	3	1	0	4	1	0	0	1	0	-1	₄th FG%
35	Latasha Lattimore	14:20	3-6	0-0	0-0	0	2	2	1	1	6	0	1	1	2	0	-1	3PT%
0	Kenza Salgues	02:24	0-1	0-1	0-0	0	1	1	1	0	0	0	0	0	0	0	-2	FT%
Tear	n				2	3	5			0		0					GM FG%	
Tota	ls		29-62	3-16	2-3	8	33	41	15	13	63	17	12	6	5	4	18	3PT%
	Technical Fouls:Williams 4 th 2:24													FT%				
												iiica		113.1	v IIIIegi	113 4	2.24	Dead I

7-15 0-3 0-0 7-14 1-4 0-0 6-18 1-7 1-2 29-62 3-16 2-3 46.7% 0.0% 0% 50.0% 25.0% 0% 33.3% 14.3% 50% 46.8% 18.8% 66.7%

DePa	ul - 98		Re	cord: 2-	2													
				FG	3P	FT	Re	bou	ınds	Fo	uls	ΤP	40	то	ет	Blo	cks	+/-
NO.	Name		Min	M-A	M-A	M-A	OR	DR	TOT	PF	FD	11-	AS	10	31	BS	BA	+/-
24	Aneesah Morrow	F	37:37	13-28	2-7	7-9	2	5	7	4	9	35	3	6	4	2	0	18
1	Keke Rimmer	G	19:39	1-3	0-1	1-2	2	4	6	4	1	3	3	3	0	0	0	6
21	Darrione Rogers	G	40:00	12-14	7-8	5-6	1	4	5	2	5	36	7	5	1	0	0	15
22	Anaya Peoples	G	30:36	5-7	0-2	2-6	2	5	7	4	3	12	1	3	4	0	0	7
35	Kendall Holmes	G	39:13	1-2	1-2	0-0	0	0	0	3	1	3	1	1	0	0	0	13
33	Jorie Allen		32:08	3-6	1-3	2-2	1	2	3	3	1	9	3	2	0	0	0	14
0	Tara Daye		00:47	0-0	0-0	0-0	0	0	0	0	0	0	0	0	0	0	0	2
Tear	n			-		-	4	1	5			0		0				
Tota	ls		35-60	11-23	17-25	12	21	33	20	20	98	18	20	9	2	0	15	
													Te	chni	cal	Foul	s::N	ONE

Shooti FG% 3PT% FT% 12-20 3-6 1-2 50.0% 50% 2nd FG% 3PT% FT% 3rd FG% 3PT% FT% 9-16 4-7 3-6 9-14 1-5 4-7 56.3% 57.1% 50% 64.3% 20.0% 57.1% 57.1% 50.0% 60.0% 90% 58.3% 47.8% 68.0% th FG% 3PT% FT% SM FG% 3PT% FT% 5-10 3-5 9-10 35-60 11-23 17-25

Loyol	a Chicago - 45		Re	cord: 1-														
				FG	3P	FT	Re	bou	ınds	Fo	uls	TP	40	то	ет	Blo	cks	+/-
NO.	Name		Min	M-A	M-A	M-A	OR	DR	TOT	PF	FD	11-	AS	10	31	BS	BA	+/-
14	Sophia Nolan	F	21:33	5-9	1-2	1-1	2	2	4	1	2	12	1	1	1	1	1	-10
15	Sitori Tanin	F	28:17	4-14	0-0	2-6	1	8	9	1	8	10	1	1	2	2	1	-2
10	Maya Chandler	G	29:21	3-4	2-3	0-0	0	3	3	0	0	8	0	3	0	0	0	-18
12	Sam Galanopoulos	G	34:27	3-12	0-2	1-2	0	2	2	1	1	7	3	3	1	0	1	-19
22	Anna Brown	G	15:25	0-4	0-2	2-2	1	1	2	3	0	2	1	4	0	0	1	-7
13	Kira Chivers		35:17	1-4	0-1	0-0	0	3	3	2	2	2	3	1	1	0	1	-16
41	Emma Nolan		08:44	1-1	0-0	0-0	0	1	1	2	0	2	0	0	0	1	0	-8
25	Mallory Ramage		13:53	1-6	0-3	0-0	1	0	1	0	0	2	0	0	0	0	0	-1
24	Whitney Dunn		09:10	0-3	0-1	0-0	0	3	3	3	1	0	0	2	0	0	0	-3
35	Maddie Scarborough		03:53	0-0	0-0	0-0	0	0	0	0	0	0	0	0	0	0	0	-6
Tear	n						6	1	7			0		1				
Tota	ls	6-11	11	24	35	13	14	45	9	16	5	4	5	-18				
													Т	echr	ical	Fou	ls::N	ONE

18.2% 0.0% 0% 20.0% 0.0% 33.3% 42.9% 40.0% 50% 3PT%
FT%

nd FG%
3PT%
FT%

rd FG%
3PT%
FT%

th FG%
3PT%
FT%

image: FT%
image: FT%
image: FT%
image: FT%
image: FT%
image: FT%
image: FT%
image: FT%
image: FT%
image: FT%
image: FT%
image: FT%
image: FT%
image: FT%
image: FT%
image: FT%
image: FT%
image: FT%
image: FT%
image: FT%
image: FT%
image: FT%
image: FT%
image: FT%
image: FT%
image: FT%
image: FT%
image: FT%
image: FT%
image: FT%
image: FT%
image: FT%
image: FT%
image: FT%
image: FT%
image: FT%
image: FT%
image: FT%
image: FT%
image: FT%
image: FT%
image: FT%
image: FT%
image: FT%
image: FT%
image: FT%
image: FT%
image: FT%
image: FT%
image: FT%
image: FT%
image: FT%
image: FT%
image: FT%
image: FT%
image: FT%
image: FT%
image: FT%
image: FT%
image: FT%
image: FT%
image: FT%
image: FT%
image: FT%
image: FT%
image: FT%
image: FT%
image: FT%
image: FT%
image: FT%
image: FT%
image: FT%
image: FT%
image: FT%
image: FT%
image: FT%
image: FT%
image: FT%
image: FT%
image: FT%
image: FT%
image: FT%
image: FT%
image: FT%
image: FT%
image: FT%
image: FT%
image: FT%
image: FT%
image: FT%
image: FT%
image: FT%
image: FT%
image: FT%
image: FT%
image: FT%
image: FT%
image: FT%
image: FT%
image: FT%
image: FT%
image: FT%
image: FT%
image: FT%
image: FT%
image: FT%
image: FT%
image: FT%
image: FT%
image: FT%
image: FT%
image: FT%
image: FT%
image: FT%
image: FT%
image: FT%
image: FT%
image: FT%
image: FT%
image: FT%
image: FT%
image: FT%
image: FT%
image: FT%
image: FT%
image: FT%
image: FT%
image: FT%
image: FT%
image: FT%
image: FT%
image: FT%
image: FT%
image: FT%
image: FT%
image: FT%
image: FT%
image: FT%
image: FT%
image: FT%
image: FT%
image: FT%
image: FT%
image: FT%
image: FT%
image: FT%
image: FT%
image: FT%
image: FT%
image: FT%
image: FT%
image: FT%
image: FT%
image: FT%
image: FT%
image: FT%
image: FT%
image: FT%
image: FT%
image: FT%
image: FT%
image: FT%
image: FT%
image: FT%
image: FT%
image: FT%
image: FT%
image: FT%
image: FT%
image: FT%
image: FT%
image: FT%
image: FT%
image: FT%
image: FT%
image: FT%
image: FT%
image: FT%
image: FT%
image: FT%
image 3-15 0-4 1-3 9-21 2-5 1-2 1-2 4-10 1-1 4-6 18-57 3-14 6-11 50% 40.0% 100.0% 66.7% 31.6% 21.4% 54.5%

	MIA	DePaul	
Biggest lead	3 (1 st 5:42)	20 (3 rd 3:51)	
Best Scoring Run	8(3 rd 0:03)	8(2 nd 8:40)	
Lead Changes		6	
Times Tied		6	
Time with Lead	01:22	35:35	

MIA	DePaul	Period	d by	Peri	od S	Scor	ing
19	17		1st	2nd	3rd	4th	TOT
36	32				- 1	- 1	83
17	15	MIA	26	17	21	19	83
18	7	D-D-ul	00	or.	00	00	98
33	9	DePaul	28	25	23	22	96
	19 36 17 18	36 32 17 15 18 7	19 17 36 32 MIA 18 7 DePaul	19 17 1st 1st 26 18 7 Popul 28	19 17 1st 2nd 36 32 MIA 26 17 15 18 7 PoPaul 28 25	19 17 36 32 17 15 MIA 26 17 21 18 7 DePaul 28 25 23	19 17 36 32 17 15 MIA 26 17 21 19 18 7 Papaul 28 25 23 22

	MIA	LUC
Biggest lead	24 (4 th 6:45)	0 (1st 10:00)
Best Scoring Run	17(1st 1:38)	7(3 rd 3:33)
Lead Changes	(Ö
Times Tied	()
Time with Lead	37:03	00:00

Points from	MIA	LUC	Perio	od b	y Pe	riod	Sco	oring
Turnovers	17	6		1st	2nd	3rd	4th	TOT
Paint	44	24	MIA			,		63
Second Chance	10	11	MIA	20	14	15	14	63
Fast Breaks	15	5	LUC		-	01	40	45
Bench	28	6	LUC	4	/	21	13	45

NC44

Miami (FL) - 97

Official Basketball Box Score - Fina N.C. A&T at Miami (FL) 125/22 Watsco Center, Coral Gables, F 2022-23 Women's Basketball

NC44

Official Basketball Box Score - Fina **Columbia at Miami (FL)** 11/27/22 Watsco Center, Coral Gables 2022-23 Women's Basketball

Officials: Maj Forsberg, Thomas Danaher, Krystle Apellania

N.C. A&T - 54 FG M-A 2-3 9-11 0-4 1-6 7-12 1-3 0-2 0-0 1-3 1-3 0-1 AS TO ST NO. Name
20 Talia Davis
40 Jazmin Harris
10 D'Mya Tucker
21 Jordyn Dorsey
24 Maleia Bracone 2-3 0-0 0-2 0-2 2-6 0-2 0-0 0-0 1-3 0-0 F 21:07 C 26:11 G 19:07 G 33:51 G 31:21 10:20 27:18 02:53 13:49 08:33 05:30 3 1 2 2 0 2 2 3 5 0 3 0 2 5 0 1 3 2 1 0 0 0 24 Maleia Bracone
0 Laila Acox
22 Nyah Willis
1 Ashuntee Weer
33 Chaniya Clark
32 Keona Curtis
2 Taliya Council

+/-		Shooti	ng By Pe	eriod
	1 st	FG%	3-8	37.5%
-17		3РТ%	2-4	50.0%
-25		FT%	1-4	25%
-24	2 nd	FG%	5-15	33.3%
-32		3РТ%	0-3	0.0%
-24		FT%	2-3	66.7%
-10	3 rd	FG%	11-14	78.6%
-35		зрт%	3-6	50.0%
-9		FT%	0-0	0%
-18	4 th	FG%	3-11	27.3%
-16		3PT%	0-6	0.0%
-5		FT%	2-4	50%
	GM	FG%	22-48	45.8%
-43		зрт%	5-19	26.3%
NE		FT%	5-11	45.5%
		Dood	Dall Daka	da. 0. 6

Dead Ball Rebounds: 2, 1

Columbia - 78 Record: 5-2																						
				FG	3P	FT	Re	bou	nds	Fo	uls	тп	۸.	то	ет	Blo	cks	+/-	SI	hootir	ng By Pe	eriod
NO.	Name		Min	M-A	M-A	M-A	OR	DR	TOT	PF	FD	11	AS	10	31	BS	ВА	+/-	1 st F	3%	8-21	38.1%
4	Kaitlyn Davis	F	35:00	4-12	0-4	4-6	3	7	10	2	6	12	6	0	3	2	2	6	3F	PT%	4-9	44.4%
12	Hannah Pratt	F	26:21	4-9	3-4	1-2	2	3	5	4	2	12	2	3	1	2	1	15	FI	Γ%	4-8	50%
5	Jaida Patrick	G	32:19	7-13	3-4	8-9	1	4	5	3	5	25	1	3	0	1	0	5	2 nd F	G%	8-13	61.5%
10	Kitty Henderson	G	40:00	2-6	1-2	3-6	1	2	3	4	4	8	4	5	2	0	1	7	38	PT%	2-5	40.0%
35	Abbey Hsu	G	35:19	5-17	1-10	1-3	2	5	7	0	3	12	4	1	0	0	0	7	F	Г%	0-2	0%
23	Lilian Kennedy		09:10	2-2	0-0	0-0	0	1	1	3	1	4	1	0	0	0	0	-5	3rd Fi	G%	4-17	23.5%
34	Paige Lauder		09:29	2-3	1-1	0-0	1	2	3	2	0	5	1	1	0	0	0	0	31	PT%	2-7	28.6%
15	Carly Rivera		03:00	0-1	0-1	0-0	0	0	0	1	0	0	0	0	0	0	0	-4	F	Г%	2-2	100%
1	Perri Page		07:58	0-0	0-0	0-0	0	2	2	0	0	0	1	0	1	0	0	8	4th F	G%	6-12	50.0%
21	Nicole Stephens		01:24	0-0	0-0	0-0	0	0	0	0	0	0	0	0	0	0	0	-4	31	РТ%	1-5	20.0%
Tear	n						3	4	7			0		0					F	Г%	11-14	78.6%
Tota	otals			26-63	9-26	17-26	13	30	43	19	21	78	20	13	7	5	4	7	GM F	G%	26-63	41.3%
	Technical Fouls::NONE												31	РΤ%	9-26	34.6%						

-/-				
	1 st	FG%	8-21	38.1%
6		3PT%	4-9	44.4%
15		FT%	4-8	50%
5	2 nd	FG%	8-13	61.5%
7		зрт%	2-5	40.0%
7		FT%	0-2	0%
-5	3 rd	FG%	4-17	23.5%
0		зрт%	2-7	28.6%
4		FT%	2-2	100%
8	4 th	FG%	6-12	50.0%
4		зрт%	1-5	20.0%
		FT%	11-14	78.6%
7		FG%	26-63	41.3%
NE		3PT%	9-26	34.6%
		FT%	17-26	65.4%

Dead Ball Rebounds: 4, 0

			FG	3P	FT	Re	bou	nds	Fo	uls	TD	AS	Τ0	СТ.	Blo	cks	+/-		Shootin	ig By Pe	eriod
NO.	Name	Min	M-A	M-A	M-A	OR	DR	тот	PF	FD	IP	AS	10	31	BS	BA	+/-	15	t FG%	11-18	61.1%
3	Destiny Harden F	16:24	3-4	1-2	1-2	0	0	0	2	1	8	2	1	1	0	0	2		3PT%	2-2	100.0%
21	Lola Pendande F	17:48	4-7	0-0	1-2	3	1	4	3	2	9	0	1	1	1	0	4		FT%	3-5	60%
5	Karla Erjavec G	21:33	3-8	2-5	0-0	0	4	4	1	0	8	3	2	1	0	1	24	2r	d FG%	9-19	47.4%
12	Ja'Leah Williams G	18:12	3-5	0-1	4-4	2	1	3	1	2	10	3	3	0	0	0	24		3PT%	3-7	42.9%
14	Haley Cavinder G	17:01	4-7	3-4	0-0	0	2	2	2	0	11	1	0	0	0	1	13		FT%	8-10	80%
32	Lazaria Spearman	19:56	4-6	0-0	4-7	4	1	5	2	4	12	0	1	2	0	0	31	3r	d FG%	8-14	57.1%
13	Lashae Dwyer	18:33	3-5	1-1	4-4	0	1	1	1	2	11	2	3	5	0	1	28	Г	3PT%	4-9	44.4%
4	Jasmyne Roberts	16:15	4-8	1-1	0-1	1	4	5	3	2	9	2	1	2	0	0	15		FT%	3-4	75%
15	Hanna Cavinder	23:09	0-2	0-2	6-8	0	3	3	1	5	6	3	1	2	0	0	22	Δt	h FG%	5-11	45.5%
35	Latasha Lattimore	18:07	3-6	1-1	0-1	2	4	6	0	2	7	1	0	3	0	0	29	1	3PT%	1-2	50.0%
0	Kenza Salgues	05:21	1-3	1-3	0-0	0	0	0	0	0	3	0	0	0	0	0	13		FT%	7-11	63.6%

	+/-				
A	T/-	1 st	FG%	11-18	61.1%
)	2		3PT%	2-2	100.0%
)	4		FT%	3-5	60%
	24	2 nd	FG%	9-19	47.4%
)	24		3PT%	3-7	42.9%
	13		FT%	8-10	80%
)	31	3 rd	FG%	8-14	57.1%
	28	Ш	3PT%	4-9	44.4%
)	15		FT%	3-4	75%
)	22	4 th	FG%	5-11	45.5%
1	29		зрт%	1-2	50.0%
	13		FT%	7-11	63.6%
	10	GM	FG%	33-62	53.2%
		П	3PT%	10-20	50.0%
		H	FT%	21-30	70.0%
	43	l	Dead	Ball Rehr	ounds: 5. 0
N	ONE		_000		

Miam	i (FL) - 71		Re	cord: 6-	2													
				FG	3P	FT	Re	bou	nds	Fo	uls	TP	AS	то	ет	Blo	cks	+/-
NO.	Name		Min	M-A	M-A	M-A	OR	DR	TOT	PF	FD	11	AS	10	31	BS	BA	+/-
3	Destiny Harden	F	28:53	5-11	1-4	0-0	2	8	10	4	1	11	3	4	1	1	1	-6
21	Lola Pendande	F	27:40	2-9	0-0	0-2	4	2	6	5	2	4	1	1	3	2	1	-4
5	Karla Erjavec	G	17:57	1-4	1-3	0-0	0	4	4	3	0	3	1	0	0	0	1	-3
12	Ja'Leah Williams	G	37:54	10-14	1-2	7-11	2	0	2	3	9	28	4	3	3	0	0	-6
14	Haley Cavinder	G	25:46	3-13	1-6	0-0	2	3	5	2	2	7	0	1	0	0	1	-10
13	Lashae Dwyer		27:00	3-6	0-0	3-4	1	5	6	2	4	9	2	4	1	0	1	-2
32	Lazaria Spearman		05:27	0-1	0-0	0-0	0	1	1	1	0	0	0	1	0	1	0	1
4	Jasmyne Roberts		12:14	2-5	1-1	0-1	2	1	3	1	1	5	1	0	0	0	0	2
15	Hanna Cavinder		01:03	0-0	0-0	0-0	0	0	0	0	0	0	0	0	0	0	0	-1
35	Latasha Lattimore		10:13	2-4	0-0	0-0	0	1	1	0	0	4	0	0	0	0	0	-1
1	Moulayna Johnson Sidi Baba		05:53	0-1	0-0	0-0	1	0	1	0	0	0	0	0	0	0	0	-5
Tear	n		•	•	•		0	4	4			0		0				
Tota	ls			28-68	5-16	10-18	14	29	43	21	19	71	12	14	8	4	5	-7
	-												Te	echn	ical	Foul	ls::N	ON

s	+/-		Shooti	ng By Pe	riod
A	+/-	1 st	FG%	7-14	50.0%
	-6		3PT%	2-3	66.7%
	-4		FT%	6-9	66.7%
	-3	2 nd	FG%	6-19	31.6%
)	-6		зрт%	2-5	40.0%
	-10		FT%	1-4	25%
	-2	3 rd	FG%	9-17	52.9%
)	1		3PT%	0-1	0.0%
	2		FT%	2-3	66.7%
	-1	4 th	FG%	6-18	33.3%
1	-1		зрт%	1-7	14.3%
	-5		FT%	1-2	50%
		GM	FG%	28-68	41.2%
_	-		3PT%	5-16	31.3%
,	-7 ONE		FT%	10-18	55.6%

oring	
TOT	
78	

	NCT	MIA
Biggest lead	3 (1 st 9:34)	46 (4 th 0:25)
Best Scoring Run	5(3 rd 2:04)	14(1 st 1:27)
Lead Changes		1
Times Tied		0
Time with Lead	01:22	38:12

								····	ı oui
oints from	NCT	MIA	П	Perio	d b	y Pe	riod	Sco	oring
urnovers	4	36			1st	2nd	3rd	4th	TOT
aint	26	36		NCT	_	12	0.5		
econd Chance	7	17		NCI	9	12	25	8	54
ast Breaks	2	12		MIA	^-		0	•	07
ench	12	51		MIA	2/	29	23	18	97

								Te	echr	nical	Fοι
	COL	MIA	Points from	COL	MIA			_		_	
Biggest lead	9 (4 th 0:35)	6 (2 nd 4:22)	Turnovers	6	7	Perio		2nd			
Best Scoring Run	8(4 th 6:55)	7(3 rd 7:30)	Paint	30	42						
Lead Changes	1	14	Second Chance	8	6	COL	24	18	12	24	78
Times Tied		5	Fast Breaks	9	17	MIA	00	15	00		71
Time with Lead	29:14	09:02	Bench	9	18	MIA	22	15	20	14	/ 1



Official Basketball Box Score - Final Michigan at Miami (FL)

NC44

Official Basketball Box Score - Final North Florida at Miami (FL)

60.0% 0.0% 0%

Michi	gan - 76		Res	cord: 8-0	J													
		П		FG	3P	FT	Re	bou	nds	Fo	uls	ΤP	AS	то	٩т	Blo	cks	+/-
NO.	Name		Min	M-A	M-A	M-A	OR	DR	TOT	PF	FD		AU		٥.	BS	BA	+/-
33	Emily Kiser	F	37:06	6-11	1-3	7-8	0	4	4	2	10	20	3	3	1	1	0	13
44	Cameron Williams	F	14:14	2-5	0-0	0-0	0	1	1	2	1	4	0	3	0	0	0	1
3	Maddie Nolan	G	36:44	2-5	2-4	0-0	0	3	3	3	0	6	2	1	2	0	0	5
5	Laila Phelia	G	38:59	4-11	0-1	4-4	0	0	0	1	2	12	5	2	3	2	3	14
32	Leigha Brown	G	34:44	7-11	0-1	12-12	0	4	4	1	9	26	4	5	2	0	0	9
30	Elise Stuck		04:04	0-0	0-0	0-0	0	0	0	0	0	0	0	0	0	0	0	6
11	Greta Kampschroeder		17:34	1-2	1-2	0-0	0	0	0	4	3	3	3	3	1	0	0	11
20	Alyssa Crockett		15:46	2-2	0-0	1-2	0	1	1	3	1	5	0	0	1	1	0	2
10	Jordan Hobbs		00:49	0-0	0-0	0-0	0	0	0	1	0	0	0	0	0	0	0	-1
Tean	n	П					3	5	8			0		2				
Tota	ls			24-47	4-11	24-26	3	18	21	17	26	76	17	19	10	4	3	12

_,			
-/-		ng By P	eriod
	1st FG%	6-13	46.2%
13	3PT%	1-3	33.3%
1	FT%	8-8	100%
5	2 nd FG%	6-11	54.5%
14	3PT%	0-2	0.0%
9	FT%	1-2	50%
6	3rd FG%	6-14	42.9%
11	3PT%	2-5	40.0%
2	FT%	5-6	83.3%
-1	4th FG%	6-9	66.7%
	3PT%	1-1	100.0%
12	FT%	10-10	100%
:37	GM FG%	24-47	51.1%
	3PT%	4-11	36.4%

FT% 24-26 92.3%

North	Florida - 45		Re	cord: 2-5	•															
				FG	3P	FT	Re	bou	nds	Fo	uls	ΤP	۸e	то	ст	Blo	cks	+/-	Shootin	ng By Pei
NO.	Name		Min	M-A	M-A	M-A	OR	DR	TOT	PF	FD	IP	AS	10	31	BS	BA	+/-	1 st FG%	6-10
40	Emma Broermann	Т	20:24	2-3	0-0	0-1	2	2	4	4	2	4	0	3	3	0	0	-17	3PT%	0-2
3	Brianna Livingston	G	20:18	5-8	0-1	0-0	0	3	3	0	0	10	1	2	1	1	0	-17	FT%	0-1
5	Helena Rafnsdottir	G	16:35	0-1	0-1	0-0	2	2	4	4	1	0	0	2	0	0	0	-7	2 nd FG%	5-12
12	Kaila Rougier	G	28:15	1-8	0-2	1-3	0	3	3	1	4	3	1	7	0	0	1	-15	3PT%	1-6
22	Lyric Swann	G	36:16	6-13	0-5	0-0	0	0	0	0	3	12	6	7	2	0	0	-35	FT%	0-0
4	Sarah Taub		20:10	0-2	0-0	0-0	0	1	1	2	1	0	1	1	0	0	0	-29	3rd FG%	3-10
21	Elysa Wesolek		16:52	2-3	1-2	0-0	1	2	3	4	1	5	0	2	1	0	0	-11	3PT%	2-4
10	Maddie Millar		11:05	1-1	1-1	0-0	0	0	0	0	0	3	0	1	0	0	0	-20	FT%	1-3
23	Jaelyn Swann		17:21	3-4	2-2	0-0	0	3	3	1	0	8	0	2	0	0	0	-25	4th FG%	6-12
13	Selma Eklund		06:30	0-1	0-0	0-0	0	0	0	0	1	0	0	0	0	0	0	-12	3PT%	1-2
1	Kristy Hamze		06:14	0-0	0-0	0-0	0	0	0	0	0	0	0	0	0	0	0	-12	FT%	0-0
Tear	n						1	2	3			0		3					GM FG%	20-44
Tota	ıls			20-44	4-14	1-4	6	18	24	16	13	45	9	30	7	1	1	-40	3PT%	4-14
										_			1	echr	nical	Fou	ls::N	ONE	FT%	1-4

41.7% 16.7% 0% 30.0% 50.0% 50.0% 50.0% 0% 45.5% 28.6% 25.0%

				FG	3P	FT	Re	bou	nds	Fo	uls	ΤP	••	то	~=	Blo	cks	+/-
NO.	Name		Min	M-A	M-A	M-A	OR	DR	TOT	PF	FD	IP	AS	10	31	BS	BA	+/-
3	Destiny Harden	F	25:44	5-10	3-6	0-0	2	2	4	4	2	13	3	4	2	0	0	-11
21	Lola Pendande	F	17:52	2-4	0-0	2-4	4	0	4	5	2	6	1	2	2	0	0	-3
5	Karla Erjavec	G	27:54	2-4	0-2	0-0	0	1	1	1	1	4	0	5	0	0	0	-15
12	Ja'Leah Williams	G	21:37	0-6	0-1	0-0	3	0	3	4	0	0	2	7	1	0	2	0
14	Haley Cavinder	G	36:26	6-13	0-3	5-6	0	6	6	2	5	17	3	2	1	0	0	-6
13	Lashae Dwyer		29:21	5-10	0-1	2-6	4	4	8	4	4	12	0	3	3	1	1	-5
32	Lazaria Spearman		22:08	2-5	0-0	0-0	3	4	7	4	0	4	2	3	0	0	1	-11
35	Latasha Lattimore		08:24	2-4	0-0	1-1	1	1	2	0	1	5	0	1	0	2	0	0
15	Hanna Cavinder		03:25	0-0	0-0	0-0	0	0	0	1	0	0	0	0	0	0	0	-6
4	Jasmyne Roberts		07:09	0-1	0-1	3-4	0	1	1	1	2	3	0	1	0	0	0	-3
Tear	n			•			2	1	3			0		0				
Tota	ls			24-57	3-14	13-21	19	20	39	26	17	64	11	28	9	3	4	-12

Shoot	ing By Pe	eriod
1st FG%	6-14	42.9%
3PT%	0-0	0.0%
FT%	1-2	50%
2 nd FG%	5-11	45.5%
3PT%	0-2	0.0%
FT%	8-11	72.7%
3rd FG%	5-16	31.3%
3PT%	1-3	33.3%
FT%	2-2	100%
4 th FG%	8-16	50.0%
3PT%	2-9	22.2%
FT%	2-6	33.3%
GM FG%	24-57	42.1%
3PT%	3-14	21.4%
FT%	13-21	61.9%

Miam	i (FL) - 85		Re	cord: 7-	3																
				FG	3P	FT	Re	bοι	ınds	Fo	uls	тп	40	то	ет	Blo	cks	+/-	Shoo	ting By P	eriod
NO.	Name		Min	M-A	M-A	M-A	OR	DR	TOT	PF	FD	IP	AS	10	31	BS	BA	+/-	1st FG%	7-14	50.0%
3	Destiny Harden	F	21:46	3-6	2-3	1-2	0	4	4	1	1	9	2	3	1	0	0	12	3PT%	1-4	25.0%
21	Lola Pendande	F	23:47	3-4	0-0	1-2	1	2	3	0	4	7	2	1	1	0	0	21	FT%	4-6	66.7%
5	Karla Erjavec	G	20:55	0-6	0-4	0-0	0	0	0	0	0	0	1	0	0	0	0	9	2 nd FG%	10-19	52.6%
12	Ja'Leah Williams	G	18:35	3-6	1-2	1-2	2	2	4	3	1	8	1	5	0	1	0	8	3PT%	4-8	50.0%
14	Haley Cavinder	G	26:32	3-9	2-6	2-3	4	1	5	1	3	10	4	1	2	0	0	26	FT%	2-2	100%
32	Lazaria Spearman		16:13	1-1	0-0	2-2	2	2	4	3	3	4	2	0	0	0	0	19	3rd FG%	4-14	28.6%
13	Lashae Dwyer		22:19	8-11	2-5	2-2	1	0	1	3	2	20	3	2	8	0	0	31	3PT%	3-11	27.3%
15	Hanna Cavinder		20:40	4-7	2-4	1-1	1	3	4	1	1	11	2	0	2	0	0	31	FT%	4-6	66.7%
4	Jasmyne Roberts		18:46	3-7	1-3	1-1	1	1	2	0	1	8	4	0	4	0	0	29	4th FG%	10-16	62.5%
0	Kenza Salgues		10:27	3-6	2-5	0-0	0	1	1	1	0	8	0	1	0	0	1	14	3PT9		44.4%
Tear	n						3	4	7			0		1					FT%	1-1	100%
Tota	ls			31-63	12-32	11-15	15	20	35	13	16	85	21	14	18	1	1	40	GM FG%	31-63	49.2%
													Te	chni	ical	Foul	s::N	ONE	3PT%	12-32	37.5%
																			FT%	11-15	73.3%
																			D	4 D-II D-L	d 0 :

	MIC	MIA	ĺ
Biggest lead	16 (4 th 5:29)	2 (2 nd 4:37)	
Best Scoring Run	8(2 nd 2:00)	11(2 nd 4:37)	ĺ
Lead Changes	2	2	ĺ
Times Tied		5	ĺ
Time with Lead	36:12	00:17	l

Points from	MIC	MIA	Peri	od b	у Ре	riod	Sc	oring
Turnovers	28	11		1st	2nd	3rd	4th	TOT
Paint	28	32	МІС	- 2			-	70
Second Chance	4	16	MIC	21	13	19	23	/6
Fast Breaks	3	2	MIA	40	10	40	00	C4
Bench	8	24	WIA	13	10	13	20	64

	UNF	MIA	Poin
Biggest lead	3 (1 st 6:52)	43 (4th 0:33)	Turr
Best Scoring Run	4(1st 7:25)	15(2 nd 7:37)	Pain
Lead Changes		2	Sec
Times Tied		3	Fast
Time with Lead	04:28	32:22	Ben

nts from	UNF	MIA	Peri	od b	y Pe	riod	Sco	oring
novers	10	34		1st	2nd	3rd	4th	TOT
nt	22	30	UNF	- 1		٠	- 1	45
ond Chance	2	15	UNF	12	11	9	13	45
t Breaks	5	18	MIA	10	00	4.5	οr	or
nch	16	51	MIA	19	20	15	25	83

Official Basketball Box Score - Final Florida at Miami (FL) 12/11/22 Watsco Center, Coral Gables, Fla. 2022-23 Women's Basketball

als: Dee Kantner, Eric Brewton, Talisa Green

NC44

Official Basketball Box Score - Final **Miami (FL) at Florida State** 12/21/22 Donald L. Tucker Center, Tallahass 2022-23 ACC Women's Basketball

Floric	la - 76		Re	cord: 10)-1													
				FG	3P	FT	Re	bou	nds	Fo	uls	TP	AS	то	ет	Blo	cks	+/-
NO.	Name		Min	M-A	M-A	M-A	OR	DR	TOT	PF	FD	11-	AS	10	31	BS	BA	+/-
25	Faith Dut	F	16:31	2-3	0-1	1-2	0	1	1	3	2	5	1	0	0	0	0	-2
24	Ra Shaya Kyle	С	12:42	0-4	0-0	0-0	0	4	4	2	0	0	3	3	0	1	0	-7
3	Kirsten Deans	G	39:02	5-13	3-9	8-10	0	3	3	3	6	21	1	6	0	1	0	2
5	Alberte Rimdal	G	43:03	2-9	1-5	0-0	4	2	6	1	0	5	3	0	1	2	1	9
15	Nina Rickards	G	35:26	10-14	0-0	3-4	3	4	7	3	4	23	1	3	2	0	0	2
2	Tatyana Wyche		19:45	2-2	0-0	2-4	3	2	5	4	3	6	2	1	0	3	0	2
23	Leilani Correa		29:52	4-12	1-6	5-5	2	3	5	3	4	14	1	2	1	0	1	3
00	Taliyah Wyche		27:10	1-4	0-0	0-0	1	3	4	3	0	2	0	1	1	0	0	7
20	Jeriah Warren		01:29	0-0	0-0	0-0	0	1	1	1	0	0	0	0	0	0	0	-1
Tear	n						3	2	5			0		0				
Tota	ls			26-61	5-21	19-25	16	25	41	23	19	76	12	16	5	7	2	3

Technical Fouls::NONE

	Shooti	ng By Pe	eriod
1 st	FG%	7-13	53.8%
	3PT%	2-5	40.0%
	FT%	1-2	50%
2 nd	FG%	4-13	30.8%
	3РТ%	2-6	33.3%
	FT%	0-0	0%
3 rd	FG%	6-15	40.0%
	3РТ%	0-4	0.0%
	FT%	4-7	57.1%
4 th	FG%	8-16	50.0%
	3РТ%	1-5	20.0%
	FT%	5-6	83.3%
:OT	FG%	1-4	25.0%
	3PT%	0-1	0.0%
	FT%	9-10	90%
GM	FG%	26-61	42.6%
	3PT%	E 21	22 00/

3PT% 5-21 23.8% **FT%** 19-25 76.0%

	Min F 31:05 F 26:38 G 11:29	2-7	3P M-A 4-8 0-0	FT M-A 2-2			nds TOT	Fo	uls	TP	AS	TΩ	ет	Blo	cks	+/-	Shootii	ng By Pe	riod
estiny Harden ola Pendande arla Erjavec a'Leah Williams	F 31:05 F 26:38 G 11:29	7-14 2-7	4-8	2-2	OR 1			PF											
ola Pendande arla Erjavec a'Leah Williams	F 26:38	2-7			1	4			FD				٥,	BS	BA	+/-	1st FG%	6-17	35.3%
arla Erjavec a'Leah Williams	G 11:29		0-0			+	5	2	3	20	1	5	3	0	1	-5	3PT%	1-4	25.0%
a'Leah Williams		2.7		2-2	5	3	8	4	2	6	0	2	1	2	1	-13	FT%	0-0	0%
		2-/	0-4	0-0	0	0	0	1	0	4	2	1	0	0	1	-12	2 nd FG%	8-19	42.1%
	G 35:06	4-12	1-1	2-2	3	4	7	2	2	11	4	2	1	0	1	-9	3PT%	1-4	25.0%
aley Cavinder	G 36:56	7-15	3-6	0-0	3	5	8	1	0	17	3	3	1	0	1	-6	FT%	3-4	75%
anna Cavinder	04:59	0-1	0-0	0-0	0	2	2	0	1	0	1	0	0	0	0	-6	3rd FG%	7-17	41.2%
azaria Spearman	07:00	0-1	0-0	0-2	2	0	2	4	1	0	0	0	0	0	0	-5	3PT%	4-6	66.7%
asmyne Roberts	09:45	1-2	0-0	0-0	1	2	3	0	0	2	1	0	0	0	0	-3	FT%	6-8	75%
yla Oldacre	04:09	1-1	0-0	0-0	0	0	0	2	1	2	0	1	0	0	0	10	4th FG%	10-20	50.0%
ashae Dwyer	25:29	7-11	1-1	8-9	3	1	4	5	6	23	4	2	3	0	1	14	3PT%	3-7	42.9%
loulayna Johnson Sidi aba	07:02	0-1	0-0	0-0	0	0	0	1	0	0	0	1	0	0	0	0	FT%	5-5	100%
enza Salgues	00:22	0-1	0-1	0-0	0	0	0	0	0	0	0	0	0	0	0	0			42.5%
	,				0	1	1	ŕ		0	Ĺ	0							42.9%
		31-73	9-21	14-17	_	22	40	22	16	_	16	17	9	2	6	-7	FT%	14-17 Ball Rebo	82.4%
a	anna Cavinder zaria Spearman smyne Roberts rla Oldacre ishae Dwyer oulayna Johnson Sidi	anna Cavinder 04:59 zaria Spearman 07:00 smyne Roberts 09:45 vla Oldacre 04:09 shae Dwyer 25:29 oulayna Johnson Sidi ba 07:02	anna Cavinder 04:59 0-1 zaria Spearman 07:00 0-1 smyne Roberts 09:45 1-2 rla Oldacre 04:09 1-1 shae Dwyer 05:29 7-11 ubayna Johnson Sidi 07:02 0-1 smaa Salgues 00:22 0-1	ınına Cavinder (459 0-1 0-0 zaria Spaarma (7700 0-1 0-0 smyne Roberts 0945 1-2 0-0 tla Oldacre 0-009 1-1 0-0 sine Dwyre 7-71 1-1 pulayna Johnson Sidi (700 0-1 0-0 nrza Salgues 00022 0-1 0-1	anna Cavinder 04:59 0-1 0-0 0-0 0-0 0-0 0-0 0-0 0-0 0-0 0-0	unna Cavinder 04.59 0-1 0-0 0-0 zaria Spaarma 07.00 0-1 0-0 0-2 2 zaria Spaarma 07.00 0-1 0-0 0-2 2 smyne Roberts 09.45 1-2 0-0 0-0 1 i a Oktacre 0-0.99 1-1 1-0 0-0 0-1 shae Dwyer 252.9 7-11 1-1 8-9 3 subayna Johnson Sidi 00 0-1 0-0 0-0 0 nrza Salgues 00.22 0-1 0-1 0-0 0	anna Cavinder 04:59 0-1 0-0 0.0 0 2 2 2 aria Spearman 07:00 0-1 0-0 0-2 2 2 2 2 3 2 3 2 3 3 3 3 3 3 3 3 3 3 3	anna Cavinder 04:59 0-1 0-0 0-0 0 2 2 2 2 2 2 2 3 2 2 3 2 2 2 3 2 2 3 2 2 3 2 2 3	anna Cavinder 04-59 0-1 0-0 0-0 0 2 2 0 0 2 2 and Cavinder 04-50 0-1 0-0 0-0 0 0 2 2 0 0 2 0 0 0 0 0 0 0 0 0	anna Cavinder 04:59 0-1 0-0 0-0 0 2 2 0 1 zaria Spaarma 07:00 0-1 0-0 0-2 2 0 1 smyne Roberts 09:45 1-2 0-0 0-0 1 2 3 0 0 ta Oldacre 0-00 1-1 0-0 0-0 0 0 2 1 strae Dwyer 2529 7-11 1-1 8-9 3 1 4 5 6 strae Dwyer 0-00 0-1 0-0 0 0 0 0 1 strae Salgues 00:22 0-1 0-1 0-0 0 0 0 0 strae Salgues 00:22 0-1 0-1 0-0 0 0 0 0	unna Cavinder 0459 0-1 0-0 0-0 0 2 2 0 1 0 0 0 0 0 0 0 0 0 0 0 0 0 0	anna Cavinder 04:59 0-1 0-0 0-0 0 2 2 0 1 0 1 0 1 2 2 2 2 0 1 0 1 0 1	anna Cavinder 04:59 0-1 0-0 0-0 0 2 2 0 0 1 0 1 0 0 2 2 2 2 0 0 1 0 1	anna Cavinder 04.59 0-1 0-0 0-0 0 2 2 0 1 0 0 0 0 2 2 0 1 0 0 0 0 0 2 2 0 1 0 0 0 0 0 0 0 0	anna Cavinder 04:59 0-1 0-0 0-0 0-2 2 0 1 0 0 0 0 0 0 0 0	unna Cavinder 0459 0-1 0-0 0-0 0-2 2 2 0 1 0 1 0 0 0 0 0 0	unna Cavinder 04:59 0-1 0-0 0-0 0-2 2 2 0 1 0 1 0 0 0 0 0 8- 2 2 2 2 0 1 0 1 0 0 0 0 0 8- 2 2 2 0 1 0 0 0 0 0 0 0 0	anna Cavinder 04:59 0-1 0-0 0-0 0-2 2 0 0 1 0 1 0 0 0 0 0 -6 agree Gamman 07:00 0-1 0-0 0-2 2 0 0 2 4 1 0 0 0 0 0 0 0 0 0 0 6 agree Gamman 07:00 0-1 0-0 0-2 2 0 2 4 1 0 0 0 0 0 0 0 0 0 0 5 agree Gamman 07:00 0-1 0-0 0-0 1 2 3 0 0 2 1 0 0 0 0 0 0 0 0 5 agree Gamman 07:00 0-1 0-0 0-0 0 0 0 0 0 2 1 2 0 0 1 0 0 0 0 10 agree Gamman 07:00 0-1 0 0 0 0 0 0 0 0 0 0 0 0 0 0 0 0 0	anna Cavinder 04:59 0-1 0-0 0-0 0 2 2 0 0 1 1 0 0 1 0 0 0 0 6 3 3Pt 56%, 7:17 azaria Spearman 07:00 0-1 0-0 0 2 2 0 0 2 4 1 0 0 0 0 0 0 0 0 6 3Pt 56%, 7:17 azaria Spearman 07:00 0-1 0-0 0 0 0 0 1 2 2 3 0 0 0 2 1 0 0 0 0 0 0 0 0 0 0 0 0 0 0 0

Miami (FL) - 73	Record: 7-4

	1 (1 L) 10			coid. ,														
				FG	3P	FT	Re	bou	ınds	Fo	uls	TP	AS	то	ст	Blo	cks	+/-
NO.	Name		Min	M-A	M-A	M-A	OR	DR	TOT	PF	FD	115	AS	10	31	BS	BA	+/-
3	Destiny Harden	F	34:43	5-13	2-8	6-7	2	5	7	4	6	18	2	0	2	0	0	0
21	Lola Pendande	F	30:41	0-6	0-0	3-4	3	3	6	4	4	3	2	2	1	0	0	-2
5	Karla Erjavec	G	14:24	1-5	1-4	0-0	0	1	1	0	1	3	0	1	1	0	0	-2
12	Ja'Leah Williams	G	40:06	5-12	0-2	0-2	2	1	3	3	1	10	4	3	1	0	3	-1
14	Haley Cavinder	G	42:13	10-14	5-8	0-0	1	3	4	1	2	25	6	2	0	0	1	-2
13	Lashae Dwyer		11:53	0-2	0-1	0-0	0	0	0	1	1	0	0	3	0	1	0	5
32	Lazaria Spearman		15:33	4-9	0-0	2-4	6	5	11	3	4	10	0	1	1	1	3	0
15	Hanna Cavinder		11:16	0-2	0-1	0-0	0	1	1	1	0	0	0	0	0	0	0	0
4	Jasmyne Roberts		20:18	0-1	0-1	4-6	2	2	4	2	4	4	1	0	0	0	0	-6
1	Moulayna Johnson Sidi Baba		03:53	0-0	0-0	0-0	0	0	0	0	0	0	0	1	0	0	0	-7
Tear	n						2	2	4			0		2				
Tota	ıls			25-64	8-25	15-23	18	23	41	19	23	73	15	15	6	2	7	-3
													T	ohn	lool	Eaul	ov.NI	ONE

Shoot	ing By Pe	eriod
1st FG%	8-15	53.3%
3PT%	4-8	50.0%
FT%	0-0	0%
2 nd FG%	3-13	23.1%
3PT%	1-4	25.0%
FT%	3-6	50%
3 rd FG%	6-16	37.5%
3PT%	3-7	42.9%
FT%	4-4	100%
4 th FG%	6-13	46.2%
3PT%	0-3	0.0%
FT%	4-7	57.1%
:OTFG%	2-7	28.6%
3PT%	0-3	0.0%
FT%	4-6	66.7%
GM FG%	25-64	39.1%
	8-25	32.0%
FT%	15-23	65.2%

Dead Ball Rebounds: 4, 0

Technical Fouls:Dwyer 3rd0:44

Florida State - 92 Record: 12-2 (1-0) FG 3P FT Rebounds Fouls Blocks																		
				FG	3P	FT	Re	bou	ınds	Fo	uls	тп	AS	то	ет	Blo	cks	+/-
NO.	Name		Min	M-A	M-A	M-A	OR	DR	TOT	PF	FD	11-	AS	10	31	BS	BA	+/-
21	Makayla Timpson	F	33:41	10-13	0-0	5-5	2	7	9	2	5	25	0	1	2	4	0	8
23	Erin Howard	F	19:53	1-2	1-2	0-0	1	1	2	0	1	3	1	0	0	1	0	-2
00	Ta'Niya Latson	G	26:25	5-12	1-3	10-10	1	1	2	4	5	21	6	3	1	0	1	11
1	Jazmine Massengill	G	31:37	3-8	0-2	0-2	0	5	5	4	1	6	4	2	1	0	0	7
4	Sara Bejedi	G	27:55	4-6	1-1	6-6	0	1	1	3	6	15	5	7	0	0	0	0
5	Mariana Valenzuela		18:28	3-6	3-4	0-0	0	1	1	0	0	9	0	1	0	0	0	9
3	O'Mariah Gordon		15:29	2-5	2-2	0-0	0	2	2	1	1	6	1	2	1	1	0	11
11	Taylor O'Brien		15:13	1-4	1-1	2-2	0	1	1	1	2	5	1	0	1	0	1	-1
2	Brianna Turnage		06:53	0-0	0-0	0-0	0	0	0	0	0	0	0	0	0	0	0	-9
32	Valencia Myers		04:26	1-2	0-0	0-0	1	0	1	2	0	2	0	0	0	0	0	1
Tear	n						2	5	7			0		0				
Tota	ls			30-58	9-15	23-25	7	24	31	17	21	92	18	16	6	6	2	7
												Too	hnio	al Ea	lo	Raio	a ord	0.44

-				
ks	+/-		Shooti	ng By Pe
ВА	+/-	1 st	FG%	8-16
0	8		зрт%	4-8
0	-2		FT%	4-4
1	11	2 nd	FG%	5-16
0	7		зрт%	2-3
0	0		FT%	2-2
0	9	3 rd	FG%	9-13
0	11	Ш	зрт%	2-2
1	-1		FT%	5-7
0	-9	4 th	FG%	8-13
0	1		зрт%	1-2
			FT%	12-12
2	7	GM	FG%	30-58
3 rd	0:44		зрт%	9-15
			FT%	23-25
			Dead	Ball Rebo
1				

	FLA	MIA
Biggest lead	6 (1st 5:44)	12 (2 nd 7:12)
Best Scoring Run	10(2 nd 2:46)	9(2 nd 7:12)
Lead Changes	1	2
Times Tied		7
Time with Lead	08:27	33:57

oints from	FLA	MIA	Period by Period Scoring													
urnovers	17	21		1st	2nd	3rd	4th	OT1	TOT							
aint	26	22	FLA	47	10	4.0	00		76							
econd Chance	17	17	FLA	17	10	10	22	11	76							
ast Breaks	17	5	MIA	20	10	10	16	٥	73							
ench	22	14	WIIA	20	2	2	9	٥	13							

	MIA	FSU												
D'			Points from	MIA	FSU	Period by Period Scoring								
Biggest lead	0 (1 st 10:00)	16 (4th 4:43)	Turnovers	18	23		1st	2nd	3rd	4th	TOT			
Best Scoring Run	9(3 rd 6:30)	10(1st 4:25)	Paint	36	34	L				ì				
Lead Changes)	Second Chance	21	8	MIA	13	20	24	28	85			
Times Tied	-	0	Fast Breaks	18	19		٠.	14	25		92			
Time with Lead	00:00	39:51	Bench	27	22	FSU	24	14	25	29	92			
							•		•					

50.0% 50.0% 100%

31.3% 66.7% 100% 69.2% 100.0% 71.4% 61.5% 50.0% 100% 51.7% 60.0% 92.0%



Official Basketball Box Score - Final Notre Dame at Miami (FL)

Miami (FL) - 74

NC44

Record: 8-6 (1-2)

Official Basketball Box Score - Final Miami (FL) at Pitt

Notre	Dame - 66		Red	ord: 11	-1 (2-0))															
				FG	3 3P FT Reboun			nds	Fo	Fouls TP		40	Τ0	СТ	Blo	cks	+/-	Shootii	ng By P	eriod	
NO.	Name		Min	M-A	M-A	M-A	OR	DR	TOT	PF	FD	IP	AS	10	31	BS	BA	+/-	1 st FG%	8-14	57.1%
21	Maddy Westbeld	F	30:06	7-11	1-2	0-0	2	9	11	3	1	15	4	4	2	3	0	0	3PT%	1-3	33.3%
22	Kylee Watson	F	16:07	1-2	0-0	0-0	0	3	3	3	0	2	0	2	0	0	0	8	FT%	4-4	100%
1	Dara Mabrey	G	35:08	2-10	2-7	1-2	0	1	1	1	2	7	5	3	0	0	0	2	2 nd FG%	7-14	50.0%
5	Olivia Miles	G	36:58	4-10	0-1	4-4	0	8	8	2	5	12	9	5	0	0	2	2	3PT%	2-4	50.0%
11	Sonia Citron	G	35:11	5-8	1-3	2-3	0	1	1	0	2	13	3	3	2	2	0	7	FT%	4-9	44.4%
33	Lauren Ebo		28:58	5-10	0-0	1-4	3	7	10	2	6	11	1	2	0	1	0	0	3rd FG%	6-16	37.5%
14	KK Bransford		14:15	3-7	0-0	0-2	0	1	1	0	2	6	1	2	0	0	0	-2	3PT%	0-3	0.0%
4	Cassandre Prosper		03:17	0-0	0-0	0-0	0	1	1	0	0	0	0	1	0	1	0	-2	FT%	0-2	0%
Tear	1						4	2	6			0		0					₄th FG%	6-14	42.9%
Tota	ls .			27-58	4-13	8-15	9	33	42	11	18	66	23	22	4	7	2	3	3PT%	1-3	33.3%
					•	•							T	echn	ical	Foul	s::N	ONE	FT%	0-0	0%

	1 st FG%	8-14	57.1%
0	3PT%	1-3	33.3%
3	FT%	4-4	100%
2	2 nd FG%	7-14	50.0%
2	3PT%	2-4	50.0%
	FT%	4-9	44.4%
0	3rd FG%	6-16	37.5%
2	3PT%	0-3	0.0%
2	FT%	0-2	0%
	4th FG%	6-14	42.9%
3	3PT%	1-3	33.3%
۷E	FT%	0-0	0%
	GM FG%	27-58	46.6%
	3PT%	4-13	30.8%
	FT%	8-15	53.3%
	Dead	Ball Rebo	unds: 3, 1

				FG	3P	FT	Re	bou	ınds	Fo	uls	ΤP	AS	то	ет	Blo	cks	+/-
NO.	Name		Min	M-A	M-A	M-A	OR	DR	TOT	PF	FD	11-	AS	10	31	BS	BA	+/-
3	Destiny Harden	F	30:35	2-6	0-2	0-0	1	3	4	2	0	4	2	2	1	0	1	6
21	Lola Pendande	F	29:02	7-10	0-0	4-5	1	2	3	2	4	18	1	4	0	0	0	1
5	Karla Erjavec	G	22:27	1-6	1-5	1-2	1	1	2	2	3	4	2	1	1	0	0	3
12	Ja'Leah Williams	G	18:12	0-5	0-1	0-0	1	2	3	1	1	0	1	4	0	0	1	-2
14	Haley Cavinder	G	34:44	7-15	5-11	2-2	4	5	9	1	1	21	6	2	2	0	1	4
4	Jasmyne Roberts		28:34	5-9	2-5	3-4	2	7	9	3	3	15	2	1	3	0	0	3
13	Lashae Dwyer		10:35	1-1	0-0	0-0	0	2	2	1	1	2	2	1	1	0	0	9
44	Kyla Oldacre		07:41	3-5	0-0	1-2	2	3	5	4	1	7	0	4	1	1	0	8
32	Lazaria Spearman		09:51	1-2	0-0	1-3	1	4	5	1	3	3	0	2	0	0	1	6
15	Hanna Cavinder		04:39	0-0	0-0	0-0	0	0	0	3	0	0	1	1	0	0	0	-2
1	Moulayna Johnson Sidi Baba		03:40	0-1	0-0	0-0	0	0	0	0	0	0	0	1	0	0	0	-1
Tear	Feam Feam								2			0		1				
Tota	ils			27-60	8-24	12-18	14	30	44	20	17	74	17	24	9	1	4	7
	•												Te	echn	ical	Foul	s::N	ONE

ks	+/-		Shooti	ng By Pe	eriod
ВА	+/-	1 st	FG%	9-16	56.3%
1	6		3PT%	3-6	50.0%
0	1		FT%	0-2	0%
0	3	2 nd	FG%	4-14	28.6%
1	-2		зрт%	1-5	20.0%
1	4		FT%	6-8	75%
0	3	3 rd	FG%	6-18	33.3%
0	9		зрт%	2-9	22.2%
0	8		FT%	3-4	75%
1	6	4 th	FG%	8-12	66.7%
0	-2		3PT%	2-4	50.0%
0	-1		FT%	3-4	75%
	_	GM	FG%	27-60	45.0%
	-		зрт%	8-24	33.3%
4	7	Ш	FT%	12-18	66.7%
::N0	ONE	_	Dead	Ball Rebo	unds: 3, 0

cal Fouls::NONE	Dead Ball Rebounds: 3,

			FG	3P	FT	Re	bou	nds	Fo	uls	тр	AS	то	ст	Blo	cks	+/-
Name		Min	M-A	M-A	M-A	OR	DR	TOT	PF	FD	••	~~		٠.	BS	BA	.,
Destiny Harden	П	26:31	5-13	0-6	2-3	2	7	9	4	2	12	2	1	5	0	0	-9
Lola Pendande	F	22:24	4-9	0-0	0-0	0	2	2	3	1	8	0	2	2	1	0	-13
Karla Erjavec	G	37:56	3-10	0-3	0-0	0	3	3	1	0	6	3	3	2	0	1	-7
Ja'Leah Williams	G	23:28	0-4	0-0	0-0	0	2	2	3	0	0	3	2	1	0	2	-10
Haley Cavinder	G	35:39	4-13	2-3	2-2	2	3	5	0	1	12	2	1	0	0	1	5
Lashae Dwyer		22:57	4-9	0-1	2-3	2	3	5	1	2	10	2	1	3	0	0	3
Lazaria Spearman		08:31	2-3	0-0	0-0	1	0	1	2	1	4	0	1	0	1	0	0
Jasmyne Roberts		13:29	2-8	0-1	3-4	4	2	6	2	2	7	1	2	2	0	2	6
Kyla Oldacre		09:05	1-3	0-0	2-2	1	1	2	2	2	4	0	0	0	0	1	10
			•	•		2	0	2			0		0				
s			25-72	2-14	11-14	14	23	37	18	11	63	13	13	15	2	7	-3
	Destiny Harden Lola Pendande Karla Erjavec Jai-Leah Williams Haley Cavinder Lashae Dwyer Lazaria Spearman Jasmyne Roberts Kyla Oldacre	Destiny Harden F Lola Pendande F Carla Erjavec G Ia'Leah Williams G Halley Cavinder G Lashae Dwyer Lazaria Spearman Lasmyne Roberts Cyla Oldacre	Destiny Harden F 26:31 Cola Pendande F 22:24 Karía Erjavec G 37:56 Jate Lea N Williams G 23:28 Jaley Cavinder G 35:39 asahae Dwyer 22:57 22:57 zazaria Spearman 18:329 13:29 Kyla Oldacre 09:05 09:05	Destiny Harden F 26:31 5-13 Jola Pendande F 22:24 4-9 Karla Erjavec G 37:55 3-10 Ja'Leah Williams G 23:28 0-4 Haley Cavinder G 35:39 4-13 Lashae Dwyer 22:57 4-9 Lazaria Spearman 08:31 2-3 Jasmyne Roberts 13:29 2-8 Kyla Oldacre 09:05 1-3	Destiry Harden F 2631 5-13 0-6. (al Pendande F 22:24 4-9 0-0. (arla Erjavec G 37:55 3-10 0-3. (a' Lea Nilliams G 23:28 0-4 0-0. (aley Cavinder G 35:39 4-13 2-3 0-0. (asshae Dwyer 22:57 4-9 0-1. (assmyne Roberts 13:29 2-8 0-1. (yla Oldacre 09:05 1-3 0-0.	Destiry Harden F 2631 5-13 0-6 2-3 cola Pendande F 22-24 4-9 0-0 0-0 cola fate Erjavoc G 37:56 3-10 0-3 0-0 la Leah Williams G 23-28 0-13 2-3 2-2 cashae Dwyer 22-57 4-9 0-1 2-3 cashae Dwyer B 25-27	Destiry Harden F 2631 5-13 0-6 2-3 2 Cale Pendande F 22:24 4-9 0-0 0-0 0 Carla Erjavec G 37:56 3-10 0-3 0-0 0 Carla Erjavec G 37:56 3-10 0-3 0-0 0 Carla Erjavec G 35:39 0-4 0-0 0-0 0 Cale Q Carla Erjavec G 23:28 0-4 0-0 0-0 0-0 0 Cale Q Carla Erjavec G 23:28 0-4 0-0 0-0 0-0 0-0 0-0 0-0 0-0 0-0 0-0	Destiry Harden	Destiny Harden F 2831 513 0.6 2.3 2.7 9.00	Destiny Harden	Destiry Harden F 2631 5-13 0-6 2-3 2 7 9 4 2 2 1 0 1 2 1 2 1 2 1 2 1 2 1 2 1 2 1 2	Destiry Harden	Destiny Harden F 28:31 5:13 0:6 2:3 2 7 9 4 2 12 2 2 2 2 2 3 1 3 2 2 2 3 1 3 2 2 2 3 1 3 2 2 2 3 1 3 2 2 2 3 3 1 3 2 2 2 3 3 1 3 2 2 2 3 3 1 3 2 2 2 3 3 3 3 3 3	Destiny Harden F 26:31 5:13 0.6 2.3 2 7 9 4 2 12 2 1	Destiny Hardon F 2631 5-13 0-6 2-3 2 7 9 4 2 12 2 1 5 6 6 2-3 2 7 9 4 2 12 2 1 5 6 6 6 6 6 6 6 6 6	Destiry Harden F 2631 5-13 0-6 2-3 2 7 9 4 2 12 2 1 1 5 0.0 cola Pendande F 22-24 4-9 0-0 0-0 0-0 2 2 3 1 8 0 2 2 2 1 1 5 0.0 cola Pendande F 22-24 4-9 0-0 0-0 0-0 2 2 3 1 8 0 2 2 2 1 1 0 1 0 1 0 1 0 1 0 1 0 1 0 1	Destiny Harden F 2831 5-13 0-6 2-3 2 7 0 4 2 12 2 1 5 0 0 0 0 0 0 0 0 0 0 0 0 0 0 0 0 0 0

	ing by re	
1st FG%	6-17	35.3%
3PT%	0-3	0.0%
FT%	1-2	50%
2 nd FG%	6-16	37.5%
3PT%	1-3	33.3%
FT%	5-6	83.3%
3rd FG%	10-19	52.6%
3PT%	0-2	0.0%
FT%	2-2	100%
4th FG%	3-20	15.0%
3PT%	1-6	16.7%
FT%	3-4	75%
GM FG%	25-72	34.7%
3PT%	2-14	14.3%
FT%	11-14	78.6%
	1st FG% 3PT% FT% 2nd FG% 3PT% FT% 3rd FG% 3PT% FT% 4th FG% 3PT% FT% GM FG% 3PT%	1st FG% 6-17 3PT% 0-3 FT% 1-2 2nd FG% 6-16 3PT% 1-3 FT% 5-6 3rd FG% 10-19 3PT% 0-2 3PT% 0-2 4 th FG% 3-20 3PT% 1-6

		FG	3P	FT	Re	bou	ınds	Fo	uls	тв	۸.	то	ст	Blo	cks	+/-
Name	Min	M-A	M-A	M-A	OR	DR	TOT	PF	FD	11	АЗ	10	31	BS	BA	+/-
Amber Brown F	35:51	7-14	0-0	5-7	0	2	2	2	5	19	1	4	3	0	0	-4
Maliyah Johnson F	34:04	5-8	3-5	2-2	3	2	5	2	2	15	1	4	2	0	0	-12
Avery Strickland F	27:01	2-11	1-6	1-2	1	2	3	1	1	6	2	0	0	0	0	-4
Dayshanette Harris G	24:11	3-6	1-1	3-4	3	4	7	4	2	10	2	2	3	1	1	-12
Liatu King G	19:25	2-7	0-0	0-2	1	6	7	4	2	4	1	0	1	3	0	-3
Marley Washenitz	08:32	2-3	1-2	0-0	0	0	0	2	1	5	1	3	2	0	0	5
Gabby Hutcherson	13:15	0-4	0-1	2-2	0	2	2	0	2	2	0	1	0	0	0	-10
Channise Lewis	24:14	1-5	0-2	2-2	1	1	2	0	4	4	2	2	1	0	0	7
Taisha Exanor	11:14	1-2	0-1	0-0	1	2	3	2	1	2	0	2	0	0	0	0
Emy Hayford	02:13	0-1	0-1	0-0	0	0	0	0	0	0	0	1	0	0	0	-2
n	•	•			1	1	2			0		1				
ls		23-61	6-19	15-21	11	22	33	17	20	67	10	20	12	4	1	-7
											To	echn	ical	Fou	s::N	ONE
	Maliyah Johnson F Avery Strickland F Dayshanette Harris G Liatu King G Marley Washenitz Gabby Hutcherson Channise Lewis Taisha Exanor	Amber Brown F 35:51 Mallyah Johnson F 34:04 Maryah Johnson F 34:04 Avery Strickland F 27:01 Dayshanette Harris G 24:11 Liatu King G 19:25 Marley Washenitz 08:32 08:32 Gabby Hutcherson 19:15 24:14 Talsha Exanor 11:14 24:14 Talsha Exanor 11:14 20:13 The Hayford 02:13 10:14	Name Min Max Amber Brown F 35:51 7.14 Maliyah Johnson F 94:04 58 Avery Strickland F 27:01 2-11 Dayshanette Harris G 12:11 3-6 Liatu King G 19:25 2-7 Marley Washenitz 08:32 2-3 3-2 Gabby Hutcherson 13:15 0-4 1-1 Channise Lewis 24:14 1.5 1-1 Taisha Exanor 11:14 1:2 1-1 Emy Haylord 02:13 0-1 1-1	Name Min MsA Max Amber Brown F 35.51 7.14 0.0 Maliyah Johnson F 35.51 7.14 0.0 Avery Strickland F 27.01 2.11 1.6 Dayshanette Harris G 19.25 2.7 0.0 Marley Washenitz 0.83 2.3 1.2 2.3 1.2 2.4 0.4 0.1 0.2 2.3 1.4 0.2 2.3 1.4 0.2 7.3 1.3 0.4 0.1 1.4 1.2 0.1 1.3 0.4 0.1 1.3 0.4 0.1 1.3 0.4 0.1 1.3 0.4 0.1 0.2 7.3 1.3 0.4 0.1 0.2 7.3 1.2 0.1 0.2	Name Min us. us. us. us. Amber Brown F 35:51 7:14 00 57 Mailyah Johnson F 36:40 58 35 22 Avery Strickland F 27:01 2:11 16 1-3 Dayshanette Harris G 19:25 27 0-0 0-2 Marley Washentz 08:26 28 12 0-0 0-2 Gabby Hutcherson 13:15 0-4 0-1 2-2 Channies Lewis 24:14 15 0-2 0-2 Taisha Exanor 11:14 1-2 0-1 0-0 Emy Hayford 02:13 0-1 0-1 0-0	Name Min twa twa <td> Name</td> <td> Name</td> <td> Name</td> <td> Name</td> <td> Name</td> <td> Min</td> <td> Name</td> <td> Name</td> <td> Name</td> <td> Name</td>	Name	Name	Name	Name	Name	Min	Name	Name	Name	Name

18 FG% 3-14 21.4% 3PT% 6-10 60% FT% 6-10 60% 3PT% 2-7 28.6% FT% 2-3 66.7% 3PT% 0-4 0.0% FT% 4-4 100% FT% 4-4 100% FT% 2-5 40.0% FT% 3PT% 2-5 40.0% FT% 3-7 720 35.0% FT% 3-1 75.20 35.0% FT% 3-1 75.20 35.0% FT% 5-1 75.20 35.0% Dead Ball Rebounds: 3. (011001	g,	ou
FT% 6-10 60% 2ml FG% 7-14 50.0% 3PT% 2-7 28.6% FT% 2-3 66.7% 3ml FG% 6-13 46.2% 3PT% 0-4 0.0% FT% 4-4 100% 4PL FG% 7-20 35.0% 3PT% 2-5 40.0% 5PT% 2-5 40.0% 5PT% 3-4 75% GM FG% 23-61 37.7% 3PT% 6-19 31.6% FT% 15-21 71.4%		1 st	FG%	3-14	21.4%
2ml F0% 7-14 50.0% 3PT% 2-7 28.6% FT% 2-3 66.7% 3ml F6% 6-13 46.2% 3PT% 4-4 100% 4ml F6% 7-20 35.0% FT% 4-5 40.0% FT% 3PT% 2-5 40.0% FT% 3PT% 6-19 31.6% FT% 6-19 31.6% FT% 15-21 71.4%	1		3PT%	2-3	66.7%
3PT% 2-7 28.6% FT% 2-3 66.7% 3PF% 6-13 46.2% FF% 0-4 0.0% FT% 0-4 4.100% 4P FG% 7-20 35.0% 3PT% 2-5 40.0% FT% 3-4 75% GM FG% 23-61 37.7% 3PT% 6-19 31.6% FT% 15-21 71.4%	1		FT%	6-10	60%
FT% 2-3 66.7% 3°FF6% 6-13 46.2% 3PT% 0-4 0.0% FT% 4-4 100% 4°FF6% 7-20 35.0% 3PT% 2-5 40.0% FT% 3-4 75% GM F6% 23-61 37.7% 5PT% 6-19 316.% FT% 15-21 71.4%	l	2 nd	FG%	7-14	50.0%
grd FG% 6-13 46.2% 3PT% 0-4 0.0% fT% 4-4 100% grb FG% 2-5 40.0% FT% 3-4 75% GM FG% 23-61 37.7% 3PT% 6-19 31.6% FT% 15-21 71.4%	l		3PT%	2-7	28.6%
3PT% 0-4 0.0% FT% 4-4 100% 4th FG% 7-20 35.0% 3PT% 2-5 40.0% FT% 3-4 75% GM FG% 23-61 37.7% 3PT% 6-19 31.6% FT% 15-21 71.4%	ı		FT%	2-3	66.7%
FT% 4-4 100% 4 th FG% 7-20 35.0% 3PT% 2-5 40.0% FT% 3-4 75% GM FG% 23-61 37.7% 3PT% 6-19 31.6% FT% 15-21 71.4%	ı	3 rd	FG%	6-13	46.2%
4 th FG% 7-20 35.0% 3PT% 2-5 40.0% FT% 3-4 75% GM FG% 23-61 37.7% 3PT% 6-19 31.6% FT% 15-21 71.4%	ı		3PT%	0-4	0.0%
3PT% 2-5 40.0% FT% 3-4 75% GM FG% 23-61 37.7% 3PT% 6-19 31.6% FT% 15-21 71.4%	ı		FT%	4-4	100%
FT% 3-4 75% GM FG% 23-61 37.7% 3PT% 6-19 31.6% FT% 15-21 71.4%		4 th	FG%	7-20	35.0%
GM FG% 23-61 37.7% 3PT% 6-19 31.6% FT% 15-21 71.4%	ı		зрт%	2-5	40.0%
3PT% 6-19 31.6% FT% 15-21 71.4%	l		FT%	3-4	75%
FT% 15-21 71.4%	ı	GM	FG%	23-61	37.7%
			3PT%	6-19	31.6%
Dead Ball Rebounds: 3, 0		l	FT%	15-21	71.4%
			Dead	Ball Rebo	ounds: 3, 0

	UND	MIA
Biggest lead	13 (1st 2:44)	3 (4 th 9:26)
Best Scoring Run	11(1 st 5:08)	9(2 nd 9:08)
Lead Changes	3	3
Times Tied	7	,
Time with Lead	30:20	02:37

oints from	UND	MIA	Perio	d b	y Pe	riod	Sco	ring
urnovers	10	19		1st	2nd	3rd	4th	TOT
Paint	32	36	UND	- 2		•	4	-00
Second Chance	7	12	UND	21	20	12	13	ьь
ast Breaks	6	22	MIA	10	10	00	10	2
Bench	17	25	WIIA	13	10	22	10	63

	Canes	Pitt
Biggest lead	12 (1 st 1:31)	2 (2 nd 5:38)
Best Scoring Run	10(1st 6:09)	12(2 nd 8:46)
Lead Changes		4
Times Tied		3
Time with Lead	36:19	01:34

oints from	Canes	Pitt		Perio	d by	Per	iod S	Scor	ring
urnovers	18	17	Ι.		1st	2nd	3rd	4th	TOT
aint	38	28		Canes	- 1		į	- 2	
econd Chance	17	8	ĺ	Canes	21	15	17	21	/4
ast Breaks	17	20	1	Pitt		10	40	10	67
ench	27	13	ĺ	PILL	14	10	16	19	67



Official Basketball Box Score - Final **North Carolina at Miami (FL)** 01/05/23 Watsco Center, Coral Gables, Fla. 2022-23 Women's Basketball

Official Basketball Box Score - Final Virginia Tech at Miami (FL) 01/08/23 Watsco Center, Coral Gables, Fla. 2022-23 Women's Basketball

Record: 10-6 (3-2)

lorth	Carolina - 58		He	cord: 9-	5 (0-3)														_
				FG	3P	FT	Re	bou	ınds	Fo	uls	TP	40	то	ст	Blo	cks	+/-	Г
NO.	Name		Min	M-A	M-A	M-A	OR	DR	TOT	PF	FD	11-	AS	10	31	BS	BA	+/-	1
31	Anya Poole	F	12:23	0-1	0-0	0-0	3	4	7	4	1	0	0	2	2	1	0	-7	ıl
1	Alyssa Ustby	G	34:43	4-13	2-4	1-2	3	5	8	1	1	11	3	2	2	0	0	-7	Ш
3	Kennedy Todd-Williams	G	35:38	6-12	1-3	0-0	2	1	3	2	3	13	3	1	0	0	0	-13	2
10	Eva Hodgson	G	33:34	2-9	2-8	3-3	0	2	2	2	3	9	1	2	3	0	0	-2	Ш
25	Deja Kelly	G	40:00	7-18	1-6	4-8	0	2	2	2	9	19	3	2	0	0	0	-4	Ш
13	Teonni Key		03:27	0-0	0-0	0-0	0	0	0	1	0	0	0	2	0	0	0	-1	3
20	Destiny Adams		13:29	0-1	0-1	0-0	1	3	4	2	0	0	0	0	1	0	0	11	ıľ
2	Paulina Paris		19:29	2-6	2-5	0-0	0	2	2	2	0	6	1	4	0	0	0	1	ıl
0	Alexandra Zelaya		07:17	0-0	0-0	0-0	1	0	1	0	1	0	1	0	0	0	0	2	4
Tear	n						0	2	2			0		0					ıľ
Tota	ls			21-60	8-27	8-13	10	21	31	16	18	58	12	15	8	1	0	-4	Ш
						•							Т	echr	nical	Fou	ls::N	IONE	G
													1	echr	nical	Fou	Is::N	ONE	

+/-		Shootii	ng By Pe	riod
+/-	15	FG%	5-13	38.5%
-7		3PT%	3-8	37.5%
-7		FT%	0-0	0%
-13	2 ⁿ	d FG%	7-15	46.7%
-2		3PT%	3-7	42.9%
-4		FT%	0-2	0%
-1	3 ^{rc}	FG%	3-15	20.0%
11		3PT%	0-3	0.0%
1		FT%	3-5	60%
2	4 th	FG%	6-17	35.3%
		3PT%	2-9	22.2%
-4		FT%	5-6	83.3%
ONE	GI	ΛFG%	21-60	35.0%
		3PT%	8-27	29.6%
		FT%	8-13	61.5%
		Dead	Ball Rebo	unds: 5, 1

Officials: Carla Fountain, Bruce Morris, Rod Creech

irginia Tech - 66	Record: 13-3 (3-3

Miami (FL) - 77

				FG	3P	FT	Re	bou	ınds	Fo	uls	TP	4	то	СТ	Blo	cks	+/-
NO.	Name		Min	M-A	M-A	M-A	OR	DR	TOT	PF	FD	IP	AS	10	31	BS	BA	+/-
13	Taylor Soule	F	20:45	3-7	0-1	1-1	3	1	4	5	1	7	1	3	2	0	0	-7
33	Elizabeth Kitley	C	33:17	8-17	0-0	4-6	4	4	8	5	5	20	2	1	0	2	0	-10
5	Georgia Amoore	G	40:00	5-15	3-11	0-0	0	3	3	1	2	13	6	1	0	0	0	-11
22	Cayla King	G	35:14	0-4	0-3	9-11	1	2	3	4	6	9	1	1	0	0	0	-10
23	Kayana Traylor	G	34:03	3-6	1-2	2-4	0	0	0	0	2	9	0	2	1	0	0	-14
11	D'asia Gregg		22:42	3-6	2-4	0-0	0	6	6	4	0	8	2	0	1	1	0	-8
35	Taylor Geiman		13:59	0-0	0-0	0-0	1	1	2	0	0	0	3	1	1	0	0	5
Tean	n				•	•	1	1	2			0		0				•
Tota	ls			22-55	6-21	16-22	10	18	28	19	16	66	15	9	5	3	0	-11
													T	echn	ical	Fou	ls::N	ON

Shooting By Period 1st FG% 6-12 50.0%

Officials: Billy Smith, Saif Esho, Teresa Stuck

-7	3	PT%	2-4	50.0%
10	F	T%	5-6	83.3%
-11	2 nd F	G%	8-15	53.3%
10	3	PT%	2-5	40.0%
-14	F	Т%	1-1	100%
-8	3 rd F	G%	5-13	38.5%
5	3	PT%	2-6	33.3%
	F	Т%	4-5	80%
-11	4 th F	G%	3-15	20.0%
NE	3	PT%	0-6	0.0%
	F	T%	6-10	60%
	GM F	G%	22-55	40.0%
	3	PT%	6-21	28.6%
	F	Т%	16-22	72.7%
		Dead	Rall Rah	nunde: 5 f

_	i (FL) - 62			cord: 9-		_	-		-	-								
				FG	3P	FT			nds		-	TP	AS	то	ST		cks	+/-
NO.	Name		Min	M-A	M-A	M-A	OR	DR	TOT	PF	FD				•	BS	BA	
21	Lola Pendande	F	16:45	2-4	0-0	0-0	2	0	2	2	2	4	0	6	1	0	0	4
4	Jasmyne Roberts	G	27:11	2-6	2-4	4-4	1	8	9	5	4	10	2	3	1	0	0	10
5	Karla Erjavec	G	24:51	3-8	1-4	0-0	0	0	0	2	1	7	3	3	0	0	0	-4
12	Ja'Leah Williams	G	27:36	3-8	0-0	0-0	0	2	2	1	0	6	2	2	2	0	0	9
14	Haley Cavinder	G	39:34	5-12	2-4	4-4	1	3	4	2	3	16	3	2	1	0	1	4
44	Kyla Oldacre		12:31	1-3	0-0	0-0	1	2	3	2	0	2	1	2	3	0	0	5
32	Lazaria Spearman		20:52	2-4	0-1	3-6	2	5	7	2	4	7	0	1	1	0	0	-8
13	Lashae Dwyer		02:52	0-0	0-0	0-0	0	0	0	2	1	0	0	1	0	0	0	-3
1	Moulayna Johnson Sidi Baba		04:49	0-0	0-0	1-2	0	2	2	0	1	1	0	0	0	0	0	4
15	Hanna Cavinder		22:59	3-6	3-5	0-0	0	3	3	0	0	9	2	0	0	0	0	-1
Tear	n						0	3	3			0		0				•
Tota	ls			21-51	8-18	12-16	7	28	35	18	16	62	13	20	9	0	1	4

Shootii	ng By Pe	riod
1st FG%		50.0%
3PT%		25.0%
FT%	4-4	100%
2 nd FG%		38.5%
3PT%		60.0%
FT%	2-2	100%
3rd FG%	6-14	42.9%
3PT%	2-6	33.3%
FT%	0-0	0%
4 th FG%	4-12	33.3%
3PT%	2-3	66.7%
FT%	6-10	60%
GM FG%	21-51	41.2%
	8-18	44.4%
FT%	12-16	75.0%

				FG	3P	FT	Re	bou	nds	Fo	uls	тв	AS	то	ет	Blo	cks	+/-
NO.	Name		Min	M-A	M-A	M-A	OR	DR	TOT	PF	FD	"	AS	10	31	BS	BA	+/-
21	Lola Pendande	F	18:14	3-4	0-0	0-0	0	3	3	4	1	6	1	0	0	0	0	11
4	Jasmyne Roberts	G	34:16	8-12	5-7	2-2	0	8	8	1	4	23	1	0	0	0	0	7
5	Karla Erjavec	G	24:13	1-3	0-2	0-0	0	2	2	0	1	2	2	1	0	0	0	0
12	Ja'Leah Williams	G	26:21	3-5	0-0	2-4	0	1	1	1	2	8	2	0	0	0	0	11
14	Haley Cavinder	G	35:36	6-12	2-4	5-5	0	4	4	1	5	19	4	2	1	0	0	9
32	Lazaria Spearman		08:11	0-0	0-0	0-0	0	0	0	4	0	0	0	2	0	0	0	-1
44	Kyla Oldacre		13:35	2-6	0-0	5-6	3	1	4	2	4	9	0	2	1	0	3	1
13	Lashae Dwyer		15:13	2-3	0-1	2-2	0	0	0	1	1	6	1	2	0	0	0	3
15	Hanna Cavinder		18:00	1-4	0-2	2-2	0	1	1	2	1	4	2	0	0	0	0	8
1	Moulayna Johnson Sidi Baba		06:21	0-0	0-0	0-0	0	3	3	0	0	0	0	0	0	0	0	6
Tear	n						2	1	3			0		0				
Tota	ils			26-49	7-16	18-21	5	24	29	16	19	77	13	9	2	0	3	11
	•												Te	echn	ical	Foul	s::N	ONE

_	_			
+/-		Shooti	ng By Pe	eriod
• /	1 st	FG%	8-14	57.1%
11		3PT%	2-6	33.3%
7		FT%	2-2	100%
0	2 nd	FG%	8-15	53.3%
11		3PT%	1-4	25.0%
9		FT%	2-4	50%
-1	3 rd	FG%	6-12	50.0%
1		зрт%	2-3	66.7%
3		FT%	7-7	100%
8	4 th	FG%	4-8	50.0%
6		3PT%	2-3	66.7%
		FT%	7-8	87.5%
11	GM	FG%	26-49	53.1%
11	Ш	3PT%	7-16	43.8%
ONE		FT%	18-21	85.7%
		Dead	Ball Rebo	unds: 3, 0

	UNC										
	UNC	MIA	Points from	UNC	MIA	Perio	od b	v Do	riod	Car	rina
Biggest lead	4 (48t 0.00)	10 (2 nd 5:53)				Ferre	Ju D	уге	IIUu	JUL	лшy
	(/	- (/	Turnovers	13	11		1st	2nd	3rd	4th	TOT
Best Scoring Run	11(2 nd 2:59)	8(2 nd 5:53)	Paint	16	22		40		_		
Lead Changes	1	10	Second Chance	9	7	UNC	13	17	9	19	58
Times Tied		1	Fast Breaks	5	8	MIA	47	4.5	14	16	62
Time with Lead	02:16	36:47	Bench	6	19	IVIIA	17	15	14	16	62

	VaT	MIA	Points from	VaT	MIA	n		_		•	
Biggest lead	2 (1 st 9:18)	11 (4 th 0:33)	Turnovers	9	10	Peri					TOT
Best Scoring Run	6(4 th 7:47)	8(3 rd 5:19)	Paint	28	38					ì	
Lead Changes	,	5	Second Chance	14	7	VaT	19	19	16	12	66
Times Tied		3	Fast Breaks	4	7		200	10	01	47	77
Time with Lead	01:49	34:22	Bench	8	19	MIA	20	19	21	17	′′



Official Basketball Box Score - Final Miami (FL) at Georgia Tech

NC44 Wake Forest

NO. Name

20 Olivia Summiel

25 Demeara Hinds

2 Kaia Harrison

21 Elise Williams

24 Jewel Spear

32 Alexandria Scruggs

14 Niyah Becker

0 Alvssa Andrews

0 Alyssa Andrews 13 Marta Morales 11 Raegyn Conley

F 25:15 F 08:59 G 31:14 G 34:30 G 29:14 18:45 05:55 23:07 21:06 01:55

1-3 1-8 4-10 1-7 1-4 1-2 4-8 2-6 0-0 0-0 1-1 2-6 1-6 0-2 0-0 0-0 0-2 Official Basketball Box Score - Final Wake Forest at Miami (FL)

M-A OR DR TOT

5 5 10 0 0 0 17-55 4-19 5-10 14 25 39 22 12 43 13 19 7 2 2 -12

TP AS TO ST

33.3% 37.5% 0%

10.0%

33.39 0.09 1009 40.09 25.09

759

30.9% 21.1% 50.0%

FI% FG% 3PT% FT%

FT% 3PT% FT% h FG% 3PT% FT%

GM FG% 3PT% FT%

3-8 0-2

1-10 0-3 0-2 5-15 0-4 2-2 6-15 1-4 3-4 17-55 4-19 5-10

Miam	i (FL) - 69		Re	cord: 11	-6 (4-2)																
				FG	3P	FT	Re	bou	nds	Fo	uls	TP	AS	то	ст	Blo	cks	+/-	Г	Shootin	ng By Po	eriod
NO.	Name		Min	M-A	M-A	M-A	OR	DR	TOT	PF	FD	11	AS	10	31	BS	BA	+/-	151	FG%	7-14	50.0%
21	Lola Pendande	F	21:58	1-2	0-0	2-2	0	2	2	2	1	4	1	1	1	0	0	1		3PT%	0-4	0.0%
4	Jasmyne Roberts	G	27:30	3-6	0-2	1-2	3	3	6	1	3	7	1	1	1	0	0	8		FT%	2-2	100%
5	Karla Erjavec	G	18:27	1-4	0-3	0-0	0	0	0	1	0	2	1	1	0	0	0	10	2 ⁿ	FG%	9-14	64.3%
12	Ja'Leah Williams	G	22:38	2-8	0-2	0-0	0	1	1	1	0	4	3	1	1	0	0	-1		3PT%	3-5	60.0%
14	Haley Cavinder	G	26:44	3-8	0-1	8-10	0	3	3	2	7	14	3	1	1	0	1	7		FT%	3-4	75%
32	Lazaria Spearman		14:46	4-5	0-0	0-0	0	1	1	0	1	8	0	0	1	0	0	16	3rc	FG%	7-15	46.7%
3	Destiny Harden		18:16	5-8	2-4	1-1	0	3	3	1	2	13	3	1	3	0	0	9	ľ	3PT%	1-4	25.0%
13	Lashae Dwyer		18:50	2-3	0-0	0-0	1	3	4	4	0	4	3	4	0	1	0	-4		FT%	0-0	0%
15	Hanna Cavinder		23:16	4-7	3-5	0-0	1	2	3	0	1	11	3	0	1	0	0	1	att	FG%	3-9	33.3%
44	Kyla Oldacre		07:35	1-1	0-0	0-0	0	0	0	1	0	2	0	0	0	0	0	-2	1	3PT%	1-4	25.0%
Tear	n						1	2	3			0		5						FT%	7-9	77.8%
Tota	ls			26-52	5-17	12-15	6	20	26	13	15	69	18	15	9	1	1	9	GN	IFG%	26-52	50.0%
													Τe	echn	ical	Foul	s::N	ONE	1	3PT%	5-17	29.4%
																				FT%	12-15	80.0%

																			Dead E	Ball Rebo	unds: 2, 0
Georg	gia Tech - 60	Re	cord: 9-	8 (0-6)																	
			FG	3P	FT	Re	bou	ınds	Fo	uls	ΤP	AS	то	ет	Blo	ocks	+/-	Т	Shootin	ig By Pe	riod
NO.	Name	Min	M-A	M-A	M-A	OR	DR	TOT	PF	FD	11-	AS	10	31	BS	BA	+/-	1	st FG%	5-10	50.0%
11	Aixa Wone Aranaz I	27:32	1-6	0-0	0-0	1	1	2	2	0	2	2	0	0	0	0	6		3PT%	1-2	50.0%
13	Kayla Blackshear I	36:50	8-10	0-0	2-2	4	7	11	2	2	18	2	1	0	1	0	-3		FT%	2-2	100%
1	Cameron Swartz C	27:26	3-11	0-5	2-3	0	3	3	3	4	8	4	4	3	0	0	-11	2	nd FG%	4-15	26.7%
10	Bianca Jackson C	17:51	1-5	1-1	2-2	0	0	0	0	2	5	3	0	0	0	0	-4		3PT%	0-3	0.0%
25	Kara Dunn C	30:12	2-5	1-3	0-0	2	1	3	2	2	5	1	3	2	0	1	-6		FT%	2-2	100%
5	Tonie Morgan	22:09	2-4	1-2	3-4	1	5	6	4	2	8	5	7	0	0	0	-5	3	rd FG%	7-13	53.8%
20	Nerea Hermosa	13:44	4-6	0-0	0-0	1	2	3	0	0	8	0	0	0	0	0	-15	Г	3PT%	0-3	0.0%
22	Ines Noguero	20:28	2-6	0-3	2-2	0	0	0	1	1	6	3	2	1	0	0	5		FT%	3-4	75%
15	Avyonce Carter	01:54	0-0	0-0	0-0	0	0	0	0	0	0	0	0	0	0	0	-6	4	th FG%	7-15	46.7%
33	Carmyn Harrison	01:54	0-0	0-0	0-0	0	0	0	1	0	0	0	0	0	0	0	-6	1	3PT%	2-6	33.3%
Tear	n					1	1	2			0		0						FT%	4-5	80%
Tota	ıls		23-53	3-14	11-13	10	20	30	15	13	60	20	17	6	1	1	-9	G	SM FG%	23-53	43.4%
												T/	aabn	iool	E0	lo::Ni	ONE		3PT%	3.14	21.4%

GT 13 10 17 20 60

 Points from
 MIA
 GT

 Turnovers
 19
 12

 Paint
 38
 28

 Second Chance
 5
 14

 Fast Breaks
 11
 2

 Bench
 38
 22

Fast Breaks Bench

3PT% 3-14 FT% 11-13 Dead Ball Re 3-14 11-13 21.4% 84.6%

Miam	i (FL) - 55		Re	cord: 12	-6 (5-2)												
				FG	3P	FT	Re	bou	nds	Fo	uls	TP	AS	то	ст	Blo	cks	+/-
NO.	Name		Min	M-A	M-A	M-A	OR	DR	TOT	PF	FD	11-	AS	10	31	BS	BA	+/-
3	Destiny Harden	Ŧ	32:43	5-12	0-3	3-4	0	3	3	2	6	13	6	3	1	0	0	11
21	Lola Pendande	F	09:23	1-4	0-0	0-0	1	1	2	0	2	2	1	0	0	1	0	2
4	Jasmyne Roberts	G	19:58	2-5	0-1	1-3	1	4	5	3	3	5	1	0	0	0	0	4
12	Ja'Leah Williams	G	30:36	3-4	0-0	2-2	2	2	4	3	2	8	4	4	0	0	0	12
14	Haley Cavinder	G	29:46	2-10	1-6	4-4	0	3	3	0	2	9	1	1	1	0	1	13
44	Kyla Oldacre		16:26	4-6	0-0	0-0	2	3	5	2	1	8	0	1	1	0	1	13
5	Karla Erjavec		19:20	0-2	0-1	0-0	0	0	0	0	1	0	3	2	1	0	0	15
15	Hanna Cavinder		16:04	1-4	1-3	1-2	1	1	2	0	1	4	0	0	0	0	0	-3
32	Lazaria Spearman		15:58	3-4	0-0	0-2	1	4	5	2	3	6	0	1	2	1	0	-5
0	Kenza Salgues		02:39	0-2	0-2	0-0	0	0	0	0	1	0	0	0	0	0	0	0
13	Lashae Dwyer		07:07	0-0	0-0	0-0	0	1	1	0	0	0	0	0	1	0	0	-2
Tear	n				•		1	5	6			0		2				
Tota	İs			21-53	2-16	11-17	9	27	36	12	22	55	16	14	7	2	2	12

Shooti FG% 3PT% FT% 42.9% 0.0% 57.1% 6-14 0-1 4-7 rT%
nd FG%
3PT%
FT%
rd FG%
3PT%
FT% 26.79 0.09 1009 53.89 4-15 0-5 1-1 7-13 1-4 3-6 25.0% 509 h FG% 3PT% FT% M FG% 3PT% FT% 3-6 4-11 1-6 3-3 21-53 2-16 11-17 36.4% 16.7% 100% 39.6% 12.5% 64.7% Technical Fouls::NONE

	WFU	MIA									
			Points from	WFU	MIA	Perio	od b	v Pe	riod	Sco	rina
	,	21 (3 rd 3:05)	Turnovers	10	16						TOT
Best Scoring Run	9(4 th 5:37)	13(3 rd 7:38)	Paint	22	32					ì	
Lead Changes		Ď.	Second Chance	15	6	WFU	13	2	12	16	43
Times Tied		0	Fast Breaks	5	9	MIA	16	9	18	12	55
Time with Lead	00:00	39:35	Bench	18	18	MIA	10	9	10	12	22

NC44

Biggest lead

Lead Changes

MIA GT

20 (3rd 2:30) 4 (1st 8:29) t Scoring Run 12(1st 3:24) 10(4th 7:23)

Official Basketball Box Score - Fin Miami (FL) at NC State

0-5 2-3 2-10 0-2 1-3 10-17 1-4 2-2 7-12 2-5 3-3 25-56 3-16 8-11

35.39

0.0%

20.0% 0.0% 33.3% 58.89

25.0% 100% 58.3%

40.0% 100%

MCAA	

Totals

Official Basketball Box Score - Final Boston College at Miami (FL) 01/26/23 Watsco Center, Coral Gables, Fia. 2022-23 Women's Basketball

57.19 66.79 1009

46.29

100.0% 100% 41.7% 25.0% 80%

41.29 0.09 66.79 35.39

0.0% 77.8% 55.09 75.09 759

Miam	i (FL) - 61		Re	cord: 12	-7 (5-3)														
				FG	3P	FT	Re	ebou	nds	Fo	uls	ΤP	AS	то	ет	Blo	cks	+/-	Shooti	
NO.	Name		Min	M-A	M-A	M-A	OR	DR	TOT	PF	FD	11-	АЗ	10	31	BS	BA	+/-	1 st FG%	
3	Destiny Harden	F	35:24	3-10	0-5	0-0	1	6	7	3	2	6	0	3	2	0	0	-3	3PT%	
21	Lola Pendande	F	28:19	8-11	0-0	5-8	3	5	8	1	5	21	2	1	1	1	1	6	FT%	
4	Jasmyne Roberts	G	34:06	2-4	1-1	1-1	0	3	3	1	1	6	3	3	0	1	0	-7	2 nd FG%	
12	Ja'Leah Williams	G	21:47	2-5	0-1	0-0	0	2	2	1	0	4	3	3	2	0	1	2	3PT%	
14	Haley Cavinder	G	31:52	7-16	1-4	0-0	1	1	2	4	2	15	0	2	0	0	2	5	FT%	
44	Kyla Oldacre		06:37	0-1	0-0	0-0	0	0	0	0	0	0	0	0	1	0	0	-13	3rd FG%	
5	Karla Erjavec		07:41	0-1	0-0	0-0	0	1	1	1	0	0	1	2	0	0	0	-15	3PT%	
15	Hanna Cavinder		22:44	1-5	1-5	2-2	0	1	1	2	1	5	3	0	1	0	0	-12	FT%	
13	Lashae Dwyer		03:13	0-0	0-0	0-0	0	0	0	1	0	0	0	2	0	0	0	-5	4th FG%	
32	Lazaria Spearman		08:17	2-3	0-0	0-0	1	0	1	0	0	4	0	0	1	0	0	-8	3PT%	
Tear	n						2	1	3			0		0					FT%	
Tota	ls			25-56	3-16	8-11	8	20	28	14	11	61	12	16	8	2	4	-10	GM FG%	
						•							T	echr	nical	Fou	ls::N	ONE	3PT%	
																			FT%	

· ou									•			٠		٠					F1%	3-3	100%
Tota	ls			25-56	3-16	8-11	8	20	28	14	11	61	12	16	8	2	4	-10	GM FG%	25-56	44.6%
													Te	echn	ical	Fou	ls::N	ONE	3PT9	3-16	18.8%
																			FT%	8-11	72.7%
																			Dea	d Ball Reb	ounds: 0,
NC S	tate - 71		Re	cord: 14		_															
				FG	3P	FT	Re	bou	ınds	Fo	uls	ТР	۸.	то	ет	Blo	ocks	+/-	Shoo	ting By P	eriod
NO.	Name		Min	M-A	M-A	M-A	OR	DR	TOT	PF	FD	:	2	.0	٥.	BS	BA	T /-	1st FG%	10-17	58.8%
2	Mimi Collins	F	29:54	4-7	1-2	2-3	1	2	3	2	3	11	3	2	2	0	0	7	3PT%	0-3	0.0%
41	Camille Hobby	С	14:25	4-7	0-1	3-3	0	3	3	1	2	11	0	0	0	1	0	-5	FT%	0-0	0%
3	Diamond Johnson	G	24:49	2-5	1-4	2-2	0	0	0	2	2	7	3	2	0	1	0	-6	2 nd FG%	6-13	46.2%
11	Jakia Brown-Turner	G	29:37	2-6	0-2	0-0	1	5	6	1	0	4	0	0	1	0	2	0	3PT%	2-3	66.7%
21	Madison Hayes	G	22:54	3-7	1-2	1-1	1	2	3	3	1	8	0	0	0	1	0	-1	FT%	1-1	100%
1	River Baldwin		11:47	3-4	0-0	0-0	0	3	3	0	2	6	1	3	0	0	0	17	3rd FG%	7-12	58.3%
10	Aziaha James		32:48	4-8	0-3	2-2	2	5	7	0	2	10	3	1	2	0	0	20	3PT%	1-6	16.7%
22	Saniya Rivers		33:46	7-11	0-3	0-0	0	2	2	2	2	14	4	4	6	1	0	18	FT%	7-8	87.5%
Tear	n						1	4	5			0		1				,	4th FG%	6-13	46.2%
Tota	ls			29-55	3-17	10-11	6	26	32	11	14	71	14	13	11	4	2	10	3PT%	0-5	0.0%
													Te	echn	ical	Fou	ls::N	ONE	FT%	2-2	100%
																			GM FG%	29-55	52.7%
																			3PT9	3-17	17.6%

	MIA	NCSU									
			Points from	MIA	NCSU	Perio	d by	/ Per	iod	Sco	ring
	. (,	18 (3 rd 8:46)	Turnovers	15	17		1st	2nd	3rd	4th	TOT
Best Scoring Run	10(1st 6:50)	10(1st 3:13)	Paint	36	36			_			
Lead Changes		2	Second Chance	11	8	MIA	14	5	23	19	61
Times Tied		3	Fast Breaks	4	20	NCSU	00	15	00		71
Time with Lead	04:08	33:01	Bench	9	30	NCSU	20	15	22	14	/1



NO. Name

5 Maria Gakdeng
4 JoJo Lacey
20 Taina Mair

20 Iana Mair 21 Andrea Daley 30 T'Yana Todd 12 Ally VanTimme 3 Ava McGee 43 Ally Carman 14 Kayla Lezama

											01	ficial	s: Pua	ılani Sp	ourlock-	Wels	sh, Jules Ga	llien, Bran	nd
Re	cord: 13	3-10 (3-	7)																
	FG	3P	FT	Re	bου	ınds	Fo	uls	ΤP	40	то	СТ	Blo	cks		Г	Shooti	ng By P	e
Min	M-A	M-A	M-A	OR	DR	TOT	PF	FD	IP	AS	10	31	BS	ВА	+/-	15	st FG%	8-14	
24:30	5-7	0-0	4-4	0	2	2	3	7	14	1	4	0	1	0	-5		3PT%	4-6	
33:39	6-9	4-5	0-2	1	9	10	4	1	16	2	4	0	0	2	-9		FT%	6-6	
39:15	4-8	1-3	2-2	1	5	6	2	2	11	7	10	1	0	0	-18	21	nd FG%	6-13	
30:16	2-11	1-4	1-2	0	4	4	4	2	6	3	1	2	0	2	-12		3PT%	1-1	
34:08	3-9	1-4	3-3	0	2	2	1	5	10	0	6	0	0	0	-17		FT%	2-2	
24:50	3-6	0-1	2-2	2	1	3	3	2	8	3	0	0	0	1	-24	31	rd FG%	5-12	
07:44	0-2	0-0	0-0	1	0	1	1	0	0	1	1	0	0	0	-12	Γ	3PT%	1-4	
04:01	0-0	0-0	0-0	0	0	0	1	0	0	0	0	1	0	0	-5		FT%	4-5	
01-37	0-0	0-0	0-0	Λ	Λ	Ω	n	Λ	Λ	Ω	1	Λ	Ω	Ω	-3	١.	h =00'	4.40	

23-52 7-17 12-15 6 24 30 19 19 65 17 27 4 1 5 -21

4-5 4-13 1-6 0-2 23-52 7-17 12-15 30.8% 16.7% 0% 44.2% 41.2% 80.0% 3PT% FT% iM FG% 3PT% FT% Dead Ball Reb

7-17 0-2 4-6 6-17

Miam	i (FL) - 86		Re	cord: 13	l-7 (6-3)												
				FG	3P	FT	Re	bou	nds	Fo	uls	TP	40	то	ст	Blo	cks	+/-
NO.	Name		Min	M-A	M-A	M-A	OR	DR	TOT	PF	FD	11-	AS	10	31	BS	BA	+/-
3	Destiny Harden	Т	31:18	6-14	0-4	11-16	3	4	7	2	9	23	1	2	7	0	0	10
21	Lola Pendande	F	12:35	1-5	0-0	0-0	1	0	1	2	0	2	0	0	1	1	1	12
4	Jasmyne Roberts	G	22:33	3-7	0-1	0-0	1	2	3	2	1	6	2	1	0	1	0	16
12	Ja'Leah Williams	G	19:30	3-8	0-0	0-0	2	3	5	2	0	6	3	1	2	0	0	7
14	Haley Cavinder	G	25:29	4-8	2-3	0-0	0	2	2	4	0	10	2	3	1	0	0	4
32	Lazaria Spearman		11:29	2-5	0-0	3-3	3	0	3	3	3	7	0	0	0	2	0	-3
15	Hanna Cavinder		11:07	1-2	0-1	0-0	0	0	0	0	0	2	2	0	3	0	0	6
44	Kyla Oldacre		15:56	2-2	0-0	1-2	0	4	4	2	2	5	1	2	1	1	0	12
13	Lashae Dwyer		23:36	4-7	1-2	3-4	1	3	4	2	4	12	2	3	5	0	0	19
5	Karla Erjavec		25:24	6-10	1-2	0-0	0	3	3	0	0	13	3	1	2	0	0	22
0	Kenza Salgues		01:03	0-0	0-0	0-0	0	1	1	0	0	0	0	0	0	0	0	0
Tear	n						4	0	4			0		0				
Tota	ls			32-68	4-13	18-25	15	22	37	19	19	86	16	13	22	5	1	21

	BOS	MIA	Points from	BO6	MIA	-		_		_	
Biggest lead	12 (1 St 5·31)	21 (4 th 1:03)				Perio					
	,	(,	Turriovers	12	24		1st	2nd	3rd	4th	TOT
Best Scoring Run	8(1 st 5:31)	11(4 th 1:03)	Paint	30	48	200		4.5	15		65
Lead Changes	;	3	Second Chance	14	18	BOS	26	15	15	9	65
Times Tied		1	Fast Breaks	8	20	MIA	18	10	31	40	86
Time with Lead	23:59	15:29	Bench	8	39	MIA	10	19	31	10	80

st FG%
3PT%
FT%
and FG%
3PT%
FT%
rd FG%
3PT%
FT%
th FG%
3PT%
FT% 0-3 7-9 11-20 3-4 6-8 8-14 1-4 1-2 32-68 4-13 18-25 57.1% 25.0% 50% GM FG% 3PT% FT% 47.1% 30.8% 72.0%

40

NCAAT • GAME 32



Official Basketball Box Score - Final Miami (FL) at Wake Forest

44.49 50.09

NC44

Official Basketball Box Score - Final Miami (FL) at Clemson

Miam	ii (FL) - 52		Re	cord: 13	3-8 (6-4	I)													
NO.	. Name		Min	FG M-A	3P M-A	FT M-A	Re OR		nds тот		uls FD	ΤP	AS	то	ST	BIC	cks BA	+/-	1 st
3	Destiny Harden	F	24:25	4-10	0-3	0-0	0	5	5	2	0	8	1	4	0	1	1	-7	
21	Lola Pendande	F	20:16	3-4	0-0	6-6	1	4	5	2	4	12	0	2	1	2	0	8	
4	Jasmyne Roberts	G	31:27	3-6	0-1	4-4	3	4	7	3	2	10	1	1	0	0	1	1	2 nd
12	Ja'Leah Williams	G	13:10	0-1	0-0	0-0	0	0	0	2	0	0	1	2	0	0	0	-12	
14	Haley Cavinder	G	34:29	3-7	1-3	2-2	1	1	2	3	1	9	2	0	0	0	0	3	
13	Lashae Dwyer		20:02	2-3	0-0	0-1	1	2	3	1	2	4	0	3	0	1	0	14	3rd
32	Lazaria Spearman		18:04	2-7	0-1	3-4	1	4	5	2	2	7	1	2	0	0	0	-1	ľ
5	Karla Erjavec		08:30	0-1	0-1	0-0	1	1	2	0	0	0	0	0	0	0	0	-10	
15	Hanna Cavinder		26:30	1-3	0-2	0-0	0	1	1	1	1	2	2	0	0	0	0	1	4 th
44	Kyla Oldacre		03:07	0-1	0-0	0-0	0	0	0	0	0	0	0	0	0	1	1	-12	*
Tear	m						2	2	4			0		0					
Tota	als			18-43	1-11	15-17	10	24	34	16	12	52	8	14	1	5	3	-3	GM
													т	achn	ical	Fou	le…N	ONE	: I

4-9 1-2 0-0 4-11 0-5 4-4 5-10 0-1 5-7 5-13 0-3 6-6 18-43 1-11 15-17 36.4% 0.0% 100% 50.0% 0.0% 71.4% 38.5% 0.0%

Miam	i (FL) - 69		Rec	ord: 14	-8 (7-4))												
				FG	3P	FT	Re	bou	nds	Fo	uls	TP	40	то	ст	Blo	cks	Γ.
NO.	Name		Min	M-A	M-A	M-A	OR	DR	TOT	PF	FD	11	АЗ	10	31	BS	BA	+
3	Destiny Harden	F	38:23	9-14	0-2	1-1	2	4	6	3	4	19	2	2	1	0	0	:
21	Lola Pendande	F	30:39	5-11	0-0	5-8	3	1	4	4	4	15	0	1	1	2	3	;
4	Jasmyne Roberts	G	31:01	9-16	1-3	2-6	3	4	7	2	4	21	3	1	1	0	1	1
12	Ja'Leah Williams	G	22:28	1-3	0-1	1-1	0	3	3	0	1	3	2	3	2	0	0	6
14	Haley Cavinder	G	34:20	1-8	0-3	0-0	3	6	9	2	1	2	1	4	1	0	1	1
32	Lazaria Spearman		14:22	2-6	0-0	0-0	0	4	4	3	2	4	0	1	1	1	1	(
5	Karla Erjavec		17:40	0-2	0-1	0-0	0	2	2	2	0	0	3	1	0	0	0	-
13	Lashae Dwyer		05:15	0-2	0-0	0-0	0	0	0	1	0	0	0	0	0	0	0	-
15	Hanna Cavinder		30:52	2-7	1-4	0-0	1	1	2	0	0	5	1	2	0	0	0	-
Tean	n						4	6	10			0		1				
Tota	ls			29-69	2-14	9-16	16	31	47	17	16	69	12	16	7	3	6	
													Te	echn	ical	Fou	s::N	10

35.3% 0.0% 66.7% 58.3% 25.0% 60% 55.6% 100% 27.3% 0.0% 50% 42.0% 14.3% 56.3% 3PT% FT% 2nd FG% 3PT% FT% 3PT% STORTON STORTO 7-12 1-4 3-5 10-18 1-2 2-2 3-11 0-3 1-2 3-11 0-2 1-4 29-69 2-14 9-16 -8 -4 -7 3

Wake	Forest - 55		Red	ord: 13	-9 (4-7))												
				FG	3P	FT	Re	bou	ınds	Fo	uls	ΤP	۸Q	то	ςт	Blo	cks	+/-
NO.	Name		Min	M-A	M-A	M-A	OR	DR	TOT	PF	FD		~5		٥.	BS	BA	T /-
20	Olivia Summiel	F	36:21	5-11	4-7	0-0	0	3	3	3	2	14	4	1	2	2	2	5
25	Demeara Hinds	F	21:59	2-4	0-0	0-2	4	2	6	4	1	4	2	2	0	1	1	15
2	Kaia Harrison	G	30:41	1-7	0-2	2-2	0	1	1	0	3	4	1	0	1	0	1	-6
21	Elise Williams	G	33:45	4-10	2-4	3-3	1	3	4	0	3	13	2	3	3	0	0	11
32	Alexandria Scruggs	G	30:32	4-8	0-3	0-0	2	3	5	3	2	8	1	0	0	0	0	-11
24	Jewel Spear		33:28	3-13	2-8	2-5	1	1	2	1	5	10	1	0	1	0	1	8
14	Niyah Becker		02:49	0-1	0-0	0-0	0	0	0	0	0	0	0	0	0	0	0	-4
0	Alyssa Andrews		10:25	1-1	0-0	0-0	1	0	1	1	0	2	1	0	0	0	0	-3
Tear	n						2	2	4			0		2				
Tota	ls			20-55	8-24	7-12	11	15	26	12	16	55	12	8	7	3	5	3

Technical Fouls::NON

	Shooti	ng By Pe	eriod
1 st	FG%	2-11	18.2%
	3PT%	0-5	0.0%
	FT%	0-2	0%
2 nd	FG%	6-16	37.5%
	3PT%	3-9	33.3%
	FT%	2-2	100%
3 rd	FG%	8-14	57.1%
	3PT%	4-7	57.1%
	FT%	1-3	33.3%
4 th	FG%	4-14	28.6%
	3PT%	1-3	33.3%
	FT%	4-5	80%
GM	FG%	20-55	36.4%
	3PT%	8-24	33.3%
	FT%	7-12	58.3%

Dead Ball Rebounds: 5, 2

				FG	3P	FT	Re	bou	nds	Fο	uls					Blo	cks	
NO.	Name		Min	M-A	M-A	M-A	OR		тот		FD	TP	AS	то	ST	BS	ВА	+/
5	Amari Robinson	F	38:45	7-20	2-3	1-3	7	5	12	3	5	17	3	1	0	0	0	2
12	Hannah Hank	С	28:21	2-4	1-3	2-4	3	3	6	4	2	7	1	2	0	3	0	-9
0	Brie Perpignan	G	41:44	5-13	1-3	0-0	1	1	2	3	1	11	5	3	1	0	0	-5
2	Daisha Bradford	G	36:59	4-10	1-4	0-0	1	3	4	0	1	9	2	3	1	0	0	-5
22	Ruby Whitehorn	G	26:03	2-8	0-2	0-2	0	4	4	1	3	4	1	2	2	1	1	-6
24	Ale'Jah Douglas		03:50	0-1	0-1	2-2	0	1	1	0	1	2	0	1	0	0	0	-2
21	Eno Inyang		18:00	4-7	0-0	1-1	3	2	5	3	1	9	0	0	1	1	2	1
15	Kionna Gaines		14:33	1-7	0-1	2-4	2	3	5	0	3	4	0	2	1	0	0	1
30	Madi Ott		09:42	0-1	0-1	0-0	0	0	0	0	0	0	0	0	0	0	0	6
3	MaKayla Elmore		07:03	1-1	1-1	0-0	0	2	2	2	0	3	0	0	1	1	0	2
Tear	n						2	3	5			0		1				
Tota	ls			26-72	6-19	8-16	19	27	46	16	17	66	12	15	7	6	3	-3

		Shooti	ng By Pe	riod
-	1st		8-17	47.1%
1	ľ	3PT%		0.0%
1		FT%	1-4	25%
	2 nd	FG%	6-18	33.3%
		зрт%	2-5	40.0%
		FT%	4-7	57.1%
	3 rd	FG%	3-18	16.7%
		зрт%	1-3	33.3%
		FT%	2-4	50%
Ш	4 th	FG%	7-15	46.7%
4		зрт%	3-6	50.0%
4		FT%	1-1	100%
	:01	FG%	2-4	50.0%
Ε		3PT%		0.0%
		FT%	0-0	0%
	GM		26-72	
			6-19	31.6%
		FT%	8-16	50.0%

	Miami	Wake	
	wiami	wake	Points from
Biggest lead	5 (1St 7-23)	10 (3rd 4:57)	
Best Scoring Run	10(2 nd 2:21)	12(2 nd 6:55)	Paint
Lead Changes		9	Second Cl
Times Tied		6	Fast Break
Time with Lead	13:46	22:23	Bench

oints from	Miami	Wake	Perio	d by	/ Per	iod	Sco	ring
urnovers	6	18		1st	2nd	3rd	4th	TOT
aint	28	24	Miami	٠		,	•	
econd Chance	10	11	Miami	9	12	15	16	52
ast Breaks	4	0	Wake		47	01	40	
ench	13	12	wake	4	17	21	13	55

	MIA	CU										
D			Points from	MIA	CU	Pe	erio	yd b	Peri	od S	Scori	ng
	14 (3 rd 1:43)	/	Turnovers	17	23		1st	2nd	3rd	4th	OT1	TOT
Best Scoring Run	13(3 rd 7:13)	8(1 st 1:35)	Paint	40	32			_		_	_	
Lead Changes	9)	Second Chance	13	22	MIA	14	18	23	7	7	69
Times Tied	6	ì	Fast Breaks	13	3	CU	47	18	9	18		66
Time with Lead	19:33	18:21	Bench	9	18	CU	17	10	9	10	4	00

Official Basketball Box Score - Final Georgia Tech at Miami (FL) 02/05/23 Watsco Center, Coral Gables, Fla. 2022-23 Women's Basketball

Dead Ball Rebounds: 3, 0

at FG%
3PT%
FT%
ad FG%
3PT%
FT%
d FG%
3PT%
FT%
d FG%
3PT%
FT%
FT% 8-19 1-5 2-2 3-15 1-4 4-4 9-17 1-3 0-0 4-15 0-2 7-10 24-66 3-14 13-16 42.1% 20.0% 100% 20.0% 25.0% 100% 52.9% 33.3% 0% 26.7% 0.0% 70%

M FG% 3PT% FT%

36.4% 21.4% 81.3%

Game Time: 6:00 PM Game Duration: 1:59

Official Basketball Box Score - Final Florida St. at Miami (FL) 2/09/23 Watsco Center, Coral Gables, Fla. 2022-23 Women's Basketball

aeor	gia Tech - 58		не	cord: 12								_	_	_	_						
				FG	3P	FT	Re	bou	nds	Fo	uls	то	AS	то	ст	Blo	cks	+/-	Shooti	ing By Pe	eriod
NO.	Name		Min	M-A	M-A	M-A	OR	DR	TOT	PF	FD	11-	AS	10	31	BS	BA	+/-	1 st FG%	6-14	42.99
11	Aixa Wone Aranaz	F	18:01	2-4	0-0	0-0	0	2	2	1	0	4	0	1	2	1	0	-5	3PT%	1-3	33.39
13	Kayla Blackshear	F	35:45	5-8	0-0	2-2	2	1	3	3	1	12	4	2	1	0	0	-4	FT%	0-0	09
1	Cameron Swartz	G	36:32	4-12	3-6	8-10	0	3	3	1	7	19	1	1	1	0	0	-5	2 nd FG%	5-11	45.59
5	Tonie Morgan	G	31:05	4-11	2-4	0-0	1	3	4	4	1	10	6	4	1	1	0	-8	3PT%	1-4	25.09
25	Kara Dunn	G	26:16	1-6	1-3	1-2	0	2	2	2	2	4	2	0	1	0	0	-5	FT%	5-8	62.59
10	Bianca Jackson		13:03	0-1	0-0	0-0	0	2	2	2	0	0	0	2	1	2	0	-1	3rd FG%	4-13	30.89
20	Nerea Hermosa		23:54	3-6	0-0	3-4	0	5	5	2	3	9	2	2	0	1	1	1	3PT%	3-6	50.09
22	Ines Noguero		09:04	0-2	0-2	0-0	0	1	1	0	0	0	0	0	0	0	0	0	FT%	5-5	100%
33	Carmyn Harrison		02:20	0-0	0-0	0-0	0	1	1	0	0	0	0	0	0	0	0	-4	4th FG%	4-13	30.8%
15	Avyonce Carter		04:00	0-1	0-1	0-0	0	0	0	0	0	0	1	0	0	0	0	1	3PT%	1-3	33.3%
Tear	n						0	2	2			0		0					FT%	4-5	80%
Tota	ils			19-51	6-16	14-18	3	22	25	15	14	58	16	12	7	5	1	-6	GM FG%	19-51	37.3%
													Te	echn	ical	Foul	s::N	ONE	3PT%	6-16	37.5%
																			FT%	14-18	77.8%

				FG	3P	FT	Re	bou	ınds	Fo	uls	TP	40	то	СТ	Blo	cks	+/-
NO.	Name		Min	M-A	M-A	M-A	OR	DR	TOT	PF	FD	IP	AS	10	31	BS	BA	+/-
3	Destiny Harden	Т	29:30	4-11	0-1	1-4	2	3	5	1	3	9	0	2	1	0	1	12
21	Lola Pendande	F	24:08	2-6	0-0	2-2	4	3	7	3	2	6	1	1	2	0	1	9
4	Jasmyne Roberts	G	31:17	5-12	1-4	2-2	0	9	9	2	1	13	1	2	2	0	0	3
12	Ja'Leah Williams	G	32:06	4-10	0-1	0-0	4	2	6	2	0	8	3	4	1	0	1	5
14	Haley Cavinder	G	21:25	2-11	0-4	0-0	1	3	4	1	2	4	4	2	0	0	1	4
15	Hanna Cavinder		22:19	3-4	2-3	4-4	0	0	0	0	3	12	1	1	1	0	0	-3
32	Lazaria Spearman		07:09	1-3	0-1	0-0	1	1	2	4	0	2	0	0	0	1	0	-4
5	Karla Erjavec		14:24	2-4	0-0	2-2	0	0	0	0	1	6	1	1	0	0	0	0
13	Lashae Dwyer		05:59	0-2	0-0	0-0	2	5	7	1	0	0	1	2	1	0	1	2
44	Kyla Oldacre		11:43	1-3	0-0	2-2	2	2	4	0	3	4	0	0	0	0	0	2
Tear	n						5	2	7	1 -		0		2				
Tota	ıls			24-66	3-14	13-16	21	30	51	14	15	64	12	17	8	1	5	6

	GAT	MIA									
	_		Points from	GAT	MIA	Peri	nd b	v Pe	riod	Scc	orina
Biggest lead	2 (1 st 9:35)	10 (2 nd 7:06)	Turnovers	17	12						TOT
Best Scoring Run	6(3 rd 9:24)	8(1st 5:13)	Paint	16	34					Ė	
Lead Changes		7	Second Chance	0	17	GAT	13	16	16	13	58
Times Tied		6	Fast Breaks	9	12	MIA	10	11	19	15	64
Time with Lead	02:25	31:54	Bench	9	24	MIA	19	11	19	15	04

NC44

Record: 2

Min	FG	
Min	Min	
F	27:27	9-12
F	21:20	2-5
G	28:28	5-15
G	32:31	4-10
12:33	2-4	
13:35	1-3	
16:22	3-8	
12:27	1-1	Rebounds Fouls on on total part of the following states of the following state NO. Name
21 Makayla Timpson
23 Erin Howard
00 Ta'Niya Latson
1 Jazmine Massengill
4 Sara Bejedi
32 Valencia Myers
5 Mariana Valenzuela
3 O'Mariah Gordon
11 Taylor O'Brien 0-0 2-4 2-6 3-4 1-5 0-0 1-2 1-4 0-0 0 0 2 2 2 0 0 1-1 0-0 0-0 1-2 4-10 2-5 0-0 2-2 0-0 0 0 3 0 0 1 0 31-64 10-25 10-20 6 22 28 19 19 82 17 7 6 4 4 -4

Technical Fouls: Coach 4th 5:01

50.0% 60.0% 50% 52.9% 50.0% 75% 50.0% 40% 40.0% 16.7% 44.4% 48.4% 40.0% 50.0% st FG%
3PT%
FT%
and FG%
3PT%
FT%
rd FG%
3PT%
st FG%
3PT%
ff FG%
3PT%
ff FG%
3PT%
ff FG%
3PT%
FT% 7-14 6-10 1-2 9-17 2-4 3-4 9-18 1-5 2-5 6-15 1-6 4-9 31-64 10-25 10-20

Miam	i (FL) - 86	Re	ecord: 1	6-8 (9-4)													
			FG	3P	FT	Re	bou	ınds	Fo	uls	ΤP	40	то	ет	Blo	cks	+/-
NO.	Name	Min	M-A	M-A	M-A	OR	DR	TOT	PF	FD	11	AS	10	31	BS	BA	+/-
3	Destiny Harden I	33:10	3-14	1-3	3-4	2	3	5	2	2	10	3	2	0	0	1	16
21	Lola Pendande I	23:18	0-3	0-0	0-0	2	7	9	5	1	0	3	0	0	3	0	17
4	Jasmyne Roberts C	34:04	8-14	3-7	0-0	3	3	6	2	1	19	2	1	0	0	1	0
12	Ja'Leah Williams C	30:13	5-8	0-0	4-6	3	4	7	1	3	14	4	4	1	0	1	16
14	Haley Cavinder C	34:27	8-17	7-10	10-10	0	6	6	2	5	33	2	1	0	0	0	19
32	Lazaria Spearman	07:24	3-3	0-0	0-1	1	0	1	1	2	6	0	0	0	0	0	-8
5	Karla Erjavec	05:33	0-0	0-0	0-0	0	1	1	0	1	0	1	1	0	0	0	-15
13	Lashae Dwyer	06:17	0-1	0-0	4-4	1	1	2	3	2	4	0	0	0	0	0	-10
15	Hanna Cavinder	16:16	0-3	0-2	0-0	0	1	1	2	0	0	4	0	1	0	0	-10
44	Kyla Oldacre	09:18	0-3	0-0	0-0	2	3	5	1	1	0	0	1	1	1	1	-5
Tear	n					4	0	4			0		0				
Tota	le		27-66	11-22	21-25	18	20	47	10	18	86	10	10	3	1	4	1

	FSU	MIA	Points from	FCII	MIA	_	_				
Biggest lead	13 (2 nd 1:23)	0 (48) 4-00)				Peri					
	- (-,	- (/	Tuttiovers	10	5		1st	2nd	3rd	4th	TOT
Best Scoring Run	9(2 nd 6:15)	11(3 rd 7:33)	Paint	32	24		~		~4		
Lead Changes	2		Second Chance	7	18	FSU	21	23	21	17	82
Times Tied	3		Fast Breaks	6	19	MIA	18	45	26	07	86
Time with Lead	27:03	11:07	Bench	20	10	WIIA	10	15	20	21	00

		Shooti	ng By Pe	riod
1	1 st	FG%	8-23	34.8%
1		3PT%	2-6	33.3%
		FT%	0-0	0%
ı	2 nd	FG%	4-16	25.0%
		3PT%	3-7	42.9%
		FT%	4-4	100%
	3 rd	FG%	9-14	64.3%
1		3PT%	3-5	60.0%
1		FT%	5-6	83.3%
4	4 th	FG%	6-13	46.2%
4		3PT%	3-4	75.0%
1		FT%	12-15	80%
	GM	FG%	27-66	40.9%
E	l	3PT%	11-22	50.0%
	l	FT%	21-25	84.0%
		Dead	Ball Rebo	unds: 2, 0



Official Basketball Box Score - Final Miami (FL) at Duke

NC44

NC44

S (1" (200)	1 (4" (-2" (-2.5))	
Best Scoring Run	8(4th (-2.5))	11(2nd 5:31)
Lead Changes	4	
Times Tied	2	
Time with Lead	04:36	34:00

Official Basketball Box Score - Final Clemson at Miami (FL)

Miam	i (FL) - 40		Re	cord: 16	-9 (9-5))												
				FG	3P	FT	Re	bou	nds	Fo	uls	TP	AS	то	ςт	Blo	cks	+/-
NO.	Name		Min	M-A	M-A	M-A	OR	DR	TOT	PF	FD		~5	١.٠	٥.	BS	BA	T/-
3	Destiny Harden	П	22:15	0-5	0-3	3-4	0	4	4	2	2	3	1	2	0	0	1	-5
21	Lola Pendande	F	26:16	2-5	0-0	5-6	1	1	2	1	4	9	0	0	0	0	2	-8
4	Jasmyne Roberts	G	31:40	5-9	2-5	0-0	0	6	6	3	3	12	2	2	2	0	0	-14
12	Ja'Leah Williams	G	17:21	1-4	0-0	0-0	0	0	0	2	0	2	2	1	1	0	0	-8
14	Haley Cavinder	G	38:40	4-10	2-3	0-0	0	1	1	0	4	10	0	1	1	0	0	-8
13	Lashae Dwyer		12:43	0-2	0-0	0-0	0	0	0	3	0	0	0	3	0	1	1	5
5	Karla Erjavec		06:10	0-1	0-0	0-0	0	0	0	1	0	0	0	0	0	0	0	-4
32	Lazaria Spearman		15:40	1-5	0-0	0-0	3	7	10	4	0	2	0	2	1	0	0	3
15	Hanna Cavinder		24:27	1-2	0-1	0-0	0	1	1	0	0	2	0	1	0	0	0	-7
44	Kyla Oldacre		04:48	0-1	0-0	0-0	0	1	1	0	1	0	0	1	0	0	0	-4
Tear	n						0	5	5			0		2				
Tota	ls			14-44	4-12	8-10	4	26	30	16	14	40	5	15	5	1	4	-10

| Shooting By P | 1st FG% 2-9 | 2-9 | 3-17% 3-4 | 2-9 | 3-17% 3-6 | 3-17% 3-6 | 3-17% 3-6 | 3-17% 3-17 22.29 0.0% 75% 25.0% 0.0% 0% 50.0% 50.0% 50.0% 31.8% 33.3% 100% 31.8% 80.0%

Clem	son - 54	Re	cord: 14	-14 (5-	11)												
			FG	3P	FT	Re	bou	nds	Fo	uls	тр	46	то	ст	Blo	cks	+/-
NO.	Name	Min	M-A	M-A	M-A	OR	DR	TOT	PF	FD		73		٥.	BS	BA	T/-
5	Amari Robinson F	37:00	5-11	1-4	1-2	1	2	3	1	6	12	3	2	0	0	0	-4
12	Hannah Hank C	29:42	4-10	1-4	0-0	1	3	4	1	0	9	0	5	0	0	1	-1
0	Brie Perpignan G	28:28	1-4	0-2	2-2	0	0	0	3	4	4	4	2	1	0	2	-4
2	Daisha Bradford G	29:59	7-10	4-6	0-2	1	0	1	3	2	18	4	2	4	1	0	8
22	Ruby Whitehorn G	19:16	1-4	0-0	2-2	1	0	1	1	1	4	2	4	1	0	0	1
15	Kionna Gaines	04:54	0-2	0-0	0-0	0	3	3	0	0	0	0	1	0	0	1	-2
21	Eno Inyang	11:29	0-4	0-0	3-4	0	1	1	2	2	3	0	3	0	0	2	0
24	Ale'Jah Douglas	17:59	1-2	1-2	0-0	2	2	4	1	1	3	1	0	0	0	0	-12
3	MaKayla Elmore	17:39	0-1	0-1	1-3	2	1	3	2	2	1	1	1	0	2	0	-9
30	Madi Ott	03:34	0-0	0-0	0-0	0	0	0	0	0	0	0	0	0	0	0	-2
Tear	n					3	5	8			0		1				
Tota	ls		19-48	7-19	9-15	11	17	28	14	18	54	15	21	6	3	6	-5
												Т	echr	nical	Fou	ls::N	ONE

s	+/-		Shooti	ng By Pe	eriod
Α	+/-	1 st	FG%	7-16	43.8%
)	-4		3PT%	3-8	37.5%
1	-1		FT%	1-2	50%
2	-4	2 nd	FG%	4-10	40.0%
)	8	I	3PT%	2-4	50.0%
)	1	I	FT%	1-2	50%
1	-2	3 rd	FG%	5-10	50.0%
2	0		3PT%	2-4	50.0%
)	-12		FT%	1-5	20%
)	-9	4 th	FG%	3-12	25.0%
)	-2		3PT%	0-3	0.0%
		I	FT%	6-6	100%
3	-5	GM	FG%	19-48	39.6%
::N	ONE		3PT%	7-19	36.8%
			FT%	9-15	60.0%
			Dead	Ball Rebo	unds: 3, 0

Duke	- 50		Re	cord: 22	-3 (12-	2)												
				FG	3P	FT	Re	bou	nds	Fo	uls	TP	40	то	ет	Blo	cks	+/-
NO.	Name		Min	M-A	M-A	M-A	OR	DR	TOT	PF	FD	11-	AS	10	31	BS	BA	+/-
21	Kennedy Brown	F	17:24	3-4	0-0	0-0	0	3	3	4	2	6	0	1	0	1	1	4
0	Celeste Taylor	G	28:41	4-12	1-5	0-0	0	2	2	1	1	9	1	0	1	0	0	4
2	Vanessa de Jesus	G	15:33	0-1	0-0	0-0	0	3	3	0	0	0	5	1	0	0	0	4
4	Elizabeth Balogun	G	30:17	2-10	0-4	3-4	1	2	3	2	4	7	2	1	0	2	0	6
24	Reigan Richardson	G	26:22	6-12	2-3	0-0	1	2	3	2	2	14	0	1	1	0	0	3
42	Mia Heide		22:36	2-6	0-0	1-2	3	3	6	1	2	5	0	2	1	1	0	6
11	Jordyn Oliver		17:56	0-2	0-0	0-2	0	3	3	1	2	0	0	1	1	0	0	7
30	Shayeann Day-Wilson		24:00	2-4	1-2	1-2	0	6	6	3	2	6	2	0	0	0	0	6
3	Ashlon Jackson		10:01	0-1	0-1	0-0	0	0	0	0	1	0	1	0	0	0	0	6
5	Taya Corosdale		07:10	1-2	1-1	0-0	0	1	1	0	0	3	0	1	0	0	0	4
Tear	n						4	1	5			0		0				
Tota	ls			20-54	5-16	5-10	9	26	35	14	16	50	11	8	4	4	1	10

+/-		Shooti	ng By Pe	riod
-/-	1 st	FG%	6-14	42.9%
4		3PT%	2-5	40.0%
4		FT%	1-2	50%
4	2 nd	FG%	7-16	43.8%
6		3PT%	1-4	25.0%
3		FT%	2-2	100%
6	3 rd	FG%	5-16	31.3%
7		3PT%	1-3	33.3%
6		FT%	1-4	25%
6	4 th	FG%	2-8	25.0%
4		3PT%	1-4	25.0%
		FT%	1-2	50%
10	GM	FG%	20-54	37.0%
NE		3PT%	5-16	31.3%
		FT%	5-10	50.0%

	i (FL) - 59				ord: 17- FG	3P	FT	n.	ebou		F-	uls					DI-	cks		Chast	ing By P	aniani
						-							TP	AS	то	ST			+/-			
NO.	. Name			Min	M-A	M-A	M-A	OR	DR	тот	PF						BS	BA		1st FG%	7-16	43.8%
3	Destiny Harder	n	F	36:24	7-13	0-1	3-4	1	10	11	2	7	17	2	1	2	1	0	3	3PT%	1-5	20.0%
21	Lola Pendande		F	20:16	2-2	0-0	1-2	2	0	2	2	1	5	0	1	1	0	0	-9	FT%	0-0	0%
4	Jasmyne Robe	erts	G	21:57	2-5	2-2	0-0	0	0	0	4	0	6	2	3	2	1	0	1	2 nd FG%	10-11	90.9%
12	Ja'Leah William	18	G	34:12	3-6	0-1	0-0	0	2	2	3	1	6	5	4	2	2	1	7	3PT%	2-2	100.0%
14	Haley Cavinder	r	G	33:12	6-11	2-6	3-3	0	2	2	3	4	17	3	4	0	0	0	13	FT%	1-1	100%
15	Hanna Cavinde	er		15:53	0-2	0-1	0-0	0	1	1	0	0	0	1	2	0	0	1	-1	3rd FG%	4-12	33.3%
32	Lazaria Speam	nan		10:29	1-2	0-0	0-0	1	1	2	1	0	2	1	0	1	1	1	-1	3PT%	0-3	0.0%
5	Karla Erjavec			08:45	0-2	0-1	0-0	0	0	0	0	0	0	3	3	1	0	0	-3	FT%	5-6	83.3%
44	Kyla Oldacre			16:39	3-4	0-0	0-0	0	1	1	3	1	6	0	1	0	1	0	15	4th FG%	3-8	37.5%
13	Lashae Dwyer			02:13	0-0	0-0	0-0	0	0	0	0	0	0	0	2	0	0	0	0	3PT%	1-2	50.0%
Tear	n							2	3	5			0		1					FT%	1-2	50%
Tota	ils				24-47	4-12	7-9	6	20	26	18	14	59	17	22	9	6	3	5	GM FG%	24-47	51.1%
														Т	echr	nical	Fou	ls::N	ONE	3PT%	4-12	33.3%
																				FT%	7-9	77.8%
																				Dead	Ball Reb	ounds: 2, 1
		CLM		MIA	Do.	ints fi	'n		CLN	1 ML	^	_		_								
Bigg	jest lead	3 (1 st 0:00)	14	(4 th 8:56	23	rnove		-	19	26	_	rer			eriod							
	"		Ė	,	<u>-</u>	IIIOVE	15		19	20	,		1s	t 2nd	d 3rd	4th	1101	П				

Points from	CLM	MIA	Period by Period Scoring								
Turnovers	19	26		1st	2nd	3rd	4th	TOT			
Paint	20	28		18							
Second Chance	9	2	CLM	18	11	13	12	54			
Fast Breaks	4	11	MIA	45	23	13	8	59			
Bench	7	8	MIA	15	23	13	٥	59			

	MIA	DU	fi
Biggest lead	1 (1 st 9:44)	19 (2 nd 0:03)	ľ
Best Scoring Run	6(3 rd 1:25)	9(2 nd 0:03)	ħ
Lead Changes		1	1
Times Tied		1	Ī
Time with Lead	00:22	38:06	Ī

NC44

MIA	DU	Peri	od b	у Ре	riod	Sco	oring
4	15		1st	2nd	3rd	4th	TOT
18	16						
2	3	MIA	7	6	16	11	40
2	4	DII	45	47	40	^	50
4	14	DU	15	17	12	ь	50
	4 18 2	4 15 18 16 2 3 2 4	4 15 18 16 2 3 2 4	4 15 1st 1st 2 3 2 4 DH 15	4 15 1st 2nd 18 16 2 3 2 4 DH 15 17	4 15 18 16 2 3 2 4 DIL 15 17 12	4 15 1st 2nd 3rd 4th 18 16 2 3 MIA 7 6 16 11 2 4 DU 15 17 12 6

Miami (FL) at Syracuse

Miami (FL) at Louisville

Miam	i (FL) - 68		Red	ord: 17-	10 (1	0-6)															
				FG	3P	FT	Re	bou	nds	Fo	uls	į	•	то	~=	Blo	cks	,	Sho	oting E	Ву Р
NO.	Name		Min	M-A	M-A	M-A	OR	DR	TOT	PF	FD	TP	AS	10	SI	BS	ВА	+/-	1 st FG%	4-	16
3	Destiny Harden	F	32:23	8-15	0-1	3-5	1	7	8	1	4	19	3	1	0	0	0	-4	3PT	% 0-	1-0
21	Lola Pendande	F	23:42	7-10	0-0	1-1	1	4	5	3	2	15	1	1	0	0	1	-6	FT%	3-	-4
4	Jasmyne Roberts	G	19:50	3-5	0-0	0-0	0	3	3	3	0	6	3	2	1	0	0	-2	2 nd FG9	8-	-15
12	Ja'Leah Williams	G	27:00	1-6	0-0	0-0	0	6	6	2	0	2	4	4	1	0	0	-2	3РТ	% 1-	-3
14	Haley Cavinder	G	29:32	4-12	0-3	3-4	1	2	3	2	1	11	1	1	2	0	0	-14	FT%	0	0-0
32	Lazaria Spearman		08:56	1-2	0-0	0-0	2	0	2	1	0	2	0	1	1	0	0	-12	3rd FG9	10)-17
44	Kyla Oldacre		15:52	1-5	0-0	1-2	3	0	3	2	2	3	1	1	0	0	1	0	3РТ	% 0)-1
5	Karla Erjavec		23:58	1-3	0-0	0-0	0	1	1	1	0	2	3	1	1	0	0	1	FT%	. 2	2-3
13	Lashae Dwyer		13:08	3-5	1-1	1-2	0	1	1	3	1	8	1	2	1	0	1	-5	4th FG9	7-	-15
15	Hanna Cavinder		05:39	0-0	0-0	0-0	0	0	0	0	0	0	0	1	0	0	0	-1	3PT		1.1
Tear	n						1	2	3			0		0					FT%		 1-7
Tota	ls			29-63	1-5	9-14	9	26	35	18	10	68	17	15	7	0	3	-9	GM FG9		-63
							•			•			1	ech	nical	Fou	ıls::N	ONE	3РТ		-5

	(I L) - 00	1	FG	3P		Re	bou	nds	Fo	uls					Blo	cks		Shooti	ng By Pe	eriod
NO.	Name	Min	-	M-A				тот			TP	AS	то	ST	BS	BA	+/-	1st FG%	4-16	25.0%
3	Destiny Harden F	32:23	8-15	0-1	3-5	1	7	8	1	4	19	3	1	0	0	0	-4	3PT%	0-0	0.0%
21	Lola Pendande F	23:42	7-10	0-0	1-1	1	4	5	3	2	15	1	1	0	0	1	-6	FT%	3-4	75%
4	Jasmyne Roberts G	19:50	3-5	0-0	0-0	0	3	3	3	0	6	3	2	1	0	0	-2	2 nd FG%	8-15	53.3%
12	Ja'Leah Williams G	27:00	1-6	0-0	0-0	0	6	6	2	0	2	4	4	1	0	0	-2	3PT%	1-3	33.3%
14	Haley Cavinder G	29:32	4-12	0-3	3-4	1	2	3	2	1	11	1	1	2	0	0	-14	FT%	0-0	0%
32	Lazaria Spearman	08:56	1-2	0-0	0-0	2	0	2	1	0	2	0	1	1	0	0	-12	3rd FG%	10-17	58.8%
44	Kyla Oldacre	15:52	1-5	0-0	1-2	3	0	3	2	2	3	1	1	0	0	1	0	3PT%	0-1	0.0%
5	Karla Erjavec	23:58	1-3	0-0	0-0	0	1	1	1	0	2	3	1	1	0	0	1	FT%	2-3	66.7%
13	Lashae Dwyer	13:08	3-5	1-1	1-2	0	1	1	3	1	8	1	2	1	0	1	-5	4th FG%	7-15	46.7%
15	Hanna Cavinder	05:39	0-0	0-0	0-0	0	0	0	0	0	0	0	1	0	0	0	-1	3PT%	0-1	0.0%
Tear	n					1	2	3			0		0					FT%	4-7	57.1%
Tota	ls		29-63	1-5	9-14	9	26	35	18	10	68	17	15	7	0	3	-9	GM FG%	29-63	46.0%
												т	echi	nical	Fou	ıls::N	IONE	3PT%	1-5	20.0%
																		FT%	9-14	64.3%
Syrac	use - 77	Red	ord: 17-	-11 (8	-9)													Dead	Ball Rebo	unds: 4, 0

+/-	Shoot	ing By Pe	eriod
	1st FG%	4-16	25.0%
-4	3PT%	0-0	0.0%
-6	FT%	3-4	75%
-2	2 nd FG%	8-15	53.3%
-2	3PT%	1-3	33.3%
-14	FT%	0-0	0%
-12	3 rd FG%	10-17	58.8%
0	3PT%	0-1	0.0%
1	FT%	2-3	66.7%
-5	4th FG%	7-15	46.7%
-1	3PT%	0-1	0.0%
	FT%	4-7	57.1%
-9	GM FG%	29-63	46.0%
ONE	3PT%	1-5	20.0%
	FT%	9-14	64.3%
	Dead	Ball Rebo	unds: 4, 0

	(FL) - 57			FG	3P	FT	Re	hou	nds	Fο	uls					Rin	cks		S	hooting
NO.	Name		Min	M-A		M-A					FD	TP	AS	то	ST	BS	BA	+/-	1 st F	
3	Destiny Harden	F	26:52	1-4	1-2	2-3	1	8	9	3	5	5	1	4	2	0	0	7	38	PT%
21	Lola Pendande	F	19:25	4-5	0-0	1-1	1	1	2	4	1	9	0	3	0	0	0	5	F	T%
4	Jasmyne Roberts	G	24:14	2-9	0-2	1-3	5	0	5	2	1	5	1	2	1	0	1	-20	2 nd F	G%
12	Ja'Leah Williams	G	25:30	3-6	0-1	0-0	0	0	0	2	0	6	0	2	0	0	0	-5	31	PT%
14	Haley Cavinder	G	34:19	6-13	4-7	0-0	2	6	8	0	0	16	0	2	0	1	0	-19	F	T%
44	Kyla Oldacre		19:28	2-3	0-0	0-0	1	3	4	3	0	4	0	2	1	1	0	-19	3rd F	G%
15	Hanna Cavinder		19:45	0-4	0-3	0-0	0	1	1	0	0	0	3	2	0	0	1	-10	3	PT%
5	Karla Erjavec		25:08	4-9	2-6	0-0	0	0	0	0	0	10	6	2	0	0	0	-8	F	T%
13	Lashae Dwyer		05:19	0-1	0-0	2-2	0	2	2	1	1	2	1	1	0	0	0	-1	4th F	G%
Tear	n						2	0	2			0		1					3	PT%
Tota	ls			22-54	7-21	6-9	12	21	33	15	8	57	12	21	4	2	2	-14		T%
							•						1	echr	nical	Fou	ls::N	ONE	GM F	G% :
																				DT0/

ocks	+/-		Shooti	ng By Pe	eriod
BA	+/-	1 st i	G%	6-14	42.9%
0	7		BPT%	1-4	25.0%
0	5		T%	2-2	100%
1	-20	2 nd l	FG%	4-13	30.8%
0	-5	:	3PT%	2-4	50.0%
0	-19	1	FT%	2-2	100%
0	-19	3rd I	FG%	8-15	53.3%
1	-10		зрт%	3-7	42.9%
0	-8	1	FT%	1-2	50%
0	-1	4th I	FG%	4-12	33.3%
			зрт%	1-6	16.7%
2	-14		FT%	1-3	33.3%
ıls::N	ONE	GM	FG%	22-54	40.7%
			зрт%	7-21	33.3%
			FT%	6-9	66.7%

Jyrac	use - 11			coiu. II	-11 (0-	9)												
				FG	3P	FT	Re	bou	nds	Fo	uls	TP	۸.	то	ст	Blo	cks	+/-
NO.	Name		Min	M-A	M-A	M-A	OR	DR	TOT	PF	FD	11-	AS	10	31	BS	BA	+/-
15	Asia Strong	F	30:35	3-8	3-6	1-2	0	5	5	2	1	10	0	3	0	1	0	13
24	Dariauna Lewis	F	19:15	2-8	0-0	1-2	2	3	5	4	2	5	0	1	1	0	0	1
2	Dyaisha Fair	G	37:51	5-11	1-4	3-4	0	2	2	0	6	14	5	0	3	0	0	5
5	Georgia Woolley	G	35:46	4-11	3-7	3-4	1	2	3	0	2	14	5	4	3	0	0	6
25	Alaina Rice	G	28:56	4-9	1-3	2-2	1	4	5	1	4	11	6	0	1	1	0	11
21	Saniaa Wilson		22:45	3-3	0-0	2-3	2	5	7	2	3	8	0	1	0	1	0	3
4	Teisha Hyman		08:23	1-3	0-1	0-0	0	2	2	0	0	2	0	3	1	0	0	-1
1	Kennedi Perkins		16:29	6-7	1-2	0-0	0	1	1	1	0	13	1	2	0	0	0	7
Tear	n						2	2	4			0		1				
Tota	ls			28-60	9-23	12-17	8	26	34	10	18	77	17	15	9	3	0	9
													Te	echn	ical	Foul	s::N	ONE

ı		Shooti	ng By Pe	eriod
	1 st	FG%	6-15	40.0%
		3PT%	4-8	50.0%
		FT%	3-4	75%
١	2 nd	FG%	8-16	50.0%
١		3PT%	2-5	40.0%
١		FT%	0-0	0%
١	3rd	FG%	9-20	45.0%
		3PT%	2-7	28.6%
		FT%	2-4	50%
ı	4 th	FG%	5-9	55.6%
ı		3PT%	1-3	33.3%
ı		FT%	7-9	77.8%
١	GM	FG%	28-60	46.7%
		3PT%	9-23	39.1%
		FT%	12-17	70.6%

Louis	ville - 71		Rec	ord: 21	9 (12-	5)												
				FG	3P	FT	Re	bou	nds	Fo	uls	TP	۸c	то	ст	Blo	cks	+/-
NO.	Name	N	Min	M-A	M-A	M-A	OR	DR	TOT	PF	FD	11-	AS	10	31	BS	BA	+/-
2	Nyla Harris	F 18	8:09	2-5	0-0	2-5	1	3	4	2	3	6	0	0	1	0	0	2
44	Olivia Cochran	F 22	2:41	0-5	0-0	3-4	2	2	4	1	3	3	1	2	1	0	0	10
5	Mykasa Robinson	35	5:23	6-9	0-0	0-0	3	6	9	2	2	12	7	3	1	1	0	11
10	Hailey Van Lith	38	8:43	9-17	4-9	3-3	0	4	4	2	3	25	2	3	0	0	1	17
11	Norika Konno	3 06	6:04	0-0	0-0	0-0	0	1	1	0	0	0	0	1	0	0	0	1
22	Liz Dixon	30	0:32	6-10	0-0	1-2	7	3	10	0	3	13	0	0	0	1	1	12
3	Chrislyn Carr	22	2:20	1-7	1-6	0-0	0	0	0	1	1	3	0	2	0	0	0	11
24	Morgan Jones	07	7:30	2-4	0-0	0-0	0	0	0	0	0	4	0	0	1	0	0	-6
13	Merissah Russell	17	7:09	0-3	0-2	0-0	2	1	3	0	0	0	3	0	0	0	0	10
40	Josie Williams	01	11:29	2-2	1-1	0-0	0	0	0	0	0	5	0	0	1	0	0	2
Tean	n						0	2	2			0		2				
Tota	ls			28-62	6-18	9-14	15	22	37	8	15	71	13	13	5	2	2	14
													Te	echn	ical	Foul	s::N	ONE

ks	+/-		Shooti	ng By Pe	eriod
ВА	+/-	1 st	FG%	7-14	50.0%
0	2		зрт%	3-4	75.0%
0	10		FT%	1-2	50%
0	11	2 nd	FG%	6-17	35.3%
1	17		зрт%	1-6	16.7%
0	1		FT%	5-7	71.4%
1	12	3rd	FG%	9-15	60.0%
0	11		зрт%	2-5	40.0%
0	-6		FT%	3-5	60%
0	10	4 th	FG%	6-16	37.5%
0	2		зрт%	0-3	0.0%
			FT%	0-0	0%
2	14	GM	FG%	28-62	45.2%
::N	ONE		3PT%	6-18	33.3%
			FT%	9-14	64.3%

	MIA	LOU	Points from	BALA	LOU	_					
Biggest lead	5 (2 nd 6:53)	15 (3 rd 1:16)	Turnovers	7	22	Peri					TOT
Best Scoring Run	6(2 nd 6:53)	15(2 nd 0:57)	Paint	24	36	 -	-	-	-	-	-
Lead Changes		5	Second Chance	6	14	MIA	15	12	20	10	57
Times Tied		5	Fast Breaks	0	0	LOU	10	40	00	40	71
Time with Lead	04:58	31:00	Bench	16	25	LOU	18	18	23	12	/1

	MIA	SYR	Poi
Biggest lead	2 (1 st 8:10)	16 (3 rd 4:40)	Tur
Best Scoring Run	6(2 nd 6:02)	11(2 nd 9:19)	Pair
Lead Changes		2	Sec
Times Tied		1	Fas
Time with Lead	00:42	37:56	Ben

ints from	MIA	SYR	Perio	d b	y Pe	riod	Sco	ring
rnovers	19	18		1st	2nd	3rd	4th	TOT
int	52	34	MIA					
cond Chance	8	9	MIA	11	17	22	18	68
st Breaks	19	12	SYR	10	40	00	40	77
ench	15	23	SIR	19	10	22	10	//

32:03 17:22

17:19 G 29:07 G 31:09 22:38 22:24 25:26

8-16 0-2 3-7 3-6 3-9 9-11 1-2 5-7 0-1 1-3 0-0 0-3 0-2 1-5 0-0 0-1 5-7 3-4 6-8 0-0 0-0 4-6 1-2 0-0



NO. Name

NO. Name
3 Destiny Harden
21 Lola Pendande
4 Jasmyne Roberts
12 Ja'Leah Williams
14 Haley Cavinder
44 Kyla Oldacre
5 Karla Erjavec
15 Hanna Cavinder
13 Lashae Dwyer

Official Basketball Box Score - Final Virginia at Miami (FL)

NC44

Official Basketball Box Score - Final Boston College at Miami (FL) 102/23 Greensboro Colseum Complex, Greenst 2023 Ally ACC Women's Tournament

VC44		

Virgir	nia - 74	Re	cord: 15	-14 (4-	14)							_					
			FG	3P	FT	Re	bou	ınds	Fo	uls	тп	۸e	то	ст	Blo	cks	+/-
NO.	. Name	Min	M-A	M-A	M-A	OR	DR	TOT	PF	FD	11-	АЗ	10	31	BS	BA	+/-
20	Camryn Taylor	F 35:29	8-19	0-0	5-6	2	5	7	3	6	21	1	4	2	0	1	-6
2	Taylor Valladay (38:13	6-17	1-5	3-3	1	1	2	2	4	16	6	4	2	0	0	-9
14	Kaydan Lawson (3 27:46	1-5	0-3	0-0	1	1	2	4	0	2	0	3	1	1	0	-1
23	Alexia Smith	37:21	4-8	0-1	1-2	2	5	7	0	1	9	6	1	1	0	0	-13
44	Mckenna Dale 0	3 28:17	6-8	2-3	0-0	1	4	5	4	1	14	3	0	0	0	0	-16
32	Cady Pauley	32:54	4-12	4-10	0-0	1	2	3	3	0	12	0	0	1	0	0	-10
Tear	n					1	2	3			0		0				
Tota	ıls		29-69	7-22	9-11	9	20	29	16	12	74	16	12	7	1	1	-11

ıσ	12	-	-		-	ı
Т	echr	ical	Fou	ıls::N	ONE	

Shoot	ing By Pe	riod
1 st FG%	6-20	30.0%
3PT%	2-8	25.0%
FT%	0-0	0%
2 nd FG%	7-18	38.9%
3PT%	2-5	40.0%
FT%	0-0	0%
3rd FG%	10-12	83.3%
3PT%	2-4	50.0%
FT%	8-9	88.9%
4th FG%	6-19	31.6%
3PT%	1-5	20.0%
FT%	1-2	50%
GM FG%	29-69	42.0%
3PT%	7-22	31.8%
ETW.	0.11	01 00/

	FT%	9-11	81.8%
	Dead	Ball Rebo	unds: 4, 0
	Chasti	ng By Pe	
1 st	FG%	8-18	44.4%
	3PT%	2-9	22.2%
	FT%	4-6	66.7%
2 nd	FG%	8-17	47.1%
	3PT%	1-6	16.7%
	FT%	1-2	50%
3 rd	FG%	12-17	70.6%
	3PT%	1-2	50.0%
	FT%	2-2	100%
4 th	FG%	4-9	44.4%
	3PT%	3-4	75.0%
	FT%	7-10	70%
GM	FG%	32-61	52.5%
	3PT%	7.21	22 20/

						Dead	Ball Rebo	ounds: 4, 0
2	ST	Blo	cks	+/-		Shooti	ng By Pe	eriod
•	٥.	BS	BA	T/-	15	FG%	8-18	44.4%
	2	0	0	6		3PT%	2-9	22.2%
	1	0	1	4		FT%	4-6	66.7%
	0	0	0	-1	2 ⁿ	d FG%	8-17	47.1%
	1	0	0	-7		3PT%	1-6	16.7%
	1	0	0	11		FT%	1-2	50%
	2	1	0	7	3rc	FG%	12-17	70.6%
	0	0	0	16	ľ	3PT%	1-2	50.0%
	0	0	0	16		FT%	2-2	100%
ĺ	0	0	0	3	4th	FG%	4-9	44.4%
!					1	3PT%	3-4	75.0%
5	7	1	1	11		FT%	7-10	70%
ın	ical	Foul	s::N	ONE	GI	/I FG%	32-61	52.5%
						3PT%	7-21	33.3%
						FT%	14-20	70.0%

F176	14-20	70.0
Dead	Ball Rebr	ounds: 6

				FG	3P	FT	Re	bou	nds	Fo	uls	TP	AS	то.	СТ	Blo	cks		Shooti	ng By P	eriod
NO.	Name		Min	M-A	M-A	M-A	OR	DR	тот	PF	FD	IP	AS	10	51	BS	ВА	+/-	1st FG%	7-14	50.0%
12	Ally VanTimmeren	F	00:36	0-0	0-0	0-0	0	0	0	0	0	0	0	0	0	0	0	0	3PT%	1-2	50.0%
5	Maria Gakdeng	C	34:33	4-8	0-0	4-4	2	3	5	4	3	12	2	3	0	2	0	-13	FT%	1-4	25%
4	JoJo Lacey	G	35:05	4-6	1-1	0-0	0	2	2	2	1	9	1	2	0	0	0	-15	2 nd FG%	8-14	57.1%
20	Taina Mair	G	39:04	3-9	1-3	0-0	1	3	4	0	0	7	7	7	2	0	0	-17	3PT%	1-1	100.0%
21	Andrea Daley	G	27:56	6-8	0-1	3-3	2	1	3	1	4	15	2	2	0	0	0	-7	FT%	5-5	100%
24	Dontavia Waggoner		33:07	6-18	0-1	0-2	0	5	5	4	1	12	3	2	1	0	1	-11	3rd FG%	7-14	50.0%
30	T'Yana Todd		28:21	5-7	2-2	2-3	0	2	2	2	3	14	2	1	0	0	0	-10	3PT%	2-4	50.0%
3	Ava McGee		01:18	0-0	0-0	0-0	0	0	0	0	0	0	0	0	0	0	0	-2	FT%	2-2	100%
Tear	n				•		2	0	2			0		0					4th FG%	6-14	42.9%
Tota	ls			28-56	4-8	9-12	7	16	23	13	12	69	17	17	3	2	1	-15	3PT%	0-1	0.0%
					•		•						T	ech	nical	Fou	ls::N	ONE	FT%	1-1	100%
																			GM FG%	28-56	50.0%
																			3PT%	4-8	50.0%
																			FT%	9-12	75.0%

Miami (FL) - 84 F 32:52 6-13 F 25:37 6-12 G 17:56 0-2 G 36:24 6-12 19:31 3-6 14:23 3-4 20:36 7-10 12:44 0-1 00:39 0-0 3P M-A 1-3 0-0 1-2 0-0 1-5 2-3 0-0 1-2 0-0 0-0 | Rebounds | Fouls | Rouls | R NO. Name NO. Name
2 Destiny Harden
2 Descript Harden
4 Jasmyne Roberts
12 Ja*Leah William
5 Karla Erjavec
44 Kyla Oldacre
13 Lashae Dwyer
15 Hanna Cavinder
0 Kenza Salgues
Team

+/-	Shooti	ng By Pe	riod
+/-	1st FG%	6-16	37.5%
18	3PT%	0-2	0.0%
13	FT%	2-7	28.6%
-4	2 nd FG%	11-17	64.7%
1	3PT%	2-4	50.0%
4	FT%	1-1	100%
11	3rd FG%	7-16	43.8%
2	3PT%	2-6	33.3%
17	FT%	5-7	71.4%
13	4th FG%	10-17	58.8%
0	3PT%	2-3	66.7%
	FT%	2-2	100%
15	GM FG%	34-66	51.5%
ONE	3PT%	6-15	40.0%
	FT%	10-17	58.8%

	UVA	MIA					
Biggest lead	5 (1st 7:45)	15 (4 th 5:52)					
Best Scoring Run	6(3rd 6:08)	14(1st 2:39)					
Lead Changes	1						
Times Tied	1						
Time with Lead	05:40	33:41					

oints from	UVA	MIA	Perio	Period by Period Scoring										
urnovers	10	15		1st	2nd	3rd	4th	TOT						
Paint	28	38	UVA					٠.						
Second Chance	7	7	UVA	14	16	30	14	/4						
ast Breaks	6	12	MIA	00	10	07	40	0.5						
Bench	12	36	MIA	22	10	2/	18	85						

	BC	UM	i										
D		_	Points from	BC	UM	Period by Period Scorin							
Biggest lead	7 (1 st 6:13)	15 (4 th 0:38)	Turnovers	14	24		1st	2nd	3rd	4th	тот		
Best Scoring Run	6(1st 6:13)	9(2 nd 8:38)	Paint	36	40								
Lead Changes		6	Second Chance	14	18	вс	16	22	18	13	69		
Times Tied		0	Fast Breaks	9	6	UM	14	25	21	04	84		
Time with Lead	10:10	28:36	Bench	26	35	UM	14	25	21	24	64		



Official Basketball Box Score - Final Miami (FL) at Virginia Tech 3 Greensboro Coliseum Complex, Greensbi 2023 Ally ACC Women's Tournament

mi (FL) - 42	Re	cord: 19	9-12

11aiii	I (FL) - 42		ne	cora: 18	1-12														
				FG	3P	FT	Re	bou	nds	Fo	uls	TP	۸.	то	ет	Blo	cks	+/-	ì
NO.	Name		Min	M-A	M-A	M-A	OR	DR	TOT	PF	FD	11-	АЗ	10	31	BS	BA	+/-	ì
3	Destiny Harden	Т	19:40	0-5	0-3	2-2	0	1	1	3	1	2	0	2	0	0	0	-22	ı
21	Lola Pendande	F	20:47	1-6	0-0	1-2	1	5	6	1	5	3	0	2	0	0	1	-19	ı
4	Jasmyne Roberts	G	32:06	2-10	0-1	0-1	3	5	8	4	3	4	1	2	1	1	1	-15	i
12	Ja'Leah Williams	G	17:58	1-6	0-0	2-2	1	1	2	2	1	4	0	1	0	0	0	-9	i
14	Haley Cavinder	G	21:26	2-6	2-4	0-0	2	4	6	1	0	6	0	1	0	0	0	-21	ı
44	Kyla Oldacre		19:13	1-5	0-0	4-6	4	3	7	2	4	6	1	2	0	0	2	-7	i
5	Karla Erjavec		24:36	1-6	0-0	2-2	0	2	2	0	1	4	2	0	0	0	0	-13	i
13	Lashae Dwyer		18:54	3-7	0-1	0-0	0	1	1	0	0	6	0	1	1	1	0	-14	i
15	Hanna Cavinder		22:32	3-6	1-2	0-0	0	0	0	2	0	7	2	0	1	0	0	-11	i
0	Kenza Salgues		02:48	0-1	0-1	0-0	0	0	0	0	0	0	0	0	0	0	0	1	i
Tear	n						2	2	4			0		0					ı
Tota	ls			14-58	3-12	11-15	13	24	37	15	15	42	6	11	3	2	4	-26	ı
					•								T	achn	ical	Fou	leN	ONE	

	Shootii	ng By Pe	riod
1 st F	G%	2-17	11.8%
3	BPT%	1-2	50.0%
	T%	0-0	0%
2 nd I	FG%	4-12	33.3%
:	BPT%	0-3	0.0%
	FT%	2-3	66.7%
3rd I	FG%	4-11	36.4%
	BPT%	2-4	50.0%
	FT%	2-2	100%
4 th I	FG%	4-18	22.2%
	BPT%	0-3	0.0%
	FT%	7-10	70%
GMI	FG%	14-58	24.1%
	BPT%	3-12	25.0%
	FT%	11-15	73.3%
	Dead	Ball Rebo	unds: 3, 0

/irgir	ia Tech - 68		Red	cord: 25	-4													
				FG	3P	FT	Re	bou	ınds	Fo	uls	TP	46	то	СТ	Blo	cks	. 1
NO.	Name		Min	M-A	M-A	M-A	OR	DR	TOT	PF	FD	IP	AS	10	31	BS	BA	+/-
13	Taylor Soule	F	33:11	5-10	0-1	3-5	5	5	10	0	7	13	5	0	1	0	1	20
33	Elizabeth Kitley	С	30:19	11-20	0-0	0-0	5	5	10	3	0	22	1	3	0	4	0	29
5	Georgia Amoore	G	34:32	5-12	5-9	1-2	0	4	4	2	2	16	2	1	0	0	0	31
22	Cayla King	G	23:51	1-6	1-6	0-0	0	1	1	3	1	3	1	0	0	0	0	20
23	Kayana Traylor	G	33:24	2-12	0-6	1-2	1	4	5	2	2	5	3	1	3	0	1	13
11	D'asia Gregg		26:13	4-8	1-3	0-1	4	9	13	4	3	9	0	1	1	0	0	22
35	Taylor Geiman		14:23	0-2	0-2	0-0	0	0	0	1	0	0	1	0	0	0	0	-2
32	Clara Ford		02:48	0-0	0-0	0-0	0	1	1	0	0	0	0	0	0	0	0	-2
10	Charlise Dunn		01:19	0-1	0-1	0-0	0	0	0	0	0	0	0	0	0	0	0	-1
Tean	n			•	•	•	4	2	6			0		0				
Tota	ls			28-71	7-28	5-10	19	31	50	15	15	68	13	6	5	4	2	26
													To	echn	ical	Foul	s::N	ONF

S	hooti	ng By Pe	eriod
1 st F	G%	8-19	42.1%
31	PT%	4-7	57.1%
F	Г%	0-0	0%
2 nd F	G%	4-18	22.2%
31	PT%	1-9	11.1%
F	T%	0-1	0%
3rd F	G%	10-19	52.6%
31	PT%	2-6	33.3%
F	Т%	0-0	0%
4th F	G%	6-15	40.0%
31	PT%	0-6	0.0%
F	Т%	5-9	55.6%
GM F	G%	28-71	39.4%
31	PT%	7-28	25.0%
F	T%	5-10	50.0%

	UM	VT	n.:		\CT	_							
Biggest lead	0 (48] 40:00)	33 (4 th 4:00)	Points from	UM	I criou by		by Pe	Period Scoring					
33	. (,		Turriovers	9	11		1st	2nd	3rd	4th	TOT		
Best Scoring Run	6(2 nd 5:13)	13(2 nd 9:14)	Paint	22	34		_						
Lead Changes		Ö	Second Chance	5	25	UM	5	10	12	15	42		
Times Tied		0	Fast Breaks	8	6	VT	00	9	22	47	68		
Time with Lead	00:00	37:57	Bench	23	9	٧.	20	9	22	17	00		

TV/RADIO PHOTO ROSTER



KENZA SALGUES Sr. | G | 5-9 MONTPELLIER, FRANCE (INSEP)



MOULAYNA JOHNSON SIDI BABA Sr. | G/F | 6-1 STOCKHOLM, SWEDEN (Solna Gymnasium)



Gr. | F | 6-0 CHICAGO, ILL. (West Virginia/Morgan Park)



JASMYNE ROBERTS So. | G | 5-10 JACKSONVILLE, FLA. (Bishop Kenny)



KARLA ERJAVEC
Gr. | G | 5-10
ZAGREB, CROATIA
(Wyoming/Sport Gymnasium)



JA'LEAH WILLIAMS So. | G | 5-9 POMPANO BEACH, FLA. (Blanche Ely)



LASHAE DWYER
So. | G | 5-6
TORONTO, CANADA
(The Webb School)



HALEY CAVINDER
Sr. | G | 5-6
GILBERT, ARIZ.
(Fresno State/Gilbert)



HANNA CAVINDER
Sr. | G | 5-6
GILBERT, ARIZ.
(Fresno State/Gilbert)



LOLA PENDANDE Sr. | F | 6-4 ALMERIA, SPAIN (Utah/Ribet Academy)



CHISO OKAFOR Fr. | F | 6-1 MATARÓ, SPAIN (IES Llavaneres)



LAZARIA SPEARMAN Fr. | F | 6-4 DACULA, GA. (Dacula)



LATASHA LATTIMORE So. | F | 6-4 TORONTO, CANADA (Texas/Royal Crown Academic)



KYLA OLDACRE Fr. | C | 6-6 MASON, OHIO (Randolph Mason)



KATIE MEIER HEAD COACH 18TH SEASON



FITZROY ANTHONY
ASSOCIATE HEAD COACH
EIGHTH SEASON



SHENISE JOHNSON ASSISTANT COACH SECOND SEASON



JOSH PETERSEN ASSISTANT COACH FIRST SEASON