

MIAMI HURRICANES

GAME INFO

Date: Mon., March 20, 2023 Time: 8 p.m. ET

Location: Bloomington, Ind. Arena: Assembly Hall Live Stats: statbroadcast.com

Television: ESPN Radio: WVUM 90.5 Series: 3-2, Indiana at Miami: 1-2 at Indiana: N/A Neutral: 1-1

Last Meeting: 53-51, Indiana (11/27/21)



THE MATCHUP

Miami (20-12, 11-7 ACC)

Head Coach: Katie Meier (Duke '89, '90)

Record at UM: 341-223 Career Record: 417-268 Record vs. IU: 2-3



Indiana (28-3, 16-2 Big Ten)

Head Coach: Teri Moren (Purdue '92)

Record at IU: 200-92 Career Record: 399-222 Record vs. UM: 2-1



SCHEDULE (H: 14-4, A: 4-7, N: 2-1)

<i>DATE</i> Nover	<u>OPPONENT</u>	TV	TIME/RESULT
7 10 13 16 20 22 25 27	MD-EASTERN SHORE STETSON BOSTON UNIVERSITY FLORIDA ATLANTIC at DePaul at Loyola-Chicago NC A&T\$ COLUMBIA	ACCN ACCN ACCN FIOHOG ESPN- ACCN	X W, 80-56 X W, 81-46 X W, 75-42 ops L, 98-83 + W, 63-45 X W, 97-54
Decer 1 4 11 21 29	nber #17/20 MICHIGAN& NORTH FLORIDA FLORIDA at Florida State* #5/5 NOTRE DAME*	ACCN ACCN ACCN ACCN ACCN	X W, 85-45 L, 76-73 (OT) X L, 92-85
Janua 1 5 8 12 15 19 26 29	at Pittsburgh* #22/18 NORTH CAROLINA* #9/10 VIRGINIA TECH* at Georgia Tech* WAKE FOREST* at #20/18 NC State* BOSTON COLLEGE* at Wake Forest*	ACCN ACCN ACCN ACCN ACCN ACCN ACCN	X W, 62-58 W, 77-66 W, 69-60 X W, 55-43 L, 71-61 W, 86-65
Febru 2 5 9 12 16 19 23 26	at Clemson* GEORGIA TECH* #19/24 FLORIDA STATE* at #9/11 Duke* CLEMSON* at Syracuse* at Louisville* VIRGINIA*	RSN ACCN RSN RSN ACCN ACCN ACCN	W, 86-82 L, 50-40 X W, 59-54 L, 77-68 L, 71-57
March	1		

20 at #3/2 Indiana!

18

BOLD CAPS - home game * - ACC game

- & ACC/Big Ten Challenge
- \$ Miami Thanksgiving Tournament
- ACC Tournament ! - NCAA Tournament

HLETIC COMMUNICATIONS

ACCN

ACCN

ESPN

ESPN2

W, 84-69

L. 68-42

W, 62-61

8 p.m.

WBB Contact: Megan Barnes Email: meganbarnes@miami.edu Cell Phone: 630-651-8801

vs. Boston College^

vs. #8 Virginia Tech^

vs. Oklahoma State!

OUICK HITS

LET'S DANCE

The Hurricanes are still dancing in their 16th NCAA Tournament and 10th under head coach Katie Meier. Miami is 9-15 overall in NCAA Tournament games. The Hurricanes earned the nine-seed in this year's tournament, marking the first time in school history that the Hurricanes entered the Big Dance as a nine-seed.

CARDIAC CANES

The Hurricanes rallied from down 17 points at halftime to defeat Oklahoma State, 62-61, in the first round of the NCAA Tournament. Miami's 17-point comeback ties for sixth largest halftime comeback in NCAA Tournament history and is the second largest halftime comeback for the Hurricanes in the Katie Meier era (18 vs. Georgia Tech, 2021).

SECOND ROUND CONTESTS

The Hurricanes have played eight second round games in program history and hold a 1-7 record in those seven games. Miami's only second round win came in 1992 when it defeated seventh-seeded North Carolina in Coral Gables, Fla. The Hurricanes were the two-seed in that 1992 Tournament, advancing to the only Sweet Sixteen in program history.

TAKING ON A ONE-SEED

The Hurricanes are one of just 12 teams this season who have defeated a one-seed, besting first-seeded Virginia Tech, 77-66, on Jan. 8. Miami's 11-point victory over the Hokies makes it one of just three teams to defeat a one-seed by double-figures (Notre Dame and Duke). Additionally, the Hurricanes are one of five unranked teams to best a one-seed and the ONLY unranked team to win by double-figures.

- The Hurricanes have tallied three top-25 victories this season - #9 VT, #22 UNC, #19 FSU.
- Katie Meier is one of four active ACC 4 HCs to lead her team to 10 NCAAT appearances (UL, UNC, NCST).
- Miami eclipsed the 20-win mark for 11 the 11th time under Katie Meier and seventh time in the last 10 years.
- Graduate student Destiny Harden 12 is 12 points away from 1,000 career points.
- The Hurricanes are making their 16th appearance in the NČAA Tournament in 2023.

HEAD-TO-HEAD

Indiana

wiami		indiana
70.5	Points/Game	81.3
43.4	Field-Goal %	50.0
31.1	3-Point %	37.0
71.8	Free-Throw %	76.5
38.2	Rebounds/Game	37.1
14.9	Assists/Game	18.3
2.3	Blocks/Game	5.0
8.8	Steals/Game	8.1
63.8	Scoring Defense	61.8
41.5	FG% Defense	38.5
31.9	3FG% Defense	30.4
+5.7	Rebound Margin	+4.6
0.9	AST-TO Ratio	1.4

PROBABLE STARTERS (FROM LAST GAME)

Miami Hurricanes

No.	Player	Pos.	Yr.	Ht.	Hometown	PPG	RPG	APG	FG%	3FG%	FT%
3	Destiny Harden	G	Gr.	6-0	Chicago, III.	11.9	5.8	2.0	.438	.277	.703
4	Jasmyne Roberts	G	So.	5-10	Jacksonville, Fla.	8.2	4.7	1.5	.447	.356	.667
12	Ja'Leah Williams	G	So.	5-9	Pompano Beach, Fla.	6.9	3.1	2.7	.408	.214	.647
14	Haley Cavinder	G	Sr.	5-6	Gilbert, Ariz.	12.8	4.8	2.6	.412	.408	.886
21	Lola Pendande	F	Sr.	6-4	Almeria, Spain	7.9	4.3	8.0	.495	.000	.678

Indiana Hoosiers

No.	Player	Pos.	Yr.	Ht.	Hometown	PPG	RPG	APG	FG%	3FG%	FT%
12	Yarden Garzon	G	Fr.	6-3	Ra'anana, Israel	11.1	5.4	3.0	.459	.453	.882
22	Chloe Moore-McNei	l G	Jr.	5-11	Sharon, Tenn.	9.5	3.9	4.9	.441	.337	.857
33	Sydney Parrish	G	Jr.	6-2	Fishers, Ind.	12.3	5.5	1.9	.452	.372	.729
34	Grace Berger	G	Gr.	6-0	Louisville, Ky.	12.7	4.7	5.7	.492	.385	.742
52	Lilly Meister	F	Fr.	6-3	Rochester, Minn.	2.4	2.2	0.2	.622	.000	.739

QUICK FACTS

UNIVERSITY INFORMATION

Location		Coral Gables, Fla.
Enrollment		19,096
Founded		1925
Nickname		Hurricanes
Colors		Orange, Green and White
President		Dr. Julio Frenk
Vice President / Direct	tor of Athletics	Dan Radakovich
Faculty Athletics Repr	esentative	Dr. Marvin Dawkins
Conference		Atlantic Coast Conference
Arena / Capacity		Watsco Center / 7,972
Ticket Office Phone		1-800-GO-CANES
Press Row Phone		305-284-2111
Website		MiamiHurricanes.com
Mailing Address 58	21 San Amaro D	rive, Coral Gables, FL 33146

COACHING STAFF

Meier (Duke, '89 [B.A.], '90 [M.A.])
341-223 (18th season)
417-268 (22nd season)
Anthony (Palm Beach Atlantic '08)
Shenise Johnson (Miami '12)
Josh Petersen (Florida State '12)
Lonnette Hall (CSU-Northridge '94)
s Margie Gill (Florida '03)
Maria Brown (Miami '14)
Logan Hogrefe (Ohio State '20)
Teren Hart (Miami '16)

PROGRAM INFORMATION

	Gram	ППСТ	ADV
FRU	GRAIN	I HIO I	URI

T TO OTT UNITED TO TO		
First Year of Basketball		1972-73 (51st season)
All-Time Record		850-597 (.586)
All-Time ACC Record		151-149 (.502)
NCAA Tournament Apps	S.	15 (last, 2022)
Last NCAAT Opponent	S. Carolina, 2022	(L, 49-33, 2nd Round)
WNIT Appearances		Six (last, 2014)
Last WNIT Opponent	Stetson, 2014	(L, 70-63, First Round)

TEAM INFORMATION

2021-22 Overall Record	21-13 (12-4 H, 5-6 A, 4-3 N)
ACC Record / Finish	10-8/ T-7th
Players Returning / Lost	9/5
Starters Returning / Lost	4 / 1
Newcomers	5

RETURNING STARTERS	POS	PPG	RPG	APG
Destiny Harden	F	7.7	4.2	0.8
Ja'Leah Williams	G	7.3	4.1	2.2
Lola Pendande	F	7.0	4.9	0.6
Karla Erjavec	G	6.8	2.7	2.8
•				

KEY LOSSES (5.0+ PPG)	POS	PPG	RPG	APG
Kelsey Marshall (graduation)	G	13.	7 3.4	2.7
Maeva Djaldi-Tabdi (graduation)	F	6.4	3.4	0.6

RETURNING NUMBERS	AVG	PCT
Points	32.6	.535
Rebounds (includes team rebounds)	19.0	.526
Assists	7.5	.576
Blocks	1.6	.482
Steals	5.6	.623
Starts	117 of 170	.688

THE MATCHUP

- With a win on Saturday, the Hurricanes advanced to the second round of the 2023 NCAA Tournament. Miami will face off with top-seeded Indiana in Assembly Hall at 8 p.m. on Monday. The game will air on ESPN2 with Brenda VanLengen and Holly Warlick on the call.
- Miami and Indiana have met just five times before in program history, with the Hoosiers holding the narrow 3-2 advantage. The Hurricanes have never played in Bloomington, Ind., as all five games have taken place at home (three) or at neutral sites (two).
- The Hurricanes and the Hoosiers last squared off a season ago in the Baha Mar Hoops Showcase in Nassau, Bahamas. Then-fourth-ranked Indiana escaped with a 53-51 victory behind a 14-point, 11-rebound effort from Mackenzie Holmes. For the Hurricanes, then-graduate student Kelsey Marshall totaled a team-leading 20 points in the contest.

LAST TIME OUT

- The Hurricanes rallied from down 17 at halftime to defeat eighth-seeded Oklahoma State, 62-61, Saturday afternoon to advance to the second round of the NCAA Tournament.
- Four Hurricanes scored in double-figures, paced by senior Haley Cavinder who tallied 16 points along with a team-leading eight rebounds and six assists.

SCOUTING THE HOOSIERS

- Indiana enters Monday's contest as one of the best team's in the nation, currently ranked third according to the Associated Press. The Hoosiers are 28-3 overall this season and a perfect 17-0 when playing in Assembly Hall.
- Forward Mackenzie Holmes ranks seventh in the nation in scoring at 22.3 points per game.

HURRICANE LEADERS

Led Team in Points	on	_
Haley Cavinder Hanna Cavinder Destiny Harden Karla Erjavec Lola Pendande Ja'Leah Williams	11 1 7 2 2	Caree i 55 32 15 4 5
Jasmyne Roberts Lashae Dwyer Lazaria Spearman Latasha Lattimore Moulayna Johnson Sidi Baba	4 3 3 1	4 4 3 1

Led Team in Rebounds

	Season	Caree
Haley Cavinder	7	50
Destiny Harden	10	25
Lola Pendande	3	10
Moulayna Johnson Sidi E	Baba	3
Jasmyne Roberts	8	Ç
Ja'Leah Williams		4
Lazaria Spearman	5	2
Latasha Lattimore	2	2
Lashae Dwyer	1	1
Kyla Oldacre	1	1
Hanna Cavinder		1
Karla Erjavec		1

Double-Figure Scoring Games

	Season	Caree
Haley Cavinder	21	98
Hanna Cavinder	4	82
Destiny Harden	20	44
Lola Pendande	9	36
Karla Erjavec	3	31
Ja'Leah Williams	8	17
Jasmyne Roberts	10	11
Lashae Dwyer	7	11
Lazaria Spearman	5	5
Latasha Lattimore	2	į
Kyla Oldacre	1	1

Consecutive Games in Double Figures			
	Season		
Haley Cavinder	9	32	
Jasmyne Roberts	5	5	
Destiny Harden	3	4	
Lazaria Spearman	3	3	
Ja'Leah Williams	2	2	
Lashae Dwyer	2	2	
Karla Eriavec		2	

20-Point Games		
	Season	Career
Haley Cavinder	3	45
Hanna Cavinder		25
Destiny Harden	3	9
Lola Pendande	1	3
Lashae Dwyer	2	2
Jasmyne Roberts	2	2
Ja'Leah Williams	1	1
Latasha Lattimore	1	1

Double-Figure Reboundi	ing Game	S
· ·	Season	
Haley Cavinder Destiny Harden		23
Destiny Harden	4	10
Lola Pendande		4
Hanna Cavinder		3
Lazaria Spearman	3	3
Latasha Lattimore	1	2
Moulayna Johnson Sidi Ba	aba	2
Ja'Leah Williams		1

Double-Doubles		
	Season	Career
Haley Cavinder		22
Haley Cavinder Destiny Harden	4	9
Lola Pendande		4
Hanna Cavinder		3
Lazaria Spearman	2	2
Latasha Lattimore	1	2
Karla Erjavec		1
•		

UP AGAINST THE BEST

- Miami will face its eighth ranked opponent and fifth top-five team of the year on Monday in No. 3/2 Indiana. The Hurricanes are 3-5 against top-25 teams this season (1-4 against top-10 opponents) and 53-177 all-time against AP Top-25 teams
- The Hurricanes are 15-50 against top-10 teams and twenty-three of those 75 games have been single-digit decisions. Miami's last victory over a top-10 opponent came earlier this season, a 77-66 victory over No. 9/10 Virginia Tech.

CLOSE CALLS

- The Hurricanes have been in several close games this season as 14 of Miami's 32 games have been decided by single-digits. The Hurricanes are 8-6 in those 14 contests and hold a 4-3 record, including Saturday's one-point victory, in one-possession games.
- Ten of the Hurricanes' 24 NCAA Tournament games have been decided by single-digits and five were onepossession games. Miami holds a 132-137 all-time record in games decided by fewer than 10 points and an 81-86 mark in one-possession contests.

KEYS TO THE GAME

- Good things happen for the Hurricanes when they:
- > Score 80 or more points (9-2)
- > Keep opponents under 60 points (11-2)
- > Lead at halftime (16-1)
- > Outrebound opponent (17-4)
- > Tally 15 or more assists (13-3)
- > Commit fewer turnovers than opponent (11-2)

CANES ON THE ROAD

- Monday's contest is a true road game for Miami as they take on Indiana at Assembly Hall in Bloomington, Ind. Miami is 4-7 in road contests this year, most recently falling at Louisville, 71-57, on Feb. 23.
- Miami is 228-287 (.444) all-time when playing on the road and 88-109 (.452) since Coach Meier took over as head coach.

ALL-ACC HONORS

- The Miami duo of senior Haley Cavinder and graduate student Destiny Harden were recognized for their efforts on the court this season, each earning a spot on the All-ACC Second Team.
- Cavinder exploded onto the ACC basketball scene in her first year at Miami, averaging 12.8 points and 4.6 rebounds per game during the regular season, good for first and second on the team, respectively. The guard ranked second in 3-point field goal percentage (.406), seventh in 3-pointers game (2.0) and 16th in scoring (12.8) among ACC players this year.
- Harden finished the regular season averaging 12.3 points per game and leading Miami on the glass at 5.9 boards per contest. She sat in the top 20 in the conference in both scoring (12.3) and rebounding (5.9), one of just seven players to accomplish this feat.

TEAM BASKETBALL

- Miami is one of the more difficult teams to scout in the ACC as a different player can have a 20-point outing on any given night. Nine different players have led the team in scoring across 32 games this season and eight have led the team in rebounding.
- Ten of the 11 active Hurricanes have recorded a double-digit scoring game and six have reached 20 points in a game.

ACC ELITE

- A nation-leading eight ACC women's teams were selected to compete in the 2023 NCAA Tournament.
- This marks the fifth consecutive NCAA Tournament that the ACC has had eight teams selected, leading all conferences or tied for the conference lead each year.
 In the last six NCAA Tournaments, ACC teams have earned 47 selections to compete in the field, also the most of any conference.
- The ACC also owns the most NCAA Tournament wins (105) of any conference since 2014. The next closest conference has 86.

THE POLLS -

Associated Press

Rk.	Team (No. 1 votes)	Rec.	Pts.
1	South Carolina (28)	32-0	700
2	lowa	26-6	651
3	Indiana	27-3	640
4	Virginia Tech	27-4	595
5	Stanford	28-5	557
6	Maryland	25-6	547
7	UConn	28-5	543
8	Utah	25-4	519
9	LSU	28-2	506
10	Villanova	28-5	425
11	Notre Dame	25-5	401
12	Ohio State	25-7	395
13	Duke	25-6	327
14	Oklahoma	24-5	313
15	Texas	23-8	298
16	Gonzaga	27-3	282
17	UCLA	25-9	273
18	Michigan	22-9	175
19	North Carolina	21-10	151
20	Colorado	23-8	114
21	UNLV	28-2	113
22	Washington State	23-10	100
23	Tennessee	23-11	92
24	Arizona	21-9	89
25	Middle Tennessee	25-4	62

Others receiving votes: Iowa State 57, South Florida 56, Creighton 37, Louisville 30, Florida Gulf Coast 15, Ole Miss 14, South Dakota State 10, Toledo 8, Florida State 2, North Carolina State 2, USC 1

USA Today Coaches Poll

Rk.	Team (No. 1 votes)	Rec.	Pts.
1	South Carolina (32)	32-0	800
2	Indiana	27-3	746
3	lowa	26-6	716
4	Stanford	28-5	680
5	Virginia Tech	27-4	677
6	Louisiana State	28-2	623
7	Maryland	25-6	610
8	Connecticut	29-5	582
9	Utah	25-4	574
10	Villanova	28-6	479
11	Notre Dame	25-5	472
12	Ohio St.	25-7	423
13	Duke	25-6	411
14	Oklahoma	25-6	393
15	UCLA	25-9	325
16	Texas	25-9	310
17	Gonzaga	28-4	264
18	Michigan	22-9	215
19	North Carolina	21-10	198
20	Iowa State	22-9	177
21	Colorado	23-8	142
22	Florida Gulf Coast	32-3	110
23	Arizona	21-9	105
24	South Florida	26-6	102
25	UNLV	31-2	100

Others receiving votes: Tennessee 69; Washington St. 38; Middle Tennessee St. 24; South Dakota State 7; NC State 7; Louisville 7; Creighton 7; Cleveland St. 4; Baylor 3

*updated 3/14/23

ACC STANDINGS

	AUG O I ANDINGO					
	Team	ACC Rec.	ACC Pct.	Overall Rec.	Overall Pct.	Win Streak
1.	Notre Dame	15-3	.833	26-5	.839	W1
2.	Duke	14-4	.778	26-6	.812	W1
3.	Virginia Tech	14-4	.778	28-4	.875	W12
4.	Louisville	12-6	.667	24-11	.686	W1
5.	Florida State	12-6	.667	23-10	.697	L3
6.	Miami	11-7	.611	20-12	.625	W1
7.	North Carolina	11-7	.611	22-10	.688	W1
8.	NC State	9-9	.500	20-12	.625	L2
9.	Syracuse	9-9	.500	19-12	.613	W1
10.	Clemson	7-11	.389	18-15	.545	W1
11.	Boston College	5-13	.278	16-17	.485	L1
12.	Wake Forest	5-13	.278	17-16	.515	W1
13.	Virginia	4-14	.222	15-15	.500	L4
14.	Georgia Tech	4-14	.222	13-17	.433	L4
15.	Pitt	3-15	.167	10-20	.333	L4

NCAA STATS

<u>Team</u>		
Category (Value)	.NCAA	ACC
Assist/Turnover Ratio (0.94)	107	7
Assists Per Game (14.9)	70	5
Bench Points Per Game (24.5)	26	2
Blocks Per Game (2.3)	268	15
Field Goal Percentage (43.4)	66	5
FG Percentage Defense (41.5)	243	13
Fouls Per Game (16.6)	151	7
FT Attempts Per Game (17.16)	150	6
Free Throw Percentage (71.8)	152	6
FT Made Per Game (12.31)	148	6
Rebound Margin (5.7)		
Rebounds (25.2)	169	11
Rebounds (13)	65	5
Rebounds Per Game (38.22)		
Scoring Defense (63.8)	164	11
Scoring Margin (6.7)		
Scoring Offense (70.5)		
Steals Per Game (8.8)	86	4
3-Point Attempts Per Game (17.4)	219	10
3-Point Percentage (31.1)		
3-Point Percentage Defense (31.9).		
3-Pointers Per Game (5.4)	208	10
Turnover Margin (1.06)	134	8
TO Forced Per Game (16.84)	119	8
Turnovers Per Game (15.8)	190	11
Winning Percentage (62.5)	102	7

Individual (Top-75 Nationally) Category (Value)	NCAAACC
3-Point Field Goal Percentage	

Haley Cavinder (40.8)......2

*updated 3/19/23

NET TRACKER PT. II

• The ACC continues to prove that it is the best women's basketball conference. Below is a breakdown of the top conferences' NET rankings:

Conference	Top 25	Top 50	Top 100
ACC	7	8	14
Pac-12	5	8	11
SEC	4	8	13
Big Ten	4	9	10
Big 12	2	6	9

AN INTERNATIONAL ROSTER

- With the international flavor to the Miami roster, it comes as no surprise that seven Hurricanes have played on the world stage with their respective national teams.
- Lashae Dwyer and Latasha Lattimore suited up with the U23 Canadian Team at GLOBL JAM this summer. Lola Pendande was named the Star of the Generation (2000s) by the Spanish National Team organization, while Karla Erjavec has played on the Croatian National Team.
- In 2019, Chiso Okafor took home a bronze medal as Spain finished third at the FIBA U16 Women's European Championship. Moulayna Johnson Sidi Baba (Sweden) and Kenza Salgues (France) also spent time with their national teams.

VS. 2022-23 OPPONENTS

OPPONENT	REC.	STRK	LAST MEETING
Ark-Pine Bluff	1-0	W1	W, 78-65 (12/6/21)
Boston College	29-19	L1	L, 79-66 (1/23/22)
Boston University	1-0	W1	W, 87-69 (1/11/90)
Clemson	17-8	W4	W, 76-40 (2/27/22)
Columbia	N/A	N/A	N/A
DePaul	0-1	L1	L, 89-83 (11/23/19)
Duke	5-16	W1	W, 61-55 (3/3/22)
Florida	14-28	W2	W, 77-64 (3/21/10)
Florida Atlantic	19-0	W19	W, 56-46 (11/18/21)
Florida State	18-48	W2	W, 76-59 (2/13/22)
Georgia Tech	19-17	W2	W, 51-39 (2/20/22)
Louisville	3-7	W1	W, 61-59 (3/4/22)
Loyola Chicago	2-0	W2	W, 81-43 (12/6/16)
MdEastern Shore	5-11	L3	L, 79-71 (11/26/17)
Michigan	2-2	W1	W, 76-59 (3/31/10)
North Carolina	12-15	L1	L, 85-38 (2/6/22)
North Carolina A&T	3-0	W3	W, 68-67 (11/22/19)
NC State	11-14	L4	L, 60-47 (3/6/22)
North Florida	6-0	W6	W, 81-39 (11/28/20)
Notre Dame	6-22	W1	W, 57-54 (3/5/22)
Pittsburgh	25-9	W8	W, 60-50 (2/17/22)
Stetson	20-4	W1	W, 54-39 (11/14/21)
Syracuse	22-12	W1	W, 71-65 (2/3/22)
Virginia	11-10	W1	W, 71-55 (2/15/22)
Virginia Tech	21-11	L5	L, 70-63 (2/24/22)
Wake Forest	16-11	W1	W, 66-59 (1/27/22)

*All information is as of the start of the 2022-23 season

GAME-BY-GAME BREAKDOWN

Date Opponent	Site	Time	TV	Jersey	Tip-off	Attend.	Result
11/7 MD-Eastern Shor	e Coral Gables, Fla.	4 p.m.	ACCNX	White	Miami	1,548	W, 83-51
11/10 Stetson	Coral Gables, Fla.	11 a.m.	ACCNX	White	Miami	3,068	W, 80-56
11/13 Boston U.	Coral Gables, Fla.	1 p.m.	ACCNX	White	BU	1,708	W, 81-46
11/16 Florida Atlantic	Coral Gables, Fla.	6 p.m.	ACCNX	White	Miami	1,585	W, 75-42
11/20 DePaul	Chicago, III.	5 p.m.	FloHoops	Green	DePaul	1,237	L, 98-83
11/22 Loyola-Chicago	Chicago, III.	7 p.m.	ESPN+	Orange	Loyola	391	W, 63-45
11/25 NC A&T	Coral Gables, Fla.	3 p.m.	ACCNX	White	NC A&T	1,605	W, 97-54
11/27 Columbia	Coral Gables, Fla.	2 p.m.	ACCNX	White	CU	1,658	L, 78-71
12/1 Michigan	Coral Gables, Fla.	9 p.m.	ACCN	White	Mich.	1, 830	L, 76-64
12/4 North Florida	Coral Gables, Fla.	2 p.m.	ACCNX	White	UM	1,591	W, 85-45
12/11 Florida	Coral Gables, Fla.	4 p.m.	ACCN	White	Florida	3,251	L, 76-73
12/21 Florida State	Tallahassee, Fla.	12 p.m.	ACCNX	Green	FSU	3,022	L, 92-85
12/29 Notre Dame	Coral Gables, Fla.	6 p.m.	ACCN	White	ND	2,153	L, 66-63
1/1 Pittsburgh	Pittsburgh, Pa.	2 p.m.	ACCNX	Orange	Miami	636	W, 74-67
1/5 North Carolina	Coral Gables, Fla.	6 p.m.	ACCNX	White	Miami	2,044	W, 62-58
1/8 Virginia Tech	Coral Gables, Fla.	1 p.m.	RSN	White	VT	1,639	W, 77-66
1/12 Georgia Tech	Atlanta, Ga.	8 p.m.	ACCN	Orange	GT	1,434	W, 69-60
1/15 Wake Forest	Coral Gables, Fla.	2 p.m.	ACCNX	White	WF	1,892	W, 55-43
1/19 NC State	Raleigh, N.C.	6 p.m.	ACCN	Green	Miami	5,500	L, 71-61
1/26 Boston College	Coral Gables, Fla.	6 p.m.	RSN	White	BC	2,111	W, 86-65
1/29 Wake Forest	Winston-Salem, N.C	•	ACCNX	Orange	WF	1,225	L, 55-52
2/2 Clemson	Clemson, S.C.	8 p.m.	RSN	Green	CU	1,001	W, 69-66
2/5 Georgia Tech	Coral Gables, Fla.	12 p.m.		White	GT	3,686	W, 64-58
2/9 Florida State	Coral Gables, Fla.	6 p.m.	RSN	White	FSU	2,398	W, 86-82
2/12 Duke	Durham, N.C.	2 p.m.	RSN	Gray	DU	2,449	L, 50-40
2/16 Clemson	Coral Gables, Fla.	6 p.m.	ACCNX	White	CU	1,923	W, 59-54
2/19 Syracuse	Syracuse, N.Y.	1 p.m.	RSN	Green	SU	4,566	L, 77-68
2/23 Louisville	Louisville, Ky.	6 p.m.	ACCN	Green	UM	8,211	L, 71-57
2/26 Virginia	Coral Gables, Fla.	12 p.m.		White	UM	2,453	W, 85-74
3/2 Boston College	Greensboro, N.C.	8 p.m.	ACCN	White	UM	4,578	W, 84-69
3/3 Virginia Tech	Greensboro, N.C.	8 p.m.	ACCN	Green	UM	7,823	L, 68-42
3/18 Oklahoma State	Bloomington, Ind.	2 p.m.	ESPN	Orange	OSU	13,607	W, 62-61

IT'S A FAMILY TRADITION

Basketball is a family affair for several Canes:

- Parents: Both Karla Erjavec's mother and father played professional basketball in Croatia and her dad served as an assistant coach for the Croatian national team from 2009-11. Haley and Hanna Cavinder's dad played basketball at Nova Southeastern from 1992-94.
- Cousins: Jasmyne Roberts has two cousins who played college basketball Shaneese Bailey (Miami, 2016-18) and Courtney Williams (South Florida, 2012-16). Williams was drafted eighth overall in the 2016 WNBA Draft and has played for Connecticut, Phoenix and Atlanta.

CANES OVERSEAS

- Miami currently has 13 alumni playing professional basketball overseas:
- > Czech Republic: Emese Hof
- > England: Hannah Shaw
- > France: Maeva Djaldi-Tabdi, Naomi Mbandu, Laura Quevedo
- > Hungary: Beatrice Mompremier
- > Puerto Rico: Mykea Gray
- > Romania: Adrienne Motley
- > Spain: Laura Cornelius, Serena Geldof
- > Turkey: Keyona Hayes, Jessica Thomas, Riquna Williams

MEIER'S LEGACY

- Head Coach Katie Meier reached 400 career wins with the victory over South Florida in the first round of the NCAA Tournament last season.
- Meier is one of 57 active Division I coaches to eclipse the 400-win mark and one of just 17 Power 5 coaches to do so.
- With 337 career victories at the University of Miami, Meier is the Hurricanes' all-time winningest coach -- men's or women's basketball.

OFFSEASON PROMOTION

- Fitzroy Anthony was elevated to the role of associate head coach during the offseason, after spending the 2021-22 season in the role of assistant head coach.
- Anthony enters his eighth season at Miami in 2022-23 and has coached six All-ACC performers and helped Miami to the NCAA Tournament in five of the seven years he has been on staff.

STANDIN' IN THE HALL OF FAME

 The Miami women's basketball team recently had another addition announced to the UM Sports Hall of Fame as 2012 graduate Riquna Williams was named a Class of 2023 inductee.

NET TRACKER

Date NET 12/5 49 12/12 62 12/19 62
12/12 62
12/19 62
12/26 63
1/2 53
1/9 45
1/16 44
1/23 45
1/30 44
2/6 45
2/13 47
2/20 47
2/27 49
3/6 50

OPPONENT NET RANKING

UPPUNENT NET KANKING		
Previously Played	NET then	NET now
Maryland Eastern Shore	-	314
Stetson	-	260
Boston U.	-	119
Florida Atlantic	-	217
DePaul	-	61
Loyola Chicago	-	272
NC A&T	-	218
Columbia	-	47
Michigan	-	26
North Florida	-	341
Florida	93	83
Florida State	31/14	24
Notre Dame	10	8
Pittsburgh	111	107
North Carolina	26	21
Virginia Tech	14/12	9
Georgia Tech	73/68	77
Wake Forest	79/77	74
NC State	13	17
Boston College	78/85	87
Clemson	66/65	58
Duke	9	10
Syracuse	58	57
Louisville	29	20
Virginia	51	53
Oklahoma State	46	46
To Be Played	Date	NET now
Indiana	3/20	5

*updated 3/15/23

STARTING LINEUPS

Date	Opponent	1	2	3	4	5
11/7	MD-Eastern Shore	Erjavec	Cavinder, Hal.	Williams	Harden	Pendande
11/10	Stetson	Erjavec	Cavinder, Hal.	Williams	Harden	Pendande
11/13	Boston U.	Erjavec	Cavinder, Hal.	Williams	Harden	Pendande
11/16	Florida Atlantic	Erjavec	Cavinder, Hal.	Williams	Harden	Pendande
11/20	DePaul	Erjavec	Cavinder, Hal.	Williams	Harden	Pendande
11/22	Loyola-Chicago	Erjavec	Cavinder, Hal.	Williams	Harden	Pendande
11/25	NC A&T	Erjavec	Cavinder, Hal.	Williams	Harden	Pendande
11/27	Columbia	Erjavec	Cavinder, Hal.	Williams	Harden	Pendande
12/1	Michigan	Erjavec	Cavinder, Hal.	Williams	Harden	Pendande
12/4	North Florida	Erjavec	Cavinder, Hal.	Williams	Harden	Pendande
12/11	Florida	Erjavec	Cavinder, Hal.	Williams	Harden	Pendande
12/21	Florida State	Erjavec	Cavinder, Hal.	Williams	Harden	Pendande
12/29	Notre Dame	Erjavec	Cavinder, Hal.	Williams	Harden	Pendande
1/1	Pittsburgh	Erjavec	Cavinder, Hal.	Williams	Harden	Pendande
1/5	North Carolina	Erjavec	Cavinder, Hal.	Williams	Roberts	Pendande
1/8	Virginia Tech	Erjavec	Cavinder, Hal.	Williams	Roberts	Pendande
1/12	Georgia Tech	Erjavec	Cavinder, Hal.	Williams	Roberts	Pendande
1/15	Wake Forest	Roberts	Cavinder, Hal.	Williams	Harden	Pendande
1/19	NC State	Roberts	Cavinder, Hal.	Williams	Harden	Pendande
1/26	Boston College	Roberts	Cavinder, Hal.	Williams	Harden	Pendande
1/29	Wake Forest	Roberts	Cavinder, Hal.	Williams	Harden	Pendande
2/2	Clemson	Roberts	Cavinder, Hal.	Williams	Harden	Pendande
2/5	Georgia Tech	Roberts	Cavinder, Hal.	Williams	Harden	Pendande
2/9	Florida State	Roberts	Cavinder, Hal.	Williams	Harden	Pendande
2/12	Duke	Roberts	Cavinder, Hal.	Williams	Harden	Pendande
2/16	Clemson	Roberts	Cavinder, Hal.	Williams	Harden	Pendande
2/19	Syracuse	Roberts	Cavinder, Hal.	Williams	Harden	Pendande
2/23	Louisville	Roberts	Cavinder, Hal.	Williams	Harden	Pendande
2/26	Virginia	Roberts	Cavinder, Hal.	Williams	Harden	Pendande
3/2	Boston College	Roberts	Cavinder, Hal.	Williams	Harden	Pendande
3/3	Virginia Tech	Roberts	Cavinder, Hal.	Williams	Harden	Pendande
3/18	Oklahoma State	Roberts	Cavinder, Hal.	Williams	Harden	Pendande

THE NUMBERS GAME

SPECIALTY STATS

			UM Big	Opp Big			UM in	Opp in		Pts O	ff TOs	P	aint	2nd	d Ch	Fast	Brk	Ве	ench
Date	Opponent	W/L	Lead	Lead	Ties	Chg	Lead	Lead	Tied	UM	Орр	UM	Орр	UM	Орр	UM	Орр	UM	Орр
11/7	UMES	W	37 (4th)	4 (1st)	1	1	35:48	2:40	1:32	37	15	42	16	25	7	13	4	42	15
	Stetson	W	26 (4th)	1 (1st)	0	1	38:58	1:02	-	26	10	34	18	16	2	12	6	16	20
	Boston U.	W	45 (4th)	-	-	-	38:47	-	1:13	27	12	40	20	19	6	11	8	46	21
11/16	Florida Atlantic	W	37 (4th)	2 (1st)	1	3	36:08	2:22	1:32	25	6	50	22	12	8	22	2	42	14
11/20	DePaul	L	3 (1st)	20 (3rd)	6	6	1:22	35:35	3:03	19	17	36	32	17	15	18	7	33	9
11/22	Loyola-Chicago	W	24 (4th)	-	-	-	37:03	-	2:57	17	6	44	24	10	11	15	5	28	6
11/25	NC A&T	W	46 (4th)	3 (1st)	-	1	38:12	1:22	00:26	36	4	36	26	17	7	12	2	51	12
11/27	Columbia	L	6 (2nd)	9 (4th)	5	14	9:02	29:14	1:34	7	6	42	30	6	8	17	9	18	9
12/1	Michigan	L	2 (2nd)	16 (4th)	5	2	00:17	36:12	3:31	11	28	32	28	16	4	2	3	24	8
12/4	North Florida	W	43 (4th)	3 (1st)	3	2	32:22	4:28	3:10	34	10	30	22	15	2	18	5	51	16
12/11	Florida	L	12 (2nd)	6 (1st)	7	12	33:57	8:27	2:36	21	17	22	26	17	17	5	17	14	22
12/21	Florida State	L	-	16 (4:43)	-	-	-	39:51	00:09	18	23	36	34	21	8	18	19	27	22
12/29	Notre Dame	L	3 (4th)	13 (1st)	7	3	2:37	30:20	7:03	19	10	36	32	12	7	22	6	25	17
1/1	Pittsburgh	W	12 (1st)	2 (2nd)	3	4	36:19	1:34	2:07	18	17	38	28	17	8	17	20	27	13
1/5	North Carolina	W	1 (8:20)	10 (2nd)	10	1	36:47	2:16	00:57	11	13	22	16	7	9	8	5	19	6
1/8	Virginia Tech	W	11 (4th)	2 (1st)	3	5	34:22	1:49	3:49	10	9	38	28	7	14	7	4	19	8
1/12	Georgia Tech	W	20 (3rd)	4 (1st)	1	1	35:11	4:22	00:27	19	12	38	28	5	14	11	2	38	22
1/15	Wake Forest	W	21 (3rd)	-	-	-	39:35	-	00:25	16	10	32	22	6	15	9	5	18	18
1/19	NC State	L	8 (1st)	18 (3rd)	3	2	4:08	33:23	6:29	15	19	36	38	11	8	4	20	9	30
1/26	Boston College	W	21 (4th)	12 (1st)	1	3	15:29	23:59	00:32	24	12	48	30	18	14	20	8	39	8
1/29	Wake Forest	L	5 (1st)	10 (3rd)	6	9	13:46	22:23	3:51	6	18	28	24	10	11	4	0	13	12
2/2	Clemson	W	14 (3rd)	7 (2nd)	6	9	19:33	18:21	7:06	17	23	40	32	13	22	13	3	9	18
2/5	Georgia Tech	W	10 (2nd)	2 (1st)	6	7	31:54	2:25	5:21	12	17	34	16	17	0	12	9	24	9
2/9	Florida State	W	8 (1st)	13 (2nd)	3	2	11:07	27:03	1:49	5	10	24	32	18	7	19	6	10	20
2/12	Duke	L	19 (2nd)	1 (1st)	1	1	38:06	00:22	1:32	4	15	18	16	2	3	2	4	4	14
2/16	Clemson	W	14 (4th)	3 (1st)	2	4	34:00	4:36	1:24	26	19	28	20	2	9	11	4	8	7
2/19	Syracuse	L	2 (1st)	16 (3rd)	1	2	37:56	00:42	1:38	19	18	52	34	8	9	19	12	15	23
2/23	Louisville	L	5 (2nd)	15 (3rd)	5	5	4:58	31:00	4:02	7	22	24	36	6	14	0	0	16	25
2/27	Virginia	W	15 (4th)	4 (1st)	1	1	33:41	5:40	00:39	15	10	38	28	7	7	12	6	36	12
3/2	Boston College	W	15 (4th)	7 (1st)	0	6	28:36	10:10	1:14	24	14	40	36	18	14	6	9	35	26
3/3	Virginia Tech	L	-	33(4th)	-	-	-	37:57	2:03	9	11	22	34	5	25	8	6	23	9
3/18	Oklahoma State	W	7 (4th)	17 (2nd)	3	5	8:42	25:57	5:21	15	7	38	24	9	13	20	6	6	26

QUARTER-BY-QUARTER BREAKDOWN

Quarter First	PTS 533	Opp PTS 517	Margin +16	FG% .431	Opp FG% .432	3FG% .360	Opp 3FG% .401	FT% .657	Opp FT% .667	REB 303	AST 91	TO 142	STL 79	BLK 20
Second	524	468	+57	.410	.402	.272	.313	.752	.576	322	108	135	69	13
Third	645	530	+115	.496	.429	.366	.303	.761	.667	271	138	101	74	18
Fourth	538	510	+28	.401	.393	.290	.257	.713	.765	313	108	123	58	18
Overtime	15	15	-	.278	.375	.000	.000	.500	.900	14	1	1	2	0

MONTH-BY-MONTH BREAKDOWN

Month	Record	PPG	Opp PPG	Margin	FG%	Opp FG%	3FG%	Opp 3FG%	RPG	APG	SPG	BPG
November	6-2	79.1	58.8	+20.4	.448	.389	.304	.299	42.6	16.3	11.0	3.0
December	1-4	74.0	71.0	+3.0	.413	.474	.321	.351	38.4	15.2	11.4	2.0
January	6-2	67.0	60.6	+6.4	.454	.399	.290	.285	33.6	14.1	8.4	2.0
February	5-3	66.0	66.5	-0.5	.428	.417	.322	.354	38.4	15.0	6.3	2.3
March	2-1	62.7	66.0	-3.3	.402	.422	.342	.328	38.0	12.3	6.7	2.3

NCAA TOURNAMENT HISTORY

NCAA TOURNEY -

— NLAA IU	UKN	EY —
Record By Round		
First Round	8-7	.533
Second Round	1-7	.125
Sweet Sixteen	0-1	.000
Overall	9-15	.375
	• .•	
Record By Seed		
Second	1-1	.500
Third	2-2	.500
Fourth	2-2	.500
Fifth	1-3	.250
Eighth	1-4	.200
Ninth	1-0	1.000
Eleventh	1-3	.250
Overall	9-15	.375
December 1		
Record By Location	<u>1</u> 0-1	.000
Albuquerque, N.M. Baton Rogue, La.	0-1 0-1	.000
	1-0	1.000
Bloomington, Ind.		
Bowling Green, Ky.	0-1 1-2	.000
Charlottesville, Va. Columbia, S.C.	1-2 1-1	.333 .500
·	1-1 4-2	.500 .667
Coral Gables, Fla.	4-2 1-2	.333
Iowa City, Iowa	0-1	.000
Ruston, La.	1-1	.500
Spokane, Wash.	0-1	.000
Stanford, Calif. Stillwater, Ok.	0-1 0-1	.000
Storrs, Conn.	0-1	.000
Overall	9-15	.375
Overan	0 10	.070
Record By Oppone	<u>nt</u>	
Arizona State	0-1	.000
Clemson	0-1	.000
FGCU	2-0	1.000
Gardner-Webb	1-0	1.000
Gonzaga	0-1	.000
Idaho State	1-0	1.000
lowa	0-2	.000
Maryland	0-1	.000
New Mexico	0-1	.000
North Carolina	1-0	1.000
Oklahoma	0-1	.000
Oklahoma State	1-1	.500
Quinnipiac	0-2	.000
South Carolina	0-1	.000
South Dakota State	0-1	.000
St. Peter's	1-0	1.000
South Florida	1-0	1.000
Vanderbilt	0-1	.000
Washington	1-0	1.000
Western Kentucky	0-1	.000
Overall	0_15	375

1988-89	(No. 8 seed — Midwest Region)				
3/15/89	at No. 9 Oklahoma State	First Round	L	93-69	Stillwater, Okla.
1991-92	(No. 2 seed — East Region)				
3/21/92	No. 7 North Carolina	Second Round	W	86-72	Coral Gables, Fla.
3/26/92	vs. No. 3 Vanderbilt	Sweet Sixteen	L	77-67	Charlottesville, Va.
1992-93	(No. 5 seed — East Region)				
3/17/93	No. 12 St. Peter's	First Round	W	61-44	Coral Gables, Fla.
3/20/93	at No. 4 Western Kentucky	Second Round	L	73-63	Bowling Green, Ky.
1997-98	(No. 11 seed — Midwest Region)				
3/14/98	vs. No. 6 Clemson	First Round	L	60-49	Ruston, La.
2002.02	(No. 44 and Midwest Perion)				
2002-03	(No. 11 seed — Midwest Region) at No. 6 New Mexico	First Round	L	01.05.(01)	Albuquerque NIM
3/22/03	at No. 6 New Mexico	riist Round	L	91-05 (01)	Albuquerque, N.M.
2003-04	(No. 5 seed — West Region)				
3/21/04	vs. No. 12 Maryland	First Round	L	86-85	Baton Rouge, La.
2010-11	(No. 3 seed — Dayton Region)				
3/20/11	vs. No. 14 Gardner-Webb	First Round	W	80-62	Charlottesville, Va.
3/22/11	vs. No. 6 Oklahoma	Second Round	Ĺ	88-83	Charlottesville, Va.
0/22/11	vo. rvo. o omanoma	Cocona ricana	_	00 00	Chanottocvino, va.
2011-12	(No. 3 seed — Kingston Region)				
3/17/12	vs. No. 14 Idaho State	First Round	W	70-41	Spokane, Wash.
3/19/12	at No. 11 Gonzaga	Second Round	L	65-54	Spokane, Wash.
2012-13	(No. 8 seed — Norfolk Region)				
3/24/13	at No. 9 Iowa	First Round	L	69-53	Iowa City, Iowa
2014-15	(No. 11 seed — Oklahoma City Region	n)			
3/22/15	vs. No. 6 Washington	First Round	W	86-80	Iowa City, Iowa
3/24/15	at No. 3 Iowa	Second Round	Ĺ	88-70	Iowa City, Iowa
0/2 1/ 10	at No. 6 long	Cocona ricana	_	00 70	iona ony, iona
2015-16	(No. 5 seed — Lexington Region)				
3/19/16	vs. No. 12 South Dakota State	First Round	L	74-71	Stanford, Calif.
2016-17	(No. 4 seed — Stockton Region)				
3/18/17	No. 13 FGCU	First Round	W	62-60	Coral Gables, Fla.
3/20/17	No. 12 Quinnipiac	Second Round	L	85-78	Coral Gables, Fla.
2017 10	(No. 9 acad Albany Bagian)				
2017-18	(No. 8 seed — Albany Region)	First Round	1	00.76	Ctorro Conn
3/17/18	vs. No. 9 Quinnipiac	riist Rouliu	L	82-76	Storrs, Conn.
2018-19	(No. 4 seed — Portland Region)				
3/22/19	No. 13 FGCU	First Round	W	69-62	Coral Gables, Fla.
3/24/19	No. 5 Arizona State	Second Round	L	55-57	Coral Gables, Fla.
2021-22	(No. 8 seed — Greensboro Region)				
3/18/22	vs. No. 9 South Florida	First Round	W	78-66	Columbia, S.C.
3/20/22	at No. 1 South Carolina	Second Round	L	49-33	Columbia, S.C.
2022-23	(No. 9 seed — Greenville 2 Region)				
3/18/23	vs. No. 8 Oklahoma State	First Round	W	62-61	Bloomington, Ind.
3/20/23	at No. 1 Indiana	Second Round	• •	U_ U1	ziooninigion, ma.

Overall

9-15

.375



NCAA TOURNAMENT LINE SCORES

		NUA	7 16	UNIVA	IAIFIA		IL U	UUI	LU				
<u>Date</u> 3/15/89	Team Miami	FG/FGA 29-69	FG% .420	3FG/3FGA 2-8	3FG% .250	FT/FTA 9-16	FT% .563	REB 44	AST 10	TO _	BLK -	STL -	32-37-69
	Oklahoma State	40-75	.533	7-15	.467	6-9	.667	37	29	-	-	-	42-51-93
3/21/92	Miami North Carolina	_ _	- -	-	_	<u>-</u>	- -	_	_	- -	_	-	_ _
3/26/92	Miami Vanderbilt		- -	- -	-	<u>-</u>	<u>-</u>	_	_	- -	<u>-</u>	- -	
3/17/93	Miami	21-61	.344	0-2	.000	19-23	.826	38	13	15	1	11	29-32-61
	St. Peter's	14-43	.326	1-8	.125	14-20	.700	36	6	26	3	5	25-19-44
3/20/93	Miami	25-57	.439	3-12	.250	10-13	.769	28	10	15	0	8	29-34-63
	W. Kentucky	32-60	.533	8-20	.400	6-12	.500	40	21	20	1	4	33-45-78
3/14/98	Miami Clemson	13-50 23-71	.260 .324	6-14 2-12	.429 .167	17-23 12-15	.739 .800	41 51	8 10	22 19	3	12 10	21-28-49 23-37-60
3/22/03*	Miami	34-81	.420	8-19	.421	9-10	.900	40	24	17	1	10	40-37-8-85
	New Mexico	34-62	.548	8-19	.421	15-29	.517	44	19	20	8	8	29-48-14-91
3/21/04	Miami	33-66	.500	6-15	.400	13-22	.591	35	15	13	3	10	37-48-85
	Maryland	32-55	.582	4-10	.400	18-29	.621	30	19	14	7	4	38-48-86
3/20/11	Miami	25-66	.378	6-20	.300	24-33	.727	50	15	14	8	12	45-35-80
	Gardner-Webb	24-70	.342	8-22	.363	6-7	.857	40	10	21	1	8	28-34-62
3/22/11	Miami Oklahoma	32-73 29-68	.438 .426	8-23 11-29	.347 .379	11-15 19-22	.733 .863	39 45	16 22	15 18	3 2	9	35-48-83 44-44-88
3/17/12	Miami	24-52	.461	3-13	.230	19-28	.678	45	10	20	4	12	33-37-70
	Idaho State	13-52	.250	3-20	.150	12-17	.706	28	6	20	6	9	16-25-41
3/19/12	Miami	22-67	.328	1-12	.083	9-10	.900	43	7	12	4	5	27-27-54
	Gonzaga	25-58	.431	4-17	.235	11-17	.647	40	17	11	6	2	30-35-65
3/24/13	Miami Iowa	18-60 23-58	.300 .397	3-19 5-11	.158 .454	14-26 18-25	.538 .720	52 37	8 13	24 16	2	9 10	28-25-53 27-42-69
3/22/15	Miami	27-61	.443	7-12	.583	25-40	.625	46	9	4	3	4	41-45-86
	Washington	28-69	.406	10-29	.345	14-19	.737	40	17	6	1	2	33-47-80
3/24/15	Miami Iowa	29-73 30-57	.397 .526	5-21 5-9	.238 .556	7-11 23-33	.636 .697	35 44	10 17	14 14	3	8 6	31-39-70 38-50-88
3/19/16**	Miami	28-76	.368	6-21	.286	9-16	.563	39	13	10	6	14	22-17-9-23-71
	South Dakota St.	25-58	.431	8-18	.444	16-27	.593	50	12	22	3	7	18-19-18-19-74
3/18/17	Miami	22-52	.423	1-14	.071	17-20	.850	41	8	20	3	6	14-14-15-19-62
	FGCU	24-64	.375	9-34	.265	3-6	.500	26	14	12	1	6	13-9-17-21-60
3/20/17	Miami	27-64	.422	5-11	.455	19-27	.704	39	14	11	5	8	22-14-19-23-78
	Quinnipiac	28-60	.467	15-26	.578	14-20	.700	34	24	13	5	6	25-18-17-25-85
3/17/18	Miami	27-60	.450	2-7	.286	16-28	.571	40	11	17	3	7	17-18-19-18-72
	Quinnipiac	28-61	.459	10-31	.323	20-25	.800	32	16	14	4	8	14-18-21-33-86
3/22/19	Miami	22-50	.440	6-15	.400	19-24	.792	44	17	18	5	6	21-17-10-21-69
	FGCU	21-66	.318	12-40	.300	8-10	.800	33	13	9	5	6	15-11-22-14-62
3/24/19	Miami	23-56	.411	3-17	.177	6-8	.750	43	7	15	3	3	11-17-15-12-55
	Arizona State	22-62	.355	8-22	.364	5-10	.500	32	16	7	2	10	18-8-12-19-57
3/18/22	Miami South Florida	30-56 24-59	.536 .407	8-22 9-22	.364 .409	10-11 9-11	.909 .818	30 30	11 11	12 13	3	7 10	24-20-22-12-78 11-22-20-13-66
3/20/22	Miami	11-46	.239	5-19	.263	6-8	.750	31	6	19	4	6	7-3-5-18-33
	South Carolina	18-61	.295	4-18	.222	9-16	.563	49	9	16	8	5	10-13-8-18-49
3/18/23	Miami	28-65	.431	4-11	.364	2-6	.333	38	14	11	4	8	10-10-20-22-62
	Oklahoma State	23-60	.383	9-25	.360	6-7	.857	35	13	13	5	6	19-18-7-17-61

^{*} overtime game

^{**} NCAA switched to quarters

NCAA TOURNAMENT RECORDS

INDIVIDUAL RECORDS **FREE THROWS** NCAA SINGLE-GAME FREE THROWS MADE **SCORING** FTM Name Opponent (date) NCAA SINGLE-GAME SCORING 1. Riquna Williams vs. Gardner-Webb (3/20/11) 10 Name Opponent (date) 2. Adrienne Motley vs. Washington (3/20/15) 8 1. Adrienne Motlev vs. Washington (3/20/15) 30 Chanivia Broussard vs. Maryland (3/21/04) 8 8 7 vs. Gardner-Webb (3/20/11) North Carolina (3/21/92) 28 Jeannie Hebert 2. Riguna Williams Vicki Plowden 28 vs. Vanderbilt (3/26/92) 5. Mykea Gray vs. FGCU (3/22/19) 26 Michelle Woods vs. Washington (3/20/15) 4. Jeannie Hebert North Carolina (3/21/92) 7 7 Jessica Thomas Quinnipiac (3/20/17) 25 Shawnice Wilson at Iowa (3/24/13) Shenise Johnson vs. Oklahoma (3/22/11) 25 Morgan Stroman vs. Gardner-Webb (3/20/11) 7 7 25 Della Wilson St. Peter's (3/17/93) North Carolina (3/21/92) 7. Frances Savage **FIELD GOALS** NCAA SINGLE-GAME FREE THROW ATTEMPTS NCAA SINGLE-GAME FIELD GOALS MADE FTA Opponent (date) vs. Maryland (3/21/04) FGM 1. Chanivia Broussard 14 Name Opponent (date) 1. Vicki Plowden vs. Vanderbilt (3/26/92) 2. Michelle Woods vs. Washington (3/20/15) 11 12 vs. Gardner-Webb (3/20/11) vs. Washington (3/20/15) 10 Morgan Stroman 11 2. Adrienne Motlev at Gonzaga (3/19/12) Riguna Williams vs. Gardner-Webb (3/20/11) Shenise Johnson 10 11 Shenise Johnson vs. Oklahoma (3/22/11) 10 5. Adrienne Motley vs. Washington (3/20/15) 10 at New Mexico (3/22/03) Jessica Thomas vs. Washington (3/20/15) Tamara James 10 10 at Iowa (3/24/13) North Carolina (3/21/92) 10 Shawnice Wilson 10 Frances Savage Frances Savage at Oklahoma State (3/15/89) 10 NCAA SINGLE-GAME FREE-THROW PCT. (5 FTA MIN.) NCAA SINGLE-GAME FIELD GOAL ATTEMPTS FTM FTA Pct Opponent (date) Name FGA 1.000 Name Opponent (date) 1. Jeannie Hebert 8 8 vs. Maryland (3/21/04) at Oklahoma State (3/15/89) 2. Della Wilson 1.000 St. Peter's (3/17/93) 1. Frances Savage 24 7 7 6 1.000 N. Carolina (3/21/92) 2. Vicki Plowden vs. Vanderbilt (3/26/92) 23 3. Carla Harris 6 Shenise Johnson at Gonzaga (3/19/12) 23 4. Riguna Williams 9 11 .909 vs. Gard-Webb (3/20/11) vs. FGCU (3/22/19) 4. Jessica Thomas at Iowa (3/22/15) 22 5. Mykea Gray 8 .875 vs. Vanderbilt (3/26/92) 22 Frances Savage **REBOUNDS** NCAA SINGLE-GAME REBOUNDS NCAA SINGLE-GAME FIELD GOAL PCT. (10 FGA MIN.) Opponent (date) Reb Name FG **FGA** Pct Opponent (date) Name vs. Arizona State (3/24/19) 1. Erykah Davenport 8 10 .800 vs. Quinnipiac (3/17/18) 1. Beatrice Mompremier 22 vs. Maryland (3/21/04) 18 10 .800 2. Shawnice Wilson at Iowa (3/24/13) Shaquana Wilkins 8 3. Frances Savage 10 N. Carolina (3/21/92) Shenise Johnson vs. Gardner-Webb (3/20/11) 18 14 .714 3. Frances Savage 4. Endia Banks 7 10 .700 vs. Quinnipiac (3/17/18) vs. Vanderbilt (3/26/92) 16 5. Keyona Hayes 8 12 .667 Quinnipiac (3/20/17) 4. Kym Hope vs. Clemson (3/14/98) 15 5. Shawnice Wilson vs. Idaho State (3/17/12) 14 **3-POINT FIELD GOALS** Morgan Stroman vs. Oklahoma (3/22/11) 14 NCAA SINGLE-GAME 3-POINT FG MADE Opponent (date) 3PM NCAA SINGLE-GAME OFFENSIVE REBOUNDS Name 1. Maeva Dialdi-Tabdi at South Carolina (3/20/22) 5 Name Opponent (date) Reb 1. Vicki Plowden vs. Vanderbilt (3/26/92) vs. South Dakota St. (3/19/16) 4 9 Laura Cornelius vs. Oklahoma (3/22/11) Shenise Johnson vs. Gardner-Webb (3/20/11) 9 4 Stefanie Yderstrom 7 Yalonda McCormick vs. Maryland (3/21/04) 4 3. Erykah Davenport vs. Quinnipiac (3/17/18) Frances Savage vs. Vanderbilt (3/26/92) 7 5. Eight players 7 Shawnice Wilson at Iowa (3/24/13) NCAA SINGLE-GAME 3-POINT FG ATTEMPTS 3PA NCAA SINGLE-GAME DEFENSIVE REBOUNDS Opponent (date) Name at South Carolina (3/20/22) 1. Maeva Djaldi-Tabdi Name Opponent (date) Reb 11 vs. Arizona State (3/24/19) Jessica Thomas at Iowa (3/22/15) 11 1. Beatrice Mompremier 16 3. Stefanie Yderstrom vs. Oklahoma (3/22/11) 9 2. Shawnice Wilson 11 at Iowa (3/24/13) vs. South Florida (3/18/22) 8 Kym Hope vs. Clemson (3/14/98) 11 4. Kelsey Marshall at Iowa (3/24/13) Mykea Gray vs. Arizona State (3/24/19) 8 Shawnice Wilson 11 Riguna Williams vs. Gardner-Webb (3/20/11) 8 5. Emese Hof vs. FGCU (3/22/19) 10 Yalonda McCormick vs. Maryland (3/21/04) **ASSISTS**

NCAA SINGLE-GAME ASSISTS NCAA SINGLE-GAME 3-POINT FG PCT. (2 3PM MIN.)

Name	3PM	3PA	Pct	Opponent (date)	Name	Opponent (date)	Ast
 Tamara James 	3	3	1.000	at New Mexico (3/22/03)	1. Jeannie Hebert	vs. Vanderbilt (3/26/92)	8
Keyanna Harris	2	2	1.000	Quinnipiac (3/20/17)	2. Meghan Saake	at New Mexico (3/22/03)	7
Adrienne Motley	2	2	1.000	vs. Washington (3/20/15)	3. Haley Cavinder	vs. Oklahoma State (3/18/23)	6
Necole Sterling	2	2	1.000	vs. Washington (3/20/15)	Keyanna Harris	vs. Quinnipiac (3/17/18)	6
5. Jessica Thomas	3	4	.750	Quinnipiac (3/20/17)	Shenise Johnson	vs. Oklahoma (3/22/11)	6
Yalonda McCormick	3	4	.750	at New Mexico (3/22/03)	Shenise Johnson	vs. Gardner-Webb (3/20/11)	6
Shannon Drury	3	4	.750	vs. Clemson (3/14/98)	Yolanda McCormick	at New Mexico (3/22/03)	6



		NUAA IU	UKNA	MENI KEGUKUS			
STEALS				3-POINT FIELD GOALS			
NCAA SINGLE-GAME STE	ALS			Category	3FG	Opponent	Date
Name		Opponent (date)	Stl		23	vs. Oklahoma	3/22/11
Yalonda McCormick		vs. Maryland (3/21/04)	5	Fewest 3-Point Attempts	1	North Carolina	3/21/92
Carla Harris		St. Peter's (3/17/93)	5	Most 3-Pointers Made	8	vs. South Florida	3/20/22
Jeannie Hebert		at Oklahoma State (3/15/89)	5	Most 3-1 differs Made	O		3/22/03
4. Shenise Johnson		vs. Idaho State (3/17/12)	4			at New Mexico (OT)	
			-		•	vs. Oklahoma	3/22/11
Riquna Williams		vs. Gardner-Webb (3/20/11)	4	Fewest 3-Pointers Made	0	St. Peter's	3/17/93
Morgan Stroman		vs. Gardner-Webb (3/20/11)	4			North Carolina	3/21/92
Vicki Plowden		vs. Vanderbilt (3/26/92)	4	Highest 3-Point Percentage	.583 (7-12)	vs. Washington	3/20/15
Jeannie Hebert		North Carolina (3/21/92)	4	Lowest 3-Point Percentage	.000 (0-2)	St. Peter's	3/17/93
BLOCKED SHOTS	OVED	201070					
NCAA SINGLE-GAME BLO	CKED		D.II	FREE THROWS			
Name		Opponent (date)	Blk	- Category	FT	Opponent	Date
Emese Hof		vs. South Dakota State (3/19/16)	4	Most Free Throw Attempts	40	vs. Washington	3/20/15
Sylvia Bullock		vs. Gardner-Webb (3/20/11)	4	Fewest Free Throw Attempts		vs. Oklahoma State	3/18/23
B. Maeva Djaldi-Tabdi		at South Carolina (3/20/22)	3	Most Free Throws Made	30	North Carolina	3/21/92
Beatrice Mompremier		vs. FGCU (3/22/19)	3	Fewest Free Throws Made		vs. Oklahoma State	3/18/23
Ronnie McGarry		North Carolina (3/21/92)	3				
Kym Hope		vs. Clemson (3/14/98)	3	Highest FT Percentage	.909 (10-11)	vs. South Florida	3/18/22
rym riopo		vo. ciomodi (6/1 1/00)	Ū	Lowest FT Percentage	.538 (14-26)	at Iowa	3/24/13
				REBOUNDS			
TEAM RECORD	C			Category	Reb	Opponent	Date
I CAIVI NEUUND:	J						
AA DOIN OF MOTODY				Most Rebounds	53	at Iowa	3/24/13
MARGIN OF VICTORY	Б.		Б.	Fewest Rebounds	26	North Carolina	3/21/92
Category	Pts	Opponent	Date	Most Offensive Rebounds	25	at Iowa	3/24/13
argest Margin of Victory	29	vs. Idaho State (UM, 70-41)	3/17/12	Fewest Offensive Rebounds	5	vs. South Florida	3/18/22
argest Margin of Defeat	24	at Oklahoma State (OSU, 93-69)	3/15/89	Most Defensive Rebounds	37	vs. FGCU	3/22/19
				Fewest Defensive Rebounds	18	at Western Kentucky	3/20/93
POINTS						St. Peter's	3/17/93
Category	Pts	Opponent	Date	ASSISTS			
Most Points	86	vs. Washington	3/20/15	Category	Ast	Opponent	Date
		North Carolina	3/21/92	Most Assists	24	at New Mexico (OT)	3/22/03
ewest Points	33	at South Carolina	3/20/22	Fewest Assists	6	at South Carolina	3/20/22
Most Points Allowed	93	at Oklahoma State	3/15/89	1 CWC3(7 (33)3(3	0	at Coatii Carollila	0/20/22
Fewest Points Allowed	41	vs. Idaho State	3/17/12				
				DI COVED CUICTO			
Most Points in a Loss	85	vs. Maryland	3/21/04	BLOCKED SHOTS			
	85	at New Mexico (OT)	3/22/03	Category	Blk	Opponent	Date
Most Points Combined	176	at New Mexico (UNM, 91-85, OT)	3/22/03	Most Blocked Shots	8	vs. Gardner-Webb	3/20/11
				Fewest Blocked Shots	0	at Western Kentucky	3/20/93
POINTS IN A QUARTER^							
Category	Pts	Opponent	Date	STEALS			
Nost Points	23	Quinnipiac (4th)	3/20/17	Category	Stl	Opponent	Date
		vs. South Dakota St. (4th)	3/19/16	Most Steals	14	vs. South Dakota State	3/19/16
ewest Point	3	at South Carolina (2nd)	3/20/22	Fewest Steals	4	vs. Washington	3/20/15
Most Points Allowed	33	vs. Quinnipiac (4th)	3/17/18	. 3	•		5/E0/10
Fewest Points Allowed	8	at South Carolina (3rd)	3/20/22				
Most Points Combined				TUDNOVEDS			
	51	vs. Quinnipiac (QU, 33-18, 4th)	3/17/18	TURNOVERS		•	-
ewest Points Combined	13	at South Carolina (USC, 8-5, 3rd)	3/20/22	Category	TO	Opponent	Date
argest Positive Margin	+13	vs. Oklahoma State (UM, 20-7, 3rd		Most Turnovers	27	at Oklahoma State	3/15/89
argest Negative Margin	-15	vs. Quinnipiac (QU, 33-18, 4th)	3/17/18	Fewest Turnovers	4	vs. Washington	3/20/1
- NCAA switched to the qua	arter s	ystem in advance of the 2015-16 sea	ason				
				PERSONAL FOULS			
				Category	PF	Opponent	Date
FIELD GOALS				Most Personal Fouls	25	vs. Quinnipiac	3/17/18
Category	FG	Opponent	Date	Fewest Personal Fouls	11	vs. South Florida	3/18/22
Most Field Goal Attempts	81	at New Mexico (OT)	3/22/03			To. Coder i forida	0, 10,22
Fewest Field Goal Attempts	43	North Carolina	3/21/92				
Most Field Goals Made	34		3/22/03	Reld Overse - Userse U.	. 2022 NO 4 4 :	Taurana	
MIOST LIGIT GOGIS MIGGE	J 4	at New Mexico (OT)	0/00/00	Bold Orange = Happened in	I ZUZ3 NCAA	iournament	

at South Carolina

.651 (28-43) North Carolina

.239 (13-50) at South Carolina

3/20/22

3/21/92

3/20/22

Fewest Field Goals Made

Highest FG Percentage Lowest FG Percentage

MIAMI HURRICANES ROSTER

NUMERICAL

#	NAME	POS.	HT.	CL.	HOMETOWN / HS / LAST SCHOOL
0	Kenza Salgues	G	5-9	Sr.	Montpellier, France / INSEP
1	Moulayna Johnson Sidi Baba	G/F	6-1	Sr.	Stockholm, Sweden / Solna Gymnasium
3	Destiny Harden	F	6-0	Gr.	Chicago, III. / Morgan Park / West Virginia
4	Jasmyne Roberts	G	5-10	So.	Jacksonville, Fla. / Bishop Kenny
5	Karla Erjavec	G	5-10	Gr.	Zagreb, Croatia / Sport Gymnasium / Wyoming
12	Ja'Leah Williams	G	5-9	So.	Pompano Beach, Fla. / Blanche Ely
13	Lashae Dwyer	G	5-8	So.	Toronto, Ontario, Canada / Webb School
14	Haley Cavinder	G	5-6	Sr.	Gilbert, Ariz. / Gilbert / Fresno State
15	Hanna Cavinder	G	5-6	Sr.	Gilbert, Ariz. / Gilbert, Fresno State
21	Lola Pendande	F	6-4	Sr.	Almeria, Spain / Ribet Academy / Utah
22	Chiso Okafor	F	6-1	So.	Mataró, Spain / IES Llavaneres
32	Lazaria Spearman	F	6-4	Fr.	Dacula, Ga. / Dacula
35	Latasha Lattimore	F	6-4	So.	Toronto, Ontario, Canada / Royal Crown / Texas
44	Kyla Oldacre	С	6-6	Fr.	Mason, Ohio / Mason

ALPHABETICAL

#	NAME	POS.	HT.	CL.	HOMETOWN / HS / LAST SCHOOL
14	Haley Cavinder	G	5-6	Sr.	Gilbert, Ariz. / Gilbert / Fresno State
15	Hanna Cavinder	G	5-6	Sr.	Gilbert, Ariz. / Gilbert, Fresno State
13	Lashae Dwyer	G	5-8	So.	Toronto, Ontario, Canada / Webb School
5	Karla Erjavec	G	5-10	Gr.	Zagreb, Croatia / Sport Gymnasium / Wyoming
3	Destiny Harden	F	6-0	Gr.	Chicago, III. / Morgan Park / West Virginia
1	Moulayna Johnson Sidi Baba	G/F	6-1	Sr.	Stockholm, Sweden / Solna Gymnasium
35	Latasha Lattimore	F	6-4	So.	Toronto, Ontario, Canada / Royal Crown / Texas
22	Chiso Okafor	F	6-1	So.	Mataró, Spain / IES Llavaneres
44	Kyla Oldacre	С	6-6	Fr.	Mason, Ohio / Mason
21	Lola Pendande	F	6-4	Sr.	Almeria, Spain / Ribet Academy / Utah
4	Jasmyne Roberts	G	5-10	So.	Jacksonville, Fla. / Bishop Kenny
0	Kenza Salgues	G	5-9	Sr.	Montpellier, France / INSEP
32	Lazaria Spearman	F	6-4	Fr.	Dacula, Ga. / Dacula
12	Ja'Leah Williams	G	5-9	So.	Pompano Beach, Fla. / Blanche Ely

BASKETBALL STAFF

Head Coach: Katie Meier (Duke '89 [B.A] & '90 [M.A.], 18th season)

Assistant Head Coach: Fitzroy Anthony (Palm Beach Atlantic '08, eighth season)

Assistant Coach: Shenise Johnson (Miami '12, second season) Assistant Coach: Josh Petersen (Florida Sate '12, first season)

Director of Ops. / Recruiting: Lonnette Hall (CSU-Northridge '94, 16th season) Director of Ops. / Special Projects: Margie Gill (Florida '03, ninth season) Assistant Director of Ops.: Maria Brown (Miami '14, first season)

Director of Scouting / Analytics: Logan Hogrefe (Ohio State '20, second season)

Creative Content Specialist: Teren Hart (Miami '16, second season) Strength Coach: Brianne Brown (Southern Utah '15, first season) Athletic Trainer: Silver Harris (Miami '18, second season)

PRONUNCIATION GUIDE

NAME	FIRST	LAST	HOMETOWN
Lashae Dwyer	lah-SHAY	Dw-eye-ur	
Karla Erjavec	CAR-lah	AIR-yeh-vets	ZAH-greb
Latasha Lattimore	luh-TASH-uh	LAT-ih-more	
Katie Meier		MY-urr	
Chiso Okafor	CHEE-so	oh-kah-FOR	mah-tah-ROE
Kyla Oldacre	KYE-luh	OLD-ay-curr	
Lola Pendande		pen-DAHN-day	
Kenza Salgues		SAHL-guh	MOHN-pill-ee-AY
Moulayna Johnson Sidi Baba	Moo-LAY-nah	See-dee Bah-bah	
Ja'Leah Williams	juh-LEE-ah		

CI ASS RDFAKDOWN

OLAGO DKLAKDOWIA	
Freshmen	2
Kyla Oldacre	
Lazaria Spearman	
·	
Sophomores	5
Lashae Dwyer	
Latasha Lattimore	
Chiso Okafor	
Jasmyne Roberts	
Ja'Leah Williams	
Seniors	5
Haley Cavinder	
Hanna Cavinder	
Moulayna Johnson Sidi Baba	
Lola Pendande	
Kenza Salgues	
Graduate	
Karla Erjavec	
Destiny Harden	
CEUCOVURIL BOEVALUM	M
ULUURAPIIIU DREANUUW	ΠV

Arizona Haley Cavinder

Hanna Cavinder	
Canada	2
Lashae Dwyer	
Latasha Lattimore	
Croatia	1
Karla Erjavec	
Florida	2
Jasmyne Roberts	
Ja'Leah Williams	
France	1
Kenza Salgues	
Georgia	1
Lazaria Spearman	
Illinois	1
Destiny Harden	
Ohio	1
Kyla Oldacre	
Spain	2
Chiso Okafor	
Lola Pendande	
Sweden	1
	

Moulayna Johnson Sidi Baba

RECORD WHEN

At home14-4
On the road
Neutral site
Scoring 90-plus points1-0
Cooring 90-plus points1-0
Scoring 80-plus points
Scoring 70-plus points
Scoring 60-plus points
Scoring under 60 points2-4
Allowing under 60 points11-2
Allowing under 50 points5-0
Allowing under 40 points0-0
Leading at halftime16-1
Trailing at halftime4-10
Tied at halftime0-1
Outrebounding opponent17-4
Outrebounded by opponent3-6
Rebounds tied0-2
Higher field goal percentage18-1
Lower field goal percentage2-11
Field goal percentage tied0-0
Fewer turnovers
More turnovers
Turnovers tied1-1
40-plus field goal percentage
Under 40 field goal percentage3-4
30-plus 3-point field goal percentage13-6
Under 30 3-point field goal percentage7-6
90-plus free throw percentage1-0
80-plus free throw percentage5-3
70-plus free throw percentage13-7
Under 70 free throw percentage7-5
20-plus 3-point attempts8-3
Under 20 3-point attempts12-8
More free throw attempts13-3
Fewer free throw attempts6-7
Free throw attempts tied1-2
More made free throws14-5
Fewer made free throws
Made free throws tied
40 plus from throw attempts
40-plus free throw attempts0-0
30-plus free throw attempts2-0
20-plus free throw attempts
Under 20 free throw attempts13-9
20-plus turnovers forced8-2
15 plue turnovore forced 15 6
15-plus turnovers forced15-6
10-plus turnovers forced18-9
10-plus turnovers forced
10-plus turnovers forced 18-9 Under 10 turnovers forced 2-3 15-plus turnovers 12-8
10-plus turnovers forced
10-plus turnovers forced 18-9 Under 10 turnovers forced 2-3 15-plus turnovers 12-8
10-plus turnovers forced 18-9 Under 10 turnovers forced 2-3 15-plus turnovers 12-8 Under 15 turnovers 8-4 20-plus assists 3-0
10-plus turnovers forced 18-9 Under 10 turnovers forced 2-3 15-plus turnovers 12-8 Under 15 turnovers 8-4 20-plus assists 3-0 15-plus assists 13-3
10-plus turnovers forced 18-9 Under 10 turnovers forced 2-3 15-plus turnovers 12-8 Under 15 turnovers 8-4 20-plus assists 3-0 15-plus assists 13-3 Under 15 assists 6-9
10-plus turnovers forced 18-9 Under 10 turnovers forced 2-3 15-plus turnovers 12-8 Under 15 turnovers 8-4 20-plus assists 3-0 15-plus assists 13-3 Under 15 assists 6-9 More 3-pointers made 10-2
10-plus turnovers forced 18-9 Under 10 turnovers forced 2-3 15-plus turnovers 12-8 Under 15 turnovers 8-4 20-plus assists 3-0 15-plus assists 13-3 Under 15 assists 6-9 More 3-pointers made 10-2 Fewer 3-pointers made 7-8
10-plus turnovers forced 18-9 Under 10 turnovers forced 2-3 15-plus turnovers 12-8 Under 15 turnovers 8-4 20-plus assists 3-0 15-plus assists 13-3 Under 15 assists 6-9 More 3-pointers made 10-2 Fewer 3-pointers made 7-8 3-pointers made tied 3-2
10-plus turnovers forced 18-9 Under 10 turnovers forced 2-3 15-plus turnovers 12-8 Under 15 turnovers 8-4 20-plus assists 3-0 15-plus assists 13-3 Under 15 assists 6-9 More 3-pointers made 10-2 Fewer 3-pointers made 7-8 3-pointers made tied 3-2 One possession games 3-3
10-plus turnovers forced 18-9 Under 10 turnovers forced 2-3 15-plus turnovers 12-8 Under 15 turnovers 8-4 20-plus assists 3-0 15-plus assists 13-3 Under 15 assists 6-9 More 3-pointers made 10-2 Fewer 3-pointers made 7-8 3-pointers made tied 3-2 One possession games 3-3 Final margin 10 or more points 12-6
10-plus turnovers forced 18-9 Under 10 turnovers forced 2-3 15-plus turnovers 12-8 Under 15 turnovers 8-4 20-plus assists 3-0 15-plus assists 13-3 Under 15 assists 6-9 More 3-pointers made 10-2 Fewer 3-pointers made 7-8 3-pointers made tied 3-2 One possession games 3-3 Final margin 10 or more points 12-6 Final margin fewer than 10 points 8-6
10-plus turnovers forced 18-9 Under 10 turnovers forced 2-3 15-plus turnovers 12-8 Under 15 turnovers 8-4 20-plus assists 3-0 15-plus assists 13-3 Under 15 assists 6-9 More 3-pointers made 10-2 Fewer 3-pointers made 7-8 3-pointers made tied 3-2 One possession games 3-3 Final margin 10 or more points 12-6 Final margin fewer than 10 points 8-6 Final margin fewer than 5 points 4-3
10-plus turnovers forced 18-9 Under 10 turnovers forced 2-3 15-plus turnovers 12-8 Under 15 turnovers 8-4 20-plus assists 3-0 15-plus assists 13-3 Under 15 assists 6-9 More 3-pointers made 10-2 Fewer 3-pointers made tied 3-2 3-pointers made tied 3-2 One possession games 3-3 Final margin 10 or more points 12-6 Final margin fewer than 10 points 8-6 Final margin fewer than 5 points 4-3 Overtime game 1-1
10-plus turnovers forced 18-9 Under 10 turnovers forced 2-3 15-plus turnovers 12-8 Under 15 turnovers 8-4 20-plus assists 3-0 15-plus assists 13-3 Under 15 assists 6-9 More 3-pointers made 10-2 Fewer 3-pointers made tied 3-2 3-pointers made tied 3-2 One possession games 3-3 Final margin 10 or more points 12-6 Final margin fewer than 10 points 8-6 Final margin fewer than 5 points 4-3 Overtime game 1-1 With a 30-point scorer 1-0
10-plus turnovers forced 18-9 Under 10 turnovers forced 2-3 15-plus turnovers 12-8 Under 15 turnovers 8-4 20-plus assists 3-0 15-plus assists 6-9 Under 15 assists 6-9 More 3-pointers made 10-2 Fewer 3-pointers made 7-8 3-pointers made tied 3-2 One possession games 3-3 Final margin 10 or more points 12-6 Final margin fewer than 10 points 8-6 Final margin fewer than 5 points 4-3 Overtime game 1-1 With a 30-point scorer 1-0 With a 20-point scorer 7-4
10-plus turnovers forced 18-9 Under 10 turnovers forced 2-3 15-plus turnovers 12-8 Under 15 turnovers 8-4 20-plus assists 3-0 15-plus assists 13-3 Under 15 assists 6-9 More 3-pointers made 7-8 3-pointers made tied 3-2 One possession games 3-3 Final margin 10 or more points 12-6 Final margin fewer than 10 points 8-6 Final margin fewer than 5 points 4-3 Overtime game 1-1 With a 30-point scorer 1-0 With a 10-plus rebounder 5-2
10-plus turnovers forced 18-9 Under 10 turnovers forced 2-3 15-plus turnovers 12-8 Under 15 turnovers 8-4 20-plus assists 3-0 15-plus assists 13-3 Under 15 assists 6-9 More 3-pointers made 10-2 Fewer 3-pointers made 7-8 3-pointers made tied 3-2 One possession games 3-3 Final margin 10 or more points 12-6 Final margin fewer than 10 points 8-6 Final margin fewer than 5 points 4-3 Overtime game 1-1 With a 30-point scorer 1-0 With a 20-point scorer 7-4 With a 10-plus rebounder 5-2 Versus ranked opponents 3-5
10-plus turnovers forced 18-9 Under 10 turnovers forced 2-3 15-plus turnovers 12-8 Under 15 turnovers 8-4 20-plus assists 3-0 15-plus assists 13-3 Under 15 assists 6-9 More 3-pointers made 7-8 3-pointers made tied 3-2 One possession games 3-3 Final margin 10 or more points 12-6 Final margin fewer than 10 points 8-6 Final margin fewer than 5 points 4-3 Overtime game 1-1 With a 30-point scorer 1-0 With a 10-plus rebounder 5-2 Versus ranked opponents 3-5 Wearing white jerseys 15-4
10-plus turnovers forced 18-9 Under 10 turnovers forced 2-3 15-plus turnovers 12-8 Under 15 turnovers 8-4 20-plus assists 3-0 15-plus assists 13-3 Under 15 assists 6-9 More 3-pointers made 10-2 Fewer 3-pointers made 7-8 3-pointers made tied 3-2 One possession games 3-3 Final margin 10 or more points 12-6 Final margin fewer than 10 points 8-6 Final margin fewer than 5 points 4-3 Overtime game 1-1 With a 30-point scorer 1-0 With a 20-point scorer 7-4 With a 10-plus rebounder 5-2 Versus ranked opponents 3-5
10-plus turnovers forced 18-9 Under 10 turnovers forced 2-3 15-plus turnovers 12-8 Under 15 turnovers 8-4 20-plus assists 3-0 15-plus assists 13-3 Under 15 assists 6-9 More 3-pointers made 7-8 3-pointers made tied 3-2 One possession games 3-3 Final margin 10 or more points 12-6 Final margin fewer than 10 points 8-6 Final margin fewer than 5 points 4-3 Overtime game 1-1 With a 30-point scorer 1-0 With a 10-plus rebounder 5-2 Versus ranked opponents 3-5 Wearing white jerseys 15-4
10-plus turnovers forced 18-9 Under 10 turnovers forced 2-3 15-plus turnovers 12-8 Under 15 turnovers 8-4 20-plus assists 3-0 15-plus assists 6-9 More 3-pointers made 10-2 Fewer 3-pointers made 7-8 3-pointers made tied 3-2 One possession games 3-3 Final margin 10 or more points 12-6 Final margin fewer than 10 points 8-6 Final margin fewer than 5 points 4-3 Overtime game 1-1 With a 30-point scorer 1-0 With a 10-plus rebounder 5-2 Versus ranked opponents 3-5 Wearing white jerseys 15-4 Wearing orange jerseys 4-1 Wearing green jerseys 1-6
10-plus turnovers forced 18-9 Under 10 turnovers forced 2-3 15-plus turnovers 12-8 Under 15 turnovers 8-4 20-plus assists 3-0 15-plus assists 13-3 Under 15 assists 6-9 More 3-pointers made 10-2 Fewer 3-pointers made tied 3-2 3-pointers made tied 3-2 Final margin 10 or more points 12-6 Final margin fewer than 10 points 8-6 Final margin fewer than 5 points 4-3 Overtime game 1-1 With a 30-point scorer 7-4 With a 20-point scorer 7-4 With a 10-plus rebounder 5-2 Versus ranked opponents 3-5 Wearing white jerseys 15-4 Wearing orange jerseys 4-1 Wearing black jerseys 0-0
10-plus turnovers forced 18-9 Under 10 turnovers 2-3 15-plus turnovers 12-8 Under 15 turnovers 8-4 20-plus assists 3-0 15-plus assists 13-3 Under 15 assists 6-9 More 3-pointers made 10-2 Fewer 3-pointers made 7-8 3-pointers made tied 3-2 One possession games 3-3 Final margin 10 or more points 12-6 Final margin fewer than 10 points 8-6 Final margin fewer than 5 points 4-3 Overtime game 1-1 With a 30-point scorer 1-0 With a 20-point scorer 7-4 With a 10-plus rebounder 5-2 Versus ranked opponents 3-5 Wearing white jerseys 15-4 Wearing orange jerseys 4-1 Wearing plack jerseys 0-0 Wearing pink jerseys 1-1
10-plus turnovers forced 18-9 Under 10 turnovers 2-3 15-plus turnovers 12-8 Under 15 turnovers 8-4 20-plus assists 3-0 15-plus assists 13-3 Under 15 assists 6-9 More 3-pointers made 10-2 Fewer 3-pointers made 7-8 3-pointers made tied 3-2 One possession games 3-3 Final margin 10 or more points 12-6 Final margin fewer than 10 points 8-6 Final margin fewer than 5 points 4-3 Overtime game 1-1 With a 30-point scorer 1-0 With a 10-plus rebounder 5-2 Versus ranked opponents 3-5 Wearing white jerseys 15-4 Wearing orange jerseys 4-1 Wearing plack jerseys 0-0 Wearing pink jerseys 1-1 On Sundays 7-6
10-plus turnovers forced 18-9 Under 10 turnovers forced 2-3 15-plus turnovers 12-8 Under 15 turnovers 8-4 20-plus assists 3-0 15-plus assists 13-3 Under 15 assists 6-9 More 3-pointers made 7-8 3-pointers made 7-8 3-pointers made tied 3-2 One possession games 3-3 Final margin 10 or more points 12-6 Final margin fewer than 10 points 8-6 Final margin fewer than 5 points 4-3 Overtime game 1-1 With a 30-point scorer 1-0 With a 10-plus rebounder 5-2 Versus ranked opponents 3-5 Wearing white jerseys 15-4 Wearing orange jerseys 4-1 Wearing plack jerseys 0-0 Wearing pink jerseys 1-1 On Sundays 7-6 On Mondays 1-0
10-plus turnovers forced 18-9 Under 10 turnovers forced 2-3 15-plus turnovers 12-8 Under 15 turnovers 8-4 20-plus assists 3-0 15-plus assists 13-3 Under 15 assists 6-9 More 3-pointers made 7-8 3-pointers made 7-8 3-pointers made tied 3-2 One possession games 3-3 Final margin 10 or more points 12-6 Final margin fewer than 10 points 8-6 Final margin fewer than 5 points 4-3 Overtime game 1-1 With a 30-point scorer 1-0 With a 10-plus rebounder 5-2 Versus ranked opponents 3-5 Wearing white jerseys 15-4 Wearing orange jerseys 4-1 Wearing plack jerseys 0-0 Wearing plack jerseys 0-0 On Sundays 7-6 On Mondays 1-0 On Tuesdays 1-0
10-plus turnovers forced 18-9 Under 10 turnovers forced 2-3 15-plus turnovers 12-8 Under 15 turnovers 8-4 20-plus assists 3-0 15-plus assists 13-3 Under 15 assists 6-9 More 3-pointers made 7-8 3-pointers made tied 3-2 One possession games 3-3 Final margin 10 or more points 12-6 Final margin fewer than 10 points 8-6 Final margin fewer than 5 points 4-3 Overtime game 1-1 With a 30-point scorer 1-0 With a 10-plus rebounder 5-2 Versus ranked opponents 3-5 Wearing white jerseys 15-4 Wearing orange jerseys 4-1 Wearing pink jerseys 1-6 Wearing pink jerseys 1-6 On Sundays 7-6 On Mondays 1-0 On Wednesdays 1-1
10-plus turnovers forced 18-9 Under 10 turnovers forced 2-3 15-plus turnovers 12-8 Under 15 turnovers 8-4 20-plus assists 3-0 15-plus assists 13-3 Under 15 assists 6-9 More 3-pointers made 7-8 3-pointers made tied 3-2 One possession games 3-3 Final margin 10 or more points 12-6 Final margin fewer than 10 points 8-6 Final margin fewer than 5 points 4-3 Overtime game 1-1 With a 30-point scorer 1-0 With a 20-point scorer 7-4 With a 10-plus rebounder 5-2 Versus ranked opponents 3-5 Wearing white jerseys 15-4 Wearing orange jerseys 4-1 Wearing black jerseys 0-0 Wearing pink jerseys 1-6 On Mondays 1-1 On Tuesdays 1-0 On Wednesdays 1-1 On Wednesdays 1-1
10-plus turnovers forced 18-9 Under 10 turnovers forced 2-3 15-plus turnovers 12-8 Under 15 turnovers 8-4 20-plus assists 3-0 15-plus assists 13-3 Under 15 assists 6-9 More 3-pointers made 10-2 Fewer 3-pointers made 7-8 3-pointers made tied 3-2 One possession games 3-3 Final margin 10 or more points 12-6 Final margin fewer than 10 points 8-6 Final margin fewer than 5 points 4-3 Overtime game 1-1 With a 30-point scorer 1-0 With a 10-plus rebounder 5-2 Versus ranked opponents 3-5 Wearing white jerseys 15-4 Wearing orange jerseys 4-1 Wearing pink jerseys 1-6 Wearing pink jerseys 1-6 On Sundays 7-6 On Mondays 1-0 On Tuesdays 1-0 On Wednesdays 1-1
10-plus turnovers forced 18-9 Under 10 turnovers 2-3 15-plus turnovers 12-8 Under 15 turnovers 8-4 20-plus assists 3-0 15-plus assists 13-3 Under 15 assists 6-9 More 3-pointers made 10-2 Fewer 3-pointers made 7-8 3-pointers made tied 3-2 One possession games 3-3 Final margin 10 or more points 12-6 Final margin fewer than 10 points 8-6 Final margin fewer than 5 points 4-3 Overtime game 1-1 With a 30-point scorer 1-0 With a 20-point scorer 7-4 With a 20-point scorer 7-4 With a 10-plus rebounder 5-2 Versus ranked opponents 3-5 Wearing white jerseys 15-4 Wearing orange jerseys 4-1 Wearing plack jerseys 0-0 Wearing pink jerseys 1-1 On Sundays 7-6 On Mondays 1-1
10-plus turnovers forced 18-9 Under 10 turnovers forced 2-3 15-plus turnovers 12-8 Under 15 turnovers 8-4 20-plus assists 3-0 15-plus assists 13-3 Under 15 assists 6-9 More 3-pointers made 7-8 3-pointers made 7-8 3-pointers made tied 3-2 One possession games 3-3 Final margin 10 or more points 12-6 Final margin fewer than 10 points 8-6 Final margin fewer than 5 points 4-3 Overtime game 1-1 With a 30-point scorer 1-0 With a 20-point scorer 7-4 With a 10-plus rebounder 5-2 Versus ranked opponents 3-5 Wearing white jerseys 15-4 Wearing orange jerseys 4-1 Wearing pink jerseys 1-6 Wearing pink jerseys 1-1 On Mondays 7-6 On Mondays 1-0 On Tuesdays 1-0
10-plus turnovers forced 18-9 Under 10 turnovers 2-3 15-plus turnovers 12-8 Under 15 turnovers 8-4 20-plus assists 3-0 15-plus assists 13-3 Under 15 assists 6-9 More 3-pointers made 10-2 Fewer 3-pointers made 7-8 3-pointers made tied 3-2 One possession games 3-3 Final margin 10 or more points 12-6 Final margin fewer than 10 points 8-6 Final margin fewer than 5 points 4-3 Overtime game 1-1 With a 30-point scorer 1-0 With a 20-point scorer 7-4 With a 20-point scorer 7-4 With a 10-plus rebounder 5-2 Versus ranked opponents 3-5 Wearing white jerseys 15-4 Wearing orange jerseys 4-1 Wearing plack jerseys 0-0 Wearing pink jerseys 1-1 On Sundays 7-6 On Mondays 1-1

last time it happened

MIAMI INDIVIDUAL	Destination (00) as Marinin (0(00)00)
Scored 30-39 points	
Scored 40+ points	
	sey Marshall (20 vs. [4/6] Indiana, 24 vs. [8/8] Maryland) (11/27-12/2/21)
	Haley Cavinder (10) vs. Florida (12/11/22)
Made six 3-point field goals	
	sHaley Cavinder (7) vs. [19/24] Florida State (2/9/23)
Made 10-14 free throws	
Made 15+ free throws	Desma Thomas (16) vs. Georgetown (2/25/97)
Had 15-19 rebounds	
	Beatrice Mompremier (22) vs. [22/20] Arizona State (3/24/19)
	Laura Cornelius (10) at [13/14] Syracuse (1/23/19)
	Destiny Harden (7) vs. Boston College (1/26/23)
	Brianna Jackson (5) at [14/14] Florida State (1/26/20)
Had a double-double	
20 points and 20 rebounds	Beatrice Mompremier (24 pts, 21 reb) vs. [11/11] Marquette (11/15/18)
MIAMI TEAM	
	84 vs. Boston College (3/2/23)
Scored 90-99 points	
Scored 100+ points in a conference of	game
Had 50-59 rebounds	
Made 40+ field goals	
Made 15+ 3-point field goals	
Made 20-20 free throws	
	21 vs. North Florida (12/4/22)
Diehad 25-20 assists	
Dished 30+ assists	
Four players with 10+ points. Covinds	er (16), Roberts (12), Harden (11), Pendande (10) vs. Oklahoma St. (3/18/23)
	bdi (10), Erjavec (14), Marshall (12), Pendande (11), Williams (10) vs. USF (3/18/22)
Two players with 20+ pointsDjalu-la	Lashae Dwyer (23), Destiny Harden (20) at Florida State (12/21/22)
Two players with double figure rebou	nds Emese Hof (12), Beatrice Mompremier (10) vs. FGCU (3/22/19)
Two players with double doubles	Mompremier (21 pts, 10 reb), Hof (10 pts, 12 reb) vs. FGCU (3/22/19)
Won by 40 40 points	
vvon by 50+ points	
won in overtime	
Defended a marked and a market	
Deteated a ranked opponent	
Lost to a top 6-10 opponent	
Defeated a top-5 opponent	
Lost to a top-5 opponent	
MIAMI OPPONENT	
Scored 90-99 points	92 at Florida State (12/21/22)
Scored 100+ points	
Won by 30-39 points	
Won by 40-49 points	
Won by 50+ points	
Individual scored 30-39 points	Darrione Rogers (36) & Aneesah Morrow (35) at DePaul (11/20/22)
Individual scored 40+ points	
Individual had 10 cocieta	
Individual had 5+ stock	
	Saniya Rivers (6) at [20/18] NC State (1/19/23)
IIIUIVIUUAI IIAU 3+ DIOCKS	Khadijah Brown (5) vs. Arkansas-Pine Bluff (12/6/21)



MEIER'S CAREER

Assistant Coach 1993-94

UNC Asheville Tulane

1994-99 Associate Head Coach

1999-2001 Tulane

Head Coach

Charlotte

2001-05 2005-pres.

Miami

EDUCATION

Wheaton Central High School, 1985 Duke University

> B.A. English (Literature), 1989 M.A. English (Teaching English), 1990

NCAA APPEARANCES

2003 - Charlotte - First Round

2011 - Miami - Second Round

2012 - Miami - Second Round

2013 - Miami - First Round

2015 - Miami - Second Round

2016 - Miami - First Round

2017 - Miami - Second Round

2018 - Miami - First Round

2019 - Miami - Second Round

2022 - Miami Second Round

WNIT APPEARANCES

2004 - Charlotte - Second Round

2005 - Charlotte - First Round

2006 - Miami - Second Round

2010 - Miami - Finals

2014 - Miami - First Round

PLAYING CAREER

Wheaton Central High School, 1981-85 Duke University, 1985-90 BBC Mini-Flat Waregem (Belgium), 1990-93

MISCELLANEOUS

ACC Rookie of the Year, 1986
GTE Academic All-American, 1988
First Team All-ACC, 1990
Kodak/WBCA District All-American, 1990
Duke Hall of Honor Inductee, 2002
ACC 50th Anniversary Team, 2002
C-USA Coach of the Year, 2003
WBCA Regional Coach of the Year, 2003
ACC Legend, 2006
Wheaton Central HS HOF Inductee, 2009
ACC Coach of the Year, 2011
WBCA Region 2 Coach of the Year, 2011
AP National Coach of the Year, 2011
USA Basketball Coach of the Year, 2013
UM Sports HOF Inductee, 2017

HEAD COACH KATIE MEIER

18th Season | Duke, 1989 (B.A.) | Duke, 1990 (M.A.)

Career Record: 417-268 | UM Record: 341-223 | ACC Record: 147-139

Katie Meier completed her 17th season at the helm of the Hurricanes' women's basketball program in 2021-22. A well-known and respected figure in women's basketball with 21 years of head coaching experience, Meier has worked tirelessly to put her mark on Miami's program and to build a winning tradition.

In her 17 seasons leading the Canes, Meier has amassed 10 20-win seasons and coached the team to 12 postseason appearances, including 10 straight from 2009-2019. Meier is the all-time winningest basketball coach – men's or women's – at Miami with 324 career victories.

Through the 2021-22 campaign, Meier boasts a career record of 400-256 and holds a 324-211 mark during her time heading up the Miami program

Honors and Accolades

Meier has been recognized for her coaching success numerous times throughout her career. From being named a co-recipient of the 2013 USA Basketball National Coach of the Year award following a 9-0 record and gold medal at the 2013 FIBA U19 World Championship, to being inducted into the University of Miami Sports Hall of Fame in 2017, Meier's name has become synonymous with elite basketball.

One of the most prestigious honors bestowed on Meier came at the conclusion of the 2010-11 season when she was named the Associated Press National Coach of the Year - sharing the award with Connecticut's Geno Auriemma and Stanford's Tara VanDerveer. That season, Meier led the Hurricanes into the NCAA tournament for the first time since 2004 and coached the Canes to their first NCAA Tournament win since 1993.

The Canes entered the 2010-11 season with high internal expectations, but were picked eighth in the Preseason ACC Poll. Miami exceeded all outside expectations posting a perfect 20-0 record inside BankUnited Center and finished conference play with a 12-2 record, earning their first regular season conference title since joining the league in 2004. As a result, Meier was named the ACC Coach of the Year and later would be selected as the WBCA/RUSSELL ATHLETIC Region 2 Coach of the Year, as voted on by her peers.

During the 2011-12 season, Meier coached the Canes to their highest ranking in program history at No. 5. Miami went undefeated at home for the second consecutive season, pushing the home win streak to 40 games.

Six coaches who have been assistants for Meier during her head coaching career have gone on to earn Division I head coaching positions: Octavia Blue (Kennesaw State), Lynn Bria (Stetson), Amanda Butler (Florida and Clemson), Darrick Gibbs (North Florida), Carolyn Kieger (Penn State) and Stephanie McCormick (Western Carolina).

All About the Players

Meier has developed Miami into a program committed to its players and said players have flourished over the last 15 years.

Five All-Americans have emerged under Meier's tutelage: Tamara James (2006), Shenise Johnson (2011, 2012), Riquna Williams (2011, 2012), Adrienne Motley (2016) and Beatrice Mompremier (2019, 2020).

All five of those players were drafted into the WNBA following their time at Miami, most recently being Mompremier who was selected 20th overall by the Los Angeles Sparks in the 2020 WNBA Draft. In total, Meier has coached 24 players that have gone on to play professionally, whether that is in the WNBA or overseas.

Under Meier's direction, 12 players have earned All-ACC Team postseason accolades, including Shenise Johnson who earned ACC Player of the Year (2011). Five Canes have been tabbed to the ACC All-Defensive Team, while four rookies have made an appearance on the ACC All-Freshman Team. Emese Hof ('18), earned the first ACC Most Improved Player for Miami in program history.

Meier's players have also excelled in the classroom as 12 players have earned a spot on the ACC All-Academic team, with four players earning multi-year bids. Additionally, Miami has placed someone on the ACC Honor Roll in 15 of Meier's 15 seasons.

A New Era

Hired April 19, 2005, Meier was appointed by then-Miami AD Paul Dee in front of national and local media, fans, alumni and support staff, signifying the beginning of a new era.

Following an unprecedented career as one of the greatest athletes to ever play in the Atlantic Coast Conference, Meier quickly established herself in the coaching ranks. Following an impressive four-year tenure as the head coach at Charlotte where she helped bring the 49er program into national prominence, Meier made it clear that her goal was to make Miami one of the premier women's basketball programs in the country.

Creating a Winning Program

In her first season, Meier wasted little time in making the first steps towards those goals. The Hurricanes posted an impressive overall record of 17-13 and earned a berth into the second round of the 2006 WNIT. Standout Tamara James produced one of the greatest seasons ever seen by a UM player, becoming Miami's all-time leading scorer. James was selected with the eighth overall pick in the 2006 WNBA Draft by the Washington Mystics.

Over the next two years, the Hurricanes continued to develop under Meier's direction. Miami's Renee Taylor emerged as the ACC's leading scorer in 2006-07, while Maurita Reid finished the 2007-08 campaign with 110 steals (second in the ACC and fifth in the NCAA).

With the No. 21-ranked incoming recruiting class, Meier and the Hurricanes saw significant improvement during

the 2008-09 season. The freshman class was highlighted by McDonald's All-American Shenise Johnson of Henrietta, N.Y., and Riquna Williams from nearby Pahokee, Fla. Under Meier's guidance, Johnson was named the ACC Rookie of the Week on three occasions and was named to the ACC All-Freshmen team as well as ACC Honorable Mention. The versatile guard/forward also led the U19 USA team to a gold medal finish in the 2009 World Championships in Bangkok, Thailand.

The 2009-10 season was one of the most successful in program history. Under Meier's vision, the Hurricanes advanced to the WNIT Championship game. Miami posted a 22-14 overall record - the first 20-win campaign since the 2002-03 season and just the eighth all-time in history. In her sophomore season, Johnson was named first team All-ACC, while a healthy Riquna Williams garnered second-team honors. The tandem led Miami to a 5-1 WNIT record - the deepest postseason run in team history, with both earning all-tournament honors along the way.

Following the success of the 2009-10 campaign, Meier signed a contract extension through 2015 and the Hurricanes continued their rise in the ACC. Miami earned a conference regular season title in 2010-11 and returned to the NCAA Tournament for the first time in seven seasons. Johnson was named to four different All-America squads and became the second player in program history to be named the conference player of the year (Frances Savage - BIG EAST - 1992). Williams, along with Johnson, was named First Team All-ACC and was the conference scoring leader, posting 21.7 points per game.

Miami's dominance continued into the 2011-12 season. The Canes finished second in the conference standings with a record of 14-2 and were 26-6 overall, earning a No. 3 seed in the NCAA Tournament.

Seniors Shenise Johnson and Riquna Williams continued to shine in the ACC as the duo were second and third in the league in scoring and each were again named First Team All-ACC. Johnson was also named to the All-ACC Defensive Team for the third consecutive season and earned a place on five different All-America teams, including the WBCA squad for the second straight year. Williams earned AP All-America third team recognition in her final collegiate campaign as well.

After reaching the WNIT in 2014, Meier guided the Hurricanes back to the NCAA Tournament in 2015 and the 11th-seeded Hurricanes defeated No. 6 seed Washington in

the first round, before dropping their second round matchup against third-seeded lowa, the host school.

Earlier in the 2014-15 season, Meier also led the Hurricanes to the program's first win over a team in the top four of the AP Poll. They defeated No. 4/4 Notre Dame, 78-63, the Fighting Irish's only loss in their first two years in the ACC. Sophomore guard Adrienne Motley went on to be named a consensus First Team All-ACC pick after averaging 16.9 points on 49.2 percent shooting. Meier also earned her 250th career win during the season.

In 2015-16, Meier led Miami to a 24-9 record to tie for the fifth-most wins in a season in program history. Miami received a No. 5 seed the NCAA Tournament and made its fifth appearance in the field in the past six years. The 2015-16 campaign also saw the Hurricanes beat both Duke and North Carolina in the same year for the first time. The victory at North Carolina was good for the 200th of Meier's tenure at Miami. Adrienne Motley was also tabbed as a consensus First Team All-ACC honoree for the second straight year, in addition to garnering WBCA All-America Team Honorable Mention recognition.

In 2016-17, Meier guided the Hurricanes to a second straight 24-9 record. In the quarterfinals of the ACC Tournament, Miami again defeated a Florida State team ranked in the top 10, downing the No. 8/12 Seminoles, 56-54, to earn back-to-back semifinal appearances for the first time. The Hurricanes beat four top-25 teams, defeating three ranked teams – two of which were in the top 10 – away from home for the first time in the ACC era. Miami earned a No. 4 seed in the NCAA Tournament, hosting the first two rounds of play, and reached the second round for the fourth time in seven years.

Adrienne Motley and Jessica Thomas were both Second Team All-ACC picks in 2016-17, with Motley becoming Miami's fifth WNBA Draft pick. In addition, Motley, Thomas and Keyona Hayes formed the second Miami teammate trio to all reach 1,000 points and each signed a WNBA contract, the first time three Hurricanes in the same class did so.

Despite losing many talented players to graduation and injuries, Meier led the Hurricanes to a 21-11 finish in 2017-18 and surpassed 250 wins in her tenure with the program. Erykah Davenport, a Second Team All-ACC honoree, and Keyanna Harris became the first Miami seniors to make four straight NCAA Tournaments. Miami had two freshman all-league honorees for the first time since 1992-93 in the BIG EAST, as Mykea Gray and Kelsey Marshall both made the cut.

In 2018-19, Meier guided her team to a 10th consecutive postseason appearance, including an eighth trip to the NCAA Tournament in the last nine years and fifth straight NCAA Tournament bid. Miami also reached 20-plus wins for the ninth time in 10 years and double-digit ACC victories for the seventh time in nine years.

Establishing Her Legacy as a Player

Meier's success as a coach is a direct reflection of her playing career as a standout at Duke University. A four-year letter winner for the Blue Devils under head coach Debbie Leonard from 1986-90, Meier's name is scattered throughout the Duke record books.

She currently ranks among the school's all-time career leaders in scoring average (16.2 points per game), steals (232), free throws made (447) and free throws attempted (624). She is also listed among Duke's leaders in career points (1,761), field goals made (653), field goals attempted (1,283), assists (409) and rebounding average (6.1 rebounds per game).

Meier wasted no time making her mark at Duke, earning ACC Rookie of the Year and Basketball Yearbook Freshman All-America honors in 1986. Meier injured her knee in 1988 during her junior season and ultimately missed the entire 1988-89 campaign while recovering.

Meier returned to Duke for her senior season in 1990 without missing a beat, earning Kodak/WBCA District 2 All-America and All-ACC first team accolades while being named the Blue Devils' most valuable player.

In 2002, Meier was honored by Duke for her efforts as a player when she was named to the inaugural induction class in the Blue Devils' Hall of Honor. That same year, Meier was named to the ACC's 50th Anniversary Team. In 2006, she was once again honored by the conference when she was named an ACC Legend at the 2006 ACC Women's Basketball Tournament.

Meier's success on the court was only outdone by her accomplishments in the classroom. She was named to the Dean's List from 1986-88. In 1988 she also earned GTE Academic All-America Second Team honors.

After receiving a bachelor's degree in English with cum laude honors in 1989, Meier went on to earn a master's degree in teaching English from Duke in 1990.

Following her career at Duke, Meier moved overseas to play three seasons with BBC Mini-Flat Waregem in Belgium from 1990-93. There, she helped lead her team to three First Division regular season titles and one Belgian Cup Championship. While in Belgium, Meier also spent time teaching classes of conversational English while coaching teams of 15- to 17-year-olds.

A native of Wheaton, Ill., Meier graduated from Wheaton Central High School in 1985 and in October 2009 was inducted into her high school's athletic hall of fame.







Sr. • 5-9 • Montpellier, France

- · Missed the 2021-22 season with a lower body injury
- · Has appeared in 32 games for the Hurricanes
- Led all freshmen in 3-pointers made with 11 in 2019-20
- Ranked the No. 20 international player in the 2018 class by ProspectsNations.com
- Has represented France at multiple FIBA events, including the U18 Women's European Championship (Division A) in Udine, Italy
- Graduated from INSEP, a French training institute for the nation's elite athletes between 15-18 (alums include Tony Parker and Clint Capela)





PLAYER HIGHS

Minutes	0 vo LIMES (44/7/22)
	8, vs. UMES (11/7/22) 24, vs. Florida State (1/5/20)
Points	

Field Goals Made 22-231, vs. NC A&T (11/25/22) Career......2, 3x, last at Virginia (2/13/20)

3-Point Field Goals Made 22-231, vs. NC A&T (11/25/22) Career......2, 3x, last at Virginia (2/13/20)

Free Throws Made

22-23		
	2, vs. Binghamton (12/17/19	

Free Thi	ows Attempted	
22-23	•	
	2 24 look to LINICA (42/20/40)	

ou. oo	zx, idot	٠٠.	01107	(12/20/	10)
Rebounds					

22-23	2, vs.	FAU	(11/17/22)
Career 2, 4x	last vs.	FAU	(11/17/22)
			,

Assists 22-232, vs. Boston U (11/13/22) Career....2, 2x, last vs. Boston U (11/13/22)

BIOCKS	
22-23	
Career	

Steals
22-23
Career



2022-23 game-by-game

				Tota	al	3-Pointe	ers	Free th	rows		Rebo	unds	5							
Opponent	Date	GS	MIN	FG-FGA	PCT	3FG-3FGA	PCT	FT-FTA	PCT	OFF	DEF	тот	AVG	PF	Α.	то	BLK	STL	PTS	AVG
UMES	11/07/2022		08:13	0-5	.000	0-4	.000	0-0	.000	1	0	1	1.0	1	0	1	0	0	0	0.0
Boston U.	11/13/2022		05:10	0-2	.000	0-2	.000	0-0	.000	0	0	0	0.5	0	2	0	0	0	0	0.0
Fla. Atlantic	11/16/2022		06:09	0-3	.000	0-2	.000	0-0	.000	1	1	2	1.0	0	0	0	0	0	0	0.0
at Loyola Chicago	11/22/2022		02:24	0-1	.000	0-1	.000	0-0	.000	0	1	1	1.0	1	0	0	0	0	0	0.0
N.C. A&T	11/25/2022		05:21	1-3	.333	1-3	.333	0-0	.000	0	0	0	0.8	0	0	0	0	0	3	0.6
North Florida	12/04/2022		10:27	3-6	.500	2-5	.400	0-0	.000	0	1	1	0.8	1	0	1	0	0	8	1.8
at Florida St.	12/21/2022		00:22	0-1	.000	0-1	.000	0-0	.000	0	0	0	0.7	0	0	0	0	0	0	1.6
Wake Forest	01/15/2023		02:39	0-2	.000	0-2	.000	0-0	.000	0	0	0	0.6	0	0	0	0	0	0	1.4
Boston College	01/26/2023		01:03	0-0	.000	0-0	.000	0-0	.000	0	1	1	0.7	0	0	0	0	0	0	1.2
vs Boston College	03/02/2023		00:39	0-0	.000	0-0	.000	0-0	.000	0	0	0	0.6	0	0	0	0	0	0	1.1
vs Virginia Tech	03/03/2023		02:48	0-1	.000	0-1	.000	0-0	.000	0	0	0	0.5	0	0	0	0	0	0	1.0
Totals		0	45:16	4-24	.167	3-21	.143	0-0	.000	2	4	6	0.5	3	2	2	0	0	11	1.0

Player Averages

Games Played	Minutes/ game	Points/ game	FG Pct	3FG Pct	FT Pct	Rebounds/ game	Assists/ game	Turnovers/ game	Assist/Turnover ratio	Steals/ game	Blocks/ game
11	4.1	1.0	16.7	14.3	0.0	0.5	0.2	0.2	1.0	0.0	0.0

SANEER STATE																				
				Field G	ioals	3-Poii	nt	F-Thr	ows		Rebo	und	5						Scor	ing
SEASON	TEAM	GP-GS	MIN/AVG	FG-FGA	FG%	3FG-3FGA	3FG%	FT-FTA	FT%	OFF	DEF	тот	AVG	PF-FO	Α	то	BLK	STL	PTS A	AVG
2019-20	UM	25-0	205/8.2	11-49	.224	ESTATS	.239	4-6	.667	1	12	13	0.5	10-0	9	18	0	0	37	1.5
2020-21	UM	4-0	12/3.0	0-1 🚾	BVJENDIS	SPORTS 0-1	.000	0-0	.000	0	0	0	0.0	1-0	0	1	0	0	0	0.0
2022-23	UM	11-0	45/4.1	4-24	.167	3-21	.143	0-0	.000	2	4	6	0.5	3-0	2	2	0	0	11	1.0
TOT	AL	40-0	262/6.6	15-74	.203	14-68	.206	4-6	.667	3	16	19	0.5	14-0	11	21	0	0	48	1.2





F • Moulayna Johnson Sidi Baba Sr. • 6-1 • Stockholm, Sweden

- Made her first appearance in 2022-23 against NC A&T, recording three points and a rebound
- Consistent rebounder for the Hurricanes, tallying 22 games with five-plus rebounds -- including two with 10 or more boards
- Four-star international prospect according to Keil Moore Basketball
- Represented Sweden in August 2018 at the FIBA U18 Women's European Championship in Udine, Italy
- The second Swedish player to sign with Miami during Katie Meier's tenure





PLAYER HIGHS

8, vs. NC A&T (11/25/22) 33, vs. DePaul (11/23/19)
3, vs. NC A&T (11/25/22) , vs. North Florida (11/28/20)

Reboun	ds			
22-23	3, vs	. Virginia	Tech (1/8	3/23)
	16			

-,, ,
4, vs. DePaul (11/23/19)
st vs. NC A&T (11/22/19)

Blocks		
22-23		
	1, 6x, last v	

Field Goals I	/lade
22-23	1, vs. NC A&T (11/25/22)
Career6,	vs. North Florida (11/28/20)

Field Go	als Attempted
22-23	1, 4x, last at Pitt (1/1/23)
Caroor	13 vs. North Florida (11/28/20)

Career 13, vs. North Florida (11/28/20)	
3-Point Field Goals Made	

22-23	 	
Career		

D	2	ubles	`	,
NC	44		 	

2022-23 game-by-game


				Total		3-Point	ers	Free t	hrows		Rebo	unds	,						
Opponent	Date	GS	MIN	FG-FGA	PCT	3FG-3FGA	PCT	FT-FTA	PCT	OFF	DEF	тот	AVG	PF	ΑТ	O BLI	(STL	PTS	AVG
N.C. A&T	11/25/2022		07:41	1-1	1.000	0-0	.000	1-1	1.000	0	1	1	1.0	0	0	0 (0	3	3.0
Columbia	11/27/2022		05:53	0-1	.000	0-0	.000	0-0	.000	1	0	1	1.0	0	0	0 (0	0	1.5
Florida	12/11/2022		03:53	0-0	.000	0-0	.000	0-0	.000	0	0	0	0.7	0	0	1 (0	0	1.0
at Florida St.	12/21/2022		07:02	0-1	.000	0-0	.000	0-0	.000	0	0	0	0.5	1	0	1 (0	0	0.8
at Pittsburgh	01/01/2023		03:40	0-1	.000	0-0	.000	0-0	.000	0	0	0	0.4	0	0	1 (0	0	0.6
North Carolina	01/05/2023		04:49	0-0	.000	0-0	.000	1-2	.500	0	2	2	0.7	0	0	0 (0	1	0.7
Virginia Tech	01/08/2023		06:21	0-0	.000	0-0	.000	0-0	.000	0	3	3	1.0	0	0	0 (0	0	0.6
Totals		0	39:19	1-4	.250	0-0	.000	2-3	.667	1	6	7	1.0	1	0	3 (0	4	0.6

Player Averages

	,											
	Games Played	Minutes/ game	Points/ game	FG Pct	3FG Pct	FT Pct	Rebounds/ game	Assists/ game	Turnovers/ game	Assist/Turnover ratio	Steals/ game	Blocks/ game
Ī	7	5.6	0.6	25.0	0.0	66.7	1.0	0.0	0.4	0.0	0.0	0.0

			Field G	Field Goals 3-Point			F-Thr	ows		Rebo	unds							Sco	ring
SEASON TEAM	GP-GS	MIN/AVG	FG-FGA	FG%	3FG-3FGA	3FG%	FT-FTA	FT%	OFF	DEF	TOT	AVG	PF-FO	Α	то	BLK	STL	PTS	AVG
2019-20 UM	25-3	396/15.8	20-77	.260	10-44	.227	8-16	.500	22	36	58	2.3	19-0	20	24	1	9	58	2.3
2020-21 UM	19-6	359/18.9	22-79	. 278	STATS	.243	16-22	.727	18	50	68	3.6	20-0	7	14	2	4	69	3.6
2021-22 UM	31-0	445/14.3	14-	BY GENTUROS	OTALA ORTS 4-31	.129	16-24	.667	22	87	109	3.5	21-0	14	21	3	9	48	1.5
2022-23 UM	7-0	39/5.6	1-4	.250	0-0	.000	2-3	.667	1	6	7	1.0	1-0	0	3	0	0	4	0.6
TOTAL	82-9	1238/15.1	57-230	.248	23-112	.205	42-65	.646	63	179	242	3.0	61-0	41	62	6	22	179	2.2





Gr. • 6-0 • Chicago, III.

- Has tallied 20 double-digit scoring games this season has eclipsed the 20-point mark three times
- Paces the Hurricanes in rebounding (5.8) and steals (1.7) and sits second in scoring (11.9)
- Has recorded three double-doubles this season, one of 18 ACC players to tally three or more
- Set new career highs in assists (six), steals (seven), 3-point field goals made (four) and free throws made (11) this season
- Scored 15 straight points, including the game-winning buzzer-beater, to take down No. 4 Louisville in the ACC Tournament quarterfinals
- 2022 ACC All-Tournament team member

t the 2018-19 season due to NCAA transfer rules

as a four-star recruit by ProspectsNation.com and a three-star prospect

PLAYER HIGHS

Minutes		
22-23	38, at Clemson (2/2/23)	į
Career	39, vs. Virginia Tech (3/4/21)	į

Points 22-23 23, vs. Boston College (1/26/23) Career.... 27, 2x, last vs. Louisville (3/4/22)

Rebounds 22-23 11, 2x, last vs. Virginia (2/26/23) Career...... 13, vs. Jacksonville (11/25/20)

3-Point Field Goals Made 22-23 4, 2x, last at Florida St. (12/21/22) Career... 4, 4x, last at Florida St. (12/21/22)

3-Point Field Goals Attempted 22-23 8, 2x, last at Florida St. (12/21/22)

Career... 8, 2x, last at Florida St. (12/21/22)

Free Throws Made 22-23 11, vs. Boston College (1/26/23) Career..... 11, vs. Boston College (1/26/23)

Free Throws Attempted 22-23 16, vs. Boston College (1/26/23) Career..... 16, vs. Boston College (1/26/23)

ubles4, last vs. Virginia (2/26/23)9, last vs. Virginia (2/26/23) De ligit Game

2022-23 game-by-game


				Tota	ıl	3-Point	ers	Free th	irows		Rebo	ounds	;							
Opponent	Date	GS	MIN	FG-FGA	PCT	3FG-3FGA	PCT	FT-FTA	PCT	OFF	DEF	TOT	AVG	PF	Α	то	BLK	STL	PTS	AVG
UMES	11/07/2022	*	20:39	5-11	.455	0-2	.000	3-4	.750	5	5	10	10.0	0	3	0	2	1	13	13.0
Stetson	11/10/2022	*	20:30	2-4	.500	0-1	.000	8-11	.727	2	4	6	8.0	2	2	0	0	2	12	12.5
Boston U.	11/13/2022	*	22:53	5-10	.500	4-6	.667	0-0	.000	0	4	4	6.7	2	4	1	0	4	14	13.0
Fla. Atlantic	11/16/2022	*	16:17	1-5	.200	0-2	.000	1-2	.500	1	1	2	5.5	2	1	0	0	1	3	10.5
at DePaul	11/20/2022	*	31:14	6-13	.462	3-6	.500	3-4	.750	2	4	6	5.6	4	0	2	0	2	18	12.0
at Loyola Chicago	11/22/2022	*	26:20	5-7	.714	1-2	.500	1-1	1.000	1	3	4	5.3	0	3	3	0	1	12	12.0
N.C. A&T	11/25/2022	*	16:24	3-4	.750	1-2	.500	1-2	.500	0	0	0	4.6	2	2	1	0	1	8	11.4
Columbia	11/27/2022	*	28:54	5-11	.455	1-4	.250	0-0	.000	2	8	10	5.3	4	3	4	1	1	11	11.4
Michigan	12/01/2022	*	25:44	5-10	.500	3-6	.500	0-0	.000	2	2	4	5.1	4	3	4	0	2	13	11.6
North Florida	12/04/2022	*	21:46	3-6	.500	2-3	.667	1-2	.500	0	4	4	5.0	1	2	3	0	1	9	11.3
Florida	12/11/2022	*	34:43	5-13	.385	2-8	.250	6-7	.857	2	5	7	5.2	4	2	0	0	2	18	11.9
at Florida St.	12/21/2022	*	31:05	7-14	.500	4-8	.500	2-2	1.000	1	4	5	5.2	2	1	5	0	3	20	12.6
Notre Dame	12/29/2022	*	26:31	5-13	.385	0-6	.000	2-3	.667	2	7	9	5.5	4	2	1	0	5	12	12.5
at Pittsburgh	01/01/2023	*	30:35	2-6	.333	0-2	.000	0-0	.000	1	3	4	5.4	2	2	2	0	1	4	11.9
at Georgia Tech	01/12/2023		18:17	5-8	.625	2-4	.500	1-1	1.000	0	3	3	5.2	1	3	1	0	3	13	12.0
Wake Forest	01/15/2023	*	32:42	5-12	.417	0-3	.000	3-4	.750	0	3	3	5.1	2	6	3	0	1	13	12.1
at NC State	01/19/2023	*	35:24	3-10	.300	0-5	.000	0-0	.000	1	6	7	5.2	3	0	3	0	2	6	11.7
Boston College	01/26/2023	*	31:18	6-14	.429	0-4	.000	11-16	.688	3	4	7	5.3	2	1	2	0	7	23	12.3
at Wake Forest	01/29/2023	*	24:25	4-10	.400	0-3	.000	0-0	.000	0	5	5	5.3	2	1	4	1	0	8	12.1
at Clemson	02/02/2023	*	38:23	9-14	.643	0-2	.000	1-1	1.000	2	4	6	5.3	3	2	2	0	1	19	12.5
Georgia Tech	02/05/2023	*	29:30	4-11	.364	0-1	.000	1-4	.250	2	3	5	5.3	1	0	2	0	1	9	12.3
Florida St.	02/09/2023	*	33:10	3-14	.214	1-3	.333	3-4	.750	2	3	5	5.3	2	3	2	0	0	10	12.2
at Duke	02/12/2023	*	22:15	0-5	.000	0-3	.000	3-4	.750	0	4	4	5.2	2	1	2	0	0	3	11.8
Clemson	02/16/2023	*	36:24	7-13	.538	0-1	.000	3-4	.750	1	10	11	5.5	2	2	1	1	2	17	12.0
at Syracuse	02/19/2023	*	32:23	8-15	.533	0-1	.000	3-5	.600	1	7	8	5.6	1	3	1	0	0	19	12.3
at Louisville	02/23/2023	*	26:52	1-4	.250	1-2	.500	2-3	.667	1	8	9	5.7	3	1	4	0	2	5	12.0
Virginia	02/26/2023	*	32:03	8-16	.500	1-3	.333	3-4	.750	1	10	11	5.9	2	3	1	0	2	20	12.3
vs Boston College	03/02/2023	*	32:52	6-13	.462	1-3	.333	0-0	.000	1	8	9	6.0	1	2	1	1	2	13	12.3
vs Virginia Tech	03/03/2023	*	19:40	0-5	.000	0-3	.000	2-2	1.000	0	1	1	5.8	3	0	2	0	0	2	12.0
vs Oklahoma St.	03/18/2023	*	29:08	5-13	.385	1-2	.500	0-1	.000	3	3	6	5.8	2	3	2	0	1	11	11.9
Totals		29	828:21	133-304	.438	28-101	.277	64-91	.703	39	136	175	5.8	65	61	59	6	51	358	11.9

Player Averages

l	Games Played	Minutes/ game	Points/ game	FG Pct	3FG Pct	FT Pct	Rebounds/ game	Assists/ game	Turnovers/ game	Assist/Turnover ratio	Steals/ game	Blocks/ game
ı	30	27.6	11.9	43.8	27.7	70.3	5.8	2.0	2.0	1.0	1.7	0.2

				Field G	oals	3-Poi	nt	F-Thro	WS		Rebo	unds							Sco	ring
SEASON	TEAM	GP-GS	MIN/AVG	FG-FGA	FG%	3FG-3FGA	3FG%	FT-FTA	FT%	OFF	DEF	TOT	AVG	PF-FO	Α	то	BLK	STL	PTS	AVG
2017-18	WVU	35-0	286/8.2	35-79	.443	0-0	.000	18-41	.439	25	26	51	1.5	34-1	12	23	10	19	88	2.5
2019-20	UM	25-15	415/16.6	46-127	.362	12-41	.293	18-31	.581	35	63	98	3.9	58-1	15	39	9	22	122	4.9
2020-21	UM	22-21	519/23.6	89-178	.500	19-61	.311	39-61	.639	32	86	118	5.4	42-0	29	38	9	27	236	10.7
2021-22	UM	24-21	497/20.7	71-	LIVE!	STATS	.341	27-39	.692	27	73	100	4.2	43-0	19	43	6	32	184	7.7
2022-23	UM	30-29	828/27.6				.277	64-91	.703	39	136	175	5.8	65-0	61	59	6	51	358	11.9
TOTAL FO	OR UM	101-86	2260/22.4	339-771	.440	74-247	.300	148-222	.667	133	358	491	4.9	208-1	124	179	30	132	900	8.9
TOT	AL	136-86	2546/18.7	374-850	.440	74-247	.300	166-263	.631	158	384	542	4.0	242-2	136	202	40	151	988	7.3





So. • 5-10 • Jacksonville, Fla.

- Has more than tripled her scoring and rebounding output from a season ago
- Earned the first ACC Player of the Week honor of her career on Feb. 6
- Set a new career highs in points (23), rebounds (nine), assists (four), field goals made (nine) and 3-point field goals made (five) this season
- Has scored in double-figures on 10 occasions this season and set a new double-digit streak at five
- Went from starting zero games in 2021-22 to starting 18 in 2022-23
- Led her team to the Florida High School Athletic Association's Final Four, team was named District Champions
- Tabbed the Florida Times-Union All-First Coast Player of the Year and News4Jax Player of the Year two
 years in a row

NC44

2021 USA TODAY Greater Jacksonville Female Athlete of the Year

PLAYER HIGHS

Minutes

22-2334, 2x, last vs. Florida St. (2/9/23) Career....34, 2x, last vs. Florida St. (2/9/23)

Points

Rebounds

22-22 3x, last vs. Georgia Tech (2/5/23) x, last vs. Georgia Tech (2/5/23)

Steals

22-234, vs. UNF (12/4/22) Career.....4, 2x, last vs. UNF (12/4/22)

Blocks

22-231, 5x, last vs. Clemson (2/16/23) Career.....2, at Virginia (2/15/22)

Field Goals Made

Field Goals Attempted 22-2316, at Clemson (2/2/23)

Career......16, at Clemson (2/2/23)

3-Point Field Goals Made

3-Point Field Goals Attempted

22-237, 2x, last vs. Florida St. (2/9/23) Career.....7, 2x, last vs. Florida St. (2/9/23)

Free Throws Made

22-23 .. 4, 3x, last at Wake Forest (1/29/23) Career 4, 3x, last at Wake Forest (1/29/23)

Free Throws Attempted

22-23 6, 2x, last at Clemson (2/2/23) Career....... 6, 2x, last at Clemson (2/2/23)

Double-Doubles

22-23 Career.....

Double-Digit Game

2022-23 game-by-game

				Tot	al	3-Point	ers	Free ti	hrows		Rebo	unds								
Opponent	Date	GS	MIN	FG-FGA	PCT	3FG-3FGA	PCT	FT-FTA	PCT	OFF	DEF	TOT	AVG	PF	Α	то	BLK	STL	PTS	AVG
UMES	11/07/2022		20:16	4-10	.400	1-4	.250	3-4	.750	3	2	5	5.0	1	1	4	1	0	12	12.0
Stetson	11/10/2022		15:00	1-3	.333	1-2	.500	2-2	1.000	1	2	3	4.0	1	0	0	1	0	5	8.5
Boston U.	11/13/2022		20:31	1-6	.167	0-2	.000	0-0	.000	2	2	4	4.0	2	1	0	0	0	2	6.3
Fla. Atlantic	11/16/2022		14:15	1-5	.200	0-2	.000	0-0	.000	0	6	6	4.5	4	2	1	0	0	2	5.3
at DePaul	11/20/2022		08:27	1-1	1.000	1-1	1.000	3-4	.750	0	3	3	4.2	1	0	0	0	1	6	5.4
at Loyola Chicago	11/22/2022		11:56	2-4	.500	0-1	.000	0-0	.000	0	3	3	4.0	1	1	0	1	0	4	5.2
N.C. A&T	11/25/2022		16:15	4-8	.500	1-1	1.000	0-1	.000	1	4	5	4.1	3	2	1	0	2	9	5.7
Columbia	11/27/2022		12:14	2-5	.400	1-1	1.000	0-1	.000	2	1	3	4.0	1	1	0	0	0	5	5.6
Michigan	12/01/2022		07:09	0-1	.000	0-1	.000	3-4	.750	0	1	1	3.7	1	0	1	0	0	3	5.3
North Florida	12/04/2022		18:46	3-7	.429	1-3	.333	1-1	1.000	1	1	2	3.5	0	4	0	0	4	8	5.6
Florida	12/11/2022		20:18	0-1	.000	0-1	.000	4-6	.667	2	2	4	3.5	2	1	0	0	0	4	5.5
at Florida St.	12/21/2022		09:45	1-2	.500	0-0	.000	0-0	.000	1	2	3	3.5	0	1	0	0	0	2	5.2
Notre Dame	12/29/2022		13:29	2-8	.250	0-1	.000	3-4	.750	4	2	6	3.7	2	1	2	0	2	7	5.3
at Pittsburgh	01/01/2023		28:34	5-9	.556	2-5	.400	3-4	.750	2	7	9	4.1	3	2	1	0	3	15	6.0
North Carolina	01/05/2023	*	27:11	2-6	.333	2-4	.500	4-4	1.000	1	8	9	4.4	5	2	3	0	1	10	6.3
Virginia Tech	01/08/2023	*	34:16	8-12	.667	5-7	.714	2-2	1.000	0	8	8	4.6	1	1	0	0	0	23	7.3
at Georgia Tech	01/12/2023	*	27:30	3-6	.500	0-2	.000	1-2	.500	3	3	6	4.7	1	1	1	0	1	7	7.3
Wake Forest	01/15/2023	*	19:58	2-5	.400	0-1	.000	1-3	.333	1	4	5	4.7	3	1	0	0	0	5	7.2
at NC State	01/19/2023	*	34:06	2-4	.500	1-1	1.000	1-1	1.000	0	3	3	4.6	1	3	3	1	0	6	7.1
Boston College	01/26/2023	*	22:33	3-7	.429	0-1	.000	0-0	.000	1	2	3	4.6	2	2	1	1	0	6	7.1
at Wake Forest	01/29/2023	*	31:27	3-6	.500	0-1	.000	4-4	1.000	3	4	7	4.7	3	1	1	0	0	10	7.2
at Clemson	02/02/2023	*	31:01	9-16	.563	1-3	.333	2-6	.333	3	4	7	4.8	2	3	1	0	1	21	7.8
Georgia Tech	02/05/2023	*	31:17	5-12	.417	1-4	.250	2-2	1.000	0	9	9	5.0	2	1	2	0	2	13	8.0
Florida St.	02/09/2023	*	34:04	8-14	.571	3-7	.429	0-0	.000	3	3	6	5.0	2	2	1	0	0	19	8.5
at Duke	02/12/2023	*	31:40	5-9	.556	2-5	.400	0-0	.000	0	6	6	5.0	3	2	2	0	2	12	8.6
Clemson	02/16/2023	*	21:57	2-5	.400	2-2	1.000	0-0	.000	0	0	0	4.8	4	2	3	1	2	6	8.5
at Syracuse	02/19/2023	*	19:50	3-5	.600	0-0	.000	0-0	.000	0	3	3	4.8	3	3	2	0	1	6	8.4
at Louisville	02/23/2023	*	24:14	2-9	.222	0-2	.000	1-3	.333	5	0	5	4.8	2	1	2	0	1	5	8.3
Virginia	02/26/2023	*	17:19	3-7	.429	0-3	.000	0-0	.000	0	0	0	4.6	1	1	1	0	0	6	8.2
vs Boston College	03/02/2023	*	19:18	3-6	.500	1-2	.500	0-0	.000	1	0	1	4.5	1	3	1	0	1	7	8.2
vs Virginia Tech	03/03/2023	*	32:06	2-10	.200	0-1	.000	0-1	.000	3	5	8	4.6	4	1	2	1	1	4	8.1
vs Oklahoma St.	03/18/2023	*	32:16	6-10	.600	0-2	.000	0-1	.000	6	1	7	4.7	4	0	2	0	2	12	8.2
Totals		18	708:58	98-219	.447	26-73	.356	40-60	.667	49	101	150	4.7	66	47	38	7	27	262	8.2

Player Averages

Games Played	Minutes/ game	Points/ game	FG Pct	3FG Pct	FT Pct	Rebounds/ game	Assists/ game	Turnovers/ game	Assist/Turnover ratio	Steals/ game	Blocks/ game
32	22.2	8.2	44.7	35.6	66.7	4.7	1.5	1.2	1.2	0.8	0.2

					Field G	oals	3-Poi	nt	F-Thr	ows		Rebo	unds							Scor	ring
SE	ASON	TEAM	GP-GS	MIN/AVG			3FG-3FGA	3FG%	FT-FTA	FT%	OFF	DEF	тот	AVG	PF-FO	Α	то	BLK	STL	PTS	AVG
20)21-22	UM	28-0	225/8.0	22- NCAL	Y GENTUS SP	TATS3	.385	5-9	.556	11	30	41	1.5	29-0	11	22	2	21	54	1.9
20)22-23	UM	32-18	709/22.2	98-219	.447	26-73	.356	40-60	.667	49	101	150	4.7	66-1	47	38	7	27	262	8.2
	TOTA	۸L	60-18	934/15.6	120-266	.451	31-86	.360	45-69	.652	60	131	191	3.2	95-1	58	60	9	48	316	5.3





Sr. • 5-10 • Zagreb, Croatia

 In ACC play last season, averaged 3.2 assists per game and a 1.6 assist/turnover ratio

 Tallied 22 multi-assist games last season and recorded five or more assists in seven games

- Transferred to Miami in 2020 after playing two seasons at Wyoming
- Named to the Mountain West All-Freshman Team in 2018-19
- Member of the U18 and U20 National Women's Team in Croatia
- Represented Croatia at the FIBA Women's Eurobasket Qualifiers in Nov. 2020
- Both parents, Mlhaden and Ivana, played basketball professionally and father served as an assistant coach for the Croatian national team from 2009-11; 2013



2022-23 game-by-game

				Tota	ıl	3-Pointe	ers	Free ti	irows	ı	Rebo	unds	;							
Opponent	Date	GS	MIN	FG-FGA	PCT	3FG-3FGA	PCT	FT-FTA	PCT	OFF	DEF	тот	AVG	PF	Α	то	BLK	STL	PTS	AVG
UMES	11/07/2022	*	22:05	0-6	.000	0-5	.000	0-0	.000	0	3	3	3.0	0	2	4	0	2	0	0.0
Stetson	11/10/2022	*	22:41	2-7	.286	0-3	.000	2-2	1.000	0	4	4	3.5	1	2	2	1	2	6	3.0
Boston U.	11/13/2022	*	21:51	0-2	.000	0-2	.000	0-0	.000	0	2	2	3.0	1	4	2	0	1	0	2.0
Fla. Atlantic	11/16/2022	*	18:29	4-9	.444	3-4	.750	0-0	.000	0	1	1	2.5	0	2	1	0	0	11	4.3
at DePaul	11/20/2022	*	30:09	0-4	.000	0-2	.000	0-0	.000	0	0	0	2.0	1	4	5	0	3	0	3.4
at Loyola Chicago	11/22/2022	*	25:22	2-6	.333	1-4	.250	0-0	.000	0	2	2	2.0	1	4	0	0	1	5	3.7
N.C. A&T	11/25/2022	*	21:33	3-8	.375	2-5	.400	0-0	.000	0	4	4	2.3	1	3	2	0	1	8	4.3
Columbia	11/27/2022	*	17:57	1-4	.250	1-3	.333	0-0	.000	0	4	4	2.5	3	1	0	0	0	3	4.1
Michigan	12/01/2022	*	27:54	2-4	.500	0-2	.000	0-0	.000	0	1	1	2.3	1	0	5	0	0	4	4.1
North Florida	12/04/2022	*	20:55	0-6	.000	0-4	.000	0-0	.000	0	0	0	2.1	0	1	0	0	0	0	3.7
Florida	12/11/2022	*	14:24	1-5	.200	1-4	.250	0-0	.000	0	1	1	2.0	0	0	1	0	1	3	3.6
at Florida St.	12/21/2022	*	11:29	2-7	.286	0-4	.000	0-0	.000	0	0	0	1.8	1	2	1	0	0	4	3.7
Notre Dame	12/29/2022	*	37:56	3-10	.300	0-3	.000	0-0	.000	0	3	3	1.9	1	3	3	0	2	6	3.8
at Pittsburgh	01/01/2023	*	22:27	1-6	.167	1-5	.200	1-2	.500	1	1	2	1.9	2	2	1	0	1	4	3.9
North Carolina	01/05/2023	*	24:51	3-8	.375	1-4	.250	0-0	.000	0	0	0	1.8	2	3	3	0	0	7	4.1
Virginia Tech	01/08/2023	*	24:13	1-3	.333	0-2	.000	0-0	.000	0	2	2	1.8	0	2	1	0	0	2	3.9
at Georgia Tech	01/12/2023	*	18:26	1-4	.250	0-3	.000	0-0	.000	0	0	0	1.7	1	1	1	0	0	2	3.8
Wake Forest	01/15/2023		19:20	0-2	.000	0-1	.000	0-0	.000	0	0	0	1.6	0	3	2	0	1	0	3.6
at NC State	01/19/2023		07:41	0-1	.000	0-0	.000	0-0	.000	0	1	1	1.6	1	1	2	0	0	0	3.4
Boston College	01/26/2023		25:24	6-10	.600	1-2	.500	0-0	.000	0	3	3	1.7	0	3	1	0	2	13	3.9
at Wake Forest	01/29/2023		08:30	0-1	.000	0-1	.000	0-0	.000	1	1	2	1.7	0	0	0	0	0	0	3.7
at Clemson	02/02/2023		17:40	0-2	.000	0-1	.000	0-0	.000	0	2	2	1.7	2	3	1	0	0	0	3.5
Georgia Tech	02/05/2023		14:24	2-4	.500	0-0	.000	2-2	1.000	0	0	0	1.6	0	1	1	0	0	6	3.7
Florida St.	02/09/2023		05:33	0-0	.000	0-0	.000	0-0	.000	0	1	1	1.6	0	1	1	0	0	0	3.5
at Duke	02/12/2023		06:10	0-1	.000	0-0	.000	0-0	.000	0	0	0	1.5	1	0	0	0	0	0	3.4
Clemson	02/16/2023		08:45	0-2	.000	0-1	.000	0-0	.000	0	0	0	1.5	0	3	3	0	1	0	3.2
at Syracuse	02/19/2023		23:58	1-3	.333	0-0	.000	0-0	.000	0	1	1	1.4	1	3	1	0	1	2	3.2
at Louisville	02/23/2023		25:08	4-9	.444	2-6	.333	0-0	.000	0	0	0	1.4	0	6	2	0	0	10	3.4
Virginia	02/26/2023		22:24	1-2	.500	0-1	.000	0-0	.000	0	2	2	1.4	0	7	0	0	0	2	3.4
vs Boston College	03/02/2023		19:31	3-6	.500	2-3	.667	1-2	.500	1	0	1	1.4	2	3	2	0	0	9	3.6
vs Virginia Tech	03/03/2023		24:36	1-6	.167	0-0	.000	2-2	1.000	0	2	2	1.4	0	2	0	0	0	4	3.6
vs Oklahoma St.	03/18/2023		10:04	0-2	.000	0-1	.000	0-0	.000	0	0	0	1.4	1	1	2	0	0	0	3.5
Totals		17	621:52	44-150	.293	15-76	.197	8-10	.800	3	41	44	1.4	24	73	50	1	19	111	3.5

Player Averages

Games Played	Minutes/ game	Points/ game	FG Pct	3FG Pct	FT Pct	Rebounds/ game	Assists/ game	Turnovers/ game	Assist/Turnover ratio	Steals/ game	Blocks/ game
32	19.4	3.5	29.3	19.7	80.0	1.4	2.3	1.6	1.5	0.6	0.0

PLAYER HIGHS

Minutes				
22-23	38, vs.	Notre	Dame	(12/29/22)
Career	42, at Sa	ın Die	go Stat	è (1/8/20)*

romis	
22-23 13, vs	s. Boston College (1/26/23)
Career19. vs.	South Alabama (3/24/19)*

Rebou	ınd	S			
22-23	4	3x	last vs	Columbia	(11/27/22)

Career8,	at New	Mexico	(12/7/19)*
Δeciete			

7001010	
22-23	7, vs. Virginia (2/26/23)
	San Jose State (3/4/19)*

Steals	
22-23	3. at DePaul (11/20/22)
Career6, vs	3, at DePaul (11/20/22) c. Chadron State (11/8/18)

Blocks	
22-231,	vs. Stetson (11/10/22)
Caroor	2 vc Duko (3/3/22)

Field Go	als Made
22-23	6, vs. Boston College (1/26/23)
Career7	, 2x, last at New Mexico (12/7/19)*

Field Goals Attempted

22-23 10, VS. BOSION College (1/20/23)
Career16, vs. San Diego State	(1/9/19)*
,	,

3-Point Field Goals	Made
3-Point Field Goals 22-23	vs. FAU (11/17/22)
Career 3, 5x, last	tvs. FAU (11/17/22)

3-Point I	Field Goals Attempted
22-23	6, at Louisville (2/23/23)
Carper	7 2v lastive Tulana (12/5/21)

Free Throws Made

22-23 ..2, 2x, last vs. Georgia Tech (2/5/23) Career.....6, vs. Colorado (11/17/19)*

Free Throws Attempted 22-23 .. 2, 3x, last vs. Georgia Tech (2/5/23) Career7, vs. Colorado (11/17/19)*

	ubles
NC44	1
	it Game

Double-Digit Gaille	
22-23	3
Career	

				Field G	oals	3-Poi	nt	F-Thro	ws		Rebo	unds	;						Sco	ring
SEASON	TEAM	GP-GS	MIN/AVG	FG-FGA	FG%	3FG-3FGA	3FG%	FT-FTA	FT%	OFF	DEF	TOT	AVG	PF-FO	Α	то	BLK	STL	PTS	AVG
2018-19	UW	34-34	1073/31.5	117-297	.394	33-99	.333	35-46	.761	7	82	89	2.6	58-0	124	90	6	28	302	8.9
2019-20	UW	22-18	592/26.9	49-148	.331	17-55	.309	23-28	.821	4	63	67	3.0	31-0	70	44	3	9	138	6.3
2020-21	UM	17-6	365/21.5	27-81	.333	15-47	.319	3-4	.750	3	18	21	1.2	22-0	34	20	0	9	72	4.2
2021-22	UM	34-34	974/28.7	79-205	næē	TATE 03	.359	35-44	.795	10	82	92	2.7	43-0	94	74	5	26	230	6.8
2022-23	UM	32-17	622/19.4	44 30 Y	ENTUS SPOR	rs 15-76	.197	8-10	.800	3	41	44	1.4	24-0	73	50	1	19	111	3.5
TOTAL F	OR UM	83-57	1962/23.6	150-436	.344	67-226	.296	46-58	.793	16	141	157	1.9	89-0	201	144	6	54	413	5.0
TOT	AL	139-109	3626/26.1	316-881	.359	117-380	.308	104-132	.788	27	286	313	2.3	178-0	395	278	15	91	853	6.1





G • Ja'Leah Williams So. • 5-9 • Pompano Beach, Fla

- Played the best game of her career against Columbia, totaling a career-high 28 points, 10 made field goals and seven made free throws
- Became the fifth Hurricane in program history to earn ACC All-Freshman Team honors in 2022
- 2022 Bob Bradley Spirit and Courage Award recipient
- Has tallied 17 double-digit outings in her career
- · Named the Sun Sentinel Broward County Class 7A-6A Player of the Year in 2019-20
- · Earned a spot on the Miami Herald's First Team and Sun Sentinel's First Team for two years straight
- · As a senior, served as team captain and led her team to its first state championship since 1992



PLAYER HIGHS

Minutes			
22-23	.40, vs.	Florida	(12/11/22)
Career	40, vs.	Florida	(12/11/22)

Points 22-2328, vs. Columbia (11/27/22) Career......28, vs. Columbia (11/27/22)

Rebounds

22-237, 2x, last vs. Florida St. (2/9/23)

Assists 22-236, vs. Virginia (2/26/23) Career.....7, vs. UAPB (12/6/21)

Steals	
22-23 5,	vs. UMES (11/7/22
Career6,	, vs. UAPB (12/6/21

Blocks	
	vs. Clemson (2/16/23)
Career2,	vs. Clemson (2/16/23)

Field Goals Made

001001	10, vo. Oolambia (11/21/22)
Field Goal	s Attempted
22-23	14 vs Columbia (11/27/22)

C			 	 '	14,	VS.	Со	lum	nbia	(11/	27/2	22)	
	_	_			_								

3-Point Field	l Goals Made
22-23	2, vs. Stetson (11/10/22
	2. vs. Stetson (11/10/22)

3-Point Field Goals Attempted

22-23	, v	5. 31615011	(11/10/22
Career3,	2x, last v	s. Stetson	(11/10/22

Free Throws	s Made
22-23	7, vs. Columbia (11/27/22
Career	7, vs. Columbia (11/27/22

Free Throws	Attempted
22-23	.11, vs. Columbia (11/27/22)

22-2311,			
Career11,	VS.	Columbia	(11/27/22)

Double-Doubles	
22-23	
Career	

P G	jit Game
	8
NC44	17

2022-23 game-by-game

				Tota	al	3-Point	ers	Free throws		1	ebounds									
Opponent	Date	GS	MIN	FG-FGA	PCT	3FG-3FGA	PCT	FT-FTA	PCT	OFF	DEF	тот	AVG	PF	Α	то	BLK	STL	PTS	AVG
UMES	11/07/2022	*	22:19	6-7	.857	1-2	.500	1-1	1.000	0	5	5	5.0	2	3	2	1	5	14	14.0
Stetson	11/10/2022	*	21:20	5-12	.417	2-3	.667	2-5	.400	3	0	3	4.0	2	1	1	0	1	14	14.0
Boston U.	11/13/2022	*	22:01	3-8	.375	0-0	.000	0-0	.000	2	2	4	4.0	1	2	1	0	2	6	11.3
Fla. Atlantic	11/16/2022	*	21:24	3-10	.300	0-1	.000	0-0	.000	1	3	4	4.0	1	4	1	1	3	6	10.0
at DePaul	11/20/2022	*	27:18	5-12	.417	0-2	.000	4-7	.571	0	3	3	3.8	3	3	3	0	4	14	10.8
at Loyola Chicago	11/22/2022	*	26:14	3-6	.500	0-0	.000	0-0	.000	2	2	4	3.8	1	3	2	0	0	6	10.0
N.C. A&T	11/25/2022	*	18:12	3-5	.600	0-1	.000	4-4	1.000	2	1	3	3.7	1	3	3	0	0	10	10.0
Columbia	11/27/2022	*	37:54	10-14	.714	1-2	.500	7-11	.636	2	0	2	3.5	3	4	3	0	3	28	12.3
Michigan	12/01/2022	*	21:37	0-6	.000	0-1	.000	0-0	.000	3	0	3	3.4	4	2	7	0	1	0	10.9
North Florida	12/04/2022	*	18:35	3-6	.500	1-2	.500	1-2	.500	2	2	4	3.5	3	1	5	1	0	8	10.6
Florida	12/11/2022	*	40:07	5-12	.417	0-2	.000	0-2	.000	2	1	3	3.5	3	4	3	0	1	10	10.5
at Florida St.	12/21/2022	*	35:06	4-12	.333	1-1	1.000	2-2	1.000	3	4	7	3.8	2	4	2	0	1	11	10.6
Notre Dame	12/29/2022	*	23:28	0-4	.000	0-0	.000	0-0	.000	0	2	2	3.6	3	3	2	0	1	0	9.8
at Pittsburgh	01/01/2023	*	18:12	0-5	.000	0-1	.000	0-0	.000	1	2	3	3.6	1	1	4	0	0	0	9.1
North Carolina	01/05/2023	*	27:36	3-8	.375	0-0	.000	0-0	.000	0	2	2	3.5	1	2	2	0	2	6	8.9
Virginia Tech	01/08/2023	*	26:21	3-5	.600	0-0	.000	2-4	.500	0	1	1	3.3	1	2	0	0	0	8	8.8
at Georgia Tech	01/12/2023	*	22:38	2-8	.250	0-2	.000	0-0	.000	0	1	1	3.2	1	3	1	0	1	4	8.5
Wake Forest	01/15/2023	*	30:36	3-4	.750	0-0	.000	2-2	1.000	2	2	4	3.2	3	4	4	0	0	8	8.5
at NC State	01/19/2023	*	21:47	2-5	.400	0-1	.000	0-0	.000	0	2	2	3.2	1	3	3	0	2	4	8.3
Boston College	01/26/2023	*	19:30	3-8	.375	0-0	.000	0-0	.000	2	3	5	3.3	2	3	1	0	2	6	8.2
at Wake Forest	01/29/2023	*	13:10	0-1	.000	0-0	.000	0-0	.000	0	0	0	3.1	2	1	2	0	0	0	7.8
at Clemson	02/02/2023	*	22:28	1-3	.333	0-1	.000	1-1	1.000	0	3	3	3.1	0	2	3	0	2	3	7.5
Georgia Tech	02/05/2023	*	32:05	4-10	.400	0-1	.000	0-0	.000	4	2	6	3.2	2	3	4	0	1	8	7.6
Florida St.	02/09/2023	*	30:13	5-8	.625	0-0	.000	4-6	.667	3	4	7	3.4	1	4	4	0	1	14	7.8
at Duke	02/12/2023	*	17:21	1-4	.250	0-0	.000	0-0	.000	0	0	0	3.2	2	2	1	0	1	2	7.6
Clemson	02/16/2023	*	34:12	3-6	.500	0-1	.000	0-0	.000	0	2	2	3.2	3	5	4	2	2	6	7.5
at Syracuse	02/19/2023	*	27:00	1-6	.167	0-0	.000	0-0	.000	0	6	6	3.3	2	4	4	0	1	2	7.3
at Louisville	02/23/2023	*	25:30	3-6	.500	0-1	.000	0-0	.000	0	0	0	3.2	2	0	2	0	0	6	7.3
Virginia	02/26/2023	*	29:07	3-6	.500	0-2	.000	0-0	.000	0	2	2	3.1	3	6	3	0	1	6	7.2
vs Boston College	03/02/2023	*	17:56	0-2	.000	0-0	.000	0-0	.000	0	1	1	3.1	0	1	4	0	0	0	7.0
vs Virginia Tech	03/03/2023	*	17:58	1-6	.167	0-0	.000	2-2	1.000	1	1	2	3.0	2	0	1	0	0	4	6.9
vs Oklahoma St.	03/18/2023	*	31:07	3-8	.375	0-1	.000	1-2	.500	0	4	4	3.1	3	3	1	0	2	7	6.9
Totals		32	800:21	91-223	.408	6-28	.214	33-51	.647	35	63	98	3.1	61	86	83	5	40	221	6.9

Player Averages

Games Played	Minutes/ game	Points/ game	FG Pct	3FG Pct	FT Pct	Rebounds/ game	Assists/ game	Turnovers/ game	Assist/Turnover ratio	Steals/ game	Blocks/ game
32	25.0	6.9	40.8	21.4	64.7	3.1	2.7	2.6	1.0	1.3	0.2

					Field G		3-Po		F-Thre		l .		unds							Sco	_
SE	ASON	TEAM	GP-GS	MIN/AVG 915/26.9	FG-FGA	FA%	3EG-3EG	A 3FG%	FT-FTA	FT%	OFF	DEF	TOT	AVG	PF-FO	Α	TO	BLK	STL	PTS	AVG
20)21-22	UM	34-28	915/26.9	97-2 NCM	BY OHNUUS S	PORTS 5-30	.167	49-70	.700	60	80	140	4.1	59-0	75	69	7	65	248	7.3
20)22-23	UM	32-32	800/25.0	91-223	.408	6-28	.214	33-51	.647	35	63	98	3.1	61-0	86	83	5	40	221	6.9
	TOTA	AL	66-60	1715/26.0	188-456	.412	11-58	.190	82-121	.678	95	143	238	3.6	120-0	161	152	12	105	469	7.1





So. • 5-6 • Toronto, Ontario, Canada

- Set new career highs in points (23) against Florida State
- · Has tallied 20-plus points in two games this season
- Helped the Webb School to a 32-2 record and the Division II-Class A State Title
- Ranked the No. 79 overall player in the class of 2021 by espnW HoopGurlz
- Named a BioSteel All Canadian Basketball Games nominee in 2020
- Tabbed the 2020-21 Tennessee Gatorade Player of the Year

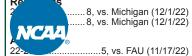




Millinge	•					
22-23			. 29,	VS.	Michigan	(12/1)
Carpor	20	2v	lact	V/C	Michigan	112/1

Points

22-2323,	at Florida St.	(12/21/22)
Career23,	at Florida St.	(12/21/22)



Career......... 5, 2x, last vs. FAU (11/17/22)

22-23 .. 1, 3x, last at Wake Forest (1/29/23) Career..1, 4x, last at Wake Forest (1/29/23)

Field Goals Made

Field Goals Attempted 22-23 ...11, 2x, last at Florida St. (12/21/22) Career......12, vs. FAU (11/18/21)

3-Point Field Goals Made

3-Point Field Goals Attempted

Free Throws Made

Free Throws Attempted 22-239, at Florida St. (12/21/22) Career.....9, at Florida St. (12/21/22)

Double-Doubles

22-23 Career.....

Double-Digit Game

2022-23 game-by-game -


				Total 3-P		3-Point														
Opponent	Date	GS	MIN	FG-FGA		3FG-3FGA		FT-FTA		OFF		тот		PF	Α	то	BLK	STL	PTS	
UMES	11/07/2022		14:24	2-5	.400	0-1	.000	1-2	.500	0	2	2	2.0	3	1	1	0	1	5	5.0
Stetson	11/10/2022		13:45	1-3	.333	0-1	.000	0-0	.000	0	1	1	1.5	1	0	1	0	0	2	3.5
Boston U.	11/13/2022		16:17	2-6	.333	0-0	.000	0-0	.000	1	1	2	1.7	0	0	1	0	1	4	3.7
Fla. Atlantic	11/16/2022		20:27	7-8	.875	0-0	.000	0-1	.000	1	3	4	2.3	4	5	1	1	3	14	6.3
at DePaul	11/20/2022		22:33	2-4	.500	0-1	.000	2-2	1.000	5	0	5	2.8	3	1	4	0	1	6	6.2
at Loyola Chicago	11/22/2022		17:13	3-5	.600	0-1	.000	0-0	.000	1	4	5	3.2	1	1	2	0	0	6	6.2
N.C. A&T	11/25/2022		18:33	3-5	.600	1-1	1.000	4-4	1.000	0	1	1	2.9	1	2	3	0	5	11	6.9
Columbia	11/27/2022		27:00	3-6	.500	0-0	.000	3-4	.750	1	5	6	3.3	2	2	4	0	1	9	7.1
Michigan	12/01/2022		29:21	5-10	.500	0-1	.000	2-6	.333	4	4	8	3.8	4	0	3	1	3	12	7.7
North Florida	12/04/2022		22:19	8-11	.727	2-5	.400	2-2	1.000	1	0	1	3.5	3	3	2	0	8	20	8.9
Florida	12/11/2022		11:52	0-2	.000	0-1	.000	0-0	.000	0	0	0	3.2	1	0	3	1	0	0	8.1
at Florida St.	12/21/2022		25:29	7-11	.636	1-1	1.000	8-9	.889	3	1	4	3.3	5	4	2	0	3	23	9.3
Notre Dame	12/29/2022		22:57	4-9	.444	0-1	.000	2-3	.667	2	3	5	3.4	1	2	1	0	3	10	9.4
at Pittsburgh	01/01/2023		10:35	1-1	1.000	0-0	.000	0-0	.000	0	2	2	3.3	1	2	1	0	1	2	8.9
North Carolina	01/05/2023		02:52	0-0	.000	0-0	.000	0-0	.000	0	0	0	3.1	2	0	1	0	0	0	8.3
Virginia Tech	01/08/2023		15:13	2-3	.667	0-1	.000	2-2	1.000	0	0	0	2.9	1	1	2	0	0	6	8.1
at Georgia Tech	01/12/2023		18:49	2-3	.667	0-0	.000	0-0	.000	1	3	4	2.9	4	3	4	1	0	4	7.9
Wake Forest	01/15/2023		07:07	0-0	.000	0-0	.000	0-0	.000	0	1	1	2.8	0	0	0	0	1	0	7.4
at NC State	01/19/2023		03:13	0-0	.000	0-0	.000	0-0	.000	0	0	0	2.7	1	0	2	0	0	0	7.1
Boston College	01/26/2023		23:36	4-7	.571	1-2	.500	3-4	.750	1	3	4	2.8	2	2	3	0	5	12	7.3
at Wake Forest	01/29/2023		20:02	2-3	.667	0-0	.000	0-1	.000	1	2	3	2.8	1	0	3	1	0	4	7.1
at Clemson	02/02/2023		05:15	0-2	.000	0-0	.000	0-0	.000	0	0	0	2.6	1	0	0	0	0	0	6.8
Georgia Tech	02/05/2023		05:59	0-2	.000	0-0	.000	0-0	.000	2	5	7	2.8	1	1	2	0	1	0	6.5
Florida St.	02/09/2023		06:17	0-1	.000	0-0	.000	4-4	1.000	1	1	2	2.8	3	0	0	0	0	4	6.4
at Duke	02/12/2023		12:43	0-2	.000	0-0	.000	0-0	.000	0	0	0	2.7	3	0	3	1	0	0	6.2
Clemson	02/16/2023		02:13	0-0	.000	0-0	.000	0-0	.000	0	0	0	2.6	0	0	2	0	0	0	5.9
at Syracuse	02/19/2023		13:08	3-5	.600	1-1	1.000	1-2	.500	0	1	1	2.5	3	1	2	0	1	8	6.0
at Louisville	02/23/2023		05:19	0-1	.000	0-0	.000	2-2	1.000	0	2	2	2.5	1	1	1	0	0	2	5.9
Virginia	02/26/2023		02:32	0-1	.000	0-0	.000	0-0	.000	1	2	3	2.5	2	0	0	0	0	0	5.7
vs Boston College	03/02/2023		20:36	7-10	.700	1-2	.500	4-4	1.000	1	2	3	2.5	2	0	3	0	3	19	6.1
vs Virginia Tech	03/03/2023		18:54	3-7	.429	0-1	.000	0-0	.000	0	1	1	2.5	0	0	1	1	1	6	6.1
vs Oklahoma St.	03/18/2023		09:49	1-5	.200	0-0	.000	0-0	.000	0	0	0	2.4	2	0	0	1	1	2	6.0
Totals		0	466:22	72-138	.522	7-21	.333	40-52	.769	27	50	77	2.4	59	32	58	8	43	191	6.0

Player Averages

Games Played	Minutes/ game	Points/ game	FG Pct	3FG Pct	FT Pct	Rebounds/ game	Assists/ game	Turnovers/ game	Assist/Turnover ratio	Steals/ game	Blocks/ game
32	14.6	6.0	52.2	33.3	76.9	2.4	1.0	1.8	0.6	1.3	0.3

			Field G	oals	3-Poi	nt	F-Thr	ows		Rebo	ounds	;						Sco	ring
SEASON TEA	4 GP-GS	MIN/AVG	FG-FGA	FG%	3FG-3FGA	3FG%	FT-FTA	FT%	OFF	DEF	TOT	AVG	PF-FO	Α	то	BLK	STL	PTS	AVG
2021-22 UM	30-0	341/11.4	35-1 _{NCAA}	Y GENTOS SP	TAŢŞ ₄	.208	30-47	.638	26	26	52	1.7	56-1	21	27	2	38	105	3.5
2022-23 UM		466/14.6					40-52	.769	27	50	77	2.4	59-1	32	58	8	43	191	6.0
TOTAL	62-0	807/13.0	107-238	.450	12-45	.267	70-99	.707	53	76	129	2.1	115-2	53	85	10	81	296	4.8





Sr. • 5-6 • Gilbert, Ariz.

- Has tallied 22 double-digit scoring games this season and has eclipsed the 20-point mark three times
- Paces the Hurricanes in scoring (12.6) and is second in assists per game (2.5)
- One of just six ACC players to record a 30-point game (33) this season
- Three-time All-Mountain West Team member, 2021 Mountain West Player of the Year and 2020 Freshman of the Year
- Set NCAA record for free-throw percentage in a season at 97.3 percent, making 109-of-112 free throws
- Recorded three triple-doubles in 2021-22, becoming the 20th player in NCAA history to tally three-plus in a season
- cored 20-plus points in 44 games and has tallied 22 double-doubles in her career

Tom, played basketball at Nova Southeastern

PLAYER HIGHS

Minutes	
22-23	42, vs. Florida (12/11/22)
Career	45, vs. Boise State (3/4/20)*

Points 22-2333, vs. Florida St. (2/9/23) Career......33, vs. Florida St. (2/9/23)

Rebounds 22-23 ..9, 3x, last vs. Boston College (3/2/23)

Career...... 15, at San Jose State (1/4/20)*

22-23..6, 3x, last vs. Oklahoma St. (3/18/23) Career...... 13, vs. San Jose State (1/15/22)*

22-23 ..2, 4x, last vs. Boston College (3/2/23) Career....... 6, at UNLV (12/3/19)*

..1, 2x, last at Louisville (2/23/23)

22-231, 2x, last at Louisville (2/21/21)* Career.. 2, 2x, last at San Diego State (2/21/21)* **Field Goals Made**

Field Goals Attempted 22-2317, vs. Florida St. (2/9/23) Career... 23, 2x, last at Utah State (3/2/22)*

3-Point Field Goals Made 22-237, vs. Florida St. (2/9/23) Career.....7, 2x, last vs. Florida St. (2/9/23)

3-Point Field Goals Attempted

Free Throws Made 22-2310, vs. Florida St. (2/9/23) Career.....11, 2x, last vs. CSUN (11/23/21)*

Free Throws Attempted 22-2310, 2x, last vs. Florida St. (2/9/23) Career......12, vs. Nevada (1/14/21)

7	ubles
NCAA	22
Do. Jig	git Game
22-23	22

CAREER STATS

2022-2	23 gan	าe-by	-game

				Tota	ı	3-Point	ers	Free th	rows		Rebo	unds								
Opponent	Date	GS	MIN	FG-FGA	PCT	3FG-3FGA	PCT	FT-FTA	PCT	OFF	DEF	тот	AVG	PF	Α	то	BLK	STL	PTS	AVG
UMES	11/07/2022	*	17:57	3-6	.500	3-6	.500	0-0	.000	4	0	4	4.0	1	1	2	0	1	9	9.0
Stetson	11/10/2022	*	25:54	6-9	.667	3-4	.750	3-3	1.000	1	3	4	4.0	1	2	0	0	1	18	13.5
Boston U.	11/13/2022	*	23:20	2-5	.400	2-5	.400	3-3	1.000	1	4	5	4.3	2	5	0	0	2	9	12.0
Fla. Atlantic	11/16/2022	*	24:23	3-9	.333	1-6	.167	0-0	.000	1	5	6	4.8	2	4	2	0	1	7	10.8
at DePaul	11/20/2022	*	32:00	4-12	.333	3-7	.429	0-0	.000	1	3	4	4.6	2	2	3	0	0	11	10.8
at Loyola Chicago	11/22/2022	*	29:57	1-7	.143	0-2	.000	0-0	.000	0	6	6	4.8	0	3	0	1	1	2	9.3
N.C. A&T	11/25/2022	*	17:01	4-7	.571	3-4	.750	0-0	.000	0	2	2	4.4	2	1	0	0	0	11	9.6
Columbia	11/27/2022	*	25:46	3-13	.231	1-6	.167	0-0	.000	2	3	5	4.5	2	0	1	0	0	7	9.3
Michigan	12/01/2022	*	36:26	6-13	.462	0-3	.000	5-6	.833	0	6	6	4.7	2	3	2	0	1	17	10.1
North Florida	12/04/2022	*	26:32	3-9	.333	2-6	.333	2-3	.667	4	1	5	4.7	1	4	1	0	2	10	10.1
Florida	12/11/2022	*	42:13	10-14	.714	5-8	.625	0-0	.000	1	3	4	4.6	1	6	2	0	0	25	11.5
at Florida St.	12/21/2022	*	36:56	7-15	.467	3-6	.500	0-0	.000	3	5	8	4.9	1	3	3	0	1	17	11.9
Notre Dame	12/29/2022	*	35:39	4-13	.308	2-3	.667	2-2	1.000	2	3	5	4.9	0	2	1	0	0	12	11.9
at Pittsburgh	01/01/2023	*	34:44	7-15	.467	5-11	.455	2-2	1.000	4	5	9	5.2	1	6	2	0	2	21	12.6
North Carolina	01/05/2023	*	39:34	5-12	.417	2-4	.500	4-4	1.000	1	3	4	5.1	2	3	2	0	1	16	12.8
Virginia Tech	01/08/2023	*	35:36	6-12	.500	2-4	.500	5-5	1.000	0	4	4	5.1	1	4	2	0	1	19	13.2
at Georgia Tech	01/12/2023	*	26:45	3-8	.375	0-1	.000	8-10	.800	0	3	3	4.9	2	3	1	0	1	14	13.2
Wake Forest	01/15/2023	*	29:46	2-10	.200	1-6	.167	4-4	1.000	0	3	3	4.8	0	1	1	0	1	9	13.0
at NC State	01/19/2023	*	31:52	7-16	.438	1-4	.250	0-0	.000	1	1	2	4.7	4	0	2	0	0	15	13.1
Boston College	01/26/2023	*	25:29	4-8	.500	2-3	.667	0-0	.000	0	2	2	4.6	4	2	3	0	1	10	13.0
at Wake Forest	01/29/2023	*	34:29	3-7	.429	1-3	.333	2-2	1.000	1	1	2	4.4	3	2	0	0	0	9	12.8
at Clemson	02/02/2023	*	34:20	1-8	.125	0-3	.000	0-0	.000	3	6	9	4.6	2	1	4	0	1	2	12.3
Georgia Tech	02/05/2023	*	21:25	2-11	.182	0-4	.000	0-0	.000	1	3	4	4.6	1	4	2	0	0	4	11.9
Florida St.	02/09/2023	*	34:27	8-17	.471	7-10	.700	10-10	1.000	0	6	6	4.7	2	2	1	0	0	33	12.8
at Duke	02/12/2023	*	38:40	4-10	.400	2-3	.667	0-0	.000	0	1	1	4.5	0	0	1	0	1	10	12.7
Clemson	02/16/2023	*	33:12	6-11	.545	2-6	.333	3-3	1.000	0	2	2	4.4	3	3	4	0	0	17	12.8
at Syracuse	02/19/2023	*	29:32	4-12	.333	0-3	.000	3-4	.750	1	2	3	4.4	2	1	1	0	2	11	12.8
at Louisville	02/23/2023	*	34:19	6-13	.462	4-7	.571	0-0	.000	2	6	8	4.5	0	0	2	1	0	16	12.9
Virginia	02/26/2023	*	31:09	3-9	.333	1-5	.200	4-6	.667	0	6	6	4.6	0	5	2	0	1	11	12.8
	03/02/2023	*	36:24	6-12	.500	1-5	.200	1-1	1.000	5	4	9	4.7	2	3	3	0	2	14	12.9
vs Virginia Tech	03/03/2023	*	21:26	2-6	.333	2-4	.500	0-0	.000	2	4	6	4.7	1	0	1	0	0	6	12.6
vs Oklahoma St.	03/18/2023	*	35:13	6-13	.462	3-5	.600	1-2	.500	3	5	8	4.8	1	6	1	0	0	16	12.8
Totals		32	982:26	141-342	.412	64-157	.408	62-70	.886	44	111	155	4.8	48	82	52	2	24	408	12.8

Player Averages

Games Played	Minutes/ game	Points/ game	FG Pct	3FG Pct	FT Pct	Rebounds/ game	Assists/ game	Turnovers/ game	Assist/Turnover ratio	Steals/ game	Blocks/ game
32	30.7	12.8	41.2	40.8	88.6	4.8	2.6	1.6	1.6	0.8	0.1

			Field Go	als	3-Poi	nt	F-Thro	ws		Rebo	unds							Sco	ing
SEASON TEAM	GP-GS	MIN/AVG	FG-FGA	FG%	3FG-3FGA	3FG%	FT-FTA	FT%	OFF	DEF	TOT	AVG	PF-FO	Α	то	BLK	STL	PTS	AVG
2019-20 Fresno	32-31	1100/34.4	189-491	.385	85-248	.343	49-72	.681	38	195	233	7.3	58-0	117	77	7	47	512	16.0
2020-21 Fresno	28-27	1027/36.7	204-479	.426	58-177	.328	88-104	.846	34	177	211	7.5	36-0	105	71	13	47	554	19.8
2021-22 Fresno	29-29	1105/38.1	204	/	TATEO	.373	109-112	.973	40	234	274	9.4	47-2	166	84	4	43	573	19.8
2022-23 UM	32-32	982/30.7	141-542 ^{BY}	BENTAT 250	^{RTS} 64-157	.408	62-70	.886	44	111	155	4.8	48-0	82	52	2	24	408	12.8
TOTAL FOR UM	32-32	982/30.7	141-342	.412	64-157	.408	62-70	.886	44	111	155	4.8	48-0	82	52	2	24	408	12.8
TOTAL	121-119	4215/34.8	738-1769	.417	263-732	.359	308-358	.860	156	717	873	7.2	189-2	470	284	26	161	2047	16.9





G • Hanna Cavinder Sr. • 5-6 • Gilbert, Ariz.

- Tallied her first double-digit game as a Hurricane against North Florida (12/4)
- Recorded seven 20-point games in 2021-22
- Two-time All-Mountain West Team member (2020, 2021)
- Three-time Mountain West Player of the Week
- · Has recorded 20-plus points in a game 25 times in her career
- Named Arizona 5A Offensive Player of the year as a high school senior
- Father, Tom, played basketball at Nova Southeastern





PLAYER HIGHS

Minutes	
22-23	26, vs. Stetson (11/10/22)
Career 45, 2x,	last at Utah State (3/2/22)*

Points			
22-23	.15, vs.	Virginia	(2/26/23)
Career	32, vs	s. UŇLV	(2/27/21) ³

Rebounds 22-235, at Loyola (11/22/22)

Career9, 2x, last at CSÚ Bakersfield (12/11/21)*
Assists

22-23	5, vs. Boston U (11/13/22)
Career9, 2x	, last vs. UC Merced (12/28/19)*

Steals	
22-233, vs. Boston College (1/26	3/23)
Career	(19)*

Blocks
22-23
Career1, 9x, last vs. Nevada (2/14/22)

Field Goals Made
22-235, vs. Virginia (2/26/23)
Career

Field Goals	Attempted
22-23	9, at Loyola (11/22/22)
), 4x, last vs. Řice (3/20/21)*

3-Point Field Goals Made											
22-23	5, vs. Virginia (2/26/23)										
Caroor	5 vc \/irginia (2/26/23)										

2 Daint Field	Cools Attomoted
3-Point Field	Goals Attempted
22.23	7, vs. Virginia (2/26/23)
ZZ-Z3	

7, vs. Virginia (2/26/23)
at New Mexico (1/22/22)*

Free Throws Made

Free Throws Attempted

	ubles
NC44	3

Du	igit Game
22-23	4
Career	82

CAREER STATS

nt	Date	GS	MIN	FG-F

2022-23 game-by-game

			Total		3-Pointers Free throws		hrows	Rebounds												
Opponent	Date	GS	MIN	FG-FGA	PCT	3FG-3FGA	PCT	FT-FTA	PCT	OFF	DEF	тот	AVG	PF	Α	то	BLK	STL	PTS	AVG
UMES	11/07/2022		23:21	2-6	.333	1-5	.200	3-4	.750	0	2	2	2.0	0	2	1	0	1	8	8.0
Stetson	11/10/2022		25:34	0-4	.000	0-4	.000	0-0	.000	0	3	3	2.5	2	4	2	0	0	0	4.0
Boston U.	11/13/2022		21:37	2-5	.400	1-2	.500	0-0	.000	0	1	1	2.0	1	5	2	0	2	5	4.3
Fla. Atlantic	11/16/2022		22:32	2-5	.400	0-2	.000	0-0	.000	0	2	2	2.0	1	0	1	0	0	4	4.3
at DePaul	11/20/2022		04:24	0-1	.000	0-0	.000	0-0	.000	0	0	0	1.6	0	1	1	0	0	0	3.4
at Loyola Chicago	11/22/2022		18:29	4-9	.444	1-5	.200	0-0	.000	2	3	5	2.2	1	1	1	0	0	9	4.3
N.C. A&T	11/25/2022		23:09	0-2	.000	0-2	.000	6-8	.750	0	3	3	2.3	1	3	1	0	2	6	4.6
Columbia	11/27/2022		01:03	0-0	.000	0-0	.000	0-0	.000	0	0	0	2.0	0	0	0	0	0	0	4.0
Michigan	12/01/2022		03:25	0-0	.000	0-0	.000	0-0	.000	0	0	0	1.8	1	0	0	0	0	0	3.6
North Florida	12/04/2022		20:40	4-7	.571	2-4	.500	1-1	1.000	1	3	4	2.0	1	2	0	0	2	11	4.3
Florida	12/11/2022		11:16	0-2	.000	0-1	.000	0-0	.000	0	1	1	1.9	1	0	0	0	0	0	3.9
at Florida St.	12/21/2022		04:59	0-1	.000	0-0	.000	0-0	.000	0	2	2	1.9	0	1	0	0	0	0	3.6
at Pittsburgh	01/01/2023		04:39	0-0	.000	0-0	.000	0-0	.000	0	0	0	1.8	3	1	1	0	0	0	3.3
North Carolina	01/05/2023		22:59	3-6	.500	3-5	.600	0-0	.000	0	3	3	1.9	0	2	0	0	0	9	3.7
Virginia Tech	01/08/2023		18:00	1-4	.250	0-2	.000	2-2	1.000	0	1	1	1.8	2	2	0	0	0	4	3.7
at Georgia Tech	01/12/2023		23:16	4-7	.571	3-5	.600	0-0	.000	1	2	3	1.9	0	3	0	0	1	11	4.2
Wake Forest	01/15/2023		16:04	1-4	.250	1-3	.333	1-2	.500	1	1	2	1.9	0	0	0	0	0	4	4.2
at NC State	01/19/2023		22:44	1-5	.200	1-5	.200	2-2	1.000	0	1	1	1.8	2	3	0	0	1	5	4.2
Boston College	01/26/2023		11:07	1-2	.500	0-1	.000	0-0	.000	0	0	0	1.7	0	2	0	0	3	2	4.1
at Wake Forest	01/29/2023		26:30	1-3	.333	0-2	.000	0-0	.000	0	1	1	1.7	1	2	0	0	0	2	4.0
at Clemson	02/02/2023		30:52	2-7	.286	1-4	.250	0-0	.000	1	1	2	1.7	0	1	2	0	0	5	4.0
Georgia Tech	02/05/2023		22:19	3-4	.750	2-3	.667	4-4	1.000	0	0	0	1.6	0	1	1	0	1	12	4.4
Florida St.	02/09/2023		16:16	0-3	.000	0-2	.000	0-0	.000	0	1	1	1.6	2	4	0	0	1	0	4.2
at Duke	02/12/2023		24:27	1-2	.500	0-1	.000	0-0	.000	0	1	1	1.6	0	0	1	0	0	2	4.1
Clemson	02/16/2023		15:53	0-2	.000	0-1	.000	0-0	.000	0	1	1	1.6	0	1	2	0	0	0	4.0
at Syracuse	02/19/2023		05:39	0-0	.000	0-0	.000	0-0	.000	0	0	0	1.5	0	0	1	0	0	0	3.8
at Louisville	02/23/2023		19:45	0-4	.000	0-3	.000	0-0	.000	0	1	1	1.5	0	3	2	0	0	0	3.7
Virginia	02/26/2023		25:26	5-7	.714	5-7	.714	0-0	.000	0	0	0	1.4	0	2	3	0	0	15	4.1
vs Boston College	03/02/2023		12:44	0-1	.000	0-0	.000	0-0	.000	0	0	0	1.4	2	2	0	0	1	0	3.9
vs Virginia Tech	03/03/2023		22:32	3-6	.500	1-2	.500	0-0	.000	0	0	0	1.3	2	2	0	0	1	7	4.0
vs Oklahoma St.	03/18/2023		12:23	1-1	1.000	0-0	.000	0-0	.000	0	1	1	1.3	0	1	1	0	1	2	4.0
Totals		0	534:04	41-110	.373	22-71	.310	19-23	.826	6	35	41	1.3	23	51	23	0	17	123	4.0

riayei <i>F</i>	averages										
Games Played	Minutes/ game	Points/ game	FG Pct	3FG Pct	FT Pct	Rebounds/ game	Assists/ game	Turnovers/ game	Assist/Turnover ratio	Steals/ game	Blocks/ game
31	17.2	4.0	37.3	31.0	82.6	1.3	1.6	0.7	2.2	0.5	0.0

Field (3-Poi	nt	F-Throws		Rebounds									Scoring		
SEASON TEAM	GP-GS	MIN/AVG	FG-FGA	FG%	3FG-3FGA	3FG%	FT-FTA	FT%	OFF	DEF	TOT	AVG	PF-FO	Α	то	BLK	STL	PTS	AVG	
2019-20 Fresno	32-31	1123/35.1	182-418	.435	22-103	.214	116-141	.823	21	58	79	2.5	41-1	118	79	3	56	502	15.7	
2020-21 Fresno	28-27	985/35.2	191-412	.464	26-87	.299	69-99	.697	22	79	101	3.6	52-0	109	75	4	50	477	17.0	
2021-22 Fresno	29-29	1075/37.1	157-401	ri ne a	TATS ⁶ ORTS 22-71	.362	66-82	.805	14	97	111	3.8	48-1	107	74	2	51	422	14.6	
2022-23 UM	31-0	534/17.2	41-1 B	GENDUG SP	ORTS 22-71	.310	19-23	.826	6	35	41	1.3	23-0	51	23	0	17	123	4.0	
TOTAL FOR UM	31-0	534/17.2	41-110	.373	22-71	.310	19-23	.826	6	35	41	1.3	23-0	51	23	0	17	123	4.0	
TOTAL	120-87	3716/31.0	571-1341	.426	112-377	.297	270-345	.783	63	269	332	2.8	164-2	385	251	9	174	1524	12.7	





F • Lola Pendande Sr. • 6-4 • Almeria, Spain

- Hauled in a season-high nine boards against Florida State (2/9)
- Set a new scoring as a Hurricane with 21 points at NC State (1/19)
- Tallied her first double-double as a Cane with 11 points and a career-high 15 rebounds against Robert Morris last season
- · Transferred to Miami from Utah after her sophomore year
- Earned PAC-12 All-Freshman honorable mention status in 2019-20 season
- · Named the John R. Wooden Southern California High School Player of the Year in 2018
- In High school, was named MaxPreps California All-State honorable mention as a senior after being MaxPreps Player of the Game 14 times at Ribet Academy.

internationally for the Spain National Team; was named the Star of the Generation for the 2000s Spanish National Team organization.

PLAYER HIGHS

Minutes		
22-23	31, 2x, last at Clemson	(2/2/23)
Career	33, at Oregon	(1/5/20)

Points 22-23 21, at NC State (1/19/23) Career.....21, 2x, last at NC State (1/19/23)

Repound	as					
22-23		9,	VS.	Florida	St.	(2/9/23)
Career	15 vs	R	nhe	rt Morris	11	2/12/21

Assists	
22-23	3, vs. Boston College (3/2/23)
Career	3* vs Stanford (2/14/20)

Steals 22-233, vs. Columbia (11/27/22)

Career 3, 6x, last vs. Columbia (11/27/22)	
Blocks	

22-23	3, vs. Florida St. (2/9/23)
Career 4, 4x,	3, vs. Florida St. (2/9/23) last at Boston Coll. (1/23/22)

Field Goa	ls Made
22-23	
Career	9 vs. Colorado (12/29/19)

Field Goals Attempted

22-23 Career..... 3-Point Field Goals Attempted

Free Throws Made

22-23 6, 2x, last vs. Virginia (2/26/23)

Free Throws Attempted

22-239, vs. Boston College (3/2/23) Career.......11, at Stanford (2/7/21)



2022-23 game-by-game

					Total 3-Pointers			Free throws		Rebounds										
Opponent	Date	GS	MIN	FG-FGA	PCT	3FG-3FGA	PCT	FT-FTA	PCT	OFF	DEF	тот	AVG	PF	Α	то	BLK	STL	PTS	AVG
UMES	11/07/2022	*	22:14	2-7	.286	0-0	.000	1-2	.500	4	2	6	6.0	4	1	1	0	2	5	5.0
Stetson	11/10/2022	*	20:52	7-9	.778	0-0	.000	0-1	.000	4	3	7	6.5	0	2	2	1	1	14	9.5
Boston U.	11/13/2022	*	10:16	2-4	.500	0-0	.000	2-2	1.000	0	2	2	5.0	2	0	3	0	0	6	8.3
Fla. Atlantic	11/16/2022	*	14:33	1-2	.500	0-0	.000	4-5	.800	2	4	6	5.3	0	0	1	1	0	6	7.8
at DePaul	11/20/2022	*	18:48	2-4	.500	0-0	.000	3-4	.750	2	0	2	4.6	3	1	3	0	0	7	7.6
at Loyola Chicago	11/22/2022	*	14:46	5-8	.625	0-0	.000	0-0	.000	0	2	2	4.2	4	1	2	1	1	10	8.0
N.C. A&T	11/25/2022	*	17:48	4-7	.571	0-0	.000	1-2	.500	3	1	4	4.1	3	0	1	1	1	9	8.1
Columbia	11/27/2022	*	27:41	2-9	.222	0-0	.000	0-2	.000	4	2	6	4.4	5	1	1	2	3	4	7.6
Michigan	12/01/2022	*	17:52	2-4	.500	0-0	.000	2-4	.500	4	0	4	4.3	5	1	2	0	2	6	7.4
North Florida	12/04/2022	*	23:47	3-4	.750	0-0	.000	1-2	.500	1	2	3	4.2	0	2	1	0	1	7	7.4
Florida	12/11/2022	*	30:41	0-6	.000	0-0	.000	3-4	.750	3	3	6	4.4	4	2	2	0	1	3	7.0
at Florida St.	12/21/2022	*	26:38	2-7	.286	0-0	.000	2-2	1.000	5	3	8	4.7	4	0	2	2	1	6	6.9
Notre Dame	12/29/2022	*	22:24	4-9	.444	0-0	.000	0-0	.000	0	2	2	4.5	3	0	2	1	2	8	7.0
at Pittsburgh	01/01/2023	*	29:02	7-10	.700	0-0	.000	4-5	.800	1	2	3	4.4	2	1	4	0	0	18	7.8
North Carolina	01/05/2023	*	16:45	2-4	.500	0-0	.000	0-0	.000	2	0	2	4.2	2	0	6	0	1	4	7.5
Virginia Tech	01/08/2023	*	18:14	3-4	.750	0-0	.000	0-0	.000	0	3	3	4.1	4	1	0	0	0	6	7.4
at Georgia Tech	01/12/2023	*	21:58	1-2	.500	0-0	.000	2-2	1.000	0	2	2	4.0	2	1	1	0	1	4	7.2
Wake Forest	01/15/2023	*	09:23	1-4	.250	0-0	.000	0-0	.000	1	1	2	3.9	0	1	0	1	0	2	6.9
at NC State	01/19/2023	*	28:19	8-11	.727	0-0	.000	5-8	.625	3	5	8	4.1	1	2	1	1	1	21	7.7
Boston College	01/26/2023	*	12:35	1-5	.200	0-0	.000	0-0	.000	1	0	1	4.0	2	0	0	1	1	2	7.4
at Wake Forest	01/29/2023	*	20:16	3-4	.750	0-0	.000	6-6	1.000	1	4	5	4.0	2	0	2	2	1	12	7.6
at Clemson	02/02/2023	*	30:39	5-11	.455	0-0	.000	5-8	.625	3	1	4	4.0	4	0	1	2	1	15	8.0
Georgia Tech	02/05/2023	*	24:08	2-6	.333	0-0	.000	2-2	1.000	4	3	7	4.1	3	1	1	0	2	6	7.9
Florida St.	02/09/2023	*	23:18	0-3	.000	0-0	.000	0-0	.000	2	7	9	4.3	5	3	0	3	0	0	7.5
at Duke	02/12/2023	*	26:16	2-5	.400	0-0	.000	5-6	.833	1	1	2	4.2	1	0	0	0	0	9	7.6
Clemson	02/16/2023	*	20:16	2-2	1.000	0-0	.000	1-2	.500	2	0	2	4.2	2	0	1	0	1	5	7.5
at Syracuse	02/19/2023	*	23:42	7-10	.700	0-0	.000	1-1	1.000	1	4	5	4.2	3	1	1	0	0	15	7.8
at Louisville	02/23/2023	*	19:25	4-5	.800	0-0	.000	1-1	1.000	1	1	2	4.1	4	0	3	0	0	9	7.8
Virginia	02/26/2023	*	17:22	0-2	.000	0-0	.000	6-8	.750	2	1	3	4.1	3	2	1	0	1	6	7.8
vs Boston College	03/02/2023	*	25:37	6-12	.500	0-0	.000	3-9	.333	6	2	8	4.2	1	3	0	0	0	15	8.0
vs Virginia Tech	03/03/2023	*	20:47	1-6	.167	0-0	.000	1-2	.500	1	5	6	4.3	1	0	2	0	0	3	7.8
vs Oklahoma St.	03/18/2023	*	24:33	5-8	.625	0-0	.000	0-0	.000	0	6	6	4.3	2	0	1	1	0	10	7.9
Totals		32	680:54	96-194	.495	0-0	.000	61-90	.678	64	74	138	4.3	81	27	48	20	25	253	7.9

Player Averages

Games Played	Minutes/ game	Points/ game	FG Pct	3FG Pct	FT Pct	Rebounds/ game	Assists/ game	Turnovers/ game	Assist/Turnover ratio	Steals/ game	Blocks/ game
32	21.3	7.9	49.5	0.0	67.8	4.3	0.8	1.5	0.6	0.8	0.6

		Field Goals		3-Point		F-Throws		Rebounds									Scoring			
SEASON	TEAM	GP-GS	MIN/AVG	FG-FGA	FG%	3FG-3FGA	3FG%	FT-FTA	FT%	OFF	DEF	TOT	AVG	PF-FO	Α	то	BLK	STL	PTS	AVG
2019-20	Utah	31-29	722/23.3	136-236	.576	0-0	.000	62-85	.729	63	119	182	5.9	108-3	38	68	34	25	334	10.8
2020-21	Utah	21-9	315/15.0	35-91	.385	0-2	.000	28-47	.596	33	54	87	4.1	56-3	9	36	12	10	98	4.7
2021-22	UM	34-34	661/19.5	99-187 9 (NCA)	529	0-3	.000	40-58	.690	59	106	165	4.9	95-3	20	61	28	24	238	7.0
2022-23	UM	32-32	681/21.3	9 (NCA) 47 GI	N E.J. NIÚS SPORT	AI ĐO	.000	61-90	.678	64	74	138	4.3	81-3	27	48	20	25	253	7.9
TOTAL FO	OR UM	66-66	1342/20.3	195-381	.512	0-3	.000	101-148	.682	123	180	303	4.6	176-6	47	109	48	49	491	7.4
TOTA	AL.	118-104	2379/20.2	366-708	.517	0-5	.000	191-280	.682	219	353	572	4.8	340-12	94	213	94	84	923	7.8





F • Chiso Okafor So. • 6-1 • Mataró, Spain

- · Will miss the 2022-23 season due to offseason surgery
- Recorded her first points as a Cane in the 2021-22 season opener against Jackson State
- Competed at the 2019 FIBA U16 Women's European Championship in Skopje, Macedonia; averaged 11.6 points and 7.3 rebounds over seven
- In a victory over France, tallied 23 points and 10 rebounds for second double-double of the tournament



PLAYER HIGHS

Minutes

Career.......... 2, vs. Jackson State (11/9/21)

Rebounds

Blocks

Field Goals Made

Field Goals Attempted

Career..... 2, 2x, last vs. Indiana (11/27/21)

3-Point Field Goals Made

22-23 Career.....

3-Point Field Goals Attempted

22-23 Career.....

Free Throws Made

Free Throws Attempted

Career.....4, vs. Indiana (11/27/21)

Double-Doubles

22-23 Career.....

Double-Digit Game

2022-23 game-by-game

				Field G	ioals	3-Poi	nt	F-Thr	ows	R	ebo	unds	5						Sco	ring
SEASON	TEAM	GP-GS	MIN/AVG	FG-FGA	FG%	3FG-3FGA	3FG%	FT-FTA	FT%	OFF [DEF	тот	AVG	PF-FO	Α	TO	BLK	STL	PTS	AVG
2021-22	UM	7-0	26/3.7	1-4	.250	0-0	.000	1-4	.250	2	4	6	0.9	4-0	1	6	1	1	3	0.4
TOTA	٩L	7-0	26/3.7	1-4	.250	0-0	.000	1-4	.250	2	4	6	0.9	4-0	1	6	1	1	3	0.4





Fr. • 6-4 • Dacula, Ga.

- The only ACC freshman to average five-plus points per game and play less than 15 minutes per game
- One of three ACC freshmen to record a double-double this season
- Has scored in double-digits five times this season, including a career-high 19 points at DePaul
- Leads all Miami reserves in rebounding and is second on the bench in scoring (min. 10 games played)
- No. 26 recruit (ASGR Basketball) and No. 30 recruit (espnW HoopGurlz)
- Gwinnett Daily Post All Region 8-AAAAAA Player of the Year
- · Dacula's all-time leading scorer and rebounder

to 2022 U.S. U18 National Team Trials

ne Gwinnett Daily Post Super Six honoree

2022-23 game-by-game

				Tot	al	3-Point	ers	Free th	irows		Rebo	unds								
Opponent	Date	GS	MIN	FG-FGA	PCT	3FG-3FGA	PCT	FT-FTA	PCT	OFF	DEF	TOT	AVG	PF	Α	то	BLK	STL	PTS	AVG
UMES	11/07/2022		18:21	2-7	.286	0-1	.000	2-3	.667	3	1	4	4.0	3	1	3	0	2	6	6.0
Stetson	11/10/2022		19:08	2-4	.500	0-0	.000	3-5	.600	1	7	8	6.0	2	0	2	0	1	7	6.5
Boston U.	11/13/2022		14:09	4-8	.500	0-1	.000	2-2	1.000	3	5	8	6.7	4	0	3	0	0	10	7.7
Fla. Atlantic	11/16/2022		19:16	6-11	.545	0-0	.000	3-5	.600	6	4	10	7.5	0	0	1	1	2	15	9.5
at DePaul	11/20/2022		17:33	7-7	1.000	0-0	.000	5-5	1.000	0	1	1	6.2	3	0	0	0	0	19	11.4
at Loyola Chicago	11/22/2022		12:59	1-3	.333	0-0	.000	1-2	.500	0	2	2	5.5	4	0	1	0	1	3	10.0
N.C. A&T	11/25/2022		19:56	4-6	.667	0-0	.000	4-7	.571	4	1	5	5.4	2	0	1	0	2	12	10.3
Columbia	11/27/2022		05:27	0-1	.000	0-0	.000	0-0	.000	0	1	1	4.9	1	0	1	1	0	0	9.0
Michigan	12/01/2022		22:08	2-5	.400	0-0	.000	0-0	.000	3	4	7	5.1	4	2	3	0	0	4	8.4
North Florida	12/04/2022		16:13	1-1	1.000	0-0	.000	2-2	1.000	2	2	4	5.0	3	2	0	0	0	4	8.0
Florida	12/11/2022		15:33	4-9	.444	0-0	.000	2-4	.500	6	5	11	5.5	3	0	1	1	1	10	8.2
at Florida St.	12/21/2022		07:00	0-1	.000	0-0	.000	0-2	.000	2	0	2	5.3	4	0	0	0	0	0	7.5
Notre Dame	12/29/2022		08:31	2-3	.667	0-0	.000	0-0	.000	1	0	1	4.9	2	0	1	1	0	4	7.2
at Pittsburgh	01/01/2023		09:51	1-2	.500	0-0	.000	1-3	.333	1	4	5	4.9	1	0	2	0	0	3	6.9
North Carolina	01/05/2023		20:52	2-4	.500	0-1	.000	3-6	.500	2	5	7	5.1	2	0	1	0	1	7	6.9
Virginia Tech	01/08/2023		08:10	0-0	.000	0-0	.000	0-0	.000	0	0	0	4.8	4	0	2	0	0	0	6.5
at Georgia Tech	01/12/2023		14:46	4-5	.800	0-0	.000	0-0	.000	0	1	1	4.5	0	0	0	0	1	8	6.6
Wake Forest	01/15/2023		15:58	3-4	.750	0-0	.000	0-2	.000	1	4	5	4.6	2	0	1	1	2	6	6.6
at NC State	01/19/2023		08:17	2-3	.667	0-0	.000	0-0	.000	1	0	1	4.4	0	0	0	0	1	4	6.4
Boston College	01/26/2023		11:29	2-5	.400	0-0	.000	3-3	1.000	3	0	3	4.3	3	0	0	2	0	7	6.5
at Wake Forest	01/29/2023		18:04	2-7	.286	0-1	.000	3-4	.750	1	4	5	4.3	2	1	2	0	0	7	6.5
at Clemson	02/02/2023		14:22	2-6	.333	0-0	.000	0-0	.000	0	4	4	4.3	3	0	1	1	1	4	6.4
Georgia Tech	02/05/2023		07:09	1-3	.333	0-1	.000	0-0	.000	1	1	2	4.2	4	0	0	1	0	2	6.2
Florida St.	02/09/2023		07:24	3-3	1.000	0-0	.000	0-1	.000	1	0	1	4.1	1	0	0	0	0	6	6.2
at Duke	02/12/2023		15:40	1-5	.200	0-0	.000	0-0	.000	3	7	10	4.3	4	0	2	0	1	2	6.0
Clemson	02/16/2023		10:29	1-2	.500	0-0	.000	0-0	.000	1	1	2	4.2	1	1	0	1	1	2	5.8
at Syracuse	02/19/2023		08:56	1-2	.500	0-0	.000	0-0	.000	2	0	2	4.1	1	0	1	0	1	2	5.7
Totals		0	367:41	60-117	.513	0-5	.000	34-56	.607	48	64	112	4.1	63	7	29	10	18	154	5.7

Player Averages

Games Played	Minutes/ game	Points/ game	FG Pct	3FG Pct	FT Pct	Rebounds/ game	Assists/ game	Turnovers/ game	Assist/Turnover ratio	Steals/ game	Blocks/ game
27	13.6	5.7	51.3	0.0	60.7	4.1	0.3	1.1	0.2	0.7	0.4

PLAYER HIGHS

Minutes 22-23 19, 2x, last vs. FAU (11/17/22) Career 19, 2x, last vs. FAU (11/17/22)
Points 22-23 19, at DePaul (11/20/22) Career 19, at DePaul (11/20/22)
Rebounds 22-23 11, vs. Florida (12/11/22) Career 11, vs. Florida (12/11/22)
Assists 22-23 2, vs. UNF (12/4/22) Career 2, vs. UNF (12/4/22)
last vs. Wake Forest (1/15/23) last vs. Wake Forest (1/15/23)
22-23 2, vs. Boston College (1/26/23) Caree 2, vs. Boston College (1/26/23)
Field Goals Made 22-23
Field Goals Attempted 22-2311, vs. FAU (11/17/22)

22-231, 2x, last vs. Boston U (11/13/22) Career....1, 2x, last vs. Boston U (11/13/22) **Free Throws Made** 22-235, at DePaul (11/20/22)

Career......5, at DePaul (11/20/22)

Free Throws Attempted
22-237, vs. NC A&T (11/25/22)
Career.....7, vs. NC A&T (11/25/22)

 Double-Digit Game
 5

 22-23
 5

 Career
 5

Field Goals			ioals	3-Poii	nt	F-Thr	ows		Rebo	unds	;						Scoring				
	SEASON	TEAM	GP-GS	MIN/AVG	FG-FGA	FG%	3FG-3FGA	3FG%	FT-FTA	FT%	OFF	DEF	тот	AVG	PF-FO	Α	то	BLK	STL	PTS	AVG
	2022-23	UM	27-0	368/13.6	60-117	.513	0-5	.000	34-56	.607	48	64	112	4.1	63-0	7	29	10	18	154	5.7
	TOTA	۱L	27-0	368/13.6	60-117	.513	0-5	.000	34-56	.607	48	64	112	4.1	63-0	7	29	10	18	154	5.7





So. • 6-4 • Toronto, Ontario, Canada

- Will miss the remainder of the 2022-23 season with an ACL injury sustained in early December
- · Posted a breakout game against BU, totaling 25 points and 10 rebounds for her second career double-double
- Played in all 32 games as a freshman at Texas
- Totaled three double-digit games in 2021-22
- Helped Texas to the 2022 Big 12 Championship title and NCAAT Elite Eight
- No. 38 prospect coming out of high school in the class of 2021
- Top-ranked Canadian player per ESPN
- Played on the Canadian U23 Women's National Team at GLOBL JAM in 2022



PLAYER HIGHS

Minutes	
22-23	.22, vs. Boston U (11/13/22)
Career	30, at Texas Tech (2/9/22)*

Points 22-2325, vs. Boston U (11/13/22) Career25, vs. Boston U (11/13/22)

/	
	10, vs. Boston U (11/13/22)
NEAL	10, vs. Boston U (11/13/22) x, last vs. Boston U (11/13/22)
	R)

22-23 1,	4x, last vs	. NC A&T	(11/25/22)
Career	3, vs. Ne	w Orleans	(11/9/21)*

Steals	
22-23	3, vs. NC A&T (11/25/22)
Caroor	4 vs LITDC\/ (1/0/22)*

Blocks	
22-23	2, at Loyola (11/22/22)

Career......3, at Texas Tech (2/9/22)* Field Goals Made

Field Goals Attempted 22-2314, vs. Boston U (11/13/22) Career......14, vs. Boston U (11/13/22)

3-Point Field Goals Made

22-23 1, 2x, last vs. NC A&T (11/25/22) Career..... 1, 2x, last vs. NC A&T (11/25/22)

3-Point Field Goals Attempted 22-23 1, 4x, last vs. NC A&T (11/25/22) Career..... 1, 8x, last vs. NC A&T (11/25/22)

Free Throws Made 22-23 5, vs. UMES (11/7/22)

Career.. 2, 4x, last vs. Oklahoma St. (3/5/22)*

Free Throws Attempted 22-237, vs. UMES (11/7/22)

Career.....6, vs. Idaho (12/11/21)

Double-Doubles

22-23 1
Career 2, last vs. Boston U (11/13/22)

Double-Digit Game	
22-23	2
Carpor	5

2022-23 game-by-game

		Tot	al	3-Point	3-Pointers I		Free throws		Rebounds											
Opponent	Date	GS	MIN	FG-FGA	PCT	3FG-3FGA	PCT	FT-FTA	PCT	OFF	DEF	тот	AVG	PF	Α	то	BLK	STL	PTS	AVG
UMES	11/07/2022		10:11	3-5	.600	0-0	.000	5-7	.714	4	1	5	5.0	1	1	1	1	0	11	11.0
Stetson	11/10/2022		15:16	0-1	.000	0-1	.000	2-2	1.000	0	2	2	3.5	2	1	4	0	0	2	6.5
Boston U.	11/13/2022		21:55	10-14	.714	1-1	1.000	4-5	.800	4	6	10	5.7	1	0	1	1	0	25	12.7
Fla. Atlantic	11/16/2022		22:15	3-6	.500	0-1	.000	1-2	.500	0	1	1	4.5	1	1	1	1	1	7	11.3
at DePaul	11/20/2022		07:34	1-1	1.000	0-0	.000	0-0	.000	0	0	0	3.6	0	0	0	0	0	2	9.4
at Loyola Chicago	11/22/2022		14:20	3-6	.500	0-0	.000	0-0	.000	0	2	2	3.3	1	0	1	2	1	6	8.8
N.C. A&T	11/25/2022		18:07	3-6	.500	1-1	1.000	0-1	.000	2	4	6	3.7	0	1	0	0	3	7	8.6
Columbia	11/27/2022		10:12	2-4	.500	0-0	.000	0-0	.000	0	1	1	3.4	0	0	0	0	0	4	8.0
Michigan	12/01/2022		08:24	2-4	.500	0-0	.000	1-1	1.000	1	1	2	3.2	0	0	1	2	0	5	7.7
Totals		0	128:14	27-47	.574	2-4	.500	13-18	.722	11	18	29	3.2	6	4	9	7	5	69	7.7

Player Averages

Games Played	Minutes/ game	Points/ game	FG Pct	3FG Pct	FT Pct	Rebounds/ game	Assists/ game	Turnovers/ game	Assist/Turnover ratio	Steals/ game	Blocks/ game
9	14.2	7.7	57.4	50.0	72.2	3.2	0.4	1.0	0.4	0.6	0.8

			_																	
				Field G	ioals	3-Poir	nt	F-Thr	ows		Rebo	unds	;						Sco	ring
SEASON	TEAM	GP-GS	MIN/AVG	FG-FGA	FG%	3FG-3FGA	3FG%	FT-FTA	FT%	OFF	DEF	тот	AVG	PF-FO	Α	то	BLK	STL	PTS	AVG
2021-22	UT	32-1	330/10.3	44-87	.506	0-5	.000	15-39	.385	38	51	89	2.8	32-0	8	30	20	10	103	3.2
2022-23	UM	9-0	128/14.2	27 NCAA B	Y GENTUS SPO	TAT <u>5</u> 4	.500	13-18	.722	11	18	29	3.2	6-0	4	9	7	5	69	7.7
TOTAL FO	OR UM	9-0	128/14.2	27-47	.574	2-4	.500	13-18	.722	11	18	29	3.2	6-0	4	9	7	5	69	7.7
ТОТА	٩L	41-1	458/11.2	71-134	.530	2-9	.222	28-57	.491	49	69	118	2.9	38-0	12	39	27	15	172	4.2





- Had a career outing against Virginia, setting new highs in scoring (19), rebounding (eight), made field goals (nine) and minutes played (23)
- · Missed the first 12 games of the season due to injury
- Recorded five-plus rebounds in a game three times this season
- 2022 McDonald's All-American
- No. 25 recruit in the country, according to espnW HoopGurlz
- Fifth-best post player in the 2022 class
- · All-Ohio first-team honoree as a senior
- Invited to 2022 U.S. U18 National Team Trials
- Farned MVP honors at Nike Nationals in 2021 after registering two 20-point outings



PLAYER HIGHS

Fr. • 6-6 • Mason, Ohio

Minutes 22-23 Career		
Points		

Assists 22-23 1, vs. Boston College (1/26/23) Career...... 1, vs. Boston College (1/26/23)

22-233, vs. UNC (1/5/23) Career3, vs. UNC (1/5/23)

Steals

vs. Oklahoma State (3/18/23) vs. Oklahoma State (3/18/23)

Fier Jals Made 22-239, vs. Virginia (2/26/23) Career.....9, vs. Virginia (2/26/23)

Field Goals Attempted 22-2311, vs. Virginia (2/26/23) Career.....11, vs. Virginia (2/26/23)

Career.....11, vs. Virginia (2/26/23) **3-Point Field Goals Made**

22-23
Career

3-Point Field Goals Attempted

Double-Doubles 22-23 Career.

Double-Digit Game 22-23 1

2022-23 game-by-game

				Tot	al	3-Pointe	ers	Free t	hrows	F	Rebo	unds	5							
Opponent	Date	GS	MIN	FG-FGA	PCT	3FG-3FGA	PCT	FT-FTA	PCT	OFF	DEF	тот	AVG	PF	Α	то	BLK	STL	PTS	AVG
at Florida St.	12/21/2022		04:09	1-1	1.000	0-0	.000	0-0	.000	0	0	0	0.0	2	0	1	0	0	2	2.0
Notre Dame	12/29/2022		09:05	1-3	.333	0-0	.000	2-2	1.000	1	1	2	1.0	2	0	0	0	0	4	3.0
at Pittsburgh	01/01/2023		07:41	3-5	.600	0-0	.000	1-2	.500	2	3	5	2.3	4	0	4	1	1	7	4.3
North Carolina	01/05/2023		12:31	1-3	.333	0-0	.000	0-0	.000	1	2	3	2.5	2	1	2	0	3	2	3.8
Virginia Tech	01/08/2023		13:36	2-6	.333	0-0	.000	5-6	.833	3	1	4	2.8	2	0	2	0	1	9	4.8
at Georgia Tech	01/12/2023		07:35	1-1	1.000	0-0	.000	0-0	.000	0	0	0	2.3	1	0	0	0	0	2	4.3
Wake Forest	01/15/2023		16:26	4-6	.667	0-0	.000	0-0	.000	2	3	5	2.7	2	0	1	0	1	8	4.9
at NC State	01/19/2023		06:37	0-1	.000	0-0	.000	0-0	.000	0	0	0	2.4	0	0	0	0	1	0	4.3
Boston College	01/26/2023		15:56	2-2	1.000	0-0	.000	1-2	.500	0	4	4	2.6	2	1	2	1	1	5	4.3
at Wake Forest	01/29/2023		03:07	0-1	.000	0-0	.000	0-0	.000	0	0	0	2.3	0	0	0	1	0	0	3.9
Georgia Tech	02/05/2023		11:43	1-3	.333	0-0	.000	2-2	1.000	2	2	4	2.5	0	0	0	0	0	4	3.9
Florida St.	02/09/2023		09:18	0-3	.000	0-0	.000	0-0	.000	2	3	5	2.7	1	0	1	1	1	0	3.6
at Duke	02/12/2023		04:48	0-1	.000	0-0	.000	0-0	.000	0	1	1	2.5	0	0	1	0	0	0	3.3
Clemson	02/16/2023		16:39	3-4	.750	0-0	.000	0-0	.000	0	1	1	2.4	3	0	1	1	0	6	3.5
at Syracuse	02/19/2023		15:52	1-5	.200	0-0	.000	1-2	.500	3	0	3	2.5	2	1	1	0	0	3	3.5
at Louisville	02/23/2023		19:28	2-3	.667	0-0	.000	0-0	.000	1	3	4	2.6	3	0	2	1	1	4	3.5
Virginia	02/26/2023		22:38	9-11	.818	0-0	.000	1-2	.500	2	6	8	2.9	1	0	2	1	2	19	4.4
vs Boston College	03/02/2023		14:23	3-4	.750	0-0	.000	1-1	1.000	0	4	4	2.9	1	0	0	0	0	7	4.6
vs Virginia Tech	03/03/2023		19:13	1-5	.200	0-0	.000	4-6	.667	4	3	7	3.2	2	1	2	0	0	6	4.6
vs Oklahoma St.	03/18/2023		15:27	1-5	.200	0-0	.000	0-0	.000	1	4	5	3.3	0	0	0	2	1	2	4.5
Totals		0	246:13	36-73	.493	0-0	.000	18-25	.720	24	41	65	3.3	30	4	22	9	13	90	4.5

Player Averages

Games Played	Minutes/ game	Points/ game	FG Pct	3FG Pct	FT Pct	Rebounds/ game	Assists/ game	Turnovers/ game	Assist/Turnover ratio	Steals/ game	Blocks/ game
20	12.3	4.5	49.3	0.0	72.0	3.3	0.2	1.1	0.2	0.7	0.5

		_																
			Field G	ioals	3-Poii	nt	F-Thr	ows	I	Rebo	unds	5					Sco	ring
SEASON TEAM	GP-GS	MIN/AVG	FG-FGA	FG%	3FG-3FGA	3FG%	FT-FTA	FT%	OFF	DEF	тот	AVG	PF-FO	A 1	ГО	BLK STI	PTS	AVG
2022-23 UM	20-0	246/12.3	36-73	.493	0-0	.000	18-25	.720	24	41	65	3.3	30-0	4	22	9 13	90	4.5
TOTAL	20-0	246/12.3	36-73	.493	0-0	.000	18-25	.720	24	41	65	3.3	30-0	4 :	22	9 13	90	4.5

NC44 2022-23 OVERALL STATS

Game Records

Record	Overall	Home	Away	Neutral
ALL GAMES	20-12	14-4	4-7	2-1
CONFERENCE	11-7	8-1	3-6	0-0
NON-CONFERENCE	9-5	6-3	1-1	2-1

Score by Periods

ocoic by i cilous						
Team	1st	2nd	3rd	4th	ОТ	тот
Miami (FL)	533	524	645	538	15	2255
Opponents	517	468	530	510	15	2040

Team Box Score

Na	Player				Total		3-Poi	nt	F-Thre	ow		Reb	ounds									
IVO.	riayei	GP-GS	MIN	AVG	FG-FGA	FG%	3FG-3FGA	3FG%	FT-FTA	FT%	OFF	DEF	TOT	AVG	PF	DQ	Α	TO	BLK	STL	PTS	AVG
14	CAVINDER, Haley	32-32	982:26	30.7	141-342	.412	64-157	.408	62-70	.886	44	111	155	4.8	48	0	82	52	2	24	408	12.8
3	HARDEN, Destiny	30-29	828:21	27.6	133-304	.438	28-101	.277	64-91	.703	39	136	175	5.8	65	0	61	59	6	51	358	11.9
4	ROBERTS, Jasmyne	32-18	708:58	22.2	98-219	.447	26-73	.356	40-60	.667	49	101	150	4.7	66	1	47	38	7	27	262	8.2
21	PENDANDE, Lola	32-32	680:54	21.3	96-194	.495	0-0	.000	61-90	.678	64	74	138	4.3	81	3	27	48	20	25	253	7.9
35	LATTIMORE, Latasha	9-0	128:14	14.2	27-47	.574	2-4	.500	13-18	.722	11	18	29	3.2	6	0	4	9	7	5	69	7.7
12	WILLIAMS, Ja'Leah	32-32	800:21	25.0	91-223	.408	6-28	.214	33-51	.647	35	63	98	3.1	61	0	86	83	5	40	221	6.9
13	DWYER, Lashae	32-0	466:22	14.6	72-138	.522	7-21	.333	40-52	.769	27	50	77	2.4	59	1	32	58	8	43	191	6.0
32	SPEARMAN, Lazaria	27-0	367:41	13.6	60-117	.513	0-5	.000	34-56	.607	48	64	112	4.1	63	0	7	29	10	18	154	5.7
44	OLDACRE, Kyla	20-0	246:13	12.3	36-73	.493	0-0	.000	18-25	.720	24	41	65	3.3	30	0	4	22	9	13	90	4.5
15	CAVINDER, Hanna	31-0	534:04	17.2	41-110	.373	22-71	.310	19-23	.826	6	35	41	1.3	23	0	51	23	0	17	123	4.0
5	ERJAVEC, Karla	32-17	621:52	19.4	44-150	.293	15-76	.197	8-10	.800	3	41	44	1.4	24	0	73	50	1	19	111	3.5
0	SALGUES, Kenza	11-0	45:16	4.1	4-24	.167	3-21	.143	0-0	.000	2	4	6	0.5	3	0	2	2	0	0	11	1.0
1	JOHNSON SIDI BABA, Moulayna	7-0	39:19	5.6	1-4	.250	0-0	.000	2-3	.667	1	6	7	1.0	1	0	0	3	0	0	4	0.6
Tea	m										63	63	126					29				
Tot	al	32	6450		844-1945	.434	173-557	.311	394-549	.718	416	807	1223	38.2	530	5	476	505	75	282	2255	70.5
Opp	oonents	32	6450		757-1826	.415	193-605	.319	333-484	.688	309	731	1040	32.5	520	7	460	539	105	202	2040	63.8

Team Statistics

	UM	OPI
Scoring	2255	2040
Points per game	70.5	63.8
Scoring margin	+6.7	-
Field goals-att	844-1945	757-1826
Field goal pct	.434	.415
3 point fg-att	173-557	193-605
3-point FG pct	.311	.319
3-pt FG made per game	5.4	6.0
Free throws-att	394-549	333-484
Free throw pct	.718	.688
F-Throws made per game	12.3	10.4
Rebounds	1223	1040
Rebounds per game	38.2	32.5
Rebounding margin	+5.7	
Assists	476	460
Assists per game	14.9	14.4
Turnovers	505	539
Turnovers per game	15.8	16.8
Turnover margin	+1.1	
Assist/turnover ratio	0.9	0.9
Steals	282	202
Steals per game	8.8	6.3
Blocks	75	105
Blocks per game	2.3	3.3
Winning streak	1	
Home win streak	8	
Attendance	38143	29672
Home games-Avg/Game	18-2119	11-2697
Neutral site-Avg/Game	-	3-8669

Team Results

Date	Opponent		Score	Att.
11/07/2022	UMES	w	83-51	1548
11/10/2022	Stetson	W	80-56	3068
11/13/2022	Boston U.	w	81-46	1708
11/16/2022	Fla. Atlantic	W	75-42	1585
11/20/2022	at DePaul	L	83-98	1237
11/22/2022	at Loyola Chicago	W	63-45	391
11/25/2022	N.C. A&T	w	97-54	1605
11/27/2022	Columbia	L	71-78	1658
12/01/2022	Michigan	L	64-76	1830
12/04/2022	North Florida	w	85-45	1591
12/11/2022	Florida	Lot	73-76	3251
12/21/2022	at Florida St.	L	85-92	3022
12/29/2022	Notre Dame	L	63-66	2153
01/01/2023	at Pittsburgh	w	74-67	636
01/05/2023	North Carolina	w	62-58	2044
01/08/2023	Virginia Tech	w	77-66	1639
01/12/2023	at Georgia Tech	w	69-60	1434
01/15/2023	Wake Forest	w	55-43	1892
01/19/2023	at NC State	L	61-71	5500
01/26/2023	Boston College	w	86-65	2111
01/29/2023	at Wake Forest	L	52-55	1225
02/02/2023	at Clemson	Wot	69-66	1001
02/05/2023	Georgia Tech	w	64-58	3686
02/09/2023	Florida St.	w	86-82	2398
02/12/2023	at Duke	L	40-50	2449
02/16/2023	Clemson	w	59-54	1923
02/19/2023	at Syracuse	L	68-77	4566
02/23/2023	at Louisville	L	57-71	8211
02/26/2023	Virginia	w	85-74	2453
03/02/2023	vs Boston College	W	84-69	4578
03/03/2023	vs Virginia Tech	L	42-68	7823
03/18/2023	vs Oklahoma St.	w	62-61	13607





Game Records

Record	Overall	Home	Away	Neutral
ALL GAMES	11-7	8-1	3-6	0-0
CONFERENCE	11-7	8-1	3-6	0-0
NON-CONFERENCE	0-0	0-0	0-0	0-0

Score by Periods

Team	1st	2nd	3rd	4th	ОТ	тот
Miami (FL)	278	276	366	285	7	1212
Opponents	302	284	311	274	4	1175

Team Box Score

NI.	Dia						Tota	Total		3-Point		F-Throw		Rebounds										
NO.	Player	GP-GS	MIN	AVG	FG-FGA	FG%	3FG-3FGA	3FG%	FT-FTA	FT%	OFF	DEF	TOT	AVG	PF	DQ	Α	то	BLK	STL	PTS	AVG		
14	CAVINDER, Haley	18-18	587:54	32.7	82-207	.396	35-86	.407	47-52	.904	19	62	81	4.5	28	0	42	34	1	13	246	13.7		
3	HARDEN, Destiny	16-15	481:17	30.1	77-179	.430	9-51	.176	38-55	.691	18	84	102	6.4	34	0	31	36	2	30	201	12.6		
4	ROBERTS, Jasmyne	18-15	460:11	25.6	68-142	.479	19-49	.388	24-35	.686	27	68	95	5.3	40	1	30	26	3	16	179	9.9		
21	PENDANDE, Lola	18-18	390:39	21.7	54-104	.519	0-0	.000	40-51	.784	30	40	70	3.9	47	1	13	26	13	13	148	8.2		
12	WILLIAMS, Ja'Leah	18-18	456:21	25.4	41-109	.376	1-11	.091	11-15	.733	15	38	53	2.9	32	0	52	46	2	18	94	5.2		
44	OLDACRE, Kyla	17-0	197:09	11.6	31-59	.525	0-0	.000	13-18	.722	19	30	49	2.9	27	0	3	20	7	12	75	4.4		
15	CAVINDER, Hanna	17-0	310:55	18.3	23-61	.377	16-44	.364	9-10	.900	3	16	19	1.1	10	0	28	13	0	7	71	4.2		
13	DWYER, Lashae	18-0	203:18	11.3	25-51	.490	3-6	.500	22-27	.815	12	26	38	2.1	32	1	17	29	3	15	75	4.2		
32	SPEARMAN, Lazaria	16-0	186:59	11.7	27-55	.491	0-3	.000	10-21	.476	20	31	51	3.2	34	0	2	13	7	9	64	4.0		
5	ERJAVEC, Karla	18-6	324:20	18.0	25-75	.333	5-34	.147	3-4	.750	2	17	19	1.1	12	0	44	24	0	8	58	3.2		
1	JOHNSON SIDI BABA, Moulayna	4-0	21:52	5.5	0-2	.000	0-0	.000	1-2	.500	0	5	5	1.3	1	0	0	2	0	0	1	0.3		
0	SALGUES, Kenza	3-0	04:04	1.4	0-3	.000	0-3	.000	0-0	.000	0	1	1	0.3	0	0	0	0	0	0	0	0.0		
Tea	am										36	34	70					17						
Tot	tal	18	3625		453-1047	.433	88-287	.307	218-290	.752	201	452	653	36.3	297	3	262	286	38	141	1212	67.3		
Op	ponents	18	3625		435-1042	.417	114-344	.331	191-278	.687	174	410	584	32.4	270	2	271	269	60	121	1175	65.3		

Team Statistics

	UM	OP
Scoring	1212	1175
Points per game	67.3	65.3
Scoring margin	+2.1	
Field goals-att	453-1047	435-1042
Field goal pct	.433	.417
3 point fg-att	88-287	114-344
3-point FG pct	.307	.333
3-pt FG made per game	4.9	6.3
Free throws-att	218-290	191-278
Free throw pct	.752	.68
F-Throws made per game	12.1	10.6
Rebounds	653	584
Rebounds per game	36.3	32.4
Rebounding margin	+3.8	
Assists	262	271
Assists per game	14.6	15.3
Turnovers	286	269
Turnovers per game	15.9	14.9
Turnover margin	-0.9	
Assist/turnover ratio	0.9	1.0
Steals	141	121
Steals per game	7.8	6.7
Blocks	38	60
Blocks per game	2.1	3.3
Winning streak	1	
Home win streak	8	
Attendance	20299	28044
Home games-Avg/Game	9-2255	9-311
Neutral site-Avg/Game	-	0-0

Team Results

Date	Opponent		Score	Att.
12/21/2022	at Florida St.	L	85-92	3022
12/29/2022	Notre Dame	L	63-66	2153
01/01/2023	at Pittsburgh	l w	74-67	636
01/05/2023	North Carolina	w	62-58	2044
01/08/2023	Virginia Tech	w	77-66	1639
01/12/2023	at Georgia Tech	W	69-60	1434
01/15/2023	Wake Forest	l w	55-43	1892
01/19/2023	at NC State	L	61-71	5500
01/26/2023	Boston College	l w	86-65	2111
01/29/2023	at Wake Forest	L	52-55	1225
02/02/2023	at Clemson	Wot	69-66	1001
02/05/2023	Georgia Tech	w	64-58	3686
02/09/2023	Florida St.	l w	86-82	2398
02/12/2023	at Duke	L	40-50	2449
02/16/2023	Clemson	w	59-54	1923
02/19/2023	at Syracuse	L	68-77	4566
02/23/2023	at Louisville	L	57-71	8211
02/26/2023	Virginia	w	85-74	2453



				Total		3-Pointe	ers	Free thi	ows		Reb	ounds								
Opponent	Date	Score		FG-FGA	PCT	3FG-3FGA	PCT	FT-FTA	PCT	OFF	DEF	TOT	AVG	PF	Α	то	BLK	STL	PTS	AVG
UMES	11/07/2022	83-51	W	29-75	.387	6-30	.200	19-27	.704	26	26	52	52.0	16	16	20	5	15	83	83.0
Stetson	11/10/2022	80-56	W	26-56	.464	6-19	.316	22-31	.710	12	32	44	48.0	14	14	16	3	8	80	81.5
Boston U.	11/13/2022	81-46	W	31-70	.443	8-21	.381	11-12	.917	15	29	44	46.7	16	23	15	1	12	81	81.3
Fla. Atlantic	11/16/2022	75-42	W	31-73	.425	4-20	.200	9-15	.600	18	32	50	47.5	15	19	12	5	11	75	79.8
at DePaul	11/20/2022	83-98	L	28-59	.475	7-19	.368	20-26	.769	13	16	29	43.8	20	12	21	0	11	83	80.4
at Loyola Chicago	11/22/2022	63-45	W	29-62	.468	3-16	.188	2-3	.667	8	33	41	43.3	15	17	12	5	6	63	77.5
N.C. A&T	11/25/2022	97-54	W	33-62	.532	10-20	.500	21-30	.700	14	24	38	42.6	16	17	15	1	17	97	80.3
Columbia	11/27/2022	71-78	L	28-68	.412	5-16	.313	10-18	.556	14	29	43	42.6	21	12	14	4	8	71	79.1
Michigan	12/01/2022	64-76	L	24-57	.421	3-14	.214	13-21	.619	19	20	39	42.2	26	11	28	3	9	64	77.4
North Florida	12/04/2022	85-45	W	31-63	.492	12-32	.375	11-15	.733	15	20	35	41.5	13	21	14	1	18	85	78.2
Florida	12/11/2022	73-76	Lot	25-64	.391	8-25	.320	15-23	.652	18	23	41	41.5	19	15	15	2	6	73	77.7
at Florida St.	12/21/2022	85-92	L	31-73	.425	9-21	.429	14-17	.824	18	22	40	41.3	22	16	17	2	9	85	78.3
Notre Dame	12/29/2022	63-66	L	25-72	.347	2-14	.143	11-14	.786	14	23	37	41.0	18	13	13	2	15	63	77.2
at Pittsburgh	01/01/2023	74-67	W	27-60	.450	8-24	.333	12-18	.667	14	30	44	41.2	20	17	24	1	9	74	76.9
North Carolina	01/05/2023	62-58	W	21-51	.412	8-18	.444	12-16	.750	7	28	35	40.8	18	13	20	0	9	62	75.9
Virginia Tech	01/08/2023	77-66	W	26-49	.531	7-16	.438	18-21	.857	5	24	29	40.1	16	13	9	0	2	77	76.0
at Georgia Tech	01/12/2023	69-60	W	26-52	.500	5-17	.294	12-15	.800	6	20	26	39.2	13	18	15	1	9	69	75.6
Wake Forest	01/15/2023	55-43	W	21-53	.396	2-16	.125	11-17	.647	9	27	36	39.1	12	16	14	2	7	55	74.4
at NC State	01/19/2023	61-71	L	25-56	.446	3-16	.188	8-11	.727	8	20	28	38.5	14	12	16	2	8	61	73.7
Boston College	01/26/2023	86-65	W	32-68	.471	4-13	.308	18-25	.720	15	22	37	38.4	19	16	13	5	22	86	74.4
at Wake Forest	01/29/2023	52-55	L	18-43	.419	1-11	.091	15-17	.882	10	24	34	38.2	16	8	14	5	1	52	73.3
at Clemson	02/02/2023	69-66	Wot	29-69	.420	2-14	.143	9-16	.563	16	31	47	38.6	17	12	16	3	7	69	73.1
Georgia Tech	02/05/2023	64-58	W	24-66	.364	3-14	.214	13-16	.813	21	30	51	39.1	14	12	17	1	8	64	72.7
Florida St.	02/09/2023	86-82	W	27-66	.409	11-22	.500	21-25	.840	18	29	47	39.5	19	19	10	4	3	86	73.3
at Duke	02/12/2023	40-50	L	14-44	.318	4-12	.333	8-10	.800	4	26	30	39.1	16	5	15	1	5	40	71.9
Clemson	02/16/2023	59-54	W	24-47	.511	4-12	.333	7-9	.778	6	20	26	38.6	18	17	22	6	9	59	71.4
at Syracuse	02/19/2023	68-77	L	29-63	.460	1-5	.200	9-14	.643	9	26	35	38.4	18	17	15	0	7	68	71.3
at Louisville	02/23/2023	57-71	L	22-54	.407	7-21	.333	6-9	.667	12	21	33	38.3	15	12	21	2	4	57	70.8
Virginia	02/26/2023	85-74	W	32-61	.525	7-21	.333	14-20	.700	9	29	38	38.2	12	26	15	1	7	85	71.3
vs Boston College	03/02/2023	84-69	W	34-66	.515	6-15	.400	10-17	.588	17	22	39	38.3	12	17	15	1	9	84	71.7
vs Virginia Tech	03/03/2023	42-68	L	14-58	.241	3-12	.250	11-15	.733	13	24	37	38.2	15	6	11	2	3	42	70.7
vs Oklahoma St.	03/18/2023	62-61	W	28-65	.431	4-11	.364	2-6	.333	13	25	38	38.2	15	14	11	4	8	62	70.5
Total		2255		844-1945	.434	173-557	.311	394-549	.718	416	807	1223	38.2	530	476	505	75	282	2255	70.5
Opponents		2040		757-1826	.415	193-605	.319	333-484	.688	309	731	1040	32.5	520	460	539	105	202	2040	63.8

Miami (FL) Averages

(.	_, , , , , , ,									
Games Played	Points/ game	FG Pct	3FG Pct	FT Pct	Rebounds/ game	Assists/ game	Turnovers/ game	Assist/Turnover ratio	Steals/ game	Blocks/ game
32	70.5	43.4	31.1	71.8	38.2	14.9	15.8	0.9	8.8	2.3



NC44 - OPPONENT GAME-BY-GAME -

				Total		3-Point	ers	Free thi	ows		Reb	ounds								
Opponent	Date	Score		FG-FGA	PCT	3FG-3FGA	PCT	FT-FTA	PCT	OFF	DEF	TOT	AVG	PF	Α	то	BLK	STL	PTS	AVG
UMES	11/07/2022	83-51	W	18-51	.353	4-17	.235	11-16	.688	8	26	34	34.0	24	10	29	0	9	51	51.0
Stetson	11/10/2022	80-56	W	19-55	.345	8-25	.320	10-12	.833	5	21	26	30.0	23	17	17	0	4	56	53.5
Boston U.	11/13/2022	81-46	W	17-56	.304	4-14	.286	8-10	.800	10	21	31	30.3	15	12	23	5	3	46	51.0
Fla. Atlantic	11/16/2022	75-42	W	18-55	.327	2-16	.125	4-11	.364	8	28	36	31.8	18	8	21	3	4	42	48.8
at DePaul	11/20/2022	83-98	L	35-60	.583	11-23	.478	17-25	.680	12	21	33	32.0	20	18	20	2	9	98	58.6
at Loyola Chicago	11/22/2022	63-45	W	18-57	.316	3-14	.214	6-11	.545	11	24	35	32.5	13	9	16	4	5	45	56.3
N.C. A&T	11/25/2022	97-54	W	22-48	.458	5-19	.263	5-11	.455	6	18	24	31.3	21	14	30	3	4	54	56.0
Columbia	11/27/2022	71-78	L	26-63	.413	9-26	.346	17-26	.654	13	30	43	32.8	19	20	13	5	7	78	58.8
Michigan	12/01/2022	64-76	L	24-47	.511	4-11	.364	24-26	.923	3	18	21	31.4	17	17	19	4	10	76	60.7
North Florida	12/04/2022	85-45	W	20-44	.455	4-14	.286	1-4	.250	6	18	24	30.7	16	9	30	1	7	45	59.1
Florida	12/11/2022	73-76	Lot	26-61	.426	5-21	.238	19-25	.760	16	25	41	31.6	23	12	16	7	5	76	60.6
at Florida St.	12/21/2022	85-92	L	30-58	.517	9-15	.600	23-25	.920	7	24	31	31.6	17	18	16	6	6	92	63.3
Notre Dame	12/29/2022	63-66	L	27-58	.466	4-13	.308	8-15	.533	9	33	42	32.4	11	23	22	7	4	66	63.5
at Pittsburgh	01/01/2023	74-67	W	23-61	.377	6-19	.316	15-21	.714	11	22	33	32.4	17	10	20	4	12	67	63.7
North Carolina	01/05/2023	62-58	W	21-60	.350	8-27	.296	8-13	.615	10	21	31	32.3	16	12	15	1	8	58	63.3
Virginia Tech	01/08/2023	77-66	W	22-55	.400	6-21	.286	16-22	.727	10	18	28	32.1	19	15	9	3	5	66	63.5
at Georgia Tech	01/12/2023	69-60	W	23-53	.434	3-14	.214	11-13	.846	10	20	30	31.9	15	20	17	1	6	60	63.3
Wake Forest	01/15/2023	55-43	W	17-55	.309	4-19	.211	5-10	.500	14	25	39	32.3	22	13	19	2	7	43	62.2
at NC State	01/19/2023	61-71	L	29-55	.527	3-17	.176	10-11	.909	6	26	32	32.3	11	14	13	4	11	71	62.6
Boston College	01/26/2023	86-65	W	23-52	.442	7-17	.412	12-15	.800	6	24	30	32.2	19	17	27	1	4	65	62.8
at Wake Forest	01/29/2023	52-55	L	20-55	.364	8-24	.333	7-12	.583	11	15	26	31.9	12	12	8	3	7	55	62.4
at Clemson	02/02/2023	69-66	Wot	26-72	.361	6-19	.316	8-16	.500	19	27	46	32.5	16	12	15	6	7	66	62.5
Georgia Tech	02/05/2023	64-58	W	19-51	.373	6-16	.375	14-18	.778	3	22	25	32.2	15	16	12	5	7	58	62.3
Florida St.	02/09/2023	86-82	W	31-64	.484	10-25	.400	10-20	.500	6	22	28	32.0	18	17	7	4	6	82	63.2
at Duke	02/12/2023	40-50	L	20-54	.370	5-16	.313	5-10	.500	9	26	35	32.2	14	11	8	4	4	50	62.6
Clemson	02/16/2023	59-54	W	19-48	.396	7-19	.368	9-15	.600	11	17	28	32.0	14	15	21	3	6	54	62.3
at Syracuse	02/19/2023	68-77	L	28-60	.467	9-23	.391	12-17	.706	8	26	34	32.1	10	17	15	3	9	77	62.9
at Louisville	02/23/2023	57-71	L	28-62	.452	6-18	.333	9-14	.643	15	22	37	32.3	8	13	13	2	5	71	63.1
Virginia	02/26/2023	85-74	W	29-69	.420	7-22	.318	9-11	.818	9	20	29	32.1	16	16	12	1	7	74	63.5
vs Boston College	03/02/2023	84-69	W	28-56	.500	4-8	.500	9-12	.750	7	16	23	31.8	13	17	17	2	3	69	63.7
vs Virginia Tech	03/03/2023	42-68	L	28-71	.394	7-28	.250	5-10	.500	19	31	50	32.4	15	13	6	4	5	68	63.8
vs Oklahoma St.	03/18/2023	62-61	W	23-60	.383	9-25	.360	6-7	.857	11	24	35	32.5	13	13	13	5	6	61	63.8
Total		2040		757-1826	.415	193-605	.319	333-484	.688	309	731	1040	32.5	520	460	539	105	202	2040	63.8
Miami (FL)		2255		844-1945	.434	173-557	.311	394-549	.718	416	807	1223	38.2	530	476	505	75	282	2255	70.5

Opponents Averages

Games Played	Points/ game	FG Pct	3FG Pct	FT Pct	Rebounds/ game	Assists/ game	Turnovers/ game	Assist/Turnover ratio	Steals/ game	Blocks/ game
32	63.8	41.5	31.9	68.8	32.5	14.4	16.8	0.9	6.3	3.3





INDIVIDUAL GAME HIGHS -



Miami (FL) - Individual Game Highs			
POINTS	33		Haley Cavinder vs Florida St. (02/09/2023)
	28		Ja'Leah Williams vs Columbia (11/27/2022)
	25		Haley Cavinder vs Florida (12/11/2022)
	25 23		Latasha Lattimore vs Boston U. (11/13/2022) Destiny Harden vs Boston College (01/26/2023)
	23		Jasmyne Roberts vs Virginia Tech (01/08/2023)
	23		Lashae Dwyer at Florida St. (12/21/2022)
FIELD GOALS MADE	10		Haley Cavinder vs Florida (12/11/2022)
	10		Ja'Leah Williams vs Columbia (11/27/2022)
	10		Latasha Lattimore vs Boston U. (11/13/2022)
FIELD GOAL ATTEMPTS	17		Haley Cavinder vs Florida St. (02/09/2023)
	16		Destiny Harden vs Virginia (02/26/2023)
	16 16		Jasmyne Roberts at Clemson (02/02/2023)
FIELD GOAL PERCENTAGE (min 5 made)	1.000	(7-7)	Haley Cavinder at NC State (01/19/2023) Lazaria Spearman at DePaul (11/20/2022)
FIELD GOAL PERCENTAGE (min 5 made)	.875	(7-7)	Lashae Dwyer vs Fla. Atlantic (11/16/2022)
3 PT FG MADE	7	(7-0)	Haley Cavinder vs Florida St. (02/09/2023)
	5		Hanna Cavinder vs Virginia (02/26/2023)
	5		Jasmyne Roberts vs Virginia Tech (01/08/2023)
	5		Haley Cavinder at Pittsburgh (01/01/2023)
	5		Haley Cavinder vs Florida (12/11/2022)
3 PT FG ATTEMPTS	11		Haley Cavinder at Pittsburgh (01/01/2023)
2 PT FC PERCENTAGE (mile 2	10	(2.2)	Haley Cavinder vs Florida St. (02/09/2023)
3 PT FG PERCENTAGE (min 2 made)	1.000	(2-2)	Jasmyne Roberts vs Clemson (02/16/2023)
1	.750	(3-4)	Haley Cavinder vs N.C. A&T (11/25/2022) Karla Erjavec vs Fla. Atlantic (11/16/2022)
	.750	(3-4)	Haley Cavinder vs Stetson (11/10/2022)
FREE THROWS MADE	11	(7)	Destiny Harden vs Boston College (01/26/2023)
	10		Haley Cavinder vs Florida St. (02/09/2023)
FREE THROW ATTEMPTS	16		Destiny Harden vs Boston College (01/26/2023)
	11		Ja'Leah Williams vs Columbia (11/27/2022)
	11		Destiny Harden vs Stetson (11/10/2022)
FREE THROW PERCENTAGE (min 3 made)	1.000		Haley Cavinder vs Florida St. (02/09/2023)
	1.000	(6-6) (5-5)	Lola Pendande at Wake Forest (01/29/2023) Haley Cavinder vs Virginia Tech (01/08/2023)
	1.000	(5-5)	Lazaria Spearman at DePaul (11/20/2022)
	1.000	(4-4)	Lashae Dwyer vs Boston College (N) (03/02/2023)
	1.000	(4-4)	Lashae Dwyer vs Florida St. (02/09/2023)
	1.000	(4-4)	Hanna Cavinder vs Georgia Tech (02/05/2023)
	1.000	(4-4)	Jasmyne Roberts at Wake Forest (01/29/2023)
	1.000	(4-4)	Haley Cavinder vs Wake Forest (01/15/2023)
	1.000	(4-4)	Haley Cavinder vs North Carolina (01/05/2023)
	1.000	(4-4)	Jasmyne Roberts vs North Carolina (01/05/2023)
	1.000	(4-4)	Ja'Leah Williams vs N.C. A&T (11/25/2022) Lashae Dwyer vs N.C. A&T (11/25/2022)
	1.000	(3-3)	Haley Cavinder vs Clemson (02/16/2023)
	1.000	(3-3)	Lazaria Spearman vs Boston College (01/26/2023)
	1.000	(3-3)	Haley Cavinder vs Boston U. (11/13/2022)
NC44	1.000	(3-3)	Haley Cavinder vs Stetson (11/10/2022)
REBOUNDS	11		Destiny Harden vs Virginia (02/26/2023)
	11		Destiny Harden vs Clemson (02/16/2023)
ASSISTS	11	<u> </u>	Lazaria Spearman vs Florida (12/11/2022)
A551515	7 6		Karla Erjavec vs Virginia (02/26/2023) Haley Cavinder vs Oklahoma St. (N) (03/18/2023)
	6		Ja'Leah Williams vs Virginia (02/26/2023)
	6		Karla Erjavec at Louisville (02/23/2023)
	6		Destiny Harden vs Wake Forest (01/15/2023)
	6		Haley Cavinder at Pittsburgh (01/01/2023)
	6		Haley Cavinder vs Florida (12/11/2022)
STEALS	8		Lashae Dwyer vs North Florida (12/04/2022)
DI GOVED GUGES	7		Destiny Harden vs Boston College (01/26/2023)
BLOCKED SHOTS	3 2		Lola Pendande vs Florida St. (02/09/2023)
	2 2		Kyla Oldacre vs Oklahoma St. (N) (03/18/2023) Ja'Leah Williams vs Clemson (02/16/2023)
	2		Lola Pendande at Clemson (02/10/2023)
	2		Lola Pendande at Wake Forest (01/29/2023)
	2		Lazaria Spearman vs Boston College (01/26/2023)
	2		Lola Pendande at Florida St. (12/21/2022)
	2		Latasha Lattimore vs Michigan (12/01/2022)
	2		Lola Pendande vs Columbia (11/27/2022)
	2		Latasha Lattimore at Loyola Chicago (11/22/2022)
TURNOVERS	7		Destiny Harden vs UMES (11/07/2022)
IUKNUVEKS	6		Ja'Leah Williams vs Michigan (12/01/2022) Lola Pendande vs North Carolina (01/05/2023)
FOULS	5		Lola Pendande vs North Carolina (01/05/2023) Lola Pendande vs Florida St. (02/09/2023)
. 5025	5		Jasmyne Roberts vs North Carolina (01/05/2023)
	5		Lashae Dwyer at Florida St. (12/21/2022)
	5		Lola Pendande vs Michigan (12/01/2022)
	5		Lola Pendande vs Columbia (11/27/2022)

Opponent - Individual Game Highs			
POINTS	36		Darrione Rogers at DePaul (11/20/2022)
	35		Aneesah Morrow at DePaul (11/20/2022)
	26		Leigha Brown vs Michigan (12/01/2022)
	25		Hailey Van Lith at Louisville (02/23/2023)
	25		Makayla Timpson at Florida St. (12/21/2022)
	25		Jaida Patrick vs Columbia (11/27/2022)
FIELD GOALS MADE	13		Aneesah Morrow at DePaul (11/20/2022)
	12		Darrione Rogers at DePaul (11/20/2022)
FIELD GOAL ATTEMPTS	28		Aneesah Morrow at DePaul (11/20/2022)
	20		Elizabeth Kitley vs Virginia Tech (N) (03/03/2023)
	20		Amari Robinson at Clemson (02/02/2023)
FIELD GOAL PERCENTAGE (min 5 made)	.857	(12-14)	Darrione Rogers at DePaul (11/20/2022)
	.857	(6-7)	Kennedi Perkins at Syracuse (02/19/2023)
3 PT FG MADE	7		Darrione Rogers at DePaul (11/20/2022)
	5		Georgia Amoore vs Virginia Tech (N) (03/03/2023)
3 PT FG ATTEMPTS	11		Georgia Amoore vs Virginia Tech (01/08/2023)
3 1 1 1 3 A 1 1 1 1 3	10		Cady Pauley vs Virginia (02/26/2023)
	10		Abbey Hsu vs Columbia (11/27/2022)
3 PT FG PERCENTAGE (min 2 made)	1.000	(2-2)	T'Yana Todd vs Boston College (N) (03/02/2023)
J J. E. CENTAGE (IIIII 2 IIIauc)	1.000	(2-2)	O'Mariah Gordon at Florida St. (12/21/2022)
	1.000	(2-2)	Jaelyn Swann vs North Florida (12/04/2022)
FREE THROWS MADE	1.000	(4-4)	Leigha Brown vs Michigan (12/01/2022)
TREE TIMONS PIADE	10		Ta'Niya Latson at Florida St. (12/21/2022)
FREE THROW ATTEMPTS	10		Leigha Brown vs Michigan (12/01/2022)
FREE IHROW ATTEMPTS	11		
	1.000	(12-12)	Cayla King vs Virginia Tech (01/08/2023)
FREE THROW PERCENTAGE (min 3 made)	1.000	(12-12)	Leigha Brown vs Michigan (12/01/2022)
			Ta'Niya Latson at Florida St. (12/21/2022)
	1.000	(6-6)	Sara Bejedi at Florida St. (12/21/2022)
	1.000	(5-5)	Makayla Timpson at Florida St. (12/21/2022)
	1.000	(5-5)	Leilani Correa vs Florida (12/11/2022)
	1.000	(5-5)	Jaelyn Talley vs Stetson (11/10/2022)
	1.000	(4-4)	Maria Gakdeng vs Boston College (N) (03/02/2023)
	1.000	(4-4)	Maria Gakdeng vs Boston College (01/26/2023)
	1.000	(4-4)	Olivia Miles vs Notre Dame (12/29/2022)
	1.000	(4-4)	Laila Phelia vs Michigan (12/01/2022)
	1.000	(3-3)	Lexy Keys vs Oklahoma St. (N) (03/18/2023)
	1.000	(3-3)	Andrea Daley vs Boston College (N) (03/02/2023)
	1.000	(3-3)	Taylor Valladay vs Virginia (02/26/2023)
	1.000	(3-3)	Hailey Van Lith at Louisville (02/23/2023)
	1.000	(3-3)	Elise Williams at Wake Forest (01/29/2023)
	1.000	(3-3)	T'Yana Todd vs Boston College (01/26/2023)
	1.000	(3-3)	Camille Hobby at NC State (01/19/2023)
	1.000	(3-3)	Eva Hodgson vs North Carolina (01/05/2023)
REBOUNDS	16		Taylen Collins vs Oklahoma St. (N) (03/18/2023)
	13		D'asia Gregg vs Virginia Tech (N) (03/03/2023)
ASSISTS	9		Olivia Miles vs Notre Dame (12/29/2022)
	7		Taina Mair vs Boston College (N) (03/02/2023)
	7		Mykasa Robinson at Louisville (02/23/2023)
	/		
	7		Taina Mair vs Boston College (01/26/2023)
None -			Taina Mair vs Boston College (01/26/2023) Darrione Rogers at DePaul (11/20/2022)
NCAA.	7		
NCAA.	7		Darrione Rogers at DePaul (11/20/2022)
NCAA	7 7 6		Darrione Rogers at DePaul (11/20/2022) Saniya Rivers at NC State (01/19/2023)
NCAA	7 7 6 4		Darrione Rogers at DePaul (11/20/2022) Saniya Rivers at NC State (01/19/2023) Daisha Bradford vs Clemson (02/16/2023)
NCAL BLOCKED SHOTS	7 7 6 4 4		Darrione Rogers at DePaul (11/20/2022) Saniya Rivers at NC State (01/19/2023) Daisha Bradford vs Clemson (02/16/2023) Aneesah Morrow at DePaul (11/20/2022)
BLOCKED SHOTS	7 7 6 4 4 4		Darrione Rogers at DePaul (11/20/2022) Saniya Rivers at NC State (01/19/2023) Daisha Bradford vs Clemson (02/16/2023) Aneesah Morrow at DePaul (11/20/2022) Anaya Peoples at DePaul (11/20/2022)
NCAL SHOTS TURNOVERS	7 7 6 4 4 4		Darrione Rogers at DePaul (11/20/2022) Saniya Rivers at N. C State (01/19/2023) Saniya Rivers of N. C State (01/19/2023) Aneesah Morrow at DePaul (11/20/2022) Anaya Peoples at DePaul (11/20/2022) Elizabeth Kitley vs Virginia Tech (N) (03/03/2023)
	7 7 6 4 4 4 4		Darrione Rogers at DePaul (11/20/2022) Sanlya Rivers at NC State (01/19/2023) Daisha Bradford vs Clemson (02/16/2023) Anessah Morrow at DePaul (11/20/2022) Anaya Peoples at DePaul (11/20/2022) Elizabeth Kitley vs Virginia Tech (N) (03/03/2023) Makayla Timpoon at Florida St. (12/21/2022)
TURNOVERS	7 7 7 6 4 4 4 4 4 4 11 10		Darrione Rogers at DePaul (11/20/2022) Saniya Rivers at NC State (01/19/2023) Saniya Rivers of NC State (01/19/2023) Basha Bardford vs Clemson (02/16/20023) Aneesah Morrow at DePaul (11/20/2022) Anaya Peoples at DePaul (11/20/2022) Elizabeth Kitley vs Virginia Tech (N) (03/03/2023) Makayla Timpson at Florida St. (12/21/2022) Zamara Haynes vs UMES (11/07/2022) Taina Mair vs Boston College (01/26/2023)
	7 7 7 6 4 4 4 4 4 11 10 5		Darrione Rogers at DePaul (11/20/2022) Saniya Rivers at NC State (01/19/2023) Daisha Bradford vs Clemson (02/16/2023) Aneesah Morrow at DePaul (11/20/2022) Anaya Peoples at DePaul (11/20/2022) Elizabeth Kitley vs Virginia Tech (NI (03/03/2023) Rakaya Timpon at Florida St. (12/21/2022) Zamara Haynes vs UMES (11/07/2022) Taina Mair vs Boston College (01/26/2023) Taylor Soule vs Virginia Tech (01/08/2023)
TURNOVERS	7 7 6 4 4 4 4 4 11 10 5 5		Darrione Rogers at DePaul (11/20/2022) Saniya Rivers at NC State (01/19/2023) Saniya Rivers at NC State (01/19/2023) Aneesah Morrow at DePaul (11/20/2022) Aneesah Morrow at DePaul (11/20/2022) Elizabeth Kitley vs Virginia Tech (N) (03/03/2023) Makayla Timpson at Florida St. (12/21/2022) Zamara Haynes vs UMES (11/07/2022) Taina Mair vs Boston College (01/26/2023) Taylor Soule vs Virginia Tech (01/08/2023) Elizabeth Kitley vs Virginia Tech (01/08/2023)
TURNOVERS	7 7 6 4 4 4 4 11 10 5 5		Darrione Rogers at DePaul (11/20/2022) Saniya Rivers at NC State (01/19/2023) Daisha Bradford vs Clemson (02/16/2023) Aneesah Morrow at DePaul (11/20/2022) Anaya Peoples at DePaul (11/20/2022) Elizabeth Kitley vs Virginia Tech (N) (03/30/2023) Rakayla Timpon at Florida St. (21/21/2022) Zamara Haynes vs LMES (11/07/2022) Tanian Mair vs Boston College (01/26/2023) Taylor Soule vs Virginia Tech (01/08/2023) Elizabeth Kitley vs Virginia Tech (01/08/2023) Elizabeth Kitley vs Virginia Tech (01/08/2023) Maleia Bracone vs N. C. AST (11/25/2022)
TURNOVERS	7 7 6 4 4 4 4 4 11 10 5 5 5		Darrione Rogers at DePaul (11/20/2022) Saniya Rivers at NC State (01/19/2023) Dashab Bradford vs Clemson (02/16/2023) Aneesah Morrow at DePaul (11/20/2022) Aneesah Morrow at DePaul (11/20/2022) Elizabeth Kifley vs Virginia Tech (N) (03/03/2023) Makayila Timpson at Florida St. (12/21/2022) Zamara Haynes vs UMES (11/07/2022) Taina Mair vs Boston College (01/26/2023) Taylor Soule vs Virginia Tech (01/08/2023) Elizabeth Kitley vs Virginia Tech (10/18/2023) Maleia Bracone vs N.C. A&T (11/25/2022) Dyllan Hanna vs Fla. Atlantic (11/16/2022)
TURNOVERS	7 7 7 6 6 4 4 4 4 4 4 11 100 5 5 5 5 5 5 5 5 5		Darrione Rogers at DePaul (11/20/2022) Saniya Rivers at NC State (01/19/2023) Daisha Bradford vs Clemson (02/16/2023) Aneesah Morrow at DePaul (11/20/2022) Aneesah Morrow at DePaul (11/20/2022) Elizabeth Kitley vs Virginia Tech (N) (03/30/2023) Rakayla Timpoon at Florida St. (12/21/2022) Zamara Haynes vs UMES (11/07/2022) Tana Mair vs Boston College (01/26/2023) Taylor Soule vs Virginia Tech (01/08/2023) Elizabeth Kitley vs Virginia Tech (01/08/2023) Baleia Bracone vs N.C. AST (11/25/2022) Dyllan Hanna vs Fla. Atlantic (11/16/2022) Maren Durant vs Boston U. (11/13/2022)
TURNOVERS	7 7 6 4 4 4 4 4 11 10 5 5 5		Darrione Rogers at DePaul (11/20/2022) Saniya Rivers at NC State (01/19/2023) Dashab Bradford vs Clemson (02/16/2023) Aneesah Morrow at DePaul (11/20/2022) Aneesah Morrow at DePaul (11/20/2022) Elizabeth Kifley vs Virginia Tech (N) (03/03/2023) Makayila Timpson at Florida St. (12/21/2022) Zamara Haynes vs UMES (11/07/2022) Taina Mair vs Boston College (01/26/2023) Taylor Soule vs Virginia Tech (01/08/2023) Elizabeth Kitley vs Virginia Tech (10/18/2023) Maleia Bracone vs N.C. A&T (11/25/2022) Dyllan Hanna vs Fla. Atlantic (11/16/2022)







POINTS	97		N.C. A&T (11/25/2022)
	86		Florida St. (02/09/2023)
	86		Boston College (01/26/2023)
	85		Virginia (02/26/2023)
	85		at Florida St. (12/21/2022)
	85		North Florida (12/04/2022)
FIELD GOALS MADE	34		vs Boston College (N) (03/02/2023)
	33		N.C. A&T (11/25/2022)
FIELD GOAL ATTEMPTS	75		UMES (11/07/2022)
	73		at Florida St. (12/21/2022)
	73		Fla. Atlantic (11/16/2022)
FIELD GOAL PERCENTAGE	.532	(33-62)	N.C. A&T (11/25/2022)
	.531	(26-49)	Virginia Tech (01/08/2023)
PT FG MADE	12		North Florida (12/04/2022)
	11		Florida St. (02/09/2023)
B PT FG ATTEMPTS	32		North Florida (12/04/2022)
	30		UMES (11/07/2022)
PT FG PERCENTAGE	.500	(11-22)	Florida St. (02/09/2023)
	.500	(10-20)	
FREE THROWS MADE	22		Stetson (11/10/2022)
	21		Florida St. (02/09/2023)
	21		N.C. A&T (11/25/2022)
FREE THROW ATTEMPTS	31		Stetson (11/10/2022)
	30		N.C. A&T (11/25/2022)
FREE THROW PERCENTAGE	.917	(11-12)	Boston U. (11/13/2022)
	.882	(15-17)	at Wake Forest (01/29/2023)
REBOUNDS	52		UMES (11/07/2022)
	51		Georgia Tech (02/05/2023)
ASSISTS	26		Virginia (02/26/2023)
	23		Boston U. (11/13/2022)
STEALS	22		Boston College (01/26/2023)
	18		North Florida (12/04/2022)
BLOCKED SHOTS	6		Clemson (02/16/2023)
	5		at Wake Forest (01/29/2023)
	5		Boston College (01/26/2023)
	5		at Loyola Chicago (11/22/2022)
	5		Fla. Atlantic (11/16/2022)
	5		UMES (11/07/2022)
TURNOVERS	28		Michigan (12/01/2022)
-	24		at Pittsburgh (01/01/2023)
FOULS	26		Michigan (12/01/2022)
			- Fl14- Ct (12/21/2022)

	N
MCAL	
	0

Miami (FL) - Game Lows			
POINTS	40		at Duke (02/12/2023)
	42		vs Virginia Tech (N) (03/03/2023)
	52		at Wake Forest (01/29/2023)
	55		Wake Forest (01/15/2023)
	57		at Louisville (02/23/2023)
FIELD GOALS MADE	14		vs Virginia Tech (N) (03/03/2023)
	14		at Duke (02/12/2023)
FIELD GOAL ATTEMPTS	43		at Wake Forest (01/29/2023)
	44		at Duke (02/12/2023)
FIELD GOAL PERCENTAGE	.241	(14-58)	vs Virginia Tech (N) (03/03/2023)
	.318	(14-44)	at Duke (02/12/2023)
3 PT FG MADE	1		at Syracuse (02/19/2023)
	1		at Wake Forest (01/29/2023)
3 PT FG ATTEMPTS	5		at Syracuse (02/19/2023)
	11		vs Oklahoma St. (N) (03/18/2023)
	11		at Wake Forest (01/29/2023)
3 PT FG PERCENTAGE	.091	(1-11)	at Wake Forest (01/29/2023)
	.125	(2-16)	Wake Forest (01/15/2023)
FREE THROWS MADE	2		vs Oklahoma St. (N) (03/18/2023)
	2		at Loyola Chicago (11/22/2022)
FREE THROW ATTEMPTS	3		at Loyola Chicago (11/22/2022)
	6		vs Oklahoma St. (N) (03/18/2023)
FREE THROW PERCENTAGE	.333	(2-6)	vs Oklahoma St. (N) (03/18/2023)
	.556	(10-18)	Columbia (11/27/2022)
REBOUNDS	26		Clemson (02/16/2023)
	26		at Georgia Tech (01/12/2023)
ASSISTS	5		at Duke (02/12/2023)
	6		vs Virginia Tech (N) (03/03/2023)
STEALS	1		at Wake Forest (01/29/2023)
	2		Virginia Tech (01/08/2023)
BLOCKED SHOTS	0		at Syracuse (02/19/2023)
	0		Virginia Tech (01/08/2023)
	0		North Carolina (01/05/2023)
	0		at DePaul (11/20/2022)
TURNOVERS	9		Virginia Tech (01/08/2023)
	10		Florida St. (02/09/2023)
FOULS	10		vs Boston College (N) (03/02/2023)
	12		
	12		Virginia (02/26/2023)



Opponent - Game Highs			
POINTS	98		at DePaul (11/20/2022)
	92		at Florida St. (12/21/2022)
	82		Florida St. (02/09/2023)
	78		Columbia (11/27/2022)
	77		at Syracuse (02/19/2023)
FIELD GOALS MADE	35		at DePaul (11/20/2022)
	31		Florida St. (02/09/2023)
FIELD GOAL ATTEMPTS	72		at Clemson (02/02/2023)
	71		vs Virginia Tech (N) (03/03/2023)
FIELD GOAL PERCENTAGE	.583	(35-60)	at DePaul (11/20/2022)
	.527	(29-55)	at NC State (01/19/2023)
3 PT FG MADE	11		at DePaul (11/20/2022)
	10		Florida St. (02/09/2023)
3 PT FG ATTEMPTS	28		vs Virginia Tech (N) (03/03/2023)
	27		North Carolina (01/05/2023)
3 PT FG PERCENTAGE	.600	(9-15)	at Florida St. (12/21/2022)
	.500	(4-8)	vs Boston College (N) (03/02/2023)
FREE THROWS MADE	24		Michigan (12/01/2022)
	23		at Florida St. (12/21/2022)
FREE THROW ATTEMPTS	26		Michigan (12/01/2022)
	26		Columbia (11/27/2022)
FREE THROW PERCENTAGE	.923	(24-26)	Michigan (12/01/2022)
	.920	(23-25)	at Florida St. (12/21/2022)
REBOUNDS	50		vs Virginia Tech (N) (03/03/2023)
	46		at Clemson (02/02/2023)
ASSISTS	23		Notre Dame (12/29/2022)
	20		at Georgia Tech (01/12/2023)
	20		Columbia (11/27/2022)
STEALS	12		at Pittsburgh (01/01/2023)
	11		at NC State (01/19/2023)
BLOCKED SHOTS	7		Notre Dame (12/29/2022)
	7		Florida (12/11/2022)
TURNOVERS	30		North Florida (12/04/2022)
	30		N.C. A&T (11/25/2022)
FOULS	24		UMES (11/07/2022)
	23		Florida (12/11/2022)
	23		Stetson (11/10/2022)



Opponent - Game Lows			
POINTS	42		Fla. Atlantic (11/16/2022)
	43		Wake Forest (01/15/2023)
	45		North Florida (12/04/2022)
	45		at Loyola Chicago (11/22/2022)
	46		Boston U. (11/13/2022)
FIELD GOALS MADE	17		Wake Forest (01/15/2023)
	17		Boston U. (11/13/2022)
FIELD GOAL ATTEMPTS	44		North Florida (12/04/2022)
	47		Michigan (12/01/2022)
FIELD GOAL PERCENTAGE	.304	(17-56)	Boston U. (11/13/2022)
	.309	(17-55)	Wake Forest (01/15/2023)
3 PT FG MADE	2		Fla. Atlantic (11/16/2022)
	3		at NC State (01/19/2023)
	3		at Georgia Tech (01/12/2023)
	3		at Loyola Chicago (11/22/2022)
3 PT FG ATTEMPTS	8		vs Boston College (N) (03/02/2023)
	11		Michigan (12/01/2022)
3 PT FG PERCENTAGE	.125	(2-16)	Fla. Atlantic (11/16/2022)
	.176	(3-17)	at NC State (01/19/2023)
FREE THROWS MADE	1		North Florida (12/04/2022)
	4		Fla. Atlantic (11/16/2022)
FREE THROW ATTEMPTS	4		North Florida (12/04/2022)
	7		vs Oklahoma St. (N) (03/18/2023)
FREE THROW PERCENTAGE	.250	(1-4)	North Florida (12/04/2022)
	.364	(4-11)	Fla. Atlantic (11/16/2022)
REBOUNDS	21		Michigan (12/01/2022)
	23		vs Boston College (N) (03/02/2023)
ASSISTS	8		Fla. Atlantic (11/16/2022)
	9		North Florida (12/04/2022)
	9		at Loyola Chicago (11/22/2022)
STEALS	3		vs Boston College (N) (03/02/2023)
	3		Boston U. (11/13/2022)
BLOCKED SHOTS	0		Stetson (11/10/2022)
	0		UMES (11/07/2022)
TURNOVERS	6		vs Virginia Tech (N) (03/03/2023)
TURNOVERS			vs Virginia Tech (N) (03/03/2023) Florida St. (02/09/2023)
TURNOVERS	6		





POINTS-REBOUNDS-ASSISTS

Opponent	Date	Score		0	1	3	4	5	12	13	14	15	21	32
				SALGUES,KE	JOHNSON SI	HARDEN, DES	ROBERTS,JA	ERJAVEC,KA		DWYER,LASH	CAVINDER,H	CAVINDER,H	PENDANDE,L	SPEARMAN,L
UMES	11/07/2022		W	0-1-0	DNP	13-10-3	12-5-1	0-3-2	14-5-3	5-2-1	9-4-1	8-2-2	5-6-1	6-4-1
Stetson	11/10/2022		W	DNP	DNP	12-6-2	5-3-0	6-4-2	14-3-1	2-1-0	18-4-2	0-3-4	14-7-2	7-8-0
Boston U.	11/13/2022	81-46	W	0-0-2	DNP	14-4-4	2-4-1	0-2-4	6-4-2	4-2-0	9-5-5	5-1-5	6-2-0	10-8-0
Fla. Atlantic	11/16/2022	75-42	W	0-2-0	DNP	3-2-1	2-6-2	11-1-2	6-4-4	14-4-5	7-6-4	4-2-0	6-6-0	15-10-0
at DePaul	11/20/2022	83-98	L	DNP	DNP	18-6-0	6-3-0	0-0-4	14-3-3	6-5-1	11-4-2	0-0-1	7-2-1	19-1-0
at Loyola Chicago	11/22/2022	63-45	W	0-1-0	DNP	12-4-3	4-3-1	5-2-4	6-4-3	6-5-1	2-6-3	9-5-1	10-2-1	3-2-0
N.C. A&T	11/25/2022	97-54	W	3-0-0	3-1-0	8-0-2	9-5-2	8-4-3	10-3-3	11-1-2	11-2-1	6-3-3	9-4-0	12-5-0
Columbia	11/27/2022	71-78	L	DNP	0-1-0	11-10-3	5-3-1	3-4-1	28-2-4	9-6-2	7-5-0	0-0-0	4-6-1	0-1-0
Michigan	12/01/2022	64-76	L	DNP	DNP	13-4-3	3-1-0	4-1-0	0-3-2	12-8-0	17-6-3	0-0-0	6-4-1	4-7-2
North Florida	12/04/2022	85-45	W	8-1-0	DNP	9-4-2	8-2-4	0-0-1	8-4-1	20-1-3	10-5-4	11-4-2	7-3-2	4-4-2
Florida	12/11/2022	73-76	Lot	DNP	0-0-0	18-7-2	4-4-1	3-1-0	10-3-4	0-0-0	25-4-6	0-1-0	3-6-2	10-11-0
at Florida St.	12/21/2022	85-92	L	0-0-0	0-0-0	20-5-1	2-3-1	4-0-2	11-7-4	23-4-4	17-8-3	0-2-1	6-8-0	0-2-0
Notre Dame	12/29/2022	63-66	L	DNP	DNP	12-9-2	7-6-1	6-3-3	0-2-3	10-5-2	12-5-2	DNP	8-2-0	4-1-0
at Pittsburgh	01/01/2023	74-67	W	DNP	0-0-0	4-4-2	15-9-2	4-2-2	0-3-1	2-2-2	21-9-6	0-0-1	18-3-1	3-5-0
North Carolina	01/05/2023	62-58	W	DNP	1-2-0	DNP	10-9-2	7-0-3	6-2-2	0-0-0	16-4-3	9-3-2	4-2-0	7-7-0
Virginia Tech	01/08/2023	77-66	W	DNP	0-3-0	DNP	23-8-1	2-2-2	8-1-2	6-0-1	19-4-4	4-1-2	6-3-1	0-0-0
at Georgia Tech	01/12/2023	69-60	W	DNP	DNP	13-3-3	7-6-1	2-0-1	4-1-3	4-4-3	14-3-3	11-3-3	4-2-1	8-1-0
Wake Forest	01/15/2023	55-43	W	0-0-0	DNP	13-3-6	5-5-1	0-0-3	8-4-4	0-1-0	9-3-1	4-2-0	2-2-1	6-5-0
at NC State	01/19/2023	61-71	L	DNP	DNP	6-7-0	6-3-3	0-1-1	4-2-3	0-0-0	15-2-0	5-1-3	21-8-2	4-1-0
Boston College	01/26/2023	86-65	W	0-1-0	DNP	23-7-1	6-3-2	13-3-3	6-5-3	12-4-2	10-2-2	2-0-2	2-1-0	7-3-0
at Wake Forest	01/29/2023	52-55	L	DNP	DNP	8-5-1	10-7-1	0-2-0	0-0-1	4-3-0	9-2-2	2-1-2	12-5-0	7-5-1
at Clemson	02/02/2023	69-66	Wot	DNP	DNP	19-6-2	21-7-3	0-2-3	3-3-2	0-0-0	2-9-1	5-2-1	15-4-0	4-4-0
Georgia Tech	02/05/2023	64-58	W	DNP	DNP	9-5-0	13-9-1	6-0-1	8-6-3	0-7-1	4-4-4	12-0-1	6-7-1	2-2-0
Florida St.	02/09/2023	86-82	W	DNP	DNP	10-5-3	19-6-2	0-1-1	14-7-4	4-2-0	33-6-2	0-1-4	0-9-3	6-1-0
at Duke	02/12/2023	40-50	L	DNP	DNP	3-4-1	12-6-2	0-0-0	2-0-2	0-0-0	10-1-0	2-1-0	9-2-0	2-10-0
Clemson	02/16/2023	59-54	W	DNP	DNP	17-11-2	6-0-2	0-0-3	6-2-5	0-0-0	17-2-3	0-1-1	5-2-0	2-2-1
at Syracuse	02/19/2023	68-77	L	DNP	DNP	19-8-3	6-3-3	2-1-3	2-6-4	8-1-1	11-3-1	0-0-0	15-5-1	2-2-0
at Louisville	02/23/2023	57-71	L	DNP	DNP	5-9-1	5-5-1	10-0-6	6-0-0	2-2-1	16-8-0	0-1-3	9-2-0	DNP
Virginia	02/26/2023	85-74	W	DNP	DNP	20-11-3	6-0-1	2-2-7	6-2-6	0-3-0	11-6-5	15-0-2	6-3-2	DNP
College	03/02/2023	84-69	W	0-0-0	DNP	13-9-2	7-1-3	9-1-3	0-1-1	19-3-0	14-9-3	0-0-2	15-8-3	DNP
Tech	03/03/2023	42-68	L	0-0-0	DNP	2-1-0	4-8-1	4-2-2	4-2-0	6-1-0	6-6-0	7-0-2	3-6-0	DNP
NC44 a St.	03/18/2023	62-61	W	DNP	DNP	11-6-3	12-7-0	0-0-1	7-4-3	2-0-0	16-8-6	2-1-1	10-6-0	DNP

0	Date	Score		35	44
Opponent	Date	Score		LATTIMORE,	OLDACRE,KY
UMES	11/07/2022	83-51	W	11-5-1	DNP
Stetson	11/10/2022	80-56	W	2-2-1	DNP
Boston U.	11/13/2022	81-46	W	25-10-0	DNP
Fla. Atlantic	11/16/2022	75-42	W	7-1-1	DNP
at DePaul	11/20/2022	83-98	L	2-0-0	DNP
at Loyola Chicago	11/22/2022	63-45	W	6-2-0	DNP
N.C. A&T	11/25/2022	97-54	W	7-6-1	DNP
Columbia	11/27/2022	71-78	L	4-1-0	DNP
Michigan	12/01/2022	64-76	L	5-2-0	DNP
North Florida	12/04/2022	85-45	W	DNP	DNP
Florida	12/11/2022	73-76	Lot	DNP	DNP
at Florida St.	12/21/2022	85-92	L	DNP	2-0-0
Notre Dame	12/29/2022	63-66	L	DNP	4-2-0
at Pittsburgh	01/01/2023	74-67	W	DNP	7-5-0
North Carolina	01/05/2023	62-58	W	DNP	2-3-1
Virginia Tech	01/08/2023	77-66	W	DNP	9-4-0
at Georgia Tech	01/12/2023	69-60	W	DNP	2-0-0
Wake Forest	01/15/2023	55-43	W	DNP	8-5-0
at NC State	01/19/2023	61-71	L	DNP	0-0-0
Boston College	01/26/2023	86-65	W	DNP	5-4-1
at Wake Forest	01/29/2023	52-55	L	DNP	0-0-0
at Clemson	02/02/2023	69-66	Wot	DNP	DNP
Georgia Tech	02/05/2023	64-58	W	DNP	4-4-0
Florida St.	02/09/2023	86-82	W	DNP	0-5-0
at Duke	02/12/2023	40-50	L	DNP	0-1-0
Clemson	02/16/2023	59-54	W	DNP	6-1-0
at Syracuse	02/19/2023	68-77	L	DNP	3-3-1
at Louisville	02/23/2023	57-71	L	DNP	4-4-0
Virginia	02/26/2023	85-74	W	DNP	19-8-0
vs Boston College	03/02/2023	84-69	W	DNP	7-4-0
vs Virginia Tech	03/03/2023	42-68	L	DNP	6-7-1
vs Oklahoma St.	03/18/2023	62-61	W	DNP	2-5-0





Official Basketball Box Score - Final UMES at Miami (FL)

25.09 0.09 509

28.69 28.69 759 45.59 25.09 509 NC44

Official Basketball Box Score - Final Stetson at Miami (FL)

23.1% 37.5% 100%

3-8

																	Offi	cials: E	ric Brewton, Tim
UMES	S - 51		Re	cord: 0-	1														
				FG	3P	FT	Re	ebou	nds	Fo	uls	TP	40	то	ст	Blo	cks	+/-	Shootii
NO.	Name		Min	M-A	M-A	M-A	OR	DR	TOT	PF	FD	11-	AS	10	31	BS	BA	+/-	1 st FG%
2	Mahogany Lester	С	19:41	2-3	0-0	0-0	0	0	0	3	2	4	0	1	2	0	0	-11	3PT%
21	Ariana Seawell	С	19:00	4-5	0-0	0-0	1	6	7	4	0	8	0	2	1	0	0	-12	FT%
5	Mya Thomas	G	28:31	4-12	1-3	0-0	0	4	4	0	1	9	4	2	0	0	2	-13	2 nd FG%
11	Zamara Haynes	G	28:26	2-13	1-5	6-8	0	1	1	4	7	11	3	11	2	0	0	-28	3PT%
25	Ashanti Lynch	G	25:58	2-5	0-3	0-0	0	4	4	4	1	4	1	2	1	0	0	-17	FT%
4	Ja'la Bannerman		23:54	1-5	1-2	4-6	0	2	2	2	3	7	0	4	1	0	2	-27	3rd FG%
33	Lainey Allen		17:36	0-1	0-0	0-0	1	1	2	1	0	0	0	1	0	0	1	-21	3PT%
44	Japria Grady		03:23	0-0	0-0	0-0	0	0	0	0	0	0	0	0	0	0	0	0	FT%
14	Makayla Adams		08:46	1-4	1-4	0-0	0	0	0	2	0	3	0	2	0	0	0	-20	₄th FG%
24	Lesley Thomas		12:31	1-2	0-0	0-0	1	1	2	3	1	2	0	0	1	0	0	-13	3PT%
30	Kiarra Kennedy		03:24	0-0	0-0	1-2	0	0	0	1	1	1	0	0	1	0	0	1	FT%
35	Dakieren Turner		03:24	1-1	0-0	0-0	0	1	1	0	0	2	1	1	0	0	0	1	GM FG%
12	Asia Pearly		02:43	0-0	0-0	0-0	0	0	0	0	0	0	0	0	0	0	0	0	3PT%
22	Amiaya Morgan		02:43	0-0	0-0	0-0	0	0	0	0	0	0	1	0	0	0	0	0	FT%
Tear	n						5	6	11			0		3					Dead
Tota	ıls			18-51	4-17	11-16	8	26	34	24	16	51	10	29	9	0	5	-32	

3-12 0-4 1-2 4-14 2-7 3-4 5-11 1-4 3-6 18-51 4-17 11-16 35.3% 23.5%

6-14 42.99

1-2 4-4

				FG	3P	FT	Re	bou	ınds	Fo	uls	TD	40	то	СТ	Blo	cks	+/-
NO.	Name		Min	M-A	M-A	M-A	OR	DR	TOT	PF	FD	IP	AS	10	31	BS	BA	+/-
11	Skylar Treadwell	F	34:27	2-6	0-4	0-0	0	8	8	2	0	4	2	0	0	0	0	-26
33	Jaelyn Talley	F	35:32	5-14	0-2	5-5	0	3	3	2	6	15	3	2	0	0	1	-26
1	Jordan Peete	G	19:13	2-4	2-3	0-0	1	1	2	5	0	6	0	0	0	0	0	-8
4	Alyssa Hargrove	G	21:37	2-9	0-3	1-1	0	2	2	1	2	5	2	1	1	0	1	-14
5	Kiya Turner	G	22:06	2-8	2-4	0-0	0	2	2	4	1	6	3	3	0	0	1	-8
23	Khamya McNeal		24:04	4-7	3-4	4-6	0	3	3	5	3	15	2	3	3	0	0	-21
2	Sydney Gouard		12:33	1-2	0-0	0-0	1	1	2	1	2	2	2	1	0	0	0	0
22	Anabel Ellison		21:21	1-5	1-5	0-0	0	1	1	2	0	3	2	3	0	0	0	-16
25	Dejaan Schuler		09:07	0-0	0-0	0-0	0	0	0	1	0	0	1	0	0	0	0	-1
Tear	n						3	0	3			0		4				
Tota	ils			19-55	8-25	10-12	5	21	26	23	14	56	17	17	4	0	3	-24
													T	echn	ical	Fou	ls::N	ION

st FG%
3PT%
FT%
and FG%
3PT%
FT%
grd FG%
3PT%
frf%
grd FG%
3PT%
5TM
GM FG%
3PT%
FT%
3PT%
FT%
3PT%
FT%
TF FG%
3PT%
FF FG%
3PT%
FF FG%
3PT%
FF FG%
3PT%
FF FG%
3PT% 5-13 0-2 1-2 7-16 2-8 2-3 4-13 3-7 6-6 19-55 8-25 10-12 38.5% 0.0% 50% 43.8% 25.0% 66.7% 30.8% 42.9% 100% 34.5% 32.0% 83.3%

													• • • • • • • • • • • • • • • • • • • •		····			U L				
Miam	i (FL) - 83		Res	cord: 1-	0																	
				FG	3P	FT	Re	eboι	nds	Fo	uls	TD	AS	то.	СТ	Blo	cks	+/-		Shootin	ng By Pe	eriod
NO.	Name		Min	M-A	M-A	M-A	OR	DR	TOT	PF	FD	IP	AS	10	31	BS	BA	+/-	1 st	FG%	7-20	35.0%
3	Destiny Harden	F	20:39	5-11	0-2	3-4	5	5	10	0	4	13	3	0	1	2	0	20		3PT%	3-9	33.3%
21	Lola Pendande	F	22:14	2-7	0-0	1-2	4	2	6	4	1	5	1	1	2	0	0	16		FT%	3-7	42.9%
5	Karla Erjavec	G	22:05	0-6	0-5	0-0	0	3	3	0	0	0	2	4	2	0	0	21	2 nd	FG%	7-19	36.8%
12	Ja'Leah Williams	G	22:19	6-7	1-2	1-1	0	5	5	2	1	14	3	2	5	1	0	27		3PT%	1-8	12.5%
14	Haley Cavinder	G	17:57	3-6	3-6	0-0	4	0	4	1	2	9	1	2	1	0	0	21		FT%	8-8	100%
32	Lazaria Spearman		18:21	2-7	0-1	2-3	3	1	4	3	4	6	1	3	2	0	0	20	3rd	FG%	10-19	52.6%
4	Jasmyne Roberts		20:16	4-10	1-4	3-4	3	2	5	1	4	12	1	4	0	1	0	6	ľ	3PT%	1-5	20.0%
15	Hanna Cavinder		23:21	2-6	1-5	3-4	0	2	2	0	3	8	2	1	1	0	0	10		FT%	7-10	70%
35	Latasha Lattimore		10:11	3-5	0-0	5-7	4	1	5	1	4	11	1	1	0	1	0	15	⊿th	FG%	5-17	29.4%
13	Lashae Dwyer		14:24	2-5	0-1	1-2	0	2	2	3	1	5	1	1	1	0	0	8	1.	3PT%	1-8	12.5%
0	Kenza Salgues		08:13	0-5	0-4	0-0	1	0	1	1	0	0	0	1	0	0	0	-4		FT%	1-2	50%
Tear	n				•	-	2	3	5			0		0		•				FG%	29-75	38.7%
Tota	ls			29-75	6-30	19-27	26	26	52	16	24	83	16	20	15	5	0	32		3PT%	6-30	20.0%

Technical Fouls::NON

3P1%	3-9	33.3%
FT%	3-7	42.9%
2 nd FG%	7-19	36.8%
3PT%	1-8	12.5%
FT%	8-8	100%
3 rd FG%	10-19	52.6%
3PT%	1-5	20.0%
FT%	7-10	70%
4 th FG%	5-17	29.4%
3PT%	1-8	12.5%
FT%	1-2	50%
GM FG%	29-75	38.7%
3PT%	6-30	20.0%
FT%	19-27	70.4%
	FT% 2nd FG% 3PT% FT% 3rd FG% 3PT% FT% 4th FG% 3PT% FT% GM FG% 3PT%	FT% 3-7 2nd FG% 7-19 3PT% 1-8 FT% 8-8 3rd FG% 10-19 3PT% 1-5 FT% 7-10

Miam	i (FL) - 80		Re	cord: 2-1	0															Doud		Julius. 1, 0
				FG	3P	FT	Re	bou	nds	Fo	uls	тп	AS	то	ет	Blo	cks	+/-		Shooti	ng By Pe	eriod
NO.	Name		Min	M-A	M-A	M-A	OR	DR	TOT	PF	FD	11-	AS	10	31	BS	BA	+/-	15	t FG%	7-12	58.3%
3	Destiny Harden	F	20:30	2-4	0-1	8-11	2	4	6	2	6	12	2	0	2	0	0	17		3PT%	2-3	66.7%
21	Lola Pendande	F	20:52	7-9	0-0	0-1	4	3	7	0	2	14	2	2	1	1	0	15		FT%	3-4	75%
5	Karla Erjavec	G	22:41	2-7	0-3	2-2	0	4	4	1	2	6	2	2	2	1	0	24	2 ^{rr}	d FG%	5-10	50.0%
12	Ja'Leah Williams	G	21:20	5-12	2-3	2-5	3	0	3	2	3	14	1	1	1	0	0	18		3PT%	0-3	0.0%
14	Haley Cavinder	G	25:54	6-9	3-4	3-3	1	3	4	1	3	18	2	0	1	0	0	18		FT%	5-8	62.5%
4	Jasmyne Roberts		15:00	1-3	1-2	2-2	1	2	3	1	1	5	0	0	0	1	0	-3	3r	d FG%	7-20	35.0%
15	Hanna Cavinder		25:34	0-4	0-4	0-0	0	3	3	2	2	0	4	2	0	0	0	10	ľ	3PT%	1-6	16.7%
32	Lazaria Spearman		19:08	2-4	0-0	3-5	1	7	8	2	3	7	0	2	1	0	0	9		FT%	8-11	72.7%
35	Latasha Lattimore		15:16	0-1	0-1	2-2	0	2	2	2	1	2	1	4	0	0	0	4	Δt	h FG%	7-14	50.0%
13	Lashae Dwyer		13:45	1-3	0-1	0-0	0	1	1	1	0	2	0	1	0	0	0	8	-	3PT%	3-7	42.9%
Tean	n						0	3	3			0		2						FT%	6-8	75%
Tota	ls			26-56	6-19	22-31	12	32	44	14	23	80	14	16	8	3	0	24	GI	M FG%	26-56	46.4%
											-	Tech	nica	ıl Fo	ule:	Tean	ı 1 st ı	0.00		3PT%	6-19	31.6%
															u.o.	· ouii		0.00		FT%	22-31	71.0%
																				Dead	Ball Rebo	ounds: 6, 0

	MES	MIA
Biggest lead	4 (1 st 8:13)	37 (4 th 9:37)
Best Scoring Run	5(1 st 1:50)	10(2 nd 2:10)
Lead Changes		1
Times Tied		1
Time with Lead	02:40	35:48

Points from	MES	MIA	Perio	od b	y Pe	riod	Sco	ring
Turnovers	15	37		1st	2nd	3rd	4th	TOT
Paint	16	42		- 1	-		14	
Second Chance	7	25	MES	17	/	13	14	51
Fast Breaks	4	13	MIA	00	00	00	10	00
Bench	15	42	IVIIA	20	23	26	12	63

	STE	MIA	Po
Biggest lead	1 (1 st 10:00)	26 (4 th 1:14)	Tu
Best Scoring Run	9(3 rd 2:29)	10(1st 3:32)	Pa
Lead Changes		1	Se
Times Tied		0	Fa
Time with Lead	01:02	38:58	Ве

Points from	STE	MIA	Peri	od b	y Pe	riod	Sco	oring
Turnovers	10	26		1st	2nd	3rd	4th	TOT
Paint	18	34	STE				į	
Second Chance	2	16	SIE	10	11	18	17	56
Fast Breaks	6	12	MIA	10	45	00	00	00
Bench	20	16	MIA	19	15	23	23	80

NC44

Official Basketball Box Score - Fina **Boston U. at Miami (FL)** 11/13/22 Watsco Center, Coral Gables, F 2022-23 Women's Basketball

NC4

Fla. Atlan

NO. Mame
30 Janeta Rozentale
22 Dyllan Hanna
1 Devyn Scott
20 Jolya Maddox
34 Alexa Zaph
15 Sofia Galeron
5 Nikola Ozola
5 Nikola Ozola
3 Jada Moore
33 Carlie Vick
10 Aislan Gillard

10 Ajalon Gillard Team

Totals

31-73 4-20 9-15 18 32 50 15 18 75 19 12 11 5

0-2 2-2 4-15

0-6 0-6 4-12 1-4 0-0 6-17 1-4 2-3 18-55 2-16 4-11

0.0% 100% 26.7% 0.0% 0.0% 33.3% 25.0% 0% 35.3% 25.0% 66.7% 32.7% 12.5% 36.4%

Boston U. - 4

	Officials: Jos	seph Vaszily,	Feresa Stuck, Ashlee Go	οa
AC TO CT	Blocks	, Sh	nooting By Period	-

				FG	3P	FT	Re	bou	Inds	Fo	uls	TD		τ.	СТ	Blo	cks	+/-		Shootii	ng By Pe	eriod
NO.	Name		Min	M-A	M-A	M-A	OR	DR	TOT	PF	FD	IP	AS	10	31	BS	BA	+/-	1 st	FG%	4-12	33.3%
11	Caitlin Weimar	F	31:59	3-10	0-0	1-2	3	4	7	2	5	7	4	3	0	2	0	-38		зрт%	0-3	0.0%
33	Maren Durant	F	18:49	1-7	0-0	0-0	3	4	7	5	1	2	0	3	0	0	1	-24		FT%	0-0	0%
14	Sydney Johnson	G	30:01	4-14	1-3	2-2	1	1	2	1	2	11	3	8	0	0	0	-35	2 nd	FG%	4-15	26.7%
22	Maggie Pina	G	27:01	1-7	0-5	3-4	0	2	2	3	4	5	1	3	1	0	0	-40		3PT%	2-3	66.7%
30	Lauren Davenport	G	16:03	0-2	0-1	0-0	0	2	2	0	0	0	2	1	0	2	0	-10		FT%	3-4	75%
4	Liz Shean		13:07	1-1	0-0	0-0	0	2	2	1	1	2	0	1	0	0	0	-9	3rd	FG%	2-13	15.4%
40	Sophie Beneventine		19:34	0-1	0-0	2-2	0	0	0	0	1	2	1	1	0	0	0	-5	Г	3PT%	0-2	0.0%
44	Sam Crispe		21:10	3-7	0-1	0-0	1	5	6	1	0	6	1	1	1	0	0	-18		FT%	3-4	75%
2	Anastasiia Semenova		08:02	0-0	0-0	0-0	0	0	0	2	0	0	0	0	0	0	0	10	4th	FG%	7-16	43.8%
3	Kelsi Mingo		14:14	4-7	3-4	0-0	1	1	2	0	2	11	0	2	1	1	0	-6	-	3PT%	2-6	33.3%
Tear	n						1	0	1			0		0						FT%	2-2	100%
Tota	ls			17-56	4-14	8-10	10	21	31	15	16	46	12	23	3	5	1	-35	GM	FG%	17-56	30.4%
										_		•	т	echr	nical	Fou	le··N	IONE	1	3PT%	4-14	28.6%
															ou.					ET0/	0.10	00.00/

A _e		Fla. Atlantic at Miami (FL) 11/16/22 Watsco Center, Coral Gables, F 2022-23 Women's Basketball
ntio - 42	Popperd: 1.1	

FG M-A 5-8 1-1 2-6 1-8 3-11 1-1 3-11 0-1 0-0 2-7 0-0

1-2 0-0 0-1 0-4 0-3 1-1 0-2 0-0 0-0 0-2 0-0 0-0 0-4 1-1 2-2 0-0 1-2 0-0 0-0 0-2 0-0

F 18:27 C 18:06 G 22:59 G 19:14 G 28:42

28:42 20:00 20:57 03:40 09:37 18:50 07:03

2nd FG%
3PT%
FT%
3PT%
FT%
ST FG%
3PT%
FT%
3PT%
FT%
3PT%
FT%
3PT%
FT%

0

			FG	3P	FT	Re	bou	ınds	Fo	uls	TP	AS	то	ст	Blo	cks	+/-	Shoot	ing By P	eriod
NO.	Name	Min	M-A	M-A	M-A	OR	DR	TOT	PF	FD	IF	ž	2	5	BS	BA	+/-	1st FG%	4-12	33.3%
11	Caitlin Weimar F	31:59	3-10	0-0	1-2	3	4	7	2	5	7	4	3	0	2	0	-38	3PT%	0-3	0.0%
33	Maren Durant F	18:49	1-7	0-0	0-0	3	4	7	5	1	2	0	3	0	0	1	-24	FT%	0-0	0%
14	Sydney Johnson G	30:01	4-14	1-3	2-2	1	1	2	1	2	11	3	8	0	0	0	-35	2 nd FG%	4-15	26.7%
22	Maggie Pina G	27:01	1-7	0-5	3-4	0	2	2	3	4	5	1	3	1	0	0	-40	3PT%	2-3	66.7%
30	Lauren Davenport G	16:03	0-2	0-1	0-0	0	2	2	0	0	0	2	1	0	2	0	-10	FT%	3-4	75%
4	Liz Shean	13:07	1-1	0-0	0-0	0	2	2	1	1	2	0	1	0	0	0	-9	3rd FG%	2-13	15.4%
40	Sophie Beneventine	19:34	0-1	0-0	2-2	0	0	0	0	1	2	1	1	0	0	0	-5	3PT%	0-2	0.0%
44	Sam Crispe	21:10	3-7	0-1	0-0	1	5	6	1	0	6	1	1	1	0	0	-18	FT%	3-4	75%
2	Anastasiia Semenova	08:02	0-0	0-0	0-0	0	0	0	2	0	0	0	0	0	0	0	10	4th FG%	7-16	43.8%
3	Kelsi Mingo	14:14	4-7	3-4	0-0	1	1	2	0	2	11	0	2	1	1	0	-6	3PT%	2-6	33.3%
Tear	n					1	0	1			0		0					FT%	2-2	100%
Tota	ls		17-56	4-14	8-10	10	21	31	15	16	46	12	23	3	5	1	-35	GM FG%	17-56	30.4%
												Т	echr	nical	Fou	ls::N	ONE	3PT%	4-14	28.6%
																		FT%	8-10	80.0%

3	Kelsi Mingo		14:14	4-7	3-4	0-0	1	1	2	0	2	11	0	2	1	1	0	-6	3PT%	2-6
Tear	n						1	0	1			0		0					FT%	2-2
Tota	ils			17-56	4-14	8-10	10	21	31	15	16	46	12	23	3	5	1	-35	GM FG%	17-5
													T	echn	ical	Foul	s::N	ONE	3PT%	4-1-
																			FT%	8-1
																			Dead	Ball R
Miam	i (FL) - 81		Re	cord: 3-	_		-			-	_			_			_	_		
				FG	3P	FT					ouls		AS				cks	+/-	Shooti	
NO.	Name		Min	M-A	M-A	M-A	OR	DR	TOT	PF	FD		^-		٠.	BS	BA	• ·	1 st FG%	9-17
3	Destiny Harden	F	22:53	5-10	4-6	0-0	0	4	4	2	1	14	4	1	4	0	1	30	3PT%	1-2
21	Lola Pendande	F	10:16	2-4	0-0	2-2	0	2	2	2	2	6	0	3	0	0	1	12	FT%	3-3
5	Karla Erjavec	G	21:51	0-2	0-2	0-0	0	2	2	1	0	0	4	2	1	0	0	21	2 nd FG%	6-1
12	Ja'Leah Williams	G	22:01	3-8	0-0	0-0	2	2	4	1	3	6	2	1	2	0	0	32	3PT%	2-6
14	Haley Cavinder	G	23:20	2-5	2-5	3-3	1	4	5	2	3	9	5	0	2	0	0	28	FT%	4-5
15	Hanna Cavinder		21:37	2-5	1-2	0-0	0	1	1	1	1	5	5	2	2	0	0	14	3rd FG%	10-1
32	Lazaria Spearman		14:09	4-8	0-1	2-2	3	5	8	4	1	10	0	3	0	0	1	4	3PT%	4-7
4	Jasmyne Roberts		20:31	1-6	0-2	0-0	2	2	4	2	1	2	1	0	0	0	0	11	FT%	0-0
35	Latasha Lattimore		21:55	10-14	1-1	4-5	4	6	10	1	3	25	0	1	0	1	1	23	4th FG%	6-1
13	Lashae Dwyer		16:17	2-6	0-0	0-0	1	1	2	0	0	4	0	1	1	0	1	3	3PT%	1-6
0	Kenza Salgues		05:10	0-2	0-2	0-0	0	0	0	0	0	0	2	0	0	0	0	-3	FT%	4-4
Toor	,						2	۸	2			٥		1						

		Shooti	ing By Pe	eriod
-/-	1 st	FG%	9-17	52.9%
30		3PT%	1-2	50.0%
12		FT%	3-3	100%
21	2 nd	FG%	6-17	35.3%
12		зрт%	2-6	33.3%
28		FT%	4-5	80%
4	3 rd	FG%	10-17	58.8%
4		зрт%	4-7	57.1%
1		FT%	0-0	0%
3	4th	FG%	6-19	31.6%
3		зрт%	1-6	16.7%
3		FT%	4-4	100%
	GM	FG%	31-70	44.3%
15		3РТ%	8-21	38.1%
ΝE		FT%	11-12	91.7%
		Dead	Ball Rebo	unds: 3, 0

Tot	als			18-55	2-16	4-11	8	28	36	18	15	42	8	21	4	3	5	-33
													T	echn	ical	Foul	s::N	ONI
Miar	ni (FL) - 75		Red	ord: 4-0)													
				FG	3P	FT	Re	bou	nds	Fo	uls	тв	۸.	то	ет	Blo	cks	+/-
NC	. Name		Min	M-A	M-A	M-A	OR	DR	TOT	PF	FD	i F	ž	10	31	BS	ВА	+/*
3	Destiny Harden	Ŧ	16:17	1-5	0-2	1-2	1	1	2	2	4	3	1	0	1	0	0	24
21	Lola Pendande	F	14:33	1-2	0-0	4-5	2	4	6	0	4	6	0	1	0	1	0	15
5	Karla Erjavec	G	18:29	4-9	3-4	0-0	0	1	1	0	1	11	2	1	0	0	0	18
12	Ja'Leah Williams	G	21:24	3-10	0-1	0-0	1	3	4	1	1	6	4	1	3	1	0	1
14	Haley Cavinder	G	24:23	3-9	1-6	0-0	1	5	6	2	0	7	4	2	1	0	0	24
32			19:16	6-11	0-0	3-5	6	4	10	0	5	15	0	1	2	1	0	12
35	Latasha Lattimore		22:15	3-6	0-1	1-2	0	1	1	1	1	7	1	1	1	1	1	3
15	Hanna Cavinder		22:32	2-5	0-2	0-0	0	2	2	1	0	4	0	1	0	0	0	15
13	Lashae Dwyer		20:27	7-8	0-0	0-1	1	3	4	4	1	14	5	1	3	1	0	30
4	Jasmyne Roberts		14:15	1-5	0-2	0-0	0	6	6	4	1	2	2	1	0	0	2	21
0	Kenza Salgues		06:09	0-3	0-2	0-0	1	1	2	0	0	0	0	0	0	0	0	2

ks			Shootii	ng By Pe	eriod
ВА	+/-	1 st	FG%	7-16	43.8%
0	24		3PT%	2-4	50.0%
0	15		FT%	2-2	100%
0	18	2 nd	FG%	7-19	36.8%
0	1		3PT%	1-6	16.7%
0	24		FT%	3-5	60%
0	12	3rd	FG%	11-19	57.9%
1	3		3PT%	1-4	25.0%
0	15		FT%	2-3	66.7%
0	30	4 th	FG%	6-19	31.6%
2	21	1	3PT%	0-6	0.0%
0	2	.	FT%	2-5	40%
		GM	FG%	31-73	42.5%
3	33		3PT%	4-20	20.0%
::N	ONE	.	FT%	9-15	60.0%

	FAU	MIA	Points from	FAU	MIA	-
Biggest lead	2 (1 st 8:54)	37 (4 th 9:05)	Turnovers	6	25	Pei
Best Scoring Run	7(4 th 4:03)	17(2 nd 5:36)	Paint	22	50	-
Lead Changes		3	Second Chance	8	12	FA
Times Tied		1	Fast Breaks	2	22	ми
Time with Lead	02:22	36:08	Bench	14	42	IVIII

	BOS	MIA	lг
Biggest lead	0 (1st 10:00)	45 (4 th 3:43)	ŀ
Best Scoring Run	7(4 th 0:02)	20(3 rd 4:26)	lŀ
Lead Changes	(0	ı
Times Tied	(0	ı
Time with Lead	00:00	38:47	lĪ

Points from	BOS	MIA	Period by Period Scoring											
Turnovers	12	27	1st 2nd 3rd 4th TOT											
Paint	20	40	BOS			_	18							
Second Chance	6	19	ROS	8	13	/	18	46						
Fast Breaks	8	11	MIA	22	10	24	17	01						
Bench	21	46	IVIIA	22	10	24	1/	01						

31-70 8-21 11-12 15 29 44 16 15 81 23 15 12 1 5 3



Official Basketball Box Score - Final Miami (FL) at DePaul

Game Time: 4:00 PM Game Duration: 2:10 Attendance: 1,237

NC44

Official Basketball Box Score - Final Miami (FL) at Loyola Chicago

9-15 1-2 1-1 7-15 0-3 0-0 7-14 1-4 0-0 6-18 1-7 1-2 29-62 3-16 60.0% 50.0% 100% 46.7% 0.0% 50.0% 55.0% 0% 33.3% 14.3% 46.8% 66.7%

Miam	i (FL) - 83		Re	cord: 4-	1																
				FG	3P	FT	Re	bou	nds	Fo	uls	ТР	46	то	СТ	Blo	cks		Shooti	ing By P	eriod
NO.	Name		Min	M-A	M-A	M-A	OR	DR	TOT	PF	FD	IP	AS	10	31	BS	BA	+/-	1 st FG%	10-12	83.3%
3	Destiny Harden	F	31:14	6-13	3-6	3-4	2	4	6	4	3	18	0	2	2	0	0	-10	3PT%	4-4	100.0%
21	Lola Pendande	F	18:48	2-4	0-0	3-4	2	0	2	3	3	7	1	3	0	0	0	-9	FT%	2-4	50%
5	Karla Erjavec	G	30:09	0-4	0-2	0-0	0	0	0	1	1	0	4	5	3	0	0	-19	2 nd FG%	7-17	41.2%
12	Ja'Leah Williams	G	27:17	5-12	0-2	4-7	0	3	3	3	5	14	3	3	4	0	1	-17	3PT%	0-3	0.0%
14	Haley Cavinder	G	32:00	4-12	3-7	0-0	1	3	4	2	0	11	2	3	0	0	1	-8	FT%	3-3	100%
32	Lazaria Spearman		17:33	7-7	0-0	5-5	0	1	1	3	4	19	0	0	0	0	0	-5	3rd FG%	7-14	50.0%
13	Lashae Dwyer		22:33	2-4	0-1	2-2	5	0	5	3	2	6	1	4	1	0	0	-4	3PT%	1-3	33.3%
35	Latasha Lattimore		07:35	1-1	0-0	0-0	0	0	0	0	0	2	0	0	0	0	0	-4	FT%	6-8	75%
4	Jasmyne Roberts		08:27	1-1	1-1	3-4	0	3	3	1	2	6	0	0	1	0	0	3	4th FG%	4-16	25.0%
15	Hanna Cavinder		04:24	0-1	0-0	0-0	0	0	0	0	0	0	1	1	0	0	0	-2	3PT%	2-9	22.2%
Tear	n						3	2	5			0		0					FT%	9-11	81.8%
Tota	ls			28-59	7-19	20-26	13	16	29	20	20	83	12	21	11	0	2	-15	GM FG%	28-59	47.5%
							_			_		•	_	_		_			1		

	0	1	-17		3PT%	0-3	0.0%
	0	1	-8		FT%	3-3	100%
	0	0	-5	3 rd	FG%	7-14	50.0%
	0	0	-4	ľ	3PT%	1-3	33.3%
	0	0	-4		FT%	6-8	75%
	0	0	3	4 th	FG%	4-16	25.0%
	0	0	-2	1	3PT%	2-9	22.2%
					FT%	9-11	81.8%
	0	2	-15	GM	FG%	28-59	47.5%
ı	Fou	ls::N	ONE		3PT%	7-19	36.8%
					FT%	20-26	76.9%
				_			

ııam	i (FL) - 63		Hel	cord: 5-1		_				_		_	_		_			_
				FG	3P	FT	Re	bou	nds	Fo	uls	тр	AS	то	ST	Blo	cks	+/
NO.	Name		Min	M-A	M-A	M-A	OR	DR	TOT	PF	FD		~~		٠.	BS	BA	
3	Destiny Harden	Т	26:20	5-7	1-2	1-1	1	3	4	0	3	12	3	3	1	0	0	21
21	Lola Pendande	F	14:46	5-8	0-0	0-0	0	2	2	4	2	10	1	2	1	1	2	15
5	Karla Erjavec	G	25:22	2-6	1-4	0-0	0	2	2	1	1	5	4	0	1	0	0	1.
12	Ja'Leah Williams	G	26:14	3-6	0-0	0-0	2	2	4	1	2	6	3	2	0	0	1	9
14	Haley Cavinder	G	29:57	1-7	0-2	0-0	0	6	6	0	0	2	3	0	1	1	1	1.
13	Lashae Dwyer		17:13	3-5	0-1	0-0	1	4	5	1	1	6	1	2	0	0	0	7
32	Lazaria Spearman		12:59	1-3	0-0	1-2	0	2	2	4	1	3	0	1	1	0	0	-4
15	Hanna Cavinder		18:29	4-9	1-5	0-0	2	3	5	1	2	9	1	1	0	0	0	9
4	Jasmyne Roberts		11:56	2-4	0-1	0-0	0	3	3	1	0	4	1	0	0	1	0	-1
35	Latasha Lattimore		14:20	3-6	0-0	0-0	0	2	2	1	1	6	0	1	1	2	0	-1
0	Kenza Salgues		02:24	0-1	0-1	0-0	0	1	1	1	0	0	0	0	0	0	0	-2
Fear	n						2	3	5			0		0				
Totals 29-62 3-16 2-3 8 33 41 15 13 63 17 12 6 5 4 18																		

•	то	СТ	DIC	CKS	+/-		31100111	ig by i
•	10	31	BS	BA	+/-	1 st	FG%	9-15
	3	1	0	0	20		3PT%	1-2
	2	1	1	2	19		FT%	1-1
	0	1	0	0	17	2 nd	FG%	7-15
	2	0	0	1	9		3PT%	0-3
	0	1	1	1	17		FT%	0-0
	2	0	0	0	7	3 rd	FG%	7-14
	1	1	0	0	-4		3PT%	1-4
	1	0	0	0	9		FT%	0-0
	0	0	1	0	-1	4th	FG%	6-18
	1	1	2	0	-1		3PT%	1-7
	0	0	0	0	-2		FT%	1-2
	0					GM	FG%	29-62
7	12	6	5	4	18		зрт%	3-16
al	Fou	ls:W	/illian	ns 4 th	2:24		FT%	2-3
_							Dead	Ball Rel

DePa	ıl - 98		Re	cord: 2-	2													
				FG	3P	FT	Re	bou	ınds	Fo	uls	ΤP	40	то	ет	Blo	cks	+/-
NO.	Name		Min	M-A	M-A	M-A	OR	DR	TOT	PF	FD	11-	AS	10	31	BS	BA	+/-
24	Aneesah Morrow	F	37:37	13-28	2-7	7-9	2	5	7	4	9	35	3	6	4	2	0	18
1	Keke Rimmer	G	19:39	1-3	0-1	1-2	2	4	6	4	1	3	3	3	0	0	0	6
21	Darrione Rogers	G	40:00	12-14	7-8	5-6	1	4	5	2	5	36	7	5	1	0	0	15
22	Anaya Peoples	G	30:36	5-7	0-2	2-6	2	5	7	4	3	12	1	3	4	0	0	7
35	Kendall Holmes	G	39:13	1-2	1-2	0-0	0	0	0	3	1	3	1	1	0	0	0	13
33	Jorie Allen		32:08	3-6	1-3	2-2	1	2	3	3	1	9	3	2	0	0	0	14
0	Tara Daye		00:47	0-0	0-0	0-0	0	0	0	0	0	0	0	0	0	0	0	2
Tean	n						4	1	5			0		0				
Tota	ls			35-60	11-23	17-25	12	21	33	20	20	98	18	20	9	2	0	15
							•						Te	chni	cal	Foul	s::N	ONE

	3PT% FT%	3-6 1-2	50.0% 50%
		1-2	E00/
ond			50%
	FG%	9-16	56.3%
	3PT%	4-7	57.1%
	FT%	3-6	50%
3 rd	FG%	9-14	64.3%
	3PT%	1-5	20.0%
	FT%	4-7	57.1%
4 th	FG%	5-10	50.0%
	3PT%	3-5	60.0%
	FT%	9-10	90%
GM	FG%	35-60	58.3%
	3PT%	11-23	47.8%
	FT%	17-25	68.0%
	3 rd 4 th GM	3PT% FT% 4 th FG% 3PT% FT% GM FG% 3PT% FT%	3rd FG% 9-14 3PT% 1-5 FT% 4-7 4 th FG% 5-10 3PT% 3-5

Loyo	FG 3P FT Rebounds Fouls Blocks																	
				FG	3P	FT	Re	bou	ınds	Fo	uls	TP	40	то	ст	Blo	cks	+/-
NO.	Name		Min	M-A	M-A	M-A	OR	DR	TOT	PF	FD	11-	AS	10	31	BS	BA	+/-
14	Sophia Nolan	F	21:33	5-9	1-2	1-1	2	2	4	1	2	12	1	1	1	1	1	-10
15	Sitori Tanin	F	28:17	4-14	0-0	2-6	1	8	9	1	8	10	1	1	2	2	1	-2
10	Maya Chandler	G	29:21	3-4	2-3	0-0	0	3	3	0	0	8	0	3	0	0	0	-18
12	Sam Galanopoulos	G	34:27	3-12	0-2	1-2	0	2	2	1	1	7	3	3	1	0	1	-19
22	Anna Brown	G	15:25	0-4	0-2	2-2	1	1	2	3	0	2	1	4	0	0	1	-7
13	Kira Chivers		35:17	1-4	0-1	0-0	0	3	3	2	2	2	3	1	1	0	1	-16
41	Emma Nolan		08:44	1-1	0-0	0-0	0	1	1	2	0	2	0	0	0	1	0	-8
25	Mallory Ramage		13:53	1-6	0-3	0-0	1	0	1	0	0	2	0	0	0	0	0	-1
24	Whitney Dunn		09:10	0-3	0-1	0-0	0	3	3	3	1	0	0	2	0	0	0	-3
35	Maddie Scarborough		03:53	0-0	0-0	0-0	0	0	0	0	0	0	0	0	0	0	0	-6
Tear	n						6	1	7			0		1				
Tota	ls			18-57	3-14	6-11	11	24	35	13	14	45	9	16	5	4	5	-18
													Т	echr	nical	Fou	ls::N	ONE

.		Shooti	ng By P	eriod
ı	1 st	FG%	2-11	18.2%
)		3PT%	0-4	0.0%
		FT%	0-0	0%
3	2 nd	FG%	3-15	20.0%
9		зрт%	0-4	0.0%
1		FT%	1-3	33.3%
3	3 rd	FG%	9-21	42.9%
ı		зрт%	2-5	40.0%
		FT%	1-2	50%
	4 th	FG%	4-10	40.0%
		зрт%	1-1	100.0%
_		FT%	4-6	66.7%
3	GM	FG%	18-57	31.6%
Ε		3PT%	3-14	21.4%
		FT%	6-11	54.5%

by Period Scoring	

•	MIA	DePaul	Poir
Biggest lead	3 (1 st 5:42)	20 (3 rd 3:51)	Turi
Best Scoring Run	8(3 rd 0:03)	8(2 nd 8:40)	Pair
Lead Changes		6	Sec
Times Tied		6	Fas
Time with Lead	01:22	35:35	Ben

oints from	MIA	DePaul	Period by Period Scoring										
urnovers	19	17	1st 2nd 3rd 4th TOT										
aint	36	32		00		- 1	- 1	83					
econd Chance	17	15	MIA	26	17	21	19	83					
ast Breaks	18	7	D-DI	00	0.5	00	00	98					
ench	33	9	DePaul	26	25	23	22	96					
laint second Chance ast Breaks	36 17 18	32 15 7		1st 26	2nd 17	3rd 21	4th 19	T(

	MIA	LUC
Biggest lead	24 (4 th 6:45)	0 (1 st 10:00)
Best Scoring Run	17(1st 1:38)	7(3 rd 3:33)
Lead Changes	()
Times Tied	()
Time with Lead	37:03	00:00

Points from	MIA	LUC	Perio	od b	y Pe	riod	Sco	oring
Turnovers	17	6						TOT
Paint	44	24	MIA			,		-00
Second Chance	10	11	MIA	20	14	15	14	63
Fast Breaks	15	5	LUC		-	01	40	45
Bench	28	6	LUC	4	/	21	13	45

Official Basketball Box Score - Final N.C. A&T at Miami (FL) 1/25/22 Watsco Center, Coral Gables, Fla. 2022-23 Women's Basketball

NC44

Official Basketball Box Score - Final **Columbia at Miami (FL)** 11/27/22 Watsco Center, Coral Gables 2022-23 Women's Basketball

I.C.	A&T - 54		Rei	cord: 3-	2																
				FG	3P	FT	Re	bou	ınds	Fo	uls	Ŧ	AS	Τ0	СТ	Blo	cks	+/-	Sho	oting By P	eriod
NO.	Name		Min	M-A	M-A	M-A	OR	DR	TOT	PF	FD	IP	AS	10	31	BS	BA	+/-	1 st FG%	3-8	37.5%
20	Talia Davis	F	21:07	2-3	2-3	0-0	0	0	0	3	1	6	3	1	0	0	0	-17	3PT	6 2-4	50.0%
40	Jazmin Harris	C	26:11	9-11	0-0	0-1	0	5	5	2	2	18	0	2	0	1	0	-25	FT%	1-4	25%
10	D'Mya Tucker	G	19:07	0-4	0-2	0-0	0	1	1	0	2	0	0	3	0	0	0	-24	2nd FG%	5-15	33.3%
21	Jordyn Dorsey	G	33:51	1-6	0-2	0-0	2	2	4	2	3	2	4	7	0	1	0	-32	3PT	6 0-3	0.0%
24	Maleia Bracone	G	31:21	7-12	2-6	0-0	1	4	5	5	0	16	5	6	0	0	0	-24	FT%	2-3	66.7%
0	Laila Acox		10:20	1-3	0-2	0-0	0	0	0	3	0	2	1	3	1	0	0	-10	3rd FG%	11-14	78.6%
22	Nyah Willis		27:18	0-2	0-0	2-6	0	0	0	2	5	2	1	3	2	0	0	-35	3PT	% 3-6	50.0%
1	Ashuntee Weems		02:53	0-0	0-0	0-0	0	0	0	0	1	0	0	0	0	0	0	-9	FT%	0-0	0%
33	Chaniya Clark		13:49	1-3	0-1	3-4	2	2	4	3	2	5	0	3	0	1	0	-18	4th FG%	3-11	27.3%
32	Keona Curtis		08:33	1-3	1-3	0-0	0	0	0	1	0	3	0	0	0	0	0	-16	3PT		0.0%
2	Taliya Council		05:30	0-1	0-0	0-0	0	1	1	0	0	0	0	1	1	0	1	-5	FT%	2-4	50%
Tear	n						1	3	4			0		1					GM FG%		45.8%
Tota	ls			22-48	5-19	5-11	6	18	24	21	16	54	14	30	4	3	1	-43	3PT		26.3%
_												-		achr	iool	Ear	lou:N	IONE	FT%	5-11	45.5%

			FG	3P	FT	Re	ebou	ınds	Fo	uls	тп	AS	то	ет	Blo	cks	+/-	S	Shootir	ng By Pe	riod
NO.	Name	Min	M-A	M-A	M-A	OR	DR	TOT	PF	FD	11-	AS	10	31	BS	BA	+/-	1 st F	G%	3-8	37.5%
20	Talia Davis	21:07	2-3	2-3	0-0	0	0	0	3	1	6	3	1	0	0	0	-17	3	PT%	2-4	50.0%
40	Jazmin Harris (26:11	9-11	0-0	0-1	0	5	5	2	2	18	0	2	0	1	0	-25	F	T%	1-4	25%
10	D'Mya Tucker C	19:07	0-4	0-2	0-0	0	1	1	0	2	0	0	3	0	0	0	-24	2nd F	G%	5-15	33.3%
21	Jordyn Dorsey C	33:51	1-6	0-2	0-0	2	2	4	2	3	2	4	7	0	1	0	-32	3	PT%	0-3	0.0%
24	Maleia Bracone C	31:21	7-12	2-6	0-0	1	4	5	5	0	16	5	6	0	0	0	-24	F	Т%	2-3	66.7%
0	Laila Acox	10:20	1-3	0-2	0-0	0	0	0	3	0	2	1	3	1	0	0	-10	3rd F	G%	11-14	78.6%
22	Nyah Willis	27:18	0-2	0-0	2-6	0	0	0	2	5	2	1	3	2	0	0	-35	1-	PT%	3-6	50.0%
1	Ashuntee Weems	02:53	0-0	0-0	0-0	0	0	0	0	1	0	0	0	0	0	0	-9		Т%	0-0	0%
33	Chaniya Clark	13:49	1-3	0-1	3-4	2	2	4	3	2	5	0	3	0	1	0	-18	4th F	G%	3-11	27.3%
32	Keona Curtis	08:33	1-3	1-3	0-0	0	0	0	1	0	3	0	0	0	0	0	-16		PT%	0-6	0.0%
2	Taliya Council	05:30	0-1	0-0	0-0	0	1	1	0	0	0	0	1	1	0	1	-5		Т%	2-4	50%
Tear	n					1	3	4			0		1					GM F	G%	22-48	45.8%
Tota	ls	5-19	5-11	6	18	24	21	16	54	14	30	4	3	1	-43		PT%	5-19	26.3%		
						_			_			Т	echr	nical	Fou	ls::N	ONE	F	Т%	5-11	45.5%
																			Dood 6	Pall Bahr	nundo: 2, 1

Colur	nbia - 78	_	Re	cord: 5-	2																
				FG	3P	FT	Re	bou	nds	Fo	uls	тв	AS	то	ст	Blo	cks	+/-	Shooti	ing By Pe	eriod
NO.	Name		Min	M-A	M-A	M-A	OR	DR	TOT	PF	FD	11-	АЗ	10	31	BS	BA	+/-	1 st FG%	8-21	38.19
4	Kaitlyn Davis	П	35:00	4-12	0-4	4-6	3	7	10	2	6	12	6	0	3	2	2	6	3PT%	4-9	44.49
12	Hannah Pratt	F	26:21	4-9	3-4	1-2	2	3	5	4	2	12	2	3	1	2	1	15	FT%	4-8	509
5	Jaida Patrick	G	32:19	7-13	3-4	8-9	1	4	5	3	5	25	1	3	0	1	0	5	2 nd FG%	8-13	61.59
10	Kitty Henderson	G	40:00	2-6	1-2	3-6	1	2	3	4	4	8	4	5	2	0	1	7	3PT%	2-5	40.09
35	Abbey Hsu	G	35:19	5-17	1-10	1-3	2	5	7	0	3	12	4	1	0	0	0	7	FT%	0-2	09
23	Lilian Kennedy		09:10	2-2	0-0	0-0	0	1	1	3	1	4	1	0	0	0	0	-5	3rd FG%	4-17	23.59
34	Paige Lauder		09:29	2-3	1-1	0-0	1	2	3	2	0	5	1	1	0	0	0	0	3PT%	2-7	28.69
15	Carly Rivera		03:00	0-1	0-1	0-0	0	0	0	1	0	0	0	0	0	0	0	-4	FT%	2-2	1009
1	Perri Page		07:58	0-0	0-0	0-0	0	2	2	0	0	0	1	0	1	0	0	8	₄th FG%	6-12	50.09
21	Nicole Stephens		01:24	0-0	0-0	0-0	0	0	0	0	0	0	0	0	0	0	0	-4	3PT%	1-5	20.09
Tear	n						3	4	7			0		0					FT%	11-14	78.69
Tota	ls			26-63	9-26	17-26	13	30	43	19	21	78	20	13	7	5	4	7	GM FG%	26-63	41.39
_													Te	chn	ical	Foul	s::N	ONE	3PT%	9-26	34.69
																			ETW/	17.00	CE 40

Blo	cks	+/-		Shooti	ng By Pe	eriod
BS	BA	+/-	1 st	FG%	8-21	38.1%
2	2	6		3PT%	4-9	44.4%
2	1	15		FT%	4-8	50%
1	0	5	2 nd	FG%	8-13	61.5%
0	1	7		зрт%	2-5	40.0%
0	0	7		FT%	0-2	0%
0	0	-5	3 rd	FG%	4-17	23.5%
0	0	0		зрт%	2-7	28.6%
0	0	-4		FT%	2-2	100%
0	0	8	4 th	FG%	6-12	50.0%
0	0	-4		зрт%	1-5	20.0%
				FT%	11-14	78.6%
5	4	7	GM	FG%	26-63	41.3%
Foul	s::N	ONE		3PT%	9-26	34.6%
				FT%	17-26	65.4%
				Dead	Ball Rebo	unds: 4, 0

Miam	i (FL) - 97		Re	cord: 6-	1														Deau	Dall Neut	ounus. 2, 1
				FG	3P	FT	Re	bou	nds	Fo	uls	тр	۸.	то	ст	Blo	cks	+/-	Shooti	ng By Pe	eriod
NO.	Name		Min	M-A	M-A	M-A	OR	DR	тот	PF	FD	IP	AS	10	31	BS	BA	+/-	1st FG%	11-18	61.1%
3	Destiny Harden	F	16:24	3-4	1-2	1-2	0	0	0	2	1	8	2	1	1	0	0	2	3PT%	2-2	100.0%
21	Lola Pendande	F	17:48	4-7	0-0	1-2	3	1	4	3	2	9	0	1	1	1	0	4	FT%	3-5	60%
5	Karla Erjavec	G	21:33	3-8	2-5	0-0	0	4	4	1	0	8	3	2	1	0	1	24	2 nd FG%	9-19	47.4%
12	Ja'Leah Williams	G	18:12	3-5	0-1	4-4	2	1	3	1	2	10	3	3	0	0	0	24	3PT%	3-7	42.9%
14	Haley Cavinder	G	17:01	4-7	3-4	0-0	0	2	2	2	0	11	1	0	0	0	1	13	FT%	8-10	80%
32	Lazaria Spearman		19:56	4-6	0-0	4-7	4	1	5	2	4	12	0	1	2	0	0	31	3rd FG%	8-14	57.1%
13	Lashae Dwyer		18:33	3-5	1-1	4-4	0	1	1	1	2	11	2	3	5	0	1	28	3PT%	4-9	44.4%
4	Jasmyne Roberts		16:15	4-8	1-1	0-1	1	4	5	3	2	9	2	1	2	0	0	15	FT%	3-4	75%
15	Hanna Cavinder		23:09	0-2	0-2	6-8	0	3	3	1	5	6	3	1	2	0	0	22	4 th FG%	5-11	45.5%
35	Latasha Lattimore		18:07	3-6	1-1	0-1	2	4	6	0	2	7	1	0	3	0	0	29	3PT%	1-2	50.0%
0	Kenza Salgues		05:21	1-3	1-3	0-0	0	0	0	0	0	3	0	0	0	0	0	13	FT%	7-11	63.6%
1	Moulayna Johnson Sidi Baba		07:41	1-1	0-0	1-1	0	1	1	0	1	3	0	0	0	0	0	10	GM FG%	33-62	53.2%
Tear	n						2	2	4			0		2					3PT% FT%	10-20 21-30	50.0% 70.0%
Tota	ls			33-62	10-20	21-30	14	24	38	16	21	97	17	15	17	1	3	43			70.0%

3 Destiny Harden F 2853 5-11 1-4 0-0 2 8 10 4 1 11 3 3 4 1 1 1 1-6 2 21 Lola Pendande F 27:40 2-9 0-0 0-2 4 2 6 5 2 4 1 1 1 3 3 2 1 4 6 21 1 1 1 6 2 21 Lola Pendande F 27:40 2-9 0-0 0-2 4 2 6 5 2 4 1 1 1 3 3 2 1 4 6 2 2 2 2 2 2 2 2 2 2 2 2 2 2 2 2 2 2	Miam	i (FL) - 71		Re	cord: 6-	2																
NO. Name					FG	3P	FT	Re	ebou	nds	Fo	uls	Ŧ	46	τ0	СТ	Blo	cks		Shooti	ing By Pe	eriod
21 Lola Pendande F 27-40 2-9 0-0 0-2 4 2 6 6 5 2 4 1 1 0 3 2 1 1-4 22 def Gr. 6-19 3 12 Jaf-Leah Williams G 37-54 10-14 1-2 7-11 2 0 2 3 9 28 4 3 3 0 0 -1 -3 22 def Gr. 6-19 3 12 Jaf-Leah Williams G 37-54 10-14 1-2 7-11 2 0 2 3 9 28 4 3 3 0 0 0 -6 1 5 7 1 0 0 0 0 0 0 0 0 0 0 0 0 0 0 0 0 0 0	NO.	Name		Min	M-A	M-A	M-A	OR	DR	тот	PF	FD	IP	AS	10	31	BS	BA	+/-	1st FG%	7-14	50.0%
5 Karla Erjavec G 17-57 1-4 1-3 0-0 0 4 4 1 3 0 3 1 1 0 0 0 0 1 3 2 part FG% 6-19 3 3 12 JaTLeah Williams G 37-54 10-14 1-2 7-11 2 0 2 3 5 2 2 7 0 1 1 0 0 0 1 1 -3 6 3 3 1 0 0 0 6 1 1 1 1 1 1 1 1 1 1 1 1 1 1 1	3	Destiny Harden	F	28:53	5-11	1-4	0-0	2	8	10	4	1	11	3	4	1	1	1	-6	3PT%	2-3	66.7%
12 Ja'Leah Williams G 37:54 10-14 1-2 7-11 2 0 2 3 9 28 4 3 3 0 0 -6 14 Haley Cavinder G 25:46 3-13 1-6 0-0 2 3 5 2 2 7 1 0 0 1 0 0 1 1 0 13 Lashae Dwyer 27:00 3-6 0 3-4 1 5 6 2 4 9 2 4 1 0 1 0 1 14 Lasmis Spearman 05:27 0-1 0-0 0-0 0 1 1 1 0 0 0 1 0 1 0 1 15 Lasnia Spearman 05:27 0-1 0-0 0-0 0 1 1 1 0 0 0 1 0 1 0 1 15 Lasnia Roberts 1-1 1-1 1-1 1-1 1-1 1-1 1-1 1-1 1-1 15 Lasnia Lastimore 01:03 0-0 0-0 0-0 0 0 0 0 0	21	Lola Pendande	F	27:40	2-9	0-0	0-2	4	2	6	5	2	4	1	1	3	2	1	-4	FT%	6-9	66.7%
14 Haley Cavinder G 2546 3-13 1-6 0-0 2 3 5 2 2 7 0 1 0 0 1 10 FT% 1-4 31 Lashae Dwyer 27.00 3-6 0-0 3-4 1 5 6 2 4 9 2 4 1 0 1 0 1 2 3 6 6 7 7 5 32 Lazaria Spearman 0527 0-1 0-0 0-0 0 0 1 1 1 0 0 0 1 0 1 0 1 0 1 0 1 4 Jasmyne Roberts 12:14 2-5 1-1 0-1 2 1 3 1 1 5 1 0 0 0 0 0 0 0 2 FTW 2-3 6 6 15 1-1 0-1 2 1 3 1 1 1 1 0 0 0 0 0 0	5	Karla Erjavec	G	17:57	1-4	1-3	0-0	0	4	4	3	0	3	1	0	0	0	1	-3	2 nd FG%	6-19	31.6%
13 Lashae Dwyer 27:00 3-6 0-0 3-4 1 5 6 2 4 9 2 4 1 0 1 2 3 9 66% 9-17 52 32 Lazaria Spearman 05:27 0-1 0-0 0-0 1 1 1 0 0 0 1 1 0 1 0 1 0 1	12	Ja'Leah Williams	G	37:54	10-14	1-2	7-11	2	0	2	3	9	28	4	3	3	0	0	-6	3PT%	2-5	40.0%
22 Lazaria Spearman 0.527 0.1 0-0 0.0 0.1 1 0.0 0.1 0.1 0.1 0.1 0.1 0.1 4 Jasmyne Roberts 12:14 2.5 1.1 0.1 0.1 2.1 3 1 5 1 0.0 0.0 0.0 0.0 0.0 0.0 5 Hanna Cavinder 01:03 0.0 0.0 0.0 0.0 0.0 0.0 0.0 0.0 0.0 0.0 5 Latasha Lattimore 10:13 2.4 0.0 0.0 0.1 1 0.0 4 0.0 0.0 0.0 0.0 0.1 Moulayna Johnson Sidi 0.553 0.1 0.0 0.0 0.1 0.1 0.1 0.0 0.0 0.0 0.0 0.0 0.0 Totals 28:68 5:16 10:18 14 29 43 21 19 71 12 14 8 4 5 7 Totals 28:68 5:16 10:18 14 29 43 21 19 71 12 14 8 4 5 7 Totals 28:68 5:16 10:18 14 29 43 21 19 71 12 14 8 4 5 7 Totals 28:68 5:16 10:18 14 29 43 21 19 71 12 14 8 4 5 7 Totals 28:68 5:16 10:18 14 29 43 21 19 71 12 14 8 4 5 7 Totals 28:68 5:16 10:18 14 29 43 21 19 71 12 14 8 4 5 7 Totals 28:68 28	14	Haley Cavinder	G	25:46	3-13	1-6	0-0	2	3	5	2	2	7	0	1	0	0	1	-10	FT%	1-4	25%
32 Lazaria Spearman 05.27 0-1 0-0 0-0 0 1 1 0 0 0 1 0 1 0 1 0 1 0 1 4 4 4 4 4 4 4 4 4	13	Lashae Dwyer		27:00	3-6	0-0	3-4	1	5	6	2	4	9	2	4	1	0	1	-2	ard FG%	9-17	52.9%
15 Hanna Cavinder 01:03 0-0 0-0 0-0 0 0 0 0 0 0 0 0 0 0 0 0 0	32	Lazaria Spearman		05:27	0-1	0-0	0-0	0	1	1	1	0	0	0	1	0	1	0	1	3PT%	0-1	0.0%
35 Latasha Lattimore 10:13 2-4 0-0 0-0 0 1 1 0 0 4 0 0 0 0 0 1-1 SPT% 1-7 1-1 SPT% 1-2 Team 2-6-68 5-16 10-18 14 29 43 21 19 71 12 14 8 4 5 7-7 10-18 5-16 3-18 5-18 5-18 5-18 5-18 5-18 5-18 5-18 5	4	4 Jasmyne Roberts 12:14 2-5 1-1 0-1 2 1 3 1 1 5 1 0 0 0 0 2														2	FT%	2-3	66.7%			
35 Latasha Lattimore 10:13 2-4 0-0 0-0 0 1 1 0 0 4 0 0 0 0 0 0 1 3 3 1 1 1 1 1 1 1	15	5 Hanna Cavinder 01:03 0-0 0-0 0-0 0 0 0 0 0 0 0 0 0 0 0 -1														-1	4th FG%	6-18	33.3%			
1 Moulayna Johnson Sidi 05.53 0-1 0-0 0-0 1 0 1 0 0 0 0 0 0	35	Latasha Lattimore		10:13	2-4	0-0	0-0	0	1	1	0	0	4	0	0	0	0	0	-1			14.3%
Team 0 4 4 0 0 0 0 GM FG% 28-68 4 Totals 28-68 5-16 10-18 14 29 43 21 19 71 12 14 8 4 5 .7	1	Moulayna Johnson Sidi Baha		05:53	0-1	0-0	0-0	1	0	1	0	0	0	0	0	0	0	0	-5		1-2	50%
Totals 28-68 5-16 10-18 14 29 43 21 19 71 12 14 8 4 5 -7 FT% 10-18 51 51 51 51 51 51 51	Toor							Λ	1	4			0		Λ				ш	GM FG%	28-68	41.2%
Tachaid Faula NONE					20.60	E 16	10.10		-	_	21	10	٠	12	_	0	4	-	7			31.3%
Technical Fouls: NONE	TOLA	15			20-00	3-10	10-10	14	23	40	21	19	71					-		FT%	10-18	55.6%
Dead Ball Rebound														Te	echn	ical	Fou	ls::N	ONE	Dead	Ball Rebo	ounds: 4, 0
COL MIA Points from COI MIA Posied to Posied Continu		COL		MIA				٦.			٦.											

	COL	MIA	Points from	COL	BALA					_	
Biggest lead	o (4th o or)	6 (2 nd 4:22)		COL	MIA	Peri	od b	y Pe	riod	Sco	oring
	,	- \ /	Turnovers	6	7		1st	2nd	3rd	4th	TOT
Best Scoring Run	8(4 th 6:55)	7(3 rd 7:30)	Paint	30	42				-		
Lead Changes	1	14	Second Chance	8	6	COL	24	18	12	24	78
Times Tied		5	Fast Breaks	9	17	MIA	00	15	20		71
Time with Lead	29:14	09:02	Bench	9	18	MIA	22	15	20	14	/1
							•	•	•	•	

	NCT	MIA	
Biggest lead	3 (1 st 9:34)	46 (4 th 0:25)	
Best Scoring Run	5(3 rd 2:04)	14(1 st 1:27)	
Lead Changes		1	
Times Tied		0	
Time with Lead	01:22	38:12	

oints from	NCT	MIA	Perio	od b	y Pe	riod	Sco	oring
urnovers	4	36		1st	2nd	3rd	4th	TOT
aint	26	36				25	8	
econd Chance	7	17	NCT	9	12	25	8	54
ast Breaks	2	12	MIA	07	6	00	40	07
Bench	12	51	MIA	21	29	23	10	97

Technical Fouls::NONE

NCAAT • GAME 33



Official Basketball Box Score - Final Michigan at Miami (FL)

NC44

Official Basketball Box Score - Final North Florida at Miami (FL)

60.0% 0.0% 0% 0-2 0-1

Michi	gan - 76		Re	cord: 8-	0													
				FG	3P	FT	Re	bou	ınds	Fo	uls	TP	AS	то	ет	Blo	cks	+/-
NO.	Name		Min	M-A	M-A	M-A	OR	DR	TOT	PF	FD	11-	AS	10	31	BS	ВА	+/-
33	Emily Kiser	H	37:06	6-11	1-3	7-8	0	4	4	2	10	20	3	3	1	1	0	13
44	Cameron Williams	F	14:14	2-5	0-0	0-0	0	1	1	2	1	4	0	3	0	0	0	1
3	Maddie Nolan	G	36:44	2-5	2-4	0-0	0	3	3	3	0	6	2	1	2	0	0	5
5	Laila Phelia	G	38:59	4-11	0-1	4-4	0	0	0	1	2	12	5	2	3	2	3	14
32	Leigha Brown	G	34:44	7-11	0-1	12-12	0	4	4	1	9	26	4	5	2	0	0	9
30	Elise Stuck		04:04	0-0	0-0	0-0	0	0	0	0	0	0	0	0	0	0	0	6
11	Greta Kampschroeder		17:34	1-2	1-2	0-0	0	0	0	4	3	3	3	3	1	0	0	11
20	Alyssa Crockett		15:46	2-2	0-0	1-2	0	1	1	3	1	5	0	0	1	1	0	2
10	Jordan Hobbs		00:49	0-0	0-0	0-0	0	0	0	1	0	0	0	0	0	0	0	-1
Tean	n						3	5	8			0		2				
Tota	ls			24-47	4-11	24-26	3	18	21	17	26	76	17	19	10	4	3	12

Technical Fouls:Coach 2nd4:37

_			
Л	Shoot	ing By P	eriod
П	1 st FG%	6-13	46.2%
3	3PT%	1-3	33.3%
ı	FT%	8-8	100%
1	2 nd FG%	6-11	54.5%
ŀ	3PT%	0-2	0.0%
ı	FT%	1-2	50%
ı	3rd FG%	6-14	42.9%
Ш	3PT%	2-5	40.0%
ı	FT%	5-6	83.3%
1	4th FG%	6-9	66.7%
	3PT%	1-1	100.0%
]	FT%	10-10	100%
7	GM FG%	24-47	51.1%
	3PT%	4-11	36.4%

FT% 24-26 92.3% Dead Ball Rebounds: 2, 0

North	Florida - 45		Red	cord: 2-5	•															
				FG	3P	FT	Re	bou	nds	Fo	uls	TP	۸.	то	ст	Blo	cks	+/-	Shootii	ng By Pei
NO.	Name		Min	M-A	M-A	M-A	OR	DR	TOT	PF	FD	11-	AS	10	31	BS	BA	+/-	1 st FG%	6-10
40	Emma Broermann	T	20:24	2-3	0-0	0-1	2	2	4	4	2	4	0	3	3	0	0	-17	3PT%	0-2
3	Brianna Livingston	G	20:18	5-8	0-1	0-0	0	3	3	0	0	10	1	2	1	1	0	-17	FT%	0-1
5	Helena Rafnsdottir	G	16:35	0-1	0-1	0-0	2	2	4	4	1	0	0	2	0	0	0	-7	2 nd FG%	5-12
12	Kaila Rougier	G	28:15	1-8	0-2	1-3	0	3	3	1	4	3	1	7	0	0	1	-15	3PT%	1-6
22	Lyric Swann	G	36:16	6-13	0-5	0-0	0	0	0	0	3	12	6	7	2	0	0	-35	FT%	0-0
4	Sarah Taub		20:10	0-2	0-0	0-0	0	1	1	2	1	0	1	1	0	0	0	-29	3rd FG%	3-10
21	Elysa Wesolek		16:52	2-3	1-2	0-0	1	2	3	4	1	5	0	2	1	0	0	-11	3PT%	2-4
10	Maddie Millar		11:05	1-1	1-1	0-0	0	0	0	0	0	3	0	1	0	0	0	-20	FT%	1-3
23	Jaelyn Swann		17:21	3-4	2-2	0-0	0	3	3	1	0	8	0	2	0	0	0	-25	4th FG%	6-12
13	Selma Eklund		06:30	0-1	0-0	0-0	0	0	0	0	1	0	0	0	0	0	0	-12	3PT%	1-2
1	Kristy Hamze		06:14	0-0	0-0	0-0	0	0	0	0	0	0	0	0	0	0	0	-12	FT%	0-0
Tear	n						1	2	3			0		3					GM FG%	20-44
Tota	ls			20-44	4-14	1-4	6	18	24	16	13	45	9	30	7	1	1	-40	3PT%	4-14
					•								1	echr	nical	Fou	ls::N	ONE	FT%	1-4

41.7% 16.7% 0% 30.0% 50.0% 33.3% 50.0% 0% 45.5% 28.6% 25.0%

Miam	i (FL) - 64
NO.	Name
3	Destiny Hard
21	Lola Pendan
5	Karla Erjave
12	Ja'Leah Willi

			FG	3P	FT	Re	bοι	ınds	Fo	uls	то	40	то	ет	Blo	cks	+/-
NO.	Name	Min	M-A	M-A	M-A	OR	DR	TOT	PF	FD	11	AS	10	31	BS	BA	+/-
3	Destiny Harden F	25:44	5-10	3-6	0-0	2	2	4	4	2	13	3	4	2	0	0	-11
21	Lola Pendande F	17:52	2-4	0-0	2-4	4	0	4	5	2	6	1	2	2	0	0	-3
5	Karla Erjavec G	27:54	2-4	0-2	0-0	0	1	1	1	1	4	0	5	0	0	0	-15
12	Ja'Leah Williams	21:37	0-6	0-1	0-0	3	0	3	4	0	0	2	7	1	0	2	0
14	Haley Cavinder G	36:26	6-13	0-3	5-6	0	6	6	2	5	17	3	2	1	0	0	-6
13	Lashae Dwyer	29:21	5-10	0-1	2-6	4	4	8	4	4	12	0	3	3	1	1	-5
32	Lazaria Spearman	22:08	2-5	0-0	0-0	3	4	7	4	0	4	2	3	0	0	1	-11
35	Latasha Lattimore	08:24	2-4	0-0	1-1	1	1	2	0	1	5	0	1	0	2	0	0
15	Hanna Cavinder	03:25	0-0	0-0	0-0	0	0	0	1	0	0	0	0	0	0	0	-6
4	Jasmyne Roberts	07:09	0-1	0-1	3-4	0	1	1	1	2	3	0	1	0	0	0	-3
Tear	n					2	1	3			0		0				
Tota	ls		24-57	3-14	13-21	19	20	39	26	17	64	11	28	9	3	4	-12
												Te	echn	ical	Fou	ls::N	ONE

SI	nootin	g By F	Period
1 st FC	3%	6-14	42.9%
3F	T%	0-0	0.0%
FT	%	1-2	50%
2 nd F0	3%	5-11	45.5%
3F	PT%	0-2	0.0%
FI	۲%	8-11	72.7%
3rd FC	3%	5-16	31.3%
3F	PT%	1-3	33.3%
F	۲%	2-2	100%
4 th F0	3%	8-16	50.0%
3F	PT%	2-9	22.2%
FI	۲%	2-6	33.3%
GM F	3%	24-57	42.1%
3F	PT%	3-14	21.4%
FI	1%	13-21	61.9%

am	ni (FL) - 85		Re	cord: 7-	3															eau	Jan Nebu	ulius. I, i
				FG	3P	FT	Re	bou	nds	Fo	uls	тп	40	то	ет	Blo	cks	+/-	Sh	ootir	ng By Pe	riod
0	. Name		Min	M-A	M-A	M-A	OR	DR	TOT	PF	FD	11	AS	10	31	BS	BA	+/-	1 st FG	%	7-14	50.0%
3	Destiny Harden	F	21:46	3-6	2-3	1-2	0	4	4	1	1	9	2	3	1	0	0	12	3P	Г%	1-4	25.0%
21	Lola Pendande	F	23:47	3-4	0-0	1-2	1	2	3	0	4	7	2	1	1	0	0	21	FT	%	4-6	66.7%
5	Karla Erjavec (3	20:55	0-6	0-4	0-0	0	0	0	0	0	0	1	0	0	0	0	9	2 nd FG	%	10-19	52.6%
2	Ja'Leah Williams	3	18:35	3-6	1-2	1-2	2	2	4	3	1	8	1	5	0	1	0	8	3P	T%	4-8	50.0%
4	Haley Cavinder (3	26:32	3-9	2-6	2-3	4	1	5	1	3	10	4	1	2	0	0	26	FT	%	2-2	100%
32	Lazaria Spearman		16:13	1-1	0-0	2-2	2	2	4	3	3	4	2	0	0	0	0	19	3rd FG	%	4-14	28.6%
3	Lashae Dwyer		22:19	8-11	2-5	2-2	1	0	1	3	2	20	3	2	8	0	0	31	3P	T%	3-11	27.3%
5	Hanna Cavinder		20:40	4-7	2-4	1-1	1	3	4	1	1	11	2	0	2	0	0	31	FT	%	4-6	66.7%
4	Jasmyne Roberts		18:46	3-7	1-3	1-1	1	1	2	0	1	8	4	0	4	0	0	29	4 th FG	%	10-16	62.5%
0	Kenza Salgues		10:27	3-6	2-5	0-0	0	1	1	1	0	8	0	1	0	0	1	14	3P		4-9	44.4%
ea	m						3	4	7			0		1					FT		1-1	100%
ota	als			31-63	12-32	11-15	15	20	35	13	16	85	21	14	18	1	1	40	GM FG	%	31-63	49.2%
													Te	chni	ical	Foul	s::N	ONE	3P	T%	12-32	37.5%
														•••••	-				FT	%	11-15	73.3%
																				and S	Pall Daha	undo: 2

	MIC	MIA
Biggest lead	16 (4 th 5:29)	2 (2 nd 4:37)
Best Scoring Run	8(2 nd 2:00)	11(2 nd 4:37)
Lead Changes	2	
Times Tied		5
Time with Lead	36:12	00:17

Points from	MIC	MIA	Peri	od b	у Ре	riod	Sc	oring
Turnovers	28	11		1st	2nd	3rd	4th	TOT
Paint	28	32	MIC					
Second Chance	4	16	MIC	21	13	19	23	/6
Fast Breaks	3	2	MIA	40	40	40	00	C4
Bench	8	24	WIA	13	10	13	20	64

	UNF	MIA
Biggest lead	3 (1 st 6:52)	43 (4 th 0:33)
Best Scoring Run	4(1st 7:25)	15(2 nd 7:37)
Lead Changes		2
Times Tied		3
Time with Lead	04:28	32:22

Points from	UNF	MIA	Peri	od b	y Pe	riod	Sco	oring
Turnovers	10	34		1st	2nd	3rd	4th	TOT
Paint	22	30		40		_	40	45
Second Chance	2	15	UNF	12	11	9	13	45
Fast Breaks	5	18	MIA	10	20	4.5	or.	85
Bench	16	51	MIA	19	26	15	25	65

NC44

Official Basketball Box Score - Fir Florida at Miami (FL) 12/11/22 Watsco Center, Coral Gabbe 2022-23 Women's Basketball

NC44

Official Basketball Box Score - Final **Miami (FL) at Florida State** 12/21/22 Donald L. Tucker Center, Tallahas: 2022-23 ACC Women's Basketball

				FG	3P	FT	Re	bou	nds	Fo	uls	TP	۸.	то	ет	Blo	cks	+/-	Г	Shootin	ng By Po	eriod
NO.	Name		Min	M-A	M-A	M-A	OR	DR	TOT	PF	FD	115	AS	10	31	BS	BA	+/-	1	st FG%	7-13	53.8%
25	Faith Dut	F	16:31	2-3	0-1	1-2	0	1	1	3	2	5	1	0	0	0	0	-2		3PT%	2-5	40.0%
24	Ra Shaya Kyle	С	12:42	0-4	0-0	0-0	0	4	4	2	0	0	3	3	0	1	0	-7		FT%	1-2	50%
3	Kirsten Deans	G	39:02	5-13	3-9	8-10	0	3	3	3	6	21	1	6	0	1	0	2	2	nd FG%	4-13	30.8%
5	Alberte Rimdal	G	43:03	2-9	1-5	0-0	4	2	6	1	0	5	3	0	1	2	1	9		3PT%	2-6	33.3%
15	Nina Rickards	G	35:26	10-14	0-0	3-4	3	4	7	3	4	23	1	3	2	0	0	2		FT%	0-0	0%
2	Tatyana Wyche		19:45	2-2	0-0	2-4	3	2	5	4	3	6	2	1	0	3	0	2	3	rd FG%	6-15	40.0%
23	Leilani Correa		29:52	4-12	1-6	5-5	2	3	5	3	4	14	1	2	1	0	1	3	Г	3PT%	0-4	0.0%
00	Taliyah Wyche		27:10	1-4	0-0	0-0	1	3	4	3	0	2	0	1	1	0	0	7		FT%	4-7	57.1%
20	Jeriah Warren		01:29	0-0	0-0	0-0	0	1	1	1	0	0	0	0	0	0	0	-1	4	th FG%	8-16	50.0%
Tear	n						3	2	5			0		0					1	3PT%	1-5	20.0%
Tota	ls			26-61	5-21	19-25	16	25	41	23	19	76	12	16	5	7	2	3		FT%	5-6	83.3%
													Te	echn	ical	Foul	s::No	ONE	- 10	OTFG%	1-4	25.0%
																				2DT%	0.1	0.09/

1" FG%	7-13	53.8%
3PT%	6 2-5	40.0%
FT%	1-2	50%
2 nd FG%	4-13	30.8%
3PT9	6 2-6	33.3%
FT%	0-0	0%
3rd FG%	6-15	40.0%
3PT%	6 0-4	0.0%
FT%	4-7	57.1%
4th FG%	8-16	50.0%
3PT%	6 1-5	20.0%
FT%	5-6	83.3%
:OTFG%	1-4	25.0%
3PT%	6 0-1	0.0%
FT%	9-10	90%
GM FG%	26-61	42.6%
3PT9	6 5-21	23.8%
FT%	19-25	76.0%

Dead Ball Rebounds: 2, 0

m	i (FL) - 85		Re	cord: 7-	5 (0-
				FG	3F
).	Name		Min	M-A	M-A
	Destiny Harden	F	31:05	7-14	4-8
	Lola Pendande	F	26:38	2-7	0-0
	Karla Erjavec	G	11:29	2-7	0-4
2	Ja'Leah Williams	G	35:06	4-12	1-1
	Halan Cantadan	0	20.50	7 15	20

ami	i (FL) - 85	Re	cord: 7-	5 (0-1)													
			FG	3P	FT	Re	bou	nds	Fo	uls	TP	AS	то	ет	Blo	cks	+/-
0.	Name	Min	M-A	M-A	M-A	OR	DR	TOT	PF	FD	11-	AS	10	31	BS	BA	+/-
3	Destiny Harden	F 31:05	7-14	4-8	2-2	1	4	5	2	3	20	1	5	3	0	1	-5
21	Lola Pendande	F 26:38	2-7	0-0	2-2	5	3	8	4	2	6	0	2	1	2	1	-13
5	Karla Erjavec	3 11:29	2-7	0-4	0-0	0	0	0	1	0	4	2	1	0	0	1	-12
2	Ja'Leah Williams	35:06	4-12	1-1	2-2	3	4	7	2	2	11	4	2	1	0	1	-9
4	Haley Cavinder	36:56	7-15	3-6	0-0	3	5	8	1	0	17	3	3	1	0	1	-6
15	Hanna Cavinder	04:59	0-1	0-0	0-0	0	2	2	0	1	0	1	0	0	0	0	-6
32	Lazaria Spearman	07:00	0-1	0-0	0-2	2	0	2	4	1	0	0	0	0	0	0	-5
4	Jasmyne Roberts	09:45	1-2	0-0	0-0	1	2	3	0	0	2	1	0	0	0	0	-3
14	Kyla Oldacre	04:09	1-1	0-0	0-0	0	0	0	2	1	2	0	1	0	0	0	10
13	Lashae Dwyer	25:29	7-11	1-1	8-9	3	1	4	5	6	23	4	2	3	0	1	14
1	Moulayna Johnson Sidi Baba	07:02	0-1	0-0	0-0	0	0	0	1	0	0	0	1	0	0	0	0
0	Kenza Salgues	00:22	0-1	0-1	0-0	0	0	0	0	0	0	0	0	0	0	0	0
ean	n					0	1	1			0		0				
ota	ls		31-73	9-21	14-17	18	22	40	22	16	85	16	17	9	2	6	-7

| Shooting By Period |
|** F6/** 6-17 35.3% |
|** 57/** 6-17 35.3% |
|** 57/** 6-17 25.3% |
|** 57/** 6-10 25.3% |
|** 57/** 6-10 25.3% |
|** 57/** 6-10 25.3% |
|** 57/** 6-10 25.3% |
|** 57/** 6-10 25.3% |
|** 57/** 6-10 25.3% |
|** 57/** 6-10 25.3% |
|** 57/** 6-10 25.3% |
|** 57/** 6-10 25.3% |
|** 57/** 6-10 25.3% |
|** 57/** 6-10 25.3% |
|** 57/** 6-10 25.3% |
|** 57/** 6-10 25.3% |
|** 57/** 6-10 25.3% |
|** 57/** 6-10 25.3% |
|** 57/** 6-10 25.3% |
|** 57/** 6-10 25.3% |
|** 57/** 6-10 25.3% |
|** 57/** 6-10 25.3% |
|** 57/** 6-10 25.3% |
|** 57/** 6-10 25.3% |
|** 57/** 6-10 25.3% |
|** 57/** 6-10 25.3% |
|** 57/** 6-10 25.3% |
|** 57/** 6-10 25.3% |
|** 57/** 6-10 25.3% |
|** 57/** 6-10 25.3% |
|** 57/** 6-10 25.3% |
|** 57/** 6-10 25.3% |
|** 57/** 6-10 25.3% |
|** 57/** 6-10 25.3% |
|** 57/** 6-10 25.3% |
|** 57/** 6-10 25.3% |
|** 57/** 6-10 25.3% |
|** 57/** 6-10 25.3% |
|** 57/** 6-10 25.3% |
|** 57/** 6-10 25.3% |
|** 57/** 6-10 25.3% |
|** 57/** 6-10 25.3% |
|** 57/** 6-10 25.3% |
|** 57/** 6-10 25.3% |
|** 57/** 6-10 25.3% |
|** 57/** 6-10 25.3% |
|** 57/** 6-10 25.3% |
|** 57/** 6-10 25.3% |
|** 57/** 6-10 25.3% |
|** 57/** 6-10 25.3% |
|** 57/** 6-10 25.3% |
|** 57/** 6-10 25.3% |
|** 57/** 6-10 25.3% |
|** 57/** 6-10 25.3% |
|** 57/** 6-10 25.3% |
|** 57/** 6-10 25.3% |
|** 57/** 6-10 25.3% |
|** 57/** 6-10 25.3% |
|** 57/** 6-10 25.3% |
|** 57/** 6-10 25.3% |
|** 57/** 6-10 25.3% |
|** 57/** 6-10 25.3% |
|** 57/** 6-10 25.3% |
|** 57/** 6-10 25.3% |
|** 57/** 6-10 25.3% |
|** 57/** 6-10 25.3% |
|** 57/** 6-10 25.3% |
|** 57/** 6-10 25.3% |
|** 57/** 6-10 25.3% |
|** 57/** 6-10 25.3% |
|** 57/** 6-10 25.3% |
|** 57/** 6-10 25.3% |
|** 57/** 6-10 25.3% |
|** 57/** 6-10 25.3% |
|** 57/** 6-10 25.3% |
|** 57/** 6-10 25.3% |
|** 57/** 6-10 25.3% |
|** 57/** 6-10 25.3% |
|** 57/** 6-10 25.3% |
|** 57/** 6-10 25.3% |
|** 57/** 6-10 25.3% |
|** 57/** 6-10 25.3% |
|** 57/** 6-10 25.3% |
|** 57/** 6-10 25.3% |
|** 57/** 6-10 25.3% |
|** 57/** 6-10 25.3% |
|** 57/** 6-10 25.3% |
|** 57/** 6-10 25.3% |

miam	I (FL) - 73		He	cora: /-														
				FG	3P	FT	Re	bou	nds	Fo	uls	TP	AS	то	ет	Blo	cks	+/-
NO.	Name		Min	M-A	M-A	M-A	OR	DR	TOT	PF	FD	11-	AS	10	31	BS	BA	+/-
3	Destiny Harden	F	34:43	5-13	2-8	6-7	2	5	7	4	6	18	2	0	2	0	0	0
21	Lola Pendande	F	30:41	0-6	0-0	3-4	3	3	6	4	4	3	2	2	1	0	0	-2
5	Karla Erjavec	G	14:24	1-5	1-4	0-0	0	1	1	0	1	3	0	1	1	0	0	-2
12	Ja'Leah Williams	G	40:06	5-12	0-2	0-2	2	1	3	3	1	10	4	3	1	0	3	-1
14	Haley Cavinder	G	42:13	10-14	5-8	0-0	1	3	4	1	2	25	6	2	0	0	1	-2
13	Lashae Dwyer		11:53	0-2	0-1	0-0	0	0	0	1	1	0	0	3	0	1	0	5
32	Lazaria Spearman		15:33	4-9	0-0	2-4	6	5	11	3	4	10	0	1	1	1	3	0
15	Hanna Cavinder		11:16	0-2	0-1	0-0	0	1	-1	1	0	0	0	0	0	0	0	0
4	Jasmyne Roberts		20:18	0-1	0-1	4-6	2	2	4	2	4	4	1	0	0	0	0	-6
1	Moulayna Johnson Sidi Baba		03:53	0-0	0-0	0-0	0	0	0	0	0	0	0	1	0	0	0	-7
Tear	n						2	2	4			0		2				
Tota	ls			25-64	8-25	15-23	18	23	41	19	23	73	15	15	6	2	7	-3
													Te	chn	ical	Foul	s::N	ONE

S	hooti	ng By Pe	riod
1 st F	G%	8-15	53.3%
31	PT%	4-8	50.0%
F	Г%	0-0	0%
2 nd F	G%	3-13	23.1%
31	PT%	1-4	25.0%
F	Г%	3-6	50%
3rd F	G%	6-16	37.5%
31	PT%	3-7	42.9%
F	Г%	4-4	100%
4 th F	G%	6-13	46.2%
31	PT%	0-3	0.0%
F	Г%	4-7	57.1%
:OTF	G%	2-7	28.6%
31	PT%	0-3	0.0%
F	Г%	4-6	66.7%
GM F	G%	25-64	39.1%
31	PT%	8-25	32.0%
F	Т%	15-23	65.2%

cord: 12-2 (1-0)

FG 3P FT
MA M-A M-A

10-13 0-0 5-5
1-2 1-2 0-0
5-12 1-3 10-10
3-8 0-2 0-2
4-6 1-1 6-6
3-6 3-4 0-0
1-4 1-1 2-2
0-0 0-0 0-0
1-2 0-0 0-0 NO. Name
21 Makayla Timpson
23 Erin Howard
00 Ta/Nya Latson
1 Jazmine Massengill
4 Sara Bejedi
5 Mariana Valenzuela
3 O'Mariah Gordon
11 Taylor O'Brien
2 Brianna Turnage
2 Valencia Myers Rebounds Fouls Min F 33:41 F 19:53 G 26:25 2 7 9 1 1 2 0 5 5 0 1 1 0 1 1 0 2 2 0 1 1 1 2 0 0 3 1 2 1 7 0 1 0 2 1 0 1 0 0 0 1 6 4 5 0 1 1 0 G 26.25 G 31:37 G 27:55 18:28 15:29 15:13 06:53 32 Valencia Myers

Technical Fouls:Dwyer 3rd0:44

_			
-/-		ng By Pe	eriod
	1 st FG%	8-16	50.0%
8	3PT%	4-8	50.0%
-2	FT%	4-4	100%
11	2 nd FG%	5-16	31.3%
7	3PT%	2-3	66.7%
0	FT%	2-2	100%
9	3rd FG%	9-13	69.2%
11	3PT%	2-2	100.0%
-1	FT%	5-7	71.4%
9	4th FG%	8-13	61.5%
1	3PT%	1-2	50.0%
	FT%	12-12	100%
7	GM FG%	30-58	51.7%
:44	3PT%	9-15	60.0%
	FT%	23-25	92.0%
	Dood	Pall Daha	undo: 1 C

	FLA	MIA
Biggest lead	6 (1 st 5:44)	12 (2 nd 7:12)
Best Scoring Run	10(2 nd 2:46)	9(2 nd 7:12)
Lead Changes	1	2
Times Tied		7
Time with Lead	08:27	33:57

ints from	FLA	MIA		Pe	erio	d by	Peri	od S	Scori	ng
irnovers	17	21			1st	2nd	3rd	4th	OT1	TOT
int	26	22		FLA	47	10	4.0	00		76
cond Chance	17	17		FLA	17	10	10	22	11	76
st Breaks	17	5	1	MIA	00	10	10	10	8	73
ench	22	14	1	MIA	20	10	19	10	0	/3

		FOLI	j l		
	MIA	FSU	Points from	MIA	F
Biggest lead	0 (1st 10:00)	16 (4th 4:43)	Turnovers	18	Ť
Best Scoring Run	9(3rd 6:30)	10(1st 4:25)	Paint	36	
Lead Changes	(0	Second Chance	21	
Times Tied		0	Fast Breaks	18	Г
Time with Lead	00:00	39:51	Bench	27	Γ

Points from	MIA	FSU	Period by Period Scoring									
Turnovers	18	23			1st	2nd	3rd	4th	TOT			
Paint	36	34	1									
Second Chance	21	8	1	MIA	13	20	24	28	85			
Fast Breaks	18	19	1	FOLL	04		οr	6	92			
Bench	27	22	FSU	24	14	25	29	92				



Official Basketball Box Score - Final Notre Dame at Miami (FL)

NC44

Official Basketball Box Score - Final Miami (FL) at Pitt

Notre	Dame - 66		Red	ord: 11	-1 (2-0))															
				FG	3P	FT	Re	bou	nds	Fo	uls	ΤP	40	то	ст	Blo	cks	+/-	Shooti	ng By P	eriod
NO.	Name		Min	M-A	M-A	M-A	OR	DR	TOT	PF	FD	115	AS	10	31	BS	BA	+/-	1 st FG%	8-14	57.1%
21	Maddy Westbeld	F	30:06	7-11	1-2	0-0	2	9	11	3	1	15	4	4	2	3	0	0	3PT%	1-3	33.3%
22	Kylee Watson	F	16:07	1-2	0-0	0-0	0	3	3	3	0	2	0	2	0	0	0	8	FT%	4-4	100%
1	Dara Mabrey	G	35:08	2-10	2-7	1-2	0	1	1	1	2	7	5	3	0	0	0	2	2 nd FG%	7-14	50.0%
5	Olivia Miles	G	36:58	4-10	0-1	4-4	0	8	8	2	5	12	9	5	0	0	2	2	3PT%	2-4	50.0%
11	Sonia Citron	G	35:11	5-8	1-3	2-3	0	1	1	0	2	13	3	3	2	2	0	7	FT%	4-9	44.4%
33	Lauren Ebo		28:58	5-10	0-0	1-4	3	7	10	2	6	11	1	2	0	1	0	0	3rd FG%	6-16	37.5%
14	KK Bransford		14:15	3-7	0-0	0-2	0	1	1	0	2	6	1	2	0	0	0	-2	3PT%	0-3	0.0%
4	Cassandre Prosper		03:17	0-0	0-0	0-0	0	1	1	0	0	0	0	1	0	1	0	-2	FT%	0-2	0%
Tear	n						4	2	6			0		0					₄th FG%	6-14	42.9%
Tota	ls			27-58	4-13	8-15	9	33	42	11	18	66	23	22	4	7	2	3	3PT%	1-3	33.3%
							_			_		•	-		:1	F	N I	ONE	ETW.	0.0	00/

,-	1 st FG%	8-14	57.1%
0	3PT%	1-3	33.3%
8	FT%	4-4	100%
2	2 nd FG%	7-14	50.0%
2	3PT%	2-4	50.0%
	FT%	4-9	44.4%
0	3rd FG%	6-16	37.5%
2	3PT%	0-3	0.0%
2	FT%	0-2	0%
	4th FG%	6-14	42.9%
3	3PT%	1-3	33.3%
ΝE	FT%	0-0	0%
	GM FG%	27-58	46.6%
	3PT%	4-13	30.8%
	FT%	8-15	53.3%
	Dead	Ball Rebo	ounds: 3, 1

				FG	3P	FT	Re	bou	nds	Fo	uls	f	AS		~ =	Blo	cks	+/
NO.	Name		Min	M-A	M-A	M-A	OR	DR	тот	PF	FD	TP	AS	10	ST	BS	ВА	+/
3	Destiny Harden	F	30:35	2-6	0-2	0-0	1	3	4	2	0	4	2	2	1	0	1	6
21	Lola Pendande	F	29:02	7-10	0-0	4-5	1	2	3	2	4	18	1	4	0	0	0	1
5	Karla Erjavec	G	22:27	1-6	1-5	1-2	1	1	2	2	3	4	2	1	1	0	0	3
12	Ja'Leah Williams	G	18:12	0-5	0-1	0-0	1	2	3	1	1	0	1	4	0	0	1	-3
14	Haley Cavinder	G	34:44	7-15	5-11	2-2	4	5	9	1	1	21	6	2	2	0	1	4
4	Jasmyne Roberts		28:34	5-9	2-5	3-4	2	7	9	3	3	15	2	1	3	0	0	;
13	Lashae Dwyer		10:35	1-1	0-0	0-0	0	2	2	1	1	2	2	1	1	0	0	9
44	Kyla Oldacre		07:41	3-5	0-0	1-2	2	3	5	4	1	7	0	4	1	1	0	8
32	Lazaria Spearman		09:51	1-2	0-0	1-3	1	4	5	1	3	3	0	2	0	0	1	6
15	Hanna Cavinder		04:39	0-0	0-0	0-0	0	0	0	3	0	0	1	1	0	0	0	-3
1	Moulayna Johnson Sidi Baba		03:40	0-1	0-0	0-0	0	0	0	0	0	0	0	1	0	0	0	-
Tear	n						1	1	2			0		1				
Tota	ıls			27-60	8-24	12-18	14	30	44	20	17	74	17	24	9	1	4	7

oc	ks	+/-	П		Shooti	ng By Pe	riod
	ВА	+/-	Н	1 st	FG%	9-16	56.3%
	1	6	Ш		3PT%	3-6	50.0%
	0	1	Ш		FT%	0-2	0%
	0	3	H	2 nd	FG%	4-14	28.6%
	1	-2	Ш		3PT%	1-5	20.0%
	1	4	Ш		FT%	6-8	75%
	0	3	Н	3 rd	FG%	6-18	33.3%
	0	9	Ш		зрт%	2-9	22.2%
	0	8	Ш		FT%	3-4	75%
	1	6	Ц	4 th	FG%	8-12	66.7%
	0	-2	Ш		зрт%	2-4	50.0%
	0	-1	Ш		FT%	3-4	75%
			Н	GM	FG%	27-60	45.0%
_	4	-	Ш		3PT%	8-24	33.3%
_	4	7	ч		FT%	12-18	66.7%
ıls	::N	ONE	-		Dead	Ball Rebo	unds: 3, 0
					01		- A A

rechnical	rouis::NO	INE

Miam	i (FL) - 63		Re	cord: 7-	6 (0-2)														
				FG	3P	FT	Re	bοι	ınds	Fo	uls	ΤP	40	то	СТ	Blo	cks	+/-	
NO.	Name		Min	M-A	M-A	M-A	OR	DR	TOT	PF	FD	IP	AS	10	51	BS	BA	+/-	
3	Destiny Harden	F	26:31	5-13	0-6	2-3	2	7	9	4	2	12	2	1	5	0	0	-9	
21	Lola Pendande	F	22:24	4-9	0-0	0-0	0	2	2	3	1	8	0	2	2	1	0	-13	
5	Karla Erjavec	G	37:56	3-10	0-3	0-0	0	3	3	1	0	6	3	3	2	0	1	-7	
12	Ja'Leah Williams	G	23:28	0-4	0-0	0-0	0	2	2	3	0	0	3	2	1	0	2	-10	
14	Haley Cavinder	G	35:39	4-13	2-3	2-2	2	3	5	0	1	12	2	1	0	0	1	5	
13	Lashae Dwyer		22:57	4-9	0-1	2-3	2	3	5	1	2	10	2	1	3	0	0	3	
32	Lazaria Spearman		08:31	2-3	0-0	0-0	1	0	1	2	1	4	0	1	0	1	0	0	
4	Jasmyne Roberts		13:29	2-8	0-1	3-4	4	2	6	2	2	7	1	2	2	0	2	6	
44	Kyla Oldacre		09:05	1-3	0-0	2-2	1	1	2	2	2	4	0	0	0	0	1	10	
Tear	n			•	•	•	2	0	2			0		0					
Tota	ls			25-72	2-14	11-14	14	23	37	18	11	63	13	13	15	2	7	-3	
													T	echn	ical	Fou	ls::N	ONE	

1 st	FG%	6-17	35.3%
	3PT%	0-3	0.0%
	FT%	1-2	50%
2 nd	FG%	6-16	37.5%
	3PT%	1-3	33.3%
	FT%	5-6	83.3%
3 rd	FG%	10-19	52.6%
	3PT%	0-2	0.0%
	FT%	2-2	100%
4 th	FG%	3-20	15.0%
	3PT%	1-6	16.7%
	FT%	3-4	75%
GM	FG%	25-72	34.7%
	3PT%	2-14	14.3%
	FT%	11-14	78.6%

Pitt -	67		Re	cord: 7	-7 (0-3)													
				FG	3P	FT	Re	ebou	ınds	Fo	uls	ΤP	AS	то	ет	Blo	cks	+/-
NO.	Name		Min	M-A	M-A	M-A	OR	DR	TOT	PF	FD	IP	AS	10	31	BS	BA	+/-
5	Amber Brown	F	35:51	7-14	0-0	5-7	0	2	2	2	5	19	1	4	3	0	0	-4
21	Maliyah Johnson	on F	34:04	5-8	3-5	2-2	3	2	5	2	2	15	1	4	2	0	0	-12
23	Avery Stricklan	nd F	27:01	2-11	1-6	1-2	1	2	3	1	1	6	2	0	0	0	0	-4
1	Dayshanette H	arris G	24:11	3-6	1-1	3-4	3	4	7	4	2	10	2	2	3	1	1	-12
2	Liatu King	G	19:25	2-7	0-0	0-2	1	6	7	4	2	4	1	0	1	3	0	-3
11	Marley Washer	nitz	08:32	2-3	1-2	0-0	0	0	0	2	1	5	1	3	2	0	0	5
22	Gabby Hutcher	rson	13:15	0-4	0-1	2-2	0	2	2	0	2	2	0	1	0	0	0	-10
10	Channise Lewis	S	24:14	1-5	0-2	2-2	1	1	2	0	4	4	2	2	1	0	0	7
3	Taisha Exanor		11:14	1-2	0-1	0-0	1	2	3	2	1	2	0	2	0	0	0	0
4	Emy Hayford		02:13	0-1	0-1	0-0	0	0	0	0	0	0	0	1	0	0	0	-2
Tear	n					•	1	1	2			0		1				
Tota	ls			23-61	6-19	15-21	11	22	33	17	20	67	10	20	12	4	1	-7
													To	echn	ical	Fou	ls::N	ON
		Canes	Pitt	П	Points		_	Can		itt	r —				_			
D:	and land	et	ond -		Points	irom		Can	es r	าแ	F	eric	od by	Per	iod	Sco	ing	

	FT	Re	bou	ınds	Fo	uls	TP	AS	то	ST	Blo	cks	+/-		Shooti	ng By Pe	eriod
ı	M-A	OR	DR	TOT	PF	FD	IP	AS	10	31	BS	BA	+/-	1 st	FG%	3-14	21.4%
)	5-7	0	2	2	2	5	19	1	4	3	0	0	-4		зрт%	2-3	66.7%
5	2-2	3	2	5	2	2	15	1	4	2	0	0	-12		FT%	6-10	60%
ò	1-2	1	2	3	1	1	6	2	0	0	0	0	-4	2 nd	FG%	7-14	50.0%
	3-4	3	4	7	4	2	10	2	2	3	1	1	-12		зрт%	2-7	28.6%
)	0-2	1	6	7	4	2	4	1	0	1	3	0	-3		FT%	2-3	66.7%
2	0-0	0	0	0	2	1	5	1	3	2	0	0	5	3 rd	FG%	6-13	46.2%
	2-2	0	2	2	0	2	2	0	1	0	0	0	-10		зрт%	0-4	0.0%
2	2-2	1	1	2	0	4	4	2	2	1	0	0	7		FT%	4-4	100%
	0-0	1	2	3	2	1	2	0	2	0	0	0	0	4 th	FG%	7-20	35.0%
	0-0	0	0	0	0	0	0	0	1	0	0	0	-2		зрт%	2-5	40.0%
		1	1	2			0		1						FT%	3-4	75%
9	15-21	11	22	33	17	20	67	10	20	12	4	1	-7	GM	FG%	23-61	37.7%
								To	echn	ical	Fou	ls::N	ONE		3PT%	6-19	31.6%
															FT%	15-21	71.4%

UND	MIA
13 (1st 2:44)	3 (4 th 9:26)
11(1st 5:08)	9(2 nd 9:08)
3	
7	
30:20	02:37
	13 (1st 2:44) 11(1st 5:08) 3

Points from	UND	MIA	Perio	d b	y Pe	riod	Sco	ring
Turnovers	10	19		1st	2nd	3rd	4th	TOT
Paint	32	36	UND	- 2		•		-00
Second Chance	7	12	UND	21	20	12	13	ьь
ast Breaks	6	22	MIA	10	10	00	10	2
Bench	17	25	WIIA	13	10	22	10	63

	Canes	Pitt
Biggest lead	12 (1 st 1:31)	2 (2 nd 5:38)
Best Scoring Run	10(1st 6:09)	12(2 nd 8:46)
Lead Changes		4
Times Tied		3
Time with Lead	36:19	01:34

oints from	Canes	Pitt		Perio	d by	Per	iod S	Scor	ring
ırnovers	18	17	Ι.		1st	2nd	3rd	4th	TOT
aint	38	28		Canes	- 1		į	- 2	٠.
econd Chance	17	8	ĺ	Canes	21	15	17	21	/4
st Breaks	17	20	1	Pitt		10	10	10	67
ench	27	13	ĺ	PILL	14	10	16	19	67



Official Basketball Box Score - Final **North Carolina at Miami (FL)** 01/05/23 Watsco Center, Coral Gables, Fla. 2022-23 Women's Basketball

NC44

Official Basketball Box Score - Final Virginia Tech at Miami (FL) 01/08/23 Watsco Center, Coral Gables, Fla. 2022-23 Women's Basketball

Officials: Billy Smith, Saif Esho, Teresa Stuck

	Carolina - 58			FG	3P	FT	Re	hou	nds	Fo	uls					Blo	cks		Shoo	ing By P	eriod
NO.	Name		Min	M-A	M-A	M-A			тот		FD	TP	AS	то	ST	BS	BA	+/-	1 st FG%	5-13	38.59
31	Anya Poole	F	12:23	0-1	0-0	0-0	3	4	7	4	1	0	0	2	2	1	0	-7	3PT%	3-8	37.59
1	Alyssa Ustby	G	34:43	4-13	2-4	1-2	3	5	8	1	1	11	3	2	2	0	0	-7	FT%	0-0	09
3	Kennedy Todd-Williams	G	35:38	6-12	1-3	0-0	2	1	3	2	3	13	3	1	0	0	0	-13	2nd FG%	7-15	46.79
10	Eva Hodgson	G	33:34	2-9	2-8	3-3	0	2	2	2	3	9	1	2	3	0	0	-2	3PT%	3-7	42.9
25	Deja Kelly	G	40:00	7-18	1-6	4-8	0	2	2	2	9	19	3	2	0	0	0	-4	FT%	0-2	0'
13	Teonni Key		03:27	0-0	0-0	0-0	0	0	0	1	0	0	0	2	0	0	0	-1	3rd FG%	3-15	20.0
20	Destiny Adams		13:29	0-1	0-1	0-0	1	3	4	2	0	0	0	0	1	0	0	11	3PT%	0-3	0.0
2	Paulina Paris		19:29	2-6	2-5	0-0	0	2	2	2	0	6	1	4	0	0	0	1	FT%	3-5	601
0	Alexandra Zelaya		07:17	0-0	0-0	0-0	1	0	1	0	1	0	1	0	0	0	0	2	₄th FG%	6-17	35.39
Tear	n						0	2	2			0		0					3PT%	2-9	22.29
Tota	ls			21-60	8-27	8-13	10	21	31	16	18	58	12	15	8	1	0	-4	FT%	5-6	83.39
_													Т	echr	ical	Fou	ls::N	ONE	GM FG%	21-60	35.09

				FG	3P	FT	P.	hou	ınds	Εo	uls					Blo	cke	
NO	Name		Min	M-A	M-A	M-A		DR	TOT	-	FD	TP	AS	то	ST	RS	BA	+/-
13	Taylor Soule	E	20:45	3-7	0-1	1-1	3	1	4	5	1	7	1	3	2	0	0	-7
33	Elizabeth Kitley		33:17	8-17	0-0	4-6	4	4	8	5	5	20	2	1	0	2	0	-10
5	Georgia Amoore		40:00	5-15	3-11	0-0	0	3	3	1	2	13	6	1	0	0	0	-1
22	Cayla King	G	35:14	0-4	0-3	9-11	1	2	3	4	6	9	1	1	0	0	0	-10
23	Kayana Traylor	G	34:03	3-6	1-2	2-4	0	0	0	0	2	9	0	2	1	0	0	-14
11	D'asia Gregg		22:42	3-6	2-4	0-0	0	6	6	4	0	8	2	0	1	1	0	-8
35	Taylor Geiman		13:59	0-0	0-0	0-0	1	1	2	0	0	0	3	1	1	0	0	5
Tean	n						1	1	2			0		0				
Γota	ls			22-55	6-21	16-22	10	18	28	19	16	66	15	9	5	3	0	-11

7	3PT%	2-4	50.0%
0	FT%	5-6	83.3%
1	2 nd FG%	8-15	53.3%
0	3PT%	2-5	40.0%
4	FT%	1-1	100%
3	3rd FG%	5-13	38.5%
	3PT%	2-6	33.3%
	FT%	4-5	80%
1	4th FG%	3-15	20.0%
۱E	3PT%	0-6	0.0%
	FT%	6-10	60%
	GM FG%	22-55	40.0%
	3PT%	6-21	28.6%
	FT%	16-22	72 7%

WII G /o	22-00	40.076
3PT%	6-21	28.6% 72.7%
FT%	16-22	72.7%
Dead	Ball Rebo	unds: 5, 0

PF FD 2 2 2 9 5 4 0 2 1	2 2 5 4	TP 4	0 6		BS	BA	+/-
9 5 4 0 2 1	5 4		0 6	- 1			
0 2 1		10			0	0	4
	0 4		2 3	1	0	0	10
	2 1	7	3 3	0	0	0	-4
2 1 0	1 0	6	2 2	2	0	0	9
4 2 3	2 3	16	3 2	1	0	1	4
3 2 0	2 0	2	1 2	3	0	0	5
7 2 4	2 4	7	0 1	1	0	0	-8
0 2 1	2 1	0	0 1	0	0	0	-3
2 0 1	0 1	1	0 0	0	0	0	4
3 0 0	0 0	9	2 0	0	0	0	-1
3		0	0				
35 18 16	18 16	62	13 20	9	0	1	4
	·	-		35 18 16 62 13 20	35 18 16 62 13 20 9	35 18 16 62 13 20 9 0	

ı.		Shooti	ng By Pe	riod
	1 st	FG%	6-12	50.0%
1		3PT%	1-4	25.0%
)		FT%	4-4	100%
ı	2 nd	FG%	5-13	38.5%
		зрт%	3-5	60.0%
		FT%	2-2	100%
	3 rd	FG%	6-14	42.9%
		3PT%	2-6	33.3%
ı		FT%	0-0	0%
ı	4 th	FG%	4-12	33.3%
ı		3PT%	2-3	66.7%
+		FT%	6-10	60%
1	GM	FG%	21-51	41.2%
_	1	3PT%	8-18	44.4%
Ε	1	FT%	12-16	75.0%

Miam	i (FL) - 77		Re	cord: 10	-6 (3-2)												
				FG	3P	FT	Re	bou	nds	Fo	uls	TP	AS	то	ет	Blo	cks	+/-
NO.	Name		Min	M-A	M-A	M-A	OR	DR	TOT	PF	FD	11	AS	10	31	BS	BA	+/-
21	Lola Pendande	F	18:14	3-4	0-0	0-0	0	3	3	4	1	6	1	0	0	0	0	11
4	Jasmyne Roberts	G	34:16	8-12	5-7	2-2	0	8	8	1	4	23	1	0	0	0	0	7
5	Karla Erjavec	G	24:13	1-3	0-2	0-0	0	2	2	0	1	2	2	1	0	0	0	0
12			26:21	3-5	0-0	2-4	0	1	1	1	2	8	2	0	0	0	0	11
14	Haley Cavinder	G	35:36	6-12	2-4	5-5	0	4	4	1	5	19	4	2	1	0	0	9
32	Lazaria Spearman		08:11	0-0	0-0	0-0	0	0	0	4	0	0	0	2	0	0	0	-1
44	Kyla Oldacre		13:35	2-6	0-0	5-6	3	1	4	2	4	9	0	2	1	0	3	1
13	Lashae Dwyer		15:13	2-3	0-1	2-2	0	0	0	1	1	6	1	2	0	0	0	3
15	Hanna Cavinder		18:00	1-4	0-2	2-2	0	1	1	2	1	4	2	0	0	0	0	8
1	Moulayna Johnson Sidi Baba		06:21	0-0	0-0	0-0	0	3	3	0	0	0	0	0	0	0	0	6
Tean	n		•				2	1	3			0		0				
Tota	ls		26-49	7-16	18-21	5	24	29	16	19	77	13	9	2	0	3	11	
													Te	chn	ical	Foul	s::N	ONE

+/-		Shooti	ng By Pe	eriod
T/*	1 st	FG%	8-14	57.1%
11	П	3PT%	2-6	33.3%
7	П	FT%	2-2	100%
0	2 nd	FG%	8-15	53.3%
11		зрт%	1-4	25.0%
9		FT%	2-4	50%
-1	3 rd	FG%	6-12	50.0%
1	П	зрт%	2-3	66.7%
3		FT%	7-7	100%
8	4 th	FG%	4-8	50.0%
6		зрт%	2-3	66.7%
		FT%	7-8	87.5%
11	GM	FG%	26-49	53.1%
11	!	3PT%	7-16	43.8%
NE		FT%	18-21	85.7%

	UNC	MIA	Points from	LINIC	MIA	-	_		_		_	
Biggest lead	4 (4810.00)	10 (2 nd 5:53)			MIIA	Pe	eric	od b	y Pe	riod	Sco	oring
33	(/	- (/	Turriovers		11			1st	2nd	3rd	4th	TOT
Best Scoring Run	st Scoring Run 11(2 nd 2:59) 8(2 nd 5:53)		Paint	16	22							
Lead Changes	1	0	Second Chance	9	7	10	1C	13	17	9	19	58
Times Tied		1	Fast Breaks	5	8			17	45	14	46	62
Time with Lead	02:16	36:47	Bench	6	19	IVI	IA	17	15	14	10	62

	VaT	MIA	Points from	VaT	MIA	n .		_			
Biggest lead	2 (1st q-18)	11 (4th 0:33)		_		1 611					oring
	,	()	Turriovers	9	10		1st	2nd	3rd	4th	TOT
Best Scoring Run	ng Run 6(4 th 7:47) 8(3 rd 5:		Paint	28	38			40	16	40	-00
Lead Changes		5	Second Chance	14	7	VaT	19	19	16	12	66
Times Tied		3	Fast Breaks	4	7	MIA	20	10	01	47	77
Time with Lead	01:49	34:22	Bench	8	19	MIA	20	19	21	17	11



Official Basketball Box Score - Final Miami (FL) at Georgia Tech

NC44

NO. Name 20 Olivia Summiel

20 Olivia Summiel 25 Demeara Hinds 2 Kaia Harrison 21 Elise Williams 24 Jewel Spear 32 Alexandria Scruggs 14 Niyah Becker

0 Alyssa Andrews
13 Marta Morales
11 Raegyn Conley

Wake Forest

Official Basketball Box Score - Final Wake Forest at Miami (FL)

M-A OR DR TOT

| 17-55 | 4-19 | 5-10 | 14 | 25 | 39 | 22 | 12 | 43 | 13 | 19 | 7 | 2 | 2 | -12 |

TP AS TO ST

33.39 3-8 37.5% 0%

10.0%

33.39 0.09 1009 40.09

25.09

75

30.9% 21.1% 50.0%

FT% 0-2

td FG% 1-10

3PT% 0-3

FT% 0-2

d FG% 5-15

3PT% 0-4

FT% 2-2

h FG% 6-15

3PT% 1-4

FT% 3-4

FT% 3-7

FT% 5-10

Department of the control of the c

GM FG% 3PT% FT%

Miam	ii (FL) - 69	Re	ecord: 11	1-6 (4-2	9)																
			FG	3P	FT	Re	bou	ınds	Fo	uls	TP	46	то	ст	Blo	ocks	+/-	Г	Shootin	ng By Pe	eriod
NO.	Name	Min	M-A	M-A	M-A	OR	DR	TOT	PF	FD	11-1	AS	10	31	BS	BA	+/-	15	t FG%	7-14	50.0%
21	Lola Pendande I	F 21:58	1-2	0-0	2-2	0	2	2	2	1	4	1	1	1	0	0	1		3PT%	0-4	0.0%
4	Jasmyne Roberts C	3 27:30	3-6	0-2	1-2	3	3	6	1	3	7	1	1	1	0	0	8		FT%	2-2	100%
5	Karla Erjavec C	3 18:27	1-4	0-3	0-0	0	0	0	1	0	2	1	1	0	0	0	10	2r	nd FG%	9-14	64.3%
12	Ja'Leah Williams C	3 22:38	2-8	0-2	0-0	0	1	1	1	0	4	3	1	1	0	0	-1		3PT%	3-5	60.0%
14	Haley Cavinder C	3 26:44	3-8	0-1	8-10	0	3	3	2	7	14	3	1	1	0	1	7		FT%	3-4	75%
32	Lazaria Spearman	14:46	4-5	0-0	0-0	0	1	1	0	1	8	0	0	1	0	0	16	3r	d FG%	7-15	46.7%
3	Destiny Harden	18:16	5-8	2-4	1-1	0	3	3	1	2	13	3	1	3	0	0	9	ľ	3PT%	1-4	25.0%
13	Lashae Dwyer	18:50	2-3	0-0	0-0	1	3	4	4	0	4	3	4	0	1	0	-4		FT%	0-0	0%
	Hanna Cavinder	23:16		3-5	0-0	1	2	3	0	1	11	3	0	1	0	0	1	4t	h FG%	3-9	33.3%
44	Kyla Oldacre	07:35	1-1	0-0	0-0	0	0	0	1	0	2	0	0	0	0	0	-2	ľ	3PT%	1-4	25.0%
Tear	n					1	2	3	Г		0		5				\neg		FT%	7-9	77.8%
Tota	ıls		26-52	5-17	12-15	6	20	26	13	15	69	18	15	9	1	1	9	G	M FG%	26-52	50.0%
												Tr	echni	ical	Foul	s::N	ONE		3PT%	5-17	29.4%

																			Dead E	Ball Rebo	unds: 2, 0
aeorg	jia Tech - 60	Re	cord: 9-	8 (0-6)																	
			FG	3P	FT	Re	bou	nds	Fo	uls	ΤP	46	то	ст	Blo	cks	+/-	S	hootin	g By Pe	riod
NO.	Name	Min	M-A	M-A	M-A	OR	DR	TOT	PF	FD	11-	АЗ	10	31	BS	BA	+/-	1 st F(G%	5-10	50.0%
11	Aixa Wone Aranaz F	27:32	1-6	0-0	0-0	1	1	2	2	0	2	2	0	0	0	0	6	38	PT%	1-2	50.0%
13	Kayla Blackshear F	36:50	8-10	0-0	2-2			2	2	18	2	1	0	1	0	-3	F	T%	2-2	100%	
1	Cameron Swartz G	27:26	3-11	0-5	2-3	0	3	3	3	4	8	4	4	3	0	0	-11	2 nd F	G%	4-15	26.7%
10	Bianca Jackson G	17:51	1-5	1-1	2-2	0	0	0	0	2	5	3	0	0	0	0	-4	38	PT%	0-3	0.0%
25	Kara Dunn G	30:12	2-5	1-3	0-0			2	2	5	1	3	2	0	1	-6	F	T%	2-2	100%	
5	Tonie Morgan	22:09	2-4	1-2	3-4	1	5	6	4	2	8	5	7	0	0	0	-5	3rd F	G%	7-13	53.8%
20	Nerea Hermosa	13:44	4-6	0-0	0-0	1	2	3	0	0	8	0	0	0	0	0	-15	31	PT%	0-3	0.0%
22	Ines Noguero	20:28	2-6	0-3	2-2	0	0	0	1	1	6	3	2	1	0	0	5	F	T%	3-4	75%
15	Avyonce Carter	01:54	0-0	0-0	0-0	0	0	0	0	0	0	0	0	0	0	0	-6	4 th F	G%	7-15	46.7%
33	Carmyn Harrison	01:54	0-0	0-0	0-0	0	0	0	1	0	0	0	0	0	0	0	-6		PT%	2-6	33.3%
Tean	n					1	1	2			0		0						Т%	4-5	80%
Tota	ls		23-53	3-14	11-13	10	20	30	15	13	60	20	17	6	1	1	-9	GM F	G%	23-53	43.4%

3PT% 3-14 21.4% **FT%** 11-13 84.6%

Technical Fouls::NONE

	3PT% FT%	5-17 12-15	29.4% 80.0%														Te	echni	ical	Foul	s::N	
	Dead	Ball Rebo	ounds: 2, 0																			
				Mian	ni (FL) - 55		Re	cord: 12	2-6 (5-2)												
	Shooti	ng By P	eriod					FG	3P	FT	Re	bou	nds	Fo	uls	тр	۸.	то	ст	Blo	cks	
1 st	FG%	5-10	50.0%	NO	. Name		Min	M-A	M-A	M-A	OR	DR	TOT	PF	FD	11-	АЗ	10	31	BS	ВА	
	3PT%	1-2	50.0%	3	Destiny Harden	F	32:43	5-12	0-3	3-4	0	3	3	2	6	13	6	3	1	0	0	
	FT%	2-2	100%	21	Lola Pendande	F	09:23	1-4	0-0	0-0	1	1	2	0	2	2	1	0	0	1	0	
2 ^{nc}	FG%	4-15	26.7%	4	Jasmyne Roberts	G	19:58	2-5	0-1	1-3	1	4	5	3	3	5	1	0	0	0	0	
Г	3PT%	0-3	0.0%	12	Ja'Leah Williams	G	30:36	3-4	0-0	2-2	2	2	4	3	2	8	4	4	0	0	0	
	FT%	2-2	100%	14	Haley Cavinder	G	29:46	2-10	1-6	4-4	0	3	3	0	2	9	1	1	1	0	1	
3rd	FG%	7-13	53.8%	44	Kyla Oldacre		16:26	4-6	0-0	0-0	2	3	5	2	1	8	0	1	1	0	1	
ľ	3PT%	0-3	0.0%	5	Karla Erjavec		19:20	0-2	0-1	0-0	0	0	0	0	1	0	3	2	1	0	0	
	FT%	3-4	75%	15	Hanna Cavinder		16:04	1-4	1-3	1-2	1	1	2	0	1	4	0	0	0	0	0	
4th	FG%	7-15	46.7%	32	Lazaria Spearman		15:58	3-4	0-0	0-2	1	4	5	2	3	6	0	1	2	1	0	
•	3PT%	2-6	33.3%	0	Kenza Salgues		02:39	0-2	0-2	0-0	0	0	0	0	1	0	0	0	0	0	0	
	FT%	4-5	80%	13	Lashae Dwyer		07:07	0-0	0-0	0-0	0	1	1	0	0	0	0	0	1	0	0	
GM	IFG%	23-53	43.4%	Tea	m		-				1	5	6			0		2				
٠	2DT%	2 14	21.49/	Tot	ale			21-53	2-16	11-17	q	27	36	12	22	55	16	14	7	2	2	

F 25:15 F 08:59 G 31:14 G 34:30 G 29:14 18:45 05:55 23:07 21:06 01:55 2-7 0-2 1-3 0-0 1-8 1-1 4-10 2-6 1-7 1-6 1-4 0-2 1-2 0-0 4-8 0-0 2-6 0-2 0-0 0-0

/-		Shooti	ng By Pe	eriod
	1 st	FG%	6-14	42.9%
1	1	3PT%	0-1	0.0%
1	1	FT%	4-7	57.1%
	2 nd	FG%	4-15	26.7%
2	1	3РТ%	0-5	0.0%
3		FT%	1-1	100%
3	3 rd	FG%	7-13	53.8%
5	1	зрт%	1-4	25.0%
3	1	FT%	3-6	50%
5	4 th	FG%	4-11	36.4%
)	1	3РТ%	1-6	16.7%
2		FT%	3-3	100%
	GM	FG%	21-53	39.6%
2	1	3PT%	2-16	12.5%
۱E		FT%	11-17	64.7%
		Dead	Ball Rebo	unds: 4, 0

	MIA	GT	Points fr
Biggest lead	20 (3 rd 2:30)	4 (1st 8:29)	Turnove
Best Scoring Run	12(1st 3:24)	10(4th 7:23)	Paint
Lead Changes	1		Second
Times Tied	1		Fast Bre
Time with Lead	35:11	04:22	Bench

oints from	MIA	GT	Period by Period Scoring											
urnovers	19	12						TOT						
aint	38	28	MIA	-		,		69						
econd Chance	5	14	MIA	16	24	15	14	69						
ast Breaks	11	2	GT	40	40	47	00	00						
ench	38	22	GI	13	10	17	20	60						

	WFU	MIA	
	WFU	MIA	Points from
Biggest lead	0 (1st 10:00)	21 (3 rd 3:05)	Turnovers
Best Scoring Run	9(4 th 5:37)	13(3 rd 7:38)	Paint
Lead Changes	()	Second Ch
Times Tied	()	Fast Break
Time with Lead	00:00	39:35	Bench
	•		

oints from	WFU	MIA	Period by Period Scoring										
ırnovers	10	16		1st	2nd	3rd	4th	TOT					
aint	22	32	WFU	40			- 1						
econd Chance	15	6	WFU	13	2	12	16	43					
ast Breaks	5	9	MIA	10	٠	40	10	r.					
ench	18	18	MIA	16	Э	18	12	55					

Official Basketball Box Score - Final Boston College at Miami (FL) 01/26/23 Watsco Center, Coral Gables, Fis. 2022-23 Women's Basketball

NC44 Miami (FL) - 61

NO. Name

3 Destiny Harden
21 Lola Pendande
4 Jasmyne Roberts
12 Ja*Leah Williams
14 Haley Cavinder
44 Kyla Oldacre
5 Karla Erjavec
15 Hanna Cavinder
13 Lashap Dwyer

13 Lashae Dwyer 32 Lazaria Spearman

Official Basketball Box Score - Fin Miami (FL) at NC State 01/19/23 Reynolds Colseum, Raleigi 2022-23 Women's Basketball

OR DR TOT PF FE

25-56 3-16 8-11 8 20 28 14 11 61 12 16 8 2 4 -10

3PT% FT% 0-5 2-3 0.0%

FG% 3PT% FT% 2-10 0-2 1-3 20.0% 0.0% 33.3%

rd FG%
3PT%
FT%
th FG%
3PT%
FT% 10-17 1-4 2-2 7-12 2-5 3-3 35.39

58.89 25.0% 100% 58.3%

40.0% 100%

44.6% 18.8% 72.7%

oston College - 65	Record: 13-10 (

NC44

Bosto	n College - 65	Rec	cord: 13	J-10 (3-	7)												
			FG	3P	FT	Rebounds Fouls		ΤP	۸6	то	ст	Blo	cks	+/-			
NO.	Name	Min	M-A	M-A	M-A	OR	DR	TOT	PF	FD	11-	АЗ	ı	31	BS	BA	+/-
5	Maria Gakdeng C	24:30	5-7	0-0	4-4	0	2	2	3	7	14	1	4	0	1	0	-5
4	JoJo Lacey G	33:39	6-9	4-5	0-2	1	9	10	4	1	16	2	4	0	0	2	-9
20	Taina Mair G	39:15	4-8	1-3	2-2	1	5	6	2	2	11	7	10	1	0	0	-18
21	Andrea Daley G	30:16	2-11	1-4	1-2	0	4	4	4	2	6	3	1	2	0	2	-12
30	T'Yana Todd G	34:08	3-9	1-4	3-3	0	2	2	1	5	10	0	6	0	0	0	-17
12	Ally VanTimmeren	24:50	3-6	0-1	2-2	2	1	3	3	2	8	3	0	0	0	1	-24
3	Ava McGee	07:44	0-2	0-0	0-0	1	0	1	1	0	0	1	1	0	0	0	-12
43	Ally Carman	04:01	0-0	0-0	0-0	0	0	0	1	0	0	0	0	1	0	0	-5
14	Kayla Lezama	01:37	0-0	0-0	0-0	0	0	0	0	0	0	0	1	0	0	0	-3
Tean	n					1	1	2			0		0				
Total	ls		23-52	7-17	12-15	6	24	30	19	19	65	17	27	4	1	5	-21

3PT% FT% d FG% 3PT% FT% 1-1 2-2 5-12 1-4 4-5 100.09 1009 41.79 25.09 809 h FG% 4-13 30.8% 3PT% FT% GM FG% 3PT% FT% 1-6 0-2 23-52 7-17 12-15 16.7%

FT% 8-14 4-6 6-6 6-13 57.1° 66.7° 100°

Dead Ball Re

46.29

NC S	ate - /1		не	cora: 14	1-5 (4-4)												
				FG	3P	FT	Rebounds Fouls		TP	AS	то	ст	Blo	cks	+/-			
NO.	Name		Min	M-A	M-A	M-A	OR	DR	TOT	PF	FD	11	AS	10	31	BS	BA	+/-
2	Mimi Collins	F	29:54	4-7	1-2	2-3	1	2	3	2	3	11	3	2	2	0	0	7
41	Camille Hobby	С	14:25	4-7	0-1	3-3	0	3	3	1	2	11	0	0	0	1	0	-5
3	Diamond Johnson	G	24:49	2-5	1-4	2-2	0	0	0	2	2	7	3	2	0	1	0	-6
11	Jakia Brown-Turner	G	29:37	2-6	0-2	0-0	1	5	6	1	0	4	0	0	1	0	2	0
21	Madison Hayes	G	22:54	3-7	1-2	1-1	1	2	3	3	1	8	0	0	0	1	0	-1
1	River Baldwin		11:47	3-4	0-0	0-0	0	3	3	0	2	6	1	3	0	0	0	17
10	Aziaha James		32:48	4-8	0-3	2-2	2	5	7	0	2	10	3	1	2	0	0	20
22	Saniya Rivers		33:46	7-11	0-3	0-0	0	2	2	2	2	14	4	4	6	1	0	18
Tear	n						1	4	5			0		1				_
Tota	ls			29-55	3-17	10-11	6	26	32	11	14	71	14	13	11	4	2	10

3-10 8-11 2-4 2-5 7-16 0-1 0-1 1-5 0-0

0-0 1-1 0-1 1-4 0-0 0-0 1-5 0-0

F 35:24 F 28:19 G 34:06 G 21:47 G 31:52 06:37 07:41 22:44

	MIA	NCSU	Poir
Biggest lead	8 (1 st 6:50)	18 (3 rd 8:46)	Turr
Best Scoring Run	10(1st 6:50)	10(1st 3:13)	Pain
Lead Changes		2	Sec
Times Tied		3	Fast
Time with Lead	U4:U8	33-01	Ron

ints from	MIA	NCSU	Period by Period Scoring											
rnovers	15	17		1st	2nd	3rd	4th	TOT						
int	36	36	MIA		5	00	40	61						
cond Chance	11	8	WIA	14	5	23	19	ы						
st Breaks	4	20	NCSU	00	4.5	00		74						
nch	9	30	NCSU	20	15	22	14	/ 1						

0-3 0-0 0.09 3PT% FT% 97% 3PT% FT% d FG% 3PT% FT% 6-13 46.29 2-3 1-1 7-12 1-6 7-8 16.7% 87.5% h FG% 3PT% FT% M FG% 3PT% FT% 6-13 0-5 2-2 29-55 3-17 10-11

25-56 3-16 8-11 GM FG% 3PT% FT%

	100000:10 / (0.0)																	
				FG	3P	FT	Rebounds Fouls		тр	46	то	ст	Blo	cks	+/-			
NO.	Name	n.	Min	M-A	M-A	M-A	OR	DR	TOT	PF	FD		~5		٥.	BS	BA	T/-
3	Destiny Harden	F 3	1:18	6-14	0-4	11-16	3	4	7	2	9	23	1	2	7	0	0	10
21	Lola Pendande	F 12	2:35	1-5	0-0	0-0	1	0	1	2	0	2	0	0	1	1	1	12
4	Jasmyne Roberts	G 2	2:33	3-7	0-1	0-0	1	2	3	2	1	6	2	1	0	1	0	16
12	Ja'Leah Williams	G 19	9:30	3-8	0-0	0-0	2	3	5	2	0	6	3	1	2	0	0	7
14	Haley Cavinder	G 25	5:29	4-8	2-3	0-0	0	2	2	4	0	10	2	3	1	0	0	4
32	Lazaria Spearman	11	1:29	2-5	0-0	3-3	3	0	3	3	3	7	0	0	0	2	0	-3
15	Hanna Cavinder	11	1:07	1-2	0-1	0-0	0	0	0	0	0	2	2	0	3	0	0	6
44	Kyla Oldacre	15	5:56	2-2	0-0	1-2	0	4	4	2	2	5	1	2	1	1	0	12
13	Lashae Dwyer	23	3:36	4-7	1-2	3-4	1	3	4	2	4	12	2	3	5	0	0	19
5	Karla Erjavec	2	5:24	6-10	1-2	0-0	0	3	3	0	0	13	3	1	2	0	0	22
0	Kenza Salgues	0.	1:03	0-0	0-0	0-0	0	1	1	0	0	0	0	0	0	0	0	0
Tear	n						4	0	4			0		0				
Tota	ls			32-68	4-13	18-25	15	22	37	19	19	86	16	13	22	5	1	21
	Technical Foule: NONE																	

	BOS	MIA	Points from	BOS	MIA			_		_	_
Biggest lead	12 (1 St 5·31)	21 (4 th 1:03)				Perio					
3	,	(,	Tuttiovers	12	24		1st	2nd	3rd	4th	TOT
Best Scoring Run	8(1 st 5:31)	11(4 th 1:03)	Paint	30	48			15	4-		0.5
Lead Changes	;	3	Second Chance	14	18	BOS	26	15	15	9	65
Times Tied		1	Fast Breaks	8	20	MIA	18	10	31	40	86
Time with Lead	23:59	15:29	Bench	8	39	MIA	10	19	31	0	8

st FG%
3PT%
FT%
nd FG%
3PT%
FT% 41.2 /-17 0-2 4-6 6-17 0.09 66.79 35.39 0-3 7-9 0.0% 77.8% FT%
rd FG%
3PT%
FT%
th FG%
3PT%
FT% 11-20 3-4 6-8 8-14 1-4 1-2 32-68 4-13 18-25 55.09 75.0° 57.19 25.0% 50% 47.1% 30.8% 72.0% GM FG% 3PT% FT%

40

NCAAT · GAME 33



Official Basketball Box Score - Final Miami (FL) at Wake Forest

NC44

Official Basketball Box Score - Final Miami (FL) at Clemson

Miam	i (FL) - 52	Re	cord: 13	3-8 (6-4	I)														
			FG	3P	FT	Re	bou	nds	Fo	uls	TP	40	то	ст	Blo	cks	+/-		Shootir
NO.	Name	Min	M-A	M-A	M-A	OR	DR	TOT	PF	FD	11-	AS	10	31	BS	BA	+/-	1 st	FG%
3	Destiny Harden F	24:25	4-10	0-3	0-0	0	5	5	2	0	8	1	4	0	1	1	-7	:	3PT%
21	Lola Pendande F	20:16	3-4	0-0	6-6	1	4	5	2	4	12	0	2	1	2	0	8	1	FT%
4	Jasmyne Roberts C	31:27	3-6	0-1	4-4	3	4	7	3	2	10	1	1	0	0	1	1	2 nd	FG%
12	Ja'Leah Williams	13:10	0-1	0-0	0-0	0	0	0	2	0	0	1	2	0	0	0	-12	:	3PT%
14	Haley Cavinder C	34:29	3-7	1-3	2-2	1	1	2	3	1	9	2	0	0	0	0	3	1	FT%
13	Lashae Dwyer	20:02	2-3	0-0	0-1	1	2	3	1	2	4	0	3	0	1	0	14	3rd	FG%
32	Lazaria Spearman	18:04	2-7	0-1	3-4	1	4	5	2	2	7	1	2	0	0	0	-1	Ι,	зрт%
5	Karla Erjavec	08:30	0-1	0-1	0-0	1	1	2	0	0	0	0	0	0	0	0	-10	1	FT%
15	Hanna Cavinder	26:30	1-3	0-2	0-0	0	1	1	1	1	2	2	0	0	0	0	1	⊿th ∣	FG%
44	Kyla Oldacre	03:07	0-1	0-0	0-0	0	0	0	0	0	0	0	0	0	1	1	-12	Ι,	зрт%
Tear	n					2	2	4			0		0						FT%
Tota	ils		18-43	1-11	15-17	10	24	34	16	12	52	8	14	1	5	3	-3	GM	FG%
												Т	echn	ical	Fou	ls::N	ONE		3PT%
																			FT%

4-9 6 1-2 0-0 4-11 1 0-5 4-4 5-10 0-1 5-7 5-13 0-3 6-6 18-43 1-11 15-17

	Miami	(FL) - 69		Rec	ord: 14	8 (7-4)													
Period					FG	3P	FT	Re	bou	nds	Fo	uls	TD	AS	то	ст	Blo	cks	+/-
44.4%	NO. I	Name		Min	M-A	M-A	M-A	OR	DR	TOT	PF	FD	11	AS	10	31	BS	BA	+/-
50.0%	3 1	Destiny Harden	П	38:23	9-14	0-2	1-1	2	4	6	3	4	19	2	2	1	0	0	3
0%	21 I	Lola Pendande	F	30:39	5-11	0-0	5-8	3	1	4	4	4	15	0	1	1	2	3	3
36.4%	4 .	Jasmyne Roberts	G	31:01	9-16	1-3	2-6	3	4	7	2	4	21	3	1	1	0	1	11
0.0%	12 .	Ja'Leah Williams	G	22:28	1-3	0-1	1-1	0	3	3	0	1	3	2	3	2	0	0	6
100%	14 1	Haley Cavinder	34:20	1-8	0-3	0-0	3	6	9	2	1	2	1	4	1	0	1	11	
50.0%	32 I	Lazaria Spearman	14:22	2-6	0-0	0-0	0	4	4	3	2	4	0	1	1	1	1	0	
0.0%	5 I	Karla Erjavec	17:40	0-2	0-1	0-0	0	2	2	2	0	0	3	1	0	0	0	-8	
71.4%	13 I	Lashae Dwyer		05:15	0-2	0-0	0-0	0	0	0	1	0	0	0	0	0	0	0	-4
38.5%	15 I	Hanna Cavinder		30:52	2-7	1-4	0-0	1	1	2	0	0	5	1	2	0	0	0	-7
0.0%	Team							4	6	10			0		1				
100%	Totals	s			29-69	2-14	9-16	16	31	47	17	16	69	12	16	7	3	6	3
41.9%														Te	echn	ical	Foul	s::NO	ONE
9.1% 88.2%																			
88.2%																			

	Snooti	ng By Pe	erioa
1 st	FG%	6-17	35.3%
	3PT%	0-3	0.0%
	FT%	2-3	66.7%
2 nd	FG%	7-12	58.3%
	зрт%	1-4	25.0%
	FT%	3-5	60%
3 rd	FG%	10-18	55.6%
	зрт%	1-2	50.0%
	FT%	2-2	100%
4 th	FG%	3-11	27.3%
	зрт%	0-3	0.0%
	FT%	1-2	50%
:01	FG%	3-11	27.3%
	3PT%	0-2	0.0%
	FT%	1-4	25%
GM	FG%	29-69	42.0%
	3PT%	2-14	14.3%
	FT%	9-16	56.3%

				FG	3P	FT	Do	hou	nds	Ea	uls					Dia	cks	
											-	TP	AS	TO	ST	-		+/-
NO.	Name		Min	M-A	M-A	M-A	OR	DR	TOT	PF	FD		-	-		BS	BA	
20	Olivia Summiel	Т	36:21	5-11	4-7	0-0	0	3	3	3	2	14	4	1	2	2	2	5
25	Demeara Hinds	F	21:59	2-4	0-0	0-2	4	2	6	4	1	4	2	2	0	1	1	15
2	Kaia Harrison	G	30:41	1-7	0-2	2-2	0	1	1	0	3	4	1	0	1	0	1	-6
21	Elise Williams	G	33:45	4-10	2-4	3-3	1	3	4	0	3	13	2	3	3	0	0	11
32	Alexandria Scruggs	G	30:32	4-8	0-3	0-0	2	3	5	3	2	8	1	0	0	0	0	-11
24	Jewel Spear		33:28	3-13	2-8	2-5	1	1	2	1	5	10	1	0	1	0	1	8
14	Niyah Becker		02:49	0-1	0-0	0-0	0	0	0	0	0	0	0	0	0	0	0	-4
0	Alyssa Andrews		10:25	1-1	0-0	0-0	1	0	1	1	0	2	1	0	0	0	0	-3
Team							2	2	4			0		2				
Tota	Totals 20-55 8-24 7-12						11	15	26	12	16	55	12	8	7	3	5	3

Shoot	ing By Pe	eriod
1 st FG%	2-11	18.2%
3PT%	0-5	0.0%
FT%	0-2	0%
2 nd FG%	6-16	37.5%
3PT%	3-9	33.3%
FT%	2-2	100%
3 rd FG%	8-14	57.1%
3PT%	4-7	57.1%
FT%	1-3	33.3%
4 th FG%	4-14	28.6%
3PT%	1-3	33.3%
FT%	4-5	80%
GM FG%	20-55	36.4%
3PT%	8-24	33.3%
FT%	7-12	58.3%

Dead Ball Rehounds: 5.2

Clems	son - 66																	
				FG	3P	FT	Re	bou	nds	Fo	uls	TP	40	то	ст	Blo	cks	+/-
NO.	Name		Min	M-A	M-A	M-A	OR	DR	TOT	PF	FD	11	АЗ	10	31	BS	BA	+/-
5	Amari Robinson	F	38:45	7-20	2-3	1-3	7	5	12	3	5	17	3	1	0	0	0	2
12	Hannah Hank	С	28:21	2-4	1-3	2-4	3	3	6	4	2	7	1	2	0	3	0	-9
0	Brie Perpignan	G	41:44	5-13	1-3	0-0	1	1	2	3	1	11	5	3	1	0	0	-5
2	Daisha Bradford	G	36:59	4-10	1-4	0-0	1	3	4	0	1	9	2	3	1	0	0	-5
22	Ruby Whitehorn	G	26:03	2-8	0-2	0-2	0	4	4	1	3	4	1	2	2	1	1	-6
24	Ale'Jah Douglas		03:50	0-1	0-1	2-2	0	1	1	0	1	2	0	1	0	0	0	-2
21	Eno Inyang		18:00	4-7	0-0	1-1	3	2	5	3	1	9	0	0	1	1	2	1
15	Kionna Gaines		14:33	1-7	0-1	2-4	2	3	5	0	3	4	0	2	1	0	0	1
30	Madi Ott		09:42	0-1	0-1	0-0	0	0	0	0	0	0	0	0	0	0	0	6
3	MaKayla Elmore		07:03	1-1	1-1	0-0	0	2	2	2	0	3	0	0	1	1	0	2
Tear	n					2	3	5			0		1					
Tota	ls	26-72	6-19	8-16	19	27	46	16	17	66	12	15	7	6	3	-3		
	Technical Fouls::NONE																	

Shooti	ng By Pe	eriod
1st FG%	8-17	47.1%
3PT%	0-3	0.0%
FT%	1-4	25%
2 nd FG%	6-18	33.3%
3PT%	2-5	40.0%
FT%	4-7	57.1%
3 rd FG%	3-18	16.7%
3PT%	1-3	33.3%
FT%	2-4	50%
4 th FG%	7-15	46.7%
3PT%	3-6	50.0%
FT%	1-1	100%
:OT FG%	2-4	50.0%
3PT%	0-2	0.0%
FT%	0-0	0%
GM FG%	26-72	36.1%
3PT%	6-19	31.6%
FT%	8-16	50.0%

Dead Ball Rebounds:

	Miami	Wake	Dainta frans		Male						
Biggest lead	F (48 7-00)	10 (3 rd 4:57)		_	Wake	Perio	d by	/ Per	iod	Sco	ring
	- (-/	- ()	Turnovers	6	18		1st	2nd	3rd	4th	TOT
Best Scoring Run	10(2 nd 2:21)	12(2 nd 6:55)	Paint	28	24	L					
Lead Changes	9		Second Chance	10	11	Miami	9	12	15	16	52
Times Tied	(3	Fast Breaks	4	0	Wake	4	17	21	40	55
Time with Lead	13:46	22:23	Bench	13	12	wake	4	17	21	13	22

	MIA	CU	Points from	MIA	CU	D	rio	d by	Dori	od 9	Scori	na
Biggest lead	14 (3 rd 1:43)	7 (2 nd 4:55)	Turnovers	17	23							TOT
Best Scoring Run	13(3 rd 7:13)	8(1 st 1:35)	Paint	40	32					Ė	_	
Lead Changes	g)	Second Chance	13	22	MIA	14	18	23	7	7	69
Times Tied	6	6	Fast Breaks	13	3	CU	47	18	9	18		66
Time with Lead	19:33	18:21	Bench	9	18	CU	17	10	9	10	4	99

NC44

Official Basketball Box Score - Final **Georgia Tech at Miami (FL)** 02/05/23 Watsco Center, Coral Gables, Fla. 2022-23 Women's Basketball

Dead Ball Rebounds: 3, 0

at FG%
3PT%
FT%
ad FG%
3PT%
FT%
d FG%
3PT%
FT%
b FG%
3PT%
FT%
M FG%
3PT%
FT% 8-19 1-5 2-2 3-15 1-4 4-4 9-17 1-3 0-0 4-15 0-2 7-10 24-66 3-14 13-16 42.19 20.09 1009 20.09

25.09 1009 52.99 33.3% 0% 26.7% 0.0% 70%

Record: 2
Min FG
Min 9-A
F 27:27 9-12
F 21:20 2-5
G 28:28 5-15
G 32:31 4-10
12:33 2-4
13:35 1-3
16:22 3-8
12:27 1-1

Geor	gia Tech - 58		Re	cord: 12	2-11 (3-	9)																
				FG	3P	FT	Re	ebou	nds	Fo	uls	TD	AS	Τ0	СТ	Blo	cks			Shootii	ng By P	eriod
NO.	. Name		Min	M-A	M-A	M-A	OR	DR	TOT	PF	FD	IP	AS	10	31	BS	BA	+/-	1 st	FG%	6-14	42.9
11	Aixa Wone Aranaz	F	18:01	2-4	0-0	0-0	0	2	2	1	0	4	0	1	2	1	0	-5		3PT%	1-3	33.3
13	Kayla Blackshear	F	35:45	5-8	0-0	2-2	2	1	3	3	1	12	4	2	1	0	0	-4		FT%	0-0	0
1	Cameron Swartz	G	36:32	4-12	3-6	8-10	0	3	3	1	7	19	1	1	1	0	0	-5	2 nd	FG%	5-11	45.5
5	Tonie Morgan	G	31:05	4-11	2-4	0-0	1	3	4	4	1	10	6	4	1	1	0	-8		3PT%	1-4	25.0
25	Kara Dunn	G	26:16	1-6	1-3	1-2	0	2	2	2	2	4	2	0	1	0	0	-5		FT%	5-8	62.5
10	Bianca Jackson		13:03	0-1	0-0	0-0	0	2	2	2	0	0	0	2	1	2	0	-1	3rd	FG%	4-13	30.8
20	Nerea Hermosa		23:54	3-6	0-0	3-4	0	5	5	2	3	9	2	2	0	1	1	1	ľ	3PT%	3-6	50.0
22	Ines Noguero		09:04	0-2	0-2	0-0	0	1	1	0	0	0	0	0	0	0	0	0		FT%	5-5	100
33	Carmyn Harrison		02:20	0-0	0-0	0-0	0	1	1	0	0	0	0	0	0	0	0	-4	⊿th	FG%	4-13	30.8
15	Avyonce Carter		04:00	0-1	0-1	0-0	0	0	0	0	0	0	1	0	0	0	0	1		3PT%	1-3	33.3
Tea	m						0	2	2			0		0						FT%	4-5	80
Tota	als			19-51	6-16	14-18	3	22	25	15	14	58	16	12	7	5	1	-6	GM	FG%	19-51	37.3
													Te	chn	ical	Foul	s::N	ONE		зрт%	6-16	37.5
																				FT%	14-18	77.8

			FG	3P	FT	Re	bou	ınds	Fo	uls		AS			Blo	cks	Π.
NO. Name		Min	M-A	M-A	M-A	OR	DR	TOT	PF	FD	IP	AS	10	SI	BS	BA	+/
3 Destiny Ha	rden l	29:30	4-11	0-1	1-4	2	3	5	1	3	9	0	2	1	0	1	12
21 Lola Penda	ınde l	24:08	2-6	0-0	2-2	4	3	7	3	2	6	1	1	2	0	1	9
4 Jasmyne I	Roberts C	31:17	5-12	1-4	2-2	0	9	9	2	1	13	1	2	2	0	0	3
12 Ja'Leah W	Iliams C	32:06	4-10	0-1	0-0	4	2	6	2	0	8	3	4	1	0	1	5
14 Haley Cav	nder (21:25	2-11	0-4	0-0	1	3	4	1	2	4	4	2	0	0	1	4
15 Hanna Cav	rinder	22:19	3-4	2-3	4-4	0	0	0	0	3	12	1	1	1	0	0	4
32 Lazaria Sp	earman	07:09	1-3	0-1	0-0	1	1	2	4	0	2	0	0	0	1	0	-4
5 Karla Erjav	ec	14:24	2-4	0-0	2-2	0	0	0	0	1	6	1	1	0	0	0	(
13 Lashae Dv	ryer	05:59	0-2	0-0	0-0	2	5	7	1	0	0	1	2	1	0	1	2
44 Kyla Oldad	re	11:43	1-3	0-0	2-2	2	2	4	0	3	4	0	0	0	0	0	2
Team						5	2	7			0		2				_
Totals			24-66	3-14	13-16	21	30	51	14	15	64	12	17	8	1	5	6

	GAT	MIA	Points from	CAT	MIA			_		^	
Biggest lead	0 (48) 0 05)	to cond = oo	r onits from	š	IVIIA	Perio	ם סכ	y Pe	rioa	SCC	oring
			Turnovers	17	12		1st	2nd	3rd	4th	TOT
Best Scoring Run	6(3 rd 9:24)	8(1st 5:13)	Paint	16	34		40	40	16	40	58
Lead Changes		7	Second Chance	0	17	GAT	13	16	16	13	58
Times Tied		6	Fast Breaks	9	12	MIA	19	11	19	4.5	64
Time with Lead	02:25	31:54	Bench	9	24	WIIA	19	- 11	19	15	64

NC44

NO. Name
21 Makayla Timpson
23 Erin Howard
00 Ta'Niya Latson
1 Jazmine Massengill
4 Sara Bejedi
32 Valencia Myers
5 Mariana Valenzuela
3 O'Mariah Gordon
11 Taylor O'Brien

Official Basketball Box Score - Final Florida St. at Miami (FL) 209/23 Watsco Center, Coral Gables, Fl 2022-23 Women's Basketball 3P M-A 0-0 2-4 2-6 3-4 1-5 0-0 1-2 1-4 0-0

	1 st	FG%	7-14	50.0%
-7		3PT%	6-10	60.0%
-4		FT%	1-2	50%
-14	2 nd	FG%	9-17	52.9%
-11		зрт%	2-4	50.0%
-6		FT%	3-4	75%
	3 rd	FG%	9-18	50.0%
		зрт%	1-5	20.0%
10		FT%	2-5	40%
11	4 th	FG%	6-15	40.0%
		зрт%	1-6	16.7%
-4		FT%	4-9	44.4%
¹5:01	GM	FG%	31-64	48.4%
		зрт%	10-25	40.0%
		FT%	10-20	50.0%
		Dead	Ball Rebo	unds: 8, 1
	-4 -14 -11 -6 3 -2 10 11	-7 -4 -14 2nd -11 -6 3 3rd -2 10 11 4 th	-7 18 F6% 3PT% 111 6 3PT% 110 111 4 6 3PT% 111 5 5 5 5 5 5 5 5	7 38 60% 7-14 7

34.8% 33.3% 0% 25.0% 42.9% 100% 64.3% 60.0% 83.3% 46.2% 75.0% 80% 40.9% 50.0% 84.0%

Technical Fouls:Coach 4	h5:01
recommeda r culti-	0.01

liam	i (FL) - 86	В	ecord: 1	6-8 (9-4)															
			FG	3P	FT	Re	bou	ınds	Fo	uls	тп	AS	то	ет	Blo	cks	+/-	Sho	oting I
NO.	Name	Min	M-A	M-A	M-A	OR	DR	TOT	PF	FD	11-	AS	10	31	BS	BA	+/-	1st FG%	8-
3	Destiny Harden	33:10	3-14	1-3	3-4	2	3	5	2	2	10	3	2	0	0	1	16	3PT ⁹	6 2
21	Lola Pendande	23:18	0-3	0-0	0-0	2	7	9	5	1	0	3	0	0	3	0	17	FT%	0
4	Jasmyne Roberts 0	34:04	8-14	3-7	0-0	3	3	6	2	1	19	2	1	0	0	1	0	2 nd FG%	4
12	Ja'Leah Williams (30:13	5-8	0-0	4-6	3	4	7	1	3	14	4	4	1	0	1	16	3PT ^c	% 3
14	Haley Cavinder (34:27	8-17	7-10	10-10	0	6	6	2	5	33	2	1	0	0	0	19	FT%	. 4
32	Lazaria Spearman	07:24	3-3	0-0	0-1	1	0	1	1	2	6	0	0	0	0	0	-8	3rd FG%	9
5	Karla Erjavec	05:33	0-0	0-0	0-0	0	1	1	0	1	0	1	1	0	0	0	-15	3PT	% 3
13	Lashae Dwyer	06:17	0-1	0-0	4-4	1	1	2	3	2	4	0	0	0	0	0	-10	FT%	. 5
15	Hanna Cavinder	16:16	0-3	0-2	0-0	0	1	1	2	0	0	4	0	1	0	0	-10	4th FG%	6
44	Kyla Oldacre	09:18	0-3	0-0	0-0	2	3	5	1	1	0	0	1	1	1	1	-5	3PT	
Tear	n					4	0	4			0		0					FT%	
Tota	ls		27-66	11-22	21-25	18	29	47	19	18	86	19	10	3	4	4	4	GM FG%	27
				•					_		•	Te	chn	ical	Fou	leN	ONE	3PT	
												• • • • • • • • • • • • • • • • • • • •				•			

1-1 0-0 0-0 1-2 4-10 2-5 0-0 2-2 0-0

31	BS	BA	+/-	П	1 st	FG%	8-23
0	0	1	16	П		3PT%	2-6
0	3	0	17	П		FT%	0-0
0	0	1	0	П	2 nd	FG%	4-16
1	0	1	16	П		зрт%	3-7
0	0	0	19	П		FT%	4-4
0	0	0	-8	П	3 rd	FG%	9-14
0	0	0	-15	П		зрт%	3-5
0	0	0	-10	П		FT%	5-6
1	0	0	-10	П	4 th	FG%	6-13
1	1	1	-5	П		3PT%	3-4
				П		FT%	12-15
3	4	4	4	П	GM	FG%	27-66
ical	Fou	ls::N	ONE			3PT%	11-22
						FT%	21-25
	0 0 1 0 0 0 0 1 1	0 0 0 0 0 0 0 0 0 0 1 1 1 1 1 1 1 1 1 1	BS BA 0 0 1 0 3 0 0 0 1 1 0 1 0 0 0 0 0 0 0 0 0 0 0 0 1 1 1 1 1 1	BS BA 0 0 1 16 0 0 1 16 0 0 1 16 0 0 19 0 0 0 -10 1 1 1 1 -5 3 4 4 4 4	BS BA 16 0 3 0 17 0 0 1 16 0 0 19 0 0 -15 0 0 -10 1 1 1 -5	85 BA 1st 1s	B8 BA

	FSU	MIA	Points from	ESII	MIA			_			
Biggest lead	13 (2 nd 1:23)	8 (1st 4:20)	Turnovers	10	5	Peri					
Best Scoring Run	, ,	, ,		32	24	-	1st	2nd	3rd	4th	TOT
	9(2*** 6:15)	11(3" 7:33)		-		FSU	21	23	21	17	82
Lead Changes	2	!	Second Chance	7	18	. 50	21	20	21	.,	02
Times Tied	3		Fast Breaks	6	19	MIA	18	15	26	07	86
Time with Lead	27:03	11:07	Bench	20	10	MIA	18	15	26	2/	ор



Official Basketball Box Score - Final Miami (FL) at Duke

NC44

Official Basketball Box Score - Final Clemson at Miami (FL)

Miam	i (FL) - 40		Re	cord: 16	-9 (9-5))												
				FG	3P	FT	Re	bou	ınds	Fo	uls	TP	AS	то	ет	Blo	cks	+/-
NO.	Name		Min	M-A	M-A	M-A	OR	DR	TOT	PF	FD	11-	АЗ	10	31	BS	BA	+/-
3	Destiny Harden	T	22:15	0-5	0-3	3-4	0	4	4	2	2	3	1	2	0	0	1	-5
21	Lola Pendande	F	26:16	2-5	0-0	5-6	1	1	2	1	4	9	0	0	0	0	2	-8
4	Jasmyne Roberts	G	31:40	5-9	2-5	0-0	0	6	6	3	3	12	2	2	2	0	0	-14
12	Ja'Leah Williams	G	17:21	1-4	0-0	0-0	0	0	0	2	0	2	2	1	1	0	0	-8
14	Haley Cavinder	G	38:40	4-10	2-3	0-0	0	1	1	0	4	10	0	1	1	0	0	-8
13	Lashae Dwyer		12:43	0-2	0-0	0-0	0	0	0	3	0	0	0	3	0	1	1	5
5	Karla Erjavec		06:10	0-1	0-0	0-0	0	0	0	1	0	0	0	0	0	0	0	-4
32	Lazaria Spearman		15:40	1-5	0-0	0-0	3	7	10	4	0	2	0	2	1	0	0	3
15	Hanna Cavinder		24:27	1-2	0-1	0-0	0	1	1	0	0	2	0	1	0	0	0	-7
44	Kyla Oldacre		04:48	0-1	0-0	0-0	0	1	1	0	1	0	0	1	0	0	0	-4
Tear	n						0	5	5			0		2				
Tota	ls			14-44	4-12	8-10	4	26	30	16	14	40	5	15	5	1	4	-10
										•			Т	echi	nical	Fou	ls::N	ON

| Shooting By P | 1st FG% 2-9 | 2-9 | 3-17% 3-4 | 2-9 | 3-17% 3-6 | 3-17% 3-6 | 3-17% 3-6 | 3-17% 3-17 22.2% 0.0% 75% 25.0% 0.0% 50.0% 50.0% 50.0% 33.3% 100% 31.8% 33.3% 80.0%

Clem	son - 54		Re	cord: 14	-14 (5-	11)												
				FG	3P	FT	Re	ebou	ınds	Fo	uls	TP	40	то	ет	Blo	cks	+/-
NO.	Name		Min	M-A	M-A	M-A	OR	DR	TOT	PF	FD	11-	AS	10	31	BS	BA	+/-
5	Amari Robinson	F	37:00	5-11	1-4	1-2	1	2	3	1	6	12	3	2	0	0	0	-4
12	Hannah Hank	С	29:42	4-10	1-4	0-0	1	3	4	1	0	9	0	5	0	0	1	-1
0	Brie Perpignan	G	28:28	1-4	0-2	2-2	0	0	0	3	4	4	4	2	1	0	2	-4
2	Daisha Bradford	G	29:59	7-10	4-6	0-2	1	0	- 1	3	2	18	4	2	4	1	0	8
22	Ruby Whitehorn	G	19:16	1-4	0-0	2-2	1	0	1	1	1	4	2	4	1	0	0	1
15	Kionna Gaines		04:54	0-2	0-0	0-0	0	3	3	0	0	0	0	1	0	0	1	-2
21	Eno Inyang		11:29	0-4	0-0	3-4	0	1	1	2	2	3	0	3	0	0	2	0
24	Ale'Jah Douglas		17:59	1-2	1-2	0-0	2	2	4	1	1	3	1	0	0	0	0	-12
3	MaKayla Elmore		17:39	0-1	0-1	1-3	2	1	3	2	2	1	1	1	0	2	0	-9
30	Madi Ott		03:34	0-0	0-0	0-0	0	0	0	0	0	0	0	0	0	0	0	-2
Tear	n			•			3	5	8			0		1				
Tota	ls			19-48	7-19	9-15	11	17	28	14	18	54	15	21	6	3	6	-5
					•	•							Т	echr	nical	Fou	ls::N	IONI

s	+/-		Shooti	ng By Pe	eriod
Α	+/-	1 st	FG%	7-16	43.8%
)	-4		3PT%	3-8	37.5%
1	-1		FT%	1-2	50%
2	-4	2 nd	FG%	4-10	40.0%
)	8		3PT%	2-4	50.0%
)	1	I	FT%	1-2	50%
1	-2	3 rd	FG%	5-10	50.0%
2	0		3PT%	2-4	50.0%
)	-12		FT%	1-5	20%
)	-9	4 th	FG%	3-12	25.0%
)	-2		3PT%	0-3	0.0%
		I	FT%	6-6	100%
6	-5	GM	FG%	19-48	39.6%
::N	ONE		3PT%	7-19	36.8%
			FT%	9-15	60.0%
			Dead	Ball Rebo	unds: 3, 0

luke	- 50		Re	cord: 22	-3 (12-	2)												
				FG	3P	FT	Re	bou	nds	Fo	uls	ТР	۸.	то	ст	Blo	cks	+/-
NO.	Name		Min	M-A	M-A	M-A	OR	DR	TOT	PF	FD	11-	AS	10	31	BS	BA	+/-
21	Kennedy Brown	F	17:24	3-4	0-0	0-0	0	3	3	4	2	6	0	1	0	1	1	4
0	Celeste Taylor	G	28:41	4-12	1-5	0-0	0	2	2	1	1	9	1	0	1	0	0	4
2	Vanessa de Jesus	G	15:33	0-1	0-0	0-0	0	3	3	0	0	0	5	1	0	0	0	4
4	Elizabeth Balogun	G	30:17	2-10	0-4	3-4	1	2	3	2	4	7	2	1	0	2	0	6
24	Reigan Richardson	G	26:22	6-12	2-3	0-0	1	2	3	2	2	14	0	1	1	0	0	3
42	Mia Heide		22:36	2-6	0-0	1-2	3	3	6	1	2	5	0	2	1	1	0	6
11	Jordyn Oliver		17:56	0-2	0-0	0-2	0	3	3	1	2	0	0	1	1	0	0	7
30	Shayeann Day-Wilson		24:00	2-4	1-2	1-2	0	6	6	3	2	6	2	0	0	0	0	6
3	Ashlon Jackson		10:01	0-1	0-1	0-0	0	0	0	0	1	0	1	0	0	0	0	6
5	Taya Corosdale		07:10	1-2	1-1	0-0	0	1	1	0	0	3	0	1	0	0	0	4
Tear	n						4	1	5			0		0				
Tota	ls			20-54	5-16	5-10	9	26	35	14	16	50	11	8	4	4	1	10
													т.	oobn	iool	Eaul	s::N	ONE

/-		Shooti	ng By Pe	riod
	1 st	FG%	6-14	42.9%
		3PT%	2-5	40.0%
1		FT%	1-2	50%
1	2 nd	FG%	7-16	43.8%
6		3PT%	1-4	25.0%
3		FT%	2-2	100%
6	3 rd	FG%	5-16	31.3%
7		3PT%	1-3	33.3%
6		FT%	1-4	25%
3	4 th	FG%	2-8	25.0%
4		3PT%	1-4	25.0%
		FT%	1-2	50%
0	GM	FG%	20-54	37.0%
۷E		3PT%	5-16	31.3%
		FT%	5-10	50.0%

viiaiii	i (FL) - 59		nec	ord: 17-		-	-			-						ъ.			01	D D	
				FG	3P	FT	Re	bou	nds		uls	TP	ΔS	то	ST	Blo	cks	+/-		ng By P	eriod
NO.	Name		Min	M-A	M-A	M-A	OR	DR	TOT	PF	FD		~~		٠.	BS	BA	• /	1st FG%	7-16	43.8%
3	Destiny Harden	F	36:24	7-13	0-1	3-4	1	10	11	2	7	17	2	1	2	1	0	3	3PT%	1-5	20.0%
21	Lola Pendande	F	20:16	2-2	0-0	1-2	2	0	2	2	1	5	0	1	1	0	0	-9	FT%	0-0	0%
4	Jasmyne Roberts	G	21:57	2-5	2-2	0-0	0	0	0	4	0	6	2	3	2	1	0	1	2 nd FG%	10-11	90.9%
12	Ja'Leah Williams	G	34:12	3-6	0-1	0-0	0	2	2	3	1	6	5	4	2	2	1	7	3PT%	2-2	100.0%
14	Haley Cavinder	G	33:12	6-11	2-6	3-3	0	2	2	3	4	17	3	4	0	0	0	13	FT%	1-1	100%
15	Hanna Cavinder		15:53	0-2	0-1	0-0	0	1	1	0	0	0	1	2	0	0	1	-1	3rd FG%	4-12	33.3%
32	Lazaria Spearmar	1	10:29	1-2	0-0	0-0	1	1	2	1	0	2	1	0	1	1	1	-1	3PT%	0-3	0.0%
5	Karla Erjavec		08:45	0-2	0-1	0-0	0	0	0	0	0	0	3	3	1	0	0	-3	FT%	5-6	83.3%
44	Kyla Oldacre		16:39	3-4	0-0	0-0	0	1	1	3	1	6	0	1	0	1	0	15	4th FG%	3-8	37.5%
13	Lashae Dwyer		02:13	0-0	0-0	0-0	0	0	0	0	0	0	0	2	0	0	0	0	3PT%	1-2	50.0%
Tear	n						2	3	5			0		1					FT%	1-2	50%
Tota	ils			24-47	4-12	7-9	6	20	26	18	14	59	17	22	9	6	3	5	GM FG%	24-47	51.1%
													Т	echn	ical	Fou	ls::N	ONE	3PT%	4-12	33.3%
																			FT%	7-9	77.8%
																			Dead	Ball Reb	ounds: 2, 1
	(CLM	MIA		ints fr				I MI	_											

	CLM	MIA	Points from	CLM	BALA			_		_	
Biggest lead	2 (1St 0:00)	14 (4th 8:56)				Perio					
	- (/	()	Turriovers	19	26		1st	2nd	3rd	4th	TOT
Best Scoring Run	8(4 th 0:51)	11(2 nd 5:31)	Paint	20	28		40		40	40	
Lead Changes		4	Second Chance	9	2	CLM	18	11	13	12	54
Times Tied		2	Fast Breaks	4	11	MIA	45	23	13	_	59
Time with Lead	04:36	34:00	Bench	7	8	IVIIA	15	23	13	٥	59

| MIA | DU | | Point | Point | Point | | Point |

ints from	MIA	DU	Period by Period Scoring 1st 2nd 3rd 4th TOT MIA 7 6 16 11 40												
rnovers	4	15	1		1st	2nd	3rd	4th	TOT						
int	18	16	ı												
cond Chance	2	3		MIA	/	ь	16	11	40						
st Breaks	2	4	1	DU	45	47	40	٠	50						
nch	4	14		DU	15	17	12	О	50						

NC44

Miami (FL) at Syracuse

NC44

Miami (FL) at Louisville

Miam	i (FL) - 68		Rec	ord: 17-	-10 (1	0-6)															
				FG	3P	FT	Re	bou	nds	Fo	uls	TD	AS	Τ0	СТ	Blo	cks		Shooti	ng By Pe	eriod
NO.	Name		Min	M-A	M-A	M-A	OR	DR	TOT	PF	FD	IP	AS	10	31	BS	BA	+/-	1st FG%	4-16	25.0%
3	Destiny Harden	F	32:23	8-15	0-1	3-5	1	7	8	1	4	19	3	1	0	0	0	-4	3PT%	0-0	0.0%
21	Lola Pendande	F	23:42	7-10	0-0	1-1	1	4	5	3	2	15	1	1	0	0	1	-6	FT%	3-4	75%
4	Jasmyne Roberts	G	19:50	3-5	0-0	0-0	0	3	3	3	0	6	3	2	1	0	0	-2	2 nd FG%	8-15	53.3%
12	Ja'Leah Williams	G	27:00	1-6	0-0	0-0	0	6	6	2	0	2	4	4	1	0	0	-2	3PT%	1-3	33.3%
14	Haley Cavinder	G	29:32	4-12	0-3	3-4	1	2	3	2	1	11	1	1	2	0	0	-14	FT%	0-0	0%
32	Lazaria Spearman		08:56	1-2	0-0	0-0	2	0	2	1	0	2	0	1	1	0	0	-12	3rd FG%	10-17	58.8%
44	Kyla Oldacre		15:52	1-5	0-0	1-2	3	0	3	2	2	3	1	1	0	0	1	0	3PT%	0-1	0.0%
5	Karla Erjavec		23:58	1-3	0-0	0-0	0	1	1	1	0	2	3	1	1	0	0	1	FT%	2-3	66.7%
13	Lashae Dwyer		13:08	3-5	1-1	1-2	0	1	1	3	1	8	1	2	1	0	1	-5	4th FG%	7-15	46.7%
15	Hanna Cavinder		05:39	0-0	0-0	0-0	0	0	0	0	0	0	0	1	0	0	0	-1	3PT%	0-1	0.0%
Tear	n						1	2	3			0		0					FT%	4-7	57.1%
Tota	ls			29-63	1-5	9-14	9	26	35	18	10	68	17	15	7	0	3	-9	GM FG%	29-63	46.0%
													T	echi	nica	Fou	ls::N	IONE	3PT%	1-5	20.0%
																			FT%	9-14	64.3%

wiiaiii	I (I L) - 00	ne	colu. II			_			_		_	_	_	_	_		_			
			FG	3P	FT	Re	bou	nds	Fo	uls	тв	AS	то	ет	Blo	cks	+/-	Shooti	ing By Pe	eriod
NO.	Name	Min	M-A	M-A	M-A	OR	DR	TOT	PF	FD	11	АЗ	10	31	BS	BA	+/-	1st FG%	4-16	25.0%
3	Destiny Harden	32:23	8-15	0-1	3-5	1	7	8	1	4	19	3	1	0	0	0	-4	3PT%	0-0	0.0%
21	Lola Pendande	23:42	7-10	0-0	1-1	1	4	5	3	2	15	1	1	0	0	1	-6	FT%	3-4	75%
4	Jasmyne Roberts C	19:50	3-5	0-0	0-0	0	3	3	3	0	6	3	2	1	0	0	-2	2 nd FG%	8-15	53.3%
12	Ja'Leah Williams C	27:00	1-6	0-0	0-0	0	6	6	2	0	2	4	4	1	0	0	-2	3PT%	1-3	33.3%
14	Haley Cavinder C	29:32	4-12	0-3	3-4	1	2	3	2	1	11	1	1	2	0	0	-14	FT%	0-0	0%
32	Lazaria Spearman	08:56	1-2	0-0	0-0	2	0	2	1	0	2	0	1	1	0	0	-12	3rd FG%	10-17	58.8%
44	Kyla Oldacre	15:52	1-5	0-0	1-2	3	0	3	2	2	3	1	1	0	0	1	0	3PT%	0-1	0.0%
5	Karla Erjavec	23:58	1-3	0-0	0-0	0	1	1	1	0	2	3	1	1	0	0	1	FT%	2-3	66.7%
13	Lashae Dwyer	13:08	3-5	1-1	1-2	0	1	1	3	1	8	1	2	1	0	1	-5	4th FG%	7-15	46.7%
15	Hanna Cavinder	05:39	0-0	0-0	0-0	0	0	0	0	0	0	0	1	0	0	0	-1	3PT%	0-1	0.0%
Tear	n				•	1	2	3			0		0		•			FT%	4-7	57.1%
Tota	ls		29-63	1-5	9-14	9	26	35	18	10	68	17	15	7	0	3	-9	GM FG%	29-63	46.0%
						•						T	ech	nica	Fou	ls::N	IONE	3PT%	1-5	20.0%
																		FT%	9-14	64.3%
																		Dead	Rall Rahr	unde: 4

s	+/-		Shooti	ng By Pe	riod
Α	+/-	1 st	FG%	4-16	25.0%
)	-4		3PT%	0-0	0.0%
	-6		FT%	3-4	75%
)	-2 -2	2 ^{nc}	FG%	8-15	53.3%
)			3PT%	1-3	33.3%
)	-14		FT%	0-0	0%
)	-12	3 rd	FG%	10-17	58.8%
	0		3PT%	0-1	0.0%
)	1		FT%	2-3	66.7%
	-5	4 th	FG%	7-15	46.7%
)	-1		3PT%	0-1	0.0%
			FT%	4-7	57.1%
3	-9	GN	IFG%	29-63	46.0%
:N	ONE		3PT%	1-5	20.0%
			FT%	9-14	64.3%
			Dead	Ball Rebo	unds: 4, 0

Miam	i (FL) - 57		Red	ord: 17-	11 (10	-7)															
				FG	3P	FT	Re	bou	nds	Fo	uls	Ŧ	46	то	СТ	Blo	cks		Shooti	ng By Pe	eriod
NO.	Name		Min	M-A	M-A	M-A	OR	DR	TOT	PF	FD	IP	AS	10	31	BS	BA	+/-	1st FG%	6-14	42.9%
3	Destiny Harden	F	26:52	1-4	1-2	2-3	1	8	9	3	5	5	1	4	2	0	0	7	3PT%	1-4	25.0%
21	Lola Pendande	F	19:25	4-5	0-0	1-1	1	1	2	4	1	9	0	3	0	0	0	5	FT%	2-2	100%
4	Jasmyne Roberts	G	24:14	2-9	0-2	1-3	5	0	5	2	1	5	1	2	1	0	1	-20	2 nd FG%	4-13	30.8%
12	Ja'Leah Williams	G	25:30	3-6	0-1	0-0	0	0	0	2	0	6	0	2	0	0	0	-5	3PT%	2-4	50.0%
14	Haley Cavinder	G	34:19	6-13	4-7	0-0	2	6	8	0	0	16	0	2	0	1	0	-19	FT%	2-2	100%
44	Kyla Oldacre		19:28	2-3	0-0	0-0	1	3	4	3	0	4	0	2	1	1	0	-19	3rd FG%	8-15	53.3%
15	Hanna Cavinder		19:45	0-4	0-3	0-0	0	1	1	0	0	0	3	2	0	0	1	-10	3PT%	3-7	42.9%
5	Karla Erjavec		25:08	4-9	2-6	0-0	0	0	0	0	0	10	6	2	0	0	0	-8	FT%	1-2	50%
13	Lashae Dwyer		05:19	0-1	0-0	2-2	0	2	2	1	1	2	1	1	0	0	0	-1	4th FG%	4-12	33.3%
Tear	n						2	0	2			0		1					3PT%	1-6	16.7%
Tota	ls			22-54	7-21	6-9	12	21	33	15	8	57	12	21	4	2	2	-14	FT%	1-3	33.3%
										•			1	echr	nical	Fou	ls::N	ONE	GM FG%	22-54	40.7%
																			3PT%	7-21	33.3%
																			FT%	6-9	66.7%

Syrac	cuse - 77	Re	cord: 17	-11 (8-	9)												
			FG	3P	FT	Re	bou	ınds	Fo	uls	TP	40	то	ст	Blo	cks	+/-
NO.	Name	Min	M-A	M-A	M-A	OR	DR	TOT	PF	FD	11-	AS		31	BS	BA	+/-
15	Asia Strong F	30:35	3-8	3-6	1-2	0	5	5	2	1	10	0	3	0	1	0	13
24	Dariauna Lewis F	19:15	2-8	0-0	1-2	2	3	5	4	2	5	0	1	1	0	0	1
2	Dyaisha Fair G	37:51	5-11	1-4	3-4	0	2	2	0	6	14	5	0	3	0	0	5
5	Georgia Woolley G	35:46	4-11	3-7	3-4	1	2	3	0	2	14	5	4	3	0	0	6
25	Alaina Rice G	28:56	4-9	1-3	2-2	1	4	5	1	4	11	6	0	1	1	0	11
21	Saniaa Wilson	22:45	3-3	0-0	2-3	2	5	7	2	3	8	0	1	0	1	0	3
4	Teisha Hyman	08:23	1-3	0-1	0-0	0	2	2	0	0	2	0	3	1	0	0	-1
1	Kennedi Perkins	16:29	6-7	1-2	0-0	0	1	1	1	0	13	1	2	0	0	0	7
Tear	n					2	2	4			0		1				
Tota	ıls		28-60	9-23	12-17	8	26	34	10	18	77	17	15	9	3	0	9
												Te	chn	ical	Foul	s::N	ONE

Ш		Shooti	ng By Pe	riod
ш	1 st	FG%	6-15	40.0%
3		3PT%	4-8	50.0%
Ш		FT%	3-4	75%
Ш	2 nd	FG%	8-16	50.0%
Ш		3PT%	2-5	40.0%
ш		FT%	0-0	0%
П	3rd	FG%	9-20	45.0%
ш		3PT%	2-7	28.6%
ш		FT%	2-4	50%
11	4 th	FG%	5-9	55.6%
IJ		3PT%	1-3	33.3%
Ε		FT%	7-9	77.8%
	GM	FG%	28-60	46.7%
		3PT%	9-23	39.1%
		FT%	12-17	70.6%

																		D
Louis	sville - 71	Re	cord: 21	-9 (12-	5)													
			FG	3P	FT	Re	bou	nds	Fo	uls	TP	AS	то	ст	Blo	cks	+/-	Sh
NO.	Name	Min	M-A	M-A	M-A	OR	DR	TOT	PF	FD	11-	AS	10	31	BS	BA	+/-	1 st FG
2	Nyla Harris F	18:09	2-5	0-0	2-5	1	3	4	2	3	6	0	0	1	0	0	2	3P
44	Olivia Cochran F	22:41	0-5	0-0	3-4	2	2	4	1	3	3	1	2	1	0	0	10	FT
5	Mykasa Robinson G	35:23	6-9	0-0	0-0	3	6	9	2	2	12	7	3	1	1	0	11	2 nd FG
10	Hailey Van Lith G	38:43	9-17	4-9	3-3	0	4	4	2	3	25	2	3	0	0	1	17	3P
11	Norika Konno G	06:04	0-0	0-0	0-0	0	1	1	0	0	0	0	1	0	0	0	1	FT
22	Liz Dixon	30:32	6-10	0-0	1-2	7	3	10	0	3	13	0	0	0	1	1	12	3rd FG
3	Chrislyn Carr	22:20	1-7	1-6	0-0	0	0	0	1	1	3	0	2	0	0	0	11	3P
24	Morgan Jones	07:30	2-4	0-0	0-0	0	0	0	0	0	4	0	0	1	0	0	-6	FT
13	Merissah Russell	17:09	0-3	0-2	0-0	2	1	3	0	0	0	3	0	0	0	0	10	4th FG
40	Josie Williams	01:29	2-2	1-1	0-0	0	0	0	0	0	5	0	0	1	0	0	2	3P
Tear	n					0	2	2			0		2					FT.
Tota	ils		28-62	6-18	9-14	15	22	37	8	15	71	13	13	5	2	2	14	GM FG
									_			Te	chn	ical	Foul	s::N	ONE	3P
																		FT

+/-	Shooti	ing By Pe	eriod
+/-	1st FG%	7-14	50.0%
2	3PT%	3-4	75.0%
10	FT%	1-2	50%
11	2 nd FG%	6-17	35.3%
17	3PT%	1-6	16.7%
1	FT%	5-7	71.4%
12	3rd FG%	9-15	60.0%
11	3PT%	2-5	40.0%
-6	FT%	3-5	60%
10	4th FG%	6-16	37.5%
2	3PT%	0-3	0.0%
	FT%	0-0	0%
14	GM FG%	28-62	45.2%
ONE	3PT%	6-18	33.3%
	FT%	9-14	64.3%

	MIA	LOU									
			Points from	MIA	LOU	Perio	nd h	v Pe	rind	Sco	rine
Biggest lead	5 (2 nd 6:53)	15 (3 rd 1:16)	Turnovers	7	22			2nd			
Best Scoring Run	6(2 nd 6:53)	15(2 nd 0:57)	Paint	24	36		45				57
Lead Changes		5	Second Chance	6	14	MIA	15	12	20	10	5/
Times Tied		5	Fast Breaks	0	0	LOU	10	10	00	12	71
Time with Lead	04:58	31:00	Bench	16	25	LOU	10	0	23	12	71

	MIA	SYR
Biggest lead	2 (1 st 8:10)	16 (3 rd 4:40)
Best Scoring Run	6(2 nd 6:02)	11(2 nd 9:19)
Lead Changes		2
Times Tied		1
Time with Lead	00:42	37:56

oints from	MIA	SYR	Perio	Period by Period Scoring									
urnovers	19	18		1st	2nd	3rd	4th	TOT					
aint	52	34						68					
econd Chance	8	9	MIA	11	17	22	18	68					
ast Breaks	19	12	SYR	40	10	00	40	77					
ench	15	23	SYH	19	18	22	18	//					



NO. Name

3 Destiny Harden 21 Lola Pendande

4 Jasmyne Roberts 12 Ja'Leah Williams

14 Haley Cavinder
44 Kyla Oldacre
5 Karla Erjavec
15 Hanna Cavinder 13 Lashae Dwyer

Official Basketball Box Score - Final Virginia at Miami (FL)

NC44

12 Ally VanTimmeren 5 Maria Gakdeng 4 JoJo Lacey 20 Taina Mair 21 Andrea Daley

21 Andrea Daley 24 Dontavia Waggoner 30 T'Yana Todd 3 Ava McGee

Official Basketball Box Score - Final Boston College at Miami (FL) 20/23 Greensboro Coliseum Complex, Greensb

Fouls PF FD

TP AS TO ST

Rebounds OR DR TOT

1 3 2 1

FG M-A

M-A M-A M-A 0-0 0-0 0-0 4-8 0-0 4-4 4-6 1-1 0-0 3-9 1-3 0-0 6-8 0-1 3-3 6-18 0-1 0-2 5-7 2-2 2-3 0-0 0-0 0-0

Min

F 00:36 C 34:33 G 35:05 G 39:04 G 27:56

33:07

57.19 100.09 100% 50.0% 50.0%

42.9% 0.0% 100% 50.0% 50.0% 75.0%

3PT% FT% FG%

3PT% FT% FG% 3PT% FT%

7-14 1-2 1-4 8-14 50.0% 50.0% 25% 57.1%

1-1 5-5 7-14 2-4 2-2

Virgi	nia - 74		Re	cord: 15	5-14 (4-	14)												,	
				FG	3P	FT	Re	ebou	ınds	Fo	uls	TP	40	то	ст	Blo	cks	+/-	ı
NO.	Name		Min	M-A	M-A	M-A	OR	DR	TOT	PF	FD	11-	AS	10	31	BS	BA	+/-	1
20	Camryn Taylor	F	35:29	8-19	0-0	5-6	2	5	7	3	6	21	1	4	2	0	1	-6	1
2	Taylor Valladay	G	38:13	6-17	1-5	3-3	1	1	2	2	4	16	6	4	2	0	0	-9	1
14	Kaydan Lawson	G	27:46	1-5	0-3	0-0	1	1	2	4	0	2	0	3	1	1	0	-1	1
23	Alexia Smith	G	37:21	4-8	0-1	1-2	2	5	7	0	1	9	6	1	1	0	0	-13	ì
44	Mckenna Dale	G	28:17	6-8	2-3	0-0	1	4	5	4	1	14	3	0	0	0	0	-16	1
32	Cady Pauley		32:54	4-12	4-10	0-0	1	2	3	3	0	12	0	0	1	0	0	-10	i
Tear	n						1	2	3			0		0					i
Tota	ile			20.60	7-22	0.11	a	20	20	16	12	7/	16	12	7	1	1	-11	

8-16 0-2 3-7 3-6 3-9 9-11 1-2 5-7

17:22

17:19

G 29:07 G 31:09 22:38 22:24 25:26

1-3 0-0 3-4 6-8

0-0

0-0 4-6 1-2 0-0 0-0 0-2 1-5 0-0 0-1 5-7

16	12	-	1	-1	-11	
Т	echr	ical	Fou	ls::N	ONE	

	Shooti	ng By Pe	riod
18	t FG%	6-20	30.0%
11	3PT%	2-8	25.0%
	FT%	0-0	0%
2 ⁿ	d FG%	7-18	38.9%
	3PT%	2-5	40.0%
	FT%	0-0	0%
3"	FG%	10-12	83.3%
	3PT%	2-4	50.0%
	FT%	8-9	88.9%
4 ^{ti}	FG%	6-19	31.6%
	3PT%	1-5	20.0%
	FT%	1-2	50%
GI	M FG%	29-69	42.0%
	3PT%	7-22	31.8%

/-		0110011	g,	
	1 st	FG%	6-20	30.0%
3		3PT%	2-8	25.0%
9		FT%	0-0	0%
	2 nd	FG%	7-18	38.9%
3		3PT%	2-5	40.0%
6		FT%	0-0	0%
0	3 rd	FG%	10-12	83.3%
		зрт%	2-4	50.0%
1		FT%	8-9	88.9%
ΙE	4 th	FG%	6-19	31.6%
		зрт%	1-5	20.0%
		FT%	1-2	50%
	GM	FG%	29-69	42.0%
		зрт%	7-22	31.8%
		FT%	9-11	81.8%
		Dead	Ball Rebo	unds: 4, 0
,		Shooti	ng By Pe	riod

		Dead	Ball Rebo	unds: 4, 0
		Shooti	ng By Pe	riod
-	1st	FG%	8-18	44.4%
		3PT%	2-9	22.2%
		FT%	4-6	66.7%
П	2 nd	FG%	8-17	47.1%
7		3PT%	1-6	16.7%
ı		FT%	1-2	50%
	3 rd	FG%	12-17	70.6%
ì		3PT%	1-2	50.0%
ò		FT%	2-2	100%
_	4 th	FG%	4-9	44.4%
		3PT%	3-4	75.0%
1		FT%	7-10	70%
١E	GM	FG%	32-61	52.5%
	1	3PT%	7-21	33.3%
		FT%	14-20	70.0%

Dead Ball Rebounds: 6.0

30	T'Yana Todd	28:21	5-7	2-2	2-3	0	2	2	2	3	14	2	1	0	0	0	-10	Γ	3PT%	2-4	
3	Ava McGee	01:18	0-0	0-0	0-0	0	0	0	0	0	0	0	0	0	0	0	-2		FT%	2-2	
Tear	n					2	0	2			0		0					4 th	FG%	6-14	
Tota	ls		28-56	4-8	9-12	7 '	16	23	13	12	69	17	17	3	2	1	-15	1	3PT%	0-1	
												T	echn	ical	Foul	s::N	ONE		FT%	1-1	
																		GM	FG%	28-56	
																			3PT%	4-8	
																			FT%	9-12	
																			Dead I	Ball Rebo	un
liam	i (FL) - 84	Re	cord: 19						_												
			FG	3P	FT	Re	eboι	ınds		ouls		۸۹	то	ет		cks	+/-			ng By Pe	ric
NO.	Name	Min	M-A	M-A	M-A	OR	DR	TOT	PF	FD		73	.0	٥.	BS	BA	T /-	1 st	FG%	6-16	
3	Destiny Harden F	32:52	6-13	1-3	0-0	1	8	9	1	0	13	2	1	2	1	0	18		3PT%	0-2	
21	Lola Pendande F	25:37	6-12	0-0	3-9	6	2	8	1	5	15	3	0	0	0	-1	13		FT%	2-7	
4	Jasmyne Roberts G	19:18	3-6	1-2	0-0	1	0	1	1	0	7	3	1	1	0	0	-4	2 nd	FG%	11-17	
12	Ja'Leah Williams G	17:56	0-2	0-0	0-0	0	1	1	0	0	0	1	4	0	0	0	1		3PT%	2-4	
14	Haley Cavinder G	36:24	6-12	1-5	1-1	5	4	9	2	2	14	3	3	2	0	0	4		FT%	1-1	
5	Karla Erjavec	19:31	3-6	2-3	1-2	1	0	1	2	2	9	3	2	0	0	0	11	3 rd	FG%	7-16	
44	Kyla Oldacre	14:23	3-4	0-0	1-1	0	4	4	1	1	7	0	0	0	0	0	2	T.	3PT%	2-6	
13	Lashae Dwyer	20:36	7-10	1-2	4-4	1	2	3	2	3	19	0	3	3	0	1	17		FT%	5-7	
15	Hanna Cavinder	12:44	0-1	0-0	0-0	0	0	0	2	0	0	2	0	1	0	0	13	4th	FG%	10-17	
0	Kenza Salgues	00:39	0-0	0-0	0-0	0	0	0	0	0	0	0	0	0	0	0	0	1	3PT%	2-3	
Геаг	n					2	1	3			0		1						FT%	2-2	
Γota	ls		34-66	6-15	10-17	17	22	39	12	13	84	17	15	9	1	2	15	GM	FG%	34-66	
												To	echn	ical	Foul	s::N	ONE	1	3PT%	6-15	

ŀ		Shooti	ng By Pe	riod
ш	1 st	FG%	6-16	37.5%
1		3PT%	0-2	0.0%
ı		FT%	2-7	28.6%
ı	2 nd	FG%	11-17	64.7%
ı		3PT%	2-4	50.0%
ı		FT%	1-1	100%
ı	3 rd	FG%	7-16	43.8%
ı		3PT%	2-6	33.3%
ı		FT%	5-7	71.4%
ı	4th	FG%	10-17	58.8%
ı		3PT%	2-3	66.7%
1		FT%	2-2	100%
	GM	FG%	34-66	51.5%
Ε	l	3PT%	6-15	40.0%
	1	FT%	10-17	58.8%

	UVA	MIA
Biggest lead	_	15 (4 th 5:52)
Best Scoring Run		
Lead Changes	0(0 0.00)	1
Times Tied		1
Time with Lead	05:40	33:41

Points from	UVA	MIA	Period by Period Scoring										
Turnovers	10	15		1st	2nd	3rd	4th	TOT					
Paint	28	38	UVA					74					
Second Chance	7	7	UVA	14	16	30	14	/4					
ast Breaks	6	12	MIA	00	10	07	40	0.5					
Bench	12	36	MIA	22	10	21	10	85					

	BC	UM									
	_		Points from	BC	UM	Per	hoi	hv P	erioc	I Sn	oring
Biggest lead	7 (1 st 6:13)	15 (4 th 0:38)	Turnovers	14	24						TOT
Best Scoring Run	6(1st 6:13)	9(2 nd 8:38)	Paint	36	40	-	-			Ė	
Lead Changes		6	Second Chance	14	18	ВС	16	22	18	13	69
Times Tied		0	Fast Breaks	9	6	UM		25	04	04	84
Time with Lead	10:10	28:36	Bench	26	35	UW	14	25	21	24	04
			,								



Official Basketball Box Score - Final Miami (FL) at Virginia Tech 3 Greensboro Colseum Complex, Greensbo 2023 Ally ACC Women's Tournament

Official Basketball Box Score - Final Miami (FL) at Oklahoma St. 18/23 Simon Skipdt Assembly Hat, Blooming 2022-23 Women's Basketball

NO. Name

13 Taylor Soule
33 Elizabeth Kitley
5 Georgia Amoore
22 Cayla King

22 Cayla King
23 Kayana Traylor
11 D'asia Gregg
35 Taylor Geiman
32 Clara Ford
10 Charlise Dunn

Miam	i (FL) - 42		Re	cord: 19	9-12													
				FG	3P	FT	Re	bou	ınds	Fo	uls	ΤP	40	то	ет	Blo	ocks	+/-
NO.	Name		Min	M-A	M-A	M-A	OR	DR	TOT	PF	FD	11	AS	10	31	BS	BA	+/-
3	Destiny Harden	F	19:40	0-5	0-3	2-2	0	1	1	3	1	2	0	2	0	0	0	-22
21	Lola Pendande	F	20:47	1-6	0-0	1-2	1	5	6	1	5	3	0	2	0	0	1	-19
4	Jasmyne Roberts	G	32:06	2-10	0-1	0-1	3	5	8	4	3	4	1	2	1	1	1	-15
12	Ja'Leah Williams	G	17:58	1-6	0-0	2-2	1	1	2	2	1	4	0	1	0	0	0	-9
14	Haley Cavinder	G	21:26	2-6	2-4	0-0	2	4	6	1	0	6	0	1	0	0	0	-21
44	Kyla Oldacre		19:13	1-5	0-0	4-6	4	3	7	2	4	6	1	2	0	0	2	-7
5	Karla Erjavec		24:36	1-6	0-0	2-2	0	2	2	0	1	4	2	0	0	0	0	-13
13	Lashae Dwyer		18:54	3-7	0-1	0-0	0	1	-1	0	0	6	0	1	1	1	0	-14
15	Hanna Cavinder		22:32	3-6	1-2	0-0	0	0	0	2	0	7	2	0	1	0	0	-11
0	Kenza Salgues		02:48	0-1	0-1	0-0	0	0	0	0	0	0	0	0	0	0	0	1
Tear	n						2	2	4			0		0				
Tota	ıls			14-58	3-12	11-15	13	24	37	15	15	42	6	11	3	2	4	-26
													T	echr	ical	Fou	ls::N	ONE

Virginia Tech - 68 FG M-A 5-10

Sho	oting By P	eriod
1st FG%	2-17	11.8%
3PT ⁹	6 1-2	50.0%
FT%	0-0	0%
2 nd FG%	4-12	33.3%
3PT	% 0-3	0.0%
FT%	2-3	66.7%
3rd FG%	4-11	36.4%
3PT	% 2-4	50.0%
FT%	2-2	100%
4 th FG%	4-18	22.2%
3PT	% 0-3	0.0%
FT%	7-10	70%
GM FG%	14-58	24.1%
3PT	% 3-12	25.0%
FT%	11-15	73.3%

3PT%	0-3	0.0%
FT%	7-10	70%
GM FG%	14-58	24.1%
3PT%	3-12	25.0%
FT%	11-15	73.3%
Dead	Ball Rebo	unds: 3, 0
Shootii	ng By Pe	riod
1st FG%	8-19	42.1%
3PT%	4-7	57.1%
FT%	0-0	0%
2 nd FG%	4-18	22.2%
3PT%	1-9	11.1%
FT%	0-1	0%
3 rd FG%	10-19	52.6%
3PT%	2-6	33.3%
FT%	0-0	0%

28-71 7-28 5-10 19 31 50 15 15 68 13 6 5 4 2 26

tir	ng By P	eriod		
	2-17	11.8%	NO.	Name
5	1-2	50.0%	3	Destiny I
	0-0	0%	21	Lola Pen
	4-12	33.3%	4	Jasmyn
6	0-3	0.0%	12	Ja'Leah
	2-3	66.7%	14	Haley Ca
	4-11	36.4%	44	Kyla Old
6	2-4	50.0%	5	Karla Erj

NC44 Miami (FL) - 62

1 st F	G%	8-19	42.1%
3	PT%	4-7	57.1%
F	T%	0-0	0%
2 nd F	G%	4-18	22.2%
3	PT%	1-9	11.1%
F	T%	0-1	0%
3 rd F	G%	10-19	52.6%
3	PT%	2-6	33.3%
F	T%	0-0	0%
4 th F	G%	6-15	40.0%
3	PT%	0-6	0.0%
F	T%	5-9	55.6%
GM F	G%	28-71	39.4%
3	PT%	7-28	25.0%
F	T%	5-10	50.0%

			FG	3P	FT	Re	bou	nds	Fo	uls	тп	AS	то	ет	Blo	cks	+/-
NO.	Name	Min	M-A	M-A	M-A	OR	DR	TOT	PF	FD	11-	АЗ	10	31	BS	BA	+/-
3	Destiny Harden F	29:08	5-13	1-2	0-1	3	3	6	2	2	11	3	2	1	0	2	14
21	Lola Pendande F	24:33	5-8	0-0	0-0	0	6	6	2	2	10	0	1	0	1	0	19
4	Jasmyne Roberts G	32:16	6-10	0-2	0-1	6	1	7	4	2	12	0	2	2	0	0	10
12	Ja'Leah Williams G	31:07	3-8	0-1	1-2	0	4	4	3	3	7	3	1	2	0	1	6
14	Haley Cavinder G	35:13	6-13	3-5	1-2	3	5	8	1	2	16	6	1	0	0	1	13
44	Kyla Oldacre	15:27	1-5	0-0	0-0	1	4	5	0	1	2	0	0	1	2	0	-18
5	Karla Erjavec	10:04	0-2	0-1	0-0	0	0	0	1	0	0	1	2	0	0	1	-14
13	Lashae Dwyer	09:49	1-5	0-0	0-0	0	0	0	2	1	2	0	0	1	1	0	-9

Record: 20-12

Hanna Cavinder 12:23 1-1 0-0 0-0 0 Totals 2 14 11 8 4 5 1

st FG% 3PT% FT% nd FG% 5-20 0-2 0-0 5-14 0.0% 0% 35.7% 0.0% 0% 64.3% 33.3% 33.3% 52.9% 50.0% 33.3% 43.1% 36.4% 33.3%

			FG	3P	FT	Re	bou	ınds	Fo	uls	TD	40	то	CT	Blo	cks	
NO.	Name	Min	M-A	M-A	M-A	OR	DR	тот	PF	FD	TP	AS	10	Sil	BS	ВА	+/-
14	Taylen Collins F	31:36	1-6	0-0	1-2	7	9	16	3	2	3	0	1	1	1	3	2
3	Naomie Alnatas G	28:53	4-12	2-5	0-0	0	3	3	3	3	10	2	4	1	1	0	10
12	Claire Chastain G	25:33	4-11	0-3	0-0	0	1	1	1	1	8	0	3	1	1	0	-7
15	Lexy Keys G	38:02	2-6	1-3	3-3	0	3	3	1	3	8	3	0	0	1	0	-3
21	Terryn Milton G	22:59	2-5	0-0	2-2	0	1	1	0	4	6	4	0	2	0	1	-16
1	Kassidy De Lapp	17:40	1-1	0-0	0-0	1	2	3	2	2	2	0	3	1	1	0	4
11	Lior Garzon	12:27	3-9	2-8	0-0	0	2	2	1	0	8	1	1.1	0	0	0	0
4	Anna Gret Asi	22:50	6-10	4-6	0-0	0	2	2	2	0	16	3	1	0	0	0	5
Tear	n					3	1	4			0		0				
Tota	ls		23-60	9-25	6-7	11	24	35	13	15	61	13	13	6	5	4	-1

Technical	Fouls::NONE

		ng by re	
1 st	FG%	7-15	46.7%
	3PT%	3-6	50.0%
	FT%	2-2	100%
2 nd	FG%	8-14	57.1%
	3PT%	2-4	50.0%
	FT%	0-0	0%
3 rd	FG%	3-15	20.0%
1	3PT%	1-6	16.7%
	FT%	0-0	0%
4 th	FG%	5-16	31.3%
	3PT%	3-9	33.3%
	FT%	4-5	80%
GM	FG%	23-60	38.3%
1	3PT%	9-25	36.0%
	FT%	6-7	85.7%

0	ring
I	TOT
	62

	UM	VT									
			Points from	UM	VT	Dos	ind	hy D	orio	100	orina
Biggest lead	0 (1st 10:00)	33 (4th 4:00)	Turnovers		44	Fei					
	. (,	(/	Turriovers	9	- 11		1st	2nd	3rd	4th	TOT
Best Scoring Run	6(2 nd 5:13)	13(2 nd 9:14)	Paint	22	34		_			-	
Lead Changes		0	Second Chance	5	25	UM	5	10	12	15	42
Times Tied		0	Fast Breaks	8	6	VT	20	9	22	17	68
Time with Lead	00:00	37:57	Bench	23	9	۷.	20	9	22	17	00
								•			

	MIA	osu	Points from	BALA	osu	<u> </u>		_		_	
Biggest lead	7 (4 th 7·05)	17 (2 nd 0:01)			-	Perio					
	. ,		Turriovers	15	-/		1st	2nd	3rd	4th	TOT
Best Scoring Run	11(3 rd 5:29)	11(1 st 0:02)	Paint	38	24						
ead Changes		5	Second Chance	9	13	MIA	10	10	20	22	62
Times Tied		3	Fast Breaks	20	6	osu	10	18	7	17	61
Time with Lead	08:42	25:57	Bench	6	26	030	15	10	′	17	01

TV/RADIO PHOTO ROSTER



KENZA SALGUES Sr. | G | 5-9 MONTPELLIER, FRANCE (INSEP)



MOULAYNA JOHNSON SIDI BABA Sr. | G/F | 6-1 STOCKHOLM, SWEDEN (Solna Gymnasium)



DESTINY HARDEN
Gr. | F | 6-0
CHICAGO, ILL.
(West Virginia/Morgan Park)



JASMYNE ROBERTS
So. | G | 5-10

JACKSONVILLE, FLA.
(Bishop Kenny)



KARLA ERJAVEC
Gr. | G | 5-10
ZAGREB, CROATIA
(Wyoming/Sport Gymnasium)



JA'LEAH WILLIAMS So. | G | 5-9 POMPANO BEACH, FLA. (Blanche Ely)



So. | G | 5-6
TORONTO, CANADA
(The Webb School)



HALEY CAVINDER
Sr. | G | 5-6
GILBERT, ARIZ.
(Fresno State/Gilbert)



HANNA CAVINDER
Sr. | G | 5-6
GILBERT, ARIZ.
(Fresno State/Gilbert)



LOLA PENDANDE Sr. | F | 6-4 ALMERIA, SPAIN (Utah/Ribet Academy)



CHISO OKAFOR Fr. | F | 6-1 MATARÓ, SPAIN (IES Llavaneres)



LAZARIA SPEARMAN Fr. | F | 6-4 DACULA, GA. (Dacula)



LATASHA LATTIMORE So. | F | 6-4 TORONTO, CANADA (Texas/Royal Crown Academic)



KYLA OLDACRE Fr. | C | 6-6 MASON, OHIO (Randolph Mason)



KATIE MEIER HEAD COACH 18TH SEASON



FITZROY ANTHONY
ASSOCIATE HEAD COACH
EIGHTH SEASON



SHENISE JOHNSON ASSISTANT COACH SECOND SEASON



JOSH PETERSEN ASSISTANT COACH FIRST SEASON