

MIAMI HURRICANES

GAME INFO

Date: Fri., March 24, 2023 Time: 2:30 p.m. ET Location: Greenville, S.C. Arena: Bon Secours

Live Stats: statbroadcast.com

Television: ESPN Radio: WVUM 90.5 Series: 13-9, Villanova at Miami: 4-3 at Villanova: 5-7

Neutral: 1-2 Last Meeting: 58-55, Villanova (1/7/04)



OUICK HITS

THE MATCHUP

Head Coach: Katie Meier (Duke '89, '90)

Miami (21-12, 11-7 ACC)

Record at UM: 342-223

Career Record: 418-268

Record vs. VU: N/A

FEELING SWEET

Miami is headed to the Sweet Sixteen for just the second time in program history after knocking off top-seeded Indiana on Monday. Miami's last Sweet Sixteen appearance came on March 26, 1992, when the secondseeded Hurricanes faced third-seeded Vanderbilt. The Commodores came away with the 77-67 victory in Charlottesville, Va., to advance to the Elite Eight.

WHAT A WIN

79-73, at the KFC Yum! Center. The Hurricanes were ranked No. 20 at the time, while this year's team was unranked heading into the Indiana game. Miami is now 2-39 all-time against top-three teams.

HURRICANES > HOOSIERS

Indiana in the second round of the NCAA Tournament this year, marking just the third time the same school defeated the same opponent in the same round (Duke vs. Southern, 2006; G. Washington vs. UAB, 1994).

1.000 CAREER POINTS

Graduate student Destiny Harden not only hit the game-winner against Indiana, but she also eclipsed the 1,000-point mark after scoring 18 points in the game. Harden now sits at 1,006 career points, with 918 of them coming during her time as a Hurricane. Miami currently has three 1,000-point scorers on its roster - Harden, Haley Cavinder (2,056) and Hanna Cavinder (1,527).

Villanova (28-3, 16-2 Big Ten) Head Coach: Denise Dillon (Villanova '96)

Record at VU: 71-22

Career Record: 400-233 Record vs. UM: N/A

4

11

12

99



Head coach Katie Meier will coach

Sweet Sixteen of her career Friday.

Miami played in front of its fourth-

largest crowd since 1991 Monday,

defeating Indiana before 14,480 fans.

Miami eclipsed the 20-win mark for

the 11th time under Katie Meier and seventh time in the last 10 years.

It has been 31 years since Miami

last played in a Sweet Sixteen

Haley Cavinder is seeking her

100th double-digit scoring outing,

currently sitting at 99 in her career.

game (1992 vs. Vanderbilt).

in the first NCAA Tournament

Monday's game was arguably the biggest win in program history as Miami defeated a top-three team (No. 3/2 Indiana) for just the second time since the national rankings began. The Hurricanes' only other top-three victory came on Feb. 17, 2019, when they took down No. 2 Louisville,

HEAD-TO-HEAD

Miami		Villanova
70.5	Points/Game	71.0
43.5	Field-Goal %	44.0
31.7	3-Point %	33.2
71.8	Free-Throw %	77.0
38.1	Rebounds/Game	36.5
14.9	Assists/Game	16.7
2.4	Blocks/Game	5.6
8.7	Steals/Game	6.4
63.9	Scoring Defense	58.4
41.4	FG% Defense	37.5
31.9	3FG% Defense	33.3
+5.7	Rebound Margin	+1.6
0.9	AST-TO Ratio	1.6

Both the Miami men and women's teams defeated

PROBABLE STARTERS (FROM LAST GAME)

Miami Hurricanes

No.	Player	Pos.	Yr.	Ht.	Hometown	PPG	RPG	APG	FG%	3FG%	FT%
3	Destiny Harden	G	Gr.	6-0	Chicago, III.	12.1	5.8	2.0	.441	.295	.697
4	Jasmyne Roberts	G	So.	5-10	Jacksonville, Fla.	8.4	4.7	1.5	.450	.377	.672
12	Ja'Leah Williams	G	So.	5-9	Pompano Beach, Fla.	6.7	3.0	2.7	.406	.214	.647
14	Haley Cavinder	G	Sr.	5-6	Gilbert, Ariz.	12.6	4.9	2.5	.411	.409	.889
21	Lola Pendande	F	Sr.	6-4	Almeria, Spain	8.2	4.4	0.8	.507	.000	.688
					·						

Villanova Wildcats

V 1111	dilota tillabato										
No.	Player	Pos.	Yr.	Ht.	Hometown	PPG	RPG	APG	FG%	3FG%	FT%
3	Lucy Olsen	G	So.	5-9	Collegeville, Pa.	12.5	4.1	4.5	.410	.361	.763
10	Christina Dalce	F	So.	6-2	Edison, N.J.	7.1	7.9	0.9	.407	.000	.545
15	Brooke Mullin	G	Sr.	5-11	Langhorne, Pa.	3.5	2.8	3.6	.294	.240	.733
20	Maddy Siegrist	F	Sr.	6-2	Poughkeepsie, N.Y.	29.2	9.1	1.4	.519	.370	.853
23	Maddie Burke	G	Jr.	6-0	Dovlestown, Pa.	7.2	2.5	1.7	.389	.371	1.000

POLIEDIU E .

SC	HEDULE (H: 14-	4, A: 5	-7, N: 2-1)
	OPPONENT	TV TI	ME/RESULT
Nove 7 10 13 16 20 22 25 27	MD-EASTERN SHORE STETSON BOSTON UNIVERSITY FLORIDA ATLANTIC at DePaul at Loyola-Chicago NC A&T\$ COLUMBIA	ACCNX ACCNX ACCNX FloHoops ESPN+ ACCNX ACCNX	W, 83-51 W, 80-56 W, 81-46 W, 75-42 S L, 98-83 W, 63-45 W, 97-54 L, 78-71
Decer 1 4 11 21 29	nber #17/20 MICHIGAN& NORTH FLORIDA FLORIDA at Florida State* #5/5 NOTRE DAME*	ACCN ACCNX ACCN ACCNX ACCN	L, 76-64 W, 85-45 L, 76-73 (^(OT) L, 92-85 L, 66-63
Janua 1 5 8 12 15 19 26 29	at Pittsburgh* #22/18 NORTH CAROLINA* #9/10 VIRGINIA TECH* at Georgia Tech* WAKE FOREST* at #20/18 NC State* BOSTON COLLEGE* at Wake Forest*	ACCNX RSN ACCN ACCNX ACCNX ACCN RSN ACCNX	W, 74-67 W, 62-58 W, 77-66 W, 69-60 W, 55-43 L, 71-61 W, 86-65 L, 55-52
Febru 2 5 9 12 16 19 23 26	ary at Clemson* GEORGIA TECH* #19/24 FLORIDA STATE* at #9/11 Duke* CLEMSON* at Syracuse* at Louisville* VIRGINIA*	RSN ACCN RSN RSN ACCNX RSN ACCN ACCN	W, 69-66 (OT) W, 64-58 W, 86-82 L, 50-40 W, 59-54 L, 77-68 L, 71-57 W, 85-74
March 2 3	vs. Boston College^ vs. #8 Virginia Tech^	ACCN ACCN	W, 84-69 L, 68-42

waic	II .		
2	vs. Boston College [^]	ACCN	W, 84-69
3	vs. #8 Virginia Tech^	ACCN	L, 68-42
18	vs. Oklahoma State!	ESPN	W, 62-61
20	at #3/2 Indiana!	ESPN2	W, 70-68
24	vs. #10/10 Villanova	ESPN	2:30 p.m.

BOLD CAPS - home game

- ACC game
- & ACC/Big Ten Challenge \$ - Miami Thanksgiving Tournament
- ACC Tournament ! - NCAA Tournament

ATHLETIC COMMUNICATIONS

WBB Contact: Megan Barnes Email: meganbarnes@miami.edu Cell Phone: 630-651-8801

QUICK FACTS

UNIVERSITY INFORMATION

Location		Coral Gables, Fla.
Enrollment		19,096
Founded		1925
Nickname		Hurricanes
Colors		Orange, Green and White
President		Dr. Julio Frenk
Vice President / Di	irector of Athletics	Dan Radakovich
Faculty Athletics R	epresentative	Dr. Marvin Dawkins
Conference		Atlantic Coast Conference
Arena / Capacity		Watsco Center / 7,972
Ticket Office Phon	е	1-800-GO-CANES
Press Row Phone		305-284-2111
Website		MiamiHurricanes.com
Mailing Address	5821 San Amaro	Drive, Coral Gables, FL 33146

COACHING STAFF

Head Coach	Katie M	leier (Duke, '89 [B.A.], '90 [M.A.])
Record at Miami		342-223 (18th season)
Career Record		418-268 (22nd season)
Assistant Head Coach	Fitzroy A	Inthony (Palm Beach Atlantic '08)
Assistant Coach		Shenise Johnson (Miami '12)
Assistant Coach		Josh Petersen (Florida State '12)
Dir. of Ops / Coord. of Re	ecruiting	Lonnette Hall (CSU-Northridge '94)
Director of Ops / Special	Projects	Margie Gill (Florida '03)
Assistant Director of Ops	6	Maria Brown (Miami '14)
Director of Scouting/Ana	lytics	Logan Hogrefe (Ohio State '20)
Creative Content Specia	list	Teren Hart (Miami '16)

PROGRAM INFORMATION

GRAN	

First Year of Basketball	1	972-73 (51st season)
All-Time Record		851-597 (.586)
All-Time ACC Record		151-149 (.502)
NCAA Tournament Apps		15 (last, 2022)
Last NCAAT Opponent	S. Carolina, 2022	(L, 49-33, 2nd Round)
WNIT Appearances		Six (last, 2014)
Last WNIT Opponent	Stetson, 2014 (L, 70-63, First Round)

TEAM INFORMATION

2021-22 Overall Record	21-13 (12-4 H, 5-6 A, 4-3 N)
ACC Record / Finish	10-8/ T-7th
Players Returning / Lost	9/5
Starters Returning / Lost	4 / 1
Newcomers	5

RETURNING STARTERS	POS	PPG	RPG	APG
Destiny Harden	F	7.7	4.2	8.0
Ja'Leah Williams	G	7.3	4.1	2.2
Lola Pendande	F	7.0	4.9	0.6
Karla Erjavec	G	6.8	2.7	2.8

KEY LOSSES (5.0+ PPG)	POS	PPG	RPG	APG
Kelsey Marshall (graduation)	G	13.	7 3.4	2.7
Maeva Djaldi-Tabdi (graduation)	F	6.4	3.4	0.6

RETURNING NUMBERS	AVG	PCT
Points	32.6	.535
Rebounds (includes team rebounds)	19.0	.526
Assists	7.5	.576
Blocks	1.6	.482
Steals	5.6	.623
Starts	117 of 170	.688

THE MATCHUP

- The Hurricanes are headed to Greenville, S.C., for just their second Sweet Sixteen appearance in program history. Miami will face off against fourth-seeded Villanova on Friday, March 24. Tipoff at Bon Secours Wellness Arena is set for 2:30 p.m. and the game will air on ESPN with Courtney Lyle and Carolyn Peck on the call. Fans can also listen to the game on WVUM 90.5.
- Miami and Villanova are familiar foes, having gone up against each other when the Hurricanes were part of the BIG EAST conference. Villanova holds the 13-9 advantage in the all-time series between the two programs and the 2-1 edge when playing at a neutral site.
- The last game between the Hurricanes and the Wildcats came on Jan. 1, 2004, a narrow 58-55 victory for Villanova in Pennsylvania.

LAST TIME OUT

- The Hurricanes took down No. 3/2 Indiana, 70-68, Monday night at Assembly Hall in front of the fourth-largest crowd Miami has played before since 1991.
- Graduate student Destiny Harden eclipsed the 1,000-point mark in the contest and scored the game-winner with just over three seconds to play to lead Miami to victory and the Sweet Sixteen. Harden (18), Lola Pendande (19) and Jasmyne Roberts (16) all scored in double-figures for Miami, while Haley Cavinder led the Hurricanes in rebounding (eight).

SCOUTING THE WILDCATS

• Villanova enters Friday's contest as one of just seven Division I programs with 30 wins on the season, sitting at 30-6 overall in 2022-23. Additionally, senior Maddy Siegrist leads all Division I women's basketball players in scoring, averaging 29.2 points per game, to go along with 9.1 rebounds per contest.

HURRICANE LEADERS

Led Team in Points		
Haley Cavinder Hanna Cavinder Destiny Harden Karla Erjavec Lola Pendande Ja'Leah Williams Jasmyne Roberts Lashae Dwyer	Season 11 1 7 3 2 4 4 3 3 3	Career 55 32 15 4 66 44 44
Lazaria Spearman Latasha Lattimore Moulayna Johnson Sidi E	1	3 1 1
Modiayna dominadir didi L	Jubu	

Led Team in Rebounds

	Season	Careei
Haley Cavinder	8	51
Destiny Harden	10	25
Lola Pendande	3	10
Moulayna Johnson Sidi B	aba	8
Jasmyne Roberts	8	9
Ja'Leah Williams		4
Lazaria Spearman	5	4 5 2
Latasha Lattimore	2	2
Lashae Dwyer	1	1
Kyla Oldacre	1	1
Hanna Cavinder		1
Karla Erjavec		1

Double-Figure Scoring Games

	Jeasuii	Career
Haley Cavinder	22	99
Hanna Cavinder	4	82
Destiny Harden	21	45
Lola Pendande	10	37
Karla Erjavec	3	31
Ja'Leah Williams	8	17
Jasmyne Roberts	11	12
Lashae Dwyer	7	11
Lazaria Spéarman	5	5
Latasha Lattimore	2	5
Kyla Oldacre	1	1
•		

Consecutive Games in Double Figures Season Career

Haley Cavinder	9	32
Jasmyne Roberts	5	5
Destiny Harden	3	4
Lazaria Spearman	3	3
Ja'Leah Williams	2	2
Lashae Dwyer	2	2
Karla Erjavec		2

20-Point Games

	Jeasuii	Career
Haley Cavinder	3	45
Hanna Cavinder		25
Destiny Harden	3	9
Lola Pendande	1	3
Lashae Dwyer	2	2
Jasmyne Roberts	2	2
Ja'Leah Williams	1	1
Latasha Lattimore	1	1

Double-Figure Rebounding Games

	Season	Career
Haley Cavinder		23
Destiny Harden	4	10
Lola Pendande		4
Hanna Cavinder		3
Lazaria Spearman	3	3
Latasha Lattimore	1	2
Moulayna Johnson Sidi Ba	ıba	2
Ja'l ean Williams		1

Double-Doubles

	Season	Career
Haley Cavinder Destiny Harden Lola Pendande Hanna Cavinder Lazaria Spearman Latasha Lattimore	4 2 1	22 9 4 3 2
Karla Erjavec		1

MAKING TOURNEY HISTORY

- · Miami is one of four schools whose women's and men's basketball teams earned a Sweet Sixteen berth - Connecticut, Miami, Tennessee and UCLA.
- When Miami knocked off top-seeded Indiana, it marked just the second time ever that two No. 1 seeds lost before the Sweet Sixteen in the same year (1998, Stanford & Texas Tech). Ole Miss also defeated a oneseed, Stanford, in this year's second round.

UP AGAINST THE BEST

- Miami will face its 10th ranked opponent and sixth top-10 team of the year on Friday in No. 10 Villanova. The Hurricanes are 4-5 against top-25 teams this season (2-3 against top-10 opponents) and 54-177 all-time against AP Top-25 teams
- The Hurricanes are 16-50 against top-10 teams and twenty-four of those 76 games have been single-digit decisions. Miami's last victory over a top-10 opponent came earlier this week when it defeated No. 3/2 Indiana, 70-68, on Monday.

CLOSE CALLS

- Both of Miami's NCAA Tournament games this season have been decided by two points or less. In program history, 11 of the Hurricanes' 25 NCAA Tournament games have been decided by single-digits and six were one-possession games.
- Miami holds a 133-137 all-time record in games decided by fewer than 10 points and an 82-86 mark in one-possession contests.

CARDIAC CANES

- The Hurricanes rallied from down 17 points at halftime to defeat Oklahoma State, 62-61, in the first round of the NCAA Tournament.
- · Miami's 17-point comeback ties for sixth largest halftime comeback in NCAA Tournament history and is the second largest halftime comeback for the Hurricanes in the Katie Meier era (18 vs. Georgia Tech, 2021).

BEATING THE ONE-SEEDS

- The Hurricanes are the only team in the nation to defeat two one-seeds this season, having taken down both Indiana and Virginia Tech.
- Miami is also the only unranked team to beat a one-seed by double-figures (77-66, vs. Virginia Tech, 1/8/23) and one of three overall teams to tally a double-digit win over a one-seed (Notre Dame &

NOVA NOTES

- In 22 games played between the Hurricanes and the Wildcats, 11 were decided by single-digits, including seven of the last 10.
- Five of those contests were one-possession games. Miami's last victory over Villanova came on Feb. 21, 1998, a 67-64 win in Coral Gables.

KEYS TO THE GAME

- Good things happen for the Hurricanes when they:
- > Score 80 or more points (9-2)
- > Keep opponents under 60 points (11-2)
- > Lead at halftime (17-1)
- > Outrebound opponent (18-4)
- > Tally 15 or more assists (14-3)
- > Commit fewer turnovers than opponent (11-2)

ALL-ACC HONORS

- The Miami duo of senior Haley Cavinder and graduate student Destiny Harden were recognized for their efforts on the court this season, each earning a spot on the All-ACC Second Team.
- Cavinder exploded onto the ACC basketball scene in her first year at Miami, averaging 12.8 points and 4.6 rebounds per game during the regular season, good for first and second on the team, respectively.
- Harden finished the regular season averaging 12.3 points per game and leading Miami on the glass at 5.9 boards per contest. She sat in the top 20 in the conference in both scoring (12.3) and rebounding (5.9), one of just seven players to accomplish this feat.

THE POLLS

Associated Press				
Rk.	Team (No. 1 vot	es)		
1	South Carolina (2	28)		

Rk.	Team (No. 1 votes)	Rec.	Pts.
1	South Carolina (28)	32-0	700
2 3	lowa	26-6	651
3	Indiana	27-3	640
4 5	Virginia Tech	27-4	595
	Stanford	28-5	557
6 7	Maryland	25-6	547
	UConn	28-5	543
8	Utah	25-4	519
9	LSU	28-2	506
10	Villanova	28-5	425
11	Notre Dame	25-5	401
12	Ohio State	25-7	395
13	Duke	25-6	327
14	Oklahoma	24-5	313
15	Texas	23-8	298
16	Gonzaga	27-3	282
17	UCLA	25-9	273
18	Michigan	22-9	175
19	North Carolina	21-10	151
20	Colorado	23-8	114
21	UNLV	28-2	113
22	Washington State	23-10	100
23	Tennessee	23-11	92
24	Arizona	21-9	89
25	Middle Tennessee	25-4	62

Others receiving votes: Iowa State 57, South Florida 56, Creighton 37, Louisville 30, Florida Gulf Coast 15, Ole Miss 14, South Dakota State 10, Toledo 8, Florida State 2, North Carolina State 2, USC 1

USA Today Coaches Poll

Rk.	Team (No. 1 votes)	Rec.	Pts.
1	South Carolina (32)	32-0	800
2	Indiana	27-3	746
3	lowa	26-6	716
4	Stanford	28-5	680
5	Virginia Tech	27-4	677
6	Louisiana State	28-2	623
7	Maryland	25-6	610
8	Connecticut	29-5	582
9	Utah	25-4	574
10	Villanova	28-6	479
11	Notre Dame	25-5	472
12	Ohio St.	25-7	423
13	Duke	25-6	411
14	Oklahoma	25-6	393
15	UCLA	25-9	325
16	Texas	25-9	310
17	Gonzaga	28-4	264
18	Michigan	22-9	215
19	North Carolina	21-10	198
20	Iowa State	22-9	177
21	Colorado	23-8	142
22	Florida Gulf Coast	32-3	110
23	Arizona	21-9	105
24	South Florida	26-6	102
25	UNLV	31-2	100

Others receiving votes: Tennessee 69; Washington St. 38; Middle Tennessee St. 24; South Dakota State 7; NC State 7; Louisville 7; Creighton 7; Cleveland St. 4; Baylor 3

*updated 3/14/23

ACC STANDINGS

	ACC 9 I MINDING9					
	Team	ACC Rec.	ACC Pct.	Overall Rec.	Overall Pct.	Win Streak
1.	Notre Dame	15-3	.833	27-5	.844	W2
2.	Duke	14-4	.778	26-7	.788	L1
3.	Virginia Tech	14-4	.778	29-4	.879	W13
4.	Louisville	12-6	.667	25-11	.694	W2
5.	Florida State	12-6	.667	23-10	.697	L3
6.	Miami	11-7	.611	21-12	.636	W2
7.	North Carolina	11-7	.611	22-11	.667	L1
8.	NC State	9-9	.500	20-12	.625	L2
9.	Syracuse	9-9	.500	20-12	.625	W2
10.	Clemson	7-11	.389	19-15	.559	W2
11.	Boston College	5-13	.278	16-17	.485	L1
12.	Wake Forest	5-13	.278	17-17	.500	L1
13.	Virginia	4-14	.222	15-15	.500	L4
14.	Georgia Tech	4-14	.222	13-17	.433	L4
15.	Pitt	3-15	.167	10-20	.333	L4

NCAA STATS

Team		
Category (Value)	.NCAA	ACC
Assist/Turnover Ratio (0.95)	106	7
Assists Per Game (14.9)		
Bench Points Per Game (24.0)		
Blocks Per Game (2.4)	256	14
Field Goal Percentage (43.5)	64	5
FG Percentage Defense (41.4)	244	13
Fouls Per Game (16.7)	161	8
FT Attempts Per Game (17.39)	139	5
Free Throw Percentage (71.8)	151	6
FT Made Per Game (12.48)		
Rebound Margin (5.7)	44	4
Rebounds (25.3)	162	11
Rebounds (12.8)	74	5
Rebounds Per Game (38.12)	90	6
Scoring Defense (63.9)	170	11
Scoring Margin (6.6)		
Scoring Offense (70.5)		
Steals Per Game (8.7)		
3-Point Attempts Per Game (17.3)		
3-Point Percentage (31.7)	147	5
3-Point Percentage Defense (31.9).	224	12
3-Pointers Per Game (5.5)	199	9
Turnover Margin (0.85)		
Turnovers Forced Per Game (16.55		
Turnovers Per Game (15.7)		
Winning Percentage (63.6)	95	7

Individual	(Top-75 Nationally)	
	Value)NC	AAACC

*updated 3/22/23

KEEPING IT NEUTRAL

- Miami has played 184 games in neutral site venues during its 51 seasons and holds an 86-98 overall record in those games.
- When playing neutral site contests in the NCAA Tournament, Miami is 3-6 overall with its only wins coming against Washington, South Florida and Oklahoma State.

AN INTERNATIONAL ROSTER

- With the international flavor to the Miami roster, it comes as no surprise that seven Hurricanes have played on the world stage with their respective national teams.
- Lashae Dwyer and Latasha Lattimore suited up with the U23 Canadian Team at GLOBL JAM this summer. Lola Pendande was named the Star of the Generation (2000s) by the Spanish National Team organization, while Karla Erjavec has played on the Croatian National Team.
- In 2019, Chiso Okafor took home a bronze medal as Spain finished third at the FIBA U16 Women's European Championship. Moulayna Johnson Sidi Baba (Sweden) and Kenza Salgues (France) also spent time with their national teams.

VS. 2022-23 OPPONENTS

OPPONENT	REC.	STRK	LAST MEETING
Ark-Pine Bluff	1-0	W1	W, 78-65 (12/6/21)
Boston College	29-19	L1	L, 79-66 (1/23/22)
Boston University	1-0	W1	W, 87-69 (1/11/90)
Clemson	17-8	W4	W, 76-40 (2/27/22)
Columbia	N/A	N/A	N/A
DePaul	0-1	L1	L, 89-83 (11/23/19)
Duke	5-16	W1	W, 61-55 (3/3/22)
Florida	14-28	W2	W, 77-64 (3/21/10)
Florida Atlantic	19-0	W19	W, 56-46 (11/18/21)
Florida State	18-48	W2	W, 76-59 (2/13/22)
Georgia Tech	19-17	W2	W, 51-39 (2/20/22)
Louisville	3-7	W1	W, 61-59 (3/4/22)
Loyola Chicago	2-0	W2	W, 81-43 (12/6/16)
MdEastern Shore	5-11	L3	L, 79-71 (11/26/17)
Michigan	2-2	W1	W, 76-59 (3/31/10)
North Carolina	12-15	L1	L, 85-38 (2/6/22)
North Carolina A&T		W3	W, 68-67 (11/22/19)
NC State	11-14	L4	L, 60-47 (3/6/22)
North Florida	6-0	W6	W, 81-39 (11/28/20)
Notre Dame	6-22	W1	W, 57-54 (3/5/22)
Pittsburgh	25-9	W8	W, 60-50 (2/17/22)
Stetson	20-4	W1	W, 54-39 (11/14/21)
Syracuse	22-12	W1	W, 71-65 (2/3/22)
Virginia	11-10	W1	W, 71-55 (2/15/22)
Virginia Tech	21-11	L5	L, 70-63 (2/24/22)
Wake Forest	16-11	W1	W, 66-59 (1/27/22)

*All information is as of the start of the 2022-23 season

GAME-BY-GAME BREAKDOWN

Date Opponent	Site	Time	TV	Jersey	Tip-off	Attend.	Result
11/7 MD-Eastern Shore	Coral Gables, Fla.	4 p.m.	ACCNX	White	Miami	1,548	W, 83-51
11/10 Stetson	Coral Gables, Fla.	11 a.m.	ACCNX	White	Miami	3,068	W, 80-56
11/13 Boston U.	Coral Gables, Fla.	1 p.m.	ACCNX	White	BU	1,708	W, 81-46
11/16 Florida Atlantic	Coral Gables, Fla.	6 p.m.	ACCNX	White	Miami	1,585	W, 75-42
11/20 DePaul	Chicago, III.	5 p.m.	FloHoops	Green	DePaul	1,237	L, 98-83
11/22 Loyola-Chicago	Chicago, III.	7 p.m.	ESPN+	Orange	Loyola	391	W, 63-45
11/25 NC A&T	Coral Gables, Fla.	3 p.m.	ACCNX	White	NC A&T	1,605	W, 97-54
11/27 Columbia	Coral Gables, Fla.	2 p.m.	ACCNX	White	CU	1,658	L, 78-71
12/1 Michigan	Coral Gables, Fla.	9 p.m.	ACCN	White	Mich.	1, 830	L, 76-64
12/4 North Florida	Coral Gables, Fla.	2 p.m.	ACCNX	White	UM	1,591	W, 85-45
12/11 Florida	Coral Gables, Fla.	4 p.m.	ACCN	White	Florida	3,251	L, 76-73
12/21 Florida State	Tallahassee, Fla.		ACCNX	Green	FSU	3,022	L, 92-85
12/29 Notre Dame	Coral Gables, Fla.	6 p.m.	ACCN	White	ND	2,153	L, 66-63
1/1 Pittsburgh	Pittsburgh, Pa.	2 p.m.	ACCNX	Orange	Miami	636	W, 74-67
1/5 North Carolina	Coral Gables, Fla.	6 p.m.	ACCNX	White	Miami	2,044	W, 62-58
1/8 Virginia Tech	Coral Gables, Fla.	1 p.m.	RSN	White	VT	1,639	W, 77-66
1/12 Georgia Tech	Atlanta, Ga.	8 p.m.	ACCN	Orange	GT	1,434	W, 69-60
1/15 Wake Forest	Coral Gables, Fla.	2 p.m.	ACCNX	White	WF	1,892	W, 55-43
1/19 NC State	Raleigh, N.C.	6 p.m.	ACCN	Green	Miami	5,500	L, 71-61
1/26 Boston College	Coral Gables, Fla.	6 p.m.	RSN	White	ВС	2,111	W, 86-65
1/29 Wake Forest	Winston-Salem, N.C		ACCNX	Orange	WF	1,225	L, 55-52
2/2 Clemson	Clemson, S.C.	8 p.m.	RSN	Green	CU	1,001	W, 69-66
2/5 Georgia Tech	Coral Gables, Fla.	12 p.m.		White	GT	3,686	W, 64-58
2/9 Florida State	Coral Gables, Fla.	6 p.m.	RSN	White	FSU	2,398	W, 86-82
2/12 Duke	Durham, N.C.	2 p.m.	RSN	Gray	DU	2,449	L, 50-40
2/16 Clemson	Coral Gables, Fla.	6 p.m.	ACCNX	White	CU	1,923	W, 59-54
2/19 Syracuse	Syracuse, N.Y.	1 p.m.	RSN	Green	SU	4,566	L, 77-68
2/23 Louisville	Louisville, Ky.	6 p.m.	ACCN	Green	UM	8,211	L, 71-57
2/26 Virginia	Coral Gables, Fla.	12 p.m.		White	UM	2,453	W, 85-74
3/2 Boston College	Greensboro, N.C.	8 p.m.	ACCN	White	UM	4,578	W, 84-69
3/3 Virginia Tech	Greensboro, N.C.	8 p.m.	ACCN	Green	UM	7,823	L, 68-42
3/18 Oklahoma State	Bloomington, Ind.	2 p.m.	ESPN	Orange	OSU	13,607	W, 62-61
3/20 Indiana	Bloomington, Ind.	8 p.m.	ESPN2	Orange	IU	14,480	W, 70-68

IT'S A FAMILY TRADITION

Basketball is a family affair for several Canes:

- Parents: Both Karla Erjavec's mother and father played professional basketball in Croatia and her dad served as an assistant coach for the Croatian national team from 2009-11. Haley and Hanna Cavinder's dad played basketball at Nova Southeastern from 1992-94.
- Cousins: Jasmyne Roberts has two cousins who played college basketball - Shaneese Bailey (Miami, 2016-18) and Courtney Williams (South Florida, 2012-16). Williams was drafted eighth overall in the 2016 WNBA Draft and has played for Connecticut, Phoenix and Atlanta.

CANES OVERSEAS

- · Miami currently has 13 alumni playing overseas:
- > Czech Republic: Emese Hof
- > England: Hannah Shaw
- > France: Maeva Djaldi-Tabdi, Naomi Mbandu, Laura Quevedo
- > Hungary: Beatrice Mompremier
- > Puerto Rico: Mykea Gray
- > Romania: Adrienne Motley
- > Spain: Laura Cornelius, Serena Geldof
- > Turkey: Keyona Hayes, Jessica Thomas, Riquna Williams

MEIER'S LEGACY

- · Head Coach Katie Meier reached 400 career wins with the victory over South Florida in the first round of the NCAA Tournament last season.
- · Meier is one of 57 active Division I coaches to eclipse the 400-win mark and one of just 17 Power 5 coaches to do so. With 337 career victories at the University of Miami, Meier is the Hurricanes' all-time winningest coach -- men's or women's basketball.

OFFSEASON PROMOTION

- · Fitzroy Anthony was elevated to the role of associate head coach during the offseason, after spending the 2021-22 season in the role of assistant head coach.
- · Anthony enters his eighth season at Miami in 2022-23 and has coached six All-ACC performers and helped Miami to the NCAA Tournament in five of the seven years he has been on staff.

STANDIN' IN THE HALL OF FAME

• The Miami women's basketball team recently

had another addition announced to the UM
Sports Hall of Fame as 2012 graduate Riquna
Williams was named a Class of 2023 inductee.

NFT TRACKER

MIAMI BY WEEK	
Date	NET
12/5	49
12/12	62
12/19	62
12/26	63
1/2	53
1/9	45
1/16	44
1/23	45
1/30	44
2/6	45
2/13	47
2/20	47
2/27	49
3/6	50

OPPONENT NET RANKING

Previously Played	NET then	NET now
Maryland Eastern Shore	NET then	314
Stetson	_	260
Boston U.	_	119
Florida Atlantic	_	217
DePaul	_	61
Loyola Chicago	_	272
NC A&T	_	218
Columbia	_	47
Michigan	_	26
North Florida	_	341
Florida	93	83
Florida State	31/14	24
Notre Dame	10	8
Pittsburgh	111	107
North Carolina	26	21
Virginia Tech	14/12	9
Georgia Tech	73/68	77
Wake Forest	79/77	74
NC State	13	17
Boston College	78/85	87
Clemson	66/65	58
Duke	9	10
Syracuse	58	57
Louisville	29	20
Virginia	51	53
Oklahoma State	46	46
Indiana	5	5
To Be Played	Date	NET now
o r ray ou	2410	71-7 11011

*updated 3/22/23

Villanova

STARTING LINEUPS

Date	Opponent	1	2	3	4	5
11/7	MD-Eastern Shore	Erjavec	Cavinder, Hal.	Williams	Harden	Pendande
11/10	Stetson	Erjavec	Cavinder, Hal.	Williams	Harden	Pendande
11/13	Boston U.	Erjavec	Cavinder, Hal.	Williams	Harden	Pendande
11/16	Florida Atlantic	Erjavec	Cavinder, Hal.	Williams	Harden	Pendande
11/20	DePaul	Erjavec	Cavinder, Hal.	Williams	Harden	Pendande
11/22	Loyola-Chicago	Erjavec	Cavinder, Hal.	Williams	Harden	Pendande
11/25	NC A&T	Erjavec	Cavinder, Hal.	Williams	Harden	Pendande
11/27	Columbia	Erjavec	Cavinder, Hal.	Williams	Harden	Pendande
12/1	Michigan	Erjavec	Cavinder, Hal.	Williams	Harden	Pendande
12/4	North Florida	Erjavec	Cavinder, Hal.	Williams	Harden	Pendande
12/11	Florida	Erjavec	Cavinder, Hal.	Williams	Harden	Pendande
12/21	Florida State	Erjavec	Cavinder, Hal.	Williams	Harden	Pendande
12/29	Notre Dame	Erjavec	Cavinder, Hal.	Williams	Harden	Pendande
1/1	Pittsburgh	Erjavec	Cavinder, Hal.	Williams	Harden	Pendande
1/5	North Carolina	Erjavec	Cavinder, Hal.	Williams	Roberts	Pendande
1/8	Virginia Tech	Erjavec	Cavinder, Hal.	Williams	Roberts	Pendande
1/12	Georgia Tech	Erjavec	Cavinder, Hal.	Williams	Roberts	Pendande
1/15	Wake Forest	Roberts	Cavinder, Hal.	Williams	Harden	Pendande
1/19	NC State	Roberts	Cavinder, Hal.	Williams	Harden	Pendande
1/26	Boston College	Roberts	Cavinder, Hal.	Williams	Harden	Pendande
1/29	Wake Forest	Roberts	Cavinder, Hal.	Williams	Harden	Pendande
2/2	Clemson	Roberts	Cavinder, Hal.	Williams	Harden	Pendande
2/5	Georgia Tech	Roberts	Cavinder, Hal.	Williams	Harden	Pendande
2/9	Florida State	Roberts	Cavinder, Hal.	Williams	Harden	Pendande
2/12	Duke	Roberts	Cavinder, Hal.	Williams	Harden	Pendande
2/16	Clemson	Roberts	Cavinder, Hal.	Williams	Harden	Pendande
2/19	Syracuse	Roberts	Cavinder, Hal.	Williams	Harden	Pendande
2/23	Louisville	Roberts	Cavinder, Hal.	Williams	Harden	Pendande
2/26	Virginia	Roberts	Cavinder, Hal.	Williams	Harden	Pendande
3/2	Boston College	Roberts	Cavinder, Hal.	Williams	Harden	Pendande
3/3	Virginia Tech	Roberts	Cavinder, Hal.	Williams	Harden	Pendande
3/18	Oklahoma State	Roberts	Cavinder, Hal.	Williams	Harden	Pendande
3/24	Indiana	Roberts	Cavinder, Hal.	Williams	Harden	Pendande

12

3/24

THE NUMBERS GAME

SPECIALTY STATS

			UM Big	Opp Big			UM in	Opp in			ff TOs		aint		d Ch		Brk		nch
	Opponent	W/L	Lead	Lead	Ties	Chg	Lead	Lead	Tied	UM	Орр	UM	Орр	UM	Орр	UM	Орр	UM	
11/7	UMES	W	37 (4th)	4 (1st)	1	1	35:48	2:40	1:32	37	15	42	16	25	7	13	4	42	15
	Stetson	W	26 (4th)	1 (1st)	0	1	38:58	1:02	-	26	10	34	18	16	2	12	6	16	20
11/13	Boston U.	W	45 (4th)	-	-	-	38:47	-	1:13	27	12	40	20	19	6	11	8	46	21
11/16	Florida Atlantic	W	37 (4th)	2 (1st)	1	3	36:08	2:22	1:32	25	6	50	22	12	8	22	2	42	14
	DePaul	L	3 (1st)	20 (3rd)	6	6	1:22	35:35	3:03	19	17	36	32	17	15	18	7	33	9
11/22	Loyola-Chicago	W	24 (4th)	-	-	-	37:03	-	2:57	17	6	44	24	10	11	15	5	28	6
11/25	NC A&T	W	46 (4th)	3 (1st)	-	1	38:12	1:22	00:26	36	4	36	26	17	7	12	2	51	12
11/27	Columbia	L	6 (2nd)	9 (4th)	5	14	9:02	29:14	1:34	7	6	42	30	6	8	17	9	18	9
12/1	Michigan	L	2 (2nd)	16 (4th)	5	2	00:17	36:12	3:31	11	28	32	28	16	4	2	3	24	8
12/4	North Florida	W	43 (4th)	3 (1st)	3	2	32:22	4:28	3:10	34	10	30	22	15	2	18	5	51	16
12/11	Florida	L	12 (2nd)	6 (1st)	7	12	33:57	8:27	2:36	21	17	22	26	17	17	5	17	14	22
12/21	Florida State	L	-	16 (4:43)	-	-	-	39:51	00:09	18	23	36	34	21	8	18	19	27	22
12/29	Notre Dame	L	3 (4th)	13 (1st)	7	3	2:37	30:20	7:03	19	10	36	32	12	7	22	6	25	17
1/1	Pittsburgh	W	12 (1st)	2 (2nd)	3	4	36:19	1:34	2:07	18	17	38	28	17	8	17	20	27	13
1/5	North Carolina	W	1 (8:20)	10 (2nd)	10	1	36:47	2:16	00:57	11	13	22	16	7	9	8	5	19	6
1/8	Virginia Tech	W	11 (4th)	2 (1st)	3	5	34:22	1:49	3:49	10	9	38	28	7	14	7	4	19	8
1/12	Georgia Tech	W	20 (3rd)	4 (1st)	1	1	35:11	4:22	00:27	19	12	38	28	5	14	11	2	38	22
1/15	Wake Forest	W	21 (3rd)	. ,	-	-	39:35	-	00:25	16	10	32	22	6	15	9	5	18	18
1/19	NC State	L	8 (1st)	18 (3rd)	3	2	4:08	33:23	6:29	15	19	36	38	11	8	4	20	9	30
1/26	Boston College	W	21 (4th)	12 (1st)	1	3	15:29	23:59	00:32	24	12	48	30	18	14	20	8	39	8
1/29	Wake Forest	L	5 (1st)	10 (3rd)	6	9	13:46	22:23	3:51	6	18	28	24	10	11	4	0	13	12
2/2	Clemson	W	14 (3rd)	7 (2nd)	6	9	19:33	18:21	7:06	17	23	40	32	13	22	13	3	9	18
2/5	Georgia Tech	W	10 (2nd)	2 (1st)	6	7	31:54	2:25	5:21	12	17	34	16	17	0	12	9	24	9
2/9	Florida State	W	8 (1st)	13 (2nd)	3	2	11:07	27:03	1:49	5	10	24	32	18	7	19	6	10	20
2/12	Duke	L	19 (2nd)	1 (1st)	1	1	38:06	00:22	1:32	4	15	18	16	2	3	2	4	4	14
2/16	Clemson	W	14 (4th)	3 (1st)	2	4	34:00	4:36	1:24	26	19	28	20	2	9	11	4	8	7
2/19	Syracuse	L	2 (1st)	16 (3rd)	1	2	37:56	00:42	1:38	19	18	52	34	8	9	19	12	15	23
2/23	Louisville	L	5 (2nd)	15 (3rd)	5	5	4:58	31:00	4:02	7	22	24	36	6	14	0	0	16	25
2/27	Virginia	W	15 (4th)	4 (1st)	1	1	33:41	5:40	00:39	15	10	38	28	7	7	12	6	36	12
3/2	Boston College	W	15 (4th)	7 (1st)	0	6	28:36	10:10	1:14	24	14	40	36	18	14	6	9	35	26
3/3	Virginia Tech	Ĺ	- ()	33(4th)	-	-	-	37:57	2:03	9	11	22	34	5	25	8	6	23	9
3/18	Oklahoma State		7 (4th)	17 (2nd)	3	5	8:42	25:57	5:21	15	7	38	24	9	13	20	6	6	26
3/20	Indiana	W	14 (2nd)	-	5	-	37:34	-	2:26	7	13	24	34	3	5	12	4	8	6
			(-/		-				-		-		-	-	-	_		-	-

QUARTER-BY-QUARTER BREAKDOWN

Quarter	PTS	Opp PTS	Margin	FG%	Opp FG%	3FG%	Opp 3FG%	FT%	Opp FT%	REB	AST	TO	STL	BLK
First	553	529	+24	.436	.429	.370	.392	.657	.667	313	97	144	79	21
Second	545	485	+61	.413	.400	.287	.311	.746	.596	331	114	139	71	16
Third	653	549	+104	.488	.433	.367	.303	.766	.667	279	140	105	75	18
Fourth	559	530	+29	.403	.393	.291	.270	.712	.763	321	109	126	60	19
Overtime	15	15	-	.278	.375	.000	.000	.500	.900	14	1	1	2	0

MONTH-BY-MONTH BREAKDOWN

Month	Record	PPG	Opp PPG	Margin	FG%	Opp FG%	3FG%	Opp 3FG%	RPG	APG	SPG	BPG
November	6-2	79.1	58.8	+20.4	.448	.389	.304	.299	42.6	16.3	11.0	3.0
December	1-4	74.0	71.0	+3.0	.413	.474	.321	.351	38.4	15.2	11.4	2.0
January	6-2	67.0	60.6	+6.4	.454	.399	.290	.285	33.6	14.1	8.4	2.0
February	5-3	66.0	66.5	-0.5	.428	.417	.322	.354	38.4	15.0	6.3	2.3
March	3-1	64.5	66.5	-2.0	.415	.419	.404	.329	37.3	13.0	6.3	3.0

NCAA TOURNAMENT HISTORY

NCAA TOURNEY

NUAA IU	UKIY	
Record By Round		
First Round	8-7	.533
Second Round	2-7	.222
Sweet Sixteen	0-1	.000
Overall	10-15	.400
0.0		
Record By Seed		
Second	1-1	.500
Third	2-2	.500
Fourth	2-2	.500
Fifth	1-3	.250
Eighth	1-4	.200
Ninth	2-0	1.000
Eleventh	1-3	.250
Overall	10-15	.400
Overun	10 10	1400
Record By Location	n	
Albuquerque, N.M.	0-1	.000
Baton Rogue, La.	0-1	.000
Bloomington, Ind.	2-0	1.000
Bowling Green, Ky.	0-1	.000
Charlottesville, Va.	1-2	.333
Columbia, S.C.	1-1	.500
Coral Gables, Fla.	4-2	.667
lowa City, Iowa	1-2	.333
Ruston, La.	0-1	.000
Spokane, Wash.	1-1	.500
Stanford, Calif.	0-1	.000
Stillwater, Ok.	0-1	.000
Storrs, Conn.	0-1	.000
Overall	10-15	.400
Record By Oppone	ent	
Arizona State	0-1	.000
Clemson	0-1	.000
FGCU	2-0	1.000
Gardner-Webb	1-0	1.000
Gonzaga	0-1	.000
Idaho State	1-0	1.000
Idiana	1-0	1.000
lowa	0-2	.000
Maryland	0-1	.000
New Mexico	0-1	.000
North Carolina	1-0	1.000
Oklahoma	0-1	.000
Oklahoma State	1-1	.500
Quinnipiac	0-2	.000
South Carolina	0-1	.000
South Dakota State	0-1	.000
St. Peter's	1-0	1.000
South Florida	1-0	1.000
Vanderbilt	0-1	.000
Washington	1-0	1.000
Western Kentucky	0-1	.000
Overall	10-15	.400

1988-89	(No. 8 seed — Midwest Region)				
3/15/89	at No. 9 Oklahoma State	First Round	L	93-69	Stillwater, Okla.
0/10/00	at No. 9 Chianoma State	Thorroand	-	00 00	CuilWator, Onia.
1991-92	(No. 2 seed — East Region)				
3/21/92	No. 7 North Carolina	Second Round	W	86-72	Coral Gables, Fla.
3/26/92	vs. No. 3 Vanderbilt	Sweet Sixteen	L	77-67	Charlottesville, Va.
1992-93	(No. 5 seed — East Region)				
3/17/93	No. 12 St. Peter's	First Round	W	61-44	Coral Gables, Fla.
3/20/93	at No. 4 Western Kentucky	Second Round	L	73-63	Bowling Green, Ky.
4007.00	(A) 44 A MIL 4 B I I				
1997-98	(No. 11 seed — Midwest Region)	First Days d		CO 40	Dueten Le
3/14/98	vs. No. 6 Clemson	First Round	L	60-49	Ruston, La.
2002-03	(No. 11 seed — Midwest Region)				
3/22/03	at No. 6 New Mexico	First Round	L	91-85 (OT)	Albuquerque, N.M.
0/22/00	at No. 6 New Mexico	Tilotitodila	_	31 00 (01)	Albuquerque, 14.ivi.
2003-04	(No. 5 seed — West Region)				
3/21/04	vs. No. 12 Maryland	First Round	L	86-85	Baton Rouge, La.
2010-11	(No. 3 seed — Dayton Region)				01 1 11 111 11
3/20/11	vs. No. 14 Gardner-Webb	First Round	W	80-62	Charlottesville, Va.
3/22/11	vs. No. 6 Oklahoma	Second Round	L	88-83	Charlottesville, Va.
2011 12	(No. 2 good Kingston Region)				
2011-12 3/17/12	(No. 3 seed — Kingston Region) vs. No. 14 Idaho State	First Round	W	70-41	Spokane, Wash.
3/19/12	at No. 11 Gonzaga	Second Round	L	65-54	Spokane, Wash.
3/13/12	at No. 11 Gonzaga	Second Round	_	00-04	Spokane, wasn.
2012-13	(No. 8 seed — Norfolk Region)				
3/24/13	at No. 9 Iowa	First Round	L	69-53	Iowa City, Iowa
2014-15	(No. 11 seed — Oklahoma City Region				
3/22/15	vs. No. 6 Washington	First Round	W	86-80	Iowa City, Iowa
3/24/15	at No. 3 Iowa	Second Round	L	88-70	Iowa City, Iowa
0045.40	(No. 5 and Louis stan Basis a)				
2015-16 3/19/16	(No. 5 seed — Lexington Region) vs. No. 12 South Dakota State	First Round	L	74-71	Stanford, Calif.
3/19/10	vs. No. 12 South Dakota State	riist Rouliu	L	74-71	Stariloru, Gaill.
2016-17	(No. 4 seed — Stockton Region)				
3/18/17	No. 13 FGCU	First Round	W	62-60	Coral Gables, Fla.
3/20/17	No. 12 Quinnipiac	Second Round	L	85-78	Coral Gables, Fla.
	·				
2017-18	(No. 8 seed — Albany Region)				
3/17/18	vs. No. 9 Quinnipiac	First Round	L	82-76	Storrs, Conn.
0040.40	AL 4				
2018-19	(No. 4 seed — Portland Region)	First Round	١٨/	CO CO	Caral Cables Fla
3/22/19	No. 13 FGCU		W	69-62	Coral Gables, Fla.
3/24/19	No. 5 Arizona State	Second Round	L	55-57	Coral Gables, Fla.
2021-22	(No. 8 seed — Greensboro Region)				
3/18/22	vs. No. 9 South Florida	First Round	W	78-66	Columbia, S.C.
3/20/22	at No. 1 South Carolina	Second Round	Ľ	49-33	Columbia, S.C.
•					,
2022-23	(No. 9 seed — Greenville 2 Region)				
3/18/23	vs. No. 8 Oklahoma State	First Round	W	62-61	Bloomington, Ind.
3/20/23	at No. 1 Indiana	Second Round	W	70-68	Bloomington, Ind.
3/24/23	vs. No. 4 Villanova	Sweet Sixteen			



NCAA TOURNAMENT LINE SCORES

		110/11											
Date	Team	FG/FGA	FG%	3FG/3FGA	3FG%	FT/FTA	FT%	REB	AST	TO	BLK	STL	1ST-2ND-TOT
3/15/89	Miami Oklahoma State	29-69 40-75	.420 .533	2-8 7-15	.250 .467	9-16 6-9	.563 .667	44 37	10 29	- -	_	-	32-37-69 42-51-93
3/21/92	Miami North Carolina	- -	- -	- -	- -	- -	_ _	- -	- -	- -	- -	- -	-
3/26/92	Miami Vanderbilt	<u>-</u> -		- -	- -	- -		-	- -	<u>-</u>	- -	-	-
3/17/93	Miami St. Peter's	21-61 14-43	.344 .326	0-2 1-8	.000 .125	19-23 14-20	.826 .700	38 36	13 6	15 26	1	11 5	29-32-61 25-19-44
3/20/93	Miami	25-57	.439	3-12	.250	10-13	.769	28	10	15	0	8	29-34-63
	W. Kentucky	32-60	.533	8-20	.400	6-12	.500	40	21	20	1	4	33-45-78
3/14/98	Miami	13-50	.260	6-14	.429	17-23	.739	41	8	22	3	12	21-28-49
	Clemson	23-71	.324	2-12	.167	12-15	.800	51	10	19	3	10	23-37-60
3/22/03*	Miami	34-81	.420	8-19	.421	9-10	.900	40	24	17	1	10	40-37-8-85
	New Mexico	34-62	.548	8-19	.421	15-29	.517	44	19	20	8	8	29-48-14-91
3/21/04	Miami	33-66	.500	6-15	.400	13-22	.591	35	15	13	3	10	37-48-85
	Maryland	32-55	.582	4-10	.400	18-29	.621	30	19	14	7	4	38-48-86
3/20/11	Miami	25-66	.378	6-20	.300	24-33	.727	50	15	14	8	12	45-35-80
	Gardner-Webb	24-70	.342	8-22	.363	6-7	.857	40	10	21	1	8	28-34-62
3/22/11	Miami	32-73	.438	8-23	.347	11-15	.733	39	16	15	3	9	35-48-83
	Oklahoma	29-68	.426	11-29	.379	19-22	.863	45	22	18	2	8	44-44-88
3/17/12	Miami	24-52	.461	3-13	.230	19-28	.678	45	10	20	4	12	33-37-70
	Idaho State	13-52	.250	3-20	.150	12-17	.706	28	6	20	6	9	16-25-41
3/19/12	Miami	22-67	.328	1-12	.083	9-10	.900	43	7	12	4	5	27-27-54
	Gonzaga	25-58	.431	4-17	.235	11-17	.647	40	17	11	6	2	30-35-65
3/24/13	Miami	18-60	.300	3-19	.158	14-26	.538	52	8	24	2	9	28-25-53
	Iowa	23-58	.397	5-11	.454	18-25	.720	37	13	16	2	10	27-42-69
3/22/15	Miami	27-61	.443	7-12	.583	25-40	.625	46	9	4	3	4	41-45-86
	Washington	28-69	.406	10-29	.345	14-19	.737	40	17	6	1	2	33-47-80
3/24/15	Miami	29-73	.397	5-21	.238	7-11	.636	35	10	14	3	8	31-39-70
	Iowa	30-57	.526	5-9	.556	23-33	.697	44	17	14	3	6	38-50-88
3/19/16**	Miami	28-76	.368	6-21	.286	9-16	.563	39	13	10	6	14	22-17-9-23-71
	South Dakota St.	25-58	.431	8-18	.444	16-27	.593	50	12	22	3	7	18-19-18-19-74
3/18/17	Miami	22-52	.423	1-14	.071	17-20	.850	41	8	20	3	6	14-14-15-19-62
	FGCU	24-64	.375	9-34	.265	3-6	.500	26	14	12	1	6	13-9-17-21-60
3/20/17	Miami Quinnipiac	27-64 28-60	.422 .467	5-11 15-26	.455 .578	19-27 14-20	.704 .700	39 34	14 24	11 13	5 5		22-14-19-23-78 25-18-17-25-85
3/17/18	Miami Quinnipiac	27-60 28-61	.450 .459	2-7 10-31	.286 .323	16-28 20-25	.571 .800	40 32	11 16	17 14	3 4		17-18-19-18-72 14-18-21-33-86
3/22/19	Miami FGCU	22-50 21-66	.440 .318	6-15 12-40	.400 .300	19-24 8-10	.792 .800	44 33	17 13	18 9	5 5		21-17-10-21-69 15-11-22-14-62
3/24/19	Miami	23-56	.411	3-17	.177	6-8	.750	43	7	15	3	3	11-17-15-12-55
	Arizona State	22-62	.355	8-22	.364	5-10	.500	32	16	7	2	10	18-8-12-19-57
3/18/22	Miami South Florida	30-56 24-59	.536 .407	8-22 9-22	.364 .409	10-11 9-11	.909 .818	30 30	11 11	12 13	3 0		24-20-22-12-78 11-22-20-13-66

NCAA TOURNAMENT LINE SCORES

Date	Team	FG/FGA	FG%	3FG/3FGA	3FG%	FT/FTA	FT%	REB	AST	TO	BLK	STL	1ST-2ND-TOT
3/20/22	Miami	11-46	.239	5-19	.263	6-8	.750	31	6	19	4	6	7-3-5-18-33
	South Carolina	18-61	.295	4-18	.222	9-16	.563	49	9	16	8	5	10-13-8-18-49
3/18/23	Miami	28-65	.431	4-11	.364	2-6	.333	38	14	11	4	8	10-10-20-22-62
	Oklahoma State	23-60	.383	9-25	.360	6-7	.857	35	13	13	5	6	19-18-7-17-61
3/20/23	Miami	22-47	.468	8-14	.571	18-25	.720	35	15	13	5	5	20-21-8-21-70
	Indiana	25-61	.410	5-15	.333	13-17	.765	29	17	7	2	3	12-17-19-20-68

^{*} overtime game

NCAA TOURNAMENT RECORDS

TEAM RECORDS

Category	Pts	Opponent	Date
Largest Margin of Victory	29	vs. Idaho State (UM, 70-41)	3/17/12
Largest Margin of Defeat	24	at Oklahoma State (OSU, 93-69)	3/15/89

POINTS

I OIIII O			
Category	Pts	Opponent	Date
Most Points	86	vs. Washington	3/20/15
		North Carolina	3/21/92
Fewest Points	33	at South Carolina	3/20/22
Most Points Allowed	93	at Oklahoma State	3/15/89
Fewest Points Allowed	41	vs. Idaho State	3/17/12
Most Points in a Loss	85	vs. Maryland	3/21/04
	85	at New Mexico (OT)	3/22/03
Most Points Combined	176	at New Mexico (UNM, 91-85, OT)	3/22/03

POINTS IN A QUARTER^

Category	Pts	Opponent	Date
Most Points	23	Quinnipiac (4th)	3/20/17
		vs. South Dakota St. (4th)	3/19/16
Fewest Point	3	at South Carolina (2nd)	3/20/22
Most Points Allowed	33	vs. Quinnipiac (4th)	3/17/18
Fewest Points Allowed	8	at South Carolina (3rd)	3/20/22
Most Points Combined	51	vs. Quinnipiac (QU, 33-18, 4th)	3/17/18
Fewest Points Combined	13	at South Carolina (USC, 8-5, 3rd)	3/20/22
Largest Positive Margin	+13	vs. Oklahoma State (UM, 20-7, 3rd)	3/18/23
Largest Negative Margin	-15	vs. Quinnipiac (QU, 33-18, 4th)	3/17/18

^{^ -} NCAA switched to the quarter system in advance of the 2015-16 season

FIELD GOALS

Category	FG	Opponent	Date
Most Field Goal Attempts	81	at New Mexico (OT)	3/22/03
Fewest Field Goal Attempts	43	North Carolina	3/21/92
Most Field Goals Made	34	at New Mexico (OT)	3/22/03
Fewest Field Goals Made	11	at South Carolina	3/20/22
Highest FG Percentage	.651 (28-43)	North Carolina	3/21/92
Lowest FG Percentage	.239 (13-50)	at South Carolina	3/20/22

3-POINT FIELD GOALS

Category	3FG	Opponent	Date
Most 3-Point Attempts	23	vs. Oklahoma	3/22/11
Fewest 3-Point Attempts	1	North Carolina	3/21/92
Most 3-Pointers Made	8	at Indiana	3/29/23
		vs. South Florida	3/20/22
		at New Mexico (OT)	3/22/03
		vs. Oklahoma	3/22/11
Fewest 3-Pointers Made	0	St. Peter's	3/17/93
		North Carolina	3/21/92

Highest 3-Point Percentage	.583 (7-12)	vs. wasnington	3/20/15
Lowest 3-Point Percentage	.000 (0-2)	St. Peter's	3/17/93

FREE THROWS

Category	FT	Opponent	Date
Most Free Throw Attempts	40	vs. Washington	3/20/15
Fewest Free Throw Attempts	6	vs. Oklahoma State	3/18/23
Most Free Throws Made	30	North Carolina	3/21/92
Fewest Free Throws Made	2	vs. Oklahoma State	3/18/23
Highest FT Percentage	.909 (10-11)	vs. South Florida	3/18/22
Lowest FT Percentage	.538 (14-26)	at Iowa	3/24/13

REBOUNDS

Category	Reb	Opponent	Date
Most Rebounds	53	at Iowa	3/24/13
Fewest Rebounds	26	North Carolina	3/21/92
Most Offensive Rebounds	25	at lowa	3/24/13
Fewest Offensive Rebounds	5	vs. South Florida	3/18/22
Most Defensive Rebounds	37	vs. FGCU	3/22/19
Fewest Defensive Rebounds	18	at Western Kentucky	3/20/93

ASSISTS

Category	Ast	Opponent	Date
Most Assists	24	at New Mexico (OT) at South Carolina	3/22/03
Fewest Assists	6		3/20/22

St. Peter's

BLOCKED SHOTS

Category	Blk	Opponent	Date
Most Blocked Shots	8	vs. Gardner-Webb	3/20/11
Fewest Blocked Shots	0	at Western Kentucky	3/20/93

- STEALS

Category	Stl	Opponent	Date
Most Steals Fewest Steals	14 4	vs. South Dakota State vs. Washington	3/19/16 3/20/15
1 OWOOT OTOGIO		vo. vvaoriington	0/20/10

TURNOVERS

Category	10	Opponent	Date
Most Turnovers	27	at Oklahoma State	3/15/89
Fewest Turnovers	4	vs. Washington	3/20/15

PERSONAL FOULS

Category	PF	Opponent	Date
Most Personal Fouls	25	vs. Quinnipiac	3/17/18
Fewest Personal Fouls	11	vs. South Florida	3/18/22

Bold Orange = Happened in 2023 NCAA Tournament

3/17/93

^{**} NCAA switched to quarters

NCAA TOURNAMENT RECORDS

INDIVIDUAL I	RECO	ORDS									
SCORING						NCAA SINGLE-GAME 3	-POINT		*	,	
NCAA SINGLE-GAME S						Name	3PM	3PA	Pct		onent (date)
Name		nent (date			Pts	1. Tamara James	3	3	1.000	at New Mexi	
 Adrienne Motley 			n (3/20/15)		30	Keyanna Harris	2	2	1.000		ac (3/20/17)
Riquna Williams			ebb (3/20/11	1)	28	Adrienne Motley	2	2	1.000	vs. Washingto	
Vicki Plowden		anderbilt (28	Necole Sterling	2	2	1.000	vs. Washingto	
4. Jeannie Hebert			(3/21/92)		26	5. Destiny Harden	3	4	.750		na (3/20/23)
Jessica Thomas	Quini	nipiac (3/2	20/17)		25	Jasmyne Roberts	3	4	.750		na (3/20/23)
Shenise Johnson		klahoma (25	Jessica Thomas	3	4	.750		ac (3/20/17)
7. Frances Savage	North	Carolina	(3/21/92)		25	Yalonda McCormick Shannon Drury	3 3	4 4	.750 .750	at New Mexi vs. Clems	co (3/22/03) on (3/14/98)
FIELD GOALS											
NCAA SINGLE-GAME F						FREE THROWS					
Name		nent (date			FGM	NCAA SINGLE-GAME F	REE TH				
1. Vicki Plowden		anderbilt (12	Name			ent (date)		FTM_
Adrienne Motley			n (3/20/15)		10	1. Riquna Williams			rdner-Webl		10
Shenise Johnson		nzaga (3/			10	2. Adrienne Motley			shington (3		8
Shenise Johnson		klahoma			10	Chanivia Broussard			ryland (3/2		8
Tamara James			(3/22/03)		10	Jeannie Hebert			Carolina (3/		8
Frances Savage			(3/21/92)	0)	10	5. Mykea Gray			CU (3/22/1		7 7
Frances Savage	at Ok	ianoma S	state (3/15/8	9)	10	Michelle Woods			shington (3	0/20/15)	7
NCAA SINGLE-GAME F	IEI D C	OAL ATT	EMDTS			Shawnice Wilson			a (3/24/13) rdner-Webl	. (2/20/11)	7 7
					ECA	Morgan Stroman Della Wilson			er's (3/17/9		7
Name 1. Frances Savage	Oppo	nent (date	e) State (3/15/8	0)	FGA 24	_ Delia Wilson		St. Pet	ers (3/17/5	13)	1
2. Vicki Plowden		anderbilt (9)	23	NCAA SINGLE-GAME F	DEE TH	R∩W ΔT	TEMPTS		
Shenise Johnson		nzaga (3/			23	Name	KLL III		ent (date)		FTA
4. Jessica Thomas		va (3/22/1			22	Chanivia Broussard			ryland (3/2	1/04)	14
Frances Savage		anderbilt (22	Michelle Woods			shington (3		11
Transco cavago	70. 1) J. (C. ((0/20/02)			Morgan Stroman			rdner-Webl		11
NCAA SINGLE-GAME F	IELD G	OAL PCT	T. (10 FGA N	IIN.)		Riguna Williams			rdner-Webl		11
Name	FG	FGA	Pct		onent (date)	5. Adrienne Motley			shington (3		10
1. Erykah Davenport	8	10	.800	vs. Quinnipi		Jessica Thomas		vs. Wa	shington (3	3/20/15)	10
Shaquana Wilkins	8	10	.800		nd (3/21/04)	Shawnice Wilson			a (3/24/13)	,	10
3. Frances Savage	10	14	.714	N. Caroli	na (3/21/92)				,		
4. Endia Banks	7	10	.700	vs. Quinnipi	ac (3/17/18)	NCAA SINGLE-GAME F	REE-TH	IROW PO	T. (5 FTA I	VIIN.)	
Keyona Hayes	8	12	.667	Quinnipi	ac (3/20/17)	Name	FTM	FTA	Pct		onent (date)
						1. Jeannie Hebert	8	8	1.000		nd (3/21/04)
						2. Della Wilson	7	7	1.000		r's (3/17/93)
3-POINT FIELD GOALS						3. Carla Harris	6	6	1.000		na (3/21/92)
NCAA SINGLE-GAME 3	-POINT					4. Riquna Williams	9	11	.909	vs. Gard-We	
Name			nent (date)	(2/00/00)		5. Mykea Gray	7	8	.875	vs. FGC	CU (3/22/19)
1. Maeva Djaldi-Tabdi			th Carolina		5						
Laura Cornelius				St. (3/19/16)	4	DEDOUNDS					
Stefanie Yderstrom Yalonda McCormick			lahoma (3/2		4 4	REBOUNDS NCAA SINGLE-GAME F	DEDOUN	ID6			
		VS. IVIA	ryland (3/21	70 4)	3	Name	KEBUUN		ent (date)		Reb
5. Eight players					3	Beatrice Mompremier			zona State	(3/2//10)	22
NCAA SINGLE-GAME 3	-POINT	EG ATTE	MDTS			Shawnice Wilson			a (3/24/13)	(3/24/13)	18
Name	-1 01111		nent (date)		3PA				rdner-Webl	o (3/20/11)	18
1. Maeva Djaldi-Tabdi			th Carolina	(3/20/22)	11	3. Frances Savage			nderbilt (3/2		16
Jessica Thomas			a (3/22/15)	(0,-0,)	11	4. Kym Hope			mson (3/14		15
3. Stefanie Yderstrom			lahoma (3/2	2/11)	9	5. Shawnice Wilson			ho State (3		14
4. Kelsey Marshall			uth Florida (8	Morgan Stroman			lahoma (3/2		14
Mykea Gray			zona State (8	· ·			,	,	
Riquna Williams			rdner-Webb		8	NCAA SINGLE-GAME (OFFENS	IVE REB	OUNDS		
Yalonda McCormick			ryland (3/21		8	Name		Oppon	ent (date)		Reb
			•			 Vicki Plowden 			nderbilt (3/2		9
						Shenise Johnson			rdner-Webl		9
						3. Erykah Davenport			innipiac (3/		7
						Frances Savage			nderbilt (3/2	26/92)	7
						Shawnice Wilson		at lowa	a (3/24/13)		7

NCAA TOURNAMENT RECORDS

INDIVIDUAL RECORDS

NCAA SINGLE-GAME DEFENSIVE REBOUNDS

Name	Opponent (date)	Reb
Beatrice Mompremier	vs. Arizona State (3/24/19)	16
2. Shawnice Wilson	at Iowa (3/24/13)	11
Kym Hope	vs. Clemson (3/14/98)	11
Shawnice Wilson	at Iowa (3/24/13)	11
5. Emese Hof	vs. FGCU (3/22/19)	10

ASSISTS

NCAA SINGLE-GAME ASSISTS

Name	Opponent (date)	Ast
1. Jeannie Hebert	vs. Vanderbilt (3/26/92)	8
2. Meghan Saake	at New Mexico (3/22/03)	7
3. Haley Cavinder	vs. Oklahoma State (3/18/23)	6
Keyanna Harris	vs. Quinnipiac (3/17/18)	6
Shenise Johnson	vs. Oklahoma (3/22/11)	6
Shenise Johnson	vs. Gardner-Webb (3/20/11)	6
Yolanda McCormick	at New Mexico (3/22/03)	6

STEALS

NCAA SINGLE-GAME STEALS

Name	Opponent (date)	Stl
1. Yalonda McCormick	vs. Maryland (3/21/04)	5
Carla Harris	St. Peter's (3/17/93)	5
Jeannie Hebert	at Oklahoma State (3/15/89)	5
4. Shenise Johnson	vs. Idaho State (3/17/12)	4
Riquna Williams	vs. Gardner-Webb (3/20/11)	4
Morgan Stroman	vs. Gardner-Webb (3/20/11)	4
Vicki Plowden	vs. Vanderbilt (3/26/92)	4
Jeannie Hebert	North Carolina (3/21/92)	4

BLOCKED SHOTS

NCAA SINGLE-GAME BLOCKED SHOTS

Name	Opponent (date)	Blk
1. Emese Hof	vs. South Dakota State (3/19/16)	4
Sylvia Bullock	vs. Gardner-Webb (3/20/11)	4
3. Maeva Djaldi-Tabdi	at South Carolina (3/20/22)	3
Beatrice Mompremier	vs. FGCU (3/22/19)	3
Ronnie McGarry	North Carolina (3/21/92)	3
Kym Hope	vs. Clemson (3/14/98)	3

MIAMI HURRICANES ROSTER

NUMERICAL

#	NAME	POS.	HT.	CL.	HOMETOWN / HS / LAST SCHOOL
0	Kenza Salgues	G	5-9	Sr.	Montpellier, France / INSEP
1	Moulayna Johnson Sidi Baba	G/F	6-1	Sr.	Stockholm, Sweden / Solna Gymnasium
3	Destiny Harden	F	6-0	Gr.	Chicago, III. / Morgan Park / West Virginia
4	Jasmyne Roberts	G	5-10	So.	Jacksonville, Fla. / Bishop Kenny
5	Karla Erjavec	G	5-10	Gr.	Zagreb, Croatia / Sport Gymnasium / Wyoming
12	Ja'Leah Williams	G	5-9	So.	Pompano Beach, Fla. / Blanche Ely
13	Lashae Dwyer	G	5-8	So.	Toronto, Ontario, Canada / Webb School
14	Haley Cavinder	G	5-6	Sr.	Gilbert, Ariz. / Gilbert / Fresno State
15	Hanna Cavinder	G	5-6	Sr.	Gilbert, Ariz. / Gilbert, Fresno State
21	Lola Pendande	F	6-4	Sr.	Almeria, Spain / Ribet Academy / Utah
22	Chiso Okafor	F	6-1	So.	Mataró, Spain / IES Llavaneres
32	Lazaria Spearman	F	6-4	Fr.	Dacula, Ga. / Dacula
35	Latasha Lattimore	F	6-4	So.	Toronto, Ontario, Canada / Royal Crown / Texas
44	Kyla Oldacre	С	6-6	Fr.	Mason, Ohio / Mason

ALPHABETICAL

#	NAME	POS.	HT.	CL.	HOMETOWN / HS / LAST SCHOOL
14	Haley Cavinder	G	5-6	Sr.	Gilbert, Ariz. / Gilbert / Fresno State
15	Hanna Cavinder	G	5-6	Sr.	Gilbert, Ariz. / Gilbert, Fresno State
13	Lashae Dwyer	G	5-8	So.	Toronto, Ontario, Canada / Webb School
5	Karla Erjavec	G	5-10	Gr.	Zagreb, Croatia / Sport Gymnasium / Wyoming
3	Destiny Harden	F	6-0	Gr.	Chicago, III. / Morgan Park / West Virginia
1	Moulayna Johnson Sidi Baba	G/F	6-1	Sr.	Stockholm, Sweden / Solna Gymnasium
35	Latasha Lattimore	F	6-4	So.	Toronto, Ontario, Canada / Royal Crown / Texas
22	Chiso Okafor	F	6-1	So.	Mataró, Spain / IES Llavaneres
44	Kyla Oldacre	С	6-6	Fr.	Mason, Ohio / Mason
21	Lola Pendande	F	6-4	Sr.	Almeria, Spain / Ribet Academy / Utah
4	Jasmyne Roberts	G	5-10	So.	Jacksonville, Fla. / Bishop Kenny
0	Kenza Salgues	G	5-9	Sr.	Montpellier, France / INSEP
32	Lazaria Spearman	F	6-4	Fr.	Dacula, Ga. / Dacula
12	Ja'Leah Williams	G	5-9	So.	Pompano Beach, Fla. / Blanche Ely

BASKETBALL STAFF

Head Coach: Katie Meier (Duke '89 [B.A] & '90 [M.A.], 18th season)

Assistant Head Coach: Fitzroy Anthony (Palm Beach Atlantic '08, eighth season)

Assistant Coach: Shenise Johnson (Miami '12, second season) **Assistant Coach:** Josh Petersen (Florida Sate '12, first season)

Director of Ops. / Recruiting: Lonnette Hall (CSU-Northridge '94, 16th season) Director of Ops. / Special Projects: Margie Gill (Florida '03, ninth season) Assistant Director of Ops.: Maria Brown (Miami '14, first season)

Director of Scouting / Analytics: Logan Hogrefe (Ohio State '20, second season)

Creative Content Specialist: Teren Hart (Miami '16, second season) Strength Coach: Brianne Brown (Southern Utah '15, first season) Athletic Trainer: Silver Harris (Miami '18, second season)

PRONUNCIATION GUIDE

NAME	FIRST	LAST	HOMETOWN
Lashae Dwyer	lah-SHAY	Dw-eye-ur	
Karla Erjavec	CAR-lah	AIR-yeh-vets	ZAH-greb
Latasha Lattimore	luh-TASH-uh	LAT-ih-more	
Katie Meier		MY-urr	
Chiso Okafor	CHEE-so	oh-kah-FOR	mah-tah-ROE
Kyla Oldacre	KYE-luh	OLD-ay-curr	
Lola Pendande		pen-DAHN-day	
Kenza Salgues		SAHL-guh	MOHN-pill-ee-AY
Moulayna Johnson Sidi Baba	Moo-LAY-nah	See-dee Bah-bah	
Ja'Leah Williams	juh-LEE-ah		

CLASS BREAKDOWN

Freshmen Kyla Oldacre Lazaria Spearman	2
Sophomores Lashae Dwyer Latasha Lattimore Chiso Okafor Jasmyne Roberts Ja'Leah Williams	5
Seniors Haley Cavinder Hanna Cavinder Moulayna Johnson Sidi Baba Lola Pendande Kenza Salgues	5
Graduate Karla Erjavec Destiny Harden	2

GEOGRAPHIC BREAKDOWN

DEUUKAPNIL DKEAKUUWI
Arizona
Haley Cavinder
Hanna Cavinder
Canada
Lashae Dwyer
Latasha Lattimore
Croatia
Karla Erjavec
<u>Florida</u> 2
Jasmyne Roberts
Ja'Leah Williams
France
Kenza Salgues
Georgia
Lazaria Spearman
Illinois
Destiny Harden
<u>Ohio</u>
Kyla Oldacre
Spain 2
Chiso Okafor
Lola Pendande

Sweden

Moulayna Johnson Sidi Baba

RECORD WHEN

RECORD WHEN -
At home14-4
On the road4-7
Neutral site3-1
Scoring 90-plus points1-0
Scoring 80-plus points9-2
Scoring 70-plus points
Scoring 60-plus points17-8
Scoring under 60 points2-4 Allowing under 60 points11-2
Allowing under 50 points5-0
Allowing under 40 points0-0
Leading at halftime17-1
Trailing at halftime4-10
Tied at halftime0-1
Outrebounding opponent18-4
Outrebounded by opponent3-6
Rebounds tied0-2
Higher field goal percentage19-1 Lower field goal percentage2-11
Field goal percentage tied0-0
Fewer turnovers
More turnovers
Turnovers tied1-1
40-plus field goal percentage18-8
Under 40 field goal percentage3-4
30-plus 3-point field goal percentage14-6
Under 30 3-point field goal percentage7-6
90-plus free throw percentage1-0
80-plus free throw percentage5-3 70-plus free throw percentage14-7
Under 70 free throw percentage7-5
20-plus 3-point attempts8-3
Under 20 3-point attempts
More free throw attempts14-3
Fewer free throw attempts6-7
Free throw attempts tied1-2
More made free throws15-5
Fewer made free throws5-7
Made free throws tied
30-plus free throw attempts2-0
20-plus free throw attempts
Under 20 free throw attempts13-9
20-plus turnovers forced8-2
15-plus turnovers forced15-6
10-plus turnovers forced18-9
Under 10 turnovers forced
15-plus turnovers
20-plus assists 3-0
15-plus assists
Under 15 assists 6-9
More 3-pointers made11-2
Fewer 3-pointers made7-8
3-pointers made tied3-2
One possession games4-3
Final margin 10 or more points12-6
Final margin fewer than 10 points9-6
Final margin fewer than 5 points5-3 Overtime game1-1
With a 30-point scorer1-0
With a 20-point scorer
With a 10-plus rebounder5-2
Versus ranked opponents4-5
Wearing white jerseys15-4
Wearing orange jerseys5-1
Wearing green jerseys1-6
Wearing black jerseys
Wearing pink jerseys1-1
On Sundays
On Tuesdays
On Wednesdays1-1
On Thursdays
On Fridays1-1
On Saturdays1-0
Day games
Night games10-5

last time it happened

last time it happened — — — — — — — — — — — — — — — — — — —	
MIAMI INDIVIDUAL	
Scored 30-39 points	Haley Cavinder (33) vs. [19/24] Florida State (2/9/23)
	Renee Taylor (42) at Houston (12/19/05)
Consecutive 20-point games Kelsey Marshall (20	vs. [4/6] Indiana, 24 vs. [8/8] Maryland) (11/27-12/2/21)
Made 10-14 field goals	Haley Cavinder (10) vs. Florida (12/11/22)
	Tamara James (17) vs. Fairfield (12/28/04)
Made six 3-point field goals	Kelsey Marshall (6) at [18/19] Notre Dame (2/10/22)
Made seven-plus 3-point field goals	Haley Cavinder (7) vs. [19/24] Florida State (2/9/23)
Made 10-14 free throws	Destiny Harden (11) vs. Boston College (1/26/23)
Made 15+ free throws	
Had 15-19 rebounds	Moulayna Johnson Sidi Baba (16) vs. Syracuse (2/3/22)
Had 20+ reboundsBeatr	rice Mompremier (22) vs. [22/20] Arizona State (3/24/19)
Had 10+ assists	Laura Cornelius (10) at [13/14] Syracuse (1/23/19)
	Destiny Harden (7) vs. Boston College (1/26/23)
	Brianna Jackson (5) at [14/14] Florida State (1/26/20)
	Destiny Harden (20 pts, 11 reb) vs. Virginia (2/26/23)
20 points and 20 rebounds Beatrice Mom	premier (24 pts, 21 reb) vs. [11/11] Marquette (11/15/18)
MIAMITTAM	
MIAMI TEAM Scored 90 90 points	04 vo. Booten Cellege (2/0/02)
	84 vs. Boston College (3/2/23)
Scored 100+ points	
Had 50-59 rehounds	50 vs. FAU (11/16/22)
Made 30-34 field goals	34 vs. Boston College (3/2/23)
Made 35-39 field goals	35 vs. Robert Morris (12/12/21)
	41 vs. UL-Monroe (12/16/11)
	16 vs. Alabama (12/21/18)
	21 vs. [19/24] Florida State (2/9/23)
Dished 20-25 assists	21 vs. North Florida (12/4/22)
Dished 25-29 assists	26 vs. Virginia (2/26/23)
Dished 30+ assists	
Recorded 15-19 steals	15 vs. [5/5] Notre Dame (12/29/22)
Recorded 20+ steals	22 vs. vs. Boston College (1/26/23)
Posted 10+ blocks	10 vs. NC A&T (11/22/19)
	12), Harden (11), Pendande (10) vs. Oklahoma St. (3/18/23)
	14), Marshall (12), Pendande (11), Williams (10) vs. USF (3/18/22)
Two players with 20+ pointsLashae Dwye	r (23), Destiny Harden (20) at Florida State (12/21/22)
Iwo players with double-figure rebounds Emese	Hof (12), Beatrice Mompremier (10) vs. FGCU (3/22/19)
	(21 pts, 10 reb), Hof (10 pts, 12 reb) vs. FGCU (3/22/19)
	70-73 (OT) vs. Florida (12/11/22)
	50-40 at [9/11] Duke (2/12/23)
Defeated a ton 6-10 opponent	77-66 vs. [9/10] Virginia Tech (1/8/23)
	70-68 at [3/2] Indiana (3/20/23)
	(
MIAMI OPPONENT	
Scored 80-89 points	82 vs. [19/24] Florida State (2/9/23)
	92 at Florida State (12/21/22)
Scored 100+ points	
Won by 30-39 points	
	Jers (36) & Aneesah Morrow (35) at DePaul (11/20/22)
Individual had 10+ acciete	
	Saniya Rivers (6) at [20/18] NC State (1/19/23)
	Khadijah Brown (5) vs. Arkansas-Pine Bluff (12/6/21)
marrada nad o · blooks	



MEIER'S CAREER

Assistant Coach 1993-94

1993-94 UNC Asheville 1994-99 Tulane

Associate Head Coach

1999-2001 Tulane

Head Coach

2001-05 Charlotte 2005-pres. Miami

EDUCATION

Wheaton Central High School, 1985 Duke University

> B.A. English (Literature), 1989 M.A. English (Teaching English), 1990

NCAA APPEARANCES

2003 - Charlotte - First Round

2011 - Miami - Second Round

2012 - Miami - Second Round

2013 - Miami - First Round

2015 - Miami - Second Round

2016 - Miami - First Round

2017 - Miami - Second Round

2018 - Miami - First Round

2019 - Miami - Second Round

2022 - Miami Second Round

WNIT APPEARANCES

2004 - Charlotte - Second Round

2005 - Charlotte - First Round

2006 - Miami - Second Round

2010 - Miami - Finals

2014 - Miami - First Round

PLAYING CAREER

Wheaton Central High School, 1981-85 Duke University, 1985-90 BBC Mini-Flat Waregem (Belgium), 1990-93

MISCELLANEOUS

ACC Rookie of the Year, 1986
GTE Academic All-American, 1988
First Team All-ACC, 1990
Kodak/WBCA District All-American, 1990
Duke Hall of Honor Inductee, 2002
ACC 50th Anniversary Team, 2002
C-USA Coach of the Year, 2003
WBCA Regional Coach of the Year, 2003
ACC Legend, 2006
Wheaton Central HS HOF Inductee, 2009
ACC Coach of the Year, 2011
WBCA Region 2 Coach of the Year, 2011
AP National Coach of the Year, 2011
USA Basketball Coach of the Year, 2013
UM Sports HOF Inductee, 2017

HEAD COACH KATIE MEIER

18th Season | Duke, 1989 (B.A.) | Duke, 1990 (M.A.)

Career Record: 418-268 | UM Record: 342-223 | ACC Record: 147-139

Katie Meier completed her 17th season at the helm of the Hurricanes' women's basketball program in 2021-22. A well-known and respected figure in women's basketball with 21 years of head coaching experience, Meier has worked tirelessly to put her mark on Miami's program and to build a winning tradition.

In her 17 seasons leading the Canes, Meier has amassed 10 20-win seasons and coached the team to 12 postseason appearances, including 10 straight from 2009-2019. Meier is the all-time winningest basketball coach – men's or women's – at Miami with 324 career victories.

Through the 2021-22 campaign, Meier boasts a career record of 400-256 and holds a 324-211 mark during her time heading up the Miami program

Honors and Accolades

Meier has been recognized for her coaching success numerous times throughout her career. From being named a co-recipient of the 2013 USA Basketball National Coach of the Year award following a 9-0 record and gold medal at the 2013 FIBA U19 World Championship, to being inducted into the University of Miami Sports Hall of Fame in 2017, Meier's name has become synonymous with elite basketball.

One of the most prestigious honors bestowed on Meier came at the conclusion of the 2010-11 season when she was named the Associated Press National Coach of the Year - sharing the award with Connecticut's Geno Auriemma and Stanford's Tara VanDerveer. That season, Meier led the Hurricanes into the NCAA tournament for the first time since 2004 and coached the Canes to their first NCAA Tournament win since 1993.

The Canes entered the 2010-11 season with high internal expectations, but were picked eighth in the Preseason ACC Poll. Miami exceeded all outside expectations posting a perfect 20-0 record inside BankUnited Center and finished conference play with a 12-2 record, earning their first regular season conference title since joining the league in 2004. As a result, Meier was named the ACC Coach of the Year and later would be selected as the WBCA/RUSSELL ATHLETIC Region 2 Coach of the Year, as voted on by her peers.

During the 2011-12 season, Meier coached the Canes to their highest ranking in program history at No. 5. Miami went undefeated at home for the second consecutive season, pushing the home win streak to 40 games.

Six coaches who have been assistants for Meier during her head coaching career have gone on to earn Division I head coaching positions: Octavia Blue (Kennesaw State), Lynn Bria (Stetson), Amanda Butler (Florida and Clemson), Darrick Gibbs (North Florida), Carolyn Kieger (Penn State) and Stephanie McCormick (Western Carolina).

All About the Players

Meier has developed Miami into a program committed to its players and said players have flourished over the last 15 years.

Five All-Americans have emerged under Meier's tutelage: Tamara James (2006), Shenise Johnson (2011, 2012), Riquna Williams (2011, 2012), Adrienne Motley (2016) and Beatrice Mompremier (2019, 2020).

All five of those players were drafted into the WNBA following their time at Miami, most recently being Mompremier who was selected 20th overall by the Los Angeles Sparks in the 2020 WNBA Draft. In total, Meier has coached 24 players that have gone on to play professionally, whether that is in the WNBA or overseas.

Under Meier's direction, 12 players have earned All-ACC Team postseason accolades, including Shenise Johnson who earned ACC Player of the Year (2011). Five Canes have been tabbed to the ACC All-Defensive Team, while four rookies have made an appearance on the ACC All-Freshman Team. Emese Hof ('18), earned the first ACC Most Improved Player for Miami in program history.

Meier's players have also excelled in the classroom as 12 players have earned a spot on the ACC All-Academic team, with four players earning multi-year bids. Additionally, Miami has placed someone on the ACC Honor Roll in 15 of Meier's 15 seasons.

A New Era

Hired April 19, 2005, Meier was appointed by then-Miami AD Paul Dee in front of national and local media, fans, alumni and support staff, signifying the beginning of a new era.

Following an unprecedented career as one of the greatest athletes to ever play in the Atlantic Coast Conference, Meier quickly established herself in the coaching ranks. Following an impressive four-year tenure as the head coach at Charlotte where she helped bring the 49er program into national prominence, Meier made it clear that her goal was to make Miami one of the premier women's basketball programs in the country.

Creating a Winning Program

In her first season, Meier wasted little time in making the first steps towards those goals. The Hurricanes posted an impressive overall record of 17-13 and earned a berth into the second round of the 2006 WNIT. Standout Tamara James produced one of the greatest seasons ever seen by a UM player, becoming Miami's all-time leading scorer. James was selected with the eighth overall pick in the 2006 WNBA Draft by the Washington Mystics.

Over the next two years, the Hurricanes continued to develop under Meier's direction. Miami's Renee Taylor emerged as the ACC's leading scorer in 2006-07, while Maurita Reid finished the 2007-08 campaign with 110 steals (second in the ACC and fifth in the NCAA).

With the No. 21-ranked incoming recruiting class, Meier and the Hurricanes saw significant improvement during

the 2008-09 season. The freshman class was highlighted by McDonald's All-American Shenise Johnson of Henrietta, N.Y., and Riquna Williams from nearby Pahokee, Fla. Under Meier's guidance, Johnson was named the ACC Rookie of the Week on three occasions and was named to the ACC All-Freshmen team as well as ACC Honorable Mention. The versatile guard/forward also led the U19 USA team to a gold medal finish in the 2009 World Championships in Bangkok, Thailand.

The 2009-10 season was one of the most successful in program history. Under Meier's vision, the Hurricanes advanced to the WNIT Championship game. Miami posted a 22-14 overall record - the first 20-win campaign since the 2002-03 season and just the eighth all-time in history. In her sophomore season, Johnson was named first team All-ACC, while a healthy Riquna Williams garnered second-team honors. The tandem led Miami to a 5-1 WNIT record - the deepest postseason run in team history, with both earning all-tournament honors along the way.

Following the success of the 2009-10 campaign, Meier signed a contract extension through 2015 and the Hurricanes continued their rise in the ACC. Miami earned a conference regular season title in 2010-11 and returned to the NCAA Tournament for the first time in seven seasons. Johnson was named to four different All-America squads and became the second player in program history to be named the conference player of the year (Frances Savage - BIG EAST - 1992). Williams, along with Johnson, was named First Team All-ACC and was the conference scoring leader, posting 21.7 points per game.

Miami's dominance continued into the 2011-12 season. The Canes finished second in the conference standings with a record of 14-2 and were 26-6 overall, earning a No. 3 seed in the NCAA Tournament.

Seniors Shenise Johnson and Riquna Williams continued to shine in the ACC as the duo were second and third in the league in scoring and each were again named First Team All-ACC. Johnson was also named to the All-ACC Defensive Team for the third consecutive season and earned a place on five different All-America teams, including the WBCA squad for the second straight year. Williams earned AP All-America third team recognition in her final collegiate campaign as well.

After reaching the WNIT in 2014, Meier guided the Hurricanes back to the NCAA Tournament in 2015 and the 11th-seeded Hurricanes defeated No. 6 seed Washington in the first round, before dropping their second round matchup against third-seeded lowa, the host school.

Earlier in the 2014-15 season, Meier also led the Hurricanes to the program's first win over a team in the top four of the AP Poll. They defeated No. 4/4 Notre Dame, 78-63, the Fighting Irish's only loss in their first two years in the ACC. Sophomore guard Adrienne Motley went on to be named a consensus First Team All-ACC pick after averaging 16.9 points on 49.2 percent shooting. Meier also earned her 250th career win during the season.

In 2015-16, Meier led Miami to a 24-9 record to tie for the fifth-most wins in a season in program history. Miami received a No. 5 seed the NCAA Tournament and made its fifth appearance in the field in the past six years. The 2015-16 campaign also saw the Hurricanes beat both Duke and North Carolina in the same year for the first time. The victory at North Carolina was good for the 200th of Meier's tenure at Miami. Adrienne Motley was also tabbed as a consensus First Team All-ACC honoree for the second straight year, in addition to garnering WBCA All-America Team Honorable Mention recognition.

In 2016-17, Meier guided the Hurricanes to a second straight 24-9 record. In the quarterfinals of the ACC Tournament, Miami again defeated a Florida State team ranked in the top 10, downing the No. 8/12 Seminoles, 56-54, to earn back-to-back semifinal appearances for the first time. The Hurricanes beat four top-25 teams, defeating three ranked teams – two of which were in the top 10 – away from home for the first time in the ACC era. Miami earned a No. 4 seed in the NCAA Tournament, hosting the first two rounds of play, and reached the second round for the fourth time in seven years.

Adrienne Motley and Jessica Thomas were both Second Team All-ACC picks in 2016-17, with Motley becoming Miami's fifth WNBA Draft pick. In addition, Motley, Thomas and Keyona Hayes formed the second Miami teammate trio to all reach 1,000 points and each signed a WNBA contract, the first time three Hurricanes in the same class did so.

Despite losing many talented players to graduation and injuries, Meier led the Hurricanes to a 21-11 finish in 2017-18 and surpassed 250 wins in her tenure with the program. Erykah Davenport, a Second Team All-ACC honoree, and Keyanna Harris became the first Miami seniors to make four straight NCAA Tournaments. Miami had two freshman all-league honorees for the first time since 1992-93 in the BIG EAST, as Mykea Gray and Kelsey Marshall both made the cut.

In 2018-19, Meier guided her team to a 10th consecutive postseason appearance, including an eighth trip to the NCAA Tournament in the last nine years and fifth straight NCAA Tournament bid. Miami also reached 20-plus wins for the ninth time in 10 years and double-digit ACC victories for the seventh time in nine years.

Establishing Her Legacy as a Player

Meier's success as a coach is a direct reflection of her playing career as a standout at Duke University. A four-year letter winner for the Blue Devils under head coach Debbie Leonard from 1986-90, Meier's name is scattered throughout the Duke record books.

She currently ranks among the school's all-time career leaders in scoring average (16.2 points per game), steals (232), free throws made (447) and free throws attempted (624). She is also listed among Duke's leaders in career points (1,761), field goals made (653), field goals attempted (1,283), assists (409) and rebounding average (6.1 rebounds per game).

Meier wasted no time making her mark at Duke, earning ACC Rookie of the Year and Basketball Yearbook Freshman All-America honors in 1986. Meier injured her knee in 1988 during her junior season and ultimately missed the entire 1988-89 campaign while recovering.

Meier returned to Duke for her senior season in 1990 without missing a beat, earning Kodak/WBCA District 2 All-America and All-ACC first team accolades while being named the Blue Devils' most valuable player.

In 2002, Meier was honored by Duke for her efforts as a player when she was named to the inaugural induction class in the Blue Devils' Hall of Honor. That same year, Meier was named to the ACC's 50th Anniversary Team. In 2006, she was once again honored by the conference when she was named an ACC Legend at the 2006 ACC Women's Basketball Tournament.

Meier's success on the court was only outdone by her accomplishments in the classroom. She was named to the Dean's List from 1986-88. In 1988 she also earned GTE Academic All-America Second Team honors.

After receiving a bachelor's degree in English with cum laude honors in 1989, Meier went on to earn a master's degree in teaching English from Duke in 1990.

Following her career at Duke, Meier moved overseas to play three seasons with BBC Mini-Flat Waregem in Belgium from 1990-93. There, she helped lead her team to three First Division regular season titles and one Belgian Cup Championship. While in Belgium, Meier also spent time teaching classes of conversational English while coaching teams of 15- to 17-year-olds.

A native of Wheaton, Ill., Meier graduated from Wheaton Central High School in 1985 and in October 2009 was inducted into her high school's athletic hall of fame.

MEIER YEAR-BY-YEAR					
		Overall	Conf.		Post-
Year	School	W-L	W-L I	Finish	Season
2001-02	Charlotte	16-13	7-7 1	t-7	
2002-03	Charlotte	21-9	12-2	1	NCAA 0-1
2003-04	Charlotte	17-14	8-6	7	WNIT 1-1
2004-05	Charlotte	22-9	9-5 1	t-5	WNIT 0-1
2005-06	Miami	17-13	6-8	6	WNIT 1-1
2006-07	Miami	11-19	2-12	11	
2007-08	Miami	9-21	2-12	12	
2008-09	Miami	13-17	2-12 1	t-10	
2009-10	Miami	22-14	4-10 1	t-10	WNIT 5-1
2010-11	Miami	28-5	12-2 1	t-1	NCAA 1-1
2011-12	Miami	26-6	14-2	2	NCAA 1-1
2012-13	Miami	21-11	11-7 1	t-4	NCAA 0-1
2013-14	Miami	16-15		8	WNIT 0-1
2014-15	Miami	20-13	8-8	8	NCAA 1-1
2015-16	Miami	24-9	10-6 1	t-5	NCAA 0-1
2016-17	Miami	24-9	10-6	7	NCAA 1-1
2017-18	Miami	21-11	10-6 f	t-6	NCAA 0-1
2018-19	Miami	25-9	12-4	4	NCAA 1-1
2019-20	Miami	15-15	7-11 1	t-11	
2020-21	Miami	11-11	8-10 -	-	
2021-22	Miami	21-13	10-8 1	t-7	NCAA 1-1
2022-23	Miami	18-12	11-7 1	t-6	NCAA 2-0
	Overall	418-268	186-15	8	16-15

MEIED VEAD DV VEAD





Sr. • 5-9 • Montpellier, France

- · Missed the 2021-22 season with a lower body injury
- · Has appeared in 32 games for the Hurricanes
- Led all freshmen in 3-pointers made with 11 in 2019-20
- Ranked the No. 20 international player in the 2018 class by ProspectsNations.com
- Has represented France at multiple FIBA events, including the U18 Women's European Championship (Division A) in Udine, Italy
- Graduated from INSEP, a French training institute for the nation's elite athletes between 15-18 (alums include Tony Parker and Clint Capela)





PLAYER HIGHS

Minutes	
22-23	8, vs. UMES (11/7/22)
Career24	, vs. Florida State (1/5/20)

Points

Field Goals	Made
22-23	1, vs. NC A&T (11/25/22)
	2, 3x, last at Virginia (2/13/20)

Field Goals Attem	iptea
22-23	5, vs. UMES (11/7/22)
Career7, 2x, last vs.	Florida State (1/5/20)

3-Point Fiel	d Goals Made	
22-23	1, vs. NC A&T (11/25/22))
Career	2. 3x. last at Virginia (2/13/20)	ĺ

3-Point Field Goals Attempted

22-23 4, vs. UMES (11/7/22) Career..7, 2x, last vs. Florida State (1/5/20)

Free Throws Made

Career 2, vs. Binghamton (12/17/19)
Free Throws Attempted

ZZ-Z3	 	
Career		

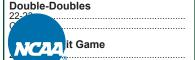
Rebounds	
22-23	2, vs. FAU (11/17/22)
Career	. 2, 4x, last vs. FAU (11/17/22)

Assists			
22-232,	VS.	Boston U	J (11/13/22)

Blocks	
Career2, 2x, last vs. Boston U (11/13/22)	
22-232, VS. DUSIUII U (11/13/22)	

Diocks
22-23
22-23
Career
Caleel

oteais	
22-23	
20000	
Career	



2022-23 game-by-game

			Tota	al	3-Pointers		Free th	Rebounds												
Opponent	Date	GS	MIN	FG-FGA	PCT	3FG-3FGA	PCT	FT-FTA	PCT	OFF	DEF	тот	AVG	PF	ΑТ	ОВ	LK S	TL F	'TS	AVG
UMES	11/07/2022		08:13	0-5	.000	0-4	.000	0-0	.000	1	0	1	1.0	1	0	1	0	0	0	0.0
Boston U.	11/13/2022		05:10	0-2	.000	0-2	.000	0-0	.000	0	0	0	0.5	0	2	0	0	0	0	0.0
Fla. Atlantic	11/16/2022		06:09	0-3	.000	0-2	.000	0-0	.000	1	1	2	1.0	0	0	0	0	0	0	0.0
at Loyola Chicago	11/22/2022		02:24	0-1	.000	0-1	.000	0-0	.000	0	1	1	1.0	1	0	0	0	0	0	0.0
N.C. A&T	11/25/2022		05:21	1-3	.333	1-3	.333	0-0	.000	0	0	0	0.8	0	0	0	0	0	3	0.6
North Florida	12/04/2022		10:27	3-6	.500	2-5	.400	0-0	.000	0	1	1	0.8	1	0	1	0	0	8	1.8
at Florida St.	12/21/2022		00:22	0-1	.000	0-1	.000	0-0	.000	0	0	0	0.7	0	0	0	0	0	0	1.6
Wake Forest	01/15/2023		02:39	0-2	.000	0-2	.000	0-0	.000	0	0	0	0.6	0	0	0	0	0	0	1.4
Boston College	01/26/2023		01:03	0-0	.000	0-0	.000	0-0	.000	0	1	1	0.7	0	0	0	0	0	0	1.2
vs Boston College	03/02/2023		00:39	0-0	.000	0-0	.000	0-0	.000	0	0	0	0.6	0	0	0	0	0	0	1.1
vs Virginia Tech	03/03/2023		02:48	0-1	.000	0-1	.000	0-0	.000	0	0	0	0.5	0	0	0	0	0	0	1.0
Totals		0	45:16	4-24	.167	3-21	.143	0-0	.000	2	4	6	0.5	3	2	2	0	0	11	1.0

Player Averages

	Games Played	Minutes/ game	Points/ game	FG Pct	3FG Pct	FT Pct	Rebounds/ game	Assists/ game	Turnovers/ game	Assist/Turnover ratio	Steals/ game	Blocks/ game
ſ	11	4.1	1.0	16.7	14.3	0.0	0.5	0.2	0.2	1.0	0.0	0.0

OUIL																				
				Field G	ioals	3-Point		F-Throws		Rebounds									Scor	ring
SEASON	TEAM	GP-GS	MIN/AVG	FG-FGA	FG%	3FG-3FGA	3FG%	FT-FTA	FT%	OFF	DEF	тот	AVG	PF-FO	Α	то	BLK	STL	PTS /	AVG
2019-20	UM	25-0	205/8.2	11-49	.224	ESTATS	.239	4-6	.667	1	12	13	0.5	10-0	9	18	0	0	37	1.5
2020-21	UM	4-0	12/3.0	0-1 🚾	BVJENDIS	SPORTS 0-1	.000	0-0	.000	0	0	0	0.0	1-0	0	1	0	0	0	0.0
2022-23	UM	11-0	45/4.1	4-24	.167	3-21	.143	0-0	.000	2	4	6	0.5	3-0	2	2	0	0	11	1.0
тот	AL	40-0	262/6.6	15-74	.203	14-68	.206	4-6	.667	3	16	19	0.5	14-0	11	21	0	0	48	1.2





F • Moulayna Johnson Sidi Baba Sr. • 6-1 • Stockholm, Sweden

- · Made her first appearance in 2022-23 against NC A&T, recording three points and a rebound
- · Consistent rebounder for the Hurricanes, tallying 22 games with five-plus rebounds -- including two with 10 or more boards
- Four-star international prospect according to Keil Moore Basketball
- Represented Sweden in August 2018 at the FIBA U18 Women's European Championship in Udine, Italy
- The second Swedish player to sign with Miami during Katie Meier's tenure





PLAYER HIGHS

Minutes	8, vs. NC A&T (11/25/22)
	33, vs. DePaul (11/23/19)
Points	0 NO AST (44/05/00)

22-233. vs. NC A&T (11/25/22) Career...... 17, vs. North Florida (11/28/20)

Rebounds 22-233, vs. Virginia Tech (1/8/23) Career......16, vs. Syracuse (2/3/22)

Assists 22-23 Career.....4, vs. DePaul (11/23/19)

Steals Career 2, 2x, last vs. NC A&T (11/22/19)

Blocks

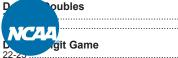
Field Goals Made 22-231, vs. NC A&T (11/25/22) Career......6, vs. North Florida (11/28/20)

Career...... 13, vs. North Florida (11/28/20)

3-Point Field Goals Made

3-Point Field Goals Attempted Career..5, 2x, last vs. Virginia Tech (3/4/21)

Free Throws Made 22-231, vs. UNC (1/5/23) Career.. 4, 4x, last vs. S. Carolina (03/20/22)



2022-23 game-by-game


				Tot	al	3-Point	Free tl	Rebounds												
Opponent	Date	GS	MIN	FG-FGA	PCT	3FG-3FGA	PCT	FT-FTA	PCT	OFF	DEF	тот	AVG	PF	A	то	BLK	STL	PTS	AVG
N.C. A&T	11/25/2022		07:41	1-1	1.000	0-0	.000	1-1	1.000	0	1	1	1.0	0	0	0	0	0	3	3.0
Columbia	11/27/2022		05:53	0-1	.000	0-0	.000	0-0	.000	1	0	1	1.0	0	0	0	0	0	0	1.5
Florida	12/11/2022		03:53	0-0	.000	0-0	.000	0-0	.000	0	0	0	0.7	0	0	1	0	0	0	1.0
at Florida St.	12/21/2022		07:02	0-1	.000	0-0	.000	0-0	.000	0	0	0	0.5	1	0	1	0	0	0	8.0
at Pittsburgh	01/01/2023		03:40	0-1	.000	0-0	.000	0-0	.000	0	0	0	0.4	0	0	1	0	0	0	0.6
North Carolina	01/05/2023		04:49	0-0	.000	0-0	.000	1-2	.500	0	2	2	0.7	0	0	0	0	0	1	0.7
Virginia Tech	01/08/2023		06:21	0-0	.000	0-0	.000	0-0	.000	0	3	3	1.0	0	0	0	0	0	0	0.6
Totals		0	39:19	1-4	.250	0-0	.000	2-3	.667	1	6	7	1.0	1	0	3	0	0	4	0.6

Player Averages

,											
Games Played	Minutes/ game	Points/ game	FG Pct	3FG Pct	FT Pct	Rebounds/ game	Assists/ game	Turnovers/ game	Assist/Turnover ratio	Steals/ game	Blocks/ game
7	5.6	0.6	25.0	0.0	66.7	1.0	0.0	0.4	0.0	0.0	0.0

				Field G	oals	3-Poir	nt	F-Thr	ows		Rebo	unds							Sco	ring
SEASON	TEAM	GP-GS	MIN/AVG	FG-FGA	FG%	3FG-3FGA	3FG%	FT-FTA	FT%	OFF	DEF	TOT	AVG	PF-FO	Α	то	BLK	STL	PTS	AVG
2019-20	UM	25-3	396/15.8	20-77	.260	10-44	.227	8-16	.500	22	36	58	2.3	19-0	20	24	1	9	58	2.3
2020-21	UM	19-6	359/18.9	22-79	.278	STATS	.243	16-22	.727	18	50	68	3.6	20-0	7	14	2	4	69	3.6
2021-22	UM	31-0	445/14.3	14-	BY GENOUS S	PORTS 4-31	.129	16-24	.667	22	87	109	3.5	21-0	14	21	3	9	48	1.5
2022-23	UM	7-0	39/5.6	1-4	.250	0-0	.000	2-3	.667	1	6	7	1.0	1-0	0	3	0	0	4	0.6
TOTA	AL	82-9	1238/15.1	57-230	.248	23-112	.205	42-65	.646	63	179	242	3.0	61-0	41	62	6	22	179	2.2





Gr. • 6-0 • Chicago, III.

- Has tallied 21 double-digit scoring games this season has eclipsed the 20-point mark three times
- Paces the Hurricanes in rebounding (5.8) and steals (1.6) and sits second in scoring (12.1)
- · Has recorded three double-doubles this season, one of 18 ACC players to tally three or more
- Set new career highs in assists (six), steals (seven), 3-point field goals made (four) and free throws made (11) this season
- Scored 15 straight points, including the game-winning buzzer-beater, to take down No. 4 Louisville in the ACC Tournament quarterfinals
- 2022 ACC All-Tournament team member

the 2018-19 season due to NCAA transfer rules

as a four-star recruit by ProspectsNation.com and a three-star prospect

PLAYER HIGHS

Minutes	
22-23	38, at Clemson (2/2/23)
	39, vs. Virginia Tech (3/4/21)

Points 22-2323, vs. Boston College (1/26/23) Career.....27, 2x, last vs. Louisville (3/4/22)

Rebounds
22-23 11, 2x, last vs. Virginia (2/26/23)
Career 13, vs. Jacksonville (11/25/20)

Assists		
22-23 6,	vs. Wake Fo	prest (1/15/23)
Career 6.	vs. Wake Fo	orest (1/15/23)

Steals	
22-23 7,	s. Boston College (1/26/23)
Career 7.	s. Boston College (1/26/23)

BIOCKS	
22-23	2. vs. UMES (11/7/22)
Career3, vs	. 2, vs. UMES (11/7/22) s. Florida State (2/7/21)

Field G	als Made
22-23	
Career	11 2x last vs. Louisville (3/4/22)

Field Goa	ls Attempted
22-23	16, vs. Virginia (2/26/23)
Caroor	10 ve Virginia Toch (3/4/21)

3-Point Field Goals Made 22-23 4, 2x, last at Florida St. (12/21/22) Career... 4, 4x, last at Florida St. (12/21/22)

3-Point Field Goals Attempted

22-23 8, 2x, last at Florida St. (12/21/22) Career... 8, 2x, last at Florida St. (12/21/22)

Free Throws Made

22-23 11, vs. Boston College (1/26/23) Career..... 11, vs. Boston College (1/26/23)

Free Throws Attempted 22-23 16, vs. Boston College (1/26/23) Career..... 16, vs. Boston College (1/26/23)

ubles4, last vs. Virginia (2/26/23)9, last vs. Virginia (2/26/23) ⊿igit Game

2022-23 game-by-game

				Tota	I	3-Point	ers	Free t	hrows		Rebo	ounds								
Opponent	Date	GS	MIN	FG-FGA	PCT	3FG-3FGA	PCT	FT-FTA	PCT	OFF	DEF	TOT	AVG	PF	Α	то	BLK S	STL	PTS	AVG
UMES	11/07/2022	*	20:39	5-11	.455	0-2	.000	3-4	.750	5	5	10	10.0	0	3	0	2	1	13	13.0
Stetson	11/10/2022	*	20:30	2-4	.500	0-1	.000	8-11	.727	2	4	6	8.0	2	2	0	0	2	12	12.5
Boston U.	11/13/2022	*	22:53	5-10	.500	4-6	.667	0-0	.000	0	4	4	6.7	2	4	1	0	4	14	13.0
Fla. Atlantic	11/16/2022	*	16:17	1-5	.200	0-2	.000	1-2	.500	1	1	2	5.5	2	1	0	0	1	3	10.5
at DePaul	11/20/2022	*	31:14	6-13	.462	3-6	.500	3-4	.750	2	4	6	5.6	4	0	2	0	2	18	12.0
at Loyola Chicago	11/22/2022	*	26:20	5-7	.714	1-2	.500	1-1	1.000	1	3	4	5.3	0	3	3	0	1	12	12.0
N.C. A&T	11/25/2022	*	16:24	3-4	.750	1-2	.500	1-2	.500	0	0	0	4.6	2	2	1	0	1	8	11.4
Columbia	11/27/2022	*	28:54	5-11	.455	1-4	.250	0-0	.000	2	8	10	5.3	4	3	4	1	1	11	11.4
Michigan	12/01/2022	*	25:44	5-10	.500	3-6	.500	0-0	.000	2	2	4	5.1	4	3	4	0	2	13	11.6
North Florida	12/04/2022	*	21:46	3-6	.500	2-3	.667	1-2	.500	0	4	4	5.0	1	2	3	0	1	9	11.3
Florida	12/11/2022	*	34:43	5-13	.385	2-8	.250	6-7	.857	2	5	7	5.2	4	2	0	0	2	18	11.9
at Florida St.	12/21/2022	*	31:05	7-14	.500	4-8	.500	2-2	1.000	1	4	5	5.2	2	1	5	0	3	20	12.6
Notre Dame	12/29/2022	*	26:31	5-13	.385	0-6	.000	2-3	.667	2	7	9	5.5	4	2	1	0	5	12	12.5
at Pittsburgh	01/01/2023	*	30:35	2-6	.333	0-2	.000	0-0	.000	1	3	4	5.4	2	2	2	0	1	4	11.9
at Georgia Tech	01/12/2023		18:17	5-8	.625	2-4	.500	1-1	1.000	0	3	3	5.2	1	3	1	0	3	13	12.0
Wake Forest	01/15/2023	*	32:42	5-12	.417	0-3	.000	3-4	.750	0	3	3	5.1	2	6	3	0	1	13	12.1
at NC State	01/19/2023	*	35:24	3-10	.300	0-5	.000	0-0	.000	1	6	7	5.2	3	0	3	0	2	6	11.7
Boston College	01/26/2023	*	31:18	6-14	.429	0-4	.000	11-16	.688	3	4	7	5.3	2	1	2	0	7	23	12.3
at Wake Forest	01/29/2023	*	24:25	4-10	.400	0-3	.000	0-0	.000	0	5	5	5.3	2	1	4	1	0	8	12.1
at Clemson	02/02/2023	*	38:23	9-14	.643	0-2	.000	1-1	1.000	2	4	6	5.3	3	2	2	0	1	19	12.5
Georgia Tech	02/05/2023	*	29:30	4-11	.364	0-1	.000	1-4	.250	2	3	5	5.3	1	0	2	0	1	9	12.3
Florida St.	02/09/2023	*	33:10	3-14	.214	1-3	.333	3-4	.750	2	3	5	5.3	2	3	2	0	0	10	12.2
at Duke	02/12/2023	*	22:15	0-5	.000	0-3	.000	3-4	.750	0	4	4	5.2	2	1	2	0	0	3	11.8
Clemson	02/16/2023	*	36:24	7-13	.538	0-1	.000	3-4	.750	1	10	11	5.5	2	2	1	1	2	17	12.0
at Syracuse	02/19/2023	*	32:23	8-15	.533	0-1	.000	3-5	.600	1	7	8	5.6	1	3	1	0	0	19	12.3
at Louisville	02/23/2023	*	26:52	1-4	.250	1-2	.500	2-3	.667	1	8	9	5.7	3	1	4	0	2	5	12.0
Virginia	02/26/2023	*	32:03	8-16	.500	1-3	.333	3-4	.750	1	10	11	5.9	2	3	1	0	2	20	12.3
vs Boston College	03/02/2023	*	32:52	6-13	.462	1-3	.333	0-0	.000	1	8	9	6.0	1	2	1	1	2	13	12.3
vs Virginia Tech	03/03/2023	*	19:40	0-5	.000	0-3	.000	2-2	1.000	0	1	1	5.8	3	0	2	0	0	2	12.0
vs Oklahoma St.	03/18/2023	*	29:08	5-13	.385	1-2	.500	0-1	.000	3	3	6	5.8	2	3	2	0	1	11	11.9
at Indiana	03/20/2023	*	21:20	5-9	.556	3-4	.750	5-8	.625	0	5	5	5.8	4	1	1	0	0	18	12.1
Totals		30	849:41	138-313	.441	31-105	.295	69-99	.697	39	141	180	5.8	69	62	60	6	51	376	12.1

Player Averages

Games Played	Minutes/ game	Points/ game	FG Pct	3FG Pct	FT Pct	Rebounds/ game	Assists/ game	Turnovers/ game	Assist/Turnover ratio	Steals/ game	Blocks/ game
31	27.4	12.1	44.1	29.5	69.7	5.8	2.0	1.9	1.0	1.6	0.2

			nt	F-Throws Rebounds											Scor	ing				
SEASON	TEAM	GP-GS	MIN/AVG	FG-FGA	FG%	3FG-3FGA	3FG%	FT-FTA	FT%	OFF	DEF	TOT	AVG	PF-FO	Α	TO	BLK	STL	PTS	AVG
2017-18	WVU	35-0	286/8.2	35-79	.443	0-0	.000	18-41	.439	25	26	51	1.5	34-1	12	23	10	19	88	2.5
2019-20	UM	25-15	415/16.6	46-127	.362	12-41	.293	18-31	.581	35	63	98	3.9	58-1	15	39	9	22	122	4.9
2020-21	UM	22-21	519/23.6	89-178	.500	19-61	.311	39-61	.639	32	86	118	5.4	42-0	29	38	9	27	236	10.7
2021-22	UM	24-21	497/20.7	71-1	I AVF	STATS	.341	27-39	.692	27	73	100	4.2	43-0	19	43	6	32	184	7.7
2022-23	UM	31-30	850/27.4	138-313	y GENTUS	^{окт} 31-105	.295	69-99	.697	39	141	180	5.8	69-0	62	60	6	51	376	12.1
TOTAL F	OR UM	102-87	2281/22.4	344-780	.441	77-251	.307	153-230	.665	133	363	496	4.9	212-1	125	180	30	132	918	9.0
тот	٩L	137-87	2567/18.7	379-859	.441	77-251	.307	171-271	.631	158	389	547	4.0	246-2	137	203	40	151	1006	7.3





G • Jasmyne Roberts So. • 5-10 • Jacksonville, Fla.

- · Has more than tripled her scoring and rebounding output from a season ago
- Earned the first ACC Player of the Week honor of her career on Feb. 6
- Set a new career highs in points (23), rebounds (nine), assists (four), field goals made (nine) and 3-point field goals made (five) this season
- Has scored in double-figures on 11 occasions this season and set a new double-digit streak at five
- Went from starting zero games in 2021-22 to starting 19 in 2022-23
- Led her team to the Florida High School Athletic Association's Final Four, team was named District Champions
- Tabbed the Florida Times-Union All-First Coast Player of the Year and News4Jax Player of the Year two

NC44

2021 USA TODAY Greater Jacksonville Female Athlete of the Year

PLAYER HIGHS

Minutes

22-2334, 2x, last vs. Florida St. (2/9/23) Career....34, 2x, last vs. Florida St. (2/9/23)

Points

22-2323, vs. Virginia Tech (1/8/23) Career......23, vs. Virginia Tech (1/8/23)

Rebounds

3x, last vs. Georgia Tech (2/5/23) k, last vs. Georgia Tech (2/5/23)

4, vs. UNF (12/4/22) 4, vs. UNF (12/4/22)

Steals

Blocks

22-231, 5x, last vs. Clemson (2/16/23) Career......2, at Virginia (2/15/22)

Field Goals Made

22-239, at Clemson (2/2/23) Career......9, at Clemson (2/2/23)

Field Goals Attempted 22-2316, at Clemson (2/2/23)

Career......16, at Clemson (2/2/23)

3-Point Field Goals Made

3-Point Field Goals Attempted

22-237, 2x, last vs. Florida St. (2/9/23) Career.....7, 2x, last vs. Florida St. (2/9/23)

Free Throws Made

22-23 .. 4, 3x, last at Wake Forest (1/29/23) Career 4, 3x, last at Wake Forest (1/29/23)

Free Throws Attempted

22-23 6, 2x, last at Clemson (2/2/23) Career....... 6, 2x, last at Clemson (2/2/23)

Double-Doubles

22-23 Career.....

Double-Digit Game

22-2311

2022-23 game-by-game

				Tota	ıl	3-Point	ers	Free ti	nrows		Rebo	unds								
Opponent	Date	GS	MIN	FG-FGA	PCT	3FG-3FGA	PCT	FT-FTA	PCT	OFF	DEF	TOT	AVG	PF	Α	то	BLK	STL	PTS	AVG
UMES	11/07/2022		20:16	4-10	.400	1-4	.250	3-4	.750	3	2	5	5.0	1	1	4	1	0	12	12.0
Stetson	11/10/2022		15:00	1-3	.333	1-2	.500	2-2	1.000	1	2	3	4.0	1	0	0	1	0	5	8.5
Boston U.	11/13/2022		20:31	1-6	.167	0-2	.000	0-0	.000	2	2	4	4.0	2	1	0	0	0	2	6.3
Fla. Atlantic	11/16/2022		14:15	1-5	.200	0-2	.000	0-0	.000	0	6	6	4.5	4	2	1	0	0	2	5.3
at DePaul	11/20/2022		08:27	1-1	1.000	1-1	1.000	3-4	.750	0	3	3	4.2	1	0	0	0	1	6	5.4
at Loyola Chicago	11/22/2022		11:56	2-4	.500	0-1	.000	0-0	.000	0	3	3	4.0	1	1	0	1	0	4	5.2
N.C. A&T	11/25/2022		16:15	4-8	.500	1-1	1.000	0-1	.000	1	4	5	4.1	3	2	1	0	2	9	5.7
Columbia	11/27/2022		12:14	2-5	.400	1-1	1.000	0-1	.000	2	1	3	4.0	1	1	0	0	0	5	5.6
Michigan	12/01/2022		07:09	0-1	.000	0-1	.000	3-4	.750	0	1	1	3.7	1	0	1	0	0	3	5.3
North Florida	12/04/2022		18:46	3-7	.429	1-3	.333	1-1	1.000	1	1	2	3.5	0	4	0	0	4	8	5.6
Florida	12/11/2022		20:18	0-1	.000	0-1	.000	4-6	.667	2	2	4	3.5	2	1	0	0	0	4	5.5
at Florida St.	12/21/2022		09:45	1-2	.500	0-0	.000	0-0	.000	1	2	3	3.5	0	1	0	0	0	2	5.2
Notre Dame	12/29/2022		13:29	2-8	.250	0-1	.000	3-4	.750	4	2	6	3.7	2	1	2	0	2	7	5.3
at Pittsburgh	01/01/2023		28:34	5-9	.556	2-5	.400	3-4	.750	2	7	9	4.1	3	2	1	0	3	15	6.0
North Carolina	01/05/2023	*	27:11	2-6	.333	2-4	.500	4-4	1.000	1	8	9	4.4	5	2	3	0	1	10	6.3
Virginia Tech	01/08/2023	*	34:16	8-12	.667	5-7	.714	2-2	1.000	0	8	8	4.6	1	1	0	0	0	23	7.3
at Georgia Tech	01/12/2023	*	27:30	3-6	.500	0-2	.000	1-2	.500	3	3	6	4.7	1	1	1	0	1	7	7.3
Wake Forest	01/15/2023	*	19:58	2-5	.400	0-1	.000	1-3	.333	1	4	5	4.7	3	1	0	0	0	5	7.2
at NC State	01/19/2023	*	34:06	2-4	.500	1-1	1.000	1-1	1.000	0	3	3	4.6	1	3	3	1	0	6	7.1
Boston College	01/26/2023	*	22:33	3-7	.429	0-1	.000	0-0	.000	1	2	3	4.6	2	2	1	1	0	6	7.1
at Wake Forest	01/29/2023	*	31:27	3-6	.500	0-1	.000	4-4	1.000	3	4	7	4.7	3	1	1	0	0	10	7.2
at Clemson	02/02/2023	*	31:01	9-16	.563	1-3	.333	2-6	.333	3	4	7	4.8	2	3	1	0	1	21	7.8
Georgia Tech	02/05/2023	*	31:17	5-12	.417	1-4	.250	2-2	1.000	0	9	9	5.0	2	1	2	0	2	13	8.0
Florida St.	02/09/2023	*	34:04	8-14	.571	3-7	.429	0-0	.000	3	3	6	5.0	2	2	1	0	0	19	8.5
at Duke	02/12/2023	*	31:40	5-9	.556	2-5	.400	0-0	.000	0	6	6	5.0	3	2	2	0	2	12	8.6
Clemson	02/16/2023	*	21:57	2-5	.400	2-2	1.000	0-0	.000	0	0	0	4.8	4	2	3	1	2	6	8.5
at Syracuse	02/19/2023	*	19:50	3-5	.600	0-0	.000	0-0	.000	0	3	3	4.8	3	3	2	0	1	6	8.4
at Louisville	02/23/2023	*	24:14	2-9	.222	0-2	.000	1-3	.333	5	0	5	4.8	2	1	2	0	1	5	8.3
Virginia	02/26/2023	*	17:19	3-7	.429	0-3	.000	0-0	.000	0	0	0	4.6	1	1	1	0	0	6	8.2
vs Boston College	03/02/2023	*	19:18	3-6	.500	1-2	.500	0-0	.000	1	0	1	4.5	1	3	1	0	1	7	8.2
vs Virginia Tech	03/03/2023	*	32:06	2-10	.200	0-1	.000	0-1	.000	3	5	8	4.6	4	1	2	1	1	4	8.1
vs Oklahoma St.	03/18/2023	*	32:16	6-10	.600	0-2	.000	0-1	.000	6	1	7	4.7	4	0	2	0	2	12	8.2
at Indiana	03/20/2023	*	37:50	5-10	.500	3-4	.750	3-4	.750	1	5	6	4.7	1	1	1	0	1	16	8.4
Totals		19	746:48	103-229	.450	29-77	.377	43-64	.672	50	106	156	4.7	67	48	39	7	28	278	8.4

Player Averages

Games Played	Minutes/ game	Points/ game	FG Pct	3FG Pct	FT Pct	Rebounds/ game	Assists/ game	Turnovers/ game	Assist/Turnover ratio	Steals/ game	Blocks/ game
33	22.6	8.4	45.0	37.7	67.2	4.7	1.5	1.2	1.2	0.8	0.2

				Field G	oals	3-Poi	nt	F-Thr	ows		Rebo	unds							Scor	ring
SEASON	TEAM	GP-GS	MIN/AVG			3FG-3FGA	3FG%	FT-FTA	FT%	OFF	DEF	TOT	AVG	PF-FO	Α	то	BLK	STL	PTS	AVG
2021-22	UM	28-0	225/8.0	22- NCAL	Y GENTUS SP	STATS3	.385	5-9	.556	11	30	41	1.5	29-0	11	22	2	21	54	1.9
2022-23	UM	33-19	747/22.6	103-229	.450	29-77	.377	43-64	.672	50	106	156	4.7	67-1	48	39	7	28	278	8.4
тот	AL	61-19	972/15.9	125-276	.453	34-90	.378	48-73	.658	61	136	197	3.2	96-1	59	61	9	49	332	5.4





Sr. • 5-10 • Zagreb, Croatia

- In ACC play last season, averaged 3.2 assists per game and a 1.6 assist/turnover ratio
- Tallied 22 multi-assist games last season and recorded five or more assists in seven games
- Transferred to Miami in 2020 after playing two seasons at Wyoming
- Named to the Mountain West All-Freshman Team in 2018-19
- Member of the U18 and U20 National Women's Team in Croatia
- Represented Croatia at the FIBA Women's Eurobasket Qualifiers in Nov. 2020
- Both parents, Mlhaden and Ivana, played basketball professionally and father served as an assistant coach for the Croatian national team from 2009-11; 2013



2022-23 game-by-game

				Tota	ıl	3-Point	ers	Free th	irows		Rebo	unds	5							
Opponent	Date	GS	MIN	FG-FGA	PCT	3FG-3FGA	PCT	FT-FTA	PCT	OFF	DEF	тот	AVG	PF	Α	то	BLK	STL	PTS	AVG
UMES	11/07/2022	*	22:05	0-6	.000	0-5	.000	0-0	.000	0	3	3	3.0	0	2	4	0	2	0	0.0
Stetson	11/10/2022	*	22:41	2-7	.286	0-3	.000	2-2	1.000	0	4	4	3.5	1	2	2	1	2	6	3.0
Boston U.	11/13/2022	*	21:51	0-2	.000	0-2	.000	0-0	.000	0	2	2	3.0	1	4	2	0	1	0	2.0
Fla. Atlantic	11/16/2022	*	18:29	4-9	.444	3-4	.750	0-0	.000	0	1	1	2.5	0	2	1	0	0	11	4.3
at DePaul	11/20/2022	*	30:09	0-4	.000	0-2	.000	0-0	.000	0	0	0	2.0	1	4	5	0	3	0	3.4
at Loyola Chicago	11/22/2022	*	25:22	2-6	.333	1-4	.250	0-0	.000	0	2	2	2.0	1	4	0	0	1	5	3.7
N.C. A&T	11/25/2022	*	21:33	3-8	.375	2-5	.400	0-0	.000	0	4	4	2.3	1	3	2	0	1	8	4.3
Columbia	11/27/2022	*	17:57	1-4	.250	1-3	.333	0-0	.000	0	4	4	2.5	3	1	0	0	0	3	4.1
Michigan	12/01/2022	*	27:54	2-4	.500	0-2	.000	0-0	.000	0	1	1	2.3	1	0	5	0	0	4	4.1
North Florida	12/04/2022	*	20:55	0-6	.000	0-4	.000	0-0	.000	0	0	0	2.1	0	1	0	0	0	0	3.7
Florida	12/11/2022	*	14:24	1-5	.200	1-4	.250	0-0	.000	0	1	1	2.0	0	0	1	0	1	3	3.6
at Florida St.	12/21/2022	*	11:29	2-7	.286	0-4	.000	0-0	.000	0	0	0	1.8	1	2	1	0	0	4	3.7
Notre Dame	12/29/2022	*	37:56	3-10	.300	0-3	.000	0-0	.000	0	3	3	1.9	1	3	3	0	2	6	3.8
at Pittsburgh	01/01/2023	*	22:27	1-6	.167	1-5	.200	1-2	.500	1	1	2	1.9	2	2	1	0	1	4	3.9
North Carolina	01/05/2023	*	24:51	3-8	.375	1-4	.250	0-0	.000	0	0	0	1.8	2	3	3	0	0	7	4.1
Virginia Tech	01/08/2023	*	24:13	1-3	.333	0-2	.000	0-0	.000	0	2	2	1.8	0	2	1	0	0	2	3.9
at Georgia Tech	01/12/2023	*	18:26	1-4	.250	0-3	.000	0-0	.000	0	0	0	1.7	1	1	1	0	0	2	3.8
Wake Forest	01/15/2023		19:20	0-2	.000	0-1	.000	0-0	.000	0	0	0	1.6	0	3	2	0	1	0	3.6
at NC State	01/19/2023		07:41	0-1	.000	0-0	.000	0-0	.000	0	1	1	1.6	1	1	2	0	0	0	3.4
Boston College	01/26/2023		25:24	6-10	.600	1-2	.500	0-0	.000	0	3	3	1.7	0	3	1	0	2	13	3.9
at Wake Forest	01/29/2023		08:30	0-1	.000	0-1	.000	0-0	.000	1	1	2	1.7	0	0	0	0	0	0	3.7
at Clemson	02/02/2023		17:40	0-2	.000	0-1	.000	0-0	.000	0	2	2	1.7	2	3	1	0	0	0	3.5
Georgia Tech	02/05/2023		14:24	2-4	.500	0-0	.000	2-2	1.000	0	0	0	1.6	0	1	1	0	0	6	3.7
Florida St.	02/09/2023		05:33	0-0	.000	0-0	.000	0-0	.000	0	1	1	1.6	0	1	1	0	0	0	3.5
at Duke	02/12/2023		06:10	0-1	.000	0-0	.000	0-0	.000	0	0	0	1.5	1	0	0	0	0	0	3.4
Clemson	02/16/2023		08:45	0-2	.000	0-1	.000	0-0	.000	0	0	0	1.5	0	3	3	0	1	0	3.2
at Syracuse	02/19/2023		23:58	1-3	.333	0-0	.000	0-0	.000	0	1	1	1.4	1	3	1	0	1	2	3.2
at Louisville	02/23/2023		25:08	4-9	.444	2-6	.333	0-0	.000	0	0	0	1.4	0	6	2	0	0	10	3.4
Virginia	02/26/2023		22:24	1-2	.500	0-1	.000	0-0	.000	0	2	2	1.4	0	7	0	0	0	2	3.4
vs Boston College	03/02/2023		19:31	3-6	.500	2-3	.667	1-2	.500	1	0	1	1.4	2	3	2	0	0	9	3.6
vs Virginia Tech	03/03/2023		24:36	1-6	.167	0-0	.000	2-2	1.000	0	2	2	1.4	0	2	0	0	0	4	3.6
vs Oklahoma St.	03/18/2023		10:04	0-2	.000	0-1	.000	0-0	.000	0	0	0	1.4	1	1	2	0	0	0	3.5
at Indiana	03/20/2023		13:12	0-2	.000	0-1	.000	0-0	.000	0	0	0	1.3	0	2	0	0	1	0	3.4
Totals		17	635:03	44-152	.289	15-77	.195	8-10	.800	3	41	44	1.3	24	75	50	1	20	111	3.4

Player Averages

u.y c. <i>r</i>	layer Averages											
Games Played	Minutes/ game	Points/ game	FG Pct	3FG Pct	FT Pct	Rebounds/ game	Assists/ game	Turnovers/ game	Assist/Turnover ratio	Steals/ game	Blocks/ game	
33	19.2	3.4	28.9	19.5	80.0	1.3	2.3	1.5	1.5	0.6	0.0	

PLAYER HIGHS

Minutes	
22-23	38, vs. Notre Dame (12/29/22)
Career	42, at San Diego State (1/8/20)*

Points	
22-23	13, vs. Boston College (1/26/23)
Career	19 vs. South Alahama (3/24/19)*

Rebounds	
22-23 4, 3x, last vs. Columbia ((11/27/22)
Career	(12/7/19)*

			,	′
Assists				
22.23	7 1/0	Virginia	1212612	37

Career10, vs.	San Jose Štate (3	/4/19)*
Steals 22-23	3 at DePaul (11)	(20/22)

Placks	, ,
Career 6,	vs. Chadron State (11/8/18)*
22-23	3, at DePaul (11/20/22)

DIOCKS	
22-231, vs. Stetson (11/10/2	22
Career	22)

Field G	oals Made	
22-23	6, vs. Boston	n College (1/26/23)
Career	7, 2x, last at New	v Mexico (12/7/19)

Field Goals Attempted 22-23 10, vs. Boston College (1/26/23) Career..... 16, vs. San Diego State (1/9/19)*

3-Point F	ield Go	als Ma	ade	
22-23		3, vs	. FAU	(11/17/22)
Career	3 5v	last vs	FΔII	(11/17/22)

3-Point I	Field Goals Attempted
22-23	6, at Louisville (2/23/23)
Career	7 2v last vs Tulane (12/5/21)

Career......... 7, 2x, last vs. Tulane (12/5/21 Free Throws Made

22-23 .. 2, 2x, last vs. Georgia Tech (2/5/23) Career......6, vs. Colorado (11/17/19)*

Free Throws Attempted
22-232, 3x, last vs. Georgia Tech (2/5/23)
Career7, vs. Colorado (11/17/19)*

		ubles
NC	4/4	
	310	® -:!4

Double-Digit Game	
22-23	3
Career	

				Field G	oals	3-Poi	nt	F-Thro	ws		Rebo	unds							Sco	ring
SEASON	TEAM	GP-GS	MIN/AVG	FG-FGA	FG%	3FG-3FGA	3FG%	FT-FTA	FT%	OFF	DEF	TOT	AVG	PF-FO	Α	то	BLK	STL	PTS	AVG
2018-19	UW	34-34	1073/31.5	117-297	.394	33-99	.333	35-46	.761	7	82	89	2.6	58-0	124	90	6	28	302	8.9
2019-20	UW	22-18	592/26.9	49-148	.331	17-55	.309	23-28	.821	4	63	67	3.0	31-0	70	44	3	9	138	6.3
2020-21	UM	17-6	365/21.5	27-81	.333	15-47	.319	3-4	.750	3	18	21	1.2	22-0	34	20	0	9	72	4.2
2021-22	UM	34-34	974/28.7	79-205	næē	TATS ⁰³	.359	35-44	.795	10	82	92	2.7	43-0	94	74	5	26	230	6.8
2022-23	UM	33-17	635/19.2	44 23 28 Y 6	ENTUS 8PDR	rs 15-77	.195	8-10	.800	3	41	44	1.3	24-0	75	50	1	20	111	3.4
TOTAL FO	OR UM	84-57	1975/23.5	150-438	.342	67-227	.295	46-58	.793	16	141	157	1.9	89-0	203	144	6	55	413	4.9
тот	٩L	140-109	3639/26.0	316-883	.358	117-381	.307	104-132	.788	27	286	313	2.2	178-0	397	278	15	92	853	6.1





So. • 5-9 • Pompano Beach, Fla.

- Played the best game of her career against Columbia, totaling a career-high 28 points, 10 made field goals and seven made free throws
- Became the fifth Hurricane in program history to earn ACC All-Freshman Team honors in 2022
- 2022 Bob Bradley Spirit and Courage Award recipient
- · Has tallied 17 double-digit outings in her career
- Named the Sun Sentinel Broward County Class 7A-6A Player of the Year in 2019-20
- Earned a spot on the Miami Herald's First Team and Sun Sentinel's First Team for two years straight
- As a senior, served as team captain and led her team to its first state championship since 1992



PLAYER HIGHS

Minutes			
22-23	40, vs.	Florida	(12/11/22)
Career	40, vs.	Florida	(12/11/22)

Points 22-2328, vs. Columbia (11/27/22) Career.....28, vs. Columbia (11/27/22)

Rebounds	
22-237,	2x, last vs. Florida St. (2/9/23)
Career	10. at Wake Forest (1/27/22)

Assists 22-23 Career	6, vs. Virginia (2/26/23 7, vs. UAPB (12/6/21
Steals 22-23	5. vs. UMES (11/7/22)

Career6,	
Blocks 22-23 2. vs	Clemson (2/16/23)

Career	'
Field Goals Made	

22-23	10, vs. Columbia (11/2	7/22)
Career	10, vs. Columbia (11/2	7/22)

rieid Goals Attempted							
22-23	14, vs.	Columbia	(11/27/22)				
Career	14. vs.	Columbia	(11/27/22)				

3-Point Field	Goals Made
22-23	2, vs. Stetson (11/10/22)
Career	2 vs. Stetson (11/10/22)

3-Point Field	Goals	Attemp	ted
22-23	3, vs.	Stetson	(11/10/22)

22-23	ə, vs.	Stetson	(11/10/22)
Career 3, 2x,			

Free Inrow	s iviade
22-23	7, vs. Columbia (11/27/22)
Career	7 vs Columbia (11/27/22)

Froe Throw	vs Attempted
22-23	11 vs Columbia (11/27/22)

22-23	11, vs. Colun	nbia (11/27/22)
Career	11, vs. Colun	nbia (11/27/22)

Double-Doubles
22-23
Career

P G	jit Game
NC44	8

2022-23 game-by-game

			Total		3-Pointers		Free throws		Rebounds			•								
Opponent	Date	GS	MIN	FG-FGA	PCT	3FG-3FGA	PCT	FT-FTA	PCT	OFF	DEF	тот	AVG	PF	Α	то	BLK	STL	PTS	AVG
UMES	11/07/2022	*	22:19	6-7	.857	1-2	.500	1-1	1.000	0	5	5	5.0	2	3	2	1	5	14	14.0
Stetson	11/10/2022	*	21:20	5-12	.417	2-3	.667	2-5	.400	3	0	3	4.0	2	1	1	0	1	14	14.0
Boston U.	11/13/2022	*	22:01	3-8	.375	0-0	.000	0-0	.000	2	2	4	4.0	1	2	1	0	2	6	11.3
Fla. Atlantic	11/16/2022	*	21:24	3-10	.300	0-1	.000	0-0	.000	1	3	4	4.0	1	4	1	1	3	6	10.0
at DePaul	11/20/2022	*	27:18	5-12	.417	0-2	.000	4-7	.571	0	3	3	3.8	3	3	3	0	4	14	10.8
at Loyola Chicago	11/22/2022	*	26:14	3-6	.500	0-0	.000	0-0	.000	2	2	4	3.8	1	3	2	0	0	6	10.0
N.C. A&T	11/25/2022	*	18:12	3-5	.600	0-1	.000	4-4	1.000	2	1	3	3.7	1	3	3	0	0	10	10.0
Columbia	11/27/2022	*	37:54	10-14	.714	1-2	.500	7-11	.636	2	0	2	3.5	3	4	3	0	3	28	12.3
Michigan	12/01/2022	*	21:37	0-6	.000	0-1	.000	0-0	.000	3	0	3	3.4	4	2	7	0	1	0	10.9
North Florida	12/04/2022	*	18:35	3-6	.500	1-2	.500	1-2	.500	2	2	4	3.5	3	1	5	1	0	8	10.6
Florida	12/11/2022	*	40:07	5-12	.417	0-2	.000	0-2	.000	2	1	3	3.5	3	4	3	0	1	10	10.5
at Florida St.	12/21/2022	*	35:06	4-12	.333	1-1	1.000	2-2	1.000	3	4	7	3.8	2	4	2	0	1	11	10.6
Notre Dame	12/29/2022	*	23:28	0-4	.000	0-0	.000	0-0	.000	0	2	2	3.6	3	3	2	0	1	0	9.8
at Pittsburgh	01/01/2023	*	18:12	0-5	.000	0-1	.000	0-0	.000	1	2	3	3.6	1	1	4	0	0	0	9.1
North Carolina	01/05/2023	*	27:36	3-8	.375	0-0	.000	0-0	.000	0	2	2	3.5	1	2	2	0	2	6	8.9
Virginia Tech	01/08/2023	*	26:21	3-5	.600	0-0	.000	2-4	.500	0	1	1	3.3	1	2	0	0	0	8	8.8
at Georgia Tech	01/12/2023	*	22:38	2-8	.250	0-2	.000	0-0	.000	0	1	1	3.2	1	3	1	0	1	4	8.5
Wake Forest	01/15/2023	*	30:36	3-4	.750	0-0	.000	2-2	1.000	2	2	4	3.2	3	4	4	0	0	8	8.5
at NC State	01/19/2023	*	21:47	2-5	.400	0-1	.000	0-0	.000	0	2	2	3.2	1	3	3	0	2	4	8.3
Boston College	01/26/2023	*	19:30	3-8	.375	0-0	.000	0-0	.000	2	3	5	3.3	2	3	1	0	2	6	8.2
at Wake Forest	01/29/2023	*	13:10	0-1	.000	0-0	.000	0-0	.000	0	0	0	3.1	2	1	2	0	0	0	7.8
at Clemson	02/02/2023	*	22:28	1-3	.333	0-1	.000	1-1	1.000	0	3	3	3.1	0	2	3	0	2	3	7.5
Georgia Tech	02/05/2023	*	32:05	4-10	.400	0-1	.000	0-0	.000	4	2	6	3.2	2	3	4	0	1	8	7.6
Florida St.	02/09/2023	*	30:13	5-8	.625	0-0	.000	4-6	.667	3	4	7	3.4	1	4	4	0	1	14	7.8
at Duke	02/12/2023	*	17:21	1-4	.250	0-0	.000	0-0	.000	0	0	0	3.2	2	2	1	0	1	2	7.6
Clemson	02/16/2023	*	34:12	3-6	.500	0-1	.000	0-0	.000	0	2	2	3.2	3	5	4	2	2	6	7.5
at Syracuse	02/19/2023	*	27:00	1-6	.167	0-0	.000	0-0	.000	0	6	6	3.3	2	4	4	0	1	2	7.3
at Louisville	02/23/2023	*	25:30	3-6	.500	0-1	.000	0-0	.000	0	0	0	3.2	2	0	2	0	0	6	7.3
Virginia	02/26/2023	*	29:07	3-6	.500	0-2	.000	0-0	.000	0	2	2	3.1	3	6	3	0	1	6	7.2
vs Boston College	03/02/2023	*	17:56	0-2	.000	0-0	.000	0-0	.000	0	1	1	3.1	0	1	4	0	0	0	7.0
vs Virginia Tech	03/03/2023	*	17:58	1-6	.167	0-0	.000	2-2	1.000	1	1	2	3.0	2	0	1	0	0	4	6.9
vs Oklahoma St.	03/18/2023	*	31:07	3-8	.375	0-1	.000	1-2	.500	0	4	4	3.1	3	3	1	0	2	7	6.9
at Indiana	03/20/2023	*	15:39	0-1	.000	0-0	.000	0-0	.000	0	2	2	3.0	4	4	0	1	0	0	6.7
Totals		33	815:60	91-224	.406	6-28	.214	33-51	.647	35	65	100	3.0	65	90	83	6	40	221	6.7

Player Averages

Games Played	Minutes/ game	Points/ game	FG Pct	3FG Pct	FT Pct	Rebounds/ game	Assists/ game	Turnovers/ game	Assist/Turnover ratio	Steals/ game	Blocks/ game
33	24.7	6.7	40.6	21.4	64.7	3.0	2.7	2.5	1.1	1.2	0.2

				Field G		3-Poi		F-Thro			Rebo							Scoring		
SEASON	TEAM	GP-GS	MIN/AVG	FG-FGA	FG%	SEG-SEGA STATS PORTS 5-30	3FG%	FT-FTA	FT%	OFF	DEF	TOT	AVG	PF-FO	Α	TO	BLK	STL	PTS	AVG
2021-22	UM	34-28	915/26.9	97-2	BY CHNUDS	PORTS 5-30	.167	49-70	.700	60	80	140	4.1	59-0	75	69	7	65	248	7.3
2022-23	UM	33-33	816/24.7	91-224	.406	6-28	.214	33-51	.647	35	65	100	3.0	65-0	90	83	6	40	221	6.7
TOTA	AL	67-61	1731/25.8	188-457	.411	11-58	.190	82-121	.678	95	145	240	3.6	124-0	165	152	13	105	469	7.0





G • Lashae Dwyer So. • 5-6 • Toronto, Ontario, Canada

- Set new career highs in points (23) against Florida State
- · Has tallied 20-plus points in two games this season
- Helped the Webb School to a 32-2 record and the Division II-Class A State Title
- Ranked the No. 79 overall player in the class of 2021 by espnW HoopGurlz
- Named a BioSteel All Canadian Basketball Games nominee in 2020
- Tabbed the 2020-21 Tennessee Gatorade Player of the Year

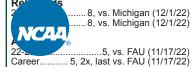




Minutes	
22-23	29, vs. Michigan (12/1/22)
Career29, 2	x, last vs. Michigan (12/1/22)

Points

22-2323, at Florida St. (12/21/22) Career.....23, at Florida St. (12/21/22)



22-231, 4x, last at Indiana (3/20/23) Career......... 1, 5x, last at Indiana (3/20/23) Field Goals Made

Field Goals Attempted 22-23 ...11, 2x, last at Florida St. (12/21/22) Career......12, vs. FAU (11/18/21)

3-Point Field Goals Made

3-Point Field Goals Attempted

Free Throws Made

Free Throws Attempted 22-239, at Florida St. (12/21/22) Career.....9, at Florida St. (12/21/22)

Double-Doubles

22-23	
Career	

Double-Digit Game 22-23

Career 1	2

2022-23 game-by-game


				Tot	al	3-Point	ers	Free th	hrows	1	Rebo	unds	5							
Opponent	Date	GS	MIN	FG-FGA	PCT	3FG-3FGA	PCT	FT-FTA	PCT	OFF	DEF	тот	AVG	PF	A	то	BLK	STL	PTS	AVG
UMES	11/07/2022		14:24	2-5	.400	0-1	.000	1-2	.500	0	2	2	2.0	3	1	1	0	1	5	5.0
Stetson	11/10/2022		13:45	1-3	.333	0-1	.000	0-0	.000	0	1	1	1.5	1	0	1	0	0	2	3.5
Boston U.	11/13/2022		16:17	2-6	.333	0-0	.000	0-0	.000	1	1	2	1.7	0	0	1	0	1	4	3.7
Fla. Atlantic	11/16/2022		20:27	7-8	.875	0-0	.000	0-1	.000	1	3	4	2.3	4	5	1	1	3	14	6.3
at DePaul	11/20/2022		22:33	2-4	.500	0-1	.000	2-2	1.000	5	0	5	2.8	3	1	4	0	1	6	6.2
at Loyola Chicago	11/22/2022		17:13	3-5	.600	0-1	.000	0-0	.000	1	4	5	3.2	1	1	2	0	0	6	6.2
N.C. A&T	11/25/2022		18:33	3-5	.600	1-1	1.000	4-4	1.000	0	1	1	2.9	1	2	3	0	5	11	6.9
Columbia	11/27/2022		27:00	3-6	.500	0-0	.000	3-4	.750	1	5	6	3.3	2	2	4	0	1	9	7.1
Michigan	12/01/2022		29:21	5-10	.500	0-1	.000	2-6	.333	4	4	8	3.8	4	0	3	1	3	12	7.7
North Florida	12/04/2022		22:19	8-11	.727	2-5	.400	2-2	1.000	1	0	1	3.5	3	3	2	0	8	20	8.9
Florida	12/11/2022		11:52	0-2	.000	0-1	.000	0-0	.000	0	0	0	3.2	1	0	3	1	0	0	8.1
at Florida St.	12/21/2022		25:29	7-11	.636	1-1	1.000	8-9	.889	3	1	4	3.3	5	4	2	0	3	23	9.3
Notre Dame	12/29/2022		22:57	4-9	.444	0-1	.000	2-3	.667	2	3	5	3.4	1	2	1	0	3	10	9.4
at Pittsburgh	01/01/2023		10:35	1-1	1.000	0-0	.000	0-0	.000	0	2	2	3.3	1	2	1	0	1	2	8.9
North Carolina	01/05/2023		02:52	0-0	.000	0-0	.000	0-0	.000	0	0	0	3.1	2	0	1	0	0	0	8.3
Virginia Tech	01/08/2023		15:13	2-3	.667	0-1	.000	2-2	1.000	0	0	0	2.9	1	1	2	0	0	6	8.1
at Georgia Tech	01/12/2023		18:49	2-3	.667	0-0	.000	0-0	.000	1	3	4	2.9	4	3	4	1	0	4	7.9
Wake Forest	01/15/2023		07:07	0-0	.000	0-0	.000	0-0	.000	0	1	1	2.8	0	0	0	0	1	0	7.4
at NC State	01/19/2023		03:13	0-0	.000	0-0	.000	0-0	.000	0	0	0	2.7	1	0	2	0	0	0	7.1
Boston College	01/26/2023		23:36	4-7	.571	1-2	.500	3-4	.750	1	3	4	2.8	2	2	3	0	5	12	7.3
at Wake Forest	01/29/2023		20:02	2-3	.667	0-0	.000	0-1	.000	1	2	3	2.8	1	0	3	1	0	4	7.1
at Clemson	02/02/2023		05:15	0-2	.000	0-0	.000	0-0	.000	0	0	0	2.6	1	0	0	0	0	0	6.8
Georgia Tech	02/05/2023		05:59	0-2	.000	0-0	.000	0-0	.000	2	5	7	2.8	1	1	2	0	1	0	6.5
Florida St.	02/09/2023		06:17	0-1	.000	0-0	.000	4-4	1.000	1	1	2	2.8	3	0	0	0	0	4	6.4
at Duke	02/12/2023		12:43	0-2	.000	0-0	.000	0-0	.000	0	0	0	2.7	3	0	3	1	0	0	6.2
Clemson	02/16/2023		02:13	0-0	.000	0-0	.000	0-0	.000	0	0	0	2.6	0	0	2	0	0	0	5.9
at Syracuse	02/19/2023		13:08	3-5	.600	1-1	1.000	1-2	.500	0	1	1	2.5	3	1	2	0	1	8	6.0
at Louisville	02/23/2023		05:19	0-1	.000	0-0	.000	2-2	1.000	0	2	2	2.5	1	1	1	0	0	2	5.9
Virginia	02/26/2023		02:32	0-1	.000	0-0	.000	0-0	.000	1	2	3	2.5	2	0	0	0	0	0	5.7
	03/02/2023		20:36	7-10	.700	1-2	.500	4-4	1.000	1	2	3	2.5	2	0	3	0	3	19	6.1
vs Virginia Tech	03/03/2023		18:54	3-7	.429	0-1	.000	0-0	.000	0	1	1	2.5	0	0	1	1	1	6	6.1
vs Oklahoma St.	03/18/2023		09:49	1-5	.200	0-0	.000	0-0	.000	0	0	0	2.4	2	0	0	1	1	2	6.0
at Indiana	03/20/2023		14:59	1-3	.333	0-0	.000	2-3	.667	0	1	1	2.4	3	4	1	1	0	4	5.9
Totals		0	481:20	73-141	.518	7-21	.333	42-55	.764	27	51	78	2.4	62	36	59	9	43	195	5.9

Player Averages

i layer r	wei ages										
Games Played	Minutes/ game	Points/ game	FG Pct	3FG Pct	FT Pct	Rebounds/ game	Assists/ game	Turnovers/ game	Assist/Turnover ratio	Steals/ game	Blocks/ game
33	14.6	5.9	51.8	33.3	76.4	2.4	1.1	1.8	0.6	1.3	0.3

		Field Go	oals	3-Poir	nt	F-Thre	ows		Rebo	ounds	:						Scor	ring
SEASON TEAM GP-0		FG-FGA	FG%	3FG-3FGA	3FG%	FT-FTA	FT%	OFF	DEF	TOT	AVG	PF-FO	Α	то	BLK	STL	PTS	AVG
2021-22 UM 30-	0 341/11.4	35-1 мсла	Y GENTUS SP	FIAH 54 DRTS	.208	30-47	.638	26	26	52	1.7	56-1	21	27	2	38	105	3.5
2022-23 UM 33-	0 481/14.6	73-141	.518	7-21	.333	42-55	.764	27	51	78	2.4	62-1	36	59	9	43	195	5.9
TOTAL 63-	0 822/13.1	108-241	.448	12-45	.267	72-102	.706	53	77	130	2.1	118-2	57	86	11	81	300	4.8





Sr. • 5-6 • Gilbert, Ariz.

- · Has tallied 22 double-digit scoring games this season and has eclipsed the 20-point mark three times
- Paces the Hurricanes in scoring (12.6) and is second in assists per game (2.5)
- One of just six ACC players to record a 30-point game (33) this season
- Three-time All-Mountain West Team member, 2021 Mountain West Player of the Year and 2020 Freshman of the Year
- Set NCAA record for free-throw percentage in a season at 97.3 percent, making 109-of-112 free throws
- Recorded three triple-doubles in 2021-22, becoming the 20th player in NCAA history to tally three-plus in a season
- cored 20-plus points in 44 games and has tallied 22 double-doubles in her career

Tom, played basketball at Nova Southeastern

PLAYER HIGHS

Minutes	
22-23	42, vs. Florida (12/11/22)
Career4	5, vs. Boise State (3/4/20)*

Points

Rebounds
22-23 9, 3x, last vs. Boston College (3/2/23)
Career 15, at San Jose State (1/4/20)*

Assis	ts				
22 22	C	21/	loot vo	Oklahama St	(2/10/22)

22-236, 3x, last vs. Oklahoma St. (3/18/23)
Career 13, vs. San Jose State (1/15/22)*

O LOUIO	
22-232, 4x, last vs. Bo	oston College (3/2/23)
Career6	

Steals

Blocks

Field Goals Made

Field Goals Attempted 22-2317, vs. Florida St. (2/9/23) Career... 23, 2x, last at Utah State (3/2/22)*

3-Point Field Goals Made

3-Point Field Goals Attempted

Free Throws Made 22-2310, vs. Florida St. (2/9/23) Career.....11, 2x, last vs. CSUN (11/23/21)*

Free Throws Attempted
22-2310, 2x, last vs. Florida St. (2/9/23)
Career

r	ubles	,
NCA	<u> </u>	 22
Doc	⊿igit Game	
22-23		 22
Carper		aa

2022-23 game-by-game

				Tota	I	3-Pointers		Free throws		Rebounds										
Opponent	Date	GS	MIN	FG-FGA	PCT	3FG-3FGA	PCT	FT-FTA	PCT	OFF	DEF	тот	AVG	PF	Α	то	BLK	STL	PTS	AVG
UMES	11/07/2022	*	17:57	3-6	.500	3-6	.500	0-0	.000	4	0	4	4.0	1	1	2	0	1	9	9.0
Stetson	11/10/2022	*	25:54	6-9	.667	3-4	.750	3-3	1.000	1	3	4	4.0	1	2	0	0	1	18	13.5
Boston U.	11/13/2022	*	23:20	2-5	.400	2-5	.400	3-3	1.000	1	4	5	4.3	2	5	0	0	2	9	12.0
Fla. Atlantic	11/16/2022	*	24:23	3-9	.333	1-6	.167	0-0	.000	1	5	6	4.8	2	4	2	0	1	7	10.8
at DePaul	11/20/2022	*	32:00	4-12	.333	3-7	.429	0-0	.000	1	3	4	4.6	2	2	3	0	0	11	10.8
at Loyola Chicago	11/22/2022	*	29:57	1-7	.143	0-2	.000	0-0	.000	0	6	6	4.8	0	3	0	1	1	2	9.3
N.C. A&T	11/25/2022	*	17:01	4-7	.571	3-4	.750	0-0	.000	0	2	2	4.4	2	1	0	0	0	11	9.6
Columbia	11/27/2022	*	25:46	3-13	.231	1-6	.167	0-0	.000	2	3	5	4.5	2	0	1	0	0	7	9.3
Michigan	12/01/2022	*	36:26	6-13	.462	0-3	.000	5-6	.833	0	6	6	4.7	2	3	2	0	1	17	10.1
North Florida	12/04/2022	*	26:32	3-9	.333	2-6	.333	2-3	.667	4	1	5	4.7	1	4	1	0	2	10	10.1
Florida	12/11/2022	*	42:13	10-14	.714	5-8	.625	0-0	.000	1	3	4	4.6	1	6	2	0	0	25	11.5
at Florida St.	12/21/2022	*	36:56	7-15	.467	3-6	.500	0-0	.000	3	5	8	4.9	1	3	3	0	1	17	11.9
Notre Dame	12/29/2022	*	35:39	4-13	.308	2-3	.667	2-2	1.000	2	3	5	4.9	0	2	1	0	0	12	11.9
at Pittsburgh	01/01/2023	*	34:44	7-15	.467	5-11	.455	2-2	1.000	4	5	9	5.2	1	6	2	0	2	21	12.6
North Carolina	01/05/2023	*	39:34	5-12	.417	2-4	.500	4-4	1.000	1	3	4	5.1	2	3	2	0	1	16	12.8
Virginia Tech	01/08/2023	*	35:36	6-12	.500	2-4	.500	5-5	1.000	0	4	4	5.1	1	4	2	0	1	19	13.2
at Georgia Tech	01/12/2023	*	26:45	3-8	.375	0-1	.000	8-10	.800	0	3	3	4.9	2	3	1	0	1	14	13.2
Wake Forest	01/15/2023	*	29:46	2-10	.200	1-6	.167	4-4	1.000	0	3	3	4.8	0	1	1	0	1	9	13.0
at NC State	01/19/2023	*	31:52	7-16	.438	1-4	.250	0-0	.000	1	1	2	4.7	4	0	2	0	0	15	13.1
Boston College	01/26/2023	*	25:29	4-8	.500	2-3	.667	0-0	.000	0	2	2	4.6	4	2	3	0	1	10	13.0
at Wake Forest	01/29/2023	*	34:29	3-7	.429	1-3	.333	2-2	1.000	1	1	2	4.4	3	2	0	0	0	9	12.8
at Clemson	02/02/2023	*	34:20	1-8	.125	0-3	.000	0-0	.000	3	6	9	4.6	2	1	4	0	1	2	12.3
Georgia Tech	02/05/2023	*	21:25	2-11	.182	0-4	.000	0-0	.000	1	3	4	4.6	1	4	2	0	0	4	11.9
Florida St.	02/09/2023	*	34:27	8-17	.471	7-10	.700	10-10	1.000	0	6	6	4.7	2	2	1	0	0	33	12.8
at Duke	02/12/2023	*	38:40	4-10	.400	2-3	.667	0-0	.000	0	1	1	4.5	0	0	1	0	1	10	12.7
Clemson	02/16/2023	*	33:12	6-11	.545	2-6	.333	3-3	1.000	0	2	2	4.4	3	3	4	0	0	17	12.8
at Syracuse	02/19/2023	*	29:32	4-12	.333	0-3	.000	3-4	.750	1	2	3	4.4	2	1	1	0	2	11	12.8
at Louisville	02/23/2023	*	34:19	6-13	.462	4-7	.571	0-0	.000	2	6	8	4.5	0	0	2	1	0	16	12.9
Virginia	02/26/2023	*	31:09	3-9	.333	1-5	.200	4-6	.667	0	6	6	4.6	0	5	2	0	1	11	12.8
vs Boston College	03/02/2023	*	36:24	6-12	.500	1-5	.200	1-1	1.000	5	4	9	4.7	2	3	3	0	2	14	12.9
vs Virginia Tech	03/03/2023	*	21:26	2-6	.333	2-4	.500	0-0	.000	2	4	6	4.7	1	0	1	0	0	6	12.6
vs Oklahoma St.	03/18/2023	*	35:13	6-13	.462	3-5	.600	1-2	.500	3	5	8	4.8	1	6	1	0	0	16	12.8
at Indiana	03/20/2023	*	36:46	3-8	.375	1-2	.500	2-2	1.000	2	6	8	4.9	1	1	2	1	1	9	12.6
Totals		33	1019:12	144-350	.411	65-159	.409	64-72	.889	46	117	163	4.9	49	83	54	3	25	417	12.6

Player Averages

Games Played	Minutes/ game	Points/ game	FG Pct	3FG Pct	FT Pct	Rebounds/ game	Assists/ game	Turnovers/ game	Assist/Turnover ratio	Steals/ game	Blocks/ game
33	30.9	12.6	41.1	40.9	88.9	4.9	2.5	1.6	1.5	0.8	0.1

				Field Go	als	3-Point		F-Throws		Rebounds									Scoring	
SEASON	TEAM	GP-GS	MIN/AVG	FG-FGA	FG%	3FG-3FGA	3FG%	FT-FTA	FT%	OFF	DEF	TOT	AVG	PF-FO	Α	то	BLK	STL	PTS	AVG
2019-20	Fresno	32-31	1100/34.4	189-491	.385	85-248	.343	49-72	.681	38	195	233	7.3	58-0	117	77	7	47	512	16.0
2020-21	Fresno	28-27	1027/36.7	204-479	.426	58-177	.328	88-104	.846	34	177	211	7.5	36-0	105	71	13	47	554	19.8
2021-22	Fresno	29-29	1105/38.1	204 57 L	/	TAT\$ 0	.373	109-112	.973	40	234	274	9.4	47-2	166	84	4	43	573	19.8
2022-23	UM	33-33	1019/30.9	144-550 ^{BY}	eenimaza.	^{rrs} 65-159	.409	64-72	.889	46	117	163	4.9	49-0	83	54	3	25	417	12.6
TOTAL F	OR UM	33-33	1019/30.9	144-350	.411	65-159	.409	64-72	.889	46	117	163	4.9	49-0	83	54	3	25	417	12.6
тот	AL	122-120	4251/34.8	741-1777	.417	264-734	.360	310-360	.861	158	723	881	7.2	190-2	471	286	27	162	2056	16.9





G • Hanna Cavinder Sr. • 5-6 • Gilbert, Ariz.

- Tallied her first double-digit game as a Hurricane against North Florida (12/4)
- Recorded seven 20-point games in 2021-22
- Two-time All-Mountain West Team member (2020, 2021)
- Three-time Mountain West Player of the Week
- · Has recorded 20-plus points in a game 25 times in her career
- · Named Arizona 5A Offensive Player of the year as a high school senior
- Father, Tom, played basketball at Nova Southeastern





PLAYER HIGHS

Minutes	
22-23	26, vs. Stetson (11/10/22)
Career 45, 2x,	last at Utah State (3/2/22)*

Points

22-235, at Loyola (11/22/22) Career.. 9, 2x, last at CSU Bakersfield (12/11/21)*

Assists

22-235, vs. Boston U (11	/13/22)
Career9, 2x, last vs. UC Merced (12	/28/19)*

Steals 22-233, vs. Boston College (1/26/23) Career.........6, vs .UC Merced (12/28/19)*

Blocks
22-23
Career1, 9x, last vs. Nevada (2/14/22)

Field Goals	Made
22-23	
Career	

Field Goals Attempted 22-239, at Loyola (11/22/22) Career...... 20, 4x, last vs. Rice (3/20/21)*

3-Point Field	Goals Made
22-23	5, vs. Virginia (2/26/23)
Career	5, vs. Virginia (2/26/23)

3-Point Field Goals Attempted 22-237, vs. Virginia (2/26/23) Career.....8, at New Mexico (1/22/22)*

Free Throws Made

Free Throws Attempted

Career	1, 2x, last vs. Sall Juse State (1/13/22)
r	ubles
	3
Du	⊿igit Game
	82

2022-23 game-by-game

				Total 3-Pointers			Free th													
Opponent	Date	GS	MIN	FG-FGA	PCT	3FG-3FGA	PCT	FT-FTA	PCT	OFF	DEF	тот	AVG	PF	Α	то	BLK	STL	PTS	AVG
UMES	11/07/2022		23:21	2-6	.333	1-5	.200	3-4	.750	0	2	2	2.0	0	2	1	0	1	8	8.0
Stetson	11/10/2022		25:34	0-4	.000	0-4	.000	0-0	.000	0	3	3	2.5	2	4	2	0	0	0	4.0
Boston U.	11/13/2022		21:37	2-5	.400	1-2	.500	0-0	.000	0	1	1	2.0	1	5	2	0	2	5	4.3
Fla. Atlantic	11/16/2022		22:32	2-5	.400	0-2	.000	0-0	.000	0	2	2	2.0	1	0	1	0	0	4	4.3
at DePaul	11/20/2022		04:24	0-1	.000	0-0	.000	0-0	.000	0	0	0	1.6	0	1	1	0	0	0	3.4
at Loyola Chicago	11/22/2022		18:29	4-9	.444	1-5	.200	0-0	.000	2	3	5	2.2	1	1	1	0	0	9	4.3
N.C. A&T	11/25/2022		23:09	0-2	.000	0-2	.000	6-8	.750	0	3	3	2.3	1	3	1	0	2	6	4.6
Columbia	11/27/2022		01:03	0-0	.000	0-0	.000	0-0	.000	0	0	0	2.0	0	0	0	0	0	0	4.0
Michigan	12/01/2022		03:25	0-0	.000	0-0	.000	0-0	.000	0	0	0	1.8	1	0	0	0	0	0	3.6
North Florida	12/04/2022		20:40	4-7	.571	2-4	.500	1-1	1.000	1	3	4	2.0	1	2	0	0	2	11	4.3
Florida	12/11/2022		11:16	0-2	.000	0-1	.000	0-0	.000	0	1	1	1.9	1	0	0	0	0	0	3.9
at Florida St.	12/21/2022		04:59	0-1	.000	0-0	.000	0-0	.000	0	2	2	1.9	0	1	0	0	0	0	3.6
at Pittsburgh	01/01/2023		04:39	0-0	.000	0-0	.000	0-0	.000	0	0	0	1.8	3	1	1	0	0	0	3.3
North Carolina	01/05/2023		22:59	3-6	.500	3-5	.600	0-0	.000	0	3	3	1.9	0	2	0	0	0	9	3.7
Virginia Tech	01/08/2023		18:00	1-4	.250	0-2	.000	2-2	1.000	0	1	1	1.8	2	2	0	0	0	4	3.7
at Georgia Tech	01/12/2023		23:16	4-7	.571	3-5	.600	0-0	.000	1	2	3	1.9	0	3	0	0	1	11	4.2
Wake Forest	01/15/2023		16:04	1-4	.250	1-3	.333	1-2	.500	1	1	2	1.9	0	0	0	0	0	4	4.2
at NC State	01/19/2023		22:44	1-5	.200	1-5	.200	2-2	1.000	0	1	1	1.8	2	3	0	0	1	5	4.2
Boston College	01/26/2023		11:07	1-2	.500	0-1	.000	0-0	.000	0	0	0	1.7	0	2	0	0	3	2	4.1
at Wake Forest	01/29/2023		26:30	1-3	.333	0-2	.000	0-0	.000	0	1	1	1.7	1	2	0	0	0	2	4.0
at Clemson	02/02/2023		30:52	2-7	.286	1-4	.250	0-0	.000	1	1	2	1.7	0	1	2	0	0	5	4.0
Georgia Tech	02/05/2023		22:19	3-4	.750	2-3	.667	4-4	1.000	0	0	0	1.6	0	1	1	0	1	12	4.4
Florida St.	02/09/2023		16:16	0-3	.000	0-2	.000	0-0	.000	0	1	1	1.6	2	4	0	0	1	0	4.2
at Duke	02/12/2023		24:27	1-2	.500	0-1	.000	0-0	.000	0	1	1	1.6	0	0	1	0	0	2	4.1
Clemson	02/16/2023		15:53	0-2	.000	0-1	.000	0-0	.000	0	1	1	1.6	0	1	2	0	0	0	4.0
at Syracuse	02/19/2023		05:39	0-0	.000	0-0	.000	0-0	.000	0	0	0	1.5	0	0	1	0	0	0	3.8
at Louisville	02/23/2023		19:45	0-4	.000	0-3	.000	0-0	.000	0	1	1	1.5	0	3	2	0	0	0	3.7
Virginia	02/26/2023		25:26	5-7	.714	5-7	.714	0-0	.000	0	0	0	1.4	0	2	3	0	0	15	4.1
vs Boston College	03/02/2023		12:44	0-1	.000	0-0	.000	0-0	.000	0	0	0	1.4	2	2	0	0	1	0	3.9
vs Virginia Tech	03/03/2023		22:32	3-6	.500	1-2	.500	0-0	.000	0	0	0	1.3	2	2	0	0	1	7	4.0
vs Oklahoma St.	03/18/2023		12:23	1-1	1.000	0-0	.000	0-0	.000	0	1	1	1.3	0	1	1	0	1	2	4.0
at Indiana	03/20/2023		19:17	1-4	.250	1-3	.333	0-0	.000	1	2	3	1.4	2	2	1	0	2	3	3.9
Totals		0	553:21	42-114	.368	23-74	.311	19-23	.826	7	37	44	1.4	25	53	24	0	19	126	3.9

Player Averages

Games Played	Minutes/ game	Points/ game	FG Pct	3FG Pct	FT Pct	Rebounds/ game	Assists/ game	Turnovers/ game	Assist/Turnover ratio	Steals/ game	Blocks/ game
32	17.3	3.9	36.8	31.1	82.6	1.4	1.7	0.8	2.2	0.6	0.0

				Field Go	als	3-Poi	nt	F-Throws			Rebo	unds							Scoring	
SEASON	TEAM	GP-GS	MIN/AVG	FG-FGA	FG%	3FG-3FGA	3FG%	FT-FTA	FT%	OFF	DEF	TOT	AVG	PF-FO	Α	то	BLK	STL	PTS	AVG
2019-20	Fresno	32-31	1123/35.1	182-418	.435	22-103	.214	116-141	.823	21	58	79	2.5	41-1	118	79	3	56	502	15.7
2020-21	Fresno	28-27	985/35.2	191-412	.464	26-87	.299	69-99	.697	22	79	101	3.6	52-0	109	75	4	50	477	17.0
2021-22	Fresno	29-29	1075/37.1	157-401 42-1	ri A2 c	-127-2 6	.362	66-82	.805	14	97	111	3.8	48-1	107	74	2	51	422	14.6
2022-23	UM	32-0	553/17.3	42-1 BY	CENTRICE SOL	rts 23-74	.311	19-23	.826	7	37	44	1.4	25-0	53	24	0	19	126	3.9
TOTAL FO	OR UM	32-0	553/17.3	42-114	.368	23-74	.311	19-23	.826	7	37	44	1.4	25-0	53	24	0	19	126	3.9
TOTA	\L	121-87	3736/30.9	572-1345	.425	113-380	.297	270-345	.783	64	271	335	2.8	166-2	387	252	9	176	1527	12.6





F • Lola Pendande Sr. • 6-4 • Almeria, Spain

- Hauled in a season-high nine boards against Florida State (2/9)
- Set a new scoring as a Hurricane with 21 points at NC State (1/19)
- Tallied her first double-double as a Cane with 11 points and a career-high 15 rebounds against Robert Morris last season
- · Transferred to Miami from Utah after her sophomore year
- Earned PAC-12 All-Freshman honorable mention status in 2019-20 season
- Named the John R. Wooden Southern California High School Player of the Year in 2018
- In High school, was named MaxPreps California All-State honorable mention as a senior after being MaxPreps Player of the Game 14 times at Ribet Academy.

internationally for the Spain National Team; was named the Star of the Generation for the 2000s Spanish National Team organization.

PLAYER HIGHS

Minutes		
22-23	31, 2x, last at Clemson	(2/2/23)
Career	33, at Oregon	(1/5/20)

Points	
22-23	. 21, at NC State (1/19/23)
Career 21, 2x	last at NC State (1/19/23)

Rebounds	
22-23	9, vs. Florida St. (2/9/23)
	vs. Robert Morris (12/12/21)

Assists
22-23 3, vs. Boston College (3/2/23)
Career 3*, vs. Stanford (2/14/20)

Steals 22-233, vs. Columbia (11/27/22) Career... 3, 6x, last vs. Columbia (11/27/22)

Blocks	•				
22-23	4 4x las	.3, vs.	Florida	St. (2	2/9/23)
Career	4 4x las	t at Bo	ston Co	JI (1)	23/22

Field Goals	Made
22-23	8, at NC State (1/19/23)
	9, vs. Colorado (12/29/19)

Field Goals Attempted

Career 15, vs. Providence (12/16/19)
3-Point Field Goals Made

22-23 Career	
3-Point Field Goals Attempted	

Career...... 2, vs. Washington St (11/25/21) Free Throws Made 22.23 6.24 leet vs. Virginia (2/26/22)

22-23 6, 2x, last vs. Virginia (2/26/23)
Career9, vs. Oregon State (2/1/20)

Free Throws Attempted
22-23 9, vs. Boston College (3/2/23)
Career11, at Stanford (2/7/21)

Do	oubles
	st vs. Robert Morris (12/12/21)
NCA	it Game
Career	37

2022-23 game-by-game

				Tota	ı	3-Pointe	ers	Free tl	nrows		Rebo	unds								
Opponent	Date	GS	MIN	FG-FGA	PCT	3FG-3FGA	PCT	FT-FTA	PCT	OFF	DEF	тот	AVG	PF	Α	то	BLK	STL	PTS	AVG
UMES	11/07/2022	*	22:14	2-7	.286	0-0	.000	1-2	.500	4	2	6	6.0	4	1	1	0	2	5	5.0
Stetson	11/10/2022	*	20:52	7-9	.778	0-0	.000	0-1	.000	4	3	7	6.5	0	2	2	1	1	14	9.5
Boston U.	11/13/2022	*	10:16	2-4	.500	0-0	.000	2-2	1.000	0	2	2	5.0	2	0	3	0	0	6	8.3
Fla. Atlantic	11/16/2022	*	14:33	1-2	.500	0-0	.000	4-5	.800	2	4	6	5.3	0	0	1	1	0	6	7.8
at DePaul	11/20/2022	*	18:48	2-4	.500	0-0	.000	3-4	.750	2	0	2	4.6	3	1	3	0	0	7	7.6
at Loyola Chicago	11/22/2022	*	14:46	5-8	.625	0-0	.000	0-0	.000	0	2	2	4.2	4	1	2	1	1	10	8.0
N.C. A&T	11/25/2022	*	17:48	4-7	.571	0-0	.000	1-2	.500	3	1	4	4.1	3	0	1	1	1	9	8.1
Columbia	11/27/2022	*	27:41	2-9	.222	0-0	.000	0-2	.000	4	2	6	4.4	5	1	1	2	3	4	7.6
Michigan	12/01/2022	*	17:52	2-4	.500	0-0	.000	2-4	.500	4	0	4	4.3	5	1	2	0	2	6	7.4
North Florida	12/04/2022	*	23:47	3-4	.750	0-0	.000	1-2	.500	1	2	3	4.2	0	2	1	0	1	7	7.4
Florida	12/11/2022	*	30:41	0-6	.000	0-0	.000	3-4	.750	3	3	6	4.4	4	2	2	0	1	3	7.0
at Florida St.	12/21/2022	*	26:38	2-7	.286	0-0	.000	2-2	1.000	5	3	8	4.7	4	0	2	2	1	6	6.9
Notre Dame	12/29/2022	*	22:24	4-9	.444	0-0	.000	0-0	.000	0	2	2	4.5	3	0	2	1	2	8	7.0
at Pittsburgh	01/01/2023	*	29:02	7-10	.700	0-0	.000	4-5	.800	1	2	3	4.4	2	1	4	0	0	18	7.8
North Carolina	01/05/2023	*	16:45	2-4	.500	0-0	.000	0-0	.000	2	0	2	4.2	2	0	6	0	1	4	7.5
Virginia Tech	01/08/2023	*	18:14	3-4	.750	0-0	.000	0-0	.000	0	3	3	4.1	4	1	0	0	0	6	7.4
at Georgia Tech	01/12/2023	*	21:58	1-2	.500	0-0	.000	2-2	1.000	0	2	2	4.0	2	1	1	0	1	4	7.2
Wake Forest	01/15/2023	*	09:23	1-4	.250	0-0	.000	0-0	.000	1	1	2	3.9	0	1	0	1	0	2	6.9
at NC State	01/19/2023	*	28:19	8-11	.727	0-0	.000	5-8	.625	3	5	8	4.1	1	2	1	1	1	21	7.7
Boston College	01/26/2023	*	12:35	1-5	.200	0-0	.000	0-0	.000	1	0	1	4.0	2	0	0	1	1	2	7.4
at Wake Forest	01/29/2023	*	20:16	3-4	.750	0-0	.000	6-6	1.000	1	4	5	4.0	2	0	2	2	1	12	7.6
at Clemson	02/02/2023	*	30:39	5-11	.455	0-0	.000	5-8	.625	3	1	4	4.0	4	0	1	2	1	15	8.0
Georgia Tech	02/05/2023	*	24:08	2-6	.333	0-0	.000	2-2	1.000	4	3	7	4.1	3	1	1	0	2	6	7.9
Florida St.	02/09/2023	*	23:18	0-3	.000	0-0	.000	0-0	.000	2	7	9	4.3	5	3	0	3	0	0	7.5
at Duke	02/12/2023	*	26:16	2-5	.400	0-0	.000	5-6	.833	1	1	2	4.2	1	0	0	0	0	9	7.6
Clemson	02/16/2023	*	20:16	2-2	1.000	0-0	.000	1-2	.500	2	0	2	4.2	2	0	1	0	1	5	7.5
at Syracuse	02/19/2023	*	23:42	7-10	.700	0-0	.000	1-1	1.000	1	4	5	4.2	3	1	1	0	0	15	7.8
at Louisville	02/23/2023	*	19:25	4-5	.800	0-0	.000	1-1	1.000	1	1	2	4.1	4	0	3	0	0	9	7.8
Virginia	02/26/2023	*	17:22	0-2	.000	0-0	.000	6-8	.750	2	1	3	4.1	3	2	1	0	1	6	7.8
vs Boston College	03/02/2023	*	25:37	6-12	.500	0-0	.000	3-9	.333	6	2	8	4.2	1	3	0	0	0	15	8.0
vs Virginia Tech	03/03/2023	*	20:47	1-6	.167	0-0	.000	1-2	.500	1	5	6	4.3	1	0	2	0	0	3	7.8
vs Oklahoma St.	03/18/2023	*	24:33	5-8	.625	0-0	.000	0-0	.000	0	6	6	4.3	2	0	1	1	0	10	7.9
at Indiana	03/20/2023	*	32:41	7-9	.778	0-0	.000	5-6	.833	1	6	7	4.4	4	0	5	2	0	19	8.2
Totals		33	713:35	103-203	.507	0-0	.000	66-96	.688	65	80	145	4.4	85	27	53	22	25	272	8.2

Player Averages

Games Played	Minutes/ game	Points/ game	FG Pct	3FG Pct	FT Pct	Rebounds/ game	Assists/ game	Turnovers/ game	Assist/Turnover ratio	Steals/ game	Blocks/ game
33	21.6	8.2	50.7	0.0	68.8	4.4	0.8	1.6	0.5	0.8	0.7

				Field G	oals	3-Poii	nt	F-Thro	ws		Rebo	unds							Sco	ring
SEASON 1	TEAM	GP-GS	MIN/AVG	FG-FGA	FG%	3FG-3FGA	3FG%	FT-FTA	FT%	OFF	DEF	TOT	AVG	PF-FO	Α	то	BLK	STL	PTS	AVG
2019-20	Utah	31-29	722/23.3	136-236	.576	0-0	.000	62-85	.729	63	119	182	5.9	108-3	38	68	34	25	334	10.8
2020-21	Utah	21-9	315/15.0	35-91	.385	0-2	.000	28-47	.596	33	54	87	4.1	56-3	9	36	12	10	98	4.7
2021-22	UM	34-34	661/19.5	99-187 10 NCM 0 1966	529	0-3	.000	40-58	.690	59	106	165	4.9	95-3	20	61	28	24	238	7.0
2022-23	UM	33-33	714/21.6	10 NCM 087 GI	V E 3 NIUS SPORT	FAIÐO	.000	66-96	.688	65	80	145	4.4	85-3	27	53	22	25	272	8.2
TOTAL FO	R UM	67-67	1375/20.5	202-390	.518	0-3	.000	106-154	.688	124	186	310	4.6	180-6	47	114	50	49	510	7.6
TOTAL	L	119-105	2412/20.3	373-717	.520	0-5	.000	196-286	.685	220	359	579	4.9	344-12	94	218	96	84	942	7.9





So. • 6-1 • Mataró, Spain

- · Will miss the 2022-23 season due to offseason surgery
- Recorded her first points as a Cane in the 2021-22 season opener against Jackson State
- Competed at the 2019 FIBA U16 Women's European Championship in Skopje, Macedonia; averaged 11.6 points and 7.3 rebounds over seven games
- In a victory over France, tallied 23 points and 10 rebounds for second double-double of the tournament



2022-23 game-by-game

PLAYER HIGHS

Minutes Points Career.......... 2, vs. Jackson State (11/9/21) Rebounds Assists Steals **Blocks** Field Goals Made Field Goals Attempted Career..... 2, 2x, last vs. Indiana (11/27/21) 3-Point Field Goals Made 22-23 Career..... 3-Point Field Goals Attempted 22-23 Career..... Free Throws Made Free Throws Attempted Career.....4, vs. Indiana (11/27/21) **Double-Doubles** 22-23 Career.....

CAREER STATS

Double-Digit Game

				Field G	ioals	3-Poi	nt	F-Thr	ows	R	ebo	unds						Sco	ring
SEASON	TEAM	GP-GS	MIN/AVG	FG-FGA	FG%	3FG-3FGA	3FG%	FT-FTA	FT%	OFF [DEF	TOT A\	/G I	PF-FO A	TC	BLK	STL	PTS	AVG
2021-22	UM	7-0	26/3.7	1-4	.250	0-0	.000	1-4	.250	2	4	6 0	.9	4-0 1	6	1	1	3	0.4
TOT	AL	7-0	26/3.7	1-4	.250	0-0	.000	1-4	.250	2	4	6 0	9	4-0 1	6	1	1	3	0.4





F • Lazaria Spearman Fr. • 6-4 • Dacula, Ga.

- The only ACC freshman to average five-plus points per game and play less than 15 minutes per game
- One of three ACC freshmen to record a double-double this season
- Has scored in double-digits five times this season, including a career-high 19 points at DePaul
- Leads all Miami reserves in rebounding and is second on the bench in scoring (min. 10 games played)
- No. 26 recruit (ASGR Basketball) and No. 30 recruit (espnW HoopGurlz)
- Gwinnett Daily Post All Region 8-AAAAAA Player of the Year
- · Dacula's all-time leading scorer and rebounder

to 2022 U.S. U18 National Team Trials

ne Gwinnett Daily Post Super Six honoree

2022-23 game-by-game

				Total	al	3-Pointe	ers	Free ti	nrows		Rebo	ounds	;							
Opponent	Date	GS	MIN	FG-FGA	PCT	3FG-3FGA	PCT	FT-FTA	PCT	OFF	DEF	тот	AVG	PF	A	то	BLK	STL	PTS	AVG
UMES	11/07/2022		18:21	2-7	.286	0-1	.000	2-3	.667	3	1	4	4.0	3	1	3	0	2	6	6.0
Stetson	11/10/2022		19:08	2-4	.500	0-0	.000	3-5	.600	1	7	8	6.0	2	0	2	0	1	7	6.5
Boston U.	11/13/2022		14:09	4-8	.500	0-1	.000	2-2	1.000	3	5	8	6.7	4	0	3	0	0	10	7.7
Fla. Atlantic	11/16/2022		19:16	6-11	.545	0-0	.000	3-5	.600	6	4	10	7.5	0	0	1	1	2	15	9.5
at DePaul	11/20/2022		17:33	7-7	1.000	0-0	.000	5-5	1.000	0	1	1	6.2	3	0	0	0	0	19	11.4
at Loyola Chicago	11/22/2022		12:59	1-3	.333	0-0	.000	1-2	.500	0	2	2	5.5	4	0	1	0	1	3	10.0
N.C. A&T	11/25/2022		19:56	4-6	.667	0-0	.000	4-7	.571	4	1	5	5.4	2	0	1	0	2	12	10.3
Columbia	11/27/2022		05:27	0-1	.000	0-0	.000	0-0	.000	0	1	1	4.9	1	0	1	1	0	0	9.0
Michigan	12/01/2022		22:08	2-5	.400	0-0	.000	0-0	.000	3	4	7	5.1	4	2	3	0	0	4	8.4
North Florida	12/04/2022		16:13	1-1	1.000	0-0	.000	2-2	1.000	2	2	4	5.0	3	2	0	0	0	4	8.0
Florida	12/11/2022		15:33	4-9	.444	0-0	.000	2-4	.500	6	5	11	5.5	3	0	1	1	1	10	8.2
at Florida St.	12/21/2022		07:00	0-1	.000	0-0	.000	0-2	.000	2	0	2	5.3	4	0	0	0	0	0	7.5
Notre Dame	12/29/2022		08:31	2-3	.667	0-0	.000	0-0	.000	1	0	1	4.9	2	0	1	1	0	4	7.2
at Pittsburgh	01/01/2023		09:51	1-2	.500	0-0	.000	1-3	.333	1	4	5	4.9	1	0	2	0	0	3	6.9
North Carolina	01/05/2023		20:52	2-4	.500	0-1	.000	3-6	.500	2	5	7	5.1	2	0	1	0	1	7	6.9
Virginia Tech	01/08/2023		08:10	0-0	.000	0-0	.000	0-0	.000	0	0	0	4.8	4	0	2	0	0	0	6.5
at Georgia Tech	01/12/2023		14:46	4-5	.800	0-0	.000	0-0	.000	0	1	1	4.5	0	0	0	0	1	8	6.6
Wake Forest	01/15/2023		15:58	3-4	.750	0-0	.000	0-2	.000	1	4	5	4.6	2	0	1	1	2	6	6.6
at NC State	01/19/2023		08:17	2-3	.667	0-0	.000	0-0	.000	1	0	1	4.4	0	0	0	0	1	4	6.4
Boston College	01/26/2023		11:29	2-5	.400	0-0	.000	3-3	1.000	3	0	3	4.3	3	0	0	2	0	7	6.5
at Wake Forest	01/29/2023		18:04	2-7	.286	0-1	.000	3-4	.750	1	4	5	4.3	2	1	2	0	0	7	6.5
at Clemson	02/02/2023		14:22	2-6	.333	0-0	.000	0-0	.000	0	4	4	4.3	3	0	1	1	1	4	6.4
Georgia Tech	02/05/2023		07:09	1-3	.333	0-1	.000	0-0	.000	1	1	2	4.2	4	0	0	1	0	2	6.2
Florida St.	02/09/2023		07:24	3-3	1.000	0-0	.000	0-1	.000	1	0	1	4.1	1	0	0	0	0	6	6.2
at Duke	02/12/2023		15:40	1-5	.200	0-0	.000	0-0	.000	3	7	10	4.3	4	0	2	0	1	2	6.0
Clemson	02/16/2023		10:29	1-2	.500	0-0	.000	0-0	.000	1	1	2	4.2	1	1	0	1	1	2	5.8
at Syracuse	02/19/2023		08:56	1-2	.500	0-0	.000	0-0	.000	2	0	2	4.1	1	0	1	0	1	2	5.7
at Indiana	03/20/2023		00:57	0-0	.000	0-0	.000	0-0	.000	0	0	0	4.0	0	0	0	0	0	0	5.5
Totals		0	368:39	60-117	.513	0-5	.000	34-56	.607	48	64	112	4.0	63	7	29	10	18	154	5.5

Player Averages

Games Played	Minutes/ game	Points/ game	FG Pct	3FG Pct	FT Pct	Rebounds/ game	Assists/ game	Turnovers/ game	Assist/Turnover ratio	Steals/ game	Blocks/ game
28	13.2	5.5	51.3	0.0	60.7	4.0	0.3	1.0	0.2	0.6	0.4

PLAYER HIGHS — -

Minutes

22-23 19, 2x, last vs. FAU (11/17/22) Career 19, 2x, last vs. FAU (11/17/22)
Points 22-23
Rebounds 22-23
Assists 22-23
last vs. Wake Forest (1/15/23) last vs. Wake Forest (1/15/23)
22-23 2, vs. Boston College (1/26/23) Caree 2, vs. Boston College (1/26/23)
Field Goals Made 22-237, at DePaul (11/20/22) Career7, at DePaul (11/20/22)

Field Goals Attempted

22-231, 2x, last vs. Boston U (11/13/22) Career....1, 2x, last vs. Boston U (11/13/22) Free Throws Made

22-235, at DePaul (11/20/22) Career.....5, at DePaul (11/20/22) **Free Throws Attempted**


 Double-Digit Game
 5

 22-23
 5

 Career
 5

				Field G	oals	3-Poir	nt	F-Thr	ows	I	Rebo	unds	5						Sco	ring
SEASON T	EAM G	P-GS	MIN/AVG	FG-FGA	FG%	3FG-3FGA	3FG%	FT-FTA	FT%	OFF	DEF	TOT	AVG	PF-FO	Α	то	BLK	STL	PTS	AVG
2022-23	UM 2	28-0	369/13.2	60-117	.513	0-5	.000	34-56	.607	48	64	112	4.0	63-0	7	29	10	18	154	5.5
TOTAL	L 2	28-0	369/13.2	60-117	.513	0-5	.000	34-56	.607	48	64	112	4.0	63-0	7	29	10	18	154	5.5





So. • 6-4 • Toronto, Ontario, Canada

- Will miss the remainder of the 2022-23 season with an ACL injury sustained in early December
- · Posted a breakout game against BU, totaling 25 points and 10 rebounds for her second career double-double
- Played in all 32 games as a freshman at Texas
- Totaled three double-digit games in 2021-22
- Helped Texas to the 2022 Big 12 Championship title and NCAAT Elite Eight
- No. 38 prospect coming out of high school in the class of 2021
- Top-ranked Canadian player per ESPN
- Played on the Canadian U23 Women's National Team at GLOBL JAM in 2022



2022-23 game-by-game

				Tot	al	3-Point	ers	Free ti	hrows		Rebo	unds	5							
Opponent	Date	GS	MIN	FG-FGA	PCT	3FG-3FGA	PCT	FT-FTA	PCT	OFF	DEF	тот	AVG	PF	Α	то	BLK	STL	PTS	AVG
UMES	11/07/2022		10:11	3-5	.600	0-0	.000	5-7	.714	4	1	5	5.0	1	1	1	1	0	11	11.0
Stetson	11/10/2022		15:16	0-1	.000	0-1	.000	2-2	1.000	0	2	2	3.5	2	1	4	0	0	2	6.5
Boston U.	11/13/2022		21:55	10-14	.714	1-1	1.000	4-5	.800	4	6	10	5.7	1	0	1	1	0	25	12.7
Fla. Atlantic	11/16/2022		22:15	3-6	.500	0-1	.000	1-2	.500	0	1	1	4.5	1	1	1	1	1	7	11.3
at DePaul	11/20/2022		07:34	1-1	1.000	0-0	.000	0-0	.000	0	0	0	3.6	0	0	0	0	0	2	9.4
at Loyola Chicago	11/22/2022		14:20	3-6	.500	0-0	.000	0-0	.000	0	2	2	3.3	1	0	1	2	1	6	8.8
N.C. A&T	11/25/2022		18:07	3-6	.500	1-1	1.000	0-1	.000	2	4	6	3.7	0	1	0	0	3	7	8.6
Columbia	11/27/2022		10:12	2-4	.500	0-0	.000	0-0	.000	0	1	1	3.4	0	0	0	0	0	4	8.0
Michigan	12/01/2022		08:24	2-4	.500	0-0	.000	1-1	1.000	1	1	2	3.2	0	0	1	2	0	5	7.7
Totals		0	128:14	27-47	.574	2-4	.500	13-18	.722	11	18	29	3.2	6	4	9	7	5	69	7.7

Player Averages

Games Played	Minutes/ game	Points/ game	FG Pct	3FG Pct	FT Pct	Rebounds/ game	Assists/ game	Turnovers/ game	Assist/Turnover ratio	Steals/ game	Blocks/ game
9	14.2	7.7	57.4	50.0	72.2	3.2	0.4	1.0	0.4	0.6	0.8

PLAYER HIGHS

Minutes 22-23 Career	22, vs. Boston U (11/13/22) 30, at Texas Tech (2/9/22)*
	25, vs. Boston U (11/13/22) 25, vs. Boston U (11/13/22)
	10, vs. Boston U (11/13/22)

k, last vs. Boston U (11/13/22)

22-23 1, 4x, last vs. NC A&T (11/25/22) Career......3, vs. New Orleans (11/9/21)*

Steals 22-233, vs. NC A&T (11/25/22)

Blocks

Field Goals Made

Field Goals Attempted 22-2314, vs. Boston U (11/13/22)

Career......14, vs. Boston U (11/13/22) 3-Point Field Goals Made

22-23 1, 2x, last vs. NC A&T (11/25/22) Career..... 1, 2x, last vs. NC A&T (11/25/22)

3-Point Field Goals Attempted 22-23 1, 4x, last vs. NC A&T (11/25/22) Career..... 1, 8x, last vs. NC A&T (11/25/22)

Free Throws Made 22-23 5, vs. UMES (11/7/22) Career.. 2, 4x, last vs. Oklahoma St. (3/5/22)*

Free Throws Attempted 22-23 7, vs. UMES (11/7/22) Career.....6, vs. Idaho (12/11/21)

Double-Doubles 22-23 Career...... 2, last vs. Boston U (11/13/22)

Double-Digit Game 22-23 2

CAREER STATS

28

			_																	
				Field G	ioals	3-Poir	nt	F-Thr	ows		Rebo	ounds	5						Sco	ring
SEASON	TEAM	GP-GS	MIN/AVG	FG-FGA	FG%	3FG-3FGA	3FG%	FT-FTA	FT%	OFF	DEF	TOT	AVG	PF-FO	Α	то	BLK	STL	PTS	AVG
2021-22	UT	32-1	330/10.3	44-87	.506	0-5	.000	15-39	.385	38	51	89	2.8	32-0	8	30	20	10	103	3.2
2022-23	UM	9-0	128/14.2	27 NCAA B	Y GENRUS SPO	TAT <u>S</u> 4	.500	13-18	.722	11	18	29	3.2	6-0	4	9	7	5	69	7.7
TOTAL FO	OR UM	9-0	128/14.2	27-47	.574	2-4	.500	13-18	.722	11	18	29	3.2	6-0	4	9	7	5	69	7.7
TOTA	AL	41-1	458/11.2	71-134	.530	2-9	.222	28-57	.491	49	69	118	2.9	38-0	12	39	27	15	172	4.2





- Had a career outing against Virginia, setting new highs in scoring (19), rebounding (eight), made field goals (nine) and minutes played (23)
- · Missed the first 12 games of the season due to injury
- Recorded five-plus rebounds in a game three times this season
- 2022 McDonald's All-American
- No. 25 recruit in the country, according to espnW HoopGurlz
- Fifth-best post player in the 2022 class
- · All-Ohio first-team honoree as a senior
- Invited to 2022 U.S. U18 National Team Trials
- Farned MVP honors at Nike Nationals in 2021 after registering two 20-point outings



PLAYER HIGHS

Minutes 22-23 Career	.23, .23,	VS. VS.	Virginia Virginia	(2/26/ (2/26/	23) 23)
Points 22-23					

Repounds			
22-23	8, vs.	Virginia	(2/26/23)
Career			

Assists 22-23 1, vs. Boston College (1/26/23 Career 1, vs. Boston College (1/26/23
Steals

22-23	3,	VS.	UNC	(1/5/23)
Career	3,	VS.	UNC	(1/5/23



riera Joais Ivia	iae	
22-23	9, vs. Virginia (2/26/23)	
Career	9, vs. Virginia (2/26/23)	

Field Goals Att	empte	ed	
22-23	.11, vs	. Virginia	(2/26/23)
0			inuncioni

Career1	1, vs. Virginia (2/26/23)
3-Point Field Go:	als Made

Free Throws Attempted 22-23 ...6, 2x, last vs. Virginia Tech (3/3/23) Career..6, 2x, last vs. Virginia Tech (3/3/23)

Double-Doubles

ZZ-Z3
Career
Odi eei

Double-Digit Game	
22-23	1
Career	1

2022-23 game-by-game

					al	3-Pointe	ers	Free tl	nrows	Rebounds										
Opponent	Date	GS	MIN	FG-FGA	PCT	3FG-3FGA	PCT	FT-FTA	PCT	OFF	DEF	тот	AVG	PF	Α	то	BLK	STL	PTS	AVG
at Florida St.	12/21/2022		04:09	1-1	1.000	0-0	.000	0-0	.000	0	0	0	0.0	2	0	1	0	0	2	2.0
Notre Dame	12/29/2022		09:05	1-3	.333	0-0	.000	2-2	1.000	1	1	2	1.0	2	0	0	0	0	4	3.0
at Pittsburgh	01/01/2023		07:41	3-5	.600	0-0	.000	1-2	.500	2	3	5	2.3	4	0	4	1	1	7	4.3
North Carolina	01/05/2023		12:31	1-3	.333	0-0	.000	0-0	.000	1	2	3	2.5	2	1	2	0	3	2	3.8
Virginia Tech	01/08/2023		13:36	2-6	.333	0-0	.000	5-6	.833	3	1	4	2.8	2	0	2	0	1	9	4.8
at Georgia Tech	01/12/2023		07:35	1-1	1.000	0-0	.000	0-0	.000	0	0	0	2.3	1	0	0	0	0	2	4.3
Wake Forest	01/15/2023		16:26	4-6	.667	0-0	.000	0-0	.000	2	3	5	2.7	2	0	1	0	1	8	4.9
at NC State	01/19/2023		06:37	0-1	.000	0-0	.000	0-0	.000	0	0	0	2.4	0	0	0	0	1	0	4.3
Boston College	01/26/2023		15:56	2-2	1.000	0-0	.000	1-2	.500	0	4	4	2.6	2	1	2	1	1	5	4.3
at Wake Forest	01/29/2023		03:07	0-1	.000	0-0	.000	0-0	.000	0	0	0	2.3	0	0	0	1	0	0	3.9
Georgia Tech	02/05/2023		11:43	1-3	.333	0-0	.000	2-2	1.000	2	2	4	2.5	0	0	0	0	0	4	3.9
Florida St.	02/09/2023		09:18	0-3	.000	0-0	.000	0-0	.000	2	3	5	2.7	1	0	1	1	1	0	3.6
at Duke	02/12/2023		04:48	0-1	.000	0-0	.000	0-0	.000	0	1	1	2.5	0	0	1	0	0	0	3.3
Clemson	02/16/2023		16:39	3-4	.750	0-0	.000	0-0	.000	0	1	1	2.4	3	0	1	1	0	6	3.5
at Syracuse	02/19/2023		15:52	1-5	.200	0-0	.000	1-2	.500	3	0	3	2.5	2	1	1	0	0	3	3.5
at Louisville	02/23/2023		19:28	2-3	.667	0-0	.000	0-0	.000	1	3	4	2.6	3	0	2	1	1	4	3.5
Virginia	02/26/2023		22:38	9-11	.818	0-0	.000	1-2	.500	2	6	8	2.9	1	0	2	1	2	19	4.4
vs Boston College	03/02/2023		14:23	3-4	.750	0-0	.000	1-1	1.000	0	4	4	2.9	1	0	0	0	0	7	4.6
vs Virginia Tech	03/03/2023		19:13	1-5	.200	0-0	.000	4-6	.667	4	3	7	3.2	2	1	2	0	0	6	4.6
vs Oklahoma St.	03/18/2023		15:27	1-5	.200	0-0	.000	0-0	.000	1	4	5	3.3	0	0	0	2	1	2	4.5
at Indiana	03/20/2023		07:19	0-1	.000	0-0	.000	1-2	.500	1	1	2	3.2	3	0	0	0	0	1	4.3
Totals		0	253:32	36-74	.486	0-0	.000	19-27	.704	25	42	67	3.2	33	4	22	9	13	91	4.3

Player Averages

Games Played	Minutes/ game	Points/ game	FG Pct	3FG Pct	FT Pct	Rebounds/ game	Assists/ game	Turnovers/ game	Assist/Turnover ratio	Steals/ game	Blocks/ game
21	12.1	4.3	48.6	0.0	70.4	3.2	0.2	1.0	0.2	0.6	0.4

			Field G	ioals	3-Poii	nt	F-Thr	ows	ı	Rebo	unds	5					Sco	ring	
	SEASON TEAM	GP-GS	MIN/AVG	FG-FGA	FG%	3FG-3FGA	3FG%	FT-FTA	FT%	OFF	DEF	тот	AVG	PF-FO	A T	O E	BLK STL	PTS	AVG
	2022-23 UM	21-0	254/12.1	36-74	.486	0-0	.000	19-27	.704	25	42	67	3.2	33-0	4 2	2	9 13	91	4.3
	TOTAL	21-0	254/12.1	36-74	.486	0-0	.000	19-27	.704	25	42	67	3.2	33-0	4 2	2	9 13	91	4.3



Game Records

Record	Overall	Home	Away	Neutral
ALL GAMES	21-12	14-4	5-7	2-1
CONFERENCE	11-7	8-1	3-6	0-0
NON-CONFERENCE	10-5	6-3	2-1	2-1

Score by Periods

Team	1st	2nd	3rd	4th	ОТ	тот
Miami (FL)	553	545	653	559	15	2325
Opponents	529	485	549	530	15	2108

Team Box Score

NIA	Player				Tota	l	3-Poir	nt	F-Thro	ow		Reb	ounds									
NO.	Player	GP-GS	MIN	AVG	FG-FGA	FG%	3FG-3FGA	3FG%	FT-FTA	FT%	OFF	DEF	TOT	AVG	PF	DQ	Α	то	BLK	STL	PTS	AVG
14	CAVINDER, Haley	33-33	1019:12	30.9	144-350	.411	65-159	.409	64-72	.889	46	117	163	4.9	49	0	83	54	3	25	417	12.6
3	HARDEN, Destiny	31-30	849:41	27.4	138-313	.441	31-105	.295	69-99	.697	39	141	180	5.8	69	0	62	60	6	51	376	12.1
4	ROBERTS, Jasmyne	33-19	746:48	22.6	103-229	.450	29-77	.377	43-64	.672	50	106	156	4.7	67	1	48	39	7	28	278	8.4
21	PENDANDE, Lola	33-33	713:35	21.6	103-203	.507	0-0	.000	66-96	.688	65	80	145	4.4	85	3	27	53	22	25	272	8.2
35	LATTIMORE, Latasha	9-0	128:14	14.2	27-47	.574	2-4	.500	13-18	.722	11	18	29	3.2	6	0	4	9	7	5	69	7.7
12	WILLIAMS, Ja'Leah	33-33	815:60	24.7	91-224	.406	6-28	.214	33-51	.647	35	65	100	3.0	65	0	90	83	6	40	221	6.7
13	DWYER, Lashae	33-0	481:20	14.6	73-141	.518	7-21	.333	42-55	.764	27	51	78	2.4	62	1	36	59	9	43	195	5.9
32	SPEARMAN, Lazaria	28-0	368:39	13.2	60-117	.513	0-5	.000	34-56	.607	48	64	112	4.0	63	0	7	29	10	18	154	5.5
44	OLDACRE, Kyla	21-0	253:32	12.1	36-74	.486	0-0	.000	19-27	.704	25	42	67	3.2	33	0	4	22	9	13	91	4.3
15	CAVINDER, Hanna	32-0	553:21	17.3	42-114	.368	23-74	.311	19-23	.826	7	37	44	1.4	25	0	53	24	0	19	126	3.9
5	ERJAVEC, Karla	33-17	635:03	19.2	44-152	.289	15-77	.195	8-10	.800	3	41	44	1.3	24	0	75	50	1	20	111	3.4
0	SALGUES, Kenza	11-0	45:16	4.1	4-24	.167	3-21	.143	0-0	.000	2	4	6	0.5	3	0	2	2	0	0	11	1.0
1	JOHNSON SIDI BABA, Moulayna	7-0	39:19	5.6	1-4	.250	0-0	.000	2-3	.667	1	6	7	1.0	1	0	0	3	0	0	4	0.6
Tea	m										63	64	127					31				
Tot	al	33	6650		866-1992	.435	181-571	.317	412-574	.718	422	836	1258	38.1	552	5	491	518	80	287	2325	70.5
Op	ponents	33	6650		782-1887	.414	198-620	.319	346-501	.691	318	751	1069	32.4	537	8	477	546	107	205	2108	63.9

Team Statistics

	UM	OPF
Scoring	2325	2108
Points per game	70.5	63.9
Scoring margin	+6.6	-
Field goals-att	866-1992	782-1887
Field goal pct	.435	.414
3 point fg-att	181-571	198-620
3-point FG pct	.317	.319
3-pt FG made per game	5.5	6.0
Free throws-att	412-574	346-501
Free throw pct	.718	.691
F-Throws made per game	12.5	10.5
Rebounds	1258	1069
Rebounds per game	38.1	32.4
Rebounding margin	+5.7	-
Assists	491	477
Assists per game	14.9	14.5
Turnovers	518	546
Turnovers per game	15.7	16.5
Turnover margin	+0.8	-
Assist/turnover ratio	0.9	0.9
Steals	287	205
Steals per game	8.7	6.2
Blocks	80	107
Blocks per game	2.4	3.2
Winning streak	2	
Home win streak	8	-
Attendance	38143	44152
Home games-Avg/Game	18-2119	12-3679
Neutral site-Avg/Game	-	3-8669

Team Results

Date	Opponent		Score	Att.
11/07/2022	UMES	W	83-51	1548
11/10/2022	Stetson	w	80-56	3068
11/13/2022	Boston U.	w	81-46	1708
11/16/2022	Fla. Atlantic	W	75-42	1585
11/20/2022	at DePaul	L	83-98	1237
11/22/2022	at Loyola Chicago	W	63-45	391
11/25/2022	N.C. A&T	w	97-54	1605
11/27/2022	Columbia	L	71-78	1658
12/01/2022	Michigan	L	64-76	1830
12/04/2022	North Florida	W	85-45	1591
12/11/2022	Florida	Lot	73-76	3251
12/21/2022	at Florida St.	L	85-92	3022
12/29/2022	Notre Dame	L	63-66	2153
01/01/2023	at Pittsburgh	W	74-67	636
01/05/2023	North Carolina	w	62-58	2044
01/08/2023	Virginia Tech	W	77-66	1639
01/12/2023	at Georgia Tech	w	69-60	1434
01/15/2023	Wake Forest	W	55-43	1892
01/19/2023	at NC State	L	61-71	5500
01/26/2023	Boston College	W	86-65	2111
01/29/2023	at Wake Forest	L	52-55	1225
02/02/2023	at Clemson	Wot	69-66	1001
02/05/2023	Georgia Tech	w	64-58	3686
02/09/2023	Florida St.	W	86-82	2398
02/12/2023	at Duke	L	40-50	2449
02/16/2023	Clemson	W	59-54	1923
02/19/2023	at Syracuse	L	68-77	4566
02/23/2023	at Louisville	L	57-71	8211
02/26/2023	Virginia	l w	85-74	2453
03/02/2023	vs Boston College	w	84-69	4578
03/03/2023	vs Virginia Tech	L	42-68	7823
03/18/2023	vs Oklahoma St.	W	62-61	13607
03/20/2023	at Indiana	w	70-68	14480

NC44 2022-23 ACC STATS

Game Records

Record	Overall	Home	Away	Neutral
ALL GAMES	11-7	8-1	3-6	0-0
CONFERENCE	11-7	8-1	3-6	0-0
NON-CONFERENCE	0-0	0-0	0-0	0-0

Score by Periods

Team	1st	2nd	3rd	4th	ОТ	тот
Miami (FL)	278	276	366	285	7	1212
Opponents	302	284	311	274	4	1175

Team Box Score

NI.	Dia		Total		3-Point F-Throw		Rebounds															
NO.	Player	GP-GS	MIN	AVG	FG-FGA	FG%	3FG-3FGA	3FG%	FT-FTA	FT%	OFF	DEF	TOT	AVG	PF	DQ	Α	то	BLK	STL	PTS	AVG
14	CAVINDER, Haley	18-18	587:54	32.7	82-207	.396	35-86	.407	47-52	.904	19	62	81	4.5	28	0	42	34	1	13	246	13.7
3	HARDEN, Destiny	16-15	481:17	30.1	77-179	.430	9-51	.176	38-55	.691	18	84	102	6.4	34	0	31	36	2	30	201	12.6
4	ROBERTS, Jasmyne	18-15	460:11	25.6	68-142	.479	19-49	.388	24-35	.686	27	68	95	5.3	40	1	30	26	3	16	179	9.9
21	PENDANDE, Lola	18-18	390:39	21.7	54-104	.519	0-0	.000	40-51	.784	30	40	70	3.9	47	1	13	26	13	13	148	8.2
12	WILLIAMS, Ja'Leah	18-18	456:21	25.4	41-109	.376	1-11	.091	11-15	.733	15	38	53	2.9	32	0	52	46	2	18	94	5.2
44	OLDACRE, Kyla	17-0	197:09	11.6	31-59	.525	0-0	.000	13-18	.722	19	30	49	2.9	27	0	3	20	7	12	75	4.4
15	CAVINDER, Hanna	17-0	310:55	18.3	23-61	.377	16-44	.364	9-10	.900	3	16	19	1.1	10	0	28	13	0	7	71	4.2
13	DWYER, Lashae	18-0	203:18	11.3	25-51	.490	3-6	.500	22-27	.815	12	26	38	2.1	32	1	17	29	3	15	75	4.2
32	SPEARMAN, Lazaria	16-0	186:59	11.7	27-55	.491	0-3	.000	10-21	.476	20	31	51	3.2	34	0	2	13	7	9	64	4.0
5	ERJAVEC, Karla	18-6	324:20	18.0	25-75	.333	5-34	.147	3-4	.750	2	17	19	1.1	12	0	44	24	0	8	58	3.2
1	JOHNSON SIDI BABA, Moulayna	4-0	21:52	5.5	0-2	.000	0-0	.000	1-2	.500	0	5	5	1.3	1	0	0	2	0	0	1	0.3
0	SALGUES, Kenza	3-0	04:04	1.4	0-3	.000	0-3	.000	0-0	.000	0	1	1	0.3	0	0	0	0	0	0	0	0.0
Tea	im										36	34	70					17				
Tot	tal	18	3625		453-1047	.433	88-287	.307	218-290	.752	201	452	653	36.3	297	3	262	286	38	141	1212	67.3
Op	ponents	18	3625		435-1042	.417	114-344	.331	191-278	.687	174	410	584	32.4	270	2	271	269	60	121	1175	65.3

Team Statistics

	UM	OPF
Scoring	1212	1175
Points per game	67.3	65.3
Scoring margin	+2.1	-
Field goals-att	453-1047	435-1042
Field goal pct	.433	.417
3 point fg-att	88-287	114-344
3-point FG pct	.307	.331
3-pt FG made per game	4.9	6.3
Free throws-att	218-290	191-278
Free throw pct	.752	.687
F-Throws made per game	12.1	10.6
Rebounds	653	584
Rebounds per game	36.3	32.4
Rebounding margin	+3.8	-
Assists	262	271
Assists per game	14.6	15.1
Turnovers	286	269
Turnovers per game	15.9	14.9
Turnover margin	-0.9	-
Assist/turnover ratio	0.9	1.0
Steals	141	121
Steals per game	7.8	6.7
Blocks	38	60
Blocks per game	2.1	3.3
Winning streak	1	-
Home win streak	8	-
Attendance	20299	28044
Home games-Avg/Game	9-2255	9-3116
Neutral site-Avg/Game	-	0-0

Team Results

Date	Opponent		Score	Att.
12/21/2022	at Florida St.	L	85-92	3022
12/29/2022	Notre Dame	L	63-66	2153
01/01/2023	at Pittsburgh	w	74-67	636
01/05/2023	North Carolina	w	62-58	2044
01/08/2023	Virginia Tech	w	77-66	1639
01/12/2023	at Georgia Tech	W	69-60	1434
01/15/2023	Wake Forest	l w	55-43	1892
01/19/2023	at NC State	L	61-71	5500
01/26/2023	Boston College	w	86-65	2111
01/29/2023	at Wake Forest	L	52-55	1225
02/02/2023	at Clemson	Wot	69-66	1001
02/05/2023	Georgia Tech	W	64-58	3686
02/09/2023	Florida St.	w	86-82	2398
02/12/2023	at Duke	L	40-50	2449
02/16/2023	Clemson	w	59-54	1923
02/19/2023	at Syracuse	L	68-77	4566
02/23/2023	at Louisville	L	57-71	8211
02/26/2023	Virginia	w	85-74	2453





				Total		3-Pointe	ers	Free thi	ows		Reb	ounds								
Opponent	Date	Score		FG-FGA	PCT	3FG-3FGA	PCT	FT-FTA	PCT	OFF	DEF	TOT	AVG	PF	Α	то	BLK	STL	PTS	AVG
UMES	11/07/2022	83-51	W	29-75	.387	6-30	.200	19-27	.704	26	26	52	52.0	16	16	20	5	15	83	83.0
Stetson	11/10/2022	80-56	W	26-56	.464	6-19	.316	22-31	.710	12	32	44	48.0	14	14	16	3	8	80	81.5
Boston U.	11/13/2022	81-46	W	31-70	.443	8-21	.381	11-12	.917	15	29	44	46.7	16	23	15	1	12	81	81.3
Fla. Atlantic	11/16/2022	75-42	W	31-73	.425	4-20	.200	9-15	.600	18	32	50	47.5	15	19	12	5	11	75	79.8
at DePaul	11/20/2022	83-98	L	28-59	.475	7-19	.368	20-26	.769	13	16	29	43.8	20	12	21	0	11	83	80.4
at Loyola Chicago	11/22/2022	63-45	W	29-62	.468	3-16	.188	2-3	.667	8	33	41	43.3	15	17	12	5	6	63	77.5
N.C. A&T	11/25/2022	97-54	W	33-62	.532	10-20	.500	21-30	.700	14	24	38	42.6	16	17	15	1	17	97	80.3
Columbia	11/27/2022	71-78	L	28-68	.412	5-16	.313	10-18	.556	14	29	43	42.6	21	12	14	4	8	71	79.1
Michigan	12/01/2022	64-76	L	24-57	.421	3-14	.214	13-21	.619	19	20	39	42.2	26	11	28	3	9	64	77.4
North Florida	12/04/2022	85-45	W	31-63	.492	12-32	.375	11-15	.733	15	20	35	41.5	13	21	14	1	18	85	78.2
Florida	12/11/2022	73-76	Lot	25-64	.391	8-25	.320	15-23	.652	18	23	41	41.5	19	15	15	2	6	73	77.7
at Florida St.	12/21/2022	85-92	L	31-73	.425	9-21	.429	14-17	.824	18	22	40	41.3	22	16	17	2	9	85	78.3
Notre Dame	12/29/2022	63-66	L	25-72	.347	2-14	.143	11-14	.786	14	23	37	41.0	18	13	13	2	15	63	77.2
at Pittsburgh	01/01/2023	74-67	W	27-60	.450	8-24	.333	12-18	.667	14	30	44	41.2	20	17	24	1	9	74	76.9
North Carolina	01/05/2023	62-58	W	21-51	.412	8-18	.444	12-16	.750	7	28	35	40.8	18	13	20	0	9	62	75.9
Virginia Tech	01/08/2023	77-66	W	26-49	.531	7-16	.438	18-21	.857	5	24	29	40.1	16	13	9	0	2	77	76.0
at Georgia Tech	01/12/2023	69-60	W	26-52	.500	5-17	.294	12-15	.800	6	20	26	39.2	13	18	15	1	9	69	75.6
Wake Forest	01/15/2023	55-43	W	21-53	.396	2-16	.125	11-17	.647	9	27	36	39.1	12	16	14	2	7	55	74.4
at NC State	01/19/2023	61-71	L	25-56	.446	3-16	.188	8-11	.727	8	20	28	38.5	14	12	16	2	8	61	73.7
Boston College	01/26/2023	86-65	W	32-68	.471	4-13	.308	18-25	.720	15	22	37	38.4	19	16	13	5	22	86	74.4
at Wake Forest	01/29/2023	52-55	L	18-43	.419	1-11	.091	15-17	.882	10	24	34	38.2	16	8	14	5	1	52	73.3
at Clemson	02/02/2023	69-66	Wot	29-69	.420	2-14	.143	9-16	.563	16	31	47	38.6	17	12	16	3	7	69	73.1
Georgia Tech	02/05/2023	64-58	W	24-66	.364	3-14	.214	13-16	.813	21	30	51	39.1	14	12	17	1	8	64	72.7
Florida St.	02/09/2023	86-82	W	27-66	.409	11-22	.500	21-25	.840	18	29	47	39.5	19	19	10	4	3	86	73.3
at Duke	02/12/2023	40-50	L	14-44	.318	4-12	.333	8-10	.800	4	26	30	39.1	16	5	15	1	5	40	71.9
Clemson	02/16/2023	59-54	W	24-47	.511	4-12	.333	7-9	.778	6	20	26	38.6	18	17	22	6	9	59	71.4
at Syracuse	02/19/2023	68-77	L	29-63	.460	1-5	.200	9-14	.643	9	26	35	38.4	18	17	15	0	7	68	71.3
at Louisville	02/23/2023	57-71	L	22-54	.407	7-21	.333	6-9	.667	12	21	33	38.3	15	12	21	2	4	57	70.8
Virginia	02/26/2023	85-74	W	32-61	.525	7-21	.333	14-20	.700	9	29	38	38.2	12	26	15	1	7	85	71.3
vs Boston College	03/02/2023	84-69	W	34-66	.515	6-15	.400	10-17	.588	17	22	39	38.3	12	17	15	1	9	84	71.7
vs Virginia Tech	03/03/2023	42-68	L	14-58	.241	3-12	.250	11-15	.733	13	24	37	38.2	15	6	11	2	3	42	70.7
vs Oklahoma St.	03/18/2023	62-61	W	28-65	.431	4-11	.364	2-6	.333	13	25	38	38.2	15	14	11	4	8	62	70.5
at Indiana	03/20/2023	70-68	W	22-47	.468	8-14	.571	18-25	.720	6	29	35	38.1	22	15	13	5	5	70	70.5
Total		2325		866-1992	.435	181-571	.317	412-574	.718	422	836	1258	38.1	552	491	518	80	287	2325	70.5
Opponents		2108		782-1887	.414	198-620	.319	346-501	.691	318	751	1069	32.4	537	477	546	107	205	2108	63.9

Miami (FL) Averages

Games Played	Points/ game	FG Pct	3FG Pct	FT Pct	Rebounds/ game	Assists/ game	Turnovers/ game	Assist/Turnover ratio	Steals/ game	Blocks/ game
33	70.5	43.5	31.7	71.8	38.1	14.9	15.7	0.9	8.7	2.4





				Total		3-Point	ers	Free thi		Reb	ounds									
Opponent	Date	Score		FG-FGA	PCT	3FG-3FGA	PCT	FT-FTA	PCT	OFF	DEF	TOT	AVG	PF	Α	то	BLK	STL	PTS	AVG
UMES	11/07/2022	83-51	W	18-51	.353	4-17	.235	11-16	.688	8	26	34	34.0	24	10	29	0	9	51	51.0
Stetson	11/10/2022	80-56	W	19-55	.345	8-25	.320	10-12	.833	5	21	26	30.0	23	17	17	0	4	56	53.5
Boston U.	11/13/2022	81-46	W	17-56	.304	4-14	.286	8-10	.800	10	21	31	30.3	15	12	23	5	3	46	51.0
Fla. Atlantic	11/16/2022	75-42	W	18-55	.327	2-16	.125	4-11	.364	8	28	36	31.8	18	8	21	3	4	42	48.8
at DePaul	11/20/2022	83-98	L	35-60	.583	11-23	.478	17-25	.680	12	21	33	32.0	20	18	20	2	9	98	58.6
at Loyola Chicago	11/22/2022	63-45	W	18-57	.316	3-14	.214	6-11	.545	11	24	35	32.5	13	9	16	4	5	45	56.3
N.C. A&T	11/25/2022	97-54	W	22-48	.458	5-19	.263	5-11	.455	6	18	24	31.3	21	14	30	3	4	54	56.0
Columbia	11/27/2022	71-78	L	26-63	.413	9-26	.346	17-26	.654	13	30	43	32.8	19	20	13	5	7	78	58.8
Michigan	12/01/2022	64-76	L	24-47	.511	4-11	.364	24-26	.923	3	18	21	31.4	17	17	19	4	10	76	60.7
North Florida	12/04/2022	85-45	W	20-44	.455	4-14	.286	1-4	.250	6	18	24	30.7	16	9	30	1	7	45	59.1
Florida	12/11/2022	73-76	Lot	26-61	.426	5-21	.238	19-25	.760	16	25	41	31.6	23	12	16	7	5	76	60.6
at Florida St.	12/21/2022	85-92	L	30-58	.517	9-15	.600	23-25	.920	7	24	31	31.6	17	18	16	6	6	92	63.3
Notre Dame	12/29/2022	63-66	L	27-58	.466	4-13	.308	8-15	.533	9	33	42	32.4	11	23	22	7	4	66	63.5
at Pittsburgh	01/01/2023	74-67	W	23-61	.377	6-19	.316	15-21	.714	11	22	33	32.4	17	10	20	4	12	67	63.7
North Carolina	01/05/2023	62-58	W	21-60	.350	8-27	.296	8-13	.615	10	21	31	32.3	16	12	15	1	8	58	63.3
Virginia Tech	01/08/2023	77-66	W	22-55	.400	6-21	.286	16-22	.727	10	18	28	32.1	19	15	9	3	5	66	63.5
at Georgia Tech	01/12/2023	69-60	W	23-53	.434	3-14	.214	11-13	.846	10	20	30	31.9	15	20	17	1	6	60	63.3
Wake Forest	01/15/2023	55-43	W	17-55	.309	4-19	.211	5-10	.500	14	25	39	32.3	22	13	19	2	7	43	62.2
at NC State	01/19/2023	61-71	L	29-55	.527	3-17	.176	10-11	.909	6	26	32	32.3	11	14	13	4	11	71	62.6
Boston College	01/26/2023	86-65	W	23-52	.442	7-17	.412	12-15	.800	6	24	30	32.2	19	17	27	1	4	65	62.8
at Wake Forest	01/29/2023	52-55	L	20-55	.364	8-24	.333	7-12	.583	11	15	26	31.9	12	12	8	3	7	55	62.4
at Clemson	02/02/2023	69-66	Wot	26-72	.361	6-19	.316	8-16	.500	19	27	46	32.5	16	12	15	6	7	66	62.5
Georgia Tech	02/05/2023	64-58	W	19-51	.373	6-16	.375	14-18	.778	3	22	25	32.2	15	16	12	5	7	58	62.3
Florida St.	02/09/2023	86-82	W	31-64	.484	10-25	.400	10-20	.500	6	22	28	32.0	18	17	7	4	6	82	63.2
at Duke	02/12/2023	40-50	L	20-54	.370	5-16	.313	5-10	.500	9	26	35	32.2	14	11	8	4	4	50	62.6
Clemson	02/16/2023	59-54	W	19-48	.396	7-19	.368	9-15	.600	11	17	28	32.0	14	15	21	3	6	54	62.3
at Syracuse	02/19/2023	68-77	L	28-60	.467	9-23	.391	12-17	.706	8	26	34	32.1	10	17	15	3	9	77	62.9
at Louisville	02/23/2023	57-71	L	28-62	.452	6-18	.333	9-14	.643	15	22	37	32.3	8	13	13	2	5	71	63.1
Virginia	02/26/2023	85-74	W	29-69	.420	7-22	.318	9-11	.818	9	20	29	32.1	16	16	12	1	7	74	63.5
vs Boston College	03/02/2023	84-69	W	28-56	.500	4-8	.500	9-12	.750	7	16	23	31.8	13	17	17	2	3	69	63.7
vs Virginia Tech	03/03/2023	42-68	L	28-71	.394	7-28	.250	5-10	.500	19	31	50	32.4	15	13	6	4	5	68	63.8
vs Oklahoma St.	03/18/2023	62-61	W	23-60	.383	9-25	.360	6-7	.857	11	24	35	32.5	13	13	13	5	6	61	63.8
at Indiana	03/20/2023	70-68	W	25-61	.410	5-15	.333	13-17	.765	9	20	29	32.4	17	17	7	2	3	68	63.9
Total		2108		782-1887	.414	198-620	.319	346-501	.691	318	751	1069	32.4	537	477	546	107	205	2108	63.9
Miami (FL)		2325		866-1992	.435	181-571	.317	412-574	.718	422	836	1258	38.1	552	491	518	80	287	2325	70.5

Opponents Averages

- 1 1														
Games Played	Points/ game	FG Pct	3FG Pct	Pct FT Pct game		Assists/ game	Turnovers/ game	Assist/Turnover ratio	Steals/ game	Blocks/ game				
33	63.9	41.4	31.9	69.1	32.4	14.5	16.5	0.9	6.2	3.2				





INDIVIDUAL GAME HIGHS -



Miami (FL) - Individual Game Highs			
POINTS	33		Haley Cavinder vs Florida St. (02/09/2023)
	28		Ja'Leah Williams vs Columbia (11/27/2022)
	25		Haley Cavinder vs Florida (12/11/2022)
	25 23		Latasha Lattimore vs Boston U. (11/13/2022)
	23		Destiny Harden vs Boston College (01/26/2023) Jasmyne Roberts vs Virginia Tech (01/08/2023)
	23		Lashae Dwyer at Florida St. (12/21/2022)
FIELD GOALS MADE	10		Haley Cavinder vs Florida (12/11/2022)
TIELD GOALS MADE	10		Ja'Leah Williams vs Columbia (11/27/2022)
	10		Latasha Lattimore vs Boston U. (11/13/2022)
FIELD GOAL ATTEMPTS	17		Haley Cavinder vs Florida St. (02/09/2023)
	16		Destiny Harden vs Virginia (02/26/2023)
	16		Jasmyne Roberts at Clemson (02/02/2023)
	16		Haley Cavinder at NC State (01/19/2023)
FIELD GOAL PERCENTAGE (min 5 made)	1.000	(7-7)	Lazaria Spearman at DePaul (11/20/2022)
	.875	(7-8)	Lashae Dwyer vs Fla. Atlantic (11/16/2022)
3 PT FG MADE	7		Haley Cavinder vs Florida St. (02/09/2023)
	5 5		Hanna Cavinder vs Virginia (02/26/2023) Jasmyne Roberts vs Virginia Tech (01/08/2023)
	5		Haley Cavinder at Pittsburgh (01/01/2023)
	5		Haley Cavinder at Fittsburgh (01/01/2023) Haley Cavinder vs Florida (12/11/2022)
3 PT FG ATTEMPTS	11		Haley Cavinder at Pittsburgh (01/01/2023)
	10		Haley Cavinder vs Florida St. (02/09/2023)
3 PT FG PERCENTAGE (min 2 made)	1.000	(2-2)	Jasmyne Roberts vs Clemson (02/16/2023)
• • • • • • • • • • • • • • • • • • • •	.750	(3-4)	Destiny Harden at Indiana (03/20/2023)
	.750	(3-4)	Jasmyne Roberts at Indiana (03/20/2023)
	.750	(3-4)	Haley Cavinder vs N.C. A&T (11/25/2022)
	.750	(3-4)	Karla Erjavec vs Fla. Atlantic (11/16/2022)
	.750	(3-4)	Haley Cavinder vs Stetson (11/10/2022)
FREE THROWS MADE	11		Destiny Harden vs Boston College (01/26/2023)
	10		Haley Cavinder vs Florida St. (02/09/2023)
FREE THROW ATTEMPTS	16		Destiny Harden vs Boston College (01/26/2023)
	11		Ja'Leah Williams vs Columbia (11/27/2022)
	11	(30.30)	Destiny Harden vs Stetson (11/10/2022)
FREE THROW PERCENTAGE (min 3 made)	1.000	(10-10)	Haley Cavinder vs Florida St. (02/09/2023)
	1.000 1.000	(6-6) (5-5)	Lola Pendande at Wake Forest (01/29/2023) Haley Cavinder vs Virginia Tech (01/08/2023)
	1.000	(5-5)	Lazaria Spearman at DePaul (11/20/2022)
	1.000	(4-4)	Lashae Dwyer vs Boston College (N) (03/02/2023)
	1.000	(4-4)	Lashae Dwyer vs Florida St. (02/09/2023)
	1.000	(4-4)	Hanna Cavinder vs Georgia Tech (02/05/2023)
	1.000	(4-4)	Jasmyne Roberts at Wake Forest (01/29/2023)
	1.000	(4-4)	Haley Cavinder vs Wake Forest (01/15/2023)
	1.000	(4-4)	Haley Cavinder vs North Carolina (01/05/2023)
	1.000	(4-4)	Jasmyne Roberts vs North Carolina (01/05/2023)
	1.000	(4-4)	Ja'Leah Williams vs N.C. A&T (11/25/2022)
	1.000	(4-4)	Lashae Dwyer vs N.C. A&T (11/25/2022)
	1.000	(3-3)	Haley Cavinder vs Clemson (02/16/2023)
	1.000	(3-3)	Lazaria Spearman vs Boston College (01/26/2023)
AK-71.7	1.000	(3-3)	Haley Cavinder vs Boston U. (11/13/2022)
REBOONDS	1.000	(3-3)	Haley Cavinder vs Stetson (11/10/2022)
KEBOONDS	11		Destiny Harden vs Virginia (02/26/2023) Destiny Harden vs Clemson (02/16/2023)
	11		Lazaria Spearman vs Florida (12/11/2022)
ASSISTS	7		Karla Erjavec vs Virginia (02/26/2023)
-551515	6		Haley Cavinder vs Oklahoma St. (N) (03/18/2023)
	6		Ja'Leah Williams vs Virginia (02/26/2023)
	6		Karla Erjavec at Louisville (02/23/2023)
	6		Destiny Harden vs Wake Forest (01/15/2023)
	6		Haley Cavinder at Pittsburgh (01/01/2023)
	6		Haley Cavinder vs Florida (12/11/2022)
STEALS	8		Lashae Dwyer vs North Florida (12/04/2022)
	7		Destiny Harden vs Boston College (01/26/2023)
BLOCKED SHOTS	3		Lola Pendande vs Florida St. (02/09/2023)
	2		Lola Pendande at Indiana (03/20/2023)
	2		Kyla Oldacre vs Oklahoma St. (N) (03/18/2023)
	2 2		Ja'Leah Williams vs Clemson (02/16/2023) Lola Pendande at Clemson (02/02/2023)
	2 2		Lola Pendande at Ciemson (02/02/2023) Lola Pendande at Wake Forest (01/29/2023)
	2		Lazaria Spearman vs Boston College (01/26/2023)
	2		Lola Pendande at Florida St. (12/21/2022)
	2		Latasha Lattimore vs Michigan (12/01/2022)
	2		Lola Pendande vs Columbia (11/27/2022)
	2		Latasha Lattimore at Loyola Chicago (11/22/2022)
	2		Destiny Harden vs UMES (11/07/2022)
TURNOVERS	7		Ja'Leah Williams vs Michigan (12/01/2022)
	6		Lola Pendande vs North Carolina (01/05/2023)
FOULS	5		Lola Pendande vs Florida St. (02/09/2023)
	5		Jasmyne Roberts vs North Carolina (01/05/2023)
	5		Lashae Dwyer at Florida St. (12/21/2022)
	5		Lola Pendande vs Michigan (12/01/2022)
	5		Lola Pendande vs Columbia (11/27/2022)

Opponent - Individual Game Highs			
POINTS	36		Darrione Rogers at DePaul (11/20/2022)
	35		Aneesah Morrow at DePaul (11/20/2022)
	26		Leigha Brown vs Michigan (12/01/2022)
	25		Hailey Van Lith at Louisville (02/23/2023)
	25		Makayla Timpson at Florida St. (12/21/2022)
FIELD GOALS MADE	25		Jaida Patrick vs Columbia (11/27/2022)
FIELD GOALS MADE	13		Aneesah Morrow at DePaul (11/20/2022)
FIELD GOAL ATTEMPTS	12 28		Darrione Rogers at DePaul (11/20/2022) Aneesah Morrow at DePaul (11/20/2022)
FIELD GOAL ATTEMPTS	20		Elizabeth Kitley vs Virginia Tech (N) (03/03/2023)
	20		Amari Robinson at Clemson (02/02/2023)
FIELD GOAL PERCENTAGE (min 5 made)	.857	(12-14)	Darrione Rogers at DePaul (11/20/2022)
TIELD GOAL PERCENTAGE (IIIII 5 IIIdde)	.857	(6-7)	Kennedi Perkins at Syracuse (02/19/2023)
3 PT FG MADE	7	(07)	Darrione Rogers at DePaul (11/20/2022)
3111011112	5		Georgia Amoore vs Virginia Tech (N) (03/03/2023)
3 PT FG ATTEMPTS	11		Georgia Amoore vs Virginia Tech (01/08/2023)
	10		Cady Pauley vs Virginia (02/26/2023)
	10		Abbey Hsu vs Columbia (11/27/2022)
3 PT FG PERCENTAGE (min 2 made)	1.000	(2-2)	T'Yana Todd vs Boston College (N) (03/02/2023)
	1.000	(2-2)	O'Mariah Gordon at Florida St. (12/21/2022)
	1.000	(2-2)	Jaelyn Swann vs North Florida (12/04/2022)
FREE THROWS MADE	12		Leigha Brown vs Michigan (12/01/2022)
	10		Ta'Niya Latson at Florida St. (12/21/2022)
FREE THROW ATTEMPTS	12		Leigha Brown vs Michigan (12/01/2022)
	11		Cayla King vs Virginia Tech (01/08/2023)
FREE THROW PERCENTAGE (min 3 made)	1.000	(12-12)	Leigha Brown vs Michigan (12/01/2022)
	1.000	(10-10)	Ta'Niya Latson at Florida St. (12/21/2022)
	1.000	(6-6)	Sara Bejedi at Florida St. (12/21/2022)
	1.000	(5-5)	Makayla Timpson at Florida St. (12/21/2022)
	1.000	(5-5)	Leilani Correa vs Florida (12/11/2022)
	1.000	(5-5)	Jaelyn Talley vs Stetson (11/10/2022)
	1.000 1.000	(4-4) (4-4)	Grace Berger at Indiana (03/20/2023) Chloe Moore-McNeil at Indiana (03/20/2023)
	1.000	(4-4)	Maria Gakdeng vs Boston College (N) (03/02/2023)
	1.000	(4-4)	Maria Gakdeng vs Boston College (N) (03/02/2023) Maria Gakdeng vs Boston College (01/26/2023)
	1.000	(4-4)	Olivia Miles vs Notre Dame (12/29/2022)
	1.000	(4-4)	Laila Phelia vs Michigan (12/01/2022)
	1.000	(3-3)	Lexy Keys vs Oklahoma St. (N) (03/18/2023)
	1.000	(3-3)	Andrea Daley vs Boston College (N) (03/02/2023)
	1.000	(3-3)	Taylor Valladay vs Virginia (02/26/2023)
	1.000	(3-3)	Hailey Van Lith at Louisville (02/23/2023)
	1.000	(3-3)	Elise Williams at Wake Forest (01/29/2023)
	1.000	(3-3)	T'Yana Todd vs Boston College (01/26/2023)
	1.000	(3-3)	Camille Hobby at NC State (01/19/2023)
	1.000	(3-3)	Eva Hodgson vs North Carolina (01/05/2023)
REBOUNDS	16		Taylen Collins vs Oklahoma St. (N) (03/18/2023)
	13		D'asia Gregg vs Virginia Tech (N) (03/03/2023)
NCAA	9		Olivia Miles vs Notre Dame (12/29/2022)
•	7		Taina Mair vs Boston College (N) (03/02/2023)
	7		Mykasa Robinson at Louisville (02/23/2023) Taina Mair vs Boston College (01/26/2023)
	7		Darrione Rogers at DePaul (11/20/2022)
STEALS	6		Saniya Rivers at NC State (01/19/2023)
JIERES	4		Daisha Bradford vs Clemson (02/16/2023)
	4		Aneesah Morrow at DePaul (11/20/2022)
	4		Anaya Peoples at DePaul (11/20/2022)
BLOCKED SHOTS	4		Elizabeth Kitley vs Virginia Tech (N) (03/03/2023)
	4		Makayla Timpson at Florida St. (12/21/2022)
TURNOVERS	11		Zamara Haynes vs UMES (11/07/2022)
	10		Taina Mair vs Boston College (01/26/2023)
FOULS	5		Sydney Parrish at Indiana (03/20/2023)
	5		Taylor Soule vs Virginia Tech (01/08/2023)
	5		Elizabeth Kitley vs Virginia Tech (01/08/2023)
	5		Maleia Bracone vs N.C. A&T (11/25/2022)
	5		Dyllan Hanna vs Fla. Atlantic (11/16/2022)
	5		Maren Durant vs Boston U. (11/13/2022)
	5		Jordan Peete vs Stetson (11/10/2022)
	5		Khamya McNeal vs Stetson (11/10/2022)







NCA. TEAM GAME HIGHS/LOWS -

Miami (FL) - Game Highs			
POINTS	97		N.C. A&T (11/25/2022)
	86		Florida St. (02/09/2023)
	86		Boston College (01/26/2023)
	85		Virginia (02/26/2023)
	85		at Florida St. (12/21/2022)
	85		North Florida (12/04/2022)
FIELD GOALS MADE	34		vs Boston College (N) (03/02/2023)
	33		N.C. A&T (11/25/2022)
FIELD GOAL ATTEMPTS	75		UMES (11/07/2022)
	73		at Florida St. (12/21/2022)
	73		Fla. Atlantic (11/16/2022)
FIELD GOAL PERCENTAGE	.532	(33-62)	N.C. A&T (11/25/2022)
	.531	(26-49)	Virginia Tech (01/08/2023)
3 PT FG MADE	12		North Florida (12/04/2022)
	11		Florida St. (02/09/2023)
3 PT FG ATTEMPTS	32		North Florida (12/04/2022)
	30		UMES (11/07/2022)
3 PT FG PERCENTAGE	.571	(8-14)	at Indiana (03/20/2023)
	.500	(11-22)	Florida St. (02/09/2023)
	.500	(10-20)	N.C. A&T (11/25/2022)
FREE THROWS MADE	22		Stetson (11/10/2022)
	21		Florida St. (02/09/2023)
	21		N.C. A&T (11/25/2022)
FREE THROW ATTEMPTS	31		Stetson (11/10/2022)
	30		N.C. A&T (11/25/2022)
FREE THROW PERCENTAGE	.917	(11-12)	Boston U. (11/13/2022)
	.882	(15-17)	at Wake Forest (01/29/2023)
REBOUNDS	52		UMES (11/07/2022)
	51		Georgia Tech (02/05/2023)
ASSISTS	26		Virginia (02/26/2023)
	23		Boston U. (11/13/2022)
STEALS	22		Boston College (01/26/2023)
	18		North Florida (12/04/2022)
BLOCKED SHOTS	6		Clemson (02/16/2023)
	5		at Indiana (03/20/2023)
	5		at Wake Forest (01/29/2023)
	5		Boston College (01/26/2023)
	5		at Loyola Chicago (11/22/2022)
	5		Fla. Atlantic (11/16/2022)
	5		UMES (11/07/2022)
TURNOVERS	28		Michigan (12/01/2022)
	24		at Pittsburgh (01/01/2023)
FOULS	26		Michigan (12/01/2022)
	22		at Indiana (03/20/2023)
NCAA	22		at Florida St. (12/21/2022)
WC44			

POINTS	40		at Duke (02/12/2023)
	42		vs Virginia Tech (N) (03/03/2023)
	52		at Wake Forest (01/29/2023)
	55		Wake Forest (01/15/2023)
	57		at Louisville (02/23/2023)
FIELD GOALS MADE	14		vs Virginia Tech (N) (03/03/2023)
	14		at Duke (02/12/2023)
FIELD GOAL ATTEMPTS	43		at Wake Forest (01/29/2023)
	44		at Duke (02/12/2023)
FIELD GOAL PERCENTAGE	.241	(14-58)	vs Virginia Tech (N) (03/03/2023)
	.318	(14-44)	at Duke (02/12/2023)
3 PT FG MADE	1		at Syracuse (02/19/2023)
	1		at Wake Forest (01/29/2023)
3 PT FG ATTEMPTS	5		at Syracuse (02/19/2023)
	11		vs Oklahoma St. (N) (03/18/2023)
	11		at Wake Forest (01/29/2023)
B PT FG PERCENTAGE	.091	(1-11)	at Wake Forest (01/29/2023)
	.125	(2-16)	Wake Forest (01/15/2023)
FREE THROWS MADE	2		vs Oklahoma St. (N) (03/18/2023)
	2		at Loyola Chicago (11/22/2022)
FREE THROW ATTEMPTS	3		at Loyola Chicago (11/22/2022)
	6		vs Oklahoma St. (N) (03/18/2023)
FREE THROW PERCENTAGE	.333	(2-6)	vs Oklahoma St. (N) (03/18/2023)
	.556	(10-18)	Columbia (11/27/2022)
REBOUNDS	26		Clemson (02/16/2023)
	26		at Georgia Tech (01/12/2023)
ASSISTS	5		at Duke (02/12/2023)
	6		vs Virginia Tech (N) (03/03/2023)
STEALS	1		at Wake Forest (01/29/2023)
	2		Virginia Tech (01/08/2023)
BLOCKED SHOTS	0		at Syracuse (02/19/2023)
	0		Virginia Tech (01/08/2023)
	0		North Carolina (01/05/2023)
	0		at DePaul (11/20/2022)
TURNOVERS	9		Virginia Tech (01/08/2023)
	10		Florida St. (02/09/2023)
FOULS	12		vs Boston College (N) (03/02/2023)
	12		Virginia (02/26/2023)
	12		Wake Forest (01/15/2023)

Opponent - Game Highs			
POINTS	98		at DePaul (11/20/2022)
	92		at Florida St. (12/21/2022)
	82		Florida St. (02/09/2023)
	78		Columbia (11/27/2022)
	77		at Syracuse (02/19/2023)
FIELD GOALS MADE	35		at DePaul (11/20/2022)
	31		Florida St. (02/09/2023)
FIELD GOAL ATTEMPTS	72		at Clemson (02/02/2023)
	71		vs Virginia Tech (N) (03/03/2023)
FIELD GOAL PERCENTAGE	.583	(35-60)	at DePaul (11/20/2022)
	.527	(29-55)	at NC State (01/19/2023)
3 PT FG MADE	11		at DePaul (11/20/2022)
	10		Florida St. (02/09/2023)
3 PT FG ATTEMPTS	28		vs Virginia Tech (N) (03/03/2023)
	27		North Carolina (01/05/2023)
3 PT FG PERCENTAGE	.600	(9-15)	at Florida St. (12/21/2022)
	.500	(4-8)	vs Boston College (N) (03/02/2023)
FREE THROWS MADE	24		Michigan (12/01/2022)
	23		at Florida St. (12/21/2022)
FREE THROW ATTEMPTS	26		Michigan (12/01/2022)
	26		Columbia (11/27/2022)
FREE THROW PERCENTAGE	.923	(24-26)	Michigan (12/01/2022)
	.920	(23-25)	at Florida St. (12/21/2022)
REBOUNDS	50		vs Virginia Tech (N) (03/03/2023)
	46		at Clemson (02/02/2023)
ASSISTS	23		Notre Dame (12/29/2022)
	20		at Georgia Tech (01/12/2023)
	20		Columbia (11/27/2022)
STEALS	12		at Pittsburgh (01/01/2023)
	11		at NC State (01/19/2023)
BLOCKED SHOTS	7		Notre Dame (12/29/2022)
	7		Florida (12/11/2022)
TURNOVERS	30		North Florida (12/04/2022)
	30		N.C. A&T (11/25/2022)
FOULS	24		UMES (11/07/2022)
	23		Florida (12/11/2022)
	23		Stateon (11/10/2022)



42		Fla. Atlantic (11/16/2022)
43		Wake Forest (01/15/2023)
45		North Florida (12/04/2022)
45		at Loyola Chicago (11/22/2022)
46		Boston U. (11/13/2022)
17		Wake Forest (01/15/2023)
17		Boston U. (11/13/2022)
44		North Florida (12/04/2022)
47		Michigan (12/01/2022)
.304	(17-56)	Boston U. (11/13/2022)
.309	(17-55)	Wake Forest (01/15/2023)
2		Fla. Atlantic (11/16/2022)
3		at NC State (01/19/2023)
3		at Georgia Tech (01/12/2023)
3		at Loyola Chicago (11/22/2022)
8		vs Boston College (N) (03/02/2023)
11		Michigan (12/01/2022)
.125	(2-16)	Fla. Atlantic (11/16/2022)
.176		at NC State (01/19/2023)
1	,- ,	North Florida (12/04/2022)
		Fla. Atlantic (11/16/2022)
4		North Florida (12/04/2022)
7		vs Oklahoma St. (N) (03/18/2023)
.250	(1-4)	North Florida (12/04/2022)
.364	(4-11)	Fla. Atlantic (11/16/2022)
21	, ,	Michigan (12/01/2022)
23		vs Boston College (N) (03/02/2023)
8		Fla. Atlantic (11/16/2022)
9		North Florida (12/04/2022)
9		at Loyola Chicago (11/22/2022)
3		at Indiana (03/20/2023)
3		vs Boston College (N) (03/02/2023)
3		Boston U. (11/13/2022)
0		Stetson (11/10/2022)
0		UMES (11/07/2022)
6		vs Virginia Tech (N) (03/03/2023)
		at Indiana (03/20/2023)
		Florida St. (02/09/2023)
8		at Louisville (02/23/2023)
	43 45 46 17 17 44 47 304 309 2 3 3 3 3 8 11 125 176 1 4 7 2500 364 21 23 8 8 9 9 9 3 3 3 3 3 0 0 6 6 7 7	43 45 46 17 17 304 47 304 (17-56) 30 3 3 3 8 8 11 1.25 (2-16) 1.76 (3-17) 1 4 7 2.250 (1-4) 3.364 (4-11) 21 23 8 9 9 9 9 3 3 3 3 3 3 0 0 6 6 7 7







Opponent	Date	Score		0	1	3	4	5	12	13	14	15	21	32
Орроненс				SALGUES,KE	JOHNSON SI	HARDEN, DES	ROBERTS, JA	ERJAVEC,KA	WILLIAMS,	DWYER,LASH	CAVINDER,H	CAVINDER,H	PENDANDE,L	SPEARMAN,L
UMES	11/07/2022	83-51	W	0-1-0	DNP	13-10-3	12-5-1	0-3-2	14-5-3	5-2-1	9-4-1	8-2-2	5-6-1	6-4-1
Stetson	11/10/2022	80-56	W	DNP	DNP	12-6-2	5-3-0	6-4-2	14-3-1	2-1-0	18-4-2	0-3-4	14-7-2	7-8-0
Boston U.	11/13/2022	81-46	W	0-0-2	DNP	14-4-4	2-4-1	0-2-4	6-4-2	4-2-0	9-5-5	5-1-5	6-2-0	10-8-0
Fla. Atlantic	11/16/2022	75-42	W	0-2-0	DNP	3-2-1	2-6-2	11-1-2	6-4-4	14-4-5	7-6-4	4-2-0	6-6-0	15-10-0
at DePaul	11/20/2022	83-98	L	DNP	DNP	18-6-0	6-3-0	0-0-4	14-3-3	6-5-1	11-4-2	0-0-1	7-2-1	19-1-0
at Loyola Chicago	11/22/2022	63-45	W	0-1-0	DNP	12-4-3	4-3-1	5-2-4	6-4-3	6-5-1	2-6-3	9-5-1	10-2-1	3-2-0
N.C. A&T	11/25/2022	97-54	W	3-0-0	3-1-0	8-0-2	9-5-2	8-4-3	10-3-3	11-1-2	11-2-1	6-3-3	9-4-0	12-5-0
Columbia	11/27/2022	71-78	L	DNP	0-1-0	11-10-3	5-3-1	3-4-1	28-2-4	9-6-2	7-5-0	0-0-0	4-6-1	0-1-0
Michigan	12/01/2022	64-76	L	DNP	DNP	13-4-3	3-1-0	4-1-0	0-3-2	12-8-0	17-6-3	0-0-0	6-4-1	4-7-2
North Florida	12/04/2022	85-45	W	8-1-0	DNP	9-4-2	8-2-4	0-0-1	8-4-1	20-1-3	10-5-4	11-4-2	7-3-2	4-4-2
Florida	12/11/2022	73-76	Lot	DNP	0-0-0	18-7-2	4-4-1	3-1-0	10-3-4	0-0-0	25-4-6	0-1-0	3-6-2	10-11-0
at Florida St.	12/21/2022	85-92	L	0-0-0	0-0-0	20-5-1	2-3-1	4-0-2	11-7-4	23-4-4	17-8-3	0-2-1	6-8-0	0-2-0
Notre Dame	12/29/2022	63-66	L	DNP	DNP	12-9-2	7-6-1	6-3-3	0-2-3	10-5-2	12-5-2	DNP	8-2-0	4-1-0
at Pittsburgh	01/01/2023	74-67	W	DNP	0-0-0	4-4-2	15-9-2	4-2-2	0-3-1	2-2-2	21-9-6	0-0-1	18-3-1	3-5-0
North Carolina	01/05/2023	62-58	W	DNP	1-2-0	DNP	10-9-2	7-0-3	6-2-2	0-0-0	16-4-3	9-3-2	4-2-0	7-7-0
Virginia Tech	01/08/2023	77-66	W	DNP	0-3-0	DNP	23-8-1	2-2-2	8-1-2	6-0-1	19-4-4	4-1-2	6-3-1	0-0-0
at Georgia Tech	01/12/2023	69-60	W	DNP	DNP	13-3-3	7-6-1	2-0-1	4-1-3	4-4-3	14-3-3	11-3-3	4-2-1	8-1-0
Wake Forest	01/15/2023	55-43	W	0-0-0	DNP	13-3-6	5-5-1	0-0-3	8-4-4	0-1-0	9-3-1	4-2-0	2-2-1	6-5-0
at NC State	01/19/2023	61-71	L	DNP	DNP	6-7-0	6-3-3	0-1-1	4-2-3	0-0-0	15-2-0	5-1-3	21-8-2	4-1-0
Boston College	01/26/2023	86-65	W	0-1-0	DNP	23-7-1	6-3-2	13-3-3	6-5-3	12-4-2	10-2-2	2-0-2	2-1-0	7-3-0
at Wake Forest	01/29/2023	52-55	L	DNP	DNP	8-5-1	10-7-1	0-2-0	0-0-1	4-3-0	9-2-2	2-1-2	12-5-0	7-5-1
at Clemson	02/02/2023	69-66	Wot	DNP	DNP	19-6-2	21-7-3	0-2-3	3-3-2	0-0-0	2-9-1	5-2-1	15-4-0	4-4-0
Georgia Tech	02/05/2023	64-58	W	DNP	DNP	9-5-0	13-9-1	6-0-1	8-6-3	0-7-1	4-4-4	12-0-1	6-7-1	2-2-0
Florida St.	02/09/2023	86-82	W	DNP	DNP	10-5-3	19-6-2	0-1-1	14-7-4	4-2-0	33-6-2	0-1-4	0-9-3	6-1-0
at Duke	02/12/2023	40-50	L	DNP	DNP	3-4-1	12-6-2	0-0-0	2-0-2	0-0-0	10-1-0	2-1-0	9-2-0	2-10-0
Clemson	02/16/2023	59-54	W	DNP	DNP	17-11-2	6-0-2	0-0-3	6-2-5	0-0-0	17-2-3	0-1-1	5-2-0	2-2-1
at Syracuse	02/19/2023	68-77	L	DNP	DNP	19-8-3	6-3-3	2-1-3	2-6-4	8-1-1	11-3-1	0-0-0	15-5-1	2-2-0
at Louisville	02/23/2023	57-71	L	DNP	DNP	5-9-1	5-5-1	10-0-6	6-0-0	2-2-1	16-8-0	0-1-3	9-2-0	DNP
Virginia	02/26/2023	85-74	W	DNP	DNP	20-11-3	6-0-1	2-2-7	6-2-6	0-3-0	11-6-5	15-0-2	6-3-2	DNP
vs Boston College	03/02/2023	84-69	W	0-0-0	DNP	13-9-2	7-1-3	9-1-3	0-1-1	19-3-0	14-9-3	0-0-2	15-8-3	DNP
vs Virginia Tech	03/03/2023	42-68	L	0-0-0	DNP	2-1-0	4-8-1	4-2-2	4-2-0	6-1-0	6-6-0	7-0-2	3-6-0	DNP
na St.	03/18/2023	62-61	W	DNP	DNP	11-6-3	12-7-0	0-0-1	7-4-3	2-0-0	16-8-6	2-1-1	10-6-0	DNP
NC44	03/20/2023	70-68	W	DNP	DNP	18-5-1	16-6-1	0-0-2	0-2-4	4-1-4	9-8-1	3-3-2	19-7-0	0-0-0

		_		35	44
Opponent	Date	Score		LATTIMORE,	OLDACRE,KY
UMES	11/07/2022	83-51	W	11-5-1	DNP
Stetson	11/10/2022	80-56	W	2-2-1	DNP
Boston U.	11/13/2022	81-46	W	25-10-0	DNP
Fla. Atlantic	11/16/2022	75-42	W	7-1-1	DNP
at DePaul	11/20/2022	83-98	L	2-0-0	DNP
at Loyola Chicago	11/22/2022	63-45	W	6-2-0	DNP
N.C. A&T	11/25/2022	97-54	W	7-6-1	DNP
Columbia	11/27/2022	71-78	L	4-1-0	DNP
Michigan	12/01/2022	64-76	L	5-2-0	DNP
North Florida	12/04/2022	85-45	W	DNP	DNP
Florida	12/11/2022	73-76	Lot	DNP	DNP
at Florida St.	12/21/2022	85-92	L	DNP	2-0-0
Notre Dame	12/29/2022	63-66	L	DNP	4-2-0
at Pittsburgh	01/01/2023	74-67	W	DNP	7-5-0
North Carolina	01/05/2023	62-58	W	DNP	2-3-1
Virginia Tech	01/08/2023	77-66	W	DNP	9-4-0
at Georgia Tech	01/12/2023	69-60	W	DNP	2-0-0
Wake Forest	01/15/2023	55-43	W	DNP	8-5-0
at NC State	01/19/2023	61-71	L	DNP	0-0-0
Boston College	01/26/2023	86-65	W	DNP	5-4-1
at Wake Forest	01/29/2023	52-55	L	DNP	0-0-0
at Clemson	02/02/2023	69-66	Wot	DNP	DNP
Georgia Tech	02/05/2023	64-58	W	DNP	4-4-0
Florida St.	02/09/2023	86-82	W	DNP	0-5-0
at Duke	02/12/2023	40-50	L	DNP	0-1-0
Clemson	02/16/2023	59-54	W	DNP	6-1-0
at Syracuse	02/19/2023	68-77	L	DNP	3-3-1
at Louisville	02/23/2023	57-71	L	DNP	4-4-0
Virginia	02/26/2023	85-74	W	DNP	19-8-0
vs Boston College	03/02/2023	84-69	W	DNP	7-4-0
vs Virginia Tech	03/03/2023	42-68	L	DNP	6-7-1
vs Oklahoma St.	03/18/2023	62-61	W	DNP	2-5-0
at Indiana	03/20/2023	70-68	W	DNP	1-2-0



Official Basketball Box Score - Final UMES at Miami (FL)

NC44

Official Basketball Box Score - Final Stetson at Miami (FL)

MES	S - 51		Re	cord: 0-	1													
				FG	3P	FT	Re	bou	nds	Fo	uls	TP	ΛS	то	ςт	Blo	cks	+/-
NO.	Name		Min	M-A	M-A	M-A	OR	DR	TOT	PF	FD		70		٥.	BS	BA	T/-
2	Mahogany Lester	С	19:41	2-3	0-0	0-0	0	0	0	3	2	4	0	1	2	0	0	-11
21	Ariana Seawell	С	19:00	4-5	0-0	0-0	1	6	7	4	0	8	0	2	1	0	0	-12
5	Mya Thomas	G	28:31	4-12	1-3	0-0	0	4	4	0	1	9	4	2	0	0	2	-13
11	Zamara Haynes	G	28:26	2-13	1-5	6-8	0	1	1	4	7	11	3	11	2	0	0	-28
25	Ashanti Lynch	G	25:58	2-5	0-3	0-0	0	4	4	4	1	4	1	2	1	0	0	-17
4	Ja'la Bannerman		23:54	1-5	1-2	4-6	0	2	2	2	3	7	0	4	1	0	2	-27
33	Lainey Allen		17:36	0-1	0-0	0-0	1	1	2	1	0	0	0	1	0	0	1	-21
44	Japria Grady		03:23	0-0	0-0	0-0	0	0	0	0	0	0	0	0	0	0	0	0
14	Makayla Adams		08:46	1-4	1-4	0-0	0	0	0	2	0	3	0	2	0	0	0	-20
24	Lesley Thomas		12:31	1-2	0-0	0-0	1	1	2	3	1	2	0	0	1	0	0	-13
30	Kiarra Kennedy		03:24	0-0	0-0	1-2	0	0	0	1	1	1	0	0	1	0	0	1
35	Dakieren Turner		03:24	1-1	0-0	0-0	0	1	1	0	0	2	1	1	0	0	0	1
12	Asia Pearly		02:43	0-0	0-0	0-0	0	0	0	0	0	0	0	0	0	0	0	0
22	Amiaya Morgan		02:43	0-0	0-0	0-0	0	0	0	0	0	0	1	0	0	0	0	0
Tear	n						5	6	11			0		3		•		
Tota	ls			18-51	4-17	11-16	8	26	34	24	16	51	10	29	9	0	5	-32

| Shooting By Pi
| 14 FG% 6-14 |
| 3PT% 1-2 |
| FT% 4-4 |
| 2nd FG% 3-12 |
| 3PT% 1-2 |
| 3PT% 1-2 |
| 3PT% 3-4 |
| 4th FG% 5-11 |
| 3PT% 3-6 |
| 6FM 50 18-51 |
| 3PT% 1-4 |
| FF% 3-6 |
| 6FM FG% 18-51 |
| 3PT% 1-6 |
| 5PT% 11-16 |
| 5PT% 11-16 |
| 5PTM 11-16 | 42.99 25.09 0.09 509 28.6% 28.6% 75% 45.5% 25.0%

Ololo	011 00			00.0														
				FG	3P	FT	Re	ebou	ınds	Fo	uls	TP	40	то	ст	Blo	cks	+/-
NO.	Name		Min	M-A	M-A	M-A	OR	DR	TOT	PF	FD	11	AS	10	31	BS	BA	+/-
11	Skylar Treadwell	F	34:27	2-6	0-4	0-0	0	8	8	2	0	4	2	0	0	0	0	-26
33	Jaelyn Talley	F	35:32	5-14	0-2	5-5	0	3	3	2	6	15	3	2	0	0	1	-26
1	Jordan Peete	G	19:13	2-4	2-3	0-0	1	1	2	5	0	6	0	0	0	0	0	-8
4	Alyssa Hargrove	G	21:37	2-9	0-3	1-1	0	2	2	1	2	5	2	1	1	0	1	-14
5	Kiya Turner	G	22:06	2-8	2-4	0-0	0	2	2	4	1	6	3	3	0	0	1	-8
23	Khamya McNeal		24:04	4-7	3-4	4-6	0	3	3	5	3	15	2	3	3	0	0	-21
2	Sydney Gouard		12:33	1-2	0-0	0-0	1	1	2	1	2	2	2	1	0	0	0	0
22	Anabel Ellison		21:21	1-5	1-5	0-0	0	1	1	2	0	3	2	3	0	0	0	-16
25	Dejaan Schuler		09:07	0-0	0-0	0-0	0	0	0	1	0	0	1	0	0	0	0	-1
Tear	n		•	•	•	•	3	0	3			0		4				
Tota	ils			19-55	8-25	10-12	5	21	26	23	14	56	17	17	4	0	3	-24
													T	echn	ical	Fou	ls::N	ONE

| Shooting By P | 14 FG% 3-13 | 3PT% 3-8 | FT% 1-1 | 2nd FG% 7-16 | 3PT% 2-8 | FT% 2-3 | 14 FG% 3-7 | FT% 6-6 | 3M FG% 19-55 | SM FG% 19-55 | FT% 10-12 | Dearf Ball Pair | De 23.1% 37.5% 100% 38.5% 0.0% 50% 43.8% 25.0% 66.7% 30.8% 42.9% 100% 34.5% 32.0% 83.3%

Miam	i (FL) - 83		Re	cord: 1-	0													
				FG	3P	FT	Re	bou	ınds	Fo	uls	тп	40	то	ет	Blo	cks	+/-
NO.	Name		Min	M-A	M-A	M-A	OR	DR	TOT	PF	FD	11-	AS	10	31	BS	BA	+/-
3	Destiny Harden	F	20:39	5-11	0-2	3-4	5	5	10	0	4	13	3	0	1	2	0	20
21	Lola Pendande	F	22:14	2-7	0-0	1-2	4	2	6	4	1	5	1	1	2	0	0	16
5	Karla Erjavec	G	22:05	0-6	0-5	0-0	0	3	3	0	0	0	2	4	2	0	0	21
12	Ja'Leah Williams	G	22:19	6-7	1-2	1-1	0	5	5	2	1	14	3	2	5	1	0	27
14	Haley Cavinder	G	17:57	3-6	3-6	0-0	4	0	4	1	2	9	1	2	1	0	0	21
32	Lazaria Spearman		18:21	2-7	0-1	2-3	3	1	4	3	4	6	1	3	2	0	0	20
4	Jasmyne Roberts		20:16	4-10	1-4	3-4	3	2	5	1	4	12	1	4	0	1	0	6
15	Hanna Cavinder		23:21	2-6	1-5	3-4	0	2	2	0	3	8	2	1	1	0	0	10
35	Latasha Lattimore		10:11	3-5	0-0	5-7	4	1	5	1	4	11	1	1	0	1	0	15
13	Lashae Dwyer		14:24	2-5	0-1	1-2	0	2	2	3	1	5	1	1	1	0	0	8
0	Kenza Salgues		08:13	0-5	0-4	0-0	1	0	1	1	0	0	0	1	0	0	0	-4
Tear	n						2	3	5			0		0				
Tota	ls			29-75	6-30	19-27	26	26	52	16	24	83	16	20	15	5	0	32
													Te	chn	ical	Foul	s::N	ONE

	Shooti	ng By Pe	riod
1 st	FG%	7-20	35.0%
	3PT%	3-9	33.3%
	FT%	3-7	42.9%
2 nd	FG%	7-19	36.8%
	3PT%	1-8	12.5%
	FT%	8-8	100%
3 rd	FG%	10-19	52.6%
	зрт%	1-5	20.0%
	FT%	7-10	70%
4 th	FG%	5-17	29.4%
	3PT%	1-8	12.5%
	FT%	1-2	50%
GM	FG%	29-75	38.7%
	3PT%	6-30	20.0%
I	FT%	19-27	70.4%

				FG	3P	FT	Re	bou	nds	Fo	uls	TD	AS	то.	СТ	Blo	cks	+/
NO.	Name		Min	M-A	M-A	M-A	OR	DR	TOT	PF	FD	IP	AS	10	31	BS	ВА	+/
3	Destiny Harden	F	20:30	2-4	0-1	8-11	2	4	6	2	6	12	2	0	2	0	0	1
21	Lola Pendande	F	20:52	7-9	0-0	0-1	4	3	7	0	2	14	2	2	1	1	0	1
5	Karla Erjavec	G	22:41	2-7	0-3	2-2	0	4	4	1	2	6	2	2	2	1	0	2
12	Ja'Leah Williams	G	21:20	5-12	2-3	2-5	3	0	3	2	3	14	1	1	1	0	0	1
14	Haley Cavinder	G	25:54	6-9	3-4	3-3	1	3	4	1	3	18	2	0	1	0	0	1
4	Jasmyne Roberts		15:00	1-3	1-2	2-2	1	2	3	1	1	5	0	0	0	1	0	-<
15	Hanna Cavinder		25:34	0-4	0-4	0-0	0	3	3	2	2	0	4	2	0	0	0	1
32	Lazaria Spearman		19:08	2-4	0-0	3-5	1	7	8	2	3	7	0	2	1	0	0	6
35	Latasha Lattimore		15:16	0-1	0-1	2-2	0	2	2	2	1	2	1	4	0	0	0	4
13	Lashae Dwyer		13:45	1-3	0-1	0-0	0	1	1	1	0	2	0	1	0	0	0	8
Tean	n						0	3	3			0		2				Τ
Γota	ls			26-56	6-19	22-31	12	32	44	14	23	80	14	16	8	3	0	2
											-	Tech	nica	l Fo	uls:	Team	1 st 1	0

24 0:00

	MES	MIA
Biggest lead	4 (1 st 8:13)	37 (4 th 9:37)
Best Scoring Run	5(1 st 1:50)	10(2 nd 2:10)
Lead Changes		1
Times Tied		1
Time with Lead	02:40	35:48

Points from	MES	MIA	Perio	d b	y Pe	riod	Sco	ring
Turnovers	15	37		1st	2nd	3rd	4th	TOT
Paint	16	42	MES				14	
Second Chance	7	25	MES	17	/	13	14	51
Fast Breaks	4	13	MIA	00	00	00	10	00
Bench	15	42	IVIIA	20	23	26	12	63

	STE	MIA	
Biggest lead	1 (1st 10:00)	26 (4 th 1:14)	
Best Scoring Run	9(3 rd 2:29)	10(1st 3:32)	
Lead Changes		1	
Times Tied		0	
Time with Lead	01:02	38:58	

Points from	STE	MIA	Peri	od b	y Pe	riod	Sco	oring
Turnovers	10	26		1st	2nd	3rd	4th	TOT
Paint	18	34	STE	-				
Second Chance	2	16	SIE	10	11	18	17	56
Fast Breaks	6	12	MIA	10	45	00	00	00
Bench	20	16	WIIA	19	15	23	23	80

Official Basketball Box Score - Fina **Boston U. at Miami (FL)** 11/13/22 Watsco Center, Coral Gables, F 2022-23 Women's Basketball

NC44

Official Basketball Box Score - Final Fla. Atlantic at Miami (FL) 1/16/22 Watsco Center, Coral Gables, Fla 2022-23 Women's Basketball

Game Time: 6:00 PM Game Duration: 1:49 Attendance: 1.585

Bosto	n U 46		Red	ord: 0-	2																	
				FG	3P	FT	Re	bou	nds	Fo	uls	TD	AS	то	ет	Blo	cks	+/-		Shootin	ng By Pe	eriod
NO.	Name		Min	M-A	M-A	M-A	OR	DR	тот	PF	FD	IP	AS	10	31	BS	BA	+/-	1 st	FG%	4-12	33.3%
11	Caitlin Weimar	F	31:59	3-10	0-0	1-2	3	4	7	2	5	7	4	3	0	2	0	-38		3PT%	0-3	0.0%
33	Maren Durant	F	18:49	1-7	0-0	0-0	3	4	7	5	1	2	0	3	0	0	1	-24		FT%	0-0	0%
14	Sydney Johnson	G	30:01	4-14	1-3	2-2	1	1	2	1	2	11	3	8	0	0	0	-35	2 nd	FG%	4-15	26.7%
22	Maggie Pina	G	27:01	1-7	0-5	3-4	0	2	2	3	4	5	1	3	1	0	0	-40		3PT%	2-3	66.7%
30	Lauren Davenport	G	16:03	0-2	0-1	0-0	0	2	2	0	0	0	2	1	0	2	0	-10		FT%	3-4	75%
4	Liz Shean		13:07	1-1	0-0	0-0	0	2	2	1	1	2	0	1	0	0	0	-9	3rd	FG%	2-13	15.4%
40	Sophie Beneventine		19:34	0-1	0-0	2-2	0	0	0	0	1	2	1	1	0	0	0	-5	Г	3PT%	0-2	0.0%
44	Sam Crispe		21:10	3-7	0-1	0-0	1	5	6	1	0	6	1	1	1	0	0	-18		FT%	3-4	75%
2	Anastasiia Semenova		08:02	0-0	0-0	0-0	0	0	0	2	0	0	0	0	0	0	0	10	4th	FG%	7-16	43.8%
3	Kelsi Mingo		14:14	4-7	3-4	0-0	1	1	2	0	2	11	0	2	1	1	0	-6	-	3PT%	2-6	33.3%
Tean	1						1	0	1			0		0						FT%	2-2	100%
Tota	ls			17-56	4-14	8-10	10	21	31	15	16	46	12	23	3	5	1	-35	GM	FG%	17-56	30.4%
													т	achr	nical	Fou	le··N	ONE	1	3PT%	4-14	28.6%

+/-				
+/-	151	FG%	4-12	33.3%
-38		3PT%	0-3	0.0%
-24		FT%	0-0	0%
-35	2 ⁿ	d FG%	4-15	26.7%
-40		3PT%	2-3	66.7%
-10		FT%	3-4	75%
-9	3rc	FG%	2-13	15.4%
-5		3PT%	0-2	0.0%
-18		FT%	3-4	75%
10	4 ^{tt}	FG%	7-16	43.8%
-6		3PT%	2-6	33.3%
		FT%	2-2	100%
-35	GI	IFG%	17-56	30.4%
IONE		3PT%	4-14	28.6%
		FT%	8-10	80.0%
	_	Dead	Ball Reb	ounds: 2, 1

																0		cincy o	min, recent open	10011, 10013	uy muy mon.
a. A	Atlantic - 42		Rec	ord: 1-	1																
				FG	3P	FT	Re	bou	nds	Fo	uls	TP	۸c	то	ет	Blo	cks	+/-	Shooti	ng By Pe	eriod
١٥.	Name	M	/lin	M-A	M-A	M-A	OR	DR	TOT	PF	FD	11-	AS	10	31	BS	BA	+/-	1st FG%	4-11	36.4%
30	Janeta Rozentale	18	8:27	5-8	1-2	0-0	0	1	1	2	2	11	0	3	1	1	0	-13	3PT%	0-2	0.0%
22	Dyllan Hanna (18	B:06	1-1	0-0	0-0	1	1	2	5	1	2	0	2	1	0	0	-21	FT%	2-2	100%
1	Devyn Scott C	22	2:59	2-6	0-1	0-4	0	4	4	0	4	4	2	5	1	0	1	-25	2 nd FG%	4-15	26.7%
20	Joiya Maddox (19	9:14	1-8	0-4	1-1	0	4	4	2	1	3	1	1	0	0	0	-14	3PT%	0-6	0.0%
34	Alexa Zaph 0	28	B:42	3-11	0-3	2-2	0	6	6	1	2	8	2	1	1	0	1	-11	FT%	0-6	0%
15	Sofia Galeron	20	0:00	1-1	1-1	0-0	1	1	2	1	1	3	0	4	0	0	0	-9	3rd FG%	4-12	33.3%
2	Aniya Hubbard	20	0:57	3-11	0-2	1-2	1	7	8	4	2	7	2	2	0	2	1	-12	3PT%	1-4	25.0%
5	Nikola Ozola	03	3:40	0-1	0-0	0-0	0	0	0	0	0	0	0	0	0	0	1	-2	FT%	0-0	0%
3	Simona Henshaw	09	9:37	0-0	0-0	0-0	0	0	0	0	0	0	0	1	0	0	0	-13	4th FG%	6-17	35.3%
23	Jada Moore	18	B:50	2-7	0-2	0-2	2	2	4	2	2	4	0	1	0	0	1	-23	3PT%	1-4	25.0%
33	Carlie Vick	07	7:03	0-0	0-0	0-0	0	0	0	1	0	0	0	0	0	0	0	-8	FT%	2-3	66.7%
10	Ajalon Gillard	12	2:25	0-1	0-1	0-0	0	0	0	0	0	0	1	0	0	0	0	-14	GM FG%	18-55	32.7%
ear	n						3	2	5			0		1					3PT%	2-16	12.5%
ota	ıls			18-55	2-16	4-11	8	28	36	18	15	42	8	21	4	3	5	-33	FT%	4-11	36.4%
													_		_	_					

liam	i (FL) - 81	Re	cord: 3-4	0													
			FG	3P	FT	Re	bou	ınds	Fo	uls	тр	AS	то	ет	Blo	cks	+/-
NO.	Name	Min	M-A	M-A	M-A	OR	DR	TOT	PF	FD	11-	AS	ı	31	BS	BA	+/-
3	Destiny Harden F	22:53	5-10	4-6	0-0	0	4	4	2	1	14	4	1	4	0	1	30
21	Lola Pendande F	10:16	2-4	0-0	2-2	0	2	2	2	2	6	0	3	0	0	1	12
5	Karla Erjavec G	21:51	0-2	0-2	0-0	0	2	2	1	0	0	4	2	1	0	0	21
12	Ja'Leah Williams G	22:01	3-8	0-0	0-0	2	2	4	1	3	6	2	1	2	0	0	32
14	Haley Cavinder G	23:20	2-5	2-5	3-3	1	4	5	2	3	9	5	0	2	0	0	28
15	Hanna Cavinder	21:37	2-5	1-2	0-0	0	1	1	1	1	5	5	2	2	0	0	14
32	Lazaria Spearman	14:09	4-8	0-1	2-2	3	5	8	4	1	10	0	3	0	0	1	4
4	Jasmyne Roberts	20:31	1-6	0-2	0-0	2	2	4	2	1	2	1	0	0	0	0	11
35	Latasha Lattimore	21:55	10-14	1-1	4-5	4	6	10	1	3	25	0	1	0	1	1	23
13	Lashae Dwyer	16:17	2-6	0-0	0-0	1	1	2	0	0	4	0	1	1	0	1	3
0	Kenza Salgues	05:10	0-2	0-2	0-0	0	0	0	0	0	0	2	0	0	0	0	-3
Tear	n					2	0	2			0		1				
Γota	ls		31-70	8-21	11-12	15	29	44	16	15	81	23	15	12	1	5	35

Shooti	ng By Pe	riod
1 st FG%	9-17	52.9%
3PT%	1-2	50.0%
FT%	3-3	100%
2 nd FG%	6-17	35.3%
3PT%	2-6	33.3%
FT%	4-5	80%
3 rd FG%	10-17	58.8%
3PT%	4-7	57.1%
FT%	0-0	0%
4th FG%	6-19	31.6%
3PT%	1-6	16.7%
FT%	4-4	100%
GM FG%	31-70	44.3%
3PT%	8-21	38.1%
FT%	11-12	91.7%

liam	(FL) - 75	Re	cord: 4-0)													
			FG	3P	FT	Re	bou	nds	Fo	uls	TP	46	то	СТ	Blo	cks	. 1
NO.	Name	Min	M-A	M-A	M-A	OR	DR	TOT	PF	FD	IP	AS	10	31	BS	BA	+/-
3	Destiny Harden F	16:17	1-5	0-2	1-2	1	1	2	2	4	3	1	0	1	0	0	24
21	Lola Pendande F	14:33	1-2	0-0	4-5	2	4	6	0	4	6	0	1	0	1	0	15
5	Karla Erjavec G	18:29	4-9	3-4	0-0	0	1	1	0	1	11	2	1	0	0	0	18
12	Ja'Leah Williams G	21:24	3-10	0-1	0-0	1	3	4	1	1	6	4	1	3	1	0	1
14	Haley Cavinder G	24:23	3-9	1-6	0-0	1	5	6	2	0	7	4	2	1	0	0	24
32	Lazaria Spearman	19:16	6-11	0-0	3-5	6	4	10	0	5	15	0	1	2	1	0	12
35	Latasha Lattimore	22:15	3-6	0-1	1-2	0	1	1	1	1	7	1	1	1	1	1	3
15	Hanna Cavinder	22:32	2-5	0-2	0-0	0	2	2	1	0	4	0	1	0	0	0	15
13	Lashae Dwyer	20:27	7-8	0-0	0-1	1	3	4	4	1	14	5	1	3	1	0	30
4	Jasmyne Roberts	14:15	1-5	0-2	0-0	0	6	6	4	1	2	2	1	0	0	2	21
0	Kenza Salgues	06:09	0-3	0-2	0-0	1	1	2	0	0	0	0	0	0	0	0	2
Tean	1	•		•	•	5	1	6			0		2				
Γota	ls		31-73	4-20	9-15	18	32	50	15	18	75	19	12	11	5	3	33
												Te	echn	ical	Foul	s::N	ONE

+/-		Shooti	ng By Pe	eriod
+/-	1 st	FG%	7-16	43.8%
24	ĺ	3PT%	2-4	50.0%
15		FT%	2-2	100%
18	2 nd	FG%	7-19	36.8%
1		3PT%	1-6	16.7%
24		FT%	3-5	60%
12	3rd	FG%	11-19	57.9%
3		зрт%	1-4	25.0%
15		FT%	2-3	66.7%
30	4 th	FG%	6-19	31.6%
21		3PT%	0-6	0.0%
2		FT%	2-5	40%
	GM	FG%	31-73	42.5%
33	H	3PT%	4-20	20.0%
ONE		FT%	9-15	60.0%

Dead Ball Rebounds:	2

	BOS	MIA
Biggest lead	0 (1st 10:00)	45 (4 th 3:43)
Best Scoring Run	7(4 th 0:02)	20(3 rd 4:26)
Lead Changes	(0
Times Tied		0
Time with Lead	00:00	38:47

Points from	BOS	MIA	Perio	od b	y Pe	riod	Sco	ring
Turnovers	12	27		1st	2nd	3rd	4th	TOT
Paint	20	40		-			-	
Second Chance	6	19	BOS	8	13	7	18	46
ast Breaks	8	11	MIA	00	40	04	47	01
Bench	21	46	IVIIA	22	10	24	17	81

	FAU	MIA	Poi
Biggest lead	2 (1 st 8:54)	37 (4 th 9:05)	Tur
Best Scoring Run	7(4th 4:03)	17(2 nd 5:36)	Pair
Lead Changes		3	Sec
Times Tied		1	Fas
Time with Lead	02:22	36:08	Ber

AU	MIA	Ī	Perio	od b	y Pe	riod	Sco	oring
6	25	r		1st	2nd	3rd	4th	TOT
22	50	Ī.		4		٠	,	42
8	12	ľ	FAU	10	8	9	15	42
2	22	Ī.		4		٥.		7-
14	42	ľ	MIA	18	18	25	14	/5
	6 22 8 2	22 50 8 12 2 22	6 25 22 50 8 12 2 22	6 25 22 50 8 12 2 22	6 25 1st 22 50 FAU 10 2 22 MIA 18	6 25 Ist 2nd 22 50 FAU 10 8 2 22 MIA 18 18	1st 2nd 3rd 22 50 FAU 10 8 9 2 22 MIA 18 18 25	6 25 22 50 8 12 2 22 MIA 18 18 25 14



Official Basketball Box Score - Final Miami (FL) at DePaul

Game Time: 4:00 PM Game Duration: 2:10 Attendance: 1,237

83.3%

100.0% 41.2% 0.0% 100%

NC44

Official Basketball Box Score - Final Miami (FL) at Loyola Chicago

																	Offic	cials: H	oa
Miam	i (FL) - 83		Re	cord: 4-	_			_			_	_	_	_	_			_	
				FG	3P	FT	Re	bou	ınds	Fo	uls	TP	AS	то	ST	Blo	cks	+/-	П
NO.	Name		Min	M-A	M-A	M-A	OR	DR	TOT	PF	FD		~~		٠.	BS	BA	**	ıŀ
3	Destiny Harden	F	31:14	6-13	3-6	3-4	2	4	6	4	3	18	0	2	2	0	0	-10	Н
21	Lola Pendande	F	18:48	2-4	0-0	3-4	2	0	2	3	3	7	1	3	0	0	0	-9	Н
5	Karla Erjavec	G	30:09	0-4	0-2	0-0	0	0	0	1	1	0	4	5	3	0	0	-19	
12	Ja'Leah Williams	G	27:17	5-12	0-2	4-7	0	3	3	3	5	14	3	3	4	0	1	-17	П
14	Haley Cavinder	G	32:00	4-12	3-7	0-0	1	3	4	2	0	11	2	3	0	0	1	-8	П
32	Lazaria Spearman		17:33	7-7	0-0	5-5	0	1	1	3	4	19	0	0	0	0	0	-5	П
13	Lashae Dwyer		22:33	2-4	0-1	2-2	5	0	5	3	2	6	1	4	1	0	0	-4	П
35	Latasha Lattimore		07:35	1-1	0-0	0-0	0	0	0	0	0	2	0	0	0	0	0	-4	П
4	Jasmyne Roberts		08:27	1-1	1-1	3-4	0	3	3	1	2	6	0	0	1	0	0	3	П
15	Hanna Cavinder		04:24	0-1	0-0	0-0	0	0	0	0	0	0	1	1	0	0	0	-2	П
Tear	n		•			•	3	2	5			0		0					П
Tota	ıls			28-59	7-19	20-26	13	16	29	20	20	83	12	21	11	0	2	-15	П

Shooting By P.

1st FG% 10-12

3PT% 4-4

FT% 2-4

2nd FG% 7-17

3PT% 0-3

FT% 0-3

3rd FG% 7-14

3PT% 1-3

FT% 2-9

4th FG% 4-16

3PT% 2-9

3PT% 7-19

FT% 9-11

GM FG% 25-59

3PT% 7-19

FT% 20-20

Dead fall 20-20 50.0% 33.3% 75% 25.0% 22.2% 81.8% 47.5% 36.8% 76.9% Technical Fouls::NONE

				FG	3P	FT	Re	bou	nds	Fo	uls					Blo	cks		Shootii	ng By Pe
NO.	Name		Min	M-A	M-A	M-A	OR	DR	тот	PF	FD	TP	AS	то	ST	BS	ВА	+/-	1 st FG%	9-15
3	Destiny Harden	F	26:20	5-7	1-2	1-1	1	3	4	0	3	12	3	3	1	0	0	20	3PT%	1-2
21	Lola Pendande	F	14:46	5-8	0-0	0-0	0	2	2	4	2	10	1	2	1	1	2	19	FT%	1-1
5	Karla Erjavec	G	25:22	2-6	1-4	0-0	0	2	2	1	1	5	4	0	1	0	0	17	2 nd FG%	7-15
12	Ja'Leah Williams	G	26:14	3-6	0-0	0-0	2	2	4	1	2	6	3	2	0	0	1	9	3PT%	0-3
14	Haley Cavinder	G	29:57	1-7	0-2	0-0	0	6	6	0	0	2	3	0	1	1	1	17	FT%	0-0
13	Lashae Dwyer		17:13	3-5	0-1	0-0	1	4	5	1	1	6	1	2	0	0	0	7	3rd FG%	7-14
32	Lazaria Spearman		12:59	1-3	0-0	1-2	0	2	2	4	1	3	0	1	1	0	0	-4	3PT%	1-4
15	Hanna Cavinder		18:29	4-9	1-5	0-0	2	3	5	1	2	9	1	1	0	0	0	9	FT%	0-0
4	Jasmyne Roberts		11:56	2-4	0-1	0-0	0	3	3	1	0	4	1	0	0	1	0	-1	4th FG%	6-18
35	Latasha Lattimore		14:20	3-6	0-0	0-0	0	2	2	1	1	6	0	1	1	2	0	-1	3PT%	1-7
0	Kenza Salgues		02:24	0-1	0-1	0-0	0	1	1	1	0	0	0	0	0	0	0	-2	FT%	1-2
Tean	1						2	3	5			0		0					GM FG%	29-62
Tota	ls			29-62	3-16	2-3	8	33	41	15	13	63	17	12	6	5	4	18	3PT%	3-16
					•	•					-	ech	nica	For	le·\/	/illian	ns 4 th	12:24	FT%	2-3
																			Dead	Ball Rebo

60.0% 50.0% 100% 46.7% 0.0% 50.0% 25.0% 0% 33.3% 50% 46.8% 18.8% 66.7% ad Ball Reb

DePa	ul - 98		Re	cord: 2-	2													
				FG	3P	FT	Re	bου	nds	Fo	uls	ΤP	4.0	то	СТ	Blo	cks	+/-
NO.	Name		Min	M-A	M-A	M-A	OR	DR	TOT	PF	FD	11-	AS	10	31	BS	BA	+/-
24	Aneesah Morrow	F	37:37	13-28	2-7	7-9	2	5	7	4	9	35	3	6	4	2	0	18
1	Keke Rimmer	G	19:39	1-3	0-1	1-2	2	4	6	4	1	3	3	3	0	0	0	6
21	Darrione Rogers	G	40:00	12-14	7-8	5-6	1	4	5	2	5	36	7	5	1	0	0	15
22	Anaya Peoples	G	30:36	5-7	0-2	2-6	2	5	7	4	3	12	1	3	4	0	0	7
35	Kendall Holmes	G	39:13	1-2	1-2	0-0	0	0	0	3	1	3	1	1	0	0	0	13
33	Jorie Allen		32:08	3-6	1-3	2-2	1	2	3	3	1	9	3	2	0	0	0	14
0	Tara Daye		00:47	0-0	0-0	0-0	0	0	0	0	0	0	0	0	0	0	0	2
Tear	n				•		4	1	5			0		0				
Tota	ıls			35-60	11-23	17-25	12	21	33	20	20	98	18	20	9	2	0	15
				•	•	•							т	ohni	ool	Eaul	eN/	ONE

MIA DePaul

3 (1st 5:42) 20 (3rd 3:51) | Best Scoring Run | 8(3rd 0:03) | 8(2nd 8:40) | | Lead Changes | 6 Times Tied 6
Time with Lead 01:22 35:35

Sho	oting By Pe	eriod
1st FG%	12-20	60.0%
3PT	% 3-6	50.0%
FT%	1-2	50%
2 nd FG%	9-16	56.3%
3PT	% 4-7	57.1%
FT%	3-6	50%
3rd FG%	9-14	64.3%
3РТ	% 1-5	20.0%
FT%	4-7	57.1%
4 th FG%	5-10	50.0%
3PT	% 3-5	60.0%
FT%	9-10	90%
GM FG%	35-60	58.3%
207	% 11.23	47.8%

3PT% 11-23 47.8% FT% 17-25 68.0% Dead Ball Rebounds: 5, 0

Loyol	a Chicago - 45		Re	cord: 1-	4													
				FG	3P	FT	Re	bοι	ınds	Fo	uls	TP	۸.	то	ст	Blo	cks	+/-
NO.	Name		Min	M-A	M-A	M-A	OR	DR	TOT	PF	FD	11-	AS	10	31	BS	BA	+/-
14	Sophia Nolan	F	21:33	5-9	1-2	1-1	2	2	4	1	2	12	1	1	1	1	1	-10
15	Sitori Tanin	F	28:17	4-14	0-0	2-6	1	8	9	1	8	10	1	1	2	2	1	-2
10	Maya Chandler	G	29:21	3-4	2-3	0-0	0	3	3	0	0	8	0	3	0	0	0	-18
12	Sam Galanopoulos	G	34:27	3-12	0-2	1-2	0	2	2	1	1	7	3	3	1	0	1	-19
22	Anna Brown	G	15:25	0-4	0-2	2-2	1	1	2	3	0	2	1	4	0	0	1	-7
13	Kira Chivers		35:17	1-4	0-1	0-0	0	3	3	2	2	2	3	1	1	0	1	-16
41	Emma Nolan		08:44	1-1	0-0	0-0	0	1	1	2	0	2	0	0	0	1	0	-8
25	Mallory Ramage		13:53	1-6	0-3	0-0	1	0	-1	0	0	2	0	0	0	0	0	-1
24	Whitney Dunn		09:10	0-3	0-1	0-0	0	3	3	3	1	0	0	2	0	0	0	-3
35	Maddie Scarborough		03:53	0-0	0-0	0-0	0	0	0	0	0	0	0	0	0	0	0	-6
Tean	n						6	1	7			0		1				
Tota	ls			18-57	3-14	6-11	11	24	35	13	14	45	9	16	5	4	5	-18
													Т	echr	ical	Fou	ls::N	ONE

ng By Period
2-11 18.2%,
0-4 0.0%,
0-0 0%
3-15 20.0%,
1-3 33.3%,
9-21 42.9%,
1-2 50%,
4-10 40.0%,
1-1 100.0%,
4-6 66.7%,
18-57 316.8%,
3-14 21.4%,
6-11 54.5%, Shooti
st FG%
3PT%
FT%
2nd FG%
3PT%
FT%
3PT%
FF%
3PT%
FT%
3PT%
FT%
GM FG%
3PT%
FT%
FT%
FT%

Points from	MIA	DePaul	Perio	d by	Peri	iod S	Scor	ing
Turnovers	19	17		1st	2nd	3rd	4th	TOT
Paint	36	32						
Second Chance	17	15	MIA	26	17	21	19	83
Fast Breaks	18	7	DePaul	00	0.5	00	00	98
Bench	33	9	DePaul	26	25	23	22	96

ınc

Points from	MIA	LUC	Per	iod	b	y Pe	riod	Sco	oring
Turnovers	17	6		1:	st	2nd	3rd	4th	TOT
Paint	44	24				14	,		63
Second Chance	10	11	MIZ	1 2	U	14	15	14	63
Fast Breaks	15	5	LU			7	01	40	45
Bench	28	6	LU	11	+	/	21	13	45



Biggest lead

Official Basketball Box Score - Final N.C. A&T at Miami (FL) /25/22 Watsco Center, Coral Gables, Fla. 2022-23 Women's Basketball

NC44

Official Basketball Box Score - Fina **Columbia at Miami (FL)** 11/27/22 Watsco Center, Coral Gables 2022-23 Women's Basketball

Officials: Maj Forsberg, Thomas Danaher, Krystle Apellani

N.C. /	A&T - 54		Re	cord: 3-	2																	
				FG	3P	FT	Re	ebou	nds	Fo	uls	тп	40	то	ст	Blo	cks	+/-		Shootin	ng By Pe	riod
NO.	Name		Min	M-A	M-A	M-A	OR	DR	TOT	PF	FD	11-	AS	10	31	BS	BA	+/-	1 st	FG%	3-8	37.5%
20	Talia Davis	F	21:07	2-3	2-3	0-0	0	0	0	3	1	6	3	1	0	0	0	-17		3PT%	2-4	50.0%
40	Jazmin Harris	С	26:11	9-11	0-0	0-1	0	5	5	2	2	18	0	2	0	1	0	-25		FT%	1-4	25%
10	D'Mya Tucker	G	19:07	0-4	0-2	0-0	0	1	1	0	2	0	0	3	0	0	0	-24	2 nd	FG%	5-15	33.3%
21	Jordyn Dorsey	G	33:51	1-6	0-2	0-0	2	2	4	2	3	2	4	7	0	1	0	-32		3PT%	0-3	0.0%
24	Maleia Bracone	G	31:21	7-12	2-6	0-0	1	4	5	5	0	16	5	6	0	0	0	-24		FT%	2-3	66.7%
0	Laila Acox		10:20	1-3	0-2	0-0	0	0	0	3	0	2	1	3	1	0	0	-10	3 rd	FG%	11-14	78.6%
22	Nyah Willis		27:18	0-2	0-0	2-6	0	0	0	2	5	2	1	3	2	0	0	-35	ľ	3PT%	3-6	50.0%
1	Ashuntee Weems		02:53	0-0	0-0	0-0	0	0	0	0	1	0	0	0	0	0	0	-9		FT%	0-0	0%
33	Chaniya Clark		13:49	1-3	0-1	3-4	2	2	4	3	2	5	0	3	0	1	0	-18	4th	FG%	3-11	27.3%
32	Keona Curtis		08:33	1-3	1-3	0-0	0	0	0	1	0	3	0	0	0	0	0	-16	1	3PT%	0-6	0.0%
2	Taliya Council		05:30	0-1	0-0	0-0	0	1	1	0	0	0	0	1	1	0	1	-5		FT%	2-4	50%
Tear	n						1	3	4			0		1					GM	FG%	22-48	45.8%
Tota	ls			22-48	5-19	5-11	6	18	24	21	16	54	14	30	4	3	1	-43	1	3PT%	5-19	26.3%
_							•			_			_			-		ONE		FT%	5.11	45 5%

	i (FL) - 97		D.	cord: 6-															Dead	Ball Reb	ounds: 2, 1
WHAII	I (FL) - 97		ne	FG	3P	FT	Re	bou	ınds	Fo	uls			то		Blo	cks	,	Shooti	ing By P	eriod
NO.	Name		Min	M-A	M-A	M-A	OR	DR	TOT	PF	FD	IP	AS	10	51	BS	ВА	+/-	1st FG%	11-18	61.1%
3	Destiny Harden	F	16:24	3-4	1-2	1-2	0	0	0	2	1	8	2	1	1	0	0	2	3PT%	2-2	100.0%
21	Lola Pendande	F	17:48	4-7	0-0	1-2	3	1	4	3	2	9	0	1	1	1	0	4	FT%	3-5	60%
5	Karla Erjavec	G	21:33	3-8	2-5	0-0	0	4	4	1	0	8	3	2	1	0	1	24	2 nd FG%	9-19	47.4%
12	Ja'Leah Williams	G	18:12	3-5	0-1	4-4	2	1	3	1	2	10	3	3	0	0	0	24	3PT%	3-7	42.9%
14	Haley Cavinder	G	17:01	4-7	3-4	0-0	0	2	2	2	0	11	1	0	0	0	1	13	FT%	8-10	80%
32	Lazaria Spearman		19:56	4-6	0-0	4-7	4	1	5	2	4	12	0	1	2	0	0	31	3rd FG%	8-14	57.1%
13	Lashae Dwyer		18:33	3-5	1-1	4-4	0	1	1	1	2	11	2	3	5	0	1	28	3PT%	4-9	44.4%
4	Jasmyne Roberts		16:15	4-8	1-1	0-1	1	4	5	3	2	9	2	1	2	0	0	15	FT%	3-4	75%
15	Hanna Cavinder		23:09	0-2	0-2	6-8	0	3	3	1	5	6	3	1	2	0	0	22	4th FG%	5-11	45.5%
35	Latasha Lattimore		18:07	3-6	1-1	0-1	2	4	6	0	2	7	1	0	3	0	0	29	3PT%	1-2	50.0%
0	Kenza Salgues		05:21	1-3	1-3	0-0	0	0	0	0	0	3	0	0	0	0	0	13	FT%	7-11	63.6%
1	Moulayna Johnson Sidi Baba		07:41	1-1	0-0	1-1	0	1	1	0	1	3	0	0	0	0	0	10	GM FG%	33-62	53.2%
Tea	n						2	2	4			0		2					3PT% FT%	10-20 21-30	50.0%
Tota	ils			33-62	10-20	21-30	14	24	38	16	21	97	17	15	17	1	3	43			70.0%

	NCT	AIM	_			_
D	ot .	th.	Pol	ints from	NCT	Ш
Biggest lead	3 (1° 9:34)	46 (4 th 0:25)	Tu	rnovers	4	l
Best Scoring Run	5(3 rd 2:04)	14(1st 1:27)	Pai	nt	26	Ī
Lead Changes		1	Sec	cond Chance	7	Γ
Times Tied		0	Fas	st Breaks	2	ĺ
Time with Lead	01:22	38:12	Be	nch	12	

oints from	NCT	MIA	Pe	erio	od b	y Pe	riod	Sco	oring
urnovers	4	36			1st	2nd	3rd	4th	TOT
aint	26	36		~=	9	12	0.5		
econd Chance	7	17	N	از	9	12	25	8	54
ast Breaks	2	12			07	29	00	40	07
ench	12	51	M	IA	2/	29	23	18	9/

Technical Fouls::NONE

Colur	nbia - 78	Re	cord: 5-	2													
			FG	3P	FT	Re	bou	nds	Fo	uls	ΤP	AS	то	ет	Blo	cks	+/-
NO.	Name	Min	M-A	M-A	M-A	OR	DR	TOT	PF	FD	11	AS	10	31	BS	BA	+/-
4	Kaitlyn Davis F	35:00	4-12	0-4	4-6	3	7	10	2	6	12	6	0	3	2	2	6
12	Hannah Pratt F	26:21	4-9	3-4	1-2	2	3	5	4	2	12	2	3	1	2	1	15
5	Jaida Patrick G	32:19	7-13	3-4	8-9	1	4	5	3	5	25	1	3	0	1	0	5
10	Kitty Henderson G	40:00	2-6	1-2	3-6	1	2	3	4	4	8	4	5	2	0	1	7
35	Abbey Hsu G	35:19	5-17	1-10	1-3	2	5	7	0	3	12	4	1	0	0	0	7
23	Lilian Kennedy	09:10	2-2	0-0	0-0	0	1	1	3	1	4	1	0	0	0	0	-5
34	Paige Lauder	09:29	2-3	1-1	0-0	1	2	3	2	0	5	1	1	0	0	0	0
15	Carly Rivera	03:00	0-1	0-1	0-0	0	0	0	1	0	0	0	0	0	0	0	-4
1	Perri Page	07:58	0-0	0-0	0-0	0	2	2	0	0	0	1	0	1	0	0	8
21	Nicole Stephens	01:24	0-0	0-0	0-0	0	0	0	0	0	0	0	0	0	0	0	-4
Tear	n					3	4	7			0		0				
Tota	ls		26-63	9-26	17-26	13	30	43	19	21	78	20	13	7	5	4	7
												Te	chn	ical	Foul	s::N	ONE

Colur	nbia - 78		Rec	cora: 5-																		
				FG	3P	FT	Re	ebou	nds	Fo	uls	ΤP	AS	то	ST	Blo	cks	+/-		Shooti	ng By Pe	eriod
NO.	Name		Min	M-A	M-A	M-A	OR	DR	тот	PF	FD	IP	AS	10	31	BS	ВА	+/-	1 st	FG%	8-21	38.1%
4	Kaitlyn Davis	F	35:00	4-12	0-4	4-6	3	7	10	2	6	12	6	0	3	2	2	6		3PT%	4-9	44.4%
12	Hannah Pratt	F	26:21	4-9	3-4	1-2	2	3	5	4	2	12	2	3	1	2	1	15		FT%	4-8	50%
5	Jaida Patrick	G	32:19	7-13	3-4	8-9	1	4	5	3	5	25	1	3	0	1	0	5	2 ^{nc}	FG%	8-13	61.5%
10	Kitty Henderson	G	40:00	2-6	1-2	3-6	1	2	3	4	4	8	4	5	2	0	1	7		3PT%	2-5	40.0%
35	Abbey Hsu	G	35:19	5-17	1-10	1-3	2	5	7	0	3	12	4	1	0	0	0	7		FT%	0-2	0%
23	Lilian Kennedy		09:10	2-2	0-0	0-0	0	1	1	3	1	4	1	0	0	0	0	-5	3 rd	FG%	4-17	23.5%
34	Paige Lauder		09:29	2-3	1-1	0-0	1	2	3	2	0	5	1	1	0	0	0	0	1	3PT%	2-7	28.6%
15	Carly Rivera		03:00	0-1	0-1	0-0	0	0	0	1	0	0	0	0	0	0	0	-4		FT%	2-2	100%
1	Perri Page		07:58	0-0	0-0	0-0	0	2	2	0	0	0	1	0	1	0	0	8	4th	FG%	6-12	50.0%
21	Nicole Stephens		01:24	0-0	0-0	0-0	0	0	0	0	0	0	0	0	0	0	0	-4		3PT%	1-5	20.0%
Tear	n						3	4	7			0		0						FT%	11-14	78.6%
Tota	ls			26-63	9-26	17-26	13	30	43	19	21	78	20	13	7	5	4	7	GM	IFG%	26-63	41.3%
													Te	chn	ical	Fou	s::N	ONE		3PT%	9-26	34.6%
																				FT%	17-26	65.4%
																						65.4% ounds: 4, 0
Miam	i (FL) - 71		Rec	cord: 6-															L			
			Rec	cord: 6-	2 3P	FT	Re	bou	nds	For		ΤP	ΔS	τo	ST	Blo	cks			Dead		ounds: 4, 0
	Name		Min	FG M-A	3P M-A	M-A	OR	DR	тот	PF	FD	TP		-	ST	BS	cks BA	+/-	1 st	Dead	Ball Rebo	ounds: 4, 0 eriod 50.0%
NO .	Name Destiny Harden	F	Min 28:53	FG M-A 5-11	3P M-A	M-A 0-0	OR 2	DR 8	тот 10	PF 4	FD 1	11	AS 3	TO 4	1	BS 1			1 st	Dead	Ball Rebo	ounds: 4, 0 eriod 50.0% 66.7%
NO.	Name Destiny Harden Lola Pendande	F	Min 28:53 27:40	FG M-A 5-11 2-9	3P M-A 1-4 0-0	M-A 0-0 0-2	OR 2 4	DR 8 2	тот 10 6	PF 4 5	FD 1 2	11		4	1	1 2	ВА	+/- -6 -4	1 st	Dead Shooti FG%	Ball Rebo	ounds: 4, 0 eriod 50.0%
NO .	Name Destiny Harden Lola Pendande Karla Erjavec	F	Min 28:53 27:40 17:57	FG M-A 5-11 2-9 1-4	3P M-A 1-4 0-0 1-3	M-A 0-0 0-2 0-0	OR 2 4 0	8 2 4	10 6 4	PF 4 5 3	1 2 0	11 4 3	3	4 1 0	1 3 0	1 2 0	BA 1 1 1 1	+/- -6 -4 -3	Ľ	Dead Shooti FG% 3PT%	Ball Rebo ng By Pe 7-14 2-3	ounds: 4, 0 eriod 50.0% 66.7%
NO. 3 21	Name Destiny Harden Lola Pendande	FGG	Min 28:53 27:40	FG M-A 5-11 2-9	3P M-A 1-4 0-0 1-3 1-2	M-A 0-0 0-2	OR 2 4	DR 8 2	тот 10 6	PF 4 5	1 2 0 9	11 4 3 28	3	4	1	1 2	1 1	+/- -6 -4	Ľ	Dead Shooti FG% 3PT% FT%	7-14 2-3 6-9	ounds: 4, 0 eriod 50.0% 66.7% 66.7%
NO. 3 21 5	Name Destiny Harden Lola Pendande Karla Erjavec	FGG	Min 28:53 27:40 17:57 37:54 25:46	FG M-A 5-11 2-9 1-4 10-14 3-13	3P M-A 1-4 0-0 1-3 1-2 1-6	M-A 0-0 0-2 0-0	OR 2 4 0	8 2 4	10 6 4	PF 4 5 3	1 2 0	11 4 3 28 7	3 1 1	4 1 0	1 3 0	1 2 0	BA 1 1 1 1	+/- -6 -4 -3	Ľ	Shooti FG% 3PT% FT%	7-14 2-3 6-9 6-19	ounds: 4, 0 eriod 50.0% 66.7% 66.7% 31.6%
NO. 3 21 5 12	Name Destiny Harden Lola Pendande Karla Erjavec Ja'Leah Williams	FGG	Min 28:53 27:40 17:57 37:54 25:46 27:00	FG M-A 5-11 2-9 1-4 10-14	3P M-A 1-4 0-0 1-3 1-2	M-A 0-0 0-2 0-0 7-11	OR 2 4 0 2	B 2 4 0	10 6 4 2	PF 4 5 3 3	1 2 0 9	11 4 3 28	3 1 1 4	4 1 0 3	1 3 0 3	1 2 0	1 1 1 0	+/- -6 -4 -3 -6	2 ^{nc}	Shooti FG% 3PT% FT% FG% 3PT%	7-14 2-3 6-9 6-19 2-5	eriod 50.0% 66.7% 66.7% 31.6% 40.0%
NO. 3 21 5 12 14	Name Destiny Harden Lola Pendande Karla Erjavec Ja'Leah Williams Haley Cavinder	FGG	Min 28:53 27:40 17:57 37:54 25:46	FG M-A 5-11 2-9 1-4 10-14 3-13 3-6 0-1	3P M-A 1-4 0-0 1-3 1-2 1-6	M-A 0-0 0-2 0-0 7-11 0-0	OR 2 4 0 2 2	8 2 4 0 3	10 6 4 2 5	9F 4 5 3 2	1 2 0 9	11 4 3 28 7 9	3 1 1 4 0	4 1 0 3 1	1 3 0 3 0	1 2 0 0 0 0	BA 1 1 1 1 0 1 1	+/- -6 -4 -3 -6 -10	2 ^{nc}	Dead Shooti FG% 3PT% FT% FG% 3PT% FT%	Rall Rebo 7-14 2-3 6-9 6-19 2-5 1-4	ounds: 4, 0 eriod 50.0% 66.7% 66.7% 31.6% 40.0% 25%
NO. 3 21 5 12 14 13	Name Destiny Harden Lola Pendande Karla Erjavec Ja'Leah Williams Haley Cavinder Lashae Dwyer Lazaria Spearman Jasmyne Roberts	FGG	Min 28:53 27:40 17:57 37:54 25:46 27:00	FG M-A 5-11 2-9 1-4 10-14 3-13 3-6	3P M-A 1-4 0-0 1-3 1-2 1-6 0-0	M-A 0-0 0-2 0-0 7-11 0-0 3-4	OR 2 4 0 2 2 1	DR 8 2 4 0 3 5	10 6 4 2 5 6	PF 4 5 3 2 2 2	1 2 0 9 2 4	11 4 3 28 7 9	3 1 1 4 0 2	4 1 0 3 1 4	1 3 0 3 0	1 2 0 0 0 0 0 0 0	BA 1 1 1 1 0 1 1 1 1	+/- -6 -4 -3 -6 -10	2 ^{nc}	Dead Shooti FG% 3PT% FT% FG% 3PT% FT% FG%	Rall Rebo 7-14 2-3 6-9 6-19 2-5 1-4 9-17	ounds: 4, 0 eriod 50.0% 66.7% 66.7% 31.6% 40.0% 25% 52.9%
NO. 3 21 5 12 14 13 32	Name Destiny Harden Lola Pendande Karla Erjavec Ja'teah Williams Haley Cavinder Lashae Dwyer Lazaria Spearman	FGG	Min 28:53 27:40 17:57 37:54 25:46 27:00 05:27	FG M-A 5-11 2-9 1-4 10-14 3-13 3-6 0-1 2-5 0-0	3P M-A 1-4 0-0 1-3 1-2 1-6 0-0 0-0	M-A 0-0 0-2 0-0 7-11 0-0 3-4 0-0	OR 2 4 0 2 2 1 0	DR 8 2 4 0 3 5 1	10 6 4 2 5 6	PF 4 5 3 2 2 1	1 2 0 9 2 4 0	11 4 3 28 7 9	3 1 1 4 0 2	4 1 0 3 1 4 1	1 3 0 3 0 1 0	1 2 0 0 0 0	BA 1 1 1 1 0 1 1 1 0 0 1 1 0 0	+/6 -4 -3 -6 -10 -2	2 ^{nc}	Dead Shooti FG% 3PT% FT% FG% 3PT% FT% FG% 3PT% FT% FG% 3PT% FF%	7-14 2-3 6-9 6-19 2-5 1-4 9-17 0-1	ounds: 4, 0 eriod 50.0% 66.7% 66.7% 31.6% 40.0% 25% 52.9% 0.0%
NO. 3 21 5 12 14 13 32 4	Name Destiny Harden Lola Pendande Karla Erjavec Ja'Leah Williams Haley Cavinder Lashae Dwyer Lazaria Spearman Jasmyne Roberts	FGG	Min 28:53 27:40 17:57 37:54 25:46 27:00 05:27 12:14	FG M-A 5-11 2-9 1-4 10-14 3-13 3-6 0-1 2-5	3P M-A 1-4 0-0 1-3 1-2 1-6 0-0 0-0 1-1	M-A 0-0 0-2 0-0 7-11 0-0 3-4 0-0 0-1	OR 2 4 0 2 1 0 2	DR 8 2 4 0 3 5 1 1	10 6 4 2 5 6 1 3	PF 4 5 3 2 2 1 1	1 2 0 9 2 4 0	11 4 3 28 7 9 0 5	3 1 1 4 0 2 0	4 1 0 3 1 4 1 0	1 3 0 3 0 1 0	1 2 0 0 0 0 0 1 0 0	BA 1 1 1 0 1 1 0 0 0	+/6 -4 -3 -6 -10 -2 1	2 nd	Dead Shooti FG% 3PT% FT% FG% 3PT% FT% FG% 3PT% FT% FG% 3PT% FF%	Pall Rebo rng By Pe 7-14 2-3 6-9 6-19 2-5 1-4 9-17 0-1 2-3	eriod 50.0% 66.7% 66.7% 31.6% 40.0% 25% 52.9% 0.0% 66.7%
NO. 3 21 5 12 14 13 32 4 15	Name Destiny Harden Lola Pendande Karla Erjavec Ja't-eah Williams Haley Cavinder Lashae Dwyer Lazaria Spearman Jasmyne Roberts Hanna Cavinder	FGG	Min 28:53 27:40 17:57 37:54 25:46 27:00 05:27 12:14 01:03	FG M-A 5-11 2-9 1-4 10-14 3-13 3-6 0-1 2-5 0-0	3P M-A 1-4 0-0 1-3 1-2 1-6 0-0 0-0 1-1 0-0	M-A 0-0 0-2 0-0 7-11 0-0 3-4 0-0 0-1 0-0	OR 2 4 0 2 2 1 0 2 0	DR 8 2 4 0 3 5 1 1 0	10 6 4 2 5 6 1 3	9F 4 5 3 2 2 1 1	1 2 0 9 2 4 0 1	11 4 3 28 7 9 0 5	3 1 1 4 0 2 0 1	4 1 0 3 1 4 1 0 0	1 3 0 3 0 1 0 0	1 2 0 0 0 0 1 1 0 0 0	BA 1 1 1 0 1 1 0 0 0 0 0	+/6 -4 -3 -6 -10 -2 1 2 -1	2 nd	Dead Shooti FG% 3PT% FT% 3PT% FG% 3PT% FG% 3PT% FG% 3PT% FG% 3PT% FG% 3PT% FG%	ng By Pe 7-14 2-3 6-9 6-19 2-5 1-4 9-17 0-1 2-3 6-18 1-7 1-2	ounds: 4, 0 eriod 50.0% 66.7% 66.7% 31.6% 40.0% 25% 52.9% 66.7% 33.3% 14.3% 50%
NO. 3 21 5 12 14 13 32 4 15 35	Name Destiny Harden Lola Pendrande Karla Erjavec Ja'Leah Williams Haley Cavinder Lashae Dwyer Lashae Dwyer Lashae Dwyer Lashae Cavinder Lashae Authoria Jasmyne Roberts Hanna Cavinder Latasha Lattimore Moulayna Johnson Sidi Baba	FGG	Min 28:53 27:40 17:57 37:54 25:46 27:00 05:27 12:14 01:03 10:13	FG M-A 5-11 2-9 1-4 10-14 3-13 3-6 0-1 2-5 0-0 2-4	3P M-A 1-4 0-0 1-3 1-2 1-6 0-0 0-0 1-1 0-0 0-0	M-A 0-0 0-2 0-0 7-11 0-0 3-4 0-0 0-1 0-0	OR 2 4 0 2 2 1 0 2 0 0	B 2 4 0 3 5 1 1 0 1	10 6 4 2 5 6 1 3	PF 4 5 3 2 2 1 1 0 0	1 2 0 9 2 4 0 1 0	11 4 3 28 7 9 0 5 0 4	3 1 1 4 0 2 0 1 0	4 1 0 3 1 4 1 0 0	1 3 0 3 0 1 0 0 0	BS 1 2 0 0 0 0 1 0 0 0 0 0 0 0 0 0 0 0 0 0	BA 1 1 1 0 1 1 0 0 0 0 0 0	+/6 -4 -3 -6 -10 -2 1 2 -1	2 nd	Dead Shooti FG% 3PT% FT% 3PT% FG% 3PT% FG% 3PT% FG% 3PT% FG%	ng By Pe 7-14 2-3 6-9 6-19 2-5 1-4 9-17 0-1 2-3 6-18 1-7 1-2 28-68	ounds: 4, 0 eriod 50.0% 66.7% 66.7% 40.0% 25% 52.9% 0.0% 66.7% 33.3% 14.3% 41.2%
NO. 3 21 5 12 14 13 32 4 15 35 1	Name Destiny Harden Lola Pendande Karla Erjavec Ja'Leah Williams Haley Cavinder Lashae Dwyer Lazaria Spearman Jasmyne Roberts Hanna Cavinder Latasha Lattimore Moulayna Johnson Sidi Baba	FGG	Min 28:53 27:40 17:57 37:54 25:46 27:00 05:27 12:14 01:03 10:13	FG M-A 5-11 2-9 1-4 10-14 3-13 3-6 0-1 2-5 0-0 2-4 0-1	3P M-A 1-4 0-0 1-3 1-2 1-6 0-0 0-0 1-1 0-0 0-0 0-0	M-A 0-0 0-2 0-0 7-11 0-0 3-4 0-0 0-1 0-0 0-0	OR 2 4 0 2 2 1 0 2 0 0 1 0	DR 8 2 4 0 3 5 1 1 0 1 0 4	TOT 10 6 4 2 5 6 1 3 0 1 1	PF 4 5 3 3 2 2 1 1 0 0 0	FD 1 2 0 9 2 4 0 1 0 0 0	11 4 3 28 7 9 0 5 0 4	3 1 1 4 0 2 0 1 0 0	4 1 0 3 1 4 1 0 0 0	1 3 0 3 0 1 0 0 0 0	BS 1 2 0 0 0 0 1 0 0 0 0 0 0 0 0 0 0 0 0 0	BA 1 1 1 0 1 1 0 0 0 0 0 0 0 0	+/6 -4 -3 -6 -10 -2 -1 -1 -1 -5	2 nd	Dead Shooti FG% 3PT% FT% FG% 3PT% FG% 3PT% FG% 3PT% FG% 3PT% FG% 3PT%	ng By Pe 7-14 2-3 6-9 6-19 2-5 1-4 9-17 0-1 2-3 6-18 1-7 1-2 28-68 5-16	ounds: 4, 0 eriod 50.0% 66.7% 66.7% 31.6% 40.0% 525% 52.9% 0.0% 66.7% 33.3% 14.3% 50% 41.2% 31.3%
NO. 3 21 5 12 14 13 32 4 15 35 1	Name Destiny Harden Lola Pendande Karla Erjavec Ja'Leah Williams Haley Cavinder Lashae Dwyer Lazaria Spearman Jasmyne Roberts Hanna Cavinder Latasha Lattimore Moulayna Johnson Sidi Baba	FGG	Min 28:53 27:40 17:57 37:54 25:46 27:00 05:27 12:14 01:03 10:13	FG M-A 5-11 2-9 1-4 10-14 3-13 3-6 0-1 2-5 0-0 2-4 0-1	3P M-A 1-4 0-0 1-3 1-2 1-6 0-0 0-0 1-1 0-0 0-0 0-0	M-A 0-0 0-2 0-0 7-11 0-0 3-4 0-0 0-1 0-0	OR 2 4 0 2 2 1 0 2 0 0 1 0	B 2 4 0 3 5 1 1 0 1 0 4	TOT 10 6 4 2 5 6 1 3 0 1 1	PF 4 5 3 3 2 2 1 1 0 0 0	1 2 0 9 2 4 0 1 0	11 4 3 28 7 9 0 5 0 4 0	3 1 1 4 0 2 0 1 0 0 0	4 1 0 3 1 4 1 0 0 0 0 0	1 3 0 3 0 1 0 0 0 0	BS 1 2 0 0 0 0 0 1 0 0 0 0 0 0 0 0 0 0 0 0	BA 1 1 1 0 1 1 0 0 0 0 0 0	+/6 -4 -3 -6 -10 -2 1 2 -1 -1 -5	2 nd	Dead Shooti FG% 3PT% FT% FG% 3PT% FT% FG% 3PT% FT% FG% 3PT% FG% 3PT% FT% FF% FF% FF% FF%	ng By Pe 7-14 2-3 6-9 6-19 2-5 1-4 9-17 0-1 2-3 6-18 1-7 1-2 28-68 5-16 10-18	ounds: 4, 0 eriod 50.0% 66.7% 66.7% 40.0% 25% 52.9% 0.0% 66.7% 33.3% 14.3% 41.2%

											· · · · · ·
	COL	MIA	Points from	COL	BALA			_		_	
Biggest lead	9 (4 th 0:35)	6 (2 nd 4:22)	Turnovers	6	IVIIA	Peri					oring
Best Scoring Run	- (/	_ /	Paint	30	42		1st	2nd	3rd	4th	TOT
	-1,	()			42	COL	24	18	12	24	78
Lead Changes	1	14	Second Chance	_	6						
Times Tied		5	Fast Breaks	9	17	MIA	22	15	20	14	71
Time with Lead	29:14	09:02	Bench	9	18						٠.



Official Basketball Box Score - Fina Michigan at Miami (FL)

NC44

Official Basketball Box Score - Final North Florida at Miami (FL)

60.09 0-2 0.0% 41.7% 16.7% 0%

30.0% 50.0% 33.3% 50.0% 50.0%

25.0% 66.7%

52.6%

Michi	gan - 76		Re	cord: 8-	0													
				FG	3P	FT	Re	bou	ınds	Fo	uls	TP	AS	то	ет	Blo	cks	+/-
NO.	Name		Min	M-A	M-A	M-A	OR	DR	TOT	PF	FD	11-	AS	10	31	BS	ВА	+/-
33	Emily Kiser	H	37:06	6-11	1-3	7-8	0	4	4	2	10	20	3	3	1	1	0	13
44	Cameron Williams	F	14:14	2-5	0-0	0-0	0	1	1	2	1	4	0	3	0	0	0	1
3	Maddie Nolan	G	36:44	2-5	2-4	0-0	0	3	3	3	0	6	2	1	2	0	0	5
5	Laila Phelia	G	38:59	4-11	0-1	4-4	0	0	0	1	2	12	5	2	3	2	3	14
32	Leigha Brown	G	34:44	7-11	0-1	12-12	0	4	4	1	9	26	4	5	2	0	0	9
30	Elise Stuck		04:04	0-0	0-0	0-0	0	0	0	0	0	0	0	0	0	0	0	6
11	Greta Kampschroeder		17:34	1-2	1-2	0-0	0	0	0	4	3	3	3	3	1	0	0	11
20	Alyssa Crockett		15:46	2-2	0-0	1-2	0	1	1	3	1	5	0	0	1	1	0	2
10	Jordan Hobbs		00:49	0-0	0-0	0-0	0	0	0	1	0	0	0	0	0	0	0	-1
Tean	n						3	5	8			0		2				
Tota	ls			24-47	4-11	24-26	3	18	21	17	26	76	17	19	10	4	3	12

Technical Fouls:Coach 2nd4

_	_			
+/-			ng By P	eriod
	1 st	FG%	6-13	46.2%
13		3PT%	1-3	33.3%
1		FT%	8-8	100%
5	2 nd	FG%	6-11	54.5%
14		3PT%	0-2	0.0%
9		FT%	1-2	50%
6	3 rd	FG%	6-14	42.9%
11		зрт%	2-5	40.0%
2		FT%	5-6	83.3%
-1	4 th	FG%	6-9	66.7%
		3PT%	1-1	100.0%
12		FT%	10-10	100%
4:37	GM	FG%	24-47	51.1%
		3PT%	4-11	36.4%
		FT%	24-26	92.3%

5-11 0-2 8-11 5-16 1-3 2-2 45.5% 0.0% 72.7% 31.3%

509

33.39

1009

3PT% FT% 0-0 1-2 0.09

97% 3PT% FT% 1d FG% 3PT% FT%

				FG	3P	FT	Re	bou	ınds	Fo	uls	тп	40	то	ст	Blo	cks	+/-	Shooti	ng By Pe
NO.	Name		Min	M-A	M-A	M-A	OR	DR	TOT	PF	FD	11-	AS	10	31	BS	BA	+/-	1 st FG%	6-10
40	Emma Broermann	T	20:24	2-3	0-0	0-1	2	2	4	4	2	4	0	3	3	0	0	-17	3PT%	0-2
3	Brianna Livingston	G	20:18	5-8	0-1	0-0	0	3	3	0	0	10	1	2	1	1	0	-17	FT%	0-1
5	Helena Rafnsdottir	G	16:35	0-1	0-1	0-0	2	2	4	4	1	0	0	2	0	0	0	-7	2 nd FG%	5-12
12	Kaila Rougier	G	28:15	1-8	0-2	1-3	0	3	3	1	4	3	1	7	0	0	1	-15	3PT%	1-6
22	Lyric Swann	G	36:16	6-13	0-5	0-0	0	0	0	0	3	12	6	7	2	0	0	-35	FT%	0-0
4	Sarah Taub		20:10	0-2	0-0	0-0	0	1	1	2	1	0	1	1	0	0	0	-29	3rd FG%	3-10
21	Elysa Wesolek		16:52	2-3	1-2	0-0	1	2	3	4	1	5	0	2	1	0	0	-11	3PT%	2-4
10	Maddie Millar		11:05	1-1	1-1	0-0	0	0	0	0	0	3	0	1	0	0	0	-20	FT%	1-3
23	Jaelyn Swann		17:21	3-4	2-2	0-0	0	3	3	1	0	8	0	2	0	0	0	-25	4th FG%	6-12
13	Selma Eklund		06:30	0-1	0-0	0-0	0	0	0	0	1	0	0	0	0	0	0	-12	3PT%	1-2
1	Kristy Hamze		06:14	0-0	0-0	0-0	0	0	0	0	0	0	0	0	0	0	0	-12	FT%	0-0
Tear	n						1	2	3			0		3					GM FG%	20-44
Tota	Totals 20-44 4-14 1-4						6	18	24	16	13	45	9	30	7	1	1	-40	3PT%	4-14
												1	Techr	nical	Fou	ls::N	ONE	FT%	1-4	
																			David	Dall Daka

45.5% 28.6% 25.0% Dead Ball Reb

3PT% FT%

Miam	i (FL) - 64		Re					
				FG	3P	FT	Re	bou
NO.	Name		Min	M-A	M-A	M-A	OR	DR
3	Destiny Harden	F	25:44	5-10	3-6	0-0	2	2
21	Lola Pendande	F	17:52	2-4	0-0	2-4	4	0
5	Karla Erjavec	G	27:54	2-4	0-2	0-0	0	1
12	Ja'Leah Williams	G	21:37	0-6	0-1	0-0	3	0
14	Haley Cavinder	G	36:26	6-13	0-3	5-6	0	6
13	Lashae Dwyer		29:21	5-10	0-1	2-6	4	4
32	Lazaria Spearman		22:08	2-5	0-0	0-0	3	4
35	Latasha Lattimore		08:24	2-4	0-0	1-1	1	1

4 2 5 7 2 3 1 0 0 0 2 0 1 1 0 0 0 0 0 0 1 0 2 1 0 2 3 0 2 0 0 0 03:25 0-0 0-0 0-0 0 0 07:09 0-1 0-1 3-4 0 1 15 Hanna Cavinder 4 Jasmyne Roberts

th FG% 3PT% FT% SM FG% 3PT% FT% 2-2 8-16 2-9 2-6 24-57 3-14 13-21 50.0% 22.2% 33.3% 42.1% 21.4% 61.9%

Miam	i (FL) - 85		Re	cord: 7-	3													
				FG	3P	FT	Re	bou	ınds	Fo	uls	ΤP	40	то	ет	Blo	cks	+/-
NO.	Name		Min	M-A	M-A	M-A	OR	DR	TOT	PF	FD	11-	AS	10	31	BS	BA	+/-
3	Destiny Harden	F	21:46	3-6	2-3	1-2	0	4	4	1	1	9	2	3	1	0	0	12
21	Lola Pendande	F	23:47	3-4	0-0	1-2	1	2	3	0	4	7	2	1	1	0	0	21
5	Karla Erjavec	G	20:55	0-6	0-4	0-0	0	0	0	0	0	0	1	0	0	0	0	9
12	Ja'Leah Williams	G	18:35	3-6	1-2	1-2	2	2	4	3	1	8	1	5	0	1	0	8
14	Haley Cavinder	G	26:32	3-9	2-6	2-3	4	1	5	1	3	10	4	1	2	0	0	26
32	Lazaria Spearman		16:13	1-1	0-0	2-2	2	2	4	3	3	4	2	0	0	0	0	19
13	Lashae Dwyer		22:19	8-11	2-5	2-2	1	0	1	3	2	20	3	2	8	0	0	31
15	Hanna Cavinder		20:40	4-7	2-4	1-1	1	3	4	1	1	11	2	0	2	0	0	31
4	Jasmyne Roberts		18:46	3-7	1-3	1-1	1	1	2	0	1	8	4	0	4	0	0	29
0	Kenza Salgues		10:27	3-6	2-5	0-0	0	1	1	1	0	8	0	1	0	0	1	14
Tear	n						3	4	7			0		1				
Tota	ls			31-63	12-32	11-15	15	20	35	13	16	85	21	14	18	1	1	40
													Te	chni	cal	Foul	s::N	ONI

P1%
nd FG%
3PT%
FT%
rd FG%
3PT%
FT% 4-6 10-19 4-8 2-2 4-14 3-11 4-6 50.0% 100% 28.6% 27.3% 66.7% th FG% 3PT% FT% 3M FG% 3PT% FT% 4-6 10-16 4-9 1-1 31-63 12-32 11-15 66.7% 62.5% 44.4% 100% 49.2% 37.5% 73.3%

7-14 1-4 4-6

	MIC	MIA	l
Biggest lead	16 (4 th 5:29)	2 (2 nd 4:37)	ĺ
Best Scoring Run	8(2 nd 2:00)	11(2 nd 4:37)	i
Lead Changes	2	2	i
Times Tied		5	i
Time with Lead	36:12	00:17	i

Points from	MIC	MIA	Period by Period Scoring											
Turnovers	28	11			1st	2nd	3rd	4th	TOT					
Paint	28	32			- 2			-	76					
Second Chance	4	16		MIC	21	13	19	23	/6					
Fast Breaks	3	2			40	10	40	00	64					
Bench	8	24		WIA	13	10	13	20	64					

	UNF	MIA	Point
Biggest lead	3 (1 st 6:52)	43 (4th 0:33)	Turne
Best Scoring Run	4(1st 7:25)	15(2 nd 7:37)	
Lead Changes		2	Seco
Times Tied		3	Fast I
Time with Lead	04:28	32:22	Benc

its from	UNF	MIA	Period by Period Scoring											
novers	10	34		1st	2nd	3rd	4th	TOT						
ıt	22	30	UNF	- 1		٠	- 1	45						
ond Chance	2	15	UNF	12	11	9	13	45						
Breaks	5	18	MIA	10	00	4.5	οr	or						
ch	16	51	WIIA	19	20	15	25	85						

NC44

Utticial Basketball Box Score - Fi Florida at Miami (FL) 12/11/22 Watsco Center, Coral Gables 2022-23 Women's Basketball

Game Time: 4:00 PM Game Duration: 2:25 Attendance: 3,251

NO. Name 21 Makayla Timpson

Ta'Niya Latson

Jazmine Massengil

Jazmine Massengil Sara Bejedi Mariana Valenzuela O'Mariah Gordon Taylor O'Brien Brianna Turnage

32 Valencia Myers

21 Makayla Timp 23 Erin Howard

Official Basketball Box Score - Final Miami (FL) at Florida State 12/21/22 Donald L. Tucker Center, Tallahass 2022-23 ACC Women's Basketball

Florida - 76

			FG	3P	FT	Re	bou	ınds	Fo	uls	TP	AS	то	ет	Blo	cks	+/-	П	Shor
NO.	Name	Min	M-A	M-A	M-A	OR	DR	TOT	PF	FD	115	AS	10	31	BS	BA	+/-	1	st FG%
25	Faith Dut F	16:31	2-3	0-1	1-2	0	1	1	3	2	5	1	0	0	0	0	-2	Н	3PT
24	Ra Shaya Kyle C	12:42	0-4	0-0	0-0	0	4	4	2	0	0	3	3	0	1	0	-7	Н	FT%
3	Kirsten Deans G	39:02	5-13	3-9	8-10	0	3	3	3	6	21	1	6	0	1	0	2	2	nd FG%
5	Alberte Rimdal G	43:03	2-9	1-5	0-0	4	2	6	1	0	5	3	0	1	2	1	9	Н	3PT
15	Nina Rickards G	35:26	10-14	0-0	3-4	3	4	7	3	4	23	1	3	2	0	0	2	Н	FT%
2	Tatyana Wyche	19:45	2-2	0-0	2-4	3	2	5	4	3	6	2	1	0	3	0	2	١,	rd FG%
23	Leilani Correa	29:52	4-12	1-6	5-5	2	3	5	3	4	14	1	2	1	0	1	3	Ιľ	3PT
00	Taliyah Wyche	27:10	1-4	0-0	0-0	1	3	4	3	0	2	0	1	1	0	0	7	Н	FT%
20	Jeriah Warren	01:29	0-0	0-0	0-0	0	1	1	1	0	0	0	0	0	0	0	-1		th FG%
Tear	n			•	-	3	2	5			0		0		•			П	3PT
Tota	ıls	5-21	19-25	16	25	41	23	19	76	12	16	5	7	2	3	Н	FT%		
						_			_			Te	chn	ical	Foul	e-N	ONE		OT FG%
												• • • • • • • • • • • • • • • • • • • •					0		

7-13 2-5 1-2 7% 2-5
% 1-2
3% 4-13
> 7% 0-0
3% 6-15
> 77% 0-4
- 77 0-4
- 77 0-7
- 77% 1-5
- 77% 5-6
- 66% 1-4 30.8% 33.3% 0% 0.09 57.19 50.09 1-5 5-6 1-4 0-1 9-10 26-61 5-21 19-25 20.0% 83.3% 25.0% 0.0% 90% 42.6% 23.8% 76.0% OT FG% 3PT% FT% SM FG% 3PT% FT%

NCAA	
· ·	
Miami (FL) -	8

FG M-A 7-14 2-7 2-7 4-12 7-15 NO. Name

3 Destiny Harden
21 Lola Pendande M-A 2-2 2-2 0-0 4-8 0-0 0-4 1-1 3-6 0-0 0-0 0-0 1-1 5 2 1 2 3 0 0 0 1 2 1 0 2 4 3 1 0 1 0 4 1 4 5 3 0 0 3 4 3 5 0 2 2 0 1 2 0 0 3 1 0 1 2 1 0 1 0 1 0 0 0 0 0 0 0 0 0 0 8 0 7 8 2 2 3 0 4 Karla Erjavec
 Ja'Leah Williams -12 -9 -6 -5 -3 10 14 G 35:06 2-2 12 JaLean Williams 14 Haley Cavinder 15 Hanna Cavinder 32 Lazaria Spearman 4 Jasmyne Roberts 44 Kyla Oldacre 13 Lashae Dwyer Moulayna Johnson G 36:56 04:59 07:00 09:45 04:09 25:29 0-0 0-1 0-1 1-2 1-1 7-11 0-0 0-2 0-0 0-0 8-9 Moulayna Johnson Sidi Baba 0 0

> FT M-A 5-5 0-0 Rebounds OR DR TOT

10-10

0-2 6-6 0-0 0-0 2-2 0-0

Min F 33:41 F 19:53

G 26:25

G 31:37

G 27:55 18:28 15:29 15:13 06:53

10-13 1-2 5-12 3-8 4-6 3-6 2-5 1-4 0-0

0-0 1-2 1-3 0-2 1-1 3-4 2-2 1-1 0-0

	Shooti	ng By Pe	eriod
1 st	FG%	6-17	35.3%
	3PT%	1-4	25.0%
	FT%	0-0	0%
2 nd	FG%	8-19	42.1%
	3PT%	1-4	25.0%
	FT%	3-4	75%
3 rd	FG%	7-17	41.2%
	3PT%	4-6	66.7%
	FT%	6-8	75%
4 th	FG%	10-20	50.0%
	3PT%	3-7	42.9%
	FT%	5-5	100%
GM	FG%	31-73	42.5%
	3PT%	9-21	42.9%
	FT%	14-17	82.4%

Miami (FL) - 73	Record: 7-	4
	FG	Γ

				FG	3P	FT	Rebounds		Fouls		TΡ	40	то	СТ	Blo	icks	١.	
NO.	Name		Min	M-A	M-A	M-A	OR	DR	TOT	PF	FD	115	AS	10	31	BS	BA	+
3	Destiny Harden	F	34:43	5-13	2-8	6-7	2	5	7	4	6	18	2	0	2	0	0	C
21	Lola Pendande	F	30:41	0-6	0-0	3-4	3	3	6	4	4	3	2	2	1	0	0	-7
5	Karla Erjavec	G	14:24	1-5	1-4	0-0	0	1	1	0	1	3	0	1	1	0	0	-2
12	Ja'Leah Williams	G	40:06	5-12	0-2	0-2	2	1	3	3	1	10	4	3	1	0	3	-
14	Haley Cavinder	G	42:13	10-14	5-8	0-0	1	3	4	1	2	25	6	2	0	0	1	-2
13	Lashae Dwyer		11:53	0-2	0-1	0-0	0	0	0	1	1	0	0	3	0	1	0	5
32	Lazaria Spearman		15:33	4-9	0-0	2-4	6	5	11	3	4	10	0	1	1	1	3	(
15	Hanna Cavinder		11:16	0-2	0-1	0-0	0	1	1	1	0	0	0	0	0	0	0	(
4	Jasmyne Roberts		20:18	0-1	0-1	4-6	2	2	4	2	4	4	1	0	0	0	0	-6
1	Moulayna Johnson Sidi Baba		03:53	0-0	0-0	0-0	0	0	0	0	0	0	0	1	0	0	0	-7
Tear	n						2	2	4			0		2				Т
Tota	ls			25-64	8-25	15-23	18	23	41	19	23	73	15	15	6	2	7	4
													Te	chn	ical I	Foul	s::N	40

-7 -3 ONE

Shoot	ing By Pe	riod
1 st FG%	8-15	53.3%
3PT%	4-8	50.0%
FT%	0-0	0%
2 nd FG%	3-13	23.1%
3PT%	1-4	25.0%
FT%	3-6	50%
3rd FG%	6-16	37.5%
3PT%	3-7	42.9%
FT%	4-4	100%
4 th FG%	6-13	46.2%
3PT%	0-3	0.0%
FT%	4-7	57.1%
:OTFG%	2-7	28.6%
3PT%	0-3	0.0%
FT%	4-6	66.7%
GM FG%	25-64	39.1%
3PT%	8-25	32.0%
FT%	15-23	65.2%

Dead Ball Rebounds: 4. 0

9 2 2

	MIA	FSU									
			Points from	MIA	FSU	Peri	od b	v Pe	riod	Sco	orina
	- , ,	16 (4th 4:43)	Turnovers	18	23		1st	2nd	3rd	4th	TOT
Best Scoring Run	9(3 rd 6:30)	10(1st 4:25)	Paint	36	34						
Lead Changes		0	Second Chance	21	8	MIA	13	20	24	28	85
Times Tied		0	Fast Breaks	18	19		٠.	14	05		92
Time with Lead	00:00	39:51	Bench	27	22	FSU	24	14	25	29	92
	•	•			•			•		•	

50.0% 50.0% 8-16 4-8 4-4 5-16 2-3 2-2 9-13 2-2 5-7 8-13 1-2 12-12 30-58 9-15 3PT% FT% 1009 31.3% 66.7% 100% 69.2% 100.0% 71.4% d FG% 3PT% FT% FG% 3PT% FT% 61.5% 50.0% 100% 51.7% 60.0% PFG% 3PT% FT%

	FLA	MIA
Biggest lead	6 (1st 5:44)	12 (2 nd 7:12)
Best Scoring Run	10(2 nd 2:46)	9(2 nd 7:12)
Lead Changes	1	2
Times Tied		7
Time with Lead	08:27	33:57

MIA										
40 (ond 7.40)	Points from	FLA	MIA	Pe	rio	d by	Peri	od S	Scori	ng
12 (2 nd 7:12)	Turnovers	17	21		1st	2nd	3rd	4th	OT1	TOT
9(2 nd 7:12)	Paint	26	22	FLA		40	40	-		76
2	Second Chance	17	17	FLA	17	10	16	22	11	/6
	Fast Breaks	17	5	MIA	20	10	10	16	8	73
33:57	Bench	22	14	MIA	20	10	19	10	٥	/3

AS TO ST



Official Basketball Box Score - Final Notre Dame at Miami (FL)

NC44 Miami (FL) - 7 Official Basketball Box Score - Final Miami (FL) at Pitt

56.3% 50.0% 0% 28.6% 20.0% 75% 33.3% 22.2% 75%

Notre	Dame - 66		Red	cord: 11	-1 (2-0)													
				FG	3P	FT	Re	bou	nds	Fo	uls	TP	۸.	то	ст	Blo	cks	+/-
NO.	Name		Min	M-A	M-A	M-A	OR	DR	TOT	PF	FD	11-	AS	10	31	BS	BA	+/-
21	Maddy Westbeld	T	30:06	7-11	1-2	0-0	2	9	11	3	1	15	4	4	2	3	0	0
22	Kylee Watson	F	16:07	1-2	0-0	0-0	0	3	3	3	0	2	0	2	0	0	0	8
1	Dara Mabrey	G	35:08	2-10	2-7	1-2	0	1	1	1	2	7	5	3	0	0	0	2
5	Olivia Miles	G	36:58	4-10	0-1	4-4	0	8	8	2	5	12	9	5	0	0	2	2
11	Sonia Citron	G	35:11	5-8	1-3	2-3	0	1	1	0	2	13	3	3	2	2	0	7
33	Lauren Ebo		28:58	5-10	0-0	1-4	3	7	10	2	6	11	1	2	0	1	0	0
14	KK Bransford		14:15	3-7	0-0	0-2	0	1	1	0	2	6	1	2	0	0	0	-2
4	Cassandre Prosper		03:17	0-0	0-0	0-0	0	1	1	0	0	0	0	1	0	1	0	-2
Tean	n						4	2	6			0		0				
Tota	ls			27-58	4-13	8-15	9	33	42	11	18	66	23	22	4	7	2	3
													T	achn	leai	Foul	e-N	ONE

t FG% 57.19 33.39 50.0% 50.0% 44.4% 6-16 0-3 0-2 6-14 1-3 0-0 27-58 4-13 8-15 37.59 0.0% 0% 42.9% 33.3% 0% 46.6% 30.8% 53.3%

				FG	3P	FT	Re	bou	ınds	Fo	uls	ΤP	AS	то	ет	Blo	cks	+/-		Shootir
NO.	Name		Min	M-A	M-A	M-A	OR	DR	TOT	PF	FD	1,6	MO	1.0	31	BS	ВА	+/-	1 st F	FG%
3	Destiny Harden	F	30:35	2-6	0-2	0-0	1	3	4	2	0	4	2	2	1	0	1	6	3	3PT%
21	Lola Pendande	F	29:02	7-10	0-0	4-5	1	2	3	2	4	18	1	4	0	0	0	1	F	FT%
5	Karla Erjavec	G	22:27	1-6	1-5	1-2	1	1	2	2	3	4	2	1	1	0	0	3	2 nd F	FG%
12	Ja'Leah Williams	G	18:12	0-5	0-1	0-0	1	2	3	1	1	0	1	4	0	0	1	-2	3	3PT%
14	Haley Cavinder	G	34:44	7-15	5-11	2-2	4	5	9	1	1	21	6	2	2	0	1	4		FT%
4	Jasmyne Roberts		28:34	5-9	2-5	3-4	2	7	9	3	3	15	2	1	3	0	0	3	3rd F	FG%
13	Lashae Dwyer		10:35	1-1	0-0	0-0	0	2	2	1	1	2	2	1	1	0	0	9	1 3	3PT%
44	Kyla Oldacre		07:41	3-5	0-0	1-2	2	3	5	4	1	7	0	4	1	1	0	8		FT%
32	Lazaria Spearman		09:51	1-2	0-0	1-3	1	4	5	1	3	3	0	2	0	0	1	6	4th F	FG%
15	Hanna Cavinder		04:39	0-0	0-0	0-0	0	0	0	3	0	0	1	1	0	0	0	-2		3PT%
1	Moulayna Johnson Sidi Baba		03:40	0-1	0-0	0-0	0	0	0	0	0	0	0	1	0	0	0	-1	F	FT%
Tear		-			-		1	1	2			0		1				-	GM F	
Tota	ils			27-60	8-24	12-18	14	30	44	20	17	74		24	9	1	4	7		3PT% FT%
													Te	echn	ical	Foul	s::N	ONE		Dead I
Pitt -	67		Ro	cord: 7	7 (0.3)															

	١			•	FT%	- 13
				- LIE		
nn	icai	roui	s::N	DINE	Dead	Bal

4··· FU76	0-12	00.7%
3PT%	2-4	50.0%
FT%	3-4	75%
GM FG%	27-60	45.0%
3PT%	8-24	33.3%
FT%	12-18	66.7%
	3PT% FT% GM FG% 3PT%	3PT% 2-4 FT% 3-4 GM FG% 27-60 3PT% 8-24

4-14 1-5 6-8 6-18 2-9 3-4

Miam	i (FL) - 63		Re	cord: 7-	6 (0-2)														
				FG	3P	FT	Re	bou	nds	Fo	uls	TP	AS	то	ет	Blo	cks	+/-	
NO.	Name		Min	M-A	M-A	M-A	OR	DR	TOT	PF	FD	11-	AS	10	31	BS	BA	+/-	
3	Destiny Harden	F	26:31	5-13	0-6	2-3	2	7	9	4	2	12	2	1	5	0	0	-9	
21	Lola Pendande	F	22:24	4-9	0-0	0-0	0	2	2	3	1	8	0	2	2	1	0	-13	
5	Karla Erjavec	G	37:56	3-10	0-3	0-0	0	3	3	1	0	6	3	3	2	0	1	-7	
12	Ja'Leah Williams	G	23:28	0-4	0-0	0-0	0	2	2	3	0	0	3	2	1	0	2	-10	
14	Haley Cavinder	G	35:39	4-13	2-3	2-2	2	3	5	0	1	12	2	1	0	0	1	5	
13	Lashae Dwyer		22:57	4-9	0-1	2-3	2	3	5	1	2	10	2	1	3	0	0	3	
32	Lazaria Spearman		08:31	2-3	0-0	0-0	1	0	1	2	1	4	0	1	0	1	0	0	
4	Jasmyne Roberts		13:29	2-8	0-1	3-4	4	2	6	2	2	7	1	2	2	0	2	6	
44	Kyla Oldacre		09:05	1-3	0-0	2-2	1	1	2	2	2	4	0	0	0	0	1	10	
Tear	n						2	0	2			0		0					
Tota	ile			25.72	2-14	11-14	1/1	23	37	18	11	63	13	13	15	2	7	-3	

Shootii FG% 3PT% FT% 6-17 0-3 1-2 0.09 FT% 3PT% FT% 4 FG% 3PT% FT% 6-16 1-3 5-6 10-19 37.59 0-2 2-2 0.0% FT% h FG% 3PT% FT% M FG% 3PT% FT% 2-2 3-20 1-6 3-4 25-72 2-14 11-14 15.0% 16.7% 75% 34.7% 14.3% 78.6% Technical Fouls::NONE

			FG	3P	FT	Re	bou	nds	Fo	uls	TP	ΛS	то	ет	Blo	cks	+/-
NO.	Name	Min	M-A	M-A	M-A	OR	DR	TOT	PF	FD	-	ę	.0	91	BS	BA	ř
5	Amber Brown F	35:51	7-14	0-0	5-7	0	2	2	2	5	19	1	4	3	0	0	-4
21	Maliyah Johnson F	34:04	5-8	3-5	2-2	3	2	5	2	2	15	1	4	2	0	0	-12
23	Avery Strickland F	27:01	2-11	1-6	1-2	1	2	3	1	1	6	2	0	0	0	0	-4
1	Dayshanette Harris G	24:11	3-6	1-1	3-4	3	4	7	4	2	10	2	2	3	1	1	-12
2	Liatu King G	19:25	2-7	0-0	0-2	1	6	7	4	2	4	1	0	1	3	0	-3
11	Marley Washenitz	08:32	2-3	1-2	0-0	0	0	0	2	1	5	1	3	2	0	0	5
22	Gabby Hutcherson	13:15	0-4	0-1	2-2	0	2	2	0	2	2	0	1	0	0	0	-10
10	Channise Lewis	24:14	1-5	0-2	2-2	1	1	2	0	4	4	2	2	1	0	0	7
3	Taisha Exanor	11:14	1-2	0-1	0-0	1	2	3	2	1	2	0	2	0	0	0	0
4	Emy Hayford	02:13	0-1	0-1	0-0	0	0	0	0	0	0	0	1	0	0	0	-2
Tean	n					1	1	2			0		1				
Tota	ls		23-61	6-19	15-21	11	22	33	17	20	67	10	20	12	4	1	-7
												To	echn	ical	Fou	s::N	ONE

	ng By Pe	eriod
1 st FG%	3-14	21.4%
3PT%	2-3	66.7%
FT%	6-10	60%
2 nd FG%	7-14	50.0%
3PT%	2-7	28.6%
FT%	2-3	66.7%
3 rd FG%	6-13	46.2%
3PT%	0-4	0.0%
FT%	4-4	100%
4 th FG%	7-20	35.0%
3PT%	2-5	40.0%
FT%	3-4	75%
GM FG%	23-61	37.7%
3PT%	6-19	31.6%
FT%	15-21	71.4%

DU	nd	s:	2,	3

	UND	MIA	n			_					
Biggest lead	40 (48) 0 44)	o (4th o oo)	Points from	UND	MIA	Perio	od b	y Pe	riod	Sco	ring
biggest lead	13 (1st 2:44)	3 (4" 9:26)	Turnovers	10	19		1st	2nd	3rd	4th	TOT
Best Scoring Run	11(1st 5:08)	9(2 nd 9:08)	Paint	32	36	t					
Lead Changes	3		Second Chance	7	12	UND	21	20	12	13	66
Times Tied	7		Fast Breaks	6	22	MIA	13	18	22	10	63
Time with Lead	30:20	02:37	Bench	17	25	IVIIA	13	10	22	10	63

	Canes	Pitt
Biggest lead	12 (1 st 1:31)	2 (2 nd 5:38)
Best Scoring Run	10(1st 6:09)	12(2 nd 8:46)
Lead Changes		4
Times Tied		3
Time with Lead	36:19	01:34

oints from	Canes	Pitt		Perio	d by	Per	iod S	Scor	ring
urnovers	18	17	ľ		1st	2nd	3rd	4th	TOT
aint	38	28		Canes	- 1			- 2	٠.
econd Chance	17	8	ĺ	Canes	21	15	17	21	/4
ast Breaks	17	20	ľ	Pitt		18	10	10	67
ench	27	13	ĺ	PILL	14	10	16	19	67

NC44

Official Basketball Box Score - Final North Carolina at Miami (FL) 01/05/23 Watsco Center, Coral Gables, Fla. 2022-23 Women's Basketball

Official Basketball Box Score - Final Virginia Tech at Miami (FL) 01/08/23 Watsco Center, Coral Gables, Fla. 2022-23 Women's Basketball

Rebounds OR DR TOT 0 0 2 2 1 111 3 2 2 0 113 3 1 0 0 9 1 2 3 0 0 0 2 2 0 0 0 0 2 0 0 0 0 0 1 0 0 0 1 0 0
 MA
 MA
 MA
 OR
 OR
 DR

 0-1
 0-0
 0-0
 3
 4
 4-12
 3
 3
 4

 4-13
 2-4
 1-2
 3
 3
 4
 2
 1
 2-2
 2
 1
 3
 3
 0
 2
 1
 2-2
 7-18
 1-6
 4-8
 0
 2
 0
 0
 0
 0
 0
 0
 0
 0
 0
 0
 0
 0
 0
 0
 0
 0
 0
 0
 0
 0
 0
 0
 0
 0
 0
 0
 0
 0
 0
 0
 0
 0
 0
 0
 0
 0
 0
 0
 0
 0
 0
 0
 0
 0
 0
 0
 0
 0
 0
 0
 0
 0
 0
 0
 0
 0
 0
 0
 0
 0
 0
 0
 0
 0
 0
 0
 31 Anya Poole 1 Alyssa Ustby 3 Kennedy Todd-Williams 10 Eva Hodgson 12:23 34:43 35:38 33:34 4 1 1 1 2 3 2 3 2 9 1 0 2 0 2 0 0 0 0 0 0 0 8 3 2 2 0 4 2 1 25 Deja Kelly
13 Teonni Key
20 Destiny Adams
2 Paulina Paris
0 Alexandra Zelaya 40:00 03:27 13:29 19:29 07:17 21-60 8-27 8-13 10 21 31 16 18 58 12 15 8 1

FT% 38.5% 37.5% 0% 46.7% 42.9% 0% 20.0% 60% 35.3% 22.2% 35.0% 29.6% 61.5% 7-15 3PT% FT% FG% 3PT% FT% 3-7 0-2 3-15 0-3 3-5 FT% h FG% 3PT% FT% M FG% 3PT% FT% 2-9 5-6 21-60 8-27 8-13

NC44	
Virginia Tech - 6	

NO. Name
13 Taylor Soule
33 Elizabeth Kitley 2 0 0 2 0 0 0 0 1 0 1 1 1 0 1 4 4 8 3 3 2 3 0 0 6 6 1 2 1-1 4-6 0-0 9-11 2-4 0-0 0-0 3 1 1 1 2 0 0 0 0 0 0 5 Georgia Amoore 22 Cayla King 23 Kayana Traylor 11 D'asia Gregg 35 Taylor Geiman

9	5	3	0	-11
 ohn	iool	Eaul	la::NI	ONE

Shooting By Pi
st FG% 6-12
SPT% 2-2
FT% 5-6
nd FG% 8-15
SPT% 2-5
FT% 1-1
rd FG% 5-13
SPT% 2-6
FT% 6-10
SPT% 6-0
FT% 6-10
FG% 3-15
SPT% 6-10
FG% 3-15
SPT% 6-22
Dead Ball Rebt 50.0% 50.0% 83.3% 53.3% 40.0% 100% 38.5% 33.3% 80% 20.0% 60% 40.0% 28.6% 72.7%

Dead Ball Rebounds: 5, 0

miaiii	I (FL) - 02		ne	cora: 9-	0 (2-2)																	
				FG	3P	FT	Re	bou	ınds	Fo	uls	TP	40	то	СТ	Blo	cks	+/-	Г	Shootii	ng By Pe	eriod
NO.	Name		Min	M-A	M-A	M-A	OR	DR	TOT	PF	FD	IP	AS	10	31	BS	BA	+/-	15	st FG%	6-12	50.0
21	Lola Pendande	F	16:45	2-4	0-0	0-0	2	0	2	2	2	4	0	6	1	0	0	4		3PT%	1-4	25.0
4	Jasmyne Roberts	G	27:11	2-6	2-4	4-4	1	8	9	5	4	10	2	3	1	0	0	10		FT%	4-4	100
5	Karla Erjavec	G	24:51	3-8	1-4	0-0	0	0	0	2	1	7	3	3	0	0	0	-4	21	nd FG%	5-13	38.5
12	Ja'Leah Williams	G	27:36	3-8	0-0	0-0	0	2	2	1	0	6	2	2	2	0	0	9		3PT%	3-5	60.0
14	Haley Cavinder	G	39:34	5-12	2-4	4-4	1	3	4	2	3	16	3	2	1	0	1	4		FT%	2-2	100
44	Kyla Oldacre		12:31	1-3	0-0	0-0	1	2	3	2	0	2	1	2	3	0	0	5	31	d FG%	6-14	42.9
32	Lazaria Spearman		20:52	2-4	0-1	3-6	2	5	7	2	4	7	0	1	1	0	0	-8	Ш	3PT%	2-6	33.3
13	Lashae Dwyer		02:52	0-0	0-0	0-0	0	0	0	2	1	0	0	1	0	0	0	-3		FT%	0-0	0
1	Moulayna Johnson Sidi Baba		04:49	0-0	0-0	1-2	0	2	2	0	1	1	0	0	0	0	0	4	41	h FG%	4-12	33.3
15	Hanna Cavinder		22:59	3-6	3-5	0-0	0	3	3	0	0	9	2	0	0	0	0	-1		3PT%	2-3	66.7
Tear	n						0	3	3			0		0					Ш	FT%	6-10	601
Tota	ıls			21-51	8-18	12-16	7	28	35	18	16	62	13	20	9	0	1	4	G	M FG%	21-51	41.2
. 010				2.0.	0 10	12 10			00			O.L			-	-	·		!	3PT%	8-18	44.4
													Te	echn	ical	Foul	s::N	ONE	:	FT%	12-16	75.0
																				Dead	Ball Rebo	ounds: 5

Miam	i (FL) - 77		Re	cord: 10	1-6 (3-2)												
				FG	3P	FT	Re	bou	ınds	Fo	uls	TP	40	то	ет	Blo	cks	+/-
NO.	Name		Min	M-A	M-A	M-A	OR	DR	TOT	PF	FD	11	AS	10	31	BS	BA	+/-
21	Lola Pendande	F	18:14	3-4	0-0	0-0	0	3	3	4	1	6	1	0	0	0	0	11
4	Jasmyne Roberts	G	34:16	8-12	5-7	2-2	0	8	8	1	4	23	1	0	0	0	0	7
5	Karla Erjavec	G	24:13	1-3	0-2	0-0	0	2	2	0	1	2	2	1	0	0	0	0
12	Ja'Leah Williams	G	26:21	3-5	0-0	2-4	0	1	1	1	2	8	2	0	0	0	0	11
14	Haley Cavinder	G	35:36	6-12	2-4	5-5	0	4	4	1	5	19	4	2	1	0	0	9
32	Lazaria Spearman		08:11	0-0	0-0	0-0	0	0	0	4	0	0	0	2	0	0	0	-1
44	Kyla Oldacre		13:35	2-6	0-0	5-6	3	1	4	2	4	9	0	2	1	0	3	1
13	Lashae Dwyer		15:13	2-3	0-1	2-2	0	0	0	1	1	6	1	2	0	0	0	3
15	Hanna Cavinder		18:00	1-4	0-2	2-2	0	1	1	2	1	4	2	0	0	0	0	8
1	Moulayna Johnson Sidi Baba		06:21	0-0	0-0	0-0	0	3	3	0	0	0	0	0	0	0	0	6
Tear	n		•				2	1	3			0		0				
Tota	ls			26-49	7-16	18-21	5	24	29	16	19	77	13	9	2	0	3	11
													Te	echn	ical	Foul	s::N	ONE

. /		Snooti	ng By Pe	eriod
+/-	1 st	FG%	8-14	57.1%
11		3PT%	2-6	33.3%
7		FT%	2-2	100%
0	2 nd	FG%	8-15	53.3%
11		зрт%	1-4	25.0%
		FT%	2-4	50%
	3 rd	FG%	6-12	50.0%
		3PT%	2-3	66.7%
3		FT%	7-7	100%
8	4 th	FG%	4-8	50.0%
6		зрт%	2-3	66.7%
ш		FT%	7-8	87.5%
44	GM	IFG%	26-49	53.1%
11	Ш	3PT%	7-16	43.8%
DNE		FT%	18-21	85.7%
	11	111 7 0 2 nc 11 9 -1 3 rd 1 3 8 4 th 6	+/- 11	11 FG% 8-14 17 SPT% 2-2 0 pd FG% 8-15 9 FT% 2-2 14 GG% 6-12 14 GG% 6-12 15 FT% 2-3 16 FG% 6-12 17 FG% 7-7 18 df FG% 7-8 18 GM FG% 2-3 17 FG% 7-8 11 GM FG% 2-4 9FT% 7-16

	UNC	MIA	Points from	LINIC	MIA	-		_		_	_
Biggest lead	4 (4810-00)	10 (2 nd 5:53)				Perio	d b	y Pe	riod	Sco	ring
			Turnovers	13	11		1st	2nd	3rd	4th	TOT
Best Scoring Run	11(2 nd 2:59)	8(2 nd 5:53)	Paint	16	22					40	
Lead Changes	1	0	Second Chance	9	7	UNC	13	17	9	19	58
Times Tied		1	Fast Breaks	5	8	MIA	47	4.5	14	40	62
Time with Lead	02:16	36:47	Bench	6	19	IVIIA	17	15	14	10	62

	VaT	MIA									
D			Points from	VaT	MIA	Peri	od b	γ Ρε	riod	Sc	oring
		11 (4 th 0:33)	Turnovers	9	10		1st	2nd	3rd	4th	TOT
Best Scoring Run	6(4 th 7:47)	8(3 rd 5:19)	Paint	28	38						
Lead Changes		5	Second Chance	14	7	VaT	19	19	16	12	66
Times Tied		3	Fast Breaks	4	7	MIA	00	10	01	47	77
Time with Lead	01:49	34:22	Bench	8	19	IVIIA	20	19	21	17	//

40

NCAAT - GAME 34



Official Basketball Box Score - Final Miami (FL) at Georgia Tech

NC44

Wake Forest - 43

Official Basketball Box Score - Final Wake Forest at Miami (FL)

33.3% 37.5% 0%

10.0%

33.3% 0.0% 100% 40.0% 25.0% 75% 30.9% 21.1% 50.0%

t FG%

3PT%
FT%
end FG%
3PT%
FT%
grd FG%
3PT%
FT%
grd FG%
3PT%
FT%
SM FG%
3PT%
FT%
FT%
FT% 3-8 0-2 1-10 0-3 0-2 5-15 0-4 2-2 6-15 1-4 3-4 17-55 4-19 5-10

Miam	i (FL) - 69		Re	cord: 11	-6 (4-2)																
				FG	3P	FT	Re	bou	nds	Fo	uls	Ŧ	AS	Τ0	СТ	Blo	cks	+/-	Sho	oting	Ву Ре	riod
NO.	Name		Min	M-A	M-A	M-A	OR	DR	тот	PF	FD	IP	AS	10	31	BS	BA	+/-	1 st FG?	6 7	-14	50.0%
21	Lola Pendande	Ŧ	21:58	1-2	0-0	2-2	0	2	2	2	1	4	1	1	1	0	0	1	3PT	% 0)-4	0.0%
4	Jasmyne Roberts	G	27:30	3-6	0-2	1-2	3	3	6	1	3	7	1	1	1	0	0	8	FT%	, 2	2-2	100%
5	Karla Erjavec	G	18:27	1-4	0-3	0-0	0	0	0	1	0	2	1	1	0	0	0	10	2 nd FG ^q	6 9	-14	64.3%
12	Ja'Leah Williams	G	22:38	2-8	0-2	0-0	0	1	1	1	0	4	3	1	1	0	0	-1	3РТ	% 3	3-5	60.0%
14	Haley Cavinder	G	26:44	3-8	0-1	8-10	0	3	3	2	7	14	3	1	1	0	1	7	FT9		3-4	75%
32	Lazaria Spearman		14:46	4-5	0-0	0-0	0	1	1	0	1	8	0	0	1	0	0	16	3rd FG9	6 7	-15	46.7%
3	Destiny Harden		18:16	5-8	2-4	1-1	0	3	3	1	2	13	3	1	3	0	0	9	ЗРТ	% 1	1-4	25.0%
13	Lashae Dwyer		18:50	2-3	0-0	0-0	1	3	4	4	0	4	3	4	0	1	0	-4	FT9	. (0-0	0%
15	Hanna Cavinder		23:16	4-7	3-5	0-0	1	2	3	0	1	11	3	0	1	0	0	1	4th FG	6 3	3-9	33.3%
44	Kyla Oldacre		07:35	1-1	0-0	0-0	0	0	0	1	0	2	0	0	0	0	0	-2	ЗРТ	% 1	1-4	25.0%
Tear	n						1	2	3			0		5					FT9		7-9	77.8%
Tota	ls			26-52	5-17	12-15	6	20	26	13	15	69	18	15	9	1	1	9	GM FG	6 28	6-52	50.0%
													Te	chn	ical	Foul	s::N	ONE	ЗРТ	% 5	-17	29.4%

	FT%	12-15	80.0%
-		0 110 1	

				FG	3P	FT	Re	bou	ınds	Fo	uls	тв	AS	то	ет	Blo	cks	+/-
NO.	Name		Min	M-A	M-A	M-A	OR	DR	TOT	PF	FD	119	MO	1.0	31	BS	ВА	+/-
20	Olivia Summiel	F	25:15	2-7	0-2	0-0	2	5	7	3	1	4	0	1	2	1	0	-5
25	Demeara Hinds	F	08:59	1-3	0-0	0-0	1	1	2	4	0	2	1	4	0	0	1	-7
2	Kaia Harrison	G	31:14	1-8	1-1	3-4	3	5	8	4	4	6	6	2	3	0	1	-10
21	Elise Williams	G	34:30	4-10	2-6	0-0	0	1	1	3	1	10	3	2	1	0	0	-6
24	Jewel Spear	G	29:14	1-7	1-6	0-0	0	2	2	1	1	3	1	3	0	0	0	-20
32	Alexandria Scruggs		18:45	1-4	0-2	0-4	0	4	4	1	4	2	1	0	0	0	0	-12
14	Niyah Becker		05:55	1-2	0-0	0-0	0	0	0	3	0	2	0	1	0	0	0	-3
0	Alyssa Andrews		23:07	4-8	0-0	2-2	3	2	5	0	1	10	1	4	1	0	0	2
13	Marta Morales		21:06	2-6	0-2	0-0	0	0	0	3	0	4	0	2	0	1	0	3
11	Raegyn Conley		01:55	0-0	0-0	0-0	0	0	0	0	0	0	0	0	0	0	0	-2
Tear	n						5	5	10			0		0				
Tota	ls			17-55	4-19	5-10	14	25	39	22	12	43	13	19	7	2	2	-12
													Т	echi	nical	Fou	ls::N	ONE
/liam	i (FL) - 55		Re	cord: 12	-6 (5-2))												

Record: 11-8 (2-6)

Miami (FL) - 55	Record: 12-6 (5-2)

	i (FL) - 55			cord: 12	3P	FT	Re	hou	nds	Fo	uls					Blo	cks		П	Shooti	ng By Pe	eriod
NO.	Name		Min	M-A	M-A	M-A			тот	-	FD	TP	AS	то	ST	BS	BA	+/-	151	FG%	6-14	42.99
3	Destiny Harden	F	32:43	5-12	0-3	3-4	0	3	3	2	6	13	6	3	1	0	0	11		3PT%	0-1	0.0%
21	Lola Pendande	F	09:23	1-4	0-0	0-0	1	1	2	0	2	2	1	0	0	1	0	2		FT%	4-7	57.19
4	Jasmyne Roberts	G	19:58	2-5	0-1	1-3	1	4	5	3	3	5	1	0	0	0	0	4	2 ⁿ	d FG%	4-15	26.79
12	Ja'Leah Williams	G	30:36	3-4	0-0	2-2	2	2	4	3	2	8	4	4	0	0	0	12		3PT%	0-5	0.09
14	Haley Cavinder	G	29:46	2-10	1-6	4-4	0	3	3	0	2	9	1	1	1	0	1	13		FT%	1-1	100%
44	Kyla Oldacre		16:26	4-6	0-0	0-0	2	3	5	2	1	8	0	1	1	0	1	13	3rc	FG%	7-13	53.89
5	Karla Erjavec		19:20	0-2	0-1	0-0	0	0	0	0	1	0	3	2	1	0	0	15	ľ	3PT%	1-4	25.09
15	Hanna Cavinder		16:04	1-4	1-3	1-2	1	1	2	0	1	4	0	0	0	0	0	-3		FT%	3-6	509
32	Lazaria Spearman		15:58	3-4	0-0	0-2	1	4	5	2	3	6	0	1	2	1	0	-5	att	FG%	4-11	36.49
0	Kenza Salgues		02:39	0-2	0-2	0-0	0	0	0	0	1	0	0	0	0	0	0	0	1	3PT%	1-6	16.79
13	Lashae Dwyer		07:07	0-0	0-0	0-0	0	1	1	0	0	0	0	0	1	0	0	-2		FT%	3-3	1009
Tear	n						1	5	6			0		2					GN	I FG%	21-53	39.69
Tota	ls			21-53	2-16	11-17	9	27	36	12	22	55	16	14	7	2	2	12	-	3PT%	2-16	12.59
													Τe	echni	ical	Foul	s::N	ONE		FT%	11-17	64.79
																. Ju.			_	Dead	Ball Rebo	unds: 4

iotais			21-53	2-10	11-17	9	21	30 I	2	22	၁၁	10	14	/	2	-
												Tec	hnic	al F	ouls	3:
	WFU	MIA		Points	from	_	WFU	MIA	1 г	Dori	od b	v Pe	riod	Car	rine	_
Biggest lead	0 (1 st 10:00)	21 (3 rd 3	0.5	Turno		7	10	16	1 ŀ	reii		2nd				
Best Scoring Run	9(4th 5:37)	13(3 rd 7:	:38)	Paint			22	32	1 I.		1 13	m	12	40	43	_
Lead Changes		0		Secon	d Chan	ce	15	6] [WFU	13	2	12	16	43	
Times Tied		0	_]	Fast B	reaks	I	5	9	Jſ	MIA	16	9	18	12	55	Π
Time with Lead	00.00	30-35	: 11	Rench			18	18	ш	WIIA	10	9	10	12	33	

Record: 9-8 (0-6)

J																					
			FG	3P	FT	Re	bou	nds	Fo	uls	тв	۸.	то	ет	Blo	cks			Shootir	ng By Pe	eriod
Name		Min	M-A	M-A	M-A	OR	DR	TOT	PF	FD	11-	АЗ	10	31	BS	BA	+/-	1 st	FG%	5-10	50.0%
Aixa Wone Aranaz	F	27:32	1-6	0-0	0-0	1	1	2	2	0	2	2	0	0	0	0	6		3PT%	1-2	50.0%
Kayla Blackshear	F	36:50	8-10	0-0	2-2	4	7	11	2	2	18	2	1	0	1	0	-3		FT%	2-2	100%
Cameron Swartz	G	27:26	3-11	0-5	2-3	0	3	3	3	4	8	4	4	3	0	0	-11	2 nd	FG%	4-15	26.7%
Bianca Jackson	G	17:51	1-5	1-1	2-2	0	0	0	0	2	5	3	0	0	0	0	-4		3PT%	0-3	0.0%
Kara Dunn	G	30:12	2-5	1-3	0-0	2	1	3	2	2	5	1	3	2	0	1	-6		FT%	2-2	100%
Tonie Morgan		22:09	2-4	1-2	3-4	1	5	6	4	2	8	5	7	0	0	0	-5	3 rd	FG%	7-13	53.8%
Nerea Hermosa		13:44	4-6	0-0	0-0	1	2	3	0	0	8	0	0	0	0	0	-15	Γ	3PT%	0-3	0.0%
Ines Noguero		20:28	2-6	0-3	2-2	0	0	0	1	1	6	3	2	1	0	0	5		FT%	3-4	75%
Avyonce Carter		01:54	0-0	0-0	0-0	0	0	0	0	0	0	0	0	0	0	0	-6	4 th	FG%	7-15	46.7%
Carmyn Harrison		01:54	0-0	0-0	0-0	0	0	0	1	0	0	0	0	0	0	0	-6			2-6	33.3%
n						1	1	2			0		0						FT%	4-5	80%
ils			23-53	3-14	11-13	10	20	30	15	13	60	20	17	6	1	1	-9	GM	FG%	23-53	43.4%
												Te	echn	ical	Fou	ls::N	ONE		3PT%	3-14	21.4%
	Name Aixa Wone Aranaz Kayla Blackshear Cameron Swartz Blanca Jackson Kara Dunn Tonie Morgan Nerea Hermosa Ines Noguero Avyonce Carter Carmyn Harrison	Name Aixa Wone Aranaz F Kayla Blackshear F Cameron Swartz G Bianca Jackson G Kayla Blackson G Tonie Morgan Nerea Hermosa Ines Noguero Avyonce Carter Carmyn Harrison	Name Min Aixa Wone Aranaz F 27:32 Kayla Blackshear F 36:50 Cameron Swartz G 27:68 Bianca Jackson G 17:51 Kara Dunn G 30:12 Tonie Morgan 22:09 Nerea Hermosa 13:44 Ines Noguero 20:28 Avyonce Carter 01:54 Carmyn Harrison 01:54 n n	Name	Name	Name	Name	Name Min MA MO DA DA <th< td=""><td>Name Min Ms MsA Ms Date Ms MsA Ms Date Ms MsA Ms Date Ms Ms Ms Ms Date Ms Ms</td><td> Name</td><td>Name Min FG 3P FT Rebounds FP PF FP PF Aixa Wone Aranaz F 27:32 1-6 0-0 0-0 1 1 2 2 2 2 2 2 2 0 0 0 1 1 2 2 2 0 0 0 1 1 2 2 2 0 0 0 1 1 2 2 2 0 0 0 1 1 2 2 0 0 0 1 1 2 2 0 0 3 3 3 4 1 5 1 0 2 2 4 7 1 2 2 0 <t< td=""><td>Name Min Factor 3P FT Rebounds Fouls TP Aixa Wone Aranaz F 27:32 1-5 0-0 0-0 1 1 2 2 0 2 2 0 2 2 0 2 2 0 0 0 1 1 2 2 0 0 2 2 4 7 11 2 2 0 0 0 2 2 4 7 11 2 2 1 3 3 3 3 3 3 3 3 3 3 3 3 3 3 3 3 3 4 3 3 4 3 3 3 4 3 3 4 3 3 3 4 3 3 4 3 3 4 8 3 3 4 8 3 4 1 5 6 4 2</td><td>Name Min Fg 3P FT Rebounds Fouts TP Aska Aixa Wone Aranaz F 27:32 1-6 0-0 0-0 0-0 1-1 1 2</td><td> Name</td><td> Name</td><td>Name Min FAA MAL MA MAL MORE TOT FF FD TP AS TO ST BIO Akay Wone Aranaz F 27:32 1-6 0-0 0-0 1 1 2 2 0 2 2 0 2 2 0 2 2 0 2 2 0 2 2 0 2 2 1 0 0 0 0 2 2 7 11 2 2 0 2 2 4 1 3 0 2 2 1 3 3 4 8 4 3 0 0 0 0 2 2 5 3 0 2 2 5 3 0 0 0 0 0 0 0 0 0 0</td><td>Name Min Faxor 3P FT Rebounds Fer point TP AS TO ST Blocks Aixa Wone Aranaz F 27:32 1-6 0-0 0-0 1 1 2 2 0 2 2 0 2 2 0 2 2 0 2 2 0 2 2 0<td>Name Min FG 3P FT Rebounds FP F F B TP AS TO ST Blocks ★+ Aixa Wone Aranaz F 27:32 1-6 0-0 0-0 1 1 2 2 0 0 0 6 6 0 0 1 1 2 2 0 0 0 0 0 0 1 1 2 2 0 0 0 0 0 0 1 1 2 2 0 0 0 0 0 1 1 2 2 1 0</td><td> Name</td><td> Name</td><td> Name</td></td></t<></td></th<>	Name Min Ms MsA Ms Date Ms MsA Ms Date Ms MsA Ms Date Ms Ms Ms Ms Date Ms Ms	Name	Name Min FG 3P FT Rebounds FP PF FP PF Aixa Wone Aranaz F 27:32 1-6 0-0 0-0 1 1 2 2 2 2 2 2 2 0 0 0 1 1 2 2 2 0 0 0 1 1 2 2 2 0 0 0 1 1 2 2 2 0 0 0 1 1 2 2 0 0 0 1 1 2 2 0 0 3 3 3 4 1 5 1 0 2 2 4 7 1 2 2 0 <t< td=""><td>Name Min Factor 3P FT Rebounds Fouls TP Aixa Wone Aranaz F 27:32 1-5 0-0 0-0 1 1 2 2 0 2 2 0 2 2 0 2 2 0 0 0 1 1 2 2 0 0 2 2 4 7 11 2 2 0 0 0 2 2 4 7 11 2 2 1 3 3 3 3 3 3 3 3 3 3 3 3 3 3 3 3 3 4 3 3 4 3 3 3 4 3 3 4 3 3 3 4 3 3 4 3 3 4 8 3 3 4 8 3 4 1 5 6 4 2</td><td>Name Min Fg 3P FT Rebounds Fouts TP Aska Aixa Wone Aranaz F 27:32 1-6 0-0 0-0 0-0 1-1 1 2</td><td> Name</td><td> Name</td><td>Name Min FAA MAL MA MAL MORE TOT FF FD TP AS TO ST BIO Akay Wone Aranaz F 27:32 1-6 0-0 0-0 1 1 2 2 0 2 2 0 2 2 0 2 2 0 2 2 0 2 2 0 2 2 1 0 0 0 0 2 2 7 11 2 2 0 2 2 4 1 3 0 2 2 1 3 3 4 8 4 3 0 0 0 0 2 2 5 3 0 2 2 5 3 0 0 0 0 0 0 0 0 0 0</td><td>Name Min Faxor 3P FT Rebounds Fer point TP AS TO ST Blocks Aixa Wone Aranaz F 27:32 1-6 0-0 0-0 1 1 2 2 0 2 2 0 2 2 0 2 2 0 2 2 0 2 2 0<td>Name Min FG 3P FT Rebounds FP F F B TP AS TO ST Blocks ★+ Aixa Wone Aranaz F 27:32 1-6 0-0 0-0 1 1 2 2 0 0 0 6 6 0 0 1 1 2 2 0 0 0 0 0 0 1 1 2 2 0 0 0 0 0 0 1 1 2 2 0 0 0 0 0 1 1 2 2 1 0</td><td> Name</td><td> Name</td><td> Name</td></td></t<>	Name Min Factor 3P FT Rebounds Fouls TP Aixa Wone Aranaz F 27:32 1-5 0-0 0-0 1 1 2 2 0 2 2 0 2 2 0 2 2 0 0 0 1 1 2 2 0 0 2 2 4 7 11 2 2 0 0 0 2 2 4 7 11 2 2 1 3 3 3 3 3 3 3 3 3 3 3 3 3 3 3 3 3 4 3 3 4 3 3 3 4 3 3 4 3 3 3 4 3 3 4 3 3 4 8 3 3 4 8 3 4 1 5 6 4 2	Name Min Fg 3P FT Rebounds Fouts TP Aska Aixa Wone Aranaz F 27:32 1-6 0-0 0-0 0-0 1-1 1 2	Name	Name	Name Min FAA MAL MA MAL MORE TOT FF FD TP AS TO ST BIO Akay Wone Aranaz F 27:32 1-6 0-0 0-0 1 1 2 2 0 2 2 0 2 2 0 2 2 0 2 2 0 2 2 0 2 2 1 0 0 0 0 2 2 7 11 2 2 0 2 2 4 1 3 0 2 2 1 3 3 4 8 4 3 0 0 0 0 2 2 5 3 0 2 2 5 3 0 0 0 0 0 0 0 0 0 0	Name Min Faxor 3P FT Rebounds Fer point TP AS TO ST Blocks Aixa Wone Aranaz F 27:32 1-6 0-0 0-0 1 1 2 2 0 2 2 0 2 2 0 2 2 0 2 2 0 2 2 0 <td>Name Min FG 3P FT Rebounds FP F F B TP AS TO ST Blocks ★+ Aixa Wone Aranaz F 27:32 1-6 0-0 0-0 1 1 2 2 0 0 0 6 6 0 0 1 1 2 2 0 0 0 0 0 0 1 1 2 2 0 0 0 0 0 0 1 1 2 2 0 0 0 0 0 1 1 2 2 1 0</td> <td> Name</td> <td> Name</td> <td> Name</td>	Name Min FG 3P FT Rebounds FP F F B TP AS TO ST Blocks ★+ Aixa Wone Aranaz F 27:32 1-6 0-0 0-0 1 1 2 2 0 0 0 6 6 0 0 1 1 2 2 0 0 0 0 0 0 1 1 2 2 0 0 0 0 0 0 1 1 2 2 0 0 0 0 0 1 1 2 2 1 0	Name	Name	Name

FT% 11-13

	MIA	GT	Б
Biggest lead	20 (3 rd 2:30)	4 (1st 8:29)	ľ
Best Scoring Run	12(1st 3:24)	10(4th 7:23)	Ī
Lead Changes	1		1
Times Tied	1		ſ
Time with Lead	35:11	04:22	Ī

oints from	MIA	GT	n ·		_			
AIII COIII		-						oring
irnovers	19	12		1st	2nd	3rd	4th	TOT
int	38	28	МІА	-		,		69
cond Chance	5	14	MIA	16	24	15	14	69
st Breaks	11	2	GT	40	10	47	00	60
ench	38	22	GI	13	10	17	20	00

NC44

Miami (FL) - 61

NO. Name
3 Destiny Harden
21 Lola Pendande
4 Jasmyne Roberts
12 Ja*Leah Williams
14 Haley Cavinder
44 Kyla Oldacre
5 Karla Erjavec
15 Hanna Cavinder
13 Lashae Dwyer
32 Lazaria Spearman

Official Basketball Box Score - Fina Miami (FL) at NC State 01/19/23 Reynolds Coliseum, Raleigh 2022-23 Women's Basketball

OR DR TOT PF FE

3PT% FT% and FG% 3PT% FT% APT% FT% SPT% FT% SPT% FT% 0-5 2-3 2-10 0-2 1-3 10-17 1-4 2-2 7-12 2-5 3-3 25-56 3-16 8-11

GM FG% 3PT% FT%

35.39

0.0%

20.0% 0.0% 33.3% 58.89 25.0% 100% 58.3% 40.0%

44.6% 18.8% 72.7%

Boston College - 65	Record: 13-10

Bosto	n College - 65		Re	cord: 13	3-10 (3-	7)													
				FG	3P	FT	Re	bou	nds	Fo	uls	ТР	۸.	то	ст	Blo	cks	+/-	Shootin
NO.	Name		Min	M-A	M-A	M-A	OR	DR	TOT	PF	FD	11-	AS	10	31	BS	BA	+/-	1 st FG%
5	Maria Gakdeng	С	24:30	5-7	0-0	4-4	0	2	2	3	7	14	1	4	0	1	0	-5	3PT%
4	JoJo Lacey	G	33:39	6-9	4-5	0-2	1	9	10	4	1	16	2	4	0	0	2	-9	FT%
20	Taina Mair	G	39:15	4-8	1-3	2-2	1	5	6	2	2	11	7	10	1	0	0	-18	2 nd FG%
21	Andrea Daley	G	30:16	2-11	1-4	1-2	0	4	4	4	2	6	3	1	2	0	2	-12	3PT%
30	T'Yana Todd	G	34:08	3-9	1-4	3-3	0	2	2	1	5	10	0	6	0	0	0	-17	FT%
12	Ally VanTimmeren		24:50	3-6	0-1	2-2	2	1	3	3	2	8	3	0	0	0	1	-24	ard FG%
3	Ava McGee		07:44	0-2	0-0	0-0	1	0	1	1	0	0	1	1	0	0	0	-12	3PT%
43	Ally Carman		04:01	0-0	0-0	0-0	0	0	0	1	0	0	0	0	1	0	0	-5	FT%
14	Kayla Lezama		01:37	0-0	0-0	0-0	0	0	0	0	0	0	0	1	0	0	0	-3	₄th FG%
Tear	n				•		1	1	2			0		0					3PT%
Tota	ls			23-52	7-17	12-15	6	24	30	19	19	65	17	27	4	1	5	-21	FT%

Official Basketball Box Score - Final Boston College at Miami (FL) 01/26/23 Watsco Center, Coral Gables, Fis. 2022-23 Women's Basketball

Technical Fouls::NO	ΝE

	311001	ing By Pi	eriou
1 st	FG%	8-14	57.1%
	зрт%	4-6	66.7%
	FT%	6-6	100%
2 nd	FG%	6-13	46.2%
	зрт%	1-1	100.0%
	FT%	2-2	100%
3 rd	FG%	5-12	41.7%
	зрт%	1-4	25.0%
	FT%	4-5	80%
4 th	FG%	4-13	30.8%
	зрт%	1-6	16.7%
	FT%	0-2	0%
GM	FG%	23-52	44.2%
	3PT%	7-17	41.2%
	FT%	12-15	80.0%

				FG	3P	FT	Re	bou	nds	Fo	uls	TD	40	то	C.T.	Blo	cks	+/-
NO.	Name		Min	M-A	M-A	M-A	OR	DR	TOT	PF	FD	IP	AS	10	31	BS	BA	+/-
2	Mimi Collins	F	29:54	4-7	1-2	2-3	1	2	3	2	3	11	3	2	2	0	0	7
41	Camille Hobby	С	14:25	4-7	0-1	3-3	0	3	3	1	2	11	0	0	0	1	0	-5
3	Diamond Johnson	G	24:49	2-5	1-4	2-2	0	0	0	2	2	7	3	2	0	1	0	-6
11	Jakia Brown-Turner	G	29:37	2-6	0-2	0-0	1	5	6	1	0	4	0	0	1	0	2	0
21	Madison Hayes	G	22:54	3-7	1-2	1-1	1	2	3	3	1	8	0	0	0	1	0	-1
1	River Baldwin		11:47	3-4	0-0	0-0	0	3	3	0	2	6	1	3	0	0	0	17
10	Aziaha James		32:48	4-8	0-3	2-2	2	5	7	0	2	10	3	1	2	0	0	20
22	Saniya Rivers		33:46	7-11	0-3	0-0	0	2	2	2	2	14	4	4	6	1	0	18
Tear	n						1	4	5			0		1				
Tota	ls			29-55	3-17	10-11	6	26	32	11	14	71	14	13	11	4	2	10

FG M-A 3-10 8-11 2-4 2-5 7-16 0-1 0-1 1-5 0-0

Min F 35:24 F 28:19 G 34:06 G 21:47 G 31:52 06:37 07:41 22:44 03:13

	MIA	NCSU	Points from	MIA	NCSU			_			
Biggest lead	8 (1 st 6:50)	18 (3 rd 8:46)	Turnovers	15	17	Perio					
Best Scoring Run	10(1 st 6:50)	10(1 st 3·13)	Paint	36	36	-	1st	2nd	3rd	4th	TOT
Lead Changes	10(1 0.00)	2	Second Chance		8	MIA	14	5	23	19	61
Times Tied		3	Fast Breaks	4	20						-
Time with Lead	04:08	33:01	Bench	9	30	NCSU	20	15	22	14	71

10-17 0-3 0-0 58.8% 0.0% FT% 97% 3PT% FT% d FG% 3PT% FT% 6-13 2-3 1-1 7-12 1-6 7-8 46.2% 66.7% 100% 58.3% 16.7% 87.5% h FG% 3PT% FT% M FG% 3PT% FT% 6-13 0-5 2-2 29-55 3-17 10-11

Miam	Record: 13-7 (6-3) FG 3P FT Rebounds Fouls TP AS TO ST Blocks 1/-																	
				FG	3P	FT	Re	bou	nds	Fo	uls	TP	4.0	Τ0	СТ	Blo	cks	+/-
NO.	Name		Min	M-A	M-A	M-A	OR	DR	TOT	PF	FD	IP	AS	10	31	BS	BA	+/-
3	Destiny Harden	F	31:18	6-14	0-4	11-16	3	4	7	2	9	23	1	2	7	0	0	10
21	Lola Pendande	F	12:35	1-5	0-0	0-0	1	0	1	2	0	2	0	0	1	1	1	12
4	Jasmyne Roberts	G	22:33	3-7	0-1	0-0	1	2	3	2	1	6	2	1	0	1	0	16
12	Ja'Leah Williams	G	19:30	3-8	0-0	0-0	2	3	5	2	0	6	3	1	2	0	0	7
14	Haley Cavinder	G	25:29	4-8	2-3	0-0	0	2	2	4	0	10	2	3	1	0	0	4
32	Lazaria Spearman		11:29	2-5	0-0	3-3	3	0	3	3	3	7	0	0	0	2	0	-3
15	Hanna Cavinder		11:07	1-2	0-1	0-0	0	0	0	0	0	2	2	0	3	0	0	6
44	Kyla Oldacre		15:56	2-2	0-0	1-2	0	4	4	2	2	5	1	2	1	1	0	12
13	Lashae Dwyer		23:36	4-7	1-2	3-4	1	3	4	2	4	12	2	3	5	0	0	19
5	Karla Erjavec		25:24	6-10	1-2	0-0	0	3	3	0	0	13	3	1	2	0	0	22
0	Kenza Salgues		01:03	0-0	0-0	0-0	0	1	1	0	0	0	0	0	0	0	0	0
Tear	n						4	0	4			0		0				
Tota	als			32-68	4-13	18-25	15	22	37	19	19	86	16	13	22	5	1	21
													Τe	chni	ical	Foul	s::N	ONE

	BOS	MIA									
D:			Points from	BOS	MIA	Perio	od b	y Pe	riod	Sco	oring
	,	21 (4 th 1:03)	Turnovers	12	24		1st	2nd	3rd	4th	TOT
Best Scoring Run	8(1st 5:31)	11(4 th 1:03)	Paint	30	48						
Lead Changes	;	3	Second Chance	14	18	BOS	26	15	15	9	65
Times Tied		1	Fast Breaks	8	20	MIA	40	19	0.4	18	86
Time with Lead	23:59	15:29	Bench	8	39	WIA	10	19	31	0	86

7-17 0-2 4-6 6-17 41.2 0.09 66.79 35.39 0-3 7-9 11-20 3-4 6-8 8-14 1-4 1-2 32-68 4-13 18-25 0.0% 77.8% 55.09 75.0° 75% 57.1% 25.0% 50% 47.1% 30.8% 72.0%

Miami Wake

5 (1st 7:23) 10 (3rd 4:57)

Best Scoring Run 10(2nd 2:21) 12(2nd 6:55)



NO. Name

Biggest lead

Lead Changes

20 Olivia Summiel
25 Demeara Hinds
2 Kaia Harrison
21 Elise Williams
32 Alexandria Scrug
24 Jewel Spear
14 Niyah Becker
0 Alvssa Androws

Alexandria Scruggs Jewel Spear Niyah Becker 0 Alyssa Andrews

Official Basketball Box Score - Final Miami (FL) at Wake Forest

20-55 8-24 7-12 11 15 26 12 16 55 12 8 7 3 5

| Points from | Miami | Wake | Turnovers | 6 | 18 | Paint | 28 | 24 | Second Chance | 10 | 11 | Fast Breaks | 4 | 0 | Bench | 13 | 12 |

Period by Period Scoring

1st 2nd 3rd 4th TOT Miami 9 12 15 16 52

NC44

Miami (FL) - 69

NO. Name

3 Destiny Harden
21 Lola Pendande
4 Jasmyne Roberts
12 Ja'Leah Williams
14 Haley Cavinder
32 Lazaria Spearman
5 Karla Friavec

 Karla Erjavec
 Lashae Dwyer 15 Hanna Cavinder Official Basketball Box Score - Final Miami (FL) at Clemson

M-A OR DR TOT PF FD

AS TO ST

BS BA

12 16 7 3 6 3

35.3%

0.0% 66.7% 58.3% 25.0% 60% 55.6% 50.0% 100% 27.3% 0.0% 50% 27.3% 0.0% 42.0% 42.0% 14.3% 56.3%

10-18 1-2 2-2 3-11 3PT% FT% h FG%

FI% FG% 3PT% FT% FG%

3PT% FT%

OT FG% 3PT% FT% 3-11 0-2 1-4

GM FG% 3PT% FT%

Miam	i (FL) - 52		Re	cord: 13	8-8 (6-4	I)														
				FG	3P	FT	Re	bou	nds	Fo	uls	тп	40	то	ет	Blo	ocks	+/-	Shooti	ng By F
NO.	Name		Min	M-A	M-A	M-A	OR	DR	TOT	PF	FD	11-	AS	10	31	BS	BA	+/-	1 st FG%	4-9
3	Destiny Harden	F	24:25	4-10	0-3	0-0	0	5	5	2	0	8	1	4	0	1	1	-7	3PT%	1-2
21	Lola Pendande	F	20:16	3-4	0-0	6-6	1	4	5	2	4	12	0	2	1	2	0	8	FT%	0-0
4	Jasmyne Roberts	G	31:27	3-6	0-1	4-4	3	4	7	3	2	10	1	1	0	0	1	1	2 nd FG%	4-11
12	Ja'Leah Williams	G	13:10	0-1	0-0	0-0	0	0	0	2	0	0	1	2	0	0	0	-12	3PT%	0-5
14	Haley Cavinder	G	34:29	3-7	1-3	2-2	1	1	2	3	1	9	2	0	0	0	0	3	FT%	4-4
13	Lashae Dwyer		20:02	2-3	0-0	0-1	1	2	3	1	2	4	0	3	0	1	0	14	3rd FG%	5-10
32	Lazaria Spearman		18:04	2-7	0-1	3-4	1	4	5	2	2	7	1	2	0	0	0	-1	3PT%	0-1
5	Karla Erjavec		08:30	0-1	0-1	0-0	1	1	2	0	0	0	0	0	0	0	0	-10	FT%	5-7
15	Hanna Cavinder		26:30	1-3	0-2	0-0	0	1	1	1	1	2	2	0	0	0	0	1	4th FG%	5-13
44	Kyla Oldacre		03:07	0-1	0-0	0-0	0	0	0	0	0	0	0	0	0	1	1	-12	3PT%	0-3
Tear	n						2	2	4			0		0					FT%	6-6
Tota	ıls			18-43	1-11	15-17	10	24	34	16	12	52	8	14	1	5	3	-3	GM FG%	18-43
							•			•			T	echr	ical	Fou	ls::N	ONE	3PT%	1-11

FT%	15-17	88
	0 :: 0 :	

U /6		44.4 /0
3PT%	1-2	50.0%
FT%	0-0	0%
FG%	4-11	36.4%
3PT%	0-5	0.0%
FT%	4-4	100%
FG%	5-10	50.0%
3PT%	0-1	0.0%
FT%	5-7	71.4%
FG%	5-13	38.5%
3PT%	0-3	0.0%
FT%	6-6	100%
FG%	18-43	41.9%
3PT%	1-11	9.1%
FT%	15-17	88.2%
Dead	Ball Rebo	unds: 0, 0
	FT% FG% SPT% FG% SPT% FT% FG% SPT% FG% SPT% FF% FF% FF% FF% FF%	1-2 FT% 0-0 FG% 4-11 JPT% 0-5 FT% 4-4 FG% 5-10 O-1 FT% 5-7 FG% 5-13 JPT% 0-3 FT% 6-6 FG% 18-43 BPT% 1-11

-/-	Shooti	ng By Pe	riod
	1st FG%	2-11	18.2%
5	3PT%	0-5	0.0%
15	FT%	0-2	0%
6	2 nd FG%	6-16	37.5%
11	3PT%	3-9	33.3%
11	FT%	2-2	100%
8	3rd FG%	8-14	57.1%
4	3PT%	4-7	57.1%
3	FT%	1-3	33.3%
	4th FG%	4-14	28.6%
3	3PT%	1-3	33.3%
NE	FT%	4-5	80%
	GM FG%	20-55	36.4%
	3PT%	8-24	33.3%
	ETC.	7.40	E0 00/

1%	/-	12		58.	5%	
Dead	Ball	Rel	bour	nds:	5,	

Clem	son - 66		lecord: 1	3-11 (4-	8)													Dea	d Ball Reb	ounds: 4,
			FG	3P	FT	Re	bou	nds	Fo	uls	TP	AS	τ0	СТ	Blo	cks	+/-	Shoo	ting By P	eriod
NO.	Name	Mi	M-A	M-A	M-A	OR	DR	TOT	PF	FD	IP	AS	10	31	BS	BA	+/-	1st FG%	8-17	47.1%
5	Amari Robinson	F 38:4	5 7-20	2-3	1-3	7	5	12	3	5	17	3	1	0	0	0	2	3PT%	0-3	0.0%
12	Hannah Hank	28:2	1 2-4	1-3	2-4	3	3	6	4	2	7	1	2	0	3	0	-9	FT%	1-4	25%
0	Brie Perpignan	3 41:4	4 5-13	1-3	0-0	1	1	2	3	1	11	5	3	1	0	0	-5	2 nd FG%	6-18	33.3%
2	Daisha Bradford	36:5	9 4-10	1-4	0-0	1	3	4	0	1	9	2	3	1	0	0	-5	3PT%	2-5	40.0%
22	Ruby Whitehorn	3 26:0	3 2-8	0-2	0-2	0	4	4	1	3	4	1	2	2	1	1	-6	FT%	4-7	57.1%
24	Ale'Jah Douglas	03:5	0 0-1	0-1	2-2	0	1	1	0	1	2	0	1	0	0	0	-2	3rd FG%	3-18	16.7%
21	Eno Inyang	18:0	0 4-7	0-0	1-1	3	2	5	3	1	9	0	0	1	1	2	1	3PT%	1-3	33.3%
15	Kionna Gaines	14:3	3 1-7	0-1	2-4	2	3	5	0	3	4	0	2	1	0	0	1	FT%	2-4	50%
30	Madi Ott	09:4	2 0-1	0-1	0-0	0	0	0	0	0	0	0	0	0	0	0	6	4 th FG%	7-15	46.7%
3	MaKayla Elmore	07:0	3 1-1	1-1	0-0	0	2	2	2	0	3	0	0	1	1	0	2	3PT%		50.0%
Tear	n					2	3	5			0		1					FT%	1-1	100%
Tota	ls		26-72	6-19	8-16	19	27	46	16	17	66	12	15	7	6	3	-3	:OT FG%	2-4	50.0%
						•			_		•	T	echn	ical	Fou	le::N	ONF	3PT%	0-2	0.0%

M-A M-A 0-2 1-1 0-0 5-8 1-3 2-6 0-1 1-1 0-3 0-0 0-0 0-0 0-1 0-0 0-0 0-0 1-4 0-0

F 38:23 F 30:39 G 31:01 G 22:28 G 34:20 14:22 17:40 05:15 30:52

5-11 9-16 1-3 1-8 2-6 0-2 0-2

+/-	1st FG%	8-17	47.1%
2	3PT%	0-3	0.0%
-9	FT%	1-4	25%
-5	2 nd FG%	6-18	33.3%
-5	3PT%	2-5	40.0%
-6	FT%	4-7	57.1%
-2	3rd FG%	3-18	16.7%
1	3PT%	1-3	33.3%
1	FT%	2-4	50%
6	4 th FG%	7-15	46.7%
2	3PT%	3-6	50.0%
	FT%	1-1	100%
-3	:OT FG%	2-4	50.0%
ONE	3PT%	0-2	0.0%
	FT%	0-0	0%
	GM FG%	26-72	36.1%
	3PT%	6-19	31.6%
	FT%	8-16	50.0%

	MIA	CU	Points from	MIA	CU	Pi	rio	d hv	Peri	nd 9	Scori	na
Biggest lead	14 (3 rd 1:43)	7 (2 nd 4:55)	Turnovers	17	23							TOT
Best Scoring Run	13(3 rd 7:13)	8(1 st 1:35)	Paint	40	32					_	_	
Lead Changes	g)	Second Chance	13	22	MIA	14	18	23	7	7	69
Times Tied	6	6	Fast Breaks	13	3	CU	47	18	9	18		66
Time with Lead	19:33	18:21	Bench	9	18	CU	17	10	9	18	4	00

NC44

Dead Ball Rebounds: 3, 0 Shooting By P

> 8-19 1-5 2-2 3-15 1-4 4-4 20.09

9-17 1-3 0-0 4-15 0-2 7-10 24-66 3-14 13-16

FT%

25.09

1009

52.99 33.3% 0% 26.7% 0.0% 70%

36.4% 21.4% 81.3%

NC44

Official Basketball Box Score - Final Florida St. at Miami (FL) 209/23 Watsco Center, Coral Gables, Fl 2022-23 Women's Basketball

Game Time: 6:00 PM Game Duration: 1:59

loric	da St 82		. Re	cord: 2	0-6 (9-4)								
				FG	3P	FT	Re	bοι	ınds	Fo	uls	ΤP	,
NO.	Name		Min	M-A	M-A	M-A	OR	DR	TOT	PF	FD	11	ľ
21	Makayla Timpson	F	27:27	9-12	0-0	1-1	2	7	9	3	3	19	
23	Erin Howard	F	21:20	2-5	2-4	0-0	0	2	2	3	0	6	ı
00	Ta'Niya Latson	G	28:28	5-15	2-6	0-0	0	0	0	3	0	12	ı
1	Jazmine Massengill	G	35:17	4-6	3-4	1-2	0	2	2	0	1	12	ı
4	Sara Bejedi	G	32:31	4-10	1-5	4-10	1	5	6	3	7	13	ı
32	Valencia Myers		12:33	2-4	0-0	2-5	0	3	3	0	4	6	ı
5	Mariana Valenzuela		13:35	1-3	1-2	0-0	2	1	3	1	1	3	ı
3	O'Mariah Gordon		16:22	3-8	1-4	2-2	1	1	2	2	3	9	ı
11	Taylor O'Brien		12:27	1-1	0-0	0-0	0	1	1	3	0	2	ı
Tear	n						0	0	0			0	Г
Tota	ıls			31-64	10-25	10-20	6	22	28	19	19	82	r
												Tecl	1

Technical Fouls:Coach 4th 5:01	c
Technical Fouls.	- 11

31	BS	BA	+/-	1st FG%	7-14	50.0%
0	2	0	-7	3PT%	6-10	60.0%
1	0	0	-4	FT%	1-2	50%
2	0	3	-14	2 nd FG%	9-17	52.9%
1	1	0	-11	3PT%	2-4	50.0%
1	0	0	-6	FT%	3-4	75%
0	1	1	3	3rd FG%	9-18	50.0%
0	0	0	-2	3PT%	1-5	20.0%
0	0	0	10	FT%	2-5	40%
1	0	0	11	4th FG%	6-15	40.0%
				3PT%	1-6	16.7%
6	4	4	-4	FT%	4-9	44.4%
uls:	Coa	ch 4 ¹	^h 5:01	GM FG%	31-64	48.4%
				3PT%	10-25	40.0%
				FT%	10-20	50.0%
				Dear	Ball Rehr	unds:8 1

33.3% 0% 25.0% 42.9% 100% 64.3% 60.0% 83.3% 46.2% 75.0% 80% 40.9% 50.0% 84.0%

3-7 4-4 9-14 3-5 5-6 6-13 3-4 12-15 27-66 11-22 21-25

Miam	i (FL) - 86		Re	cord: 1	6-8 (9-4)													
				FG	3P	FT	Re	bou	ınds	Fo	uls	ΤP	۸.	то	ет	Blo	cks	+/-
NO.	Name		Min	M-A	M-A	M-A	OR	DR	TOT	PF	FD	11	АЗ	10	31	BS	BA	+/-
3	Destiny Harden	F	33:10	3-14	1-3	3-4	2	3	5	2	2	10	3	2	0	0	1	16
21	Lola Pendande	F	23:18	0-3	0-0	0-0	2	7	9	5	1	0	3	0	0	3	0	17
4	Jasmyne Roberts	G	34:04	8-14	3-7	0-0	3	3	6	2	1	19	2	1	0	0	1	0
12	Ja'Leah Williams	G	30:13	5-8	0-0	4-6	3	4	7	1	3	14	4	4	1	0	1	16
14	Haley Cavinder	G	34:27	8-17	7-10	10-10	0	6	6	2	5	33	2	1	0	0	0	19
32	Lazaria Spearman		07:24	3-3	0-0	0-1	1	0	1	1	2	6	0	0	0	0	0	-8
5	Karla Erjavec		05:33	0-0	0-0	0-0	0	1	1	0	1	0	1	1	0	0	0	-15
13	Lashae Dwyer		06:17	0-1	0-0	4-4	1	1	2	3	2	4	0	0	0	0	0	-10
15	Hanna Cavinder		16:16	0-3	0-2	0-0	0	1	1	2	0	0	4	0	1	0	0	-10
44	Kyla Oldacre		09:18	0-3	0-0	0-0	2	3	5	1	1	0	0	1	1	1	1	-5
Tear	n						4	0	4			0		0				
Tota	ıls			27-66	11-22	21-25	18	29	47	19	18	86	19	10	3	4	4	4

coring
hITOT
11
7 82
7 86
/ 00
t

Official Basketball Box Score - Final Georgia Tech at Miami (FL) 02/05/23 Watsco Center, Coral Gables, Fla 2022-23 Women's Basketball

Officials: Bruce Morris, Mark Berger, Krystle Apellaniz

Georg	gia Tech - 58		Red	cord: 12	2-11 (3-	9)																
				FG	3P	FT	Re	bou	ınds	Fo	uls	TP	۸.	то	ет	Blo	cks	+/-	Г	Shootii	ng By Pe	riod
NO.	Name		Min	M-A	M-A	M-A	OR	DR	TOT	PF	FD	11-	AS	10	31	BS	BA	+/-	1	st FG%	6-14	42.9%
11	Aixa Wone Aranaz	F	18:01	2-4	0-0	0-0	0	2	2	1	0	4	0	1	2	1	0	-5		3PT%	1-3	33.3%
13	Kayla Blackshear	F	35:45	5-8	0-0	2-2	2	1	3	3	1	12	4	2	1	0	0	-4		FT%	0-0	0%
1	Cameron Swartz	G	36:32	4-12	3-6	8-10	0	3	3	1	7	19	1	1	1	0	0	-5	2	nd FG%	5-11	45.5%
5	Tonie Morgan	G	31:05	4-11	2-4	0-0	1	3	4	4	1	10	6	4	1	1	0	-8		3PT%	1-4	25.0%
25	Kara Dunn	G	26:16	1-6	1-3	1-2	0	2	2	2	2	4	2	0	1	0	0	-5		FT%	5-8	62.5%
10	Bianca Jackson		13:03	0-1	0-0	0-0	0	2	2	2	0	0	0	2	1	2	0	-1	2	rd FG%	4-13	30.8%
20	Nerea Hermosa		23:54	3-6	0-0	3-4	0	5	5	2	3	9	2	2	0	1	1	1	ľ	3PT%	3-6	50.0%
22	Ines Noguero		09:04	0-2	0-2	0-0	0	1	1	0	0	0	0	0	0	0	0	0		FT%	5-5	100%
33	Carmyn Harrison		02:20	0-0	0-0	0-0	0	1	1	0	0	0	0	0	0	0	0	-4	4	th FG%	4-13	30.8%
15	Avyonce Carter		04:00	0-1	0-1	0-0	0	0	0	0	0	0	1	0	0	0	0	1	1	3PT%	1-3	33.3%
Tear	n						0	2	2			0		0						FT%	4-5	80%
Tota	ls			19-51	6-16	14-18	3	22	25	15	14	58	16	12	7	5	1	-6	G	M FG%	19-51	37.3%
													Te	chn	ical	Foul	s::N	ONE	П	3PT%	6-16	37.5%
																				FT%	14-18	77.8%

Miam	i (FL) - 64		Re	cord: 15	-8 (8-4)													Double
				FG	3P	FT	Re	ebou	ınds	Fo	uls	TP	40	то	СТ	Blo	cks	+/-	Shootin
NO.	Name		Min	M-A	M-A	M-A	OR	DR	TOT	PF	FD	IP	AS	10	31	BS	BA	+/-	1st FG%
3	Destiny Harden	F	29:30	4-11	0-1	1-4	2	3	5	1	3	9	0	2	1	0	1	12	3PT%
21	Lola Pendande	F	24:08	2-6	0-0	2-2	4	3	7	3	2	6	1	1	2	0	1	9	FT%
4	Jasmyne Roberts	G	31:17	5-12	1-4	2-2	0	9	9	2	1	13	1	2	2	0	0	3	2 nd FG%
12	Ja'Leah Williams	G	32:06	4-10	0-1	0-0	4	2	6	2	0	8	3	4	1	0	1	5	3PT%
14	Haley Cavinder	G	21:25	2-11	0-4	0-0	1	3	4	1	2	4	4	2	0	0	1	4	FT%
15	Hanna Cavinder		22:19	3-4	2-3	4-4	0	0	0	0	3	12	1	1	1	0	0	-3	3rd FG%
32	Lazaria Spearman		07:09	1-3	0-1	0-0	1	1	2	4	0	2	0	0	0	1	0	-4	3PT%
5	Karla Erjavec		14:24	2-4	0-0	2-2	0	0	0	0	1	6	1	1	0	0	0	0	FT%
13	Lashae Dwyer		05:59	0-2	0-0	0-0	2	5	7	1	0	0	1	2	1	0	1	2	4th FG%
44	Kyla Oldacre		11:43	1-3	0-0	2-2	2	2	4	0	3	4	0	0	0	0	0	2	3PT%
Tear	n						5	2	7			0		2					FT%
Tota	ils			24-66	3-14	13-16	21	30	51	14	15	64	12	17	8	1	5	6	GM FG%
													Te	echn	ical	Foul	s::N	ONE	3PT%

	GAT	MIA									
Dimment lead	_		Points from	GAT	MIA	Peri	od b	y Pe	riod	Sco	oring
	(/	10 (2 nd 7:06)	Turnovers	17	12		1st	2nd	3rd	4th	TOT
Best Scoring Run	6(3 rd 9:24)	8(1st 5:13)	Paint	16	34		40	40	40		
Lead Changes		7	Second Chance	0	17	GAT	13	16	16	13	58
Times Tied		6	Fast Breaks	9	12	MIA	19	11	19	45	64
Time with Lead	02:25	31:54	Bench	9	24	WIIA	19	11	19	15	64

NCAAT · GAME 34



Official Basketball Box Score - Final Miami (FL) at Duke

NC44

Official Basketball Box Score - Final Clemson at Miami (FL)
02/16/23 Watsco Center, Coral Gables, Fla.
2022-23 Women's Basketball

Miam	ii (FL) - 40		Rer	cord: 16	-9 (9-5))												
				FG	3P	FT	Re	bou	ınds	Fo	uls	TP	40	то	ет	Blc	ocks	+/-
	. Name		Min	M-A	M-A	M-A	OR	DR	TOT	PF	FD	L".	A-0		3.	BS	BA	
3	Destiny Harden	F	22:15	0-5	0-3	3-4	0	4	4	2	2	3	1	2	0	0	1	-5
21	Lola Pendande	F	26:16	2-5	0-0	5-6	1	1	2	1	4	9	0	0	0	0	2	-8
4	Jasmyne Roberts	G	31:40	5-9	2-5	0-0	0	6	6	3	3	12	2	2	2	0	0	-14
12	Ja'Leah Williams	G	17:21	1-4	0-0	0-0	0	0	0	2	0	2	2	1	1	0	0	-8
14	Haley Cavinder	G	38:40	4-10	2-3	0-0	0	1	1	0	4	10	0	1	1	0	0	-8
13	Lashae Dwyer		12:43	0-2	0-0	0-0	0	0	0	3	0	0	0	3	0	1	1	5
5	Karla Erjavec	_	06:10	0-1	0-0	0-0	0	0	0	1	0	0	0	0	0	0	0	-4
32	Lazaria Spearman		15:40	1-5	0-0	0-0	3	7	10	4	0	2	0	2	1	0	0	3
15	Hanna Cavinder	_	24:27	1-2	0-1	0-0	0	1	1	0	0	2	0	1	0	0	0	-7
44	Kyla Oldacre		04:48	0-1	0-0	0-0	0	1	1	0	1	0	0	1	0	0	0	-4
Tean	n						0	5	5			0		2				
Tota	ıls			14-44	4-12	8-10	4	26	30	16	14	40	5	15	5	1	4	-10

Shooti	ng By Pe	riod
1 st FG%	2-9	22.2%
3PT%	0-0	0.0%
FT%	3-4	75%
2 nd FG%	3-12	25.0%
3PT%	0-3	0.0%
FT%	0-0	0%
3rd FG%	6-12	50.0%
3PT%	3-6	50.0%
FT%	1-2	50%
4th FG%	3-11	27.3%
3PT%	1-3	33.3%
FT%	4-4	100%
GM FG%	14-44	31.8%
3PT%	4-12	33.3%
FT%	8-10	80.0%

				FG	3P	FT	D	hou	nds	Ea	uls					Die	cks	Г
												TP	AS	то	ST			١,
NO.	Name		Min	M-A	M-A	M-A	OR	DR	TOT	PF	FD			•	•	BS	BA	
5	Amari Robinson	F	37:00	5-11	1-4	1-2	1	2	3	1	6	12	3	2	0	0	0	Г
12	Hannah Hank	С	29:42	4-10	1-4	0-0	1	3	4	1	0	9	0	5	0	0	1	
0	Brie Perpignan	G	28:28	1-4	0-2	2-2	0	0	0	3	4	4	4	2	1	0	2	Ι.
2	Daisha Bradford	G	29:59	7-10	4-6	0-2	1	0	1	3	2	18	4	2	4	1	0	
22	Ruby Whitehorn	G	19:16	1-4	0-0	2-2	1	0	1	1	1	4	2	4	1	0	0	
15	Kionna Gaines		04:54	0-2	0-0	0-0	0	3	3	0	0	0	0	1	0	0	1	
21	Eno Inyang		11:29	0-4	0-0	3-4	0	1	1	2	2	3	0	3	0	0	2	
24	Ale'Jah Douglas		17:59	1-2	1-2	0-0	2	2	4	1	1	3	1	0	0	0	0	-
3	MaKayla Elmore		17:39	0-1	0-1	1-3	2	1	3	2	2	1	1	1	0	2	0	
30	Madi Ott		03:34	0-0	0-0	0-0	0	0	0	0	0	0	0	0	0	0	0	
Tear	n		•		•		3	5	8			0		1				_
Tota	ıls			19-48	7-19	9-15	11	17	28	14	18	54	15	21	6	3	6	
													Т	echr	nical	Fou	ls::N	i

+/-		Shooti	ng By Pe	eriod
	1 st i	FG%	7-16	43.8%
4		3PT%	3-8	37.5%
-1		FT%	1-2	50%
-4	2 nd I	FG%	4-10	40.0%
8		3PT%	2-4	50.0%
1	1	FT%	1-2	50%
-2	3 rd	FG%	5-10	50.0%
0	1 :	3PT%	2-4	50.0%
-12		FT%	1-5	20%
-9	4 th I	FG%	3-12	25.0%
-2		3PT%	0-3	0.0%
	1	FT%	6-6	100%
-5	GM I	FG%	19-48	39.6%
ONE		3PT%	7-19	36.8%
		FT%	9-15	60.0%

Duke	- 50		Re	cord: 22	-3 (12-2	2)													
				FG	3P	FT	Re	bou	nds	Fo	uls	TP	40	то	СТ	Blo	cks	+/-	ſ
NO.	Name		Min	M-A	M-A	M-A	OR	DR	TOT	PF	FD	IP	AS	10	31	BS	BA	+/-	
21	Kennedy Brown	F	17:24	3-4	0-0	0-0	0	3	3	4	2	6	0	1	0	1	1	4	
0	Celeste Taylor	G	28:41	4-12	1-5	0-0	0	2	2	1	1	9	1	0	1	0	0	4	
2	Vanessa de Jesus	G	15:33	0-1	0-0	0-0	0	3	3	0	0	0	5	1	0	0	0	4	
4	Elizabeth Balogun	G	30:17	2-10	0-4	3-4	1	2	3	2	4	7	2	1	0	2	0	6	ľ
24	Reigan Richardson	G	26:22	6-12	2-3	0-0	1	2	3	2	2	14	0	1	1	0	0	3	ı
42	Mia Heide		22:36	2-6	0-0	1-2	3	3	6	1	2	5	0	2	1	1	0	6	- [
11	Jordyn Oliver		17:56	0-2	0-0	0-2	0	3	3	1	2	0	0	1	1	0	0	7	ľ
30	Shayeann Day-Wilson		24:00	2-4	1-2	1-2	0	6	6	3	2	6	2	0	0	0	0	6	
3	Ashlon Jackson		10:01	0-1	0-1	0-0	0	0	0	0	1	0	1	0	0	0	0	6	ı,
5	Taya Corosdale		07:10	1-2	1-1	0-0	0	1	1	0	0	3	0	1	0	0	0	4	ľ
Tean	n						4	1	5			0		0					ı
Tota	ls			20-54	5-16	5-10	9	26	35	14	16	50	11	8	4	4	1	10	-
										•			Te	echn	ical	Foul	s::N	ONE	

Sho	ooting By P	eriod
1 st FG	% 6-14	42.9%
3PT	r% 2-5	40.0%
FT9	6 1-2	50%
2 nd FG	% 7-16	43.8%
3P1	Γ% 1-4	25.0%
FT9	% 2-2	100%
3rd FG	% 5-16	31.3%
3P1	Γ% 1-3	33.3%
FT9	% 1-4	25%
4 th FG	% 2-8	25.0%
3P1	Γ% 1-4	25.0%
FT?	% 1-2	50%
GM FG	% 20-54	37.0%
3P1	Γ% 5-16	31.3%
FT9	% 5-10	50.0%

Harden ndande ne Roberts Williams cavinder	F G G	Min 36:24 20:16 21:57	FG M-A 7-13 2-2	3P M-A 0-1 0-0	FT M-A 3-4			nds TOT	_	uls FD	TP	AS	TO	ST 2	BIO BS	BA 0	+/-
ndande ne Roberts Williams	F	36:24 20:16	7-13 2-2	0-1	3-4	OR 1			_				1	-	BS		
ndande ne Roberts Williams	F	20:16	2-2			1	10	11	2	7	17	2	1	S	1	_	
ne Roberts Williams	G			0-0										~		U	3
Williams	_	21:57			1-2	2	0	2	2	1	5	0	1	1	0	0	-6
	G		2-5	2-2	0-0	0	0	0	4	0	6	2	3	2	1	0	1
		34:12	3-6	0-1	0-0	0	2	2	3	1	6	5	4	2	2	1	7
avirider	G	33:12	6-11	2-6	3-3	0	2	2	3	4	17	3	4	0	0	0	13
Cavinder		15:53	0-2	0-1	0-0	0	1	1	0	0	0	1	2	0	0	1	-1
Spearman		10:29	1-2	0-0	0-0	1	1	2	1	0	2	1	0	1	1	1	-1
rjavec		08:45	0-2	0-1	0-0	0	0	0	0	0	0	3	3	1	0	0	-3
dacre		16:39	3-4	0-0	0-0	0	1	1	3	1	6	0	1	0	1	0	15
Dwyer		02:13	0-0	0-0	0-0	0	0	0	0	0	0	0	2	0	0	0	0
						2	3	5			0		1				
			24-47	4-12	7-9	6	20	26	18	14	59	17	22	9	6	3	5
					•							т	echn	ical	Fou	ls::N	ON
	Spearman rjavec dacre Dwyer	Spearman rjavec dacre	Spearman 10:29 rjavec 08:45 dacre 16:39	Spearman 10:29 1-2 rjavec 08:45 0-2 dacre 16:39 3-4 Dwyer 02:13 0-0	Spearman 10:29 1-2 0-0 rjavec 08:45 0-2 0-1 dacre 16:39 3-4 0-0 Dwyer 02:13 0-0 0-0	Spearman 10:29 1-2 0-0 0-0 rjavec 08:45 0-2 0-1 0-0 dacre 16:39 3-4 0-0 0-0 Dwyer 02:13 0-0 0-0 0-0	Spearman 10:29 1-2 0-0 0-0 1 rjavec 08:45 0-2 0-1 0-0 0 dacre 16:39 3-4 0-0 0-0 0 Dwyer 02:13 0-0 0-0 0-0 0	Spearman 10:29 1-2 0-0 0-0 1 1 njavec 08:45 0-2 0-1 0-0 0	Spearman 10:29 1-2 0-0 0-0 1 1 2 njavec 08:45 0-2 0-1 0-0 0 0 0 0 0 0 0 0 0 1 1 1 D 0	Spearman 10:29 1-2 0-0 0-0 1 1 2 1 rjavec 08:45 0-2 0-1 0-0 0	Spearman 1029 1-2 0-0 0-0 1 1 2 1 0 rjavec 08:45 0-2 0-1 0-0 <	Spearman 10.29 1-2. 0-0 0-0 1 1 2 1 0 2 rjavec 08-45 0-2 0-1 0-0 0	Spearman 10:29 1-2 0-0 0-0 1 1 2 1 0 2 1 0 2 1 0 2 1 0 2 1 3 1 3 3 4 0	Spearman 10:29 1.2 0.0 0.1 1 2 1 0 2 1 0 2 1 0 2 1 0 2 1 0 2 1 0	Spearman 10.29 1.2 0.0 0.0 1 1 2 1 0 2 1 0 1 1 2 1 0 1 0 1 1 2 1 0 1 0 1 1 2 1 0 1 0 1 1 3 1 6 0 1 0	Spearman 1029 1-2 0-0 0-0 1 1 2 0 1 2 0-1 0-0 0	Spearman 1029 1-2 0-0 0-0 1 1 2 1 0 2 1 0 1 1 1 0

ш			ng By P	
П	1 st	FG%	7-16	43.8%
		3PT%	1-5	20.0%
П		FT%	0-0	0%
Ш	2 nd	FG%	10-11	90.9%
П		3PT%	2-2	100.0%
П		FT%	1-1	100%
Ш	3 rd	FG%	4-12	33.3%
П		3PT%	0-3	0.0%
Ш		FT%	5-6	83.3%
Ш	4 th	FG%	3-8	37.5%
l		3PT%	1-2	50.0%
IJ		FT%	1-2	50%
l	GM	FG%	24-47	51.1%
:		3PT%	4-12	33.3%
		FT%	7-9	77.8%

Dead	Ball	Hebo	unas:	2

MIA	DU
1 (1 st 9:44)	19 (2 nd 0:03)
6(3 rd 1:25)	9(2 nd 0:03)
	1
	1
00:22	38:06
	1 (1 st 9:44) 6(3 rd 1:25)

ints from	MIA	DU	Peri	od b	у Ре	riod	Sco	oring
rnovers	4	15		1st	2nd	3rd	4th	TOT
int	18	16						
cond Chance	2	3	MIA	7	6	16	11	40
st Breaks	2	4	DU	45	47	40	٠	50
nch	4	14	DU	15	17	12	О	50

	CLM	MIA	D								
Biggest lead	2 (48t n-nn)	14 (4 th 8:56)		CLM		Perio					
	. (,	(,	Turriovers	19	26		1st	2nd	3rd	4th	TOT
Best Scoring Run	8(4 th 0:51)	11(2 nd 5:31)	Paint	20	28		40		13		
Lead Changes		4	Second Chance	9	2	CLM	18	11	13	12	54
Times Tied		2	Fast Breaks	4	11	MIA	45	23	13	8	59
Time with Lead	04:36	34:00	Bench	7	8	WIIA	15	23	13	٥	59

Miami (FL) at Syracuse
02/19/23 JMA Wreless Dome, Syracuse
2022-23 Women's Basketball

NC44

Miami (FL) at Louisville 02/23/23 KFC Yum! Center, Louisville 2022-23 Women's Basketball

Miam	ii (FL) - 68	R	ecord: 17	-10 (1	10-6)															
			FG	3P	FT	Re	ebou	nds	Fo	uls	TP	AS	Τ0	СТ	Blo	cks		Shootii	ng By Pe	eriod
NO.	. Name	Min	M-A	M-A	M-A	OR	DR	TOT	PF	FD	IP	AS	10	51	BS	BA	+/-	1st FG%	4-16	25.0%
3	Destiny Harden	F 32:2	8-15	0-1	3-5	1	7	8	1	4	19	3	1	0	0	0	-4	3PT%	0-0	0.0%
21	Lola Pendande	F 23:4	7-10	0-0	1-1	1	4	5	3	2	15	1	1	0	0	-1	-6	FT%	3-4	75%
4	Jasmyne Roberts	G 19:5	3-5	0-0	0-0	0	3	3	3	0	6	3	2	1	0	0	-2	2 nd FG%	8-15	53.3%
12	Ja'Leah Williams	G 27:0	1-6	0-0	0-0	0	6	6	2	0	2	4	4	1	0	0	-2	3PT%	1-3	33.3%
14	Haley Cavinder	G 29:3	4-12	0-3	3-4	1	2	3	2	1	11	1	1	2	0	0	-14	FT%	0-0	0%
32	Lazaria Spearman	08:5	1-2	0-0	0-0	2	0	2	1	0	2	0	1	1	0	0	-12	3rd FG%	10-17	58.8%
44	Kyla Oldacre	15:5	1-5	0-0	1-2	3	0	3	2	2	3	1	1	0	0	1	0	3PT%	0-1	0.0%
5	Karla Erjavec	23:5	1-3	0-0	0-0	0	1	1	1	0	2	3	1	1	0	0	1	FT%	2-3	66.7%
13	Lashae Dwyer	13:0	3-5	1-1	1-2	0	1	1	3	1	8	1	2	1	0	1	-5	4th FG%	7-15	46.7%
15	Hanna Cavinder	05:3	0-0	0-0	0-0	0	0	0	0	0	0	0	1	0	0	0	-1	3PT%	0-1	0.0%
Tear	n					1	2	3			0		0		•			FT%	4-7	57.1%
Tota	ıls		29-63	1-5	9-14	9	26	35	18	10	68	17	15	7	0	3	-9	GM FG%	29-63	46.0%
_						_						т	ech	nical	Fou	ıls::N	ONE	3PT%	1-5	20.0%

s	+/-		Shooti	ng By Pe	riod
Α		1 st	FG%	4-16	25.0%
)	-4		3PT%	0-0	0.0%
	-6		FT%	3-4	75%
	-2 -2	2 ^{ne}	FG%	8-15	53.3%
		П	3PT%	1-3	33.3%
	-14		FT%	0-0	0%
)	-12	3 rd	FG%	10-17	58.8%
	0	П	3PT%	0-1	0.0%
1	1		FT%	2-3	66.7%
	-5	4th	FG%	7-15	46.7%
١	-1	П	3PT%	0-1	0.0%
			FT%	4-7	57.1%
	-9	GN	IFG%	29-63	46.0%
:N	ONE		3PT%	1-5	20.0%
		L	FT%	9-14	64.3%
			Dead	Ball Rebo	unds: 4, 0

																Offici	als: Ma	j Fo
Miam	ii (FL) - 57	Re	cord: 17-	11 (10	-7)													
			FG	3P	FT	Re	bou	nds	For	uls	ì	•	то	~=	Blo	cks		Γ
NO.	Name	Min	M-A	M-A	M-A	OR	DR	тот	PF	FD	TP	AS	10	SI	BS	BA	+/-	1
3	Destiny Harden F	26:52	1-4	1-2	2-3	1	8	9	3	5	5	1	4	2	0	0	7	ı
21	Lola Pendande F	19:25	4-5	0-0	1-1	1	1	2	4	1	9	0	3	0	0	0	5	ı
4	Jasmyne Roberts G	24:14	2-9	0-2	1-3	5	0	5	2	1	5	1	2	1	0	1	-20	2
12	Ja'Leah Williams G	25:30	3-6	0-1	0-0	0	0	0	2	0	6	0	2	0	0	0	-5	
14	Haley Cavinder G	34:19	6-13	4-7	0-0	2	6	8	0	0	16	0	2	0	1	0	-19	
44	Kyla Oldacre	19:28	2-3	0-0	0-0	1	3	4	3	0	4	0	2	1	1	0	-19	3
15	Hanna Cavinder	19:45	0-4	0-3	0-0	0	1	1	0	0	0	3	2	0	0	1	-10	Г
5	Karla Erjavec	25:08	4-9	2-6	0-0	0	0	0	0	0	10	6	2	0	0	0	-8	ı
13	Lashae Dwyer	05:19	0-1	0-0	2-2	0	2	2	1	1	2	1	1	0	0	0	-1	4
Tear	n			•	•	2	0	2			0		1					ľ
Tota	ils		22-54	7-21	6-9	12	21	33	15	8	57	12	21	4	2	2	-14	
				•	•							Т	echr	nical	Fou	ls::N	ONF	G

		Shooti	ng By Pe	eriod
1	1 st	FG%	6-14	42.9%
1		3PT%	1-4	25.0%
		FT%	2-2	100%
ш	2 nd	FG%	4-13	30.8%
ı		3PT%	2-4	50.0%
		FT%	2-2	100%
	3 rd	FG%	8-15	53.3%
ı		3PT%	3-7	42.9%
ı		FT%	1-2	50%
1	4th	FG%	4-12	33.3%
1		3PT%	1-6	16.7%
]		FT%	1-3	33.3%
E	GM	FG%	22-54	40.7%
		3PT%	7-21	33.3%
		FT%	6-9	66.7%

GM FG%	22-54	40.7%
3PT%	7-21	33.3%
FT%	6-9	66.7%
Dead	Ball Rebo	unds: 1, 0

Syrac	use - 77		He	cord: 17	-11 (8-	9)												
				FG	3P	FT	Re	bou	nds	Fo	uls	TP	46	то	ст	Blo	cks	+/-
NO.	Name		Min	M-A	M-A	M-A	OR	DR	TOT	PF	FD	11-	AS	10	31	BS	BA	+/-
15	Asia Strong	F	30:35	3-8	3-6	1-2	0	5	5	2	1	10	0	3	0	1	0	13
24	Dariauna Lewis	F	19:15	2-8	0-0	1-2	2	3	5	4	2	5	0	1	1	0	0	1
2	Dyaisha Fair	G	37:51	5-11	1-4	3-4	0	2	2	0	6	14	5	0	3	0	0	5
5	Georgia Woolley	G	35:46	4-11	3-7	3-4	1	2	3	0	2	14	5	4	3	0	0	6
25	Alaina Rice	G	28:56	4-9	1-3	2-2	1	4	5	1	4	11	6	0	1	1	0	11
21	Saniaa Wilson		22:45	3-3	0-0	2-3	2	5	7	2	3	8	0	1	0	1	0	3
4	Teisha Hyman		08:23	1-3	0-1	0-0	0	2	2	0	0	2	0	3	1	0	0	-1
1	Kennedi Perkins		16:29	6-7	1-2	0-0	0	1	1	1	0	13	1	2	0	0	0	7
Tear	n						2	2	4			0		1		•		
Tota	ls			28-60	9-23	12-17	8	26	34	10	18	77	17	15	9	3	0	9
													Te	echni	ical	Foul	s::N	ONE

	SHOULI	ing by re	
18	t FG%	6-15	40.0%
	3PT%	4-8	50.0%
	FT%	3-4	75%
2 ⁿ	d FG%	8-16	50.0%
	3PT%	2-5	40.0%
	FT%	0-0	0%
3 ^r	FG%	9-20	45.0%
	3PT%	2-7	28.6%
	FT%	2-4	50%
4 ^{ti}	h FG%	5-9	55.6%
	3PT%	1-3	33.3%
	FT%	7-9	77.8%
GI	M FG%	28-60	46.7%
	3PT%	9-23	39.1%
	FT%	12-17	70.6%

Louis	ville - 71	5)															
			FG	3P	FT	Re	bou	nds	Fo	uls	TP	Λς.	то	ςт	Blo	cks	+/-
NO.	Name	Min	M-A	M-A	M-A	OR	DR	TOT	PF	FD		70		٥.	BS	BA	T/-
2	Nyla Harris F	18:09	2-5	0-0	2-5	1	3	4	2	3	6	0	0	1	0	0	2
44	Olivia Cochran F	22:41	0-5	0-0	3-4	2	2	4	1	3	3	1	2	1	0	0	10
5	Mykasa Robinson G	35:23	6-9	0-0	0-0	3	6	9	2	2	12	7	3	1	1	0	11
10	Hailey Van Lith G	38:43	9-17	4-9	3-3	0	4	4	2	3	25	2	3	0	0	1	17
11	Norika Konno G	06:04	0-0	0-0	0-0	0	1	1	0	0	0	0	1	0	0	0	1
22	Liz Dixon	30:32	6-10	0-0	1-2	7	3	10	0	3	13	0	0	0	1	1	12
3	Chrislyn Carr	22:20	1-7	1-6	0-0	0	0	0	1	1	3	0	2	0	0	0	11
24	Morgan Jones	07:30	2-4	0-0	0-0	0	0	0	0	0	4	0	0	1	0	0	-6
13	Merissah Russell	17:09	0-3	0-2	0-0	2	1	3	0	0	0	3	0	0	0	0	10
40	Josie Williams	01:29	2-2	1-1	0-0	0	0	0	0	0	5	0	0	1	0	0	2
Tear	n					0	2	2			0		2				
Tota	ls		28-62	6-18	9-14	15	22	37	8	15	71	13	13	5	2	2	14
												Te	echn	ical	Foul	s::N	ONE

+/-		Shooti	ng By Pe	riod
+/-	1 st	FG%	7-14	50.0%
2		3PT%	3-4	75.0%
10		FT%	1-2	50%
11	2 nd	FG%	6-17	35.3%
17		3PT%	1-6	16.7%
1		FT%	5-7	71.4%
12	3rd	FG%	9-15	60.0%
11		3PT%	2-5	40.0%
-6		FT%	3-5	60%
10	4 th	FG%	6-16	37.5%
2		3PT%	0-3	0.0%
		FT%	0-0	0%
14	GM	FG%	28-62	45.2%
ONE		3PT%	6-18	33.3%
		FT%	9-14	64.3%

٠	1 /0	9	144	04.	J /6	١.
	Dead	Ball	Re	bounds	3,	0

	MIA	SYR	Г
Biggest lead	2 (1 st 8:10)	16 (3 rd 4:40)	T
Best Scoring Run	6(2 nd 6:02)	11(2 nd 9:19)	P
Lead Changes		2	S
Times Tied		1	F
Time with Lead	00:42	37:56	Е

oints from	MIA	SYR	Period by Period Scoring								
urnovers	19	18		1st	2nd	3rd	4th	TOT			
Paint	52	34									
Second Chance	8	9	MIA	11	17	22	18	68			
ast Breaks	19	12	SYR		40		•	-			
Bench	15	23	SYH	19	18	22	18	//			

	MIA	LOU	Points from	MIA	LOU					_	
Biggest lead	5 (2 nd 6:53)	15 (3 rd 1:16)	Turnovers	7	22	Perio					TOT
Best Scoring Run	6(2 nd 6:53)	15(2 nd 0:57)	Paint	24	36					_	
Lead Changes		5	Second Chance	6	14	MIA	15	12	20	10	57
Times Tied		5	Fast Breaks	0	0	LOU	10	18	00	10	74
Time with Lead	04:58	31:00	Bench	16	25	LOU	0	0	23	12	71



NO. Name

3 Destiny Harden 21 Lola Pendande

4 Jasmyne Roberts 12 Ja'Leah Williams

14 Haley Cavinder
44 Kyla Oldacre
5 Karla Erjavec
15 Hanna Cavinder

13 Lashae Dwyer

Official Basketball Box Score - Fina Virginia at Miami (FL)

NC44

12 Ally VanTimmeren 5 Maria Gakdeng

21 Andrea Daley 24 Dontavia Waggoner

4 JoJo Lacey 20 Taina Mair 21 Andres 7

30 T'Yana Todd 3 Ava McGee

Official Basketball Box Score - Final

Boston College at Miami (FL)

2/23 Greensbore College at Miami (FL)

TP AS TO ST

Rebounds OR DR TOT Fouls PF FD

1 3 2 1

2 0 2 0 0 0 0 0 28-56 4-8 9-12 7 16 23 13 12 69 17 17 3 2 1 -15

Game Time: 8:00 PM Game Duration: 1:55 Attendance: 4 578

57.19 100.09 100% 50.0% 50.0%

37.59

50.0% 100%

3PT% FT% FG%

3PT% FT% FG% 3PT% FT%

FG% 3PT% FT% M FG% 3PT% FT% 6-14 0-1 1-1 28-56 4-8 9-12 42.9% 0.0% 100% 50.0% 50.0% 75.0%

3PT% FT% nd FG% 3PT% FT% 0-2 0.0%

Dead Ball Reb

11-17 2-4 1-1

7-14 1-2 1-4 8-14 50.0% 50.0% 25% 57.1%

1-1 5-5

02	02/26/23 Watsco Center, Coral Gables, Fla. 2022-23 Women's Basketball													
4)														
FT	Re	bou	Inds TOT	Fo	uls	тр	46	то						
M-A	OR	DR	TOT	PF	FD		73		'					
	0	-	7	0	2	č	•	•	Г					

virgii	11d - 74	14)															
			FG	3P	FT	Re	bou	ınds	Fo	uls	тп	AS	то	ет	Blo	cks	+/-
NO.	Name	Min	M-A	M-A	M-A	OR	DR	TOT	PF	FD	11-	АЗ	10	31	BS	BA	+/-
20	Camryn Taylor F	35:29	8-19	0-0	5-6	2	5	7	3	6	21	1	4	2	0	1	-6
2	Taylor Valladay G	38:13	6-17	1-5	3-3	1	1	2	2	4	16	6	4	2	0	0	-9
14	Kaydan Lawson G	27:46	1-5	0-3	0-0	1	1	2	4	0	2	0	3	1	1	0	-1
23	Alexia Smith G	37:21	4-8	0-1	1-2	2	5	7	0	1	9	6	1	1	0	0	-13
44	Mckenna Dale G	28:17	6-8	2-3	0-0	1	4	5	4	1	14	3	0	0	0	0	-16
32	Cady Pauley	32:54	4-12	4-10	0-0	1	2	3	3	0	12	0	0	1	0	0	-10
Tear	n					1	2	3			0		0				
Tota	ds		29-69	7-22	9-11	9	20	29	16	12	74	16	12	7	1	1	-11
													oobr	sicol	Ear	IA: A	ONE

3-4 6-8

0-0

0-0 4-6 1-2 0-0 0-0

0-0

0-2 1-5 0-0 0-1 5-7

8-16 0-2 3-7 3-6 3-9 9-11 1-2 5-7

17:22

17:19

G 29:07 G 31:09 22:38 22:24 25:26

	0	0	0	0	-16		FT%	0-0	
	0	1	0	0	-10	3rd	FG%	10-12	83
	0					ľ	3PT%	2-4	50
ì	12	7	1	1	-11		FT%	8-9	8
Т	echr	ical	Fou	ls::N	ONE	4 th	FG%	6-19	3
							3PT%	1-5	2

		0070
GM FG%	29-69	42.0%
3PT%	7-22	31.8%
ETO/		04.007

3PT% FT%

FG% 8-17

3PT% FT% FG% 1-6 1-2 12-17

3PT% FT% 1-2 2-2 50.0% 1009

FT% h FG% 3PT% FT% M FG% 3PT% FT% 2-2 4-9 3-4 7-10 32-61 7-21 14-20 75.0% 70% 52.5% 33.3% 70.0%

Shooti	ng By Pe	riod
1 st FG%	6-20	30.0%
3PT%	2-8	25.0%
FT%	0-0	0%
2 nd FG%	7-18	38.9%
3PT%	2-5	40.0%
FT%	0-0	0%
3rd FG%	10-12	83.3%
3PT%	2-4	50.0%
FT%	8-9	88.9%
4th FG%	6-19	31.6%
3PT%	1-5	20.0%
FT%	1-2	50%
GM FG%	29-69	42.0%

22.2% 66.7%

47.1% 16.7% 50% 70.6%

Miam	i (FL) - 84	Re	cord: 19	-11													
			FG	3P	FT	Re	bou	nds	Fo	uls	TD	۸.	то	ст	Blo	cks	+/-
NO.	Name	Min	M-A	M-A	M-A	OR	DR	TOT	PF	FD	IP	AS	10	31	BS	BA	+/-
3	Destiny Harden	32:52	6-13	1-3	0-0	1	8	9	1	0	13	2	1	2	1	0	18
21	Lola Pendande	25:37	6-12	0-0	3-9	6	2	8	1	5	15	3	0	0	0	1	13
4	Jasmyne Roberts (19:18	3-6	1-2	0-0	1	0	1	1	0	7	3	1	1	0	0	-4
12	Ja'Leah Williams	17:56	0-2	0-0	0-0	0	1	1	0	0	0	1	4	0	0	0	1
14	Haley Cavinder (36:24	6-12	1-5	1-1	5	4	9	2	2	14	3	3	2	0	0	4
5	Karla Erjavec	19:31	3-6	2-3	1-2	1	0	1	2	2	9	3	2	0	0	0	11
44	Kyla Oldacre	14:23	3-4	0-0	1-1	0	4	4	1	1	7	0	0	0	0	0	2
13	Lashae Dwyer	20:36	7-10	1-2	4-4	1	2	3	2	3	19	0	3	3	0	1	17
15	Hanna Cavinder	12:44	0-1	0-0	0-0	0	0	0	2	0	0	2	0	1	0	0	13
0	Kenza Salgues	00:39	0-0	0-0	0-0	0	0	0	0	0	0	0	0	0	0	0	0
Tear	n					2	1	3			0		1				
Tota	ils		34-66	6-15	10-17	17	22	39	12	13	84	17	15	9	1	2	15

rd: 16-17
FG 3P
M-A M-A
0-0 0-0
4-8 0-0
4-6 1-1
3-9 1-3
6-8 0-1
6-18 0-1
5-7 2-2
0-0 0-0

F 00:36 C 34:33 G 35:05 G 39:04 G 27:56

33:07

M-A M-A 0-0 0-0 0-0 4-4 1-1 0-0 1-3 0-0 0-1 3-3 0-1 0-2 2-2 2-3 0-0 0-0

•				1 1 /0	1-1	10076
0	0	11	3 rd	FG%	7-16	43.8%
0	0	2		зрт%	2-6	33.3%
0	1	17		FT%	5-7	71.4%
0	0	13	4th	FG%	10-17	58.8%
0	0	0		3PT%	2-3	66.7%
				FT%	2-2	100%
1	2	15	GM	FG%	34-66	51.5%
oul	s::N	ONE		3PT%	6-15	40.0%
				ET0/	10 17	E0 00/

	UVA	MIA	Г
Biggest lead	5 (1st 7:45)	15 (4 th 5:52)	ľ
Best Scoring Run	6(3 rd 6:08)	14(1 st 2:39)	lf
Lead Changes		1	ı
Times Tied		1	Ī
Time with Lead	05:40	33:41	Ιſī

Points from	UVA	MIA	Perio	od b	y Pe	riod	Sco	ring
Turnovers	10	15		1st	2nd	3rd	4th	TOT
Paint	28	38						74
Second Chance	7	7	UVA	14	16	30	14	/4
ast Breaks	6	12	MIA	00	40	07	40	0.5
Bench	12	36	WIIA	22	10	21	10	85

	BC	UM	Points from	ВС	UM
Biggest lead	7 (1st 6:13)	15 (4 th 0:38)	Turnovers	14	24
Best Scoring Run	6/1 St 6:13)	0(2nd 8-38)	Paint	36	40
ead Changes	0(1 0.10)	6	Second Chance	14	18
imes Tied		0	Fast Breaks		
		U		9	6
ime with Lead	10:10	28:36	Bench	26	35

F 29:08 F 24:33 G 32:16 G 31:07 G 35:13 15:27

10:04 09:49 12:23



Virginia

NO. Name

13 Taylor Soule
33 Elizabeth Kitley
5 Georgia Amoore
22 Cayla King

23 Kayana Traylor 11 D'asia Gregg 35 Taylor Geiman 32 Clara Ford 10 Charlise Dunn

Official Basketball Box Score - Final Miami (FL) at Virginia Tech 3 Greensboro Coliseum Complex, Greensbi 2023 Ally ACC Women's Tournament

43	
23	
	NC 44
	· ·
ns	
	Minmi (EL)

NO. Name

NO. Name
3 Destiny Harden
21 Lola Pendande
4 Jasmyne Roberts
12 Ja'Leah Williams
14 Haley Cavinder
44 Kyla Oldacre
5 Karla Erjavec
13 Lashae Dwyer
15 Hanna Cavinder

Official Basketball Box Score - Final **Miami (FL) at Oklahoma St.** 18/23 Simon Skjodt Assembly Hal, Blooming 2022-23 Women's Basketball

Period by Period Scoring
1st 2nd 3rd 4th TOT

BC 16 22 18 13 69 UM 14 25 21 24 84

FG% 3PT% FT% 5-20 0-2 0-0 5-14

3PT% FT% FG% 3PT% FT% 0-0 0-0 9-14 1-3 1-3

th FG% 3PT% FT% iM FG% 3PT% FT% 9-17 3-6 1-3 28-65 4-11 2-6 52.9% 50.0% 33.3% 43.1% 36.4% 33.3%

0.0% 0% 35.7% 0.0% 0% 64.3% 33.3%

38 15 13 62 14 11 8 4 5 1

Miami (FL) - 42 FG 3P Min M-A M-A 19:40 0-5 0-3 | FT | Rebounds | Fouls | TP | AS | TO | ST | | Blocks | Shooting By Period | 1st FG% | 2-17 | 11.8% | Shooting By Period | 1st FG% | 2-17 | 11.8% | Shooting By Period | 1st FG% | 2-17 | 11.8% | Shooting By Period | 1st FG% | 2-17 | 11.8% | Shooting By Period | 1st FG% | 2-17 | 11.8% | Shooting By Period | 1st FG% | 2-17 | 11.8% | Shooting By Period | 1st FG% | 2-17 | 11.8% | Shooting By Period | 1st FG% | 2-17 | 11.8% | Shooting By Period | 1st FG% | 2-17 | 11.8% | Shooting By Period | 1st FG% | 2-17 | 11.8% | Shooting By Period | 1st FG% | 2-17 | 11.8% | Shooting By Period | 1st FG% | 2-17 | 11.8% | Shooting By Period | 1st FG% | 2-17 | 11.8% | Shooting By Period | 1st FG% | 2-17 | 11.8% | Shooting By Period | 1st FG% | 2-17 | 11.8% | Shooting By Period | 1st FG% | 2-17 | 11.8% | Shooting By Period | 1st FG% | 2-17 | 11.8% | Shooting By Period | 1st FG% | 2-17 | 11.8% | Shooting By Period | 1st FG% | 2-17 | 11.8% | Shooting By Period | 1st FG% | 2-17 | 11.8% | Shooting By Period | 1st FG% | 2-17 | 11.8% | Shooting By Period | 1st FG% | 2-17 | 11.8% | Shooting By Period | 1st FG% | 2-17 | 11.8% | Shooting By Period | 1st FG% | 2-17 | 11.8% | Shooting By Period | 1st FG% | 2-17 | 11.8% | Shooting By Period | 1st FG% | 2-17 | 11.8% | Shooting By Period | 1st FG% | 2-17 | 11.8% | Shooting By Period | 1st FG% | 2-17 | 11.8% | Shooting By Period | 1st FG% | 2-17 | 11.8% | Shooting By Period | 1st FG% | 2-17 | 11.8% | Shooting By Period | 1st FG% | 2-17 | 11.8% | Shooting By Period | 1st FG% | 2-17 | 11.8% | Shooting By Period | 1st FG% | 2-17 | 11.8% | Shooting By Period | 1st FG% | 2-17 | 11.8% | Shooting By Period | 1st FG% | 2-17 | 11.8% | Shooting By Period | 1st FG% | 2-17 | 11.8% | Shooting By Period | 1st FG% | 2-17 | 11.8% | Shooting By Period | 1st FG% | 2-17 | 11.8% | Shooting By Period | 1st FG% | 2-17 | 11.8% | Shooting By Period | 1st FG% | 2-17 | 11.8% | Shooting By Period | 1st FG% | 2-17 | 11.8% | Shooting By Period | 1st FG% | 2-17 | 11.8% | Shooting By Period | 1st FG% | 2-17 | 1st FG% | 2-17 | 11 NO. Name

3 Destiny Harde
21 Lola Pendande
4 Jasmyne Rob
12 Ja'Leah Williar
14 Haley Cavinde
44 Kyla Oldacre
5 Karla Erjavec
13 Lashae Dwyer
15 Hanna Cavind
0 Kenza Salgue
Team Totals

Jostiny Harden		13.40	0-3	0.0	2-2	_			9		-	0	~	U	0	0			JF 1 /6	1-2	30.076
.ola Pendande	F	20:47	1-6	0-0	1-2	1	5	6	1	5	3	0	2	0	0	1	-19	Ш	FT%	0-0	0%
lasmyne Roberts	G	32:06	2-10	0-1	0-1	3	5	8	4	3	4	1	2	1	1	1	-15	2	nd FG%	4-12	33.3%
la'Leah Williams	G	17:58	1-6	0-0	2-2	1	1	2	2	1	4	0	1	0	0	0	-9	Ш	3PT%	0-3	0.0%
Haley Cavinder	G	21:26	2-6	2-4	0-0	2	4	6	1	0	6	0	1	0	0	0	-21	Ш	FT%	2-3	66.7%
(yla Oldacre		19:13	1-5	0-0	4-6	4	3	7	2	4	6	1	2	0	0	2	-7	3	rd FG%	4-11	36.4%
Carla Erjavec		24:36	1-6	0-0	2-2	0	2	2	0	1	4	2	0	0	0	0	-13	Ш	3PT%	2-4	50.0%
ashae Dwyer		18:54	3-7	0-1	0-0	0	1	1	0	0	6	0	1	1	1	0	-14	Ш	FT%	2-2	100%
lanna Cavinder		22:32	3-6	1-2	0-0	0	0	0	2	0	7	2	0	1	0	0	-11	ď	th FG%	4-18	22.2%
Cenza Salgues		02:48	0-1	0-1	0-0	0	0	0	0	0	0	0	0	0	0	0	1	Ш	3PT%	0-3	0.0%
						2	2	4			0		0					Ш	FT%	7-10	70%
1			14-58	3-12	11-15	13	24	37	15	15	42	6	11	3	2	4	-26	G	M FG%	14-58	24.1%
												To	echn	ical	Foul	s::N	ONE	1	3PT%	3-12	25.0%
•																					
																			FT%	11-15	73.3%
																		L			73.3% ounds: 3, 0
a Tech - 68		Rec	ord: 25	-4														L			
a Tech - 68		Red	ord: 25	-4 3P	FT	Re	bou	nds	Fo	uls	70	40	TO	CT.	Blo	cks	. 1	L IF	Dead		ounds: 3, 0
a Tech - 68		Red			FT M-A			nds тот	Fo		TP	AS	то	ST	Blo		+/-		Dead	Ball Rebo	ounds: 3, 0
	F		FG	3P							TP	AS 5	TO	ST 1		cks	+/- 20	1	Dead	Ball Rebo	ounds: 3, 0
Name	F	Min	FG M-A 5-10	3P M-A	M-A	OR	DR	тот	PF	FD	• •			ST 1 0	BS	cks		1	Shootii	Ball Rebo	ounds: 3, 0 eriod 42.1%
Name Faylor Soule		Min 33:11	FG M-A 5-10	3P M-A 0-1	M-A 3-5	OR 5	DR 5	тот 10	PF 0	FD 7	13		0	1	BS 0	cks BA	20	ľ	Shootii st FG% 3PT%	Ball Rebo ng By Pe 8-19 4-7	eriod 42.1% 57.1%
Name Faylor Soule Elizabeth Kitley	С	Min 33:11 30:19 34:32	FG M-A 5-10 11-20	3P M-A 0-1 0-0	M-A 3-5 0-0	OR 5	5 5	10 10	PF 0 3	7 0	13	5	0	1	0 4	cks BA 1	20 29	ľ	Shootii st FG% 3PT% FT%	Ball Rebo ng By Pe 8-19 4-7 0-0	eriod 42.1% 57.1% 0%
Name Faylor Soule Elizabeth Kitley Georgia Amoore	C	Min 33:11 30:19 34:32 23:51	FG M-A 5-10 11-20 5-12	3P M-A 0-1 0-0 5-9	M-A 3-5 0-0 1-2	5 5 0	5 5	10 10 10 4	0 3 2	7 0	13 22 16	5	0 3 1	1 0 0	0 4 0	BA 1 0 0	20 29 31	ľ	Shootii st FG% 3PT% FT% nd FG%	Ball Rebo ng By Pe 8-19 4-7 0-0 4-18	eriod 42.1% 57.1% 0% 22.2%
Name Faylor Soule Elizabeth Kitley Georgia Amoore Cayla King	CGG	Min 33:11 30:19 34:32 23:51	FG M-A 5-10 11-20 5-12 1-6	3P M-A 0-1 0-0 5-9 1-6	M-A 3-5 0-0 1-2 0-0	5 5 0 0	5 5 4 1	10 10 4 1	PF 0 3 2 3	7 0 2 1	13 22 16 3	5 1 2	0 3 1 0	1 0 0	0 4 0 0	BA 1 0 0	20 29 31 20	2	Shootii st FG% 3PT% FT% and FG% 3PT% FT%	Ball Rebo 8-19 4-7 0-0 4-18 1-9	eriod 42.1% 57.1% 0% 22.2% 11.1%
Name Faylor Soule Elizabeth Kitley Georgia Amoore Cayla King (ayana Traylor O'asia Gregg Taylor Geiman	CGG	Min 33:11 30:19 34:32 23:51 33:24	FG M-A 5-10 11-20 5-12 1-6 2-12	3P M-A 0-1 0-0 5-9 1-6 0-6	M-A 3-5 0-0 1-2 0-0 1-2	5 5 0 0	5 5 4 1 4	10 10 4 1 5	PF 0 3 2 3 2	7 0 2 1 2	13 22 16 3 5	5 1 2 1 3	0 3 1 0	1 0 0	0 4 0 0	0 0 0 1	20 29 31 20 13	ľ	Shootii st FG% 3PT% FT% and FG% 3PT% FT%	Ball Rebo 8-19 4-7 0-0 4-18 1-9 0-1	eriod 42.1% 57.1% 0% 22.2% 11.1%
Name Faylor Soule Elizabeth Kitley Georgia Amoore Cayla King Kayana Traylor D'asia Gregg	CGG	Min 33:11 30:19 34:32 23:51 33:24 26:13	FG M-A 5-10 11-20 5-12 1-6 2-12 4-8	3P M-A 0-1 0-0 5-9 1-6 0-6 1-3	M-A 3-5 0-0 1-2 0-0 1-2 0-1	5 5 0 0 1 4	5 5 4 1 4 9	10 10 4 1 5 13	PF 0 3 2 3 2	7 0 2 1 2 3	13 22 16 3 5	5 1 2 1 3	0 3 1 0 1	1 0 0 0 3	0 4 0 0 0	1 0 0 0 1	20 29 31 20 13 22	2	Shootinst FG% 3PT% FT% and FG% 3PT% FT% rd FG%	8-19 4-7 0-0 4-18 1-9 0-1 10-19	eriod 42.1% 57.1% 0% 22.2% 11.1% 0% 52.6%
Name Faylor Soule Elizabeth Kitley Georgia Amoore Cayla King (ayana Traylor O'asia Gregg Taylor Geiman	CGG	Min 33:11 30:19 34:32 23:51 33:24 26:13 14:23	FG M-A 5-10 11-20 5-12 1-6 2-12 4-8 0-2	3P M-A 0-1 0-0 5-9 1-6 0-6 1-3 0-2	M-A 3-5 0-0 1-2 0-0 1-2 0-1 0-0	5 5 0 0 1 4 0	5 5 4 1 4 9	10 10 4 1 5 13 0	PF 0 3 2 3 2 4 1	7 0 2 1 2 3 0	13 22 16 3 5 9	5 1 2 1 3 0	0 3 1 0 1 1	1 0 0 0 3 1	0 4 0 0 0 0	0 0 0 0 1 0 0	20 29 31 20 13 22 -2	2	Dead Shootii st FG% 3PT% FT% apT% FT% rd FG% 3PT%	8-19 4-7 0-0 4-18 1-9 0-1 10-19 2-6	punds: 3, 0 42.1% 57.1% 0% 22.2% 11.1% 0% 52.6% 33.3%
Vame Faylor Soule Elizabeth Kitley Georgia Amoore Cayla King (ayana Traylor Pasia Gregg Faylor Geiman Clara Ford	CGG	Min 33:11 30:19 34:32 23:51 33:24 26:13 14:23 02:48	FG M-A 5-10 11-20 5-12 1-6 2-12 4-8 0-2 0-0	3P M-A 0-1 0-0 5-9 1-6 0-6 1-3 0-2 0-0	M-A 3-5 0-0 1-2 0-0 1-2 0-1 0-0 0-0	5 5 0 0 1 4 0	5 5 4 1 4 9 0	10 10 4 1 5 13 0	PF 0 3 2 3 2 4 1 0	7 0 2 1 2 3 0	13 22 16 3 5 9 0	5 1 2 1 3 0 1 0	0 3 1 0 1 1 0 0	1 0 0 0 3 1 0	0 4 0 0 0 0 0 0 0 0 0 0	1 0 0 0 1 0 0	20 29 31 20 13 22 -2 -2	2	Dead Shootii st FG% 3PT% FT% apT% FT% rd FG% 3PT% FT% FT%	8-19 4-7 0-0 4-18 1-9 0-1 10-19 2-6 0-0	punds: 3, 0 42.1% 57.1% 0% 22.2% 11.1% 0% 52.6% 33.3% 0%

28-71 7-28 5-10 19 31 50 15 15 68 13 6 5 4 2 26

+/-	1 st	FG%	2-17	11.8%
-22		3PT%	1-2	50.0%
-19		FT%	0-0	0%
-15	2 nd	FG%	4-12	33.3%
-9		3PT%	0-3	0.0%
21		FT%	2-3	66.7%
-7	3 rd	FG%	4-11	36.4%
-13		зрт%	2-4	50.0%
14		FT%	2-2	100%
11	4 th	FG%	4-18	22.2%
1		3PT%	0-3	0.0%
		FT%	7-10	70%
26	GM	FG%	14-58	24.1%
NE		3PT%	3-12	25.0%
	1	FT%	11-15	73.3%

	Shooti	ng By Pe	riod
1 st	FG%	8-19	42.1%
	3PT%	4-7	57.1%
	FT%	0-0	0%
2 nd	FG%	4-18	22.2%
	3PT%	1-9	11.1%
	FT%	0-1	0%
3 rd	FG%	10-19	52.6%
	3PT%	2-6	33.3%
	FT%	0-0	0%
4 th	FG%	6-15	40.0%
	3PT%	0-6	0.0%
	FT%	5-9	55.6%
GM	FG%	28-71	39.4%
		7-28	
	FT%	5-10	50.0%

				FG	3P	FT	Re	bou	nds	Fo	uls					Blo	ck
NO.	. Name		Min	M-A	M-A	M-A	OR	DR	TOT	PF	FD	TP	AS	то	ST	BS	В
14	Taylen Collins	F	31:36	1-6	0-0	1-2	7	9	16	3	2	3	0	1	1	1	-;
3	Naomie Alnatas	G	28:53	4-12	2-5	0-0	0	3	3	3	3	10	2	4	1	1	- (
12	Claire Chastain	G	25:33	4-11	0-3	0-0	0	1	1	1	1	8	0	3	1	1	-
15	Lexy Keys	G	38:02	2-6	1-3	3-3	0	3	3	1	3	8	3	0	0	1	- (
21	Terryn Milton	G	22:59	2-5	0-0	2-2	0	1	1	0	4	6	4	0	2	0	
1	Kassidy De Lapp		17:40	1-1	0-0	0-0	1	2	3	2	2	2	0	3	1	1	(
11	Lior Garzon		12:27	3-9	2-8	0-0	0	2	2	1	0	8	1	1	0	0	- (
4	Anna Gret Asi		22:50	6-10	4-6	0-0	0	2	2	2	0	16	3	1	0	0	- (
Tear	m						3	1	4			0		0			Т
Tota	als			23-60	9-25	6-7	11	24	35	13	15	61	13	13	6	5	-
				•	•	•							1	ech	nical	Fou	ıls

			Dead	Ball Rebo	unus: 4, t
ks	+/-		Shooti	ng By Pe	riod
ВА	+/-	1 st	FG%	7-15	46.7%
3	2		3PT%	3-6	50.0%
0	10		FT%	2-2	100%
0	-7	2 nd	FG%	8-14	57.1%
0	-3		3PT%	2-4	50.0%
1	-16		FT%	0-0	0%
0	4	3 rd	FG%	3-15	20.0%
0	0		3PT%	1-6	16.7%
0	5		FT%	0-0	0%
		4th	FG%	5-16	31.3%
4	-1		3PT%	3-9	33.3%
s::N	ONE		FT%	4-5	80%
		GM	FG%	23-60	38.3%
			3PT%	9-25	36.0%
			FT%	6-7	85.7%

	UM	VT	Points from	UM	VT	_		_			-		
Biggest lead	0 (48] 40-00)	33 (4th 4:00)			٧ı	Period by Period Scoring							
Diggest lead	0 (15-10:00)	33 (4" 4:00)	Turnovers	9	11		1st	2nd	3rd	4th	TOT		
Best Scoring Run	6(2 nd 5:13)	13(2 nd 9:14)	Paint	22	34								
Lead Changes	0		Second Chance	5	25	UM	5	10	12	15	42		
Times Tied	0		Fast Breaks	8	6	VT	20	9	22	17	68		
Time with Lead	00:00	37:57	Bench	23	9	٧.	20	9	22	17	00		

	MIA	osu	n		0011	_					
Biggest lead	7 (4th 7-05)	17 (2 nd 0:01)	Points from		osu	Period by Period Scor					
Diggest lead	7 (4** 7:05)	17 (2.0001)	Turnovers	15	7		1st	2nd	3rd	4th	TOT
Best Scoring Run	11(3 rd 5:29)	11(1 st 0:02)	Paint	38	24						
Lead Changes		5	Second Chance	9	13	MIA	10	10	20	22	62
Times Tied		3	Fast Breaks	20	6	osu	10	18	7	17	61
Time with Lead	08:42	25:57	Bench	6	26	030	19	10	′	17	01

44

- BOX SCORES -



Official Baskerball Box Score - Final Game Time: \$30 r m.

Miami (FL) at Indiana Game Duration: 2.09

Attendance: 14,480
2023 NCAA Division I Womer's Basketball Championshp

Officials: Gina Cross, Kevin Pethtel, Fatou Cissoko-Slephens

Miam	i (FL) - 70																	
				FG	3P	FT	Re	bou	nds	Fo	uls	TP	40	то	СТ	Blo	cks	
NO.	Name		Min	M-A	M-A	M-A	OR	DR	TOT	PF	FD	IP	AS	10	31	BS	BA	+/-
3	Destiny Harden	F	21:20	5-9	3-4	5-8	0	5	5	4	4	18	1	1	0	0	0	12
21	Lola Pendande	F	32:41	7-9	0-0	5-6	1	6	7	4	4	19	0	5	0	2	0	4
4	Jasmyne Roberts	G	37:50	5-10	3-4	3-4	1	5	6	1	2	16	1	1	1	0	0	-2
12	Ja'Leah Williams	G	15:39	0-1	0-0	0-0	0	2	2	4	0	0	4	0	0	1	1	9
14	Haley Cavinder	G	36:47	3-8	1-2	2-2	2	6	8	1	3	9	1	2	1	1	0	3
44	Kyla Oldacre		07:19	0-1	0-0	1-2	1	1	2	3	2	1	0	0	0	0	1	-2
5	Karla Erjavec		13:12	0-2	0-1	0-0	0	0	0	0	0	0	2	0	1	0	0	3
13	Lashae Dwyer		14:58	1-3	0-0	2-3	0	1	1	3	2	4	4	1	0	1	0	-11
15	Hanna Cavinder		19:17	1-4	1-3	0-0	1	2	3	2	0	3	2	1	2	0	0	-5
32	Lazaria Spearman		00:57	0-0	0-0	0-0	0	0	0	0	0	0	0	0	0	0	0	-1
Tear	n						0	1	1			0		2				
Tota	ls			22-47	8-14	18-25	6	29	35	22	17	70	15	13	5	5	2	2
													To	echn	ical	Foul	ls::N	ONE

Shooti	ng By P	eriod
1st FG%	9-15	60.0%
3PT%	2-2	100.0%
FT%	0-0	0%
2 nd FG%	7-13	53.8%
3PT%	4-7	57.1%
FT%	3-5	60%
3 rd FG%	2-12	16.7%
3PT%	1-2	50.0%
FT%	3-3	100%
4th FG%	4-7	57.1%
3PT%	1-3	33.3%
FT%	12-17	70.6%
GM FG%	22-47	46.8%
3PT%	8-14	57.1%
FT%	18-25	72.0%

Dead Ball Rebounds: 5, 1

ndiar	na - 68		He	cord: 28	-4													
				FG	3P	FT	Re	bou	ınds	Fo	uls	тп	AS	то	ет	Blo	cks	+/
NO.	Name		Min	M-A	M-A	M-A	OR	DR	TOT	PF	FD	11-	AS	10	31	BS	BA	+/
54	Mackenzie Holmes	F	35:03	10-19	0-1	2-3	2	7	9	2	3	22	3	0	1	2	1	6
12	Yarden Garzon	G	30:31	3-9	3-5	1-2	1	3	4	4	3	10	2	3	1	0	1	-4
22	Chloe Moore-McNeil	G	40:00	2-5	1-3	4-4	2	2	4	1	4	9	4	1	1	0	0	-2
33	Sydney Parrish	G	30:00	2-7	0-2	0-2	0	3	3	5	5	4	1	0	0	0	2	4
34	Grace Berger	G	40:00	6-16	1-1	4-4	1	5	6	4	6	17	6	3	0	0	0	-2
14	Sara Scalia		19:29	1-4	0-3	2-2	0	0	0	0	1	4	1	0	0	0	1	-4
52	Lilly Meister		04:36	1-1	0-0	0-0	0	0	0	1	0	2	0	0	0	0	0	-8
25	Arielle Wisne		00:21	0-0	0-0	0-0	0	0	0	0	0	0	0	0	0	0	0	0
Tean	n						3	0	3			0		0		•		_
Tota	ls			25-61	5-15	13-17	9	20	29	17	22	68	17	7	3	2	5	-2
Technical Fouls::NONE																		

Т		Shooti	ng By Pe	eriod
1	1 st	FG%	6-17	35.3%
1		3PT%	0-4	0.0%
L		FT%	0-0	0%
L	2 nd	FG%	5-15	33.3%
		3PT%	1-4	25.0%
П		FT%	6-7	85.7%
L	3rd	FG%	8-14	57.1%
L		3PT%	1-3	33.3%
		FT%	2-3	66.7%
1	4 th	FG%	6-15	40.0%
		3PT%	3-4	75.0%
Ξ		FT%	5-7	71.4%
	GM	FG%	25-61	41.0%
		3PT%	5-15	33.3%
		FT%	13-17	76.5%
		Dood	Pall Pake	undo: 1 1

MIA	IND	F			
14 (2 nd 8:08)	0 (1 st 10:00)	i			
8(2 nd 8:08)	6(2 nd 4:45)	F			
0					
5					
37:34	00:00	E			
	14 (2 nd 8:08) 8(2 nd 8:08)	0 5			

Points from	MIA	IND	Period by Period Scoring										
Turnovers	7	13	ΙÌ		1st	2nd	3rd	4th	TOT				
Paint	24	34	Ιţ		-			~	70				
Second Chance	3	5	ľ	MIA	20	21	8	21	70				
Fast Breaks	12	4	lt						68				
Bench	8	6	11	IND	12	17	19	20	68				

TV/RADIO PHOTO ROSTER



KENZA SALGUES Sr. | G | 5-9 MONTPELLIER, FRANCE (INSEP)



MOULAYNA JOHNSON SIDI BABA Sr. | G/F | 6-1 STOCKHOLM, SWEDEN (Solna Gymnasium)



Gr. | F | 6-0 CHICAGO, ILL. (West Virginia/Morgan Park)



JASMYNE ROBERTS
So. | G | 5-10

JACKSONVILLE, FLA.
(Bishop Kenny)



KARLA ERJAVEC
Gr. | G | 5-10
ZAGREB, CROATIA
(Wyoming/Sport Gymnasium)



JA'LEAH WILLIAMS So. | G | 5-9 POMPANO BEACH, FLA. (Blanche Ely)



LASHAE DWYER
So. | G | 5-6
TORONTO, CANADA
(The Webb School)



HALEY CAVINDER
Sr. | G | 5-6
GILBERT, ARIZ.
(Fresno State/Gilbert)



HANNA CAVINDER
Sr. | G | 5-6
GILBERT, ARIZ.
(Fresno State/Gilbert)



LOLA PENDANDE Sr. | F | 6-4 ALMERIA, SPAIN (Utah/Ribet Academy)



CHISO OKAFOR Fr. | F | 6-1 MATARÓ, SPAIN (IES Llavaneres)



LAZARIA SPEARMAN Fr. | F | 6-4 DACULA, GA. (Dacula)



LATASHA LATTIMORE So. | F | 6-4 TORONTO, CANADA (Texas/Royal Crown Academic)



KYLA OLDACRE Fr. | C | 6-6 MASON, OHIO (Randolph Mason)



KATIE MEIER HEAD COACH 18TH SEASON



FITZROY ANTHONY ASSOCIATE HEAD COACH EIGHTH SEASON



SHENISE JOHNSON ASSISTANT COACH SECOND SEASON



JOSH PETERSEN ASSISTANT COACH FIRST SEASON