

SCORE BY QUARTERS

Team	1st	2nd	3rd	4th	Total
Miami (OH)	0	3	0	0	3
Miami (FL)	10	6	8	14	38

SCORING SUMMARY

Qtr	Time	Scoring Play	V-H
1st	13:26	CANES - #4 C.Young 44 yd pass from #9 T.Van Dyke (#30 A.Borregales kick), 3-56, 01:34	0-7
1st	04:02	CANES - #30 A.Borregales 34 yd FG, 15-66, 07:33	0-10
2nd	02:33	CANES - #30 A.Borregales 32 yd FG, 10-64, 05:52	0-13
2nd	00:58	Hawks - #98 G.Nicholson 48 yd FG, 6-44, 01:35	3-13
2nd	00:00	CANES - #30 A.Borregales 43 yd FG, 5-50, 00:58	3-16
3rd	11:09	CANES - #22 M.Fletcher Jr. 26 yd rush (#7 X.Restrepo pass from #9 T.Van Dyke), 5-65, 02:14	3-24
4th	13:43	CANES - #21 H.Parrish Jr. 12 yd rush (#30 A.Borregales kick), 6-78, 02:57	3-31
4th	04:29	CANES - #2 D.Chaney, Jr. 20 yd rush (#30 A.Borregales kick), 8-69, 04:46	3-38

TIME DETAILS

Kickoff time: 07:22 PM End of Game: 10:21 PM Total elapsed: 02:58

OFFICIALS

Referee: Jerry Magallanes Umpire: William Thomas Linesman: Brian Perry Line judge: Colin Formulak Back judge: Colin Formulak Back judge: Frederick Dimpfel Field judge: Ryan Flynn Side judge: Michael McCarthy Center judge: Larry Hayes Replay Official: Rimas Kozica

WEATHER

Weather: Sunny





FULL GAME

MIAMI (OH)

RUSHING			No.	G	iain	Lo	oss	Ne	et	TD	Lį	g	Avg
Rashad Amos			8		33		3	3	0	0	2	3	3.8
Jordan Brunson			2		22	(0	2	2	0	1	5	11.0
Kevin Davis			2		8	(0	8	3	0	7	'	4.0
Kenny Tracy			1		1	(0	1	L	0	1		1.0
Aveon Smith			3		1	:	2	-:	1	0	1	-	-0.3
Keyon Mozee			5		2	4	4	-2	2	0	1		-0.4
Brett Gabbert			4		7	1	L4	-7	7	0	6	,	-1.8
	Total	s:	25		74	2	23	5	1	0	2	3	2.0
PASSING			C	C-A	\-I		Yds		TD	L	ong		Sack
Brett Gabbert			12	2-2	1-0		127		0		30		2
Aveon Smith			1	L-3	-0		37		0		37		1
	Tota	ls:	13	3-2	4-0		164		0		37		3
RECEIVING			TA	R	No.		Yaro	ds	YA	٩C	TD)	Long
Gage Larvadain			12	2	8		80)	7	1	0		30
Javon Tracy			3		2		17	'	-	1	0		11
Cade McDonald			2		1		37	'	()	0		37
Jack Coldiron			1		1		23		4	1	0		23
Miles Marshall			4		1		7		()	0		7
Kevin Davis			1		0		0		()	0		0
Nate Muersch			1		0		0		()	0		0
	Tota	ls:	24	1	13		164	4	7	6	0		37
PUNTING			No		Yds		Avg	8	Lo	ng	In2	0	ТВ
Alec Bevelhimer			6		271		45.2	2	6	2	2		0
	Tota	ls:	6		271		45.2	2	6	2	2		0
RETURNS		Pu	nt			K	icko	ff			Inte	rce	ept
	No	Yd	ls I	Lg	No)	Yds	I	Lg	No	γ	′ds	Lg
Gage Larvadain	1	-2	2	0	0		0		0	0		0	0
Kevin Davis	0	0		0	1		27	12	27	0		0	0
Michael Dowell	0	0		0	0		0		0	1		0	0
Totals: 1			2	0	1		27	1	27	1	0		0
FIELD GOALS			Q	tr	-	Tir	ne		Di	st	F	Res	ult
Graham Nicholson			21	nd	(00	:58		4	8	C	GO	OD

KICKOFFS	No.	Yard	s	Avg	ТВ	OB
Graham Nicholson	2	126	, ,	63.0	1	0
ALL-PURPOSE	Rush	Rcv	KR	PR	IR	Total
Gage Larvadain	0	80	0	-2	0	78
Cade McDonald	0	37	0	0	0	37
Kevin Davis	8	0	27	0	0	35
Rashad Amos	30	0	0	0	0	30
	-					

FUMBLES

Miami (OH) - None Miami (FL) - None

MIAMI (FL)

RUSHING	No.	Gain	Loss	Net	TD	Lg	Avg
Henry Parrish Jr.	9	90	0	90	1	37	10.0
Mark Fletcher Jr.	9	76	0	76	1	26	8.4
Ajay Allen	9	47	0	47	0	16	5.2
Donald Chaney, Jr.	8	38	0	38	1	20	4.8
Emory Williams	1	0	1	-1	0	0	-1.0
Totals:	36	251	1	250	3	37	6.9

PASSING			C-/	A-I	Yds	TD)	Long	Sack
Tyler Van Dyke			17-2	22-1	201	1		44	0
Emory Williams			3-3	3-0	42	0		18	1
	Tota	ls:	20-2	25-1	243	1		44	1
RECEIVING			TAR	No.	Yard	ds Y	AC	TD	Long
Jacolby George			7	6	56	2	28	0	13
Xavier Restrepo			6	5	68	2	27	0	26
Colbie Young			4	4	79	5	57	1	44
Riley Williams			1	1	18	1	14	0	18
Tyler Harrell			1	1	14	-	2	0	14
Isaiah Horton			4	1	5		7	0	5
Ray Ray Joseph			1	1	3		4	0	3
Brashard Smith			1	1	0		5	0	0
	Tota	ls:	25	20	24	3 1	44	1	44
PUNTING			No.	Yds	Avg	Lo	ng	In20) TB
Dylan Joyce			2	83	41.5	5 4	7	1	0
	Tota	ls:	2	83	41.5	5 4	7	1	0
RETURNS		Pur	nt		Kicko	ff		Inter	cept
	No	Yd	s Lg	No	Yds	Lg	Ν	o Ye	ds Lg
Xavier Restrepo	2	1	2	0	0	0	C		0
Jacolby George	1	3	3	0	0	0	C		0
Brashard Smith	0	0	0	1	40	40	C) (0
Totals:	3	4	3	1	40	40	C) 0
FIELD GOALS			Qtr	-	Гime	Di	ist	R	esult
Andres Borregales			1st	C	4:02	3	4	G	OOD
Andres Borregales			2nd	C	2:33	3	2	G	OOD
Andres Borregales			2nd	C	00:00	4	3	G	OOD
KICKOFFS			No.	Ya	rds	Avg		ΤВ	OB
Andres Borregales			7	4	50	64.3	3	6	0
ALL-PURPOSE			Rush	n Rc	v KF	r Pl	R	IR	Total
Henry Parrish Jr.			90	0	0	C)	0	90
Colbie Young			0	79	0	C)	0	79
Mark Fletcher Jr.			76	0	0	C)	0	76
Xavier Restrepo			0	68	8 0	1	-	0	69





FIRST DOWNS 9 27 Rushing 2 10 Passing 6 14 Penalty 1 3 Rushing Attempts 25 36 Average Per Rush 20 69 Rushing Touchdowns 0 3 Yards Gained Rushing 23 1 NET YARDS PASSING 164 233 Completions-Attempts-Init 13-24-0 20-25-1 Average Per Attempt 6.8 9.7 Average Per Attempt 6.8 9.7 Average Per Attempt 0 1 OTAL OFFENSE YARDS 215 493 Total offense plays 49 61 Average Gained Rev Play 44 8.1 Fundies: Number-Lost 0-0 0 Penalties: Number-Yards 5.49 8.60 PUNTS-YARDS 2.21 2.83 Average Gain Per Play 44.3 8.10 Fundies 20 2 1 Soft YardS 2.2	
Passing614Penality13NET VARDS RUSHING51250Rushing Attempts206.9Average Per Rush203Yards Gained Rushing74251Yards Lot Rushing731Vards Lot Rushing731NET VARDS PASSING164243Completions-Attempts-Int13-24-020-25-1Average Per Completion12.612.2Passing Touchdowns01TOTAL OFFENSE VARDS21.5493Total offense plays4961Average Per Ruth6.89.7Average Per RuthOdowns0.01TOTAL OFFENSE VARDS21.5493Total offense plays4.48.1Purbles: Number-Lost0-0.00.0Purbles: Number-Yards6-27.12.83Average Gaine Per Punt45.241.5So - Yards20Touchbacks00Purt et urts: Number Yards-30.539Average Parksenff30.539Average Parksenff30.539Average Parksenff30.539Average Per Ruth-2.01.3Kickoff-Yards1.2-7.03.4-0Average Per Ruth2.01.3Net Yards Per Kickoff30.539Average Per Ruth-2.01.3Kickoff-Yards1.0-00-0Average Per Ruth-2.01.3Kickoff-Yards <td< td=""><td></td></td<>	
Penalty 1 3 NET VARDS RUBING 51 250 36 Average Per Rush 20 69 Rushing Touchdowns 0 3 Yards Gained Rushing 74 251 Yards Gained Rushing 74 251 Yards Cained Rushing 74 251 Yards Cained Rushing 23 1 NET YARDS PASING 164 243 Completions-Attempts-Int 13-24-0 20-25-1 Average Per Completion 12.6 12.2 Passing Touchdowns 0 1 TOTAL OFFENSE YARDS 215 493 Total offense plays 49 61 Average Gain Per Play 4.4 8.1 Pumties: Number-Lost 0-0 0-0 Punties: Number-Yards 5.49 8-60 Punts: YARDS Rev Punt 44.5 42.5 Inside 20 2 1 SO+ Yards 2 0 Touchbacks 1 1 <td< td=""><td></td></td<>	
NET YARDS RUSHING51250Rushing Attempts2536Average Per Rush206.9Rushing Touchdowns03Yards Gained Rushing74251Yards Lost Rushing74261NET YARDS PASSING164263Completions-Attempts-Int13-24-020-25-1Average Per Completion12.612.2Passing Touchdowns01TOTAL OFFENSE YARDS215493Total offense plays4961Average Per Rush0-000Penaties: Number-Lost0-000Penaties: Number-Yards5-472-83Average Yards Per Punt45.241.5PurtS-YARDS20PurtS-YARDS20Touchbacks16Sind Catch Yards2.00PurtS-YARDS2-1267-450Average Per Rutn45.241.5Net Yards Per Punt45.20Touchbacks16Average Park Sindfi63.064.3Net Yards Per Kitcoff30.539Touchbacks16Average Park Per Kitcoff2.01.3Kitcoff returns: Number-Yards-TD1-2-03-40.0Average Park Per Kitcoff2.01.3Kitcoff returns: Number-Yards-TD1-2-03-40.0Average Per Return27.01.40.0Average Per Return27.01.40.0Average Per Return27.0 <td< td=""><td></td></td<>	
Rushing Attempts2536Average Per Rush206.9Rushing Touchdowns03Yards Gained Rushing74251Yards Lost Rushing231RET YARDS PASSING164243Completions-Attempts-Int13-24-020-25-1Average Per Completion12.612.2Passing Touchdowns01TOTAL OFFRES VARDS215493Total offense plays4961Average Per Completion2.62.2Puntser Yards5-498-60PUNTS-YARDS6.2712.83Average Gain Per Play4.48.1Puntser Yards5-498-60PUNTS-YARDS6-2712.83Average Yards Per Punt45.21.5Net Yards Per Punt45.21Iside 2020Touchdbacks00Pair Catch11KCKOFF-YARDS2-1267-450Average Yards Per Kickoff30.539Touchbacks16Fair Catch Yards00Punt returns: Number-Yards-TD1-2-03-4-0Average Per Return7.2040.00Instergap Per Return7.2040.00Instergap Per Return7.2040.00Instergap Per Return27.0740.00Average Per Return27.0740.00Instergap Per Kickoff0.00Punt returns: Number-Yds-TD1-0-00-0-0-0<	
Average Per Rush 2.0 6.9 Rushing Touchdowns 0 3 Yards Gaired Rushing 23 1 NET VARDS PASSING 23 1 NET VARDS PASSING 164 243 Completions-Attempt-Init 13-24-0 20-25-1 Average Per Attempt 6.8 9.7 Average Per Completion 12.6 12.2 Passing Touchdowns 0 1 Total offense plays 49 61 Average Bin Per Play 4.4 8.1 Fumber-Lost 0-0 0-0 Penalties: Number-Lost 0-0 9.0 PuntS-YARDS 5-49 8-60 PUNTS-YARDS 6-271 2-83 Average Saira Per Plut 45.2 41.5 Net Yards Per Plut 45.2 1.5 Vards Per Plut 45.2 1.5 Sair actch 1 1 Strictch 3.0 3.7 Strictch 3.0 3.7 Stri Satrickoff	
Average Per Rush2.06.9Rushing Touchdowns03Yards Gaired Rushing74251Yards Lost Rushing231NET YARDS PASSING164243Completions-Attempts-Int13-24-020-25-1Average Per Attempt6.89.7Average Per Completion12.612.2Passing Touchdowns01TOTAL OFFENSE YARDS215493Total offense plays4961Average Gair Per Play4.48.1Fumbler-Vards0-00-0Penalties: Number-Lost0-00-0Penalties: Number-Vards5-498-60PUNTS-YARDS6-2712-83Average Yards Per Punt44.542.5Inside 202150+ Yards2.00Fair catch11Touchbacks11Average Per Klexoff30.539Touchbacks16Average Per Klexoff30.539Touchbacks11Average Per Klexoff2.7040.0Net Yards Per Klexoff2.7040.0Net Yards Per Klexoff0.00Punt returns: Number-Yards-TD1-2-2034-0Average Per Return2.7040.0Interceptions: Number-Yds-TD1-0-00-0Average Per Return2.7040.0Interceptions: Number-Yds-TD1-0-00Interceptions: Number-Yds-TD1-0-0	
Rushing Touchdowns03Yards Gained Rushing74251Yards Lost Rushing231NET YARDS PASSING164243Completions-Attempts-Int13:24-020:25-1Average Per Atempt6.89.7Average Per Completion12.612.2Passing Touchdowns01TOTAL OFFENSE YARDS215493Total offense plays4.48.1Fumbles: Number-Lost0-00-0Penalties: Number-Yards5-498-60PUNTS-YARDS6-2712.83Average Yards Per Punt44.542.5Inside 2020Touchbacks00Fait Catch11Net Yards Per Punt4.3.04.3Stor Yards2.120Touchbacks00Fait Catch16Average Yards Per Kickoff63.064.3Average Yards Per Kickoff63.064.3Average Yards Per Kickoff16Average Per Return-2.01.3Kickoff FUNS1-2-03.4-0Average Per Return2.7073253Ist Catch Yards00Pomber Sumber-Yds-TD1-0-00-0-0Interceptions: Number-Yds-TD1-0-00-0-0Average Per Return2.7073253Ist Quarter2.7073253Ist Quarter0.7390.7473rd Quarter0.7390.721 <td></td>	
Yards Gained Rushing74251Yards Lost Rushing231NET YARDS PASING164243Completions-Attempts-Int13.24-020.25-1Average Per Completion12.612.2Passing Touchdowns01TOTAL OFFENSE YARDS01TOtal Offense plays4961Average Per Completion0.00.0Poenties: Number-Lost0.00.0Poenties: Number-Yards5-498-60PUNTS-YARDS6-2712-83Average Yards Per Punt44.542.5Inside 202150+ Yards2.00Fair Catch11It CikCKFF-YARDS6-27.12-83Average Yards Per Punt44.542.5Net Yards Per Punt44.542.5Inside 202150+ Yards2.1267450Average Yards Per Punt6.3.064.3KICKOFF-YARDS6.3.064.3Net Yards Per Kickoff30.539Touchbacks16Average Per Kitchoff30.539Touchbacks16Average Per Kitchoff30.539Touchbacks16Average Per Kitchoff30.539Touchbacks16Average Per Kitchoff30.539Touchbacks16Average Per Kitchoff0.00Average Per Kitchoff10-00-0<	
Yards Lost Rushing231NET YARDS PASSING16.4243Completions-Attempts-Int13-24-020-25-1Average Per Attempt6.89.7Average Per Completion12.612.2Passing Touchdowns01TOTAL OFFENSE YARDS215493Total offense plays496.1Average Gain Per Play4.48.1Fumbles: Number-Lost0-00-0Penatiles: Number-Yards5-498-60PUNTS-YARDS6-2712-83Average Yards Per Play44.542.5Inside 202150- Yards20Touchbacks00Fair catch11ICKCNFF-YARDS2.1267.450Average Yards Per Kickoff30.064.3Net Yards Per Kickoff1.27.01.40-0Average Per Return-2.01.3Kickoff returns: Number-Yds-TD1-27.01.40-0Average Per Return-2.00.3Kickoff returns: Number-Yds-TD1-0-00-0-0Funble Returns: Number-Yds-TD0-0-00-0-0Funble Returns: Number-Yds-TD0-0-00-0-0Funble Returns: Nu	
NET YARDS PASSING 164 243 Completions-Attempt 13-24-0 20-25-1 Average Per Completion 12.6 12.2 Passing Touchdowns 0 1 TOTAL OFFENSE YARDS 215 493 Total offense plays 49 61 Average Gain Per Play 4.4 8.1 Fumber-Vorst 0-0 0-0 Penatties: Number-VardS 5-49 8-60 PUNTS-YARDS 6-271 2-83 Average Yards Per Punt 45.2 41.5 Net Yards Per Punt 45.2 42.5 Net Yards Per Punt 45.2 0 Touchbacks 0 0 0 Fair catch 1 1 1 KICKOFF-YARDS 2-126 7-450 30 Net Yards Per Kickoff 30.5 39 39 Touchbacks 1 6 6 Fair Catch 1 6 6 Average Yards Per Kickoff 30.5 39	
Completions-Attempts-Int 13-24-0 20-25-1 Average Per Attempt 6.8 9.7 Average Per Completion 12.6 12.2 Passing Touchdowns 0 1 TOTAL OFFENSE YARDS 215 493 Total offense plays 49 61 Average Gain Per Play 4.4 8.1 Fumbles: Number-Lost 0-0 0-0 PointSey Yards Per Play 4.4 8.1 Average Yards Per Punt 44.5 2.83 Netrage Yards Per Punt 44.5 42.5 Inside 20 2 0 S0+ Yards 2 0 Touchbacks 0 0 O 0 0 Fair Catch Yards Per Kickoff 30.5 39 Touchbacks 1 6 Fair Catch Yards Per Kickoff 30.5 39 Touchbacks 0 0 Punt returns: Number-Yards-TD 1-2-0 3-4-0 Average Yards Per Kickoff 30.5 39	
Average Per Attempt6.89.7Average Per Completion12.612.2Passing Touchdowns01TOTAL OFFENSE YARDS215493Total offense plays4961Average Gain Per Play448.1Fumbles: Number-Lost0-00-0Penalties: Number-Yards5-498-60PUNTS YARDS6-2712-83Average Yards Per Plut44.542.5Net Yards Per Plut44.542.5Inside 202150+ Yards00Fouchbacks00Fair catch11KICKOFF-YARDS2.12.67.450Average Yards Per Kikoff30.539Touchbacks00Punt returns: Number-Yards-TD1-2-03.4-0Average Per Return2.201.3Kickoff returns: Number-Yds-TD1-203.4-0Average Per Return2.700.0Inscellaneous Yards00Functer Strimer Yds-TD1-0.00.0Net Pards Per Kitkoff0.00Average Per Return2.70732.53Its Clauter 3000Postsesion Time27.0732.53Ist Quarter04.1510.472nd Quarter07.1307.473nd Quarter07.1307.473nd Quarter08.0007.01	L
Average Per Completion 12.6 12.2 Passing Touchdowns 0 1 TOTAL OFFENSE YARDS 215 493 Total offense plays 49 61 Average Gain Per Play 4.4 8.1 Fumbles: Number-Lost 0-0 0-0 Penalties: Number-Yards 5-49 8-60 PUNTS-YARDS 6-271 2-83 Average Yards Per Punt 45.2 41.5 Net Yards Per Punt 44.5 42.5 Inside 20 2 0 Touchbacks 0 0 S0- Yards 2 0 Touchbacks 0 0 Ric KOFF-VARDS 2-126 7-450 Average Yards Per Kickoff 63.0 64.3 Net Yards Per Kickoff 30.5 39 Touchbacks 0 0 Fair Catch Yards 0 0 Punt returns: Number-Yds-TD 1-0-0 0-0 Average Per Return 27.0 40.00 Intercepti	
Passing Touchdowns01TOTAL OFFENSE VARDS215493Total offense plays4961Average Gain Per Play448.1Fumbles: Number-Lost0-00-0Penatites: Number-Yards5-498-60PUNTS-VARDS6-2712-83Average Gain Per Play44.542.5Inside 2021Sot Yards20Touchbacks00Fair Catch11KICKOFF-VARDS6-27130.5Average Yards Per Nut4.5.24.5.2Inside 2000Touchbacks00Fair Catch11KICKOFF-VARDS6-3.064.3.3Net Yards Per Kickoff30.539Touchbacks00Punt returns: Number-Yards-TD1-2-03-4.0Average Per Return-2.01.3Kickoff returns: Number-Yds-TD1-0-00-0.0Average Per Return7.074.00Interceptions: Number-Yds-TD1-0-00-0.0Interceptions: Number-Yds-TD1-0-00-0.0Interceptions: Number-Yds-TD1-0-00-0.0Interceptions: Number-Yds-TD00Possession Time27.0722.53Ist Quarter00Possession Time27.0732.53Ist Quarter07.1307.41Ind Quarter07.3307.21Int Catch Yands0.00Possession	
TOTAL OFFENSE YARDS215493Total offense plays4961Average Gain Per Play4.48.1Fumbles: Number-Lost0-00-0Penalties: Number-Yards5-498-60PUNTS YARDS6-2712-83Average Yards Per Punt45.241.5Net Yards Per Punt44.542.5Inside 202150+ Yards20Touchbacks00Fair catch11KICKOFF-YARDS2-1267-450Average Yards Per Kickoff63.064.3Net Yards Per Pint630.539Touchbacks16Fair catch11KICKOFF-YARDS2-1267-450Average Yards Per Kickoff63.064.3Net Yards Per Kickoff00Punt returns: Number-Yards-TD1-2-03-40Average Per Return2.7.01400Average Per Return2.7.01400Kickoff returns: Number-Yds-TD1-0-00-0Average Per Return00Net returns: Number-Yds-TD1-0-00-0Fundle Returns: Number-Yds-TD0-00Net Returns: Number-Yds-TD0-00Net Galaceus Yards00Possession Time27.0732531st Quarter04.1510452nd Quarter07.3907.214th Quarter07.3907.21 <trr>4th Quarter07.3907.21<!--</td--><td></td></trr>	
Total offense plays 49 61 Average Gain Per Play 4.4 8.1 Fumbles: Number-Lost 0-0 0-0 Penalties: Number-Lost 0-0 2-83 Average Yards Per Punt 5-49 8-60 PUNTS-VARDS 6-271 2-83 Average Yards Per Punt 45.2 41.5 Net Yards Per Punt 44.5 42.5 Inside 20 2 0 Touchbacks 0 0 Fair catch 1 1 KICKOFF-VARDS 63.0 64.3 Average Yards Per Kickoff 30.5 39 Touchbacks 1 6 Fair catch Yards 0 0 Average Yards Per Kickoff 30.5 39 Touchbacks 1 6 Fair Catch Yards 0 0 Punt returns: Number-Yds-TD 1-2-0 3.3 Kickoff returns: Number-Yds-TD 1-2-0 3.40 Average Per Return 27.0 0.0 In	
Average Gain Per Play 4.4 8.1 Fumbles: Number-Lost 0-0 0-0 Penalties: Number-Lost 5-49 8-60 PUNTS-YARDS 6-271 2-83 Average Yards Per Punt 45.2 41.5 Net Yards Per Punt 44.5 42.5 Inside 20 2 1 50+ Yards 2 0 Touchbacks 0 0 Fair catch 1 1 KICKOFF-YARDS 63.0 64.30 Average Yards Per Kickoff 30.5 39 Touchbacks 0 0 Punt returms: Number-Yards-TD 1-2-0 3-4-0 Average Per Return -2.0 1.3 Kickoff returms: Number-Yds-TD 127-0 1-40-0 Average Per Return 27.0 0 Average Per Return 27.0 0 Miscellaneous Yards 0 0 Punt returns: Number-Yds-TD 1-0-0 0-0-0 Fumble Returns: Number-Yds-TD 0 0	
Fumbles: Number-Lost 0-0 0-0 Penalties: Number-Yards 5-49 8-60 PUNTS-YARDS 6-271 2-83 Average Yards Per Punt 45.2 41.5 Net Yards Per Punt 44.5 42.5 Inside 20 2 0 Touchbacks 0 0 Fair catch 1 1 KICKOFF-YARDS 2-126 7-450 Average Yards Per Kickoff 63.0 64.3 Net Yards Per Kickoff 30.5 39 Touchbacks 1 6 Fair Catch Yards 0 0 Punt returns: Number-Yards-TD 1-2-20 3-4-0 Average Per Return -2.0 13 Kickoff returns: Number-Yds-TD 1-2-0 9-0-0 Interceptions: Number-Yds-TD 1-0-0 0-0-00 Interceptions: Number-Yds-TD 0 0 Pumble Returns: Number-Yds-TD 1-0-0 0-0-0 Miscellaneous Yards 0 0 0 Possession Time <	
Penalties: Number-Yards 5-49 8-60 PUNTS-YARDS 6-271 2-83 Average Yards Per Punt 45.2 41.5 Net Yards Per Punt 44.5 42.5 Inside 20 2 1 50+ Yards 20 0 Touchbacks 0 0 0 Fair catch 1 1 1 KICKOFF-YARDS 2-126 7-450 30.5 Average Yards Per Kickoff 30.5 39 7 Youchbacks 1 6 6 7 Average Yards Per Kickoff 30.5 39 7 1 Youchbacks 1 6 6 7 1 1 1 Verage Per Kickoff 30.5 39 7 1 1 6 1 1 1 1 1 1 1 1 1 1 1 1 1 1 1 1 1 1 1 1 1 1	
PUNTS-YARDS6-2712-83Average Yards Per Punt45.241.5Net Yards Per Punt44.542.5Inside 202150+ Yards20Touchbacks00Fair catch11KICKOFF-YARDS2-1267-450Average Yards Per Kickoff30.539Touchbacks00Average Yards Per Kickoff30.539Touchbacks16Fair Catch Yards00Punt returns: Number-Yards-TD1-2-03-4-0Average Per Return-2.01.3Kickoff returns: Number-Yds-TD1-2-03-400Average Per Return27.04000Interceptions: Number-Yds-TD0-0-00-000Fumble Returns: Number-Yds-TD0-0-00-000Fumble Returns: Number-Yds-TD0-0-00-000Fumble Returns: Number-Yds-TD0-0-00-000Fumble Returns: Number-Yds-TD0-0-00-000Fundle Returns: Number-Yds-TD0-0-00-000Fundle Returns: Number-Yds-TD0-0-00-000Fundle Returns: Number-Yds-TD0-0-00-000Session Time27.0732531st Quarter04:1510:452nd Quarter07:3307:214th Quarter07:3907:214th Quarter08:0007:00	
Average Yards Per Punt45.241.5Net Yards Per Punt44.542.5Inside 202150+ Yards20Touchbacks00Fair catch11KCKOFF-YARDS2-1267-450Average Yards Per Kickoff30.539Touchbacks00Pair catch16Fair catch16Fair Catch Yards00Punt returns: Number-Yards-TD1-2-03-4-0Average Per Return2.01.3Kickoff returns: Number-Yds-TD1-0-00-0-0Average Per Return27.040.0Interceptions: Number-Yds-TD0-0-00-0-0Fumble Returns: Number-Yds-TD0-0-00-0-0Miscellaneous Yards000Possession Time27.0732:531st Quarter3rd Quarter07:3907:214th Quarter4th Quarter08:0007:00	
Net Yards Per Punt44.542.5Inside 202150+ Yards20Touchbacks00Fair catch11KICKOFF-YARDS2-1267-450Average Yards Per Kickoff63.064.3Net Yards Per Kickoff30.539Touchbacks16Fair Catch Yards00Punt returns: Number-Yards-TD12-03-4-0Average Per Return27.01.3Kickoff returns: Number-Yds-TD1-27-01-40-0Average Per Return27.040.0Fundle Returns: Number-Yds-TD0-0-00-0-0Fundle Returns: Number-Yds-TD0.00Fundle Returns: Number-Yds-TD0-0-00-0-0Fundle Returns: Number-Yds-TD0.00Fundle Returns: Number-	
Inside 202150+ Yards20Touchbacks00Fair catch11KICKOFF-YARDS2-1267-450Average Yards Per Kickoff63.064.3Net Yards Per Kickoff30.539Touchbacks16Fair Catch Yards00Punt returns: Number-Yards-TD1-2-03-4-0Average Per Return-2.01.3Kickoff returns: Number-Yds-TD1-27-01-40-0Average Per Return27.040.0Interceptions: Number-Yds-TD0-0-00Fundbe Returns: Number-Yds-TD0.00Sussesion Time27:0732:331st Quarter0/1.130/473rd Quarter07:3907:214th Quarter08:0007:00	
50+ Yards20Touchbacks00Fair catch11KICKOFF-YARDS2-1267-450Average Yards Per Kickoff63.064.3Net Yards Per Kickoff30.539Touchbacks16Fair Catch Yards00Punt returns: Number-Yards-TD1-2-03-4-0Average Per Return-2.01.3Kickoff returns: Number-Yds-TD1-27-040.0Average Per Return27.040.0Interceptions: Number-Yds-TD1-0-00-0-0Fundle Returns: Number-Yds-TD00Fundle Returns: Number-Yds-TD1-0-00.0Fundle Returns: Number-Yds-TD00Fundle Returns: Number-Yds-TD00Fundle Returns: Number-Yds-TD0.00Fundle Returns: Number0.00Fundle Return	
Touchbacks00Fair catch11KICKOFF-YARDS2-1267-450Average Yards Per Kickoff63.064.3Net Yards Per Kickoff30.539Touchbacks16Fair Catch Yards00Punt returns: Number-Yards-TD12-03-4-0Average Per Return-2.01.3Kickoff returns: Number-Yds-TD1-27-01-40-0Average Per Return27.040.0Interceptions: Number-Yds-TD1-0-00-0-0Miscellaneous Yards00Miscellaneous Yards00Possession Time27:0732:531st Quarter07:1307:473rd Quarter07:3907:214th Quarter08:0007:00	
Fair catch 1 1 KICKOFF-YARDS 2-126 7-450 Average Yards Per Kickoff 63.0 64.3 Net Yards Per Kickoff 30.5 39 Touchbacks 1 6 Fair Catch Yards 0 0 Punt returns: Number-Yards-TD 1-2-0 3-4-0 Average Per Return -2.0 1.3 Kickoff returns: Number-Yds-TD 1-27-0 1-40-0 Average Per Return 27.0 40.0 Number-Yds-TD 1-0-0 0-0-0 Fumble Returns: Number-Yds-TD 0.0 0 Number-Yds-TD 0.0 0 Fumble Returns: Number-Yds-TD 0.0 0 Number-Yds-TD 0.0 0 0 Fumble Returns: Number-Yds-TD 0.0 0 0 Number-Yds-TD 0.0 0 0 0 Fumble Returns: Number-Yds-TD 0.0 0 0 0 0 0 Stocallaneous Yards 0 0 0 0 0 0 0 0 0 0 0 <td></td>	
KICKOFF-YARDS 2-126 7-450 Average Yards Per Kickoff 63.0 64.3 Net Yards Per Kickoff 30.5 39 Touchbacks 1 6 Fair Catch Yards 0 0 Punt returns: Number-Yards-TD 12-0 3-4-0 Average Per Return -2.0 1.3 Kickoff returns: Number-Yds-TD 1-27-0 1-40-0 Average Per Return 27.0 40.0 Average Per Return 1-0-0 0-0-0 Fumble Returns: Number-Yds-TD 0-0-0 0 Interceptions: Number-Yds-TD 0-0-0 0 Fumble Returns: Number-Yds-TD 0 0 0 Miscellaneous Yards 0 0 0 Possession Time 27:07 32:53 1 1st Quarter 04:15 10:45 10:45 2nd Quarter 07:39 07:21 10:45 4th Quarter 08:00 07:00 10:45	
Average Yards Per Kickoff 63.0 64.3 Net Yards Per Kickoff 30.5 39 Touchbacks 1 6 Fair Catch Yards 0 0 Punt returns: Number-Yards-TD 12-0 3-4-0 Average Per Return -2.0 1.3 Kickoff returns: Number-Yds-TD 1-27-0 40.0 Average Per Return 27.0 40.0 Interceptions: Number-Yds-TD 0-0-0 0-0-0 Fumble Returns: Number-Yds-TD 0.0 0 Fuscellaneous Yards 0 0 0 Possession Time 27.07 32:53 1 1st Quarter 07:13 07:47 3rd Quarter 07:39 07:21 4th Quarter 08:00 07:00	
Net Yards Per Kickoff 30.5 39 Touchbacks 1 6 Fair Catch Yards 0 0 Punt returns: Number-Yards-TD 12-0 3-4-0 Average Per Return -2.0 1.3 Kickoff returns: Number-Yds-TD 1-27-0 40.0 Average Per Return 27.0 40.0 Interceptions: Number-Yds-TD 1-0-0 0-0-0 Fumble Returns: Number-Yds-TD 0.0 0 Fumble Returns: Number-Yds-TD 0.0 0 Fumble Returns: Number-Yds-TD 0.0 0 Fuscellaneous Yards 0 0 0 Possession Time 27:07 32:53 1st Quarter 04:15 10:45 2nd Quarter 07:13 07:47 3rd Quarter 07:29 07:21 4th Quarter 08:00 07:00 07:21 07:00 07:01	
Touchbacks 1 6 Fair Catch Yards 0 0 Punt returns: Number-Yards-TD 12-0 3-4-0 Average Per Return -2.0 1.3 Kickoff returns: Number-Yds-TD 1-27-0 40.0 Average Per Return 27.0 40.0 Interceptions: Number-Yds-TD 1-0-0 0-0-0 Fumble Returns: Number-Yds-TD 0-0-0 0 Fundle Returns: Number-Yds-TD 0-0-0 0 Fundle Returns: Number-Yds-TD 0 0 Stage and time 0 0 0 Possession Time 0 0 0 1st Quarter 07:13 07:47 3rd Quarter 07:39 07:21 4th Quarter 08:00 07:00 07:00 <	
Fair Catch Yards 0 0 Punt returns: Number-Yards-TD 12-0 3-4-0 Average Per Return -2.0 1.3 Kickoff returns: Number-Yds-TD 1-27-0 1-40-0 Average Per Return 27.0 40.0 Interceptions: Number-Yds-TD 1-0-0 0-0-0 Fumble Returns: Number-Yds-TD 0-0-0 0-0-0 Fumble Returns: Number-Yds-TD 0-0-0 0 Fumble Returns: Number-Yds-TD 0 0 Fumble Returns: Number-Yds-TD 0 0 Fumble Returns: Number-Yds-TD 0 0 Miscellaneous Yards 0 0 0 Possession Time 27:07 32:53 1:4 1st Quarter 07:13 07:47 3rd Quarter 07:39 07:21 4th Quarter 08:00 07:00 07:00 07:00 07:00 07:00 <td></td>	
Punt returns: Number-Yards-TD 12-0 3-4-0 Average Per Return -2.0 1.3 Kickoff returns: Number-Yds-TD 1-27-0 1-40-0 Average Per Return 27.0 40.0 Interceptions: Number-Yds-TD 1-0-0 0-0-0 Fumble Returns: Number-Yds-TD 0-0-0 0-0-0 Miscellaneous Yards 0 0 Possession Time 27:07 32:53 1st Quarter 04:15 10:45 2nd Quarter 07:13 07:47 3rd Quarter 07:39 07:21 4th Quarter 08:00 07:00	
Average Per Return -2.0 1.3 Kickoff returns: Number-Yds-TD 1-27-0 1-40-0 Average Per Return 27.0 40.0 Interceptions: Number-Yds-TD 1-0-0 0-0-0 Fumble Returns: Number-Yds-TD 0-0-0 0-0-0 Miscellaneous Yards 0 0 Possession Time 27:07 32:53 1st Quarter 04:15 10:45 2nd Quarter 07:13 07:47 3rd Quarter 07:39 07:21 4th Quarter 08:00 07:00	
Kickoff returns: Number-Yds-TD 1-27-0 1-40-0 Average Per Return 27.0 40.0 Interceptions: Number-Yds-TD 1-0-0 0-0-0 Fumble Returns: Number-Yds-TD 0-0-0 0-0-0 Miscellaneous Yards 0 0 Possession Time 27:07 32:53 1st Quarter 04:15 10:45 2nd Quarter 07:13 07:47 3rd Quarter 07:39 07:21 4th Quarter 08:00 07:00	
Average Per Return 27.0 40.0 Interceptions: Number-Yds-TD 1-0-0 0-0-0 Fumble Returns: Number-Yds-TD 0-0-0 0 Miscellaneous Yards 0 0 0 Possession Time 27:07 32:53 32:53 1st Quarter 04:15 10:45 2nd Quarter 07:13 07:47 3rd Quarter 07:39 07:21 4th Quarter 08:00 07:00	
Interceptions: Number-Yds-TD 1-0-0 0-0-0 Fumble Returns: Number-Yds-TD 0-0-0 0-0-0 Miscellaneous Yards 0 0 Possession Time 27:07 32:53 1st Quarter 04:15 10:45 2nd Quarter 07:13 07:47 3rd Quarter 07:39 07:21 4th Quarter 08:00 07:00	
Fumble Returns: Number-Yds-TD 0-0-0 0-0-0 Miscellaneous Yards 0 0 0 0 0 0 0 0 0 0 0 0 0 0 0 0 0 0 0 0 0 0 0 0 0 0 0 0 0 0 0 0 0 0 0 0 0 0 0 0 0 0 0 0 0 0 0 0 0 0 0 0 0 0 0 0 0 0 0 0 0 0 0 0 0 0 0 0 0 0 0 0 0 0 0 0 0 0 0 0 0 0 0 0 0 0 0 0 0 0 0 0 0 0 0 0 0 0 0	
Miscellaneous Yards 0 0 Possession Time 27:07 32:53 1st Quarter 04:15 10:45 2nd Quarter 07:13 07:47 3rd Quarter 07:39 07:21 4th Quarter 08:00 07:00	
Possession Time 27:07 32:53 1st Quarter 04:15 10:45 2nd Quarter 07:13 07:47 3rd Quarter 07:39 07:21 4th Quarter 08:00 07:00	
1st Quarter 04:15 10:45 2nd Quarter 07:13 07:47 3rd Quarter 07:39 07:21 4th Quarter 08:00 07:00	
2nd Quarter 07:13 07:47 3rd Quarter 07:39 07:21 4th Quarter 08:00 07:00	
3rd Quarter 07:39 07:21 4th Quarter 08:00 07:00	
4th Quarter 08:00 07:00	
Third-Down Conversions 2-12 3-7	
Fourth-Down Conversions 0-3 0-0	
Red-Zone Scores-Chances 0-1 4-4	
Touchdowns 0-1 2-4	
Field goals0-12-4	
Sacks By: Number-Yards 1-1 3-16	
PAT Kicks 0-0 3-3	
2Pts Conversions 0-0 1-1	
Field Goals 1-1 3-3	
Points off Turnover 0 0	





FULL GAME MIAMI (OH)

#	Name		Solo	Ast	Total	Sacks-Yds	TFL-Yds	FF	FR-Yds	Int-Yds	BrUp	Blks	QBH
10	Ty Wise		3	3	6	0.0-0	0.0-0	0	0-0	0-0	0	0	0
9	Jeremiah Caldwell		5	0	5	0.0-0	0.0-0	0	0-0	0-0	0	0	0
11	Corey Suttle		4	0	4	0.0-0	0.0-0	0	0-0	0-0	0	0	0
0	Austin Ertl		3	1	4	0.0-0	0.0-0	0	0-0	0-0	0	0	0
13	Raion Strader		3	1	4	0.0-0	0.0-0	0	0-0	0-0	0	0	0
16	Eli Blakey		3	1	4	0.0-0	0.0-0	0	0-0	0-0	0	0	0
23	Oscar McWood		2	2	4	0.0-0	0.0-0	0	0-0	0-0	0	0	0
96	Kobe Hilton		2	2	4	0.0-0	0.0-0	0	0-0	0-0	0	0	0
8	Brian Ugwu		2	1	3	0.0-0	0.0-0	0	0-0	0-0	0	0	0
29	Silas Walters		1	2	3	0.0-0	0.0-0	0	0-0	0-0	0	0	0
15	Matt Salopek		1	2	3	0.0-0	0.0-0	0	0-0	0-0	0	0	0
99	Anthony Collier II		1	2	3	0.0-0	0.0-0	0	0-0	0-0	0	0	0
19	Ambe' Caldwell		2	0	2	0.0-0	0.0-0	0	0-0	0-0	0	0	0
21	Michael Dowell		2	0	2	0.0-0	0.0-0	0	0-0	1-0	0	0	0
36	Dominic Nardone		2	0	2	0.0-0	0.0-0	0	0-0	0-0	0	0	0
97	Brendan Beattle		1	0	1	0.0-0	0.0-0	0	0-0	0-0	0	0	0
98	Graham Nicholson		1	0	1	0.0-0	0.0-0	0	0-0	0-0	0	0	0
6	Jacquez Warren		1	0	1	0.0-0	0.0-0	0	0-0	0-0	0	0	0
94	Joshua Lukusa		1	0	1	1.0-1	1.0-1	0	0-0	0-0	0	0	0
90	Caiden Woullard		0	1	1	0.0-0	0.0-0	0	0-0	0-0	0	0	0
12	Corban Hondru		0	1	1	0.0-0	0.0-0	0	0-0	0-0	0	0	0
33	Jackson Kuwatch		0	1	1	0.0-0	0.0-0	0	0-0	0-0	0	0	0
		Totals	40	20	60	1.0-1	1.0-1	0	0-0	1-0	0	0	0

MIAMI (FL)

#	Name	Solo	Ast	Total	Sacks-Yds	TFL-Yds	FF	FR-Yds	Int-Yds	BrUp	Blks	QBH
51	Francisco Mauigoa	2	3	5	0.0-0	0.5-1	0	0-0	0-0	0	0	0
0	Te'Cory Couch	2	2	4	0.0-0	0.0-0	0	0-0	0-0	0	0	0
22	Jaden Davis	3	0	3	0.0-0	0.0-0	0	0-0	0-0	1	0	0
5	Kamren Kinchens	2	1	3	0.0-0	0.0-0	0	0-0	0-0	0	0	0
20	James Williams	2	1	3	0.0-0	0.0-0	0	0-0	0-0	1	0	0
23	K.J. Cloyd	1	2	3	0.0-0	1.0-3	0	0-0	0-0	0	0	0
12	Jahfari Harvey	2	0	2	1.0-5	1.0-5	0	0-0	0-0	0	0	0
3	Akheem Mesidor	1	1	2	0.0-0	0.0-0	0	0-0	0-0	0	0	0
7	Davonte Brown	1	1	2	0.0-0	0.0-0	0	0-0	0-0	0	0	0
31	Wesley Bissainthe	1	1	2	1.0-9	1.0-9	0	0-0	0-0	0	0	0
81	Jared Harrison-Hunte	1	1	2	0.0-0	0.0-0	0	0-0	0-0	0	0	0
17	Bobby Washington Jr.	1	1	2	0.5-1	0.5-1	0	0-0	0-0	0	0	0
58	Branson Deen	0	2	2	0.0-0	1.0-2	0	0-0	0-0	0	0	0
34	Ryan Ragone	0	2	2	0.5-1	0.5-1	0	0-0	0-0	0	0	0
15	Markeith Williams	1	0	1	0.0-0	0.0-0	0	0-0	0-0	0	0	0
13	Chantz Williams	1	0	1	0.0-0	0.0-0	0	0-0	0-0	0	0	0
27	Brian Balom	1	0	1	0.0-0	0.0-0	0	0-0	0-0	0	0	0
4	Keontra Smith	0	1	1	0.0-0	0.0-0	0	0-0	0-0	0	0	0
11	Corey Flagg Jr.	0	1	1	0.0-0	0.0-0	0	0-0	0-0	0	0	0
9	Nyjalik Kelly	0	1	1	0.0-0	0.5-1	0	0-0	0-0	1	0	0
18	Jayden Wayne	0	1	1	0.0-0	0.0-0	0	0-0	0-0	0	0	0
0	Brashard Smith	0	0	0	0.0-0	0.0-0	0	0-0	0-0	1	0	0
	Totals	22	22	44	3.0-16	6.0-23	0	0-0	0-0	4	0	0





.

MIAMI	(OH)		MIAMI	(FL)	
Pos	##	OFFENSE	Pos	##	OFFENSE
WR	1	Wilkins, Joe	WR	0	Smith, Brashard
WR	10	Larvadain, Gage	RB	21	Parrish Jr., Henry
WR	13	Marshall, Miles	WR	3	George, Jacolby
QB	5	Gabbert, Brett	WR	4	Young, Colbie
OL	56	Holskey, Reid	OL	55	Lee, Matthew
OL	64	Borders, Kolby	OL	61	Mauigoa, Francis
OL	70	Jados, Will	OL	64	Rivers, Jalen
OL	71	Young, John	WR	7	Restrepo, Xavier
OL	72	Jackson, Ben	OL	70	Cohen, Javion
RB	8	Davis, Kevin	OL	73	Cooper, Anez
TE	89	Coldiron, Jack	QB	9	Van Dyke, Tyler
Pos	##	DEFENSE	Pos	##	DEFENSE
DL	0	Ertl, Austin	DB	0	Couch, Te'Cory
LB	10	Wise, Ty	CB	2	Porter Jr., Daryl
LB	15	Salopek, Matt	DB	20	Williams, James
DB	19	Caldwell, Ambe'	CB	22	Davis, Jaden
DB	2	McKee, Yahsyn	LB	23	Cloyd, K.J.
S	21	Dowell, Michael	DL	3	Mesidor, Akheem
DB	6	Warren, Jacquez	DB	5	Kinchens, Kamren
DL	8	Ugwu, Brian	LB	51	Mauigoa, Francisco
DB	9	Caldwell, Jeremiah	DL	56	Taylor, Leonard
DL	90	Woullard, Caiden	DL	58	Deen, Branson
DL	96	Hilton, Kobe	DL	9	Kelly, Nyjalik

.

Miami (OH)

0-Amos, Rashad, 1-Johnson, Devin, 11-Tracy, Javon, 11-Suttle, Corey, 12-Hondru, Corban, 13-Strader, Raion, 14-Virgil, Reggie, 15-McDonald, Cade, 16-Blakey, Eli, 18-Kopp, Maddox, 2-Smith, Aveon, 20-Trick, Adam, 21-Bradley, Will, 22-Schomer, Christian, 22-Peterson, Jalen, 23-McWood, Oscar, 24-Yharbrough, Mychal, 28-Mercer, Daisjaun, 29-Walters, Silas, 3-Mozee, Keyon, 33-Kuwatch, Jackson, 35-Favazzo, Steven, 35-Bevelhimer, Alec, 36-Nardone, Dominic, 36-Izzard, Jackson, 4-Rogers, Camden, 47-Bolden, Luke, 49-Snell, Jacob, 5-Williams, Jayden, 50-Vaughan, Sam, 52-Washington, Nasir, 55-Clark, Malachi, 6-Brunson, Jordan, 73-Lawhorn Moore, Brandon, 76-Rohrs, Gavin, 77-Nank, Charlie, 78-Terrill, Drew, 80-DeJarld, Jack, 87-Dent, RJ, 88-Muersch, Nate, 9-Tracy, Kenny, 94-Lukusa, Joshua, 97-Beattle, Brendan, 98-Nicholson, Graham, 99-Collier II, Anthony

Miami (FL)

11-Flagg Jr., Corey, 12-Harvey, Jahfari, 13-Williams, Chantz, 15-Williams, Markeith, 15-Harrell, Tyler, 16-Horton, Isaiah, 17-Williams, Emory, 17-Washington Jr., Bobby, 18-Wayne, Javden, 19-Harris, Jaden, 2-Chaney, Jr., Donald, 22-Fletcher Jr., Mark, 24-Bryant, Malik, 25-Richard, Jadais, 27-Balom, Brian, 28-Allen, Ajay, 30-Borregales, Andres, 31-Bissainthe, Wesley, 32-Aguirre, Jr., Raul, 34-Ragone, Ryan, 4-Smith, Keontra, 43-Shelton II, Rocky, 44-Bain Jr., Rueben, 46-Kelly, Nick, 49-Napper, Mason, 5-Joseph, Ray Ray, 52-Cristobal, Luis, 55-Lichtenstein, Jacob, 59-Gore, Thomas, 6-Brown, Damari, 7-Brown, Davonte, 72-Washington, Chris, 76-Rodriguez, Ryan, 77-Sagapolu, Logan, 8-Ladson Jr., Frank, 81-McCoy, Matthew, 81-Harrison-Hunte, Jared, 84-McCormick, Cam, 85-Carver, Jackson, 86-Okunlola, Samson, 88-Williams, Riley, 94-Joyce, Dylan, 97-Hutchinson, Will, 99-Moten, Ahmad





MIAMI (OH)

			Drive Starte	d		Drive End	ed	Con	sumed
Team	Qtr	Spot	Time	Obtained	Spot	Time	How lost	PI - Yds	TOP
Hawks	1st	Hawks25	13:26	Kickoff	Hawks19	11:35	Punt	36	01:51
Hawks		Hawks25	04:02	Kickoff	Hawks34	01:38	Punt	3 - 9	02:24
Hawks	2nd	Hawks22	14:53	Punt	Hawks44	11:45	Punt	4 - 22	03:08
Hawks		Hawks40	10:55	Interception	Hawks38	08:25	Punt	32	02:30
Hawks		Hawks25	02:33	Kickoff	CANES31	00:58	*FIELD GOAL	6 - 44	01:35
Hawks	3rd	Hawks25	15:00	Kickoff	Hawks33	13:23	Punt	3 - 8	01:37
Hawks		Hawks25	11:10	Kickoff	CANES42	08:38	Downs	7 - 33	02:32
Hawks		Hawks10	05:11	Punt	Hawks28	01:40	Punt	5 - 18	03:31
Hawks	4th	Hawks32	13:36	Kickoff	CANES31	09:15	Downs	8 - 37	04:21
Hawks		Hawks25	04:30	Kickoff	CANES17	00:57	Downs	8 - 58	03:33
Miami (OF	I)		Q1	Q2	Q3	Q4	H1	H2	Total
Time of pos	ssession		04:15	07:13	07:39	08:00	11:28	15:39	27:07
3rd down c	onversions		0-2	0-3	1-4	1-3	0-5	2-7	2-12
Average fie	ld position		Hawks25	Hawks29	Hawks20	Hawks29	Hawks27	Hawks23	Hawks25
4th down c	onversions		0-0	0-0	0-1	0-2	0-0	0-3	0-3

MIAMI (FL)

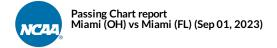
		I	Drive Starte	ed		Drive En	ded	Co	nsumed
Team	Qtr	Spot	Time	Obtained	Spot	Time	How lost	PI - Yds	s TOP
CANES	1st	CANES44	15:00	Kickoff	Hawks00	13:26	*TOUCHDOWN	3 - 56	01:34
CANES		CANES18	11:35	Punt	Hawks16	04:02	*FIELD GOAL	15 - 66	07:33
CANES		CANES26	01:38	Punt	CANES29	14:53	Punt	3 - 3	01:45
CANES	2nd	CANES19	11:45	Punt	CANES31	10:55	Interception	3 - 12	00:50
CANES		CANES22	08:25	Punt	Hawks14	02:33	*FIELD GOAL	10 - 64	05:52
CANES		CANES25	00:58	Kickoff	Hawks25	00:00	*FIELD GOAL	5 - 50	00:58
CANES	3rd	CANES35	13:23	Punt	Hawks00	11:09	*TOUCHDOWN	5 - 65	02:14
CANES		CANES42	08:38	Downs	Hawks46	05:11	Punt	4 - 12	03:27
CANES		CANES22	01:40	Punt	Hawks00	13:43	*TOUCHDOWN	6 - 78	02:57
CANES	4th	CANES31	09:15	Downs	Hawks00	04:29	*TOUCHDOWN	8 - 69	04:46
CANES		CANES17	00:57	Downs	CANES25	00:00	End of half	2 - 8	00:57
Miami (FL)			Q1	Q2	Q3	Q4	H1	H2	Total
Time of poss	session	1	0:45	07:47	07:21	07:00	18:32	14:21	32:53
3rd down co	nversions		1-3	1-2	0-1	1-1	2-5	1-2	3-7
Average field	d position	CA	NES29	CANES22	CANES33	CANES24	CANES26	CANES29	CANES27
4th down co	nversions		0-0	0-0	0-0	0-0	0-0	0-0	0-0





			Drive Starte	ed		ded	Consu	med	
Team	Qtr	Spot	Time	Obtained	Spot	Time	How lost	PI - Yds	TOP
CANES	1st	CANES44	15:00	Kickoff	Hawks00	13:26	*TOUCHDOWN	3 - 56	01:34
Hawks		Hawks25	13:26	Kickoff	Hawks19	11:35	Punt	36	01:51
CANES		CANES18	11:35	Punt	Hawks16	04:02	*FIELD GOAL	15 - 66	07:33
Hawks		Hawks25	04:02	Kickoff	Hawks34	01:38	Punt	3 - 9	02:24
CANES		CANES26	01:38	Punt	CANES29	14:53	Punt	3 - 3	01:45
Hawks	2nd	Hawks22	14:53	Punt	Hawks44	11:45	Punt	4 - 22	03:08
CANES		CANES19	11:45	Punt	CANES31	10:55	Interception	3 - 12	00:50
Hawks		Hawks40	10:55	Interception	Hawks38	08:25	Punt	32	02:30
CANES		CANES22	08:25	Punt	Hawks14	02:33	*FIELD GOAL	10 - 64	05:52
Hawks		Hawks25	02:33	Kickoff	CANES31	00:58	*FIELD GOAL	6 - 44	01:35
CANES		CANES25	00:58	Kickoff	Hawks25	00:00	*FIELD GOAL	5 - 50	00:58
Hawks	3rd	Hawks25	15:00	Kickoff	Hawks33	13:23	Punt	3 - 8	01:37
CANES		CANES35	13:23	Punt	Hawks00	11:09	*TOUCHDOWN	5 - 65	02:14
Hawks		Hawks25	11:10	Kickoff	CANES42	08:38	Downs	7 - 33	02:32
CANES		CANES42	08:38	Downs	Hawks46	05:11	Punt	4 - 12	03:27
Hawks		Hawks10	05:11	Punt	Hawks28	01:40	Punt	5 - 18	03:31
CANES		CANES22	01:40	Punt	Hawks00	13:43	*TOUCHDOWN	6 - 78	02:57
Hawks	4th	Hawks32	13:36	Kickoff	CANES31	09:15	Downs	8 - 37	04:21
CANES		CANES31	09:15	Downs	Hawks00	04:29	*TOUCHDOWN	8 - 69	04:46
Hawks		Hawks25	04:30	Kickoff	CANES17	00:57	Downs	8 - 58	03:33
CANES		CANES17	00:57	Downs	CANES25	00:00	End of half	2 - 8	00:57





MIAMI (OH)

	Left	Middle	Right
20+ YDS	1-3, 37 YDS	0-0, 0 YDS	0-2, 0 YDS
	0 TD - 0 INT	0 TD - 0 INT	0 TD - 0 INT
	33.3%	0%	0%
10-19 YDS	1-1, 11 YDS	1-1, 30 YDS	1-2, 23 YDS
	0 TD - 0 INT	0 TD - 0 INT	0 TD - 0 INT
	100%	100%	50%
SQY 9-0	0-2, 0 YDS	0-0, 0 YDS	3-6, 20 YDS
	0 TD - 0 INT	0 TD - 0 INT	0 TD - 0 INT
	0%	0%	50%

BEHIND LOS: 6-7, 43 YDS, 0 TD, 0 INT

MIAMI (FL)

	Left	Middle	Right
20+ YDS	0-0, 0 YDS	0-1, 0 YDS	1-1, 26 YDS
	0 TD - 0 INT	0 TD - 1 INT	0 TD - 0 INT
	0%	0%	100%
10-19 YDS	0-2, 0 YDS	2-3, 35 YDS	3-3, 39 YDS
	0 TD - 0 INT	0 TD - 0 INT	0 TD - 0 INT
	0%	66.7%	100%
9-9 YDS	2-2, 20 YDS	1-1, 9 YDS	4-5, 47 YDS
	0 TD - 0 INT	0 TD - 0 INT	0 TD - 0 INT
	100%	100%	80%

BEHIND LOS: 7-7, 67 YDS, 1 TD, 0 INT



1st Quarter

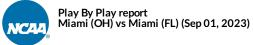
	1st Quarter	
Miami (OH) wins	s toss and defers; MIA will receive; UMU will defend East end-zone.	
	#98 G.Nicholson kickoff 61 yards to the CANES04 #0 B.Smith return 40 yards to the CANES44 (#98 G.Nicholson), out of	
Miami (EL) driv	bounds. /e starts at 15:00	
1-10 CANES44	(15:00) No Huddle-Shotgun #21 H.Parrish Jr. rush left for 11 yards gain to the Hawks45 (#21 M.Dowell), 1ST DOWN.	R1
1-10 Hawks45	(14:32) No Huddle-Shotgun #21 H.Parrish Jr. rush middle for 6 yards gain to the Hawks39 (#0 A.Ertl).	
2-4 Hawks39	(13:49) PENALTY CANES False Start (#73 A.Cooper) 5 yards from Hawks39 to Hawks44. NO PLAY.	
2-9 Hawks44	(13:34) Shotgun #9 T.Van Dyke pass complete short left to #4 C.Young for 44 yards to the Hawks00 TOUCHDOWN, clock	P2
Hawks03	13:26, 1ST DOWN. #30 A.Borregales kick attempt good (H: #46 N.Kelly, LS: #49 M.Napper).	
T RAWKSUS	Miami (OH) 0, Miami (FL) 7.	
	3 plays, 56 yards, 01:34	•
	#30 A.Borregales kickoff 65 yards to the Hawks00, Touchback.	
	ve starts at 13:26	
1-10 Hawks25 2-10 Hawks25	(13:23) Shotgun #5 B.Gabbert pass incomplete deep right to #10 G.Larvadain. (13:19) Shotgun #5 B.Gabbert pass complete short right to #10 G.Larvadain for 4 yards to the Hawks29 (#0 T.Couch).	
3-6 Hawks29		
3-11 Hawks24	(12:22) Shotgun #5 B.Gabbert sacked for loss of 5 yards to the Hawks19 (#12 J.Harvey).	
4-16 Hawks19	(11:45) #35 A.Bevelhimer punt 62 yards to the CANES19 #7 X.Restrepo return for loss of 1 yard to the CANES18 (#97	
	B.Beattle).	
Miami (FI) driv	3 plays, -6 yards, 01:51 ve starts at 11:35	
	(11:35) No Huddle-Shotgun #9 T.Van Dyke pass complete short middle to #0 B.Smith for 0 yards to the CANES18 (#13	
	R.Strader).	
2-10 CANES18	(11:06) No Huddle-Shotgun #9 T.Van Dyke pass complete short right to #3 J.George for 11 yards to the CANES29 (#13	P3
1 10 CANES20	R.Strader; #29 S.Walters), 1ST DOWN. (10:28) No Huddle-Shotgun #9 T.Van Dyke pass complete short right to #3 J.George for 4 yards to the CANES33 (#11	
1-10 CANE329	C.Suttle).	
2-6 CANES33	(10:06) No Huddle-Shotgun #9 T.Van Dyke pass complete short left to #4 C.Young for 9 yards to the CANES42 (#13	P4
	R.Strader), 1ST DOWN.	
1-10 CANES42	(09:19) Shotgun #28 A.Allen rush left for 5 yards gain to the CANES47 (#0 A.Ertl).	
2-5 CANES47	(08:43) Shotgun #28 A.Allen rush middle for 3 yards gain to the CANES50 (#0 A.Ertl).	
3-2 CANES50 1-10 Hawks45	(08:04) Shotgun #28 A.Allen rush left for 5 yards gain to the Hawks45 (#9 J.Caldwell), 1ST DOWN. (07:29) Shotgun #9 T.Van Dyke pass incomplete short left to #16 I.Horton.	R5
2-10 Hawks45	(07:29) Shotgun #9 1. Van Dyke pass incomplete short left to #16 1. Horton. (07:25) Shotgun #22 M.Fletcher Jr. rush middle for 1 yard gain to the Hawks44 (#8 B.Ugwu).	
3-9 Hawks44	Shotgun #9 T.Van Dyke pass incomplete deep middle to #3 J.George PENALTY Hawks Holding (#2 Y.McKee) 10 yards	X6
	from Hawks44 to Hawks34, 1ST DOWN. NO PLAY.	
1-10 Hawks34	(06:33) Shotgun #22 M.Fletcher Jr. rush middle for 3 yards gain to the Hawks31 (#10 T.Wise).	
2-7 Hawks31	(06:13) No Huddle-Shotgun #9 T.Van Dyke pass complete short left to #4 C.Young for 11 yards to the Hawks20 (#10	P7
1-10 Hawks20	T.Wise; #23 O.McWood), 1ST DOWN. (05:24) Shotgun #22 M.Fletcher Jr. rush middle for 1 yard gain to the Hawks19 (#96 K.Hilton).	
2-9 Hawks19	(04:49) Shotgun #21 H.Parrish Jr. rush middle for 3 yards gain to the Hawks16 (#23 O.McWood).	
3-6 Hawks16	(04:10) Shotgun #9 T.Van Dyke pass incomplete short middle to #16 I.Horton.	
4-6 Hawks16	(04:02) #30 A.Borregales field goal attempt from 34 yards GOOD (H: #46 N.Kelly, LS: #49 M.Napper), clock 04:02.	
	Miami (OH) 0, Miami (FL) 10.	
	15 plays, 66 yards, 07:33 (04:02) #20 A Perrogales kickoff 65 yards to the Hauts00. Touchback	
Miami (OH) driv	(04:02) #30 A.Borregales kickoff 65 yards to the Hawks00, Touchback. ve starts at 04:02	
1-10 Hawks25	(04:00) Shotgun #9 K.Tracy rush middle for 1 yard gain to the Hawks26 (#5 K.Kinchens).	
2-9 Hawks26	(03:15) Shotgun #8 K.Davis rush right for 1 yard gain to the Hawks27 (#3 A.Mesidor).	
3-8 Hawks27	(02:29) Shotgun #5 B.Gabbert pass complete short right to #13 M.Marshall for 7 yards to the Hawks34, End Of Play.	
4-1 Hawks34	(01:47) #35 Å.Bevelhimer punt 42 yards to the CANES24 #7 X.Restrepo return 2 yards to the CANES26 (#19 A.Caldwell).	
Miami (EL) driv	3 plays, 9 yards, 02:24 ve starts at 01:38	
1-10 CANES26	No Huddle-Shotgun #21 H.Parrish Jr. rush middle for 3 yards gain to the CANES29, End Of Play.	
2-7 CANES29	(01:01) Shotgun #9 T.Van Dyke pass complete short right to #3 J.George for 5 yards to the CANES34 (#9 J.Caldwell), out	
	of bounds.	
3-2 CANES34 3-7 CANES29		
J-7 CANES29	M.Salopek).	
	Time 1st Downs Conversions	
Summary	Score Poss R P X T 3rd 4td Rushing Passing Penaltie	s
Miami (OH)	0 04:15 0 0 0 0-2 0-0 33 2-3-0-11 2-15	
Miami (FL)	10 10:45 2 4 1 7 1-3 0-0 10-41 8-10-0-84 2-10	





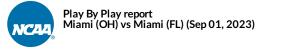
									Hawks				CAN	-5	
Score									0				10		
FIRST DOWNS									0				7		
RUSHES-YARDS (NET)								33				10-4	1	
PASSING YDS (NET)									11				84		
Passes Cmp-Att-Int									2-3-0				8-10	-0	
TOTAL OFFENSE PLAY	YS-YARE	S							6-8				20-12	25	
Fumble Returns-Yards									0-0				0-0		
Punt Returns-Yards									0-0				2-1		
Kickoff Returns-Yards									0-0				1-40)	
Interception Returns-Y	ards								0-0				0-0		
Punts (Number-Avg)									2-52.0				0-0.	C	
Fumbles-Lost									0-0				0-0		
Penalties-Yards									2-15				2-10)	
Possession Time									04:15				10:4	5	
Third-Down Conversio	ns								0 of 2				1 of	3	
Fourth-Down Conversi	ons								0 of 0				0 of	0	
Red-Zone Scores-Chan	ices								0-0				1-1		
	Ν		I (OH)							MIAM	l (FL)				
Rushing	No.	Gain	Loss	Net	TD	Lg	Avg	Rushing	No.	Gain	Loss	Net	TD	Lg	Av
Kenny Tracy	1	1	0	1	0	1	1.0	Henry Parrish Jr.	4	23	0	23	0	11	5.8
Kevin Davis	1	1	0	1	0	1	1.0	Ajay Allen	3	13	0	13	0	5	4.
Brett Gabbert	1	0	5	-5	0	0	-5.0	Mark Fletcher Jr.	3	5	0	5	0	3	1.
Passing	C-A-	1	Yds	TD	Long		Sack	Passing	C	A-I	Yds	TD	Lo	ng	Sack
Brett Gabbert	2-3-	0	11	0	7		1	Tyler Van Dyke	8-1	0-0	84	1	4	4	0
Receiving	TAR	No.	Yards	YA	с т	C	Long	Receiving	TAR	No.	Yards	Y	AC	TD	Long
Miles Marshall	1	1	7	0	0)	7	Colbie Young	3	3	64	5	5	1	44
Gage Larvadain	2	1	4	5	0	1	4	Jacolby George	3	3	20	1	.3	0	11
-								Brashard Smith	1	1	0		5	0	0
								Xavier Restrepo	1	1	0		5	0	0
Punting	No.	Yds	Avg	Long	g In:	20	ТВ	Punting	No.	Yds	Avg	Lon	g	In20	TE
Alec Bevelhimer	2	104	52.0	62		1	0				U		•		
Punt Returns	No.		Yards		D		Long	Punt Returns	No		Yards		TD		Long
					_		0	Xavier Restrepo	2		1		0		2
Kick Returns	No.		Yards	-	D		Long	Kick Returns	No		Yards		TD		Long
	140.		Turus		2		20115	Brashard Smith	1		40		0		40
Tackles	UA-	Δ	Total		Sacks		TFL	Tackles	UA	-Δ	Total		Sack		TFL
Austin Ertl	3-0		3		0.0		0.0	Akheem Mesidor	1-		101		0.0	,	0.0
Raion Strader	2-1		3		0.0		0.0	Jahfari Harvey	1-		1		1.0		1.0
	2							Kamren Kinchens							0.0
Jeremiah Caldwell	2-0		2		0.0		0.0		1-		1		0.0 0.0		0.0
Kobe Hilton		L	2		0.0		0.0	Te'Cory Couch	1-	.0	1		0.0		
Qtr Time Scoring P															V-H
				#O T	1/ D.	1.0		egales kick), 3-56, 01:34							0-7





2nd Quarter

				þ	owe	red b	by C	G	enius	5			
Miami (C	DH)	3	07:13	0	3	0	3	0-3	0-0	6-0	5-6-0-64	1-15	
Summai	ry	Score	Time Poss	R	1st Do P	wns X	т	Conve 3rd	rsions 4td	Rushing	Passing	Penaltie	es
					r			rds, 00:58					
1-10 Ha 2-10 Ha					oal atter	npt from	n 43 yard		H: #46 N.Ke		Napper), clock 00:	:00.	
1-10 Ha		1ST DOWN. (00:07) No H		-					•		at or bounds at D		1114
		M.Salopek) F	PENALTY C	ANES H	olding (#	61 F.M	auigoa) 1	0 yards fro	om CANES4	48 to CANES38	. NO PLAY. ut of bounds at H		R14
		À.Caldwell), '	IST DOWN	Ĭ.		•		0			ards to the Hawks	,	0
		ÌST DÓWN.		0					Ū	,	vards to the CAN	<i>,</i> .	P13
		(00:58) #98 (starts at 00 (00:57) No H	:58		•					the CANES35 (#10 T.Wise; #96 I	K Hilton)	R12
					Γ			iami (FL) rds, 01:35					
		(01:06) Shote (01:02) #98 (al attem	pt from	48 yards	GOOD (H	: #35 A.Bev	velhimer, LS: #9	97 B.Beattle), cloc	k 00:58.	
2-7 C/	ANES32	(01:27) No H (01:09) Time	uddle-Shot out by UML	ģun #5 E J.				-		ES31, End Of Pl	ay.		
1-10 CA			uddle-Shot		B.Gabbe	rt pass	complete	short left t	o #10 G.La	arvadain for 3 y	ards to the CANE	S32 (#11	
1-10 Ha			gun #5 B.G	abbert p	ass com	plete sl	hort midd	le to #10 G	6.Larvadair	n for 30 yards to	the CANES35 (#	[£] 22	P4
	awks25		gun #5 B.G	abbert p	ass com	plete sł	hort left to	o #10 G.La	rvadain for	r 10 yards to the	e Hawks35 (#0 T.(Couch), out	P3
Miami ((OH) driv	(02:33) #30 # e starts at 02		es kickof	f 65 yard								
						Miami (OH) 0, M	iami (FL) ards, 05:52	13.				
3-10 На <u>4-5 На</u>											wks14 (#11 C.Sut Napper), clock 02:		
1-15 Ha 2-10 Ha	awks19	(04:05) Shote (03:27) Shote	gun #9 T.V	an Dyke	pass inc	complete	e short rio	ght to #7 X	Restrepo.				
2-4 Ha 1-10 Ha	awks19	(04:16) PENA	ALTY CANE	ES False	Start (#8	81 M.Mo	cCoy) 5 y	ards from	Hawks19 to	Hawks24. NO	out of bounds, 1 PLAY.	ST DOWN.	R11
1-10 Ha	awks35	(05:40) Shot	gun #22 M.	Fletcher	Jr. rush	middle	for 6 yard	ds gain to t	he Hawks2	29 (#9 J.Caldwe	II).		
3-2 CA	ANES30		gun #28 A.	Allen rus	h left for	16 yar	ds gain to	the CANE	S46, End (Of Play, 1ST DO	DWN. Ids at Hawks35, 1		R9
1-10 ČA	ANÉS22		uddle-Shot							ES26 (#9 J.Calo	lwell).		
4-12 Ha		(08:36) #35 Å		er punt 4	10 yards			rds, 02:30					
1-10 Ha 2-4 Ha 3-3 Ha	awks40 awks46 awks47	(10:54) Shote (10:06) Shote (09:18) Shote	gun #5 B.G gun #0 R.A gun #5 B.G	mos rusl abbert s	h middle acked fo	for 1 ya or loss o	ard gain to of 9 yards	o the Hawk to the Haw	s47 (#4 K.	nd Of Play. Smith; #31 W.B W.Bissainthe).			
		e starts at 1	-					rds, 00:50		, End Of Flay.			
1-10 CA	ANES31	bounds at CA (11:18) No H	ANES31, 18 uddle-Shot	ŠT DOW gun #2 [N. D.Chane	y, Jr. ru:	sh middle	e for 0 yard	s to the CA	ANES31 (#8 B.L), End Of Play.		351, Out Of	P8
	FL) drive	(#29 S.Walte starts at 11	:45			4 pla	iys, 22 ya	rds, 03:08		Deerse for 10 m	ards to the CANES	C21 out of	D 0
4-2 Ha										at CANES04 PE	NALTY Hawks Pe	rsonal Foul	X2
3-9 Ha		(12:37) Time (12:36) Shote	out by UML	J.			•			• /	e Hawks44 (#0 T.	Couch; #7	
1-10 Ha 2-10 Ha		1ST DOWN. (14:00) Shote (13:22) Shote								chens; #23 K.Cl J.Harvey).	oyd).		
		e starts at 14 (14:52) Shote		abbert p	ass com				.arvadain fo	or 14 yards to t	ne Hawks36 (#22	J.Davis),	P1
4-7 C/	ANES29	(00:24) Time #94 D.Joyce			e Hawks			lain return ds, 01:45	for loss of	2 yards to the H	ławks22 (#20 J.W	/illiams).	
								aitei					



Miami (FL)	6	07:47	5	2	1	8	1-2	0-0	10-111	3-6-1-30	2-15

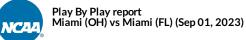




SECOND QUARTER									Hawks				CAN	ES	
Score									3				6		
FIRST DOWNS									3				8		
RUSHES-YARDS (NET))								6-0				10-1	11	
PASSING YDS (NET)									64				30)	
Passes Cmp-Att-Int									5-6-0				3-6-	·1	
TOTAL OFFENSE PLAY	S-YARI	DS							12-64				16-1	41	
Fumble Returns-Yards									0-0				0-0)	
Punt Returns-Yards									12				0-0)	
Kickoff Returns-Yards									0-0				0-0)	
Interception Returns-Y	ards								1-0				0-0)	
Punts (Number-Avg)									2-46.0				1-47	' .0	
Fumbles-Lost									0-0				0-0)	
Penalties-Yards									1-15				2-1	5	
Possession Time									07:13				07:4	17	
Third-Down Conversion	าร								0 of 3				1 of	2	
Fourth-Down Conversi	ons								0 of 0				0 of	0	
Red-Zone Scores-Chan	ces								0-0				1-1	L	
	1	MIAM	II (OH)							MIAM	1I (FL)				
Rushing	No.	Gain	Loss	Net	TD	Lg	Avg	Rushing	No.	Gain	Loss	Net	TD	Lg	Avg
Rashad Amos	3	2	0	2	0	1	0.7	Henry Parrish Jr.	2	47	0	47	0	37	23.5
Brett Gabbert	3	7	9	-2	0	6	-0.7	Mark Fletcher Jr.	3	35	0	35	0	19	11.7
								Ajay Allen	4	29	0	29	0	16	7.2
								Donald Chaney, Jr.	1	0	0	0	0	0	0.0
Passing	C-A	-1	Yds	TD	Lor	ng	Sack	Passing	C-A	\-I	Yds	TD	Lo	ng	Sack
Brett Gabbert	5-6-	0	64	0	30)	1	Tyler Van Dyke	3-6	-1	30	0	1:	3	0
Receiving	TAR	No.	Yards	Y/	AC	TD	Long	Receiving	TAR	No.	Yards	١	AC/	TD	Long
Gage Larvadain	5	5	64	5	2	0	30	Xavier Restrepo	2	1	13		9	0	13
Miles Marshall	1	0	0	(0	0	0	Jacolby George	2	1	12		0	0	12
								Isaiah Horton	2	1	5		7	0	5
Punting	No.	Yds	Avg	Lor	ng	In20	ТВ	Punting	No.	Yds	Avg	Lo	ong	In20	ТВ
Alec Bevelhimer	2	92	46.0	52	2	1	0	Dylan Joyce	1	47	47.0	2	17	0	0
Punt Returns	No.		Yards		TD		Long	Punt Returns	No		Yards		TD		Long
Gage Larvadain	1		-2		0		0								
Kick Returns	No.		Yards		TD		Long	Kick Returns	No		Yards		TD		Long
Tackles	UA	A	Total		Sack	s	TFL	Tackles	UA	-A	Total		Sack	s	TFL
Jeremiah Caldwell	3-	0	3		0.0		0.0	Te'Cory Couch	1.	·2	3		0.0		0.0
Kobe Hilton	1-	1	2		0.0		0.0	Jaden Davis	2		2		0.0		0.0
Ambe' Caldwell	1-		1		0.0		0.0	Wesley Bissainthe		·1	2		1.0		1.0
Brian Ugwu	1-		1		0.0		0.0	Corey Flagg Jr.	0.		1		0.0		0.0
Qtr Time Scoring Pl															V-H
2nd 02:33 CANES - 1		orrega	les 32 vd F	G. 10-	64.05	5:52									0-3
2nd 00:58 Hawks - #		•	,												3-3
			les 43 yd F												3-6







3rd Quarter

					•	sra Qua	irter					
	(15:00) #30		les kickoff	65 yard	s to the	Hawks00	, Touchbao	sk.				
#43 R.Shelton II												
Miami (OH) driv				مامام	for 1 w		a tha I laud		Analdam #22 K (Noved)		
1-10 Hawks25 2-9 Hawks26									<i>l</i> lesidor; #23 K.0 .Mauigoa; #20 J			
3-2 Hawks33	(13:34) Shot								.wauigoa, #20 5	. v v ilian isj.		
4-2 Hawks33	(13:28) #35								ES35.			
	、			,			ds, 01:37					
Miami (FL) driv												
1-10 CANES35												DAG
2-7 CANES38	(12:45) Shot 1ST DOWN.		van Dyke j	pass coi	mplete s	snort mid	to $\#/X$.	Restrepo to	r 9 yards to the	CANES47 (#6	J.vvarren),	P15
1-10 CANES47			ntaun #22 l	M Fletch	or Ir ri	ish riaht i	for 7 vards	agin to the	Hawks46 (#11 0	Suttle)		
2-3 Hawks46									Restrepo for 20		wks26	P16
	(#10 T.Wise									,		
1-10 Hawks26					left for 2	26 yards	gain to the	Hawks00 To	OUCHDOWN, cl	ock 11:09, 1ST	DOWN.	R17
Hawks03	#7 X.Restrep	po pass at	tempt Succ					4				
				N			<u>iami (FL) 2</u>	4.				
	(11:10) #30		loc kickoff	65 vord			rds, 02:14					
Miami (OH) driv			lies kickon	oo yaru	s to the	nawksuu	, rouchbao	ж.				
1-10 Hawks25			Amos rush	middle	for 3 va	rds gain	to the Haw	s28 (#51 F	.Mauigoa; #81 J	l.Harrison-Hunte	e).	
2-7 Hawks28									Harrison-Hunte		-)-	
3-4 Hawks31	(09:44) Shot	tgun #5 B.0							3 yards to the C		Brown),	P5
	1ST DOWN.		O = h h =t			بالمعارية أستراسية			4			
1-10 CANES46 #89 J.Coldiron in			Gabbert pa	ass com	piete sn	iort right	0 #10 G.La	arvadain for	4 yards to the C	JANE542 (#20	J. Williams).	
			Gabbert na	ass inco	mplete s	short riah	t to #13 M	Marshall bro	oken up by #20	.l Williams		
	(08:49) Shot								short up by #20	o.vviillarito.		
									ken up by #0 B.S	Smith.		
							rds, 02:32					
Miami (FL) driv	e starts at 0	8:38										D 40
1-10 CANES42				.van Dy	ke pass	complete	e snort mid	die to #4 C.	Young for 15 ya	rds to the Hawk	(s43 (#13	P18
1-10 Hawks43	R.Strader), (07:54) Shot			r rush le	off for 0	vards to	the Hawks/	3 (#16 E BI	akey; #90 C.Wo	ullard)		
2-10 Hawks43									#0 A.Ertl; #10 T			
3-3 Hawks36									M.Salopek; #8 B			
4-3 Hawks36	(05:46) PEN	IÁLTY CAN	NES False	Start (#7	73 A.Co	oper) 5 y	ards from H	lawks36 to l	Hawks41. NO PL			
4-8 Hawks41	PENALTY C											
4-13 Hawks46	(05:16) #94	D.Joyce pi	unt 36 yard	as to the			rds, 03:27	G.Larvadai	n at Hawks10.			
Miami (OH) driv	ve starts at 0	5:11			4 piay	ys, 12 yai	us, 05.27					
1-10 Hawks10			otgun #3 K	Mozee	rush mio	dle for 2	vards loss	to the Hawk	ks08 (#51 F.Mai	uigoa; #58 B.De	een).	
2-12 Hawks08								ks14 (#5 K.	Kinchens; #9 N.	Kelly) PENALT	Y Háwks	
	Holding (#71											
2-16 Hawks04	(04:07) Shot								l laudra0.4 ta L lau			VC
3-16 Hawks04	PENALTY C.	AINES UNS	s: Unspons	maniike	Conduc	SI (#50 L.	Taylor) 15	yards from	Hawks04 to Hav	ws19, 151 DOV	WIN. INO	X6
1-10 Hawks19	(04:04) Shot	taun #3 K.I	Mozee rusl	h riaht fa	or 0 var	ds to the	Hawks19 (#	51 F.Mauic	noa).			
2-10 Hawks19									o the Hawks27 (#5 K.Kinchens), out of	
	bounds.							-				
3-2 Hawks27	(02:32) Shot											
4-1 Hawks28									the CANES32 (a	#21 M.Dowell) F	PENALIY	
	CANES Illega	al block in	Back (#20	J. Willia			rds, 03:31	to CANES	ZZ.			
Miami (FL) driv	e starts at 0 [.]	1:40			5 piaj	<i>y</i> 3, 10 yai	us, 00.07					
1-10 CANES22			I.Parrish Jr	r. rush ri	ght for 3	3 yards g	ain to the C	ANES25 (#	15 M.Salopek),	out of bounds.		
	(00:58) Shot	tgun #9 T.\	Van Dyke j						4 yards to the C		bounds at	P19
	CANES39, 1											DOO
1-10 CANES39			van Dyke j	pass coi	mplete c	eep righ	t to #1 X.Re	estrepo for 2	26 yards to the l	Hawks35 (#16 E	∃.Blakey),	P20
	1ST DOWN.											
		Time		1st Do	wne		Conver	sions				
Summary	Score	Poss	R	P	X	т	3rd	4td	Rushing	Passing	Penaltie	es
Miami (OH)	0	07:39	0	1	1	2	1-4	0-1	7-13	3-8-0-35	1-4	
Miami (FL)	0											
	8	07:21	1	5	0	6	0-1	0-0	7-46	5-5-0-84	4-35	





0-8

THIRD QUARTER									Ha	awks				CAN	ES	
Score										0				8		
FIRST DOWNS										2				6		
RUSHES-YARDS (NET)									7	-13				7-4	6	
PASSING YDS (NET)										35				84		
Passes Cmp-Att-Int									3	-8-0				5-5-	0	
TOTAL OFFENSE PLAY	S-YARI	DS							1	5-48				12-1	30	
Fumble Returns-Yards									(0-0				0-0)	
Punt Returns-Yards									(D-0				1-3	:	
Kickoff Returns-Yards									(0-0				0-0)	
Interception Returns-Ya	ards								(D-0				0-0)	
Punts (Number-Avg)									2-	37.5				1-36	.0	
Fumbles-Lost									(D-0				0-0)	
Penalties-Yards										1-4				4-3	5	
Possession Time									0	7:39				07:2	1	
Third-Down Conversion	าร								1	of 4				0 of	1	
Fourth-Down Conversion	ons								0	of 1				0 of	0	
Red-Zone Scores-Chan	ces								(0-0				1-1		
	1	MIAM	I (OH)								ΜΙΑΜ	1I (FL)				
Rushing	No.	Gain	Loss	Net	TD	Lg	Avg		Rushing	No.	Gain	Loss	Net	TD	Lg	Avg
Kevin Davis	1	7	0	7	0	7	7.0		Mark Fletcher Jr.	3	36	0	36	1	26	12.0
Rashad Amos	2	6	0	6	0	3	3.0		Donald Chaney, Jr.	3	7	0	7	0	7	2.3
Keyon Mozee	4	2	2	0	0	1	0.0		Henry Parrish Jr.	1	3	0	3	0	3	3.0
Passing	C-A	-1	Yds	TD	Lon	g	Sack	_	Passing	C-A	-1	Yds	TD	Lor	ng	Sack
Brett Gabbert	3-8-	0	35	0	23	}	0		Tyler Van Dyke	5-5-	-0	84	0	20	5	0
Receiving	TAR	No.	Yards	5 Y/	AC	TD	Long		Receiving	TAR	No.	Yards	; Y	AC	TD	Long
Gage Larvadain	3	2	12	1	4	0	8		Xavier Restrepo	3	3	55		13	0	26
Jack Coldiron	1	1	23	4	1	0	23		Colbie Young	1	1	15		2	0	15
Kevin Davis	1	0	0	()	0	0		Tyler Harrell	1	1	14		2	0	14
Miles Marshall	2	0	0	()	0	0									
Punting	No.	Yds	Avg	Lor	ıg	In20	ТВ		Punting	No.	Yds	Avg	Lo	ng	In20	ТВ
Alec Bevelhimer	2	75	37.5	43	3	0	0	-	Dylan Joyce	1	36	36.0	3	6	1	0
Punt Returns	No.		Yards		TD		Long		Punt Returns	No.		Yards		TD		Long
								-	Jacolby George	1		3		0		3
Kick Returns	No.		Yards		TD		Long		Kick Returns	No.		Yards		TD		Long
Tackles	UA	-A	Total		Sacks	5	TFL		Tackles	UA	-A	Total		Sack	s	TFL
Corey Suttle	2-	0	2		0.0		0.0	-	Francisco Mauigoa	2-	3	5		0.0		0.5
Eli Blakey	1-	1	2		0.0		0.0		James Williams	1-	1	2		0.0		0.0
Matt Salopek	1-	1	2		0.0		0.0		Jared Harrison-Hunte	1-	1	2		0.0		0.0
Ty Wise	1-	1	2		0.0		0.0		Akheem Mesidor	0-	1	1		0.0		0.0
Qtr Time Scoring Pl																V-H

3rd 11:09 CANES - #22 M.Fletcher Jr. 26 yd rush (#7 X.Restrepo pass from #9 T.Van Dyke), 5-65, 02:14





		4th Quarter	
1-10	Hawks35	(14:53) No Huddle-Shotgun #21 H.Parrish Jr. rush middle for 5 yards gain to the Hawks30 (#99 A.Collier II; #29 S.Walters)	X21
		PENALTY Hawks Face Mask (#99 A.Collier II) 15 yards from Hawks30 to Hawks15, 1ST DOWN.	
	Hawks15 Hawks12	(14:15) Shotgun #9 T.Van Dyke pass complete short left to #5 R.Joseph for 3 yards to the Hawks12 (#10 T.Wise). (13:44) Shotgun #21 H.Parrish Jr. rush right for 12 yards gain to the Hawks00 TOUCHDOWN, clock 13:43, 1ST DOWN.	R22
2-1	Hawks03	#30 A.Borregales kick attempt good (H: #46 N.Kelly, LS: #49 M.Napper).	NZZ
	T ICHNOOD	Miami (OH) 3, Miami (FL) 31.	
-		6 plays, 78 yards, 02:57	•
		(13:43) #30 A.Borregales kickoff 60 yards to the Hawks05 #8 K.Davis return 27 yards to the Hawks32 (#15 M.Williams).	
		re starts at 13:36	57
	Hawks32	(13:35) Shotgun #0 R.Amos rush left for 23 yards gain to the CANES45, out of bounds at CANES45, 1ST DOWN. (12:54) Shotgun #0 R.Amos rush middle for 2 yards gain to the CANES43 (#13 C.Williams).	R7
2-8	CANES43	(12:19) Shotgun #0 R.Amos rush right for 3 yards loss to the CANES46 (#23 K.Cloyd).	
3-11	CANES46	(11:36) Shotgun #5 B.Gabbert pass complete short left to #11 J.Tracy for 11 yards to the CANES35, End Of Play, 1ST	P8
		DOWN.	
		(10:56) Shotgun #5 B.Gabbert pass complete short right to #11 J.Tracy for 6 yards to the CANES29 (#22 J.Davis).	
2-4			
3-6	CANES31	Shotgun #5 B.Gabbert pass incomplete deep left to #10 G.Larvadain broken up by #22 J.Davis. (09:21) Timeout by UMU.	
4-6	CANES31	(09:15) Shotgun #5 B.Gabbert pass incomplete short right to #10 G.Larvadain broken up by #9 N.Kelly.	
	0/ 11 - 00 - 1	8 plays, 37 yards, 04:21	
		e starts at 09:15	
1-10	CANES31	(09:12) No Huddle-Shotgun #28 A.Allen rush right for 2 yards gain to the CANES33 (#29 S.Walters).	Baa
2-8	CANES33	(08:37) Shotgun #17 E.Williams pass complete short right to #3 J.George for 11 yards to the CANES44 (#99 A.Collier II), 1ST DOWN.	P23
1-10	CANES44	(07:58) Shotgun #28 A.Allen rush middle for 3 yards gain to the CANES47 (#36 D.Nardone).	
		(07:20) Shotgun #17 E.Williams pass complete short right to #3 J.George for 13 yards to the Hawks40 (#16 E.Blakey).	P24
		1ST DÓWN.	
	Hawks40	(06:37) Shotgun #2 D.Chaney, Jr. rush middle for 3 yards gain to the Hawks37 (#99 A.Collier II; #12 C.Hondru).	
2-7 3-8	Hawks37	(05:54) Shotgun #17 E.Williams sacked for loss of 1 yard to the Hawks38 (#94 J.Lukusa).	P25
3-0	Hawks38	(05:11) Shotgun #17 E.Williams pass complete short right to #88 R.Williams for 18 yards to the Hawks20 (#16 E.Blakey), out of bounds, 1ST DOWN.	P20
		(04:38) Timeout by MIA.	
1-10	Hawks20	(04:38) No Huddle-Shotgun #2 D.Chaney, Jr. rush middle for 20 yards gain to the Hawks00 TOUCHDOWN, clock 04:29,	R26
		1ST DÓWN.	
	Hawks03	#30 A.Borregales kick attempt good (H: #46 N.Kelly, LS: #49 M.Napper).	
		Miami (OH) 3, Miami (FL) 38.	
		<i>8 plays, 69 yards, 04:46</i> (04:30) #30 A.Borregales kickoff 65 yards to the Hawks00, Touchback.	
Mian	ni (OH) driv	re starts at 04:30	
1-10	Hawks25	(04:29) Shotgun #2 A.Smith sacked for loss of 2 yards to the Hawks23 (#17 B.Washington Jr., #34 R.Ragone).	
2-12	Hawks23	(03:43) Shotgun #2 A.Smith pass complete deep left to #15 C.McDonald for 37 yards to the CANES40, End Of Play, 1ST	P9
4 40		DOWN.	
1-10	CANES40	(03:06) Shotgun #2 A.Smith pass incomplete deep left to #11 J.Tracy. The previous play is under review. The ruling on the field stands.	
2-10	CANES40	(02:59) Shotgun #6 J.Brunson rush middle for 15 yards gain to the CANES25 (#27 B.Balom), 1ST DOWN.	R10
1-10	CANES25	(02:17) Shotgun #2 A.Smith rush left for 1 yard gain to the CANES24, out of bounds at CANES24.	
2-9	CANES24	(01:35) Shotgun #6 J.Brunson rush middle for 7 yards gain to the CANES17 (#34 R.Ragone; #18 J.Wayne).	
	CANES17	(01:07) Shotgun #2 A.Smith pass incomplete short right to #15 C.McDonald.	
4-2	CANES1/	(01:04) Shotgun #2 A.Smith rush middle for 0 yards to the CANES17 (#17 B.Washington Jr.). 8 plays, 58 yards, 03:33	
Mian	ni (FI) driv	e starts at 00:57	

Miami (FL) drive starts at 00:57 1-10 CANES17 (00:58) No Huddle-Shotgun #2 D.Chaney, Jr. rush middle for 1 yard gain to the CANES18 (#36 D.Nardone). 2-9 CANES18 (00:15) Shotgun #2 D.Chaney, Jr. rush middle for 7 yards gain to the CANES25 (#23 O.McWood; #33 J.Kuwatch). 2 plays, 8 yards, 00:57

		Time		1st D	owns		Conve	rsions			
Summary	Score	Poss	R	Р	Х	Т	3rd	4td	Rushing	Passing	Penalties
Miami (OH)	0	08:00	2	2	0	4	1-3	0-2	9-41	3-7-0-54	1-15
Miami (FL)	14	07:00	2	3	1	6	1-1	0-0	9-52	4-4-0-45	0-0





FOURTH QUARTER									F	lawks				CANE	ES	
Score										0				14		
FIRST DOWNS										4				6		
RUSHES-YARDS (NET	Г)									9-41				9-52	2	
PASSING YDS (NET)										54				45		
Passes Cmp-Att-Int									:	3-7-0				4-4-(0	
TOTAL OFFENSE PLAYS-YARDS									16-95				13-97			
Fumble Returns-Yards									0-0				0-0			
Punt Returns-Yards										0-0				0-0		
Kickoff Returns-Yards										1-27				0-0		
Interception Returns-	Yards									0-0				0-0		
Punts (Number-Avg)									(0.0-0				0-0.0	C	
Fumbles-Lost										0-0				0-0		
Penalties-Yards										1-15				0-0		
Possession Time									(00:80				07:0	0	
Third-Down Conversion	ons								-	1 of 3				1 of :	1	
Fourth-Down Convers	sions								() of 2				0 of (C	
Red-Zone Scores-Chances										0-1				1-1		
	Ν	ЛАМ	II (OH)								MIA	시I (FL)				
Rushing	No.	Gain	Loss	Net	TD	Lg	Avg		Rushing	No.	Gain	Loss	Net	TD	Lg	A
Rashad Amos	3	25	3	22	0	23	7.3		Donald Chaney, Jr.	4	31	0	31	1	20	-
Jordan Brunson	2	22	0	22	0	15	11.0		Henry Parrish Jr.	2	17	0	17	1	12	1
Aveon Smith	3	1	2	-1	0	1	-0.3		Ajay Allen	2	5	0	5	0	3	2
Keyon Mozee	1	0	2	-2	0	0	-2.0		Emory Williams	1	0	1	-1	0	0	-
Passing	C-A	C-A-I		TD	TD Long		Sack		Passing	C	·A-I	Yds	TD	Lon	g	Sa
Aveon Smith	1-3-0		37	0	0 37		1		Emory Williams	3-	3-3-0		0	18		1
Brett Gabbert	2-4-0		17	0 11		1	0		Tyler Van Dyke	1-	1-1-0 3		0	3		0
Receiving	TAR	No.	Yards	s \	AC/	TD	Long		Receiving	TA	R No	. Yards	; Y	AC	TD	Lo
Javon Tracy	3	2	17		1	0	11		Jacolby George	2	2	24		15	0	1
Cade McDonald	2	1	37		0	0	37		Riley Williams	1	1	18		14	0	1
Gage Larvadain	2	0	0		0	0	0		Ray Ray Joseph	1	1	3		4	0	;
Punting	No.	Yds	Avg	Lo	ng	In20	ТВ		Punting	No	Yds	Avg	Loi	ng	In20	•
Punt Returns	No.		Yards		TD		Long		Punt Returns	N	0.	Yards		TD		Long
Kick Returns	No.		Yards		TD		Long		Kick Returns	N	0.	Yards		TD		Long
Kevin Davis	1	1		0			27									
Tackles	UA-A		Total	l Sacl		s	TFL		Tackles		IA-A	Total	otal Sac		5	TF
Anthony Collier II	1-2	1-2		0.0			0.0		Bobby Washington Jr.		1-1			0.5		0.
Dominic Nardone	2-0		2	0.0			0.0		Ryan Ragone		0-2			0.5		0.
Eli Blakey	2-0		2	0.0			0.0		Branson Deen 0-1		0-1	1		0.0		0.
Silas Walters	Walters 1-1		2	0.0			0.0		Brian Balom		1-0	1		0.0		0.
Qtr Time Scoring P	Play															V
4th 13:43 CANES -		arrish .	Jr. 12 yd r	ush (#	30 A.B	orrega	ales kick), 6-	78,0	02:57							0
4th 04:29 CANES -						-										0-

