

KENTUCKY

2023-24 MEN'S BASKETBALL



#8/8 MIAMI (5-0) at #12/12 KENTUCKY (5-1)

Tuesday, Nov. 28 • 7:30 p.m. ET • Rupp Arena at Central Bank Center (20,500) • Lexington, Ky. #GoBigBlue • #LaFamilia • @KentuckyMBB 🖸 🚯 🔞

THE MATCHUP



Overall Seasons: 40th

at Miami: 13th

John Calipari	Jim Larrañaga
Overall Record: 837-254*	Overall Record: 730-483
Record at LIK: 392-114	Record at Miami: 260-149

at Kentucky: 15th

BY THE NUMBERS

*on-court record

76.1

49

12.3

6

PREVIOUS GAME'S STARTERS



D.J. WAGNER

6-4 • 192 • GUARD • FRESHMAN CAMDEN, N.J. | CAMDEN HS

Bob Cousy Award preseason watch list | Averaging 14.5 points and 3.7 assists per game | Had 28 points, five assists vs. Marshall | SEC Freshman of the Week (11/27) after averaging 25.0 points and 5.5 assists per game in two wins



ANTONIO REEVES

6-6 • 195 • GUARD • SENIOR CHICAGO I ILLINOIS STATE UNIVERSITY

Jerry West Award preseason watch list | 2023 SEC Sixth Man of the Year | Averaging a team-high 19.0 points per game and a career-best 5.0 rebounds per game | Against Marshall, became the 29th player in UK history to hit 100+ 3s





JUSTIN EDWARDS

6-8 • 203 • FORWARD • FRESHMAN PHILADELPHIA | IMHOTEP INSTITUTE CHARTER HS

Consensus five-star prospect | Julius Erving Award preseason watch list | On the Naismith Trophy and Wooden Award preseason watch lists | Averaging 10.0 points and 4.3 rebounds per game | Had 16 points, seven rebounds vs. TAMUC





ADOU THIERO

6-8 • 222 • GUARD • SOPHOMORE LEETSDALE, PA. | QUAKER VALLEY HS

Averaging 8.0 points and a team-high 7.4 rebounds per game in five starts | Had a double-double with career highs in points (16) and rebounds (13) against No. 1-ranked Kansas | Played in 20 games as a freshman



TRE MITCHELL

6-9 • 231 • FORWARD • GRADUATE STUDENT PITTSBURGH | WEST VIRGINIA UNIVERSITY

Averaging 15.0 points and 6.2 rebounds | Has a 7.0 assist-to-turnover ratio, ranking sixth in the country | Logging a team-high 34.4 minutes per game | Scored in double figures four times | Dished out 4+ assists in four games

TALE OF THE TAPE

figure scoring

Nation's-best all-time

SEC regular-season titles

Average made 3-pointers

Players averaging double-

winning percentage

in program history

through six games

UK	STATISTIC	OPP.
94.3	Points Per Game	89.0
38.5	Rebounds PG	36.0
20.0	Assists PG	16.0
4.8	Blocks PG	5.2
10.2	Steals PG	8.6
8.2	Turnovers PG	12.4
.506	FG Pct.	.524
.425	3-Pt FG Pct.	.458
.734	FT Pct.	.827
+2.4	Assist-to-TO Ratio	+1.3

A UK WIN WOULD ...

- Move Calipari's record to 226-21 inside of Rupp Arena
- Improve UK's record against ranked foes to 70-50 under
- Be the first over a ranked opponent this season
- · Keep UK undefeated against the Canes at home in the series
- · Mark the inaugural win in the ACC/SEC Challenge

STAT LEADERS

DOINTS DED CAME						
POINTS PER GAME						
UK	Antonio Reeves	19.0				
UM	Wooga Poplar	18.0				
	REBOUNDS PER GAM	ΙE				
UK	Adou Thiero	7.4				
UM	Norchad Omier	9.2				
	ASSISTS PER GAME					
UK	Rob Dillingham	5.2				
UM	Bensley Joseph	4.2				
STEALS PER GAME						
UK	Reed Sheppard	3.2				
UM	Two with	2.4				
	BLOCKS PER GAME					
UK	Tre Mitchell	1.3				
UM	Bensley Joseph	1.2				
	3-POINTERS					
UK	Antonio Reeves	21				
UM	Wooga Poplar	19				
FIELD-GOAL PERCENTAGE (min. 30 att.)						
UK	Reed Sheppard	.667				
UM	Matthew Cleveland	.627				
FREE-THROW PERCENTAGE (min. 15 att.)						

NEED TO KNOW

UK's average possession length is 14.9 seconds, which ranks among the top 20 fastest in the nation. Kentucky is also scoring an average of 19.3 fast-break points. That mark leads the league and ranks 14th in the country.

Kentucky has an average age of 20.0 years on the 2023-24 roster at the start of the season. That is the seventh youngest team in the country.

UK has made 12 or more 3-pointers in four straight for the first time since December of 1989

The Wildcats lead the SEC and rank second nationally with a 2.45 assist-to-turnover ratio. Kentucky is dishing out 20.0 assists per game, which is the eighth-best in the nation. Four players have 21 or more assists (3.5 per game) thus far.

Kentucky is averaging just 8.2 turnovers per game. That average is the second-lowest in the country. Its 10.8 turnover percentage is the best in the country per KenPom.com.

OCTOBER

SCHEDULE

27	16/16	-/-	GEORGETOWN COLLEGE [^]	SECN	W, 92-6
N	OVE	ИВЕ	:R		
2	16/16	-/-	KENTUCKY STATE [^]	SECN+	W, 99-5
6	16/16	-/-	NEW MEXICO STATE	SECN	W, 86-4
10	16/16	-/-	TEXAS A&M-COMMERCE ¹	SECN+	W, 81-6
14	17/16	1/1	vs. Kansas²	ESPN	L, 89-8
17	17/16	-/-	STONEHILL ¹	SECN+	W, 101-6
20	16/16	-/-	SAINT JOSEPH'S ¹	SECN	W, 96-88°
24	16/16	-/-	MARSHALL	SECN	W, 118-8
28	12/12	8/8	MIAMI ³	ESPN	7:30 p.m
D	ECEN	1BE	R		
2	12/12	-/-	UNC WILMINGTON	SECN	4 p.m
9	-/-	-/-	vs. Penn ⁴	ESPN2	Nooi
16	-/-	-/-	vs. North Carolina ⁵	CBS	5:30 p.m
21	-/-	-/-	at Louisville	ESPN	6 p.m
29	-/-	-/-	ILLINOIS STATE	SECN	7 p.m
JA	ANUA	RY			
6	-/-	-/-	at Florida*	ESPN	12:30 p.m
9	-/-	-/-	MISSOURI*	ESPN	7 p.m
			-+ T A C A A*	ECDNI	2
13	-/-	-/-	at Texas A&M*	ESPN	3 p.m

All times Eastern | *SEC conference game | HOME GAMES IN CAPS

at Mississippi State*

Exhibition game

-/-

-/-

20

23

31

6

10

13

17

21

MARCH

FEBRUARY

GEORGIA*

-/- at Arkansas*

FLORIDA*

TENNESSEE*

at Vanderhilt*

GONZAGA

OLE MISS*

at Auburn*

ALABAMA

ARKANSAS*

VANDERBILT*

-/- at Tennessee*

-/- at South Carolina*

¹ Wildcat Challenge presented by Kentucky Tourism (Rupp Arena | Lexington, Ky.)

² Champions Classic (United Center | Chicago)

³ ACC/SEC Challenge (Rupp Arena | Lexington, Ky.)

⁴ Wells Fargo Center | Philadelphia

5 CBS Sports Classic (State Farm Arena | Atlanta)

BROADCAST INFO

TELEVISION

Play-by play: Dave O'Brien Analyst: Jay Bilas Sideline: Kris Budden

UK RADIO

Play-by play: Tom Leach Analyst: Jack Givens



UK Radio on Sirius: - 81



SECN

SECN

FSPN

FSPN

FSPN

SECN

CBS

ESPN

CBS

FSPN

CBS

SECN

CBS

7 p.m

6 p.m.

8 p.m.

8:30 p.m.

8:30 p.m.

4 p.m.

9 p.m.

6 p.m.

9 p.m.

4 p.m.

7 p.m.

1:30 p.m.

4 p.m.





867

828

UK Antonio Reeves

UM Norchad Omier

TV CHART



ROB
DILLINGHAM

Freshman Guard 6-3 | 176 Hickory, N.C. Overtime Elite



JUSTIN EDWARDS

Freshman Guard 6-8 | 203 Philadelphia Imhotep Institute Charter HS



2 AARON BRADSHAW

Freshman Forward 7-1 | 226 Roselle, N.J. Camden HS



3

Sophomore Guard 6-8 | 222 Leetsdale, Pa. Quaker Valley HS (ah-DO THEE-air-oh)

Anou

THIERO



TRE MITCHELL

Graduate Student
Forward
6-9 | 231
Pittsburgh
West Virginia Univ.



ANTONIO REEVES

Senior Guard 6-6 | 195 Chicago Illinois State Univ.



GRANT DARBYSHIRE

Guard 6-3 | 190 Cincinnati Sycamore HS



BRENNAN
CANADA

Graduate Student Forward 6-5 | 200 Mount Sterling, Ky. George Rogers Clark HS



REED SHEPPARD

Freshman Guard 6-3 | 187 London, Ky. North Laurel HS



JOEY HART

Freshman Guard 6-5 | 203 Linton, Ind. Linton-Stockton HS



D.J. WAGNER

Freshman Guard 6-4 | 192 Camden, N.J. Camden HS



WALKER HORN

Sophomore Guard6-3 | 190
Austin, Texas
Westlake HS



JORDAN BURKS

Freshman Forward 6-8 | 202 Decatur, Ala. Overtime Elite



KAREEM WATKINS

Senior Guard 5-8 | 175 Camden, N.J. Kingsway Regional HS



UGONNA ONYENSO

Sophomore Forward 7-0 | 247 Owerri, Imo State, Nigeria Putnam Science Acad. (ooo-GAH-na ON-yen-so)



Zvonimir Ivišić

Freshman Forward 7-2 | 234 Vitez, Croatia (ZVON-uh-meer EE-veesitch)



JOHN CALIPARI

Head Coach 15th Season (cal-uh-PEAR-ee)



BRUISER FLINT

Assoc. to the HC
Fourth season at UK
Third season as
associate to the head coach



ORLANDO ANTIGUA

Associate Coach Eighth season at UK Third season as associate



CHIN COLEMAN

Assistant Coach
Third season at UK
Third season as assistant



CHUCK MARTIN

Assistant Coach
First season at UK
First season as assistant



JOHN WELCH

Assistant Coach
First season at UK
First season as assistant

Alphabetical Roster

			- Ail	JIIGD	CCIC	ui Nostei
No.	NAME	Pos.	Нт.	WT.	CL.	HOMETOWN (PREVIOUS SCHOOL)
2	Aaron Bradshaw	F	7-1	226	Fr.	Roselle, N.J. (Camden HS)
23	Jordan Burks	F	6-8	202	Fr.	Decatur, Ala. (Overtime Elite)
14	Brennan Canada	F	6-5	200	Gr.	Mount Sterling, Ky. (George Rogers Clark HS)
13	Grant Darbyshire	G	6-3	190	So.	Cincinnati (Sycamore HS)
0	Rob Dillingham	G	6-3	176	Fr.	Hickory, N.C. (Overtime Elite)
1	Justin Edwards	G	6-8	203	Fr.	Philadelphia (Philadelphia Imhotep Institute HS)
20	Joey Hart	G	6-5	203	Fr.	Linton, Ind. (Linton-Stockton HS)
22	Walker Horn	G	6-3	190	So.	Austin, Texas (Westlake HS)
44	Zvonimir Ivišić	F	7-2	234	Fr.	Vitez, Croatia
4	Tre Mitchell	F	6-9	231	Gr.	Pittsburgh (West Virginia University)
33	Ugonna Onyenso	F	7-0	247	So.	Owerri, Imo State, Nigeria (Putnam Science Acad.)
12	Antonio Reeves	G	6-6	195	Sr.	Chicago (Illinois State University)
15	Reed Sheppard	G	6-3	187	Fr.	London, Ky. (North Laurel HS)
3	Adou Thiero	G	6-8	222	So.	Leetsdale, Pa. (Quaker Valley HS)
21	D.J. Wagner	G	6-4	192	Fr.	Camden, N.J. (Camden HS)
25	Kareem Watkins	G	5-8	175	Sr.	Camden, N.J. (Kingsway Regional HS)

On the Bench

Head Coach: John Calipari (Clarion, 1982)

Associate to the Head Coach: James "Bruiser" Flint (St. Joseph's, 1987)

Associate Coach: Orlando Antigua (Pittsburgh, 1995)

Assistant Coaches: Ronald "Chin" Coleman (Lamar, 1997), Chuck Martin

(Monmouth, 1993), John Welch (UNLV, 1986)

Assoc. AD/Basketball Operations: Chris Woolard (UCLA, 1997)
Director of Basketball Admin.: Will Barton (Kentucky, 2013)

Assistant to the Head Coach and Director of Player Development.:

Brett Rybak (Otterbein, 2008)

Strength and Conditioning Coach: Brady Welsh (Eastern Illinois, 2015) Head Athletic Trainer: Geoffrey Staton (North Carolina, 2007)

Equipment Manager: Mark Evans (Kentucky, 2013)

POLLS, STATS, MEDIA INFO

Weekly Media Schedule

 $27_{\mathsf{Mon.}}$

Practice | 3 p.m.
Assistant coach availability | TBD

UK Healthcare John Calipari Radio Show | 7 p.m. ET **28** Tue.

vs. Miami 7:30 p.m. | ESPN $29_{\text{Wed.}}$

Practice | 3 p.m.

No media availability

30_{Thu.}

Practice | 3 p.m.

No media availability

 $\mathbf{1}_{\mathsf{Fri}}$

Practice | 3 p.m.

Player media availability | TBD **2** Sat.

vs. UNC Wilmington 4 p.m. | SEC Network all times ET unless indicated otherwise $\bf 3$ Sun.

Player off day

No media availability

SEC [NICAA]

Communications & PR Staff



Deb Moore

Senior Associate Director Cell - 859.559.5781 Email - deb.moore@uky.edu

Media Information

CREDENTIAL REQUESTS

Requests for single-game credentials will open **14** days prior to the deadline date and close **five** days prior to game day online at sportssystems.com/Kentucky.

CREDENTIAL CRITERIA

The University of Kentucky's decision to issue credentials to a media outlet for the purposes of covering a UK basketball home or away event is determined by a variety of factors. They include the following:

- Priority is given to outlets based on circulation size/ household reach/unique site visitors
- Additional consideration is based on amount of original content generated, number of full-time employees of the outlet, length of existence of the outlet and the journalist experience of the reporter(s)
- Attendance at Kentucky media sessions, including Olympic sport opportunities and the intention/ability to cover all 22 sports at Kentucky both at home and on the road, also is considered.
- on the road, also is considered
 Professionalism, which includes is not limited to conduct at games, press conferences, practices, on social media, etc.

Being granted credentials at another institution/event does not equate to meeting the criteria for the University of Kentucky. Being granted credentials for one UK event does not guarantee approval for other UK events. The University of Kentucky has the right to deny or revoke credentials under its own discretion. Credentialing also is dependent on space availability.

INTERVIEW POLICIES-GENERAL

All interviews with University of Kentucky basketball players or staff members must be arranged through the Communications and Public Relations office. Media should never contact a player or coach directly.

The Wildcat Coal Lodge, dormitories, team locker rooms and other team quarters are private team areas. Media members are not permitted in these areas unless accompanied by appropriate university personnel.

PRACTICE/PRESS CONFERENCES

Other than announced exceptions, UK basketball practices are closed to the media.

Player interviews are conducted pregame weekly and will be available to all UK media. UK will accept requests for player interviews, but they must be submitted 24 hours prior to the scheduled availability.

Coach John Calipari will meet with members of the media at least once a week in the Memorial Coliseum Media Room.

Game-day shoot-arounds are closed to the media.

TELEPHONE PLAYER INTERVIEWS

Telephone interviews are available to the media on a call-back basis. Individual player and coach telephone numbers will not be given to members of the media.

Players are instructed not to conduct interviews when contacted directly by telephone. The Communications and Public Relations office will arrange for telephone interviews at a time most convenient for the student-athlete.

Other special requests are handled on a case-by-case basis.

POSTGAME INTERVIEWS

Following each game, there is a cooling-off period, during which time the players shower and dress. Approximately 10 minutes after the game ends, Coach Calipari conducts his postgame press conference while a player speaks to the UK Sports Network.

The Polls

Associated Press Top 25 Nov. 27

- 1. Purdue (60)
- 2. Arizona (1)
- Marquette
 UConn (2)
- 5. Kansas
- 6. Houston
- 7. Duke
- 8. Miami
- 9. Baylor
- 10. Tennessee
- 11. Gonzaga
- 12. Kentucky
- 13. Florida Atlantic
- 14. Texas A&M
- 15. Creighton
- 16. Texas
- 17. North Carolina
- 18. Villanova
- 19 RYLL
- 20. Colorado State
- 21. Mississippi State
- 22. James Madison
- 23. Alabama
- 24. Illinois
- 25. Oklahoma

Receiving Votes: Memphis, San Diego State, Colorado, Ohio State, TCU, Michigan State, Auburn, UCLA, Princeton, Arkanasa, Iowa State, Florida State, Liberty, Southern Cal, Nevada, Virginia, Clemson, Ole Miss, Nebraska, South Carolina, Cincinnath, Kansas State, Bradley

USA Today Coaches Poll Nov. 27

- 1. Purdue (32)
- 2. Arizona
- 3. Marquette
- 4. UConn
- 5. Houston
- 6. Kansas
- 7. Duke
- 8. Miami
- 9. Baylor
- 10. Gonzaga
- 11. Tennessee
- 12. Kentucky
- 13. Texas A&M 14. Creighton
- 15. Villanova
- 16. North Carolina
- 17. Florida Atlantic
- 18. Texas
- 19. BYU
- 20. Alabama
- 21. Colorado State
- 22. Mississippi State
- 23. James Madison 24. Illinois
- 25. Michigan State

Receiving Votes: Memphis, Virginia, UCLA, TCU, San Diego State, Oklahoma, Colorado, Ohio State, Clemson, Auburn, Princeton, Nevada, Iowa State, Southern Cal, Liberty, Bradley, Cincinnati, Arkansas, Florida

SEC Standings

Team	SEC Record	Overall Record
Mississippi State	0-0	6-0 (1.000)
Ole Miss	0-0	5-0 (1.000)
South Carolina	0-0	5-0 (1.000)
Texas A&M	0-0	6-1 (.857)
Alabama	0-0	5-1 (.833)
Kentucky	0-0	5-1 (.833)
Auburn	0-0	4-1 (.800)
Missouri	0-0	5-2 (.714)
Florida	0-0	4-2 (.667)
LSU	0-0	4-2 (.67)
Tennessee	0-0	4-2 (.667)
Arkansas	0-0	4-3 (.571)
Georgia	0-0	3-3 (.500)
Vanderbilt	0-0	3-3 (.500)
		* (*)

*as of Nov. 26

UK in the Rankings

Team Rankings

Lategory	Stat	SEC [INCAA]
Scoring	94.3	2nd [4th]
	72.2	11th [206th]
Scoring Margin	+22.2	2nd [14th]
Free-Throw %	.734	6th [98th]
Field-Goal %	.506	2nd [22nd]
Field-Goal % Def.	.406	6th [117th]
3-Point FG %	.425	2nd [5th]
		8th [199th]
3-Point FG % Def.	.329	
	38.50	7th [128th]
Opponent Rebs. Per Game		13th
Rebounding Margin	+1.8	9th [176th]
Blocks Per Game	4.8	6th [60th] 1
Assists Per Game	20.0	1st [8th] 1
Steals Per Game	10.2	2nd [22nd]
Turnover Margin	+6.8	1st [11th] 1
	+2.45	1st [2nd]
	9.33	13th [277th]
	29.17	2nd [53rd]
Def. Rebound %	.735	7th
Off. Rebound %	.263	13th
3-Point FG Per Game	12.3	1st [2nd]
3-FUILL FO FEL Gallie	12.3	131 [2110]

Individual Rankings

Category/Player Assist-to-TO Ratio/Mitchell Assist-to-TO Ratio/Dillingham Assist-to-TO Ratio/Sheppard Assist-to-TO Ratio/Sheppard Assist-to-TO Ratio/Sheppard Assists Per Game/Dillingham Assists Per Game/Mitchell Assists Per Game/Mitchell Assists Per Game/Mitchell Bocks Per Game/Mitchell Bocks Per Game/Sheppard Double-Doubles/Thiero Cield-Goal %/Mitchell Field-Goal %/Mitchell Field-Goal %/Mitchell Field-Goal %/Reeves Minutes Per Game/Mitchell Minutes Per Game/Mitchell Minutes Per Game/Mitchell Minutes Per Game/Mitchell Def. Rebs. Per Game/Thiero Diff. Rebs. Per Game/Mitchell Bebounds Per Game/Mitchell Rebounds Per Game/Mitchell Rebounds Per Game/Mitchell Rebounds Per Game/Mitchell	Stat 7.00 7.00 3.62 3.62 3.7 3.5 3.7 3.5 3.5 3.7 3.5 3.7 3.5 3.7 3.5 3.7 3.7 3.5 3.7 3.7 3.7 3.7 3.7 3.7 3.7 3.7 3.7 3.7	SEC [NCAA] 1st [6th] 4th [50th] 6th [87th] 8th [14th] 2nd [59th] 9th [195th] 10th [225th] 10th [225th] 10th [245th] 10th [45th] 10th [45th] 10th [16th] 16th [16th] 16th [16th] 17th [109th] 6th [91st] 17th [109th] 12th [195th] 12th [295th] 10th [205th] 17th [205th] 18th [21th] 19th [182nd] 18th [328th] 19th [182nd] 18th [338th] 19th [168th] 19th [18th] 19th [18th]
Off. Rebs. Per Game/Thiero	2.20	14th [272nd
Off. Rebs. Per Game/Mitchell	2.00	18th [338th]
Rebounds Per Game/Thiero	7.4	9th [168th]
Steals Per Game/Shéppard	3.17	1st [8th]
Steals Per Game/Mitchell	1.67	12th [218th]
Steals Per Game/Wagner	1.67	12th [218th]
Steals Per Game/Dillingham	1.50	14th [310th]
B-Point %/Reeves	.447	2nd [44th]
B-Pointers Per Game/Reeves	3.50	1st [14th]
B-Pointers Per Game/Dillingham	2.33	5th [152nd]
3-Pointers Per Game/Sheppard	2.33	5th 152nd

*as of Nov. 24

ESPN2

4 p.m.

5 p.m.

SEC Network

SEC Network+

Upcoming in the SEC

Nov. 28-Dec. 2

Contest	Time	TV Network
Tuesday, Nov. 28		
Notre Dame at South Carolina	7 p.m.	SEC Network
Mississippi State at Georgia Tech	7 p.m.	ACC Network
LSU at Syracuse	7 p.m.	ESPN2
Miami at Kentucky	7:30 p.m.	ESPN
Missouri at Pitt	7:30 p.m.	ESPNU
NC State at Ole Miss	9 p.m.	ESPN2
Clemson at Alabama	9:30 p.m.	ESPN
Wednesday, Nov. 29		
Florida at Wake Forest	7:15 p.m.	ESPNU
Texas A&M at Virginia	7:15 p.m.	ESPN2
Tennessee at North Carolina	7:15 p.m.	ESPN
Boston College at Vanderbilt	9:15 p.m.	SEC Network
Georgia at Florida State	9:15 p.m.	ACC Network
Virginia Tech at Auburn	9:15 p.m.	ESPN2
Duke at Arkansas	9:15 p.m.	ESPN
Friday, Dec. 1		
Mercer at Georgia	7 p.m.	SEC Network+
George Washington at S. Carolina	7 p.m.	SEC Network+
SE Louisiana at LSU	8 p.m.	SEC Network+



2023-24 Kentucky Men's Basketball

Saturday, Dec. 2

Memphis at Ole Miss

UNC Wilmington at Kentucky

NOTES

Honoring the Cats

Aaron Bradshaw

· Kareem Abdul-Jabbar Award Watch List

Justin Edwards

- Wooden Award preseason Player of the Year watch list
- Sporting News Preseason Third-Team All-America
- Naismith Trophy preseason Watch List
- Preseason First-Team All-SEC (media)
- Preseason Second-Team All-SEC (coaches)
- Julius Erving Award Watch List

Antonio Reeves

- Preseason First-Team All-SEC (coaches)
- Preseason Second-Team All-SEC (media)
- Jerry West Award Preseason Watch List

D.J. Wagner

· Bob Cousy Award Preseason Watch List

Clutch Free Throws

Free throws during a two-possession game (six points or less) at any point with 3:00 or less to play or overtime:

Player	FTs	Pct.
D.J. Wagner	5-6	.833
Tre Mitchell	4-6	.667
Rob Dillingham	1-2	.500
Adou Thiero	0-2	.000
Kentucky	10-16	.625

All-Time Winningest Schools

SCHOOL	WINS
1. Kentucky	2,380
2. Kansas	2,375
3. North Carolina	2,348
4. Duke	2,278
5. UCLA	1,990
6. Temple	1,980
7. Syracuse	1,977
8. Notre Dame	1,953
9. St. John's	1,924
10. Indiana	1,915
	*As of Nov. 24, 2023

Last Time Out: Marshall Recap

wav."

Putting points on the board has not been a problem for Kentucky so far this season. But on Friday night against Marshall, the Cats took their scoring prowess to another level.

Kentucky put up 69 points in the first half, the most points ever scored by any team in a half at Rupp Arena history. The 69 points is also the fourth-highest first half total in Kentucky's basketball history. It was all part of a 118-82 Kentucky win. The 118 points mark the most ever scored by a John Calipari-coached Kentucky team

D.J. Wagner had 28 points to lead Kentucky in scoring. Antonio Reeves had 23 points for the Cats and Tre Mitchell had 18. Rob Dillingham hit seven of his eight shots on his way to 16 points, while Reed Sheppard had 12 and Justin Edwards added 10. Four of those players (Reeves 15; Mitchell 14; Wagner 13; and Edwards 10) had double figures in points by halftime.

Calipari was impressed with his team's offense on Friday night. "We played good. It was based on assists, shots made," Calipari said. "We're creating great opportunities for guys who can shoot. If you have a bunch of guys who can shoot like this, you play this

One of the main sparks for the Kentucky offense this season has been a pair of reserve freshman guards. Dillingham and Sheppard may not start for the Cats but they are making things happen.

On Friday night, Dillingham assisted on five of Kentucky's first 11 field goals and also made his first seven shots in the game on his way to 16 points. Dillingham dished out a career-high eight assists in the game

Sheppard continues to do a little bit of everything for Kentucky. On Friday, the London, Kentucky, native scored 12 points, grabbed seven rebounds, dished out six assists and had two steals.

Kentucky has now scored at least 81 points in each of its first six games. The last time the Cats did that was in the 1970-71 season

Running, Gunning and Sharing ... Oh, My!

To say that Kentucky is clicking offensively through the first six games of the season would be an understatement.

- The Cats have scored at least 81 points in each of their first five games for the first time since the 1970-71 season.
- UK is averaging 94.3 points per game for the season. That ranks fourth in the country.
- Kentucky scored a Calipari-era record 118 points against Marshall
- The Wildcats also put up a Rupp Arena-record 69 points in the opening half against the Thundering Herd.
- They're playing at a fast pace, averaging just 14.9 seconds per possession which ranks 16th in the country.
- UK is logging 19.3 fast-break points per game. That mark is the best in the Southeastern Conference and the 14th best in the nation
- Kentucky has made at least 12 3-pointers in four straight games (Kansas, Stonehill, Saint Joseph's, Marshall) for the first time since December of 1989.
- The Wildcats are averaging 12.3 made 3s per game. That is the best in the SEC and ranks second nationally.
- It's 3-point percentage (.425) ranks fifth in the country.
- UK has six players averaging double-figure points.
- The Wildcats lead the SEC and rank second nationally with a 2.45 assist-to-turnover ratio. Tre Mitchell tops the league and is in the top 10 nationally with an 7.0 assist-to-turnover ratio.
- Kentucky is dishing out 20.0 assists per game, ranking eighth in the country in that category. Four players have 20 or more assists (3.0 per game) thus far.
- Per KenPom, UK's offensive efficiency ranks seventh through games on Nov. 24.

Cats Historically Don't Count on the 3 ... But are Firing Away in 2023-24

Kentucky has never been reliant on the 3 under John Calipari, but this 2023-24 team is bucking the trend. Through six games, Kentucky is averaging 39.2% of its points from distance and a whopping 42.8% of its field-goal attempts are from 3-point range. The percentage of attempts is the highest in the Calipari era, while the percentage of makes is also the highest -- although the sample size is extremely low.

Against Stonehill, UK drained a Calipari-era record 17 3-pointers. That mark is also the most since making 20 against LSU in 1995. The Cats didn't just make their shots, however, they did it at a 53.1% clip.

Kentucky has drained at least 12 3-pointers in four straight games. That's the longest streak of at least 12 makes since December of 1989.

The highest percentage of 3-point shots taken under Calipari was the 2010-11 Final Four team that lofted 32.4% of its shots from beyond the arc. That team is also Calipari's top 3-point shooting team at Kentucky. The most attempts per game in the Calipari era was the 2016-17 squad that took 19.89 3-point shots per game. This squad is currently taking 29.0 attempts per game.

Not relying on the three certainly hasn't hurt the Wildcats. UK is 10-3 all-time under Calipari when making one or fewer from long range.

Year	% of Attempts from 3	3-Point FG%
2009-10:	.304	.363
2010-11:	.324	.397
2011-12:	.265	.378
2012-13:	.293	.346
2013-14:	.276	.332 (lowest)
2014-15:	.271 (lowest)	.349
2015-16:	.310	.366
2016-17:	.316	.353
2017-18:	.258	.357
2018-19:	.296	.354
2019-20	.266	.343
2020-21	.322	.336
2021-22	.279	.347
2022-23	.300	.347
2023-24	.428 (highest)	.425 (highest)

Taking Care of the Rock

Through six games this season, the young Cats value the rock. The Wildcats are averaging just 8.2 turnovers per game which ranks second in the country. UK's assist-to-turnover ratio is +2.45. That mark is good for second-best in the nation.

Against A&M-Commerce, Kentucky turned the ball over just three times. According to Big Blue History, of 1,633 UK games where turnovers are available, only two other games had fewer: Jan. 5, 2021 vs. Vanderbilt (2) and Dec. 20, 1983 vs. Cincinnati (2).

Per KenPom.com, UK's 10.8 turnover percentage ranks as the best in the country.

Tre Mitchell ranks sixth in the nation with a 7.00 assist-to-turn-over ratio to lead four Wildcats among the nation's top 115 performers.

Freshmen Phenoms

Kentucky's latest No. 1-ranked recruiting class has been another collection of the best talent the country has to offer -- and they've delivered thus far in big ways.

- Rob Dillingham has scored in double figures in all six games and currently ranks second on the squad with 16.0 points per game. He sparked a run against No. 1-ranked Kansas with four straight 3-pointers in a span of 90 seconds to lift UK to a firsthalf lead against the Jayhawks. Dillingham ranks fourth in the league with a 3.44 assist-to-turnover ratio and second with 5.2 assists per game. He ranks third in the nation per KenPom.com in offensive rating at 133.3
- Justin Edwards nearly had his first career double-double with 16 points and seven rebounds in a come-from-behind win over A&M-Commerce at home. He's averaging 10.0 points and 4.3 boards, while shooting 46.8% from the field and 75% from the charity stripe
- Reed Sheppard has provided a steady presence on both ends of the floor. He scored 25 points highlighted by 7 of 8 from 3-point range in the win over Stonehill. He's averaging 10.8 points per game and connecting on 66.7% from 3-point range, while leading UK in steals (19). Per KenPom.com, he ranks first in the country in overall plus/minus with him on the court. He's also fourth in steal percentage and third in 3-point percentage
- D.J. Wagner has a 2.4 assist-to-turnover ratio and did not commit one against No. 1 Kansas in 25 minutes of action. Wagner had a breakthrough game with a 22-point, 6-assist effort in the



NOTES

		2023-24 [.eaa-vei	ricit Co	mpa	irison		
Opponent	Biggest Lead	Biggest Deficit	Biggest Run	Changes	Ties	Led	Trailed	Result
NEW MEXICO ST.	40 (2nd)	4 (1st)	17-0	2	0	36:41	3:01	W, 86-46
A&M-COMMERCE		13 (1st)	9-0	1	0	27:41	11:20	W, 81-61
vs. Kansas	14 (2nd)	9 (1st)	8-0	10	8	18:58	15:29	L, 89-84
STONEHILL	37 (2nd)	6 (1st)	14-0	3	1	35:46	3:45	W, 101-67
SAINT JOSEPH'S	9 (2nd)	5 (1st)	8-0	3	8	33:05	7:23	W, 96-88 ^{0T}
MARSHALL	41 (2nd)	2 (1st)	10-0	2	0	38:07	1:18	W, 118-82
MIAMI	_		-	-		_	_	-
UNC WILMINGTO	N -	-	-	-	-	-	-	-
vs. Penn	-	-	-	-	-	-	-	-
vs. North Carolina			-	-		_	_	-
at Louisville	-	-	-	-	-	-	-	-
ILLINOIS STATE	-	-	-	-	-	-	-	-
at Florida	_		-	-		_	_	-
MISSOURI	-	-	-	-	-	-	-	-
at Texas A&M	-	-	-	-	-	-	-	-
MISSISSIPPI STATE	-	-	-	-	-	-	-	-
GEORGIA	-	-	-	-	-	-	-	-
at South Carolina	-	-	-	-	-	-	-	-
at Arkansas	-	-	-	-	-	-	-	-
FLORIDA	-	-	-	-	-	-	-	-
TENNESSEE	-	-	-	-	-	-	-	-
at Vanderbilt	-	-	-	-	-	-	-	-
GONZAGA	-	-	-	-	-	-	-	-
OLE MISS	-	-	-	-	-	-	-	-
at Auburn	-	-	-	-	-	-	-	-
at LSU	-	-	-	-	-	-	-	-
ALABAMA	-	-	-	-		-	-	-
at Mississippi Stat	e -	-	-		_	_	-	-
ARKANSAS	-	-	-			_	_	-
VANDERBILT	-	-	-	-		-	-	-
at Tennessee	-	-	-		_	_	-	-
BIGGEST/MOST	41	13	17-0	10	8	38:07	15:29	
TOTALS						190:18	42:16	

overtime win over Saint Joseph's. He followed that performance up with 28 points and five assists against Marshall. He's averaging 14.5 points per game and adding 3.7 assists per game

• Jordan Burks is this team's energy guy off the bench. He is averaging 3.7 rebounds per game in just over 12 minutes of action. Burks had the best plus-minus against Kansas at plus-19

Veteran Voices

For all that the 2023-24 class is providing this team, three veterans in Antonio Reeves, Tre Mitchell and Adou Thiero are the glue guys.

- Mitchell leads the team in rebounding (37), minutes played (34:21 per game) and turnovers (3). He is averaging 15.0 points per game and 6.2 rebounds, while also dishing 21 assists. Mitchell was clutch for the Cats against Saint Joseph's with a dunk that tied the game to force overtime and then opened the extra period with back-to-back threes. He scored a season-high 22 points in the win
- Reeves paces the team at 19.0 points per game and 21 made 3-pointers thus far. He's connected on at least one from long range in 17 straight dating back to last season. He's scored 20 or more points in four of the six games
- Thiero is averaging 8.0 points and a team-high 7.4 rebounds per game in five starts. He registered his first-career double-double with 16 points and 13 boards against No. 1 Kansas. He's connecting on 48.3% from the floor

Forever Young

Similar to early teams under John Calipari's direction, the 2023-24 Kentucky Wildcats are one of the nation's youngest teams. With an average age of 20.0 years, the Cats rank as the seventh youngest team in the country. Only Arizona, at 19.77 years is younger from a Power Five standpoint.

This UK team is powered by the nation's No. 1 recruiting class. Calipari has had success before with teams led by the nation's best first-year players. Results of other No. 1 ranked classes under Calipari and corresponding seasons:

- 2010 35-3 (SEC Champion, SECT Champion, Elite Eight)
- 2011 29-9 (SECT Champion, Final Four)
- 2012 38-2 (SEC Champion, National Champion)
- 2013 21-12
- 2014 29-11 (Final Four)
- 2016 27-9 (SEC Champion, SECT Champion, Sweet 16)
- 2017 32-6 (SEC Champion, SECT Champion, Elite Eight)

Wildcats Ink Four for 2024

Kentucky men's basketball head coach John Calipari announced the signing of four standout student-athletes to the program's 2024 signing class on Nov. 16. Somto Cyril, Boogie Fland, Travis Perry and Jayden Quaintance each inked national letters of intent with UK during the fall signing period.

In every season but one of the Calipari era, the Wildcats have signed a top-three recruiting class according to the Recruiting Services Consensus Index, which tallies major recruiting rankings and plugs them into a formula to calculate a consensus ranking. With the additions, Kentucky has signed 74 top-50 recruits, 58 top-25 players and 34 top-10 players (according to Rivals) in what will now be Calipari's 16 recruiting classes at Kentucky.

- Somto Cyril (Enugu, Nigeria): Forward | 6-10, 240 pounds | No. 44 overall by Rivals, No. 55 by ESPN and No. 68 by 247Sports | Through the preseason of his senior year, Cyril is averaging 11.6 points, 11.7 rebounds and 3.6 blocks per game while shooting 70.5% from the field for Rod Wave Elite and Overtime Elite | As a junior, he logged 8.1 points, 6.4 rebounds and 3.4 blocks per game | Was named the OTE Defensive Player of the Year as a junior after leading the league in blocks per game at 3.4
- Boogie Fland (Bronx, N.Y.): Guard | 6-2, 170 pounds | No. 10 overall by Rivals, No. 18 by ESPN and No. 33 by 247Sports | Averaged 18.11 points, 4.2 rebounds, 3.7 assists and 2.0 steals per game as a junior | Logged 14.4 points, 5.0 rebounds, 2.7 assists and 1.9 steals as a sophomore | Played for USA Basketball U17 National Team and helped team to a gold medal at the 2022 FIBA U17 World Cup | Naismith Boys High School Player of the Year preseason watch list selection
- Travis Perry (Eddyville, Ky.): Guard | 6-2, 170 pounds | No. 70 overall by 247Sports, No. 84 by ESPN and No. 92 by Rivals | Ranked



third in the state in scoring as a junior at 31.6 points per game, while adding 6.1 rebounds | Shot 52.3% from the field, 44.9% from long range and 87.4% from the charity stripe | 2023 Gatorade Kentucky Player of the Year | A varsity player since the seventh grade, Perry is the state of Kentucky's all-time leading scorer (4,359) and 3-pointers made (463) entering his senior season

• Jayden Quaintance (Cleveland, Ohio): Forward | 6-9, 230 pounds | No. 9 overall by 247Sports, No. 11 by Rivals and No. 14 by ESPN | Led North Laurel to the state Sweet 16, averaging 25.2 points, 7.6 assists, 6.8 rebounds and 4.4 steals per game as a junior | Averaged 17.3 points, 11.6 boards, 2.4 blocks, 1.4 assists and 1.4 steals per game as a junior | Reclassified from the 2025 class to the 2024 class and played up an age group during the Nike grassroots circuit this summer where he averaged 9.9 points, 6.2 boards, 1.6 blocks and 1.4 assists | Owns a 7-foot-3-plus wingspan | Won a gold medal with Team USA at the 2023 FIBA Americas U16 Championship where he averaged 6.7 points, 6.5 rebounds and 2.8 blocks per game | Naismith Boys High School Player of the Year preseason watch list selection

Calipari Ahead of the Pack

Through 14 seasons at Kentucky, John Calipari's time in Lexington has been every bit as successful -- and more -- as fans hoped it would when he agreed to become the head coach at Kentucky in the spring of 2009.

By just about every measure, he is the most successful coach in college basketball during the last decade-plus. Among schools who have been to at least two Final Fours since 2009-10, Calipari ranks:

- First in NCAA Tournament wins (32)
- First in Final Four appearances (four)
- First in Elite Eight appearances (seven)
- First in Sweet Sixteen appearances (eight)
- Second in league tournament titles (six)
- Third in regular-season conference titles (six)
- Third in NCAA titles (one)

Playing the New Role of Underdog

Led by 15th-year head coach John Calipari, Kentucky was picked fourth in the Southeastern Conference Preseason Poll, behind Tennessee, Texas A&M and Arkansas. Freshman Justin Edwards was named to the preseason All-SEC First Team, while senior Antonio Reeves garnered preseason All-SEC Second Team laurels by the media. The coaches voted Reeves to the first team and Edwards to the early-season second team.

- UK has won the regular-season title 49 times in the history of the program
- Kentucky has captured the SEC Tournament crown 31 times
- Calipari has directed his teams to regular-season SEC crowns in 2010, 2012, 2015, 2016, 2017 and 2020
- Kentucky has claimed the SEC Tournament title six times under his direction in 2010, 2011, 2015, 2016, 2017 and 2018

Calipari Leading the Way in SEC Play

John Calipari leads the way among all current SEC head coaches in 2023-24 in career wins, league victories and titles. He is also ascending the all-time charts in league history:

- Calipari owns 392 victories as UK's head coach, ranking as the fourth-most wins by a coach leading an SEC program in the conference's history. Adolph Rupp (875), Billy Donovan (467) and Dale Brown (448) are the only others who have more
- Calipari is fifth all-time in SEC regular-season wins with 185. Rupp (397) has the most. C.M. Newton is fourth with 195. Donovan (200) and Brown (238) are the others head of Calipari
- Calipari is 24-7 in the SEC Tournament. His 24 victories are tied with Tubby Smith for the third-most in tournament history. Only Donovan (27) and Wimp Sanderson (25) have more
- · Calipari has won six SEC Tournament titles. Only Alabama (8) has more in program history than Calipari has won in total
- From his time at UMass, Calipari ranks ninth in total wins (193) and eighth in wins in Atlantic 10 regular-season play (91). In his time at Memphis, Calipari accumulated the second-most total victories (252) and the most regular-season wins (133) in Conference USA history

Four on National Watch Lists

Four Wildcats -- D.J Wagner, Antonio Reeves, Justin Edwards and Aaron Bradshaw -- are on major national watch lists to begin the season.

Wagner is on the watch list for the Bob Cousy Award (best point guard), while Reeves is on the Jerry West Award list (best shooting guard), Edwards is on the Julius Erving Award list (best small forward) and Bradshaw is on the Kareem Abdul-Jabbar list (best center).

Edwards was also named to the Naismith Trophy preseason watch list and the Wooden

• In its history, Kentucky's Malik Monk (2017) won the West Award, Tyler Ulis (2016) captured the Cousy Award and Oscar Tshiebwe (2022) was tabbed the Abdul-Jabbar winner

UK Ranked to Begin the Season

Led by 15th-year head coach John Calipari, once again, Kentucky began the season ranked in the Associated Press Top 25, checking in at No. 16. For the week of Nov. 13, UK is No. 17 in the AP poll.

- Eight Kentucky opponents enter the 2023-24 season ranked in the Top 25, including four nonconference opponents
- Per the preseason rankings, UK is slated to play 13 games against 10 NCAA Tournament teams from a season ago

Calipari to Receive John R. Wooden Award Legends of Coaching <u>Honor</u>

Kentucky men's basketball head coach John Calipari will receive the John R. Wooden Award Legends of Coaching honor in 2024. Calipari will be presented with the honor along with the 2024 Wooden Award winners on April 12, 2024.

The Legends of Coaching Award was adopted by the Wooden Award Steering Committee in 1999. The honorees are selected based on character, success on the court, graduation rate of student-athletes in their basketball program, coaching philosophy and identification with the goals of the John R. Wooden Award.

'To receive an honor in John Wooden's name is really special to me because he not only is the greatest coach of all-time, but because of the relationship I developed with his family over the years," Calipari said. "His daughter, Nan, and he have been so kind to me. I look forward to April and hopefully having a Player of the Year candidate there with me."

The Naismith Memorial Basketball Hall of Famer and 2012 Nell & John R. Wooden Coach

GENERAL INFORMATION

Location: Lexington, Ky. Enrollment: 32,710 Founded: 1865

Measurables **Rob Dillingham**

Wing Span

Lane Agility

Standing Vert.

Max Vert.

3/4-Court Sprint

1. Ugonna Onyenso - 7'4" 1. Reed Sheppard - 10.40

T1. Joey Hart - 33.0"

1. Jordan Burks - 40.5"

1. D.J. Wagner - 3.161 2. Antonio Reeves - 3.201

2. Aaron Bradshaw - 7'1" 2. D.J. Wagner - 10.50 T1. Kareem Watkins - 33.0" 2. Rob Dillinghamd - 40.0" 3. Jordan Burks - 7'0" 3. Rob Dillingham - 10.54 3. Rob Dillingham - 32.0"

T3. Joey Hart - 39.0"

3. Adou Thiero - 3.221

T4. Tre Mitchell - 6'11" 4. Brennan Canada - 10.95 4. Adou Thiero - 31.0" T3. Kareem Watkins - 39.0" 4. Rob Dillingham - 3.225 T4. Adou Thiero - 6'11" 5. Antonio Reeves - 11.07 5. Jordan Burks - 30.5"

T5. Adou Thiero - 38.5"

T5. Reed Sheppard - 38.5" 5. Reed Sheppard - 3.288

*Zvonimir Ivišić was not measured



Colors: Blue and White Nickname: Wildcats Conference: Southeastern Conference All-Time Record: 2,380-749-1 (76.1%) Arena: Rupp Arena (20,500) Rupp Arena Record: 652-81 (88.9%) - 48th season NCAA Championships: 8 (1948, '49, '51, '58, '78, '96, '98, 2012) NCAA Runners-Up: 4 (1966, '75, '97, 2014) NCAA Tournament Record: 129-53 (70.9%) Last NCAAT Appearance: 2022, First Round President: Dr. Eli Capilouto (Alabama, 1971) Athletics Director: Mitch Barnhart (Ottawa, 1981) MBB Administrators: Marc Hill (Iowa Wesleyan, 1993), Ray Oliver (Kansas, 1985) Head Coach: John Calipari (Clarion, 1982) Calipari On-Court Record: 837-254 (76.7%) Calipari UK Record: 392-114 (77.5%) Athletics Phone Number: 859.257.8000 Starters Returning/Lost: 0/5 Players Returning/Lost: 7/8

Quick Facts

NOTES

of the Year Leadership Award winner Calipari has tried to lead by example and instill servant leadership as one of the pillars of his program. He continually encourages his players to lead with a kind heart and has included them in a number of causes throughout his career. Those experiences, while a player under Calipari, have paved the way for the likes of Devin Booker, DeMarcus Cousins and John Wall to earn the NBA's Cares Community Assist Award.

All 29 players at UK who were eligible to graduate by the end of their senior years walked away with a diploma in hand, including five players who earned their degree in just three years. Calipari's teams routinely have posted a combined team grade-point average of 3.0 or better.

Calipari has spearheaded the creation of the John McLendon Minority Leadership Initiative, a nationwide coach-driven initiative to provide minorities a jump-start to their careers through practical experiences, opportunities to build their network and instilling the values of John McLendon: integrity, education, leadership and mentorship. Participants in the initiative will be known as MLI Future Leaders.

Just last November, Calipari also was recognized for his work in putting others first when he received the Jefferson Award for Outstanding Public Service in Sports by Multiplying Good. The organization, which has honored many of the country's most significant trailblazers and changemakers for more than 50 years, is the world's most foremost and highly-celebrated organization focused on and honoring public service.

Martin, Welch Join UK Coaching Staff

Head coach John Calipari added a pair of coaching veterans to his staff for the 2023-24 season when he tabbed Chuck Martin and John Welch as assistant coaches over the summer.

- Martin adds more than 20 years of collegiate coaching experience to the Wildcats' staff, most recently serving as an assistant this past season on Dana Altman's staff at Oregon, where he worked with All-Pac-12 First Team pick N'Faly Dante. Prior to Oregon, Martin spent five seasons on staff at South Carolina, serving as assistant coach for four season and another as associate head coach. With the Gamecocks, Martin helped develop 2018 Southeastern Conference Co-Defensive Player of the Year and All-SEC First Team selection Chris Silva along with 2019 SEC Sixth Man of the Year Hassani Gravett
- Martin will be tasked with providing strategies to help advance the program while offering additional counsel on all aspects of the program including recruiting, scouting, player development and special projects as assigned by the head coach. As recruiting coordinator, he will independently manage official and unofficial visits and be responsible for all recruiting strategy for the program
- Welch has served as an assistant coach in the NBA for nearly 20 years and spent almost 10 years on a collegiate staff prior to moving into the professional ranks. He has worked under notable coaches such as Doc Rivers, George Karl, Jason Kidd, Hubie Brown and Jerry Tarkanian
- Welch will be tasked as serving as a vital part of Calipari's game-planning strategy, while being a primary contributor to UK's scouting. Furthermore, Welch will be integral in the development and implementation of all individual on-court player training. This will include individual workouts and film sessions to improve skills, decision making and efficiency

Always Efficient

According to Ken Pomeroy's calculations on kenpom.com, Kentucky teams under John Calipari have consistently ranked among the most efficient teams in the country per possession. Pomeroy's rankings as of Nov. 24, 2023:

Season	Offense (Rank)	Defense (Rank)	Overall
2023-24	118.9 (7)	97.6 (61)	17th
2022-23	116.2 (17)	98.8 (68)	27th
2021-22	120.0 (5)	94.3 (36)	6th
2020-21	108.0 (84)	93.1 (35)	49th
2019-20	112.7 (24)	95.1 (52)	29th
2018-19	117.6 (14)	90.1 (8)	8th
2017-18	115.8 (24)	95.4 (22)	17th
2016-17	119.1 (12)	91.4 (7)	4th
2015-16	120.4 (5)	98.0 (53)	6th
2014-15	119.3 (5)	86.5 (2)	1st
2013-14	117.6 (10)	96.9 (41)	11th
2012-13	108.8 (42)	99.1 (129)	42nd
2011-12	122.9 (2)	88.2 (9)	1st
2010-11	118.1 (7)	90.4 (15)	6th
2009-10	116.1 (15)	86.2 (6)	3rd

The Winner is ... D.J. Wagner

The Wildcats garnered their first Southeastern Conference weekly award on Nov. 27 when D.J. Wagner was tabbed the league's top-performing freshman. Wagner averaged 25.0 points and 5.5 assists per game in an overtime win over Saint Joseph's and a record-breaking victory over Marshall.

Kentucky has dominated the weekly SEC awards with John Calipari at the helm. UK has won more weekly SEC honors (126) than any other school during the Calipari era, including 95 SEC Freshman of the Week awards and 31 SEC Player of the Week honors.

S-E-C! S-E-C! S-E-C!

Kentucky is the Southeastern Conference's gold standard. Since the SEC's inception in 1932-33, the Wildcats are the most dominant team in the league, recording a 1,046-303 mark (77.5%) in regular-season conference play. Only Alabama has won more than 800 regular-season SEC games and no other team owns a better winning percentage.

- UK has averaged 11.6 wins and only 3.4 losses per season in 90 seasons in the SEC
- Kentucky has won 49 SEC regular-season titles and 31 SEC Tournament championships
- Kentucky is 11-3 in the opening game of the SEC season under John Calipari and 13-1 in the first home league opener. UK is 69-20 all-time in SEC openers
- The Wildcats have won 16 of the last 30 SEC Tournaments (the 2020 one was not played because of the COVID-19 pandemic)
- $\bullet \ \mathsf{UK} \ \mathsf{has} \ \mathsf{captured} \ \mathsf{at} \ \mathsf{least} \ \mathsf{a} \ \mathsf{share} \ \mathsf{of} \ \mathsf{six} \ \mathsf{of} \ \mathsf{the} \ \mathsf{last} \ \mathsf{14} \ \mathsf{SEC} \ \mathsf{regular-season} \ \mathsf{championships} \ \mathsf{under} \ \mathsf{John} \ \mathsf{Calipari}$
- Kentucky has played in the championship game of the SEC Tournament in eight of Calipari's 13 tourneys, winning six times (2020 tour-

Fullits Lei	L n z z e	
Game	Off. PPP	Def. PPP
NEW MEXICO STATE	1.23	0.66
TEXAS A&M-COMMERCE	1.23	0.92
vs. Kansas	1.01	1.07
STONEHILL	1.36	0.91
SAINT JOSEPH'S	1.20	1.10
MARSHALL	1.48	1.02
MIAMI	-	-
UNC WILMINGTON	-	-
vs. Penn	-	-
vs. North Carolina		-
at Louisville	-	-
ILLINOIS STATE		-
at Florida		-
MISSOURI		-
at Texas A&M		-
MISSISSIPPI STATE		-
GEORGIA		-
at South Carolina		-
at Arkansas		-
FLORIDA		-
TENNESSEE		-
at Vanderbilt		-
GONZAGA		-
OLE MISS		-
at Auburn		-
at LSU		-
ALABAMA		-
at Mississippi State	-	-
ARKANSAS	-	-
VANDERBILT	-	-
at Tennessee	-	_

Points Per Possession

Overall

UK offensive high - 1.48, MARSHALL, (11/24)

UK offensive SEC high -

UK offensive postseason high -

UK offensive low - 1.01, vs. Kansas (11/14)

UK offensive SEC low -

UK offensive postseason low -

Opp. offensive high - 1.10, vs. SAINT JOE'S (11/20)

Opp. SEC high -

Opp. postseason high -

Opp. offensive low - 0.66, NEW MEXICO ST. (11/6)

Opp. SEC low -

Opp. postseason low -

	Wins vs. Losses in 2023-24											
Result FG% Opp. FG% 3-Pt. FG% Opp 3-Pt. FG% FT% RPG APG TOPG BPG SPG PPG Opp PPG												
Wins	.547	.394	.456	.329	.734	37.8	21.2	8.2	5.2	10.4	96.4	68.8
Losses	.329	.475	.316	.333	.733	42.0	14.0	8.0	3.0	9.0	84.0	89.0



NOTES

nament not played because of COVID)

- UK won its 1,000th game in SEC regular-season action vs. Alabama on Jan. 11, 2020. Kansas has won 1,000 conference games when combining its records in the Big 6, Big 7, Big 8 and Big 12, but no other team in the country had won 1,000 or more regular-season league games in one conference alone
- Eight teams made the 2023 NCAA Tournament field
- The SEC has had 43 NCAA Tournament selections over the last six tournaments
- The SEC went 9-8 in NCAA Tournament games in 2023. SEC teams were 87-57 (60.4%) in the NCAA tourney since 2012
- The league has advanced at least one team to the Elite Eight in 10 of the last 13 tournaments and nine different SEC teams have advanced to the Sweet Sixteen in the last six NCAA Tournaments.
- As of the Nov. 27 Associated Press Top 25, the SEC has five teams ranked in the top 25. Four more are receiving votes

Big-Game Cal, Cats

Some notes about Cal's teams against the best of the best:

- Not only does Kentucky own a 69-50 record (58.0%) vs. Associated Press Top 25 teams under John Calipari, UK is 7-5 when both teams are ranked in the AP top five
- All-time, Calipari is 13-9 when both teams are ranked in the AP top five
- When both teams are ranked in the AP Top 25, Calipari's all-time record is 89-67, including a 58-39 mark at Kentucky
- When both are ranked in the top 10 he has a 27-22 record, including 16-15 at UK
- By defeating top-ranked Michigan State to start the 2019-20 season, UK knocked off the No. 1 team in consecutive seasons for the first time in school history. Kentucky downed Tennessee on Feb. 19, 2019
- With the win over MSU to begin 2019-20, the Wildcats have nine victories over the No. 1 team in 24 tries in program history
- Calipari is 6-5 all-time against the No. 1 ranked team

Cats Deliver the Knockout Punch

Kentucky is 333-15 (95.7%) in the John Calipari era when leading by at least 10 points at any time in the contest. Eleven of the 15 losses in the Calipari era are to conference opponents.

Perhaps most impressive of all is that 68.8% of games Calipari has coached in at Kentucky have produced 10-point leads at some point during the game for UK. The Wildcats have led by 10 points or more in a whopping 84.9% of Calipari's 392 career wins at Kentucky.

Hold Them to 55 Points, 40%

Defense has always been a recipe for success for the Wildcats under John Calipari. The special ingredient: 55 points. Kentucky is a perfect 90-0 under Calipari when holding the opponent

to 55 points or fewer, including 1-0 this season after limiting New Mexico State to 46 points.

The Wildcats are 216-10 (95.6%) under Calipari when limiting the opponent to 63 points or less, including 2-0 this season. Kentucky also fares well when it keeps the competition to 40% or less from the floor. UK is 235-24 (90.7%) vs. opponents under Calipari when their field-goal percentage is 40% or less.

Taking Care of Business

Kentucky's 69-50 record vs. opponents ranked in the Associated Press Top 25 in John Calipari's tenure is impressive, but the Wildcats' ability to beat all-comers can't be overlooked. Under Calipari, UK is 323-64 vs. unranked competition, 83.5%.

UK Leads with 26 on NBA Opening-Day Rosters

Kentucky men's basketball's ability to develop and prepare players for the next step continues to manifest itself as 26 former Wildcat student-athletes appeared on NBA opening-day rosters. Kentucky led the nation for the 12th consecutive season with the most alumni on opening-day rosters.

- The total of 26 players on NBA opening-day rosters (including two-way and inactive players) that played and finished their college basketball careers at Kentucky is more than any other college program in the country. Duke, with 24, is the only other school with more than 20 players in the NBA.
- Of the 15 NBA franchises featuring a Wildcat, eight have multiple Kentucky players. New York, Sacramento and Oklahoma City each have a trio of Wildcats on their roster while the Heat, Lakers, Pacers, Bucks and Hornets each have two
- In 14 seasons under head coach John Calipari, 47 players have been selected in the NBA Draft, including 35 first-round selections and three No. 1 overall picks (Anthony Davis, Karl-Anthony Towns and John Wall)
- Calipari has a streak of 16 consecutive drafts with a first-round pick dating back to his time at Memphis
- Calipari is one of only two coaches in the history of the sport to have four players drafted No. 1 overall (Derrick Rose 2008, Wall 2010, Davis 2012, Towns 2015)
- Using figures compiled by basketball-reference.com and spotrac.com, Calipari-coached players have amassed nearly than \$4 billion in career NBA contracts
- In the 14 seasons Calipari has been the head coach at Kentucky, his players have totaled nearly \$3.5 billion in NBA contracts

UK's Record vs. AP Ranked Opponents and as an AP Ranked Opponent Under Cal Opponent Rank TOTAL Kentucky (RK) 4 8 10 11 12 14 15 16 17 18 19 25 RV NR 1 13 1-0 0-1 0-1 1-0 2-0 2-0 2-0 1-0 0-12-0 1-0 _ 1-0 3-0 1-0 6-2 46-3 69-8 0-1 1-0 0-1 1-0 4-0 24-0 34-3 1-0 1-0 1-0 1-0 0-1 3 0-1 1-0 1-0 0-1 1-0 17-0 20-2 4 0-2 0 - 10-1 1-0 0 - 12-0 2-0 12-2 17-7 5 1-0 0-1 0-1 1-0 0-1 1-0 2-0 13-0 18-3 6 14-5 0-1 1-0 1-0 0-1 0-1 1-0 2-0 9-2 7 0-11-0 1-0 7-2 0-19-4 8 1-0 1-0 1-0 1-0 0-1 2-3 13-0 19-4 9 9-2 9-2 10 0 - 10 - 13-4 15-3 18-9 1-0 1-0 0-1 1-0 0-1 2-0 6-1 11-3 12 0-1 1-0 1-0 1-0 2-0 5-1 10-2 13 0-1 0-1 1-0 8-2 9-4 14 0-1 9-1 10-3 1-1 7-0 15 1-0 1-0 1-0 10-0 16 1-0 0-1 2-0 10-1 13-2 17 0-1 1-1 5-2 6-4 18 1-0 0-1 9-1 3-2 13-4 19 1-0 1-0 1-0 1-1 5-0 9-1 20 0-1 0-1 1-0 4-2 5-4 21 2-0 2-1 4-1 1-0 1-0 5-1 7-1 23 1-2 3-1 4-3 24 0-2 0-1 0-1 25 0 - 10 - 11-3 RV 0-11-0 1-0 2-1 0-1 0-11-0 1-0 0-10-1NR 1-0 0-1 1-0 0-1 1-0 1-1 0-1 1-0 0-1Total 339-84 TOTAL 69-50 3-3 1-4 1-2 3-4 6-1 2-2 4-4 3-1 3-6 2-2 2-2 4-0 5-0 2-2 2-2 4-2 3-1 2-4 3-2 1-1 4-1 5-1 1-2 1-1 1-0 Total

KENTUCKY BY THE NUMBERS

Date	Opponent	Result	Points	Rebounds	Assists	Steals	Blocks
N. 6	NEW MEXICO STATE	W, 86-46	Dillingham - 17 [^]	Mitchell - 9 [^]	Mitchell - 5	Wagner - 3 [^]	Sheppard - 2 [^]
N. 10	A&M-COMMERCE ¹	W, 81-61	Reeves- 21 [^]	Mitchell - 8 [^]	Dillingham - 4 [^]	Two with - 3 [^]	Sheppard - 2 [^]
N. 14	vs. Kansas²	L, 89-84	Reeves - 24	Thiero - 13	Two with - 3	Sheppard - 4 [^]	Mitchell - 2 [^]
N. 17	STONEHILL ¹	W, 101-67	Sheppard - 25 [^]	Four with - 5 [^]	Two with - 7 [^]	Sheppard - 3	Two with - 2 [^]
N. 20	SAINT JOSEPH'S ¹	W, 96-88 ^{ot}	Two with - 22	Mitchell - 6	Two with - 6 [^]	Sheppard - 5 [^]	Mitchell - 4 [^]
N. 24	MARSHALL	W, 118-82	Wagner - 28 [^]	Thiero - 7	Dillingham - 8 [^]	Wagner - 3	Thiero - 2 [^]
N. 28	MIAMI ³						
D. 2	UNC WILMINGTON						
D. 9	vs. Penn⁴						
D. 16	vs. North Carolina⁵						
D. 21	at Louisville						
D. 29	ILLINOIS STATE						
J. 6	at Florida*						
J. 9	MISSOURI*						
J. 13	at Texas A&M*						
J. 17	MISSISSIPPI STATE*						
J. 20	GEORGIA*						
J. 19	at South Carolina*						
J. 27	at Arkansas*						
J. 31	FLORIDA*						
F. 3	TENNESSEE*						
F. 6	at Vanderbilt*						
F. 10	GONZAGA						
F. 13	OLE MISS*						
F. 17	at Auburn*						
F. 21	at LSU*						
F. 24	ALABAMA*						
F. 27	at Mississippi State*						
M. 2	ARKANSAS*						
M. 6	VANDERBILT*						
M. 9	at Tennessee*						
*SEC game, / 1 - Wildcat C 2 - Champior 3 - ACC/SEC	nes in BOLD CAPS ^game high hallenge (Rupp Arena Lexing is Classic (United Center Chi Challenge (Rupp Arena Lexin :s Classic (State Farm Arena	icago) ngton, Ky.)	Reeves - 2 Wagner - 2 Dillingham - 1 Mitchell - 1 Sheppard - 1	Mitchell - 3 Thiero - 3 Edwards - 1 Reeves - 1 Wagner - 1	Dillingham - 5 Mitchell - 2 Sheppard - 1 Wagner - 1	Sheppard - 4 Wagner - 2 Mitchell - 1	Sheppard - 3 Mitchell - 2 Thiero - 1 Wagner - 1

	Comparing the Calipari Era											
A look at the statistics throughout the John Calipari era through six games												
Year	FG%	Opp. FG%	3-Pt. FG%	FT%	RPG	Assists	TOs.	Blocks	Steals	Points	PPG	Record
2023-24	.506	.406	.425	.734	38.5	120	49	29	61	566	94.3	5-1
2022-23	.471	.381	.383	.701	42.2	118	71	42	57	523	87.2	4-2
2021-22	.493	.378	.346	.813	46.5	104	82	33	39	500	83.3	5-1
2020-21	.426	.409	.243	.667	39.0	69	100	30	34	395	65.8	1-5
2019-20	.469	.352	.296	.788	40.2	83	78	29	30	469	78.2	5-1
2018-19	.487	.458	.333	.744	41.2	86	91	33	36	507	84.5	5-1
2017-18	.479	.380	.384	.627	41.7	93	96	35	36	441	73.5	5-1
2016-17	.490	.382	.307	.709	41.8	116	73	44	48	554	92.3	6-0
2015-16	.499	.391	.291	.676	41.0	85	75	35	47	483	80.5	6-0
2014-15	.481	.279	.325	.673	45.8	107	72	60	49	495	82.5	6-0
2013-14	.473	.363	.305	.670	48.0	80	70	43	30	516	86.0	5-1
2012-13	.535	.403	.430	.667	34.0	99	70	43	38	476	79.3	4-2
2011-12	.514	.313	.411	.685	43.7	98	79	62	50	505	84.2	6-0
2010-11	.476	.391	.412	.615	41.2	79	71	46	36	475	79.2	5-1
2009-10	.514	.360	.367	.669	43.0	90	112	51	37	487	81.2	6-0



MISCELLANEOUS STATS

	Game Leaders							Games With						
No.	Name	Points	Rebounds	Blocks	Assists	Steals	10+ Pts	20+ Pts	10+ Rebs	3+ Assts	3+ Blks	3+ Stls	3+ 3s	Double-Double
0	Rob Dillingham	1 (1)	0 (0)	0 (0)	5 (5)	0 (0)	6 (6)	1 (1)	0 (0)	6 (6)	0 (0)	0 (0)	2 (2)	0 (0)
1	Justin Edwards	0 (0)	1 (1)	0 (0)	0 (0)	0 (0)	4 (4)	0 (0)	0 (0)	0 (0)	0 (0)	0 (0)	1(1)	0 (0)
2	Aaron Bradshaw	0 (0)	0 (0)	0 (0)	0 (0)	0 (0)	0 (0)	0 (0)	0 (0)	0 (0)	0 (0)	0 (0)	0 (0)	0 (0)
3	Adou Thiero	0 (0)	3 (3)	1 (4)	0 (0)	0 (4)	1 (1)	0 (0)	1 (1)	0 (0)	0 (0)	1 (1)	0 (0)	1 (1)
4	Tre Mitchell*	1 (35)	3 (41)	2 (48)	2 (15)	1 (23)	4 (75)	1 (20)	0 (11)	5 (28)	1 (7)	1 (6)	1 (10)	0 (11)
12	Antonio Reeves*	2 (49)	1 (7)	0 (7)	0 (8)	0 (22)	6 (92)	4 (35)	0 (1)	2 (20)	0 (1)	0 (5)	5 (41)	0 (1)
13	Grant Darbyshire	0 (0)	0 (0)	0 (0)	0 (0)	0 (0)	0 (0)	0 (0)	0 (0)	0 (0)	0 (0)	0 (0)	0 (0)	0 (0)
14	Brennan Canada	0 (0)	0 (0)	0 (1)	0 (0)	0 (0)	0 (0)	0 (0)	0 (0)	0 (0)	0 (0)	0 (0)	0 (0)	0 (0)
15	Reed Sheppard	1 (1)	0 (0)	3 (3)	1 (1)	4 (4)	4 (4)	1 (1)	0 (0)	3 (3)	0 (0)	4 (4)	2 (2)	0 (0)
20	Joey Hart	0 (0)	0 (0)	0 (0)	0 (0)	0 (0)	0 (0)	0 (0)	0 (0)	0 (0)	0 (0)	0 (0)	0 (0)	0 (0)
21	D.J. Wagner	2 (2)	1 (1)	1(1)	1 (1)	2 (2)	4 (4)	2 (2)	0 (0)	5 (5)	0 (0)	2 (2)	1 (1)	0 (0)
22	Walker Horn	0 (0)	0 (0)	0 (0)	0 (0)	0 (0)	0 (0)	0 (0)	0 (0)	0 (0)	0 (0)	0 (0)	0 (0)	0 (0)
23	Jordan Burks	0 (0)	0 (0)	0 (0)	0 (0)	0 (0)	0 (0)	0 (0)	0 (0)	0 (0)	0 (0)	0 (0)	0 (0)	0 (0)
25	Kareem Watkins	0 (0)	0 (0)	0 (0)	0 (0)	0 (0)	0 (0)	0 (0)	0 (0)	0 (0)	0 (0)	0 (0)	0 (0)	0 (0)
33	Ugonna Onyenso	0 (0)	0 (1)	0 (4)	0 (0)	0 (0)	0 (0)	0 (0)	0 (1)	0 (0)	0 (4)	0 (0)	0 (0)	0 (0)
44	Zvonimir Ivišić	0 (0)	0 (0)	0 (0)	0 (0)	0 (0)	0 (0)	0 (0)	0 (0)	0 (0)	0 (0)	0 (0)	0 (0)	0 (0)

Career total in (parentheses); *includes pre-UK career

Starting Lineups									
Guard	Guard	G/F	Forward	Forward	Games	W-L			
Wagner	Reeves	Edwards	Thiero	Mitchell	5	4-1			
Wagner	Reeves	Dillingham	Edwards	Mitchell	1	1-0			

Starter	Games Started	Wins	Losses
Justin Edwards	6	5	1
Tre Mitchell	6	5	1
Antonio Reeves	6	5	1
D.J. Wagner	6	5	1
Adou Thiero	5	4	1
Rob Dillingham	1	1	0

Streaks		Miscellaneous
Overall Unranked AP teams anywhere	Won 3 Won 6	Charges Drawn
Ranked AP teams anywhere	Lost 2	_
Home	Won 5	
Home AP ranked teams	Won 1	First Sub
Home AP unranked teams	Won 5	Rob Dillingham - 5
Home SEC	Lost 1	Reed Sheppard - 4
Home nonconference	Won 5	Jordan Burks - 2
Home AP ranked SEC	Won 3	
Home AP unranked SEC	Lost 1	5-Second Violations
Home AP ranked nonconference	Lost 1	_ 5 Second violations
Home AP unranked nonconference	Won 22	
Road	Won 3	10-Second Violations
Road AP ranked teams	Won 1	
Road AP unranked teams	Won 3	 Kentucky forced - 1
Road SEC	Won 3	
Road nonconference	Lost 1	
Road AP ranked SEC	Won 1	Shot-Clock Violations
Road AP unranked SEC	Won 3	Kentucky forced - 2
Road AP ranked nonconference	Lost 1	
Road AP unranked nonconference	Lost 2	Tipoffs (including OT)
Neutral	Lost 2	Kentucky - 4
Neutral AP ranked teams	Lost 8	
Neutral AP unranked teams	Won 1	Opponent - 3
Neutral SEC Tournament	Lost 2	
Neutral nonconference	Lost 2	3-Point Plays
Neutral AP ranked SEC Tournament	Lost 3	Tre Mitchell - 3
Neutral AP unranked SEC Tournament	Lost 1	D.J. Wagner - 2
Neutral AP ranked nonconference	Lost 7	Rob Dillingham - 1
Neutral AP unranked nonconference	Won 2	Antonio Reeves - 1
		Adou Thiero - 1
Active Consecutive Made Kentucky Starts		, and thicle I
Antonio Reeves	10	4-Point Plays
Justin Edwards	6	
Tre Mitchell	6	Rob Dillingham - 1
D.J. Wagner	6	
Adou Thiero	5	

Active Consecutive Made Kentucky Free Throws

Reed Sheppard

Ugonna Onyenso

Antonio Reeves

3

Tre Mitchell

2

 Active Consecutive Games with a 3-Pointer at Kentucky

 Antonio Reeves
 17

 Rob Dillingham
 6

 Tre Mitchell
 5

 D.J. Wagner
 3

 Justin Edwards
 2

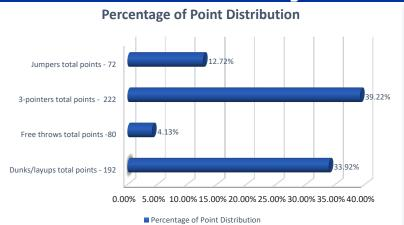
 Joey Hart
 1

Dunk Tracker							
Player	Dunks in 2023-24	Dunks in Career					
Tre Mitchell	3	37					
Antonio Reeves	0	18					
Justin Edwards	7	7					
Adou Thiero	3	5					
Ugonna Onyenso	0	4					
Jordan Burks	1	1					
Rob Dillingham	1	1					
Reed Sheppard	1	1					
D I Wagner	1	1					

	Kentu	ıcky's F
KENTUCKY RECORD	ALL	SEC
Leading at halftime:	5-1	0-0
Tied at the half:	0-0	0-0
Trailing at halftime:	0-0	0-0
Shoot 50% or better:	3-0	0-0
Shoot less than 50%:	2-1	0-0
Shoot higher % than opp.:	5-0	0-0
Shoot lower % than opp.:	0-1	0-0
Opp. shoot worse than 40%:	2-0	0-0
Opp. shoot 40% or higher:	3-1	0-0
Score less than 60 points:	0-0	0-0
Score 60-69 points:	0-0	0-0
Score 70-79 points:	0-0	0-0
Score 80-89 points:	2-1	0-0
Score 90-99 points:	1-0	0-0
Score 100+ points:	2-0	0-0
Opp. score less than 60 pts.:	1-0	0-0
Opp. score 60-69 pts.:	2-0	0-0
Opp. score 70-79 pts.:	0-0	0-0
Opp. score 80-89 points:	2-1	0-0
Opp. score 90-99 points:	0-0	0-0
Opp. score 100+ points:	0-0	0-0
Outrebounded opponent:	3-0	0-0
Outrebounded by opponent:	2-1	0-0
Equal number of rebounds:	0-0	0-0
Fewer turnovers than opp.:	4-1	0-0
Same turnovers as opp.:	1-0	0-0
More turnovers than opp.:	0-0	0-0
Make 8 or more 3-pointers:	5-1	0-0
Make 7 or fewer 3-pointers:	0-0	0-0
Games decided by 5 or fewer:	0-1	0-0
Overtime games:	1-0	0-0

Re	ecord When		
	KENTUCKY RECORD	ALL	SEC
_	On CBS:	0-0	0-0
_	On ABC:	0-0	0-0
_	On ESPN/ESPN2/ESPNU:	0-1	0-0
_	On SEC Network:	3-0	0-0
- - -	On ESPN+/SEC Network+:	2-0	0-0
_	vs. SEC at home:	0-0	0-0
_	vs. SEC on road:	0-0	0-0
_	Games vs. AP ranked opp.:	0-1	0-0
_	Games following a loss:	1-0	0-0
_	Games following a win:	3-1	0-0
-	More points in the paint:	5-0	0-0
_	Fewer or same points in the paint:	0-1	0-0
_	More bench points than opp.:	3-1	0-0
_	Fewer or same bench pts.:	2-0	0-0
	More second-chance points:	2-1	0-0
- - -	Fewer or same second-chance pts.:	3-0	0-0
_	More points off TOs:	5-1	0-0
_	Fewer or same points off TOs:	0-0	0-0
_	On Monday:	2-0	0-0
_	On Tuesday:	0-1	0-0
_	On Wednesday	0-0	0-0
_	On Thursday:	0-0	0-0
_	On Friday:	3-0	0-0
-	On Saturday:	0-0	0-0
_	On Sunday:	0-0	0-0
_	In November	5-1	0-0
_	In December	0-0	0-0
_	In January	0-0	0-0
_	In February	0-0	0-0
_	In March	0-0	0-0
_	In April	0-0	0-0

How the Cats are Scoring



Fast Facts						
Shooting Percentage	.506					
Avg. Assists Per Game	20.0					
Points Off Turnovers	18.3					
Second-Chance Points	11.0					
Points in the Paint	38.7					
Fast Break Points	19.3					
Bench Points	27.2					
Points Per Possession	1.253					
Avg. Time of Possession	14.9					

First	Points of	the Go	ıme	
Player Justin Edwards	Dunk/Layup	Jumper	3PT	FT 1
Tre Mitchell	2		1	
Adou Thiero	1		1	



2023-24 Kentucky Men's Basketball

THE LAST TIME UK ...

INDIVIDUALS

SCORING

Scored 25 points: D.J. Wagner (28) vs. MARSHALL, 11/24/23 Scored 30 points: Antonio Reeves (37) at Arkansas, 3/4/23 Scored 35 Points: Antonio Reeves (37) at Arkansas, 3/4/23 Scored 40 points: Malik Monk (47) vs. North Carolina, 12/17/16

Scored 45 points: Malik Monk (47) vs. North Carolina, 12/17/16

Scored 50 points: Jodie Meeks (54) at Tennessee, 1/13/09 Scored 55 points: Never

Two players had 20 points: D.J. Wagner (28) and Antonio Reeves (23) vs. MARSHALL, 11/24/23

Three players had 20 points: Tre Mitchell (22), D.J. Wagner (22) and Antonio Reeves (20) vs. SAINT JOSEPH'S, 11/20/23 Two players had 30 points: Patrick Patterson (33) and Jodie Meeks (32) vs. TENNESSEE STATE, 12/22/08

Scored 20 points in two straight games: Antonio Reeves (2) and D.J. Wagner (2) 11/20/23 - 11/24/23

Scored 20 points in three straight games: Oscar Tshiebwe (3), 2/22/23 - 3/1/23

Scored 20 points in four straight games: PJ Washington (4), 2/5/19 - 2/16/19

Scored 20 points in five straight games: Jamal Murray (12), 2/2/16 - 3/12/16

Scored 20 points in six straight games: Jamal Murray (12), 2/2/16 - 3/12/16

Scored 20 points in seven straight games: Jamal Murray (12), 2/2/16 - 3/12/16

Scored 20 points in eight straight games: Jamal Murray (12), 2/2/16 - 3/12/16

Scored 20 points in nine straight games: Jamal Murray (12), 2/2/16 - 3/12/16

Scored 20 points in 10 straight games: Jamal Murray (12), 2/2/16 - 3/12/16

Scored 20 points in 11 straight games: Jamal Murray (12), 2/2/16 - 3/12/16

Scored 20 points in 12 straight games: Jamal Murray (12), 2/2/16 - 3/12/16

Scored 20 points in 15 straight games: Dan Issel (18), 12/1/69

Scored 25 points in two straight games: Oscar Tshiebwe (2), 1/8/22 - 1/11/22

Scored 25 points in three straight games: Tayshaun Prince (3), 3/11/01-3/17/01

Scored 30 points in two straight games: Jodie Meeks vs Appalachian State (46), 12/20/08; vs. TENNESSEE STATE (32), 12/22/08

Scored 30 points in three straight games: Dan Issel (6) 2/14/70 - 3/2/70

Scored in double figures in 10 straight games: Jacob Toppin (12), 1/17/23-2/25/23

Scored in double figures in 15 straight games: Oscar Tshiebwe (17), 1/19/22-11/15/22

Scored in double figures in 20 straight games: Immanuel Quickley (20), 12/28/19-3/7/20

Scored in double figures in 25 straight games: Malik Monk (30), 11/11/16-2/28/17 Scored in double figures in 30 straight games: Malik Monk

(30), 11/11/16-2/28/17 Scored in double figures in 33 straight games: Jamal Murray

(34), 11/17/15 - 3/19/16 Scored in double figures in 34 straight games: Jamal Murray

(34), 11/17/15 - 3/19/16

Scored in double figures in 35 straight games: Kenny Walker (36), 11/14/85 - 3/22/86

Five players scored in double figures: D.J. Wagner (28), Antonio Reeves (23), Tre Mitchell (18), Rob Dillingham (16), Reed Sheppard (12), Justin Edwards (10) vs. MARSHALL, 11/24/23

Six players scored in double figures: D.J. Wagner (28), Antonio Reeves (23), Tre Mitchell (18), Rob Dillingham (16), Reed Sheppard (12), Justin Edwards (10) vs. MARSHALL,

Seven players scored in double figures: Randolph Morris (17), Kelenna Azubuike (15), Patrick Sparks (14), Chuck Hayes (12), Rajon Rondo (11), Ravi Moss (10) and Ramel Bradley (10) vs. MISSISSIPPI STATE 2/19/05

Four players with 15 or more points: D.J. Wagner (28), Antonio Reeves (23), Tre Mitchell (18), Rob Dillingham (16), vs. MARSHALL, 11/24/23

DOUBLE-DOUBLES

Double-double: Adou Thiero (16 points, 13 rebounds) vs. Kansas, 11/14/23

Triple-double: Isaiah Briscoe (19 points, 11 rebounds, 10 assists) at Ole Miss, 12/29/16

20-10 (rebs) game: Oscar Tshiebwe (25 points, 18 rebounds) vs. Kansas State, 3/19/23

20-10 (assts) game: De'Aaron Fox (24 points, 10 assists) vs. North Carolina, 12/17/16

20-15 game: Oscar Tshiebwe (25 points, 18 rebounds) vs. Kansas State, 3/19/23

20-20 game: Oscar Tshiebwe (21 points, 20 rebounds), vs. VANDERBILT, 3/1/23

30-10 game: Oscar Tshiebwe (37 points, 24 rebounds) vs. GEORGIA, 1/17/23

30-15 game: Oscar Tshiebwe (37 points, 24 rebounds) vs. GEORGIA, 1/17/23 30-20 game: Oscar Tshiebwe (37 points, 24 rebounds) vs.

GEORGIA, 1/17/23 40-30 game: Bill Spivey (40 points, 34 rebounds) vs. XAVIER,

Back-to-back 20-10 games: Oscar Tshiebwe (22 p, 17 r) vs. AUBURN, 2/25/23; (21 p, 20 r) vs. VANDERBILT, 1/3/23

Three straight 20-10 games: Julius Randle (23 p, 16 r) vs. UNC ASHEVILLE, 11/8/13; (22 p, 14 r) vs. NORTHERN KENTUCKY, 11/10/13; (27 p, 13 r) vs. Michigan State, 11/12/13

Double-double in points and rebs.: Adou Thiero (16 points, 13 rebounds) vs. Kansas, 11/14/23

Double-double in points and assists: Sahvir Wheeler (11 points, 11 assists) vs. DUQUESNE, 11/11/22

Double-double in points and blocks: Never Double-double in points and steals: Never

Double-double in two consecutive games: Oscar Tshiebwe (4) 2/25/23-3/10/23

Double-double in three consecutive games: Oscar Tshiebwe (4) 2/25/23-3/10/23

Double-double in four consecutive games: Oscar Tshiebwe (4) 2/25/23-3/10/23

Double-double in five consecutive games: Oscar Tshiebwe (17) 1/19/22-11/15/22

Double-double in 10 consecutive games: Oscar Tshiebwe (17) 1/19/22-11/15/22

Double-double in 15 consecutive games: Oscar Tshiebwe (17) 1/19/22-11/15/22 Two players record double-doubles: Oscar Tshiebwe (19

points, 15 rebounds), Jacob Toppin (21 points, 11 rebounds) vs. Vanderbilt, 3/10/23 Three players record double-doubles: PJ Washington (20

points, 13 rebounds), Reid Travis (18 points, 12 rebounds), Keldon Johnson (15 points, 10 rebounds) vs. KANSAS,

Four players record double-doubles: Jack Givens (30 pts, 13 rebs), Kyle Macy (16 pts, 10 assts), Mike Phillips (22 pts, 18 rebs), Rick Robey (23 pts, 13 rebs) vs. SMU 11/26/77

Five players record double-doubles: Never

FIELD GOALS

Made 12 FG in a game: Antonio Reeves (12) at Arkansas, 3/4/23

Made 15 FG in a game: Malik Monk (18) vs. North Carolina,

Made 16 FG in a game: Malik Monk (18) vs. North Carolina, 12/17/16

Made 17 FG in a game: Malik Monk (18) vs. North Carolina, 12/17/16 Made 18 FG in a game: Malik Monk (18) vs. North Carolina,

Made 19 FG in a game: Dan Issel (19) at Alabama, 2/23/70

Made 20 FG in a game: Dan Issel (23) at Ole Miss, 2/7/70 Made 21 FG in a game: Dan Issel (23) at Ole Miss, 2/7/70 Made 22 FG in a game: Dan Issel (23) at Ole Miss, 2/7/70 Made 23 FG in a game: Dan Issel (23) at Ole Miss, 2/7/70

Made 24 FG in a game: Never Attempted 17 FG in a game: D.J. Wagner (17) vs. SAINT JO-SEPH'S. 11/20/23

Attempted 18 FG in a game: Antonio Reeves (25) vs. Kansas, 11/14/23

Attempted 19 FG in a game: Antonio Reeves (25) vs. Kansas, 11/14/23

Attempted 20 FG in a game: Antonio Reeves (25) vs. Kansas. 11/14/23

Attempted 25 FG in a game: Antonio Reeves (25) vs. Kansas, 11/14/23

Attempted 30 FG in a game: Kevin Grevey (30) vs. UCLA, 3/31/75

Attempted 40 FG in a game: Bill Spivey (41) XAVIER, 2/13/51

3-POINTERS

Made 5 3-pointers in a game: Antonio Reeves (5) vs. MAR-SHALL 11/24/23

Made 6 3-pointers in a game: Reed Sheppard (7) vs. STONE-HILL, 11/17/23

Made 7 3-pointers in a game: Reed Sheppard (7) vs. STONE-HILL, 11/17/23

Made 8 3-pointers in a game: Immanuel Quickley (8) at Texas A&M, 2/25/20 Made 9 3-pointers in a game: Jodie Meeks (10) at Tennessee,

1/13/09 Made 10 3-pointers in a game: Jodie Meeks (10) at Tennes-

see, 1/13/09 Made 11 3-pointers in a game: Never Mintz (6), Brandon Boston Jr. (6) vs. SOUTH CAROLINA,

Two players made at least 6 3-pointers in a game: Davion Mintz (6), Brandon Boston Jr. (6) vs. SOUTH CAROLINA, 3/6/21

Two players made at least 7 3-pointers in a game: Never Attempted 10 3-pointers in a game: Tre Mitchell (10) vs. **SAINT JOSEPH'S, 11/20/23**

Attempted 15 3-pointers in a game: Antonio Reeves (17) vs. Kansas, 11/14/23

Attempted 16 3-pointers in a game: Antonio Reeves (17) vs. Kansas, 11/14/23

Attempted 17 3-pointers in a game: Antonio Reeves (17) vs. Kansas, 11/14/23 Attempted 18 3-pointers in a game: Derrick Miller (19) at

Kansas 12/9/89

Attempted 19 3-pointers in a game: Derrick Miller (19) at Kansas 12/9/89

Attempted 20 3-pointers in a game: Never

Made a 3-pointer in 10 straight games: Antonio Reeves (17), 2/7/23-11/24/23

Made a 3-pointer in 15 straight games: Antonio Reeves (17), 2/7/23-11/24/23

Made a 3-pointer in 20 straight games: Kellan Grady (21), 11/29/21-2/19/22

Made a 3-pointer in 30 straight games: Jamal Murray (36), 11/13/15-3/19/16

Made two 3-pointers in 10 straight games: Kevin Knox (11), 2/10/16-3/11/18

Made three 3-pointers in 10 straight games: Gerald Fitch (20), 1/14/03-3/23/03

Made three 3-pointers in 15 straight games: Gerald Fitch (20), 1/14/03-3/23/03

Made three 3-pointers in 20 straight games: Gerald Fitch (20), 1/14/03-3/23/03

Made three 3-pointers in 25 straight games: Keith Bogans (29), 3/14/02-2/26/03

FREE THROWS

Made 8 FT in a game: Oscar Tshiebwe (9) vs. Kansas State, 3/19/23

Made 9 FT in a game: Oscar Tshiebwe (9) vs. Kansas State, 3/19/23

Made 10 FT in a game: Antonio Reeves (11) at Arkansas, 3/4/23

Made 11 FT in a game: Antonio Reeves (11) at Arkansas, 3/4/23

Made 12 FT in a game: Oscar Tshiebwe (13) vs. GEORGIA, 1/17/23

Made 13 FT in a game: Oscar Tshiebwe (13) vs. GEORGIA, 1/17/23 Made 14 FT in a game: Olivier Sarr (14) vs. VANDERBILT,

Made 15 FT in a game: Rodrick Rhodes (16) vs. Ole Miss, 1/18/95

Made 16 FT in a game: Rodrick Rhodes (16) vs. Ole Miss, 1/18/95

Made 17 FT in a game: Dwight Anderson (18) vs. MISSISSIPPI STATE, 2/12/79

Made 18 FT in a game: Dwight Anderson (18) vs. MISSISSIPPI STATE, 2/12/79

Made 18 FT in a game: Never

Attempted 10 FT in a game: Oscar Tshiebwe (11) vs. Kansas State. 3/19/23

Attempted 15 FT in a game: Oscar Tshiebwe (15) vs. VANDER-BILT. 3/1/23 Attempted 20 FT in a game: PJ Washington (20) vs. Kansas

State, 3/22/18 Attempted 25 FT in a game: Never

Made 20 Straight FT: Antonio Reeves (23), 1/14/23-2/7/23 Made 30 Straight FT: Tyler Herro (38), 2/16/19-3/29/19

REBOUNDS

15 Rebs: Oscar Tshiebwe (18) vs. Kansas State, 3/19/23

20 Rebs: Oscar Tshiebwe (25) vs. Providence, 3/17/23

25 Rebs: Oscar Tshiebwe (25) vs. Providence, 3/17/23 26 Rebs: Oscar Tshiebwe (28) vs. WESTERN KENTUCKY,

12/22/21 27 Rebs: Oscar Tshiebwe (28) vs. WESTERN KENTUCKY, 12/22/21

28 Rebs: Oscar Tshiebwe (28) vs. WESTERN KENTUCKY,

12/22/21

30 Rebs: Cotton Nash (30) vs. OLE MISS, 2/8/64

34 Rebs: Bob Burrow (34) vs. TEMPLE, 12/10/55

35 Rebs: Never

20+ Rebs in two consecutive games: Oscar Tshiebwe (2), 12/22/21-12/29/21

10+ Rebs in three consecutive games: Oscar Tshiebwe (6), 2/25/23-3/19/23 10+ Rebs in four consecutive games: Oscar Tshiebwe (6),

2/25/23-3/19/23 10+ Rebs in five consecutive games: Oscar Tshiebwe (6), 2/25/23-3/19/23

Two players made at least 5 3-pointers in a game: Davion



THE LAST TIME UK ...

10+ rebs in 10 consecutive games: Oscar Tshiebwe (22) 1/4/22-11/15/22

10+ rebs in 15 consecutive games: Oscar Tshiebwe (22), 1/4/22-11/15/22

10+ rebs in 20 consecutive games: Oscar Tshiebwe (22), 1/4/22-11/15/22

10+ rebs in 25 consecutive games: Never

Two players had 10 rebounds: Oscar Tshiebwe (15), Jacob Toppin (11) vs. Vanderbilt, 3/10/23

Three players had 10 rebounds: Oscar Tshiebwe (15), Jacob Toppin (10), Ugonna Onyenso (10) vs. NORTH FLORIDA, 11/23/22

ASSISTS

6 assists: Rob Dillingham (8), Reed Sheppard (6) vs. MAR-SHALL 11/24/23

7 assists: Rob Dillingham (8) vs. MARSHALL, 11/24/23 8 assists: Rob Dillingham (8) vs. MARSHALL, 11/24/23 9 assists: Cason Wallace (9) vs. AUBURN, 2/25/23 10 assists: Cason Wallace (11) at Mississippi State, 2/15/23 11 assists: Cason Wallace (11) at Mississippi State, 2/15/23 12 assists: TyTy Washington Jr. (17) vs. GEORGIA, 1/8/22 13 assists: TyTy Washington Jr. (17) vs. GEORGIA, 1/8/22 14 assists: TyTy Washington Jr. (17) vs. GEORGIA, 1/8/22 15 assists: TyTy Washington Jr. (17) vs. GEORGIA, 1/8/22 16 assists: TyTy Washington Jr. (17) vs. GEORGIA, 1/8/22 17 assists: TyTy Washington Jr. (17) vs. GEORGIA, 1/8/22

18 assists: Never 5+ assists in four consecutive games: Cason Wallace (6), 2/7/23-2/25/23

8+ assists in two consecutive games: Sahvir Wheeler (3), 12/28/22-1/3/23

BLOCKS

4 blocks: Tre Mitchell (4) vs. SAINT JOSEPH'S, 11/20/23 5 blocks: Oscar Tshiebwe (5) vs. Vanderbilt, 3/11/22 6 blocks: Isaiah Jackson (7) vs. ALABAMA, 1/12/21 7 blocks: Isaiah Jackson (7) vs. ALABAMA, 1/12/21 8 blocks: Isaiah Jackson (8) vs. Kansas, 12/1/20 9 blocks: Willie Cauley-Stein (9) vs. BOISE STATE, 12/10/13 10 blocks: Nerlens Noel (12) at Ole Miss, 1/29/13 11 blocks: Nerlens Noel (12) at Ole Miss, 1/29/13 **12 blocks:** Nerlens Noel (12) at Ole Miss, 1/29/13 13 blocks: Never

STEALS

4 steals: Reed Sheppard (5) vs. SAINT JOSEPH'S, 11/20/23 5 steals: Reed Sheppard (5) vs. SAINT JOSEPH'S, 11/20/23 6 steals: Cason Wallace (8) vs. Michigan State, 11/15/22 7 steals: Cason Wallace (8) vs. Michigan State, 11/15/22 8 steals: Cason Wallace (8) vs. Michigan State, 11/15/22 9 steals: Never 3+ steals in five consecutive games: Ashton Hagans (7),

12/22/18 - 1/19/19

3+ steals in 10 consecutive games: Never

Played every minute: Antonio Reeves (40) at Arkansas, 3/4/23 Played 40+ minutes: Tre Mitchell (41) vs. SAINT JOSEPH'S, 11/20/23

Played more than 50 minutes: Patrick Patterson (50) vs. VAN-DERBILT, 1/12/08

FOULS

Fouled out: Rob Dillingham vs. Kansas, 11/14/23 Two players fouled out: Jacob Toppin and Cason Wallace vs. Kansas State, 3/19/23

Three players fouled out: Terrence Clarke, Isaiah Jackson, Olivier Sarr, Lance Ware vs. North Carolina, 12/19/20 Four players fouled out: Terrence Clarke, Isaiah Jackson, Olivier Sarr, Lance Ware vs. North Carolina, 12/19/20 Technical foul: Lance Ware at Arkansas, 3/4/23

TEAM

WINS/LOSSES Won 10 straight games: 10, 1/8/19-2/9/19 Won 20 straight games: 38, 11/14/14-3/28/15 Won 30 straight games: 38, 11/14/14-3/28/15 Won 40 straight games: Never Lost consecutive games: 2, 2/7/23-2/11/23 Lost three straight games: 4, 1/26/21-2/9/21 Lost four straight games: 4, 1/26/21-2/9/21 Lost five straight games: 6, 11/29/20-12/26/20 Lost six straight games: 6, 11/29/20-12/26/20 Lost 10 straight games: Never

STARTS

Started four freshmen: Devin Askew, Brandon Boston Jr., Terrence Clarke, Isaiah Jackson vs. Georgia Tech, 12/6/20 Started five freshmen: Hamidou Diallo, Shai Gilgeous-Alexander,

Kevin Knox, Nick Richards, PJ Washington vs. Kansas State, 3/22/18

SCORING

Scored 90 or more points: 118 vs. MARSHALL, 11/24/23 (W, 118-82)

Scored 90 or more points (SEC game): 90 vs. ALABAMA, 2/19/22 (W, 90-81)

Scored 100 or more points: 101 vs. STONEHILL, 11/17/23 (W,

Scored 100 or more points (SEC game): 107 vs. TENNESSEE, 1/15/22 (W, 107-79)

Scored 110 or more points: 118 vs. MARSHALL, 11/24/23 (W, 118-82)

Scored 110 or more points (SEC game): 110 vs. AUBURN, 2/21/15 (W, 110-75)

Scored 120 or more points: 120 at Vanderbilt, 2/7/96 (W, 120-81) Scored 120 or more points (SEC game): 120 at Vanderbilt,

2/7/96 (W, 120-81) Scored 130 or more points: 143 vs. Georgia, 2/27/56 (W,

143-66)

Scored 140 or more points: 143 vs. Georgia, 2/27/56 (W, 143-66)

Scored 150 or more points: Never

Scored less than 50 points: 48 vs. Vanderbilt, 3/15/13 (L,

Scored 100 points in two consecutive games: vs. CLEVELAND STATE (11/23/16), vs. UT MARTIN (11/25/16), vs. Arizona

Scored 100 Points in three consecutive games: vs. CLEVE-LAND STATE (11/23/16), vs. UT MARTIN (11/25/16), vs. Arizona State (11/28/16)

Scored 100 points in consecutive SEC games: 2/27/56 -

SHOOTING PERCENTAGES
Shot 70% from the field: .722 (39-54) vs. MISSISSIPPI STATE, 2/15/86

Shot 65% from the field: .679 (38-56) vs. TENNESSEE, 1/15/22 Shot 30% or less from the field: .288 (21-73) at Alabama (1/7/23)

Allowed 50% shooting: .500 (26-52) at Florida, 2/22/23 Allowed 60% shooting: .627 (32-51) ARKANSAS, 2/7/23 Allowed 30% or less shooting: .281 (18-64) at Alabama, 2/5/22

Allowed 20% or less shooting: .197 (12-61) vs. MONTANA STATE, 11/23/14

FREE THROWS

Shot 90% or better from FT line: .900 (9-10) vs. A&M-COM-MERCE, 11/10/23 Shot 100% from FT Line: 10-10 vs. FLORIDA, 2/22/20

Shot 50% or less from FT line: .500 (7-14) vs. SOUTH CARO-LINA. 1/10/23

Attempted 40 FT: 41 (27-41) vs. TENNESSEE STATE, 11/23/18 Attempted five or less FT: 2 (1-2) at Vanderbilt, 1/24/23 Made 30 FT: 31 (31-36) vs. MISSISSIPPI STATE, 2/4/20

3-POINTERS

Hit 0 3-pointers: 0 (0-10) vs. RICHMOND, 11/29/20 Hit 10 3-pointers: 16 (16-27) vs. MARSHALL, 11/24/23 Hit 11 3-pointers: 16 (16-27) vs. MARSHALL, 11/24/23 Hit 12 3-pointers: 16 (16-27) vs. MARSHALL, 11/24/23 Hit 13 3-pointers: 16 (16-27) vs. MARSHALL, 11/24/23 Hit 14 3-pointers: 16 (16-27) vs. MARSHALL, 11/24/23 Hit 15 3-pointers: 16 (16-27) vs. MARSHALL, 11/24/23 Hit 16 3-pointers: 16 (16-27) vs. MARSHALL, 11/24/23 Hit 17 3-pointers: 17 (17-32) vs. STONEHILL, 11/17/23 Hit 18 3-pointers: 20 (20-35) vs. LSU, 3/4/95 Hit 19 3-pointers: 20 (20-35) vs. LSU, 3/4/95 Hit 20 3-pointers: 20 (20-35) vs. LSU, 3/4/95 Hit 21 3-pointers: 21 (21-48) vs. North Carolina, 12/27/89 Hit 22 3-pointers: Never

SCORING MARGINS

Won game by 50 points or more: 58 vs. MONTANA STATE (W, 86-28), 11/23/14

Won game by 60 points or more: 62 vs. VANDERBILT (W, 106-44), 3/5/03

Won game by 70 points or more: 74 vs. UT MARTIN (W, 124-50), 11/26/94

Lost game by 20 points or more: 26 at ALABAMA (L, 78-52), 1/7/23

Lost game by 30 points or more: 34 vs. Duke (L, 118-84), 11/6/18 Lost game by 40 points or more: 41 at Vanderbilt (L, 93-52),

2/12/08 Lost game by 50 points or more: 55 at Kansas (L, 150-95),

12/9/89 Lost game by 60 points or more: 70 at Central (L, 87-17),

1/28/1910

1/28/1910

Game decided by one point: vs. Mississippi State, 3/11/21

Game decided by two or fewer points: vs. VANDERBILT, 3/1/23 (L, 68-66)

Game decided by three or fewer points: at Mississippi State, 2/15/23 (W, 71-68)

Two consecutive games decided by one point: vs. NORTH CAROLINA (W, 73-72), 12/3/11; at Indiana (L, 73-72), 12/10/11

Three consecutive games decided by one point: Never Two consecutive games decided by two or fewer points: Arkansas (L, 81-80), 2/9/21; Auburn (W, 82-80), 2/13/21

Three consecutive games decided by three or fewer points: at Auburn (L, 99-97 OT), 2/11/74, vs. TENNESSEE (W, 61-58), 2/16/74 and at Ole Miss (L, 61-60), 2/18/74

COMEBACKS

Came back from 10-point deficit for win: 81-61 vs. A&M-COMMERCE (11/10/23); Trailed by 13 at 19-6 (13:28 in 1st)

Came back from 11-point deficit for win: 81-61 vs. A&M-COMMERCE (11/10/23); Trailed by 13 at 19-6 (13:28

Came back from 12-point deficit for win: 81-61 vs. A&M-COMMERCE (11/10/23); Trailed by 13 at 19-6 (13:28

in 1st) Came back from 13-point deficit for win: 81-61 vs. A&M-COMMERCE (11/10/23); Trailed by 13 at 19-6 (13:28

in 1st) Came back from 14-point deficit for win: 71-70 at Florida

(3/7/20); Trailed by 18 at 59-41 (11:48 in 2nd) Came back from 15-point deficit for win: 71-70 at Florida (3/7/20); Trailed by 18 at 59-41 (11:48 in 2nd)

Came back from 16-point deficit for win: 71-70 at Florida

(3/7/20); Trailed by 18 at 59-41 (11:48 in 2nd)
Came back from 17-point deficit for win: 71-70 at Florida (3/7/20); Trailed by 18 at 59-41 (11:48 in 2nd)

Came back from 18-point deficit for win: 71-70 at Florida

(3/7/20); Trailed by 18 at 59-41 (11:48 in 2nd)

Came back from 19-point deficit for win: 73-67 vs. Vanderbilt (2/28/17); Trailed by 19 at 25-6 (8:03 in 1st) Came back from 20-point deficit for win: 82-79 at Vanderbilt

(2/22/97); Trailed by 22 at 40-18 (3:51 in 1st) Came back from 30-point deficit for win: 99-95 at LSU

(2/15/94); Trailed by 31 at 68-37 (15:34 in 2nd)

Came back from 31-point deficit for win: 99-95 at LSU

(2/15/94); Trailed by 31 at 68-37 (15:34 in 2nd)

REBOUNDS

Pulled down 50 rebounds: 50 (18-32) vs. NORTH FLORIDA, 11/23/22

Pulled down 55 rebounds: 59 (20-39) vs. Arizona State,

Pulled down 60 rebounds: 62 (19-43) vs. Morehead State, 12/16/95

OVERTIME GAMES

Played an overtime game: SAINT JOSEPH'S, 11/20/23 (W, 96-88 OT)

Won an overtime game: SAINT JOSEPH'S, 11/20/23 (W, 96-88 Lost an overtime game: vs. Michigan State, 11/15/22 (L, 86-77

Played an SEC overtime game: MISSISSIPPI STATE, 1/25/22 (W, 82-74 OT)
Won an SEC overtime game: MISSISSIPPI STATE, 1/25/22 (W,

82-74 OT) Lost an SEC overtime game: at Texas A&M, 2/20/16 (L, 79-77

Played an overtime game in SEC Tournament: vs. Texas A&M,

3/13/16 (W, 82-77 OT) Won an overtime game in SEC Tournament: vs. Texas A&M,

3/13/16 (W, 82-77 OT) Played an overtime game in NCAA Tournament: vs. Saint Pe-

ter's, 3/17/22 (L, 85-79 OT)

Won an overtime game in NCAA Tournament: vs. St. Bonaventure, 3/16/00 (W, 85-80 2OT)

Lost an overtime game in NCAA Tournament: vs. Saint Peter's, 3/17/22 (L, 85-79 OT)

Played two overtimes: vs. Michigan State, 11/15/22 (L, 86-77

Played three overtimes: vs. TEMPLE 12/7/57 (W, 85-83) Played four or more overtimes: Never

Played two consecutive overtime games: 1/6/15 vs. OLE MISS (W, 89-86) and 1/10/15 at Texas A&M (70-64) Played three consecutive overtime games: Never

Lost game by 70 points or more: 70 at Central (L, 87-17),



THE LAST TIME A UK OPPONENT ...

INDIVIDUALS

SCORING

Scored 25 points: Erik Reynolds II (28), vs. SAINT JOSEPH'S, 11/20/23

Scored 30 points: Kobe Brown (30), at Missouri, 12/28/22 Scored 35 Points: Bubba Parham (35), VMI, 11/21/18
Scored 40 points: Elston Turner (40), TEXAS A&M, 1/12/13 Scored 45 points: David Robinson (45), Navy, 1/25/87 Scored 50 points: Austin Carr (50), Notre Dame, 12/29/79 Scored 60 points: Pete Maravich (64), LSU, 2/21/70

Scored 65 points: Never

Two players had 20 points: Hunter Dickinson (27), Dajuan Harris Jr. (23), vs. Kansas, 11/14/23

Three players had 20 points: Rasir Bolton (24), Drew Timme (22) and Julian Strawther (20), at Gonzaga, 11/20/22

Two players had 30 points: Ronnie Henderson (36) and Claren Ceasar (32), LSU, 2/15/94

Five players scored in double figures: ARKANSAS, 2/7/23

FIELD GOALS

Made 15 FG in a game: David Robinson (17), NAVY, 1/25/87 Made 16 FG in a game: David Robinson (17), NAVY, 1/25/87 Made 17 FG in a game: David Robinson (17), NAVY, 1/25/87 Made 18 FG in a game: Steve Downing (19), Indiana, 12/11/71 Made 19 FG in a game: Steve Downing (19), Indiana, 12/11/71 Made 20 FG in a game: Johnny Neumann (20), Ole Miss,

Made 21 FG in a game: Austin Carr (21), Notre Dame, 12/29/70

Made 22 FG in a game: Austin Carr (22), Notre Dame, 3/12/70 Made 23 FG in a game: Pete Maravich (23), LSU, 2/21/70 Made 24 FG in a game: Never

Attempted 17 FG in a game: Obinna Anochili-Killen (20), vs. MARSHALL, 11/24/23

Attempted 18 FG in a game: Obinna Anochili-Killen (20), vs. MARSHALL, 11/24/23

Attempted 19 FG in a game: Obinna Anochili-Killen (20), vs. MARSHALL, 11/24/23

Attempted 20 FG in a game: Obinna Anochili-Killen (20), vs. MARSHALL, 11/24/23

Attempted 25 FG in a game: JD Notae (26), Arkansas, 2/26/22 Attempted 30 FG in a game: Freeman Williams (40), Portland State. 12/16/17

Attempted 35 FG in a game: Freeman Williams (40), PORT-LAND STATE, 12/16/77

Attempted 40 FG in a game: Freeman Williams (40), PORT-LAND STATE, 12/16/77

Attempted 45 FG in a game: Johnny Neumann (50), Ole Miss, 1/2/71

Attempted 50 FG in a game: Johnny Neumann (50), Ole Miss, 1/2/71

Attempted 53 FG in a game: Pete Maravich (53), LSU, 2/22/69 Attempted 54 FG in a game: Never

3-POINTERS

Made 5 3-pointers in a game: Erik Reynolds III (6), vs. SAINT JOSEPH'S, 11/20/23

Made 6 3-pointers in a game: Erik Reynolds III (6), vs. SAINT JOSEPH'S, 11/20/23

Made 7 3-pointers in a game: Keon Ellis (7), ALABAMA, 2/19/22 Made 8 3-pointers in a game: Bubba Parham (10), VMI,

11/18/18 Made 9 3-pointers in a game: Bubba Parham (10), VMI,

11/18/18 Made 10 3-pointers in a game: Bubba Parham (10), VMI,

11/18/18

Made 11 3-pointers in a game: Corey Allmond (11), Sam Houston State, 11/19/2009

Made 12 3-pointers in a game: Never

Attempted 10 3-pointers in a game: Kamdyn Curfman (10), vs. MARSHALL, 11/24/23

Attempted 15 3-pointers in a game: Bubba Parham (16), VMI, 11/18/18

Attempted 16 3-pointers in a game: Bubba Parham (16), VMI, 11/18/18

Attempted 17 3-pointers in a game: Chris Jackson (17), LSU, 2/15/90

Attempted 18 3-pointers in a game: Jeff Boschee (18), Kansas, 3/14/99

Attempted 19 3-pointers in a game: Never

FREE THROWS

Made 10 FT in a game: Hunter Dickinson (10), vs. Kansas, 11/14/23

Made 11 FT in a game: Xavier Pinson (12), LSU, 2/23/22 Made 12 FT in a game: Xavier Pinson (12), LSU, 2/23/22

Made 13 FT in a game: Samir Doughty (14), Auburn, 2/1/20 Made 14 FT in a game: Samir Doughty (14), Auburn, 2/1/20 Made 15 FT in a game: Brenton Williams (15), South Carolina,

3/1/14 Made 16 FT in a game: Dan Cross (16), FLORIDA, 2/18/95 Made 17 FT in a game: John Mengelt (17), AUBURN, 3/2/70 Made 18 FT in a game: Pete Maravich (18), LSU, 2/21/70

Made 19 FT in a game: Never

Attempted 15 FT in a game: Samir Doughty (15), Auburn, 2/1/20

Attempted 20 FT in a game: Harding McCaleb (25), Louisville, 2/22/1916

Attempted 25 FT in a game: Harding McCaleb (25), Louisville, 2/22/1916

Attempted 26 FT in a game: Never

REBOUNDS

15 Rebs: Hunter Dickinson (21), vs. Kansas, 11/14/23 16 Rebs: Hunter Dickinson (21), vs. Kansas, 11/14/23 17 Rebs: Hunter Dickinson (21), vs. Kansas, 11/14/23 18 Rebs: Hunter Dickinson (21), vs. Kansas, 11/14/23 19 Rebs: Hunter Dickinson (21), vs. Kansas, 11/14/23 20 Rebs: Hunter Dickinson (21), vs. Kansas, 11/14/23

25 Rebs: Leon Douglas (25), ALABAMA, 1/20/75 30 Rebs: Kenneth Stanley (30), SOUTHERN CAL, 12/4/61 31 Rebs: Never Two players had 10 rebounds: Hunter Dickinson (21) and

Kevin McCullar Jr. (10), vs. Kansas, 11/14/23 Three players had 10 rebounds: Craig Victor II (12), Tim Quarterman (10), Ben Simmons (10), LSU, 1/5/16

ASSISTS

10 assists: Kevin McCullar Jr. (10), vs. Kansas, 11/14/23 11 assists: Dwyane Wade (11), Marquette, 3/29/03 12 assists: Edgar Padilla (12), UMass, 3/30/96 13 assists: Billy McCaffrey (14), Vanderbilt, 1/13/93 14 assists: Billy McCaffrey (14), Vanderbilt, 1/13/93 15 assists: Eric Richardson (15), Alabama, 2/4/84 16 assists: Never

BLOCKS

5 blocks: Makhel Mitchell (5), ARKANSAS, 2/7/23 6 blocks: Jamarion Sharp (7), WESTERN KENTUCKY, 12/22/21 7 blocks: Jamarion Sharp (7), WESTERN KENTUCKY, 12/22/21 8 blocks: Jarvis Varnado (10), Mississippi State, 1/15/08 9 blocks: Jarvis Varnado (10), Mississippi State, 1/15/08 10 blocks: Jarvis Varnado (10), Mississippi State, 1/15/08

11 blocks: Samaki Walker (11), Louisville, 1/1/95 12 blocks: Never

STEALS

5 steals: Anthony Black (5), ARKANSAS, 2/7/23 6 steals: Mark Sears (6), at Alabama, 1/7/23 7 steals: Ben Simmons (7), LSU, 3/5/16 8 steals: Never

TRIPLE-DOUBLE

Had a triple-double: Kevin McCullar Jr. 12 points, 10 rebounds, 10 assists, vs. Kansas, 11/14/23

TEAM

SCORING

Scored 90 or more points: 118, Duke, 11/6/18 (L, 118-84) Scored 90 or more points (SEC game): 90, Georgia, 3/4/09 (L, 90-85)

Scored 100 or more points: 118, Duke, 11/6/18 (L, 118-84) Scored 100 or more points (SEC game): 101, Arakansas, 2/10/93 (L, 101-94)

Scored 110 or more points: 118, Duke, 11/6/18 (L, 118-84) Scored 110 or more points (SEC game): 110, Vanderbilt, 3/4/67 (L, 110-94)

Scored 120 or more points: 121, North Carolina, 12/27/89 (L, 121-110)

Scored 120 or more points (SEC game): Never

Scored 130 or more points: 150, Kansas, 12/9/89 (L, 150-95) Scored 140 or more points: 150, Kansas, 12/9/89 (L, 150-95) Scored 150 or more points: 150, Kansas, 12/9/89 (L, 150-95)

Scored 160 or more points: Never

Scored less than 50 points: 46, NEW MEXICO STATE, 11/6/23 (W, 86-46)

Scored less than 50 points (SEC game): 48, SOUTH CARO-LINA, 2/5/19 (W, 76-48)

Scored less than 40 points: 39, West Virginia, 3/26/15 (W, 78-39)

Scored less than 40 points (SEC game): 37, MISSOURI,

Scored less than 30 points: 28, MONTANA STATE, 11/23/14 (W, 86-28)

Scored less than 30 points (SEC game): 26, GEORGIA TECH, 1/28/46 (W, 86-37)

Scored less than 20 points: 18, WESTERN ONTARIO, 12/10/49 (W, 90-21)

Scored less than 20 points (SEC game): 18, ALABAMA, 2/10/40 (W 46-18)

Scored less than 10 points: 9, Tulane, 12/21/34 (W, 39-9) Scored less than 10 points (SEC game): Never

SHOOTING PERCENTAGES

Shot 70% from the field: Never

Shot 60% from the field: .627 (32-51), ARKANSAS, 2/7/23 Shot 50% from the field: .500 (26-52), at Florida, 2/22/23 Shot 30% or less from the field: .281 (18-64) at Alabama,

Shot 20% or less from the field: .197 (12-61), MONTANA STATE, 11/23/14

Shot 10% or less from the field: Never (shooting percentages not recorded prior to 1947)

3-Pointers

Made 10 or more 3-pointers: 15 (15-37), SAINT JOSEPH'S, 11/20/23

Made 15 or more 3-pointers: 15 (15-37), SAINT JOSEPH'S, 11/20/23

Made 20 or more 3-pointers: Never

Made zero 3-pointers: 0 (0-15), Auburn, 1/19/13 Attempted 30 or more 3-pointers: 37 (15-37), SAINT JO-SEPH'S, 11/20/23

FREE THROWS

Shot 90% or better from FT line: 90.0 (18-20), vs. Vanderbilt, 3/10/23

Shot 100% from FT Line: 16-16, TEXAS A&M, 1/21/23 Shot 50% or less from FT line: .455 (5-11), A&M-COMMERCE, 11/10/23

Attempted 40 FT: 44 (33-44), Auburn, 2/1/20 Attempted five or less FT: 5 (5-5), NEW MEXICO STATE, 11/6/23

Made 30 FT: 33 (33-44), Auburn, 2/1/20

REBOUNDS

Pulled down 50 rebounds: 54 (17-37), Florida, 2/4/17 Pulled down 20 offensive rebounds: 23, LSU, 2/18/20



RUPP ARENA AT CENTRAL BANK CENTER

Year-	by-Year F	Records
Season	W-L	Percentage
2023-24	5-0	1.000
2022-23	14-4	.778
2021-22	18-0	1.000
2020-21	5-6	.455
2019-20	16-2	.889
2018-19	17-1	.944
2017-18	16-2	.889
2016-17	15-2	.882
2015-16	17-0	1.000
2014-15	19-0	1.000
2013-14	16-2	.889
2012-13	16-2	.889
2011-12	18-0	1.000
2010-11	15-0	1.000
2009-10	18-0	1.000
2008-09	12-6	.667
2007-08	14-4	.778
2006-07	14-2	.875
2005-06	10-5	.667
2004-05	14-1	.933
2003-04	11-2	.846
2002-03	12-1	.923
2001-02	12-3	.800
2000-01	11-1	.917
1999-2000	14-0	1.000
1998-99	12-1	.923
1997-98	9-3	.750
1996-97	12-1	.923
1995-96	13-0	1.000
1994-95	12-1	.923
1993-94	13-1	.929
1992-93	16-0	1.000
1991-92	15-2	.882
1990-91	13-0	1.000
1989-90	13-2	.867
1988-89	8-6	.571
1987-88	14-2	.875
1986-87	13-2	.867
1985-86	18-0	1.000
1984-85	11-3	.786
1983-84	16-0	1.000
1982-83	14-1	.933
1981-82	15-1	.938
1980-81	15-0	1.000
1979-80	12-3	.800
1978-79	11-4	.733
1977-78	16-0	1.000
1976-77	12-2	.857
Total	652-81	.889

Year Opened: First Game: All-Time Record: Record Under Calipari: Capacity: Record Crowd: Longest Win Streak: Current Win Streak:

1976 Nov. 27, 1976 652-81 (88.9%) 225-21 (91.5%) 20,500 24,479 (1/20/10) 54 (11/9/10-12/1/12)

Cats Rock at Rupp

The Wildcats are 652-81 (88.9%) in Rupp Arena. Among the most notable marks of dominance as the nation's toughest venue to play include:

- School record 54-game winning streak to begin the John Calipari era
- Kentucky is 351-49 (87.8%) in regular-season SEC games in Rupp
- The Wildcats set a program home record of 19 wins in 2014-15
- UK has gone undefeated at home in six of Calipari's 14 seasons
- Kentucky has a perfect mark in 14 of Rupp Arena's 46 seasons

600 Wins at Rupp in Record Time

With a victory over Fairleigh Dickinson on Dec. 7, 2019, Kentucky reached the 600-win mark at Rupp Arena faster than any other program in NCAA Division I level history. UK needed just 670 games to reach win No. 600 in Rupp Arena.

It took UCLA, which previously owned the fastest pace to 600 wins, 689 games in Pauley Pavilion. Only one other team, Kansas, achieved win No. 600 in fewer than 700 games at its home venue. The Jayhawks reached the significant win in their 699th game.

Cal Owns Longest Win Streaks in Rupp

With UK's 2011-12 season-opening victory over Marist, UK head coach John Calipari recorded his 34th consecutive win in Rupp Arena as UK's head coach. It broke former UK head coach Rick Pitino's longest streak of 33 games in the venue.

The winning streak reached as long as 54 games. Calipari didn't suffer his first loss in Rupp Arena until losing to Baylor in his fourth season, in 2012-13. The 54-game run, however, was his longest career home winning streak. He also had the second-longest streak in the arena as the Cats won 42 straight from March 4, 2014 to Nov. 25, 2016.

New Court Design in 2023-24

A new basketball court is coming soon to Rupp Arena at Central Bank Center in 2023-24. Kentucky Athletics unveiled the design, which features the UK logo at midcourt and a contrasting wood stain outline of the State of Kentucky earlier this season. The updated court design also features perimeter borders painted Kentucky Blue with the Kentucky Wordmark on each baseline, the Rupp Arena at Central Bank Center logos on the wings and the Southeastern Conference logos in the lanes.

The Cawood's Court marker memorializing legendary radio play-by-play announcer Cawood Ledford remains at midcourt in front of the broadcast table on the opposite side from the team benches, and the UK logo with "Mr. Wildcat" honoring longtime manager Bill Keightley is still in front of the UK bench.

Pack the House

Until reducing capacity for the 2019-20 season, Kentucky had led the nation in average home attendance in 20 of 24 seasons. That number included a Rupp Arena record of 24,110 in John Calipari's first season (2009-10) as head coach and averaging more than 23,000 in seven of Calipari's first 10

Kentucky averaged 19,873 in 18 home games in 2022-23.

The Top-Ranked Team at Home

Kentucky has lost just four times at home as the Associated Press topranked team in the history of the program and just three times in Rupp Arena. Prior to the losses to Evansville (Nov. 12, 2019) and UCLA (Dec. 3, 2016), the other two losses came by just one point.

The Wildcats are 54-3 all-time as the AP No. 1 team in Rupp Arena since its opening in 1976. The first loss was to Auburn, 53-52, on Jan. 9, 1988.

Coach Cal in Rupp Arena

It's been downright difficult to beat Kentucky in Rupp Arena during the John Calipari era. UK is 225-21 (91.5%) in Rupp Arena under Calipari.

- Kentucky is 25-7 (78.1%) vs. Associated Press Top 25 opponents in Rupp in the Calipari era
- UK is 200-14 (93.5%) vs. AP unranked teams in Rupp under Calipari
- The Wildcats are 116-7 (94.3%) at home vs. nonconference foes under Calipari
- Calipari notched his 100th career win in Rupp Arena as Kentucky's coach with the Wildcats' 110-75 rout of Auburn on Feb. 21, 2014. It took Calipari 104 games to reach the century mark, the fastest of

Cal is All-Time Winningest Coach in Rupp History

With a 101-70 victory over Cleveland State on Nov. 23, 2016, John Calipari passed former UK head coach Joe B. Hall for most wins in Rupp Arena. Calipari now has 225 wins inside the historic venue, more than 100 than Hall's 122 victories.

2023-24 Opponent Breakdown

New Mexico State (Nov. 6)

All-time games in Rupp Arena: 1 UK record in Rupp vs. NMSU: 1-0 Last time in Rupp Arena: UK, 86-46 (11/6/23)

Texas A&M-Commerce (Nov. 10)

All-time games in Rupp Arena: 1 UK record in Rupp vs. TAMUC: 1-0 Last time in Rupp Arena: UK, 81-61 (11/10/23)

Stonehill (Nov. 17)

All-time games in Rupp Arena: 1 UK record in Rupp vs. SC: 1-0 Last time in Rupp Arena: UK, 101-67 (11/17/23)

Saint Joseph's (Nov. 20)

All-time games in Rupp Arena: 1 UK record in Rupp vs. SJU: 1-0 Last time in Rupp Arena: UK, 96-88° (11/20/23)

Marshall (Nov. 24) All-time games in Rupp Arena: 5 UK record in Rupp vs. MU: 5-0 Last time in Rupp Arena: UK, 118-82 (11/24/23)

Miami (Nov. 28)

UK record in Rupp vs. UM: 1-1 Last time in Rupp Arena: 2

UNC Wilmington (Dec. 2)

All-time games in Rupp Arena: 0 UK record in Rupp vs. UNCW: 0-0 Last time in Rupp Arena: n/a

Illinois State (Dec. 29)

All-time games in Rupp Arena: 1 UK record in Rupp vs. ISU: 1-0 Last time in Rupp Arena: UK, 75-63 (11/30/15)

Missouri (Jan. 9)

All-time games in Rupp Arena: 6 UK record in Rupp vs. MU: 6-0 Last time in Rupp Arena: UK, 83-56 (12/29/21)

Mississippi State (Jan. 17)

All-time games in Rupp Arena: 32 UK record in Rupp vs. MSU: 30-2 Last time in Rupp Arena: UK, 82-74^{ot} (1/25/22)

Georgia (Jan. 20)

All-time games in Rupp Arena: 43 UK record in Rupp vs. UGA: 39-4 Last time in Rupp Arena: UK, 85-71 (1/17/23)

Florida (Jan. 31)

All-time games in Rupp Arena: 47 UK record in Rupp vs. UF: 38-9 Last time in Rupp Arena: UK, 72-67 (2/4/23)

Tennessee (Feb. 3)

All-time games in Rupp Arena: 47 UK record in Rupp vs. UT: 40-7 Last time in Rupp Arena: UK, 66-54 (2/18/23)

Gonzaga (Feb. 10)

All-time games in Rupp Arena: 0 UK record in Rupp vs. GU: 0-0 Last time in Rupp Arena: n/a

Ole Miss (Feb. 13) All-time games in Rupp Arena: 33 UK record in Rupp vs. OM: 32-1 Last time in Rupp Arena: UK, 83-72 (3/1/22)

Alabama (Feb. 24)

All-time games in Rupp Arena: 34 UK record in Rupp vs. UA: 28-6 Last time in Rupp Arena: UK, 90-81 (2/23/22)

Arkansas (March 2)

All-time games in Rupp Arena: 18 UK record in Rupp vs. UA: 13-5 Last time in Rupp Arena: UA, 88-73 (2/7/23)

Vanderbilt (March 6)

All-time games in Rupp Arena: 45 UK record in Rupp vs. VU: 42-3 Last time in Rupp Arena: VU, 68-66 (3/1/23)



Calipari Reaches 800 Career Victories in 2021-22

With Kentucky's overtime win over Mississippi State on Jan. 25, 2022, John Calipari reached 800 on-court wins. At the time he was one of just 22 coaches, regardless of NCAA level of classification, to reach that barrier. Only 14 coaches have done it with at least 10 seasons at the Division I level.

Calipari became the fourth-fastest coach to 800 on-court wins ever at 1,037 games. Only Adolph Rupp (972 games), Roy Williams (1,012 games) and Dean Smith (1,029 games) did it faster. At Kentucky, Calipari owns the second-most wins in program history, trailing only the legendary Adolph Rupp, who led the Wildcats for 41 seasons and spanned 1,066 games.

Although Calipari is still climbing the charts, he is doing it nearly as fast as anyone else in NCAA history. When he and Kentucky defeated Ole Miss on March 5, 2019, Calipari became the fourth-fastest coach to 300 wins (369 games) at one program in NCAA history. Only Bill Self (358 games at Kansas), Claire Bee (359 games at Long Island) and Rupp (366 at UK) got there faster.

Coaching On-Court Win Totals at the Division I Level through games on Nov. 24, 2023:

1. Mike Krzyzewski - 1,202

7. Adolph Rupp - 876

8. Bob Huggins - 863

9. John Calipari - 837 (active)

10. Rick Pitino - 836 (active)

11. Cliff Ellis - 831 (active)

Calipari Ahead of the Pack at Kentucky

Through 14 seasons at Kentucky, John Calipari's time in Lexington has been every bit as successful — and more — as fans hoped it would when he agreed to become the head coach at Kentucky in the spring of 2009.

By just about every measure, he is the most successful coach in college basketball during the last decade-plus. Among schools who have been to at least two Final Fours since 2009-10, Calipari ranks:

- First in NCAA Tournament wins (32)
- · First in Final Four appearances (four)
- First in Elite Eight appearances (seven)
- First in Sweet Sixteen appearances (eight)
- Second in league tournament titles (six)
- Third in regular-season conference titles (six)
- Third in NCAA titles (one)

First-Ballot Hall of Famer

Kentucky men's basketball coach John Calipari joined basketball's fraternity of legends in September 2015 after being elected to the Naismith Memorial Basketball Hall of Fame on the first ballot.

Calipari joined an elite group of basketball players and coaches in the Naismith Hall of Fame, considered to be one of the ultimate honors in the sport. The Class of 2015 included Calipari, Dick Bevetta, Wildcat Louie Dampier, Lindsay Gaze, Tom Heinsohn, John Isaacs, Spencer Haywood, Lisa Leslie, Dikembe Mutombo, George Raveling and JoJo White.

Calipari was inducted in Springfield, Massachusetts. Nearly 70 former players joined him on stage during his acceptance speech.

Calipari Receives Jefferson Award

Kentucky men's basketball head coach John Calipari received the Jefferson Award for Outstanding Public Service in Sports by Multiplying Good on Nov. 2, 2022. For more than 50 years, Multiplying Good has honored those who put others first. Those receiving the Jefferson Award are empowered to do more, while their stories of extraordinary public service inspire others to action. It is an award that underscores impact.

- Founded over 50 years ago by Jackie Kennedy Onassis, Sen. Bob Taft Jr., and Sam Beard, Multiplying Good is the world's most foremost and highly celebrated organization focused on and honoring public service
- Other recipients of the Jefferson Award include Arthur Ashe, Tom Brokaw, Larry Fitzgerald, Betty Ford, John Glenn, Bob Hope, Steve Jobs, Shaquille O'Neal, General Colin Powell, John D. Rockefeller and Oprah Winfrey
- Calipari is the first men's college basketball coach to receive the honor

Coach Cal Immortalized at UMass, Clarion, Conference USA

John Calipari's Hall of Fame rise began at UMass, and the school honored his program's breakthrough in the 1990s by unveiling a statue of Calipari on the Amherst campus in September 2021. Calipari was one of four icons synonymous with UMass basketball to earn the honor. Calipari's statue was unveiled next to Marcus Camby, Julius Erving and the late Jack Leaman outside the Mullins Center.

At UMass, Calipari led the Minutemen to a 193-71 on-court record in his eight seasons as head coach from 1989-96. His .731 career winning percentage remains the best in school history, and he ranks second all-time at UMass in victories with 193. Calipari led UMass to

five straight NCAA Tournament appearances from 1992 to1996 after UMass had gone to the NCAAs only once in the first 81 years of the program. His Minutemen made the Atlantic 10's first and only Final Four appearance during the 1996 season, during which they went 35-2 overall and spent 10 weeks ranked No. 1 in the nation. Following the 1996 season, Calipari was named National Coach of the Year by the National Association of Basketball Coaches, The Sporting News and Naismith.

Not only did John Calipari have a statue erected in his honor, the court at Clarion -- Calipari's alma mater -- is now named after the Hall of Famer. The court in Tippin Gymnasium was officially renamed the John V. Calipari Court in September 2021 and will be known as Coach Cal Court.

Like many coaches, Calipari began his career in basketball on the court as a player. He he was a star high school basketball player at Moon High School in Western Pennsylvania under another Clarion graduate Joe Sacco. Calipari started his college playing career at UNC Wilmington before transferring to Clarion in 1981, helping the Golden Eagles reach their first NCAA Division II Tournament in program history that year.

In the summer of 2022, Calipari was enshrined into the Conference USA Hall of Fame. Calipari is being honored by the league for his impressive tenure as head men's basketball coach at the University of Memphis, where he coached from the 2000-01 season through 2008-09. Calipari led the Tigers to the 2008 NCAA title game, including 38 wins that season, making him the winningest coach for a single season in NCAA history. As a result, he earned his second Naismith National Coach of the Year honor, becoming only the second coach to earn the honor multiple times since its inception in 1987. He was also C-USA Coach of the Year that season.

Calipari, the 2009 Sports Illustrated National Coach of the Year, led the Tigers to nine straight 20-win campaigns and nine consecutive postseason appearances, the only Memphis coach to do that. He posted 252 on-court wins — 28.0 wins per season — as the Tigers' head coach, making him the winningest coach in school history. From 2006-08, the Tigers won 104 games, making Calipari the winningest head coach in NCAA Division I history in a three-year span.

Calipari Named Coach of the Decade

Underscored by more victories than any other coach or program in his first 10 seasons at the helm at Kentucky, more Final Four appearances, a record number of NBA Draft picks, and the 2012 national championship, John Calipari was named the College Basketball Coach of the Decade by Sporting News in January 2020.

In a piece penned by national writer Mike DeCourcy, Sporting News credited Calipari for changing the college basketball landscape. Detailing Calipari's success – what DeCourcy described as a "college basketball revolution" – DeCourcy wrote that "no one defined the 2010s in the same way as Calipari ... nor achieved the same degree of consistent success."

In an era where kids can enter the NBA Draft at 19 years old, Calipari masterfully balances the priority of players' long-term professional dreams with individual and team development, leading to on-court success that no other team has matched.

Calipari Unrivaled in Conference

John Calipari has won 16 league regular-season championships (including six Southeastern Conference titles) seven more than the next-closest coach in the SEC (Bruce Pearl has nine). Calipari has won six SEC Tournament championships at Kentucky and owns 15 conference tournament titles in his career, 10 more than his closest competitor (Nate Oats).

Calipari has tallied a 393-126 (75.7%) all-time record within conference play as a head coach and owns a 185-60 (75.4%) record since joining the SEC.

Although he's been publicly outspoken against conference tournaments -- only because he doesn't favor playing three or more games on consecutive days to win the tournament -- his teams have gotten up for them. Calipari's teams at UMass, Memphis and Kentucky have been to 19 conference championship games in his career, winning a remarkable 15 of them. Calipari is 58-15 (79.5%) all-time in conference tournaments, including 24-7 (77.4%) at UK. Calipari ranks third in SEC Tournament wins.

There's No Place Like Home

John Calipari-coached teams have posted an all-time record of 464-53 (89.7%) record at home in his stops at UMass, Memphis and Kentucky. At UK, Coach Cal is 225-21 (91.5%) in Rupp Arena.

In six of Calipari's seasons at Kentucky, the Wildcats have posted an undefeated record at home, including a school-record 19-0 mark during the 2014-15 season.

Calipari owns both of UK's longest winning streaks in the arena. He began his career at UK with a 54-game winning streak at Rupp Arena. It was the longest winning streak since the arena opened in 1976. With a win over Georgia on Feb. 9, 2016, he secured the second-longest streak in the storied building at 34 games (which ended at 42).

	Coach	Streak (Yrs)		
1.	John Calipari	54 (2010-13)		
2.	John Calipari	42 (2014-17)		
3.	Rick Pitino	33 (1992-94)		
4.	Joe B. Hall	30 (1981-82)		
5.	John Calipari	28 (2021-23)		



UK vs. AP Ranked Foes Under Cal

Record as AP Top-Ranked Coach Since 2009-10

Coach	Schools	Records
1. John Calipari	Kentucky	69-8
2. Mark Few	Gonzaga	68-8
3. Mike Krzyzewski	Duke	53-12
4. Bill Self	Kansas	51-10
5. Jay Wright	Villanova	28-6
6. Scott Drew	Baylor	16-4
7. Jim Boeheim	Syracuse	15-4
8. Tom Crean	Indiana	14-3
9. Thad Matta	Ohio State	13-2
10. Sean Miller	Arizona	12-1

Record as AP Top-Ranked Coach Active

Coach	Schools	Records
1. John Calipari	UK, Memphis, UMass	110-13
2. Mark Few	Gonzaga	68-8
3. Bill Self	Kansas	53-11
4. Bruce Weber	Illinois	30-2
5. Thad Matta	Ohio State	22-3
6. Scott Drew	Baylor	16-4
7. Tom Izzo	Michigan State	15-5
8. Sean Miller	Arizona	12-1
9. Rick Barnes	Texas, Tennessee	9-3
10. Matt Painter	Purdue	9-4

AII-	Time	Cali	pari	Draft	Picks

All-I ime Calip	arı Drat	T PICKS
Player (School)	Round	Year (Overall)
Bam Adebayo (UK)	First	2017 (14)
Eric Bledsoe (UK)	First	2010 (18)
Devin Booker (UK)	First	2015 (13)
Brandon Boston Jr. (UK)	Second	2021 (51)
Antonio Burks (MEM)	Second	2004 (36)
Marcus Camby (UMASS)	First	1996 (2)
Rodney Carney (MEM)	First	2006 (16)
DeMarcus Cousins (UK)	First	2010 (5)
Willie Cauley-Stein (UK)	First	2015 (6)
Anthony Davis (UK)	First Second	2012 (1) 2018 (45)
Hamidou Diallo (UK)		
Joey Dorsey (MEM) C. Douglas-Roberts (MEM)	Second	2008 (33)
Robert Dozier (MEM)	Second Second	2008 (40) 2009 (60)
Tyreke Evans (MEM)	First	2009 (80)
De'Aaron Fox (UK)	First	2017 (5)
S. Gilgeous-Alexander (UK)	First	2018 (11)
Archie Goodwin (UK)	First	2013 (29)
Josh Harrellson (UK)	Second	2013 (29)
Andrew Harrison (UK)	Second	2015 (44)
Tyler Herro (UK)	First	2019 (13)
Isaiah Jackson (UK)	First	2021 (22)
Dakari Johnson (UK)	Second	2015 (48)
Keldon Johnson (UK)	First	2019 (29)
Terrence Jones (UK)	First	2012 (18)
Enes Kanter (UK)	First	2011 (3)
Michael Kidd-Gilchrist (UK)	First	2012 (2)
Brandon Knight (UK)	First	2011 (8)
Kevin Knox (UK)	First	2018 (9)
Skal Labissière (UK)	First	2016 (28)
Doron Lamb (UK)	Second	2012 (42)
DeAndre Liggins (UK)	Second	2011 (53)
Chris Livingston (UK)	Second	2023 (58)
Trey Lyles (UK)	First	2015 (12)
Tyrese Maxey (UK)	First	2020 (21)
Darius Miller (UK)	Second	2012 (46)
Malik Monk (UK)	First	2017 (11)
Jamal Murray (UK)	First	2016 (7)
Nerlens Noel (UK)	First	2013 (6)
Daniel Orton (UK)	First	2010 (29)
Patrick Patterson (UK)	First	2010 (14)
Immanuel Quickley (UK)	First	2020 (25)
Julius Randle (UK)	First	2014 (7)
Nick Richards (UK)	Second	2020 (42)
Lou Roe (UMass)	Second	1995 (30)
Derrick Rose (MEM)	First	2008 (1)
Shaedon Sharpe (UK)	First	2022 (7)
Marquis Teague (UK)	First	2012 (29)
Karl-Anthony Towns (UK)	First	2015 (1)
Tyler Ulis (UK)	Second	2016 (34)
Jarred Vanderbilt (UK)	Second	2018 (41)
Dajuan Wagner (MEM)	First	2002 (6)
John Wall (UK)	First	2010 (1)
Cason Wallace (UK)	First	2023 (10)
PJ Washington (UK)	First	2019 (12)
TyTy Washington Jr. (UK)	First	2022 (29)
Shawne Williams (MEM)	First	2006 (17)
James Young (UK)	First	2014 (17)

Life Away From Home Isn't So Bad Either

As good as John Calipari's team's have been at home, they're pretty good in hostile environments on the road. Dating back to the 2005-06 season, Calipari has recorded a 124-62 (66.7%) record on the road. At neutral-site venues, Kentucky is 83-34 (70.9%) under Calipari.

Calipari in Elite Company with Conference Championships

When Kentucky clinched a share of the 2017 Southeastern Conference championship, John Calipari became the first NCAA Division I coach to lead three different programs (UMass, Memphis, Kentucky) to five on-court regular-season league titles five different times. He won the Atlantic 10 at the helm of UMass in 1992, '93, '94, '95 and '96, Memphis claimed the Conference USA crown in 2004, '06, '07, '08 and '09, and Kentucky has captured the SEC six times in 2010, '12, '15, '16, '17 and '20.

Perhaps more impressive is that Calipari has 31 combined regular-season and tournament championships after clinching the SEC regular-season crown in 2020. That trails only Mark Few of Gonzaga (41 titles), among all active coaches. All-time, Calipari trails only the great Adolph Rupp (41) and Few. Bill Self (Kansas) also has 31 combined titles.

<u>Calipari at No</u>. 1

John Calipari is one of just two coaches (Frank McGuire) to lead three programs to a No. 1 ranking in the Associated Press Top

Calipari has led seven of his 14 UK teams to the No. 1 ranking and eight of his last 16 teams to the top (he's done it 10 times overall). When Coach Cal's teams are at the top, they're difficult to knock off:

• Calipari is 110-13 (89.4%) as the top-ranked Associated Press Top 25 coach in the country

I Drugo Mohor I	Ilinais	30-2						
	Illinois			UK Col	leaiate Awai	rds Under Cal	inari	
5. Thad Matta (Ohio State	22-3					-pail-	
S. Scott Drew E	Baylor	16-4	National Player of the Y	'ear	Julius Randle	2014 (Coaches/AP)	Willie Cauley-Stein	2013
			John Wall (2010)			2015 (Coaches/AP)	Archie Goodwin	2013
7. Tom Izzo 🍴 1	Michigan State	15-5	Adolph Rupp, Yahoo!, Ri	ivals		2017 (Coaches/AP)	Nerlens Noel	2013
3. Sean Miller	Arizona	12-1	лиогри кирр, типоо:, к	vuis		2018 (Coaches)	Alex Poythress	2013
		9-3	Anthony Davis (2012)					2013
	Texas, Tennessee		Anthony Davis (2012)			2019 (AP)	Julius Randle	
LO. Matt Painter F	Purdue	9-4	Adolph Rupp, AP, CBS, B	asketball Times,	Keldon Johnson	2019 (Coaches)	James Young	2014
			Naismith, Sporting New	s, USBWA, Wooden			Devin Booker	2015
		rs of Nov. 24, 2023			SEC Sixth Man of the Yea		Trey Lyles	2015
All Time Co			Oscar Tshiebwe (2022)			2012 (Coaches)	Karl-Anthony Towns	2015
All-Time Ca	lipari prari	CPICKS	AP, CBS, College Hoops	Today, NABC, Na-	Kyle Wiltjer	2013 (Coaches)	Tyler Ulis	2015
			ismith, Sporting News, T	he Athletic, The Field	Devin Booker	2015 (Coaches)	Jamal Murray	2016
Player (School)	Round	Year (Overall)	of 68, USBWA, USA Tode	av. Wooden		2023 (Coaches)	Bam Adebayo	2017
Bam Adebayo (UK)	First	2017 (14)	0, 00, 000000	-,,			De'Aaron Fox	2017
Eric Bledsoe (UK)	First	2010 (18)	All-America Honors (NC	AA Pecognized)	CoSIDA Academic All-Am	perica	Malik Monk	2017
			DeMarcus Cousins (2010			2016	Shai Gilgeous-Alexander	2018
Devin Booker (UK)	First	2015 (13)			Alex Poytilless (211u)	2010		2018
Brandon Boston Jr. (UK)	Second	2021 (51)	AP (1), NABC (2), USBWA	(2), SIV (2)	*!! ***		Kevin Knox	
Antonio Burks (MEM)	Second	2004 (36)			All-SEC		Tyler Herro	2019
Marcus Camby (UMASS)	First	1996 (2)	John Wall (2010)		DeMarcus Cousins (2010)	1st (Coaches/AP)	Keldon Johnson	2019
Rodney Carney (MEM)	First	2006 (16)	AP (1), NABC (1), USBWA	(1), SN (1)	Patrick Patterson (2010)		Tyrese Maxey	2020
		2006 (16)			John Wall (2010)	1st (Coaches/AP)	Isaiah Jackson	2021
DeMarcus Cousins (UK)	First	2010 (5)	Anthony Davis (2012)		Terrence Jones (2011)	1st (Coaches/AP)	TyTy Washington Jr.	2022
Willie Cauley-Stein (UK)	First	2015 (6)	AP (1), NABC (1), USBWA	(1), SN (1)	Brandon Knight (2011)	1st (Coaches)/2nd (AP)	Chris Livingston	2023
Anthony Davis (UK)	First	2012 (1)	. ,,		Anthony Davis (2012)	1st (Coaches/AP)	Cason Wallace	2023
lamidou Diallo (UK)	Second	2018 (45)	Michael Kidd-Gilchrist (20)12)	Mike Kidd-Gilchrist (2012)			
oey Dorsey (MEM)	Second	2008 (33)	USBWA (2), SN (2), AP (3)		Terrence Jones (2012)	2nd (Coaches/AP)	NCAA Final Four Team	
			000 WA (2), SIV (2), AF (5),	, (3)	Doron Lamb (2012)	2nd (Coaches)	Anthony Davis (MVP)	2012
C. Douglas-Roberts (MEN		2008 (40)	Julius Randle (2014)		Nerlens Noel (2013)	1st (Coaches/AP)	Michael Kidd-Gilchrist	2012
Robert Dozier (MEM)	Second	2009 (60)	AP (3), NABC (3)		Julius Randle (2014)	1st (Cooches/AD)	Doron Lamb	2012
yreke Evans (MEM)	First	2009 (4)	AP (3), NABC (3)			1st (Coaches/AP)		
De'Aaron Fox (UK)	First	2017 (5)			James Young (2014)	2nd (Coaches)	Julius Randle	2014
6. Gilgeous-Alexander (U		2018 (11)	Willie Cauley-Stein (2015)		Devin Booker (2015)	2nd (Coaches)	James Young	2014
Archie Goodwin (UK)	First	2013 (29)	AP (1), NABC (1), USBWA	(1), SN (1)	Willie Cauley-Stein (2015)	1st (Coaches/AP)		
					Aaron Harrison (2015)	2nd (Coaches/AP)	NCAA All-Regional	
osh Harrellson (UK)	Second	2011 (45)	Karl-Anthony Towns (201	5)	Karl-Anthony Towns (201	5) 1st (Coaches/AP)	DeMarcus Cousins	2010
Andrew Harrison (UK)	Second	2015 (44)	AP (2), NABC (2), SN (3)		Jamal Murray (2016)	1st (Coaches/AP)	John Wall	2010
yler Herro (UK)	First	2019 (13)			Tyler Ulis (2016)	1st (Coaches/AP)	Josh Harrellson	2011
saiah Jackson (UK)	First	2021 (22)	Jamal Murray (2016)		Bam Adebayo (2017)	2nd (Coaches/AP	Brandon Knight (MVP)	2011
Dakari Johnson (UK)	Second	2015 (48)	AP (3)		De'Aaron Fox (2017)	1st (Coaches/AP)	DeAndre Liggins	2011
(eldon Johnson (UK)	First	2019 (29)	(-)		Malik Monk (2017)	1st (Coaches/AP)	M. Kidd-Gilchrist (MVP)	2012
			Tyler Ulis (2016)		Shai GAlexander (2018)	2nd (Coaches)	Anthony Davis	2012
Ferrence Jones (UK)	First	2012 (18)	AP (1), SN (1), USBWA (2)	NARC (2)	Kevin Knox (2018)	1st (Coaches)	Doron Lamb	2012
nes Kanter (UK)	First	2011 (3)	AF (1), SN (1), OSBNA (2),	, NADC (2)	Tyler Herro (2019)	2nd (Coaches)	Aaron Harrison	2012
Michael Kidd-Gilchrist (U	JK) First	2012 (2)	Malik Monk (2017)		Keldon Johnson (2019)	2nd (Coaches	Marcus Lee	2014
Brandon Knight (UK)	First	2011 (8)	SN (2), USBWA (2), NABC	(2) 40 (2)	PJ Washington (2019)	1st (Coaches/AP)	Julius Randle (MVP)	2014
(evin Knox (UK)	First	2018 (9)	3N (2), USBVVA (2), NABC	(2), AP (2)				
Skal Labissière (UK)	First	2016 (28)	D		Tyrese Maxey (2020)	2nd (Coaches)	Willie Cauley-Stein	2015
			PJ Washington (2019)		Nick Richards (2020)	1st (Coaches/AP)	Andrew Harrison	2015
Doron Lamb (UK)	Second	2012 (42)	SN (3), USBWA (3), NABC	(3), AP (3)	Immanuel Quickley (2020)) 1st (Coaches/AP)	Karl-Anthony Towns (MVP)	2015
DeAndre Liggins (UK)	Second	2011 (53)			Oscar Tshiebwe (2022)	1st (Coaches/AP)	De'Aaron Fox	2017
Chris Livingston (UK)	Second	2023 (58)	Oscar Tshiebwe (2022)		TyTy Washington Jr. (202	2) 2nd (Coaches)	Isaac Humphries	2017
rey Lyles (UK)	First	2015 (12)	SN (1) , USBWA (1), NABC	(1), AP (1)	Sahvir Wheeler (2022)	2nd (Coaches)	Tyler Herro	2019
Tyrese Maxey (UK)	First	2020 (21)			Oscar Tshiebwe (2023)	1st (Coaches/AP)	PJ Washington	2019
			Oscar Tshiebwe (2023)		, , , , , , ,	, ,		
Darius Miller (UK)	Second	2012 (46)	SN (3), USBWA (2), NABC	(2) AP (2)	Coaches' SEC All-Defensi	ve Team	SEC All-Tournament Team	
Malik Monk (UK)	First	2017 (11)	. (=), =====	1 // " 1=/	Patrick Patterson	2010	John Wall (MVP)	2010
amal Murray (UK)	First	2016 (7)	SEC Player of the Year		DeAndre Liggins	2010	Eric Bledsoe	2010
Nerlens Noel (UK)	First	2013 (6)	John Wall	2010 (Coaches/AP)	Anthony Davis	2012	DeMarcus Cousins	2010
Daniel Orton (UK)	First	2010 (29)	Anthony Davis	2012 (Coaches/AP)	Michael Kidd-Gilchrist	2012	Darius Miller (MVP)	2010
Patrick Patterson (UK)	First	2010 (23)	Tyler Ulis	2012 (Coaches/AP) 2016 (Coaches/AP)	Nerlens Noel	2012	Brandon Knight	2011
				2016 (Coacnes/AP)				
mmanuel Quickley (UK)	First	2020 (25)	Malik Monk	2017 (AP)	Willie Cauley-Stein	2014	Josh Harrellson	2011
ulius Randle (UK)	First	2014 (7)	Immanuel Quickley	2020 (Coaches)	Willie Cauley-Stein	2015	Anthony Davis	2012
Nick Richards (UK)	Second	2020 (42)	Oscar Tshiebwe	2022 (Coaches/AP)	Tyler Ulis	2016	Terrence Jones	2012
ou Roe (UMass)	Second	1995 (30)			Ashton Hagans	2019	Aaron Harrison	2014
Derrick Rose (MEM)	First	2008 (1)	SEC Defensive Player of		Ashton Hagans	2020	Julius Randle	2014
		2022 (7)	Anthony Davis	2012 (Coaches)	Nick Richards	2020	Willie Cauley-Stein (MVP)	2015
Shaedon Sharpe (UK)	First		Nerlens Noel	2013 (Coaches)	Isaiah Jackson	2021	Aaron Harrison	2015
Marquis Teague (UK)	First	2012 (29)	Willie Cauley-Stein	2015 (Coaches)	Oscar Tshiebwe	2022	Andrew Harrison	2015
Carl-Anthony Towns (UK		2015 (1)	Tyler Ulis	2016 (Coaches)			Jamal Murray	2016
yler Ulis (UK)	Second	2016 (34)	Ashton Hagans (shared)	2019 (Coaches)	Coaches' SEC All-Freshm	an Team	Tyler Ulis (MVP)	2016
arred Vanderbilt (UK)	Second	2018 (41)	. Silcon Hoganis (Silarea)	(000003)	Eric Bledsoe	2010	Bam Adebayo	2017
Dajuan Wagner (MEM)	First	2002 (6)	SEC Freshman(Coaches	/Newcomer (AP) of	DeMarcus Cousins	2010	De'Aaron Fox (MVP)	2017
				// vewcomer (AF) or				
ohn Wall (UK)	First	2010 (1)	the Year	2010 (Cooobs-)	John Wall	2010	Dominique Hawkins	2017
Cason Wallace (UK)	First	2023 (10)	DeMarcus Cousins	2010 (Coaches)	Brandon Knight	2011	Wenyen Gabriel	2018
PJ Washington (UK)	First	2019 (12)	John Wall	2010 (AP)	Terrence Jones	2011	Shai GAlexander (MVP)	2018
yTy Washington Jr. (UK)		2022 (29)	Terrence Jones	2011 (Coaches/AP)	Doron Lamb	2011	Kevin Knox	2018
Shawne Williams (MEM)		2006 (17)	Anthony Davis	2012 (Coaches/AP)	Anthony Davis	2012		
			Nerlens Noel	2013 (Coaches/AP)	Michael Kidd-Gilchrist	2012		
ames Young (UK)	First	2014 (17)						

- He's 69-8 (89.6%) when his team is atop the AP Top 25 as UK's head coach
- Calipari tallied a 32-4 mark at UMass at No. 1 and he was 9-1 at Memphis
- His (110) victories are the most among active coaches with victories at No. 1
- Calipari has coached 123 career games as a No. 1 team, fourth most in NCAA history, trailing Mike Krzyzewski (255), John Wooden (228) and Adolph Rupp (127)
- Among coaches who have owned a No. 1 ranking in at least 119 games, Calipari's winning percentage of 89.4% trails
 only Wooden (95.2%) and is ahead of Krzyzewski (85.8%)
- Calipari is 6-5 vs. the AP top-ranked team in the land, including 3-3 at UK

Dream Maker

As someone who prides himself on helping young men reach their dreams, John Calipari has helped 58 players earn selection in the NBA Draft during his college coaching career, including 47 in his first 14 seasons at UK, more than any other coach.

- Four No. 1 overall selections (Derrick Rose, John Wall, Anthony Davis and Karl-Anthony Towns) during the nine drafts from 2008 to 2016. No other coach has more than three No. 1 picks
- In 2010, five of his UK players were selected in the first round for the first time in NBA history
- His six players in the 2012 and 2015 NBA drafts are the most in the two-round era
- Churned out 47 NBA Draft picks, 35 first-rounders, three No. 1 selections, seven top-five picks and 23 lottery picks at Kentucky
- Of the 68 full-time scholarship players who have finished their college careers at Kentucky under Calipari (did not transfer or leave the program early), 46 have been selected in the NBA Draft, a 67.6% success rate. Another 10 of those made the NBA. This does not include the late Terrence Clarke
- Of the 34 players at UK who have declared for the NBA Draft at the conclusion of their freshman seasons, 30 have been first-round picks. All previous players have played game in the NBA. He is 35 for 38 when including his players from Memphis. This does not include the late Terrence Clarke
- · Only coach to produce the top two picks in the same draft (2012, Davis and Michael Kidd-Gilchrist)
- Produced a top-10 pick in 12 straight drafts from 2008-19, the only school to do so during that time period
- Ten of his former players have been named NBA All-Stars (32 total and all since 2010), seven have been tabbed All-NBA (13 times), three were named NBA Rookie of the Year, and 15 players from Calipari's first 12 teams at UK have made the NBA All-Rookie teams. Rose was named NBA MVP in 2011 and Davis won NBA All-Star MVP honors in 2017
- He is the only coach in history to have a former player win each of the following awards: NBA Rookie of the Year, NBA Sixth Man of the Year, NBA Most Improved Player of the Year, NBA Clutch Player of the Year and MVP

Developing Talent

John Calipari hasn't just signed the best talent in the country while he's been at Kentucky; he's been the best at developing that talent and getting it ready for the next level.

Of the 54 top-25 Rivals.com players Kentucky has signed who did not transfer or leave the program early (and aren't still actively playing at UK), 39 were drafted and 30 were selected in the first round. This note does not include the late Terrence Clarke. But that's only half the story. Calipari's players don't just make it to the pros, they're better prepared than anyone else. The proof is in the numbers.

Entering the 2023-24 NBA season, Calipari's NBA pros had amassed almost \$4 billion in career NBA contracts, which doesn't include endorsement deals and overseas contracts. Of his UK players in the NBA, they have made nearly \$3.5 billion in career contracts.

Double-Digit Win Streaks

John Calipari's teams have posted 19 streaks of 10 or more wins at Kentucky, Memphis and UMass, including six at UK. They have won 15 or more straight games nine times, 20 or more six times, 25 or more five times, and 30 or more once. Of course, the most famous streak was the 38-0 start during the 2014-15 season.

1. 38 Kentucky, 2014-15	6. 24 Kentucky, 2011-12	T10. 14 UMass, 1991-92	T16. 10 Kentucky, 2018-19
2. 27 Memphis, 2008-09	7. 19 Kentucky, 2009-10	T12. 12 Memphis, 2007-08	T16. 10 Kentucky, 2010-11
T3. 26 Memphis, 2007-08	8. 16 UMass, 1994-95	T12. 12 Memphis, 2002-03	T16. 10 Memphis, 2001-02
T3. 26 UMass, 1995-96	9. 15 Memphis, 2005-06	T12. 12 UMass, 1992-93T	16. 10 UMass, 1993-94
5. 25 Memphis, 2006-07	T10. 14 Kentucky, 2016-17	15. 11 Memphis, 2003-04	

Calipari Nearly Perfect vs. Former Assistants

John Calipari has made it known that he doesn't enjoy coaching against friends. That hasn't stopped him from winning anyway. Calipari is 19-1 all-time when coaching against former assistants with a win over Kenny Payne and Louisville on Dec. 31, 2022 in his most recent matchup. He suffered his first and only loss to a former assistant against former Memphis assistant Josh Pastner on Dec. 6, 2020.

•	Orlando Antigua - 1-0	Tony Barbee - 9-0	Bruiser Flint - 2-0
•	Derek Kellogg - 1-0	Chuck Martin - 2-0	Josh Pastner - 1-1

• Steve Roccaforte - 2-0 Kenny Payne - 1-0

Recruiting Trail

The Wildcats have signed more top-25 players under John Calipari's than any other school. Nearly a quarter of all Rivals' top-10 prospects over the past 15 classes have signed with Coach Cal and the Cats. The following list is freshman signees only.

ESPN	RIVAL		MCD) JB
55 10	44	68		
84	92	70		
6	2		Υ	Υ
				Υ
			Υ	Ϋ́
NR	NR	NR		
NR	NR	NR		
	28			.,
				Y
35~				
NR	NR	165		
20	8	8	Υ	Υ
			Υ	Y
33 1~	38 1∼	43 1~		Υ
				Υ
26	33	37		Υ
7		6	Υ	Υ
			Υ	Υ
				Υ
NR@	NR@	NR@		
NR	68	98		
36	29	14		Υ
			У	Υ
12	14	11	Ý	Ý
20	13	12		
30	36	38		Υ
				Υ
			,	
			Υ	
66	82	90		
11~		11		
			.,	.,
				Y
				Ý
19	14	12	Ý	Y
12	15	9	Υ	Υ
			Υ	Υ
			v	Υ
			'	Y
24	24	25	Υ	
9	9	10	Υ	Υ
			.,	.,
			Y	Υ
2	1	2		Υ
42	48	74		Υ
	9	10	.,	.,
				Y
				Y
				Ý
NR@	NR@	NR@		
		5		Υ
			Υ	Υ
			V	Υ
				Y
3	2	2	Ý	Y
NR		58		
				Y
			Y	Υ
				Υ
13	8	7	Υ	Ý
1	2	1	Υ	Υ
4	3	2	Υ	Υ
			٧	Υ
		21	Ϋ́	Ϋ́
9	13	8*	Ý	Y
25	3	3*		
4	6	6*		Y
		∠ک* NP*⊛	Y	Υ
		67*		
NR	23	37*		
4	2	3*	Υ	Υ
92	40	46*		
13	22	17* 2*		Y
5	1	2.		Y
27	31	31		
56	57	56		
			44	
	6 NR 15 3 NR NR 2 4 1 25 7 10 61 4 46 8 NR 8 12 20 30 7 1 4 NR 8 12 20 30 7 1 4 NR 25 66 11 5 NR 6 14 24 9 NR 13 NR 8 15 9 5 NR 7 5 3 NR 8 15 0 1 1 1 1 4 NR 8 19 9 25 4 9 NR 8 15 0 NR 8	14	14	14

^{*} Scout.com ranking | ~ final ranking in the 2023, 2022, 2017 classes before early enrollment | ^ reclassified after final rankings were released @ originally joined team as walk-on



UK vs. AP Ranked Foes Under Cal

Record: 69-50 (.580)

	Record: 69-50 (.5	80)	
I	vs. No. 1 Kansas	Nov. 14, 2023	L, 89-84
	vs. No. 15 Kansas State	March 19, 2023	L, 75-69
	vs. No. 10 TENNESSEE	Feb. 18, 2023	W, 66-54
		Jan. 28, 2023 Jan. 14, 2023	L, 77-68 W, 63-56
		Jan. 7, 2023	L, 78-52
	vs. No. 16 UCLA (New York)	Dec. 17, 2022	L, 63-53
	at No. 2 Gonzaga	Nov. 20, 2022	L, 88-72
	vs. No. 9 Tennessee (SECT) at No. 18 Arkansas	March 12, 2022 Feb. 26, 2022	L, 69-62 L, 75-73
	vs. No. 25 ALABAMA	Feb. 19, 2022	W, 90-81
	at No. 16 Tennessee	Feb. 15, 2022	L, 76-63
		Jan. 29, 2022 Jan. 22, 2022	W, 80-62 L, 80-71
		Jan. 15, 2022	W, 107-79
	at No. 21 LSU	Jan. 4, 2022	L, 65-60
	vs. No. 9 Duke at No. 19 Tennessee	Nov. 9, 2021	L, 79-71
	vs. No. 11 TENNESSEE	Feb. 20, 2021 Feb. 6, 2021	W, 70-55 L, 82-71
	at No. 18 Missouri	Feb. 3, 2021	L, 75-70
		Jan. 26, 2021	L, 70-59
	vs. No. 22 N. Carolina (Cleveland) vs. No. 7 Kansas (Indianapolis)		L, 75-63
	vs. No. 15 AUBURN	Feb. 29, 2020	L, 65-62 W, 73-66
	at No. 17 Auburn	Feb. 1, 2020	L, 75-66
		Jan. 25, 2020	W, 78-76 ^{OT}
	vs. No. 3 LOUISVILLE vs. No. 5 Ohio State (Las Vegas)	Dec. 28, 2019	W, 78-70 ^{ot} L, 71-65
	vs. No. 1 Mich. State (New York)		W, 69-62
	vs. No. 14 Auburn (NCAAT)	March 31, 2019	L ,77-71 ^{OT}
	vs. No. 11 Houston (NCAAT)	March 29, 2019	W, 62-58
	vs. No. 19 Wofford (NCAAT) vs. No. 8 Tennessee (SECT)	March 23, 2019 March 16, 2019	W, 62-56 L, 82-78
	at No. 7 Tennessee	March 2, 2019	L, 71-52
	vs. No. 1 TENNESSEE	Feb. 16, 2019	W, 86-69
	vs. No. 19 LSU	Feb. 13, 2019	L, 73-71
	vs. No. 9 KANSAS vs. No. 22 MISSISSIPPI STATE	Jan. 26, 2019 Jan. 22, 2019	W, 71-63 W, 76-55
		Jan. 19, 2019	W, 82-80
	vs. No. 9 N. Carolina (Chicago)	Dec. 22, 2018	W, 80-72
	vs. No. 4 Duke (Indianapolis)	Nov. 6, 2018	L, 118-84
	vs. No. 13 Tennessee (SECT) at No. 10 Auburn	March 11, 2018 Feb. 14, 2018	W, 77-72 L, 76-66
	vs. No. 15 TENNESSEE	Feb. 6, 2018	L, 61-59
		Jan. 27, 2018	W, 83-76
	at No. 23 Tennessee vs. No. 4 Kansas (Chicago)	Jan. 6, 2018 Nov. 14, 2017	L, 76-65 L, 65-61
	vs. No. 6 N. Carolina (NCAAT)	March 26, 2017	L, 75-73
	vs. No. 8 UCLA (NCAAT)	March 24, 2017	W, 86-75
	vs. No. 19 Wichita State (NCAAT)		W, 65-62
	vs. No. 13 FLORIDA at No. 24 Florida	Feb. 25, 2017 Feb. 4, 2017	W, 76-66 L, 88-66
	vs. No. 2 KANSAS	Jan. 28, 2017	L, 79-73
		Jan. 21, 2017	W, 85-69
	at No. 10 Louisville vs. No. 7 N. Carolina (Las Vegas)	Dec. 21, 2016	L, 73-70 W, 103-100
	vs. No. 11 UCLA	Dec. 3, 2016	L, 97-92
	vs. No. 13 Mich. State (New York)		W, 69-48
	vs. No. 14 Indiana (NCAAT)	March 19, 2016	L, 73-67
	vs. No. 17 Texas A&M (SECT) at No. 4 Kansas	March 13, 2016 Jan. 30, 2016	W, 82-77 L, 90-84
	vs. No. 16 LOUISVILLE	Dec. 27, 2015	W, 75-73
	vs. No. 5 Duke (Chicago)	Nov. 17, 2015	W, 74-63
	vs. No. 3 Wisconsin (NCAAT)	April 4, 2015	L, 71-64
	vs. No. 8 Notre Dame (NCAAT) vs. No. 20 W. Virginia (NCAAT)	March 28, 2015 March 26, 2015	W, 68-66 W, 78-39
	vs. No. 21 Arkansas (SECT)	March 15, 2015	W, 78-63
	vs. No. 18 ARKANSAS	Feb. 28, 2015	W, 84-67
	at No. 4 Louisville	Dec. 27, 2014	W, 58-50
	vs. No. 21 NORTH CAROLINA vs. No. 6 TEXAS	Dec. 13, 2014 Dec. 5, 2014	W, 84-70 W, 63-51
	vs. No. 5 Kansas (Indianapolis)	Nov. 18, 2014	W, 72-40
J	vs. No. 18 UConn (NCAAT)	April 7, 2014	L, 60-54
		April 5, 2014	W, 74-73
	vs. No. 7 Michigan (NCAAT) vs. No. 5 Louisville (NCAAT)	March 30, 3014 March 28, 2014	W, 75-72 W, 74-69
	vs. No. 2 Wichita State (NCAAT)		W, 78-76
J	vs. No. 1 Florida (SECT)	March 16, 2014	L, 61-60
	at No. 1 Florida vs. No. 3 FLORIDA	March 8, 2014 Feb. 15, 2014	L, 84-65 L, 69-59
	vs. No. 4 LOUISVILLE	Dec. 28, 2013	W, 73-66
	at No. 18 North Carolina	Dec. 14, 2013	L, 82-77
	vs. No. 20 Baylor (Dallas)	Dec. 6, 2013	L, 67-62

vs. No. 2 Mich. State (Chicago)	Nov. 12, 2013	L, 78-74
vs. No. 11 FLORIDA	March 9, 2013	W, 61-57
at No. 7 Florida	Feb. 12, 2013	L, 69-52
at No. 16 Ole Miss	Jan. 29, 2013	W, 87-74
at No. 4 Louisville	Dec. 29, 2012	L, 80-77
vs. No. 9 Duke (Atlanta)	Nov. 13, 2012	L, 75-68
vs. No. 6 Kansas (NCAAT)	April 2, 2012	W, 67-59
vs. No. 17 Louisville (NCAAT)	March 31, 2012	W, 69-61
vs. No. 9 Baylor (NCAAT)	March 25, 2012	W, 82-70
vs. No. 16 Indiana (NCAAT)	March 23, 2012	W, 87-71
vs. No. 22 Florida (SECT)	March 10, 2012	W, 74-71
at No. 16 Florida	March 4, 2012	W, 74-59
vs. No. 8 FLORIDA	Feb. 7, 2012	W, 78-58
vs. No. 4 LOUISVILLE	Dec. 31, 2011	W, 69-62
vs. No. 5 NORTH CAROLINA	Dec. 3, 2011	W, 73-72
vs. No. 12 Kansas (New York)	Nov. 15, 2011	W, 75-65
vs. No. 9 UConn (NCAAT)	April 2, 2011	L, 56-55
vs. No. 7 N. Carolina (NCAAT)	March 27, 2011	W, 76-69
vs. No. 1 Ohio State (NCAAT)	March 25, 2011	W, 62-60
vs. No. 22 W. Virginia (NCAAT)	March 19, 2011	W, 71-63
vs. No. 12 Florida (SECT)	March 13, 2011	W, 70-54
vs. No. 21 VANDERBILT	March 1, 2011	W, 68-66
vs. No. 13 FLORIDA	Feb. 26, 2011	W, 76-68
at No. 21 Vanderbilt	Feb. 12, 2011	L, 81-77
at No. 22 Louisville	Dec. 31, 2010	W, 78-63
vs. No. 23 Notre Dame (Louisville)	Dec. 8, 2010	W, 72-58
vs. No. 13 Washington (Maui)	Nov. 23, 2010	W, 74-67
vs. No. 6 West Virginia (NCAAT)	March 27, 2010	L, 73-66
vs. No. 15 Tennessee (SECT)	March 13, 2010	W, 74-45
at No. 19 Tennessee	Feb. 27, 2010	L, 74-65
at No. 17 Vanderbilt	Feb. 20, 2010	W, 58-56
vs. No. 12 TENNESSEE	Feb. 13, 2010	W, 73-62
vs. No. 25 OLE MISS	Feb. 2, 2010	W, 85-75
vs. No. 21 VANDERBILT	Jan. 30, 2010	W, 85-72
vs. No. 14 UConn (New York)	Dec. 9, 2009	W, 64-61
vs. No. 10 NORTH CAROLINA	Dec. 5, 2009	W, 68-66

#LaFamilia NBA Awards

Marcus Camby (2nd)

2005

Derrick Rose	2011
NBA Rookie of the Year	
Karl-Anthony Towns	2016
Tyreke Evans	2010
Derrick Rose	2009
NBA Defensive Player of Marcus Camby	the Year 2007

NBA Player of the Year

NBA Most Improved	Player of
the Year	
Julius Randle	2021

NBA Sixth Man of the YearTyler Herro 2022

NBA Clutch Player of the YearDe'Aaron Fox 202

NBA Cares Community Assist Award

Devin Booker 2021 D. Cousins (offseason) 2017 John Wall 2016

All-NBA Tear

All-NBA Team	
Shai Gilgeous-Alexander (1st)	2023
De'Aaron Fox (3rd)	2023
Iulius Randle (3rd)	2023
Devin Booker (1st)	2022
Karl-Anthony Towns (3rd)	2022
Iulius Randle (2nd)	2021
Anthony Davis (1st)	2020
Anthony Davis (1st)	2018
Karl-Anthony Towns (3rd)	2018
Anthony Davis (1st)	2017
Iohn Wall (3rd)	2017
DeMarcus Cousins (2nd)	2016
Anthony Davis (1st)	2015
DeMarcus Cousins (2nd)	2015
Derrick Rose (1st)	2012
Derrick Rose (1st)	2011

All-NBA Rookie Team

All-NDA NOOKIE TEATH	
Immanuel Quickley (2nd)	2021
Tyler Herro (2nd)	2020
PJ Washington (2nd)	2020
S. Gilgeous-Alexander (2nd)	2019
Jamal Murray (2nd)	2017
Karl-Anthony Towns (1st)	2016
Devin Booker (1st)	2016
Willie Cauley-Stein (2nd)	2016
Nerlens Noel (1st)	2015
Anthony Davis (1st)	2013
M. Kidd-Gilchrist (2nd)	2013
Brandon Knight (1st)	2012
DeMarcus Cousins (1st)	2011
John Wall (1st)	2011
Eric Bledsoe (2nd)	2011
Tyreke Evans (1st)	2010
Derrick Rose (1st)	2010
Marcus Camby (1st)	1997

All-NBA Defensive Team

All-INDA Delelisive Tealii	
Bam Adebayo (2nd)	2023
Bam Adebayo (2nd)	2022
Bam Adebayo (2nd)	2021
Bam Adebayo (2nd)	2020
Anthony Davis (1st)	2020
Eric Bledsoe (2nd)	2020
Eric Bledsoe (1st)	2019
Anthony Davis (1st)	2018
Anthony Davis (2nd)	2017
Anthony Davis (2nd)	2015
John Wall (2nd)	2015
Marcus Camby (1st)	2008
Marcus Camby (1st)	2007
Marcus Camby (2nd)	2006

NBA All-Star Team	
Bam Adebayo	2023
De'Aaron Fox	2023
Shai Gilgeous-Alexander	2023
Julius Randle	2023
Devin Booker	2022
Karl-Anthony Towns	2022
Devin Booker	2021
Anthony Davis	2021
Julius Randle	2021
Bam Adebayo	2020
Devin Booker	2020
Anthony Davis	2020
Anthony Davis	2019
Karl-Anthony Towns	2019
DeMarcus Cousins	2018
Anthony Davis	2018
Karl-Anthony Towns	2018
John Wall	2018
DeMarcus Cousins	2017
Anthony Davis	2017
John Wall	2017
DeMarcus Cousins	2016
Anthony Davis	2016
John Wall	2016
DeMarcus Cousins	2015
Anthony Davis	2015
John Wall	2015
Anthony Davis	2014
John Wall	2014
Derrick Rose	2012
Derrick Rose	2011

All-Star Game MVP Anthony Davis

Derrick Rose

Mishig Stars Chancinge Wive		
Jamal Murray	2017	
John Wall	2011	
Tyreke Evans	2010	

2010

2017

Slam Dunk Contest Winner

Hamidou Diallo	2019
John Wall	2014

3-Point Contest Winner

3-1 Offic Confect William	
Karl-Anthony Towns	2022
Devin Booker	2018

Skills Challenge Winner

Bam Adebayo	2020
Karl-Antony Towns	2016
Derrick Rose	2009

Calipari's Record at Kentucky ...

vs. No. 1	3-3	vs. Top 25	69-50
vs. Top 3	5-9	Home	25-7
vs. Top 5	14-14	Away	11-21
vs. Top 10	28-29	Neutral	33-22
vs. Top 15	43-35	SEC Tourney	6-3
vs. Top 20	56-45	NCAA Tourney	17-8



A "players-first" coach with a penchant for helping people reach their dreams, John Calipari, a Naismith Memorial Basketball Hall of Famer, has guided six teams to the Final Four, led one to a national championship and helped 58 players earn selection in the NBA Draft during his 31-year college coaching career.

Calipari guided Kentucky to its eighth national championship and his first national title in 2012. In becoming only the second coach in NCAA history to lead three different schools to the Final Four, he has racked up more than 800 on-court victories, 23 NCAA Tournament on-court appearances, six Final Fours and numerous national coach of the year honors.

From UMass to Memphis and now Kentucky, Calipari's career has been successful throughout, but his most recent run in Lexington has been the best stretch of his career. During Calipari's first 14 seasons at UK, he has led all coaches in NCAA Tournament wins (32), Final Fours (four), Elite Eights (seven) and Sweet 16s (eight).

In 2015, Coach Cal led college basketball's first ever 38-0 team, and became one of just three coaches to make four Final Fours in a five-year span. At the end of the season, Calipari became the 96th coach to join the Naismith Memorial Basketball Hall of Fame.

While building a program out of obscurity at UMass, laying the foundation at Memphis and restoring luster at the sport's greatest program at Kentucky, he totaled the second-most wins in NCAA history in the first 20 years of a college coaching career.

Quite honestly, though, Calipari's on-court success overshadows a much more significant picture.

In his goal to lead a players-first program, he has helped more than 50 young men realize their dreams and reach the NBA level with 56 players earning NBA Draft selections, including a record five first-round draft picks in 2010. Two years later, six Wildcats heard their names called at the 2012 draft, the most in the two-round draft era. UK, with Calipari's help, would tie those six picks again in 2015, including a record-tying four lottery selections. His four No. 1 overall picks are more than any other coach, and he has had 45 players drafted during his first 13 years at Kentucky, including 34 first-round picks.

Calipari's players have entered the league NBA-ready. His players have garnered 32 All-Star selections -- all since 2010 -- with Anthony Davis winning the game's MVP honor in 2017. Derrick Rose was named NBA MVP in 2011. Six of his players have been tabbed All-NBA (11 times), three have been named NBA Rookie of the Year and 15 players from Calipari's first 12 teams at Kentucky have made the NBA All-Rookie teams. He is the only coach in history to have a player win each of the NBA's major honors: MVP, Rookie of the Year, Most Improved Player and Sixth Man of the Year.

Much like he did at UMass, where his players graduated at nearly 80%, Calipari has stressed academics. Seventeen of his last 20 seniors at Memphis earned their bachelor's degrees, and all 23 players at UK who were eligible to graduate by the end of their senior years walked away with a diploma in hand, including five players who earned their degree in just three years. Calipari's teams routinely have posted a combined team grade-point average of 3.0 or better.

Calipari has raised millions of dollars to help the lives of those in need in the Commonwealth and beyond. He has had a particular passion to assist those impacted by natural disasters. For instance, in 2010, he used a telethon to raise more than \$1 million for victims of the devastating earthquake in Haiti. He followed that up with telethons in 2012, raising \$1 million for victims of Superstorm Sandy, in 2017 for victims of Hurricane Harvey, played a leading role in the "Kentucky United" efforts that generated more than \$5 million for victims of devastating tornadoes in Western Kentucky in 2021, and raised nearly \$4 million with the Kentucky Flood Relief Telethon and open practice at Rupp Arena in 2022.

Calipari launched his foundation in 2012, and since then the foundation has worked with several key partners and donated more than \$1.5 million, a figure that does not include matching funds that have been contributed from individuals and corporations. In 2013, Calipari initiated hosting an annual alumni weekend around his basketball fantasy experience with the intent to raise money for charity. After generating \$350,000 for selected organizations and charities during the inaugural game, the weekend has generated millions of dollars for charity since its inception.

In 2019, when federal workers were without pay due to a government shutdown, he, his wife and his foundation assisted workers with financial help and grocery gift cards. He and his wife, Ellen, teamed up with Fayette County Public Schools to help families in need during the COVID-19 pandemic.

His latest efforts include spearheading the creation of the John McLendon Minority Leadership Initiative, a nation-wide coach-driven initiative to provide minorities a jump-start to their careers through practical experiences, opportunities to build their network and instilling the values of John McLendon: integrity, education, leadership and mentorship. Participants in the initiative will be known as MLI Future Leaders.

in 2017, Coach Cal was named the head coach of the 2017 USA Basketball Men's U19 World Cup Team, which finished third at the 2017 FIBA U19 World Cup in Cairo.

Author of five books, including the New York Times Best Seller "Players First: Coaching from the Inside Out," Calipari is a master of communication and maximizing talent. He lives by the motto that "it's never a matter of how far you have fallen, but instead it's about how high you bounce back."



BIOGRAPHICAL INFORMATION

Date of Birth: Feb. 10, 1959 | Wife: Ellen

Children: Erin, Megan, Brad

Education

Clarion State (1982)

Head Coaching Experience

University of Massachusetts (1989-96) New Jersey Nets (NBA) (1997-99) University of Memphis (2001-09) University of Kentucky (2010-present)

COACHING AWARDS

- 2023 Race Amity Medal of Honor
- 2022 Jefferson Award
- 2022 Conference USA Hall of Fame
- 2021 NABC Guardians of the Game Pillar Award Inclusion
- NABC District 20 Coach of the Year
- USBWA District IV Coach of the Year
- 2020 SEC Coach of the Year (Coaches)
- 2019 The Sporting News Coach of the Decade
- 2018 Naismith Hall of Fame 'Service Above Self'
- 2018 NABC Metropolitan Award
- 2015 Naismith Memorial Basketball Hall of Fame Inductee
- 2015 AP National Coach of the Year
- 2015 Naismith National Coach of the Year
- 2015 NABC National Coach of the Year
- 2015 The Sporting News National Coach of the Year
- 2015 Adolph Rupp National Coach of the Year
- 2015 SEC Coach of the Year (AP/Coaches)
- 2015 USBWA District IV Coach of the Year
- 2012 Nell & John Wooden Coach of the Year Leadership Award
- 2012 Naismith National Coach of the Year Finalist
- 2012 SEC Coach of the Year (AP/Coaches)
- 2010 Adolph Rupp National Coach of the Year
- 2010 Naismith National Coach of the Year Finalist
- 2010 SEC Coach of the Year (AP)
- 2010 Sporting News SEC Coach of the Year
- 2010 Yahoo! Sports SEC Coach of the Year
- 2010 USBWA District IV Coach of the Year
- 2009 NABC National Co-Coach of the Year
- 2009 Sports Illustrated National Coach of the Year
- 2009 Phelan National Coach of the Year
- 2009 Iba National Coach of the Year Finalist
- 2009 C-USA Coach of the Year
- 2008 Naismith National Coach of the Year
- 2008 C-USA Coach of the Year
- 2008 Iba National Coach of the Year Finalist
- 2008 Phelan National Coach of the Year Finalist
- 2007 Phelan National Coach of the Year Finalist
- 2007 USBWA District IV Coach of the Year
- 2007 Basketball Times South Region Coach of the Year
- 2006 C-USA Coach of the Year
- 2004 NABC District 7 Coach of the Year
- 1996 Naismith National Coach of the Year
- 1996 NABC National Coach of the Year
- 1996 The Sporting News National Coach of the Year
- 1996 Atlantic 10 Coach of the Year
- 1995 Naismith National Coach of the Year Finalist
- 1994 Naismith National Coach of the Year Finalist
- 1994 Atlantic 10 Coach of the Year
- 1993 USBWA District I Coach of the Year
- 1993 Atlantic 10 Coach of the Year
- 1992 Eastern Basketball Coach of the Year



CATS IN THE NBA



BAM ADEBAYO (Miami Heat)

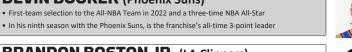
- 2020 and 2023 NBA All-Star is a four-time selection to the All-NBA Defensive Second Team
- In his seventh season with the Miami Heat



NICK RICHARDS (Charlotte Hornets)

- In his fourth NBA seasons with the Charlotte Hornets
- Signed a three-year extension with the franchise this offseason.







OLIVIER SARR (Oklahoma City Thunder)

- In his third NBA season after signing as an undrafted free agent
- Has appeared in 35 career games and is averaging 5.6 points and 4.1 boards per game



BRANDON BOSTON JR. (LA Clippers)

- Second-round pick in the 2021 draft and traded to the Clippers
- Has played in 73 career games, averaging 6.7 points and 1.9 boards per outing



SHAEDON SHARPE (Portland Trail Blazers)

- Drafted seventh overall by the Blazers in the 2022 NBA Draft
- Notching career averages of 10.5 points and 3.1 rebounds per game



ANTHONY DAVIS (LA Lakers)

- NBA Champion in 2020, four-time All-NBA selection, eight-time NBA All-Star and All-Star MVP in 2017
- In his 13th NBA season and the fifth with the Lakers



JACOB TOPPIN (New York Knicks)

- Signed a two-way deal as an undrafted free agent in 2023 with the Knicks
- Played in more than 100 collegiate games and averaged a career-best 12.4 points per game in '23



DE'AARON FOX (Sacramento Kings)

- 2023 NBA All-Star and a third-team All-NBA selection; also the 2023 NBA Clutch Player of the Year
- In his seventh season with the Kings after being drafted fifth overall in 2017



KARL-ANTHONY TOWNS (Minnesota Timberwolves)

- NBA Rookie of the Year in 2016, three-time NBA All-Star and two-time All-NBA Third Team selectio
- In his ninth NBA season after being the No. 1 overall selection in 2015



SHAI GILGEOUS-ALEXANDER (OKC Thunder)

- Named a 2023 All-Star and a first-team All-NBA selection
- In his sixth NBA season and the fifth with the Thunder



OSCAR TSHIEBWE (Indiana Pacers)

- · Earned a two-way contract with the Pacers after going undrafted
- Unanimous 2022 National Collegiate Player of the Year



TYLER HERRO (Miami Heat)

- Claimed NBA Sixth Man of the Year honors in 2022
- . In his fifth season with the Miami Heat



JARRED VANDERBILT (LA Lakers)

- Selected 41st overall in 2018, in his seventh NBA season
- · Averaging 6.2 points and 6.6 rebounds per game for his career



ISAIAH JACKSON (Indianapolis Pacers)

- Drafted 22nd overall by Indianapolis in 2021
- Played in more than 100 career games and is averaging 7.6 points and 4.3 rebounds per game



CASON WALLACE (Oklahoma City Thunder)

- Drafted 10th overall in the 2023 NBA Draft by the Mavericks and then traded to the Thunder
- Averaged 11.7 points and 4.3 assists per game in one season at Kentucky



KELDON JOHNSON (San Antonio Spurs)

- Signed a four-year, \$80 million extension in August of 2022 with San Antonio
- Entering his fifth NBA season, all with the Spurs



PJ WASHINGTON JR. (Charlotte Hornets)

- In his fifth season with Charlotte after being picked 12th overall in 2019
- Signed a three-year \$48 million deal with the Hornets in the offseason



KEVIN KNOX II (Detroit Pistons)

- Ninth overall pick in the 2018 NBA Draft and is in his sixth season and second with the Pistons
- Signed a one-year deal with Detroit as a free-agent on Nov. 8

TREY LYLES (Sacramento Kings)

• Averaging 7.8 points and 4.3 boards per game for his career



TYTY WASHINGTON JR. (Milwaukee Bucks)

- Taken 29th overall by the Grizzlies in 2022, signed a two-way deal with the Bucks this offseason
- Played in more than 30 games as a rookie and is averaging 4.6 points and 1.5 assists per game



CHRIS LIVINGSTON (Milwaukee Bucks)

- Drafted 58th overall by the Bucks in the 2023 NBA Draft
- Averaged 6.3 points and 4.3 rebounds per game in one season at UK



Player Spotlight



Sacramento Kings guard De'Aaron Fox has been named the Western Conference Player of the Week on Nov. 20. Fox averaged 32.3 points (52.3 FG%, 44.4 3pt%), 4.8 rebounds, 6.3 assists and 2.3 steals in four games over the course of the week.

Fox has earned Western Conference Player of the Week honors four times in his career as this marks his first selection during the 2023-24 season. He led the NBA in total points (129) and ranked third in both points per game and total 3-pointers made (16) in games played last week. Fox was the only player to average at least 30.0 points and 2.0 steals per game throughout the week and was one of four players to score 30.0 points or more per contest while shooting 50.0% from the field and 40.0% from 3-point range.



TYRESE MAXEY (Philadelphia 76ers)

- Named the Oct. 30 NBA Eastern Conference Player of the Week
- In his fourth NBA season after being drafted 21st overall by the Sixers in 2020

• In his ninth season and third with the Kings after being selected 12th overall in 2015

MALIK MONK (Sacramento Kings)

- Playing in his seventh NBA season and second with the Kings
- · Averaged 13.5 points per game in his first year with the Kings, helping the team to the postseason



JAMAL MURRAY (Denver Nuggets)

- 2023 NBA Champion, averaged 21.4 points and 10.0 assists per game in the title series
- In his seventh season after being selected seventh overall by the Nuggets in 2016



IMMANUEL QUICKLEY (New York Knicks)

- In his fourth NBA season with the Knicks after being selected 25th in 2020
- Was the runner-up for the NBA Sixth Man of the Year award in 2023



JULIUS RANDLE (New York Knicks)

- The 2021 NBA Most Improved Player is two-time All-Star, and two-time All-NBA selection
- In his 10th NBA season and the fifth with the Knicks



Scan for updated stats, news and more on each player ...

NCAA DIVISION I ACTIVE WINNINGEST COACHES

(On-court by percentage - min. 10 yrs. at Division I level entering the 2023-24 season)

NO.	COACH/TEAM	YRS.	PCT.
1.	Mark Few	24	.836
2.	Bill Self	29	.769
3.	John Calipari	31	.767
4.	Rick Pitino	35	.740
5.	Sean Miller	18	.730

SINCE 2005-06...

Since the 2005-06 season, John Calipari's on-court record ranks him as one of the winningest coaches. Totals as of Nov. 24, 2023.

RECORD
542-117
534-99
529-128
481-122
457-186

MISCELLANEOUS ON-COURT RECORDS

Overall On-Court Record:	837-254 (.767)
March/April Record:	169-58 (.744)
NCAAT Record:	57-21 (.731)
Record in Conference Games:	393-126 (.757)
Record in Conference Tournament:	58-15 (.795)

- Calipari owns the NCAA's most single-season wins with 38, tying his own record (Memphis in '08 and UK in '12) in 2015 with 38 wins. He owns the most single-season wins at UMass. Memphis and UK
- Calipari is the winningest coach in NCAA Division I history for a five-year span with 173 victories (2008-12)
- Calipari is the first coach in NCAA Division I history to record five straight on-court 30-win seasons. Memphis hit the 30-win plateau from 2006-09
- Calipari is one of only two coaches (Rick Pitino) to lead three different schools to a Final Four
- Calipari is one of only three coaches (John Wooden, Mike Kzryzewski) to go to four Final Fours in five seasons
- Calipari has advanced to the Sweet Sixteen in 12 of the last 16 NCAA Tournaments and the Elite Eight in 10 of the last 16
- Calipari started with a 54-0 record in Rupp Arena as head coach of the Wildcats
- Calipari has helped 45 players earn selection in the NBA Draft (34 first-round picks) over the last 13 seasons
- Calipari has more wins (327) in a 10-year period (2006-15) than any other coach in college basketball history
- Calipari is the fourth-fastest NCAA Division I men's basketball coach to reach 300 victories at a single school
- Calipari's 31 combined regular season and tournament league titles trail only Mark Few (41) of Gonzaga for the most among active coaches
- Calipari is the fourth-fastest coach to 800 on-court wins, behind Adolph Rupp, Roy Williams and Dean Smith
- Calipari has the second-most wins in school history, behind only Adolph Rupp
- Calipari's 32 NCAA Tournament wins are the most in school history. Rupp had 30

CAL IN CONFERENCE

	CONFERENCE	Tournament	NCAA Tournament
SEC COACHES	CHAMPIONSHIPS	Championships	Appearances
Nate Oats, Alabama	5	5	6
Eric Musselman, Arkansas	3	1	6
Bruce Pearl, Auburn	8	3	21
Todd Golden, Florida	0	0	1
Mike White, Georgia	3	0	4
John Calipari, Kentucky	16	15	22
Matt McMahon, LSU	4	3	3
Chris Beard, Ole Miss	2	1	5
Chris Jans, Mississippi State	4	3	4
Dennis Gates, Missouri	2	2	2
Lamont Paris, South Carolina	1	1	1
Rick Barnes, Tennessee	4	2	27
Buzz Williams, Texas A&M	1	0	9
Jerry Stackhouse, Vanderbilt	0	0	0
TOTALS	53	36	111

CALIPARI VS. ALL OPPONENTS

Abilene Christian1-0
Alabama19-7
Albany2-0
Arizona1-1
Arizona State2-1
Arkansas14-9
Arkansas-Little Rock3-0
Arkansas-Pine Bluff1-0
Arkansas State4-0
Auburn14-6
Austin Peay6-1
Baylor1-2
Bellarmine 1-0
Belmont2-0
Boise State1-0
Boston7-1
Boston College2-0
Bradley1-0
Bucknell1-0
Buffalo3-0
BYU1-0
Cal State Northridge 1-0
Canisius1-0
Central Conn. St2-0
Central Michigan1-0
Charlotte2-3
Chattanooga2-0
Christian Brothers2-0
Cincinnati6-7
Cleveland State4-0
Coastal Carolina1-0
Colorado1-1
Colorado State0-1
Columbia1-0
Connecticut2-5
Coppin State1-0
Cornell1-0
Dartmouth1-0
Davidson1-0
Dayton 1-0
DePaul4-2
Detroit1-0
Drexel2-0
Duke1-4
Duquesne13-4
East Carolina7-0
East Tennessee State 4-0
Eastern Kentucky4-0
Eastern Michigan2-0
Evansville0-1
Fairfield1-0
Fairleigh Dickinson1-0
Florida24-9
Florida A&M1-0
Florida State1-1
Florida Tech0-1
Fordham5-0

ort Wayne1-0
urman1-0
George Mason1-0
George Washington8-9
Georgetown2-1
Georgia21-4
Georgia Tech2-2
Gonzaga4-1
Grand Canyon1-0
Hampton1-0
Hampton1-0 Hartford2-0
Harvard2-0
High Point1-0
Hofstra1-0
Holy Cross4-1
Houston17-3
Howard2-0
llinois 1-1
llinois State1-0
ndiana3-2
owa0-1
owa State2-0
ackson State2-0
(ansas5-9
Kansas State2-2
Keene State1-0
Kentucky2-4
_a Salle3-0
_afayette (Pa.)1-0
_amar5-0
_IU-Brooklyn1-0
_ipscomb1-0
ong Beach State1-0
Louisiana Tech1-1
ouisville18-8
oyola1-0
owell2-1
SU 15-4
_SU15-4 Wanhattan2-0
Varist2-0
Marquette3-1
Marshall7-0
Maryland5-3
Massachusetts1-0
Memphis1-0
Viami (Fla.)0-1
Viami (Ohio)2-0
Viichigan2-0
Vichigan State3-2
Middle Tennessee3-0
Vilwaukee1-0
Mississippi State18-1
Mississippi Valley St1-0
Vissouri11-5
Monmouth2-0
Montana State1-0
Morehead State3-0

Mount St. Mary's2-0
Murray State1-0
Nevada1-0
New Hampshire5-0
New Mexico1-0
New Mexico State1-0
New Orleans1-0
NJIT1-0
North Carolina8-4
North Carolina State1-0
North Dakota1-0
North Florida2-0
North Texas1-0
Northeastern3-1
Northern Kentucky2-0
Northwestern State1-0
Notre Dame2-3
Oakland1-0
Ohio1-0
Ohio State1-3
Oklahoma5-1
Oklahoma State0-2
Old Dominion2-0
Ole Miss18-5
Oral Roberts1-0
Oregon State1-0
Oregon State1-0
Pennsylvania3-0
Penn State4-4
Pepperdine1-0
Pittsburgh2-1
Portland3-0
Princeton 2-0
Providence4-1
Purdue2-1
Radford1-0
Rhode Island16-2
Rice4-0
Richmond1-1
Rider1-0
Robert Morris2-1
Rutgers11-4
Saint Louis4-3
Saint Peter's0-1
Sam Houston State1-0
Samford3-0
Santa Clara1-0
Savannah State1-0
Seton Hall1-1
Siena4-0
SMU7-0
South Carolina16-5
South Carolina State1-0
Southern1-0
Southern Cal2-0
South Connecticut1-0
Southeastern Louisiana 3-0

Southern Miss	. 15-4
Southwest Texas St	1-0
St. Bonaventure	. 17-1
St. John's	1-0
St. Joseph's	. 16-5
St. Mary's	
St. Peter's	
Stanford	3-2
Stephen F. Austin	1-0
Stonehill	1-0
Stony Brook	
Syracuse	
тси	
Temple	
Tennessee	21-15
Tennessee State	
Tennessee Tech	
Texas	
Texas A&M	
Texas A&M-Commerce	1-0
Texas Tech	
Towson State	
Troy	
Tulane	
Tulsa	
UAB	
UCF	
UCLA	
UIC	
UNC Asheville	2-0
UNC Greensboro	2-0
UNC Wilmington	1_0
USF	
Utah	
Utah Valley	
UTEP	
UT Arlington	
UT Martin	
Valparaiso	
Vanderbilt	25-6
Vermont	
Villanova	
Virginia	
Virginia Tech	
VMI	
Wake Forest	
Washington	
West Virginia	1-U 12 7
Western Kentucky	. 13-7 0 C
Wichita State	
Winthrop	
Wisconsin	
Wofford	
Woπord Wright State	
Xavier	
Yale	
Tale	2-0



INDIVIDUAL GAME RECORDS CAL ERA

	T POINTS**	
Pts.	Player vs. Opponent	Date
47	Malik Monk vs. North Carolina	12/17/16
39	De'Aaron Fox vs. UCLA	3/24/17
37	Antonio Reeves at Arkansas	3/4/23
37	Oscar Tshiebwe vs. GEORGIA	1/17/23
37	Malik Monk vs. GEORGIA	1/31/17
35	Jamal Murray vs. FLORIDA	2/6/16
35	Terrence Jones vs. AUBURN	1/11/11
34	Kevin Knox at West Virginia	1/27/17
34	Malik Monk at Ole Miss	12/29/16
33	Malik Monk vs. FLORIDA	2/25/17
33	Jamal Murray at Vanderbilt	2/27/16
33	Jamal Murray vs. Ohio State	12/19/15
32	Doron Lamb vs. WINTHROP	12/22/10
30	Oscar Tshiebwe vs. Saint Peter's	3/17/22
30	Oscar Tshiebwe at Arkansas	2/26/22
30	Oscar Tshiebwe at Vanderbilt	1/11/22
30	Immanuel Quickley at Texas A&M	2/25/20
30	Shai Gilgeous-Alexander vs. VANDERBILT	1/30/18
30	Tyler Ulis vs. Texas A&M	3/13/16
30	Brandon Knight vs. West Virginia	3/19/11

SEC: 37, Antonio Reeves at Arkansas, 3/4/23
Postseason: 39, De'Aaron Fox vs. UCLA, 3/24/17
SEC Tourney: 30, Tyler Ulis vs. Texas A&M, 3/13/16
NCAA Tourney: 39, De'Aaron Fox vs. UCLA, 3/24/17
Rupp Arena: 37, Oscar Tshiebwe vs. GEORGIA, 1/17/23
Road: 37, Antonio Reeves at Arkansas, 3/4/23
Neutral: 47, Malik Monk vs. North Carolina, 12/17/16
Ranked Opp.: 47, Malik Monk vs. North Carolina, 12/17/16
Freshman: 47, Malik Monk vs. North Carolina, 12/17/16
Sophomore: 30, Immanuel Quickley at Texas A&M, 2/25/20
Junior: 30, Oscar Tshiebwe vs. Saint Peter's, 3/17/22
Senior: 37, Antonio Reeves at Arkansas, 3/4/23
Graduate: 25, Kellan Grady vs. ALABAMA, 2/19/22
Opener: 26, Tyrese Maxey vs. Michigan State, 11/5/19
SEC Opener: 34, Malik Monk at Ole Miss, 12/29/16

MOST POINTS IN AN SEC GA

Pts.	Player vs. Opponent	Date
37	Antonio Reeves at Arkansas	3/4/23
37	Oscar Tshiebwe vs. GEORGIA	1/17/23
37	Malik Monk vs. GEORGIA	1/31/17
35	Jamal Murray vs. FLORIDA	2/6/16
35	Terrence Jones vs. AUBURN	1/11/11
34	Malik Monk at Ole Miss	12/29/16
33	Malik Monk vs. FLORIDA	2/25/17
33	Jamal Murray at Vanderbilt	2/27/16
30	Oscar Tshiebwe at Arkansas	2/26/22
30	Oscar Tshiebwe at Vanderbilt	1/11/22
30	Immanuel Quickley at Texas A&M	2/25/20
30	Shai Gilgeous-Alexander vs. VANDERBILT	1/30/18
29	Oscar Tshiebwe vs. GEORGIA	1/8/22
29	Tyler Herro vs. ARKANSAS	2/26/19
	,	

MOST POINTS IN A HALF

Pts.	Player vs. Opponent	Date
30	Malik Monk ² vs. FLORIDA	2/25/17
27	Malik Monk ¹ vs. North Carolina	12/17/16
27	Jamal Murray ² vs. Ohio State	12/19/15
25	Nick Richards ² vs. MISSISSIPPI STATE	2/4/20
24	De'Aaron Fox ² vs. UCLA	3/24/17
24	Malik Monk ¹ at Ole Miss	12/29/16
23	Oscar Tshiebwe ² vs. GEORGIA	1/17/23
23	Malik Monk ² vs. GEORGIA	1/31/17
23	Julius Randle ² vs. Michigan State	11/12/13
22	Antonio Reeves ² at Arkansas	3/4/23
22	Oscar Tshiebwe ² vs. YALE	12/10/22
22	Immanuel Quickley ² vs. FLORIDA	2/22/20
22	Terrence Jones ² vs. AUBURN	1/11/11
22	Eric Bledsoe ² vs. MOREHEAD STATE	11/13/09
	1 - First Half; 2 - Second Half	

MOST POINTS OFF THE BENCH

Pts.	Player vs. Opponent	Date
35	Terrence Jones vs. AUBURN	1/11/11
32	Doron Lamb vs. WINTHROP	12/22/10
28	PJ Washington vs. Auburn	3/31/19
27	Antonio Reeves at Ole Miss	1/31/23
27	Malik Monk vs. VANDERBILT	2/28/17
26	Tyrese Maxey vs. Michigan State	11/5/19
26	Kyle Wiltjer at Ole Miss	1/29/13
25	Reed Sheppard vs. STONEHILL	11/17/23

3-POINTERS MADE	
Player vs. Opponent	Date
	2/25/20
	12/17/16
Jamal Murray vs. FLORIDA	2/6/16
Eric Bledsoe vs. ETSU	3/18/10
Reed Sheppard vs. STONEHILL	11/17/23
Kellan Grady vs. ALABAMA	2/19/22
Kellan Grady vs. HIGH POINT	12/31/21
Dontaie Allen at Mississippi State	1/2/21
Wenyen Gabriel vs. Alabama	3/10/18
Malik Monk vs. GEORGIA	1/31/17
Malik Monk vs. Michigan State	11/15/16
Derek Willis vs. TENNESSEE	2/18/16
Jamal Murray vs. Ohio State	12/19/15
Kyle Wiltjer vs. LIPSCOMB	12/15/12
Kýle Wiltjer vs. LAFAYETTE	11/16/12
Doron Lamb vs. WINTHROP	12/22/10
	Player vs. Opponent Immanuel Quickley at Texas A&M Malik Monk vs. North Carolina Jamal Murray vs. FLORIDA Eric Bledsoe vs. ETSU Reed Sheppard vs. STONEHILL Kellan Grady vs. ALABAMA Kellan Grady vs. HIGH POINT Dontaie Allen at Mississippi State Wenyen Gabriel vs. Alabama Malik Monk vs. GEORGIA Malik Monk vs. Michigan State Derek Willis vs. TENNESSEE Jamal Murray vs. Ohio State Kyle Wiltjer vs. LAFAYETTE

MOST FREE THROWS

FIS	Player vs. Opponent	Date
14	Olivier Sarr vs. VANDERBILT	1/5/21
14	Immanuel Quickley vs. MISSISSIPPI STATE	2/4/20

14 13 13 13 13 13	Tyler Ulis at Arkansas Oscar Tshiebwe vs. GEORGIA Nick Richards vs. MISSISSIPPI STATE Keldon Johnson vs. TENNESSEE STATE De'Aaron Fox vs. UCLA Julius Randle at Ole Miss Julius Randle vs. BELMONT	1/21/16 1/17/23 2/4/20 11/23/18 3/24/17 2/18/14 12/21/13
----------------------------------	--	--

MOST REBOUNDS**			
Rebs	Player vs. Opponent	Date	
28	Oscar Tshiebwe vs. WESTERN KENTUCKY	12/22/21	
25	Oscar Tshiebwe vs. Providence	3/17/23	
24	Oscar Tshiebwe vs. GEORGIA	1/17/23	
22	Oscar Tshiebwe vs. MISSISSIPPI STATE	1/25/22	
20	Oscar Tshiebwe vs. VANDERBILT	3/1/23	
20	Oscar Tshiebwe vs. MISSOURI	12/29/21	
20	Oscar Tshiebwe vs. ROBERT MORRIS	11/12/21	
20	Oscar Tshiebwe vs. Duke	11/9/21	
19	Oscar Tshiebwe at Missouri	12/28/22	
19	Oscar Tshiebwe vs. FLORIDA	2/12/22	
19	Nick Richards vs. SOUTHERN ILLINOIS	11/9/18	
19	Michael Kidd-Gilchrist vs. LOUISVILLE	12/31/11	
18	Oscar Tshiebwe vs. Kansas State	3/19/23	
18	Oscar Tshiebwe vs. Michigan State	11/15/22	
18	Oscar Tshiebwe at Arkansas	2/26/22	
18	PJ Washington vs. VMI	11/18/18	
18	Bam Adebayo vs. Northern Kentucky	3/17/17	
18	Anthony Davis vs. CHATTANOOGA	12/17/11	
18	DeMarcus Cousins vs. LOUISVILLE	1/2/10	
18	Patrick Patterson vs. RIDER	11/21/09	
18	DeMarcus Cousins vs. SAM HOUSTON ST.	11/19/09	

SEC: 24, Oscar Tshiebwe, vs. GEORGIA, 1/17/23
Postseason: 25, Oscar Tshiebwe vs. Providence, 3/17/23
SEC Tourney: 16, Julius Randle vs. LSU, 3/14/14
NCAA Tourney: 25, Oscar Tshiebwe vs. Providence, 3/17/23
Rupp Aren: 28, Oscar Tshiebwe, vs. WESTERN KENTUCKY, 12/22/21
Road: 19, Oscar Tshiebwe, at Missouri, 12/28/22
Neutral: 25, Oscar Tshiebwe vs. Providence, 3/17/23
Ranked Opp.: 20, Oscar Tshiebwe vs. Duke, 11/9/21
Freshman: 19, M. Kidd-Gilchrist vs. LOUISVILLE, 12/31/11
Sophomore: 19, Nick Richards vs. SOUTHERN ILLINOIS, 11/9/18
Junior: 28, Oscar Tshiebwe, vs. WESTERN KENTUCKY, 12/22/21
Senior: 25, Oscar Tshiebwe, vs. Providence, 3/17/23
Graduate: 12, Nate Sestina vs. UTAH VALLEY, 11/18/19
Opener: 20, Oscar Tshiebwe, vs. Duke, 11/9/21
SEC Opener: 20, Oscar Tshiebwe, vs. MISSOURI, 12/29/21
**In some cases, the most recent occurrence is listed

MOST OFFENSIVE REBOUNDS

Rebs	Player vs. Opponent	Date
12	Oscar Tshiebwe vs. Duke	11/9/21
11	Oscar Tshiebwe vs. Providence	3/17/23
11	Oscar Tshiebwe vs. Vanderbilt	3/10/23
11	Oscar Tshiebwe vs. GEORGIA	1/17/23
10	Oscar Tshiebwe vs. VANDERBILT	3/1/23
10	Oscar Tshiebwe vs. FLORIDA	2/12/22
10	Oscar Tshiebwe vs. ROBERT MORRIS	11/12/21
9	Oscar Tshiebwe vs. Kansas State	3/19/23
9	Oscar Tshiebwe at Missouri	12/28/22
9	Nick Richards vs. SOUTHERN ILLINOIS	11/9/18
9	Willie Cauley-Stein vs. ARKANSAS	2/27/14
9	DeMarcus Cousins vs. OLE MISS	2/2/10
9	Patrick Patterson vs. RIDER	11/21/09

MOST DEFENSIVE REBOUNDS

Kebs	Player vs. Opponent	Date
23	Oscar Tshiebwe vs. WESTERN KENTUCK	
15	Oscar Tshiebwe vs. MISSISSIPPI STATE	1/25/22
15	Terrence Jones vs. Notre Dame	12/8/10
14	Oscar Tshiebwe vs. Providence	3/17/23
14	Keldon Johnson vs. AUBURN	2/23/19
14	DeMarcus Cousins vs. LOUISVILLE	1/2/10
13	Oscar Tshiebwe vs. GEORGIA	1/17/23
13	Oscar Tshiebwe vs. VANDERBILT	2/2/22
13	Oscar Tshiebwe vs. MISSOURI	12/29/21
13	Anthony Davis vs. LSU	3/9/12
13	Michael Kidd-Gilchrist vs. LOUISVILLE	12/31/11
13	Anthony Davis vs. CHATTANOOGA	12/17/11
13	Terrence Jones vs. Washington	11/23/10

MOST ASSISTS**

	Player vs. Opponent	Date	
17	TyTy Washington Jr. vs. GEORGIA	1/8/22	
16	John Wall vs. HARTFORD	12/29/09	
14	Sahvir Wheeler vs. NORTH FLORIDA	11/26/21	
14	Tyler Ulis vs. LSU	3/5/16	
14	John Wall vs. UNC Asheville	11/30/09	
12	Sahvir Wheeler vs. ROBERT MORRIS	11/21/21	
12	Ashton Hagans vs. UAB	11/29/19	
12	Ashton Hagans vs. Tennessee	3/16/19	
12	De'Aaron Fox vs. STEPHEN F. AUSTIN	11/11/16	
12	Tyler Ulis at South Carolina	2/13/16	

SEC: 17, TyTy Washington Jr. vs. GEORGIA, 1/8/22 Postseason: 12, Ashton Hagans vs. Tennessee, 3/16/19 SEC Tourney: 12, Ashton Hagans vs. Tennessee, 3/16/19 NCAA Tourney: 12, John Wall vs. ETSU, 3/18/10 Rupp Arena: 17, TyTy Washington Jr. vs. GEORGIA, 1/8/22 Road: 12, Tyler Ulis, at South Carolina, 2/13/16 Neutral: 12, Ashton Hagans vs. Tennessee, 3/16/19 Ranked Opp.: 12, Ashton Hagans vs. Tennessee, 3/16/19 Ranked Opp.: 12, Ashton Hagans vs. Tennessee, 3/16/19 Creshman: 17, TyTy Washington Jr. vs. GEORGIA, 1/8/22 Sophomore: 14, TyTy Washington Jr. vs. GEORGIA, 1/8/22 Sophomore: 14, TyTer Ulis vs. LSU, 3/5/16 Junior: 14, Sahvir Wheeler vs. NORTH FLORIDA, 11/26/21 Senior: 11, Sahvir Wheeler vs. DUQUESNE, 11/11/22 Graduate: 10, Julius Mays vs. LAFAYETTE, 11/16/12 Opener: 12, De'Aaron Fox vs. STEPHEN F. AUSTIN, 11/11/16 SEC Opener: 11, Isaiah Briscoe at Ole Miss, 12/29/16 SEC Opener: 11, Isaiah Briscoe at Ole Miss, 12/29/16

1051	POINTS-KEBOUNDS-ASSISTS
-R-A	Plaver vs. Opponent

P-R-A	Player vs. Opponent	Date
62 (37-24-1)	Oscar Tshiebwe vs. GEORGIA	1/17/23
50 (30-18-2)	Oscar Tshiebwe at Arkansas	2/26/22
49 (47-0-2)	Malik Monk vs. North Carolina	12/17/16
48 (30-16-2)	Oscar Tshiebwe vs. Saint Peter's	3/17/22
48 (27-19-2)	Oscar Tshiebwe vs. FLORIDA	2/12/22
47 (29-17-1)	Oscar Tshiebwe vs. GEORGIA	1/8/22
47 (27-17-3)	Terrence Jones vs. Notre Dame	12/8/10
46 (29-13-4)	PJ Washington vs. Seton Hall	12/8/18
46 (39-3-4)	De'Aaron Fox vs. UCLA	3/24/17
45 (29-13-3)	Terrence Jones vs. Oklahoma	11/22/10
44 (30-13-1)	Oscar Tshiebwe at Vanderbilt	1/11/22
45 (27-18-0)	DeMarcus Cousins vs. S. HOUSTON	11/19/09
44 (25-18-1)	Oscar Tshiebwe vs. Kansas State	3/19/23
44 (21-22-1)	Oscar Tshiebwe vs. MISS. STATE	1/25/22
44 (24-19-1)	M. Kidd-Gilchrist vs. LOUISVILLE	12/31/11

MOST MINUTES WITHOUT A TURNOVER

Mins.	Player vs. Opponent	Date
44	Reid Travis vs. Auburn	3/31/19
44	Darius Miller at Arkansas	2/23/11
41	Tre Mitchell vs. SAINT JOSEPH'S	11/20/23
41	Aaron Harrison vs. LSU	2/22/14
40	Kellan Grady vs. Saint Peter's	3/17/22
40	Jacob Toppin vs. ALABAMA	2/19/22
40	Tyler Ulis vs. Duke	11/17/15
40	Aaron Harrison vs. OLE MISS	1/6/15
40	Alex Poythress vs. MISSOURI	2/23/13

MOST BLOCKED SHOTS**

Date
/29/13
/10/13
2/1/13
2/1/20
/22/13
2/4/12
2/1/11

SEC: 12, Nerlens Noel at Ole Miss, 1/29/13
Postseason: 7, Anthony Davis vs. Western Kentucky, 3/15/12
SEC Tourney: 6, Anthony Davis vs. LSU, 3/11/12
NCAA Tourney: 7, Anthony Davis vs. Usestern Kentucky, 3/15/12
NCAA Tourney: 7, Anthony Davis vs. Western Kentucky, 3/15/12
Rupp Arena: 9, Willie Cauley-Stein vs. BOISE STATE, 12/10/13
Road: 12, Nerlens Noel at Ole Miss, 1/29/13
Neutral: 8, Isaiah Jackson vs. Kansas, 12/1/20
Ranked Opp.: 12, Nerlens Noel at Ole Miss, 1/29/13
Freshman: 12, Nerlens Noel at Ole Miss, 1/29/13
Sophomore: 9, Willie Cauley-Stein vs. BOISE STATE, 12/10/13
Junior: 7, Nick Richards vs. LAMAR, 11/24/19
Senior: 6, Josh Harrellson vs. PENN, 1/3/11
Graduate: 4. Tre Mitchell vs. SAINT IOSEPH'S. 11/20/23

Graduate: 4, Tre Mitchell vs. SAINT JOSEPH'S, 11/20/23 Opener: 5, Anthony Davis vs. MARIST, 11/11/11 SEC Opener: 7, Anthony Davis vs. SOUTH CAROLINA, 1/7/12

MOST STEALS**

Player vs. Opponent	Date
	11/15/22
	12/22/18
Tyler Ulis vs. OLE MISS	1/2/16
Willie Cauley-Stein vs. GEORGIA	1/25/14
Nerlens Noel vs. BAYLOR	12/1/12
John Wall vs. UConn	12/9/09
John Wall vs. UNC Asheville	11/30/09
Reed Sheppard vs. SAINT JOSEPH'S	11/20/23
Cason Wallace vs. KANSAS	1/28/23
Ashton Hagans vs. TEXAS A&M	1/8/19
Tyler Herro vs. MONMOUTH	11/28/18
Tyler Herro vs. NORTH DAKOTA	11/14/18
	3/15/18
Malik Monk vs. UCLA	12/3/16
Aaron Harrison vs. ARKANSAS	2/28/15
Willie Cauley-Stein vs. Texas	12/5/14
	2/8/11
Darius Miller at Portland	11/19/10
	Cason Wallace vs. Michigan State Ashton Hagans vs. North Carolina Tyler Ulis vs. OLE MISS Willie Cauley-Stein vs. GEORGIA Nerlens Noel vs. BAYLOR John Wall vs. UCOnn John Wall vs. UNC Asheville Reed Sheppard vs. SAINT JOSEPH'S Cason Wallace vs. KANSAS Ashton Hagans vs. TEXAS A&M Tyler Herro vs. MONMOUTH Tyler Herro vs. MONMOUTH Tyler Herro vs. MORTH DAKOTA Shai Gilgeous-Alexander vs. Davidson Malik Monk vs. UCLA Aaron Harrison vs. ARKANSAS Willie Cauley-Stein vs. Texas DeAndre Liggins vs. TENNESSEE

SEC: 6, Tyler Ulis vs. OLE MISS, 1/2/16 SEC: 6, Tyler Ulis vs. OLE MISS, 1/2/16
Postseason: 5, Shai Gilgeous-Alexander vs. Davidson, 3/14/10
SEC Tourney: 5, John Wall vs. Mississippi State, 3/14/10
NCAA Tourney: 5, Shai Gilgeous-Alexander vs. Davidson, 3/14/10
Rupp Arena: 6, Tyler Ulis vs. OLE MISS, 1/2/16
Road: 5, Darius Miller at Portland, 11/19/10
Neutral: 8, Cason Wallace vs. Michigan State, 11/15/22
Ranked Opp.: 8, Ashton Hagans vs. North Carolina, 12/22/18
Freshman: 8, Cason Wallace vs. Michigan State, 11/15/22
Sophomore: 6, Tyler Ulis vs. OLE MISS, 1/2/16
Junior: 5, Willie Cauley-Stein vs. TEXAS, 12/5/14
Senior: 4, CJ Fredrick vs. SOUTH CAROLINA ST., 11/17/22
Graduate: 3, Davion Mintz vs. ALABAMA, 2/19/22
Opener: 4, Lance Ware vs. HOWARD, 11/7/22
SEC Opener: 6, Tyler Ulis vs. OLE MISS, 1/2/16 SEC Opener: 6, Tyler Ulis vs. OLE MISS, 1/2/16

**In some cases, the most recent occurrence is listed



TEAM GAME RECORDS CAL ERA

MOST	FIELD	GOALS
FGs.	Орр.	

FGs.	Орр.	Date	
46	MARIST	11/11/11	
45	MARSHALL	11/24/23	
44	vs. Arizona State	11/28/16	
44	AUBURN	2/21/15	
42	UIC	11/26/17	
42	LIU BROOKLYN	11/23/12	
41	UT MARTIN	11/25/16	
41	HARTFORD	12/29/09	

FEWEST FIELD GOALS

FGs.	Орр.	Date
14	at Tennessee	3/2/19
14	at South Carolina	3/1/14
16	vs. Kansas State	3/22/18
16	ALABAMA	3/4/14
17	GEORGIA	12/31/17
17	LOUISVILLE	12/31/11
17	at Auburn	2/12/14
18	vs. LSU	3/9/12
18	vs. Vanderbilt	3/15/13
18	vs. Florida	3/16/14
18	vs. UConn	4/7/14
18	at Texas A&M	1/10/15
18	at South Carolina	1/24/15

MOST FIELD-GOAL ATTEMPTS

Орр.	Date
vs. Arizona State	11/28/16
UCLA	12/3/16
NORTH FLORIDA	11/26/21
vs. Duke	11/9/21
at Mississippi State	1/2/21
ARKANSAS	1/23/10
vs. Kansas	11/14/23
ARKANSAS	2/27/14
MARIST	11/11/11
	vs. Arizona State UCLA NORTH FLORIDA vs. Duke at Mississippi State ARKANSAS vs. Kansas ARKANSAS

FEWEST FIELD-GOAL ATTEMPTS

FGs.	Орр.	Date
39	at South Carolina	1/24/15
40	at Robert Morris	3/19/13
41	ALABAMA	1/31/15
41	TENNESSEE	1/31/12
42	ARKANSAS	2/26/19
42	at Missouri	2/19/19
42	vs. Kansas State	3/22/18
42	vs. Alabama	3/10/18
42	FLORIDA	2/15/14
42	vs. Providence	12/1/13
42	vs. LSU	3/9/12
42	vs. Cleveland State	11/24/09

HIGHEST FIELD-GOAL PCT.

Pct.	Орр.	Date
.679	TENNESSEE	1/15/22
.677	LIU BROOKLYN	11/23/12
.667	UIC	11/26/17
.647	AUBURN	2/21/15
.645	LAFAYETTE	11/16/12
.643	vs. Alabama	3/10/18
.643	vs. Providence	12/1/13
.639	STONEHILL	11/17/23
.614	SOUTH CAROLINA	2/5/13
.613	MARIST	11/11/11

LOWEST FIELD-GOAL PCT.

Pct.	Орр.	Date
.269	at South Carolina	3/1/14
.281	at Texas A&M	1/10/15
.288	at Alabama	1/7/23
.296	BAYLOR	12/1/12
.298	LOUISVILLE	12/31/11
.309	at Auburn	2/12/14
.313	at Missouri	2/3/18
.315	GEORGIA	12/31/17
.318	at Tennessee	3/2/19
.322	VANDERBILT	3/1/23

MOST FREE THROWS

FTs.	Орр.	Date
35	vs. Indiana	3/23/12
33	at South Carolina	3/1/14
32	LOUISVILLE	12/31/11
31	MISSISSIPPI STATE	2/4/20
31	UTAH VALLEY	11/18/19
31	MOREHEAD STATE	11/21/12
31	INDIANA	12/11/10

FEWEST FREE THROWS

FTs.	Орр.	Date
1	at Vanderbilt	1/24/23
3	at Mississippi State	1/2/21
3	ETSU	11/17/17
4	HIGH POINT	12/31/21
4	NOTRE DAME	12/12/20
4	vs. UConn	4/2/11
4	VANDERBILT	1/23/16
5	at Alabama	1/7/23
5	vs. UCLA	12/17/22
5	vs. Georgia	3/9/18

MOST FREE-THROW ATTEMPTS

FTs.	Орр.	Date
48	UNC ASHEVILLE	11/8/13
46	ILLINOIS STATE	11/30/15
44	vs. Baylor	3/25/12
44	INDIANA	12/11/10
43	at North Carolina	12/14/13
43	LOUISVILLE	12/31/11
42	at South Carolina	3/1/14

FEWEST FREE-THROW ATTEMPTS

FTs.	Орр.	Date
2	at Vanderbilt	1/24/23
6	NOTRE DAME	12/12/20
6	VANDERBILT	1/23/16
7	GEORGIA	1/8/22
7	vs. Duke	11/9/21
8	STONEHILL	11/17/23
8	at Alabama	17/23
8	HIGH POINT	12/31/21
8	vs. MT. ST. MARY'S	11/16/21
8	at Mississippi State	1/2/21

HIGHEST FREE-THROW PCT.		
Pct.	Орр.	Date
1.000	FLORIDA	2/22/20
1.000	FLORIDA	2/7/12
1.000	AUSTIN PEAY	12/19/09
.960	at Vanderbilt	2/17/20
.958	TENNESSEE	1/18/14
.955	at Florida	2/7/15
.952	TENNESSEE	1/15/22
.946	vs. Indiana	3/23/12
.941	OHIO	11/19/21
.933	AUBURN	2/25/23
.923	at Florida	1/9/21
.923	at Mississippi State	2/25/15
min. 1	0 attempts	

LOWEST FREE-THROW PCT.

Pct.	Орр.	Date
.200	ETSU	11/17/17
.333	vs. UConn	4/2/11
.385	vs. UCLA	12/17/22
.391	ETSU	11/12/10
.412	vs. Wake Forest	3/20/10
.435	at Vanderbilt	2/27/16
.471	at Texas A&M	2/10/18
.471	PROVIDENCE	11/30/14
.478	at Louisville	12/29/12
min. 1	0 attempts	

MOST 3-POINTERS

3s.	Орр.	Date
17	STONEHILL	11/17/23
16	MARSHALL	11/24/23
15	GEORGIA	3/1/12
15	vs. ETSU	3/18/10
14	ARKANSAS	2/9/21
14	HARTFORD	12/29/09
13	FLORIDA A&M	12/21/22
13	SOUTH CAROLINA	3/6/21
13	TEXAS A&M	1/3/17
13	vs. Alabama	3/11/16
13	ETSU	11/12/10

FEWEST 3-POINTERS

3s.	Орр.	Date
0	RICHMOND	11/29/20
0	vs. Davidson	3/15/18
1	at Georgia	1/20/21
1	MISSISSIPPI STATE	2/4/20
1	GEORGIA	1/21/20
1	UTAH VALLEY	11/18/19
1	at South Carolina	1/16/18
1	at Vanderbilt	1/10/17
1	TEXAS	12/5/14
1	LSU	2/22/14
1	vs. LSU	3/9/12
1	TENNESSEE	1/31/12
1	vs. Alabama	3/12/10

MOST 3-POINT ATTEMPTS

3s.	Орр.	Date
38	vs. Kansas	11/14/23
33	CHATTANOOGA	12/17/11
33	vs. ETSU	3/18/10
33	ARKANSAS	1/23/10
32	STONEHILL	11/17/23
32	TEXAS A&M	1/21/23
32	vs. West Virginia	3/27/10
29	NEW MEXICO STATE	11/6/23

FEWEST 3-POINT ATTEMPTS

3s.	Орр.	Date
5	vs. Wisconsin	4/4/15
5	vs. Wisconsin	4/5/14
5	at Tennessee	1/14/12
6	vs. Davidson	3/15/18
6	FLORIDA	3/7/15
6	VANDERBILT	1/20/15
7	FLORIDA	3/10/19
7	at Missouri	1/29/15
7	PROVIDENCE	11/30/14
7	vs. Louisville	3/31/12
7	at Indiana	12/10/11

HIGHEST 3-POINT PERCENTAGE

Pct.	Орр.	Date
.700	at Florida	3/1/16
.692	DREXEL	12/21/09
.667	vs. Alabama	3/10/18
.667	AUSTIN PEAY	12/19/09
.643	ALABAMA	2/19/22
.636	vs. Michigan	3/30/14
.625	MISSOURI	2/24/18
.625	BOSTON	11/30/10
.615	AUBURN	2/25/23
.615	at Florida	3/7/20
.611	TENNESSEE	1/15/22
min. 1	10 attempts	

LOWEST 3-POINT PERCENTAGE

Pct.	Орр.	Date
.000	RICHMOND	11/29/20
.000	vs. Davidson	3/15/18
.077	at Georgia	1/20/21
.077	vs. Alabama	3/12/10
.083	UTAH VALLEY	11/18/19
.083	TEXAS	12/5/14
.091	OLE MISS	2/15/20
.091	at South Carolina	1/16/18
.091	at Tennessee	2/27/10
.100	vs. Tennessee	3/12/22
.100	MISSISSIPPI STATE	2/4/20
.100	at Missouri	2/3/18
.100	TENNESSEE	1/31/12
min. 1	0 attempts	

MOST REBOUNDS

Rebs.	Орр.	Date
59	vs. Arizona State	11/28/16
59	ARKANSAS	1/23/10
57	LOUISVILLE	12/31/11
56	ROBERT MORRIS	11/17/13
54	RICHMOND	11/29/20
54	EASTERN KENTUCKY	11/8/19
54	NJIT	11/14/15

FEWEST REBOUNDS

Rebs.	Орр.	Date
21	ALABAMA	1/31/15
21	at Tennessee	2/16/13
22	vs. Wisconsin	4/4/15
23	UTAH	12/15/18
24	GEORGIA	2/3/15
24	NORTH CAROLINA	12/13/14
24	TENNESSEE	1/18/14
25	TENNESSEE	1/15/22
25	FLORIDA	2/27/21
25	vs. Ohio State	12/21/19
25	vs. Baylor	12/6/13
25	at Robert Morris	3/19/13

MOST OFFENSIVE REBOUNDS

Rebs.	Opp.	Date
26	ARKANSAS	2/27/14
24	GRAND CANYON	11/14/14
24	vs. West Virginia	3/27/10
22	NJIT	11/14/15
22	at Auburn	2/2/14
22	ARKANSAS	1/23/10
21	vs. Vanderbilt	3/10/23
21	vs. UCLA	12/17/22
21	RICHMOND	11/29/20
21	SOUTH CAROLINA	2/5/19
21	at West Virginia	1/27/18
21	VALPARAISO	12/7/16
21	COLUMBIA	12/10/14
21	at South Carolina	3/1/14
21	BAYLOR	12/1/12
21	at Indiana	12/12/09



TEAM GAME RECORDS CAL ERA

FEWEST OFFENSIVE REBOUNDS			
Rebs.	Орр.	Date	
1	vs. Alabama	3/10/18	
3	at South Carolina	1/24/14	
4	KANSAS	1/28/23	
4	at Ole Miss	3/5/19	
5	STONEHILL	11/17/23	
5	TENNESSEE	1/15/22	
5	at Notre Dame	12/11/21	
5	VANDERBILT	1/5/21	
5	vs. Michigan State	11/5/19	
5	GEORGIA	2/3/15	
5	ALABAMA	1/31/15	
5	MISSISSIPPI STATE	2/15/11	
5	GEORGIA	1/29/11	

MOST DEFENSIVE REBOUNDS		
Rebs.	Орр.	Date
42	EASTERN KENTUCKY	11/8/19
39	vs. Arizona State	11/28/16
39	ROBERT MORRIS	11/17/13
39	EASTERN MICHIGAN	N 1/2/13
38	TROY	11/20/17
38	vs. Hampton	3/19/15
38	EASTERN KENTUCKY	12/7/14
38	vs. Cleveland State	11/24/09

FEWEST DEFENSIVE REBOUNDS			
Rebs.	Орр.	Date	
9	at Tennessee	2/16/13	
13	NORTH CAROLINA	12/13/14	
14	SOUTH CAROLINA	1/10/23	
15	vs. Baylor	12/6/13	
15	at Alabama	1/18/11	
16	at Auburn	1/22/22	
16	FLORIDA	2/27/21	
16	at Florida	3/7/20	
16	TENNESSEE	3/3/20	
16	vs. Ohio State	12/21/19	
16	UTAH	12/15/18	
16	vs. Wisconsin	4/4/15	
16	ALABAMA	1/31/15	
16	TEXAS A&M	1/12/13	
16	at Auburn	1/11/12	
16	vs. UConn	11/24/10	

HIGHEST REBOUND MARGIN			
Орр.	Date		
OHIO	11/19/21		
NJIT	11/14/15		
NORTH DAKOTA	11/14/18		
GRAND CANYON	11/14/14		
EASTERN KENTUCKY	11/8/19		
SOUTHERN ILLINOIS	11/9/18		
NKU	11/10/13		
vs. Abilene Christian	3/21/19		
vs. Little Rock	1/3/12		
vs. Arizona State	11/28/16		
LOUISVILLE	12/31/11		
	Opp. OHIO NJIT NORTH DAKOTA GRAND CANYON EASTERN KENTUCKY SOUTHERN ILLINOIS NKU vs. Abilene Christian vs. Little Rock vs. Arizona State		

LOWEST REBOUND MARGIN			
Mg.	Орр.	Date	
-25	at Florida	2/4/17	
-18	at Tennessee	2/16/13	
-16	vs. Mississippi State	3/11/21	
-16	vs. Baylor	12/6/13	
-16	vs. Maryland	11/9/12	
-15	TENNESSEE	1/18/14	
-14	at Ole Miss	3/2/21	
-14	at Auburn	2/1/20	
-14	at LSU	1/5/16	
-13	VANDERBILT	1/5/21	

MOST ASSISTS			
Assts.	Орр.	Date	
33	vs. Arizona State	11/28/16	
30	HARTFORD	12/29/09	
28	LIU BROOKLYN	11/23/12	
28	vs. UNC Asheville	11/30/09	
27	MARSHALL	11/24/23	
27	WESTERN KENTUCKY	12/22/21	
26	STONEHILL	11/17/23	
25	S. CAROLINA STATE	11/1722	
25	at South Carolina	2/8/22	
25	CLEVELAND STATE	11/23/16	
25	AUBURN	2/21/15	
25	vs. UCLA	12/20/14	

FEWEST ASSISTS			
Assts.	Орр.	Date	
3	LSU	2/23/22	
5	RICHMOND	11/29/20	
5	LSU	2/22/14	
5	at Arkansas	3/2/13	
6	VANDERBILT	3/1/23	
6	at Louisville	12/26/20	
6	EVANSVILLE	11/12/19	
6	vs. Kansas State	3/22/18	
6	at Florida	3/3/18	
6	vs. Vanderbilt	3/15/13	
6	VANDERBILT	3/1/11	

MOST TURNOVERS			
TOs.	Орр.	Date	
24	MOREHEAD STATE	11/13/09	
23	SAM HOUSTON ST.	11/19/09	
22	ETSU	11/17/17	
21	vs. Georgia Tech	12/6/20	
21	RICHMOND	11/29/20	
21	LOUISVILLE	12/31/11	
21	vs. Old Dominion	11/20/11	
21	NORTH CAROLINA	12/5/09	

FEWEST TURNOVERS			
TOs.	Opp.	Date	
2	VANDERBILT	1/5/21	
3	A&M-COMMERCE	11/10/23	
3	at Georgia	3/3/15	
3	at South Carolina	2/4/12	
4	ALABAMA	2/23/16	
4	COLUMBIA	12/10/14	
4	vs. Wisconsin	4/5/14	
4	PORTLAND	11/26/11	
5	FLORIDA	2/12/22	
5	at Notre Dame	12/11/21	
5	vs. Mississippi State	3/11/21	
5	vs. Georgia	3/9/18	
5	vs. Georgia	3/12/16	
5	at Vanderbilt	2/27/16	
5	ALABAMA	1/31/15	

MOST BLOCKS			
Blks.	Орр.	Date	
18	ST. JOHN'S	12/1/11	
15	vs. Stony Brook	3/17/16	
14	at Georgia	3/3/10	
13	LAMAR	11/24/19	
13	vs. UCLA	12/20/14	
13	at Ole Miss	1/29/13	
13	ARKANSAS	1/17/12	
13	vs. Kansas	11/15/11	
13	MARIST	11/11/11	

FEWEST BLOCKS			
Blks.	Орр.	Date	
0	at Gonzaga	11/20/22	
0	FLORIDA	2/12/22	
0	at Kansas	1/29/22	
0	at Florida	3/7/20	
MOST	STEALS		
Stls.	Орр.	Date	
15	LAFAYETTE	11/16/12	
13	NEW MEXICO STATE	11/6/23	
13	NORTH FLORIDA	11/26/21	
13	OLE MISS	1/2/16	
13	vs. UConn	12/9/09	
12	SAINT JOSEPH'S	11/20/23	
12	vs. Michigan State	11/15/22	
12	at Alabama	2/5/22	
12	vs. North Carolina	12/22/18	
12	NORTH DAKOTA	11/14/18	
12	STEPHEN F. AUSTIN	11/11/16	
12	BOSTON	11/24/15	
12	NORTH CAROLINA	12/13/14	
12	PROVIDENCE	11/30/14	
12	LIPSCOMB	12/15/12	
12	PORTLAND	11/26/11	
12	vs. Cornell	3/25/10	

FEWE	FEWEST STEALS									
Stls.	Орр.	Date								
0	at Auburn	2/1/20								
0	vs. Baylor	12/6/13								
1	at Georgia	2/11/23								
1	ARKANSAS	2/9/21								
1	vs. Duke	11/6/18								
1	at West Virginia	1/27/18								
1	vs. Michigan State	11/12/13								
1	at Robert Morris	3/19/13								
1	vs. West Virginia	3/19/11								
1	FLORIDA	2/26/11								

vs. UNC Asheville 11/30/09

1/9/10

12

GEORGIA

MOS	MOST PERSONAL FOULS								
Fls.	Орр.	Date							
33	at Kansas	1/30/16							
32	at South Carolina	1/16/18							
31	at Arkansas	1/14/14							
31	at North Carolina	12/14/13							
30	vs. North Carolina	12/19/20							
29	at Auburn	2/1/20							
29	at Missouri	2/3/18							
29	at South Carolina	3/1/14							
FEW	ST PERSONAL FOU	LS							

FEWI	FEWEST PERSONAL FOULS							
Fls.	Орр.	Date						
5	HIGH POINT	12/31/21						
7	DUQUESNE	11/11/22						
7	ALABAMA	2/19/22						
7	NORTH FLORIDA	11/22/21						
7	HARTFORD	12/29/09						
8	STONEHILL	11/17/23						
8	ROBERT MORRIS	11/12/21						
8	MONTANA STATE	11/23/14						
8	LAFAYETTE	11/16/12						
8	vs. Florida	3/10/12						
8	vs. Princeton	3/17/11						
8	WINTHROP	12/22/10						
8	DREXEL	12/21/09						
8	vs. UNC Asheville	11/30/09						

К	KENTUCKY'S 100-POINT GAMES								
Р	oints (Score)	Opponent	Date						
1	18 (118-82)	MARSHALL	11/24/23						
1	15 (115-69)	vs. Arizona State	11/28/16						
1	11 (111-76)	UT MARTIN	11/25/16						
1	10 (110-75)	AUBURN	2/21/15						
1	08 (108-58)	MARIST	11/11/11						
1	07 (107-79)	TENNESSEE	1/15/22						
1	07 (107-73)	UIC	11/26/17						
1	06 (106-63)	S. CAROLINA STATE	11/17/22						
1	05 (105-76)	UT ARLINGTON	11/19/13						
1	04 (104-75)	LIU BROOKLYN	11/23/12						
1	04 (104-61)	HARTFORD	12/29/09						
1	03 (103-100)	vs. North Carolina	12/17/16						
1	02 (102-90)	vs. Indiana	3/23/12						
1	02 (102-92)	RIDER	11/21/09						
1	01 (101-67)	STONEHILL	11/17/23						
1	01 (101-70)	CLEVELAND STATE	11/23/16						
1	01 (101-49)	LAFAYETTE	11/16/12						
1	01 (101-70)	ARKANSAS	1/23/10						
1	00 (100-60)	ROBERT MORRIS	11/12/21						
1	00 (100-58)	TEXAS A&M	1/3/17						
1	00 (100-71)	ETSU	3/18/10						

GAME MARGINS IN CAL ERA

VICTORY MARG	INS	VICTORY MARG	IN ON THE ROAD IN THE	SEC	LOSS MARGINS ON THE ROAD				
Margin (Score)	Opponent	Date	Margin (Score)	Opponent	Date	Margin (Score)	Opponent	Date	
+58 (86-28)	MONTANA STATE	11/13/14	+35 (87-52)	at Vanderbilt	1/29/19	-30 (85-55)	at Tennessee	2/16/13	
+52 (101-49)	LAFAYETTE	11/16/12	+34 (86-52)	at South Carolina	2/4/12	-26 (78-52)	at Alabama	1/7/23	
+50 (108-58)	MARIST	11/11/11	+27 (89-62)	at South Carolina	2/13/16	-22 (88-66)	at Florida	2/4/17	
+49 (86-37)	MISSOUI	1/13/15	+26 (81-55)	at LSU	2/6/10	-19 (71-52)	at Tennessee	3/2/19	
+48 (92-44)	UT ARLINGTON	11/25/14	+24 (74-50)	at LSU	1/28/12	-19 (84-65)	at Florida	3/18/14	
+48 (88-40)	RADFORD	11/23/11	+23)99-76)	at Ole Miss	12/29/16	-18 (85-67)	at LSU	1/5/16	
+46 (90-44)	MONMOUTH	11/28/18	+22 (70-48)	at Alabama	1/17/15	-17 (69-52)	at Florida	2/12/13	
+46 (115-69)	vs. Arizona State	11/28/16	+22 (75-53)	at Auburn	1/19/13	-16 (88-72)	at Gonzaga	11/0/22	
+44 (92-48)	HIGH POINT	12/31/21	+20 (69-49)	at Georgia	1/15/19	-14 (89-75)	at Missouri	12/28/22	
+44 (88-44)	DREXEL	12/21/09	+18 (76-58)	at Florida	1/9/21	-14 (64-50)	at Notre Dame	11/29/12	
			+18 (74-56)	at Mississippi State	2/25/15	-13 (76-63)	at Tennessee	2/15/22	
VICTORY MARG	IN IN RUPP ARENA		+18 (66-48)	at Tennessee	2/17/15	-13 (80-67)	at Florida	3/3/18	
Margin (Score)	Opponent	Date				-13 (73-60)	at Arkansas	3/2/13	
+58 (86-28)	MONTANA STATE	11/13/14	VICTORY MARG	IN IN THE SEC TOURNAM	ENT				
+52 (101-49)	LAFAYETTE	11/16/12	Margin (Score)	Opponent	Date	LOSS MARGINS	AT NEUTRAL SITES		
+50 (108-58)	MARIST	11/11/11	+29 (74-45)	vs. Tennessee	3/13/10	Margin (Score)	Opponent	Date	
+49 (86-37)	MISSOURI	1/13/15	+26 (85-59)	vs. Alabama	3/11/16	-34 (118-84)	vs. Duke	11/6/18	
+48 (92-44)	UT ARLINGTON	11/25/14	+24 (91-67)	vs. Auburn	3/14/15	-17 (79-62)	vs. Georgia Tech	12/6/20	
+48 (88-40)	RADFORD	11/23/11	+23 (86-63)	vs. Alabama	3/10/18	-17 (84-67)	vs. UConn	11/24/17	
							vs. Vanderbilt		
+46 (90-44)	MONMOUTH	11/28/18	+18 (73-55)	vs. Alabama	3/15/19	-16 (64-48)		3/15/13	
+44 (92-48)	HIGH POINT	12/31/21	+18 (85-67)	vs. LSU	3/14/14	-12 (75-63)	vs. North Carolina	12/19/20	
+44 (88-44)	DREXEL	12/21/09	+17 (82-65)	vs. Arkansas	3/12/17	-10 (63-53)	vs. UCLA	12/17/22	
+43 (106-63)	SOUTH CAROLINA STATE	11/17/22	+16 (70-54)	vs. Florida	3/13/11	-9 (86-77 2OT)	vs. Michigan State	11/15/22	
+43 (104-61)	HARTFORD	12/29/09	+15 (78-63)	vs. Arkansas	3/15/15	-8 (79-71)	vs. Duke	11/9/21	
			+15 (64-49)	vs. Florida	3/13/15	-8 (83-75)	vs. UCLA	12/23/17	
VICTORY MARG	IN IN SEC PLAY								
Margin (Score)	Opponent	Date	VICTORY MARG	IN IN THE NCAA TOURNA	MENT	LOSS MARGINS	ON THE ROAD IN THE SE	C	
+49 (86-37)	MISSOURI	1/13/15	Margin (Score)	Opponent	Date	Margin (Score)	Opponent	Date	
+42 (100-58)	TEXAS A&M	1/3/17	+39 (78-39)	vs. West Virginia	3/26/15	-30 (85-55)	at Tennessee	2/16/13	
+38 (82-44)	LSU	1/15/11	+35 (79-44)	vs. Abilene Christian	3/21/19	-26 (78-52)	at Alabama	1/7/23	
+35 (87-52)	at Vanderbilt	1/29/19	+30 (90-60)	vs. Wake Forest	3/20/10	-22 (88-66)	at Florida	2/4/17	
+35 (110-75)	AUBURN	2/21/15	+29 (100-71)	vs. ETSU	3/18/10	-19 (71-52)	at Tennessee	3/2/19	
+34 (82-48)	GEORGIA	2/9/16	+28 (85-57)	vs. Stony Brook	3/17/16	-19 (84-65)	at Florida	3/18/14	
	MISSOURI			,		, ,			
+34 (88-54)		1/27/16	+23 (79-56)	vs. Hampton	3/19/15	-18 (85-67)	at LSU	1/5/16	
+34 (77-43)	SOUTH CAROLINA	2/14/15	+20 (95-75)	vs. Buffalo	3/17/18	-17 (69-52)	at Florida	2/12/13	
+34 (86-52)	at South Carolina	2/4/12	+17 (62-45)	vs. Cornell	3/25/10	-14 (89-75)	at Missouri	12/28/22	
+32 (86-54)	AUBURN	2/25/23	+16 (87-71)	vs. Iowa State	3/17/12	-13 (76-63)	at Tennessee	2/15/22	
+31 (90-59)	SOUTH CAROLINA	2/19/11	+15 (81-66)	vs. Western Kentucky	3/15/12	-13 (80-67)	at Florida	3/3/18	
+31 (101-70)	ARKANSAS	1/23/10	+13 (64-51)	vs. Cincinnati	3/21/15	-13 (73-60)	at Arkansas	3/2/13	
						-12 (74-62)	at Vanderbilt	2/27/16	
VICTORY MARG	IN ON THE ROAD		LOSS MARGINS						
Margin (Score)	Opponent	Date	Margin (Score)	Opponent	Date	LOSS MARGINS	IN RUPP ARENA IN THE	SEC	
+35 (87-52)	at Vanderbilt	1/29/19	-34 (118-84)	vs. Duke	11/6/18	Margin (Score)	Opponent	Date	
+34 (86-52)	at South Carolina	2/4/12	-30 (85-55)	at Tennessee	2/16/13	-20 (85-65)	ALABAMA	1/26/21	
+31 (79-48)	at Portland	11/19/10	-26 (78-52)	at Alabama	1/7/23	-15 (88-73)	ARKANSAS	2/7/23	
+27 (89-62)	at South Carolina	2/13/16	-22 (88-66)	at Florida	2/4/17	-12 (83-71)	TEXAS A&M	1/12/13	
+26 (81-55)	at LSU	2/6/10	-20 (85-65)	ALABAMA	1/26/21	-11 (82-71)	TENNESSEE	2/6/21	
, ,	at LSU	1/28/12			3/2/19		FLORIDA	2/15/14	
+24 (74-50)			-19 (71-52)	at Tennessee		-10 (69-59)			
+23 (99-76)	at Ole Miss	12/29/16	-19 (84-65)	at Florida	3/18/14	-8 (81-73)	TENNESSEE	3/7/20	
+22 (70-48)	at Alabama	1/17/15	-18 (85-67)	at LSU	1/5/16	-4 (71-67)	FLORIDA	2/27/21	
+22 (75-53)	at Auburn	1/19/13	-17 (79-62)	vs. Georgia Tech	12/6/20	-4 (71-67)	ARKANSAS	2/27/14	
+20 (69-49)	at Georgia	1/15/19	-17 (84-67)	vs. UConn	11/24/17	-3 (71-68)	SOUTH CAROLINA	1/10/23	
			-17 (69-52)	at Florida	2/12/13	-2 (68-66)	VANDERBILT	3/1/23	
VICTORY MARG	IN AT A NEUTRAL SITE					-2 (73-71)	LSU	2/12/19	
Margin (Score)	Opponent	Date	LOSS MARGINS	IN RUPP ARENA		-2 (61-59)	TENNESSEE	2/6/18	
+46 (115-69)	vs. Arizona State	11/28/16	Margin (Score)	Opponent	Date	-2 (66-64)	FLORIDA	1/20/18	
+39 (78-39)	vs. West Virginia	3/26/15	-20 (85-65)	ALABAMA	1/26/21	·			
+39 (83-44)	vs. UCLA	12/20/14	-15 (88-73)	ARKANSAS	2/7/23	LOSS MARGINS	IN THE SEC TOURNAME	NT	
+38 (85-47)	vs. Penn State	11/19/11	-12 (76-64)	RICHMOND	11/29/20	Margin (Score)	Opponent	Date	
+35 (79-44)	vs. Abilene Christian	3/21/19	-12 (83-71)	TEXAS A&M	1/12/13	-16 (64-48)	vs. Vanderbilt	3/15/13	
+32 (72-40)	vs. Kansas	11/18/14	-12 (83-71)	TENNESSEE	2/6/21	-7 (80-73)	vs. Vanderbilt	3/10/23	
			, ,				vs. Tennessee		
+30 (90-60)	vs. Wake Forest	3/20/10	-10 (69-59)	FLORIDA	2/15/14	-7 (69-62)		3/12/22	
+29 (98-69)	vs. North Carolina	12/18/21	-9 (77-68)	KANSAS	1/28/23	-7 (71-64)	vs. Vanderbilt	3/11/12	
+29 (100-71)	vs. ETSU	3/18/10	-9 (64-55)	BAYLOR	12/1/13	-4 (82-78)	vs. Tennessee	3/16/19	
+29 (74-45)	vs. Tennessee	3/13/10	-8 (81-73)	TENNESSEE	3/7/20	-1 (74-73)	vs. Mississippi State	3/11/21	
+28 (85-57)	vs. Stony Brook	3/17/16	-6 (79-73)	KANSAS	1/28/17	-1 (61-60)	vs. Florida	3/16/14	
			-5 (97-92)	UCLA	12/3/16				
	IN IN RUPP ARENA IN THE						IN THE NCAA TOURNAM		
Margin (Score)	Opponent	Date	LOSS MARGINS	IN SEC PLAY		Margin (Score)	Opponent	Date	
+49 (86-37)	MISSOURI	1/13/15	Margin (Score)	Opponent	Date	-7 (71-64)	vs. Wisconsin	4/4/15	
+42 (100-58)	TEXAS A&M	1/3/17	-30 (85-55)	at Tennessee	2/16/13	-7 (73-66)	vs. West Virginia	3/27/10	
+38 (82-44)	LSU	1/15/11	-26 (78-52)	at Alabama	1/7/23	-6 (75-69)	vs. Kansas State	3/19/23	
+35 (110-75)	AUBURN	2/21/15	-22 (88-66)	at Florida	2/4/17	-6 (85-79)	vs. Saint Peter's	3/17/22	
+34 (82-48)	GEORGIA	2/9/16	-20 (85-65)	ALABAMA	1/26/21	-6 (77-71)	vs. Auburn	3/31/19	
+34 (88-54)	MISSOURI	1/27/16	-19 (71-52)	at Tennessee	3/2/19	-6 (73-67)	vs. Indiana	3/19/16	
+34 (77-43)	SOUTH CAROLINA	2/14/15	-19 (84-65)	at Florida	3/18/14	-6 (60-54)	vs. UConn	3/7/2014	
+32 (86-54)	AUBURN	2/25/23	-18 (85-67)	at LSU	1/5/16	-3 (61-58)	vs. Kansas State	3/22/18	
+31 (90-59)	SOUTH CAROLINA	2/19/11	-17 (69-52)	at Florida	2/12/13	-3 (65-62)	vs. North Carolina	3/26/17	
+31 (101-70)	ARKANSAS	1/23/10	-15 (88-73)	ARKANSAS	2/7/23	-1 (56-55)	vs. UConn	4/2/11	



ROB DILLINGHAM Fr. | Guard | 6-3 | 176 | Hickory, N.C. | Overtime Elite

2023-24 SEASON/CAREER HIGHS Points

Season 20, vs. STONEHILL (11/17/23) Career 20, vs. STONEHILL (11/17/23)

Rebounds

Season 5, 4x, last vs. MARSHALL (11/24/23) Career 5, 4x, last vs. MARSHALL (11/24/23)

Field Goals

 Season
 7, 2x, last vs. MARSHALL (11/24/23)

 Career
 7, 2x, last vs. MARSHALL (11/24/23)

Field Goals Attempted

Season 13, vs. A&M-COMMERCE (11/10/23) Career 13, vs. A&M-COMMERCE (11/10/23)

3-Point Field Goals

Season 4, vs. Kansas (11/14/23) Career 4, vs. Kansas (11/14/23)

3-Point Field Goals Attempted

Season 6, 3x, last STONEHILL (11/17/23) Career 6, 3x, last STONEHILL (11/17/23)

Free Throws

Season 3, 3x, last STONEHILL (11/17/23) Career 3, 3x, last STONEHILL (11/17/23)

Free Throws Attempted

Season 4, 2x, last STONEHILL (11/17/23) Career 4, 2x, last STONEHILL (11/17/23)

Assists

Season 8, vs. MARSHALL (11/24/23) Career 8, vs. MARSHALL (11/24/23)

Steals

Season 2, 3x, last STONEHILL (11/17/23) Career 2, 3x, last STONEHILL (11/17/23)

Blocked Shots

Career - Minutes Played

Season 30, vs. A&M-COMMERCE (11/10/23) Career 30 vs. A&M-COMMERCE (11/10/23)

MISCELLANEOUS	2023-24	CAREER*
Dunks	1	1
Double-Figure		
Scoring Games	6	6
Double-Figure		
Rebounding Games	0	0
Games With		
Double-Double	0	0
Games Led UK		
in Scoring	1	1
Games Led UK		
in Rebounding	0	0
Games Led UK		
in Assists	5	5
Games Led UK		
in Steals	0	0
Games Led UK		
in Blocks	0	0
Games With		
3+ Assists	6	6
Games With		
3+ Blocks	0	0
Games With		
3+ Steals	0	0
Games With		
3+ Three-Pointers	2	2

- Has scored in double figures in every game this season
- Career-best eight assists in UK's historic offensive performance vs. Marshall, adding 16 points with five rebounds
- Tied for the team lead in steals with six against St. Joe's, adding five rebounds, which tied a season best and was just one shy of the team lead.
- Scored 20 points while handing out seven assists and grabbing four boards against Stonehill
- Went for 18 points, including 4 of 5 from deep, to go along with three assists, two steals and two boards against Kansas
- Led the Cats with 17 points and added three assists and a pair of steals in the season-opener against New Mexico State
- · Averaged 12.0 points and had a team-best 11 assists in the two exhibition games
- Had 16 points on 7-of-11 shooting and added a game-high five assists in UK's exhibition win over Georgetown College
- Averaged 5.5 points and 3.5 assists per game at the GLOBL JAM
- Ranked as high as No. 13 by 247Sports in the 2023 recruiting class
- Averaged 14.7 points and 4.9 assists per game during his senior season with Overtime Elite
- 2021 FIBA Americas U16 Championship MVP, averaging 15.7 points and 6.2 assists in more than 20 minutes per game

Game-By-Game Statistics Off-Def-Tot PF Opponent Date Min FG-A Pct. 3FG-A Pct. Pct. Ast то NEW MEXICO ST. 11/6 19 6-11 .545 2-6 .333 3-3 1.000 0-5-5 0 0 17 A&M-COMMERCE 11/10 30 4-13 .308 1-6 .167 .750 1-4-5 12 vs. Kansas 11/14 16 6 - 12.500 4-5 .800 2-2 1.000 0 - 2 - 25 3 2 0 18 STONEHILL 20 11/17 24 7-10 700 3-6 .500 3-4 750 0-4-4 0 3 0 ST. JOSEPH'S 11/20 26 5-10 .500 2-3 .667 1-2 .500 0-5-5 6 0 13 MARSHALL 0-1 11/24 25 7-8 .875 1.000 .000 1-4-5 8 0 16

Career Statistics																
Year	GP-GS	Min-Avg	FG-FGA	Pct	3FG-FGA	Pct	FT-FTA	Pct	Off-Def-Tot-Avg	PF-FO	Ast	то	Blk	Stl	Pts	Avg
2023-24	6-1	139-23.2	35-62	.547	14-28	.500	12-16	.750	2-24-26-4.3	12-1	31	9	0	9	96	16.0
Career	6-1	139-23.2	35-62	.547	14-28	.500	12-16	.750	2-24-26-4.3	12-1	31	9	0	9	96	16.0

JUSTIN EDWARDS

Fr. | Guard | 6-8 | 203 | Philadelphia | Imhotep Institute Charter HS

2023-24 Season/Career Highs

Points

Season 16, vs. A&M-COMMERCE (11/10/23) Career 16, vs. A&M-COMMERCE (11/10/23)

Rebounds

Season 7, vs. A&M-COMMERCE (11/10/23) Career 7, vs. A&M-COMMERCE (11/10/23)

Field Goals

Season 6, vs. A&M-COMMERCE (11/10/23) Career 6, vs. A&M-COMMERCE (11/10/23)

Field Goals Attempted

Season 11, vs. NEW MEXICO ST. (11/6/23) Career 11, vs. NEW MEXICO ST. (11/6/23)

3-Point Field Goals

Season 3, vs. MARSHALL (11/24/23) Career 3, vs. MARSHALL (11/24/23)

3-Point Field Goals Attempted

Season 5, vs. NEW MEXICO ST. (11/6/23) Career 5, vs. NEW MEXICO ST. (11/6/23)

Free Throws

Season 4, vs. A&M-COMMERCE (11/10/23) Career 4, vs. A&M-COMMERCE (11/10/23)

Free Throws Attempted

Season 4, vs. A&M-COMMERCE (11/10/23) Career 4, vs. A&M-COMMERCE (11/10/23)

Assists

Season 2, vs. Kansas (11/14/23)

Career 2, vs. Kansas (11/14/23)

Steals Season

Career 2, vs. NEW MEXICO ST. (11/6/23)

Blocked Shots

2, vs. NEW MEXICO ST. (11/6/23)

biocked Shots

 Season
 1, 4x, last MARSHALL (11/24/23)

 Career
 1, 4x, last MARSHALL (11/24/23)

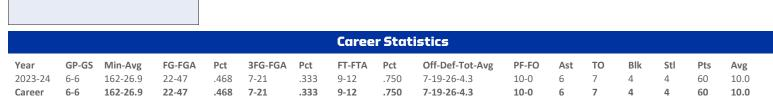
Minutes Played

Season 33, vs. A&M-COMMERCE (11/10/23) Career 33, vs. A&M-COMMERCE (11/10/23)

MISCELLANEOUS	2023-24	CAREER*		
Dunks	4	4		
Double-Figure				
Scoring Games	3	3		
Double-Figure				
Rebounding Games	0	0		
Games With				
Double-Double	0	0		
Games Led UK				
in Scoring	0	0		
Games Led UK				
in Rebounding	1	1		
Games Led UK				
in Assists	0	0		
Games Led UK				
in Steals	0	0		
Games Led UK				
in Blocks	0	0		
Games With				
3+ Assists	0	0		
Games With				
3+ Blocks	0	0		
Games With				
3+ Steals	0	0		
Games With				
3+ Three-Pointers	1	1		

- Named to the preseason All-SEC First Team by the league's media and the second team by the coaches
- A member of the Julius Erving preseason watch list for the nation's best small forward
- Tabbed to both the Naismith Trophy and Wooden Award early season watch lists
- Hit a season-best three 3s against Marshall with a block and 10 points
- Had 16 points and seven rebounds vs. A&M-Commerce and hit two 3s with 12 points against St. Joe's
- Posted 12 points, five boards and a pair of steals in his collegiate debut against New Mexico State
- Averaged 14.5 points, 6.5 boards, 2.3 assists and 1.8 steals per game in the GLOBL JAM
- Had a game-high 23 points in the championship game against Canada
- Ranked as high as No. 3 overall in the recruiting rankings
- Averaged 17.9 points and 7.5 rebounds per game for nationally ranked Imhotep en route to a state title as a senior
- Mother, Ebony Twiggs, played college basketball at Cheyney University and had a pro career in Portugal. She was also named the MVP of the Philadelphia Public League championship game 23 years before her son was tabbed the MVP of the boy's event

Game-By-Game Statistics FT-A Date GS Min FG-A Pct. 3FG-A Pct. Pct. Off-Def-Tot PF Ast то Blk Stl Opponent NEW MEXICO ST 11/6 28 5-11 455 2-5 400 0-0 000 1-4-5 1 3 Ω 12 A&M-COMMERCE 16 11/10 33 6-10 .600 0-3 .000 4-4 1.000 3-4-7 0 0 vs. Kansas 11/14 29 0-6 .000 0-3 .000 1-2 .600 1-3-4 2 1 2 STONEHILL 11/17 23 .000 .500 1-4-5 0 a 4-8 .500 0-3 1-2 1-2-3 ST. JOSEPH'S 11/20 28 4-6 2-3 2-2 1.000 12 .667 .667 MARSHALL 11/24 21 3-6 .500 3-4 .750 1-2 .500 0-2-2 0 0 1 10



AARON BRADSHAW Fr. | Forward | 7-1 | 226 | Roselle, N.J. | Camden HS

Points Points Season Career Rebounds Season Career Field Goals Season Career Field Goals Attempted Season Career Season -

Career

Season Career

3-Point Field Goals Attempted

- Out with a foot injury, but has returned to practice
- Ranked as high as No. 2 overall by both Rivals and 247Sports in the 2023 class
- McDonald's All American and Jordan Brand Classic representative
- NJ.com First-Team All-State as a senior
- Logged 12.1 points and 9.4 rebounds per game as a senior



Free Throv	ws		
Season	-		
Career	-		
Free Throv	ws Atten	npted	
Season	-		
Career	-		
Assists			
Season	-		
Career	-		
Steals			
Season	-		
Career	-		
Blocked Sl	nots		
Season	-		
Career	-		
Minutes P	layed		
Season	-		
Career	-		

MISCELLANEOUS	2023-24	CAREER*
Dunks	0	0
Double-Figure		
Scoring Games	0	0
Double-Figure		
Rebounding Games	0	0
Games With		
Double-Double	0	0
Games Led UK		
in Scoring	0	0
Games Led UK		
in Rebounding	0	0
Games Led UK		
in Assists	0	0
Games Led UK		
in Steals	0	0
Games Led UK		
in Blocks	0	0
Games With		
3+ Assists	0	0
Games With		
3+ Blocks	0	0
Games With		
3+ Steals	0	0
Games With		
3+ Three-Pointers	0	0

Game-By-Game Statistics															
Opponent	Date	GS	Min	FG-A	Pct.	3FG-A	Pct.	FT-A	Pct.	Off-Def-Tot PF	Ast	то	Blk	Stl	Pts
NEW MEXICO ST.	11/6		DNP -	Injury (f	oot)										
A&M-COMMERCE	11/10		DNP -	Injury (f	oot)										
vs. Kansas	11/14		DNP -	Injury (f	oot)										
STONEHILL	11/17		DNP -	Injury (f	oot)										
ST. JOSEPH'S	11/20		DNP -	Injury (f	oot)										
MARSHALL	11/24		DNP -	Injury (f	oot)										

Ca	 		 _	

ADOU **THIERO** So. | Guard | 6-8 | 222 | Leetsdale, Pa. | Quaker Valley HS

2023-24 SEASON/CAREER HIGHS 16. vs. Kansas (11/14/23) Season Career 16, vs. Kansas (11/14/23) Rebounds Season 13, vs. Kansas (11/14/23) Career 13, vs. Kansas (11/14/23)

- Set a new career high in steals and minutes vs. St. Joe's with three swipes and 31 minutes played
- Posted first career double-double with a career highs in points (16) and rebounds (13) in a career-high 31 minutes against No. 1 Kansas
- In his first collegiate start, generated five points and a career-high seven boards vs. New Mexico State
- Averaged 11.5 points and 6.5 rebounds in two exhibition games
- Averaged 7.5 points, 5.8 rebounds and 1.3 blocks per game during the summer's GLOBL JAM
- Notched averages of 2.3 points and 1.9 rebounds per game in 20 appearances as a freshman last year
- Had season highs of seven points and five rebounds in 24 minutes in a critical road victory at Arkansas
- Averaged 23.3 points, 10.3 rebounds, 5.9 assists, 3.9 steals and 2.3 blocks per game and directed Quaker Valley to a 27-1 record and a 14-0 mark in league play as a senior in high school
- Finished his high school career with 1,624 career points which ranked as the third most in team history
- Father, Almamy, played for John Calipari at Memphis

				(iame	e-By-G	ame	Stat	istics	;						
Opponent	Date	GS	Min	FG-A	Pct.	3FG-A	Pct.	FT-A	Pct.	Off-Def-Tot	PF	Ast	то	Blk	Stl	Pts
NEW MEXICO ST.	11/6	*	20	1-3	.333	0-1	.000	3-5	.600	1-6-7	2	0	1	1	0	5
A&M-COMMERCE	11/10		DNP -	Injury (c	oncussio	on protoc	ol)									
vs. Kansas	11/14	*	31	5-10	.500	1-3	.333	5-6	.833	6-7-13	2	1	1	0	0	16
STONEHILL	11/17	*	27	2-4	.500	0-0	.000	2-2	1.000	1-4-5	0	0	0	1	0	6
ST. JOSEPH'S	11/20	*	31	3-6	.500	0-1	.000	1-4	.250	0-5-5	2	0	0	0	3	7
MARSHALL	11/24	*	23	3-6	.500	0-1	.000	0-0	.000	3-4-7	3	2	2	2	2	6

Field Goa	ls
Season	5, vs. Kansas (11/14/23)
Career	5, vs. Kansas (11/14/23)
Field Goa	s Attempted
Season	10, vs. Kansas (11/14/23)
Career	10, vs. Kansas (11/14/23)
3-Point Fi	eld Goals
Season	1, vs. Kansas (11/14/23)
Career	1, 4x, last vs. Kansas (11/14/23)
3-Point Fi	eld Goals Attempted
Season	3, vs. Kansas (11/14/23)
Career	3, vs. Kansas (11/14/23)
Free Thro	ws
Season	5, vs. Kansas (11/14/23)
Career	5, vs. Kansas (11/14/23)
Free Thro	ws Attempted
Season	6, vs. Kansas (11/14/23)
Career	6, 3x, last vs. Kansas (11/14/23)
Assists	
Season	2, vs. MARSHALL (11/24/23)
Career	2, 2x, last vs. MARSHALL (11/24/23)
Steals	
Season	3, vs. ST. JOE'S (11/20/23)
Career	3, vs. ST. JOE'S (11/20/23)
Blocked S	hots
Season	2, vs. MARSHALL (11/24/23)
Career	2, 2x, last vs. MARSHALL (11/24/23)
Minutes F	Played
Season	31, 2x, last vs. St. Joe's (11/20/23)
Career	31, 2x, last vs. St. Joe's (11/20/23)
MISCELL	ANEOUS 2023-24 CAREER*
Dunks	3 5

MISCELLANEOUS	2023-24	CAREER*
Dunks	3	5
Double-Figure		
Scoring Games	1	1
Double-Figure		
Rebounding Games	1	1
Games With		
Double-Double	1	1
Games Led UK		
in Scoring	0	0
Games Led UK		
in Rebounding	3	3
Games Led UK		
in Assists	0	0
Games Led UK		
in Steals	0	4
Games Led UK		
in Blocks	0	3
Games With		
3+ Assists	0	0
Games With		
3+ Blocks	0	0
Games With		
3+ Steals	1	1
Games With		
3+ Three-Pointers	0	0

							Caree	r Stat	istics							
Year	GP-GS	Min-Avg	FG-FGA	Pct	3FG-FGA	Pct	FT-FTA	Pct	Off-Def-Tot-Avg	PF-FO	Ast	то	Blk	Stl	Pts	Avg
2022-23	20-0	190-9.5	10-29	.345	3-9	.333	2333	.697	16-21-37-1.9	26-0	8	13	6	9	46	2.3
2023-24	5-5	131-26.2	14-29	.483	1-6	.167	11-17	.647	11-26-37-7.4	9-0	3	4	4	5	40	8.0
Career	25-5	321-12.9	24-58	.414	4-15	.267	34-50	.680	27-47-74-3.0	35-0	11	17	10	14	86	3.4

TRE **MITCHELL** Gr. | Foward | 6-9 | 231 | Pittsburgh | West Virginia University

2023-24 Season/Career Highs*

Points 22, vs. ST. JOE'S (11/20/23) Season Career 37, at La Salle (12/15/20)

Rebounds

9 vs NEW MEXICO ST (11/6/23) Season

19, at Fordham (2/22/20) Career

Field Goals

8, 2x, last vs. MARSHALL (11/24/23) Season Career 13, 3x, last at La Salle (12/15/20)

Field Goals Attempted

15, 2x, last vs. MARSHALL (11/24/23) Season

22, DAYTON (2/15/20) Career

3-Point Field Goals

4, vs. ST. JOE'S (11/20/23) Season Career 6, vs. Rhode Island (3/7/20)

3-Point Field Goals Attempted

10. vs. ST. JOE'S (11/20/23) 10, vs. ST. JOE'S (11/20/23) Career

Free Throws

4, vs. ST. JOE'S (11/20/23) Season 10, GEORGE MASON (12/30/20) Career

Free Throws Attempted

7, vs. Kansas (11/14/23) Season

Career 14, at La Salle (12/16/20)

Assists

5, vs. NEW MEXICO ST. (11/6/23) Season 5, 5x, last NEW MEXICO ST. (11/6/23)

Career Steals

Season

3, vs. A&M-COMMERCE (11/10/23) 4, vs. Texas Tech (3/8/23) Career

Blocked Shots

4, vs. ST. JOE'S (11/20/23) Season

4, vs. ST. JOE'S (11/20/23) Career

Minutes Played

41, vs. ST. JOE'S (11/20/23) Season

Career 42, 2x, last vs. GEORGE MASON (12/30/20) MISCELLANEOUS 2022-24 CAREER

MISCELLANEOUS	2023-24	CAREER
Dunks	3	37
Double-Figure		
Scoring Games	4	75
Double-Figure		
Rebounding Games	0	11
Games With		
Double-Double	0	11
Games Led Team		
in Scoring	1	35
Games Led Team		
in Rebounding	3	41
Games Led Team		
in Assists	2	15
Games Led Team		
in Steals	1	23
Games Led Team		
in Blocks	2	48
Games With		
3+ Assists	5	28
Games With		
3+ Blocks	11	7
Games With		
3+ Steals	11	6
Games With		
3+ Three-Pointers	1	10
*includes WVU/UT/UMa	ass statistics	5

- Ranks in the top 10 nationally with a 7.0 assist-to-turnover ratio. Has dished out three or more assists in five of the six games
- Led UK in scoring against St. Joe's with 22 points, hitting a season-best four 3-pointers, including two in overtime to help UK seal the victory
- Totaled eight points, six boards, three assists, two steals and two blocks against Kansas
- Notched 18 points, eight rebounds and a team-high three steals in the win over A&M-Commerce
- Had nine points and team highs in rebounds (9) and assists (5) in win over New Mexico State
- Graduate student who has amassed more than 1,300 career points and more than 550 career rebounds
- Averaged 11.7 points and 5.5 rebounds per game, while making 32 starts at West Virginia a season ago
- A-10 First-Team player as a sophomore where he averaged a team-best 18.8 points and 7.2 rebounds at UMass
- Was the A-10 Rookie of the Year as a freshman with the Minutemen averaging 17.7 points and 7.2 rebounds per game

				(iame	-By-G	iame	Stat	istics	5						
Opponent	Date	GS	Min	FG-A	Pct.	3FG-A	Pct.	FT-A	Pct.	Off-Def-Tot	PF	Ast	то	Blk	Stl	Pts
NEW MEXICO ST.	11/6	*	35	3-8	.375	0-3	.000	3-4	.750	3-6-9	1	5	0	0	1	9
A&M-COMMERCE	11/10	*	32	8-11	.727	1-2	.500	1-1	1.000	2-6-8	0	1	0	1	3	18
vs. Kansas	11/14	*	39	2-4	.500	1-1	1.000	3-7	.429	2-4-6	4	3	0	2	2	8
STONEHILL	11/17	*	31	7-9	.778	1-1	1.000	0-0	.000	1-3-4	2	4	2	0	2	15
ST. JOSEPH'S	11/20	*	41	7-15	.467	4-10	.400	4-6	.667	3-3-6	2	4	0	4	1	22
MARSHALL	11/24	*	28	8-15	.533	1-4	.250	1-1	1.000	1-3-4	3	4	1	1	1	18



							Caree	r Stat	istics							
Year 2019-20 2020-21 2021-22	GP-GS 31-31 13-12 24-17	Min-Avg 955-30.8 419-32.2 447-18.6	FG-FGA 206-428 83-160 77-161	Pct .481 .519 .478	3FG-FGA 37-112 15-40 15-46	Pct .330 .375 .326	FT-FTA 99-136 63-82 40-50	Pct .728 .768 .800	Off-Def-Tot-Avg 45-177-222-7.2 18-75-93-7.2 30-65-95-4.0	PF-FO 93-3 35-0 41-0	Ast 58 29 32	TO 101 28 35	Blk 32 20 16	Stl 31 16 17	Pts 548 244 209	Avg 17.7 18.8 8.7
2022-23 2023-24 TOTAL	34-32 6-6 108-98	1019-30.0 206-34.4 3051-28.3	143-304 35-62 544-1115	.470 .565 .488	36-99 8-21 111-318	.364 .381 .349	75-95 12-19 289-382	.789 .632 .757	45-142-187-5.5 12-25-37-6.2 150-484-634-5,9	91-2 12-0 272-5	61 21 201	73 3 240	21 8 97	28 10 102	397 90 1488	11.7 15.0 13.8

ANTONIO REEVES Sr. | Guard | 6-6 | 195 | Chicago | Illinois State University

2023-24 Season/Career Highs* Points

24, vs. Kansas (11/14/23) Season Career 37, at Arkansas (3/4/23)

8, vs. Kansas (11/14/23) Season

10, UTSA (12/21/21) Career

Field Goals

8, 2x, last vs. MARSHALL (11/24/23) Season Career 13, VALPARAISO (2/9/22)

Field Goals Attempted

25, vs. Kansas (11/14/23) Season 25, vs. Kansas (11/14/23) Career

3-Point Field Goals

5, 2x, last vs. MARSHALL (11/24/23) Season Career 6, 3x, last at Ole Miss (1/31/23)

3-Point Field Goals Attempted

17, vs. Kansas (11/14/23) Season 17, vs. Kansas (11/14/23) Career

Free Throws

7, vs. Kansas (11/14/23) Season 11, at Arkansas (3/4/23)

Career Free Throws Attempted

7, vs. Kansas (11/14/23) Season 11, at Arkansas (3/4/23)

Career Assists

4, vs. STONEHILL (11/17/23) Season

5, 2x, last vs. SOUTHERN ILLINOIS (2/5/22) Career

Steals

2, vs. NEW MEXICO ST. (11/6/23) Season Career 3, 5x, last vs. LOYOLA CHICAGO (2/21/22)

Blocked Shots

1, vs. ST. JOE'S (11/20/23) Season 3, 2x, last vs. UNI (3/4/22) Career

Minutes Played

35, vs. NEW MEXICO ST. (11/6/23) Season 46, at Eastern Michigan (11/12/21) Career

MISCELLANEOUS	2023-24	CAREER
Dunks	0	18
Double-Figure		
Scoring Games	6	92
Double-Figure		
Rebounding Games	0	1
Games With		
Double-Double	0	1
Games Led Team		
in Scoring	2	49
Games Led Team		
in Rebounding	1	7
Games Led Team		
in Assists	0	8
Games Led Team		
in Steals	0	22
Games Led Team		
in Blocks	0	6
Games With		
3+ Assists	2	19
Games With		
3+ Blocks	0	1
Games With		
3+ Steals	0	5
Games With		
3+ Three-Pointers	5	39
*includes Illinois State st	atistics	

- Tabbed to the Jerry West Award preseason watch list for the nation's best shooting guard
- Was a preseason pick on the All-SEC Second Team by the media and a first-team selection by the leagues coaches
- Knocked down a 3-pointer in 17 straight games. Leads the team with 19.0 points per game
- Had 23 points, hitting a season-high tying 5 3s against Marshall with four rebounds
- Went for 15 points, five rebounds and four assists against Stonehill and 20 points with three 3s and three assists against St. Joe's
- Scored a team-high 24 points while pulling down eight boards vs. Kansas
- Drained five 3-pointers en route to a team-best 21 points while adding six boards in the win over A&M-Commerce
- Was the Co-Sixth Man of the Year in the SEC a season ago
- UK's returning leader in points per game (14.4), 3-pointers made (80), 3-point field-goal percentage (39.8%) and free-throw percentage (78.3%)
- Named the MVP of the GLOBL JAM after leading the Cats in scoring at 23 points per game
 - Made 4.5 3-pointers per game and connected at a 56.3% clip

				(iame	e-By-C	iame	Stat	istics	;						
Opponent	Date	GS	Min	FG-A	Pct.	3FG-A	Pct.	FT-A	Pct.	Off-Def-Tot	PF	Ast	то	Blk	Stl	Pts
NEW MEXICO ST.	11/6	*	35	4-10	.400	2-6	.333	1-2	.500	0-2-2	0	1	1	0	2	11
A&M-COMMERCE	11/10	*	29	8-14	.571	5-8	.625	0-0	.000	0-6-6	2	2	0	0	0	21
vs. Kansas	11/14	*	34	7-25	.280	3-17	.176	7-7	1.000	3-5-8	2	1	1	0	0	24
STONEHILL	11/17	*	27	6-10	.600	3-6	.500	0-0	.000	1-4-5	0	4	2	0	0	15
ST. JOSEPH'S	11/20	*	32	7-9	.778	3-3	1.000	3-4	.750	0-5-5	0	3	0	1	0	20
MARSHALL	11/24	*	30	8-13	.615	5-7	.714	2-2	1.000	2-2-4	1	1	2	0	0	23

							Caree	r Stat	istics							
Year 2019-20 2020-21 2021-22 2022-23 2023-24 TOTAL	GP-GS 31-3 25-24 33-33 34-14 6-6 129-80	Min-Avg 693-22.4 751-30.0 1151-34.9 948-27.9 187-31.2 3730-28.9	FG-FGA 81-211 110-259 237-505 168-404 40-81 636-1460	Pct .384 .425 .469 .416 .494	3FG-FGA 33-105 33-108 76-195 80-201 21-47 243-656	Pct .314 .306 .390 .398 .447	FT-FTA 27-41 58-76 112-137 72-92 13-15 282-361	Pct .659 .763 .818 .783 .867	Off-Def-Tot-Avg 15-61-76-2.5 19-63-82-3.3 19-98-117-3.5 13-59-72-2.1 6-24-30-5.0 72-305-377-2.9	PF-FO 38-0 36-0 59-2 70-1 5-0 208-3	Ast 22 36 60 37 12 167	TO 30 45 77 50 6 208	Blk 2 6 15 6 1 30	Stl 20 9 36 14 2 81	Pts 222 311 662 488 114 1797	Avg 7.2 12.4 20.1 14.4 19.0 13.9

GRANT DARBYSHIRE So. | Guard | 6-3 | 190 | Cincinnati | Sycamore HS

2023-24 Season/Career Highs **Points** Season Career Rebounds Season Career Field Goals Season Career Field Goals Attempted Season Career 3-Point Field Goals Season Career

3-Point Field Goals Attempted

Free Throws Attempted

Season Career Free Throws
Season Career -

Season Career Assists
Season Career Steals
Season Career Blocked Shots
Season Career Minutes Played
Season 1, v

Career

- Played in his first career game against Marshall
- Saw action in UK's exhibition win over Kentucky State
- Is UK's SAAC representative and also serves on the SEC Leadership Council
- Served as a captain for Sycamore as a senior and helped lead the team to the Greater Miami Conference championship
- Team amassed a 20-3 record, which was the best in school history
- Was a summa cum laude graduate and was also a National Merit Scholar Commended, a four-time All Conference Academic Team member and was a member of the National Honor Society, the Spanish National Honor Society



				C	iam	e-By-C	iame	• Stat	istic	5						
Opponent	Date	GS	Min	FG-A	Pct.	3FG-A	Pct.	FT-A	Pct.	Off-Def-Tot	PF	Ast	то	Blk	Stl	Pts
NEW MEXICO ST.	11/6		DNP -	- Coaches	' Decisi	ion										
A&M-COMMERCE	11/10		DNP -	- Coaches	' Decisi	ion										
vs. Kansas	11/14		DNP -	- Coaches	' Decisi	ion										
STONEHILL	11/17		DNP -	- Coaches	' Decisi	ion										
ST. JOSEPH'S	11/20		DNP -	- Coaches	' Decisi	ion										
MARSHALL	11/24		1	0-0	.000	0-0	.000	0-0	.000	0-0-0	0	0	0	0	0	0

MISCELLANEOUS	2023-24	
Dunks	0	0
Double-Figure		
Scoring Games	0	0
Double-Figure		
Rebounding Games	0	0
Games With		
Double-Double	0	0
Games Led UK		
in Scoring	0	0
Games Led UK		
in Rebounding	0	0
Games Led UK		
in Assists	0	0
Games Led UK		
in Steals	0	0
Games Led UK		
in Blocks	0	0
Games With		
3+ Assists	0	0
Games With		
3+ Blocks	0	0
Games With		
3+ Steals	0	0
Games With		
3+ Three-Pointers	0	0

1, vs. MARSHALL (11/24/23)

1, vs. MARSHALL (11/24/23)

							Caree	er Stat	istics							
Year	GP-GS	Min-Avg	FG-FGA	Pct	3FG-FGA	Pct	FT-FTA	Pct	Off-Def-Tot-Avg	PF-FO	Ast	то	Blk	Stl	Pts	Avg
2023-24	1-0	1-0.9	0-0	.000	0-0	.000	0-0	.000	0-0-0-0.0	0-0	0	0	0	0	0	0.0
Career	1-0	1-0.9	0-0	.000	0-0	.000	0-0	.000	0-0-0-0.0	0-0	0	0	0	0	0	0.0

BRENNAN CANADA Gr. | Forward | 6-5 | 200 | Mt. Sterling, Ky. | George Rogers Clark HS

2023-24 Season/Career Highs

Points

Season

3, S. CAROLINA ST. (11/17/22) Career

Rebounds

1, vs. NEW MEXICO ST. (11/6/23) Season

1, 3x, last NEW MEXICO ST. (11/6/23) Career

Field Goals

Season

1, 4x, last S. CAROLINA ST. (11/17/22) Career

Field Goals Attempted

2, WESTERN KENTUCKY (12/22/21) Career

3-Point Field Goals

Season

Career 1, S. CAROLINA ST. (11/17/22)

3-Point Field Goals Attempted

Season

1, 3x, last N. FLORIDA (11/23/22) Career

Free Throws

Season

Career

Free Throws Attempted

Season Career

Assists

1, vs. NEW MEXICO ST. (11/6/23) Season

1, 2x, last NEW MEXICO ST. (11/6/23)

Career Steals

Season

Career 1, SOUTH CAROLINA (3/6/21)

Blocked Shots

Season

1, TENNESSEE (1/15/22) Career

Minutes Played

Season 1, 2x, last vs. MARSHALL (11/24/23) 3, HIGH POINT (12/31/21) Career

MISCELLANEOUS	2023-24	CAREER
Dunks	0	0
Double-Figure		
Scoring Games	0	0
Double-Figure		
Rebounding Games	0	0
Games With		
Double-Double	0	0
Games Led UK		
in Scoring	0	0
Games Led UK		
in Rebounding	0	0
Games Led UK		
in Assists	0	0
Games Led UK		
in Steals	0	0
Games Led UK		
in Blocks	0	1
Games With		
3+ Assists	0	0
Games With		
3+ Blocks	0	0
Games With		
3+ Steals	0	0
Games With		
3+ Three-Pointers	0	0

- Saw action vs. Marshall
- Had a rebound and an assist in the win over New Mexico State
- Graduate student with veteran presence on UK's young roster. Played 39 minutes in the Blue-White game, scoring five points
- Made his first career start last season on Senior Day against Vanderbilt
- Graduated with a degree in communication and is now pursuing a graduate degree in sport, fitness and recreation management
- Inducted into UK's Frank G. Ham Society of Character which honors student-athletes who have shown an extraordinary commitment to academic excellence, athletic participation, personal development, career preparation and serving as a role model



	Game-By-Game Statistics															
Opponent	Date	GS	Min	FG-A	Pct.	3FG-A	Pct.	FT-A	Pct.	Off-Def-Tot	PF	Ast	то	Blk	Stl	Pts
NEW MEXICO ST.	11/6		1	0-0	.000	0-0	.000	0-0	.000	0-1-1	0	1	0	0	0	0
A&M-COMMERCE	11/10		DNP	- Coaches	Decisio	n										
vs. Kansas	11/14		DNP	- Coaches	Decisio	n										
STONEHILL	11/17		DNP	- Coaches	Decisio	n										
ST. JOSEPH'S	11/20		DNP	- Coaches	Decisio	n										
MARSHALL	11/24		1	0-0	.000	0-0	.000	0-0	.000	0-0-0	0	0	0	0	0	0

							Caree	r Stat	istics							
Year 2019-20	GP-GS 4-0	Min-Avg 3-0.8	FG-FGA 0-0	Pct .000	3FG-FGA 0-0	Pct .000	FT-FTA 0-0	Pct .000	Off-Def-Tot-Avg	PF-FO 0-0	Ast	TO	Blk 0	Stl O	Pts	Avg 0.0
2020-21	2-0	3-1.5	0-0	.000	0-0	.000	0-0	.000	0-0-0-0.0	0-0	0	2	Ö	1	0	0.0
2021-22 2022-23	9-0 5-1	13-1.4 9-1.8	3-4 1-3	.750 .333	0-1 1-3	.000	0-0 0-0	.000	1-0-1-0.1 0-1-1-0.2	0-0 0-0	1	0	1	0	6 3	0.7 0.6
2023-24 TOTAL	2-0 22-1	2-0.8 29-1.3	0-0 4-7	.000 .571	0-0 1-4	.000 .250	0-0 0-0	.000	0-1-1-0.5 1-2-3-0.1	0-0 0-0	1 2	0 3	0 1	0 1	0 9	0.0 0.4

REED SHEPPARD Fr. | Guard | 6-3 | 187 | London, Ky. | North Laurel HS

505	3-24 Season/Career Highs
Points	
Season	25, vs. STONEHILL (11/17/23)
Career	25, vs. STONEHILL (11/17/23)
Rebounds	5
Season	7, vs. MARSHALL (11/24/23)
Career	7, vs. MARSHALL (11/24/23)
Field Goa	ls
Season	9, vs. STONEHILL (11/17/23)
Career	9, vs. STONEHILL (11/17/23)
Field Goa	ls Attempted
Season	10, vs. STONEHILL (11/17/23)
Career	10, vs. STONEHILL (11/17/23)
3-Point Fi	eld Goals
Season	7, vs. STONEHILL (11/17/23)
Career	7, vs. STONEHILL (11/17/23)
3-Point Fi	eld Goals Attempted
Season	8, vs. STONEHILL (11/17/23)
Career	8, vs. STONEHILL (11/17/23)
Free Thro	ws
Season	3, vs. NEW MEXICO ST. (11/6/23)
Career	3, vs. NEW MEXICO ST. (11/6/23)
Free Thro	ws Attempted
Season	3, vs. NEW MEXICO ST. (11/6/23)
Career	3, vs. NEW MEXICO ST. (11/6/23)
Assists	
Season	7, vs. STONEHILL (11/17/23)
Career	7, vs. STONEHILL (11/17/23)
Steals	
Season	5, vs. ST. JOE'S (11/20/23)
Career	5, vs. ST. JOE'S (11/20/23)
Blocked S	
Season	2, 3x, last STONEHILL (11/17/23)
Career	2, 3x, last STONEHILL (11/17/23)
Minutes F	
Season	29, vs. A&M-COMMERCE (11/10/23
Career	29, vs. A&M-COMMERCE (11/10/23
	1 7 7

4 0	4 0
0	<u> </u>
0	<u> </u>
	0
	0
_	
0	0
1	1
1	1
1	1
4	4
3	3
3	3
0	0
4	4
2	2
	1 1 4 3 3 0

- Although he did not score, he made a huge impact in win vs. St. Joe's
 with five steals to lead the team, including two in overtime to help seal
 the victory
- Went for a season-high 25 points, on 9-of-10 shooting and 7 for 8 from deep. Added seven assists to go along with three rebounds and three steals vs. Stonehill
- Totaled 13 points and a game-high four steals against No. 1 Kansas
- UK was plus-23 with him on the floor in the win over A&M-Commerce. He contributed team highs in steals (3) and blocks (2)
- Provided a spark in an all-around effort in the win over New Mexico State. Contributed 12 points, five rebounds, two blocks, two steals and two assists in 21 minutes
- Mr. Kentucky Basketball in 2023 and finished high school career with 3,727 career points
- Ranked as high as No. 22 overall in the 2023 class by ESPN
- McDonald's All American and helped Team Ohio to win Junior International Championship in Italy and earned MVP honors after scoring 26 points in the title game
- Father, Jeff, was a two-time national champion and MVP of the '98 Final Four at Kentucky and mother, Stacey, was a 1,000-point scorer for the UK women's basketball team

Game-By-Game Statistics															
Date	GS	Min	FG-A	Pct.	3FG-A	Pct.	FT-A	Pct.	Off-Def-Tot	PF	Ast	то	Blk	Stl	Pts
11/6		21	4-6	.667	1-2	.500	3-3	1.000	0-5-5	1	2	0	2	2	12
11/10		29	1-5	.200	1-3	.333	0-0	.000	0-3-3	1	1	1	2	3	3
11/14		16	4-5	.800	3-4	.750	2-2	1.000	0-0-0	3	1	2	0	4	13
11/17		26	9-10	.900	7-8	.875	0-0	.000	0-3-3	2	7	1	2	3	25
11/20		25	0-1	.000	0-1	.000	0-0	.000	0-4-4	1	4	3	0	5	0
11/24		26	4-6	.667	2-3	.667	2-2	1.000	0-7-7	1	6	1	0	2	12
	11/6 11/10 11/14 11/17 11/20	11/6 11/10 11/14 11/17 11/20	11/6 21 11/10 29 11/14 16 11/17 26 11/20 25	Date GS Min FG-A 11/6 21 4-6 11/10 29 1-5 11/14 16 4-5 11/17 26 9-10 11/20 25 0-1	Date GS Min FG-A Pct. 11/6 21 4-6 .667 11/10 29 1-5 .200 11/14 16 4-5 .800 11/17 26 9-10 .900 11/20 25 0-1 .000	Date GS Min FG-A Pct. 3FG-A 11/6 21 4-6 .667 1-2 11/10 29 1-5 .200 1-3 11/14 16 4-5 .800 3-4 11/17 26 9-10 .900 7-8 11/20 25 0-1 .000 0-1	Date GS Min FG-A Pct. 3FG-A Pct. 11/6 21 4-6 .667 1-2 .500 11/10 29 1-5 .200 1-3 .333 11/14 16 4-5 .800 3-4 .750 11/17 26 9-10 .900 7-8 .875 11/20 25 0-1 .000 0-1 .000	Date GS Min FG-A Pct. 3FG-A Pct. FT-A 11/6 21 4-6 .667 1-2 .500 3-3 11/10 29 1-5 .200 1-3 .333 0-0 11/14 16 4-5 .800 3-4 .750 2-2 11/17 26 9-10 .900 7-8 .875 0-0 11/20 25 0-1 .000 0-1 .000 0-0	Date GS Min FG-A Pct. 3FG-A Pct. FT-A Pct. 11/6 21 4-6 .667 1-2 .500 3-3 1.000 11/10 29 1-5 .200 1-3 .333 0-0 .000 11/14 16 4-5 .800 3-4 .750 2-2 1.000 11/17 26 9-10 .900 7-8 .875 0-0 .000 11/20 25 0-1 .000 0-1 .000 0-0 .000	Date GS Min FG-A Pct. 3FG-A Pct. FT-A Pct. Off-Def-Tot 11/6 21 4-6 .667 1-2 .500 3-3 1.000 0-5-5 11/10 29 1-5 .200 1-3 .333 0-0 .000 0-3-3 11/14 16 4-5 .800 3-4 .750 2-2 1.000 0-0-0 11/17 26 9-10 .900 7-8 .875 0-0 .000 0-3-3 11/20 25 0-1 .000 0-1 .000 0-0 .000 0-4-4	Date GS Min FG-A Pct. 3FG-A Pct. FT-A Pct. Off-Def-Tot PF 11/6 21 4-6 .667 1-2 .500 3-3 1.000 0-5-5 1 11/10 29 1-5 .200 1-3 .333 0-0 .000 0-3-3 1 11/14 16 4-5 .800 3-4 .750 2-2 1.000 0-0-0 3 11/17 26 9-10 .900 7-8 .875 0-0 .000 0-3-3 2 11/20 25 0-1 .000 0-1 .000 0-0 .000 0-4-4 1	Date GS Min FG-A Pct. 3FG-A Pct. FT-A Pct. Off-Def-Tot PF Ast 11/6 21 4-6 .667 1-2 .500 3-3 1.000 0-5-5 1 2 11/10 29 1-5 .200 1-3 .333 0-0 .000 0-3-3 1 1 1 11/14 16 4-5 .800 3-4 .750 2-2 1.000 0-0-0 3 1 11/17 26 9-10 .900 7-8 .875 0-0 .000 0-3-3 2 7 11/20 25 0-1 .000 0-1 .000 0-0 .000 0-4-4 1 4	Date GS Min FG-A Pct. 3FG-A Pct. FT-A Pct. Off-Def-Tot PF Ast TO 11/6 21 4-6 .667 1-2 .500 3-3 1.000 0-5-5 1 2 0 11/10 29 1-5 .200 1-3 .333 0-0 .000 0-3-3 1 1 1 11/14 16 4-5 .800 3-4 .750 2-2 1.000 0-0-0 3 1 2 11/17 26 9-10 .900 7-8 .875 0-0 .000 0-3-3 2 7 1 11/20 25 0-1 .000 0-1 .000 0-0 .000 0-4-4 1 4 3	Date GS Min FG-A Pct. 3FG-A Pct. FT-A Pct. Off-Def-Tot PF Ast TO Blk 11/6 21 4-6 .667 1-2 .500 3-3 1.000 0-5-5 1 2 0 2 11/10 29 1-5 .200 1-3 .333 0-0 .000 0-3-3 1 1 1 2 0 11/14 16 4-5 .800 3-4 .750 2-2 1.000 0-0-0 3 1 2 0 11/17 26 9-10 .900 7-8 .875 0-0 .000 0-3-3 2 7 1 2 11/20 25 0-1 .000 0-0 .000 0-4-4 1 4 3 0	Date GS Min FG-A Pct. 3FG-A Pct. FT-A Pct. Off-Def-Tot PF Ast TO Blk StI 11/6 21 4-6 .667 1-2 .500 3-3 1.000 0-5-5 1 2 0 2 2 11/10 29 1-5 .200 1-3 .333 0-0 .000 0-3-3 1 1 2 2 3 11/14 16 4-5 .800 3-4 .750 2-2 1.000 0-0-0 3 1 2 0 4 11/17 26 9-10 .900 7-8 .875 0-0 .000 0-3-3 2 7 1 2 3 11/20 25 0-1 .000 0-1 .000 0-4-4 1 4 3 0 3



							Caree	r Stat	istics							
Year	GP-GS	Min-Avg	FG-FGA	Pct	3FG-FGA	Pct	FT-FTA	Pct	Off-Def-Tot-Avg	PF-FO	Ast	то	Blk	Stl	Pts	Avg
2023-24	6-0	143-23.8	22-33	.667	14-21	.667	7-7	1.000	0-22-22-3.7	9-0	21	8	6	19	65	10.8
Career	6-0	143-23.8	22-33	.667	14-21	.667	7-7	1.000	0-22-22-3.7	9-0	21	8	6	19	65	10.8

JOEY HART Fr. | Guard | 6-5 | 203 | Linton, Ind. | Linton-Stockton HS

2023-24 SEASON/CAREER HIGHS Points Season 3, vs. MARSHALL (11/24/23)

- Season 3, vs. MARSHALL (11/24/23)
 Career 3, vs. MARSHALL (11/24/23)
- Rebounds
 Season Career Field Goals
- Season
 1, vs. MARSHALL (11/24/23)

 Career
 1, vs. MARSHALL (11/24/23)
- Field Goals Attempted
 Season 2, vs. MARSHALL (11/
- Season
 2, vs. MARSHALL (11/24/23)

 Career
 2, vs. MARSHALL (11/24/23)

 3-Point Field Goals
- Season 1, vs. MARSHALL (11/24/23)
- Career 1, vs. MARSHALL (11/24/23)
 3-Point Field Goals Attempted
- Season
 1, vs. MARSHALL (11/24/23)

 Career
 1, vs. MARSHALL (11/24/23)

 Free Throws
- Season -Career -Free Throws Attempted
- Season

 Career

 Assists

 Season

 Career
- Career

 Steals
 Season

 Career
 Blocked Shots

 Season

Career

- Minutes Played
 Season 3, vs. MARSHALL (11/24/23)
 Career 3, vs. MARSHALL (11/24/23)
- MISCELLANEOUS 2023-24 CAREER* Dunks 0 0 Double-Figure Scoring Games 0 0 Double-Figure 0 Rebounding Games Games With Double-Double 0 0 Games Led UK in Scoring 0 0 Games Led UK Ω Ω in Rebounding Games Led UK 0 in Assists 0 Games Led UK in Steals 0 0 Games Led UK in Blocks Games With 3+ Assists 0 0 Games With 0 3+ Blocks Ω Games With 3+ Steals 0 0 Games With 3+ Three-Pointers 0 0

- Hit his first career 3 against Marshall in three minutes of action
- Made his collegiate debut against New Mexico State
- Saw action in both exhibition victories, playing seven total minutes
- Tallied six points and three assists in the Blue-White Game
- Won the Big Blue Madness dunk contest
- Averaged 23.6 points and shot better than 40% from 3-point range as a senior
- While playing on the Under Armour grassroots circuit prior to his senior season, the three-star prospect shot 45% from deep, averaging 19.8 points per contest



				C	iame	-By-G	ame	Stat	istics	5						
Opponent	Date	GS	Min	FG-A	Pct.	3FG-A	Pct.	FT-A	Pct.	Off-Def-Tot	PF	Ast	то	Blk	Stl	Pts
NEW MEXICO ST.	11/6		1	0-0	.000	0-0	.000	0-0	.000	0-0-0	0	0	0	0	0	0
A&M-COMMERCE	11/10		DNP -	IP - Coaches' Decision												
vs. Kansas	11/14		DNP -	Coaches	' Decisio	n										
STONEHILL	11/17		1	0-0	.000	0-0	.000	0-0	.000	0-0-0	0	0	0	0	0	0
ST. JOSEPH'S	11/20		DNP -	DNP - Coaches' Decision												
MARSHALL	11/24		3	1-2	.500	1-1	1.000	0-0	.000	0-0-0	0	0	0	0	0	3

							Caree	r Stat	istics							
Year	GP-GS	Min-Avg	FG-FGA	Pct	3FG-FGA	Pct	FT-FTA	Pct	Off-Def-Tot-Avg	PF-FO	Ast	то	Blk	Stl	Pts	Avg
2023-24	3-0	5-1.08	1-2	.500	1-1	1.000	0-0	.000	0-0-0-0.0	0-0	0	0	0	0	3	1.0
Career	3-0	5-1.08	1-2	.500	1-1	1.000	0-0	.000	0-0-0-0.0	0-0	0	0	0	0	3	1.0

D.J. WAGNER Fr. | Guard | 6-4 | 192 | Camden, N.J. | Camden HS

2023-24 Season/Career Highs Points Season 28, vs. MARSHALL (11/24/23) Career 28, vs. MARSHALL (11/24/23) Rebounds 5, vs. STONEHILL (11/17/23) Season Career 5, vs. STONEHILL (11/17/23) Field Goals Season 10, vs. MARSHALL (11/24/23) Career 10, vs. MARSHALL (11/24/23) **Field Goals Attempted**

- Season 17, vs. ST. JOE'S (11/20/23) Career 17, vs. ST. JOE'S (11/20/23)
- 3-Point Field Goals

 Season
 3, vs. STONEHILL (11/17/23)

 Career
 3, vs. STONEHILL (11/17/23)
- **3-Point Field Goals Attempted**Season 8, vs. STONEHILL (11/17/23)
- Career 8, vs. STONEHILL (11/17/23)
 Free Throws
- Season
 7, vs. ST. JOE'S (11/20/23)

 Career
 7, vs. ST. JOE'S (11/20/23)
- Free Throws Attempted

 Season
 8, vs. ST. JOE'S (11/20/23)

 Career
 8, vs. ST. JOE'S (11/20/23)
- Assists

 Season
 6, vs. ST. JOE'S (11/20/23)

 Career
 6, vs. ST. JOE'S (11/20/23)

Steals

- Season 3, 2x, last, vs. MARSHALL (11/24/23)
 Career 3, 2x, last, vs. MARSHALL (11/24/23)
 Blocked Shots
- Season
 2, vs. STONEHILL (11/17/23)

 Career
 2, vs. STONEHILL (11/17/23)
- Minutes Played

 Season
 36, vs. ST. JOE'S (11/20/23)

 Career
 36, vs. ST. JOE'S (11/20/23)

MISCELLANEOUS	2023-24	CAREER*
Dunks	1	1
Double-Figure		
Scoring Games	4	4
Double-Figure		
Rebounding Games	0	0
Games With		
Double-Double	0	0
Games Led UK		
in Scoring	2	2
Games Led UK		
in Rebounding	1	1
Games Led UK		
in Assists	1	1
Games Led UK		
in Steals	2	2
Games Led UK		
in Blocks	1	1
Games With		
3+ Assists	5	5
Games With		
3+ Blocks	0	0
Games With		
3+ Steals	2	2
Games With		
3+ Three-Pointers	1	1

- On the Bob Cousy Award preseason watch list for the nation's best point guard
- Named the SEC Freshman of the Week on Nov. 27 after averaging 25.0 points per game in wins over Marshall and Saint Joseph's
- Career game vs. Marshall with 28 points with a career-best 10 field goals, two 3s and a career-high-tying three steals
- Great game vs. St. Joe's with 22 points, five rebounds, six assists and a 3-pointer in 36 minutes of play
- Logged 13 points, four assists and a team-high three steals in the win over New Mexico State
- Had 12 points, a team-best seven assists and two steals in the exhibition win over Kentucky State
- Averaged 14.0 points, 4.8 assists, 3.0 rebounds and 1.3 steals per game at the GLOBL JAM
- Rated as high as No. 4 overall by both ESPN and 247Sports
- McDonald's All American Game and Jordan Brand Classic MVP
- Three-time Gatorade New Jersey Player of the Year
- Iverson Classic National HIgh School Player of the Year
- Stephen Jackson Community Leadership Award winner
- · Father, Dajuan, played for John Calipari at Memphis and was later drafted by the Cleveland Cavaliers
- Brother, Kareem Watkins, is also on UK's roster

	Game-By-Game Statistics															
Opponent	Date	GS	Min	FG-A	Pct.	3FG-A	Pct.	FT-A	Pct.	Off-Def-Tot	PF	Ast	то	Blk	Stl	Pts
NEW MEXICO ST.	11/6	*	27	6-13	.462	1-5	.200	0-1	.000	0-2-2	1	4	1	0	3	13
A&M-COMMERCE	11/10	*	32	5-13	.385	0-1	.000	1-1	1.000	0-0-0	0	3	1	0	1	11
vs. Kansas	11/14	*	25	1-12	.083	0-3	.000	2-4	.500	0-2-2	2	1	0	0	1	4
STONEHILL	11/17	*	26	3-9	.333	3-8	.375	0-0	.000	0-5-5	1	3	3	2	1	9
ST. JOSEPH'S	11/20	*	36	7-17	.412	1-4	.250	7-8	.875	1-2-3	2	6	3	1	1	22
MARSHALL	11/24	*	26	10-14	.714	2-5	.400	6-7	.857	0-1-1	3	5	1	1	3	28



							Caree	r Stat	istics							
Year	GP-GS	Min-Avg	FG-FGA	Pct	3FG-FGA	Pct	FT-FTA	Pct	Off-Def-Tot-Avg	PF-FO	Ast	то	Blk	Stl	Pts	Avg
2023-24	6-6	172-28.6	32-78	.410	7-26	.269	16-21	.762	1-12-13-2.2	9-0	22	9	4	10	87	14.5
Career	6-6	172-28.6	32-78	.410	7-26	.269	16-21	.762	1-12-13-2.2	9-0	22	9	4	10	87	14.5

WALKER HORN So. | Guard | 6-3 | 190 | Austin, Texas | Westlake HS

2023-24 SEASON/CAREER HIGHS

Points Season -Career -

Rebounds Season

Career 1, S. CAROLINA ST. (11/17/22)

Field Goals
Season Career -

Field Goals Attempted

Season Career

1, NORTH FLORIDA (11/23/22)

3-Point Field GoalsSeason Career -

3-Point Field Goals Attempted

Season

Career 1, NORTH FLORIDA (11/23/22)

Free Throws
Season Career -

Free Throws Attempted

Season Career Assists
Season -

Career 1, S. CAROLINA ST. (11/17/22)

 Steals

 Season

 Career

 Blocked Shots

 Season

 Career

Minutes Played

Season 1, 2x, last vs. MARSHALL (11/24/23) Career 2, 4x, last AUBURN (2/25/23)

MISCELLANEOUS	2023-24	CADEED*
Dunks	0	0
Double-Figure		
Scoring Games	0	0
Double-Figure		
Rebounding Games	0	0
Games With		
Double-Double	0	0
Games Led UK		
in Scoring	0	0
Games Led UK		
in Rebounding	0	0
Games Led UK		
in Assists	0	0
Games Led UK		
in Steals	0	0
Games Led UK		
in Blocks	0	0
Games With		
3+ Assists	0	0
Games With		
3+ Blocks	0	0
Games With		
3+ Steals	0	0
Games With		
3+ Three-Pointers	0	0

- Saw action vs. Marshall
- Played one minute of the win over New Mexico State
- Appeared in four games as a freshman
- Son of Darrin Horn, the current head men's basketball coach at Northern Kentucky University
- State semifinalist at Westlake as a senior and the team had a 38-2 record
- Averaged 9.3 points, 5.2 assists and 2.4 rebounds as a senior
- Graduated cum laude and was a recipient of a Kentucky Provost Academic Scholarship



Game-By-Game Statistics																
Opponent	Date	GS	Min	FG-A	Pct.	3FG-A	Pct.	FT-A	Pct.	Off-Def-Tot	PF	Ast	то	Blk	Stl	Pts
NEW MEXICO ST.	11/6		1	0-0	.000	0-0	.000	0-0	.000	0-0-0	0	0	0	0	0	0
A&M-COMMERCE	11/10		DNP -	- Coaches	' Decisi	on										
vs. Kansas	11/14		DNP -	- Coaches	' Decisi	on										
STONEHILL	11/17		DNP -	- Coaches	' Decisi	on										
ST. JOSEPH'S	11/20		DNP -	- Coaches	' Decisi	on										
MARSHALL	11/24		1	0-0	.000	0-0	.000	0-0	.000	0-0-0	0	0	0	0	0	0

							Caree	r Stat	istics							
Year	GP-GS	Min-Avg	FG-FGA	Pct	3FG-FGA	Pct	FT-FTA	Pct	Off-Def-Tot-Avg	PF-FO	Ast	то	Blk	Stl	Pts	Avg
2022-23	4-0	8-2.0	0-1	.000	0-1	.000	0-0	.000	0-1-1-0.3	1-0	1	4	0	0	0	0.0
2023-24	2-0	2-0.8	0-0	.000	0-0	.000	0-0	.000	0-0-0-0.0	0-0	0	0	0	0	0	0.0
TOTAL	6-0	10-1.86	0-1	.000	0-1	.000	0-0	.000	0-1-1-0.2	1-0	1	4	0	0	0	0.0

JORDAN BURKS Fr. | Forward | 6-8 | 202 | Decatur, Ala. | Overtime Elite

2023-24 Season/Career Highs Points 7, vs. NEW MEXICO ST. (11/6/23) Season Career 7, vs. NEW MEXICO ST. (11/6/23) Rebounds 5. 2x. last vs. MARSHALL (11/24/23) Season Career 5, 2x, last vs. MARSHALL (11/24/23) Field Goals Season 3, vs. NEW MEXICO ST. (11/6/23) Career 3, vs. NEW MEXICO ST. (11/6/23)

Field Goals Attempted
Season 4 vs. MARSHALL (11/24/23)

4 vs. MARSHALL 11/24/23)

- 3-Point Field Goals
 Season 1, vs. NEW MEXICO ST. (11/6/23)
 Career 1, vs. NEW MEXICO ST. (11/6/23)
 3-Point Field Goals Attempted
- Career -Free Throws Attempted

Career

Season

Career

- Season
 1, 2x, last vs. ST. JOE'S (11/20/23)

 Career
 1, 2x, last vs. ST. JOE'S (11/20/23)

 Assists
- Season 2, vs. Kansas (11/14/23) Career 2, vs. Kansas (11/14/23)
- Steals

 Season
 1, 2x, last vs. MARSHALL (11/24/23)

 Career
 1, 2x, last vs. MARSHALL (11/24/23)
- Blocked Shots
 Season 1, 2x, last vs. MARSHALL (11/24/23)
- Career 1, 2x, last vs. MARSHALL (11/24/23)

 Minutes Played

 Season 16, vs. STONEHILL (11/17/23)

16, vs. STONEHILL (11/17/23)

MISCELLANEOUS	2023-24	CAREER*
Dunks	1	1
Double-Figure		
Scoring Games	0	0
Double-Figure		
Rebounding Games	0	0
Games With		
Double-Double	0	0
Games Led UK		
in Scoring	0	0
Games Led UK		
in Rebounding	0	0
Games Led UK		
in Assists	0	0
Games Led UK		
in Steals	0	0
Games Led UK		
in Blocks	0	0
Games With		
3+ Assists	0	0
Games With		
3+ Blocks	0	0
Games With		
3+ Steals	0	0
Games With		
3+ Three-Pointers	0	0

- Had five boards, a block and a steal in 14 minutes vs. Marshall
- Pulled down four boards while handing out two assists as UK was plus-19 with him on the floor against No. 1 Kansas
- Chipped in with seven points, three rebounds and a steal in 12 minutes off the bench in the win over New Mexico State
- Averaged 5.0 points and 4.5 rebounds in 17.5 minutes per game in the two exhibitions
- Posted 20 points and added five rebounds in the Blue-White Game
- Notched averages of 4.3 points and 3.8 rebounds per game at the GLOBL JAM playing in an undersized backup center role
- An explosive scorer at Overtime Elite and led the league with 27.1 points per game in 2022-23. Also contributed 7.5 rebounds, 2.9 assists and 1.4 steals per game
- Scored 20 or more points in all but one game and had a season high of 42 against OTE competition

	Game-By-Game Statistics															
Opponent	Date	GS	Min	FG-A	Pct.	3FG-A	Pct.	FT-A	Pct.	Off-Def-Tot	PF	Ast	то	Blk	Stl	Pts
NEW MEXICO ST.	11/6		12	3-3	1.000	1-1	1.000	0-1	.000	3-0-3	1	0	0	0	1	7
A&M-COMMERCE	11/10		15	0-1	.000	0-0	.000	0-0	.000	2-3-5	4	0	0	0	0	0
vs. Kansas	11/14		10	0-2	.000	0-2	.000	0-0	.000	1-3-4	2	2	0	0	0	0
STONEHILL	11/17		16	1-1	1.000	0-0	.000	0-0	.000	0-4-4	2	0	1	0	0	2
ST. JOSEPH'S	11/20		6	0-0	.000	0-0	.000	0-1	.000	0-1-1	1	0	2	1	0	0
MARSHALL	11/24		14	1-4	.250	0-0	.000	0-0	.000	2-3-5	1	0	0	1	1	2

							Caree	r Stat	tistics							
Year	GP-GS	Min-Avg	FG-FGA	Pct	3FG-FGA	Pct	FT-FTA	Pct	Off-Def-Tot-Avg	PF-FO	Ast	то	Blk	Stl	Pts	Avg
2023-24	6-0	74-12.3	5-11	.455	1-3	.333	0-2	.000	8-14-22-3.7	11-0	2	3	2	2	11	1.8
Career	6-0	74-12.3	5-11	.455	1-3	.333	0-2	.000	8-14-22-3.7	11-0	2	3	2	2	11	1.8

KAREEM WATKINS Sr. | Guard | 5-8 | 175 | Camden, N.J. | Kingsway Regional HS

2023-24 Season/Career Highs

Season Career

Rebounds Season

Career 1, 3x, last CENTRAL MICH. (11/29/21)

Field Goals

Season Career

Field Goals Attempted

Season

1, 2x, last AUBURN (2/25/23) Career

3-Point Field Goals

Season Career

3-Point Field Goals Attempted

Season Career

1, AUBURN (2/25/23)

Free Throws

Season Career

Free Throws Attempted

Season

Career Assists

1, vs. MARSHALL (11/24/23) Season

1, 4x, last MARSHALL (11/24/23) Career

Steals

Season Career

1, 2x, last HIGH POINT (12/31/21)

Blocked Shots

Season Career

Minutes Played

1, 2x, last vs. MARSHALL (11/24/23) Career

3, HIGH POINT (12/31/21)

MISCELLANEOUS 2023-24 CAREER Dunks Double-Figure Scoring Games 0 0 Double-Figure Rebounding Games Games With Double-Double 0 Games Led UK 0 in Scoring 0 Games Led UK 0 0 in Rebounding Games Led UK 0 in Assists 0 Games Led UK in Steals 0 0 Games Led UK in Blocks Games With 3+ Assists 0 Games With 3+ Blocks 0 Games With 0 0 3+ Steals Games With 3+ Three-Pointers 0

- Played and had an assist vs. Marshall
- Saw action in the win over New Mexico State
- Has appeared in 15 career games
- Appeared in all 26 games for Kingsway Regional during his senior season
- Averaged 8.7 points per game and notched 11 double-figure scoring
- Stepfather, Dajuan, played for John Calipari at Memphis
- Brother, D.J., is also on UK's roster



Game-By-Game Statistics															
Date	GS	Min	FG-A	Pct.	3FG-A	Pct.	FT-A	Pct.	Off-Def-Tot	PF	Ast	то	Blk	Stl	Pts
11/6		1	0-0	.000	0-0	.000	0-0	.000	0-0-0	0	0	0	0	0	0
11/10		DNP -	Coaches	' Decisi	on										
11/14		DNP -	Coaches	' Decisi	on										
11/17		DNP -	Coaches	' Decisi	on										
11/20		DNP -	Coaches	' Decisi	on										
11/24		1	0-0	.000	0-0	.000	0-0	.000	0-0-0	0	1	0	0	0	0
	11/6 11/10 11/14 11/17 11/20	11/6 11/10 11/14 11/17 11/20	11/6 1 11/10 DNP - 11/14 DNP - 11/17 DNP - 11/20 DNP -	Date GS Min FG-A 11/6 1 0-0 11/10 DNP - Coaches 11/14 DNP - Coaches 11/17 DNP - Coaches 11/20 DNP - Coaches	Date GS Min FG-A Pct. 11/6 1 0-0 .000 11/10 DNP - Coaches' Decision Decision 11/14 DNP - Coaches' Decision Decision 11/17 DNP - Coaches' Decision Decision 11/20 DNP - Coaches' Decision Decision	Date GS Min FG-A Pct. 3FG-A 11/6 1 0-0 .000 0-0 11/10 DNP - Coaches' Decision 11/14 DNP - Coaches' Decision 11/17 DNP - Coaches' Decision 11/20 DNP - Coaches' Decision	Date GS Min FG-A Pct. 3FG-A Pct. 11/6 1 0-0 .000 0-0 .000 11/10 DNP - Coaches' Decision Decision 11/14 DNP - Coaches' Decision 11/17 DNP - Coaches' Decision 11/20 DNP - Coaches' Decision 11/20 DNP - Coaches' Decision 11/20 11	Date GS Min FG-A Pct. 3FG-A Pct. FT-A 11/6 1 0-0 .000 0-0 .000 0-0 11/10 DNP - Coaches' Decision - - - - 11/14 DNP - Coaches' Decision -	Date GS Min FG-A Pct. 3FG-A Pct. FT-A Pct. 11/6 1 0-0 .000 0-0 .000 0-0 .000 11/10 DNP - Coaches' Decision 11/14 DNP - Coaches' Decision 11/17 DNP - Coaches' Decision 11/20 DNP - Coaches' Decision	Date GS Min FG-A Pct. 3FG-A Pct. FT-A Pct. Off-Def-Tot 11/6 1 0-0 .000 0-0 .000 0-0 .000 0-0-0 11/10 DNP - Coaches' Decision DNP - Coaches' Decision Unit of the period	Date GS Min FG-A Pct. 3FG-A Pct. FT-A Pct. Off-Def-Tot PF 11/6 1 0-0 .000 0-0 .000 0-0 .000 0-0-0 0 11/10 DNP - Coaches' Decision DNP - Coaches' Decision Unit of the coaches' Decision Unit of the coaches' Decision Unit of the coaches' Decision 11/20 DNP - Coaches' Decision Unit of the coaches' Decision Unit of the coaches' Decision	Date GS Min FG-A Pct. 3FG-A Pct. FT-A Pct. Off-Def-Tot PF Ast 11/6 1 0-0 .000 0-0 .000 0-0 .000 0-0-0 0 0 0 0 0 11/10 0<	Date GS Min FG-A Pct. 3FG-A Pct. FT-A Pct. Off-Def-Tot PF Ast TO 11/6 1 0-0 .000 0-0 .000 0-0 .000 0-0-0 0 <td>Date GS Min FG-A Pct. 3FG-A Pct. FT-A Pct. Off-Def-Tot PF Ast TO Blk 11/6 1 0-0 .000 0-0 .000 0-0 0.000 0-0-0 0<</td> <td>Date GS Min FG-A Pct. 3FG-A Pct. FT-A Pct. Off-Def-Tot PF Ast TO Blk Stl 11/6 1 0-0 .000 0-0 .000 0-0 .000 0-0-0 0</td>	Date GS Min FG-A Pct. 3FG-A Pct. FT-A Pct. Off-Def-Tot PF Ast TO Blk 11/6 1 0-0 .000 0-0 .000 0-0 0.000 0-0-0 0<	Date GS Min FG-A Pct. 3FG-A Pct. FT-A Pct. Off-Def-Tot PF Ast TO Blk Stl 11/6 1 0-0 .000 0-0 .000 0-0 .000 0-0-0 0

							Caree	r Stat	istics							
Year 2020-21	GP-GS 1-0	Min-Avg 2-2.0	FG-FGA 0-0	Pct .000	3FG-FGA 0-0	Pct .000	FT-FTA 0-0	Pct .000	Off-Def-Tot-Avg	PF-FO 0-0	Ast 0	TO 0	Blk 0	Stl 0	Pts 0	Avg 0.0
2021-22	9-0	13-1.4	0-1	.000	0-0	.000	0-0	.000	1-2-3-0.3	2-0	2	3	0	2	0	0.0
2022-23 2023-24 TOTAL	4-0 2-0 15-0	8-2.0 2-0.8 24-1.5	0-1 0-0 0-2	.000 .000	0-1 0-0 0-1	.000 .000	0-0 0-0 0-0	.000 .000	0-0-0-0.0 0-0-0-0.0 1-2-3-0.2	0-0 0-0 2-0	1 1 4	1 0 4	0 0 0	0 0 2	0 0 0	0.0 0.0 0.0

UGONNA ONYENSO So. I Forward 1.7-0 1.247 I Owerri Imp State N

So. | Forward | 7-0 | 247 | Owerri, Imo State, Nigeria | Putnam Science Acad.

2023-24 SEASON/CAREER HIGHS

Points Season

Career 9, DUQUESNE (11/11/22)

Rebounds Season

Career 10, 2x, last N. FLORIDA (11/23/22)

Field Goals

Season Career 4, DUQUESNE (11/11/22)

Field Goals Attempted

Season

7, 2x, last N. FLORIDA (11/23/22)

Career 7, 2x, la **3-Point Field Goals** Season -

Career 3-Point Field Goals Attempted

Season -Career -Free Throws

Season -Career 2, vs. Michigan (12/4/22)

Free Throws Attempted

Season -

Career Assists

Season -

2, 3x, last vs. Michigan (12/4/22)

1, 2x, last DUQUESNE (11/11/22)

Career

Steals
Season -

Career 1, 3x, last AUBURN (2/25/23)

Blocked Shots

Season

Career 4, HOWARD (11/7/22)

Minutes Played Season -

Career 20, HOWARD (11/7/22)

MISCELLANEOUS	2023-24	CAREER*	
Dunks	0	4	
Double-Figure			
Scoring Games	0	0	
Double-Figure			
Rebounding Games	0	2	
Games With			
Double-Double	0	0	
Games Led UK			
in Scoring	0	0	
Games Led UK			
in Rebounding	0	1	
Games Led UK			
in Assists	0	0	
Games Led UK			
in Steals	0	0	
Games Led UK			
in Blocks	0	4	
Games With			
3+ Assists	0	0	
Games With			
3+ Blocks	0	4	
Games With			
3+ Steals	0	0	
Games With			
3+ Three-Pointers	0	0	

- Out with a foot injury
- Averaged 2.5 points and 2.6 rebounds in 16 appearances as a freshman a year ago
- Reclassified to the 2022 class and ranked as a top-25 prospect in the 2023 class by all of the major scouting services
- Joined Putnam in January and the squad was a perfect 20-0 with Onyenso on the roster, including winning a national championship
- Averaged 11.4 points, 9.0 rebounds and 5.7 blocks per game as a junior and also shot 64.4% from the floor and had five games with at least 10 blocked shots
- In February of 2020, he became one of the youngest players ever to make the senior men's Nigerian National Team
 - Scored 10 points on 5-of-8 shooting and had four rebounds and two blocks in 16 minutes in a 96-69 win over Uganda

				(iam	e-By-C	iame	• Stat	istic	5					
Opponent	··														
NEW MEXICO ST.	11/6		DNP -	Injury (f	oot)										
A&M-COMMERCE	11/10		DNP -	Injury (f	oot)										
vs. Kansas	11/14		DNP -	Injury (f	oot)										
STONEHILL	11/17		DNP -	Injury (f	oot)										
ST. JOSEPH'S 11/20 DNP - Injury (foot)															
MARSHALL	11/24		DNP -	Injury (f	oot)										

							Caree	r Stat	istics							
Year 2022-23 2023-24	GP-GS 16-0	Min-Avg 111-6.9	FG-FGA 18-34	Pct .529	3FG-FGA 0-0	Pct .000	FT-FTA 4-7	Pct .571	Off-Def-Tot-Avg 18-24-42-2.6	PF-FO 8-0	Ast 2	TO 4	Blk 16	Stl 3	Pts 40	Avg 2.5
TOTAL	16-0	111-6.9	18-34	.529	0-0	.000	4-7	.571	18-24-42-2.6	8-0	2	4	16	3	40	2.5

ZVONIMIR IVIŠIĆ Fr. | Forward | 7-2 | 234 | Vitez, Croatia

2023-24 SEASON/CAREER HIGHS Points Season Career Rebounds Season Career Field Goals Season Career Field Goals Attempted Season Career 3-Point Field Goals Season -

Career

Season
Career
Free Throws
Season
Career

3-Point Field Goals Attempted

Free Throws Attempted

- Signed with the Wildcats in August
- Averaged 11.4 points, 5.3 rebounds and 3.4 blocks per game in the FIBA U20 European Championship for his home country of Croatia
- In the past two seasons, he suited up for SC Derby in Montenegro
- Averaged 5.2 points, 3.5 rebounds and 1.1 blocks per game in the Adriatic League
- During the playoffs, he produced his best outing with 22 points, 13 rebounds and three blocks against European League side Partizan



Season	-			
Career	-			
Assists				
Season	-			
Career	-			
Steals				
Season	-			
Career	-			
Blocked S	hots			
Season	-			
Career	-			
Minutes F	Played			
Season	-			
Career	-			

MISCELLANEOUS	2023-24	CAREER*
Dunks	0	0
Double-Figure		
Scoring Games	0	0
Double-Figure		
Rebounding Games	0	0
Games With		
Double-Double	0	0
Games Led UK		
in Scoring	0	0
Games Led UK		
in Rebounding	0	0
Games Led UK		
in Assists	0	0
Games Led UK		
in Steals	0	0
Games Led UK		
in Blocks	0	0
Games With		
3+ Assists	0	0
Games With		
3+ Blocks	0	0
Games With		
3+ Steals	0	0
Games With		
3+ Three-Pointers	0	0

Game-By-Game Statistics																
Opponent	Date	GS	Min	FG-A	Pct.	3FG-A	Pct.	FT-A	Pct.	Off-Def-Tot I	PF	Ast	то	Blk	Stl	Pts
NEW MEXICO ST.	11/6		DNP													
A&M-COMMERCE	11/10		DNP													
vs. Kansas	11/14		DNP													
STONEHILL	11/17		DNP													
ST. JOSEPH'S	11/20		DNP													
MARSHALL	11/24		DNP													

Ca	re	pr'	-	ПŤ	а	т	-

BOX SCORES

GAME 1 #16/16 KENTUCKY 86, NEW MEXICO STATE 46



Game Time: 8:00 PM

New Mexico St. at Kentucky	
11/06/23 Rupp Arena, Lexington	
2023-24 Men's Baskethall	

Game Duration: 1:5	i3
Attendance: 18,43	8
Officials: Pat Adams, Josue Nieves, Landon Brande	s

New I	Mexico St 46		Rec	ord: 0-1														
				FG	3P	FT	Re	bou	nds	Fo	uls	TP	40	то	ст	Blo	cks	+/-
NO.	Name		Min	M-A	M-A	M-A	OR	DR	TOT	PF	FD	11-	AS	10	31	BS	BA	+/-
1	Kaosi Ezeagu	F	19:06	2-3	0-0	0-0	0	3	3	2	2	4	0	2	0	0	0	-17
25	Clarence "Monzy" Jackso	n F	20:15	3-10	0-3	0-0	3	3	6	3	1	6	2	3	1	0	1	-17
0	Jaylin Jackson-Posey	G	31:35	4-8	2-4	0-0	0	8	8	1	2	10	6	7	0	0	1	-24
3	Christian Cook	G	33:14	3-12	2-7	2-2	0	4	4	2	1	10	0	1	1	0	0	-40
13	Jaden Harris	G	30:46	1-6	0-3	0-0	1	1	2	1	2	2	1	1	0	1	0	-29
2	Jordan Rawls		24:25	1-6	1-2	0-0	0	0	0	1	0	3	0	3	0	0	1	-27
24	Jonathan Kanyanga		17:12	1-1	0-0	0-0	0	5	5	2	0	2	0	1	0	0	0	-22
21	Robert Carpenter		23:28	3-10	0-4	3-3	2	1	3	4	3	9	1	0	0	1	0	-24
Tear	n				•		0	2	2			0		0				
Tota	ls			18-56	5-23	5-5	6	27	33	16	11	46	10	18	2	2	3	-40
													1	echi	nical	Fou	ls::N	ONE

Shooti	ng By P	eriod
1st FG%	10-31	32.3%
3PT%	4-13	30.8%
FT%	5-5	100%
2 nd FG%	8-25	32.0%
3PT%	1-10	10.0%
FT%	0-0	0%
GM FG%	18-56	32.1%
3PT%	5-23	21.7%
FT%	5-5	100.0%
Dead	Ball Reb	ounds: 0,

Kenti	ICKY - 86		He	cora: 1-	U													
				FG	3P	FT	Re	bou	ınds	Fo	uls	TP	۸.	то	ст	Blo	cks	+/-
NO.	Name		Min	M-A	M-A	M-A	OR	DR	TOT	PF	FD	11-	АЗ	10	31	BS	BA	+/-
4	Tre Mitchell	F	35:28	3-8	0-3	3-4	3	6	9	1	4	9	5	0	1	0	1	36
1	Justin Edwards	G	27:32	5-11	2-5	0-0	1	4	5	3	0	12	1	3	2	0	1	24
3	Adou Thiero	G	19:38	1-3	0-1	3-5	1	6	7	2	3	5	0	1	0	1	0	7
12	Antonio Reeves	G	34:51	4-10	2-6	1-2	0	2	2	0	1	11	1	1	2	0	0	38
21	D.J. Wagner	G	26:54	6-13	1-5	0-1	0	2	2	1	3	13	4	1	3	0	0	22
0	Rob Dillingham		19:28	6-11	2-6	3-3	0	5	5	2	3	17	3	0	2	0	0	24
15	Reed Sheppard		20:57	4-6	1-2	3-3	0	5	5	1	1	12	2	0	2	2	0	17
23	Jordan Burks		12:12	3-3	1-1	0-1	3	0	3	1	1	7	0	0	1	0	0	20
14	Brennan Canada		00:46	0-0	0-0	0-0	0	1	1	0	0	0	1	0	0	0	0	3
20	Joey Hart		00:46	0-0	0-0	0-0	0	0	0	0	0	0	0	0	0	0	0	3
22	Walker Horn		00:46	0-0	0-0	0-0	0	0	0	0	0	0	0	0	0	0	0	3
25	Kareem Watkins		00:46	0-0	0-0	0-0	0	0	0	0	0	0	0	0	0	0	0	3
Tear	n						3	1	4			0		0				
Tota	ls			32-65	9-29	13-19	11	32	43	11	16	86	17	6	13	3	2	40
													To	chni	leni	Foul	oN/	ONE

Shooti	ng By Pe	eriod
1st FG%	12-31	38.7%
3PT%	4-13	30.8%
FT%	9-12	75%
2 nd FG%	20-34	58.8%
3PT%	5-16	31.3%
FT%	4-7	57.1%
GM FG%	32-65	49.2%
3PT%	9-29	31.0%
FT%	13-19	68.4%
Dead	Ball Rebo	unds: 1. (

•)	2	٥		2
Te	chni	ool	Eaul	01:01	JVIE

	NMS	UKY	P
Biggest lead	4 (1st 17:49)	40 (2 nd 0:07)	Ti
Best Scoring Run	6(1st 17:49)	17(2 nd 0:07)	Pa
Lead Changes		2	S
Times Tied		0	Fa
Time with Lead	03:01	36:41	В

ints from	NMS	UKY	Period by Period Scoring										
rnovers	6	24		1st	2nd	TOT							
int	20	46				40							
cond Chance	7	13	NMS	29	17	46							
st Breaks	7	25	UKY	37	49	86							
nch	14	36	UKY	3/	49	ob							

GAME 3 #1/1 KANSAS 89, #17/16 KENTUCKY 84



Official Basketball Box Score - Fin **Kentucky at Kansas** 11/14/23 United Center, Chicago 2023-24 Men's Basketball

25-76 12-38 22-30 15 27 42 22 23 84 14 8 9 3 4 -5

Centre	icky - 04	ne	COIU. 2															_	
			FG	3P	FT	Re	bou	ınds	Fo	uls	TD	AS	то	ст	Blo	cks	+/-	ıΤ	Ī
NO.	Name	Min	M-A	M-A	M-A	OR	DR	TOT	PF	FD	11-	AS	10	31	BS	BA	+/-	ıŀ	1
4	Tre Mitchell F	39:12	2-4	1-1	3-7	2	4	6	4	6	8	3	0	2	2	0	-3	П	
1	Justin Edwards G	29:00	0-6	0-3	1-2	1	3	4	2	1	1	2	2	0	1	1	4	ıI	
3	Adou Thiero G	30:37	5-10	1-3	5-6	6	7	13	2	4	16	1	1	0	0	0	-26	1	2
12	Antonio Reeves G	34:01	7-25	3-17	7-7	3	5	8	2	5	24	1	1	0	0	2	-14	Н	
21	D.J. Wagner G	25:11	1-12	0-3	2-4	0	2	2	2	3	4	1	0	1	0	1	-23	Н	
0	Rob Dillingham	16:04	6-12	4-5	2-2	0	2	2	5	2	18	3	2	2	0	0	15		G
23	Jordan Burks	10:11	0-2	0-2	0-0	1	3	4	2	1	0	2	0	0	0	0	19	П	
15	Bood Channord	15:49	4 5	2.4	22	0	0	0	2	4	12	4	2	4	0	0	2		

Onoou		
1 st FG%	15-42	35.7%
3PT%	9-23	39.1%
FT%	9-11	81.8%
2 nd FG%	10-34	29.4%
3PT%	3-15	20.0%
FT%	13-19	68.4%
GM FG%	25-76	32.9%
3PT%	12-38	31.6%
FT%	22-30	73.3%
FT%		73.3%

Shooting By Boriod

Officials: Terry Oglesby, Ron Groover, Keith Kimble

Kans	as - 89		Re	cord: 3-	U													
				FG	3P	FT	Re	bou	nds	Fo	uls	ΤP	AS	τ0	от.	Blo	cks	+/-
NO.	Name		Min	M-A	M-A	M-A	OR	DR	TOT	PF	FD	IP	AS	10	31	BS	BA	+/-
24	KJ Adams, Jr.	F	27:26	8-11	0-1	0-3	1	3	4	5	2	16	3	0	2	1	1	4
1	Hunter Dickinson	С	37:06	8-12	1-2	10-11	6	15	21	3	7	27	0	3	3	0	1	5
3	Dajuan Harris Jr.	G	37:34	7-12	5-6	4-5	0	2	2	3	3	23	7	4	0	1	0	8
13	Elmarko Jackson	G	23:42	1-4	0-2	5-6	0	1	1	3	3	7	2	3	1	0	0	2
15	Kevin McCullar Jr.	G	36:36	3-11	0-3	6-9	0	10	10	4	6	12	10	1	1	1	1	7
10	Johnny Furphy		11:57	0-2	0-2	0-0	0	1	1	3	0	0	0	1	0	0	0	3
25	Nicolas Timberlake		13:37	0-4	0-2	0-0	0	2	2	2	0	0	0	0	0	0	0	-13
23	Parker Braun		08:17	1-3	0-0	0-0	0	2	2	0	0	2	0	1	0	1	0	0
11	Jamari McDowell		03:46	0-0	0-0	2-2	0	1	1	0	1	2	0	0	0	0	0	9
Tear	n						1	0	1			0		1				
Tota	ls			28-59	6-18	27-36	8	37	45	23	22	89	22	14	7	4	3	5

Shooti	ng By Pe	eriod
1st FG%	13-31	41.9%
3PT%	3-11	27.3%
FT%	12-13	92.3%
2 nd FG%	15-28	53.6%
3PT%	3-7	42.9%
FT%	15-23	65.2%
GM FG%	28-59	47.5%
3PT%	6-18	33.3%
FT%	27-36	75.0%
Dead	Ball Rebo	unds: 5, 1

Technical Fouls::NONE

	UK	KU	ı			
			1	Points from	UK	KU
Biggest lead	14 (2 nd 16:21)	9 (1 st 17:20)		Turnovers	14	12
Best Scoring Run	8(1st 13:04)	9(1st 17:20)		Paint	24	42
Lead Changes	10)	1	Second Chance	19	14
Times Tied	8		1	Fast Breaks	13	13
Time with Lead	18:58	15:29		Bench	31	4

J	Perio	d by F	eriod 9	Scoring
2		1st	2nd	TOT
2	UK	48	36	84
	KU	41	48	89

GAME 2 #16/16 KENTUCKY 81, TEXAS A&M-COMMERCE 61



Official Basketball Box Score - Final **Tex. A&M-Commerce at Kentucky**11/10/23 Rupp Arena, Lexington
2023-24 Men's Basketball

Officials: Jason Baker, Patrick Evans, Bharat Ramnanan

Tex.	A&M-Commerce - 61		Re	cord: 0-	3														
				FG	3P	FT	Re	eboι	nds	Fo	uls	TP	AS	τ0	СТ	Blo	cks		
NO.	Name		Min	M-A	M-A	M-A	OR	DR	TOT	PF	FD	IP	AS	10	31	BS	BA	+/-	1 st
24	Jerome Brewer, Jr.	F	32:43	4-6	3-4	1-2	0	4	4	2	1	12	2	0	0	0	0	-12	
2	Kalen Williams	G	33:31	8-14	1-4	2-2	1	3	4	2	2	19	4	4	0	0	2	-16	
3	Tommie Lewis	G	26:40	6-11	5-8	1-2	0	4	4	1	1	18	1	3	1	0	0	-13	2 ⁿ
10	Alonzo Dodd	G	24:16	2-5	0-0	1-5	2	5	7	1	4	5	2	2	0	0	0	-6	
11	Khaliq Abdul-Mateen	G	19:31	0-3	0-3	0-0	0	2	2	2	0	0	0	0	0	0	0	-11	
0	Zondrick Garrett		19:08	2-8	0-2	0-0	2	3	5	1	2	4	0	1	0	1	0	-9	GI
1	James "Pop" Weathers		18:43	0-4	0-2	0-0	0	0	0	0	0	0	2	1	0	1	1	-17	
30	Evan Phelps		17:51	1-5	1-4	0-0	1	2	3	0	0	3	1	2	0	0	0	-11	
23	KC Ugwuakazi		07:37	0-0	0-0	0-0	0	0	0	3	0	0	0	1	0	0	0	-5	_
Tear	n						2	2	4			0		0					
Tota	ls			23-56	10-27	5-11	8	25	33	12	10	61	12	14	1	2	3	-20	
													Te	echn	ical	Fou	ls::N	ONE	

	Shooti	ng By Pe	riod
1 st	FG%	11-30	36.7%
	3PT%	5-17	29.4%
	FT%	3-6	50%
2 ^{nc}	FG%	12-26	46.2%
	3PT%	5-10	50.0%
	FT%	2-5	40%
GN	IFG%	23-56	41.1%
П	3PT%	10-27	37.0%
	FT%	5-11	45.5%
	Dead	Ball Rebo	unds: 4, 1

tucky - 81			

Kentu	Rentucky - 81 Hecord: 2-0																
			FG	3P	FT	Re	bou	nds	Fo	uls	Ŧ	40	то	СТ	Blo	cks	+/-
NO.	Name	Min	M-A	M-A	M-A	OR	DR	TOT	PF	FD	IP	AS	10	31	BS	BA	+/-
4	Tre Mitchell F	31:45	8-11	1-2	1-1	2	6	8	0	3	18	1	0	3	1	0	11
0	Rob Dillingham G	29:55	4-13	1-6	3-4	1	4	5	2	3	12	4	1	1	0	1	18
1	Justin Edwards G	33:19	6-10	0-3	4-4	3	4	7	1	2	16	1	0	0	0	0	24
12	Antonio Reeves G	29:16	8-14	5-8	0-0	0	6	6	2	0	21	2	0	0	0	0	9
21	D.J. Wagner G	32:00	5-13	0-1	1-1	0	0	0	0	3	11	3	1	1	0	1	10
15	Reed Sheppard	28:49	1-5	1-3	0-0	0	3	3	1	1	3	1	1	3	2	0	23
23	Jordan Burks	14:56	0-1	0-0	0-0	2	3	5	4	0	0	0	0	0	0	0	5
Tear	[eam							2			0		0				
Tota	ls		32-67	8-23	9-10	9	27	36	10	12	81	12	3	8	3	2	20

-/-		Shooti	ng By Pe	riod
	151	FG%	14-32	43.8%
11		3PT%	4-12	33.3%
18		FT%	6-6	100%
24	2 ⁿ	FG%	18-35	51.4%
9		3PT%	4-11	36.4%
10		FT%	3-4	75%
23	GN	IFG%	32-67	47.8%
5		3PT%	8-23	34.8%
		FT%	9-10	90.0%
20		Dead	Ball Rebo	unds: 1, 0

Technical Fouls::NONE

	TAM	UKY	Points from	TABA	UKY				
ggest lead	13 (1 st 13:28)	on (ond 4.04)		IAW	UNT	Period	by Pe	eriod S	cori
	,	, ,	Turnovers	7	17		1st	2nd	TO
st Scoring Run	8(1 st 17:51)	9(2 nd 14:42)	Paint	26	42				
ad Changes	1	i	Second Chance	7	13	TAM	30	31	61
nes Tied	()	Fast Breaks	1	23	UKY	38	43	81
ne with Lead	11:20	27:41	Bench	7	3	UKT	30	43	0

GAME 4 #17/16 KENTUCKY 101, STONEHILL 67



Stonehill at Kentucky 11/17/23 Rupp Arena, Lexington 2023-24 Men's Basketball

Officials: Owen Shortt, Lucas Santos, Chris Ford

Shooting By Period

Stone	hill - 67	Re	cord: 1-	4																	
			FG	3P	FT	Re	bou	ınds	Fo	uls	TP	46	то	СТ	Blo	cks	+/-		Shootin	ng By Pe	riod
NO.	Name	Min	M-A	M-A	M-A	OR	DR	TOT	PF	FD	IP	AS	10	31	BS	BA	+/-	15	t FG%	14-28	50.0%
2	Max Zegarowski F	34:27	6-13	3-9	0-0	0	3	3	1	0	15	1	0	0	0	0	-25		3PT%	7-18	38.9%
22	Pano Pavlidis F	14:37	2-3	0-1	2-2	2	2	4	0	1	6	2	0	1	1	0	-11		FT%	2-4	50%
3	Jackson Benigni G	27:50	4-11	3-8	0-0	0	2	2	0	0	11	1	3	4	0	2	-19	2r	d FG%	10-36	27.8%
10	Tony Felder G	31:45	4-10	3-8	4-6	1	2	3	0	3	15	4	1	1	0	1	-29		3PT%	4-21	19.0%
11	Shane O'Dell G	15:15	3-5	1-1	0-0	0	2	2	2	1	7	1	1	0	0	0	-2		FT%	6-8	75%
5	Chas Stinson	12:37	1-2	0-1	2-4	0	0	0	1	2	4	1	3	0	0	0	-17	G	M FG%	24-64	37.5%
15	Louie Semona	11:23	0-2	0-2	0-0	0	2	2	0	0	0	0	2	0	0	0	-26		3PT%	11-39	28.2%
21	Todd Brogna	18:22	1-6	0-3	0-0	3	1	4	1	0	2	2	0	0	2	2	-15		FT%	8-12	66.7%
20	Nathan McGill	09:59	0-1	0-1	0-0	0	0	0	0	1	0	1	0	0	0	0	-10		Dead I	Ball Rebo	unds: 3, 0
33	Ethan Meuser	07:01	0-2	0-2	0-0	0	0	0	0	0	0	1	0	1	0	0	-8				
1	Austin Abrams	05:36	0-2	0-0	0-0	0	1	1	1	0	0	0	1	1	0	0	-2				
12	Thatcher Stone	02:09	0-1	0-1	0-0	0	0	0	2	0	0	0	1	0	0	0	-2				
4	Se'yphon Triplett	05:01	2-4	1-1	0-0	0	0	0	0	0	5	0	1	0	0	1	-3				
30	Will Rywolt	01:59	0-1	0-1	0-0	0	1	1	0	0	0	0	0	1	0	0	-1				
34	Neal Marquardt	01:59	1-1	0-0	0-0	1	0	1	0	0	2	0	0	0	0	0	0				
Tear	n		•	•	•	3	3	6			0		1								
Tota	ls		24-64	11-39	8-12	10	19	29	8	8	67	14	14	9	3	6	-34				
												To	echn	ical	Fou	ls::N	ONE				
		_																			

9		3PT%	7-18	38.9%
1		FT%	2-4	50%
Э	2	nd FG%	10-36	27.8%
9		3PT%	4-21	19.0%
		FT%	6-8	75%
7	G	M FG%	24-64	37.5%
6		3PT%	11-39	28.2%
5		FT%	8-12	66.7%
)		Dead	Ball Rebo	unds: 3, 0

							16	CII
ucky - 101	Record: 3-1							
	FG	3P	FT	Rebounds	Fouls	тр	۸۹	тс

				31		110	DOU	iiius		uio	TD	40	TO	CT	Dio	CRO	+/-	
NO.	. Name	Min	M-A	M-A	M-A	OR	DR	TOT	PF	FD	IP	AS	10	31	BS	BA	+/-	. 1
4	Tre Mitchell F	30:35	7-9	1-1	0-0	1	3	4	2	0	15	4	2	2	0	1	23	П
1	Justin Edwards G	22:43	4-8	0-3	1-2	1	4	5	1	1	9	1	2	0	1	1	4	ı II
3	Adou Thiero G	26:49	2-4	0-0	2-2	1	4	5	0	3	6	0	0	0	1	1	19	2
12	Antonio Reeves G	27:02	6-10	3-6	0-0	1	4	5	0	0	15	4	2	0	0	0	21	Ш
21	D.J. Wagner G	25:52	3-9	3-8	0-0	0	5	5	1	0	9	3	3	1	2	0	14	Ш
0	Rob Dillingham	23:47	7-10	3-6	3-4	0	4	4	0	3	20	7	3	2	0	0	27	c
15	Reed Sheppard	26:05	9-10	7-8	0-0	0	3	3	2	1	25	7	1	3	2	0	42	ı II
23	Jordan Burks	15:50	1-1	0-0	0-0	0	4	4	2	0	2	0	1	0	0	0	21	ı II
20	Joey Hart	01:17	0-0	0-0	0-0	0	0	0	0	0	0	0	0	0	0	0	-1	
Tea	m					1	0	1			0		0					
Tota	nls		39-61	17-32	6-8	5	31	36	8	8	101	26	14	8	6	3	34	

-	ST	Blo	cks	+/-		Shooti	ng By Pe	riod
10	31	BS	BA	+/-	1 st	FG%	22-33	66.7%
2	2	0	1	23		зрт%	10-16	62.5%
2	0	1	1	4		FT%	4-4	100%
0	0	1	1	19	2 ^{nc}	FG%	17-28	60.7%
2	0	0	0	21		3PT%	7-16	43.8%
3	1	2	0	14		FT%	2-4	50%
3	2	0	0	27	GN	IFG%	39-61	63.9%
1	3	2	0	42	П	зрт%	17-32	53.1%
1	0	0	0	21	П	FT%	6-8	75.0%
Λ	n	Λ	Ω	-1		Dood	Pall Paka	undo: 0

	STO	UKY
Biggest lead	6 (1st 18:20)	37 (2 nd 0:56)
Best Scoring Run	9(2 nd 16:44)	14(1 st 11:53)
Lead Changes		3
Times Tied		1
Time with Lead	03:45	35:46

ints from	STO	UKY	Period	by P	eriod S	coring
rnovers	10	22		1st	2nd	TOT
int	20	36				
cond Chance	10	6	STO	37	30	67
st Breaks	4	11	UKY	58	43	101
nch	13	47	UKY	28	43	101

BOX SCORES

GAME 5 #16/16 KENTUCKY 96, SAINT JOSEPH'S 88 (OT)

Official Basketball Box Score - Final Saint Joseph's at Kentucky 11/20/23 Rupp Arena, Lexington 2023-24 Men's Basketball

Officials: Terry Oglesby, Garrick Shannon, William Covington

				FG	3P	FT	Re	bou	nds	Fo	uls	Ť	••	τ0	~=	Blo	cks	,	She	otir	ng By Pe	riod
NO.	Name		Min	M-A	M-A	M-A	OR	DR	тот	PF	FD	TP	AS	10	SI	BS	ВА	+/-	1 st FG	%	14-36	38.9%
13	Rasheer Fleming	F	18:31	3-8	0-2	0-2	4	5	9	3	1	6	0	3	0	1	0	-12	3P1	%	6-17	35.3%
23	Anthony Finkley	F	14:10	1-6	1-5	0-0	1	1	2	1	0	3	0	0	0	0	1	12	FT9	6	4-4	100%
2	Erik Reynolds II	G	41:48	9-17	6-12	4-4	0	3	3	0	5	28	5	2	1	0	1	-9	2nd FG	%	15-31	48.4%
3	Cameron Brown	G	30:17	6-10	5-8	0-0	2	2	4	4	0	17	0	1	0	0	1	2	3P1	%	8-17	47.1%
11	Xzayvier Brown	G	37:43	6-12	3-5	2-2	0	6	6	3	1	17	6	0	3	0	2	-5	FT9	6	1-4	25%
5	Lynn Greer III		33:52	3-11	0-1	2-2	1	4	5	3	2	8	4	4	1	0	3	-17	:OT FG	%	3-8	37.5%
22	Christ Essandoko		31:41	4-7	0-1	1-2	4	5	9	4	1	9	2	1	0	1	0	-7	3P1	%	1-3	33.3%
0	Kacper Klaczek		14:55	0-4	0-3	0-0	0	1	1	3	0	0	2	2	0	1	0	0	FT9	6	4-4	100%
32	Charles Coleman		02:03	0-0	0-0	0-0	0	0	0	0	0	0	1	1	0	0	0	-4	GM FG	%	32-75	42.7%
Tear	n						2	1	3			0		0					3P1	%	15-37	40.5%
Tota	ls			32-75	15-37	9-12	14	28	42	21	10	88	20	14	5	3	8	-8	FT9	6	9-12	75.0%

chn	ical	Fou	le…NI	ONE	Dead	Ва

Tota	lls		32-75	15-37	9-12	14	28	42	21	10	88	20	14	5	3	8	-8	ιL
												Te	chn	ical	Foul	s::N	ONE	
Kentu	ıcky - 96		Record: 4	-1														
			FG	3P	FT	Re	bοι	ınds	Fo	uls	TP	40	то	СТ	Blo	cks	+/-	ıſ
NO.	Name	Mir	M-A	M-A	M-A	OR	DR	тот	PF	FD	IP	AS	10	31	BS	BA	+/-	ıŀ
4	Tre Mitchell	F 41:2	4 7-15	4-10	4-6	3	3	6	2	5	22	4	0	1	4	2	5	П
1	Justin Edwards	G 28:0	7 4-6	2-3	2-2	1	2	3	1	2	12	1	0	1	1	0	-5	П
3	Adou Thiero	G 30:4	0 3-6	0-1	1-4	0	5	5	2	4	7	0	0	3	0	0	6	H
12	Antonio Reeves	G 31:5	2 7-9	3-3	3-4	0	5	5	0	2	20	3	0	0	1	0	4	П
21	D.J. Wagner	G 35:4	5 7-17	1-4	7-8	1	2	3	2	4	22	6	3	1	1	1	7	П
0	Rob Dillingham	25:3	2 5-10	2-3	1-2	0	5	5	1	3	13	6	1	1	0	0	4	П
15	Reed Sheppard	25:1	1 0-1	0-1	0-0	0	4	4	1	0	0	4	3	5	0	0	16	П
23	Jordan Burks	06:2	9 0-0	0-0	0-1	0	1	1	1	1	0	0	2	0	1	0	3	П
Tear	n					1	4	5			0		0					Н
Tota	ls		33-64	12-25	18-27	6	31	37	10	21	96	24	9	12	8	3	8	ıΙ

ï	,	į)	•	-
Та	chni	cal I	Foul	eN/	71

+/-	Shootii	ng By Pe	riod
+/-	1st FG%	14-29	48.3%
5	3PT%	7-13	53.8%
-5	FT%	6-7	85.7%
6	2 nd FG%	15-29	51.7%
4	3PT%	3-9	33.3%
7	FT%	3-8	37.5%
4	:OT FG%	4-6	66.7%
16	3PT%	2-3	66.7%
3	FT%	9-12	75%
	GM FG%	33-64	51.6%
8	3PT%	12-25	48.0%
ONE	FT%	18-27	66.7%
	Dead	Ball Rebo	unds: 6, 0

ical Fouls::NONE	1170	10 27	-
		Rall Rahr	unde

SJU	UKY	F	
5 (1 st 18:18)	9 (2 nd 17:27)	-	
6(1 st 0:41)	8(1 st 3:55)	Ī	
	3	;	
8			
07:23	33:05	Ī	
	5 (1 st 18:18) 6(1 st 0:41)	5 (1 st 18:18) 9 (2 nd 17:27) 6(1 st 0:41) 8(1 st 3:55) 3 8	

ints from	SJU	UKY	Period	d by	Peri	od Sc	oring
rnovers	6	11		1st	2nd	OT1	TOT
int	34	36	SJU		9	11	0
cond Chance	16	9	530	38	39	11	88
st Breaks	11	28	IIIVV	41	26	10	O.C
nch	17	13	UKI	41	3	Ď.	50
		_	UKY	41	36	19	96

GAME 6 #16/16 KENTUCKY 118, MARSHALL 82



Official Basketball Box Score - Final Marshall at Kentucky 11/24/23 Rupp Arena, Lexington 2023-24 Men's Basketball

Officials: Tony Greene, Vladimir Voyard-Tadal, Matt Jarman

Shooting By Period

1st FG% 15-37 40.5%

3PT% 6-16 37.5%

FF% 5-7 71.4%

2nd FG% 14-32 43.8%

3PT% 3-10 30.0%

FF% 10-16 62.5%

GM FG% 29-69 42.0%

3PT% 9-26 34.6%

FF% 15-23 65.2%

Deat Rell Rebrunds 4.0

Mars	nall - 82		Re	cord: 2-	4													
				FG	3P	FT	Re	bou	nds	Fo	uls	TP	40	то	СТ	Blo	cks	
NO.	Name		Min	M-A	M-A	M-A	OR	DR	TOT	PF	FD	IP	AS	10	31	BS	ВА	+/-
4	Jacob Conner	T	30:26	3-9	2-6	5-6	1	3	4	0	3	13	2	6	2	0	0	-26
25	Obinna Anochili-Killen	F	37:22	10-20	2-4	0-2	3	3	6	3	2	22	1	2	1	2	1	-31
41	Nate Martin	F	33:28	6-9	0-0	2-2	5	5	10	2	2	14	3	0	1	1	2	-26
0	Kevon Voyles	G	16:35	4-6	2-3	0-1	0	2	2	2	1	10	3	2	0	0	0	-13
11	Kamdyn Curfman	G	27:25	3-10	3-10	0-0	0	1	1	0	0	9	2	2	1	0	0	-28
5	Cameron Crawford		07:27	0-4	0-1	0-0	2	0	2	0	0	0	2	2	0	0	1	-12
21	Goran Miladinovic		16:54	2-6	0-1	1-4	2	4	6	2	2	5	1	0	1	1	2	-16
14	Ryan Nutter		25:32	1-3	0-1	7-8	0	2	2	4	6	9	4	2	0	0	0	-21
2	Wyatt Fricks		04:51	0-2	0-0	0-0	0	0	0	0	0	0	0	0	0	1	0	-7
Tear	n				•		4	1	5			0		0				
Tota	ls			29-69	9-26	15-23	17	21	38	13	16	82	18	16	6	5	6	-36
	Technical Fouls::NONE																	

Centu	ıcky - 118		Re	cord: 5-	1													
				FG	3P	FT	Re	bou	nds	Fo	uls	TP	۸.	то	ст	Blo	cks	+/-
NO.	Name		Min	M-A	M-A	M-A	OR	DR	TOT	PF	FD	11-	AS	10	31	BS	BA	+/-
4	Tre Mitchell	F	27:44	8-15	1-4	1-1	1	3	4	3	1	18	4	1	1	1	0	28
1	Justin Edwards	G	20:53	3-6	3-4	1-2	0	2	2	2	2	10	0	0	1	1	1	13
3	Adou Thiero	G	23:21	3-6	0-1	0-0	3	4	7	3	0	6	2	2	2	2	1	27
12	Antonio Reeves	G	30:16	8-13	5-7	2-2	2	2	4	1	1	23	1	2	0	0	1	19
21	D.J. Wagner	G	25:49	10-14	2-5	6-7	0	1	1	3	4	28	5	1	3	1	1	25
0	Rob Dillingham		24:27	7-8	2-2	0-1	1	4	5	2	2	16	8	2	1	0	0	30
15	Reed Sheppard		26:16	4-6	2-3	2-2	0	7	7	1	1	12	6	1	2	0	0	26
23	Jordan Burks		14:23	1-4	0-0	0-0	2	3	5	1	2	2	0	0	1	1	1	11
20	Joey Hart		03:23	1-2	1-1	0-0	0	0	0	0	0	3	0	0	0	0	0	1
13	Grant Darbyshire		00:52	0-0	0-0	0-0	0	0	0	0	0	0	0	0	0	0	0	0
14	Brennan Canada		00:52	0-0	0-0	0-0	0	0	0	0	0	0	0	0	0	0	0	0
22	Walker Horn		00:52	0-0	0-0	0-0	0	0	0	0	0	0	0	0	0	0	0	0
25	Kareem Watkins		00:52	0-0	0-0	0-0	0	0	0	0	0	0	1	0	0	0	0	0
Team 1 1 2 0 0																		
Tota	ls			45-74	16-27	12-15	10	27	37	16	13	118	27	9	11	6	5	36

		Shooti	ng By Pe	eriod
+/-	1 st	FG%	26-40	65.0%
28		3PT%	8-11	72.7%
13		FT%	9-10	90%
27	2 nd	FG%	19-34	55.9%
19		3PT%	8-16	50.0%
25		FT%	3-5	60%
30	GM	FG%	45-74	60.8%
26		3PT%	16-27	59.3%
11		FT%	12-15	80.0%
1	_	Dead	Ball Rebo	unds: 1, 0
0				

	MAR	UKY							
			Points from	MAR	UKY	Period	bv Pe	eriod S	corina
	, , ,	41 (2 nd 5:47)	Turnovers	8	22		1st	2nd	TOT
Best Scoring Run	6(1st 14:06)	10(1st 15:30)	Paint	28	48				
Lead Changes		2	Second Chance	14	13	MAR	41	41	82
Times Tied		0	Fast Breaks	2	16			40	440
Time with Lead	01:18	38:07	Bench	14	33	UKY	69	49	118

GAME 7 KENTUCKY VS. MIAMI

GAME 8 KENTUCKY VS. UNC WILMINGTON



2023-24 Kentucky Men's Basketball Combined Team Statistics All games

Page 1/1 as of Nov 25, 2023

Game Records

Record	Overall	Home	Away	Neutral
ALL GAMES	5-1	5-0	0-0	0-1
CONFERENCE	0-0	0-0	0-0	0-0
NON-CONFERENCE	5-1	5-0	0-0	0-1

Score	bν	Perio	d

Team	1st	2nd	ОТ	тот
Kentucky	291	256	19	566
Opponents	216	206	11	433

Team Box Score

No.	Player				Total		3-Point		F-Throw		Rebounds											
		GP-GS	MIN	AVG	FG-FGA	FG%	3FG-3FGA	3FG%	FT-FTA	FT%	OFF	DEF	TOT	AVG	PF	DQ	Α	то	BLK	STL	PTS	AVG
12	REEVES, Antonio	6-6	187:18	31.2	40-81	.494	21-47	.447	13-15	.867	6	24	30	5.0	5	0	12	6	1	2	114	19.0
0	DILLINGHAM, Rob	6-1	139:12	23.2	35-64	.547	14-28	.500	12-16	.750	2	24	26	4.3	12	1	31	9	0	9	96	16.0
4	MITCHELL, Tre	6-6	206:07	34.4	35-62	.565	8-21	.381	12-19	.632	12	25	37	6.2	12	0	21	3	8	10	90	15.0
21	WAGNER, D.J.	6-6	171:31	28.6	32-78	.410	7-26	.269	16-21	.762	1	12	13	2.2	9	0	22	9	4	10	87	14.5
15	SHEPPARD, Reed	6-0	143:01	23.8	22-33	.667	14-21	.667	7-7	1.000	0	22	22	3.7	9	0	21	8	6	19	65	10.8
1	EDWARDS, Justin	6-6	161:34	26.9	22-47	.468	7-21	.333	9-12	.750	7	19	26	4.3	10	0	6	7	4	4	60	10.0
3	THIERO, Adou	5-5	131:05	26.2	14-29	.483	1-6	.167	11-17	.647	11	26	37	7.4	9	0	3	4	4	5	40	8.0
23	BURKS, Jordan	6-0	74:01	12.3	5-11	.455	1-3	.333	0-2	.000	8	14	22	3.7	11	0	2	3	2	2	11	1.8
20	HART, Joey	3-0	05:25	1.8	1-2	.500	1-1	1.000	0-0	.000	0	0	0	0.0	0	0	0	0	0	0	3	1.0
14	CANADA, Brennan	2-0	01:38	0.8	0-0	.000	0-0	.000	0-0	.000	0	1	1	0.5	0	0	1	0	0	0	0	0.0
22	HORN, Walker	2-0	01:38	0.8	0-0	.000	0-0	.000	0-0	.000	0	0	0	0.0	0	0	0	0	0	0	0	0.0
25	WATKINS, Kareem	2-0	01:38	0.8	0-0	.000	0-0	.000	0-0	.000	0	0	0	0.0	0	0	1	0	0	0	0	0.0
13	DARBYSHIRE, Grant	1-0	00:52	0.9	0-0	.000	0-0	.000	0-0	.000	0	0	0	0.0	0	0	0	0	0	0	0	0.0
Tea	m										9	8	17									
Tot	al	6	1225		206-407	.506	74-174	.425	80-109	.734	56	175	231	38.5	77	1	120	49	29	61	566	94.3
Ор	ponents	6	1225		154-379	.406	56-170	.329	69-99	.697	63	157	220	36.7	93	1	96	90	19	30	433	72.2

Team Statistics

	UK	OPI
Scoring	566	433
Points per game	94.3	72.2
Scoring margin	+22.2	-
Field goals-att	206-407	154-379
Field goal pct	.506	.406
3 point fg-att	74-174	56-170
3-point FG pct	.425	.329
3-pt FG made per game	12.3	9.3
Free throws-att	80-109	69-99
Free throw pct	.734	.697
F-Throws made per game	13.3	11.5
Rebounds	231	220
Rebounds per game	38.5	36.7
Rebounding margin	+1.8	
Assists	120	96
Assists per game	20.0	16.0
Turnovers	49	90
Turnovers per game	8.2	15.0
Turnover margin	+6.8	-
Assist/turnover ratio	2.4	1.1
Steals	61	30
Steals per game	10.2	5.0
Blocks	29	19
Blocks per game	4.8	3.2
Winning streak	3	
Home win streak	5	
Attendance	95970	C
Home games-Avg/Game	5-19194	0-0
Neutral site-Avg/Game	-	1-18780

Team Results

Date	Opponent	Score	Att.	
11/06/2023	New Mexico St.	w	86-46	18438
11/10/2023	Tex. A&M-Commerce	w	81-61	19646
11/14/2023	vs Kansas	L	84-89	18780
11/17/2023	Stonehill	w	101-67	18960
11/20/2023	Saint Joseph's	Wot	96-88	18680
11/24/2023	Marshall	W	118-82	20246



THE STAT CREW SYSTEM Kentucky Team Game-by-Game Comparison (as of Nov 24, 2023) All games

Opponent	1st	2nd	Score	Mar	Total FG	FG Pct	3-Pointers	3FG Pct	Free Throws	FT Pct	Rebo	unds	Assist	T/Over	Block	Steal	Fouls
NEW MEXICO ST.	37/29	49/17	86-46	+40	32-65/18-56	.492/.321	9-29/5-23	.310/.217	13-19/5-5	.684/1000	43/33	+10	17/10	6/18	3/2	13/2	11/16
TEX. A&M-COMMERCE	38/30	43/31	81-61	+20	32-67/23-56	.478/.411	8-23/10-27	.348/.370	9-10/5-11	.900/.455	36/33	+3	12/12	3/14	3/2	8/1	10/12
Kansas	48/41	36/48	84-89	(5)	25-76/28-59	.329/.475	12-38/6-18	.316/.333	22-30/27-36	.733/.750	42/45	(3)	14/22	8/14	3/4	9/7	22/23
STONEHILL	58/37	43/30	101-67	+34	39-61/24-64	.639/.375	17-32/11-39	.531/.282	6-8/8-12	.750/.667	36/29	+7	26/14	14/14	6/3	8/9	8/8
SAINT JOSEPH'S	41/38	36/39	96-88	+8	33-64/32-75	.516/.427	12-25/15-37	.480/.405	18-27/9-12	.667/.750	37/42	(5)	24/20	9/14	8/3	12/5	10/21
MARSHALL	69/41	49/41	118-82	+36	45-74/29-69	.608/.420	16-27/9-26	.593/.346	12-15/15-23	.800/.652	37/38	(1)	27/18	9/16	6/5	11/6	16/13

Note: Game totals are displayed in the format TEAM/OPPONENT for each category